

2014-15 @PENNSTATEMBB NOTES

GoPSUsports.com / pennstatebasketball @PennStateMBB







CONTACT: Alissa Clendenen | | 814-863-3163 (o) | 814-777-5126 (c) | @GoPSUAlissaC

PENN STATE vs. DARTMOUTH

Monday, Dec. 22, 2014 | 4 p.m. | Bryce Jordan Center | University Park, Pa.

SCHEDULE/RESULTS TV **DATE DAY OPPONENT** TIME/RESULT N14 Fri. MORGAN STATE BTN+ W, 61-48 N16 Sun. **FORDHAM** BTN W, 73-54 N20 Thu. vs. Charlotte¹ **ESPNU** L, 106-97 (2ot) N21 Fri. vs. Cornell1 ESPN3 W, 72-71 W, 63-61 N23 Sun. Southern California¹ ESPN3 AKRON² W, 78-72 N25 Tue. ESPN3 N28 Fri. at Bucknell W, 88-80 D3 Wed. VIRGINIA TECH3 **ESPNU** W, 61-58 D6 Sat. at Marshall CBSS W, 73-69 D10 Wed. DUOUESNE BTN W, 64-62 D14 Sun. GEORGE WASHINGTON ESPN3 W, 64-51 ESPN3 W, 73-68 D20 Sat. DREXEL (PPL Center) D22 DARTMOUTH BTN+ Mon. 4 p.m. D31 Wed at Wisconsin BTN 1 p.m. J3 Sat. at Rutgers ESPN2 7:30 p.m. J6 Tue. MICHIGAN BTN 7 p.m. J13 Tue. at Indiana BTN 7 p.m. **PURDUE ESPNU** J17 Sat. 1 p.m. J21 Wed. at Michigan State BTN 7 p.m. J24 Sat. **RUTGERS ESPNU** Noon J28 Wed. MINNESOTA BTN 7 p.m. 131 Sat. at Illinois BTN 1 p.m. F4 Wed. at Maryland BTN 8:30 p.m. **ESPNU** F7 Sat. **NEBRASKA** 4 p.m. F11 Wed. at Ohio State BTN 7 p.m.

B1G TOURNAMENT - Chicago, III. (United Center)

MARYLAND

WISCONSIN

OHIO STATE

First Daugd

at Minnesota

IOWA

at Northwestern

F14

F18

F21 Sat.

F28 Sat.

M4

M8

Sat.

Wed.

Wed.

Sun.

M11 Mad

| IVI | 11 | weu. | riist kouiia |
|-----|----|------|---------------|
| M | 12 | Thu. | Second Round |
| M | 13 | Fri. | Quarterfinals |
| M | 14 | Sat. | Semifinals |
| M | 15 | Sun. | Final |
| | | | |

BTN

BTN

ESPNU

ESPNU

CBS/BTN

BTN

8:30 p.m.

7 p.m.

3 p.m.

6 p.m.

6 p.m.

TBA

- 1 Charleston Classic (Charleston, S.C.)
- 2 Charleston Classic (University Park, Pa.)
- 3 B1G/ACC Challenge (University Park, Pa.)

GAME 12

PENN STATE NITTANY LIONS



11-1, 0-0 Big Ten

Last Game W, 73-68 vs. Drexel

Head Coach Patrick Chambers Career Record 91-88/sixth season Record @ PSU 49-60/fourth season

Top Players

D.J. Newbill (21.8 ppg, 5.0 rpg, 3.1 apg) Brandon Taylor (10.7 ppg, 6.5 rpg, 1.1 bpg)

DARTMOUTH **BIG GREEN** 2014-15 Record:

Last Game W, 58-55 (ot) vs. No. Illinois

5-5, 0-0 lvv

Head Coach Paul Cormier 209-294/19th season Career Record Record @ School 123-183/12th season

Top Players

Alex Mitola (15.2 ppg, 2.3 rpg, 2.9 apg) Gabas Maldunas (11.4 ppg, 7.3 rpg)

| GAMED INFO | BTN _{PLUS} |
|---------------|----------------------------|
| Web | BTN Plus |
| Radio | Penn State Sports Network |
| | Steve Jones (play-by-play) |
| | Dick Jerardi (analysis) |
| Series | PSU, 2-1 |
| Live Stats | GoPSUsports.com |
| Twitter | @PennStateMBB |

OUICK HITS

SETTING THE SCENE | Penn State looks for its 10th-consecutive and record 12th non-conference win when it hosts Dartmouth at 4 p.m. Monday in the Bryce Jordan Center. The game is the final non-league matchup for the Nittany Lions, who will open Big Ten play on New Year's Eve at Wisconsin.

DYK? | The Nittany Lions are 11-1 on the season and riding an nine-game winning streak, both of which are the best marks since the 1995-96 season when the Lions started 13-0 en route to making the NCAA tournament. The 11 non-conference wins tie the program record from 2008.

EARNING VOTES | Penn State received votes in the Dec. 15 versions of both the AP Top 25 and the USA Today Coaches Poll for the first time since the 2011 season. The Nittany Lions have not been ranked in either since 1996.

THE SERIES | The game Monday will be the first meeting between Penn State and Dartmouth since 1973 and will be the fourth overall. The Lions lead 2-1. [MORE: Page 2]

DARTMOUTH | The Big Green is 5-5 on the season with wins in four of its last five games. [MORE: page 2]

LAST TIME OUT | Penn State defeated Drexel at the recently-opened PPL Center in Allentown, Pa., Saturday afternoon. Brandon Taylor posted a double-double and D.J. Newbill had 20 points in the Lions' 11th win. [RECAP: Page 30]

NON-CONFERNCE WINS | Penn State has hit 11 conference wins, tying the program record set in 2008, and goes for its 12th for the first time vs. Dartmouth Monday.



Shep GARNER Fr. | G 10.3 ppg, 2.3 apg, 86% FT



D.J. NEWBILL Sr. | G 21.8 ppg, 5.0 rpg, 3.1 apg



Brandon TAYLOR Jr. | F 10.7 ppg, 6.5 rpg, 1.1 bpg



Ross TRAVIS Sr. | F 5.0 ppg, 7.6 rpg



Jordan DICKERSON Jr. | C 2.6 ppg, 3.7 rpg, 1.5 bpg

TABLE OF CONTENTS

| Schedule, Results & Main Storylines1 | Jordan Dickerson9 | D.J. Newbill16 | STATISTICS23-25 |
|--------------------------------------|-------------------|-------------------------------|----------------------|
| Quick Facts & Gameday Focus2 | Devin Foster10 | Brandon Taylor17 | 2013-14 Statistics23 |
| Notes and Media Info3-5 | Shep Garner11 | Geno Thorpe18 | Records Watch24 |
| Roster & Breakdown6 | Donovon Jack12 | Ross Travis19 | Highs & Lows25 |
| Radio / TV Headshots7 | John Johnson13 | Isaiah Washington20 | The Last Time26 |
| PLAYER NOTES8-21 | Kevin Montminy14 | Alan Wisniewski21 | BOX SCORES27-30 |
| Payton Banks8 | Julian Moore15 | HEAD COACH PATRICK CHAMBERS22 | |

GAMEDAY INFO

BEST IN THE B1G | Penn State was the first conference team to 11 wins and now sits atop the league with Maryland at 11-1. The duo is tied for 10th in Division I with a 91.7 wininng percentage. At nine games, Penn State has the longest winning streak among all 14 Big Ten teams.

HOME SWEET HOME | Penn State is 6-0 in the Bryce Jordan Center this season and has won each of its last 11 non-conference games in the BJC.

CHAIRMEN OF THE BOARDS | Penn State is fourth among league teams in rebounds with 39.2 per game, up from 35.2 last season. The Lions have outrebounded its opponent in eight of 12 games. Ross Travis is fourth in the Big Ten with 7.6 rpg.

AMONG THE BEST | The Nittany Lions are ranked among the Big Ten and NCAA best in several categories, including win percentage, rebounding and field goal percentage defense. [Chart: Page 5]

KEEPING IT CLOSE | Through 12 games, Penn State has had six decided by five points or fewer, winning each of them. Last season, the Lions were 4-8 in regular-season games decided by the same margin.

KEEPING IT EVEN CLOSER | Four of 12 games this season have been separated by one possession with Penn State winning all of them. A year ago, the Lions had eight games decided by three points or fewer in the regular season. They lost each of the first five and won the last three, giving them a seven-game win streak in regular-season, one-possession games.

COMEBACKS | The Lions have battled back from second-half deficits of 14 (Akron), 13 (Cornell), 8 (Virginia Tech) and 6 (Southern California) in recent wins.

UP NEXT | Penn State opens its 23rd season in the Big Ten by taking on No. 5 Wisconsin at 1 p.m. ET at the Kohl Center in Madison, Wis.

... continued on Page 3

THE MATCHUP

SCOUTING DARTMOUTH

- The Big Green enters Monday with a 5-5 record after defeating Northern Illinois, 58-55, in overtime Friday evening. Dartmouth has won four of its last five games after starting the season with losses in four of five games.
- In the win Friday, Alex Mitola hit four 3-pointers in overtime, including the game-winner at the buzzer. He scored all 12 of Darmouth's points in the extra period.
- The Big Green was outscored 27-13 in the second half after leading 33-19 at the half.
- Mitola leads the team in scoring with 15.2 points per game to go with 2.3 boards and 2.9 assists. Two others - Gabas Maldunas and Connor Boehm - are scoring in double figures.
- Sixteen players have seen action on the season with eight of them taking the court in all 10 games.

SERIES HISTORY

- The teams have met just three times with the last meeting taking place in 1973. The first meeting was during the 1917 season, ending with a 44-22 win for the Nittany Lions.
- The four meetings are spread out by an average of 32 years.
- Penn State's lone loss came in the 1942 NCAA tournament, 44-39, in the first round of the East Regional.

| | | | | AT | A GL | ANCE |
|----|---|-----------------------------------|----------|---------|-----------|--|
| 0 | F | Payton Banks (6-6, 220, R-Fr.) | 1.8 ppg | 1.2 rpg | 3 steals | Career-high 7 pts vs Drexel; All but one FG from 3-range |
| 1 | G | John Johnson (6-1, 185, Sr.) | 6.6 ppg | 1.8 rpg | 42% FG | Had team-high tying 17 pts on 57% shooting at Marshall |
| 2 | G | D.J. Newbill (6-4, 205, Sr.) | 21.8 ppg | 5.0 rpg | 3.1 apg | 12th in NCAA Div I in scoring/3rd most total pts; No. 11 in PSU career pts |
| 3 | G | Devin Foster (6-2, 205, Jr.) | 0.0 ppg | 0.0 rpg | | JUCO transfer; has seen action in one game |
| 5 | F | Donovon Jack (6-9, 210, Jr.) | 4.6 ppg | 4.1 rpg | 12 blocks | Avg. 6.2 ppg off bench/3.4 as starter; No. 9 PSU career blocks (68) |
| 10 | F | Brandon Taylor (6-2, 225, Jr.) | 10.7 ppg | 6.5 rpg | 1.1 bpg | 2nd in scoring, rebounds and blocks |
| 13 | G | Geno Thorpe (6-3, 180, So.) | 8.7 ppg | 2.5 rpg | 86% FT | Career-high 19 pts vs. Duquesne, Provides defensive spark |
| 14 | G | Kevin Montminy (6-3, 185, Sr.) | | | | Nominee for NABC Good Works Team, 4.0 GPA last 5 semesters |
| 21 | G | Isaiah Washington (6-3, 160, Fr.) | 1.0 ppg | 0.0 rpg | 1-2 FTs | Scored first PSU point on FT vs. Fordham |
| 32 | C | Jordan Dickerson (7-1, 245, Jr.) | 2.6 ppg | 3.7 rpg | 18 blocks | Has started last 5 gms; Had career-high 6 blocks vs. GW |
| 33 | G | Shep Garner (6-1, 185, Fr.) | 10.3 ppg | 2.5 rpg | 2.3 apg | 3rd on team in scoring/2nd assists; 10+ in 8 of 12 career games |
| 34 | F | Alan Wisniewski (6-10, 235, Sr.) | 0.0 ppg | 1.3 rpg | | Spells big men when in foul trouble |
| 43 | F | Ross Travis (6-6, 225, Sr.) | 5.0 ppg | 7.6 rpg | 4 blocks | 4th in B1G rebounding; Had season-high14 pts @ Bucknell |
| 44 | C | Julian Moore (6-10, 235, R-Fr.) | 0.8 ppg | 1.2 rpg | 4 blocks | Has seen action in all 12 games; Tallied 4th block vs. GW |

| TALE (| OF THE TAPE | |
|--------|--------------------------------|-----------|
| PSU | STAT (14-15) | DARTMOUTH |
| 72.2 | Points Per Game | 64.4 |
| 66.7 | Opponent Points Per Game | 62.0 |
| 43.3 | Field-Goal Percentage | 44.5 |
| 38.0 | Opponent Field-Goal Percentage | 40.6 |
| 6.7 | 3-pointers Per Game | 7.3 |
| 32.5 | 3-point Field Goal Percentage | 39.2 |
| 31.9 | Opponent 3-point Field Goal % | 33.5 |
| 70.1 | Free-Throw Percentage | 64.2 |
| 39.2 | Rebounds Per Game | 35.0 |
| 36.5 | Opponent Rebounds Per Game | 31.6 |
| 9.8 | Assists Per Game | 13.8 |
| 13.4 | Turnovers Per Game | 12.7 |
| 6.0 | Steals Per Game | 6.4 |
| 4.6 | Blocks Per Game | 3.4 |
| | | |

B1G STANDINGS

| | 0ve | rall | Confe | rence |
|----------------|------|------|-------|-------|
| | W-L | % | W-L | % |
| PENN STATE | 11-1 | .917 | 0-0 | .000 |
| Maryland | 10-1 | .909 | 0-0 | .000 |
| Wisconsin | 10-1 | .909 | 0-0 | .000 |
| Indiana | 9-2 | .818 | 0-0 | .000 |
| Minnesota | 9-2 | .818 | 0-0 | .000 |
| Ohio State | 9-2 | .818 | 0-0 | .000 |
| Illinois | 9-3 | .750 | 0-0 | .000 |
| Nebraska | 6-3 | .667 | 0-0 | .000 |
| lowa | 8-4 | .667 | 0-0 | .000 |
| Michigan State | 8-4 | .667 | 0-0 | .000 |
| Purdue | 8-4 | .667 | 0-0 | .000 |
| Northwestern | 7-4 | .636 | 0-0 | .000 |
| Michigan | 6-5 | .545 | 0-0 | .000 |
| Rutgers | 6-5 | .545 | 0-0 | .000 |

ALL-TIME VS. 2014-15 OPPONENTS

| NUN-CONFERENCE | KECUKU | LASI |
|----------------|--------|-------------------------|
| Dartmouth | 3-1 | W, 72-67 (12/15/1973) |
| BIGTEN | RECORD | LAST |
| Illinois | 13-27 | ILL, 60-55 (2/9/2014) |
| Indiana | 10-34 | PSU, 66-65 (2/12/14) |
| lowa | 13-26 | IOWA, 82-70 (2/15/2014) |
| Michigan | 12-30 | MICH, 80-67 (1/14/2014) |
| Michigan State | 7-33 | MSU, 82-67 (2/6/2014) |
| Minnesota | 10-32 | MINN, 63-56 (3/13/14) |
| Nebraska | 4-5 | NEB, 80-67 (2/20/2014) |
| Northwestern | 28-15 | PSU, 59-32 (3/6/2014) |
| Ohio State | 15-32 | PSU, 65-63 (2/27/2014) |
| Purdue | 12-30 | PSU, 79-68 (2/2/2014) |
| Wisconsin | 10-31 | WIS, 71-66 (3/2/2014) |
| | | |

CAREER STARTS

| PLAYER | 10-11 | 11-12 | 12-13 | 13-14 | 14-15 | TOT | Strk | Gms |
|----------------|---------|-------|-------|-------|-------|-----|------|--------------|
| 2 D.J. Newb | ill 32* | DNP | 31 | 34 | 12 | 109 | 77 | 109 (77 PSU) |
| 43 R. Travis | | 16 | 27 | 26 | 12 | 81 | 12 | 109 |
| 10 B. Taylor | | | 18 | 30 | 12 | 60 | 19 | 77 |
| 5 D. Jack | | | | 27 | 7 | 34 | | 63 |
| 33 S. Garner | | | | | 12 | 12 | 12 | 12 |
| 32 J. Dickerso | on | | * | 7 | 5 | 12 | 5 | 60 (34 PSU) |
| 1 J. Johnson | ı | 2 | | 2 | | 4 | | 72 (33 PSU) |
| 13 G. Thorpe | | | | 3 | | 3 | | 44 |
| * at previous | school | | | | | | | |

MORE NOTES

NATIONAL POLLS

| ۷D: | TOD 25 (Dec 45) | | |
|---|--|------|------------|
| 1 | FOP 25 (Dec. 15) Kentucky (65) | 11-0 | 1,625 |
| | D 1 | | |
| 2 | Duke | 8-0 | 1,545 |
| 3 | Arizona | | 1,505 |
| 4 | Louisville | | 1,349 |
| 5 | Wisconsin | | 1,331 |
| 6 | Virginia | 9-0 | 1,294 |
| 7 | Villanova | 10-0 | 1,215 |
| 8 | Gonzaga | 9-1 | 1,175 |
| 9 | Texas | 8-1 | 1,154 |
| 10 | Kansas | 8-1 | 1,102 |
| 11 | Wichita St | 7-1 | 959 |
| 12 | Ohio State | 8-1 | 838 |
| 13 | Iowa State | 8-1 | 772 |
| 14 | Utah | 7-2 | 670 |
| 15 | Oklahoma | 6-2 | 647 |
| 16 | Washington | 8-0 | 598 |
| 17 | Maryland | 10-1 | 512 |
| 18 | Miami (FL) | 9-1 | 426 |
| 19 | San Diego St | 7-2 | 424 |
| 20 | St. John's | 8-1 | 353 |
| 21 | Notre Dame | 10-1 | 351 |
| 22 | West Virginia | 9-1 | 333 |
| 23 | Butler | 8-2 | 259 |
| 24 | North Carolina | 6-3 | 122 |
| 25 | Michigan St | 7-3 | 116 |
| *************************************** | | | 07 TCII 00 |

Others receiving votes: Baylor 97, TCU 80, Colorado St 75, Northern Iowa 65, Georgetown 41, California 37, Arkansas 19, Seton Hall 14, Virginia Commonwealth 6, Old Dominion 4, LSU 4, Oklahoma St 4, PENN STATE 3, Davidson 1

| USA | TODAY COACHES | POLL (Dec. | . 15) |
|-----|----------------|------------|-------|
| 1 | Kentucky (29) | 11-0 | 773 |
| 2 | Duke (1) | 8-0 | 736 |
| 3 | Arizona (1) | 10-0 | 721 |
| 4 | Louisville | 9-0 | 658 |
| 5 | Virginia | 9-0 | 633 |
| 6 | Wisconsin | 10-1 | 619 |
| 7 | Villanova | 10-0 | 592 |
| 8 | Gonzaga | 9-1 | 556 |
| 9 | Texas | 8-1 | 539 |
| 10 | Kansas | 8-1 | 519 |
| 11 | Wichita St | 7-1 | 439 |
| 12 | Ohio State | 8-1 | 417 |
| 13 | Iowa State | 8-1 | 373 |
| 14 | Utah | 7-2 | 300 |
| 15 | Oklahoma | 6-2 | 295 |
| 16 | Washington | 8-0 | 287 |
| 17 | San Diego St | 7-2 | 246 |
| 18 | Maryland | 10-1 | 214 |
| 19 | Miami (FL) | 9-1 | 164 |
| 20 | West Virginia | 9-1 | 159 |
| 21 | Notre Dame | 10-1 | 155 |
| 22 | Michigan St | 7-3 | 122 |
| 23 | St. John's | 8-1 | 114 |
| 24 | North Carolina | 6-3 | 86 |
| 25 | Butler | 8-2 | 85 |
| | | | |

Others receiving votes: Baylor 49, Northern lowa 40, Colorado St 29, Georgetown 28, California 26, TCU 26, Seton Hall 19, Illinois 13, Arkansas 12, Oklahoma St 9, Old Dominion 7, Florida 4, LSU 4, Iowa 3, Saint Mary's 1, Virginia Commonwealth 1, Minnesota 1, PENN STATE 1

LINEUPS | Penn State has used two different starting lineup combinations this season and more than 70 different in-game combinations. The lineup of Shep Garner, D.J. Newbill, Brandon Taylor, Ross Travis and Jordan Dickerson has wins in each of the last five games. [MORE: Page 24]

ATTENDANCE ON RISE | Attendance for non-conference home games this season is up nearly 60 percent from where it was a year ago. The Lions are averaging 7,766 fans per game in 2014-15, compared to 4,895 a year ago.

CHARLESTON CLASSIC | The two wins at the Charleston Classic stand as the first multi-win performance at a neutral-site, regular-season tournament for Penn State since the 2000 ECAC Holiday Classic. The Lions went on to the Sweet 16 that season.

PLAYER SPOTLIGHTS

D.J. NEWBILL | is averaging 21.8 ppg, tops in the Big Ten and 12 in the country among DI players. Through Saturday games this week, his 261 total points and 86 made field goals were the third and fifth-most of any DI player, respectively. [More: Page 16]

With 1,349 career points at Penn State, **Newbill** holds the record among players to spend just three years in the Blue and White and is No. 11 all-time. He needs three points to move into the Top 10. [More: Page 23]

BRANDON TAYLOR | produced the team's first double-double of the season and the first of his career with 14 points and 11 rebounds in the win vs. Drexel Saturday. He has produced double-figures in three of the last four games and is second on the team in scoring with 10.7 points per game. In games when Taylor scores in double figures, the Nittany Lions average 78.0 points per game with a scoring margin of +6.6., compared to 64.2 as a team and a margin of just +4.2. [MORE: Page 17]

SHEP GARNER | is third on the team in both scoring (10.3 ppg) and second in assists (2.3 apg) as a freshman. He has scored 10+ in all but four games this season, but has seen increased assist and rebound numers when limited in scoring. [More: Page 11]

JORDAN DICKERSON | has blocked multiple shots in each of the last three games, including a career-high six in the win over George Washington Dec. 14. He leads the team with 18 and 1.5 per game.

DONOVON JACK | is averaging 6.2 points per game in the last five games since coming off the bench, compared to 3.4 as a starter. He has been an asset around the rim, picking up several points off a rebound and put-back. Against Marshall, there was a 30-second span with an offensive rebound, bucket, defensive rebound and two made FTs to help seal the win late in the game. [MORE: Page 12]

GENO THORPE | led the Lions with a career-high 19 points vs. Duquesne. He has produced and then topped career highs twice this season. Thorpe leads the team and is sixth in the Big Ten with 86 percent free-throw shooting (among players with at least 20 attempts). He is 44-51 from the line, including a personal-best 11-14 showing vs. the Dukes.

ROSS TRAVIS | is fourth in the Big Ten in rebounding with 7.6 per game after leading the team in four of the last five games and eight this season. Travis is 11th all-time at Penn State and with his career average produced this season, will end up in the Top 3. [More: Page 19]

RATINGS PERCENTAGE INDEX

| SOURCE | RANK | SOS |
|--------|------|-----|
| CBS | 34 | 181 |
| ESPN | 35 | 201 |
| NCAA | 35 | |

| SOURCE | RANK | SOS |
|----------|------|-----|
| Yahoo | 35 | 181 |
| RealTime | 36 | 154 |

D.J. NEWBILL | #NotTop100

D.J. Newbill entered the season with little national recognition on preseason lists, despite finishing last season second in the Big Ten in scoring, spending the summer at the Kevin Durant and LeBron James Skills Academies and returning as one of the top scorers in the NCAA. His current stats to do nothing but support his position as one of the best in the nation.

21.8 POINTS PER CAME

1st in the Big Ten | 12th in Division I

No. 2 in DI total points (261) | No. 5 in Made FGs (86)

7 - 20+ point games | 27 Career 35 pts vs Charlotte | Most of any B1G player

1_D369 PSU **CAREET** POINTS
No. 11 all-time | Holds 3-year player record

1₀562 NOAA CAREER POINTS

No. 10 among active players

[MORE: Page 16]

SEASON NOTES

PENN STATE AND THE BIG TEN TAKE NYC

The Big Ten Conference announced a four-year men's basketball and men's hockey doubleheader series in Madison Square Garden, set to begin in 2016 with Penn State vs. Michigan Jan. 30. Big Ten men's basketball and hockey programs will play regular-season games in late January or early February in 2016 through 2019.

Additionally, the 2018 Big Ten Tournament will take place in MSG, scheduled for Feb. 28-March 4 with all 14 conference programs competing for the Big Ten's automatic berth to the NCAA Tournament. The 2018 event will be held one week earlier than previous tournaments, ending seven days before NCAA Tournament Selection Sunday.

THROWBACK UNIS

Penn State wore new throwback uniforms at Bucknell Nov. 28 and. vs. Virginia Tech Dec. 3, going 2-0. The unis are black and pink, honoring the school's original school colors established in 1887. The color pairing lasted just 2.5 years. Problems arose when the pink faded to white after several weeks of exposure to the sun. The students then opted for blue, rather than black, and white. The official announcement of the new choice was made on March 18, 1890.

PLAYER LEADERSHIP

The team elected four captains prior to the start of the season — D.J. Newbill, who is in his third season as a captain, along with two-time captain Ross Travis, Brandon Taylor and Kevin Montminy. Those four, along with Alan Wisniewski, make up Patrick Chambers' Leadership Council, which the staff relies on for decision making, providing guidance and helping everyone be the best possible teammate.

CHAMBERS BEGINS YEAR FOUR

The 2014-15 season marks the fourth in University Park for head coach Patrick Chambers. The Philly native has seen his win total, both overall and in the power-packed Big Ten, climb each season as he racked up a sweep of Top 25-ranked Ohio State, a road win at Indiana and his first PSU postseason appearance last season.

ROOKIES LOOK TO MAKE IMPACT

Three new faces join the veteran core of Nittany Lions. Devin Foster, a junior college transfer, along with freshmen Shep Garner and Isaiah Washington as Penn State rookies. Garner (Chester, Pa.) and Washington (Williamsport, Pa.) bring the number of Pennsylvania natives on the roster to eight, including four from the Philadelphia area.

MONTMINY EARNS SCHOLARSHIP

Kevin Montminy was awarded a scholarship for the 2014-15 season, Patrick Chambers announced in early August. A three-year walk-on, Montminy has seen action in 40 career games over the last three seasons with 24 total points and 10 rebounds. With a 4.0 grade-point average in each of the last five semesters, Montminy is a Big Ten Distinguished Scholar, Academic All-Big Ten honoree and the team's Academic Award recipient.

CHARLESTON CLASSIC

The Nittany Lions are slated to take part in the 2014 Charleston Classic, Nov. 20-23 in Charleston, S.C. They will open play in the tourney by taking on Charlotte at 5 p.m. Thursday, Nov. 20 on ESPNU and then will face either South Carolina or Cornell on the second day of the three-day event. The remaining teams in the field include Akron, Drexel, Miami (Fla.), and Southern California.

OFFSEASON TRAINING

The Nittany Lions made headlines with their extensive offseason-training regimen. Strength coach Brandon Spayd designed a three-part workout challenge for team members called the Yoke Zone Challenge. Players pushed cars, crawled through sandpits and completed a number of demanding stations in an obstacle course setting. Kevin Montminy and Jordan Dickerson were the top pair among players completed the entire course each week.

Patrick Chambers and his staff also brought in The Program, a leadership development and team building program created and executed by former military personnel. Players completed two days of extensive mental and physical tasks designed to build better leaders and more cohesive teams.

CHAMBERS ADDS ANOTHER FORMER PLAYER TO STAFF

D.J. Irving, a four-year member of the men's basketball team at Boston University, joined the Penn State staff as a graduate manager for the 2014-15 season. He replaced Andrew Jones, who is an assistant coach with the Oklahoma City Thunder's D-League team. Irving is the fourth player coached by Chambers to join his staff. Assistant coach Dwayne Anderson and Ross Condon, director of operations, both played at Villanova with Chambers as an assistant and associate head coach. Irving came into the fold at Boston University and fellow PSU graduate manager Nicholas Colella played two seasons for Chambers as a Lion.

PENN STATE OPENS THE 119TH SEASON

Penn State is competing in its 119th season on the hardwood and its 23rd as a member of the Big Ten conference. The Lions began play in 1897 with a pair of contests vs. Bucknell, which returns to the schedule for the third year in a row. The Lions have made 13 postseason appearances in the last 26 years (4 NCAA, 8 NIT, 1 CBI) and a total of 20 (9 NCAA, 10 NIT, 1 CBI) overall.

PENN STATE'S 2014-15 RECORD WHEN

| At home: On road: | 6-0 2-0 |
|---|------------|
| Neutral: | 3-1 |
| Leading at the half: | 9-0 |
| Trailing at the half: Tied at halftime: | 2-1 |
| | |
| Leading with 5:00 to play: Trailing with 5:00 to play: | 9-0 1-1 |
| Tied with 5:00 to play: | 1-0 |
| Shoot 50% or above from field: | 1-0 |
| Shoot less than 50% from field: | 10-1 |
| Opp. shoots 50% or above: Opp. shoots less than 50%: | 11-1 |
| PSU outshoots opp.: | 9-0 |
| Opp. outshoots PSU: | 2-1 |
| Both teams shoot same from floor: | |
| PSU outrebounds opp.: | 8-0 |
| Opp. outrebounds PSU: | 2-1 |
| Rebounds are equal: | 1-0 |
| PSU has more turnovers: | 5-0 |
| Opp. has more turnovers: Turnovers are equal: | 4-1 2-0 |
| Game decided by 1-5 pts: | 6-0 |
| Game decided by 6-10 pts: | 2-1 |
| Game decided by 11-15 pts: | 2-0 |
| Game decided by 16+ pts: | 1-0 |
| PSU scores fewer than 60 pts: | |
| PSU scores 60-69 pts: PSU scores 70-79 pts: | 5-0 5-0 |
| PSU scores 80+ pts: | 1-1 |
| Opponent scores fewer than 60 pts: | 4-0 |
| Opponent scores 60-69 pts: | 4-0 |
| Opponent scores 70-79 pts: | 2-0 |
| Opponent scores 80+ pts: | 1-1 |
| PSU in overtime: | 0-1 |
| One PSU player scores 10+: | |
| Two PSU players score 10+: | 3-0 |
| Three PSU players score 10+: | |
| Four PSU players score 10+: Five PSU players score 10+: | |
| | |
| Wears white: Wears gray: | 5-0 2-0 |
| | |
| Wears pink and black: | 2-0 |
| In November: | 6-1 |
| In December: | 5-0 |
| In January: In February: | |
| In March: | |

MEDIA INFORMATION

PENN STATE IN THE B1G & NCAA (thru 12/20 games)

| STAT | Total | B1G | NCAA (Top 100) |
|--------------------------|--------------|------|-------------------|
| >> W-L Percentage | 91.7 | 1st | 10th |
| >> Scoring | 72.3 | 9th | 98th |
| , | 72.3 66.7 | 13th | 90111 |
| Scoring Defense | 0017 | | |
| Scoring Margin | +5.6 | 11th | |
| >> Field Goal Percentage | 43.3 | 12th | 401 |
| Field Goal Pct. Defense | 38.0 | 4th | 40th |
| >> 3-Pointers | 80 | 7th | 78th |
| 3-Pointers Per Game | 6.7 | 10th | |
| 3-Point Percentage | 32.5 | 11th | |
| 3-Point Pct. Defense | 31.9 | 10th | |
| >> Free Throw Percentage | 70.1 | 10th | |
| Free Throws (made) | 197 | 3rd | 18th |
| Free Throws (attempted) | 281 | 3rd | 24th |
| >> Total Rebounds | 471 | 3rd | 17th |
| Rebounds Per Game | 39.2 | 4th | N/A |
| Rebounding Margin | +2.8 | 8th | |
| >> Blocks Per Game | 4.6 | 6th | 79thth |
| >> Assists Per Game | 9.8 | 14th | |
| Assist/Turnover Ratio | 0.73 | 14th | |
| >> Turnovers Per Game | 13.4 | 10th | |
| >> Steals Per Game | 6.0 | 10th | |

| | | | | NCAA | |
|----------------|-------------------------------|---|--|---|--|
| AYER | STAT | TOTAL | B1G | (Top 100) | |
| J. Dickerson | Blocks PG | 1.5 | 10th | | |
| | Total Blocks | 18 | 10th | 88th | |
| Shep Garner | Total 3FGs | 23 | 11th | | |
| | 3FGs PG | 1.9 | 13th | | |
| D.J. Newbill | Total Points | 261 | 1st | 3rd | |
| | Points PG | 21.8 | 1st | 12th | |
| | Total FGs | 86 | 1st | 5th | |
| | FG Pct | 46.2 | 7th | | |
| | FTs Made | 69 | 3rd | 5th | |
| | FTs Atts | 87 | 1st | 7th | |
| | Total Steals | 17 | 10th | | |
| | MinutesPG | 38:10 | 1st | 6th | |
| Brandon Taylor | DefRbsPG | 5.3 | 6th | | |
| | Total Rbs | 78 | 8th | | |
| Geno Thorpe | FT Pct | 86.3 | 6th | 66th | |
| Ross Travis | Rbs PG | 7.6 | 4th | | |
| | OffRbsPG | 2.8 | 2nd | | |
| | DefRbsPG | 4.8 | 11th | | |
| | Total Rbs | 91 | 1st | 55th | |
| | Brandon Taylor Geno Thorpe | J. Dickerson Blocks PG Total Blocks Shep Garner Total 3FGs 3FGs PG D.J. Newbill Total Points Points PG Total FGs FG Pct FTs Made FTs Atts Total Steals MinutesPG Brandon Taylor DefRbsPG Total Rbs Geno Thorpe FT Pct Ross Travis Rbs PG OffRbsPG DefRbsPG | J. Dickerson Blocks PG Total Blocks 1.5 Total Blocks Shep Garner Total 3FGs 23 3FGs PG 1.9 D.J. Newbill Total Points 261 Points PG 21.8 Total FGs 86 FG Pct 46.2 FTs Made 69 FTs Atts 87 Total Steals 17 MinutesPG 38:10 Brandon Taylor DefRbsPG 5.3 Total Rbs 78 FT Pct 86.3 Ross Travis Rbs PG 7.6 OffRbsPG 2.8 DefRbsPG 4.8 | J. Dickerson Blocks PG Total Blocks 1.5 10th 10th Shep Garner Total 3FGs 23 11th 3FGs PG 1.9 13th D.J. Newbill Total Points 261 1st Points PG 21.8 1st Total FGs 86 1st FG Pct 46.2 7th FTs Made 69 3rd FTs Atts 87 1st Total Steals 17 10th MinutesPG 38:10 1st Brandon Taylor DefRbsPG 5.3 6th Total Rbs 78 8th Geno Thorpe FT Pct 86.3 6th Ross Travis Rbs PG 7.6 4th OffRbsPG 2.8 2nd DefRbsPG 4.8 11th | |

CHAMBERS INKS THREE FOR 2015

"We are ecstatic about the direction of our program. The diversity of this class is something that really excites me. Our staff has worked so hard over the past three years, especially in the Philly and DC areas, to get our program to this level." - Patrick Chambers

Patrick Chambers and his staff inked the best recruiting class in the program's history with the signing of three elite high school players National Letters of Intent. The trio is rated as the No. 28 class in the nation by 247 Sports, marking the first Top 30 group to head to Penn State.

Josh Reaves (Fairfax, Va./Oak Hill Academy), Mike Watkins (Philadelphia, Pa./The Phelps School) and Deividas Zemgulas (Kaunas, Lithuania/ St. Mary Ryken (Md.)) will join the Nittany Lions for the 2015-16 season.

Reaves and Watkins are both ranked among the Top 100 players in the country by ESPN with Reaves holding the No. 81 spot and Watkins coming in at No. 89.

Josh REAVES | 6-4 | 185 | G | Fairfax, Va.

- · Ranked No. 71 in 2015 ESPN Top 100 recruits
- · ESPN four-star recruit
- · Earned First Team All-Met honors at Paul VI Catholic High
- Played three seasons at Paul VI, leading team to Washington Catholic Athletic Conference title as a junior
- · Transferred to Oak Hill Academy (Va.) for senior season
- · Played with AAU team "Team Takeover"

Chambers on Reaves: "Josh is a high-level player whose versatility on the floor makes him a guy who I expect to be a stat sheet stuffer for us. His athleticism and speed make him an excellent defender, which allows him to get out in transition and attack the rim — where he is at his best!"

Mike WATKINS | 6-8 | 225 | F | Philadelphia, Pa.

- · Ranked No. 89 in 2015 ESPN Top 100 recruits
- · ESPN four-star recruit
- Played three seasons Math, Civics & Science Charter, leading team to PIAA Class A championship game
- · Transferred to Phelps School for senior season
- · Played with AAU team "Team Philly"
- Sixth player from the Philadelphia-area brought in by Patrick Chambers in the last 3.5 years

Chambers on Watkins: "Mike is an elite athlete who will provide us another rim protector. He excels at running the floor in transition and is a phenomenal finisher. It's great to have another Philly product in our program."

Deividas ZEMGULIS | 6-6 | 220 | F | Kaunas, Lithuania

- Goes by "Davis"
- Played with Lithuanian U16 team at the European Championships in August 2013 before coming to the U.S. as exchange student
- · ESPN three-star recruit
- Helped St. Mary Ryken (Leonardtown, Md.) to appearance in the Washington Catholic Athletic Conference quarterfinals in 2014
- Scored more than 13 points per game in 29 contests at St. Mary Ryken
- · Played with AAU club team "Threat 220"

Chambers on Zemgulis: "Davis brings us a bigger wing who is a premier three-point shooter with unlimited range. His competiveness and toughness are things our staff loves about him. His high basketball IQ will help us from day one."

PENN STATE BASKETBALL SHOW

The "Penn State Basketball Show," Coach Patrick Chambers' weekly call-in radio show, broadcasts live from Damon's Grill in State College beginning Thursday, Dec. 4.

Hosted by Steve Jones, the "Penn State Basketball Show" will air live from the clubhouse at Damon's (1031 E. College Ave.) Thursday nights from 6:05 to 7:00 p.m. Fans are encouraged to ask questions of the coach live and in-person or by calling 1-800-52LIONS (525-4667). Questions will also be taken via twitter at @PennStateMBB. The show can be heard on more than 40 radio stations on the Penn State Sports Network and online at GoPSUsports.com.

MEDIA INFORMATION

Penn State will hold in-person press conferences with head coach Patrick Chambers at 2:30 p.m. primarily on Mondays (with some exceptions) and teleconferences at 11 a.m. on most Fridays throughout the year.

Penn State players will be available immediately following most Monday press conferences for 15-20 minutes prior to practice and at selected times throughout the week.

Coach Chambers will also be available Monday mornings at 10:40 a.m. (ET) via the BIG TEN TELECONFERENCE, beginning Jan 5, 2015.

AVAILABILITY SCHEDULE

| Press Conferences | Chambers Teleconference |
|---------------------------|-----------------------------------|
| 2:30 p.m., BJC Green Room | 11 a.m., # available upon request |
| Monday, Dec. 29 | Friday, Jan. 2 |
| Monday, Jan. 5 | Friday, Jan. 16 |
| Monday, Jan. 12 | Friday, Jan. 23 |
| Monday, Jan. 19 | Friday, Jan. 30 |
| Monday, Jan. 26 | Friday, Feb. 6 |
| Monday, Feb. 2 | Friday, Feb. 13 |
| Monday, Feb. 9 | Friday, Feb. 20 |
| Monday, Feb. 16 | Friday, Feb. 27 |
| Thursday, Feb. 26 | Friday, March 6 |
| Monday, March 2 | |
| Monday, March 9 | |

LOOKING AHEAD

| 22 - MONDAY Nittany Lions vs. Dartmouth BJC, 4 p.m., BTN+ | MAPPY |
|--|---|
| 29 - MONDAY Media Availability @ 2:30 p.m., BJC Green Room Radio show @ Damon's, 6-7 pm | 31 - WEDNESDAY Nittany Lions open B1G play @ Wisconsin, 1 p.m. ET, Kohl Center |
| HAPPY NEW YEAR! | JAN 2 - FRIDAY Patrick Chambers teleconference @ 11 a.m. |

2014-15 ROSTER / BREAKDOWN

NUMERICAL

| NO. | NAME | POS. | ELG. | HGT. | WGT. | HOMETOWN | HIGH SCHOOL / LAST SCHOOL |
|-----|-----------------------|------|-------|------|------|-------------------------|---|
| 0 | Payton Banks | F | RS FR | 6-6 | 220 | Orange, Calif. | Lutheran |
| 1 | John Johnson | G | SR | 6-1 | 185 | Philadelphia, Pa. | Life Center Academy (N.J.) (Pittsburgh) |
| 2 | D.J. Newbill | G | SR | 6-4 | 210 | Philadelphia, Pa. | Strawberry Mansion HS (So. Miss.) |
| 3 | Devin Foster | G | JR | 6-2 | 205 | Dayton, Ohio | Jefferson Township (Vincennes JC) |
| 5 | Donovon Jack | F | JR | 6-9 | 210 | Reading, Pa. | Berks Catholic |
| 10 | Brandon Taylor | F | JR | 6-6 | 225 | Tabernacle, N.J. | Trenton Catholic |
| 13 | Geno Thorpe | G | SO | 6-3 | 180 | Pittsburgh, Pa. | Shaler |
| 14 | Kevin Montminy | G | SR | 6-3 | 185 | Centre Hall, Pa. | Penns Valley Area |
| 21 | Isaiah Washington | G | FR | 6-3 | 160 | Williamsport, Pa. | Williamsport |
| 32 | Jordan Dickerson | C | JR | 7-1 | 245 | Brooklyn, N.Y. | IMG Academy/Abraham Lincoln (SMU) |
| 33 | Shep Garner | G | FR | 6-1 | 185 | Chester, Pa. | Roman Catholic |
| 34 | Alan Wisniewski | F | SR | 6-10 | 235 | Sterling Heights, Mich. | Bishop Foley Catholic |
| 43 | Ross Travis | F | SR | 6-7 | 235 | Chaska, Minn. | Chaska HS |
| 44 | Julian Moore | F | RS FR | 6-10 | 235 | Philadelphia, Pa. | Germantown Academy |
| | | | | | | | |

COACHING STAFF

Head Coach: Patrick Chambers (4th at PSU, 6th overall, Philadelphia University '94) **Associate Head Coaches:** Keith Urgo (Fairfield, '02) & Brian Daly (Saint Joseph's '92)

Assistant Coaches: Dwayne Anderson (Villanova '07)

Director of Basketball Operations: Ross Condon (Villanova '07) **Director of Player Development:** Ryan Devlin (Pittsburgh '05)

Strength Coach: Brandon Spayd (Juniata College '10) **Athletic Trainer:** Jon Salazer (Penn State '93)

PLAYERS BY MAJOR

| 0 | Payton BanksIntegrative Arts |
|----|---|
| 32 | Jordan DickersonCommunication Arts & Sciences |
| 3 | Devin Foster Health Policy & Administration |
| 33 | Shep GarnerCommunication Arts & Sciences |
| 5 | Donovon Jack Kinesiology - Fitness Studies |
| 1 | John JohnsonCommunication Arts & Sciences |
| 14 | Kevin MontminyFinance (undergraduate) & Accounting (graduate) |
| 44 | Julian MooreInformation Systems & Technology |
| 2 | D.J. NewbillCommunication Arts & Sciences |
| 10 | Brandon Taylor Broadcast Journalism |
| 13 | Geno ThorpeCommunication Arts & Sciences |
| 43 | Ross Travis Telecommunications |
| 21 | Isaiah Washington Health Policy & Administration |
| 34 | Alan WisniewskiIndustrial Engineering |
| | |

PLAYERS BY HEIGHT

| | ALLIIG DI IILIGIII | |
|----|--------------------|------|
| 32 | Jordan Dickerson | |
| 44 | Julian Moore | 6-10 |
| 34 | Alan Wisniewski | 6-10 |
| 5 | Donovon Jack | 6-9 |
| 43 | Ross Travis | 6-7 |
| 0 | Payton Banks | 6-6 |
| 10 | Brandon Taylor | 6-6 |
| 2 | D.J. Newbill | 6-4 |
| 14 | Kevin Montminy | 6-3 |
| 13 | Geno Thorpe | |
| 21 | Isaiah Washington | 6-3 |
| 3 | Devin Foster | 6-2 |
| 33 | Shep Garner | 6-1 |
| 1 | John Johnson | 6-1 |
| | | |

BY ELIGIBILITY

JUNIORS (4)

| 3 | Devin FosterG |
|----|--------------------|
| 5 | Donovon Jack F |
| 10 | Brandon Taylor F |
| 25 | Jordan Dickerson C |

SOPHOMORES (1)

13 Geno ThorpeG

FRESHMEN (4)

| 0 | Payton Banks F |
|----|-----------------------|
| 21 | Isaiah Washington . G |
| 33 | Shep GarnerG |
| 44 | Julian Moore F |

MINNESOTA (1)

MICHIGAN (1)

BY STATE

CALIFORNIA (1)

Payton Banks

PENNSYLVANIA (8)

5

13

14

21 33 John Johnson D.J. Newbill

Donovon Jack

Geno Thorpe Kevin Montminy

Shep Garner Julian Moore

Isaiah Washington

Alan Wisniewski

43 Ross Travis

NEW JERSEY (1)

10 Brandon Taylor

NEW YORK (1)

25 Jordan Dickerson

OHIO (1)

3 Devin Foster

PRONUNCIATIONS

ALAN WISNIEWSKI

WIZ-new-SKI

KEVIN MONTMINY

MONT-minny

QUICK FACTS

Patrick Chambers

THE UNIVERSITY Name The Pennsylvania State University Location University Park, Pa. 16802 Founded 1855 Enrollment 43,831 (38,205 undergrad) Nickname Nittany Lions Blue & White Colors Big Ten Conference Conference Division NCAA Division I **Home Court** (capacity): Bryce Jordan Center (15,261) President Dr. Eric Barron Athletic Director Sandy Barbour Ticket Office Phone 1-800-NITTANY

BASKETBALL HISTORY

| First Year of Basketball: | 1897 |
|-----------------------------|------------------------------|
| No. of Seasons | 119th |
| All-Time Record | 1,398 - 1,106 |
| Record In BJC | 179-109 (18th Season) |
| NCAA Tourney Years (Record) | 9 (9-11); Last: 2011 |
| NIT Years (Record) | 10 (22-9); Last: 2009 Champs |
| CBI Years (Record) | 1 (1-1); Last: 2014 |
| Big Ten Record | 125-276 (22 Seasons) |

COACHING STAFF

Head Coach

| Alma Mater | Philadelphia Univ. '94 |
|----------------------------|---------------------------------|
| Overall Record (yrs) | 91-88 (6th year) |
| Record at Penn State | 49-60 (4th year) |
| Basketball Office | 814-865-5494 |
| Contact | 814-865-1757 (SID) |
| Associate Head Coaches | Keith Urgo (Fairfield '02) |
| | Brian Daly (Saint Joseph's '92) |
| Assistant Coach | Dwayne Anderson (Villanova '09) |
| Director of Basketball Ops | Ross Condon (Villanova '07) |
| | |

| Director of Player Development | Ryan Devlin |
|--------------------------------|---------------|
| Athletic Trainer | Jon Salazer |
| Strength & Conditioning Coach | Brandon Spayd |

2014-15 TEAM

| 9/4 |
|---------------------------------|
| 4/1 |
| 16-18 (H: 10-8; A: 5-8; N: 1-2) |
| 10th 6-12 |
| 0-1, L, 63-56 vs (7) Minnesota |
| |

ATHLETIC COMMUNICATIONS


| Assoc. Dir. Athletic Comm | ./MBB Contact: / | Alissa Clendenen |
|---------------------------|------------------|------------------|
| E-Mail | | akc16@psu.edu |
| Office Office | | 814-863-3163 |
| Cell | | 814-777-5126 |
| Twitter: | @PennStateMBB & | @GoPSUAlissaC |
| MBB Secondary Contact | | Arielle Sargent |
| E-Mail | | ans26@psu.edu |
| (ماا | | 811-321-8286 |

| Athletic Media Relations Office | 814-865-1757 |
|--------------------------------------|-------------------------------|
| Bryce Jordan Center Press Row | 814-863-3294 |
| Website | GoPSUsports.com |
| Address | 101 D Bryce Jordan Center, |
| Uı | niversity Park, PA 16802-7101 |

TV / RADIO ROSTER



Payton BANKSR-Fr. | F | 6-6 | 220
Orange, Calif.



John JOHNSONSr. | G | 6-1 | 185
Philadelphia, Pa.



D.J. NEWBILLSr. | G | 6-4 | 210
Philadelphia, Pa.



Devin FOSTERJr. | G | 6-2 | 205

Dayton, Ohio



Donovon JACKJr. | F | 6-9 | 210
Reading, Pa.



Brandon TAYLORJr. | F | 6-6 | 225
Tabernacle, N.J.



Geno THORPESo. | G | 6-3 | 180
Pittsburgh, Pa.



Kevin MONTMINY
Sr. | G | 6-3 | 185
Centre Hall, Pa.



Isaiah WASHINGTON Fr. | G | 6-3 | 160 Williamsport, Pa.



Jordan DICKERSON Jr. | C | 7-1 | 245 Brooklyn, N.Y.



Shep GARNER Fr. | G | 6-1 | 185 Chester, Pa.



Alan WISNIEWSKISr. | F | 6-10 | 235
Sterling Hgts., Mich.



Ross TRAVISSr. | F | 6-7 | 235
Chaska, Minn.



Julian MOORER-Fr. | F | 6-10 | 235
Philadelphia, Pa.



Patrick CHAMBERS Head Coach Fourth Season



Keith URGOAssociate Head Coach
Fourth Season



Brian DALY Associate Head Coach Fourth Season



Dwayne ANDERSON Assistant Coach Second Season



Ross CONDONDirector of Operations
Fourth Season



Ryan DEVLINDir. of Player Development
Second Season



Jon SALAZER Athletic Trainer 18th Season




Brandon SPAYD Strength Coach Second Season



Dr. Greg BILLYTeam Physician
Fourth Season



Dave CAPORALETTIOn-Campus Recruiting Coord.
Fourth Season



ON BANKS

Forward | 6-6/220 | R - Freshman | Orange, Calif. | Lutheran HS | Major: Integrative Arts

AS A REDSHIRT FRESHMAN (2014-15)

- Has seen action in 9 games this season
- Has tallied points in each of the last four games
- Tallied career-high 7 points in 15 minutes vs. Drexel (12/20) ... Was 2-2 from floor with one trey
- Played three minutes vs. George Washington (12/14), tallying a 3-pointer on only shot attempt on the day
- Produced first career block, two steals and a 2-2 showing from FT line in 6 minutes vs. Duquesne (12/10)
- Hit first career FG at Marshall (12/6), draining a 3-pointer at the 6:37 mark of the first half to give the Lions a 19-17 lead ... The team would not trail again
- Saw first career action in first half vs. Fordham (11/16) and has taken the court in seven games this season
- · Scored first career point on a free throw vs. the Rams (11/16)

AS A FRESHMAN (2013-14)

- Redshirted the 2013-14 season to gain experience and has four seasons of eligibility remaining
- · Did not see any game action

PRIOR TO PENN STATE

- Rated three-star recruit by Scout.com and 247Sports
- Was a two-time First Team All-CIF Southern Section Division 1AA and Second Team All-Orange County selection
- Averaged 17.9 points, 7.4 rebounds, 1.7 steals and 1.5 assists per game as a senior
- · Recorded 466 points and made 33 3-pointers during his senior season
- Scored 20 or more points in 10 games

Full bio page 7 of media guide

CAREER HIGHS

| 7, vs. Drexel (12/20/14) |
|----------------------------------|
| 5, vs. Virginia Tech (12/3/14) |
| |
| 1, vs. Duquesne (12/10/14) |
| 2, vs. Duquesne (12/10/14) |
| 15, vs. Drexel (12/20/14) |
| 2, vs. Drexel (12/20/14) |
| (2x), last vs. Drexel (12/20/14) |

3-Point Field Goals - Made

3-Point Field Goals - Attempted

. 2, vs. USC (11/23/14)

Free Throws - Made

Free Throws - Attempted

...3, vs. Drexel (12/20/14)

2014-15 GAME-BY-GAME

| Opponent | Min | FG | 3FG | FT | O-D-R | PF | Α | TO | В | S | Pts | | |
|------------------|-------|-----|----------|-----|-------|----|---|----|---|---|-----|--|--|
| 11/14 Morgan | St. | D | id Not P | lay | | | | | | | | | |
| 11/16 Fordham | 6 | 0-1 | 0-0 | 1-2 | 0-0-0 | 0 | 0 | 0 | 0 | 0 | 1 | | |
| 11/20 Charlotte | 2 3 | 0-1 | 0-1 | 0-0 | 0-1-1 | - | - | - | - | 1 | 0 | | |
| 11/21 vs. Corne | ·II 4 | 0-1 | 0-1 | 0-0 | 0-0-0 | 0 | 0 | 0 | 0 | 0 | 0 | | |
| 11/23 vs. USC | 3 | 0-2 | 0-2 | 0-0 | 0-0-0 | 1 | 0 | 0 | 0 | 0 | 0 | | |
| 11/25 Akron | | D | id Not P | lay | | | | | | | | | |
| 11/28 @Buckne | | | | | | | | | | | | | |
| 12/3 Va. Tech | 12 | 0-2 | 0-2 | 0-1 | 1-4-5 | 1 | 0 | 0 | 0 | 0 | 0 | | |
| 12/6 @Marsha | all 4 | 1-1 | 1-1 | 0-0 | 0-0-0 | 1 | 0 | 1 | 0 | 0 | 3 | | |
| 12/10 Duquesn | e 6 | 0-2 | 0-1 | 2-2 | 1-2-3 | 0 | 0 | 1 | 1 | 2 | 2 | | |
| 12/14 Geo. Was | sh. 2 | 1-1 | 1-1 | 0-0 | 0-2-2 | 2 | 0 | 0 | 0 | 0 | 3 | | |
| 12/20 Drexel | 15 | 2-2 | 1-1 | 2-3 | 0-0-0 | 1 | 0 | 0 | 0 | 0 | 7 | | |
| 12/22 Dartmou | ıth | | | | | | | | | | | | |
| 12/31 @Wiscor | ısin | | | | | | | | | | | | |
| 1/3 @Rutger | S | | | | | | | | | | | | |
| 1/6 Michigar | 1 | | | | | | | | | | | | |
| 1/13 @Indian | a | | | | | | | | | | | | |
| 1/17 Purdue | | | | | | | | | | | | | |
| 1/21 at Mich. | St. | | | | | | | | | | | | |
| 1/24 Rutgers | | | | | | | | | | | | | |
| 1/28 Minneso | ta | | | | | | | | | | | | |
| 1/31 at Illinois | 5 | | | | | | | | | | | | |
| 2/4 @Maryla | ınd | | | | | | | | | | | | |
| 2/7 Nebraska | 3 | | | | | | | | | | | | |
| 2/11 at Ohio S | | | | | | | | | | | | | |
| 2/14 Marylan | | | | | | | | | | | | | |
| 2/18 Wisconsi | | | | | | | | | | | | | |
| 2/21 @N'west | ern | | | | | | | | | | | | |
| 2/28 Iowa | | | | | | | | | | | | | |
| 3/4 Ohio St. | | | | | | | | | | | | | |
| 3/8 @Minne | sota | | | | | | | | | | | | |

| | B | ١N | KS' | CA | RE | ER | ST | AT | IST | ICS |
|--|---|----|-----|----|----|----|----|----|-----|-----|
|--|---|----|-----|----|----|----|----|----|-----|-----|

| | | | | | T01 | ΓAL | | 3 | -POI | NT | | | | RI | EBOUN | DS | | | | | | | | | |
|---------|----|----|-----|-----|-----|-----|------|----|------|------|----|-----|------|----|-------|---------|-----|----|----|---|----|-----|-----|---------------|-----|
| YEAR | GP | GS | MIN | AVG | FG | FGA | PCT | FG | FGA | PCT | FT | FTA | PCT | 0 | FF DE | F TOTAL | AVG | PF | F0 | Α | TO | BLK | STL | POINTS | AVG |
| 2014-15 | 9 | 0 | 55 | 6.1 | 4 | 13 | .308 | 3 | 10 | .300 | 5 | 8 | .625 | 2 | 9 | 11 | 1.2 | 6 | 0 | 0 | 2 | 1 | 3 | 16 | 1.8 |

| BIG TEN STATIS | TICS | TOTAL | 3-POINT | | REBOUNDS | |
|----------------|---------------|------------|------------|------------|-------------------------|-------------------------|
| YEAR | GP GS MIN AVG | FG FGA PCT | FG FGA PCT | FT FTA PCT | OFF DEF TOTAL AVG PF FO | A TO BLK STL POINTS AVG |
| 2014 15 | | | | | | |



DAN DICKERSON

Center | 7-1/250 | Junior | Brooklyn, N.Y. | IMG Academy (SMU) | Major: Communications

AS A JUNIOR (2014-15)

- · Has seen action in all 12 games, starting in each of the last five ... 12 total starts at Penn State
- · Has had multiple blocks in each of the last three games and leads the team with 18 ... 1.5 blocks per game is 10th in B1G
- · Came up with career-high six blocks vs. George Washington, adding to six boards and two dunks
- Pulled down career-high eight boards vs. the Hokies (12/3) ... Had a second-half dunk for lone two points
- Posted four blocks in win vs. Akron (11/25/14), one off career high, and gradded a season-high six rebounds
- Tallied two blocks in the season opener vs. Morgan State (11/14), 10th multi-block game of career

AS A SOPHOMORE (2013-14)

- · Saw action in each of the last 22 games of the season, tallying a total of 33 points and 29 blocks
- Started each of the final seven games of the season ... Made first career start vs. Ohio State (2/27/14), ending night with one thunderous dunk and career-high tying four rebounds in 21 minutes of action
- As a starter in seven games, produced 3.1 ppg and 2.9 rpg, compared to 1.5 ppg and 2.0 rpg on the season
- Saw first PSU action against Mount St. Mary's (12/22/13), tallying two blocks in eight minutes of action
- Transferred to Penn State in June of 2013 and was cleared Dec. 20, 2013 by the NCAA to begin play immediately for the Nittany Lions
- · Penn State submitted a Legislative Relief Waiver to the NCAA requesting it waive the year in residence requirement that generally applies to transfers in basketball

Full bio page 8-9 of media guide

CAREER HIGHS

| Points Career | |
|---|--|
| Rebounds Career 8, vs. Virginia Tech (12/314) B1G 4 (2x), last vs. Ohio State (2/27/14) | |
| Assists Career | |
| Blocks Career | |
| Steals 1 (3x), last vs. Purdue (1/18/14) B1G 1 (3x), last vs. Purdue (1/18/14) | |
| Minutes Career24, vs. George Washington (12/14/14) | |

21, at Ohio State (1/29/14) B1G..

| Field Goals - Made | |
|--------------------|------------------------------|
| Career | .3, at Northwestern (3/6/14) |
| B1G | .3, at Northwestern (3/6/14) |

Field Goals - Attempted

| Career | .5, at Northwestern (3/6/14) | |
|--------|------------------------------|--|
| B1G | .5, at Northwestern (3/6/14) | |

3-Point Field Goals - Made

| Career |
|--------|
| B1G |
| |

3-Point Field Goals - Attempted

| Free Throv | vs - Made |
|------------|-----------|
| Career | |

| 2 vs, lowa (2/15/14) |
|----------------------|
| |

Free Throws - Attempted

| Career | 4, vs. lowa | (2/15/14) |
|--------|-------------|-----------|
| B1G | 4, vs. lowa | (2/15/14) |

* at SMU

2014-15 GAME-BY-GAME

| Opponent | Min | FG | 3FG | FT | O-D-R | PF | A | TO | В | S | Pts |
|-------------------|-----|-----|-----|-----|-------|----|---|----|---|---|-----|
| 11/14 Morgan St. | 15 | 2-3 | 0-0 | 0-1 | 0-2-2 | 3 | 1 | 2 | 2 | 0 | 4 |
| 11/16 Fordham | 13 | 0-2 | 0-0 | 3-4 | 1-2-3 | 4 | 0 | 0 | 0 | 0 | 3 |
| 11/20 Charlotte | 9 | 1-2 | 0-0 | 0-0 | 1-2-3 | 4 | 0 | 0 | 0 | 0 | 2 |
| 11/21 vs. Cornell | 10 | 0-3 | 0-0 | 1-2 | 1-1-2 | 1 | 0 | 1 | 0 | 0 | 1 |
| 11/23 vs. USC | 10 | 1-1 | 0-0 | 1-2 | 0-1-1 | 3 | 0 | 1 | 0 | 0 | 3 |
| 11/25 Akron | 16 | 1-4 | 0-0 | 0-0 | 2-4-6 | 3 | 0 | 0 | 4 | 0 | 2 |
| 11/28 @Bucknell | 7 | 0-0 | 0-0 | 0-0 | 0-2-2 | 3 | 0 | 2 | 1 | 0 | 0 |
| 12/3 Va. Tech | 16* | 1-1 | 0-0 | 0-2 | 2-6-8 | 2 | 0 | 2 | 1 | 0 | 2 |
| 12/6 @Marshall | 17* | 0-1 | 0-1 | 1-2 | 1-1-2 | 4 | 0 | 0 | 0 | 0 | 1 |
| 12/10 Duquesne | 19* | 2-3 | 0-0 | 1-2 | 0-3-3 | 3 | 0 | 1 | 2 | 0 | 5 |
| 12/14 Geo. Wash. | 24* | 2-2 | 0-0 | 0-0 | 2-4-6 | 2 | 0 | 0 | 6 | 0 | 4 |
| 12/20 Drexel | 18* | 2-3 | 0-0 | 0-0 | 3-3-6 | 3 | 0 | 0 | 2 | 0 | 4 |
| 12/22 Dartmouth | | | | | | | | | | | |
| 12/31 @Wisconsi | n | | | | | | | | | | |
| 1/3 @Rutgers | | | | | | | | | | | |
| 1/6 Michigan | | | | | | | | | | | |
| 1/13 @Indiana | | | | | | | | | | | |
| 1/17 Purdue | | | | | | | | | | | |
| 1/21 at Mich. St. | | | | | | | | | | | |
| 1/24 Rutgers | | | | | | | | | | | |
| 1/28 Minnesota | | | | | | | | | | | |
| 1/31 at Illinois | | | | | | | | | | | |
| 2/4 @Maryland | 1 | | | | | | | | | | |
| 2/7 Nebraska | | | | | | | | | | | |
| 2/11 at Ohio St. | | | | | | | | | | | |
| 2/14 Maryland | | | | | | | | | | | |
| 2/18 Wisconsin | | | | | | | | | | | |
| 2/21 @N'westerr | 1 | | | | | | | | | | |
| 2/28 lowa | | | | | | | | | | | |
| 3/4 Ohio St. | | | | | | | | | | | |
| 3/8 @Minneso | ta | | | | | | | | | | |
| | | | | | | | | | | | |

DICKERSONS' CAREER STATISTICS

| | | | | | | TOTAL | | | 3-P0IN | Γ | | | R | EBOUN | DS | | | | | | | | | | |
|----------|----|----|-----|------|----|-------|------|----|--------|------|----|-----|------|--------------|-----|-----|-----|----|----|---|----|-----|-----|-----|-----|
| YEAR | GP | GS | MIN | AVG | FG | FGA | PCT | FG | FGA | PCT | FT | FTA | PCT | OFF | DEF | TOT | AVG | PF | F0 | Α | TO | BLK | STL | PTS | AVG |
| 2012-13* | 26 | 0 | 92 | 3.5 | 4 | 11 | .364 | 0 | 0 | .000 | 5 | 7 | .714 | 7 | 16 | 23 | 0.9 | 13 | 0 | 3 | 5 | 9 | 0 | 13 | 0.5 |
| 2013-14 | 22 | 7 | 285 | 13.0 | 13 | 26 | .500 | 0 | 1 | .000 | 7 | 11 | .636 | 18 | 25 | 43 | 2.0 | 51 | 1 | 0 | 14 | 29 | 3 | 33 | 1.5 |
| 2014-15 | 12 | 5 | 174 | 14.5 | 12 | 25 | .480 | 0 | 1 | .000 | 7 | 15 | .467 | 13 | 31 | 44 | 3.7 | 35 | 0 | 1 | 9 | 18 | 0 | 31 | 2.6 |
| PSU | 34 | 12 | 459 | 13.5 | 25 | 51 | .490 | 0 | 2 | .000 | 14 | 26 | .538 | 31 | 56 | 87 | 2.6 | 86 | 1 | 1 | 23 | 47 | 3 | 64 | 1.9 |
| TOTAL* | 60 | 12 | 551 | 9.2 | 29 | 62 | .468 | 0 | 2 | .000 | 19 | 33 | .576 | 38 | 72 | 110 | 1.8 | 99 | 1 | 4 | 28 | 56 | 3 | 77 | 1.3 |

* at SMU

| BIG TEN | N STATIST | ICS | | | | TOTAL | | 3-POIN | T | | | R | EBOUNI | DS | | | | | | | | | | | |
|---------|-----------|-----|-----|------|----|-------|------|--------|-----|------|----|-----|--------|-----|-----|--------------|-----|----|----|---|----|-----|-----|---------------|-----|
| YEAR | GP | GS | MIN | AVG | FG | FGA | PCT | FG | FGA | PCT | FT | FTA | PCT | OFF | DEF | TOTAL | AVG | PF | F0 | Α | TO | BLK | STL | POINTS | AVG |
| 2013-14 | 18 | 4 | 227 | 12.6 | 11 | 20 | .550 | 0 | 0 | .000 | 3 | 6 | .500 | 15 | 18 | 33 | 1.8 | 45 | 1 | 0 | 12 | 23 | 2 | 25 | 1.4 |



EVIN FOSTER

Guard | 6-2/205 | Junior | Dayton, Ohio | Jefferson Twp. (Vincennes JC) Major: Health Policy & Administration

CAREER NOTE: Transferred to Penn State in Summer 2014 after a two-year junior college career at Vincennes University (Ind.)

AS A JUNIOR (2015-15)

- Saw first PSU career action vs. Fordham (11/16)
- · Valuable member of the scout team

AS A SOPHOMORE AT VINCENNES (2013-14)

- Earned Second Team JUCO All-America honors
- Led the Trail Blazers to a 34-3 record and a third-place finish in the 2014 NJCAA Division I Tournament
- Tallied 12.2 points and 4.8 assists per game with an assist-to-turnover ratio of 3.1
- Shot 39 percent from behind the arc, ending the season with 59 3-pointers and an average of 1.6 per
- · Produced 20 or more points in eight games last season, including a career-high 28 on 10-of-14 shooting vs. Richard J. Daley College (1/3/14)
- Came up with at least five assists in 22 games with a career-best 11 (with one turnover) against Lindsey Wilson (11/19/13)

AS A FRESHMAN AT VINCENNES (2012-13)

· Helped Trailblazers to a 33-4 record and an appearance in the semifinals of the 2014 NJCAA Division I Tournament

Full bio page 10 of media guide

CAREER HIGHS 2014-15 GAME-BY-GAME Points

| | 1 2011 15 47 | | - | • | | | | | | | | |
|--------------------------------------|---|-----|----------|-----------------------------|----------|-------|----|---|----|---|---|-----|
| Points | Opponent | Min | FG | 3FG | FT | 0-D-R | PF | A | T0 | В | S | Pts |
| Career | 11/14 Morgan St. | | Di | d Not Pl | ay | | | | | | | |
| Rebounds Career | 11/16 Fordham 11/20 Charlotte 11/21 vs. Cornell | 3 | Di | 0-0 d Not Pl d Not Pl | ay | | | | | | | |
| Assists Career B1G | 11/23 vs. USC 11/25 Akron | | Di Di | d Not Pl d Not Pl | ay ay | | | | | | | |
| BIGB1G | 11/28 @Bucknell 12/3 Va. Tech 12/6 @Marshall | | Di | | ay | | | | | | | |
| Steals Career | 12/10 Duquesne 12/14 Geo. Wash. | | Di | | ay | | | | | | | |
| Minutes Career | 12/20 Drexel 12/22 Dartmouth 12/31 @Wisconsir | | Di | d Not Pl | ay | | | | | | | |
| Field Goals - Made Career | 1/3 @Rutgers 1/6 Michigan | | | | | | | | | | | |
| Field Goals - Attempted Career | 1/13 @Indiana 1/17 Purdue | | | | | | | | | | | |
| B1G | 1/21 at Mich. St. | | | | | | | | | | | |
| 3-Point Field Goals - Made Career | 1/24 Rutgers 1/28 Minnesota | | | | | | | | | | | |
| 3-Point Field Goals - Attempted | 1/31 at Illinois | | | | | | | | | | | |
| Career | 2/4 @Maryland | | | | | | | | | | | |
| B1G | 2/7 Nebraska | | | | | | | | | | | |
| Free Throws - Made Career | 2/11 at Ohio St. 2/14 Maryland | | | | | | | | | | | |
| B1G | 2/18 Wisconsin | | | | | | | | | | | |
| Free Throws - Attempted Career | 2/21 @N'western | | | | | | | | | | | |
| B1G | 2/28 lowa | | | | | | | | | | | |
| | 3/4 Ohio St. | | | | | | | | | | | |
| | 3/8 @Minnesot | a | | | | | | | | | | |

| FOSTER | s' CAR | EER S | TATIS | TICS | | | | | | | | | | | | | | | | | | | | | |
|-----------|--------|-------|--------|------|----|-------|-----|---------|--------|-----|----|---------|--------|----------|--------------|-------|-----|----|----|---|-----|------|-----|---------------|-----|
| | | | | | | TOTAL | | : | 3-POIN | Γ | | | | RI | BOUN | DS | | | | | | | | | |
| YEAR | GP | GS | MIN | AVG | FG | FGA | PCT | FG | FGA | PCT | FT | FTA | PCT | OFF | DEF | TOT | AVG | PF | F0 | Α | TO | BLK | STL | PTS | AVG |
| 2014-15 | 1 | 0 | 3 | 3.0 | 0 | 0 | 0.0 | 0 | 0 | 0.0 | 0 | 0 | 0.0 | 0 | 0 | 0 | 0.0 | 0 | 0 | 0 | 0 | 0 | 0 | 0 | 0.0 |
| BIG TEN S | | | | | | TOTAL | | 3-P0IN1 | | | | | EBOUNI | | | | | | | | | | | | |
| YEAR | GP | GS | MIN | AVG | FG | FGA | PCT | FG | FGA | PCT | FT | FTA | PCT | OFF | DEF | TOTAL | AVG | PF | F0 | A | TO_ | BLK | STL | POINTS | AVG |
| 2014 15 | | - 45 | 141114 | AVG | | IUA | | - ' ' | IUA | | | - 1 1/1 | | <u> </u> | <i>P</i> = 1 | IOIAL | AVG | | | | | DEIN | J1L | . 011113 | AVG |



SHEP GARNER

Guard | 6-1/185 | Freshman | Chester, Pa. | Roman Catholic | Major: Communications

AS A FRESHMAN (2014-15)

- Has started all 12 games, averaging 10.3 ppg, 2.5 rpg
- Shooting 86 percent (18-21) from the FT line
- Produced career-high four assists in back-to-back games, vs.
 Duquesne (12/10) and Marshall (12/6)
- Returned to double figures vs. Virginia Tech (12/3), going 4-4 from the FT line and hitting at least four FGs for the fifth time this season
- Limited to 5 points vs. Akron (11/25/14), but posted early career highs in rebounds (3), assists (3), steals (2)
- Hit four-consecutive 3-point field goals in the first half vs. USC (11/23), ending night with 13 points
- Had 10 points and two steals vs. Cornell (11/21/), none more important than the theft on the inbounds pass to set up Newbill's game-winning layup at the buzzer
- Hit all 7 FT attempts in 20T loss to Charlotte (11/20)
- Scored 14 points in the season opener vs. Morgan State (11/14), shooting 67 percent
- Became the first freshman to start in the season opener since Trey Lewis in 2011

PRIOR TO PENN STATE

- Was a three-time All-Catholic, all-state selection at Roman Catholic in Philadelphia
- Averaged just under 16 points per outing over his career, topping 1,000 points
- Led the Cahillites to the District 12-AAAA title and the state playoffs, finishing with a 19-7 record
- Ran the point for both his high school team and Team Final during AAU play
- Advanced to the semifinals of the Peach Jam with Nike EYBL Finals, tallying 8.7 points, 5.5 assists and four rebounds per game

Full bio page 11 of media quide

CAREER HIGHS

Points . 14 (2x), last vs. Charlotte (11/20/14) Rebounds .. 6, at Marshall (12/6/14) B1G.... Assists .. 4 (2x), last vs. Duquesne (12/10/14) Career ... Career.......1 (2x), last vs. George Washington (12/14/14) B1G.. Steals Career... . 2, vs. Akron (11/25/14) Minutes . 39, vs. Charlotte (11/20/14) Career... Field Goals - Made Career...... 6, vs. Morgan State (11/14/14) Field Goals - Attempted Career......11 (2x), last vs. Akron (11/25/14) 3-Point Field Goals - Made Career......4 (2x), last vs. USC (11/23/14) 3-Point Field Goals - Attempted Free Throws - Made .7, vs. Charlotte (11/20/14) Career..... Free Throws - Attempted ..7, vs. Charlotte (11/20/14) Career.....

2014-15 GAME-BY-GAME

| Opponent | Min | FG | 3FG | FT | O-D-R | PF | A | T0 | В | S | Pts |
|-------------------|-----|------|-----|-----|-------|----|---|----|---|---|-----|
| 11/14 Morgan St. | 29* | 6-9 | 2-5 | 0-0 | 0-2-2 | 1 | 2 | 3 | 0 | 1 | 14 |
| 11/16 Fordham | 23* | 4-8 | 4-8 | 0-0 | 0-1-1 | 2 | 2 | 2 | 0 | 0 | 12 |
| 11/20 Charlotte | 39* | 3-11 | 1-6 | 7-7 | 0-3-3 | 4 | 2 | 1 | 0 | 1 | 14 |
| 11/21 vs. Cornell | 19* | 4-7 | 2-3 | 0-0 | 0-0-0 | 0 | 0 | 2 | 0 | 2 | 10 |
| 11/23 vs. USC | 32* | 4-7 | 4-6 | 1-2 | 0-1-1 | 1 | 2 | 1 | 0 | 0 | 13 |
| 11/25 Akron | 23* | 2-11 | 1-4 | 0-0 | 2-1-3 | 1 | 3 | 3 | 0 | 2 | 5 |
| 11/28 @Bucknell | 22* | 3-4 | 2-3 | 0-0 | 0-1-1 | 2 | 2 | 1 | 0 | 0 | 8 |
| 12/3 Va. Tech | 25* | 4-10 | 1-6 | 4-4 | 1-1-2 | 1 | 2 | 3 | 0 | 1 | 13 |
| 12/6 @Marshall | 26* | 0-2 | 0-2 | 3-4 | 1-5-6 | 2 | 4 | 1 | 0 | 0 | 3 |
| 12/10 Duquesne | 37* | 5-10 | 3-8 | 0-0 | 0-4-4 | 0 | 4 | 0 | 1 | 0 | 13 |
| 12/14 Geo. Wash. | 25* | 4-11 | 2-7 | 0-0 | 0-3-3 | 0 | 2 | 2 | 1 | 1 | 10 |
| 12/20 Drexel | 28* | 2-5 | 1-2 | 3-4 | 0-4-4 | 2 | 3 | 1 | 0 | 1 | 8 |
| 12/22 Dartmouth | | | | | | | | | | | |
| 12/31 @Wisconsi | n | | | | | | | | | | |
| 1/3 @Rutgers | | | | | | | | | | | |
| 1/6 Michigan | | | | | | | | | | | |
| 1/13 @Indiana | | | | | | | | | | | |
| 1/17 Purdue | | | | | | | | | | | |
| 1/21 at Mich. St. | | | | | | | | | | | |
| 1/24 Rutgers | | | | | | | | | | | |
| 1/28 Minnesota | | | | | | | | | | | |
| 1/31 at Illinois | | | | | | | | | | | |
| 2/4 @Maryland | 1 | | | | | | | | | | |
| 2/7 Nebraska | | | | | | | | | | | |
| 2/11 at Ohio St. | | | | | | | | | | | |
| 2/14 Maryland | | | | | | | | | | | |
| 2/18 Wisconsin | | | | | | | | | | | |
| 2/21 @N'western | 1 | | | | | | | | | | |
| 2/28 lowa | | | | | | | | | | | |
| 3/4 Ohio St. | | | | | | | | | | | |
| 3/8 @Minnesot | t a | | | | | | | | | | |

| GARNERS | 'CAR | EER S | STATIS | STICS | | | | | | | | | | | | | | | | | | | | | |
|----------------|------|-------|--------|-------|----|-------|------|----|--------|------|----|-----|------|-----|------|-----|-----|----|----|----|----|-----|-----|-----|------|
| | | | | | | TOTAL | | | 3-POIN | Γ | | | | RE | BOUN | DS | | | | | | | | | |
| YEAR | GP | GS | MIN | AVG | FG | FGA | PCT | FG | FGA | PCT | FT | FTA | PCT | OFF | DEF | TOT | AVG | PF | F0 | Α | TO | BLK | STL | PTS | AVG |
| 2014-15 | 12 | 12 | 328 | 27.3 | 41 | 95 | .432 | 23 | 60 | .383 | 18 | 21 | .857 | 4 | 26 | 30 | 2.5 | 16 | 0 | 28 | 20 | 2 | 9 | 123 | 10.3 |

BIG TEN STATISTICS

TOTAL 3-POINT

REBOUNDS

YEAR GP GS MIN AVG FG FGA PCT FG FGA PCT FT FTA PCT OFF DEF TOTAL AVG PF FO A TO BLK STL POINTS AVG
2014-15



DONOVON JACK

Forward | 6-9/210 | Junior | Reading, Pa. | Berks Catholic | Major: Kinesiology

AS A JUNIOR (2014-15)

- Entered the Top 10 in career blocks at Penn State with a single stop vs. Fordham (11/16) ... Now in ninth place with 68 for career [Block Chart: Page 23]
- Started each of the first seven games before coming off the bench the last five
- Averaging 6.2 ppg coming off the bench the last five games, compared to 3.4 ppg as a starter
- Well-rounded performance vs. Drexel (12/20/14) with 8 points, 7 rebounds and 2 blocks
- Produced fourth career double-digit scoring outing with 11 vs. Duquesne (12/10), shooting 3-4 from field and 5-6 from FT line
- Had a 30-second span late in the game at Marshall (12/6) with a put-back, defensive rebound and two FTs to help secure win
- Came off the bench vs. Virginia Tech and posted seven boards and four points
- Has been strong in second half of games this season
- Had a huge second half vs. USC (11/23), picking up seven of eight rebounds to go with with eight total points ... No two points were bigger than a tip-in with 2:22 to play to give Penn State a four-point lead, 58-54

Full bio page 12-14 of media guide

CAREER HIGHS

| Points Career |
|--|
| Rebounds Career 12, at Duquesne (12/11/13) B1G 9, at Nebraska (2/20/14) |
| Assists Career 4, at Northwestern (3/6/14) B1G 4, at Northwestern (3/6/14) |
| Blocks Career |
| Steals Career |
| Minutes Career |
| Field Goals - Made Career |
| Field Goals - Attempted Career |
| 3-Point Field Goals - Made Career |
| 3-Point Field Goals - Attempted Career |
| Free Throws - Made Career |
| Free Throws - Attempted Career |

2014-15 GAME-BY-GAME

| | | | | | | | _ | | _ | _ | |
|-------------------|-----|-----|-----|-----|-------|----|---|----|---|---|---|
| Opponent | Min | FG | | FT | O-D-R | PF | Α | T0 | В | S | Pts |
| 11/14 Morgan St. | | 1-4 | 0-0 | 1-2 | 1-3-4 | 3 | 1 | 3 | 1 | 2 | 3 |
| 11/16 Fordham | 19* | 0-0 | 0-0 | 0-0 | 0-4-4 | 2 | 0 | 0 | 1 | 0 | 0 |
| 11/20 Charlotte | 10* | 2-5 | 0-0 | 0-1 | 2-0-2 | 4 | 0 | 0 | 1 | 0 | 4 |
| 11/21 vs. Cornell | 20* | 0-1 | 0-0 | 0-0 | 0-3-3 | 3 | 1 | 0 | 1 | 1 | 0 |
| 11/23 vs. USC | 23* | 4-8 | 0-2 | 0-0 | 3-5-8 | 3 | 0 | 2 | 2 | 1 | 8 |
| 11/25 Akron | 12* | 1-1 | 0-0 | 2-2 | 0-1-1 | 3 | 0 | 0 | 1 | 1 | 4 |
| 11/28 @Bucknell | 19* | 2-4 | 0-1 | 1-2 | 2-1-3 | 5 | 0 | 0 | 0 | 1 | 5 |
| 12/3 Va. Tech | 16 | 2-5 | 0-2 | 0-0 | 1-6-7 | 4 | 0 | 1 | 0 | 0 | 4 |
| 12/6 @Marshall | 17 | 2-6 | 0-0 | 2-2 | 2-2-4 | 3 | 2 | 0 | 1 | 1 | 6 |
| 12/10 Duquesne | 12 | 3-4 | 0-0 | 5-6 | 2-1-3 | 3 | 1 | 1 | 0 | 1 | 11 |
| 12/14 Geo. Wash. | 8 | 1-2 | 0-0 | 0-0 | 2-1-3 | 5 | 0 | 1 | 2 | 0 | 2 |
| 12/20 Drexel | 18 | 3-5 | 0-0 | 2-2 | 2-5-7 | 5 | 0 | 1 | 2 | 0 | 8 |
| 12/22 Dartmouth | | | | | | | | | | | |
| 12/31 @Wisconsii | n | | | | | | | | | | |
| 1/3 @Rutgers | | | | | | | | | | | |
| 1/6 Michigan | | | | | | | | | | | |
| 1/13 @Indiana | | | | | | | | | | | |
| 1/17 Purdue | | | | | | | | | | | |
| 1/21 at Mich. St. | | | | | | | | | | | |
| 1/24 Rutgers | | | | | | | | | | | |
| 1/28 Minnesota | | | | | | | | | | | |
| 1/31 at Illinois | | | | | | | | | | | |
| 2/4 @Maryland | 1 | | | | | | | | | | |
| 2/7 Nebraska | | | | | | | | | | | |
| 2/11 at Ohio St. | | | | | | | | | | | |
| 2/14 Maryland | | | | | | | | | | | |
| 2/18 Wisconsin | | | | | | | | | | | |
| 2/21 @N'westerr | 1 | | | | | | | | | | ••••••••••••••••••••••••••••••••••••••• |
| 2/28 lowa | | | | | | | | | | | ••••••••••••••••••••••••••••••••••••••• |
| 3/4 Ohio St. | | | | | | | | | | | |
| 3/8 @Minnesot | ta | | | | | | | | | | ••••••••••••••••••••••••••••••••••••••• |
| | | | | | | | | | | | ····· |

| | | | | | TOTAL | | 3- POIN 1 | • | | | R | EBOUNI | OS | | | | | | | | | | | | |
|---------|----|----|-----|------|-------|-----|------------------|----|-----|------|----|---------------|------|-----|-----|-----|-----|-----|----|----|----|-----|-----|-----|-----|
| YEAR | GP | GS | MIN | AVG | FG | FGA | PCT | FG | FGA | PCT | FT | FTA | PCT | 0FF | DEF | TOT | AVG | PF | F0 | Α | TO | BLK | STL | PTS | AVG |
| 2012-13 | 17 | 0 | 112 | 6.6 | 11 | 23 | .478 | 1 | 2 | .500 | 6 | 9 | .667 | 5 | 12 | 17 | 1.0 | 17 | 0 | 0 | 7 | 3 | 2 | 29 | 1.7 |
| 2013-14 | 34 | 27 | 672 | 19.8 | 81 | 180 | .450 | 19 | 63 | .302 | 30 | 51 | .588 | 47 | 81 | 128 | 3.8 | 113 | 6 | 27 | 16 | 53 | 14 | 211 | 6.2 |
| 2014-15 | 12 | 7 | 191 | 15.9 | 21 | 45 | .467 | 0 | 5 | .000 | 13 | 17 | .765 | 17 | 32 | 49 | 4.1 | 43 | 3 | 5 | 9 | 12 | 8 | 55 | 4.6 |
| TOTAL | 63 | 34 | 975 | 15.5 | 113 | 248 | .456 | 20 | 70 | .286 | 49 | 77 | .636 | 69 | 125 | 194 | 3.1 | 173 | 9 | 32 | 32 | 68 | 24 | 295 | 4.7 |

| RIG TEN S | TATIST | ICS | | | | TOTAL | | 3-POIN | T | | | R | REBOUND |)S | | | | | | | | | | | |
|-----------|--------|-----|-----|------|----|-------|------|--------|-----|------|----|-----|---------|-----|-----|-------|-----|----|----|----|----|-----|-----|---------------|-----|
| YEAR | GP | GS | MIN | AVG | FG | FGA | PCT | FG | FGA | PCT | FT | FTA | PCT | OFF | DEF | TOTAL | AVG | PF | F0 | Α | TO | BLK | STL | POINTS | AVG |
| 2012-13 | 8 | 0 | 56 | 7.0 | 3 | 11 | .273 | 1 | 2 | .500 | 2 | 2 | 1.000 | 2 | 4 | 6 | 0.8 | 9 | 0 | 0 | 5 | 1 | 0 | 9 | 1.1 |
| 2013-14 | 18 | 14 | 354 | 19.7 | 43 | 105 | .410 | 10 | 41 | .244 | 13 | 24 | .542 | 33 | 43 | 76 | 4.2 | 60 | 3 | 19 | 7 | 21 | 10 | 109 | 6.1 |
| TOTAL | 26 | 14 | 410 | 15.8 | 46 | 116 | .397 | 11 | 43 | .256 | 15 | 26 | .577 | 35 | 47 | 82 | 3.2 | 69 | 3 | 19 | 12 | 22 | 10 | 118 | 4.5 |



DHN JOHNSON

Guard | 6-1/185 | Senior | Philadelphia, Pa. | Life Center Academy (Pittsburgh) **Major: Communications**

AS A SENIOR (2014-15)

- Has seen action in all 12 games this season, averaging 6.6 ppg and 1.8 rpg
- Tied a season high with 17 points at Marshall (12/6) with a career-high tying five rebounds in just 22 minutes
- Tallied season-high 17 points vs. Cornell, with 13 of them coming in the second half ... Nailed a 3-pointer with :04 on the clock to make it a one-point game, 71-70 Cornell
- Only 3 points scored vs. Charlotte (11/20) were on the game-tying 3-pointer with 3 seconds remaining in regulation to force the first of two overtimes
- Took 11 FT attempts vs. Fordham (11/16/14), tied for the most of any player in the Big Ten to start the season

AS A JUNIOR (2013-14)

- Played in 21 contests with an average of 6.9 points per game
- Started in the final two games of the season, the first vs. Hampton (3/19/14) in first round of CBI action, ending night with two points
- One of the first players off the bench in first 19 games once becoming eligible
- · Led team in scoring in two games, including his first appearance as a Nittany Lion against Mount St. Mary's (12/22/13) with 20 points
- · Sat out the first half of the season before becoming eligible

Full bio page 15-17 of media quide

CAREER HIGHS (* Pitt statistics)

| Points Career | |
|--|--|
| Rebounds Career | |
| Assists Career | |
| Blocks 1, vs. Purdue (2/2/18 B1G 1, vs. Purdue (2/2/19 | |
| Steals Career | |
| Minutes Career | |
| Field Goals - Made Career | |

Field Goals - Attempted

| Career11 | (2x), last at Illinois (1/4/14) |
|----------|---------------------------------|
| B1G | |

3-Point Field Goals - Made

| Career | 4, at Illinois (1/4/14) |
|--------|-------------------------|
| B1G | 4, at Illinois (1/4/14) |

3-Point Field Goals - Attempted

| Career | (2x), last vs. Ne | ebraska (1/23/14) |
|--------|-------------------|-------------------|
| B1G | (2x), last vs. Ne | ebraska (1/23/14) |

Free Throws - Made

| Career | . 7 (2x), last at Marshall (12/6/14) |
|--------|--------------------------------------|
| B1G | 3, vs. Purdue (2/2/14) |

| TICC TIHOWS | Attempted | |
|-------------|---------------------------|--|
| Career | 12, at Marshall (12/6/14) | |
| B1G | 6, vs. Purdue (2/2/14) | |

2014-15 GAME-BY-GAME

| Opponent | Min | FG | 3FG | FT | 0-D-R | PF | Α | TO | В | S | Pts |
|-------------------|-----|-----|-----|------|-------|----|---|----|---|---|--------|
| 11/14 Morgan St. | 23 | 1-3 | 0-0 | 4-4 | 0-2-2 | 1 | 1 | 2 | 0 | 0 | 6 |
| 11/16 Fordham | 25 | 2-8 | 0-2 | 7-11 | 0-2-2 | 0 | 3 | 1 | 0 | 2 | 11 |
| 11/20 Charlotte | 19 | 1-4 | 1-3 | 0-0 | 0-1-1 | 3 | 4 | 3 | 0 | 1 | 3 |
| 11/21 vs. Cornell | 25 | 6-9 | 1-3 | 4-4 | 0-3-3 | 3 | 1 | 0 | 0 | 0 | 17 |
| 11/23 vs. USC | 15 | 0-1 | 0-0 | 0-0 | 1-1-2 | 1 | 0 | 2 | 0 | 1 | 0 |
| 11/25 Akron | 22 | 3-5 | 0-0 | 2-4 | 0-2-2 | 0 | 0 | 0 | 0 | 0 | 8 |
| 11/28 @Bucknell | 22 | 1-3 | 1-2 | 4-4 | 0-2-2 | 1 | 1 | 0 | 0 | 1 | 8 |
| 12/3 Va. Tech | 23 | 2-4 | 0-1 | 1-2 | 0-1-1 | 2 | 1 | 1 | 0 | 0 | 5 |
| 12/6 @Marshall | 22 | 4-7 | 2-3 | 7-12 | 2-3-5 | 0 | 0 | 2 | 0 | 1 | 17 |
| 12/10 Duquesne | 12 | 1-2 | 0-0 | 0-1 | 0-0-0 | 1 | 0 | 2 | 0 | 0 | 2 |
| 12/14 Geo. Wash. | 20 | 0-3 | 0-3 | 0-0 | 0-1-1 | 0 | 0 | 2 | 0 | 0 | 2 |
| 12/20 Drexel | 14 | 1-3 | 0-2 | 1-2 | 0-0-0 | 3 | 1 | 2 | 0 | 0 | 3 |
| 12/22 Dartmouth | l | | | | | | | | | | |
| 12/31 @Wisconsi | n | | | | | | | | | | |
| 1/3 @Rutgers | | | | | | | | | | | |
| 1/6 Michigan | | | | | | | | | | | |
| 1/13 @Indiana | | | | | | | | | | | |
| 1/17 Purdue | | | | | | | | | | | |
| 1/21 at Mich. St. | | | | | | | | | | | |
| 1/24 Rutgers | | | | | | | | | | | |
| 1/28 Minnesota | | | | | | | | | | | |
| 1/31 at Illinois | | | | | | | | | | | |
| 2/4 @Maryland | 1 | | | | | | | | | | |
| 2/7 Nebraska | | | | | | | | | | | |
| 2/11 at Ohio St. | | | | | | | | | | | |
| 2/14 Maryland | | | | | | | | | | | |
| 2/18 Wisconsin | | | | | | | | | | | |
| 2/21 @N'westerr | 1 | | | | | | | | | | ······ |
| 2/28 lowa | | | | | | | | | | | |
| 3/4 Ohio St. | | | | | | | | | | | |
| 3/8 @Minneso | ta | | | | | | | | | | |

| IUHNIC | NI'C | CAREER | CTATI | CTICS |
|--------|-------------|--------|-------|-------|
| JUHINO | C NU | CHREEN | JIAIL | SHLS |

| | | | | | TOTAL | | 3-POINT | Г | | | R | EBOUN | DS | | | | | | | | | | | | |
|----------|----|----|------|------|-------|-----|---------|----|-----|------|----|-------|------|-----|-----|-----|-----|-----|----|----|----|-----|-----|-----|-----|
| YEAR | GP | GS | MIN | AVG | FG | FGA | PCT | FG | FGA | PCT | FT | FTA | PCT | OFF | DEF | TOT | AVG | PF | F0 | Α | TO | BLK | STL | PTS | AVG |
| 2011-12* | 39 | 2 | 550 | 14.1 | 53 | 132 | .402 | 33 | 86 | .384 | 25 | 30 | .833 | 4 | 21 | 25 | 0.6 | 54 | 2 | 46 | 35 | 0 | 12 | 164 | 4.2 |
| 2013-14 | 21 | 2 | 429 | 20.4 | 51 | 135 | .378 | 21 | 66 | .318 | 17 | 22 | .773 | 4 | 31 | 35 | 1.7 | 42 | 1 | 12 | 26 | 1 | 6 | 140 | 6.7 |
| 2014-15 | 12 | 0 | 242 | 20.2 | 22 | 52 | .423 | 5 | 19 | .263 | 30 | 44 | .682 | 4 | 18 | 22 | 1.8 | 15 | 0 | 14 | 15 | 0 | 8 | 79 | 6.6 |
| PSU | 33 | 2 | 671 | 20.3 | 73 | 187 | .390 | 26 | 85 | .306 | 47 | 66 | .712 | 8 | 49 | 57 | 1.7 | 57 | 1 | 26 | 41 | 1 | 14 | 219 | 6.6 |
| TOTAL* | 72 | 4 | 1221 | 17.0 | 126 | 319 | .395 | 59 | 171 | .345 | 72 | 96 | .750 | 12 | 70 | 82 | 1.1 | 111 | 3 | 72 | 76 | 1 | 26 | 383 | 5.3 |

* at Pitt

| BIG TEN S | TATIST | ICS | | | | TOTAL | 3 | 3-POIN | T | | | R | EBOUND |)S | | | | | | | | | | | |
|-----------|--------|-----|-----|------|----|-------|------|--------|-----|------|----|-----|--------|-----|-----|--------------|-----|----|----|----|----|-----|-----|---------------|-----|
| YEAR | GP | GS | MIN | AVG | FG | FGA | PCT | FG | FGA | PCT | FT | FTA | PCT | 0FF | DEF | TOTAL | AVG | PF | F0 | Α | TO | BLK | STL | POINTS | AVG |
| 2013-14 | 17 | 0 | 341 | 20.1 | 38 | 108 | .352 | 16 | 57 | .281 | 15 | 19 | .789 | 4 | 28 | 32 | 1.9 | 33 | 1 | 10 | 21 | 1 | 5 | 107 | 6.3 |



KEVIN MONTMINY

Guard | 6-3/185 | Senior | Centre Hall, Pa. | Penns Valley Major: MAAC Program -- Finance (Bachelor's) / Accounting (Master's)

CAREER NOTE: Earned a scholarship prior to the 2014-15 season after spending three seasons as a walk-on.

AS A SENIOR (2014-15)

- · Nominated for the NABC Good Works Team, a prestigious community service award
- · Serves as president of the student chapter of Coaches vs. Cancer - Penn State

AS A JUNIOR (2013-14)

- Big Ten Distinguished Scholar and Academic All-Big Ten selection
- Earned team's Scholastic Achievement Award
- Took the court in four Big Ten games, including three of the final five regular-season league contests

AS A SOPHOMORE (2012-13)

- Big Ten Distinguished Scholar and Academic All-Big Ten selection
- Earned team's Scholastic Achievement Award
- Saw action in 23 games on the year, including first half minutes in 12 Big Ten games
- Scored in seven games, five in the Big Ten, and made a three in four games

AS A FRESHMAN (2011-12)

- Earned the team's Scholastic Achievement Award after earning Dean's List honors in his first semester on campus
- · Saw action in nine games on the year and scored a field goal in the closing minutes vs. No. 2 Kentucky (11/19) for his first career points

Full bio page 18-20 of media guide

CAREER HIGHS

| Career | |
|--|---|
| Rebounds Career | |
| Blocks 1, at B1G | |
| Steals Career | |
| Minutes Career | western (1/10/13) western (1/10/13) |
| Field Goals - Made Career | |
| Field Goals - Attempted Career3, vs. New Ham B1G2 (2x), last v | pshire (12/23/12) vs. lowa (2/14/13) |
| 3-Point Field Goals - Made Career | |
| 3-Point Field Goals - Attempted Career | |
| Free Throws - Made Career | |
| Free Throws - Attempted Career | |

2014-15 GAME-BY-GAME

| Орро | nent | Min | FG | 3FG | FT | 0-D-F | R P | F . | A | T0 | В | S | Pts |
|-------|--------------|-----|-----|-------|-----|-------|-----|-----|---|----|---|---|-----|
| 11/14 | Morgan St. | | Did | Not P | lay | | | | | | | | |
| 11/16 | Fordham | | Did | Not P | lay | | | | | | | | |
| 11/20 | Charlotte | | Did | Not P | lay | | | | | | | | |
| 11/21 | vs. Cornell | | Did | Not P | lay | | | | | | | | |
| 11/23 | vs. USC | | Did | Not P | lay | | | | | | | | |
| 11/25 | Akron | | Did | Not P | lay | | | | | | | | |
| 11/28 | @Bucknell | | Did | Not P | lay | | | | | | | | |
| 12/3 | Va. Tech | | Did | Not P | lay | | | | | | | | |
| 12/6 | @Marshall | | Did | Not P | lay | | | | | | | | |
| 12/10 | Duquesne | | Did | Not P | lay | | | | | | | | |
| 12/14 | Geo. Wash. | | Did | Not P | lay | | | | | | | | |
| 12/20 | Drexel | | Did | Not P | lay | | | | | | | | |
| 12/22 | Dartmouth | | | | | | | | | | | | |
| 12/31 | @Wisconsi | 1 | | | | | | | | | | | |
| 1/3 | @Rutgers | | | | | | | | | | | | |
| 1/6 | Michigan | | | | | | | | | | | | |
| 1/13 | @Indiana | | | | | | | | | | | | |
| 1/17 | Purdue | | | | | | | | | | | | |
| 1/21 | at Mich. St. | | | | | | | | | | | | |
| 1/24 | Rutgers | | | | | | | | | | | | |
| 1/28 | Minnesota | | | | | | | | | | | | |
| 1/31 | at Illinois | | | | | | | | | | | | |
| 2/4 | @Maryland | ł | | | | | | | | | | | |
| 2/7 | Nebraska | | | | | | | | | | | | |
| 2/11 | at Ohio St. | | | | | | | | | | | | |
| 2/14 | Maryland | | | | | | | | | | | | |
| 2/18 | Wisconsin | | | | | | | | | | | | |
| 2/21 | @N'westerr | 1 | | | | | | | | | | | |
| 2/28 | Iowa | | | | | | | | | | | | |
| 3/4 | Ohio St. | | | | | | | | | | | | |
| 3/8 | @Minnesot | a | | | | | | | | | | | |
| i | | | | | | | | | | | | | |

MONTMINY'S CAREER STATISTICS

| | | | | | TOTAL | | 3-POINT | | | | R | REBOUN | DS | | | | | | | | | | | | |
|---------|----|----|-----|-----|-------|-----|---------|----|-----|------|----|--------|------|------------|-----|-----|-----|----|----|---|----|-----|-----|-----|-----|
| YEAR | GP | GS | MIN | AVG | FG | FGA | PCT | FG | FGA | PCT | FT | FTA | PCT | OFF | DEF | TOT | AVG | PF | F0 | Α | TO | BLK | STL | PTS | AVG |
| 2011-12 | 9 | 0 | 10 | 1.1 | 1 | 2 | .500 | 0 | 1 | .000 | 0 | 0 | .000 | 1 | 0 | 1 | 0.1 | 0 | 0 | 0 | 0 | 0 | 0 | 2 | 0.2 |
| 2012-13 | 23 | 0 | 71 | 3.1 | 7 | 15 | .467 | 4 | 11 | .364 | 2 | 5 | .400 | 4 | 4 | 8 | 0.3 | 15 | 1 | 0 | 2 | 1 | 2 | 20 | 0.9 |
| 2013-14 | 8 | 0 | 14 | 1.8 | 1 | 1 | 1.000 | 0 | 0 | .000 | 0 | 0 | .000 | 1 | 0 | 1 | 0.1 | 2 | 0 | 0 | 0 | 0 | 0 | 2 | 0.3 |
| TOTAL | 40 | 0 | 95 | 2.4 | 9 | 18 | .500 | 4 | 12 | .333 | 2 | 5 | .400 | 6 | 4 | 10 | 0.3 | 17 | 1 | 0 | 2 | 1 | 2 | 24 | 0.6 |

| BIG TEN S | TATIST | ICS | | | | TOTAL | 3 | B-POIN | T | | | R | EBOUNI | DS | | | | | | | | | | | |
|------------------|--------|-----|-----|-----|----|-------|------|--------|-----|------|----|-----|--------|-----|-----|-------|-----|----|----|---|----|-----|-----|---------------|-----|
| YEAR | GP | GS | MIN | AVG | FG | FGA | PCT | FG | FGA | PCT | FT | FTA | PCT | OFF | DEF | TOTAL | AVG | PF | F0 | Α | TO | BLK | STL | POINTS | AVG |
| 2011-12 | 5 | 5 | 1.0 | 0 | 0 | 1 | .000 | 0 | 1 | .000 | 0 | 0 | .000 | 0 | 0 | 0 | 0.0 | 0 | 0 | 0 | 0 | 0 | 0 | 0 | 0.0 |
| 2012-13 | 15 | 0 | 57 | 3.8 | 6 | 10 | .600 | 3 | 7 | .429 | 1 | 2 | .500 | 3 | 2 | 5 | 0.3 | 14 | 1 | 0 | 2 | 1 | 2 | 16 | 1.1 |
| 2013-14 | 4 | 0 | 6 | 1.5 | 0 | 0 | .000 | 0 | 0 | .000 | 0 | 0 | .000 | 0 | 0 | 0 | 0.0 | 0 | 0 | 0 | 0 | 0 | 0 | 0 | 0.0 |
| TOTAL | 24 | 0 | 68 | 2.8 | 6 | 11 | .545 | 3 | 8 | .375 | 1 | 2 | .500 | 3 | 2 | 5 | 0.2 | 14 | 1 | 0 | 2 | 1 | 2 | 16 | 0.7 |



IAN MOORE

Forward | 6-10/235 | R-Freshman | Philadelphia, Pa. | Germantown Academy Major: Information Systems & Technology

AS A REDSHIRT FRESHAMN (2014-15)

• Has come off the bench in each of the first 12 games of the season, tallying a total of 9 points, 14 rebounds and 4 blocks

AS A FRESHAMN (2013-14)

- · Received a medical hardship waiver for the 2013-14 season and has four seasons of eligibility remaining
- Broke nose prior to the Dec. 14, 2013, Princeton game and was unable to compete for the remainder of the season because of various complications stemming from the injury
- · Has added nearly 20 pounds of muscle to his frame and has worked tirelessly in the gym and weight room throughout the summer

Full bio page 21-22 of media guide

CAREER HIGHS

| Career 4, vs. Longwood (11/24/13) B1G |
|---|
| Rebounds Career |
| Assists Career |
| Blocks Career |
| Steals |

Minutes

Career.... ... 19, vs. Longwood (11/24/13)

...... 1 (2x), last vs. Monmouth (11/26/13)

Field Goals - Made

..2, vs. Fordham (11/16/14)

Field Goals - Attempted

...3, vs. Fordham (11/16/14)

3-Point Field Goals - Made

3-Point Field Goals - Attempted

Free Throws - Made

Career........... 2 (2x), last vs. vs. Monmouth (11/26/13) B1G

2014-15 GAME-BY-GAME

| Opponent | Min | FG | 3FG | FT | O-D-R | PF | Α | TO | В | S | Pts |
|-------------------|-----|-----|-----|-----|-------|----|---|----|---|---|-----|
| 11/14 Morgan St. | | 0-0 | 0-0 | 0-1 | 1-3-4 | 0 | 0 | 1 | 0 | 0 | 0 |
| 11/16 Fordham | 15 | 2-3 | 0-0 | 0-1 | 0-2-2 | 0 | 0 | 0 | 1 | 0 | 4 |
| 11/20 Charlotte | 4 | 0-0 | 0-0 | 0-0 | 0-1-1 | 2 | 0 | 1 | 0 | 0 | 0 |
| 11/21 vs. Cornell | 1 | 0-1 | 0-0 | 0-0 | 0-0-0 | 0 | 0 | 0 | 0 | 0 | 0 |
| 11/23 vs. USC | 4 | 0-0 | 0-0 | 0-0 | 0-0-0 | 0 | 0 | 0 | 1 | 0 | 0 |
| 11/25 Akron | 2 | 0-1 | 0-0 | 0-0 | 1-0-1 | 0 | 0 | 1 | 0 | 0 | 0 |
| 11/28 @Bucknell | 7 | 1-1 | 0-0 | 0-0 | 0-0-0 | 1 | 0 | 1 | 0 | 1 | 2 |
| 12/3 Va. Tech | 2 | 0-0 | 0-0 | 0-0 | 0-1-1 | 0 | 0 | 0 | 1 | 0 | 0 |
| 12/6 @Marshall | 5 | 1-1 | 0-0 | 0-0 | 0-2-2 | 2 | 0 | 0 | 0 | 0 | 2 |
| 12/10 Duquesne | 6 | 0-0 | 0-0 | 1-3 | 0-2-2 | 3 | 0 | 0 | 0 | 0 | 1 |
| 12/14 Geo. Wash. | 4 | 0-1 | 0-0 | 0-0 | 0-1-1 | 0 | 0 | 0 | 1 | 0 | 0 |
| 12/20 Drexel | 3 | 0-0 | 0-0 | 0-0 | 0-0-0 | 0 | 0 | 0 | 0 | 0 | 0 |
| 12/22 Dartmouth | | | | | | | | | | | |
| 12/31 @Wisconsi | n | | | | | | | | | | |
| 1/3 @Rutgers | | | | | | | | | | | |
| 1/6 Michigan | | | | | | | | | | | |
| 1/13 @Indiana | | | | | | | | | | | |
| 1/17 Purdue | | | | | | | | | | | |
| 1/21 at Mich. St. | | | | | | | | | | | |
| 1/24 Rutgers | | | | | | | | | | | |
| 1/28 Minnesota | | | | | | | | | | | |
| 1/31 at Illinois | | | | | | | | | | | |
| 2/4 @Maryland | ł | | | | | | | | | | |
| 2/7 Nebraska | | | | | | | | | | | |
| 2/11 at Ohio St. | | | | | | | | | | | |
| 2/14 Maryland | | | | | | | | | | | |
| 2/18 Wisconsin | | | | | | | | | | | |
| 2/21 @N'westerr | 1 | | | | | | | | | | |
| 2/28 lowa | | | | | | | | | | | |
| 3/4 Ohio St. | | | | | | | | | | | |
| 3/8 @Minnesot | a | | | | | | | | | | |

MOORE'S CAREER STATISTICS

| | | | | | TOTAL | | 3-POINT | | | | R | EBOUN | DS | | | | | | | | | | | | |
|---------|----|----|-----|-----|-------|-----|---------|----|-----|------|----|-------|-------|------------|-----|-----|-----|----|----|---|----|-----|-----|-----|-----|
| YEAR | GP | GS | MIN | AVG | FG | FGA | PCT | FG | FGA | PCT | FT | FTA | PCT | OFF | DEF | TOT | AVG | PF | F0 | Α | TO | BLK | STL | PTS | AVG |
| 2013-14 | 7 | 0 | 68 | 9.7 | 2 | 6 | .333 | 0 | 0 | .000 | 4 | 4 | 1.000 | 1 | 10 | 11 | 1.6 | 12 | 1 | 1 | 0 | 3 | 2 | 8 | 1.1 |
| 2014-15 | 12 | 0 | 61 | 5.1 | 4 | 8 | .500 | 0 | 0 | .000 | 1 | 5 | .200 | 2 | 12 | 14 | 1.2 | 8 | 0 | 0 | 4 | 4 | 1 | 9 | 0.8 |
| TOTAL | 19 | 0 | 129 | 6.8 | 6 | 14 | .429 | 0 | 0 | .000 | 5 | 9 | .556 | 3 | 22 | 25 | 1.3 | 20 | 1 | 1 | 4 | 7 | 3 | 17 | 0.9 |
| - | | | | | | | | | | | | | | | | | | | | | | | | | |

| BIG TEN S | STATIST | ICS | | | | TOTAL | | 3-POIN | T | | | R | | E | В | | 0 | | U | | N | | D | S |
|-----------|---------|-----|-----|-----|----|-------|-----|--------|-----|-----|----|-----|-----|-----|-----------|-------|----|----|---|----|-----|-----|---------------|-----|
| YEAR | GP | GS | MIN | AVG | FG | FGA | PCT | FG | FGA | PCT | FT | FTA | PCT | OFF | DEF TOTAL | . AVG | PF | F0 | Α | TO | BLK | STL | POINTS | AVG |
| 2014-15 | | | | | | | | | | | | | | | | | | | | | | | | |



I.J. NEWBILL

Guard | 6-4/210 | Senior | Philadelphia, Pa. | Strawberry Mansion HS (So. Miss.) **Major: Communications**

- Owns No. 11 spot in career scoring at Penn State (1,369 points) in just his third season in the program [MORE: Page 23]
- Has the PSU record for most points by a three-year player
- Has the 10th-most career points (1,662; including So. Miss.) of any active Division I player

2014-15 HIGHLIGHTS

- Averaging 21.8 ppg, 5.0 rpg and 3.1 apg through 12 games ... 21.8 ppg is tops among players in the Big Ten and 12th in NCAA Div I
- Has third-most total points (261) and fifth-most made FGs (86) of any DI player
- Scored 20-plus points in five-consecutive games, seven times this
- Has had 20 points in each of the last two games
- Limited to 18 points vs. Virginia Tech 12/3) with 13 coming in second half ... After trailing by 8, scored go-ahead layup at 9:32 to put Lions on top for good
- Named B1G Player of the Week (12/1) after producing 28.5 ppg in wins over Akron and at Bucknell
- Finished the Charleston Classic with 83 total points (27.7 ppg), setting a tournament record for the three-game span
- Shot 50 percent from 3-point range and 47 percent from the field throughout tourney
- Had 26 points vs. Cornell (11/21), including the game-winning bucket at the buzzer, andc areer-high tying four steals
- Scored 35 points in 20T loss to Charlotte (11/20), the fourth-most points scored by a Division I player to date this season and the most among Big Ten players
- The 35 points also are the most since Joe Crispin tallied 35 vs. lowa Jan. 6, 2001 ... Took 33 field-goal attempts in the process, the second-most attempts in program history (second only to Gene Harris' 37 vs. Holy Cross in 1962)
- Started his 100th career game vs. the 49ers ... Has started every game of his career (105)

Full bio page 23-26 of media quide

CAREER DOUBLE-DOUBLES

vs. Duquesne, 12/29/12 23/12 18/11 vs. Wagner, 11/9/13 17/10 at Purdue, 1/18/14

MISCELLANEOUS

Career 20-Pt Games: last vs. Drexel (12/20/14)

Career 30-Pt Games vs. Charlotte (35; 11/20/14)

CAREER HONORS

- B1G Player of the Week (Dec. 1)
- Second Team All-Big Ten (Coaches & Media)
- B1G Player of the Week (Feb. 3)
- Barclays Center Classic all-tourney

- Honorable Mention All-Big Ten

CAREER HIGHS

Points .. 35, vs. Charlotte (11/20/14) Career 27, vs. Michigan State (1/16/13)

...12, vs. Duquesne (12/29/12) 10, at Purdue (1/18/14) B1G

Assists

Career 7 (3x), last vs. Longwood (11/24/13) B1G.....7, vs. Purdue (2/5/13)

Blocks

... 1 (17x), last vs. Hampton (3/19/14) 1 (9x), last at Nebraska (2/20/14)

.....4 (3x), last vs. Cornell (11/21/14)

B1G...4, at Indiana (1/23/13) Minutes

Career.....

......50, vs. Charlotte (11/20/14) 43, at Ohio State (1/29/14)

Field Goals - Made

..... 14, vs. Charlotte (11/20/14) Career.....11, vs. lowa (2/14/13)

Field Goals - Attempted

...........23, vs. Wisconsin (3/2/14)

3-Point Field Goals - Made

Career......4 (2x), last vs. Cornell (11/21/14) ... 3 (5x), last at MInnesota (3/9/14)

3-Point Field Goals - Attempted

Free Throws - Made

Career......12 (2x), last vs. Akron (11/25/14)11 (2x), last Ohio State (2/27/14)

Free Throws - Attempted

2014-15 GAME-BY-GAME

| Opponent | Min | FG | 3FG | FT | O-D-R | PF | Α | T0 | В | s | Pts |
|-------------------|-----|-------|------|-------|-------|---|--------|----|---|---|--------|
| 11/14 Morgan St. | | 4-10 | 2-3 | 7-8 | 1-6-7 | <u>. </u> | 3 | 4 | 0 | 0 | 17 |
| 11/16 Fordham | 32* | 7-15 | 2-4 | 2-2 | 1-2-3 | 1 | 5 5 | 1 | 0 | 1 | 18 |
| 11/20 Charlotte | | 14-33 | 4-11 | 3-5 | 2-6-8 | 4 | 1 | 2 | 0 | 2 | 35 |
| 11/21 vs. Cornell | 39* | 9-16 | 4-5 | 4-4 | 2-4-6 | 3 | 2 | 2 | 0 | 4 | 26 |
| 11/23 vs. USC | 39* | 8-17 | 2-4 | 4-4 | 2-2-4 | 4 | 4 | 2 | 0 | 1 | 22 |
| 11/25 Akron | 39* | 8-12 | | 12-15 | | 3 | 5 | 3 | 0 | 1 | 29 |
| 11/28 @Bucknell | 36* | 9-17 | 1-2 | 9-12 | 1-5-6 | 1 | 2 | 3 | 0 | 1 | 28 |
| 12/3 Va. Tech | 37* | 6-14 | 1-4 | 5-9 | 1-3-4 | 1 | 1 | 2 | 0 | 1 | 18 |
| 12/6 @Marshall | 36* | 5-11 | 0-3 | 7-9 | 3-4-7 | 4 | 4 | 4 | 0 | 3 | 17 |
| 12/10 Duquesne | 38* | 5-17 | 1-6 | 0-0 | 2-3-5 | 2 | 2 | 3 | 0 | 0 | 11 |
| 12/14 Geo. Wash. | 39* | 6-17 | 1-5 | 7-7 | 2-1-3 | 3 | 4 | 2 | 0 | 2 | 20 |
| 12/20 Drexel | 37* | 5-7 | 1-1 | 9-12 | 0-2-2 | 0 | 4 | 1 | 0 | 1 | 20 |
| 12/22 Dartmouth | 1 | | | | | | | | | | |
| 12/31 @Wisconsi | n | | | | | | | | | | |
| 1/3 @Rutgers | | | | | | | | | | | |
| 1/6 Michigan | | | | | | | | | | | |
| 1/13 @Indiana | | | | | | | | | | | |
| 1/17 Purdue | | | | | | | | | | | |
| 1/21 at Mich. St | | | | | | | | | | | |
| 1/24 Rutgers | | | | | | | | | | | |
| 1/28 Minnesota | | | | | | | | | | | |
| 1/31 at Illinois | | | | | | | | | | | |
| 2/4 @Maryland | d | | | | | | | | | | |
| 2/7 Nebraska | | | | | | | | | | | |
| 2/11 at Ohio St. | | | | | | | | | | | |
| 2/14 Maryland | | | | | | | | | | | |
| 2/18 Wisconsin | | | | | | | | | | | ······ |
| 2/21 @N'westerr | 1 | | | | | | | | | | ······ |
| 2/28 lowa | | | | | | | | | | | |
| 3/4 Ohio St. | | | | | | | | | | | |
| 3/8 @Minneso | ta | | | | | | | | | | |

NEWBILL'S CAREER STATISTICS

| | | | | | | TOTAL | | | 3-POIN | Γ | | | | RE | BOUN | DS | | | | | | | | | |
|----------|-----|-----|------|------|-----|-------|------|----|--------|------|-----|-----|------|-----|------|-----|-----|-----|----|-----|-----|-----|-----|------|------|
| YEAR | GP | GS | MIN | AVG | FG | FGA | PCT | FG | FGA | PCT | FT | FTA | PCT | OFF | DEF | TOT | AVG | PF | F0 | Α | TO | BLK | STL | PTS | AVG |
| 2010-11* | 32 | 32 | 977 | 30.5 | 100 | 187 | .535 | 6 | 14 | .429 | 87 | 126 | .690 | 97 | 102 | 199 | 6.2 | 89 | 2 | 52 | 60 | 3 | 24 | 293 | 9.2 |
| 2012-13 | 31 | 31 | 1133 | 36.5 | 175 | 432 | .405 | 20 | 75 | .267 | 134 | 196 | .684 | 48 | 107 | 155 | 5.0 | 90 | 2 | 125 | 120 | 8 | 36 | 504 | 16.3 |
| 2013-14 | 34 | 34 | 1171 | 34.4 | 209 | 462 | .452 | 46 | 141 | .326 | 140 | 186 | .753 | 61 | 106 | 167 | 4.9 | 96 | 3 | 58 | 72 | 11 | 27 | 604 | 17.8 |
| 2014-15 | 12 | 12 | 458 | 38.2 | 86 | 186 | .462 | 20 | 51 | .392 | 69 | 87 | .793 | 17 | 43 | 60 | 5.0 | 27 | 0 | 37 | 29 | 0 | 17 | 261 | 21.8 |
| PSU | 77 | 77 | 2762 | 35.9 | 470 | 1080 | .435 | 86 | 267 | .322 | 343 | 469 | .731 | 126 | 256 | 382 | 5.0 | 213 | 5 | 220 | 221 | 19 | 80 | 1369 | 17.8 |
| TOTAL* | 109 | 109 | 3739 | 34.3 | 570 | 1267 | .450 | 92 | 281 | .327 | 430 | 595 | .723 | 223 | 358 | 581 | 5.3 | 302 | 7 | 272 | 281 | 22 | 104 | 1662 | 15.2 |

* at So. Miss.

| BIG TEN S | TATIST | ICS | | | | TOTAL | 3 | 3-POIN | Г | | | R | EBOUND | os | | | | | | | | | | | |
|-----------|--------|-----|------|------|-----|-------|------|--------|-----|------|-----|-----|--------|------------|-----|-------|-----|-----|----|----|-----|-----|-----|---------------|------|
| YEAR | GP | GS | MIN | AVG | FG | FGA | PCT | FG | FGA | PCT | FT | FTA | PCT | OFF | DEF | TOTAL | AVG | PF | F0 | Α | TO | BLK | STL | POINTS | AVG |
| 2012-13 | 18 | 18 | 666 | 37.0 | 102 | 264 | .386 | 13 | 45 | .289 | 78 | 110 | .709 | 25 | 50 | 75 | 4.2 | 54 | 1 | 75 | 73 | 5 | 24 | 295 | 16.4 |
| 2013-14 | 18 | 18 | 613 | 34.1 | 106 | 244 | .434 | 23 | 75 | .307 | 71 | 93 | .763 | 28 | 43 | 71 | 3.9 | 51 | 1 | 23 | 36 | 4 | 12 | 306 | 17.0 |
| TOTAL | 36 | 36 | 1279 | 35.5 | 208 | 508 | .409 | 36 | 120 | .300 | 149 | 203 | .734 | 53 | 93 | 146 | 4.1 | 105 | 2 | 98 | 109 | 9 | 36 | 601 | 16.7 |



BRANDON TAYLOR

Forward | 6-6/225 | Junior | Tabernacle, N.J. | Trenton Catholic | Major: Broadcast Journalism

AS A JUNIOR (2014-15)

- Has started each of the first 12 games with 10.7 ppg and 6.5 rpg to credit
- Currently second on the team in scoring, rebounds and blocks
- Needs six blocks to enter the Top 10 in career blocks at Penn State
- Produced the team's first double-double of the season and the first of his career with 14 points, 11 rebounds vs. Drexel (12/20)
- Has scored in double-figures in three of the last four games
- Shared the team lead in scoring with 17-point showing at Marshall (12/6)
- Had a team-high eight boards and four blocks at Bucknell (11/28)
- Averaged 10.7 ppg and 5.3 rpg through three Charleston Classic games
- Had 19 points and team-high tying 9 rebounds vs. Charlotte (11/20)
- Shot 5-6 from the field vs. Fordham (11/16) for 11 pts

CAREER DOUBLE-DOUBLES

 Pts/Rbs
 Game

 14/11
 vs. Drexel, 12/20/14

Full bio page 27-29 of media guide

CAREER HIGHS

| Points | |
|--|----------|
| Career | 3) |
| 19, at OHO State (1/29/1- | +) |
| Rebounds | |
| Career | |
| D1010, vs. WISCOIISIII (3/2/1- | +) |
| Assists | • \ |
| Career | |
| Σ (Σλ), last vs. Offic State (Σ/Σ/) 1 | τ, |
| Blocks | 4) |
| Career | |
| 7, Willingson (1707) | 1) |
| Steals | 4) |
| Career | |
| , , , | ., |
| Minutes 40 (2v) last us Charletta (11/20/1 | 4) |
| Career | +) 4) |
| | ., |
| Field Goals - Made Career9, vs. Longwood (11/24/1. | ٥١ |
| B1G |) 4) |
| | , |
| Field Goals - Attempted Career | 3) |
| B1G | |
| | |
| 3-Point Field Goals - Made Career5, vs. Longwood (11/24/1 | 3) |
| B1G4, at Ohio State (1/29/1- | |
| 2 Daint Field Cools Attornated | |
| 3-Point Field Goals - Attempted Career11, vs. Akron (11/25/1- | 4) |
| B1G8, vs. Ohio State (1/26/1 | 3) |
| Free Throws - Made | |
| riee illiows - Made | 2) |
| Career6, vs. Michigan State (12/31/1) | 3) |
| Career6, vs. Michigan State (12/31/1. B1G6, vs. Michigan State (12/31/1. | |
| B1G6, vs. Michigan State (12/31/1. | |
| B1G | 3) |
| B1G6, vs. Michigan State (12/31/1. | 3) 4) |

2014-15 GAME-BY-GAME

| Opponent | Min | FG | 3FG | FT | O-D-R | PF | A | TO | В | S | Pts |
|-------------------|-----|------|------|-----|---------|----|---|----|---|---|-----|
| 11/14 Morgan St. | 31* | 2-10 | 0-3 | 0-0 | 3-6-9 | 4 | 1 | 1 | 1 | 0 | 4 |
| 11/16 Fordham | 21* | 5-6 | 1-2 | 0-0 | 0-6-6 | 3 | 1 | 3 | 0 | 0 | 11 |
| 11/20 Charlotte | 40* | 6-15 | 4-10 | 3-5 | 1-8-9 | 5 | 0 | 1 | 1 | 0 | 19 |
| 11/21 vs. Cornell | 24* | 4-9 | 0-4 | 0-0 | 1-5-6 | 4 | 0 | 1 | 2 | 0 | 8 |
| 11/23 vs. USC | 26* | 2-8 | 1-6 | 0-2 | 0-2-2 | 4 | 2 | 4 | 1 | 0 | 5 |
| 11/25 Akron | 32* | 5-13 | 4-11 | 0-0 | 2-5-7 | 2 | 3 | 2 | 3 | 0 | 14 |
| 11/28 @Bucknell | 34* | 5-11 | 1-3 | 1-2 | 4-4-8 | 3 | 1 | 2 | 4 | 2 | 12 |
| 12/3 Va. Tech | 25* | 2-7 | 1-3 | 2-3 | 1-6-7 | 3 | 0 | 2 | 2 | 1 | 7 |
| 12/6 @Marshall | 33* | 7-16 | 3-9 | 0-1 | 0-4-4 | 3 | 1 | 4 | 0 | 2 | 17 |
| 12/10 Duquesne | 17* | 0-5 | 0-2 | 0-0 | 0-1-1 | 3 | 1 | 2 | 0 | 2 | 0 |
| 12/14 Geo. Wash. | 30* | 7-13 | 3-6 | 0-0 | 3-5-8 | 2 | 1 | 2 | 0 | 2 | 17 |
| 12/20 Drexel | 30* | 5-13 | 4-9 | 0-0 | 0-11-11 | 2 | 0 | 3 | 0 | 0 | 14 |
| 12/22 Dartmouth | l | | | | | | | | | | |
| 12/31 @Wisconsi | n | | | | | | | | | | |
| 1/3 @Rutgers | | | | | | | | | | | |
| 1/6 Michigan | | | | | | | | | | | |
| 1/13 @Indiana | | | | | | | | | | | |
| 1/17 Purdue | | | | | | | | | | | |
| 1/21 at Mich. St. | | | | | | | | | | | |
| 1/24 Rutgers | | | | | | | | | | | |
| 1/28 Minnesota | | | | | | | | | | | |
| 1/31 at Illinois | | | | | | | | | | | |
| 2/4 @Maryland | 1 | | | | | | | | | | |
| 2/7 Nebraska | | | | | | | | | | | |
| 2/11 at Ohio St. | | | | | | | | | | | |
| 2/14 Maryland | | | | | | | | | | | |
| 2/18 Wisconsin | | | | | | | | | | | |
| 2/21 @N'westerr | 1 | | | | | | | | | | |
| 2/28 lowa | | | | | | | | | | | |
| 3/4 Ohio St. | | | | | | | | | | | |
| 3/8 @Minneso | ta | | | | | | | | | | |

| TAYLOR' | YLOR'S CAREER STATISTICS | | | | | | | | | | | | | | | | | | | | | | | | |
|---------|--------------------------|----|------|------|-------|-----|---------|-----|-----|------|----|---------------|------|-----|-----|-----|-----|-----|----|----|----|-----|-----|-----|------|
| | | | | | TOTAL | | 3-POINT | | | | R | EBOUNI | OS | | | | | | | | | | | | |
| YEAR | GP | GS | MIN | AVG | FG | FGA | PCT | FG | FGA | PCT | FT | FTA | PCT | 0FF | DEF | TOT | AVG | PF | F0 | Α | TO | BLK | STL | PTS | AVG |
| 2012-13 | 31 | 18 | 626 | 20.2 | 61 | 175 | .349 | 32 | 112 | .286 | 11 | 16 | .688 | 27 | 75 | 102 | 3.3 | 84 | 4 | 8 | 31 | 13 | 9 | 165 | 5.3 |
| 2013-14 | 34 | 30 | 848 | 24.9 | 105 | 266 | .395 | 46 | 143 | .322 | 57 | 65 | .877 | 41 | 126 | 167 | 4.9 | 98 | 4 | 19 | 33 | 36 | 5 | 313 | 9.2 |
| 2014-15 | 12 | 12 | 343 | 28.6 | 50 | 126 | .397 | 22 | 68 | .324 | 6 | 13 | .462 | 15 | 63 | 78 | 6.5 | 38 | 1 | 11 | 27 | 13 | 9 | 128 | 10.7 |
| TOTAL | 77 | 60 | 1817 | 23.6 | 216 | 567 | .381 | 100 | 323 | .310 | 74 | 94 | .787 | 83 | 264 | 347 | 4.5 | 220 | 9 | 38 | 91 | 62 | 23 | 606 | 7.9 |

| BIG TEN S | TATIST | ICS | | | | TOTAL | 3 | B-POIN | Г | | | R | EBOUNE | os | | | | | | | | | | | |
|------------------|--------|-----|-----|------|----|-------|------|--------|-----|------|----|-----|--------|-----|-----|-------|-----|----|----|----|----|-----|-----|---------------|-----|
| YEAR | GP | GS | MIN | AVG | FG | FGA | PCT | FG | FGA | PCT | FT | FTA | PCT | OFF | DEF | TOTAL | AVG | PF | F0 | Α | TO | BLK | STL | POINTS | AVG |
| 2012-13 | 18 | 10 | 353 | 19.6 | 28 | 101 | .277 | 15 | 67 | .224 | 1 | 3 | .333 | 16 | 41 | 57 | 3.2 | 49 | 3 | 4 | 18 | 7 | 6 | 72 | 4.0 |
| 2013-14 | 18 | 14 | 434 | 24.1 | 47 | 128 | .367 | 22 | 68 | .324 | 29 | 33 | .879 | 25 | 53 | 78 | 4.3 | 47 | 1 | 9 | 24 | 16 | 4 | 145 | 8.1 |
| TOTAL | 36 | 24 | 787 | 21.9 | 75 | 229 | .328 | 37 | 135 | .274 | 30 | 36 | .833 | 41 | 94 | 135 | 3.8 | 96 | 4 | 13 | 42 | 23 | 10 | 217 | 6.0 |



) THORPE

Guard | 6-3/180 | Sophomore | Pittsburgh, Pa. | Shaler | Major: Communications

2014-15 HIGHLIGHTS

- Has seen action in all 12 games, averaging 8.7 ppg and 2.5 rpg
- Shooting 86 percent from the FT line (44-51), which stands as sixth in the B1G ... Has shot 100 percent from the charity stripe in seven games this season
- Tallied career-high and team-leading 19 points with 11-14 shooting from FT line and personal-best 4 rebounds in win over Duquesne (12/10/14)
- Played career-high 30 minutes at Bucknell (11/28/14), scoring in double-figures in back-to-back games for the firset time in his career
- Hit all three shot attempts vs. Akron (11/25/14), finishing with 10 points
- · Scored then-career high 14 points in 20T loss to Charlotte (11/20), off strength of 9-10 FT shooting
- Missed first FT of the season vs. 49ers, dropping average to 93 percent (13-14)
- Tallied then-career-high 11 points in win over Morgan State (11/14/14), going 4-7 from the field

Full bio page 30-31 of media guide

CAREER HIGHS

| Points Career |
|---------------------------------|
| Rebounds |
| Career |
| Assists |
| Career |
| |
| Steals Career |
| B1G3, at Minnesota (3/9/14) |
| Minutes |
| Career |
| B1G 29, vs. Minnesota (1/8/14 |
| Field Goals - Made |
| Career |
| 5103, VS. 01110 State (2/27/14) |
| Field Goals - Attempted |
| Career |
| 7, vs. wiiiiiesota (1/8/14) |
| 3-Point Field Goals - Made |
| Career |
| B1G |

3-Point Field Goals - Attempted ...3, vs. Cornell (11/21/14)

Free Throws - Made11, vs. Duquesne (12/10/14) 4, vs. Minnesota (1/8/14)

Free Throws - Attempted 14, vs. Duquesne (12/10/14) 6, vs. Minnesota (1/8/14)

2014-15 GAME-BY-GAME

| Opponent | Min | FG | 3FG | FT | O-D-R | PF | Α | T0 | В | S | Pts |
|-------------------|-----|-----|-----|-------|-------|----|---|----|---|---|-----|
| 11/14 Morgan St. | 19 | 4-7 | 1-2 | 2-2 | 2-0-2 | 4 | 0 | 1 | 0 | 2 | 11 |
| 11/16 Fordham | 16 | 1-5 | 0-2 | 2-2 | 1-2-3 | 0 | 1 | 3 | 0 | 2 | 4 |
| 11/20 Charlotte | 30 | 2-4 | 1-2 | 9-10 | 0-2-2 | 3 | 2 | 0 | 0 | 1 | 14 |
| 11/21 vs. Cornell | 28 | 1-5 | 0-3 | 4-4 | 0-3-3 | 3 | 2 | 2 | 1 | 2 | 6 |
| 11/23 vs. USC | 21 | 3-7 | 0-1 | 0-0 | 3-1-4 | 2 | 2 | 1 | 0 | 0 | 6 |
| 11/25 Akron | 21 | 3-3 | 1-1 | 3-5 | 0-2-2 | 0 | 1 | 2 | 0 | 0 | 10 |
| 11/28 @Bucknell | 30 | 3-7 | 1-1 | 5-6 | 2-2-4 | 3 | 0 | 1 | 0 | 0 | 12 |
| 12/3 Va. Tech | 17 | 1-5 | 0-2 | 4-4 | 1-1-2 | 1 | 0 | 3 | 0 | 1 | 6 |
| 12/6 @Marshall | 17 | 2-6 | 0-0 | 0-0 | 0-3-3 | 2 | 2 | 1 | 0 | 0 | 4 |
| 12/10 Duquesne | 28 | 4-9 | 0-2 | 11-14 | 4-0-4 | 4 | 0 | 1 | 0 | 1 | 19 |
| 12/14 Geo. Wash. | 25 | 3-9 | 0-2 | 2-2 | 1-0-1 | 4 | 1 | 2 | 0 | 0 | 8 |
| 12/20 Drexel | 21 | 1-3 | 0-1 | 2-2 | 0-0-0 | 4 | 1 | 4 | 0 | 2 | 4 |
| 12/22 Dartmouth | l | | | | | | | | | | |
| 12/31 @Wisconsi | n | | | | | | | | | | |
| 1/3 @Rutgers | | | | | | | | | | | |
| 1/6 Michigan | | | | | | | | | | | |
| 1/13 @Indiana | | | | | | | | | | | |
| 1/17 Purdue | | | | | | | | | | | |
| 1/21 at Mich. St. | | | | | | | | | | | |
| 1/24 Rutgers | | | | | | | | | | | |
| 1/28 Minnesota | | | | | | | | | | | |
| 1/31 at Illinois | | | | | | | | | | | |
| 2/4 @Maryland | 1 | | | | | | | | | | |
| 2/7 Nebraska | | | | | | | | | | | |
| 2/11 at Ohio St. | | | | | | | | | | | |
| 2/14 Maryland | | | | | | | | | | | |
| 2/18 Wisconsin | | | | | | | | | | | |
| 2/21 @N'westerr | 1 | | | | | | | | | | |
| 2/28 lowa | | | | | | | | | | | |
| 3/4 Ohio St. | | | | | | | | | | | |
| 3/8 @Minneso | ta | | | | | | | | | | |
| | | | | | | | | | | | |

| THORPE | 'S CAF | REER | STATIS | STICS | | | | | | | | | | | | | | | | | | | | | |
|-----------|--------|------|--------|-------|----|-------|------|---------|--------|------|----|-----|--------|-----|------|-------|-----|----|----|----|----|-----|-----|---------------|-----|
| | | | | | | TOTAL | | 3 | 3-POIN | Γ | | | | RI | BOUN | IDS | | | | | | | | | |
| YEAR | GP | GS | MIN | AVG | FG | FGA | PCT | FG | FGA | PCT | FT | FTA | PCT | OFF | DEF | TOT | AVG | PF | F0 | Α | TO | BLK | STL | PTS | AVG |
| 2013-14 | 32 | 3 | 379 | 11.8 | 31 | 57 | .544 | 3 | 10 | .300 | 38 | 55 | .691 | 13 | 39 | 52 | 1.6 | 42 | 0 | 17 | 20 | 0 | 16 | 103 | 3.2 |
| 2014-15 | 12 | 0 | 273 | 22.8 | 28 | 70 | .400 | 4 | 19 | .211 | 44 | 51 | .863 | 16 | 14 | 30 | 2.5 | 33 | 0 | 12 | 21 | 1 | 11 | 104 | 8.7 |
| TOTAL | 44 | 3 | 652 | 14.8 | 59 | 127 | .465 | 7 | 29 | .241 | 82 | 106 | .774 | 29 | 53 | 82 | 1.9 | 75 | 0 | 29 | 41 | 1 | 27 | 207 | 4.7 |
| | | | | | | | | | | | | | | | | | | | | | | | | | |
| BIG TEN S | TATIST | ICS | | | | TOTAL | | 3-P0IN1 | Г | | | R | EBOUNI |)S | | | | | | | | | | | |
| YEAR | GP | GS | MIN | AVG | FG | FGA | PCT | FG | FGA | PCT | FT | FTA | PCT | 0FF | DEF | TOTAL | AVG | PF | F0 | Α | TO | BLK | STL | POINTS | AVG |

26



ROSS TRAVIS

Forward | 6-7/235 | Senior | Chaska, Minn. | Chaska | Major: Telecommunications

AS A SENIOR (2014-15)

- Entered the Top 15 of all-time career rebounders at Penn State and now ranks 11th with 694 [More: Page 23]
- Has started each of first 12 games with 5.0 ppg and 7.6 rpg
- Leads the team and is fourth in the Big Ten with 7.6 rpg
- Came up with season-high 10 rebounds vs. George Washington (12/14) and Virginia Tech (12/3)
- Of the 10 boards vs. the Hokise, had six off the offensive glass
- Set a season high in scoring with 14 points at Bucknell (11/28), finishing 6-7 from field ... Shot 5-5 from field and 2-2 from 3-point range in first half
- Has had 9 rebounds in four of the last six games
- Tacked on 6 points and team-high tying 4 assists vs. Charlotte (11/20/14)
- Put in steady effort vs. Fordham (11/16) with 8 pts, 9 rbds
- Among the top rebounders in the B1G after finishing fourth last season with 7.0 per game

Full bio page 32-35 of media guide

| Pts/Rbs | Game | Result |
|---------|---------------------------|--------------|
| 11/10 | vs. Akron, 11/18/12 | L, 86-60 |
| 14/10 | vs. Army, 12/8/12 | W, 78-70 |
| 11/10 | @ Michigan, 2/17/13 | L, 79-71 |
| 15/12 | vs. Michigan, 2/27/13 | W, 84-78 |
| 12/11 | vs. Michigan, 3/14/13 | L, 83-66 |
| 11/13 | vs. Longwood, 11/24/13 | W, 93-67 |
| 17/13 | vs. Mississippi, 11/30/13 | L, 79-76 |
| 15/12 | vs. Princeton, 12/14/13 | L, 81-79 (ot |
| 18/13 | vs. Minnesota, 1/8/14 | L, 68-65 |

CAREER HIGHS

| Points 20, vs. Marshall (12/7/13) B1G 18, vs. Minnesota (1/8/14) |
|--|
| Rebounds Career |
| Assists Career |
| Blocks Career |
| Steals 4, vs. Michigan (2/27/13) B1G 4, vs. Michigan (2/27/13) |
| Minutes Career |
| Field Goals - Made Career |
| Field Goals - Attempted Career |
| 3-Point Field Goals - Made Career |
| 3-Point Field Goals - Attempted Career |
| Free Throws - Made Career |

2014-15 GAME-BY-GAME

| Opponent | Min | FG | 3FG | FT | O-D-R | PF | A | T0 | В | S | Pts |
|-------------------|-----|-----|-----|-----|--------|----|---|----|---|---|-----|
| 11/14 Morgan St. | 22* | 1-2 | 0-0 | 0-5 | 4-1-5 | 0 | 1 | 1 | 0 | 0 | 2 |
| 11/16 Fordham | 22* | 4-5 | 0-0 | 0-1 | 3-6-9 | 3 | 1 | 4 | 0 | 2 | 8 |
| 11/20 Charlotte | 40* | 3-7 | 0-1 | 0-0 | 5-4-9 | 5 | 4 | 3 | 0 | 2 | 6 |
| 11/21 vs. Cornell | 30* | 2-5 | 0-2 | 0-3 | 5-4-9 | 2 | 1 | 2 | 0 | 0 | 4 |
| 11/23 vs. USC | 27* | 3-8 | 0-1 | 0-0 | 1-5-6 | 0 | 0 | 2 | 1 | 0 | 6 |
| 11/25 Akron | 33* | 3-7 | 0-0 | 0-0 | 3-6-9 | 1 | 1 | 1 | 1 | 0 | 6 |
| 11/28 @Bucknell | 23* | 6-7 | 2-3 | 0-0 | 0-5-5 | 4 | 0 | 3 | 0 | 0 | 14 |
| 12/3 Va. Tech | 27* | 2-6 | 1-4 | 1-5 | 6-4-10 | 3 | 0 | 3 | 0 | 0 | 6 |
| 12/6 @Marshall | 23* | 1-4 | 0-1 | 1-2 | 1-8-9 | 5 | 0 | 0 | 0 | 0 | 3 |
| 12/10 Duquesne | 25* | 0-1 | 0-0 | 0-0 | 1-5-6 | 1 | 0 | 0 | 1 | 0 | 0 |
| 12/14 Geo. Wash. | 23* | 0-3 | 0-0 | 0-0 | 5-5-10 | 2 | 1 | 1 | 1 | 0 | 0 |
| 12/20 Drexel | 16* | 2-6 | 0-1 | 1-2 | 0-4-4 | 2 | 0 | 0 | 0 | 2 | 5 |
| 12/22 Dartmouth | l | | | | | | | | | | |
| 12/31 @Wisconsi | n | | | | | | | | | | |
| 1/3 @Rutgers | | | | | | | | | | | |
| 1/6 Michigan | | | | | | | | | | | |
| 1/13 @Indiana | | | | | | | | | | | |
| 1/17 Purdue | | | | | | | | | | | |
| 1/21 at Mich. St | | | | | | | | | | | |
| 1/24 Rutgers | | | | | | | | | | | |
| 1/28 Minnesota | | | | | | | | | | | |
| 1/31 at Illinois | | | | | | | | | | | |
| 2/4 @Maryland | 1 | | | | | | | | | | |
| 2/7 Nebraska | | | | | | | | | | | |
| 2/11 at Ohio St. | | | | | | | | | | | |
| 2/14 Maryland | | | | | | | | | | | |
| 2/18 Wisconsin | | | | | | | | | | | |
| 2/21 @N'westerr | 1 | | | | | | | | | | |
| 2/28 lowa | | | | | | | | | | | |
| 3/4 Ohio St. | | | | | | | | | | | |
| 3/8 @Minneso | ta | | | | | | | | | | |

TRAVIS' CAREER STATISTICS

| | | | | | | TOTAL | | 3-POINT | | | | R | EBOUN | DS | | | | | | | | | | | | |
|----|-------|-----|----|------|------|-------|-----|------------|----|-----|------|-----|--------------|------|------------|-----|-----|-----|-----|----|----|-----|-----|-----|-----|-----|
| YE | AR | GP | GS | MIN | AVG | FG | FGA | PCT | FG | FGA | PCT | FT | FTA | PCT | OFF | DEF | TOT | AVG | PF | F0 | Α | TO | BLK | STL | PTS | AVG |
| 20 | 11-12 | 32 | 16 | 574 | 17.9 | 57 | 127 | .449 | 4 | 24 | .167 | 24 | 50 | .480 | 57 | 78 | 135 | 4.2 | 69 | 3 | 13 | 24 | 8 | 16 | 142 | 4.4 |
| 20 | 12-13 | 31 | 27 | 972 | 31.4 | 78 | 222 | .351 | 5 | 40 | .125 | 56 | 84 | .667 | 67 | 162 | 229 | 7.4 | 82 | 4 | 20 | 43 | 12 | 20 | 217 | 7.0 |
| 20 | 13-14 | 34 | 26 | 999 | 29.4 | 100 | 228 | .439 | 9 | 30 | .300 | 75 | 109 | .688 | 64 | 175 | 239 | 7.0 | 77 | 2 | 33 | 51 | 12 | 19 | 284 | 8.4 |
| 20 | 14-15 | 12 | 12 | 311 | 25.9 | 27 | 61 | .443 | 3 | 13 | .231 | 3 | 18 | .167 | 34 | 57 | 91 | 7.6 | 28 | 2 | 9 | 20 | 4 | 6 | 60 | 5.0 |
| TΩ | ΤΔΙ | 100 | 21 | 2856 | 26.2 | 262 | 638 | 411 | 21 | 107 | 196 | 158 | 261 | 605 | 222 | 472 | 694 | 6.4 | 256 | 11 | 75 | 138 | 36 | 61 | 703 | 6.4 |

.....12, at Northwestern (3/7/13)

...12, at Northwestern (3/7/13)

Free Throws - Attempted

Career...

| BIG TEN S | TATIST | ICS | | | | TOTAL | : | 3-POIN | Г | | | R | EBOUNI | os | | | | | | | | | | | |
|-----------|--------|-----|------|------|-----|-------|------|--------|-----|------|----|-----|--------|-----|-----|-------|-----|-----|----|----|----|-----|-----|---------------|-----|
| YEAR | GP | GS | MIN | AVG | FG | FGA | PCT | FG | FGA | PCT | FT | FTA | PCT | OFF | DEF | TOTAL | AVG | PF | F0 | Α | TO | BLK | STL | POINTS | AVG |
| 2011-12 | 18 | 8 | 322 | 17.9 | 27 | 60 | .450 | 0 | 4 | .000 | 16 | 24 | .667 | 31 | 35 | 66 | 3.7 | 37 | 2 | 7 | 10 | 1 | 7 | 70 | 3.9 |
| 2012-13 | 18 | 15 | 561 | 31.2 | 40 | 122 | .328 | 3 | 19 | .158 | 31 | 45 | .689 | 33 | 96 | 129 | 7.2 | 45 | 3 | 13 | 21 | 8 | 13 | 114 | 6.3 |
| 2013-14 | 18 | 12 | 505 | 28.1 | 44 | 106 | .415 | 2 | 8 | .250 | 31 | 45 | .689 | 29 | 82 | 111 | 6.2 | 38 | 1 | 16 | 18 | 8 | 10 | 121 | 6.7 |
| TOTAL | 54 | 35 | 1388 | 25.7 | 111 | 288 | .385 | 5 | 31 | .161 | 78 | 114 | .684 | 93 | 213 | 306 | 5.7 | 120 | 6 | 36 | 49 | 17 | 30 | 305 | 6.6 |



ISAIAH WASHINGTON

Guard | 6-3/160 | Freshman | Williamsport, Minn. | Williamsport Major: Health Policy & Administration

CAREER HIGHS

AS A FRESHMAN

 Saw first career action vs. Fordham (11/16), tallying first PSU point off a free throw in the second half

PRIOR TO PENN STATE

- Finished career at Williamsport ranked first all time in steals, made/attempted free throws and is in the Top 5 of games played
- Averaged 22 points per game as a senior after putting up 16.6 ppg during his junior season at Williamsport in 2012-13, guiding the Millionaires to a 23-3 record
- Earned a District 2/4-AAAA crown before advancing to the second round of the PIAA Class AAAA playoffs
- Started all four seasons for coach Allen Taylor's squad, ending his career as a two-time all-state selection
- Was a former AAU teammate of PSU redshirt-freshman
 Julian Moore, spending several seasons with We R 1

Points Rebounds Career B1G... Assists Career B1G. **Blocks** B1G.. Steals Career. B1G.... Minutes Career. Field Goals - Made Career. B1G.... Field Goals - Attempted 3-Point Field Goals - Made 3-Point Field Goals - Attempted Free Throws - Made Career.. B1G..... Free Throws - Attempted

| 2014-15 G | AME | -BY- | GAN | IE. | | | | | | | |
|-------------------|----------|------|---------|-----|-------|----|---|----|---|---|--|
| Opponent | Min | FG | 3FG | FT | 0-D-R | PF | A | T0 | В | S | Pts |
| 11/14 Morgan St. | | Di | d Not P | lay | | | | | | | |
| 11/16 Fordham | 3 | 0-0 | 0-0 | 1-2 | 0-0-0 | 0 | 0 | 0 | 0 | 0 | 1 |
| 11/20 Charlotte | | Di | d Not P | lay | | | | | | | |
| 11/21 vs. Cornell | | Di | d Not P | lay | | | | | | | |
| 11/23 vs. USC | | Di | d Not P | lay | | | | | | | |
| 11/25 Akron | | Di | d Not P | lay | | | | | | | |
| 11/28 @Bucknell | | Di | d Not P | lay | | | | | | | |
| 12/3 Va. Tech | | Di | d Not P | lay | | | | | | | |
| 12/6 @Marshall | | Di | d Not P | lay | | | | | | | |
| 12/10 Duquesne | | Di | d Not P | lay | | | | | | | |
| 12/14 Geo. Wash. | | Di | d Not P | lay | | | | | | | ······ |
| 12/20 Drexel | | Di | d Not P | lay | | | | | | | ······ |
| 12/22 Dartmouth | 1 | | | | | | | | | | |
| 12/31 @Wisconsi | n | | | | | | | | | | |
| 1/3 @Rutgers | | | | | | | | | | | |
| 1/6 Michigan | | | | | | | | | | | |
| 1/13 @Indiana | | | | | | | | | | | ······································ |
| 1/17 Purdue | | | | | | | | | | | |
| 1/21 at Mich. St | • | | | | | | | | | | |
| 1/24 Rutgers | | | | | | | | | | | |
| 1/28 Minnesota | | | | | | | | | | | |
| 1/31 at Illinois | | | | | | | | | | | ······ |
| 2/4 @Maryland | <u>d</u> | | | | | | | | | | ······································ |
| 2/7 Nebraska | | | | | | | | | | | |
| 2/11 at Ohio St. | | | | | | | | | | | |
| 2/14 Maryland | | | | | | | | | | | |
| 2/18 Wisconsin | | | | | | | | | | | |
| 2/21 @N'western | 1 | | | | | | | | | | |
| 2/28 Iowa | | | | | | | | | | | |
| 3/4 Ohio St. | | | | | | | | | | | |

| WASHIN | IGTON | 'S CA | REER | STATI | STICS | | | | | | | | | | | | | | | | | | | | |
|-----------|--------|-------|------|-------|-------|-------|--------|---------|-----|------|----|--------------|--------|-----|-----|-------|-----|----|----|---|----|-----|-----|---------------|-----|
| | | | | | TOTAL | | 3-POIN | T | | | R | EBOUN | DS | | | | | | | | | | | | |
| YEAR | GP | GS | MIN | AVG | FG | FGA | PCT | FG | FGA | PCT | FT | FTA | PCT | OFF | DEF | TOT | AVG | PF | F0 | Α | TO | BLK | STL | PTS | AVG |
| 2014-15 | 1 | 0 | 3 | 3.0 | 0 | 0 | .000 | 0 | 0 | .000 | 1 | 2 | .500 | 0 | 0 | 0 | 0.0 | 0 | 0 | 0 | 0 | 0 | 0 | 1 | 1.0 |
| BIG TEN S | TATIST | ICS | | | | TOTAI | L | 3-P0IN1 | ſ | | | R | EBOUNI | os | | | | | | | | | | | |
| YEAR | GP | GS | MIN | AVG | FG | FGA | PCT | FG | FGA | PCT | FT | FTA | PCT | OFF | DEF | TOTAL | AVG | PF | F0 | Α | TO | BLK | STL | POINTS | AVG |
| 2014-15 | | | | | | | | | | | | | | | | | | | | | | | | | |

3/8 @Minnesota



ALAN WISNIEWSKI

Forward | 6-10/235 | Senior | Sterling Heights, Mich. | Bishop Foley Catholic Major: Industrial Engineering

AS A SENIOR (2014-15)

 Has seen action in three games this season, often spelling Donovon Jack or Jordan Dickerson when in foul trouble

AS A JUNIOR (2013-14)

- Saw action in 20 game this season and 10 Big Ten contests, scoring on lone shot attempts vs. Marshall (12/7/13), Princeton (12/14/13) and Nebraska (2/20/14)
- Took the court in four of the last five regular-season games
- Knocked back two free throws vs. Indiana (1/11/14), his first B1G points of season

AS A SOPHOMORE (2012-13)

- Played in 12 games on the season, 11 in Big Ten play, and saw action in seven of the Lions' last nine games
- Saw the first significant action of his career playing 17 minutes while posting career highs of six points and eight rebounds at Nebraska (2/9), his first points and rebounds in a PSU uniform

AS A REDSHIRT FRESHMAN (2011-12)

• Saw limited action in six games but continued to be a hard working and positive presence in practice

AS A FRESHMAN (2010-11)

 Hit the weight room and added nearly 30 pounds of muscle to his frame during a redshirt season

CAREER HIGHS

| Points | |
|-----------------------|---|
| Career | 6, at Nebraska (2/9/13) |
| | 6, at Nebraska (2/9/13) |
| | , |
| Rebounds | |
| Career | |
| B1G | |
| | , , , |
| Assists | |
| Career1 (2 | 2x), last at Michigan State (2/6/14) |
| | 1, at Michigan State (2/6/14) |
| | ······ , · · · · · · · · · · · · · · · |
| Blocks | |
| Career | 2, vs. Wagner (11/9/13) |
| | (2x), last at Northwestern (3/7/13) |
| | (-,,,,,,,,,,,,,,,,,,,,,,,,,,,,,,,,,,,,, |
| Minutes | |
| Career | |
| | 17, at Nebraska (2/9/13) |
| | , , , , , |
| Field Goals - Made | |
| Career | |
| B1G | |
| | |
| Field Goals - Attemp | |
| Career 3 (| 2x), last vs. Monmouth (11/26/13) |
| B1G | |
| | |
| 3-Point Field Goals - | Made |
| | |
| B1G | |
| | |
| 3-Point Field Goals - | |
| | |
| B1G | |
| | |
| Free Throws - Made | |
| Career | 2 (2x), last vs. Indiana (1/11/14) |
| B1G | 2 (2x), last vs. Indiana (1/11/14) |
| | |
| Free Throws - Attem | |
| | 7, at Nebraska (2/9/13) |
| B1G | 7, at Nebraska (2/9/13) |

2014-15 GAME-BY-GAME

| 0ppo | nent | Min | FG | 3FG | FT | 0-D-R | PF | A | T0 | В | S | Pts |
|-------|--------------|-----|-----|---------|-----|-------|----|---|----|---|---|-----|
| 11/14 | Morgan St. | 0+ | 0-0 | 0-0 | 0-0 | 0-0-0 | 0 | 0 | 0 | 0 | 0 | 0 |
| 11/16 | Fordham | 2 | 0-0 | 0-0 | 0-0 | 0-2-2 | 0 | 0 | 0 | 0 | 0 | 0 |
| 11/20 | Charlotte | 6 | 0-0 | 0-0 | 0-0 | 2-0-2 | 0 | 0 | 0 | 0 | 0 | 0 |
| 11/21 | vs. Cornell | | Di | d Not P | lay | | | | | | | |
| 11/23 | vs. USC | | Di | d Not P | lay | | | | | | | |
| 11/25 | Akron | | Di | d Not P | lay | | | | | | | |
| 11/28 | @Bucknell | | Di | d Not P | lay | | | | | | | |
| 12/3 | Va. Tech | | Di | d Not P | lay | | | | | | | |
| 12/6 | @Marshall | | Di | d Not P | lay | | | | | | | |
| 12/10 | Duquesne | | Di | d Not P | lay | | | | | | | |
| 12/14 | Geo. Wash. | | Di | d Not P | lay | | | | | | | |
| 12/20 | Drexel | | Di | d Not P | lay | | | | | | | |
| 12/22 | Dartmouth | | | | | | | | | | | |
| 12/31 | @Wisconsi | 1 | | | | | | | | | | |
| 1/3 | @Rutgers | | | | | | | | | | | |
| 1/6 | Michigan | | | | | | | | | | | |
| 1/13 | @Indiana | | | | | | | | | | | |
| 1/17 | Purdue | | | | | | | | | | | |
| 1/21 | at Mich. St. | | | | | | | | | | | |
| 1/24 | Rutgers | | | | | | | | | | | |
| 1/28 | Minnesota | | | | | | | | | | | |
| 1/31 | at Illinois | | | | | | | | | | | |
| 2/4 | @Maryland | l | | | | | | | | | | |
| 2/7 | Nebraska | | | | | | | | | | | |
| 2/11 | at Ohio St. | | | | | | | | | | | |
| 2/14 | Maryland | | | | | | | | | | | |
| 2/18 | Wisconsin | | | | | | | | | | | |
| 2/21 | @N'western | l | | | | | | | | | | |
| 2/28 | Iowa | | | | | | | | | | | |
| 3/4 | Ohio St. | | | | | | | | | | | |
| 3/8 | @Minnesot | a | | | | | | | | | | |

| WISNIE | WSKI' | S CAR | EER S | TATIS' | TICS | | | | | | | | | | | | | | | | | | | | |
|---------|-------|-------|-------|--------|-------|-----|---------|----|-----|------|----|---------|------|-----|-----|-----|-----|----|----|---|----|-----|-----|-----|-----|
| | | | | | TOTAL | | 3-P0IN1 | • | | | R | REBOUNI | OS | | | | | | | | | | | | |
| YEAR | GP | GS | MIN | AVG | FG | FGA | PCT | FG | FGA | PCT | FT | FTA | PCT | OFF | DEF | TOT | AVG | PF | F0 | Α | TO | BLK | STL | PTS | AVG |
| 2011-12 | 6 | 0 | 4 | 0.7 | 0 | 0 | .000 | 0 | 0 | .000 | 0 | 0 | .000 | 0 | 0 | 0 | 0.0 | 1 | 0 | 0 | 1 | 0 | 0 | 0 | 0.0 |
| 2012-13 | 12 | 0 | 41 | 3.4 | 2 | 3 | .667 | 0 | 0 | .000 | 3 | 9 | .333 | 6 | 2 | 8 | 0.7 | 8 | 0 | 0 | 2 | 2 | 0 | 7 | 0.6 |
| 2013-14 | 20 | 0 | 88 | 4.4 | 4 | 7 | .571 | 0 | 0 | .000 | 4 | 6 | .667 | 5 | 14 | 19 | 1.0 | 23 | 0 | 2 | 2 | 4 | 0 | 12 | 0.6 |
| 2014-15 | 3 | 0 | 8 | 2.7 | 0 | 0 | .000 | 0 | 0 | .000 | 0 | 0 | .000 | 2 | 2 | 4 | 1.3 | 0 | 0 | 0 | 0 | 0 | 0 | 0 | 0.0 |
| TOTAL | 41 | 0 | 141 | 3.4 | 6 | 10 | .600 | 0 | 0 | .000 | 7 | 15 | .467 | /13 | 18 | 31 | 0.8 | 32 | 0 | 2 | 5 | 6 | 0 | 19 | 0.5 |
| - | | | | | | | | | | | | | | | | | | | | | | | | | • |

| BIG TEN S | TATISTI | ICS | | | | TOTAL | : | 3-POIN | T | | | R | EBOUNI | DS | | | | | | | | | | | |
|------------------|---------|-----|-----|-----|----|-------|------|--------|-----|------|----|-----|--------|-----|-----|-------|-----|----|----|---|----|-----|-----|---------------|-----|
| YEAR | GP | GS | MIN | AVG | FG | FGA | PCT | FG | FGA | PCT | FT | FTA | PCT | OFF | DEF | TOTAL | AVG | PF | F0 | Α | TO | BLK | STL | POINTS | AVG |
| 2011-12 | 3 | 0 | 3 | 1.0 | 0 | 0 | .000 | 0 | 0 | .000 | 0 | 0 | .000 | 0 | 0 | 0 | 0.0 | 1 | 0 | 0 | 0 | 0 | 0 | 0 | 0.0 |
| 2012-13 | 10 | 0 | 38 | 3.8 | 2 | 3 | .667 | 0 | 0 | .000 | 3 | 9 | .333 | 6 | 2 | 8 | 0.8 | 8 | 0 | 0 | 2 | 2 | 0 | 7 | 0.7 |
| 2013-14 | 2 | 0 | 2 | 1.0 | 0 | 0 | .000 | 0 | 0 | .000 | 0 | 0 | .000 | 0 | 2 | 2 | 1.0 | 0 | 0 | 0 | 0 | 0 | 0 | 0 | 0.0 |
| TOTAL | 40 | 0 | 135 | 3.4 | 6 | 10 | .600 | 0 | 0 | .000 | 7 | 15 | .467 | 11 | 18 | 29 | 0.7 | 32 | 0 | 2 | 5 | 6 | 0 | 19 | 0.5 |

PATRICK CHAMBERS, HEAD COACH

Fourth Season | Philadelphia '94 | Career Record: 91-88 | PSU Record: 49-60 Newtown Square, Pa. | Wife: Courtney | Children: Grace, Caitlyn & Ryan



Over the last three seasons, Patrick Chambers has reinvigorated Penn State basketball. Since being named the 12th head coach in program history June 6, 2011, the Philly native quickly energized his players and staff, as well as the Penn State fan base with his passion, enthusiasm and his team's all-out style of play.

He has seen his team's win total, both overall and in the power-packed Big Ten, climb each season, racking up a sweep of Top 25-ranked Ohio State and a road win at Indiana last season. In both victory and defeat, Chambers' teams are heralded for their work ethic, perseverance and relentless attitude.

During his time with the Nittany Lions, Chambers has guided three players to a combined five All-Big Ten honors, including Tim Frazier's first-team nod in 2011. Frazier ended his career as the all-time leader in assists at Penn State — a record Chambers holds to this date at his alma mater Philadelphia — before going on to earn a spot on the Boston Celtics training camp roster.

To Penn State students, Chambers is known around campus for his infectious energy. He ordered up a pair of golf carts and began making spur-of-the-moment trips around the University Park campus distributing t-shirts. In his first few years, he visited amusement parks, pep rallies, student groups, and classes and threw out first pitches. Chambers even went as far as to go behind the counter to serve free Big Macs to students at State College's downtown McDonald's and donned a Penn State football jersey and helmet to fire up the famed "Nittanyville" student campout.

The youngest of 12 children (nine boys, three girls) from a Philadelphia Irish Catholic family so large it ate dinner in shifts, Chambers' route to Penn State was anything but usual and stands as a testament to the values of family, faith and attitude, which he holds dear. It was a path shaped by 2011 Naismith Hall of Fame inductee Herb Magee, Philadelphia high school coaching legend Dan Dougherty and highly successful Villanova coach Jay Wright. It was also shaped by a life altering attack that nearly claimed his life 10 years prior to his accepting the Nittany Lion post.

Chambers rise in coaching has been meteoric. He served as a part-time assistant at Episcopal Academy (HS), Director of Operations at Villanova, assistant coach at Villanova, associate head coach on Jay Wright's 2009 NCAA Final Four team and head coach at Boston University in a short seven years prior to leading a Big Ten program. The dizzying pace is reflective of his no holds barred approach to every day.

1 NCAA, 2 CBI

COACHING HISTORY

91-88

6 Years

.508

38-59

| ROZION OL | SUSTUM UNIVERSITY | | | | | | | | | | |
|-----------|-------------------|------|-------|------|-------------------|----------------|--|--|--|--|--|
| Year | Record | Pct. | Conf. | Pct. | Finish | Postseason | | | | | |
| 2009-10 | 21-14 | .600 | 11-5 | .688 | 4th/2nd in Tourn. | CBI Semifinals | | | | | |
| 2010-11 | 21-14 | .600 | 12-4 | .750 | 2nd/Won Tourn. | NCAA 2nd Round | | | | | |
| TOTALS | 42-28 | .600 | 23-9 | .719 | | | | | | | |

PENN STATE Finish Year Record Pct. Conf. Pct. Postseason 2011-12 12-20 .375 4-14 .222 t-11th 322 .111 2012-13 10-21 2-16 12th 2013-14 16-18 .470 6-12 .333 t-10th **CBI Quarterfinals** 2014-15 11-1 .919 0-0 .000 TOTALS 49-60 .450 12-42 .222 TOTALS

.391

1 Tournament Title

CHAMBERS VS. OPPONENTS

| Akron 1-1 | Michigan State0-4 |
|-----------------------|------------------------|
| Albany 4-0 | Minnesota0-5 |
| Army 1-0 | Mississippi 0-2 |
| Binghampton 4-0 | Monmouth 1-0 |
| Boston College 1-1 | Morehead State1-0 |
| Bucknell3-2 | Morgan State 1-0 |
| Canisius 1-0 | Mount St. Mary's3-0 |
| Charlotte0-1 | Nebraska2-4 |
| Connecticut0-1 | Nevada1-0 |
| Cornell 3-0 | New Hampshire5-1 |
| Dayton 0-1 | N.C. State 0-1 |
| Delaware1-0 | Northeastern 1-1 |
| Delaware State 1-0 | Northwestern 2-3 |
| Duquesne3-1 | Ohio State 2-2 |
| Drexel1-0 | Oregon State1-0 |
| Fordham 1-0 | Penn2-0 |
| George Washington 2-1 | Pittsburgh0-1 |
| Georgia Tech 0-1 | Princeton 0-1 |
| Hampton 1-1 | Providence 1-0 |
| Hartford 6-1 | Purdue 2-4 |
| Harvard0-2 | Quinnipiac 0-1 |
| Illinois 1-3 | Radford1-0 |
| Indiana 2-6 | Saint Francis1-0 |
| lona0-1 | St. John's 1-0 |
| lowa 1-4 | Saint Joseph's1-1 |
| Kansas 0-1 | Siena0-1 |
| Kansas State0-1 | Soutern California 1-0 |
| Kentucky0-2 | South Florida1-0 |
| Lafayette0-1 | Stony Brook 4-2 |
| La Salle 1-2 | UMBC3-1 |
| LIU 1-0 | VCU0-1 |
| Longwood 1-0 | Vermont2-3 |
| Maine2-2 | Villanova0-1 |
| Marist2-0 | Virginia Tech1-0 |
| Marshall2-0 | Wagner1-0 |
| Massachusetts 0-1 | Wisconsin0-5 |
| Michigan1-5 | Youngstown State 1-0 |
| | - |

DYK PATRICK CHAMBERS ...

- Has four of his former student-athletes on staff: Dwayne Anderson (asst. coach), Ross Condon (Dir. of Ops), Nick Collela and D.J. Irving (grad. managers).
- Has been on coaching staffs that have made six NCAA Tournament appearances (17 games) in his 10 seasons in colleqiate coaching.
- Is the youngest of 12 children
- Has 3 of 11 siblings who graduated from Penn State.
- Spent 10 years as a highly-successful salesman and part owner of his family's printing business in Philadelphia.
- Was in collegiate coaching just five years before earning his first head coaching position at Boston University.
- Played in college for 2011 Naismith Hall of Fame inductee Herb Magee, also known as "The Shot Doctor."
- Helped lead Villanova to five straight NCAA Tournament appearances and the 2009 Final Four.
- Was instrumental in recruiting the No.
 3 ranked recruiting class in the nation according to ESPN.com to Villanova in 2009
- Has an older brother, Tim, who was the 1984 lvy League Player of the Year in football and led Penn to three-straight lvy League titles. He is now a writer, producer and director and released the film "Mighy Macs" about the Immaculata women's 1972 NCAA championship team.
- Has an older brother, Paul, who was a three-year starter at point guard for the Penn Quakers.

RECORDS WATCH

| CAR | EER SCO | DRING | |
|-----|--------------------|-------|--------------------------------|
| | PTS. | FGM | FTM |
| 1. | 2,213 | 722 | 452 Talor Battle, 2008-11 |
| 2. | 2,138 | 738 | 662Jesse Arnelle, 1952-55 |
| 3. | 1,986 | 615 | 448 Joe Crispin, 1998-2001 |
| 4. | 1,605 | 525 | 223 Pete Lisicky, 1995-98 |
| 5. | 1,579 | 644 | 269Jamelle Cornley, 2006-09 |
| 6. | 1,570 | 661 | 229DeRon Hayes, 1990-93 |
| 7. | 1,543 | 508 | 453 Tim Frazier, 2010-14 |
| 8. | 1,542 | 545 | 378 Geary Claxton, 2005-08 |
| 9. | 1,459 | 532 | 223Tom Hovasse, 1986-89 |
| 10. | 1,372 | 539 | 288Jarrett Stephens, 1996-2000 |
| 11. | ⁴ 1,369 | 470 | 343 D.J. Newbill, 2013-present |
| | 1,369 | 413 | 337 Titus Ivory, 1997-2001 |
| 13. | 1,342 | 367 | 447Freddie Barnes, 1989-92 |
| 14. | 1,329 | 489 | 351 Ed Fogell, 1986-90 |
| 15. | 1,310 | 406 | 477John Amaechi, 1993-95 |
| 16. | 1,288 | 500 | 287 Calvin Booth, 1995-1999 |
| 17. | 1,256 | 389 | 284 Dan Earl, 1993-1999 |
| 18. | 1,244 | 442 | 262Monroe Brown, 1989-92 |
| 19. | 1,184 | 521 | 142Ron Brown, 1972-74 |
| 20. | 1,165 | 485 | 185Carver Clinton, 1964-66 |
| 21. | 1,139 | 431 | 277 Mark DuMars, 1959-61 |
| 22. | 1,091 | 430 | 231 Bob Weiss, 1963-65 |
| 23. | 1,090 | 419 | 252Jeff Persson, 1966-68 |
| 24. | 1,058 | 377 | 303 Gyasi Cline-Heard, 1998-01 |
| 25. | 1,057 | 429 | 199 Steve Kuhn, 1977-80 |

CAREER FREE THROWS - MADE

| | FTM | FTA | % |
|-----|------|-----|---------------------------------|
| 1. | 662 | 992 | 66.7Jesse Arnelle, 1952-55 |
| 2. | *477 | 687 | 69.4John Amaechi, 1993-95 |
| 3. | 453 | 585 | 77.4 Tim Frazier, 2010-14 |
| 4. | 452 | 634 | 71.3 Talor Battle, 2008-11 |
| 5. | 448 | 506 | 88.5 Joe Crispin, 1998-2001 |
| 6. | 447 | 554 | 80.7Freddie Barnes, 1989-92 |
| 7. | 378 | 581 | 65.1Geary Claxton, 2005-08 |
| 8. | 351 | 465 | 75.5 Ed Fogell, 1986-90 |
| 9. | 343 | 469 | 73.1 D.J. Newbill, 2013-present |
| 10. | 337 | 403 | 83.6Titus Ivory, 1997-2001 |

CAREER FREE THROWS - ATTEMPTED

| | FTA | FTM | % | |
|-----|------|-----|------|------------------------------|
| 1. | 992 | 662 | 66.7 | Jesse Arnelle, 1952-55 |
| 2. | *687 | 477 | 69.4 | John Amaechi, 1993-95 |
| 3. | 634 | 452 | 71.3 | Talor Battle, 2008-11 |
| 4. | 585 | 453 | 77.4 | Tim Frazier, 2010-14 |
| 5. | 581 | 378 | 65.1 | Geary Claxton, 2005-08 |
| 6. | 554 | 447 | 80.7 | Freddie Barnes, 1989-92 |
| 7. | 506 | 448 | 88.5 | Joe Crispin, 1998-2001 |
| 8. | 496 | 303 | 61.1 | Gyasi Cline-Heard, 1998-2001 |
| 9. | 469 | 343 | 73.1 | D.J. Newbill, 2013-present |
| 10. | 465 | 351 | 75.5 | Ed Fogell, 1986-90 |

SINGLE-GAME FIELD GOAL ATTEMPTS

| | FGA | |
|----|-----|-------------------------------|
| 1. | 37 | Gene Harris, Holy Cross, 1962 |
| 2. | 33 | D.J. Newbill, Charlotte, 2014 |
| 3. | 31 | Jesse Arnelle, Bucknell, 1955 |
| | 31 | Bob Weiss, Duke, 1965 |
| | 31 | Ron Brown, Army, 1972 |

CARFER REPOLINDS

| CAK | EEK KED | כעמטט |
|-----|---------|--------------------------------|
| | RBD | RPG |
| 1. | 1,238 | 12.3Jesse Arnelle, 1952-55 |
| 2. | 912 | 8.3Mike Lang, 1980-83 |
| 3. | 762 | 11.0Gene Harris, 1960-62 |
| 4. | 755 | 7.4 Geary Claxton, 2005-08 |
| | 755 | 6.2Jamelle Cornley, 2006-09 |
| 6. | 745 | 8.9John Amaechi, 1993-95 |
| 7. | 734 | 10.3Carver Clinton, 1964-66 |
| 8. | 728 | 6.4 Calvin Booth, 1995-99 |
| 9. | 713 | 6.8 Carvin Jefferson, 1976-79 |
| 10. | 703 | 5.9Jarrett Stephens, 1996-2000 |
| 11. | 694 | 6.4Ross Travis, 2012-present |
| 12. | 692 | 9.9Randy Meister, 1973-75 |
| 13. | 681 | 5.1 Andrew Jones, 2008-11 |
| 14. | 642 | 5.3 G. Cline-Heard, 1998-2001 |
| 15. | 625 | 4.7 Talor Battle, 2008-11 |
| | | |

CAREER BLOCKS

| | BLK | BPG |
|----|-----|----------------------------------|
| 1. | 428 | 3.8Calvin Booth, 1995-99 |
| 2. | 191 | 2.3John Amaechi, 1993-95 |
| 3. | 110 | 1.4 Jan Jagla, 2002-04 |
| 4. | 107 | 0.8G. Cline-Heard, 1998-2001 |
| 5. | 99 | 0.9Carvin Jefferson, 1976-79 |
| 6. | 90 | 0.7Ed Fogell, 1986-90 |
| 7. | 80 | 0.6Jeff Brooks, 2008-11 |
| 8. | 74 | 0.7Geary Claxton, 2005-08 |
| 9. | 68 | 1.1 Donovon Jack, 2013-present |
| | 68 | 0.7Frank Brickowki, 1978-81 |
| | 62 | 0.8 Brandon Taylor, 2013-present |

^{*3-}year player record

SCORING

D.J. Newbill has 1,369 points in his third season wearing the Blue and White and ranks No. 11 all-time in career scoring. He also holds the record for scoring among three-year players, passing John Amaechi's 1,310 points with 17 at Marshall Dec. 6.

With his junior point total (604) replicated, Newbill would enter the Top 4 at Penn State. With at least a 500-point season, Newbill would become just the second PSU player to do so in three-consecutive seasons, joining Talor Battle.

REBOUNDS

Ross Travis, who has led the Nittany Lions in rebounding each of the last two seasons and is among the top returning rebounders in the Big Ten, entered the Top 15 in career boards at Penn State. He curently has 694.

By producing the average of his last two seasons (7.2), Travis will entrench himself in the No. 3 spot all-time.

BLOCKS

Donovon Jack entered Penn State's Top 10 with one block vs. Fordham (11/16). He has 68 with all but three coming after his freshman season. His 53 blocks as a sophomore are the eighth-most in a single season and the most since the 1998-99 season. Only Calvin Booth, who owns positions 1-4, and John Amaechi (spots 5-7) rank above Jack.

Brandon Taylor needs six blocks to enter the Top 10 at Penn State. He is second on the team this season with 13 (1.1 per game).

With six blocks vs. George Washington, Jordan Dickerson saw his average jump to 1.5 per game, which ranks 11th in the Big Ten. Last season, Dickerson produced 31 blocks in the 24 games he was eligible to compete last season, an average of 1.3 per game. That average would have placed him among the Top 10 in the Big Ten last season had he reached the minimum number of games to be ranked.

2014-15 STATISTICS

OVERALL STATS

| | | | | | | TOTAL | | 3-POINT | | | | | REB | OUND | S | | | | | | | | |
|----|--------------------|----|----|-----|------|---------|------|---------|------|---------|------|-----|-----|------|------|-----|----|-----|-----|-----|-----|-----|------|
| ## | PLAYER | GP | GS | MIN | AVG | FG-FGA | % | 3FG-FGA | % | FT-FTA | PCT | 0FF | DEF | TOT | AVG | PF | F0 | Α | TO | BLK | STL | PTS | AVG |
| 02 | Newbill, D.J. | 12 | 12 | 458 | 38.2 | 86-186 | .462 | 20-51 | .392 | 69-87 | .793 | 17 | 43 | 60 | 5.0 | 27 | 0 | 37 | 29 | 0 | 17 | 261 | 21.8 |
| 10 | Taylor, Brandon | 12 | 12 | 343 | 28.6 | 50-126 | .397 | 22-68 | .324 | 6-13 | .462 | 15 | 63 | 78 | 6.5 | 38 | 1 | 11 | 27 | 13 | 9 | 128 | 10.7 |
| 33 | Garner, Shep | 12 | 12 | 328 | 27.3 | 41-95 | .432 | 23-60 | .383 | 18-21 | .857 | 4 | 26 | 30 | 2.5 | 16 | 0 | 28 | 20 | 2 | 9 | 123 | 10.3 |
| 13 | Thorpe, Geno | 12 | 0 | 273 | 22.8 | 28-70 | .400 | 4-19 | .211 | 44-51 | .863 | 16 | 14 | 30 | 2.5 | 33 | 0 | 12 | 21 | 1 | 11 | 104 | 8.7 |
| 01 | Johnson, John | 12 | 0 | 242 | 20.2 | 22-52 | .423 | 5-19 | .263 | 30-44 | .682 | 4 | 18 | 22 | 1.8 | 15 | 0 | 14 | 15 | 0 | 8 | 79 | 6.6 |
| 43 | Travis, Ross | 12 | 12 | 311 | 25.9 | 27-61 | .443 | 3-13 | .231 | 3-18 | .167 | 34 | 57 | 91 | 7.6 | 28 | 2 | 9 | 20 | 4 | 6 | 60 | 5.0 |
| 05 | Jack, Donovon | 12 | 7 | 191 | 15.9 | 21-45 | .467 | 0-5 | .000 | 13-17 | .765 | 17 | 32 | 49 | 4.1 | 43 | 3 | 5 | 9 | 12 | 8 | 55 | 4.6 |
| 32 | Dickerson, Jordan | 12 | 5 | 174 | 14.5 | 12-25 | .480 | 0-1 | .000 | 7-15 | .467 | 13 | 31 | 44 | 3.7 | 35 | 0 | 1 | 9 | 18 | 0 | 31 | 2.6 |
| 00 | Banks, Payton | 9 | 0 | 55 | 6.1 | 4-13 | .308 | 3-10 | .300 | 5-8 | .625 | 2 | 9 | 11 | 1.2 | 6 | 0 | 0 | 2 | 1 | 3 | 16 | 1.8 |
| 21 | Washington, Isaiah | 1 | 0 | 3 | 3.0 | 0-0 | .000 | 0-0 | .000 | 1-2 | .500 | 0 | 0 | 0 | 0.0 | 0 | 0 | 0 | 0 | 0 | 0 | 1 | 1.0 |
| 44 | Moore, Julian | 12 | 0 | 61 | 5.1 | 4-8 | .500 | 0-0 | .000 | 1-5 | .200 | 2 | 12 | 14 | 1.2 | 8 | 0 | 0 | 4 | 4 | 1 | 9 | 0.8 |
| 34 | Wisniewski, Alan | 3 | 0 | 8 | 2.7 | 0-0 | .000 | 0-0 | .000 | 0-0 | .000 | 2 | 2 | 4 | 1.3 | 0 | 0 | 0 | 0 | 0 | 0 | 0 | 0.0 |
| 03 | Foster, Devin | 1 | 0 | 3 | 3.0 | 0-0 | .000 | 0-0 | .000 | 0-0 | .000 | 0 | 0 | 0 | 0.0 | 0 | 0 | 0 | 0 | 0 | 0 | 0 | 0.0 |
| TM | TEAM | | | | | | | | | | | 17 | 21 | 38 | 3.2 | 0 | | | 5 | | | 0 | |
| | Total | 12 | | | | 295-681 | .433 | 80-246 | .325 | 197-281 | .701 | 143 | 328 | 471 | 39.2 | 249 | 6 | 117 | 161 | 55 | 72 | 867 | 72.2 |
| | Opponents | 12 | | | | 268-706 | .380 | 76-238 | .319 | 188-276 | .681 | 155 | 283 | 438 | 36.5 | 252 | - | 122 | 147 | 43 | 68 | 800 | 66.7 |
| | | | | | | | | | | | | | | | | | | | | | | | |

| | | 7/17 | |
|---|--|------|---|
| _ | | | - |

| | EAN | 1 5 1 A | 115 | | | | |
|--|--------------------------|----------------------------|---------------------------|-------------------------|---------------------|--|--|
| SCORING Points per game Scoring margin | PSU 867 72.2 +5.6 | | OPP 800 66.7 | | | | |
| FIELD GOALS-ATT Field goal pct | 295-66 .433 | 81 | 268-70 .380 | 6 | | | |
| 3 POINT FG-ATT 3-point FG pct 3-pt FG made per | 80-24 .325 6.7 | 6 | 76-238 .319 6.3 | | | | |
| FREE THROWS-ATT Free throw pct F-Throws made p | 197-2 .701 16.4 | 81 | 188-27 .681 15.7 | 6 | | | |
| REBOUNDS Rebounds per gar Rebounding marg | 471 39.2 +2.8 | | 438 36.5 | | | | |
| ASSISTS Assists per game | | 117 9.8 | | 122 10.2 | | | |
| TURNOVERS Turnovers per gar Turnover margin Assist/turnover ra | | 161 13.4 -1.2 0.7 | | 147 12.3 - 0.8 | | | |
| STEALS Steals per game | | 72 6.0 | | 68 5.7 | | | |
| BLOCKS Blocks per game | 55 4.6 | | 43 3.6 | | | | |
| ATTENDANCE Home games-Avg Neutral site-Avg/ | 46594 6-776 - | | 18066 2-4708 4-2163 | | | | |
| SCORE BY PERIODS: Penn State Opponents | 1st 393 366 | 2nd 460 411 | OT 7 7 | 0T2 7 16 | Total 867 800 | | |

GAME-BY-GAME STATS

| | DLIIJ | | | | |
|-------|------------------|-----------------|-----------------------------|-------------------|--------------------|
| DATE | OPPONENT | RESULT | PTS. LEADER | RBS. LEADER | ASSISTS LEADER |
| 11/14 | Morgan State | W, 61-48 | Newbill (17) | Taylor (9) | Newbill (3) |
| 11/16 | Fordham | W, 73-54 | Newbill (18) | Travis (9) | Newbill (5) |
| 11/20 | vs Charlotte | L, 106-97 (2ot) | Newbill (35) | Travis/Taylor (9) | Travis/Johnson (4) |
| 11/21 | vs Cornell | W, 72-71 | Newbill (26) | Travis (9) | NewbillThorpe (2) |
| 11/23 | vs Southern Cal. | W, 63-61 | Newbill (22) | Jack (8) | Newbill (4) |
| 11/25 | Akron | W, 78-72 | Newbill (29) | Travis (9) | Newbill (5) |
| 11/28 | at Bucknell | W, 88-80 | Newbill (28) | Taylor (8) | Newbill/Garner (2) |
| 12/3 | Virginia Tech | W, 61-58 | Newbill (18) | Travis (10) | Garner (2) |
| 12/6 | at Marshall | W, 73-69 | Newbill/Johnson/Taylor (17) | Travis (9) | Newbill/Garner (4) |
| 12/10 | Duquesne | W, 64-62 | Thorpe (19) | Travis (6) | Garner (4) |
| 12/14 | Geo. Washington | W, 64-51 | Newbill (20) | Travis (10) | Newbill (4) |
| 12/20 | Drexel | W, 73-68 | Newbill (20) | Taylor (11) | Newbill (4) |
| | | | POINTS | REBOUNDS | ASSISTS |
| | | | Newbill (11) | Travis (8) | Newbill (8) |
| | | | Johnson (1) | Taylor (4) | Garner (4) |
| | | | Taylor (1) | Jack (1) | Johnson (1) |
| | | | Thorpe (1) | | Thorpe (1) |
| | | | | | Travis (1) |

STARTERS

| DATE | OPPONENT | G | G | F/G | F | F/C | RECORD W/ |
|-------|-----------------|--------|---------|--------|--------|-----------|-----------|
| 11/14 | Morgan State | Garner | Newbill | Taylor | Travis | Jack | 1-0 |
| 11/16 | Fordham | Garner | Newbill | Taylor | Travis | Jack | 2-0 |
| 11/20 | vs Charlotte | Garner | Newbill | Taylor | Travis | Jack | 2-1 |
| 11/21 | vs Cornell | Garner | Newbill | Taylor | Travis | Jack | 3-1 |
| 11/23 | vs Southern Cal | Garner | Newbill | Taylor | Travis | Jack | 4-1 |
| 11/25 | Akron | Garner | Newbill | Taylor | Travis | Jack | 5-1 |
| 11/28 | at Bucknell | Garner | Newbill | Taylor | Travis | Jack | 6-1 |
| 12/3 | Virginia Tech | Garner | Newbill | Taylor | Travis | Dickerson | 1-0 |
| 12/6 | at Marshall | Garner | Newbill | Taylor | Travis | Dickerson | 2-0 |
| 12/10 | Duquesne | Garner | Newbill | Taylor | Travis | Dickerson | 3-0 |
| 12/14 | Geo. Washington | Garner | Newbill | Taylor | Travis | Dickerson | 4-0 |
| 12/20 | Drexel | Garner | Newbill | Taylor | Travis | Dickerson | 5-0 |

Bold indicates new lineup combination

SEASON HIGHS & LOWS

PENN STATE TOTALS

| HIGHS | | |
|--------------|--------------|----------------------------|
| POINTS | 97 | vs Charlotte (11/20/14) |
| FG MADE | 32 | vs Charlotte (11/20/14) |
| FG ATTEMPTS | 82 | vs Charlotte (11/20/14) |
| FG PCT. | .556 (30-54) | at Bucknell (11/28/14) |
| 3FG MADE | 11 | vs Charlotte (11/20/14) |
| 3FG ATTEMPTS | 34 | vs Charlotte (11/20/14) |
| 3FG PCT. | .533 (8-15) | at Bucknell (11/28/14) |
| FT MADE | 22 | vs Charlotte (11/20/14) |
| FT ATTEMPTS | 32 | at Marshall (12/6/14) |
| FT PCT. | 1.00 (9-9) | GEO. WASHINGTON (12/14/14) |
| | .786 (22-28) | vs Charlotte (11/20/14) |
| REBOUNDS | 47 | VIRGINIA TECH (12/3/14) |
| ASSISTS | 13 | at Marshall (12/6/14) |
| | 13 | AKRON (11/25/14) |
| | 13 | vs Charlotte (11/20/14) |
| | 13 | FORDHAM (11/16/14) |
| STEALS | 9 | vs Cornell (11/21/14) |
| BLOCKS | 11 | GEO. WASHINGTON (12/14/14) |
| TURNOVERS | 18 | MORGAN STATE (11/14/14) |
| FOULS | 34 | vs Charlotte (11/20/14) |

| LOWS | | |
|--------------|--------------|----------------------------|
| POINTS | 61 | MORGAN STATE (11/14/14) |
| FG MADE | 20 | DUQUESNE (12/10/14) |
| | 20 | VIRGINIA TECH (12/3/14) |
| FG ATTEMPTS | 48 | MORGAN STATE (11/14/14) |
| FG PCT. | .370 (20-54) | VIRGINIA TECH (12/3/14) |
| 3FG MADE | 4 | DUQUESNE (12/10/14) |
| | 4 | VIRGINIA TECH (12/3/14) |
| 3FG ATTEMPTS | 13 | MORGAN STATE (11/14/14) |
| 3FG PCT. | .167 | VIRGINIA TECH (12/3/14) |
| FT MADE | 6 | vs USC (11/23/14) |
| FT ATTEMPTS | 9 | GEO. WASHINGTON (12/14/14) |
| FT PCT. | .567 (17-30) | VIRGINIA TECH (12/3/14) |
| REBOUNDS | 32 | at Bucknell (11/28/14) |
| ASSISTS | 4 | VIRGINIA TECH (12/3/14) |
| STEALS | 3 | vs USC (11/23/14) |
| BLOCKS | 1 | at Marshall (12/6/14) |
| TURNOVERS | 11 | GEO. WASHINGTON (12/14/14) |
| | 11 | DUQUESNE (12/10/14) |
| FOULS | 17 | MORGAN STATE (11/14/14) |
| | 17 | vs Cornell (11/21/14) |

| PLAYER HIGI | HS | |
|--------------------|--------------|--|
| POINTS | 35 | Newbill, D.J. vs Charlotte (11/20/14) |
| FG MADE | 14 | Newbill, D.J. vs Charlotte (11/20/14) |
| FG ATTEMPTS | 33 | Newbill, D.J. vs Charlotte (11/20/14) |
| FG PCT (min 5) | .857 (6-7) | Travis, Ross at Bucknell (11/28/14) |
| 3FG MADE | 4, 7x , last | Taylor, Brandon vs Drexel (12/20/14) |
| 3FG ATTEMPTS | 11 | Taylor, Brandon vs Akron (11/25/14) |
| | 11 | Newbill, D.J. vs Charlotte (11/20/14) |
| 3FG PCT (min 2) | .800 (4-5) | Newbill, D.J. vs Cornell (11/21/14) |
| FT MADE | 12 | Newbill, D.J. vs Akron (11/25/14) |
| FT ATTEMPTS | 15 | Newbill, D.J. vs Akron (11/25/14) |
| FT PCT (min 5) | 1.000 (9-9) | Newbill, D.J. vs. Geo. Wash. (12/14/14) |
| | 1.000 (7-7) | Garner, Shep vs Charlotte (11/20/14) |
| REBOUNDS | 11 | Taylor, Brandon (12/20/14) |
| ASSISTS | 5 | Newbill, D.J. vs Akron (11/25/14) |
| | 5 | Newbill, D.J. vs Fordham (11/16/14) |
| STEALS | 4 | Newbill, D.J. vs Cornell (11/21/14) |
| BLOCKS | 6 Dio | kerson, Jordan vs. Geo. Wash. (12/14/14) |
| TURNOVERS | 4, 6x, last | Newbill & Taylor at Marshall (12/6/14) |
| MINUTES | 50 | Newbill, D.J. vs Charlotte (11/20/14) |

ΩΡΡΩΝΕΝΤ ΤΩΤΔΙ 9

| HIGHS | | |
|--------------|--------------|----------------------------|
| POINTS | 106 | vs Charlotte (11/20/14) |
| FG MADE | 32 | vs Charlotte (11/20/14) |
| FG ATTEMPTS | 66 | vs USC (11/23/14) |
| FG PCT. | .492 (32-65) | vs Charlotte (11/20/14) |
| 3FG MADE | 10 | at Bucknell (11/28/14) |
| 3FG ATTEMPTS | 27 | FORDHAM (11/16/14) |
| 3FG PCT. | .625 (10-16) | at Bucknell (11/28/14) |
| FT MADE | 33 | vs Charlotte (11/20/14) |
| FT ATTEMPTS | 46 | vs Charlotte (11/20/14) |
| FT PCT. | .955 (21-22) | vs Cornell (11/21/14) |
| REBOUNDS | 51 | vs USC (11/23/14) |
| ASSISTS | 16 | at Bucknell (11/28/14) |
| STEALS | 8 | VIRGINIA TECH (12/3/14) |
| | 8 | FORDHAM (11/16/14) |
| | 8 | MORGAN STATE (11/14/14) |
| BLOCKS | 6 | GEO. WASHINGTON (12/14/14) |
| | 6 | AKRON (11/25/14) |
| | 6 | FORDHAM (11/16/14) |
| TURNOVERS | 17 | FORDHAM (11/16/14) |
| FOULS | 24 | at Bucknell (11/28/14) |
| | 24 | vs Charlotte (11/20/14) |

| LOWS | | |
|--------------|--------------|----------------------------|
| POINTS | 48 | MORGAN STATE (11/14/14) |
| FG MADE | 17 | FORDHAM (11/16/14) |
| FG ATTEMPTS | 47 | vs Drexel (12/20/14) |
| FG PCT. | .273 (18-66) | vs USC (11/23/14) |
| 3FG MADE | 0 | GEO. WASHINGTON (12/14/14) |
| 3FG ATTEMPTS | 8 | GEO. WASHINGTON (12/14/14) |
| 3FG PCT. | .000 (0-8) | GEO. WASHINGTON (12/14/14) |
| FT MADE | 4 | VIRGINIA TECH (12/3/14) |
| FT ATTEMPTS | 12 | MORGAN STATE (11/14/14) |
| FT PCT. | .286 (4-14) | VIRGINIA TECH (12/3/14) |
| REBOUNDS | 26 | at Bucknell (11/28/14) |
| ASSISTS | 7 | AKRON (11/25/14) |
| | 7 | MORGAN STATE (11/14/14) |
| STEALS | 4 | GEO. WASHINGTON (12/14/14) |
| | 4 | at Marshall (12/6/14) |
| | 4 | at Bucknell (11/28/14) |
| | 4 | vs Cornell (11/21/14) |
| BLOCKS | 1 | vs Drexel (12/20/14) |
| | 1 | VIRGINIA TECH (12/3/14) |
| | 1 | vs Charlotte (11/20/14) |
| TURNOVERS | 8 | VIRGINIA TECH (12/3/14) |
| FOULS | 13 | GEO. WASHINGTON (12/14/14) |
| | | |

| PLAYER HIGI | HS | |
|------------------|-------------|---|
| POINTS | 26 | Ogbueze, Braxton vs Charlotte (11/20/14) |
| FG MADE | 9 | Thorne Jr., Mike vs Charlotte (11/20/14) |
| FG ATTEMPTS | 15 | Robotham, Noah vs Akron (11/25/14) |
| | 15 | Reinhardt, Katin vs USC (11/23/14) |
| | 15 | Thorne Jr., Mike vs Charlotte (11/20/14) |
| FG PCT (min 5) | .714 (5-7) | Foulland, Nana at Bucknell (11/28/14) |
| 3FG MADE | 4 | Azzinaro, John at Bucknell (11/28/14) |
| | 4 | Reinhardt, Katin vs USC (11/23/14) |
| | 4 | Hatter, Robert vs Cornell (11/21/14) |
| 3FG ATTEMPTS | 12 | Lee, Damion vs Drexel (12/20/14) |
| 3FG PCT. (min 2) | .750 (3-4) | Hass, Chris at Bucknell (11/28/14) |
| FT MADE | 12 | Cancer, Galal vs Cornell (11/21/14) |
| FT ATTEMPTS | 12 | Cancer, Galal vs Cornell (11/21/14) |
| | 12 | Thorne Jr, Mike vs Charlotte (11/20/14) |
| FT PCT (min 5) | 1.000 (12-1 | 2) Cancer, Galal vs Cornell (11/21/14) |
| | 1.000 (11-1 | 1) Ogbueze, Braxton vs Charlotte (11/20/14) |
| | 1.000 (5-5) | Garino, Patrico vs. Geo. Wash. (12/14/14) |
| | 1.000 (5-5) | Hatter, Robert vs Cornell (11/21/14) |
| | 1.000 (5-5) | Benkovic, Ivan vs Charlotte (11/20/14) |
| REBOUNDS | 16 | Thorne Jr., Mike vs Charlotte (11/20/14) |
| ASSISTS | 6 | Cherry, Devin vs Cornell (11/21/14) |
| STEALS | 5 | Pretlow, Donte vs Morgan State (11/14/14) |
| BLOCKS | 4 | Larsen, Kevin vs. Geo. Wash. (12/14/14) |
| TURNOVERS | 5 | Taylor, Ryan at Marshall (12/6/14) |
| | 5 | Pretlow,Donte vs Morgan State (11/14/14) |
| | | |

THE LAST TIME PENN STATE ...

| TEAM WON/LOST | |
|-------------------------------|---|
| BEAT TOP 25 TEAM | 2/27/14 vs. No. 22 Ohio State (65-63) |
| BEAT TOP 25 TEAM ROAD | 1/29/14 at No. 24 Ohio State (71-70(ot)) |
| BEAT TOP 10 TEAM | 2/1/09 at No. 9 Michigan State (72-68) |
| BEAT TOP 5 TEAM | 2/27/13 vs. No. 4 Michigan (84-78) |
| BEAT A BIG TEN TEAM by 20+ | 3/6/14 at Northwestern (59-32) |
| WON IN OVERTIME | 1/29/14 at No. 24 Ohio State (71-70(ot)) |
| LOST IN OVERTIME | 11/20/14 vs. Charlotte (106-97 (2ot)) |
| PLAYED DOUBLE OVERTIME | 11/20/14 vs. Charlotte (L, 106-97 (2ot)) |
| CAME FROM 10+DOWN TO WIN | 11/25/14 vs Akron (78-72) (-14) |
| WON BIG TEN ROAD | 3/6/14 at Northwestern (59-32) |
| WON Top 25 BIG TEN ROAD | 1/29/14 at No. 24 Ohio State (71-70(ot)) |
| WON NON-CONFERENCE ROAD | 12/11/13 @ Duquesne (68-59) |
| WON NON-CONFERENCE NEUTRAL | 11/23/14 vs. Southern California (63-61), Charleston Classic |
| LOST BIG TEN AT HOME | 3/2/14 vs. Wisconsin (71-66) |
| LOST NON-CONFERENCE AT BJC | 11/13/14 vs. Bucknell (90-80) |
| LOST NON-CONFERENCE AT HOME | 12/14/13 vs. Princeton (71-69(ot)) - at Rec Hall |
| TEAM SCORING | |
| SCORED 100+ | 12/19/09 vs. Gardner-Webb (104) |
| ALLOWED 100+ | 11/20/14 vs. Charlotte (106) |
| SCORED 90+ | 11/20/14 vs. Charlotte (97) |
| ALLOWED 90+ | 11/20/14 vs. Charlotte (106) |
| SCORED 80+ | 11/28/14 at Bucknell (88) |
| SCORED 80+ IN BIG TEN | 2/27/13 vs. No. 4 Michigan (84) |
| CONSECUTIVE GAMES SCORING 80+ | |
| 3, 11/24 vs. Longv | wood (93), 11/26 vs. Monmouth (84), 11/29 vs. St. John's (89) |
| SCORED UNDER 50 | 3/2/13 @Minnesota (44) |
| SCORED UNDER 40 | 3/11/11 @ BTT v. Wisconsin (36) |
| SCORED 60+ IN A HALF | 12/19/09 vs. Gardner-Webb (60 2nd) |
| SCORED 50+ IN A HALF | 12/22/13 vs Mount St. Mary's (55, 2nd half) |
| BENCH SCORED 50+ | 12/7/05 vs. UMKC (50) |
| OPP SCORED 45 OR LESS | 3/6/14 at Northwestern (32) |

| пті | | ΉH | D I | r |
|-----|-------|----|-----|---|
| | 1 1 1 | | n.I | |
| • | | | | v |

(arena records: page 155 of team guide)

CONSECUTIVE OPP BELOW 45

CONSECUTIVE OPP BELOW 40

OPP SCORED 10 OR LESS IN HALF

OPP SCORED 40 OR LESS

RECORD IN BJC:

OPENED: Jan. 11, 1996 vs. Minnesota (W, 76-51) CAPACITY: 15,261 MOST CONTESTS IN A SEASON: 20 (2008-09) 100TH WIN: 56-55 over Hartford, Dec. 6, 2006 LONGEST WIN STREAK: 14; 1/11/96 - 12/27/97 SEASON HOME WINS RECORD: 17-3 (2008-09) SEASON BEST START: 8-0, 2007-08 & 1996

179-109 (18th Season) (61%) (288 games)

TOP SEASON WIN MARKS: 17-3 (2008-09); 13-4 (2007-08);

13-4 (1999-2000); 13-5 (2010-11);

12-2 (1997-98);

TOP SEASON WIN PERCENTAGES:

100.0, 8-0 (1996) .862, 17-3 (2008-09) .857, 12-2 (1997-98)

TOP 10 CROWDS:

1. 15,472 vs. Purdue, 2/1/1997 2. 15,464 vs. Indiana, 1/26/1997 3. 15,455 vs. Ohio State, 3/1/1999 4. 15,435 vs. Ohio State, 2/27/1999 5. 15,420 vs. Indiana, 1/8/2000 6. 15,403 vs. No. 1 Ohio State 3/1/2011 7. 15,389 vs. Northwestern, 2/15/1997 8. 15,377 vs. Michigan State, 2/24/2001 9. 15,355 vs. Indiana, 1/31/1999

2009 @Temple (45) & UMBC (42)

2007 vs. Princeton (38) & Denver (39)

3/6/14 at Northwestern (32)

12/15/07 Denver (10)

TOP CROWDS BY SEASON

10. 15, 232 vs. Indiana, 2/3/2001

2012-13: 11,212 vs. No. 14 Ohio State 1/26 2011-12: 13,103 vs. Nebraska, 2/11 2011-12: 15,403 vs. No. 1 Ohio State, 3/1 2009-10: 14,017 vs. Michigan State, 2/13 2008-09: 15,035 vs. Indiana, 2/28 2007-08: 11,159 vs. Michigan State, 2/2

TEAM SHOOTING

| SHOT 60%+ FG | 11/25/09 vs. Sacred Heart (63.8) |
|-------------------------|---------------------------------------|
| SHOT 60%+ FG IN BIG TEN | 1/3/06 vs Northwestern (64.0) |
| SHOT 50%+ FG IN BIG TEN | 3/6/14 at Northwestern (50.0) |
| SHOT 70% IN HALF | 12/30/06 vs. VMI (70.3, 26-37) |
| SHOT UNDER 30% | 3/2/13 @Minnesota (27.1, 13-48) |
| SHOT 70%+ FROM 3PT | 12/28/05 vs. St. Francis (75.0, 9-12) |
| SHOT 60%+ FROM 3PT | 11/28/10 vs. Furman (12-19, 63.2%) |
| SHOT 50%+ FROM 3PT | 11/28/14 at Bucknell (8-15, 53.3%) |
| SHOT 95%+ FROM FT | 3/13/11 vs Ohio State (9-9, 100%) |
| SHOT 85%+ FROM FT | 3/13/14 vs. Minnesota (13-14, 92.9%) |
| SHOT 50% OR LESS FT | 1/3/12 @ Wisconsin (0-1, 0.0%) |
| OPP SHOT 60%+ FG | 11/13/13 vs. Bucknell (60.9) |
| OPP SHOT BELOW 30% FG | 11/16/14 vs. Fordham (29.3%) |
| OPP SHOT 0.0% 3FG | 12/14/14 vs. George Washington (0-8) |
| | |

TEAM REBOUNDING

| 50+ REBOUNDS | 12/29/12 vs. Duquesne (50) |
|-----------------------|--------------------------------|
| 45+ REBOUNDS | 12/3/14 vs. Virginia Tech (47) |
| 20+ OFFENSIVE REBS | 12/7/11 vs. Lafayette (20) |
| 20 OR LESS REBOUNDS | 2/29/12 @ Purdue (17) |
| OPP LESS THAN 20 REBS | 1/19/11 vs. Purdue (19) |

TEAM STEALS, ASSISTS, TURNOVERS, BLOCKS

| 15+ STEALS | 11/12/11 vs. Hartford (15) |
|------------------------|---|
| 10+ STEALS | 2/12/14 at Indiana (11) |
| 30+ ASSISTS | 12/30/06 vs. VMI (36) |
| 20+ ASSISTS | 12/7/13, vs. Marshall (20) |
| 5 OR FEWER TURNOVERS | 11/29/13 vs. St. John's (4), 1/23/14 vs. Nebraska (5) |
| 20 + TURNOVERS | 12/10/11 @ Duquesne (23) |
| OPP 25+ TURNOVERS | 11/12/11 vs. Hartford (26) |
| 10+ BLOCKS | 12/11/13 @ Duquense (13) |
| 10 PLAYERS 10+ MINUTES | 12/19/09 vs. Gardner-Webb (10) |

INDIVIDUAL SCORING

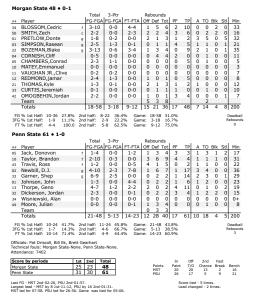
| PLAYER 40+ POINTS | Jesse Arnelle (40) vs. Temple, 1/29/1955 |
|-----------------------|--|
| PLAYER 35+ POINTS | D.J. Newbill (35) vs. Charlotte, 11/20/14 |
| PLAYER 30+ POINTS | D.J. Newbill (35) vs. Charlotte, 11/20/14 |
| 3 PLAYERS 20+ POINTS | Claxton, Cornley, Hassell vs. VMI, 12/30/06 |
| 2 PLAYERS 20+ POINTS | Tim Frazier (24), D.J. Newbill (24) vs. Princeton (12/14/13) |
| 6+ PLAYERS 10+ POINTS | 12/19/09 vs. Gardner-Webb (6) |
| 5+ PLAYERS 10+ POINTS | 12/22/13 vs. Mount St. Mary's (5) |

INDIVIDUAL, MISC.

| PLAYER 20+ REBOUNDS | A. Johnson (20) vs. Sacred Heart, 11/27/04 |
|---------------------|--|
| PLAYER 15+ REBOUNDS | Geary Claxton (15) @Purdue, 2/18/06 |
| PLAYER 10+ ASSISTS | Tim Frazier (13) @ Duquesne, 12/11/13 |
| PLAYER 5+ STEALS | Jermaine Marshall (5) vs. UNH , 12/23/12 |
| PLAYER 5+ BLOCKS | Jordan Dickerson (5) at Ohio State (1/29/14) |
| PLAYER 6+ THREES | Talor Battle (6) @Michigan State (2/1/09) |

Game 1: Penn State 61, Morgan State 48

Nov. 14, 2014 @ Bryce Jordan Center, University Park, Pa.



UNIVERSITY PARK, Pa. - Behind a trio of double-digit scorers, Penn State men's basketball (1-0) earned a 61-48 season-opening victory against Morgan State (0-1) Friday evening at the Bryce Jordan Center. Senior D.J. Newbill (Philadelphia, Pa.) scored 17 points, while freshman Shep Garner (Chester, Pa.) added 14.

Morgan State was led by Cedric Blossom's 10 points and Blake Bozeman's 9. The Bears shot just 18 of 58 from the field and were only 3 of 18 on their 3-point attempts.

Tied at 4-4 in the opening half, Morgan State used a 12-4 run to go up by as many as eight, 16-8, with 9:41 remaining in the frame. Penn State rallied back with a 12-2 stretch to lift the Nittany Lions on top, 21-18, with six minutes left in the period. The Bears answered with a 5-2 strike to keep the frame knotted, 23-23, but PSU regrouped with an 8-2 run to go up by as many as six, 31-25, heading into the intermission.

Garner came out firing to start the second half with his first 3-pointer for a nine-point Penn State lead. Bolstering the lead to as many as 16 in the second half, the Nittany Lions did not let the advantage dip below 10 as PSU powered to a 61-48 win.

POSTGAME NOTES

- Penn State has now won its last 10 season openers. Having not lost a season-opening contest since 2004, the win also marks the fourth consecutive for head coach Patrick Chambers.
- Penn State moves to 89-30 all-time in season openers and 79-10 in yearly home openers.
- The Nittany Lions improve their advantage to 5-0 in all-time series against Morgan State.
- Penn State moves to 13-1 all-time against current squads in the Mid-Eastern Athletic Conference.
- Shep Garner made his first collegiate start for the Nittany Lions against
 Morgan State. Garner is the first true freshman to start in a season
 opener since Trey Lewis in 2011, who made his rookie debut for the
 Nittany Lions Nov. 12, 2011 vs. Hartford. Both Garner (14) and Lewis
 (17) recorded double figure scoring in their debut outings for PSU.
- D.J. Newbill hit the court for his 66th consecutive start in the Blue and White, as he's started every single contest since arriving on campus as a sophomore transfer.
- With 17 points, Newbill recorded his 10th consecutive double-digit scoring outing, having posted double figures in every game since notching 22 against lowa Feb. 15, 2014.
- With 1,125 career points, Newbill needs just 14 more points to move to No. 20 on the Penn State all-time career scoring list.
- Geno Thorpe set a career-high mark with 11 points against Morgan State breaking his previous high (9) that he set last season against Ohio State (2/27/14).

Game 2: Penn State 73, Fordham 54

Nov. 16, 2014 @ Bryce Jordan Center, University Park, Pa.

| 30 RMOOMES, Ryan r 3-6 0-0 2-2 3 5 8 3 6 0 0 3 3 3 8 S S S S S S S S S S S S S S S S |
|--|
| 43 SEMGFELDER, Chris |
| 02 ZARKOVIC, Nemanja 9 3-9 2-3 6-8 1 1 1 1 4 2 2 0 1 9 PASCHALL, Eric 9 3-10 1:5 0 0 0 1 5 0 0 0 1 20 SMITH, Bryan 9 1:5 1-4 0 0 1 5 1 0 |
| 08 PASCHALL_FIRC 9 3-10 1-5 |
| 24 SMITH, Bryan |
| 00 ANDERSON, Antwoine 0-0 0-0 1-2 1 1 2 0 4 0 0 4 0 0 0 0 1 0 4 0 0 1 0 1 0 4 0 0 1 0 1 0 1 0 1 0 1 0 1 0 1 0 1 0 1 0 1 0 1 0 1 0 |
| 01 THOMAS, Mandell 3-12 2-7 0-1 1 4 5 3 8 1 1 0 1 12 SEVERE, Jon 0-5 0-3 0-0 0 0 0 1 0 0 3 0 2 3 0 2 3 4 5 1 3 0 0 2 5 1 5 1 5 1 5 1 5 1 5 1 5 1 5 1 5 1 5 |
| 10 SEVERE, Jon |
| 44 SUAREZ, Manny 55 BATTEE-ASTON, Dekeb 75 Dem 170-181 170-58 8-27 12-19 14 23 37 23 54 9 17 6 8 20 170-181 170-58 8-27 12-19 14 23 37 23 54 9 17 6 8 20 170-58 181-181 6-30 20,0% 2nd half: 11-28 39.3% Game: 17-58 20.3% Robert 17-18 18 1-181 6-8 72.79 8 20.48 18 181 6-8 72.79 8 20.48 18 181 6-8 72.79 8 20.48 18 18 18 18 18 18 18 18 18 18 18 18 18 |
| 55 BATTEF-ÅSTON, Dekeb 0-0 0-0 0-0 0-0 0 2 2 0 1 0 0 0 Team Totals 117-58 8-27 12-19 14-23 37 25-49 17 6 8/21 FG% 1st Haif: 6-30 20.0% 2nd haif: 1:28 39-3% Game: 12-39 39-3% Loss Description Peace FG% 1st Haif: 3-13 2.11% 2nd haif: 5-14 35-7% Game: 12-9 29-3% Bob FFW 1st Haif: 3-13 2.21 hig. 2nd haif: 5-14 35-7% Game: 12-9 20-8% Bob FFW 1st Haif: 3-13 2.21 hig. 2nd haif: 5-14 35-7% Game: 12-9 20-8% Bob 18-12 18-12 18-12 18-12 18-12 18-12 18-12 18-12 18-12 18-12 18-12 18-12 18-12 18-12 18-12 18-1 |
| Team |
| Totals 17-58 8-27 12-19 14 23 37 23 54 9 17 6 8 24 25 25 25 25 25 25 25 |
| RG % 1st Haif: 6-30 20,0% 2nd haif: 1-28 39,5% Game: 17-38 23-3% Dea RG % 1st Haif: 3-13 23,1% 2nd haif: 5-14 33,7% Game: 8-27 29,0% Reb FT % 1st Haif: 6-8 75,0% 2nd haif: 6-11 54,5% Game: 12-19 63,2% |
| Total 3-Ptr Rebounds |
| |
| |
| |
| 10 Taylor, Brandon |
| |
| |
| 33 Garner, Shep 9 4-8 4-8 0-0 0 1 1 2 12 2 2 0 0 2 0 0 Banks, Payton 0-1 0-0 1-2 0 0 0 0 1 0 0 0 0 |
| 01 Johnson, John 2-8 0-2 7-11 0 2 2 0 11 3 1 0 2 2 |
| 03 Foster, Devin 0-0 0-0 0-0 0 0 0 0 0 0 0 0 |
| 13 Thorpe, Geno 1-5 0-2 2-2 1 2 3 3 4 1 3 0 2 |
| 21 Washington, Isajah 0-0 0-0 1-2 0 0 0 0 1 0 0 0 0 |
| 32 Dickerson, Jordan 0-2 0-0 3-4 1 2 3 4 3 0 0 0 0 1 |
| 34 Wisniewski, Alan 0-0 0-0 0-0 0 2 2 0 0 0 0 0 0 |
| 44 Moore, Julian 2-3 0-0 0-1 0 2 2 0 4 0 0 1 0 |
| |
| Team 3 2 5 |

UNIVERSITY PARK, Pa. - Four Nittany Lions scored in double figures as Penn State men's basketball (2-0) powered to a 73-54 victory against Fordham (1-1) Sunday evening at the Bryce Jordan Center. Senior D.J. Newbill scored 18 points, freshman Shep Garner added 12 on four 3-pointers. junior Brandon Taylor and senior John Johnson each scored 11 as the Nittany Lions sank 25 of 53 field-goal attempts and seven of 18 3-pointers. The Lions held the Rams to 17-of-55 shooting, including just 8-of-26 3-pointers.

Nemanja Zarkovic scored 14 points for Fordham and Chris Sengfelder added 10.

The Nittany Lions won the rebounding battle (40-37) and held the Rams' Eric Paschall to just seven points. Paschall, who scored 31 against New York Institute of Technology Friday night, fouled out with 12:56 remaining. Senior Ross Travis had nine rebounds and eight points.

Tied up at 10-10 in the first half after some early back-and-forth action, senior John Johnson sparked a 6-0 run with a three-point play that lifted the Nittany Lions ahead by as many as six, 16-10. The Rams cut off the streak with a free throw, but Penn State surged ahead with eight more unanswered points capped off with a dunk by Newbill to stretch the advantage to double-digits, 24-11.

POSTGAME NOTES

- PSU limited Fordham to 29.3 percent shooting from the field marking the first time that the Nittany Lions have held a team to less than 30 percent from the field since Dec. 23, 2012 against New Hampshire (22.6%).
- Four Nittany Lions recorded double-figure scoring in the win including, D.J. Newbill (18), Shep Garner (12), John Johnson (11) and Brandon Taylor (11).
- Penn State's four-guard rotation of Newbill, Garner, Thorpe and Johnson combined for 62 percent of the Nittany Lions' offense scoring 45 of 73 total points.
- The Penn State victory extended the Nittany Lion winning streak to six straight when playing on Nov. 16, as PSU moved to 7-1 all-time on the day.
- Penn State improved to 3-2 in the all-time series against the Rams in the first meeting between the two teams since 1973. The Nittany Lions also move to 1-1 at home in the series against Fordham.
- The Nittany Lions move to 113-77 all-time against Atlantic 10 teams.
 Penn State has two games remaining against A-10 opponents including Duquesne (Dec. 10) and George Washington (Dec. 14).
- With 1,141 career points, Newbill moved into 20th place all-time, passing Mark DuMars (1,139; 1959-61). He now needs 24 to move into a tie for 19th place with Carver Clinton (1964-66).
- With one block, Jack broke into Penn State's all-time Top 10 in the category. With 58 blocks he's tied for 10th on the record list with Tom Hovasse (1986-89).

Game 3: Charlotte 106, Penn State (97)

Nov. 20, 2014 @ Charleston Classic, TD Arena (Charleston, S.C.)

| | | | Total | 3-Ptr | 1 | | oun | | | | | | | | |
|--------------|--|--------|----------------------------------|---------------------|--------|--------------------|-------|----------------------|-------------|----------------------|--------|------|-------------|------|---------------------|
| 22 | Player | _ | | | FT-FTA | | | | | TP | | | Blk | | |
| 05 | | f | 2-5 | 0-0 | 0-1 | 2 | 0 | 2 | 4 | 4 | 0 | 0 | 1 | 0 | 10 |
| 10 | | f | 6-15 | 4-10 | 3-5 | 1 | 8 | 9 | 5 | 19 | 0 | 1 | 1 | 0 | 40 |
| 43 | | f | 3-7 | 0-1 | 0-0 | 5 | 4 | 9 | 5 | 6 | 4 | 3 | 0 | 2 | 40- |
| 02 | | g | 14-33 | 4-11 | 3-5 | 2 | 6 | 8 | 4 | 35 | 1 | 2 | 0 | 2 | 50 |
| 33 | | g | 3-11 | 1-6 | 7-7 | 0 | 3 | 3 | 4 | 14 | 2 | 1 | 0 | 1 | 39 |
| 00 | Banks, Payton | | 0-1 | 0-1 | 0-0 | 0 | 1 | 1 | 0 | 0 | 0 | 0 | 0 | 1 | 3 |
| 01 | Johnson, John | | 1-4 | 1-3 | 0-0 | 1 | 1 | 2 | 3 | 3 | 4 | 3 | 0 | 1 | 19 |
| 13 | Thorpe, Geno | | 2-4 | 1-2 | 9-10 | 0 | 2 | 2 | 3 | 14 | 2 | 0 | 0 | 1 | 30 |
| 32 | Dickerson, Jordan | | 1-2 | 0-0 | 0-0 | 1 | 2 | 3 | 4 | 2 | 0 | 0 | 0 | 0 | 9 |
| 34 | Wisniewski, Alan | | 0-0 | 0-0 | 0-0 | 2 | 0 | 2 | 0 | 0 | 0 | 0 | 0 | 0 | 6 |
| 44 | Moore, Julian | | 0-0 | 0-0 | 0-0 | 0 | 1 | 1 | 2 | 0 | 0 | 1 | 0 | 0 | 4 |
| | Team | | | | | 3 | 1 | 4 | | | | 1 | | | |
| | Totals | П | 32-82 | 11-34 | 22-28 | 17 | 29 | 46 | 34 | 97 | 13 | 12 | 2 | 8 | 250 |
| | % 1st Half: 4-5 80.0% 2 arlotte 106 • 2-0 | nd | half: 15 | -18 83.3 | % OT: | 3-5 | 6 | 0.09 | Ğ | ame: | 22-2 | 28 7 | 78.69 | 6 | 3 |
| | | | Total | 3-Ptr | | Reb | oun | ds | | | | | | | |
| | Player | | FG-FGA | FG-FGA | FT-FTA | Off | Def | Tot | PF | TP | Α | TO | Blk | Stil | Mir |
| 21 | | f | 1-6 | 0-0 | 0-1 | 5 | 1 | 6 | 5 | 2 | 1 | 3 | 0 | 0 | 18 |
| 12 | | c | 9-15 | 0-0 | 5-12 | 3 | 13 | 16 | 3 | 23 | 0 | 1 | 0 | 0 | 43 |
| 01 | | q | 7-11 | 1-3 | 11-11 | 0 | 2 | 2 | 2 | 26 | 3 | 2 | 0 | 0 | 37 |
| 14 | | q | 4-7 | 2-3 | 3-4 | 0 | 2 | 2 | 5 | 13 | 4 | 3 | 0 | 2 | 26 |
| 15 | | g g | 2-9 | 0-3 | 4-5 | 1 | 6 | 7 | 5 | 8 | 5 | 2 | 0 | 0 | 20 |
| 02 | DORN, Torin | 9 | 3-7 | 3-5 | 3-4 | 1 | 3 | 4 | 1 | 12 | 1 | 3 | 0 | 1 | 33 |
| 05 | WOODS, Kevshawn | | 4-7 | 2-3 | 1-2 | 0 | 2 | 2 | Ô | 11 | Ô | 1 | 0 | 1 | 37 |
| 11 | BENKOVIC, Ivan | | 1-2 | 1-2 | 5-5 | 0 | 1 | 1 | 3 | 8 | 1 | 0 | 0 | 1 | 11 |
| 20 | BLAKLEY, Cameron | | 1-1 | 0-0 | 1-2 | 0 | 2 | 2 | 0 | 3 | 0 | 0 | 1 | 0 | 16 |
| - | Team | | | | | 1 | 4 | 5 | - | - 1 | - | - | _ | - | |
| _ | Totals | _ | 32-65 | 9-19 | 33-46 | 11 | 36 | 47 | 24 | 106 | 15 | 15 | 1 | 5 | 250 |
| 3FC | % 1st Half: 6-8 75.0% 2 | nd | half: 11 half: 3- half: 18 | 10 30.0 -24 75.0 | % OT: | 6-1 0-1 11-1 | | 6.29 0.09 8.69 | G | ame: ame: ame: | 9-1 | 9 4 | 17.49 | 6 R | Deadb ebour 6 |
| Tecl Atte | nnical fouls: Penn State-None. C ndance: 2517 | ha | rlotte-No | ne. | | | | | | | | | | | |
| | ore by periods 1st | | 2nd OT | | Total | | Point | | In Paint | Of T/0 | | 2nd | Fa e Bro | st | Bench |
| | n State 34 | | 49 7 | 7 | 97 | | PSU | - | 28 | 15 | 5 | 15 | | 3 | 19 |
| Cha | rlotte 40 | 1 | 43 7 | 16 | 106 | | CHA | | 30 | 16 | | 9 | - 3 | 2 | 34 |
| | FG - PSU 0T2-00:42. CHA 0T2-00: | 10 | | | | | | | s | core ti | ed - 5 | time | 25. | | |

CHARLESTON, S.C. (AP) - Led by a career-high 35 points from senior D.J. Newbill, Penn State men's basketball (2-1) fell short in a 106-97, double overtime loss to Charlotte (2-0) on the road in the Charleston Classic Thursday evening at TD Arena. The Nittany Lions rallied back from behind by as many as 17 points in the second half to send the game into two overtimes.

Four Nittany Lions posted double digit scoring, led by Newbill's career-high mark. Newbill is the first Nittany Lion to notch 35 points since Pete Lisicky put up the tally against Penn in 1996. Junior Brandon Taylor finished second on the squad with 19 points, including 11 in the first half.

Sophomore Geno Thorpe finished third on the team with a career-high 14 points, while freshman Shep Garner rounded out the group with 12 points. Senior Ross Travis and Taylor led the team with nine rebounds apiece.

This one looked like a runaway with Charlotte up 63-46 with 11:46 left in regulation. But Penn State used a 37-20 run to the buzzer and tied the game on senior John Johnson's 3-pointer with 1.6 seconds left.

Penn State had a chance to win in the first overtime, but Newbill's drive to the basket with the game tied at 90-all was blocked by Cameron Blakley. Ogbueze got the 49ers going in the second extra session. Thorne added two foul shots and a jam and Charlotte was up 97-93.

- Penn State erased a 17-point deficit in the second half to force the game into overtime (83-83) with a clutch three-pointer from John Johnson with two seconds remaining.
- A second overtime was forced (90-90), marking the first double-overtime game for Penn State since March 7, 2009 vs. Iowa (Iowa, 75-67).
- With a career-high 35 points, senior D.J. Newbill notched his first career 30-point game. The 35 points stand as the most by a Penn State player since Joe Crispin tallied 35 vs. Iowa Jan. 6, 2001.
- Newbill used 33 field-goal attempts in the process, the second-most in program history behind only Gene Harris' 37 vs. Holy Cross in 1962
- Newbill has 1,178 career points, which vaults him into 19th place on the Penn State all-time list. He needs just six more points to match Ron Brown (1972-74) for 18th all-time.
- Sophomore Geno Thorpe finished third on the team with a career-high 14 points, marking the second time this season he's reach double figure scoring.
- Senior John Johnson scored his only three points of the game with a clutch 3-pointer with two seconds remaining in regulation to send the contest into overtime.

Game 4: Penn State 72, Cornell 71

Penn State 72 • 3-1

Nov. 21, 2014 @ Charleston Classic, TD Arena (Charleston, S.C.)

| re | IIII State /2 • 3-1 | | | | | | | | | | | | | | |
|----------------------------|--|-------------------|-----------------------------------|--------------------------------|--------|-------------------------|----------------------|------|-------------------|----|------|--------------|-----|-----|-------------------------|
| | | | Total | 3-Ptr | | | ounc | | | | | | | | |
| :: | Player | | FG-FGA | FG-FGA | | | Def 1 | | PF | TP | Α | | Blk | Stl | Min |
| 05 | Jack, Donovon | f | 0-1 | 0-0 | 0-0 | 0 | 3 | 3 | 3 | 0 | 1 | 0 | 1 | 1 | 20 |
| 10 | Taylor, Brandon | f | 4-9 | 0-4 | 0-0 | 1 | 5 | 6 | 4 | 8 | 0 | 1 | 2 | 0 | 24 |
| 43 | Travis, Ross | f | 2-5 | 0-2 | 0-3 | 5 | 4 | 9 | 2 | 4 | 1 | 2 | 0 | 0 | 30 |
| 02 | Newbill, D.J. | g | 9-16 | 4-5 | 4-4 | 2 | 4 | 6 | 3 | 26 | 2 | 2 | 0 | 4 | 39 |
| 33 | Garner, Shep | g | 4-7 | 2-3 | 0-0 | 0 | 0 | 0 | 0 | 10 | 0 | 2 | 0 | 2 | 19 |
| 00 | Banks, Payton | | 0-1 | 0-1 | 0-0 | 0 | 0 | 0 | 0 | 0 | 0 | 0 | 0 | 0 | 4 |
| 01 | Johnson, John | | 6-9 | 1-3 | 4-4 | 0 | 3 | 3 | 3 | 17 | 1 | 0 | 0 | 0 | 25 |
| 13 | Thorpe, Geno | | 1-5 | 0-3 | 4-4 | 2 | 1 | 3 | 1 | 6 | 2 | 2 | 1 | 2 | 28 |
| 32 | Dickerson, Jordan | | 0-3 | 0-0 | 1-2 | 1 | 1 | 2 | 1 | 1 | 0 | 1 | 0 | 0 | 10 |
| 44 | Moore, Julian | | 0-1 | 0-0 | 0-0 | 0 | 0 | 0 | 0 | 0 | 0 | 0 | 0 | 0 | 1 |
| | Team | | | | | 2 | 3 | 5 | | | | 2 | | | |
| | Totals | | 26-57 | 7-21 | 13-17 | 13 | 24 | 37 | 17 | 72 | 7 | 12 | 4 | 9 | 200 |
| 3FG FT | % 1st Half: 9-29 31.0% % 1st Half: 3-12 25.0% % 1st Half: 7-9 77.8% rnell 71 • 2-3 | 6 2n | half: 4 | -28 60.7 -9 44.4 -8 75.0 | 1% Gar | ne: | 6-57 7-21 3-17 | 33 | .3% | | | | | | Deadbal tebound 2 |
| | | | Total | 3-Ptr | | Ret | ounc | İs | | | | | | | |
| | Plaver | | FG-FGA | FG-FGA | FT-FTA | Off | Def 1 | rotl | PF | TP | Α | TO | Blk | Sti | Min |
| 00 | Onuorah, David | f | 0-1 | 0-0 | 0-0 | 0 | 5 | 5 | 4 | 0 | 0 | 0 | 1 | 0 | 20 |
| 32 | Miller, Shonn | f | 7-12 | 1-3 | 0-0 | 1 | 2 | 3 | 2 | 15 | 0 | 3 | 2 | 2 | 34 |
| ns | Hatter, Robert | q | 4-12 | 4-8 | 5-5 | 0 | 2 | 2 | 0 | 17 | 1 | 1 | 0 | 0 | 30 |
| 13 | Cherry, Devin | q | 4-11 | 1-6 | 2-3 | 0 | 7 | 7 | 1 | 11 | 6 | 3 | 0 | 0 | 36 |
| 23 | Cancer, Galal | 9 | 2-7 | 1-2 | 12-12 | 2 | 1 | 3 | 2 | 17 | 2 | 2 | 0 | 2 | 36 |
| 01 | Smith, Darryl | , | 0-0 | 0-0 | 0-0 | 0 | 0 | 0 | 0 | 0 | 0 | 1 | 0 | 0 | 0 |
| 04 | LaMore, Dave | | 3-6 | 0-0 | 0-0 | 3 | 1 | 4 | 2 | 6 | 0 | 1 | 1 | 0 | 15 |
| 12 | Abdur-Ra'oof, Jordan | | 0-0 | 0-0 | 0-0 | 0 | 0 | 0 | 0 | 0 | 0 | 0 | 0 | 0 | 1 |
| 20 | Bathurst, Wil | | 0-0 | 0-0 | 0-0 | 0 | 0 | 0 | 0 | ō | 0 | 0 | 0 | 0 | 2 |
| 25 | Fallas, JoJo | | 1-2 | 1-2 | 2-2 | 1 | 1 | 2 | 1 | 5 | 1 | 0 | 0 | 0 | 16 |
| 35 | Tomic, Ned | | 0-1 | 0-0 | 0-0 | 0 | 0 | 0 | 2 | Ö | 0 | 1 | 0 | Ö | 7 |
| 50 | Giddens, Deion | | 0-0 | 0-0 | 0-0 | 0 | 0 | 0 | 0 | 0 | 0 | 0 | 0 | 0 | 3 |
| | Team | | | | | 1 | 1 | 2 | | | | 1 | | | |
| | Totals | | 21-52 | 8-21 | 21-22 | 8 | 20 | 28 | 14 | 71 | 10 | 13 | 4 | 4 | 200 |
| 3FG FT Offic Tech | % 1st Half: 13-30 43.3% % 1st Half: 5-11 45.5% % 1st Half: 6-6 100.0 ials: Tony Greene, John Hamical fouls: Penn State-Non Indance: | 2ni 2ni 2ni | half: 3 half: 15 , Kelly Se | If | 0% Gar | ne: 2 ne: 1 ne: 2 | | 38 | .4% .1% .5% | | | | | | Deadbal tebound 0 |
| Coo | re by periods | 1st | 2nd Te | otal | | | | | In | 0 | ar . | 2nd | | est | |
| | n State | 28 | | 72 | | | Points | | Paint | T/ | | ∠na Chanc | | | Bench |
| Con | | 37 | | 71 | | | PSU | | 30 | 1 | 0 | 17 | | 4 | 24 |
| -011 | PLIT | 57 | J | | | | LUR | | 14 | 1 | | 9 | | 2 | 11 |

Charleston, S.C. (AP) - D.J. Newbill had 26 points including the driving layup as the buzzer sounded to lift Penn State to a 72-71 victory over Cornell at the Charleston Classic on Friday night.

Last FG - PSU 2nd-00:00, COR 2nd-00:44. Largest lead - PSU by 2 1st-17:38, COR by 13 1st-05:11. PSU led for 00:07. COR led for 32:39. Game was tied for 07:10.

The Big Red (2-3) were up 71-70 with four seconds left but threw the inbounds pass into the backcourt to beat the five-second clock. Geno Thorpe picked it up and passed to Newbill on the left side. Newbill dribbled the baseline and went up for the winning shot before time ran out.

It was the first lead for Penn State (3-1) since going up 4-2 less than three minutes into the game.

John Johnson had 17 points, including a high arcing 3-pointer with 4.5 seconds left that drew the Nittany Lions to 71-70.

Galal Cancer and Robert Hatter had 17 points each for Cornell, which faces Drexel for seventh place game Sunday.

It was a dramatic change of fortune for the Nittany Lions in Charleston. They rallied from 17 points down against Charlotte on Thursday night only to fall 106-97 in double overtime.

POSTGAME NOTES

- Penn State trailed by as many as 13 before erasing an 11-point second-half deficit to earn the win with a buzzer-beating layup from D.J. Newbill.
- The 13-point deficit is the largest comeback for a win since the Nittany Lions overcame a 13-point disadvantage to defeat Indiana on the road, 66-65, Feb. 12, 2014.
- Penn State led for all of:07 in the entire contest. The game-winning bucket was its first advantage since the 17:38 mark in the first half.
- The game featured seven ties and three lead changes. Cornell led for 32:39 of the game
- Penn State moves to 6-5 all-time against the Big Red, while head coach Patrick Chambers moves to 3-0 against Cornell in his career at both Penn State and Boston University.
- With 26 points, D.J. Newbill recorded his second-consecutive 20-plus point outing this season and 22nd of his career.
- Newbill tallied 15 first-half points going 3-3 from 3-point range and 4-8 from the field. He finished the evening 4-5 from the 3-point line.
- John Johnson set a season-high mark with 17 points, shooting 6-9 from the field and 4-4 from the free-throw line.
- Thirteen of Johnson's 17 points came in the second half, including a 3-pointer with:04 on the clock to make it a one-point game, 71-70
- Shep Garner put up double-figure scoring (10) for the fourth consecutive game of his career.
- With two steals, his final steal of the evening led to Newbill's game-winning buzzer-beater.

Game 5: Penn State 72, Cornell 71

Nov. 23, 2014 @ Charleston Classic, TD Arena (Charleston, S.C.)

| | Player | | Total | FC FCA | FT-FTA | 066 1 | D-6 | T-4 | DE. | TP | | то | DII. | CH | Min |
|--|---|---|---|--|--|---|--|--|---|-----------------------------------|---------------------------------------|---------------------------------|---------------------------------|---|---|
| 00 | Clark, Darion | f | 2-8 | 0-0 | 2-5 | 5 | 3 | 8 | 1 | 6 | 1 | 3 | 0 | 0 | 29 |
| 32 | Jovanovic, Nikola | f | 3-7 | 0-1 | 3-5 | 3 | 4 | 7 | 3 | 9 | 0 | 3 | 3 | 0 | 25 |
| 01 | Reinhardt, Katin | | 4-15 | 4-10 | 2-2 | 0 | 3 | 3 | 2 | 14 | 4 | 2 | 0 | 0 | 35 |
| 11 | McLaughlin, Jordan | 9 | 4-13 | 2-4 | 2-4 | 3 | 3 | 6 | 0 | 12 | 4 | 3 | 0 | 3 | 34 |
| 30 | Stewart, Elijah | 9 | 2-7 | 1-6 | 0-0 | 0 | 2 | 2 | 1 | 5 | 1 | 0 | 1 | 1 | 26 |
| 12 | Jacobs, Julian | 9 | 1-3 | 0-1 | 0-0 | 2 | 1 | 3 | 3 | 2 | 0 | 1 | 1 | 0 | 20 |
| 14 | Gavrilovic, Strahini | | 2-10 | 0-1 | 9-10 | 6 | 4 | 10 | 4 | 13 | 1 | 0 | 0 | 2 | 21 |
| 24 | Marquetti, Malik | | 0-4 | 0-0 | 0-1 | 2 | 0 | 2 | 0 | 0 | 0 | 1 | 0 | 1 | 10 |
| 24 | Team | | 0-4 | 0-0 | 0-1 | 8 | 2 | 10 | U | U | U | 1 | U | 1 | 10 |
| _ | Totals | _ | 18-66 | 7-22 | 18-27 | | 22 | | 14 | 61 | 11 | 13 | 5 | 7 | 200 |
| 3FC | 6 % 1st Half: 3-10 30.0% | 2nd | I half: 8- I half: 4- I half: 11 | 12 33.3 | % Gan | ne: 1: ne: 7 ne: 1: | 7-22 8-27 | 31 66 | .8% | | | | | | Deadball tebounds 5 |
| | | | | | FT-FTA | | | | | | ١. | | | | |
| 22 | Player | | | | | | | | | TP 8 | | TO | | Stl | |
| 05 | Jack, Donovon | f | 4-8 | 0-2 | 0-0 | 3 | 5 | 8 | 3 | | 0 | 2 | 2 | 1 | 23 |
| 10 | Taylor, Brandon Travis, Ross | f | 2-8 | 1-6 0-1 | 0-2 | 0 | 2 | 6 | 4 | 5 | 2 | 4 | 1 | 0 | 26 |
| | | | 3-8 | | | | | | | | | | | | |
| | | f | | | 0-0 | 1 | | | | | | 2 | 1 | 0 | 27 |
| 02 | Newbill, D.J. | 9 | 8-17 | 2-4 | 4-4 | 2 | 2 | 4 | 4 | 22 | 4 | 2 | 0 | 1 | 39 |
| 02 | Newbill, D.J. Garner, Shep | | 8-17 4-7 | 2-4 4-6 | 4-4 1-2 | 2 | 2 | 4 | 4 | 22 | 4 | 2 | 0 | 1 | 39 32 |
| 02 33 00 | Newbill, D.J. Garner, Shep Banks, Payton | 9 | 8-17 4-7 0-2 | 2-4 4-6 0-2 | 4-4 1-2 0-0 | 0 0 | 1 0 | 4 1 0 | 1 | 22 13 0 | 4 2 0 | 1 0 | 0 | 0 0 | 39 32 3 |
| 02 33 00 01 | Newbill, D.J. Garner, Shep Banks, Payton Johnson, John | 9 | 8-17 4-7 0-2 0-1 | 2-4 4-6 0-2 0-0 | 4-4 1-2 0-0 0-0 | 0 0 1 | 2 1 0 1 | 4 1 0 2 | 4 1 1 | 22 13 0 0 | 4 2 0 0 | 2 1 0 2 | 0 0 0 | 0 0 1 | 39 32 3 15 |
| 02 33 00 01 13 | Newbill, D.J. Garner, Shep Banks, Payton Johnson, John Thorpe, Geno | 9 | 8-17 4-7 0-2 0-1 3-7 | 2-4 4-6 0-2 0-0 0-1 | 4-4 1-2 0-0 0-0 0-0 | 2 0 0 1 3 | 2 1 0 1 | 4 1 0 2 4 | 4 1 1 1 2 | 22 13 0 0 6 | 4 2 0 0 2 | 2 1 0 2 | 0 0 0 0 | 1 0 0 1 | 39 32 3 15 21 |
| 02 33 00 01 13 32 | Newbill, D.J. Garner, Shep Banks, Payton Johnson, John Thorpe, Geno Dickerson, Jordan | 9 | 8-17 4-7 0-2 0-1 3-7 1-1 | 2-4 4-6 0-2 0-0 0-1 0-0 | 4-4 1-2 0-0 0-0 0-0 1-2 | 2 0 0 1 3 | 2 1 0 1 1 1 1 | 4 1 0 2 4 1 | 4 1 1 2 3 | 22 13 0 0 6 3 | 4 2 0 0 2 0 | 2 1 0 2 1 | 0 0 0 0 0 | 1 0 0 1 0 | 39 32 3 15 21 |
| 02 33 00 01 13 32 | Newbill, D.J. Garner, Shep Banks, Payton Johnson, John Thorpe, Geno Dickerson, Jordan Moore, Julian | 9 | 8-17 4-7 0-2 0-1 3-7 | 2-4 4-6 0-2 0-0 0-1 | 4-4 1-2 0-0 0-0 0-0 | 2 0 0 1 3 0 | 2 1 0 1 1 1 | 4 1 0 2 4 1 0 | 4 1 1 1 2 | 22 13 0 0 6 | 4 2 0 0 2 | 2 1 0 2 | 0 0 0 0 | 1 0 0 1 | 39 32 3 15 21 |
| 02 33 00 01 13 32 | Newbill, D.J. Garner, Shep Banks, Payton Johnson, John Thorpe, Geno Dickerson, Jordan | 9 | 8-17 4-7 0-2 0-1 3-7 1-1 0-0 | 2-4 4-6 0-2 0-0 0-1 0-0 | 4-4 1-2 0-0 0-0 0-0 1-2 0-0 | 2 0 0 1 3 0 0 4 | 2 1 0 1 1 1 1 | 4 1 0 2 4 1 0 9 | 4 1 1 2 3 0 | 22 13 0 0 6 3 0 | 4 2 0 0 2 0 | 2 1 0 2 1 1 | 0 0 0 0 0 | 1 0 0 1 0 0 | 39 32 3 15 21 10 4 |
| 00 01 13 32 44 FC 3FC F | Newbill, D.J. Garner, Shep Banks, Payton Johnson, John Thorpe, Geno Dickerson, Jordan Moore, Julian Team Totals 5 % 1st Half: 13-26 50.0% % 1st Half: 5-13 38.5% % 1st Half: 0-0 0.0% | g g 2nc 2nc 2nc pto | 8-17 4-7 0-2 0-1 3-7 1-1 0-0 25-59 1 half: 12 1 half: 2 1 half: 6-n, Mark W | 2-4 4-6 0-2 0-0 0-1 0-0 0-0 7-22 -33 36.4 -9 22.2 10 60.6 | 4-4 1-2 0-0 0-0 0-0 1-2 0-0 6-10 % Gan | 2 0 0 1 3 0 0 4 | 2 1 0 1 1 0 5 23 | 4 1 0 2 4 1 0 9 37 | 4 1 1 1 2 3 0 | 22 13 0 0 6 3 0 | 4 2 0 0 2 0 | 2 1 0 2 1 | 0 0 0 0 0 0 | 1 0 0 1 0 0 0 | 39 32 3 15 21 10 4 |
| 02 33 00 01 13 32 44 FC 3FC FT | Newbill, D.J. Garner, Shep Banks, Payton Johnson, John Thorpe, Geno Dickerson, Jordan Moore, Julian Team Totals % 1st Half: 13-26 50.0% % 1st Half: 5-13 38.5% % 1st Half: 6-0 0.0% Laist: Ted Valentine, John Ham | g g 2nc 2nc 2nc pto | 8-17 4-7 0-2 0-1 3-7 1-1 0-0 25-59 1 half: 12 1 half: 2 1 half: 6-n, Mark W | 2-4 4-6 0-2 0-0 0-1 0-0 0-0 7-22 -33 36.4 -9 22.2 10 60.6 | 4-4 1-2 0-0 0-0 0-0 1-2 0-0 6-10 % Gan | 2 0 0 1 3 0 0 4 14 | 2 1 0 1 1 0 5 23 | 4 1 0 2 4 1 0 9 37 | 4 1 1 1 2 3 0 | 22 13 0 0 6 3 0 | 4 2 0 0 2 0 | 2 1 0 2 1 1 | 0 0 0 0 0 0 | 1 0 0 1 0 0 0 | 39 32 3 15 21 10 4 200 Deadball lebounds |
| 02 33 00 01 13 32 44 FC 3FC F | Newbill, D.J. Garner, Shep Banks, Payton Johnson, John Thorpe, Geno Dickerson, Jordan Moore, Julian Totals Totals We 1st Half: 13-26 50.0% % 1st Half: 5-13 85.0% % 1st Half: 5-0 0.0% siak: Ted Valentine, John Ham cancal Tous: USC None. Penn S ndance: 1220 | g g 2nd 2nd 2nd pto itab | 8-17 4-7 0-2 0-1 3-7 1-1 0-0 25-59 3 half: 12 4 half: 2 6 half: 2 1 half: 2 1 half: 2 | 2-4 4-6 0-2 0-0 0-1 0-0 0-0 7-22 -33 36.4 -9 22.2 -10 60.0 | 4-4 1-2 0-0 0-0 0-0 1-2 0-0 6-10 % Gan | 2 0 0 1 3 0 4 14 ne: 2 ne: 6 | 2 1 0 1 1 1 0 5 23 5-59 7-22 5-10 | 4 1 0 2 4 1 0 9 37 37 31 60 | 4 1 1 1 2 3 0 19 2.4% 8% | 22 13 0 0 6 3 0 | 4 2 0 0 2 0 0 10 | 2 1 0 2 1 1 0 | 0 0 0 0 0 0 1 | 1 0 0 1 0 0 0 0 | 39 32 3 15 21 10 4 200 Deadball tebounds |
| 02 33 00 01 13 32 44 FC Sec USO | Newbill, D.J. Garner, Shep Banks, Payton Johnson, John Thorpe, Geno Dickerson, Jordan Moore, Julian Totals Totals We 1st Half: 13-26 50.0% % 1st Half: 5-13 85.0% % 1st Half: 5-0 0.0% siak: Ted Valentine, John Ham cancal Tous: USC None. Penn S ndance: 1220 | g g g 2nd 2nd 2nd pto itab | 8-17 4-7 0-2 0-1 3-7 1-1 0-0 25-59 I half: 12 I half: 6- n, Mark We-None. | 2-4 4-6 0-2 0-0 0-1 0-0 7-22 -33 36.4 -9 22.2 10 60.0 | 4-4 1-2 0-0 0-0 0-0 1-2 0-0 6-10 % Gan | 2 0 0 1 3 0 4 14 ne: 2 ne: 7 | 2 1 0 1 1 0 5 23 | 4 1 0 2 4 1 0 9 37 37 60 | 4 1 1 1 2 3 0 19 2.4% | 22 13 0 0 6 3 0 | 4 2 0 0 2 0 0 10 | 2 1 0 2 1 1 0 | 0 0 0 0 0 0 1 | 1 0 0 1 0 0 0 0 0 | 39 32 3 15 21 10 4 200 Deadball lebounds |

Charleston, S.C. (AP) - If Penn State wanted to close the Charleston Classic with a victory, coach Pat Chambers knew D.J. Newbill would have to make the biggest plays.

Newbill came through with 16 of his 22 points in the second half in the Nittany Lions' 63-61 win over Southern Cal in Sunday's fifth place game. He finished the three games with 83 points to set the tournament scoring mark, surpassing the 78 scored by St. Joseph's Carl Jones in 2011.

Penn State opened 4-1 for the third time in Chambers' four seasons.

After the Trojans (2-3) built a 49-43 lead with just under 10 minutes left, Newbill scored 10 of Penn State's next 13 points in their go-ahead run. His second 3-pointer put the Nittany Lions ahead to stay at 56-54.

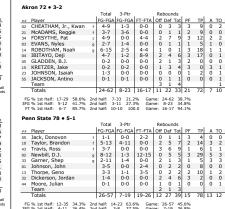
Southern Cal was still within 62-60 on Jordan McLaughlin's foul shot with 1.3 seconds left. But Shep Garner made a foul shot with 0.7 seconds left to provide the final point.

POSTGAME NOTES

- The two wins at the 2014 Charleston Classic mark the first time Penn State has won at least two games at a neutral site tournament since the 2000 ECAC Holiday Classic at Madison Square Garden. The Nittany Lions knocked off Princeton, 65-52, Dec. 26 and Hofstra, 74-71, Dec. 27 before going on to the NCAA Sweet 16 that season.
- The Nittany Lions limited the Trojans to 27.3 percent from the field marking the second time this season Penn State has held a team to less than 30 percent from the field.
- PSU matched a season-high mark with seven team 3-pointers, marking the second-consecutive game the Nittany Lions have reached the mark.
- The Nittany Lions did not attempt a free-throw until the 7:57 mark of the second half. USC had a 22-0 advantage in free-throw attempts to that point and finished with a 27-10 margin.
- With 83 points across all three games of the Charleston Classic, D.J. Newbill now holds the scoring record for the most points in tournament history. The previous record was held by Saint Joseph's Carl Jones (2011) with 78 points.
- Newbill averaged 27.7 points, 6.0 rebounds, 2.3 assists and 2.3 steals over the last three games, while shooting 50 percent from 3-point range, 47 percent from the field and 85 percent from the free-throw line.
- Shep Garner registered 12 points in the first half, shooting 4-5 from both the field and 3-point range. He concluded the night ranked second on the team in scoring with 13 points.

Game 6: Penn State 78, Akron 72

Nov. 25, 2014 @ Bryce Jordan Center, University Park, Pa.



Officials: Brian Dorsey, Chris Beaver, Glenn Mayborg echnical fouls: Akron-JOHNSON, Isaiah. Penn State-Thorpe, Geno.

| 1st | 2nd | Total | | In | Off | 2nd | Fast | |
|-----|-----|----------------|-----------------|--------------------------|--------------------------------|---------------------------------------|--|---|
| 45 | 27 | 72 | | | | | Break | Ben 19 |
| 32 | 46 | 78 | | | 7 | 6 | 15 | 20 |
| | 45 | 45 27 32 46 | 45 27 72 | 45 27 72 Points AKRON | 45 27 72 Points Paint AKRON 22 | 45 27 72 Points Paint T/O AKRON 22 14 | 45 27 72 Points Paint T/O Chance AKRON 22 14 11 | 45 27 72 Points Paint T/O Chance Break AKRON 22 14 11 5 |

UNIVERSITY PARK, Pa. (AP) -- Patrick Chambers made it clear to his Penn State players that their first 20 minutes of play against Akron Tuesday night were not acceptable.

His players made it clear in the second half that they heard him. D.J. Newbill scored 29 points, Penn State outscored Akron by 19 points in the second half and the Nittany Lions defeated the Zips 78-72.

Brandon Taylor was 4 of 11 from 3-point range and added 14 for the Lions, who trailed 45-32 at the half. Geno Thorpe scored 10 points. Penn State (5-1) opened the second half by holding Akron (3-2) scoreless for 6:19 and built a 47-45 lead off a 15-0 run.

Deji Ibitayo scored 17 points and Noah Robotham 16 for the Zips, but Akron's second-half shooting woes opened the door for the Nittany Lions.

The Zips, who shot 58.6 percent from the field in the first half, went 6 of 29 in the second (21.2 percent). Penn State was 14 of 22 and shot 45.6 percent overall.

The Lions also got four blocked shots from Jordan Dickerson and three more from Taylor as Penn State increased its pressure on Akron around the rim.

- Penn State trailed 45-32 at the half, but came out of the break scoring 16 unanswered points and took a 48-45 lead with 13:55 left in regulation
- The game featured three ties and three lead changes with Penn State taking the lead for good with 8:56 to play (56-54).
- After allowing Akron to shoot 17-of-29 (58.6 percent) in the first half, the Nittany Lions held the Zips to 7-of-33 (21.2 percent) shooting in the second half.
- The Nittany Lions have battled back from deficits of 14 (Akron), 6 (Southern California) and 13 (Cornell) in its three-game winning streak.
- Penn State had a 46-27 advantage in the second half. The Lions are outscoring opponents 236-191 (+45) in the second frame through six games this season, opposed to being outscored 198-194 (-4) in the first period.
- Penn State improved to 5-2 all-time against Akron and 3-0 in games played at home.
- With a game-high 29 points, D.J. Newbill moved into 17th place on Penn State's career scoring list with 1,255 points.
- Newbill posted his fourth-consecutive 20-plus scoring outing and 24th of his career.
- Brandon Taylor had 14 pts, third double-figure scoring game of season.
- Four of Taylor's five field goals were from 3-point range.
- With nine rebounds, Travis moved into 13th place on Penn State's alltime rebounding list with 650 for his career.
- Dickerson posted a career-high tying six rebounds ... He also totaled a season-high four blocks, one off his career high.

Game 7: Penn State 88, Bucknell 80

Nov. 28, 2014 @ Sojka Pavilion (Lewisburg, Pa.)

| Рe | nn State 88 • 6-1 | | | | | | | | | | | | | | |
|---|--|--------|--|---|--|---|--|--|----------------------------|---|---|--|---------------------------------|--|---|
| | | | Total | 3-Ptr | | | ooun | | | | | | | | |
| | Player | | FG-FGA | FG-FGA | FT-FTA | Off | Def | Tot | PF | TP | A | TO | Blk | Stl | Min |
| 05 | Jack, Donovon | f | 2-4 | 0-1 | 1-2 | 2 | 1 | 3 | 5 | 5 | 0 | 0 | 0 | 1 | 19 |
| 10 | Taylor, Brandon | f | 5-11 | 1-3 | 1-2 | 4 | 4 | 8 | 3 | 12 | 1 | 2 | 3 | 2 | 34 |
| 43 | Travis, Ross | f | 6-7 | 2-3 | 0-0 | 0 | 5 | 5 | 4 | 14 | 0 | 3 | 0 | 0 | 23 |
| 02 | Newbill, D.J. | 9 | 9-17 | 1-2 | 9-12 | 1 | | 6 | 1 | 28 | 2 | 3 | 0 | 1 | 36 |
| 33 | Garner, Shep | 9 | 3-4 | 2-3 | 0-0 | 0 | 1 | 1 | 2 | 8 | 2 | 1 | 0 | 0 | 22 |
| 01 | Johnson, John | | 1-3 | 1-2 | 4-4 | 0 | 2 | 2 | 1 | 7 | 1 | 0 | 0 | 1 | 22 |
| 13 | Thorpe, Geno | | 3-7 | 1-1 | 5-6 | 2 | 2 | 4 | 3 | 12 | 0 | 1 | 0 | 0 | 30 |
| 32 | Dickerson, Jordan | | 0-0 | 0-0 | 0-0 | 0 | 2 | 2 | 3 | 0 | 0 | 2 | 1 | 0 | 7 |
| 44 | Moore, Julian | | 1-1 | 0-0 | 0-0 | 0 | 0 | 0 | 1 | 2 | 0 | 1 | 0 | 1 | - 7 |
| | Team | | | | | 0 | 1 | 1 | | | | | | | |
| | Totals | | 30-54 | 8-15 | 20-26 | 9 | 23 | 32 | 23 | 88 | 6 | 13 | 4 | 6 | 200 |
| 3FC FT | 6 % 1st Half: 15-28 53.6% 6 % 1st Half: 6-7 85.7% 7 % 1st Half: 3-4 75.0% cknell 80 • 2-5 | 2nd | I half: 2 I half: 17 | -8 25.0 -22 77.3 | | ne: 2 | 8-15 10-26 | | .3% | | | | | R | ebou 2 |
| 3FC FT | 6 % 1st Half: 6-7 85.7% ↑ % 1st Half: 3-4 75.0% cknell 80 • 2-5 | 2nd | half: 17 | -22 77.3 3-Ptr | 1% Gan | ne: 2 | 0-26 ooun | 76 ds | .9% | | | | | | 2 |
| 3FC FT | % 1st Half: 6-7 85.7% 7% 1st Half: 3-4 75.0% cknell 80 • 2-5 | 2nd | Total | -22 77.3 3-Ptr FG-FGA | % Gan | Ret Off | 0-26 ooun Def | ds Tot | .9% PF | TP | | то | Blk | Sti | 2 Mir |
| Bu | % 1st Half: 6-7 % 1st Half: 3-4 cknell 80 ◆ 2-5 Player Hoffman, Dom | 2nd | Total FG-FGA 2-6 | 3-Ptr FG-FGA 0-0 | FT-FTA | Ret Off | ooun Def 4 | ds Tot | .9% PF 2 | 5 | 3 | 3 | 2 | Stl 0 | Mii 2 |
| Bu | % 1st Half: 6-7 85.7% 75.0% cknell 80 • 2-5 Player Hoffman, Dom Foulland, Nana | 2nd | Total FG-FGA 2-6 5-7 | 3-Ptr FG-FGA 0-0 0-0 | FT-FTA 1-2 4-8 | Ret Off 1 | 0-26 00un Def 4 | ds Tot 5 | .9% PF 2 2 | 5 14 | 3 | 3 | 2 | Stl 0 | Mir 23 |
| 3F0 F1 Bu 50 | % 1st Half: 6-7 85.7% % 1st Half: 3-4 75.0% cknell 80 • 2-5 Player Hoffman, Dom Foulland, Nana Azzinaro, John | f c | Total FG-FGA 2-6 5-7 6-11 | 3-Ptr FG-FGA 0-0 0-0 4-7 | FT-FTA 1-2 4-8 2-2 | Ret Off 1 1 0 | 0-26 00un Def 4 1 | ds Tot 5 2 | PF 2 2 3 | 5 14 18 | 3 0 2 | 0 2 | 2 2 0 | Stl 0 1 0 | Mir 23 26 34 |
| 3F0 F1 Bu 50 20 | 6 % 1st Half: 6-7 85.7% 75.0% cknell 80 • 2-5 Player Hoffman, Dom Foulland, Nana Azzinaro, John Hass, Chris | f c | Total FG-FGA 2-6 5-7 6-11 5-11 | 3-Ptr FG-FGA 0-0 0-0 4-7 3-4 | FT-FTA 1-2 4-8 2-2 1-1 | Ret Off 1 1 0 0 | 00-26 00un Def 4 1 2 | ds Tot 5 2 2 | PF 2 2 3 4 | 5 14 18 14 | 3 0 2 2 | 3 0 2 2 | 2 2 0 0 | Stl 0 1 0 2 | Mir 23 26 34 29 |
| 3F0 F1 Bu 50 20 05 14 32 | 96 1st Half: 6-7 85.7% 96 1st Half: 3-4 75.0% cknell 80 • 2-5 Player Hoffman, Dom Foulland, Nana Azzinaro, John Hass, Chris Frazier, Ryan | f c | Total FG-FGA 2-6 5-7 6-11 5-11 2-2 | 3-Ptr FG-FGA 0-0 0-0 4-7 3-4 1-1 | FT-FTA 1-2 4-8 2-2 1-1 4-4 | Ret Off 1 1 0 0 | 0-26 00un Def 4 1 2 1 | ds Tot 5 2 1 | PF 2 2 3 4 4 | 5 14 18 14 9 | 3 0 2 2 2 | 3 0 2 2 3 | 2 0 0 | Sti 0 1 0 2 | Min 2: 26 34 29 1: |
| 3F0 F1 Bu 50 20 05 14 32 00 | 96 1st Half: 6-7 85.7% (96 1st Half: 3-4 75.0% cknell 80 • 2-5 Player Hoffman, Dom Foulland, Nana Azzinaro, John Hass, Chris Frazier, Ryan MacLeay, D.J. | f c q | Total FG-FGA 2-6 5-7 6-11 5-11 2-2 1-3 | 3-Ptr FG-FGA 0-0 0-0 4-7 3-4 1-1 0-0 | FT-FTA 1-2 4-8 2-2 1-1 4-4 0-0 | Ret Off 1 0 0 0 0 0 | 00-26 00un Def 4 1 2 1 0 2 | ds Tot 5 2 2 1 0 | PF 2 2 3 4 4 2 | 5 14 18 14 9 | 3 0 2 2 2 2 | 3 0 2 2 3 0 | 2 0 0 0 | Stl 0 1 0 2 0 0 0 | Mir 23 26 34 29 17 |
| 3F0 F1 Bu 50 20 05 14 32 | 98 1st Half: 6-7 85.7% 96 1st Half: 3-4 75.0% cknell 80 • 2-5 Player Hoffman, Dom Foulland, Nana Azzinaro, John Hass, Chris Frazier, Ryan MacLeay, D.J. Brown, Stephen | f c q | Total FG-FGA 2-6 5-7 6-11 5-11 2-2 1-3 0-0 | 3-Ptr FG-FGA 0-0 0-0 4-7 3-4 1-1 0-0 0-0 | FT-FTA 1-2 4-8 2-2 1-1 4-4 0-0 0-0 | Ret Off 1 1 0 0 0 | 00-26 00un Def 4 1 2 1 0 2 | ds Tot 5 2 1 0 2 | PF 2 2 3 4 4 2 2 2 | 5 14 18 14 9 2 0 | 3 0 2 2 2 2 1 0 | 3 0 2 2 3 0 0 | 2 0 0 0 0 | Stl 0 1 0 2 0 0 0 0 | Min 2: 26 34 29 11: 8 |
| 3F0 F1 Bu 50 20 05 14 32 00 02 03 | 96 1st Half: 6-7 85.7% 96 1st Half: 3-4 75.0% cknell 80 • 2-5 Player Hoffman, Dom Foulland, Nana Azzinaro, John Hass, Chris Frazier, Ryan MacLeay, D.J. Brown, Stephen Kaspar, Steven | f c q | Total FG-FGA 2-6 5-7 6-11 5-11 2-2 1-3 0-0 0-2 | 3-Ptr FG-FGA 0-0 0-0 4-7 3-4 1-1 0-0 0-0 0-0 | FT-FTA 1-2 4-8 2-2 1-1 4-4 0-0 0-0 0-1 | Ret Off 1 0 0 0 0 0 1 | 00un Def 4 1 2 1 0 2 | ds Tot 5 2 2 1 0 2 0 | PF 2 2 3 4 4 2 2 1 | 5 14 18 14 9 2 0 | 3 0 2 2 2 1 0 2 | 3 0 2 2 3 0 0 | 2 0 0 0 0 0 | Stl 0 1 0 2 0 0 0 1 1 | 2 2 2 3 2 1 1 |
| ## 50 20 05 14 32 00 02 03 12 | "% ist Hall". 6-7 85.7% "ist Hall". 3-7 75.0% cknell 80 • 2-5 Player Hoffman, Dom Foulland, Nana Azzinaro, John Hass, Chris Frazier, Ryan MacLeay, D.J. Brown, Stephen Kaspar, Steven Show, J.C. | f c q | Total FG-FGA 2-6 5-7 6-11 5-11 2-2 1-3 0-0 0-2 3-5 | 3-Ptr FG-FGA 0-0 0-0 4-7 3-4 1-1 0-0 0-0 0-0 2-4 | FT-FTA 1-2 4-8 2-2 1-1 4-4 0-0 0-1 2-2 | Ret Off 1 0 0 0 0 0 | 00un Def 4 1 2 1 0 2 0 | ds Tot 5 2 2 1 0 2 0 1 1 | PF 2 2 3 4 4 2 2 1 1 | 5 14 18 14 9 2 0 0 | 3 0 2 2 2 1 0 2 3 | 3 0 2 2 3 0 0 1 2 | 2 0 0 0 0 0 | Sti 0 1 0 2 0 0 0 | 2 2 3 2 1 1 2 1 |
| ## 50 20 05 14 32 00 02 03 12 22 | , % ist Half: 6-7 85.7% ist Half: 3-7 85.7% ist Half: 3-7 75.0% cknell 80 • 2-5 Player Hoffman, Dom Foulland, Nana Azzinaro, John Hass, Chris Frazier, Ryam MacLeay, D.J. Brown, Stephen Kaspar, Steven Show, J.C. Starkey, Cory | f c q | Total FG-FGA 2-6 5-7 6-11 5-11 2-2 1-3 0-0 0-2 3-5 1-4 | 3-Ptr FG-FGA 0-0 0-0 4-7 3-4 1-1 0-0 0-0 0-0 2-4 0-0 | FT-FTA 1-2 4-8 2-2 1-1 4-4 0-0 0-1 2-2 4-4 | Ret Off 1 0 0 0 0 1 0 2 | 00-26 00-26 00-26 4 1 2 1 0 2 0 0 0 1 6 | ds Tot 5 2 2 1 0 2 0 1 1 8 | PF 2 2 3 4 4 2 2 1 1 3 | 5 14 18 14 9 2 0 0 10 6 | 3 0 2 2 2 1 0 2 3 | 3 0 2 2 3 0 0 1 2 | 2 0 0 0 0 0 0 | Stil 0 1 2 0 0 0 1 0 0 0 | 200 Min 200 200 200 200 100 100 100 100 100 100 |
| ## 50 20 05 14 32 00 02 03 12 | , % ist Half: 6-7 85.7% (% ist Half: 3-7 5.0% cknell 80 • 2-5 Player Hoffman, Dom Foulland, Nana Azzinaro, John MacLeay, D.1 Brown, Stephen Kaspar, Steven Show, J.C. Starkey, Cory Oberfield, Ben | f c q | Total FG-FGA 2-6 5-7 6-11 5-11 2-2 1-3 0-0 0-2 3-5 | 3-Ptr FG-FGA 0-0 0-0 4-7 3-4 1-1 0-0 0-0 0-0 2-4 | FT-FTA 1-2 4-8 2-2 1-1 4-4 0-0 0-1 2-2 | Ret Off 1 0 0 0 0 0 1 0 2 | 00-26 00-26 00-26 4 1 2 1 0 2 0 0 1 6 | ds Tot 5 2 2 1 0 2 0 1 1 8 1 | PF 2 2 3 4 4 2 2 1 1 | 5 14 18 14 9 2 0 0 | 3 0 2 2 2 1 0 2 3 | 3 0 2 2 3 0 0 1 2 | 2 0 0 0 0 0 | Sti 0 1 0 2 0 0 0 | 2 2 2 3 2 1 1 |
| ## 50 20 05 14 32 00 02 03 12 22 | , % ist Half: 6-7 85.7% ist Half: 3-7 85.7% ist Half: 3-7 75.0% cknell 80 • 2-5 Player Hoffman, Dom Foulland, Nana Azzinaro, John Hass, Chris Frazier, Ryam MacLeay, D.J. Brown, Stephen Kaspar, Steven Show, J.C. Starkey, Cory | f c q | Total FG-FGA 2-6 5-7 6-11 5-11 2-2 1-3 0-0 0-2 3-5 1-4 1-2 | 3-Ptr FG-FGA 0-0 0-0 4-7 3-4 1-1 0-0 0-0 0-0 2-4 0-0 | FT-FTA 1-2 4-8 2-2 1-1 4-4 0-0 0-1 2-2 4-4 | Ret Off 1 1 0 0 0 0 0 1 0 2 0 2 | 00-26 00-26 00-26 4 1 2 1 0 2 0 0 0 1 6 | ds Tot 5 2 2 1 0 2 0 1 1 8 | PF 2 2 3 4 4 2 2 1 1 3 0 0 | 5 14 18 14 9 2 0 0 10 6 2 | 3 0 2 2 2 1 0 2 3 | 3 0 2 2 3 0 0 1 2 1 | 2 0 0 0 0 0 0 | Stil 0 1 2 0 0 0 1 0 0 0 | 2 2 3 3 2 1 1 1 2 2 1 1 1 1 1 1 1 1 1 1 |

FG % 1st Half: 12-25 48.0% 2nd half: 14-28 50.0% Game: 26-53 49.1% 57 5-8 62.5% 2nd half: 5-8 62.5% Game: 10-16 62.5% FT % 1st Half: 4-7 57.1% 2nd half: 14-17 82.4% Game: 18-24 75.0% Officials: Bill McCarthy, Jeff Janosik, Bernard Clinton Technical fouls: Penn State-None. Bucknell-None. Attendance: 4257 5th largest crowd in Sojka Pavilion history

Score by periods

1st 2nd Total 39 49 88 33 47 80 Last FG - PSU 2nd-01:25, BUCKNELL 2nd-00:08. Largest lead - PSU by 12 1st-06:18, BUCKNELL None. PSU led for 28:57 BUCKNELL led for 00:00. Game, was tied for 00:28.

Lewisburg, Pa. (AP) - D.J. Newbill had 28 points and Penn State pulled away late for an 88-80 victory over Bucknell on Friday. The Nittany Lions (6-1) never trailed but never led by more than 12.

Bucknell (2-5) tied the game once, at 66-all, with 6:19 to play. Penn State answered with a 12-4 run and held steady from there with Newbill scoring six of the Nittany Lions' last 10 points to secure the win.

Ross Travis added 14 points, and Brandon Taylor and Geno Thorpe had 12 apiece. Penn State was 8 of 15 from 3-point range and 30 of 54 from the field.

The Bison used a 16-6 run to pull even late in the second half, but Chris Hass and John Azzinaro turned the ball over on consecutive possessions to halt the momentum.

Haas cut the deficit to 83-78 on a 3-poiner with 1:07 left and the Bison would get no closer. Penn State led 39-33 at halftime, and Newbill scored 21 of his 28 in the second half. Taylor's 3-pointer with 6:18 left in the first half gave Penn State its largest lead at 31-19. The Bison answered with nine straight points.

POSTGAME NOTES

- With the 88-80 win on the road at Bucknell, Penn State improves to 6-1on the year, marking the second consecutive year PSU has opened the year with a 6-1 mark under head coach Patrick Chambers.
- The Nittany Lions are 3-1 away from the Bryce Jordan Center and 1-0 after their first true road game. The team has won their first true away game in each of the last two seasons.
- · The win also extends the current Nittany Lion winning streak to four straight, marking the third consecutive season PSU has put together a four-game winning streak.
- The Nittany Lions went 30-54 from the field for a season-high 56 percent mark in the win. Penn State also made 20 of 26 attempts from the free throw line for a season-high 77 percent from the charity stripe.
- In the first half alone, Penn State shot 86 percent from the 3-point line, nailing six three's, while also shooting 54 percent from the field in the opening half.
- Penn State made eight 3-pointers for a season-high mark during requlation games. Eight treys also marks the fourth-consecutive game the Nittany Lions have netted at least seven 3's. Penn State finished the night 8-15 (53%) from 3-point range marking the first time PSU has shot 50 percent from three since 2/27/13 against Michigan (10-20, 50%).
- · Ross Travis set a season-high in scoring with 14 points, finishing the evening 6-7 from the field. He reached the mark early in the first half with 12 points, shooting 5-5 from the field and 2-2 from three-point range heading into the intermission.
- D.J. Newbill had a game-high 28 points for his fifth-consecutive 20-plus scoring outing and 25th of his career.
- With 1,283 career points, Newbill moves up to No. 16 on the Penn State all-time scoring list, passing Dan Earl (1993-99). He needs just five more points to match Calvin Booth (1995-1999) for No. 15th all-time.

Game 8: Penn State 61, Virginia Tech 58

Dec. 3, 2014 @ Bryce Jordan Center (University Park, Pa.)

| Vir | ginia Tech 58 • 4-3 | | | | | | | | | | | | | | |
|-----|-------------------------|-----|----------|----------|--------|-------|-------|-----|-----|----|----|----|-----|-----|--------|
| | | | Total | 3-Ptr | | | ooun | ds | | | | | | | |
| | Player | | FG-FGA | FG-FGA | FT-FTA | Off | Def | Tot | PF | TP | A | TO | Blk | Stl | Min |
| 00 | Shane Henry | f | 2-5 | 0-0 | 0-0 | 1 | 2 | 3 | 1 | 4 | 0 | 0 | 0 | 1 | 8 |
| 13 | Ahmed Hill | f | 2-8 | 1-3 | 1-2 | 1 | 8 | 9 | 4 | 6 | 2 | 2 | 0 | 0 | 34 |
| 01 | Malik Muller | q | 0-5 | 0-1 | 0-0 | 0 | 2 | 2 | 3 | 0 | 2 | 0 | 0 | 1 | 16 |
| 10 | Justin Bibbs | g | 5-12 | 3-5 | 3-5 | 1 | 4 | 5 | 5 | 16 | 1 | 0 | 0 | 2 | 37 |
| 11 | Devin Wilson | g | 1-6 | 0-1 | 0-0 | 2 | 2 | 4 | 2 | 2 | 3 | 3 | 0 | 3 | 28 |
| 02 | Joey van Zegeren | | 9-14 | 0-0 | 0-7 | 4 | 6 | 10 | 5 | 18 | 0 | 2 | 0 | 1 | 22 |
| 03 | Adam Smith | | 2-8 | 0-4 | 0-0 | 0 | 0 | 0 | 2 | 4 | 1 | 0 | 0 | 0 | 30 |
| 21 | Satchel Pierce | | 1-3 | 0-0 | 0-0 | 0 | 1 | 1 | 2 | 2 | 0 | 1 | 1 | 0 | 8 |
| 23 | Jalen Hudson | | 3-4 | 0-0 | 0-0 | 0 | 0 | 0 | 0 | 6 | 2 | 0 | 0 | 0 | 15 |
| 25 | Will Johnston | | 0-0 | 0-0 | 0-0 | 0 | 0 | 0 | 1 | 0 | 0 | 0 | 0 | 0 | 2 |
| | Team | | | | | 3 | 1 | 4 | | | | | | | |
| | Totals | | 25-65 | 4-14 | 4-14 | 12 | 26 | 38 | 25 | 58 | 11 | 8 | 1 | 8 | 200 |
| FG | % 1st Half: 13-35 37.1% | 2nd | half: 12 | -30 40.0 | 1% Gan | ne: 2 | 25-65 | 38 | .5% | | | | | | Deadba |
| 3FG | | 2nd | | -7 42.9 | | ne: | 4-14 | | .6% | | | | | R | ebound |
| FT | % 1st Half: 0-8 0.0% | 2nd | half: 4 | -6 66.7 | ™ Gan | ne: | 4-14 | 28 | .6% | | | | | | 5,2 |
| Per | nn State 61 • 7-1 | | | | | | | | | | | | | | |
| | | | Total | 3-Ptr | | Rel | houn | ds | | | | | | | |
| | Player | | | | FT-FTA | | Def | | PF | TP | A | то | Blk | Stl | Min |
| 10 | Taylor, Brandon | f | 2-7 | 1-3 | 2-3 | 1 | 6 | 7 | 3 | 7 | 0 | 2 | 2 | 1 | 25 |

| | Player | | FG-FGA | FG-FGA | FT-FTA | Off | Def | Tot | PF | TP | Α | то | Blk | Stl | Min |
|-----|--------------------------|----|--------|-------------------------------|--------|-----|------------------------|-----|-------------------|----|---|----|-----|-----|------------------------|
| 10 | Taylor, Brandon | f | 2-7 | 1-3 | 2-3 | 1 | 6 | 7 | 3 | 7 | 0 | 2 | 2 | 1 | 25 |
| 43 | Travis, Ross | f | 2-6 | 1-4 | 1-5 | 6 | 4 | 10 | 3 | 6 | 0 | 3 | 0 | 0 | 27 |
| 32 | Dickerson, Jordan | с | 1-1 | 0-0 | 0-2 | 2 | 6 | 8 | 2 | 2 | 0 | 2 | 1 | 0 | 16 |
| 02 | Newbill, D.J. | 9 | 6-14 | 1-4 | 5-9 | 1 | 3 | 4 | 1 | 18 | 1 | 2 | 0 | 1 | 37 |
| 33 | Garner, Shep | q | 4-10 | 1-6 | 4-4 | 1 | 1 | 2 | 1 | 13 | 2 | 3 | 0 | 1 | 25 |
| 00 | Banks, Payton | | 0-2 | 0-2 | 0-1 | 1 | 4 | 5 | 1 | 0 | 0 | 0 | 0 | 0 | 12 |
| 01 | Johnson, John | | 2-4 | 0-1 | 1-2 | 0 | 1 | 1 | 2 | 5 | 1 | 1 | 0 | 0 | 23 |
| 05 | Jack, Donovon | | 2-5 | 0-2 | 0-0 | 1 | 6 | 7 | 4 | 4 | 0 | 1 | 0 | 0 | 16 |
| 13 | Thorpe, Geno | | 1-5 | 0-2 | 4-4 | 1 | 1 | 2 | 1 | 6 | 0 | 3 | 0 | 1 | 17 |
| 44 | Moore, Julian | | 0-0 | 0-0 | 0-0 | 0 | 1 | 1 | 0 | 0 | 0 | 0 | 1 | 0 | 2 |
| | Team | | | | | 0 | 0 | 0 | | | | | | | |
| | Totals | | 20-54 | 4-24 | 17-30 | 14 | 33 | 47 | 18 | 61 | 4 | 17 | 4 | 4 | 200 |
| 3FG | % 1st Half: 3-12 25.0% 2 | nd | | -29 37.9 12 8.3 17 47.1 | % Gan | ne: | 20-54 4-24 17-30 | 16 | .0% .7% .7% | | | | | | Deadbai ebound 5 |

| rirginia Tech | 27 | 31 | | Points | Paint | | | |
|--------------------------------|----|----|----|-----------|-------|-----|--------------|-------|
| | | | 58 | | 40 | T/O | Chance 15 | Break |
| Penn State | 30 | 31 | 61 | VT PSU | 30 | 8 | 16 | 9 |
| ast FG - VT 2nd-00:05. PSU 2nd | | 51 | | PSU | | - | - 3 times | |

UNIVERSITY PARK, Pa. (AP) - Patrick Chambers was eager to point out that Penn State's defense played a huge role in the Nittany Lions' 61-58 ACC-Big Ten Challenge victory over Virginia Tech Wednesday night. D.J. Newbill scored 18 points and Shep Garner added 13 for Penn State (7-1), but the Lions crafted a 47-38 edge in rebounding. They were led by 10 from Ross Travis, eight from Jordan Dickerson and seven each from Brandon Taylor and Donovon Jack.

Penn State limited the Hokies (4-3) to 38.5 percent shooting from the field and 28.6 from 3-point range during the back-andforth game in which a 16-2 second-half run turned momentum in Penn State's favor. It was the fourth one-possession game Penn State has played this season.

Joey van Zegeren scored 18 points for the Hokies and Justin Bibbs added 16. But Tech hit only 4 of 14 free throws and 4 of 14 3-pointers. The Hokies (4-3) led by as many as eight points early in the second half but Penn State's Newbill scored 13 second-half points after a 1-of-5 first-half shooting performance.

POSTGAME NOTES

- The Penn State victory extends the Nittany Lions winning streak to five in a row, putting PSU out to its best start (7-1) under head coach Patrick Chambers and for the program since the 2008-09 campaign.
- · Eight different Nittany Lions contributed at least two points in the win, led by D.J. Newbill and Shep Garner, who each recorded double figure scoring.
- · Powered by a 16-2 run in the second half, Penn State came from behind by as many eight, marking the fourth time this season the Nittany Lions have come back from down by more than six to win (14 vs. Akron, 6 vs. USC and 13 vs. Cornell).
- · Penn State trailed by as many as seven in the first half (17-10, 10:38), before closing out the opening frame with nine unanswered points to enter the intermission with a three-point lead, 30-27.
- · Penn State out-rebounded Virginia Tech 47-38, posting a season-high mark on the boards and the most since Dec. 7, 2013 vs. Marshall.
- · Penn State wore its throwback uniform for the second time this season, improving to 2-0. The pink and black jerseys honor the original schools colors of the University, which were established in 1887.
- Penn State moves to 6-8 in its 14th Challenge appearance, winning its first since 2011.
- With 1,301 career points, Newbill moves into the No. 15 spot on the Penn State all-time scoring list. He needs nine more points to match John Amaechi (1,310: 1993-95) for No. 14 and for the record among players to spend just three years of action at Penn State.

Game 9: Penn State 73, Marshall 69

Penn State 73 • 8-1

Dec. 6, 2014 @ Henderson Center (Huntington, W. Va.)

| | | | Total | 3-Ptr | | | oun | | | | | | | | |
|--|--|------------------|--|---|---|--|---|---|---|---|---|--------------------------------------|--------------------------------------|---|---|
| | Player | | FG-FGA | FG-FGA | FT-FTA | Off | | | | TP | Α | | Blk | | Min |
| 10 | Taylor, Brandon | f | 7-16 | 3-9 | 0-1 | 0 | 4 | 4 | 3 | 17 | 1 | 4 | 0 | 2 | 33 |
| 43 | Travis, Ross | f | 1-4 | 0-1 | 1-2 | 1 | 8 | 9 | 5 | 3 | 0 | 0 | 0 | 0 | 23 |
| 32 | Dickerson, Jordan | с | 0-1 | 0-1 | 1-2 | 1 | 1 | 2 | 4 | 1 | 0 | 0 | 0 | 0 | 17 |
| 02 | Newbill, D.J. | q | 5-11 | 0-3 | 7-9 | 3 | 4 | 7 | 4 | 17 | 4 | 4 | 0 | 3 | 36 |
| 33 | Garner, Shep | q | 0-2 | 0-2 | 3-4 | 1 | 5 | 6 | 2 | 3 | 4 | 1 | 0 | 0 | 26 |
| 00 | Banks, Payton | î | 1-1 | 1-1 | 0-0 | 0 | 0 | 0 | 1 | 3 | 0 | 1 | 0 | 0 | 4 |
| 01 | Johnson, John | | 4-7 | 2-3 | 7-12 | 2 | 3 | 5 | 0 | 17 | 0 | 2 | 0 | 1 | 22 |
| 05 | Jack, Donovon | | 2-6 | 0-0 | 2-2 | 2 | 2 | 4 | 3 | 6 | 2 | 0 | 1 | 1 | 17 |
| 13 | Thorpe, Geno | | 2-6 | 0-0 | 0-0 | 0 | 3 | 3 | 2 | 4 | 2 | 1 | 0 | 0 | 17 |
| 44 | Moore, Julian | | 1-1 | 0-0 | 0-0 | 0 | 2 | 2 | 2 | 2 | 0 | 0 | 0 | 0 | 5 |
| | Team | | | | | 1 | 3 | 4 | | | | 1 | | | |
| | Totals | | 23-55 | 6-20 | 21-32 | 11 | 35 | 46 | 26 | 73 | 13 | 14 | 1 | 7 | 200 |
| | | 2nd | | | | | | | | | | | | | |
| | % 1st hair: 2-2 100.0 2 | ena | Total | 3-Ptr | | Ret | oun | ds | | | | | | | |
| Ma | | | | | FT-FTA | | | | PF | ТР | A | то | Blk | Stl | Min |
| Ma | rshall 69 • 3-5 | | | | FT-FTA | | | Tot 3 | PF 2 | TP | A 0 | TO 1 | Blk 0 | Sti 0 | |
| Ma | rshall 69 • 3-5 Player SANE, Cheikh | | FG-FGA | FG-FGA | | Off | Def 2 6 | Tot 3 | 2 | | | 1 5 | | | 19 |
| Ma | rshall 69 • 3-5 Player SANE, Cheikh TAYLOR, Ryan | f | FG-FGA 0-3 | FG-FGA 0-1 | 1-3 4-7 1-2 | Off 1 | Def 2 6 3 | Tot 3 7 3 | 2 4 4 | 1 10 10 | 0 1 2 | 1 | 0 | 0 | 19 28 29 |
| Ma ## 05 25 | rshall 69 • 3-5 Player SANE, Cheikh TAYLOR, Ryan NIKOLIC, Aleksa | f | FG-FGA 0-3 3-9 | FG-FGA 0-1 0-2 | 1-3 4-7 | Off 1 | Def 2 6 3 | Tot 3 7 3 | 2 4 4 5 | 1 10 10 6 | 0 | 1 5 | 0 | 0 | 19 28 29 15 |
| ## 05 25 21 | rshall 69 • 3-5 Player SANE, Cheikh TAYLOR, Ryan NIKOLIC, Aleksa EDMONDS, Justin LOOP, Austin | f f g | FG-FGA 0-3 3-9 4-11 | FG-FGA 0-1 0-2 1-4 | 1-3 4-7 1-2 | Off 1 1 0 | Def 2 6 3 1 | Tot 3 7 3 2 | 2 4 4 5 4 | 1 10 10 6 5 | 0 1 2 1 | 1 5 2 1 0 | 0 0 0 0 | 0 0 0 | 19 28 29 15 23 |
| ## 05 25 21 23 35 | rshall 69 • 3-5 Player SANE, Cheikh TAYLOR, Ryan NIKOLIC, Aleksa EDMONDS, Justin LOOP, Austin JOHNSON, Jay | f f g g | FG-FGA 0-3 3-9 4-11 1-4 | FG-FGA 0-1 0-2 1-4 1-3 1-4 2-7 | 1-3 4-7 1-2 3-5 0-0 7-10 | Off 1 1 0 1 0 | Def 2 6 3 1 1 | Tot 3 7 3 2 | 2 4 4 5 4 | 1 10 10 6 5 19 | 0 1 2 1 1 | 1 5 2 1 0 | 0 0 0 0 1 | 0 0 0 0 | 19 28 29 15 23 29 |
| ## 05 25 21 23 35 03 | rshall 69 • 3-5 Player SANE, Cheikh TAYLOR, Ryan NIKOLIC, Aleksa EDMONDS, Justin LOOP, Austin JOHNSON, Jay BOYKINS, Devince | f f g g | FG-FGA 0-3 3-9 4-11 1-4 2-5 5-11 0-1 | FG-FGA 0-1 0-2 1-4 1-3 1-4 2-7 0-1 | 1-3 4-7 1-2 3-5 0-0 7-10 2-4 | Off 1 1 0 1 0 1 0 | Def 2 6 3 1 1 0 | Tot 3 7 3 2 1 2 | 2 4 4 5 4 4 | 1 10 10 6 5 19 2 | 0 1 2 1 1 0 1 | 1 5 2 1 0 1 | 0 0 0 0 1 1 | 0 0 0 0 0 0 | 19 28 29 15 23 29 13 |
| ## 05 25 21 23 | rshall 69 • 3-5 Player SANE, Cheikh TAYLOR, Ryan NIKOLIC, Aleksa EDMONDS, Justin LOOP, Austin JOHNSON, Jay BOYKINS, Devince KAMBOLA, JP | f f g g | FG-FGA 0-3 3-9 4-11 1-4 2-5 5-11 0-1 2-5 | FG-FGA 0-1 0-2 1-4 1-3 1-4 2-7 0-1 0-1 | 1-3 4-7 1-2 3-5 0-0 7-10 2-4 0-0 | Off 1 1 0 1 0 1 2 2 | Def 2 6 3 1 1 1 0 6 | Tot 3 7 3 2 1 2 2 8 | 2 4 4 5 4 4 1 1 | 1 10 10 6 5 19 2 | 0 1 2 1 1 0 1 | 1 5 2 1 0 1 0 | 0 0 0 0 1 1 0 2 | 0 0 0 0 0 0 0 2 | 19 28 29 15 23 29 13 |
| ## 05 25 21 23 35 03 15 | rshall 69 • 3-5 Player SANE, Cheikh TAYLOR, Ryan NIKOLIC, Aleksa EDMONDS, Justin JOHNSON, Jay BOYKINS, Devince KAMBOLA, JP MANNING, Tamron | f f g g | FG-FGA 0-3 3-9 4-11 1-4 2-5 5-11 0-1 | FG-FGA 0-1 0-2 1-4 1-3 1-4 2-7 0-1 | 1-3 4-7 1-2 3-5 0-0 7-10 2-4 | Off 1 1 0 1 0 1 2 2 | Def 2 6 3 1 1 1 0 6 3 | Tot 3 7 3 2 1 2 2 8 3 | 2 4 4 5 4 4 | 1 10 10 6 5 19 2 | 0 1 2 1 1 0 1 | 1 5 2 1 0 1 | 0 0 0 0 1 1 | 0 0 0 0 0 0 | 19 28 29 15 23 29 13 |
| ## 05 25 21 23 35 03 15 31 | rshall 69 • 3-5 Player SANE, Cheikh TAYLOR, Ryan NIKOLIC, Aleksa EDMONDS, Justin LOOP, Austin JOHNSON, Jay BOYKINS, Devince KAMBOLA, J MANNING, Tamron Team | f f g g | FG-FGA 0-3 3-9 4-11 1-4 2-5 5-11 0-1 2-5 5-8 | FG-FGA 0-1 0-2 1-4 1-3 1-4 2-7 0-1 0-1 2-2 | 1-3 4-7 1-2 3-5 0-0 7-10 2-4 0-0 0-1 | Off 1 0 1 0 1 2 2 0 | Def 2 6 3 1 1 1 0 6 3 | Tot 3 7 3 2 1 2 2 8 3 4 | 2 4 4 5 4 4 1 1 | 1 10 10 6 5 19 2 4 12 | 0 1 2 1 1 0 1 1 2 | 1 5 2 1 0 1 0 0 | 0 0 0 0 1 1 0 2 | 0 0 0 0 0 0 2 0 2 | Min 19 28 29 15 23 29 13 22 22 |
| ## 05 25 21 23 35 03 15 31 | rshall 69 • 3-5 Player SANE, Cheikh TAYLOR, Ryan NIKOLIC, Aleksa EDMONDS, Justin JOHNSON, Jay BOYKINS, Devince KAMBOLA, JP MANNING, Tamron | f f g g | FG-FGA 0-3 3-9 4-11 1-4 2-5 5-11 0-1 2-5 | FG-FGA 0-1 0-2 1-4 1-3 1-4 2-7 0-1 0-1 | 1-3 4-7 1-2 3-5 0-0 7-10 2-4 0-0 | Off 1 1 0 1 0 1 2 2 | Def 2 6 3 1 1 1 0 6 3 | Tot 3 7 3 2 1 2 2 8 3 | 2 4 4 5 4 4 1 1 | 1 10 10 6 5 19 2 | 0 1 2 1 1 0 1 | 1 5 2 1 0 1 0 | 0 0 0 0 1 1 0 2 | 0 0 0 0 0 0 0 2 | 19 28 29 15 23 29 13 22 22 |
| ## 05 25 21 23 35 03 15 31 32 | rshall 69 • 3-5 Player SANE, Cheikh TAYLOR, Ryan NIKOLIC, Aleksa EMONDES, Justin LOOP, Austin JOHNSON, Jay BOYKINS, Devince KAMBOLA, JP MANNING, Tamron Team | f f g g | FG-FGA 0-3 3-9 4-11 1-4 2-5 5-11 0-1 2-5 5-8 | FG-FGA 0-1 0-2 1-4 1-3 1-4 2-7 0-1 0-1 2-2 | 1-3 4-7 1-2 3-5 0-0 7-10 2-4 0-0 0-1 | Off 1 0 1 0 1 2 2 0 | Def 2 6 3 1 1 1 0 6 3 3 26 | Tot 3 7 3 2 1 2 2 8 3 4 | 2 4 4 5 4 4 1 1 | 1 10 10 6 5 19 2 4 12 | 0 1 2 1 1 0 1 1 2 | 1 5 2 1 0 1 0 0 | 0 0 0 0 1 1 0 2 | 0 0 0 0 0 0 2 0 2 | 19 28 29 15 23 29 13 22 22 |
| Ma 05 25 21 23 35 03 15 31 32 FG 3FG | rshall 69 • 3-5 Player SANE, Cheikh TAYLOR, Ryan NIKOLIC, Aleksa EDMONDS, Justin LOOP, Austin JOHNSON, Jay BOYKINS, Devince KAMBOLA, JP MANNING, Tamron Team Totals **Mathematical Common | f f g g | FG-FGA 0-3 3-9 4-11 1-4 2-5 5-11 0-1 2-5 5-8 22-57 | FG-FGA 0-1 0-2 1-4 1-3 1-4 2-7 0-1 0-1 2-2 | 1-3 4-7 1-2 3-5 0-0 7-10 2-4 0-0 0-1 18-32 | Off 1 0 1 0 1 2 2 0 1 | Def 2 6 3 1 1 1 0 6 3 3 26 | Tot 3 7 3 2 1 2 2 8 3 4 35 | 2 4 4 5 4 4 1 1 2 | 1 10 10 6 5 19 2 4 12 | 0 1 2 1 1 0 1 1 2 | 1 5 2 1 0 1 0 0 | 0 0 0 0 1 1 0 2 | 0 0 0 0 0 0 2 0 2 | 19 28 29 15 23 29 13 22 22 |

| Score by periods | 1st | 2nd | Total | | In | Off | 2nd | Fast | |
|------------------|-----|-----|-------|------------|-------------|----------|---------|--------|-----------|
| Penn State | 31 | 42 | 73 | Points | Paint 28 | T/O | Chance | Break | Ben 32 |
| Marshall | 24 | 45 | 69 | PSU MAR | 28 | 11 22 | 12 5 | 6 4 | 37 |

HUNTINGTON, W. Va. (AP) - D.J. Newbill, John Johnson and Brandon Taylor each scored 17 points, leading Penn State to a 73-69 win over Marshall on Saturday night. Penn State (8-1) is off to its best start since going 9-1 in the 2000-01 season. Newbill added seven rebounds with four assists and Ross Travis grabbed nine boards.

The Nittany Lions opened the second half with a quick 6-0 run, pushing their lead to 13 after Newbill's three-point play and a split pair of free throws from Jordan Dickerson. Marshall stormed back to pull within one after Jay Johnson's free throws with 1:12 left. Donovan Jack followed with a putback and hit two free throws after Johnson's missed 3-pointer to withstand the rally.

Johnson led Marshall with 19 points. Tamron Manning scored 12 while Ryan Taylor and Aleksa Nikolic had 10 points apiece.

- The Nittany Lions improved to 8-1 on the season with the win over Marshall, securing the program's best start since the 2000-01 Sweet 16
- Penn State has now won six-consecutive games, its longest streak since the 2007-08 campaign. The six-game streak is the longest active winning stretch among all 14 Big Ten teams.
- Penn State has won two true road games in 2014-15 and is 4-1 in games played away from the Bryce Jordan Center.
- The Lions have played in four games decided by five points or fewer so far this season, winning all of them.
- The Lions are 6-0 when leading at the half and with 5:00 remaining on the clock this season. • D.J. Newbill, Brandon Taylor and John Johnson all tallied 17 points in the
- win. It is the fourth time this season three players have scored in dou-
- Payton Banks hit his first FG of his Penn State career, a 3-pointer at the 6:37 mark of the first half to give the Lions a 19-17 lead. The team would not trail again.
- Marshall's last lead of the game was at 7:52 of the first half (17-16).
- The Penn State bench produced a season-high 32 points, led by Johnson's 17. All 10 players to see action for PSU tallied at least one point.
- With 17 points, D.J. Newbill now has 1,318 career points at Penn State, taking over the point-scoring record for players to spend just three years in the Blue and White, as well as the No. 14 spot all-time from John Amaechi (1,310; 1993-95). Newbill needs 11 to move into 13th-place with Ed Fogell (1,329; 1986-90).
- Newbill has led, or shared the team lead in points in all nine games this season.

Game 10: Penn State 64, Duquesne 62

Dec. 10, 2014 @ Bryce Jordan Center (University Park, Pa.)

| Duquesne 62 • 3-3 | | | | | | | | | | | | | |
|-----------------------------|------------|------------------------|--------|-------|---------------|------|-----|----|----|----|-----|-----|---------------------|
| | Total | 3-Ptr | | Rel | boun | ds | | | | | | | |
| ** Player | FG-FGA | FG-FGA | FT-FTA | Off | Def | Tot | PF | TP | A | TO | Blk | Stl | Min |
| os POWELL, TySean | f 4-7 | 0-0 | 3-6 | 3 | 1 | 4 | 4 | 11 | 0 | 0 | 0 | 0 | 22 |
| 33 GILL, L.G. | f 1-4 | 0-2 | 0-0 | 1 | 2 | 3 | 5 | 2 | 0 | 4 | 0 | 0 | 30 |
| | g 2-5 | 1-1 | 0-0 | 0 | 0 | 0 | 2 | 5 | 4 | 1 | 0 | 0 | 28 |
| 22 MASON, Micah | g 2-9 | 1-7 | 0-0 | 1 | 4 | 5 | 2 | 5 | 0 | 2 | 0 | 0 | 28 |
| 23 JONES, Jeremiah | g 2-6 | 1-2 | 1-2 | 1 | 5 | 6 | 2 | 6 | 2 | 0 | 0 | 2 | 23 |
| 02 JAMES, Eric | 1-3 | 0-1 | 1-2 | 0 | 2 | 2 | 1 | 3 | 0 | 1 | 0 | 2 | 15 |
| 03 McKOY, Dominique | 0-1 | 0-0 | 1-2 | 0 | 1 | 1 | 2 | 1 | 1 | 1 | 0 | 0 | 10 |
| 35 STEVENS, Jordan | 7-17 | 1-6 | 3-4 | 0 | 1 | 1 | 0 | 18 | 3 | 1 | 0 | 1 | 26 |
| 54 LEWIS, Darius | 4-4 | 0-0 | 1-3 | 3 | 5 | 8 | 4 | 9 | 0 | 0 | 0 | 0 | 14 |
| 55 ROBINSON, Jordan | 0-1 | 0-0 | 2-2 | 2 | 1 | 3 | 3 | 2 | 0 | 1 | 1 | 0 | 4 |
| Team | | | | 2 | 3 | 5 | | | | | | | |
| Totals | 23-57 | 4-19 | 12-21 | 13 | 25 | 38 | 25 | 62 | 10 | 11 | 1 | 5 | 200 |
| | nd half: 1 | 3-27 48.1 1-10 10.0 | 0% Gar | ne: | 23-57 4-19 | 21 | .4% | | | | | | Deadball ebound: |
| FT % 1st Half: 5-12 41.7% 2 | nd half: | 7-9 77.8 | 8% Gar | ne: : | 12-21 | . 57 | .1% | | | | | | 6 |

| | | | Total | 3-Ptr | | Rel | boun | ıds | | | | | | | |
|-----|--|-----|----------|--------------------------------|--------|-------|------|-----|-------------------|----|---|----|-----|-----|----------------------------|
| | Player | | FG-FGA | FG-FGA | FT-FTA | Off | Def | Tot | PF | TP | Α | TO | Blk | Stl | Min |
| 10 | Taylor, Brandon | f | 0-5 | 0-2 | 0-0 | 0 | 1 | 1 | 3 | 0 | 1 | 2 | 0 | 2 | 17 |
| 43 | Travis, Ross | f | 0-1 | 0-0 | 0-0 | 1 | 5 | 6 | 1 | 0 | 0 | 0 | 1 | 0 | 25 |
| 32 | Dickerson, Jordan | c | 2-3 | 0-0 | 1-2 | 0 | 3 | 3 | 3 | 5 | 0 | 1 | 2 | 0 | 19 |
| 02 | Newbill, D.J. | g | 5-17 | 1-6 | 0-0 | 2 | 3 | 5 | 2 | 11 | 2 | 3 | 0 | 0 | 38 |
| 33 | Garner, Shep | g | 5-10 | 3-8 | 0-0 | 0 | 4 | 4 | 0 | 13 | 4 | 0 | 1 | 0 | 37 |
| 00 | Banks, Payton | | 0-2 | 0-1 | 2-2 | 1 | 2 | 3 | 0 | 2 | 0 | 1 | 1 | 2 | 6 |
| 01 | Johnson, John | | 1-2 | 0-0 | 0-1 | 0 | 0 | 0 | 1 | 2 | 0 | 2 | 0 | 0 | 12 |
| 05 | Jack, Donovon | | 3-4 | 0-0 | 5-6 | 2 | 1 | 3 | 3 | 11 | 1 | 1 | 0 | 1 | 12 |
| 13 | Thorpe, Geno | | 4-9 | 0-2 | 11-14 | 4 | 0 | 4 | 4 | 19 | 0 | 1 | 0 | 1 | 28 |
| 44 | Moore, Julian | | 0-0 | 0-0 | 1-3 | 0 | 2 | 2 | 3 | 1 | 0 | 0 | 0 | 0 | 6 |
| | Team | | | | | 1 | 1 | 2 | | | | | | | |
| | Totals | | 20-53 | 4-19 | 20-28 | 11 | 22 | 33 | 20 | 64 | 8 | 11 | 5 | 6 | 200 |
| 3FG | % 1st Half: 11-27 40.7% % 1st Half: 2-9 22.2% % 1st Half: 5-10 50.0% | 2nd | half: 2- | 26 34.6 10 20.0 -18 83.3 | 1% Gan | ne: I | 4-19 | 21 | .7% .1% .4% | | | | | | Deadball ebounds 5,2 |

als: Terry Wymer, Rob Riley, Brian Dorsey nical fouls: Duquesne-None. Penn State-None.

| ore by periods | 1st | 2nd | Total | | In | Off | 2nd | Fast | |
|----------------|-----|-----|-------|------------|----------|-----|--------|-------|---|
| uquesne | 28 | 34 | 62 | Points | Paint | T/O | Chance | Break | В |
| Penn State | 29 | 35 | 64 | DUQ PSU | 30 26 | 15 | 11 | 8 | |

UNIVERSITY PARK, Pa. (AP) - Penn State has gotten off to its best start in more than a decade because it's been able to finish.

The Nittany Lions took the lead late in the first half and never trailed in the second en route to a 64-62 victory over Duquesne Wednesday night. Their seventh straight victory is the longest streak since 2007-08 and is the longest active streak among Big Ten teams.

Geno Thorpe scored a career-high 19 points, freshman Shep Garner added 13 and Penn State upped its record to 9-1, its best start since the Lions' 2000-01 Sweet 16 season.

The Dukes (3-3), who were led by 18 points from Jordan Stevens and 11 from TySean Powell, took a potential game-winning shot at the final buzzer, but Micah Mason's 3-pointer fell short.

D.J. Newbill and Donovon Jack each added 11 for Penn State. and Jack made good on four free throws in the final two minutes.

Penn State, after a 5-of-10 first-half performance at the free throw line, sank 15 of 18 in the final 20 minutes. Penn State led by 10 early in the second half but Powell and Stevens teamed up for an 8-2 Duquesne run to close to 46-42, and Duquesne got to within 52-51 when Darius Lewis made good on a three-point play.

- Penn State matches its best start, 9-1, since the 2000-01 team also started 9-1. That team finished 21-12 and made an appearance in the NCAA Tournament Sweet Sixteen.
- · Penn State has now won seven straight games, its most since winning seven in a row in 2007-08 and the longest active streak among Big Ten teams.
- · The Lions have had five games decided by five or fewer points and four by just one possession. They have won all of them this season and have been victorious in each of their last seven games decided by three or fewer points, dating back to last season.
- The Nittany Lions held Duquesne to just 4-of-19 from beyond the arc (21.1 percent). The Dukes came into the game shooting 45.8 percent collectively from 3-point range.
- The 35 bench points for Penn State are the most since posting 44 vs. Central Connecticut State on Nov. 22, 2010.
- The Nittany Lions, who led by just one (29-28) at the midpoint, started the second half on an 11-2 run to take a 40-30 lead at the 15:59 mark in the second half.
- Penn State improved to 27-19 all-time against Duquesne.
- Geno Thorpe scored 19 points, a career high. His previous best was 14 against Charlotte on Nov. 20, 2014.
- Shep Garner had 13 points in the game and has now scored in double figures seven times in 10 games this season.
- · Garner posted four assists, tying his personal best, which he also did at Marshall (Dec. 6, 2014).

Game 11: Penn State 64, Geo. Wash. 51

Dec. 14, 2014 @ Bryce Jordan Center (University Park, Pa.)

| | Player | | EG-EGA | FG-FGA | CT.CTA | Off | Dof | Tat | DE | TP | Α | TO | DII | Sti | Min |
|------------------------------|---|---------------------------|--|--|--|-------------------------------------|---|--|--|--|--|--------------------------|-----------------------------------|-------------------------|---|
| _ | LARSEN, Kevin | f | 7-14 | 0-0 | 1-5 | 7 | 6 | 13 | 1 | 15 | 2 | 2 | 4 | 0 | 37 |
| 14 | KOPRIVA, John | f | 2-3 | 0-0 | 1-2 | 1 | 0 | 1 | 0 | 5 | 0 | 1 | 1 | 0 | 22 |
| | SAVAGE, Kethan | | 1-7 | 0-0 | 5-6 | 1 | 1 | 2 | 2 | 7 | 1 | 2 | 0 | 0 | 27 |
| 13 | GARINO, Patricio | 9 | 5-12 | 0-1 | 5-5 | 1 | 5 | 6 | 4 | 15 | 2 | 2 | 1 | 4 | 36 |
| 22 | McDONALD, Joe | g | 1-5 | 0-0 | 1-3 | 0 | 4 | 4 | 3 | 3 | 2 | 3 | 0 | 0 | 32 |
| 13 | JORGENSEN, Paul | 9 | 0-1 | 0-0 | 0-0 | 0 | 0 | 0 | 0 | 0 | 1 | 0 | 0 | 0 | 6 |
| 14 | SWAN, Anthony | | 0-0 | 0-0 | 0-0 | 0 | 0 | 0 | 0 | 0 | 0 | 0 | 0 | 0 | 0+ |
| 15 | GRIFFIN, Nick | | 0-3 | 0-3 | 0-0 | 0 | 0 | 0 | 0 | 0 | 0 | 0 | 0 | 0 | 12 |
| | WATANABE, Yuta | | 1-7 | 0-3 | 2-2 | 2 | 3 | 5 | 0 | 4 | 0 | 1 | 0 | 0 | 21 |
| 12 | BRYANT, Darian | | 1-1 | 0-2 | 0-0 | 1 | 0 | 1 | 2 | 2 | 0 | 0 | 0 | 0 | 6 |
| 20 | McCOY, Rvan | | 0-0 | 0-0 | 0-0 | 0 | 0 | U | 1 | 0 | 0 | 0 | 0 | 0 | 1 |
| 15 | CIMINO, Matt | | 0-0 | 0-0 | 0-0 | 0 | 0 | 0 | 0 | 0 | 0 | 0 | 0 | 0 | 0+ |
| 15 | Team | | 0-0 | 0-0 | 0-0 | 2 | 1 | 3 | U | U | U | U | U | U | UT |
| - | Totals | | 18-53 | 0-8 | 15-23 | | 20 | 35 | 12 | 51 | 8 | 11 | 6 | 4 | 200 |
| F | Totals 5 % 1st Half: 11-29 37.9% 6 % 1st Half: 0-3 0.0% 6 % 1st Half: 6-11 54.5% | 2nc | I half: 7- I half: 0 | -24 29.2 I-5 0.0 -12 75.0 | !% Gan | ne: 1 | 8-53 0-8 | 34 | .0% | 311 | ٥ | 11 | 0 | | Deadba ebound 4,1 |
| F | 5 % 1st Half: 11-29 37.9% 5 % 1st Half: 0-3 0.0% | 2nc | I half: 7- I half: 0 | -24 29.2 I-5 0.0 | !% Gan | ne: 1 | 8-53 0-8 | 34 | .0% | 21 | ٥ | 11 | 6 | | Deadba ebouni |
| F | G % 1st Half: 11-29 37.9% G % 1st Half: 0-3 0.0% F % 1st Half: 6-11 54.5% | 2nc | I half: 7- I half: 0 I half: 9- Total | -24 29.2 I-5 0.0 -12 75.0 | % Gan 1% Gan 1% Gan | ne: 1 ne: ne: 1 | 8-53 0-8 | 34 0 65 | .0% | 21 | ٥ | 11 | 6 | | Deadba ebouni |
| F | G % 1st Half: 11-29 37.9% G % 1st Half: 0-3 0.0% F % 1st Half: 6-11 54.5% | 2nc | I half: 7- I half: 0 I half: 9- Total FG-FGA | -24 29.2 I-5 0.0 -12 75.0 3-Ptr FG-FGA | % Gan 1% Gan 1% Gan | ne: 1 ne: 1 Ret | 8-53 0-8 5-23 soun | 34 0 65 | .0% .0% .2% | ТР | | то | | Sti | Deadba ebound 4,1 Min |
| F | 5 % 1st Half: 11-29 37.9% 5 % 1st Half: 0-3 0.0% Γ % 1st Half: 6-11 54.5% nn State 64 ● 10-1 | 2nc | I half: 7- I half: 0 I half: 9- Total | -24 29.2 I-5 0.0 -12 75.0 | % Gan 1% Gan 1% Gan | ne: 1 ne: ne: 1 | 8-53 0-8 5-23 ooun Def | 34 0 65 | .0% .0% .2% | | | | | R | Deadba ebound 4,1 |
| F | 5 % 1st Half: 11-29 37.9% 5 % 1st Half: 0-3 0.0% 6 % 1st Half: 6-11 54.5% nn State 64 ● 10-1 | 2nc 2nc | I half: 7- I half: 0 I half: 9- Total FG-FGA | -24 29.2 I-5 0.0 -12 75.0 3-Ptr FG-FGA | % Gan 1% Gan 1% Gan | ne: 1 ne: 1 Ret | 8-53 0-8 5-23 soun | 34 0 65 ds Tot | .0% .0% .2% | ТР | A | то | Blk | Sti | Deadba ebound 4,1 Min |
| F 0 13 | 3 % 1st Half: 11-29 37.9% 3 % 1st Half: 0-3 0.0% 1 % 1st Half: 6-11 54.5% nn State 64 ● 10-1 Player Taylor, Brandon | 2nd 2nd | Total FG-FGA | -24 29.2 I-5 0.0 -12 75.0 3-Ptr FG-FGA 3-6 | % Gan 1% Gan 1% Gan FT-FTA 0-0 | ne: 1 ne: 1 Ret Off 3 5 | 8-53 0-8 5-23 soun Def 5 | ds Tot 8 10 | .0% .0% .2% | TP 17 0 4 | A 1 1 0 | TO 2 1 0 | Blk 0 1 6 | Stl 2 0 0 | Min 30 23 24 |
| F 0 13 12 | 5 % 1st Half: 11-29 37.9% 3 % 1st Half: 0-3 0.0% f % 1st Half: 6-11 54.5% nn State 64 ◆ 10-1 Player Taylor, Brandon Travis, Ross | 2nc 2nc | Total FG-FGA 7-13 0-3 | -24 29.2 1-5 0.0 -12 75.0 3-Ptr FG-FGA 3-6 0-0 | % Gan % Gan % Gan 7 Gan 9 Gan 9 Gan | ne: 1 ne: 1 Ret Off 3 5 2 2 | 8-53 0-8 5-23 soun Def 5 4 | ds Tot 8 10 6 | .0% .0% .2% | TP 17 0 4 20 | A 1 1 0 4 | TO 2 1 | Blk 0 | Stl 2 0 0 2 | Min 30 23 24 39 |
| F 0 13 12 12 | 5 % 1st Half: 11-29 37.9% 5 % 1st Half: 0-3 0.0% 6 % 1st Half: 6-11 54.5% nn State 64 • 10-1 Player Taylor, Brandon Travis, Ross Dickerson, Jordan | 2nc 2nc | Total FG-FGA 7-13 0-3 2-2 | -24 29.2 -5 0.0 -12 75.0 3-Ptr FG-FGA 3-6 0-0 0-0 | 5% Gan 1% Gan 1% Gan 1% Gan 10 | ne: 1 ne: 1 Ret Off 3 5 2 2 0 | 8-53 0-8 5-23 soun Def 5 4 1 | ds Tot 8 10 6 3 | .0% .0% .2% PF 2 2 2 2 3 | TP 17 0 4 20 10 | A 1 1 0 4 2 | TO 2 1 0 2 2 2 | Blk 0 1 6 0 | Stl 2 0 0 2 1 | Min 30 23 24 39 25 |
| 0 13 12 13 13 | 5 % 1st Half: 11-29 37.9% 3 % 1st Half: 0-3 0.0% 5 % 1st Half: 6-11 54.5% nn State 64 • 10-1 Player Taylor, Brandon Travis, Ross Dickerson, Jordan Newbill, D.J. Garner, Shep Banks, Payton | 2nc 2nc f f c | Total FG-FGA 7-13 0-3 2-2 6-17 4-11 1-1 | 24 29.2 1-5 0.0 1-12 75.0 3-Ptr FG-FGA 3-6 0-0 0-0 1-5 2-7 1-1 | FT-FTA 0-0 0-0 0-0 7-7 0-0 0-0 | ne: 1 ne: 1 Ret Off 3 5 2 0 0 | 8-53 0-8 5-23 soun Def 5 4 1 3 | ds Tot 8 10 6 3 3 | .0% .0% .2% PF 2 2 2 2 3 0 2 | TP 17 0 4 20 10 3 | A 1 1 0 4 2 | TO 2 1 0 2 2 0 | Blk 0 1 6 0 1 | Stl 2 0 0 2 1 0 | Min 30 23 24 39 25 |
| 0 13 12 13 10 | 5 % 1st Half: 11-29 37.9% % 1st Half: 0-3 0.0% % 1st Half: 6-11 54.5% nn State 64 • 10-1 Player Taylor, Brandon Travis, Ross Dickerson, Jordan Newbill, D.J. Garner, Shep | 2nc 2nc f f c | Total FG-FGA 7-13 0-3 2-2 6-17 4-11 | 3-Ptr FG-FGA 3-6 0-0 1-5 2-7 | FT-FTA 0-0 0-0 0-0 7-7 0-0 | ne: 1 ne: 1 Ret Off 3 5 2 0 0 0 | 8-53 0-8 5-23 00un Def 5 5 4 1 3 2 | ds Tot 8 10 6 3 3 2 | .0% .0% .2% PF 2 2 2 2 3 0 2 | TP 17 0 4 20 10 3 | A 1 1 0 4 2 0 2 | TO 2 1 0 2 2 0 0 0 | Blk 0 1 6 0 1 0 | Stl 2 0 0 2 1 0 2 | Min 30 23 24 39 25 |
| 0 13 12 13 10 11 | 5% 1st Half: 11-29 37.9% % 1st Half: 0-3 0.0% % 1st Half: 0-3 0.0% % 1st Half: 0-1 54.5% nn State 64 • 10-1 Player Taylor, Brandon Travis, Ross Dickerson, Jordan Newbill, D.J. Garmer, Shep Banks, Payton Johnson, John Jack, Donovon | 2nc 2nc f f c | Total FG-FGA 7-13 0-3 2-2 6-17 4-11 1-1 0-3 1-2 | 3-Ptr FG-FGA 3-6 0-0 0-0 1-5 2-7 1-1 0-3 0-0 | % Gan % Gan 9% G | Ret Off 3 5 2 2 0 0 0 2 | 8-53 0-8 5-23 nounn Def 5 4 1 3 2 1 | ds Tot 8 10 6 3 3 2 1 3 | .0% .0% .2% PF 2 2 2 3 0 2 0 5 | TP 17 0 4 20 10 3 0 2 | A 1 1 0 4 2 0 2 | TO 2 1 0 2 2 0 0 1 1 | Blk 0 1 6 0 1 0 0 2 | Stl 2 0 0 2 1 0 2 0 | Min 30 23 24 39 25 2 20 8 |
| F 0 13 12 13 10 11 15 | 5% ist Helf: 11-20 37-0% 5% ist Helf: 6-3 0.0% 5% ist Helf: 6-11 54.5% nn State 64 • 10-1 Player Taylor, Brandon Travis, Ross Dickerson, Jordan Newbill, D.J. Garmer, Shep Banks, Payton Johnson, John Jack, Donovon | 2nc 2nc f f c | Total FG-FGA 7-13 0-3 2-2 6-17 4-11 1-2 3-9 | 3-Ptr FG-FGA 0-0 0-0 0-0 1-5 2-7 1-1 0-3 0-0 0-2 | % Gan % Gan FT-FTA 0-0 0-0 0-0 7-7 0-0 0-0 0-0 0-0 0-0 2-2 | ne: 1 ne: 1 Ret Off 3 5 2 0 0 0 2 1 | 8-53 0-8 5-23 00un Def 5 5 4 1 3 2 1 1 0 | ds Tot 8 10 6 3 3 2 1 3 1 | .0% .0% .2% PF 2 2 2 3 0 2 0 5 4 | TP 17 0 4 20 10 3 0 2 8 | A 1 1 0 4 2 0 2 0 | TO 2 1 0 2 2 0 0 1 2 | Blk 0 1 6 0 1 0 0 2 0 | Stl 2 0 0 2 1 0 2 0 0 0 | Min 30 23 24 39 25 2 20 8 25 |
| F Pe 10 13 32 33 30 01 15 13 | 5% 1st Half: 11-29 37.9% % 1st Half: 0-3 0.0% % 1st Half: 0-3 0.0% % 1st Half: 0-1 54.5% nn State 64 • 10-1 Player Taylor, Brandon Travis, Ross Dickerson, Jordan Newbill, D.J. Garmer, Shep Banks, Payton Johnson, John Jack, Donovon | 2nc 2nc f f c | Total FG-FGA 7-13 0-3 2-2 6-17 4-11 1-1 0-3 1-2 | 3-Ptr FG-FGA 3-6 0-0 0-0 1-5 2-7 1-1 0-3 0-0 | % Gan % Gan 9% G | Ret Off 3 5 2 2 0 0 0 2 | 8-53 0-8 5-23 nounn Def 5 4 1 3 2 1 | ds Tot 8 10 6 3 3 2 1 3 1 1 | .0% .0% .2% PF 2 2 2 3 0 2 0 5 | TP 17 0 4 20 10 3 0 2 | A 1 1 0 4 2 0 2 | TO 2 1 0 2 2 0 0 1 1 | Blk 0 1 6 0 1 0 0 2 | Stl 2 0 0 2 1 0 2 0 | Min 30 23 24 39 25 2 20 8 |
| 3Ft | 5% ist Helf: 11-20 37-0% 5% ist Helf: 6-3 0.0% 5% ist Helf: 6-11 54.5% nn State 64 • 10-1 Player Taylor, Brandon Travis, Ross Dickerson, Jordan Newbill, D.J. Garmer, Shep Banks, Payton Johnson, John Jack, Donovon | 2nc 2nc f f c | Total FG-FGA 7-13 0-3 2-2 6-17 4-11 1-2 3-9 | 3-Ptr FG-FGA 0-0 0-0 0-0 1-5 2-7 1-1 0-3 0-0 0-2 | % Gan % Gan FT-FTA 0-0 0-0 0-0 7-7 0-0 0-0 0-0 0-0 0-0 2-2 | Ret Off 3 5 2 2 0 0 0 2 1 0 1 | 8-53 0-8 5-23 00un Def 5 5 4 1 3 2 1 1 0 | ds Tot 8 10 6 3 3 2 1 3 1 | PF 2 2 2 3 0 2 0 5 4 0 | TP 17 0 4 20 10 3 0 2 8 | A 1 1 0 4 2 0 2 0 1 | TO 2 1 0 2 2 0 0 1 2 0 1 | Blk 0 1 6 0 1 0 0 2 0 | Stl 2 0 0 2 1 0 2 0 0 0 | Min 30 23 24 39 25 2 20 8 25 |

Officials: DJ Carstensen, Buddy Mayborg, Earl Walton Fechnical fouls: George Washington-None. Penn State-None.

FG % 1st Half: 12-35 34.3% 2nd half: 12-27 44.4% Game: 24-62 38.7% 3FG % 1st Half: 5-13 38.5% 2nd half: 2-11 18.2% Game: 7-24 29.2% FT % 1st Half: 5-5 100.0 2nd half: 4-4 100.0 Game: 9-9 100.0

| In Off 2nd Fast |
|-------------------------------|
| Points Paint T/O Chance Break |
| GW 34 11 17 6 PSU 26 9 8 6 |
| |

UNIVERSITY PARK, Pa. (AP) - A solid defensive effort enabled Penn State to inch closer to its coach's season-long goal of playing a complete, 40-minute game on Sunday. DJ. Newbill scored 20 points, Brandon Taylor added 17, and Penn State defeated GW 64-51 for its eighth straight win. The Nittany Lions (10-1), who also got 10 points from Shep Garner, shot 38.7 percent (18 of 53) from the field and were 9 of 9 from the free throw line. But six blocks from Jordan Dickerson - out of 11 total blocks - and 10 rebounds from Ross Travis helped shut down a Colonials team that averaged nearly 74 points

George Washington (6-3), which was led by 15 points each from Kevin Larsen and Patricio Garino, consistently shot from under the basket but made good on only 18 of 53 shots for 34 percent. The Colonials failed to score on eight 3-point shots and were just 15 of 23 from the free throw line.

Penn State's start is its best since the 1995-96 team jumped to a 13-0 record and ultimately advanced to the NCAA Tournament. The Nittany Lions outrebounded GW 40-35. Its 16 offensive rebounds, many of which came late in the second half, enabled Penn State to kick the ball out to the backcourt and kill time while holding leads that ranged from 10 to 15 points down the stretch.

POSTGAME NOTES

- Penn State extends its winning streak to eight in a row with the win against George Washington to move to 10-1 on the year, marking the best start for the Nittany Lions since the 1995-96 season. The streak also is the longest for the Nittany Lions since the 1995-96 season (13).
- Having posted wins in its last eight non-conference games, Penn State's 10 non-conference wins are also the most for PSU since the 2008-09 season (11).
- PSU's eight-game winning stretch is the longest among all 14 Big Ten
- The Nittany Lions registered a season-high mark with 11 blocks in the win, marking the most for PSU since posting 13 against Duguesne in
- · Penn State grabbed a season-high 16 offensive rebounds, posting a 40-35 advantage against GW on the glass.
- GW did not hit a 3-point field goal in the game, going 0-8 from behind the arc. The last time Penn State held an opponent without a trey was Feb. 5, 2013 vs. Purdue.
- · Penn State held the Colonials to 34 percent shooting on the game, its fourth opponent to shoot below 35 percent this season, and to a stifling 29 percent in the second half.
- Improving to 20-11 all-time against the Colonials, Penn State has won eight of the last 10 games in the series, having claimed a win in the first meeting between the two teams since 1991.
- The Nittany Lions also improve to 6-0 at home, having won its last 11 non-conference games in the Bryce Jordan Center.

Game 12: Penn State 73, Drexel 68

Dec. 20, 2014 @ PPL Center (Allentown, Pa.)

Drexel 68 • 2-8

| יוט | exel 00 • 2-0 | | Total | 3-Ptr | | Rol | noun | | | | | | | |
|--|---|-------------|--|---|--|--|---|---|---|---|---------------------------------|---|--------------------------------------|-----|
| | Plaver | | | FG-FGA | FT-FTA | | | | PF | TP | Α | то | Blk | Stl |
| 15 | Bah, Mohamed | f | 5-8 | 0-0 | 0-0 | 4 | 4 | 8 | 1 | 10 | 0 | 3 | 0 | 1 |
| 24 | Williams, Rodney | f | 0-4 | 0-0 | 1-2 | 3 | 5 | 8 | 4 | 1 | 0 | 2 | 1 | C |
| 11 | Allen, Tayon | q | 5-10 | 3-4 | 2-2 | 0 | 0 | 0 | 4 | 15 | 1 | 2 | 0 | 1 |
| 3 | London, Rashann | a | 3-7 | 0-2 | 0-0 | 0 | 5 | 5 | 2 | 6 | 2 | 2 | 0 | 1 |
| 14 | Lee, Damion | a | 3-15 | 2-12 | 5-6 | 1 | 4 | 5 | 4 | 13 | 3 | 1 | 0 | 1 |
| 11 | Wilson, Freddie | T. | 1-4 | 1-3 | 1-2 | 0 | 1 | 1 | 0 | 4 | 2 | 0 | 0 | 1 |
| 2 | Mojica, Sammy | | 5-10 | 2-5 | 2-5 | 1 | 2 | 3 | 5 | 14 | 1 | 0 | 0 | 1 |
| 5 | Myles, Tyshawn | | 2-2 | 0-0 | 1-2 | 1 | 2 | 3 | 5 | 5 | 0 | 0 | 0 | (|
| | Team | | | | | 1 | 0 | 1 | | | | | | |
| | Totals | | 24-60 | 8-26 | 12-19 | 11 | 23 | 34 | 25 | 68 | 9 | 10 | 1 | 6 |
| e: | nn State 73 • 11-1 | | | | | | | | | | | | | |
| _ | | | Total | 3-Ptr | | | oun | | | -al | | | D.II | |
| | Player | | FG-FGA | FG-FGA | | Off | Def | Tot | | TP | A | | Blk | St |
| 10 | Player Taylor, Brandon | f | FG-FGA 5-13 | FG-FGA 4-9 | 0-0 | Off 0 | Def 11 | Tot 11 | 2 | 14 | 0 | 3 | 0 | - (|
| 10 | Player Taylor, Brandon Travis, Ross | f | FG-FGA 5-13 2-6 | FG-FGA 4-9 0-1 | 0-0 1-2 | Off 0 | Def 11 4 | Tot 11 4 | 2 | 14 5 | 0 | 3 | 0 | - (|
| .0 | Player Taylor, Brandon Travis, Ross Dickerson, Jordan | f c | FG-FGA 5-13 2-6 2-3 | FG-FGA 4-9 0-1 0-0 | 0-0 1-2 0-0 | Off 0 0 3 | Def 11 4 3 | Tot 11 4 6 | 2 2 3 | 14 5 4 | 0 0 | 0 0 | 0 0 2 | |
| 10 13 32 02 | Player Taylor, Brandon Travis, Ross Dickerson, Jordan Newbill, D.J. | f c g | FG-FGA 5-13 2-6 2-3 5-7 | FG-FGA 4-9 0-1 0-0 1-1 | 0-0 1-2 0-0 9-12 | Off 0 0 3 | Def 11 4 3 2 | Tot 11 4 6 | 2 2 3 0 | 14 5 4 20 | 0 0 0 4 | 3 0 0 | 0 0 2 0 | 2 |
| 10 13 32 02 | Player Taylor, Brandon Travis, Ross Dickerson, Jordan Newbill, D.J. Garner, Shep | f c | 5-13 2-6 2-3 5-7 2-5 | FG-FGA 4-9 0-1 0-0 1-1 1-2 | 0-0 1-2 0-0 9-12 3-4 | Off 0 0 3 0 | Def 11 4 3 2 4 | Tot 11 4 6 2 4 | 2 2 3 0 2 | 14 5 4 20 8 | 0 0 4 3 | 3 0 0 1 | 0 0 2 0 | 0 |
| .0 13 12 12 13 | Player Taylor, Brandon Travis, Ross Dickerson, Jordan Newbill, D.J. Garner, Shep Banks, Payton | f c g | 5-13 2-6 2-3 5-7 2-5 2-2 | FG-FGA 4-9 0-1 0-0 1-1 1-2 1-1 | 0-0 1-2 0-0 9-12 3-4 2-3 | Off 0 0 3 0 0 | Def 11 4 3 2 4 0 | Tot 11 4 6 2 4 0 | 2 2 3 0 2 | 14 5 4 20 8 7 | 0 0 0 4 3 | 3 0 0 1 1 | 0 0 2 0 0 | 0 |
| 10 13 32 02 33 00 | Player Taylor, Brandon Travis, Ross Dickerson, Jordan Newbill, D.J. Garner, Shep Banks, Payton Johnson, John | f c g | FG-FGA 5-13 2-6 2-3 5-7 2-5 2-2 1-3 | FG-FGA 4-9 0-1 0-0 1-1 1-2 1-1 0-2 | 0-0 1-2 0-0 9-12 3-4 2-3 1-2 | Off 0 0 3 0 0 0 | Def 11 4 3 2 4 0 | Tot 11 4 6 2 4 0 | 2 2 3 0 2 1 3 | 14 5 4 20 8 7 | 0 0 0 4 3 0 | 3 0 0 1 1 0 2 | 0 0 2 0 0 0 | 0 |
| 10 13 32 32 33 30 00 01 | Player Taylor, Brandon Travis, Ross Dickerson, Jordan Newbill, D.J. Garner, Shep Banks, Payton Johnson, John Jack, Donovon | f c g | FG-FGA 5-13 2-6 2-3 5-7 2-5 2-2 1-3 3-5 | FG-FGA 4-9 0-1 0-0 1-1 1-2 1-1 0-2 0-0 | 0-0 1-2 0-0 9-12 3-4 2-3 1-2 2-2 | Off 0 0 3 0 0 0 0 | Def 11 4 3 2 4 0 0 | Tot 11 4 6 2 4 0 0 | 2 2 3 0 2 1 3 5 | 14 5 4 20 8 7 3 8 | 0 0 0 4 3 0 1 | 3 0 0 1 1 0 2 | 0 0 2 0 0 0 0 | 0 |
| 0 13 12 12 13 10 11 15 | Player Taylor, Brandon Travis, Ross Dickerson, Jordan Newbill, D.J. Garner, Shep Banks, Payton Johnson, John Jack, Donovon Thorpe, Geno | f c g | FG-FGA 5-13 2-6 2-3 5-7 2-5 2-2 1-3 3-5 1-3 | FG-FGA 4-9 0-1 0-0 1-1 1-2 1-1 0-2 0-0 0-1 | 0-0 1-2 0-0 9-12 3-4 2-3 1-2 2-2 2-2 | Off 0 0 3 0 0 0 0 0 | Def 11 4 3 2 4 0 0 5 | Tot 11 4 6 2 4 0 7 | 2 2 3 0 2 1 3 5 4 | 14 5 4 20 8 7 3 8 4 | 0 0 0 4 3 0 1 | 3 0 0 1 1 0 2 1 4 | 0 0 2 0 0 0 0 0 | 1 |
| 0 13 12 12 13 10 11 15 | Player Taylor, Brandon Travis, Ross Dickerson, Jordan Newbill, D.J. Garner, Shep Banks, Payton Johnson, John Jack, Donovon Thorpe, Geno | f c g | FG-FGA 5-13 2-6 2-3 5-7 2-5 2-2 1-3 3-5 | FG-FGA 4-9 0-1 0-0 1-1 1-2 1-1 0-2 0-0 | 0-0 1-2 0-0 9-12 3-4 2-3 1-2 2-2 | Off 0 0 3 0 0 0 0 2 0 | Def 11 4 3 2 4 0 0 5 0 | Tot 11 4 6 2 4 0 0 7 0 | 2 2 3 0 2 1 3 5 | 14 5 4 20 8 7 3 8 | 0 0 0 4 3 0 1 | 3 0 0 1 1 0 2 | 0 0 2 0 0 0 0 | 1 |
| 10 | Player Taylor, Brandon Travis, Ross Dickerson, Jordan Newbill, D.J. Garner, Shep Banks, Payton Johnson, John Jack, Donovon Thorpe, Geno | f c g | FG-FGA 5-13 2-6 2-3 5-7 2-5 2-2 1-3 3-5 1-3 | FG-FGA 4-9 0-1 0-0 1-1 1-2 1-1 0-2 0-0 0-1 | 0-0 1-2 0-0 9-12 3-4 2-3 1-2 2-2 2-2 | Off 0 0 3 0 0 0 0 0 | Def 11 4 3 2 4 0 0 5 | Tot 11 4 6 2 4 0 7 | 2 2 3 0 2 1 3 5 4 | 14 5 4 20 8 7 3 8 4 | 0 0 0 4 3 0 1 | 3 0 0 1 1 0 2 1 4 | 0 0 2 0 0 0 0 0 | |

Officials: Terry Wymer,Paul Szelc,Gerald Williams
Fechnical fouls: Drexel-Mojica, Sammy. Penn State-Johnson, John.

| core by periods | 1st | 2nd | Total |
|-------------------------|-----------|-------|-------|
| rexel | 28 | 40 | 68 |
| enn State | 36 | 37 | 73 |
| G - DREXEL 2nd-00:01, P | SU 2nd-0: | 2:30. | |

Largest lead - DREXEL by 2 1st-19:08, PSU by 20 2nd-07:23.

DREXEL led for 01:50. PSU led for 37:18. Game was tied for 00:52.

ALLENTOWN, Pa. (AP) - D.J. Newbill scored 20 points, Brandon Taylor had 14 and 11 rebounds and Penn State won its ninth-

The Nittany Lions (11-1) made 7 of 8 free throws in the final minute to hold off the Dragons (2-8), who lost their fourth straight. Tavon Allen had 15 points for Drexel with Sammy Mojica adding 14 off the bench, Damion Lee getting 13 and Mohamed Bah 10.

straight game 73-68 over Drexel on Saturday at the PPL Center.

Penn State led 58-38 on a Newbill jumper with 7:23 left before Drexel made a final run. Allen hit the first of two straight 3-pointers at 6:58 and Freddie Wilson followed with a third to fuel a 15-0 run that cut it to 58-53 with 4:13 left.

Newbill hit two free throws, Donovon Jack had a tip-in and the Dragons never got closer until a 3 by Rashann London with 1 second

The Dragons got within 40-35 early in the second half before a Newbill layup and four free throws pushed Penn State ahead 46-35. That was the start of a 14-1 run that gave Penn State a 55-36 lead with nine minutes left.

Penn State finished 20 of 27 from the foul line to 12 of 19 for the Dragons, who shot 40 percent from the field while the Nittany Lions were at 49 percent. The rebounding battle was even but Drexel had an 11-5 advantage in offensive boards.

- The Nittany Lions improve to 11-1 on the season, continuing their best start since the 1995-96 season (13-0) and extending their winning streak to nine games.
- The 11 non-conference wins tie the program record set in the 2008-09 season (11-2).
- The nine-game win streak is the longest since the 13-0 start to the 1995-96 season and is the longest active streak among all Big Ten teams.
- · Penn State is the first Big Ten team to 11 wins and stands atop the standings with a 91.7 win percentage.
- As a team, Penn State shot 48.9 percent from the field, its second-highest showing this season (55.6 vs. Bucknell).
- Drexel attempted 47 field goals, a season low by a Penn State opponent.
- The Dragons' Damion Lee entered the game averaging 20.7 points per game, but was held to 13 points (4 in first half) on 33 percent shooting
- Penn State has had six games decided by five or fewer points this season. It has won all of them after going 4-8 in similar games a year ago.
- The Nittany Lions improve to 5-0 all-time vs. Drexel with a win in the first meeting between the teams since 1992. It was the first neutral-site meeting in the series.
- · Brandon Taylor finished with 14 points and 11 rebounds for his first career double-double and the first for a PSU player this season. The 11 rebounds are a career high.