

2014-15 **@PENNSTATEMBB** NOTES

GoPSUsports.com

CONTACT: Alissa Clendenen | 814-863-3163 (o) | 814-777-5126 (c) | @GoPSUAlissaC

PENN STATE at MARSHALL

Saturday, Dec. 6, 2014 | 6 p.m. | Cam Henderson Center (9,048) | Huntington, W. Va.

SCHEDULE/RESULTS

N14 Fri. MORGAN STATE W, 61-48 BTN+ N16 Sun. FORDHAM W, 73-54 BTN N20 Thu. vs. Charlotte ¹ L, 106-97 (2ot) ESPNU N21 Fri. vs. Cornell ¹ W, 72-71 ESPN3 N23 Sun. Southern California ¹ W, 63-61 ESPN3 N25 Tue. AKRON ² W, 78-72 ESPN3 N28 Fri. at Bucknell W, 88-80 D3 Wed. VIRGINIA TECH ³ W, 61-58 ESPNU D6 Sat. at Marshall 6 p.m. CBSS D10 Wed. DUQUESNE 9 p.m. BTN D14 Sun. GEORGE WASHINGTON Noon ESPN3 D20 Sat. DREXEL (PPL Center) 2 p.m. ESPN3 D22 Mon. DARTMOUTH 4 p.m. BTN+ D3 Sat. at Rutgers 6/8:30 p.m. ESPN2 J6 Tue. MICHIGAN </th <th>DATE</th> <th>DAY</th> <th>OPPONENT</th> <th>TIME/RESULT</th> <th>TV</th>	DATE	DAY	OPPONENT	TIME/RESULT	TV
N20 Thu. vs. Charlotte ¹ L, 106-97 (2ot) ESPNU N21 Fri. vs. Cornell ¹ W, 72-71 ESPN3 N23 Sun. Southern California ¹ W, 63-61 ESPN3 N25 Tue. AKRON ² W, 78-72 ESPN3 N28 Fri. at Bucknell W, 88-80 D3 Wed. VIRGINIA TECH ³ W, 61-58 ESPNU D6 Sat. at Marshall 6 p.m. CBSS D10 Wed. DUQUESNE 9 p.m. BTN D14 Sun. GEORGE WASHINGTON Noon ESPN3 D20 Sat. DREXEL (PPL Center) 2 p.m. ESPN3 D22 Mon. DARTMOUTH 4 p.m. BTN+ D31 Wed. at Wisconsin TBA BTN J3 Sat. at Rutgers 6/8:30 p.m. ESPN2 J6 Tue. MICHIGAN 7 p.m. BTN J13 Tue. at Indiana	N14	Fri.	MORGAN STATE	W, 61-48	BTN+
N21 Fri. vs. Cornell ¹ W, 72-71 ESPN3 N23 Sun. Southern California ¹ W, 63-61 ESPN3 N25 Tue. AKRON ² W, 78-72 ESPN3 N28 Fri. at Bucknell W, 88-80 D3 Wed. VIRGINIA TECH ³ W, 61-58 ESPNU D6 Sat. at Marshall 6 p.m. CBSS D10 Wed. DUQUESNE 9 p.m. BTN D14 Sun. GEORGE WASHINGTON Noon ESPN3 D20 Sat. DREXEL (PPL Center) 2 p.m. ESPN3 D22 Mon. DARTMOUTH 4 p.m. BTN+ D31 Wed. at Wisconsin TBA BTN J3 Sat. at Rutgers 6/8:30 p.m. ESPN2 J6 Tue. MICHIGAN 7 p.m. BTN J13 Tue. at Indiana 7 p.m. BTN J14 Sat. RUTGERS Noon	N16	Sun.	FORDHAM	W, 73-54	BTN
N23 Sun. Southern California ¹ W, 63-61 ESPN3 N25 Tue. AKRON ² W, 78-72 ESPN3 N28 Fri. at Bucknell W, 88-80 D3 Wed. VIRGINIA TECH ³ W, 61-58 ESPNU D6 Sat. at Marshall 6 p.m. CBSS D10 Wed. DUQUESNE 9 p.m. BTN D14 Sun. GEORGE WASHINGTON Noon ESPN3 D20 Sat. DREXEL (PPL Center) 2 p.m. ESPN3 D22 Mon. DARTMOUTH 4 p.m. BTN+ D31 Wed. at Wisconsin TBA BTN J3 Sat. at Rutgers 6/8:30 p.m. ESPN2 J6 Tue. MICHIGAN 7 p.m. BTN J13 Tue. at Indiana 7 p.m. BTN J17 Sat. PURDUE 1 p.m. ESPNU J21 Wed. at Michigan State 7 p.m. <td>N20</td> <td>Thu.</td> <td>vs. Charlotte¹</td> <td>L, 106-97 (2ot</td> <td>) ESPNU</td>	N20	Thu.	vs. Charlotte ¹	L, 106-97 (2ot) ESPNU
N25Tue.AKRON2W, 78-72ESPN3N28Fri.at BucknellW, 88-80D3Wed.VIRGINIA TECH3W, 61-58ESPNUD6Sat.at Marshall6 p.m.CBSSD10Wed.DUQUESNE9 p.m.BTND14Sun.GEORGE WASHINGTONNoonESPN3D20Sat.DREXEL (PPL Center)2 p.m.ESPN3D22Mon.DARTMOUTH4 p.m.BTN+D31Wed.at WisconsinTBABTNJ3Sat.at Rutgers6/8:30 p.m.ESPN2J6Tue.MICHIGAN7 p.m.BTNJ13Tue.at Indiana7 p.m.BTNJ14Sat.at Michigan State7 p.m.BTNJ21Wed.at Michigan State7 p.m.BTNJ24Sat.at Illinois1 p.m.BTNJ31Sat.at Illinois1 p.m.BTNJ31Sat.at Illinois1 p.m.BTNJ31Sat.at Illinois1 p.m.BTNF7Sat.NEBRASKA4 p.m.ESPNUF11Wed.at Ohio State7 p.m.BTNF14Sat.MARYLAND8:30 p.m.BTNF21Sat.IOWA6 p.m.ESPNUM4Wed.OHIO STATE6 p.m.BTN	N21	Fri.	vs. Cornell ¹	W, 72-71	ESPN3
N28Fri.at BucknellW, 88-80D3Wed.VIRGINIA TECH3W, 61-58ESPNUD6Sat.at Marshall6 p.m.CBSSD10Wed.DUQUESNE9 p.m.BTND14Sun.GEORGE WASHINGTONNoonESPN3D20Sat.DREXEL (PPL Center)2 p.m.ESPN3D22Mon.DARTMOUTH4 p.m.BTN+D31Wed.at WisconsinTBABTNJ3Sat.at Rutgers6/8:30 p.m.ESPN2J6Tue.MICHIGAN7 p.m.BTNJ13Tue.at Indiana7 p.m.BTNJ17Sat.PURDUE1 p.m.ESPNUJ21Wed.at Michigan State7 p.m.BTNJ31Sat.at Illinois1 p.m.BTNJ31Sat.at Illinois1 p.m.BTNJ31Sat.at Illinois1 p.m.BTNJ31Sat.at Illinois1 p.m.BTNJ44Wed.At Maryland8:30 p.m.BTNF7Sat.NEBRASKA4 p.m.ESPNUF11Wed.at Ohio State7 p.m.BTNF14Sat.MARYLAND8:30 p.m.BTNF21Sat.at Northwestern3 p.m.ESPNUF28Sat.IOWA6 p.m.ESPNUM4Wed.OHIO STATE6 p.m.BTN	N23	Sun.	Southern California ¹	W, 63-61	ESPN3
D3Wed.VIRGINIA TECH3W, 61-58ESPNUD6Sat.at Marshall6 p.m.CBSSD10Wed.DUQUESNE9 p.m.BTND14Sun.GEORGE WASHINGTONNoonESPN3D20Sat.DREXEL (PPL Center)2 p.m.ESPN3D22Mon.DARTMOUTH4 p.m.BTN+D31Wed.at WisconsinTBABTNJ3Sat.at Rutgers6/8:30 p.m.ESPN2J6Tue.MICHIGAN7 p.m.BTNJ13Tue.at Indiana7 p.m.BTNJ17Sat.PURDUE1 p.m.ESPNUJ21Wed.at Michigan State7 p.m.BTNJ31Sat.at Illinois1 p.m.BTNJ31Sat.at Illinois1 p.m.BTNJ31Sat.at Illinois1 p.m.BTNJ31Sat.at Illinois1 p.m.BTNF4Wed.at Maryland8:30 p.m.BTNF7Sat.NEBRASKA4 p.m.ESPNUF11Wed.at Ohio State7 p.m.BTNF14Sat.MARYLAND8:30 p.m.BTNF21Sat.IOWA6 p.m.ESPNUM4Wed.OHIO STATE6 p.m.BTN	N25	Tue.	AKRON ²	W, 78-72	ESPN3
D6Sat.at Marshall6 p.m.CBSSD10Wed.DUQUESNE9 p.m.BTND14Sun.GEORGE WASHINGTONNoonESPN3D20Sat.DREXEL (PPL Center)2 p.m.ESPN3D22Mon.DARTMOUTH4 p.m.BTN+D31Wed.at WisconsinTBABTNJ3Sat.at Rutgers6/8:30 p.m.ESPN2J6Tue.MICHIGAN7 p.m.BTNJ13Tue.at Indiana7 p.m.BTNJ17Sat.PURDUE1 p.m.ESPNUJ21Wed.at Michigan State7 p.m.BTNJ31Sat.at Illinois1 p.m.BTNJ31Sat.at Illinois1 p.m.BTNJ31Sat.at Maryland8:30 p.m.BTNJ31Sat.at Illinois1 p.m.BTNJ31Sat.at Illinois1 p.m.BTNJ31Sat.at Illinois1 p.m.BTNJ31Sat.at Maryland8:30 p.m.BTNF7Sat.NEBRASKA4 p.m.ESPNUF11Wed.at Ohio State7 p.m.BTNF14Sat.MARYLAND8:30 p.m.BTNF21Sat.IOWA6 p.m.ESPNUM4Wed.OHIO STATE6 p.m.BTN	N28	Fri.	at Bucknell	W, 88-80	
D10Wed.DUQUESNE9 p.m.BTND14Sun.GEORGE WASHINGTONNoonESPN3D20Sat.DREXEL (PPL Center)2 p.m.ESPN3D22Mon.DARTMOUTH4 p.m.BTN+D31Wed.at WisconsinTBABTNJ3Sat.at Rutgers6/8:30 p.m.ESPN2J6Tue.MICHIGAN7 p.m.BTNJ13Tue.at Indiana7 p.m.BTNJ17Sat.PURDUE1 p.m.ESPNUJ21Wed.at Michigan State7 p.m.BTNJ24Sat.RUTGERSNoonESPNUJ28Wed.MINNESOTA7 p.m.BTNJ31Sat.at Illinois1 p.m.BTNJ31Sat.at Maryland8:30 p.m.BTNF4Wed.at Ohio State7 p.m.BTNF11Wed.at Ohio State7 p.m.BTNF14Sat.MARYLAND8:30 p.m.BTNF21Sat.at Northwestern3 p.m.ESPNUF28Sat.IOWA6 p.m.ESPNUM4Wed.OHIO STATE6 p.m.BTN	D3	Wed.	VIRGINIA TECH ³	W, 61-58	ESPNU
D14Sun.GEORGE WASHINGTONNoonESPN3D20Sat.DREXEL (PPL Center)2 p.m.ESPN3D22Mon.DARTMOUTH4 p.m.BTN+D31Wed.at WisconsinTBABTNJ3Sat.at Rutgers6/8:30 p.m.ESPN2J6Tue.MICHIGAN7 p.m.BTNJ13Tue.at Indiana7 p.m.BTNJ17Sat.PURDUE1 p.m.ESPNUJ21Wed.at Michigan State7 p.m.BTNJ24Sat.RUTGERSNoonESPNUJ28Wed.MINNESOTA7 p.m.BTNJ31Sat.at Illinois1 p.m.BTNJ31Sat.at Illinois1 p.m.BTNF4Wed.at Maryland8:30 p.m.BTNF7Sat.NEBRASKA4 p.m.ESPNUF11Wed.at Ohio State7 p.m.BTNF14Sat.MARYLAND8:30 p.m.BTNF21Sat.at Northwestern3 p.m.ESPNUF28Sat.IOWA6 p.m.ESPNUM4Wed.OHIO STATE6 p.m.BTN	D6	Sat.	at Marshall	6 p.m.	CBSS
D20Sat.DREXEL (PPL Center)2 p.m.ESPN3D22Mon.DARTMOUTH4 p.m.BTN+D31Wed.at WisconsinTBABTNJ3Sat.at Rutgers6/8:30 p.m.ESPN2J6Tue.MICHIGAN7 p.m.BTNJ13Tue.at Indiana7 p.m.BTNJ17Sat.PURDUE1 p.m.ESPNUJ21Wed.at Michigan State7 p.m.BTNJ24Sat.RUTGERSNoonESPNUJ28Wed.MINNESOTA7 p.m.BTNJ31Sat.at Illinois1 p.m.BTNJ31Sat.at Maryland8:30 p.m.BTNF4Wed.at Maryland8:30 p.m.BTNF7Sat.NEBRASKA4 p.m.ESPNUF11Wed.at Ohio State7 p.m.BTNF14Sat.MARYLAND8:30 p.m.BTNF21Sat.at Northwestern3 p.m.ESPNUF28Sat.IOWA6 p.m.ESPNUM4Wed.OHIO STATE6 p.m.BTN	D10	Wed.	DUQUESNE	9 p.m.	BTN
D22Mon.DARTMOUTH4 p.m.BTN+D31Wed.at WisconsinTBABTNJ3Sat.at Rutgers6/8:30 p.m.ESPN2J6Tue.MICHIGAN7 p.m.BTNJ13Tue.at Indiana7 p.m.BTNJ17Sat.PURDUE1 p.m.ESPNUJ21Wed.at Michigan State7 p.m.BTNJ24Sat.RUTGERSNoonESPNUJ28Wed.MINNESOTA7 p.m.BTNJ31Sat.at Illinois1 p.m.BTNJ31Sat.at Maryland8:30 p.m.BTNF4Wed.at Ohio State7 p.m.BTNF14Sat.MARYLAND8:30 p.m.BTNF18Wed.WISCONSIN7 p.m.BTNF21Sat.at Northwestern3 p.m.ESPNUF28Sat.IOWA6 p.m.ESPNUM4Wed.OHIO STATE6 p.m.BTN	D14	Sun.	GEORGE WASHINGTO	N Noon	ESPN3
D31Wed.at WisconsinTBABTNJ3Sat.at Rutgers6/8:30 p.m.ESPN2J6Tue.MICHIGAN7 p.m.BTNJ13Tue.at Indiana7 p.m.BTNJ17Sat.PURDUE1 p.m.ESPNUJ21Wed.at Michigan State7 p.m.BTNJ24Sat.RUTGERSNoonESPNUJ28Wed.MINNESOTA7 p.m.BTNJ31Sat.at Illinois1 p.m.BTNJ31Sat.at Maryland8:30 p.m.BTNF4Wed.at Ohio State7 p.m.BTNF11Wed.at Ohio State7 p.m.BTNF18Wed.WISCONSIN7 p.m.BTNF21Sat.at Northwestern3 p.m.ESPNUF28Sat.IOWA6 p.m.ESPNUM4Wed.OHIO STATE6 p.m.BTN	D20	Sat.	DREXEL (PPL Center)	2 p.m.	ESPN3
J3Sat.at Rutgers6/8:30 p.m.ESPN2J6Tue.MICHIGAN7 p.m.BTNJ13Tue.at Indiana7 p.m.BTNJ17Sat.PURDUE1 p.m.ESPNUJ21Wed.at Michigan State7 p.m.BTNJ24Sat.RUTGERSNoonESPNUJ28Wed.MINNESOTA7 p.m.BTNJ31Sat.at Illinois1 p.m.BTNJ31Sat.at Maryland8:30 p.m.BTNF4Wed.at Maryland8:30 p.m.BTNF7Sat.NEBRASKA4 p.m.ESPNUF11Wed.at Ohio State7 p.m.BTNF14Sat.MARYLAND8:30 p.m.BTNF21Sat.at Northwestern3 p.m.ESPNUF28Sat.IOWA6 p.m.ESPNUM4Wed.OHIO STATE6 p.m.BTN	D22	Mon.	DARTMOUTH	4 p.m.	BTN+
J6Tue.MICHIGAN7 p.m.BTNJ13Tue.at Indiana7 p.m.BTNJ17Sat.PURDUE1 p.m.ESPNUJ21Wed.at Michigan State7 p.m.BTNJ24Sat.RUTGERSNoonESPNUJ28Wed.MINNESOTA7 p.m.BTNJ31Sat.at Illinois1 p.m.BTNF4Wed.at Maryland8:30 p.m.BTNF7Sat.NEBRASKA4 p.m.ESPNUF11Wed.at Ohio State7 p.m.BTNF14Sat.MARYLAND8:30 p.m.BTNF21Sat.at Northwestern3 p.m.ESPNUF28Sat.IOWA6 p.m.ESPNUM4Wed.OHIO STATE6 p.m.BTN	D31	Wed.	at Wisconsin	TBA	BTN
J13Tue.at Indiana7 p.m.BTNJ17Sat.PURDUE1 p.m.ESPNUJ21Wed.at Michigan State7 p.m.BTNJ24Sat.RUTGERSNoonESPNUJ28Wed.MINNESOTA7 p.m.BTNJ31Sat.at Illinois1 p.m.BTNF4Wed.at Maryland8:30 p.m.BTNF7Sat.NEBRASKA4 p.m.ESPNUF11Wed.at Ohio State7 p.m.BTNF14Sat.MARYLAND8:30 p.m.BTNF21Sat.at Northwestern3 p.m.ESPNUF28Sat.IOWA6 p.m.ESPNUM4Wed.OHIO STATE6 p.m.BTN	J3	Sat.	at Rutgers	6/8:30 p.m.	ESPN2
J17Sat.PURDUE1 p.m.ESPNUJ21Wed.at Michigan State7 p.m.BTNJ24Sat.RUTGERSNoonESPNUJ28Wed.MINNESOTA7 p.m.BTNJ31Sat.at Illinois1 p.m.BTNF4Wed.at Maryland8:30 p.m.BTNF7Sat.NEBRASKA4 p.m.ESPNUF11Wed.at Ohio State7 p.m.BTNF14Sat.MARYLAND8:30 p.m.BTNF18Wed.WISCONSIN7 p.m.BTNF21Sat.at Northwestern3 p.m.ESPNUF28Sat.IOWA6 p.m.ESPNUM4Wed.OHIO STATE6 p.m.BTN	J6	Tue.	MICHIGAN	7 p.m.	BTN
J21Wed.at Michigan State7 p.m.BTNJ24Sat.RUTGERSNoonESPNUJ28Wed.MINNESOTA7 p.m.BTNJ31Sat.at Illinois1 p.m.BTNF4Wed.at Maryland8:30 p.m.BTNF7Sat.NEBRASKA4 p.m.ESPNUF11Wed.at Ohio State7 p.m.BTNF14Sat.MARYLAND8:30 p.m.BTNF18Wed.WISCONSIN7 p.m.BTNF21Sat.at Northwestern3 p.m.ESPNUF28Sat.IOWA6 p.m.ESPNUM4Wed.OHIO STATE6 p.m.BTN	J13	Tue.	at Indiana	7 p.m.	BTN
J24Sat.RUTGERSNoonESPNUJ28Wed.MINNESOTA7 p.m.BTNJ31Sat.at Illinois1 p.m.BTNF4Wed.at Maryland8:30 p.m.BTNF7Sat.NEBRASKA4 p.m.ESPNUF11Wed.at Ohio State7 p.m.BTNF14Sat.MARYLAND8:30 p.m.BTNF18Wed.WISCONSIN7 p.m.BTNF21Sat.at Northwestern3 p.m.ESPNUF28Sat.IOWA6 p.m.ESPNUM4Wed.OHIO STATE6 p.m.BTN	J17	Sat.		1 p.m.	ESPNU
J28Wed.MINNESOTA7 p.m.BTNJ31Sat.at Illinois1 p.m.BTNF4Wed.at Maryland8:30 p.m.BTNF7Sat.NEBRASKA4 p.m.ESPNUF11Wed.at Ohio State7 p.m.BTNF14Sat.MARYLAND8:30 p.m.BTNF18Wed.WISCONSIN7 p.m.BTNF21Sat.at Northwestern3 p.m.ESPNUF28Sat.IOWA6 p.m.ESPNUM4Wed.OHIO STATE6 p.m.BTN	J21	Wed.	at Michigan State	7 p.m.	BTN
J31Sat.at Illinois1 p.m.BTNF4Wed.at Maryland8:30 p.m.BTNF7Sat.NEBRASKA4 p.m.ESPNUF11Wed.at Ohio State7 p.m.BTNF14Sat.MARYLAND8:30 p.m.BTNF18Wed.WISCONSIN7 p.m.BTNF21Sat.at Northwestern3 p.m.ESPNUF28Sat.IOWA6 p.m.ESPNUM4Wed.OHIO STATE6 p.m.BTN	J24	Sat.	RUTGERS	Noon	ESPNU
F4Wed.at Maryland8:30 p.m.BTNF7Sat.NEBRASKA4 p.m.ESPNUF11Wed.at Ohio State7 p.m.BTNF14Sat.MARYLAND8:30 p.m.BTNF18Wed.WISCONSIN7 p.m.BTNF21Sat.at Northwestern3 p.m.ESPNUF28Sat.IOWA6 p.m.ESPNUM4Wed.OHIO STATE6 p.m.BTN	J28	Wed.	MINNESOTA	7 p.m.	BTN
F7Sat.NEBRASKA4 p.m.ESPNUF11Wed.at Ohio State7 p.m.BTNF14Sat.MARYLAND8:30 p.m.BTNF18Wed.WISCONSIN7 p.m.BTNF21Sat.at Northwestern3 p.m.ESPNUF28Sat.IOWA6 p.m.ESPNUM4Wed.OHIO STATE6 p.m.BTN	J31	Sat.	at Illinois	1 p.m.	BTN
F11 Wed. at Ohio State 7 p.m. BTN F14 Sat. MARYLAND 8:30 p.m. BTN F18 Wed. WISCONSIN 7 p.m. BTN F21 Sat. at Northwestern 3 p.m. ESPNU F28 Sat. IOWA 6 p.m. ESPNU M4 Wed. OHIO STATE 6 p.m. BTN	F4	Wed.	at Maryland	8:30 p.m.	BTN
F14 Sat. MARYLAND 8:30 p.m. BTN F18 Wed. WISCONSIN 7 p.m. BTN F21 Sat. at Northwestern 3 p.m. ESPNU F28 Sat. IOWA 6 p.m. ESPNU M4 Wed. OHIO STATE 6 p.m. BTN	F7	Sat.	NEBRASKA	4 p.m.	ESPNU
F18 Wed. WISCONSIN 7 p.m. BTN F21 Sat. at Northwestern 3 p.m. ESPNU F28 Sat. IOWA 6 p.m. ESPNU M4 Wed. OHIO STATE 6 p.m. BTN	F11	Wed.	at Ohio State	7 p.m.	BTN
F21 Sat. at Northwestern 3 p.m. ESPNU F28 Sat. IOWA 6 p.m. ESPNU M4 Wed. OHIO STATE 6 p.m. BTN	F14	Sat.	MARYLAND	8:30 p.m.	BTN
F28Sat.IOWA6 p.m.ESPNUM4Wed.OHIO STATE6 p.m.BTN	F18	Wed.	WISCONSIN	7 p.m.	BTN
M4 Wed. OHIO STATE 6 p.m. BTN	F21	Sat.	at Northwestern	3 p.m.	ESPNU
M4 Wed. OHIO STATE 6 p.m. BTN	F28	Sat.	IOWA	6 p.m.	ESPNU
M8 Sun. at Minnesota TBA CBS/BTN	M4	Wed.	OHIO STATE		BTN
	<u>M8</u>	Sun.	at Minnesota	TBA	CBS/BTN

GAM	E 9
	0 - 4 -

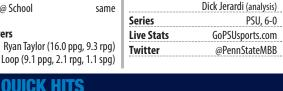


Head Coach Patrick Chambe 87-88/sixth seaso Career Record 45-60/fourth seaso Record @ PSU

Top Players

D.J. Newbill (24.1 ppg, 5.4 rpc Brandon Taylor (10.0 ppg, 6.8 rpg, 1.6 pg)

	MARSHALL Thundering Herd	THE HERO	GAMED	AY <u>©CBSSPORTS</u> NETWORK
en	2014-15 Record:	3-4, 0-0 CUSA	TV	CBSSN
ch	Last Game L, 77-59 vs.	. South Carolina		Kris Atteberry (play-by-play) Bob Wenzel (analysis)
ers on on	Head Coach Career Record 3 Record @ School	Dan D'Antoni 3-4/first season same	Radio	Penn State Sports Network Steve Jones (play-by-play) Dick Jerardi (analysis)
			Series	PSU, 6-0
	Top Players		Live Stats	GoPSUsports.com
g) pg)	Ryan Taylor (16. Austin Loop (9.1 ppg, 2	11.5. 1.5.	Twitter	@PennStateMBB



>> Penn State travels to Marshall for the first time since 1992 to take on the Herd at 6 p.m. Saturday in the Cam Henderson Center. The game will be broadcast on CBS Sports Network, as well as on the radio through the Penn State Sports Network.

>> Penn State owns wins in all six games of the series, including a 13-point victory, 90-77, last season in Happy Valley. All five starters turned in double figure scoring efforts in the win. [MORE: Page 2]

>>The Nittany Lions (7-1) have won each of their last five games, after clipping Virginia Tech, 61-58, in the ACC-Big Ten Challenge Wednesday night [RECAP: Page 29] and are off to the best start since the 2008-09 season.

>>The win over the Hokies was the seventh of the eight Big Ten wins needed to capture the Challenge title, giving the title to the league for the sixth-consecutive season.

>> At five games, Penn State has the longest winning streak among all 14 big Ten teams and is tied with Maryland for the highest win percentage.

>> Through eight games, Penn State has had three decided by one possession, winning each of them. Last season, the Lions had eight games decided by three points or fewer in the regular season. They lost each of the first five and won the last three, giving them a six-game win streak in regular-season one-possession games.

>>The Lions are outscoring opponents 316-269 (+47) in the second frame through eight games this season. They have battled back from second-half deficits of 14 (Akron), 13 (Cornell), 8 (Virginia Tech) and 6 (Southern California) in recent wins.

>> D.J. Newbill is averaging 24.1 ppg on the season, tops in the Big Ten and third in the country among Division I players.


B1G TOURNAMENT - Chicago III (United Center)

DIGI	001111/1	cincugo, in: (officed center)
M11	Wed.	First Round
M12	Thu.	Second Round
M13	Fri.	Quarterfinals
M14	Sat.	Semifinals
M15	Sun.	Final
1 - Char	leston Class	sic (Charleston, S.C.)

2 - Charleston Classic (University Park, Pa.)


3 - B1G/ACC Challenge (University Park, Pa.)

DOOOIDIE		DEEDO
POSSIBLE	SIA	KIEKS





Brandon TAYLOR Jr. | F 10.0 ppg, 6.8 rpg, 1.6 bpg





Jordan DICKERSON Jr. | C 2.1 ppg, 3.4 rpg, 1.0 bpg

IABLE UF CUNIENIS			
Schedule, Results & Main Storylines1	Jordan Dickerson9	D.J. Newbill16	STATISTICS23-25
Quick Facts & Gameday Focus2	Devin Foster 10	Brandon Taylor17	2013-14 Statistics23
Notes and Media Info3-5	Shep Garner11	Geno Thorpe18	Records Watch24
Roster & Breakdown6	Donovon Jack 12	Ross Travis19	Highs & Lows25
Radio / TV Headshots7	John Johnson13	Isaiah Washington20	The Last Time
PLAYER NOTES8-21	Kevin Montminy14	Alan Wisniewski21	BOX SCORES
Payton Banks8	Julian Moore15	HEAD COACH PATRICK CHAMBERS	



Through Thursday games this week, his 193 total points and 65 made field goals were the most of any DI player in both categories.

>> With 1,301 career points at Penn State, **Newbill** needs 10 to take over the No. 14 spot from John Amaechi (1,310; 1993-95) in all-time career points. Amaechi's point total is the record among players to spend just three years in the Blue and White. [MORE: Page 23]

>>Newbill earned Big Ten Player of the Week honors Monday after producing 28.5 ppg and 5.6 rpg in the Lions' wins over Akron and at Bucknell. [MORE: Page 16]

>> **Ross Travis** is fourth in the Big Ten in rebounding with 7.8 per game after a 10-carmon outing vs. Virginia Tech. He is 13th all-time at Penn State and with his career average produced this

GAMEDAY INFO

season, will end up in the Top 3.

Shep Garner is second on the team in both scoring (11.1 ppg) and assists (1.9 apg) as a freshman. He has scored 10+ in all but two games this season. Garner is shooting 42 percent from behind the arc and 92 percent from the charity stripe with his lone FT miss (12-13) being on purpose to run tim off the clock vs. USC.

>> Penn State opened the 2014-15 season with seven games within the first 14 days of the season, the most games within the first two calendar weeks of the season in program history.

>> The PSU coaching staff recently signed its best recruiting class in program history with the No. 28 class according to 247. Josh Reaves and Mike Watkins are each ESPN Top 100 recruits with Deividas Zemgulis joining them as an ESPN 3-Star recruit. [MORE: Page 4]

THE MATCHUP

| LAST TIME VS. THE HERD

The Herd enters the weekend with a 3-4 record after falling to South Carolina 77-59 Monday night at the Cam Henderson Center in Huntington, W. Va. The Herd was led in scoring by Ryan Taylor, who finished the game with 11 points, 3 rebounds and 2 assists before fouling out. Austin Loop scored 10 points, added 4 rebounds and went 4-4 from the line. Nine Herd players scored on the evening and Johnson grabbed 11 rebounds, six on the offensive end. Taylor currently leads the Herd with 16.0 points and 9.3 rebounds per game. Shawn Smith had been second with 12.0 ppg, but has has missed the last two games with a shoulder injury.

The Herd is coached by Dan D'Antoni, the older brother of Los Angeles Lakers coach Mike D'Antoni, who is in his first season at Marshall after serving as an NBA assistant coach for the past nine seasons.

SERIES HISTORY

SCOUTING MARSHALL

Penn State has won all six meetings with Marshall, including a 90-77 win last season in the Bryce Jordan Center, which marked the first meeting since 1992. This is just the second visit to Huntington in the now seven-game series for Penn State.

12/14/1944 - W, 34-32 (H) 12/28/1962 - W, 75-65 (N) 12/8/1990 - W, 79-72 (H) 12/29/1991 - W, 78-64 (N) 1/16/1992 - W, 67-60 (A) 12/7/2013 - W, 90-77 (H) **UNIVERSITY PARK, Pa. (Dec. 7, 2013)** - All five starters turned in double figure scoring efforts as the Penn State men's basketball team downed Marshall, 90-77 at the Bryce Jordan Center. Ross Travis and Donovon Jack set the pace for the Lions, tallying 20 and 18 points, respectively. Jack entered Penn State's single-game record books after blocking a career-high seven shots, which ties Calvin Booth's (Bradley, 1999) effort for 10th all-time. The forward also pulled down a team-high seven rebounds in the win while Travis tacked on six boards and two assists. Penn State led by as many as 27 in the second half. Marshell **Z**: 4-5

ма	irsnall // • 4-5														
			Total	3-Ptr			ooun								
**	Player		FG-FGA	FG-FGA	FT-FTA	Off	Def			TP		TO	Blk	Stl	Min
01	CANTY, Kareem	*	10-19	5-8	3-5	0	2	2	2	28	5	3	0	1	39
02	THOMAS, Chris	*	2-9	0-3	2-5	2	4	6	4	6	2	0	2	0	20
13	SANE, Cheikh	*	1-4	0-0	2-2	5	3	8	0	4	0	2	1	1	20
21	GOARD, TyQuane	*	2-4	0-0	5-8	3	4	7	3	9	0	1	0	0	32
24	PITTMAN, Elijah	*	4-13	1-5	1-6	0	2	2	0	10	1	1	2	0	22
00	SMITH, Shawn		3-9	2-2	2-2	0	5	5	2	10	2	1	0	3	25
15	BOYKINS, DeVince		2-3	0-0	1-2	2	1	3	1	5	0	2	0	0	12
32	MANNING, Tamron		2-4	1-1	0-0	0	3	3	1	5	1	1	0	2	26
34	MBAO, Yous		0-0	0-0	0-0	0	1	1	0	0	0	1	1	0	3
35	LOOP, Austin		0-1	0-1	0-0	0	0	0	0	0	0	0	0	0	1
	Team					3	0	3							
	Totals		26-66	9-20	16-30	15	25	40	13	77	11	12	6	7	200
			half: 15				26-66		.4%						Deadball
			I half: 6			ne:			.0%					R	ebounds
F	Г% 1st Half: 7-12 58.3% 2	2nc	I half: 9	-18 50.0	1% Gar	ne: 1	16-30	53	.3%						5
Do	nn State 90 • 7-3														
•••			Total	3-Ptr		Rol	าดเมต	de							
**	Player			FG-FGA	FT-FTA		Def		PF	TP	A	то	Bik	Stl	Min
02	Newbill, D.J.	*	6-13	2-4	3-4	3	4	7	1	17	2	0	1	0	30
05		*	8-12	1-2	1-2	2	5	7	4	18	2	1	7	ő	27
10		*	4-10	2-7	0-0	0	5	5	4	10	1	0	2	õ	19
23		*	5-9	1-1	0-0	0	4	4	0	11	9	1	0	4	33
43	Travis, Ross	*	5-9	1-3	9-11	2	4	6	2	20	2	5	õ	1	31
03	Woodward, Graham		0-2	0-2	0-0	0	0	Ő	2	0	Õ	2	0	Ô	8
11	Roberts, Allen		2-7	0-4	2-2	2	4	6	1	6	1	1	õ	õ	25
13	Thorpe, Geno		2-5	0-1	2-2	1	3	4	2	6	2	1	Ő	1	17
14	Montminy, Kevin	1	0-0	0-0	0-0	0	õ	0	0	Õ	0	0	õ	0	1
34	Wisniewski, Alan		1-1	0-0	0-0	0	2	2	2	2	1	0	0	0	5
44	Moore, Julian		0-0	0-0	0-0	0	0	0	1	0	0	0	0	0	4
	Team					3	3	6				1			
	Totals		33-68	7-24	17-21	13	34	47	19	90	20	12	10	6	200
~	5 % 1st Half: 18-34 52.9% 2			i-34 44.1	~		33-68		5%						Deadball
				-14 21.4			53-00 7-74		2%						ebounds
				-12 83.3			7-21								1
	cials: Lamont Simpson, Ted Val nnical fouls: Marshall-None, Pen				5										
	ndance: 5633		State-Ivoi	ic.											
_		_													
	shall 32			otal 77			Point	~	In Paint	0 T/		2nd hanc		est Bak	Bench
	shall 32 n State 47			20			MAR	-	30	i	8	9		4	20
ren	n State 47	1	40	90			PSU		48	1	5	19		8	14

Last FG - MAR 2nd-00:12, PSU 2nd-01:42. Largest lead - MAR None, PSU by 27 2nd-10:35. MAR 30 18 9 PSU 48 15 19 Score tied - 0 times.

AT A GLANCE

Payton Banks (6-6, 220, R-Fr.) 0.2 ppg 1.2 rpg 1 steal Has seen action in 5 games, Grabbed 5 rbds vs. Va. Tech 0 F 1 G John Johnson (6-1, 185, Sr.) 7.1 ppg 2.0 rpg 22-29 FTs Nack for hitting clutch shots; 13 of 17 points vs. Cornell in 2nd half **2** G D.J. Newbill (6-4, 205, Sr.) B1G POW; 3rd in NCAA Div I in scoring; most total pts/FGs in DI 25.0 ppg 5.6 rpg 3.1 apg 3 G Devin Foster (6-2, 205, Jr.) 0.0 ppg 0.0 rpg JUCO transfer; has seen action in one game Donovon Jack (6-9, 210, Jr.) No. 10 all-time in PSU career blocks (63); Came off bench vs. VT 5 E 4.0 rpg 1.0 bpg 3.5 ppg Brandon Taylor (6-2, 225, Jr.) Leading team in blocks w/ 13; 1.6 bpg is 9th in B1G 10 F 10.0 ppg 6.8 rpg 1.6 bpg **13** G Geno Thorpe (6-3, 180, So.) 8.2 ppg 2.8 rpg 88% FT Career-high 14 pts vs. Charlotte, Provides defensive spark Nominee for NABC Good Works Team, 4.0 GPA last 5 semesters **14** G Kevin Montminy (6-3, 185, Sr.) Isaiah Washington (6-3, 160, Fr.) Scored first PSU point on FT vs. Fordham **21** G 1.0 ppg 0.0 rpg 1-2 FTs 32 (Jordan Dickerson (7-1, 245, Jr.) 2.7 rpg 7 blocks First season start vs. VT; Had career-high 8 rbds vs. Hokies 2.1 ppg Shep Garner (6-1, 185, Fr.) Second on team in scoring/assists; Has exceptional game sense 33 G 10.9 ppg 1.6 rpg 1.9 apg 34 F Alan Wisniewski (6-10, 235, Sr.) 0.0 ppg 1.3 rpg Spells big men when in foul trouble Had season-high14 pts @ Bucknell, 4th in B1G rebounding 43 F Ross Travis (6-6, 225, Sr.) 6.5 ppg 7.8 rpg 4 steals 44 C Julian Moore (6-10, 235, R-Fr.) Has seen action in all 8 games; Tallied 3rd block vs. Va. Tech 0.8 ppg 1.1 rpg 3 blocks

TALE OF THE TAPE

PSU	STAT (14-15)	MARSHALL
74.1	Points Per Game	68.6
68.8	Opponent Points Per Game	67.7
44.2	Field-Goal Percentage	40.1
37.8	Opponent Field-Goal Percentage	40.7
7.0	3-pointers Per Game	7.4
33.7	3-point Field Goal Percentage	30.6
35.6	Opponent 3-point Field Goal %	30.3
68.6	Free-Throw Percentage	64.7
39.8	Rebounds Per Game	41.9
37.0	Opponent Rebounds Per Game	37.9
9.5	Assists Per Game	15.4
14.1	Turnovers Per Game	16.3
5.8	Steals Per Game	5.3
13	Rlocks Per Game	3.0

ALL-TIME VS. 2014-15 OPPONENTS

NON-CONFERENCE	RECORD	LAST
Morgan State	5-0	W, 61-48 (11/14/2014)
Fordham	3-2	W, 73-54 (11/16/2014)
Charlotte	0-3	L, 76-67 (12/17/1983)
Cornell	5-5	W, 74-67 (12/21/2011)
Southern California	2-0	W, 70-61 (3/20/1954)
Akron	5-2	L, 85-60 (11/18/2012)
Bucknell	77-25	L, 90-80 (11/13/2013)
Virginia Tech	2-6	L, 79-69 (12/12/2010)
Marshall	6-0	W, 90-77 (12/7/2013)
Duquesne	25-19	W, 68-59 (12/11/2013)
George Washington	19-11	L, 71-57 (12/27/1991)
Drexel	4-0	W, 73-64 (12/21/1992)
Deuture e utle	2.1	
Dartmouth	3-1	W, 72-67 (12/15/1973)
BIG TEN	RECORD	W, 72-07 (12/15/1973)
		······
BIG TEN	RECORD	LAST
BIG TEN Illinois	RECORD 13-27	LAST ILL, 60-55 (2/9/2014)
BIG TEN Illinois Indiana	RECORD 13-27 10-34	LAST ILL, 60-55 (2/9/2014) PSU, 66-65 (2/12/14)
BIG TEN Illinois Indiana Iowa	RECORD 13-27 10-34 13-26	LAST ILL, 60-55 (2/9/2014) PSU, 66-65 (2/12/14) IOWA, 82-70 (2/15/2014)
BIG TEN Illinois Indiana Iowa Michigan	RECORD 13-27 10-34 13-26 12-30	LAST ILL, 60-55 (2/9/2014) PSU, 66-65 (2/12/14) IOWA, 82-70 (2/15/2014) MICH, 80-67 (1/14/2014)
BIG TEN Illinois Indiana Iowa Michigan Michigan State	RECORD 13-27 10-34 13-26 12-30 7-33	LAST ILL, 60-55 (2/9/2014) PSU, 66-65 (2/12/14) IOWA, 82-70 (2/15/2014) MICH, 80-67 (1/14/2014) MSU, 82-67 (2/6/2014)
BIG TEN Illinois Indiana Iowa Michigan Michigan State Minnesota	RECORD 13-27 10-34 13-26 12-30 7-33 10-32	LAST ILL, 60-55 (2/9/2014) PSU, 66-65 (2/12/14) IOWA, 82-70 (2/15/2014) MICH, 80-67 (1/14/2014) MSU, 82-67 (2/6/2014) MINN, 63-56 (3/13/14)
BIG TEN Illinois Indiana Iowa Michigan Michigan State Minnesota Nebraska	RECORD 13-27 10-34 13-26 12-30 7-33 10-32 4-5	LAST ILL, 60-55 (2/9/2014) PSU, 66-65 (2/12/14) IOWA, 82-70 (2/15/2014) MICH, 80-67 (1/14/2014) MSU, 82-67 (2/6/2014) MINN, 63-56 (3/13/14) NEB, 80-67 (2/20/2014)
BIG TEN Illinois Indiana Iowa Michigan Michigan State Minnesota Nebraska Northwestern	RECORD 13-27 10-34 13-26 12-30 7-33 10-32 4-5 28-15	LAST ILL, 60-55 (2/9/2014) PSU, 66-65 (2/12/14) IOWA, 82-70 (2/15/2014) MICH, 80-67 (1/14/2014) MSU, 82-67 (2/6/2014) MINN, 63-56 (3/13/14) NEB, 80-67 (2/20/2014) PSU, 59-32 (3/6/2014)
BIG TEN Illinois Indiana Iowa Michigan Michigan State Minnesota Nebraska Northwestern Ohio State	RECORD 13-27 10-34 13-26 12-30 7-33 10-32 4-5 28-15 15-32	LAST ILL, 60-55 (2/9/2014) PSU, 66-65 (2/12/14) IOWA, 82-70 (2/15/2014) MICH, 80-67 (1/14/2014) MSU, 82-67 (2/6/2014) MINN, 63-56 (3/13/14) NEB, 80-67 (2/20/2014) PSU, 59-32 (3/6/2014) PSU, 65-63 (2/27/2014)

CAREER STARTS

PL/	YER	10-11	11-12	12-13	13-14	14-15	TOT	Strk	Gms
2	D.J. Newbill	32*	DNP	31	34	8	105	73	105 (73 PSU)
43	R. Travis		16	27	26	8	77	8	105
10	B. Taylor			18	30	8	56	14	73
5	D. Jack				27	7	34		59
32	J. Dickerson			*	7	1	8	1	56 (30 PSU)
1	J. Johnson		2		2		4		68 (29 PSU)
13	G. Thorpe				3		3		40
33	S. Garner					8	8	8	8

* at previous school

SEASON NOTES

PLAYER LEADERSHIP

The team elected four captains prior to the start of the season -- D.J. Newbill, who is in his third season as a captain, along with two-time captain Ross Travis, Brandon Taylor and Kevin Montminy. Those four, along with Alan Wisniewski, make up Patrick Chambers' Leadership Council, which the staff relies on for decision making, providing guidance and helping everyone be the best possible teammate.

CHAMBERS BEGINS YEAR FOUR

The 2014-15 season marks the fourth in University Park for head coach Patrick Chambers. The Philly native has seen his win total, both overall and in the power-packed Big Ten, climb each season as he racked up a sweep of Top 25-ranked Ohio State, a road win at Indiana and his first PSU postseason appearance last season.

ROOKIES LOOK TO MAKE IMPACT

Three new faces join the veteran core of Nittany Lions. Devin Foster, a junior college transfer, along with freshmen Shep Garner and Isaiah Washington as Penn State rookies. Garner (Chester, Pa.) and Washington (Williamsport, Pa.) bring the number of Pennsylvania natives on the roster to eight, including four from the Philadelphia area.

MONTMINY EARNS SCHOLARSHIP

Kevin Montminy was awarded a scholarship for the 2014-15 season, Patrick Chambers announced in early August. A three-year walk-on, Montminy has seen action in 40 career games over the last three seasons with 24 total points and 10 rebounds. With a 4.0 grade-point average in each of the last five semesters, Montminy is a Big Ten Distinguished Scholar, Academic All-Big Ten honoree and the team's Academic Award recipient.

CHARLESTON CLASSIC

The Nittany Lions are slated to take part in the 2014 Charleston Classic, Nov. 20-23 in Charleston, S.C. They will open play in the tourney by taking on Charlotte at 5 p.m. Thursday, Nov. 20 on ESPNU and then will face either South Carolina or Cornell on the second day of the three-day event. The remaining teams in the field include Akron, Drexel, Miami (Fla.), and Southern California.

OFFSEASON TRAINING

The Nittany Lions made headlines with their extensive offseason-training regimen. Strength coach Brandon Spayd designed a three-part workout challenge for team members called the Yoke Zone Challenge. Players pushed cars, crawled through sandpits and completed a number of demanding stations in an obstacle course setting. Kevin Montminy and Jordan Dickerson were the top pair among players completed the entire course each week.

Patrick Chambers and his staff also brought in The Program, a leadership development and team building program created and executed by former military personnel. Players completed two days of extensive mental and physical tasks designed to build better leaders and more cohesive teams.

CHAMBERS ADDS ANOTHER FORMER PLAYER TO STAFF

D.J. Irving, a four-year member of the men's basketball team at Boston University, joined the Penn State staff as a graduate manager for the 2014-15 season. He replaced Andrew Jones, who is an assistant coach with the Oklahoma City Thunder's D-League team. Irving is the fourth player coached by Chambers to join his staff. Assistant coach Dwayne Anderson and Ross Condon, director of operations, both played at Villanova with Chambers as an assistant and associate head coach. Irving came into the fold at Boston University and fellow PSU graduate manager Nicholas Colella played two seasons for Chambers as a Lion.

PENN STATE OPENS THE 119TH SEASON

Penn State is competing in its 119th season on the hardwood and its 23rd as a member of the Big Ten conference. The Lions began play in 1897 with a pair of contests vs. Bucknell, which returns to the schedule for the third year in a row. The Lions have made 13 postseason appearances in the last 26 years (4 NCAA, 8 NIT, 1 CBI) and a total of 20 (9 NCAA, 10 NIT, 1 CBI) overall.

PENN STATE'S 2014-15 RECORD WHEN

At home:	4-0
On road:	1-0
Neutral:	2-1
Leading at the half:	5-0
Trailing at the half:	2-1
Tied at halftime:	
Leading with 5:00 to play:	5-0
Trailing with 5:00 to play:	1-1
Tied with 5:00 to play:	1-0
Shoot 50% or above from field:	1-0
Shoot less than 50% from field:	6-1
Opp. shoots 50% or above:	
Opp. shoots less than 50%:	7-1
PSU outshoots opp.:	6-0
Opp. outshoots PSU:	1-1
Both teams shoot same from floor:	
PSU outrebounds opp.:	6-0
Opp. outrebounds PSU:	1-1
Rebounds are equal:	
PSU has more turnovers:	4-0
Opp. has more turnovers:	3-1
Turnovers are equal:	
Game decided by 1-5 pts:	3-0
Game decided by 6-10 pts:	2-1
Game decided by 11-15 pts:	1-0
Game decided by 16+ pts:	1-0
PSU scores fewer than 60 pts:	
PSU scores 60-69 pts:	3-0
PSU scores 70-79 pts:	3-0
PSU scores 80+ pts:	1-1
Opponent scores fewer than 60 pts:	3-0
Opponent scores 60-69 pts:	1-0
Opponent scores 70-79 pts:	2-0
Opponent scores 80+ pts:	1-1
PSU in overtime:	0-1
One PSU player scores 10+: Two PSU players score 10+: Three PSU players score 10+: Four PSU players score 10+: Five PSU players score 10+:	2-0 3-0 2-1
Wears white:	3-0
Wears gray:	1-0
Wears blue:	1-1
Wears pink and black:	2-0
In November: In December: In January: In February: In March:	6-1 1-0



MEDIA INFORMATION

PENN STATE IN THE B1G & NCAA (thru 12/3 games)

			NCAA					NCAA
STAT	Total	B1G	(Top 100)	PLAYER	STAT	TOTAL	B1G	(Top 100)
>> W-L Percentage	.875	1st	23rd	>> Shep Garner	Total 3FGs	17	8th	
>> Scoring	74.1	9th	81st		3FG PG	2.1	12th	
Scoring Defense	68.8	13th		» D.J. Newbill	Total Points	193	1st	1st
Scoring Margin	+5.4	12th			Points PG	24.1	1st	3rd
» Total Points	593	4th	23rd		Total FGs	65	1st	1st
Sield Goal Percentage	44.2	11th			FG Pct	48.5	6th	
Field Goal Pct. Defense	37.8	5th	50th		Total 3FGs	17	8th	
>> 3-Pointers	56	7th	53rd		3FG PG	2.1	12th	
3-Pointers Per Game	7.0	9th			FTs Made	46	3rd	8th
3-Point Percentage	33.7	10th						
3-Point Pct. Defense	35.6	12th			FTs Atts	59	2nd	8th
>> Free Throw Percentage	68.6	10th			MinutesPG	38:30	1st	5th
Free Throws (made)	127	4th	36th	>> Brandon Taylor	Rbs PG	6.8	11th	
Free Throws (attempted)	185	3rd	38th		DefRbsPG	5.3	9th	
» Total Rebounds	318	2nd	18th		Total Rbs	54	7th	
Rebounds Per Game	39.8	3rd			BlocksPG	1.6	9th	
Rebounding Margin	+2.8	9th			Total Blocks	13	8th	74th
» Blocks Per Game	4.3	8th		>> Geno Thorpe	FT Pct	87.9	4th	67th
Assists Per Game	9.5	14th		>> Ross Travis	Rbs PG	7.8	4th	
Assist/Turnover Ratio	0.67	14th		** 11055 110115	OffRbsPG	3.4	1st	47th
> Turnovers Per Game	14.1	11th			Total Rbs	62	3rd	47th
Steals Per Game	5.8	10th			IULAI KDS	υZ	510	4011

CHAMBERS INKS THREE FOR 2015

"We are ecstatic about the direction of our program. The diversity of this class is something that really excites me. Our staff has worked so hard over the past three years, especially in the Philly and DC areas, to get our program to this level." - Patrick Chambers

Patrick Chambers and his staff inked the best recruiting class in the program's history with the signing of three elite high school players National Letters of Intent. The trio is rated as the No. 28 class in the nation by 247 Sports, marking the first Top 30 group to head to Penn State.

Josh Reaves (Fairfax, Va./Oak Hill Academy), Mike Watkins (Philadelphia, Pa./The Phelps School) and Deividas Zemgulas (Kaunas, Lithuania/ St. Mary Ryken (Md.)) will join the Nittany Lions for the 2015-16 season.

Reaves and Watkins are both ranked among the Top 100 players in the country by ESPN with Reaves holding the No. 81 spot and Watkins coming in at No. 89.

Josh REAVES | 6-4 | 185 | G | Fairfax, Va.

- Ranked No. 71 in 2015 ESPN Top 100 recruits
- · ESPN four-star recruit
- · Earned First Team All-Met honors at Paul VI Catholic High
- Played three seasons at Paul VI, leading team to Washington Catholic Athletic Conference title as a junior
- $\cdot\,$ Transferred to Oak Hill Academy (Va.) for senior season
- $\cdot~$ Played with AAU team "Team Takeover"

Chambers on Reaves: "Josh is a high-level player whose versatility on the floor makes him a guy who I expect to be a stat sheet stuffer for us. His athleticism and speed make him an excellent defender, which allows him to get out in transition and attack the rim – where he is at his best!"

Mike WATKINS | 6-8 | 225 | F | Philadelphia, Pa.

- · Ranked No. 89 in 2015 ESPN Top 100 recruits
- · ESPN four-star recruit
- Played three seasons Math, Civics & Science Charter, leading team to PIAA Class A championship game
- Transferred to Phelps School for senior season
- Played with AAU team "Team Philly"
- Sixth player from the Philadelphia-area brought in by Patrick Chambers in the last 3.5 years

Chambers on Watkins: "Mike is an elite athlete who will provide us another rim protector. He excels at running the floor in transition and is a phenomenal finisher. It's great to have another Philly product in our program."

Deividas ZEMGULIS | 6-6 | 220 | F | Kaunas, Lithuania · Goes by "Davis"

- Played with Lithuanian U16 team at the European Championships in August 2013 before coming to the U.S. as exchange student
- ESPN three-star recruit
- Helped St. Mary Ryken (Leonardtown, Md.) to appearance in the Washington Catholic Athletic Conference quarterfinals in 2014
- Scored more than 13 points per game in 29 contests at St. Mary Ryken
- · Played with AAU club team "Threat 220"

Chambers on Zemgulis: "Davis brings us a bigger wing who is a premier three-point shooter with unlimited range. His competiveness and toughness are things our staff loves about him. His high basketball IQ will help us from day one."

PENN STATE BASKETBALL SHOW

The "Penn State Basketball Show," Coach Patrick Chambers' weekly call-in radio show, broadcasts live from Damon's Grill in State College beginning Thursday, Dec. 4.

Hosted by Steve Jones, the "Penn State Basketball Show" will air live from the clubhouse at Damon's (1031 E. College Ave.) Thursday nights from 6:05 to 7:00 p.m. Fans are encouraged to ask questions of the coach live and in-person or by calling 1-800-52LIONS (525-4667). Questions will also be taken via twitter at @PennStateMBB. The show can be heard on more than 40 radio stations on the Penn State Sports Network and online at GoPSUsports.com.

MEDIA INFORMATION

Penn State will hold in-person press conferences with head coach Patrick Chambers at 2:30 p.m. primarily on Mondays (with some exceptions) and teleconferences at 11 a.m. on most Fridays throughout the year.

Penn State players will be available immediately following most Monday press conferences for 15-20 minutes prior to practice and at selected times throughout the week.

Coach Chambers will also be available Monday mornings at 10:40 a.m. (ET) via the BIG TEN TELECONFERENCE, beginning Jan 5, 2015.

AVAILABILITY SCHEDULE

Press Conferences	Chambers Teleconference
2:30 p.m., BJC Green Room	11 a.m., # available upon request
Monday, Dec. 8	Friday, Dec. 12
Thursday, Dec. 18	Friday, Dec. 19
Monday, Dec. 29	Friday, Jan. 2
Monday, Jan. 5	Friday, Jan. 16
Monday, Jan. 12	Friday, Jan. 23
Monday, Jan. 19	Friday, Jan. 30
Monday, Jan. 26	Friday, Feb. 6
Monday, Feb. 2	Friday, Feb. 13
Monday, Feb. 9	Friday, Feb. 20
Monday, Feb. 16	Friday, Feb. 27
Thursday, Feb. 26	Friday, March 6
Monday, March 2	
Monday, March 9	

LOOKING AHEAD

6 - SATURDAY Nittany Lions at Marshall, 6 p.m., CBS Sports	8 - MONDAY Media Availability, 2:30 p.m., BJC Green Room
10 - WEDNESDAY Nittany Lions vs. Duquesne, 9 p.m., BJC, BTN	11 - THURSDAY Penn State Basketball Show, radio show, 6-7 p.m., Damon's
12 - FRIDAY Patrick Chambers teleconference @ 11 a.m.	14 - SUNDAY Nittany Lions vs. George Washington, Noon, BJC, ESPN3

2014-15 ROSTER / BREAKDOWN

NUMERICAL

NO.	NAME	POS.	ELG.	HGT.	WGT.	HOMETOWN	HIGH SCHOOL / LAST SCHOOL
0	Payton Banks	F	RS FR	6-6	220	Orange, Calif.	Lutheran
1	John Johnson	G	SR	6-1	185	Philadelphia, Pa.	Life Center Academy (N.J.) (Pittsburgh)
2	D.J. Newbill	G	SR	6-4	210	Philadelphia, Pa.	Strawberry Mansion HS (So. Miss.)
3	Devin Foster	G	JR	6-2	205	Dayton, Ohio	Jefferson Township (Vincennes JC)
5	Donovon Jack	F	JR	6-9	210	Reading, Pa.	Berks Catholic
10	Brandon Taylor	F	JR	6-6	225	Tabernacle, N.J.	Trenton Catholic
13	Geno Thorpe	G	SO	6-3	180	Pittsburgh, Pa.	Shaler
14	Kevin Montminy	G	SR	6-3	185	Centre Hall, Pa.	Penns Valley Area
21	Isaiah Washington	G	FR	6-3	160	Williamsport, Pa.	Williamsport
32	Jordan Dickerson	C	JR	7-1	245	Brooklyn, N.Y.	IMG Academy/Abraham Lincoln (SMU)
33	Shep Garner	G	FR	6-1	185	Chester, Pa.	Roman Catholic
34	Alan Wisniewski	F	SR	6-10	235	Sterling Heights, Mich.	Bishop Foley Catholic
43	Ross Travis	F	SR	6-7	235	Chaska, Minn.	Chaska HS
44	Julian Moore	F	RS FR	6-10	235	Philadelphia, Pa.	Germantown Academy

COACHING STAFF

Head Coach: Patrick Chambers (4th at PSU, 6th overall, Philadelphia University '94) Associate Head Coaches: Keith Urgo (Fairfield, '02) & Brian Daly (Saint Joseph's' 92) Assistant Coaches: Dwayne Anderson (Villanova '07) Director of Basketball Operations: Ross Condon (Villanova '07) Director of Player Development: Ryan Devlin (Pittsburgh '05) Strength Coach: Brandon Spayd (Juniata College '10) Athletic Trainer: Jon Salazer (Penn State '93)

PLAYERS BY MAJOR

0	Payton Banks Integrative Arts
32	Jordan DickersonCommunication Arts & Sciences
3	Devin Foster Health Policy & Administration
33	Shep GarnerCommunication Arts & Sciences
5	Donovon Jack Kinesiology - Fitness Studies
1	John JohnsonCommunication Arts & Sciences
14	Kevin MontminyFinance (undergraduate) & Accounting (graduate)
44	Julian MooreInformation Systems & Technology
2	D.J. NewbillCommunication Arts & Sciences
10	Brandon TaylorBroadcast Journalism
13	Geno ThorpeCommunication Arts & Sciences
43	Ross Travis Telecommunications
21	Isaiah Washington Health Policy & Administration
34	Alan WisniewskiIndustrial Engineering

PLAYERS BY HEIGHT

32	Jordan Dickerson	7-1
44	Julian Moore	6-10
34	Alan Wisniewski	6-10
5	Donovon Jack	6-9
43	Ross Travis	6-7
0	Payton Banks	6-6
10	Brandon Taylor	6-6
2	D.J. Newbill	6-4
14	Kevin Montminy	6-3
13	Geno Thorpe	6-3
21	Isaiah Washington	6-3
3	Devin Foster	6-2
33	Shep Garner	6-1
1	John Johnson	6-1

BY ELIGIBILITY

SENIORS (5) John Johnson.....G 1 2 D.J. Newbill.....G 14 Kevin MontminyG

- 34 Alan Wisniewski..... F
- 43 Ross Travis..... F

JUNIORS (4)

- Devin Foster.....G 3 5 Donovon Jack...... F
- 10 Brandon Taylor...... F
- Jordan Dickerson....C 25

SOPHOMORES (1)

13 Geno ThorpeG

FRESHMEN (4)

- Payton Banks F 0
- 21 Isaiah Washington .G
- 33 Shep Garner.....G
- 44 Julian Moore F
 - - 3

PRONUNCIATIONS

ALAN WISNIEWSKI

WI7-new-SKI

KEVIN MONTMINY

MONT-minny

THE UNIVERSITY

Name	The Pennsylvania State University	
Location	University Park, Pa. 16802	
Founded	1855	
Enrollment	43,831 (38,205 undergrad)	
Nickname	Nittany Lions	
Colors	Blue & White	
Conference	Big Ten Conference	
Division	NCAA Division I	
Home Court (capacity):	Bryce Jordan Center (15,261)	
President	Dr. Eric Barron	
Athletic Director	Sandy Barbour	
Ticket Office Phone	1-800-NITTANY	

BASKETBALL HISTORY

First Year of Basketball:	1897
No. of Seasons	119th
All-Time Record	1,394 - 1,106
Record In BJC	177-109 (18th Season)
NCAA Tourney Years (Record)	9 (9-11); Last: 2011
NIT Years (Record)	10 (22-9); Last: 2009 Champs
CBI Years (Record)	1 (1-1); Last: 2014
Big Ten Record	125-276 (22 Seasons)

OUICK FACTS

COACHING STAFF	
Head Coach	Patrick Chambers
Alma Mater	Philadelphia Univ. '94
	87-88 (6th year)
	45-60 (4th year)
	814-865-5494
Contact	
Associate Head Coaches	Keith Urgo (Fairfield '02)
	Brian Daly (Saint Joseph's '92)
Assistant Coach Dwayne Anderson (Villano	
Director of Basketball Ops	Ross Condon (Villanova '07)
Director of Player Developm	ent Ryan Devlin
Athletic Trainer	Jon Salazer
Strength & Conditioning Coa	ich Brandon Spayd
2014-15 TEAM	
Letterwinners Returning/Lo	ct 9/4

Letterwinners Returning/Lost	
Starters Returning/Lost	4/1
2013-14	16-18 (H: 10-8; A: 5-8; N: 1-2)
2014 Big Ten Finish	10th 6-12
2014 Big Ten Tournament	0-1, L, 63-56 vs (7) Minnesota

ATHLETIC COMMUNICATIONS

Assoc. Dir. Athleti	c Comm./MBB Contact:	Alissa Clendenen
E-Mail		akc16@psu.edu
Office		814-863-3163
Cell		814-777-5126
Twitter:	@PennStateMBB	& @GoPSUAlissaC

BB Secondary Contact	Arielle Sargent
E-Mail	ans26@psu.edu
Cell	814-321-8286

Athletic Media Relations Office	814-865-1757
Bryce Jordan Center Press Row	814-863-3294
Website	GoPSUsports.com
Address	101 D Bryce Jordan Center,
Ur	niversity Park, PA 16802-7101

MINNESOTA (1) Ross Travis 43 **NEW JERSEY (1)**

BY STATE

CALIFORNIA (1)

0

1

2

5

13

14

21

33

44

34

Payton Banks

PENNSYLVANIA (8)

John Johnson

D.J. Newbill

Donovon Jack

Geno Thorpe

Shep Garner

Julian Moore

Alan Wisniewski

MICHIGAN (1)

Kevin Montminy

Isaiah Washington

10 **Brandon Taylor**

NEW YORK (1)

25 Jordan Dickerson

OHIO (1)

Devin Foster



TV / RADIO ROSTER



Payton BANKS R-Fr. | F | 6-6 | 220 Orange, Calif.



John JOHNSON Sr. | G | 6-1 | 185 Philadelphia, Pa.



D.J. NEWBILL Sr. | G | 6-4 | 210 Philadelphia, Pa.



Devin FOSTER Jr. | G | 6-2 | 205 Dayton, Ohio



Donovon JACK Jr. | F | 6-9 | 210 Reading, Pa.



Brandon TAYLOR Jr. | F | 6-6 | 225 Tabernacle, N.J.



Geno THORPE So. | G | 6-3 | 180 Pittsburgh, Pa.



Kevin MONTMINY Sr. | G | 6-3 | 185 Centre Hall, Pa.



Isaiah WASHINGTON Fr. | G | 6-3 | 160 Williamsport, Pa.



Jordan DICKERSON Jr. | C | 7-1 | 245 Brooklyn, N.Y.



Shep GARNER Fr. | G | 6-1 | 185 Chester, Pa.



Alan WISNIEWSKI Sr. | F | 6-10 | 235 Sterling Hgts., Mich.



Ross TRAVIS Sr. | F | 6-7 | 235 Chaska, Minn.



Julian MOORE R-Fr. | F | 6-10 | 235 Philadelphia, Pa.



Patrick CHAMBERS Head Coach Fourth Season



Keith URGO Associate Head Coach Fourth Season



Jon SALAZER Athletic Trainer 18th Season



Brian DALY Associate Head Coach Fourth Season



Brandon SPAYD Strength Coach Second Season



Dwayne ANDERSON Assistant Coach Second Season



Dr. Greg BILLY Team Physician Fourth Season

7 Stay #relentless.



Ross CONDON Director of Operations Fourth Season



Dave CAPORALETTI On-Campus Recruiting Coord. Fourth Season



Dir. of Player Development Second Season







PAYTON BANKS

Forward | 6-6/220 | R - Freshman | Orange, Calif. | Lutheran HS | Major: Integrative Arts

2014-15 GAME-BY-GAME

AS A REDSHIRT FRESHMAN (2014-15)

- Saw first career action in first half vs. Fordham (11/16) and has taken the court in five games this season
- Scored first career point on a free throw vs. the Rams (11/16)

AS A FRESHMAN (2013-14)

- Redshirted the 2013-14 season to gain experience and has four seasons of eligibility remaining
- Did not see any game action

PRIOR TO PENN STATE

- Rated three-star recruit by Scout.com and 247Sports
- Was a two-time First Team All-CIF Southern Section Division 1AA and Second Team All-Orange County selection
- Averaged 17.9 points, 7.4 rebounds, 1.7 steals and 1.5 assists per game as a senior
- Recorded 466 points and made 33 3-pointers during his senior season
- Scored 20 or more points in 10 games

Full bio page 7 of media guide

CAREER HIGHS

Rebounds Career	Charlotte (11/20/14) Fordham (11/16/14)
Career	Charlotte (11/20/14) Fordham (11/16/14)
Career	Charlotte (11/20/14) Fordham (11/16/14)
Career	Fordham (11/16/14)
Career	
Career B1G Field Goals - Attempted	
B1G	
3-Point Field Goals - Made Career	
3-Point Field Goals - Attempted Career	2, vs. USC (11/23/14)
Free Throws - Made Career1, vs. B1G	
Free Throws - Attempted Career 1, vs. B1G	

201	4-15 GA	IVI E	-DI-	GAN	IC							
Орро	onent	Min	FG	3FG	FT	O-D-R	PF	A	T0	B	S	Pts
11/14	Morgan St.		Di	d Not P	lay							
11/16	Fordham	6	0-1	0-0	1-2	0-0-0	0	0	0	0	0	1
11/20	Charlotte	3	0-1	0-1	0-0	0-1-1	-	-	-	-	1	C
11/21	vs. Cornell	4	0-1	0-1	0-0	0-0-0	0	0	0	0	0	C
11/23	vs. USC	3	0-2	0-2	0-0	0-0-0	1	0	0	0	0	(
11/25	Akron		Di	d Not P	lay							
11/28	@Bucknell		Di	d Not P	lay							
12/3	Va. Tech	12	0-2	0-2	0-1	1-4-5	1	0	0	0	0	(
12/6	@Marshall											
12/10	Duquesne											
12/14	Geo. Wash.											
12/20	Drexel											
12/22	Dartmouth											
12/31	@Wisconsin											
1/3	@Rutgers											
1/6	Michigan											
1/13	@Indiana											
1/17	Purdue											
1/21	at Mich. St.											
1/24	Rutgers											
1/28	Minnesota											
1/31	at Illinois											
2/4	@Maryland											
2/7	Nebraska											
2/11	at Ohio St.											
2/14	Maryland											
2/18	Wisconsin											
2/21	@N'western											
2/28	lowa											
3/4	Ohio St.											
3/8	@Minnesota											

BANKS' CAREE	R S	TATI	STIC	S																						
					TO	TAL			3- POI	NT				REB	OUNE)S										
YEAR	GP	GS	MIN	AVG	FG	FG/	PCT	FG	FGA	PCT	FT	FTA	PCT	OFF	DEF	TOTAL	AVG	PF	FO	Α	TO	BLK	STL	POINTS	AVG	
2014-15	5	0	28	5.6	0	7	.000	0	6	.000	1	3	.333	1	5	6	1.2	2	0	0	0	0	1	1	0.2	
						TOTA																				
	G TEN STATISTICS								3-P0I						OUN											
YEAR	GP	GS	MIN	AVG	FG	FG/	PCT	FG	FGA	PCT	FT	FTA	PCT	OFF	DEF	TOTAL	AVG	PF	FO	A	TO	BLK	STL	POINTS	AVG	
2014-15	-	-	-	-	-	-	-	-	-	-	-	-	-	-	-	-	-	-	-	-	-	-	-	-	-	



JORDAN DICKERSON

Center | 7-1/250 | Junior | Brooklyn, N.Y. | IMG Academy (SMU) | Major: Communications

AS A JUNIOR (2014-15)

- Has seen action in each of first eight games this season, making his first start of the season and eighth of his career vs. Virginia Tech (12/3)
- Pulled down career-high eight boards vs. the Hokies (12/3) ... Had a second-half dunk for lone two points
- Posted four blocks in win vs. Akron (11/25/14), one off career high, and gradded a season-high six rebounds
- Tallied two blocks in the season opener vs. Morgan State (11/14), 10th multi-block game of career

AS A SOPHOMORE (2013-14)

- Saw action in each of the last 22 games of the season, tallying a total of 33 points and 29 blocks
- Started each of the final seven games of the season ... Made first career start vs. Ohio State (2/27/14), ending night with one thunderous dunk and career-high tying four rebounds in 21 minutes of action
- As a starter in seven games, produced 3.1 ppg and 2.9 rpg, compared to 1.5 ppg and 2.0 rpg on the season
- Saw first PSU action against Mount St. Mary's (12/22/13), tallying two blocks in eight minutes of action
- Transferred to Penn State in June of 2013 and was cleared Dec. 20, 2013 by the NCAA to begin play immediately for the Nittany Lions
- Penn State submitted a Legislative Relief Waiver to the NCAA requesting it waive the year in residence requirement that generally applies to transfers in basketball

AS A FRESHMAN AT SMU (2012-13)

 Played in 26 games for the Mustangs and posted a total of 13 points, 23 rebounds and nine blocks in 92 minutes (3.5 mpg)

Full bio page 8-9 of media guide

DICKERSONS' CAREER STATISTICS

CAREER HIGHS	2014-15 GAME-BY-GAME
Points	Opponent Min FG 3FG F1
Career6, at Northwestern (3/6/14) B1G6, at Northwestern (3/6/14)	11/14 Morgan St. 15 2-3 0-0 0-1
	11/16 Fordham 13 0-2 0-0 3-4
Rebounds Career	11/20 Charlotte 9 1-2 0-0 0-0
B1G4 (2x), last vs. Ohio State (2/27/14)	11/21 vs. Cornell 10 0-3 0-0 1-2
Assists	11/23 vs. USC 10 1-1 0-0 1-2
Career 1 (3x), last at Marshall (1/30/13)*	11/25 Akron 16 1-4 0-0 0-0
B1G	11/28 @Bucknell 7 0-0 0-0 0-0
Blocks Career5, at Ohio State (1/29/14)	12/3 Va. Tech 16* 1-1 0-0 0-2
B1G	12/6 @Marshall
Steals	12/10 Duquesne
Career1 (3x), last vs. Purdue (1/18/14)	12/14 Geo. Wash.
B1G1 (3x), last vs. Purdue (1/18/14)	12/14 GCO. Wash.
Minutes	12/20 Drexel
Career	12/22 Dartmouth
Field Cools, Made	12/31 @Wisconsin
Field Goals - Made Career3, at Northwestern (3/6/14)	1/3 @Rutgers
B1G3, at Northwestern (3/6/14)	1/6 Michigan
Field Goals - Attempted	1/13 @Indiana
Career5, at Northwestern (3/6/14) B1G5, at Northwestern (3/6/14)	1/17 Purdue
, , , ,	1/21 at Mich. St.
3-Point Field Goals - Made Career	1/24 Rutgers
B1G	1/28 Minnesota
3-Point Field Goals - Attempted	1/31 at Illinois
Career	2/4 @Maryland
B1G	2/7 Nebraska
Free Throws - Made	2/11 at Ohio St.
Career2 (3x)*, last vs. Hampton (3/19/14) B1G2 vs, lowa (2/15/14)	2/14 Maryland
Free Throws - Attempted	2/18 Wisconsin
Career4, vs. lowa (2/15/14)	2/21 @N'western
B1G4, vs. lowa (2/15/14)	2/28 lowa
* at SMU	3/4 Ohio St.
	3/8 @Minnesota

2014 13 07		יט	UAN								
Opponent	Min	FG	3FG	FT	O-D-R	PF	A	TO	B	S	Pts
11/14 Morgan St.	15	2-3	0-0	0-1	0-2-2	3	1	2	2	0	4
11/16 Fordham	13	0-2	0-0	3-4	1-2-3	4	0	0	0	0	3
11/20 Charlotte	9	1-2	0-0	0-0	1-2-3	4	0	0	0	0	2
11/21 vs. Cornell	10	0-3	0-0	1-2	1-1-2	1	0	1	0	0	1
11/23 vs. USC	10	1-1	0-0	1-2	0-1-1	3	0	1	0	0	3
11/25 Akron	16	1-4	0-0	0-0	2-4-6	3	0	0	4	0	2
11/28 @Bucknell	7	0-0	0-0	0-0	0-2-2	3	0	2	1	0	0
12/3 Va. Tech	16*	1-1	0-0	0-2	2-6-8	2	0	2	1	0	2
12/6 @Marshall											
12/10 Duquesne											
12/14 Geo. Wash.											
12/20 Drexel											
12/22 Dartmouth											
12/31 @Wisconsir	1										
1/3 @Rutgers											
1/6 Michigan											
1/13 @Indiana											
1/17 Purdue											
1/21 at Mich. St.											
1/24 Rutgers											
1/28 Minnesota											
1/31 at Illinois											
2/4 @Maryland											
2/7 Nebraska											
2/11 at Ohio St.											
2/14 Maryland											
2/18 Wisconsin											
2/21 @N'western											
2/28 lowa											
3/4 Ohio St.											
3/8 @Minnesot	а										

DICKERS	CND	CAKE	EK 31/	ALIZII	S																				
						TOTAL			3-POIN	Г			R	EBOUN	DS										
YEAR	GP	GS	MIN	AVG	FG	FGA	PCT	FG	FGA	PCT	FT	FTA	PCT	OFF	DEF	TOT	AVG	PF	FO	Α	T0	BLK	STL	PTS	AVG
2012-13*	26	0	92	3.5	4	11	.364	0	0	.000	5	7	.714	7	16	23	0.9	13	0	3	5	9	0	13	0.5
2013-14	22	7	285	13.0	13	26	.500	0	1	.000	7	11	.636	18	25	43	2.0	51	1	0	14	29	3	33	1.5
2014-15	8	1	96	12.0	6	16	.375	0	0	.000	5	11	.455	7	20	27	3.4	23	0	1	8	8	0	17	2.1
PSU	30	8	381	12.7	19	42	.452	0	1	.000	12	22	.545	25	45	70	2.3	74	1	1	22	37	3	50	1.7
All*	56	8	473	8.4	23	53	.434	0	1	.000	17	29	.586	32	61	93	1.7	87	1	4	27	46	3	63	1.1
* at SMU																									

BIG TEN S	STATIST	ICS				TOTAL	3	B-POIN	г			R	EBOUNI	DS											
YEAR	GP	GS	MIN	AVG	FG	FGA	PCT	FG	FGA	PCT	FT	FTA	PCT	OFF	DEF	TOTAL	AVG	PF	FO	Α	TO	BLK	STL	POINTS	AVG
2013-14	18	4	227	12.6	11	20	.550	0	0	.000	3	6	.500	15	18	33	1.8	45	1	0	12	23	2	25	1.4



DEVIN FOSTER

Guard | 6-2/205 | Junior | Dayton, Ohio | Jefferson Twp. (Vincennes JC) Major: Health Policy & Administration

CAREER NOTE: Transferred to Penn State in Summer 2014 after a two-year junior college career at Vincennes University (Ind.)

AS A JUNIOR (2015-15)

• Saw first PSU career action vs. Fordham (11/16)

AS A SOPHOMORE AT VINCENNES (2013-14)

- Earned Second Team JUCO All-America honors
- Led the Trail Blazers to a 34-3 record and a third-place finish in the 2014 NJCAA Division I Tournament
- Tallied 12.2 points and 4.8 assists per game with an assist-to-turnover ratio of 3.1
- Shot 39 percent from behind the arc, ending the season with 59 3-pointers and an average of 1.6 per contest
- Produced 20 or more points in eight games last season, including a career-high 28 on 10-of-14 shooting vs. Richard J. Daley College (1/3/14)
- Came up with at least five assists in 22 games with a career-best 11 (with one turnover) against Lindsey Wilson (11/19/13)

AS A FRESHMAN AT VINCENNES (2012-13)

 Helped Trailblazers to a 33-4 record and an appearance in the semifinals of the 2014 NJCAA Division I Tournament

Full bio page 10 of media guide

CAREER HIGHS
Points
Career
B1G
Rebounds
Career
B1G
Assists
Career
B1G
Blocks
Career
B1G
Steals
Career
B1G
Minutes
Career 3, vs. Fordham (11/16/14)
B1G
Field Goals - Made
Career
B1G
Field Goals - Attempted
Career
B1G
3-Point Field Goals - Made
Career
B1G
3-Point Field Goals - Attempted Career
B1G
Free Throws - Made
Career
B1G
Free Throws - Attempted Career
B1G

2014-15 GA	IVIL.	-10	GAN								
	Min	FG	3FG	FT	O-D-R	PF	A	T0	B	S	Pts
11/14 Morgan St.		Di	d Not P	lay							
11/16 Fordham	3	0-0	0-0	0-0	0-0-0	0	0	0	0	0	0
11/20 Charlotte		Di	d Not P	lay							
11/21 vs. Cornell			d Not P								
11/23 vs. USC		Di	d Not P	lay							
11/25 Akron		Di	d Not P	lay							
11/28 @Bucknell		Di	d Not P	lay							
12/3 Va. Tech		Di	d Not P	lay							
12/6 @Marshall											
12/10 Duquesne											
12/14 Geo. Wash.											
12/20 Drexel											
12/22 Dartmouth											
12/31 @Wisconsin											
1/3 @Rutgers											
1/6 Michigan											
1/13 @Indiana											
1/17 Purdue											
1/21 at Mich. St.											
1/24 Rutgers											
1/28 Minnesota											
1/31 at Illinois											
2/4 @Maryland											
2/7 Nebraska											
2/11 at Ohio St.											
2/14 Maryland											
2/18 Wisconsin											
2/21 @N'western											
2/28 Iowa											
3/4 Ohio St.											
3/8 @Minnesota	l										

2014-15 GAME-RV-GAME

FOSTER	S' CAR	EER S	TATIS	TICS																					
						TOTAL			3- POIN '	Г				R	EBOUN	DS									
YEAR	GP	GS	MIN	AVG	FG	FGA	PCT	FG	FGA	PCT	FT	FTA	PCT	OFF	DEF	TOT	AVG	PF	FO	Α	T0	BLK	STL	PTS	AVG
2014-15	1	0	3	3.0	0	0	0.0	0	0	0.0	0	0	0.0	0	0	0	0.0	0	0	0	0	0	0	0	0.0
BIG TEN S	STATIST	ICS				TOTAL		3-POIN	г			R	EBOUN	DS											
YEAR	GP	GS	MIN	AVG	FG	FGA	PCT	FG	FGA	PCT	FT	FTA	PCT	OFF	DEF	TOTAL	AVG	PF	FO	Α	TO	BLK	STL	POINTS	AVG
2014-15																									



IEP **Garner**

Guard | 6-1/185 | Freshman | Chester, Pa. | Roman Catholic | Major: Communications

AS A FRESHMAN (2014-15)

- Has started each of the first eight games, averaging 11.1 ppg and 1.9 apg
- Shooting 92 percent (12-13) from the FT line ... Lone miss was on purpose vs. Southern Cal (11/23) to run out the clock
- First PSU freshman in at least 10 years to start the season with five-consecutive games of 10-plus points
- Returned to double figures vs. Virginia Tech (12/3), going 4-4 from the FT line and hitting at least four FGs for the fifth time this season
- Limited to 5 points vs. Akron (11/25/14), but posted early career highs in rebounds (3), assists (3), steals (2)
- Hit four-consecutive 3-point field goals in the first half vs. USC (11/23), ending night with 13 points
- Had 10 points and two steals vs. Cornell (11/21/), none more important than the theft on the inbounds pass to set up Newbill's game-winning layup at the buzzer
- Hit all 7 FT attempts in 20T loss to Charlotte (11/20)
- Scored 14 points in the season opener vs. Morgan State (11/14), shooting 67 percent
- Became the first freshman to start in the season opener since Trey Lewis in 2011

PRIOR TO PENN STATE

- Was a three-time All-Catholic, all-state selection at Roman Catholic in Philadelphia
- Averaged just under 16 points per outing over his career, topping 1,000 points
- Led the Cahillites to the District 12-AAAA title and the state playoffs, finishing with a 19-7 record
- Ran the point for both his high school team and Team Final during AAU play
- Advanced to the semifinals of the Peach Jam with Nike EYBL Finals, tallying 8.7 points, 5.5 assists and four rebounds per game

Full bio page 11 of media guide

CAREER HIGHS

Points Career 14 (2x), last vs. Charlotte (11/20/14) B1G
Rebounds Career3 (2x), last vs. Akron (11/25/14) B1G
Assists Gareer
Blocks Gareer
Steals 2, vs. Akron (11/25/14) B1G
Minutes Career
Field Goals - Made Career
Field Goals - Attempted Career11 (2x), last vs. Akron (11/25/14) B1G
3-Point Field Goals - Made Career4 (2x), last vs. USC (11/23/14) B1G
3-Point Field Goals - Attempted Career
Free Throws - Made Career
Free Throws - Attempted Career7, vs. Charlotte (11/20/14) B1G

2014-15 GAME-BY-GAME

Opponent	Min	FG	3FG	FT	O-D-R	PF	A	T0	B	S	Pts
11/14 Morgan St.	29*	6-9	2-5	0-0	0-2-2	1	2	3	0	1	14
11/16 Fordham	23*	4-8	4-8	0-0	0-1-1	2	2	2	0	0	12
11/20 Charlotte	39*	3-11	1-6	7-7	0-3-3	4	2	1	0	1	14
11/21 vs. Cornell	19*	4-7	2-3	0-0	0-0-0	0	0	2	0	2	10
11/23 vs. USC	32*	4-7	4-6	1-2	0-1-1	1	2	1	0	0	13
11/25 Akron	23*	2-11	1-4	0-0	2-1-3	1	3	3	0	2	5
11/28 @Bucknell	22*	3-4	2-3	0-0	0-1-1	2	2	1	0	0	8
12/3 Va. Tech	25*	4-10	1-6	4-4	1-1-2	1	2	3	0	1	13
12/6 @Marshall											
12/10 Duquesne											
12/14 Geo. Wash.											
12/20 Drexel											
12/22 Dartmouth											
12/31 @Wisconsir	1										
1/3 @Rutgers											
1/6 Michigan											
1/13 @Indiana											
1/17 Purdue											
1/21 at Mich. St.											
1/24 Rutgers											
1/28 Minnesota											
1/31 at Illinois											
2/4 @Maryland											
2/7 Nebraska											
2/11 at Ohio St.											
2/14 Maryland											
2/18 Wisconsin											
2/21 @N'western											
2/28 Iowa											
3/4 Ohio St.											
3/8 @Minnesot											

GARNEF	RS' CAF	REER	STATIS	STICS																					
					TOTAL		3-POINT	1			R	EBOUN	DS												
YEAR	GP	GS	MIN	AVG	FG	FGA	PCT	FG	FGA	PCT	FT	FTA	PCT	OFF	DEF	TOT	AVG	PF	F0	Α	TO	BLK	STL	PTS	AVG
2014-15	8	8	212	26.5	30	67	.448	17	41	.415	12	13	.923	3	10	13	1.6	12	0	15	16	0	7	89	11.1
																									•••••
BIG TEN S	TATIST	ICS				TOTAL	3	B-POIN	Г			R	EBOUNI	DS											
YEAR	GP	GS	MIN	AVG	FG	FGA	PCT	FG	FGA	PCT	FT	FTA	PCT	OFF	DEF	TOTAL	AVG	PF	FO	Α	TO	BLK	STL	POINTS	AVG
2014-15																									



DONOVON JACK

Forward | 6-9/210 | Junior | Reading, Pa. | Berks Catholic | Major: Kinesiology

AS A JUNIOR (2014-15)

- Entered the Top 10 in career blocks at Penn State with a single stop vs. Fordham (11/16) ... Now has 63 for his career [Block Chart: Page 23]
- Started each of the first seven games
- Came off the bench vs. Virginia Tech and posted seven boards and four points
- Has been strong in second half of games this season
- Had a huge second half vs. USC (11/23), picking up seven of eight rebounds to go with with eight total points ... No two points were bigger than a tip-in with 2:22 to play to give Penn State a four-point lead, 58-54

AS A SOPHOMORE (2013-14)

- Started the first 27 games before coming off the bench on the final six
- Put up at least five blocks in four games this season
- Led the team (49) and was seventh in the B1G with 1.5 bpg
- Posted a combined 13 blocks, 19 rebounds and 27 points in the Marshall (12/7/13) and Duquesne (12/11/13) games ... Career highs were posted in eight categories between the two contests
- Entered the PSU record book with a seven-block performance vs. Marshall (12/7/13), the most for a Nittany Lion since 1999 and the first entry into the Top 10 single-game performances (t-10th) by a player other than Calvin Booth

Full bio page 12-14 of media guide

JACK'S CAREER STATISTICS

CAREER HIGHS

	11
Points	L
Career	E
B1G 12, at Michigan (1/14/14)	
	Ŀ
Rebounds	
Career12, at Duquesne (12/11/13)	
B1G9, at Nebraska (2/20/14)	Ŀ
Assists	
Career4, at Northwestern (3/6/14)	·
B1G4, at Northwestern (3/6/14)	Ľ
Blocks	ŀ
Career7, vs. Marshall (12/7/13)	
B1G5 (2x), last at Purdue (1/18/14)	·
	Ŀ
Steals	
Career	·
B1G3 (2x), last at Indiana (2/12/14)	1
Minutes	
Career	Ŀ
B1G	
51, at 1 and 2 (1, 10, 11)	
Field Goals - Made	Ŀ
Career	
B1G5, at Michigan (1/14/14)	·
	1
Field Goals - Attempted	
Career12, vs. Marshall (12/7/13) B1G10 (2x), last vs. Illinois (2/9/14)	·
B IG 10 (2X), last vs. IIIInois (2/9/14)	11
3-Point Field Goals - Made	
Career	Ŀ
B1G	
	ŀ
3-Point Field Goals - Attempted	
Career	
B1G 6, vs. Purdue (2/2/14)	
Free Throws - Made Career 4 (2x), last vs. lowa (2/15/14)	1 :
B1G	
010	
Free Throws - Attempted	1 :
Career	
B1G4, vs. lowa (2/15/14)	
	1 *
	1 :

2014-15 GAME-BY-GAME

2014-15 04	AIVI E	-IQ-	UAN	16							
Opponent	Min	FG	3FG	FT	0-D-R	PF	A	T0	B	S	Pts
11/14 Morgan St.	17*	1-4	0-0	1-2	1-3-4	3	1	3	1	2	3
11/16 Fordham	19*	0-0	0-0	0-0	0-4-4	2	0	0	1	0	0
11/20 Charlotte	10*	2-5	0-0	0-1	2-0-2	4	0	0	1	0	4
11/21 vs. Cornell	20*	0-1	0-0	0-0	0-3-3	3	1	0	1	1	0
11/23 vs. USC	23*	4-8	0-2	0-0	3-5-8	3	0	2	2	1	8
11/25 Akron	12*	1-1	0-0	2-2	0-1-1	3	0	0	1	1	4
11/28 @Bucknell	19*	2-4	0-1	1-2	2-1-3	5	0	0	0	1	5
12/3 Va. Tech	16	2-5	0-2	0-0	1-6-7	4	0	1	0	0	4
12/6 @Marshall											
12/10 Duquesne											
12/14 Geo. Wash.											
12/20 Drexel											
12/22 Dartmouth											
12/31 @Wisconsir	۱										
1/3 @Rutgers											
1/6 Michigan											
1/13 @Indiana											
1/17 Purdue											
1/21 at Mich. St.											
1/24 Rutgers											
1/28 Minnesota											
1/31 at Illinois											
2/4 @Maryland											
2/7 Nebraska											
2/11 at Ohio St.											
2/14 Maryland											
2/18 Wisconsin											
2/21 @N'western											
2/28 lowa											
3/4 Ohio St.											
3/8 @Minnesot	а										

					TOTAL		3-POINT				R	EBOUN	DS												
YEAR	GP	GS	MIN	AVG	FG	FGA	PCT	FG	FGA	PCT	FT	FTA	PCT	OFF	DEF	TOT	AVG	PF	FO	Α	TO	BLK	STL	PTS	AVG
2012-13	17	0	112	6.6	11	23	.478	1	2	.500	6	9	.667	5	12	17	1.0	17	0	0	7	3	2	29	1.7
2013-14	34	27	672	19.8	81	180	.450	19	63	.302	30	51	.588	47	81	128	3.8	113	6	27	16	53	14	211	6.2
2014-15	8	7	136	17.0	12	28	.429	0	5	.000	4	7	.571	9	23	32	4.0	27	1	2	6	7	6	28	3.5
TOTAL	59	34	920	15.6	104	231	.450	20	70	.286	40	67	.597	61	116	177	3.0	157	7	29	29	63	22	268	4.5
BIG TEN S	TATIST	ICS				TOTAL	3	B-POIN	г			R	EBOUND)S											
BIG TEN S Year	TATIST GP	ICS GS	MIN	AVG	FG	TOTAL Fga	PCT	B-POINT FG	T FGA	РСТ	FT	R FTA	EBOUND PCT	OS OFF	DEF	TOTAL	AVG	PF	FO	A	TO	BLK	STL	POINTS	AVG
			MIN 56	AVG 7.0	FG				-	PCT .500	FT 2				DEF 4	TOTAL 6	AVG 0.8	PF 9	FO	A 0	TO 5	BLK	STL	POINTS 9	AVG
YEAR					FG 3 43		PCT		-		FT 2 13		PCT		DEF 4 43	TOTAL 6 76		PF 9 60	FO 0 3	A 0 19	TO 5 7	BLK 1 21	STL 0 10	POINTS 9 109	11



JOHN JOHNSON

Guard | 6-1/185 | Senior | Philadelphia, Pa. | Life Center Academy (Pittsburgh)

Major: Communications

CADEED LICUS (* Ditt statistics

AS A SENIOR (2014-15)

- Has seen action in the first eight games this season, averaging 6.8 ppg and 1.3 rpg
- Tallied season-high 17 points vs. Cornell, with 13 of them coming in the second half ... Nailed a 3-pointer with :04 on the clock to make it a one-point game, 71-70 Cornell
- Only 3 points scored vs. Charlotte (11/20) were on the game-tying 3-pointer with 3 seconds remaining in regulation to force the first of two overtimes
- Took 11 FT attempts vs. Fordham (11/16/14), tied for the most of any player in the Big Ten to start the season

AS A JUNIOR (2013-14)

- Played in 21 contests with an average of 6.9 points per game
- Started in the final two games of the season, the first vs. Hampton (3/19/14) in first round of CBI action, ending night with two points
- One of the first players off the bench in first 19 games once becoming eligible
- Led team in scoring in two games, including his first appearance as a Nittany Lion against Mount St. Mary's (12/22/13) with 20 points
- Sat out the first half of the season before becoming eligible

Full bio page 15-17 of media guide

	-
Points Career20, vs. Mount St. Mary's (12/22/13) B1G18, at Illinois (1/4/14)	1 1
Rebounds Career5, vs. Wisconsin (3/2/14) B1G5, vs. Wisconsin (3/2/14)	1 1 1
Assists Career	1 1
Blocks Career1, vs. Purdue (2/2/14) B1G1, vs. Purdue (2/2/14)	1 1 1
Steals Career2, at Notre Dame (12/27/11)* B1G1 (5x), last at Minnesota (3/9/14)	1 1
Minutes Career	1 1 1
Field Goals - Made Career	1
Field Goals - Attempted Career11 (2x), last at Illinois (1/4/14) B1G11, at Illinois (1/4/14)	1 1 1
3-Point Field Goals - Made Career4, at Illinois (1/4/14) B1G4, at Illinois (1/4/14)	1 1
3-Point Field Goals - Attempted Career	1 2 2
Free Throws - Made Career7, vs. Fordham (11/16/14) B1G3, vs. Purdue (2/2/14)	2
Free Throws - Attempted Career11, vs. Fordham (11/16/14) B16 6. vs. Purdue (2/2/14)	2

2014-15 GAME-BY-GAME

2014-15 0/		-DI-	NAD	IC							
Opponent	Min	FG	3FG	FT	O-D-R	PF	A	TO	B	S	Pts
11/14 Morgan St.	23	1-3	0-0	4-4	0-2-2	1	1	2	0	0	6
11/16 Fordham	25	2-8	0-2	7-11	0-2-2	0	3	1	0	2	11
11/20 Charlotte	19	1-4	1-3	0-0	0-1-1	3	4	3	0	1	3
11/21 vs. Cornell	25	6-9	1-3	4-4	0-3-3	3	1	0	0	0	17
11/23 vs. USC	15	0-1	0-0	0-0	1-1-2	1	0	2	0	1	0
11/25 Akron	22	3-5	0-0	2-4	0-2-2	0	0	0	0	0	8
11/28 @Bucknell	22	1-3	1-2	4-4	0-2-2	1	1	0	0	1	8
12/3 Va. Tech	23	2-4	0-1	1-2	0-1-1	2	1	1	0	0	5
12/6 @Marshall											
12/10 Duquesne											
12/14 Geo. Wash.											
12/20 Drexel											
12/22 Dartmouth											
12/31 @Wisconsi	n										
1/3 @Rutgers											
1/6 Michigan											
1/13 @Indiana											
1/17 Purdue											
1/21 at Mich. St.											
1/24 Rutgers											
1/28 Minnesota											
1/31 at Illinois											
2/4 @Maryland	1										
2/7 Nebraska											
2/11 at Ohio St.											
2/14 Maryland											
2/18 Wisconsin											
2/21 @N'westerr	1										
2/28 lowa											
3/4 Ohio St.											
3/8 @Minnesot	a										

JOHNSON'S CAREER STATISTICS

					TOTAL		3-POINT	•			R	EBOUN	DS												
YEAR	GP	GS	MIN	AVG	FG	FGA	PCT	FG	FGA	PCT	FT	FTA	PCT	OFF	DEF	TOT	AVG	PF	FO	Α	T0	BLK	STL	PTS	AVG
2011-12*	39	2	550	14.1	53	132	.402	33	86	.384	25	30	.833	4	21	25	0.6	54	2	46	35	0	12	164	4.2
2013-14	21	2	429	20.4	51	135	.378	21	66	.318	17	22	.773	4	31	35	1.7	42	1	12	26	1	6	140	6.7
2014-15	8	0	174	21.8	16	37	.432	3	11	.273	22	29	.759	2	14	16	2.0	11	0	11	9	0	5	57	7.1
PSU	29	2	603	20.8	67	172	.390	24	77	.312	39	51	.765	6	45	51	1.8	53	1	23	35	1	11	197	6.8
TOTAL*	68	4	1153	17.0	120	304	.395	57	163	.350	64	81	.790	10	66	76	1.1	107	3	69	70	1	23	361	5.3
* at Pitt																									

BIG TEN S	TATIST	ICS				TOTAL	3	B-POIN	Г			R	EBOUN)S											
YEAR	GP	GS	MIN	AVG	FG	FGA	PCT	FG	FGA	PCT	FT	FTA	РСТ	OFF	DEF	TOTAL	AVG	PF	FO	Α	T0	BLK	STL	POINTS	AVG
2013-14	17	0	341	20.1	38	108	.352	16	57	.281	15	19	.789	4	28	32	1.9	33	1	10	21	1	5	107	6.3



KEVIN MONTMINY

Guard | 6-3/185 | Senior | Centre Hall, Pa. | Penns Valley Major: MAAC Program -- Finance (Bachelor's) / Accounting (Master's)

CAREER NOTE: Earned a scholarship prior to the 2014-15 season after spending three seasons as a walk-on.

AS A SENIOR (2014-15)

- Nominated for the NABC Good Works Team, a prestigious community service award
- Serves as president of the student chapter of Coaches vs. Cancer Penn State

AS A JUNIOR (2013-14)

- Big Ten Distinguished Scholar and Academic All-Big Ten selection
- Earned team's Scholastic Achievement Award
- Took the court in four Big Ten games, including three of the final five regular-season league contests

AS A SOPHOMORE (2012-13)

- Big Ten Distinguished Scholar and Academic All-Big Ten selection
- Earned team's Scholastic Achievement Award
- Saw action in 23 games on the year, including first half minutes in 12 Big Ten games
- Scored in seven games, five in the Big Ten, and made a three in four games

AS A FRESHMAN (2011-12)

- Earned the team's Scholastic Achievement Award after earning Dean's List honors in his first semester on campus
- Saw action in nine games on the year and scored a field goal in the closing minutes vs. No. 2 Kentucky (11/19) for his first career points

Full bio page 18-20 of media guide

2012-13

2013-14

TOTAL

15

4

24

MONTMINY'S CAREER STATISTICS

0

0

0

57

6

68

3.8

1.5

2.8

6

0

6

10

0

11

.600

.000

.545

0

CAREER HIGHS

Points
Career 5, vs. Iowa (2/14/13)
B1G 5, vs. lowa (2/14/13)
Rebounds
Career2 (2x), last vs. Northwestern (1/10/13)
B1G 2, vs. Northwestern (1/10/13)
, , , ,
Blocks
Career1, at Purdue (1/13/13)
B1G1, at Purdue (1/13/13)
Steals
Career1 (2x), last at Northwestern (3/7/13)
B1G1 (2x), last at Northwestern (3/7/13)
Minutes
Career
B1G 12, vs. Northwestern (1/10/13)
Field Goals - Made
Career 2, vs. Iowa (2/14/13)
B1G 2, vs. lowa (2/14/13)
Field Goals - Attempted
Career
B1G2 (2x), last vs. lowa (2/14/13)
3-Point Field Goals - Made
Career1 (4x), last at lowa (2/14/13)
B1G1 (3x), last at lowa (2/14/13)
5 · • · · · · · · · · · · · · · · · · ·
3-Point Field Goals - Attempted
Career2 (2x), last at Iowa (1/31/13)
B1G2, at Iowa (1/31/13)
Free Throws - Made
Career1 (2x), last vs. Northwestern (1/10/13)
B1G 1, vs. Northwestern (1/10/13)
Free Throws - Attempted
Career
B1G1 (2x), last at Minnesota (3/2/13)
B1G 1 (2x), last at Minnesota (3/2/13)
B1G 1 (2x), last at Minnesota (3/2/13)
B1G 1 (2x), last at Minnesota (3/2/13)
B1G 1 (2x), last at Minnesota (3/2/13)
B1G 1 (2x), last at Minnesota (3/2/13)
B1G1 (2x), last at Minnesota (3/2/13)
B1G 1 (2x), last at Minnesota (3/2/13)

2014-15 GAME-BY-GAME

Opponent M	lin FG 3FG FT	O-D-R	PF	A	T0	B	S	Pts
11/14 Morgan St.	Did Not Play							
11/16 Fordham	Did Not Play							
11/20 Charlotte	Did Not Play							
11/21 vs. Cornell	Did Not Play							
11/23 vs. USC	Did Not Play							
11/25 Akron	Did Not Play							
11/28 @Bucknell	Did Not Play							
12/3 Va. Tech	Did Not Play							
12/6 @Marshall								
12/10 Duquesne								
12/14 Geo. Wash.								
12/20 Drexel								
12/22 Dartmouth								
12/31 @Wisconsin								
1/3 @Rutgers								
1/6 Michigan								
1/13 @Indiana								
1/17 Purdue								
1/21 at Mich. St.								
1/24 Rutgers								
1/28 Minnesota								
1/31 at Illinois								
2/4 @Maryland								
2/7 Nebraska								
2/11 at Ohio St.								
2/14 Maryland								
2/18 Wisconsin								
2/21 @N'western								
2/28 Iowa								
3/4 Ohio St.								
3/8 @Minnesota								

1.1

0.0

0.7

16

0

16

0

					TOTAL		3-POINT				R	EBOUN	DS												
YEAR	GP	GS	MIN	AVG	FG	FGA	PCT	FG	FGA	PCT	FT	FTA	PCT	OFF	DEF	TOT	AVG	PF	FO	Α	TO	BLK	STL	PTS	AVG
2011-12	9	0	10	1.1	1	2	.500	0	1	.000	0	0	.000	1	0	1	0.1	0	0	0	0	0	0	2	0.2
2012-13	23	0	71	3.1	7	15	.467	4	11	.364	2	5	.400	4	4	8	0.3	15	1	0	2	1	2	20	0.9
2013-14	8	0	14	1.8	1	1	1.000	0	0	.000	0	0	.000	1	0	1	0.1	2	0	0	0	0	0	2	0.3
TOTAL	40	0	95	2.4	9	18	.500	4	12	.333	2	5	.400	6	4	10	0.3	17	1	0	2	1	2	24	0.6
BIG TEN S	τατιςτ	ics				TOTAL		B-POIN	т			R	EBOUN	ns											
YEAR	GP	GS	MIN	AVG	FG	FGA	. PCT	FG	FGA	РСТ	FT	FTA	PCT	OFF	DEF	TOTAL	AVG	PF	FO	A	TO	BLK	STL	POINTS	AVG
2011-12	5	5	1.0	0	0	1	.000	0	1	.000	0	0	.000	0	0	0	0.0	0	0	0	0	0	0	0	0.0

.500

.000

.500

0

0.3

0.0

0.2

0

14

0

14

0

	14
Stay	/ #relentless.

.429

.000

.375

0

0

8



JULIAN MOORE

CAREER HIGHS

Forward | 6-10/235 | R-Freshman | Philadelphia, Pa. | Germantown Academy Major: Information Systems & Technology

AS A REDSHIRT FRESHAMN (2014-15)

• Has come off the bench in each of the first eight games of the season, tallying a total of 6 points, 7 rebounds and 3 blocks

AS A FRESHAMN (2013-14)

- Received a medical hardship waiver for the 2013-14 season and has four seasons of eligibility remaining
- Broke nose prior to the Dec. 14, 2013, Princeton game and was unable to compete for the remainder of the season because of various complications stemming from the injury
- Has added nearly 20 pounds of muscle to his frame and has worked tirelessly in the gym and weight room throughout the summer

Full bio page 21-22 of media guide

Points
Career
B1G
Rebounds
Career
B1G
Assists
Career
BIG
DIG
Blocks
Career1 (6x), last vs.Virginia Tech (12/3/14)
B1G
Steals
Career 1 (2x), last vs. Monmouth (11/26/13)
B1G
Minutes
Career 19, vs. Longwood (11/24/13)
B1G
Field Goals - Made
Career
B1G
Field Goals - Attempted
Career
B1G
3-Point Field Goals - Made
Career
B1G
2 Daint Field Cools Attempted
3-Point Field Goals - Attempted Career
B1G
Free Throws - Made
Career
B1G
Free Throws - Attempted
Career
B1G

2014-15 GAME-BY-GAME

2014-15 64	AIVI C	-DI-	VAN	16							
Opponent	Min	FG	3FG	FT	O-D-R	PF	A	T0	B	S	Pts
11/14 Morgan St.	8	0-0	0-0	0-1	1-3-4	0	0	1	0	0	0
11/16 Fordham	15	2-3	0-0	0-1	0-2-2	0	0	0	1	0	4
11/20 Charlotte	4	0-0	0-0	0-0	0-1-1	2	0	1	0	0	0
11/21 vs. Cornell	1	0-1	0-0	0-0	0-0-0	0	0	0	0	0	0
11/23 vs. USC	4	0-0	0-0	0-0	0-0-0	0	0	0	1	0	0
11/25 Akron	2	0-1	0-0	0-0	1-0-1	0	0	1	0	0	0
11/28 @Bucknell	7	1-1	0-0	0-0	0-0-0	1	0	1	0	1	2
12/3 Va. Tech	2	0-0	0-0	0-0	0-1-1	0	0	0	1	0	0
12/6 @Marshall											
12/10 Duquesne											
12/14 Geo. Wash.											
12/20 Drexel											
12/22 Dartmouth											
12/31 @Wisconsir	ı										
1/3 @Rutgers											
1/6 Michigan											
1/13 @Indiana											
1/17 Purdue											
1/21 at Mich. St.											
1/24 Rutgers											
1/28 Minnesota											
1/31 at Illinois											
2/4 @Maryland	l										
2/7 Nebraska											
2/11 at Ohio St.											
2/14 Maryland											
2/18 Wisconsin											
2/21 @N'western											
2/28 lowa											
3/4 Ohio St.											
3/8 @Minnesot	a										

MOORE '	'S CAR	EER S	TATIS	TICS																					
					TOTAL		3-POIN	Т			R	EBOUN	DS												
YEAR	GP	GS	MIN	AVG	FG	FGA	PCT	FG	FGA	PCT	FT	FTA	PCT	OFF	DEF	TOT	AVG	PF	FO	Α	T0	BLK	STL	PTS	AVG
2013-14	7	0	68	9.7	2	6	.333	0	0	.000	4	4	1.000	1	10	11	1.6	12	1	1	0	3	2	8	1.1
2014-15	8	0	43	5.4	3	6	.500	0	0	.000	0	2	.000	2	7	9	1.1	3	0	0	4	3	1	6	0.8
TOTAL	15	0	111	7.4	5	12	.417	0	0	.000	4	6	.667	3	17	20	1.3	15	1	1	4	6	3	14	0.9
BIG TEN S	TATIST	ICS				TOTAL		3-POINT				R		E		В		0		U		Ν		D	S
YEAR	GP	GS	MIN	AVG	FG	FGA	PCT	FG	FGA	PCT	FT	FTA	PCT	OFF	DEF	TOTAL	AVG	PF	FO	Α	TO	BLK	STL	POINTS	AVG
2014-15																									



J. NEWBILL

Guard | 6-4/210 | Senior | Philadelphia, Pa. | Strawberry Mansion HS (So. Miss.)

Major: Communications

CAREER NOTES

- Owns No. 15 spot in career scoring at Penn State (1,301 points) in just his third season in the program [MORE: Page 23]
- Has the 10th-most career points (1,594; including So. Miss.) of any active Division I player
- Scored more than 500 points in each season with the Nittany Lions (504 in 2012-13, 604 in 2013-14) ... Became the fourth Penn State player to reach 500-plus points in multiple campaigns, joining Talor Battle (three seasons) Jesse Arnelle (two) and Joe Crispin (two)

2014-15 HIGHLIGHTS

- Averaging 24.1 ppg and 5.4 rpg through eight games ... 24.1 ppg is tops among players in the Big Ten and third in NCAA Div I
- Has most total points (193) and made FGs (65) of any DI player
- Scored 20-plus points in five-consecutive games
- Limited to 18 points vs. Virginia Tech 12/3) with 13 coming in second half ... After trailing by 8, scored go-ahead layup at 9:32 to put Lions on top for good
- Named BTG Player of the Week (12/1) after producing 28.5 ppg in wins over Akron and at Bucknell
- Finished the Charleston Classic with 83 total points (27.7 ppg), setting a tournament record for the three-game span
- Shot 50 percent from 3-point range and 47 percent from the field throughout tourney
- Had 26 points vs. Cornell (11/21), including the game-winning bucket at the buzzer, andc areer-high tying four steals
- Scored 35 points in 20T loss to Charlotte (11/20), the fourth-most points scored by a Division I player to date this season and the most among Big Ten players
- The 35 points also are the most since Joe Crispin tallied 35 vs. Iowa Jan. 6, 2001 ... Took 33 field-goal attempts in the process, the second-most attempts in program history (second only to Gene Harris' 37 vs. Holy Cross in 1962)
- Started his 100th career game vs. the 49ers ... Has started every game of his career (105)

Full bio page 23-26 of media guide

NEWRILL'S CAREER STATISTICS

i,			Career
	CAREER DOUBLE-DOUBLES	CAREER HONORS	B1G
	Pts/Rbs Game	2014-15	
	23/2 vs. Duquesne, 12/29/12	- B1G Player of the Week (Dec. 1)	Free Throws - Attempt
	18/11 vs. Wagner, 11/9/13	2013-14	Career
	17/10 at Purdue, 1/18/14	- Second Team All-Big Ten (Coaches & Media)	B1G
	MISCELLANEOUS	- B1G Player of the Week (Feb. 3)	
	Career 20-Pt Games: 25, last vat Bucknell (11/28/14)	- Barclays Center Classic all-tourney team 2012-13	
	Career 30-Pt Games 1, vs. Charlotte (35; 11/20/14)	- Honorable Mention All-Big Ten	

CAREER HIGHS

Points	(
Career	
B1G27, vs. Michigan State (1/16/13)	
	1
Rebounds	
Career12, vs. Duquesne (12/29/12)	1
B1G 10, at Purdue (1/18/14)	
Assists	1
Career7 (3x), last vs. Longwood (11/24/13)	1
B1G7, vs. Purdue (2/5/13)	
	1
Blocks	
Career1 (17x), last vs. Hampton (3/19/14)	
B1G 1 (9x), last at Nebraska (2/20/14)	1
Steals	
Career	1
B1G4 (3X), last vs. content (17/21/14) B1G4, at Indiana (1/23/13)	1
010	1
Minutes	
Career	1
B1G	
	1
Field Goals - Made	1
Career	
B1G11, vs. lowa (2/14/13)	1
	1
Field Goals - Attempted	
Career	1
B1G23, vs. Wisconsin (3/2/14)	1
3-Point Field Goals - Made	1
Career	1
B1G 3 (5x), last at MInnesota (3/9/14)	
3-Point Field Goals - Attempted	1
Career	4
B1G	
(2,20,11)	4
Free Throws - Made	4
Career12 (2x), last vs. Akron (11/25/14)	
B1G11 (2x), last Ohio State (2/27/14)	4
	1
Free Throws - Attempted	
Career16, vs. Duquesne (12/29/12)	4
B1G 15, vs. Michigan State (1/16/13)	
	3

2014-15 GAME-BY-GAME

11/14 Morgan St. 36* 4-10 2-3 7-8 1-6-7 1 3 4 0 0 1 11/14 Morgan St. 36* 4-10 2-3 7-8 1-6-7 1 3 4 0 0 1 11/16 Fordham 32* 7-15 2-4 2-2 1-2-3 1 5 1 0 1 1 11/20 Charlotte 50* 14-33 4-11 3-5 2-6-8 4 1 2 0 2 3 11/21 vs. Cornell 39* 9-16 4-5 4-4 2-4-6 3 2 2 0 4 2 11/23 vs. USC 39* 8-17 2-4 4-4 2-2-4 4 4 2 0 1 2 11/25 Akron 39* 8-12 1-3 12-15 0-5-5 3 5 3 0 1 2 11/28 @Bucknell 36* 9-17 1-2 9-12 1-5-6 1 2 3 0 1 2	2014-15 0/		-D1-	GAN	IC							
11/16 Fordham 32* 7-15 2-4 2-2 1-2-3 1 5 1 0 1 1 11/20 Charlotte 50* 14-33 4-11 3-5 2-6-8 4 1 2 0 2 3 11/21 vs. Cornell 39* 9-16 4-5 4-4 2-4-6 3 2 2 0 4 2 11/23 vs. USC 39* 8-17 2-4 4-4 2-2-4 4 4 2 0 1 2 11/25 Akron 39* 8-12 1-3 12-15 0-5-5 3 5 3 0 1 2 11/28 @Bucknell 36* 9-17 1-2 9-12 1-5-6 1 2 3 0 1 1 12/3 Va. Tech 37* 6-14 1-4 5-9 1-3-4 1 1 2 0 1 1 12/10 Duquesne 12/20 Drexel 12/21 0 1 1 1 1 2 0 1 1	Opponent	Min	FG	3FG	FT	O-D-R	PF	A	TO	B	S	Pts
11/20 Charlotte 50* 14-33 4-11 3-5 2-6-8 4 1 2 0 2 3 11/21 vs. Cornell 39* 9-16 4-5 4-4 2-4-6 3 2 2 0 4 2 11/23 vs. USC 39* 8-17 2-4 4-4 2-2-4 4 4 2 0 1 2 11/23 vs. USC 39* 8-17 2-4 4-4 2-2-4 4 4 2 0 1 2 11/25 Akron 39* 8-12 1-3 12-15 0-5-5 3 5 3 0 1 2 11/28 @Bucknell 36* 9-17 1-2 9-12 1-5-6 1 2 3 0 1 1 12/3 Va. Tech 37* 6-14 1-4 5-9 1-3-4 1 1 2 0 1 1 12/10 Duquesne 12/10 Duquesne 12/21 0 1 1 1 2 0 1 1 12/21 @Wisconsin 1/3	11/14 Morgan St.	36*	4-10	2-3	7-8	1-6-7	1	3	4	0	0	17
11/21 vs. Cornell 39* 9-16 4-5 4-4 2-4-6 3 2 2 0 4 2 11/23 vs. USC 39* 8-17 2-4 4-4 2-2-4 4 4 2 0 1 2 11/23 vs. USC 39* 8-17 2-4 4-4 2-2-4 4 4 2 0 1 2 11/25 Akron 39* 8-12 1-3 12-15 0-5-5 3 5 3 0 1 2 11/28 @Bucknell 36* 9-17 1-2 9-12 1-5-6 1 2 3 0 1 2 12/3 Va. Tech 37* 6-14 1-4 5-9 1-3-4 1 1 2 0 1 1 12/10 Duquesne 12/14 Geo. Wash. 1 1 2 0 1 1 12/21 Derxel 1 1 2 0 1 1 1 1 1 1 1 1 1 1	11/16 Fordham	32*	7-15	2-4	2-2	1-2-3	1	5	1	0	1	18
11/23 vs. USC 39* 8-17 2-4 4-4 2-2-4 4 4 2 0 1 2 11/25 Akron 39* 8-12 1-3 12-15 0-5-5 3 5 3 0 1 2 11/25 Querne 36* 9-17 1-2 9-12 1-5-6 1 2 3 0 1 2 12/3 Va. Tech 37* 6-14 1-4 5-9 1-3-4 1 1 2 0 1 1 12/6 @Marshall	11/20 Charlotte	50*	14-33	4-11	3-5	2-6-8	4	1	2	0	2	35
11/25 Akron 39* 8-12 1-3 12-15 0-5-5 3 5 3 0 1 2 11/28 @Bucknell 36* 9-17 1-2 9-12 1-5-6 1 2 3 0 1 2 12/3 Va. Tech 37* 6-14 1-4 5-9 1-3-4 1 1 2 0 1 1 12/6 @Marshall 1 1-4 5-9 1-3-4 1 1 2 0 1 1 12/0 Duguesne 1 1-4 5-9 1-3-4 1 1 2 0 1 1 12/10 Duguesne 1 1-4 5-9 1-3-4 1 1 2 0 1 1 12/10 Duguesne 1 1-4 5-9 1-3-4 1 1 2 0 1 <td< td=""><td>11/21 vs. Cornell</td><td>39*</td><td>9-16</td><td>4-5</td><td>4-4</td><td>2-4-6</td><td>3</td><td>2</td><td>2</td><td>0</td><td>4</td><td>26</td></td<>	11/21 vs. Cornell	39*	9-16	4-5	4-4	2-4-6	3	2	2	0	4	26
11/28 @Bucknell 36* 9-17 1-2 9-12 1-5-6 1 2 3 0 1 2 12/3 Va. Tech 37* 6-14 1-4 5-9 1-3-4 1 1 2 0 1 1 12/6 @Marshall 1 1 2 0 1 <td< td=""><td>11/23 vs. USC</td><td>39*</td><td>8-17</td><td>2-4</td><td>4-4</td><td>2-2-4</td><td>4</td><td>4</td><td>2</td><td>0</td><td>1</td><td>22</td></td<>	11/23 vs. USC	39*	8-17	2-4	4-4	2-2-4	4	4	2	0	1	22
12/3 Va. Tech 37* 6-14 1-4 5-9 1-3-4 1 1 2 0 1 1 12/6 @Marshall 1	11/25 Akron	39*	8-12	1-3	12-15	0-5-5	3	5	3	0	1	29
12/6 @Marshall 12/10 Duquesne 12/14 Geo. Wash. 12/20 Drexel 12/21 Drexel 12/22 Dartmouth 12/31 @Wisconsin 1/3 @Rutgers 1/4 Michigan 1/3 @Indiana 1/17 Purdue 1/21 at Mich. St. 1/22 Minnesota 1/31 at Illinois 2/4 @Maryland 2/7 Nebraska 2/11 at Ohio St. 2/14 Maryland 2/18 Wisconsin 2/21 @N'western 2/28 Iowa 3/4 Ohio St.	11/28 @Bucknell	36*	9-17	1-2	9-12	1-5-6	1	2	3	0	1	28
12/10 Duquesne 12/14 Geo. Wash. 12/20 Drexel 12/22 Dartmouth 12/231 @Wisconsin 1/3 @Rutgers 1/3 @Rutgers 1/6 Michigan 1/13 @Indiana 1/17 Purdue 1/21 at Mich. St. 1/24 Rutgers 1/28 Minnesota 1/31 at Illinois 2/4 @Maryland 2/7 Nebraska 2/11 at Ohio St. 2/14 Maryland 2/18 Wisconsin 2/21 @N'western 2/28 Iowa 3/4 Ohio St.	12/3 Va. Tech	37*	6-14	1-4	5-9	1-3-4	1	1	2	0	1	18
12/14 Geo. Wash. 12/20 Drexel 12/22 Dartmouth 12/231 @Wisconsin 1/3 @Rutgers 1/6 Michigan 1/13 @Indiana 1/17 Purdue 1/21 at Mich. St. 1/24 Rutgers 1/25 Minnesota 1/31 at Illinois 2/4 @Maryland 2/7 Nebraska 2/11 at Ohio St. 2/14 Maryland 2/21 @N'western 2/28 Iowa 3/4 Ohio St.	12/6 @Marshall											
12/20 Drexel 12/22 Dartmouth 12/31 @Wisconsin 1/3 @Rutgers 1/6 Michigan 1/13 @Indiana 1/17 Purdue 1/17 Purdue 1/21 at Mich. St. 1/24 Rutgers 1/28 Minnesota 1/31 at Illinois 2/4 @Maryland 2/7 Nebraska 2/11 at Ohio St. 2/14 Maryland 2/21 @N'western 2/28 Iowa 3/4 Ohio St.	12/10 Duquesne											
12/20 Drexel 12/22 Dartmouth 12/31 @Wisconsin 1/3 @Rutgers 1/6 Michigan 1/13 @Indiana 1/17 Purdue 1/17 Purdue 1/21 at Mich. St. 1/24 Rutgers 1/28 Minnesota 1/31 at Illinois 2/4 @Maryland 2/7 Nebraska 2/11 at Ohio St. 2/14 Maryland 2/21 @N'western 2/28 Iowa 3/4 Ohio St.	12/14 Geo. Wash.											
12/22 Dartmouth 12/31 @Wisconsin 1/3 @Rutgers 1/6 Michigan 1/13 @Indiana 1/17 Purdue 1/21 at Mich. St. 1/22 Rutgers 1/24 Rutgers 1/25 Minnesota 1/31 at Illinois 2/4 @Maryland 2/7 Nebraska 2/11 at Ohio St. 2/18 Wisconsin 2/21 @N'western 2/28 Iowa 3/4 Ohio St.	12/20 Drexel											
1/3 @Rutgers 1/6 Michigan 1/13 @Indiana 1/17 Purdue 1/21 at Mich. St. 1/24 Rutgers 1/28 Minnesota 1/31 at Illinois 2/4 @Maryland 2/7 Nebraska 2/11 at Ohio St. 2/18 Wisconsin 2/21 @N'western 2/28 Iowa 3/4 Ohio St.												
1/3 @Rutgers 1/6 Michigan 1/13 @Indiana 1/17 Purdue 1/17 Purdue 1/21 at Mich. St. 1/24 Rutgers 1/28 Minnesota 1/31 at Illinois 2/4 @Maryland 2/7 Nebraska 2/11 at Ohio St. 2/14 Maryland 2/18 Wisconsin 2/21 @N'western 2/28 Iowa 3/4 Ohio St.	12/31 @Wisconsi	n										
1/6 Michigan 1/13 @Indiana 1/17 Purdue 1/21 at Mich. St. 1/22 Attrick St. 1/24 Rutgers 1/25 Minnesota 1/31 at Illinois 2/4 @Maryland 2/7 Nebraska 2/11 at Ohio St. 2/14 Maryland 2/18 Wisconsin 2/21 @N'western 2/28 Iowa 3/4 Ohio St.												
1/13 @Indiana 1/17 Purdue 1/17 Purdue 1/21 at Mich. St. 1/24 Rutgers 1/28 Minnesota 1/31 at Illinois 2/4 @Maryland 2/7 Nebraska 2/11 at Ohio St. 2/14 Maryland 2/18 Wisconsin 2/21 @N'western 2/28 Iowa 3/4 Ohio St.												
1/17 Purdue 1/21 at Mich. St. 1/24 Rutgers 1/28 Minnesota 1/31 at Illinois 2/4 @Maryland 2/7 Nebraska 2/11 at Ohio St. 2/14 Maryland 2/18 Wisconsin 2/21 @N'western 2/28 Iowa 3/4 Ohio St.	f											
1/21 at Mich. St. 1/24 Rutgers 1/28 Minnesota 1/31 at Illinois 2/4 @Maryland 2/7 Nebraska 2/11 at Ohio St. 2/14 Maryland 2/18 Wisconsin 2/21 @N'western 2/28 Iowa 3/4 Ohio St.												
1/24 Rutgers 1/28 Minnesota 1/31 at Illinois 2/4 @Maryland 2/7 Nebraska 2/11 at Ohio St. 2/14 Maryland 2/18 Wisconsin 2/21 @N'western 2/28 Iowa 3/4 Ohio St.												
1/28 Minnesota 1/31 at Illinois 2/4 @Maryland 2/7 Nebraska 2/11 at Ohio St. 2/14 Maryland 2/18 Wisconsin 2/21 @N'western 2/28 Iowa 3/4 Ohio St.	••••••											
1/31 at Illinois 2/4 @Maryland 2/7 Nebraska 2/11 at Ohio St. 2/14 Maryland 2/18 Wisconsin 2/21 @N'western 2/28 Iowa 3/4 Ohio St.												
2/4 @Maryland 2/7 Nebraska 2/11 at Ohio St. 2/14 Maryland 2/18 Wisconsin 2/21 @N'western 2/28 Iowa 3/4 Ohio St.												
2/7 Nebraska 2/11 at Ohio St. 2/14 Maryland 2/18 Wisconsin 2/21 @N'western 2/28 Iowa 3/4 Ohio St.		4										
2/11 at Ohio St. 2/14 Maryland 2/18 Wisconsin 2/21 @N'western 2/28 Iowa 3/4 Ohio St.		4										
2/14 Maryland 2/18 Wisconsin 2/21 @N'western 2/28 Iowa 3/4 Ohio St.												
2/18 Wisconsin 2/21 @N'western 2/28 Iowa 3/4 Ohio St.												
2/21 @N'western 2/28 Iowa 3/4 Ohio St.												
2/28 Iowa 3/4 Ohio St.												
3/4 Ohio St.		1										
5/8 @MINNESOTA												
	5/8 @MINNESO	ld										

	ГЭСЛ		JIAI																						
						TOTAL			3-POIN	Г				RE	BOUN	DS									
YEAR	GP	GS	MIN	AVG	FG	FGA	PCT	FG	FGA	PCT	FT	FTA	PCT	OFF	DEF	TOT	AVG	PF	FO	Α	TO	BLK	STL	PTS	AVG
2010-11*	32	32	977	30.5	100	187	.535	6	14	.429	87	126	.690	97	102	199	6.2	89	2	52	60	3	24	293	9.2
2012-13	31	31	1133	36.5	175	432	.405	20	75	.267	134	196	.684	48	107	155	5.0	90	2	125	120	8	36	504	16.3
2013-14	34	34	1171	34.4	209	462	.452	46	141	.326	140	186	.753	61	106	167	4.9	96	3	58	72	11	27	604	17.8
2014-15	8	8	308	38.5	65	134	.485	17	36	.472	46	59	.780	10	33	43	5.4	18	0	23	19	0	11	193	24.1
PSU	73	73	2612	35.8	449	1028	.437	83	252	.329	320	441	.726	119	246	365	5.0	204	5	206	211	19	74	1301	17.8
TOTAL*	105	105	3589	34.2	549	1215	.452	89	266	.335	407	567	.718	216	348	564	5.4	293	7	258	271	22	98	1594	15.2

* at So. Miss.

BIG TEN S	TATIST	CS				TOTAL	3	-POIN	Г			R	EBOUND	S											
YEAR	GP	GS	MIN	AVG	FG	FGA	PCT	FG	FGA	PCT	FT	FTA	PCT	OFF	DEF	TOTAL	AVG	PF	FO	Α	TO	BLK	STL	POINTS	AVG
2012-13	18	18	666	37.0	102	264	.386	13	45	.289	78	110	.709	25	50	75	4.2	54	1	75	73	5	24	295	16.4
2013-14	18	18	613	34.1	106	244	.434	23	75	.307	71	93	.763	28	43	71	3.9	51	1	23	36	4	12	306	17.0
TOTAL	36	36	1279	35.5	208	508	.409	36	120	.300	149	203	.734	53	93	146	4.1	105	2	98	109	9	36	601	16.7



BRANDON TAYLOR

Forward | 6-6/225 | Junior | Tabernacle, N.J. | Trenton Catholic | Major: Broadcast Journalism

AS A JUNIOR (2014-15)

- Has started each of the first eight games with 10.0 ppg and 6.8 rpg to credit
- Had a team-high eight boards and four blocks at Bucknell (11/28/14)
- Averaged 10.7 ppg and 5.3 rpg through three Charleston Classic games
- Had 19 points and team-high tying 9 rebounds vs. Charlotte (11/20/14)
- Shot 5-6 from the field vs. Fordham (11/16) for 11 pts

AS A SOPHOMORE (2013-14)

- Played in all 34 games, making 30 starts and averaging 9.2 points and 4.9 rebounds per game
- Tied for the team lead in 3-pointers with 46, hitting 32 percent (46-143) of chances
- Shot 88 percent from the FT line (57-65) to lead the team
- In the six Big Ten wins, was third on team in scoring with 11.5 ppg, while shooting 46 percent from 3-point range
- Had multiple blocks in 10 games this season ... Second on team in blocks with 36

75

229

.328

37

135

.274

Full bio page 27-29 of media guide

TOTAL

36

24

787

21.9

CAREER HIGHS

Points
Career25, vs. Longwood (11/24/13)
B1G 19, at Ohio State (1/29/14)
Rebounds
Career10, vs. Wisconsin (3/2/14)
B1G10, vs. Wisconsin (3/2/14)
510
Assists
Career3,vs. Akron (11/25/14)
B1G 2 (2x), last vs. Ohio State (2/27/14)
Blocks
Career
B1G
510
Steals
Career2, at Ohio State (1/29/14)
B1G2, at Ohio State (1/29/14)
Minutes
Career
B1G
513
Field Goals - Made
Career
Career
Gareer9, vs. Longwood (11/24/13) B1G7, at Ohio State (1/29/14) Field Goals - Attempted
Career
Gareer .9, vs. Longwood (11/24/13) B1G .7, at Ohio State (1/29/14) Field Goals - Attempted Gareer Gareer .16, vs. Longwood (11/24/13) B1G .14, at Purdue (1/13/13)
Gareer
Career
Gareer

2014-15 G	AME	-BY-	GAN	E							
Opponent	Min	FG	3FG	FT	O-D-R	PF	A	T0	В	S	Pts
11/14 Morgan St.	31*	2-10	0-3	0-0	3-6-9	4	1	1	1	0	4
11/16 Fordham	21*	5-6	1-2	0-0	0-6-6	3	1	3	0	0	11
11/20 Charlotte	40*	6-15	4-10	3-5	1-8-9	5	0	1	1	0	19
11/21 vs. Cornell	24*	4-9	0-4	0-0	1-5-6	4	0	1	2	0	8
11/23 vs. USC	26*	2-8	1-6	0-2	0-2-2	4	2	4	1	0	5
11/25 Akron	32*	5-13	4-11	0-0	2-5-7	2	3	2	3	0	14
11/28 @Bucknell	34*	5-11	1-3	1-2	4-4-8	3	1	2	4	2	12
12/3 Va. Tech	25*	2-7	1-3	2-3	1-6-7	3	0	2	2	1	7
12/6 @Marshall											
12/10 Duquesne											
12/14 Geo. Wash.											
12/20 Drexel											
12/22 Dartmouth											
12/31 @Wisconsi	n										
1/3 @Rutgers											
1/6 Michigan											
1/13 @Indiana											
1/17 Purdue											
1/21 at Mich. St											
1/24 Rutgers											
1/28 Minnesota											
1/31 at Illinois											
2/4 @Maryland	1										
2/7 Nebraska											
2/11 at Ohio St.											
2/14 Maryland											
2/18 Wisconsin											
2/21 @N'westerr	1										
2/28 Iowa											
3/4 Ohio St.											
3/8 @Minneso	a										

TAYLOR '	S CAR	EER S	TATIS	TICS																					
					TOTAL		3-POIN	Г			R	EBOUN	DS												
YEAR	GP	GS	MIN	AVG	FG	FGA	PCT	FG	FGA	PCT	FT	FTA	PCT	OFF	DEF	TOT	AVG	PF	FO	Α	TO	BLK	STL	PTS	AVG
2012-13	31	18	626	20.2	61	175	.349	32	112	.286	11	16	.688	27	75	102	3.3	84	4	8	31	13	9	165	5.3
2013-14	34	30	848	24.9	105	266	.395	46	143	.322	57	65	.877	41	126	167	4.9	98	4	19	33	36	5	313	9.2
2014-15	8	8	233	29.1	31	79	.392	12	42	.286	6	12	.500	12	42	54	6.8	28	1	8	16	13	3	80	10.0
TOTAL	73	56	1707	23.4	197	520	.379	90	297	.303	74	93	.796	80	243	323	4.4	210	9	35	80	62	17	558	7.6
BIG TEN S	TATIST	ICS				TOTAL		3-POIN	г			R	EBOUNI	DS											
YEAR	GP	GS	MIN	AVG	FG	FGA	PCT	FG	FGA	PCT	FT	FTA	PCT	OFF	DEF	TOTAL	AVG	PF	FO	Α	TO	BLK	STL	POINTS	AVG
2012-13	18	10	353	19.6	28	101	.277	15	67	.224	1	3	.333	16	41	57	3.2	49	3	4	18	7	6	72	4.0
2013-14	18	14	434	24.1	47	128	.367	22	68	.324	29	33	.879	25	53	78	4.3	47	1	9	24	16	4	145	8.1

36

41

94 135

.833

96

3.8

13 42

4

10

23

217

6.0

30



GENO THORPE

Guard | 6-3/180 | Sophomore | Pittsburgh, Pa. | Shaler | Major: Communications

2014 AF CAME DV CAME

2014-15 HIGHLIGHTS

- Has seen action in all eight games, averaging 8.6 ppg, 2.8 rpg and 1.0 spg
- Shooting 88 percent from the FT line (29-33)
- Played career-high 30 minutes at Bucknell (11/28/14), scoring in double-figures in back-to-back games for the firset time in his career
- Hit all three shot attempts vs. Akron (11/25/14), finishing with 10 points
- Scored career-high 14 points in 20T loss to Charlotte (11/20), off strength of 9-10 FT shooting
- Missed first FT of the season vs. 49ers, dropping average to 93 percent (13-14)
- Tallied then-career-high 11 points in win over Morgan State (11/14/14), going 4-7 from the field

AS A FRESHMAN (2013-14)

- Played in 32 games on the season, making three starts
- Averaged 3.2 points and 1.6 rebounds per game
- Was third on the team in steals with 16, including 10 in conference play
- Started in three games with a combined 15 points and seven rebounds
- Tallied career-high 10 points and five rebounds in CBI first-round game vs. Hampton (3/19/14), going 6-6 from the free-throw line, including a 4-4 effort in the final 30 seconds of play
- Hit each of final 11 free-throw attempts of the season

Full bio page 30-31 of media guide

CAREER HIGHS	
	14, vs. Charlotte (11/20/14) 9, vs. Ohio State (2/27/14)
	(2x), last vs. Indiana (1/11/14) 4, vs. Indiana (1/11/14)
	4, at Minnesota (3/9/14) 4, at Minnesota (3/9/14)
	3, at Minnesota (3/9/14) 3, at Minnesota (3/9/14)
Minutes Career B1G	30, at Bucknell (11/28/14) 29, vs. Minnesota (1/8/14
	4, vs. Morgan State (11/14/14) 3, vs. Ohio State (2/27/14)
Field Goals - Attempted Career7 (4 B1G	l 4x), last at Bucknell (11/28/14) 7, vs. Minnesota (1/8/14)
	d e x), last at Bucknell (11/28/14) 1, vs. Indiana (1/11/14)
	te mpted st vs. Morgan State (11/14/14) 2, vs. Minnesota (1/8/14)
	9, vs. Charlotte (11/20/14) 4, vs. Minnesota (1/8/14)
	r d 10, vs. Charlotte (11/20/14) 6, vs. Minnesota (1/8/14)

Opponent Min FG 3FG FT 11/14 Morgan St. 19 4-7 1-2 2-2 11/16 Fordham 16 1-5 0-2 2-2 11/10 Fordham 16 1-5 0-3 4-4 11/20 Charlotte 30 2-4 1-2 9-10 11/21 vs. Cornell 28 1-5 0-3 4-4 11/23 vs. USC 21 3-7 0-1 0-0 11/25 Akron 21 3-3 1-1 5-6 12/20 Akron 17 1-5 0-2 4-4 12/26 @Marshall							
11/16 Fordham 16 1-5 0-2 2-2 11/20 Charlotte 30 2-4 1-2 9-10 11/21 vs. Cornell 28 1-5 0-3 4-4 11/23 vs. USC 21 3-7 0-1 0-0 11/25 Akron 21 3-3 1-1 3-5 11/28 @Bucknell 30 3-7 1-1 5-6 12/3 Va. Tech 17 1-5 0-2 4-4 12/6 @Marshall - - - - 12/10 Duguesne - - - - - 12/20 Drexel - <th>O-D-R</th> <th>PF</th> <th>A</th> <th>T0</th> <th>B</th> <th>S</th> <th>Pts</th>	O-D-R	PF	A	T0	B	S	Pts
11/20 Charlotte 30 2-4 1-2 9-10 11/21 vs. Cornell 28 1-5 0-3 4-4 11/23 vs. USC 21 3-7 0-1 0-0 11/25 Akron 21 3-3 1-1 3-5 11/28 @Bucknell 30 3-7 1-1 5-6 12/3 Va. Tech 17 1-5 0-2 4-4 12/6 @Marshall 17 1-5 0-2 4-4 12/6 @Marshall 17 1-5 0-2 4-4 12/6 @Marshall 17 1-5 0-2 4-4 12/10 Duquesne 12/11 5 12 4-4 12/20 Drexel 12/22 12/10 14 60. Wash. 12/10 12/21 @Wisconsin 1/13 @Indiana 1/17 1-1 5-6 1/13 @Indiana 1/17 1-2 1-2 1-2 1/21 at Mich. St. 1/24 1-2 1-2 1-2 1/24 Rutgers 1/2 1/2 1-2 1-2 1/24 Rutgers 1-2	2-0-2	4	0	1	0	2	11
11/21 vs. Cornell 28 1-5 0-3 4-4 11/23 vs. USC 21 3-7 0-1 0-0 11/25 Akron 21 3-3 1-1 3-5 11/28 @Bucknell 30 3-7 1-1 5-6 12/3 Va. Tech 17 1-5 0-2 4-4 12/6 @Marshall 17 1-5 0-2 4-4 12/10 Duquesne 12/14 Geo. Wash. 12/15 0-2 4-4 12/20 Drexel 12/14 Geo. Wash. 12/16 12/17 14 1/3 @Ntegrs 1/17 1/17 1/17 1/17 1/18 1/11	1-2-3	0	1	3	0	2	4
11/23 vs. USC 21 3-7 0-1 0-0 11/25 Akron 21 3-3 1-1 3-5 11/28 @Bucknell 30 3-7 1-1 5-6 12/3 Va. Tech 17 1-5 0-2 4-4 12/6 @Marshall 12 1-1 5-6 12/10 Duquesne 1-1 5-6 12/10 Duquesne 12 1-1 5-6 12/10 Duquesne 1-1 5-6 12/14 Geo. Wash. 1-1 5-6 12/20 Drexel 1-1 5-6 12/21 @Mtroothin 1-1 5-6 1/3 @Mtrogensin 1-1 5-6 1/13 @Indiana 1/17 Purdue 1-1 1/21 at Illinois 1-1 1-1	0-2-2	3	2	0	0	1	14
11/25 Akron 21 3-3 1-1 3-5 11/28 @Bucknell 30 3-7 1-1 5-6 12/3 Va. Tech 17 1-5 0-2 4-4 12/6 @Marshall 17 1-5 0-2 4-4 12/10 Duquesne 17 1-5 0-2 4-4 12/10 Duquesne 12/14 Geo. Wash. 1 1 12/20 Drexel 12/22 Dartmouth 1 1 12/21 @Wisconsin 1/3 @Rutgers 1 1 1/3 @Indiana 1/17 Purdue 1 1 1/21 at Mich. St. 1/2 1 1 1 1/28 Minnesota 1 1 1 1 1/31 at Illinois 2/4 @Maryland 1 1 2/7 Nebraska 1 1 1 1 1 2/14 Maryland 1 1 1 1 1 2/21 @N'western 1 1 1 1 1 2/28 Iowa 3/4 0hio St. 1 1 1 <	0-3-3	3	2	2	1	2	6
11/28 @Bucknell 30 3-7 1-1 5-6 12/3 Va. Tech 17 1-5 0-2 4-4 12/6 @Marshall 12 1-1 5-6 12/10 Duquesne 1-1 5-6 12/11 Geo. Wash. 1-1 5-6 12/20 Drexel 1-1 5-6 12/20 Drexel 1-1 5-6 12/20 Dartmouth 1-1 5-6 12/21 @Wisconsin 1-1 5-6 1/13 @Indiana 1/17 Purdue 1-1 1/24 Rutgers 1-1 5-6 1/28 Minnesota 1-1 5-6 1/14 at Ohio St. 1-1 5-6 </td <td>3-1-4</td> <td>2</td> <td>2</td> <td>1</td> <td>0</td> <td>0</td> <td>6</td>	3-1-4	2	2	1	0	0	6
12/3 Va. Tech 17 1-5 0-2 4-4 12/6 @Marshall 12	0-2-2	0	1	2	0	0	10
12/6 @Marshall 12/10 Duquesne 12/14 Geo. Wash. 12/20 Drexel 12/21 Drexel 12/22 Dartmouth 12/31 @Wisconsin 1/3 @Rutgers 1/6 Michigan 1/17 Purdue 1/17 Purdue 1/21 at Mich. St. 1/24 Rutgers 1/28 Minnesota 1/31 at Illinois 2/4 @Maryland 2/7 Nebraska 2/11 at Ohio St. 2/18 Wisconsin 2/21 @N'western 2/28 Iowa 3/4 Ohio St.	2-2-4	3	0	1	0	0	12
12/10 Duquesne 12/14 Geo. Wash. 12/20 Drexel 12/22 Dartmouth 12/23 @Wisconsin 1/3 @Rutgers 1/6 Michigan 1/13 @Indiana 1/17 Purdue 1/21 at Mich. St. 1/24 Rutgers 1/28 Minnesota 1/31 at Illinois 2/4 @Maryland 2/7 Nebraska 2/11 at Ohio St. 2/18 Wisconsin 2/21 @W'western 2/28 Iowa 3/4 Ohio St.	1-1-2	1	0	3	0	1	6
12/14 Geo. Wash. 12/20 Drexel 12/22 Dartmouth 12/31 @Wisconsin 1/3 @Rutgers 1/6 Michigan 1/13 @Indiana 1/17 Purdue 1/21 at Mich. St. 1/24 Rutgers 1/28 Minnesota 1/31 at Illinois 2/4 @Maryland 2/7 Nebraska 2/11 at Ohio St. 2/18 Wisconsin 2/21 @Wiwestern 2/28 Iowa 3/4 Ohio St.							
12/20Drexel12/22Dartmouth12/31@Wisconsin1/3@Rutgers1/6Michigan1/13@Indiana1/17Purdue1/21at Mich. St.1/24Rutgers1/28Minnesota1/31at Illinois2/4@Maryland2/7Nebraska2/11at Ohio St.2/14Maryland2/18Wisconsin2/21@N'western2/28Iowa3/4Ohio St.							
12/22 Dartmouth 12/31 @Wisconsin 1/3 @Rutgers 1/6 Michigan 1/13 @Indiana 1/13 @Indiana 1/17 Purdue 1/21 at Mich. St. 1/24 Rutgers 1/28 Minnesota 1/31 at Illinois 2/4 @Maryland 2/7 Nebraska 2/11 at Ohio St. 2/14 Maryland 2/18 Wisconsin 2/21 @N'western 2/28 Iowa 3/4 Ohio St.							
12/31@Wisconsin1/3@Rutgers1/6Michigan1/13@Indiana1/17Purdue1/21at Mich. St.1/24Rutgers1/28Minnesota1/31at Illinois2/4@Maryland2/7Nebraska2/11at Ohio St.2/18Wisconsin2/21@N'western2/28Iowa3/4Ohio St.							
1/3@Rutgers1/6Michigan1/13@Indiana1/17Purdue1/21at Mich. St.1/24Rutgers1/28Minnesota1/31at Illinois2/4@Maryland2/7Nebraska2/11at Ohio St.2/14Waryland2/18Wisconsin2/21@N'western2/28Iowa3/4Ohio St.							
1/6Michigan1/13@Indiana1/17Purdue1/21at Mich. St.1/24Rutgers1/28Minnesota1/31at Illinois2/4@Maryland2/7Nebraska2/11at Ohio St.2/14Maryland2/18Wisconsin2/21@M'western2/28Iowa3/4Ohio St.							
1/13@Indiana1/17Purdue1/21at Mich. St.1/24Rutgers1/28Minnesota1/31at Illinois2/4@Maryland2/7Nebraska2/11at Ohio St.2/14Maryland2/18Wisconsin2/21@N'western2/28Iowa3/4Ohio St.							
1/17Purdue1/21at Mich. St.1/24Rutgers1/28Minnesota1/31at Illinois2/4@Maryland2/7Nebraska2/11at Ohio St.2/14Maryland2/18Wisconsin2/21@N'western2/28Iowa3/4Ohio St.							
1/21at Mich. St.1/24Rutgers1/28Minnesota1/31at Illinois2/4@Maryland2/7Nebraska2/11at Ohio St.2/14Maryland2/18Wisconsin2/21@Nwestern2/28Iowa3/4Ohio St.							
1/24Rutgers1/28Minnesota1/31at Illinois2/4@Maryland2/7Nebraska2/11at Ohio St.2/14Maryland2/18Wisconsin2/21@Wwestern2/28Iowa3/4Ohio St.							
1/28 Minnesota 1/31 at Illinois 2/4 @Maryland 2/7 Nebraska 2/11 at Ohio St. 2/14 Maryland 2/18 Wisconsin 2/21 @N'western 2/28 Iowa 3/4 Ohio St.							
1/31 at Illinois 2/4 @Maryland 2/7 Nebraska 2/11 at Ohio St. 2/14 Maryland 2/18 Wisconsin 2/21 @M'western 2/28 Iowa 3/4 Ohio St.							
2/4 @Maryland 2/7 Nebraska 2/11 at Ohio St. 2/14 Maryland 2/18 Wisconsin 2/21 @N'western 2/28 Iowa 3/4 Ohio St.							
2/7 Nebraska 2/11 at Ohio St. 2/14 Maryland 2/18 Wisconsin 2/21 @N'western 2/28 Iowa 3/4 Ohio St.							
2/11 at Ohio St. 2/14 Maryland 2/18 Wisconsin 2/21 @Wwestern 2/28 Iowa 3/4 Ohio St.							
2/14 Maryland 2/18 Wisconsin 2/21 @N'western 2/28 Iowa 3/4 Ohio St.							
2/18 Wisconsin 2/21 @N'western 2/28 Iowa 3/4 Ohio St.							
2/21 @N'western 2/28 Iowa 3/4 Ohio St.							
2/28 Iowa 3/4 Ohio St.							
3/4 Ohio St.							
3/8 @Minnesota							

THORPE	'S CAF	REER	STATIS	STICS																					
						TOTAL			3-POIN	Г				RI	BOUN	DS									
YEAR	GP	GS	MIN	AVG	FG	FGA	PCT	FG	FGA	PCT	FT	FTA	PCT	OFF	DEF	TOT	AVG	PF	FO	Α	TO	BLK	STL	PTS	AVG
2013-14	32	3	379	11.8	31	57	.544	3	10	.300	38	55	.691	13	39	52	1.6	42	0	17	20	0	16	103	3.2
2014-15	8	0	182	22.8	18	43	.419	4	14	.286	29	33	.879	11	11	22	2.8	19	0	8	13	1	8	69	8.6
TOTAL	40	3	561	14.0	49	100	.490	7	24	.292	67	88	.761	24	50	74	1.9	61	0	25	33	1	24	172	4.3
BIG TEN S	TATIST	ICS				TOTAL		3-POIN	т			R	EBOUN	DS											
YEAR	GP	GS	MIN	AVG	FG	FGA	PCT	FG	FGA	РСТ	FT	FTA	PCT	OFF	DEF	TOTAL	AVG	PF	FO	Α	T0	BLK	STL	POINTS	AVG
2013-14	16	3	188	11.8	14	25	.560	1	4	.250	18	29	.621	6	20	26	1.6	22	0	9	11	0	10	47	2.9



ROSS TRAVIS

CARFER HIGHS

Forward | 6-7/235 | Senior | Chaska, Minn. | Chaska | Major: Telecommunications

AS A SENIOR (2014-15)

- Entered the Top 15 of all-time career rebounders at Penn State and now ranks 13th with 665 [More: Page 23]
- Has started each of first eight games with 6.5 ppg and 7.8 rpg
- Leads the team and is fourth in the Big Ten with 7.8 rpg
- Pulled down season-high 10 boards vs. Virginia Tech, including six off the offensive glass
- Set a season high in scoring with 14 points at Bucknell (11/28), finishing 6-7 from field ... Shot 5-5 from field and 2-2 from 3-point range in first half
- Has had 9 rebounds in four of the last six games
- Tacked on 6 points and team-high tying 4 assists vs. Charlotte (11/20/14)
- Put in steady effort vs. Fordham (11/16) with 8 pts, 9 rbds
- Among the top rebounders in the B1G after finishing fourth last season with 7.0 per game

AS A JUNIOR (2013-14)

- Played in all 34 games, making 26 starts and averaging 8.4 points with a team-high 7.0 rebounds per game
- Led the team in rebounding 18 times on the year ... Finished fourth in B1G in rebounds per game (7.0) after being the leading returning rebounder in the conference from year ago
- Produced four double-doubles on the season and now has nine for his career

Full bio page 32-35 of media quide

DOUBLE - DO	UBLES	
Pts/Rbs	Game	Result
11/10	vs. Akron, 11/18/12	L, 86-60
14/10	vs. Army, 12/8/12	W, 78-70
11/10	@ Michigan, 2/17/13	L, 79-71
15/12	vs. Michigan, 2/27/13	W, 84-78
12/11	vs. Michigan, 3/14/13	L, 83-66
11/13	vs. Longwood, 11/24/13	W, 93-67
17/13	vs. Mississippi, 11/30/13	L, 79-76
15/12	vs. Princeton, 12/14/13	L, 81-79 (ot)
18/13	vs. Minnesota, 1/8/14	L, 68-65

TRAVIS' CAREER STATISTICS

Career	CAREERING	.
B1G	Points	
B1G	Career	
Career 13 (6x), last vs. Minnesota (1/8/14) B1G 13 (2x), last vs. Minnesota (1/8/14) Assists Career Career 4 (3x), last vs. Charlotte (11/20/14) B1G 4, vs. Michigan (2/27/13) Blocks Steals Career 3, vs. Indiana (3/8/12) B1G 3, vs. Indiana (3/8/12) B1G 3, vs. Indiana (3/8/12) Steals 4, vs. Michigan (2/27/13) B1G 5, Indiana (1/2/14) B1G 6 (3x), last vs. Charlotte (11/20/14) B1G 6 (7x), last at Bucknell (11/28/14) B1G 6 (2x), last vs. Minnesota (1/8/14) Field Goals - Made 17, vs. Indiana (1/7/13) B1G 7, vs. Indiana (1/7/13)		
Career 13 (6x), last vs. Minnesota (1/8/14) B1G 13 (2x), last vs. Minnesota (1/8/14) Assists Career Career 4 (3x), last vs. Charlotte (11/20/14) B1G 4, vs. Michigan (2/27/13) Blocks Steals Career 3, vs. Indiana (3/8/12) B1G 3, vs. Indiana (3/8/12) B1G 3, vs. Indiana (3/8/12) Steals 4, vs. Michigan (2/27/13) B1G 5, Indiana (1/2/14) B1G 6 (3x), last vs. Charlotte (11/20/14) B1G 6 (7x), last at Bucknell (11/28/14) B1G 6 (2x), last vs. Minnesota (1/8/14) Field Goals - Made 17, vs. Indiana (1/7/13) B1G 7, vs. Indiana (1/7/13)		
B1G	Rebounds	
Assists Career	Career	13 (6x), last vs. Minnesota (1/8/14)
Career	B1G	13 (2x), last vs. Minnesota (1/8/14)
Career		
B1G 4, vs. Michigan (2/27/13) Blocks Gareer Career 3, vs. Indiana (3/8/12) B1G 3, vs. Indiana (3/8/12) Steals Gareer Career 4, vs. Michigan (2/27/13) B1G 6 (2x), last vs. Charlotte (11/20/14) B1G 6 (2x), last vs. Indiana (1/11/14) Field Goals - Made Career Career 2 (4x), last at Bucknell (11/28/14) B1G 2 (2x), last Indiana (1/7/13) B1G 2 (2x), last Indiana (1/7/13) B1G 5, Indiana (1/7/13) B1G 5, Indiana (1/7/13) B1G 9 (2x), last Marshall (12/7/13) B1G 8 (2x), last at Mic	Assists	
Blocks Career .3, vs. Indiana (3/8/12) B1G .3, vs. Indiana (3/8/12) Steals .3, vs. Indiana (3/8/12) Gareer .4, vs. Michigan (2/27/13) B1G .4, vs. Michigan (2/27/13) B1G .4, vs. Michigan (2/27/13) Minutes .4, vs. Michigan (2/27/13) Career .40 (3x), last vs. Charlotte (11/20/14) B1G .37 (2x), last vs. Indiana (1/11/14) Field Goals - Made .6 (7x), last at Bucknell (11/28/14) Career .6 (2x), last vs. Minnesota (1/8/14) Field Goals - Attempted .17, vs. Indiana (1/7/13) B1G .17, vs. Indiana (1/7/13) B1G .2 (2x), last at Bucknell (11/28/14)) B1G .2 (2x), last Indiana (1/11/14) 3-Point Field Goals - Attempted Career Career .5 (3x), last Indiana (1/7/13) B1G .5 Indiana (1/7/13) B1G .5 Indiana (1/7/13) B1G .6 (2x), last Marshall (12/7/13) B1G .8 (2x), last at Michigan State (2/6/14)		
Career .3, vs. Indiana (3/8/12) B1G .3, vs. Indiana (3/8/12) Steals .3, vs. Indiana (3/8/12) Career .4, vs. Michigan (2/27/13) B1G .6 (7x), last vs. Charlotte (11/20/14) B1G .6 (7x), last at Bucknell (11/28/14) B1G .6 (2x), last at Bucknell (11/28/14) B1G .7, vs. Indiana (1/7/13) B1G .2 (2x), last at Bucknell (11/28/14) B1G .2 (2x), last Indiana (1/7/13) B1G .5, Indiana (1/7/13) B1G .5 (2x), last Marshall (12/7/13) B1G .8 (2x), last at Michigan Sta	B1G	
Career .3, vs. Indiana (3/8/12) B1G .3, vs. Indiana (3/8/12) Steals .3, vs. Indiana (3/8/12) Career .4, vs. Michigan (2/27/13) B1G .6 (7x), last vs. Charlotte (11/20/14) B1G .6 (7x), last at Bucknell (11/28/14) B1G .6 (2x), last at Bucknell (11/28/14) B1G .7, vs. Indiana (1/7/13) B1G .2 (2x), last at Bucknell (11/28/14) B1G .2 (2x), last Indiana (1/7/13) B1G .5, Indiana (1/7/13) B1G .5 (2x), last Marshall (12/7/13) B1G .8 (2x), last at Michigan Sta	Dia dia	
B1G		2 vs Indiana (2/0/12)
Steals Career 4, vs. Michigan (2/27/13) B1G 4, vs. Michigan (2/27/13) Minutes 4, vs. Michigan (2/27/13) Gareer 40 (3x), last vs. Charlotte (11/20/14) B1G 37 (2x), last vs. Indiana (1/11/14) Field Goals - Made 6 (7x), last at Bucknell (11/28/14) B1G 6 (2x), last vs. Minnesota (1/8/14) Field Goals - Attempted 7, vs. Indiana (1/7/13) B1G 17, vs. Indiana (1/7/13) B1G 2 (4x), last at Bucknell (11/28/14)) B1G 2 (2x), last Indiana (1/11/14) 3-Point Field Goals - Attempted Career Career 5 (3x), last Indiana (1/7/13) B1G 5, Indiana (1/7/13) B1G 9 (2x), last Marshall (12/7/13) B1G 8 (2x), last At Michigan State (2/6/14)		
Career		
Career	Steals	
B1G		
Minutes Career		
Career 40 (3x), last vs. Charlotte (11/20/14) B1G 37 (2x), last vs. Indiana (1/11/14) Field Goals - Made		
B1G		
Field Goals - Made Career		
Career	B1G	
Career	Field Goals - Made	a
B1G		
Field Goals - Attempted Career		
Career	010	
B1G	Field Goals - Atter	mpted
3-Point Field Goals - Made Career	Career	
Career	B1G	17, vs. Indiana (1/7/13)
Career	2 Daine Field C	le Mede
B1G 2 (2x), last Indiana (1/11/14) 3-Point Field Goals - Attempted Career 5 (3x), last Indiana (1/7/13) B1G 5, Indiana (1/7/13) Free Throws - Made 2 (2x), last Marshall (12/7/13) B1G 9 (2x), last Marshall (12/7/13) B1G 8 (2x), last at Michigan State (2/6/14)		
3-Point Field Goals - Attempted Career		
Career5 (3x), last Indiana (1/7/13) B1G5, Indiana (1/7/13) Free Throws - Made Career		
Career5 (3x), last Indiana (1/7/13) B1G5, Indiana (1/7/13) Free Throws - Made Career	3-Point Field Goa	ls - Attempted
B1G 5, Indiana (1/7/13) Free Throws - Made 9 (2x), last Marshall (12/7/13) B1G 8 (2x), last at Michigan State (2/6/14)		
Free Throws - Made Career		
Career		, maiana (177715)
B1G 8 (2x), last at Michigan State (2/6/14)		
	B1G	8 (2x), last at Michigan State (2/6/14)
Free Throws - Attempted		

Thee minows - Attempted	4
Career	.12, at Northwestern (3/7/13)
B1G	.12, at Northwestern (3/7/13)

2014-15 GAME-BY-GAME Min FG 3FG FT O-D-R PF A TO B S Pts Opponent 11/14 Morgan St. 22* 1-2 0-0 0-5 4-1-5 0 1 1 0 0 2 11/16 Fordham 22* 4-5 0-0 0-1 3-6-9 3 1 4 0 2 8 11/20 Charlotte 40* 3-7 0-1 0-0 5-4-9 5 3 2 4 0 6 11/21 vs. Cornell 30* 2-5 0-2 0-3 5-4-9 2 1 2 0 0 4 11/23 vs. USC 27* 3-8 0-1 0-0 1-5-6 0 0 2 1 0 6 11/25 Akron 33* 3-7 0-0 0-0 3-6-9 1 1 1 1 0 6 11/28 @Bucknell 23* 6-7 2-3 0-0 0-5-5 4 0 3 0 0 14 12/3 Va. Tech 27* 2-6 1-4 1-5 6-4-10 3 0 3 0 0 6 12/6 @Marshall 12/10 Duquesne 12/14 Geo. Wash. 12/20 Drexel 12/22 Dartmouth 12/31 @Wisconsin 1/3 @Rutgers 1/6 Michigan 1/13 @Indiana 1/17 Purdue 1/21 at Mich. St. 1/24 Rutgers 1/28 Minnesota 1/31 at Illinois 2/4 @Maryland 2/7 Nebraska 2/11 at Ohio St. 2/14 Maryland 2/18 Wisconsin 2/21 @N'western 2/28 Iowa 3/4 Ohio St. 3/8 @Minnesota

INAVIS	CANEI	CN 31/	ALISTI	S																					
					TOTAL		3-POINT				R	EBOUNI	DS												
YEAR	GP	GS	MIN	AVG	FG	FGA	PCT	FG	FGA	PCT	FT	FTA	PCT	OFF	DEF	TOT	AVG	PF	FO	Α	TO	BLK	STL	PTS	AVG
2011-12	32	16	574	17.9	57	127	.449	4	24	.167	24	50	.480	57	78	135	4.2	69	3	13	24	8	16	142	4.4
2012-13	31	27	972	31.4	78	222	.351	5	40	.125	56	84	.667	67	162	229	7.4	82	4	20	43	12	20	217	7.0
2013-14	34	26	999	29.4	100	228	.439	9	30	.300	75	109	.688	64	175	239	7.0	77	2	33	51	12	19	284	8.4
2014-15	8	8	224	28.0	24	47	.511	3	11	.273	1	14	.071	27	35	62	7.8	18	1	8	19	2	4	52	6.5
TOTAL	105	77	2769	26.4	259	624	.415	21	105	.200	156	257	.607	215	450	665	6.3	246	10	74	137	34	59	695	6.6

BIG TEN S	TATIST	ICS				TOTAL	3	3-POIN	т			R	EBOUNI	DS											
YEAR	GP	GS	MIN	AVG	FG	FGA	PCT	FG	FGA	PCT	FT	FTA	PCT	OFF	DEF	TOTAL	AVG	PF	FO	Α	TO	BLK	STL	POINTS	AVG
2011-12	18	8	322	17.9	27	60	.450	0	4	.000	16	24	.667	31	35	66	3.7	37	2	7	10	1	7	70	3.9
2012-13	18	15	561	31.2	40	122	.328	3	19	.158	31	45	.689	33	96	129	7.2	45	3	13	21	8	13	114	6.3
2013-14	18	12	505	28.1	44	106	.415	2	8	.250	31	45	.689	29	82	111	6.2	38	1	16	18	8	10	121	6.7
TOTAL	54	35	1388	25.7	111	288	.385	5	31	.161	78	114	.684	93	213	306	5.7	120	6	36	49	17	30	305	6.6



SAIAH WASHINGTON

Guard | 6-3/160 | Freshman | Williamsport, Minn. | Williamsport Major: Health Policy & Administration

AS A FRESHMAN

• Saw first career action vs. Fordham (11/16), tallying first PSU point off a free throw in the second half

PRIOR TO PENN STATE

- Finished career at Williamsport ranked first all time in steals, made/attempted free throws and is in the Top 5 of games played
- Averaged 22 points per game as a senior after putting up 16.6 ppg during his junior season at Williamsport in 2012-13, guiding the Millionaires to a 23-3 record
- Earned a District 2/4-AAAA crown before advancing to the second round of the PIAA Class AAAA playoffs
- Started all four seasons for coach Allen Taylor's squad, ending his career as a two-time all-state selection
- Was a former AAU teammate of PSU redshirt-freshman Julian Moore, spending several seasons with We R 1

CAREER HIGHS
Points
Career
B1G
Rebounds
Career
B1G
Assists
Career
B1G
Blocks
Career
B1G
Steals
Career
B1G
Minutes
Career
B1G
Field Goals - Made
Career
B1G
Field Goals - Attempted
Career
B1G
3-Point Field Goals - Made
Career
B1G
3-Point Field Goals - Attempted
Career
B1G
Free Throws - Made
Career
B1G
Free Throws - Attempted
Career
B1G

2014-15 G/	AME	-RA-	GAN	IE							
Opponent	Min	FG	3FG	FT	0-D-R	PF	A	T0	B	S	Pts
11/14 Morgan St.		Di	d Not P	lay							
11/16 Fordham	3	0-0	0-0	1-2	0-0-0	0	0	0	0	0	1
11/20 Charlotte		Di	d Not P	lay							
11/21 vs. Cornell		Di	d Not P	lay							
11/23 vs. USC		Di	d Not P	lay							
11/25 Akron			d Not P								
11/28 @Bucknell		Di	d Not P	lay							
12/3 Va. Tech		Di	d Not P	lay							
12/6 @Marshall											
12/10 Duquesne											
12/14 Geo. Wash.											
12/20 Drexel											
12/22 Dartmouth											
12/31 @Wisconsi	n										
1/3 @Rutgers											
1/6 Michigan											
1/13 @Indiana											
1/17 Purdue											
1/21 at Mich. St.											
1/24 Rutgers											
1/28 Minnesota											
1/31 at Illinois											
2/4 @Maryland	1										
2/7 Nebraska											
2/11 at Ohio St.											
2/14 Maryland											
2/18 Wisconsin											
2/21 @N'westerr	1										
2/28 Iowa											
3/4 Ohio St.											
3/8 @Minneso	ta										

2014 15 CAME DV CAME

WASHIN	IGTON	'S CA	REER	STATIS	STICS		3-POIN	r			D	EBOUN	nc												
YEAR	GP	GS	MIN	AVG	FG	FGA	PCT	FG	FGA	РСТ	FT	FTA	PCT	OFF	DEF	тот	AVG	PF	FO	۸	TO	BLK	STL	PTS	AVG
2014-15	1	0	3	3.0	0	0	.000	0	0	.000	1	2	.500	0	0	0	0.0	0	0	0	0	0	0	1	1.0
BIG TEN S	TATIST	ICS				TOTAL	1	3-POIN1	Г			R	EBOUNI)S											
YEAR	GP	GS	MIN	AVG	FG	FGA	PCT	FG	FGA	PCT	FT	FTA	PCT	OFF	DEF	TOTAL	AVG	PF	FO	Α	TO	BLK	STL	POINTS	AVG
2014-15																									



LAN WISNIEWSKI

CAREER HIGHS

Forward | 6-10/235 | Senior | Sterling Heights, Mich. | Bishop Foley Catholic Major: Industrial Engineering

AS A SENIOR (2014-15)

• Has seen action in three games this season, often spelling Donovon Jack or Jordan Dickerson when in foul trouble

AS A JUNIOR (2013-14)

- Saw action in 20 game this season and 10 Big Ten contests, scoring on lone shot attempts vs. Marshall (12/7/13), Princeton (12/14/13) and Nebraska (2/20/14)
- Took the court in four of the last five regular-season games
- Knocked back two free throws vs. Indiana (1/11/14), his first B1G points of season

AS A SOPHOMORE (2012-13)

- Played in 12 games on the season, 11 in Big Ten play, and saw action in seven of the Lions' last nine games
- Saw the first significant action of his career playing 17 minutes while posting career highs of six points and eight rebounds at Nebraska (2/9), his first points and rebounds in a PSU uniform

AS A REDSHIRT FRESHMAN (2011-12)

• Saw limited action in six games but continued to be a hard working and positive presence in practice

AS A FRESHMAN (2010-11)

 Hit the weight room and added nearly 30 pounds of muscle to his frame during a redshirt season

Points	
Career	
B1G	1
D 10 0, dt NEDIdSKd (2/9/15)	1
N I I	
Rebounds	
Career	
B1G 8, at Nebraska (2/9/13)	
Assists	· ·
Career1 (2x), last at Michigan State (2/6/14)	· ·
B1G	1
510	
Blocks	
Career2, vs. Wagner (11/9/13)	
B1G 1 (2x), last at Northwestern (3/7/13)	•
	•
Minutes	· 1
Career 17, at Nebraska (2/9/13)	
B1G 17, at Nebraska (2/9/13)	
5 / 6 / 10 / 10 / 10 / 10 / 10 / 10 / 10	
Field Goals - Made	
Career	· •
B1G 2, at Nebraska (2/9/13)	· 1
	· ·
Field Goals - Attempted	1
Career	
B1G	
· · · · · · · · · · · · · · · · · · ·	
3-Point Field Goals - Made	
Career	· 1
	· ·
B1G	1
3-Point Field Goals - Attempted	
Career	
B1G	
	· 1
Free Throws - Made	ŀ
Career	
B1G	
	1
Free Throws - Attempted	
	1 :
Career	
B1G7, at Nebraska (2/9/13)	1 3

2014-15 GAME-BY-GAME

Opponent	Min	FG	3FG	FT	0-D-R	PF	A	то	В	s	Pts
11/14 Morgan St.		0-0	0-0	0-0	0-0-0	0	0	0	0	0	0
11/16 Fordham	2	0-0	0-0	0-0	0-2-2	0	0	0	0	0	0
11/20 Charlotte	6	0-0	0-0	0-0	2-0-2	0	0	0	0	0	0
11/21 vs. Cornell		Di	d Not P	lay							
11/23 vs. USC		Di	d Not P	lay							
11/25 Akron		Di	d Not P	lay							
11/28 @Bucknell		Di	d Not P	lay							
12/3 Va. Tech		Di	d Not P	lay							
12/6 @Marshall											
12/10 Duquesne											
12/14 Geo. Wash.											
12/20 Drexel											
12/22 Dartmouth											
12/31 @Wisconsir	۱										
1/3 @Rutgers											
1/6 Michigan											
1/13 @Indiana											
1/17 Purdue											
1/21 at Mich. St.											
1/24 Rutgers											
1/28 Minnesota											
1/31 at Illinois											
2/4 @Maryland											
2/7 Nebraska											
2/11 at Ohio St.											
2/14 Maryland											
2/18 Wisconsin											
2/21 @N'western											
2/28 Iowa											
3/4 Ohio St.											
3/8 @Minnesot	а										

WISNIEWS	KI'S CAREER S	STATISTICS
		TOTAL

					TOTAL		3-POINT				R	EBOUNI	DS												
YEAR	GP	GS	MIN	AVG	FG	FGA	PCT	FG	FGA	PCT	FT	FTA	PCT	OFF	DEF	TOT	AVG	PF	FO	Α	T0	BLK	STL	PTS	AVG
2011-12	6	0	4	0.7	0	0	.000	0	0	.000	0	0	.000	0	0	0	0.0	1	0	0	1	0	0	0	0.0
2012-13	12	0	41	3.4	2	3	.667	0	0	.000	3	9	.333	6	2	8	0.7	8	0	0	2	2	0	7	0.6
2013-14	20	0	88	4.4	4	7	.571	0	0	.000	4	6	.667	5	14	19	1.0	23	0	2	2	4	0	12	0.6
2014-15	3	0	8	2.7	0	0	.000	0	0	.000	0	0	.000	2	2	4	1.3	0	0	0	0	0	0	0	0.0
TOTAL	41	0	141	3.4	6	10	.600	0	0	.000	7	15	.467	/13	18	31	0.8	32	0	2	5	6	0	19	0.5

BIG TEN S	TATIST	ICS				TOTAL	3	B-POIN	т			R	EBOUN)S											
YEAR	GP	GS	MIN	AVG	FG	FGA	PCT	FG	FGA	PCT	FT	FTA	PCT	OFF	DEF	TOTAL	AVG	PF	FO	Α	TO	BLK	STL	POINTS	AVG
2011-12	3	0	3	1.0	0	0	.000	0	0	.000	0	0	.000	0	0	0	0.0	1	0	0	0	0	0	0	0.0
2012-13	10	0	38	3.8	2	3	.667	0	0	.000	3	9	.333	6	2	8	0.8	8	0	0	2	2	0	7	0.7
2013-14	2	0	2	1.0	0	0	.000	0	0	.000	0	0	.000	0	2	2	1.0	0	0	0	0	0	0	0	0.0
TOTAL	40	0	135	3.4	6	10	.600	0	0	.000	7	15	.467	11	18	29	0.7	32	0	2	5	6	0	19	0.5

PATRICK CHAMBERS, HEAD COACH

Fourth Season | Philadelphia '94 | Career Record: 87-88 | PSU Record: 45-60 Newtown Square, Pa. | Wife: Courtney | Children: Grace, Caitlyn & Ryan

Over the last three seasons, Patrick Chambers has reinvigorated Penn State basketball. Since being named the 12th head coach in program history June 6, 2011, the Philly native guickly energized his players and staff, as well as the Penn State fan base with his passion, enthusiasm and his team's all-out style of play.

He has seen his team's win total, both overall and in the power-packed Big Ten, climb each season, racking up a sweep of Top 25-ranked Ohio State and a road win at Indiana last season. In both victory and defeat, Chambers' teams are heralded for their work ethic, perseverance and relentless attitude.

During his time with the Nittany Lions, Chambers has guided three players to a combined five All-Big Ten honors, including Tim Frazier's first-team nod in 2011. Frazier ended his career as the all-time leader in assists at Penn State – a record Chambers holds to this date at his alma mater Philadelphia to earn a spot on the Boston Celtics training camp roster.

To Penn State students, Chambers is known around campus for his infectious energy. He ordered up a pair of golf carts and began making sp trips around the University Park campus distributing t-shirts. In his first few years, he visited amusement parks, pep rallies, student grou threw out first pitches. Chambers even went as far as to go behind the counter to serve free Big Macs to students at State College's downto donned a Penn State football jersey and helmet to fire up the famed "Nittanyville" student campout.

The youngest of 12 children (nine boys, three girls) from a Philadelphia Irish Catholic family so large it ate dinner in shifts, Chambers' route anything but usual and stands as a testament to the values of family, faith and attitude, which he holds dear. It was a path shaped by 20 Fame inductee Herb Magee, Philadelphia high school coaching legend Dan Dougherty and highly successful Villanova coach Jay Wright. It w life altering attack that nearly claimed his life 10 years prior to his accepting the Nittany Lion post.

Chambers rise in coaching has been meteoric. He served as a part-time assistant at Episcopal Academy (HS), Director of Operations at Villano at Villanova, associate head coach on Jay Wright's 2009 NCAA Final Four team and head coach at Boston University in a short seven years pr Ten program. The dizzying pace is reflective of his no holds barred approach to every day.

Year	Record	Pct.	Conf.	Pct.	Finish	Postseason
2009-10	21-14	.600	11-5	.688	4th/2nd in Tourn.	CBI Semifinals
2010-11	21-14	.600	12-4	.750	2nd/Won Tourn.	NCAA 2nd Round
TOTALS	42-28	.600	23-9	.719		
PENN STAT	E					
Year	Record	Pct.	Conf.	Pct.	Finish	Postseason
2011-12	12-20	.375	4-14	.222	t-11th	
2012-13	10-21	.322	2-16	.111	12th	
2013-14	16-18	.470	6-12	.333	t-10th	CBI Quarterfinals
2014-15	5-1	.833	0-0	.000		
2014 15	45-60	.428	12-42	.222		
TOTALS	47-00					
	45-00					

CHAMBERS	vs	OPPONENTS
UNAIVIDENS	və.	UFFUNENTS

UNAWDENS VS. UPPU	NEIN I S
Akron 1-1	Minnesota0-5
Albany 4-0	Mississippi 0-2
Army 1-0	Monmouth 1-0
Binghampton 4-0	Morehead State 1-0
Boston College 1-1	Morgan State 1-0
Bucknell 3-2	Mount St. Mary's 3-0
Canisius 1-0	Nebraska2-4
Charlotte0-1	Nevada 1-0
Connecticut0-1	New Hampshire 5-1
Cornell 3-0	N.C. State 0-1
Dayton 0-1	Northeastern 1-1
Delaware 1-0	Northwestern 2-3
Delaware State 1-0	Ohio State 2-2
Duquesne2-1	Oregon State 1-0
Fordham 1-0	Penn 2-0
George Washington 1-1	Pittsburgh0-1
Georgia Tech 0-1	Princeton 0-1
Hampton 1-1	Providence 1-0
Hartford 6-1	Purdue 2-4
Harvard0-2	Quinnipiac0-1
Illinois 1-3	Radford 1-0
Indiana 2-6	Saint Francis 1-0
lona0-1	St. John's 1-0
lowa 1-4	Saint Joseph's 1-1
Kansas0-1	Siena0-1
Kansas State0-1	Soutern California 1-0
Kentucky0-2	South Florida 1-0
Lafayette0-1	Stony Brook 4-2
La Salle 1-2	UMBC 3-1
LIU 1-0	VCU0-1
Longwood1-0	Vermont2-3
Maine2-2	Villanova0-1
Marist 2-0	Virginia Tech 1-0
Marshall1-0	Wagner 1-0
Massachusetts0-1	Wisconsin0-5
Michigan1-5	Youngstown State 1-0
Michigan State 0-4	5

t-team nod in 2011. a — before going on	made six NCAA Tournament appearances (17 games) in his 10 seasons in colle-
pur-of-the-moment ips, and classes and wn McDonald's and	giate coaching. • Is the youngest of 12 children • Has 3 of 11 siblings who graduated from Penn State. • Spent 10 years as a highly-successful
e to Penn State was 11 Naismith Hall of vas also shaped by a	 salesman and part owner of his family's printing business in Philadelphia. Was in collegiate coaching just five years before earning his first head coaching position at Boston University.
ova, assistant coach rior to leading a Big	 Played in college for 2011 Naismith Hall of Fame inductee Herb Magee, also known as "The Shot Doctor." Helped lead Villanova to five straight
a0-5	NCAA Tournament appearances and the 2009 Final Four.

Was instrumental in recruiting the No. 3 ranked recruiting class in the nation according to ESPN.com to Villanova in 2009.

DYK PATRICK CHAMBERS ...

· Has four of his former student-athletes on staff: Dwayne Anderson (asst. coach),

Ross Condon (Dir. of Ops), Nick Collela

and D.J. Irving (grad. managers). Has been on coaching staffs that have

- Has an older brother, Tim, who was the 1984 Ivy League Player of the Year in football and led Penn to three-straight Ivy League titles. He is now a writer, producer and director and released the film "Mighy Macs" about the Immaculata women's 1972 NCAA championship team.
- Has an older brother, Paul, who was a three-year starter at point guard for the Penn Quakers.

RECORDS WATCH

CAREER SCORING

EEN SU	DUING	
PTS.	FGM	FTM
2,213	722	452 Talor Battle, 2008-11
2,138	738	662Jesse Arnelle, 1952-55
1,986	615	448 Joe Crispin, 1998-2001
1,605	525	223 Pete Lisicky, 1995-98
1,579	644	269Jamelle Cornley, 2006-09
1,570	661	229DeRon Hayes, 1990-93
1,543	508	453 Tim Frazier, 2010-14
1,542	545	378 Geary Claxton, 2005-08
1,459	532	223Tom Hovasse, 1986-89
1,372	539	288Jarrett Stephens, 1996-2000
1,369	413	337 Titus Ivory, 1997-2001
1,342	367	447Freddie Barnes, 1989-92
1,329	489	351 Ed Fogell, 1986-90
1,310	406	477 John Amaechi, 1993-95
1,301	449	320 D.J. Newbill, 2013-present
1,288	500	287 Calvin Booth, 1995-1999
1,256	389	284 Dan Earl, 1993-1999
1,244	442	262Monroe Brown, 1989-92
1,184	521	142Ron Brown, 1972-74
1,165	485	185 Carver Clinton, 1964-66
1,139	431	277 Mark DuMars, 1959-61
1,091	430	231 Bob Weiss, 1963-65
1,090	419	252Jeff Persson, 1966-68
1,058	377	303 Gyasi Cline-Heard, 1998-01
1,057	429	199 Steve Kuhn, 1977-80
	PTS. 2,213 2,138 1,986 1,605 1,579 1,570 1,543 1,542 1,459 1,372 1,369 1,372 1,369 1,342 1,329 1,310 1,301 1,288 1,256 1,244 1,184 1,165 1,139 1,091 1,090 1,058	2,2137222,1387381,9866151,6055251,5796441,5706611,5435081,5425451,4595321,3725391,3694131,3423671,3294891,2885001,2563891,2444421,1845211,1654851,1394311,0914301,0904191,058377

SINGLE-GAME FIELD GOAL ATTEMPTS

RPG

37Gene Harris, Holy Cross, 1962

33 D.J. Newbill, Charlotte, 2014

31..... Jesse Arnelle, Bucknell, 1955 31.....Bob Weiss, Duke, 1965

31..... Ron Brown, Army, 1972

12.3Jesse Arnelle, 1952-55

8.3 Mike Lang, 1980-83

11.0 Gene Harris, 1960-62 7.4 Geary Claxton, 2005-08

6.2Jamelle Cornley, 2006-09 8.9 John Amaechi, 1993-95

10.3 Carver Clinton, 1964-66

6.4 Calvin Booth, 1995-99

6.8 Carvin Jefferson, 1976-79 5.9Jarrett Stephens, 1996-2000

9.9Randy Meister, 1973-75

5.1 Andrew Jones, 2008-11

6.3Ross Travis, 2012-present

5.3 G. Cline-Heard, 1998-2001

4.7 Talor Battle, 2008-11

FGA

CAREER REBOUNDS RBD

1,238

912

762

755 755

745

734

728

713

703

692

681

665

642

625

1.

2.

3.

1.

2.

3.

4.

6.

7.

8. 9.

10.

11.

12.

13.

14.

15.

CARFER BLOCKS

BLK	BPG	
428	3.8	Calvin Booth, 1995-99
191	2.3	John Amaechi, 1993-95
110	1.4	Jan Jagla, 2002-04
107	0.8	G. Cline-Heard, 1998-2001
99	0.9	Carvin Jefferson, 1976-79
90	0.7	Ed Fogell, 1986-90
80	0.6	Jeff Brooks, 2008-11
74	0.7	Geary Claxton, 2005-08
68	0.7	Frank Brickowki, 1978-81
63	1.1	. Donovon Jack, 2013-present
	BLK 428 191 110 107 99 90 80 74 68	428 3.8 191 2.3 110 1.4 107 0.8 99 0.9 90 0.7 80 0.6 74 0.7 68 0.7

« 3-year player record

SCORING

D.J. Newbill has 1,301 points in his third season wearing the Blue and White and ranks No. 15 all-time in career scoring.

With his junior point total (604) replicated, Newbill would enter the Top 4 at Penn State. The highest point total of a player after three seasons is 1,310, which ranks 14th alltime and was set by John Amaechi in 1993-95.

With at least a 500-point season, Newbill would become just the second PSU player to do so in three-consecutive seasons, joining Talor Battle.

REBOUNDS

Ross Travis, who has led the Nittany Lions in rebounding each of the last two seasons and is among the top returning rebounders in the Big Ten, entered the Top 15 in career boards at Penn State. He curently has 655.

By producing the average of his last two seasons (7.2), Travis would entrench himself in the No. 3 spot all-time.

BLOCKS

Donovon Jack entered Penn State's Top 10 with one block vs. Fordham (11/16). He has 63 with all but three coming after his freshman season. His 53 blocks as a sophomore are the eighth-most in a single season and the most since the 1998-99 season. Only Calvin Booth, who owns positions 1-4, and John Amaechi (spots 5-7) rank above Jack.

Jordan Dickerson produced 31 blocks in the 24 games he was eligible to compete last season, an average of 1.3 per game. That average would have placed him among the Top 10 in the Big Ten last season had he reached the minimum number of games to be ranked.

	2	3	
Stay	#rel	ent	ess

2014-15 STATISTICS

OVERALL STATS

						TOTAL		3-POINT					REB	DUNDS	6								
##	PLAYER	GP	GS	MIN	AVG	FG-FGA	%	3FG-FGA	%	FT-FTA	PCT	0FF	DEF	TOT	AVG	PF	F0	Α	TO	BLK	STL	PTS	AVG
02	Newbill, D.J.	8	8	308	38.5	65-134	.485	17-36	.472	46-59	.780	10	33	43	5.4	18	0	23	19	0	11	193	24.1
33	Garner, Shep	8	8	212	26.5	30-67	.448	17-41	.415	12-13	.923	3	10	13	1.6	12	0	15	16	0	7	89	11.1
10	Taylor, Brandon	8	8	233	29.1	31-79	.392	12-42	.286	6-12	.500	12	42	54	6.8	28	1	8	16	13	3	80	10.0
13	Thorpe, Geno	8	0	182	22.8	18-43	.419	4-14	.286	29-33	.879	11	11	22	2.8	19	0	8	13	1	8	69	8.6
01	Johnson, John	8	0	174	21.8	16-37	.432	3-11	.273	22-29	.759	2	14	16	2.0	11	0	11	9	0	5	57	7.1
43	Travis, Ross	8	8	224	28.0	24-47	.511	3-11	.273	1-14	.071	27	35	62	7.8	18	1	8	19	2	4	52	6.5
05	Jack, Donovon	8	7	136	17.0	12-28	.429	0-5	.000	4-7	.571	9	23	32	4.0	27	1	2	6	7	6	28	3.5
32	Dickerson, Jordan	8	1	96	12.0	6-16	.375	0-0	.000	5-11	.455	7	20	27	3.4	23	0	1	8	8	0	17	2.1
21	Washington, Isaiah	1	0	3	3.0	0-0	.000	0-0	.000	1-2	.500	0	0	0	0.0	0	0	0	0	0	0	1	1.0
44	Moore, Julian	8	0	43	5.4	3-6	.500	0-0	.000	0-2	.000	2	7	9	1.1	3	0	0	4	3	1	6	0.8
00	Banks, Payton	5	0	28	5.6	0-7	.000	0-6	.000	1-3	.333	1	5	6	1.2	2	0	0	0	0	1	1	0.2
03	Foster, Devin	1	0	3	3.0	0-0	.000	0-0	.000	0-0	.000	0	0	0	0.0	0	0	0	0	0	0	0	0.0
34	Wisniewski, Alan	3	0	8	2.7	0-0	.000	0-0	.000	0-0	.000	2	2	4	1.3	0	0	0	0	0	0	0	0.0
ТМ	TEAM											14	16	30	3.8	0			3			0	
	Total	8				205-464	.442	56-166	.337	127-185	.686	100	218	318	39.8	161	3	76	113	34	46	593	74.1
	Opponents	8				181-479	.378	57-160	.356	131-181	.724	107	189	296	37.0	162	-	86	104	31	49	550	68.8

TEAM STATS

SCORING Points per game Scoring margin		PSU 593 74.1 +5.4		OPP 550 68.8				
FIELD GOALS-ATT Field goal pct		205-46 .442	4	181-479 .378				
3 POINT FG-ATT 3-point FG pct 3-pt FG made per	game	56-166 .337 7.0		57-160 .356 7.1				
FREE THROWS-ATT Free throw pct F-Throws made p	er game	127-18 .686 15.9	5	131-18 .724 16.4	1			
REBOUNDS Rebounds per gar Rebounding marg		318 39.8 +2.8		296 37.0				
ASSISTS Assists per game		76 9.5		86 10.8				
TURNOVERS Turnovers per gar Turnover margin Assist/turnover ra		113 14.1 -1.1 0.7		104 13.0 - 0.8				
STEALS Steals per game		46 5.8		49 6.1				
BLOCKS Blocks per game		34 4.3		31 3.9				
ATTENDANCE Home games-Avg Neutral site-Avg/		30038 4-7510 -		7994 1-4257 3-1246				
SCORE BY PERIODS: Penn State Opponents	1st 263 258	2nd 316 269	0T 7 7	0T2 7 16	Total 593 550			

GAME-BY-GAME STATS

DATE	OPPONENT	RESULT	PTS. LEADER	RBS. LEADER	ASSISTS LEADER
11/14	Morgan State	W, 61-48	Newbill (17)	Taylor (9)	Newbill (3)
11/16	Fordham	W, 73-54	Newbill (18)	Travis (9)	Newbill (5)
11/20	vs Charlotte	L, 106-97 (2ot)	Newbill (35)	Travis/Taylor (9)	Travis/Johnson (4)
11/21	vs Cornell	W, 72-71	Newbill (26)	Travis (9)	NewbillThorpe (2)
11/23	vs Southern Cal.	W, 63-61	Newbill (22)	Jack (8)	Newbill (4)
11/25	Akron	W, 78-72	Newbill (29)	Travis (9)	Newbill (5)
11/28	at Bucknell	W, 88-80	Newbill (28)	Taylor (8)	Newbill/Garner (2)
12/3	Virginia Tech	W, 61-58	Newbill (18)	Travis (10)	Garner (2)

POINTS	REBOUNDS	ASSISTS
Newbill (8)	Travis (5)	Newbill (5)
	Taylor (3)	Garner (2)
	Jack (1)	Johnson (1)
		Thorpe (1)
		Travis (1)

STARTERS

.

DATE	OPPONENT	G	G	F/G	F	F/C	RECORD W /
11/14	Morgan State	Garner	Newbill	Taylor	Travis	Jack	1-0
11/16	Fordham	Garner	Newbill	Taylor	Travis	Jack	2-0
11/20	vs Charlotte	Garner	Newbill	Taylor	Travis	Jack	2-1
11/21	vs Cornell	Garner	Newbill	Taylor	Travis	Jack	3-1
11/23	vs Southern Cal	Garner	Newbill	Taylor	Travis	Jack	4-1
11/25	Akron	Garner	Newbill	Taylor	Travis	Jack	5-1
11/28	at Bucknell	Garner	Newbill	Taylor	Travis	Jack	6-1
12/3	Virginia Tech	Garner	Newbill	Taylor	Travis	Dickerson	1-0

Bold indicates new lineup combination

HIGHS & LOWS

FG MADE 32 vs Charlotte (11/20/14) FG MADE 20 VIRGINIA TECH (12/3/14) FG MADE 14 Newtrest FG MADE 32 vs Charlotte (11/20/14) FG MADE 20 VIRGINIA TECH (12/3/14) FG ATTEMPTS 82 vs Charlotte (11/20/14) FG ATTEMPTS 48 MORGAN STATE (11/14/14) FG ATTEMPTS 33 Newtrest FG MADE 11 vs Charlotte (11/20/14) FG MADE 4 VIRGINIA TECH (12/3/14) FG ATTEMPTS 34 vs Charlotte (11/20/14) FG ATTEMPTS 13 MORGAN STATE (11/14/14) FG ATTEMPTS 34 vs Charlotte (11/20/14) FG PCT. .167 VIRGINIA TECH (12/3/14) FG ATTEMPTS 11 Newtrest FT ATTEMPTS 30 VIRGINIA TECH (12/3/14) FG ATTEMPTS 10 vs USC (11/23/14) FT ATTEMPTS 360 (4-5) Newtrest FT ATTEMPTS 30 VIRGINIA TECH (12/3/14) FT ATTEMPTS 10 vs USC (11/23/14) FT ATTEMPTS 15 Newtrest FT PCT. .786 (22-28) vs Charlotte (11/20/14) FT PCT. .567 (17-30) VIRGINIA TECH (12/3/14) FT OCT FT OCT SFG PCT FT OCT <t< th=""><th>iill, D.J. vs Charlotte (11/20/14 iill, D.J. vs Charlotte (11/20/14 iill, D.J. vs Charlotte (11/20/14 <i>i</i>is, Ross at Bucknell (11/28/14</th></t<>	iill, D.J. vs Charlotte (11/20/14 iill, D.J. vs Charlotte (11/20/14 iill, D.J. vs Charlotte (11/20/14 <i>i</i> is, Ross at Bucknell (11/28/14
Fig MADE 32 vs Charlotte (11/20/14) Fig MADE 20 VIRGINIA TECH (12/3/14) Fig MADE 14 New FG MADE 32 vs Charlotte (11/20/14) FG MADE 20 VIRGINIA TECH (12/3/14) FG MADE 14 New FG MADE 11 vs Charlotte (11/20/14) FG ATTEMPTS 48 MORGAN STATE (11/14/14) FG PCT (min 5) 857 (6-7) Travis 3FG MADE 11 vs Charlotte (11/20/14) 3FG MADE 4 VIRGINIA TECH (12/3/14) FG PCT (min 5) 857 (6-7) Travis 3FG ATTEMPTS 34 vs Charlotte (11/20/14) 3FG ATTEMPTS 13 MORGAN STATE (11/14/14) 3FG ATTEMPTS 34 s6 ATTEMPTS 13 SFG PCT. .167 VIRGINIA TECH (12/3/14) 3FG PCT. .167 VIRGINIA TECH (12/3/14) 3FG PCT. .167 VIRGINIA TECH (12/3/14) 3FG PCT (min 2) .800 (4-5) New FT ATTEMPTS 30 VIRGINIA TECH (12/3/14) FT ATTEMPTS 10 vs USC (11/23/14) FT ATTEMPTS 15 New FT PCT. .786 (22-28) vs Charlotte (11/20/14) FT PCT. .567 (17-30) VIRGINIA TECH (12/3/14) <th>ill, D.J. vs Charlotte (11/20/14 ill, D.J. vs Charlotte (11/20/14</th>	ill, D.J. vs Charlotte (11/20/14 ill, D.J. vs Charlotte (11/20/14
FG ATTEMPTS 82 vs Charlotte (11/20/14) FG ATTEMPTS 48 MORGAN STATE (11/14/14) FG ATTEMPTS 33 Newtrest FG PCT. .556 (30-54) at Bucknell (11/28/14) FG ATTEMPTS 48 MORGAN STATE (11/14/14) FG PCT. (11/14/14) <th>ill, D.J. vs Charlotte (11/20/14</th>	ill, D.J. vs Charlotte (11/20/14
FG PCT. .556 (30-54) at Bucknell (11/28/14) FG PCT. .370 (20-54) VIRGINIA TECH (12/3/14) FG PCT (min 5) .857 (6-7) Transition of the temperature of tempera	, ,
FG PCL .536 (30-54) at Bucknell (11/26/14) FG PCL .570 (20-34) VIRGINIA FECH (12/3/14) 3FG MADE 11 vs Charlotte (11/20/14) 3FG MADE 4 VIRGINIA FECH (12/3/14) 3FG MADE 11 vs Charlotte (11/20/14) 3FG MADE 4 VIRGINIA FECH (12/3/14) 3FG ATTEMPTS 34 vs Charlotte (11/20/14) 3FG ATTEMPTS 13 MORGAN STATE (11/14/14) 3FG ATTEMPTS 34 vs Charlotte (11/20/14) 3FG PCT. .167 VIRGINIA FECH (12/3/14) 3FG PCT. .167 VIRGINIA TECH (12/3/14) 3FG PCT. .800 (4-5) New FT ATTEMPTS 30 VIRGINIA TECH (12/3/14) FT ATTEMPTS 10 vs USC (11/23/14) FT ATTEMPTS 15 New FT PCT. .786 (22-28) vs Charlotte (11/20/14) FT PCT. .567 (17-30) VIRGINIA TECH (12/3/14) FT PCT (min 5) 1.000 (7-7) Garne REBOUNDS 47 VIRGINIA TECH (12/3/14) REBOUNDS 32 at Bucknell (11/28/14) REBOUNDS 10 Travis, 13 vs Charlotte (11/20/14) STEALS 3 vs USC (11/23/14) SSISTS 5	′is, Ross at Bucknell (11/28/1₄
3FG MADE 11 vs Charlotte (11/20/14) 3FG MADE 4 VIRGINIA IECH (12/3/14) 3FG MADE 3FG MADE 4 VIRGINIA IECH (12/3/14) 3FG ATTEMPTS 3FG ATTEMPTS 3FG ATTEMPTS 3FG ATTEMPTS 11 Taylo 3FG MADE 22 vs Charlotte (11/28/14) 3FG ATTEMPTS 13 MORGAN STATE (11/14/14) 3FG ATTEMPTS 11 Newther FT MADE 22 vs Charlotte (11/20/14) FT MADE 6 vs USC (11/23/14) FT MADE 12 Newther FT ATTEMPTS 30 VIRGINIA TECH (12/3/14) FT ATTEMPTS 10 vs USC (11/23/14) FT ATTEMPTS 15 Newther FT PCT. .786 (22-28) vs Charlotte (11/20/14) FT PCT. .567 (17-30) VIRGINIA TECH (12/3/14) FT PCT (min 5) 1.000 (7-7) Garne REBOUNDS 47 VIRGINIA TECH (12/3/14) REBOUNDS 32 at Bucknell (11/28/14) REBOUNDS 10 Travis, ASSISTS 13 AKRON (11/25/14) ASSISTS 4 VIRGINIA TECH (12/3/14) SSISTS 5 Newther 13 vs Charlotte (11/20/14) STEALS <td></td>	
3FG ATTEMPTS 34 vs Charlotte (11/20/14) 3FG ATTEMPTS 13 MORGAN STATE (11/14/14) 11 Newt 3FG PCT. .533 (8-15) at Bucknell (11/28/14) 3FG PCT. .167 VIRGINIA TECH (12/3/14) 3FG PCT. .67 Newt FT MADE 22 vs Charlotte (11/20/14) FT MADE 6 vs USC (11/23/14) FT MADE 12 Newt FT ATTEMPTS 30 VIRGINIA TECH (12/3/14) FT ATTEMPTS 10 vs USC (11/23/14) FT ATTEMPTS 15 Newt FT PCT. .786 (22-28) vs Charlotte (11/20/14) FT PCT. .567 (17-30) VIRGINIA TECH (12/3/14) FT PCT. .567 (17-30) VIRGINIA TECH (12/3/14) FT PCT. .660 (11/28/14) FT PCT. .670 (17-30) VIRGINIA TECH (12/3/14) FT or ravis, REBOUNDS 47 VIRGINIA TECH (12/3/14) REBOUNDS 32 at Bucknell (11/28/14) REBOUNDS 10 Travis, ASSISTS 13 VS Charlotte (11/20/14) STEALS 3 vs USC (11/23/14) SSISTS 5 Newt 13 vs Charlotte (11/20/14) STEALS 3 vs USC (11/23/14)	r, Brandon vs Akron (11/25/14
3FG PCT. .533 (8-15) at Bucknell (11/28/14) 3FG PCT. .167 VIRGINIA TECH (12/3/14) 3FG PCT (min 2) .800 (4-5) New Market (11/20/14) FT MADE 22 vs Charlotte (11/20/14) FT MADE 6 vs USC (11/23/14) FT MADE 12 New Market (11/20/14) FT ATTEMPTS 30 VIRGINIA TECH (12/3/14) FT ATTEMPTS 10 vs USC (11/23/14) FT ATTEMPTS 15 New Market (11/20/14) FT PCT. .786 (22-28) vs Charlotte (11/20/14) FT PCT. .567 (17-30) VIRGINIA TECH (12/3/14) FT PCT (min 5) 1.000 (7-7) Garnet (11/28/14) REBOUNDS 47 VIRGINIA TECH (12/3/14) REBOUNDS 32 at Bucknell (11/28/14) REBOUNDS 10 Travis, (11/23/14) ASSISTS 13 AKRON (11/25/14) ASSISTS 4 VIRGINIA TECH (12/3/14) ASSISTS 5 New Market (11/28/14) STEALS 3 vs USC (11/23/14) 5 New Market (11/28/14) 5 New Market (11/28/14) STEALS 3 vs USC (11/23/14) STEALS New Market (11/28/14) STEALS New Market (11/28/14) New Market (11/28/14) STEALS New Market (11	r, Brandon vs Akron (11/25/14
FT MADE 22 vs Charlotte (11/20/14) FT MADE 6 vs USC (11/23/14) FT MADE 12 No FT ATTEMPTS 30 VIRGINIA TECH (12/3/14) FT ATTEMPTS 10 vs USC (11/23/14) FT ATTEMPTS 15 No FT PCT. .786 (22-28) vs Charlotte (11/20/14) FT PCT. .567 (17-30) VIRGINIA TECH (12/3/14) FT PCT. .567 (17-30) VIRGINIA TECH (12/3/14) FT OCT. .567 (17-30) VIRGINIA TECH (12/3/14) REBOUNDS 10 Travis, ASSISTS 13 AKRON (11/25/14) ASSISTS 4 VIRGINIA TECH (12/3/14) SSISTS 5 No 13 vs C	vill, D.J. vs Charlotte (11/20/14 wbill, D.J. vs Cornell (11/21/14
FT ATTEMPTS 30 VIRGINIA TECH (12/3/14) FT ATTEMPTS 10 vs USC (11/23/14) FT ATTEMPTS 15 No FT PCT. .786 (22-28) vs Charlotte (11/20/14) FT PCT. .567 (17-30) VIRGINIA TECH (12/3/14) REBOUNDS 32 at Bucknell (11/28/14) REBOUNDS 10 Travis, ASSISTS 13 AKRON (11/25/14) ASSISTS 4 VIRGINIA TECH (12/3/14) ASSISTS 5 New 13 vs Charlotte (11/20/14) STEALS 3 vs USC (11/23/14) 5 New	ewbill, D.J. vs Akron (11/25/14
FT PCT. .786 (22-28) vs Charlotte (11/20/14) FT PCT. .567 (17-30) VIRGINIA TECH (12/3/14) FT PCT (min 5) 1.000 (7-7) Garne REBOUNDS 47 VIRGINIA TECH (12/3/14) REBOUNDS 32 at Bucknell (11/28/14) REBOUNDS 10 Travis, ASSISTS 13 AKRON (11/25/14) ASSISTS 4 VIRGINIA TECH (12/3/14) ASSISTS 5 New 13 vs Charlotte (11/20/14) STEALS 3 vs USC (11/23/14) 5 New	ewbill, D.J. vs Akron (11/25/14
ASSISTS 13 AKRON (11/25/14) ASSISTS 4 VIRGINIA TECH (12/3/14) ASSISTS 5 New 13 vs Charlotte (11/20/14) STEALS 3 vs USC (11/23/14) 5 New	r, Shep vs Charlotte (11/20/14
13 vs Charlotte (11/20/14) STEALS 3 vs USC (11/23/14) 5 Newl	Ross vs Virginia Tech (12/3/14
	ewbill, D.J. vs Akron (11/25/14
	oill, D.J. vs Fordham (11/16/14
13 FORDHAM (11/16/14) BLOCKS 2 FORDHAM (11/16/14) STEALS 4 Net	wbill, D.J. vs Cornell (11/21/14
STEALS 9 vs Cornell (11/21/14) 2 vs Charlotte (11/20/14) BLOCKS 2 Taylor, Bran	idon vs. Virginia Tech (12/3/14
RI OCKS 9 AKRON (11/25/14) TURNOVERS 12 AKRON (11/25/14) 2 Ja	ck, Donovon vs USC (11/23/14
TURNOVERS 19 MORCAN STATE (11/14/14) 12 vs (badette (11/20/14) 2 layi	or, Brandon vs Cornell (11/21/
FOUL C 24 24 25 Charlette (11/2014) 25 Dickerson, Jon	an vs Morgan State (11/14/14
	lor, Brandon vs USC (11/23/14
	is, Ross vs Fordham (11/16/14
).J. vs Morgan State (11/14/14 vill, D.J. vs Charlotte (11/20/14
MINULS 30 News	iii, D.J. VS Charlotte (11/20/14

OPPONENT TOTALS

HIGHS			LOWS			PLAYER HIG	HS	
POINTS	106	vs Charlotte (11/20/14)	POINTS	48	MORGAN STATE (11/14/14)	POINTS	26	Ogbueze, Braxton vs Charlotte (11/20/14)
FG MADE	32	vs Charlotte (11/20/14)	FG MADE	17	FORDHAM (11/16/14)	FG MADE	9	Thorne Jr., Mike vs Charlotte (11/20/14)
FG ATTEMPTS	66	vs USC (11/23/14)	FG ATTEMPTS	52	vs Cornell (11/21/14)	FG ATTEMPTS	15	Robotham, Noah vs Akron (11/25/14)
FG PCT.	.492 (32-65)	vs Charlotte (11/20/14)	FG PCT.	.273 (18-66)	vs USC (11/23/14)		15	Reinhardt, Katin vs USC (11/23/14)
3FG MADE	10	at Bucknell (11/28/14)	3FG MADE	3	MORGAN STATE (11/14/14)		15	Thorne Jr., Mike vs Charlotte (11/20/14)
3FG ATTEMPTS	27	FORDHAM (11/16/14)	3FG ATTEMPTS	16	at Bucknell (11/28/14)	FG PCT (min 5)	.714 (5-7)	Foulland, Nana at Bucknell (11/28/14)
3FG PCT.	.625 (10-16)	at Bucknell (11/28/14)	3FG PCT.	.167 (3-18)	MORGAN STATE (11/14/14)	3FG MADE	4	Azzinaro, John at Bucknell (11/28/14) Reinhardt, Katin vs USC (11/23/14)
FT MADE	33	vs Charlotte (11/20/14)	FT MADE	4	VIRGINIA TECH (12/3/14)		4	Hatter, Robert vs Cornell (11/21/14)
FT ATTEMPTS	46	vs Charlotte (11/20/14)	FT ATTEMPTS	12	MORGAN STATE (11/14/14)	3FG ATTEMPTS	4 10	Reinhardt, Katin vs USC (11/23/14)
FT PCT.	.955 (21-22)	vs Cornell (11/21/14)	FT PCT.	.286 (4-14)	VIRGINIA TECH (12/3/14)	3FG PCT. (min 2)		Hass, Chris at Bucknell (11/28/14)
REBOUNDS	51	vs USC (11/23/14)	REBOUNDS	26	at Bucknell (11/28/14)	FT MADE	12	Cancer, Galal vs Cornell (11/21/14)
ASSISTS	16	at Bucknell (11/28/14)	ASSISTS	7	AKRON (11/25/14)	FT ATTEMPTS	12	Cancer, Galal vs Cornell (11/21/14)
STEALS	8	VIRGINIA TECH (12/3/14)	1.001010	7	MORGAN STATE (11/14/14)		12	Thorne Jr, Mike vs Charlotte (11/20/14)
0.11,120	8	FORDHAM (11/16/14)	STEALS	4	at Bucknell (11/28/14)	FT PCT (min 5)	1.000 (12-12	2) Cancer, Galal vs Cornell (11/21/14)
	8	MORGAN STATE (11/14/14)	STERES	4	vs Cornell (11/21/14)		1.000 (11-1	1) Ogbueze, Braxton vs Charlotte (11/20/14)
BLOCKS	6	AKRON (11/25/14)	BLOCKS	1	VIRGINIA TECH (12/3/14)		1.000 (5-5)	Hatter, Robert vs Cornell (11/21/14)
DEOCKS	6	FORDHAM (11/16/14)	DEOCRO	1	vs Charlotte (11/20/14)		1.000 (5-5)	Benkovic, Ivan vs Charlotte (11/20/14)
TURNOVERS	17	FORDHAM (11/16/14)	TURNOVERS	8	VIRGINIA TECH (12/3/14)	REBOUNDS	16	Thorne Jr., Mike vs Charlotte (11/20/14)
FOULS	24	at Bucknell (11/28/14)	FOULS	8 14	vs Cornell (11/21/14)	ASSISTS	6	Cherry, Devin vs Cornell (11/21/14)
FUULS			FUULS			STEALS		Pretlow, Donte vs Morgan State (11/14/14)
	24	vs Charlotte (11/20/14)		14	vs USC (11/23/14)	BLOCKS	3	Jovanovic, Nikola vs USC (11/23/14)
						TURNOVERS	5	Rhoomes, Ryan vs Fordham (11/16/14)
			1			IUKNUVEKS	C	Pretlow,Donte vs Morgan State (11/14/14)

THE LAST TIME PENN STATE ...

TEAM WON/LOST 2/27/14 vs. No. 22 Ohio State (65-63) BEAT TOP 25 TEAM BEAT TOP 25 TEAM ROAD 1/29/14 at No. 24 Ohio State (71-70(ot)) BEAT TOP 10 TEAM 2/1/09 at No. 9 Michigan State (72-68) **BEAT TOP 5 TEAM** 2/27/13 vs. No. 4 Michigan (84-78) BEAT A BIG TEN TEAM by 20+ 3/6/14 at Northwestern (59-32) WON IN OVERTIME 1/29/14 at No. 24 Ohio State (71-70(ot)) LOST IN OVERTIME 11/20/14 vs. Charlotte (106-97 (2ot)) PLAYED DOUBLE OVERTIME 11/20/14 vs. Charlotte (L, 106-97 (2ot)) CAME FROM 10+DOWN TO WIN 11/25/14 vs Akron (78-72) (-14) WON BIG TEN ROAD 3/6/14 at Northwestern (59-32) WON Top 25 BIG TEN ROAD 1/29/14 at No. 24 Ohio State (71-70(ot)) WON NON-CONFERENCE ROAD 12/11/13 @ Duquesne (68-59) WON NON-CONFERENCE NEUTRAL 11/23/14 vs. Southern California (63-61), Charleston Classic LOST BIG TEN AT HOME 3/2/14 vs. Wisconsin (71-66) LOST NON-CONFERENCE AT HOME 12/14/13 vs. Princeton (71-69(ot)) - at Rec Hall

TEAM SCORING

SCORED 100+	12/19/09 vs. Gardner-Webb (104)
ALLOWED 100+	11/20/14 vs. Charlotte (106)
SCORED 90+	11/20/14 vs. Charlotte (97)
ALLOWED 90+	11/20/14 vs. Charlotte (106)
SCORED 80+	11/28/14 at Bucknell (88)
SCORED 80+ IN BIG TEN	2/27/13 vs. No. 4 Michigan (84)
CONSECUTIVE GAMES SCORING 80+	
3, 11/24 vs. Longwood	(93), 11/26 vs. Monmouth (84), 11/29 vs. St. John's (89)
SCORED UNDER 50	3/2/13 @Minnesota (44)
SCORED UNDER 40	3/11/11 @ BTT v. Wisconsin (36)
SCORED 60+ IN A HALF	12/19/09 vs. Gardner-Webb (60 2nd)
SCORED 50+ IN A HALF	12/22/13 vs Mount St. Mary's (55, 2nd half)
BENCH SCORED 50+	12/7/05 vs. UMKC (50)
OPP SCORED 45 OR LESS	3/6/14 at Northwestern (32)
CONSECUTIVE OPP BELOW 45	2009 @Temple (45) & UMBC (42)
OPP SCORED 40 OR LESS	3/6/14 at Northwestern (32)
CONSECUTIVE OPP BELOW 40	2007 vs. Princeton (38) & Denver (39)
OPP SCORED 10 OR LESS IN HALF	12/15/07 Denver (10)

NOTING THE BJC

(arena records: page 155 of team guide)

RECORD IN BJC:

176-109 (18th Season) (61%) (284 games) **OPENED:** Jan. 11, 1996 vs. Minnesota (W, 76-51) CAPACITY: 15,261

MOST CONTESTS IN A SEASON: 20 (2008-09) 100TH WIN: 56-55 over Hartford, Dec. 6, 2006 LONGEST WIN STREAK: 14; 1/11/96 - 12/27/97 SEASON HOME WINS RECORD: 17-3 (2008-09) SEASON BEST START: 8-0, 2007-08 & 1996

TOP SEASON WIN MARKS:

17-3 (2008-09); 13-4 (2007-08); 13-4 (1999-2000); 13-5 (2010-11); 12-2 (1997-98);

TOP SEASON WIN PERCENTAGES:

100.0, 8-0 (1996) .862, 17-3 (2008-09) .857, 12-2 (1997-98)

TOP 10 CROWDS:

1. 15,472 vs. Purdue, 2/1/1997 2. 15,464 vs. Indiana, 1/26/1997 3. 15,455 vs. Ohio State, 3/1/1999 4. 15,435 vs. Ohio State, 2/27/1999 5. 15,420 vs. Indiana, 1/8/2000 6. 15,403 vs. No. 1 Ohio State 3/1/2011 7. 15,389 vs. Northwestern, 2/15/1997 8. 15,377 vs. Michigan State, 2/24/2001 9. 15,355 vs. Indiana, 1/31/1999 10. 15, 232 vs. Indiana, 2/3/2001

TOP CROWDS BY SEASON

2012-13: 11,212 vs. No. 14 Ohio State 1/26 2011-12: 13,103 vs. Nebraska, 2/11 2011-12: 15,403 vs. No. 1 Ohio State, 3/1 2009-10: 14,017 vs. Michigan State, 2/13 2008-09: 15,035 vs. Indiana, 2/28 2007-08: 11,159 vs. Michigan State, 2/2

TEAM SHOOTING

SHOT 60%+ FG	11/25/09 vs. Sacred Heart (63.8)
SHOT 60%+ FG IN BIG TEN	1/3/06 vs Northwestern (64.0)
SHOT 50%+ FG IN BIG TEN	3/6/14 at Northwestern (50.0)
SHOT 70% IN HALF	12/30/06 vs. VMI (70.3, 26-37)
SHOT UNDER 30%	3/2/13 @Minnesota (27.1, 13-48)
SHOT 70%+ FROM 3PT	12/28/05 vs. St. Francis (75.0, 9-12)
SHOT 60%+ FROM 3PT	11/28/10 vs. Furman (12-19, 63.2%)
SHOT 50%+ FROM 3PT	11/28/14 at Bucknell (8-15, 53.3%)
SHOT 95%+ FROM FT	3/13/11 vs Ohio State (9-9, 100%)
SHOT 85%+ FROM FT	3/13/14 vs. Minnesota (13-14, 92.9%)
SHOT 50% OR LESS FT	1/3/12 @ Wisconsin (0-1, 0.0%)
OPP SHOT 60%+ FG	11/13/13 vs. Bucknell (60.9)
OPP SHOT BELOW 30% FG	11/16/14 vs. Fordham (29.3%)

TEAM REBOUNDING

50+ REBOUNDS	12/29/12 vs. Duquesne (50)
45+ REBOUNDS	12/3/14 vs. Virginia Tech (47)
20+ OFFENSIVE REBS	12/7/11 vs. Lafayette (20)
20 OR LESS REBOUNDS	2/29/12 @ Purdue (17)
OPP LESS THAN 20 REBS	1/19/11 vs. Purdue (19)

TEAM STEALS, ASSISTS, TURNOVERS, BLOCKS

15+ STEALS	11/12/11 vs. Hartford (15)
10+ STEALS	2/12/14 at Indiana (11)
30+ ASSISTS	12/30/06 vs. VMI (36)
20+ ASSISTS	12/7/13, vs. Marshall (20)
5 OR FEWER TURNOVERS	11/29/13 vs. St. John's (4), 1/23/14 vs. Nebraska (5)
20 + TURNOVERS	12/10/11 @ Duquesne (23)
OPP 25+ TURNOVERS	11/12/11 vs. Hartford (26)
10+ BLOCKS	12/11/13 @ Duquense (13)
10 PLAYERS 10+ MINUTES	12/19/09 vs. Gardner-Webb (10)

INDIVIDUAL SCORING

PLAYER 40+ POINTS	Jesse Arnelle (40) vs. Temple, 1/29/1955
PLAYER 35+ POINTS	D.J. Newbill (35) vs. Charlotte, 11/20/14
PLAYER 30+ POINTS	D.J. Newbill (35) vs. Charlotte, 11/20/14
3 PLAYERS 20+ POINTS	Claxton, Cornley, Hassell vs. VMI, 12/30/06
2 PLAYERS 20+ POINTS	Tim Frazier (24), D.J. Newbill (24) vs. Princeton (12/14/13)
6+ PLAYERS 10+ POINTS	12/19/09 vs. Gardner-Webb (6)
5+ PLAYERS 10+ POINTS	12/22/13 vs. Mount St. Mary's (5)
•••••••••••••••••••••••••••••••••••••••	

INDIVIDUAL MISC

PLAYER 20+ REBOUNDS	A. Johnson (20) vs. Sacred Heart, 11/27/04
PLAYER 15+ REBOUNDS	Gary Claxton (15) @Purdue, 2/18/06
PLAYER 10+ ASSISTS	Tim Frazier (13) @ Duquesne, 12/11/13
PLAYER 5+ STEALS	Jermaine Marshall (5) vs. UNH , 12/23/12
PLAYER 5+ BLOCKS	Jordan Dickerson (5) at Ohio State (1/29/14)
PLAYER 6+ THREES	Talor Battle (6) @Michigan State (2/1/09)

Game 1: Penn State 61, Morgan State 48 Nov. 14, 2014 @ Bryce Jordan Center, University Park, Pa.

ויט שי ויד, בט ויד שי ט ארב סטועמוו כפוונפו, טווועפוטונא PdIK, P Morgan State 48 • 0-1

1.10	igan State 40 • 0-1		Total	3-Ptr		Ret	oun	ds							
	Plaver			FG-FGA	FT-FTA				PF	TP	А	то	BIŁ	Sti	Min
_	BLOSSOM.Cedric	f	3-10	0-0	4-4	1	5	6	2	10	0	0	2	0	33
34 50	SMITH.Zech	c	2-2	0-0	2-3	2	2	4	3	6	0	2	2	0	16
			1-8	0-2	0-0	2	1	3	1	2	3	5	0	5	32
01	PRETLOW,Donte	9							4	2	1				
03	SIMPSON,Rasean	9	2-5	1-3	0-1	0	1	1		- 5		1	0	1	21
22	BOZEMAN, Blake	9	3-13	0-6	3-4	1	3	4	0		2	1	0	1	35
04	CORNISH, Cliff		0-5	0-0	0-0	0	4	4	2	0	0	1	0	0	11
05	CHAMBERS,Conrad		2-3	1-1	0-0	0	0	0	0	5	0	1	0	0	5
10	MATEY, Emmanuel		0-0	0-0	0-0	0	0	0	0	0	0	0	0	0	3
11	VAUGHAN JR., Clive		0-2	0-2	0-0	0	0	0	0	0	0	0	0	0	7
12	REDMOND, jamar		2-4	1-3	0-0	1	0	1	0	5	0	0	0	0	8
21	THOMAS, Kyle		1-3	0-1	0-0	2	1	3	1	2	1	0	0	0	12
33	CURTIS, Jeremiah		0-1	0-0	0-0	0	1	1	1	0	0	1	0	0	10
42	OMOGBEHIN, Jordan		2-2	0-0	0-0	1	0	1	3	4	0	0	0	1	7
	Team					5	3	8				2			
	Totals		18-58	3-18	9-12	15	21	36	17	48	7	14	4	8	200
3FG	% 1st Half: 10-36 27.8% % 1st Half: 1-9 11.1% % 1st Half: 4-4 100.0	2nd	i half: 2	-22 36.4 2-9 22.2 5-8 62.5	2% Gar	ne: 1 ne: 1 ne: 1	3-18	16	.0% .7% .0%						eboun 0
Pe	nn State 61 • 1-0														
			Total	3-Ptr		Ret	oun	ds							
**	Player		FG-FGA	FG-FGA	FT-FTA	Off	Def	Tot	PF	TP	А	то	Blk	Stl	Min
05	Jack, Donovon	f	1-4	0-0	1-2	1	3	4	3	3	1	3	1	2	17
10	Taylor, Brandon	f	2-10	0-3	0-0	3	6	9	4	4	1	1	1	0	31
43	Travis, Ross	e e	1-2	0-0	0-5	4	1	5	0	2	1	î.	ô	ŏ	22
02	Newbill, D.J.	a	4-10	2-3	7-8	1	6	7	1	17	3	4	0	Ő	36
33	Garner, Shep	9	6-9	2-5	0-0	Ô	2	ź	1	14	2	3	ŏ	1	29
01	Johnson, John	A	1-3	0-0	4-4	0	2	2	1	6	1	2	Ő	0	23
13	Thorpe, Geno		4-7	1-2	2-2	2	ő	2	4	11	0	1	ő	2	19
13 32	Dickerson, Jordan		2-3	0-0	0-1	0	2	2	3	4	1	2	2	0	15
34	Wisniewski, Alan		0-0	0-0	0-0	0	0	0	0	0	0	0	0	0	0+
			0-0	0-0	0-0	1	3	4	0	0	0	1	0	0	+0
44	Moore, Julian		0-0	0-0	0-1	1	3	4	U	0	U	1	0	0	8
	Team Totals		21-48	5-13	14-23	12		40	17	61	10	18	4	5	200
3FG	% 1st Half: 10-24 41.7% % 1st Half: 1-7 14.3% % 1st Half: 10-14 71.4%	2nd	i half: 11 i half: 4		8% Gar 7% Gar	ne: 2 ne: 1 ne: 1	1-48	43	1.8% 1.5%	01	10	10	-		eboun 3
Tech Atter	ials: Pat Driscoll, Bill Ek, Bre nical fouls: Morgan State-N ndance: 7402	one. F	enn Stat												
	re by periods	1st		otal			Point		In Paint	Of T/0		2nd bance		nst nak	Bench
	an State	25		48			MST		20	20		13		2	16
Pen	1 State	31	30 0	51			PSU		26	17		5	-	9	21
Large	FG - MST 2nd-02:26, PSU 2nd- st lead - MST by 8 1st-11:12, led for 07:58. PSU led for 26:5	PSU by	y 16 2nd-0		5.					core tie sad cha					

UNIVERSITY PARK, Pa. - Behind a trio of double-digit scorers, Penn State men's basketball (1-0) earned a 61-48 season-opening victory against Morgan State (0-1) Friday evening at the Bryce Jordan Center. Senior D.J. Newbill (Philadelphia, Pa.) scored 17 points, while freshman Shep Garner (Chester, Pa.) added 14.

Morgan State was led by Cedric Blossom's 10 points and Blake Bozeman's 9. The Bears shot just 18 of 58 from the field and were only 3 of 18 on their 3-point attempts.

Tied at 4-4 in the opening half, Morgan State used a 12-4 run to go up by as many as eight, 16-8, with 9:41 remaining in the frame. Penn State rallied back with a 12-2 stretch to lift the Nittany Lions on top, 21-18, with six minutes left in the period. The Bears answered with a 5-2 strike to keep the frame knotted, 23-23, but PSU regrouped with an 8-2 run to go up by as many as six, 31-25, heading into the intermission.

Garner came out firing to start the second half with his first 3-pointer for a nine-point Penn State lead. Bolstering the lead to as many as 16 in the second half, the Nittany Lions did not let the advantage dip below 10 as PSU powered to a 61-48 win.

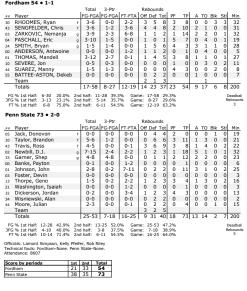
POSTGAME NOTES

- Penn State has now won its last 10 season openers. Having not lost a season-opening contest since 2004, the win also marks the fourth consecutive for head coach Patrick Chambers.
- Penn State moves to 89-30 all-time in season openers and 79-10 in yearly home openers.
- The Nittany Lions improve their advantage to 5-0 in all-time series against Morgan State.
- Penn State moves to 13-1 all-time against current squads in the Mid-Eastern Athletic Conference.
- Shep Garner made his first collegiate start for the Nittany Lions against Morgan State. Garner is the first true freshman to start in a season opener since Trey Lewis in 2011, who made his rookie debut for the Nittany Lions Nov. 12, 2011 vs. Hartford. Both Garner (14) and Lewis (17) recorded double figure scoring in their debut outings for PSU.
- D.J. Newbill hit the court for his 66th consecutive start in the Blue and White, as he's started every single contest since arriving on campus as a sophomore transfer.
- With 17 points, Newbill recorded his 10th consecutive double-digit scoring outing, having posted double figures in every game since notching 22 against Iowa Feb. 15, 2014.
- With 1,125 career points, Newbill needs just 14 more points to move to No. 20 on the Penn State all-time career scoring list.
- Geno Thorpe set a career-high mark with 11 points against Morgan State breaking his previous high (9) that he set last season against Ohio State (2/27/14).

BOX SCORES

Game 2: Penn State 73, Fordham 54

Nov. 16, 2014 @ Bryce Jordan Center, University Park, Pa.



UNIVERSITY PARK, Pa. - Four Nittany Lions scored in double figures as Penn State men's basketball (2-0) powered to a 73-54 victory against Fordham (1-1) Sunday evening at the Bryce Jordan Center. Senior D.J. Newbill scored 18 points, freshman Shep Garner added 12 on four 3-pointers. junior Brandon Taylor and senior John Johnson each scored 11 as the Nittany Lions sank 25 of 53 field-goal attempts and seven of 18 3-pointers. The Lions held the Rams to 17-of-55 shooting, including just 8-of-26 3-pointers.

Nemanja Zarkovic scored 14 points for Fordham and Chris Sengfelder added 10.

The Nittany Lions won the rebounding battle (40-37) and held the Rams' Eric Paschall to just seven points. Paschall, who scored 31 against New York Institute of Technology Friday night, fouled out with 12:56 remaining. Senior Ross Travis had nine rebounds and eight points.

Tied up at 10-10 in the first half after some early back-and-forth action, senior John Johnson sparked a 6-0 run with a three-point play that lifted the Nittany Lions ahead by as many as six, 16-10. The Rams cut off the streak with a free throw, but Penn State surged ahead with eight more unanswered points capped off with a dunk by Newbill to stretch the advantage to double-digits, 24-11.

POSTGAME NOTES

- PSU limited Fordham to 29.3 percent shooting from the field marking the first time that the Nittany Lions have held a team to less than 30 percent from the field since Dec. 23, 2012 against New Hampshire (22.6%).
- Four Nittany Lions recorded double-figure scoring in the win including, D.J. Newbill (18), Shep Garner (12), John Johnson (11) and Brandon Taylor (11).
- Penn State's four-guard rotation of Newbill, Garner, Thorpe and Johnson combined for 62 percent of the Nittany Lions' offense scoring 45 of 73 total points.
- The Penn State victory extended the Nittany Lion winning streak to six straight when playing on Nov. 16, as PSU moved to 7-1 all-time on the day.
- Penn State improved to 3-2 in the all-time series against the Rams in the first meeting between the two teams since 1973. The Nittany Lions also move to 1-1 at home in the series against Fordham.
- The Nittany Lions move to 113-77 all-time against Atlantic 10 teams. Penn State has two games remaining against A-10 opponents including Duquesne (Dec. 10) and George Washington (Dec. 14).
- With 1,141 career points, Newbill moved into 20th place all-time, passing Mark DuMars (1,139; 1959-61). He now needs 24 to move into a tie for 19th place with Carver Clinton (1964-66).
- With one block, Jack broke into Penn State's all-time Top 10 in the category. With 58 blocks he's tied for 10th on the record list with Tom Hovasse (1986-89).

Game 3: Charlotte 106, Penn State (97)

Nov. 20, 2014 @ Charleston Classic, TD Arena (Charleston, S.C.)

	nn State 97 • 2-1														
			Total	3-Ptr			oun								
55	Player		FG-FGA	FG-FGA	FT-FTA	Off	Def	Tot	PF	TP	A	TO	Blk	Stl	Min
05		F	2-5	0-0	0-1	2	0	2	4	4	0	0	1	0	10
10	Taylor, Brandon	F	6-15	4-10	3-5	1	8	9	5	19	0	1	1	0	40
43	Travis, Ross	£	3-7	0-1	0-0	5	4	9	5	6	4	3	0	2	40-
02	Newbill, D.J.	1	14-33	4-11	3-5	2	6	8	4	35	1	2	0	2	50
33	Garner, Shep		3-11	1-6	7-7	0	3	3	4	14	2	1	0	1	39
00	Banks, Payton	1	0-1	0-1	0-0	0	1	1	0	0	0	0	0	1	3
01	Johnson, John	Т	1-4	1-3	0-0	1	1	2	3	3	4	3	0	1	19
13	Thorpe, Geno		2-4	1-2	9-10	0	2	2	3	14	2	0	0	1	30
32	Dickerson, Jordan	Т	1-2	0-0	0-0	1	2	3	4	2	0	0	0	0	9
34	Wisniewski, Alan		0-0	0-0	0-0	2	0	2	0	0	0	0	0	0	6
44	Moore, Julian	Т	0-0	0-0	0-0	0	1	1	2	0	0	1	0	0	4
	Team					3	1	4				1			
_	Totals	T	32-82	11-34	22-28	17	29	46	34	97	13	12	2	8	250
	™ 1st Half: 4-5 80.0% 2r arlotte 106 • 2-0	nd	half: 15	-18 83.3	I% OT:	3-5	6	0.0%	6 C	Same:	22-	28	78.69	86	3
			Total	3-Ptr		Reb	oun	ds							
	Player	h	FG-FGA	FG-FGA	FT-FTA	Off	Def	Tot	PF	TP	A	то	Blk	C+I	Min
	CLAYTON, Willie	f	1-6	0-0	0-1	5	1	6	5	2	1	3	0	0	
21	CLAYTON, Willie H THORNE JR., Mike		1-6 9-15	0-0					5						18
21 12	THORNE JR., Mike				0-1	5	1 13 2	6 16 2	3	2	1 0 3	3 1 2	0	0	18 43
21 12 01	THORNE JR., Mike	-	9-15	0-0	0-1 5-12	5 3	1 13 2 2	6 16 2 2	3 2 5	2 23	1 0 3 4	3 1 2 3	0	0	18 43 37
21 12 01 14	THORNE JR., Mike OGBUEZE, Braxton	-	9-15 7-11	0-0	0-1 5-12 11-11	5 3 0	1 13 2	6 16 2	3	2 23 26	1 0 3	3 1 2	0	0	18 43 37 26
21 12 01 14 15	THORNE JR., Mike OGBUEZE, Braxton WILLIAMS, Terrence	-	9-15 7-11 4-7	0-0 1-3 2-3	0-1 5-12 11-11 3-4	5 3 0 0	1 13 2 2	6 16 2 2	3 2 5	2 23 26 13	1 0 3 4	3 1 2 3	0 0 0	000000000000000000000000000000000000000	18 43 37 26 29
21 12 01 14 15 02	THORNE JR., Mike OGBUEZE, Braxton WILLIAMS, Terrence HENRY, Pierria	-	9-15 7-11 4-7 2-9	0-0 1-3 2-3 0-3	0-1 5-12 11-11 3-4 4-5	5 3 0 0	1 13 2 2 6 3 2	6 16 2 7 4 2	3 2 5 5 1 0	2 23 26 13 8	1 0 3 4 5	3 1 2 3 2	000000000000000000000000000000000000000	000000000000000000000000000000000000000	18 43 37 26 29 33
21 12 01 14 15 02 05	THORNE JR., Mike OGBUEZE, Braxton WILLIAMS, Terrence HENRY, Pierria DORN, Torin	-	9-15 7-11 4-7 2-9 3-7	0-0 1-3 2-3 0-3 3-5	0-1 5-12 11-11 3-4 4-5 3-4	5 3 0 0 1 1	1 13 2 2 6 3 2 1	6 16 2 7 4 2 1	3 2 5 5 1	2 23 26 13 8 12	1 0 3 4 5 1	3 1 2 3 2 3	0 0 0 0 0	0 0 2 0 1	18 43 37 26 29 33 37
21 12 01 14 15 02 05 11	THORNE JR., Mike OGBUEZE, Braxton WILLIAMS, Terrence HENRY, Pierria DORN, Torin WOODS, Keyshawn	-	9-15 7-11 4-7 2-9 3-7 4-7	0-0 1-3 2-3 0-3 3-5 2-3	0-1 5-12 11-11 3-4 4-5 3-4 1-2	5 3 0 1 1 0	1 13 2 2 6 3 2	6 16 2 7 4 2 1 2	3 2 5 5 1 0	2 23 26 13 8 12 11	1 0 3 4 5 1 0	3 1 2 3 2 3 1	0 0 0 0 0 0	0 0 2 0 1	18 43 37 26 29 33 37 11
21 12 01 14 15 02 05 11	THORNE JR., Mike OGBUEZE, Braxton WILLIAMS, Terrence DORN, Torin WOODS, Keyshawn BENKOVIC, Ivan	-	9-15 7-11 4-7 2-9 3-7 4-7 1-2	0-0 1-3 2-3 0-3 3-5 2-3 1-2	0-1 5-12 11-11 3-4 4-5 3-4 1-2 5-5	5 3 0 1 1 0 0	1 13 2 2 6 3 2 1	6 16 2 7 4 2 1 2 5	3 2 5 5 1 0 3 0	2 23 26 13 8 12 11 8	1 0 3 4 5 1 0 1	3 1 2 3 2 3 1 0	0 0 0 0 0 0 0	0 0 2 0 1 1	18 43 37 26 29 33 37 11
21 12 01 14 15 02 05 11	THORNE JR., Mike OGBUEZE, Braxton WILLIAMS, Terrence HENRY, Pierria DORN, Torin WOODS, Keyshawn BENKOVIC, Ivan BLAKLEY, Cameron	= 3 3	9-15 7-11 4-7 2-9 3-7 4-7 1-2	0-0 1-3 2-3 0-3 3-5 2-3 1-2	0-1 5-12 11-11 3-4 4-5 3-4 1-2 5-5	5 3 0 1 1 0 0 0 0	1 13 2 6 3 2 1 2	6 16 2 7 4 2 1 2	3 2 5 5 1 0 3 0	2 23 26 13 8 12 11 8	1 0 3 4 5 1 0 1 0	3 1 2 3 2 3 1 0	0 0 0 0 0 0 0	0 0 2 0 1 1	18 43 37 26 29 33 37 11 16
21 12 01 14 15 02 05 11 20	THORNE JR., Mike OGBUEZE, Braxton GUBUEZE, Braxton HENRY, Pierria DORN, Torin WOODS, Keyshawn BENKOVIC, Ivan BLAKLEY, Cameron Team Totals	2	9-15 7-11 4-7 2-9 3-7 4-7 1-2 1-1	0-0 1-3 2-3 0-3 3-5 2-3 1-2 0-0 9-19	0-1 5-12 11-11 3-4 4-5 3-4 1-2 5-5 1-2 33-46	5 3 0 1 1 0 0 0 0 1	1 2 2 6 3 2 1 2 4 36	6 16 2 7 4 2 1 2 5	3 2 5 5 1 0 3 0 24	2 23 26 13 8 12 11 8 3	1 0 3 4 5 1 0 1 0 1 5	3 1 2 3 2 3 1 0 0 15	0 0 0 0 0 0 1 1	0 0 2 0 1 1 1 0 5	18 43 37 26 29 33 37 11 16 250
21 12 01 14 15 02 05 11 20 FG 3FG	THORNE JR., Mike OGBUEZE, Braxton WILLIAMS, Terrence HENRY, Pierria DORN, Torin WOODS, Keyshawn BLAKLEY, Cameron Team Totals % 1st Half: 15-26 57.7% 27 % 1st Half: 15-26 57.7% 27	a a a a a a a a a a a a a a a a a a a	9-15 7-11 4-7 2-9 3-7 4-7 1-2 1-1 32-65 half: 11 half: 3-	0-0 1-3 2-3 0-3 3-5 2-3 1-2 0-0 9-19 -26 42.3 10 30.0	0-1 5-12 11-11 3-4 4-5 3-4 1-2 5-5 1-2 33-46 ^(%) 0T: ^(%) 0T:	5 3 0 1 1 0 0 0 1 11 6-1: 0-1	1 2 2 6 3 2 1 2 4 36 3 4	6 16 2 7 4 2 1 2 5 47 6.2% 0.0%	3 2 5 1 0 3 0 24	2 23 26 13 8 12 11 8 3 106 5ame: 5ame:	1 0 3 4 5 1 0 1 0 1 0 1 5 32- 9-:	3 1 2 3 1 0 0 15 65	0 0 0 0 0 0 1 1 49.29 47.49	0 0 2 0 1 1 1 5	18 43 37 26 29 33 37 11 16 250 Deadborn
21 12 01 14 15 02 05 11 20 FG 3FG	THORNE JR., Mike OGBUEZE, Braxton WILLIAMS, Terrence HENRY, Pierria DORN, Torin WOODS, Keyshawn BLAKLEY, Cameron Team Totals % 1st Half: 15-26 57.7% 27 % 1st Half: 15-26 57.7% 27	a a a a a a a a a a a a a a a a a a a	9-15 7-11 4-7 2-9 3-7 4-7 1-2 1-1 32-65 half: 11 half: 3-	0-0 1-3 2-3 0-3 3-5 2-3 1-2 0-0 9-19 -26 42.3	0-1 5-12 11-11 3-4 4-5 3-4 1-2 5-5 1-2 33-46 ^(%) 0T: ^(%) 0T:	5 3 0 1 1 0 0 0 1 1 11 6-1	1 2 2 6 3 2 1 2 4 36 3 4	6 16 2 7 4 2 1 2 5 47 6.2%	3 2 5 1 0 3 0 24	2 23 26 13 8 12 11 8 3 106 5ame:	1 0 3 4 5 1 0 1 0 1 0 1 5 32- 9-:	3 1 2 3 1 0 0 15 65	0 0 0 0 0 0 1 1 49.29 47.49	0 0 2 0 1 1 1 5	18 43 37 26 29 33 37 11 16 250
21 12 01 14 15 02 05 11 20 FG 3FG FT	THORNE JR., Mike OGBUEZE, Braxton WILLIAMS, Terrence HENRY, Pierria DORN, Torin WOODS, Keyshawn BLAKLEY, Cameron Team Totals % 1st Half: 15-26 57.7% 27 % 1st Half: 15-26 57.7% 27	a a a a a a a a a a a a a a a a a a a	9-15 7-11 4-7 2-9 3-7 4-7 1-2 1-1 32-65 half: 11 half: 3- half: 18	0-0 1-3 2-3 0-3 3-5 2-3 1-2 0-0 9-19 -26 42.3 10 30.0 -24 75.0	0-1 5-12 11-11 3-4 4-5 3-4 1-2 5-5 1-2 33-46 ^(%) 0T: ^(%) 0T:	5 3 0 1 1 0 0 0 1 11 6-1: 0-1	1 2 2 6 3 2 1 2 4 36 3 4	6 16 2 7 4 2 1 2 5 47 6.2% 0.0%	3 2 5 1 0 3 0 24	2 23 26 13 8 12 11 8 3 106 5ame: 5ame:	1 0 3 4 5 1 0 1 0 1 0 1 5 32- 9-:	3 1 2 3 1 0 0 15 65	0 0 0 0 0 0 1 1 49.29 47.49	0 0 2 0 1 1 1 5	18 43 37 26 29 33 37 11 16 250 Deadborn
21 12 01 14 15 02 05 11 20 FG 3FG 5FG	THORNE JR., Mike c OGBUEZE, Braton c WILLIAMS, Terrence c HERNY, Pierria c DORN, Torin S WOODS, Keyshawn BENKOVIC, Ivan BLAKLEY, Cameron Team Totals 5 % 1st Haif: 15-26 57.7% 27 % 1st Haif: 4-8 50.0% 27 % 1st Haif: 4-8 50.0% 27	nd nd nd	9-15 7-11 4-7 2-9 3-7 4-7 1-2 1-1 32-65 half: 11 half: 3- half: 18 s, John G	0-0 1-3 2-3 0-3 3-5 2-3 1-2 0-0 9-19 -26 42.3 -10 30.0 -24 75.0 affney	0-1 5-12 11-11 3-4 4-5 3-4 1-2 5-5 1-2 33-46 ^(%) 0T: ^(%) 0T:	5 3 0 1 1 0 0 0 1 11 6-1: 0-1	1 2 2 6 3 2 1 2 4 36 3 4	6 16 2 7 4 2 1 2 5 47 6.2% 0.0%	3 2 5 1 0 3 0 24	2 23 26 13 8 12 11 8 3 106 5ame: 5ame:	1 0 3 4 5 1 0 1 0 1 0 1 5 32- 9-:	3 1 2 3 1 0 0 15 65	0 0 0 0 0 0 1 1 49.29 47.49	0 0 2 0 1 1 1 5	18 43 37 26 29 33 37 11 16 250 Deadborn
21 12 01 14 15 02 05 11 20 FG 3FG FT Offic	THORNE JR., Mike COGBUEZE, Braxton GOGBUEZE, Braxton GUILLIAMS, Terrence GUILLIAMS, Terrence GUILLIAMS, Terrence GUORN, Torin BENKOVIC, Ivan BENKOVIC, Ivan BENKOVIC, Ivan BENKOVIC, Ivan BENKOVIC, Ivan GUILALEV, Cameron Team Totals (%) is thalf: 6-8 75.0% 27 %) is thalf: 6-8 75.0\% 27 %) is thalf: 6-8 75.	nd nd nd	9-15 7-11 4-7 2-9 3-7 4-7 1-2 1-1 32-65 half: 11 half: 3- half: 18 s, John G	0-0 1-3 2-3 0-3 3-5 2-3 1-2 0-0 9-19 -26 42.3 -10 30.0 -24 75.0 affney	0-1 5-12 11-11 3-4 4-5 3-4 1-2 5-5 1-2 33-46 ^(%) 0T: ^(%) 0T:	5 3 0 1 1 0 0 0 1 11 6-1: 0-1	1 2 2 6 3 2 1 2 4 36 3 4	6 16 2 7 4 2 1 2 5 47 6.2% 0.0%	3 2 5 1 0 3 0 24	2 23 26 13 8 12 11 8 3 106 5ame: 5ame:	1 0 3 4 5 1 0 1 0 1 0 1 5 32- 9-:	3 1 2 3 1 0 0 15 65	0 0 0 0 0 1 1 49.29 47.49	0 0 2 0 1 1 1 5	18 43 37 26 29 33 37 11 16 250 Deadborn
21 12 01 14 15 02 05 11 20 FG 3FG FT Offic Tech Atte	THORNE JR., Mike co COGUEZE, Braxton c WILLIAMS, Terrence H URNRY, Pierrence DORN, Torin WOODS, Keyshawn BENKOVIC, Ivan BENKOVIC, Ivan BENKOVIC, Wanton Team Team Team Catals % List Hart : 63 75.0% 2/ % List Hart : 63 75.0% 2/	nd nd har	9-15 7-11 4-7 2-9 3-7 1-2 1-1 32-65 half: 11 half: 3- half: 18 a, John G lotte-No	0-0 1-3 2-3 0-3 3-5 2-3 1-2 0-0 9-19 -26 42.3 10 30.0 -24 75.0 affney ne.	0-1 5-12 11-11 3-4 4-5 3-4 1-2 5-5 1-2 33-46 1*2 33-46 0T: %00T:	5 3 0 1 1 0 0 0 1 11 6-1: 0-1	1 2 2 6 3 2 1 2 4 36 3 4	6 16 2 7 4 2 1 2 5 47 6.2% 0.0%	3 2 5 1 0 3 0 24	2 23 26 13 8 12 11 8 3 106 5ame: 5ame:	1 0 3 4 5 1 0 1 0 1 0 1 5 32- 9-: 33-	3 1 2 3 1 0 0 15 65	0 0 0 0 0 0 1 1 49.29 47.49 71.79	0 0 2 0 1 1 1 5	18 43 37 26 29 33 37 11 16 250 Deadborn
21 12 01 14 15 02 05 11 20 FG 3FG FG 5FG FG 5FG 5FG	THORNE JR., Mike co COGUEZE, Braxton c WILLIAMS, Terrence H URNRY, Pierrence DORN, Torin WOODS, Keyshawn BENKOVIC, Ivan BENKOVIC, Ivan BENKOVIC, Wanton Team Team Team Catals % List Hart : 63 75.0% 2/ % List Hart : 63 75.0% 2/	nd nd har	9-15 7-11 4-7 2-9 3-7 4-7 1-2 1-1 32-65 half: 11 half: 3- half: 18 s, John G	0-0 1-3 2-3 0-3 3-5 2-3 1-2 0-0 9-19 -26 42.3 10 30.0 -24 75.0 affney ne.	0-1 5-12 11-11 3-4 4-5 3-4 1-2 5-5 1-2 33-46 ^(%) 0T: ^(%) 0T:	5 3 0 1 1 0 0 0 1 11 6-1: 0-1	1 2 2 6 3 2 1 2 4 36 3 4	6 16 2 7 4 2 1 2 5 47 6.2% 8.6%	3 2 5 5 1 0 3 0 24	2 23 26 13 8 12 11 8 3 106 5ame: 5ame:	1 0 3 4 5 1 0 1 0 1 5 32- 9-: 33-	3 1 2 3 2 3 1 0 0 0 15 65 19 46	0 0 0 0 0 0 0 0 0 0 0 0 0 0 0 0 0 0 0	0 0 2 0 1 1 1 1 0 5 %	18 43 37 26 29 33 37 11 16 250 Deadba

Last FG - PSU 0T2-00:42, CHA 0T2-00:19. Largest lead - PSU by 5 1st-12:32, CHA by 17 2nd-11:48. PSU led for 04:16. CHA led for 43:08. Game was tied for 02:36.

CHARLESTON, S.C. (AP) - Led by a career-high 35 points from senior D.J. Newbill, Penn State men's basketball (2-1) fell short in a 106-97, double overtime loss to Charlotte (2-0) on the road in the Charleston Classic Thursday evening at TD Arena. The Nittany Lions rallied back from behind by as many as 17 points in the second half to send the game into two overtimes.

Score tied - 5 times. Lead changed - 8 times

Four Nittany Lions posted double digit scoring, led by Newbill's career-high mark. Newbill is the first Nittany Lion to notch 35 points since Pete Lisicky put up the tally against Penn in 1996. Junior Brandon Taylor finished second on the squad with 19 points, including 11 in the first half.

Sophomore Geno Thorpe finished third on the team with a career-high 14 points, while freshman Shep Garner rounded out the group with 12 points. Senior Ross Travis and Taylor led the team with nine rebounds apiece.

This one looked like a runaway with Charlotte up 63-46 with 11:46 left in regulation. But Penn State used a 37-20 run to the buzzer and tied the game on senior John Johnson's 3-pointer with 1.6 seconds left.

Penn State had a chance to win in the first overtime, but Newbill's drive to the basket with the game tied at 90-all was blocked by Cameron Blakley. Ogbueze got the 49ers going in the second extra session. Thorne added two foul shots and a jam and Charlotte was up 97-93.

POSTGAME NOTES

- Penn State erased a 17-point deficit in the second half to force the game into overtime (83-83) with a clutch three-pointer from John Johnson with two seconds remaining.
- A second overtime was forced (90-90), marking the first double-overtime game for Penn State since March 7, 2009 vs. Iowa (Iowa, 75-67).
- With a career-high 35 points, senior D.J. Newbill notched his first career 30-point game. The 35 points stand as the most by a Penn State player since Joe Crispin tallied 35 vs. Iowa Jan. 6, 2001.
- Newbill used 33 field-goal attempts in the process, the second-most in program history behind only Gene Harris' 37 vs. Holy Cross in 1962
- Newbill has 1,178 career points, which vaults him into 19th place on the Penn State all-time list. He needs just six more points to match Ron Brown (1972-74) for 18th all-time.
- Sophomore Geno Thorpe finished third on the team with a career-high 14 points, marking the second time this season he's reach double figure scoring.
- Senior John Johnson scored his only three points of the game with a clutch 3-pointer with two seconds remaining in regulation to send the contest into overtime.

Game 4: Penn State 72, Cornell 71

Nov. 21, 2014 @ Charleston Classic, TD Arena (Charleston, S.C.)

	nn State 72 • 3-1														
			Total	3-Ptr			oun	ds .							
22	Player		FG-FGA	FG-FGA	FT-FTA	Off	Def			TP	A	то	Blk		
05	Jack, Donovon	f	0-1	0-0	0-0	0	3	3	3	0	1	0	1	1	20
10	Taylor, Brandon	f	4-9	0-4	0-0	1	5	6	4	8	0	1	2	0	24
43	Travis, Ross	f	2-5	0-2	0-3	5	4	9	2	4	1	2	0	0	30
02	Newbill, D.J.	q	9-16	4-5	4-4	2	4	6	3	26	2	2	0	4	39
33	Garner, Shep	q	4-7	2-3	0-0	0	0	0	0	10	0	2	0	2	19
00	Banks, Payton		0-1	0-1	0-0	0	0	0	0	0	0	0	0	0	4
01	Johnson, John		6-9	1-3	4-4	0	3	3	3	17	1	0	0	0	25
13	Thorpe, Geno		1-5	0-3	4-4	2	1	3	1	6	2	2	1	2	28
32	Dickerson, Jordan		0-3	0-0	1-2	1	1	2	1	1	0	1	0	0	10
44	Moore, Julian		0-1	0-0	0-0	0	0	0	0	0	0	0	0	0	1
	Team					2	3	5		-	-	2	-	-	-
	Totals		26-57	7-21	13-17	13	24	37	17	72	7	12	4	9	200
	10(0)5		120 57	1 / 22	1 10 17	110		5/1	- /					-	200
			half: 17			ne: 2									Deadba
				-9 44.4 5-8 75.0		ne: 1			.3%					R	2 tebound
r i	1 % 1St Hall: 7-9 77.6%	zno	inair: c	o-o /5.u	J% Gar	ne: 1	3-17	/6	.5%						*
6	rnell 71 • 2-3														
			Total	3-Ptr		Rot	oun	de							
	Plaver			FG-FGA			Def		PF	тр		то	Blk	CHI	Min
		_													
00	Onuorah, David	f	0-1	0-0	0-0	0	5	5	4	0	0	0	1	0	20
32	Miller, Shonn	f	7-12	1-3	0-0	1	2	3	2	15	0	3	2	2	34
05	Hatter, Robert	q	4-12	4-8	5-5	0	2	2	0	17	1	1	0	0	30
	Cherry, Devin	g	4-11	1-6	2-3	0	7	7	1	11	6	3	0	0	36
23	Cancer, Galal	g	2-7	1-2	12-12	2	1	3	2	17	2	2	0	2	36
01	Smith, Darryl		0-0	0-0	0-0	0	0	0	0	0	0	1	0	0	0
04	LaMore, Dave		3-6	0-0	0-0	3	1	4	2	6	0	1	1	0	15
12	Abdur-Ra'oof, Jordan		0-0	0-0	0-0	0	0	0	0	0	0	0	0	0	1
20	Bathurst, Wil		0-0	0-0	0-0	0	0	0	0	0	0	0	0	0	2
25	Fallas, JoJo		1-2	1-2	2-2	1	1	2	1	5	1	0	0	0	16
35	Tomic, Ned		0-1	0-0	0-0	0	0	0	2	0	0	1	0	0	7
50	Giddens, Deion		0-0	0-0	0-0	0	0	0	0	0	0	0	0	0	3
	Team					1	1	2				1			
	Totals		21-52	8-21	21-22	8	20	28	14	71	10	13	4	4	200
										1					
				-22 36.4		ne: 2									Deadba tebound
				-10 30.0		ne: i			.1%					R	lebound 0
3FG								05	5%						
3FG				5-16 93.8		ne: 2		95	.5%						
3FG FT Offic	1 % 1st Half: 6-6 100.0	2nd	i half: 15 , Kelly Se	5-16 93.8 If				95	.5%						
3FG FT Offic Tech	7 % 1st Half: 6-6 100.0 ials: Tony Greene, John Hampi nnical fouls: Penn State-None. (2nd	i half: 15 , Kelly Se	5-16 93.8 If				95	.5%						
3FG FT Offic Tech	1 % 1st Half: 6-6 100.0	2nd	i half: 15 , Kelly Se	5-16 93.8 If				95	.5%						
3FG FT Offic Tech Atte	% 1st Half: 6-6 100.0 :lals: Tony Greene, John Hampi nnical fouls: Penn State-None. (ndance:	2nd ton Cor	i half: 15 , Kelly Se nell-None	5-16 93.8 If t.				95		0	ff	2nd	Fa	st	
3FG FT Dffic Tech Atte	Vist Half: 6-6 100.0 Calas: Tony Greene, John Hampl nnical fouls: Penn State-None. (ndance: re by periods 1s	2nd ton Cor	half: 15 , Kelly Se nell-None	5-16 93.8 af a. otal			Point		In Paint	0 T/	0 0		Fa e Bro	sak	Bench
3FG FT Offic Tech Atte	Solution Solution	2nd ton Cor	i half: 15 , Kelly Se nell-None 2nd T 44	5-16 93.8 If t.			1-22		In		0 0			ak	

Last FG - PSU 2nd-00:00, COR 2nd-00:44. Largest lead - PSU by 2 1st-17:38, COR by 13 1st-05:11. PSU led for 00:07. COR led for 32:39. Game was tied for 07:10.

Charleston, S.C. (AP) - D.J. Newbill had 26 points including the driving layup as the buzzer sounded to lift Penn State to a 72-71 victory over Cornell at the Charleston Classic on Friday night.

The Big Red (2-3) were up 71-70 with four seconds left but threw the inbounds pass into the backcourt to beat the five-second clock. Geno Thorpe picked it up and passed to Newbill on the left side. Newbill dribbled the baseline and went up for the winning shot before time ran out.

It was the first lead for Penn State (3-1) since going up 4-2 less than three minutes into the game.

John Johnson had 17 points, including a high arcing 3-pointer with 4.5 seconds left that drew the Nittany Lions to 71-70.

Galal Cancer and Robert Hatter had 17 points each for Cornell, which faces Drexel for seventh place game Sunday.

It was a dramatic change of fortune for the Nittany Lions in Charleston. They rallied from 17 points down against Charlotte on Thursday night only to fall 106-97 in double overtime.

POSTGAME NOTES

- Penn State trailed by as many as 13 before erasing an 11-point second-half deficit to earn the win with a buzzer-beating layup from D.J. Newbill.
- The 13-point deficit is the largest comeback for a win since the Nittany Lions overcame a 13-point disadvantage to defeat Indiana on the road, 66-65, Feb. 12, 2014.
- Penn State led for all of :07 in the entire contest. The game-winning bucket was its first advantage since the 17:38 mark in the first half.
- The game featured seven ties and three lead changes. Cornell led for 32:39 of the game
- Penn State moves to 6-5 all-time against the Big Red, while head coach Patrick Chambers moves to 3-0 against Cornell in his career at both Penn State and Boston University.
- With 26 points, D.J. Newbill recorded his second-consecutive 20-plus point outing this season and 22nd of his career.
- Newbill tallied 15 first-half points going 3-3 from 3-point range and 4-8 from the field. He finished the evening 4-5 from the 3-point line.
- John Johnson set a season-high mark with 17 points, shooting 6-9 from the field and 4-4 from the free-throw line.
- Thirteen of Johnson's 17 points came in the second half, including a 3-pointer with :04 on the clock to make it a one-point game, 71-70
- Shep Garner put up double-figure scoring (10) for the fourth consecutive game of his career.
- With two steals, his final steal of the evening led to Newbill's game-winning buzzer-beater.

BOX SCORES

Game 5: Penn State 72, Cornell 71

Nov. 23, 2014 @ Charleston Classic, TD Arena (Charleston, S.C.)

	Plaver		EC-ECA	FG-FGA	ET-ETA		oun Dof		DE	TP		то		CHI	Mir
00	Clark, Darion	f	2-8	0-0	2-5	5	3	8	1	6	1	3	0	0	20
32	Jovanovic, Nikola	f	3-7	0-1	3-5	3	4	7	3	9	0	3	3	0	2
01	Reinhardt, Katin	9	4-15	4-10	2-2	0	3	3	2	14	4	2	0	0	31
11	McLaughlin, Jordan	9	4-12	2-4	2-2	3	3	6	0	12	4	3	0	3	34
30	Stewart, Elijah	9	2-7	1-6	0-0	0	2	2	1	5	1	0	1	1	20
	Jacobs, Julian	9	1-3	0-1	0-0	2	1	3	3	2	0	1	1	0	20
14	Gavrilovic, Strahini		2-10	0-0	9-10	6	4	10	4	13	1	0	0	2	21
24			0-4	0-0	0-1	2	0	2	0	0	0	1	0	1	10
24	Team		0=4	0-0	0-1	8	2	10	0	0	0	1	0	- 1	10
	Totals	-	18-66	7-22	18-27	29	22	51	1.4	61	11	13	5	7	200
	100813		10-00	1-22	10-27	25	22	21	14	01	**	10	5	~1	20
3F(F	5 % 1st Half: 3-10 30.0%	2nd	I half: 8- I half: 4- I half: 11		% Gan	ne: 1 ne: 1 ne: 1	7-22	31	.8%						ebour 5
			Total	3-Ptr		Reb	oun	ds							
	Player			FG-FGA	FT-FTA				DE	тр	۵	то	BIL	SH	Mi
05	Jack, Donovon	f	4-8	0-2	0-0	3	5	8	3	8	0	2	2	1	2
10	Taylor, Brandon	f	2-8	1-6	0-2	0	2	2	4	5	2	4	1	Ó	26
43	Travis, Ross	f	3-8	0-1	0-2	1	5	6	0	6	0	2	1	0	2
43	Newbill, D.J.		8-17	2-4	4-4	2	2	4	4	22	4	2	0	1	30
33	Garner, Shep	9	4-7	4-6	1-2	0	1	1	1	13	2	1	0	ó	3
33	Banks, Payton	9	0-2	0-2	0-0	0	0	0	1	13	0	0	0	0	
00	Johnson, John		0-2	0-2	0-0	1	1	2	1	0	0	2	0	1	19
	Thorpe, Geno		3-7	0-1	0-0	3	1	4	2	6	2	1	0	0	21
32	Dickerson, Jordan		1-1	0-0	1-2	0	1	1	3	3	0	1	0	0	1
32 44	Moore, Julian		0-0	0-0	0-0	0	0	0	0	0	0	0	1	0	1
44	Team		0-0	0-0	0-0	4	5	9	0	0	0	0	1	9	
	Totals	-	25-59	7-22	6-10	14	23	37	19	63	10	15	5	3	200
	Totals		25-59	7-22	6-10	14	23	3/1	19	031	10	12	э	اد	200
3F0 F Offi Tec	5 % 1st Half: 5-13 38.5% T % 1st Half: 0-0 0.0% cials: Ted Valentine, John Hamp hnical fouls: USC-None. Penn Si	2nd 2nd	l half: 2 l half: 6- n, Mark W		% Gan	ne: 2 ne: 3 ne: 6	7-22	31	.4% .8% .0%						ebour 2
Atte	endance: 1220														
Sce	ore by periods 1s	t I	2nd Te	otal					In	of	¥	2nd	E2	12	
US				51			Point	s	Paint	T/1	o c	hanc	e Bre	ak	Bend
	in State 3			3			USC		20	11		23 10	1		15 9
• CI		• 1					rsU		28	14	•	10		+	9
	FG - USC 2nd-00:25. PSU 2nd-01:											5 time			

Charleston, S.C. (AP) - If Penn State wanted to close the Charleston Classic with a victory, coach Pat Chambers knew D.J. Newbill would have to make the biggest plays.

Newbill came through with 16 of his 22 points in the second half in the Nittany Lions' 63-61 win over Southern Cal in Sunday's fifth place game. He finished the three games with 83 points to set the tournament scoring mark, surpassing the 78 scored by St. Joseph's Carl Jones in 2011.

Penn State opened 4-1 for the third time in Chambers' four seasons.

After the Trojans (2-3) built a 49-43 lead with just under 10 minutes left, Newbill scored 10 of Penn State's next 13 points in their go-ahead run. His second 3-pointer put the Nittany Lions ahead to stay at 56-54.

Southern Cal was still within 62-60 on Jordan McLaughlin's foul shot with 1.3 seconds left. But Shep Garner made a foul shot with 0.7 seconds left to provide the final point.

POSTGAME NOTES

- The two wins at the 2014 Charleston Classic mark the first time Penn State has won at least two games at a neutral site tournament since the 2000 ECAC Holiday Classic at Madison Square Garden. The Nittany Lions knocked off Princeton, 65-52, Dec. 26 and Hofstra, 74-71, Dec. 27 before going on to the NCAA Sweet 16 that season.
- The Nittany Lions limited the Trojans to 27.3 percent from the field marking the second time this season Penn State has held a team to less than 30 percent from the field.
- PSU matched a season-high mark with seven team 3-pointers, marking the second-consecutive game the Nittany Lions have reached the mark.
- The Nittany Lions did not attempt a free-throw until the 7:57 mark of the second half. USC had a 22-0 advantage in free-throw attempts to that point and finished with a 27-10 margin.
- With 83 points across all three games of the Charleston Classic, D.J. Newbill now holds the scoring record for the most points in tournament history. The previous record was held by Saint Joseph's Carl Jones (2011) with 78 points.
- Newbill averaged 27.7 points, 6.0 rebounds, 2.3 assists and 2.3 steals over the last three games, while shooting 50 percent from 3-point range, 47 percent from the field and 85 percent from the free-throw line.
- Shep Garner registered 12 points in the first half, shooting 4-5 from both the field and 3-point range. He concluded the night ranked second on the team in scoring with 13 points.

Game 6: Penn State 78, Akron 72

Nov. 25, 2014 @ Bryce Jordan Center, University Park, Pa.

Ak	ron 72 • 3-2														
			Total	3-Ptr		Rel	ooun	ds							
	Player		FG-FGA	FG-FGA	FT-FTA	Off	Def	Tot	PF	TP	Α	то	Blk	Stl	Min
02	CHEATHAM, Jr., Kwan	f	4-9	1-3	0-0	0	3	3	3	9	0	2	2	0	27
21	McADAMS, Reggie	f	3-7	3-6	0-0	0	1	1	2	9	0	0	2	0	19
34	FORSYTHE, Pat	c	4-9	0-0	4-4	2	7	9	3	12	2	2	2	0	33
03	EVANS, Nyles	g	2-7	1-4	0-0	0	1	1	1	5	1	0	0	1	18
14	ROBOTHAM, Noah	g	6-15	2-5	4-4	1	0	1	3	18	1	1	0	0	35
04	IBITAYO, Deji		4-7	1-2	8-9	2	4	6	3	17	0	1	0	1	22
05	GLADDEN, B.J.		0-2	0-0	0-0	2	1	3	2	0	0	0	0	1	7
15	KRETZER, Jake		0-2	0-2	0-0	1	3	4	3	0	3	1	0	2	25
23	JOHNSON, Isaiah		1-3	0-0	0-0	0	0	0	1	2	0	1	0	0	7
55	JACKSON, Antino		0-1	0-1	0-0	0	1	1	0	0	0	1	0	0	7
	Team					3	1	4				1			
	Totals		24-62	8-23	16-17	11	22	33	21	72	7	10	6	5	200
3FG	% 1st Half: 17-29 58.6% % 1st Half: 5-12 41.7%	2nd	half: 3	33 21.2	% Gan	ne: 2 ne: -	8-23	34	.8%						Deadba
FT	% 1st Half: 6-7 85.7%	2nd	i half: 10	-10 100	0.0 Gan	ne: 1	6-17	94	.1%						1,1
_															
Per	nn State 78 • 5-1														
			Total	3-Ptr			ooun								
\$\$	Player			FG-FGA						TP	Α		Blk		
05	Jack, Donovon	f	1-1	0-0	2-2	0	1	1	3	4	0	0	1	1	12
10	Taylor, Brandon	f	5-13	4-11	0-0	2	5	7	2	14	3	2	3	0	32
43	Travis, Ross	f	3-7	0-0	0-0	3	6	9	1	6	1	1	1	0	33
02	Newbill, D.J.	9	8-12	1-3	12-15	0	5	5	3	29	5	3	0	1	39
33	Garner, Shep	9	2-11	1-4	0-0	2	1	3	1	5		3	0	2	23
	Johnson, John		3-5	0-0	2-4	0		2		8	0	0	0	0	22
13	Thorpe, Geno		3-3	1-1	3-5	0	2	2	2	10	1	2	0	0	21
			1-4	0-0	0-0	2	4		3	2	0	0	4	0	16
44	Moore, Julian		0-1	0-0	0-0	2	1	1	0	0	0	1	0	0	2
	Team		26-57	7-19	19-26	12	27	39	15	78	13	12	9	4	200
	lotais		20-57	/ /-19	19-26	112	27	39	15	78	13	12	9	4	200
	% 1st Half: 12-35 34.3%		i half: 14			ne: 2									Deadba
	% 1st Half: 4-11 36.4%			-8 37.5		ne:			.8%					F	teboun 3
FI	% 1st Half: 4-5 80.0%	200	i half: 15	-21 /1.4	5% Gan	ne: 1	9-26	13	.1%						2
Offic	ials: Brian Dorsey, Chris Bear	ver.	Glenn Ma	vbora											
	inical fouls: Akron-JOHNSON,	Isai	ah. Penn	State-Tho	rpe, Geno	٥.									
Atter	ndance: 6703														
	re by periods	let	2nd Te	otal					In	of	÷	2nd	E.	tze	
Sco				72			Point	he i	Paint	T/0		Chanc		nak	Bench
		45 I													
Akro	on 4	45 32					AKRO	DN	22	14		11		5	19
Akro	on 4	45 32		78			AKR0 PSU	ON	22 30			11 6			19 20
Akro Peni	on 4	32 d-00:	46 7	78				DN	30	14		6	1	5	

UNIVERSITY PARK, Pa. (AP) -- Patrick Chambers made it clear to his Penn State players that their first 20 minutes of play against Akron Tuesday night were not acceptable.

His players made it clear in the second half that they heard him. D.J. Newbill scored 29 points, Penn State outscored Akron by 19 points in the second half and the Nittany Lions defeated the Zips 78-72.

Brandon Taylor was 4 of 11 from 3-point range and added 14 for the Lions, who trailed 45-32 at the half. Geno Thorpe scored 10 points. Penn State (5-1) opened the second half by holding Akron (3-2) scoreless for 6:19 and built a 47-45 lead off a 15-0 run.

Deji Ibitayo scored 17 points and Noah Robotham 16 for the Zips, but Akron's second-half shooting woes opened the door for the Nittany Lions.

The Zips, who shot 58.6 percent from the field in the first half, went 6 of 29 in the second (21.2 percent). Penn State was 14 of 22 and shot 45.6 percent overall.

The Lions also got four blocked shots from Jordan Dickerson and three more from Taylor as Penn State increased its pressure on Akron around the rim.

POSTGAME NOTES

- Penn State trailed 45-32 at the half, but came out of the break scoring 16 unanswered points and took a 48-45 lead with 13:55 left in regulation.
- The game featured three ties and three lead changes with Penn State taking the lead for good with 8:56 to play (56-54).
- After allowing Akron to shoot 17-of-29 (58.6 percent) in the first half, the Nittany Lions held the Zips to 7-of-33 (21.2 percent) shooting in the second half.
- The Nittany Lions have battled back from deficits of 14 (Akron), 6 (Southern California) and 13 (Cornell) in its three-game winning streak.
- Penn State had a 46-27 advantage in the second half. The Lions are outscoring opponents 236-191 (+45) in the second frame through six games this season, opposed to being outscored 198-194 (-4) in the first period.
- Penn State improved to 5-2 all-time against Akron and 3-0 in games played at home.
- With a game-high 29 points, D.J. Newbill moved into 17th place on Penn State's career scoring list with 1,255 points.
- Newbill posted his fourth-consecutive 20-plus scoring outing and 24th of his career.
- Brandon Taylor had 14 pts, third double-figure scoring game of season.
- Four of Taylor's five field goals were from 3-point range.
- With nine rebounds, Travis moved into 13th place on Penn State's alltime rebounding list with 650 for his career.
- Dickerson posted a career-high tying six rebounds ... He also totaled a season-high four blocks, one off his career high.

Game 7: Penn State 88, Bucknell 80 Nov. 28, 2014 @ Sojka Pavilion (Lewisburg, Pa.)

Penn State 88 • 6-1

			Total	3-Ptr		0-1	oun								
											i .				
88	Player				FT-FTA				PF	TP			Blk		
05	Jack, Donovon	f	2-4	0-1	1-2	2	1	3	5	5	0	0	0	1	19
10	Taylor, Brandon	f	5-11	1-3	1-2	4	4	8	3	12	1	2	3	2	34
43	Travis, Ross	f	6-7	2-3	0-0	0	5	5	4	14	0	3	0	0	23
02	Newbill, D.J.	9	9-17	1-2	9-12	1	5	6	1	28	2	3	0	1	36
33	Garner, Shep	9	3-4	2-3	0-0	0	1	1	2	8	2	1	0	0	22
	Johnson, John		1-3	1-2	4-4	0	2	2	1	7	1	0	0	1	22
13	Thorpe, Geno		3-7	1-1	5-6	2	2	4	3	12	0	1	0	0	30
	Dickerson, Jordan		0-0	0-0	0-0	0	2	2	3	0	0	2	1	0	7
44	Moore, Julian		1-1	0-0	0-0	0	0	0	1	2	0	1	0	1	7
	Team					0	1	1							
	Totals		30-54	8-15	20-26	9	23	32	23	88	6	13	4	6	200
3FG FT	% 1st Half: 15-28 53.6 % 1st Half: 6-7 85.7 % 1st Half: 3-4 75.0 cknell 80 • 2-5	7% 2nd	i half: 15 i half: 2 i half: 17	-8 25.0	9% Gan	ne: 3 ne: 1 ne: 2	8-15	53	.6% .3% .9%						Deadba ebouni 2
			Total	3-Ptr		Ret	oun	ıds							
	Plaver		EG-EGA	EG-EGA	FT-FTA	Off	Def	Tot	PF	TP	A	то	Blk	Stil	Min
50	Hoffman, Dom	f	2-6	0-0	1-2	1	4	5	2	5	3	3	2	0	23
	Foulland, Nana	c	5-7	0-0	4-8	1	1	2	2	14	0	0	2	1	26
05	Azzinaro, John	a	6-11	4-7	2-2	Ô	2	2	3	18	2	2	õ	Ô	34
	Hass, Chris	9	5-11	3-4	1-1	0	1	1	4	14	2	2	0	2	29
32	Frazier, Rvan	9	2-2	1-1	4-4	0	0	0	4	9	2	3	0	0	17
10	MacLeay, D.J.	9	1-3	0-0	0-0	Ő	2	2	2	2	1	0	0	0	8
00	Brown, Stephen		0-0	0-0	0-0	0	0	0	2	0	0	0	0	0	3
02	Kaspar, Steven		0-2	0-0	0-1	1	0	1	1	0	2	1	0	1	14
12	Show, J.C.		3-5	2-4	2-2	ô	1	1	1	10	3	2	ő	ô	24
22	Starkey, Cory		1-4	0-0	4-4	2	6	8	3	6	1	1	0	0	16
44	Oberfeld, Ben		1-7	0-0	0-0	0	1	1	0	2	0	0	0	0	6
44	Team		1-2	0-0	0-0	2	1	3	U	2	J	J	J	J	0
_	Totals		26-52	10-16	18-24	7	19	26	24	80	16	14	4	4	200
3FG	% 1st Half: 12-25 48.0 % 1st Half: 5-8 62.5 % 1st Half: 4-7 57.1	5% 2nd	half: 14	-28 50.0 -8 62.5	% Gan	ne: 2 ne: 1 ne: 1	6-53	8 49 5 62	.1%	001	10	1.		1	Deadba eboun 3
Tech Atter 5th I	ials: Bill McCarthy, Jeff Ja nical fouls: Penn State-No Idance: 4257 argest crowd in Sojka Par re by periods	one. Bud	knell-Nor	inton ie.					In	0		2nd	F	ist	
	n State	39		38			Poin		Paint	Ť/	öα	hanc	e Bri	zak	Bench
	nell	33		30			PSU BUC		30 24	1		11		2	21
.ast .arge	G - PSU 2nd-01:25, BUCKN st lead - PSU by 12 1st-06: ed for 38:57, BUCKNELL led	18, BUCK	NELL None		. 00.38		DUC	MIL	Si	ore t	ied - :	1 tim		-	20

Lewisburg, Pa. (AP) - D.J. Newbill had 28 points and Penn State pulled away late for an 88-80 victory over Bucknell on Friday. The Nittany Lions (6-1) never trailed but never led by more than 12.

Bucknell (2-5) tied the game once, at 66-all, with 6:19 to play. Penn State answered with a 12-4 run and held steady from there with Newbill scoring six of the Nittany Lions' last 10 points to secure the win.

Ross Travis added 14 points, and Brandon Taylor and Geno Thorpe had 12 apiece. Penn State was 8 of 15 from 3-point range and 30 of 54 from the field.

The Bison used a 16-6 run to pull even late in the second half, but Chris Hass and John Azzinaro turned the ball over on consecutive possessions to halt the momentum.

Haas cut the deficit to 83-78 on a 3-poiner with 1:07 left and the Bison would get no closer. Penn State led 39-33 at halftime, and Newbill scored 21 of his 28 in the second half. Taylor's 3-pointer with 6:18 left in the first half gave Penn State its largest lead at 31-19. The Bison answered with nine straight points.

POSTGAME NOTES

- With the 88-80 win on the road at Bucknell, Penn State improves to 6-10n the year, marking the second consecutive year PSU has opened the year with a 6-1 mark under head coach Patrick Chambers.
- The Nittany Lions are 3-1 away from the Bryce Jordan Center and 1-0 after their first true road game. The team has won their first true away game in each of the last two seasons.
- The win also extends the current Nittany Lion winning streak to four straight, marking the third consecutive season PSU has put together a four-game winning streak.
- The Nittany Lions went 30-54 from the field for a season-high 56 percent mark in the win. Penn State also made 20 of 26 attempts from the free throw line for a season-high 77 percent from the charity stripe.
- In the first half alone, Penn State shot 86 percent from the 3-point line, nailing six three's, while also shooting 54 percent from the field in the opening half.
- Penn State made eight 3-pointers for a season-high mark during regulation games. Eight treys also marks the fourth-consecutive game the Nittany Lions have netted at least seven 3's. Penn State finished the night 8-15 (53%) from 3-point range marking the first time PSU has shot 50 percent from three since 2/27/13 against Michigan (10-20, 50%).
- Ross Travis set a season-high in scoring with 14 points, finishing the evening 6-7 from the field. He reached the mark early in the first half with 12 points, shooting 5-5 from the field and 2-2 from three-point range heading into the intermission.
- DJ. Newbill had a game-high 28 points for his fifth-consecutive 20-plus scoring outing and 25th of his career.
- With 1,283 career points, Newbill moves up to No. 16 on the Penn State all-time scoring list, passing Dan Earl (1993-99). He needs just five more points to match Calvin Booth (1995-1999) for No. 15th all-time.

BOX SCORES

Game 8: Penn State 61, Virginia Tech 58

Dec. 3, 2014 @ Bryce Jordan Center (University Park, Pa.)

$ \begin{array}{c c c c c c c c c c c c c c c c c c c $			Total	3-Ptr		Ret	boun	ds							
$\begin{array}{c c c c c c c c c c c c c c c c c c c $	a a	Player	FG-FGA	FG-FGA	FT-FTA	Off	Def	Tot	PF	TP	Α	то	Blk	Stl	Min
$\begin{array}{c c c c c c c c c c c c c c c c c c c $	00	Shane Henry f	2-5	0-0	0-0	1								1	8
	13	Ahmed Hill f	2-8	1-3	1-2	1				6		2	0	0	34
$ \begin{array}{c c c c c c c c c c c c c c c c c c c $	01	Malik Muller g	0-5	0-1	0-0	0		2				0			16
20 Joey van Zegeren 9-14 0-0 0-7 4 6 10 5 18 0 2 0 10 0 <td< td=""><td>10</td><td>Justin Bibbs g</td><td>5-12</td><td>3-5</td><td>3-5</td><td>1</td><td>4</td><td>5</td><td></td><td></td><td>1</td><td>0</td><td>0</td><td></td><td>37</td></td<>	10	Justin Bibbs g	5-12	3-5	3-5	1	4	5			1	0	0		37
$\begin{array}{c c c c c c c c c c c c c c c c c c c $	11								2						28
$\begin{array}{c c c c c c c c c c c c c c c c c c c $	02	Joey van Zegeren	9-14	0-0	0-7	4	6	10		18	0	2	0		22
$\begin{array}{c c c c c c c c c c c c c c c c c c c $	03														30
$\begin{array}{c c c c c c c c c c c c c c c c c c c $	21														8
Total 25-60 3 1 4 5 0	23														15
$ \begin{array}{c c c c c c c c c c c c c c c c c c c $	25	Will Johnston	0-0	0-0	0-0				1	0	0	0	0	0	2
FC % Link Hart (1.235 721 % 1235 721 % 1236 72		Team				3	1	4							
$ \begin{array}{c c c c c c c c c c c c c c c c c c c $		Totals	25-65	4-14	4-14	12	26	38	25	58	11	8	1	8	200
$ \begin{array}{cccccccccccccccccccccccccccccccccccc$	FG	% 1st Half: 13-35 37.1% 2nd	i half: 12	2-30 40.0	1% Gan	ne: Z	25-65	38	.5%					1	Deadb
$\begin{array}{c c c c c c c c c c c c c c c c c c c $	3FG	% 1st Half: 1-7 14.3% 2nd	i half: 3	8-7 42.9	9% Gan	ne:	4-14	28						R	ebour
Total 3-Priv Rebounds uo Taylor, Brandon + 2-7 1-3 2-3 1 6 7 3 7 0 2.8 1 10 Taylor, Brandon + 2-7 1-3 2-3 1 6 7 3 7 0 2.8 1 0 7 0 2 2.1 0 2 2.6 1 2 2 1 0 0 0 2 0 2 0 1 0 0 2 2 0 1 0 1 1 1 0 0 2 2 0 1 0 1	FT	% 1st Half: 0-8 0.0% 2nd	i half: 4	I-6 66.7	™ Gan	ne:	4-14	28	.6%						5,2
$ \begin{array}{c c c c c c c c c c c c c c c c c c c $	Bai	nn State 61 e 7-1													
$\begin{array}{c c c c c c c c c c c c c c c c c c c $		In State 01 • 7-1	Tetal	2.04-		0-1		-							
$ \begin{array}{c c c c c c c c c c c c c c c c c c c $		21			les en l					mal		-		I	
$\begin{array}{c c c c c c c c c c c c c c c c c c c $	_														Min
$ \begin{array}{c c c c c c c c c c c c c c c c c c c $															25
Day Newbili, D.3. e 6-14 1-4 5-9 1 3 4 1 18 1 2 0 1 30 Garrer, S, Payton 0-2 0-2 0-1 0 0 0 0 1 1 0 0 0 0 1 0 0 0 1 1 1 1 1 1 1 1 1 1 1 1 0 1 0 0 0 <t< td=""><td></td><td></td><td></td><td></td><td></td><td></td><td></td><td></td><td></td><td></td><td></td><td></td><td></td><td></td><td>27</td></t<>															27
$\begin{array}{c ccccccccccccccccccccccccccccccccccc$															16
De Banks, Partion 0-2 0-2 0-1 1 4 5 1 0															25
$ \begin{array}{c c c c c c c c c c c c c c c c c c c $															12
bit bi															23
$\begin{array}{c c c c c c c c c c c c c c c c c c c $															16
des Monoré, Julian 0-0 0-0 0-0 0-1 1 0 0 0 0 1 0 0 0 0 1 0 0 0 0 1 0 0 0 1 0 0 0 0 1 0 0 0 0 0 0 1 0 1 0 0 0 1 0 0 0 1 0 0 0 1 0 <td></td> <td>16</td>															16
Team 0 1 0 0 1 0 0 0 1 1 0 0 1 1 0 0 0 0 0 1 1 1 0 1															2
Totals 20-54 1-24 17-20 14 33 47 18 61 4 17 4 4 17 6 14 147 4 17 6 11 11 21 21 11 23 27 14 13 27 14 11 23 27 14 11 27 23 14 21 21 21 23 26 34 14 21 21 21 23 26 34 14 27 34 14 21 21 21 23 26 36 Game: 1-23 57.66 36 36 36 36 36 37 36 36 36 36 36 36 36 36 36 36 36 36 36 36 36 37 36 36 36 36 36 36 36 36 36 36 36 36 36 36 36 <td>44</td> <td></td> <td>0-0</td> <td>0-0</td> <td>0-0</td> <td></td> <td></td> <td></td> <td>0</td> <td>0</td> <td>0</td> <td>0</td> <td>1</td> <td>0</td> <td>2</td>	44		0-0	0-0	0-0				0	0	0	0	1	0	2
Ef % Lin Huft 9-75 36.0% Zerk Series 25.4 27.0% Kenne: 2.40 Series 24.3% Kenne: 2.40 Series Anne: 2.40 Series			20.54	4.24	17.00				10		-				200
3/26 % List Hair: 5-12 25 (W, Zinh Jahr: 1-12 25 (W, Zinh Jahr: 1-14 24 (W, Zinh Jahr: 1-14 24 (W, Zinh Jahr: 1-14 24 (W, Zinh Jahr: 1-14 25 (W, Zinh Jahr: 1-14 25 (W, Zinh Jahr: 1-14 25 (W, Zinh Jahr: 1-14 26 (W, Zinh Jahr: 1-14 27 (W, Zinh Jahr: 1-14<		Iotais	20-54	4-24	11/-30	14	33	47	18	011	4	1/	4	4	200
Iff % List Hair: 9-13 69.2% and hair: 8-17 47.1% Game: 17-30 56.7% Winke: D.J. Centerson, PRO bioolit, Livry Oximital Technical folds: Winginal Tech-Hone. Perm State-None. Im orf 51.6% Store bry peeriods 1am brd total 1m orf total Store bry peeriods 1am brd total total total total Winimal Tech 227 31 58. Points Point Point T/O Chance Brask B Penn State 30 31 61. Points 15 9 8 6 0									.0%						Deadb
Officials: D.J. Carstensen, Pat Driscoll, Larry Scirotto Certhical diolds: Virginal Tech-None. Mitcials: D.J. Carstensen, Pat Driscoll, Larry Scirotto Score by periods 1st 2nd Total Technical (Score by periods) Normain Technical (Score by periods) Penn State 30 31 State 90 Point 15 Patt 15 Provide 15 Patt 15 Provide 15 Provide 16	3FG													R	ebour 5
Income Off Tech-None. Scree by periods 1a 2nd 67bal Vinitalia Tech 15 58 Points Periods 13 58 Vinitalia Vinitalia Tech 27 31 58 Vinitalia Tech 30 31 61		% 1st Half: 9-13 69.2% 2nd	i naif: 8	-1/ 47.1	.% Gan	ne: 1	1/-30	56	. /%						5
Income Off Tech-None. Scree by periods 1a 2nd 67bal Vinitalia Tech 15 58 Points Periods 13 58 Vinitalia Vinitalia Tech 27 31 58 Vinitalia Tech 30 31 61	FT	ials: D.J. Carstensen. Pat Driscoll	, Larry Sc	irotto											
Score by periods 1st Znd Total In Off 2nd Fast Viriginis Tech 27 31 58 Vir Point Point 70 Chance Brask 8 Penn State 30 31 61 PSU 30 8 16 0			enn State	-None.											
Virginia Tech 27 31 58 Points Paint T/O Chance Break B Penn State 30 31 61 VT 40 15 9 PSU 30 8 16 0 9 16 0	Offic Tech	nical fouls: Virginia Tech-None. P													
Virginia Tech 27 31 58 Points Paint T/O Chance Break B Penn State 30 31 61 VT 40 15 9 PSU 30 8 16 0 9 16 0	Offic Tech	nical fouls: Virginia Tech-None. P										204	E		
Penn State 30 31 61 VT 40 15 15 9 PSU 30 8 16 0	Offic Tech Atter	nical fouls: Virginia Tech-None. P ndance: 7326	2nd Te	otal					In						
<u></u> P30 30 8 18 0	Offic Tech Atter Sco	nical fouls: Virginia Tech-None. P ndance: 7326 re by periods 1st						ts	Paint	T/I	o c	Thanc		eak	Bench
	Dffic Tech Atter Sco Virg	nical fouls: Virginia Tech-None. P ndance: 7326 re by periods 1st inia Tech 27	31	58			VT	ts	Paint 40	T/0 15	5	hand 15	÷.,	eak 9	30
Last FG - VT 2nd-00:05, PSU 2nd-00:18. Score tied - 3 times. Largest lead - VT by 8 2nd-11:39. PSU by 9 2nd-04:11. Lead changed - 3 times.	Dffic Tech Atter Sco Virg	nical fouls: Virginia Tech-None. P ndance: 7326 re by periods 1st inia Tech 27	31	58			VT	ts	Paint 40	T/0 15	5	hand 15	÷.,	eak 9	

UNIVERSITY PARK, Pa. (AP) - Patrick Chambers was eager to point out that Penn State's defense played a huge role in the Nittany Lions' 61-58 ACC-Big Ten Challenge victory over Virginia Tech Wednesday night. D.J. Newbill scored 18 points and Shep Garner added 13 for Penn State (7-1), but the Lions crafted a 47-38 edge in rebounding. They were led by 10 from Ross Travis, eight from Jordan Dickerson and seven each from Brandon Taylor and Donovon Jack.

Penn State limited the Hokies (4-3) to 38.5 percent shooting from the field and 28.6 from 3-point range during the back-and-forth game in which a 16-2 second-half run turned momentum in Penn State's favor. It was the fourth one-possession game Penn State has played this season.

Joey van Zegeren scored 18 points for the Hokies and Justin Bibbs added 16. But Tech hit only 4 of 14 free throws and 4 of 14 3-pointers. The Hokies (4-3) led by as many as eight points early in the second half but Penn State's Newbill scored 13 second-half points after a 1-of-5 first-half shooting performance.

POSTGAME NOTES

- The Penn State victory extends the Nittany Lions winning streak to five in a row, putting PSU out to its best start (7-1) under head coach Patrick Chambers and for the program since the 2008-09 campaign.
- Eight different Nittany Lions contributed at least two points in the win, led by D.J. Newbill and Shep Garner, who each recorded double figure scoring.
- Powered by a 16-2 run in the second half, Penn State came from behind by as many eight, marking the fourth time this season the Nittany Lions have come back from down by more than six to win (14 vs. Akron, 6 vs. USC and 13 vs. Cornell).
- Penn State trailed by as many as seven in the first half (17-10, 10:38), before closing out the opening frame with nine unanswered points to enter the intermission with a three-point lead, 30-27.
- Penn State out-rebounded Virginia Tech 47-38, posting a season-high mark on the boards and the most since Dec. 7, 2013 vs. Marshall.
- Penn State wore its throwback uniform for the second time this season, improving to 2-0. The pink and black jerseys honor the original schools colors of the University, which were established in 1887.
- Penn State moves to 6-8 in its 14th Challenge appearance, winning its first since 2011.
- With 1,301 career points, Newbill moves into the No. 15 spot on the Penn State all-time scoring list. He needs nine more points to match John Amaechi (1,310; 1993-95) for No. 14 and for the record among players to spend just three years of action at Penn State.