W 🛛 WISCONSIN BASKETBALL

S

GAME

23 NCAA Tournaments • 4 Final Fours (1941, 2000, 2014, 2015) • 18 Big Ten Championships • 21 Consensus All-Americans

2018-19 SCHEDULE

Date	Opponent	Time
NOV. 6	COPPIN STATE	W, 85-63
Nov. 13	at Xavier (Gavitt Games)	W, 77-68
NOV. 17	HOUSTON BAPTIST	W, 96-59
Battle 4 A	tlantis - Paradise Island, Bahan	nas
Nov. 21	vs. Stanford	W, 62-46
Nov. 22	vs. Oklahoma	W, 78-58
Nov. 23	vs. Virginia [4]	L, 46-53
NOV. 27	NC STATE (B1G/ACC Challenge)	W, 79-75
Nov. 30	at Iowa [14]	W, 72-66
DEC. 3	RUTGERS	W, 69-64
Dec. 8	at Marquette	L, 69-74
DEC. 13	SAVANNAH STATE	W, 101-60
DEC. 22	GRAMBLING STATE	W, 84-53
Dec. 29	at Western Kentucky	L, 76-83
JAN. 3	MINNESOTA	L, 52-59
Jan. 6	at Penn State	6:30 pm
JAN. 11	PURDUE	8 pm
Jan. 14	at Maryland	7:30 pm
JAN. 19	MICHIGAN [2]	11 am
Jan. 23	at Illinois	8 pm
JAN. 26	NORTHWESTERN	1:15 pm
Jan. 29	at Nebraska [25]	7 pm
FEB. 1	MARYLAND	8 pm
Feb. 6	at Minnesota	8 pm
Feb. 9	at Michigan [2]	11 am
FEB. 12	MICHIGAN STATE [8]	6 pm
FEB. 18	ILLINOIS	7 pm
Feb. 23	at Northwestern	7:30 pm
Feb. 26	at Indiana [23]	8 pm
MAR. 2	PENN STATE	Noon
MAR. 7	IOWA [24]	6 pm
Mar. 10	at Ohio State [13]	3:30 pm

Big Ten Tournament - Chicago, Ill.

Mar. 13-17 at Big Ten Tournament

NCAA Tournament

Mar. 19-20	Round 1
Mar. 21-24	Rounds 2-3
Mar. 28-31	Sweet 16/Elite 8
April 6-8	Final Four (Minneapolis, Minn.)

Home games in ALL CAPS | All times listed as CT

FOLLOW THE BADGERS

- WEBSITE: UWBadgers.com
- **TWITTER:** @BadgerMBB
- FACEBOOK: /WisconsinMensBasketball
- INSTAGRAM: BadgerMBB
- YOUTUBE: WisconsinBadgers

#22 WISCONSIN (10-4, 2-1) AT PENN STATE (7-7, 0-3)

JAN. 6, 2019 • 6:30 PM (CT) • UNIVERSITY PARK, PA. • BRYCE JORDAN CENTER (17,287)

WISCONSIN BADGERS Rankings (AP/Coaches) 22/23 Head Coach: Greg Gard Record at WIS: 67-40 (4th) Overall: 67-40 (4th)

PENN STATE NITTANY LIONS Rankings (AP/Coaches) --/--Head Coach: Patrick Chambers Record at PSU: 120-129 (8th) Overall: 162-157 (10th)

(Dave O'Brien & Robbie Hummel)
Radio Badger Radio Network (Matt Lepay & Mike Lucas)
All-Time SeriesUW leads, 36-10 All-Time in Univ. ParkUW leads, 16-7 Last MeetingUW won, 64-63, in University Park, Pa. (12/4/17) Active StreakUW won last 10

TVBig Ten Network

UW HEADS TO PSU

- The Badgers look to get back on track and win their 4th straight Big Ten road game when they travel to Penn State on Sunday. Wisconsin has won 10 in a row over PSU, including 6 consecutive in University Park, Pa.
- Up next, UW hosts Purdue on Jan. 11 at the Kohl Center for the two schools' only regular-season meeting.

KEY NOTES TO CONSIDER

- Wisconsin is currently No. 21 in the NCAA's NET rankings and is 1 of just 3 teams with 4 Quadrant 1 wins this season (also Duke and Michigan). The Badgers are 3-2 against teams currently ranked in the AP Top 25 (more on Page 3)
- The Badgers are ranked 18th in defensive efficiency according to KenPom.com. UW is allowing 62.9 ppg and ranks 3rd in the NCAA with just 9.3 turnovers per game.
- Wisconsin has already amassed 4 wins away from home this season, matching its total road/neutral wins last season. Senior Ethan Happ is averaging 21.5 ppg and 11.7 rpg away from home this season.



All-American Ethan Happ has earned 4 Big Ten Player of the Week honors this season and is the nation's only player averaging at least 17.0 ppg, 10.0 rpg and 4.0 apg.

- UW is looking for a 3-1 start to conference play for the 5th time in the last 7 seasons. The Badgers opened Big Ten play 3-1 or better in 2013, 2014, 2015 and 2017.
- In his fourth season as head coach, Greg Gard has led the Badgers to a mark of 67-40 (.626), the 3rd-highest win percentage in program history (min. 60 games).
- Preseason AP All-American Ethan Happ is playing like a *postseason* All-American. Ranking 2nd in the nation in double-doubles (10), Happ ranks among the Big Ten's top 4 in scoring (19.1 ppg), rebounds (10.5 rpg) and assists (4.7 apg). (*Page 4*)
- Happ recently became just the 7th player in Big Ten history, and first since Indiana's Alan Henderson in 1995, to accumulate 1,800 career points and 1,000 rebounds. (Page 10)
- Since 2001-02 when Bo Ryan and Greg Gard got to Madison, Wisconsin owns the best conference win pct and most wins among Big Ten teams, posting a mark of 205-92 (.690). The Badgers also have the most road wins over any B1G team over that span (101).
- Sophomore D'Mitrik Trice leads the Big Ten and ranks 10th in the nation in 3-point field goal percentage, shooting 48.8% (39-for-80) from long range. The guard entered the season with a career high of 16 points, but has already topped that 5 times this season.
- Wisconsin ranks 2nd in the Big Ten shooting 37.8% from 3-point range. That figure is up from 33.5% a year ago. Defensively, UW is allowing opponents to shoot just 31.3% from long range and hit a mere 6.4 3FGs per game.

WISCONSIN'S POTENTIAL STARTERS

No.	Name	Pos.	Yr.	Pts.	Reb.	Ast.	Notes
0	D'Mitrik Trice	G	So.	14.9	3.6	2.8	.488 3FG% (39-80) leads the Big Ten
21	Khalil Iverson	F	Sr.	5.1	4.3	1.1	.511 FG%; Season-high 10p at W. Kentucky
22	Ethan Happ	F	Sr.	19.1	10.5	4.7	4x Big Ten POW; Avg. 1.3 bpg; 57.2% FG%
34	Brad Davison	G	So.	10.0	2.8	1.8	26 pts (3-6 3FGs) at W. Kentucky; 1.4 spg
35	Nate Reuvers	F	So.	7.5	2.7	1.0	.344 3FG% (11-32); 1.6 bpg (9b vs. Stanford)

ISCONSIN BASKETBALL



D'MITRIK TRICE G, So., 6-0, 187 Huber Heights, Ohio



CHARLES THOMAS F. Sr., 6-8, 250 Highland, Md.



BREVIN PRITZL

G, Jr., 6-3, 198

KHALIL IVERSON G. Sr., 6-5, 217 Delaware, Ohio

21



2 ALEEM FORD F, So., 6-8, 220 Lawrenceville, Ga.



22 ETHAN HAPP F, Sr., 6-10, 237 Milan, III.



WALT MCGRORY

KOBE KING 23 G. Fr., 6-4, 203 La Crosse, Wis.



CARTER HIGGINBOTTOM G, Fr., 6-0, 183 Chicago, III.



TREVOR ANDERSON G, So., 6-2, 201 Stevens Point, Wis.



13 TAI STRICKLAND G, Fr., 6-2, 172 TAI STRICKLAND Tampa, Fla.



32 JOE HEDSTHUM C, Fr., 7-0, 223 Hopkins, Minn.



TAYLOR CURRIE 3 F, Fr., 6-8, 226 Clarkston, Mich.



BRAD DAVISON 34 F, So., 6-3, 205 Maple Grove, Minn.

XA/T



35 NATE REUVERS F, So., 6-10, 215 Lakeville, Minn.



GREG GARD Head Coach 4th season at UW



JOE KRABBENHOFT Assistant Coach 3rd season at UW



HOWARD MOORE Assistant Coach 9th season at UW



DEAN OLIVER Assistant Coach 2nd season at UW

WIS	CONSIN ROSTER	POS	HT	WT	YR/ELIG	HOMETOWN (HIGH SCHOOL)	v
0	D'Mitrik Trice*	G	6-0	187	Jr./So.	Huber Heights, Ohio (Wayne/IMG Academy)	
1	Brevin Pritzl**	G	6-3	198	Sr./Jr.	De Pere, Wis. (HS)	
2	Aleem Ford*	F	6-8	220	Jr./So.	Lawrenceville, Ga. (Archer/IMG Academy)	
3	Walt McGrory*	G	6-3	200	So./So.	Minneapolis, Minn. (Edina)	
4	Carter Higginbottom	G	6-0	183	Fr./Fr.	Chicago, III. (St. Ignatius)	1
11	Micah Potter	F	6-9	240	Jr./Jr.	Mentor, Ohio (Monteverde Academy/Ohio State)	1
12	Trevor Anderson	G	6-2	201	Jr./So.	Stevens Point, Wis. (Area Senior High/Green Bay)	2
13	Tai Strickland	G	6-2	172	Fr./Fr.	Tampa, Fla. (St. Petersburg)	
15	Charles Thomas, IV***	F	6-8	250	Sr./Sr.	Highland, Md. (River Hill)	3
21	Khalil Iverson***	F	6-5	217	Sr./Sr.	Delaware, Ohio (Hayes)	
22	Ethan Happ***	F	6-10	237	Gr./Sr.	Milan, III. (Rockridge)	
23	Kobe King	G	6-4	203	So./Fr.	La Crosse, Wis. (Central)	
30	Owen Hamilton+	С	7-0	266	So./So.	Prescott, Wis. (HS/Northern Illinois)	
31	Michael Ballard*	G	6-4	197	Jr./So.	Oak Park, III. (Fenwick)	
32	Joe Hedstrom	С	7-0	223	Fr./Fr.	Hopkins, Minn. (HS)	
33	Taylor Currie	F	6-8	226	Fr./Fr.	Clarkston, Mich. (HS)	
34	Brad Davison*	G	6-3	206	So./So.	Maple Grove, Minn. (HS)	
35	Nate Reuvers*	F	6-11	240	So./So.	Lakeville, Minn. (North)	

WISCONSIN PRONUNCIATIONS 0 **Duh-MEE-trick Trice**

- Brevin PRITTS-ull
- 1 **UH-leem** Ford
- 2
- MY-ka 11
- 13 TY Strickland
- 23 CO-bee King
- 35 Nate REE-vers

Joe CRAB-en-hoft

* - letters earned | Gr. - Graduate Student | + - will redshirt in 2018-19

Head Coach: Greg Gard (4th); Assistant Coaches: Joe Krabbenhoft (3rd), Howard Moore (9th), Dean Oliver (2nd); Dir. of Basketball Ops: Marc VandeWettering; Strength & Conditioning: Erik Helland; Athletic Trainer: Henry Perez-Guerra; Video Coord.: A.J. Van Handel







OUICK FACTS

University of Wisconsin



Madison, WI 53711
Founded 1848
Enrollment
Nickname Badgers
School ColorsCardinal and White
AffiliationNCAA Division I
Conference Big Ten
Chancellor Rebecca Blank
Director of Athletics Barry Alvarez
Websitewww.UWBadgers.com
Twitter@BadgerMBB
Facebook/WisconsinMensBasketball

HEAD COACH - GREG GARD

Seasons 4th at UW/4th overall
Overall Record
Record at Wisconsin
Big Ten Record 33-24 (.579)
NCAA Tournament Record 4-2 (.667)

KOHL CENTER

Opened Jan. 17, 1998
Capacity
Student SectionGrateful Red
Record at Kohl Center 291-49 (.856)
Gard record at Kohl Center 40-12 (.769)

ALL-TIME RECORD

- 121st season of basketball
- Years: 1898 to present
- Overall record: 1,604-1,203 (.572)
- Big Ten record: 809-834 (.492)
- NCAA tournament record: 38-22 (.633)
- Big Ten tournament record: 24-18 (.571)

BIG TEN CHAMPIONSHIPS (18)

Titles: 1907, 1908, 1912, 1913, 1914, 1916, 1918, 1921, 1923, 1924, 1929, 1935, 1941, 1947, 2002, 2003, 2008, 2015

BIG TEN TOURN. TITLES (3)

Titles: 2004, 2008, 2015

NCAA TOURNAMENT HISTORY

Appearances (23): 1941, 1947, 1994, 1997,				
1999, 2000, 2001, 2002,				
2003, 2004, 2005, 2006,				
2007, 2008, 2009, 2010,				
2011, 2012, 2013, 2014,				
2015, 2016, 2017				
National Championship: 1941				
Final Four (4): 1941, 2000, 2014, 2015				
Elite Eight (6): 1941, 1947, 2000, 2005,				
2014, 2015				
Sweet 16 (11): 1941, 2000, 2003, 2005, 2008,				
2011, 2012, 2014, 2015, 2016,				
2017				

ONE OF THE BEST RESUMES IN COLLEGE BASKETBALL?

WISCONSIN MAKING 'NET' GAINS

- Wisconsin is ranked 21st in the Jan. 4 NCAA NET rankings (NCAA tournament selection committee metric that replaced RPI).
- Wisconsin has 4 Quadrant 1 wins, tied with Duke and Michigan for the most in the NCAA:

Wins - Team

3 - Indiana

3 - Kansas

3 - Marguette

Most NET Quadrant 1 Wins, NCAA

Wins - Team

- 4 Wisconsin
- 4 Duke
- 4 Michigan
- 3 Arizona State 3 - Mississippi State

(Quad 1: Home 1-30; Neutral 1-50; Away 1-75) *totals updated through Jan. 3

LAST TIME OUT

MINNESOTA 59, #22 WISCONSIN 52

Jan. 3, 2019 | Madison, Wis. | Kohl Center

- Wisconsin trimmed a 15-point halftime deficit to 2 in the second half, but could not climb all the way back in a 59-53 home loss Thursday to Minnesota. That marked UW's first home loss of the season and UM's second-ever win at the Kohl Center.
- UW struggled to just 14 points on 23.1% shooting (2-14 3FGs) in the first half, it's lowest scoring half since 1999.
- The Badgers would open the second half on a 12-2 run and later use a 9-0 run to pull within 49-47 with 2:05 remaining. However, Minnesota would score on its next 4 possessions to close out the win.
- UW shot 63.6% in the second half, but went just 7-for-17 at the FT line.
- Senior Ethan Happ tallied 17 points, 8 rebounds, 3 assists, 2 blocks and 2 steals.
- Sophomore Nate Reuvers contributed 12 points, 5 rebounds, 2 blocks and 2 steals in a team-high 32 minutes.

TRENDING IN THE RIGHT DIRECTION

Through 14 games, Wisconsin seems to have made significant statistical strides from a year ago:

	2017-18	2018-19
Points/game	66.8	74.7
Opp. Pts/game	66.0	62.9
FG Pct.	.448	.486
3FG Pct.	.335	.378
FG Pct. Def.	.459	.411
3FG Pct. Def.	.350	.313
TOs/game	10.7	9.3

TRACKING THE BADGERS

- UW's early-season success has them highly rated in a variety of rankings:
 - No. 17 in KPI
 - No. 19 in KenPom
 - No. 21 in NET Rankings
 - No. 22 (AP Top 25) / 23 (Coaches Poll)
 - No. 9 Strength of Schedule (ESPN)
- So far, the Badgers have faced 8 teams in the top 125 of the NET rankings games, going 5-3 in those contests:
 - #2 Virginia (neutral-site loss)
 - #11 NC State (home win)
 - #19 Oklahoma (neutral-site win)
 - #23 Marquette (road loss)
 - #34 Minnesota (home loss)
 - #49 Iowa (road win)
 - #78 Xavier (road win)
 - #125 Stanford (neutral-site win)

BIG TEN BEASTS

- Since 2001-02 when Bo Ryan and Greg Gard got to Madison, no team has been better than Wisconsin when it comes to Big Ten play. The Badgers have won 69.0% of their confer-
- ence games over that 18-year span. Best Big Ten Win Pct., Since 2001-02 (thru 12/31)

Team	Record	Pct.				
1. Wisconsin	205-92	.690				
2. Michigan State	203-94	.684				
3. Ohio State	191-105	.645				
4. Maryland	48-27	.640				
5. Purdue	169-128	.569				

- The Badgers have also been the Big Ten's most dominant team at home during conference play, going 125-24 (.839) since 2001-02.
- Since 2002, UW has won 7 Big Ten championships (4 regular season and 3 tournament). Only OSU (10; 5 regular season, 5 tourn.) has won more titles during that era. MSU has 6 and III has 5

SECOND-HALF SURGE

- Wisconsin is averaging 40.1 points in the second half of games this season, compared to 34.4 ppg in the first half.
- The Badgers are outscoring opponents 561-460 in the second half, for an average margin of 7.2 points per game.
- UW is shooting 50.1% from the field after intermission and averaging a mere 4.1 turnovers in the second half.
- Wisconsin has come back to win 3 games in which it has trailed in the 2nd half.

Opponent	Trailed	Time	Final
NC State	12 (29-41)	19:01	W, 79-75
at Iowa	8 (38-46)	12:56	W, 72-66
Rutgers	5 (26-31)	Half	W, 69-64

HEROIC HAPP

NATION'S MOST VERSATILE PLAYER

"Ethan Happ is a handful. He's one of the truly great players in college basketball. And I hope fans of Wisconsin appreciate him because guys like that don't come around very often." — Marquette head coach Steve Wojciechowski (Dec. 4, 2018)

HAPP'S 2018-19 HONOR ROLL

- Preseason AP First-Team All-American
- Preseason All-Big Ten
- Wooden Award Watch List
- Naismith Award Watch List
- Kareem Abdul-Jabbar Award Watch List
- Senior CLASS Award Nominee
- 4x Big Ten Player of the Week

KEN POM PLAYER OF THE YEAR

 Acclaimed statistician Ken Pomeroy's National Player of the Year rankings.

	PLAYER	RATING
1	Zion Williamson, Duke	1.768
2	RJ Barrett, Duke	1.759
3	Ethan Happ, Wisconsin	1.704
4	Jarrett Culver, Texas Tech	1.651
5	Dedric Lawson, Kansas	1,649
6	Carsen Edwards, Purdue	1.538
7	Grant Williams, Tennessee	1.478



TRIPLE-DOUBLE HAPP-ENING

• Ethan Happ authored the second triple-double in UW history with 10p, 11r, 12a vs. Coppin State. Josh Gasser is the only other Badger to record a triple-double (at Northwestern, 2011).

• It's the B1G's first triple-double since OSU's JaQuan Lyle in 2016.

 Happ's career-high 12 assists equaled the 3rd-highest total in school history and the most since Mike Kelley had 12 vs. Maryland in 2000.

• The NCAA's last player 6-10 or taller to record a triple-double with points, rebounds and assists was Northwestern's Evan Eschmeyer (27p, 14r, 10a vs. Indiana in 1999).

 Happ is the NCAA's first player to post at least 10p, 11r, 11a and 4b since Dwyane
 Wade in the 2003 Elite Eight vs. Kentucky (20p, 11r, 11a, 4b).



Senior **Ethan Happ** opened the season as just the 4th preseason AP All-American in UW history. However, early in the season, he's playing like a *postseason* All-American.

FG

WISCONSIN

 Averaging 19.1 points, 10.5 rebounds and 4.7 assists per game, Happ is the <u>nation's only player</u> averaging at least 17.0 ppg, 10.0 rpg and 4.0 apg.

In fact, over the last 20 years, LSU's First-Team All-American Ben Simmons (19.2 ppg, 11.8 rpg, 4.8 apg in 2015-16) is the NCAA's only player to reach those marks for an entire season.

- Happ ranks 3rd in the Big Ten in scoring, 2nd in rebounding, 4th in assists, 11th in blocks, 9th in FG Pct and 9th with a 1.7 assist-to-turnover ratio.
- Happ ranks 2nd in the NCAA with 10 double-doubles this season and has tallied at least 10+ points, 10+ rebounds and 5+ assists in 6 of 14 games. No other player in the country has more than 4 such games. Happ ranks 2nd in UW history with 41 double-doubles,

trailing only Joe Franklin (47 from 1966-68).

- In addition to his triple-double in the season-opener vs.
 Coppin State, Happ has topped 30 points twice this season:
 30 points at Xavier and 34 points at Marquette.
- Happ's career-high 34 points at MU came on 16-of-21 shooting, posting the nation's highest FG% for players attempting at least 20 FGAs this season.
- With 22p, 15r, 6a and 4b against Virginia, Happ became first major conference player to post those numbers since Georgetown's Michael Sweetney in 2003. Overall, the last player with those marks was Oakland's Keith Benson (2010).
- A four-time Big Ten Player of the Week winner this season, Happ was also named to the Battle 4 Atlantis All-Tournament team, averaging 17.3 ppg, 13.0 rpg, 3.7 apg and 2.0 bpg over the 3-game series.
- Happ is the 3rd Badger with multiple games of 30+ points since 1995, joining Devin Harris (3) and Nigel Hayes (3).

HAPP IN RARE AIR

Ethan Happ is putting together one of the greatest careers in Big Ten annals (more on page 10).

- With 1,022 career rebounds, Happ is just the 15th player in Big Ten history to grab 1,000 boards.
- Over the last 20 years, only 2 Big Ten players have totaled at least 1,500 points, 900 rebounds and 250 assists:

Player (School)	Pts	Rebs	Asts
Draymond Green (MSU)	1,517	1,095	425
Ethan Happ (WIS)	1,791	1,014	333

Happ needs 192 points to become 4th player in Big Ten history with 2,000 points, 1,000 rebounds -- joining Greg Kelser (MSU), Joe Barry Carroll (PUR) and Herb Williams (OSU).

HAPP'S STAT STUFFING



Has scored in double figures in 38 consecutive games, including 34 points at Marquette (12/8) and 30 points at Xavier (11/13) this season.



Ranks 2nd in the Big Ten and 12th in the NCAA in rebounding and ranks 2nd in the nation with 10 double-doubles. UW hasn't had a player average double-figure boards since Rashard Griffith in 1995.



Fourth in Big Ten in assists per game. Leads the nation in assists per game among players 6-foot-8 or taller.



Among players with at least 200 FGAs, Happ ranks 2nd in the NCAA in FG%.

HAPP'S GAME LOG

Date	Rank	Pts	Reb	Ast
11/6/18	Coppin State	10	11	12
11/13/18	at Xavier	30	13	5
11/17/18	HBU	15	12	6
11/6/18	vs Stanford	16	12	0
11/13/18	vs Oklahoma	14	12	5
11/17/18	vs Virginia	22	15	6
11/27/18	NC State	19	11	3
11/30/18	at lowa	13	7	5
12/3/18	Rutgers	20	4	3
12/8/18	at Marquette	34	11	4
12/13/18	Savannah St	18	11	6
12/22/18	Grambling St	19	8	5
12/29/18	at Western Ky	20	12	3
1/3/19	Minnesota	17	8	3

SITUATIONAL RECORDS

	2018-19	Gard Era
Ahead at the half	7-2	51-7
Behind at the half	2-2	14-31
Tied at the half	1-0	2-2
FG% of .450 or more	8-2	46-78
FG% less than .450	2-2	21-32
Better FG% than opp.	11-1	58-8
Worse FG% than opp.	0-2	10-31
Same FG% as opp.	0-0	0-1
Opp. FG% less than 45%	6-3	50-13
3FG% of 40% or more	4-0	32-6
3FG% less than 40%	6-4	35-34
Try more than 20 3FGs	6-3	32-21
Try 20 or fewer 3FGs	4-1	35-19
Make at least 70% FT	7-1	32-18
Try at least 20 FTs	4-1	34-10
Try fewer than 20 FTs	6-3	32-29
Out-rebound opponent	7-1	46-13
Tied or out-rebounded	3-3	21-27
Same or fewer TOs than op		52-24
More TOs than opp.	p. 10-2 0-2	15-16
Commit fewer than 12 TOs		45-20
Commit 12 or more TOs	0-2	22-19
Score fewer than 50 pts.	0-2	1-2
Score 50-59 pts.	0-1	3-17
Score 60-69 pts.	2-1	16-13
Score 70-79 pts.	4-1	28-6
Score 80-89 pts.	2-0	13-2
Score 90 or more pts.	2-0	6-0
Allow fewer than 50 pts.	1-0	10-1
Allow 50-59 pts.	3-2	20-5
Allow 60-69 pts.	5-2	27-13
Allow 70-79 pts.	1-1	8-11
Allow 80-89 pts.	0-1	2-9
Allow 90 or more pts.	0-1	0-1
Overtime	0-0	5-2
vs. A.P. top 25 opponents	1-1	11-18
vs. A.P. top 25 opponents		5-5
	6-1	40-12
Home games	2-2	15-19
Road games	2-2	13-19
Neutral site games	3-3	12-9
Day games		
Night games	7-1	47-27

GAMES DECIDED BY...

3 points or less	0-0	9-6
4-5 points	2-1	8-9
6-10 points	2-3	15-10
11-19 points	1-0	15-11
20 or more points	5-0	21-2

TELEVISED GAMES...

CBS	0-0	6-6
CBS Sports Network	0-1	0-1
FOX	0-1	0-2
FS1	1-0	5-5
ESPN	2-1	9-8
ESPN2	1-0	7-6
ESPNU	0-0	1-1
ESPN3	0-0	3-1
Big Ten Network	5-1	30-8
BTN Plus	1-0	1-0
TBS	0-0	0-2
TNT	0-0	2-0

ALL-TIME VS. PENN STATE

- Sunday's game against the Nittany Lions marks the 47th meeting between Wisconsin and Penn State with the Badgers owning a 36-10 advantage in the all-time series.
- UW and PSU will meet again later this season on March 2 in Madison.
- The Badgers have won the last 10 meetings with the Nittany Lions, including a 64-63 in University Park, Pa. in last season's only meeting. Wisconsin has won 23 of the last 25 against PSU overall dating back to 2004.
- UW is 16-7 all-time at Penn State and has won 6 straight in University Park, Pa. The Badgers' last loss at the Bryce Jordan Center came in a 56-52 setback in 2011.

The average margin of victory in UW's 6 straight wins at PSU is just 4.8 ppg with none of the games decided by more than 8 points.

The Badgers' 6 straight wins at PSU equals the second-longest road winning streak against a Big Ten opponent in school history.

UW's Longest Road Winning Streaks, Big Ten

	0 0	, 0
Wins	Opponent	Streak
7	at Northwestern	1982-89
6	at Penn State	2011-active
6	at Illinois	2011-active

The Badgers' 6 consecutive wins at PSU marks the longest active win streak in State College. Michigan and Michigan have the next-longest with 3 straight wins.

UW's 6-game win streak at PSU is the thirdlongest ever by a Big Ten team. Michigan State won 8 in a row from 1997-2007 and Ohio State won 7 straight from 2005-2013.

UW has won 23 straight games vs. PSU when scoring at least 60 points. The Badgers' last loss to PSU when scoring at least 60 was a 76-61 setback in 2000 under head coach Dick Bennett.

HISTORY VS. PENN STATE

- Overall: WIS leads, 36-10
- At PSU: WIS leads, 16-7

Gard vs. PSU: 3-0



Active Streak: UW won last 10

LAST 25 MEETINGS (UW leads 23-2)

Date	Rank	Result	Score	Location
2/25/04	22/	W	68-45	Madison
1/29/05	18/	W	76-50	Univ. Park
1/25/06	23/	W	72-43	Madison
2/11/06	/	W	82-62	Univ. Park
2/7/07	4/	W	71-58	Univ. Park
2/17/07	3/	W	75-49	Madison
1/15/08	17/	W	80-55	Univ. Park.
3/5/08	10/	W	77-41	Madison
1/3/09	/	W	65-61	Madison
2/8/09	/	W	54-44	Univ. Park.
1/3/10	23/	W	63-46	Univ. Park.
1/24/10	18/	W	79-71+	Madison
1/29/11	17/	L	52-56	Univ. Park
2/20/11	10/	W	76-66	Madison
3/11/11	13/	L	33-36*	Indianapolis
1/31/12	19/	W	52-46	Univ. Park
2/19/12	15/	W	65-55	Madison
1/3/13	/	W	60-51	Madison
3/10/13	22/	W	63-60	Univ. Park
3/2/14	14/	W	71-66	Univ. Park
12/31/14	4/	W	89-72	Madison
2/18/15	5/	W	55-47	Univ. Park
1/21/16	/	W	66-60	Univ. Park
1/24/17	/	W	82-55	Madison
12/4/17	/	W	64-63	Univ. Park

+ overtime * Big Ten Tournament

In 3 career meetings against Penn State, Ethan Happ has averaged 14.3 ppg, 9.7 rpg and 2.0 spg. In his 2016 trip to PSU, Happ tallied 20p and 11r, going 10-for-15 at the FT line.

LAST TIME VS. PENN STATE

UNIVERSITY PARK, PA. – In the most recent meeting with PSU, the Badgers held on late to claim a 64-63 win last season at the Bryce Jordan Center, their 6th-straight victory at Penn State.

The Badgers built a 17-point lead during the second half before holding off a furious Nittany Lion rally. D'Mitrik Trice went 4-for-4 at the FT line in the final 34 seconds, but PSU had a shot to win the game when Tony Carr missed a 3-point with 0:02 remaining.

Wisconsin 64 • 4-5, 1-1

- UW held PSU to a then-season-low 35.7% shooting and then-season-worst 2-for-14 on 3FGs. The Badgers meanwhile finished 44.2% from the field and 5-for-11 (45.5%) from deep.
- **Khalil Iverson** led UW with 16 points (14 in the first half) to go with 5 rebounds, 2 blocks and 2 steals. Those 16 points are 1 shy of his career-high.
- Wisconsin's bench out-scored PSU, 25-1, getting a then-career-high 11 points and 4 rebounds from freshman Nate Reuvers.
 Fellow freshman Kobe King also chipped in 8 points off the bench, going 2-2 from 3-point range.
- Ethan Happ finished with 9 points, 10 boards (5 offensive) and 3 assists.

		Total	3-Ptr			boun								
## Player		FG-FGA	FG-FGA	FT-FTA	Off	Def	Tot	PF	TP	A	TO	Blk	Stl	Min
02 Ford, Aleem	f	2-3	1-2	0-1	1	3	4	2	5	1	1	0	1	21
21 Iverson, Khalil	f	7-8	0-0	2-4	0	5	5	4	16	1	2	2	2	31
22 Happ, Ethan	f	3-12	0-0	3-4	5	5	10	5	9	3	2	1	1	28
oo Trice, D'Mitrik	9	2-9	0-2	5-6	0	0	0	3	9	3	2	0	0	34
34 Davison, Brad	9	0-4	0-2	0-0	0	2	2	5	0	2	2	0	2	28
01 Pritzl, Brevin		1-2	1-1	3-4	0	5	5	1	6	2	0	0	1	21
23 King, Kobe		3-4	2-2	0-0	2	1	3	1	8	1	0	1	0	24
35 Reuvers, Nate		5-10	1-2	0-0	0	4	4	2	11	0	0	0	1	13
Team					0	3	3				1			
Totals		23-52	5-11	13-19	8	28	36	23	64	13	10	4	8	200
FG % 1st Half: 11-24 45.8% 3FG % 1st Half: 1-4 25.0% FT % 1st Half: 8-12 66.7% Penn State 63 • 7-3, 1-1	2nc		-28 42.9 -7 57.1 -7 71.4	% Gar	ne:	23-52 5-11 13-19	45	.2% .5% .4%					R	eadball ebounds 3
1 cilit blate 00 - 7-0, 1-1		Total	3-Ptr		Del	houn	de.							
## Player				FT-FTA		Def		PF	TP	۵	то	DIL	Sti	Min
		1-7	0-3	2-2	2	4	6	2	4	3	2	0	0	29
 Stevens, Lamar Watkins, Mike 	f f	9-13	0-3	4-6	2	6	8	1	22	0	2	7	1	34
10 Carr. Tony		5-22	0-3	6-6	2	7	9	3	16	1	2	í	2	38
23 Reaves, Josh	9	2-5	1-3	2-2	1	2	3	4	7	5	0	4	2	35
33 Garner, Shep	9	3-7	1-3	6-7	1	1	2	4	13	1	2	0	2	33
33 Garner, Snep 04 Bostick, Nazeer	9	0-0	0-0	0-0	0	0	6	1	0	1	2	0	2	33
os Wheeler, Jamari		0-0	0-0	0-0	0	1	1	2	0	1	1	0	1	17
21 Harrar, John		0-0	0-0	0-0	0	ò		ő	0	0	0	0	0	2
44 Moore, Julian		0-1	0-0	1-2	2	0	2	0	1	0	0	1	0	5
Team		0-1	0-0	1-2	0	3	3	U	- 1	0	U		0	D
Totals	-	20-56	2-14	21-25	10	24	34	16	63	12	11	13	4	200
									03	12		13	0	200
3FG % 1st Half: 1-6 16.7%	2nd	i half: 11 i half: 1 i half: 15	-8 12.5	5% Gar	ne:	20-56 2-14 21-25	14	i.7% I.3% I.0%						ebounds 2
Officials: Terry Oglesby, Lamont S Technical fouls: Wisconsin-None. F Attendance: 6730														
			otal					In	0		2nd	Fa		
Wisconsin 3	11	33 6	54			Point	15	Paint 30	T/		hano 4	e Bre		Bench 25
Penn State 2	25	38 6	53			PSU		30	1		4	- 1		1
Last FG - WIS 2nd-02:38, PSU 2nd-00 Largest lead - WIS by 17 2nd-09:40, I WIS led for 28:24. PSU led for 09:23.	PSU	by 5 1st-1	1:51. d for 02:1:	3.					core t ad ch					

CHARTING THE BADGERS

CAREER GAMES PLAYED

Games	Starts	Cons. Starts
Ethan Happ119	119	119
Khalil Iverson 115	46	3
Charles Thomas 93	0	0
Brevin Pritzl71	21	0
D'Mitrik Trice61	26	14
Brad Davison 47	43	43
Aleem Ford44	20	0
Nate Reuvers 42	29	15
Trevor Anderson*28	20	0
Owen Hamilton** 27	0	0
Kobe King24	1	0
Walt McGrory 14	0	0
Tai Strickland 9	0	0
Michael Ballard 6	0	0

* 20 games & starts came at Green Bay ** 27 games came at Northern Illinois

DOUBLE-DIGIT POINTS

Career	'18-19 Cons.
Ethan Happ99 (63-36)) 14 (10-4) 38
Brad Davison 27 (14-13)) 5 (4-1) 0
D'Mitrik Trice23 (17-6)	12 (10-2) 0
Khalil Iverson 21 (14-7)	1 (0-1) 0
Brevin Pritzl 19 (13-6)	3 (3-0) 0
Nate Reuvers 10 (5-5)	6 (4-2) 1
Aleem Ford 7 (4-3)	1 (1-0) 0
Kobe King4 (3-1)	3 (3-0) 0
Charles Thomas 4 (3-1)	1 (1-0) 0
Tai Strickland 1 (1-0)	1 (1-0) 0

20-POINT SCORING GAMES

	Career	'18-19	Cons.
Ethan Happ	.27 (14-13)	5 (2-3)	0
D'Mitrik Trice	.4 (4-0)	4 (4-0)	0
Brad Davison	.4 (1-3)	2 (1-1)	0
Brevin Pritzl	.1 (1-0)	0	0

30-POINT SCORING GAMES

Caree	er '18-1	9 Cons.
Ethan Happ3 (2-2	l) 2 (1	-1) 0
Brad Davison 1 (0-1	1) 0	0

DOUBLE-DIGIT REBOUNDS

	Career	'18-19	Cons.
Ethan Happ	.47 (33-14)	10 (7-3)) 0
Khalil Iverson	.2 (2-0)	0	0

DOUBLE-DIGIT ASSISTS

	Career	'18-19	Cons.
Ethan Happ	1 (1-0)	1 (1-0)	0

DOUBLE-DOUBLES

Career	'18-19	Cons.
Ethan Happ41 (28-1	.3) 10 (7-3)	0

TRIPLE-DOUBLES

	Career	'18-19	Cons.
Ethan Happ	1 (1-0)	1 (1-0)	0

2018-19 LINEUP RECORD

Trice, Davison, Iverson, Reuvers, Happ...9-4 Trice, Davison, King, Reuvers, Happ....1-0

Record in those contests in parentheses

D'MITRIK THRICE

Sophomore **D'Mitrik Trice** missed the final 23 games of the 2017-18 season with a foot injury, but he's making up for lost time this season.

- Trice ranks 18th in the Big Ten averaging 14.9 ppg, an increase of 5.5 ppg from last year's injury-shortened average of 9.4 ppg.
- Trice leads the Big Ten and ranks 10th in the nation, shooting 48.8% from 3-point range, hitting 39-of-80. He is also 3rd in the conference averaging 2.8 triples per game.

Trice has had already some memorable performances from 3-point range this season. Trice went 5-5 from deep at Xavier, 7-8 vs. Oklahoma, 4-5 vs. NC State, 4-8 at Iowa and 4-7 vs. SSU.

TR-ICE IN HIS VEINS

D'Mitrik Trice leads the Big Ten shooting 48.8% (39-80) from 3-point range.

The UW single-season 3FG Pct. record is 49.0% (75-153) by Tracy Webster in 1991-92.

- For his career, Trice is shooting 42.2% from 3-point range, hitting 89-of-211. That mark would rank 5th on UW's all-time 3-point shooting ledger (list on page 10).
- Trice entered the season with a career high of 16 points against Oklahoma as a freshman in 2016-17. Through 14 games this season, he has already topped that figure 5 times.

Trice opened the season with 21 points against Coppin State and 22 points at Xavier. He then poured in 25 points against Oklahoma, scored 18 vs. NC State and tallied 20 at Iowa.

Trice has also authored 38 assists with just 20 turnovers on the year, good for a 1.9 assist-to-TO ratio. That figure would rank 9th in the Big Ten, but he falls a few assists shy of qualifying.

ADDITIONAL INDIVIDUAL NOTABLES

Sophomore Nate Reuvers has scored in double figures in 4 of the last 6 games, averaging 9.0 ppg over that stretch.

Reuvers ranks 5th in the Big Ten averaging 1.6 blocks per game. Reuvers tied the UW single-game record with 9 blocked shots against Stanford on Nov. 21.

Reuvers is shooting 34.4% from 3-point range, hitting 11-of-32 from beyond the arc. He is 1 of just 5 players 6-11 or taller to hit doubledigit 3-pointers this season.

Ethan Happ has started all 119 games of his collegiate career. He now trails only Josh Gasser (144), Alando Tucker (126) on UW's all-time starts list.

He is 12th in school annals with 3,476 career minutes played.

- Sophomore Brad Davison ranks 6th in the Big Ten averaging 1.4 steals per game.
- A total of 10 Badgers have scored in double figures in a game this season, including 5 off the bench.

DANGEROUS DAVISON

On the heels of one of the best freshman seasons in Wisconsin history, sophomore **Brad Davison** is starting to heat up in year number two.

- Over the last 4 games, Davison is averaging 15.3 ppg, scoring 24 against Savannah State and 26 at Western Kentucky.
- On the season, Davison is averaging 10.0 ppg. He averaged 12.1 ppg last season.
- Davison is 2nd on the Badgers, shooting 38.5% (20-52) from 3-point range. That's an improvement from his 35.5% (60-169) mark last season.
- Shooting 82.4% at the FT line (28-34), Davison would rank 7th in the Big Ten, but falls a couple FTAs short of qualifying. He is also 6th in the conference with 1.4 steals per game.
- A 2018 Big Ten All-Freshman Team member, Davison ranked among the top 5 Big Ten freshmen in scoring, assists, steals, 3FG%, FT% and minutes played last season.

Davison set the UW freshman record with 60 3FGs and his 398 points rank 4th all-time among Badger freshmen.

3-POINT SHOOTING

Among the biggest improvement for UW in 2018-19 has been its production from 3-point range.

The Badgers rank 2nd in the Big Ten and 28th in the NCAA shooting 37.8% from deep. Last season, UW tied for 11th in the Big Ten shooting 33.5% from 3-point range.

Wisconsin is on pace to have its best outside shooting percentage since hitting 39.1% during the 2004-05 season.

- UW is averaging 7.8 triples per game this season after connecting on 6.5 per game a year ago.
- Six different Badgers have hit double-digit triples on the season, including D'Mitrik Trice (39), Brad Davison (20), Brevin Pritzl (13), Nate Reuvers (11), Aleem Ford (10) and Kobe King (10).
- Trice leads the Big Ten and ranks 10th in the NCAA shooting 48.8% from deep and is averaging 2.8 triples per game (3rd in the Big Ten).

STINGY BADGERS

- Wisconsin ranks 28th in the NCAA allowing just 62.9 ppg. The Badgers have allowed just 3 opponents to crack 70 points this season.
- UW has made a habit of holding opponents far below their scoring average. Consider the following:

Opponent	Avg. Before	vs. UW	Diff.
Xavier	86.5	68	-18.5
Stanford	80.0	46	-34.0
Oklahoma	84.3	58	-26.3
NC State	90.8	75	-15.8
lowa	85.3	66	-19.3
Savannah St	79.5	60	-19.5
Minnesota	76.2	59	-17.2

- KenPom.com puts the UW defense 18th in the nation with a 92.2 adjusted defensive efficiency (points allowed per 100 possessions, adjusted).
- Opponents are shooting just 41.1% overall against UW and a mere 31.3% from 3-point range. Foes are making just 6.4 3FGs per game.
- The Badgers have had a better FG% than their opponents in 12 of 13 games and have allowed just 1 team to shoot over 48% in any game.



HOME ON THE ROAD

- Wisconsin is 1 of 20 major conference teams with at least 4 wins away from home this season. The Badgers are also 1 of 11 major conference teams with a pair of true road wins on the year. The Badgers won a total of 4 games away from home last season (3 road, 1 neutral).
- Dating back to last season, Wisconsin has won its last 3 Big Ten road games: at Northwestern, at Illinois and at No. 14 Iowa.
- Since 2013-14, Wisconsin is 66-38 (.635) away from home (road and neutral). That is the NCAA's 12th-best win percentage away from home over those 6 seasons.

Only Michigan State (71-36, .664) is better among Big Ten teams.

Since 2001-02, the Badgers have tallied 101 true road wins, the top mark of any Big Ten team. UW's .526 overall road winning percentage is also 2nd among Big Ten teams.

BEST ROAD RECORDS, BIG TEN Since 2001-02 (thru 1/3/19)

Overall	Road Wins		
Wisconsin	101	Mich. St	528 (93-83)
Michigan S	St93	Wisconsin.	526(101-91)
Ohio State	e	Ohio St	491 (86-89)
Illinois	71	Illinois	.403 (71-105)

The Badgers are 14-14 away from home in conference play under Greg Gard. UW's .500 road win pct. ranks 4th in the league.

Best B1G Road Records, Conf. Games (Since 2015-16)

			•	
	Team	Record	Pct.	
1.	Purdue	17-11	.607	
2.	Michigan St.	17-11	.607	
3.	Ohio State	15-13	.536	
4.	Wisconsin	14-14	.500	
5.	Michigan	13-15	.464	

* Updated thru Jan. 3, 2018

WRECKING THE RANKED

Since taking over as head coach in Dec. of 2015, Greg Gard has led the Badgers to 11 wins over teams ranked in the AP Top 25. That's tied for the 2nd-most wins among Big Ten teams.

Most Top 25 Wins, Big Ten, Since 2015-16

Team	Wins	
1. Michigan	15	
2. Michigan State	11	
3. Wisconsin	11	
4. Iowa	10	
Purdue	10	

Of those 11 wins, 6 have come away from home, including a 72-6 win at No. 14 lowa earlier this season.

TAKING CARE OF THE BALL

- Wisconsin is averaging just 9.3 turnovers per game, a figure that leads the Big Ten and ranks 3rd in the nation.
- The Badgers also rank 2nd in the Big Ten and 20th in the NCAA with a 1.46 assist-to-turnover ratio, handing out 190 assists to just 130 turnovers.
- Individually, D'Mitrk Trice leads UW with a 1.9 assist-to-turnover (38 assists, 20 TOs) ratio. That figure would rank 9th in the Big Ten, but Trice falls a few assists short of qualifying.

Ethan Happ does rank 9th in the Big Ten with a 1.7 assist-to-TO ratio (66 assists, 38 TOs).

- For his career, Trice has a 1.77 assist-to-turnover ratio (124-70), a mark that ranks 10th in school history.
- Since 2001-02, Wisconsin has averaged 10.1 turnovers per game, the nation's lowest mark. Temple is 2nd over that stretch (10.6 TOs/gm).
- The Badgers hold the NCAA record and 3 of the top 4 spots on the single-season record list for fewest turnovers per game.

NCAA Record Book, Fewest TOs per game

	· ·	0
TOs per game	Team	Year
1. 7.40	Wisconsin	2014-15
2. 7.59	Wisconsin	2010-11
3. 7.72	Temple	2005-06
4. 8.08	Wisconsin	2013-14
5. 8.09	Georgia State	2013-14

TOP-10 TAKEDOWNS

Since taking over as head coach on Dec. 15, 2015, Greg Gard has guided UW to 6 wins over teams ranked in the AP top-10. The Badgers are 6-8 against top-10 teams under Gard.

Among Big Ten teams, only Michigan (8-7) has more top-10 wins and a higher win percentage against top-10 teams in that span.

UW's wins over the AP Top-10 under Gard

	13 OVCI LIC AI	Top To anaci Ga	i u
Rank	Score	Opponent	Date
4	W, 77-76	Michigan State	1/17/16
2	W, 70-57	at Maryland	2/13/16
8	W, 67-59	at Iowa	2/24/16
9	W, 66-63	vs. Xavier*	3/20/16
1	W, 65-62	vs. Villanova*	3/18/17
6	W, 57-53	Purdue	2/15/18

* NCAA Tournament Game

 By comparison, under Bo Ryan, Wisconsin didn't post its 6th top-10 win until 2009 (9th season under Ryan). Ryan opened his UW tenure going 6-18 against top-10 opponents.

Coach	Record vs. Top-10
Greg Gard (first 4 seasons)	6-8
Bo Ryan (first 9 seasons)	6-18

GAME 15: AT PENN STATE

CHARTING THE BADGERS

LED UW IN SCORING

	2018-19	Career
Ethan Happ	8 (5-3)	46 (26-20)
Brad Davison	2 (1-1)	9 (4-5)
Brevin Pritzl	1 (1-0)	5 (4-1)
D'Mitrik Trice	4 (4-0)	5 (5-0)
Khalil Iverson	0	3 (2-1)

LED UW IN REBOUNDING

	2018-19	Career
Ethan Happ	14 (10-4)	85 (55-30)
Khalil Iverson	2 (2-0)	11 (4-7)
Aleem Ford	1 (1-0)	3 (3-0)
Brevin Pritzl	1 (1-0)	3 (2-1)
D'Mitrik Trice	2 (2-0)	2 (2-0)
Charlie Thomas	0	1 (1-0)

LED UW IN ASSISTS

	2018-19	Career
Ethan Happ	11 (8-3)	45 (26-19)
D'Mitrik Trice	5 (3-2)	14 (8-6)
Brad Davison	1 (1-0)	11 (4-7)
Khalil Iverson	0	4 (2-2)
Brevin Pritzl	0	2 (2-0)
Aleem Ford	0	1 (1-0)
Nate Reuvers	0	1 (0-1)
Tai Strickland	1 (1-0)	1 (1-0)

LED UW IN MINUTES

	2018-19	Career
Brad Davison	6 (6-0)	16 (10-6)
D'Mitrik Trice	7 (4-3)	14 (7-7)
Brevin Pritzl	0	10 (6-4)
Ethan Happ	2 (1-1)	7 (3-4)
Khalil Iverson	0	6 (4-2)
Aleem Ford	0	3 (1-2)
Kobe King	1 (1-0)	2 (1-1)
Nate Reuvers	1 (0-1)	1 (0-1)

CHARGES TAKEN

2018-19	Career
Brad Davison 6	41
D'Mitrik Trice7	18
Ethan Happ3	14
Nate Reuvers	6
Khalil Iverson 0	3
Kobe King1	3
Trevor Anderson	2
Aleem Ford2	2
Walt McGrory0	2
Brevin Pritzl0	2

Record in those contests in parentheses

ACTIVE WIN/LOSS STREAKS

OverallLost 2
Vs. Unranked teams (AP)Lost 2
Vs. Ranked teams (AP) Won 1
At Home Lost 1
At Home vs. Big Ten Lost 1
At Home vs. ranked Big Ten Lost 1
At Home vs. unranked Big Ten Lost 1
At Home vs. non-conference Won 9
At Home vs. ranked opp Lost 1
On Road Lost 2
On Road vs. Big Ten Won 3
On Road vs. ranked opp Won 1
On Road vs. unranked opp Lost 2
Neutral Lost 1
Neutral vs. ranked opp Lost 5
Neutral vs. unranked opp Won 4

POLL POSITION

▶ Wisconsin checked in at No. 22 in the Dec. 31 AP Top-25. The Badgers' No. 12 ranking on Dec. 3 was their highest since their No. 11 ranking in the Feb. 13, 2017 poll.

2018-19 AP Top 25	UW	
Preseason	RV	
2 (Nov. 12)	RV	
3 (Nov. 19)	25	
4 (Nov. 26)	22	
5 (Dec. 3)	12	
6 (Dec. 10)	16	
7 (Dec. 17)	16	
8 (Dec. 24)	15	
9 (Dec. 31)	22	
10 (Jan. 7)		
11 (Jan. 15)		
12 (Jan. 22)		
13 (Jan. 29)		

▶ Wisconsin has made a habit of outproducing its preseason ranking. In 6 of the past 8 seasons, UW has finished the season equal or higher than its preseason ranking.

UW's Preseason vs. Postseason Rankings

Year	Pre-Rank	Final Rank	NCAAs
2009-10	N/A	15	2nd Round
2010-11	N/A	16	Sweet 16
2011-12	15	14	Sweet 16
2012-13	23	18	2nd Round
2013-14	20	12	Final Four
2014-15	3	3	Nat'l Finalist
2015-16	17	N/A	Sweet 16
2016-17	9	25	Sweet 16
2017-18	N/A	N/A	

AP TOP 25 (12/31/18)

	Team	Record	Points
1	Duke (35)	11-1	1530
2	Michigan (9)	13-0	1478
3	Tennessee (12)	11-1	1469
4	Virginia (4)	11-0	1428
5	Kansas (4)	11-1	1378
6	Nevada	13-0	1317
7	Gonzaga	12-2	1200
8	Michigan State	11-2	1146
9	Florida State	11-1	1063
10	Virginia Tech	11-1	934
11	Texas Tech	11-1	893
12	Auburn	11-2	820
13	Kentucky	10-2	799
14	Ohio State	12-1	769
15	North Carolina	9-3	744
16	Marquette	11-2	595
17	Mississippi State	12-1	572
18	NC State	12-1	424
19	Houston	13-0	368
20	Buffalo	12-1	353
21	Indiana	11-2	330
22	Wisconsin	10-3	250
23	Oklahoma	11-1	244
	Nebraska	11-2	204
25	lowa	11-2	182

Others receiving votes: Arizona State 116, Kansas State 61, Villanova 43, Seton Hall 24, TCU 20, Cincinnati 14, Iowa State 10, Florida 6, Purdue 6, Toledo 5, Louisville 3, North Texas 1, St. John's 1

INDIVIDUAL NOTES

Ethan Happ - Senior - Forward

Already one of the most-accomplished players in school history, Ethan Happ returns for his senior season looking to cement his status as one of the Big Ten's all-time greats. A two-time first-team All-Big Ten selection, two-time Big Ten All-Defensive Team pick and 2017 All-American, Happ enters the 2018-19 season with a chance to finish his career ranked in UW's top three of nearly every category. The Milan, Illinois' versatility was on display last season as he became the first Big Ten player to lead his team in points, rebounds, assists, blocks and steals since 1995-96. Known for his hard work and durability (has started all 119 games in his career), Happ earned his bachelor's degree in May of 2018 and will spend his final year of eligibility pursuing a master's degree in Educational Leadership and Policy Analysis.

Honors

- 2018 First-Team All-Big Ten (media)
- 2018 USBWA All-District
- 2018 NABC All-District (second team)
- 2017 Wooden Award Final Ballot
- 2017 Naismith Trophy Semifinalist
- 2017 Oscar Robertson Midseason Watch List
- 2017 Kareem Abdul-Jabbar Award Finalist2017 Second-Team All-American (SI);
- Third Team All-American (USA Today, TSN) • 2017 USBWA and NABC All-District
- 2017 Big Ten Defensive Player of the Year (AP)
- 2017 Big Ten Derensive Flag
 2017 First-Team All-Big Ten
- 2017 Big Ten All-Tournament Team
- 2016 Big Ten Freshman of the Year
- 2016 Third-Team All-Big Ten (media)
- 2016 Big Ten All-Freshman Team
- 2x Big Ten All-Defensive Team (2016, '17)
- 6x Big Ten Player of the Week

Career

- Has started all 119 games of his career
- 25 career 20-point games
- 3 career 30-point games
- Ranks 2nd in UW history with 41 double-doubles
- Career Rankings at UW:
- 5th Points (1,808)
 - 1st Rebounds (1,022)
 - 3rd Offensive Rebounds (313)
 - 4th Field Goal % (.552)
- 2nd Steals (192)
- 3rd Blocks (128)
- 6th Assists (336)
- * See complete list on page 10
- Just 7th player in Big Ten history with 1,800 points and 1,000 rebounds. Among the 7, he is the only one with at least 300 assists
- Needs 192 points to become 4th player in Big Ten history with 2,000 points, 1,000 rebounds
 -- joining Greg Kelser (MSU), Joe Barry Carroll (PUR) and Herb Williams (OSU)
- Only Michael Finley (1,593) scored points in his first three seasons at UW
- In 2017-18, Happ was the nation's only player to lead his team in points, rebounds, assists, blocks and steals; first in Big Ten since 1995-96

Brad Davison - Sophomore - Guard

A relentless competitor and natural-born leader, Brad Davison put together one of the best freshman seasons in recent UW history in 2017-18. A Big Ten All-Freshman Team selection, Davison started the final 29 games of the season and flourished after taking over the point guard reins when D'Mitrik Trice was lost to a season-ending injury. The physical, combo guard scored in double figures 20 times in his debut season, demonstrating the ability to attack the rim and get to the foul line while setting UW's freshman 3-point field goal record (60). A two-sport prep standout on the hardwood and gridiron in Maple Grove, Minnesota, Davison enters his sophomore season healthy after playing 2017-18 with a left shoulder injury that included 8 dislocations during the season.

Honors

- 2018 Big Ten All-Freshman Team
- 2x Big Ten Freshman of the Week

Career

- Set UW freshman records for FT% (.818) and 3FGs (60)
- Became the 4th Badger over the last 20 years to average double figures in his freshman season, joining Ethan Happ (2016), Alando Tucker (2003) and Devin Harris (2002)

Aleem Ford - Sophomore - Forward

Aleem Ford turned heads last season, appearing in all 33 games (20 starts) and playing 24.4 minutes in his first season of action at Wisconsin. Now a redshirt sophomore, Ford has added 15 pounds and looks to build on a season in which he led the Badgers shooting 40.9% from 3-point range. Ford sustained a leg injury on Oct. 29 and is out indefinitely, but is expected to return later this season. A native of Lawrenceville, Georgia, Ford spent a season at IMG Academy before joining the Badgers. A lengthy wing, Ford combines a soft-shooting touch with a slashing ability to get to the rim.

Career

- His .409 3FG% in 2017-18 ranked 11th in the Big Ten is 3rd-highest ever by a UW freshman
- His 45 3FGs ranks 5th in UW freshman history

Kobe King - Freshman - Guard

An athletic combo guard, Kobe King returns from an injury-shortened freshman season. King averaged 19.0 minutes and 5.2 points per game during the first 10 games of last season before suffering a season-ending knee injury. King was granted a medical hardship and will retain his freshman eligibility in 2018-19. Even in the short sample size, the former Wisconsin Mr. Basketball showed off a versatile skill set equally adept at attacking the rim and stretching the floor.

Khalil Iverson - Senior - Forward

One of the most explosive athletes in the Big Ten, Khalil Iverson broke into Wisconsin's starting lineup last year as a junior and enjoyed the best season of his career. Now entering his senior season in 2018-19, Iverson has expanded his game from above-the-rim athlete to allaround player. In addition to highlight-reel dunks, Iverson has shown a knack for scoring in the lane and getting to the free throw line and embraced the role of defensive stopper last season. The Delaware, Ohio, native has scored 572 career points in 115 games at UW, including 46 starts.

Brevin Pritzl - Junior - Guard

After emerging as a starter in 2017-18, junior Brevin Pritzl returns for his fourth year at Wisconsin. The hot-shooting guard began his career with a medical hardship when a broken left foot cost him nearly the entire 2015-16 season. He bounced back to appear in 24 games as a redshirt freshman in 2016-17 before averaging over 29 minutes per game last season. Lethal from long range, Pritzl hit multiple 3-pointers in 13 games last season, including a career-high six triples and 20 points vs. Minnesota. The all-time leading scorer in De Pere High School history, Pritzl has rounded out his game since arriving in Madison, ranking third on the team in rebounds and tops in assist-toturnover in 2017-18.

Nate Reuvers - Sophomore - Forward

Nate Reuvers enters year number two after a season of growth both on and off the court as a freshman. At 6-foot-11, Reuvers brings size to the UW frontcourt and now he has added 25 pounds to that frame. An inside-outside threat, Reuvers started 15 of the final 18 games as a true freshman in 2017-18 and finished the season averaging 5.3 ppg and 2.0 rpg in 16.6 mpg.

Tai Strickland - Freshman - Guard

A true freshman from Tampa, Florida, Tai Strickland brings quickness and athleticism to the UW backcourt. The son of Rod Strickland, a 17-year NBA veteran and former All-American at DePaul (1985-88), Tai Strickland is equally adept at distributing and penetrating on offense as he is locking up as an on-ball defender.

UW ADDS TRANSFER, POTTER

- Wisconsin has added transfer Micah Potter to its roster. He is eligible to participate in practice on the Badgers' scout team, but will not be eligible to compete in games until after the first semester of the 2019-20 season.
- A 6-9, 240-pound forward from Mentor, Ohio, Potter spent 2 seasons at Ohio State where he appeared in 59 games (16 starts). Potter averaged 4.0 ppg and 3.0 rpg in 12.0 mpg.

Charles Thomas - Senior - Forward

Charles Thomas IV begins his senior season in 2018-19 looking to provide valuable depth to the Badgers' frontcourt. In his first three seasons at UW, Thomas has appeared in 81 games, including 38 Big Ten contests and three NCAA tournament games. A sturdy, low-post presence, Thomas has shown the ability to score both inside and outside, scoring 160 career points and grabbing 134 rebounds while playing 7.3 minutes per game in his first 3 seasons.

D'Mitrik Trice - Sophomore - Guard

D'Mitrik Trice returns as a third-year sophomore in 2018-19 after missing the final 23 games and receiving a medical hardship last season with a foot injury. Trice, who debuted with a strong freshman campaign in a sixth-man role in 2016-17, took over the starting point guard reins a year ago for Wisconsin. Starting the first 10 games of the season, Trice averaged a team-high 31.5 minutes per game and responded by ranking third on the team with 9.4 points per game and second with 2.3 assists per game before the injury. A sturdy ball handler and sharp-shooter, Trice shot a team-high 41.8 percent from 3-point range in 37 games as a freshman in 2016-17. The Huber Heights, Ohio, native has earned a reputation as a natural leader after a successful prep career in basketball and quarterbacking his high school football team to a state championship.

Honors

Academic All-Big Ten honoree (2018)

Career

- His .418 3FG% in 2016-17 is 2nd-highest ever by a UW freshman
- Was 5th true freshman to start a game at UW since 2000 (joining Devin Harris, Alando Tucker, Josh Gasser & Sam Dekker)

WAHL SIGNS FOR CLASS OF 2019

- Wisconsin announced that Lakeville, Minn. native Tyler Wahl has signed a national letter of intent to attend UW in the fall of 2019.
- A 6-foot-7 forward, Wahl earned AP secondteam all-state honors after his junior season at Lakeville North. A four-star recruit, Wahl averaged 17.5 points, 12.0 rebounds, 5.4 assists and 2.9 blocks per game while shooting 63.1% from the field as a junior year.
- Wahl helped lead Lakeville North to a record of 27-5 last season and a trip to the Class AAAA state tournament semifinals.
- Wahl is a former high school teammate of current Badger sophomore Nate Reuvers.

BIG TEN STANDINGS

Team	Conf.	Overall
Michigan (#2)	3-0	14-0
Indiana (#21)	3-0	12-2
Michigan State (#8)	3-0	12-2
Ohio State (#14)	2-0	12-1
Minnesota	2-1	12-2
Maryland	2-1	11-3
Wisconsin (#22)	2-1	10-4
Purdue	2-1	9-5
Nebraska (#24)	1-2	11-3
Rutgers	0-2	7-5
Iowa (#25)	0-3	11-3
Northwestern	0-3	9-5
Penn State	0-3	7-6
Illinois	0-3	4-10

* Through games played on Jan. 3

ATHLETIC COMMUNICATIONS

Men's Basketball Contact: Patrick Herb C: 608-957-2085 Email: PAH@athletics.wisc.edu Asst. MBB Contact: A.J. Harrison C: 608-279-8641 Email: AH3@athletics.wisc.edu Press Row Phone: 608-265-4333

Mailing Address: Kellner Hall 1440 Monroe Street Madison, WI 53711

MEDIA INFORMATION

CREDENTIAL APPLICATIONS

www.sportssystems.com/Wisconsin

BIG TEN MEDIA EMAIL LIST

office.bigten.org/media

WISCONSIN BASKETBALL FACT BOOK

go.wisc.edu/MBBRecordBook

WIRELESS INTERNET ACCESS

BadgerWiFi (connect/register with email)

OFFICIAL SOCIAL MEDIA CHANNELS

Twitter:	@BadgerMBB
Instagram:	badgermbb
Facebook:	WisconsinMensBasketball
YouTube:	WisconsinBadgers

Radio Station: WIBA (1310 AM)

Play-by-Play Announcer: Matt Lepay	
Address:	P.O. Box 99
	Madison, WI 53701
Phone:	608-274-5450
Color Analyst:	Mike Lucas
Address:	Kellner Hall
	1440 Monroe Street
	Madison, WI 53711
Phone:	608-252-6474

C

WISCONSIN RECORD BOOK WATCH

SCHOOL RECORDS – CAREER

POINTS 1. 2,217 Alando Tucker 2003-07 2. 2,147 Michael Finley 1992-95 3. 1,857 Nigel Hayes 2014-17 1,854Danny Jones1,808Ethan Happ 4. 1987-90 2016-Present 5. 1,745 Claude Gregory 1978-81 6. 7. 1,736 Rick Olson 1983-86 8. 1,545 Trent Jackson 1986-89 1,533 1,532 9. Jordan Taylor 2009-12 10. Mike Wilkinson 2002-05

FIELD GOALS

1.	798	Alando Tucker	2003-07
2.	742	Ethan Happ	2016-Present
3.	739	Michael Finley	1992-95
4.	729	Rick Olson	1983-86
5.	723	Danny Jones	1987-90
6.	656	Claude Gregory	1978-81
7.	605	Nigel Hayes	2014-17
8.	563	Cory Blackwell	1982-84
9.	557	Trent Jackson	1986-89
10.	529	Frank Kaminsky	2012-15

REBOUNDS

1.	1,022	Ethan Happ	2016-Present
2.	904	Claude Gregory	1978-81
3.	858	Joe Franklin	1966-68
4.	856	Mike Wilkinson	2002-05
5.	841	Joe Chrnelich	1977-80

OFFENSIVE REBOUNDS

2003-07	Alando Tucker	314	1.
2016-Present	Ethan Happ	313	2.
2002-05	Mike Wilkinson	311	3.
2014-17	Nigel Hayes	270	4.
1998-01	Andy Kowske	240	5.

ASSISTS

1.	501	Tracy Webster	1992-94
2.	464	Jordan Taylor	2009-12
3.	388	Mike Heineman	1984-87
4.	371	Michael Finley	1992-95
5.	344	Mike Kelley	1998-01
6.	336	Ethan Happ	2016-Present
_			
7.	335	Tom Molaski	1986-89
7. 8.	335 319	Tom Molaski Nigel Hayes	1986-89 2014-17
8.	319	Nigel Hayes	2014-17

BLOCKS

DLOG			
1.	153	Frank Kaminsky	2012-15
2.	144	Jared Berggren	2009-13
3.	128	Ethan Happ	2016-Present
4.	124	Rashard Griffith	1994-95
5.	120	Brad Sellers	1982-83
6.	117	Mike Wilkinson	2002-05
7.	102	Kurt Portmann	1987-90
8.	99	Marcus Landry	2006-09
9.	96	Greg Stiemsma	2005-08
10.	95	J.J. Weber	1984-87
11.	92	Louis Ely	1991-93
12.	86	Andy Kowske	1998-01
13.	85	Jon Leuer	2008-11
14.	83	Ryan Evans	2010-13
15.	78	Michael Finley	1992-95
16.	77	Keaton Nankivil	2008-11
17.	76	Brian Butch	2005-08
18.	74	Khalil Iverson	2016-Present
19.	71	Sam Okey	1996-98
20.	67	Claude Gregory	1987-81

STEALS

STE/	STEALS					
1.	275	275 Mike Kelley	1998-01			
2.	192	Ethan Happ	2016-Present			
3.	183	Tracy Webster	1992-94			
4.	177	Trévon Hughes	2007-10			
5.	171	Michael Flowers	2005-08			

FIELD GOAL PERCENTAGE

1.	.573	Patrick Tompkins (306-534)	1988-91
2.	.557	Andy Kowske (359-645)	1998-01
3.	.554	Rashard Griffith (294-531)	1994-95
4.	.552	Ethan Happ (742-1343)	2016-Present
5.	.545	Willie Simms (391-717)	1988-91
6.	.535	Danny Jones (723-1351)	1987-90
7.	.527	J.J. Weber (405-768)	1984-87
8.	.522	Frank Kaminsky (529-1013)	2012-15
9.	.512	Joe Chrnelich (465-908)	1977-80
10.	.494	Sam Dekker (499-1011)	2013-15

3-POINT FIELD GOAL PERCENTAGE

1.	.472	Tim Locum (227-481)	1988-91
2.	.449	Trent Jackson (193-430)	1986-89
3.	.431	Brian Good (94-218)	1989-92
	40.4	CL // C /// (50 400)	1005.07
4.	.424	Shelton Smith (59-139)	1985-87
4. 5.	.424 .422	D'Mitrik Trice (89-211)	1985-87 2017-Present
5.	.422	D'Mitrik Trice (89-211)	2017-Present

FREE THROWS

	323	Ethan Happ	2016-Present
10.	334	Trevon Hughes	2007-10
9.	362	Devin Harris	2002-04
8.	373	Jordan Taylor	2009-12
7.	394	Mike Wilkinson	2002-05
	408	Danny Jones	1987-90
5.	408	Clarence Sherrod	1969-71
4.	433	Claude Gregory	1978-81
3.	456	Michael Finley	1992-95
2.	520	Alando Tucker	2003-07
1.	546	Nigel Hayes	2014-17

FREE THROW ATTEMPTS

1.	820	Nigel Hayes	2014-17
2.	817	Alando Tucker	2003-07
3.	599	Danny Jones	1987-90
4.	593	Michael Finley	1992-95
5.	586	Claude Gregory	1978-81
6.	582	Ethan Happ	2016-Present
7.	534	Mike Wilkinson	2002-05
8.	522	Clarence Sherrod	1969-71

REBOUNDING AVERAGE

1.	11.9	Joe Franklin	1966-68
2.	11.2	Kim Hughes	1972-74
3.	10.4	Jack Brens	1962-64
4.	8.9	Tom Gwyn	1961-63
5.	8.7	Dale Koehler	1973-76
6.	8.6	Ethan Happ	2016-Present
7.	8.2	Claude Gregory	1978-81
8.	7.8	Kerry Hughes	1972-74
9.	7.7	Joe Chrnelich	1977-80
10.	7.6	Ken Siebel	1961-63
	7.6	Leon Howard	1971-73

DOUBLE-DOUBLES

1.	47	Joe Franklin	1966-68
2.	41	Ethan Happ	2016-Present
3.	39	Kim Hughes	1972-74
4.	32	Claude Gregory	1978-81
5.	31	Dale Koehler	1973-76

ASSIST-TO-TURNOVER RATIO (min. 100 assists)

1.	3.01 (464-154)	Jordan Taylor	2009-12
2.	2.57 (344-134)	Mike Kelley	1998-01
3.	2.25 (284-126)	Josh Gasser	2011-15
4.	2.08 (250-120)	Travon Davis	1999-02
5.	2.03 (388-191)	Mike Heineman	1984-87
6.	1.92 (296-154)	Bronson Koenig	2014-17
7.	1.90 (501-263)	Tracy Webster	1992-94
8.	1.86 (335-180)	Tom Molaski	1986-89
9.	1.79 (138-77)	Boo Wade	2003-04
10.	1.77 (124-70)	D'Mitrik Trice	2017-Present
11.	1.74 (295-170)	Devin Harris	2002-04

GAMES STARTED

0, 11,				
1.	144	Josh Gasser	2011-15	
2.	126	Alando Tucker	2003-07	
3.	119	Ethan Happ	2016-Present	
4.	116	Mike Kelley	1998-01	
5.	112	Rick Olson	1983-86	
	112	Michael Finley	1992-95	
	112	Nigel Hayes	2014-17	

MINUTES PLAYED

1.	4,774	Josh Gasser	2011-15
2.	4,446	Nigel Hayes	2014-17
3.	4,297	Alando Tucker	2003-07
4.	4,075	Bronson Koenig	2014-17
5.	4,023	Mike Wilkinson	2002-05
6.	3,962	Rick Olson	1983-86
7.	3,950	Jordan Taylor	2009-12
8.	3,945	Michael Finley	1992-95
9.	3,759	Jason Bohannon	2007-10
10.	3,712	Mike Kelley	1998-01
11.	3,623	Danny Jones	1987-90
12.	3,467	Ethan Happ	2016-present
13.	3,466	Mark Vershaw	1998-01
14.	3,438	Trevon Hughes	2007-10
15.	3,416	Kirk Penney	2000-03

COACHING WINS

1.	364-130 (.737)	Bo Ryan (2002-15)
2.	265-267 (.498)	Harold Foster (1935-59)
3.	246-99 (.712)	Walter Meanwell (1912-17, '21-34
4.	128-165 (.437)	Steve Yoder (1983-92)
5.	100-114 (.467)	John Erickson (1960-68)
6.	94-68 (.580)	Dick Bennett (1996-00)
7.	88-108 (.449)	John Powless (1969-76)
8.	67-40 (.626)	Greg Gard (2016-Present)
9.	63-101 (.384)	Bill Cofield (1977-82)
10.	43-15 (.741)	Emmett Angell (1905-08)

BIG TEN RECORDS – CAREER

<u>REBOUNDS</u>

15.	1,014	Ethan Happ (Wisconsin) 2010	6-Present
14.	1,016	Antonio Smith (Michigan St.)	1996-99
13.	1,023	James Augustine (Illinois)	2003-06
12.	1,031	Kent Benson (Indiana)	1974-77
11.	1,036	Johnny Green (Michigan St.)	1957-59
10.	1,037	Bill Buntin (Michigan)	1963-65
9.	1,039	Rudy Tomjanovich (Michigan)	1968-70
8.	1,065	Jordan Murphy (Minn.) 201	6-Present
7.	1,088	Walt Bellamy (Indiana)	1959-61
6.	1,091	Alan Henderson (Indiana)	1992-95
5.	1,092	Greg Kelser (Michigan St.)	1976-79
4.	1,096	Draymond Green (Michigan St.)	2009-12
3.	1,111	Herb Williams (Ohio State)	1978-81
2.	1,148	Joe Barry Carroll (Purdue)	1977-80
1.	1,411	Jerry Lucas (Ohio State)	1960-62

WISCONSIN PROGRAM NOTES

19 of last 20 NCAA tournaments • 7 Big Ten trophies in last 17 years • 20 wins in 14 of last 16 seasons

WINNING AT WISCONSIN

The Badgers won a school-record 36 games in 2014-15, reaching 30 wins for the 4th time in school history. All 4 have come in the last 10 years. Each of the top 12 spots in the UW record book for single-season wins have come in the last 16 years.

Wisconsin Record Book, Single-Season Wins

1. 36	2014-15	7. 25	2004-05	
2. 31	2007-08	25	2010-11	
3. 30	2006-07	25	2003-04	
30	2013-14	10. 24	2002-03	
5. 27	2016-17	24	2009-10	
6. 26	2011-12	12. 23	2012-13	

Including the first two seasons under Greg Gard, UW has won at least 20 games in 14 of the last 16 years.

ALL WE DO IS WIN, WIN, WIN

During the Bo Ryan/Greg Gard era, Wisconsin has accumulated an overall record of 422-166 (.718).

Wisconsin's .718 win percentage is the highest among Big Ten teams and ranks 12th among all NCAA Div. I teams in that span.

Best NCAA Winning Pct. (since '01-02)

Desti	teac winning i cu	SILCE OF 02	-/
(throu	gh 11/8/18 - courtes	y of STATS, li	nc.)
	Team	W-L	Pct.
1.	Gonzaga	484-102	.826
2.	Kansas	511-108	.826
3.	Duke	495-115	.811
4.	Kentucky	468-142	.767
5.	Memphis	439-153	.742
6.	North Carolina	452-162	.736
7.	Louisville	438-157	.736
8.	Arizona	430-158	.731
9.	Florida	434-168	.721
10	. Syracuse	432-168	.720
11	. Villanova	423-165	.719
12	Wisconsin	422-166	.718
13	. Xavier	414-167	.713
14	. Michigan State	426-173	.711
15	. Ohio State	418-171	.710

BIG TEN, BIG RESULTS

Since 2002, UW has won 7 Big Ten championships (4 regular season and 3 tournament). Only OSU (10; 5 regular season, 5 tourn.) has won more titles during that era. MSU has 6 and ILL has 5, but no other school has more than 3 over that span.

Since 2001-02, Wisconsin owns the best win percentage and most wins among Big Ten teams, posting a mark of 203-91 (.690).

Big Ten Win Pct., Since '01-02

	Team	W-L	Pct.	
1.	Wisconsin	203-91	.690	
2.	Michigan State	.200-94	.680	
3.	Ohio State	.189-105	.643	
4.	Maryland	.46-26	.639	
5.	Purdue	.167-127	.568	

(thru 2017-18 season)

Wisconsin posted a 12-6 Big Ten record in ► each of Gard's first 2 seasons at the helm. The Badgers have notched double-digit conference wins in 15 of the last 17 years. UW had streak of 16 consecutive seasons finishing among the top 4 of the Big Ten standings from 2002-17.

UW has posted a winning conference record in 17 of the last 18 seasons.

NCAA TOURNEY REGULARS

UW is 1 of just 5 schools to participate in 19 of the last 20 NCAA tournaments. That run includes a historic streak of 19 consecutive trips to the Big Dance, the 6th-longest streak in NCAA history.

NCAA, All-Time Longest NCAA Tourn. Streaks

# Seasons	Team	Years
29	Kansas	1990-present
27	North Carolina	1975-2001
23	Duke	1996-present
21	Michigan State	1998-present
20	Gonzaga	1999-present
19	Wisconsin	1999-2017
18	Indiana	1986-2003

UW has reached the Sweet 16 or better in 4 of the last 5 seasons. No team in the nation has gone more frequently over that span. Kentucky is the only other team with 4 appearances in the last 5 seasons.

The Badgers have also advanced to the Sweet 16 or better in 6 of the last 8 years. No team in the nation has gone more frequently over that span either.

Wisconsin advanced to the Final Four in both 2014 and 2015, becoming one of 8 Big Ten teams to reach back-to-back Final Fours. The Badgers have advanced to the Final Four a total of 4 times, winning the national championship in 1941 and reaching the national semifinals in 2000.

BADGERS' ATTENDANCE IS BIG

In 2017-18, the Badgers led the Big Ten and finished 5th nationally by averaging a near capacity of 17,272 per game.

Wisconsin has led the Big Ten in attendance in 12 of the last 16 seasons and has finished among the nation's top 7 in each of the last 18 years.

۷

Visconsin At	/isconsin Attendance (Kohl Center era: 2000-2017)				
Year	Average	Big Ten Rank	NCAA Rank		
1997-98*	13,335	7th	22nd		
1998-99	15,770	2nd	10th		
1999-00	16,163	3rd	11th		
2000-01	16,811	2nd	7th		
2001-02	15,528	3rd	6th		
2002-03	16,930	1st	6th		
2003-04	17,142	1st	6th		
2004-05	17,142	1st	5th		
2005-06	17,142	1st	7th		
2006-07	17,190	2nd	7th		
2007-08	17,190	1st	7th		
2008-09	17,230	1st	6th		
2009-10	17,230	1st	6th		
2010-11	17,230	1st	7th		
2011-12	17,181	1st	5th		
2012-13	16,843	2nd	7th		
2013-14	17,104	2nd	7th		
2014-15	17,279	1st	5th		
2015-16	17,287	2nd	6th		
2016-17	17,287	1st	6th		
2017-18	17,272	1st	5th		

* Wisconsin played 8 of its 15 home games at the UW Field House (capacity 11,500)

	Bac	dgers in the NB	A
NBA	Team		UW Years
Sam Dekker	Washington W	/izards	2013-15
Devin Harris	Dallas Maveric	ks	2002-04
Frank Kaminsky	Charlotte Horr	nets	2012-15
Jon Leuer	Detroit Pistons	5	2008-11
Vitto Brown	Maine Red Cla	ws (G-League)	2014-17
Duje Dukan	Oklahoma City	Blue (G-League)	2011-15
	Ba	dgers Oversea	S
Overseas	UW Years	Country	Team
Jared Berggren	2010-13	Switzerland	Union Neuchatel
Mike Bruesewitz	2010-13	Latvia	Ventspils
Ryan Evans	2010-13	France	Cholet
Nigel Hayes	2014-17	Turkey	Galatasaray S.K.
Jordan Hill	2014-17	Portugal	Illiabum Clube
Trevon Hughes	2007-10	Lithuania	Pieno Zaigzdes Pasvaly
Traevon Jackson	2012-15	Slovakia	Zilina
Bronson Koenig	2014-17	Montenegro	Mornar Bar
Marcus Landry	2007-09	South Korea	KT Sonicboom
Jordan Taylor	2009-12	France	Limoges CSP



THE GARD FILE

Career Record:	67-40 (4th Season)		
Record at Wisconsin:	67-40 (4th Season)		
 Big Ten Record: 	33-24 (4th Season)		
 NCAA Tournament Appearances, 	/Record: 2 / 4-2 (.667)		
Hometown:	Cobb, Wis.		
Alma Mater: UW-Platteville, 1995 (Physical & Health Ed.)			
Master's degree: UW-Plattevi	lle, 2007 (Counselor ed.)		
Family:	Wife, Michelle		
Daughters, Mackenzi	e and Peyton; Son, Isaac		

GARD COACHING EXPERIENCE

Year	School	Years
 Assistant Coach 	Southwestern [Wis.] H	l.S. 1990-93
 Assistant Coach 	Platteville [Wis.] H.S.	1993-94
 Assistant Coach 	Wisconsin-Platteville	1993-99
 Assistant Coach 	Wisconsin-Milwaukee	1999-01
Assoc. Head Coach	Wisconsin	2001-15
 Head Coach 	Wisconsin	2015-present

GARD CAREER HIGHLIGHTS

Year	School	Years
Dec.	15, 2015 - Assumes role of interim head	l coach
upor	the retirement of Bo Ryan	

- Dec. 23, 2015 First career win, 84-79, vs. Green Bay
- Jan. 2, 2016 First Big Ten win, 79-57, vs. Rutgers
- Jan. 17, 2016 First ranked win, 77-76, vs. #4 MSU
- Jan. 26, 2016 UW claims 82-79 overtime win over
- eventual Big Ten champion #19 Indiana • Feb. 13, 2016 - First road win over ranked team, 70-57,
- at #2 Maryland
- March 7, 2016 Officially named Wisconsin head coach
 March 18, 2016 First career NCAA tournament win, 47-43, vs. 10th-seeded Pittsburgh
- April 4, 2016 Named Jim Phelan National Coach of the Year
- March 18, 2017 UW posts 4th-ever win over No. 1 team in the nation with 65-62 victory over top-seeded Villanova in NCAA tournament second round
- Feb. 15, 2018 Badgers tally 6th top-10 win in three seasons under Gard, beating No. 6 Purdue, 57-53

HEAD COACH GREG GARD 2016 JIM PHELAN NATIONAL COACH OF THE YEAR

coaching veteran of more than 20 years, Greg Gard has expertly made the jump from assistant coach to head coach at Wisconsin. After assuming the head coaching reins on Dec. 15, 2015, Gard promptly led the team to the Sweet 16 in each of his first two seasons at the helm and will begin his fourth season as the head coach of the Badgers in 2018-19.

Initially an interim head coach, Gard proved quickly he was worthy of the head coaching position and was officially named as such on March 7, 2016. In three seasons, he owns the third-highest winning percentage in UW history, piloting the Badgers to a record of 57-36 (.613).

In his first two seasons with the head coaching title, Gard maintained a level of success that has become synonymous with Wisconsin Basketball. In his inaugural season as head coach, Gard led the Badgers to the 2016 NCAA Tournament Sweet 16, becoming just the second-ever first-year coach to win the Jim Phelan National Coach of the Year award. He followed that up by leading UW to the fifth-highest single-season win total in school history (27-10) and making a second-consecutive visit to the Sweet 16.

Gard is just the third coach in the last 20 years to pilot his team to the Sweet 16 in each of his first two seasons, joining UCLA's Steve Lavin (1996-97) and Gonzaga's Mark Few (2000-01).

Wisconsin maintained its place among the top of the Big Ten during the transition to Gard as well. In his first season, the Badgers finished the regular season in a tie for third place in the Big Ten standings – extending its streak of top-four finishes to a league-record 16th-consecutive season – with a 12-6 conference record. Gard led the Badgers to the most Big Ten wins by a first-year coach since 2004 (Bruce Weber, Illinois).

Gard's Badgers would post another 12-6 conference campaign in 2017, finishing second in both the regular season and the Big Ten tournament. Wisconsin would cap off its 27-win season with a signature win

in the NCAA tournament, knocking off the nation's No. 1 team Villanova, 65-62, to advance to the Sweet 16. Gard's first two seasons as head coach at Wisconsin continued a trend of lofty academic success, plac-

ing 15 players on the Academic All-Big Ten list. Over his 17 years in Madison, UW has boasted a total of 63 Academic All-Big Ten honors, trailing only Purdue and Northwestern over that span.

Long considered one of the top assistant coaches in the game, Gard served as an assistant at Wisconsin for 14-plus seasons, including the final seven as the associate head coach. In 2015, Gard was ranked as the fourth-best "X&O" assistant coach in college basketball by coachstat.net. In 2012, Gard was named No. 3 on the list of top assistant coaches in college basketball according to Bleacher Report. FOX Sports also listed Gard No. 10 on its list of the nation's top 25 assistant coaches.

Prior to coming to Wisconsin in 2001, Gard spent the previous two seasons as an assistant at UW-Milwaukee and served as an assistant coach at UW-Platteville from 1993-99.

Prior to joining Ryan's staff in Platteville, Gard spent three seasons at Southwestern High School and one at Platteville High School, where he served in junior high and assistant varsity coaching capacities.

In 2016, Gard and his wife, Michelle, partnered with the University of the Wisconsin and Wisconsin Foundation and Alumni Association, to launch Garding Against Cancer. This fundraising initiative raises funds and awareness for cancer research and care within the state of Wisconsin. In its first two years of hosting fundraising events across the state, GAC raised more than \$2 million dollars in the fight against cancer.

Gard is a 1995 graduate of UW-Platteville with a degree in physical and health education. He received a master's degree in counselor education from Platteville in 2007. Gard and his wife, Michelle, have two daughters, Mackenzie and Peyton, and a son, Isaac.

GARD YEAR-BY-YEAR

Year	School	Record	Pct.	Conf.	Record	Place	Postseason
2015-16	Wisconsin	15-8	.652	Big Ten	12-6	T3rd	NCAA Sweet 16
2016-17	Wisconsin	27-10	.730	Big Ten	12-6	T2nd	NCAA Sweet 16
2017-18	Wisconsin	15-18	.455	Big Ten	7-11	9th	
2018-19	Wisconsin	10-4	.714	Big Ten	2-1		
Career ree	cord (4 season)	67-40	.626		33-24		

GARD'S RECORD vs. DIVISION I TEAMS

Team Home	Away	Neut.	Total	Team Home	Away	Neut.	Total
Baylor 0-0	0-0	0-1	0-1	North Carolina State 1-0	0-0	0-0	1-0
Central Arkansas1-0	0-0	0-0	1-0	Northwestern0-2	1-1	1-0	2-3
Chicago State2-0	0-0	0-0	2-0	Notre Dame0-0	0-0	0-1	0-1
Coppin State1-0	0-0	0-0	1-0	Ohio State	0-1	0-0	2-2
Creighton0-0	0-1	0-0	0-1	Oklahoma1-0	0-0	1-0	2-0
Florida0-0	0-0	0-1	0-1	Penn State 1-0	2-0	0-0	3-0
Florida A&M1-0	0-0	0-0	1-0	Pittsburgh0-0	0-0	1-0	1-0
Georgetown0-0	0-0	1-0	1-0	Prairie View A&M1-0	0-0	0-0	1-0
Grambling State1-0	0-0	0-0	1-0	Purdue1-1	0-3	0-0	1-4
Green Bay	0-0	0-0	3-0	Rutgers	0-1	1-0	4-1
Houston Baptist1-0	0-0	0-0	1-0	Savannah State 1-0	0-1	0-1	1-0
Idaho State1-0	0-0	0-0	1-0	South Carolina State1-0	0-0	0-0	1-0
Illinois2-0	3-0	0-0	5-0	Stanford0-0	0-0	1-0	1-0
Indiana	1-1	1-0	5-1	Syracuse	0-0	0-0	1-0
lowa0-1	2-1	0-0	2-2	Temple0-0	0-1	0-0	0-1
Marquette0-1	1-1	0-0	1-2	Tennessee0-0	0-0	1-0	1-0
Maryland1-1	1-1	1-0	3-2	UCLA0-0	0-0	0-1	0-1
UMass Lowell1-0	0-0	0-0	1-0	Villanova0-0	0-0	1-0	1-0
Michigan2-1	0-1	0-1	2-3	Virginia0-0	0-1	0-1	0-2
Michigan State1-1	0-3	0-1	1-5	Virginia Tech 0-0	0-0	1-0	1-0
Milwaukee 1-0	0-0	0-0	1-0	Western Kentucky1-0	0-1	0-0	1-1
Minnesota2-1	2-0	0-0	4-1	Xavier0-1	1-0	1-0	2-1
Nebraska1-1	1-1	0-1	2-3	Yale	0-0	0-0	1-0
North Carolina0-0	0-0	0-1	0-1	Total 40-12	15-18	12-9	67-40

HOME SWEET HOME

The Badgers are VERY good at the Kohl Center



WISCONSIN AT HOME SINCE 2001-02

255-38 (.870)	Overall Home Record
125-25 (.833)	vs. Big Ten teams
130-13 (.909)	vs. non-conference teams
93-11 (.894)	vs. unranked Big Ten teams
40-18 (.690)	vs. teams ranked in the AP top 25
29-5 (.853)	vs. in-state teams
Undefeated	vs. IND (14-0), PSU (13-0)
One-loss	vs. NEB (4-1)
Two-loss	vs. MINN (13-2), MICH (12-2), IOWA (11-2)

NCAA'S TOUGHEST VENUES

Since the Kohl Center opened in 1998, Wisconsin has been nearly unbeatable on its home floor. In fact, among active venues, the Kohl Center is among the toughest for road teams to come in and steal a win.

Team Record	Pct.
1. Gonzaga (McCarthy Center) 189-15	.926
2. Kentucky (Rupp Arena) 585-68	.896
3. Oregon (Matthew Knight Arena) 133-17	.887
4. Kansas (Allen Fieldhouse) 779-113	.873
5. Michigan State (Breslin Center) 401-59	.872
6. Xavier (Cintas Center) 252-37	.872
7. Belmont (Curb Events Center) 177-27	.867
8. Louisville (KFC Yum! Center) 139-21	869
9. UCLA (Pauley Pavilion) 746-119	.862
10. Wisconsin (Kohl Center) 291-48	.858
(records through Dec. 2	27, 2018)

STREAKING

Of the 9 longest home streaks in school history, 5 have come in the last 17 seasons, including a record 38-game home win streak from 2002 to 2005.

No.	Began	Ended
38	12/7/2002 (UNLV)	1/25/2005 (ILL)
33	3/8/1911 (NW)	1/23/1915 (Chic.)
28	2/8/2006 (IND)	12/8/2007 (Marq.)
24	1/14/1929 (IND)	2/14/1931 (MIN)
23	2/13/2010 (IND)	12/3/2011 (Marq.)
19	1/17/2016 (MSU)	2/12/2017 (NW)
18	2/27/1909 (PUR)	3/1/1911 (MIN)
18	2/19/1915 (PUR)	1/26/1917 (Chic.)
18	2/5/2009 (ILL)	2/9/2010 (ILL)

► Since the 2001-02 season when Greg Gard first joined the staff, the Badgers have compiled a 255-38 (.870) record at the Kohl Center.

Over the last 15 seasons, UW is 125-25 (.833) in Big Ten home games, the best mark in the conference.

• Over the last 15 seasons, 191 of the Badgers' 255 home wins have come by at least 10 points (74.9 percent).

Wisconsin has trailed at halftime in only 62 of 293 home games since the 2001-02 season. UW has come back to win 36 of those 62 games (58.1 percent).

▶ In 2017-18, the Badgers led the Big Ten and ranked 5th nationally in attendance, selling out nearly every game (17,272 per game). UW has led the Big Ten in attendance in 12 of the last 16 seasons and has finished among the nation's top 7 in each of the last 18 years.

This season, the Badgers sold out the 2,100-person AreaRed (3rd-largest student section in the Big Ten) for the 6th straight season.

BIG KOHL CENTER WINS

Most memorable home wins since opening in 1998: Jan. 17. 1998 - UW 56. Northwestern 33

First-ever game in the Kohl Center

March 5, 2000 - UW 56, #14 Indiana 53 UW wins in Bob Knight's final Big Ten game

Dec. 1, 2001 - UW 70, UW-Green Bay 57 Bo Ryan's first victory at the Kohl Center

Dec. 22, 2001 - UW 86, #14 MU 63 Kirk Penney scores 33 points in UW's first win over a ranked team under Bo Ryan

Jan. 5, 2002 - UW 72, #7 Illinois 66 Ryan's first win over a top-10 team at UW

Feb. 27, 2002 - UW 74, Michigan 54 UW clinches share of first Big Ten title since '47

Dec. 7, 2002 - UW 91, UNLV 74 UW begins school-record 38-game home win streak -Alando Tucker 24 points, 18 rebounds

March 5, 2003 - UW 60, #14 Illinois 59 Devin Harris makes 1-of-2 FTs with 0.4 seconds left to clinch outright Big Ten title

Dec. 23, 2004 - UW 85, UNC Green. 53 UW wins school-record 34th-straight home game

Jan. 16, 2005 - UW 62, #15 Mich. St. 59 Wisconsin overcomes 8-point deficit with 1:58 remaining to win its 38th-straight home game

Feb. 9, 2005 - UW 72, Iowa 69 UW overcomes a 13-point deficit with 12:27 remaining in the game

March 1, 2005 - UW 62, Indiana 60 Alando Tucker scores putback as time expires

Feb. 15, 2006 - UW 78, #12 Ohio St. 73 UW overcomes a nine-point halftime deficit to beat No. 12 Ohio State

Dec. 16, 2006 - UW 89, #2 Pitt 75 Alando Tucker and Brian Butch combine for 59 pts

Jan. 9, 2007 - UW 72, #5 Ohio St. 69 Badgers win the first matchup in school history of top-five teams

March 3, 2007 - UW 52, Michigan St. 50 Kammron Taylor's 3-pointer with 3.9 seconds left gives UW the win

Dec. 2, 2009 - UW 73, #6 Duke 69 Trevon Hughes scores 26 as UW's win clinches Big Ten's first Big Ten/ACC title

Jan. 9, 2010 - UW 73, #4 Purdue 66 Jordan Taylor (23) and Jason Bohannon (20) help end Purdue's undefeated season

Feb. 2, 2010 - UW 67, #5 Michigan State 49 Badgers end MSU's 9-0 Big Ten start

Feb. 12, 2011 - UW 71, #1 Ohio State 67 Stopped OSU's 24-0 start and UW's first win over AP No. 1 since 1962

Feb. 9, 2013 - UW 65, #2 Michigan 62 (OT) Ben Brust's half-court buzzer-beater sends game to overtime where UW wins

Nov. 19, 2013 - UW 103, North Dakota 85 UW's first 100-point game since '95, Frank Kaminsky scores UW record 43 points

Feb. 9, 2014 - UW 60, #8 Michigan State 58 Treavon Jackson hits game-winning jumper with 2.1 seconds left in Bo Ryan's 150th Big Ten win

March 1, 2015 - #6 UW 68, Michigan State 61 UW claims 18th Big Ten championship and the 4th under Bo Ryan as Frank Kaminsky scores 31

Dec. 23, 2015 - UW 84, Green Bay 79 Greg Gard's first win as interim head coach

Jan. 17, 2016 - UW 77, #4 Michigan State 76 Gard's first ranked win, Koenig/Hayes total 52 pts

Feb. 15, 2018 - UW 57, #6 Purdue 53 Ethan Happ tallies 21 pts and 12 reb as Badgers raise Frank Kaminsky's No. 44 into rafters

2018-19 Season Statistics

Updated through Jan. 3, 2019

						ERA	LL	н	ОМЕ		A	WAY	,		NEU	TR/	۱L	_				
						10-4			6-1			2-2				-1						
	CONFE					2-1			1-1			1-0				-0						
	NON-C	ONFE.	REINC	.E		8-3			5-0			1-2			2	-1						
					Total		3-Poir	nt	F-Thro	W		Rebou	inds									
## P	layer	gp-gs	min	avg	fg-fga	fg%	3fg-fga	3fg%	ft-fta	ft%	off	def	tot	avg	pf	dq	а	to	blk	stl	pts	avg
22 H	lapp, Ethan	14-14	442	31.6	119-208	.572	0-4	.000	29-61	.475	30	117	147	10.5	36	3	66	38	18	13	267	19.1
	rice, D'Mitrik	14-14	448	32.0	73-154	.474	39-80	.488	24-34	.706	1	49	50	3.6	24	0	38	20	0	10	209	14.9
34 D	avison, Brad	14-14	418	29.9	46-104	.442	20-52	.385	28-34	.824	4	35	39	2.8	31	0	24	17	0	19	140	10.0
35 R	Reuvers, Nate	14-14	290	20.7	40-82	.488	11-32	.344	14-21	.667	8	30	38	2.7	28	0	13	9	22	7	105	7.5
23 K	ling, Kobe	14-1	279	19.9	28-56	.500	10-27	.370	12-18	.667	9	21	30	2.1	10	0	6	4	1	3	78	5.6
01 P	Pritzl, Brevin	14-0	277	19.8	23-53	.434	13-40	.325	17-18	.944	6	26	32	2.3	16	0	10	3	0	8	76	5.4
21 Iv	verson, Khalil	13-13	311	23.9	24-47	.511	0-3	.000	18-27	.667	14	42	56	4.3	23	0	13	13	7	10	66	5.1
02 F	ord, Aleem	11-0	153	13.9	13-38	.342	10-32	.313	0-0	.000	5	19	24	2.2	15	0	5	8	1	5	36	3.3
13 S	strickland, Tai	9-0	42	4.7	7-18	.389	3-6	.500	6-8	.750	1	4	5	0.6	5	0	7	3	0	2	23	2.6
15 T	homas, Charles	12-0	75	6.3	10-24	.417	1-5	.200	7-10	.700	12	13	25	2.1	12	0	4	7	6	1	28	2.3
12 A	nderson, Trevor	8-0	55	6.9	6-10	.600	1-1	1.000	0-0	.000	1	8	9	1.1	3	0	3	1	0	0	13	1.6
03 M	IcGrory, Walt	5-0	22	4.4	1-4	.250	1-3	.333	0-0	.000	0	1	1	0.2	1	0	1	1	0	0	3	0.6
31 B	allard, Michael	5-0	12	2.4	0-4	.000	0-3	.000	2-2	1.000	2	0	2	0.4	2	0	0	0	0	0	2	0.4
T	eam										12	17	29					6				
T	otal	14	2824		390-802	.486	109-288	.378	157-233	.674	105	382	487	34.8	206	3	190	130	55	78	1046	74.7
0)pponents	14	2827		330-803	.411	89-284	.313	132-203	.650	119	340	459	32.8	258	5	144	166	46	63	881	62.9
	M STATISTICS			NIS	OF				Date		opon€								Scor			Att.
SCOF	RING hts per game			046 74.7	88 62				11/06/18		OPPIN						W		85-6			287
	ring margin			4.7	02	.9			11/13/18 11/17/18		Xavie OUST			т			W W		77-6 96-5			312 095
	D GOALS-ATT		390-		330-80)3			11/21/18		Stanf)			W		62-4			573
Field	d goal pct			486	.41				11/22/18		Oklal						W		78-5			182
	INT FG-ATT		109-		89-28				11/23/18		Virgir						L		46-5			249
	pint FG pct			378	.31	13 .4			11/27/18		C STA	TE					W		79-7			012
	FG made per game E THROWS-ATT		157-	7.8 233	0 132-20				11/30/18		lowa UTGE	De					W		72-6 69-6			056 082
	e throw pct			233 674	.65				12/03/18 12/08/18		Marq	-					W Lo		69-0 69-7			002 515
	hrows made per game			1.2		.4			12/13/18		AVAN		ST.				W		101-6			004
	OUNDS			487	45				12/22/18		RAMB						W		84-5			183
	ounds per game			34.8	32	.8			12/29/18		WKU						L		76-8			614
ASSI	ounding margin			-2.0 190	14	-		*	01/03/19	М	INNES	SOTA					L		52-5	9	16	687
	ists per game			190	10			* _	Conferen	00 000	20											
	NOVERS			130	16			-	Comeren	ce yan	le											
	novers per game			9.3	11																	
	nover margin			-2.6		-																
	ist/turnover ratio			1.5		.9																
STEA	als per game			78 5.6		63 .5																
BLOC				55		.5 16																
	cks per game			3.9		.3																
ATTE	ENDANCE		119	350	5550)1																
	ne games-Avg/Game tral site-Avg/Game		7-17	050 -	4-1262 3-166																	
		st 2nd			otals																	
Wisco		77 56			1046																	
Oppor	nents 40	08 46	0 13	3	881																	

	ORD:		٥١	/ERA	LL	н	ΟΜΕ		A۱	NAY		I	NEU	TRA	L					
	SAMES			2-1			1-1			1-0				-0		-				
	ERENCE			2-1			1-1			1-0				-0						
NON	CONFE	RENCE		0-0			0-0		(0-0			0	-0						
			Tota		3-Poir	nt	F-Thro	W	F	Rebou	nds									
## Player	gp-gs	min avg	fg-fga	fg%	3fg-fga	3fg%	ft-fta	ft%	off	def	tot	avg	pf	dq	а	to	blk	stl	pts	av
22 Happ, Ethan	3-3	97 32.3	24-40	.600	0-1	.000	2-14	.143	1	18	19	6.3	9	1	11	7	3	5	50	16.
00 Trice, D'Mitrik	3-3	97 32.3	15-33	.455	8-17	.471	4-5	.800	0	12	12	4.0	7	0	3	8	0	3	42	14.
01 Pritzl, Brevin	3-0	79 26.3	8-16	.500	4-11	.364	6-6	1.000	2	7	9	3.0	3	0	0	0	0	2	26	8.
35 Reuvers, Nate	3-3	60 20.0	9-19	.474	2-10	.200	4-7	.571	1	8	9	3.0	7	0	1	1	2	2	24	8.
34 Davison, Brad	3-3	85 28.3	7-18	.389	1-7	.143	2-2	1.000	1	7	8	2.7	8	0	2	2	0	1	17	5.
21 Iverson, Khalil	3-3	78 26.0	5-8	.625	0-0	.000	5-10	.500	1	7	8	2.7	8	0	3	1	2	3	15	5.
23 King, Kobe	3-0	48 16.0	4-10	.400	2-6	.333	0-0	.000	2	4	6	2.0	1	0	3	1	0	0	10	3.
02 Ford, Aleem	3-0	45 15.0	3-12	.250	1-8	.125	0-0	.000	2	6	8	2.7	6	0	1	3	0	1	7	2.
12 Anderson, Trevor	1-0	3 3.0	1-1	1.000	0-0	.000	0-0	.000	0	0	0	0.0	0	0	0	0	0	0	2	2.
15 Thomas, Charles	2-0	5 2.5	0-0	.000	0-0	.000	0-0	.000	0	1	1	0.5	1	0	0	0	0	0	0	0.
13 Strickland, Tai	2-0	3 1.5	0-1	.000	0-0	.000	0-0	.000	0	0	0	0.0	2	0	1	1	0	0	0	0.
Team									1	3	4					2				
Total	3	600	76-158	.481	18-60	.300	23-44	.523	11	73	84	28.0	52	1	25	26	7	17	193	64.
Opponents	3	600	71-165	.430	17-54	.315	30-42	.714	23	82	105	35.0	54	1	27	33	6	12	189	63.
			01	רור			Data	0									`	_		A 44
TEAM STATISTICS SCORING		WIS 193	01	89 89			Date		pone	ทเ							Scor			Att.
Points per game		64.3	63				11/30/18 12/03/18		lowa JTGEF	20					W W		72-60 39-64			056 082
Scoring margin		+1.3		-			01/03/19		NNES						L		52-59			687
FIELD ĞOALŠ-ATT		76-158	71-1	65			0.1,007.10			••••					-			•		
Field goal pct		.481		30		* =	Conferen	ce gam	е											
3 POINT FG-ATT		18-60	17-																	
3-point FG pct 3-pt FG made per game		.300 6.0		15 5.7																
FREE THROWS-ATT		23-44	30-																	
Free throw pct		.523		14																
F-Throws made per gam	е	7.7		0.0																
REBOUNDS		84	1	05																
Rebounds per game		28.0	35	5.0																
Rebounding margin		-7.0		-																
ASSISTS		25 8.3		27).0																
Assists per game TURNOVERS		0.3 26		33																
Turnovers per game		8.7		.0																
Turnover margin		+2.3		-																
Assist/turnover ratio		1.0	().8																
STEALS		17		12																
Chaple new news		5.7	2	l.0																
Steals per game		7		6																
BLOCKS		-	-																	
BLOCKS Blocks per game		2.3		2.0																
BLOCKS		-	2 150 1-150	56																

2018-19 Home Season Statistics

Updated through Jan. 3, 2019

	RECO	RECORD: ALL GAMES						н	ΟΜΕ		A	WAY			NEU	TRA	L	_				
			_			6-1			6-1			0-0				-0		-				
		ERENC		_		1-1			1-1			0-0				-0						
	NON-C	CONFE	RENC	E		5-0			5-0			0-0			0.	-0						
					Total		3-Poi	nt	F-Thro)W		Rebou	nds									
##	Player	gp-gs	min	avq	fg-fga	fg%	3fg-fga	3fg%	ft-fta	ft%	off	def	tot	avg	pf	dq	а	to	blk	stl	pts	avg
22	Happ, Ethan	7-7		29.1	49-84	.583	0-3	.000	20-40	.500	13	52	65	9.3	10	0	38		10	6	118	16.9
00	Trice, D'Mitrik	7-7		28.3	37-67	.552	21-40	.525	6-10	.600	0	18	18	2.6	10	0	18	6	0	7	101	14.4
34	Davison, Brad	7-7		27.4	22-50	.440	11-27	.407	12-12	1.000	2	15	17	2.4	12	0	13	7	0	9	67	9.6
35	Reuvers, Nate	7-7		18.6	24-46	.522	6-16	.375	12-16	.750	4	16	20	2.9	12	0	6	4	7	2	66	9.4
01	Pritzl, Brevin	7-0	150	21.4	17-30	.567	10-22	.455	17-18	.944	3	16	19	2.7	9	0	8	2	0	6	61	8.7
23	King, Kobe	7-1	154	22.0	17-33	.515	3-14	.214	9-13	.692	8	15	23	3.3	2	0	3	2	1	1	46	6.6
02	Ford, Aleem	5-0		18.4	8-24	.333	8-22	.364	0-0	.000	4	13	17	3.4	7	0	3	7	1	5	24	4.8
15	Thomas, Charles	5-0		11.4	8-20	.400	0-4	.000	7-10	.700	10	9	19	3.8	10	0	4	6	6	1	23	4.6
13	Strickland, Tai	6-0	37	6.2	7-18	.389	3-6	.500	6-8	.750	1	4	5	0.8	4	0	7	2	0	2	23	3.8
21	Iverson, Khalil	6-6		20.7	8-16	.500	0-1	.000	7-12	.583	3	12	15	2.5	10	0	7	5	3	4	23	3.8
12	Anderson, Trevor	3-0	29	9.7	4-5	.800	1-1	1.000	0-0	.000	1	3	4	1.3	1	0	0	1	0	0	9	3.0
03	McGrory, Walt	4-0	21	5.3	1-4	.250	1-3	.333	0-0	.000	0	1	1	0.3	1	0	1	1	0	0	3	0.8
31	Ballard, Michael	4-0	11	2.8	0-4	.000	0-3	.000	2-2	1.000	2	0	2	0.5	2	0	0	0	0	0	2	0.5
	Team										5	9	14					2				
	Total	7	1399		202-401	.504	64-162	.395	98-141	.695	56	183		34.1	90	0	108	62	28	43	566	80.9
	Opponents	7	1402		165-398		55-155	.355	48-76	.632	51	158	209		149	4	69	92			433	61.9
ΤE	AM STATISTICS		V	VIS	OF	P			Date	O	opone	ent						S	Score	е		Att.
	ORING			566	43				11/06/18	C	OPPIN	I ST.					W		35-63		17	287
	oints per game			0.9	61	.9			11/17/18			ON B	APTIS	т			W	ç	96-59	9		095
	coring margin ELD GOALS-ATT		+1 202-4	9.0	165-39	-			11/27/18		C STA						W		/9-75			012
	eld goal pct			+01 504	.41				12/03/18 12/13/18		JTGE	RS NAH S	`т				W		64-64 01-6			082 004
	POINT FG-ATT		 64-		55-15				12/13/16		RAMB		5 1.				W W		01-0 34-53			183
3-	point FG pct			395	.35			*	01/03/19		INNES						L		52-59			687
	pt FG made per game			9.1	7																	
	EE THROWS-ATT		98-		48-7			* =	Conferer	nce gam	ne											
_	ree throw pct			695 4.0	.63	32 .9																
	-Throws made per game BOUNDS	;		4.0 239	20																	
	ebounds per game			4.1	29																	
	ebounding margin			4.3		-																
	SISTS			108		69																
A	ssists per game		1	5.4	•	.9																
	RNOVERS			62 8.9	13)2 1																
	urnovers per game urnover margin			0.9 4.3	13	. I _																
	ssist/turnover ratio			1.7	0	.8																
	EALS			43		31																
	teals per game			6.1		.4																
	OCKS			28		12																
	locks per game TENDANCE			4.0	1	.7																
	ome games-Avg/Game		1193 7-170		٥	0 -0																
	eutral site-Avg/Game		1-110	-		-0 -0																
	-				-																	
		lst 2n		tals																		
		76 29 06 22		566 433																		
υþ		50 22	,	100																		

2018-19 Road/Neutral Season Statistics

Updated through Jan. 3, 2019

							OVERALL HOME 4-3 0-0								AWAY NEUTRAL 2-2 2-1						
ALL GA CONFE		F			4-3 1-0			0-0 0-0			2-2 1-0			2- 0-							
NON-C			F		1-0 3-3			0-0			1-0 1-2			2-							
			-		5 5			00						-	-						
				Total		3-Poir		F-Thro			Rebou	inds									
## Player	gp-gs	min	avg	fg-fga	fg%	3fg-fga	3fg%	ft-fta	ft%	off	def	tot	avg		dq	а		blk		pts	avç
22 Happ, Ethan	7-7		34.0		.565	0-1	.000	9-21	.429	17	65			26	3	28	21	8	7	149	21.3
00 Trice, D'Mitrik	7-7		35.7	36-87	.414	18-40	.450	18-24	.750	1	31	32	4.6	14	0	20	14	0	3	108	15.4
34 Davison, Brad	7-7		32.3	24-54	.444	9-25	.360	16-22	.727	2	20	22	3.1	19	0	11	10	0	10	73	10.4
21 Iverson, Khalil	7-7		26.7	16-31	.516	0-2	.000	11-15	.733	11	30	41	5.9	13	0	6	8	4	6	43	6.1
35 Reuvers, Nate	7-7		22.9	16-36	.444	5-16	.313	2-5	.400	4	14	18	2.6	16	0	7	5	15	5	39	5.6
23 King, Kobe	7-0		17.9	11-23	.478	7-13	.538	3-5	.600	1	6	7	1.0	8	0	3	2	0	2	32	4.6
01 Pritzl, Brevin	7-0		18.1	6-23	.261	3-18	.167	0-0	.000	3	10	13	1.9	7	0	2	1	0	2	15	2.′
02 Ford, Aleem	6-0		10.2	5-14	.357	2-10	.200	0-0	.000	1	6	7	1.2	8	0	2	1	0	0	12	2.0
12 Anderson, Trevor	5-0	26	5.2	2-5	.400	0-0	.000	0-0	.000	0	5	5	1.0	2	0	3	0	0	0	4	0.8
15 Thomas, Charles	7-0	18	2.6	2-4	.500	1-1	1.000	0-0	.000	2	4	6	0.9	2	0	0	1	0	0	5	0.7
31 Ballard, Michael	1-0	1	1.0	0-0	.000	0-0	.000	0-0	.000	0	0	0	0.0	0	0	0	0	0	0	0	0.0
03 McGrory, Walt	1-0	1	1.0	0-0	.000	0-0	.000	0-0	.000	0	0	0	0.0	0	0	0	0	0	0	0	0.0
13 Strickland, Tai	3-0	5	1.7	0-0	.000	0-0	.000	0-0	.000	0	0	0	0.0	1	0	0	1	0	0	0	0.0
Team										7	8	15					4				
Total	7	1425		188-401		45-126	.357	59-92	.641	49	199		35.4	116	3	82	68	27	35	480	68.6
Opponents	7	1425		165-405	.407	34-129	.264	84-127	.661	68	182	250	35.7	109	1	75	74	34	32	448	64.0
				0.5					~									_			
TEAM STATISTICS SCORING			NIS 480	OF 44				Date		opone								Scor			Att.
Points per game			400 68.6	64				11/13/18 11/21/18		Xavie Stanf						W		77-6 62-4			312 573
Scoring margin			-4.6	04	-			11/22/18		Oklal						W		02-4 78-5			182
FIELD ĞOALŠ-ATT		188-4		165-40)5			11/23/18		Virgir						L		46-5			249
Field goal pct			469	.4(11/30/18		lowa						W		72-6		15	056
3 POINT FG-ATT		45-		34-12				12/08/18		Marqu	uette					Lot		69-7			515
3-point FG pct			357	.26				12/29/18	at	WKU						L		76-8	3	7	614
3-pt FG made per game FREE THROWS-ATT			6.4 -92	4 84-12	.9 77		*	0													
Free throw pct			641	.66			-	Conferen	ce gan	ie											
F-Throws made per game			8.4	12																	
REBOUNDS		2	248	25																	
Rebounds per game			35.4	35	.7																
Rebounding margin		-	-0.3	-	-																
ASSISTS Assists per game		1	82 1.7	، 10	75 7																
TURNOVERS		I	68		., 74																
Turnovers per game			9.7	10																	
Turnover margin		+	0.9		-																
Assist/turnover ratio			1.2		.0																
STEALS			35		32																
Steals per game BLOCKS			5.0 27		.6 34																
Blocks per game			27 3.9		.9																
ATTENDANCE			0	5550																	
Home games-Avg/Game			0-0	4-1262																	
Neutral site-Avg/Game			-	3-166																	
	st 2nd		<u>Г Т</u> с	otals																	
Wisconsin 20)1 27 ⁻	1 8	8	480																	
Opponents 20	02 233	3 13	2	448																	

Team Game-by-Game Statistics

Updated through Jan. 3, 2019

				Total		3-Point	ers	Free thr	ows		Rebou	nds								
Opponent	Date	Score		fg-fga	pct	3fg-fga	pct	ft-fta	pct	off	def	tot	avg	pf	а	t/o	blk	stl	pts	avg
COPPIN ST.	11/06/18	85-63	W	25-61	.410	12-32	.375	23-26	.885	11	26	37	37.0	15	17	5	8	4	85	85.0
at Xavier	11/13/18	77-68	W	31-62	.500	9-16	.563	6-13	.462	12	28	40	38.5	15	14	7	4	4	77	81.0
HOUSTON BAPTIST	11/17/18	96-59	W	35-58	.603	7-18	.389	19-25	.760	7	27	34	37.0	14	18	10	4	6	96	86.0
vs Stanford	11/21/18	62-46	W	23-54	.426	1-8	.125	15-19	.789	7	36	43	38.5	16	2	11	11	5	62	80.0
vs Oklahoma	11/22/18	78-58	W	28-59	.475	14-22	.636	8-11	.727	10	23	33	37.4	12	16	8	3	8	78	79.6
vs Virginia	11/23/18	46-53	L	21-48	.438	2-11	.182	2-3	.667	4	29	33	36.7	11	13	13	5	4	46	74.0
NC STATE	11/27/18	79-75	W	28-57	.491	11-21	.524	12-20	.600	8	22	30	35.7	12	16	10	4	3	79	74.7
at Iowa	11/30/18	72-66	W	27-56	.482	8-24	.333	10-14	.714	5	27	32	35.2	24	13	9	1	5	72	74.4
RUTGERS	12/03/18	69-64	W	29-54	.537	5-14	.357	6-13	.462	4	23	27	34.3	11	7	6	1	4	69	73.8
at Marquette	12/08/18	69-74	Lot	27-54	.500	5-24	.208	10-21	.476	3	33	36	34.5	21	15	13	2	4	69	73.3
SAVANNAH ST.	12/13/18	101-60	W	37-66	.561	16-34	.471	11-14	.786	13	32	45	35.5	5	28	10	2	10	101	75.8
GRAMBLING	12/22/18	84-53	W	28-57	.491	8-21	.381	20-26	.769	11	30	41	35.9	16	17	10	4	8	84	76.5
at WKU	12/29/18	76-83	L	31-68	.456	6-21	.286	8-11	.727	8	23	31	35.5	17	9	7	1	5	76	76.5
MINNESOTA	01/03/19	52-59	L	20-48	.417	5-22	.227	7-17	.412	2	23	25	34.8	17	5	11	5	8	52	74.7
Wisconsin		1046		390-802	.486	109-288	.378	157-233	.674	105	382	487	34.8	206	190	130	55	78	1046	74.7
Opponents		881		330-803	.411	89-284	.313	132-203	.650	119	340	459	32.8	258	144	166	46	63	881	62.9

Games played: 14 Points/game: 74.7 FG Pct: 48.6 3FG Pct: 37.8 FT Pct: 67.4 Rebounds/game: 34.8 Assists/game: 13.6 Turnovers/game: 9.3 Assist/turnover ratio: 1.5 Steals/game: 5.6 Blocks/game: 3.9

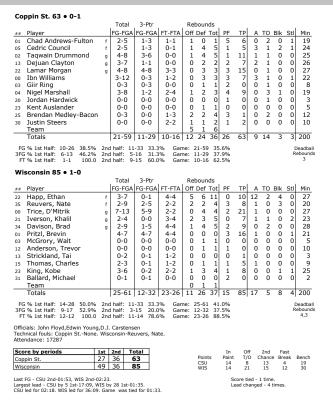
Opponent Game-by-Game Statistics

Updated through Jan. 3, 2019

				Total		3-Point	ers	Free thr	ows		Rebou	nds								
Opponent	Date	Score		fg-fga	pct	3fg-fga	pct	ft-fta	pct	off	def	tot	avg	pf	а	t/o	blk	stl	pts	avg
COPPIN ST.	11/06/18	85-63	W	21-59	.356	11-29	.379	10-16	.625	12	24	36	36.0	26	9	14	3	3	63	63.0
at Xavier	11/13/18	77-68	W	27-59	.458	5-24	.208	9-16	.563	9	23	32	34.0	17	10	10	4	3	68	65.5
HOUSTON BAPTIST	11/17/18	96-59	W	22-57	.386	7-22	.318	8-12	.667	7	17	24	30.7	25	7	15	1	4	59	63.3
vs Stanford	11/21/18	62-46	W	16-59	.271	2-18	.111	12-19	.632	12	27	39	32.8	21	9	12	6	3	46	59.0
vs Oklahoma	11/22/18	78-58	W	24-51	.471	5-13	.385	5-11	.455	9	22	31	32.4	14	7	15	7	5	58	58.8
vs Virginia	11/23/18	46-53	L	20-54	.370	4-17	.235	9-12	.750	7	24	31	32.2	9	10	5	2	9	53	57.8
NC STATE	11/27/18	79-75	W	31-66	.470	7-18	.389	6-8	.750	11	25	36	32.7	24	9	11	2	5	75	60.3
at lowa	11/30/18	72-66	W	23-59	.390	6-24	.250	14-19	.737	11	27	38	33.4	16	9	11	4	2	66	61.0
RUTGERS	12/03/18	69-64	W	27-58	.466	5-16	.313	5-6	.833	6	24	30	33.0	19	10	8	2	3	64	61.3
at Marquette	12/08/18	69-74	Lot	23-65	.354	6-18	.333	22-34	.647	14	27	41	33.8	18	11	8	4	5	74	62.6
SAVANNAH ST.	12/13/18	101-60	W	24-60	.400	11-39	.282	1-2	.500	3	17	20	32.5	15	16	13	2	5	60	62.4
GRAMBLING	12/22/18	84-53	W	19-50	.380	8-17	.471	7-15	.467	6	20	26	32.0	21	10	17	2	4	53	61.6
at WKU	12/29/18	76-83	L	32-58	.552	6-15	.400	13-16	.813	6	32	38	32.5	14	19	13	7	5	83	63.2
MINNESOTA	01/03/19	52-59	L	21-48	.438	6-14	.429	11-17	.647	6	31	37	32.8	19	8	14	0	7	59	62.9
Opponents		881		330-803	.411	89-284	.313	132-203	.650	119	340	459	32.8	258	144	166	46	63	881	62.9
Wisconsin		1046		390-802	.486	109-288	.378	157-233	.674	105	382	487	34.8	206	190	130	55	78	1046	74.7

Games played: 14 Points/game: 62.9 FG Pct: 41.1 3FG Pct: 31.3 FT Pct: 65.0 Rebounds/game: 32.8 Assists/game: 10.3 Turnovers/game: 11.9 Assist/turnover ratio: 0.9 Steals/game: 4.5 Blocks/game: 3.3

GAME 1: WISCONSIN 85, COPPIN STATE 63 Nov. 6, 2018 • Madison, Wis. • Kohl Center



NOTES: Happ logged 2nd triple-double in school history and most assists in a game by a UW player since 2000 ... UW used 24-2 run in the first half to build a 28-point lead ... the Badgers held CSU scoreless for a span of 6:59 in the first half

GAME 2: WISCONSIN 77, XAVIER 68 Nov. 13. 2018 • Cincinnati, Ohio • Cintas Center

Wisconsin 77 • 2-0													
	Total	3-Ptr		Reb	oun	ds							
## Player	FG-FGA	FG-FGA	FT-FTA	Off I	Def	Tot	PF	TP	А	то	Blk	Stl	Min
21 Iverson, Khalil	2-6	0-0	0-0	3	1	4	3	4	0	0	2	1	29
22 Happ, Ethan	15-23	0-0	0-4	4	9	13	1	30	5	2	0	0	35
35 Reuvers, Nate	0-1	0-0	0-0	0	0	0	1	0	1	0	2	2	17
00 Trice, D'Mitrik	7-11	5-5	3-4	1	4	5	3	22	5	2	0	0	34
34 Davison, Brad	7-12	4-6	1-2	0	6	6	2	19	3	2	0	0	38
01 Pritzl, Brevin	0-6	0-5	0-0	2	3	5	2	0	0	0	0	1	27
12 Anderson, Trevor	0-1	0-0	0-0	0	2		0	0	0	0	0	0	5
15 Thomas, Charles	0-1	0-0	0-0	2	0	2	0	0	0	1	0	0	2
23 King, Kobe	0-1	0-0	2-3	0	2	2	3	2	0	0	0	0	13
Team				0	1	1							
Totals	31-62	9-16	6-13	12	28	40	15	77	14	7	4	4	200
FG % 1st Half: 13-33 39.4% 2	nd half: 18	3-29 62.1	.% Gan	ne: 3	1-62	50	.0%					0	Deadball
		5-8 62.5		ne: 9								R	ebounds
FT % 1st Half: 0-1 0.0% 2	nd half: 6	-12 50.0)% Gan	ne: 6	5-13	46	.2%						3
Xavier 68 • 2-1													
	Total	3-Ptr		Reb	oun	ds							
## Player		FG-FGA						TP			Blk		
00 JONES, Tyrique	2-3	0-0	0-0	1	0	1	4	4	0	2	0	1	12
00 JONES, Tyrique 13 MARSHALL, Naji	2-3	0-0 2-5	0-0 2-4	1 1	0 12	1 13	4 3	4 24	0	2 3	0 0	1 1	12 39
00 JONES, Tyrique 13 MARSHALL, Naji 01 SCRUGGS, Paul	2-3 10-15 3-5	0-0 2-5 0-2	0-0 2-4 0-1	1 1 0	0 12 0	1 13 0	4 3 3	4 24 6	0 1 2	2 3 3	0 0 0	1 1 0	12 39 23
 JONES, Tyrique MARSHALL, Naji SCRUGGS, Paul CASTLIN, Kyle 	2-3 10-15 3-5 1-4	0-0 2-5 0-2 1-2	0-0 2-4 0-1 0-2	1 1 0 1	0 12 0 1	1 13 0 2	4 3 3 0	4 24 6 3	0 1 2 0	2 3 3 0	0 0 0 0	1 1 0 1	12 39 23 27
00 JONES, Tyrique 13 MARSHALL, Naji 01 SCRUGGS, Paul 02 CASTLIN, Kyle 03 GOODIN, Quentin	2-3 10-15 3-5 1-4 5-18	0-0 2-5 0-2 1-2 1-8	0-0 2-4 0-1 0-2 2-4	1 1 0 1 0	0 12 0 1 2	1 13 0 2 2	4 3 3 0 4	4 24 6 3 13	0 1 2 0 5	2 3 0 0	0 0 0 0	1 1 0 1 0	12 39 23 27 37
00 JONES, Tyrique 13 MARSHALL, Naji 10 SCRUGGS, Paul 10 CASTLIN, Kyle 10 GODDIN, Quentin 11 KENNEDY, Keonte	2-3 10-15 3-5 1-4 5-18 0-0	0-0 2-5 0-2 1-2 1-8 0-0	0-0 2-4 0-1 0-2 2-4 0-0	1 1 0 1 0 0	0 12 0 1 2 0	1 13 0 2 2 0	4 3 0 4 0	4 24 6 3 13 0	0 1 2 0 5 0	2 3 0 0 1	0 0 0 0 0	1 0 1 0 0	12 39 23 27 37 6
00 JONES, Tyrique 13 MARSHALL, Naji 10 SCRUGGS, Paul 20 CASTLIN, Kyle 03 GOODIN, Quentin 11 KENNEDY, Keonte 22 WELAGE, Ryan	2-3 10-15 3-5 1-4 5-18 0-0 2-8	0-0 2-5 0-2 1-2 1-8 0-0 1-7	0-0 2-4 0-1 0-2 2-4 0-0 2-2	1 1 0 1 0 0 1	0 12 0 1 2 0 1	1 13 2 2 0 2	4 3 0 4 0	4 24 6 3 13 0 7	0 1 2 0 5 0 1	2 3 0 0 1 0	0 0 0 0 0 0	1 0 1 0 0	12 39 23 27 37 6 29
00 JONES, Tyrique 13 MARSHALL, Naji 10 SCRUGGS, Paul 20 CASTLIN, Kyle 30 GOODIN, Quentin 11 KENNEDY, Keonte 32 WELAGE, Ryan 35 HANKINS, Zach	2-3 10-15 3-5 1-4 5-18 0-0	0-0 2-5 0-2 1-2 1-8 0-0	0-0 2-4 0-1 0-2 2-4 0-0	1 0 1 0 1 4	0 12 0 1 2 0 1 6	1 13 2 2 0 2 10	4 3 0 4 0	4 24 6 3 13 0	0 1 2 0 5 0	2 3 0 0 1	0 0 0 0 0	1 0 1 0 0	12 39 23 27 37 6
00 JONES, Tyrique 13 MARSHALL, Naji 13 SCRUGGS, Paul 20 CASTLIN, Kyle 20 GOODIN, Quentin 11 KENNEDY, Keonte 32 WELAGE, Ryan 35 HANKINS, Zach Team	2-3 10-15 3-5 1-4 5-18 0-0 2-8 4-6	0-0 2-5 0-2 1-2 1-8 0-0 1-7 0-0	0-0 2-4 0-1 0-2 2-4 0-0 2-2 3-3	1 0 1 0 1 4 1	0 12 0 1 2 0 1 6 1	1 13 2 2 0 2 10 2	4 3 0 4 0 1 2	4 24 3 13 0 7 11	0 1 2 0 5 0 1 1	2 3 0 0 1 0 1	0 0 0 0 0 0 4	1 0 1 0 0 0	12 39 23 27 37 6 29 27
00 JONES, Tyrique 13 MARSHALL, Naji 10 SCRUGGS, Paul 20 CASTLIN, Kyle 30 GOODIN, Quentin 11 KENNEDY, Keonte 32 WELAGE, Ryan 35 HANKINS, Zach	2-3 10-15 3-5 1-4 5-18 0-0 2-8	0-0 2-5 0-2 1-2 1-8 0-0 1-7	0-0 2-4 0-1 0-2 2-4 0-0 2-2	1 0 1 0 1 4 1	0 12 0 1 2 0 1 6 1	1 13 2 2 0 2 10	4 3 0 4 0 1 2	4 24 3 13 0 7 11	0 1 2 0 5 0 1 1	2 3 0 0 1 0	0 0 0 0 0 0	1 0 1 0 0	12 39 23 27 37 6 29 27
00 JONES, Tyrique 13 MARSHALL, Naji 10 SCRUGGS, Paul 10 CASTLIN, Kyle 10 GOODIN, Quentin 11 KENNEDY, Keonte 22 WELAGE, Ryan 35 HANKINS, Zach Team Totals	2-3 10-15 3-5 1-4 5-18 0-0 2-8 4-6	0-0 2-5 0-2 1-2 1-8 0-0 1-7 0-0 5-24	0-0 2-4 0-1 0-2 2-4 0-0 2-2 3-3 9-16	1 0 1 0 1 4 1	0 12 0 1 2 0 1 6 1 23	1 13 2 2 10 2 32	4 3 0 4 0 1 2 17	4 24 3 13 0 7 11	0 1 2 0 5 0 1 1	2 3 0 0 1 0 1	0 0 0 0 0 0 4	1 1 0 1 0 0 0 3	12 39 23 27 37 6 29 27 200
00 JONES, Tyrique 13 MARSHALL, Naji 01 SCRUGSS, Paul 02 CASTLIN, Kyle 03 GOODIN, Quentin 11 KENNEDY, Keonte 22 WELAGE, Ryan 35 HANKINS, Zach Team Totals FG % ist Half: 12-31 38.7% 2 FG % ist Half: 31-4141; 31-414; 21.4% 2 2	2-3 10-15 3-5 1-4 5-18 0-0 2-8 4-6 27-59 nd half: 15 nd half: 2	0-0 2-5 0-2 1-2 1-8 0-0 1-7 0-0 5-24 5-24 5-28 53.6 -10 20.0	0-0 2-4 0-1 0-2 2-4 0-0 2-2 3-3 9-16 5% Gan % Gan	1 0 1 0 1 4 1 9 ne: 2 ne: 5	0 12 0 1 2 0 1 6 1 23 7-59 5-24	1 13 2 2 10 2 10 32 45 20	4 3 0 4 0 1 2 17 .8%	4 24 3 13 0 7 11	0 1 2 0 5 0 1 1	2 3 0 0 1 0 1	0 0 0 0 0 0 4	1 1 0 1 0 0 0 3	12 39 23 27 37 6 29 27 200 Deadball ebounds
00 JONES, Tyrique 13 MARSHALL, Naji 01 SCRUGSS, Paul 02 CASTLIN, Kyle 03 GOODIN, Quentin 11 KENNEDY, Keonte 22 WELAGE, Ryan 35 HANKINS, Zach Team Totals FG % ist Half: 12-31 38.7% 2 FG % ist Half: 31-4141; 31-414; 21.4% 2 2	2-3 10-15 3-5 1-4 5-18 0-0 2-8 4-6 27-59 ad half: 15	0-0 2-5 0-2 1-2 1-8 0-0 1-7 0-0 5-24 5-24 5-28 53.6 -10 20.0	0-0 2-4 0-1 0-2 2-4 0-0 2-2 3-3 9-16 5% Gan % Gan	1 1 0 1 0 1 4 1 9 me: 2	0 12 0 1 2 0 1 6 1 23 7-59 5-24	1 13 2 2 10 2 10 32 45 20	4 3 0 4 0 1 2 17 .8%	4 24 3 13 0 7 11	0 1 2 0 5 0 1 1	2 3 0 0 1 0 1	0 0 0 0 0 0 4	1 1 0 1 0 0 0 3	12 39 23 27 37 6 29 27 200
00 JONES, Tyrique 13 MARSHALL, Naji 01 SCRUGSS, Paul 02 CASTLIN, Kyle 03 GOODIN, Quentin 11 KENNEDY, Keonte 22 WELAGE, Ryan 35 HANKINS, Zach Team Totals FG % 1st Half: 1-14 7F % 1st Half: 1-4 9T officials: Bo Boroski, Courtney Gree Officials: Wisconsin: None. Xa	2-3 10-15 3-5 1-4 5-18 0-0 2-8 4-6 27-59 nd half: 15 nd half: 2 nd half: 8 n, Terry Og	0-0 2-5 0-2 1-2 1-8 0-0 1-7 0-0 5-24 5-28 5-28 5-26 5-26 5-26 5-26 5-26 5-26 5-26 5-24	0-0 2-4 0-1 0-2 2-4 0-0 2-2 3-3 9-16 5% Gan % Gan	1 0 1 0 1 4 1 9 ne: 2 ne: 5	0 12 0 1 2 0 1 6 1 23 7-59 5-24	1 13 2 2 10 2 10 32 45 20	4 3 0 4 0 1 2 17 .8%	4 24 3 13 0 7 11	0 1 2 0 5 0 1 1	2 3 0 0 1 0 1	0 0 0 0 0 0 4	1 1 0 1 0 0 0 3	12 39 23 27 37 6 29 27 200 Deadball ebounds
00 JONES, Tyrique 13 MARSHALL, Naji 01 SCRUGGS, Paul 02 CASTLIN, Kyle 03 GOODIN, Quentin 11 KENNEDY, Keonte 32 WELAGE, Ryan 35 HANKINS, Zach Team Totals FG % 1st Half: 12-31 38.7% 2 FT % 1st Half: 1-14 21.4% 2 FT % 1st Half: 1-4 25.0% 2 Officials: Bo Boroski, Courtney Gree	2-3 10-15 3-5 1-4 5-18 0-0 2-8 4-6 27-59 nd half: 15 nd half: 2 nd half: 8 n, Terry Og	0-0 2-5 0-2 1-2 1-8 0-0 1-7 0-0 5-24 5-28 5-28 5-26 5-26 5-26 5-26 5-26 5-26 5-26 5-24	0-0 2-4 0-1 0-2 2-4 0-0 2-2 3-3 9-16 5% Gan % Gan	1 0 1 0 1 4 1 9 ne: 2 ne: 5	0 12 0 1 2 0 1 6 1 23 7-59 5-24	1 13 2 2 10 2 10 32 45 20	4 3 0 4 0 1 2 17 .8%	4 24 3 13 0 7 11	0 1 2 0 5 0 1 1	2 3 0 0 1 0 1	0 0 0 0 0 0 4	1 1 0 1 0 0 0 3	12 39 23 27 37 6 29 27 200 Deadball ebounds

Score by periods	1st	2nd	Total
Wisconsin	30	47	77
Xavier	28	40	68

NOTES: Happ posted 2nd-career game with 30+ points ... the Badgers used an 18-4 run to open the second half, making their first eight shots of the half ... UW's win snapped XU's 41-game home non-conference win streak, which dated back to 2012

GAME 3: WISCONSIN 96, HOUSTON BAPTIST 59 Nov. 17, 2018 • Madison, Wis. • Kohl Center

		Total	3-Ptr		Reb	ounds							
## Player		FG-FGA	FG-FGA	FT-FTA	Off [Def To	ot PF	TP	Α	то	Blk	Stl	Min
02 Philip McKenzie	f	0-0	0-0	0-0	0	1	1 2	0	0	1	0	0	15
15 Edward Hardt	с	3-7	0-0	3-4	1	3	4 2	9	1	3	1	0	20
00 Ian DuBose	q	7-12	3-4	1-2	0	0	0 5	18	1	3	0	4	30
23 Oliver Lynch-Daniels	q	3-7	1-5	0-0	0	4	4 5	7	1	2	0	0	24
30 Braxton Bonds	q	2-7	0-0	0-0	0	5	5 3	4	3	2	0	0	30
03 Jackson Stent	5	0-4	0-4	0-0	1	2	3 2	0	0	0	0	0	22
04 Stephen O'Suji		2-4	0-1	2-2	0	0	0 2	6	1	1	0	0	11
13 Qon Murphy		0-3	0-1	1-2	1	1	2 3	1	0	1	0	0	12
20 Nick Jones		0-1	0-0	0-0	0	1	1 0	0	0	0	0	0	2
22 Jalon Gates		4-8	3-7	1-2	0	0	0 0	12	0	1	0	0	18
32 Benjamin Uloko		1-4	0-0	0-0	1	0	1 1	2	0	1	0	0	18
Team					3	0	3						
Totals		22-57	7-22	8-12	7	17 2	4 25	59	7	15	1	4	202
FG % 1st Half: 9-29 31.0% 3FG % 1st Half: 2-11 18.2% FT % 1st Half: 4-6 66.7% Wisconsin 96 ● 3-0	2nd	d half: 4	-11 45.5 -6 66.7	5% Gan	ne: 8	7-22 3-12	38.6% 31.8% 66.7%						Deadba ebound 3,1
		Total	3-Ptr			ounds							
## Player			FG-FGA	FT-FTA	Off [Def To		TP		то			Min
22 Happ, Ethan	f	7-9	0-0	1-3	1	11 1	2 1	15	6	2	0	2	25
35 Reuvers, Nate	f	5-8	1-1	4-5	0		1 2	15	1	0	2	0	16
00 Trice, D'Mitrik	g	4-7	3-6	1-1	0		2 2	12	2	0	0	2	27
21 Iverson, Khalil	g	2-5	0-1	2-2	1		5 1	6	4	1	1	0	23
34 Davison, Brad	g	3-8	1-4	0-0	0		1 2	7	4	1	0	1	21
D1 Pritzl, Brevin		5-5	2-2	5-6	0		3 1	17	1	2	0	1	25
McGrory, Walt		0-1	0-1	0-0	0		0 0	0	0	0	0	0	4
12 Anderson, Trevor		2-2	0-0	0-0	1		1 0	4	0	1	0	0	10
13 Strickland, Tai		1-3	0-0	2-2	0		0 1	4	0	0	0	0	6
15 Thomas, Charles		3-5	0-1	4-6	3		6 4	10	0	2	1	0	16
23 King, Kobe		3-5	0-2	0-0	0		2 0	6	0	1	0	0	23
Ballard, Michael		0-0	0-0	0-0	0		0 0	0	0	0	0	0	3
Team					1		1						
Totals FG % 1st Half: 20-30 66.7% 3FG % 1st Half: 3-6 50.0% FT % 1st Half: 7-7 100.0	2nd	35-58 1 half: 15 1 half: 4 1 half: 12		% Gan	ne: 3	5-58	38.9%	90	18	10	4		199 Deadba ebound 4,2
Officials: Brian McNutt,Brandon "echnical fouls: Houston Baptist- ttendance: 17095 Score by periods		. Wiscons					In	0		2nd		ist	
Houston Baptist	24	35 .	59			Points HBU	Paint 28	: T/		hanc 3	e Br		Bench 21
	50												

Last FG - HBU 2nd-01:29, WIS 2nd-01:15. Largest lead - HBU None, WIS by 38 2nd-02:05. HBU led for 00:00. WIS led for 39:16. Game was tied for 00:44

NOTES: Happ broke the UW career rebounding record, previously held by Claude Gregory (904) ... UW out-scored HBU 54-28 in the paint

				Total	3-Ptr		Ret	ooun	ds							
	Player			FG-FGA	FG-FGA	FT-FTA	Off	Def	Tot	PF	TP	Α	то	Blk	Stl	Mir
00	Okpala, KZ		f	2-12	1-2	6-8	2	6	8	2	11	0	4	0	0	38
13	Da Silva,Oscar		f	3-10	0-4	1-3	2	6	8	2	7	0	1	1	0	2
01	Davis, Daejon		q	3-13	0-3	2-3	1	6	7	3	8	7	3	0	0	34
02	Wills, Bryce		q	1-3	0-0	0-2	2	3	5	4	2	0	1	1	0	2
23	Ryan,Cormac		q	1-9	0-6	0-0	0	1	1	2	2	0	1	1	0	3
04	White,Isaac			0-0	0-0	0-0	0	0	0	2	0	0	0	0	0	
05	Pugh,Kodye			0-2	0-1	0-0	0	0	0	1		0	0	0	0	
11	Delaire, Jaiden			1-2	1-2	0-0	0	0		0		0	0	0		
14	Sheffield, Marcus			1-3	0-0	3-3	0	0	0	1		1	1	0	2	1
20	Sharma, Josh															1
32	Kisunas,Lukas				0-0	0-0										
33	Stanback, Trevor			0-0	0-0	0-0				0	0	0	0	0	0	
	Team						4	1	5				1			
	Totals			16-59	2-18	12-19	12	27	39	21	46	9	12	6	3	20
FG	% 1ct Half: 0-20	31 0%	200	i balf• 7	30 23 3	0% Car	no· 1	6-50	27	1 0/2						bead
FT Wis	% 1st Half: 5-5	100.0		Total	-14 50.0 3-Ptr	I% Gar	ne: 1 Ret	2-19	63 ds		то		то	BIL	Chi	2
FT Wis	% 1st Half: 5-5 sconsin 62 • 4- Player	100.0	2nd	Total FG-FGA	-14 50.0 3-Ptr FG-FGA	6 Gar	Ret	2-19 boun Def	63 ds Tot	PF	TP					Mi
FT Wis ## 21	% 1st Half: 5-5 sconsin 62 • 4- Player Iverson, Khalil	100.0	2nc	Total FG-FGA 2-5	-14 50.0 3-Ptr FG-FGA 0-1	FT-FTA	Ret Off 2	2-19 Doun Def 10	63 ds Tot 12	PF 2	5	0	3	0	1	Mi 2
FT Wis ## 21 22	% 1st Half: 5-5 sconsin 62 • 4- Player Iverson, Khalil Happ, Ethan	100.0	2nd f	Total FG-FGA 2-5 7-15	-14 50.0 3-Ptr FG-FGA 0-1 0-1	% Gar FT-FTA 1-2 2-3	Ret Off 2 3	2-19 Doun Def 10 9	63 ds Tot 12 12	PF 2 5	5 16	0	3	0	1	Mi 2 3
FT Wis 21 22 35	% 1st Haif: 5-5 sconsin 62 • 4-I Player Iverson, Khalil Happ, Ethan Reuvers, Nate	100.0	2nd f f	Total FG-FGA 2-5 7-15 4-5	3-Ptr FG-FGA 0-1 0-1 0-0	 Gar FT-FTA 1-2 2-3 0-1 	Ret Off 2 3 1	2-19 Doun Def 10 9 4	63 ds Tot 12 12 5	PF 2 5 3	5 16 8	000000000000000000000000000000000000000	3 2 0	0 2 9	1 1 1	Mi 2 3 2
FT Wis 21 22 35 00	% 1st Half: 5-5 sconsin 62 • 4- Player Iverson, Khalil Happ, Ethan Reuvers, Nate Trice, D'Mitrik	100.0	2nd f f g	Total FG-FGA 2-5 7-15 4-5 6-20	-14 50.0 3-Ptr FG-FGA 0-1 0-1 0-0 0-5	FT-FTA 1-2 2-3 0-1 4-4	Ret Off 2 3 1 0	2-19 boun Def 10 9 4 3	ds Tot 12 12 5 3	PF 2 5 3 2	5 16 8 16	0 0 0	3 2 0 2	0 2 9 0	1 1 1	Mi 2 3 2 3
FT Wis 21 22 35 00 34	% 1st Half: 5-5 sconsin 62 • 4-1 Player Iverson, Khalil Happ, Ethan Reuvers, Nate Trice, D'Mitrik Davison, Brad	100.0	2nd f f	Total FG-FGA 2-5 7-15 4-5 6-20 3-6	-14 50.0 3-Ptr FG-FGA 0-1 0-1 0-0 0-5 0-0	 FT-FTA 1-2 2-3 0-1 4-4 8-9 	Ret Off 2 3 1 0 0	2-19 00un Def 10 9 4 3 2	63 ds Tot 12 12 5 3 2	PF 2 5 3 2 2	5 16 8 16 14	0 0 1 1	3 2 0 2 4	0 2 9 0	1 1 1 1	Mi 2 3 2 3 3
FT Wis 21 22 35 00 34 01	% 1st Half: 5-5 sconsin 62 • 4-i Player Iverson, Khalil Happ, Ethan Reuvers, Nate Trice, D'Mitrik Davison, Brad Pritzl, Brevin	100.0	2nd f f g	Total FG-FGA 2-5 7-15 4-5 6-20 3-6 0-0	3-Ptr FG-FGA 0-1 0-0 0-5 0-0 0-0	FT-FTA 1-2 2-3 0-1 4-4 8-9 0-0	Ret Off 2 3 1 0 0 0	2-19 Doun Def 10 9 4 3 2 0	ds Tot 12 12 5 3 2 0	PF 2 5 3 2 2 1	5 16 8 16 14 0	0 0 1 1 0	3 2 0 2 4 0	0 2 9 0 0 0	1 1 1 1 0	Mi 2 3 2 3 1
FT Wis 21 22 35 00 34 01 02	% 1st Half: 5-5 sconsin 62 • 4-1 Player Iverson, Khalil Happ, Ethan Reuvers, Nate Trice, D'Mitrik Davison, Brad Pritzl, Brevin Ford, Aleem	100.0	2nd f f g	Total FG-FGA 2-5 7-15 4-5 6-20 3-6 0-0 0-0	3-Ptr FG-FGA 0-1 0-1 0-0 0-5 0-0 0-0 0-0 0-0	6 Gar FT-FTA 1-2 2-3 0-1 4-4 8-9 0-0 0-0 0-0	Ret Off 2 3 1 0 0 0 0 0	2-19 Doun Def 10 9 4 3 2 0 1	ds Tot 12 12 5 3 2 0 1	PF 2 5 3 2 2 1 0	5 16 8 16 14 0 0	0 0 1 1 0 0	3 2 0 2 4 0 0	0 2 9 0 0 0 0	1 1 1 1 1 0 0	Mi 2 3 2 3 1
FT Wis 21 22 35 00 34 01 02 03	% 1st Haif: 5-5 sconsin 62 • 4-1 Player Iverson, Khalil Happ, Ethan Reuvers, Nate Trice, D'Mitrik Davison, Brad Prizl, Brevin Ford, Aleem McGrory, Walt	100.0	2nd f f g	Total FG-FGA 2-5 7-15 4-5 6-20 3-6 0-0 0-0 0-0 0-0	3-Ptr FG-FGA 0-1 0-1 0-0 0-5 0-0 0-0 0-0 0-0 0-0 0-0	FT-FTA 1-2 2-3 0-1 4-4 8-9 0-0 0-0 0-0 0-0	Ret Off 2 3 1 0 0 0 0 0	2-19 Doun Def 10 9 4 3 2 0 1 0	ds Tot 12 12 5 3 2 0 1 0	PF 2 5 3 2 2 1 0 0	5 16 8 16 14 0 0	0 0 1 1 0 0 0	3 2 0 2 4 0 0 0	0 2 9 0 0 0 0 0	1 1 1 1 1 0 0 0	Mi 2 3 2 3 1
FT Wis 21 22 35 00 34 01 02 03 12	% 1st Haif: 5-5 sconsin 62 • 4 Player Iverson, Khalil Happ, Ethan Reuvers, Nate Trice, D'Mitrik Davison, Brad Pritzl, Brevin Ford, Aleem McGrory, Walt Anderson, Trevor	100.0	2nd f f g	Total FG-FGA 2-5 7-15 4-5 6-20 3-6 0-0 0-0 0-0 0-0 0-0 0-1	14 50.0 3-Ptr FG-FGA 0-1 0-1 0-0 0-5 0-0 0-0 0-0 0-0 0-0 0-0	FT-FTA 1-2 2-3 0-1 4-4 8-9 0-0 0-0 0-0 0-0 0-0 0-0	Ret Off 2 3 1 0 0 0 0 0 0	2-19 Doun Def 10 9 4 3 2 0 1 0 2	ds Tot 12 12 5 3 2 0 1 0 2	PF 2 5 3 2 2 1 0 0 1	5 16 8 16 14 0 0 0 0	0 0 1 1 0 0 0 0	3 2 0 2 4 0 0 0 0 0	0 2 9 0 0 0 0 0 0 0	1 1 1 1 1 0 0 0 0	Mi 2 3 2 3 1
FT Wis 21 22 35 00 34 01 02 03 12 13	% 1st Haif: 5-5 sconsin 62 • 4-1 Player Iverson, Khalii Happ, Ethan Reuvers, Nate Trice, D'Mitrik Davison, Brad Pritzl, Brevin Ford, Aleem McGrory, Walt Anderson, Trevor Strickland, Tai	100.0	2nd f f g	Total FG-FGA 2-5 7-15 4-5 6-20 3-6 0-0 0-0 0-0 0-0 0-1 0-0	3-Ptr FG-FGA 0-1 0-1 0-0 0-0 0-0 0-0 0-0 0-0 0-0 0-0	FT-FTA 1-2 2-3 0-1 4-4 8-9 0-0 0-0 0-0 0-0 0-0 0-0 0-0	Ret Off 2 3 1 0 0 0 0 0 0 0 0 0 0 0	2-19 boun Def 10 9 4 3 2 0 1 0 2 0 2 0	63 Tot 12 12 5 3 2 0 1 0 2 0	PF 2 5 3 2 2 1 0 0 1 0	5 16 8 16 14 0 0 0 0 0	0 0 1 1 0 0 0 0 0 0	3 2 0 2 4 0 0 0 0 0 0	0 2 9 0 0 0 0 0 0 0 0 0	1 1 1 1 0 0 0 0 0 0	Mi 2 3 2 3 1
FT Wis 21 22 35 00 34 01 02 03 12 13 15	% 1st Hait: 5-5 sconsin 62 • 4-I Player Iverson, Khalil Happ, Ethan Reuvers, Nate Trice, D'Mitrik Davison, Brad Pritzi, Brevin Ford, Aleevin Ford, Alewat Anderson, Trevor Strickland, Tai Thomas, Charles	100.0	2nd f f g	Total FG-FGA 2-5 7-15 4-5 6-20 3-6 0-0 0-0 0-0 0-0 0-0 0-0 0-0 0-0 0-1	14 50.0 3-Ptr FG-FGA 0-1 0-1 0-5 0-0 0-0 0-0 0-0 0-0 0-0 0-0 0-0 0-0 0-0 0-0	 FT-FTA 1-2 2-3 0-1 4-4 8-9 0-0 	Ret Off 2 3 1 0 0 0 0 0 0 0 0 0 0 0 0 0 0 0 0 0 0	2-19 boun Def 10 9 4 3 2 0 1 0 2 0 2 0 2	ds Tot 12 5 3 2 0 1 0 2 0 2	PF 2 5 3 2 2 1 0 0 1 0 0 1 0 0	5 16 8 14 0 0 0 0 0 0 0 0	0 0 1 1 0 0 0 0 0 0 0 0	3 2 0 2 4 0 0 0 0 0 0 0 0 0	0 2 9 0 0 0 0 0 0 0 0 0 0	1 1 1 1 1 0 0 0 0 0 0 0 0 0	Mi 2 3 2 3 3 1
FT Wis 21 22 35 00 34 01 02 03 12 13 15 23	% 1st Hair: 5-5 sconsin 62 • 4-1 Player Iverson, Khalii Happ, Ethan Reuvers, Nate Trice, D'Mitrik Davison, Brad Pritzl, Brevin Ford, Aleem McGrory, Walt Anderson, Trevor Strickland, Tai Thomas, Charles King, Kobe	100.0	2nd f f g	Total FG-FGA 2-5 7-15 4-5 6-20 0-0 0-0 0-0 0-0 0-1 0-0 0-1 1-1	14 50.0 3-Ptr FG-FGA 0-1 0-0 0-5 0-0 0-0 0-0 0-0 0-0 0-0 0-0 0-0 0-0 0-0 0-0 0-0 0-0 0-1 0-0 0-1 0-0 0-1 0-0 0-0 0-0 0-1 1-1	FT-FTA 1-2 2-3 0-1 4-4 8-9 0-0 0-0 0-0 0-0 0-0 0-0 0-0 0-0 0-0 0-0 0-0 0-0 0-0 0-0	Ret Off 2 3 1 0 0 0 0 0 0 0 0 0 0 0 0 0 0 0 0 0 0	2-19 boun Def 10 9 4 3 2 0 1 0 2 0 2 2 2	63 ds Tot 12 5 3 2 0 1 0 2 0 2 2 2	PF 2 5 3 2 2 1 0 0 1 0 0 0	5 16 8 14 0 0 0 0 0 0 0 3	0 0 1 1 0 0 0 0 0 0 0 0 0	3 2 0 2 4 0 0 0 0 0 0 0 0 0 0	0 2 9 0 0 0 0 0 0 0 0 0 0 0 0	1 1 1 1 1 0 0 0 0 0 0 0 0 0 0 0	Mi 2 3 2 3 1
FT Wis 21 22 35 00 34 01 02 03 12 13 15	% 1st Haif: 5-5 sconsin 62 • 4 Player Iverson, Khalil Happ, Ethan Reuvers, Nate Trice, D'Mitrik Davison, Brad Pritzl, Brevin Ford, Aleem Ford, Aleem Korg, Walt Anderson, Trevor Strickland, Tai Thomas, Charles King, Kobe Ballard, Michael	100.0	2nd f f g	Total FG-FGA 2-5 7-15 4-5 6-20 3-6 0-0 0-0 0-0 0-0 0-0 0-0 0-0 0-0 0-1	14 50.0 3-Ptr FG-FGA 0-1 0-1 0-5 0-0 0-0 0-0 0-0 0-0 0-0 0-0 0-0 0-0 0-0 0-0	 FT-FTA 1-2 2-3 0-1 4-4 8-9 0-0 	Ret Off 2 3 1 0 0 0 0 0 0 0 0 0 0 0 0 0 0 0 0 0 0	2-19 Def 10 9 4 3 2 0 1 0 2 0 2 2 0	ds Tot 12 12 5 3 2 0 1 0 2 0 2 0 2 0 0	PF 2 5 3 2 2 1 0 0 1 0 0 1 0 0	5 16 8 14 0 0 0 0 0 0 0 0	0 0 1 1 0 0 0 0 0 0 0 0	3 2 0 2 4 0 0 0 0 0 0 0 0 0	0 2 9 0 0 0 0 0 0 0 0 0 0	1 1 1 1 1 0 0 0 0 0 0 0 0 0	Mi 2 3 2 3 3 1
FT Wis 21 22 35 00 34 01 02 03 12 13 15 23	% 1st Hair: 5-5 sconsin 62 • 4-1 Player Iverson, Khalil Happ, Ethan Reuvers, Nate Trice, D'Mitrik Davison, Brad Pritzl, Brevin Ford, Aleem McGrory, Walt Anderson, Trevo Strickland, Kohae Strickland, Michael Team	100.0	2nd f f g	Total FG-FGA 2-5 7-15 4-5 6-20 3-6 0-0 0-0 0-0 0-0 0-0 0-1 1-1 0-0	14 50.0 3-Ptr FG-FGA 0-1 0-1 0-5 0-0 0-0 0-5 0-0 0-0 0-0 0-0 0-0 0-0 0-0 0-0 0-0 0-0 0-0 0-0 0-0 0-0	% Gar FT-FTA 1-2 2-3 0-1 4-4 9 0-0 0-0 0-0 0-0 0-0 0-0 0-0 0-0 0-0 0-0 0-0 0-0 0-0 0-0 0-0 0-0 0-0 0-0 0-0 0-0 0-0 0-0 0-0 0-0	Ret Off 2 3 1 0 0 0 0 0 0 0 0 0 0 0 0 0 0 0 0 0 0	2-19 Def 10 9 4 3 2 0 1 0 2 2 0 1 0 2 0 1 0 2 0 1 0 2 0 1 1 0 1 1 0 1 1 1 1 1 1 1 1 1 1 1 1 1	ds Tot 12 12 5 3 2 0 1 0 2 2 0 2 2 0 2 2 0 2	PF 2 5 3 2 2 1 0 0 1 0 0 1 0 0 0 0	5 16 8 16 14 0 0 0 0 0 0 0 0 0 0 0 0 0 0 0 0 0 0	0 0 1 1 0 0 0 0 0 0 0 0 0 0	3 2 4 0 0 0 0 0 0 0 0 0 0 0	0 2 9 0 0 0 0 0 0 0 0 0 0 0 0	1 1 1 1 1 1 0 0 0 0 0 0 0 0 0 0 0 0 0 0	Mi 2 3 2 3 1
FT Wis 21 22 35 00 34 01 02 03 12 13 15 23	% 1st Haif: 5-5 sconsin 62 • 4 Player Iverson, Khalil Happ, Ethan Reuvers, Nate Trice, D'Mitrik Davison, Brad Pritzl, Brevin Ford, Aleem Ford, Aleem Korg, Walt Anderson, Trevor Strickland, Tai Thomas, Charles King, Kobe Ballard, Michael	100.0	2nd f f g	Total FG-FGA 2-5 7-15 4-5 6-20 0-0 0-0 0-0 0-0 0-1 0-0 0-1 1-1	14 50.0 3-Ptr FG-FGA 0-1 0-0 0-5 0-0 0-0 0-0 0-0 0-0 0-0 0-0 0-0 0-0 0-0 0-0 0-0 0-0 0-1 0-0 0-1 0-0 0-1 0-0 0-0 0-0 0-1 1-1	FT-FTA 1-2 2-3 0-1 4-4 8-9 0-0 0-0 0-0 0-0 0-0 0-0 0-0 0-0 0-0 0-0 0-0 0-0 0-0 0-0	Ret Off 2 3 1 0 0 0 0 0 0 0 0 0 0 0 0 0 0 0 0 0 0	2-19 Def 10 9 4 3 2 0 1 0 2 0 2 2 0	ds Tot 12 12 5 3 2 0 1 0 2 2 0 2 2 0 2 2 0 2	PF 2 5 3 2 2 1 0 0 1 0 0 1 0 0 0 0	5 16 8 14 0 0 0 0 0 0 0 3	0 0 1 1 0 0 0 0 0 0 0 0 0	3 2 0 2 4 0 0 0 0 0 0 0 0 0 0	0 2 9 0 0 0 0 0 0 0 0 0 0 0 0	1 1 1 1 1 1 0 0 0 0 0 0 0 0 0 0 0 0 0 0	Mi 2 3 2 3 1
FT Wis 21 22 35 00 34 01 02 03 12 13 15 23 31	$\begin{array}{c c c c c c c c c c c c c c c c c c c $		Mi 2 3 2 3 3 1 1 1 20 20 Dead													
FT Wis 21 22 35 00 34 01 02 13 15 23 31 FG 3FG	% 1st Hair: 5-5 sconsin 62 • 4-1 Player Iverson, Khalil Happ, Ethan Reuvers, Nate Trice, D'Nitrik Davison, Brad Pritzl, Brevin Ford, Aleem McGrory, Walt Anderson, Trevor Strickland, Tai Thomas, Charles Ballard, Michael Team Totals % 1st Hair: 0-3	100.0 O	2nd f f f g g g 2nd 2nd	Total FG-FGA 2-5 7-15 4-5 6-20 3-6 0-0 0-0 0-1 0-0 0-1 0-0 0-1 1-1 1-1 0-0 23-54 1 half: 9 half: 1	14 50.0 3-Ptr FG-FGA 0-1 0-0 0-5 0-0 0-0 0-0 0-0 0-0 0-0 0-0 0-0 0-0 0-0 1-1 0-1 0-0 1-1 0-0 1-2 3-4.6 -5 20.0	FT-FTA 1-2 2-3 0-1 4-4 8-9 0-0 0-0 0-0 0-0 0-0 0-0 0-0 0-0 0-0 0-0 0-0 0-0 0-0 0-0	Reti Off 2 3 1 0 0 0 0 0 0 0 0 0 0 0 0 0 0 0 0 0 0	2-19 poun Def 10 9 4 3 2 0 1 0 2 0 1 0 2 0 1 0 2 0 1 0 2 0 1 0 2 2 0 1 3 6 - - - - - - - - - - - - -	ds Tot 12 12 5 3 2 0 1 0 2 0 2 2 0 2 2 0 2 2 43 42 12	PF 2 5 3 2 2 2 1 0 0 1 1 0 0 0 1 1 0 0 0 1 1 6 %	5 16 8 16 14 0 0 0 0 0 0 0 0 0 0 0 0 0 0 0 0 0 0	0 0 1 1 0 0 0 0 0 0 0 0 0 0	3 2 4 0 0 0 0 0 0 0 0 0 0 0	0 2 9 0 0 0 0 0 0 0 0 0 0 0 0	1 1 1 1 1 1 1 1 1 1 1 1 1 1 1 1 1 1 1	Mi 2 3 2 3 3 1 1 1 20 Deadl

2018 Bad Boy Mowers Battle 4 Atlantis - Game 2

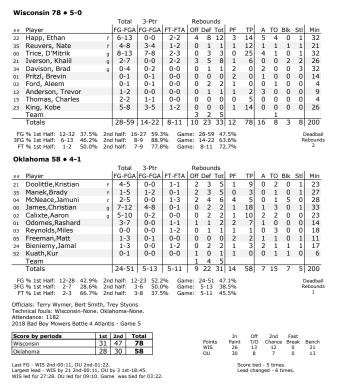
2016 Bau Boy Howers Battle	4 Audin	15 - 66	ine z
Score by periods	1st	2nd	Total
Stanford	24	22	46
Wisconsin	28	34	62

NOTES: Reuvers tied the UW single-game record with 9 blocks ... UW's 11 blocks was one short of the school record ... UW ended the game on an 18-4 run ... UW held Stanford to 27.1% shooting (16-59), the team's best FG percentage defense vs. a major conference opponent since 2013

GAME 4: #25 WISCONSIN 62, STANFORD 46 Nov. 21, 2018 • Paradise Island, Bahamas. • Battle 4 Atlantis

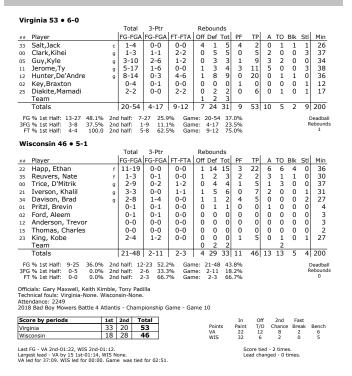
Score tied - 6 times. Lead changed - 8 times.

GAME 5: #25 WISCONSIN 78, OKLAHOMA 58 Nov. 22, 2018 • Paradise Island. Bahamas. • Battle 4 Atlantis



NOTES: Trice scored a career-high 25 points and was 1 3-pointer shy of the school record ... King scored a career high 14 points ... UW shot a season-best .636 (14-22) from downtown, the school's best outside shooting display since hitting 12-of-18 (66.7%) against Arizona in the 2015 NCAA Tournament Elite Eight

GAME 6: #4 VIRGINIA 53, #25 WISCONSIN 46 Nov. 23, 2018 • Paradise Island, Bahamas. • Battle 4 Atlantis



NOTES: UW trailed by as many as 15 in the second half before cutting it to 5 (47-42) with 3:32 remaining ... Happ tied his career-high with 15 rebounds

GAME 7: #22 WISCONSIN 79, NC STATE 75 Nov. 27, 2018 • Madison, Wis. • Kohl Center

NC State 75 • 6-1														
Ne State 75 v 0-1		Total	3-Ptr		Pol	boun	de							
## Player				FT-FTA		Def		PF	TP	А	то	Blk	Sti	Min
33 Wyatt Walker	c	2-4	0-0	0-0	1	2	3	3	4	1	0	0	0	26
02 Torin Dorn	q	6-13	2-3	0-0	3	8	11	3	14	ō	2	ő	1	33
10 Braxton Beverly	q	3-8	1-4	1-2	0	õ	0	3	8	2	0	õ	Ô	34
11 Markell Johnson	q	9-17	3-9	0-0	1	2	3	3	21	5	4	ŏ	1	31
13 C.J. Bryce	q	6-11	1-2	5-6	3	4	7	2	18	ō	0	1	1	26
00 Derek Funderburk	-	1-1	0-0	0-0	0	0	0	4	2	1	0	0	0	7
04 Jericole Hellems		1-2	0-0	0-0	0	1	1	2	2	0	1	0	0	10
05 Eric Lockett		0-1	0-0	0-0	0	3	3	1	0	0	0	1	1	13
24 Devon Daniels		3-8	0-0	0-0	1	4	5	2	6	0	3	0	0	16
55 Blake Harris		0-1	0-0	0-0	0	1	1	1	0	0	1	0	1	4
Team					2	0	2							
Totals		31-66	7-18	6-8	11	25	36	24	75	9	11	2	5	200
FG % 1st Half: 15-32 46.9% 3FG % 1st Half: 3-6 50.0% FT % 1st Half: 3-4 75.0% Wisconsin 79 ● 6-1	6 2nd		-34 47.1 -12 33.3 -4 75.0	3% Gan	ne:	81-66 7-18 6-8	38	.0% .9% .0%						Deadball ebounds 2
WISCONSII 79 • 0-1		Total	3-Ptr		Del	boun	de							
## Player				FT-FTA				PF	тр		то	Blk	сы	Min
	f	8-18	0-0	3-8	4	7	11	3	19	3	5	<u>ык</u>	5u 0	.34
22 Happ, Ethan 35 Reuvers, Nate	r f	2-2	0-0	0-0	0	1	1	0	4	0	1	0	0	11
00 Trice, D'Mitrik	q	6-10	4-5	2-4	0	2	2	1	18	6	0	0	3	33
21 Iverson, Khalil	g	0-1	0-0	0-0	ő	õ	0	3	10	1	1	ő	0	15
34 Davison, Brad	a	3-9	2-5	4-4	õ	2	2	2	12	2	1	õ	ŏ	34
01 Pritzl, Brevin		1-3	0-2	2-2	ō	2	2	0	4	1	0	0	ō	12
02 Ford, Aleem		4-7	4-7	0-0	1	2	3	3	12	1	2	ō	ō	21
12 Anderson, Trevor		2-3	1-1	0-0	0	2	2	0	5	0	0	0	0	9
13 Strickland, Tai		0-0	0-0	0-0	0	0	0	0	0	0	0	0	0	1
23 King, Kobe		2-4	0-1	1-2	2	4	6	0	5	2	0	0	0	30
Team					1	0	1							
Totals		28-57	11-21	12-20	8	22	30	12	79	16	10	4	3	200
FG % 1st Half: 10-28 35.7% 3FG % 1st Half: 5-10 50.0% FT % 1st Half: 4-8 50.0%	6 2nd		-29 62.1 -11 54.5 -12 66.7	% Gan	ne: 1	28-57 L1-21 L2-20	. 52	.4%						Deadball ebounds 4,2
Officials: Lewis Garrison, D.J. C Technical fouls: NC State-None. Attendance: 17012 2018-19 Men's Basketball. Rour	Wisco	onsin-Non	e.	isin. Playe	d at									
Score by periods	1st		otal					In	0		2nd		ist	
NC State	36		75			Poin		Paint 32	T/ 1		hanc 15	e Bre	eak 0	Bench 10
Wisconsin	29	50 7	79			WIS		30	1	4	7	1	6	26

Last FG - NCST 2nd-00:11, WIS 2nd-00:23. Largest lead - NCST by 12 2nd-19:01, WIS by 4 2nd-00:15. NCST led for 31:23. WIS led for 03:44. Game was tied for 04:53.

NOTES: The Badgers trailed by 12 early in the second, marking their first doubledigit second-half comeback since 2016. ... Ford his first points of the year, finishing with 12 off the bench ... UW is now 10-10 in the Big Ten/ACC Challenge

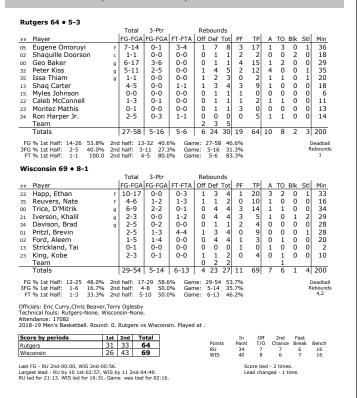
GAME 8: #22 WISCONSIN 72, #14 IOWA 66

Nov. 30, 2018 • Iowa City, Iowa • Carver-Hawkeye Arena

Wisconsin 72 • 7-1 Total 3-Ptr Rebound FT-FTA Off Def Tot ## Player FG-FGA FG-FGA TP A TO Blk Stl Min Happ, Ethan Reuvers, Nate Trice, D'Mitrik Iverson, Khalil Davison, Brad 22 35 00 13 2 20 6-10 1-3 0-0 0-2 4-8 0-0 1-4 2-6 0-1 0-0 0-0 0-0 1-3 32 12 1-4 0-0 0 0 7 2 7 2 3 5 5 0 1 2 1 0 1 0 0 0 3 1 0 727344100 2 1 3 1 1 2 0 1 1 0 4 6-14 2-3 3-8 4-4 3-4 2-2 36 23 27 0 3 3 3 21 1 1 7 9 34 12 01 Pritzl, Brevin 5-9 0-0 1 1 0 29 3 0 0 1 2 1 0 0 0 0 Ford, Aleem Anderson, Trevor Strickland, Tai 2-4 1-1 0-0 0-0 0-0 0-0 0-0 0-0 0-0 11 3 1 02 4 4 2 0 3 1 0 0 0 0 0 0 1 0 0 0 1 0 0 13 0-0 15 Thomas, Charles 3 23 23 King, Kobe 1-4 Team Totals n 27-56 8-24 5 200 10-14 5 27 32 24 72 13 ٩ FG % 1st Half: 11-25 44.0% 2nd half: 16-31 51.6% 3FG % 1st Half: 3-11 27.3% 2nd half: 5-13 38.5% FT % 1st Half: 2-5 40.0% 2nd half: 8-9 88.9% Game: 27-56 48.2% Game: 8-24 33.3% Game: 10-14 71.4% Deadball Rebounds Iowa 66 • 6-1 Total 3-Ph Rehound FG-FGA FG-FGA FT-FTA Off Def Tot A TO Blk Stl ## Player TΡ Min 55 Luka Garza 25 Tyler Cook 4-8 8-15 0-3 0-0 2 9 11 19 0 0 24 37 3-4 3-4 1 6 4 3 2 4 0 1 0 0 1 1 1 1 4 00001001 15 03 04 3-12 1-5 3-11 0-0 2-2 0-0 Jordan Bohannon 3-8 0-3 1-4 0-0 0-1 0-1 2-4 0 1 0 3 1 7 1 0 1 3 11 2 0 1 6 8 0 1 0 0 2 33 12 33 9 7 3 1 8 1 0 1 6 Jordan Bonann Isaiah Moss Joe Wieskamp Maishe Dailey 2 1-1 0-0 1 0 0 10 3 0 1 1 0 0 0 3 01 15 Ryan Kriener 0-1 1-2 30 51 Connor McCaffery 2-3 2-4 2-2 2-4 1 1 03 22 23 Nicholas Bae Team 27 23-59 6-24 14-19 11 38 16 66 9 2 200 11 Totals FG % 1st Half: 11-30 36.7% 2nd half: 12-29 41.4% 3FG % 1st Half: 2-12 16.7% 2nd half: 4-12 33.3% FT % 1st Half: 3-4 75.0% 2nd half: 11-15 73.3% Game: 23-59 Game: 6-24 Game: 14-19 39.0% 25.0% 73.7% Deadball Rebounds Officials: Steve McJunkins, Bill Ek, Bo Boroski Technical fouls: Wisconsin-None. Iowa-None Attendance: 15056 1st 2nd Total 27 45 72 27 39 66 Score by periods Wisconsin 2nd Fast Chance Break 4 8 15 18 Off T/O 13 7 Paint 38 26 Bench 21 15 Points WIS IOWA Last FG - WIS 2nd-00:20, IOWA 2nd-00:16. Largest lead - WIS by 6 1st-06:32, IOWA by 8 2nd-12:56. WIS led for 19:31, IOWA led for 16:02. Game was tied for 04:27. Score tied - 7 times. Lead changed - 7 times

NOTES: The Badgers trailed by 8 in the second ... UW has won 7 of its last 8 Big Ten road openers ... UW has won 4 of its last 5 games at Iowa

GAME 9: #12 WISCONSIN 69, RUTGERS 64 Dec. 3, 2018 • Madison, Wis. • Kohl Center



NOTES: The Badgers trailed in the second half for the third straight game, erasing a 5-point halftime deficit ... UW had just 1 turnover in the second half ... Ethan happ logged his third 20-point game of the season and 25th of his career

GAME 10: MARQUETTE 74, #12 WISCONSIN 69 Dec. 8, 2018 • Milwaukee, Wis. • Fiserv Forum

Wi	sconsin 69 • 8-2														
			Total	3-Ptr			oun	ds							
88	Player		FG-FGA	FG-FGA	FT-FTA	Off	Def	Tot	PF	TP	Α		Blk		Min
22	Happ, Ethan	f	16-21	0-0	2-5	2	9	11	4	34	4	2	1	3	41
35	Reuvers, Nate	f	4-10	2-7	1-2	0	4	4	3	11	2	1	1	1	29
00	Trice, D'Mitrik	g	3-8	1-6	3-5	0	7	7	3	10	5	2	0	0	41
21	Iverson, Khalil	g	0-0	0-0	4-6	0	7	7	2	4	1	4	0	0	23
34	Davison, Brad	g	0-3	0-3	0-3	0	3	3	4	0	3	1	0	0	33
01	Pritzl, Brevin		0-3	0-2	0-0	0	1	1	1	0	0	1	0	0	26
02	Ford, Aleem		3-6	2-5	0-0	0	1	1	1	8	0	0	0	0	18
13	Strickland, Tai		0-0	0-0	0-0	0	0	0	0	0	0	0	0	0	3
15	Thomas, Charles		0-0	0-0	0-0	0	0	0	0	0	0	0	0	0	2
23	King, Kobe		1-3	0-1	0-0	0	0	0	3	2	0	1	0	0	9
	Team					1	1	2				1			
	Totals		27-54	5-24	10-21	3	33	36	21	69	15	13	2	4	225
FG	% 1st Half: 14-26 53.8%	2nd	d half: 11	-22 50.0	0% OT:	2-6	3	3.3%	6 G	Same:	27-	54 5	50.09	6 1	Deadbal
	% 1st Half: 4-12 33.3%			-8 12.5		0-4		0.0%		Game:			20.89		ebound
FT	% 1st Half: 1-2 50.0%	2nd	i half: 5	12 41.7	2% OT:	4-7	5	7.1%	6 6	Same:	10-	21 4	17.69	6	6,3
Ma	rquette 74 • 8-2														
-14	iquette /4 0 0 2		Total	3-Ptr		Rot	oun	de							
**	Player				FT-FTA				PF	TP	А	то	Blk	Stl	Min
74 14	Theo John	f	3-5	0-0	0-1	3	2	5	4	6	0	0	2	1	19
J4 22	Joey Hauser	r f	5-8	3-5	2-2	0	1	1	4	15	0	1	0	1	33
22	Markus Howard	r q	7-29	1-7	12-15	1	1	2	1	27	4	3	0	1	41
JU 12	Sacar Anim	g	2-6	0-2	3-6	Ō	1	1	2	27	0	2	0	0	36
10	Sam Hauser	g	5-11	2-3	1-2	2	12	14	2	13	4	0	ő	1	41
D1	Brendan Bailey	9	0-1	0-1	1-2	1	0	1	0	1	0	õ	1	Ō	10
12	Matt Heldt		0-0	0-0	0-0	2	1	3	1	ō	ő	ő	ō	1	- 10
21	Joseph Chartouny		0-3	0-0	0-2	ō	4	4	Ō	ő	3	ő	ő	Ō	17
23	Jamal Cain		0-0	0-0	0-0	Ő	0	0	õ	ŏ	Ő	õ	ŏ	Ő	2
30	Ed Morrow		1-2	0-0	3-4	3	4	7	4	5	ő	2	1	õ	17
	Team					2	1	3	•	5	0	-	-	Ŭ	1,
	Totals		23-65	6-18	22-34	14	27	41	18	74	11	8	4	5	225
	% 1st Half: 11-31 35.5% % 1st Half: 4-10 40.0%			-28 32.1 -7 28.6		3-6 0-1		0.0% 0.0%		Game: Game:			35.49 33.39		Deadbal ebound
	% 1st Half: 6-6 100.0		i half: 9			7-14		0.0%		Same:					4,2
ech tte	ials: Bryan Dorsey,Earl Wai nical fouls: Wisconsin-None ndance: 17515 8-19 Men's Basketball. Roun	. Marc	quette-No	ne.	nsin. Play	ved at									
	re by periods	1st	2nd OT						In	0	ff	2nd	Fa	et	
	consin	33	28 8	69	-		Point	s	Pain	t T/	0 0	hanc	e Bre	ak	Bench
	quette	32	29 13		-		WIS		40	1		2		5	10
idi	quette	52		74			MU		32	1	U	12	1	2	6
	FG - WIS OT-00:05, MU OT-02 est lead - WIS by 6 2nd-17:31,		6 OT-00-	ng						Score t lead ch				~	

Largest lead - WIS by 6 2nd-17:31, MU by 6 OT-00:09. WIS led for 25:37. MU led for 14:04. Game was tied for 05:19.

NOTES: Happ's 16 FGs is the 3rd-highest single-game total in UW history and 1 shy of the record ... Happ's 76.2% shooting is the best single-game mark this season among NCAA players with at least 20 FGAs

GAME 11: #16 WISCONSIN 101, SAVANNAH STATE 60 Dec. 13, 2018 • Madison, Wis. • Kohl Center

FG-FGA F0 4-12 4-10 3-4 8-16 1-5 0-2 0-2 0-2	2-8 3-8 1-1 4-11 1-5 0-2 0-2 0-2 11-39 26 42.3 7 35.3	1-1 0-0 0-1 0-0 0-0 0-0 0-0 0-0 1-2 % Gam % Gam	Off 1 0 1 1 0 0 0 0 0 0 3 ne: 2 ne: 1	11 1 0 2 0 2 1 0 17 4-60 1-39	Tot 12 1 1 3 0 0 2 1 0 20 40.		TP 11 11 7 20 3 0 0 8 60	A 2 8 1 1 0 2 2 0	TO 5 2 2 2 0 1 0 1	Blk 0 2 0 0 0 0 0	Stl 0 2 0 3 0 0 0 0	Min 31 37 16 38 22 25 8 23
4-12 4-10 3-4 8-16 1-5 0-2 0-2 4-9 24-60 1 1 half: 11-2 thalf: 6-17	2-8 3-8 1-1 4-11 1-5 0-2 0-2 0-2 0-2 11-39 26 42.3 7 35.3	1-1 0-0 0-1 0-0 0-0 0-0 0-0 0-0 1-2 % Gam % Gam	1 0 1 0 0 0 0 3 me: 2 ne: 1	11 1 0 2 0 2 1 0 17 4-60 1-39	12 1 3 0 2 1 0 20 40.	3 0 3 1 2 1 2 1 2	11 11 7 20 3 0 0 8	2 8 1 2 2 0	5 2 2 2 0 1 0	0 2 0 0 0 0	0 2 0 3 0 0	31 37 16 38 22 25 8
4-12 4-10 3-4 8-16 1-5 0-2 0-2 4-9 24-60 1 1 half: 11-2 thalf: 6-17	2-8 3-8 1-1 4-11 1-5 0-2 0-2 0-2 0-2 11-39 26 42.3 7 35.3	1-1 0-0 0-1 0-0 0-0 0-0 0-0 0-0 1-2 % Gam % Gam	1 0 1 0 0 0 0 3 me: 2 ne: 1	11 1 0 2 0 2 1 0 17 4-60 1-39	12 1 3 0 2 1 0 20 40.	3 0 3 1 2 1 2 1 2	11 11 7 20 3 0 0 8	2 8 1 2 2 0	5 2 2 2 0 1 0	0 2 0 0 0 0	0 2 0 3 0 0	31 37 16 38 22 25 8
3-4 8-16 1-5 0-2 0-2 4-9 24-60 1 1 half: 11-2 1 half: 6-17	1-1 4-11 1-5 0-2 0-2 0-2 11-39	0-0 0-1 0-0 0-0 0-0 0-0 1-2 % Gam % Gam	1 0 0 0 0 3 ne: 2 ne: 1	0 2 0 2 1 0 17 4-60 1-39	1 3 0 2 1 0 20 40.	3 1 3 2 1 2 15	7 20 3 0 0 8	1 1 2 2 0	2 2 0 1 0 1	2 0 0 0 0	0 3 0 0	16 38 22 25 8
8-16 4 1-5 0-2 0-2 4-9 24-60 1 half: 11-2 half: 6-17	4-11 1-5 0-2 0-2 0-2 L1-39 26 42.3 7 35.3	0-1 0-0 0-0 0-0 0-0 1-2 % Gam % Gam	1 0 0 0 0 3 ne: 2 ne: 1	2 0 2 1 0 17 4-60 1-39	1 3 0 2 1 0 20 40.	1 3 2 1 2 15	7 20 3 0 0 8	1 1 2 2 0	2 2 0 1 0 1	2 0 0 0 0	0 3 0 0	38 22 25 8
8-16 4 1-5 0-2 0-2 4-9 24-60 1 half: 11-2 half: 6-17	4-11 1-5 0-2 0-2 0-2 L1-39 26 42.3 7 35.3	0-1 0-0 0-0 0-0 0-0 1-2 % Gam % Gam	1 0 0 0 0 3 ne: 2 ne: 1	2 0 2 1 0 17 4-60 1-39	3 0 2 1 0 20 40.	1 3 2 1 2 15	20 3 0 0 8	1 0 2 2 0	2 0 1 0 1	0 0 0 0	3 0 0 0	38 22 25 8
1-5 0-2 0-2 4-9 24-60 1 half: 11-2 half: 6-17	1-5 0-2 0-2 0-2 11-39	0-0 0-0 0-0 0-0 1-2 % Gam % Gam	0 0 0 0 3 ne: 2 ne: 1	0 2 1 0 17 4-60 1-39	0 0 2 1 0 20 40.	3 2 1 2 15	3 0 0 8	0 2 2 0	0 1 0 1	0 0 0	0 0 0	22 25 8
0-2 0-2 4-9 24-60 1 half: 11-2 half: 6-17	0-2 0-2 0-2 11-39 26 42.3 7 35.3	0-0 0-0 0-0 1-2 % Gam % Gam	0 0 0 3 ne: 2 ne: 1	0 2 1 0 17 4-60 1-39	0 2 1 0 20 40.	2 1 2 15	0 0 8	2 2 0	1 0 1	0	0	25 8
0-2 4-9 24-60 1 half: 11-2 half: 6-17	0-2 0-2 L1-39 6 42.3 7 35.3	0-0 0-0 1-2 % Gam % Gam	0 0 0 3 ne: 2 ne: 1	2 1 0 17 4-60 1-39	2 1 0 20 40.	1 2 15	0 8	2 0	0 1	0	Ō	8
4-9 24-60 1 half: 11-2 half: 6-17	0-2 L1-39 6 42.3 7 35.3	0-0 1-2 % Gam % Gam	0 0 3 ne: 2 ne: 1	1 0 17 4-60 1-39	1 0 20 40.	2 15	8	0	1			
24-60 1 half: 11-2 half: 6-17	11-39 6 42.3 7 35.3	1-2 % Gam % Gam	0 3 ne: 2 ne: 1	0 17 4-60 1-39	0 20 40.	15	-			U	U	23
i half: 11-2 i half: 6-17	6 42.3 7 35.3	% Gan % Gan	3 ne: 2 ne: 1	17 4-60 1-39	20 40.		60	16	10			
i half: 11-2 i half: 6-17	6 42.3 7 35.3	% Gan % Gan	ne: 2 ne: 1	4-60 1-39	40.		001			2	5	200
i half: 6-17	7 35.3	% Garr	ne: 1	1-39		0.0/-			10	2	5	200
111011. 0-1	0.0	/0 0011		1-2								eadba ebounc 1,1
				1.2	50.	0 /0						,
Total 3	3-Ptr		Reb	ound	ds							
FG-FGA FG	G-FGA	FT-FTA	Off	Def '	Tot	PF	TP	А	то	Blk	Stl	Min
	0-0	4-5	2		11	1	18	6	0	0	1	28
3-5	1-1	0-0	0	3	3	1	7	2	2	0	0	19
5-8	4-7	0-0	ō	3	3	0	14	4	1	ō	õ	23
4-8	0-3	2-3	1	2	3	ō	10	1	0	0	ō	23
				3								29
	1-4	0-0	1	4		1		2	0		0	19
	0-2	0-0	1	2		0		1	1		2	14
												- 9
5-7	3-4	1-2	ō	2		ō	14	6	2	õ	2	17
2-6	0-0	2-2	6			1	6	ō		2		16
									ō			- 3
02	02	00				0	۳	0	0	0	Ŭ	5
37-66 1	6-34	11-14				5	101	28	10	2	10	200
						-		20	10	~		
												eadbal
											R	1,1
11011. 1-2		70 Gan	ie. 1	1 14	/0.	0 /0						-/-
Rob Riley												
Visconsin-No	one.											
Savannah St	t. vs Wi	sconsin. P	layed	l at .								
2nd Tota	al					In			2nd			
					s	Paint						Bench 8
32 101	1			WIS		26 38			13			8 28
	8-11 2-5 0-3 1-3 5-7 2-6 0-2 37-66 1-3 5-7 44 13-3 half: 13-3 half: 5-1: half: 1-2 Rob Riley-N Savannah S 2nd Tott 28 60 32 10	8-11 6-9 2-5 1-4 0-3 0-2 1-3 1-2 5-7 3-4 2-6 0-0 0-2 0-2 37-66 16-34 half: 1-3-2 40.6 half: 5-18 27.8 half: 1-2 50.0 Kob Riley Visconsin-None. Savannah St. vs Wi 2nd Total 28 60		8-11 6-9 2-2 1 2-5 1-4 0-0 1 0-3 0-2 0-0 1 1-3 1-2 0-0 1 5-7 3-4 1-2 0 2-6 0-0 2-2 6 0-2 0-0 0 1 37-66 16-34 11-14 13 half: 5-18 27.8% Game: 1 half: 5-18 27.8% Game: 1 Rob Riley Visconsin-None. Savannah St. vs Wisconsin. Played 22 60 32 101	8-11 6-9 2-2 1 3 2-5 1-4 0-0 1 4 0-3 0-2 0-0 1 2 1-3 1-2 0-0 0 0 5-7 3-4 1-2 0-2 2 2 0-2 0-0 2 2 6 2 0-2 0-0 1 0 2 37-66 16-34 11-14 13 32 half: 5-18 27.8% Game: 16-34 half: 1-2 5.0% Game: 16-34 souther: No Sutemark 16-34 half: 1-2 5.0% Game: 16-34 souther: No Sutemark 16-34 28 60 28 Sutemark	8-11 6-9 2-2 1 3 4 2-5 1-4 0-0 1 4 5 0-3 0-2 0-0 1 4 5 1-3 1-2 0-0 0 0 0 5-7 3-4 1-2 0 0 2 2 2-6 0-0 2-2 6 2 8 0 2 2 37-66 16-34 11-14 13 32 45 half: 5-18 27.8% Game: 16-34 47. half: 5-18 27.8% Game: 16-34 47. half: 5-18 27.8% Game: 16-34 47. half: 5-10.0% Game: 16-34 47. Kob Riley Visconsin-None. Saunability 41. 43. 28 60 Sumability Wis Sumability 32 101 Wis Sumability		$ \begin{array}{c ccccccccccccccccccccccccccccccccccc$	$ \begin{array}{c ccccccccccccccccccccccccccccccccccc$	$ \begin{array}{c c c c c c c c c c c c c c c c c c c $		8-11 6-9 2-2 1 3 4 1 24 5 1 0 4 2-5 1-4 0-0 1 4 5 1 5 2 0 0 0 0 0 0 0 0 0 0 0 0 0 0 0 0 0 1 1 0 0 2 1 3 0 0 1 1 0 0 2 1 0 0 2 1 0 0 2 2 0 2 2 0 2 2 0 2 2 0 2 2 1 0

Largest lead - SSU None, WIS by 44 2nd-14:33. SSU led for 00:00. WIS led for 38:44. Game was tied for 01:16.

NOTES: UW set school record with 69 first-half points and assists in a half, dishing 18 in the first half ... UW's 101 points marked the second 100 point game since 1995 ... Tai Strickland recorded career high 14 points

Grambling 53 • 6-7													
· · · ·		Total	3-Ptr		Reb	ounds							
## Player			FG-FGA	FT-FTA	Off I	Def To		TP	Α		Blk	Stl	Min
21 Zavier Peart	f	2-2	1-1	0-0	1	1 2		5	0	1	0	0	18
25 Devante Jackson	f	1-6	1-2	1-2	0	0 0		4	0	3	0	1	23
01 Ivy Smith.Jr	g	0-6	0-1	0-0	0	1 1		0	2	3	1	1	21
03 Dallas Polk-Hillard	g	6-13	3-6	2-4	1	9 10		17	2	1	0	0	34
22 Prince Moss	g	0-2	0-1	0-0	0	2 2		0	1	3	0	0	15
00 Shaq Athie		2-4	0-0	2-5	1	2 3		6	2	0	0	0	11
02 Nigel Riberio		2-6	0-1	0-0	0	2 2		4	2	1	0	0	16
04 Anthony Gaston		0-0	0-0	0-0	0	0 0		0	0	0	0	0	7
05 Lasani Johnson		5-10	3-5	1-2	1	1 2		14	1	1	0	1	27
11 Axel Mpoyo		1-1	0-0	0-0	1	1 2		2	0	2	0	0	10
24 Travon Bunch		0-0	0-0	1-2	0	1 1		1	0	1	1	1	18
Team		10.50	0.47	7.45	1	0 1		50	10	1	-		200
Totals		19-50	8-17	7-15	6	20 26	o 21	53	10	17	2	4	200
FG % 1st Half: 10-24 41.7%		half: 9			ne: 1		8.0%						Deadball
3FG % 1st Half: 4-9 44.4% FT % 1st Half: 3-4 75.0%			-8 50.0		ne: 8 ne: 7		7.1%					R	ebounds 3.1
FI % 1st Hall: 3-4 /5.0%	210	i nair: 4	-11 30.4	M Gar	ne: /	/-15 4	0.7%						5,1
Wisconsin 84 • 10-2													
		Total	3-Ptr			ounds							
## Player		FG-FGA	FG-FGA	FT-FTA	Off I	Def To	t PF	TP	Α	TO	Blk	Stl	Min
22 Happ, Ethan	f	6-12	0-1	7-10	0	8 8		19	5	3	0	0	25
35 Reuvers, Nate	f	4-6	0-1	2-2	1	3 4	1 3	10	1	1	0	0	16
00 Trice, D'Mitrik	g	6-10	1-4	1-2	0	2 2	2 1	14	3	0	0	0	27
21 Iverson, Khalil	g	1-1	0-0	0-0	0	0 0		2	0	2	0	0	8
34 Davison, Brad	g	2-3	1-1	2-2	0	1 1		7	1	1	0	3	22
01 Pritzl, Brevin		2-3	1-2	0-0	1	3 4		5	3	0	0	3	23
02 Ford, Aleem		3-6	3-6	0-0	1	3 4		9	1	1	1	2	23
03 McGrory, Walt		0-0	0-0	0-0	0	0 0		0	0	0	0	0	3
13 Strickland, Tai		1-5	0-1	2-2	1	2 3		4	0	0	0	0	8
15 Thomas, Charles		1-6	0-2	0-0	1	3 4		2	3	2	3	0	14
23 King, Kobe		2-4	2-3	4-6	2	2 4		10	0	0	0	0	28
31 Ballard, Michael		0-1	0-0	2-2	1	0 1		2	0	0	0	0	3
Team		20.57	0.04	20.26	3	3 6			47	10		_	200
Totals		28-57	8-21	20-26	11	30 41	16	84	17	10	4	8	200
FG % 1st Half: 14-25 56.0%		half: 14			ne: 2		9.1%						Deadball
3FG % 1st Half: 3-7 42.9% FT % 1st Half: 8-11 72.7%		i half: 5 i half: 12	-14 35.7		ne: 8	3-21 3 0-26 7	8.1%					R	ebounds 3
				, o Gai			0.570						
Officials: Chad Barlow, Steve Hor													
Technical fouls: Grambling-None Attendance: 17183	e. Wis	consin-No	ne.										
								~			-		
Score by periods Grambling	1st 27		otal 53			Points	In Paint	Of T/		2nd Chanc	Fa e Bri	ast eak	Bench
Grambling Wisconsin	39		34			GSU	16	í:	1	11		2	27
wisconsin	22	43 6				WIS	28	24	4	10	;	В	32
Last FG - GSU 2nd-01:56, WIS 2nd-								core ti					
Largest lead - GSU None, WIS by 34 GSU led for 00:00. WIS led for 38:4			d 6 01 -	-			L	ead ch	ange	d - 0	times		
uso ieu for ou:ou. Wis ied for 38:4	o. Gar	ne was tie	u ror u1:1	.									

GAME 12: #16 WISCONSIN 84, GRAMBLING STATE 53 Dec. 22, 2018 • Madison, Wis. • Kohl Center

NOTES: Ethan Happ collected his 1,000 career rebound, becoming the 15th Big Ten player to accomplish the feat ... UW went on a 40-7 run after the game was tied at 22 ... 11 different Badgers scored

GAME 13: Western Kentucky 83, #15 Wisconsin 76 Dec. 29, 2018 • Bowling Green, Ky. • Diddle Arena

			Total	3-Ptr		Ret	ooun	ds							
	Player		FG-FGA	FG-FGA	FT-FTA	Off	Def	Tot	PF	TP	А	то	Blk	Stl	Min
21	Iverson, Khalil	f	5-7	0-1	0-0	1	0	1	2	10	1	0	0	0	27
22	Happ, Ethan	f	9-23	0-0	2-3	3	9	12	5	20	3	3	0	0	31
35	Reuvers, Nate	f	2-6	0-2	0-0	2	1	3	2	4	0	1	1	0	25
00	Trice, D'Mitrik	9	4-12	1-6	1-2	0	3	3	2	10	3	1	0	0	38
34	Davison, Brad	g	9-13	3-6	5-6	0	4	4	2	26	1	2	0	4	35
01	Pritzl, Brevin		1-3	1-3	0-0	0	2	2	0	3	0	0	0	0	12
02	Ford, Aleem		0-2	0-2	0-0	0	2	2	2	0	1	0	0	0	18
15	Thomas, Charles		0-0	0-0	0-0	0	1	1	2	0	0	0	0	0	2
23	King, Kobe		1-2	1-1	0-0	1	0	1	0	3	0	0	0	1	12
	Team					1	1	2							
	Totals		31-68	6-21	8-11	8	23	31	17	76	9	7	1	5	200
wĸ	(U 83 • 7-6		Total	3-Ptr		Ret	ooun	ds							
	Player	1	FG-FGA	FG-FGA	FT-FTA	Off	Def	Tot	PF	TP	А	то	Blk	Stl	Min
23	BASSEY, Charles	c	7-8	0-0	5-5	3	3	6	1	19	2	3	4	1	34
02	SAVAGE, Jared	9	6-12	1-4	3-3	Ō	5	5	3	16	0	1	0	1	39
04	ANDERSON, Josh	9	6-12	1-1	2-3	1	3	4	5	15	0	2	0	2	27
11	HOLLINGSWORTH, T.	9	9-15	1-4	3-4	0	4	4	1	22	6	0	1	0	32
20	BANTON, Dalano	g	3-8	2-4	0-1	1	12	13	1	8	10	4	0	1	38
00	SMITH, Tolu		0-0	0-0	0-0	0	0	0	1	0	0	2	1	0	12
10	GAMBRELL, Jeremiah		0-1	0-1	0-0	0	0	0	0	0	0	0	0	0	2
21	OHMER, Jake		1-2	1-1	0-0	0	2	2	2	3	1	1	1	0	16
	Team	_	32-58	6-15	10.14	1	3	4				1.0	_	-	200
3FG	6 % 1st Half: 2-8 25.0%	2nd	half: 19 half: 4	-28 67.9 -7 57.1 -14 78.6	% Gan	ne: 3 ne: 3 ne: 1 ne: 1	6-15	40	i.2% 1.0%	83	19	13	7		200 Deadball ebound: 0
Tech Atter Sco Wise	ials: Joe DeRosa, Bill Jacobson Inical fouls: Wisconsin-None. W Indance: 7614 Interpretions 15 Interpretions 23 Interpretions 23	ікці а t	-None. 2nd To 42 7	otal 76			Point	s	In Paint 38	0 T/ 1	0 0	2nd Chance 10	e Bre	ist 2ak	Bench 6
WKL	J 30	υ	53 8	33			WKU		40	1	D	8	6	5	3
	FG - WIS 2nd-00:02, WKU 2nd-01 est lead - WIS by 6 1st-06:18, WK			11:10.						ore ti ad ch		4 time			

NOTES: Davison recorded a season-high 26 points ... Iverson scored a season-best 10 points

GAME 14: Minnesota 59, #22 Wisconsin 52 Jan. 3, 2019 • Madison, Wis. • Kohl Center

Mii	nnesota 59 • 12-2														
			Total	3-Ptr			boun								
	Player		FG-FGA	FG-FGA	FT-FTA	Off	Def	Tot		TP	Α	то	Blk	Stl	Min
03	Jordan Murphy	f	2-6	0-0	1-2	4	7	11	5	5	1	3	0	1	29
25	Daniel Oturu	с	2-6	0-0	0-1	0	5	5	4	4	0	3	0	0	19
01	Dupree McBrayer	g	4-8	1-3	5-7	1	3	4	0	14	2	1	0	2	35
05	Amir Coffey	g	7-14	2-6	5-6	0	6	6	2	21	3	5	0	2	36
22	Gabe Kalscheur	g	1-4	1-3	0-0	0	0	0	2	3	0	1	0	1	26
24	Eric Curry		1-3	0-0	0-1	0	5	5	3	2	1	0	0	0	22
31	Brock Stull		2-4	2-2	0-0	0	2	2	1	6	1	0	0	1	22
85	Matz Stockman		0-0	0-0	0-0	0	1	1	1	0	0	0	0	0	2
12	Michael Hurt		2-3	0-0	0-0	0	0	0	1	4	0	0	0	0	9
	Team					1	2	3				1			
	Totals		21-48	6-14	11-17	6	31	37	19	59	8	14	0	7	200
FT	6 % 1st Half: 11-27 40.7% 6 % 1st Half: 3-5 60.0% 7 % 1st Half: 4-6 66.7% sconsin 52 • 10-4	2nd	l half: 7-	-9 33.3 11 63.6	3% Gar	ne: ne: :	21-48 6-14 11-17	42 64	2.9%					R	ebound 3
			Total	3-Ptr			boun								
8	Player		FG-FGA	FG-FGA	FT-FTA	Off	Def			TP			Blk		Min
2	Happ, Ethan	f	8-13	0-1	1-7	0	8	8	3	17	3	3	2	2	32
5	Reuvers, Nate	f	4-10	1-6	3-4	0	5	5	3	12	0	0	2	2	32
0	Trice, D'Mitrik	g	3-10	2-7	0-0	0	1	1	1	8	1	4	0	2	27
1	Iverson, Khalil	g	1-2	0-0	1-4	0	1	1	2	3	0	0	1	0	26
4	Davison, Brad	g	2-5	0-1	0-0	0	3	3	3	4	1	1	0	1	30
1	Pritzl, Brevin		1-2	1-2	2-2	0	1	1	2	5	0	0	0	0	22
)2	Ford, Aleem		0-3	0-3	0-0	1	2	3	1	0	0	2	0	1	14
.5	Thomas, Charles		0-0	0-0	0-0	0	0	0	1	0	0	0	0	0	2
23	King, Kobe		1-3	1-2	0-0	1	1	2	1	3	0	0	0	0	15
	Team					0	1	1				1			
	Totals		20-48	5-22	7-17	2	23	25	17	52	5	11	5	8	200
BFG	% 1st Half: 6-26 23.1% % 1st Half: 2-14 14.3% % 1st Half: 0-0 0.0%	2nd		-22 63.6 -8 37.5 17 41.2	5% Gar	ne: : ne: ne:		22	.7% 2.7% 2%						Deadba ebound 5,1
ech tte	cials: Steve McJunkins,Mike E nnical fouls: Minnesota-None ndance: 16687 8-19 Men's Basketball. Roun	Wise	onsin-Da	vison, Bra		red at	t.								
Sco	re by periods	1st		otal					In	Of		2nd		ast	
Min	nesota	29		59			Point		Paint 26	T/0 13		hanc 9	e Bre	eak 2	Bench 12
Wis	consin	14	38 5	52			WIS	•	26	8		2		.4	8
arg	FG - MINN 2nd-00:58, WIS 2nd est lead - MINN by 15 1st-01:09 V led for 34:22. WIS led for 04:	, WIS	by 4 1st-1		23.					core tie ad cha				i.	

NOTES: Happ led the UW offense with 17 points and 8 rebounds ... Reuvers added 12 while pulling down a season-high 5 rebounds

Updated through Jan. 3, 2019

#00 Trice, D'Mitrik

			Tota		3-Poin	ters	Free th	rows		Rebou	nds	1							
Opponent	Date gs	min	fg-fga	pct	3fg-fga	pct	ft-fta	pct	off	def	tot	avg	pf	а	t/o	blk	stl	pts	avg
COPPIN ST.	11/06/18 *	27	7-13	.538	5-9	.556	2-2	1.000	0	4	4	4.0	2	1	0	0	0	21	21.0
at Xavier	11/13/18 *	34	7-11	.636	5-5	1.000	3-4	.750	1	4	5	4.5	3	5	2	0	0	22	21.5
HOUSTON BAPTIST	11/17/18 *	27	4-7	.571	3-6	.500	1-1	1.000	0	2	2	3.7	2	2	0	0	2	12	18.3
vs Stanford	11/21/18 *	32	6-20	.300	0-5	.000	4-4	1.000	0	3	3	3.5	2	1	2	0	1	16	17.8
vs Oklahoma	11/22/18 *	32	8-13	.615	7-8	.875	2-3	.667	0	3	3	3.4	0	4	1	0	1	25	19.2
vs Virginia	11/23/18 *	37	2-9	.222	0-2	.000	1-2	.500	0	4	4	3.5	1	1	3	0	0	5	16.8
NC STATE	11/27/18 *	33	6-10	.600	4-5	.800	2-4	.500	0	2	2	3.3	1	6	0	0	3	18	17.0
at lowa	11/30/18 *	36	6-14	.429	4-8	.500	4-4	1.000	0	7	7	3.8	3	1	3	0	1	20	17.4
RUTGERS	12/03/18 *	34	6-9	.667	2-2	1.000	0-1	.000	0	4	4	3.8	3	1	1	0	0	14	17.0
at Marquette	12/08/18 *	41	3-8	.375	1-6	.167	3-5	.600	0	7	7	4.1	3	5	2	0	0	10	16.3
SAVANNAH ST.	12/13/18 *	23	5-8	.625	4-7	.571	0-0	.000	0	3	3	4.0	0	4	1	0	0	14	16.1
GRAMBLING	12/22/18 *	27	6-10	.600	1-4	.250	1-2	.500	0	2	2	3.8	1	3	0	0	0	14	15.9
at WKU	12/29/18 *	38	4-12	.333	1-6	.167	1-2	.500	0	3	3	3.8	2	3	1	0	0	10	15.5
MINNESOTA	01/03/19 *	27	3-10	.300	2-7	.286	0-0	.000	0	1	1	3.6	1	1	4	0	2	8	14.9
Totals	14	448	73-154	.474	39-80	.488	24-34	.706	1	49	50	3.6	24	38	20	0	10	209	14.9

Games played: 14 Minutes/game: 32.0 Points/game: 14.9 FG Pct: 47.4 3FG Pct: 48.8 FT Pct: 70.6 Rebounds/game: 3.6 Assists/game: 2.7 Turnovers/game: 1.4 Assist/turnover ratio: 1.9 Steals/game: 0.7

#01 Pritzl, Brevin

			Tota	al	3-Poin	ters	Free th	rows		Rebou	nds								
Opponent	Date gs	min	fg-fga	pct	3fg-fga	pct	ft-fta	pct	off	def	tot	avg	pf	а	t/o	blk	stl	pts	avg
COPPIN ST.	11/06/18	21	4-7	.571	4-7	.571	4-4	1.000	0	0	0	0.0	3	1	0	0	1	16	16.0
at Xavier	11/13/18	27	0-6	.000	0-5	.000	0-0	.000	2	3	5	2.5	2	0	0	0	1	0	8.0
HOUSTON BAPTIST	11/17/18	25	5-5	1.000	2-2	1.000	5-6	.833	0	3	3	2.7	1	1	2	0	1	17	11.0
vs Stanford	11/21/18	15	0-0	.000	0-0	.000	0-0	.000	0	0	0	2.0	1	0	0	0	0	0	8.3
vs Oklahoma	11/22/18	14	0-1	.000	0-1	.000	0-0	.000	0	0	0	1.6	2	1	0	0	0	0	6.6
vs Virginia	11/23/18	4	0-1	.000	0-1	.000	0-0	.000	0	1	1	1.5	0	1	0	0	0	0	5.5
NC STATE	11/27/18	12	1-3	.333	0-2	.000	2-2	1.000	0	2	2	1.6	0	1	0	0	0	4	5.3
at Iowa	11/30/18	29	5-9	.556	2-6	.333	0-0	.000	1	3	4	1.9	1	0	0	0	1	12	6.1
RUTGERS	12/03/18	28	2-5	.400	1-3	.333	4-4	1.000	1	3	4	2.1	0	0	0	0	1	9	6.4
at Marquette	12/08/18	26	0-3	.000	0-2	.000	0-0	.000	0	1	1	2.0	1	0	1	0	0	0	5.8
SAVANNAH ST.	12/13/18	19	2-5	.400	1-4	.250	0-0	.000	1	4	5	2.3	1	2	0	0	0	5	5.7
GRAMBLING	12/22/18	23	2-3	.667	1-2	.500	0-0	.000	1	3	4	2.4	2	3	0	0	3	5	5.7
at WKU	12/29/18	12	1-3	.333	1-3	.333	0-0	.000	0	2	2	2.4	0	0	0	0	0	3	5.5
MINNESOTA	01/03/19	22	1-2	.500	1-2	.500	2-2	1.000	0	1	1	2.3	2	0	0	0	0	5	5.4
Totals	0	277	23-53	.434	13-40	.325	17-18	.944	6	26	32	2.3	16	10	3	0	8	76	5.4

Games played: 14 Minutes/game: 19.8 Points/game: 5.4 FG Pct: 43.4 3FG Pct: 32.5 Rebounds/game: 2.3 Assists/game: 0.7 Turnovers/game: 0.2 Assist/turnover ratio: 3.3 Steals/game: 0.6

Updated through Jan. 3, 2019

#02 Ford, Aleem

			Tota		3-Point	ers	Free th	rows		Rebou	nds								
Opponent	Date gs	min	fg-fga	pct	3fg-fga	pct	ft-fta	pct	off	def	tot	avg	pf	а	t/o	blk	stl	pts	avg
vs Stanford	11/21/18	7	0-0	.000	0-0	.000	0-0	.000	0	1	1	1.0	0	0	0	0	0	0	0.0
vs Oklahoma	11/22/18	4	0-1	.000	0-1	.000	0-0	.000	0	2	2	1.5	1	0	1	0	0	0	0.0
vs Virginia	11/23/18	3	0-1	.000	0-1	.000	0-0	.000	0	0	0	1.0	0	0	0	0	0	0	0.0
NC STATE	11/27/18	21	4-7	.571	4-7	.571	0-0	.000	1	2	3	1.5	3	1	2	0	0	12	3.0
at Iowa	11/30/18	11	2-4	.500	0-1	.000	0-0	.000	1	0	1	1.4	4	1	0	0	0	4	3.2
RUTGERS	12/03/18	20	1-5	.200	1-4	.250	0-0	.000	0	4	4	1.8	1	0	1	0	0	3	3.2
at Marquette	12/08/18	18	3-6	.500	2-5	.400	0-0	.000	0	1	1	1.7	1	0	0	0	0	8	3.9
SAVANNAH ST.	12/13/18	14	0-3	.000	0-2	.000	0-0	.000	1	2	3	1.9	0	1	1	0	2	0	3.4
GRAMBLING	12/22/18	23	3-6	.500	3-6	.500	0-0	.000	1	3	4	2.1	2	1	1	1	2	9	4.0
at WKU	12/29/18	18	0-2	.000	0-2	.000	0-0	.000	0	2	2	2.1	2	1	0	0	0	0	3.6
MINNESOTA	01/03/19	14	0-3	.000	0-3	.000	0-0	.000	1	2	3	2.2	1	0	2	0	1	0	3.3
Totals	0	153	13-38	.342	10-32	.313	0-0	.000	5	19	24	2.2	15	5	8	1	5	36	3.3

Games played: 11 Minutes/game: 13.9 Points/game: 3.3 FG Pct: 34.2 3FG Pct: 31.3 Rebounds/game: 2.2 Assists/game: 0.5 Turnovers/game: 0.7 Assist/turnover ratio: 0.6 Steals/game: 0.5 Blocks/game: 0.1

#03 McGrory, Walt

			Tota	ıl	3-Point	ers	Free th	rows		Rebou	nds								
Opponent	Date gs	min	fg-fga	pct	3fg-fga	pct	ft-fta	pct	off	def	tot	avg	pf	а	t/o	blk	stl	pts	avg
COPPIN ST.	11/06/18	5	0-0	.000	0-0	.000	0-0	.000	0	1	1	1.0	0	0	0	0	0	0	0.0
HOUSTON BAPTIST	11/17/18	4	0-1	.000	0-1	.000	0-0	.000	0	0	0	0.5	0	0	0	0	0	0	0.0
vs Stanford	11/21/18	1	0-0	.000	0-0	.000	0-0	.000	0	0	0	0.3	0	0	0	0	0	0	0.0
SAVANNAH ST.	12/13/18	9	1-3	.333	1-2	.500	0-0	.000	0	0	0	0.3	0	1	1	0	0	3	0.8
GRAMBLING	12/22/18	3	0-0	.000	0-0	.000	0-0	.000	0	0	0	0.2	1	0	0	0	0	0	0.6
Totals	0	22	1-4	.250	1-3	.333	0-0	.000	0	1	1	0.2	1	1	1	0	0	3	0.6

Games played: 5 Minutes/game: 4.4 Points/game: 0.6 FG Pct: 25.0 3FG Pct: 33.3 Rebounds/game: 0.2 Assists/game: 0.2 Turnovers/game: 0.2 Assist/turnover ratio: 1.0

Updated through Jan. 3, 2019

#12 Anderson, Trevor

			Tota	al	3-Poin	ters	Free th	rows		Rebou	nds								
Opponent	Date gs	min	fg-fga	pct	3fg-fga	pct	ft-fta	pct	off	def	tot	avg	pf	а	t/o	blk	stl	pts	avg
COPPIN ST.	11/06/18	10	0-0	.000	0-0	.000	0-0	.000	0	1	1	1.0	1	0	0	0	0	0	0.0
at Xavier	11/13/18	5	0-1	.000	0-0	.000	0-0	.000	0	2	2	1.5	0	0	0	0	0	0	0.0
HOUSTON BAPTIST	11/17/18	10	2-2	1.000	0-0	.000	0-0	.000	1	0	1	1.3	0	0	1	0	0	4	1.3
vs Stanford	11/21/18	6	0-1	.000	0-0	.000	0-0	.000	0	2	2	1.5	1	0	0	0	0	0	1.0
vs Oklahoma	11/22/18	9	1-2	.500	0-0	.000	0-0	.000	0	1	1	1.4	1	3	0	0	0	2	1.2
vs Virginia	11/23/18	3	0-0	.000	0-0	.000	0-0	.000	0	0	0	1.2	0	0	0	0	0	0	1.0
NC STATE	11/27/18	9	2-3	.667	1-1	1.000	0-0	.000	0	2	2	1.3	0	0	0	0	0	5	1.6
at lowa	11/30/18	3	1-1	1.000	0-0	.000	0-0	.000	0	0	0	1.1	0	0	0	0	0	2	1.6
Totals	0	55	6-10	.600	1-1	1.000	0-0	.000	1	8	9	1.1	3	3	1	0	0	13	1.6

Games played: 8 Minutes/game: 6.9 Points/game: 1.6 FG Pct: 60.0 3FG Pct: 100.0 Rebounds/game: 1.1 Assists/game: 0.4 Turnovers/game: 0.1 Assist/turnover ratio: 3.0

#13 Strickland, Tai

			Tota	al	3-Point	ers	Free th	rows		Rebou	nds								
Opponent	Date g	ıs min	fg-fga	pct	3fg-fga	pct	ft-fta	pct	off	def	tot	avg	pf	а	t/o	blk	stl	pts	avg
COPPIN ST.	11/06/18	3	0-2	.000	0-1	.000	1-2	.500	0	0	0	0.0	0	0	0	0	0	1	1.0
HOUSTON BAPTIST	11/17/18	6	1-3	.333	0-0	.000	2-2	1.000	0	0	0	0.0	1	0	0	0	0	4	2.5
vs Stanford	11/21/18	1	0-0	.000	0-0	.000	0-0	.000	0	0	0	0.0	0	0	0	0	0	0	1.7
NC STATE	11/27/18	1	0-0	.000	0-0	.000	0-0	.000	0	0	0	0.0	0	0	0	0	0	0	1.3
at lowa	11/30/18	1	0-0	.000	0-0	.000	0-0	.000	0	0	0	0.0	1	0	1	0	0	0	1.0
RUTGERS	12/03/18	2	0-1	.000	0-0	.000	0-0	.000	0	0	0	0.0	1	1	0	0	0	0	0.8
at Marquette	12/08/18	3	0-0	.000	0-0	.000	0-0	.000	0	0	0	0.0	0	0	0	0	0	0	0.7
SAVANNAH ST.	12/13/18	17	5-7	.714	3-4	.750	1-2	.500	0	2	2	0.3	0	6	2	0	2	14	2.4
GRAMBLING	12/22/18	8	1-5	.200	0-1	.000	2-2	1.000	1	2	3	0.6	2	0	0	0	0	4	2.6
Totals	() 42	7-18	.389	3-6	.500	6-8	.750	1	4	5	0.6	5	7	3	0	2	23	2.6

Games played: 9 Minutes/game: 4.7 Points/game: 2.6 FG Pct: 38.9 3FG Pct: 50.0 FT Pct: 75.0 Rebounds/game: 0.6 Assists/game: 0.8 Turnovers/game: 0.3 Assist/turnover ratio: 2.3 Steals/game: 0.2

Updated through Jan. 3, 2019

#15 Thomas, Charles

			Tot	al	3-Poin	ters	Free th	rows		Rebou	nds								
Opponent	Date g	gs min	fg-fga	pct	3fg-fga	pct	ft-fta	pct	off	def	tot	avg	pf	а	t/o	blk	stl	pts	avg
COPPIN ST.	11/06/18	9	2-3	.667	0-1	.000	1-2	.500	0	1	1	1.0	1	1	0	0	0	5	5.0
at Xavier	11/13/18	2	0-1	.000	0-0	.000	0-0	.000	2	0	2	1.5	0	0	1	0	0	0	2.5
HOUSTON BAPTIST	11/17/18	16	3-5	.600	0-1	.000	4-6	.667	3	3	6	3.0	4	0	2	1	0	10	5.0
vs Stanford	11/21/18	3	0-1	.000	0-0	.000	0-0	.000	0	2	2	2.8	0	0	0	0	0	0	3.8
vs Oklahoma	11/22/18	4	2-2	1.000	1-1	1.000	0-0	.000	0	0	0	2.2	0	0	0	0	0	5	4.0
vs Virginia	11/23/18	2	0-0	.000	0-0	.000	0-0	.000	0	0	0	1.8	0	0	0	0	0	0	3.3
at Iowa	11/30/18	3	0-0	.000	0-0	.000	0-0	.000	0	1	1	1.7	0	0	0	0	0	0	2.9
at Marquette	12/08/18	2	0-0	.000	0-0	.000	0-0	.000	0	0	0	1.5	0	0	0	0	0	0	2.5
SAVANNAH ST.	12/13/18	16	2-6	.333	0-0	.000	2-2	1.000	6	2	8	2.2	1	0	2	2	1	6	2.9
GRAMBLING	12/22/18	14	1-6	.167	0-2	.000	0-0	.000	1	3	4	2.4	3	3	2	3	0	2	2.8
at WKU	12/29/18	2	0-0	.000	0-0	.000	0-0	.000	0	1	1	2.3	2	0	0	0	0	0	2.5
MINNESOTA	01/03/19	2	0-0	.000	0-0	.000	0-0	.000	0	0	0	2.1	1	0	0	0	0	0	2.3
Totals		0 75	10-24	.417	1-5	.200	7-10	.700	12	13	25	2.1	12	4	7	6	1	28	2.3

Games played: 12 Minutes/game: 6.3 Points/game: 2.3 FG Pct: 41.7 3FG Pct: 20.0 FT Pct: 70.0 Rebounds/game: 2.1 Assists/game: 0.3 Turnovers/game: 0.6 Assist/turnover ratio: 0.6 Steals/game: 0.1 Blocks/game: 0.5

#21 Iverson, Khalil

			Tot	al	3-Point	ters	Free th	rows		Rebou	nds								
Opponent	Date gs	min	fg-fga	pct	3fg-fga	pct	ft-fta	pct	off	def	tot	avg	pf	а	t/o	blk	stl	pts	avg
COPPIN ST.	11/06/18 *	23	2-4	.500	0-0	.000	3-4	.750	2	3	5	5.0	0	1	1	0	2	7	7.0
at Xavier	11/13/18 *	29	2-6	.333	0-0	.000	0-0	.000	3	1	4	4.5	3	0	0	2	1	4	5.5
HOUSTON BAPTIST	11/17/18 *	23	2-5	.400	0-1	.000	2-2	1.000	1	4	5	4.7	1	4	1	1	0	6	5.7
vs Stanford	11/21/18 *	28	2-5	.400	0-1	.000	1-2	.500	2	10	12	6.5	2	0	3	0	1	5	5.5
vs Oklahoma	11/22/18 *	26	2-7	.286	0-0	.000	2-2	1.000	3	5	8	6.8	1	0	0	2	2	6	5.6
vs Virginia	11/23/18 *	31	3-3	1.000	0-0	.000	1-1	1.000	1	5	6	6.7	0	2	0	0	1	7	5.8
NC STATE	11/27/18 *	15	0-1	.000	0-0	.000	0-0	.000	0	0	0	5.7	3	1	1	0	0	0	5.0
at lowa	11/30/18 *	23	2-3	.667	0-0	.000	3-4	.750	1	2	3	5.4	3	2	1	0	1	7	5.3
RUTGERS	12/03/18 *	29	2-3	.667	0-0	.000	1-2	.500	0	4	4	5.2	3	1	0	1	2	5	5.2
at Marquette	12/08/18 *	23	0-0	.000	0-0	.000	4-6	.667	0	7	7	5.4	2	1	4	0	0	4	5.1
GRAMBLING	12/22/18 *	8	1-1	1.000	0-0	.000	0-0	.000	0	0	0	4.9	1	0	2	0	0	2	4.8
at WKU	12/29/18 *	27	5-7	.714	0-1	.000	0-0	.000	1	0	1	4.6	2	1	0	0	0	10	5.3
MINNESOTA	01/03/19 *	26	1-2	.500	0-0	.000	1-4	.250	0	1	1	4.3	2	0	0	1	0	3	5.1
Totals	13	311	24-47	.511	0-3	.000	18-27	.667	14	42	56	4.3	23	13	13	7	10	66	5.1

Games played: 13 Minutes/game: 23.9 Points/game: 5.1 FG Pct: 51.1 3FG Pct: 0.0 FT Pct: 66.7 Rebounds/game: 4.3 Assists/game: 1.0 Turnovers/game: 1.0 Assist/turnover ratio: 1.0 Steals/game: 0.8 Blocks/game: 0.5

Updated through Jan. 3, 2019

#22 Happ, Ethan

				Total		3-Point	ers	Free th	rows		Rebou	inds								
Opponent	Date	gs	min	fg-fga	pct	3fg-fga	pct	ft-fta	pct	off	def	tot	avg	pf	а	t/o	blk	stl	pts	avg
COPPIN ST.	11/06/18	*	27	3-7	.429	0-1	.000	4-4	1.000	5	6	11	11.0	0	12	2	4	0	10	10.0
at Xavier	11/13/18	*	35	15-23	.652	0-0	.000	0-4	.000	4	9	13	12.0	1	5	2	0	0	30	20.0
HOUSTON BAPTIST	11/17/18	*	25	7-9	.778	0-0	.000	1-3	.333	1	11	12	12.0	1	6	2	0	2	15	18.3
vs Stanford	11/21/18	*	31	7-15	.467	0-1	.000	2-3	.667	3	9	12	12.0	5	0	2	2	1	16	17.8
vs Oklahoma	11/22/18	*	32	6-13	.462	0-0	.000	2-2	1.000	4	8	12	12.0	3	5	4	0	1	14	17.0
vs Virginia	11/23/18	*	36	11-19	.579	0-0	.000	0-0	.000	1	14	15	12.5	3	6	6	4	0	22	17.8
NC STATE	11/27/18	*	34	8-18	.444	0-0	.000	3-8	.375	4	7	11	12.3	3	3	5	4	0	19	18.0
at Iowa	11/30/18	*	32	6-10	.600	0-0	.000	1-4	.250	0	7	7	11.6	5	5	2	1	2	13	17.4
RUTGERS	12/03/18	*	33	10-17	.588	0-0	.000	0-3	.000	1	3	4	10.8	1	3	2	0	1	20	17.7
at Marquette	12/08/18	*	41	16-21	.762	0-0	.000	2-5	.400	2	9	11	10.8	4	4	2	1	3	34	19.3
SAVANNAH ST.	12/13/18	*	28	7-8	.875	0-0	.000	4-5	.800	2	9	11	10.8	1	6	0	0	1	18	19.2
GRAMBLING	12/22/18	*	25	6-12	.500	0-1	.000	7-10	.700	0	8	8	10.6	1	5	3	0	0	19	19.2
at WKU	12/29/18	*	31	9-23	.391	0-0	.000	2-3	.667	3	9	12	10.7	5	3	3	0	0	20	19.2
MINNESOTA	01/03/19	*	32	8-13	.615	0-1	.000	1-7	.143	0	8	8	10.5	3	3	3	2	2	17	19.1
Totals		14	442	119-208	.572	0-4	.000	29-61	.475	30	117	147	10.5	36	66	38	18	13	267	19.1

Games played: 14 Minutes/game: 31.6 Points/game: 19.1 FG Pct: 57.2 3FG Pct: 0.0 FT Pct: 47.5 Rebounds/game: 10.5 Assists/game: 4.7 Turnovers/game: 2.7 Assist/turnover ratio: 1.7 Steals/game: 0.9 Blocks/game: 1.3

#23 King, Kobe

			T	otal	3-Poir	nters	Free th	rows		Rebou	nds								
Opponent	Date g	is m	in fg-fga	a pct	3fg-fga	pct	ft-fta	pct	off	def	tot	avg	pf	а	t/o	blk	stl	pts	avg
COPPIN ST.	11/06/18	2	5 3-6	.500	0-2	.000	2-2	1.000	1	3	4	4.0	1	0	0	1	1	8	8.0
at Xavier	11/13/18	1	3 0-1	.000	0-0	.000	2-3	.667	0	2	2	3.0	3	0	0	0	0	2	5.0
HOUSTON BAPTIST	11/17/18	2	3 3-5	.600	0-2	.000	0-0	.000	0	2	2	2.7	0	0	1	0	0	6	5.3
vs Stanford	11/21/18	1	5 1-1	1.000	1-1	1.000	0-0	.000	0	2	2	2.5	0	0	0	0	0	3	4.8
vs Oklahoma	11/22/18	2	6 5-8	.625	3-5	.600	1-2	.500	0	0	0	2.0	1	0	0	0	0	14	6.6
vs Virginia	11/23/18	2	7 2-4	.500	1-2	.500	0-0	.000	0	0	0	1.7	1	0	1	0	1	5	6.3
NC STATE	11/27/18	3	0 2-4	.500	0-1	.000	1-2	.500	2	4	6	2.3	0	2	0	0	0	5	6.1
at lowa	11/30/18	2	3 1-4	.250	1-3	.333	0-0	.000	0	2	2	2.3	0	3	0	0	0	3	5.8
RUTGERS	12/03/18	1	0 2-3	.667	0-1	.000	0-0	.000	1	1	2	2.2	0	0	1	0	0	4	5.6
at Marquette	12/08/18		9 1-3	.333	0-1	.000	0-0	.000	0	0	0	2.0	3	0	1	0	0	2	5.2
SAVANNAH ST.	12/13/18	* 2	3 4-8	.500	0-3	.000	2-3	.667	1	2	3	2.1	0	1	0	0	0	10	5.6
GRAMBLING	12/22/18	2	8 2-4	.500	2-3	.667	4-6	.667	2	2	4	2.3	0	0	0	0	0	10	6.0
at WKU	12/29/18	1	2 1-2	.500	1-1	1.000	0-0	.000	1	0	1	2.2	0	0	0	0	1	3	5.8
MINNESOTA	01/03/19	1	5 1-3	.333	1-2	.500	0-0	.000	1	1	2	2.1	1	0	0	0	0	3	5.6
Totals		1 2	79 28-56	.500	10-27	.370	12-18	.667	9	21	30	2.1	10	6	4	1	3	78	5.6

Games played: 14 Minutes/game: 19.9 Points/game: 5.6 FG Pct: 50.0 3FG Pct: 37.0 FT Pct: 66.7 Rebounds/game: 2.1 Assists/game: 0.4 Turnovers/game: 0.3 Assist/turnover ratio: 1.5 Steals/game: 0.2 Blocks/game: 0.1

Updated through Jan. 3, 2019

#31 Ballard, Michael

			Tota		3-Point	ers	Free th	nrows		Rebou	nds	1							
Opponent	Date gs	min	fg-fga	pct	3fg-fga	pct	ft-fta	pct	off	def	tot	avg	pf	а	t/o	blk	stl	pts	avg
COPPIN ST.	11/06/18	2	0-1	.000	0-1	.000	0-0	.000	0	0	0	0.0	2	0	0	0	0	0	0.0
HOUSTON BAPTIST	11/17/18	3	0-0	.000	0-0	.000	0-0	.000	0	0	0	0.0	0	0	0	0	0	0	0.0
vs Stanford	11/21/18	1	0-0	.000	0-0	.000	0-0	.000	0	0	0	0.0	0	0	0	0	0	0	0.0
SAVANNAH ST.	12/13/18	3	0-2	.000	0-2	.000	0-0	.000	1	0	1	0.3	0	0	0	0	0	0	0.0
GRAMBLING	12/22/18	3	0-1	.000	0-0	.000	2-2	1.000	1	0	1	0.4	0	0	0	0	0	2	0.4
Totals	0	12	0-4	.000	0-3	.000	2-2	1.000	2	0	2	0.4	2	0	0	0	0	2	0.4

Games played: 5 Minutes/game: 2.4 Points/game: 0.4 FG Pct: 0.0 3FG Pct: 0.0 FT Pct: 100.0

Rebounds/game: 0.4

#34 Davison, Brad

				Tota		3-Poin	ters	Free th	rows		Rebour	nds								
Opponent	Date	gs	min	fg-fga	pct	3fg-fga	pct	ft-fta	pct	off	def	tot	avg	pf	а	t/o	blk	stl	pts	avg
COPPIN ST.	11/06/18	*	28	2-9	.222	1-5	.200	4-4	1.000	1	4	5	5.0	2	0	2	0	0	9	9.0
at Xavier	11/13/18	*	38	7-12	.583	4-6	.667	1-2	.500	0	6	6	5.5	2	3	2	0	0	19	14.0
HOUSTON BAPTIST	11/17/18	*	21	3-8	.375	1-4	.250	0-0	.000	0	1	1	4.0	2	4	1	0	1	7	11.7
vs Stanford	11/21/18	*	34	3-6	.500	0-0	.000	8-9	.889	0	2	2	3.5	2	1	4	0	1	14	12.3
vs Oklahoma	11/22/18	*	32	0-4	.000	0-2	.000	0-0	.000	0	1	1	3.0	2	2	0	0	3	0	9.8
vs Virginia	11/23/18	*	27	2-8	.250	1-4	.250	0-0	.000	1	1	2	2.8	4	0	0	0	2	5	9.0
NC STATE	11/27/18	*	34	3-9	.333	2-5	.400	4-4	1.000	0	2	2	2.7	2	2	1	0	0	12	9.4
at Iowa	11/30/18	*	27	3-8	.375	1-4	.250	2-2	1.000	1	3	4	2.9	3	1	1	0	0	9	9.4
RUTGERS	12/03/18	*	28	2-5	.400	0-2	.000	0-0	.000	0	1	1	2.7	2	0	0	0	0	4	8.8
at Marquette	12/08/18	*	33	0-3	.000	0-3	.000	0-3	.000	0	3	3	2.7	4	3	1	0	0	0	7.9
SAVANNAH ST.	12/13/18	*	29	8-11	.727	6-9	.667	2-2	1.000	1	3	4	2.8	1	5	1	0	4	24	9.4
GRAMBLING	12/22/18	*	22	2-3	.667	1-1	1.000	2-2	1.000	0	1	1	2.7	0	1	1	0	3	7	9.2
at WKU	12/29/18	*	35	9-13	.692	3-6	.500	5-6	.833	0	4	4	2.8	2	1	2	0	4	26	10.5
MINNESOTA	01/03/19	*	30	2-5	.400	0-1	.000	0-0	.000	0	3	3	2.8	3	1	1	0	1	4	10.0
Totals		14	418	46-104	.442	20-52	.385	28-34	.824	4	35	39	2.8	31	24	17	0	19	140	10.0

Games played: 14 Minutes/game: 29.9 Points/game: 10.0 FG Pct: 44.2 3FG Pct: 38.5 FT Pct: 82.4 Rebounds/game: 2.8 Assists/game: 1.7 Turnovers/game: 1.2 Assist/turnover ratio: 1.4 Steals/game: 1.4

Career and Season Highs

D'MITRIK TRICE

POINTS		POINTS
Season:	25 vs. Oklahoma (11/22/18)	Season:
Career:	25 vs. Oklahoma (11/22/18)	Career:
 FIELD GOALS 		FIELD G
Season:	8 vs. Oklahoma (11/22/18)	Season:
Career:	8 vs. Oklahoma (11/22/18)	Career:
FIELD GOAL AT		FIELD G
Season:	20 vs. Stanford (11/21/18)	Season:
Career:	20 vs. Stanford (11/21/18)	Career:
3-POINT FIELD		• 3-POIN
Season:	7 vs. Oklahoma (11/22/18)	Season:
Career:	7 vs. Oklahoma (11/22/18)	Career:
3-POINT FIELD	GOAL ATTEMPTS	• 3-POIN
Season:	9 vs. Coppin State (11/6/18)	Season:
Career:	9 vs. Coppin State (11/6/18)	Career:
FREE THROWS		FREE TH
Season:	4 (2x) MR at Iowa (11/30/18)	Season:
Career:	5 (2x) MR at Penn State (12/4/17)	Career:
FREE THROW A	ATTEMPTS	FREE TH
Season:	5 at Marquette (12/8/18)	Season:
Career:	6 (2x) MR at Penn State (12/4/17)	Career:
REBOUNDS		REBOU
Season:	7 (2x) MR at Marquette (12/8/18)	Season:
Career:	7 (2x) MR at Marquette (12/8/18)	Career:
ASSISTS		ASSISTS
Season:	6 vs. NC State (11/27/18)	Season:
Career:	7 vs. Chicago State (11/17/16)	Career:
BLOCKED SHO	TS	BLOCKI
Season:		Season:
Career:	1 (4x) MR vs. Baylor (11/20/17)	Career:
 STEALS 		STEALS
Season:	3 vs. NC State (11/27/18)	Season:
Career:	3 (3x) MR vs. NC State (11/27/18)	Career:
 MINUTES 		
Season:	41 at Marquette (12/8/18)	Season:
Career:	41 at Marquette (12/8/18)	Career:
$1 \bullet BREV$	IN PRITZL	<u>3 • W</u>
POINTS		POINTS
Season:	17 vs. Houston Baptist (11/17/18)	Season:
Career:	20 vs. Minnesota (2/19/18)	Career:
FIELD GOALS		FIELD G

2 • ALEEM FORD S 12 vs. NC State (11/27/18) 14 vs. Western Kentucky (12/13/17) GOALS

- 4 (2x) MR at Iowa (11/30/18) 4 (6x) MR at Iowa (11/30/18) **GOAL ATTEMPTS**
- 7 vs. NC State (11/27/18) 10 vs. Minnesota (2/19/18) NT FIELD GOALS
- 4 vs. NC State (11/27/18) 4 (4x) MR vs. NC State (11/27/18)
- NT FIELD GOAL ATTEMPTS 7 vs. NC State (11/27/18) 8 vs. Minnesota (2/19/18) HROWS
 - 4 (2x) MR vs. Maryland (3/1/18)
- **HROW ATTEMPTS**
 - 4 (2x) MR vs. Maryland (3/1/18) JNDS
 - 4 (2x) MR vs. Grambling State (12/22/18) 7 (2x) MR vs. UMass Lowell (12/30/17)
 - S 1 (5x) MR at Western Kentucky (12/29/18) 5 vs. Milwaukee (11/24/17)
- **(ED SHOTS** 1 vs. Grambling State (12/22/18) 2 vs. Chicago State (12/27/17)
- S 2 vs. Grambling State (12/22/18) 2 (2x) MR vs. Grambling State (12/22/18)
- **TES** 23 vs. Grambling State (12/22/18) 38 at Maryland (2/4/18)

VALT McGRORY

S 3 vs. Savannah State (12/13/18) 4 vs. Green Bay (12/23/17) FIELD GOALS 1 vs. Savannah State (12/13/18) Season: 1 vs. Savannah State (12/13/18) Career: FIELD GOAL ATTEMPTS 3 vs. Savannah State (12/13/18) Season: 3 vs. Savannah State (12/13/18) Career: **3-POINT FIELD GOALS** 1 vs. Savannah State (12/13/18) Season: 1 vs. Savannah State (12/13/18) Career: **3-POINT FIELD GOAL ATTEMPTS** Season: 2 vs. Savannah State (12/13/18) 2 vs. Savannah State (12/13/18) Career: **FREE THROWS**

Season: 4 vs. Green Bay (12/23/17) Career:

- FREE THROW ATTEMPTS Season: Career: 4 vs. Green Bay (12/23/17)
- REBOUNDS 1 vs. Coppin State (11/6/18) Season: Career: 6 vs. Green Bay (12/23/17) ASSISTS
- Season: 1 vs. Savannah State (12/13/18) 1 (5x) MR vs. Savannah State (12/13/18) Career:
- BLOCKED SHOTS

Career:

Season:	
Career:	
STEALS	

- Season: Career: 3 vs. UMass Lowell (12/30/17)
- MINUTES Season:

9 vs. Savannah State (12/13/18) 21 (2x) MR vs. UMass Lowell (12/30/17)

5 (2x) MR at Iowa (11/30/18) Season: 6 (5x) MR vs. Minnesota (2/19/18) Career: **FIELD GOAL ATTEMPTS** 9 at Iowa (11/30/18) Season: 13 vs. Illinois (1/19/18) Career: **3-POINT FIELD GOALS** 4 vs. Coppin State (11/6/18) Season: 6 vs. Minnesota (2/19/18) Career: **3-POINT FIELD GOAL ATTEMPTS** Season: 7 vs. Coppin State (11/6/18) 9 (3x) MR vs. Minnesota (2/19/18) Career: **FREE THROWS** 5 vs. Houston Baptist (11/17/18) Season: Career: 6 at Illinois (2/8/18)

FREE THROW ATTEMPTS Season: 6 vs. Houston Baptist (11/17/18) 6 (3x) MR vs. Houston Baptist (11/17/18) Career: REBOUNDS 5 (2x) MR vs. Savannah State (12/13/18) Season: Career: 9 vs. Michigan State (2/25/18)

> 3 vs. Grambling State (12/22/18) 4 vs. Green Bay (12/23/17)

BLOCKED SHOTS Season:

ASSISTS

Season:

Career:

Career:

STEALS Season: Career:

MINUTES Season: 39 (2x) MR vs. Michigan State (3/2/18) Career:

1 (6x) MR vs. Maryland (3/1/18) 3 vs. Grambling State (12/22/18) 3 (6x) MRvs. Grambling State (12/22/18) 29 at Iowa (11/30/18)

Career and Season Highs

13 • TAI STRICKLAND

POINTS Season:	14 vs. Savannah State (12/13/18)
Career:	14 vs. Savannah State (12/13/18)
FIELD GOALS	14 V3. Savannan State (12/15/16)
• FIELD GOALS Season:	5 vs. Savannah State (12/13/18)
Career:	5 vs. Savannah State (12/13/18)
 FIELD GOAL ATT Season: 	
Career:	7 vs. Savannah State (12/13/18) 7 vs. Savannah State (12/13/18)
 3-POINT FIELD (Season: 	3 vs. Savannah State (12/13/18)
Career:	3 vs. Savannah State (12/13/18)
3-POINT FIELD (. ,
• 3-POINT FIELD (Season:	4 vs. Savannah State (12/13/18)
Career:	4 vs. Savannah State (12/13/18) 4 vs. Savannah State (12/13/18)
• FREE THROWS	4 v3. Savannan State (12/10/10)
• FREE THROWS Season:	2 (2x) MR vs. Grambling State (12/22/18)
Career:	2 (2x) MR vs. Grambling State (12/22/18) 2 (2x) MR vs. Grambling State (12/22/18)
FREE THROW AT	• • • •
Season:	2 (4x) MR vs. Grambling State (12/22/18)
Career:	2 (4x) MR vs. Grambling State (12/22/18)
REBOUNDS	
Season:	3 vs. Grambling State (12/22/18)
Career:	3 vs. Grambling State (12/22/18)
ASSISTS	
Season:	6 vs. Savannah State (12/13/18)
Career:	6 vs. Savannah State (12/13/18)
BLOCKED SHOT	S
Season:	
Career:	
STEALS	
Season:	2 vs. Savannah State (12/13/18)
Career:	2 vs. Savannah State (12/13/18)
MINUTES	
Season:	17 vs. Savannah State (12/13/18)
Career:	17 vs. Savannah State (12/13/18)
15 • CHAH	RLES THOMAS, IV

POINTS	
Season:	10 vs. Houston Baptist (11/17/18)
Career:	12 vs. Prairie View A&M (11/25/15)
FIELD GOALS	
Season:	3 vs. Houston Baptist (11/17/18)
Career:	5 (2x) MR at Iowa (1/23/18)
FIELD GOAL ATT	EMPTS
Season:	6 (2x) MR vs. Grambling State (12/22/18)
Career:	10 vs. Florida A&M (12/23/16)
• 3-POINT FIELD G	ioals
Season:	1 vs. Oklahoma (11/22/18)
Career:	1 (7x) MR vs. Oklahoma (11/22/18)
• 3-POINT FIELD G	IOAL ATTEMPTS
Season:	2 vs. Grambling State (12/22/18)
Career:	3 vs. Purdue (12/29/15)
• FREE THROWS	
Season:	4 vs. Houston Baptist (11/17/18)
Career:	7 vs. Central Arkansas (11/11/16)
FREE THROW AT	TEMPTS
Season:	6 vs. Houston Baptist (11/17/18)
Career:	8 vs. Central Arkansas (11/11/16)
REBOUNDS	
Season:	8 vs. Savannah State (12/13/18)
Career:	8 vs. Savannah State (12/13/18)
 ASSISTS 	
Season:	3 vs. Grambling State (12/22/18)
Career:	3 vs. Grambling State (12/22/18)
 BLOCKED SHOTS 	-
Season:	3 vs. Grambling State (12/22/18)
Career:	3 vs. Grambling State (12/22/18)
STEALS	
Season:	1 vs. Savannah State (12/13/18)
Career:	1 (7x) MR vs. Savannah State (12/13/18)
MINUTES	

16 (2x) MR vs. Savannah State (12/13/18)

26 vs. VCU (11/22/15)

Season:

Career:

21 • KHALIL IVERSON

POINTS Season: 10 at Western Kentucky (12/29/18) Career: 17 (3x) MR at Iowa (1/23/18)

- FIELD GOALS

 Season:
 5 at Western Kentucky (12/29/18)

 Career:
 8 vs. Yale (11/12/17)
- FIELD GOAL ATTEMPTS Season: 7 (2x) MR at Western Kentucky (12/29/18) Career: 16 at Iowa (1/23/18)
- 3-POINT FIELD GOALS Season: ---Career: 2 (2x) MR vs. Nebraska (1/29/18)
- 3-POINT FIELD GOAL ATTEMPTS Season: 1 (3x) MR at Western Kentucky (12/29/18) Career: 3 at Iowa (1/23/18)
- FREE THROWS Season: 4 at Marquette (12/8/18) Career: 7 vs. Virginia Tech (3/16/17)
- FREE THROW ATTEMPTS Season: 6 at Marquette (12/8/18) Career: 10 vs. Virginia Tech (3/16/17)
- REBOUNDS Season: 12 vs. Stanford (11/21/18) Career: 12 (2x) MR vs. Stanford (11/21/18)
 ASSISTS
- Season:4 vs. Houston Baptist (11/17/18)Career:7 vs. Michigan (2/11/18)
- BLOCKED SHOTS Season: 2 (2x) MR vs. Oklahoma (11/22/18) Career: 3 (6x) MR vs. Purdue (2/15/18)
- STEALS Season: 2 (3x) MR vs. Rutgers (12/3/18) Career: 3 (4x) MR vs. Northwestern (2/1/18)
- MINUTES Season: 31 vs. Virginia (11/23/18) Career: 39 (2x) MR: at Northwestern (2/22/18)

22 • ETHAN HAPP

POINTS Season: 34 at Marquette (12/8/18) Career: 34 at Marquette (12/8/18) FIELD GOALS Season: 16 at Marquette (12/8/18)

- Career: 16 at Marquette (12/8/18) • FIELD GOAL ATTEMPTS Season: 23 (2x) MR at Western Kentucky (12/29/18)
- Career: 23 (3x) MR at Western Kentucky (12/27/18) **3-POINT FIELD GOALS**
- Season: ---Career: 1 vs. Nebraska (1/29/18)
- 3-POINT FIELD GOAL ATTEMPTS Season: 1 (4x) MR vs. Minnesota (1/3/19) Career: 4 vs. Nebraska (1/29/18)
- FREE THROWS

 Season:
 7 vs. Grambling State (12/22/18)

 Career:
 10 (2x) MR vs. Illinois (2/21/16)
- FREE THROW ATTEMPTS Season: 10 vs. Grambling State (12/22/18) Career: 19 vs. Nebraska (1/29/18)
- REBOUNDS

 Season: 15 vs. Virginia (11/23/18)
 Career: 15 (4x) MR vs. Virginia (11/23/18)

 ASSISTS

 Season: 12 vs. Coppin State (11/6/18)
 - 12 vs. Coppin State (11/6/18) 12 vs. Coppin State (11/6/18)
- BLOCKED SHOTS Season: 4 (3x) MR vs. NC State (11/27/18) Career: 5 at Minnesota (1/21/17)
 STEALS
 - 3 at Marquette (12/8/18) 6 (2x) MR at Purdue (1/8/17)
 - MINUTES Season: 4 Career: 4

Career:

Season:

Career:

41 at Marquette (12/8/18) 43 at Syracuse (12/2/15)

Career and Season Highs

34 • BRAD DAVISON

23 • KOBE KING

• POINTS		POINTS	
Season:	14 vs. Oklahoma (11/22/18)	Season:	26 at Western Kentucky (12/29/18)
Career:	14 vs. Oklahoma (11/22/18)	Career:	30 vs. Michigan State (2/25/18)
• FIELD GOALS		FIELD GOALS	
Season:	5 vs. Oklahoma (11/22/18)	Season:	9 at Western Kentucky (12/29/18)
Career:	5 vs. Oklahoma (11/22/18)	Career:	10 vs. Michigan State (2/25/18)
FIELD GOAL AT	TEMPTS	FIELD GOAL	ATTEMPTS
Season:	8 (2x) MR vs. Savannah State (12/13/18)	Season:	13 at Western Kentucky (12/29/18)
Career:	8 (3x) MR vs. Savannah State (12/13/18)	Career:	19 vs. Michigan State (2/25/18)
• 3-POINT FIELD		3-POINT FIEL	-
Season:	3 vs. Oklahoma (11/22/18)	Season:	6 vs. Savannah State (12/13/18)
Career:	3 vs. Oklahoma (11/22/18)	Career:	6 vs. Savannah State (12/13/18)
	GOAL ATTEMPTS	3-POINT FIFI	D GOAL ATTEMPTS
Season:	5 vs. Oklahoma (11/22/18)	Season:	9 vs. Savannah State (12/13/18)
Career:	5 (2x) MR vs. Oklahoma (11/22/18)	Career:	9 vs. Savannah State (12/13/18)
FREE THROWS		FREE THROV	· · ·
Season:	4 vs. Grambling State (12/22/18)	Season:	8 vs. Stanford (11/21/18)
Career:	4 vs. Grambling State (12/22/18)	Career:	11 vs. Marquette (12/9/17)
FREE THROW	• · · · ·		
 FREE I HROW / Season: 	6 vs. Grambling State (12/22/18)	FREE THROV Season:	9 vs. Stanford (11/21/18)
Career:	6 vs. Grambling State (12/22/18)	Career:	16 vs. Marguette (12/9/17)
	0 vs. Granibiling State (12/22/10)		10 vs. Marquette (12/7/17)
REBOUNDS	(NC State (44 (07 (40)	REBOUNDS	(- +) (
Season:	6 vs. NC State (11/27/18)	Season:	6 at Xavier (11/13/18)
Career:	6 vs. NC State (11/27/18)	Career:	6 at Xavier (11/13/18)
ASSISTS		ASSISTS	
Season:	2 vs. NC State (11/27/18)	Season:	5 (2x) MR vs. Savannah State (12/13/18)
Career:	2 (2x) MR vs. NC State (11/27/18)	Career:	6 (2x) MR at Northwestern (2/22/18)
BLOCKED SHO		BLOCKED SH	IOTS
Season:	1 vs. Coppin State (11/6/18)	Season:	
Career:	1 (3x) MR: vs. Coppin State (11/6/18)	Career:	1 at Purdue (1/16/18)
STEALS		STEALS	
Season:	1 (2x) MR vs. Virginia (11/23/18)	Season:	4 (2x) at Western Kentucky (12/29/18)
Career:	1 (4x) MR vs. Virginia (11/23/18)	Career:	4 (4x) MR at Western Kentucky (12/29/18)
MINUTES		MINUTES	
Season:	30 vs. NC State (11/27/18)	Season:	38 at Xavier (11/13/18)
Career:	34 vs. Ohio State (12/2/17)	Career:	44 vs. Minnesota (2/19/18)
31 • MIC	HAEL BALLARD	<u>35 • NA</u>	TE REUVERS
POINTS		POINTS	
Season:	2 vs. Grambling State (12/22/18)	Season:	15 vs. Houston Baptist (11/17/18)
Career:	2 vs. Grambling State (12/22/18)	Career:	15 vs. Houston Baptist (11/17/18)
• FIELD GOALS		FIELD GOALS	• • •
Season:		Season:	, 5 vs. Houston Baptist (11/17/18)
Career:		Career:	5 (3x) MR vs. Houston Baptist (11/17/18)
	TEMPTC	FIELD GOAL	
FIELD GOAL AT		FIELD GOAL	

- vs. Houston Baptist (11/17/18) FIELD GOAL ATTEMPTS 10 at Marquette (12/8/18) Season: 10 (2x) MR at Marquette (12/8/18) Career:
- **3-POINT FIELD GOALS** 3 vs. Oklahoma (11/22/18) Season: 3 vs. Oklahoma (11/22/18) Career:
- **3-POINT FIELD GOAL ATTEMPTS** 7 at Marquette (12/8/18) Season: 7 at Marquette (12/8/18) Career:
- **FREE THROWS** 4 vs. Houston Baptist (11/17/18) Season: Career: 4 vs. Houston Baptist (11/17/18)
- FREE THROW ATTEMPTS Season: 5 vs. Houston Baptist (11/17/18) Career: 5 vs. Houston Baptist (11/17/18)
- REBOUNDS 5 (2x) MR vs. Minnesota (1/3/19) Season: Career: 6 vs. Milwaukee (11/24/17) ASSISTS
 - 3 vs. Virginia (11/23/18) 3 vs. Virginia (11/23/18)
- BLOCKED SHOTS Season: 9 vs. Stanford (11/21/18) 9 vs. Stanford (11/21/18) Career:

Season:

Career:

- **STEALS** 2 (2x) MR vs. Minnesota (1/3/19) Season: 2 (3x) MR vs. Minnesota (1/3/19) Career:
- MINUTES 32 vs. Minnesota (1/3/19) Season: Career:
 - 32 vs. Minnesota (1/3/19)

3-POINT FIELD GOALS Season: Career: **3-POINT FIELD GOAL ATTEMPTS** Season: Career:

Season:

Career:

FREE THROWS Season:

--

2 vs. Grambling State (12/22/18) 2 vs. Grambling State (12/22/18)

2 vs. Savannah State (12/13/18)

1 (2x) MR vs. Grambling State (12/22/18)

1 (2x) MR vs. Grambling State (12/22/18)

FREE THROW ATTEMPTS Season:

2 vs. Grambling State (12/22/18) 2 vs. Grambling State (12/22/18)

REBOUNDS Season: Career:

ASSISTS Season:

Career:

Career:

Career:

```
BLOCKED SHOTS
```

- Season: Career:
- **STEALS** Season:
- Career:
- MINUTES Season:
 - 3 (2x) MR vs. Savannah State (12/13/18) 3 (2x) MR vs. Savannah State (12/13/18) Career:

Individual Career Statistics Updated through Jan. 3, 2019															
	Anderson, Trevor														
	Total	3-Point F-Throws Rebounds	Scoring												
Season gp-gs min/a 2016-17* 20-20 570/28 2018-19 8-0 55/6 TOTAL 8-0 55/6 All* 28-20 625/22	5 58-145 .400 9 6-10 .600 9 6-10 .600	fg-fga pct ft-fta pct off def tot 35-93 .376 45-56 .804 11 46 57 1-1 1.000 0-0 .000 1 8 9 1-1 1.000 0-0 .000 1 8 9 36-94 .383 45-56 .804 12 54 66	avg pf fo ast to blk stl pts avg 2.9 32 0 53 37 1 15 196 9.8 1.1 3 0 3 1 0 0 13 1.6 1.1 3 0 3 1 0 0 13 1.6 2.4 35 0 56 38 1 15 209 7.5												
* Statistics from prior team/sch	ool														
		Ballard, Michael													
<u>Season gp-gs min/a</u>	Total /g fg-fga pct	3-Point F-Throws Rebounds fg-fga pct ft-fta pct off def tot	Scoring avg pf fo ast to blk stl pts avg												
2017-18 1-0 1/1 2018-19 5-0 12/2 TOTAL 6-0 13/2	.4 0-4 .000	0-0 .000 0-0 .000 0 <th< td=""><td>0.0 0 0 0 0 0 0 0 0.0 0.4 2 0 0 0 0 0 0 2 0.4 0.3 2 0 0 0 0 0 2 0.3</td></th<>	0.0 0 0 0 0 0 0 0 0.0 0.4 2 0 0 0 0 0 0 2 0.4 0.3 2 0 0 0 0 0 2 0.3												
		Davison, Brad													
Season gp-gs min/a	Total vq fq-fqa pct	3-Point F-Throws Rebounds fg-fga pct ft-fta pct off def tot	avg pf fo ast to blk stl pts avg												
2017-18 33-29 1028/31 2018-19 14-14 418/29 TOTAL 47-43 1446/30	2 124-306 .405 9 46-104 .442	60-169 .355 90-110 .818 10 66 76 20-52 .385 28-34 .824 4 35 39 80-221 .362 118-144 .819 14 101 115	2.3 109 3 83 59 1 40 398 12.1 2.8 31 0 24 17 0 19 140 10.0 2.4 140 3 107 76 1 59 538 11.4												
		Ford, Aleem													
Season gp-gs min/a	Total /g fg-fga pct	3-Point F-Throws Rebounds fg-fga pct ft-fta pct off def tot	avg pf fo ast to blk stl pts avg												
2017-18 33-20 805/24 2018-19 11-0 153/13 TOTAL 44-20 958/21	4 60-150 .400 9 13-38 .342	45-110 .409 27-33 .818 20 71 91 10-32 .313 0-0 .000 5 19 24 55-142 .387 27-33 .818 25 90 115	2.8 64 1 30 25 6 11 192 5.8 2.2 15 0 5 8 1 5 36 3.3 2.6 79 1 35 33 7 16 228 5.2												
		Happ, Ethan													
Season gp-gs min/a	Total /g fg-fga pct	3-Point F-Throws Rebounds fg-fga pct ft-fta pct off def tot	avg pf fo ast to blk stl pts avg												
2015-16 35-35 982/28 2016-17 37-37 1027/27 2017-18 33-33 1017/30 2018-19 14-14 442/31 TOTAL 119-119 3468/29	1 163-303 .538 8 218-372 .586 8 242-458 .528 6 119-208 .572	0-0 .000 108-168 .643 88 190 278 0-0 .000 81-162 .500 117 215 332 1-11 .091 105-191 .550 78 187 265 0-4 .000 29-61 .475 30 117 147 1-15 .067 323-582 .555 313 709 1022	7.9 106 1 44 76 32 63 434 12.4 9.0 102 3 104 81 43 67 517 14.0 8.0 87 4 122 93 35 49 590 17.9 10.5 36 3 66 38 18 13 267 19.1 8.6 331 11 336 288 128 192 1808 15.2												
		Iverson, Khalil													
Season gp-gs min/a	Total /g fg-fga pct	3-Point F-Throws Rebounds fg-fga pct ft-fta pct off def tot	Scoring avg pf fo ast to blk stl pts avg												
2015-16 34-0 443/13 2016-17 35-0 536/15 2017-18 33-33 1003/30 2018-19 13-13 311/23 TOTAL 115-46 2293/19	0 33-70 .471 3 50-94 .532 4 107-196 .546 9 24-47 .511	2-12 .167 19-36 .528 24 39 63 4-13 .308 32-57 .561 45 71 116 0-24 .000 69-101 .683 60 109 169 0-3 .000 18-27 .667 14 42 56 6-52 .115 138-221 .624 143 261 404	1.9 30 0 21 31 20 12 87 2.6 3.3 37 0 22 34 20 18 136 3.9 5.1 54 1 58 67 30 26 283 8.6 4.3 23 0 13 13 7 10 66 5.1 3.5 144 1 114 145 77 66 572 5.0												

	Individual Career Statistics Updated through Jan. 3, 2019																			
	King, Kobe																			
			Total		3-Point		F-Throws	5		Rebou	unds								Scorir	g
Season 2017-18	<u>gp-gs</u> 10-0	min/avg 190/19.0	fg-fga 21-46	pct .457	fg-fga 7-21	pct .333	ft-fta 3-3	pct 1.000	off 8	def 6	tot 14	avg 1.4	pf 10	fo 0	ast 6	to 3	blk 2	stl 2	pts 52	avg 5.2
2018-19 TOTAL	14-1 24-1	279/19.9 469/19.5	28-56 49-102	.500 .480	10-27 17-48	.370 .354	12-18 15-21	.667 .714	9 17	21 27	30 44	2.1 1.8	10 10 20	0 0	6 12	4 7	1 3	3 5	78 130	5.6 5.4
							McGrory,	Walt												
			Total		3-Point		F-Throws	5		Rebou	unds								Scorin	g
Season 2017-18	<u>gp-gs</u> 9-0	min/avg 72/8.0	fg-fga 0-5	pct .000	fg-fga 0-3	pct .000	ft-fta 5-7	pct .714	off 0	def 8	tot 8	avg 0.9	pf 5	fo 0	ast 4	to 7	blk 0	stl 4	pts 5	avg 0.6
2018-19 TOTAL	5-0 14-0	22/4.4 94/6.7	1-4 1-9	.250 .111	1-3 1-6	.333 .167	0-0 5-7	.000 .714	0 0	1 9	1 9	0.2 0.6	1 6	0 0	1 5	1 8	0 0	0 4	3 8	0.6 0.6
							Pritzl, Br	evin												
			Total		3-Point		F-Throws	6		Rebou	unds								Scorir	g
Season 2015-16	gp-gs 1-0	min/avg 4/4.0	fg-fga 0-0	pct .000	fg-fga 0-0	pct .000	ft-fta 0-0	pct .000	off 0	def 0	tot 0	avg 0.0	pf 0	fo 0	ast 0	to 1	blk 0	stl 0	pts 0	avg 0.0
2016-17 2017-18	24-0 32-21	195/8.1 938/29.3	13-38 93-234	.342 .397	5-21 53-149	.238 .356	14-19 47-55	.737 .855	14 30	12 92	26 122	1.1 3.8	18 56	0 1	2 33	5 17	0 7	7 26	45 286	1.9 8.9
2018-19 TOTAL	14-0	277/19.8	23-53 129-325	.434 .397	13-40 71-210	.325 .338	17-18 78-92	.944 .848	6 50	26 130	32 180	2.3 2.5	16 90	0	10 45	3 26	0 7	8 41	76 407	5.4 5.7
	1121	1111/10:01	120 020	.007		.0001	Reuvers,	1		100		2.0	00	·	10	20		1	107	0.7
		1	Total		3-Point		F-Throws	I		Rebou	unds							I	Scorir	α
Season	gp-gs	min/avg	fg-fga	pct	fg-fga	pct	ft-fta	pct	off	def	tot	avg	pf	fo	ast	to	blk	stl	pts	avg
2017-18 2018-19 TOTAL	28-15 14-14 42-29	466/16.6 290/20.7 756/18.0	58-152 40-82 98-234	.382 .488 .419	12-47 11-32 23-79	.255 .344 .291	20-24 14-21 34-45	.833 .667 .756	19 8 27	36 30 66	55 38 93	2.0 2.7 2.2	67 28 95	0 0 0	22 13 35	29 9 38	26 22 48	7 7 14	148 105 253	5.3 7.5 6.0
	12 20	100/10.01	00 201		2010	.2011	Stricklan		21			<u></u>	00	U	00	00	10	1	200	0.0
		1	Total		3-Point		F-Throws	1		Rebou	unds								Scorir	q
Season 2018-19	<u>gp-gs</u> 9-0	min/avg	fg-fga 7-18	pct .389	fg-fga 3-6	pct .500	ft-fta 6-8	pct . 750	off	def	tot	avg	pf	fo	ast 7	to	blk	stl	pts	avg 2.6
TOTAL	9-0 9-0	42/4.7 42/4.7	7-18	.389	3-6	.500	6-8	.750	1 1	4 4	5 5	0.6 0.6	5 5	0 0	7 7	3 3	0 0	2 2	23 23	2.6
							Thomas, C	charles)											
Sosson	an ac	min/ava	Total fa fap	net	3-Point	nct	F-Throws ft-fta		off	Rebou		21/0	pf	fo	act	to	blk	ctl	Scorin	-
Season 2015-16	<u>gp-gs</u> 31-0	min/avg 282/9.1	fg-fga 27-73	.370	fg-fga 4-15	.267	14-30	.467	off 21	def 42	63	avg 2.0	pf 33	fo 0	ast 3	to 5	blk 11	stl	pts 72	2.3
2016-17 2017-18	28-0 22-0	177/6.3 131/6.0	21-54 12-28	.389 .429	2-6 0-6	.333 .000	18-20 2-5	.900 .400	14 12	22 23	36 35	1.3 1.6	40 22	0 0	6 4	17 5	4 1	0 1	62 26	2.2 1.2
2018-19 TOTAL	12-0 93-0	75/6.3 665/7.2	10-24 70-179	.417 .391	1-5 7-32	.200 .219	7-10 41-65	.700 .631	12 59	13 100	25 159	2.1 1.7	12 107	0 0	4 17	7 34	6 22	1 7	28 188	2.3 2.0
							Trice, D'I	Nitrik												
			Total		3-Point		F-Throws			Rebou									Scorin	·
Season 2016-17	<u>gp-gs</u> 37-2	min/avg 677/18.3	fg-fga 70-184	pct .380	fg-fga 38-91	pct .418	ft-fta 30-38	pct .789	off 7	def 62	tot 69	avg 1.9	pf 51	fo 0	ast 63	to 37	blk 3	stl 20	pts 208	avg 5.6
2017-18 2018-19	10-10 14-14	315/31.5 448/32.0	35-92 73-154	.380 .474	12-40 39-80	.300 .488	12-17 24-34	.706 .706	2 1	18 49	20 50	2.0 3.6	13 24	0 0	23 38	13 20	1 0	6 10	94 209	9.4 14.9
TOTAL	61-26	1440/23.6	178-430	.414	89-211	.422	66-89	.742	10	129	139	2.3	88	0	124	70	4	36	511	8.4

Special Statistics

Game (Wis/Opp)	Pts in Paint	Pts off T/O	2nd Chance Pts	Fast Break Pts	Bench Pt			
11/6/18 vs. Coppin State	14 / 14	18 / 8	15 / 11	12 / 4	30 / 19			
11/13/18 at Xavier	40 / 40	7/3	15 / 14	0 / 2	2 / 18			
11/17/18 vs. Houston Bapt	tist 54 / 28	18 / 4	12 / 3	14 / 7	41 / 21			
11/21/18 vs. Stanford	40 / 26	6/9	8 / 6	0 / 0	3 / 16			
11/22/18 vs. Oklahoma	26 / 30	13 / 8	12 / 7	0 / 0	21 / 13			
11/23/18 vs. Virgina	32 / 22	6 / 12	2 / 8	0 / 2	5/6			
11/27/18 vs. NC State	30 / 32	14 / 11	7 / 15	16 / 10	26 / 10			
11/30/18 at Iowa	38 / 26	12 / 7	4 / 15	8 / 18	21 / 15			
12/3/18 vs. Rutgers	40 / 34	8 / 7	9 / 7	7/6	16 / 16			
12/8/18 at Marquette	40 / 32	7 / 10	2 / 12	15 / 12	10 / 6			
12/13/18 vs. Savannah St.	38 / 26	14 / 14	13 / 2	15 / 20	28 / 8			
12/22/18 vs. Grambling St.	. 28 / 16	23 / 11	10 / 11	8 / 2	32 / 27			
12/29/18 at W. Kentucky	38 / 40	12 / 10	10 / 8	0/6	6/3			
1/3/18 vs. Minnesota	28 / 26	8 / 13	2/9	14 / 22	8 / 12			
1/6/18 at Penn State								
1/11/18 vs. Purdue								
1/14/18 at Maryland								
1/19/18 vs. Michigan								
1/23/18 at Illinois								
1/26/18 vs. Northwestern								
1/29/18 at Nebraska								
2/1/18 vs. Maryland								
2/6/18 at Minnesota								
2/9/18 at Michigan								
2/12/18 vs. Michigan State	9							
2/18/18 vs. Illinois								
2/23/18 at Northwestern								
2/26/18 at Indiana								
3/2/18 vs. Penn State								
3/7/18 vs. Iowa								
3/10/18 at Ohio State								
RUNNING TOTAL	486 / 392	167 / 128	121 / 127	109 / 111	249 / 190			

Team Superlatives

WISCONSIN	HIGH		LOW	
Points	101	SAVANNAH STATE (12/13/18)	46	vs. Virginia (11/23/18)
First-Half Points	69	SAVANNAH STATE (12/13/18)	14	MINNESOTA (1/3/19)
Second-Half Points	50	NC STATE (11/27/18)	28	2x: MR at Marquette (12/8/18)
Field Goals Made	37	SAVANNAH STATE (12/13/18)	20	MINNESOTA (1/3/19)
Field Goal Attempts	66	SAVANNAH STATE (12/13/18)	48	2x: MR MINNESOTA (1/3/19)
Field Goal Percentage	.603 (35-58)	HOUSTON BAPTIST (11/17/18)	.410 (25-61)	COPPIN STATE (11/6/18)
3-Point Field Goals Made	16	SAVANNAH STATE (12/13/18)	1	vs. Stanford (11/21/18)
3-Point Field Goal Attempts	34	SAVANNAH STATE (12/13/18)	8	vs. Stanford (11/21/18)
• 3-Point Field Goal Pct. (min. 10 att.)	.636 (14-22)	vs. Oklahoma (11/22/18)	.182 (2-11)	vs. Virginia (11/23/18)
Free Throws Made	23	COPPIN STATE (11/6/18)	2	vs. Virginia (11/23/18)
Free Throw Attempts	26	2x: MR GRAMBLING STATE (12/22/18)	3	vs. Virginia (11/23/18)
• Free Throw Pct. (min. 12 att.)	.885 (23-26)	COPPIN STATE (11/6/18)	.412 (7-17)	MINNESOTA (1/3/19)
Offensive Rebounds	13	SAVANNAH STATE (12/13/18)	2	MINNESOTA (1/3/19)
Defensive Rebounds	36	vs. Stanford (11/21/18)	23	3x; MR MINNESOTA (1/3/19)
Total Rebounds	45	SAVANNAH STATE (12/13/18)	25	MINNESOTA (1/3/19)
Assists	28	SAVANNAH STATE (12/13/18)	2	vs. Stanford (11/21/18)
Blocked Shots	11	vs. Stanford (11/21/18)	1	3x; MR at WKU (12/29/18)
Steals	10	SAVANNAH STATE (12/13/18)	4	5x; MR at Marquette (12/8/18)
Turnovers	13	2x MR: at Marguette (12/8/18)	5	COPPIN STATE (11/6/18)
Fouls	24	at lowa (11/30/18)	11	2x; MR RUTGERS (12/3/18)
OPPONENTS	HIGH		LOW	
Points	83	at Western Kentucky (12/29/18)	46	vs. Stanford (11/21/18)
First-Half Points	36	NC STATE (11/27/18)	24	2x; MR vs. Stanford (11/21/18)
Second-Half Points	53	at Western Kentucky (12/29/18)	20	vs. Virginia (11/23/18)
Field Goals Made	32	at Western Kentucky (12/29/18)	16	vs. Stanford (11/21/18)
Field Goal Attempts	65	at Marquette (12/8/18)	48	MINNESOTA (1/3/19)
Field Goal Percentage	.552 (32-58)	at Western Kentucky (12/29/18)	.271 (16-59)	vs. Stanford (11/21/18)
3-Point Field Goals Made	11	2x: MR SAVANNAH STATE (12/13/18)	2	vs. Stanford (11/21/18)
3-Point Field Goal Attempts	39	SAVANNAH STATE (12/13/18)	13	vs. Oklahoma (11/22/18)
• 3-Point Field Goal Pct. (min. 10 att.)	.471 (8-17)	GRAMBLING STATE (12/22/18)	.111 (2-18)	vs. Stanford (11/21/18)
Free Throws Made	22	at Marquette (12/8/18)	1	SAVANNAH STATE (12/13/18)
Free Throw Attempts	34	at Marquette (12/8/18)	2	SAVANNAH STATE (12/13/18)
• Free Throw Pct. (min. 12 att.)	.813 (13-16)	at Western Kentucky (12/29/18)	.455 (5-11)	vs. Oklahoma (11/22/18)
Offensive Rebounds	14	at Marquette (12/8/18)	3	SAVANNAH STATE (12/13/18)
Defensive Rebounds	32	at Western Kentucky (12/29/18)	17	2x: MR SAVANNAH STATE (12/13/18
Total Rebounds	41	at Marquette (12/8/18)	20	SAVANNAH STATE (12/13/18)
Assists	19	at Western Kentucky (12/29/18)	7	2x; MR vs. Oklahoma (11/22/18)
Blocked Shots	7	2x: MR at Western Kentucky (12/29/18)	0	MINNESOTA (1/3/19)
• Steals	9	vs. Virginia (11/23/18)	2	at Iowa (11/30/18)
• Turnovers	17	GRAMBLING STATE (12/22/18)	5	vs. Virginia (11/23/18)
• Fouls	26	COPPIN STATE (11/6/18)	9	vs. Virginia (11/23/18)
MISCELLANEOUS		HIGH	SECOND	HIGHEST
UW's Largest Deficit Overcome in Win		12 (41-29, 19:01 2H) NC STATE (11/27/18)	10 (27-17, 2:5	7 1H) RUTGERS (12/03/18)
UW's Largest Deficit Overcome in Win	(2nd Half)	12 (41-29, 19:01 2H) NC STATE (11/27/18)	8 (46-38, 12:5	6 2H) at Iowa (11/30/18)
• UW's Largest Lead Surrendered in Loss		6 (27-21, 4:43 1H) at WKU (12/29/18)	6 (47-41, 14:1	6 2H) at Marquette (12/8/18)
0		6 (47-41, 14:16 2H) at Marquette (12/8/18)	4 (38-34, 18:4	8 2H) at WKU (12/29/18)
UW's Largest Lead Surrendered in Loss	(2nd Half)	0 (47-41, 14.10 2H) at Marquette (12/0/10)		
	(2nd Half)	37 SAVANNAH STATE (12/13/18)		BAPTIST (11/17/18)
UW's Largest Lead Surrendered in Loss	(2nd Half)			
UW's Largest Lead Surrendered in LossUW's Largest Halftime Lead	(2nd Half)	37 SAVANNAH STATE (12/13/18) 15 vs. Virginia (11/23/18)	26 HOUSTON 7 NC STATE (1	

Individual Superlatives

WISCONSIN	HIGH		SECON	D-HIGHEST
Points	34	Ethan Happ (at Marquette - 12/8/18)	30	Ethan Happ (at Xavier - 11/13/18)
Field Goals Made	16	Ethan Happ (at Marquette - 12/8/18)	15	Ethan Happ (at Xavier - 11/13/18)
Field Goal Attempts	23	2x MR Ethan Happ (at WKU - 12/29/18)	21	Ethan Happ (at Marquette - 12/8/18)
• Field Goal Pct. (min. 5 made)	1.000 (5-5)	Brevin Pritzil (HOUSTON BAPTIST - 11/17/18)	.875 (7-8)	Ethan Happ (SAVANNAH STATE - 12/13/18)
3-Point Field Goals Made	7	D'Mitrik Trice (vs. Oklahoma - 11/22/18)	6	Brad Davison (SAVANNAH STATE - 12/13/18)
3-Point Field Goal Attempts	9	2x MR Brad Davison (SAVANNAH STATE - 12/13/18)	8	2x; MR D'Mitrik Trice (at Iowa - 11/30/18)
• 3-Point FG Pct. (min. 5 made)	1.000 (5-5)	D'Mitrik Trice (at Xavier - 11/13/18)	.875 (7-8)	D'Mitrik Trice (vs. Oklahoma - 11/22/18)
Free Throws Made	8	Brad Davison (vs. Stanford - 11/21/18)	7	Ethan Happ (GRAMBLING STATE - 12/22/18)
Free Throw Attempts	10	Ethan Happ (GRAMBLING STATE - 12/22/18)	9	Brad Davison (vs. Stanford - 11/21/18)
• Free Throw Pct. (min. 5 made)	.889 (8-9)	Brad Davison (vs. Stanford - 11/2/18)	.833 (5-6)	Brevin Pritzl (HOUSTON BAPTIST - 11/17/18)
Offensive Rebounds	5	Ethan Happ (COPPIN STATE - 11/6/18)	4	3x; MR Ethan Happ (NC STATE - 11/27/18)
Total Rebounds	15	Ethan Happ (vs. Virginia - 11/23/18)	13	Ethan Happ (at Xavier - 11/13/18)
Assists	12	Ethan Happ (COPPIN STATE - 11/6/18)	6	5x; MR Strickland/Happ (SSU - 12/13/18)
Blocked Shots	9	Nate Reuvers (vs. Stanford - 11/21/18)	4	3x; MR Ethan Happ (NC STATE - 11/27/18)
• Steals	4	2x; MR Brad Davison (at WKU - 12/29/18)	3	5x; MR Davison/Pritzl (GRAMBLING STATE - 12/22/18)
• Turnovers	6	Ethan Happ (vs. Virginia - 11/23/18)	5	Ethan Happ (NC STATE - 11/27/18)
• Fouls	5	Ethan Happ (at WKU - 12/29/18)	5	Ethan Happ (at Iowa - 11/30/18)
OPPONENTS	HIGH		SECON	D-HIGHEST
OPPONENTS Points	HIGH 27	Markus Howard (at Marquette - 12/8/18)	SECON 24	I D-HIGHEST Naji Marshall (at Xavier - 11/13/18)
		Markus Howard (at Marquette - 12/8/18)		
Points	27	Markus Howard (at Marquette - 12/8/18)	24	Naji Marshall (at Xavier - 11/13/18)
PointsField Goals Made	27 10	Markus Howard (at Marquette - 12/8/18) Naji Marshall (at Xavier - 11/13/18)	24 9	Naji Marshall (at Xavier - 11/13/18) 2x; MR T. Hollingsworth (at WKU - 12/29/18) Quentin Goodin (at Xavier - 11/13/18)
PointsField Goals MadeField Goal Attempts	27 10 29	Markus Howard (at Marquette - 12/8/18) Naji Marshall (at Xavier - 11/13/18) Markus Howard (at Marquette - 12/8/18)	24 9 18 .667 (10-1	Naji Marshall (at Xavier - 11/13/18) 2x; MR T. Hollingsworth (at WKU - 12/29/18) Quentin Goodin (at Xavier - 11/13/18)
 Points Field Goals Made Field Goal Attempts Field Goal Pct. (min. 5 made) 	27 10 29 .875 (7-8)	Markus Howard (at Marquette - 12/8/18) Naji Marshall (at Xavier - 11/13/18) Markus Howard (at Marquette - 12/8/18) Charles Bassey (at WKU - 12/29/18) 3x; MR Jaquan Dotson (SAVANNAH STATE - 12/13/18)	24 9 18 .667 (10-1	Naji Marshall (at Xavier - 11/13/18) 2x; MR T. Hollingsworth (at WKU - 12/29/18) Quentin Goodin (at Xavier - 11/13/18) 5) Naji Marshall (at Xavier - 11/13/18)
 Points Field Goals Made Field Goal Attempts Field Goal Pct. (min. 5 made) 3-Point Field Goals Made 	27 10 29 .875 (7-8) 4	Markus Howard (at Marquette - 12/8/18) Naji Marshall (at Xavier - 11/13/18) Markus Howard (at Marquette - 12/8/18) Charles Bassey (at WKU - 12/29/18) 3x; MR Jaquan Dotson (SAVANNAH STATE - 12/13/18)	24 9 18 .667 (10-1 3	Naji Marshall (at Xavier - 11/13/18) 2x; MR T. Hollingsworth (at WKU - 12/29/18) Quentin Goodin (at Xavier - 11/13/18) 5) Naji Marshall (at Xavier - 11/13/18) 7x; MR Joey Hauser (at Marquette - 12/8/18)
 Points Field Goals Made Field Goal Attempts Field Goal Pct. (min. 5 made) 3-Point Field Goals Made 3-Point Field Goal Attempts 	27 10 29 .875 (7-8) 4 11	Markus Howard (at Marquette - 12/8/18) Naji Marshall (at Xavier - 11/13/18) Markus Howard (at Marquette - 12/8/18) Charles Bassey (at WKU - 12/29/18) 3x; MR Jaquan Dotson (SAVANNAH STATE - 12/13/18) Jaquan Dotson (SAVANNAH STATE - 12/13/18	24 9 18 .667 (10-1 3	Naji Marshall (at Xavier - 11/13/18) 2x; MR T. Hollingsworth (at WKU - 12/29/18) Quentin Goodin (at Xavier - 11/13/18) 5) Naji Marshall (at Xavier - 11/13/18) 7x; MR Joey Hauser (at Marquette - 12/8/18)
 Points Field Goals Made Field Goal Attempts Field Goal Pct. (min. 5 made) 3-Point Field Goals Made 3-Point Field Goal Attempts 3-Point FG Pct. (min. 5 made) 	27 10 29 .875 (7-8) 4 11 	Markus Howard (at Marquette - 12/8/18) Naji Marshall (at Xavier - 11/13/18) Markus Howard (at Marquette - 12/8/18) Charles Bassey (at WKU - 12/29/18) 3x; MR Jaquan Dotson (SAVANNAH STATE - 12/13/18) Jaquan Dotson (SAVANNAH STATE - 12/13/18 	24 9 18 .667 (10-1 3 9	Naji Marshall (at Xavier - 11/13/18) 2x; MR T. Hollingsworth (at WKU - 12/29/18) Quentin Goodin (at Xavier - 11/13/18) 5) Naji Marshall (at Xavier - 11/13/18) 7x; MR Joey Hauser (at Marquette - 12/8/18) Markell Johnson (NC STATE - 11/27/18)
 Points Field Goals Made Field Goal Attempts Field Goal Pct. (min. 5 made) 3-Point Field Goals Made 3-Point Field Goal Attempts 3-Point FG Pct. (min. 5 made) Free Throws Made 	27 10 29 .875 (7-8) 4 11 12	Markus Howard (at Marquette - 12/8/18) Naji Marshall (at Xavier - 11/13/18) Markus Howard (at Marquette - 12/8/18) Charles Bassey (at WKU - 12/29/18) 3x; MR Jaquan Dotson (SAVANNAH STATE - 12/13/18) Jaquan Dotson (SAVANNAH STATE - 12/13/18) Markus Howard (at Marquette - 12/8/18) Markus Howard (at Marquette - 12/8/18)	24 9 18 .667 (10-1 3 9 6 8	Naji Marshall (at Xavier - 11/13/18) 2x; MR T. Hollingsworth (at WKU - 12/29/18) Quentin Goodin (at Xavier - 11/13/18) 5) Naji Marshall (at Xavier - 11/13/18) 7x; MR Joey Hauser (at Marquette - 12/8/18) Markell Johnson (NC STATE - 11/27/18) KZ Okpala (vs. Stanford - 11/21/18)
 Points Field Goals Made Field Goal Attempts Field Goal Pct. (min. 5 made) 3-Point Field Goals Made 3-Point Field Goal Attempts 3-Point FG Pct. (min. 5 made) Free Throws Made Free Throw Attempts 	27 10 29 .875 (7-8) 4 11 12 15	Markus Howard (at Marquette - 12/8/18) Naji Marshall (at Xavier - 11/13/18) Markus Howard (at Marquette - 12/8/18) Charles Bassey (at WKU - 12/29/18) 3x; MR Jaquan Dotson (SAVANNAH STATE - 12/13/18) Jaquan Dotson (SAVANNAH STATE - 12/13/18) Markus Howard (at Marquette - 12/8/18) Markus Howard (at Marquette - 12/8/18)	24 9 18 .667 (10-1 3 9 6 8	Naji Marshall (at Xavier - 11/13/18)2x; MR T. Hollingsworth (at WKU - 12/29/18)Quentin Goodin (at Xavier - 11/13/18)5) Naji Marshall (at Xavier - 11/13/18)7x; MR Joey Hauser (at Marquette - 12/8/18)Markell Johnson (NC STATE - 11/27/18)KZ Okpala (vs. Stanford - 11/21/18)KZ Okpala (vs. Stanford - 11/21/18)
 Points Field Goals Made Field Goal Attempts Field Goal Pct. (min. 5 made) 3-Point Field Goals Made 3-Point Field Goal Attempts 3-Point FG Pct. (min. 5 made) Free Throws Made Free Throw Attempts Free Throw Pct. (min. 5 made) 	27 10 29 .875 (7-8) 4 11 12 12 15 1.000 (5-5)	Markus Howard (at Marquette - 12/8/18) Naji Marshall (at Xavier - 11/13/18) Markus Howard (at Marquette - 12/8/18) Charles Bassey (at WKU - 12/29/18) 3x; MR Jaquan Dotson (SAVANNAH STATE - 12/13/18) Jaquan Dotson (SAVANNAH STATE - 12/13/18) Markus Howard (at Marquette - 12/8/18) Markus Howard (at Marquette - 12/8/18) Charles Bassey (at WKU - 12/29/18)	24 9 18 667 (10-1 3 9 9 6 8 8 833 (5-6)	Naji Marshall (at Xavier - 11/13/18) 2x; MR T. Hollingsworth (at WKU - 12/29/18) Quentin Goodin (at Xavier - 11/13/18) 5) Naji Marshall (at Xavier - 11/13/18) 7x; MR Joey Hauser (at Marquette - 12/8/18) Markell Johnson (NC STATE - 11/27/18) KZ Okpala (vs. Stanford - 11/21/18) KZ Okpala (vs. Stanford - 11/21/18) 2x; MR Amir Coffey (MINNESOTA - 1/3/19)
 Points Field Goals Made Field Goal Attempts Field Goal Pct. (min. 5 made) 3-Point Field Goals Made 3-Point Field Goal Attempts 3-Point FG Pct. (min. 5 made) Free Throws Made Free Throw Attempts Free Throw Pct. (min. 5 made) Offensive Rebounds 	27 10 29 .875 (7-8) 4 11 12 15 1.000 (5-5) 6	Markus Howard (at Marquette - 12/8/18) Naji Marshall (at Xavier - 11/13/18) Markus Howard (at Marquette - 12/8/18) Charles Bassey (at WKU - 12/29/18) 3x; MR Jaquan Dotson (SAVANNAH STATE - 12/13/18) Jaquan Dotson (SAVANNAH STATE - 12/13/18 Markus Howard (at Marquette - 12/8/18) Markus Howard (at Marquette - 12/8/18) Charles Bassey (at WKU - 12/29/18) Tyler Cook (at Iowa - 11/30/18)	24 9 18 .667 (10-1 3 9 9 6 8 .833 (5-6) 4	Naji Marshall (at Xavier - 11/13/18) 2x; MR T. Hollingsworth (at WKU - 12/29/18) Quentin Goodin (at Xavier - 11/13/18) 5) Naji Marshall (at Xavier - 11/13/18) 7x; MR Joey Hauser (at Marquette - 12/8/18) Markell Johnson (NC STATE - 11/27/18) KZ Okpala (vs. Stanford - 11/21/18) KZ Okpala (vs. Stanford - 11/21/18) 2x; MR Amir Coffey (MINNESOTA - 1/3/19) 3x; MR Jordan Murphy (MINNESOTA - 1/3/19)
 Points Field Goals Made Field Goal Attempts Field Goal Pct. (min. 5 made) 3-Point Field Goals Made 3-Point Field Goal Attempts 3-Point FG Pct. (min. 5 made) Free Throws Made Free Throw Attempts Free Throw Pct. (min. 5 made) Offensive Rebounds Total Rebounds 	27 10 29 .875 (7-8) 4 11 12 15 1.000 (5-5) 6 15	Markus Howard (at Marquette - 12/8/18) Naji Marshall (at Xavier - 11/13/18) Markus Howard (at Marquette - 12/8/18) Charles Bassey (at WKU - 12/29/18) 3x; MR Jaquan Dotson (SAVANNAH STATE - 12/13/18) Jaquan Dotson (SAVANNAH STATE - 12/13/18) Jaquan Dotson (SAVANNAH STATE - 12/13/18) Markus Howard (at Marquette - 12/8/18) Markus Howard (at Marquette - 12/8/18) Charles Bassey (at WKU - 12/29/18) Tyler Cook (at Iowa - 11/30/18) Dalano Banton (at WKU - 12/29/18)	24 9 18 .667 (10-1 3 9 6 8 .833 (5-6) 4 14	Naji Marshall (at Xavier - 11/13/18) 2x; MR T. Hollingsworth (at WKU - 12/29/18) Quentin Goodin (at Xavier - 11/13/18) 5) Naji Marshall (at Xavier - 11/13/18) 7x; MR Joey Hauser (at Marquette - 12/8/18) Markell Johnson (NC STATE - 11/27/18) KZ Okpala (vs. Stanford - 11/21/18) KZ Okpala (vs. Stanford - 11/21/18) 2x; MR Amir Coffey (MINNESOTA - 1/3/19) 3x; MR Jordan Murphy (MINNESOTA - 1/3/19) Sam Hauser (at Marquette - 12/8/18)
 Points Field Goals Made Field Goal Attempts Field Goal Pct. (min. 5 made) 3-Point Field Goals Made 3-Point Field Goal Attempts 3-Point FG Pct. (min. 5 made) Free Throws Made Free Throw Attempts Free Throw Pct. (min. 5 made) Offensive Rebounds Total Rebounds Assists 	27 10 29 .875 (7-8) 4 11 12 15 1.000 (5-5) 6 15 10	Markus Howard (at Marquette - 12/8/18) Naji Marshall (at Xavier - 11/13/18) Markus Howard (at Marquette - 12/8/18) Charles Bassey (at WKU - 12/29/18) 3x; MR Jaquan Dotson (SAVANNAH STATE - 12/13/18) Jaquan Dotson (SAVANNAH STATE - 12/13/18) Jaquan Dotson (SAVANNAH STATE - 12/13/18) Markus Howard (at Marquette - 12/8/18) Markus Howard (at Marquette - 12/8/18) Charles Bassey (at WKU - 12/29/18) Tyler Cook (at Iowa - 11/30/18) Dalano Banton (at WKU - 12/29/18)	24 9 18 .667 (10-1 3 9 6 8 .833 (5-6) 4 14 7	Naji Marshall (at Xavier - 11/13/18) 2x; MR T. Hollingsworth (at WKU - 12/29/18) Quentin Goodin (at Xavier - 11/13/18) 5) Naji Marshall (at Xavier - 11/13/18) 7x; MR Joey Hauser (at Marquette - 12/8/18) Markell Johnson (NC STATE - 11/27/18) KZ Okpala (vs. Stanford - 11/21/18) KZ Okpala (vs. Stanford - 11/21/18) 2x; MR Amir Coffey (MINNESOTA - 1/3/19) 3x; MR Jordan Murphy (MINNESOTA - 1/3/19) Sam Hauser (at Marquette - 12/8/18) Daejon Davis (vs. Stanford - 11/21/18)
 Points Field Goals Made Field Goal Attempts Field Goal Pct. (min. 5 made) 3-Point Field Goals Made 3-Point Field Goal Attempts 3-Point FG Pct. (min. 5 made) Free Throws Made Free Throw Attempts Free Throw Pct. (min. 5 made) Offensive Rebounds Total Rebounds Assists Blocked Shots 	27 10 29 .875 (7-8) 4 11 12 15 1.000 (5-5) 6 15 10 5	Markus Howard (at Marquette - 12/8/18) Naji Marshall (at Xavier - 11/13/18) Markus Howard (at Marquette - 12/8/18) Charles Bassey (at WKU - 12/29/18) 3x; MR Jaquan Dotson (SAVANNAH STATE - 12/13/18) Jaquan Dotson (SAVANNAH STATE - 12/13/18) Jaquan Dotson (SAVANNAH STATE - 12/13/18) Markus Howard (at Marquette - 12/8/18) Markus Howard (at Marquette - 12/8/18) Charles Bassey (at WKU - 12/29/18) Tyler Cook (at Iowa - 11/30/18) Tyler Cook (at Iowa - 11/30/18) Dalano Banton (at WKU - 12/29/18) Jamuni McNease (vs. Oklahoma - 11/22/18)	24 9 18 667 (10-1 3 9 9 6 8 833 (5-6) 4 14 7 4	Naji Marshall (at Xavier - 11/13/18) 2x; MR T. Hollingsworth (at WKU - 12/29/18) Quentin Goodin (at Xavier - 11/13/18) 5) Naji Marshall (at Xavier - 11/13/18) 7x; MR Joey Hauser (at Marquette - 12/8/18) Markell Johnson (NC STATE - 11/27/18) KZ Okpala (vs. Stanford - 11/21/18) KZ Okpala (vs. Stanford - 11/21/18) 2x; MR Amir Coffey (MINNESOTA - 1/3/19) 3x; MR Jordan Murphy (MINNESOTA - 1/3/19) Sam Hauser (at Marquette - 12/8/18) Daejon Davis (vs. Stanford - 11/21/18) 2x: MR Charles Bassey (at WKU - 12/29/18)

The Last Time Wisconsin...

Wisconsin Team

UW ranked No. 1 in AP Top 25: Feb. 19, 2007 UW ranked in AP Top 25: No. 22 (12/31/18) UW ranked in USA Today Coaches Poll: No. 23 (12/31/18) Played AP No. 1-ranked opponent: Win vs. Villanova, 65-62, (3/18/17) Defeated AP No. 1-ranked opponent: Villanova, 65-62, (3/18/17) Played AP No. 2-ranked opponent: Loss vs. Michigan State, 63-60, (3/2/18) Defeated opponent ranked 3-10 by AP: No. 6 Purdue, 57-53, (2/15/18) Defeated opponent ranked 11-25 by AP: No. 14 Iowa, 72-66 (11/30/18) Defeated AP Top 25 opponent on the road: No. 14 Iowa, 72-66 (11/30/18)

Scoring

Scored 20 or more points: 26, Brad Davison, 20, Ethan Happ at Western Kentucky (12/29/18) Scored 30 or more points: 30, Ethan Happ at Xavier (11/13/18)

Scored 40 or more points: 43, Frank Kaminsky vs. North Dakota (11/19/13)

Two or more Badgers scored 30 points, same game: Joe Franklin (31) and Chuck Nagle (30) vs. Purdue (3/2/68) — only other time this happened in school history was Jack Brens (31) and Ken Siebel (31) vs. Utah (12/28/62)

Two or more Badgers scored 20 points, same game: Brad Davison (26), Ethan Happ (20) at Western Kentucky (12/29/18)

Three or more Badgers scored 20 points, same game: Jon Leuer (24), Josh Gasser (21), Jordan Taylor (20), vs. PVAMU (11/14/10)

Scored 20 points in one half: Brad Davison (23 in 2nd) vs. Michigan State (2/25/18) Scored 20 points/two straight games: D'Mitrik Trice (21 vs. Coppin State, 11/7/18; 22 at Xavier, 11/13/18)

Scored 20 points/three straight games: Ethan Happ (21 vs. Purdue, 2/15/18; 29 vs. Michigan, 2/11/18; 27 at Illinois, 2/8/18)

27 vs. Michigan, 27 11 10, 27 at minios, 276710 Socord 20 points/four straight games: Jordan Taylor (28 vs. Indiana, 1/20/11; 22 vs. Illinois, 1/15/11; 21 at Michigan State, 1/11/11; 20 vs. Michigan, 1/5/11)

Scored 30 points/two straight games: Michael Finley (30 at Michigan, 1/29/94; 32 vs. Michigan State, 2/2/94)

No Badger scored in double figures: vs. Marquette (12/8/12)

One Badger scored in double figures: 15, Ethan Happ at Purdue (1/16/18)

Four players scored in double figures: Davison (26), Happ (20), Iverson (10), Trice (10) at Western Kentucky (12/29/18)

Five players scored in double figures: Davison (24), Happ (18), Trice (13), Strickland (14), King (10) vs. Savannah State (12/13/18)

Six players scored in double figures: Koenig (18), Hayes (17), Iverson (16), Brown (15), Happ (11), Showalter (11) vs. Marquette (12/10/16)

UW Scored 70 or more points: 76 at Western Kentucky (12/29/18)

UW Scored 80 or more points: 84 vs. Grambling State (12/22/18)

UW Scored 90 or more points: 101 vs. Savannah State (12/13/18)

UW Scored 100 or more points: 101 vs. Savannah State (12/13/18)

Field Goal Shooting

Shot 90 percent or better (min. 10 att.): .900 (9-10), Carlton McGee vs. Michigan (2/26/92) UW shot 50 percent or better: .561, vs. Savannah State (12/13/18) UW shot 60 percent or better: .561, vs. Houston Baptist (11/17/18) UW shot 70 percent or better: .744, vs. Army (12/30/79) UW made 30 or more field goals: 31, at Western Kentucky (12/29/18) UW made 40 or more field goals: 42, vs. Iowa (3/9/94) UW made 50 or more field goals: Has not happened UW attempted 60 or more field goals: 68, at Western Kentucky (12/29/18) UW attempted 70 or more field goals: 73, vs. Ohio State (1/12/17) UW attempted 80 or more field goals: 83, vs. Northwestern (1/28/95) UW attempted 100 or more field goals: 102, vs. South Dakota (12/9/72)

3-Point Field Goal Shooting

Made 5 or more 3-point field goals: 6, Brad Davison vs. Savannah State (12/13/18) UW shot 40 percent or better (min. 8 att.): .471, vs. Savannah State (12/13/18) UW shot 50 percent or better (min. 8 att.): .524, vs. NC State (11/22/18) UW shot 70 percent or better (min. 8 att.): .636, vs. Oklahoma (11/22/18) UW shot 70 percent or better (min. 8 att.): .727, at Indiana (2/25/10) UW shot 80 percent or better (min. 8 att.): .889, vs. North Dakota St. (12/10/86) UW shot 90 percent or better (min. 8 att.): .900, at Illinois (1/25/97) UW made 10 or more 3-point field goals: 16, vs. Savannah State (12/13/18) UW attempted 30 or more 3-point field goals: 34, vs. Savannah State (12/13/18) UW attempted 40 or more 3-point field goals: 40, vs. Temple (12/3/01)

Double-Double / Triple-Double

Had a triple-double: Ethan Happ (10 pts, 11 reb, 12 ast) vs. Coppin State (11/6/18) Had a double-double (Pts/Ast): Ethan Happ (10 p, 11 r, 12a) vs. Coppin St. (11/6/18) Had a double-double (Pts/Reb): Ethan Happ (20 p, 12 r) at Western Kentucky (12/29/18) Had a double-double (Ast/Reb): Ethan Happ (10p, 11r, 12a) vs. Coppin St. (11/6/18) Had a double-double in consecutive games: Ethan Happ (7 straight): 11/6/18 - 11/27/18 Two with double-double: Happ (14p, 11r), Hayes (14p, 11r) vs. Michigan (3/12/17)

Free Throw Shooting

Perfect at the FT line (min. 10 att.): 10-10, Brad Davison vs. Illinois (1/19/18) UW shot 80 percent or better (min. 12 att.): .885, vs. Coppin State (11/6/18) UW shot 90 percent or better (min. 12 att.): .917, at Syracuse (12/2/15) UW shot 100 percent (min. 12 att.): .14-14, at Michigan State (21/61/12) UW made 20 or more free throws: 20, vs. Grambling State (12/22/18) UW made 30 or more free throws: 30, vs. Minnesota (2/13/14) UW made 40 or more free throws: 40, vs. Minnesota (1/12/53) UW attempted 30 or more free throws: 42, at Illinois (2/3/13) UW attempted 50 or more free throws: 50, at Indiana (2/12/62) UW attempted 60 or more free throws: 61, at Michigan (2/21/53)

Rebounds

Had 10+ rebounds: 12, Ethan Happ at Western Kentucky (12/29/18) Had 15+ rebounds: 15, Ethan Happ vs. Virginia (11/23/18) Had 20+ rebounds: 25, Joe Chrnelich vs. St. Mary's (12/2/76) Had 30+ rebounds: 30, Paul Morrow vs. Purdue (1/3/53) Had 10+ reb. in consecutive games: Ethan Happ (7 straight): 11/6/18 - 11/27/18 UW had 40+ rebounds: 41, vs. Grambling State (12/22/18) UW had 50+ rebounds: 53, vs. Florida A&M (12/23/16)

Assists

Had 10 or more assists: 12, Ethan Happ vs. Coppin State (11/6/18) Had 15 or more assists: Has not happened UW had 20 or more assists: 28, vs. Savannah State (12/13/18) UW had 30 or more assists: 30, vs. Iowa (3/9/94)

Blocked Shots

Had 5 or more blocked shots: 9, Nate Reuvers vs. Stanford (11/21/18) Had 10 or more blocked shots: Has not happened UW had 10 or more blocked shots: 11, vs. Stanford (11/21/18) UW had 15 or more blocked shots: Has not happened

Steals

Had 5 or more steals: 5, Ethan Happ vs. Maryland (2/19/17) Had 10 or more steals: 10, Mike Kelley vs. Texas (12/7/99) UW had 10 or more steals: 10, vs. Savannah State (12/13/18) UW had 15 or more steals: 16, (2x) MR vs. California (12/2/12)

Turnovers

UW had 1 or fewer turnovers: 1, vs. lowa (1/20/15) UW had 5 or fewer turnovers: 5, vs. Coppin State (11/6/18) Opponent committed 15 or more turnovers: 17, vs. Grambling State (12/22/18) Opponent committed 20 or more turnovers: 22, at Nebraska (2/9/17)

Overtime

Won a game in overtime: vs. Minnesota, 73-63, 2/19/18 Lost a game in overtime: vs. Florida (83-84), 3/24/17 Played a 2-overtime game: vs. Iowa (74-70), 2/6/13 Played a 3-overtime game: vs. Indiana (85-86), 2/16/87 Played in consecutive OT games: (3) vs. Iowa (2/6/13), vs. Mich. (2/9/13), at Minn. (2/14/13)

Miscellaneous

Hit a buzzer beater: vs. Xavier, 3/20/16 (Bronson Koenig hits 3PT in corner, UW 66-63) Won after trailing by at least 10 pts in second half: 12 vs. NC State, 11/27/18 (down 41-29, 19:01 reamaining - won 79-75)

Won after trailing by at least 15 pts in second half: 15 vs. Ohio State, 2/12/11 (down 47-32, 13:21 remaining - won 71-67)

UW scored 10 straight points or more: 10-0 (15:27 - 12:41 2H) vs. Grambling State (12/22/18) UW scored 15 straight points or more: 15-0 (6:29 - 2:27 2H) vs. Michigan (1/17/17) UW held opp. scoreless 5:00 or longer: 5:03 (0:45 1H - 15:42 2H) vs. Grambling St. (12/22/18) UW held opp. scoreless for 8:00 or longer: 8:38 (12:53 - 4:15 1H) vs. Purdue (2/15/18)

2018-19 Wisconsin Men's Basketball Wisconsin Combined Team Statistics (as of Jan 03, 2019) All games

RECORD:				OVERALL HOME										NEUTRAL							
	ALL GAMES				10-4 6-1					2-2					2-1						
				2-1 1-1 8-3 5-0									0-								
NO	N-CONFE	RENC	E		8-3			5-0			1-2		2-1								
				Total		3-Poir	nt	F-Thro	W		Rebou	inds									
## Player	gp-gs	min	avg	fg-fga	fg%	3fg-fga	3fg%	ft-fta	ft%	off	def	tot	avg	pf	dq	а	to	blk		pts	avg
22 Happ, Ethan	14-14	442	31.6	119-208	.572	0-4	.000	29-61	.475	30	117	147	10.5	36	3	66	38	18	13	267	19.1
00 Trice, D'Mitrik	14-14	448	32.0	73-154	.474	39-80	.488	24-34	.706	1	49	50	3.6	24	0	38	20	0	10	209	14.9
34 Davison, Brad	14-14	418	29.9	46-104	.442	20-52	.385	28-34	.824	4	35	39	2.8	31	0	24	17	0	19	140	10.0
35 Reuvers, Nate	14-14	290	20.7	40-82	.488	11-32	.344	14-21	.667	8	30	38	2.7	28	0	13	9	22	7	105	7.5
23 King, Kobe	14-1	279	19.9	28-56	.500	10-27	.370	12-18	.667	9	21	30	2.1	10	0	6	4	1	3	78	5.6
01 Pritzl, Brevin	14-0	277	19.8	23-53	.434	13-40	.325	17-18	.944	6	26	32	2.3	16	0	10	3	0	8	76	5.4
21 Iverson, Khalil	13-13		23.9	24-47	.511	0-3	.000	18-27	.667	14	42	56	4.3	23	0	13	13	7	10	66	5.1
02 Ford, Aleem	11-0		13.9	13-38	.342	10-32	.313	0-0	.000	5	19	24	2.2	15	0	5	8	1	5	36	3.3
13 Strickland, Tai	9-0	42		7-18	.389	3-6	.500	6-8	.750	1	4	5	0.6	5	0	7	3	0	2	23	2.6
15 Thomas, Charles	12-0	75		10-24	.417	1-5	.200	7-10	.700	12	13	25	2.1	12	0	4	7	6	1	28	2.3
12 Anderson, Trevor	8-0	55		6-10	.600	1-1	1.000	0-0	.000	1	8	23	1.1	3	0	3	1	0	0	13	1.6
	5-0	22		1-4	.250	1-3	.333	0-0	.000	0	1	1	0.2	1	0	1	1	0	0	3	0.6
03 McGrory, Walt	5-0 5-0	12		0-4		0-3	.000	0-0 2-2		2		2	0.2	2	0	0			0	3 2	0.0
31 Ballard, Michael	5-0	12	Z.4	0-4	.000	0-3	.000	Z-Z	1.000		0		0.4	Z	0	0	0	0	0	Z	0.4
Team				200.000	407	100.000	070	157.000	(74	12	17	29	24.0	00/		100	6		70	101/	747
Total	14	2824		390-802		109-288		157-233	.674	105	382			206	3	190	130			1046	74.7
Opponents	14	2827		330-803	.411	89-284	.313	132-203	.650	119	340	459	32.8	258	5	144	166	46	63	881	62.9
TEAM STATISTICS		,	WIS	OP	п			Date	0		nt							Coor			Λ++
SCORING			046	90 88						ppone								Scor			Att.
Points per game			74.7	62.9			11/06/18 11/13/18			COPPIN ST. at Xavier					W W		85-6 77-6		17287 10312		
Scoring margin			11.8	02	-												96-5			095	
FIELD GOALS-ATT		390-		330-80)3					HOUSTON BAPTIST vs Stanford			W				62-4			573	
Field goal pct			486	.41				11/22/18		Oklal						W		78-5			182
3 POINT FG-ATT		109-		89-28				11/23/18	VS	vs Virginia					L	46-53			2249		
3-point FG pct			378	.31				11/27/18	N	C STA	TE					W		79-7			012
3-pt FG made per gan	ne	157	7.8	6				11/30/18		lowa						W		72-6			056
FREE THROWS-ATT		157-	233 674	132-20 .65				12/03/18		UTGE						W		69-6			082
Free throw pct F-Throws made per ga	amo		074 11.2	.00				12/08/18		Marq		• ד				Lo		69-7			515
REBOUNDS	unic		487	45				12/13/18 12/22/18		avani Ramb		51.				W W		101-6 84-5			004 183
Rebounds per game			34.8	32				12/22/10		WKU	LING					L		76-8			614
Rebounding margin			+2.0		-			01/03/19		INNES	SOTA					L		52-5			687
ASSISTS			190	14																	
Assists per game			13.6	10			* =	Conferen	ce gan	ne											
TURNOVERS			130	16																	
Turnovers per game			9.3	11	.9																
Turnover margin Assist/turnover ratio		+	⊦2.6 1.5	0	-																
STEALS			78		. 7																
Steals per game			5.6	4																	
BLOCKS			55		6																
Blocks per game			3.9	3																	
ATTENDANCE		119		5550																	
Home games-Avg/Ga		7-17	050	4-1262																	
Neutral site-Avg/Gam	e		-	3-166	В																
Score by Periods	1st 2n	d 0 ⁻	<u>т т</u> с	otals																	
Wisconsin	477 56	1 8	8 1	046																	
Opponents	408 46	0 13	3	881																	