

2023 PENN STATE BASEBALL

PENN STATE VS. BROWN | MARCH 10-12, 2023 | CARY, N.C.

2023 SCHEDULE

Time/Result

Date Opponent

FEBRUARY

17	at #22 Miami (ACCNX)	W, 9-5
18	at #22 Miami (ACCNX)	L, 2-10
19	at #22 Miami (ACCNX)	Ĺ, 2-3
24	vs. Northern Illinois ¹ (DH)	W, 7-3/Ŵ, 5-1
25	vs. Maine ¹	Canceled
26	vs. Monmouth ¹	W, 11-3

MARCH

<u>ITIARS</u>			11/17 0
4 4 5 6 8 10 11 12	vs. Wagner ¹ vs. Dartmouth ¹ vs. Holy Cross ¹ vs. Holy Cross ¹ at #14 North Caroli vs. Brown ¹ vs. Brown ¹ (DH) vs. Brown ¹	na (ACCNX)	W, 17-6 W, 8-2 L, 5-11 W, 15-2 L, 5-15 2 p.m. noon 11 a.m.
15 17 18 19 21 24 25 26 28 31	NAVY GEORGETOWN GEORGETOWN BINGHAMTON at Michigan* at Michigan* at Michigan* PITT INDIANA*		5 p.m. 5 p.m. 1 p.m. 1 p.m. 5 p.m. 4 p.m. 2 p.m. 1 p.m. 6 p.m. 6 p.m.
APRI 1 2 4 6 7 8 11 14 15 16 21 22 23 25 28 29 30	L INDIANA* INDIANA* BUCKNELL DELAWARE STAT DELAWARE STAT DELAWARE STAT WEST VIRGINIA at Purdue* at Purdue* at Purdue* at Purdue* OHIO STATE* OHIO STATE* OHIO STATE* OHIO STATE* at West Virginia #23 IOWA* (BTN #23 IOWA*	re Fe STATE 6:	2 p.m. 1 p.m. 6 p.m. 6 p.m. 2 p.m. 2 p.m. 30 p.m. 30 p.m. 5 p.m. 1 p.m. 5 p.m. 1 p.m.
MAY 5 6 7 10 12 13 14 16 18 19 20 24-28	at Rutgers* at Rutgers* at Rutgers* at Omaha at Nebraska* at Nebraska* (BT at Nebraska* (ES at Pitt ² MARYLAND* MARYLAND* Big Ten Tournam	N) PN2)	6 p.m. 6 p.m. 2 p.m. 8 p.m. 05 p.m. 7 p.m. noon 6 p.m. 6 p.m. 1 p.m. TBD
² PNC F	aseball Complex (C Park (Pittsburgh, Pa S Schwab Field (O Eastern	.)	aseball
		30 010 010	

STRATEGIC COMMUNICATIONS

Primary ContactPaul Marboe Cell Phone814-777-7604 Emailprm5118@psu.edu
--



PENN STATE NITTANY LIONS (7-4, 0-0 BIG TEN) VS.

BROWN BEARS (0-7, 0-0 IVY)



GOPSUSPORTS.COM | @PENNSTATEBASE | COLEMAN FIELD

USABASEBALL.TV | RADIO: ESPN Radio 103.7/1450 (Brian Tripp)

ONLINE | Links to live video, live audio and live stats available at GoPSUSports.com

LEADING OFF

season.

- Penn State takes on Brown in a four-game series at the USA Baseball National Training Complex in Cary, N.C.
- Penn State is 0-4 all-time against Brown, with the last matchup coming in 1925.
- The Nittany Lions are 86-70 all-time against current Ivy League members, including an 8-2 win over Dartmouth on March 4.
- Penn State fell 15-5 against No. 14 North Carolina on Wednesday.
- Billy Gerlott drove in two runs with a solo homer and an RBI single, while Jay Harry had three hits.
- Six Nittany Lions own above a .300 average, eight Nittany Lions have at least 10 hits and five have at least seven RBI.
- Tayven Kelley paces the team with a .364 average, 16 hits, 11 runs and six doubles. Kyle Hannon leads the Big Ten with nine steals, good for 17th in the country.
- Daniel Ouderkirk ranks second in the Big Ten with 25 strikeouts and is one of three DI pitchers with multiple starts of 10+ strikeouts and 1 or less earned run this

PROJECTED STARTERS



Daniel Ouderkirk RHP | Gr. | 6-9 | 256 Penn Laird, Va. 3 Appearances/3 Starts 1-1, 2.87 ERA, 25K/7BB



ТВА

ТВА

POTENTIAL LINEUP

No.	Name	Pos.	B/T	Ht./Wt. Yr.	AVG	HR	RBI
41	Josh Spiegel	С	R/R	6-3/230 R-Sr	270	1	3
30	Anthony Steele	1B	L/L	6-4/230 So.	.275	0	6
2	Kyle Hannon	2B	L/R	5-10/186 Jr.	.286	2	7
1	Jay Harry	SS	L/R	6-0/177 Jr.	.341	1	9
0	Grant Norris	ЗB	R/R	6-1/192 Gr.	.300	2	10
13	Tayven Kelley	LF	R/R	6-3/198 Sr.	.364	2	9
22	Johnny Piacentino	CF	R/R	5-11/186 Sr.	.310	0	4
35	Billy Gerlott	RF	R/R	6-1/181 So.	.353	1	7
3	Thomas Bramley	DH	L/R	5-10/180 Gr.	.325	1	6
Other P	ossible Starters:						
23	Jake Cooper	IF	R/R	5-9/199 R-Fr.	.250	0	2
28	Bobby Marsh	1B/0F	L/L	6-3/194 Fr.	.267	1	3
40	Ben Kailher	IF	R/R	5-8/160 Sr.	.143	1	5

PAGE 2 | PENN STATE VS. BROWN

No.	Name	Pos.	B/T	Yr.	Ht.	Wt.	Hometown/High School/Last School		
0	Grant Norris	IF	R/R	Gr.	6-1	192	Somerset, Pa./Somerset Area/Duke		PHABETICAL ROSTER
1	Jay Harry	IF	, L/R	Jr.	6-0	177	Metuchen, N.J./Metuchen	3	Thomas Bramley
2	Kyle Hannon	IF/OF	, L/R	Jr.	5-10	186	Harrisburg, Pa./Red Land	34	CJ Carmichael
3	Thomas Bramley	IF/C	, L/R	Gr.	5-10	180	Elizabethtown, Pa./Lower Dauphin/Mount St. Mary's	19	Derek Cease
4	Tyson Cooper	C/UT	, S/R	R-Jr.	5-9	209	State College, Pa./State College Area	43	Jacob Coffin
5	Carson Ertter	P	L/L	Sr.	5-10	175	Ebensburg, Pa./Bishop Carroll Catholic	36	Aiden Coleman
7	C.J. Pittaro	IF	, L/R	Jr.	6-1	204	Hamilton, N.J./Steinert/Vanderbilt	23	Jake Cooper
8	Jimmy Nugent	С	R/R	Fr.	6-2	211	Hamilton, Ohio/Badin	4	Tyson Cooper
9	Connor Throneberry	1B/P	, R/R	So.	6-6	235	St. Louis, Mo./Marguette Senior	10	Ben DeMell
10	Ben DeMell	, Р	, L/R	So.	6-5	205	Concord, Ohio/Gilmour Academy	5	Carson Ertter
11	Chad Rogers	P	R/R	Jr.	6-5	236	Mentor, Ohio/Mentor	15 75	Brenden Franks
12	Kellan Tulio	Р	, L/L	Sr.	6-2	225	Emmaus, Pa./Emmaus/Louisville	35 17	Billy Gerlott
13	Tayven Kelley	OF	, R/R	Sr.	6-3	198	Boiling Springs, Pa./Cedar Cliff	2	Seneca Gregory Kyle Hannon
15	Brenden Franks	1B	R/R	Sr.	6-3	205	State College, Pa./State College	2 1	Jay Harry
17	Seneca Gregory	P	R/R	R-Fr.	6-4	212	Stafford, Va./Mountain View	1 24	Jaden Henline
19	Derek Cease	IF/P	Ŕ/R	So.	5-8	150	Plymouth, Pa./Greater Nanticoke Area	24 40	Ben Kailher
20	Blaise Sclafani	P	, R/R	Sr.+	6-6	198	Souderton, Pa./Souderton/UMass Lowell	40 13	Tayven Kelley
21	Steven Miller	P	R/R	Sr.+	6-1	197	Pittsburgh, Pa./North Hills	29	Carson Kohls
22	Johnny Piacentino	OF	, R/R	Sr.	5-11	186	Cherry Hill, N.J./Bishop Eustace Prep	49	James Lordi
23	Jake Cooper	IF	Ŕ/R	R-Fr.	5-9	199	State College, Pa./State College Area	33	Travis Luensmann
24	Jaden Henline	Р	, L/R	Jr.	6-2	170	New Cumberland, Pa./Red Land	28	Bobby Marsh
25	Chase Renner	P	R/R	So.	6-4	200	Alburtis, Pa./Brandywine Heights	21	Steven Miller
27	Tommy Molsky	Р	, R/R	So.	6-1	160	Dillsburg, Pa./Northern York County	27	Tommy Molsky
28	Bobby Marsh	OF/1B	, L/L	Fr.	6-3	194	Bellefonte, Pa./Bellefonte Area/Florida Atlantic	37	Jordan Morales
29	Carson Kohls	P	, R/R	Jr.	6-0	209	Sacramento, Calif./El Camino	0	Grant Norris
30	Anthony Steele	1B/OF/P	Ĺ/L	So.	6-4	230	Shelton, Conn./Shelton	8	Jimmy Nugent
31	Ryan Partridge	P	, R/L	Sr.	6-3	230	Wexford, Pa./North Allegheny	44	Daniel Ouderkirk
32	Tv Torti	IF	s/R	Fr.	5-11	192	Raleigh, N.C./Pro5 Baseball Academy	31	Ryan Partridge
33	Travis Luensmann	Р	R/R	Jr.	6-6	234	Altoona, Pa./Bellewood-Antis/South Carolina	22	Johnny Piacentino
34	CJ Carmichael	SS	Ŕ/R	Fr.	6-1	170	Lancaster, Ohio/Bloom Carroll	7	C.J. Pittaro
35	Billy Gerlott	OF/1B	R/R	R-So.	6-1	181	Auburn, Pa./Blue Mountain	25	Chase Renner
36	Aiden Coleman	P	, R/R	Fr.	5-10	163	Tyrone, Pa./Tyrone Area	11	Chad Rogers
37	Jordan Morales	Р	Ŕ/L	Sr.	5-9	168	Souderton, Pa./Souderton/LaSalle	20	Blaise Sclafani
40	Ben Kailher	IF	Ŕ/R	Sr.	5-8	160	Rumford, R.I./Providence Country Day	41	Josh Spiegel
41	Josh Spiegel	C/1B	, R/R	R-Sr.	6-3	230	Jennette, Pa./Penn Trafford/Oklahoma State	30	Anthony Steele
42	Brandon Wingenroth	- /	R/R	Fr.	6-1	170	Manheim, Pa./Lancaster Catholic	9	Connor Throneberry
43	Jacob Coffin	Ρ	S/L	Fr.	6-0	161	Apex, N.C./Pro5 Baseball Academy	32	Ty Torti
44	Daniel Ouderkirk	P	e, <u>−</u> R/R	Gr.	6-9	256	Penn Laird, Va./Spotswood/West Virginia	12	Kellan Tulio
49	James Lordi	P	L/L	Fr.	6-0	192	Jim Thorpe, Pa./Jim Thorpe Area	42	Brandon Wingenroth
-			/ =		-				

PRONUNCIATION GUIDE

19	Derek Cease
40	Ben Kailher
33	Travis Luensmann
44	Daniel Ouderkirk
22	Johnny Piacentino
7	C.J. Pittaro
41	Josh Spiegel
12	Kellan Tulio

See-ce Kal-er Lunns-min Oh-der-kirk Pea-ess-en-tee-no Pi-TAR-o Spee-gol TOO-lee-oh

ROSTER BREAKDOWN BY STATE

California - 1	Ohio - 4
Connecticut - 1	Pennsylvania - 24
Missouri - 1	Rhode Island - 1
New Jersey - 3	Virginia - 2
North Carolina - 2	

ROSTER BREAKDOWN BY ELIGIBILITY

Freshmen - 10 Sophomores - 7

- Juniors 8
- Seniors/Graduates 14

ROSTER BREAKDOWN BY POSITION

Catchers - 4	Lef
Infielders - 18	Righ
Dutfielders - 6	

t-Handed Pitchers - 7 nt-Handed Pitchers - 15

🖸 @pennstatebase

🍠 @PennStateBase

#WEARE

PENN STATE QUICK FACTS

GENERAL INFORMATION

Location	University Park, Pa.
Founded	
Enrollment	
Colors	Blue and White
Conference	Big Ten
Nickname	Nittany Lions
President	.Dr. Neeli Bendapudi
VP for Intercolleigate Atl	hletics Dr Patrick Kraft

TEAM INFORMATION

2023 Record 7-4 2022 Big Ten Record/Finish 11-13/6th Postseason Big Ten Tournament (1-2) All-Time Record (Years) 2,112-1,555-21 (134) All-Time Big Ten Record (Years) 333-428 (31) NCAA Tournament Appearances 19 NCAA Tournament Record 25-24 NCAA Super Regional Appearances 1 College World Series Appearances 5 (1952, 1957, 1959, 1963, 1973) Best CWS Finish Second (1957) Last NCAA Tournament Appearance 2000

BASEBALL STAFF

Head Coach Rob Cooper
PSU Record (Years) 180-249 (10)
Career Record (Years) 467-479 (18)
Assistant Coaches
Josh Newman (Pitching)
Sean Moore (Hitting)
Volunteer Asst. Coach
Dir. of Operations/Player Development
Jake Stone
Athletic Trainer Rebecca Hall
Performance Enhancement Jared Jarvi

STADIUM INFORMATION

Home Stadium Medlar Fie	eld at Lubrano Park
First Season	2007
Capacity	5,406
Press Box Phone	(814) 441-9145

MEDIA RELATIONS INFORMATION

Developell Comboot	David Mayla a a
Baseball Contact	Paul Marboe
Cell Phone	(814) 777-7604
Email	prm5118@psu.edu
Website	GoPSUsports.com
Twitter	@PennStateBASE
Instagram	
Facebook Page	facebook.com/
pennstatebaseball	

Nittany Lions Return Experienced Pitching Staff

- The Nittany Lions welcome back an experienced pitching staff.
- Penn State pitchers had a strong start to the 2023 season at No. 22 Miami.
- The Nittany Lions' starting pitchers, Travis Luensmann, Daniel Ouderkirk and Tommy Molsky, combined to throw 13.1 innings, allowing eight hits and four earned runs, while striking out 13 batters.
- The three starters recorded a 2.70 ERA and held Miami hitters to a .170 batting average.
- Penn State set a program record with 503 strikeouts in 2022 as six members of the staff recorded at least 40 strikeouts.
- The Nittany Lions return 406 of their 503 strikeouts (81 percent) from last year.
- Penn State is one of nine Power Five programs, and the only Big Ten school, returning 400+ strikeouts from last season.
- Among Power Five schools returning 400+ strikeouts, only Wake Forest (92%) returns a higher percentage of strikeouts returning.
- In 49 of 55 games last season, Penn State's starting pitcher was a Pennsylvania native.
- Penn State's pitching staff takes a versatile approach with eight different pitchers recording both a start and a save in 2022.
- Since 2016, eight Penn State pitchers have been selected in the MLB Draft, including Conor Larkin (9th round, Toronto Blue Jays), Kyle Virbitsky (17th round, Oakland A's) and Bailey Dees (18th round, New York Yankees) in 2021.

Luensmann's Strong Start

.

.

- Junior Travis Luensmann has enjoyed a strong start to the 2023 campaign.
- He has a 3-0 record and a 2.40 ERA and has limited opposing hitters to a .167 average.
- Luensmann opened the season for the Nittany Lions, starting against Miami.
- The junior fired five innings, allowing just one run on two hits, while striking out four and holding Miami hitters to a .125 average.
- He followed that with five innings against Northern Illinois, giving up one run on four hits and striking out three and got the win against Wagner, allowing two runs in five innings and striking out five.
 - Luensmann entered the season as the No. 110 starting pitcher by D1Baseball in its preseason player rankings.

Transfers Provide Spark

- The Nittany Lions welcomed four transfers to the program ahead of the 2023 season and all four have had strong starts to the year.
- Grad student pitcher Daniel Ouderkirk, a West Virginia transfer, earned his first win as a Nittany Lion in game two against Northern Illinois.
- Ouderkirk struck out a career-high 11 batters in seven innings, giving up just one run and three hits.
- Ouderkirk became the first Nittany Lion with 10+ strikeouts in a game since Kyle Virbitsky's 12 strikeouts against Minnesota on May 29, 2021.
- He followed that with 11 strikeouts in 5.1 frames against Dartmouth, joining Dante Biasi (13 vs. UMass Lowell, 3/15/19; 12 vs. Minnesota, 3/23/19) as the only PSU pitchers since 2004 with 10+ strikeouts in back-to-back starts.
- He is one of three Division I pitchers with multiple starts of 11+ strikeouts and 1 or less earned run this season and one of five DI pitchers with multiple 11-strikeout starts.
- Through three starts, Ouderkirk has 25 strikeouts in 15.2 innings and an opposing batting average of .161. His 25 strikeouts rank second in the Big Ten.
- Fellow grad student Thomas Bramley has started all 11 games, splitting time between catcher, outfield and designated hitter. Bramley is batting .325 with 13 hits, including three doubles and a homer, and has drawn a team-high 10 walks. He has reached base in 14 straight games, dating back to 2022, and is riding an eight-game hit streak.
- The Mount St. Mary's transfer was tabbed as the No. 19 catcher in the nation in the D1Baseball preseason player rankings.
- Grant Norris has started nine games at third base after transferring from Duke.
- Norris hit his first homer as a Nittany Lion off the foul pole in game two against Northern Illinois and is batting .300 with two homers and 10 RBI.
- Freshman Bobby Marsh, a Bellefonte native and transfer from Florida Atlantic, has played in seven games and started three. He owns two doubles, a homer and three RBI.
 Marsh launched his first career homer against Holy Cross.

PAGE 4 | PENN STATE VS. BROWN

Balanced Bats

- As a team, Penn State is hitting .308 and has drawn 59 walks to contribute to a .404 on-base percentage.
- Six Nittany Lions own above a .300 average, eight Nittany Lions have at least 10 hits and five have at least seven RBI.
- Tayven Kelley leads the team with a .364 average to go with a team-high 16 hits, including six doubles and four homers, 11 runs and nine RBI, and a 1.053 OPS.
- Jay Harry is hitting .341 with 15 hits and has reached base in 27 games dating back to the 2022 season.
- After an 8-for-15 weekend in Cary, Johnny Piacentino is batting .310 with 13 hits and 10 runs, while Billy Gerlott is batting .353 and Thomas Bramley is hitting .325. Bramley is riding an eight-game hit streak.
- Grant Norris paces the team with 10 RBI, while Kelley, Norris and Kyle Hannon each have two homers.
- Hannon leads the Big Ten with nine steals and ranks 14th in the country averaging 0.82 steals per game.

Opening Win Over Miami

- Penn State opened the 2023 season with a 9-5 win over Miami on February 17.
- The Hurricanes were ranked 22nd in the D1Baseball Poll and No. 8 in the Baseball America rankings.
- The Nittany Lions earned the program's first win over Miami and collected the program's first win over a ranked non-conference opponent since an 8-7 win over No. 21 Duke in 2019.
- Travis Luensmann threw five innings in the win, allowing just one run on two hits and striking out four.
- Penn State tallied 16 hits, including six Nittany Lions with multiple hits.
- Billy Gerlott and Johnny Piacentino each had three hits, while Kyle Hannon and Tayven Kelley launched solo homers.

THE OPPOSITION

Scouting Brown

- Head Coach Grant Achillies is in his ninth season leading the Brown program.
- The Bears are 0-7 this season after dropping three games at New Orleans last weekend.
- Shortstop Gunner Boree had a hit in each game and two RBI in the New Orleans series.
- As a team, Brown is batting .186 with 40 hits, including 10 extra-base hits.
- Boree leads the team with a .267 average.
- Derian Morphew paces the squad with seven hits and three doubles, while Jacob Hurley has five hits, including a double and a homer.
- The Bears have a 7.88 team ERA and allow a .305 average to opposing hitters.
- Santhosh Gottam, Tobey McDonough and Dylan Reed have each made three starts this season.
- Reid leads the starters with a 3.60 ERA and has seven strikeouts in 10 innings.
- McDonough owns eight strikeouts in six innings, while Gottam has seven strikeouts in nine innings.
- Carter Rasmussen leads the bullpen with a 2.08 ERA and eight strikeouts.

Against The Bears

- Penn State takes on Brown for the fifth time in school history.
- The Nittany Lions dropped all four previous matchups, with the last one in 1925.
- Penn State is 86-70 all-time against current members of the Ivy League.
- The Nittany Lions earned an 8-2 win over Dartmouth on March 4 in its most recent contest against an Ivy League program.

BY THE NUMBERS

	Penn State	Brown
Batting Average	.308	.186
<u>Slugging Percentage</u>	.473	.247
<u>On-Base Percentage</u>	.404	.293
Runs Scored	86	22
Hits	121	40
Doubles	27	8
Triples	1	1
Home Runs	12	1
<u>Stolen Bases-Attempts</u>	18-23	5-7
ERA	5.03	7.88
<u>Strikeouts</u>	102	60
<u>Opponent Batting Average</u>	ge .240	.305
Fielding Percentage	.970	.955
Errors	12	10

INSIDE THE SERIES

	Brown Leads 4-0
	L, 4-5; May 22, 1925
	L, 4
	0-0
	0-1
	0-0
	0-3
А	L, 4-5
N/A	L, 2-6
N/A	L, 5-7
N/A	L, 4-5
	N/A N/A

STARTING LINEUPS

OPPONENT	С	1B	2B	3B	SS	LF	CF	RF	DH	SP
at Miami (2/17)	Spiegel	Steele	Hannon	Norris	Harry	Kelley	Piacentino	Gerlott	Bramley	Luensmann
at Miami (2/18)	Bramley	Steele	Hannon	Norris	Harry	Kelley	Piacentino	Gerlott	Spiegel	Ouderkirk
at Miami (2/19)	Spiegel	Steele	Hannon	Norris	Harry	Kelley	Piacentino	Gerlott	Bramley	Molsky
vs. Northern Illinois (2/24, 1)	Spiegel	Steele	Hannon	Norris	Harry	Kelley	Piacentino	Gerlott	Bramley	Luensmann
vs. Northern Illinois (2/24, 2)	Bramley	Steele	Hannon	Norris	Harry	Kelley	Piacentino	Gerlott	Spiegel	Ouderkirk
vs. Monmouth (2/26)	Spiegel	Steele	Hannon	Norris	Harry	Kelley	Piacentino	Gerlott	Bramley	Molsky
vs. Wagner (3/4)	Spiegel	Steele	Hannon	Norris	Harry	Bramley	Kelley	Gerlott	Piacentinc	Luensmann
vs. Dartmouth (3/4)	Bramley	Steele	Hannon	Norris	Harry	Kelley	Piacentino	Gerlott	Spiegel	Ouderkirk
vs. Holy Cross (3/5)	Spiegel	Steele	Hannon	Norris	Harry	Kelley	Piacentino	Bramley	Marsh	Molsky
vs. Holy Cross (3/6)	Bramley	Steele	Hannon	Kailher	Harry	Marsh	Piacentino	Kelley	J. Cooper	Morales
at North Carolina (3/8)	Bramley	Steele	Hannon	Kailher	Harry	Kelley	Piacentino	Gerlott	Marsh	Miller

PAGE 6 | PENN STATE VS. BROWN BATTING ORDER

OPPONENT	1	2	3	4	5	6	7	8	9
at Miami (2/17)	Harry	Bramley	Spiegel	Gerlott	Hannon	Piacentino	Steele	Norris	Kelley
at Miami (2/18)	Harry	Bramley	Spiegel	Gerlott	Hannon	Piacentino	Steele	Norris	Kelley
Miami (2/19)	Harry	Bramley	Spiegel	Gerlott	Hannon	Piacentino	Steele	Norris	Kelley
. Northern Illinois (2/24, 1)	Harry	Bramley	Spiegel	Gerlott	Hannon	Piacentino	Steele	Norris	Kelley
. Northern Illinois (2/24, 2)	Harry	Bramley	Spiegel	Gerlott	Piacentino	Hannon	Kelley	Norris	Steele
Monmouth (2/26)	Harry	Bramley	Spiegel	Gerlott	Piacentino	Hannon	Kelley	Norris	Steele
Wagner (3/4)	Hannon	Harry	Bramley	Gerlott	Kelley	Steele	Piacentino	Spiegel	Norris
Dartmouth (3/4)	Hannon	Harry	Bramley	Gerlott	Kelley	Steele	Piacentino	Spiegel	Norris
Holy Cross (3/5)	Hannon	Harry	Bramley	Kelley	Steele	Piacentino	Spiegel	Norris	Marsh
Holy Cross (3/6)	Hannon	Piacentino	Kelley	Harry	Bramley	J. Cooper	Kailher	Steele	Marsh
North Carolina (3/8)	Hannon	Piacentino	Gerlott	Kelley	Harry	Bramley	Kailher	Steele	Marsh

NATIONAL POLLS

D1Baseball (3/6)

Team	Record	Prev.
LSU	10-1	1
Stanford	9-2	2
Tennessee	11-2	3
Ole Miss	10-2	4
Wake Forest	13-0	2 3 4 5 6
Florida	10-3	6
Vanderbilt	8-4	7
Arkansas	9-2	8
Louisville	10-1	14
TCU	7-4	10
Virginia Tech	9-2	11
ECU	7-3	9
Oklahoma State	8-3	12
North Carolina	9-3	13
Texas A&M	7-4	15
UCLA	9-2	17
Virginia	11-0	19
Alabama	12-0	20
NC State	12-0	21
South Carolina	11-1	23
Florida State	8-3	16
Southern Miss	8-3	25
lowa	9-1	-
Campbell	8-2	_
Oregon State	9-2	
	TeamLSUStanfordTennesseeOle MissWake ForestFloridaVanderbiltArkansasLouisvilleTCUVirginia TechECUOklahoma StateNorth CarolinaTexas A&MUCLAVirginiaAlabamaNC StateSouth CarolinaFlorida StateSouth CarolinaFlorida StateSouth CarolinaFlorida StateSouthern MissIowaCampbell	LSU 10-1 Stanford 9-2 Tennessee 11-2 Ole Miss 10-2 Wake Forest 13-0 Florida 10-3 Vanderbilt 8-4 Arkansas 9-2 Louisville 10-1 TCU 7-4 Virginia Tech 9-2 ECU 7-3 Oklahoma State 8-3 North Carolina 9-3 Texas A&M 7-4 UCLA 9-2 Virginia 11-0 Alabama 12-0 Noth Carolina 11-1 Florida State 8-3 South Carolina 11-1 Florida State 8-3 South Carolina 11-1 Florida State 8-3 Southern Miss 8-3 Iowa 9-1 Campbell 8-2

Coaches Poll (3/6)

Rank	Team	Record	Prev.
1.	LSU	10-1	1
2.	Tennessee	11-2	2
3.	Stanford	9-2	2 4 3 5
<u>4.</u>	Wake Forest	13-0	3
<u>5.</u>	Ole Miss	10-2	
<u>6.</u>	Florida	10-3	6
7.	Louisville	10-1	10
<u>8.</u>	Arkansas	9-2	8
<u>9.</u>	Vanderbilt	8-4	7
<u>10.</u>	Virginia Tech	9-2	11
<u>11.</u>	Virginia	11-0	14
<u>12.</u>	UCLA	9-2	12
<u>13.</u>	ECU	7-3	9
<u>14.</u>	Oklahoma State	8-3	13
<u>15.</u>	NC State	12-0	20
<u>16.</u>	TCU	7-4	17
<u>17.</u>	North Carolina	9-3	21
<u>18.</u>	Alabama	12-0	22
<u>19.</u>	Texas A&M	7-4	18
<u>20.</u>	South Carolina	11-1	23
<u>21.</u>	Texas Tech	11-2	16
<u>22.</u>	Oregon State	9-2	24
<u>22.</u>	Florida State	8-3	15
<u>24.</u>	Southern Miss	8-3	
<u>25.</u>	Auburn	9-1	

	Baseball Ame	rica (3/6)	
Rank	Team	Record	Prev.
1.	LSU	10-1	1
2.	Florida	10-3	<u>2</u> 3
<u>3.</u>	Stanford	9-2	3
4.	Louisville	10-1	4
<u>5.</u>	Tennessee	11-2	6
6.	Wake Forest	13-0	7
7.	Vanderbilt	8-4	5
<u>8.</u>	Ole Miss	10-2	8
9.	Arkansas	9-2	9
10.	TCU	7-4	11
11.	Virginia Tech	9-2	13
12.	Texas A&M	7-4	12
<u>13.</u>	UCLA	9-2	14
14.	Virginia	11-0	15
15.	Oregon State	9-2	19
16.	ECU	7-3	20
<u>17.</u>	Miami	8-4	10
<u>18.</u>	Oklahoma State	8-3	21
<u>19.</u>	North Carolina	9-3	22
<u>20.</u>	Auburn	9-1-1	23
21.	NC State	12-0	24
22.	Southern Miss	8-3	25
23.	South Carolina	11-1	-
24.	FGCU	10-2	-
25.	Texas Tech	11-2	18

PENN STATE VS. BROWN | PAGE 7 **AWARDS/HONORS**

<u>Jay Harry</u> Big Ten Player To Watch

<u>Travis Luensmann</u> Big Ten Player To Watch

Josh Spiegel Big Ten Player To Watch

	NCBWA	[3/6]	
Rank	Team	Record	Prev.
1.	LSU	10-1	1
<u>2.</u>	Wake Forest	13-0	2
3.	Tennessee	11-2	6
4.	Louisville	10-1	4 7
<u>5.</u>	Stanford	9-2	7
<u>6.</u>	Virginia	11-0	12
7.	Florida	10-3	3
<u>8.</u>	Arkansas	9-2	8
<u>9.</u>	Vanderbilt	8-4	9
<u>10.</u>	UCLA	9-2	10
<u>11.</u>	NC State	12-0	19
12.	UCSB	7-3	11
<u>13.</u>	Ole Miss	10-2	15
<u>14.</u>	Miami	8-4	5
<u>15.</u>	Oregon State	9-2	18
<u>16.</u>	lowa	9-1	24
<u>17.</u>	Texas A&M	7-4	22
<u>18.</u>	Texas Tech	11-2	13
<u>19.</u>	ECU	7-3	14
<u>20.</u>	Auburn	9-1-1	26
<u>21.</u>	North Carolina	9-3	21
<u>22.</u>	Alabama	12-0	27
<u>23.</u>	TCU	7-4	20
<u>24.</u>	Oklahoma State	8-3	23
<u>25.</u>	South Carolina	11-1	29
<u>26.</u>	Georgia Tech	10-2	16
<u>27.</u>	UC Irvine	10-1	-
<u>28.</u>	Virginia Tech	9-2	28
29.	FGCU	10-2	-
30.	Southern Miss	8-3	25

🍠 @PennStateBase

PAGE 8 | PENN STATE VS. BROWN MULTI-HIT/RBI GAMES/STREAKS

Multiple Hit Games	2	3	4	5+	Total
13 Kelley, Tayven	3	2	-	-	5
1 Harry, Jay	4	1	-	-	5
35 Gerlott, Billy	1	3	-	-	4
0 Norris, Grant	4	-	-	-	4
3 Bramley, Thomas	3	-	-	-	3
30 Steele, Anthony	2	1	-	-	3
22 Piacentino, Johnny	1	1	1	-	3
41 Spiegel, Josh	1	1	-	-	2
2 Hannon, Kyle	1	1	-	-	2
TEAM	20	10	1	0	31

Hitting Streaks	Longest	Current
3 Bramley, Thomas	8	8
13 Kelley, Tayven	6	2
2 Hannon, Kyle	5	5
	4	4
41 Spiegel, Josh		-
0 Norris, Grant	4	1
1 Harry, Jay	4	1
22 Piacentino, Johnny	4	-
30 Steele, Anthony	3	-
35 Gerlott, Billy	2	1
28 Marsh, Bobby	2	-
4 Cooper, Tyson	1	1
40 Kailher, Ben	1	-
23 Cooper, Jake	1	1
15 Franks, Brenden	1	1
7 Pittaro, CJ	1	1

Multiple RBI Games	2	3	4	5+	Total
0 Norris, Grant	1	1	1	-	3
1 Harry, Jay	2	1	-	-	3
2 Hannon, Kyle	2	-	-	-	2
35 Gerlott, Billy	1	1	-	-	2
13 Kelley, Tayven	1	-	1	-	2
23 Cooper, Jake	1	-	-	-	1
30 Steele, Anthony	-	-	1	-	1
40 Kailher, Ben	-	-	-	1	1
41 Spiegel, Josh	-	1	-	-	1
28 Marsh, Bobby	1	-	-	-	1
TEAM	9	4	3	1	17

Reached Base Streaks	Longest	Current
3 Bramley, Thomas	11	11
1 Harry, Jay	11	11
2 Hannon, Kyle	11	11
13 Kelley, Tayven	9	9
30 Steele, Anthony	7	-
0 Norris, Grant	7	7
35 Gerlott, Billy	4	4
22 Piacentino, Johnny	4	-
41 Spiegel, Josh	4	4
28 Marsh, Bobby	2	-
4 Cooper, Tyson	2	1
40 Kailher, Ben	2	2
32 Torti, Ty	2	2
15 Franks, Brenden	1	1
7 Pittaro, CJ	1	1
23 Cooper, Jake	1	1

BIG TEN STANDINGS (AS OF 3/8/23)

	Big	Ten	Ove	rall
	W-L	Pct.	W-L	Pct.
lowa	0-0	.000	10-1	.909
Purdue	0-0	.000	8-4	.667
Penn State	0-0	.000	7-4	.636
Nebraska	0-0	.000	7-4-1	.625
Illinois	0-0	.000	6-4	.600
Indiana	0-0	.000	6-6	.500
Ohio State	0-0	.000	5-6	.455
Maryland	0-0	.000	5-7	.417
Rutgers	0-0	.000	4-7	.364
Michigan	0-0	.000	4-8	.333
Michigan State	0-0	.000	4-8	.333
Minnesota	0-0	.000	2-11	.154
Northwestern	0-0	.000	0-10	.000



This Week Around the B1G

<u>March 9-12</u>

Illinois: at Coastal Carolina

Indiana: vs. Bellarmine

lowa: at Texas Tech

Maryland: vs. Maine

Michigan: vs. UAB, at Kennesaw State

<u>Michigan State:</u> vs. Western Carolina, Kansas

<u>Minnesota:</u> at West Virginia

Nebraska: vs. Illinois State

Northwestern: at Saint Louis

<u>Ohio State:</u> at Cal State Bakersfield

P<u>enn State:</u> /s. Brown

Purdue: at Ole Miss

Rutgers: at Georgia Southern

NITTANY LIONS IN PROS

Level	Years at PSU	2022 Team	Organization	vs.
TRIPLE-A	Ieals at FSU		organization	<u>Mi</u> vs.
Justin Hagenman, P	2016-18	Oklahoma City	Los Angeles Dodgers	v 3.
Jim Haley, 3B	2014-16	Durham (Rays org.)	Philadelphia Phillies	<u>Mi</u> at
DOUBLE-A				Ne
Dante Biasi, P	2017-18	NW Arkansas	Kansas City Royals	VS.
Taylor Lehman, P	2015-18	Reading	Philadelphia Phillies	<u>Nc</u> at
HIGH-A				Or
Bailey Dees, P	2018-21	Hudson Valley	New York Yankees	<u>O</u> at
Conor Larkin, P	2018-21	Vancouver	Toronto Blue Jays	Pe
Kyle Virbitsky, P	2018-21	Lansing (A's org.)	Baltimore Orioles	vs.
Justin Williams, 3B	2019-21	Asheville	Houston Astros	<u>Pu</u> at
ROOKIE Matt Wood, C	2020-22	ACL Brewers	Milwaukee Brewers	Ru at

*As of 2/13/23

THE LAST TIME...

A Penn State Team	
Won 10 or more consecutive games	April 14-30, 2000
Won 10 or more consecutive games Scored 10 or more runs in a game	15, vs. Holy Cross; March 6, 2023
Scored 20 or more runs in a game	
Had a 10+ run inning	
Did not strikeout	vs. Niagara; March 18, 2016
Turned a triple play8th i	nning, Michigan State; May 16, 2014
Shut out an opponent	
Shut out consecutive opponentsvs. Monmouth (1-0); February 15, 2019/v	s. Monmouth (7-0), February 16, 2019
Was shut out at home	Milwaukee (12-0); March 20, 2022
Was shut out on the road	at Ohio State (11-0); May 14, 2022
Was shut out in consecutive games at Delaware (5-0); March 18, 2	2017/Delaware (8-0); March 19, 2017
Swept a three-game series at home	Michigan State; May 8-9, 2022
Swept a three-game series on the road	
Swept a three-game conference series at home	
Swept a three-game conference series on the road	
Beat a ranked opponentat	#22 Miami (9-5); February 17, 2023
Beat a ranked opponent on the roadat	#22 Miami (9-5); February 17, 2023
Beat a Top-5 ranked opponentat #1 N	North Carolina (3-2); March 3, 2007
Won a series against a ranked opponentat #16 Michi	gan (four games); April 12-13, 2007
Won a series against a ranked opponent on the roadat #16 Michi	
Played an extra-inning gamev	s. Rutgers (L, 4-5, 10); May 27, 2022
Played a 12+ inning game	lowa (W, 5-4, 12); May 20, 2016
Played a 15+ inning game	Illinois (L, 4-2, 15); April 25, 2015

A Penn State Player

A Penn State Player
Hit two home runs in a gameBilly Gerlott/Kyle Hannon/Matt Wood (2), at Ohio State; May 13, 2022
Multiple players with two home runs in a gameBilly Gerlott/Kyle Hannon/Matt Wood (2), at Ohio State; May 13, 2022
Hit three home runs in a gameJohnny Piacentino (3), vs. Northwestern; March 7, 2021
Led off game with a home runGavin Homer, at Rutgers; April 4, 2021
Hit a grand slamBen Kailher, vs. Holy Cross; March 6, 2023
Hit back-to-back homers March 4, 2023 Josh Spiegel/Grant Norris (6th), vs. Wagner; March 4, 2023
Hit a walk-off home run
Hit a pinch-hit home runBilly Gerlott, at Minnesota; April 24, 2022
Hit an inside-the-park home run
Had five or more RBI in a gameBen Kailher (5), vs. Holy Cross; March 6, 2023
Had seven or more RBI in a gameAaron Novak (8), at Charleston Southern; March 8, 2015
Had four hits in a gameJohnny Piacentino (4), vs. Holy Cross; March 6, 2023
Had five hits in a gameJay Harry (6), Michigan State; May 9, 2022
Had six hits in a gameJay Harry (6), Michigan State; May 9, 2022
Had two hits in an inningGrant Norris, vs. Wagner (6th); March 4, 2023
Stole three or more basesKyle Hannon, vs. Northern Illinois (Game 2); February 24, 2023
Had a 10-game hit streakMatt Wood (26); March 25-May 9, 2022
Had a 20-game hit streakMatt Wood (26); March 25-May 9, 2022
Had 10 or more strikeouts
Had 10 or more strikeouts in back-to-back startsDaniel Ouderkirk (11 vs. NIU, Feb. 24, 2023; 11 vs. Dartmouth, March 4, 2023*
Pitched a complete game
Pitched a nine-inning complete gameJaden Henline, Michigan State; May 8, 2022
Pitched a combined nine-inning shutoutMason Mellott/Tyler Shingledecker/Jaden Henline, vs. UMass; March 13, 2022
Pitched an individual nine-inning shutout
Pitched a no-hitter

*Active Streak

PAGE 10 | PENN STATE VS. BROWN **HITTING/PITCHING CAREER BESTS**



#3 THOMAS BRAMLEY

Career Best	s		
Hits	4*	vs. LIU	5/20/22
Runs	4*	at Coppin State	4/27/22
Doubles	2*	vs. Sacred Heart	4/11/21
Triples	1*	2x, last vs. Fairleigh Dickinson	3/26/22
Home Runs	2*	2x, last vs. George Mason	5/4/22
RBI	5*	vs. George Mason	5/4/22
Walks	4*	at Coppin State	4/27/22
Stolen Bases	s 1	6x, last vs. Dartmouth	3/4/23
*At Marint Ct Ma			



#34 CJ CARMICHAEL

Career Bests Hits n/a Runs n/a Doubles n/a Triples n/a Home Runs n/a RBI n/a Walks n/a Stolen Bases n/a





#19 DEREK CEASE



#43 JACOB COFFIN

Career Best	s			Career Best	ts		
Hits	3	at Pitt	5/17/22	IP	4.0	vs. Holy Cross	3/5/23
Runs	2	3x, last vs. Omaha	4/30/22	22 Longest Start n/a			
Doubles	1	2x, last vs. Michigan State	5/8/22	Longest Relie	ef 4.0	vs. Holy Cross	3/5/23
Triples	n/a			Hits	0	at Miami	2/18/23
Home Runs	n/a			Runs	0	2x, last vs. Holy Cross	3/5/23
RBI	2	at Pitt	5/17/22	Earned Run	is O	2x, last vs. Holy Cross	3/5/23
Walks	2	3x, last vs. Iowa	5/28/22	Walks	0	at Miami	2/18/23
Stolen Bases	s 1	3x, last vs. Michigan State	5/8/22	Strikeouts	4	vs. Holy Cross	3/5/23



#36 AIDEN COLEMAN

Career Bests IP n/a Longest Start n/a Longest Relief n/a Hits n/a Runs n/a Earned Runs n/a Walks n/a Strikeouts n/a



#23 JAKE COOPER

Career Best	s		
Hits	1	vs. Holy Cross	3/6/23
Runs	2	vs. Holy Cross	3/6/23
Doubles	n/a		
Triples	n/a		
Home Runs	n/a		
RBI	2	vs. Holy Cross	3/6/23
Walks	1	vs. Holy Cross	3/6/23
Stolen Bases	s n/a		

HITTING/PITCHING CAREER BESTS



#4 TYSON COOPER

Career Best	s		
Hits	2	vs. Bucknell	4/6/22
Runs	2	vs. Mount St. Mary's	4/20/22
Doubles	1	2x, last vs. Wagner	3/4/23
Triples	n/a		
Home Runs	n/a		
RBI	1	3x, last vs. Holy Cross	3/6/23
Walks	3	vs. Michigan	3/27/21
Stolen Bases	s 1	2x, last vs. Dartmouth	3/4/23



#10 BEN DEMELL

Career Best	ts		
IP	3.0	vs. Wagner	3/4/23
Longest Star	t n/a		
Longest Relie	ef 3.0	vs. Wagner	3/4/23
Hits	1	vs. LIU	2/19/22
Runs	0	vs. LIU	2/19/22
Earned Run	s 0	vs. LIU	2/19/22
Walks	1	2x, last at North Carolina	3/8/23
Strikeouts	6	vs. Wagner	3/4/23



#5 CARSON ERTTER

Career Bests			
IP	0.1	vs. Illinois	5/
Longest Start	n/a		
Longest Relief	0.1	vs. Illinois	5/
Hits	0	vs. Illinois	5/
Runs	0	vs. Illinois	5/
Earned Runs	0	vs. Illinois	5/
Walks	1	vs. Illinois	5/
Strikeouts	1	vs. Illinois	5/



#15 BRENDEN FRANKS

	Career Best	S		
5/19/22	Hits	1	3x, last vs. Wagner	3/4/23
	Runs	1	3x, last vs. Illinois	5/21/22
5/19/22	Doubles	n/a		
5/19/22	Triples	n/a		
5/19/22	Home Runs	n/a		
5/19/22	RBI	n/a		
5/19/22	Walks	1	vs. LIU	2/19/22
5/19/22	Stolen Bases	s n/a		



#35 BILLY GERLOTT



#17 SENECA GREGORY

Career Best	Career Bests				Career Bests				
Hits	4	at Ohio State	5/13/22	IP	2.1	vs. UMass	3/12/22		
Runs	3	at Ohio State	5/13/22	Longest Star	t n/a				
Doubles	2	2x, last vs. Northern Illinois	2/24/23	Longest Relie	ef 2.1	vs. UMass	3/12/22		
Triples	1	2x, last at West Virginia	4/27/22	Hits	0	at VMI	3/8/22		
Home Runs	2	at Ohio State	5/13/22	Runs	0	3x, last vs. St. Bonaventure	3/30/22		
RBI	5	at Ohio State	5/13/22	Earned Run	s O	3x, last vs. St. Bonaventure	3/30/22		
Walks	2	5x, last at Miami	2/19/23	Walks	0	3x, last vs. St. Bonaventure	3/30/22		
Stolen Base	s 1	4x, last vs. Bucknell	4/26/22	Strikeouts	4	vs. UMass	3/12/22		

PAGE 12 | PENN STATE VS. BROWN **HITTING/PITCHING CAREER BESTS**



#2 KYLE HANNON

Career Best	s		
Hits	3	2x, last vs. Northern Illinois	2/24/23
Runs	3	2x, last vs. Dartmouth	3/4/23
Doubles	1	10x, last at North Carolina	3/8/23
Triples	1	2x, last vs. Milwaukee	3/19/22
Home Runs	2	at Ohio State	5/13/22
RBI	3	at Ohio State	5/13/22
Walks	2	6x, last vs. Dartmouth	3/4/23
Stolen Bases	s 3	vs. Northern Illinois	2/24/23



#1 JAY HARRY

Career Bes	Career Bests					
Hits	6	vs. Michigan State	5/9/22			
Runs	3	3x, last at Ohio State	5/13/22			
Doubles	2	vs. Northwestern	3/7/21			
Triples	1	3x, last vs. Monmouth	2/26/23			
Home Runs	s 2	vs. Rutgers	3/25/22			
RBI	6	vs. Michigan State	5/1/21			
Walks	3	vs. Holy Cross	3/6/23			
Stolen Bas	es 1	5x, last vs. Omaha	4/29/22			



#24 JADEN HENLINE

Caroor Bosto

Career Bests			
IP	9.0	vs. Michigan State	5/8/22
Longest Start	9.0	vs. Michigan State	5/8/22
Longest Relief	6.0	vs. Monmouth	2/26/23
Hits	0	5x, last at Miami	2/17/23
Runs	0	10x, last at Miami	2/17/23
Earned Runs	0	11x, last at Miami	2/17/23
Walks	0	14x, last at Miami	2/17/23
Strikeouts	6	3x, last vs. Michigan State	5/8/22



#40 BEN KAILHER

		#40 DEN KAILNER	
Career Best	s		
Hits	2	3x, last at Minnesota	4/23/22
Runs	2	vs. Mount St. Mary's	4/20/22
Doubles	1	2x, last at West Virginia	4/27/22
Triples	1	vs. Fairleigh Dickinson	3/8/20
Home Runs	2	vs. Holy Cross	3/6/23
RBI	5	vs. Holy Cross	3/6/23
Walks	2	4x, last at North Carolina	3/8/23
Stolen Bases	52	vs. Mount St. Mary's	4/20/22



#13 TAYVEN KELLEY

Career Best	s		
Hits	3	3x, last vs. Holy Cross	3/6/23
Runs	3	2x, last vs. Wagner	3/4/23
Doubles	2	vs. Wagner	3/4/23
Triples	1	5x, last at Pitt	5/17/22
Home Runs	1	3x, last vs. Wagner	3/4/23
RBI	4	vs. Wagner	3/4/23
Walks	2	2x, last at Pitt	5/17/22
Stolen Bases	s 2	vs. Holy Cross	3/5/23



#29 CARSON KOHLS

Career Best	Career Bests					
IP	3.2	vs. West Virginia	4/12/22			
Longest Start	2.2	vs. Mount St. Mary's	4/20/22			
Longest Relie	f 3.2	vs. West Virginia	4/12/22			
Hits	0	4x, last vs. Illinois	5/21/22			
Runs	0	9x, last vs. Rutgers	5/27/22			
Earned Runs	6 O	13x, last vs. Iowa	5/28/22			
Walks	0	8x, last vs. Illinois	5/21/22			
Strikeouts	5	vs. Bucknell	4/6/22			

HITTING/PITCHING CAREER BESTS



#49 JAMES LORDI

Career Bests IP n/a Longest Start n/a Longest Relief n/a Hits n/a Runs n/a Earned Runs n/a Walks n/a Strikeouts n/a



#33 TRAVIS LUENSMANN

Career Bests	5		
IP	6.0	3x, last at Minnesota	4/23/22
Longest Start	6.0	3x, last at Minnesota	4/23/22
Longest Relief	f 3.1	vs. Iowa	5/26/22
Hits	0*	2x, last at Winthrop	3/2/21
Runs	0	5x, last vs. Iowa	5/26/22
Earned Runs	5 O	7x, last vs. Iowa	5/26/22
Walks	0	5x, last at Northwestern	4/9/22
Strikeouts	8	vs. Maine	2/25/22
*At South Carolir	na (2021)		



#28 BOBBY MARSH

Career Best	S*		
Hits	1	4x, last vs. Holy Cross	3/6/23
Runs	1	3x, last vs. Holy Cross	3/6/23
Doubles	1	2x, last vs. Holy Cross	3/5/23
Triples	n/a		
Home Runs	1	vs. Holy Cross	3/6/23
RBI	2	vs. Holy Cross	3/6/23
Walks	1	vs. Holy Cross	3/5/23
Stolen Bases	s n/a		



#21 STEVEN MILLER

Career Bests	;		
IP	4.1	at Maryland	4/2/22
Longest Start	3.1	at North Carolina	3/8/23
Longest Relief	4.1	at Maryland	4/2/22
Hits	0	10x, last at Miami	2/17/23
Runs	0	25x, last vs. Dartmouth	3/4/23
Earned Runs	0	27x, last vs. Dartmouth	3/4/23
Walks	0	20x, last at Miami	2/17/23
Strikeouts	6	vs. Milwaukee	3/19/22



#27 TOMMY MOLSKY

Career Best	s		
IP	6.0	vs. Northeastern	2/20/22
Longest Start	6.0	vs. Northeastern	2/20/22
Longest Relie	f 4.0	vs. Mount St. Mary's	4/20/22
Hits	0	2x, last vs. St. Bonaventure	3/30/22
Runs	0	4x, last at Miami	2/19/23
Earned Runs	s O	5x, last at Miami	2/19/23
Walks	0	4x, last vs. West Virginia	4/12/22
Strikeouts	6	2x, last vs. UMass	3/12/22



#37 JORDAN MORALES

Career Bests	;		
IP	7.0*	vs. St. Bonaventure	4/24/21
Longest Start	7.0*	vs. St. Bonaventure	4/24/21
Longest Relief	4.0	vs. Northern Illinois	2/24/23
Hits	0	11x, last vs. Omaha	4/30/22
Runs	0	26x, last vs. Holy Cross	3/6/23
Earned Runs	0	28x, last vs. Holy Cross	3/6/23
Walks	0	29x, last vs. Wagner	3/4/23
Strikeouts	9*	vs. Saint Joseph's	5/8/21
*At LaSalle (2020)-21)		



PENN STATE VS. BROWN | PAGE 13

PAGE 14 | PENN STATE VS. BROWN **HITTING/PITCHING CAREER BESTS**



#0 GRANT NORRIS

Career Best	s		
Hits	2	4x, last vs. Holy Cross	3/5/23
Runs	2	2x, last vs. Wagner	3/4/23
Doubles	1	vs. Wagner	3/4/23
Triples	n/a		
Home Runs	1	3x, last vs. Wagner	3/4/23
RBI	4	vs. Wagner	3/4/23
Walks	2	2x, last vs. Dartmouth	3/4/23
Stolen Bases	s n/a		



#8 JIMMY NUGENT

5	Hits	n/a
5	Runs	n/a
5	Doubles	n/a
	Triples	n/a
5	Home Runs	n/a
5	RBI	n/a
5	Walks	n/a
	Stolen Bases	n/a

Career Bests



#44 DANIEL OUDERKIRK

Career Bests IP

IP	7.0	vs. Northern Illinois	2/24/23
Longest Start	7.0	vs. Northern Illinois	2/24/23
Longest Relief	3.0*	vs. Central Michigan	3/13/21
Hits	0*	9x, last vs. Oklahoma State	4/17/22
Runs	O*	8x, last vs. Charleston (W. Va.)	5/4/22
Earned Runs	0*	10x, last vs. Charleston (W. Va.)	5/4/22
Walks	0*	7x, last vs. Charleston (W. Va.)	5/4/22
Strikeouts	11	2x, last vs. Dartmouth	3/4/23
*At West Virginia	(2021-22)		



#31 RYAN PARTRIDGE

		#JI KIAN PARIKIDGE	
Career Bests	;		
IP	3.1	vs. Illinois	5/19/22
Longest Start	n/a		
Longest Relief	3.1	vs. Illinois	5/19/22
Hits	0	10x, last vs. Holy Cross	3/6/23
Runs	0	19x, last vs. Holy Cross	3/6/23
Earned Runs	0	20x, last vs. Holy Cross	3/6/23
Walks	0	14x, last vs. Dartmouth	3/4/23
Strikeouts	3	vs. West Virginia	4/12/22



#22 JOHNNY PIACENTINO

Career Bests							
Hits	5	vs. Michigan State	5/1/21				
Runs	4	2x, last vs. Michigan State	5/1/21				
Doubles	3	vs. Michigan State	5/1/21				
Triples	1	4x, last vs. Illinois	5/21/22				
Home Runs	3	vs. Northwestern	3/7/21				
RBI	5	2x, last vs. Michigan State	5/1/21				
Walks	2	8x, last vs. Northern Illinois	2/24/23				
Stolen Bases	s 2	2x, last vs. Holy Cross	3/6/23				



#7 CJ PITTARO

Career Best	5		
Hits	2	3x, last at Northwestern	4/9/22
Runs	2	2x, last vs. Rutgers	3/25/22
Doubles	1	3x, last at Northwestern	4/9/22
Triples	n/a		
Home Runs	n/a		
RBI	3	2x, last vs. Rutgers	3/26/22
Walks	2	2x, last vs. Purdue	4/14/22
Stolen Bases	s 1	vs. Bucknell	4/6/22



Caroor Bosts

HITTING/PITCHING CAREER BESTS



#25 CHASE RENNER

Career Best	s		
IP	2.2	at Miami	2/18/23
Longest Start	1.0	vs. Rutgers	3/25/22
Longest Relie	f 2.2	at Miami	2/18/23
Hits	0	4x, last vs. West Virginia	4/10/22
Runs	0	7x, last vs. Iowa	5/28/22
Earned Runs	s 0	7x, last vs. Iowa	5/28/22
Walks	0	4x, last at Minnesota	4/22/22
Strikeouts	4	vs. Bucknell	4/6/22



#11 CHAD ROGERS

Career Best	s		
IP	3.0	vs. Northwestern	3/7/21
Longest Start	n/a		
Longest Relie	f 3.0	vs. Northwestern	3/7/21
Hits	0	2x, last vs. Holy Cross	3/6/23
Runs	0	4x, last vs. Holy Cross	3/6/23
Earned Runs	5 O	4x, last vs. Holy Cross	3/6/23
Walks	0	at Georgetown	5/10/22
Strikeouts	4	at Georgetown	5/10/22



#20 BLAISE SCLAFANI

Career Bests			
IP	3.0*	vs. Northeastern	4/30/19
Longest Start	n/a		
Longest Relief	3.0*	vs. Northeastern	4/30/19
Hits	0	8x, last at North Carolina	3/8/23
Runs	0	10x, last vs. Rutgers	3/26/22
Earned Runs	0	12x, last vs. Rutgers	3/26/22
Walks	0	9x, last vs. Rutgers	3/26/22
Strikeouts	3*	3x, last vs. Canisius	2/15/20
*At UMass Lowell	(2020-21)		



#41 JOSH SPIEGEL

Career Bests						
Hits	4	vs. Purdue	4/16/22			
Runs	3	2x, last at Pitt	5/17/22			
Doubles	2	4x, last at Ohio State	5/13/22			
Triples	1	3x, last vs. Bucknell	4/26/22			
Home Runs	2	vs. Northwestern	3/5/21			
RBI	4	2x, last at Pitt	5/17/22			
Walks	3	vs. Minnesota	5/29/21			
Stolen Base	s 1	at Illinois	5/23/21			



#30 ANTHONY STEELE

5	
Caller Cales	
PENN	

#30 ANTHONY STEELE (P)

Career Best	ts			Career Best	s		
Hits	3	2x, last vs. Monmouth	2/26/23	IP	1.0	3x, last at Ohio State	5/14/22
Runs	1	10x, last vs. Holy Cross	3/6/23	Longest Star	0.2	vs. Bucknell	4/6/22
Doubles	1	3x, last vs. Holy Cross	3/5/23	Longest Relie	ef 1.0	3x, last at Ohio State	5/14/22
Triples	1	vs. Maine	2/26/22	Hits	0	vs. Youngstown State	3/22/22
Home Runs	1	at VMI	3/8/22	Runs	0	3x, last vs. Youngstown State	3/22/22
RBI	4	vs. Monmouth	2/26/23	Earned Run	s O	4x, last at Ohio State	5/14/22
Walks	2	3x, last vs. Wagner	3/4/23	Walks	0	3x, last at Ohio State	5/14/22
Stolen Base	es 1	2x, last vs. Northern Illinois	2/24/23	Strikeouts	2	2x, last vs. Youngstown State	3/22/22

PAGE 16 | PENN STATE VS. BROWN **HITTING/PITCHING CAREER BESTS**



#9 CONNOR THRONEBERRY

Career Bests			
IP	2.2	vs. Holy Cross	3/5/23
Longest Start	n/a		
Longest Relief	2.2	vs. Holy Cross	3/5/23
Hits	0	at North Carolina	3/8/23
Runs	0	2x, last at North Carolina	3/8/23
Earned Runs	0	2x, last at North Carolina	3/8/23
Walks	0	at North Carolina	3/8/23
Strikeouts	3	vs. Holy Cross	3/5/23



Career Bests Hits n/a vs. Holy Cross 3/6/23 Runs 1 Doubles n/a Triples n/a Home Runs n/a RBI n/a Walks 2 vs. Wagner 3/4/23 Stolen Bases n/a





#12 KELLAN TULIO

Career Bests			
IP	6.0	vs. Maine	2/26/22
Longest Start	6.0	vs. Maine	2/26/22
Longest Relief	2.1	2x, last vs. Michigan State	5/9/22
Hits	0	8x, last vs. St. Bonaventure	3/30/22
Runs	0	8x, last vs. St. Bonaventure	3/30/22
Earned Runs	0	8x, last vs. St. Bonaventure	3/30/22
Walks	0	5x, last vs. St. Bonaventure	3/30/22
Strikeouts	7	at Northwestern	4/9/22



#42 BRANDON WINGENROTH

Career Bests IP n/a Longest Start n/a Longest Relief n/a Hits n/a n/a Runs Earned Runs n/a Walks n/a Strikeouts n/a

CAREER STATS

#3 TH	OMA	s Br <i>i</i>	IML	EY	II	:/C		L/	'R		SR.	5	-10	/1	30	I FI A	Z	(12):		OW	/N, I	D:	
Year	Avg	GP-GS	AB	R	н	2B	3B	HR	RBI	тв	SLG%	BB	HBP	SO	GDP	OB %	SF	SH	SB-ATT	PO	Α	Е	FLD%
2020*	.211	11-11	38	8	8	2	0	1	2	10	.342	8	0	8	0	.348	0	0	0-0	61	7	0	1.000
2021*	.212	29-24	66	11	14	3	0	3	14	18	.394	12	3	30	0	.358	0	2	1-1	179	20	2	.990
2022*	.307	48-48	176	41	54	4	2	11	38	95	.540	41	4	34	1	.444	2	0	4-5	185	72	7	.973
2023	.325	11-11	40	9	13	3	0	1	6	19	.475	10	1	7	1	.471	0	0	1-2	61	5	0	1.000
TOTAL	.278	99-94	320	69	89	12	2	16	60	142	.478	71	8	79	2	.419	2	0	6-8	486	104	8	.987
at PSU	.325	11-11	40	9	13	3	0	1	6	19	.475	10	1	7	1	.471	2	0	1-2	61	5	0	1.000
*1+110	unt Ct A	Annia (20	20 22	`																			

*At Mount St. Mary's (2020-22)

#34 C	J CA	IRIMI(C;//		IE			R/	'R	E	R.	6	-1/]	170]	LA	NC	A	STER	l, O	!;! [D	
Year	Avg	GP-GS	AB	R	Н	2B	3B	HR	RBI	ТВ	SLG%	BB	HBP	SO	GDP	OB%	SF	SH	SB-ATT	PO	Α	Е	FLD%
2023	-	-	-	-	-	-	-	-	-	-	-	-	-	-	-	-	-	-	-	-	-	-	-
TOTAL	-	-	-	-	-	-	-	-	-	-	-	-	-	-	-	-	-	-	-	-	-	-	-

19 D	ERE	EK CI	3/A(S	E	I.	F/P		R/	/R	I	R.	5	-8/	15	0	PL	ΥI	ЛОІ	UTH	, PA	ί.		
Year	Avg	GP-GS	AB	R	н	2B	3B	HR	RBI	тв	SLG%	BB	HBP	so	GDP	OB %	SF	SH	SB-ATT	PO	A	Е	FLD%
2022	.226	43-28	93	17	21	2	0	0	7	23	.247	19	2	20	1	.368	0	0	3-3	38	76	8	.934
<u>2023</u>	.000	4-0	2	0	0	0	0	0	0	0	.000	0	0	1	0	.000	0	0	0-0	1	0	0	1.000
TOTAL	.221	47-28	95	17	21	2	0	0	7	23	.245	19	2	21	1	.365	0	0	3-3	39	76	8	.935
Year	ERA	W-L	APP	GS	CG	SHO	SV	IP	н	R	ER	BB	SO	2B	3B	HR	BF	BAA	WP	HBP	BK	SFA	SHA
2022	0.00	0-0	1	0	0	0/0	0	1.0	1	1	0	3	1	0	0	0	7	.250	0	0	0	0	0
2023	-	-	-	-	-	-	-	-	-	-	-	-	-	-	-	-	-	-	-	-	-	-	-
TOTAL	0.00	0-0	1	0	0	0/0	0	1.0	1	1	0	3	1	0	0	0	7	.250	0	0	0	0	0

#43 J	ACO	B C(DFF	ļŅ	P			S/	L	F	R.	6	-0/	16		AF	ΈΣ	K, N.	.C.				
Year	ERA	W-L	APP	GS	CG	SHO	SV	IP	н	R	ER	BB	SO	2B	3B	HR	BF	BAA	WP	HBP	BK	SFA	SHA
2023	0.00	0-0	2	0	0	0/0	0	5.1	2	0	0	2	5	0	0	0	19	.125	1	1	0	0	0
TOTAL	0.00	0-0	2	0	0	0/0	0	5.1	2	0	0	2	5	0	0	0	19	.125	1	1	0	0	0

#36 A	111)3	N CO	LEN	ЛAI	I P)		R/	'R	F	R.	5	-10	/16	33	ΤY	R	DNF	, P/	X.				
Year	ERA	W-L	APP	GS	CG	SHO	sv	IP	н	R	ER	BB	SO	2B	3B	HR	BF	BAA	WP	HBP	BK	SFA	SHA	
2023	-	-	-	-	-	-	-	-	-	-	-	-	-	-	-	-	-	-	-	-	-	-	-	
TOTAL	-	-	-	-	-	-	-	-	-	-	-	-	-	-	-	-	-	-	-	-	-	-	-	

#23 J	AKE	CO0	PE	R	I.			R/	R	I	R.	5	-9/	19	9	ST	AI	E	COLL	EG	Е, 1	P4	.
Year	Avg	GP-GS	AB	R	н	2B	3B	HR	RBI	тв	SLG%	BB	HBP	SO	GDP	OB %	SF	SH	SB-ATT	PO	A	Е	FLD%
2022	.000	8-4	14	0	0	0	0	0	0	0	.000	0	0	6	0	.000	0	1	0-0	1	10	1	.917
<u>2023</u>	.250	4-1	4	2	1	0	0	0	2	1	.250	1	0	2	0	.333	1	0	0-0	0	0	0	.000
TOTAL	250	12-5	18	2	1	0	0	0	2	1	.056	1	0	8	0	.100	1	1	0-0	1	10	1	.917

#	4 TY	'501	I COI	DPI	R	C,	/IF		S/	'n	F	₹-JR.	5	-9/	20	9	ST	AI	E	COLL	EG	Е, І	P A	
	Year	Avg	GP-GS	AB	R	н	2B	3B	HR	RBI	ΤВ	SLG%	BB	HBP	SO	GDP	OB %	SF	SH	SB-ATT	PO	A	Е	FLD%
	2021	.111	11-3	18	2	2	1	0	0	2	3	.167	6	0	8	0	.333	0	0	1-1	16	1	0	1.000
	2022	.111	19-10	36	3	4	0	0	0	0	4	.111	6	0	7	1	.238	0	2	0-2	53	12	2	.970
	2023	.250	7-0	8	2	2	1	0	0	1	3	.375	1	0	2	0	.333	0	0	1-1	2	1	1	.750
	TOTAL	.129	37-13	62	7	8	2	0	0	3	9	.161	13	0	17	1	.280	0	2	2-4	71	14	3	.966

49 E	BEN	DEN	IEL)	L	P			L/]	R	F	l-FR	. 6	-5/	20	5	CO)N(COR	D, ()##(D		
Year	ERA	W-L	APP	GS	CG	SHO	sv	IP	н	R	ER	BB	so	2B	3B	HR	BF	BAA	WP	HBP	BK	SFA	SHA
2022	0.00	0-0	1	0	0	0/0	0	1.2	1	0	0	0	0	0	0	0	10	.167	0	1	0	0	0
2023	11.25	0-0	2	0	0	0/0	1	4.0	6	7	5	2	6	2	0	1	21	.333	0	1	0	0	0
TOTAL	7.94	0-0	2	0	0	0/0	1	5.2	7	7	5	2	6	2	0	1	31	.259	0	2	0	0	0

PAGE 18 | PENN STATE VS. BROWN CAREER STATS

#5 CA	RSC	IN E	RT'I	FR	P			L/	L	5	R.	5	-10)/17	75]EI	ISB	ŪR	G, P	A.		
Year	ERA	W-L	APP	GS	CG	SHO	sv	IP	н	R	ER	BB	so	2B	3B	HR	BF	BAA	WP	HBP	BK	SFA	SHA
2020	-	-	-	-	-	-	-	-	-	-	-	-	-	-	-	-	-	-	-	-	-	-	-
2021	-	-	-	-	-	-	-	-	-	-	-	-	-	-	-	-	-	-	-	-	-	-	-
2022	0.00	0-0	1	0	0	0/0	0	0.1	0	0	0	1	1	0	0	0	3	.000	1	1	0	0	0
2023	-	-	-	-	-	-	-	-	-	-	-	-	-	-	-	-	-	-	-	-	-	-	_
TOTAL	0.00	0-0	1	0	0	0/0	0	0.1	0	0	0	1	1	0	0	0	3	.000	1	1	0	0	0

15 B	REN	DEN F	RA	NKS	5 II			R/	R	9	SR.	6	-3/ i	20	5	ST	AΊ	E	COLL	EG	E , 1	P4	.
Year	Avg	GP-GS	AB	R	н	2B	3B	HR	RBI	тв	SLG%	BB	HBP	SO	GDP	OB %	SF	SH	SB-ATT	PO	Α	Е	FLD%
2020	.667	4-0	3	1	2	0	0	0	0	2	.667	0	0	1	0	.667	0	0	0-0	2	0	0	1.000
2021	.000	4-0	3	1	0	0	0	0	0	0	.000	0	1	2	0	.250	0	0	0-0	4	0	0	1.000
2022	.000	10-0	5	1	0	0	0	0	0	0	.000	1	0	2	1	.167	0	0	0-0	0	0	0	1.000
2023	1.000	1-0	1	0	1	0	0	0	0	1	1.000	0	0	0	0	1.000	0	0	0-0	2	0	0	1.000
TOTAL	.250	19-0	12	3	3	0	0	0	0	3	.250	1	1	5	1	.357	0	0	0-0	8	0	0	1.000

#35 E	BILLIN	/ GER	LO	ГT	٥	F/1	B	R/	/R	I	}-50	. 6	-1/]	18		AU	Bl	JRI	N, PA				
Year	Avg	GP-GS	AB	R	н	2B	3B	HR	RBI	ТВ	SLG%	BB	HBP	SO	GDP	OB %	SF	SH	SB-ATT	PO	Α	Е	FLD%
2021	-	-	-	-	-	-	-	-	-	-	-	-	-	-	-	-	-	-	-	-	-	-	-
2022	.237	54-51	190	25	45	12	2	6	33	79	.416	23	5	52	7	.332	2	0	4-6	83	3	1	.989
2023	.353	9-9	34	5	12	2	0	1	7	17	.500	4	1	9	0	.436	0	0	0-0	14	1	0	1.000
TOTAL	.254	63-60	224	30	57	14	2	7	40	96	.429	27	6	61	7	.347	2	0	4-6	97	4	1	.990

17 S	ENEC	ca gi	REG	DRY	/ R	HP		R/	'n	Ę	-FR	l. 6	-4/	21	2	ST	AF	FO	RD,	VA.	I		
Year	ERA	W-L	APP	GS	CG	SHO	sv	IP	н	R	ER	BB	SO	2B	3B	HR	BF	BAA	WP	HBP	BK	SFA	SHA
2022	10.80	0-0	6	0	0	0/0	0	6.2	10	9	8	4	7	2	0	0	36	.345	1	2	0	0	1
2023	-	-	-	-	-	-	-	-	-	-	-	-	-	-	-	-	-	-	-	-	-	-	-
TOTAL	. 10.80	0-0	6	0	0	0/0	0	6.2	10	9	8	4	7	2	0	0	36	.345	1	2	0	0	1

#2	KY	/LE	HAN	NO	N	I	F/O	F	L	/R	j	JR.	ł	5-10)/1	86	H/	\ R	RI	SBUI	łG,	PA		
Yea	ar	Avg	GP-GS	AB	R	н	2B	3B	HR	RBI	тв	SLG%	BB	HBP	SO	GDP	OB %	SF	SH	SB-ATT	РО	Α	Е	FLD%
202	21	.133	12-9	30	3	4	1	1	0	1	7	.233	2	0	12	0	.188	0	1	0-0	15	0	0	1.000
202	22	.230	36-34	126	20	29	7	1	4	19	51	.397	15	2	34	3	.319	1	0	7-7	30	72	14	.879
202	23	.286	11-11	42	14	12	3	0	2	7	21	.500	8	1	6	0	.412	0	0	9-9	20	29	1	.980
TO	TAL	.227	59-54	198	37	45	11	2	6	27	78	.394	25	3	52	3	.322	1	1	16-16	65	101	15	.917

#1.	JAN	7 H)	ARRY			IF			L/	R	J	R.	6	-0/	17	7	MI	ΞT)	ÜC	HEN,	N.	J.		
Ye	Year Avg GP-GS AB R H 2E								HR	RBI	тв	SLG%	BB	HBP	SO	GDP	OB %	SF	SH	SB-ATT	PO	Α	Е	FLD%
20	021	.268	42-42	142	22	38	10	0	1	18	51	.359	12	4	25	2	,335	3	0	1-1	58	101	11	.935
20	022	.333	54-53	213	40	71	10	2	5	26	101	.469	23	7	24	0	.414	1	0	4-7	63	164	11	.954
<u>20</u>	023	.341	11-11	44	9	15	4	1	1	9	24	.545	7	2	4	0	.444	1	0	0-1	24	26	4	.926
т	OTAL	.311	107-106	399	71	124	24	3	7	53	176	.439	42	13	53	2	.390	5	0	5-9	145	291	26	.944

#24]	JADE	IN HI	INL	INE	P			L/	R	J	R.	E	j-2/	17	D	NI	W	CUN	/IB)E	RLA	ŅΠ	, P/	A .
Year	ERA	W-L	App	GS	CG	SHO	sv	IP	н	R	ER	BB	SO	2B	3B	HR	BF	B/Avg	WP	HBP	BK	SFA	SHA
2021	3.72	0-1	9	3	0	0/0	0	19.1	17	8	8	8	22	2	0	2	86	.230	1	3	0	0	1
2022	5.64	2-3	17	7	1	0/1	3	59.0	74	44	37	16	56	18	4	6	263	.310	6	3	0	1	4
2023	6.48	1-0	4	0	0	0/0	0	8.1	11	6	6	4	4	0	0	2	41	.314	2	1	1	1	0
TOTAL	5.30	3-4	30	10	1	0/1	3	86.2	102	58	51	28	82	20	4	10	390	.293	9	7	1	2	5

#WEARE

CAREER STATS

#	40 E	JEN	KAII	1:1:	R	II			R/	/R	5	SR.	5	-8/	16	0	RÜ	Μ	FO	RD, I	R.I.			
	Year	Avg	GP-GS	AB	R	н	2B	3B	HR	RBI	ΤВ	SLG%	BB	HBP	SO	GDP	OB %	SF	SH	SB-ATT	PO	Α	Е	FLD%
	2020	.222	9-6	18	4	4	1	2	0	4	9	.500	2	2	6	2	.333	2	0	2-2	3	9	2	.857
	2021	.143	11-0	7	3	1	0	0	0	0	1	.143	0	0	2	0	.143	0	0	1-1	0	2	0	1.000
	2022	.205	32-20	73	12	15	1	0	0	2	16	.219	15	2	18	1	.356	0	0	5-6	23	52	4	.949
	2023	.143	3-2	7	1	1	0	0	1	5	4	.571	2	0	2	0	.333	0	0	0-0	0	3	0	1.000
	TOTAL	.200	55-28	105	20	21	2	2	1	11	30	.286	19	4	28	3	.338	2	0	8-9	26	66	6	.939

#	13 T/	AYV	'EN K	(2) Å	ΙĘΫ		F		R/	/R	5	SR.	6	-3/	19	8	BO	IL.I	IN(C	SPR	IIN(C	iS , 1	PA	
	Year	Avg	GP-GS	AB	R	н	2B	3B	HR	RBI	ТВ	SLG%	BB	HBP	SO	GDP	OB %	SF	SH	SB-ATT	PO	Α	Е	FLD%
	2020	.188	9-4	16	4	3	2	0	0	1	5	.313	3	1	8	0	.350	0	0	0-0	10	0	0	1.000
	2021	.238	28-27	101	8	24	8	2	1	9	39	.386	10	1	37	2	.313	0	3	0-2	53	1	4	.931
	2022	.192	49-43	172	20	33	6	4	0	20	47	.273	9	1	66	4	.236	0	1	2-3	92	2	6	.940
	2023	.364	11-11	44	11	16	6	0	2	9	28	.636	4	0	13	0	.417	0	0	2-3	24	1	0	1.000
	TOTAL	.228	97-85	333	43	76	22	6	3	39	119	.357	26	3	124	6	.290	0	4	4-8	179	4	10	.948

#2	9 C	ARS	ON 1	KO);	ILS	R	HP		R/	R	J	R.	6	-0/	20	9	SA	CI	RAN	151/	TO,	C		F.
Y	ear	ERA	W-L	Арр	GS	CG	SHO	sv	IP	н	R	ER	BB	SO	2B	3B	HR	BF	B/Avg	WP	HBP	BK	SFA	SHA
2	021	3.18	0-0	5	0	0	0/0	0	5.2	7	3	2	2	4	1	1	1	27	.304	1	2	0	0	0
2	022	4.60	2-0	18	1	0	0/0	0	29.1	29	20	15	21	25	1	2	1	136	.269	5	4	1	1	2
2	023	27.00	0-0	1	0	0	0/0	0	0.2	1	2	2	1	1	0	0	1	4	.333	0	0	0	0	0
Т	OTAL	4.79	2-0	24	1	0	0/0	0	35.2	37	25	19	24	30	2	3	3	167	.276	6	6	1	1	2

#49 J	AMI	es l	ORI	DI	Р			L/	i.	F	R.	6	-0/	19	2	JII	ЛΊ	HO	RP	E, P	A.			
Year	ERA	W-L	APP	GS	CG	SHO	SV	IP	н	R	ER	BB	SO	2B	3B	HR	BF	BAA	WP	HBP	BK	SFA	SHA	
2023	-	-	-	-	-	-	-	-	-	-	-	-	-	-	-	-	-	-	-	-	-	-	-	
TOTAL	-	-	-	-	-	-	-	-	-	-	-	-	-	-	-	-	-	-	-	-	-	-	-	

33 1	RAVI	S LUE	NSM	141NI	N F			R/	/R	J	R.	6	j-6 /	25	34	A1	HT (DON	A, 1	PA.			
Year	ERA	W-L	Арр	GS	CG	SHO	sv	IP	н	R	ER	BB	SO	2B	3B	HR	BF	B/Avg	WP	HBP	BK	SFA	SHA
2021*	15.43	0-1	4	0	0	0/0	0	2.1	4	6	4	1	2	2	0	0	12	.333	0	0	1	0	0
2022	4.52	2-3	15	12	0	0/0	2	67.2	68	43	34	34	78	5	3	3	313	.256	7	5	0	3	5
2023	2.40	3-0	3	3	0	0/0	0	15.0	8	4	4	9	12	0	1	1	63	.167	2	5	0	1	0
TOTAL	4.42	5-4	22	15	0	0/0	2	85.0	86	53	42	44	92	7	4	4	388	.265	9	10	1	4	5
at PSU	4.14	5-3	18	15	0	0/0	2	82.2	76	47	38	43	90	5	4	4	376	.242	9	10	0	4	5
*At Sou	th Carol	ina (202	1)																				

#28 E	IOBE	BY M <i>l</i>	AR5) H		F/1	B	L/	L	E	R.	6	-3/	19	4	BE	LL	EF	ONT	E, I	PA.		
Year	Avg	GP-GS	AB	R	н	2B	3B	HR	RBI	тв	SLG%	BB	HBP	SO	GDP	0В%	SF	SH	SB-ATT	PO	Α	Е	FLD%
2023	.267	7-3	15	3	4	2	0	1	3	9	.600	1	0	5	0	.294	1	0	0-0	0	0	0	.000
TOTAL	.267	7-3	15	3	4	2	0	1	3	9	.600	1	0	5	0	.294	1	0	0-0	0	0	0	.000

#21 S'	TEV	EN N	ЛILI	EŖ	R	HP		R/	R	S	R. +	6	-1/	L97	7	Pľ	ТΤ	SBĽ	JRC	H, I	PA		
Year	ERA	W-L	App	GS	CG	SHO	sv	IP	н	R	ER	BB	SO	2B	3B	HR	BF	B/Avg	WP	HBP	BK	SFA	SHA
2019	3.86	0-0	3	0	0	0/0	0	2.1	4	1	1	1	1	3	0	0	12	.364	1	0	0	0	0
2020	2.70	0-0	3	0	0	0/1	0	3.1	2	1	1	1	6	1	0	0	13	.167	0	0	0	0	0
2021	3.29	0-1	12	0	0	0/2	2	13.2	12	8	5	7	17	2	0	0	58	.245	2	2	0	0	0
2022	6.35	3-4	22	2	0	0/0	1	39.2	52	29	28	22	31	6	1	3	191	.323	4	4	0	3	1
2023	7.11	1-2	5	1	0	0/0	1	12.2	17	11	10	5	14	4	0	2	58	.327	1	1	0	0	0
TOTAL	5.65	4-7	45	3	0	0/3	4	71.2	87	50	45	36	69	16	1	5	332	.305	8	7	0	3	1

PAGE 20 | PENN STATE VS. BROWN CAREER STATS

#27]	romi	ИҮ М	OLS	κy	R	HP		R/	R	5	:0.	6	-1/	160)	DI	LL.	5BU	JRG	, PA	ί.		
Year	ERA	W-L	APP	GS	CG	SHO	sv	IP	н	R	ER	BB	SO	2B	3B	HR	BF	BAA	WP	HBP	BK	SFA	SHA
2022	6.84	0-6	16	12	0	0/0	1	52.2	66	52	40	25	47	14	2	4	270	.295	8	16	0	2	3
2023	6.00	0-1	3	3	0	0/0	0	9.0	8	8	6	13	8	2	0	1	50	.229	2	2	0	0	0
TOTA	L 6.71	0-7	19	15	0	0/0	1	61.2	74	60	46	38	55	16	2	5	320	.286	10	18	0	2	3

#37 J	ORD/	AN M	ORA	TE:	3 L	ΗP		R/	L	5	R.	5	-9/	16	B	SC)ÚI	DER	TO	N, P.	A.		
Year	ERA	W-L	Арр	GS	CG	SHO	SV	IP	н	R	ER	BB	SO	2B	3B	HR	BF	B/Avg	WP	HBP	BK	SFA	SHA
2020*	2.16	0-2	5	0	0	0/1	2	8.1	5	4	2	3	14	1	0	1	37	.167	3	1	1	1	2
2021*	6.11	2-6	16	7	1	0/0	2	45.2	60	35	31	23	49	10	2	4	226	.313	2	8	2	3	0
2022	3.64	3-0	26	2	0	0/0	0	42.0	42	22	17	12	60	6	1	3	182	.258	6	2	3	0	5
2023	4.63	1-0	4	1	0	0/0	1	11.2	12	6	6	2	13	4	0	2	51	.255	1	1	0	0	1
TOTAL	4.68	6-8	51	10	1	0/1	5	107.2	119	67	56	40	136	21	3	10	497	.275	12	12	6	4	8
at PSU	3.86	4-0	30	3	0	0/0	1	53.2	54	28	23	14	73	10	1	5	233	.257	7	3	3	0	6
*At LaS	Salle (20	20-21)																					

GRANT NORRIS R/R 6-1/192 **#**0 ΠF GR. SOMERSET, PA A E FLD% Year Avg GP-GS AB R н 2B 3B HR **RBI TB SLG% BB HBP SO GDP OB% SF** SH SB-ATT PO .111 0-0 15 2020* 10-7 18 2 0 0 0 2 .111 4 3 9 0 .346 1 .971 3 2 0 18 1 2021* .000 0 0 0 0 0 .000 3 0 8 0 .176 0 0-0 0 1.000 11-3 2 0 0 14 1 6 2022* .300 11-0 10 3 3 0 0 2 6 .600 1 0 5 0 .364 0 0 0-0 1 .833 1 3 2 2023 .300 9-9 30 7 9 1 0 2 10 16 .533 4 0 12 1 .371 1 0 0-1 3 7 .909 1 12 3 34 **TOTAL .194** 41-19 72 15 14 1 0 3 14 24 .333 1 .326 2 0 0-1 22 33 3 .948 79 at PSU .300 1 0 2 10 16 .533 4 0 12 1 .371 1 0 0-1 3 7 1 .909 9-9 30

*At Duke (2020-22)

#8 JII/	ЛM	' NUG) H (Т	C			R/	R	I	R.	6	-2/	21	L	H/A	М	14	'ON,	DH	[0]		
Year	Avg	GP-GS	AB	R	н	2B	3B	HR	RBI	ΤВ	SLG%	BB	HBP	SO	GDP	OB %	SF	SH	SB-ATT	PO	Α	Е	FLD%
2023	-	-	-	-	-	-	-	-	-	-	-	-	-	-	-	-	-	-	-	-	-	-	-
TOTAL	-	-	-	-	-	-	-	-	-	-	-	-	-	-	-	-	-	-	-	-	-	-	-

44 D	ANIE	L OUI	DERK	(IR)	K P	1		R/	L	C	R.	6	-9/	25	6	PE	INN	LA	U R	D, V	A.		
Year	ERA	W-L	App	GS	CG	SHO	SV	IP	н	R	ER	BB	SO	2B	3B	HR	BF	B/Avg	WP	HBP	BK	SFA	SHA
2019*	-	-	-	-	-	-	-	-	-	-	-	-	-	-	-	-	-	-	-	-	-	-	-
2020*	-	-	-	-	-	-	-	-	-	-	-	-	-	-	-	-	-	-	-	-	-	-	-
2021*	7.94	0-0	14	1	0	0	0	17.0	17	17	15	19	23	6	1	1	88	.262	6	3	0	1	0
2022*	6.75	1-0	9	0	0	0	0	8.0	6	9	6	10	15	0	0	1	40	.214	3	0	0	2	0
2023	2.87	1-1	3	3	0	0	0	15.2	9	7	5	7	25	1	1	1	68	.161	2	4	0	0	1
TOTAL	5.75	2-1	26	4	0	0	0	40.2	32	32	26	36	63	7	2	3	196	.215	11	7	0	3	1
at PSU	2.87	1-1	3	3	0	0	0	15.2	9	7	5	7	25	1	1	1	68	.161	2	4	0	0	1

*At West Virginia (2019-22)

#31 F	YAN	PAR	IRI	DGF	L	ΗP		R/	ľ.	5	R.	6	-3/	23	0	W	EX(FOR	D, I	PA.			
Year	ERA	W-L	Арр	GS	CG	SHO	sv	IP	н	R	ER	BB	so	2B	3B	HR	BF	B/Avg	WP	HBP	BK	SFA	SHA
2020	0.00	0-0	2	0	0	0/0	0	2.0	1	0	0	0	2	0	0	0	6	.167	0	0	0	0	0
2021	0.00	0-0	5	0	0	0/0	0	2.2	4	2	0	3	4	1	0	0	16	.333	0	0	0	1	0
2022	6.94	0-0	20	0	0	0/0	0	23.1	23	18	18	18	18	6	1	1	115	.261	4	6	0	2	1
2023	4.50	0-0	3	0	0	0/0	0	2.0	2	1	1	2	1	1	0	0	8	.333	1	0	0	0	0
ΤΟΤΑΙ	5.70	0-0	30	0	0	0/0	0	30.0	30	21	19	23	25	8	1	1	145	.268	5	6	0	3	1

CAREER STATS

#22 J	DHININ	IY PIA	CEN	TINC) ()	F		R/	/R	5	SR.	-	-11/	/18	86	CH	i El I	R	Y HIII	.L , 1	N.J		
Year	Avg	GP-GS	AB	R	н	2B	3B	HR	RBI	тв	SLG%	BB	HBP	so	GDP	OB %	SF	SH	SB-ATT	РО	A	Е	FLD%
2020	.400	13-10	35	11	14	4	0	2	11	24	.686	10	0	4	0	.511	2	0	4-4	27	0	0	1.000
2021	.284	42-42	162	30	46	15	0	8	32	85	.525	17	0	40	4	.350	1	1	0-2	83	0	3	.965
2022	.267	41-41	161	17	43	7	4	2	29	64	.398	16	3	41	4	.339	3	1	1-1	78	0	2	.975
2023	.310	11-11	42	10	13	2	0	0	4	15	.357	7	1	8	1	.420	0	0	4-4	26	1	0	1.000
TOTAL	290	107-104	400	68	116	28	4	12	76	188	.470	50	4	93	9	.370	6	2	9-11	214	1	5	.977

#7	C.J	. PI	TTAF	łO		II			L/	R	J	R.	6	-1/	20	4	H/A	Μ	IL	CON,	N.J			
Y	/ear	Avg	GP-GS	AB	R	н	2B	3B	HR	RBI	тв	SLG%	BB	HBP	so	GDP	OB%	SF	SH	SB-ATT	PO	A	Е	FLD%
2	2021*	.333	5-0	3	0	1	0	0	0	3	1	.333	0	0	0	0	.333	0	0	0-0	0	1	0	1.000
2	2022	.238	32-22	80	14	19	3	0	0	10	22	.275	11	1	23	1	.337	0	0	1-2	15	32	5	.904
2	2023	.333	3-0	3	0	1	0	0	0	1	1	.333	0	0	2	0	.333	0	0	0-0	0	0	0	.000
Т	OTAL	.244	39-22	86	14	21	3	0	0	14	24	.279	11	1	25	1	.337	0	0	1-2	15	33	5	.906
a	t PSU	.241	35-22	83	14	20	3	0	0	11	23	.277	11	1	25	1	.337	0	0	1-2	15	33	5	.904
*	At Van	derbilt	(2021)																					

#5	5 CI	49	ERE	NNE	R	Ρ			R/]	R	S	0.	6	-4/	20(AL	BÜ	IRT	[S,]	PA.			
١	f ear	ERA	W-L	APP	GS	CG	SHO	sv	IP	н	R	ER	BB	SO	2B	3B	HR	BF	BAA	WP	HBP	BK	SFA	SHA
2	2022	6.19	2-2	13	1	0	0/0	1	16.0	17	14	11	16	19	4	0	0	80	.283	4	1	0	1	2
2	2023	10.12	0-0	1	0	0	0/0	0	2.2	4	3	3	3	2	0	0	2	14	.364	0	0	0	0	0
1	TOTAL	6.75	2-2	14	1	0	0/0	1	18.2	21	17	14	19	21	4	0	2	94	.296	4	1	0	1	2

#1	1 CI	HAD	RO	C) C C	S	Р			R/	'R	J	R.	6	-5/	23	6	M	ΞŊ	TOF	l, O	HIO			
1	Year	ERA	W-L	Арр	GS	CG	SHO	sv	IP	н	R	ER	BB	SO	2B	3B	HR	BF	B/Avg	WP	HBP	BK	SFA	SHA
2	2021	13.50	1-0	3	0	0	0/0	0	4.0	8	6	6	7	1	2	0	0	25	.471	0	0	1	1	0
2	2022	13.86	0-0	8	0	0	0/0	0	12.1	22	19	19	9	10	4	1	0	71	.400	3	3	0	4	0
4	2023	0.00	0-0	1	0	0	0/0	0	2.0	0	0	0	0	1	0	0	0	7	.000	0	1	0	0	0
٦	TOTAL	12.27	1-0	12	0	0	0/0	0	18.1	30	25	25	16	12	6	1	0	103	.390	3	4	1	5	0

20 E	BLAIS	e sc	LAF	ANI	P			R/	'R	5	R. +	6	-6/	19	8	SO)UI	DER	TO	N, P	A.		
Year	ERA	W-L	Арр	GS	CG	SHO	sv	IP	н	R	ER	BB	SO	2B	3B	HR	BF	B/Avg	WP	HBP	BK	SFA	SHA
2019*	4.42	1-0	12	0	0	0/0	0	18.1	12	11	9	19	14	2	0	1	60	.200	2	6	0	3	0
2020*	4.76	0-0	4	0	0	0/0	0	5.2	5	4	3	2	5	0	0	0	20	.250	3	2	0	0	0
2021	18.00	0-0	2	0	0	0/0	0	1.0	2	2	2	4	1	0	0	0	10	.500	2	1	0	1	0
2022	0.00	0-0	4	0	0	0/0	0	1.1	2	1	0	3	1	0	0	1	9	.400	0	1	0	0	0
2023	18.00	0-0	1	0	0	0/0	0	1.0	0	2	2	2	1	1	0	0	6	.000	0	1	0	0	0
TOTAL	5.27	1-0	23	0	0	0/0	0	27.1	21	20	16	30	22	3	0	0	105	.350	7	11	0	4	0
at PSU	10.80	0-0	7	0	0	0/0	0	3.1	4	5	4	9	3	1	0	1	25	.333	2	3	0	1	0
* 1 + 1 / 1	1200 1 0000	11 (2010	201																				

*At UMass Lowell (2019-20)

#41 J(JSH	SPIE	더비		C/	/1 B	}	R/	/R	Ę	l-SR	. 6	;-3/	23	0	JE	41N	171:	TTE,	, P A			
Year	Avg	GP-GS	AB	R	н	2B	3B	HR	RBI	тв	SLG%	BB	НВР	SO	GDP	OB %	SF	SH	SB-ATT	РО	A	Е	FLD%
2019*										Di	d Not P	lay											
2020*	.500	3-0	4	0	2	0	0	0	1	2	.500	0	0	1	0	.500	0	0	0-0	7	0	0	1.000
2021	.261	38-38	134	19	35	10	1	4	22	59	.440	10	2	43	3	.320	1	2	1-1	134	12	4	.973
2022	.300	55-53	207	34	62	17	2	10	43	113	.546	22	4	62	5	.374	2	0	0-0	307	10	8	.975
2023	.270	9-9	37	6	10	1	0	1	3	14	.378	2	0	10	0	.308	0	0	0-0	39	6	1	.978
TOTAL	.285	105-100	382	59	109	28	3	15	69	187	.492	34	6	116	8	.351	3	2	1-1	487	28	13	.975
at PSU	.283	102-100	378	59	107	28	3	15	68	185	.492	34	6	115	8	.349	3	2	1-1	480	28	13	.975
*At Okla	ahoma	State (20)	19-20)																				

PAGE 22 | PENN STATE VS. BROWN CAREER STATS

30 A	NTH	ONY	SILE	S A S	1	B/O	F/]	P		Ι	./L	S	0.	6	-4/	230		SH		JN,	CO	NN	
Year	ERA	W-L	APP	GS	CG	SHO	sv	IP	н	R	ER	BB	SO	2B	3B	HR	BF	BAA	WP	HBP	BK	SFA	SHA
2022	15.19	0-0	7	1	0	0/0	0	5.1	10	11	9	7	9	1	1	0	40	.370	2	6	0	0	0
2023	-	-	-	-	-	-	-	-	-	-	-	-	-	-	-	-	-	-	-	-	-	-	_
TOTAL	15.19	0-0	7	1	0	0/0	0	5.1	10	11	9	7	9	1	1	0	40	.370	2	6	0	0	0
Year	Avg	GP-GS	AB	R	н	2B	3B	HR	RBI	тв	SLG%	BB	HBP	so	GDP	OB%	SF	SH	SB-ATT	PO	A	Е	FLD%
2022	.237	38-28	97	5	23	1	1	1	10	29	.299	12	2	30	1	.333	0	0	1-1	38	0	3	.927
2023	.275	11-11	40	6	11	2	0	0	6	14	.325	6	0	12	1	.370	0	0	1-2	71	3	2	.974
TOTAL	.248	49-39	137	11	34	3	1	1	16	43	.307	18	2	42	2	.344	0	0	2-3	109	3	5	.957

9 co	NNO)	R THR	one	:)=;	RY	1 B	/ P				R/R	I	R.	6	6-6/	235		51	. LO	IJIS	, N	10	
Year	ERA	W-L	APP	GS	CG	SHO	sv	IP	н	R	ER	BB	SO	2B	3B	HR	BF	BAA	WP	HBP	BK	SFA	SHA
2022	-	-	-	-	-	-	-	-	-	-	-	-	-	-	-	-	-	-	-	-	-	-	-
2023	3.86	0-0	3	0	0	0/0	0	4.2	4	2	2	4	6	1	0	0	22	.222	0	0	0	0	0
TOTAL	3.86	0-0	3	0	0	0/0	0	4.2	4	2	2	4	6	1	0	0	22	.222	2 0	0	0	0	0
Year	Avg	GP-GS	AB	R	н	2B	3B	HR	RBI	ТВ	SLG%	BB	HBP	SO	GDP	OB %	SF	SH	SB-ATT	PO	A	Е	FLD%
2022	.333	3-0	3	1	1	0	0	0	0	1	.333	0	0	2	0	.333	0	0	0-0	3	0	0	1.000
2023	-	-	-	-	-	-	-	-	-	-	-	-	-	-	-	-	-	-	-	-	-	-	-
TOTAL	.333	3-0	3	1	1	0	0	0	0	1	.333	0	0	2	0	.333	0	0	0-0	3	0	0	1.000

#32 7	гч т	ORTI			I					9	5/R	F	R.	5	-11	/192		R/	LEI (GH,	N.	C.	
Year	Avg	GP-GS	AB	R	н	2B	3B	HR	RBI	ΤВ	SLG%	BB	HBP	SO	GDP	OB %	SF	SH	SB-ATT	PO	Α	Е	FLD%
2023	.000	2-0	0	1	0	0	0	0	0	0	.000	2	1	0	0	1.000	0	0	0-0	1	2	1	.750
ΤΟΤΑ	L .000	2-0	0	1	0	0	0	0	0	0	.000	2	1	0	0	1.000	0	0	0-0	1	2	1	.750

‡12 K	12 KELLAN TULI					ΗP		L/]	i.	J	R.	6	-2/	22	5	EN	ЛM	AU	5, P	A.			
Year	ERA	W-L	APP	GS	CG	SHO	sv	IP	н	R	ER	BB	SO	2B	3B	HR	BF	BAA	WP	HBP	BK	SFA	SHA
2020*	6.75	0-0	4	0	0	0/0	0	2.2	4	2	2	2	2	0	0	0	13	.364	0	0	1	0	0
2021*	15.43	0-0	4	0	0	0/0	0	2.1	3	4	4	3	1	0	0	0	14	.300	1	1	0	0	0
2022	6.15	2-3	14	9	0	0/0	1	33.2	32	29	23	25	41	7	1	3	164	.248	4	7	0	1	2
2023	9.00	0-0	1	0	0	0/0	0	2.0	3	2	2	1	3	1	0	0	10	.333	0	0	0	0	0
TOTAL	6.86	2-3	23	9	0	0/0	1	40.2	42	37	31	31	47	8	1	3	201	.264	5	8	0	1	2
at PSU	6.31	2-3	15	9	0	0/0	1	35.2	35	31	25	26	44	8	1	3	174	.254	4	7	0	1	2
*1+100	icvilla (2	020 21																					

*At Louisville (2020-21)

#42 B	RANI	JON W	IN(C)	INRO)TH	IF		R	/R		R.	5	-11	/17	0	MA	٩N		IM, I	PA.			
Year	Avg	GP-GS	AB	R	Η	2B	3B	HR	RBI	ТВ	SLG%	BB	HBP	SO	GDP	OB %	SF	SH	SB-ATT	РО	A	Е	FLD%
2023	-	-	-	-	-	-	-	-	-	-	-	-	-	-	-	-	-	-	-	-	-	-	-
TOTAL	-	-	-	-	-	-	-	-	-	-	-	-	-	-	-	-	-	-	-	-	-	-	-

<u>PENN STATE VS. BROWN | PAGE 23</u>

HEAD COACH ROB COOPER



16

ROB COOPER MIAMI (FLA.), 1994 OVERALL: 466-479 (18TH YR) PSU: 180-249 (10TH YR)

Head Coach

The 2023 baseball season is Rob Cooper's 10th as head coach of the Nittany Lion baseball program. Cooper was selected as the 14th head baseball coach in Penn State history on August 9, 2013. Not shy about stating his ultimate goal of returning Penn State to Omaha in June, the Lions have made significant strides under his leadership.

Under his tutelage, 12 players have been drafted and 13 total have signed with MLB teams in the last five seasons with a full draft. However, his strong belief in the first part of the term "student-athlete" is perhaps the top reason he has proven to be an excellent fit at Penn State. Even with state-of-the-art facilities, the chance to take on elite competition and a program history that includes five trips to the College World Series, Cooper cites the value of a Penn State degree as one of the top reasons to play baseball at Penn State.

In 2022, Cooper led the Nittany Lions to their first Big Ten Tournament appearance since 2012. Penn State finished the season with a 26-29 record, including an 11-13 mark in the Big Ten. The Nittany Lions earned the No. 6 seed in the Big Ten Tournament, picking up a 5-2 win over No. 3 seed lowa to open the tournament.

The Nittany Lions won Big Ten series against Purdue, Minnesota and Michigan State, sweeping the Spartans. Penn State also earned a win in each series against Rutgers, No. 23 Maryland, Northwestern and Ohio State.

In non-conference action, the Nittany Lions' wins included an 8-4 win at West Virginia and a 19-6 win over Pitt in PNC Park, highlighted by a 14-run top of the ninth.

Penn State had two All-Big Ten selections, led by first team selection Matt Wood. The junior catcher won the Big Ten batting average title in the regular season (.395) and led the Nittany Lions in average (.379), hits (75), runs (55), homers (12), RBI (53), total bases (132), slugging percentage (.667), on-base percentage (.480) and walks (36). Wood's incredible season included a 26-game hit streak and a 36-game reached-base streak. Wood was PSU's first All-Big Ten first-team selection since Jordan Steranka in 2012) and Penn State's 16th first team selection in program history and the third catcher to earn first team honors.

Wood finished the season ranking fourth at PSU in runs (55), sixth in total bases (132), tied seventh in walks (36), tied eighth in hits (75) and RBI (53) and ninth in homers (12) and slugging percentage (.667).

Wood was selected in the fourth round (132nd overall) by the Milwaukee Brewers in the 2022 MLB Draft. Wood is the highest-selected position player in program history. The previous highest was catcher Ben Heath (fifth round, 153rd overall) by the Houston Astros.

In 24 Big Ten regular season games, Penn State collected 83 extra-base hits, including 43 doubles, 11 triples and 29 homers. Penn State set a program record with 19 triples in 2022, bettering the previous record of 18 in 1986, 2007 and 2010.

On the mound, the Nittany Lions' pitching staff set a program record with 503 strikeouts. Penn State tallied 21 games with 10+ strikeouts and 16 games allowing three or less earned runs. Six pitchers recorded at least 40 strikeouts. In 49 of 55 games, Penn State's starting pitcher was a Pennsylvania native.

In the classroom, Wood was a third-team CoSIDA Academic All-American.

The Nittany Lions finished the 2021 season with an 18-24 record, playing against exclusively Big Ten opponents. The wins included a 3-2 victory over No. 18 Michigan on March 26 and a series sweep over Michigan State in which Penn State out-scored the Spartans, 39-13. The Nittany Lions also won two series against Rutgers. Penn State scored 10 or more runs in six games, Penn State's most against Big Ten opponents since 2008 (8) and the most in a

season since 2016.

Penn State had four players drafted from the 2021 squad. Conor Larkin was selected in the ninth round (272nd overall) by the Toronto Blue Jays. Justin Williams was a 17th round selection (508th overall) by the Houston Astros and Kyle Virbitsky followed, being selected 518th overall by the Oakland A's. Bailey Dees was drafted in the 18th round (543rd overall) by the New York Yankees. All three members of the starting rotation were drafted, making Penn State one of only four schools to accomplish that in 2021.

Penn State baseball's trip to Cuba prior to the 2016 season is perhaps the best example of Cooper's commitment to the first part of the "studentathlete" term. The Nittany Lions attended academic lectures and toured Havana, becoming the first NCAA Division I team to compete against a Cuban National Series team, the first U.S. team at any level to defeat a Cuban National Series team, the first U.S. baseball team to play in Cuba since restoration of diplomatic ties with Cuba, the second NCAA team to play in Cuba since restoration of diplomatic ties (Coastal Carolina men's basketball, August 2015) and the fifth NCAA Division I baseball team to compete in post-revolutionary Cuba. The harmony between academics and athletics was on full display, as multiple Penn State professors and a group of journalism students also joined the travel party.

The rare, once-in-a-lifetime experience helped bring a young Penn State team together, and the Lions went on to earn their first winning record (overall and in conference) since 2012. The starting lineup included at least three freshmen in all but six games and five to six freshmen in 19 games, and took on nine eventual NCAA tournament teams, including a three-game series at home against College World Series participant TCU. The Lions' 28 wins were a 10-win improvement over the previous season, and its 12 Big Ten wins doubled the 2015 total. Haley and Anderson were the first drafted out of Penn State since 2012, and Anderson and senior outfielder Greg Guers became the program's first All-Big Ten picks also since 2012. Pitcher Justin Hagenman became Penn State's first Louisville Slugger Freshman All-American since 1997.

Shortly after Cooper accepted the PSU head coaching position in 2014, the California native traveled to Taichung, Taiwan to serve as the head coach of USA Baseball's 18U National Team at the IBAF U18 World Cup. Cooper steered Team USA to an 8-1 record in World Cup play, including seven consecutive victories to win the gold medal.

Not long after the triumph in Taiwan, Cooper received one of the highest honors bestowed in the profession, as he was announced as the Rod Dedeaux USA Baseball Coach of the Year. With the honor, Cooper became just the 16th individual in the award's history to receive the accolade, joining the likes of Scott Brosius, Davey Johnson and Tommy Lasorda.

Cooper was also a member of the coaching staff for the 2007 and 2009 USA College National teams. The 2007 team earned a silver medal at the Pan Am Games in Rio de Janeiro, Brazil. Fourteen of the 20 players on the 2007 team reached the Major Leagues, including 2013 All-Star Pedro Alvarez. Fourteen of the 22 members of the 2009 team also reached the Major Leagues, including three-time All-Star Gerrit Cole.

Cooper brought an accomplished resume to Penn State that included three NCAA Tournament appearances as a head coach at Wright State and five more at various stops as an assistant coach, including two trips to the College World Series with Miami (Florida). Cooper was twice named the Horizon League Coach of the Year and guided Wright State to three league tournament championships and two regular-season championships after the team suffered six losing seasons in the seven years before his arrival.

Cooper began his coaching career at national power Miami, spending two seasons (1994-95) as a student/graduate assistant on the Hurricanes' staff. While at Miami, Cooper helped the Hurricanes to College World Series berths in 1994 and 1995. Cooper spent the 1996 season as an assistant and team academic coordinator at Wake Forest, then moved on to Tulane for the next two seasons, serving as the Green Wave's hitting coach. In 1997, the Green Wave won the Conference USA regular-season crown, and in 1998, they advanced to the NCAA Tournament. Cooper left Tulane following the 1998 season and returned to Sacramento City College, where he starred in the early 1990's before lettering at Miami in 1993.

Along with his college coaching experience, Cooper also was an associate scout for the Los Angeles Dodgers from 1990-92 and has been selected to four coaching stints with USA Baseball in 2000, 2007, 2009 and 2013.

Cooper earned his bachelor's degree in psychology from Miami in 1994 and a master's in sports sciences/administration from Miami in 1996. He is married to his wife, Maureen, and has two sons, Jake and Tyson, who are both current members of the Penn State baseball team.

PAGE 24 | PENN STATE VS. BROWN OVERALL STATS

The Automated ScoreBook Overall Statistics for Penn State (as of Mar 08, 2023) (All games Sorted by Batting avg)

Record: 7-4 Home: 0-0 Away: 1-3 Neutral: 6-1 Conference: 0-0

Player	avg	gp-gs	ab	r	h	2b	3b	hr	rbi	tb	slg%	bb	hp	so (gdp	ob%	sf	sh	sb-att	ро	а	e	fld%
13 Kelley, Tayven	.364	11-11	44	11	16	6	0	2	9	28	.636	4	0	13	0	.417	0	0	2-3	24	1	0	1.000
35 Gerlott, Billy	.353	9-9	34	5	12	2	0	1	7	17	.500	4	1	9	0	.436	0	0	0-0	14	1	0	1.000
1 Harry, Jay	.341	11-11	44	9	15	4	1	1	9	24	.545	7	2	4	0	.444	1	0	0-1	24	26	4	.926
3 Bramley, Thomas	.325	11-11	40	9	13	3	0	1	6	19	.475	10	1	7	1	.471	0	0	1-2	61	5	0	1.000
22 Piacentino, Johnny	.310	11-11	42	10	13	2	0	0	4	15	.357	7	1	8	1	.420	0	0	4-4	26	1	0	1.000
0 Norris, Grant	.300	9-9	30	7	9	1	0	2	10	16	.533	4	0	12	1	.371	1	0	0-1	3	7	1	.909
2 Hannon, Kyle	.286	11-11	42	14	12	3	0	2	7	21	.500	8	1	6	0	.412	0	0	9-9	20	29	1	.980
30 Steele, Anthony	.275	11-11	40	6	11	2	0	0	6	13	.325	6	0	12	1	.370	0	0	1-2	71	3	2	.974
41 Spiegel, Josh	.270	9-9	37	6	10	1	0	1	3	14	.378	2	0	10	0	.308	0	0	0-0	39	6	1	.978
15 Franks, Brenden	1.000	1-0	1	0	1	0	0	0	0	1	1.000	0	0	0	0	1.000	0	0	0-0	2	0	0	1.000
7 Pittaro, CJ	.333	3-0	3	0	1	0	0	0	1	1	.333	0	0	2	0	.333	0	0	0-0	0	0	0	.000
28 Marsh, Bobby	.267	7-3	15	3	4	2	0	1	3	9	.600	1	0	5	0	.294	1	0	0-0	0	0	0	.000
4 Cooper, Tyson	.250	7-0	8	2	2	1	0	0	1	3	.375	1	0	2	0	.333	0	0	1-1	2	1	1	.750
23 Cooper, Jake	.250	4-1	4	2	1	0	0	0	2	1	.250	1	0	2	0	.333	1	0	0-0	0	0	0	.000
40 Kailher, Ben	.143	3-2	7	1	1	0	0	1	5	4	.571	2	0	2	0	.333	0	0	0-0	0	3	0	1.000
19 Cease, Derek	.000	4-0	2	0	0	0	0	0	0	0	.000	0	0	1	0	.000	0	0	0-0	1	0	0	1.000
32 Torti, Ty	.000	2-0	0	1	0	0	0	0	0	0	.000	2	1	0	0	1.000	0	0	0-0	1	2	1	.750
Totals	.308	11	393	86	121	27	1	12	73	186	.473	59	7	95	4	.404	4	0	18-23	290	97	12	.970
Opponents	.240	11	362	61	87	16	2	13	53	146	.403	58	18	102	11	.370	2	2	7-11	279	86	13	.966

LOB - Team (98), Opp (91). DPs turned - Team (12), Opp (4). IBB - Team (1), Piacentino 1. Picked off - Kelley, T. 1.

(All games Sorted by Earned run avg)

Player	era	w-l	app g	s	cg	sho	sv	ip	h	r	er	bb	so	2b	3b	hr	b/avg	wp	hp	bk s	sfa s	sha
33 Luensmann, Travis	2.40	3-0	3	3	0	0/0	0	15.0	8	4	4	9	12	0	1	1	.167	2	5	0	1	0
44 Ouderkirk, Daniel	2.87	1-1	3	3	0	0/0	0	15.2	9	7	5	7	25	1	1	1	.161	3	4	0	0	1
37 Morales, Jordan	4.63	1-0	4	1	0	0/0	1	11.2	12	6	6	2	13	4	0	2	.255	1	1	0	0	1
21 Miller, Steven	7.11	1-2	5	1	0	0/0	1	12.2	17	11	10	5	14	4	0	2	.327	1	1	0	0	0
43 Coffin, Jacob	0.00	0-0	2	0	0	0/0	0	5.1	2	0	0	2	5	0	0	0	.125	1	1	0	0	0
11 Rogers, Chad	0.00	0-0	1	0	0	0/0	0	2.0	0	0	0	1	1	0	0	0	.000	0	1	0	0	0
9 Throneberry, Connor	3.86	0-0	3	0	0	0/0	0	4.2	4	2	2	4	6	1	0	0	.222	0	0	0	0	0
31 Partridge, Ryan	4.50	0-0	3	0	0	0/0	0	2.0	2	1	1	2	1	1	0	0	.333	1	0	0	0	0
27 Molsky, Tommy	6.00	0-1	3	3	0	0/0	0	9.0	8	8	6	13	8	2	0	1	.229	2	2	0	0	0
24 Henline, Jaden	6.48	1-0	4	0	0	0/0	0	8.1	11	6	6	4	4	0	0	2	.314	2	1	1	1	0
12 Tulio, Kellan	9.00	0-0	1	0	0	0/0	0	2.0	3	2	2	1	3	1	0	0	.333	0	0	0	0	0
25 Renner, Chase	10.12	0-0	1	0	0	0/0	0	2.2	4	3	3	3	2	0	0	2	.364	0	0	0	0	0
10 DeMell, Ben	11.25	0-0	2	0	0	0/0	1	4.0	6	7	5	2	6	2	0	1	.333	0	1	0	0	0
20 Sclafani, Blaise	18.00	0-0	1	0	0	0/0	0	1.0	0	2	2	2	1	0	0	0	.000	0	1	0	0	0
29 Kohls, Carson	27.00	0-0	1	0	0	0/0	0	0.2	1	2	2	1	1	0	0	1	.333	0	0	0	0	0
Totals	5.03	7-4	11 1	1	0	0/0	3	96.2	87	61	54	58	102	16	2	13	.240	13	18	1	2	2
Opponents	7.35	4-7	11 1	1	0	0/0	1	93.0	121	86	76	59	95	27	1	12	.308	18	7	0	4	0

PB - Team (1), Bramley, T. 1, Opp (4). Pickoffs - Team (0), Opp (1). SBA/ATT - Bramley, T. (4-6), Spiegel, J. (3-5), Miller, S. (1-3), Ouderkirk, D (1-2), Throneberry (2-2), Luensmann, T (1-2), Molsky, T. (1-1), Henline, J. (1-1).

CONFERENCE STATS (2022)

The Automated ScoreBook Conference statistics for Penn State (as of May 21, 2022) (Conference games only Sorted by Batting avg)

Record: 11-13 Home: 6-6 Away: 5-7 Conference: 11-13

Player	avg	gp-gs	ab	r	h	2b	Зb	hr	rbi	tb	slg%	bb	hp	so	gdp	ob%	sf	sh	sb-att	ро	а	е	fld%
14 Wood, Matt	.413	24-24	92	21	38	7	2	7	29	70	.761	12	2	10	0	.468	5	2	2-4	196	14	3	.986
1 Harry, Jay	.347	24-24	98	21	34	6	2	4	9	56	.571	8	3	12	0	.409	1	0	0-2	36	73	5	.956
7 Pittaro, C.J.	.293	15-11	41	8	12	2	0	0	4	14	.341	6	0	10	1	.383	0	0	0-0	7	16	3	.885
41 Spiegel, Josh	.278	24-23	97	16	27	7	1	6	22	54	.557	6	2	29	1	.330	1	0	0-0	83	1	0	1.000
3 Bartels, Cole	.274	24-24	95	18	26	5	0	1	9	34	.358	12	6	7	2	.386	1	0	2-2	152	7	3	.981
22 Piacentino, Johnny	.258	24-24	93	11	24	3	3	2	17	39	.419	10	3	25	3	.343	2	0	0-0	50	0	1	.980
30 Steele, Anthony	.237	16-10	38	1	9	0	0	0	3	9	.237	7	0	13	1	.356	0	0	0-0	1	0	0	1.000
35 Gerlott, Billy	.235	24-22	85	15	20	6	1	6	20	46	.541	10	1	17	5	.320	1	0	2-2	34	1	1	.972
13 Kelley, Tayven	.234	19-16	64	11	15	4	2	0	7	23	.359	3	0	30	0	.269	0	1	2-2	31	1	1	.970
40 Kailher, Ben	.222	14-9	36	4	8	0	0	0	2	8	.222	5	0	10	1	.317	0	0	1-2	13	25	3	.927
2 Hannon, Kyle	.179	10-9	39	7	7	2	0	3	6	18	.462	3	0	12	0	.238	0	0	2-2	7	16	5	.821
19 Cease, Derek	.157	21-16	51	8	8	1	0	0	3	9	.176	10	0	14	1	.295	0	0	1-1	20	51	6	.922
4 Cooper, Tyson	.125	10-4	16	1	2	0	0	0	0	2	.125	2	0	4	0	.222	0	0	0-0	7	7	2	.875
15 Franks, Brendan	.000	5-0	2	1	0	0	0	0	0	0	.000	0	0	1	1	.000	0	0	0-0	0	0	0	.000
23 Cooper, Jake	.000	1-0	1	0	0	0	0	0	0	0	.000	0	0	0	0	.000	0	0	0-0	0	0	0	.000
46 Burke, Noah	.000	2-0	1	0	0	0	0	0	0	0	.000	1	0	0	0	.500	0	0	0-0	0	0	0	.000
Totals	.271	24	849	143	230	43	11	29	131	382	.450	95	17	194	16	.352	11	3	12-17	645	249	37	.960
Opponents	.299	24	871	176	260	50	9	22	149	394	.452	107	32	204	14	.391	10	15	33-41	646	234	24	.973

LOB - Team (186), Opp (214). DPs turned - Team (17), Opp (17). IBB - Team (5), Wood, M. 4, Gerlott, B. 1, Opp (6).

(Conference games only Sorted by Earned run avg)

Player	era	w-l	app gs	cg	sho	sv	ip	h	r	er	bb	so	2b	3b	hr l	b/avg	wp	hp	bk s	sfa s	sha
33 Luensmann, Travis	3.25	2-1	86	0	0/0	1	36.0	32	17	13	14	33	4	0	0	.235	5	4	0	2	3
36 Shingledecker, Tyler	3.33	3-2	91	0	0/0	1	27.0	24	11	10	13	33	4	2	2	.229	6	3	0	0	0
24 Henline, Jaden	6.75	1-2	87	1	0/0	0	36.0	52	30	27	11	30	15	3	5	.347	3	2	0	1	2
20 Sclafani, Blaise	0.00	0-0	1 0	0	0/0	0	0.1	0	0	0	0	1	0	0	0	.000	0	0	0	0	0
5 Ertter, Carson	0.00	0-0	1 0	0	0/0	0	0.1	0	0	0	1	1	0	0	0	.000	1	1	0	0	0
31 Partridge, Ryan	3.38	0-0	60	0	0/0	0	8.0	6	3	3	5	4	2	0	0	.222	0	2	0	0	0
37 Morales, Jordan	4.32	0-0	11 1	0	0/0	0	16.2	22	10	8	5	21	4	0	3	.314	5	0	3	0	2
18 Mellott, Mason	6.56	1-2	11 0	0	0/0	1	23.1	24	18	17	7	20	4	2	3	.250	6	2	0	0	3
12 Tulio, Kellan	6.75	1-2	74	0	0/0	1	17.1	19	19	13	14	25	3	1	3	.275	3	5	0	1	1
25 Renner, Chase	7.20	0-1	4 1	0	0/0	0	5.0	11	7	4	2	3	2	0	0	.478	1	1	0	1	1
21 Miller, Steven	7.66	3-2	11 2	0	0/0	0	22.1	31	19	19	16	15	5	0	3	.337	3	1	0	2	1
29 Kohls, Carson	9.00	0-0	4 0	0	0/0	0	6.0	4	6	6	6	3	0	0	1	.200	2	1	0	0	1
27 Molsky, Tommy	11.70	0-1	42	0	0/0	0	10.0	15	14	13	7	9	2	0	2	.349	5	5	0	1	1
30 Steele, Anthony	16.20	0-0	2 0	0	0/0	0	1.2	3	4	3	2	2	1	0	0	.375	0	4	0	0	0
11 Rogers, Chad	31.50	0-0	3 0	0	0/0	0	4.0	12	14	14	3	3	4	1	0	.522	3	1	0	2	0
17 Gregory, Seneca	36.00	0-0	1 0	0	0/0	0	1.0	5	4	4	1	1	0	0	0	.714	1	0	0	0	0
Totals	6.45	11-13	24 24	1	0/0	4	215.0	260	176	154	107	204	50	9	22	.299	44	32	3	10	15
Opponents	5.22	13-11	24 24	0	1/1	3	215.1	230	143	125	95	194	43	11	29	.271	19	17	7	11	3

PB - Team (3), Wood, M. 3, Opp (6). Pickoffs - Team (1), Luensmann, T 1. SBA/ATT - Wood, M. (32-39), Luensmann, T (7-9), Tulio, K. (6-6), Miller, S. (6-6), Henline, J. (3-5), Mellott, M. (5-5), Shingledeck (3-3), Rogers, C. (2-2), Morales, J. (0-2), Gregory, S. (0-1), Spiegel, J. (1-1), Renner, C. (0-1), Molsky, T. (1-1).

PAGE 26 | PENN STATE VS. MIAMI RADIO/TV ROSTER



0 Grant Norris IF, Gr.



8 Jimmy Nugent C, Fr.



17 Seneca Gregory RHP, R-Fr.



25 Chase Renner RHP, So.



33 Travis Luensmann RHP, Jr.



Harry IF, Jr.



V

9 Connor Throneberry 1B/P, R-Fr.

19 Derek

Cease

IF/P, So.



10 Ben

DeMell

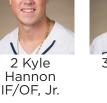
RHP, R-Fr.

20 Blaise Sclafani RHP, Sr.+

1

28 Bobby

Marsh







11 Chad Rogers RHP, Jr.



21 Steven Miller RHP, Sr.+

29 Carson

Kohls

RHP, Jr.

36 Aiden

Coleman

RHP, Fr.


1



4 Tyson Cooper C/IF, R-Jr.



12 Kellan Tulio LHP, Sr.



22 Johnny Piacentino OF, Sr.

1

Steele

1B/OF/P, Fr.



Ertter LHP, Sr.

Kelley

OF, Sr.

23 Jake

Cooper




15 Brenden Franks 1B, Sr.

7 C.J.

Pittaro







Partridge



Torti IF, Fr.





-

27 Tommy

Molsky

34 CJ Carmichael IF, Fr.



35 Billy Gerlott OF/1B, R-So.



Wingenroth ⊘IF/P, Fr.



43 Jacob Coffin LHP, Fr.



44 Daniel Ouderkirk RHP, Gr.



Morales LHP, Sr.



49 James Lordi LHP, Fr.





Spiegel C/IB, R-Sr.

