2015-16 PENN STATE BASKETBALL

#PSUMBB GAME 8

PENN STATE (5-2) at GEORGE WASHINGTON (7-1)

TUESDAY, DEC. 8 » SMITH CENTER » WASHINGTON, D.C. » 7 P.M. » CSN



PENN STATE NITTANY LIONS

GopSUsports.com

Last Game Head Coach Career Record	
Rebounds Leader Assists Leader	Brandon Taylor (16.0 ppg) Brandon Taylor (6.4 rpg) Shep Garner (3.3 apg) Jordan Dickerson/Josh Reaves (1.3)
Away	



	Last Game Head Coach Career Record	Mike Lonergan
	Record @ EMU	
SI	Points Leader Rebounds Leader Assists Leader Blocks Leader ERIES	Tyler Cavenaugh (7.8 rpg) Kevin Larsen (3.0 apg)
	Neutral Site Last Meeting PSU, 64-51 Chambers vs. GW	(12/14/2014; University Park)

STORYLINES

• Penn State (5-2) has won its last three games, most recently defeating Eastern Michigan 81-70 Saturday afternoon. George Washington (7-1) is coming off a 72-64 win over Seton Hall last Wednesday, its first game since taking its first loss to then-No. 24 Cincinnati.

• The Nittany Lions began a stretch of four games in seven days when it hosted EMU Saturday. Following the GW games, they #Returnto-

- Rec for two games 7 p.m. Thursday vs. Canisius and 2 p.m. Saturday against Louisiana-Monroe.
- Three Nittany Lions are averaging in double-figures in scoring: Brandon Taylor (16.0 ppg), Shep Garner (15.6) and Payton Banks (11.3) with Garner also leading in assists (3.3) and steals (2.2), and Taylor controlling the boards (6.4).
- Brandon Taylor has produced a double-double in two of the last three games, including Saturday with a career highs in both points (27) and rebounds (12).
- The Nittany Lions defeated Boston College, 67-58, in the Big Ten/ACC Challenge Dec. 2 in Chestnut Hill, Mass., off the strength of Shep Garner's first career 30-point performance. His eight 3-pointers were one off the PSU record (9) set by Pete Lisicky in 1996. Garner is averaging 23.3 points over the last two games.

LAST GAME STARTERS

#33 SHEP GARNER So. G 6-1 185 GP/GS: 7-7 15.6 ppg 3.3 rpg 2.1 spg 36.1 mpg	 Averaged 23.0 ppg, 5.0 rpg and 4.5 apg in two games last week Leads squad in assists (3.3) and the team/Big Ten in steals (2.1) Hit eight 3-pointers against BC (12/2), the second-most in a #PSUMBB game in program history, and ended night with career-high 30 points
#23 JOSH REAVES <i>Fr.</i> <i>G</i> 6-4 190 GP/GS: 7-7 6.0 ppg 3.0 rpg 1.3 bpg 24.7 mpg	 Has done a little bit of everything in first seven career games Opened scoring in first two home games with steal and slam dunk Leads team in blocks with 9 (tie); had 3 in season opener vs. VMI; Has had at least one block in six of seven games
#0 PAYTON BANKS So. F 6-6 220 GP/GS: 7-7 11.3 ppg 4.7 rpg 1.0 apg 29.1 mpg	 Ended first career start vs. VMI (11/14/15), with career-high 12 points and 6 rebounds; Third on team in scoring with 11.3 ppg Knocked down a 3-pointer w/:23 to play to break 58-58 tie vs. Bucknell Had 13 second-half points vs. E. Michigan (12/5), ending game with 17
#10 BRANDON TAYLOR Sr. F 6-6 225 GP/GS: 7-7 16.0 ppg 6.4 rpg 45 FG% 28.4 mpg	 Leads team in scoring (16.0 ppg) and rebounds (6.4 rpg) Has tallied double-doubles in two of last three games w/ career-high 27 pts and 12 rbds vs. E. Michigan (12/5) and 19 pts, 11 rbds vs. Bucknell Scored 19 of 22 points in the second half vs. DePaul (11/17)
#44 JULIAN MOORE <i>So.</i> <i>F</i> <i>6-10</i> <i>235</i> GP/GS: 7-4 <i>5.4</i> ppg <i>5.6</i> rpg <i>44</i> FG% <i>16.1</i> mpg	 Has started each of the last four games; team has gone 3-1 Scored career-high and team-leading 16 points vs. Radford (11/20) Second on team in rebounds with 5.6 rpg after career-high tying 8 boards vs. Eastern Michigan (12/5)

2015-16 » SCHEDULE & RESULTS

>>	OVERALL RECORD	5-2
RECORDS	BIG TEN	
ö	NON-CONFERENCE	
	HOME	
æ	AWAY	
	NEUTRAL	0-0

DAT	E	OPPONENT	TV	TIME
N14	Sat.	VMI	BTN Plus	W, 62-50
N17	Tue.	DePAUL ¹	ESPNU	W, 68-62
N20	Fri.	at Duquesne		L, 78-52
N24	Tue.	RADFORD	BTN	L, 86-74
N28	Sat.	BUCKNELL	BTN Plus	W, 62-58
D2	Wed.	at Boston College ²	ESPNU	W, 67-58
D5	Sat.	EASTERN MICHIGAN	BTN	W, 81-70
D8	Tue.	at George Washington	CSN	7 p.m.
D10	Thu.	CANISIUS ²	BTN Plus	7 p.m.
D12	Sat.	LOUISIANA - MONROE ³	BTN	2 p.m.
D19	Sat.	at Drexel ⁴		7 p.m.
D22	Tue.	vs. Colorado 5		10:30 p.m.
D23	Wed.	vs. SMU / Kent State 5	FoxSports1	8 / 10:30 p.m.
D30	Wed.	at Maryland	ESPN2	5 p.m.
J2	Sat.	at Michigan	BTN	Noon
J5	Tue.	MINNESOTA	BTN	7 p.m.
J10	Sun.	MICHIGAN STATE	BTN	Noon
J13	Wed.	at Purdue	BTN	8:30 p.m.
J16	Sat.	at Northwestern	ESPNU	8:30 p.m.
J21	Thu.	WISCONSIN	BTN	8 p.m.
J25	Mon.	at Ohio State	BTN	7 p.m.
J30	Sat.	vs. MICHIGAN 6	BTN	Noon
F3	Wed.	at lowa	ESPNU	7 p.m.
F6	Sat.	INDIANA	BTN	8 p.m.
F13	Sat.	at Nebraska	ESPNU	6 p.m.
F17	Wed.	IOWA	BTN	6:30 p.m.
F20	Sat.	at Rutgers	ESPNU	1 p.m.
F25	Thu.	NEBRASKA	ESPNU	7 p.m.
F28	Sun.	at Michigan State	BTN	Noon
M3	Thu.	NORTHWESTERN	ESPNU	9 p.m.
M6	Sun.	ILLINOIS	BTN	Noon
M9-1	3	Indianapolis, Ind. (Bank	ers Life Fieldhous	se)
3 - Ret	vitt Tipoff G/ACC Cha curn to Re Palestra	Games 5 - Li Illenge 6 - H c /Las Vegas Classic <i>N</i> (Philadelphia)	as Vegas Classic (Orl oops & Hockey Dou ladison Square Garc	eans Arena) bleheader len; New York

HOW TO FOLLOW ONLINE/MOBILE PENN STATE SPORTS NETWORK Byron Kerr (pxp) GoPSUsports.com Steve Jones (pxp) John Feinstein (analyst) (Free audio stream) Dick Jerardi (analyst) Hayley Milon (sideline) 7 ((SiriusXM)) 132/-@PennStateMBB **CONTACT:** Alissa Clendenen | AlissaC@psu.edu | 814-777-5126

ROSTER & INFO

PRONUNCIATION GUIDE

Davis ZEMGULIS zim-gool-iss

PLAYERS BY STATE CALIFORNIA (1) NE

0 Payton Banks

PENNSYLVANIA (5)

21 Isaiah Washington24 Mike Watkins

5 Donovon Jack

33 Shep Garner

44 Julian Moore

NEW JERSEY (1)

10 Brandon Taylor

Sam HALLE

NUMERICAL ROSTER							
No.	Name	Pos.	Elg.	Ht.	Wt.	Hometown	High School (Last School)
0	Payton Banks	F	So.	6-6	220	Orange, Calif.	Lutheran
1	Deividas "Davis" Zemgulis	F	Fr.	6-6	220	Kaunas, Lithuania	St. Mary Ryken (Md.)
3	Devin Foster	G	Sr.	6-2	205	Dayton, Ohio	Jefferson Township (Vincennes JC)
5	Donovon Jack	F	Sr.	6-9	210	Reading, Pa.	Berks Catholic
10	Brandon Taylor	F	Sr.	6-6	225	Tabernacle, N.J.	Trenton Catholic
11	Sam Halle	G	Jr.	6-0	185	Springfield, Va.	West Springfield
13	Terrence Samuel#	G	Jr.	6-4	205	Brooklyn, N.Y.	Victory Collegiate (UConn)
21	Isaiah Washington	G	R-Fr.	6-3	160	Williamsport, Pa.	Williamsport
23	Josh Reaves	G	Fr.	6-4	190	Fairfax, Va.	Oak Hill Academy (Va.)
24	Mike Watkins	F	Fr.	6-8	225	Philadelphia, Pa.	Phelps School
32	Jordan Dickerson	C	Sr.	7-1	245	Brooklyn, N.Y.	IMG Academy/Abraham Lincoln (SMU)
33	Shep Garner	G	So.	6-1	185	Chester, Pa.	Roman Catholic
44	Julian Moore	F	So.	6-10	235	Philadelphia, Pa.	Germantown Academy

will sit out the 2015-16 season to satisfy NCAA transfer rules and have two years of eligibility remaining

COACHING STAFF

CUACHING STAFF	
Head Coach	Patrick Chambers (Philadelphia '94)
Associate Head Coach	Keith Urgo (Fairfield '02)
Assistant Coach	Dwayne Anderson (Villanova '09)
Assistant Coach	Ross Condon (Villanova '07)
Director of Basketball Ops	David Caporaletti (Philadelphia '9)
Director of Player Development	Ryan Devlin (Pittsburgh '05)
Athletic Trainer	Jon Salazer (Penn State '93)
Strength & Conditioning Coach	Brandon Spayd (Juniata '10)

PLAYERS BY MAJOR

0	Payton BanksIntegrative Arts
32	Jordan DickersonCommunications
3	Devin Foster Health Policy & Admin.
33	Shep Garner Undecided
11	Sam Halle Kinesiology
5	Donovon JackKinesiology - Fitness Studies
44	Julian MooreInformation Systems & Tech.
23	Josh Reaves Criminology
13	Terrence Samuel Sociology
10	Brandon TaylorBroadcast Journalism
21	Isaiah Washington Health Policy & Admin.
24	Mike Watkins Undecided
1	Deividas Zemgulis . Hospitality Management

PL	AYERS BY HEIGHT	
32	Jordan Dickerson	7-1
44	Julian Moore	6-10
5	Donovon Jack	6-9
24	Mike Watkins	6-8
0	Payton Banks	6-6
1	Deividas Zemgulis	6-6
10	Brandon Taylor	6-6
23	Josh Reaves	6-4
13	Terrence Samuel	6-4
21	Isaiah Washington	6-3
3	Devin Foster	6-2
33	Shep Garner	6-1
11	Sam Halle	6-0

MEDIA INFORMATION

CHAMBERS AVAILABILITY

All interview requests for head coach Patrick Chambers should be directed to Alissa Clendenen in the Strategic Communications office. Coach Chambers will hold weekly press conferences and teleconferences during the season. A schedule will be emailed out every Monday. Coach Chambers will not be available on game day prior to tip-off. Post game press conferences will be held after each game, home and away.

PLAYER INTERVIEWS

All player interviews must be arranged through Alissa Clendenen in the Strategic Communications office at least two days in advance. Players will generally be available on a weekly basis throughout the season, in conjunction with head coach Patrick Chambers' weekly press conference. Interviews will not be granted on game day prior to tip-off. Player phone numbers will not be released. Following games, requested Penn State players will be brought to the postgame media interview room. The Penn State locker room is closed.

CREDENTIALS

Single game and season press credentials are issued to accredited members of the working media only. Requests for credentials should be directed to Alissa Clendenen. Please submit requests for game credentials at least one week in advance of each game. Press credentials can be picked up at Media Will Call, which is located at the Media/Team entrance, on the south side of the Bryce Jordan Center, near Parking Lot 8. Penn State is a member of the Big Ten Conference and all press box and game day policies will conform to Big Ten Guidelines.

PHOTOGRAPHERS

A photo pass must be issued to gain access courtside in the Bryce Jordan Center. Please contact Alissa Clendenen one week in advance for photo passes. Courtside photographers must follow NCAA guidelines, which prohibit entry to the bench areas and the stands. Photographers must remain seated at all times.

RADIO NETWORKS

The Penn State Sports Network originates from the first row of Booth C23 in the press area. Visiting radio stations are located on the first row of Booth C22 in the press area. Visiting radio is provided one phone line and one ISDN line.

PRESS ROW SEATING

To access the press seating area, turn left out of the media room, walk down the hallway and take the elevator to the Concourse level. Please allow several minutes when taking the elevator to the press room or the media room. When leaving the elevator, turn right. The press area is at Portal 23.

WEEKLY RADIO SHOW

"The Penn State Coaches Show — Featuring Pat Chambers and Presented by Pepsi" with Steve Jones and Roger Corey, airs live from Lettermans Sports Grill in State College Thursday nights from 6:05-7:00 pm beginning Dec. 3, 2015 and ending in early March. The live show features head coach Patrick Chambers and Nittany Lion players answering questions from the audience at LettermanS or via GoPSUsports.com. "The Penn State Coaches Show" and game broadcasts can also be heard viaGoPSUsports.com/allaccess.

QUICK FACTS

THE UNIVERSITY	
Name	The Pennsylvania State University
Location	University Park, Pa. 16802
Founded	
Enrollment	46,068 (40,541 undergrad)
Nickname	Nittany Lions
Colors	Blue & White
Conference	Big Ten Conference
Division	NCAA Division I
Home Court (capacity):	Bryce Jordan Center (15,261)
President	Dr. Eric Barron
Athletic Director	Sandy Barbour
Deputy Athletic Director/CO0	Phil Esten
Ticket Office Phone	1-800-NITTANY

BASKETBALL HISTORY

First Year of Basketball:	
No. of Seasons	120th
All-Time Record	1,410 - 1,123
Big Ten Record	129-290 (24th Season)
Record In BJC	197-124 (20th Season)
NCAA Tourney Years (Record)	9 (9-11); Last: 2011
NIT Years (Record)	10 (22-9); Last: 2009 Champs
CBI Years (Record)	1 (1-1); Last: 2014

COACHING STAFF

Hallie

NEW YORK (2)

3 Devin Foster

VIRGINIA (2)

11 Sam Halle

23 Josh Reaves

LITHUANIA (1)

1 Deividas Zemgulis

OHIO (1)

Terrence Samuel
 Jordan Dickerson

Head Coach	Patrick Chambers
Alma Mater	Philadelphia Univ. '94
Overall Record (yrs)	103-105 (7th year)
Record at Penn State	61-77 (5th year)
Basketball Office	
Associate Head Coach	Keith Urgo (Fairfield '02)
Assistant Coach	Dwayne Anderson (Villanova '09)
Assistant Coach	Ross Condon (Villanova '07)
Director of Operations	David Caporaletti (Philadelphia '93)
Director of Player Development	Ryan Devlin
Director of On-Campus Recruiting	Nicholas Colella
Athletic Trainer	Jon Salazer
Strength & Conditioning Coach	Brandon Spayd

2015-16 TEAM

Letterwinners Returning/	Lost7 / 6
Starters Returning/Lost	
2014-15	18-16 (H: 10-6; A: 3-8; N: 5-2)
2015 Big Ten Finish	
2015 Big Ten Tournament	Quarterfinals, 2-1, L 64-54 vs Purdue

STRATEGIC COMMUNICATIONS

Assoc. Dir. Strategic Comm./MBB Contact:	Alissa Clendenen
E-Mail	AlissaC@psu.edu
Office / Cell 814-863	-3163 / 814-777-5126
Twitter:@PennStatel	MBB & @GoPSUAlissaC
MBB Secondary Contact	Arielle Sargent
E-Mail	ans26@psu.edu
Cell	814-321-8286
Athletic Strategic Communications Office	814-865-1757
Bryce Jordan Center Press Row	814-863-3294
Website	GoPSUsports.com
Address 101 D Bryce Jordan Center, Universit	y Park, PA 16802-7101

WEEKLY MEDIA SCHEDULE

Tuesday, Dec. 8	Nittany Lions at George Washington - 7 p.m./CSN
Wednesday, Dec. 9	Media Availability - Time/Location TBD
Thursday, Dec. 10	Nittany Lions vs. Canisius (Rec Hall)
Saturday, Dec. 12	Nittany Lions vs. Louisiana-Monroe (Rec Hall)
Thursday, Dec. 17	Penn State Radio Show (Lettermans) - 6:05 p.m.
Friday, Dec. 18	Media Availability (BJC) - 2:30 p.m.

GAMEDAY INFO

GAMEDAY NOTES

TALE OF THE TAPE

PSU	STAT	GW
66.6	Points Per Game	77.2
66.0	Opponent Points Per Game	69.0
39.5	Field-Goal Percentage	45.8
41.7	Opponent Field-Goal Percentage	39.8
7.1	3-pointers Per Game	5.6
34.7	3-point Field Goal Percentage	32.1
37.5	Opponent 3-point Field Goal %	28.9

SCOUTING GEORGE WASHINGTON

The Colonials, who were receiving vote in both the Associated Press and USA Today polls last week, enter the matchup Tuesday with a 7-1 record after defeating Seton Hall 72-64 last Wednesday. The lone loss of the year game against Cincinnati (61-56) Nov. 28 in the Barclays Center Classic, ending a six-game win streak to start the year that was highlighted by a victory over No. 6 Virginia (73-68, Nov. 16).

Three players are averaging in double-figures for GW, led by Patricio Garino's 15.3 ppg. Tyler Cavenaugh is narrowly in second with 15.1 ppg and a team-leading 7.8 rpg.

SERIES HISTORY

- Tuesday marks the 32nd meeting all-time between the programs, dating back to the 1908 season and a 47-4 win for the Nittany Lions in The Armory.
- Penn State has captured eight of the last 10 meetings, after renewing the old A10 rivalry last season with the first of a set of home-and-home games. The Lions won the Dec. 14 matchup, 64-51, for their eighth-consecutive victory.
- In the Nittany Lions' final season in the Atlantic 10 in 1990-91, they went 2-1 with the Colonials, including a 81-75 win in the A10 Championship game at Rec Hall, the first conference championship for Penn State basketball.
- Head coaches Patrick Chambers and Mike Lonergan squared off five times in the America East Conference from 2009-11. Lonergan took the first three meetings during the 2009-10 season, before Chambers and Boston University grabbed two wins in 2010-11.
- Penn State is 115-78 all-time against teams in the current Atlantic 10 Conference after playing Duquesne earlier this year.

PSU	STAT	GW
65.8	Free-Throw Percentage	76.4
37.3	Rebounds Per Game	39.6
35.1	Opponent Rebounds Per Game	35.0
9.9	Assists Per Game	13.4
10.4	Turnovers Per Game	11.9
5.4	Steals Per Game	5.8
3.9	Blocks Per Game	3.5

Previous 10 Meetings

Record: 20-11	; H: 14-1	; A: 4-9;	N: 2-1		
1/12/1989	Н	79	53	W	
2/4/1989	Α	89	73	W	
1/27/1990	Н	77	69	W	
2/17/1990	Α	72	64	W	
3/4/1990	Ν	83	72	W-A10	
2/3/1991	Α	70	83	L	
2/18/1991	Н	69	65	W	
3/7/1991	Ν	81	75	W-A10	
12/27/1991	Ν	57	71	L	
12/14/2014	Н	64	51	W	

LAST TIME VS. GW

UNIVERSITY PARK, Pa. (Dec. 14, 2014) - DJ. Newbill scored 20 points, Brandon Taylor added 17, and Penn State defeated GW 64-51 for its eighth straight win. The Nittany Lions (10-1), who also got 10 points from Shep Garner, shot 38.7 percent (18 of 53) from the field and were 9 of 9 from the free throw line. But six blocks from Jordan Dickerson - out of 11 total blocks - and 10 rebounds from Ross Travis helped shut down a Colonials team that averaged nearly 74 points per game. George Washington (6-3), which was led by 15 points each from Kevin Larsen and Patricio Garino, consistently shot from under the basket but made good on only 18 of 53 shots for 34 percent. The Colonials failed to score on eight 3-point shots and were just 15 of 23 from the free throw line.

UP NEXT

Penn State will #ReturntoRec on Dec. 10 (Canisius, 7 p.m.) and Dec. 12 (Louisiana-Monroe, 2 p.m.) with both games standing as the on-campus contests of the Las Vegas Classic. Penn State last played in Rec Hall during the 2013-14 season in a Return to Rec event that marked the first men's basketball game played there since the Nittany Lions defeated Wisconsin, 79-50, in the building on Jan. 7, 1996. From 1926-96, the Lions compiled a stellar 514-183 (73.7%) record in Rec Hall, including a 45-game win streak from 1951-55.

VS. 2015-16 OPPONENTS SERIES LA

TEAM	SERIES	LAST
VMI	4-1	PSU, 62-50 (11/14/2015)
DePaul	1-6	PSU, 68-62 (11/17/2015)
Duquesne	27-20	DUQ, 78-52 (11/20/2015)
Radford	1-1	RU, 86-74 (11/24/15)
Bucknell	78-25	PSU, 62-58 (11/28/2015)
Boston College	7-7	PSU, 67-58 (12/2/2015)
Eastern Michigan	1-1	PSU, 81-70 (12/5/2015)
George Washington	20-11	PSU, 64-51 (12/14/2014)
Canisius	2-0	PSU, 93-40 (11/26/1918)
Louisiana-Monroe	First Meet	ing
Drexel	5-0	PSU, 73-68 (12/20/2014)
Colorado	0-1	CU, 29-26 (1/2/1939)
SMU	2-1	SMU, 75-68 (12/18/1982)
51110		
Kent State	12-3	PSU, 81-74 (3/22/2000)

BIG TEN TEAMS

Illinois	13-28	ILL, 60-58 (1/31/15)
Indiana	10-35	IU, 76-73 (1/13/2015)
lowa	14-27	PSU, 67-58 (3/12/2015)
Maryland	8-11	MD, 76-73 (2/14/2015)
Michigan	12-31	MICH, 73-64 (1/6/2015)
Michigan State	7-34	MSU, 66-60 (1/21/15)
Minnesota	12-32	PSU, 79-76 (3/8/2015)
Nebraska	6-5	PSU, 68-65 (3/11/2015)
Northwestern	28-16	NU, 60-39 (2/21/15)
Ohio State	15-34	OSU, 77-67 (3/4/2015)
Purdue	12-32	PUR, 64-59 (3/13/2015)
Rutgers	38-30	PSU, 79-51 (1/24/2015)
Wisconsin	10-33	WIS, 55-47 (2/18/2015)

AT A GLANCE

#	PLAYER G	iP-GS	PPG	RPG	MISC	SEASON NOTES	
0	Payton Banks (6-6, 220, F, R-Fr.)	7-7	11.3	4.7	42 FG%	Third on team in scoring and rebounds; Career-high 17 pts vs. EMU (12/5)	BRANDON
1	Deividas Zemgulis (6-6, 220, F, Fr.)	4-0	1.0	1.5	7.0 mpg	Missed 2 games w/ knee injury; first career FG vs. EMU (12/5)	spotlight
3	Devin Foster (6-2, 205, G, Sr.)	7-0	2.9	2.7	2-3 3FGs	Career-high 10 pts vs Radford (11/24)	
5	Donovon Jack (6-9, 210, F, Sr.)	7-0	4.3	3.3	15.3 mpg	Averaging 8.5 ppg, 5.5 rpg last two games; No. 8 PSU career blocks (85)	
10	Brandon Taylor (6-6, 225, F, Jr.)	7-7	16.0	6.4	45 FG%	Double-Doubles in two of last 3 gms; Career high 27 pts, 12 rbds vs EMU (12/5)	
11	Sam Halle (6-0, 185, G, Jr.)					Added to PSU roster as walk-on	
13	Terrence Samuel (6-4, 205, G, Jr.)					UConn transfer; Will sit out 2015-16 and have two years of eligibility remaining	
21	Isaiah Washington (6-3, 160, G, R-Fr.)	7-0	1.6	1.0	1 blck	First PSU FG vs. VMI; Knocked down 3-pointer vs. Bucknell	 Has produced a double-double in two of the last three games, most recently
23	Josh Reaves (6-4, 190, G, Fr.)	7-7	6.0	3.0	1.3 bpg	Tied for team lead in blocks (9); Scored 10 for first time vs DePaul (11/17)	with career highs in both points (27) and
24	Mike Watkins (6-8, 245, F, Fr.)					Was not cleared by the NCAA to compete this season	rebounds (12) in the win over Eastern Michigan Saturday.
32	Jordan Dickerson (7-1, 245, C, Sr.)	7-3	3.0	3.9	1.3 bpg	No. 6 PSU career blocks (91); Career-high 9 pts vs. Boston College (12/2)	Against Bucknell 11/28, had 19 points and 11 rebounds
33	Shep Garner (6-1, 185, G, So.)	7-7	15.6	3.3	3.3 apg	23.0 ppg last 2 gms; 30-pt game vs. BC (12/2); Leads B1G in steals (2.2 spg)	 Leads team in scoring (16.0 ppg) and is
44	Julian Moore (6-10, 235, C, So.)	7-4	5.4	5.6	44 FG%	Made 1st start vs Radford (11/24): Career/team-high 16 vs. Highlanders	11th in the Big Ten

THIS & THAT

UNDER 40 » Four of Penn State's five wins this season have come when holding opponents below 40 percent shooting. Foes are shooting at at a 36.9 percent clip in the five PSU victories with the Nittany Lions hitting over 40 percent of shots in the same games. Penn State holds a 40-15 record under head coach Patrick Chambers when limiting opponents to a sub-40 percent field-goal percentage.

BOSTON THREE PARTY » Shep Garner's performance at Boston College Dec. 2 produced eight 3-pointers, the second-most in a single game for a Nittany Lion in program history, trailing just Pete Lisicky's nine tallied vs. Penn in 1996. The effort tied the Conte Forum record, set previously by two players.

BLUE STEAL » Shep Garner leads the Blue and White, as well as all players in the Big Ten, with 2.2 steals per game through eight games. The average also ranks No. 51 in Division I.

CENTURY MARK » Brandon Taylor played in his 100th career game against Bucknell Nov. 28 and has now seen action in 104. He has started 80 games, the most of any current Nittany Lion, and is averaging 8.5 points per game over his four-year career. [Taylor Career Stats: Page 25]

DOUBLE-DOUBLES » Brandon Taylor tallied his second double-double in the last three games against Eastern Michigan Dec. 5 with career highs in points (27) and rebounds (12). He previously hit double-figures in both categories with 19 points and 11 rebounds in the win over Bucknell Nov. 28. His previous double-double was vs. Drexel last season (12/20/14) with 14 points and 11 rebounds. Taylor has led the team in scoring in four games this season with the Lions holding a 3-1 record in those contests.

BC REBOUNDS » The Nittany Lions out-rebounded Boston College 40-27 in the B1G/ACC Challenge Dec. 2, their largest rebound margin (+13) since Feb. 7, 2015, vs. Nebraska (+13) and the first time hitting 40 boards on the season. Penn State is 3-0 this season when outrebounding its opponent.

27	25 12	15-16 7	TOT 80	Strk 7	Gms 104
27	12	7		7	104
27	12		20		
			57		92
	33	7	40	10	41
7	19	3	29		89 (63 PSU)
0	1	4	5	4	47
		7	7	7	36
		7	7	7	7
	0 	0 1	0 1 4	0 1 4 5	0 1 4 5 4 7 7 7 7 7 7

TURNOVERS » Penn State is ranked No. 10 in Division I in turnovers per game, averaging 10.4 in each outing, and producing fewer turnovers than its opponents in five of seven games this season. PSU foes are turning the ball over an average of 12.7 times per game, leading to an average of 10.6 points for the Nittany Lion offense.

LINEUPS » Penn State has used two different starting lineup combinations this season and nearly 60 different in-game combinations. The lineup of Shep Garner, Josh Reaves, Payton Banks, Brandon Taylor and Julian Moore has started each of the last four games, going 3-1. [Game-by-Game starters: Page 9]

CLOSE CALLS » Penn State's four-point win over Bucknell Nov. 28 was the seventh-game consecutive win in non-conference games decided by five points or fewer, dating back to last season. The Nittany Lions had six non-conference games separated by 1-5 points in 2014-15, winning each of them,

IN THE CHALLENGE » With the win over Boston College Dec. 2, Penn State moves to 6-3 in its last nine Big Ten/ACC Challenge games and has won four of its last five Big Ten/ACC Challenge road games. The Lions hold a 7-8 record in 15 Challenge appearances. The Big Ten has retained the Challenge cup for each of the last seven seasons after winning eight of 14 games this year. Penn State's last two Big Ten/ACC Challenge outings have both been decided by fewer than 10 points, with PSU edging VT 61-58 at home last year.

	DCKS	ER BLO	CARE				
	BLK BPG						
Calvin Booth, 1995-99	3.8	428	1.				
John Amaechi, 1993-95	2.3	191	2.				
Jan Jagla, 2002-04	1.4	110	3.				
G. Cline-Heard, 1998-2001	0.8	107	4.				
Carvin Jefferson, 1976-79	0.9	99	5.				
Jordan Dickerson, 2014-	1.5	91	6.				
Ed Fogell, 1986-90	0.7	90	7.				
Donovon Jack, 2013-	0.9	85	8.				
Jeff Brooks, 2008-11	0.6	80	9.				
Brandon Taylor, 2013-	0.8	76	10.				



Has blocked multiple shots in two games this season, against DePaul (11/17) and Bucknell (11/28). He has 9 this season and 91 in 2.5 seasons

BIG TEN STANDINGS (THRU 12/2 GAMES)

STANDINGS	CONF.	PCT.	PF	PA	OVERALL	PCT.	PF	PA	HOME	AWAY	NEUTRAL	LAST 10	STREAM
Michigan State	0-0	.000	0.0	0.0	9-0	1.000	82.4	59.8	5-0	0-0	4-0	9-0	W9
Purdue	0-0	.000	0.0	0.0	8-0	1.000	81.1	57.6	5-0	1-0	2-0	8-0	W8
Maryland	0-0	.000	0.0	0.0	7-1	.875	80.0	65.1	5-0	0-1	2-0	7-1	W1
Northwestern	0-0	.000	0.0	0.0	7-1	.875	78.6	68.6	5-0	1-0	1-1	7-1	W4
lowa	0-0	.000	0.0	0.0	6-2	.750	83.0	68.6	4-0	1-0	1-2	6-2	W3
Michigan	0-0	.000	0.0	0.0	6-2	.750	77.0	63.4	3-1	1-0	2-1	6-2	W4
PENN STATE	0-0	.000	0.0	0.0	5-2	.714	66.6	66.0	4-1	1-1	0-0	5-2	W3
Indiana	0-0	.000	0.0	0.0	6-3	.667	87.1	71.1	5-0	0-1	1-2	6-3	W1
Nebraska	0-0	.000	0.0	0.0	6-3	.667	75.8	64.8	5-1	0-1	1-1	6-3	W1
Wisconsin	0-0	.000	0.0	0.0	6-3	.667	71.9	65.8	4-1	1-1	1-1	6-3	W2
Minnesota	0-0	.000	0.0	0.0	5-3	.625	77.3	74.6	4-1	0-0	1-2	5-3	L1
Illinois	0-0	.000	0.0	0.0	4-5	.444	75.9	75.7	1-1	0-1	3-3	4-5	W1
Ohio State	0-0	.000	0.0	0.0	3-4	.429	74.7	67.3	3-3	0-0	0-1	3-4	W1
Rutgers	0-0	.000	0.0	0.0	3-5	.375	69.5	73.5	3-2	0-1	0-2	3-5	L

CHAMBERS TAKES ON YEAR FIVE

The 2015-16 season marks the fifth year at the helm of the Nittany Lions for head coach Patrick Chambers. The Philly native is coming off his best season in University Park after posting a win total (18) that had been topped just twice in the last decade and four times since 2000. Chambers has seen his overall win total climb each of the last three years and has continued to make waves in Big Ten play.

SUITS AND SNEAKERS

Head coach Patrick Chambers will don suits and sneakers for every game during the 2015-16, in honor of the 20th season of Coaches vs. Cancer - Penn State. The school's chapter of CVC is consistently ranks among the Top 10 CVC organizations in the nation. It was started in 1995 under then head coach Bruce Parkhill and raises funds to support the American Cancer Society as well as the Bob Perks Fund (BPF), a local initiative that provides direct support for community members and families fighting cancer. Coaches vs. Cancer - Penn State has raised nearly \$2.5 million to date through a series of year-round events. To get involved please visit CVCPENNSTATE.ORG or call 814-234-1023.

FACILITY UPGRADES

The Penn State basketball program recently moved into new training table and video room facilities in the Bryce Jordan Center. The \$1.2 million project was propelled by a generous gift from Peter and Ann Tombros and allows the Nittany Lions to utilize state of the art technologies. The concourse of the BJC also got a makeover in the offseason, and features Nittany and Lady Lion basketball graphics surrounding the circumference, as well at the main entrances.

SENIOR LEADERSHIP

A pair of four-year players – Brandon Taylor and Donovon Jack were selected team captains for the season by a player vote. Combined with Jordan Dickerson, who has played a year and a half in Happy Valley, and Devin Foster, who joined the Lions last year, the group makes up the 2015-16 senior class. Taylor and Jack have been a part of 44 wins in their first three years, the most since the 2011-12 class entered its final year with 57 victories.

ROOKIE RECOGNITION

The freshman class of Josh Reaves, Mike Watkins and Deividas Zemgulis make up the most heralded group to sign at Penn State to date. The trio was rated as the No. 28 class in the nation by 247 Sports, marking the first Top 30 group to join the Nittany Lions. Both four-star players, Reaves and Watkins were each ranked among the Top 100 players in the country by ESPN with Reaves holding the No. 81 spot and Watkins coming in at No. 89 at the time of their signing. Zemgulis was a three-star recruit and a Top 12 prospect from Maryland.

LIONS GAIN UCONN TRANSFER

Terrence Samuel joined the Nittany Lions in July after playing two years at the University of Connecticut. He will have two seasons of eligibility remaining after sitting out the 2015-16 campaign to satisfy NCAA transfer rules. A member of the Huskies' 2014 NCAA Championship team, Samuel saw action in 65 career games with eight starts as a sophomore. He averaged 3.6 points and 2.5 rebounds per game in his second season in Storrs with career averages of 3.0 ppg and 1.7 rpg.

SEASON NOTES

BLOCK PARTY

The Nittany Lions have a total of three players in the Penn State Top 10 in the blocks category. Donovon Jack and Jordan Dickerson entered the season tied at No. 8 with 82 career blocks, while Brandon Taylor was 10th with 74. Jack and Dickerson also share the No. 8 position in single-season blocks with 53 after putting up the total in 2013-14 and 2014-15, respectively. It was the first time Penn State had a player produce more than 50 blocks in backto-back seasons since 1998 and 1999 when Calvin Booth did so.

RETURN TO REC ... TIMES TWO

Penn State's non-conference schedule is highlighted by two games to be played in historic Rec Hall. The Nittany Lions will take on Canisius and Louisiana-Monroe Dec. 10 and 12, respectively, as part of the second Return to Rec. Penn State last played in Rec Hall during the 2013-14 season in a Return to Rec event that marked the first men's basketball game played there since the Nittany Lions defeated Wisconsin, 79-50, in the building on Jan. 7, 1996. From 1926-96, the Lions compiled a stellar 514-183 (73.7%) record in Rec Hall, including a 45-game win streak from 1951-55.

PSU TAKES NYC

The Nittany Lion basketball and men's hockey programs will take over Madison Square Garden Jan. 30 in the first Big Ten Super Saturday - Hoops and Hockey doubleheader. The teams will both take on Michigan with tip slated for noon and puck drop scheduled for 7 p.m., both on Big Ten Network. in the first of four annual events at "The World's Most Famous Arena," which also will host the 2018 Big Ten Men's Basketball Tournament Feb. 28-March 4 of that year. Big Ten men's basketball and hockey programs will play regular-season games at Madison Square Garden in late January or early February in 2016 through 2019.

LAS VEGAS CLASSIC

Penn State will take part in the Continental Tire Las Vegas Classic Dec. 22-23 at the Orleans Arena in Las Vegas. THe Nittany Lions will open action by taking on Colorado at 10:30 p.m. ET Tuesday, Dec. 22. The winner of the Penn State-Colorado game will play the winner of the SMU vs. Kent State matchup at 10:30 p.m. ET Dec. 23 on FoxSports1. The losers in each game will play each other at 8 p.m. ET, also on FoxSports1. Each team will play four games in the Classic – the first two at on-campus sites and the final two rounds at the Orleans Arena. Penn State's two games are vs. Canisus and Louisiana-Monroe in the Return to Rec series.

STAFF CHANGES

Head coach Patrick Chambers announced a series of staff changes in the offseason, beginning with the move by Ross Condon from director of operations to assistant coach in wake of the departure of Brian Daly. David Caporaletti, who previously spent four seasons as the director of on-campus recruiting, filled Condon's former post. Nicholas Colella then moved into the recruiting role and graduate managers Evann Baker and Kevin Hacke were added to the mix.

NCAA ANNIVERSARIES

The 2015-16 marks significant anniversaries for each of the last four NCAA tournament appearances by the Nittany Lions.

2011	NCAA First Round	5 Years
2001	Sweet Sixteen	15 Years
1996	NCAA First Round	20 Years
1991	NCAA Second Round	25 Years

TWENTY SEASONS IN THE BJC

The 2015-16 campaign will be the 20th season in the Bryce Jordan Center. Since opening its doors to basketball Jan. 7, 1996, with a 79-50 win over Wisconsin, the BJC has hosted 316 Nittany Lion games with the team holding a winning percentage of 61.1 in those contests. Penn State has won at least 10 home games in four of the last five seasons.

120TH SEASON PENN STATE BASKETBALL

The Nittany Lions embark on the 120th season of basketball at Penn State and their 25th as a member of the Big Ten in 2015-16. The Lions began play in 1897 with a pair of contests vs. Bucknell, who they will face for the fourth-consecutive season and the 102nd time overall. Penn State has made 13 postseason appearances in the last 27 years (4 NCAA, 8 NIT, 1 CBI) and a total of 20 (9 NCAA, 10 NIT, 1 CBI) overall.

SEASON OPENERS

Penn State has won its last 11 season openers dating to 2005, including all five under Patrick Chambers. The Lions are 89-30 overall in season openers and 79-10 in home season openers.



CLASS OF 2015 UPDATE

KEVIN MONTMINY Graduate student in Penn State's Smeal College of Business finishing master's in accounting as part of joint program with bachelor's in finance.

D.J. NEWBILL Playing professionally with ASVEL Basket located outside Lyon, France. The team competes in the French Pro A league. Tallied 33 points in first-round win of FIBA



ROSS TRAVIS Member of the Kansas City Chiefs (yes, NFL) practice squad.




ALAN WISNIEWSKI

Manufacturing engineer for Ford Motor Company as a part of the Ford College Graduate program. Currently working as a Virtual Assembly Engineer.

World Cup Dec. 1.

SIGNING DAY



Penn State men's basketball coach Patrick Chambers inked the highest-rated recruiting class in program history, signing four standout players to NCAA Letters of Intent to play for the Nittany Lions on Nov. 11.

Nazeer Bostick, Tony Carr and Lamar Stevens, all products of Philadelphia's Roman Catholic and AAU Team Final, along with Oak Hill/ DC Premier export Joe Hampton will join the Penn State squad for the 2016-17 season. The group is touted as the sixth-ranked class in the country according to ESPN at the start of the day, which also ranked three of the individuals among their Top 100 players.

"Today marks the culmination of three years of hard work and dedication by this coaching staff to building relationships with these players and their families," Chambers said. "We are excited to watch these four guys come together and are impressed with their dedication to directing the course of Penn State basketball.

"All four believe in the vision we have for this program – in building it piece by piece and achieving success while earning degrees, developing men and serving our community. I want to welcome Nazeer, Tony, Joe and Lamar to the Penn State family."

The signing of the class was celebrated with an event the night of Nov. 11 with season ticket holders and invited guests. All four members of the 2016-17 class participated via Skype.

WATCH VIDEO OF EVENT:

https://youtu.be/YTV2WczWmPs



Nazeer BOSTICK | 6-4 | 170 | F | Philadelphia, Pa. (Roman Catholic)

- ESPN three-star recruit
- ESPN No. 7-rated player from Pennsylvania
- Led Roman Catholic to a PIAA AAAA State Championship with a 31-2 record his junior season
- Third team selection to 2015 PIAA Class AAAA all-state team
- One of three 2016 recruits from Roman Catholic (Lamar Stevens, Tony Carr)
- Played with AAU team "Team Final"

Chambers on Bostick: "Nazeer's nickname is "Horse" for a reason – he takes pride in doing the heavy lifting and the dirty work. He is the heart and soul of this Roman Catholic team, driven by being a fierce competitor with a tremendous amount of passion for the game."

Tony CARR | 6-3 | 170 | G | Philadelphia, Pa. (Roman Catholic)

- Ranked No. 50 in 2016 ESPN Top 100 recruits
- ESPN four-star recruit
- ESPN top-rated player from Pennsylvania
- Led Roman Catholic to a PIAA AAAA State Championship with a 31-2 record his junior season
- First-team selection to the 2015 PIAA Class AAAA all-state team
- Named 2015 PIAA Class AAAA player of the year
- One of three 2016 recruits from Roman Catholic (Lamar Stevens, Nazeer Bostick)
- Played with AAU team "Team Final" in which he led in assists and finished second in scoring behind Lamar Stevens

Chambers on Carr: "Tony is the leader of his team – like a quarterback who is steady and poised while working to make everyone around him better. He can undoubtedly score, but his focus is on being a pass-first point guard and to create winning plays."

Joe HAMPTON | 6-7 | 275 | F | Mouth of Wilson, Va. (Oak Hill (Va.))

- Ranked No. 98 in 2016 ESPN Top 100 recruits
- ESPN four-star recruit
- ESPN fourth-rated player from Virginia
- Played two seasons at DeMatha Catholic
- Transferred to Oak Hill Academy (Va.) before junior season
- Led Oak Hill Academy alongside current Penn State freshman Josh Reaves to a record-setting 47-1 mark the 2014-15 season
- Played with AAU team "DC Premier"

Chambers on Hampton: "Joe is a skilled big man, who can shoot 3's and also get inside. With a high basketball IQ, he simply has a knack for scoring and stretching the floor while playing hard at all times."

Lamar STEVENS | 6-6 | 215 | F | Philadelphia, Pa. (Roman Catholic)

- Ranked No. 100 in 2016 ESPN Top 100 recruits
- ESPN four-star recruit
- ESPN No. 3-rated player from Pennsylvania
- Played at Haverford during his sophomore and junior seasons
- Earned third and then second team honors on the 2013 and 2014 PIAA Class AAAA all-state team respectively
- Transferred to Roman Catholic for his senior season
- One of three 2016 recruits from Roman Catholic (Tony Carr, Nazeer Bostick)
- Played with AAU team "Team Final" in which he led in scoring, rebounding, and blocked shots

Chambers on Stevens: "Lamar is going to thrive in the Big Ten with his talent and physical abilities. He creates a mismatch no matter who is guarding him and has the skillset to do a little bit of everything."

2015-16 STATISTICS

RECORD:	OVERALL	HOME	AWAY	NEUTRAL
ALL GAMES	5-2	4-1	1-1	0-0
CONFERENCE	0-0	0-0	0-0	0-0
NON-CONFERENCE	5-2	4-1	1-1	0-0

					Total		3-Poi	nt	F-Thro	w	I	Rebou	inds									
<u>##</u>	Player	gp-gs	min	avg	fg-fga	fg%	3fg-fga	3fg%	ft-fta	ft%	off	def	tot	avg	pf	dq	а	to	blk	stl	pts	avg
10	Taylor, Brandon	7-7	199	28.4	38-84	.452	14-32	.438	22-32	.688	12	33	45	6.4	17	0	13	15	2	4	112	16.0
33	Garner, Shep	7-7	253	36.1	35-84	.417	21-45	.467	18-26	.692	2	21	23	3.3	11	0	23	11	1	15	109	15.6
00	Banks, Payton	7-7	204	29.1	27-65	.415	9-27	.333	16-22	.727	11	22	33	4.7	15	0	7	12	0	4	79	11.3
23	Reaves, Josh	7-7	173	24.7	16-52	.308	1-15	.067	9-11	.818	7	14	21	3.0	17	0	8	5	9	6	42	6.0
44	Moore, Julian	7-4	113	16.1	15-34	.441	0-2	.000	8-13	.615	17	22	39	5.6	13	0	5	4	2	2	38	5.4
05	Jack, Donovon	7-0	107	15.3	9-25	.360	2-6	.333	10-20	.500	4	19	23	3.3	20	0	4	5	3	1	30	4.3
32	Dickerson, Jordan	7-3	128	18.3	6-13	.462	0-0	.000	9-13	.692	11	16	27	3.9	21	1	5	6	9	2	21	3.0
03	Foster, Devin	7-0	132	18.9	7-18	.389	2-3	.667	4-8	.500	5	14	19	2.7	10	0	4	6	0	3	20	2.9
21	Washington, Isaiah	7-0	63	9.0	3-18	.167	1-12	.083	4-7	.571	3	4	7	1.0	11	0	0	5	1	1	11	1.6
01	Zemgulis, Davis	4-0	28	7.0	1-4	.250	0-2	.000	2-3	.667	2	4	6	1.5	4	0	0	2	0	0	4	1.0
	Team										7	11	18					2				
	Total	7	1400		157-397	.395	50-144	.347	102-155	.658	81	180	261	37.3	139	1	69	73	27	38	466	66.6
	Opponents	7	1400		154-369	.417	54-144	.375	100-146	.685	57	189	246	35.1	138	4	79	86	22	32	462	66.0

_

TE	AM 3	ST/	ATS	
TEAM STATISTICS			PSU	OPP
SCORING			466	462
Points per game			66.6	66.0
Scoring margin			+0.6	-
FIELD GOALS-ATT			157-397	154-369
Field goal pct			.395	.417
3 POINT FG-ATT			50-144	54-144
3-point FG pct			.347	.375
3-pt FG made per gam	е		7.1	7.7
FREE THROWS-ATT			102-155	100-146
Free throw pct			.658	.685
F-Throws made per ga	me		14.6	14.3
REBOUNDS			261	246
Rebounds per game			37.3	35.1
Rebounding margin			+2.1	-
ASSISTS			69	79
Assists per game			9.9	11.3
TURNOVERS			73	86
Turnovers per game			10.4	12.3
Turnover margin			+1.9	-
Assist/turnover ratio			0.9	0.9
STEALS			38	32
Steals per game			5.4	4.6
BLOCKS			27	22
Blocks per game			3.9	3.1
ATTENDANCE			31057	5685
Home games-Avg/Gan	ne		5-6211	2-2842
Neutral site-Avg/Game			-	0-0
Score by Periods	1st	2nd		
Penn State	213	253		
Opponents	206	256	462	

15-16 RESULTS

Date	Opponent		Score	Att.
11/14/15	VMI	W	62-50	5959
11/17/15	DEPAUL	W	68-62	5023
11/20/15	at Duquesne	L	52-78	3520
11/20/15	RADFORD	L	74-86	4675
11/28/15	BUCKNELL	W	62-58	5097
12/2/15	at Boston College	W	67-58	2165
12/02/15	EASTERN MICHIGAN	W	81-70	10303

* - Conference game

THE LAST TIME

TEAM WON/LOSS

BEAT TOP 25 TEAM	2/27/14 vs. No. 22 Ohio State (65-63)
BEAT TOP 25 TEAM ROAD	1/29/14 at No. 24 Ohio State (71-70(ot))
BEAT TOP 10 TEAM	2/1/09 at No. 9 Michigan State (72-68)
BEAT TOP 5 TEAM	2/27/13 vs. No. 4 Michigan (84-78)
BEAT A BIG TEN TEAM BY 20+	1/24/15 vs. Rutgers (28, 79-51)
WON IN OVERTIME	1/29/14 at No. 24 Ohio State (71-70(ot))
LOST IN OVERTIME	2/28/15 vs. lowa (81-77 (ot))
PLAYED DOUBLE OVERTIME	11/20/14 vs. Charlotte (L, 106-97 (2ot))
CAME FROM 10+DOWN TO WIN	11/25/14 vs Akron (78-72) (-14)
WON BIG TEN ROAD	3/8/15 at Minnesota (79-76)
WON TOP 25 BIG TEN ROAD	1/29/14 at No. 24 Ohio State (71-70(ot))
WON NON-CONFERENCE ROAD	12/2/2015 at Boston College (67-58)
WON NON-CONFERENCE NEUTRAL	11/23/14 vs. Southern California (63-61), Charleston Classic
	3/12/15 vs. Iowa (67-58), Big Ten Tournament
LOST BIG TEN AT HOME	3/4/15 vs. Ohio State (77-67)
LOST NON-CONFERENCE AT BJC	11/24/15 vs. Radford (86-74)
LOST NON-CONFERENCE AT REC HALL	12/14/13 vs. Princeton (71-69(ot)) - at Rec Hall

TEAM SCORING

12/10/00 vs. Cardner Webb (104	
12/19/09 vs. Gardner-Webb (104	SCORED 100+
11/20/14 vs. Charlotte (106	ALLOWED 100+
11/20/14 vs. Charlotte (97	SCORED 90+
11/20/14 vs. Charlotte (106	ALLOWED 90+
12/5/15 vs. Eastern Michigan (81	SCORED 80+
2/27/13 vs. No. 4 Michigan (84	SCORED 80+ IN BIG TEN
	CONSECUTIVE GAMES SCORING 80+
od (93), 11/26 vs. Monmouth (84), 11/29 vs. St. John's (89	3, 11/24 vs. Longwood
2/18/15 vs. Wisconsin (47	SCORED UNDER 50
2/21/15 at Northwestern (39	SCORED UNDER 40
12/19/09 vs. Gardner-Webb (60 2nd	SCORED 60+ IN A HALF
12/22/13 vs Mount St. Mary's (55, 2nd half	SCORED 50+ IN A HALF
12/7/05 vs. UMKC (50	BENCH SCORED 50+
2/7/15 vs. Nebraska (43	OPP SCORED 45 OR LESS
2009 atTemple (45) & UMBC (42	CONSECUTIVE OPP BELOW 45
3/6/14 at Northwestern (32	OPP SCORED 40 OR LESS
2007 vs. Princeton (38) & Denver (39	CONSECUTIVE OPP BELOW 40
12/15/07 Denver (10	OPP SCORED 10 OR LESS IN HALF
2/7/15 Nebraska (13	OPP SCORED 15 OR LESS IN HALF

TEAM SHOOTING

SHOT 60%+ FG	11/25/09 vs. Sacred Heart (63.8%)
SHOT 60%+ FG IN BIG TEN	1/3/06 vs Northwestern (64.0%)
SHOT 50%+ FG IN BIG TEN	1/24/15 vs. Rutgers (29-57, 50.9%)
SHOT 70% IN HALF	12/30/06 vs. VMI (26-37, 70.3%)
SHOT UNDER 30%	11/20/15 at Duquesne (19-64, 29.7%)
SHOT 70%+ FROM 3PT	12/28/05 vs. St. Francis (9-12, 75.0%)
SHOT 60%+ FROM 3PT	11/28/10 vs. Furman (12-19, 63.2%)
SHOT 50%+ FROM 3PT	11/28/14 at Bucknell (8-15, 53.3%)
SHOT 95%+ FROM FT	3/13/11 vs Ohio State (9-9, 100%)
SHOT 85%+ FROM FT	3/13/14 vs. Minnesota (13-14, 92.9%)
SHOT 50% OR LESS FT	1/3/12 at Wisconsin (0-1, 0.0%)
OPP SHOT 60%+ FG	12/31/14 at Wisconsin (63.8%)
OPP SHOT BELOW 30% FG	11/28/15 vs. Bucknell (17-57; 29.8%)
OPP SHOT 0.0% 3FG	12/14/14 vs. George Washington (0-8)

TEAM REBOUNDING

50+ REBOUNDS	12/29/12 vs. Duquesne (50)
45+ REBOUNDS	12/5/15 vs. Eastern Michigan (49)
20+ OFFENSIVE REBS	12/7/11 vs. Lafayette (20)
20 OR LESS REBOUNDS	2/29/12 at Purdue (17)
OPP LESS THAN 20 REBS	1/19/11 vs. Purdue (19)

TEAM STEALS, ASSISTS, TURNOVERS, BLOCKS

15+ STEALS	11/12/11 vs. Hartford (15)
10+ STEALS	1/28/15 vs. Minnesota (10)
30+ ASSISTS	12/30/06 vs. VMI (36)
20+ ASSISTS	12/7/13, vs. Marshall (20)
5 OR FEWER TURNOVERS	11/24/15 vs. Radford (5)
20 + TURNOVERS	12/10/11 at Duquesne (23)
OPP 25+ TURNOVERS	11/12/11 vs. Hartford (26)
10+ BLOCKS	3/11/15 vs. Nebraska (16)
10 PLAYERS 10+ MINUTES	12/19/09 vs. Gardner-Webb (10)

INDIVIDUAL SCORING

PLAYER 40+ POINTS	Jesse Arnelle (40) vs. Temple, 1/29/1955
PLAYER 35+ POINTS	D.J. Newbill (37) vs. Purdue, 1/17/2015 (BJC Record)
PLAYER 30-34 POINTS	Shep Garner (31) at Boston College, 12/2/2015
3 PLAYERS 20+ POINTS	Claxton, Cornley, Hassell vs. VMI, 12/30/06
2 PLAYERS 20+ POINTS	Tim Frazier (24), D.J. Newbill (24) vs. Princeton (12/14/13)
6+ PLAYERS 10+ POINTS	1/13/15 at Indiana (6)
5+ PLAYERS 10+ POINTS	1/13/15 at Indiana (6); 12/22/13 vs. Mount St. Mary's (5)

MISC. INDIVIDUAL

PLAYER 20+ REBOUNDS	A. Johnson (20) vs. Sacred Heart, 11/27/04
PLAYER 15+ REBOUNDS	Geary Claxton (15) atPurdue, 2/18/06
PLAYER 10+ ASSISTS	Tim Frazier (13) at Duquesne, 12/11/13
PLAYER 5+ STEALS	Jermaine Marshall (5) vs. UNH , 12/23/12
PLAYER 5+ BLOCKS	Brandon Taylor (5) vs. Nebraska (3/11/15)
PLAYER 6+ THREES	Shep Garner (8) at Boston College (12/2/2015)

PSU CHARTS

GAM	E-BY-GAME STAI	RTING LINI	EUPS				
	OPP.	G	G	F	F	C	RECORD
11/11	VMI	Garner	Reaves	Banks	Taylor	Dickerson	1-0
11/17	DePaul	Garner	Reaves	Banks	Taylor	Dickerson	2-0
11/20	@Duquesne	Garner	Reaves	Banks	Taylor	Dickerson	2-1
11/24	Radford	Garner	Reaves	Banks	Taylor	Moore	0-1
11/28	Bucknell	Garner	Reaves	Banks	Taylor	Moore	1-1
12/2	@Boston College	Garner	Reaves	Banks	Taylor	Moore	2-1
12/5	E. Michigan	Garner	Reaves	Banks	Taylor	Moore	3-1
12/8	Geo. Washington						
12/10	Canisius						
12/12	LaMonroe						
12/18	@Drexel						
12/22	vs Colorado						
12/23	SMU/Kent St.						
12/30	@Maryland						
1/2	@Michigan						
1/5	Minnesota						
1/10	Michigan State						
1/13	@Purdue						
1/16	@Northwestern						
1/21	Wisconsin						
1/25	@Ohio State						
1/30	vs Michigan						
2/3	@lowa						
2/6	Indiana						
2/13	@Nebraska						
2/17	lowa						
2/20	@Rutgers						
2/25	Nebraska						
2/28	@Michigan State						
3/3	Northwestern						
3/6	Illinois						

	OPP.	RESULT	POINTS	REBOUNDS	ASSISTS	BLOCKS
1/11	VMI	W, 62-50	Garner: 15	Three w/ 6	Four w/ 1	Reaves: 3
1/17	DePaul	W, 68-60	Taylor: 22	Moore: 8	Garner: 5	Dickerson: 4
1/20	@Duquesne	L, 78-52	Taylor: 14	Banks: 6	Taylor: 2	Reaves: 2
1/24	Radford	L, 86-74	Moore: 16	Banks: 8	Garner: 8	Moore/Reaves:
1/28	Bucknell	W, 62-58	Taylor: 19	Taylor: 11	Four w/ 2	Dickerson: 4
2/2	@Boston College	W, 67-58	Garner: 30	Jack: 8	Garner: 3	Jack: 2
2/5	E. Michigan	W, 81-70	Taylor: 27	Taylor: 12	Garner: 6	
2/8	Geo. Washington					
2/10	Canisius					
2/12	LaMonroe					
2/18	@Drexel					
2/22	vs Colorado					
2/23	SMU/Kent St.					
2/30	@Maryland					
/2	@Michigan					
/5	Minnesota					
/10	Michigan State					
/13	@Purdue					
/16	@Northwestern					
/21	Wisconsin					
/25	@Ohio State					
/30	vs Michigan					
/3	@lowa					
/6	Indiana					
/13	@Nebraska					
/17	lowa					
/20	@Rutgers					
/25	Nebraska					
/28	@Michigan State					
/3	Northwestern					
/6	Illinois					

PENN STATE'S RECORD WHEN

At home	4-1
On road	1-1
Neutral	
vs. Top 25 teams	
Leading at the half	4-0
Trailing at the half	1-2
Tied at halftime	

Leading with 5:00 to play	4
Trailing with 5:00 to play	1
Tied with 5:00 to play	

Leading with 5:00 to play	4-0
Trailing with 5:00 to play	1-2
Tied with 5:00 to play	
Shoot 40% or above from field	3-1
Shoot less than 40% from field	2-1
Opp. shoots 40% or above	1-2
Opp. shoots less than 40%	4-0
PSU outshoots opp.	4-0
Opp. outshoots PSU	1-2
Both teams shoot same from floor	
PSU outrebounds opp.	3-0
Opp. outrebounds PSU	1-2
Rebounds are equal	1-0
PSU has more turnovers	2-0
Opp. has more turnovers	3-2
Turnovers are equal	

IUIIIOVEIS die equal	
Game decided by 1-5 pts	1-0
Game decided by 6-10 pts	2-0
Game decided by 11-15 pts	2-1
Game decided by 16+ pts	0-1
-	
PSU scores fewer than 60 pts	0-1
PSU scores 60-69 pts	4-0
PSU scores 70-79 pts	0-1
PSU scores 80+ pts	1-0
Opponent scores fewer than 60 pts	3-0
Opponent scores fewer than 60 pts Opponent scores 60-69 pts	<u>3-0</u> 1-0
Opponent scores 60-69 pts	1-0
Opponent scores 60-69 pts Opponent scores 70-79 pts	1-0 1-1
Opponent scores 60-69 pts Opponent scores 70-79 pts	1-0 1-1
Opponent scores 60-69 pts Opponent scores 70-79 pts Opponent scores 80+ pts	1-0 1-1 0-1
Opponent scores 60-69 pts Opponent scores 70-79 pts Opponent scores 80+ pts In overtime(s)	1-0 1-1 0-1
Opponent scores 60-69 pts Opponent scores 70-79 pts Opponent scores 80+ pts In overtime(s) In single overtime	1-0 1-1 0-1
Opponent scores 60-69 pts Opponent scores 70-79 pts Opponent scores 80+ pts In overtime(s) In single overtime	1-0 1-1 0-1

Two PSU players score 10+

Five PSU players score 10+

Wears white

Wears gray

Wears blue

In November

In December

In January

In February

In March

Wears pink and black

Three PSU players score 10+ Four PSU players score 10+

2-0	11/17	DePaul	8
3-2	11/20	@Duquesne	8
	11/24	Radford	13
1-0	11/28	Bucknell	15
2-0	12/2	@Boston College	20
2-1	12/5	E. Michigan	12
0-1	12/8	Geo. Washington	
0-1	12/10	Canisius	
4-0	12/12	LaMonroe	
0-1	12/18	@Drexel	
1-0	12/22	vs Colorado	
3-0	12/23	SMU/Kent St.	
1-0	12/30	@Maryland	
1-1	1/2	Michigan	
0-1	1/5	Minnesota	

---2-1

1-0

0-1

4-1

1-1

--

3-2

2-0

--

--

TEAM

11/11 VMI

12/2	@Boston College	20	8
12/5	E. Michigan	12	16
12/8	Geo. Washington		
12/10	Canicius		
12/12	LaMonroe		
12/18	@Drexel		
12/22	vs Colorado		
12/23	SMU/Kent St.		
12/30	Maruland		
1/2	@Michigan		
1/5	Minnocota		
1/10	Michigan State		
1/13	@Purdue		
1/16	@Northwestern		
1/21	Wisconsin		
1/25	@Ohio State		
1/30	vs Michigan		
2/3	@lowa		
2/6	Indiana		
2/13	@Nebraska		
2/17	lowa		
2/20	@Rutgers		
2/25	Nobracka		
2/28	@Michigan State		
3/3	Northwestern		
3/6	Illinois		

Opp. Bench Advantage: 2-2

MARGIN	W	L
4	1	0
6	1	0
9	1	0
11	1	0
12	1	1
26	0	1

BENCH POINTS

PSU

16

OPP

12 22 16

33 13

SEASON HIGHS & LOWS

PENN STATE TOTALS

HIGHS		
POINTS	81	EASTERN MICHIGAN (12/5/15)
FGs MADE	28	RADFORD (11/24/15)
FG ATTEMPTS	64	at Duquesne (11/20/15)
FG%	46.7 (28-60)	RADFORD (11/24/15)
3FG MADE	10	at Boston College (12/2/15)
	10	DEPAUL (11/17/15)
3 PT FG ATTS	22	at Boston College (12/2/15)
	22	RADFORD (11/24/15)
3 PT FG%	47.6 (10-21)	DEPAUL (11/17/15)
PTs in PAINT	47	RADFORD (11/24/15)
FTs MADE	28	EASTERN MICHIGAN (12/5/15)
FT ATTEMPTS	38	EASTERN MICHIGAN (12/5/15)
FT%	73.7 (28-38)	EASTERN MICHIGAN (12/5/15)
REBOUNDS	49	EASTERN MICHIGAN (12/5/15)
ASSISTS	13	EASTERN MICHIGAN (12/5/15)
	13	RADFORD (11/24/15)
STEALS	7	DEPAUL (11/17/15)
BLOCKED SHOTS	9	BUCKNELL (11/28/15)
TURNOVERS	16	EASTERN MICHIGAN (12/5/15)
FOULS	25	EASTERN MICHIGAN (12/5/15)

LOWS		
POINTS	52	at Duquesne (11/20/15)
FGs MADE	19	at Duquesne (11/20/15)
FG ATTEMPTS	51	at Boston College (12/2/15)
FG%	29.7 (19-64)	at Duquesne (11/20/15)
3FG MADE	5	BUCKNELL (11/28/15)
	5	at Duquesne (11/20/15)
	5	VMI (11/14/15)
3 PT FG ATTS	18	BUCKNELL (11/28/15)
3 PT FG %	23.8 (5-21)	at Duquesne (11/20/15)
PTs in PAINT	20	DEPAUL (11/17/15)
FTs MADE	9	at Duquesne (11/20/15)
FT ATTEMPTS	17	at Duquesne (11/20/15)
FT%	52.9	at Duquesne (11/20/15)
REBOUNDS	29	RADFORD (11/24/15)
ASSISTS	4	VMI (11/14/15)
STEALS	4	EASTERN MICHIGAN (12/5/15)
BLOCKED SHOTS	0	EASTERN MICHIGAN (12/5/15)
TURNOVERS	5	RADFORD (11/24/15)
FOULS	16	VMI (11/14/15)

PLAYER HIGHS				
Points	30	Shep Garner at Boston College (12/2/15)		
FGs Made	10	Shep Garner at Boston College (12/2/15)		
Field Goal Att.	16	Shep Garner at Boston College (12/2/15)		
FG Pct (min 5)	70.0 (7-10)	Brandon Taylor vs DePaul (11/17/15)		
3FG Made	8	Shep Garner at Boston College (12/2/15)		
3FG Att.	12	Shep Garner at Boston College (12/2/15)		
3FG % (min 3)	66.7 (8-12)	Shep Garner at Boston College (12/2/15)		
	66.7 (4-6)	Shep Garner vs VMI (11/14/15)		
FTs Made	8	Shep Garner vs. E. Michigan (12/5/15)		
FT Attempts	8	Shep Garner vs. E. Michigan (12/5/15)		
	8	Brandon Taylor vs VMI (11/14/15)		
FT Pct (min 3)	1.00 (8-8)	Shep Garner vs. E. Michigan (12/5/15)		
	1.00 (5-5)	Brandon Taylor vs. E. Michigan (12/5/15)		
Rebounds	12	Brandon Taylor vs. E. Michigan (12/5/15)		
Assists	8	Shep Garner vs Radford (11/24/15)		
Steals	4	Shep Garner at Duquesne (11/20//15)		
Blocked Shots	4	Jordan Dickerson vs DePaul (11/17/15)		
Turnovers	6	Brandon Taylor vs DePaul (11/17/15)		
Fouls	5	Jordan Dickerson vs E. Michigan (12/5/15)		
Minutes	40	Shep Garner at Boston College (12/2/15)		

OPPONENT TOTALS

HIGHS		
POINTS	86	RADFORD (11/24/15)
FGs MADE	31	RADFORD (11/24/15)
FG ATTEMPTS	55	RADFORD (11/24/15)
FG%	56.4	RADFORD (11/24/15)
3FGs MADE	17	at Duquesne (11/20/15)
3 PT FG ATTS	34	at Duquesne (11/20/15)
3 PT FG %	54.5	RADFORD (11/24/15)
FTs MADE	20	EASTERN MICHIGAN (12/5/15)
	20	DEPAUL (11/17/15)
FT ATTEMPTS	31	EASTERN MICHIGAN (12/5/15)
FT%	83.3 (20-24)	DEPAUL (11/17/15)
REBOUNDS	42	at Duquesne (11/20/15)
ASSISTS	20	at Duquesne (11/20/15)
STEALS	11	EASTERN MICHIGAN (12/5/15)
BLOCKED SHOTS	9	at Duquesne (11/20/15)
TURNOVERS	18	at Duquesne (11/20/15)
FOULS	26	EASTERN MICHIGAN (12/5/15)

LOWS		
POINTS	50	VMI (11/14/15)
FGs MADE	17	BUCKNELL (11/28/15)
FG ATTEMPTS	47	at Boston College (12/2/15)
FG%	29.8 (17-57)	BUCKNELL (11/28/15)
3 FGs MADE	2	DEPAUL (11/17/15)
3 PT FG ATTS	11	DEPAUL (11/17/15)
3 PT FG %	.182 (2-11)	DEPAUL (11/17/15)
FTs MADE	7	at Duquesne (11/20/15)
	7	VMI (11/14/15)
FT ATTEMPTS	12	VMI (11/14/15)
FT%	53.8 (7-13)	at Duquesne (11/20/15)
REBOUNDS	27	at Boston College (12/2/15)
ASSISTS	4	DEPAUL (11/17/15)
STEALS	3	at Boston College (12/2/15)
	3	RADFORD (11/24/15)
	3	at Duquesne (11/20/15)
	3	VMI (11/14/15)
BLOCKED SHOTS	0	BUCKNELL (11/28/15)
	0	VMI (11/14/15)
TURNOVERS	6	at Boston College (12/2/15)
FOULS	15	BUCKNELL (11/28/15)

PLAYER HIG	HS	
Points	26	Derrick Colter at Duquesne (11/20/15)
FGs Made	10	Derrick Colter at Duquesne (11/20/15)
FG Att.	18	Derrick Colter at Duquesne (11/20/15)
	18	QJ Peterson vs VMI (11/14/15)
FG % (min 5)	.778 (7-9)	Myke Henry vs DePaul (11/17/15)
3FG Made	6	Derrick Colter at Duquesne (11/20/15)
3FG Att.	10	Micah Mason at Duquesne (11/20/15)
	10	QJ Peterson vs VMI (11/14/15)
3FG % (min 2)	.750 (3-4)	Julian Eleby vs VMI (11/14/15)
FTs Made	10	James Thompson vs E. Michigan (12/5/15)
FT Att.	14	James Thompson vs E. Michigan (12/5/15)
FT % (min 3)	1.000 (8-8)	Billy Garrett vs DePaul (11/17/15)
	1.000 (3-3)	Tommy Hamilton vs DePaul (11/17/15)
Rebounds	14	James Thompson vs E. Michigan (12/5/15)
Assists	9	Rashun Davis vs Radford (11/24/15)
Steals	2	10 Times
Blocked Shots	3	Brandon Holcomb vs Radford (11/24/15)
	3	Darius Lewis at Duquesne (11/20/15)
	3	Nakye Sanders at Duquesne (11/20/15)
Turnovers	4	Tommy Hamilton vs DePaul (11/17/15)
	4	Trey Chapman vs VMI (11/14/15)
Fouls	5	Tim Bond vs E. Michigan (12/5/15)
	5	Willie Mangum vs E. Michigan (12/5/15)
	5	Darius Lewis at Duquesne (11/20/15)



#O PASTON BANKS

Sophomore | Forward | 6-6 / 220 Orange, Calif. | Lutheran HS | Major: Integrative Arts

» Has started all seven games of the 2015-16 season

» Has seen action in 36 career games over last two seasons after redshirting his freshman campaign in 2013-14

EARNED THE ROLE » Payton Banks earned his role in the starting lineup in the final week of the preseason after not starting in either of the team's two secret scrimmages. He made the most of his first career start, producing a then-career high 12 points and a then-high six rebounds in the season opener vs. VMI (11/14).

EMU SECOND HALF » Banks scored 13 of 17 points in the second half against Eastern Michigan (12/5). He shot 50 percent from the field and converting on a career-high 5-7 free throws.

REBOUND EFFORT » Banks has led the team in rebounding in three games this season and is third on the team with 4.7 per game. He grabbed a career-high eight vs. Radford (11/24).

BANKS' CAREER STATS

			Total		3-Point		F-Throw	s		Rebo	unds								Scori	ng
Season	gp-gs	min/avg	fg-fga	pct	fg-fga	pct	ft-fta	pct	off	def	tot	avg	pf	fo	ast	to	blk	stl	pts	avg
2014-15	29-0	252/8.7	15-53	.283	11-39	.282	8-16	.500	6	32	38	1.3	24	0	2	12	2	7	49	1.7
2015-16	7-7	204/29.1	27-65	.415	9-27	.333	16-22	.727	11	22	33	4.7	15	0	7	12	0	4	79	11.3
TOTAL	36-7	456/12.7	42-118	.356	20-66	.303	24-38	.632	17	54	71	2.0	39	0	9	24	2	11	128	3.6

			Total		3-Point		F-Throw	s	Rebounds								Scori	ng		
Season	gp-gs	min/avg	fg-fga	pct	fg-fga	pct	ft-fta	pct	off	def	tot	avg	pf	fo	ast	to	blk	stl	pts	avg
2014-15	17-0	185/10.9	11-39	.282	8-28	.286	2-6	.333	4	23	27	1.6	17	0	1	10	1	4	32	1.9
TOTAL	17-0	185/10.9	11-39	.282	8-28	.286	2-6	.333	4	23	27	1.6	17	0	1	10	1	4	32	1.9

SEASON & CAREER HIGHS

POINTS	
2015-16	15)
Career	
BIG Career	
DIG Career	15)
DEBOUNDE	
REBOUNDS	
2015-16	15)
Career	15)
B1G Career	15)
ASSISTS	
2015-16 1, 7x, last vs. Eastern Michigan (12/5/	
Career 1, 9x, last vs. Eastern Michigan (12/5/	
B1G Career 1, vs. Purdue (1/17/	15)
BLOCKS	
2015-16	
Career1, 2x, last at Northwestern (2/21/	15)
B1G Career	15)
STEALS	
2015-161, 4x, last at Boston College (12/2/	15)
Career	
B1G Career	
,	
MINUTES	
2015-16	15)
Career	
BIG Career	
	IJ)
FIELD GOALS - MADE	
2015-16	15)
Career	
	15)
BIG Career	15)
B1G Career	15)
BIG Career	15) 15)
B1G Career 3, vs. Minnesota (1/28/ FIELD GOALS - ATTEMPTED 2015-16 10, 4x, last vs. Eastern Michigan (12/5/	15) 15) 15)
B1G Career 3, vs. Minnesota (1/28/ FIELD GOALS - ATTEMPTED 2015-16 10, 4x, last vs. Eastern Michigan (12/5/ Career 10, 4x, last vs. Eastern Michigan (12/5/	15) 15) 15) 15)
B1G Career 3, vs. Minnesota (1/28/ FIELD GOALS - ATTEMPTED 2015-16 10, 4x, last vs. Eastern Michigan (12/5/	15) 15) 15) 15)
B1G Career 3, vs. Minnesota (1/28/ FIELD GOALS - ATTEMPTED 2015-16 10, 4x, last vs. Eastern Michigan (12/5/ Career 10, 4x, last vs. Eastern Michigan (12/5/ B1G Career 7, vs. Rutgers (1/24/	15) 15) 15) 15) 15)
B1G Career 3, vs. Minnesota (1/28/ FIELD GOALS - ATTEMPTED 2015-16 10, 4x, last vs. Eastern Michigan (12/5/ Career 10, 4x, last vs. Eastern Michigan (12/5/ B1G Career 7, vs. Rutgers (1/24/ 3-POINT FIELD GOALS - MADE	15) 15) 15) 15) 15)
B1G Career 3, vs. Minnesota (1/28/ FIELD GOALS - ATTEMPTED 2015-16 10, 4x, last vs. Eastern Michigan (12/5/ Career 10, 4x, last vs. Eastern Michigan (12/5/ B1G Career 7, vs. Rutgers (1/24/ 3-POINT FIELD GOALS - MADE 2015-16 2015-16 2, 2x last vs. Eastern Michigan (12/5/	15) 15) 15) 15) 15) 15)
B1G Career 3, vs. Minnesota (1/28/ FIELD GOALS - ATTEMPTED 2015-16 10, 4x, last vs. Eastern Michigan (12/5/ Career 10, 4x, last vs. Eastern Michigan (12/5/ B1G Career 7, vs. Rutgers (1/24/ 3-POINT FIELD GOALS - MADE 2015-16 2015-16 2, 2x last vs. Eastern Michigan (12/5/ Career 3, vs. Minnesota (1/28/	15) 15) 15) 15) 15) 15) 15)
B1G Career 3, vs. Minnesota (1/28/ FIELD GOALS - ATTEMPTED 2015-16 10, 4x, last vs. Eastern Michigan (12/5/ Career 10, 4x, last vs. Eastern Michigan (12/5/ B1G Career 7, vs. Rutgers (1/24/ 3-POINT FIELD GOALS - MADE 2015-16 2015-16 2, 2x last vs. Eastern Michigan (12/5/	15) 15) 15) 15) 15) 15) 15)
B1G Career 3, vs. Minnesota (1/28/ FIELD GOALS - ATTEMPTED 2015-16 10, 4x, last vs. Eastern Michigan (12/5/ Career 10, 4x, last vs. Eastern Michigan (12/5/ B1G Career 7, vs. Rutgers (1/24/ 3-POINT FIELD GOALS - MADE 2015-16 2015-16 2, 2x last vs. Eastern Michigan (12/5/ Career 3, vs. Minnesota (1/28/	15) 15) 15) 15) 15) 15) 15)
B1G Career 3, vs. Minnesota (1/28/ FIELD GOALS - ATTEMPTED 2015-16 10, 4x, last vs. Eastern Michigan (12/5/ Career 10, 4x, last vs. Eastern Michigan (12/5/ B1G Career 7, vs. Rutgers (1/24/ 3-POINT FIELD GOALS - MADE 2015-16 2, 2x last vs. Eastern Michigan (12/5/ Career 3, vs. Minnesota (1/28/ B1G Career 3, vs. Minnesota (1/28/ B1G Career 3, vs. Minnesota (1/28/ B1G Career 3, vs. Minnesota (1/28/	15) 15) 15) 15) 15) 15) 15) 15)
B1G Career 3, vs. Minnesota (1/28/ FIELD GOALS - ATTEMPTED 2015-16 10, 4x, last vs. Eastern Michigan (12/5/ Gareer 10, 4x, last vs. Eastern Michigan (12/5/ B1G Career 7, vs. Rutgers (1/24/ 3-POINT FIELD GOALS - MADE 2015-16 2, 2x last vs. Eastern Michigan (12/5/ Career 3, vs. Minnesota (1/28/ B1G Career 3, vs. Minnesota (1/28/ B1G Career 3, vs. Minnesota (1/28/ B1G Career 6, vs. VMI (11/14/	15) 15) 15) 15) 15) 15) 15) 15) 15) 15)
B1G Career 3, vs. Minnesota (1/28/ FIELD GOALS - ATTEMPTED 2015-16 10, 4x, last vs. Eastern Michigan (12/5/ Gareer 10, 4x, last vs. Eastern Michigan (12/5/ B1G Career 7, vs. Rutgers (1/24/ 3-POINT FIELD GOALS - MADE 2015-16 2, 2x last vs. Eastern Michigan (12/5/ Career 3, vs. Minnesota (1/28/ B1G Career 3, vs. Minnesota (1/28/ B1G Career 3, vs. Minnesota (1/28/ B1G Career 6, vs. VMI (11/14/ Career 6, 2x, vs. VMI (11/14/	15) 15) 15) 15) 15) 15) 15) 15) 15) 15)
B1G Career 3, vs. Minnesota (1/28/ FIELD GOALS - ATTEMPTED 2015-16 10, 4x, last vs. Eastern Michigan (12/5/ Gareer 10, 4x, last vs. Eastern Michigan (12/5/ B1G Career 7, vs. Rutgers (1/24/ 3-POINT FIELD GOALS - MADE 2015-16 2, 2x last vs. Eastern Michigan (12/5/ Career 3, vs. Minnesota (1/28/ B1G Career 3, vs. Minnesota (1/28/ B1G Career 3, vs. Minnesota (1/28/ B1G Career 6, vs. VMI (11/14/	15) 15) 15) 15) 15) 15) 15) 15) 15) 15)
B1G Career 3, vs. Minnesota (1/28/ FIELD GOALS - ATTEMPTED 2015-16 10, 4x, last vs. Eastern Michigan (12/5/ Gareer 10, 4x, last vs. Eastern Michigan (12/5/ B1G Career 7, vs. Rutgers (1/24/ 3-POINT FIELD GOALS - MADE 2015-16 2, 2x last vs. Eastern Michigan (12/5/ Career 3, vs. Minnesota (1/28/ B1G Career 3, vs. Minnesota (1/28/ B1G Career 3, vs. Minnesota (1/28/ B1G Career 6, vs. VMI (11/14/ Career 6, vs. VMI (11/14/ Career 6, vs. VMI (11/14/	15) 15) 15) 15) 15) 15) 15) 15) 15) 15)
B1G Career 3, vs. Minnesota (1/28/ FIELD GOALS - ATTEMPTED 2015-16 10, 4x, last vs. Eastern Michigan (12/5/ B1G Career 10, 4x, last vs. Eastern Michigan (12/5/ B1G Career 7, vs. Rutgers (1/24/ 3-POINT FIELD GOALS - MADE 2015-16 2, 2x last vs. Eastern Michigan (12/5/ Career 3, vs. Minnesota (1/28/ B1G Career 3, vs. Minnesota (1/28/ B1G Career 3, vs. Minnesota (1/28/ B1G Career 6, vs. VMI (11/14/ Career 6, vs. VMI (11/14/ Career 6, vs. Minnesota (1/28/ B1G Career 6, vs. Minnesota (1/28/	15) 15) 15) 15) 15) 15) 15) 15) 15) 15)
B1G Career 3, vs. Minnesota (1/28/ FIELD GOALS - ATTEMPTED 2015-16 10, 4x, last vs. Eastern Michigan (12/5/ Gareer 10, 4x, last vs. Eastern Michigan (12/5/ B1G Career 7, vs. Rutgers (1/24/ 3-POINT FIELD GOALS - MADE 2015-16 2, 2x last vs. Eastern Michigan (12/5/ Career 3, vs. Minnesota (1/28/ B1G Career 3, vs. Minnesota (1/28/ B1G Career 3, vs. Minnesota (1/28/ B1G Career 6, vs. VMI (11/14/ Career 6, vs. VMI (11/14/ Career 6, vs. VMI (11/14/	15) 15) 15) 15) 15) 15) 15) 15) 15) 15)
B1G Career 3, vs. Minnesota (1/28/ FIELD GOALS - ATTEMPTED 2015-16 10, 4x, last vs. Eastern Michigan (12/5/ B1G Career 10, 4x, last vs. Eastern Michigan (12/5/ B1G Career 7, vs. Rutgers (1/24/ 3-POINT FIELD GOALS - MADE 2015-16 2, 2x last vs. Eastern Michigan (12/5/ Career 3, vs. Minnesota (1/28/ B1G Career 3, vs. Minnesota (1/28/ B1G Career 3, vs. Minnesota (1/28/ B1G Career 6, vs. VMI (11/14/ Career 6, vs. VMI (11/14/ Career 6, vs. Minnesota (1/28/ B1G Career 6, vs. Minnesota (1/28/	15) 15) 15) 15) 15) 15) 15) 15) 15) 15)
B1G Career 3, vs. Minnesota (1/28/ FIELD GOALS - ATTEMPTED 2015-16 10, 4x, last vs. Eastern Michigan (12/5/ Career 10, 4x, last vs. Eastern Michigan (12/5/ B1G Career 7, vs. Rutgers (1/24/ 3-POINT FIELD GOALS - MADE 2015-16 2015-16 2, 2x last vs. Eastern Michigan (12/5/ Career 3, vs. Minnesota (1/28/ B1G Career 3, vs. Minnesota (1/28/ B1G Career 3, vs. Minnesota (1/28/ B1G Career 6, vs. VMI (11/14/ Career 6, vs. VMI (11/14/ B1G Career 6, vs. Minnesota (1/28/ FREE THROWS - MADE 2015-16 2015-16 5, vs. Eastern Michigan (12/5/	15) 15) 15) 15) 15) 15) 15) 15)
B1G Career 3, vs. Minnesota (1/28/ FIELD GOALS - ATTEMPTED 2015-16 10, 4x, last vs. Eastern Michigan (12/5/ Career 10, 4x, last vs. Eastern Michigan (12/5/ B1G Career 10, 4x, last vs. Eastern Michigan (12/5/ B1G Career 7, vs. Rutgers (1/24/ 3-POINT FIELD GOALS - MADE 2015-16 2015-16 2, 2x last vs. Eastern Michigan (12/5/ Career 3, vs. Minnesota (1/28/ B1G Career 3, vs. Minnesota (1/28/ B1G Career 6, vs. VMI (11/14/ Career 6, vs. VMI (11/14/ B1G Career 6, vs. Minnesota (1/28/ FREE THROWS - MADE 2015-16 2015-16 5, vs. Eastern Michigan (12/5/ Career 5, vs. Eastern Michigan (12/5/	15) 15) 15) 15) 15) 15) 15) 15)
B1G Career 3, vs. Minnesota (1/28/ FIELD GOALS - ATTEMPTED 2015-16 10, 4x, last vs. Eastern Michigan (12/5/ Career 10, 4x, last vs. Eastern Michigan (12/5/ B1G Career 10, 4x, last vs. Eastern Michigan (12/5/ B1G Career 7, vs. Rutgers (1/24/ 3-POINT FIELD GOALS - MADE 2015-16 2015-16 2, 2x last vs. Eastern Michigan (12/5/ Gareer 3, vs. Minnesota (1/28/ B1G Career 3, vs. Minnesota (1/28/ B1G Career 6, vs. VMI (11/14/ B1G Career 6, vs. VMI (11/14/ B1G Career 6, vs. VMI (11/14/ B1G Career 6, vs. Minnesota (1/28/ FREE THROWS - MADE 2015-16 2015-16 5, vs. Eastern Michigan (12/5/ Gareer 5, vs. Eastern Michigan (12/5/ Gareer 5, vs. Eastern Michigan (12/5/ Gareer 1, 2x, last at Northwestern (2/21/	15) 15) 15) 15) 15) 15) 15) 15)
B1G Career 3, vs. Minnesota (1/28/ FIELD GOALS - ATTEMPTED 2015-16 10, 4x, last vs. Eastern Michigan (12/5/ Career 10, 4x, last vs. Eastern Michigan (12/5/ B1G Career 10, 4x, last vs. Eastern Michigan (12/5/ B1G Career 7, vs. Rutgers (1/24/ 3-POINT FIELD GOALS - MADE 2015-16 2015-16 2, 2x last vs. Eastern Michigan (12/5/ Gareer 3, vs. Minnesota (1/28/ B1G Career 3, vs. Minnesota (1/28/ B1G Career 6, vs. VMI (11/14/ Career 6, vs. VMI (11/14/ B1G Career 6, vs. VMI (11/14/ B1G Career 6, vs. VMI (11/14/ B1G Career 5, vs. Eastern Michigan (12/5/ Career 5, vs. Eastern Michigan (12/5/ Gareer 1, 2x, last at Northwestern (2/21/ FREE THROWS - ATTEMPTED 2015-16	15) 15) 15) 15) 15) 15) 15) 15) 15) 15)
B1G Career 3, vs. Minnesota (1/28/ FIELD GOALS - ATTEMPTED 2015-16 10, 4x, last vs. Eastern Michigan (12/5/ Career 10, 4x, last vs. Eastern Michigan (12/5/ B1G Career 10, 4x, last vs. Eastern Michigan (12/5/ B1G Career 7, vs. Rutgers (1/24/ 3-POINT FIELD GOALS - MADE 2015-16 2015-16 2, 2x last vs. Eastern Michigan (12/5/ Gareer 3, vs. Minnesota (1/28/ B1G Career 3, vs. Minnesota (1/28/ B1G Career 6, vs. VMI (11/14/ Career 6, vs. VMI (11/14/ B1G Career 6, vs. VMI (11/14/ B1G Career 5, vs. Eastern Michigan (12/5/ Career 5, vs. Eastern Michigan (12/5/ Career 1, 2x, last at Northwestern (2/21/ FREE THROWS - ATTEMPTED 2015-16 2015-16 7, vs. Eastern Michigan (12/5/ Career 1, 2x, last at Northwestern (2/21/	15) 15) 15) 15) 15) 15) 15) 15)
B1G Career 3, vs. Minnesota (1/28/ FIELD GOALS - ATTEMPTED 2015-16 10, 4x, last vs. Eastern Michigan (12/5/ Career 10, 4x, last vs. Eastern Michigan (12/5/ B1G Career 10, 4x, last vs. Eastern Michigan (12/5/ B1G Career 7, vs. Rutgers (1/24/ 3-POINT FIELD GOALS - MADE 2015-16 2015-16 2, 2x last vs. Eastern Michigan (12/5/ Gareer 3, vs. Minnesota (1/28/ B1G Career 3, vs. Minnesota (1/28/ B1G Career 6, vs. VMI (11/14/ Career 6, vs. VMI (11/14/ B1G Career 6, vs. VMI (11/14/ B1G Career 6, vs. VMI (11/14/ B1G Career 5, vs. Eastern Michigan (12/5/ Career 5, vs. Eastern Michigan (12/5/ B1G Career 1, 2x, last at Northwestern (2/21/ FREE THROWS - ATTEMPTED 2015-16 2015-16 7, vs. Eastern Michigan (12/5/ Career 1, 2x, last at Northwestern (2/21/ FREE THROWS - ATTEMPTED 2015-16 2015-16 7, vs. Eastern Michigan (12/5/ Career 7, vs. Eastern Michigan (12/5/	15) 15) 15) 15) 15) 15) 15) 15)
B1G Career 3, vs. Minnesota (1/28/ FIELD GOALS - ATTEMPTED 2015-16 10, 4x, last vs. Eastern Michigan (12/5/ Career 10, 4x, last vs. Eastern Michigan (12/5/ B1G Career 10, 4x, last vs. Eastern Michigan (12/5/ B1G Career 7, vs. Rutgers (1/24/ 3-POINT FIELD GOALS - MADE 2015-16 2015-16 2, 2x last vs. Eastern Michigan (12/5/ Gareer 3, vs. Minnesota (1/28/ B1G Career 3, vs. Minnesota (1/28/ B1G Career 6, vs. VMI (11/14/ Career 6, vs. VMI (11/14/ B1G Career 6, vs. VMI (11/14/ B1G Career 5, vs. Eastern Michigan (12/5/ Career 5, vs. Eastern Michigan (12/5/ Career 1, 2x, last at Northwestern (2/21/ FREE THROWS - ATTEMPTED 2015-16 2015-16 7, vs. Eastern Michigan (12/5/ Career 1, 2x, last at Northwestern (2/21/	15) 15) 15) 15) 15) 15) 15) 15)

PAYTON BANKS 15-16 GAME-BY-GAME

				Tota	i	3-Pointers		Free throws		Rebounds										
Opponent	Date	gs	min	fg-fga	pct	3fg-fga	pct	ft-fta	pct	off	def	tot	avg	pf	а	t/o	blk	stl	pts	avg
VMI	11/14/15	*	30	4-10	.400	1-6	.167	3-4	.750	1	5	6	6.0	0	1	2	0	0	12	12.0
DEPAUL	11/17/15	*	33	4-9	.444	2-4	.500	0-0	.000	0	2	2	4.0	3	1	2	0	1	10	11.0
at Duquesne	11/20/15	*	30	4-10	.400	1-4	.250	3-5	.600	3	3	6	4.7	1	1	2	0	1	12	11.3
RADFORD	11/20/15	*	27	4-10	.400	1-4	.250	1-2	.500	2	6	8	5.5	3	1	1	0	0	10	11.0
BUCKNELL	11/28/15	*	29	3-8	.375	1-2	.500	2-2	1.000	1	1	2	4.8	2	1	1	0	1	9	10.6
at Boston College	12/2/15	*	22	3-8	.375	1-3	.333	2-2	1.000	3	2	5	4.8	3	1	2	0	1	9	10.3
EASTERN MICHIGAN	12/02/15	*	33	5-10	.500	2-4	.500	5-7	.714	1	3	4	4.7	3	1	2	0	0	17	11.3
Totals		7	204	27-65	.415	9-27	.333	16-22	.727	11	22	33	4.7	15	7	12	0	4	79	11.3

STATE

Senior | Center | 7-1/245 Brooklyn, N.Y. | IMG Academy | SMU Major: Communications

- » Started the first three games of the season before coming off the bench for the last three
- » Has seen action in 89 career games at Penn State since transferring from SMU, starting 29 of them.
- » Currently holds the No. 6 spot on the PSU all-time career blocks chart with 91 and needs nine to take over the No. 5 position from Carvin Jefferson (1976-79). Dickerson should finish among the Top 3 in just 2.5 seasons as a Nittany Lion.

BLOCK PARTY » Jordan Dickerson tallied four blocks against DePaul (11/17), the eighth time in his career he has produced three or more blocks in a single game.

OFF THE BENCH » Dickerson has tied and topped his career-high scoring total in the last three games since moving into a reserve role. He tallied eight in the win over Bucknell (11/28) before producing a personal-best nine in the victory at Boston College (12/2). He is averaging 4.3 ppg off the bench, compared to 1.3 in the first three games of the season.

CAREER BLOCKS

	BLK	BPG	
1.	428	3.8	Calvin Booth, 1995-99
2.	191	2.3	John Amaechi, 1993-95
3.	110	1.4	Jan Jagla, 2002-04
4.	107	0.8	G. Cline-Heard, 1998-2001
5.	99	0.9	Carvin Jefferson, 1976-79
6.	91	1.5	Jordan Dickerson, 2014-

DICKERSON'S CAREER STATS

DICKERS

			Total		3-Point		F-Throw	s		Rebo	ounds								Scori	ng
Season	gp-gs	min/avg	fg-fga	pct	fg-fga	pct	ft-fta	pct	off	def	tot	avg	pf	fo	ast	to	blk	stl	pts	avg
2012-13*	26-0	92/3.5	4-11	.364	0-0	.000	5-7	.714	7	16	23	0.9	13	0	3	5	9	0	13	0.5
2013-14	22-7	285/13.0	13-26	.500	0-1	.000	7-11	.636	18	25	43	2.0	51	1	0	14	29	3	33	1.5
2014-15	34-19	582/17.1	33-68	.485	0-1	.000	24-40	.600	42	71	113	3.3	105	3	9	23	53	10	90	2.6
2015-16	7-3	128/18.3	6-13	.462	0-0	.000	9-13	.692	11	16	27	3.9	21	1	5	6	9	2	21	3.0
TOTAL	63-29	995/15.8	52-107	.486	0-2	.000	40-64	.625	71	112	183	2.9	177	5	14	43	91	15	144	2.3
All*	89-29	1087/12.2	56-118	.475	0-2	.000	45-71	.634	78	128	206	2.3	190	5	17	48	100	15	157	1.8

* Statistics from prior team/school

			Total		3-Point		F-Throw	s		Rebo	unds								Scori	ng
Season	gp-gs	min/avg	fg-fga	pct	fg-fga	pct	ft-fta	pct	off	def	tot	avg	pf	fo	ast	to	blk	stl	pts	avg
2013-14	18-4	227/12.6	11-20	.550	0-0	.000	3-6	.500	15	18	33	1.8	45	1	0	12	23	2	25	1.4
2014-15	18-10	338/18.8	18-34	.529	0-0	.000	12-18	.667	25	33	58	3.2	55	2	6	12	31	8	48	2.7
TOTAL	36-14	565/15.7	29-54	.537	0-0	.000	15-24	.625	40	51	91	2.5	100	3	6	24	54	10	73	2.0

SEASON & CAREER HIGHS

JEAGU	A & UANEEN IIIUIIS
POINTS	
2015-16	
Career	
B1G Career	6, 4x, last at Minnesota (3/8/15)
REBOUNDS	
2015-16	6, at Boston College (12/2/15)
ASSISTS	
	1, 3x, last at Boston College (12/2/15)
	1, 12x, last at Boston College (12/2/15)
Did career	
BLOCKS	
2015-16	4, vs. DePaul (11/17/15)
	6, vs. Geore Washington (12/14/14)
B1G Career	
STEALS	
	1, 2x, last at Boston College (12/2/15)
B1G Career	
MINUTES	
B1G Career	28, vs. Iowa (2/28/15)
FIELD GOALS - N	INDE
2015-16	
	3, 2x, last at Boston College (12/2/15)
FIELD GOALS - A	
2015-16	6, at Boston College (12/2/15)
Career	6, at Boston College (12/2/15)
B1G Career	5, at Northwestern (3/6/14)
	GOALS - MADE
	IVALS MADE
	GOALS - ATTEMPTED
	1, at Marshall (12/6/14)
B1G Career	
FREE THROWS -	MADE
ore career	
FREE THROWS -	ATTEMPTED
	, , , , , , , , , , , , , , , , , , , ,

JORDAN DICKERSON 15-16 GAME-BY-GAME

				Tota	i	3-Point	ers	Free th	rows		Rebou	nds	- 1							
Opponent	Date	gs	min	fg-fga	pct	3fg-fga	pct	ft-fta	pct	off	def	tot	avg	pf	а	t/o	blk	stl	pts	avg
VMI	11/14/15	*	18	0-0	.000	0-0	.000	0-0	.000	2	3	5	5.0	3	1	1	1	0	0	0.0
DEPAUL	11/17/15	*	23	0-2	.000	0-0	.000	2-2	1.000	1	4	5	5.0	3	1	0	4	1	2	1.0
at Duquesne	11/20/15	*	16	1-2	.500	0-0	.000	0-0	.000	1	4	5	5.0	3	0	1	0	0	2	1.3
RADFORD	11/20/15		10	0-1	.000	0-0	.000	0-0	.000	1	0	1	4.0	2	0	1	0	0	0	1.0
BUCKNELL	11/28/15		20	2-2	1.000	0-0	.000	4-6	.667	1	2	3	3.8	4	0	2	3	0	8	2.4
at Boston College	12/2/15		30	3-6	.500	0-0	.000	3-5	.600	3	3	6	4.2	1	1	1	1	1	9	3.5
EASTERN MICHIGAN	12/02/15		11	0-0	.000	0-0	.000	0-0	.000	2	0	2	3.9	5	2	0	0	0	0	3.0
Totals		3	128	6-13	.462	0-0	.000	9-13	.692	11	16	27	3.9	21	5	6	9	2	21	3.0

SEASON/CAREER SNAPSHOTS



#3 DEVIN FOSTER

Senior | Guard | 6-2/205 | Dayton, Ohio | Jefferson Twp. Vincennes JC (Ind.) | Major: Health Policy & Administration

» Has seen action 26 career games since coming to Penn State from Vincennes Junior College in Indiana prior to last season.

RADFORD EFFORT » Devin Foster produced a career-high 10 points against Radford (11/24), with a 2-2 showing from behind the arc.

FOSTER'S CAREER STATS

			Total		3-Point		F-Throw	rs		Rebo	ounds								Scori	ng
Season	gp-gs	min/avg	fg-fga	pct	fg-fga	pct	ft-fta	pct	off	def	tot	avg	pf	fo	ast	to	blk	stl	pts	avg
2014-15	19-0	243/12.8	19-33	.576	2-5	.400	12-19	.632	14	24	38	2.0	21	0	11	15	1	6	52	2.7
2015-16	7-0	132/18.9	7-18	.389	2-3	.667	4-8	.500	5	14	19	2.7	10	0	4	6	0	3	20	2.9
TOTAL	26-0	375/14.4	26-51	.510	4-8	.500	16-27	.593	19	38	57	2.2	31	0	15	21	1	9	72	2.8

			Total		3-Point		F-Throw	s		Rebo	unds								Scori	ng
Season	gp-gs	min/avg	fg-fga	pct	fg-fga	pct	ft-fta	pct	off	def	tot	avg	pf	fo	ast	to	blk	stl	pts	avg
2014-15	14-0	190/13.6	17-28	.607	1-4	.250	8-11	.727	13	13	26	1.9	14	0	9	13	1	5	43	3.1
TOTAL	14-0	190/13.6	17-28	.607	1-4	.250	8-11	.727	13	13	26	1.9	14	0	9	13	1	5	43	3.1

SEASON & CAREER HIGHS

JEAJUN	& UANEEN MUNS
POINTS	
	10, vs. Radford (11/24/15)
	8, vs. Minnesota (1/28/15)
REBOUNDS	
	5, at Boston College (12/2/15)
B1G Career	5, at Michigan State (1/21/15)
ACCICTC	
ASSISTS	, 2x, last at Boston College (12/2/15)
	2, 4x, last at Boston College (12/2/15)
bid career	
BLOCKS	
2015-16	
Career	
	1, vs. Iowa (2/28/15)
STEALS	
	2, vs. Bucknell (11/28/15)
	2, vs. Bucknell (11/28/15)
B1G Career	1, 5x, last vs. Iowa (2/28/15)
MINUTEC	
MINUTES	27 vs. Bucknall (11/20/15)
	27, vs. Bucknell (11/28/15) 27, 2x, last at Bucknell (11/28/15)
	27, 2X, last at Buckhell (11/28/15)
DIG Career	27, at IIIIIOIS (1/31/13)
FIELD GOALS - MA	DE
	4, vs. Radford (11/24/15)
	3, 2x, last at Maryland (2/4/15)
FIELD GOALS - AT	
	5, vs. Radford (11/24/15)
	5, vs. Radford (11/24/15)
B1G Career	4, 3x, last at Ohio State (2/11/15)
3-POINT FIELD GO	
	2, vs. Radford (11/24/15)
	2, vs. Radford (11/24/15) 1, vs. Iowa (2/28/15)
Distaicei	
3-POINT FIELD GO	ALS - ATTEMPTED
	2, vs. Radford (11/24/15)
	2, 2x, last vs. Radford (11/24/15)
	2, vs. Iowa (2/28/15)
FREE THROWS - M	
	, 2x, last at Boston College (12/2/15)
	, 7x, last at Boston College (12/2/15)
B1G Career	2, 5x last vs. Ohio State (3/4/15)
FREE THROWS - A	
BIG Career	2, 5x, last at Minnesota (3/8/15)

DEVIN FOSTER 15-16 GAME-BY-GAME

				Tota	ı	3-Poin	ters	Free th	rows		Rebou	nds								
Opponent	Date	gs	min	fg-fga	pct	3fg-fga	pct	ft-fta	pct	off	def	tot	avg	pf	а	t/o	blk	stl	pts	avg
VMI	11/14/15		21	1-2	.500	0-0	.000	2-4	.500	0	3	3	3.0	1	0	0	0	0	4	4.0
DEPAUL	11/17/15		13	0-1	.000	0-0	.000	0-0	.000	0	1	1	2.0	1	0	0	0	0	0	2.0
at Duquesne	11/20/15		10	0-3	.000	0-1	.000	0-0	.000	1	0	1	1.7	0	0	1	0	0	0	1.3
RADFORD	11/20/15		18	4-5	.800	2-2	1.000	0-2	.000	0	1	1	1.5	2	0	0	0	1	10	3.5
BUCKNELL	11/28/15		27	2-4	.500	0-0	.000	0-0	.000	1	3	4	2.0	1	2	1	0	2	4	3.6
at Boston College	12/2/15		25	0-0	.000	0-0	.000	2-2	1.000	0	5	5	2.5	1	2	2	0	0	2	3.3
EASTERN MICHIGAN	12/02/15		18	0-3	.000	0-0	.000	0-0	.000	3	1	4	2.7	4	0	2	0	0	0	2.9
Totals		0	132	7-18	.389	2-3	.667	4-8	.500	5	14	19	2.7	10	4	6	0	3	20	2.9





- » Has started all but one career game as a Nittany Lion (senior day last season)
- » Second on the team in points (15.6) and leads team in assists (3.3) and steals (2.2) per game; Steal total also is atop the Big Ten charts
- » With 80 career 3-pointers, has the most of any player on the team in just his second season
- » Averaging 23.3 points over the last two games and has hit all 10 free-throw attempts

BOSTON THREE PARTY » Shep Garner's performance at Boston College Dec. 2 produced eight 3-pointers, the second-most in a single game for a Nittany Lion in program history, trailing just Pete Lisicky's nine tallied vs. Penn in 1996. The effort tied the Conte Forum record, set previously by two players.

BIG WEEK » Garner averaged 23.3 points per game last week in wins over Boston College and Eastern Michigan. After his 30-point performance vs. BC (12/2) and 16 points against EMU and now has 15.6 points per game, good for 14th in the Big Ten. He has tallied the game high twice so far this season, in the opener vs. VMI (11/14) and at Boston College (12/2).

EFFICIENCY » Garner is shooting 42 percent from the field and 47 percent from behind the arc, 6 and 13 percent above his final field-goal percentages from last season. He has shot 50 percent or better from 3-point range in three games this season with 67 percent showings against VMI (4-6) and Boston College (8-12).

GARNER'S CAREER STATS

			Total		3-Point		F-Throw	s		Rebo	ounds								Scori	ng
Season	gp-gs	min/avg	fg-fga	pct	fg-fga	pct	ft-fta	pct	off	def	tot	avg	pf	fo	ast	to	blk	stl	pts	avg
2014-15	34-33	979/28.8	104-286	.364	59-175	.337	46-58	.793	17	75	92	2.7	69	2	77	48	2	33	313	9.2
2015-16	7-7	253/36.1	35-84	.417	21-45	.467	18-26	.692	2	21	23	3.3	11	0	23	11	1	15	109	15.6
TOTAL	41-40	1232/30.0	139-370	.376	80-220	.364	64-84	.762	19	96	115	2.8	80	2	100	59	3	48	422	10.3

			Total		3-Point		F-Throw	s		Rebo	unds								Scori	ng
Season	gp-gs	min/avg	fg-fga	pct	fg-fga	pct	ft-fta	pct	off	def	tot	avg	pf	fo	ast	to	blk	stl	pts	avg
2014-15	18-17	540/30.0	54-165	.327	28-97	.289	21-29	.724	11	44	55	3.1	45	2	43	25	0	19	157	8.7
TOTAL	18-17	540/30.0	54-165	.327	28-97	.289	21-29	.724	11	44	55	3.1	45	2	43	25	0	19	157	8.7

SEASON & CAREER HIGHS

POINTS	
2015-16	-
Career	
B1G Career17, vs. lowa (2/28/15)	
REBOUNDS	
2015-16	-
Career	
B1G Career 6, at Minnesota (3/8/15)	
ASSISTS	
2015-16 8, vs. Radford (11/24/15)	
Career	
B1G Career	
BLOCKS	_
2015-16 1, vs. Bucknell (11/28/15)	
Career	
B1G Career	
STEALS	
2015-16 4, at Duquesne (11/20/15)	
Career4, at Duquesne (11/20/15)	
B1G Career	
MINUTES	
2015-16	-
Career	
B1G Career	
FIELD GOALS - MADE	
2015-16 10, at Boston College (12/2/15)	-
Career	
B1G Career	
FIELD GOALS - ATTEMPTED	
2015-16 16, at Boston College (12/2/15)	-
Career	
B1G Career	
3-POINT FIELD GOALS - MADE 2015-168, at Boston College (12/2/15)	-
Career	
B1G Career4, vs. lowa (2/28/15)	
3-POINT FIELD GOALS - ATTEMPTED	_
2015-16 12, at Boston College (12/2/15) Career 12, at Boston College (12/2/15)	
BIG Career	
FREE THROWS - MADE	
2015-16	
Career	
FREE THROWS - ATTEMPTED	
2015-16	
Career	
B1G Career	
	1

SHEP GARNER 15-16 GAME-BY-GAME

				Tota	ı	3-Point	ters	Free th	rows		Rebou	nds								
Opponent	Date	gs	min	fg-fga	pct	3fg-fga	pct	ft-fta	pct	off	def	tot	avg	pf	а	t/o	blk	stl	pts	avg
VMI	11/14/15	*	31	5-11	.455	4-6	.667	1-1	1.000	1	2	3	3.0	0	0	2	0	2	15	15.0
DEPAUL	11/17/15	*	37	5-14	.357	3-6	.500	3-6	.500	0	2	2	2.5	1	5	1	0	2	16	15.5
at Duquesne	11/20/15	*	37	4-15	.267	2-7	.286	2-5	.400	0	4	4	3.0	1	1	2	0	4	12	14.3
RADFORD	11/20/15	*	38	4-10	.400	1-5	.200	2-4	.500	0	3	3	3.0	1	8	2	0	2	11	13.5
BUCKNELL	11/28/15	*	31	4-7	.571	1-3	.333	0-0	.000	0	1	1	2.6	4	0	1	1	1	9	12.6
at Boston College	12/2/15	*	40	10-16	.625	8-12	.667	2-2	1.000	1	3	4	2.8	2	3	2	0	2	30	15.5
EASTERN MICHIGAN	12/02/15	*	39	3-11	.273	2-6	.333	8-8	1.000	0	6	6	3.3	2	6	1	0	2	16	15.6
Totals		7	253	35-84	.417	21-45	.467	18-26	.692	2	21	23	3.3	11	23	11	1	15	109	15.6





- » Has come off the bench in all seven games this season
- » Has seen action in 92 career games with 39 total starts
- » Averaging 8. 5 points per game over the last two games
- » Ranks No. 10 on Penn State's all-time career blocks chart with 85

BC EFFORT » Donovon Jack had his best outing of the season against Boston College (12/2), finishing with nine points, eight rebounds, two blocks and an assist in 23 minutes of action.

JACK'S CAREER STATS

			Total		3-Point		F-Throw	s		Rebo	ounds								Scori	ng
Season	gp-gs	min/avg	fg-fga	pct	fg-fga	pct	ft-fta	pct	off	def	tot	avg	pf	fo	ast	to	blk	stl	pts	avg
2012-13	17-0	112/6.6	11-23	.478	1-2	.500	6-9	.667	5	12	17	1.0	17	0	0	7	3	2	29	1.7
2013-14	34-27	672/19.8	81-180	.450	19-63	.302	30-51	.588	47	81	128	3.8	113	6	27	16	53	14	211	6.2
2014-15	34-12	444/13.1	43-95	.453	3-18	.167	30-40	.750	36	57	93	2.7	97	4	10	22	26	15	119	3.5
2015-16	7-0	107/15.3	9-25	.360	2-6	.333	10-20	.500	4	19	23	3.3	20	0	4	5	3	1	30	4.3
TOTAL	92-39	1335/14.5	144-323	.446	25-89	.281	76-120	.633	92	169	261	2.8	247	10	41	50	85	32	389	4.2

			Total		3-Point		F-Throv	vs		Rebo	ounds								Scori	ng
Season	gp-gs	min/avg	fg-fga	pct	fg-fga	pct	ft-fta	pct	off	def	tot	avg	pf	fo	ast	to	blk	stl	pts	avg
2012-13	8-0	56/7.0	3-11	.273	1-2	.500	2-2	1.000	2	4	6	0.8	9	0	0	5	1	0	9	1.1
2013-14	18-14	354/19.7	43-105	.410	10-41	.244	13-24	.542	33	43	76	4.2	60	3	19	7	21	10	109	6.1
2014-15	18-5	211/11.7	17-35	.486	2-7	.286	16-21	.762	16	20	36	2.0	43	1	4	13	10	7	52	2.9
TOTAL	44-19	621/14.1	63-151	.417	13-50	.260	31-47	.660	51	67	118	2.7	112	4	23	25	32	17	170	3.9

SEASON & CAREER HIGHS

POINTS
2015-16
Career
BIG Career
REBOUNDS
2015-16
Career
B1G Career
ASSISTS
2015-16 1, 3x, last at Boston College (12/2/15
Career4, at Northwestern (3/6/14
BIG Career4, at Northwestern (3/6/14
BLOCKS
2015-16 2, at Boston College (12/2/15
Career7, vs. Marshall (12/7/13
B1G Career 5, 2x, last at Purdue (1/18/14
STEALS
STEALS
2015-16
Career
B1G Career
MINUTES
2015-16
Career
B1G Career
FIELD GOALS - MADE
2015-16
Career
B1G Career5, at Michigan (1/14/14
FIELD GOALS - ATTEMPTED
2015-16 7, 2x, last vs. Eastern Michigan (12/5/15
Career12, vs. Marshall (12/7/13
B1G Career 10, 2x, last vs. Illinois (2/9/14
3-POINT FIELD GOALS - MADE
2015-16
Career4, vs. La Salle (11/19/13 B1G Career3, vs. Michigan State (12/31/13
3-POINT FIELD GOALS - ATTEMPTED
2015-16
Career
B1G Career
FREE THROWS - MADE
2015-16
Career
B1G Career
FREE THROWS - ATTEMPTED
2015-167, vs. Eastern Michigan (12/5/15
Career7, 2x, last vs. Eastern Michigan (12/5/15
B1G Career7, vs. lowa (2/15/14

DONOVON JACK 15-16 GAME-BY-GAME

			Tot	al	3-Point	ters	Free th	rows		Rebou	nds	- 1							
Opponent	Date g	s min	fg-fga	pct	3fg-fga	pct	ft-fta	pct	off	def	tot	avg	pf	а	t/o	blk	stl	pts	avg
VMI	11/14/15	18	2-2	1.000	0-0	.000	0-0	.000	0	1	1	1.0	3	0	1	0	0	4	4.0
DEPAUL	11/17/15	12	1-3	.333	1-2	.500	1-2	.500	0	2	2	1.5	4	0	0	1	0	4	4.0
at Duquesne	11/20/15	14	1-3	.333	0-0	.000	2-3	.667	0	4	4	2.3	3	1	0	0	0	4	4.0
RADFORD	11/20/15	14	0-3	.000	0-2	.000	1-2	.500	0	2	2	2.3	3	1	0	0	0	1	3.3
BUCKNELL	11/28/15	7	0-0	.000	0-0	.000	0-0	.000	1	2	3	2.4	1	0	2	0	0	0	2.6
at Boston College	12/2/15	23	3-7	.429	1-2	.500	2-6	.333	1	7	8	3.3	4	1	1	2	0	9	3.7
EASTERN MICHIGAN	12/02/15	19	2-7	.286	0-0	.000	4-7	.571	2	1	3	3.3	2	1	1	0	1	8	4.3
Totals		D 107	9-25	.360	2-6	.333	10-20	.500	4	19	23	3.3	20	4	5	3	1	30	4.3



#44 JULIAN MOORE

Sophomore | Forward | 6-10/235 | Philadelphia, Pa. Germantown Aca. | Major: Information Systems & Technology

- » Has started each of the last four games
- » Averaging 5.4 points per game on the season and 7.3 ppg as a starter
- » Has seen action in 47 career games with five total starts
- » Second on the team in rebounding with 5.6 per game

FIRST START » Julian Moore made the most of his first start of this season against Radford (11/24), tallying a game and career-high 16 points on 7-11 shooting.

MOORE'S CAREER STATS

			Total		3-Poin	t	F-Throw	/s		Rebo	ounds								Scori	ng
Season	gp-gs	min/avg	fg-fga	pct	fg-fga	pct	ft-fta	pct	off	def	tot	avg	pf	fo	ast	to	blk	stl	pts	avg
2013-14	7-0	68/9.7	2-6	.333	0-0	.000	4-4	1.000	1	10	11	1.6	12	1	1	0	3	2	8	1.1
2014-15	33-1	250/7.6	21-40	.525	1-1	1.000	7-18	.389	18	36	54	1.6	34	0	1	17	12	3	50	1.5
2015-16	7-4	113/16.1	15-34	.441	0-2	.000	8-13	.615	17	22	39	5.6	13	0	5	4	2	2	38	5.4
TOTAL	47-5	431/9.2	38-80	.475	1-3	.333	19-35	.543	36	68	104	2.2	59	1	7	21	17	7	96	2.0

			Total		3-Point		F-Throw	s		Rebo	unds								Scori	ng
Season	gp-gs	min/avg	fg-fga	pct	fg-fga	pct	ft-fta	pct	off	def	tot	avg	pf	fo	ast	to	blk	stl	pts	avg
2014-15	17-1	157/9.2	15-29	.517	1-1	1.000	5-12	.417	14	21	35	2.1	22	0	0	12	6	2	36	2.1
TOTAL	17-1	157/9.2	15-29	.517	1-1	1.000	5-12	.417	14	21	35	2.1	22	0	0	12	6	2	36	2.1

JULIAN MOORE 15-16 GAME-BY-GAME

SEASON & CAREER HIGHS

POINTS			1	Tota	.	3-Pointe		Free th			Dohoum	da	1				
2015-16	Opponent	Date gs	min	Tota fg-fga		3fg-fga	pct	ft-fta	pct	off	Reboun def		avg p	fa	t/o t	olk stl	l pts
Career	VMI	11/14/15	14	2-3	.667	0-0	.000	0-1	.000	3	3		6.0	2 1	1	0 0	4
B1G Career 10, at Illinois (1/31/15)	DEPAUL at Duquesne	11/17/15 11/20/15	19 13	1-4 1-5	.250 .200	0-0	.000	2-2 0-0	1.000	4	4	8	7.0 6.0	1 1 2 0	0	0 0 0	4
REBOUNDS	RADFORD BUCKNELL	11/20/15 * 11/28/15 *	25 20	7-11 3-6	.636 .500	0-1 0-1	.000. .000	2-3 0-2	.667 .000	2	5		5.3 5.6	30 02	0	1 1	16 6
2015-16	at Boston College	12/2/15 *	9	0-2	.000	0-0	.000	0-0	.000	1	2		5.2	1 1	0	0 0	0
Career	EASTERN MICHIGAN	12/02/15 *	13	1-3	.333	0-0	.000	4-5	.800	2	6		5.6		2	0 0	6
BIG Career	Totals	4	113	15-34	.441	0-2	.000	8-13	.615	17	22	39	5.6 1	35	4	2 2	38
ASSISTS																	
2015-16 2, vs. Bucknell (11/28/15)																	
Career2, vs. Bucknell (11/28/15)																	
B1G Career																	
BLOCKS																	
2015-16 1, 2x, last vs. Bucknell (11/28/15)																	
Career																	
B1G Career2, 2x, last at Minnesota (3/8/15)																	
STEALS																	
2015-16 1, 2x, last vs. Bucknell (11/28/15)																	
Career																	
B1G Career																	
MINUTES																	
2015-1625, vs. Radford (11/24/15)																	
Career25, vs. Radford (11/24/15)																	
B1G Career																	
FIELD GOALS - MADE																	
2015-16 7, vs. Radford (11/24/15)																	
Career7, vs. Radford (11/24/15)																	
B1G Career4, at Illinois (1/31/15)																	
FIELD GOALS - ATTEMPTED																	
2015-16 11, vs. Radford (11/24/15)																	
Career 11, vs. Radford (11/24/15)																	
B1G Career7, at Illinois (1/31/15)																	
3-POINT FIELD GOALS - MADE																	
2015-16																	
Career																	
B1G Career																	
3-POINT FIELD GOALS - ATTEMPTED																	
2015-16 1, vs. Radford (11/24/15)																	
Career1, 3x, last vs. Radford (11/24/15)																	
B1G Career1, vs. Wisconsin (2/18/15)																	
FREE THROWS - MADE																	
2015-16																	
Career4, vs. Eastern Michigan (12/5/15)																	
B1G Career 2, 2x, last vs. Nebraska (2/7/15)																	
FREE THROWS - ATTEMPTED																	
2015-16 4, vs. Eastern Michigan (12/5/15)																	
2015-164, vs. Eastern Michigan (12/5/15) Career4, 2x, last vs. Eastern Michigan (12/5/15) B1G Career4, vs. Nebraska (2/7/15)																	



- » Has started all seven games of his freshman season
- » Shines when turning his defense (first on team in blocks and second in steals) into fast-break offense
- » Knocked down first career 3-pointer in win over Eastern Michigan (12/5)

OPENING ACTION » Reaves opened scoring for Penn State in each of his first two career games with a steal and dunk. He is second on the team in steals with six after tallying four in the first two games of the year.

BLOCK PARTY » Reaves is tied for the team lead in blocks with nine and has tallied at least one in all but two games this season. He has a season-high three in the opener against VMI (11/14).

REAVES' CAREER STATS

			Total		3-Point		F-Throw	s		Rebo	unds								Scori	ng
Season	gp-gs	min/avg	fg-fga	pct	fg-fga	pct	ft-fta	pct	off	def	tot	avg	pf	fo	ast	to	blk	stl	pts	avg
2015-16	7-7	173/24.7	16-52	.308	1-15	.067	9-11	.818	7	14	21	3.0	17	0	8	5	9	6	42	6.0
TOTAL	7-7	173/24.7	16-52	.308	1-15	.067	9-11	.818	7	14	21	3.0	17	0	8	5	9	6	42	6.0

SEASON/CAREER HIGHS

DOINTC	
POINTS	
2015-16	10, vs. DePaul (11/17/15)
B1G	
REBOUNDS	
2015-16	styc Puckpoll (11/20/15)
B1G	
ASSISTS	
A331313	
2015-16 2, 3x, la	ist vs. Bucknell (11/28/15)
B1G	
DIACKC	
BLOCKS	
2015-16	3, vs. VMI (11/17/15)
B1G	
DIG	
STEALS	
2015-16 2, 2x,	Lactive DePaul (11/17/15)
B1G	
MINUTES	
2015-16	37, vs. Radford (11/24/15)
B1G	
FIELD GOALS - MADE	
2015-16	ast vs. Radford (11/24/15)
B1G	
B1G	
FIELD GOALS - ATTEMPTED	
FIELD GOALS - ATTEMPTED	
FIELD GOALS - ATTEMPTED 2015-16	ast vs. Radford (11/24/15)
FIELD GOALS - ATTEMPTED	ast vs. Radford (11/24/15)
FIELD GOALS - ATTEMPTED 2015-16	ast vs. Radford (11/24/15)
FIELD GOALS - ATTEMPTED 2015-16 10, 2x, I B1G	ast vs. Radford (11/24/15)
FIELD GOALS - ATTEMPTED 2015-16 10, 2x, I B1G 3-POINT FIELD GOALS - MA	ast vs. Radford (11/24/15)
FIELD GOALS - ATTEMPTED 2015-16 10, 2x, 1 B1G	ast vs. Radford (11/24/15) DE astern Michigan (12/5/15)
FIELD GOALS - ATTEMPTED 2015-16 10, 2x, I B1G 3-POINT FIELD GOALS - MA	ast vs. Radford (11/24/15) DE astern Michigan (12/5/15)
FIELD GOALS - ATTEMPTED 2015-16 10, 2x, 1 B1G	ast vs. Radford (11/24/15) DE astern Michigan (12/5/15)
FIELD GOALS - ATTEMPTED 2015-16 10, 2x, 1 B1G	ast vs. Radford (11/24/15) DE astern Michigan (12/5/15)
FIELD GOALS - ATTEMPTED 2015-16 B1G 3-POINT FIELD GOALS - MA 2015-16 1, vs. E B1G 3-POINT FIELD GOALS - ATT	ast vs. Radford (11/24/15) DE astern Michigan (12/5/15) FEMPTED
FIELD GOALS - ATTEMPTED 2015-16 10, 2x, 1 B1G	ast vs. Radford (11/24/15) DE astern Michigan (12/5/15) FEMPTED4, vs. Radford (11/24/15)
FIELD GOALS - ATTEMPTED 2015-16 B1G 3-POINT FIELD GOALS - MA 2015-16 1, vs. E B1G 3-POINT FIELD GOALS - ATT	ast vs. Radford (11/24/15) DE astern Michigan (12/5/15) FEMPTED4, vs. Radford (11/24/15)
FIELD GOALS - ATTEMPTED 2015-16 10, 2x, 1 B1G	ast vs. Radford (11/24/15) DE astern Michigan (12/5/15) FEMPTED4, vs. Radford (11/24/15)
FIELD GOALS - ATTEMPTED 2015-16 10, 2x, 1 B1G	ast vs. Radford (11/24/15) DE astern Michigan (12/5/15) FEMPTED4, vs. Radford (11/24/15)
FIELD GOALS - ATTEMPTED 2015-16 10, 2x, 1 B1G	ast vs. Radford (11/24/15) DE astern Michigan (12/5/15) FEMPTED .4, vs. Radford (11/24/15)
FIELD GOALS - ATTEMPTED 2015-16 10, 2x, 1 B1G	ast vs. Radford (11/24/15) DE astern Michigan (12/5/15) FEMPTED .4, vs. Radford (11/24/15)
FIELD GOALS - ATTEMPTED 2015-16 10, 2x, 1 B1G	ast vs. Radford (11/24/15) DE astern Michigan (12/5/15) FEMPTED .4, vs. Radford (11/24/15)
FIELD GOALS - ATTEMPTED 2015-16 10, 2x, 1 B1G 3-POINT FIELD GOALS - MA 2015-16 1, vs. E B1G 3-POINT FIELD GOALS - ATT 2015-16 1, vs. E B1G 1, vs. E B1G	ast vs. Radford (11/24/15) DE astern Michigan (12/5/15) FEMPTED .4, vs. Radford (11/24/15)
FIELD GOALS - ATTEMPTED 2015-16 10, 2x, 1 B1G 3-POINT FIELD GOALS - MA 2015-16 1, vs. E B1G 3-POINT FIELD GOALS - ATT 2015-16 B1G 3-POINT FIELD GOALS - ATT 2015-16 B1G FREE THROWS - MADE 2015-16 B1G	ast vs. Radford (11/24/15) DE astern Michigan (12/5/15) TEMPTED 4, vs. Radford (11/24/15) 4, vs. Bucknell (11/28/15)
FIELD GOALS - ATTEMPTED 2015-16 10, 2x, 1 B1G 3-POINT FIELD GOALS - MA 2015-16 1, vs. E B1G 3-POINT FIELD GOALS - ATT 2015-16 1, vs. E B1G 1, vs. E B1G	ast vs. Radford (11/24/15) DE astern Michigan (12/5/15) TEMPTED 4, vs. Radford (11/24/15) 4, vs. Bucknell (11/28/15)
FIELD GOALS - ATTEMPTED 2015-16 10, 2x, 1 B1G 3-POINT FIELD GOALS - MA 2015-16 1, vs. E B1G 3-POINT FIELD GOALS - ATT 2015-16 1, vs. E B1G 9000000000000000000000000000000000000	ast vs. Radford (11/24/15) DE astern Michigan (12/5/15) FEMPTED .4, vs. Radford (11/24/15) .4, vs. Bucknell (11/28/15) D
FIELD GOALS - ATTEMPTED 2015-16 10, 2x, 1 B1G 3-POINT FIELD GOALS - MA 2015-16 1, vs. E B1G 3-POINT FIELD GOALS - ATT 2015-16 B1G 3-POINT FIELD GOALS - ATT 2015-16 B1G FREE THROWS - MADE 2015-16 B1G	ast vs. Radford (11/24/15) DE astern Michigan (12/5/15) FEMPTED .4, vs. Radford (11/24/15) 4, vs. Bucknell (11/28/15) D .5, vs. Bucknell (11/28/15)

JOSH REAVES 15-16 GAME-BY-GAME

				Total		3-Point	ters	Free th	nrows		Rebou	nds	- 1							
Opponent	Date	gs	min	fg-fga	pct	3fg-fga	pct	ft-fta	pct	off	def	tot	avg	pf	а	t/o	blk	stl	pts	avg
VMI	11/14/15	*	26	3-6	.500	0-1	.000	0-0	.000	2	3	5	5.0	2	0	0	3	2	6	6.0
DEPAUL	11/17/15	*	34	4-10	.400	0-1	.000	2-2	1.000	1	2	3	4.0	1	2	1	0	2	10	8.0
at Duquesne	11/20/15	*	24	2-9	.222	0-1	.000	0-0	.000	2	1	3	3.7	4	1	2	2	0	4	6.7
RADFORD	11/20/15	*	37	4-10	.400	0-4	.000	1-2	.500	0	1	1	3.0	2	2	1	1	0	9	7.3
BUCKNELL	11/28/15	*	21	0-6	.000	0-3	.000	4-5	.800	1	4	5	3.4	4	2	1	2	0	4	6.6
at Boston College	12/2/15	*	18	2-5	.400	0-3	.000	2-2	1.000	0	2	2	3.2	3	1	0	1	1	6	6.5
EASTERN MICHIGAN	12/02/15	*	13	1-6	.167	1-2	.500	0-0	.000	1	1	2	3.0	1	0	0	0	1	3	6.0
Totals		7	173	16-52	.308	1-15	.067	9-11	.818	7	14	21	3.0	17	8	5	9	6	42	6.0



#10 BRADON TAYLOR CAPTAIN | Senior | Forward | 6-6/225 | Tabernacle, N.J.

Trenton Catholic | Major: Broadcast Journalism

Came

» Has started all seven games and 80 total in his four-year career, playing in 104 total games
 » Owns No. 10 spot in Penn State all-time career blocks with 77. He needs four to take over the No. 9 position from Jeff Brooks (80, 2008-11).

CENTURY MARK » Brandon Taylor played in his 100th career game at Duquesne Nov. 20 and has now seen action in 104. He has started 80 games, the most of any current Nittany Lion, and is averaging 8.5 points per game over his four-year career.

DOUBLE-DOUBLES » Brandon Taylor is the lone player on the team to produce a double-double this season and has done so in two of the last three games. He tallied career highs in both points (27) and rebounds (12) in the win over Eastern Michigan (12/5) for his third career double-double. Taylor has led the team in scoring in four games this season with the Lions holding a 3-1 record in those contests.

EFFICIENCY » Brandon Taylor is shooting 45 percent from the field and 44 from 3-point range, 8 and 10 percent above his final season marks from a year ago. Taylor's 3-point field-goal percentage has climbed each year as a Nittany Lion.

DOUBLE-DOUBLES (3)

10	1103	Game
2014-1	5 (1)	
14	11	vs. Drexel, 12/20/14

2015-16 (2)

19	11	vs. Bucknell, 11/28/15
27	12	vs. Eastern Michigan, 12/5/15

TAYLOR'S CAREER STATS

			Total		3-Point		F-Throw	s		Rebo	ounds								Scori	ng
Season	gp-gs	min/avg	fg-fga	pct	fg-fga	pct	ft-fta	pct	off	def	tot	avg	pf	fo	ast	to	blk	stl	pts	avg
2012-13	31-18	626/20.2	61-175	.349	32-112	.286	11-16	.688	27	75	102	3.3	84	4	8	31	13	9	165	5.3
2013-14	34-30	848/24.9	105-266	.395	46-143	.322	57-65	.877	41	126	167	4.9	98	4	19	33	36	5	313	9.2
2014-15	32-25	860/26.9	109-294	.371	54-161	.335	19-30	.633	28	142	170	5.3	65	1	29	55	25	17	291	9.1
2015-16	7-7	199/28.4	38-84	.452	14-32	.438	22-32	.688	12	33	45	6.4	17	0	13	15	2	4	112	16.0
TOTAL	104-80	2533/24.4	313-819	.382	146-448	.326	109-143	.762	108	376	484	4.7	264	9	69	134	76	35	881	8.5

			Total		3-Point		F-Throw	s		Rebo	ounds								Scori	ng
Season	gp-gs	min/avg	fg-fga	pct	fg-fga	pct	ft-fta	pct	off	def	tot	avg	pf	fo	ast	to	blk	stl	pts	avg
2012-13	18-10	353/19.6	28-101	.277	15-67	.224	1-3	.333	16	41	57	3.2	49	3	4	18	7	6	72	4.0
2013-14	18-14	434/24.1	47-128	.367	22-68	.324	29-33	.879	25	53	78	4.3	47	1	9	24	16	4	145	8.1
2014-15	16-12	412/25.8	48-137	.350	28-81	.346	8-11	.727	11	56	67	4.2	24	0	16	21	5	6	132	8.3
TOTAL	52-36	1199/23.1	123-366	.336	65-216	.301	38-47	.809	52	150	202	3.9	120	4	29	63	28	16	349	6.7

SEASON & CAREER HIGHS

POINTS
2015-16
Career 27, vs. Eastern Michigan (12/5/15
B1G Career 19, at Ohio State (1/29/14
REBOUNDS
2015-16 12, vs. Eastern Michigan (12/5/15
Career 12, vs. Eastern Michigan (12/5/15
B1G Career
ASSISTS
2015-16
Career
B1G Career
big career
BLOCKS
2015-161, 2x, last at Boston College (12/2/15
Career
B1G Career
CTEALC
STEALS
2015-162, vs. VMI (11/14/15
Career2, 7x, vs. VMI (11/14/15
B1G Career
MINUTES
2015-16
Career40, 2x, last Charlotte (2ot) (11/20/14
B1G Career
FIELD GOALS - MADE
2015-16 9, vs. Eastern Michigan (12/5/15
Career
B1G Career
FIELD GOALS - ATTEMPTED
2015-16
Career
BIG Career
DIG Career
3-POINT FIELD GOALS - MADE
2015-16
Career5, vs. Longwood (11/24/13
B1G Career4, at Ohio State (1/29/14
2. DOINT FIELD COALS - ATTEMPTED
3-POINT FIELD GOALS - ATTEMPTED
2015-16
Career 11, vs. Akron (11/25/14
B1G Career
-
FREE THROWS - MADE
2015-16
Career
B1G Career
FREE THROWS - ATTEMPTED
2015-16
Career
B1G Career

BRANDON TAYLOR 15-16 GAME-BY-GAME

			1	Tota	ı	3-Point	ters	Free th	rows		Rebou	nds								
Opponent	Date	gs	min	fg-fga	pct	3fg-fga	pct	ft-fta	pct	off	def	tot	avg	pf	а	t/o	blk	stl	pts	avg
VMI	11/14/15	*	30	4-14	.286	0-2	.000	5-8	.625	3	3	6	6.0	1	1	1	1	2	13	13.0
DEPAUL	11/17/15	*	26	7-10	.700	4-7	.571	4-6	.667	0	2	2	4.0	3	2	6	0	1	22	17.5
at Duquesne	11/20/15	*	30	6-12	.500	2-4	.500	0-2	.000	1	3	4	4.0	2	2	3	0	1	14	16.3
RADFORD	11/20/15	*	25	5-9	.556	2-3	.667	3-4	.750	3	4	7	4.8	4	1	0	0	0	15	16.0
BUCKNELL	11/28/15	*	33	6-15	.400	2-6	.333	5-7	.714	2	9	11	6.0	2	2	1	0	0	19	16.6
at Boston College	12/2/15	*	18	1-5	.200	0-2	.000	0-0	.000	0	3	3	5.5	4	2	1	1	0	2	14.2
EASTERN MICHIGAN	12/02/15	*	37	9-19	.474	4-8	.500	5-5	1.000	3	9	12	6.4	1	3	3	0	0	27	16.0
Totals		7	199	38-84	.452	14-32	.438	22-32	.688	12	33	45	6.4	17	13	15	2	4	112	16.0



- » Has seen action in all seven games this season
- » Scored first career field goals in the season opener against VMI (11/14)
- » Hit first career 3-pointer in win over Bucknell (11/28)
- » Played in one game last season before redshirting the year

WASHINGTON'S CAREER STATS

			Total		3-Point		F-Throw	s	Rebounds						Scori	ng				
Season	gp-gs	min/avg	fg-fga	pct	fg-fga	pct	ft-fta	pct	off	def	tot	avg	pf	fo	ast	to	blk	stl	pts	avg
2014-15	1-0	3/3.0	0-0	.000	0-0	.000	1-2	.500	0	0	0	0.0	0	0	0	0	0	0	1	1.0
2015-16	7-0	63/9.0	3-18	.167	1-12	.083	4-7	.571	3	4	7	1.0	11	0	0	5	1	1	11	1.6
TOTAL	8-0	66/8.3	3-18	.167	1-12	.083	5-9	.556	3	4	7	0.9	11	0	0	5	1	1	12	1.5

SEASON & CAREER HIGHS

POINTS	
2015-16	
Career	
B1G Career	
REBOUNDS	
2015-16	3, at Duquesne (11/20/15)
Career	3, at Duquesne (11/20/15)
B1G Career	
ASSISTS	
2015-16	
Career	
B1G Career	
BLOCKS	
2015-16	1, at Duquesne (11/20/15)
Career	
B1G Career	
STEALS	
2015-16	1, vs. Radford (11/24/15)
Career	1, vs. Radford (11/24/15)
B1G Career	
MINUTES	
2015-16	12, vs. Bucknell (11/28/15)
Career	12, vs. Bucknell (11/28/15)
B1G Career	
FIELD GOALS - MADE	
FIELD GOALS - MADE 2015-16	
2015-16	
2015-16 Career B1G Career	2, vs. VMI (11/14/15)
2015-16 Career B1G Career FIELD GOALS - ATTEMPT	
2015-16 Career B1G Career FIELD GOALS - ATTEMPTI 2015-16	ED , last vs. Bucknell (11/28/15)
2015-16	ED I ast vs. Bucknell (11/28/15) , last vs. Bucknell (11/28/15)
2015-16 Career B1G Career FIELD GOALS - ATTEMPTI 2015-16	ED I ast vs. Bucknell (11/28/15) , last vs. Bucknell (11/28/15)
2015-16	ED Fast vs. Bucknell (11/28/15) , last vs. Bucknell (11/28/15) , last vs. Bucknell (11/28/15)
2015-16 Career	ED Alast vs. Bucknell (11/28/15) , last vs. Bucknell (11/28/15) , last vs. Bucknell (11/28/15)
2015-16 Career	ED A Star vs. Bucknell (11/28/15) , last vs. Bucknell (11/28/15) , last vs. Bucknell (11/28/15) MADE 1, vs. Bucknell (11/28/15)
2015-16	ED A last vs. Bucknell (11/28/15) , last vs. Bucknell (11/28/15) MADE 1, vs. Bucknell (11/28/15) 1, vs. Bucknell (11/28/15)
2015-16 Career	ED A last vs. Bucknell (11/28/15) , last vs. Bucknell (11/28/15) MADE 1, vs. Bucknell (11/28/15) 1, vs. Bucknell (11/28/15)
2015-16	ED About the second se
2015-16	ED FD Ast vs. Bucknell (11/28/15) (ast vs. Bucknell (11/28/15) AADE MADE 1, vs. Bucknell (11/28/15) 1, vs. Bucknell (11/28/15) TTEMPTED
2015-16	
2015-16	ED ED Iast vs. Bucknell (11/28/15) Iast vs. Bucknell (11/28/15) IADE 1, vs. Bucknell (11/28/15) 1, vs. Bucknell (11/28/15) TTEMPTED 4, at Duquesne (11/20/15) 4, at Duquesne (11/20/15)
2015-16	ED ED Iast vs. Bucknell (11/28/15) Iast vs. Bucknell (11/28/15) IADE 1, vs. Bucknell (11/28/15) 1, vs. Bucknell (11/28/15) TTEMPTED 4, at Duquesne (11/20/15) 4, at Duquesne (11/20/15)
2015-16. Career. B1G Career. FIELD GOALS - ATTEMPTI 2015-16. Career. 5, 2x B1G Career. 3-POINT FIELD GOALS - N 2015-16. Career. B1G Career.	ED ED Iast vs. Bucknell (11/28/15) Iast vs. Bucknell (11/28/15) IADE 1, vs. Bucknell (11/28/15) 1, vs. Bucknell (11/28/15) TTEMPTED 4, at Duquesne (11/20/15) 4, at Duquesne (11/20/15)
2015-16	ED ED Iast vs. Bucknell (11/28/15) , last vs. Bucknell (11/28/15) , last vs. Bucknell (11/28/15) 1, vs. Bucknell (11/28/15) 1, vs. Bucknell (11/28/15) 1, vs. Bucknell (11/28/15)
2015-16	ED ED ED Iast vs. Bucknell (11/28/15) , last vs. Bucknell (11/28/15) , last vs. Bucknell (11/28/15) 1, vs. Bucknell (11/28/15) 1, vs. Bucknell (11/28/15) 1, vs. Bucknell (11/28/15)
2015-16	ED ABDE ABDE ABDE ADDE ADDE TTEMPTED 4, at Duquesne (11/28/15) 4, at Duquesne (11/28/15) 4, at Duquesne (11/20/15) 4, at Duquesne (11/24/15) 2, vs. Radford (11/24/15)
2015-16	ED ABDE ABDE ABDE ADDE ADDE TTEMPTED 4, at Duquesne (11/28/15) 4, at Duquesne (11/28/15) 4, at Duquesne (11/20/15) 4, at Duquesne (11/24/15) 2, vs. Radford (11/24/15)
2015-16	ED AADE
2015-16	ED AADE
2015-16	ED AADE
2015-16	ED Adde (11/28/15) (ast vs. Bucknell (11/28/15) (ast vs. Bucknell (11/28/15) (ast vs. Bucknell (11/28/15) (11

ISAIAH WASHINGTON 15-16 GAME-BY-GAME

				Total		3-Point	ers	Free th	nrows		Rebou	nds	- 1							
Opponent	Date	gs	min	fg-fga	pct	3fg-fga	pct	ft-fta	pct	off	def	tot	avg	pf	а	t/o	blk	stl	pts	avg
VMI	11/14/15		9	2-4	.500	0-2	.000	0-0	.000	1	1	2	2.0	1	0	1	0	0	4	4.0
DEPAUL	11/17/15		3	0-1	.000	0-1	.000	0-0	.000	0	1	1	1.5	1	0	0	0	0	0	2.0
at Duquesne	11/20/15		19	0-5	.000	0-4	.000	0-0	.000	2	1	3	2.0	2	0	2	1	0	0	1.3
RADFORD	11/20/15		6	0-1	.000	0-1	.000	2-2	1.000	0	1	1	1.8	1	0	0	0	1	2	1.5
BUCKNELL	11/28/15		12	1-5	.200	1-3	.333	0-0	.000	0	0	0	1.4	1	0	0	0	0	3	1.8
at Boston College	12/2/15		8	0-1	.000	0-0	.000	0-0	.000	0	0	0	1.2	3	0	0	0	0	0	1.5
EASTERN MICHIGAN	12/02/15		6	0-1	.000	0-1	.000	2-5	.400	0	0	0	1.0	2	0	2	0	0	2	1.6
Totals		0	63	3-18	.167	1-12	.083	4-7	.571	3	4	7	1.0	11	0	5	1	1	11	1.6



#1 DAVIS ZENGULIS

Freshman | Forward | 6-6/220 Kaunas, Lithuania | St. Mary Ryken (Md.) | Major: Criminology

» Has seen action in three games this season, missing two with a knee injury

- » Scored first career points on a pair of FTs at Duquesne (11/20)
- » Scored first career field goal in win over Eastern Michigan (12/5)

ZEMGULIS' CAREER STATS

			Total		3-Point		F-Throws	s	Rebounds										Scori	ng
Season	gp-gs	min/avg	fg-fga	pct	fg-fga	pct	ft-fta	pct	off	def	tot	avg	pf	fo	ast	to	blk	stl	pts	avg
2015-16	4-0	28/7.0	1-4	.250	0-2	.000	2-3	.667	2	4	6	1.5	4	0	0	2	0	0	4	1.0
TOTAL	4-0	28/7.0	1-4	.250	0-2	.000	2-3	.667	2	4	6	1.5	4	0	0	2	0	0	4	1.0

SEASON/CAREER HIGHS

POINTS B1G REBOUNDS B1G ASSISTS 2015-16..... B1G BLOCKS 2015-16 B1G STEALS STEALS 2015-16..... B1G MINUTES B1G FIELD GOALS - MADE **2015-16**.....1, vs. Eastern Michigan (12/5/15) B1G FIELD GOALS - ATTEMPTED B1G 3-POINT FIELD GOALS - MADE 2015-16..... B1G **<u>3-POINT FIELD</u> GOALS - ATTEMPTED** B1G **FREE THROWS - MADE**

2015	-16
B1G	

FREE THROWS - ATTEMPTED

2015	-16
B1G	

DAVIS ZEMGULIS 15-16 GAME-BY-GAME

				Tota	ı	3-Poin	ters	Free th	rows		Rebou	nds								
Opponent	Date	gs	min	fg-fga	pct	3fg-fga	pct	ft-fta	pct	off	def	tot	avg	pf	а	t/o	blk	stl	pts	avg
VMI	11/14/15		3	0-2	.000	0-2	.000	0-0	.000	0	0	0	0.0	3	0	0	0	0	0	0.0
DEPAUL	11/17/15		dnp	-	-	-	-	-	-	-	-	-	-	-	-	-	-	-	-	-
at Duquesne	11/20/15		7	0-0	.000	0-0	.000	2-2	1.000	0	0	0	0.0	0	0	0	0	0	2	1.0
RADFORD	11/20/15		dnp	-	-	-	-	-	-	-	-	-	-	-	-	-	-	-	-	-
BUCKNELL	11/28/15		dnp	-	-	-	-	-	-	-	-	-	-	-	-	-	-	-	-	-
at Boston College	12/2/15		7	0-1	.000	0-0	.000	0-0	.000	0	2	2	0.7	0	0	0	0	0	0	0.7
EASTERN MICHIGAN	12/02/15		11	1-1	1.000	0-0	.000	0-1	.000	2	2	4	1.5	1	0	2	0	0	2	1.0
Totals		0	28	1-4	.250	0-2	.000	2-3	.667	2	4	6	1.5	4	0	2	0	0	4	1.0



HEAD COACH PATRICK CHAMBERS

Fifth Season | Philadelphia '94 | Career Record: 103-105 | PSU Record: 61-77 Newtown Square, Pa. | Wife: Courtney | Children: Grace, Caitlyn, Ryan and Patrick

Over the last three seasons, Patrick Chambers has reinvigorated Penn State basketball. Since being named the 12th head coach in program history June 6, 2011, the Philly native quickly energized his players and staff, as well as the Penn State fan base with his passion, enthusiasm and his team's all-out style of play.

He has seen his team's win total, both overall and in the power-packed Big Ten, climb each season, racking up a sweep of Top 25-ranked Ohio State and a road win at Indiana last season. In both victory and defeat, Chambers' teams are heralded for their work ethic, perseverance and relentless attitude.

During his time with the Nittany Lions, Chambers has guided three players to a combined five All-Big Ten honors, including Tim Frazier's first-team nod in 2011. Frazier ended his career as the all-time leader in assists at Penn State – a record Chambers holds to this date at his alma mater Philadelphia – before going on to earn a spot on the Boston Celtics training camp roster.

To Penn State students, Chambers is known around campus for his infectious energy. He ordered up a pair of golf carts and began making spur-of-the-moment trips around the University Park campus distributing t-shirts. In his first few years, he visited amusement parks, pep rallies, student groups, and classes and threw out first pitches. Chambers even went as far as to go behind the counter to serve free Big Macs to students at State College's downtown McDonald's and donned a Penn State football jersey and helmet to fire up the famed "Nittanyville" student campout.

The youngest of 12 children (nine boys, three girls) from a Philadelphia Irish Catholic family so large it ate dinner in shifts, Chambers' route to Penn State was anything but usual and stands as a testament to the values of family, faith and attitude, which he holds dear. It was a path shaped by 2011 Naismith Hall of Fame inductee Herb Magee, Philadelphia high school coaching legend Dan Dougherty and highly successful Villanova coach Jay Wright. It also was shaped by a life altering attack that nearly claimed his life 10 years prior to his accepting the Nittany Lion post.

Chambers rise in coaching has been meteoric. He served as a part-time assistant at Episcopal Academy (HS), Director of Operations at Villanova, assistant coach at Villanova, associate head coach on Jay Wright's 2009 NCAA Final Four team and head coach at Boston University in a short seven years prior to leading a Big Ten program. The dizzying pace is reflective of his no holds barred approach to every day.

BOSTON	UNIVERSITY	(
Year	Record	Pct.	Conf.	Pct.	Season Finish	Postseason
2009-10	21-14	60.0	11-5	68.8	4th	CBI Semifinals
2010-11	21-14	60.0	12-4	75.0	2nd	NCAA 2nd Round
TOTALS	42-28	60.0	23-9	71.9		
7	/0 Games		32 Games			
PENN ST	ATE					
Year	Record	Pct.	Conf.	Pct.	Finish	Postseason
2011-12	12-20	37.5	4-14	22.2	t-11th	
2012-13	10-21	32.2	2-16	11.1	12th	
2013-14	16-18	47.0	6-12	33.3	t-10th	CBI Quarterfinals
2014-15	18-16	52.9	4-14	22.2	13th	
2015-16	4-2	66.7				
TOTALS	61-77	44.2	16-56	22.2		
13	88 Games		72 Games			
TOTALS						
	103-105	49.5	39-65	36.5	1 title	1 NCAA, 2 CBI
20)8 Games	1	04 Games			

RECORDS VS. OPPONENTS													
Akron1-1	lowa2-5	Ohio State2-4											
Albany 4-0	Kansas0-1	Oregon State 1-0											
Army1-0	Kansas State0-1	Penn2-0											
Binghampton4-0	Kentucky0-2	Pittsburgh0-1											
Boston College 2-1	Lafayette0-1	Princeton0-1											
Bucknell4-2	La Salle1-2	Providence1-0											
Canisius1-0	LIU1-0	Purdue2-5											
Charlotte0-1	LaMonroe	Quinnipiac0-1											
Colorado	Longwood1-0	Radford 1-1											
Connecticut0-1	Maine2-2	Rutgers 1-1											
Cornell 3-0	Marist2-0	Saint Francis1-0											
Dartmouth1-0	Marshall2-0	St. John's 1-0											
Dayton0-1	Maryland0-2	Saint Joseph's1-1											
Delaware1-0	Massachusetts0-1	Siena0-1											
Delaware State 1-0	Michigan1-6	USC1-0											
DePaul 1-0	Michigan State0-5	South Florida 1-0											
Drexel1-0	Minnesota2-5	Stony Brook4-2											
Duquesne3-2	Mississippi0-2	UMBC3-1											
Eastern Michigan 1-0	Monmouth1-0	VCU0-1											
Fordham 1-0	Morehead State1-0	Vermont2-3											
Geo. Washington2-1	Morgan State1-0	Villanova0-1											
Georgia Tech0-1	Mount St. Mary's3-0	VMI 1-0											
Hampton 1-1	Nebraska4-4	Virginia Tech1-0											
Hartford6-1	Nevada1-0	Wagner 1-0											
Harvard0-2	New Hampshire5-1	Wisconsin0-7											
Illinois1-4	N.C. State0-1	Youngstown State 1-0											
Indiana2-7	Northeastern1-1												
lona0-1	Northwestern2-4												

DYK PATRICK CHAMBERS ... • Has three of his former student-athletes

- on staff: Dwayne Anderson (asst. coach), Ross Condon (asst. coach) and Nicholas Colella (dir. of on-campus recruiting).
- Has been on coaching staffs that have made six NCAA Tournament appearances (17 games) in his 10 seasons in collegiate coaching.
- Is the youngest of 12 children
- Has 3 of 11 siblings who graduated from Penn State.
- Spent 10 years as a highly-successful salesman and part owner of his family's printing business in Philadelphia.
- Was in collegiate coaching just five years before earning his first head coaching position at Boston University.
- Played in college for 2011 Naismith Hall of Fame inductee Herb Magee, also known as "The Shot Doctor."
- Helped lead Villanova to five straight NCAA Tournament appearances and the 2009 Final Four.
- Was instrumental in recruiting the No.
 3 ranked recruiting class in the nation according to ESPN.com to Villanova in 2009.
- Has an older brother, Tim, who was the 1984 Ivy League Player of the Year in football and led Penn to three-straight Ivy League titles. He is now a writer, producer and director and released the film "Mighy Macs" about the Immaculata women's 1972 NCAA championship team.
- Has an older brother, Paul, who was a three-year starter at point guard for the Penn Quakers.

Game 1: Penn State 62, VMI 50 Nov. 14, 2015 @ Bryce Jordan Center (University Park, Pa.) VMI 50 • 0-1 Min 26 37 30 17 34 11 28 3 3 11 4-7 4-6 3-18 0-2 4-7 0-0 2-7 0-0 0-1 1-1 1-2 0-0 2-10 0-2 3-4 0-0 0-2 0-0 0-1 1-1 0 4 4 2 1 4 1 2 0 3 0 0 0 4 0 0 0 1 1 3 0-1 0-3 0-0 2-2 1-2 2-2 2-2 2-2 0-0 0-0 4 5 3 0 4 0 1 4 3 3 3 3 0 4 1 2 0 0 0 0 0 0 1 0 1 1 0 0 0 0 0 0 8 0 13 1 6 2 0 3 1 3 0 1 1 2 0 0 0 2 1 4 3 0 2 1 2 2 Team Totals 7-12 10 23 18-49 7-22 3 200 FG % 1st Half: 9-30 30.0% 2nd half: 9-19 47.4% 3FG % 1st Half: 4-14 28.6% 2nd half: 3-8 37.5% FT % 1st Half: 2-4 50.0% 2nd half: 5-8 62.5% Game: 18-49 36.7% Game: 7-22 31.8% Game: 7-12 58.3% Deadball Rebounds Penn State 62 • 1-0 FG-FG 4-10 4-14 0-0 3-6 5-11 0-2 1-2 2-2 2-4 2-3 FG-FG/ 1-6 0-2 0-0 0-1 4-6 0-2 0-0 0-0 0-0 0-2 0-0 0-2 0-0 Min 30 30 18 26 31 3 21 18 9 14 5-8 0-0 1-1 0-0 2-4 0-0 0-0 0-1 3 3 2 3 2 3 1 2 0 0 0 3 0 1 1 1 3 3 655303126 2 0 2 2 0 0 0 0 0 0 0 0 0 13 0 6 15 0 4 4 4 4 2 0 3 1 3 1 2 23-54 5-19 11-18 13 25 38 16 6 200 FG % 1st Half: 11-26 42.3% 2nd half: 12-28 42.9% Game: 23-54 42.6% 3FG % 1st Half: 1-7 14.3% 2nd half: 4-12 33.3% Game: 5-19 26.3% FT % 1st Half: 6-9 66.7% 2nd half: 5-9 55.6% Game: 11-18 61.1% Deadbal Rebound Officials: Ted Valentine, Brian Dorsey, Earl Wa Technical fouls: VMI-None. Penn State-None. Attendance: 5959 Score by periods 1st 2nd Total 24 26 50 29 33 62

UNIVERSITY PARK, Pa. (AP) - Shep Garner scored 10 of his 15 points in the second half and Penn State beat VMI 62-50 on Saturday in the season opener for both teams.

Garner hit back-to-back 3-pointers, including a 4-point play, to extend Penn State's lead to 51-31 midway through the second half. Garner finished with four of Penn State's five 3-pointers.

Penn State led 29-24 at halftime and opened the second half on a 15-4 run to build a 44-28 lead. Brandon Taylor added 13 points for Penn State and Payton Banks had 12. Julian Eleby led VMI with 13 points and Trey Chapman added nine. The Keydets were held to 18-of-49 shooting (37 percent) and turned it over 14 times.

POSTGAME NOTES

- Penn State has now won its last 11 season openers, including each of last five under head coach Patrick Chambers.
- Penn State moves to 90-30 all-time in season openers and 80-10 in home season openers.
- After giving up 24 points in the first half, Penn State allowed only 4 points in the first 10 minutes of the second. VMI shot
- Penn State had three players in double-figures, marketing the seventh-consecutive game (dating back to last season) that at least two players scored 10 points or more.
- The Nittany Lions improve their advantage to 4-1 in the all-time series against VMI including 4-0 at home.
- Penn State moves to 9-1 all-time against current squads in the Southern Conference.
- Josh Reaves made his first collegiate start for the Nittany Lions against VMI. This is the second-straight season opener featuring a true freshman in the starting lineup with Shep Garner starting last season ... In his first college game, Reaves filled the stat sheet with six points, five rebounds, two steals and three blocks.
- Shep Garner made his second consecutive season opening start for the Nittany Lions against VMI ... Garner was the lone bright spot from behind the arc going 4-6, leading the team with 15 points. It is the second time in his career he led the team in scoring (at Indiana, 1/13/15).
- Payton Bank notched his first collegiate start and had a personal record day, including a team of high plus/minus of plus 17 ... Banks notched 12 points setting a career high. His previous high was 7 points against Drexel (12/20/14). He also set a career high in rebounds with 6.

BOX SCORES

Game 2: Penn State 68, DePaul 62 Nov. 17, 2015 @ Bryce Jordan Center (University Park, Pa.) Gavitt Tipoff Games | ESPN Tip-off Marathon

De	Paul 62 • 1-1													
			Total	3-Ptr		Ret	ound	s						
	Plaver		EG-EGA	FG-FGA	FT-FTA		Def T		TP	۵	то	Blk	Stil	l Mi
03	Stimage, Rashaun	f	0-3	0-0	2-2	2	2	4 2	2	0	1	1	0	2
04	Henry, Myke	f	7-9	0-1	3-6	4	5	9 4	17	0	3	Ô	0	21
02	Hamilton.Tommy	c	2-7	0-2	3-3	0	9	9 2	7	ő	4	0	ő	37
05	Garrett,Billy	9	3-10	0-0	8-8	1	3	4 3	14	2	2	1	ő	24
23	Gazi.Erten	9	0-1	0-1	0-0	1	ő	1 3	0	0	1	ō	2	2
01	Wood, Darrick	9	0-5	0-3	2-2	0	4	4 0	2	0	0	0	õ	1
11	Cain,Eli		6-14	1-3	0-0	ŏ	3	3 2	13	2	2	ŏ	2	21
15	Simpson, Aaron		2-4	1-1	2-3	0	1	1 3	7	0	0	1	0	2
30	Ryckbosch.Peter		0-0	0-0	0-0	1	ô	1 0	ó	ŏ	ŏ	ô	ŏ	-
	Team					2	1	3						
-	Totals		20-53	2-11	20-24		28	39 19	62	4	13	3	4	200
	5 % 1st Half: 7-26 26.9% 5 % 1st Half: 1-7 14.3%		1 half: 13 1 half: 1	-27 48.1		ne: 2 ne: 3		37.7%						Deadt tebou
	F % 1st Half: 10-11 90.9%		d half: 10					83.3%						3
	Plaver		Total	3-Ptr	FT-FTA		ound		TP	A	то	Blk	Sti	l mi
\$\$														
00	Banks, Payton	f	4-9	2-4	0-0	0	2	2 3	10	1	2	0	1	3
10	Taylor, Brandon	f	7-10	4-7	4-6	0	2		22	2	6	0	1	20
32	Dickerson, Jordan	с	0-2	0-0	2-2	1	4	5 3	2	1	0	4	1	2
23	Reaves, Josh Garner, Shep	9	4-10	0-1	2-2	1	2	3 1 2 1	10	2	1	0	2	34
33		9	0-1	0-0	0-0	0	1	1 1	10	0	0	0	2	3.
03	Foster, Devin Jack, Donovon		1-3	1-2	1-2		2	2 4	4	0	0	1	0	1
21	Washington, Isaiah		0-1	0-1	0-0	0	1	1 1	0	0	0	0	0	1.
21 44	Moore, Julian		1-4	0-0	2-2	4	4	8 1	4	1	0	0	0	19
44	Team		1-4	0-0	2=2	4	3	4 1	4	1	U	0	U	12
_	Totals		22-54	10-21	14-20	7		30 18	6.9	12	10	5	7	20
FG	5 % 1st Half: 11-31 35.5%	6 2ni	1 half: 11					40.7%	00	112	10	5		Deadt
	5 % 1st Half: 6-13 46.29		d half: 4					47.6%					R	tebou 3
FI	F % 1st Half: 3-4 75.0%	6 2n	1 half: 11	-16 68.8	3% Gar	ne: 1	.4-20	70.0%						3
Offic	cials: Ed Corbett, John Gaffr	nev. Je	ff Clark											
Tecł	nnical fouls: DePaul-None. P	enn S	tate-None											
	ndance: 5023 itt Tipoff Games													
	N Tip-off Marathon													
	ore by periods	1st		otal			Points	In	t T		2nd		nst Pak	Benci
	Paul	25		52			DPU	30		7	9		еак 2	22
DeP				58			PSU	20	1		ŝ		6	8
DeP	n State	31	3/ 0				r50	20	-	*	3		~	
DeP Pen							-50				-			
DeP Pen Last Larg	n State FG - DPU 2nd-00:04, PSU 2nd- est lead - DPU None, PSU by 10 led for 00:00, PSU led for 37:5	-00:44.) 2nd-1	8:31.				-30		Score t Lead cl	ied -	- 1 tim	e.	-	

UNIVERSITY PARK, Pa. (AP) - Helped out by double figure scoring from four Nittany Lions, Penn State men's basketball (2-0) took down DePaul (1-1) 68-62 Tuesday evening at the Bryce Jordan Center. After picking up two fouls early, Brandon Taylor scored 19 of his 22 points in the second half and Penn State led DePaul whistle to whistle in the Gavitt Tipoff Series.

Shep Garner added 7 of his 16 points in the final two minutes to keep the Blue Demons at bay. Penn State jumped out to an early lead when Josh Reaves and Garner turned back-to-back steals into easy layups. The Nittany Lion guards combined to score the next eight points, giving Penn State it's largest lead of the half 11-2.

POSTGAME NOTES

- Penn State never trailed on the way to a 68-62 victory against DePaul Tuesday evening at the Bryce Jordan Center. It was the first time since Nov. 28, 2014, that the Nittany Lions did not relinquish a lead.
- Four Nittany Lions fueled the offense with double-digit scoring, led by a 22-point performance from senior Brandon Taylor.
 Sophomore Shep Garner finished with 16 points, while junior Payton Banks and freshman Josh Reaves totaled 10 points each.
- With the win against DePaul, Penn State has won each of its last 12 regular-season non-conference games. The win also stretches the Penn State Bryce Jordan Center home winning streak to 13 in a row against non-league foes.
- Penn State shot a season-high 48 percent (10-21) from 3-point range in the win against DePaul, helped out by multiple treys from three different Nittany Lions. Taylor knocked down a teamhigh four triples, while Garner added three and Banks had two.
- Penn State limited the Blue Demons to a season-low 38 percent shooting from the field (20-53), after holding DePaul to 27 percent (7-26) in the first half. PSU also limited the Blue Demons to just 18 percent shooting from three-point range (2-11).
- Head coach Patrick Chambers earned his 100th career win as a collegiate head coach in the victory against DePaul. Chambers has led the Nittany Lions to a 2-0 start for the third time in his PSU career and each of the last two seasons.
- The Nittany Lions earned their first program victory against DePaul, to move to 1-6 in the all-time series against the Blue Demons ...PSU also moves to 36-41 all-time against current teams in the Big East conference, having played its first Big East conference opponent since 2013.

Game 3: Duquesne 78, Penn State 52 Nov. 20, 2015 @ CONSOL Energy Center (Pittsburgh, Pa.

	, ,				57							3.	., .		
Per	nn State 52 • (2-1)														
			Total	3-Ptr		Re	ooun	ds							
55	Player		FG-FGA	FG-FGA	FT-FTA	Off	Def	Tot	PF	TP	А	то	Blk	Stl	Min
00	Banks, Payton	f	4-10	1-4	3-5	3	3	6	1	12	1	2	0	1	30
10	Taylor, Brandon	f	6-12	2-4	0-2	1	3	4	2	14	2	3	0	1	30
32	Dickerson, Jordan	c	1-2	0-0	0-0	î.	4	5	3	2	õ	1	ŏ	Ô	16
23	Reaves, Josh	q	2-9	0-1	0-0	2	1	3	4	4	1	2	2	0	24
33	Garner, Shep	9	4-15	2-7	2-5	0	4	4	1	12	1	2	0	4	37
33 01	Zemaulis, Davis	q	0-0	0-0	2-3	0	0	0	0	2	0	0	0	0	7
03	Foster, Devin		0-3	0-0	0-0	1	0	1	0	0	0	1	0	0	10
03	Jack, Donovon		1-3	0-0	2-3	0	4	4	3	4	1	0	0	0	14
			0-5	0-0	0-0	2	-4	3	2	4	0	2	1	0	19
21	Washington, Isaiah														
44	Moore, Julian		1-5	0-0	0-0	3	1	4	2	2	0	1	0	0	13
	Team					2	1	3							
	Totals		19-64	5-21	9-17	15	22	37	18	52	6	14	3	6	200
3FG FT	% 1st Half: 10-35 28.6% % 1st Half: 3-13 23.1% % 1st Half: 3-6 50.0% quesne 78 • (3-0)	2nd	I half: 2 I half: 6	-29 31.0 -8 25.0 -11 54.5	% Gan	ne: ne:		23	.7% .8% .9%						Deadba eboun 3
			Total	3-Ptr			ooun	ds							
55	Plaver		FG-FGA	FG-FGA	FT-FTA	Off	Def	Tot	PF	TP	Α	то	Blk	Stl	Min
23	JONES, Jeremiah	f	3-5	3-5	2-4	0	4	4	3	11	2	2	0	1	33
33	GILL, L.G.	ŕ	3-9	2-7	1-1	1	5	6	4	9	1	3	1	Ô	28
00	LEWIS, Darius	c	1-1	0-0	0-0	Ô	5	5	5	2	1	3	3	0	21
01	COLTER, Derrick	g	10-18	6-9	0-0	1	2	3	1	26	4	1	1	0	36
22	MASON, Micah	9	5-14	4-10	0-0	0	4	4	1	14	7	3	0	1	35
02	JAMES, Eric	9	1-1	0-0	3-4	1	0	1	0	5	2	1	1	0	13
02	CASTRO, Rene		1-1	1-2	0-0	0	1	1	0	3	0	1	0	0	2
20	SANDERS, Nakve		1-1	0-0	0-2	1	9	10	2	2	3	2	3	0	17
			1-1	1-1	0-2	0	9	10	2	2	0	2	3	1	9
30	STEEL, Josh		1-2	0-0		0	1		1	3	0	1	0	1	9
55	ROBINSON, Jordan		1-1	0-0	1-2			1	1	3	U	1	U	U	0
	Team			17-34		3	4	7		-			9		
3FG	Totals % 1st Half: 13-31 41.9% % 1st Half: 7-17 41.2% % 1st Half: 4-7 57.1%	2nc			% Gan		35 27-54 17-34 7-13	50		78	20	18	9		200 Deadba eboun 4
Offic Tech Atter Next	ials: Brian Dorsey, D.J. Carst nical fouls: Penn State-None diance: 3520 Up: Duquesne vs Pepperdinu State vs. Radford 11/24	ense Duo	n, Edwin quesne-No	Young one.											
Sco		lst		otal					In	0		2nd		ist	
Penr		26		52			Point	s	Paint 22	т/		hand 11		eak 6	Bench
Dug	uesne	37	41 7	78			PSU DUO		22	1		7		2	8
.ast I .arge	FG - PSU 2nd-00:50, DUQ 2nd-0 st lead - PSU by 2 1st-08:50, DI ed for 04:03. DUQ led for 33:26	JQ by	28 2nd-0				~~Q		s	tore to ad ch	- led - !	5 tim	es.	-	10

PITTSBURGH (AP) - Penn State (2-1) fell short to hot-shooting Duquesne (3-0) on the road at the CONSOL Energy Center Friday evening. Senior Brandon Taylor led Penn State with 14 points. Sophomores Payton Banks and Shep Garner added 12 points apiece. The trio of double figure scorers marks the third straight game the Nittany Lions have ahaed at least three with 10 or more points. Penn State led by one with 3:14 remaining in the first half by hitting back-to-back 3-pointers. The Dukes answered with a 12-0 run to close the half and did not relinquish the lead. The Dukes finished 50 percent from behind the arc, where they took 34 of their 54 shots, while the Nittany Lions made 29.7 percent of their field goals.

POSTGAME NOTES

- Penn State fell short to hot-shooting Duquesne in a 78-52 decision at the CONSOL Energy Center, moving the Nittany Lions to 2-1 on the year.
- Three Nittany Lions recorded double digit scoring, led by a teamhigh 14 points from Brandon Taylor. Sophomores Payton Banks and Shep Garner added 12 points apiece. The trio of double figure scorers marks the third straight game PSU has had at least three Nittany Lions with 10 or more points.
- Eight of 10 Nittany Lions who saw action against the Dukes put up at least two points.
- Penn State posted its second-highest rebounding total of the season, grabbing 37 rebounds, helped out by at least four boards from six of 10 Nittany Lions to see the court. Banks led the team for the second time this season with six rebounds.
- Penn State totaled a 6-3 advantage in steals against the Dukes, led by a career-high four steals from Garner. Taylor and Banks chipped in one each.
- The Nittany Lions posted a 22-16 advantage against Duquesne in points scored in the paint.
- Penn State moves to 27-20 in the all-time series against Duquesne and 4-2 in the most recent six outings against the Dukes, surrendering its first loss since 2011.
- The Nittany Lions also slide to 115-78 against Atlantic 10 teams. PSU is set to meet A10 team, George Washington on the road next month, Tuesday, Dec. 8.

Game 4: Radford 74, Penn State 68 Nov. 24, 2015 @ Bryce Jordan Center (University Park, Pa.) Radford 86 • 4-2 Player BROWN, Kion HOLCOMB, Brandon JONES, Cameron DAVIS, Rashun COUSIN, Justin OWENS, Taj TANNER, Caleb ANDERSON, YaYa CHRISTY, Sterling POLITE JR, Ed LUTETE, Christian BOLSTAD, Darius Team Totals Off Der loc 0 1 2 9 0 4 0 3 0 0 0 2 0 0 0 2 0 0 0 2 0 0 1 1 2 0 2 0 1 1 1 2 2 4 A TO Blk 1 0 0 3 1 3 0 9 2 0 0 2 0 0 0 2 0 0 0 0 0 0 0 0 0 0 1 0 2 0 0 0 0 1 1 0 2 0 0 0 0 1 0 Min 9 25 33 33 10 6 2 26 10 22 9 15 1-6 4-4 8-11 7-10 0-2 0-1 1-2 5-9 0-0 4-6 0-3 1-1 0-0 5-7 2-2 0-2 0-0 1-2 4-6 0-0 0-0 0-3 0-0 0-0 2-3 2-3 2-4 0-0 0-0 0-0 0-0 1-2 5-7 0-0 0-0 2 10 23 18 0 3 14 1 13 0 2 3 2 2 1 0 0 1 2 0 2 0 2 31-55 12-22 12-19 3 200 FG % 1st Half: 13-26 50.0% 2nd half: 18-29 62.1% Game: 31-55 56.4% 3FG % 1st Half: 7-15 46.7% 2nd half: 5-7 71.4% Game: 12-22 54.5% FT % 1st Half: 4-8 50.0% 2nd half: 8-11 72.7% Game: 12-19 63.2% Deadball Rebounds

Penn State 74 • 2-2

		Total												
**	Player	FG-FGA	FG-FGA	FT-FTA	Off	Def	Tot	PF	TP	А	то	Blk	Stl	Min
00	Banks, Payton f	4-10	1-4	1-2	2	6	8	3	10	1	1	0	0	27
10	Taylor, Brandon f	5-9	2-3	3-4	3	4	7	4	15	1	0	0	0	25
44	Moore, Julian d	7-11	0-1	2-3	2	1	3	3	16	0	0	1	1	25
23	Reaves, Josh g		0-4	1-2	0	1	1	2	9	2	1	1	0	37
33	Garner, Shep g		1-5	2-4	0	3	3	1	11	8	2	0	2	38
03	Foster, Devin	4-5	2-2	0-2	0	1	1	2	10	0	0	0	1	18
05	Jack, Donovon	0-3	0-2	1-2	0	2	2	3	1	1	0	0	0	14
21	Washington, Isaiah	0-1	0-1	2-2	0	1	1	1	2	0	0	0	1	6
32	Dickerson, Jordan	0-1	0-0	0-0	1	0	1	2	0	0	1	0	0	10
_	Team				0	2	2							
	Totals	28-60	6-22	12-21	8	21	29	21	74	13	5	2	5	200
3FC FT	Totals [28-60] 6-22 [17-21] 8 21 29 12 74 13 5 2 5 200 Destant Destant <td>ebounds</td>													ebounds
Atte	ndance: 4675		otal					In	0		2nd	Fa		
	ford 37		36			Poin		Paint	τ/	o c	hance	Bro	sak	Bench
						RAD		34	4		9	1	5	33

UNIVERSITY PARK, Pa. (AP) - Despite double figure scoring from five Nittany Lions, Penn State (2-2) fell short in an 86-54 decision to Radford (4-2) Tuesday evening at the Bryce Jordan Center. There were four ties and 17 lead changes in the game. Jones and Anderson scored eight points apiece during a 22-9 run the Highlanders used to take control with 8:03 to play. Penn State chipped away and made it a two-possession game with 3:36 left but Davis hit his second 3-pointer with 3:17 remaining to put it out of reach. Julian Moore led a group of five Nittany Lion double digit scorers with a career-high 16 points. Brandon Taylor finished with 15 points, including a 2-for-3 mark from three point range. Shep Garner tallied 11 points to go along with a career-high eight assists.

POSTGAME NOTES

- Five Nittany Lions turned in double figure scoring performances, marking the first time Penn State has had five reach double figures in a non-conference outing since Dec. 22, 2013 against Mount St. Mary's. Penn State had at least five in double figures most recently in a Big Ten conference game at Indiana January 13, 2015 (6).
- The group of double digit scorers marks the ninth-consecutive game (dating back to last season) that at least two Nittany Lions have scored 10 or more points.
- Junior Julian Moore led the team with a career-high 16 points, while senior Brandon Taylor finished with 15 points, including a 2-for-3 mark from three-point range. Sophomore Shep Garner tallied 11 points, while senior Devin Foster and junior Payton Banks posted 10 points each.
- Sophomore Shep Garner dished out a career-high eight assists, marking the most for a Nittany Lion since Tim Frazier passed out eight against Minnesota at home January 8, 2014.
- Junior Payton Banks recorded a team-high eight rebounds, marking the third game he's led the Nittany Lions in the category. Senior Brandon Taylor finished second on the team with a season-high seven boards.
- Penn State scored a season-high 42 points in the paint, the most since producing 46 against Indiana last season on Jauary 13, 2015.
- The Nittany Lions committed a season-low five turnovers, marking the first time the Nittany Lions have had five or fewer turnovers in a regular season game since playing Nebraska at home January 23, 2014.
- Penn State logged a season-high 47 percent shooting from the field, finishing 28-for-60 on the night.

BOX SCORES

Game 5: Penn State 62, Bucknell 58

Nov. 28, 2015 @ Bryce Jordan Center (University Park, Pa.) Player
 Thomas, Zach
 Foulland, Nana
 Brown, Stephen
 Hass, Chris
 Frazier, Ryan
 MacLeay, D.J.
 MacLeay, D.J.
 MacLearzie, Kimba
 Azzinaro, John
 Jones, Nate
 Hoffman, Dom Team TP 14 8 2 18 3 6 0 0 0 7 Min 25 27 28 32 31 13 11 8 10 15 A TO I 0 2 0 0 5 2 0 1 0 1 1 2 1 0 0 1 0 1 0 1 0 1 0 1 0 1 0 0 1 0 4-9 2-9 1-6 5-17 1-3 0-0 2-8 1-2 1-1 0-1 0-1 0-1 1-1 5-6 4-7 0-0 6-6 0-0 1-1 0-0 0-0 0-0 2-2 3 8 3 3 3 2 1 3 0 1 2 2 0 1 1 1 1 0 2 0 0 0 0 944152004 0 0 2 1 0 0 0 0 0 1-3 2-4 0-3 0-2 0-1 2-3 1 2 0 0 3 Team Totals 17-57 6-20 18-22 12 26 5 38 15 5 200
 FG % 1st Half:
 10-28
 35.7%
 2nd half:
 7-29
 24.1%

 3FG % 1st Half:
 3-6
 50.0%
 2nd half:
 3-14
 21.4%

 FT % 1st Half:
 6-8
 75.0%
 2nd half:
 12-14
 85.7%
 Game: 17-57 29.8% Game: 6-20 30.0% Game: 18-22 81.8% Penn State 62 • 3-2 Player Banks, Payton Taylor, Brandon Moore, Julian Reaves, Josh Garner, Shep Foster, Devin Jack, Donovon Washington, Isaiah Dickerson, Jordan Team Totale FG-FG 3-8 6-15 3-6 0-6 4-7 2-4 0-0 1-5 2-2 Min 29 33 20 21 31 27 7 12 20 1-2 2-6 0-1 0-3 1-3 0-0 0-0 1-3 0-0 1 9 1 5 4 1 1 2 1 2 0 2 1 0 1 2 1 0 2 0 0 0 0 0 2 0 0 1 2 2-2 5-7 0-2 4-5 0-0 0-0 0-0 0-0 0-0 4-6 9 6 4 9 4 0 3 8 2 2 1 0 1 1 0 2 0 4 4 0 1 0 1 2 0 0 0 0 1 0 0 0 3 33 03 05 21 32 1 1 4 2 38 19 200
 FG % 1st Half:
 11-23
 47.8%
 2nd half:
 10-30
 33.3%

 3FG % 1st Half:
 4-8
 50.0%
 2nd half:
 1-10
 10.0%

 FT % 1st Half:
 4-6
 66.7%
 2nd half:
 11-16
 68.8%
 Game: 21-53 39.6% Game: 5-18 27.8% Deadbal Rebound Officials: Pat Driscoll, Bill Ek, Steve McJunkins Technical fouls: Bucknell-None. Penn State-None. Mtendance: 5097
 Score by periods
 1st
 2nd
 Total

 Bucknell
 29
 29
 58

 Penn State
 30
 32
 62
 In Points Paint BUCKNE 22 PSII 29 0ff 2nd Fast T/O Chance Break 9 12 6 12 13 4 Bench 13 15 Last FG - BUCKNELL 2nd-05:37, PSU 2nd-00:23. Largest lead - BUCKNELL by 8 2nd-05:37, PSU by 5 1st-00:59. BUCKNELL led for 14:44. PSU led for 14:06. Game was tied for 11:10. Score tied - 10 times. Lead changed - 13 times

UNIVERSITY PARK, Pa. (AP) - Brandon Taylor scored 19 points, Payton Banks added nine and Penn State overcame an 8-point deficit over the final 5:30 to beat Bucknell 62-58 on Saturday. Banks was quiet in the second half but drilled a 3-pointer with 23 seconds to play. It broke a 58-58 tie and secured the win for Penn State (3-2). Chris Haas led Bucknell (3-3) with 18 points. Nine of them came over a 1:24 span that gave Bucknell its 8-point lead, the largest for either team, with 5:37 to play. But Haas missed what would've been the tying 3-pointer with 2.9 seconds left. Taylor came down with the rebound, drew a foul and made a free throw to seal it.

POSTGAME NOTES

- Penn State closed the game on a 13-1 run to overcome an eightpoint deficit at 5:30 and defeat Bucknell 62-58.
- Payton Banks knocked a 3-pointer with 23 seconds to play to break a 58-58 tie. Brandon Taylor hit 1-of-2 free throws with :03 on clock to make it a two-possession game and secure the win.
- Penn State finished with nine turnovers, the third time this season it has made single-digit miscues.
- Bucknell shot 29.8 percent for the game, a season-low by a PSU opponent this season. The last opponent held below 30 percent shooting was lowa in the Big Ten tournament last season (26.3%, 3/12/15).
- The Bison came in to the game averaging 86.2 points per game and shooting 49.8 percent from field/37.9 percent from behind the arc. They were limited to 58 points, 29.8 percent shooting and 30.0 percent from 3-point range. The last time Bucknell was held under 60 points was Feb. 11, 2015 in a 52-51 win over Navy.
- This was the 103rd meeting between Penn State and Bucknell, dating back to 1897. Bucknell is one of four opponents Penn State has faced over 100 times, trailing only Pittsburgh (147), West Virginia (119) and Syracuse (105).
- The Nittany Lions hold a 78-25 advantage in the all-time series with the Bison, including wins in 14 of the last 15 meetings.
- Brandon Taylor finished with 19 points and 11 rebounds for his second career double-double and a tie for his career high in boards. His previous double-double was vs. Drexel last season (12/20/14) with 14 points and 11 rebounds.
- Jordan Dickerson had a career-high eight points vs. Bucknell, topping his previous high of 6 set four times.
- With three blocks, Dickerson now has 90 for his career and holds on to a tie for No. 6 all-time at Penn State with Ed Fogell for the No. 6 spot (90, 1986-90).

Game 6: Penn State 67, Boston College 58 Dec. 2, 2015 @ Conte Forum (Chestnut Hill, Mass.)

											·			
Penn State 67 • 4-2														
		Total	3-Ptr			ound	ls							
## Player		FG-FGA	FG-FGA	FT-FTA	Off	Def 1	Tot	PF	TP	Α	то	Blk	Stl	Min
00 Banks, Payton	f	3-8	1-3	2-2	3	2	5	3	9	1	2	0	1	22
10 Taylor, Brandon	f	1-5	0-2	0-0	0	3	3	4	2	2	1	1	0	18
44 Moore, Julian	f	0-2	0-0	0-0	1	2	3	1	0	1	0	0	0	9
23 Reaves, Josh	q	2-5	0-3	2-2	0	2	2	3	6	1	0	1	1	18
33 Garner, Shep	9	10-16	8-12	2-2	1	3	4	2	30	3	2	0	2	40-
01 Zemgulis, Davis		0-1	0-0	0-0	0	2	2	0	0	0	0	0	0	7
03 Foster, Devin		0-0	0-0	2-2	0	5	5	1	2	2	2	0	0	25
os Jack, Donovon		3-7	1-2	2-6	1	7	8	4	9	1	1	2	0	23
21 Washington, Isaiah		0-1	0-0	0-0	0	0	0	3	0	0	0	0	0	8
32 Dickerson, Jordan		3-6	0-0	3-5	3	3	6	1	9	1	1	1	1	30
Team	_				0	2	2		_		1		_	
Totals		22-51	10-22	13-19	9	31 ·	40	22	67	12	10	5	5	200
FG % 1st Half: 9-28 32.1%	2nd	half: 13	-23 56.5	i% Gan	ne: 2	2-51	43.	1%					c	Deadba
		half: 4			ne: 1								R	ebound
FT % 1st Half: 5-7 71.4%	2nd	half: 8	12 66.7	% Gan	ne: 1	3-19	68.	4%						1
Boston College 58 • 3-4														
boston concye 50 + 5-4		Total	3-Ptr		Pot	ound	te.							
## Plaver				FT-FTA		Def 1		PF	тр		то	Blk	Stil	Min
s Garland Owens	f	1-2	0-0	2-4	1	<u>4</u>	5	3	4	1	0	BIK	50	23
11 A.I. Turner	f	3-9	3-7	6-8	0	5	5	1	15	2	0	1	1	33
24 Dennis Clifford	c	6-10	0-0	5-7	1	5	6	4	17	0	1	1	ő	29
1 Jerome Robinson	q	3-9	1-4	0-0	0	2	2	0	7	6	2	0	o	36
03 Eli Carter	9	2-8	1-4	2-4	0	2	2	1	7	3	2	0	2	31
04 Idv Diallo	9	0-3	0-0	0-0	1	3	4	1	ó	1	0	1	0	11
10 Ervins Meznieks		1-2	1-2	0-1	Ô	1	1	5	3	1	0	Ô	ŏ	17
22 Matt Milon		0-0	0-0	0-0	0	0	Ó	1	0	0	0	0	ŏ	7
55 S. Barnes-Thompkins		2-4	0-1	1-1	ŏ	2	2	4	5	ŏ	ŏ	ŏ	ŏ	13
Team				_	Ő	0	o				1		-	
Totals		18-47	6-18	16-25	3	24	27	20	58	14	6	3	3	200
FG % 1st Half: 9-22 40.9%	20.1	half: 9-	25 36.0	a. c	ne: 1	o 47	38	20/						Deadbal
			-9 11.1		ne: (33.							ebound.
			12 75.0		ne: 1		64.	0%						4,1
officiales have blocked from the li														
Officials: Jerry Heater, Sean Hull, J Technical fouls: Penn State-None.														
Attendance: 2165														
Big Ten/ ACC Challenge														
Score by periods	st 1	2nd Te	otal					In	0	ff	2nd	Fz	st	
			57			Points		Paint	Τ/	ö c	hanc	e Bri	zak	Bench
Boston College 3			58			PSU BC		18 14	4		8	-	2	20 8
	- 1					DC.		14	1		4		2	d
Last FG - PSU 2nd-02:22, BC 2nd-00:2										ed - :				
Largest lead - PSU by 12 2nd-00:54, B PSU led for 32:50 BC led for 05:00 Ga	C by	7 2nd-17	:42.					Les	ad ch	ange	d - 2	times		

CHESTNUT HILL, Mass. (AP) - Shep Garner hit 8-of-12 on 3-point shots and finished with a career-high 30 points, carrying Penn State to 67-58 victory over Penn State Wednesday in the ACC/Big Ten Challenge. Garner fell one 3-point basket away from the school record, set by Pete Lisicky in 1996. Jordan Dickerson, Payton Banks and Donovan Jack each scored nine points for the Nittany Lions (4-2). Dennis Clifford led the Eagles (3-4) with 17 points. AJ. Turner scored 15. BC now has lost four straight. The Nittany Lions trailed 38-31 before Garner hit three straight from beyond the arc in a 64-second span during a 15-2 run that pushed Penn State ahead by six. The Eagles closed it to 48-47 on Jerome Robinson's driving basket, but Penn State took charge by scoring the next seven points.

POSTGAME NOTES

- Behind a career-high shooting performance from sophomore Shep Garner, Penn State pushed past Boston College, 67-58, on the road at Conte Forum in the Big Ten/ACC Challenge.
- -Garner powered the offense with a career-high 30 points, finishing 10-for-16 from the field and 8-for-12 from 3-point range. He's the first Nittany Lion to record a 30-point outing since D.J. Newbill totaled 31 points in the regular-season finale at Minnesota last season.
- •With eight triples, Garner produced the second-most 3-pointers in Penn State history, trailing only Pete Lisicky's record-setting nine 3-pointers against Penn in 1996. Garner's effort also tied a Conte Forum record, which was originally set by Jose Powell (New Hampshire) in 1991 and matched again by Tyrese Rice (BC) March 1, 2008.
- •Penn State shot 32 percent from the field in the first half, before improving to 57 percent in second half to finish with a 43 percent clip (22-51).
- •The Nittany Lions tied a season-high mark with 10 3-pointers, finishing 46 percent from behind the arc (10-22). Penn State opened the game shooting 50 percent from the 3-point line in the first half, helped out by five triples from Garner in the first 10 minutes of the game.
- -The Nittany Lion bench outscored the Boston College bench with a season-high 20 points. Penn State's bench has contributed double digit scoring in each of the last three games, averaging 13.3 points per game on the year.
- -The Penn State defense limited BC's leading scorer, Eli Carter (18.0) to just seven points, including a 3-for-9 mark from the field and 1-for-4 showing from 3-point range.
- -Penn State out-rebounded Boston College 40-27, a season high for the Lions, helped out by at least five boards from four Nittany Lions. Donovon Jack led the team with eight rebounds, while Jordan Dickerson had six. Payton Banks and Devin Foster added five each.
- -Penn State moves to 6-3 in its last nine Big Ten/ACC Challenge games and has won four of its last five Big Ten/ACC Challenge road games.
- •Penn State's last two Big Ten/ACC Challenge outings have both been decided by fewer than 10 points, with PSU edging VT 61-58 at home last year.

BOX SCORES

	ec. 5, 2015 @ Bry stern Michigan 70 • 5-3	, 													
			Total	3-Ptr			oour								
22	Player				FT-FTA				PF	TP	A	TO		Stl	Min
04		f	2-4	0-0	3-4	0	6	6	4	7	0	2	0	2	24
02		с	4-5	0-0	10-14	5	9	14	4	18	1	3	2	2	39
01		9	3-6	0-1	0-0	0	0	0	5	6	5	2	0	0	30
	MANGUM, Willie		7-14	1-4	0-0	0	1	1	5	15	1	1	0	2	29
12	TONEY, Ty	9	2-10	0-2	4-9	0	5	5	3	8	1	3	0	2	32
	LEE, Raven		3-8	1-3	1-2	1	2	3	3	8	0	2	1	2	17
15	PRICE, Jodan		2-7	2-7	2-2	0	0	0	2	8	0	0	0	1	27
15	NOBLES, Jordan Team		0-0	0-0	0-0	0	0	0	0	0	0	0	0	0	2
	Totals		23-54	4-17	20-31	6	26	32	26	70	8	13	3	11	200
	7% 1st Half: 5-13 38.5% 2r			-18 83.3		ne: 2									
			Total	3.Ptr		Pol	20110	de							
	Player	le	Total	3-Ptr EG-EGA	FT-FTA		ooun Def		PF	тр	А	то	Bik	Stil	Min
_	Player Banks Payton		G-FGA	FG-FGA	FT-FTA	Off	Def	Tot	PF	TP 17	A	<u>T0</u>		StI	Min
10	Banks, Payton	f	FG-FGA 5-10	FG-FGA 2-4	5-7	Off 1	Def 3	Tot 4	3	17	1	2	0	0	33
0	Banks, Payton Taylor, Brandon	f f	G-FGA	FG-FGA		Off	Def	Tot							
0 0 4	Banks, Payton Taylor, Brandon Moore, Julian	f f f	FG-FGA 5-10 9-19	FG-FGA 2-4 4-8	5-7 5-5	0ff 1 3 2	Def 3 9 6	Tot 4 12 8	3 1 4	17 27 6	1	2	0	0	33 37
10 .0 .4 !3	Banks, Payton Taylor, Brandon Moore, Julian Reaves, Josh	f f g	FG-FGA 5-10 9-19 1-3	FG-FGA 2-4 4-8 0-0	5-7 5-5 4-5	Off 1 3	Def 3 9	Tot 4 12	3 1	17 27	1 3 0	2 3 2	0	0	33 37 13
10 .0 .4 .3	Banks, Payton Taylor, Brandon Moore, Julian Reaves, Josh Garner, Shep	f f g	FG-FGA 5-10 9-19 1-3 1-6	FG-FGA 2-4 4-8 0-0 1-2	5-7 5-5 4-5 0-0	0ff 1 3 2 1	Def 3 9 6	Tot 4 12 8 2	3 1 4 1	17 27 6 3	1 3 0	2 3 2 0	000000000000000000000000000000000000000	0 0 0	33 37 13 13
0 4 3 1	Banks, Payton Taylor, Brandon Moore, Julian Reaves, Josh	f f g	FG-FGA 5-10 9-19 1-3 1-6 3-11	FG-FGA 2-4 4-8 0-0 1-2 2-6	5-7 5-5 4-5 0-0 8-8	Off 1 3 2 1 0	Def 3 9 6 1 6	Tot 4 12 8 2 6 4 4	3 1 4 1 2 1 4	17 27 6 3 16 2 0	1 3 0 0 6	2 3 2 0 1	000000000000000000000000000000000000000	0 0 1 2	33 37 13 13 39
0 4 3 1 3	Banks, Payton Taylor, Brandon Moore, Julian Reaves, Josh Garner, Shep Zemgulis, Davis	f f g	FG-FGA 5-10 9-19 1-3 1-6 3-11 1-1	FG-FGA 2-4 4-8 0-0 1-2 2-6 0-0	5-7 5-5 4-5 0-0 8-8 0-1	Off 1 3 2 1 0 2	Def 3 9 6 1 6 2	Tot 4 12 8 2 6 4	3 1 4 1 2 1	17 27 6 3 16 2	1 3 0 6 0	2 3 2 0 1 2	000000000000000000000000000000000000000	0 0 1 2 0	33 37 13 13 39 11
10 14 13 13 13 15 15	Banks, Payton Taylor, Brandon Moore, Julian Reaves, Josh Garner, Shep Zemgulis, Davis Foster, Devin Jack, Donovon Washington, Isaiah	f f g	FG-FGA 5-10 9-19 1-3 1-6 3-11 1-1 0-3 2-7 0-1	FG-FGA 2-4 4-8 0-0 1-2 2-6 0-0 0-0 0-0 0-0 0-1	5-7 5-5 4-5 0-0 8-8 0-1 0-0 4-7 2-5	Off 1 3 2 1 0 2 3 2 0	Def 3 9 6 1 6 2 1 1 0	Tot 4 12 8 2 6 4 4 3 0	3 1 4 1 2 1 4 2 2 2	17 27 6 3 16 2 0 8 2	1 3 0 6 0 0 1 0	2 3 2 0 1 2 2 1 2	000000000000000000000000000000000000000	0 0 1 2 0 0 1 0	33 37 13 13 39 11 18 19 6
0 4 3 1 3 5	Banks, Payton Taylor, Brandon Moore, Julian Reaves, Josh Garner, Shep Zemgulis, Davis Foster, Devin Jack, Donovon Washington, Isalah Dickerson, Jordan	f f g	FG-FGA 5-10 9-19 1-3 1-6 3-11 1-1 0-3 2-7	FG-FGA 2-4 4-8 0-0 1-2 2-6 0-0 0-0 0-0 0-0	5-7 5-5 4-5 0-0 8-8 0-1 0-0 4-7	Off 1 3 2 1 0 2 3 2 0 2 0 2	Def 3 9 6 1 6 2 1 1 0 0	Tot 4 12 8 2 6 4 4 3 0 2	3 1 4 1 2 1 4 2	17 27 6 3 16 2 0 8	1 3 0 6 0 0 1	2 3 2 0 1 2 2 1 2 0	000000000000000000000000000000000000000	0 0 1 2 0 0	33 37 13 13 39 11 18 19
0 4 3 1 3 5	Banks, Payton Taylor, Brandon Moore, Julian Reaves, Josh Gamer, Shep Zemgulis, Davis Foster, Devin Jack, Donovon Washington, Isaiah Dickerson, Jordan Team	f f 9 9	5-10 9-19 1-3 1-6 3-11 1-1 0-3 2-7 0-1 0-0	FG-FGA 2-4 4-8 0-0 1-2 2-6 0-0 0-0 0-0 0-0 0-1 0-0	5-7 5-5 4-5 0-0 8-8 0-1 0-0 4-7 2-5 0-0	Off 1 3 2 1 0 2 3 2 0 2 3 2 0 2 3	Def 3 9 6 1 6 2 1 1 0 0 1	Tot 4 12 8 2 6 4 4 3 0 2 4	3 1 4 1 2 1 4 2 2 5	17 27 6 3 16 2 0 8 2 0	1 3 0 6 0 0 1 0 2	2 3 2 0 1 2 2 1 2 0 1		0 0 1 2 0 0 1 0 0	33 37 13 13 39 11 18 19 6 11
00 10 14 23 33 01 03 05 21	Banks, Payton Taylor, Brandon Moore, Julian Reaves, Josh Garner, Shep Zemgulis, Davis Foster, Devin Jack, Donovon Washington, Isalah Dickerson, Jordan	f f 9 9	FG-FGA 5-10 9-19 1-3 1-6 3-11 1-1 0-3 2-7 0-1	FG-FGA 2-4 4-8 0-0 1-2 2-6 0-0 0-0 0-0 0-0 0-1 0-0	5-7 5-5 4-5 0-0 8-8 0-1 0-0 4-7 2-5	Off 1 3 2 1 0 2 3 2 0 2 3 2 0 2 3	Def 3 9 6 1 6 2 1 1 0 0	Tot 4 12 8 2 6 4 4 3 0 2	3 1 4 1 2 1 4 2 2 2	17 27 6 3 16 2 0 8 2	1 3 0 6 0 0 1 0 2	2 3 2 0 1 2 2 1 2 0	000000000000000000000000000000000000000	0 0 1 2 0 0 1 0	33 37 13 39 11 18 19 6 11
33 01 03 05 21 32 FC 3FC F	Banks, Payton 1 Taylor, Brandon 1 Moore, Julian 1 Reaves, Josh 6 Garner, Shep 6 Zemgulis, Davis Foster, Devin Jack, Donovon Washington, Isaiah Dickerson, Jordan Team 1 Totals 3 % Ist Haif: 11-33 33.3% 2 % Ist Haif: 11-30 40.0% 2 % Ist Haif: 11-0 40.0% 2	f f g g g g g s nd l nd l nd l nd l	FG-FGA 5-10 9-19 1-3 1-6 3-11 1-1 0-3 2-7 0-1 0-0 22-61 half: 111 half: 5- half: 20 a, Brando	FG-FGA 2-4 4-8 0-0 1-2 2-6 0-0 0-0 0-0 0-0 0-1 0-0 9-21 -28 39.3 11 45.5 -24 83.3 n William	5-7 5-5 4-5 0-0 8-8 0-1 0-0 4-7 2-5 0-0 28-38 % Gan % Gan % Gan	Off 1 3 2 1 0 2 3 2 0 2 3 2 0 2 3 19 ne: 2 ne: 2 10 10 2 3 2 10 10 2 3 2 10 10 10 10 10 10 10 10 10 10	Def 3 9 6 1 6 2 1 1 0 0 1 30 22-61 9-21 9-21 9-21 9-21	Tot 4 12 8 2 6 4 4 3 0 2 4 4 9 36 4 2 4 9 36 42 49	3 1 4 1 2 1 4 2 5 5 25 .1%	17 27 6 3 16 2 0 8 2 0	1 3 0 6 0 0 1 0 2	2 3 2 0 1 2 2 1 2 0 1 2 0		0 0 1 2 0 0 1 0 0 4	33 37 13 13 39 11 18 19 6 11 200
10 14 13 13 13 15 11 12 12 F(SF(F(F(F(Banks, Payton I Taylor, Brandon I Moore, Julian Reaves, Josh Reaves, Josh Campulas, Davis Foster, Devin Jack, Donovon Washington, Isaiah Dickerson, Jordan Dickerson, Jordan Dickerson, Jordan Si Isai Hari, 1-13, 23, % 2 % Ist Hari, 1-10, 40,0% 2 % Ist Hari, 1-10, 10,0% 2 % Ist Hari, 1-10,0% 2 % I	f f f g g g g g nd l nd l nd l nd l nd l	EG-FGA 5-10 9-19 1-3 1-6 3-11 1-1 0-3 2-7 0-1 0-0 22-61 half: 11 half: 20 arrando Brando IPSON, 1	FG-FGA 2-4 4-8 0-0 1-2 2-6 0-0 0-0 0-1 0-0 0-1 0-0 9-21 -28 39.3 11 45.5 -24 83.3 in William lames. Pe	5-7 5-5 4-5 0-0 8-8 0-1 0-0 4-7 2-5 0-0 28-38 % Gan % Gan % Gan	Off 1 3 2 1 0 2 3 2 0 2 3 2 0 2 3 19 ne: 2 ne: 2 10 10 2 3 2 10 10 2 3 2 10 10 10 10 10 10 10 10 10 10	Def 3 9 6 1 6 2 1 1 0 0 1 30 22-61 9-21 9-21 9-21 9-21	Tot 4 12 8 2 6 4 4 3 0 2 4 4 9 36 4 2 4 9 36 42 49	3 1 4 1 2 1 4 2 5 5 25 .1%	17 27 6 3 16 2 0 8 2 0	1 3 0 6 0 0 1 0 2 13	2 3 2 0 1 2 2 1 2 0 1 2 0		0 0 1 2 0 0 1 0 0 4	33 37 13 13 39 11 18 19 6 11 200 Deadba ebourd
00 10 14 23 33 10 33 10 33 10 33 10 33 10 33 10 33 10 33 10 33 10 33 10 33 10 33 10 33 10 33 10 33 10 33 10 34 10 35 10 37 10 37 10 37 10 10 10 10 10 10 10 10 10 10	Banks, Payton Taylor, Brandon i Moore, Julian Reaves, Josh Garner, Shep Zemgulis, Davis Foster, Devin Jack, Donovonalah Dickerson, Jordan Team Totals Visit Half - 113 33.% 2 % ist hulf - 57.1% 2 % ist hulf - 57.1% 2 ist inter 4-10 40.0% 2 % ist hulf - 57.1% 2 ist inter 6.7.1%	f f f g g g g nd l nd l nd l nd l ims HOM	EG-FGA 5-10 9-19 1-3 1-3 3-11 1-1 0-3 2-7 0-1 0-0 22-61 half: 11 half: 5- half: 20 a, Brande APSON, 2 20 20 20 20 20 20 20 20 20 2	FG-FGA 2-4 4-8 0-0 1-2 2-6 0-0 0-0 0-0 0-0 0-1 0-0 9-21 -28 39.3 11 45.5 -24 83.3 n William	5-7 5-5 4-5 0-0 8-8 0-1 0-0 4-7 2-5 0-0 28-38 % Gan % Gan % Gan	Off 1 3 2 1 0 2 3 2 0 2 3 2 0 2 3 19 ne: 2 ne: 2 10 10 2 3 2 10 10 2 3 2 10 10 10 10 10 10 10 10 10 10	Def 3 9 6 1 6 2 1 1 0 0 1 30 22-61 9-21 9-21 9-21 9-21	Tot 4 12 8 2 6 4 4 3 0 2 4 4 3 6 4 4 3 0 2 4 4 9 3 6 4 9 73 3 6 5 73	3 1 4 1 2 1 4 2 2 5 25 .1% .9% .7%	17 27 6 3 16 2 0 8 2 0 8 2 0 81	1 3 0 6 0 0 1 0 2 13	2 3 2 0 1 2 2 2 1 2 2 0 1 1 6	0 0 0 0 0 0 0 0 0 0 0 0 0 0 0 0 0 0 0	0 0 1 2 0 0 1 0 0 0 0 0 0 0 1 0 0 0 0	33 37 13 13 39 11 18 19 6 11 200 Deadbal ebound


Last PG - EMU 2nd-01:03, PS0 2nd-03:14. Largest lead - EMU by 4 1st-07:24, PSU by 23 2nd-11:47. EMU led for 04:51. PSU led for 32:15. Game was tied for 02:54.

UNIVERSITY PARK, Pa. (AP) - Brandon Taylor scored 14 of his 27 points in the second half and Penn State beat Eastern Michigan 81-70 on Saturday. Taylor found his shot midway through the first half when he made his first of four 3-pointers to tie it 19-19. He drilled his second moments later to spark a 15-5 run the Nittany Lions (5-2) used to take a 34-24 halftime lead. Penn State led the entire second half and built a 23-point lead with 11:47 to play. Payton Banks added 17 points and Shep Garner finished with 16 for the Nittany Lions who won their third straight. James Thompson led Eastern Michigan with 18 points. Willie Mangum added 15 for the Eagles (5-3) who had a three-game winning streak snapped.

POSTGAME NOTES

- Led by three double figure scorers, Penn State downed Eastern Michigan,81-70, in front of a season-high crowd of 10,303 fans at the Bryce Jordan Center. Penn State improves to 5-2 on the year, having won each of its last three games.
- Brandon Taylor led the way with his third career and second double-double in the last three games. He finished with a career-high 27 points for his second 20-point performance of the season, while also leading the team with a career-high 12 rebounds.
- Payton Banks tallied a career-high 17 points, while Shep Garner added 16 to mark the fifth time the Nittany Lions have had at least three post double figures in scoring this season.
- Penn State shot 43 percent from 3-point range, helped out by triples from four Nittany Lions. Penn State has totaled at least nine triples in each of the last two games.
- Penn State grabbed a season-high 49 rebounds, out-rebounding Eastern Michigan 49-32, including a 19-6 advantage on the offensive glass. The board total is the most since grabbing 50 on Dec. 29, 2012, vs. Duquesne.
- Ten of 11 Nittany Lions to see the court tallied at least two rebounds, with Julian Moore finishing second on the team with eight.
- The Nittany Lions out-scored the Eagles in the paint, putting up a 34-24 advantage.
- The Penn State bench totaled double digit points for the fourth consecutive outing, out-scoring the EMU bench, 16-12. On the year, the Nittany Lion bench is averaging 13.7 points per game.
- The Nittany Lions shot a season-high 74 percent (28-38) from the free throw line, helped out by perfect performance at the charity stripe from both Taylor (5-5) and Garner (8-8).
- Penn State's season-high attendance of 10,303 marks the largest Nittany Lion crowd for a non-conference matchup since PSU drew 11,237 to the Bryce Jordan Center against Virginia Tech Dec. 12, 2009.

HEADSHOT ROSTER



So. | F | 6-6 | 220 Orange, Calif.



#11 SAM HALLE Jr. | G | 6-0 | 185 Springfield, Va.



Fr. | F | 6-6 | 220 Kaunas, Lithuania



Jr. | G | 6-4 | 205 Brooklyn, N.Y.



Sr. | C | 7-1 | 245 Brooklyn, N.Y.



Sr. | G | 6-2 | 205 Dayton, Ohio

#21 ISAIAH WASHINGTON

R-Fr. | G | 6-3 | 160

Williamsport, Pa.



#5 DONOVON JACK Sr. | F | 6-9 | 210 Reading, Pa.



Fr. | G | 6-4 | 190 Fairfax, Va.



So. | F | 6-10 | 235 Philadelphia, Pa.




#10 BRANDON TAYLOR

Sr. | F | 6-6 | 225 Tabernacle, N.J.



#24 MIKE WATKINS Fr. | F | 6-8 | 245 Philadelphia, Pa.















PATRICK CHAMBERS

Head Coach | Fifth Season

Dir. of Player Development | Third Season



JON SALAZER Athletic Trainer | 19th Seasor





Strength Coach | Third Season





Team Physician | Fifth Season