TRD

TBD

GAMES

23-24



ENN STATE HOCKEY



Communications Contact: John Hanna (jrh486@psu.edu) 🕥 @GoPSUJHanna • O: (814) 863-1388 • C: (814) 441-3218

PENN STATE HITTANY LIGHS



OHIO STATE BUCKEYES



January, 12-13 2018 • 7:30 p.m./7:00 p.m. • Pegula Ice Arena • Univeristy Park, Pa.

GAME DAY INFORMATION

VENUE (CAPACITY) Pegula Ice Arena (5,704) Friday: BTN-Plus, Saturday: BTN TV **TALENT** Dan Kelly (pxp), Fred Pletsch (analysis) STREAMING VIDEO BTN2Go

RADIO • STREAMING AUDIO Happy 103.1 • Penn State Sports Network • LionVision **TALENT** Brian Tripp (pxp),

SERIES RECORD Ohio State - 11-7-2 12/2/17 - Penn State 4-0 LAST MEETING

PENN STATE VS. OHIO STATE COMPARISON

SIMILE	S. 01110	SIAIR	OT ARREST	
	OST	SKATERS		HISHT
12-7-3	14-4-4	Points	Sturtz (28)	Laczynski (29)
5-4-3-2	7-4-1-0	Goals	Sturtz, Sucese (10)	Laczynski (10)
90	65	Assists	Sturtz (18)	Laczynski (19)
4.09	2.95	PPG	Smirnov (5)	Jobst (5)
66	45	SHG	Sturtz (3)	N/A
3.00	2.05	GWG	Smirnov (3)	Laczynski (3)
25	17	Penalties	Robinson (13)	Larocque (12)
35	15	PIM	Hults (35)	Larocque (35)
29	32	SOG	Sturtz (82)	Laczynski (86)
1	1	+/-	T. Hamilton (+14)	Laczynski (+15)
895	715			nuin State
40.7	32.5	GOALTENDERS		
.101	.091	Games	Jones (19)	Romeo (20)
159	111	Starts	Jones (19)	Romeo (20)
4.6	4.5	Wins	Jones (11)	Romeo (12)
19-88	16-89	Saves	Jones (468)	Romeo (493)
.216	.180	Save Pct.	Jones (.898)	Romeo (.927)
63-73	79-86	GAA	Jones (2.95)	Romeo (1.94)
.863	.919	Records	Jones (11-5-2)	Romeo (12-4-4)
572	557		Funkey (1-2-1)	Nappier (2-00)
2	1	Shutouts	Funkey, Jones (1)	Romeo (1)
	5-4-3-2 90 4.09 66 3.00 25 35 29 1 895 40.7 .101 159 4.6 19-88 .216 63-73 .863 572	5-4-3-2 7-4-1-0 90 65 4.09 2.95 66 45 3.00 2.05 25 17 35 15 29 32 1 1 895 715 40.7 32.5 .101 .091 159 111 4.6 4.5 19-88 16-89 .216 .180 63-73 79-86 .863 .919 572 557	12-7-3 14-4-4 Points 5-4-3-2 7-4-1-0 Goals 90 65 Assists 4.09 2.95 PPG 66 45 SHG 3.00 2.05 GWG 25 17 Penalties 35 15 PIM 29 32 SOG 1 1 +/- 895 715 Games .101 .091 Games 159 111 Starts 4.6 4.5 Wins 19-88 16-89 Saves .216 .180 Save Pct. 63-73 79-86 GAA .863 .919 Records 572 557	12-7-3 14-4-4 Points Sturtz (28) 5-4-3-2 7-4-1-0 Goals Sturtz, Sucese (10) 90 65 Assists Sturtz (18) 4.09 2.95 PPG Smirnov (5) 66 45 SHG Sturtz (3) 3.00 2.05 GWG Smirnov (3) 25 17 Penalties Robinson (13) 40.7 32.5 SOG Sturtz (82) 1 1 +/- T. Hamilton (+14) 895 715 FOALTENDERS 40.7 32.5 GOALTENDERS 1101 .091 Games Jones (19) 4.6 4.5 Wins Jones (19) 4.6 4.5 Wins Jones (468) .216 .180 Save Pct. Jones (.898) 63-73 79-86 GAA Jones (2.95) .863 .919 Records Jones (11-5-2) 572 557 Funkey (1-2-1)

25% of goalie time played to qualify

TABLE OF CONTENTS

Opponent Preview .2 20° Penn State Broadcast Schedule .3 Per 2017-18 Big Ten Standings .3 Car Nittany Lions' Record When .4 Tea Honors & Awards .4 Ind The Last Time Penn State .5 Tea National Rankings .6 20° Scoring Breakdown & Shootout Results .7 Re Lineup Breakdown .8 TV/ Point Streaks & Multi-Point Games .8	enn State Head Coach Guy Gadowsky
---	-----------------------------------





2017-18 SCHEDULE

Overall: 12-7-3 • Home: 6-3-2 • Away: 6-4-1 • Neutral: 0-0-0 B1G: 5-4-3-2 • Home: 3-1-2-1 • Away: 2-3-1-1 • Neutral: 0-0-0-0

Date		Opponent	Result/Time
Oct. 1	^	OTTAWA	L, 3-4 (OT)
Oct. 6		at CLarkson	L, 1-2
Oct. 7		at St. Lawrence	W, 4-1
Oct. 13		at Minnesota	W, 3-1
Oct. 15		at Minnesota	L, 3-6
Oct. 19		AMERICAN INTERNATIONAL	. ETN. W, 7-5
Oct. 20		AMERICAN INTERNATION	AL L, 2-3 (OT)
Oct. 27	*	MICHIGAN	W, 5-4 (OT)
Oct. 28	*	MICHIGAN	L, 2-5
Nov. 3		MERCYHURST	L, 4-7
Nov. 4		MERCYHURST	W, 7-5
Nov. 10	*	at Notre Dame	L, 3-5
Nov. 11	*	at Notre Dame	L, 0-1
Nov. 17		at Arizona State	W, 7-0
Nov. 18		at Arizona State	W, 4-2
Nov. 24	*	MICHIGAN STATE	W, 7-2
Nov. 25	*	MICHIGAN STATE	T, 2-2 (SOL)
Dec. 1	*	at Ohio State	T, 5-5 (SOW)
Dec. 2	*	at Ohio State	W, 4-0
Dec. 8		at Robert Morris	W, 5-2
Dec. 9		ROBERT MORRIS	W, 7-4
Jan. 5	*	WISCONSIN	W, 5-1
Jan. 6	*	WISCONSIN BTN	T, 3-3 (SOW)
Jan. 12	*	OHIO STATE	7:30 p.m.
Jan. 13	*	OHIO STATE	7 p.m.
Jan. 19	*	at Michigan	8 p.m.
Jan. 20	*	at Michigan	7:30 p.m.
Jan. 26	*	at Wisconsin	9 p.m.
Jan. 27	*	at Wisconsin	8 p.m.
Feb. 2		NOTRE DAME BTIN	6:30 p.m.
Feb. 3		NOTRE DAME	4 p.m.
Feb. 16	*	at Michigan State	6:30 p.m.
Feb. 17	*	at Michigan State ETN	5 p.m.
Feb. 23	*	MINNESOTA ETN	TBA
Feb. 24	*	MINNESOTA BIN	TBA
		2017 BIG TEN TOURNAMENT	
March 2		Big Ten Quarterfinals	TBD

March 4 March 10 March 17	Big Ten Quarterfinals Big Ten Semifinals Big Ten Final	TBD TBD TBD					
	2017 NCAA REGIONALS						
March 23	NCAA Regionals	TBD					
March 24	NCAA Regionals	TBD					
March 25	NCAA Regionals	TBD					
2017 NCAA FROZEN FOUR							
April 6	NCAA Semifinals	TBD					

Big Ten Quarterfinals

All Times Eastern and subject to change

Home games in BOLD CAPS at Pegula Ice Arena

* Big Ten Conference game

March 3

April 8

Schedule subject to change,

visit GoPSUsports.com for up-to-date information

NCAA Championship

^ The International Game, preseason contest

Rankings based on USA Today/USA Hockey & USCHO polls



THIS WEEK'S MATCHUP

- Penn State enters the weekend riding a 10-game unbeaten streak while Ohio State are winners of six-straight since a 4-0 defeat at the hands of the Nittany Lions over a month ago in Columbus. Penn State's 10-game unbeaten streak is the second longest in program history after going unbeaten in 13-straight games last season to close out the opening semester of play.
- This marks the 21st and 22nd matchups in the all-time series which is led by the Buckeyes with an 11-7-2 record
- The Nittany Lions are just 3-4-1 all-time against Ohio State at Pegula Ice Arena after going 0-1-1 in the two games last season.

"FRIENDLY CONFINES"

- Penn State is just one win shy of its 50th all-time victory at Pegula Ice Arena as they are currently 49-27-9 all-time at the Peg in four-plus seasons.
- Over the last three-plus seasons, the Nittany Lions have a 45-15-7 mark at Pegula Ice Arena and are in the midst of a 68-game sell-out streak. Penn State is 18-9-1 in Big Ten games over the last three-plus seasons at home

SEEING RED PART II

- Each having played in ten career games against the Buckeyes, juniors Andrew Sturtz and Chase Berger lead all current Nittany Lions with eight and six points, respectively, against Ohio State.
- Sturtz has tallied five goals and three assists while Berger has added a pair of goals and four helpers.

SEVEN (TENTHS) HEAVEN

• Earlier this season Sturtz fired home the game-tying goal with just 0.7 seconds remaining in regulation and scored the lone goal in a shootout as Penn State took 5-of-6 points against the Buckeyes in Columbus.

SPECIAL DELIVERY

- Penn State is 33-for-35 (94.3 percent) on the penalty kill during its 10-game unbeaten streak, which ranks first in the nation over that span. Overall the Nittany Lion PK is 63-for-73 (86.3 percent) to rank third in the Big Ten and 10th in the nation.
- Penn State has only allowed 10 power-play goals all season to rank fifth best in the nation in PPG's allowed.
- The Nittany Lion power-play has also been functioning well as of late as Penn State has scored at least one power-play goal in five straight games. PSU is converting at a 24.4 percent (10-for-41) clip with the man-advantage during this current 10-game unbeaten streak to rank seventh in the nation during that timeframe.
- At 19-for-88 (21.6 percent) overall, Penn State ranks third in the Big Ten and 15th in the nation with the man-advantage.

HOCKEY VALLEY HAT-TRICK

• Last Friday sophomore Nate Sucese became the sixth Nittany Lion in program history to register a hat-trick as he scored a goal in each period including the game-winner during a 5-1 victory over No. 15 Wisconsin.

GIDDY UP 4.09

• A year after leading the nation in goals per game with a 4.10 average, Penn State is right back atop the nation averaging 4.09 through the first 22 games this season.

• The Nittany Lions also lead the nation in goals (90), assists (159), points (249), shots on goal (895) and shots on goal per game (40.68) just one year after setting single-season program records for each category.

THE STATE OF NATE

- With his three goals last week Sucese was named the Big Ten Conference Third Star of the Week and he moved into a tie with Andrew Sturtz for the team lead with 10 goals on the season, good for tied fourth in the Big Ten.
- Sucese's 19 points this season rank tied for fourth on the team and 14th in the Big Ten.
- In 58 career games, Sucese now has 55 points on 27 goals and 28 assists as is now tied for ninth all-time on the Penn State goal scoring list with Tommy Olczyk '16 just one goal behind classmate Denis Smirnov for eighth. Sucese is also just two points shy of cracking the top-10 for all-time scoring at Penn State.
- Sucese is currently riding a four-game point-streak and ranks seventh in NCAA career scoring amongst sophomores with his 55 points.
- His six goals in his last four games lead the Big Ten and rank third in the nation during the time only behind C.J. Suess of Minnesota State and Darien Craighead from Northern Michigan, a pair of players who have played double the amount of games he has.

CHASING THE RECORD BOOKS

- Junior forward Chase Berger hasn't missed a single game in his entire Penn State career and Friday will mark his 100th making him the first Penn State player to reach 100 games without missing a single game to start his
- Berger is also riding a career-high four-game goal streak, which ties the Penn State all-time record for consecutive games with a goal.
- Last weekend, Berger moved into fifth all-time on the Penn State goal list with 33 for his career and he also moved past Casey Bailey for third on the all-time points list with 81. Berger's 48 assists remain second all-time in Penn State history behind the 84 of David Goodwin '17.

GREEN EGGS AND HAMILTON

- With 20 points this season, senior Trevor Hamilton leads the Big Ten and ranks tied for fourth in the entire nation in defensemen scoring. His 16 assists also tie for the Big Ten lead and for second in the nation among defensemen.
- Hamilton's 51 blocks also lead the Big Ten and rank fourth in the nation just five behind the national leader.
- With a pair of assists last week, Hamilton also tied Vince Pedrie for third on the Penn State all-time assist list for defensemen with 36 in his 61 career games wearing the Blue and White. His 46 points also rank fourth all-time for a Penn State blueliner.

SCOUTING OHIO STATE

- The Buckeyes haven't lost since Penn State last visited Columbus and left with a 4-0 victory. OSU has won six-straight and is 14-4-4 on the season and ranked No. 6 in the latest USCHO.com national poll.
- Ohio State stands just above Penn State in the Big Ten standings with 22 points to the Nittany Lions 20.
- Maine transfer Sean Romeo has impressed in net as he ranks second in the Big Ten in goals against average (1.94) and save percentage (.927) to rank ninth and eighth in the nation, respectively. Romeo is 12-4-4 so far this season
- The Buckeyes rank 27th nationally in scoring offense averaging 2.95 goals per contest, but are fourth in scoring defense allowing just 2.05 goals per game. During this six-game winstreak OSU is even better scoring 3.67 goals per game and allowing just 1.50 to rank 11th and tied fourth in the nation, respectively, over that span.
- Ohio State has allowed just nine goals over its last six games, which matches the number Penn State put up during its two-game series in Columbus to open December.
- The Buckeyes possess the best penalty-kill unit in the entire country at 91.9 percent (79-for-86). They have allowed just seven power-play goals all season, which is the lowest mark in the NCAA. Their power-play, however, has struggled converting just 18-of-100 chances (18 percent) to rank 37th in the nation and fifth in the Big Ten.
- Tanner Laczynski leads the Buckeyes with 10 goals and 19 assists for 29 points to lead the Big Ten and rank tied for third nationally in scoring. The sophomore also ranks third, behind Henrik Borgstrom (73) and Denis Smirnov (64), on the NCAA career scoring list for second-year players with 61 points.

HELLO, MY FRIEND, HELLO

- This weekend will serve as a reunion of sorts for sophomore standouts Nikita Pavlychev and Denis Smirnov as they reunite with former Wilkes-Barre/ Scranton Knights teammate Eugene Fadyeyev, a freshman at Ohio State.
- The three players were part of a group of European players to join the Knights back in 2011-12 that including current Philadephia Flyers defenseman Ivan Provorov, the seventh overall pick in the 2015 NHL Entry Draft.
- Fadyeyev, Smirnov and Provorov combined for 184 points during that 2011-12 season on 88 goals and 96 assists. Smirnov led the way with 39 goals and 37 assists for 76 points.
- The Quartet stayed together the following season before both Smirnov and Provorov joined the USHL for the 2013-14 season.



PEHH STATE GAME HOTES

FINNISHING STRONG

- · Speaking of records, senior Erik Autio returned last weekend after missing six games due to an injury and he is just a single assist shy of tying Luke Juha '16 for first on the Penn State all-time assist list for defensemen at 45.
- · Also, with a single point he will tie long-time defensive partner Vince Pedrie for second on the all-time points list for Penn State defensemen at 52. Juha leads the way at
- · Autio is also tied with Curtis Loik '16 for fourth on the all-time games played list with 124.

CAREER STREAKS CONTINUE

- During this ten-game unbeaten streak no one has been hotter than sophomore Brandon Biro and junior Andrew Sturtz. Each have combined for three goals and 11 assists for 14 points which ranks second in the Big Ten and tied for 11th in the nation during that span.
- · Biro is currently riding a career-high six-game point streak (1-7-8) and has registered at least one point in nine of the last ten games.
- Sturtz is also in the midst of a career long point-streak of eight games (3-9-12), registering multiple point efforts in four of those eight games.

LEADER OF THE PACK

- With 28 points through the first 22 games of the season, Sturtz leads the team and is on pace for a career year.
- His 28 points are tied for third in the Big Ten and fourth in the nation only two points behind the national lead.
- Sturtz has also already set a career-high with 18 assists this season to rank fourth in the Big Ten and tied for sixth in the nation while his 10 goals are tied for fourth in the Big Ten.
- Sturtz also ranks tied for 21st nationally in career scoring for active players with 92 points (50 goals, 42 assists), which ranks sixth in the junior class.
- Sturtz, who's 50 goals is already a Penn State program record, also holds the Penn State career records for game-winning goals (7) and shorthanded goals (9) and ranks second in points (92) and has leapt into seventh in assists with 42. He is also a plus-50 for his career, which is currently the Penn State program record.

ICE TUDDIES

- Following a 7-4 victory against Robert Morris in December, Penn State has now scored seven goals in a game five times this season after only hitting that mark four times total during 2016-17 in 39 games played.
- · Of those five games, four have come at Pegula Ice Arena where the Nittany Lions have scored 51 goals in 11 games and are averaging 4.64 goals per contest this season.
- Penn State is 5-0-0 when scoring at least seven goals this season and 14-0-0 in program history when putting up seven or more goals. Ten of those 14 games have been played at Pegula Ice Arena with 11 being at home (PSU defeated ASU 8-3 at Greenberg on 11/30/12).

Date		2017-18 Opponent	Time	TV	Stream	Audio	Radio
Oct. 1	۸	OTTAWA	3 p.m.	-	-	-	-
Oct. 6		at Clarkson	7 p.m.	-	-	LionVision	Network
Oct. 7		at St. Lawrence	7 p.m.	-	-	LionVision	Network
Oct. 13	*	at Minnesota	8 p.m.	FS North	BTN2Go	LionVision	Network
Oct. 15	*	at Minnesota	4 p.m.	FS North	BTN2Go	LionVision	Network
Oct. 19		AMERICAN INT'L	7 p.m.	BTN	BTN2Go	LionVision	103.1
Oct. 20		AMERICAN INT'L	7 p.m.	-	LionVision	LionVision	Network
Oct. 27	*	MICHIGAN	7 p.m.	-	LionVision	LionVision	Network
Oct. 28	*	MICHIGAN	8 p.m.	-	LionVision	LionVision	103.1
Nov. 3		MERCYHURST	7 p.m.	-	LionVision	LionVision	Network
Nov. 4		MERCYHURST	7 p.m.	-	LionVision	LionVision	TBA
Nov. 10	*	at Notre Dame	7:35 p.m.	-	NBCsports	LionVision	103.1
Nov. 11	*	at Notre Dame	7:05 p.m.	NBCSN	NBCsports	LionVision	Network
Nov. 17	7	at Arizona State	10:00 p.m.	PAC-12 Networks	-	LionVision	103.1
Nov. 18	7	at Arizona State	9:05 p.m.	-	-	LionVision	TBA
Nov. 24	*	MICHIGAN STATE	7 p.m.	-	-	LionVision	103.1
Nov. 25	*	MICHIGAN STATE	7 p.m.	-	-	LionVision	TBA
Dec. 1	*	at Ohio State	7 p.m.	-	-	LionVision	Network
Dec. 2	*	at Ohio State	7 p.m.	-	-	LionVision	103.1
Dec. 8	2	at Robert Morris	7:05 p.m.	-	-	LionVison	Network
Dec. 9		ROBERT MORRIS	7 p.m.	-	LionVision	LionVision	103.1
Jan. 5	*	WISCONSIN	7 p.m.	-	LionVision	LionVision	103.1
Jan. 6	*	WISCONSIN	7 p.m.	BTN	BTN2Go	LionVision	103.2
Jan. 12	*	OHIO STATE	7:30 p.m.	-	LionVision	LionVision	103.1
Jan. 13	*	OHIO STATE	7 p.m.	BTN	BTN2Go	LionVision	Network
Jan. 19	*	at Michigan	8 p.m.	BTN	BTN2Go	LionVision	Network
Jan. 20	*	at Michigan	7:30 p.m.	-	-	LionVision	Network
Jan. 26	*	at Wisconsin	9 p.m.	BTN	BTN2Go	LionVision	Network
Jan. 27	*	at Wisconsin	8 p.m.	FS Wisconsin	BTN2Go	LionVision	Network
Feb. 2	*	NOTRE DAME	6:30 p.m.	BTN	BTN2Go	LionVision	Network
Feb. 3	*	NOTRE DAME	4 p.m.	-	LionVision	LionVision	103.1
eb. 16	*	at Michigan State	6:30 p.m.	BTN	BTN2Go	LionVision	Network
eb. 17	*	at Michigan State	5 p.m.	BTN	BTN2Go	LionVision	Network
Feb. 23	*	MINNESOTA	TBA	BTN	BTN2Go	LionVision	Network
CD. 20							

Home games in BOLD CAPS at Pegula Ice Arena

* Big Ten Conference game

at Gila Arena, 2 at PPG Paints Arena

The International Game, preseason contest

Rankings based on USA Today/USA Hockey & USCHO polls

visit GoPSUsports.com for up-to-date information

2017-18 BIG TEN CONFERENCE FINAL STANDINGS									
BIG			(as of Jar	11, 20	018)	1			
	GP	Pts.	B1G	GÉ	ĠΑ		Overall	GF	GA
Notre Dame	12	36	12-0-0-0	37	15		18-3-1	71	42
Ohio State	12	22	7-4-1-0	36	30		14-4-4	65	45
PENN STATE	12	20	5-4-3-2	42	35		12-7-3	90	66
Minnesota	12	14	4-7-1-1	35	37		13-10-1	64	57
Wisconsin	12	14	4-6-2-0	37	41		10-10-3	74	69 67
Michigan	12	12	3-7-2-1	36	45		8-10-2	65	67
Michigan State	12	8	2-9-1-1	20	40		8-13-1	53	70
Three points for	a win, two	o for a s	hootout win, o	ne for a	a shootou	t loss			

THIS WEEK'S SCHEDULE

Friday, January 12 Michigan State at Wisconsin, 8 p.m. PENN STATE vs. Ohio State, 7:30 p.m. Michigan at Minnesota, 8 p.m.

Saturday, January 13 Michigan State at Wisconsin, 8 p.m. PENN STATE vs. Ohio State, 7 p.m. Michigan at Minnesota, 8 p.m.

NEXT WEEK'S SCHEDULE

Thursday, January 18Michigan State vs. Minnesota, 6:30 p.m.

Friday, January 19 PENN STATE at Michigan, 8:00 p.m. Notre Dame vs. Wisconsin, 7:35 p.m.

Saturday, January 20 Michigan State vs. Minnesota, 8 p.m. PENN STATE at Michigan, 7:30 p.m.

Sunday, January 21 Notre Dame vs. Wisconsin, 3 p.m.

*all times eastern



PENN STATE HOCKEY

PENN STATE'S RECORD IS...

r	ENN SIAIE S RECUNUS
4Ω-27-Q	all-time at Pegula Ice Arena
	at home
	on the road
	on neutral ice after a win
5-2-0	after a loss
	after a tie
	when scoring first
5-5-0	when opponent scores first
7-2-0	when leading after the 1st period
2-4-0	when trailing after the 1st period
3-1-3	when tied after the 1st period
	when leading after the 2nd period
	when trailing after the 2nd period
	when tied after the 2nd period
	in overtime games
	when out-shooting opponent
	when out-shot by opponent
5-2-1	when winning more faceoffs
7-1-9	when losing more faceoffs
	when taking more penalties
6-4-2	when taking more penalties
	when taking the same # of penalties
	when scoring a power play goal
	when not scoring a power play goal
	when allowing a power play goal
7 4 0	when allowing a power play goal . when not allowing a power play goal
3-1-0	
8-0-1	
2-0-0	when allowing 0 goals
3-1-0	when allowing 1 goal
3-1-1	when allowing 2 goals
0-1-1	when allowing 3 goals
2-0-0	when allowing 4 goals
	when allowing 5+ goals
	in October
	in November
3-0-1	in December
	in January
	in February
	on Tuesday
1-0-0	on Thursday
	on Friday
	on Saturday
	on Sunday
	during the day
4-2-0	Atlantic Hockey
	all-time vs. Atlantic Hockey
	vs. Big Ten
	vs. ECAC Hockey
	all-time vs. ECAC Hockey
7-9-2	all-time vs. Hockey East
0-2-0	all-time vs. NCHC
	all-time vs. WCHA
	vs. USCHO.com ranked opponents
	vs. USA Hockey ranked opponents
	vs. unranked opponents
	when a freshman scores
1-3-3	games decided by a goal or less

BOMBS FROM THE BLUELINE

• After finishing 2016-17 third in the nation in defenseman scoring (32-85-117), Penn State is currently leading the nation in defensemen scoring with 68 points from the blueline this season.

• Penn State's 53 assists rank second in the nation while its 15 goals are good for ninth most.

MR. JONES

- · Sophomore goaltender Peyton Jones has found his grove over his last nine starts and boasts a 1.88 goals against average and a .934 save percentage during that span, good for fifth and sixth in the nation, respectively. Jones is 6-1-2 in his last nine starts with the only loss being a 1-0 shutout against then-No. 6 Notre Dame.
- With 34 victories Jones is now the all-time wins leader at Penn State and after a two-point weekend with a pair of assists he is also the career record holder for points/ assists by a goaltender with five for his career passing Eamon McAdam. Jones is currently riding a two-game point-streak.
- Jones also ranks second all-time with 1.352 saves and 55 games played/started. His three career shutouts also tie for the program record.



NEXT UP



• Penn State begins back-to-back road weekends with a trip to Ann Arbor to battle Michigan in a pair of contests.

RECAPPING 2016-17

- Penn State finished the 2016-17 season with an overall record of 25-12-2. The Lions finished fourth in the Big Ten during the regular season with a record of 10-9-1 for the second straight season.
- The Nittany Lions became the first conference team to capture the Big Ten Tournament Championship by winning three games in three consecutive nights. PSU defeated Michigan, Minnesota and Wisconsin to secure its first ever title with the semifinal and final being decided in double-overtime.
- Penn State advanced to its first-ever NCAA Tournament where it defeated Union (N.Y.) 10-3 before falling 6-3 to eventual National Champion, Denver, The ten goals scored against Union tied an NCAA Tournament record for most goals scored by a team in its debut game and where also the most any team has scored since 1990.
- Penn State broke or tied 65 program/individual records last season including the program marks for most wins (25), points (425), goals (160), assists (265), shots (1,719) and shots per game (44.1).
- Andrew Sturtz became just the second 20-goal scorer in program history as he tied Casey Bailey's single-season record of 22 set during the 2014-15 season.
- The Nittany Lions led the entire nation averaging 4.10 goals per contest.
- The Nittany Lions led the nation in freshman scoring with 157 points on 64 goals and 93 assists.

2017-18 HONORS

Denis Smirnov Big Ten Second Star - 10/17/17 Big Ten Second Star - 12/12/17 Big Ten Second Star - 12/12/17

Brandon Biro

Big Ten Third Star - 11/21/17

Andrew Sturtz Big Ten Second Star - 12/5/17

Nate Sucese

Big Ten Third Star - 1/9/18

2016-17 HONORS

Erik Autio

Big Ten Tournament All-Tournament Team

Chase Berger Big Ten First Star - 1/17/17

Liam Folkes Big Ten Tournament All-Tournament Team

David Goodwin Big Ten Player to Watch Big Ten Third Star - 3/7/16 Hockey Humanitarian Finalist Senior CLASS Award Finalist All-Big Ten Honorable Mention

Peyton Jones
Big Ten Third Star - 10/18/16
Big Ten First Star - 10/25/16
Big Ten First Star - 12/6/16
Big Ten First Star - 12/6/16
All-Big Ten Honorable Mention
Big Ten All-Freshman Team
Big Ten Tournament All-Tournament Team
Big Ten Tournament Most Outstanding Player

Vince Pedrie Big Ten Player to Watch (Unanimous selection) Big Ten Second Star - 2/28/17 First Team All-Big Ten Big Ten Tournament All-Tournament Team

Denis Smirnov
Big Ten Second Star - 11/8/16
Big Tden First Star - 11/22/16
Big Ten Firird Star - 12/6/16
Big Ten First Star - 2/14/17
All-Big Ten Honorable Mention
Big Ten All Ecohema Team Big Ten All-Freshman Team

Nate Sucese Big Ten Third Star - 11/15/16 Big Ten Second Star - 2/14/17

2017-18 MEDIA INFORMATION

Penn State Strategic Communications

Primary Contact Fmail irh486@psu.edu Office 814-863-1388

Interviews

Penn State student-athletes and coaches are available for interviews after practice on Mondays at 3:45 p.m. unless otherwise noted. Please contact John Hanna in advance for specific player requests.

Contact John Hanna for home game credentials at Pegula Ice Arena.

Postgame

coach Guy Gadowsky and requested student-athletes are available to the media following each game in the media room. Please alert the communications staff during the game of any requests.

A complimentary copy of the 2017-18 Penn State men's hockey yearbook will be made available to members of the media. The public may purchase copies for \$8 online.





GAMES

23-24

SMIRNOV, JONES NAMED B1G PLAYERS TO WATCH

- Sophomore classmates Denis Smirnov and Peyton Jones were part of a 17 player watch list as voted on by the seven head coaches in the Big Ten.
- Both players were named an All-Big Ten honorable mention as well as a member of the All-Freshman team following the conclusion of the 2016-17 season.
- Smirnov led the entire nation last season in freshman scoring with 47 points. The Russian winger secured 19 goals and 28 assists for those 47 points all numbers, which are now single-season Penn State records for a freshman. His 47 points and 28 assists are also single-season Penn State records for any player.
- Jones also had a record setting season for Penn State as his 23 wins and 884 saves are both single-season program records.
- Both players were Hobey Baker Award nominees in 2016-17

NHL HOPEFULS

- The sixth-year program boasts a program-high five NHL draft picks on the 2017-18 roster.
- Nikita Pavlychev (2015, Pittsburgh)
- Brett Murray (2016, Buffalo)
- Denis Smirnov (2017, Colorado)
- Evan Barratt (2017, Chicago)
- Cole Hults (2017, Los Angeles)

NHL CAMP ATTENDEES

• 15 Nittany Lions, including 11 current members on the 2017-18 roster, participated in NHL development camps over the summer

PLAYER	TEAM
Erik Autio	Buffalo Sabres
Evan Barratt	Chicago Blackhawks
Chase Berger	Pittsburgh Penguins
Kenny Brooks	Vegas Golden Knights
Cole Hults	LA Kings
Peyton Jones	San Jose Sharks
Alex Limoges	Anaheim Ducks
Eamon McAdam	New York Islanders
Brett Murray	Buffalo Sabres
Nikita Pavlychev	Pittsburgh Penguins
Vince Pedrie	New York Rangers
Zach Saar	Anaheim Ducks
Denis Smirnov	Colorado Avalanche
Andrew Sturtz	Pittsburgh Penguins
Nate Sucese	Nashville Predators

NITTANY LIONS TO MAKE AT LEAST 14 TV APPEARANCES

- The Big Ten released its 2017-18 television schedule on Wednesday, Sept. 27 and Penn State will have at least 14 televised games this season
- The Nittany Lions will appear on television for 14regular-season contests beginning early with their Big ten Conference opener on the road at Minnesota on October 13. The game will air on Fox Sports North. The series finale on Sunday will also air on Fox Sports North.

THE LA	ST TIME P	ENN STATE						
Scored six goals	3/4/17	vs. No. 16 Wisconsin (W, 6-0)						
Scored seven goals	12/9/17	vs. Robert Morris (W, 7-4)						
Scored eight goals	11/19/16	vs. Arizona State (W, 8-0)						
Scored ten goals	3/25/17	vs. Union (NY) (W, 10-3)*						
Scored five goals in a period	11/17/17	Third, at Arizona State (W, 7-0)*						
Allowed seven goals	11/3/17	vs. Mercyhurst (L, 7-4)						
Allowed eight goals	11/22/14	at Michigan (L, 8-1)						
Allowed five goals in a period	3/11/16	Third at Michigan (L, 7-1)						
Had a shutout	12/2/17	at No. 11 Ohio State (W, 4-0)						
Had a shutout at home	3/4/17	vs. No. 16 Wisconsin (W, 6-0)						
Had a shutout on the road	12/2/17	at No. 11 Ohio State (W, 4-0)						
Had a shutout on neutral ice	11/29/15	vs. Vermont (W, 4-0)						
Had back-to-back shutouts	never							
Was shut out	11/11/17	at #6 Notre Dame (L, 1-0)						
Was shut out at home	11/14/13	vs. #13 UMass Lowell (L, 4-0)						
Was shut out on the road	11/11/17	at #6 Notre Dame (L, 1-0)						
Was shut out on neutral ice	12/28/12	vs. Robert Morris (L, 6-0)						
Was ranked in USCHO Top 20	1/8/18	No. 13						
Was ranked in USCHO Top 10	9/25/17	No. 10						
Was ranked in USA Hockey Top 15	1/8/18	No. 13						
Was ranked in USA Hockey Top 10	4/10/17	No. 8						
Beat a ranked opponent	1/6/18	vs. No. 15 Wisconsin (W, 5-1)						
Beat a top-5 ranked opponent	3/17/17	vs. #5 Minnesota (4-3, 2OT)						
Beat a ranked foe on neutral ice	3/25/17	vs. No. 7 Union (10-3)						
Won an OT game at home	10/27/17	vs. Michigan (5-4, OT - GWG: Gober) vs. Michigan (5-4, OT - GWG: Gober)						
Won an OT game at home	10/27/17							
Won an OT game on the road	10/22/16 3/18/17	at #3 Notre Dame (3-2, OT - GWG: Sturtz)						
Won an OT game on neutral ice Tied a game	1/6/18	vs. No. 18 Wisconsin (2-1, 2OT: GWG: Folkes) vs. No. 15 Wisconsin (T, 3-3)						
Tied a game at home	1/6/18	vs. No. 15 Wisconsin (T, 3-3)						
Lost a game in OT	10/20/17	vs. AIC (L, 3-2 OT)						
Lost a game in OT at home	10/20/17	vs. AIC (L, 3-2 OT)						
Lost a game in OT on the road	12/7/12	at Holy Cross (L, 5-4 OT)						
Lost a game in OT on neutral ice	never	at 1101y 01000 (2, 0 1 0 1)						
Won a shootout	1/6/18	vs. No. 15 Wisconsin (T, 3-3 OT; W, 1-0 in 3)						
Lost a shootout		Michigan State (T, 2-2, OT; 2-1 SOL, 3-rounds)						
Player scored a hat trick	1/6/18	N. Sucese vs. No. 15 Wisconsin (W, 5-1)						
Opponent player had a hat trick	10/15/17	Brannon McManus, at Minnesota (L, 6-3)						
Player scored four goals in a game	never	, ,						
Opponent player had four goals	11/1/13	C. Wydo, Robert Morris (W, 5-4)						
Attempted less than 20 shots	3/13/15	18 at #15 Minnesota (L, 5-0)						
Had 50-59 shots	11/4/17	54 vs. Mercyhurst (W, 7-5)						
Had 60+ shots	3/17/17	63 vs. No. 5 Minnesota (W, 4-2, 2OT)						
Allowed 50+ shots	3/18/17	52 vs. No. 18 Wisconsin (W, 2-1, 2OT)						
Held opponent without a shot in a period								
Scored 3 power play goals	12/9/17	vs. Robert Morris (W, 7-4; 3-for-7 PPG)						
Scored 4 power play goals	never							
Scored 5 power play goals	11/13/15	vs. Sacred Heart (W, 8-2, 5-for-7 PPG)*						
Scored a 5-on-3 PPG	3/4/17	Z. Saar vs. Wisconsin (W, 6-0)						
Allowed a 5-on-3 PPG	10/19/17	Hugo Reinhardt vs. AIC (W, 7-5)						
Scored a short-handed goal	1/5/18	Nate Sucese vs. No. 15 Wisconsin (W, 5-1)						
Scored two short-handed goals	never	0 1 1 1 5 1 1 1 1 1 1 1 1 1 1 1 1 1 1 1						
Same player scored SHG in back-to-back gms.	12/28-29/15							
Allowed a short-handed goal	12/9/17	Brady Ferguson, vs. RMU (W, 7-4)						
Allowed 3 short-handed goals	1/9/16	H. Fasching (2), J. Kloos, Minnesota (L, 7-1)						
Scored two empty-net goals	12/11/15	T. Olczyk, C. Loik vs. Princeton (W, 6-3)*						
Attempted a penalty shot	2/18/17	D. Smirnov vs. No. 5 Minnesota (Made)						
Scored a penalty shot	2/18/17	D. Smirnov vs. No. 5 Minnesota (L, 4-3 OT)						
Defended a penalty shot	11/1/13	C. Wydo, at Robert Morris (goal; PSU W, 5-4)						
Scored an extra attacker goal	12/1/17	A. Sturtz at OSU (T, 5-5, 19:59 3rd)						
Scored an extra attacker goal in back-to-		11/25/17 - 12/1/17						
Allowed an extra attacker goal	2/18/17	J. Kloos, vs. No. 5 Minnesota (L, 4-3 OT)						

10/19/17

3/25/17

11/10/17

3/19/15

3/19/15

Hamilton, Sturtz, Folkes, Hults, Biro, Smirnov, Myllari vs. AIC (W, 7-5)

at #6 Notre Dame (L, 5-3)

vs. Ohio State (L, 3-1)

vs. Ohio State (L, 3-1)

Richard, Berger, Sucese, Biro, Sturtz, Myllari,

Pavlychev, Smirnov vs. Union (W, 10-3)*

Had 7 different goal scorers

Had 8 different goal scorers

Committed zero penalties

* school record

Opponent committed zero penalties

Teams combined for zero penalties



PENN STATE HOCKEY

2017-18 MEN'S HOCKEY POLLS

USCHO.com Poll - January 8, 2017

				Last
Ran	k School (FPV)	Record	Points	Poll
1	Notre Dame (40)	18-3-1	988	2
2	St. Cloud State (6)	13-3-3	932	1
3	Clarkson (3)	16-3-1	916	3
4	Cornell (1)	13-2-0	855	5
5	Denver	12-6-4	773	4
6	Ohio State	14-4-4	707	8
7	North Dakota	11-6-5	690	6
8	Minnesota State	16-6-0	689	7
9	Minnesota	13-10-1	572	10
10	Northeastern	12-5-3	543	9
11	Providence	14-7-1	539	11
12	Western Michigan	11-8-1	440	12
13	PENN STATE	12-7-3	429	14
14	Bowling Green	12-6-6	244	19
15	Minnesota Duluth	9-9-3	228	16
16	Boston College	10-8-3	205	13
17	Omaha	10-9-1	187	18
18	Wisconsin	10-10-3	173	15
19	Colgate	9-7-4	99	17
20	Maine	11-7-1	78	NR
20	Miami	9-9-2	78	NR

Other Receiving Votes: UMass Lowell 66, Harvard 16, Michigan Tech 12, New Hampshire 11, Union 8, Bemidji State 6, Canisius 6, Colorado College 6, Niagara 3, Northern Michigan 1

USA Today/USA Hockey Poll - January 8, 2018

			Last	
Rar	nk School (FPV)	Points	Poll	Record
1	Notre Dame (26	500	1	18-3-1
2	St. Cloud State (2)	462	2	13-3-3
3	Clarkson (2)	450	3	16-3-1
4	Cornell (2)	416	4	13-2-0
5	Denver (2)	360	5	12-6-4
6	Minnesota State	319	7	16-6-0
7	Ohio State	307	8	14-4-4
8	North Dakota	290	6	11-6-5
9	Northeastern	205	9	12-5-3
10	Providence	204	11	14-7-1
11	Minnesota	198	10	13-10-1
12	Western Michigan	141	12	11-8-1
13	PENN STATE	119	13	12-7-3
14	Bowling Green	34	NR	12-6-6
15	Minnesota Duluth	19	NR	9-9-3

Others receiving votes: Boston College 18, University of Wisconsin 12, University of Nebraska Omaha 10, University of Maine 8, UMass Lowell 6, Colgate University 1, Harvard University 1.

PA PUCK

 Six Nittany Lions live in the Keystone State.

- Three reside in the greater Philadelphia region: **Evan Barratt** (Bristol), **Kevin Kerr** (Bensalem) and **Peyton Jones** (Langhorne).
- Two call the Pittsburgh area home: **Matt Mendelson** (Upper St. Clair) and **Adam Pilewicz** (Sewickley)
- The final is Matt Erlichman who resides about 80 miles south of State College in Bedford, Pa.

CANADIAN INFLUENCE

- Six Nittany Lions call Canada home
- Two hail from Alberta: **James Robinson** (Cochrane) and **Brandon Biro** (Sherwood Park).
- A trio of sophomores join us from Ontario: Liam Folkes (Scarborough), Brett Murray (Bolton) and Kris Myllari (Kanata)
- The final is from British Columbia: **Deri-** an **Hamilton** (Port McNeill).

RUSSIAN CONNECTION

- A pair of Nittany Lion sophomores hail from Russia by the way of Pennsylvania as both **Nikita Pavlychev** (Yaroslavl) and **Denis Smirnov** (Moscow) become the first Lions to wear the Blue and White from the Motherland.
- Both forwards migrated to the U.S. and to Pennsylvania in their early teen years, playing youth hockey in the Keystone State.

PACKING THE PEG

- Penn State has played to a sellout crowd in 74-of-76 home games, including all 20 during the 2016-17 season.
- More than 6,000 fans have filed into the arena on 47 occasions including 12 games last season.
- In 2016-17, Penn State ranked fifth in average attendance (6,026) and led the nation in building capacity percentage (104.2 percent).
- Last season, Penn State had a season-total of 120,513 fans that have been to Pegula Ice Arena, which is the most in the facilities short four-year history.

WELCOME HOME

- Penn State opened the 5,704-seat Pegula Ice Arena with a 4-1 win against Army Oct. 11, 2013.
- The arena was brought to fruition through an initial \$88 million donation—the largest in University history—in September 2010 from Penn State alumnus Terry Pegula and his wife, Kim. The Pegulas added to that figure to bring their total donation to \$102, supplying \$90 million for the facility.
- The \$90 million facility broke ground in early February 2012 and was turned over to Penn State in September 2013.

THIS IS BIG TEN HOCKEY

- The Big Ten is in its fifth season entering 2017-18. In league action, each Big Ten team will play 24 league games, including 12 home contests
- The Big Ten is comprised of seven total universities with the University of Notre Dame becoming an official affiliate member for the start of the 2017-18 season.
- Big Ten teams are awarded three points for a regulation or overtime victory, two points for a shootout win and one point for a shootout
- Big Ten schools have won a combined 23 national championships, more than any other leadue.
- The Big Ten Hockey Conference is the only Power 5 conference to sponsor men's hockev.
- The Big Ten tournament will take place at on campus sites for the first time in league history beggining during the 2017-18 season.





2017-10 MICCELL ANEOLIC CTATICTICS

			20	17-19 MIIƏFEL	LANEU	<u> 102 2</u>	IAHƏH	169			
SCOF	RING BY (CLASS		POWER PLAY S	CORING			SPECIAL TEAMS	5		
Class	G	Α	Points	Player	G	Α	Points	Power Play	G	Att.	Pct.
Freshmen	15	28	43	Erik Autio	0	5	5	Home	10	43	.233
Sophomores	46	59	105	Evan Barratt	4	1	5	Away	9	45	.200
Juniors	20	45	65	Chase Berger	1	4	5	Neutral	0	0	.000
Seniors	9	27	36	Brandon Biro	1	3	4	Non-Conference	7	35	.200
Totals	90	159	249	Liam Folkes	2	0	2	Big Ten Reg. Season	n 8	42	.190
				Derian Hamilton	0	1	1	Big Ten Tournament	0	0	.000
SCORI	NG BY PO	SITION		Trevor Hamilton	2	2	4	Totals	19	88	.216
				Cole Hults	1	6	7				
Position	G	Α	Points	Alex Limoges	0	1	1	Penalty Kill	Kills	Att.	Pct.
Forwards	75	102	177	Kris Myllari	0	2	2	Home	29	35	.829
Defensemen	15	53	68	Nikita Pavlychev	2	2	4	Away	34	38	.895
Goaltenders	0	4	4	Denis Smirnov	5	2	7	Neutral	0	0	.000
Totals	90	159	249	Andrew Sturtz	1	5	6	Non-Conference	24	29	.828
				Nate Sucese	0	3	3	Big Ten Reg. Season	32	36	.889
SITUAT	TIONAL S	CORING	ì	Totals	19	37	56	Big Ten Tournament	0	0	.000
								Totals	63	73	.863
Situation	GF	GA	GD	SHORT-HA	ANDED S	SCORIN	G				

Situation	GF	GA	GD
6-on-5	2	1	+1
6-on-4	0	0	0
6-on-3	0	0	0
5-on-6	3	0	+3
5-on-5	53	51	+2
5-on-4	19	3	+16
5-on-3	0	0	0
4-on-6	1	0	+1
4-on-5	3	9	-6
4-on-4	9	1	+8
4-on-3	0	0	0
3-on-6	0	0	0
3-on-5	0	1	-1
3-on-4	0	0	0
3-on-3	0	0	0
Penalty Shot	0	0	0

90

Totals

66

+24

Player	G	Α	Points
Chase Berger	0	1	1
Trevor Hamilton	0	2	2
Alex Limoges	0	1	1
Kris Myllari	0	1	1
Andrew Sturtz	3	0	3
Nate Sucese	1	0	1
Totals	4	5	9

•				
Player	GP	W	L	Pct.
Evan Barratt	16	94	82	.534
Nate Sucese	20	172	158	.521
Chase Berger	22	193	191	.503
Nikita Pavlychev	22	160	163	.495
Alex Limoges	22	59	85	.410
Blake Gober	13	3	2	.600
Andrew Sturtz	21	25	24	.510
Liam Folkes	22	13	15	.464
Denis Smirnov	14	3	4	.429
Brandon Biro	21	10	14	.417
Alec Marsh	19	1	5	.167
James Robinson	21	1	7	.125
Trevor Hamilton	22	0	1	.000
Adam Pilewicz	2	0	1	.000
Brett Murray	18	0	1	.000
Totals	22	735	753	.494

FACEOFFS

Must average 6 faceoffs per game for category lead

Date	Opponent	Result	Rounds	Goalie	Shooters	Goals	Opp.	Pct.	Last Attempt
11/25/17	Michigan State	L, 2-1	3	Peyton Jones	Andrew Sturtz	2	3	.667	vs. Wis. (Miss)
12/1/17	No. 11 Ohio State	W, 1-0	3	Chris Funkey	Brandon Biro	0	1	.000	vs. MSU (Miss)
1/6/18	No. 15 Wisconsin	W, 1-0	3	Peyton Jones	Liam Folkes	1	1	1.000	vs. Wis. (Make)
					Denis Smirnov	0	1	.000	at OSU (Miss)
					Nate Sucese	0	1	.000	at OSU (Miss)
					Alex Stevens	0	1	.000	vs. MSU (Miss)
					Team	3	8	.375	
					Opponents	2	8	.250	
					Goaltenders	Saves	Opp.	Pct.	
					Peyton Jones	3	5	.600	
					Chris Funkey	3	3	1.000	
					Team	6	8	.750	
					Opponents	5	8	.625	



PENN STATE HOCKEY

2017-18 LINEUP BREAKDOWNS

		FORWARD	LIN	ES		
LW	С	RW	GP	Record	Points	+/-
Gober	Berger	Sturtz	1	1-0-0	0-0-0	EV
Smirnov	Sucese	Biro	12	7-3-2	18-19-37	+11
Marsh	Limoges	Folkes	2	1-1-0	1-2-3	+4
Murray	Pavlychev	Robinson	2	1-1-0	0-0-0	-1
Barratt	Berger	Sturtz	1	0-1-0	0-0-0	-5
Robinson	Pavlychev	Gober	7	3-4-0	4-2-6	-5
Murray	Limoges	Folkes	4	2-2-0	1-3-4	-5
Marsh	Berger	Sturtz	5	3-2-0	6-8-14	EV
Smirnov	Biro	Pilewicz	1	1-0-0	2-3-5	+2
Limoges	Barratt	Folkes	14	7-4-3	12-11-23	-1
Smirnov	Sucese	Murray	1	0-1-0	1-0-1	-2
Marsh	Berger	Pilewicz	1	0-1-0	0-1-1	-1
Biro	Sucese	Sternschein	7	3-3-1	6-12-18	+5
Murray	Berger	Sturtz	2	0-2-0	2-2-4	+1
Murray	Pavlychev	Gober	2	2-0-0	1-1-2	-2
Marsh	Barratt	Sternschein	1	1-0-0	0-0-0	-3
Biro	Limoges	Folkes	1	1-0-0	1-1-2	+1
Robinson	Berger	Sturtz	12	8-1-3	13-24-37	+30
Marsh	Pavlychev	Gober	3	1-2-0	2-3-5	+3
Murray	Pavlychev	Marsh	4	3-0-1	2-4-6	+4
Murray	Pavlychev	Sternschein	1	0-0-1	0-0-0	-6
Sternschein	Limoges	Folkes	1	1-0-0	1-2-3	+3
Marsh	Pavlychev	Sternschein	3	2-0-1	2-3-5	+3

BOLD indicates most recent pairings
* Members on the line have played in multiple positions

DEFENSIVE PAIRS

DEFENSIVE FAIRS							
D	D	GP	Record	Points	+/-		
Kerr	Hamilton, T.	5	2-1-2	3-9-12	+14		
Hults	Autio	16	8-7-1	4-16-20	+9		
Myllari	Gobetz	6	3-3-0	2-1-3	-10		
Hamilton, D.	Hamilton, T.	4	2-2-0	1-2-3	EV		
Myllari	Hamilton, T.	8	4-4-0	1-7-8	+1		
Góbetz	Hamilton, D.	6	2-4-0	0-1-1	-6		
Gobetz	Hamilton, T.	5	4-0-1	2-8-10	+15		
Myllari	Hamilton, D.	3	2-0-1	0-2-2	+3		
Hamilton, D.	Stevens	1	1-0-0	1-0-1	+2		
Hults	Stevens	1	1-0-0	0-0-0	+1		
Hults	Gobetz	2	0-0-2	0-0-0	-1		
Myllari	Stevens	5	3-0-2	1-1-2	-4		
Kérr	Hamilton, D.	1	1-0-0	0-2-2	+1		
Hults	Hamilton, D.	3	3-0-0	0-4-4	+5		
	,						

Pairing stats remain even if sides switch

	ZU1/-10	PUINT 311	NE ANS	
Name	Games	Start	Last	Points
Erik Autio**	5	10/13/17	10/27/17	0-6-6
Evan Barratt	2	11/24/17	11/25/17	2-0-2
Evan Barratt	2	12/2/17	12/9/17	0-2-2
Evan Barratt**	3	12/2/17	1/5/18	1-2-3
Chase Berger	2	10/5/17	10/19/17	0-4-4
Chase Berger	2	10/27/17	10/28/17	1-1-2
Chase Berger	2	11/4/17	11/10/17	1-2-3
Chase Berger	3	11/17/17	11/24/17	1-4-5
Chase Berger	4	12/8/17	1/6/18	4-0-4
Brandon Biro	2	11/3/17	11/4/17	0-2-2
Brandon Biro	3	11/17/17	11/24/17	2-4-6
Brandon Biro**	6	12/1/17	1/6/18	1-7-8
Liam Folkes	2	11/4/17	11/10/17	1-1-2
Liam Folkes	2	12/2/17	12/8/17	1-2-3
Blake Gober	2	11/4/17	11/10/17	1-1-2
Derian Hamilton	2	12/9/17	1/5/18	0-2-2
Trevor Hamilton	2	12/9/17	1/5/18	1-3-4
Trevor Hamilton	3	10/15/17	10/20/17	1-2-3
Trevor Hamilton	4	11/24/17	12/2/17	2-4-6
Cole Hults**	8	10/13/17	11/4/17	2-9-11
Cole Hults	2	12/9/17	1/5/18	0-3-3
Peyton Jones**	2	1/5/18	1/6/18	0-2-2
Kevin Kerr*	4	10/7/17	12/1/17	1-6-7
Alex Limoges	2	10/7/17	10/19/17	0-2-2
Alex Limoges**	3	12/1/17	12/8/17	1-3-4
Brett Murray**	2	11/17/17	11/18/17	1-1-2
Kris Myllari	2	10/6/17	10/7/17	1-1-2
Nikita Pavlychev**	4	10/28/17	11/10/17	4-0-4
Nikita Pavlychev	2	12/8/17	12/9/17	1-3-4
James Robinson*	2	10/27/17	10/28/17	0-2-2
Denis Smirnov	6	10/7/17	10/27/17	5-6-11
Denis Smirnov	3	12/2/17	12/9/17	4-2-6
Sam Sternschein**		11/17/17	11/24/17	3-1-4
Andrew Sturtz	3	10/13/17	10/19/17	3-2-5
Andrew Sturtz	4	10/27/17	11/10/17	4-5-9
Andrew Sturtz**	8	11/24/17	1/6/18	3-9-12
Nate Sucese	6	10/6/17	11/3/17	3-3-6
Nate Sucese	4	12/8/17	12/9/17	6-2-8

BOLD indicates current streak

Streaks continue through missed games; * ties career best; ** career best

2017-18 MULTI-POINT GAMES

Name	Games	Last	Season High
Erik Autio	1	10/15/17	0-2-2 (10/15/17)
Evan Barratt	1	11/17/17	2-0-2 (11/17/17)(CH)
Chase Berger	3	11/24/17	0-3-3 (10/19/17)
Brandon Biro	5	12/9/17	1-2-3 (10/19/17)
Liam Folkes	3	12/2/17	2-0-2 (11/24/17)
James Gobetz	1	12/8/17	1-2-3 (12/8/17)(CH)
Trevor Hamilton	7	1/5/18	0-2-2 (10/7/17)
Cole Hults	4	12/9/17	1-1-2 (10/19/20)
Kevin Kerr	3	12/1/17	0-2-2 (10/7/17)
Alex Limoges	1	12/1/17	1-1-2 (12/1/17)
Kris Myllari	1	11/24/17	1-1-2 (11/24/17)
Nikita Pavlychev	2	12/9/17	1-1-2 (12/9/17)
James Robinson	1	11/4/17	3-0-3 (11/4/17)
Denis Smirnov	5	12/9/17	2-2-4 (12/9/17)
Sam Sternschein	2	11/24/17	2-0-2 (11/24/17)(CH)
Andrew Sturtz	9	12/9/17	1-4-5 (11/4/17)(CH)
Nate Sucese	3	1/5/18	3-0-3 (1/5/18)

(CH) career high; (t-CH) ties career high



GAMES 23-24



	2017-18 PENN STATE ROSTER						
No.	Name	Yr.	Pos.	S/C	Ht.	Wt.	Hometown / Last Team (League)
2	Cole Hults	Fr.	D	L	6-2	195	Stoughton, Wis. / Madison Capitols (USHL)
4	Kris Myllari	So.	D	L	6-2	190	Kanata, Ontario / Youngstown Phantoms (USHL)
5	Kevin Kerr	Jr.	D	R	6-0	195	Bensalem, Pa. / Tri-City Storm (USHL)
6	James Gobetz	So.	D	R	6-2	210	St. James, N.Y. / Des Moines Buccaneers (USHL)
7	James Robinson	Sr.	F	L	6-2	193	Cochrane, Alberta / Langley Rivermen (BCHL)
8	Chase Berger	Jr.	F	L	6-0	195	St. Louis, Mo. / Tri-City Storm (USHL)
9	Alex Limoges	Fr.	F	L	6-1	200	Winchester, Va. / Waterloo Black Hawks (USHL)
10	Brandon Biro	So.	F	L	5-11	160	Sherwood Park, Alberta / Spruce Grove Saints (AJHL)
11	Trevor Hamilton	Sr.	D	R	6-0	198	Grosse Pointe Farms, Mich. / Lincoln Stars (USHL)
13	Nikita Pavlychev	So.	F	L	6-7	212	Yaroslavl, Russia / Des Moines Buccaneers (USHL)
14	Nate Sucese	So.	F	L	5-8	174	Fairport, N.Y. / Dubuque Fighting Saints (USHL)
16	Andrew Sturtz	Jr.	F	R	5-8	185	Buffalo, N.Y. / Carleton Place Canadians (CCHL)
17	Evan Barratt	Fr.	F	L	5-11	190	Bristol, Pa. / United States National Team Development Program
18	Brett Murray	So.	F	L	6-5	222	Bolton, Ontario / Youngstown Phantoms (USHL)
19	Derian Hamilton	Jr.	D	R	6-1	175	Port McNeill, British Columbia / Powell River Kings (BCHL)
20	Erik Autio	Sr.	D	L	5-10	182	Espoo, Finland / Espoo Blues (Sr. A SM-liiga)
22	Alex Stevens	Fr.	D	R	6-1	200	Plymouth, Minn. / Sioux Falls Stampede (USHL)
21	Matt Mendelson	Jr.	F	R	5-10	170	Pittsburgh, Pa. / Bloomington Thunder (USHL)
23	Blake Gober	So.	F	R	5-8	179	Colleyville, Texas / Bloomington Thunder (USHL)
24	Adam Pilewicz	Fr.	D	R	6-1	200	Sewickley, Pa. / Johnstown Tomahawks (NAHL)
25	Denis Smirnov	So.	F	L	5-10	180	Moscow, Russia / Fargo Force (USHL)
26	Liam Folkes	So.	F	R	5-8	177	Scarborough, Ontario / Brockville Braves (CCHL)
27	Sam Sternschein	Fr.	F	R	6-1	204	Syosset, N.Y. / Lincoln Stars (USHL)
28	Alec Marsh	Jr.	F	L	5-10	200	Bridgewater, N.J. / Fargo Force (USHL)
30	Matt Erlichman	Sr.	G	L	5-11	180	Bedford, Pa. / Penn State Ice Lions
31	Peyton Jones	So.	G	L	6-4	210	Langhorne, Pa. / Lincoln Stars (USHL)
33	Chris Funkey	Jr.	G	L	5-10	175	Orland Park, III. / New Jersey Hitmen (USPHL)

HEAD COACH: Guy Gadowsky (Colorado College '89, Sixth season) ASSISTANT COACH: Keith Fisher (St. Cloud State '00, Sixth season) ASSISTANT COACH: Matt Lindsay (Williams '01, Sixth season) VOLUNTEER ASSISTANT: Kyle MacDonald (St. Lawrence '16, First Season)

DIRECTOR OF HOCKEY OPERATIONS: Alex Dawes (Utica '12, Second season)

	DOCT	

No.	Name
20	Erik Autio
17	Evan Barratt
8	Chase Berger
10	Brandon Biro
30	Matt Erlichman
33	Chris Funkey
26	Liam Folkes
23	Blake Gober
6	James Gobetz
19	Derian Hamilton
11	Trevor Hamilton
2	Cole Hults
31	Peyton Jones
5	Kevin Kerr
9	Alex Limoges
28	Alec Marsh
21	Matt Mendelson
4	Kris Myllari
13	Nikita Pavlychev
24	Adam Pilewicz
7	James Robinson
25	Denis Smirnov
27	Sam Sternschein
22	Alex Stevens
16	Andrew Sturtz
14	Nate Sucese

PRONUNCIATION GUIDE

Autio AW-dee-oh	
Berger	BUR-grr
Biro	BYE-row
Erlichman	ER-lick-man
Gadowsky	Gah-DOW-skee
Gober GO-brr	
Gobetz	GO-bets
Limoges	La-mowj
Myllari	MUH-lair-ee
Pavlychev	PAV-leh-chev
Sternschein	Stern-shine
Sucese	S00-seese

LIONS BY ELIGIBILITY

Seniors (4): Autio, Erlichman, Trevor Hamilton, Robinson

Juniors (7): Berger, Funkey, Derian Hamilton, Kerr, Marsh, Mendelson, Sturtz

Sophomores (10): Biro, Folkes, Gober, Gobetz, Jones, Murray, Myllari, Pavlychev, Smirnov, Sucese

Freshmen (6): Barratt, Hults, Limoges, Pilewicz, Sternshcein, Stevens

LIONS BY LOCATION

Alberta (2): Biro, Robinson

British Columbia (1): Derian Wisconsin (1): Hults Hamilton

Finland (1): Autio

Illinois (1): Funkey

Michigan (1): Trevor Hamilton

Minnesota (1): Stevens

Missouri (1): Berger

New Jersey (1): Marsh

New York (4): Gobetz, Sternschein, Sucese, Sturtz

Pennsylvania (6): Barratt, Erlichman, Jones, Kerr, Mendelson, Pilewicz

Ontario (3): Folkes, Murray, Myllari

Russia (2): Pavlychev, Smirnov

Texas (1): Gober

Virginia (1): Limoges

LIONS BY POSITION

Forwards (15): Barratt, Berger, Biro, Folkes, Gober, Limoges, Marsh, Mendelson, Murray, Pavlychev, Robinson, Smirnov, Sternschein, Sturtz, Sucese

Defensemen (9): Autio, Gobetz, Hamilton D., Hamilton T., Hults, Kerr, Myllari, Pilewicz, Stevens

Goalies (3): Erlichman, Funkey,

PENN STATE HOCKEY



GUY GADOWSKY

HC

Head Coach • Sixth Season • Colorado College '89

2014-15 BIG TEN COACH OF THE YEAR

Overall Record: 270-285-52 (.486)
 Penn State Record: 97-87-15 (.525)

- 2017 Big Ten Tournament Champion Earned PSU's 1st NCAA Berth
- Developed Penn State's first NHL player, Casey Bailey (Toronto Maple Leafs)
- Inducted to the Alaska Nanook Hall of Fame in September 2014
- Entering 22nd season as a head coach
- 2007-08 ECAC Hockey Coach of the Year at Princeton
- 2001-02 CCHA Coach of the Year at Alaska Fairbanks

MEET COACH GADOWSKY

Guy Gadowsky, the 2017 Big Ten Tournament Champion coach, will guide the Nittany Lions in his 18th collegiate season at the helm of an NCAA Division I program in 2017-18. Gadowsky is currently coaching his sixth Penn State varsity team.

AT PENN STATE

In 2016-17, Gadowsky led Penn State to its most successful season ever, compiling a record of 25-12-2. Penn State won the 2017 Big Ten Tournament and earned its first-ever NCAA Tournament appearance falling one game shy of the Frozen Four. The Nittany Lions defeated Union 10-3, tying the record for most goals in a team's tournament debut, before bowing out to eventual national champion Denver, 6-3, in the Midwest Regional final

Along the way Penn State opened the season 13-1-1 using a program-best 11-game winning streak. The Lions also earned their first-ever uscho.com



No. 1 national ranking on Jan. 17, 2017, with a 16-2-1 record. Penn State finished the season as the highest scoring team in the country averaging 4.10 goals per game.

The 2016-17 Nittany Lions also set numerous single-season team records on offense including most goals (160), assists (265), points (425), shots (1,719), goals/gm (4.10) and shots/gm (44.1) to go along with the program-best 25 victories.

In 2015-16 Gadowsky led Penn State to its first 20win season, finishing third in the Big Ten with a 21-13-4-1 overall record.

Penn State rose to as high as 14th in the uscho. com National Poll during the 2015-16 campaign. On February 6th the Nittany Lions earned their first-ever victory at Minnesota's Mariucci Arena as they defeated the Gophers 5-3.

PSU secured a 5-2 triumph over Wisconsin in the Big Ten quarterfinals before bowing out to eventual champion Michigan 7-2 in the semifinals.

Of his 24 players on the 2015-16 roster, eight signed professional contracts in the off-season ranging from the ECHL, AHL, NHL and Europe.

His 2014-15 Nittany Lions exceeded expectations all season, garnering a winning season in overall action (18-15-4) and Big Ten play (10-9-1-0), while earning the program's first national ranking. Despite being picked sixth in the preseason, Gadowsky's team was in the hunt for a Big Ten title up until the final weekend of the season.

Under Gadowsky's tutelage, junior Casey Bailey led the Big Ten in scoring and parlayed his outstanding season into a two-year contract with the Toronto Maple Leafs, eventually scoring his first NHL goal in the season finale. Bailey was an All-Big Ten First Team honoree, while six other Nittany Lions earned honorable mention by the league coaches.

The 2014-15 season also saw Gadowsky reach the 200-win plateau in historic fashion when his Lions

knocked off No. 4 UMass Lowell, 4-1 on Nov. 15, 2014. The program's rise from its first year in the Big Ten to its sophomore campaign saw gains of 10 wins overall and seven wins in conference play. Additionally, his Lions earned wins over every Big Ten team during the season including a season sweep of perennial power Wisconsin and a first win over Big Ten champion Minnesota on THON Night.

During the 2013-14 campaign, the bench boss guided the Nittany Lions during the Big Ten Conference's first season. Penn State, which faced seven NCAA tournament teams and three Frozen Four participants, capped its season with a 2-1 double-overtime victory against Michigan in the Big Ten quarterfinals.

In 2012-13, Gadowsky led the Nittany Lions to a 13-14-0 record during their inaugural NCAA Division I season. He guided the squad to several marquee victories, including wins against three future Big Ten opponents (Michigan State, Ohio State, Wisconsin). Penn State also topped Vermont at Wells Fargo Arena in front of the largest crowd to watch a college hockey game in an NHL barn (19,529).

In 2011-12, Gadowsky steered Penn State's final season in the ACHA, while recruiting for the future. That team went 29-5-0.

AT PRINCETON

Before coming to Happy Valley, Gadowsky served as Princeton's bench boss for seven seasons. In his first five years as head coach, the Tigers improved their win total in each season. In 2008-09, Princeton captured a program-record 22 victories and earned its second-straight NCAA tournament appearance.

During the 2007-08 campaign, Gadowsky, who inherited a program that had a won a combined eight games in the two seasons prior to his arrival, guided Princeton to both the ECAC Hockey tournament and Ivy League crowns. The team earned its first



Coach of the Year.

AT ALASKA

victories his last season.

game attendance.

NCAA tournament berth since 1998, Gadowsky

garnered ECAC Hockey Coach of the Year honors

Los Angeles Kings in 2011-12. Gadowsky also

coached two ECAC and Ivy League Players of the

Year as Lee Jubinville (2008) and Zane Kalemba (2009) each won the award in their junior seasons.

Prior to Princeton, Gadowsky spent five seasons

as head coach of Alaska (1999-2004), where he

inherited a team that had not won more than 14

games in the previous five seasons since joining

the then-Central Collegiate Hockey Association.

After two rebuilding seasons, the 2002 CCHA

Coach of the Year led the Nanooks, ranked 11th

nationally at the end of the season, to their only

20-win campaign since joining the conference. He

followed that up with 15 wins in 2002-03 and 16

Alaska twice hosted the first round of the CCHA

playoffs in a three-year span, a feat never accom-

plished prior to Gadowsky's arrival. During his

tenure with the Nanooks, his teams set school

records for team grade point average, wins and

GAMES

23-24

GADOWSKY NOTES

• 2014-15 Big Ten Coach of the Year

13 Big Ten Distinguished Scholars

4 All-Big Ten honors in 2016-17

HEAD COACH GUY GADOWSKY

10 Big Ten victories in 2016-17

PENN STATE (2011-present)

25 Total victories in 2016-17, an increase of 4

71 Academic All-Big Ten members, including leading totals in 2013-14 (15), 2014-15 (18) and 2015-16

1 Big Ten Tournament Championship in 2016-17

1 NCAA Victory in 2016-17

PRINCETON (2004-11)

- Served as Princeton's head coach for 7 years
- 2007-08 ECAC Hockey Coach of the Year
- Coached Rhodes Scholar Landis Stankievech, Hockey Humanitarian Award winner Eric Leroux and Stanley Cup champion Kevin Westgarth
- Left Princeton with highest winning percentage among all Tiger head coaches since 1934
- Guided Princeton to two of its three NCAA tournaments since 1947-48
- 1 ECAC Hockey Championship (2008)
- 1 Outright Ivy League Championship (2007-08) First in Princeton hockey history
- 2 NCAA Tournament Appearances
- 2 Hobey Baker Memorial Award finalists
- 4 All-Americans
- 21 Wins in 2007-08, a school record
- 22 Wins in 2008-09, another school record
- 65 ECAC Hockey All-Academic Team honors

ALASKA (1999-2004)

- Led Alaska to its only 20-win season in 2001-02 since joining the then-CCHA in 1994-95
- 2001-02 CCHA Coach of the Year and Spencer Penrose Award finalist
- · Set school records for team GPA wins and attendance

PLAYING CAREER

and was a finalist for the Spencer Penrose Award. The Edmonton, Alberta, native played collegiately at Colorado College from 1985-89, serving as presented to Division I hockey's top coach. He team captain as a senior, while also earning the was also named Inside College Hockey National team's Rodman Award, given for outstanding leadership and sportsmanship. The three-time Gadowsky had more than 20 Tiger players go WCHA All-Academic Team member collected 46 on to sign professional contracts, with Kevin points in 134 career games. Westgarth playing for the Stanley Cup champion

Upon graduation, Gadowsky embarked on a seven-year professional career that included stops with the ECHL's Richmond Renegades, the IHL's San Diego Gulls and the AHL's St. John's Maple Leafs and Prince Edward Island Senators. Gadowsky saved his best season for last as he totaled 52 goals and 29 assists for the Fresno Falcons in 1995-96. He earned league MVP and first-team all-star recognition.

Gadowsky also competed with the Canadian National Team and played professionally in Austria, The Netherlands and Sweden during the 1993-94 season.

PERSONAL LIFE

Gadowsky and his wife, Melissa, have two sons, Mac and Magnus, and a daughter, Mia.



BEFORE COLLEGE COACHING

Before joining the collegiate ranks, Gadowsky spent three seasons (1996-99) as head coach and director of hockey operations for the Fresno Falcons of the West Coast Hockey League. He led the squad to the playoffs in each season and left the team as the winningest coach in franchise history. In his first season, Gadowsky posted a 38win campaign as he garnered WCHL Coach of the Year accolades.

At Alaska		Pct.	Conference	Pct.	Finish	Postseason
1999-2000	6-25-3	.221	4-22-2	.200	12th	-
2000-01	9-19-8	.361	7-14-7	.375	T-9th	
2001-02	22-12-3	.635	15-10-3	.589	4th	CCHA Semifinals
2002-03	15-14-7	.514	10-11-7	.482	T-8th	CCHA First Round
2003-04	16-19-1	.458	14-13-1	.518	6th	CCHA First Round
At UAF	68-89-22	.441	50-70-20	.462		3 CCHA Tourneys
				_		

At Prince	ton	Pct.	Conference	Pct.	Finish	Postseason
2004-05	8-20-3	.306	6-14-2	.318	10th	ECAC First Round
2005-06	10-18-3	.371	7-12-3	.386	T-9th	ECAC First Round
2006-07	15-16-3	.485	10-10-2	.500	T-6th	ECAC Quarterfinals
2007-08	21-14-0	.600	14-8-0	.636	2nd*	NCAA First Round
2008-09	22-12-1	.643	14-8-0	.636	2nd	NCAA First Round
2009-10	12-16-3	.435	8-12-2	.409	8th	ECAC First Round
2010-11	17-13-2	.562	11-9-2	.545	T-4th	ECAC First Round
at PU	105-109-15	.491	70-73-11	.490		2 NCAA Tourneys

* Won FCAC Tournament title

At Penn S	State	Pct.	Conference	Pct.	Finish	Postseason
2012-13	13-14-0	.481				
2013-14	8-26-2	.250	3-16-1-0	.175	6th	Big Ten Semifinals
2014-15	18-15-4	.541	10-9-1	.525	4th	Big Ten Quarters
2015-16	21-13-4	.605	10-9-1-1	.525	3rd	Big Ten Semifinals
2016-17	25-12-2	.676	10-9-1-0	.525	4th	NCAA Regional Final
2017-18	11-7-2	.556	4-4-2-1	.500		
At PSU	97-87-15	.525	38-47-7-3	.434		
Career	270-285-52	.486	157-189-38-3	.451		

MILESTONE VICTORIES

Oct. 9, 1999	5-1 vs. Ohio State
Feb. 23, 2003	2-1 vs. Miami
March 3, 2007	2-1 (OT) vs. Brown
Jan. 4, 2010	4-3 (OT) vs. #12 Quinnipiac
Vov. 15, 2014	4-1 at #4 UMass Lowell
eb. 10, 2017	6-3 at #17 Wisconsin
	Feb. 23, 2003 March 3, 2007 Jan. 4, 2010



PENN STATE HOCKEY

# 2 (Sr. •	D ERIM			A					
Year	GP	G	Α	PTS	+/-	P-PIM	PP	SH	GW
2014-15	34	2	9	11	-4	4-8	1	0	0
2015-16	35	1	14	15	-9	6-12	0	0	0
2016-17	39	3	14	17	+33	8-16	2	0	1
2017-18	16	2	6	8	+3	2-4	0	0	0
Total	124	8	44	52	+23	20-40	3	0	1

	SUPERL	ATIVES
Goals	1	8x, last at Arizona State (11/17/17)
Assists	2	3x, last at Minnesota (10/15/17)
Points	2	3x, last at Minnesota (10/15/17)
Multi-Point Games	3	last at Minnesota (10/15/17)
Longest Goal Streak	1 game	7x, last vs. Mercyhurst (11/3/17)
Longest Assist Streak	4 games	10/13/17 - 10/20/17
Longest Point Streak	4 games	10/13/17 - 10/20/17
Last Point	1 goal	at Arizona State (11/17/17)

# 1 7	7 EVA F • Bris		RRA	П					
Year	GP	G	Α	PTS	+/-	P-PIM	PP	SH	GW
2017-18	16	5	4	9	-4	10-20	4	0	1
Total	16	5	4	9	-4	10-20	4	0	1

	SUPERI	LATIVES
Goals	2	at Arizona State (11/17/17)
Assists	1	4x, last vs. Robert Morris (12/9/17)
Points	2	at Arizona State (11/17/17)
Multi-Point Games	1	at Arizona State (11/17/17)
Longest Goal Streak	2	11/24/17 - 11/25/17
Longest Assist Streak	1	3x last at Arizona State (11/17/17)
Longest Point Streak	3	12/2/17 - 1/5/18
Last Point	1 goal	vs. Wisconsin (1/5/18)

	CHAS			R A					
Year	GP	G	Α	PTS	+/-	P-PIM	PP	SH	GW
2015-16	38	13	13	26	+13	2-4	3	1	0
2016-17	39	13	23	36	+16	9-18	6	0	2
2017-18	22	7	12	19	+9	1-2	1	0	0
Total	99	33	48	81	+38	12-24	10	1	2

	SUPERL	ATIVES
Goals	2	5x, last vs. Union (3/25/17)
Assists	3 2>	k, Last vs. Michigan State (11/24/17)
Points	4	vs. AIC (10/23/15)
Multi-Point Games	14	Last vs. Michigan State (11/24/17)
Longest Goal Streak	4 games	12/8/17 - 1/6/18
Longest Assist Streak	4 games	10/06/16 - 10/21/16
Longest Point Streak	6 games	1/7/17 - 1/28/17
Last Point	1 goal	vs. Wisconsin (1/6/18)

#1 So.	0 BRA								
Year	GP	G	Α	PTS	+/-	P-PIM	PP	SH	GW
2016-17	39	6	14	20	-4	4-19	2	0	0
2017-18	21	5	15	20	+5	4-16	1	0	0
Total	60	11	29	40	+1	8-35	3	0	0

	SUPERL	ATIVES
Goals	1	11x, Last at Ohio State (12/2/17)
Assists	2	4x, Last vs. Robert Morris (12/9/17)
Points	3	2x, Last at Arizona State (11/17/17)
Multi-Point Games	8	Last vs. Robert Morris (12/9/17)
Longest Goal Streak	2	11/17/17 - 11/18/17
Longest Assist Streak	4	12/1/17 - 12/9/17
Longest Point Streak	6	12/1/17 - 1/6/18
Last Point	1 assist	vs. Wisconsin (1/6/18)

# 30 Sr. • 0	MATT E	RLICHI Pa.	MAN					
Year	GP-GS	MIN	GA	SV	GAA	SV%	W-L-T	SHO
2016-17	0-0	00:00	0	0	0.00	.000	0-0-0	0
2017-18	1-1	3:00	0	0	0.00	.000	0-0-0	0
Total	1-1	3:00	0	0	0.00	.000	0-0-0	0

S	UPERLATIVES	
Saves in a Game	0	n/a
Saves in a Period	0	n/a
Shutouts	0	n/a
Assists	0	n/a
Longest Starting Streak	0	n/a
Longest Appearance Streak	1	12/8/17
Most Penalties	0	n/a
Games Since Last Start	0	n/a

	CHRIS I		Y					
Year	GP-GS	MIN	GA	SV	GAA	SV%	W-L-T	SHO
2015-16	4-0	71:03	2	28	1.69	.933	0-0-0	0
2016-17	4-3	234:21	7	82	1.79	.921	2-2-0	1
2017-18	6-3	243:25	12	104	2.96	.897	1-2-1	1
Total	14-6	548:49	21	214	2.30	.911	3-4-1	2

	SUPERL	ATIVES
Saves in a Game	43	at Ohio State (12/1/17)
Saves in a Period	16	at Ohio State (12/1/17)
Shutouts	2	Last at Arizona State (11/17/17)
Assists	1	vs. Mercyhurst (11/3/17)
Longest Starting Streak	1 game	4x, last vs. AIC (10/20/17)
Longest Appearance Stre	ak 2 games	3/5/16 - 3/11/16
Most Penalties	0	n/a
Games Since Last Start	1	at Ohio State (12/1/17)



# 2 So.	6 LIAI • F • Sca	M FOI	LKES gh, On	it.					
Year	GP	G	Α	PTS	+/-	P-PIM	PP	SH	GW
2016-17	27	6	7	13	-1	2-4	1	0	3
2017-18	22	7	6	13	+4	0-0	2	0	1
Total	49	13	13	26	+3	2-4	3	0	4

	SUPERL	ATIVES
Goals	2 2	x, Last vs. Michigan State (11/24/17)
Assists	2	vs. Arizona State (11/19/16)
Points	3	vs. Arizona State (11/19/16)
Multi-Point Games	5	Last, at Ohio State (12/2/17)
Longest Goal Streak	2 games	11/19/16 - 12/1/16
Longest Assist Streak	2 games	11/18/16 - 11/19/16
Longest Point Streak	3 games	11/18/16 - 12/1/16
Last Point	1 goal	vs. Wisconsin (1/6/18)

Year	GP	G	Α	PTS	+/-	P-PIM	PP	SH	GW
2016-17	16	1	5	6	+6	5-10	0	0	0
2017-18	13	2	1	3	-2	1-2	0	0	1
Total	29	3	6	9	+4	6-12	0	0	1

	SUPERL	ATIVES
Goals	1	3x, Last at Notre Dame (11/10/17)
Assists	1	6x, last vs. Mercyhurst (11/4/17)
Points	1	9x last at Notre Dame (11/10/17)
Multi-Point Games	n/a	n/a
Longest Goal Streak	n/a	n/a
Longest Assist Streak	2 games	3/25/17 - 3/26/17
Longest Point Streak	2 games	3/25/17 - 3/26/17
Last Point	1 goal	at Notre Dame (11/10/17)

#6 So.	JAME D • St.			Z					
Year	GP	G	Α	PTS	+/-	P-PIM	PP	SH	GW
2016-17	21	1	0	1	+7	4-8	0	0	0
2017-18	19	1	3	4	-1	5-10	0	0	1
Total	40	2	3	5	+6	9-18	0	0	1

	SUPEF	RLATIVES
Goals	1	2x, Last at Robert Morris (12/8/17)
Assists	2	at Robert Morris (12/8/17)
Points	3	at Robert Morris (12/8/17)
Multi-Point Games	1	at Robert Morris (12/8/17)
Longest Goal Streak	1	-
Longest Assist Streak	1	-
Longest Point Streak	1	<u>-</u>
Last Point	1 goal,	, 2 assists at Robert Morris (12/8/17)

	9 DER				mbia				
Year	GP	G	Α	PTS	+/-	P-PIM	PP	SH	GW
2015-16	22	0	3	3	+1	0-0	0	0	0
2016-17	15	0	3	3	+9	1-2	0	0	0
2017-18	18	1	3	4	-1	2-4	0	0	1
Total	55	1	9	10	+7	3-6	0	0	1

SUPERLATIVES							
Goals	1	at Arizona State (11/18/17)					
Assists	1	9x, last vs. Wisconsin (1/5/18)					
Points	1	10x, last vs. Wisconsin (1/5/18)					
Multi-Point Games	n/a	n/a					
Longest Goal Streak	1	at Arizona State (11/18/17)					
Longest Assist Streak	2 games	2x, Last 12/9/17 - 1/5/18					
Longest Point Streak	2 games	2x, Last 12/9/17 - 1/5/18					
Last Point	1 assist	vs. Wisconsin (1/5/18)					

Sr. •	D • Gro	_							
Year	GP	G	Α	PTS	+/-	P-PIM	PP	SH	GW
2013-14	30	0	5	5	+5	8-16	0	0	C
2014-15	1	0	0	0	-1	0-0	0	0	C
2016-17	39	6	20	26	-3	11-25	3	1	1
2017-18	22	4	16	20	+14	6-23	2	0	С
Total *2013-201	92 5 with Mi	10 iami (Oh	41 io)	51	+15	25-64	5	1	1

	SUPERL	.ATIVES
Goals	1	10x, Last vs. Robert Morris (12/9/17)
Assists	3	vs. Arizona State (11/19/16)
Points	3	vs. Arizona State (11/19/16)
Multi-Point Games	10	Last vs. Wisconsin (1/5/18)
Longest Goal Streak	2 games	3x, last 11/25/17 - 12/1/17
Longest Assist Streak	8 games	10/06/16 - 11/3/16
Longest Point Streak	8 games	10/06/16 - 11/3/16
Last Point	2 assists	vs. Wisconsin (1/5/18)

#2 COLE HULTS Fr. • D • Stoughton, Va.											
Year	GP	G	Α	PTS	+/-	P-PIM	PP	SH	GW		
2017-18	22	2	13	15	+8	12-35	1	0	0		
Total	22	2	13	15	+8	12-35	1	0	0		

SUPERL	ATIVES
1	2x, last vs. AIC (10/20/17)
2	3x, last vs. Robert Morris (12/9/17)
2	4x, Last vs. Robert Morris (12/9/17)
4	Last vs. Robert Morris (12/9/17)
2 games	10/19/17 - 10/20/17
4 games	10/27/17 - 11/4/17
8 games	10/13/17 - 11/4/17
1 assist	vs. Wisconsin (1/5/18)
	1 2 2 4 2 games 4 games 8 games



#31 PEYTON JONES So. • G • Langhorne, Pa. GP-GS SV Year MIN SV% W-L-T 2016-17 2171:01 53 468 2.95 2017-18 19-19 1079:01 .898 11-5-2 Total 55-55 3250:02 147 1,352 2.71 .901 34-15-4

SUPERLATIVES									
Saves in a Game	51		vs. No. 18 Wisconsin (3/18/17)						
Saves in a Period	17		vs. No. 18 Wisconsin (3/18/17)						
Shutouts	3		Last, at No. 11 Ohio State (12/2/17)						
Assists	1		5x, last vs. Wisconsin (1/6/18)						
Longest Starting Streak	21	games	2/4/17 - 10/19/17						
Longest Appearance Streak	21	games	2/4/17 - 10/19/17						
Most Penalties	0		n/a						
Games Since Last Start	0		-						

	KEVII D • Ben								
Year	GP	G	Α	PTS	+/-	P-PIM	PP	SH	GW
2015-16	37	3	14	17	+10	9-18	1	0	0
2016-17	25	2	13	14	-2	4-8	0	0	0
2017-18	6	1	6	7	+9	0-0	0	0	0
Total	68	6	33	39	+17	13-26	1	0	0

	SUPERI	LATIVES
Goals	1	6x, last at Ohio State (12/1/17)
Assists	2	6x, last vs. Michigan State (11/24/17)
Points	2	8x, last at Ohio State (12/1/17)
Multi-Point Games	8	last at Ohio State (12/1/17)
Longest Goal Streak	1 game	6x, last at Ohio State (12/1/17)
Longest Assist Streak	4 games	10/7/17 - 12/1/17
Longest Point Streak	4 games	2x, last 10/7/17 - 12/1/17
Last Point	1 goal, 1	assist at Ohio State (12/1/17)

# 9 Fr	#9 ALEX LIMOGES Fr • F • Winchester, Va.											
Year	GP	G	Α	PTS	+/-	P-PIM	PP	SH	GW			
2017-18	22	3	8	11	-1	5-10	0	0	0			
Total	22	3	8	11	-1	5-10	0	0	0			

SUPERLATIVES								
Goals	1	3x, Last at Ohio State (12/1/17)						
Assists	1	8x, last at Robert Morris (12/8/17)						
Points	2	at Ohio State (12/1/17)						
Multi-Point Games	1	Last at Ohio State (12/2/17)						
Longest Goal Streak	1	at Ohio State (12/1/17)						
Longest Assist Streak	2 games	2x, last 12/1/17 - 12/2/17						
Longest Point Streak	2 games	3x last 12/1/17 - 12/2/17						
Last Point	1 assist	at Robert Morris (12/8/17)						

#28 ALEC MARSH Jr. • F • Bridgewater, N.J.									
Year	GP	G	Α	PTS	+/-	P-PIM	PP	SH	GW
2015-16	37	7	14	21	+3	14-28	2	0	1
2016-17	26	6	4	10	-5	8-16	0	0	0
2017-18	19	1	5	6	-1	7-14	0	0	0
Total	82	14	23	37	-3	29-58	2	0	1

SUPERLATIVES								
Goals	2	vs. Notre Dame (10/16/15)						
Assists	2	2x, last at Michigan State (2/12/16)						
Points	2	5x, last at Michigan State (2/24/17)						
Multi-Point Games	5	last at Michigan State (2/25/17)						
Longest Goal Streak	2 games	10/16/15 - 10/17/15						
Longest Assist Streak	3 games	11/13/15 - 11/20/15						
Longest Point Streak	6 games	10/10/15 - 10/29/15						
Last Point	1 assist	vs. Wisconsin (1/6/18)						

#21 MATT MENDELSON Jr. • F • Pittsburgh, Pa.										
Year	GP	G	Α	PTS	+/-	P-PIM	PP	SH	GW	
2015-16	27	1	2	3	-1	4-8	0	0	0	
2016-17	1	0	0	0	0	0-0	0	0	0	
2017-18	0	0	0	0	0	0-0	0	0	0	
Total	28	1	2	3	-1	4-8	0	0	0	

	SUPERL	ATIVES
Goals	1	at Minnesota (2/6/16)
Assists	1	2x, last vs. Michigan (1/28/16)
Points	1	3x, last at Minnesota (2/6/16)
Multi-Point Games	0	n/a
Longest Goal Streak	n/a	n/a
Longest Assist Streak	n/a	n/a
Longest Point Streak	n/a	n/a
Last Point	1 goal	at Minnesota - 2/6/16

#18 BRETT MURRAY So. • F • Bolton, Ont.									
Year	GP	G	Α	PTS	+/-	P-PIM	PP	SH	GW
2016-17	12	0	1	1	-1	2-4	0	0	0
2017-18	16	1	4	5	-5	3-6	0	0	0
Total	28	1	5	6	-6	5-10	0	0	0

SUPERLATIVES								
Goals	1	at Arizona State (11/18/17)						
Assists	1	5x, last vs. Michigan State (11/25/17)						
Points	1	6x, last vs. Michigan State (11/25/17)						
Multi-Point Games	0	n/a						
Longest Goal Streak	1	at Arizona State (11/18/17)						
Longest Assist Streak	1	4x, last at Arizona State (11/17/17)						
Longest Point Streak	2	11/17/17 - 11/18/17						
Last Point	1 assist	vs. Michigan State (11/25/17)						

#4 KRIS MYLLARI So. • D • Kanata, Ont.										
Year	GP	G	Α	PTS	+/-	P-PIM	PP	SH	GW	
2016-17	38	8	9	17	+6	2-4	1	0	1	
2017-18	22	4	6	10	-4	0-0	0	0	0	
Total	60	12	15	27	+2	2-4	1	0	1	

	SUPERL	ATIVES
Goals	2	vs. Alaska-Anchorage (11/11/16)
Assists	2	vs. Union (3/25/17)
Points	3	2x, last vs. Union (3/25/17)
Multi-Point Games	3	Last, vs. Michigan State (11/24/17)
Longest Goal Streak	n/a	n/a
Longest Assist Streak	2	2/24/17 - 2/25/17
Longest Point Streak	3 games	1/20/17 - 1/28/17
Last Point	1 assist	vs. Wisconsin (1/5/18)

Year	GP	oslavi, i G	A	PTS	+/-	P-PIM	PP	SH	GW
2016-17	36	6	7	13	EV	23-46	2	2	1
2017-18	22	7	4	11	-1	10-20	2	0	2
Total	58	13	11	24	-1	33-66	4	2	3

	SUPERI	LATIVES
Goals	1	13x, last vs. Robert Morris (12/9/17)
Assists	2	at Robert Morris (12/8/17)
Points	2	4x, last vs. Robert Morris (12/9/17)
Multi-Point Games	4	last vs. Robert Morris (12/9/17)
Longest Goal Streak	4	10/28/17 - 11/10/17
Longest Assist Streak	2	12/8/17 - 12/9/17
Longest Point Streak	4	10/28/17 - 11/10/17
Last Point	1 assist	vs. Wisconsin (1/6/18)

# 2 / Fr. •	4 ADA D • Sew	M PII	L EW I Pa.	ICZ					
Year	GP	G	Α	PTS	+/-	P-PIM	PP	SH	GW
2017-18	2	0	0	0	EV	0-0	0	0	0
Total	2	0	0	0	EV	0-0	0	0	0

	SUPERLATIVES	
Goals	-	-
Assists	-	-
Points	-	-
Multi-Point Games	-	-
Longest Goal Streak	-	-
Longest Assist Streak	-	-
Longest Point Streak	-	-
Last Point	-	-

# 7 Sr. •	JAME F • Coc				C				
Year	GP	G	Α	PTS	+/-	P-PIM	PP	SH	GW
2014-15	32	4	4	8	+3	3-6	0	0	0
2015-16	1	0	0	0	0	0-0	0	0	0
2016-17	26	3	1	4	-4	7-25	0	0	0
2017-18	21	3	5	8	+7	13-26	0	0	0
Total	80	10	10	20	+6	23-57	0	0	0

SUPERLA	TIVES
3	vs. Mercyhurst (11/4/17)
1	10x, last vs. Wisconsin (1/5/18)
3	vs. Mercyhurst (11/4/17)
1	vs. Mercyhurst (11/4/17)
2 games	12/5/14 - 12/6/14
2 games	10/27/17 - 10/28/17
2 games	2x, Last 10/27/17 - 10/28/17
1 assist	vs. Wisconsin (1/5/18)
	3 1 3 1 2 games 2 games 2 games

#25 DENIS SMIRNOV So. • F • Moscow, Russia										
Year	GP	G	Α	PTS	+/-	P-PIM	PP	SH	GW	
2016-17	39	19	28	47	+24	9-18	2	0	4	
2017-18	14	9	8	17	+2	1-2	5	0	3	
Total	53	28	36	64	+26	10-20	7	0	7	

SUPERLATIVES						
Goals	3	vs. Arizona State (11/18/16)				
Assists	3	3x, last vs. No. 16 Wisconsin (3/4/17)				
Points	4	2x, Last vs. Robert Morris (12/9/17)				
Multi-Point Games	18	Last, vs. Robert Morris (12/9/17)				
Longest Goal Streak	4	11/18/16 - 12/2/16				
Longest Assist Streak	3 games	2x, last 11/19/16 - 12/2/16				
Longest Point Streak	10 game	es 10/6/16 - 11/11/16				
Last Point	2 goals,	2 assists vs. Robert Morris (12/9/17)				

#27 SAM STERNSCHEIN Fr. • F • Syosset, N.Y.									
Year	GP	G	Α	PTS	+/-	P-PIM	PP	SH	GW
2017-18	13	5	3	8	+1	1-2	0	0	0
Total	13	5	3	8	+1	1-2	0	0	0

SUPERLATIVES							
Goals	2	vs. Michigan State (11/24/17)					
Assists	1	3x, Last at Arizona State (11/18/17)					
Points	2	2x, Last vs. Michigan State (11/24/17)					
Multi-Point Games	2	Last, vs. Michigan State (11/24/17)					
Longest Goal Streak	1	at Arizona State (11/17/17)					
Longest Assist Streak	2	11/17/17 - 11/18/17					
Longest Point Streak	2	11/17/17 - 11/18/17					
Last Point	1 goal	vs. Wisconsin (1/6/18)					

FENN STATE HOCKEY

#22 ALEX STEVENS Fr. • D • Plymouth, Minn.									
Year	GP	G	Α	PTS	+/-	P-PIM	PP	SH	GW
2017-18	7	0	0	0	0	1-2	0	0	0
Total	7	0	0	0	0	1-2	0	0	0

S
-
-
-
-
-
-
-
-

	6 AND F • Buff			RTZ					
Year	GP	G	Α	PTS	+/-	P-PIM	PP	SH	GW
2015-16	37	18	9	27	+11	11-25	2	3	3
2016-17	37	22	15	37	+26	9-18	5	3	3
2017-18	21	10	18	28	+13	10-20	1	3	1
Total	95	50	42	92	+50	30-63	8	9	7

SUPERLATIVES							
Goals	2 8	x, last vs. No. 16 Wisconsin (3/3/17)					
Assists	4	vs. Mercyhurst (11/4/17)					
Points	5	vs. Mercyhurst (11/4/17)					
Multi-Point Games	27	Last, vs. Robert Morris (12/9/17)					
Longest Goal Streak	4 games	3x, last 10/27/17 - 11/10/17					
Longest Assist Streak	4 games	12/8/17 - 1/6/18					
Longest Point Streak	8 games	11/24/17 - 1/6/18					
Last point	1 assist	vs. Wisconsin (1/6/18)					

#1 So.	4 NAT								
Year	GP	G	Α	PTS	+/-	P-PIM	PP	SH	GW
2016-17	38	17	19	36	+17	6-12	1	1	2
2017-18	20	10	9	19	+8	7-14	0	1	1
Total	58	27	28	55	+25	13-26	1	2	3

SUPERLATIVES						
Goals	3	vs. Wisconsin (1/5/18)				
Assists	2	4x, Last at Arizona State (11/17/17)				
Points	4	vs. Union (3/25/17)				
Multi-Point Games	13	Last vs. Wisconsin (1/5/18)				
Longest Goal Streak	3	2x, last 12/8/17 - 1/5/18				
Longest Assist Streak	2	2x, last 2/10/17 - 2/11/17				
Longest Point Streak	9	2/10/17 - 3/10/17				
Last Point	1 assist	vs. Wisconsin (1/6/18)				

GAMES

23-24



2017-18 TEAM STATISTICS

The Automated ScoreBook Penn State Overall Team Statistics (as of Jan 08, 2018) All games

Overall: 12-7-3 Conf: 5-4-3 Home: 6-3-2 Away: 6-4-1 Neut: 0-0-0

TEAM STATISTICS	PSU	OPP
SHOT STATISTICS		
Goals-Shot attempts	90-895	66-638
Shot pct.	.101	.103
Goals/Game	4.1	3.0
Shots/Game	40.7	29.0
Assists	159	116
POWER PLAYS		
Goals-Power Plays	19-88	10-73
Conversion Percent	.216	.137
Shot Attempts	153	107
Shot Percent	.124	.093
GOAL BREAKDOWN		
Total Goals	90	66
Power Play	19	10
Short-handed	4	3
Empty net	5	1
Penalty	0	0
Unassisted	4	1
Overtime	1	1
Shootout	0	0
Delayed Penalty	0	0
PENALTIES		
Number	102	116
Minutes	234	262
Penalties/Game	4.6	5.3
Pen minutes/Game	10.6	11.9
Minor	97	111
Major	2	2
10-minute Misconduct	0	1
Game Misconduct	3	2
Gross Misconduct	0	0
Match	0	0
SHOOTOUTS (Made-Att)	3-8	2-8
ATTENDANCE		
Total	65974	47322
Dates/Avg Per Date	11/5998	11/4302
Neutral Site #/Avg	0/0	

Goals by Period	1st	2nd	3rd	ОТ	Total
Penn State	25	35	29	1	90
Opponents	20	18	27	1	66

Saves by Period	1st 2nd 3rd	ОТ	Total
Penn State	174 199 193	6	572
Opponents	273 257 261	14	805



2017-18 INDIVIDUAL STATISTICS

The Automated ScoreBook Penn State Overall Individual Statistics (as of Jan 08, 2018) All games

Overall: 12-7-3 Conf: 5-4-3 Home: 6-3-2 Away: 6-4-1 Neut: 0-0-0

					Shots				F	Penalti	es					G	ioals					
##	Player	gp	g	а	pts	sh	sh%	+-	pen-min	min	maj	oth	рр	sh	fg	gw	gt	ot	ht	pn	ua	blk
16	Sturtz, Andrew	21	10	18	28	82	.122	+13	10-20	10	0	0	1	3	2	1	1	0	0	0	1	8
10	Biro, Brandon	21	5	15	20	60	.083	+5	4-16	3	0	1	1	0	0	0	0	0	0	0	0	10
11	Hamilton, Trevor	22	4	16	20	52	.077	+14	6-23	4	1	1	2	0	0	0	1	0	0	0	0	51
14	Sucese, Nate	20	10	9	19	64	.156	+8	7-14	7	0	0	0	1	0	1	0	0	1	0	0	3
8	Berger, Chase	22	7	12	19	60	.117	+9	1-2	1	0	0	1	0	0	0	0	0	0	0	1	10
25	Smirnov, Denis	14	9	8	17	50	.180	+2	1-2	1	0	0	5	0	0	3	0	0	0	0	0	2
2	Hults, Cole	22	2	13	15	48	.042	+8	12-35	10	1	1	1	0	1	0	0	0	0	0	0	28
26	Folkes, Liam	22	7	6	13	68	.103	+4	0-0	0	0	0	2	0	1	1	0	0	0	0	0	5
13	Pavlychev, Nikita	22	7	4	11	37	.189	-1	10-20	10	0	0	2	0	0	2	0	0	0	0	0	11
9	Limoges, Alex	22	3	8	11	47	.064	-1	5-10	5	0	0	0	0	0	0	0	0	0	0	1	14
4	Myllari, Kris	22	4	6	10	47	.085	-4	0-0	0	0	0	0	0	3	0	0	0	0	0	0	41
17	Barratt, Evan	16	5	4	9	27	.185	-4	10-20	10	0	0	4	0	3	1	0	0	0	0	0	4
27	Sternschein, Sam	13	5	3	8	36	.139	+1	1-2	1	0	0	0	0	0	0	0	0	0	0	0	3
7	Robinson, James	21	3	5	8	37	.081	+7	13-26	13	0	0	0	0	1	0	0	0	1	0	0	7
20	Autio, Erik	16	2	6	8	28	.071	+3	2-4	2	0	0	0	0	0	0	0	0	0	0	0	17
5	Kerr, Kevin	6	1	6	7	6	.167	+9	0-0	0	0	0	0	0	0	0	0	0	0	0	0	2
28	Marsh, Alec	19	1	5	6	44	.023	-1	7-14	7	0	0	0	0	0	0	0	0	0	0	0	7
18	Murray, Brett	16	1	4	5	37	.027	-5	3-6	3	0	0	0	0	0	0	0	0	0	0	1	2
6	Gobetz, James	19	1	3	4	21	.048	+1	5-10	5	0	0	0	0	0	1	0	0	0	0	0	11
19	Hamilton, Derian	18	1	3	4	11	.091	-1	2-4	2	0	0	0	0	0	1	0	0	0	0	0	11
23	Gober, Blake	13	2	1	3	20	.100	-2	1-2	1	0	0	0	0	1	1	0	1	0	0	0	6
31	Jones, Peyton	19	0	3	3	0	.000	0	0-0	0	0	0	0	0	0	0	0	0	0	0	0	0
33	Funkey, Chris	6	0	1	1	0	.000	0	0-0	0		0	0	0	0	0	0	0	0	0	0	0
24	Pilewicz, Adam	2	0	0	0	2	.000	0	0-0	0	0	0	0	0	0	0	0	0	0	0	0	1
22	Stevens, Alex	7	0	0	0	11	.000	0	1-2	1	0	0	0	0	0	0	0	0	0	0	0	8
TM	TEAM	13	0	0	0	0	.000	0	1-2	1	0	0	0	0	0	0	0	0	0	0	0	2
	Total	22	90	159	249	895	.101	+65	102-234	97	2	3	19	4	12	12	2	1	2	0	4	264
	Opponents	22	66	116	182	638	.103	-	116-262	111	2	3	10	3	10	7	1	1	1	0	1	385
																					·	
					Goal	average	!		Saves			Reco	ord				Go	oals a	allow	ed		
##	Goalie)-gs	mi	nutes	ga		.,	saves	pct	W	- 1	t	sh	10	рр		sh	en	per) S	og
30	Erlichman, Matt		-0		3:00	0	0.0	-		.000	0	0	0		0	0		0	0	C)	0
31	Jones, Peyton		-19		79:01	53	2.9			.898	11	5	2		1	7		3	0	C)	0
33	Funkey, Chris		-3		43:23	12	2.9	96		.897	1	2	1		1	3		0	0	C)	0
TM	EMPTY NET		3-0		14:16	1		-		.000	0	0	0		0	0		0	1	C		0
	Total		2-0	133	39:40	66	2.9			.897	12	7	3		2	10		3	1	C		0
	Opponents	2	2-0	133	39:40	90	4.0)3	805	.899	7	12	3		1	19		4	5	C)	0

GAMES 23-24



2017-18 INDIVIDUAL (CONFERENCE ONLY) STATISTICS

The Automated ScoreBook Penn State Overall Individual Statistics (as of Jan 08, 2018) Conference games

Overall: 5-4-3 Conf: 5-4-3 Home: 3-1-2 Away: 2-3-1 Neut: 0-0-0

					Shots				Р	enaltie	:S					G	ioals					
##	Player	gp	g	а	pts	sh	sh%	+-	pen-min	min	maj	oth	рр	sh	fg	gw	gt	ot	ht	pn	ua	blk
16	Sturtz, Andrew	11	7	7	14	46	.152	+6	6-12	6	0	0	1	1	2	1	1	0	0	0	1	3
8	Berger, Chase	12	3	7	10	23	.130	+3	1-2	1	0	0	0	0	0	0	0	0	0	0	0	7
11	Hamilton, Trevor	12	2	8	10	24	.083	+6	4-19	2	1	1	0	0	0	0	1	0	0	0	0	27
14	Sucese, Nate	12	4	4	8	36	.111	-3	6-12	6	0	0	0	1	0	1	0	0	1	0	0	1
26	Folkes, Liam	12	4	3	7	40	.100	+6	0-0	0	0	0	1	0	1	1	0	0	0	0	0	2
9	Limoges, Alex	12	2	4	6	23	.087	+2	1-2	1	0	0	0	0	0	0	0	0	0	0	1	9
10	Biro, Brandon	11	1	5	6	26	.038	-6	3-14	2	0	1	0	0	0	0	0	0	0	0	0	6
2	Hults, Cole	12	0	6	6	25	.000	-2	6-12	6	0	0	0	0	0	0	0	0	0	0	0	17
25	Smirnov, Denis	8	4	1	5	24	.167	-4	0-0	0	0	0	3	0	0	1	0	0	0	0	0	1
17	Barratt, Evan	10	3	2	5	16	.188	+2	7-14	7	0	0	2	0	2	0	0	0	0	0	0	1
5	Kerr, Kevin	4	1	4	5	4	.250	+7	0-0	0	0	0	0	0	0	0	0	0	0	0	0	2
28	Marsh, Alec	10	1	4	5	22	.045	-2	2-4	2	0	0	0	0	0	0	0	0	0	0	0	4
7	Robinson, James	11	0	5	5	18	.000	+5	10-20	10	0	0	0	0	0	0	0	0	0	0	0	3
13	Pavlychev, Nikita	12	3	1	4	15	.200	+3	5-10	5	0	0	1	0	0	0	0	0	0	0	0	6
4	Myllari, Kris	12	2	2	4	26	.077	-3	0-0	0	0	0	0	0	2	0	0	0	0	0	0	17
20	Autio, Erik	8	0	4	4	11	.000	-1	0-0	0	0	0	0	0	0	0	0	0	0	0	0	12
27	Sternschein, Sam	7	3	0	3	20	.150	-3	1-2	1	0	0	0	0	0	0	0	0	0	0	0	2
23	Gober, Blake	7	2	0	2	11	.182	+1	0-0	0	0	0	0	0	1	1	0	1	0	0	0	3
19	Hamilton, Derian	10	0	2	2	4	.000	-1	0-0	0	0	0	0	0	0	0	0	0	0	0	0	5
31	Jones, Peyton	11	0	2	2	0	.000	0	0-0	0	0	0	0	0	0	0	0	0	0	0	0	0
18	Murray, Brett	8	0	2	2	18	.000	-3	1-2	1	0	0	0	0	0	0	0	0	0	0	0	1
6	Gobetz, James	10	0	0	0	10	.000	0	1-2	1	0	0	0	0	0	0	0	0	0	0	0	3
24	Pilewicz, Adam	1	0	0	0	1	.000	-1	0-0	0	0	0	0	0	0	0	0	0	0	0	0	0
22	Stevens, Alex	4	0	0	0	5	.000	0	1-2	1	0	0	0	0	0	0	0	0	0	0	0	3
	Total	12	42	73	115	448	.094	+12	55-129	52	1	2	8	2	8	5	2	1	1	0	2	137
	Opponents	12	35	62	97	352	.099	-	61-144	57	2	2	4	1	4	4	1	0	1	0	0	228

			Goal a	average		Save	S		Record	b			Goals	allow	ed	
##	Goalie	gp-gs	minutes	ga	avg	saves	pct	W		t	sho	рр	sh	en	pen	sog
31	Jones, Peyton	11-11	647:43	29	2.69	269	.903	5	4	2	1	3	1	0	0	0
33	Funkey, Chris	3-1	76:49	5	3.91	48	.906	0	0	1	0	1	0	0	0	0
TM	EMPTY NET	7-0	11:21	1	-	0	.000	0	0	0	0	0	0	1	0	0
	Total	12-0	735:53	35	2.85	317	.901	5	4	3	1	4	1	1	0	0
	Opponents	12-0	735:53	42	3.42	406	.906	4	5	3	1	8	2	1	0	0



2017-18 GOALS-ASSISTS-POINTS

The Automated ScoreBook Penn State Game-by-Game Goals-Assists-Points (as of Jan 08, 2018) All games

			2	4	5	6	7	8	9	10	11	13	14
Opponent	Date	Score	HULTS,COLE	MYLLARI,KRI	KERR,KEVIN	GOBETZ,JAM	ROBINSON,J	BERGER,CHA	LIMOGES,AL	BIRO,BRAND	HAMILTON,T	PAVLYCHEV,	SUCESE,NAT
at CLARKSON	Oct 06	1-2 L	0 - 0 - 0	0 - 1 - 1	0 - 0 - 0	0 - 0 - 0	0 - 0 - 0	0 - 0 - 0	0 - 0 - 0	1 - 0 - 1	0 - 0 - 0	0 - 0 - 0	0 - 1 - 1
at SLU	Oct 07	4-1 W	0 - 0 - 0	1 - 0 - 1	0 - 2 - 2	0 - 0 - 0	0 - 0 - 0	0 - 0 - 0	0 - 1 - 1	0 - 0 - 0	0 - 2 - 2	0 - 0 - 0	1 - 0 - 1
at MINN	Oct 13	3-1 W	0 - 1 - 1	0 - 0 - 0	DNP	0 - 0 - 0	0 - 0 - 0	0 - 0 - 0	0 - 1 - 1	0 - 0 - 0	0 - 0 - 0	1 - 0 - 1	0 - 0 - 0
at MINN	Oct 15	3-6 L	0 - 1 - 1	0 - 0 - 0	DNP	0 - 0 - 0	0 - 0 - 0	0 - 1 - 1	0 - 0 - 0	0 - 0 - 0	0 - 1 - 1	0 - 0 - 0	0 - 0 - 0
AIC	Oct 19	7-5 W	1 - 1 - 2	1 - 0 - 1	DNP	0 - 0 - 0	0 - 0 - 0	0 - 3 - 3	0 - 1 - 1	1 - 2 - 3	1 - 0 - 1	0 - 0 - 0	DNP
AIC	Oct 20	2-3 L	1 - 0 - 1	0 - 0 - 0	DNP	0 - 0 - 0	0 - 0 - 0	0 - 0 - 0	0 - 0 - 0	0 - 0 - 0	0 - 1 - 1	0 - 0 - 0	1 - 0 - 1
MICH	Oct 27	5-4 W	0 - 1 - 1	0 - 0 - 0	DNP	0 - 0 - 0	0 - 1 - 1	1 - 0 - 1	1 - 0 - 1	0 - 0 - 0	0 - 0 - 0	0 - 0 - 0	0 - 1 - 1
MICH	Oct 28	2-5 L	0 - 1 - 1	0 - 0 - 0	DNP	0 - 0 - 0	0 - 1 - 1	0 - 1 - 1	0 - 0 - 0	DNP	0 - 1 - 1	1 - 0 - 1	1 - 0 - 1
MER-M	Nov 03	4-7 L	0 - 2 - 2	0 - 1 - 1	DNP	0 - 0 - 0	0 - 0 - 0	0 - 0 - 0	1 - 0 - 1	0 - 1 - 1	0 - 0 - 0	1 - 0 - 1	0 - 1 - 1
MER-M	Nov 04	7-5 W	0 - 2 - 2	0 - 0 - 0	DNP	0 - 1 - 1	3 - 0 - 3	1 - 1 - 2	0 - 1 - 1	0 - 1 - 1	0 - 2 - 2	1 - 0 - 1	DNP
at ND	Nov 10	3-5 L	0 - 0 - 0	0 - 0 - 0	DNP	0 - 0 - 0	DNP	0 - 1 - 1	0 - 0 - 0	0 - 0 - 0	0 - 0 - 0	1 - 0 - 1	0 - 0 - 0
at ND	Nov 11	0-1 L	0 - 0 - 0	0 - 0 - 0	DNP	0 - 0 - 0	0 - 0 - 0	0 - 0 - 0	0 - 0 - 0	0 - 0 - 0	0 - 0 - 0	0 - 0 - 0	0 - 0 - 0
at ASU	Nov 17	7-0 W	0 - 0 - 0	0 - 0 - 0	DNP	0 - 0 - 0	0 - 0 - 0	0 - 1 - 1	0 - 0 - 0	1 - 2 - 3	0 - 2 - 2	1 - 0 - 1	1 - 2 - 3
at ASU	Nov 18	4-2 W	0 - 0 - 0	0 - 1 - 1	DNP	DNP	0 - 0 - 0	1 - 0 - 1	0 - 0 - 0	1 - 1 - 2	0 - 0 - 0	0 - 0 - 0	0 - 0 - 0
MSU	Nov 24	7-2 W	0 - 0 - 0	1 - 1 - 2	0 - 2 - 2	DNP	0 - 1 - 1	0 - 3 - 3	0 - 1 - 1	0 - 1 - 1	0 - 1 - 1	0 - 0 - 0	0 - 1 - 1
MSU	Nov 25	2-2 t	0 - 0 - 0	0 - 0 - 0	0 - 1 - 1	0 - 0 - 0	0 - 0 - 0	0 - 0 - 0	0 - 0 - 0	0 - 0 - 0	1 - 0 - 1	0 - 0 - 0	0 - 0 - 0
at OSU	Dec 01	5-5 t	0 - 0 - 0	1 - 0 - 1	1 - 1 - 2	0 - 0 - 0	0 - 1 - 1	0 - 1 - 1	1 - 1 - 2	0 - 1 - 1	1 - 1 - 2	0 - 0 - 0	0 - 1 - 1
at OSU	Dec 02	4-0 W	0 - 1 - 1	0 - 0 - 0	0 - 0 - 0	DNP	0 - 0 - 0	0 - 0 - 0	0 - 1 - 1	1 - 1 - 2	0 - 2 - 2	0 - 0 - 0	0 - 0 - 0
at RMU	Dec 08	5-2 W	0 - 0 - 0	0 - 1 - 1	DNP	1 - 2 - 3	0 - 0 - 0	1 - 0 - 1	0 - 1 - 1	0 - 1 - 1	0 - 0 - 0	0 - 2 - 2	1 - 0 - 1
RMU	Dec 09	7-4 W	0 - 2 - 2	0 - 0 - 0	DNP	0 - 0 - 0	0 - 0 - 0	1 - 0 - 1	0 - 0 - 0	0 - 2 - 2	1 - 1 - 2	1 - 1 - 2	2 - 1 - 3
UW	Jan 05	5-1 W	0 - 1 - 1	0 - 1 - 1	DNP	0 - 0 - 0	0 - 1 - 1	1 - 0 - 1	0 - 0 - 0	0 - 1 - 1	0 - 2 - 2	0 - 0 - 0	3 - 0 - 3
UW	Jan 06	3-3 t	0 - 0 - 0	0 - 0 - 0	DNP	0 - 0 - 0	0 - 0 - 0	1 - 0 - 1	0 - 0 - 0	0 - 1 - 1	0 - 0 - 0	0 - 1 - 1	0 - 1 - 1

Corenal	Pde	t erre		WILKUZANO	TT MARKATTAN	90 UMRAYARE	10 HALLTOND	SH AUTHORITEK	4154544	********	M PLEMIZAD	95 4047407/DE	SI POLKINLUM	2 1123444
at CLARGEON	Octob	1-2	L	g-p-g	D-Q-D	0-1-0	DIP	0-1-0		DWP	DMP	D-Q-D	0-D-Q	IMP
at SLU	Oct 07	4-1	W	0-0-0	DNP	0-0-0	DNP	0-0-0	DNP	0-0-0	DNP	1-2-3	1-1-2	DNP
at LEGGI	Oct 13	3-1	•	1-D-1	DNP	0-E-G	■-0-■	0-1-1	œ	D-Q-0	DMP	1-1-2	0- 8 -0	ONP
at MINN	Oct 15	3-6	L	1-1-2	DNP	0-0-0	0-0-0	0-2-2	DNP	0-0-0	DNP	1-0-1	0-0-0	DNP
AIC:	Oct 19	7-5	4	1-1-2	DNP	0-1-1	■-0-■	0-1-1	œ	D-Q-0	a-p-a	1-1-2	1-8-1	OMP
AIC	Oct 20	2-3	L	0-0-0	DNP	0-0-0	0-0-0	0-1-1	DNP	0-0-0	DNP	0-2-2	0-0-0	DNP
шен	Oct 27	5-4	W	1-1-2	D-1-1	DMP	■ -0- ■	0-1-1	œ	1-0-1	DM2	1-0-1	0-1-1	OMP
MICH	Oct 28	2-5	L	DNP	0-0-0	0-0-0	0-0-0	0-0-0	DNP	0-0-0	0-0-0	0-0-0	0-0-0	DNP
	Nov 05	47	L	1-D-1	D-1-1	D-8-Q	■-0-■	1-8-1	œ	D-Q-0	DMP	DMP	0-E-G	■-1-1
MER-M	Nov 04	7-5	W	1-4-5	0-0-0	0-0-0	0-0-0	0-0-0	DNP	0-1-1	DNP	DNP	1-0-1	0-0-0
at MD	Nov 10	3-5	L	1-D-1	D-Q-D	0-1-1	E-1-1	0-∎-0	œ	1-0-1	DMP	DINP	0-1-1	■-0- ■
at ND	Nov 11	0-1	L	0-0-0	0-0-0	DNP	0-0-0	0-0-0	DNP	0-0-0	DNP	DNP	0-0-0	0-0-0
z ASU	Nov 17	7-0	W	0-2-2	2-0-2	0-1-1	■-0-■	1-8-1	œ	DMP	DMP	CMP	0-D-Q	1-1-2
at ASU	Nov 18	4-2	W	0-0-0	0-0-0	1-0-1	1-0-1	0-0-0	0-0-0	DNP	DNP	DNP	0-1-1	0-1-1
MEU .	Nov 24	7-2	W	1-1-2	1-0-1	0-E-G	■-0-■	CMP	4-0-■	DMP	DMP	DINP	2-D-2	2-0-2
MSU	Nov 25	2-2	ŧ	0-1-1	1-0-1	0-1-1	DNP	DNP	0-0-0	DNP	DNP	DNP	0-0-0	0-0-0
at 05U	DecD1	5-6	т.	1-1-2	D-Q-D	0-E-G	ONP	CMP	4-0-₽	DMP	DMP	D-Q-D	0-D-Q	■-0- ■
at O5U	Dec 02	4-0	W	1-0-1	0-1-1	0-0-0	0-0-0	DNP	0-0-0	0-0-0	DNP	1-0-1	1-1-2	DNP
at ROMU	Dec CB	5-2	W	Q-2-2	DNP	DMP	■-0-■	CMP	4-0-■	D-Q-0	DMP	1-0-1	0-1-1	1-0-1
RMU	Dec 09	7-4	W	0-2-2	0-1-1	DNP	0-1-1	DNP	0-0-0	DNP	DNP	2-2-4	0-0-0	0-0-0
UW	JE 15	5-1	W	Q-1-1	1-0-1	DMP	■-1-1	0-11-0	œ	DMP	DMP	D-Q-D	0-D-Q	■-0-■
UW	Jan 06	3-3	ŧ	0-1-1	0-0-0	DNP	0-0-0	0-0-0	DNP	DNP	DNP	0-0-0	1-0-1	1-0-1





2017-18 GOALS-ASSISTS-POINTS

The Automated ScoreBook
Penn State Game-by-Game Goals-Assists-Points (as of Jan 08, 2018)
All games

Onnonont	Date	Score		28 MARSH,ALEC	30 ERLICHMAN.	31 JONES,PEYT	33 FUNKEY,CHRI
Opponent at CLARKSON	Oct 06	1-2	L	0 - 0 - 0	DNP	0 - 0 - 0	DNP
at SLU	Oct 07	4-1	W	0 - 0 - 0	DNP	0 - 0 - 0	DNP
at MINN	Oct 13	3-1	W	0 - 0 - 0	DNP	0 - 0 - 0	DNP
at MINN	Oct 15	3-6	L	1 - 0 - 1	DNP	0 - 0 - 0	0 - 0 - 0
AIC	Oct 19	7-5	W	0 - 0 - 0	DNP	0 - 1 - 1	DNP
AIC	Oct 20	2-3	L	0 - 0 - 0	DNP	DNP	0 - 0 - 0
MICH	Oct 27	5-4	W	0 - 1 - 1	DNP	0 - 0 - 0	DNP
MICH	Oct 28	2-5	L	0 - 0 - 0	DNP	0 - 0 - 0	0 - 0 - 0
MER-M	Nov 03	4-7	L	DNP	DNP	0 - 0 - 0	0 - 1 - 1
MER-M	Nov 04	7-5	W	0 - 0 - 0	DNP	0 - 0 - 0	DNP
at ND	Nov 10	3-5	L	0 - 1 - 1	DNP	0 - 0 - 0	DNP
at ND	Nov 11	0-1	L	0 - 0 - 0	DNP	0 - 0 - 0	DNP
at ASU	Nov 17	7-0	W	0 - 1 - 1	DNP	DNP	0 - 0 - 0
at ASU	Nov 18	4-2	W	0 - 0 - 0	DNP	0 - 0 - 0	DNP
MSU	Nov 24	7-2	W	0 - 0 - 0	DNP	0 - 0 - 0	DNP
MSU	Nov 25	2-2	t	0 - 1 - 1	DNP	0 - 0 - 0	DNP
at OSU	Dec 01	5-5	t	DNP	DNP	DNP	0 - 0 - 0
at OSU	Dec 02	4-0	W	DNP	DNP	0 - 0 - 0	DNP
at RMU	Dec 08	5-2	W	0 - 0 - 0	0 - 0 - 0	0 - 0 - 0	DNP
RMU	Dec 09	7-4	W	0 - 0 - 0	DNP	0 - 0 - 0	DNP
UW	Jan 05	5-1	W	0 - 0 - 0	DNP	0 - 1 - 1	DNP
UW	Jan 06	3-3	t	0 - 1 - 1	DNP	0 - 1 - 1	DNP

GAMES 23-24



2017-18 GOALTENDING

PEYTON JONES #31

The Automated ScoreBook Penn State Individual Game-by-Game (as of Jan 08, 2018) All games

Date	Opponent	Score	Minutes	GA	GAAvg	Saves	Save%	W	L	Т	PP	SH	EN	PN	SO
Oct 06, 2017	at CLARKSON	1-2	58:05	2	2.07	19	.905	0	1	0	0	0	0	0	0
Oct 07, 2017	at St. Lawrence	4-1	59:54	1	1.53	30	.942	1	1	0	1	0	0	0	0
Oct 13, 2017	at MINNESOTA	3-1	60:00	1	1.35	20	.945	2	1	0	0	0	0	0	0
Oct 15, 2017	at MINNESOTA	3-6	56:09	6	2.56	26	.905	2	2	0	1	1	0	0	0
Oct 19, 2017	AMERICAN INT'L	7-5	60:00	5	3.06	28	.891	3	2	0	1	1	0	0	0
Oct 27, 2017	MICHIGAN	5-4	60:48	4	3.21	31	.890	4	2	0	1	0	0	0	0
Oct 28, 2017	MICHIGAN	2-5	45:32	5	3.60	20	.879	4	3	0	1	0	0	0	0
Nov 03, 2017	MERCYHURST	4-7	16:59	3	3.88	2	.867	4	3	0	0	0	0	0	0
Nov 04, 2017	MERCYHURST	7-5	60:00	5	4.02	36	.869	5	3	0	1	0	0	0	0
Nov 10, 2017	at Notre Dame	3-5	59:00	4	4.03	14	.863	5	4	0	0	0	0	0	0
Nov 11, 2017	at Notre Dame	0-1	58:13	1	3.73	26	.872	5	5	0	0	0	0	0	0
Nov 18, 2017	at ARIZONA STATE	4-2	59:56	2	3.57	23	.876	6	5	0	0	0	0	0	0
Nov 24, 2017	MICHIGAN STATE	7-2	60:00	2	3.44	27	.880	7	5	0	0	0	0	0	0
Nov 25, 2017	MICHIGAN STATE	2-2	63:34	2	3.32	21	.883	7	5	1	0	0	0	0	0
Dec 02, 2017	at Ohio State	4-0	60:00	0	3.08	33	.892	8	5	1	0	0	0	0	0
Dec 08, 2017	at Robert Morris	5-2	56:48	2	3.02	28	.895	9	5	1	1	0	0	0	0
Dec 09, 2017	ROBERT MORRIS	7-4	59:36	4	3.08	33	.895	10	5	1	0	1	0	0	0
Jan 05, 2018	WISCONSIN	5-1	60:00	1	2.96	25	.898	11	5	1	0	0	0	0	0
Jan 06, 2018	WISCONSIN	3-3	64:27	3	2.95	26	.898	11	5	2	0	0	0	0	0
			1079:01	53	2.95	468	.898	11	5	2	7	3	0	0	0

CHRIS FUNKEY #33

The Automated ScoreBook Penn State Individual Game-by-Game (as of Dec 04, 2017) All games

Date	Opponent	Score	Minutes	GA	GAAvg	Saves	Save%	W	L	Т	PP	SH	EN	PN	so
Oct 15, 2017	at MINNESOTA	3-6	3:51	0	0.00	0	.000	0	0	0	0	0	0	0	0
Oct 20, 2017	AMERICAN INT'L	2-3	63:47	3	2.66	21	.875	0	1	0	0	0	0	0	0
Oct 28, 2017	MICHIGAN	2-5	9:16	0	2.34	5	.897	0	1	0	0	0	0	0	0
Nov 03, 2017	MERCYHURST	4-7	43:01	4	3.50	20	.868	0	2	0	2	0	0	0	0
Nov 17, 2017	at ARIZONA STATE	7-0	59:46	0	2.34	15	.897	1	2	0	0	0	0	0	0
Dec 01, 2017	at Ohio State	5-5	63:42	5	2.96	43	.897	1	2	1	1	0	0	0	0
Totals			243:23	12	2.96	104	.897	1	2	1	3	0	0	0	0





2017-18 GAME-BY-GAME TEAM COMPARISON

The Automated ScoreBook Penn State Team Game-by-Game (as of Jan 08, 2018) All games

Date	Opponent	Score	G	Α	Pts	Sh	Sh%	+/-	Pen-Min	PP	SH	ΕN	GW	GT	Hat	UA	Blk
Oct 06, 2017	at CLARKSON	1-2	1	2	3	39	.026	-10	2-4	1	0	0	0	0	0	0	8
Oct 07, 2017	at St. Lawrence	4-1	4	8	12	35	.114	+19	9-18	0	0	1	1	0	0	0	17
Oct 13, 2017	at MINNESOTA	3-1	3	4	7	26	.115	0	6-12	2	0	0	1	0	0	1	8
Oct 15, 2017	at MINNESOTA	3-6	3	6	9	26	.115	-20	6-20	2	0	0	0	0	0	0	7
Oct 19, 2017	AMERICAN INT'L	7-5	7	12	19	47	.149	+4	5-10	2	1	0	1	0	0	0	7
Oct 20, 2017	AMERICAN INT'L	2-3	2	4	6	31	.065	-10	2-4	1	0	0	0	0	0	0	9
Oct 27, 2017	MICHIGAN	5-4	5	8	13	54	.093	+10	3-6	0	0	0	1	0	0	0	15
Oct 28, 2017	MICHIGAN	2-5	2	4	6	44	.045	-10	4-8	0	0	0	0	0	0	0	10
Nov 03, 2017	MERCYHURST	4-7	4	8	12	54	.074	-11	6-23	1	0	0	0	0	0	0	14
Nov 04, 2017	MERCYHURST	7-5	7	13	20	57	.123	+14	6-12	0	1	1	1	0	1	0	15
Nov 10, 2017	at Notre Dame	3-5	3	5	8	43	.070	-11	0-0	0	0	0	0	0	0	0	9
Nov 11, 2017	at Notre Dame	0-1	0	0	0	33	.000	-5	3-6	0	0	0	0	0	0	0	14
Nov 17, 2017	at ARIZONA STATE	7-0	7	12	19	49	.143	+22	5-10	2	0	0	1	0	0	0	10
Nov 18, 2017	at ARIZONA STATE	4-2	4	4	8	49	.082	+10	4-8	0	0	1	1	0	0	2	14
Nov 24, 2017	MICHIGAN STATE	7-2	7	12	19	37	.189	+20	5-10	1	0	0	1	0	0	0	11
Nov 25, 2017	MICHIGAN STATE	2-2	2	4	6	43	.047	+1	5-10	0	0	0	0	1	0	0	10
Dec 01, 2017	at Ohio State	5-5	5	8	13	36	.139	+6	3-6	0	0	0	0	1	0	1	8
Dec 02, 2017	at Ohio State	4-0	4	7	11	36	.111	+14	5-10	1	1	0	1	0	0	0	13
Dec 08, 2017	at Robert Morris	5-2	5	10	15	42	.119	+15	4-8	1	0	0	1	0	0	0	17
Dec 09, 2017	ROBERT MORRIS	7-4	7	13	20	44	.159	0	4-8	3	0	1	1	0	0	0	16
Jan 05, 2018	WISCONSIN	5-1	5	9	14	32	.156	+13	6-12	1	1	1	1	0	1	0	18
Jan 06, 2018	WISCONSIN	3-3	3	6	9	38	.079	-6	9-29	1	0	0	0	0	0	0	14
Penn State		90-66	90	159	249	895	.101	+65	102-234	19	4	5	12	2	2	4	264
			66	116	182	638	.103	-74	116-262	10	3	1	7	1	1	1	385

TEAM PER-GAME Games played: 22

Shots per game: 40.68; Goals per game: 4.09 Assists per game: 7.23; Points per game: 11.32 Games 23-24: PENN STATE vs. Ohio State



2017-18 BOX SCORES



PENN STATE











#10 PENN STATE



CLARKSON



Hockey Game Box Score (Final) OTTAWA vs #10 Penn State (Oct 01, 2017 at University Park, Pa.)

OTTAWA vs. Penn State Date: Oct 01, 2017 • Location: University Park, Pa. • Arena: Pegula Ice Arena Attendance: 4482 • Start time: 3:07 PM • End time: 5:17 PM • Total time: 2:10

	Prd	Time	Team		Scored by	Assists	Vis. on ice	Home on ice
1.	1st	01:03	OTTA	EV	Cody Drover	John Deacon Mathieu Newcomb	11,37,22,25,28	25,14,26,5,4
2.	2nd	09:52	PSU	PP	Hults, Cole	Smirnov, Denis Autio, Erik	17,21,25,8	2,25,20,9,13
3.	2nd	13:44	OTTA	PP	Cody Drover	Mathieu Newcomb Medric Mercier	11,22,28,8,21	20,8,6,16
4.	3rd	02:34	OTTA	ΕV	Marco Azzano	Jonathan Bourcie	13,40,20,19,22	14,22,10,25,4
5.	3rd	12:47	PSU	PP	Smirnov, Denis	Autio, Erik Hults, Cole	9,5,28	25,20,2,9,13
6.	3rd	14:22	PSU	PP	Biro, Brandon	Sucese, Nate Folkes, Liam	11,37,25,8	10,14,26,6,4
7.	ОТ	01:23	OTTA	EV	Quinn O'Brien	Mitchell Gibson Medric Mercier	14,44,28,20,16	20,8,28,16,2

Team	_1	2	3 (ОΤ	Tot
ATTC	1	1	1	1	4
PSU	0	1	2	0	3
Shots					
Shots				οт	Tot
	1	2	3 (

0,2,9,13	PSU	18 12			
4,26,6,4	Powe Prd	r Play	Goals	-Att (S	Sh)
28,16,2	1st 2nd 3rd OT	0-0 1-1 0-1 0-0	(0) (2) (3) (0)	0-2 (1-3 (2-2 (0-0 (5) 7) 3) 0)
t +/-	Total	1-2	(5)	3-7 (15)
3 -1 6 -2 3 -1	Penal Prd 1st	ties-Mi OTTA 2-	AWA	by Pr	J
3 0 0 0 5 -1 0 0	2nd 3rd OT Total	2- 3- 2- 0- 7-1	6 4 0	1-2 1-2 0-0 2-4	2
2 -1 3 0 1 0 2 -2 6 -1 2 0	Three 1. Qui 2. Cod 3. Smi	stars: nn O'Br ly Drovi irnov, D	ien er	-	•
2 0 2 -1 2 -1 2 0 5 -2 1 -1 0 0 4 -1 1 0	Refere Linesn Linesn	ls: ee:Brett ee:Josep nan:Zac nan:Ray ::John F	h Car hary I King	usone	3
3 -15					

1	0	- 1	U							
23	0	53	-15							
			Dec	Min	GA	1	2	3	OT	Saves
vto	n		Dec	Min 40:00	GA 2	4	5	0	0	Saves 9
				40:00	2	4	5	0		9
yto Chr									0	9 8 0
	_			23 0 53 -15	23 0 53 -15	23 0 53 -15	23 0 53 -15	23 0 53 -15	23 0 53 -15	23 0 53 -15

				PI	NALTY	SUN	IMARY				
Prd	Player	Team M	linOffense	Time		Prd	Player	Team	MiOffense	Time	
	Marco Azzano		2.High Sticking	07:50			Eric Locke		2.Slashing	15:26	
1st	Connor Russell	Ottaw	2.Slashing	10:06	PP	3rd	Hamilton, Trevor	PSU	2.Tripping	04:14	PP
	Medric Mercier		2.Roughing	00:44			Mathieu Newcomb			12:37	
	Jonathan Bourcier		2.Holding	08:10		3rd	Jacob Sweeney	Ottaw	2.Slashing	12:37	PP
2nd	Stevens, Alex	PSU	2.Holding	12:59	PP						
Wir	-Graham Hunt (1-0-0)	. Loss-Funkey,	Chris	(0-1-0).					

Referee's signature

Referee's signature

Hockey Game Box Score (Final) #10 PSU vs CLARKSON (Oct 06, 2017 at Potsdam,NY)

PSU (0-1-0) vs. CLARKSON (1-0-0) Date: Oct 06; 2017 • Location: Potsdam,NY • Arena: Cheel Arena Attendance: 2317 • Start time: 7:00pm • End time: 9:18pm • Total time: 2:18

								DROSA,Terrance/							PSU	0	1 ()	1
2. 2nd 13:24 CLAR	EV	SU	MME	RS,K	elly/	1		DROSA, Terrance/ 1	5,18	,8,4	,6	5,44,1	1,17,1	4	CLAR	1	1 ()	2
								1PAL,Sheldon/1											
2nd 14:40 PSU	PP	Bin	o, Br	ando	n/1				0,4,	26,6	,14	6,15	,5,4	1	Shots	by F	erio	d	
							Suc	ese, Nate/1							Team	1	2 3	To	t
				,	FAM	SII	MMAR	v							PSU		15 16		
	_								_						CLAR	6	6 9	2	1
# PSU	G	<u>A</u>			+/-		#			<u>A</u>		Sh							
2 Hults, Cole	0	0	2	2	0	1	3	MORO,Greq	0		0	1	0	1					Att (Sh)
4 Myllari, Kris	0	1	0	3		2	4	KARJALAINEN,Ty			0	0	0	0	Prd		PSU		CLARKSO
5 Kerr, Kevin	0	0	0	1	-1	0	5	SUMMERS, Kelly	1	0	0	4	+2	1	1st		0 (0		0-1(1)
6 Gobetz, James	0	0	0	2		1	6		0	0	2	0	+1	1	2nd		3 (4		0-1(2)
7 Robinson, James	0	0	2	0	0	0		1 REMPAL, Sheldon	0	1	2	2	+1	0	3rd		1 (3		0-0 (0)
8 Berger, Chase	0	0	0	7		0		2 SCHNEIDER, Jord	0		0	0	0	3	Total	1	-4 (7)	0-2 (3)
9 Limoges, Alex	0	0	0	1	0	0		4 BROSSEAU, Devi	0	0	2	4	+1	1					by Prd
10 Biro, Brandon	1		0	5	0	1		5 GAREAU, Dylan	0		0	0	0	0	Penan		MINI PSU		Dy Pra CLARKSO
11 Hamilton, Trevor	0	0	0	0	-1	3	1	7 STURM, Nico	0	0	0	0	+1	1	1st		1-2	_	0-0
13 Pavlychev, Nikita	0	0	0	0	0	0		9 GERVAIS, Brett	0		0	2	0	0	2nd		1-2		3-6
14 Sucese, Nate	0	1	0	7	0	0	21	0 ASTREN,Jere	0	0	0	1	0	0	3rd		0-0		1-2
16 Sturtz, Andrew	0		0	2		0		1 DICKINSON, Josh			0	2	0	0	Total		2-4		4-8
17 Barratt, Evan	0	0	0	0	-1	0	2	3 QUINCE, Marly	1	0	0	1	+1	1	rotai				- 0
18 Murray, Brett	0	0	0	0	-1	0	21	6 COOPER, Grant	0	0	0	1	0	0	Three:	stars			
20 Autio, Erik	0	0	0	1	0	0	2	7 JOKIHARJU, Juho	0	1	0	1	+1	1	1. Non				
25 Smirnov, Denis	0	0	0	5	0	0	21	8 CHARYSZYN, Kev	0	0	0	0	0	0	2. Non	ē			
26 Folkes, Liam	0	0	0	2	0	0	31	9 MacLEAN.J.C.	0	0	0	0	0	0	3. Non	ė			
28 Marsh, Alec	0	0	0	1	0	0	4	4 AMOROSA,Terra	0	2	2	2	+2	1					
33 Funkey, Chris		ant					1	JANZEN, Chris		dnp					Official				
Totals	1	2	4	39	-10	8	3	5 LATINOVICH.Nic	- 1						Refere				
							_	Totals	2	4	8	21	+1	11	Refere				
															Linesm				
															Linesm				
															Goal ju				
															Pen tin				
															Scorer				U Staff
															Scorer	:Ailis	on F	orba	re
										_									

 Prd Time
 Team
 Scored by
 Assists
 Vis. on ice
 Home on ice
 Goals by Period

 1. 1st 00:14 CLAR
 EV QUINCE,Marly/1
 30KIHARJU,Juho/1
 8,16,17,5,11
 23,446,27,5
 Team
 1 2 3 Tot

										500		13011		Duit	-
							GOA	LTENDERS							
## PSU	Dec	Min	GA	1	2	3	Saves	## CLARKSON	Dec	Min	GA	1	2	3	Saves
31 Jones, Peyton EMPTY NET	L	58:05 1:55	2 0		5		19 0	29 KIELLY,Jake	W	60:00	1	8	14	16	38

Prd	Player	Team I	MinOffense	Time		Prd	Player	Team	MiOffense	Time	
1st	Hults, Cole	PSU	2.Hooking	04:33	PP	2nd	Robinson, James	PSU	2.Hooking	15:44	PP
2nd	AMOROSA, Terrance	Clarks	2.Slashing	00:43	PP	2nd	REMPAL.Sheldon	Clarks	2.Hooking	17:04	PP
2nd	BROSSEAU, Devin	Clarks	2.Cross-Checking	13:37	PP	3rd	PIEROG,Nic	Clarks	2.Interference	04:22	PP

Win-KIELLY, Jake (1-0-0). Loss-Jones, Peyton (0-1-0).

Referee's signature

Referee's signature

#10 PENN STATE

Win-Jones, Peyton (1-1-0). Loss-Arthur Brey (0-2).

ST. LAWRENCE





#7 Minnesota



Hockey Game Box Score (Final) #10 Penn State vs St. Lawrence (Oct 07, 2017 at Canton, N.Y.)

Penn State (1-1-0) vs. St. Lawrence (0-2-0) Date: Oct 07, 2017 • Location: Canton, N.Y. • Arena: Appleton Arena

Prd Time Tea	m	Sc	ored	by			A	ssis	ts		٧	is. o	n ic	ce :	Hon	ne or	ic	e Goa	ls b	y Per	iod		
. 1st 09:33 PSU	J E\	/ My	llari,	Kris	/1				es, Ale:		4	,9,26	,28	,6	22,10,	20,26,	2	Tear	m :	1 2	3	Tot	
							F	olkes	, Liam/	1								PSU		1 2	1	4	
2. 2nd 03:37 PSI	J E	/ Sn	nirno	v, De	enis/:				Kevin/1		25	5,11,14	,10,5	5	17,22,	24,44,	32	SLU		0 0	1	1	
							H	lamilt	on, Tre	vor/1													
2nd 14:15 PSI	J E	/ Fo	lkes,	Lian	1/1		S	mirn	ov, Der	nis/1	2	6,25,	5,1	1	21,2	0,22	,26	Sho	te h	v Per	hoi		
							K	čerr, I	Kevin/2									Tear		1 2		T-1	
 3rd 12:45 SLI 	J PE	Ale	x Gi	lmou	r/2		В	sen Fi	nkelste	in/1	1	4,10,	20.	2	17.22.	11.24.	32	PSU		6 9		35	
							C	arso	n Gicew	icz/1								SLU		6 10			
3rd 18:57 PSI	J EI	N Su	cese	, Nat	e/1		S	mirn	ov, Der	nis/2	14	4,25,5,1	11,10)	17,32,	22,26,	18,21	SLU		0 10	10	31	
							H	łamilt	on, Tre	vor/2													
																		Pow		Play (s-A	tt (Sh) SLU
				1	TEAM	ISU	MM.	ARY										1st	_	0-2		_)-1 (0)
Penn State	G	Α	Pi	Sh	+/-	ы		# :	St. Lawre	nce		G	Α	Pi	Sh	+/-	ВΙ	2nd		0-0	őí	- (1-3 (31
2 Hults, Cole	0	0	0	1	0	0		2 1	Dylan V	Voolf		0	0	0	0	-1	2	3rd		0-4	4)	1	l-1 (3)
4 Myllari, Kris	1	. 0	0	1	+1	2		7 :	lacob N	ielsen		0	0	0	0	0	0	Tota	al	0-6	(7)	- 1	1-5 (6)
5 Kerr, Kevin	0	2	0	1	+3	0		9 1	Ryan G	arvey		0	0	0	3	0	0						
6 Gobetz, James	0	0	4	1	+1	0		10 1	Ryan Lo	ough		0	0	0	2	-1	0					es b	y Prd
7 Robinson, Jam			2	5	0	0				Gicewic	z	0	1	2	0	0	1	Prd		PS			SLU
B Berger, Chase	0		0	1	0	0			3o Hans			0	0	0	1	0	2	1st		2-			3-6
9 Limoges, Alex	0		2	0	+1	1			Matt Pu			0	0	6	1	0	1	2nd		5-1			2-4
10 Biro, Brandon	0		0		+2	1				Ederer		0	0	0	1	0	0	3rd Tota	-1	9-1			3-6 8-16
11 Hamilton, Trev			0	1		8			Alex Gil			1	0	2	4	-2	0	100	31	9-1	o		0-10
13 Pavlychev, Nik			0	1	0	0				ritchard		0	0	2	2	-1	0	Thre	a ct	arc.			
14 Sucese, Nate	1		2	4	+2	0			loe Sull			0	0	ō	2	-2	3	1. N		ars:			
16 Sturtz, Andrew	0		4	2	0	0				luchow	sk		0	2	5	-2	2	2. N					
18 Murray, Brett	0		2	0	0	0				kelstein		0	1	0	3	-4	4	3. N					
20 Autio, Erik	0		0	1	0	1				Corrive			0	2	2	-1	1						
23 Gober, Blake	0	0	0	0	0	1		26 1	Mike Ma	rnell		0	0	0	1	-3	0	Offic					
25 Smirnov, Denis	1	. 2	0	4	+3	1		27 1	Keenan	Suther	s	0	0	0	1	0	0			Peter			
26 Folkes, Liam	1	1	0	5	+2	1		32 1	Philip A	lftberg		0	0	0	2	-2	0			Tory			
28 Marsh, Alec	0		2	5	+1	1			lake St			0	0	0	1	-1	0						anatian
33 Funkey, Chris		dnp						29 (Camero	n Grav		d	np							n:Mat			
Totals	4	- 8	18	35	+1	17		30 1	Daniel 1	4annella	3	- 4						Gam	ne tir	neke	per	:Bet	h Spad
								_	Fotals		_	1	2	16	31	-20	16						
									GO	ALTEN	ID	ERS											
## Penn State		De		Min	GA	1			Saves			St. La					Dec		GA	1	2		Saves
31 Jones, Peytor	1	W		9:54	1		10		30	31		Arth					L	59:04	3	15	7	9	31
EMPTY NET			(0:06	0	0	0	0	0			EMP1	ΓYΙ	NET				0:56	1	0	0	0	0
									PENA	LTY SU	JΜ	IMAF	ŀΥ										
Prd Player			m Mi					Tir				Playe						MiOffen:				me	_
1st Matt Purmal		SLU		.Hoo				10:				Marsi				PSI		2.Holdin				3:23	
1st Sucese, Nate 1st Matt Purmal		PSU		.Hoo	king rferen			10:	45 PP 13 PP	2n	d	Limos	jes,	Alex		PSI	,	2.High S 2.Goalte				:15	
1st Murray, Brett		PSU			ghing	ice		20:				Tagg				SLI		2.Goalte 2.Hookin		пист		1:55	
1st Alex Gilmour		SLU			ahina			20				Carso				SII		2.Cross-		kina		7:09	
2nd Gobetz, James		PSU			ahina				55 PP			Sturt				PSI		2.Cross-				1:15	
2nd Gobetz, James		PSU	- 2	.Rou	ghing			09:	55	3n	d	Jacob	Pri	tchar	d	SLU	J	2.Interfe	renci		07	7:58	PP
		SLU			ghing			09:				Sturt				PSI	1	2.Hookin				1:49	
2nd Nolan Gluchowsi 2nd Matt Purmal	ci	SLU			rferen			13		30													



Hockey Game Box Score (Final) #11 PSU vs #3 MINNESOTA (Oct 13, 2017 at Minnesonal)



PSU (2-1-0, 1-0-0-0 B1G) vs. MINNESOTA (1-2-0, 0-1-0-0 B1G) Date: Oct 13, 2017 • Location: Minneapolis, Minn. • Arena: 3M Arena at Mariuco Attendance: 8840 • Start time: 7:05 pm • End time: 9:20 pm • Total time: 2:15

	Prd Time To				ored				Assi:	sts		/is. o			Hom								
	1st 15:03 PS						ew/1		-			6,2,11,				0,17	18	Tean		_ 2			
	2nd 03:06 PS					,	nis/2			, Erik/1 ges, Alex/2	- 2	25,20,	9,2	,13	2,5,9	,16		PSU	N C		0	3	
3.	2nd 09:36 PS	5U I	PP	Pav	lyche	ev, N	likita	/1		, Cole/1	- 1	3,2,2	5,9	,10	3,4,9	,15							
										nov, Denis/3								Sho	ts by	/ Per	iod		
1.	3rd 08:57 M	INN	EV	Nor	man	, Ry	an/1			anko, Darian/	2 2	,4,8,	10,2	28	23,2	5,2,3	19	Tean	n Í	2	3	Tot	
									Zuhls	sdorf, Ryan/1								PSU	10) 4	12	26	
						т	EAM	SUM	MARY	,								MINI	N 6	7	8	21	
#	PSU		G	А	Pi	Sh	+/-	ві		MINNESOTA		G	А	Pi	Sh	+/-	ві	Pow	rer P	lav G	Goal	s-A	tt (Sł
2	Hults, Cole		0	1	0	1	0	1	2	Sadek, Jack		0	0	2	0	+1	1	Prd		PSI	U		MINN
4	Myllari, Kris		0	0	0	1	-1	0	3	Glover, Jack		0	0	0	1	+1	3	1st		0-0 ()-2 (1
6	Gobetz, Jame	ès.	0	0	0	1	0	1	4	Johnson, Ste	eve	0	0	0	1	0	1	2nd		2-4 ()-1 (2
7	Robinson, Jar	mes	0	0	6	2	0	0	5	Lindgren, Ry	an	0	0	0	0	-1	1	3rd		0-0 ()-2 (4
8	Berger, Chase	e	0	0	0	2	-1	0	7	McManus, Br	rann	0	0	0	0	0	0	Tota	ı	2-4	(2)	- ()-5 (7
9	Limoges, Alex	×	0	1	2	1	0	1	9	Szmatula, Mi	ike	0	0	0	4	-1	1						
	Biro, Brandor		0	0	0	0	-1	0	10	Gates, Brent		0	0	2	0	-1	0		altie				y Prd
11	Hamilton, Tre	ovor	0	0	0	1	+1	2	12	Marooney, Jo	oey	0	0	0	0	0	0	Prd		PSI			MINN
13	Pavlychev, Ni	ikita	1	0	0	1	0	0	15	Pitlick, Rem		0	0	2	2	0	0	1st 2nd		3-6			2-4
	Sucese, Nate		0	0	4	3	+1	0	16	Ramsey, Jac	k	0	0	0	1	0	0	2nd 3rd					
16	Sturtz, Andre	w	1	0	0	2	+1	0	17	Novak, Tomr	mv	0	0	0	0	-1	0	Tota		6-1			0-0 6-23
	Murray, Brett		0	0	0	0	0	0		Bristedt, Leo		0	0	15	1	-1	0	Tota		0-1	2		0-23
	Hamilton, De		0	0	0	1	0	1		Reedy, Scott		0	ō	0	3	+1	1	Thre	o ct-				
	Autio, Erik		0	1	0	1	0	1		Zuhlsdorf, Ry		0	1	0	1	0	0			ov. D	onio		
	Gober, Blake		0	0	0	1	0	0		Mittelstadt, C			ō	0	4	0	1			And			
	Smirnov, Der		1	1	0	2	+1	0		Norman, Rya		1	0	0		+1	1			Peyt			
	Folkes, Liam		ô	ô	ő	5	Ô	o o		Romanko, Di		ô	1	0	ō	+1	î	3. 30	nica,	,.	011		
	Marsh, Alec		0	0	0	1		1		Nanne, Tyler		0	Ô	0	1	0	Ô	Offic	ials:				
	Erlichman, Ma	ott		np		-		-	T	TEAM		0	0	2	ô	ő	0			Brian	Thi	ı	
	Funkey, Chris		- 1	пр					1	Kautz, Brock	,		0		0	U	U			IJ Be			
	Totals		3	4	12	26	0	8		Lehr, Nick			ar					Lines	smar	:3ohi	nath	an I	Morris
	Totals		-			20			34	Totals	_	1	2	23	21	0	11						berge
										rotuis		-	-	23						je:MN			
																		Goal					
																		Pen	time	keepe	er:M	N S	
																		Pen	time	keepe	er:M	N S	taff Staff
										GOALTI	ENI	DERS						Pen	time	keepe	er:M	N S	
	PSU			Dec		Min	GA	1	2 3	Saves	##	MINN					Dec	Pen i Gam	timei ie tin	keepe nekee	er:M eper	IN S :MN	Staff
	PSU Jones, Peyto	on	_	Dec W		Min :00	GA 1		2 3 7 7	Saves	##	MINN	rh	orn,	Eric		Dec L	Pen i Gam	e tine	keepe nekee	er:Meper	N S :MN	Staff Save: 23
		on								Saves	##	MINN	rh	orn,	Eric			Pen i Gam	timei ie tin	keepe nekee	er:M eper	IN S :MN	Staff
		on								Saves	## 37	Schie EMP	Y I	orn,	Eric			Pen i Gam	e tine	keepe nekee	er:Meper	N S :MN	Staff Save
31 Pro	Jones, Peyto		1	W	60:	:00	1 inse		7 7	Saves 20 PENALTY	## 37 SUI	Schie EMP	erhe Y I	orn, NET	Eric	Tea	L	Min 58:11 1:49	GA 3 0	i 9 0	er:Meper	3 12 0	Save 2
31 Pro	Jones, Peyto		T	W	60:	:00	1 inse		7 7 <u>r</u>	Saves 20 PENALTY ime 2:14	## 37 SU! Prd 2nd	Schie EMP MMAF Play	Y I	orn, NET	Eric	Tea MIN	L M	Min 58:11 1:49 MiOffens 2.Goalter	GA 3 0	1 9 0	2 2 0	3 12 0	Save 2:
Pro	Player Robinson, Jam Sadek, Jack	nes	T P	W SU IINN	60:	Offe Roug	1 inse		7 7	PENALTY	## 37 SU! Prd 2nd 2nd 2nd	MINNI Schie EMP MMAF Play Pitici Bristi	Y I	orn, NET	Eric	Tea MIN MIN	m N	Min 58:11 1:49 MiOffens 2.Goalter 5.Checklir	GA 3 0	1 9 0	2 2 0	3 12 0 me	Save 2:
Pre	Player Robinson, Jam Sadek, Jack Robinson, Jam	nes	P	W SU INN	60:	Offe Roug	1 inse iphing		7 7	20 PENALTY ime 2:14 2:14 2:14 PP	## 37 SU! Prd 2nd 2nd 2nd 2nd	MINNI Schie EMP MMAF Pittici Briste Briste	Y I	orn, NET	Eric	Tea MIN MIN MIN	m N	Pen I Gam Min 58:11 1:49 MiOffens 2.Goalter 5.Checkit 0.Game I	GA 3 0	1 9 0	2 2 0	3 12 0 7:33 3:47 3:47	Save 2:
Pro	d Player Robinson, Jam Sadek, Jack Robinson, Jam Gates, Brent	nes	T P N	W SU IINN	60:	Offe Roug	1 tinse thing thing rging king		7 7	PENALTY ime 2:14 2:14 2:14 PP 2:18 PP	## 37 SU! Prd 2nd 2nd 2nd 2nd 2nd	MINNI Schie EMP MMAF Play Pitici Bristi	Y I Y Redt, dt, jes,	orn, NET Em Leon Leon Alex	Eric	Tea MIN MIN	m N	Min 58:11 1:49 MiOffens 2.Goalter 5.Checklir	GA 3 0 one of the original of	1 9 0	2 2 2 0 Ti ere0: hi 08	3 12 0 me	Save 2: PP PP




GAMES

23-24



2017-18 BOX SCORES







American Int'l (1-5-1) vs. PSU (3-3-0)
Date: Oct 20, 2017 • Location: University Park, Pa. • Arena: Pegula Ice Arena
Attendance: 6149 • Start time: 7:07 PM • End time: 9:25 PM • Total time: 2:18

Referee's signature







Michigan









-	2110 24.22 740				· ······	Jenec			Pike/1		,,.	.0,2	1,0	0,4,1	.0,14,		PSU	1	0 1	U	2	
3.	3rd 08:04 PSU	ΕV	SIII	cese,	Nate	P/2			nov, Der	nis/6 1	9.7.20.	23.29		14.25	11.19.10)						
٠.	310 00.04 130	_	Ju	ccsc,	react	-, -			ilton, Tre		0,1,20,	20,20		14,20,	11,10,11		Shots					
4	3rd 11:59 AIC	ΕV	Rn	vant C	`hric	tian/	1		inik Flori		2.23.11	15.7		26.1	8.9.20	12	Team		2 3			
	310 11.33 740		D. 1	, unic c		ciuiiy	•		son Dudl		2,20,11	, 10,1		20,1	0,5,20	,,,	AIC	7 1			24	
5.	OT 03:47 AIC	ΕV	Da	rius C	avio	ison/	2		s Fladet		9,20,	29,8	8,4	16,8	,28,6,	4	PSU	12	9 10	0 3	31	
					т	EAM	SUN	4MAR	1								Power Prd		y Goa		t (Sh) PSU	
#	American Int'l	G	Α	Pi	Sh	+/-	ы	#	PSU		G	Α	Pi	Sh	+/- 1	ы	1st	0-	0 (0)		2 (6)	_
4	Dominic Racobal	0	0	0	1	+2	6	2	Hults, C	ole	1	0	0	1	-1	2	2nd	0-	1 (0)	0	-0 (0)	
5	Ryan Polin	0	0	0	2	0	1	4	Myllari,	Kris	0	0	0	3	-2	2	3rd		1(1)		-0 (0)	
6	Vitaliy Novytsky	0	0	2	1	0	1	6	Gobetz,	James	0	0	0	0	-2	1	OT		0 (0)		-0 (0)	
7	Oskar Stromber	0	0	0	1	0	0	7	Robinso	n, James	. 0	0	0	2	0	0	Total	0-	2 (1)	1	-2 (6)	
8	Brennan Kapche	1	0	0	2	+2	3	8	Berger.	Chase	0	0	0	4	-1	0						
10	Martin Mellberg	0	0	0	1	0	1	9	Limoge	s. Alex	0	0	2	1	-1	0	Penalt					
	Bryant Christian	1	0	0	1	+1	1		Biro, Br		0	0	2	3		0	Prd 1st		2-4		1-2	_
12	Johno May	0	0	0	1	0	0	11	Hamilto	n, Trevor	- 0	1	0	4	+1	0	2nd		0-0		0-0	
13	Hugo Reinhardt	0	0	0	3	0	0	13	Pavlych	ev. Nikita	0	0	0	0	0	0	3rd		0-0 0-0		1-2	
14	Jared Pike	0	1	0	1	+1	0	14	Sucese.	Nate	1	0	0	2	0	1	OT		0-0		0-0	
15	Jackson Dudley	0	1	0	0	+1	1	16	Sturtz.	Andrew	0	0	0	2	-1	0	Total		2-4		2-4	
16	Kyle Stephan	0	0	0	0	+1	0	18	Murray.	Brett	0	0	0	2	-1	1	rocui					
19	Darius Davidson	1	0	0	3	0	0	19	Hamilto	n. Derian	0	0	0	0	+1	2	Three s	tare				
	Tobias Fladeby	0	1	0	3	0	1		Autio, E		0	1	0	0	-1	0	1. Dari			n		
22	Dominik Florian	0	1	0	0	+1	0	23	Gober.	Blake	0	0	0	0	0	0	2. Smli	rnov.	Denis	5		
23	Andrew DeBrinc	0	0	0	1	0	0	25	Smirno	v. Denis	0	2	0	3	0	0	3. Zack	caria:	s Skoo			
24	Joel Kocur	0	1	2	2	+1	0		Folkes.		0	0	0	2	-1	0			-			
	Shawn McBride	0	0	0	1	0	0		Marsh.		0	0	0	2	-1	0	Official					
30	Stefano Durante	-	dnb							an. Matt	d	np					Refere					
33	Alex Murray	- (31	Jones, I	Pevton							Refere					
	Totals	3	5	- 4	24	+1	15		Totals		2	4	4	31	-10	9	Linesm	an:Z	achar	y Rob	erts	
																	Linesm Game 1	an:R timel	ay Kir keeper	ıg ::Johr	Hanna	а
										ALTEND	EDC											
	American Int'l		ec		G/		1 2	3 07	Saves	##					De		tin GA	1	2 3			
	Zackarias Skog			63:34							Funk	av C	`hric			L 63:		7	9 4	1	21	
-	EMPTY NET			0:13			0 0	0 0		33	. Grikt	-,, \			01	_ 03.	, 3	′	, ,	-	-1	
									DENA	LTY SUN	имая	v										

Prd Player 1st Joel Kocur 1st Vitaliy Novytskyy
 Time
 Prd Player

 07:06
 PP
 1st Biro, Brandon

 14:53
 PP
 3rd Limoges, Alex

Win-Zackarias Skog (1-3-1). Loss-Funkey, Chris (0-1-0). Timeout AIC 10:42 of the second Timeout PSU 19:48 of the third

Hockey Game Box Score (Final) Michigan vs #15 Penn State (Oct 27, 2017 at University Park, Pa.)

Michigan (3-2-0, 0-1-0-0 B1G) vs. Penn State (4-3-0, 2-1-0-0 B1G) Date: Oct 27, 2017 • Location: University Park, Pa. • Arena: Pegula Ice Arena Attendance: 6096 • Start time: 7:07 PM • End time: 9:30 PM • Total time: 2:23

_		Time				ored				Assi			Vis. (e on			oals					
			MICH								Norris/3		10,5,				7,9,1			am			30		Γot
2.	1st (05:50	MICH	EV	Dex	rter I	Danc	s/1			er Maro		30,20,6	,12,33		4,14,1	1,10,25			ICH	2			0	4
											Slaker/.									SU	1	1	2	1	5
3.	1st :	16:06	PSU	EV	Stu	rtz, i	Andn	ew/	4		h, Alec/		51,20,6	,33,17		16,2	8,20,	8,2							
											, Cole/4								s	hots	by	Peri	od		
		10:11					, De		5		se, Nate		30,20,1				20,10,2			am			30	τı	Γot
5.	2nd :	16:01	MICH	PP	Dex	rter I	Danc	s/2			h Ceco		30,33,2	0,17,6		11,9	,17,4		м	ICH	8	12	15	0	35
											er Maro								P	SII	18	15			54
6.	3rd (04:32	PSU	EV	Lim	oges	s, Ale	2X/1			s, Liam,		11,12,1	8,6,33		9,26	,17,1	9,6							
7.					_						tt, Evar						2 10 14		P	ower	PI	v G	oale	e-A	tt (S
/. R		05:59 18:28	MICH				Maro				Caldero z. Andre		20,17,3							rd		иIC			PSL
٥.	aru .	18:28	PSU	EV	ber	ger,	unas	<i>ye/</i> 1			. Erik/6	=W/3	50,20,1	1,33,0		0,10	,20,7	,2	1	st		-1 ()-1 (
_	OT 4	00:53	DC11	-			Blake	- /-			, Erik/6 Ison. Ja		12.18.9				.13.1			nd	1	-1 (2)	0)-2 (
9.	01 (00:53	PSU	EV	GOL	jer, i	Diake	:/ 1		KODII	ison, Ja	mes/1	12,10,5	0,33,0		23,/	,13,1	1,9		rd		-0 ()-O (
							-	FAN	4 5111	MMARY	,									T otal		-0 (-2 ()-0 ()-3 (
	Michio			G	А	Pi				#	Penn Sta	to.	G	А	Pi	e.	+/-	DI		ocai	-	-2 (2)		J-3 (
7		Marti	n	0	0	0	0	-1	3	2	Hults.		0	1	0	5	+2	1		enalt				s b	
5		n Luci		ŏ	ŏ	ŏ	ŏ	+1		4	Myllari,		ŏ	ô	ő	2	ō	ż		rd	_	MIC			PSL
6	Sam	Piazza	3	ō	ō	ō	ō	-2	2	6		. James	ō	ō	ō	1	ō	1		st nd		1-2			1-2
8		Becke		ō	ō	ō	ō	0		7		on, Jame		1	ō	1	+2	1		na rd		1-7			1-2
9	Josh	Norris		0	1	0	1	+1	2	8	Berger,	Chase	1	0	0	4	+2	0		ru T		0-0			0-0
		Lockw		1	0	0	4	+1		9	Limoge	s, Alex	1	0	0	3	0	1		otal		4-8			3-6
		dan W		0	0	0	4	-1			Biro, B		0	0	0	4	-1	1							
		ta Ra		0	0	0	0	-1				on, Trevo		0	0	4	0	1		ree s					
		Slake		0	1	2	5	+1	1			nev, Nikit		0	2	1	+1	2		Gob					
		Calde		0	1	0	3	-2			Sucese		0	1	0	4	-1	0		. Coo					
		n Winl		0	0	2	3	-2				Andrew	1	1	2	7	+2	0	3.	Stur	tz, i	Andr	ew		
20		er Ma	rody	1	2	2	3	-1			Barratt		0	1	2	2	0	0	_	fficial					
	Alex			0	0	0	2	0				on, Deria		0	0	1	0	1		mciai efere		inn	A 2 mg		
		ph Ceo		0	1	2	1	-2			Autio, I		0	1	0	3	+2	4		efere					
43		n Hug		0	0	0	1	-1			Gober,		1	0	0	1	+1	0		nesm					tvre
		s San		0	0	0	0	-1				v, Denis	1	0	0	3	-1	0		nesm					
		olas B		0	0	0	4	+1			Folkes,		0	1	0	4	0	0		corer					
		er Da		2	0	0	4	-1	0		Marsh,	Alec an. Matt	0	1	0	4	+1	0							
30	Total	len La	vigne	4	inp 6	8	25	-10			Funkey			dnp											
	iotai	15		4	U	8	22	-10	13	33	Totals	, CHITIS	5		6	54	+1	1 5							
											rocals		2	٥	0	14	+1	13							
											G	DALTENI													
	Michig				ec	Mir			1 2		Saves		Penn				De		Min	GA	1				Save
45	Jack I	LaFon	taine	0	TL 6	60:53	3 5	i 1	7 14	17 1	49	31	Jone EMP			1	W		0:48	4	6	11	14	0	3
													CMP	I T IN	-1				0:05	U	U	U	0	0	
											PEN	ALTY SU	мма	RY											
	Play	er					Offe				ime		Play						MIOff				Tir		
1st		er Mar			иісн		.Slash				3:04 PP		Pavi				PSL			rferer	ice			:26	PP
1st		tz, And Slaker			PSU MICH	. 2	.Holdi .Boan				3:54 PP 5:31 PP		Jose			Ni .	MIC		2.Rou 2.Slad				06:		
		n Winb			MICH	2			eckina		5:31 PP 7:42 PP		Dan	au, E	vdП		rsu		4.5180	4==1g			Ub:	. 35	
2nr																									

Referee's signature



PENN STATE HOCKEY

2017-18 BOX SCORES



#15 PENN STATE



Michigan





#17 PENN STATE



Mercyhurst

BIG



Hockey Game Box Score (Final) vs #15 Penn State (Oct 28, 2017 at University Park, Pa.)

BIG

Play Goals-Att (Sh)
MICH PSU
0-1 (1) 0-2 (9)
1-1 (3) 0-2 (5)
0-0 (0) 0-2 (5)
1-2 (4) 0-6 (19)

s-Minutes by Prd MICH PSU

Mercyhurst (3-2-2) vs. Penn State (4-5-0) Date: Nov 03, 2017 • Location: University Park, Pa. • Arena: Pequia Ice Arena

t	te:	lance:	5982	•	• Location: Univers Start time: 7:07 PM	1 • End time: 9:2	5 PM • Tota	Ice Arena Il time: 2:18			
	Prd	Time	Team		Scored by	Assists		Home on ice	Goals	by Period	
	1st	00:13	MER-	EV	CHARBONNEAU, Jonath		11,26,4,10,3	7,13,11,4,23	Team	1 2 3	Tot
	1st	15:28	MER-	EV	LAMMON, Joshua/1	RILEY, Jack/4 LANCASTER, Les/6 BEST, Taylor/3	13,4,10,21	14,19,13,10,6	MER- PSU	3 2 2 2 2 0	4
	1st	16:59	MER-	EV	TODD, Zach/1	FERRIERO, Nathan/2 LANCASTER, Les/7	5,16,21,12,4	17,26,6,19		by Period	
		17:32			Sturtz, Andrew/5	Myllari, Kris/2 Funkey, Chris/1	18,3,26,4	16,4,8,11	MER- PSU		29
	1st	18:00	PSU	EV	Autio, Erik/1	Hults, Cole/6 Biro, Brandon/3	25,10,12,3	20,2,10,14			
	2nd	03:38	MER-	EV	TODD, Zach/2	LAMMON, Joshua/3 BEST, Taylor/4	5,13,25,24,19	26,6,19,17,9	Prd	MÉR-M	ls-Att (Sh) PSU
	2nd	06:09	PSU	PP	Pavlychev, Nikita/3	Sucese, Nate/3 Hults, Cole/7	8,10,4,13	13,14,2,9,20	1st 2nd	0-0 (0) 0-1 (5) 2-3 (7)	0-2 (5) 1-2 (6)
	2nd	11:06	MER-	EV	BARACH, Derek/3		26,3,25,11,18	20,17,19,23,7	3rd Total	2-4 (12)	0-1 (2) 1-5 (13)

Solicier, Nation 3 5,10,4,13 13,14,2,9,20 Hults, Cole/7 RILEY, Jack/5 26,325,11,18 20,17,19,23.7 CHARBONNEAU,Jona Sternschein, Sam/1 18,12,15,16,5 27,17,2,9,20 Barratt, Evan/2 9. 2nd 17:26 PSU EV Limoges, Alex/2 4,26,21,3,11 4,14,10,11 CHARBONNEAU,Jona 4,26,11,18,3 8,20,6,18 BARACH, Derek/5 10.3rd 12:50 MER- PP LANCASTER, Les/2 11.3rd 18:36 MER- PP LANCASTER, Les/3

Hockey Game Box Score (Final) st vs #17 Penn State (Nov 03, 2017 at University

STATE | GA P | SN +7 - B|
STATE | GA P | SN +7 - B|
STATE | GA P | SN +7 - B|
STATE | GA P | SN +7 - B|
STATE | GA P | SN +7 - B|
STATE | GA P | SN +7 - B|
STATE | GA P | SN +7 - B|
STATE | GA P | SN +7 - B|
STATE | GA P | SN +7 - B|
STATE | GA P | SN +7 - B|
STATE | GA P | SN +7 - B|
STATE | GA P | SN +7 - B|
STATE | GA P | SN +7 - B|
STATE | GA P | SN +7 - B|
STATE | GA P | SN +7 - B|
STATE | GA P | SN +7 - B|
STATE | GA P | SN +7 - B|
STATE | GA P | SN +7 - B|
STATE | GA P | SN +7 - B|
STATE | GA P | SN +7 - B|
STATE | GA P | SN +7 - B|
STATE | GA P | SN +7 - B|
STATE | GA P | SN +7 - B|
STATE | GA P | SN +7 - B|
STATE | GA P | SN +7 - B|
STATE | GA P | SN +7 - B|
STATE | GA P | SN +7 - B|
STATE | GA P | SN +7 - B|
STATE | GA P | SN +7 - B|
STATE | GA P | SN +7 - B|
STATE | GA P | SN +7 - B|
STATE | GA P | SN +7 - B|
STATE | GA P | SN +7 - B|
STATE | GA P | SN +7 - B|
STATE | GA P | SN +7 - B|
STATE | GA P | SN +7 - B|
STATE | GA P | SN +7 - B|
STATE | GA P | SN +7 - B|
STATE | GA P | SN +7 - B|
STATE | GA P | SN +7 - B|
STATE | GA P | SN +7 - B|
STATE | GA P | SN +7 - B|
STATE | GA P | SN +7 - B|
STATE | GA P | SN +7 - B|
STATE | GA P | SN +7 - B|
STATE | GA P | SN +7 - B|
STATE | GA P | SN +7 - B|
STATE | GA P | SN +7 - B|
STATE | GA P | SN +7 - B|
STATE | GA P | SN +7 - B|
STATE | GA P | SN +7 - B|
STATE | GA P | SN +7 - B|
STATE | GA P | SN +7 - B|
STATE | GA P | SN +7 - B|
STATE | GA P | SN +7 - B|
STATE | GA P | SN +7 - B|
STATE | GA P | SN +7 - B|
STATE | GA P | SN +7 - B|
STATE | GA P | SN +7 - B|
STATE | GA P | SN +7 - B|
STATE | GA P | SN +7 - B|
STATE | GA P | SN +7 - B|
STATE | GA P | SN +7 - B|
STATE | GA P | SN +7 - B|
STATE | GA P | SN +7 - B|
STATE | GA P | SN +7 - B|
STATE | GA P | SN +7 - B|
STATE | GA P | SN +7 - B|
ST # Pern Sute
2 Hults, Cole
4 Hults, Cole
4 Myllari, Kinse
5 Gobetz, James
7 Robinson, James
9 Limoges, Alex
9 Limoges, Alex
10 Biro, Rrandon
11 Hamilton, Treviot
21 Pavylchev, Lander
14 Succes, Nate
14 Succes, Nate
14 Succes, Nate
15 Sturtz, Andrew
17 Barratt, Evan
18 Hurray, Brett
19 Hamilton, Derin
19 Hamilton, Derin
21 Gober
27 Sternschein, Sa
33 Funkey, Chris
33 Funkey, Chris
33 Funkey, Chris
30 Erickman, Mat

GOALTENDERS ## Mercyhurst Dec Min GA 1 2 3 5 1 WILDUNG, Brando W 60:00 4 20 18 12 50 ## Penn State 31 Jones, Peyton 33 Funkey, Chris

Prd Player
2nd Rit EY, Jack
2nd Limoges, Ale
3rd LANCASTER,
3rd Hults, Cole
3rd Sturtz, Andre 13:28 15:55 PP 16:26 PP 17:32 PP 19:35 PP Win-WILDUNG, Brandon (3-2-2). Loss-Funkey, Chris (0-2-0).

Referee's signature



Michigan
2 Luke Martin
4 Cutler Martin
5 Griffin Luce
6 Sam Piazza
2 Josh Norris
10 Will Lockwood
11 Brendan Warrer
12 Dakota Raaba
17 Tony Calderone
18 Adam Winborg
20 Cooper Marody
33 Joseph Cecconi
3 Quinn Hughes
61 James Sanchez
24 Nicholas Boka
90 Dexter Dancs
91 Nick Pastujov

Michigan (4-2-0, 1-1-0-0 BIG) vs. Penn State (4-4-0, 2-2-0-0 BIG) Date: Oct 28, 2017 • Location: University Park, Pa. • Arena: Pegula Ice Arena Attendance: 6011 • Start time: 8:07 PM • End time: 10:35 PM • Total time: 2:28

Assists
Choper Marody/4 Prd Time Team Scored by
1. 1st 04:10 MICH EV Tony Calderone/2 Vis. on ice Home on ice 17,20,43,2,90 8,28,24,11,4 Cooper Marody/4
Dexter Dancs/1
Dexter Dancs/1
Dexter Dancs/2
Cooper Marody/5
Adam Winborg/2
Hamilton, Trevor/5
Berger, Chase/5
Cooper Marody/6
Tony Calderone/2
Nicholas Boka/1
James Sanchez/2
Robinson, James/2
Hults, Cole/5 2. 2nd 14:48 MICH PP Tony Calderone/3 18,2,9,20 3. 2nd 14:57 MICH EV Brendan Warren/2 4. 2nd 18:52 PSU EV Sucese, Nate/3 11,18,5,12,74 25,4,11,18,14 11,18,61,33,6 11,8,28,4,14 5. 3rd 04:18 MICH EV Dexter Dancs/3 90,20,33,17,6 26,11,4,9,17 6. 3rd 05:32 MICH EV Nick Pastujov/1 91,5,74,61,90 19,6,23,13,7

G A Pi Sh +/-

Print State
2 Hults, Cole
4 Myllari, Kris
6 Gobetz, James
7 Robinston, James
9 Limoges, Alex
11 Hamilton, Trevor
13 Pavlychev, Nikita
14 Sucess, Nate
18 Murray, Brett
19 Hamilton, Derian
20 Autio, Erik
21 Gober, Bik
22 Helwicz, Adam
24 Pilewicz, Adam
28 Marsh, Alec
30 Erickiman, Matt 28 Marsh, Alec 30 Erlichman, Matt Totals

Three stars: 1. Tony Calderone 2. Dexter Dancs 3. Hayden Lavigne

3rd Total

Michigan Dec Min GA 1 2 3 Saves 30 Hayden Lavigne W 60:00 2 14 14 14 42

PENALTY SUMMARY

77:10 PP 14:20 PP 16:52 PP 05:54 PP 06:14 06:14 08:05 PP Prd Player 2nd Barratt, Eve Win-Hayden Lavigne (2-1-0). Loss-Jones, Peyton (4-3-0). Timeout Michigan 7:37 of the third

Referee's signature









#6 Notre Dame

Hockey Game Box Score (Final) Mercyhurst vs #17 Penn State (Nov 04, 2017 at University Park, Pa.)

Mercyhurst (3-2) vs. Penn State (5-5-0)
Date: Nov 04, 2017 • Location: University Park, Pa. • Arena: Pegula Ice Arena
Attendance: 6089 • Start time: 7:07 PM • End time: 9:22 PM • Total time: 2:15

Prd Time Team Scored by
1. 1st 02:33 PSU EV Robinson, James/1 3. 1st 12:32 MER- EV BEST, Taylor/2 PALCENTIAL, Particle St. A., 12, 17, 15, 2, 8, 20 Stuff, Andrew/S Stuff, Andre 4. 1st 15:33 PSU EV Robinson, James/2 5. 2nd 00:29 PSU EV Robinson, James/3 10,16,4,11,3 7,16,2,8,20 10,26,11,4,3 7,2,6,16,8 6. 2nd 04:07 PSU EV Berger, Chase/2 7. 2nd 18:12 MER- PP LAMMON, Joshua/2 9 2nd 19:59 DSII EV Folker Liam/3 9. 3rd 06:17 MER- EV TODD, Zach/3 10.3rd 12:43 MER- EV ELLIOT, Kane/1 12.3rd 19:48 PSU EN Sturtz, Andrew/6

Pann State
2 Hults, Cole
4 Myllari, Kris
6 Gobetz, James
7 Robinson, James
8 Limoges, Alex
9 Limoges, Alex
10 Biro, Brandon
11 Hamilton, Trevor
11 Pavicter, Nikita
17 Barratt, Evan
18 Murray, Reet
19 Hamilton, Derian
20 Autio, Ernian
20 Folkes, Liam
27 Sternschein, Sa
28 Marsh, Alec
30 Friichman, Matt GOALTENDERS

 Dec
 Min
 GA
 1
 2
 3
 Saves

 W
 60:00
 5
 13
 7
 16
 36
 ## Penn State 31 Jones, Peyton 50 0 PENALTY SU Prd Player 3rd BARACH, Derek 3rd Autio, Erik 3rd FERRIERO, Nathan 3rd Limoges, Alex 3rd Pavlychev, Nikita

Win-Jones, Peyton (5-3-0). Loss-WILDUNG, Brandon (3-3-2). Timeout Mercyhurst 18:56 of the third

PSU 2.Hooking Mer- 2.Interfere PSU 2.Hooking PSU 2.Tripping Referee's signature

Hockey Game Box Score (Final) Penn State vs Notre Dame (Nov 10, 2017 at Notre Dame, Ind.)

Penn State (5-6-0, 2-3-0 B1G) vs. Notre Dame (7-3-1, 3-0-0 B1G) Date: Nov 10, 2017 • Location: Notre Dame, Ind. • Arena: Compton Family Arena Attendance: 4574 • Start time: • End time: 9:55 PM • Total time: 2:20

 Goals by Period

 Team
 1
 2
 3
 Tot

 PSU
 2
 1
 0
 3

 ND
 1
 2
 2
 5
 Prd Time Team Scored by 1st 04:39 PSU EV Gober, Blake/2 Vis. on ice Home on ice 23,28,19,13,4 26,18,15,4,6 Assists
Marsh, Alec/2
Hamilton, Derian/1
Dawson Cook/2
Folkes, Liam/3
Andrew Oglevie/4
Tory Dello/1
Jake Evans/15
Bobby Nardella/9
Murray, Brett/2
Berger, Chase/7
Matt Hellickson/5
Mike O'Leary/2
Dennis Gilbert/1 15.18.27.26.6 6. 2nd 15:48 PSU EV Sturtz, Andrew/7 16,18,8,20,2 26,18,5,3,15 3rd 11:41 ND EV Dawson Cook/3 14,10,20,27,2 9,5,19,29,3 EN Jack Jenkins/2 16,8,9,20,18,2 28,4,9,18,3 0-2 (3) 0-0 (0) 0-2 (3) ARAY

\$\frac{3}{2} \text{ North Rames}\$
\$\frac{1}{2} \text{ North Rames}\$ # Penn State
2 Hults, Cole
4 Myllari, Kris
6 Gobetz, James
8 Berger, Chase
9 Limoges, Alex
10 Biro, Brandon
11 Hamilton, Trevor
10 Biro, Brandon
14 Sucese, Mate
15 Sucres, Mate
16 Sucres, Mate
17 Barratt, Evan
18 Murray, Brett 3 Tot +/- BI 0-0 0-0 0-0 14 19 10 43 -11 9

 Min
 GA
 1
 2
 3
 Saves

 59:00
 4
 6
 6
 2
 14

 1:00
 1
 0
 0
 0
 0
 ## Notre Dame 32 Cale Morris
 Dec
 Min
 GA
 1
 2
 3
 Saves

 W
 60:00
 3
 12
 18
 10
 40

ND 2.Trinning
 Time
 Prd Player

 03:27 PP
 2nd Justin Wade
 Prd Player Team MiOffense Win-Cale Morris (6-1-0). Loss-Jones, Peyton (5-4-0).

Referee's signature



GAMES



2017-18 BOX SCORES







PENN STATE



Arizona State



Hockey Game Box Score (Final) #19 Penn State vs #6 Notre Dame (Nov 11, 2017 at Notre Dame, Ind.)

Penn State (5-7-0, 2-4-0 B1G) vs. Notre Dame (8-3-1, 4-0-0 B1G)
Date: Nov 11, 2017 • Location: Notre Dame, Ind. • Arena: Compton Family Arena
Attendance: 4160 • Start time: 5:40 PM • End time: 7:52 PM • Total time: 2:12

		Time	Team							Assist						e on i							
_		14:12	ND ND			Brau					s O'Leary/3	Vis. on 4.14.28		-		e on 1			y Perior		_	Tot	
	ZIIU	14.12	ND	LV	ьо	brau	ei/2				s Gilbert/2	4,14,20,	,11,2	.,	25,1	5,4,5,	,	PSU			3 n	0	
										Dellili	s Gilbert/2									_	-	-	
								TEA	M SU	JMMARY								ND	0	1	0	1	
	Penr	State		1	2	3	Tot	+/-	ВІ		Notre Dame	1	2	3	Tot	+/-	ы	Shots b	y Perio				
	Hult	s, Cole		1	1	1	3	0	2	3	Jordan Gross	2	1	0	3	0	0	Team	1	2	3	Tot	
	Myll	lari, Kris		2	1	0	3	-1	2	4	Dennis Gilbert	0	2	1	3	+1	3	PSU	15	9	9	33	
	Gob	etz, Jam	es	0	0	0	0	0	0	5	Matt Hellickson	0	1	0	1	0	0	ND	12 1	1	4	27	
	Robi	inson, Ja	mes	0	0	2	2	0	0	6	Tory Dello	0	0	0	0	+1	5						
	Berg	er, Chas	e	0	1	1	2	0	0	8	Matt Steeves	0	0	0	0	0	0	Power	Play Go	als-A	tt (Sh)	
	Limo	oges, Ale	×	0	0	0	0	0	0	9	Dawson Cook	2	1	0	3	+1	2	Prd	F .	SU			ND
0	Biro,	, Brando	n	3	1	0	4	0	0	11	Cal Burke	0	0	0	0	0	0	1st	0-	0 (1		- (0-2 (3)
L	Ham	nilton, Tr	evor	1	1	0	2	-1	3	13	Colin Theisen	0	0	0	0	0	1	2nd	0-	2 (0)			0-1 (1)
i	Pavi	ychev, N	likita	0	2	0	2	0	1	15	Andrew Oglevie	3	1	1	5	0	0	3rd	0-	2 (1			0-0 (0)
1	Suce	ese, Nate	:	2	0	0	2	-1	0	17	Pierce Crawford	0	2	0	2	0	2	Total	0-	4 (2)		0-3 (4)
5	Stur	tz, Andri	ew	0	0	0	0	0	0	18	Jake Evans	0	0	0	0	0	0						
7	Barr	att, Evar	1	1	0	1	2	0	1	19	Mike O'Leary	1	1	0	2	+1	0		es-Minu		by F	rd	
9	Ham	nilton, De	erian	0	0	0	0	0	1	22	Andrew Peeke	0	0	0	0	0	3	Prd		SU			ND
)	Auti	o, Erik		1	0	0	1	0	1	25	Dylan Malmquist	1	0	0	1	0	0	1st		-4			1-2
3	Gob	er, Blake		1	1	1	3	0	0	26	Cam Morrison	1	0	0	1	0	0	2nd 3rd		1-2			2-4
5	Folk	es, Liam		2	1	1	4	0	1	27	Bobby Nardella	2	0	0	2	0	2	3rd Total)-0 l-6			1-2 4-8
7	Sten	nschein,	Sam	1	0	2	3	-1	1	28	Jack Jenkins	0	1	0	1	0	1	Total	-	1-0			4-8
3	Mar	sh, Alec		0	0	0	0	-1	0	29	Bo Brauer	0	1	2	3	+1	0	Three	torci				
v	TEA	м		0	0	0	0	0	1	TM	TEAM	0	0	0	0	0	1		Morris				
3	Funk	key, Chri	s	c	inp					1	Dylan St. Cyr	d	np					2 Bo B					
7	Tota	ıls		15	9	9	33	-5	14	33	Nick Sanford	d	np						s. Pevto	,			
											Totals	12	11	4	27	+5	20		.,,				
																		Official	s:				
																		Refere	e:Brett S	hev	9		
																		Refere	e:Stephe	n M	clnc	hak	
																		Linesm	an:Ed M	obe	rg		
																		Linesm	an Bruci	Vic	la		

								GO	ALTEND	ERS							
==	Penn State	Dec	Min	GA	1	2	3	Saves		Notre Dame	Do	c Min	GA	1	2	3	Saves
31	Jones, Peyton	L	58:13	1	12	10	4	26	32	Cale Morris	V	60:00	0	15	9	9	33
	EMPTY NET		1:47	0	0	0	0	0									
			IMARY														
Prd	Player	Team	MinOffer	ise			Time		Prd	Player	Team	MinOffense			Tin	ne	
1et	Sterorchein Sam	DCII	2 Slach	ina			12:12	- 00	2nd	Robinson James	0011	2 Slarbing			111	-22	DD

Win-Jones, Peyton (6-5-0). Loss-Joey Daccord (2-7-2). Timeout PSU 17:44 3rd

Referee's signature

Hockey Game Box Score (Final) PENN STATE vs ARIZONA STATE (Nov 17, 2017 at Glendale, AZ)

PENN STATE (6-7-0) vs. ARIZONA STATE (2-7-2) Date: Nov 17, 2017 • Location: Glendale, AZ • Arena: Gila River Arena Attendance: 2842 • Start time: 8:05 PM • End time: 10:30 PM • Total time: 2:225

	Prd Time Tean	1	s	core	d by			- 4	ssis	ts		١	/is. o	n ic	:e	Ho	me o	n ice	Goa	ls b	y P	eric	bd		
1.	2nd 09:00 PSU	PI) B	arrat	t, Ev	an/1				, Andre		-	7,16	8,1	1,4	27,	12,3,	44	Tean			2			
										r, Chas									PSU				5	7	
2.	2nd 17:33 PSU	PI	> B	arrat	t, Ev	an/2					evor/8		7,11,	,16,	4,8	10,	44,12	,4	ASU		0	0	0	0	
										, Andre															
	3rd 06:37 PSU				chei		m/1			3rando			7,10,19				7,15,47		Sho	ts b	v P	erio	he		
	3rd 12:06 PSU				Branc					e, Nate			0,14				,18,2		Tean					ot	
5.	3rd 14:47 PSU	E	V Pa	avlyo	hev,	Nikit	a/6	- 1	1urra	y, Bret	t/3	- 1	3,18,28	2,20)	37,1	2,27,10	,47	PSU			9 2		49	
										, Alec/									ASU		7		4		
5.	3rd 18:42 PSU	E	V A	utio,	Erik/	2				e, Nate			0,14	27,	2	18,	4,39,	37	ASU		,	-		13	
								S	terns	schein,	Sam/2	2							_			_			
7.	3rd 19:18 PSU	E	V S	uces	e, Na	te/4		H	lamil	ton, Tr	evor/9	. :	4,11	4,9		47,	4,32,	17	Pow	er i					
								В	iro, I	Brando	n/6								Prd 1st			1 (2			-3
																			2nd			2 (7			-0 (
						TEA	M SU	мм	ARY										3rd			2 (1			-1 (
	PENN STATE	1	-		Tot		n.		#	a mercana	CTATE		1	-			+/-	nı.	Tota	d	2-1	5 (1	۸٠.		-4
2	Hults, Cole	- 2			5	+3	1			ARIZON	Janson		0	0	0	0	-1	3	1000			- (1	υ,		
					1							5			0	1	-2		Pen	altie	es-l	Min	ute	s b	v P
6	Myllari, Kris Gobetz, James	0			1	+1	0			Jacob V Joe Lac			1	0	0	0	-1	2	Prd		F	SU			AS
7					1	-0	1			Tvler B			1	1	0	2	-1	1	1st			3-6			1-
8	Robinson, James Berger, Chase	C			2	0	0			Jack Ro			1	0	0	1	-1	0	2nd		- 0	0-0			3-
	Limoges, Alex					+1	0						0	0	0	0	-1	0	3rd			2-4			2-
		1			3	+1	1				Hollmai	n	1		0	1	-1	0	Tota	ıl	5	-10			6-1
	Biro, Brandon				3	+1	4			Gage H			0	0	0	0	-1	0							
	Hamilton, Trevor									Filips B									Thre						
	Pavlychev, Nikita				2	+1	0				y Cros	tor	0	0	0	2	-3	0	1. B						
	Sucese, Nate	1			4	+4	0			David I			0	0	0	0	0	0	2. S						
	Sturtz, Andrew Barratt, Evan	0			5	0	0			Jake Cl Brett G			0	0	0	0	-1	2	3. H	amıı	ton	, In	evo		
															0				Offic						
	Murray, Brett	0			2	+1	0			Jakob : Louie F	Stridsb	erc	0	0	0	0	-1	0	Refe			nde :	c _m i	th	
	Hamilton, Derian				4	+1	1							2	0	2	-3	0	Refe						
	Autio, Erik	2			2						ic Garc		0	0	2	3	-2	2	Line						
	Folkes, Liam	2			5	0	0				n Pasici	nnı	1 0	0	1			1	Line						
	Sternschein, Sa Marsh, Alec	0			1	+2	0			Joey R	aats as Gush			0	0	1		3	Scor						
		U			- 1	+1	U								U	1	-3	3							
31	Jones, Peyton Totals	10	dnr	20	49	+2	10			Kyland Totals	Pasho	VIL	7	np 4	4	1.5	-22	16							
	TOLAIS	10	15	9 20	49	+2	10			TOLAIS			,	**	**	15	-22	10							
										GC	ALTE	NI	DERS	,											
	PENN STATE			ec	Min		1			Saves			ARIZO					Dec	Min	GA			2		San
33	Funkey, Chris		١	N :	59:46	0	7	' 4	4	15		35	Joey	Da	ccc	rd		L	59:37	7	1	0 1	7 1	.5	-
	EMPTY NET				0:14	0		0	0	0			EMP.	TY	NET	-			0:23	0		0	0	0	
						-		-	-	-					-					-					
											ALTY S														
	Player				linOf				Tir				Play						MiOffens				Tin		00
İst	Murray, Brett Joev Raats		PSI ASI		2.Ho 2.Tri					:43 PP			Anth			ton	AS PS		2.Delay 0 2.Holding		me			26 54	
1st 1st	Joey Raats Barratt, Evan		PSU		2.Tri					:28 PP			Mars Brins			hnuk			2.Hookin					40	
1st	Hults, Cole		PSI		2.Fla					20 PP			Tyler			· · · · · · · · ·	AS		2.Roughi				17:		
	Jakob Ctridokova		ACI		2.30d					.45 DD			Mare				DC.		2.Roughi				17.		

 2nd
 Jakob Stridsberg
 ASU
 2.5isasning
 17:20
 PP
 3rd
 Tyler Busch

 2nd
 Jakob Stridsberg
 ASU
 2.Tripping
 07:45
 PP
 3rd
 Marsh, Alec

 2nd
 Louie Rowe
 ASU
 2.Hooking
 16:52
 PP

Win-Funkey, Chris (1-2-0). Loss-Joey Daccord (2-6-2).

Referee's signature













Michigan State

Referee's signature



Hockey Game Box Score (Final) PENN STATE vs ARIZONA STATE (Nov 18, 2017 at Glendale, AZ)

PENN STATE (7-7-0) vs. ARIZONA STATE (2-8-2) Date: Nov 18, 2017 • Location: Glendale, AZ • Arena: Gila River Arena Attendance: 3104 • Start time: 7:05 PM • End time: 9:34 • Total time: 2:29

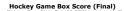
Prd Time Tear		ored by			sists		Vis. c				ne o		Goals	by Pe	riod		
1. 1st 01:40 ASU	EV Br	ett Grube	er/2		nny Wal		28,13,11	3,22,19	9	27,	7,4,3	7,29	Team PSU	2 1		Tot 4	
2. 1st 06:34 PSU	EV Bir	o, Brand	on/4	Ste		, Sam/3	10,14,2	,22,19	9	8,3,	44,1	0,21	ASU	1 (2	
3. 1st 07:00 PSU	EV Be	rger, Cha	sse/3	-			8,7,19	.22.	16	29.12	18.4.3	2	Chan	by Pe			
4. 2nd 19:13 PSU		milton, D		Bin	o. Brand		19.10.2				39.18.1						
					kes. Lian								Team	1 2			
5. 3rd 09:51 ASU	EV Tv	ler Busch	/3	Joe	Lappin/	2 :	26.17.9.	19.11		10.8.	21.26.3	9	PSU	22 12			
6. 3rd 18:47 PSU	EN Mu	ırray, Bre	ett/1	-			18,13	,28,	4,2	27,18	,10,7,4	,39	ASU	6 5	14	25	
			TEAM S	UMMAI	RY									r Play	Goal		
# PENN STATE	1 2	3 Tot	+/- BI		ARIZON	IA STATE	1	2	3 1	Tot .	+/-	BI	Prd 1st		(5)		1 (1)
2 Hults, Cole	1 1	0 2	+2 1	. 3		Jansons	0		1	1	-1	2	2nd		(4)		1 (1)
4 Myllari, Kris	0 1		+1 5	4		Wilson	0	0	0	0	-2	0	3rd	0-2	(1)	0-	1 (0)
7 Robinson, James	2 0	0 2	+1 2	7	Johnn	v Walker	2	0	1	3	0	0	Total	0-5	(10)	0-	3 (2)
8 Berger, Chase	5 0	0 5	+1 0	8			0	0	2	2	0	2					
9 Limoges, Alex	1 1	1 3	-1 0	1	0 Tyler		0	0	1	1	-1	0		Ities-M			
10 Biro, Brandon	1 2	2 5	+2 0	1	1 Jack F	Rowe	1	2	0	3	-1	0	Prd		SU		ASU
11 Hamilton, Trevor	1 1	3 5	-1 0	1	2 Dylan	Hollman	0	0	0	0	-1	0	1st		-2 -4		1-2 2-4
13 Pavlychev, Nikita	1 1	0 2	0 2	1	3 Riley	Simpson	0	0	0	0	0	1	2nd 3rd		-4		2-4 1-16
14 Sucese, Nate	1 0	0 1	+2 0		8 Antho	ny Crostor	1	0	3	4	-3	0	Total		-8		7-22
16 Sturtz, Andrew	2 1	2 5	+1 0	2	1 David	Norris	0	0	0	0	0	1	iocai	-	-0		-22
17 Barratt, Evan	1 0	1 2	-1 0	2	2 Jake (Clifford	0	0	0	0	0	0	Three	stars:			
18 Murray, Brett	3 0	1 4	0 0		6 Max B		0	1	0	1	+1	1		o. Bran	don		
19 Hamilton, Deriar		0 1	+1 0		7 Brett		1	1	2	4	0	0	2. Joe	y Daco	ord		
20 Autio, Erik	0 0	0 0	0 0			Stridsberg			1	2	0	2	3. Ha	milton,	Deria	in	
22 Stevens, Alex	1 0	1 2	+1 3		2 Louie		0	0	0	0	-2	0					
26 Folkes, Liam	1 2	2 5	0 1			nic Garcia	0	0	2	2	+1	0	Offici				
27 Sternschein, Sa	0 0	0 0	+1 0			n Pasichn			1	2	-1	3		ee:Nath			
28 Marsh, Alec	1 1	1 3	0 0		4 Joey F		0	0	0	0	-1	0		ee:Mike			
33 Funkey, Chris	dnp					d Pashovit		np				_		nan:Ct			
Totals	22 12	15 49	+1 14		Totals		6	5 1	14	25	-11	12		r:Kris I		JIZa	
					G	OALTEN	DERS	•									
## PENN STATE	De	c Min	GA		3 Save	s ##	ARIZ	NA:	STA	TE		Dec	Min	GA :			Saves
31 Jones, Peyton	W	59:56	2	5 5 1	3 2	35	Joey	Da	cco	rd		L	59:46	3 20	11	14	45
EMPTY NET		0:04	0	0 0	0 ()	EMP	TY N	NET				0:14	1 (0	0	0
					PEN	IALTY SU	MMA	RY									
Prd Player		m MinOff			Time	Pro	Play	er					MiOffense			me	
1st Marsh, Alec	PSU	2.Hoo	king		04:00 F	P 3rd	Gvid	o Jan	sons		AS	U	2.Unsport	smanlike	Co 11	:21	

Referee's signature



Prd Time Team Scored by
1. 1st 01:00 PSU EV Myllari, Kris/3

Hockey Game Box Score (Final) Michigan State vs Penn State (Nov 24, 2017 at University Park, Pa.)





Win-Jones, Peyton (7-5-0). Loss-Lethemon, John (7-4-0).

							Robin	nson, Jam							MS	SU	1	1	0	2		
	1st 02:13 PSU	PP	Barra	tt, Eva	in/3			z, Andrev er, Chase		4,11	,13,	57	17,1	5,8,5,1	1 ps	U	4	2	1	7		
	1st 07:35 MSU		Hirose					lorenko, F		7,55,9,			5,14,2	7,19,10	Sh	nots	hv	Peri	ho			
	1st 08:24 PSU		Folke					ges, Alex,		2,23,1				17,22				2		Tot		
5.	1st 18:02 PSU	EV	Stem	schein	, San	1/2	Ham	ilton, Trev	ror/9 5	2,24,19	9,10,5	7	27,11,	5,10,14	MS			9				
							Kerr,	Kevin/3							PS			14 1				
6.	2nd 00:53 PSU	EV	Stern	schein	, San	1/3	Biro,	Brandon/	8 1	7,18,12	2,55,9		27,10,	14,11,4		0	12	14 1		3,		
								se, Nate/							_			_				
7.	2nd 12:45 MSU	EV	Sanfo	rd, Br	ennar	1/3		, Tommy,	/1 1	3,11,12	2,44,1	9	27,2,1	0,22,14	- Pr	we	r Pl	ay G MSL	oal:	s-At	PSU	n)
	2nd 14:35 PSU		Folke:					ri, Kris/4		2,17,9,				9,22,1	/ 1/		-)-0 ((-1 (1	
9.	3rd 14:02 PSU	EV	Sturta	z, Andı	rew/8			er, Chase	/11 5	5,12,17	7,9,44		16,8	5,19,7	2r)-1 (-0 (0	
							Kerr,	Kevin/4							31			0-3 (4			-0 (0	
				,	TEAM	SIII	4MAR)	,							To	otal		0-4 (-1 (1	
	Michigan State	G	Δ F	i Sh			#	Penn State		G	А	Pi	Sh	+/- B				-Min				
7	Chrcek, Damian	0		0 1	. 0	-	2	Hults, Co		0	0	2	1	0	- Pi			MSU			PSU	_
9	Lewandowski, Mi	ō		0 5	-2	ō	4	Myllari, H		1	ī	ō	2	+3	15			1-2			0-0	
10	Saliba, Sam	0	0	0 3	-2	1	5	Kerr, Ker		0	2	0	0	+1 (2r			0-0			1-2	
11	Apap, Tommy	0	1	0 0	-1	1	7	Robinsor	. James	. 0	1	4	3	+2 1		u ntal		2-4			5-10	
12	Miller, Tommy	0	0	0 3	-2	1	8	Berger, (Chase	0	3	0	0	+2 () "	icai		2-4			3-10	
13	Sanford, Brenna	1	0	0 3	0	1	9	Limoges,	Alex	0	1	0	1	+2	l Th	ree	star	9:				
17	Hirose, Taro	1		0 3		0	10	Biro, Bra	ndon	0	1	0	2	0 (Foll	œs.	Liam				
18	Gatt, Carson	0		0 1		1	11	Hamilton	, Trevo		1	0	2	+3	3 2.	Ber	ger,	Chas	se			
	Keefer, David	0		0 1		2		Pavlyche			0	2	0	0		Ste	rnsc	hein,	, Sa	m		
	Smith, Jake	0		0 1		2		Sucese,		0	1	0	2	0 (
	Milan, Cody	0		0 0		1		Sturtz, A		1	1	0	6	+2		ficia						
	Kamer, Austin	0		0 0		0		Barratt,		1	0	2	1	+2				olin k rett s			it.	
	Esteves, Gianluc	0		0 0		1		Murray,		0	0	0	5	0 (Tom			2000	
	Ghafari, Butrus	0		2 2		0		Hamilton			0	0	0	0 1				Brian			anco	
	Eliot, Mitch	0		2 1	-2	0		Stevens,		0	0	0	1	+1				nn Ha				
	Khodorenko, Pat	0		0 2		1		Folkes, L		2	0	0	3	+2	,					-		
	Rosburg, Jerad	0		0 0		2		Sternsch		2	0	0	4	0 !								
	Lambdin, Logan Wright, Spencer		ant	0 3		2		Marsh, A Erlichma			Inp	U	4	0 .								
41	Totals	2		4 29	-20	10		Funkey.			Inp											
	lotals	-	2	4 29	-20	10	23	Totals	Chris		12	10	37	+2.1	-							
													٠,									
								GOA	LTEN		-											
	Michigan State		Dec	Min	GA	1		Saves		Penn				De			šΑ	1	2		Save	
	Lethemon, John		L	8:24	3	5	0 0		31	Jone	s, P	eyt	on	V	60:01	٥	2	10	8	9	2	7
45	Minney, Ed			51:36	4	3	12 10	25														
								PENAI	TY SU	4MA	RY											
	Player		Team I					ime		Play					MiOffe					me	_	
1st	Eliot, Mitch		MSU	2.Trip				1:00 PP	3rd	Ghaf				MSU	2.Roug					:47		
2nd 3rd	Hults, Cole Robinson, James		PSU PSU	2.Boa 2.Rou				5:23 PP 8:47 PP	3rd	Paviy	/cnev	, Nik	ıta	PSU	2.High 2.Rouc					:08		
310	roomson, Janes	- 5		4.400	ymiy			U. 47 FF	Siu	Dall!	urs, E	vull		. 30	2.7000	jeres iç			19			



2017-18 BOX SCORES



Michigan State















BIG

Michigan State (7-6-1, 1-4-1-1 B1G) vs. Penn State (8-7-1, 3-4-1-0 B1G) Date: Nov 25, 2017 • Location: University Park, Pa. • Arena: Pegula Ice Arena Attendance: S824 • Start time: 8:07 PM • Tend time: 10:37 PM • Total time: 2:30

	EV Ba	ratt,	Evar	1/4															
. 2nd 15:39 MSU							ay, Brett/4		13,7,11,	24,51	7	17,1	8,5,6,2		eam	1		3 OT	Tot
. 2nd 15:39 MSU							h, Alec/4								1SU	0	2	0 0	2
	EV Hir	ose,	Taro,	/5			lorenko, Pat		17,55,57	,9,52	2	11,8	,18,6,2	8 р	SU	0	1	1 0	2
							indowski, Mi												
3. 2nd 17:44 MSU	EV Ga	t, Ca	rson	/2			er, Austin/1		18,24,12	2,13,1	11	6,2,7	,16,8	5	hots				
2-4 10-20 PCU	FV 11-				-		r, Tommy/3							<u> </u>	eam	1	2	3 OT	Tot
I. 3rd 19:26 PSU	EX Ha	TIIILO	n, ir	evor,	2		Kevin/5 z. Andrew/1		52,10,58	0,17,3	2/	11,5,1	5,13,8,7	N	1SU	6	LO	7 0	23
						Sturt	z, Andrew/							P	SU	10	12 1	7 4	43
			т	EAM	SUM	MARY	r								owe	r Pla	v G	oals-	Att (SI
# Michigan State	G A	Pi	Sh ·	+/-	BI	#	Penn State		G	Α	Pi		+/- BI		Prd		ήSι		PSU
7 Chrcek, Damian	0 0	0	1	-1	0	2	Hults, Cole		0	0	0	3	-1 0		Lst		-0 (0		0-0 (0
Lewandowski, Mi	0 1	0	0	+1	0	4	Myllari, Kris		0	0	0	1	0 1		2nd		-0 (0		0-0 (0
10 Saliba, Sam	0 0	0	2	-1	3	5	Kerr, Kevin		0	1	0	1	+2 1		3rd		1 (0-0 (0
11 Apap, Tommy	0 0	0	0	0	1	6	Gobetz, Jan		0	0	0	0	-1 0		DT .		0 (0		0-1 (3
L2 Miller, Tommy	0 1	0	1	+1	6	7	Robinson, 3			0	0	0	0 0		Fotal	0	-1 (1)	0-1 (3
13 Sanford, Brenna	0 0	2	1	0	1	8	Berger, Ch		0	0	0	1	-1 1			tion.		utoc	by Pro
16 Stevens, Brody	0 0	0	1	0	0	9	Limoges, A		0	0	0	3	0 2		renai Prd		MSL		PSU
17 Hirose, Taro	1 0	0	5	0	3		Biro, Brand		0	0	2	5	0 1	- 7	Ist		0-0	_	0-0
18 Gatt, Carson	1 0	0	1	+1	3		Hamilton, 1			0	2	5	0 2		nd		1-2		1-2
19 Keefer, David	0 0	2	0	0	0	13				0	4	2	+1 0		Brd		3-6		4-8
21 Smith, Jake	0 0	0	0	0	0		Sucese, Na		0	0	0	4	0 0)T		1-2		0-0
24 Kamer, Austin	0 1	0	2	0	2		Sturtz, And		0	1	0	3	0 0		Total		5-10)	5-10
28 Esteves, Gianluc	0 0	0	0	0	0	17	Barratt, Ev.	an	1	0	2	2	+1 0						
14 Ghafari, Butrus	0 0	0	1	0	1	18	Murray, Bri	ett	0	1	0	3	0 0		hree	stars	:		
52 Eliot, Mitch	0 0	2	4	0	3		Stevens, A		0	0	0	2	0 2					i, Mite	:h
55 Khodorenko, Pat	0 1	2	0	0	2	26	Folkes, Liai	m	0	0	0	4	0 0		. Let				
7 Rosburg, Jerad	0 0	2	0	-1	5		Sternschein		0	0	0	1	0 0		. Har	nilto	ı, Tr	evor	
71 Lambdin, Logan	0 0	0	4	0	2		Marsh, Alex		0	1	0	3	0 0	١.					
T TEAM	0 0	0	0	0	0	30	Erlichman,	Matt	d	lnp					Officia				
41 Wright, Spencer	dnp					33	Funkey, Ch	ris	d	lnp								ronfo	rst
15 Minney, Ed	dnp						Totals		2	4	10	43	+1 10					heva	Franco
Totals	2 4	10	23	0	32													Olive	
															core				21
							GOAL	TENI)FDS										
## Michigan State	Dec	Min	G.	. ,		3 01	Saves		Penn S	Stoto			Dec	Min	GA		2	2 01	Saves
1 Lethemon, John		65:00			11		41		Jones		evtor	1	T	63:34	2	6	8	7 0	21
									EMPT					1:26	0	ō	ō	0 0	0
							PENALT	v sııı	мма										
Prd Plaver	Toor	n Min	Offe				ime		l Play				Team	MiOf	fanca			Time	
nd Barratt, Evan	PSU		Roug				7:24	3rd			ıko. F	atrick			h Stic	kina		07:10	
nd Rosburg, Jerad	MSU	2.	Roug	hing		0	7:24	3rd	Biro,	Bra	ndon		PSU	2.Em	bellist			07:16	5
Ird Pavlychev, Nikita	PSU		.Holdi				2:56 PP		Keef				MSU		shing			13:47	
Ind Paylychev, Nikita	PSU MSU					Con 0			Ham				PSU		bellist	nment		13:47	
rd Eliot, Mitch				ortsm	anlike	Con 0	5:45	OT	Sanf	ord,	Bren	nan	MSU	2.Tri	pping			03:17	7 PP

Hockey Game Box Score (Final) Penn State vs #11 Ohio State (Dec 01, 2017 at Columbus, Ohio)

Penn State (8-7-2,3-4-2-1) vs. Ohio State (8-3-4, 3-3-1-0) Date: Dec 01, 2017 • Location: Columbus, Ohio • Arena: Value City Arena Attendance: 4281 • Start time: 7:05 pm • End time: 9:39 pm • Total time: 2:34

	Prd Time				ored				Assi			Vis.			Hom		
1.	1st 06:20	PSU	EV	My	lari,	Kris,	4			z, Andr		4,16	,22,	7,8	7,3,9	9,15,	16
										er, Cha							
2.	1st 18:47	OSU	EV	Chr	istia	n La	mpas	sso/5	Aust	in Poole	y/1	25,1	4,10	,4,2	18,1	4,25	3,5
									Bren	don Kei	mey/3						
	2nd 04:58					s, Ale			-			9,6,2			14,2		
4.	2nd 14:14	PSU	EV	Ker	т, Ке	evin/	1			Brando		5,10,1	1,14,2	5	40,8	,27,3	3,7
										se, Nat							
5.	3rd 03:38	OSU	EV	Dal	cota	Josh	ua/4				ynski/13	11,18,	5,13,2	7	8,5,9	9,15,	46
										dy Gera							
6.	3rd 04:33	OSU	PP	Tar	ner	Lacz	ynsk	i/6		on Jobst		8,16	,11,	5	9,26	,16,8	3,50
										Miller/4							
7.	3rd 08:53	OSU	EV	Bre	ndo	1 Kea	arney	//1		tian La		18,22,	13,4,2	7	25,1	8,7,3	3,14
										in Poole							
8.	3rd 12:25	PSU	EV	Har	nilto	n, Tr	evor	/3		Kevin/		11,5	,16,	7,8	14,25,	46,3,1	8
										nson, Ja							
9.	3rd 15:35	OSU	EV	Fre	ddy	Gera	rd/4			hew We		7,22	,16,	4,8	15,1	6,9,5	50,5
											ynski/14						
10.	3rd 19:59	PSU	EX	Stu	rtz,	Andr	ew/9	9		ges, Alı		16,9,2	6,11,1	4,5	8,50	,3,18	3,26
									Ham	ilton, Tr	evor/11						
						- 1	EAM	SU	MMAR	,							
#	Penn State		G		Pi				#	Ohio Sta			A G	Pi		+/-	
2	Hults, Cole		0	0	0	3	0	1	3		Larocqu	e (2	0	-3	1
4	Myllari, Kri		1	0	0	5	-2	2	5	Gordi		(0	1	+3	3
5	Kerr, Kevir		1	1	0	2	+2	0	7	Wyatt		- 0		2	3	-2	0
6	Gobetz, Jan		0	0	0	0	+1	0	8		3oshua	1		0	5	-1	0
Z	Robinson,	James	0	1	0	3	+1	1	9		Laczyn			0	3	+1	0
8	Berger, Ch	ase	0	1	0	3	+1	1	10			(0	3	0	1
9	Limoges, A	llex	1	- 1	0	- 2	+2	0	14	Austin	Pooley	- () 2	0	2	0	1

		,		-				, ,				, , .		1000	0 3 (0)	13(0)
EX	Stu	rtz, i	Andr	ew/9		Limo	ges, Alex/6 1	16,9,26,	11,14	1,5	8,50,	3,18	3,26	Penalti	es-Minute	s by Prd
						Hami	ilton, Trevor/11							Prd	PSU	osu
														1st		2-4
			Т	EAM	SU	MMARY	1									1-2
6		D:	Sh	_ /_	RI		Ohio State	G		D:	Sh.		RI			1-2
																1-2 5-10
1		0			2					0			3	TOLAT	3-0	3-10
1		0	2					0	0	2	3		0	Three et	are.	
0		0	0	+1	0	8	Dakota Joshua	1	0	0	5	-1	0			
0	1	0	3	+1	1	9	Tanner Laczynsk	c 1	2	0	3	+1	0	2. None		
0	1	0	3	+1	1	10		0	0	0	3	0	1	3. None		
1	1	0	2	+2	0	14	Austin Pooley	0	2	0	2	0	1			
0	1	0	1	0	0	15	Freddy Gerard	1	1	0	6	+1	1			
1	1	0	2	+2	1	16	Matthew Weis	0	1	0	3	0	1			
0	0	0	0	-2	0			1	1			-1	1			
0	1	2	1	+1	0			0	0	0		0	0			
1	1	0	5	+2	1	20	Janik Moser	0	0	0		0	3	Linesina	iii.Justiii O	Jilleli
0		2	0	+1	0				1	0		0	2			
0			2		0			0		0			1			
0			1		0			0		0			0			
		0	2	-2	0	50										
					_	T		0	0	2	0	0	0			
5	8	6	36	+6	8											
						37							_			
							Totals	5	10	10	48	-5	18			
							CONTENE	SEDS								
	G 0 1 1 0 0 0 0 1 0 0 0 0 0 0 0 0 0 0 0	G A 0 0 0 1 0 1 0 0 0 1 1 1 0 0 0 1 1 1 1 1	G A Pi 0 0 0 0 0 1 1 0 0 0 0 1 0 0 0 1 0 0 1 0 0 1 1 0 0 0 1 1 0 0 0 1 1 0 0 0 1 1 1 0 0 0 0 1 1 1 0	G A Pi Sh 0 0 0 3 1 0 0 0 3 1 0 0 0 5 1 1 0 0 2 0 0 0 0 0 0 1 0 3 1 1 0 2 0 0 0 0 0 0 1 0 3 1 1 0 2 0 1 0 1 1 1 1 0 2 0 0 0 0 0 0 1 0 1 1 1 1 0 2 0 0 0 0 0 0 0 1 0 3 1 1 1 0 2 0 0 0 0 0 0 0 1 0 3 1 1 1 0 2 0 0 0 0 0 0 0 0 1 0 3 0 0 0 0 0 0 0 1 0 3 0 0 0 0 0 0 0 0 1 0 3 0 0 0 0 0 0 0 0 0 0 0 0 0 0 0 0 0 0	TEAM G A Pi Sh+/- 0 0 0 3 3 0 1 0 0 5 -2 1 0 0 0 0 0 +1 0 1 0 0 0 0 +1 0 1 0 0 0 0 0 0 1 1 0 0 0 0 0 1 1 0 0 0 0	$\begin{array}{c ccccccccccccccccccccccccccccccccccc$	EX Sturtz, Andrewy) Limo Ham TEAM SUMMAN. G A PI SH-19 8 2 5 5 5 5 5 5 5 5 5 5 5 5 5 5 5 5 6 8 8 3 15 5 6 5 8 15 6 8 15 6 8 15 6 8 15 6 15 6	Hamilton, Trevor/11 TABA SUMMABY (5 A. PH Sh + 1- B)	EX Sturtz, Andrews/9 Images, Alex/5 TEAM SUMMAXIV G. A. Pl Sh 7, 22 G. A. Pl Sh 7, 23 G. A. Pl Sh 7, 24 G. A. Pl Sh 7, 25 EX Sturtz, Andrewoy Immoges, Alex/G Im	EX Sturtz, Andrews/9	EX Sturtz, Andrewyl	EX Sturtz, Andrewyl	EX Sturtz, Andrews/9 TEAM SUMMAXY TEAM SUMMAXY S A P Sh + /- 81	EX Sturtz, Andrews/9 Tamer Liscynski/14	Ex Sourtz, Andrewiys	

	Totals	5	8	6	36	+	+6	8		31	Evan	Mays	ie.	1												
										37	Tomr	ny Na	appier		inp											
											Total		.,,,,,,,,,,,,,,,,,,,,,,,,,,,,,,,,,,,,,,		10	10	48	-5	18							
												GOAL	TENE	DERS												
==	Penn State	D	ec	Min	ı G.	A	1	2	3	ОТ	Save	s	##	Ohio 5	State			De	c	Min	GA	1	2	3	от	Saves
33	Funkey, Chris		Т	63:43	2	5	12	13	16	- 2	4	3	30	Sear	Ror	neo		T		65:00	5	- 6	14	8	3	31
	EMPTY NET			1:10	3	0	0	0	0	0		0														
											PE	NALT	Y SUI	мма	RY											
Prd	Player		ea	m Mir	Offe	ins	ie.			T	me	_	Prd	Play	er			Tea	m	MIOT	ense				ime	
1st	Wyatt Ege			1 2	.Inte	rfe	reno	6		02	2:46	PP	2nd	Stev	ens,	Alex		PSU		2.Cha	rging				7:18	
1st	Barratt, Evan	F	SU	2	.Slas	hin	pg			16	5:20	PP	3rd	Succ	se, 1	late		PSU		2.Into	rferer	ce		00	3:45	PP
1st	TEAM		วรเ	1 2	.Too	Ma	пу Р	laye	ers C	on 19	9:43	PP	3rd	Sast	a La	rocqi	30	OSL		2.Kne	eing			13	2:51	PP
2nd	Matt Miller		DSL	1 2	.Inte	rfe	reno	2		01	3:54	PP	OT	Matt	Joya	ILDX		OSL	J	2.Holi	gnib			0.	1:29	PP



PENN STATE



#11 Ohio State







Robert Morris



Hockey Game Box Score (Final) Penn State vs #11 Ohio State (Dec 02, 2017 at Columbus, Ohio)

Penn State (9-7-2, 4-4-2-1) vs. Ohio State (8-4-4, 3-4-1-0)
Date: Dec 02, 2017 • Location: Columbus, Ohio • Arena: Value City Arena
Attendance: 3861 • Start time: 4:05 pm • End time: 6:15 pm • Total time: 2:10

	Prd	Time	Team		Scored by	Assists	Vis. on ice	Home on ice
Ι.	2nd	01:22	PSU	SH	Sturtz, Andrew/10	Hamilton, Trevor/12	16,11,5,8	16,8,9,46,50
١.	2nd	06:21	PSU	PP	Smirnov, Denis/6	Biro, Brandon/10	25,10,2,4,14	27,6,3,10
						Hults, Cole/10		
	3rd	04:49	PSU	EV	Biro, Brandon/5	Hamilton, Trevor/13	10,11,26,14,5	25,18,14,50,6
						Folkes, Liam/5		
	3rd	15:22	PSU	EV	Folkes, Liam/6	Barratt, Evan/3	26.17.9.19.2	9.15.16.46.6
						Limoges, Alex/7		

	Prd	Time	Team		Scored by	Assists	Vis. on ice	Home on ice
1.	2nd	01:22	PSU	SH	Sturtz, Andrew/10	Hamilton, Trevor/12	16,11,5,8	16,8,9,46,50
2.	2nd	06:21	PSU	PP	Smirnov, Denis/6		25,10,2,4,14	27,6,3,10
						Hults, Cole/10		
3.	3rd	04:49	PSU	EV	Biro, Brandon/5	Hamilton, Trevor/13	10,11,26,14,5	25,18,14,50,6
						Folkes, Liam/5		
4.	3rd	15:22	PSU	EV	Folkes, Liam/6	Barratt, Evan/3	26,17,9,19,2	9,15,16,46,6
						Limoges, Alex/7		
					TEAM SUM	MARY		

#	Penn State	G	Α	Pi	Sh	+/-	ы	#	Ohio State	G	Α	Pi	Sh	+/-	BI
2	Hults, Cole	0	1	2	2	+1	0	3	Sasha Larocque	0	0	0	0	0	3
4	Myllari, Kris	0	0	0	1	0	2	5	Gordi Myer	0	0	0	3	0	1
5	Kerr, Kevin	0	0	0	1	+2	1	6	Tommy Parran	0	0	0	1	-2	1
7	Robinson, James	0	0	2	1	0	0	8	Dakota Joshua	0	0	2	4	-1	0
8	Berger, Chase	0	0	0	0	+1	0	9	Tanner Laczynsk	0	0	0	5	-2	0
9	Limoges, Alex	0	1	0	4	+1	1	10	John Wiitala	0	0	0	0	0	0
10	Biro, Brandon	1	1	0	2	+1	0	14	Austin Pooley	0	0	2	1	-1	1
	Hamilton, Trevor	0	2	0	2	+2	3		Freddy Gerard	0	0	0	1	-1	0
13	Pavlychev, Nikita	0	0	0	0	0	0		Matthew Weis	0	0	0	3	-2	2
	Sucese, Nate	0	0	2	5	+1	1	17	Sam McCormick	0	0	2	3	0	0
16	Sturtz, Andrew	1	0	0	4	+1	1	18	Christian Lampa	0	0	0	0	-1	0
17	Barratt, Evan	0	1	4	3	+1	0	19	Kevin Miller	0	0	0	1	0	1
18	Murray, Brett	0	0	0	1	0	1	20	Janik Moser	0	0	0	5	0	3
19	Hamilton, Derian	0	0	0	0	+1	0	25	Brendon Kearne	0	0	0	1	-1	0
	Stevens, Alex	0	0	0	1	0	1		Mason Jobst	0	0	0	4	0	0
23	Gober, Blake	0	0	0	0	0	2	27	Luke Stork	0	0	0	0	0	1
25	Smirnov, Denis	1	0	0	5	0	0	46	Matt Joyaux	0	0	0	1	-2	1
26	Folkes, Liam	1	1	0	4	+2	0	50	Matt Miller	0	0	0	0	-2	0

						GO	ALTENDERS							
## Penn State	Dec	Min	GA	1 2	2 3	Saves	## Ohio State	Dec	Min	GA	1	2	3	Saves
31 Jones, Peyton	W	60:00	0	8 16	9	33	30 Sean Romeo	L	58:06	4	5	16	11	32
							EMPTY NET		1:54	0	0	0	0	0

Prd	Player	Team F	4inOffense	Time		Prd	Player	Team	MiOffense	Time	
	Hults, Cole	PSU	2.Hooking	16:24	PP		Sam McCormick	OSU	2.Tripping	15:43	PP
2nd	Robinson, James	PSU	2.Hooking	00:25	PP	3rd	Austin Pooley	OSU	2.Holding The Stick	02:20	PP
2nd	Sucese, Nate	PSU	2.Interference	04:16	PP	3rd	Barratt, Evan	PSU	2.Slashing	11:40	PP
2nd	Dakota Joshua	OSU	2.Interference	04:42	PP	3rd	Barratt, Evan	PSU	2.Charging	18:07	PP

Win-Jones, Peyton (8-5-1). Loss-Sean Romeo (7-4-4).

Referee's signature



Penn State-Funkey, Chris (1-2-1). Ohio State-Sean Romeo (7-3-4).

	ord Time Tea			Scor						ssis			/is. o			Hom			Goa					
1. 1	st 13:11 RML	J P	Р	Lour	ia, l	Mich	ael/6	5			I, Eric/6	- 8	3,16,4	,22		7,8,1	2,2	4,20	Tean	n i			To	t
											e, Alex/7								PSU	-) 3	2	. 5	5
2. 2	nd 04:52 PSU	E	٧	Suce	se,	Nat	e/5				Brandon/11	- 1	14,10,6,2	25,11		16,27	7,17	,8,4	RMU		1 0	1	- 2	2
											tz, James/2													
3. 2	nd 09:16 PSU	E	V	Sten	nsci	hein,	Sar	n/4	Lit	mod	ges, Alex/8	- 2	27,26,	9,19	1,2	5,27,	,18,2	2,17	Sho	ts b	v Pe	rio	d	
											s, Liam/6								Tear				To	
4. 2	nd 18:32 PSU	E	V	Gobe	tz,	Jam	es/1				z, Andrew/13		5,16,1	3,4,	7	2,5,1	2,24	4,20	PSII				42	
											chev, Nikita/								RMII	- 11	2 17	6	30	5
5. 3	rd 00:34 PSU	P	Р	Smir	nov	ı, D∈	nis/	7			ri, Kris/5		25,4,1	3,9,	2	2,5,2	8,15	5	1010				-	•
											chev, Nikita/								Pos	er E	Hav	Gos	ale_i	Att (S
6. 3	rd 12:22 RML	J E	٧	Ferg	uso	ın, B	rady	/7			e, Timmy/9	1	14,4,22,2	5,10		12,20	0,2,2	24,5	Prd	ei r		SU	115-7	RMU
											e, Alex/1								1st			(4)	-	1-1 (2
7. 3	rd 17:00 PSU	E	٧	Berg	er,	Cha	se/4				z, Andrew/14	. 8	3,16,1	1,7,	6	27,6,	,9,2	1,7	2nd			(0)		0-1 (0
									Go	obe	tz, James/3								3rd		1-2	(6)		0-2 (1
																			Tota	ı	1-5	(10)	1-4 (3
						т	EAN	SUI	MMA	IRY														
#	PSU		3	Α	Pi	Sh	+/-	ВІ		#	Robert Morris		G	Α	Pi	Sh -	+/-	ВІ					tes	by Pro
2	Hults, Cole	- ()	0	2	3	+1	0		2	Bontje, Alex		0	1	2	1	-1	3	Prd			SŲ		RMU
4 1	MvIlari, Kris)	1	0	0	0	4		4	Ghantous, El	ias	0	0	2	0	-1	1	1st 2nd			-2 -2		3-6
	Gobetz, James			2	2		+3	2		5	Giles, Sean		0	0	0	0	-1	2	2na 3nd			-4		2-4
<u>7</u> I	Robinson, Jame	s ()	0	2	3	+2	0		6	Jenny, Nick		0	0	2	0	-1	1	Tota			-8		5-10
8 1	Berger, Chase		L	0	0	1		0		7	Louria, Michi	el	1	0	2	3	-1	0	100		-	-0		3-10
	Limoges, Alex	- 0		1	0		+1				Israel, Eric		0	1	0	5	-1		Thre	e sti	ars:			
	Biro, Brandon	- (1	0	3	0	0			Mantenuto, I			0	0	1	-1	0	1. G	obet	z. Ja	me	s	
	Hamilton, Trevo)	0	0		+2	1		12	Ferguson, Br	rady	1	0	2	5	0	3	2. 30	nes.	Pev	rton		
	Pavlychev, Nikit	ta ()	2	2	2	+1	1		15	Dorowicz, Sp	enc		0	0	2	0	3	3. S	turtz	, An	drev	N	
	Sucese, Nate			0	0	2	0	1			Prkusic, Nick		0	0	0	0	-1							
	Sturtz, Andrew	- (2	0	5	+2				Watt, Brande		0	0	0	1	-2		Offic					
	Hamilton, Deria			0	0	2					Coyne, Michi		0	0	0	1		1						irphy
22 !	Stevens, Alex	- (0	0	3	-1				Moore, Timn		0	1	0	1	0	1	Refe Line					
	Gober, Blake	- 0		0	0	2	0				Powers, Rob	ert	0	0	0	3		0	Line					
	Smirnov, Denis		L	0	0	5	0	0			Tonge, Alex		0	1	0	4	0	1	Goal					
	Folkes, Liam	- 0		1	0	0	+1				Risling, Ryle		0	0	0	0	0	1	Goal					
	Sternschein, Sa		L	0	0	3	+1	0		27	Coleman, Ja	cob	0	0	0	0	-3							STAF
	Marsh, Alec	- ()		0	3	0	0			Lynch, Luke		0	0	0	3	0	2	Gam	e tir	nek	epe	r:Fr	ank Pi
	Funkey, Chris	_		np	_		_				Pikul, Andre			np										
	Totals		5 :	10	8	42	+1	1/		35	Lubbesmeye	r, D		4	10		-15							
											Totals		2	4	10	30	-15	24						
											GOALT	ENI	DERS											
==	>SU			Dec		Min	GA	1		3	Saves	==	Rober					Dec	Min	GA				Save
31	lones, Peyton			W	56	:48	2	11	12	- 5	28	1	Maro	tte,	Fr	ancis	_	L	59:43	- 5	14	13	10	3
- 1	EMPTY NET				0	:12	0	0	0	0	Ó		EMP1						0:17	0	(0	0	
					- 2	:00	0	0	0	0	0													
30 1	Erlichman, Ma																							

##	PSU	Dec	Min	GA	1	2	3	Saves		Robert Morris	Dec	Min	GA	1	2	3	Saves
	Jones, Peyton EMPTY NET	W	56:48 0:12	2	11	12	5	28	1	Marotte, Francis EMPTY NET	L	59:43 0:17	5	14		10	37 0
30	Erlichman, Matt		3:00	ō	0	Ō	ō	ō									
								PENA	LTY SU	MMARY							
Prd	Player	Team	MinOffe	ense			Tie	me	Pro	Player	Team	MiOffens			T	ime	

	Player	Team	MinOffense	Time		Prd	Player	Team		Time		
	Bontje, Alex	RMU	2.Hooking	10:25			Ferguson, Brady	RMU		00:29		
1st	Gobetz, James	PSU	2.Boarding	12:59		3rd	Hults, Cole	PSU		01:01		
1st	Ghantous, Elias	RMU	2.Cross-Checking	14:52	PP	3rd	Robinson, James	PSU	2.Goaltender Interfere	07:05	PP	
1st	Louria, Michael	RMU	2.Cross-Checking	18:33	PP	3rd	Jenny, Nick	RMU	2.Hooking	14:31	PP	
2nd	Pavlychev, Nikita	PSU	2.Slashing	06:14	PP							
Wi	Win-Jones, Peyton (9-5-1). Loss-Marotte, Francis (5-7-1).											

Referee's signature



a

GAMES

23-24



Referee's signature

2017-18 BOX SCORES




Win-Jones, Peyton (11-5-1). Loss-Jack Berry (3-3-0). Timeout - UW - 9:00 into the first period.



Referee's signature

Win-Jones, Peyton (10-5-1). Loss-Pikul, Andrew (0-4-0). Timeout RMU 7:01 in the first Timeout PSU 18:42 in the third

PENH STATE HOCKEY





GAMES

23-24



CAREER SCORING RECORDS

INTS		
David Goodwin	2013-17	128
Andrew Sturtz	2015-pres.	92
Chase Berger	2015-pres.	81
Casey Bailey	2012-15	80
Eric Scheid	2013-16	77
Dylan Richard	2013-17	77
David Glen	2012-16	69
Taylor Holstrom	2012-15	67
Denis Smirnov	2016-pres.	64
Luke Juha	2012-16	60
	David Goodwin Andrew Sturtz Chase Berger Casey Bailey Eric Scheid Dylan Richard David Glen Taylor Holstrom Denis Smirnov	David Goodwin 2013-17 Andrew Sturtz 2015-pres. Chase Berger 2015-pres. Casey Bailey 2012-15 Eric Scheid 2013-16 Dylan Richard 2013-17 David Glen 2012-16 Taylor Holstrom 2012-15 Denis Smirnov 2016-pres.

CHORT HANDED COALC

SHOTS

3

4

5

7

8

9

10

84

48

46

45

44

43

42

40

39

36

36

36

7

7

7

6

6

5

5 10

4 4 2

3

Casey Bailey

David Glen

Curtis Loik

David Goodwin

Andrew Sturtz

Tommy Olczyk

Chase Berger

Kenny Brooks

Vince Pedrie

Eric Scheid

SHUKI-HANDED GUALS												
1	Andrew Sturtz	2015-pres.	9									
2	Tommy Olczyk	2012-16	4									
	Eric Scheid	2013-16.	4									
4	Dylan Richard	2013-17	3									
5	Nikita Pavlychev	2016-pres.	2									
	Nate Sucese	2016-pres.	2									
	Taylor Holstrom	2012-15	2									
	David Glen	2012-16	2									
8	9 others tied		1									

2012-15

2013-17

2012-16

2012-16

2012-16

2012-16

2015-17

2013-16

2015-17

2012-16

2012-16

2012-15

2013-17

2012-14

2016-pres.

2016-pres.

2014-pres.

2015-pres.

2015-pres.

2015-pres.

454

397

356

347

344

317

307

293

285

283

ANDREW STURTZ

GOAI 9

GU.	AL5		
1	Andrew Sturtz	2015-pres.	50
2	Casey Bailey	2012-15	45
3	David Goodwin	2013-17	44
4	Eric Scheid	2013-16	38
5	Chase Berger	2015-pres.	33
6	Dylan Richard	2013-17	31
7	David Glen	2012-16	29
8	Denis Smirnov	2016-pres.	28
9	Tommy Olczyk	2012-16	27
	Nate Sucese	2017-pres.	27
AS	SISTS		

2013-17

2013-17

2012-16

2012-15

2012-16

2013-16

2015-17

2015-pres.

2014-pres.

2015-pres.

2016-pres.

2016-pres.

POINTS RY A DEFENSEMAN

GOALS BY A DEFENSEMAN

Vince Pedrie

Kris Myllari

Connor Varley

Erik Autio

Nate Jensen

Kevin Kerr

Mark Yanis

Trevor Hamilton

David Thompson

Luke Juha

ru	IN 19 BY A DELEM	SEMAN	
1	Luke Juha	2012-16	60
2	Vince Pedrie	2015-17	52
3	Erik Autio	2014-pres.	51
4	Trevor Hamilton	2016-pres.	46
5	Kevin Kerr	2015-pres.	39
6	Connor Varley	2012-16	31
7	Nate Jensen	2012-15	29
8	Kris Myllari	2016-pres.	27
9	David Thompson	2013-17	26
10	Patrick Koudys	2013-15	15



VINCE PEDRIE

Trevor Hamilton

David Goodwin

Chase Berger

Taylor Holstrom

Andrew Sturtz

Denis Smirnov

Dylan Richard

Luke Juha

Erik Autio

David Glen

Eric Scheid

Vince Pedrie

4 5

9

GAME-WINNING GOALS													
1	Denis Smirnov	2016-pres.											
	Andrew Sturtz	2015-pres.											
	Tommy Olczyk	2012-16											
	David Goodwin	2013-17											
5	Ricky DeRosa	2013-17											
	Dylan Richard	2013-17											
8	Vince Pedrie	2015-17											
	Eric Scheid	2013-16											
9	Zach Saar	2013-17											
	Liam Folkes	2016-pres.											

AS	SISTS BY A DEFEN	ISEMAN	
1	Luke Juha	2012-16	45
2	Erik Autio	2014-pres.	44
3	Vince Pedrie	2015-17	36
	Trevor Hamilton	2016-pres.	36
5	Kevin Kerr	2015-pres.	33
6	Connor Varley	2012-16	23
7	Nate Jensen	2012-15	22
8	David Thompson	2013-17	19
9	Kris Myllari	2016-pres.	15
10	Patrick Koudys	2013-15	13

P0 1	WER-PLAY GOALS		
1	Casey Bailey	2012-15	13
2	Dylan Richard	2013-17	11
3	David Goodwin	2013-17	10
	Chase Berger	2015-pres.	10
5	Luke Juha	2012-16	9
6	Andrew Sturtz	2015-pres.	8
7	Denis Smirnov	2016-pres.	7
8	Eric Scheid	2013-16	6
	Curtis Loik	2012-16	6
10	Max Gardiner	2012-15	5
	David Glen	2012-16	5
	Zach Saar	2013-17	5
	Vince Pedrie	2015-17	5
	Trevor Hamilton	2016-pres.	5

All records represent NCAA Division I era only

Andrew Sturtz

2015-pres.

63



MISCELLANEOUS & GOALTENDING RECORDS

GA	MES PLAYED BY S	KATERS		GA	MES PLAYED BY	GOALIES		SA	VE PERCENTAGE (Minimum 500 min	utes)
1	David Goodwin	2013-17	147	1	Matthew Skoff	2012-16	77	1	Chris Funkey	2015-pres.	.911
2	Ricky DeRosa	2013-17	139	2	Peyton Jones	2016-pres.	55	2	Matthew Skoff	2012-16	.909
3	Tommy Olczyk	2012-16	132	3	Eamon McAdam	2013-16	45	3	Eamon McAdam	2013-16	.905
4	Curtis Loik	2012-16	124	4	PJ Musico	2012-15	30	4	Peyton Jones	2016-pres.	.902
	Erik Autio	2014-pres.	124	5	Chris Funkey	2015-pres.	13	5	PJ Musico	2012-15	.899
5	David Glen	2012-16	122								
7	Dylan Richard	2013-17	121	GA	MES STARTED BY	GOALIES		RE	CORD		
8	Kenny Brooks	2012-16	120	1	Matthew Skoff	2012-16	73	1	Peyton Jones	2016-pres.	.694
9	Connor Varley	2012-16	119	2	Peyton Jones	2016-pres.	55			•	-15-4)
10	David Thompson	2013-17	115		Eamon McAdam	2013-16	43	2	Matthew Skoff	2012-16	.500
				4	PJ Musico	2012-15	21			•	2-32-7)
	US-MINUS (Minimum				MUTEO DI AVED DI	V 0041 IE0		2	Eamon McAdam	2013-16	.463
1	Andrew Sturtz (95)	•	+50		NUTES PLAYED B						3-21-2)
2	Chase Berger (99)	2015-pres.	+38	1	Matthew Skoff		420:36	3	PJ Musico	2012-15	.404
3	Vince Pedrie (71)	2015-17	+31	2	Peyton Jones	2016-pres. 3				(10	0-15-1)
4	Denis Smirnov (53)		+26	3	Eamon McAdam		420:08	DO	INTO DV AGALIEG		
5	Nate Sucese (58)	2016-pres.	+25	4	PJ Musico		415:02	_	INTS BY GOALIES		_
6	Erik Autio (124)	2014-pres.	+24	5	Chris Funkey	2015-pres.	548:49	1	Peyton Jones	2016-pres.	5
7	David Goodwin (147)		+17	w	TODIC			2	Eamon McAdam	2013-16	4
_	Kevin Kerr (68)	2015-pres.	+17		CTORIES	2010		3	Chris Funkey	2015-pres.	1
9	David Glen (122)	2012-16	+14	1	Peyton Jones	2016-pres.	34	AC	SISTS BY GOALIE	c	
10	Luke Juha (104)	2012-16	+13	2	Matthew Skoff	2012-16	32				_
				3	Eamon McAdam	2013-16	18	1	Peyton Jones	2016-pres.	5
DE	NALTIES			4 5	PJ Musico	2012-15	10	2	Eamon McAdam	2013-16	4
	_	0010.10	00	5	Chris Funkey	2015-pres.	3	3	Chris Funkey	2015-pres.	1
1	David Glen Zach Saar	2012-16	68 57	CV.	VES						
2	Casey Bailey	2013-17 2012-15	44	3 M	Matthew Skoff	2012-16	2,114				
4	Connor Varley	2012-15	44	2	Peyton Jones	2016-pres.					
5	Kenny Brooks	2012-16	39	3	Eamon McAdam	2013-16	1,256				
6	David Goodwin	2012-10	35	4	PJ Musico	2013-10	695				
7	Nikita Pavlychev	2016-pres.	33	5	Chris Funkey	2015-pres.	214				
8	Andrew Sturtz	2015-pres.	30	9	Offices i drikey	2015-pres.	217				
9	Ricky DeRosa	2013-pres. 2013-17	29	SH	UTOUTS						
0	Alec Marsh	2015-pres.	29	1	Matthew Skoff	2012-16	3				
	71100 maron	2010 proof			Peyton Jones	2016-pres.	3				
				3	Chris Funkey	2015-pres.	2				
PE	NALTY MINUTES			4	PJ Musico	2012-15	1				
1	David Glen	2012-16	169	-	Eamon McAdam	2013-16	1				
2	Zach Saar	2013-17	141								
3	Kenny Brooks	2012-16	111	GO	ALS-AGAINST AV	ERAGE (Min. 50	00 mins)				
4	Connor Varley	2012-16	104	1	Chris Funkey	2015-pres.	,				
5	Casey Bailey	2012-15	91	2	Peyton Jones	2016-pres.					
6	Mark Yanis	2012-14	73	2	Matthew Skoff	2012-16	2.88				
7	David Goodwin	2013-17	70	4	Eamon McAdam	2013-16	3.27				
8	Ricky DeRosa	2013-17	69	3	PJ Musico	2012-15	3.31				
9	Nikita Pavlychev	2016-pres.	66								
40	A continue OI col	0045	~~								







Games 23-24: PENN STATE vs. Ohio State

GAMES

23-24



SINGLE-SEASON SCORING RECORDS

PO 1 2 3 5 6 6 7 10	Denis Smirnov Casey Bailey David Goodwin David Goodwin Andrew Sturtz Chase Berger Nate Sucese David Goodwin Taylor Holstrom Vince Pedrie	2016-17 2014-15 2015-16 2016-17 2016-17 2016-17 2016-17 2014-15 2014-15	47 40 38 38 37 36 36 34 33 30
GO 1 3 4 5 6 7 8	ALS Casey Bailey Andrew Sturtz Denis Smirnov Andrew Sturtz Nate Sucese David Glen David Goodwin Casey Bailey Eric Scheid Chase Berger Chase Berger Eric Scheid	2014-15 2016-17 2016-17 2015-16 2016-17 2012-13 2014-15 2012-13 2014-15 2015-16 2016-17 2015-16	22 22 19 18 17 16 15 14 14 13 13
4 5 6 7 8	Denis Smirnov David Goodwin David Goodwin Taylor Holstrom Chase Berger Vince Pedrie Trevor Hamilton Max Gardiner David Goodwin Nate Sucese Casey Bailey	2016-17 2015-16 2016-17 2014-15 2016-17 2016-17 2016-17 2012-13 2014-15 2016-17 2014-15	28 27 27 26 23 22 20 19 19 19
GA 1	ME-WINNING GO David Goodwin Ricky DeRosa Denis Smirnov Taylor Holstrom Eric Scheid Dylan Richard Andrew Sturtz Tommy Olczyk Andrew Sturtz Vince Pedrie	2014-15 2015-16 2016-17 2012-13 2014-15 2014-15 2015-16 2015-16 2016-17 2016-17	4 4 4 3 3 3 3 3 3 3
PO 1 3	WER-PLAY GOAI Chase Berger David Goodwin Andrew Sturtz Casey Bailey Dylan Richard	2016-17 2015-16 2016-17 2014-15 2015-16	6 6 5 5 5

SH	ORT-HANDED GO	DALS					
1	Eric Scheid Andrew Sturtz Andrew Sturtz 17 players with	2015-16 2015-16 2016-17	3 3 3 1				
SH	DTS						
1 2 3 4 5 6 7 8 9	Casey Bailey Vince Pedrie Andrew Sturtz Chase Berger Casey Bailey Denis Smirnov Curtis Loik Vince Pedrie David Glen Andrew Sturtz Eric Scheid	2014-15 2016-17 2016-17 2016-17 2013-14 2016-17 2014-15 2015-16 2012-13 2015-16 2015-16	211 167 146 145 130 126 120 118 117 116				
POI	NTS BY A DEFE	_					
1 2 3 4 5 8 9 10	Vince Pedrie Trevor Hamilton Luke Juha Vince Pedrie Kevin Kerr Erik Autio Kris Myllari Erik Autio Kevin Kerr Luke Juha	2016-17 2016-17 2015-16 2015-16 2015-16 2016-17 2016-17 2015-16 2016-17 2013-14	30 26 24 22 17 17 17 16 15				
	ALS BY A DEFEN						
5 6	Vince Pedrie Vince Pedrie Luke Juha Kris Myllari Trevor Hamilton Connor Varley Mark Yanis Luke Juha Nate Jensen Kevin Kerr	2015-16 2016-17 2015-16 2016-17 2016-17 2012-13 2012-13 2013-14 2013-14 2015-16	8 8 8 8 6 4 4 3 3				
ASS	ASSISTS BY A DEFENSEMAN						

9	Nate Jensen	2010-14	J
	Kevin Kerr	2015-16	3
AS	SISTS BY A DEFI	ENSEMAN	
1	Vince Pedrie	2016-17	22
2	Trevor Hamilton	2016-17	20
3	Luke Juha	2015-16	16
4	Erik Autio	2015-16	15
5	Vince Pedrie	2015-16	14
	Kevin Kerr	2015-16	14
	Erik Autio	2016-17	14
8	Kevin Kerr	2016-17	13
9	Luke Juha	2014-15	12
10	Luke Juha	2013-14	11

POINTS	BY	A FRESHMA	١N	
_				

1	Denis Smirnov	2016-17	47
2	Nate Sucese	2016-17	36
3	Casey Bailey	2012-13	27
	Andrew Sturtz	2015-16	27
5	Scott Conway	2014-15	26
	Chase Berger	2015-16	26
7	David Glen	2012-13	25
8	Vince Pedrie	2015-16	22
9	Alec Marsh	2015-16	21
10	Brandon Biro	2016-17	20

GO.	ALS BY A FRES	HMAN	
1	Denis Smirnov	2016-17	19
2	Andrew Sturtz	2015-16	18
3	Nate Sucese	2016-17	17
4	David Glen	2012-13	16
5	Casey Bailey	2012-13	14
6	Chase Berger	2015-16	13
7	Scott Conway	2014-15	10
8	Vince Pedrie	2015-16	8
	Kris Myllari	2016-17	8
10	David Goodwin	2013-14	7
	Alec Marsh	2015-16	7

AS:	SISTS BY A FR	ESHMAN	
1	Denis Smirnov	2016-17	28
2	Nate Sucese	2016-17	19
3	Scott Conway	2014-15	16
4	Brandon Biro	2016-17	14
	Alec Marsh	2015-16	14
	Vince Pedrie	2015-16	14
	Kevin Kerr	2015-16	14
8	Casey Bailey	2012-13	13
	Chase Berger	2015-16	13
10	David Goodwin	2013-14	11
	Dylan Richard	2013-14	11



DENIS SMIRNOV

2012-13

2013-14 2013-14

2013-14

2014-15

Casey Bailey Casey Bailey

Luke Juha

Eric Scheid

Scott Conway

4



VWEG DI I	AYED BY S	KVLEDG		CV	MES PLAYED I	SA CUVI IEC			ΛC	SISTS BY A	CUVI IE		
AIMES PLA Denis Sm		2016-17	39	UA 1	Peyton Jones	2016-17	,	36	43; 1	Eamon McAd		2015-16	
Derlis Gri		2016-17	39	2	Matthew Skoff	2013-14		23	2	Peyton Jones		2016-17	
Chase B		2016-17	39	3	Eamon McAdam			22	3	Eamon McAd		2014-15	
Vince Pe	0	2016-17	39	4	Matthew Skoff	2012-13		18	O	Lamon Work	am	2017 10	
Trevor Ha		2016-17	39	7	Matthew Skoff	2012-15			СНІ	UTOUTS			
Brandon		2016-17	39		Matthew Skoff	2014-13		18	1	Peyton Jones		2016-17	
Erik Autio		2016-17	39	7	PJ Musico	2014-15		13	1	Matthew Skof		2010-17	
Kenny Br		2015-17	38	8	Eamon McAdam			12	3	PJ Musico	1	2012-13	
			38	9	PJ Musico	2012-13		10	3	Matthew Skot	:t	2012-13	
Tommy C Ricky De		2015-16	38	9				10				2013-14	
,		2015-16			Eamon McAdam	1 2013-14		10		Eamon McAd	am		
Nate Suc		2016-17	38	CA	MES STARTED	DV COALIEC				Chris Funkey		2016-17	
Kris Mylla	arı	2016-17	38	UA 1	Peyton Jones	2016-17	,	36	CU	ALS-AGAINS	T AVER	VCE	
IIC-MINI	IC (Min. 50 r	oct. of team	aamae)	2	Matthew Skoff	2013-14		23	1	Matthew Skof		2012-13	
Erik Autio	io (iviiri. 50 þ	2016-17		3				23 22	-			2012-13	
Vince Pe		2016-17	+33 +27	4	Eamon McAdam			22 18	2	Peyton Jones			
					Matthew Skoff	2015-16				Matthew Skof		2014-15	
		2016-17	+26	5	Matthew Skoff	2012-13		17	3	Matthew Skof		2013-14	
		2016-17	+24	-	Matthew Skoff	2014-15		17	4	Eamon McAd	am	2015-16	
, -		2016-17	+17	7	Eamon McAdam			11	5	PJ Musico		2014-15	
Nate Suc		2016-17	+17	8	PJ Musico	2012-13		10	6	Eamon McAd	am	2014-15	
Luke Juh		2015-16	+16		Eamon McAdam			10	7	PJ Musico	_	2012-13	
Chase B		2016-17	+16	10	PJ Musico	2014-15		9	8	Matthew Skot	-	2015-16	
David Go		2016-17	+15	p == 4	TODIEC				9	Eamon McAd	am	2013-14	
	odwin (36)	2014-15	+13		CTORIES					/E DEDA=:			
Chase B	erger (38)	2015-16	+13	1	Peyton Jones	2016-17			SAI	/E PERCENT	AGE		
				2	Eamon McAdam	n 2015-16		13	1	Matthew Skof	ff	2012-13	
NALTIES				3	Matthew Skoff	2012-13		9	2	Eamon McAd	am	2015-16	
David Gle	en	2012-13	23	4	Matthew Skoff	2013-14		8	3	Eamon McAd	am	2014-15	
Nikita Pa	vlychev	2016-17	23		Matthew Skoff	2015-16		8	4	PJ Musico		2014-15	
David Gle	,	2013-14	20	6	Matthew Skoff	2014-15		7	5	Matthew Skof	f	2014-15	
Zach Saa		2013-14	20	7	PJ Musico	2014-15		6	6	Matthew Skof		2013-14	
Scott Co		2014-15	20	8	Eamon McAdam			5	7	Peyton Jones		2016-17	
		2015-16	18	9	PJ Musico	2012-13		4	8	Matthew Skof		2015-16	
Kenny Br Casey Ba		2012-13	17	0	1 0 101000	2012 10		7	9	PJ Musico		2012-13	
Casey Ba		2014-15	17	SΔ	VES				10	Eamon McAd	am	2013-14	
Casey Do	alley	2014-13	17	1	Peyton Jones	2016-17	88	34	10	Lamon McAu	am	2010-14	
NALTY M	IINIITES			2	Matthew Skoff	2013-14		56	RF	CORD			
David Gle		2013-14	62	3	Eamon McAdam			31	1	Peyton Jones		2016-17	
David Gle		2013-14	57	4	Matthew Skoff	2015-16		30	'	i eytori dones		2010-17	(23-
			51					13	0	Eamon MoAd	om	2015-16	
Scott Co	•	2014-15		5	Matthew Skoff Matthew Skoff	2012-13			2	Eamon McAd	alli	2010-16	
Mark Yar		2013-14	49	6		2014-15		40	0	Matthe Ol 1	r.c	0015 10	(13
Kenny Br		2015-16	47	7	Eamon McAdam			42	2	Matthew Skof	I	2015-16	
Nikita Pa	•	2016-17	46	8	PJ Musico	2014-15		10	_	F		0011:-	(8
Zach Saa		2016-17	44	9	Eamon McAdam			33	3	Eamon McAd	am	2014-15	
Connor \		2012-13	43	10	PJ Musico	2012-13	26	38		5116			(5
Zach Saa		2015-16	43						4	PJ Musico		2014-15	
Connor \	/arley	2014-15	41										(6
									All r	ecords represe	ent NCAA	Division	I era
Year	Goals		۸۵	sists		DRING LEADERS pints	1	PPG			GWG		
2012-13	David (Glen		x Gar		asey Bailey	27	Case	v Ba	ilev 4	Taylor H	olstrom	(
2012-13	Eric Sc					ric Scheid		Case			Zach Sa		2
2010-14	LIIC 30	11010			a, David Goodwin					a, Eric Scheid	∠a∪11 0d	iai	4
2014-15	Casay	Railey				asey Bailey					David G	oodwin	
	Casey							Case					2
2015-16 2016-17		v Sturtz				avid Goodwin enis Smirnov	38			odwin 6 eraer 6	Ricky Do		
2010-17	Andrew	v Sturtz	22 Der	nis Sm		rending Leade		Chas	U D(ayer b	Denis Sı	HIHHOV	
Year	GAA		Sav	ve Pe		aves		Shut	out	8	Victorie	es	
2012-13		w Skoff 2				atthew Skoff		Matth			Matthey		

Matthew Skoff

Eamon McAdam

Matthew Skoff

Matthew Skoff

Eamon McAdam

8 7

13

23

656

440

631

2013-14

2014-15

2015-16

2016-17

2.95

2.81

2.60

Matthew Skoff

Peyton Jones

Eamon McAdam .910

Eamon McAdam .913

.906

.904

Matthew Skoff

Matthew Skoff

Eamon McAdam

Matthew Skoff

Matthew Skoff

Peyton Jones

Eamon McAdam 2.98

GAMES



TEAM RECORDS

SINGLE-SEASON RECO	ORDS	
Points	425	2016-17
Goals Scored	160	2016-17
Goals Scored/Gm.	4.10	2016-17
Fewest Goals Allowed	80	2012-13
Fewest Goals Allowed/Gm	ı. 2.77	2016-17
Power-Play Goals	35	2016-17
Short-Handed Goals	12	2015-16
Assists	265	2016-17
Shots	1,719	2016-17
Shots/Gm.	44.1	2016-17
Penalties	191	2013-14
Penalty Minutes	443	2013-14
Wins	25	2016-17
Home Wins	14	2016-17
Road Wins	7	2016-17
Neutral Ice Wins	4	2016-17
Losses	26	2013-14
Home Losses	12	2013-14
Road Losses	11	2013-14
Neutral Ice Losses	4	2014-15
Overtime Games	7	2015-16
Overtime Wins	3	2015-16
	_	2016-17
Overtime Losses	3	2012-13
Best Winning Pct.	.667	2016-17
Worst Winning Pct.	.250	2013-14
Ties	4	2014-15
		2015-16
Saves	1,164	2015-16
Games Played	39	2015-16
Shutouts	3	2012-13
		2016-17

CI	NGI	F-GA	ME 1	ΓΕΛΜ	REC	ORDS
OII	NUL	.C-UM		I EMIVI	nEu	unus

SINGLE-GAME TEAM RECURDS
Goals
3/25/17 vs. Union (NCAA Tournament)
Assists
11/13/15 vs. Sacred Heart
Points
3/25/17 vs. Union (NCAA Tournament)
Shots
11/13/15 vs. Sacred Heart
Fewest Shots
3/13/15 at Minnesota
Most Shots Allowed
3/12/16 at Michigan
Fewest Shots Allowed
2/15/14 vs. Michigan State
Power-Play Goals5
11/13/15 vs. Sacred Heart
Short-Handed Goals (35 times)
,
last 11/4/17 vs. Mercyhurst (W, 7-5)
Penalties
10/18/12 at Buffalo State
Penalty Minutes
10/18/12 at Buffalo State
Largest Margin of Victory 8
11/19/16 vs. Arizona State, 8-0
Saves
3/20/14 vs. Michigan (Matthew Skoff)
Fewest Saves
2/15/14 vs. Michigan State

TEAM GAME STREA	KS	
Unbeaten Streak		13 (12-0-1)
	10/14/16	12/2/16
Home Unbeaten Strea		,
		1/20/17
Road Unbeaten Streak		
		1/22/16
Winning Streak		
		12/2/16
Home Winning Streak		
		1/14/17
Road Winning Streak.		2/25/17
Losing Streak		
		2/7/14
Home Losing Streak		
		2/7/14
Road Losing Streak		6
_	12/6/13	2/1/14
	2/13/15	3/14/15
Consecutive Goals		15
		12/2/16
Shutout Streak		
	11/21/15	12/4/15

INDIVIDUAL STREAKS

Consecutive Games with a Point					
10	Denis Smirnov	10/6/16	11/11/1		
	David Goodwin	1/21/17	2/25/1		

Consecutive Games with a Goal

4	David Goodwin	1/9/15	1/17/15
	Andrew Sturtz	2/20/16	3/11/16
	Andrew Sturtz	10/29/16	11/18/16
	Denis Smirnov	10/7/17	10/19/17

Consecutive Games with an Assist

8 Trevor Hamilton 10/6/16 11/3/16

Consecutive Games with a Point (D)

8 Trevor Hamilton 10/6/16 11/3/16 Cole Hults 10/13/17 11/4/17

Consecutive Games with a Penalty

6 Zach Saar 10/25/13 12/1/13

Shutout Streak (in Minutes)

151:13 Matthew Skoff 1/26/13 2/9/13

All records during NCAA Division I era only



DAVID GOODWIN



TREVOR HAMILTON



TEAM RECORDS

Goals
Assists
Points
Shots
Penalties
Penalty Minutes
MISCELLANEOUS GAME RECORDS Longest Game
Fastest Back-to-Back Goals 0:09 Richard, Berger (1/14/17 vs. MSU, 3rd)
Fastest Back-to-Back Goals (Player) 1:09 Casey Bailey (1/9/15 vs. Ohio State, 3rd)
Fastest Goal to Start a Period 0:10 Andrew Sturtz (12/4/15 vs. Michigan St., 2nd)
Fastest Goal to Start a Game 0:13 Casey Bailey (1/5/13 at Connecticut, 1st)
Largest Comeback in Victory

INDIVIDUAL GAME RECORDS

TEAM PERIOD RECORDS
Goals 5 (Five) 10/11/14 vs. UConn, 2nd 10/26/14 vs. Holy Cross, 3rd 11/19/16 vs. Arizona State, 1st 3/25/17 vs. Union, 3rd 11/17/17 at Arizona State, 3rd
Assists
Points
Shots
Shots Allowed
Saves
10/25/13 vs. RIT, 1st
Penalty Minutes
Margin of Goals
3/11/16 at Michigan, 3rd
2/15/14 vs. Michigan State, 2nd 3/15/16 vs. Wisconsin, 3rd
INDIVIDUAL PERIOD RECORDS Goals
Casey Bailey (1/9/15 vs. Ohio State, 3rd)
Assists
Points
Saves
Penalties
Penalty Minutes

THE FIRST VARSITY ERA

Penn State sponsored varsity hockey for five seasons (1940-44, 1946-47) before dissolving due to limited facilities.

> **1940-41** (6-3-1) Head Coach: Arthur Davis Captain: George Wolbert

GOAL LEADERS

John Dufford	14
Penny Gates	7
Earl Johnson	5
George Wolbert	2
Mike Fedock	1

1941-42 (5-3-0) Head Coach: Arthur Davis Captain: Larry Lightbody

GOAL LEADERS

John Dufford	14
Ted Cauffman	(
Earl Johnson	(
Art Gladstone	(
Mike Fedock	
Bert Anthony	-
T.J. Goodwin	-

1942-43 (2-2-0) Head Coach: Arthur Davis Captain: Ted Cauffman

GOAL LEADERS

Ted Cauffman	4
Fred Bernbaum	4
Don Steva	
Bill Levy	

1943-44 (0-2-0) Head Coach: Arthur Davis Captain: Art Gladstone

GOAL LEADERS

Art Gladstone	1
F. Rainear	1
C. Bair	1
R. Nelson	1

1946-47 (0-3-0)

Head Coach: James O'Hara Captains: Fred Bernbaum, Art Gladstone

GOAL LEADERS

Fred Bernbaum	3
J. Egan	2
Ted Cauffman	1
R. Nelson	1

EADLY VADCITY COAL LEADEDS

EA	nli vanjiii uu	IAL LEAVENS	
1	John Dufford	1940-42	28
2	Earl Johnson	1940-42	11
	Ted Cauffman	1941-47	11
3	Penny Gates	1940-41	7
4	Fred Bernbaum	1942-47	5
5	Art Gladstone	1941-47	4





Fr. • D • 6-2 • 195 Stoughton, Wis.



So. • D • 6-2 • 190 Kanata, Ontario



Jr. • D • 6-0 • 195 Bensalem, Pa.



So. • D • 6-2 • 210 St. James, N.Y.



Sr. • F • 6-2 • 193 Cochrane, Alberta



CHASE BERGER Jr. • F • 6-0 • 195 St. Louis, Mo.



ALEX LIMOGES Fr. • F • 6-1 • 200



BRANDON BIRO So. • F • 5-11 • 160 Sherwood Park, Alberta



TREVOR HAMILTON Sr. • D • 6-0 • 198 se Pointe Farms, Mich



NIKITA PAVLYCHEV So. • F • 6-7 • 212 Yaroslavl, Russia



NATE SUCESE So. • F • 5-8 • 174 Fairport, N.Y



ANDREW STURTZ Jr. • F • 5-8 • 185 Buffalo, N.Y.



EVAN BARRATT Fr. • F • 5-11 • 190 Bristol. Pa.



BRETT MURRAY So. • F • 6-5 • 222 Bolton, Ontario



DERIAN HAMILTON .lr • D • 6-1 • 175 Port McNeill, British Columbia



ERIK AUTIO Sr. • D • 5-10 • 182 Espoo, Finland



MATT MENDELSON Jr. • F • 5-10 • 170 Pittsburgh. Pa.



ALEX STEVENS Fr. • D • 6-1 • 200 Plymouth, Minn.



BLAKE GOBER So. • F • 5-8 • 179 Colleyville, Tx



ADAM PILEWICZ Fr. • D • 6-1 • 200 Sewickley, Pa.



DENIS SMIRNOV So. • F • 5-10 • 185 Moscow, Russia



LIAM FOLKES So. • F • 5-8 • 177 Scarborough, Ontario



SAM STERNSCHEIN Fr. • F • 6-1 • 204 Syosset, N.Y.



ALEC MARSH Jr. • F • 5-10 • 200 Bridgewater, N.J.



MATT ERLICHMAN Sr. • G • 5-11 • 180 Bedford, Pa.



PEYTON JONES So. • G • 6-4 • 210 Langhorne, Pa.



Jr. • G • 5-10 • 175 Orland Park, III.



Sixth Season Colorado College '89



KEITH FISHER Sixth Season St. Cloud State '00



MATT LINDSAY Sixth Season Williams '01