# OHIO STATE MEN'S BASKETBALI

1898 FIRST SEASON • 1 NATIONAL CHAMPIONSHIP • 10 NCAA FINAL FOURS • 14 SWEET 16 APPEARANCES 30 NCAA APPEARANCES · 20 BIG TEN CONFERENCE CHAMPIONSHIPS · 27 CONSENSUS ALL-AMERICANS

# **WAYS TO WATCH/LISTEN**

Watch: BTN (Jeff Levering & Len Elmore)

Listen: 97.1 The Fan / OhioStateBuckeyes.com (Paul Keels and Ron Stokes)

# 2020-21 SCHEDULE/RESULTS

# NOVEMBER

140 41		LIV.	
Mon	1	INDIANAPOLIS (Exh.)	W, 82-46
Tue	9	AKRON	W, 67-66
Fri	12	NIAGARA	W, 84-74
Mon	15	BOWLING GREEN <sup>1</sup>	W, 89-58
Thur	18	at Xavier <sup>2</sup>	L, 65-71
Mon	22	vs. #21/20 Seton Hall¹	W, 79-76
Wed	24	vs. #23/24 Florida <sup>1</sup>	L, 68-71
Tue	30	#1/1 DUKE <sup>3</sup>	W. 71-66

# **DECEMBER**

5	at Penn State* (BTN)	7:30
8	TOWSON (ESPNU)	9:00
11	WISCONSIN* (BTN)	Noon
18	vs. Kentucky <sup>4</sup> (CBS)	5:00
21	TENNESSEE MARTIN (ESPNU)	7:00
28	NEW ORLEANS (BTN)	6:30
	8 11 18 21	8 TOWSON (ESPNU)

JANU	JANUARY								
Sun	2	at Nebraska* (BTN)	8:00						
Thur	6	at Indiana* (FS1)	7:00						
Sun	9	NORTHWESTERN* (BTN)	TBA						
Thur	13	at Wisconsin* (ESPN2)	7:00						
Sun	16	PENN STATE* (BTN)	TBA						
Sat	22	NEBRASKA* (BTN)	2:15/4:30						
Thur	27	at Minnesota* (ESPN2)	7:00						
Sun	30	at Purdue* (CBS)	Noon						

# **FEBRUARY**

Thur	3	IOWA* (FS1)	8:00
Sun	6	MARYLAND* (CBS)	1:00
Wed	9	at Rutgers* (BTN)	7:00
Sat	12	at Michigan* (ESPN/ESPN2)	6:00
Tue	15	MINNESOTA* (BTN)	8:30
Sat	19	INDIANA* (ESPN)	Noon
Thur	24	at Illinois* (FS1)	9:00
Sun	27	at Maryland* (CBS)	4:00

# March

Thur	3	MICHIGAN STATE* (ESPN/ESPN2)	7:00
Sun	6	MICHIGAN* (FOX)	12:30
We-Su	. 9-13	Big Ten Tournament <sup>5</sup> (BTN/CBS)	TBA

- \* Big Ten Conference game
- (1) Fort Myers Tip-Off (Fort Myers, Fla.)
- (2) Gavitt Games
- (3) Big Ten/ACC Men's Basketball Challenge
- (4) CBS Sports Classic (Las Vegas, Nev.)
- (5) Big Ten Tournament (Indianapolis, Ind.)

# GAME 8

# OHIO STATE (5-2) AT PENN STATE (4-3)

Sunday, Dec. 5 • 7:30 p.m. • State College, Pa. • Bryce Jordan Center



Head Coach: Chris Holtmann 11th year overall 5th year at Ohio State Career Record: 206-131



Head Coach: Micah Shrewsberry 3rd year overall 1st year at Penn State Career Record: 19-51



- · Ohio State's 110th season of Big Ten basketball starts this weekend when the Buckeyes travel to State College, Pa., to take on Penn State on Sunday evening.
- The Buckeyes lead the all-time series 38-18 and are 14-10 in games at Penn State. The teams have split the last four meetings at the Bryce Jordan Center over the last four
- · Ohio State comes in on a high, having knocked-off No. 1 Duke 71-66 last Tuesday in the Big Ten/ACC Challenge.
- That was the program's 10th win over a No. 1 ranked team and it was the third consecutive win in the Big Ten/ACC Challenge for the Buckeyes.
- Penn State dropped its Big Ten/ACC Challenge matchup at home to Miami on Wednesday and enter Sunday's game at 4-3 overall. John Harrar leads the Big Ten and is in the Top 15 nationally at 10.9 rebounds per game. The Nittany Lions are led by Mike Shrewsberry who is in his first year with the program.
- · OSU has played three games this season that have all been decided with a basket in the final two seconds. The Buckeyes have also played two other games that were within one possession with less than 20 seconds to play.
- E.J. Liddell is third in the conference in points per game at 21.3 ppg. He has four games of 20 or more points and is coming off a 14-point, 14-rebound double-double in the win over Duke. He is also among the national leaders in blocks per game as he is averaging nearly four blocks per contest.
- · Zed Key is the second Buckeye averaging in double figures at 10.0 ppg. He scored a career and game-high 20 points in the win over Duke. He had just five double-figure scoring games all of last season and has four already this season.
- Senior captain Justin Ahrens has two or more three-pointers in six of the seven games and is shooting over 41 percent from beyond the arc in his career.
- Transfer guard Cedric Russell had a bit slow start to the season but shined in the win over Duke. He was 3-of-3 from long range, including a key three-pointer with 2:32 left. He also grabbed the final rebound and sealed the win with two free throws. Russell finished with 12 points after having just three points on the year entering the night.
- The Buckeyes are averaging 8.3 makes from distance per game and shooting 37.7 percent as a team from long range.



# **#0 MEECHIE JOHNSON JR.**

		72 • CLE				
DDG	DDC	MDG	DI V	CTI	ADG	ECº/

•	Hit game	e-winning	3-pt vs.	Seto	n Hall

<ul> <li>Career-high</li> </ul>	14 pts	at Xavi	er
- Farly oprollo	ο in D	or of 2	020

• Played in 17 games in 2021 Took part in Team USA U19 camp in 2021

<u>u</u>	1.5	.519   .294	.000
1	Season	Highs	Career
	14 - 11/18/21	Pts	14 - 11/18/21
		Rebs	
		21 <b>Asts</b> 3	
	4 - 11/15/21	Stls	4 - 11/15/21
		Blks	1 - 1/23/21

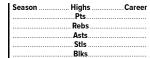


# #24 KALEN ETZLER

	TR 1 1 0 8 1 200 1 VAN WERT, OTHO / CREST VIEW								
	PPG	RPG	MPG	BLK	STL	APG	FG%	3FG%	FT%
	0.0	0.0	0.0	0	0	0.0	.000	.000	.000
Likely will redshirt this season				S	eason	Hig	hs	Career	

goes along

· An athletic forward who can play the four position · Will put on size and strength as the year





# **#1 JIMMY SOTOS**

# GRAD • G • 6-3 • 200 • ELK GROVE VILLAGE, ILL. / BUCKNELL

	PPG	RPG	MPG	BLK	STL	APG	FG%	3FG%	FT%
	2.4	1.4	11.4	1	1	1.4	.571	.500	.500
١.	Transfer from Bucknell					eason	Hig	hs	Career
١.	Played in 12 games in 2020-21 before a					- 11/22/21 .	Pt	<b>s</b> 2	4 - 11/13/19

shoulder injury

· Has played in 113 career games · Has over 1 million Tik Tok followers

1	Se	eason	Hig	hs	Career
				s2	
	4	- 11/24/21	Rel	bs8	- 12/29/17
	3	- 11/15/21	As	ts12	- 12/25/18
				s	
	1 -	11/22/21	BII	cs 2 (4x	() - 1/25/20



# **#25 KYLE YOUNG**

# GRAD • F • 6-8 • 225 • CANTON, OHIO / JACKSON

ED • E • 6-8 • 200 • VAN WEDT OHIO / CRESTVIEW

PPG	RPG	MPG	BLK	STL	APG	FG%	3FG%	FT%
8.5	6.2	21.2	3	3	1.5	.548	.273	.875

• One of the team's four captains

· In his fifth year with the program

• Three-time Academic All-Big Ten · Earned his sport industry degree in the spring of 2020

Season	. Highs	Career
12 (2x) - 11/22/21		
8 - 11/22/21	Rebs	13 - 11/6/19
3 - 11/22/21	Asts	5 - 2/18/21
2 - 11/15/21		
1 (3x) - 11/22/21	Blks	2 (8x) - 3/6/21



# #2 CEDRIC RUSSELL

## GRAD • G • 6-2 • 190 • ALEXANDRIA, LA. / PEABODY MAGNET/LOUISIANA PPG RPG MPG BLK STL APG FG% 3FG% FT% 3.0 0.8 7.6 0 0

• Huge gm vs. Duke, 12 pts on 3-3 from deep · Transfer from Louisiana where he graduated with a sports management degree

• Averaged 17.2 ppg last season at UL · Has made 150 three-pointers the last 2 yrs

	0.2	.5UU .5	/   ./30
l se	eason	Highs	Career
12	- 11/30/21	Pts	34 - 3/7/19
3-	11/30/21	Rebs	8 - 2/22/20
			6 - 1/20/20
			5 - 3/14/19
		Blks	1 (9x) - 2/29/20



# **#31 SETH TOWNS**

# GRAD • F • 6-8 • 230 • COLUMBUS, OHIO / NORTHLAND / HARVARD PPG RPG MPG BLK STL APG FG% 3FG% FT%

0.0 0.0 0.0 0 000. 000. 000 .000 • Transfer from Harvard who is in his second season with the program

· Had back surgery in Sept. and is targeting a Dec. return • Ivy League Player of the Year in 2017-18

d	Season	Highs	Caree
		Pts	31 - 2/2/18
		Rebs12	2 (2x) - 3/10/18
		Asts	6 - 2/3/18
		Stls	3 - 2/23/18
		Rike	1 - 3/13/2



# **#3 EUGENE BROWN III**

# SO • G • 6-6 • 195 • CONYERS, GA. / SOUTHWEST DEKALB

	PPG	RPG	MPG	BLK	STL	APG	FG%	3FG%	FT%
	3.5	2.5	11.8	0	1	1.0	.400	.250	.000
ı	Missaul the last three games as he was in   Cassan   Light   Ca								

concussion protocol Career-high 12 pts vs. BGSU

· Three and D guy

• One of the team's better defenders

L		1.0	.400	.250	.000
1	S	eason	Hig	hs	Career
	12	- 11/15/21 .	Pt	s′	12 - 11/15/21
	8	- 11/18/21	<b>R</b> el	os	.8 - 11/18/21
	2	- 11/15/21	As	ts	.2 - 11/15/21
	1.	- 11/18/21			x) - 11/18/21
			RIL	rs 2	- 12/30/20



# #32 E.J. LIDDELL

# JR • F • 6-7 • 240 • BELLEVILLE, ILL. / WEST

PPG	RPG	MPG	BLK	STL	APG	FG%	3FG%	FT%
21.3	7.3	29.7	26	2	2.7	.553	.400	.673

Career-high 29 pts vs. Niagara (11/12)

• 20+ pts in 5 of 7 games this season One of team's four captains

· Karl Malone Watch List, Preseason All-Big Ten. NABC POY Watch List

Season	Highs	Career
29 - 11/12/21	Pts	29 - 11/12/21
14 - 11/30/21	Rebs1	4 (2x) - 11/30/21
6 - 11/30/21	Asts	6 - 11/30/21
1 (2x) - 11/12/21	Stls	3 (2x) - 3/14/21
8 - 11/18/21	Blks	8 - 11/18/21



# **#10 JUSTIN AHRENS**

# GRAD • G • 6-6 • 195 • VERSAILLES, OHIO / VERSAILLES

	PPG	RPG	MPG	RLK	SIL	APG	FG%	3FG%	FI%
	8.1	3.0	27.7	1	3	1.5	.421	.444	.643
	One of fo	our team o	aptains			Season	Hig	jhs	Career
Considered the best shooter on the team					am	17 - 11/22/2	1 <b>P</b> 1	ts2	9 - 2/26/19
Llas mada multipla 2s siv timas this year					0.5	6 - 11/30/21	Re	bs7	(3x) - 1/3/21

Shooting over 41 from beyond the arc in

Season	Highs .	Career
17 - 11/22/21	Pts	29 - 2/26/19
6 - 11/30/21	Rebs	7 (3x) - 1/3/21
3 (3x) - 11/24/21	Asts	3 (3x) - 11/24/21
2 - 11/22/21	Stls	2 (5x) - 11/22/21
1 - 11/30/21	Blks	2 (2x) - 3/19/21



# **#42 HARRISON HOOKFIN**

# SR • F • 6-6 • 195 • LEBANON, OHIO / LEBANON DDG DDG MDG RIK STI ADG FG% 3FG% FT%

	111 0	1111	DLI	- J.L		7. 0	1 0 /0	3. 070	1 1 /0	
0.0	1.0	3.0	0	0		0.0	.000	.000	.000	
Team's only walk-on						eason	Hig	hs	Career	
One of the	ne most fit	players o	n the tean	n			Pt	s4	- 11/25/20	
A worko					1 -	11/15/21	Re	bs3	- 12/30/20	
		his fourth	voar with			As	ts			



# #14 JUSTICE SUEING

# SR • F • 6-7 • 215 • HONOLULU, HAWAII / MATER DEI / CAL

				,				
PPG	RPG	MPG	BLK	STL	APG	FG%	3FG%	FT%
6.0	3.5	15.0	0	1	0.0	.385	.000	1.000
• One of fo	our team o	aptains		S	eason	Hig	hs	Career
			6.11 3.7	10	11/12/21	D.	- 27/2	1/12/10

 Julius Erving Small Forward of the Year Watch List

• The team's "Swiss Army Knife" because of his versatility at multiple positions

Season	Highs	Career
10 - 11/12/21	Pts	27 (2x) - 1/12/19
		11 (2x) - 2/4/21
	Asts	6 - 2/28/19
1 - 11/12/21	Stls	6 - 2/28/19 5 (2x) - 1/27/21
		2 (5x) - 1/27/21



# #50 JOEY BRUNK

program

# GRAD • C • 6-11 • 255 • INDIANAPOLIS, IND. / SOUTHPORT/BUTLER/INDIANA PPG RPG MPG BLK STL APG FG% 3FG% FT%

1.3 | 1.4 | 6.1 | 2 | 0 · 4-year player -- played at Butler for Holtmann as a Fr. before transferring to Indiana

 Played in all 32 games, making 31 starts, at Indiana as a redshirt-junior in 2019-20 Didn't play last year after back surgery

v	0.7	.01	000.00
- 1	Season	Highs	Career
3	4 (2x) - 11/24	/21 <b>Pts</b>	20 - 1/9/19
ŀ	5 - 11/15/21	Rebs	14 - 12/21/19
	3 - 11/15/21	Asts	4 (2x) - 11/25/19
		Stls	2 (2x) - 11/20/19
	1 (2x) - 11/24	/21Blks	. 2 (2x) - 1/18/20



# **#22 MALAKI BRANHAM**

# FR • G • 6-5 • 180 • COLUMBUS, OHIO / ST. VINCENT-ST. MARY'S

PPG								
6.1	3.1	21.4	2	7	1.8	.375	.300	1.000

• 7 pts in collegiate debut and assisted on game-winning bucket at the buzzer

 Ohio's Mr Baskethall as a senior in 2021 Asked Jimmy Jackson for permission to wear his retired No. 22

Season	Highs	Career
8 (2x) - 11/30/21	Pts	
6 - 11/9/21		
3 (2x) - 11/15/21	Asts	
3 - 11/24/21		
1 (2:1) 11/12/21		



# #55 JAMARI WHEELER

# GRAD • G • 6-1 • 170 • LIVE OAK, FLA. / THE ROCK SCHOOL/PENN ST.

							3FG%	
5.3	2.9	27.6	0	9	3.5	.480	.533	.833

• Shooting over 50 percent from long range · Transfer from Penn State

• Two-time Big Ten All-Defensive Team

Led B1G in steals per game the last 2 years

Season	Highs	Caree
9 - 11/12/21	Pts	19 - 3/10/2
5 (2x) - 11/18/21.		
6 (2x) - 11/18/21 .	Asts	9 - 3/10/1
2 (3x) - 11/24/21.	Stls	6 - 12/17/1
	Blks	2 - 1/9/1



# **#23 ZED KEY**

# SO • F • 6-8 • 245 • BAY SHORE, N.Y. / LONG ISLAND LUTHERAN

PPG	RPG	MPG	BLK	STL	APG	FG%	3FG%	FT%
10.9	4.7	22.1	5	0	0.5	.589	.000	.588
Breakout game vs. Duke with a career and   Season Highs Career								

game-high 20 pts • 10+ points in 4 of 7 games

 Had 14 pts on opening night and scored the game-winner at the buzzer

0 - 11/30/21	Pts	20 - 11/30/21
- 11/15/21	Rebs	10 - 12/13/20
(4x) - 11/30/21	Asts	2 (2x) - 1/13/21
	Stls	1 (3x) - 3/12/21
		3 (2x) - 11/12/21



# **CHRIS HOLTMANN**

# **TAYLOR, 1994**

# **Record at Ohio State**

92-46 (5th season)

- Three-time Naismith National Coach of the Year Finalist (2015, 2018, 2021)
- · Big Ten Coach of the Year (2018) Big South Coach of the Year (2013)
- Big East Coach of the Year (2017)

# **Overall Coaching Record**

206-131 (11th season) Has won 20+ games each of the last

- eight seasons
- 6 NCAA Tournament appearances
- · His 87 wins over 1st 4 years were 3rdmost behind Thad Matta and Fred Taylor

# BY CLASS

# **Graduates (6)**

Joey Brunk Cedric Russell Jimmy Sotos Seth Towns Jamari Wheeler Kyle Young

# Seniors (3)

Justin Ahrens Harrison Hookfin Justice Sueing

# Juniors (1)

E.J. Liddell

# Sophomores (2)

Eugene Brown III Zed Key

# Freshman (3)

Malaki Branham Kalen Etzler Meechie Johnson, Jr.

# **BY STATE**

# Ohio (7)

Justin Ahrens
Malaki Branham
Kalen Etzler
Harrison Hookfin
Meechie Johnson, Jr.
Seth Towns
Kyle Young

# Florida (1)

Jamari Wheeler

# Georgia (1)

Eugene Brown III

# Hawaii (1)

Justice Sueing

# Illinois (2)

E.J. Liddell Jimmy Sotos

# Indiana (1)

Joey Brunk

# Louisiana (1)

Cedric Russell

# New York (1)

Zed Key

# **2021-22 ROSTER BREAKDOWN**

N	o.	Name	Pos.	Ht.	Wt.	CI.	Hometown	H.S./Last School
0		Meechie Johnson Jr.*	G	6-2	172	Fr.	Cleveland, Ohio	Garfield Heights
1		Jimmy Sotos*	G	6-3	200	Grad.	Elk Grove Village, III.	Conant / Bucknell
2		Cedric Russell	G	6-2	190	Grad.	Alexandria, La.	Peabody Magnet / Louisiana
3		Eugene Brown III*	G	6-6	195	So.	Conyers, Ga.	Southwest DeKalb
10	)	Justin Ahrens***	F	6-6	195	Sr.	Versailles, Ohio	Versailles
14	4	Justice Sueing*	F	6-6	210	R-Sr.	Honolulu, Hawaii	Mater Dei / California
2	2	Malaki Branham	G	6-5	180	Fr.	Columbus, Ohio	St. Vincent-St. Mary's
2	3	Zed Key*	F	6-8	245	So.	Bay Shore, N.Y.	Long Island Lutheran
2	4	Kalen Etzler	F	6-8	200	Fr.	Van Wert, Ohio	Crestview
2	5	Kyle Young****	F	6-8	225	Grad.	Canton, Ohio	Jackson
3	1	Seth Towns*	F	6-8	230	Grad.	Columbus, Ohio	Northland / Harvard
3	2	E.J. Liddell**	F	6-7	240	Jr.	Belleville, III.	West
4	2	Harrison Hookfin***	F	6-6	195	Sr.	Lebanon, Ohio	Lebanon
5	0	Joey Brunk	С	6-11	255	Grad.	Indianapolis, Ind.	Southport H.S. / Butler / Indiana
5	5	Jamari Wheeler	G	6-1	170	Grad.	Live Oak, Fla.	The Rock School / Penn State
4.								

<sup>\*</sup> denotes letters earned at Ohio State

# **SOCIAL MEDIA ROSTER**

No.	Name	Twitter	Instagram	TikTok
0	Meechie Johnson Jr.	MeechieJohnson0	meechie.1	meechie.1
1	Jimmy Sotos	SotosShow4	jsotos1	jimmysotos4
2	Cedric Russell	CeddypDaChief	ceddyp0	ceddyp00
3	Eugene Brown III	eugenebrown3_	eugenebrown3_	eugenebrown3_
10	Justin Ahrens	ahrensjustin12	_justinahrens	
14	Justice Sueing	JusticeSueing	justicesueing	justicesueing
22	Malaki Branham	MalakiBranham	malakibranham_	malaki22
23	Zed Key	iamzedkey	iamzedkey	iamzedkey
24	Kalen Etzler	kalen_etzler24	kalenetzler	
25	Kyle Young	kyle_young25	kyle.young25	kyle.young25
31	Seth Towns	219setty	219setty	219setty
32	E.J. Liddell	EasyE2432	ejliddell	ejliddell
42	Harrison Hookfin	harrisonhookfin	harrisonhookfin	
50	Joey Brunk	JoeyBrunk	joeybrunk	joeybrunk
55	Jamari Wheeler	Jamariwheeler5	jamari_kingwheeler5	jamariwheeler5

# **COACHES AND STAFF**

Chris Holtmann, Head Coach Ryan Pedon, Assistant Coach Jake Diebler, Assistant Coach Tony Skinn, Assistant Coach

David Egelhoff, Director of Basketball Operations Mike Netti, Special Assistant to the Head Coach Brad Watson, Athletic Trainer Quadrian Banks, Strength and Conditioning Coach Terence Dials, Director of Professional Development Kyle Davis, Video Coordinator Robbie Rucki, Program Assistant John McCausland, Program Assistant

# **PRONUNCIATION GUIDE**

# **Players**

Justin Ahrens	ARNS
Kalen Etzler	KAY-lin
E.J. Liddell	lih-DELL
Malaki Branham	MAL-uh-kye BRAN-umm
Justice Sueing	SUE-ing
_	_

# Coaches

Quadrian Banks	KWAY-dree-un
Jake Diebler	DEEB-ler

# **MAJORS**

Justin Ahrens	Hospitality Management
Malaki Branham	Sport Industry
Eugene Brown III	Business
Joey Brunk	Criminal Justice Administration
Kalen Etzler	University Exploration
Harrison Hookfin	Biology
Meechie Johnson Jr	Marketing
Zed Key	University Exploration
E.J. Liddell	Journalism
Cedric Russell	Sport Industry
Jimmy Sotos	Sport Management
Justice Sueing	Psychology
Seth Towns	Sport Management
Jamari Wheeler	Sports Coaching
Kyle Young	Sport Management

# **PLAYERS BY HEIGHT**

Joey Brunk	6-11
Kalen Etzler, Zed Key, Seth Towns, Kyle Young	6-8
E.J. Liddell	6-7
Justin Ahrens, Eugene Brown III, Justice Sueing	6-6
Harrison Hookfin	
Malaki Branham	6-5
Jimmy Sotos	6-3
Meechie Johnson, Jr., Cedric Russell	6-2
Jamari Wheeler	6-1

# UNIVERSITY AT A GLANCE Name of School ......The Ohio State University City (Pop.) ......Columbus, Ohio (1.7 m) Founded ......1870 Enrollment ......57,466 Nickname ......Buckeyes School Colors . Scarlet (PMS 200) & Gray (PMS 429) Mascot ...... Brutus Buckeye Primary Arena Name ........ Value City Arena (19,049) Affiliation ......NCAA Division I Conference ......Big Ten Conference President ......Dr. Kristina M. Johnson AD & Associate Vice President .....Eugene Smith Alma Mater, Year ......Notre Dame, 1977 Associate AD/SWA ......Janine Oman Ticket Office Phone ......614-292-2624 or 1-800-GO-BUCKS **BASKETBALL HISTORY** All-Time Record (Years)\*..... 1,735-1,115 (123rd season) NCAA Appearances ......30 NCAA Record ......51-29 (30) National Championships......1 (1960) National Runners-up ......4 NCAA Final Fours......10 NCAA Elite Eights.....14 NCAA SWEET 16s......14 NIT Appearances .......9 NIT Record......19-8 NIT Championships ......2 NIT Runner-up......1 Big Ten Conference Season ......109th All-Time Big Ten Regular Season Record\*..... 825-732 Big Ten Championships ......20 Outright Big Ten Titles......13 Big Ten Tournament Title Game Appearances ....... 9 Big Ten Tournament Titles......4 \*The NCAA vacated 113 games (82-31) between 1998-99 and 2001-02 BASKETBALL STAFF Head Coach ......Chris Holtmann Alma Mater, Year ......Taylor (Ind.), 1994 Assistant Coaches .....Ryan Pedon (Wooster, 2000) .....Jake Diebler (Valparaiso, 2009) ......Tony Skinn (George Mason, 2006) Director of Basketball Operations.....David Egelhoff Director of Professional Development.....Terence Dials Special Assistant to the Head Coach.....Mike Netti Coordinator, Recruiting & Operations.....Kyle Davis Graduate Assistant.......Greg Oden Program Assistant ......Robbie Rucki Program Assistant.......John McCausland Strength/Conditioning......Quadrian Banks Athletic Trainer.....Brad Watson Equipment Manager..... Eric Buchanan Athletic Academic Counselor..... Megan Leitnaker Athletic Administrator......Dan Cloran RADIO INFORMATION Radio Station .......97.1 FM The Fan Radio Contact Person .....Skip Mosic Play-by-Play Announcer ......Paul Keels Analyst ......Ron Stokes ATHLETICS COMMUNICATIONS Men's Basketball Contact...... Gary Petit E-mail: .....petit.38@osu.edu Work: .....614-292-3270 Website: .....www.OhioStateBuckeyes.com

# BUCKEYES OPEN 110 $^{\text{TH}}$ SEASON OF BIG TEN PLAY

- In Big Ten Conference play, the Buckeyes are 59-47 in league openers
- They are 73-33 in the first conference home game of the season and 39-67 in league road openers.
- Ohio State is 41-20 when the first conference game of the year is at home and 19-27 when opening conference play on the road.
- The Buckeyes beat Penn State 106-74 in the first conference game of the 2019-20 season in Columbus. Last season, OSU fell 67-60 at Purdue in the conference opener.

# E.J. LIDDELL OFF TO A GOOD START

- E.J. Liddell has been one of the best players in the country so far this season.
- He is averaging 21.3 points, 7.3 rebounds, 3.7 blocks and 2.7 assists per game.
- He has led the team in scoring in every game but one and has had four 20+ point games, including a career-high 29 vs. Niagara on Nov. 12
- He has blocked multiple shots in six of seven games, including a career-high eight at Xavier on Nov. 18.
- He leads the Big Ten in blocked shots per game (3.71) and is sixth nationally.
- He is third in the conference in points per game and in the Top 20 nationally.

# LIDDELL BLOCKING SHOTS AND SCORING POINTS

- E.J. Liddell has scored 20+ points four times this season and he has also blocked multiple shots in all but game.
- In the game at Xavier on Nov. 18, Liddell did his best to pull the Buckeyes out of an 11-point first-half hole
- He finished the night with a game-high 17 points to go along with seven rebounds and a career-high eight blocked shots.
- He is just the third Ohio State player in program history with at least 17 points and eight or more blocks in a game.
- Herb Williams had 20 points, 17 rebounds and eight blocks vs. Iowa on Jan. 7, 1978.
- Brad Sellers did it in an NCAA Tournament game as he had 23 points, 13 rebounds and nine blocks vs. Louisiana Tech on March 24, 1986.

# WHEELER HEADS BACK TO STATE COLLEGE

- Ohio State graduate transfer Jamari Wheeler joined the program this summer after four years Penn State.
- And wouldn't you know it, his first Big Ten game with the Buckeyes will be right back in State College against the Nittany Lions.
- Wheeler played in all 127 games at Penn State and averaged 3.8 points, 3.0 rebounds and 2.6 assists
- He earned Big Ten All-Defensive Team honors in 2020 & 2021 while leading the conference in steals per game both seasons.
- His 191 career steals rank sixth-all time in Penn State basketball history.

# AHRENS HUNTING HIS SHOT, AND USUALLY MAKING IT

- Senior captain Justin Ahrens is the team's three-point specialist. He is constantly hunting his shot and when he gets it, he usually hits it.
- Ahrens is shooting 44 percent from long range this season and is shooting over 41 percent from distance in his career.
- He has made 112 career three-pointers and just 13 shots from inside the arc.
- This season, he has only attempted two shots from two-point range.

# **KEY WAS THE KEY TO BEATING NO. 1 DUKE**

- Sophomore Zed Key got his body into better shape during the offseason to prepare himself for being ready in the big moments.
- Against No. 1 Duke on Nov. 30, he certainly stepped up and the Buckeyes rode him to the win.
- Key found himself one-on-one in the post most of the night and delivered, to the tune of 8-of-15 shooting for a career-high 20 points.
- His previous high before that night was 14 points.

# **BIG COMEBACK TO BEAT NO. 1 DUKE**

- Ohio State was down 15 points early in the second half against No. 1 Duke on Nov. 30.
- The Buckeyes held Duke to just 7-of-31 shooting (22.6 percent) in the second half and the Blue Devils didn't make a field goal in the final five minutes.
- That allowed the Buckeyes to comeback and take the lead with less than a minute to play and held on for a 71-66 victory.
- That was the first time in 185 games in which Duke lost after leading by 10 or more at halftime (ESPN Stats and Info)
- The Blue Devils also don't give up 15-point leads very often.

# **DECIDED AT THE BUZZER**

- The Buckeyes have played three games this season that have been decided by a shot in the final seconds.
- OSU beat Akron with a lay-in at the horn by Zed Key.
- Meechie Johnson Jr. lifted the Buckeyes past No. 21 Seton Hall on a three-pointer with two seconds left in the first game of the Rocket Mortgage Fort Myers Tip-off.
- Two nights later, Florida turned the tables with a running, pull-up three-pointer at the buzzer to steal a 71-68 victory in the championship game.
- This doesn't include the games against Xavier (11/18) and then No. 1 Duke (11/30) that were both one-possession games with less than 20 seconds to play.

FIRST PO	FIRST POINTS / FIRST SUBSTITUTION								STA	RTER	S	
Opponent	1st Pts	How	Time	Орр	1st Sub	Time		1	2	3	4	5
Indianapolis	Ahrens	3-pointer	19:41	19:05	Brunk-Key	17:32	Whe	eeler	Johnson Jr.	Ahrens	Liddell	Key
AKRON	Key	Lay-in	18:30	19:35	Sueing-Key	1428	Wh	eeler	Johnson Jr.	Ahrens	Liddell	Key
NIAGARA	Key	FT	19:24	19:02	Johnson JrBranham	15:39	Wh	eeler	Branham	Ahrens	Liddell	Key
BOWLING GREEN	N Wheeler	3-pointer	19:40	15:44	Brunk-Key	17:33	Wh	eeler	Branham	Ahrens	Liddell	Key
at Xavier	Liddell	Lay-in	17:24	19:46	Young-Key	16:54	Wh	eeler	Branham	Ahrens	Liddell	Key
vs. Seton Hall	Ahrens	3-pointer	19:25	19:47	Key-Brunk	16:13	Wh	eeler	Branham	Ahrens	Liddell	Brunk
vs. Florida	Liddell	Jumper	19:09	17:08	Johnson JrWheeler	14:59	Wh	eeler	Branham	Ahrens	Liddell	Brunk
DUKE	Key	Lay-in	17:40	18:43	Young-Key	14:55	Wh	eeler	Branham	Ahrens	Liddell	Key

LAST TIME OUT

#1/1 Duke 66 **Ohio State** 71

Tuesday, Nov. 30 in Columbus, Ohio

## RECAPPING THE DUKE GAME

- For the better part of the game, it didn't look like it was going to be Ohio State's night vs. top-ranked Duke. But the Buckeyes hung in and used a 14-1 run over the final five minutes to knock-off the No. 1 Blue Devils 71-66 in front of a sellout crowd at Value City Arena.
- Sophomore Zed Key had his best night as a Buckeye, powering in a career-high 20 points on 8-of-15 shooting.
- Graduate Cedric Russell was also huge in the closing moments. He was 3-of-3 from long range, had three rebounds and was 3-of-4 from the line, sealing the victory in the final seconds. Russell finished with 12 points on the night.
- Junior E.J. Liddell had another all-round great game. He notched his second double-double of the year with 14 points and 14 rebounds. He also dished-out a career-high six assists and swatted three shots.
- · Freshman Malaki Branham was big in the first half, keeping the Buckeyes in the game early. He was 4-of-6 shooting and had eight points and two rebounds.
- Senior captain Justin Ahrens was 2-of-7 from long range and was one-off his career-high with six rebounds.
- The Buckeyes rushed out to an early six-point lead but missed free throws and turnovers allowed Duke to flip the score and the Blue Devils would lead 43-30 at the break. The lead was still 11 points with under seven minutes to play but Duke would score just four points in those final seven minutes.
- · Key scored six consecutive points to cut the lead to 65-59 and then Russell canned a huge three-pointer from the corner, pulling the Buckeyes within two. Duke missed its final six shots of the night and after early struggles from the line, the Buckeyes made 5-of-6 down the stretch to seal the deal.

# **BUCKEYES WIN AGAIN IN THE BIG TEN/ACC** CHALLENGE

- Ohio State's win over No. 1 Duke on Nov. 30 bumped the Buckeyes' all-time record in the Big Ten/ACC Challenge to 9-11 in it's 20 appearances.
- The Buckeyes have won their matchup each of the last three seasons.
- OSU trounced another ACC blue-blood North Carolina 74-49 in Chapel Hill in 2019 and then took down Notre Dame 90-85 in South Bend last season.
- This year's meeting was the fourth meeting be-

tween Ohio State and Duke in the Big Ten/ACC Men's Basketball Challenge.

- · Duke won the first meeting in 2002 in Greensboro, N.C., which was the Buckeyes' first appearance in the annual event. The teams then split the meetings in 2011 and 2012, with each team winning on its home court.
- · Chris Holtmann's teams are 3-2 with the wins over Duke. Notre Dame and UNC and losses to Clemson and Syracuse.

# **BUCKEYES VS. NO. 1**

- Following it's win over No. 1 Duke on Nov. 30, Ohio State is now 10-11 all time vs. the No. 1 ranked team in the AP poll.
- The Buckeyes are 7-5 at home vs. the No. 1 team. In fact, the last six times OSU has played No. 1, it has been played at Value City Arena.
- · Overall, the Buckeyes have won eight of the last 11 meetings with the No. 1 ranked team.
- That streak dates back to a 90-84 overtime victory over No. 1 Duke in the ECAC Holiday Classic in New York on Dec. 29, 1978.
- · In the win over Duke, Zed Key led the Buckeyes with a career-high 20 points. E.J. Liddell had a double-double with 14 points and 14 rebounds to go along with a career-high six Player assists. The Buckeyes erased a 15-point second-half deficit and finished the game on a 14-1 run over the final five minutes.

# OHIO STATE VS. THE AP TOP-10 AND TOP-5

- Ohio State is 78-139 (.359) all-time vs. teams in the AP Top-10
- The Buckeyes have won seven of the last 11 meetings vs. Top-10 ranked teams dating back to the start of the 2019-20 season
- Against just Top-5 teams, Ohio State is 42-73 (.365) all-time.
- The last win was a 71-66 victory over No. 1 ranked Duke on Nov. 30 of this season.
- The Buckeyes also split a pair of meetings with Top-5 Duke in 2011 and 2012

# **ONE-POINT GAMES**

- The Buckeves scored with less than a second remaining to beat Akron 67-66 on opening night.
- That was the 135th one-point game in program history and the Buckeyes are now 73-62 in those games.
- · OSU has had just a single one-point game each of the last two seasons and then opened this year with a one-point game.
- Under Holtmann, the Buckeyes are 2-3 in onepoint contests.
- OSU has won its last two one-point games. In addition to the win over Akron, the Buckeyes beat No. 4 Michigan 68-67 in the semifinals of the Big Ten Tournament last season.

# **MISCELLANEOUS STATS**

	GAMES STA	ARTED	
Player	21-22	Career	Streak
Justice Sueing	-	92	-
Jamari Wheeler	7	90	32
Jimmy Sotos	-	79	-
Kyle Young	-	65	-
Cedric Russell	-	60	-
Joey Brunk	2	46	-
Seth Towns	-	45	-
E.J. Liddell	7	35	32
Justin Ahrens	7	28	12
Zed Key	5	6	1
Malaki Branham	6	6	6
Johnson Jr.	1	1	-

## GAMES SCORED IN DOUBLE-FIGURES

CAMES COCKED IN DOODLE I ICCKES						
Player	21-22	Career				
Cedric Russell	1	68				
Justice Sueing	1	64				
Seth Towns	-	47				
E.J. Liddell	7	38				
Jimmy Sotos	-	35				
Kyle Young	3	26				
Joey Brunk	-	17				
Jamari Wheeler	-	13				
Justin Ahrens	2	11				
Zed Key	4	9				
Meechie Johnson Jr.	2	2				
Eugene Brown III	1	1				
	Cedric Russell Justice Sueing Seth Towns E.J. Liddell Jimmy Sotos Kyle Young Joey Brunk Jamari Wheeler Justin Ahrens Zed Key Meechie Johnson Jr.	Cedric Russell       1         Justice Sueing       1         Seth Towns       -         E.J. Liddell       7         Jimmy Sotos       -         Kyle Young       3         Joey Brunk       -         Jamari Wheeler       -         Justin Ahrens       2         Zed Key       4         Meechie Johnson Jr.       2				

# 20-POINT GAMES

	ZO I OIITI OAIIIZO						
Player	21-22	Career					
Cedric Russell	-	19					
Seth Towns	-	14					
E.J. Liddell	4	12					
Justice Sueing	-	12					
Jimmy Sotos	-	6					
Justin Ahrens	-	1					
Joey Brunk	-	1					
Zed Key	1	1					
	30-POINT GAMES						

# 21-22

Seth Towns Cedric Russell	Ī	2 2
Player	10-REBOUND GAMES 21-22	Career
E.J. Liddell	2	7

Career

# Justice Sueina Joey Brunk 6 Seth Towns Kyle Young Zed Key **10-ASSIST GAMES**

# Player 21-22 Jimmy Sotos **DOUBLE-DOUBLES**

#### Player Career E.J. Liddell 6 Justice Sueing 5 Seth Towns 4 Kyle Young 3 Joev Brunk Zeď Key Jimmy Sotos

# WINNING THE OPENING TIP 21-22

**Player** Zed Key 2-3 0-2 Joey Brunk

Player	Charges Drawn	3-Pt Plays	Dunks	Go-Ahead Threes
Justin Ahrens	-	-	-	4
Malaki Branham	-	-	2	-
Eugene Brown I	II 1	-	2	-
Meechie Johnso	n Jr	1-1	-	1
Zed Key	-	-	9	-
E.J. Liddell	-	2-4	4	2
Cedric Russell	-	-	-	1
Jamari Wheeler	1	-	-	1
Kyle Young	1	3-3	4	-
Total Opponent	3 2	6-8 11-16	20	9

		BIG		STAI of Dec 2, 2	NDINGS 021)				
TEAM	CONFE	RENCE	OV	ERALL	PF-PA	Н	Α	N	STRK
lowa	0-0	.000	7-0	1.000	658-467	6-0	1-0	0-0	W7
Minnesota	0-0	.000	6-0	1.000	418-351	3-0	1-0	2-0	W6
Purdue	0-0	.000	7-0	1.000	647-449	5-0	0-0	2-0	W7
Indiana	0-0	.000	6-1	.857	575-455	6-0	O-1	0-0	L1
Wisconsin	0-0	.000	6-1	.857	476-397	2-1	1-0	3-0	W4
Michigan State	0-0	.000	6-2	.750	578-504	3-0	1-0	2-2	W1
Illinois	0-0	.000	5-2	.714	528-459	4-0	0-1	1-1	W3
Northwestern	0-0	.000	5-2	.714	563-445	4-0	0-1	1-1	L1
Ohio State	0-0	.000	5-2	.714	523-482	4-0	0-1	1-1	W1
Maryland	0-0	.000	5-3	.625	556-533	4-2	0-0	1-1	L2
Nebraska	0-0	.000	5-3	.625	639-583	5-2	0-1	0-0	L1
Michigan	0-0	.000	4-3	.571	482-459	2-1	0-1	2-1	L1
Penn State	0-0	.000	4-3	.571	471-449	3-1	0-1	1-1	L1
Rutgers	0-0	.000	4-3	.571	474-441	4-1	0-2	0-0	W1

# SUEING OUT WITH ABDOMINAL INJURY

- Ohio State forward Justice Sueing will be out for an extended period of time after having an abdominal injury evaluated earlier this week. The Honolulu, Hawaii, native will rehab the injury and is expected to return sometime this season.
- "We look forward to getting Justice back when he is healthy," said head coach Chris Holtmann.
   "I'm disappointed for him because I know how much he is looking forward to his senior year.
   I know he will rest, rehab and be ready to go when he is healthy."
- The fifth-year senior is in his third year with the program. He played and started all 31 games last season and was third on the team in scoring at 10.7 ppg.

# LIDDELL OPENS WITH TWO BIG NIGHTS

- Junior E.J. Liddell opened the season with two big games, scoring 25 points in game one vs. Akron and then a career-high 29 points vs. Niagara.
- He also grabbed 11 rebounds vs. Akron to post his fifth-career double-double.
- Liddell made was 3-of-6 from long range vs. Niagara and was 9-of-16 (.600) overall from the floor
- He had three assists in each game and swatted a total of seven shots.
- For the two games, he averaged 27 points and shot 55.9 percent from the floor.

# **BUCKEYES SOLID ON OPENING NIGHT**

- With the win over Akron in the season-opener, Ohio State improved to 101-21 in season-openers and 104-17 in the home opener
- Head coach Chris Holtmann is 5-0 in season-openers at Ohio State and 9-2 all-time in his career.

# **20-WIN SEASONS**

- The Buckeyes are one of just three Power 5 programs to win 20 games the last four years, joining Kansas and Oregon.
- Broadening it out to three other conferences, Houston and Memphis from the AAC, Creighton from the Big East and Gonzaga from the WCC have also won 20 games in each of the last four seasons
- Any way you look at it, the Buckeyes are in rare 20-win company

# **HOLTMANN INKS TOP-10 CLASS IN 2022**

- Head coach may not smile a ton on the court during the games but off the court, when looking at his 2022 signing class, he can't help but smile.
- The five-player class includes four-star point guard Bruce Thornton, 6-6 four-star forward Brice Sensabaugh, four-star guard Roddy Gayle Jr., 6-11 four-star center Felix Okpara and one of the top guards in Ohio in Bowen Hardman.
- Thornton | G | 6-2, 205 | Alpharetta, Ga. a consensus four-star recruit is ranked No. 41 overall in the class. Tough, gritty point guard. Led Milton to the Class 7A state title last season and a top-3 preseason ranking this year.
- Sensabaugh | F | 6-6, 235 | Orlando, Fla. A four-star recruit and Top-75 prospect. Didn't play last year due to injury but is regarded as one of the top scorers in the class
- Gayle Jr. | G | 6-4, 195 | Niagara Falls, N.Y. a two-time first team All-Western New York honoree before transferring to Wasatch Academy where he averaged 10 ppg and helped Wasatch to its best season in program history.
- Okpara | C | 6-11, 215 | Lagos, Nigeria a consensus four-star recruit who is ranked No. 50 overall in the class. Long, athletic center who is one of the top shot-blockers in the class. Moved from Nigeria to the states in 2018.
- Hardman | G | 6-3, 175 | Cincinnati, Ohio a three-star recruit who is one of the best shooting guards in Ohio. Averaged over 15 ppg last season and shot nearly 40 percent from beyond the arc.

RECORD BY UNIFORM COLOR				
Home White	3-0			
Road Scarlet	0-1			
Clark Kellogg era Scarlet	1-0			
Jim Jackson era Gray	1-0			
Anthracite Gray	1			
Home White with script Buckeyes	0-1			

# **NATIONAL POLLS**

# ASSOCIATED PRESS (NOV. 29)

Rk.	Team (No. 1 Votes)	Rec.	Pts.
1	Duke( 51)	7-0	1513
2	Purdue (9)	6-0	1442
3	Gonzaga (1)	6-1	1428
4	Baylor	7-0	1324
5	UCLA	6-1	1253
6	Villanova	4-2	1147
7	Texas	4-1	1115
8	Kansas	5-1	1027
9	Kentucky	5-1	1002
10	Arkansas	6-0	960
11	Arizona	6-0	851
12	BYU	6-0	791
13	Tennessee	4-1	730
14	Florida	6-0	681
15	Houston	5-1	631
16	Alabama	6-1	456
17	UConn	6-1	437
18	Memphis	5-1	435
19	Iowa State	6-0	403
20	USC	6-0	380
21	Auburn	5-1	325
22	Michigan State	5-2	295
23	Wisconsin	5-1	224
24	Michigan	4-2	177
25	Seton Hall	5-1	151
Oth	or annonants receivin	a votos:	Illinoic 111

Other opponents receiving votes: Illinois 111, Ohio State 75, Indiana 63, Xavier 46, Iowa 9

# ESPN/USA TODAY COACHES (NOV. 29)

Rk.	Team (No. 1 Vote	s) Rec.	Pts.
1	Duke (19)	7-0	761
2	Purdue (10)	6-0	742
3	Gonzaga	6-1	706
4	Baylor (2)	7-0	693
5	UCLA	6-1	627
6	Villanova	4-2	563
7	Kansas	5-1	524
8	Texas	4-1	500
9	Arkansas	6-0	473
10	Kentucky	5-1	436
11	Arizona	6-0	431
12	Florida	6-0	425
13	BYU	6-0	399
14	Houston	5-1	321
15	Tennessee	4-1	304
16	Alabama	6-1	231
17	UConn	6-1	222
18	USC	6-0	205
19	Memphis	5-1	184
20	Auburn	5-1	145
21	Wisconsin	5-1	140
22	Michigan State	5-2	138
23	Iowa State	6-0	134
24	Michigan	4-2	123
25	St. Bonaventure	5-1	96

**Other opponents receiving votes:** Seton Hall 86, Illinois 65, Ohio State 43, Indiana 29, Iowa 28, Xavier 25



# CHRIS HOLTMANN AT A GLANCE...

**FULL NAME:** Christopher Holtmann

**BORN:** Nov. 11, 1971

HOMETOWN: Nicholasville, Kentucky HIGH SCHOOL: Jessamine County ALMA MATER: Taylor, 1994

Ball State, 2000

FAMILY: Wife, Lori. Daughter, Nora

# **COACHING TIME LINE:**

2017-Pres.: Ohio State (head coach)
2014-17: Butler (head coach)
2013-14: Butler (asst. coach)
2010-13: Gardner-Webb (head coach)
2008-10: Ohio (asst. coach)
2003-08: Gardner-Webb (asst. coach)
1999-03: Taylor (asst. coach)
1998-99: Geneva (asst. coach)

Taylor (grad assistant)

Assisted Under: Paul Patterson (Taylor); Jeff Santarsiero (Geneva); Rick Scruggs (Gardner-Webb); John Groce (Ohio); Brandon Miller (Butler)

# PLAYING CAREER:

1997-98:

Played at Bresica University in 1991 and 1992 and then transferred to Taylor (Ind.) University where he played his final two seasons in 1993 and 1994. As a senior, earned All-America honors while leading Taylor to a No. 1 ranking in the NAIA rankings.

# **EDUCATION:**

- Bachelor's degree in psychology from Taylor in 1994
- Master's degree in Athletic Administration from Ball State in 2000

# **CHRIS HOLTMANN**

HEAD COACH | 5TH SEASON at OSU | 11TH OVERALL

# **NOTING HOLTMANN...**

- Three-time Naismith National Coach of the Year Finalist (2015, 2018, 2021)
- Two-time Jim Phelan National Coach of the Year Finalist (2014, 2017)
- Big Ten Coach of the Year (2018)
- Big South Coach of the Year (2013)
- Big East Coach of the Year (2017)
- Collegeinsider.com John McLendon National Coach of the Year (2017)
- USBWA District V Coach of the Year (2018)
- NAIA All-American (1994)
- Has won 20+ games each of the last eight seasons
- Holtmann teams have won an opening-round game in the NCAA Tournament in five of the last six years in which the NCAA Tournament was contested.
- In his first four years as Ohio State coach his 87 combined wins were third-most behind Thad Matta and Fred Taylor
- Became the 14th head coach in Ohio State history when he was named to the position June 9, 2017
- His 25 wins in his first season at Ohio State were the most for a first-year head coach in program history
- Career win No. 200 was an 87-78 overtime victory over Purdue in the Big Ten Tournament on March 12, 2021
- One of only two coaches in Butler history to lead the Bulldogs to the NCAA Tournament in each of his first three seasons, joining Brad Stevens
- Led Butler to 20+ wins and a NCAA Tournament appearance in each of his three seasons
- Went to the Sweet 16 in 2017 with Butler after earning a No. 4 seed.
- Career win No. 100 was an 81-69 Butler victory over Vermont on Dec. 21, 2016
- Led Gardner-Webb to a school Division I record 21 victories in 2012-13, his final season, after taking over a program that won just eight games in 2009-10.
- In his last season at Gardner-Webb, he was named Big South Conference and NABC District 3 Coach of the Year

# **HOLTMANN VS. 2021-22 OPPONENTS**

Akron	1	0	Nebraska	5	0
Bowling Green	1	0	New Orleans	0	0
Duke	1	0	Niagara	1	0
Florida	0	1	Northwestern	6	2
Illinois	4	4	Penn State	3	4
Indiana	7	3	Purdue	4	4
Iowa	4	3	Rutgers	6	1
Kentucky	1	0	Seton Hall	6	1
Maryland	3	3	Tennessee Marti	n 1	0
Michigan	4	4	Towson	0	0
Michigan State	2	5	Wisconsin	2	3
Minnesota	3	3	Xavier	3	6

# **HOTLMANN'S YEARLY RECORDS**

Year	School	Record	Conf.	Postseason
2010-11	Gardner-Webb	11-21	6-12/9th	
2011-12	Gardner-Webb	12-20	6-12/9th	
2012-13	Gardner-Webb	21-13	11-5/2nd	CIT 1st Rd
2014-15	Butler	23-11	12-6/3rd	NCAA 3rd Rd
2015-16	Butler	22-11	10-8/4th	NCAA 2nd Rd
2016-17	Butler	25-9	12-6/2nd	NCAA Sweet 16
2017-18	Ohio State	25-9	15-3/2nd	NCAA 2nd Rd
2018-19	Ohio State	20-15	8-12/8th	NCAA 2nd Rd
2019-20	Ohio State	21-10	11-9/5th	Canceled
2020-21	Ohio State	21-10	12-8/5th	NCAA 1st Rd
2021-22	Ohio State	5-2	-	

# Overall 206-131 91-73 (.611) (.555)

OVERALL	W	L	Pct.	
Ohio State (5th year)	92	46	.667	
Butler (3 years)	70	31	.693	
Gardner-Webb (3 years)	44	54	.449	
CONFERENCE	W	L	Pct.	
Big Ten (5th year)	46	32	.590	
Dig East /2 years)	2.4	20	C20	
Big East (3 years)	34	20	.630	

# **HOLTMANN'S TEAMS**

Most Points	144 vs. Citadel 11/14/15 (BUT)
Most Points Allowed	97 vs. VMI 1/2/11 (G-W)
Fewest Points	42 at Wofford 12/5/12 (G-W)
Fewest Points Allowed	37 vs. UT Martin 12/22/14 (BUT)
Largest victory	+73 vs. Citadel 11/14/15 (BUT)
Largest defeat	35 at Purdue 3/2/19 (OSU)
Longest winning streak	9 in 2019-20 (OSU)
Longest losing streak	9 in 2010-11 (G-W)
Decided by 1 point	8-7
Decided by 5 pts or less	47-31
vs. ranked teams	31-38
vs. Top-10 teams	16-18
Home games	124-35
Away games	53-74
Neutral site games	29-22
Overtime games	11-9
Conference Tournament ga	ames5-9
NCAA Tournament games.	6-6

# **ALL-TIME SERIES VS. PENN STATE**

<b>SERIES INFORMATION WITH PE</b>	NN STATE
Series	Ohio State leads 38-18
Games at Ohio State	Ohio State leads 20-5
Games at Value City Arena	Ohio State leads 14-2
Games at Penn State	Ohio State leads 14-10
Games at Bryce Jordan Cntr.	.Ohio State leads 12-8
Neutral Site Games	Ohio State leads 4-3
Big Ten Tournament Games	Ohio State leads 4-2
Longest Ohio State win streak	18 (2004-14)
Longest OSU home win streak	9 (2000-13)
Longest OSU away win streak	6 (2005-13)
Longest PSU win streak	4 (1995-96)
Longest PSU home win streak	5 (1995-99)
Longest PSU away win streak	2 (1995-96)
Current Series Streak	Ohio State W-2
Ranked OSU teams vs. Penn Sta	ate 21-8
OSU vs. ranked Penn State team	<b>ns</b> 0-2
OSU record when both teams a	re ranked None

# WHEN OSU SCORES... **OSU Record**

	W	L	Pct.
100+	2	0	1.000
90-99	3	0	1.000
80-89	3	3	.500
70-79	22	6	.786
60-69	11	6	.647
50-59	0	3	.000
40-49	0	1	.000
39 or fewer	0	0	.000
Total (60)	41	19	.683

# PENN STATE SERIES SCORING ANALYSIS

Points (Gms.) All Games (60) Avg.	<b>OSU</b> 4,394 73.2	<b>PSU</b> 4,072 67.9	<b>OSU Rcd.</b> 41-19	
In Columbus (28)	2,134	1,839	22-6	
Avg.	76.2	65.7		
In State College (25)	1,783	1,684	15-10	
Avg.	71.3	70.6		
Neutral Site (7)	477.0	467.0	4-3	
Avg.	68.1	66.7		
Note: Includes statistics from four /2 1) vacated games from 1000 2002				

GAI	ME-BY-	GAME	RESUL1	S
Date	W/L	osu		
12/30/50	L	58	67	Ν
12/23/61	W	92	49	<u>H</u>
12/8/73	W	72	65	<u>H</u>
12/7/75	L	68	74	Α
1/2/92	W	73	63	<u>H</u>
1/5/93	W	71	68	Α
2/5/93	W	62	59	<u>H</u>
1/19/94	W	79	57	<u>H</u>
2/19/94	W	60	57	Α
<u>1/14/95</u>	L	64	78	<u>H</u>
3/1/95	L	68	75	Α
1/3/96	L	69	72	<u>H</u>
3/9/96	L	70	86	<u>A</u>
1/8/97	W	70	62	Н
3/1/97	L	55	56	<u>A</u>
2/16/98	L	81	90	<u>A</u>
2/28/98	L	85	89	<u>H</u>
<u>*11/20/98</u>	W	70	62	<u>H</u>
2/27/99	L	85	98 (ot)	Α
2/12/00	W	88	75	<u>H</u>
3/1/00	W	79	73	<u>A</u>
3/10/00	L	66	71	N
<u>*1/10/01</u>	L	<i>7</i> 5	78	<u>H</u>
*3/3/01	W	93	87	<u>A</u>
*1/16/02	W	76	57	<u>H</u>
2/12/03	W	76	67	Α
1/10/04	L	47	64	<u>A</u>
3/3/04	W	71	64	<u>H</u>
1/26/05	W	68	62	Н
2/12/05	W	66	56	<u>A</u>
3/10/05	W	72	69	N
1/5/06	W	104	69	<u>H</u>
1/21/06	W	75	65	<u>A</u>
3/10/06	W	63	56	N
2/14/07	W	64	62	<u>A</u>
2/21/07	W	68	60	<u>H</u>
1/29/08	W	68	56	<u>A</u>
2/24/09	W	73	59	<u>H</u>
2/3/10	W	75	62	<u>H</u>
2/24/10	W	75	67	<u>A</u>
1/15/11	W	69	66	<u>H</u>
3/1/11	W	82	61	<u>A</u>
3/13/11	W	71	60	N
1/25/12	W	78	54	<u>H</u>
1/26/13	W	65	51	<u>A</u>

Date	W/L	OSU	PSU	Site
1/29/14	L	70	71 (ot)	<u>H</u>
2/27/14	L	63	65	Α
2/8/15	W	75	55	Н
3/4/15	W	77	67	Α
1/21/16	W	66	46	Н
3/10/16	W	79	75	N
2/28/17	W	71	70	Α
1/25/18	L	79	82	<u>H</u>
2/15/18	L	56	79	Α
3/2/18	L	68	69	N
2/7/19	W	74	70	<u>H</u>
12/7/19	W	106	74	Н
1/18/20	L	76	90	Α
1/27/21	W	83	79	<u>H</u>
2/18/21	W	92	82	Α

NOTE : Games in \* Italic vacated by NCAA.



# **Team and Individual Records**

Ohio Sta	Ohio State Team vs. Penn State			
FG	43 (68)	PSU (1/5/06)		
FGA	83 (21)	PSU (12/30/50)		
FG %	63.2 (43-68)	PSU (1/5/06)		
3 FG	14 (26)	PSU (12/7/19)		
3 FGA	31 (11)	PSU (3/10/05)		
3 FG %	60.0 (6-10)	PSU (1/19/94)		
FT	30 (37)	PSU (12/7/19)		
FTA	39 (26)	vs. PSU (3/10/16)		
FT %	1.00 (16-16)	PSU (1/25/18)		
OR	21	PSU (3/10/00)		
DR	35	PSU (1/25/12)		
Rebs.	66	PSU (12/23/61)		
PF	26	@ PSU (2/27/99)		
Pts.	106	PSU (12/7/19)		
Assists	28	PSU (1/5/06)		
Blocks	9	PSU (2/12/00)		
Steals	11	PSU (3/3/04)		

# Ohio State Individual vs. Penn State

FG	13 (22)	Doug Etzler (3/1/95)
FGA	23 (11)	Michael Redd (2/28/98)
3 FG	10 (12)	Jon Diebler (3/1/11)
3 FGA	14 (2)	Scoonie Penn (3/10/00)
FT	13 (15)	Marc Loving (3/10/16)
FTA	16 (8)*	D'Angelo Russell (3/4/15)
OR	8	Jermaine Tate (1/3/96)
DR	14	Shun Jenkins (2/12/03)
Rebs.	17	Shun Jenkins (2/12/03)
Pts.	32	Michael Redd (2/28/98)
Assists	8	Evan Turner (2/24/09)
Blocks	8	Ken Johnson (2/12/00)
Steals	6	Carlos Davis (2/16/98)

# Penn State Team vs. Ohio State

FG	31 (61)	@PSU (2/27/99)
FGA	72 (25)	PSU (12/30/50)
FG %	55.8 (24-43)	PSU (1/3/96)
3 FG	12 (28)	@ PSU (2/18/21)
3 FGA	32 (9)	@ PSU (1/29/08)
3 FG %	78.6 (11-14)	PSU (1/25/18)
FT	28 (36)	PSU (2/28/98)
FTA	36 (28)	PSU (2/28/98)
FT %	92.3 (12-13)	PSU (1/15/11)
OR	20	@ PSU (1/5/93)
DR	34	PSU (1/14/95)
Rebs.	44	PSU (1/14/95)
PF	28	PSU (2/21/07)
Pts.	98	@ PSU (2/27/99)
Assists	22	@ PSU (2/16/98)
Blocks	7	@ PSU (1/26/13)
Steals	10	@ PSU (1/10/04)

# Penn State Individual vs. Ohio State

i ciiii su	ate illuiviat	iai vs. Onio state
FG	10 (14)*	Tony Carr (1/25/19)
FGA	25 (9)	Joe Crispin (3/3/01)
3 FG	7 (14)	Joe Crispin (2/27/99)
3 FGA	14 (5)	Shep Garner (2/28/17)
FT	11 (16)	Marlon Smith (1/10/04)
FTA	16 (11)	Marlon Smith (1/10/04)
OR	7	Geary Claxton (1/26/05)
DR	10	John Amaechi (2/19/94)
Rebs.	14	John Amaechi (2/19/94)
Pts.	30	Tony Carr (2/15/18)
Assists	9	Ben Luber (3/10/06)
Blocks	6	Calvin Booth (2/16/98)
Steals	4	Geary Claxton (1/21/06)

#### **PLAYER GAME-BY-GAME VS. PENN STATE** FGM FGA OREB DREB REB Res Loc MIN PTS 3FM 3FA **FTM** FTA **AST** STL BLK TO F Player Date E.J. Liddell 12/7/2019 Н E.J. Liddell 1/18/2020 L Α Н E.J. Liddell 1/27/2021 W W Α E.J. Liddell 2/18/2021 14.5 4.3 7.0 0.5 1.3 5.5 6.8 3.8 4.8 0.5 0.3 0.8 1.5 2.5 <u>Averages</u> W Н Eugene Brown 1/27/2021 Eugene Brown 2/18/2021 W Α 0.5 0.5 0.0 0.0 0.5 0.0 0.5 0.0 4.0 2.5 1.0 1.5 0.5 1.0 0.0 0.5 <u>Averages</u> Jimmy Sotos 11/19/2019 1/29/2020 L Α Joey Brunk Н Joey Brunk 2/23/2020 W 0.0 0.0 0.0 0.0 2.5 0.0 0.0 10.0 3.0 2.5 0.5 3.0 0.0 1.0 3.0 <u>Averages</u> Justice Sueing 1/27/2021 W Н 2/18/2021 Α W Justice Sueing <u>Averages</u> 26.0 9.5 3.0 4.5 0.0 0.5 3.5 4.5 1.5 6.5 8.0 0.5 2.5 1.0 2.0 1.0 Justin Ahrens 12/7/2019 W Н L Α 1/18/2020 Justin Ahrens Н W Justin Ahrens 1/27/2021 Justin Ahrens 2/18/2021 W Α **Averages** 14.3 5.3 4.0 4.0 0.0 0.0 0.3 1.5 0.8 0.0 0.0 0.8 0.5 2/15/2018 Kyle Young L Α 2/7/2019 W Н Kyle Young Kyle Young Н 12/7/2019 W Kyle Young 1/18/2020 Α L Н W Kyle Young 1/27/2021 Kyle Young 2/18/2021 W Α 6.2 3.8 0.2 0.3 1.3 4.0 0.5 0.7 0.7 2.7 1.8 1.0 <u>Averages</u> Meechie Johnson 1/27/2021 W Н Meechie Johnson 2/18/2021 W Α 0.5 0.0 0.0 0.5 <u>Averages</u> 1.0 0.0 0.5 0.0 0.5 0.0 0.0 0.0 0.0 0.5 1.0 Seth Towns 1/27/2021 W Н Α Seth Towns 2/18/2021 W <u>Averages</u> 10.0 0.0 0.0 1.5 0.0 1.0 0.0 0.0 0.5 1.5 2.0 0.5 0.0 0.5 0.0 <u>1.5</u>

Zed Key

Zed Key

**Averages** 

1/27/2021

2/18/2021

W H 9

W A 4

5.5

6.5

2.5

3.0

0 0

0.0 0.0

0.5

0.5

0.5

2.0

0.0

0.0

0.5

1.0

2.0

# **2021-22 SEASON STATS**

RECORD:	OVERALL	HOME	AWAY	NEUTRAL
ALL GAMES	5-2	4-0	0-1	1-1
CONFERENCE	0-0	0-0	0-0	0-0
NON-CONFERENCE	5-2	4-0	0-1	1-1

					Total		3-Poii	nt	F-Throw		Rebounds											
<u>##</u>	Player	gp-gs	min	avg	fg-fga	fg%	3fg-fga	3fg%	ft-fta	ft%	off	def	tot	avg	pf	dq	а	to	blk	stl	pts	avg
32	E.J. Liddell	7-7	208	29.7	52-94	.553	10-25	.400	35-52	.673	18	33	51	7.3	18	1	19	20	26	2	149	21.3
23	Zed Key	7-5	155	22.1	33-56	.589	0-0	.000	10-17	.588	11	22	33	4.7	16	0	4	6	5	0	76	10.9
25	Kyle Young	6-0	127	21.2	17-31	.548	3-11	.273	14-16	.875	6	31	37	6.2	11	1	9	5	3	3	51	8.5
10	Justin Ahrens	7-7	194	27.7	16-38	.421	16-36	.444	9-14	.643	0	21	21	3.0	12	0	11	7	1	3	57	8.1
00	Meechie Johnson Jr.	7-1	155	22.1	15-47	.319	10-34	.294	8-10	.800	3	9	12	1.7	13	0	11	15	0	6	48	6.9
22	Malaki Branham	7-6	150	21.4	18-48	.375	3-10	.300	4-4	1.000	5	17	22	3.1	14	0	13	13	2	7	43	6.1
14	Justice Sueing	2-0	30	15.0	5-13	.385	0-4	.000	2-2	1.000	1	6	7	3.5	3	0	0	2	0	1	12	6.0
55	Jamari Wheeler	7-7	193	27.6	12-25	.480	8-15	.533	5-6	.833	3	17	20	2.9	15	0	25	9	0	9	37	5.3
03	Eugene Brown III	4-0	47	11.8	6-15	.400	2-8	.250	0-2	.000	5	5	10	2.5	2	0	4	2	0	1	14	3.5
02	Cedric Russell	5-0	38	7.6	4-8	.500	4-7	.571	3-4	.750	0	4	4	8.0	2	0	1	0	0	0	15	3.0
01	Jimmy Sotos	5-0	57	11.4	4-7	.571	2-4	.500	2-4	.500	1	6	7	1.4	6	0	7	4	1	1	12	2.4
50	Joey Brunk	7-2	43	6.1	4-7	.571	0-0	.000	1-2	.500	1	9	10	1.4	8	0	3	1	2	0	9	1.3
42	Harrison Hookfin	1-0	3	3.0	0-1	.000	0-0	.000	0-0	.000	1	0	1	1.0	0	0	0	0	0	0	0	0.0
	Team										10	9	19					2				
	Total	7	1400		186-390	.477	58-154	.377	93-133	.699	65	189	254	36.3	120	2	107	86	40	33	523	74.7
	Opponents	7	1400		170-428	.397	43-139	.309	99-133	.744	88	159	247	35.3	128	-	61	79	20	49	482	68.9

TEAM STATISTICS	OSU	OPP
SCORING	523	482
Points per game	74.7	68.9
Scoring margin	+5.9	-
FIELD GOALS-ATT	186-390	170-428
Field goal pct	.477	.397
3 POINT FG-ATT	58-154	43-139
3-point FG pct	.377	.309
3-pt FG made per game	8.3	6.1
FREE THROWS-ATT	93-133	99-133
Free throw pct	.699	.744
F-Throws made per game	13.3	14.1
REBOUNDS	254	247
Rebounds per game	36.3	35.3
Rebounding margin	+1.0	-
ASSISTS	107	61
Assists per game	15.3	8.7
TURNOVERS	86	79
Turnovers per game	12.3	11.3
Turnover margin	-1.0	-
Assist/turnover ratio	1.2	0.8
STEALS	33	49
Steals per game	4.7	7.0
BLOCKS	40	20
Blocks per game	5.7	2.9
ATTENDANCE	50313	17379
Home games-Avg/Game	4-12578	1-10379
Neutral site-Avg/Game	-	2-3500

Score by Periods	1st	2nd	Totals
Ohio State	245	278	523
Opponents	226	256	482

	Date	Opponent		Score	Att.
	11/09/21	AKRON	W	67-66	11947
	11/12/21	NIAGARA	W	84-74	9749
	1 11/15/21	BOWLING GREEN	W	89-58	9808
:	2 11/18/21	at Xavier	L	65-71	10379
;	3 11/22/21	vs #21 Seton Hall	W	79-76	3500
;	3 11/24/21	vs #23 Florida	L	68-71	3500
4	4 11/30/21	#1 DUKE	W	71-66	18809

<sup>\* =</sup> Conference game

<sup>1 =</sup> Rocket Mortgage Fort Myers Tip-off (Columbus, Ohio) 2 = Gavitt Tip-off Games

<sup>3 =</sup> Rocket Mortgage Fort Myers Tip-off (Fort Myers, Fla.)

<sup>4 =</sup> Big Ten/ACC Challenge

# **2021-22 SCHEDULE / RESULTS**

# OVERALL: 5-2 / BIG TEN: 0-0 / HOME: 4-0 / ROAD: 0-1 / NEUTRAL: 1-1

OSU OPP

Date	Rank	Rank	Opponent	W/L	Score	Record	OSU High Scor	er	OPP High Scorer		High Rebounds		High Assists		Attend.
N1			Indianapolis (Exh.)	W	82-46		Eugene Brown	III 15	Cory Miller Jr	11	E.J. Liddell	9	E.J. Liddell	3	8,302
											Zed Key	9	Jimmy Sotos	3	
N9	17/17		AKRON	W	67-66	1-0	E.J. Liddell	25	Ali Ali	17	E.J. Liddell	11	Justin Ahrens	3	11,947
													E.J. Liddell	3	
													Malaki Branham	3	
N12	17/17		NIAGARA	W	84-74	2-0	E.J. Liddell	29	M. Hammond	22	Zed Key	7	Jamari Wheeler	6	9,749
											Kyle Young	7			
N15	19/17		BOWLING GREEN <sup>1</sup>	W	89-58	3-0	E.J. Liddell	13	Chandler Turner	12	Zed Key	9	Jamari Wheeler	5	9,808
							M. Johnson Jr.	13							
N18	19/17		at Xavier²	L	65-71	3-1	E.J. Liddell	17	Paul Scruggs	14	E. Brown III	8	Jamari Wheeler	6	10,379
									Jack Nunge	14					
N22		21/20	vs. Seton Hall³	W	79-76	4-1	E.J. Liddell	28	Jared Rhoden	29	Kyle Young	8	Jamari Wheeler	3	3,500
													Kyle Young	3	
N24		23/24	vs. Florida³	L	68-71	4-2	E.J. Liddell	23	P. Fleming Jr	19	Kyle Young	6	Justin Ahrens	3	3,500
N30		1/1	Duke <sup>4</sup>	W	71-66	5-2	Zed Key	20	W. Moore Jr.	17	E.J. Liddell	14	E.J. Liddell	6	18,809

# CAPS - home game

- \* Big Ten game
- 1 Rocket Mortgage Fort Myers Tip-off (Columbus, Ohio)
- 2 Gavitt Games
- 3 Rocket Mortgage Fort Myers Tip-off (Fort Myers, Fla.)
- 4 Big Ten/ACC Challenge

Rank = Associated Press / Coaches (at time of game)

# **OHIO STATE GAME-BY-GAME STATS**

				Total	1	3-Point	ers	Free th	rows		Rebou	nds								
Opponent	Date	Score		fg-fga	pct	3fg-fga	pct	ft-fta	pct	off	def	tot	avg	pf	а	t/o	blk	stl	pts	avg
AKRON	11/09/21	67-66	W	26-60	.433	4-14	.286	11-16	.688	17	21	38	38.0	15	11	11	5	5	67	67.0
NIAGARA	11/12/21	84-74	W	27-50	.540	10-26	.385	20-30	.667	6	28	34	36.0	19	17	10	8	5	84	75.5
BOWLING GREEN	11/15/21	89-58	W	36-70	.514	12-32	.375	5-7	.714	13	30	43	38.3	12	27	12	2	8	89	0.08
at Xavier	11/18/21	65-71	L	23-61	.377	8-21	.381	11-13	.846	11	24	35	37.5	18	15	13	9	3	65	76.2
vs #21 Seton Hall	11/22/21	79-76	W	23-48	.479	11-22	.500	22-25	.880	4	27	31	36.2	18	13	10	5	5	79	76.8
vs #23 Florida	11/24/21	68-71	L	25-47	.532	5-19	.263	13-20	.650	7	26	33	35.7	24	11	18	7	5	68	75.3
#1 DUKE	11/30/21	71-66	W	26-54	.481	8-20	.400	11-22	.500	7	33	40	36.3	14	13	12	4	2	71	74.7
Ohio State		523		186-390	.477	58-154	.377	93-133	.699	65	189	254	36.3	120	107	86	40	33	523	74.7
Opponents		482		170-428	.397	43-139	.309	99-133	.744	88	159	247	35.3	128	61	79	20	49	482	68.9

Games played: 7 Points/game: 74.7 FG Pct: 47.7 3FG Pct: 37.7 FT Pct: 69.9 Rebounds/game: 36.3 Assists/game: 15.3 Turnovers/game: 12.3 Assist/turnover ratio: 1.2 Steals/game: 4.7 Blocks/game: 5.7

# **OPPONENT GAME-BY-GAME STATS**

				Total	ı	3-Point	ers	Free the	rows		Rebou	nds								
Opponent	Date	Score		fg-fga	pct	3fg-fga	pct	ft-fta	pct	off	def	tot	avg	pf	а	t/o	blk	stl	pts	avg
AKRON	11/09/21	67-66	W	25-58	.431	7-22	.318	9-12	.750	14	20	34	34.0	19	5	11	2	4	66	66.0
NIAGARA	11/12/21	84-74	W	24-56	.429	11-21	.524	15-20	.750	8	23	31	32.5	19	12	13	1	6	74	70.0
BOWLING GREEN	11/15/21	89-58	W	24-61	.393	7-21	.333	3-8	.375	11	21	32	32.3	13	7	18	4	4	58	66.0
at Xavier	11/18/21	65-71	L	26-65	.400	5-24	.208	14-17	.824	16	27	43	35.0	17	14	11	5	10	71	67.2
vs #21 Seton Hall	11/22/21	79-76	W	24-63	.381	5-23	.217	23-27	.852	14	22	36	35.2	17	4	8	4	6	76	69.0
vs #23 Florida	11/24/21	68-71	L	22-60	.367	4-14	.286	23-33	.697	16	19	35	35.2	20	8	11	2	13	71	69.3
#1 DUKE	11/30/21	71-66	W	25-65	.385	4-14	.286	12-16	.750	9	27	36	35.3	23	11	7	2	6	66	68.9
Opponents		482		170-428	.397	43-139	.309	99-133	.744	88	159	247	35.3	128	61	79	20	49	482	68.9
Ohio State		523		186-390	.477	58-154	.377	93-133	.699	65	189	254	36.3	120	107	86	40	33	523	74.7

Games played: 7 Points/game: 68.9 FG Pct: 39.7 3FG Pct: 30.9 FT Pct: 74.4 Rebounds/game: 35.3 Assists/game: 8.7 Turnovers/game: 11.3 Assist/turnover ratio: 0.8 Steals/game: 7.0 Blocks/game: 2.9

# **INDIVIDUAL SUPERLATIVES**

		OHIO STATE		OPPONENT
Points	29	E.J. Liddell vs Niagara (11/12/21)	29	Jared Rhoden vs #21 Seton Hall (11/22/21)
FGs Made	10	E.J. Liddell vs Akron (11/09/21)	8	Jared Rhoden vs #21 Seton Hall (11/22/21)
FG Attempts	19	E.J. Liddell vs Akron (11/09/21)	15	Jared Rhoden vs #21 Seton Hall (11/22/21) Wendell Moore Jr. vs #1 Duke (11/30/21)
FG % (min 5 made)	.750 (6-8)	E.J. Liddell vs Bowling Green (11/15/21)	.667 (6-9)	K.J. Walton vs Akron (11/09/21)
3-Pt FGs Made	5	Justin Ahrens vs #21 Seton Hall (11/22/21)	4	Marcus Hammond vs Niagara (11/12/21)
3-Pt FG Attempts	8	Meechie Johnson Jr. vs Bowling Green (11/15/21) Justin Ahrens vs #21 Seton Hall (11/22/21)	9	Marcus Hammond vs Niagara (11/12/21)
3-Pt FG % (min 4 made)	.625 (5-8)	Justin Ahrens vs #21 Seton Hall (11/22/21)	.444 (4-9)	Marcus Hammond vs Niagara (11/12/21)
FTs Made	10	E.J. Liddell vs #21 Seton Hall (11/22/21)	11	Jared Rhoden vs #21 Seton Hall (11/22/21)
FT Attempts	12	E.J. Liddell vs Niagara (11/12/21) E.J. Liddell vs #23 Florida (11/24/21)	13	Jared Rhoden vs #21 Seton Hall (11/22/21)
FT % (min 8 made)	1.000 (10-10)	E.J. Liddell vs #21 Seton Hall (11/22/21)	.900 (9-10)	Phlandrous Fleming Jr. vs #23 Florida (11/24/21)
Rebounds	14	E.J. Liddell vs #1 Duke (11/30/21)	14	Jack Nunge at Xavier (11/18/21)
Assists	6	Three times	5	Wendell Moore Jr. vs #1 Duke (11/30/21)
Steals	4	Meechie Johnson Jr. vs Bowling Green (11/15/21)	4	Phlandrous Fleming Jr. vs #23 Florida (11/24/21)
Blocked Shots	4	E.J. Liddell at Xavier (11/18/21)	3	Ike Obiagu vs #21 Seton Hall (11/22/21)
Turnovers	5	Three times	4	Three times
Fouls	5	E.J. Liddell vs Akron (11/09/21) E.J. Liddell vs #23 Florida (11/24/21)	5	Theo John vs #1 Duke (11/30/21)
Minutes	36	Jamari Wheeler at Xavier (11/18/21) E.J. Liddell vs #1 Duke (11/30/21)	38	Marcus Hammond vs Niagara (11/12/21)

# **TEAM SUPERLATIVES**

		OSU HIGH		OSU LOW	C	PPONENT HIGH	(	OPPONENT LOW
Points	89	BOWLING GREEN (11/15/21)	65	at Xavier (11/18/21)	76	vs #21 Seton Hall (11/22/21)	58	BOWLING GREEN (11/15/21)
FGs Made	36	BOWLING GREEN (11/15/21)	23	at Xavier (11/18/21) vs #21 Seton Hall (11/22/21)	26	at Xavier (11/18/21)	24	Three times
FG Attempts	70	BOWLING GREEN (11/15/21)	47	vs #23 Florida (11/24/21)	65	at Xavier (11/18/21) #1 DUKE (11/30/21)	56	NIAGARA (11/12/21)
FG %	.540 (27-50)	NIAGARA (11/12/21)	.377 (23-61)	at Xavier (11/18/21)	.431 (25-58)	AKRON (11/09/21)	.367 (22-60)	vs #23 Florida (11/24/21)
Single Half FG %	.583 (14-24)	AKRON (11/09/21) vs #23 Florida (11/24/21)	.333 (10-30)	at Xavier (11/18/21)	.483 (14-29)	NIAGARA (11/12/21)	.226 (7-31)	#1 DUKE (11/30/21)
3-PT FGs Made	12	BOWLING GREEN (11/15/21)	65	at Xavier (11/18/21)	11	NIAGARA (11/12/21)	4	vs #23 Florida (11/24/21) #1 DUKE (11/30/21)
3-PT FG Attempts	32	BOWLING GREEN (11/15/21)	14	AKRON (11/09/21)	24	at Xavier (11/18/21)	14	vs #23 Florida (11/24/21) #1 DUKE (11/30/21)
3 PT FG %	.500 (11-22)	vs #21 Seton Hall (11/22/21)	.263 (5-19)	vs #23 Florida (11/24/21)	.524 (11-21)	NIAGARA (11/12/21)	.208 (5-24)	at Xavier (11/18/21)
FTs Made	22	vs #21 Seton Hall (11/22/21)	5	BOWLING GREEN (11/15/21)	23	vs #21 Seton Hall (11/22/21) vs #23 Florida (11/24/21)	3	BOWLING GREEN (11/15/21)
FT Attempts	30	NIAGARA (11/12/21)	7	BOWLING GREEN (11/15/21)	33	vs #23 Florida (11/24/21)	8	BOWLING GREEN (11/15/21)
FT %	.880 (22-25)	vs #21 Seton Hall (11/22/21)	.500 (11-22)	#1 DUKE (11/30/21)	.852 (23-27)	vs #21 Seton Hall (11/22/21)	.375 (3-8)	BOWLING GREEN (11/15/21)
Rebounds	43	BOWLING GREEN (11/15/21)	31	vs #21 Seton Hall (11/22/21)	43	at Xavier (11/18/21)	31	NIAGARA (11/12/21)
Assists	27	BOWLING GREEN (11/15/21)	11	AKRON (11/09/21) vs #23 Florida (11/24/21)	14	at Xavier (11/18/21)	4	vs #21 Seton Hall (11/22/21)
Steals	8	BOWLING GREEN (11/15/21)	2	#1 DUKE (11/30/21)	13	vs #23 Florida (11/24/21)	4	AKRON (11/09/21) BOWLING GREEN (11/15/21)
Blocked Shots	9	at Xavier (11/18/21)	2	BOWLING GREEN (11/15/21)	5	at Xavier (11/18/21)	1	NIAGARA (11/12/21)
Turnovers	18	vs #23 Florida (11/24/21)	10	NIAGARA (11/12/21) vs #21 Seton Hall (11/22/21)	18	BOWLING GREEN (11/15/21)	7	#1 DUKE (11/30/21)
Fouls	24	vs #23 Florida (11/24/21)	12	BOWLING GREEN (11/15/21)	23	#1 DUKE (11/30/21)	13	BOWLING GREEN (11/15/21)
DQ's	1	AKRON (11/09/21) vs #23 Florida (11/24/21)			1	#1 DUKE (11/30/21)	1	#1 DUKE (11/30/21)

# **POINTS - REBOUNDS - ASSISTS**

Opponent	Date	Score		00 ,MEECHIE J	01 SOTOS,JIMM	02 RUSSELL,CE	03 III,EUGENE	10 AHRENS,JUS	14 SUEING,JUS	22 BRANHAM,MA
AKRON	11/09/21	67-66	W	4-5-0	DNP	0-0-0	2-1-1	7-1-3	2-3-0	7-6-3
NIAGARA	11/12/21	84-74	W	7-1-0	0-0-2	DNP	0-1-0	6-3-3	10-4-0	7-2-1
<b>BOWLING GREEN</b>	11/15/21	89-58	W	13-1-3	5-1-3	0-0-1	12-0-2	11-5-1	DNP	8-2-3
at Xavier	11/18/21	65-71	L	14-1-3	DNP	DNP	0-8-1	3-0-1	DNP	7-4-1
vs #21 Seton Hall	11/22/21	79-76	W	8-1-2	6-2-1	0-1-0	DNP	17-4-0	DNP	2-3-2
vs #23 Florida	11/24/21	68-71	L	2-1-2	1-4-1	3-0-0	DNP	6-2-3	DNP	4-3-2
#1 DUKE	11/30/21	71-66	W	0-2-1	0-0-0	12-3-0	DNP	7-6-0	DNP	8-2-1
				23	25	32	42	50	55	
Opponent	Date	Score		KEY,ZED	YOUNG,KYLE	LIDDELL,EJ	HOOKFIN,HA	BRUNK,JOEY	WHEELER,JA	_
AKRON	11/09/21	67-66	W	14-5-0	DNP	25-11-3	DNP	4-1-0	2-2-1	
NIAGARA	11/12/21	84-74	W	11-7-1	5-7-1	29-5-3	DNP	0-0-0	9-2-6	
BOWLING GREEN	11/15/21	89-58	W	12-9-0	8-5-2	13-3-4	0-1-0	1-5-3	6-5-5	
at Xavier	11/18/21	65-71	L	6-2-1	12-6-1	17-7-1	DNP	0-1-0	6-5-6	
vs #21 Seton Hall	11/22/21	79-76	W	6-2-1	12-8-3	28-6-1	DNP	0-1-0	0-2-3	
vs #23 Florida	11/24/21	68-71	L	7-5-0	11-6-0	23-5-1	DNP	4-2-0	7-1-2	
#1 DUKE	11/30/21	71-66	W	20-3-1	3-5-2	14-14-6	DNP	0-0-0	7-3-2	

# **GAME-BY-GAME TEAM COMPARISON**

Opponent	1st	2nd	Score	Mar	Total FG	FG Pct	3-Pointers	3FG Pct	Free Throws	FT Pct	Rebou	unds	Assist	T/Over	Block	Steal	Fouls
AKRON	36/28	31/38	67-66	+1	26-60/25-58	.433/.431	4-14/7-22	.286/.318	11-16/9-12	.688/.750	38/34	+4	11/5	11/11	5/2	5/4	15/19
NIAGARA	42/41	42/33	84-74	+10	27-50/24-56	.540/.429	10-26/11-21	.385/.524	20-30/15-20	.667/.750	34/31	+3	17/12	10/13	8/1	5/6	19/19
BOWLING GREEN	41/18	48/40	89-58	+31	36-70/24-61	.514/.393	12-32/7-21	.375/.333	5-7/3-8	.714/.375	43/32	+11	27/7	12/18	2/4	8/4	12/13
Xavier	26/35	39/36	65-71	(6)	23-61/26-65	.377/.400	8-21/5-24	.381/.208	11-13/14-17	.846/.824	35/43	(8)	15/14	13/11	9/5	3/10	18/17
#21 Seton Hall	40/35	39/41	79-76	+3	23-48/24-63	.479/.381	11-22/5-23	.500/.217	22-25/23-27	.880/.852	31/36	(5)	13/4	10/8	5/4	5/6	18/17
#23 Florida	30/26	38/45	68-71	(3)	25-47/22-60	.532/.367	5-19/4-14	.263/.286	13-20/23-33	.650/.697	33/35	(2)	11/8	18/11	7/2	5/13	24/20
#1 DUKE	30/43	41/23	71-66	+5	26-54/25-65	.481/.385	8-20/4-14	.400/.286	11-22/12-16	.500/.750	40/36	+4	13/11	12/7	4/2	2/6	14/23

Note: Game totals are displayed in the format TEAM/OPPONENT for each category

$\Lambda$		$\Lambda$	IV	a	S	CT		IST	П	CC
	I N.	/ <del>^</del> \		~ 1		<b>—</b> )	/ <del>^</del>		ш	

			Largest Lead			Time	e Led	Pa	int	Off TOs		2nd Chance		Fastbreak		Bench			
Date	Opponent	W/L	Score	OSU	Орр	Ties	LC	osu	Орр	osu	Орр	osu	Орр	osu	Орр	osu	Opp	osu	Opp
11/9/21	AKRON	W	67-66	14	4	9	9	23:35	10:21	40	30	15	20	19	16	2	9	15	9
11/12/21	NIAGARA	W	84-74	12	6	4	6	30:22	6:07	28	22	18	12	9	8	10	2	22	11
11/15/21	BOWLING GREEN	W	89-54	42	-	-	-	39:40	-	46	26	20	8	13	12	8	8	39	37
11/18/21	at Xavier	L	65-71	-	11	-	-	-	39:46	28	38	4	10	12	9	8	12	26	32
11/22/21	vs. #21 Seton Hall	W	79-76	12	5	6	7	28:39	8:28	18	24	8	10	3	8	9	13	32	37
11/24/21	vs. #24 Florida	L	68-71	10	5	6	5	33:24	3:23	34	28	10	22	7	16	6	8	24	31
11/30/21	#1 DUKE	W	71-66	6	15	5	3	31:09	6:02	30	38	8	15	12	7	3	11	15	9

2021-22	HALF HIGHS AND LOWS									
	Ohio	State								
	High	Low								
1st Half	42 (11/12/21)	26 (11/18/21)								
2nd Half	48 (11/15/21)	31 (11/9/21)								
	Орро	nent								
	High	Low								
1st Half	43 (11/30/21)	18 (11/15/21)								
2nd Half	45 (11/24/21)	23 (11/30/21)								

# **2021-22 POINT DIFFERENTIAL**

Margin	1	1	3	5	6	10	31
Wins	1	1		1		1	1
Losses			1		1		

ι	Jnder Holtmann	21-22
1 point games	3-3	1-0
5 or fewer poi	ints 15-14	1-1
6-10 points	26-13	2-1
11-15 points	13-11	0-0
16-20 points	14-5	0-0
21+ points	23-3	1-0

# **OHIO STATE RECORD WHEN**

		OH
DAY Under Ho	ltmann	21-22
On Monday	7-0	2-0
On Tuesday	12-3	2-0
On Wednesday On Thursday	15-7 12-8	O-1 O-1
On Friday	9-5	1-0
On Saturday	21-10	0-0
On Sunday	16-13	0-0
MONTH Under Ho		21-22
In November In December	25-6 22-5	5-2 0-0
In January	22-3 17-14	0-0
In February	20-10	0-0
In March	8-11	0-0
OVERTIME Under Ho		21-22
At home	0-1	0-0
On road Neutral site	1-0 1-3	0-0 0-0
		0-0
HALVES Under H	oltman 75-12	<b>21-22</b> 4-1
Leading at halftime Trailing at halftime	13-33	4-1 1-1
Tied at halftime	4-1	0-0
VS. RANKED Under Ho	ltmann	21-22
vs. ranked team at home	8-6	1-0
vs. ranked team on road	6-9	0-0
vs. ranked team on neutral site	5-8	1-1
REBOUNDS Under Ho		21-22
OSU has more rebounds OSU has fewer rebounds	73-17 18-26	4-0 1-1
Rebounds are tied	1-2	0-0
ACCICTC Under He	lana a man	24.22
ASSISTS Under Ho OSU has 15 or more	48-9	<b>21-22</b> 2-1
OSU has 20 or more	9-0	1-0
Allow 9 or fewer	26-10	3-1
TURNOVERS Under Ho		21-22
OSU has 10 or fewer	25-10	2-0
OSU has fewer than opponent Force 15 or more	44-16 21-11	2-0 1-0
	Z I II	1 0

Under Holtman 21-22

30-6

3-4

15-16

3-2

0-0

0-1

BLOCKS

OSU has 5 or more

OSU has 0 blocks

Opponent has 5 or more

STEALS Under	McGuff :	20-21
OSU has 10 or more OSU has 5 or more Opponent has 10 or more	7-0 60-27 4-6	0-0 4-0 0-2
EXTRA POSSESSION		21-22
OSU has more rebounds & fewer turnovers	39-10	2-0
OSU POINTS Under H	oltmann	21-22
OSU scores 49 or fewer OSU scores 50-59 OSU scores 60-69 OSU scores 70-79 OSU scores 80-89 OSU scores 90-99 OSU scores 100+	0-2 1-13 16-19 37-9 25-3 11-0 2-0	0-0 0-0 1-2 2-0 2-0 0-0
OPP POINTS Under H	oltmann	21-22
Opponent scores 49 or fewer Opponent scores 50-59 Opponent scores 60-69 Opponent scores 70-79 Opponent scores 80-89 Opponent scores 90-99 Opponent scores 100+	7-0 26-0 37-14 17-20 5-8 0-4 0-0	0-0 1-0 2-0 2-2 0-0 0-0
SHOOTING % Under H	oltmann	21-22
OSU shoots 50% or better (FG) OSU shoots 40% or better (3FG) OSU shoots 80% or better (FT) Opp shoots under 40% (FG) Opp shoots under 30% (3FG)	34-4 34-10 29-12 43-12 36-13	2-1 2-0 1-1 3-1 2-2
<b>3-PT FGS</b> Under HOSU makes 10 or more OSU makes 5 or fewer Opponent makes 5 or fewer	oltmann 34-8 19-17 23-10	<b>21-22</b> 3-0 1-1 1-2
FT ATTEMPTS Under H	oltmann	21-22
OSU attempts more FT OSU attempts fewer FT	63-16 26-27	3-0 2-2
STARTING LINEUP		21-22
Wheeler, Branham, Ahrens, Lido Wheeler, Johnson Jr., Ahrens, L Wheeler, Branham, Ahrens, Lido	iddell, Key	

<b>Y</b>		
PLAYER	Career	21-22
E.J. Liddell Scores 10 or more points Scored 20 or more points Grabs 10 or more rebounds Records a double-double Makes multiple three-pointers Has 3 or more blocks Has 3 or more steals	24-14 9-3 5-2 4-2 7-2 9-2 1-1	5-2 3-1 2-0 2-0 2-0 4-2 0-0
Eugene Brown Scores 5 or more points Makes multiple three-pointers Grabs 4 or more rebounds	2-1 2-0 3-3	1-0 1-0 0-1
Justice Sueing Scores 10 or more points Scores 20 or more points Makes multiple three-pointers Grabs 10 or more rebounds Records a double-double Has 3 or more steals Has 3 or more assists	13-4 0-1 2-3 5-0 4-0 3-0	1-0 0-0 0-0 0-0 0-0 0-0
Justin Ahrens Scores 10 or more points Makes 3 or more three-pointers Grabs 5 or more rebounds	10-1 19-3 3-4	2-0 3-0 2-0
Kyle Young Scores 10 or more points Grabs 10 or more rebounds Records a double-double Has 2 or more blocks Has 2 or more steals	21-5 3-1 3-0 6-2 5-2	1-2 0-0 0-0 0-0 1-0
Zed Key Scores 10 or more points Grabs 10 or more rebounds Records a double-double Has 2 or more blocks	9-0 1-0 1-0 5-1	4-0 0-0 0-0 1-0
Malaki Branham Has 3 or more assists Has 3 or more steals		2-0 0-1
Meechie Johnson Jr. Scores 10 or more points Made multiple three-pointers 3 or more assists 3 or more steals	1-1 5-1 1-1 1-0	1-1 3-1 1-1 1-0

# THE LAST TIME OHIO STATE...

# SCORING

#### Team

100 Points Scored vs. Big Ten 120 Points Scored 50 or Fewer Points Scored vs. Big Ten

# Half

50 Points Scored at Halftime vs. Bia Ten 50+ Points Scored in Both Halves 60 Points Scored at Halftime 50 Points Scored in Either Half vs. Bia Ten 60 Points Scored in Either Half

vs. Big Ten 10 or Fewer Pts Scored before Half 15 or Fewer Pts Scored before Half 20 or Fewer Pts Scored during a Half vs. Big Ten

30+ point improvement 1st to 2nd half/W 30+ point improvement 1st to 2nd half/L

106, vs. Penn State (12/7/19) 121, vs. George Mason (1/8/95) 50, at Northwestern (3/6/19) 50, at Northwestern (3/6/19)

106. vs. Penn State (12/7/19)

60, vs. Marshall (11/25/16) 58, vs. Penn State (1/5/06) 52/50 vs. North Carolina A&T (11/12/10) 60, vs. Marshall (11/25/16) 52 (2nd), vs. Nebraska (12/30/20) 52 (2nd), vs. Nebraska (12/30/20) 60 (2nd), vs. Penn State (12/7/19) 60 (2nd) vs. Penn State (12/7/19) 9, vs. Michigan State (2/7/96) 9, vs. Michigan State (2/7/96) 20 (1st) at Wisconsin (2/9/20) 20 (1st) at Wisconsin (2/9/20)

+31 (22/53 W, 75-56) vs. Youngstown State (12/18/18) +31 (16/47 L, 73-67 OT) vs. Wisconsin (3/10/19)

# Individual

40 Points by a Player vs. Big Ten 30 Points by a Player vs. Big Ten Double-Double in 1st Half Double-Double in 1st Half (Big Ten) Triple-Double (Pts./Rebs./Asts.) Double-Double (Pts./Asts.) vs. Big Ten 2+ Double-Doubles, game

Double-Double off the bench Two Players with 20+ Points

Two Freshmen with 20+ Points

Back to Back Gms Two Players with 20 Pts

Three Players with 20 Points

Two Players with 25 Points

25 points in 1st half 25 points in either half vs. Bia Ten 25+ pts in back to back games 25+ pts in 3 consecutive games

Player scored 20+ off the Bench

Player had 20+pts, 15+ Rebounds 5-Consecutive 20 pt. Games Scored 15+ consecutive pts in a game 40, Jared Sullinger, vs. IUPUI (12/19/10)

42, Clark Kellogg, vs. Northwestern (1/15/81) 32, Duane Washington Jr. vs. No. 3 Illinois (3/14/21) 32, Duane Washington Jr. vs. No. 3 Illinois (3/14/21) Kaleb Wesson (11p/11r) vs. UMass Lowell (11/10/19) Jae'Sean Tate (13p/10r) vs. Wisconsin (2/23/17) JaQuan Lyle vs Rutgers (16p/12r/11a on 1/13/16) JaQuan Lyle (10p/11a) vs. Jackson St. (11/23/16) JaQuan Lyle (16p/12r/11a) vs. Rutgers (1/13/16) E.J. Liddell (23p/14r) vs. Oral Roberts (3/19/21) D. Washington Jr. (18p/10r) vs. Oral Roberts (3/19/21) Trevor Thompson (17p/17r) vs. Connecticut (12/10/16)

Duane Washington Jr. (21), E.J. Liddell (23) at PSU (2/18/21)

D'Angelo Russell (23), Jae'Sean Tate (20) at Rutgers (2/8/15)

J. Sullinger (30), D. Thomas (22) vs. Purdue (3/9/12), J. Sullinger (24), D. Thomas (22) vs. Michigan (3/10/12) Keita Bates-Diop (24), Kam Williams (20), C.J. Jackson (20) SDSU (3/15/18)

David Lighty (26) and Jared Sullinger (26), vs. Florida (11/16/10)

D'Angelo Russell (25) at Minnesota (1/6/15) Justin Ahrens (25-2nd/29 for game) vs. Iowa (2/26/19) Justin Ahrens (25-2nd/29 for game) vs. Iowa (2/26/19) E.J. Liddell (25) vs. Akron 11/9/21, (29) vs. Niagara 11/12/21

Keita Bates-Diop (27) at Iowa 1/4/18, (32) vs. MSU 1/7/18, (26) vs. Maryland 1/11/18 20, Duane Washington Jr. (20) vs.

Purdue Fort Wayne (11/11/18) 20/15, Jae'Sean Tate at Michigan (2/18/18) Deshaun Thomas (1/2-13/2013)

16 (half 2), JaQuan Lyle at Illinois (1/1/17)

**Double Figures** 

Five Players in Double Figures

vs. Big Ten

Six Players in Double Figures

vs. Big Ten

Seven Players in Double Figures

Zero Players in Double Figures Five Starters in Double Figures

vs. Big Ten

Zero Starters in Double Figures

vs. Bowling Green (11/15/21); E.J. Liddell (13), Meechie Johnson Jr. (13), Zed Key (12), Eugene Brown III (12) Justin Ahrens (11)

vs. Purdue (3/12/21); Seth Towns (11), Duane Washington Jr. (20), E.J. Liddell (17), Kyle Young (18), CJ Walker (10)

vs. Nebraska (1/14/20); A. Wesson (11), Young (10), K. Wesson (13), D.J. Carton (13), CJ Walker (18), E.J. Liddell (10)

vs. Nebraska (1/14/20); A. Wesson (11), Young (10), K. Wesson (13), D.J. Carton (13), CJ Walker (18), E.J. Liddell (10)

Bethune-Cookman (11/25/89) Jackson, Lee, Carter, Brown, Baker, Jent, Skelton

vs. Illinois (1/24/96)

vs. Morehead State (12/2/20); Justice Sueing (11), Kyle Young (10), E.J. Liddell (16), Duane Washington Jr. (11), CJ Walker (11)

vs. No. 19 Michigan (3/1/20); A. Wesson (14), Muhammad (10), K. Wesson (14), CJ Walker (20), Washington Jr. (20)

at Creighton (11/15/16)

## FIELD GOALS

30 Field Goals

30 FGs in Back to Back games

in Overtime 20 or Fewer Field Goals vs. Bia Ten 15 or Fewer Field Goals

Starters Made 1st 15 Field Goals Att.

Team made 10-Consecutive FGs

40 Field Goals 40 (67), vs. Robert Morris (11/10/17)

36 (70) vs. Bowling Green (11/15/21)

30 (50) Villanova (11/13/19); 30 (66) Stetson (11/18/19);

31 (58) vs. Purdue Fort Wayne (11/22/19) 30 (66), vs. Purdue (3/12/21 1ot) 20 (53), vs. Purdue (1/19/21) 20 (53), vs. Purdue (1/19/21)

15 (48), vs. West Virginia (12/29/19) vs. N. Florida (11/29/13): Scott (3-3), A. Williams (4-4), Smith Jr. (2-2), Craft (3-3), Ross (3-3)

vs. William & Mary (12/9/17); (6 2s/4 3s) 19:18-12:24 (2nd)

#### Individual

Made 10+ consecutive 2 pt FGs Made 15+ consecutive 2 pt. FGs

10 Field Goals Made

10 Field Goals and Free Throws Made

17, Deshaun Thomas vs. SC Upstate (6, 12/14/11) and South Carolina (11, 12/17/11) 10 (15), E.J. Liddell vs. Oral Roberts (3/13/21)

10, K. Wesson vs Youngstown State (12/18/18)

10/11, Kaleb Wesson vs. Youngstown State (12/18/18)

37 (21), vs. Northwestern (1/29/11)

82 (45), vs. Marshall (11/25/16)

70 (36), vs. Bowling Green (11/15/21)

.714 (35-49), vs. Presbyterian (12/15/07)

.660 (31-47), at Wisconsin (12/2/17)

.532 (25-47) vs. Florida (11/24/21)

.500 (28-56) vs. Minnesota (3/11/21)

.266 (17-64), at Northwestern (3/6/19)

.783 (18-23/1st) at Wisconsin (12/2/17)

.708 (17-24/2nd) vs. High Point (12/29/18)

.653 (32-49), vs. Marquette (11/18/14) .617 (37-60), UMass-Lowell (11/14/14)

.600 (30-50), vs. No. 10 Villanova (11/13/19)

(11/29-12/14/13 vs. UNF (.692), vs. Maryland (.521),

vs. CCSU (.527), vs. Bryant (.525), vs. NDSU (.529)

**Field Goal Attempts** 

40 or Fewer Attempts 70 Attempts 80 Attempts

Field Goal Percentage

70+ Percent Shooting 60+ Percent Shooting vs. Big Ten

Back to Back Games 60+ Pct. Shooting

Five-Consecuive gms 50+ FG Pct.

50+ Percent Shooting vs. Big Ten 30 Percent Shooting or Less 70+ Percent Shooting (half).

vs. Big Ten

Individual Perfect from the field (min. 10 made)

10 (10), Jae'Sean Tate vs. Northeastern (11/19/17)

# THREE-POINTERS

10 3-Pointers vs. Big Ten 10 3-pointers in a half 15 3-Pointers Zero 3-Pointers

Eight Players with a Made 3-pointer Three Players with 4 Made 3s in a game

Equal 3s and 2s

More 3s than 2s

11/22, vs. Seton Hall (11/22/21) 12/22, vs. No. 4 Michigan (3/13/21) 12/18, (2) vs. Penn State (12/7/19)

15/28, vs. Purdue Fort Wayne (11/11/18) 0/11, at Indiana (3/2/14) vs. Maryland (1/11/18)

K. Wesson (4-6), Muhammad (4-5), Washington Jr. (4-6) vs. Penn State (W. 106-74)

12/12 vs. No. 4 Michigan (3/13/21) 14/6 vs. Purdue (1/19/21)

# **Three-Point Attempts**

35 or More Attempts 30 or More Attempts 25 or More Attempts 10 or Fewer Attempts 35 (14), vs. Purdue (1/19/21) 32 (12), vs. Bowling Green (11/15/21) 26 (10), vs. Niagara (11/12/21) 9 (5), at Wisconsin (2/1/14)

# **FREE THROWS**

# Team

Attempts

25 Made Free Throws vs. Big Ten 30 Made Free Throws

Five or Fewer Made Free Throws vs. Big Ten 15 Consecutive Made Free Throws

Final 15 points scored from FT line Perfect from FT line (min 15 made)

10 or Fewer Free Throws Attempted 30 Free Throws Attempted vs. Big Ten 40 Free Throws Attempted

50 Free Throws Attempted

10 Made Free Throws 20 Consecutive Made FTs 30 Consecutive Made FTs 40 Consecutive Made FTs 26 (33) vs. UMass Lowell (12/29/20) 30 (37) vs. Penn State (12/7/19)

30 (37), vs. Penn State (12/7/19) 5 (7), vs. Bowling Green (11/15/21) 5 (7), at Maryland (2/23/19)

21 (23-28) vs. Maryland (2/23/20) from 5:27 (1) to :0:14(2) vs. Stanford (11/24/17) W 79-71

16-16 vs. Penn State (1/25/18)

7 (5), vs. Bowling Green (11/15/21) 30 (10) vs. Niagara (11/12/21) 30 (22) vs. No. 3 Illinois (3/14/21) 42 (31), vs. Syracuse (3/24/12) 51 (38) vs. Ohio (11/12/13)

# Individual

10 (10), E.J. Liddell vs. Seton Hall (11/22/21) 45, CJ Walker (11/29/20 to 1/31/21) 45, CJ Walker (11/29/20 to 1/31/21) 45, CJ Walker (11/29/20 to 1/31/21)

# THE LAST TIME OHIO STATE...

# **REBOUNDS**

## Team

50 Rebounds vs. Big Ten 60 Rebounds

Individual

15 Rebounds 20 Rehounds 25 Rebounds

Three Players with 10 Rebounds 12+ Rebounds before halftime

ASSISTS

Team

30 or More Assists 25 or More Assists vs. Big Ten Five or Fewer Assists

Individual

10 Assists 15 Assists

Consecutive games with 10 or more

3 consecutive games with 10 or more

Most assists in back to back games

Most assists in 3 consecutive games

**TURNOVERS** 

Team

Five or Fewer Turnovers vs. Big Ten

**STEALS** Team

15 or More vs. Big Ten 10 or More vs. Big Ten

10+ in consecutive games 10+ in 3 consecutive games

0 steals

Individual

5 Steals 3 Players 3 or more

**BLOCKS** 

10+ Blocks Team vs. Big Ten 0 Blocked Shots vs. Bia Ten 6 players with at least 1 block

7 players with at least 1 block 3 players with at least 3 blocks

Individual 5 Blocks

10 Blocks

**PLAYER USAGE** Six Players Used

> Seven Players Used Playing 40 Minutes (non-OT) Playing 45 Minutes (OT) Played 50 Minutes (20T)

**FOULS** 

Three Players Fouled Out

vs. Big Ten

51. vs. Robert Morris (11/10/17)

51, at Illinois (1/28/16) 61, vs. Marshall (11/25/16)

18, Kaleb Wesson (18p/16r) at Nebraska (2/27/20) 22, Herb Williams vs. Marshall (11/28/77)

30, Jerry Lucas (3/9/62)

Carter, Jent, Robinson, vs. Tenn. State (12/17/90) 12, Trevor Thompson vs. Youngstown St. (12/20/16)

30, vs. VMI (11/23/11)

27, vs. Bowling Green (11/15/21) 25, vs. Maryland (1/11/18)

4, Michigan State (2/23/16)

10, Keyshawn Woods vs. UCLA (12/22/18)

16, Shannon Scott vs. Sacred Heart (11/23/14) Shannon Scott: 14 vs. Marquette (11/18/14);

16 vs. Sacred Heart (11/23/14)

Shannon Scott: 11 vs UMass-Lowell (11/14/14): 14 vs. Marquette (11/18/14); 16 vs. Sacred Heart (11/23/14)

30, Shannon Scott: 14 vs. Marquette (11/18/14); . 16 vs. Sacred Heart (11/23/14)

41, Shannon Scott: 11 vs UMass-Lowell (11/14/14); 14 vs. Marquette (11/18/14); 16 vs.

Sacred Heart (11/23/14)

5 vs. Michigan State (1/5/19)

5 vs. Michigan State (1/5/19)

15. vs. Mercer (12/22/15)

17, vs. Michigan (2/5/05) 12, vs. Indiana (3/14/19) 12, vs. Indiana (3/14/19)

10 vs. Illinois (1/3/15); 10 at Minnesota (1/6/15) 10 vs High Point (12/10/14); 10 vs. Morehead St. (12/13/14); 18 vs. NC A&T (12/17/14)

vs. Michigan (2/16/16)

5, Musa Jallow vs. Purdue (1/23/19)

Scott (3), Craft (3), Ravenel (3) vs. Minnesota (2/20/13)

10, at Wisconsin (1/12/17)

10, at Wisconsin (1/12/17)

vs. Houston (3/24/19)

vs. Maryland (1/18/19)

vs. Nebraska (1/14/20) vs. North Carolina (12/20/14)

Thompson (3), Bell (3), Bates-Diop (3)

vs. Youngstown St. (12/20/16)

5, E.J. Liddell at Florida (11/24/21)

11, Ken Johnson, vs. Iowa (2/9/00)

vs. Michigan State (2/21/10)

vs. Akron (3/15/16)

Andre Wesson vs. Illinois (3/5/20) Keita Bates-Diop at Indiana-OT (2/23/18)

David Lighty, William Buford vs. Illinois-2ot (3/13/10)

A. Wesson, K. Wesson, Muhammad, vs. Michigan State (1/5/19)

A. Wesson, K. Wesson, Muhammad, vs. Michigan State (1/5/19)

MARGIN OF VICTORY

40-Point Victory vs. Big Ten 30-Point Victory vs. Bia Ten

30+ Pt. Wins, Back-to-Back Home Games 80-48 (+32) vs. SEMO (12/17/19)

3 30-point Big Ten wins, season

50-Point Victory 60-Point Victory 70-Point Victory 80-Point Victory

116-44, vs. Chicago State (11/30/91)

Halftime/Deficits

20+ Point Lead at Halftime vs. Bia Ten 30-Point Lead at Halftime

30+ Deficit at Halftime 20+ Deficit at Halftime

10-Point Halftime Deficit Overcome 10-Point Deficit Overcome (any point)

20-Point Halftime Deficit Overcome

20-Point Deficit Overcome 15-19 Point Deficit Overcome

VS. RANKED OPPONENTS Ohio State Played a Ranked Opponent Ohio State Win

Ohio State Loss Ohio State Played an AP No. 1-Ranked Team

Ohio State Win Ohio State Loss

Ohio State Played an AP Top 5 Team Ohio State Win

Ohio State Loss

Ohio State Played an AP Top 10 Team Ohio State Win

Ohio State Loss

OVERTIME

Overtime Game Ohio State Home Win Ohio State Home Loss

> Ohio State Neutral Win Ohio State Neutral Loss Ohio State Away Win Ohio State Away Loss

Double Overtime Game Ohio State Win Ohio State Loss

Triple Overtime Game Ohio State Win

Ohio State Loss One-Point Games

Ohio State Home Win Ohio State Home Loss Ohio State Neutral Win

Ohio State Neutral Loss Ohio State Away Win Ohio State Away Loss

OPENERS

Home Openers Ohio State Win Ohio State Loss

Road Opener Ohio State Win Ohio State Loss **Neutral Opener** 

Ohio State Win

Ohio State Loss

107-61 (+46) vs. Purdue Fort Wayne (11/11/18) 102-62 (+40), vs. Northwestern (1/10/91) 89-58 (+31) vs. Bowling Green (11/15/21) 90-54 (+36) vs. Nebraska (12/30/20)

106-74 (+32) vs. Penn State (12/7/19)

vs. Northwestern (87-54), Nebraska (71-40), at Nebraska (79-45) in 2012 97-43 (+54) vs. High Point (12/10/14) 100-40, vs. UT Martin (12/27/10)

88-2, vs. Ohio (2/6/1903)

41-18 (+23), vs. Bowling Green (11/15/21) 49-26 (+23), at Wisconsin (12/2/17) 47-17 (+30), vs. Northeastern (11/19/17) 48-18 (-30) at Indiana (1/10/16) 45-21 (-24) at Penn State (2/15/18)

-15, Duke (11/30/21), down 43-30, W 71-66 -11 at Iowa (2/4/21), down 61-50 14:29-

2nd W 89-85 -20, vs. Penn State (3/3/01)

-20, Michigan (12/4/17), down 43-23 1:31-1st, W 71-62 -15. vs. Duke (11/30/21), 45-30 (19:36/2nd), W 71-66

71-66, vs. No. 1 Duke (11/30/21) 68-71, vs. No. 23 Florida (11/24/21)

71-66, vs. No. 1 Duke (11/30/21) 81-68, vs. No. 1 Indiana (2/10/13)

71-66, vs. No. 1 Duke (11/30/21) 91-88 ot. vs. No. 3 Illinois (3/14/21)

71-66, vs. No. 1 Duke (11/30/21) 91-88 ot, vs. No. 3 Illinois (3/14/21)

72-63, Akron (3/16/16) 73-67, Wisconsin (3/10/19) 87-78, vs. Purdue (3/12/21 1ot) 75-72, vs. Oral Roberts (3/19/21 1ot) 80-78, at Indiana (2/23/18 2ot)

72-68, at Michigan State (1/7/14) 80-78, at Indiana (2/23/18 2ot) 74-72, vs. Siena (3/20/09)

93-92, vs. Purdue (3/5/81) 97-96, vs. Rutgers (12/30/78)

49-48, Wisconsin (2/25/07) 58-57. Nebraska (2/18/17) 68-67, vs. No. 4 Michigan (3/13/21) 69-68 vs. Penn State (3/2/18) 71-70, at Penn State (2/28/17)

71-70, at Northwestern (12/26/20)

67-66, vs. Akron (11/9/21) 73-53, vs. Georgia Tech (12/16/03)

90-85, at Notre Dame (12/8/20) 65-71, at Xavier (11/18/21)

79-76, vs. Seton Hall (11/22/21)

Rocket Mortgage Fort Myers Tip-off, Fort Myers, Fla.

86-59, vs. No. 17 Gonzaga (11/23/17) Veterans Coliseum, Portland, Oregon

# THE LAST TIME AN OPPONENT...

# SCORING

Scored 100 Points 100, at Maryland (1/16/15) 113. LSU (2-OT) (1/15/10) in OT Scored 120 Points 122, Indiana (2/2/59) 40, Youngstown St. (12/20/16) Scored 50 or Fewer Points Big Ten Opponent 46, vs. Penn State (1/26/16)

# Half

50 Points Scored at Halftime 54. Indiana (3/4/17) 61, Illinois (2/17/88) 60 Points Scored at Halftime 50 Points Scored in Either Half 50 (2), Michigan State (1/5/19) 50 (2), Michigan State (1/5/19) By a Big Ten Opponent 60 Points Scored in Either Half 63 (2), Penn State (2/16/98) 15 or Fewer Pts Scored before Half 14, Stetson (11/18/19) 15, at Rutgers (1/14/18) By a Big Ten Opponent 18 (1), Bowling Green (11/15/21) 20 or Fewer Points Scored during a Half By a Big Ten Opponent 20 (1), Purdue (2/15/20)

# Individual

40+ Points by a Player 43. Brandon Paul. Illinois (1/10/12) 30, Kevin Obanor, Oral Roberts (3/19/21 ot) 30+ Points by a Player Triple-Double (Pts./Reb./Asts.) Zavier Simpson (11p/10r/12a), Michigan (1/29/19) Two Players with 20 Points Kevin Obanor (30), Max Abmas (29), Oral Roberts (3/19/21 ot) Three Players with 20 Points Victor Oladipo (26), Cody Zeller (24), Christian Watford(20), Indiana (2/10/13) Two Players with 25 Points Kevin Obanor (30), Max Abmas (29), Oral Roberts (3/19/21 ot) 23, Zach Morley, Wisconsin (3/11/05) Player scored 20+ Points off the Bench

# **Double Figures**

Five Players in Double Figures No. 3 Illinois (3/14/21); Cockburn (16), Frazier (10), Dosunmu (16), Curbelo (16), Bezhanishvili (12), Williams (13) By Big Ten Opponent No. 3 Illinois (3/14/21); Cockburn (16), Frazier (10), Dosunmu (16), Curbelo (16), Bezhanishvili (12), Williams (13) No. 3 Illinois (3/14/21); Cockburn (16), Frazier (10), Six Players in Double Figures Dosunmu (16), Curbelo (16), Bezhanishvili (12), Williams (13)

30 (68), at No. 8 Iowa (2/4/21)

By Big Ten Opponent No. 3 Illinois (3/14/21); Cockburn (16), Frazier (10), Dosunmu (16), Curbelo (16), Bezhanishvili (12), Williams (13)

Louisiana-Monroe (12/27/13) Zero Players in Double Figures Zero Starters in Double Figures Rutgers (2/13/20), OSU win 72-66

## FIELD GOALS 30 Field Goals

By Big Ten Opponent 30 (68), at No. 8 Iowa (2/4/21) in OT 31 (75), Illinois (2-OT) (3/13/10) 20 or Fewer Field Goals 20 (57), vs. No. 4 Michigan (3/13/21) 20 (57), vs. No. 4 Michigan (3/13/21) By Big Ten Opponent 19 (42), Indiana (2/1/20) 20 or Fewer FGs in back to back games 20 (60), Michigan (2/4/20) 19 (42), Indiana (2/1/20) By Big Ten Opponents 20 (60), Michigan (2/4/20) 15 or Fewer Field Goals 13 (52) Morehead State (12/2/20) 15 (53), at Illinois (2/15/14) By Big Ten Opponent 1-5 2-pt FGs made in a half 2 (17)-1st, at Cincinnati (11/7/18)

# **Field Goal Attempts**

40 (18), Delaware State (12/19/09) 40 or Fewer Attempts 70 (25), Oral Roberts (3/19/21 ot) 70+ Attempts By Big Ten Opponent 77 (28), vs. Minnesota (3/11/21) 80 Attempts 91 (36), George Mason (12/9/95) 91 (36), George Mason (12/9/95) 90 Attempts

# Field Goal Percentage

.733 (33-45), Michigan State (2/7/04) 70 Percent Shooting 60 Percent Shooting .667 (34-51), at Michigan State (3/5/16) .667 (34-51), at Michigan State (3/5/16) by Big Ten Opponent 50 Percent Shooting .519 (27-52), vs. No. 4 Illinois (3/6/21) .519 (27-52), vs. No. 4 Illinois (3/6/21) by Big Ten Opponent Under 30 Pct. Shooting .283 (17-60), vs. Nebraska (12/30/20) by Big Ten Opponent .283 (17-60), vs. Nebraska (12/30/20) Consecutive Opps. Under 30 Pct. Shooting .275 (14-51) Western Carolina (11/21/16); .295 (18-61) Jackson State (11/23/16) Under 20 Pct. Shooting .185 (10-54) vs. La.-Monroe (12/27/13) .172 (5-29/2nd) Michigan (12/4/17) OSU W 71-62 Under 20 Pct. Shooting/Half

# **THREE-POINTERS**

10 3-Pointers 11 (21), Niagara (11/12/21) 10 (24), vs. lowa (2/28/21) By Big Ten Opponent 17 (35), UMBC (12/29/07) 17 3-Pointers Most By Big Ten Opponent 16 (26), Purdue (2/7/98) Zero 3-Pointers 0/13. Minnesota (12/2/18) By Big Ten Opponent 0/13, Minnesota (12/2/18)

More 3s than 2s Back to Back teams with more 3s than 2s

Equal 3s and 2s Back to Back to Back with 10+ 3-Pointers 10 (31) at Michigan (2/4/20);

# **Three-Point Attempts**

40 or More Attempts 43 (13) Citadel (11/19/17) 30 or More Attempts 35 (11) Oral Roberts (3/19/21 ot) 32 (8) vs. Minnesota (3/11/21) By Big Ten Opponent 25 or More Attempts 35 (11) Oral Roberts (3/19/21 ot) By Big Ten Opponent 26 (9) Purdue (3/12/21 1ot) 9, Jackson State (11/18/11) 10 or Fewer Attempts By Big Ten Opponent 5, Michigan State (2/15/11)

11/10, UMass Lowell (11/29/20)

10/9 at No. 5 Louisville (12/2/14);

12 each, at Wisconsin (2/9/20)

12 (32) at Wisconsin (2/9/20)

11/7 vs. Colgate (12/6/14)

# FREE THROWS

25 Free Throws Made 30 (37), Michigan State (1/5/19) By Big Ten Opponent 30 (37), Michigan State (1/5/19) 30 Free Throws 30 (37), Michigan State (1/5/19) 3 (8), Bowling Green (11/15/21) 5 or Fewer Made Free Throws 5 (9), No. 9 Iowa (2/28/21) By Big Ten Opponent Perfect from Foul Line (at least 10 made) 15/15, Towson (11/15/04) 0 (0) Wisconsin (1/29/13) 0 Free Throws

#### **Attempts**

5 (3), vs. Nebraska (1/14/20) 5 or Fewer Free Throws Attempted By Big Ten Opponent 5 (3), vs. Nebraska (1/14/20) 10 or Fewer Free Throws Attempted 8 (3), Bowling Green (11/15/21) By Big Ten Opponent 9 (5), No. 9 Iowa (2/28/21) 30 Free Throws Attempted 33 (23), No. 23 Florida (11/24/21) By Big Ten Opponent 32 (24), No. 3 Illinois (3/14/21) 46, Wisconsin (2/6/02) 40 Free Throws Attempted By Big Ten Opponent 46, Wisconsin (2/6/02) 0 free throws attempted Wisconsin (1/29/13)

# Individual

Perfect From Foul Line (min. 10 FTA) 20 Free Throws 15 Free Throws

10-10, Theo Pinson, North Carolina (12/23/17) 20 (22), Glenn Robinson, Purdue (2/23/94) 16 (18), Devin Harris, Wisconsin (2/14/04)

# REBOUNDS

# Team

50 Rebounds 15 or Fewer

Individual 10+ Rebounds 15+ Rebounds 13, Colin Castleton, vs. No. 23 Florida (11/24/21) 15, Bruno Fernando, Maryland (1/18/19)

**ASSISTS** 

Five or Fewer Assists Individual

> 10 Assists By Big Ten Opponent 15 Assists

4, vs. No. 21 Seton Hall (11/22/21)

53, vs. North Carolina (12/20/14)

14, Presbyterian (12/15/07)

12, Zavier Simpson, Michigan (1/29/19) 10, Zavier Simpson, Michigan (1/29/19) 15, Tony Miller, Marquette (12/12/93)

# **TURNOVERS**

# Team

Five or Fewer Turnovers 2, vs. No. 4 Michigan (3/13/21) By Big Ten Opponent 2, vs. No. 4 Michigan (3/13/21) 25 Turnovers 25, Mercer (12/22/15) By Big Ten Opponent 27, Nebraska (1/21/12) 30 Turnovers 33, Denver (12/7/00)

# Individual

10 Turnovers

10, Corey Hemphill, Tennessee Tech (11/24/98)

# STEALS

# Team

10 or More By Big Ten Opponent

13, vs. No. 23 Florida (11/24/21) 11, at Indiana (1/11/20)

# Individual

5 Steals by a Player 5, Carlos Jurgens, Oral Roberts (3/19/21 ot) 5 Steals by 2 players 5, Jamari Wheeler, Josh Reaves, Penn State (2/7/19)

# **BLOCKS**

12, Minnesota (1/8/17) 10+ Team 12, Minnesota (1/8/17) By Big Ten Opponent Zero Blocked Shots Penn State (1/27/21) By Big Ten Opponent Penn State (1/27/21) 3 Consecutive Games 0 Blocks

Mercer, SCSU, Minnesota (2015-16) 4 Consecutive Games 0 Blocks Mercer, SCSU, Minnesota, Illinois (2015-16)

# THE LAST TIME AN OPPONENT...

# Individual

5 Blocks

7, A.J. Hammons, at Purdue (2/4/15)

# PLAYER USAGE

Six Players Used Seven Players Used

Playing 40 Minutes (non-OT)

# **FOULS**

Three Players Fouled Out

Four Players Fouled Out

Five Players Fouled Out

# MARGIN OF VICTORY

30-Point Victory 40-Point Victory By Big Ten Opponent

Halftime/Deficits

30-Point Lead at Halftime 20-Point Lead at Halftime By Big Ten Opponent

Comback Win down 10+ at half Comeback Win After Trailing by 10+

Trailed OSU by 25+ (any point) Trailed OSU by 35+ (any point) Trailed OSU by 40+ (any point)

Trailed OSU by 45+ (any point)

#### **MISCELLANEOUS-Ohio State**

30+ Ohio State Bench Points by Opponent 40+ Bench Points by Opponent 50+ Bench Points

60+ Points in the Paint 50+ Points in the Paint 10+ lead any point (Holtmann era)

vs. Bia Ten OSU when down 10+ (Holtmann era)

vs. Big Ten 20+ lead any point (Holtmann era) 30+/40+ lead any point (Holtmann era)

20+ Made FTs Both Teams

10+ Players Score 10+ Offensive Rebounds-Ind.

10 Steals and 10 Blocks 10 Assists and 10 Blocks

vs. Big Ten 10 Assists and 10 Steals vs. Big Ten

10 Asts., 10 Steals, 10 Blocks 20 Assists and 10 Blocks 20 Assists and 10 Steals

vs. Big Ten 20 Asts., 10 Steals, 10 Blocks vs. Big Ten

25+ Rebound Margin 25+Point Differential 1st to 2nd half

30+ FGs, 10+ 3s, 30 FTs in a game 10 Players with 10+ mins in a game 10 Players with 2+ Rebs in a game OSU more FT pts than 2-pt basket pts.

OSU player more assists than opponent

OSU player 1st made career FGA (3 ptr)

OSU player made 1st career FGA

OSU player outscores opp. in a half

OSU player ties opp in total rebounds

OSU 0 bench points OSU More TOs than FGs

OSU Win when trailing at 5:00 (2nd half) vs. Penn State (1/27/21), -5 (73-68), W 83-79

Villanova (2/18/04) Northwestern (1/29/11)

Nike Sibande, Jake Wright, Miami, Ohio (12/30/17)

F. Howard, D. Marek, S. Bourama-Syracuse (11/28/18)

Ndour, J. Smith, R. Johnson, Setty, Hall-Ohio (11/12/13)

Ndour, J. Smith, R. Johnson, Setty, Hall-Ohio

(11/12/13)

86-51 (+35), at Purdue (3/2/19)

112-71 (+41), BYU (12/22/65)

111-64 (+47), Illinois (2/10/56)

48-18, Indiana (1/10/16)

48-20, at Purdue (3/2/19) 48-20, at Purdue (3/2/19)

12 (36-24) at Virginia (11/30/16) W 63-61

10 (47-37), 2nd 13:06, vs. No. 23 Florida (11/24/21) W 71-68

36 (W 90-54), Final, vs. Nebraska (12/30/20)

36 (W 90-54), Final, vs. Nebraska (12/30/20)

42 (W 89-58), 81-39, 6:10 (2nd), vs. Bowling Green (11/15/21)

46 (W 85-46), 3:56(2) 84-38, Purdue FW (11/22/19)

47 (W 86-51), 8:19(2) 77-30, Stetson (11/18/19)

39, vs. Bowling Green (11/15/21)

31, vs. No. 23 Florida (11/24/21)

47 vs. Nebraska (12/30/20)

42, vs. Rutgers (2/13/20) 53 vs. Purdue Fort Wayne (11/11/18)

66 vs. Robert Morris (11/10/17)

66 vs. Robert Morris (11/10/17)

77-5 42-2

11-34 7-27 39-0

20-0/6-0

OSU (22-30), Illinois (24-32) Illinois (W. 91-88 ot 3/14/21) 10 vs. No. 23 Florida (11/24/21)

11 (18 total), Jared Sullinger at NW (2/29/12)

10 (14 total), Terence Dials vs. UNH (12/28/04)

13/10 vs. Bryant (12/11/13) 17/11 vs. North Carolina (12/20/14) 13/13 vs. Michigan (2/6/07)

14/10 vs. Wisconsin (2/15/20) 14/10 vs. Wisconsin (2/15/20)

16/13/10 vs. Bryant (12/11/13) 22/11 vs. St. Francis, Pa. (11/28/09) 22/12 vs. Indiana (3/14/19)

22/12 vs. Indiana (3/14/19) 22/12/11 vs. St. Francis, Pa. (11/28/09) 35 (63-28) 15:31 (2) at Wisconsin (12/2/17) 28, (51-23) vs. Robert Morris (11/10/17)

+28, vs. Minnesota (2/22/14) 18 pts 1st, 46 pts 2nd

31/14/30 vs. Penn State (12/7/19) 10, vs. Nebraska (12/30/20) 11 vs. Nebraska (12/30/20) 38 FTs (38-51), 13 2-pters (26 pts) vs. Ohio (11/12/13)

CJ Walker (6) vs. SEMO (5) (12/17/19) OSU player with assists equal to opponent D.J. Carton (5) vs. SEMO (5) (12/17/19) Zed Key (2 pt) vs. Illinois State 11/25/20,

Eugene Brown III (3 pt) vs. Illinois State 11/25/20 Meechie Johnson Jr. (3 pt) vs. Northwestern 1/13/21 Eugene Brown III (3 pt) vs. Illinois State 11/25/20

Meechie Johnson Jr. (3 pt) vs. Northwestern 1/13/21 D. Thomas (18 pts) vs. Nebraska (17) (1/2/13) (1st) Jared Sulligner (18 rebs.), NW 18 rebs. at NW (2/29/12)

at Maryland (2/11/17)

vs. Michigan State (2/11/12), 15 TOs, 14 FGs

OSU Loss when leading at 5:00 (2nd half) vs. No. 23 Florida (11/24/21), +5 (61-56), L 71-68

OSU started each half with a 12-0 run 2 OSU players outscore opponent

Back-to-Back Road Wins vs. AP Top 15

Back-to-Back Road Wins vs. AP Top 25

Back-to-Back Home Wins vs. AP Top 25

4-Consecutive Road Wins vs. AP Top 15

5-Consecutive Road Wins in the Big Ten

Two 25-pt wins vs. Top 10 in a season

OSU went on 20-0 run

Held Opponent Scoreless for 10+ Mins

vs. Big Ten

OSU with 0 Fast Break Points OSU with 0 pts. off opp. Turnovers **OSU Bench outscores Starters** OSU Player was B1G POW OSU Player was B1G FOW OSU Player was both B1G POW and FOW vs. La.-Monroe (12/27/13), 1st 12-0, 2nd 15-0 vs. La.-Monroe (12/27/13), 32 (Smith Jr.-17, Ross-15), ULM 31 (OSU W 71-31)

at No. 10 Wisconsin (W. 74-62) Jan. 23, 2021 at No. 8 Iowa (W, 88-85), Feb. 4, 2021 at No. 10 Wisconsin (W, 74-62) Jan. 23, 2021

at No. 8 Iowa (W, 88-85), Feb. 4, 2021 vs. No. 19 Michigan (W, 77-63, 3/1/20), vs. No. 23 Illinois (W, 71-63), 3/5/20)

at No. 15 Rutgers (W, 79-68) Jan. 9, 2021 at No. 14 Illinois (W, 87-81) Jan. 16, 2021 at No. 10 Wisconsin (W, 74-62) Jan. 23, 2021 at No. 8 Iowa (W, 88-85), Feb. 4, 2021

at No. 15 Rutgers (W, 79-68) Jan. 9, 2021 at No. 14 Illinois (W, 87-81) Jan. 16, 2021 at No. 10 Wisconsin (W, 74-62) Jan. 23, 2021

at No. 8 Iowa (W, 88-85), Feb. 4, 2021 at Maryland (W, 73-65), Feb. 8, 2021 vs. No. 10 Villanova (W, 76-5, 11/13/19); at No. 7 North Carolina (W, 74-49, 12/4/19) vs. Illinois State (11/25/20) (22-0 in 1st half

over 13:36) 10:41 vs. Stetson (11/18/19) 16:37-5:57 of

11:31 vs. Illinois (2/4/18), last 10:11 (1st),

1st 1:20 (2nd) vs. Indiana (2/1/20) vs. Providence (11/17/16) 47/43 vs. Nebraska (12/30/20) Duane Washington Jr. (2/22/21) Kaleb Wesson (1/22/18) D'Angelo Russell (1/26/15)

## **MISCELLANEOUS-Opponent**

0 Pts off Turnovers Big Ten More TOs than FGs Big Ten 2X more TOs than FGs Both Teams 0 bench points Both Teams 0 blocks 0 Fast Break Pts. Both Teams 0 Fast Break Pts.

O Rench Points More Bench Points than Starters No player with more than 2 FGs

vs. La.-Monroe (12/27/13) vs. Michigan State (3/16/13) Stetson (11/18/19), 17 TOs, 16 FGs Minnesota (2/20/13), 24 TOs, 14 FGs Nebraska (1/21/12) 27 TOs, 13 FGs Ohio State at Illinois (1/10/12) Ohio State vs. Illinois (2/4/18) at Wisconsin (2/9/20) Ohio State vs. Rutgers (3/8/17)

Purdue (2/7/18)

Bowling Green (11/15/21), 37 bench/21 starters)

La.-Monroe (12/27/13) Both an OSU an OPP player with 10+ assists 12, Shannon Scott (OSU); 10, Austin Williams, NC A&T (12/17/14)



# **EXHIBITION GAME**

**NOVEMBER 1, 2021** UINDY 46 17/17 OHIO STATE 82

UINDY		FG	3FG	FT	ODT	PF T	P A T BS S MP
	f 2		0 0	2 3	1 1 2	3 6	
	f í		0 1	2 2	0 4 4	1 4	
Lo mobilison	f (		1 6	0 0	1 3 4	4 3	
	g [		1 7	0 1	0 1 1	2 3	
	g 5		0 0	1 3	0 2 2	1 1	
02 Tynes 04 Nicoson	(		0 1	0 2	0 3 3	1 0	
	.		1 2	0 0	1 1 2	1 3	
05 Etherington 11 Hines			1 2	0 0	0 0 0	0 3	
12 Peeters			1 1	0 1	0 0 0	1 3	
14 Becher	1		0.0	0 0	2 0 2	1 2	
15 Bomba	1		0.0	0 0	0 1 1	1 0	
21 Steinfeld	1		0.0	0 0	2 4 6	2	
24 Ambrose			0 1	0 0	0 0 0	0 2	
TEAM	-			"	3 2 5	"	3
Totals	1	8 56	5 21	5 12		18 4	
OSU	i	FG	3FG	FT	0 D T	PF T	P A T BS S MP
OSU	f 2		<b>3FG</b> 2 7	<b>FT</b>	<b>O D T</b>	<b>PF T</b>   1 = 6	
OSU 10 Ahrens	f 2	2 8			0 1 1 3 6 9	1 6	5 2 1 1 2 23 2 2 2 4 0 21
OSU 10 Ahrens 23 Key 32 Liddell	f S	2 8 9 8 8	2 7 0 1 1 4	0 0 2 2 1 1	0 1 1 3 6 9 2 7 9	1 6	5 2 1 1 2 23 2 2 2 4 0 21 2 3 2 1 0 25
OSU 10 Ahrens 23 Key 32 Liddell 00 Johnson Jr.	f 5 5 5 5 5 5 5 5 5 5 5 5 5 5 5 5 5 5 5	2 8 5 9 5 8 8 9	2 7 0 1 1 4 1 3	0 0 2 2 1 1 5 6	0 1 1 3 6 9 2 7 9 1 4 5	1 6 2 1 2 1 2 1	5 2 1 1 2 23 2 2 2 4 0 21 2 3 2 1 0 25 2 2 1 0 0 18
OSU  10 Ahrens 23 Key 32 Liddell 00 Johnson Jr. 55 Wheeler	f 5 5 5 5 5 5 5 5 5 5 5 5 5 5 5 5 5 5 5	2 8 5 9 5 8 8 9 2 3	2 7 0 1 1 4 1 3 1 2	0 0 2 2 1 1 5 6 0 0	0 1 1 3 6 9 2 7 9 1 4 5 0 3 3	1 6 2 1 2 1 2 1 2 1 2 5	5 2 1 1 2 23 2 2 2 4 0 21 2 3 2 1 0 25 2 2 1 0 0 18 5 2 0 0 1 15
OSU  10 Ahrens 23 Key 32 Liddell 00 Johnson Jr. ( 55 Wheeler 01 Sotos	f 5 5 5 5 5 5 5 5 5 5 5 5 5 5 5 5 5 5 5	2 8 5 9 5 8 8 9 2 3	2 7 0 1 1 4 1 3 1 2 0 2	0 0 2 2 1 1 5 6 0 0 0 0	0 1 1 3 6 9 2 7 9 1 4 5 0 3 3 0 2 2	1 6 2 1 2 1 2 1 2 1 2 5 2 0	6 2 1 1 2 23 2 2 2 4 0 21 2 3 2 1 0 25 2 2 1 0 0 18 5 2 0 0 1 15 0 3 3 0 1 16
0SU  10 Ahrens 23 Key 32 Liddell 00 Johnson Jr. 9 55 Wheeler 9 01 Sotos 02 Russell	f 2 5 6 5 6 5 6 5 6 6 6 6 6 6 6 6 6 6 6 6	2 8 5 9 5 8 9 3 9 2 3 0 2	2 7 0 1 1 4 1 3 1 2 0 2 1 5	0 0 2 2 1 1 5 6 0 0 0 0 0 0	0 1 1 3 6 9 2 7 9 1 4 5 0 3 3 0 2 2 0 2 2	1 6 2 1 2 1 2 1 2 1 2 5 2 0	5 2 1 1 2 23 2 2 2 4 0 21 2 3 2 1 0 25 2 2 1 0 0 18 5 2 0 0 1 15 0 3 3 0 1 16 3 0 0 0 0 18
OSU  10 Ahrens 23 Key 32 Liddell 00 Johnson Jr. 55 Wheeler 01 Sotos 02 Russell 03 Brown III	f 2 5 6 5 6 5 6 6 6 6 6 6 6 6 6 6 6 6 6 6	2 8 9 5 8 9 2 3 1 7 7 5 7	2 7 0 1 1 4 1 3 1 2 0 2 1 5 3 4	0 0 2 2 1 1 5 6 0 0 0 0 0 0 0 3	0 1 1 3 6 9 2 7 9 1 4 5 0 3 3 0 2 2 0 2 2 3 4 7	1 6 2 1: 2 1: 2 1: 2 5: 2 0 0 3: 0 1:	6     2     1     1     2     23       2     2     2     4     0     21       2     3     2     1     0     25       2     2     1     0     0     18       2     2     0     0     1     15       3     3     0     1     16       3     0     0     0     18       5     0     0     0     1     21
OSU  10 Ahrens 23 Key 32 Liddell 00 Johnson Jr. 55 Wheeler 01 Sotos 02 Russell 03 Brown III 22 Branham	f 5 5 5 6 5 6 6 6 6 6 6 6 6 6 6 6 6 6 6	2 8 5 9 5 8 9 2 3 0 2 1 7 5 7 9	2 7 0 1 1 4 1 3 1 2 0 2 1 5 3 4 2 5	0 0 2 2 1 1 5 6 0 0 0 0 0 0 0 3 2 2	0 1 1 1 3 6 9 2 7 9 1 4 5 0 3 3 0 2 2 0 2 2 3 4 7 0 1 1	1 6 2 1: 2 1: 2 1: 2 5: 2 0 0 3: 0 1: 1 1:	3     2     1     1     2     23       2     2     2     4     0     21       2     3     2     1     0     25       2     2     1     0     0     18       5     2     0     0     1     15       3     3     0     1     16       8     0     0     0     0     1       5     0     0     0     1     21       0     2     1     0     0     20
OSU  10 Ahrens 23 Key 32 Liddell 00 Johnson Jr. 55 Wheeler 01 Sotos 02 Russell 03 Brown III 24 Etzler	f	8 9 8 9 3 0 2 7 7 6 7 9 3 1 3	2 7 0 1 1 4 1 3 1 2 0 2 1 5 3 4 2 5 0 1	0 0 2 2 1 1 1 5 6 0 0 0 0 0 0 0 3 2 2 0 0	0 1 1 3 6 9 2 7 9 1 4 5 0 3 3 0 2 2 0 2 2 3 4 7 0 1 1 1 2 3	1 6 2 1: 2 1: 2 1: 2 5 2 0 0 3: 0 1: 1 1: 1 2:	3 2 1 1 2 23 2 2 2 4 0 21 2 3 2 1 0 25 2 2 1 0 0 18 5 2 0 0 1 15 0 3 3 0 1 16 8 0 0 0 0 18 5 2 0 0 0 0 18 0 2 1 0 0 20 2 2 0 0 0 8
OSU  10 Ahrens 23 Key 32 Liddell 00 Johnson Jr. 9 55 Wheeler 01 Sotos 02 Russell 03 Brown III 22 Branham 24 Etzler 42 Hookfin	f	8 9 8 9 3 2 1 7 7 9 3 2 2 1 2 2 2 1 2 2 2 1 2 2 2 1 2 2 2 1 2 2 2 1 2 2 2 1 2 2 2 1 2 2 2 2 1 2	2 7 0 1 1 4 1 3 1 2 0 2 1 5 3 4 2 5 0 1 0 0	0 0 2 2 1 1 1 5 6 0 0 0 0 0 0 0 3 2 2 0 0 1 2	0 1 1 3 6 9 2 7 9 1 4 5 0 3 3 0 2 2 0 2 2 3 4 7 0 1 1 1 2 3 0 1 1	1 6 2 1: 2 1: 2 1: 2 5: 2 0 0 3: 0 1: 1 1: 1 2: 0 5:	3 2 1 1 2 23 2 2 2 4 0 21 2 3 2 1 0 25 2 2 2 1 0 0 18 5 2 0 0 1 15 3 3 0 0 1 6 3 0 0 0 0 1 21 0 2 1 0 0 20 2 2 1 0 0 0 6
0SU  10 Ahrens 23 Key 32 Liddell 00 Johnson Jr. 9 55 Wheeler 01 Sotos 02 Russell 03 Brown III 22 Branham 24 Etzler 42 Hookfin 50 Brunk	f	8 9 8 9 3 2 1 7 7 9 3 2 2 1 2 2 2 1 2 2 2 1 2 2 2 1 2 2 2 1 2 2 2 1 2 2 2 1 2 2 2 1 2 2 2 2 1 2	2 7 0 1 1 4 1 3 1 2 0 2 1 5 3 4 2 5 0 1	0 0 2 2 1 1 1 5 6 0 0 0 0 0 0 0 3 2 2 0 0	0 1 1 3 6 9 2 7 9 1 4 5 0 3 3 0 2 2 0 2 2 3 4 7 0 1 1 1 2 3 0 1 1 2 0 2	1 6 2 1: 2 1: 2 1: 2 5 2 0 0 3: 0 1: 1 1: 1 2:	3 2 1 1 2 23 2 2 2 4 0 21 2 3 2 1 0 25 2 2 2 1 0 0 18 3 3 0 1 15 3 3 0 0 1 15 3 0 0 0 0 1 21 0 2 1 0 0 20 2 2 1 0 0 20 2 2 0 0 0 0 6
OSU  10 Ahrens 23 Key 32 Liddell 00 Johnson Jr. 9 55 Wheeler 01 Sotos 02 Russell 03 Brown III 22 Branham 24 Etzler 42 Hookfin	f	8 9 8 9 3 2 1 7 7 9 1 3 2 0 0	2 7 0 1 1 4 1 3 1 2 0 2 1 5 3 4 2 5 0 1 0 0	0 0 2 2 1 1 1 5 6 0 0 0 0 0 0 0 3 2 2 0 0 1 2	0 1 1 3 6 9 2 7 9 1 4 5 0 3 3 0 2 2 0 2 2 3 4 7 0 1 1 1 2 3 0 1 1	1 6 2 1: 2 1: 2 1: 2 5: 0 3: 0 1: 1 1: 1 2: 5 0: 5 0:	3 2 1 1 2 23 2 2 2 4 0 21 2 3 2 1 0 25 2 2 2 1 0 0 18 5 2 0 0 1 15 3 0 0 0 0 1 15 5 0 0 0 1 21 2 2 0 0 0 8 6 0 0 0 0 0 8 6 0 0 0 0 0 6
OSU  10 Ahrens 23 Key 32 Liddell 00 Johnson Jr. 55 Wheeler 01 Sotos 02 Russell 03 Brown III 22 Branham 24 Etzler 42 Hookfin 50 Brunk TEAM	f	8 9 8 9 2 3 0 2 1 7 6 7 9 1 3 2 2 0 0 67	2 7 0 1 1 4 1 3 1 2 0 2 1 5 3 4 2 5 0 1 0 0 0 0	0 0 2 2 1 1 5 6 0 0 0 0 0 0 0 3 2 2 0 0 1 2 0 0	0 1 1 3 6 9 2 7 9 1 4 5 0 3 3 3 0 2 2 2 0 2 2 2 3 4 7 0 1 1 1 2 3 0 1 1 2 0 2 5 5	1 6 2 1: 2 1: 2 1: 2 1: 2 5 2 0 0 1: 1 1: 1 2: 5 5 6 (1: 18 8	3 2 1 1 2 23 2 2 2 4 0 21 2 3 2 1 0 25 2 2 2 1 0 0 18 5 2 0 0 1 15 3 0 0 0 0 1 15 5 0 0 0 1 21 2 2 0 0 0 8 6 0 0 0 0 0 8 6 0 0 0 0 0 6

Officials: Edwin Young, Donnie Eppley, Rob Riley Off 2nd Time Largest **Points** Paint T/O Chance Break Bench In Lead Lead 22 UIndy Ohio State 30 22 24 13 35 39:41 38

44.8

32.4

68.8



# **GAME 1**

**NOVEMBER 9, 2021 AKRON** 66 17/17OHIO STATE 67

Value City Arena (11,947) Columbus Ohio

					•												
AKRO	N (0-1)		F	G	3FG	F	T	0	D	T	PF	TP	Α	T	BS	S	MP
24 A	λli	f	6	11	2 4	3	3	1	2	3	3	17	2	2	0	1	33
25 F	reeman	f	4	6	0 0	0	0	4	5	9	2	8	0	0	1	0	29
01 V	Valton	g	6	9	0 0	4	6	2	1	3	1	16	0	3	0	2	31
	rimble Jr.	g	2	8	1 6	0	0	0	1	1	2	5	0	0	0	1	30
13 (	Castaneda	g	4	8	3 7	0	0	1	4	5	4	11	2	2	0	0	27
	ribble		1	4	0 0	0	0	1	1	2	3	2	1	1	0	0	13
	Clarke		1	5	1 2	2	2	0	3	3	0	5	0	1	0	0	16
21 E	Bandaogo		0	2	0 0	0	0	0	1	1	2	0	0	0	1	0	11
	Dawson		1	5	0 3	0	1	1	1	2	2	2	0	2	0	0	10
T	EAM							4	1	5							
Totals			25	58	7 22	9	12	14	20	34	19	66	5	11	2	4	200
osu (	1-0)		l F	G	3FG	l F	т	0	D	т	PF	TP	Α	т	BS	s	MP
	(ev	f	7	11	0 0	0	0	4	1	5	1	14	0	2	1	0	25
	iddell	f	10	19	1 4	4	8	7	4	11	5	25	3	1	3	1	30
00 J	lohnson Jr.	g	0	3	0 3	4	4	1	4	5	2	4	0	2	0	2	23
10 A	Ahrens	g	2	4	2 3	1	2	0	1	1	1	7	3	2	0	0	34
55 V	Vheeler	g	0	3	0 0	2	2	0	2	2	1	2	1	0	0	1	29
02 F	Russell		0	0	0 0	0	0	0	0	0	2	0	0	0	0	0	4
03 E	Brown III		1	2	0 1	0	0	1	0	1	0	2	1	0	0	0	10
14 5	Sueing		1	7	0 2	0	0	1	2	3	1	2	0	1	0	0	14
22 E	Branham		3	9	1 1	0	0	2	4	6	1	7	3	1	1	1	24
50 E	Brunk		2	2	0 0	0	0	0	1	1	1	4	0	0	0	0	7
T	EAM							1	2	3				2			
Totals			26	60	4 14	11	16	17	21	38	15	67	11	11	5	5	200
	1s	t 2	nd	Tot	tal	F	3%	:	3pF	<b>-</b> G%	6	FT%					
Akron	28	3 3	38	6			3.1			1.8		75.0					
Ohio S	State 36	3	31	6	7	43	3.3		28	3.6		68.6					

Officials: Bo Boroski, Chris Beaver, Brian McNutt Off 2nd Fast Time Largest **Points** 

Paint T/O Chance Break Bench In Lead Lead Akron 30 20 16 9 9 10.21 40 15 15 14 Ohio State 19 23:35



# **NOVEMBER NIAGARA**

17/17 OHIO STATE 84 Value City Arena (9,749)

NIA	IIAGARA (0-2)			G	31	-G	F	T	0	D	Τ	PF	ΤP	Α	T	BS	S	MP
05	Cintron	f	5	8	3	3	4	6	2	4	6	3	17	2	1	1	3	33
22	lorio	f	6	11	3	6	3	3	1	5	6	2	18	1	1	0	1	26
02	Brown	g	1	4	0	1	0	0	0	2	2	0	2	0	1	0	0	16
10	Hammond	g	7	14	4	9	4	7	2	4	6	2	22	3	3	0	0	38
21	Thomasson	g	1	12	0	0	2	2	0	1	1	2	4	4	2	0	0	3
00	Roberts		2	5	1	2	0	0	1	1	2	0	5	1	1	0	1	20
12	Brown		0	0	0	0	0	0	0	0	0	2	0	0	0	0	0	7
13	Traore		1	1	0	0	2	2	1	1	2	2	4	0	0	0	0	ç
15	Kuakumensa	h	0	0	0	0	0	0	0	0	0	2	0	1	0	0	0	4
33	Levnaic		0	0	0	0	0	0	0	1	1	1	0	0	0	0	0	8
34	Kratholm		1	1	0	0	0	0	0	4	4	3	2	0	1	0	1	8
	TEAM								1		1				3			
Tota	de		24	56	11	21	15	20	0	22	21	10	7.4	12	12	1	6	200

1010	113		27	50		21	lia	20	U	25	JI	113	7-7	12	IJ		0.	200
osı	J (2-0)		F	G	31	G	F	т	0	D	Т	PF	ΤP	Α	Т	BS	s	MP
23	Key	f	3	4	0	0	5	7	2	5	7	2	11	1	0	3	0	26
32	Liddell	f	9	15	3	6	8	12	1	4	5	3	29	3	5	4	1	28
10	Ahrens	g	2	6	2	6	0	0	0	3	3	3	6	3	1	0	0	29
22	Branham	g	3	6	1	1	0	0	0	2	2	4	7	1	1	1	1	18
55	Wheeler	g	2	3	2	3	3	4	0	2	2	1	9	6	0	0	2	33
00	Johnson Jr.		2	5	2	5	1	2	1	0	1	3	7	0	1	0	0	19
01	Sotos		0	1	0	1	0	0	0	0	0	0	0	2	0	0	0	3
03	Brown III		0	0	0	0	0	2	0	1	1	1	0	0	0	0	0	4
14	Sueing		4	6	0	2	2	2	0	4	4	2	10	0	1	0	1	16
25	Young		2	4	0	2	1	1	0	7	7	0	5	1	1	0	0	23
50	Brunk		0	0	0	0	0	0	0	0	0	0	0	0	0	0	0	1
	TEAM								2		2							
Tota	ls		27	50	10	26	20	30	6	28	34	19	84	17	10	8	5	200

1st 2nd Total FG% 3nFG% FT% 41 74 42.9 52.4 75.0 Niagara 33 Ohio State 42 42 9.1 54.0 38.5 66.7 Officials: John Floyd, Steve McJunkins, Bill Ek

Off 2nd Fast Time Largest Paint T/O Chance Break Bench **Points** In Lead Lead Niagara 22 12 6:07 Ohio State 28 18 9 10 22 30:22 12



41 41 82

Ohio State

# **GAME 3**

**NOVEMBER 15, 2021 BOWLING GREEN** 58 19/17 OHIO STATE 89

BGSU (1-2)		FG	3FG	FT	ODT	PF TP	A TBS S MI	
11 Diggs	f	1 5	1 4	0 0	0 0 0	1 3	0 0 0 0 1	8
20 Reece	f	5 8	0 1	1 5	3 3 6	1 11	0 1 0 0 2	0
25 Plowden	f	0 6	0 2	0 0	0 1 1	1 0	0 2 1 0 1	6
01 Mills	g	2 5	1 1	0 0	1 2 3	1 5	1 0 1 0 2	0
55 Gordon	g	1 6	0 2	0 0	0 3 3	2 2	1 0 0 1 1	6
02 Fulcher		2 10	0 2	0 0	0 1 1	0 4	0 2 0 0 2	0
10 Young		2 4	0 1	0 0	1 3 4	1 4	1 4 1 1 2	4
12 Elsasser		1 2	1 1	0 0	0 0 0	0 3	0 0 0 0	6
13 Turner		5 8	2 3	0 0	1 6 7	0 12	1 1 1 0 2	2
15 Curtis		4 6	2 4	1 1	0 1 1	3 11	3 3 0 2 2	4
32 O'Neal		1 1	0 0	1 2	1 1 2	3 3	0 4 0 0 1	4
TEAM					4 4		1	
Totals		24 61	7 21	3 8	11 21 32	13 58	7 18 4 4 200	О
OSU (3-0)		FG	3FG	FT	ODT	PF TP	A TBS S MI	P
:								
23 Key	f	6 9	0 0	0 0	3 6 9	2 12	0 1 0 0 2	0
23 Key 32 Liddell	f f	6 9 6 8	0 0 1 3	0 0	3 6 9 2 1 3	2 12 0 13	0 1 0 0 2	-
			" "				0 . 0 0 2	0
32 Liddell	f	6 8	1 3	0 0	2 1 3	0 13	4 2 0 0 2 1 2 0 0 1 3 2 0 1 2	0
32 Liddell 10 Ahrens	f g	6 8 3 4	1 3 3 4	0 0 2 3	2 1 3 0 5 5	0 13	4 2 0 0 2	08
32 Liddell 10 Ahrens 22 Branham	f g g	6 8 3 4 3 8	1 3 3 4 0 3	0 0 2 3 2 2	2 1 3 0 5 5 2 0 2	0 13 0 11 0 8	4 2 0 0 2 1 2 0 0 1 3 2 0 1 2	0 8 1 8
32 Liddell 10 Ahrens 22 Branham 55 Wheeler	f g g	6 8 3 4 3 8 2 6	1 3 3 4 0 3 2 5	0 0 2 3 2 2 0 0	2 1 3 0 5 5 2 0 2 1 4 5	0 13 0 11 0 8 1 6	4 2 0 0 2 1 2 0 0 1 3 2 0 1 2 5 1 0 0 1	0 8 1 8 5
32 Liddell 10 Ahrens 22 Branham 55 Wheeler 00 Johnson Jr.	f g g	6 8 3 4 3 8 2 6 5 12	1 3 3 4 0 3 2 5 3 8	0 0 2 3 2 2 0 0 0 0	2 1 3 0 5 5 2 0 2 1 4 5 0 1 1	0 13 0 11 0 8 1 6 3 13	4 2 0 0 2 1 2 0 0 1 3 2 0 1 2 5 1 0 0 1 3 3 0 4 2 3 0 0 1 1	0 8 1 8 5
32 Liddell 10 Ahrens 22 Branham 55 Wheeler 00 Johnson Jr. 01 Sotos	f g g	6 8 3 4 3 8 2 6 5 12 2 3	1 3 3 4 0 3 2 5 3 8 1 2	0 0 2 3 2 2 0 0 0 0 0 0	2 1 3 0 5 5 2 0 2 1 4 5 0 1 1 0 1 1	0 13 0 11 0 8 1 6 3 13 2 5	4 2 0 0 2 1 2 0 0 1 3 2 0 1 2 5 1 0 0 1 3 3 0 4 2 3 0 0 1 1	0 8 1 8 5 4
32 Liddell 10 Ahrens 22 Branham 55 Wheeler 00 Johnson Jr. 01 Sotos 02 Russell	f g g	6 8 3 4 3 8 2 6 5 12 2 3 0 2	1 3 3 4 0 3 2 5 3 8 1 2 0 2	0 0 2 3 2 2 0 0 0 0 0 0 0 0	2 1 3 0 5 5 2 0 2 1 4 5 0 1 1 0 0 0	0 13 0 11 0 8 1 6 3 13 2 5 0 0	4 2 0 0 2 1 2 0 0 1 3 2 0 1 2 5 1 0 0 1 3 3 0 4 2 3 0 0 1 1 1 0 0 0	0 8 1 8 5 4 8 2
32 Liddell 10 Ahrens 22 Branham 55 Wheeler 00 Johnson Jr. 01 Sotos 02 Russell 03 Brown III	f g g	6 8 3 4 3 8 2 6 5 12 2 3 0 2 5 9	1 3 3 4 0 3 2 5 3 8 1 2 0 2 2 5	0 0 2 3 2 2 0 0 0 0 0 0 0 0 0 0	2 1 3 0 5 5 2 0 2 1 4 5 0 1 1 0 1 1 0 0 0 0 0 0	0 13 0 11 0 8 1 6 3 13 2 5 0 0 1 12	4 2 0 0 2 1 1 2 0 0 1 3 2 0 1 2 5 1 0 0 1 3 3 0 4 2 3 0 0 1 1 1 0 0 0 3 2 1 0 0 2 2 0 1 2 1	0 8 1 8 5 4 8 2
32 Liddell 10 Ahrens 22 Branham 55 Wheeler 00 Johnson Jr. 01 Sotos 02 Russell 03 Brown III 25 Young	f g g	6 8 3 4 3 8 2 6 5 12 2 3 0 2 5 9 4 5	1 3 4 0 3 2 5 3 8 1 2 0 2 2 5 0 0	0 0 2 3 2 2 0 0 0 0 0 0 0 0 0 0	2 1 3 0 5 5 2 0 2 1 4 5 0 1 1 0 0 1 1 0 0 0 0 0 0 1 4 5	0 13 0 11 0 8 1 6 3 13 2 5 0 0 1 12 1 8	4 2 0 0 2 1 1 2 0 0 1 3 2 0 1 2 5 1 0 0 1 3 3 0 4 2 3 0 0 1 1 1 0 0 0 3 2 1 0 0 2 2 0 1 2 1	0 8 1 8 5 4 8 2 4 3
32 Liddell 10 Ahrens 22 Branham 55 Wheeler 00 Johnson Jr. 01 Sotos 02 Russell 03 Brown III 25 Young 42 Hookfin 50 Brunk	f g g	6 8 3 4 3 8 2 6 5 12 2 3 0 2 5 9 4 5 0 1	1 3 4 0 3 2 5 3 8 1 2 0 2 2 5 0 0 0 0 0	0 0 2 3 2 2 0 0 0 0 0 0 0 0 0 0 0 0 0 0	2 1 3 0 5 5 2 0 2 1 4 5 0 1 1 0 0 0 0 0 0 1 4 5 1 0 1 1 4 5	0 13 0 11 0 8 1 6 3 13 2 5 0 0 1 12 1 8 0 0	4 2 0 0 2 1 2 0 0 1 3 2 0 1 2 5 1 0 0 1 3 3 0 4 2 3 0 0 1 1 1 0 0 0 0 2 1 0 0 0	0 8 1 8 5 4 8 7

1st 2nd Total Bowling Green 18 40 39.3 33.3 37.5 Ohio State 41 48 89 51.4 37.5 71.4 Officials: Earl Walton, Edwin Young, Lewis Garrison

Points	In Paint	Off T/O	2nd Chance	Fast Break	Bench	Time In Lead	Largest Lead
Bowling Green	26	8	12	8	37	-	-
Ohio State	46	20	13	8	39	39-40	42



OSU (3-1)

23 Key 32 Lidd

22 55 Branham

00

03 Brown III

25 Young

Totals

Liddell

Ahrens

Wheeler

Brunk

TEAM

Johnson Jr.

# **GAME 4**

**NOVEMBER 18, 2021** 19/17OHIO STATE 65 **XAVIER 71** Cintas Center (10.379)

3FG | FT | O D T | PF TP 0 1 2 3 3 3 0 0 1 1 2 3 4 7 3 6 17 1 0 0 0 17 1 2 8 0 32 1 3 0 0 0 2 1 2 0 0 2 3 0 0 1 3 4 1 4 5 1 2 0 0 6 2 0 2 2 6 3 3 0 0 24 0 2 0 0 1 3 5 5 0 0 0 0 4 4 8 0 0 1 1 0 1 11 0 6 6 12 1 0 32 0 1 1 0 0 0 0

23 61 8 21 11 13 11 24 35 18 65 15 13 9 3 200

XAV	IER (3-0)		F	G	31	G	F	Т	0	D	Т	PF	TP	Α	T	BS	S	MP
21	Hunter	f	1	6	0	3	2	2	1	4	5	0	4	0	2	0	0	22
22	Miles	f	1	1	0	0	0	0	0	0	0	4	2	0	0	1	0	9
01	Scruggs	g	5	13	0	2	4	5	1	5	6	3	14	4	3	0	1	34
03	Jones	g	2	7	1	2	2	2	6	6	12	0	7	3	3	2	2	36
10	Johnson	g	5	9	2	5	0	0	0	3	3	2	12	2	1	0	1	26
05	Kunkel		3	11	2	8	2	3	0	1	1	4	10	4	0	0	1	23
11	Odom		4	6	0	0	0	0	0	0	0	3	8	1	1	0	2	18
24	Nunge		5	12	0	4	4	5	6	8	14	1	14	0	0	2	3	32
	TEAM								2		2				1			
Tota	ls		26	65	5	24	14	17	16	27	43	17	71	14	11	5	10	200

FG% 3pFG% 1st 2nd Total Ohio State 39 37.7 38.1 84.6 71 Xavier 35 36 40.0 20.8 82.4 Officials: Courtney Green, D.J. Carstensen, Bo Boroski

Off 2nd Fast Time Largest Paint T/O Chance Break Bench In Lead Ohio State 28 12 8 12 Xavier 38 10 9 32 39:46 11



# **GAME 5**

**NOVEMBER 22, 2021** 21/20 SETON HALL 76 **OHIO STATE** 79

ncoast Credit Union Arena (3.500)

SHU (3-1)		FG	3FG	FT	O D	T   PF	TP	Α	Т	BS	s	MP
10 Yetna	f	1 2	0 1	0 0	1 2	3 2	2	0	1	0	0	21
14 Rhoden	f	8 15	2 5	11 13	0 5	5 2	29	0	1	1	1	34
21 Obiagu	С	2 4	0 0	0 0	1 3	4 3	4	0	0	3	0	26
00 Richmond	g	1 7	0 1	0 0	1 2	3 4	2	3	1	0	0	17
22 Cale	g	1 3	0 1	0 0	2 2	4 0	2	0	0	0	2	10
01 Aiken		5 10	1 4	5 6	1 3	4 2	16	0	2	0	2	30
02 Jackson		1 5	0 3	3 4	2 2	4 1	5	0	1	0	0	19
04 Samuel		3 7	1 3	0 0	2 0	2 1	7	0	1	0	0	14
15 Harris		2 10	1 5	4 4	1 2	3 2	9	1	1	0	1	29
TEAM					3 1	4						
Totals		24 63	5 23	23 27	14 22 3	36 17	76	4	8	4	6	200
OSU (4-1)		FG	3FG	FT	O D	T   PF	TP	Α	Т	BS	s	MP

Tota	ıls		24	63	5	23	23	27	14	22	36	17	76	4	8	4	6	200
ost	J (4-1)		F	G	31	G	F	т	0	D	Т	PF	TP	Α	Т	BS	s	MP
32	Liddell	f	8	17	2	5	10	10	1	5	6	2	28	1	1	3	0	29
50	Brunk	С	0	0	0	0	0	0	0	1	1	2	0	0	0	0	0	7
10	Ahrens	g	5	8	5	8	2	3	0	4	4	3	17	0	0	0	2	28
22	Branham	g	1	4	0	1	0	0	0	3	3	2	2	2	2	0	1	18
55	Wheeler	g	0	0	0	0	0	0	0	2	2	4	0	3	1	0	1	24
00	Johnson Jr.		2	5	2	4	2	2	0	1	1	1	8	2	2	0	0	26
01	Sotos		2	2	1	1	1	2	0	2	2	0	6	1	1	1	0	18
02	Russell		0	1	0	1	0	0	0	1	1	0	0	0	0	0	0	5
23	Key		3	6	0	0	0	0	0	2	2	2	6	1	3	0	0	21
25	Young		2	5	1	2	7	8	3	5	8	2	12	3	0	1	1	24
	TEAM									1	1							
Tota	ıls		23	48	11	22	22	25	4	27	31	18	79	13	10	5	5	200

1st 2nd Total FG% 3pFG% FT% 35 Seton Hall 41 76 38.1 21.7 85.2 Ohio State 40 39 79 47.9 50.0 88.0 Officials: Lee Cassell, Wally Rutecki, Terry Wymer

Off 2nd Fast Time Largest Paint T/O Chance Break Bench **Points** In Lead Lead Seton Hall 10 13 8:28 8 Ohio State 18 8 9 32 28:39 12

66



# GAME 6

# **NOVEMBER 24, 2021** 23/24FLORIDA OHIO STATE 68

Suncoast Credit Union Arena (3,500) Fort Myers, Fla.

FLA (5-0)	1 7	G	3FG		- 1	D	T	PF	TP	Α	T	BS	_	MP
04 Duruji f	1 -	9	1 1	1 2		0	3	3	8	0	1	0	1	24
12 Castleton f		9	0 0	3 8	- 1 -	8	13	3	11	3	2	1	0	33
00 Jones		7	1 3	2 2	- 1 -	3	3	1	7	0	4	0	2	37
22 Appleby o		10	1 3		4 0	1	1	2	8	2	1	0	1	29
23 McKissic g		8	1 5	1 2		3	5	4	6	1	0	0	2	20
01 Felder	3	4	0 1	4 5	5 3	2	5	3	10	1	0	0	3	19
10 Kennedy	1	2	0 0	0 (	0 0	0	0	0	2	0	0	0	0	4
24 Fleming J	5	11	0 1	9 1	0 2	0	2	4	19	1	3	1	4	33
33 Jitoboh	0	0	0 0	0 (	0   0	0	0	0	0	0	0	0	0	1
TEAM					1	2	3							
Totals	22	60	4 14	23 3	3 16	19	35	20	71	8	11	2	13:	200
OSU (4-2)	1	G	3FG	FT	0	D	Т	PF	TP	Α	T	BS	S	MP
32 Liddell f	7	11	1 1	8 1	2 1	4	5	3	23	1	5	5	0	33
50 Brunk o	2	2	0 0	0 (	0   0	2	2	2	4	0	1	1	0	6
10 Ahrens	2	6	2 6	0 (	0 0	2	2	1	6	3	1	0	0	34
22 Branham	1	4	0 2	2 2	2 0	3	3	2	4	2	3	0	3	22
55 Wheeler	3	4	1 2	0 (	1	0	1	2	7	2	0	0	2	24
00 Johnson Jr.	1	7	0 5	0 (	1	0	1	1	2	2	3	0	0	22
01 Sotos	0	1	0 0	11 2	2 1	3	4	4	1	1	3	0	0	20
02 Russell	1	1	1 1	0 (	0 0	0	0	0	3	0	0	0	0	6
23 Key	3	4	0.0	11:3	3 0	5	5	4	7	0	0	1	0	19
25 Young	5	7	0.2	1	1 1	5	6	5	11	0	2	0	0	14
TEAM	١	•		1	2	2	4	آ ا		·	_	-	-	

	ISt	zna	rotai	FG%	зргь%	F176	
Florida	26	45	71	36.7	28.6	69.7	
Ohio State	30	38	68	53.2	26.3	65.0	
Officials: Patrio	k Ev	ans, Te	erry Ogles	bye, Terry	Wymer		

	ln	Off	2nd	Fast		Time Largest
Points	Paint	T/O	Chance	Break	Bench	In Lead Lead
Florida	28	22	16	8	31	3:23 5
Ohio State	34	10	7	6	24	33:24 10



DUKE (7-1)		F	G	31	-G	F	Τ	0	D	Т	PF	TP	Α	T	BS	S	MP
00 Moore Jr.	f	7	15	0	2	3	5	2	6	8	4	17	5	1	0	2	34
05 Banchero	f	4	14	1	3	5	6	0	5	5	4	14	1	3	0	1	35
15 Williams	С	3	6	0	0	2	2	3	4	7	4	8	0	1	2	0	22
01 Keels	g	3	12	1	4	2	3	1	2	3	2	9	3	2	0	2	36
03 Roach	g	4	10	1	4	0	0	1	3	4	4	9	1	0	0	0	35
12 John		2	3	0	0	0	0	1	2	3	5	4	1	0	0	0	15
13 Baker		2	4	1	1	0	0	0	1	1	0	5	0	0	0	1	21
21 Griffin		0	1	0	0	0	0	0	0	0	0	0	0	0	0	0	2
TEAM								1	4	5							
Totals		25	65	4	14	12	16	9	27	36	23	66	11	7	2	6	200
OSU (5-2)		F	G	31	G	F	-T	0	D	Т	PF	TP	Α	Τ	BS	S	MP
23 Key	f		15	0	0	4	6	1	2	3	2	20	1	0	0	0	27
32 Liddell	f f	5	10	1	3	3	7	3	11	14	2	14	6	0 4	3	0	36
32 Liddell 10 Ahrens		5 2	10 8	1 2	3 7	٠.	7	3	11	14 6	2	14 7	6	4	-	-	36 35
32 Liddell 10 Ahrens 22 Branham	f g g	5 2 4	10 8 6	1 2 0	3 7 0	3 1 0	7 3 0	3 0 0	11 6 2	14 6 2	2 2 3	14 7 8	6 0 1	4 0 2	3 1 0	0	36 35 19
32 Liddell 10 Ahrens 22 Branham 55 Wheeler	f g	5 2	10 8 6 4	1 2	3 7 0 2	3	7	3	11 6 2 3	14 6 2 3	2	14 7	6 0 1 2	4	3	0	36 35
32 Liddell 10 Ahrens 22 Branham 55 Wheeler 00 Johnson Jr.	f g g	5 2 4 3 0	10 8 6 4 3	1 2 0 1 0	3 7 0 2 3	3 1 0 0	7 3 0 0	3 0 0 0	11 6 2 3 2	14 6 2 3	2 2 3 3 0	14 7 8 7 0	6 0 1 2	4 0 2 5 1	3 1 0 0	0 1 0 1 0	36 35 19 29 16
32 Liddell 10 Ahrens 22 Branham 55 Wheeler	f g g	5 2 4 3 0	10 8 6 4	1 2 0 1 0 0	3 7 0 2 3 0	3 1 0 0 0	7 3 0 0 1 0	3 0 0 0	11 6 2 3 2 0	14 6 2 3 2 0	2 2 3 3	14 7 8 7 0	6 0 1 2	4 0 2 5	3 1 0 0	0 1 0 1	36 35 19 29 16 2
32 Liddell 10 Ahrens 22 Branham 55 Wheeler 00 Johnson Jr. 01 Sotos 02 Russell	f g g	5 2 4 3 0 0 3	10 8 6 4 3 0 4	1 2 0 1 0 0 3	3 7 0 2 3 0 3	3 1 0 0 0 3	7 3 0 0 1 0 4	3 0 0 0 0 0 0	11 6 2 3 2 0 3	14 6 2 3 2 0 3	2 2 3 3 0 0	14 7 8 7 0 0 12	6 0 1 2 1 0	4 0 2 5 1 0	3 1 0 0 0 0	0 1 0 1 0	36 35 19 29 16 2
32 Liddell 10 Ahrens 22 Branham 55 Wheeler 00 Johnson Jr. 01 Sotos 02 Russell 25 Young	f g g	5 2 4 3 0 0 3 1	10 8 6 4 3 0 4	1 2 0 1 0 0 3 1	3 7 0 2 3 0 3 2	3 1 0 0 0 3 0	7 3 0 0 1 0 4 1	3 0 0 0 0 0 0	11 6 2 3 2 0 3 4	14 6 2 3 2 0 3 5	2 2 3 3 0 0 0	14 7 8 7 0 0 12 3	6 0 1 2 1 0 0 2	4 0 2 5 1 0 0	3 1 0 0 0 0 0	0 1 0 1 0 0 0	36 35 19 29 16 2 15 20
32 Liddell 10 Ahrens 22 Branham 55 Wheeler 00 Johnson Jr. 01 Sotos 02 Russell 25 Young 50 Brunk	f g g	5 2 4 3 0 0 3	10 8 6 4 3 0 4	1 2 0 1 0 0 3	3 7 0 2 3 0 3	3 1 0 0 0 3	7 3 0 0 1 0 4	3 0 0 0 0 0 1 0	11 6 2 3 2 0 3	14 6 2 3 2 0 3 5 0	2 2 3 3 0 0	14 7 8 7 0 0 12	6 0 1 2 1 0	4 0 2 5 1 0	3 1 0 0 0 0	0 1 0 1 0 0 0	36 35 19 29 16 2
32 Liddell 10 Ahrens 22 Branham 55 Wheeler 00 Johnson Jr. 01 Sotos 02 Russell 25 Young	f g g	5 2 4 3 0 0 3 1	10 8 6 4 3 0 4 4 0	1 2 0 1 0 0 3 1 0	3 7 0 2 3 0 3 2	3 1 0 0 0 3 0	7 3 0 0 1 0 4 1	3 0 0 0 0 0 0	11 6 2 3 2 0 3 4 0	14 6 2 3 2 0 3 5	2 2 3 3 0 0 0	14 7 8 7 0 0 12 3	6 0 1 2 1 0 0 2	4 0 2 5 1 0 0	3 1 0 0 0 0 0 0	0 1 0 1 0 0 0 0	36 35 19 29 16 2 15 20

 
 Duke
 1st
 2nd
 Total
 FG%
 3pFG%
 F7%

 Ohio State
 23
 66
 38.5
 28.6
 75.0

 Ohio State
 30
 41
 71
 48.1
 40.0
 50.0
 Officials: Rob Riley, Courtney Green, Bo Boroski

	In	Off	2nd	Fast		Time	Largest
Points	Paint	T/O	Chance	Break	Bench	In Lead	Lead
Duke	38	15	7	11	9	31:09	15
Ohio State	30	8	12	3	15	6:02	6



# MEECHIE JOHNSON JR.

FRESHMAN
GUARD • 6-2 • 172
CLEVELAND, OHIO
GARFIELD HEIGHTS

- Early enrollee last December who played in 17 games last year
- · Made the first shot he took in his career, which was a three-pointer
- Participated in Team USA U19 Training Camp this summer
- · Has the quickest first step on the team

# **JOHNSON, JR IN 2021-22**

- Made his first collegiate start in the season-opener vs. Akron (11/9)
- Knocked down three three-pointers and finished with a then career-high 13 pts vs. Bowling Green (11/15)
- Had a career-high 14 pts and three assists at Xavier (11/18)
- Hit the game-winning three-pointer with 2 seconds remaining to beat Seton Hall (11/22)



#### **2021-22 GAME-BY-GAME STATISTICS** 3-Pointers Total Free throws Rebounds ft-fta Opponent fg-fga 3fg-fga tot t/o blk stl pct avg AKRON 11/09/21 23 0-3 .000 0-3 .000 4-4 1.000 5 5.0 0 0 4 4.0 .500 **NIAGARA** 19 2-5 .400 1-2 3.0 0 0 5.5 11/12/21 2-5 .400 1 3 0 7 **BOWLING GREEN** 11/15/21 25 5-12 .417 3-8 .375 0-0 .000 N 2.3 3 3 3 0 Δ 8.0 1 13 11/18/21 24 5-12 .417 3-6 .500 1-1 1.000 N 2.0 3 3 3 0 0 14 9.5 at Xavier vs #21 Seton Hall 11/22/21 26 2-5 .400 2-4 .500 2-2 1.000 0 1.8 2 2 0 0 8 9.2 1 vs #23 Florida 11/24/21 22 1-7 .143 0-5 .000 0-0 .000 1 0 1.7 2 3 0 0 2 8.0 1 1 11/30/21 #1 DUKE .000 16 0-3 .000 0-3 .000 0-1 0 1.7 0 1 1 0 0 0 6.9 155 15-47 .319 10-34 .294 8-10 .800 12 1.7 13 11 Totals 15

Games played: 7 Minutes/game: 22.1 Points/game: 6.9 FG Pct: 31.9 3FG Pct: 29.4 FT Pct: 80.0 Rebounds/game: 1.7 Assists/game: 1.6 Turnovers/game: 2.1 Assist/turnover ratio: 0.7 Steals/game: 0.9

						CAI	REER ST	ATIS	TIC	:S										
			Total	i i i											Scori	ng				
Season	gp-gs	min/avg	fg-fga	pct	fg-fga	pct	ft-fta	pct	off	def	tot	avg	pf	fo	ast	to	blk	stl	pts	avg
2020-21	17-0	98/5.8	7-18	.389	6-12	.500	1-6	.167	1	6	7	0.4	6	0	3	5	1	3	21	1.2
2021-22	7-1	155/22.1	15-47	.319	10-34	.294	8-10	.800	3	9	12	1.7	13	0	11	15	0	6	48	6.9
TOTAL	24-1	253/10.5	22-65	.338	16-46	.348	9-16	.563	4	15	19	0.8	19	0	14	20	1	9	69	2.9

#### POINTS

Season 13, vs. BGSU (11/15/21)

Career 13, vs. BGSU (11/15/21)

# **REBOUNDS**

Season 5, vs. Akron (11/9/21) Career 5, vs. Akron (11/9/21)

#### ASSISTS

Season 3, 2x (last: at Xavier, 11/18/21)

Career 3, 2x (last: at Xavier, 11/18/21)

# STEALS

Season 4, vs. BGSU (11/15/21) Career 4, vs. BGSU (11/15/21)

# **BLOCKS**

Season

Career 1, at Wisconsin (1/23/21)

# **FIELD GOALS**

Season 5, 2x (last: at Xavier, 11/18/21)

Career 5, 2x (last: at Xavier, 11/18/21)

# **FG ATTEMPTS**

Season 12, 2x (last: at Xavier, 11/18/21)

Career 12, 2x (last: at Xavier, 11/18/21)

#### 3-PT FGS

Season 3, 2x (last: at Xavier, 11/18/21)

Career 3, 2x (last: at Xavier, 11/18/21)

# **3-PT FG ATTS**

Season 8, vs. BGSU (11/15/21)
Career 8, vs. BGSU (11/15/21)

## **FREE THROWS**

Season 4, vs. Akron (11/9/21) Career 4, vs. Akron (11/9/21)

# **FT ATTEMPTS**

Season 4, vs. Akron (11/9/21) Career 4, vs. Akron (11/9/21)

# **MINUTES**

Season 26:03, vs. Seton Hall (11/22/21)
Career 26:03, vs. Seton Hall (11/22/21)



# **JIMMY**

**GRADUATE** GUARD • 6-3 • 200 **ELK GROVE VILLAGE, ILL. CONANT / BUCKNELL** 

- Transfer from Bucknell who played in 12 games last year before suffering a shoul-
- · Led the Patriot League in assists as a sophomore
- Has a tremendous following on Tik Tok (jimmysotos4)

# **SOTOS IN 2021-22**

• Played well in the win over Seton Hall (11/22), scoring 6 pts on 2-of-2 shooting



Season 6, vs. Seton Hall (11/22/21) Career 24, vs. Hofstra (11/13/19)

**REBOUNDS** 

Season 4, vs. Florida (11/24/21) Career 8, vs. American (12/29/17)

**ASSISTS** 

Season 3, vs. BGSU (11/15/21) Career 12, vs. UNLV (12/25/18)

**STEALS** 

Season 1, vs. BGSU (11/15/21) Career 6, at Colgate (2/19/19)

Season 1, vs. Seton Hall (11/22/21) Career 2, 4x (last: vs. Loyola, 1/25/20)

FIELD GOALS

Season 2, 2x (last: vs. Seton Hall, 11/22/21)

Career 9, vs. Canisius (11/13/18)

**FG ATTEMPTS** 

Season 3, vs. BGSU (11/15/21) Career 17, at Siena (12/21/19)

Season 1, 2x (last: vs. Seton Hall, 11/22/21) Career 5, vs. Canisius (11/13/18)

**3-PT FG ATTS** 

Season 2, vs. BGSU (11/15/21) Career 11, vs. Vermont (11/10/19)

**FREE THROWS** 

Season 1, 2x (last: vs. Florida, 11/24/21) Career 11, vs. Albany (12/7/19)

**FT ATTEMPTS** 

Season 2, 2x (last: vs. Florida, 11/24/21)

Career 13, vs. Albany (12/7/19)

**MINUTES** 

Season 20:24, vs. Florida (11/24/21) Career 38:00, at Boston (3/8/20)

**DOUBLE-DOUBLES (1)** 

Pts / Reb Date Team 12/25/18 vs. UNLV 14 / 12a

			Tot	al	3-Poin	ters	Free th	rows		Rebou	nds								
Opponent	Date gs	min	fg-fga	pct	3fg-fga	pct	ft-fta	pct	off	def	tot	avg	pf	а	t/o	blk	stl	pts	avg
AKRON	11/09/21	dnp	-		-	-			-	-	-	-	-	-	-	-	-	-	_
NIAGARA	11/12/21	3	0-1	.000	0-1	.000	0-0	.000	0	0	0	0.0	0	2	0	0	0	0	0.0
BOWLING GREEN	11/15/21	14	2-3	.667	1-2	.500	0-0	.000	0	1	1	0.5	2	3	0	0	1	5	2.5
at Xavier	11/18/21	dnp	-	-	-	-	-	-	-	-	-	-	-	-	-	-	-	-	-
vs #21 Seton Hall	11/22/21	18	2-2	1.000	1-1	1.000	1-2	.500	0	2	2	1.0	0	1	1	1	0	6	3.7
vs #23 Florida	11/24/21	20	0-1	.000	0-0	.000	1-2	.500	1	3	4	1.8	4	1	3	0	0	1	3.0
#1 DUKE	11/30/21	2	0-0	.000	0-0	.000	0-0	.000	0	0	0	1.4	0	0	0	0	0	0	2.4
Totals	0	57	4-7	571	2-4	500	2-4	500	1	6	7	1.4	6	7	4	1	1	12	24

2021-22 GAME-BY-GAME STATISTICS

Games played: 5 Minutes/game: 11.4 Points/game: 2.4 FG Pct: 57.1 3FG Pct: 50.0 FT Pct: 50.0

Rebounds/game: 1.4 Assists/game: 1.4 Turnovers/game: 0.8 Assist/turnover ratio: 1.8 Steals/game: 0.2 Blocks/game: 0.2

						CAF	REER ST	ATIS	TIC	s										
			Total	1	3-Point		F-Throw	s		Rebo	ounds	1							Scori	ing
Season	gp-gs	min/avg	fg-fga	pct	fg-fga	pct	ft-fta	pct	off	def	tot	avg	pf	fo	ast	to	blk	stl	pts	avg
2017-18*	35-13	782/22.3	47-119	.395	24-61	.393	49-63	.778	10	89	99	2.8	64	0	79	59	3	29	167	4.8
2018-19*	31-30	945/30.5	83-207	.401	31-100	.310	56-72	.778	11	111	122	3.9	73	2	189	89	10	32	253	8.2
2019-20*	34-34	1095/32.2	127-313	.406	56-151	.371	80-100	.800	13	106	119	3.5	76	0	131	96	15	54	390	11.5
2020-21	12-2	117/9.8	6-18	.333	5-15	.333	3-4	.750	3	6	9	0.8	15	1	13	6	1	3	20	1.7
2021-22	5-0	57/11.4	4-7	.571	2-4	.500	2-4	.500	1	6	7	1.4	6	0	7	4	1	1	12	2.4
TOTAL	17-2	174/10.2	10-25	.400	7-19	.368	5-8	.625	4	12	16	0.9	21	1	20	10	2	4	32	1.9
All*	117-79	2996/25.6	267-664	.402	118-331	.356	190-243	.782	38	318	356	3.0	234	3	419	254	30	119	842	7.2



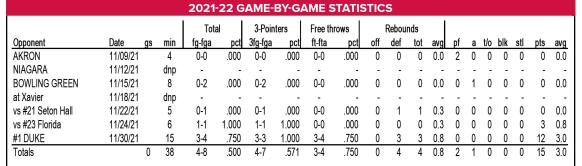
# CEDRIC RUSSELL

GRADUATE
GUARD • 6-2 • 190
ALEXANDRIA, LA.
PEABODY MAGNET / LOUISIANA

- $\bullet$  Transfer from Louisiana where he played four seasons and scored over 1,300 pts
- A very good perimeter shooter who made 150 threes over the last 2 seasons
- Averaged 17.2 pts per game last year when he was named first team All-Sun Belt
- Graduated with a degree in sports management



- Scored his first points as a Buckeye with a three-pointer against Florida (11/24)
- Was 3-of-3 from deep and 3-of-4 from the line, including the game-sealing FTs vs. No. 1 Duke (11/30)



Games played: 5 Minutes/game: 7.6 Points/game: 3.0 FG Pct: 50.0 3FG Pct: 57.1 FT Pct: 75.0 Rebounds/game: 0.8 Assists/game: 0.2 Assist/turnover ratio: 99.9

						CA	REER ST	ATIS	TIC	S										
			Total	ŀ	3-Point		F-Throw	s		Rebo	ounds								Scori	ng
Season	gp-gs	min/avg	fg-fga	pct	fg-fga	pct	ft-fta	pct	off	def	tot	avg	pf	fo	ast	to	blk	sti	pts	avg
2017-18*	34-0	514/15.1	34-67	.507	55-127	433	5-8	.625	7	30	37	1.1	57	1	23	23	0	15	128	3.8
2018-19*	32-28	861/26.9	101-257	.393	61-174	.351	46-57	.807	5	56	61	1.9	48	0	47	29	6	18	309	9.7
2019-20*	32-32	1078/33.7	159-388	.410	74-219	.338	68-87	.782	14	104	118	3.7	59	0	68	69	3	28	460	14.4
2020-21*	26-26	872/33.5	152-363	.419	76-190	.400	66-89	.742	11	73	84	3.2	48	0	30	66	0	14	446	17.2
2021-22	5-0	38/7.6	4-8	.500	4-7	.571	3-4	.750	0	4	4	0.8	2	0	1	0	0	0	15	3.0
TOTAL	5-0	38/7.6	4-8	.500	4-7	.571	3-4	.750	0	4	4	0.8	2	0	1	0	0	0	15	3.0
All*	129-86	3363/26.1	450-1083	.416	270-717	.377	188-245	.767	37	267	304	2.4	214	1	169	187	9	75	1358	10.5



POINTS

Season 12, vs. Duke (11/30/21)

Career 34, at Little Rock (3/7/19)

**REBOUNDS** 

Season 3, vs. Duke (11/30/21) Career 8, at ULM (2/22/20)

**ASSISTS** 

Season 1, vs. BGSU (11/15/21)

Career 6, vs. South Alabama (1/2/20)

**STEALS** 

Season

Career 5, vs. South Alabama (3/14/19)

**BLOCKS** 

Season

Career 1, 9x, (last: at Little Rock, 2/29/20)

**FIELD GOALS** 

Season 3, vs. Duke (11/30/21)

Career 11, at Arkansas State (2/6/21)

**FG ATTEMPTS** 

Season 4, vs. Duke (11/30/21)

Career 22, vs. Louisiana Tech (12/12/20)

3-PT FGS

Season 3, vs. Duke (11/30/21)

Career 7, at South Alabama (2/13/20)

**3-PT FG ATTS** 

Season 3, vs. Duke (11/30/21)

Career 13, 3x (last: vs. Georgia St., 3/7/21)

**FREE THROWS** 

Season 3, vs. Duke (11/30/21)

Career 9, 2x (last: vs. C. Carolina, 3/3/20)

**FT ATTEMPTS** 

Season 4, vs. Duke (11/30/21)

Career 11, at Little Rock (3/7/19)

**MINUTES** 

Season 15:45, vs. Duke (11/30/21)

Career 40, 5x (last: vs. Little Rock, 1/9/21)

_	_
7	_



# EUGENE BROWN III

SOPHOMORE
GUARD • 6-6 • 195
CONYERS, GA.
SOUTHWEST DEKALB

- Played in 29 of 31 games last year as a true freshman
- Is a "three and D" guy who shows up on the defensive end of the floor

# Bucken

# **BROWN III IN 2021-22**

- Made a pair of three-pointers and finished with a career-high 12 pts vs. Bowling Green (11/15)
- Pulled-down a career-high 8 rebs at Xavier (11/18)

#### 2021-22 GAME-BY-GAME STATISTICS Total 3-Pointers Free throws Rebounds Date 3fg-fga ft-fta def t/o blk stl Opponent fg-fga pct gs AKRON 11/09/21 10 1-2 .500 0-1 .000 0-0 .000 1.0 0 0 0 2 2.0 NIAGARA 11/12/21 0-0 .000 0-0 .000 0-2 .000 0 0 0 0 1.0 4 0 1.0 0 **BOWLING GREEN** .000 0 11/15/21 22 5-9 556 2-5 .400 0-0 Λ Λ 0.7 2 1 0 0 12 4.7 1 11/18/21 11 000 000 0-0 000 4 8 25 0 0 35 at Xavier 0 - 40-20 vs #21 Seton Hall 11/22/21 dnp vs #23 Florida 11/24/21 dnp #1 DUKE 11/30/21 dnp Totals 47 6-15 .400 2-8 .250 0-2 .000 10 2.5 2 4 2 0

Games played: 4 Minutes/game: 11.8 Points/game: 3.5 FG Pct: 40.0 3FG Pct: 25.0 FT Pct: 0.0 Rebounds/game: 2.5 Assists/game: 1.0 Turnovers/game: 0.5 Assist/turnover ratio: 2.0 Steals/game: 0.3

						CAI	REER ST	ATI	STIC	S										
			Total	ļ	3-Point	1	F-Throw	s		Rebo	unds	l							Scori	ng
Season	gp-gs	min/avg	fg-fga	pct	fg-fga	pct	ft-fta	pct	off	def	tot	avg	pf	fo	ast	to	blk	stl	pts	avg
2020-21	29-0	174/6.0	13-37	.351	7-25	.280	2-4	.500	9	28	37	1.3	10	0	6	4	4	3	35	1.2
2021-22	4-0	47/11.8	6-15	.400	2-8	.250	0-2	.000	5	5	10	2.5	2	0	4	2	0	1	14	3.5
TOTAL	33-0	221/6.7	19-52	.365	9-33	.273	2-6	.333	14	33	47	1.4	12	0	10	6	4	4	49	1.5

### **POINTS**

Season 12, vs. BGSU (11/15/21)
Career 12, vs. BGSU (11/15/21)

# **REBOUNDS**

Season 8, at Xavier (11/18/21)

Career 9, at Xavier (11/18/21)

#### ASSISTS

Season 2, vs. BGSU (11/15/21) Career 2, vs. BGSU (11/15/21)

# STEALS

Season 1, at Xavier (11/18/21)

Career 1, 4x (last: at Xavier, 3/18/21)

# BLOCKS

Season

Career 2, vs. Nebraska (12/30/20)

# FIELD GOALS

Season 5, vs. BGSU (11/15/21)
Career 5, vs. BGSU (11/15/21)

# **FG ATTEMPTS**

Season 9, vs. BGSU (11/15/21)

Career 9, vs. BGSU (11/15/21)

#### 3-PT FGS

Season 2, vs. BGSU (11/15/21)

Career 3, vs. UCLA (12/19/20)

# **3-PT FG ATTS**

Season 5, vs. BGSU (11/15/21)

Career 5, vs. BGSU (11/15/21)

# **FREE THROWS**

Season

Career 1, 2x (last: at Minnesota, 1/3/21)

# **FT ATTEMPTS**

Season 2, vs. Niagara (11/12/21)

Career 2, 3x (last: vs. Niagara, 11/12/21)

# MINUTES

Season 21:51, vs. BGSU (11/15/21)
Career 21:51, vs. BGSU (11/15/21)



# JUSTIN AHRENS

SENIOR
GUARD • 6-6 • 195
VERSAILLES, OHIO
VERSAILLES

- One of the team's four captains
- Considered the team's best shooter
- Has made 96 three-pointers over the last three seasons and is shooting over 40 percent from beyond the arc in his career

# INSTRUCTION OF THE PARTY OF THE

# **AHRENS IN 2021-22**

- Dished out career-high tying three assists in each of the first two games of the season
- Was 5-of-8 from long range for 17 points and also had two steals in the win over Seton Hall (11/17)
- Made just 2-of-7 shots from deep vs. Duke (11/30) but grabbed a season-high six rebounds

				2021	22 G	AIVIE-E	3 1 - G <i>F</i>	VIAIE S	HAIIS		•									
				Tota	ı	3-Point	ters	Free th	rows		Rebou	nds								
Opponent	Date	gs	min	fg-fga	pct	3fg-fga	pct	ft-fta	pct	off	def	tot	avg	pf	a	t/o	blk	stl	pts	avg
AKRON	11/09/21	×	34	2-4	.500	2-3	.667	1-2	.500	0	1	1	1.0	1	3	2	0	0	7	7.0
NIAGARA	11/12/21	×	29	2-6	.333	2-6	.333	0-0	.000	0	3	3	2.0	3	3	1	0	0	6	6.5
BOWLING GREEN	11/15/21	*	18	3-4	.750	3-4	.750	2-3	.667	0	5	5	3.0	0	1	2	0	0	11	8.0
at Xavier	11/18/21	*	16	0-2	.000	0-2	.000	3-3	1.000	0	0	0	2.3	2	1	1	0	0	3	6.8
vs #21 Seton Hall	11/22/21	*	28	5-8	.625	5-8	.625	2-3	.667	0	4	4	2.6	3	0	0	0	2	17	8.8
vs #23 Florida	11/24/21	*	34	2-6	.333	2-6	.333	0-0	.000	0	2	2	2.5	1	3	1	0	0	6	8.3
#1 DUKE	11/30/21	×	35	2-8	.250	2-7	.286	1-3	.333	0	6	6	3.0	2	0	0	1	1	7	8.1
Totals		7	194	16-38	.421	16-36	.444	9-14	.643	0	21	21	3.0	12	11	7	1	3	57	8.1

2021-22 GAME-RY-GAME STATISTICS

Games played: 7 Minutes/game: 27.7 Points/game: 8.1 FG Pct: 42.1 3FG Pct: 44.4 FT Pct: 64.3 Rebounds/game: 3.0 Assists/game: 1.6 Turnovers/game: 1.0 Assist/turnover ratio: 1.6 Steals/game: 0.4 Blocks/game: 0.1

						CAI	REER ST	ATIS	STIC	S										
		I	Total		3-Point		F-Throw	s		Rebo	ounds								Scori	ng
Season	gp-gs	min/avg	fg-fga	pct	fg-fga	pct	ft-fta	pct	off	def	tot	avg	pf	fo	ast	to	blk	stl	pts	avg
2018-19	25-4	239/9.6	25-61	.410	19-49	.388	10-11	.909	4	40	44	1.8	23	0	8	14	5	6	79	3.2
2019-20	26-0	261/10.0	26-62	.419	23-57	.404	1-2	.500	8	27	35	1.3	22	0	6	11	1	2	76	2.9
2020-21	31-18	568/18.3	58-134	.433	54-127	.425	7-10	.700	6	53	59	1.9	38	1	11	11	7	16	177	5.7
2021-22	7-7	194/27.7	16-38	.421	16-36	.444	9-14	.643	0	21	21	3.0	12	0	11	7	1	3	57	8.1
TOTAL	89-29	1262/14.2	125-295	.424	112-269	.416	27-37	.730	18	141	159	1.8	95	1	36	43	14	27	389	4.4

#### POINTS

Season 17, vs. Seton Hall (11/22/21)
Career 29, vs Iowa (2/26/19)

# **REBOUNDS**

Season 6, vs. Duke (11/30/21)

Career 7, 3x (last: at Minnesota, 1/3/21)

#### **ASSISTS**

Season 3, 3x (last: vs. Florida, 11/24/21)
Career 3, 3x (last: vs. Florida, 11/24/21)

#### STEALS

Season 2, vs. Seton Hall (11/22/21)

Career 2, 5x (last: vs. Seton Hall, 11/22/21)

#### BLOCKS

Season 1, vs. Duke (11/30/21)

Career 2, 2x (last: vs. Oral Roberts, 3/19/21)

# **FIELD GOALS**

Season 5, vs. Seton Hall (11/22/21)
Career 7, vs. lowa (2/26/19)

# **FG ATTEMPTS**

Season 8, 2x (last: vs. Duke, 11/30/21)

Career 11, vs. lowa (2/26/19)

#### 3-PT FGS

Season 5, vs. Seton Hall (11/22/21)

Career 6, 2x (last: vs. Nebraska, 12/30/20)

# **3-PT FG ATTS**

Season 8, vs. Seton Hall (11/22/21)

Career 10, vs. lowa (2/26/19)

# **FREE THROWS**

Season 3, at Xavier (11/18/21)

Career 9, vs. lowa (2/26/19)

# FT ATTEMPTS

Season 3, 4x (last: vs. Duke, 11/30/21)

Career 9, vs. lowa (2/26/19)

# MINUTES

Season 34:30, vs. Duke (11/30/21)

Career 34:32, vs. Purdue (1/19/21)



# **JUSTICE** SUEING

**RS-SENIOR** FORWARD • 6-7 • 215 HONOLULU, HAWAII MATER DEI / CAL

- · One of the team's four captains
- Julius Erving Small Forward of the Year Watch List
   The team's "Swiss Army Knife" because of his versatility at multiple positions
- Transfer from Cal who enters the season with over 1,200 pts and 94 games played

# **SUEING IN 2021-22**

· Will miss an extended period of time with an abdominal injury



# **POINTS**

Season 10, vs. Niagara (11/12/21)

Career 27, 2x (last: vs. Arizona, 1/12/19)

# **REBOUNDS**

Season 4, vs. Niagara (11/12/21) Career 11, 2x (last: at lowa, 2/4/21)

# **ASSISTS**

Season

Career 6, vs. Washington (2/28/19)

# **STEALS**

Season 1, vs. Niagara (11/12/21)

Career 5, 2x (last: vs. Penn State, 1/27/21)

#### BLOCKS

Season

Career 2, 5x (last: vs. Penn State, 1/27/21)

# FIELD GOALS

Season 4, vs. Niagara (11/12/21) Career 11, at Washington (1/11/18)

# **FG ATTEMPTS**

Season 7, vs. Akron (11/9/21) Career 19, vs. Stanford (2/18/18)

# 3-PT FGS

Season

Career 4, 6x (last: vs. San Diego St., 12/28/18)

# **3-PT FG ATTS**

Season 2, 2x (last: vs. Niagara, 11/12/21) Career 9, 2x (last: at UCLA, 1/25/18)

# **FREE THROWS**

Season 2, vs. Niagara (11/12/21)

Career 9, 5x (last: vs. Illinois, 3/14/21)

# **FT ATTEMPTS**

Season 2, vs. Niagara (11/12/21) Career 14, vs. Arizona (1/17/18)

Season 15:52, vs. Niagara (11/12/21) Career 41:41, vs. Illinois (3/14/21)

# **DOUBLE-DOUBLES (5)**

Date	Team	Pts / Reb
/3/19	at USC	16 / 11
/9/21	at Rutgers	12 / 10
/27/21	Penn State	13 / 10
2/4/21	at Iowa	12 / 11
2/13/21	Indiana	16 / 10

				2021-	22 G	AME-I	BY-G	AME S	STATI	STIC	S									
				Tota	ı	3-Point	ers	Free th	rows		Rebou	nds								
Opponent	Date	gs	min	fg-fga	pct	3fg-fga	pct	ft-fta	pct	off	def	tot	avg	pf	а	t/o	blk	stl	pts	avg
AKRON	11/09/21		14	1-7	.143	0-2	.000	0-0	.000	1	2	3	3.0	1	0	1	0	0	2	2.0
NIAGARA	11/12/21		16	4-6	.667	0-2	.000	2-2	1.000	0	4	4	3.5	2	0	1	0	1	10	6.0
<b>BOWLING GREEN</b>	11/15/21		dnp	-	-	-	-	-	-	-	-	-	-	-	-	-	-	-	-	-
at Xavier	11/18/21		dnp	-	-	-	-	-	-	-	-	-	-	-	-	-	-	-	-	-
vs #21 Seton Hall	11/22/21		dnp	-	-	-	-	-	-	-	-	-	-	-	-	-	-	-	-	-
vs #23 Florida	11/24/21		dnp	-	-	-	-	-	-	-	-	-	-	-	-	-	-	-	-	-
#1 DUKE	11/30/21		dnp	-	-	-	-	-	-	-	-	-	-	-	-	-	-	-	-	-
Totals		0	30	5-13	.385	0-4	.000	2-2	1.000	1	6	7	3.5	3	0	2	0	1	12	6.0

Games played: 2 Minutes/game: 15.0 Points/game: 6.0 FG Pct: 38.5 3FG Pct: 0.0

FT Pct: 100.0

Rebounds/game: 3.5 Turnovers/game: 1.0 Steals/game: 0.5

						CA	REER S	TATIS	STIC	:s										
		1	Total	ŀ	3-Point		F-Throv	zv.		Rebo	unds								Scor	ing
Season	gp-gs	min/avg	fg-fga	pct	fg-fga	pct	ft-fta	pct	off	def	tot	avg	pf	fo	ast	to	blk	etl	pts	avg
2017-18*	32-31	1023/32.0	157-362	.434	42-135	.311	86-128	.672	48	124	172	5.4	75	1	44	68	15	75	442	13.8
2018-19*	31-30	1068/34.5	140-324	.432	35-116	.302	129-165	.782	46	140	186	6.0	78	1	60	53	15	52	444	14.3
2020-21	31-31	880/28.4	109-222	.491	22-61	.361	93-124	.750	48	122	170	5.5	75	3	46	56	6	29	333	10.7
2021-22	2-0	30/15.0	5-13	.385	0-4	.000	2-2	1.000	1	6	7	3.5	3	0	0	2	0	1	12	6.0
TOTAL	33-31	910/27.6	114-235	.485	22-65	.338	95-126	.754	49	128	177	5.4	78	3	46	58	6	30	345	10.5
All*	96-92	3001/31.3	411-921	.446	99-316	.313	310-419	.740	143	392	535	5.6	231	5	150	179	36	157	1231	12.8



# MALAKI BRANHAM

FRESHMAN
GUARD • 6-5 • 180
COLUMBUS, OHIO
ST. VINCENT-ST. MARY'S

- $\bullet$  Has a very cerebral game -- is good in the midrange
- Ohio's Mr. Basketball as a senior in 2021 -- Two-time first team All-Ohio honoree
- Top 100 player in the class of 2021 -- Scored 37 pts in the state title game last March
- Asked Jimmy Jackson for permission to wear his retired No. 22

# **BRANHAM IN 2021-22**

- · Had seven points in his collegiate debut and assisted on the game-winning buzzer-beater against Akron (11/9)
- Made his first collegiate start vs. Niagara (Nov. 14) and had 7 points



# POINTS

Season 8, 2x (last: vs. Duke, 11/30/21)

# **REBOUNDS**

Season 6, vs. Akron (11/9/21)

# **ASSISTS**

Season 3, 2x (last: vs. BGSU, 11/15/21)

#### CTEAL

Season 3, vs. Florida (11/24/21)

# **BLOCKS**

Season 1, 2x (last: vs. Niagara, 11/12/21)

# FIELD GOALS

Season 4, vs. Duke (11/30/21)

# **FG ATTEMPTS**

Season 11, at Xavier (11/18/21)

# 3-PT FGS

Season 1, 3x (last: at Xavier, 11/18/21)

# **3-PT FG ATTS**

Season 3, vs. BGSU (11/15/21)

# **FREE THROWS**

Season 2, 2x (last: vs. Florida, 11/24/21))

# **FT ATTEMPTS**

Season 2, 2x (last: vs. Florida, 11/24/21)

### **MINUTES**

Season 27:50, at Xavier (11/18/21)

				2021-	22 G	AME-I	BY-GA	AME S	TATIS	TIC	S									
				Total		3-Poin	ters	Free th	rows		Rebou	nds								
Opponent	Date	gs	min	fg-fga	pct	3fg-fga	pct	ft-fta	pct	off	def	tot	avg	pf	а	t/o	blk	stl	pts	avg
AKRON	11/09/21		24	3-9	.333	1-1	1.000	0-0	.000	2	4	6	6.0	1	3	1	1	1	7	7.0
NIAGARA	11/12/21	*	18	3-6	.500	1-1	1.000	0-0	.000	0	2	2	4.0	4	1	1	1	1	7	7.0
BOWLING GREEN	11/15/21	*	21	3-8	.375	0-3	.000	2-2	1.000	2	0	2	3.3	0	3	2	0	1	8	7.3
at Xavier	11/18/21	*	28	3-11	.273	1-2	.500	0-0	.000	1	3	4	3.5	2	1	2	0	0	7	7.3
vs #21 Seton Hall	11/22/21	*	18	1-4	.250	0-1	.000	0-0	.000	0	3	3	3.4	2	2	2	0	1	2	6.2
vs #23 Florida	11/24/21	*	22	1-4	.250	0-2	.000	2-2	1.000	0	3	3	3.3	2	2	3	0	3	4	5.8
#1 DUKE	11/30/21	*	19	4-6	.667	0-0	.000	0-0	.000	0	2	2	3.1	3	1	2	0	0	8	6.1
Totals		6	150	18-48	.375	3-10	.300	4-4	1.000	5	17	22	3.1	14	13	13	2	7	43	6.1

Games played: 7 Minutes/game: 21.4 Points/game: 6.1 FG Pct: 37.5 3FG Pct: 30.0 FT Pct: 100.0 Rebounds/game: 3.1 Assists/game: 1.9 Turnovers/game: 1.9 Assist/turnover ratio: 1.0 Steals/game: 1.0 Blocks/game: 0.3

						CA	REER S	TATI	STIC	S										
		1	Total		3-Point	l	F-Throw	ıs		Rebo	unds	-						-	Scori	ng
Season	gp-gs	min/avg	fg-fga	pct	fg-fga	pct	ft-fta	pct	off	def	tot	avg	pf	fo	ast	to	blk	stl	pts	avg
2021-22	7-6	150/21.4	18-48	.375	3-10	.300	4-4	1.000	5	17	22	3.1	14	0	13	13	2	7	43	6.1
TOTAL	7-6	150/21.4	18-48	.375	3-10	.300	4-4	1.000	5	17	22	3.1	14	0	13	13	2	7	43	6.1



**XEY**SOPHOMORE
FORWARD • 6-8 • 245
BAY SHORE, N.Y.
LONG ISLAND LUTHERAN

- · Big, physical player who seeks out contact
- Undersized in terms of height for a center but makes up for it in his physicalness and brute strength
- Played in every game last year as a true freshman
- Led the team as a freshman by shooting 61.6% from the floor (61-of-99)

# **KEY IN 2021-22**


• Matched his career-high with 14 pts in the season-opening win over Akron (11/9)

155

33-56

.589 0-0

- · Notched his second-consecutive double-figure game with 11 points and a career-high tying three blocks vs. Niagara (11/12)
- Scored a career-high 20 pts on 8-of-15 shooting in the win over No. 1 Duke (11/30)



2021-22 GAME-BY-GAME STATISTICS Free throws Total 3-Pointers Rebounds ft-fta Opponent Date fg-fga 3fg-fga def tot avg a t/o blk stl gs pct pct pct pts avg AKRON 25 .000 0-0 14 14.0 11/09/21 7-11 .636 0-0 .000 4 5 5.0 0 2 0 **NIAGARA** 11/12/21 3-4 0-0 .000 5-7 .714 2 7 6.0 0 3 0 11 12.5 26 .750 5 2 1 12 12.3 **BOWLING GREEN** 11/15/21 20 6-9 .667 0-0 000 0-0 000 9 70 0 0 3 6 2 Λ 1 11/18/21 17 3-7 429 0-0 000 0-1 000 2 58 3 0 0 0 6 10.8 at Xavier 1 1 1 vs #21 Seton Hall 21 3-6 0-0 .000 .000 2 3 0 0 6 11/22/21 .500 0-0 0 2 5.0 2 1 9.8 vs #23 Florida 11/24/21 19 3-4 .750 0-0 .000 1-3 .333 0 5 5 5.0 4 0 0 1 0 7 9.3 #1 DUKE 11/30/21 27 8-15 .533 0-0 .000 4-6 .667 4.7 2 0 0 0 10.9 20

.000 10-17

Games played: 7 Minutes/game: 22.1 Points/game: 10.9 FG Pct: 58.9 FT Pct: 58.8

Totals

Rebounds/game: 4.7 Assists/game: 0.6 Turnovers/game: 0.9 Assist/turnover ratio: 0.7 Blocks/game: 0.7

.588 11

33 4.7 16 4 6 5

POINTS

Season 20, vs. Duke (11/30/21)

Career 20, vs. Duke (11/30/21)

**REBOUNDS** 

Season 9, vs. BGSU (11/15/21)

Career 10, vs. Cleveland St. (12/13/20)

**ASSISTS** 

Season 1, 4x (last: vs. Duke, 11/30/21)

Career 2, 2x (last: vs. Northwestern, 1/13/21)

STEALS

Season

Career 1, 3x (last: vs. Purdue, 3/12/21)

**BLOCKS** 

Season 3, vs. Niagara (11/12/21)

Career 3, 2x (last: vs. Niagara, 11/12/21)

**FIELD GOALS** 

Season 8, vs. Duke (11/30/21) Career 8, vs. Duke (11/30/21)

**FG ATTEMPTS** 

Season 15, vs. Duke (11/30/21)

Career 15, vs. Duke (11/30/21)

3-PT FGS

Season - Career -

**3-PT FG ATTS** 

Season - Career -

**FREE THROWS** 

Season 5, vs. Niagara (11/12/21)

Career 6, 2x (last: at Rutgers, 1/9/21)

**FT ATTEMPTS** 

Season 7, vs. Niagara (11/12/21)

Career 9, 2x (last: at Rutgers, 1/9/21)

**MINUTES** 

Season 26:59, vs. Duke (11/30/21) Career 26:59, **vs. Duke (11/30/21)** 

**DOUBLE-DOUBLES (1)** 

DateTeamPts / Reb12/13/20vs. Cleveland State12 / 10

						CA	REER ST	ATIS	STIC	S										
			Total		3-Point		F-Throw	s		Rebo	ounds							- 1	Scori	ng
Season	gp-gs	min/avg	fg-fga	pct	fg-fga	pct	ft-fta	pct	off	def	tot	avg	pf	fo	ast	to	blk	stl	pts	avg
2020-21	31-1	366/11.8	61-99	.616	0-0	.000	38-69	.551	47	58	105	3.4	60	0	9	24	22	3	160	5.2
2021-22	7-5	155/22.1	33-56	.589	0-0	.000	10-17	.588	11	22	33	4.7	16	0	4	6	5	0	76	10.9
TOTAL	38-6	521/13.7	94-155	.606	0-0	.000	48-86	.558	58	80	138	3.6	76	0	13	30	27	3	236	6.2



# **KALEN ETZLER**

**FRESHMAN** GUARD • 6-8 • 200 **VAN WERT, OHIO CRESTVIEW** 

- Likely will redshirt this season
- An athletic forward who can play the four position
   Will put on size and strength as the year goes along
- Hard worker with a good upside

**ETZLER IN 2021-22** 



# POINTS

Season

# REBOUNDS

Season

# **ASSISTS**

Season

# STEALS

Season

# **BLOCKS**

Season

# **FIELD GOALS**

Season

# **FG ATTEMPTS**

Season

# 3-PT FGS

Season

# **3-PT FG ATTS**

Season

# **FREE THROWS**

Season


# **FT ATTEMPTS**

Season

# **MINUTES**

Season

# 2021-22 GAME-BY-GAME STATISTICS **CAREER STATISTICS**



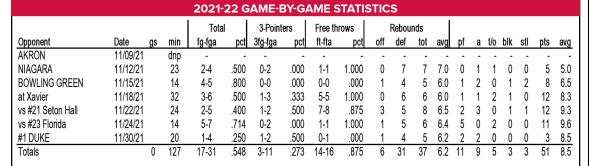
# KYLE YOUNG

GRADUATE
FORWARD • 6-8 • 225
CANTON, OHIO
JACKSON

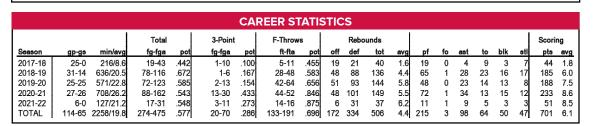
- · One of the team's four captains
- Is in his fifth season with the program -- earned his bachelor's degree in sport industry in the spring of 2020 and is working on his masters in sport management
- Three-time Academic All-Big Ten honoree
- · Worked extremely hard on his jump shot in the offseason

# **YOUNG IN 2021-22**

• Was a career-best 7-of-8 from the FT line and finished with 12 points and a game-high 8 rebounds against Seton Hall (11/22)



Games played: 6 Minutes/game: 21.2 Points/game: 8.5 FG Pct: 54.8 3FG Pct: 27.3 FT Pct: 87.5 Rebounds/game: 6.2 Assists/game: 1.5 Turnovers/game: 0.8 Assist/turnover ratio: 1.8 Steals/game: 0.5 Blocks/game: 0.5





Season 12. at Xavier (11/18/21)

Career 18, 2x (last: vs. Purdue (3/12/21)

**REBOUNDS** 

Season 8, vs. Seton Hall (11/22/21)

Career 13, vs. Cincinnati (11/6/19)

ASSISTS

Season 3, vs. Seton Hall (11/22/21)

Career 5, at Penn State (2/18/21)

STEALS

Season 2, vs. BGSU (11/15/21)

Career 2, 7x (last: vs. BGSU, 11/15/21)

**BLOCKS** 

Season 1, 3x (last: vs. Seton Hall, 11/22/21)

Career 2, 8x (last: vs. Illinois, 3/6/21)

FIELD GOALS

Season 5, vs. Florida (11/24/21)

Career 7, 3x (last: vs. Purdue (3/12/21)

FG ATTEMPTS

Season 7, vs. Florida (11/24/21)

Career 12, at Maryland (2/8/21)

3-PT FGS

Season 1, 2x (last: vs. Seton Hall, 11/22/21)

Career 4, vs. Purdue (3/12/21)

**3-PT FG ATTS** 

Season 3, at Xavier (11/18/21)

Career 5, vs. Purdue (3/12/21)

**FREE THROWS** 

Season 7, vs. Seton Hall (11/22/21)

Career 7, vs. Seton Hall (11/22/21)

**FT ATTEMPTS** 

Season 8, vs. Seton Hall (11/22/21)

Career 9, vs. Syracuse (11/28/18)

**INUTES** 

Season 31:10, at Xavier (11/18/21)

Career 35:31, at Cincinnati (11/7/18)

DOUBLE-DOUBLES (3)

 Date
 Team
 Pts / Reb

 11/6/19
 Cincinnati
 14 / 13

 11/18/19
 Stetson
 15 / 10

 12/23/20
 Rutgers
 17 / 12



# **SETH TOWNS**

**GRADUATE** FORWARD • 6-8 • 230 **COLUMBUS, OHIO** NORTHLAND / HARVARD

- Transfer from Harvard who is in his second season with the program
- Played in 25 games last year and averaged 3.8 points per game
- Was the 2017-18 lvy League Player of the Year
- Graduated from Harvard in the spring of 2020 with a degree in sociology

**TOWNS IN 2021-22** 



# **2021-22 GAME-BY-GAME STATISTICS**

						CAI	REER ST	TATI:	STIC	cs										
		- 1	Total	1	3-Point	1	F-Throw	s		Rebo	ounds	1						- 1	Scori	ing
Season	gp-gs	min/avg	fg-fga	pct	fg-fga	pct	ft-fta	pct	off	def	tot	avg	pf	fo	ast	to	blk	sti	pts	avg
2016-17*	28-20	689/24.6	119-278	.428	38-98	.388	69-84	.821	32	90	122	4.4	85	4	36	65	15	27	345	12.3
2017-18*	30-25	838/27.9	161-384	.419	63-143	.441	95-118	.805	32	138	170	5.7	74	2	54	64	19	25	480	16.0
2020-21	25-0	274/11.0	32-76	.421	15-44	.341	16-20	.800	11	43	54	2.2	30	0	7	8	5	5	95	3.8
TOTAL	25-0	274/11.0	32-76	.421	15-44	.341	16-20	.800	11	43	54	2.2	30	0	7	8	5	5	95	3.8
All*	02 12	1001/21 7	212 720	เกา	116 705	107	100 777	011	75	771	316	ı ⊃l	100	C	07	127	วท	E7	ถวก	11 1

# POINTS

Season

Career 31, at Columbia (2/2/18)

# **REBOUNDS**

Season

Career 12, 2x (last: vs. Cornell, 3/10/18)

# **ASSISTS**

Season

Career 6, at Cornell (2/3/18)

# **STEALS**

Season

Career 3, 4x (last: at Princeton, 2/23/18)

Season

Career 4, vs. Michigan (3/13/21)

# **FIELD GOALS**

Season

Career 11, 2x (last: at Columbia 2/2/18)

# **FG ATTEMPTS**

Season

Career 21, at Columbia (2/2/18)

# 3-PT FGS

Season

Career 6, 2x (last: at Columbia 2/2/18)

# **3-PT FG ATTS**

Season

Career 10, vs. Yale (3/11/17)

# **FREE THROWS**

Season

Career 9, 2x (last: vs. Brown 2/16/18)

# **FT ATTEMPTS**

Season

Career 12, 2x (last: vs. Brown 2/16/18)


# **MINUTES**

Season

Career 36:00, at Dartmouth (1/2018)

# **DOUBLE-DOUBLES (4)**

Date	Team	Pts / Reb
1/28/17	at Columbia	12 / 12
11/16/17 3/3/18	at Holy Cross Columbia	24 / 10 13 / 10
3/10/18	vs. Cornell	24 / 12



E.J.

LIDDELL

JUNIOR

FORWARD • 6-7 • 240

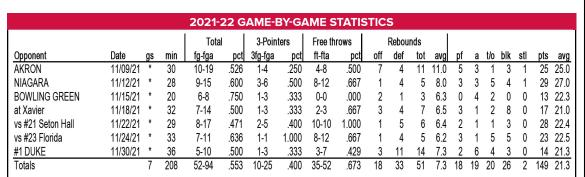
BELLEVILLE, ILL.

WEST

- One of the team's four captains
- Karl Malone Award Watch List & NABC Player of the Year Preseason Watch List
- · Went through the NBA Draft process this summer
- First team All-Big Ten last season -- averaged 16.2 ppg and 6.7 rpg
- Has worked hard on improving his three-point shooting this offseason

# **LIDDELL IN 2021-22**

- · Was great in the season-opening win over Akron (11/9), notching a fifth double-double with 25 pts and 11 rebs
- Scored a career-high 29 points on 9-of-15 shooting and had four blocks vs. Niagara (11/12)
- Scored a game-high 17 points and blocked a career-high 8 shots at Xavier (11/18)
- Was one-off a career-high with 28 points on 10-of-10 from the FT line in the win over Seton Hall (11/22)



Games played: 7 Minutes/game: 29.7 Points/game: 21.3 FG Pct: 55.3 3FG Pct: 40.0 FT Pct: 67.3 Rebounds/game: 7.3 Assists/game: 2.7 Turnovers/game: 2.9 Assist/turnover ratio: 1.0 Steals/game: 0.3 Blocks/game: 3.7



#### **POINTS**

Season 29, vs. Niagara (11/12/21)
Career 29, vs. Niagara (11/12/21)

# **REBOUNDS**

Season 14, vs. Duke (11/30/21)

Career 14, 2x (last: vs. Duke, 11/30/21)

#### ASSISTS

Season 6, vs. Duke (11/30/21) Career 6, vs. Duke (11/30/21)

# STEALS

Season 1, 2x (last: vs. Niagara, 11/12/21)
Career 3, 2x (last: vs. Illinois, 3/14/21)

#### BLOCKS

Season 8, at Xavier (11/18/21)

Career 8, at Xavier (11/18/21)

# FIELD GOALS

Season 10, vs. Akron (11/9/21)

Career 10, 3x (last: vs. Akron (11/9/21)

# **FG ATTEMPTS**

Season 19, vs. Akron (11/9/21) Career 19, vs. Akron (11/9/21)

#### 3-PT FGS

Season 3, vs. Niagara (11/12/21) **Career 4, at Illinois (1/16/21)** 

# **3-PT FG ATTS**

Season 6, vs. Niagara (11/12/21)

Career 7, 3x (last: vs. Illinois, 3/14/21)

# **FREE THROWS**

Season 10, vs. Seton Hall (11/22/21)

Career 10, 3x (last: vs. Seton Hall, 11/22/21)

# **FT ATTEMPTS**

Season 12, 2x (last: vs. Florida, 11/24/21)

Career 12, 3x (last: vs. Florida, 11/24/21)

# **INUTES**

Season 35:14, vs. Duke (11/30/21)

Career 38:33, vs. Oral Roberts (3/19/21)

# **DOUBLE-DOUBLES (6)**

Date	Team	Pts / Reb
3/5/20	Illinois	17 / 11
12/8/20	at Notre Dame	19 / 12
2/21/21	Michigan	23 / 10
3/19/21	vs. Oral Roberts	23 / 14
11/9/21	Akron	25 / 11
11/30/21	Duke	14 / 14

						CAF	REER ST	ATIS	STIC	S										
		1	Total		3-Point	-	F-Throw	s		Rebo	unds							- 1	Scori	ing
Season	gp-gs	min/avg	fg-fga	pct	fg-fga	pct	ft-fta	pct	off	def	tot	avg	pf	fo	ast	to	blk	stl	pts	avg
2019-20	31-0	516/16.6	71-154	.461	5-26	.192	61-85	.718	35	82	117	3.8	59	0	14	29	29	13	208	6.7
2020-21	29-29	848/29.2	158-333	.474	27-80	.338	126-169	.746	51	142	193	6.7	86	2	52	47	31	19	469	16.2
2021-22	7-7	208/29.7	52-94	.553	10-25	.400	35-52	.673	18	33	51	7.3	18	1	19	20	26	2	149	21.3
TOTAL	67-36	1572/23.5	281-581	.484	42-131	.321	222-306	.725	104	257	361	5.4	163	3	85	96	86	34	826	12.3



# **HARRISON HOOKFIN**

FORWARD • 6-6 • 195 **LEBANON, OHIO LEBANON** 

- · Team's only walk-on
- One of the most fit players on the team
- · A workout warrior
- · A biology major in his fourth year with the program

# **HOOKFIN IN 2021-22**

• Made his season debut in the win over Bowling Green (11/15)



				2021-	22 G	AME-E	3Y-GA	AME S	TATIS	TIC	S									
				Tota		3-Point	ers	Free th	rows		Rebou	nds								
Opponent	Date	gs	min	fg-fga	pct	3fg-fga	pct	ft-fta	pct	off	def	tot	avg	pf	а	t/o	blk	stl	pts	avg
AKRON	11/09/21		dnp	-	-	-	-	-	-	-	-	-	-	-	-	-	-	-	-	-
NIAGARA	11/12/21		dnp	-	-	-	-	-	-	-	-	-	-	-	-	-	-	-	-	-
BOWLING GREEN	11/15/21		3	0-1	.000	0-0	.000	0-0	.000	1	0	1	1.0	0	0	0	0	0	0	0.0
at Xavier	11/18/21		dnp	-	-	-	-	-	-	-	-	-	-	-	-	-	-	-	-	-
vs #21 Seton Hall	11/22/21		dnp	-	-	-	-	-	-	-	-	-	-	-	-	-	-	-	-	-
vs #23 Florida	11/24/21		dnp	-	-	-	-	-	-	-	-	-	-	-	-	-	-	-	-	-
#1 DUKE	11/30/21		dnp	-	-	-	-	-	-	-	-	-	-	-	-	-	-	-	-	-
Totals		0	3	0-1	.000	0-0	.000	0-0	.000	1	0	1	1.0	0	0	0	0	0	0	0.0

Games played: 1 Minutes/game: 3.0 FG Pct: 0.0

Rebounds/game: 1.0

						CAF	REER ST	ATI:	STIC	s										
			Total	1	3-Point	-	F-Throw	s		Rebo	unds	-						-	Scori	ng
Season	gp-gs	min/avg	fg-fga	pct	fg-fga	pct	ft-fta	pct	off	def	tot	avg	pf	fo	ast	to	blk	stl	pts	avg
2018-19	1-0	1/1.0	0-0	.000	0-0	.000	0-0	.000	0	1	1	1.0	0	0	0	0	0	0	0	0.0
2019-20	8-0	21/2.6	1-5	.200	0-1	.000	0-0	.000	3	2	5	0.6	0	0	0	5	0	1	2	0.3
2020-21	4-0	12/3.0	3-6	.500	0-1	.000	0-0	.000	2	2	4	1.0	4	0	0	1	0	0	6	1.5
2021-22	1-0	3/3.0	0-1	.000	0-0	.000	0-0	.000	1	0	1	1.0	0	0	0	0	0	0	0	0.0
TOTAL	14-0	37/2.6	4-12	.333	0-2	.000	0-0	.000	6	5	11	0.8	4	0	0	6	0	- 1	8	0.6

# POINTS

Season

Career 4, vs. Illinois St. (11/25/20)

# **REBOUNDS**

Season 1, vs. BGSU (11/15/21)

Career 3, vs. Nebraska (12/30/20)

# **ASSISTS**

Season

Career

# **STEALS**

Season

Career 1, vs. Morgan St. (11/29/19)

# **BLOCKS**

Season

Career --

# **FIELD GOALS**

Season

Career 2, vs. Illinois St. (11/25/20)

# **FG ATTEMPTS**

Season 1, vs. BGSU (11/15/21)

Career 3, 2x (last: vs. Illinois St., 11/25/20)

# 3-PT FGS

Season Career

# **3-PT FG ATTS**

Season

Career 1, 2x (last: vs. Nebraska, 12/30/20)

# **FREE THROWS**

Season Career --

# **FT ATTEMPTS**

Season Career

# **MINUTES**

Season 3:10, vs. BGSU (11/15/21)

Career 6:19, vs. Stetson (11/18/19)



# **JOEY BRUNK**

**GRADUATE CENTER • 6-11 • 255** INDIANAPOLIS, IND. SOUTHPORT/BUTLER/INDIANA

• Four-year collegiate player -- played at Butler for Holtmann as a freshman before transferring to Indiana

Will provide a big presence inside, especially on the defensive end
 Played in all 32 games, making 31 starts, at Indiana as a redshirt-junior in 2019-20

• Didn't play in the 2020-21 season after undergoing back surgery in Dec. of 2020

# **BRUNK IN 2021-22**

• Made his first start as a Buckeye in the win over Seton Hall (11/22)



**POINTS** 

Season 4, 2x (last: vs. Florida, 11/24/21)

Career 20, at Seton Hall (1/9/19)

**REBOUNDS** 

Season 5, vs. BGSU (11/15/21)

Career 14, vs. Notre Dame (12/21/19)

Season 3, vs. BGSU (11/15/21)

Career 4, 2x (last: vs. La. Tech, 11/25/19)

STEALS

Season

Career 2, 2x (last: vs. Princeton, 11/20/19)

Season 1, 2x (last: vs. Florida, 11/24/21)

Career 2, 2x (last: at Nebraska, 1/18/20)

FIELD GOALS

Season 2, 2x (last: vs. Florida, 11/24/21)

Career 7, 4x (last: vs. Michigan St., 1/23/20)

**FG ATTEMPTS** 

Season 3, vs. BGSU (11/15/21)

Career 12, vs.. Michigan State (1/23/20)

3-PT FGS

Season

Career 1, at Seton Hall (1/9/19)

**3-PT FG ATTS** 

Season

Career 2, vs. Northern Colorado (11/12/16)

**FREE THROWS** 

Season 1, vs. BGSU (11/15/21)

Career 7, 3x (last: at Seton Hall, 1/9/19)

**FT ATTEMPTS** 

Season 2, vs. BGSU (11/15/21)

Career 10, vs. Ole Miss (11/16/18)

**MINUTES** 

Season 16:33, vs. BGSU (11/15/21)

Career 31:33, at Rutgers (1/15/20)

**DOUBLE-DOUBLES (2)** 

Pts / Reb Date Team 1/9/19 at Seton Hall 20 / 12 1/15/20 at Rutgers 10 / 10

				2021	-22 G	AME-E	BY-G	AME S	ITAT	STIC	S									
				Tot	al	3-Point	ers	Free th	rows		Rebou	nds								
Opponent	Date	gs	min	fg-fga	pct	3fg-fga	pct	ft-fta	pct	off	def	tot	avg	pf	а	t/o	blk	stl	pts	avg
AKRON	11/09/21		7	2-2	1.000	0-0	.000	0-0	.000	0	1	1	1.0	1	0	0	0	0	4	4.0
NIAGARA	11/12/21		1	0-0	.000	0-0	.000	0-0	.000	0	0	0	0.5	0	0	0	0	0	0	2.0
BOWLING GREEN	11/15/21		17	0-3	.000	0-0	.000	1-2	.500	1	4	5	2.0	2	3	0	1	0	1	1.7
at Xavier	11/18/21		4	0-0	.000	0-0	.000	0-0	.000	0	1	1	1.8	1	0	0	0	0	0	1.3
vs #21 Seton Hall	11/22/21	*	7	0-0	.000	0-0	.000	0-0	.000	0	1	1	1.6	2	0	0	0	0	0	1.0
vs #23 Florida	11/24/21	*	6	2-2	1.000	0-0	.000	0-0	.000	0	2	2	1.7	2	0	1	1	0	4	1.5
#1 DUKE	11/30/21		1	0-0	.000	0-0	.000	0-0	.000	0	0	0	1.4	0	0	0	0	0	0	1.3
Totals		2	43	4-7	.571	0-0	.000	1-2	.500	1	9	10	1.4	8	3	1	2	0	9	1.3

Games played: 7 Minutes/game: 6.1 Points/game: 1.3 FG Pct: 57.1 FT Pct: 50.0

Rebounds/game: 1.4 Assists/game: 0.4 Turnovers/game: 0.1 Assist/turnover ratio: 3.0 Blocks/game: 0.3

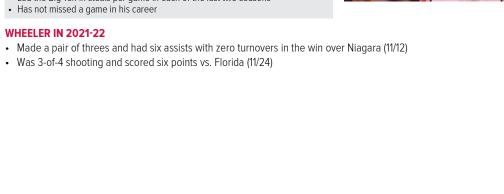
						CA	REER ST	ATIS	STIC	S										
			Total		3-Point		F-Throw	s		Rebo	unds								Scori	ng
Season	gp-gs	min/avg	fg-fga	pct	fg-fga	pct	ft-fta	pct	off	def	tot	avg	pf	fo	ast	to	blk	sti	pts	avg
2016-17*	7-0	49/7.0	7-13	.538	0-2	.000	8-12	.667	0	7	7	1.0	8	0	1	3	1	1	22	3.1
2017-18*	20-0	109/5.5	11-21	.524	0-0	.000	3-6	.500	13	22	35	1.8	10	0	3	7	2	0	25	1.3
2018-19*	330-13	613/1.9	95-154	.617	1-3	.333	59-91	.648	47	71	118	0.4	49	0	32	32	6	5	250	8.0
2019-20*	32-31	623/19.5	97-186	.522	0-0	.000	25-56	.446	52	112	164	5.1	66	0	20	33	11	6	219	6.8
2021-22	7-2	43/6.1	4-7	.571	0-0	.000	1-2	.500	1	9	10	1.4	8	0	3	1	2	0	9	1.3
TOTAL	7-2	43/6.1	4-7	.571	0-0	.000	1-2	.500	1	9	10	1.4	8	0	3	1	2	0	9	1.3
All*	396-46	1437/3.6	214-381	.562	1-5	.200	96-167	.575	113	221	334	0.8	141	0	59	76	22	12	525	1.3



# JAMARI WHEELER

GRADUATE
GUARD • 6-1 • 170
LIVE OAK, FLA.
THE ROCK SCHOOL/PENN STATE

- Transfer from Penn State -- graduated with a degree in rehabilitation & human services
- Is a hounding defensive presence with great anticipation
- Two-time Big Ten All-Defensive Team (2020, 2021)
- Led the Big Ten in steals per game in each of the last two seasons



				2021-	22 G	AME-E	3Y-GA	ME S	TATIS	TIC	s									
				Tota		3-Point	ters	Free th	rows		Rebou	nds								
Opponent	Date	gs	min	fg-fga	pct	3fg-fga	pct	ft-fta	pct	off	def	tot	avg	pf	а	t/o	blk	stl	pts	avg
AKRON	11/09/21	*	29	0-3	.000	0-0	.000	2-2	1.000	0	2	2	2.0	1	1	0	0	1	2	2.0
NIAGARA	11/12/21	×	33	2-3	.667	2-3	.667	3-4	.750	0	2	2	2.0	1	6	0	0	2	9	5.5
BOWLING GREEN	11/15/21	×	18	2-6	.333	2-5	.400	0-0	.000	1	4	5	3.0	1	5	1	0	0	6	5.7
at Xavier	11/18/21	×	36	2-5	.400	2-3	.667	0-0	.000	1	4	5	3.5	3	6	2	0	2	6	5.8
vs #21 Seton Hall	11/22/21	*	24	0-0	.000	0-0	.000	0-0	.000	0	2	2	3.2	4	3	1	0	1	0	4.6
vs #23 Florida	11/24/21	*	24	3-4	.750	1-2	.500	0-0	.000	1	0	1	2.8	2	2	0	0	2	7	5.0
#1 DUKE	11/30/21	*	29	3-4	.750	1-2	.500	0-0	.000	0	3	3	2.9	3	2	5	0	1	7	5.3
Totals		7	193	12-25	.480	8-15	.533	5-6	.833	3	17	20	2.9	15	25	9	0	9	37	5.3

Games played: 7 Minutes/game: 27.6 Points/game: 5.3 FG Pct: 48.0 3FG Pct: 53.3 FT Pct: 83.3 Rebounds/game: 2.9 Assists/game: 3.6 Turnovers/game: 1.3 Assist/turnover ratio: 2.8 Steals/game: 1.3

						CA	REER ST	ATIS	STIC	:S										
			Total		3-Point		F-Throw	s		Rebo	ounds								Scori	ng
Season	gp-gs	min/avg	fg-fga	pct	fg-fga	pct	ft-fta	pct	off	def	tot	avg	pf	fo	ast	to	blk	stl	pts	avg
2017-18*	39-3	562/14.4	31-89	.348	4-28	.143	12-27	.444	30	42	72	1.8	68	2	56	36	3	52	78	2.0
2018-19*	32-24	747/23.3	45-109	.413	6-33	.182	18-35	.514	39	68	107	3.3	91	3	89	43	2	47	114	3.6
2019-20*	31-31	806/26.0	45-96	.469	14-36	.389	14-24	.583	25	66	91	2.9	80	1	99	54	5	48	118	3.8
2020-21*	25-25	779/31.2	59-148	.399	30-84	.357	22-35	.629	20	86	106	4.2	58	2	88	44	0	44	170	6.8
2021-22	7-7	193/27.6	12-25	.480	8-15	.533	5-6	.833	3	17	20	2.9	15	0	25	9	0	9	37	5.3
TOTAL	7-7	193/27.6	12-25	.480	8-15	.533	5-6	.833	3	17	20	2.9	15	0	25	9	0	9	37	5.3
All*	134-90	3087/23.0	192-467	.411	62-196	.316	71-127	.559	117	279	396	3.0	312	8	357	186	10	200	517	3.9

# **POINTS**

Season 9, vs. Niagara (11/12/21)

Career 19, vs. Nebraska (3/10/21)

# **REBOUNDS**

Season 5, 2x (last: at Xavier, 11/18/21)

Career 9, vs. Nebraska (2/14/21)

#### ASSISTS

Season 6, 2x (last: at Xavier, 11/18/21)

Career 9, vs. Illinois (3/10/19)

# STEALS

Season 2, 3x (last: vs. Florida, 11/24/21)

Career 6, at George Mason (12/17/17)

# BLOCKS

Season

Career 2, at Indiana (1/9/18)

# **FIELD GOALS**

Season 3, 2x (last: vs. Duke, 11/30/21)

Career 6, 4x (last: vs. Nebraska, 3/10/21)

# **FG ATTEMPTS**

Season 6, vs. BGSU (11/15/21)

Career 13, 2x (last: vs. Nebraska, 3/10/21)

#### 3-PT FGS

Season 2, 3x (last: at Xavier, 11/18/21)

Career 4, vs. VMI (11/28/20)

# **3-PT FG ATTS**

Season 5, vs. BGSU (11/15/21) Career 9, vs. VMI (11/28/20)

# **FREE THROWS**

Season 3, vs. Niagara (11/12/21)

Career 4, vs. Nebraska (3/10/21)

# FT ATTEMPTS

Season 4, vs. Niagara (11/12/21)

Career 6, 3x (last: vs. Nebraska, 3/10/21)

# **MINUTES**

Season 35:52, at Xavier (11/18/21)

Career 42:58, vs. Minnesota (3/14/19)