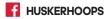


# NEBRASKA BASKETBALL 2022-23 GAME NOTES

**HUSKERHOOPS** 





# **GAME 24**

**OPPONENT:** PENN STATE **DATE:** SUNDAY, JAN. 5 **TIPOFF:** 3:30 P.M. (CT)

ARENA: PINNACLE BANK ARENA TICKETS: HUSKERS.COM/TICKETS

### **GAME AT A GLANCE**



2022-23 Record:	14-8 (5-6 Big Ten)
Head Coach:	Micah Shrewsberry
Record at School:	28-25 (2nd year)
Career Record:	43-73 (4th year)

2022-23 Record: ....... 10-13 (3-9 Big Ten)

Head Coach: ..... Fred Hoiberg

Record at Nebraska: ...... 34-80 (4th year) Career Record: ...... 149-136 (9th year)

\*-Big Ten Conference Game; Home games are in red and bold



7	Huskers Radio Netv	vork
ė	Play-by-Play:	Kent Pavelka
	Analyst:	Jake Muhleiser



1	Big Ten Network	
1	Play-by-Play:	Kevin Kugler
١	Analyst:(Also available on the Fox Spo	Jess Settles
J	(Also available on the Fox Spo	rts app)

		2022-23 SCHEDI	ULE	
Date	AP RK	Opponent	TV/Online	Time
Nov. 7	-/-	Maine	B1G+	W, 79-66
Nov. 10	-/-	Omaha	B1G+	W, 75-61
Nov. 17	-/-	at St. John's	FS1	L, 50-70
Nov. 20	-/-	Arkansas-Pine Bluff	BTN	W, 82-58
Nov. 24	-/-	vs. Oklahoma	ESPN	L, 56-69
Nov. 25	-/-	vs. Memphis	ESPNEWS	L, 61-73
Nov. 27	-/-	vs. Florida State	ESPNEWS	W, 75-58
Nov. 30	-/-	Boston College	ESPNU	W, 88-67
Dec. 4	-/7	at Creighton	FS1	W, 63-53
Dec. 7	-/14	at Indiana *	BTN	L, 65-81
Dec. 10	-/4	Purdue *	BTN	L, 62-65 (OT)
Dec. 17	-/RV	vs. Kansas State	Big 12 Now	L, 56-71
Dec. 20	-/-	vs. Queens University (Battle in the Vault)	B1G+	W, 75-65
Dec. 29	-/-	lowa *	BTN	W, 66-50
Jan. 3	-/RV	at Michigan State *	BTN	L, 56-74
Jan. 7	-/-	at Minnesota *	BTN	W, 81-79 (OT)
Jan. 10	-/RV	Illinois *	BTN	L, 50-76
Jan. 13	-/3	at Purdue *	BTN	L, 55-73
Jan. 18	-/RV	Ohio State *	BTN	W, 63-60
Jan. 21	-/-	at Penn State *	BTN	L, 65-76
Jan. 25	-/-	Northwestern *	FS2	L, 63-78
Jan. 28	-/-	at Maryland *	BTN	L, 63-82
Jan. 31	-/RV	at Illinois *	BTN	L, 56-72
Feb. 5	-/-	Penn State *	BTN	3:30 p.m.
Feb. 8		at Michigan *	BTN	5:30 p.m.
Feb. 11		Wisconsin *	BTN	3 p.m.
Feb. 14		at Rutgers *	BTN	7 p.m.
Feb. 19		Maryland *	FS1	4 p.m.
Feb. 25		Minnesota *	BTN	2:30 p.m.
Feb. 28		Michigan State *	BTN	8 p.m.
March 5		at Iowa *	BTN	1 p.m.
March 8-1	2	at Big Ten Tournament		TBA

#### ON THE AIR

Radio: Sunday's game will be carried on the Huskers Radio Network with Kent Pavelka and Jake Muhleisen on the call, including KLIN (1400 AM) in Lincoln, KXSP (590 AM) in Omaha and KRVN (880 AM) in Lexington and will also be available on Huskers.com and the Huskers app. The pregame show begins an hour before tipoff.

**TV/Online:** Sunday's game will be televised on BTN with Kevin Kugler and Jess Settles on the call. The game will also be available online on the Fox Sports app.

# **HUSKERS RETURN HOME FOR PSU**

The Nebraska men's basketball team returns to Lincoln this weekend, as the Huskers host the Penn State Nittany Lions on Sunday afternoon. Tipoff at Pinnacle Bank Arena is set for 3:30 p.m. and tickets are available by visiting Huskers.com/ Tickets, calling the NU Athletic Ticket Office at 800-8-BIGRED during business hours (8 a.m.-5 p.m., Mon.-Fri.) and at the Pinnacle Bank Arena Ticket Office 90 minutes before tipoff. Sunday's game will be carried on BTN and the Huskers Radio Network. It will also be available online on the Fox Sports app.

After spending a majority of January on the road, the Huskers play five of their next seven games at Pinnacle Bank Arena and Sunday's game against Penn State is the Huskers' first weekend home game since Dec. 10.

Nebraska hopes that a return home will provide a boost after finishing an extended road trip with a 72-56 loss to Illinois on Tuesday evening. Sam Griesel had 21 points and six rebounds as Nebraska led 50-48 with under 12 minutes remaining, but the short-handed Huskers struggled down the stretch with foul trouble and turnovers. NU had 13 of its 19 turnovers in the second half, but was still in position to win, trailing just 63-56 with 3:33 remaining.

While Griesel's 21-point outing was his highest since the season opener, the 6-foot-7 senior guard is second on the team in scoring at 11.5 ppg while ranking among team leaders in assists (4.1 apg, first), steals (1.4 spg, first) and rebounds (5.4 rpg, third). He is one of three Huskers averaging double figures, joining senior forward Derrick Walker (13.4 ppg) and junior guard Keisei Tominaga (10.3 ppg).

Penn State (14-8, 5-6 Big Ten) looks to bounce back after losing 80-60 at No. 1 Purdue on Wednesday night. Seth Lundy led PSU with 18 points and six rebounds, while the Boilermakers held Jalen Pickett to just 12 points, five rebounds and seven assists. PSU went 11-of-29 from 3-point range, but Purdue hit 14 3-pointers, including nine from Mason Gillis and got 18 points and 13 boards from Zach Edey. Pickett, a 6-foot-4 guard, who is on the Wooden Award list, ranks in the top 10 of the Big Ten in scoring (17.4 ppg, sixth), assists (7.0 apg, first) and rebounding (7.8, seventh).

46.3

Nebraska is shooting 46.3 percent from the field over the last four contests. In the previous five games, NU shot just 43.0 percent from the floor.

					20	22-23 ROSTER AT A G	SLANCE				
No	Name	Pos.	Ht.	Wt.	Yr.	Hometown	GP/GS	MPG	PPG	RPG	APG
0	C.J. Wilcher	G	6-5	208	So.	Plainfield, N.J.	22/18	28.8	8.2	2.5	1.4
1	Sam Hoiberg	G	6-0	180	RFr.	Lincoln, Neb.	11/0	5.1	2.5	1.1	0.1
5	Sam Griesel	G/F	6-7	216	Sr.	Lincoln, Neb.	20/20	32.8	11.0	5.4	4.2
10	Jamarques Lawrence	G	6-3	185	Fr.	Plainfield, N.J.	18/2	12.4	2.8	1.2	0.6
12	Denim Dawson	G/F	6-6	193	RFr.	San Bernardino, Calif.	20/5	15.0	2.0	1.9	0.5
13	Derrick Walker Jr.	F	6-9	245	Sr.	Kansas City, Mo.	17/17	28.8	13.8	7.5	3.4
15	Blaise Keita	F	6-11	241	So.	Bamako, Republic of Mali	16/5	9.8	2.4	3.2	0.6
24	Jeff Grace	G	6-3	195	RFr.	Elmhurst, Ill.	9/0	1.2	0.0	0.2	0.1
30	Keisei Tominaga	G	6-2	175	Jr.	Moriyama Nagoya Aichi, Japan	22/5	21.1	10.3	1.4	0.8
32	Wilhelm Breidenbach	F	6-10	231	So.	Rancho Santa Margarita, Calif.	22/1	13.4	4.1	2.6	0.6
33	Oleg Kojenets	F	7-0	232	RFr.	Kaunas, Lithuania	14/0	2.9	0.7	0.8	0.0
2	Ramel Lloyd Jr.	G	6-6	204	Fr.	Woodland Hills, Calif.	Redshirting				
31	Cale Jacobsen	G	6-4	194	Fr.	Ashland, Neb.	Redshirting				
35	Henry Burt	F	6-6	216	Fr.	Omaha, Neb.	Redshirting				
Injured	- Out for season										
3	Quaran McPherson	G	6-3	197	RFr.	Queens, N.Y.	-/-	-	-	-	-
4	Juwan Gary	F	6-6	215	Jr.	Columbia, S.C.	17/17	29.5	9.5	6.5	0.8
25	Emmanuel Bandoumel	G	6-4	187	Sr.	Quebec City, Quebec	20/20	31.2	8.4	4.8	2.3

	2022-23 NEBRASKA BASKETBALL ROSTER									
No.	VL	Name	Pos.	Ht.	Wt.	Yr.	Hometown	Previous School	Twitter	Instagram
0	*	C.J. Wilcher	G	6-5	208	So.	Plainfield, N.J.	Xavier	@CJWilcher	cj_wilcher
1		Sam Hoiberg	G	6-0	180	RFr.	Lincoln, Neb.	Pius X	@samhoiberg	samhoiberg
2		Ramel Lloyd Jr.	G	6-6	204	Fr.	Woodland Hills, Calif.	Sierra Canyon	@ramellloyd22	ramellloydd
3		Quaran McPherson	G	6-3	197	RFr.	Queens, N.Y.	Link Year Prep	@cbg_quaran	
4		Juwan Gary	F	6-6	215	Jr.	Columbia, S.C.	Alabama	@takflight24	wanwitdabutter
5		Sam Griesel	G/F	6-7	216	Sr.	Lincoln, Neb.	North Dakota State	@sammyg_22	samuelgriesel
10		Jamarques Lawrence	G	6-3	185	Fr.	Plainfield, N.J.	Roselle Catholic	@JLawrence10_	rf.jaymar
12		Denim Dawson	G/F	6-6	193	RFr.	San Bernardino, Calif.	Southern California Academy	@D2dawsonn	ddeenim
13	**	Derrick Walker Jr.	F	6-9	245	Sr.	Kansas City, Mo.	Tennessee	@derrick	derric_k
15		Blaise Keita	F	6-11	241	So.	Bamako, Republic of Mali	Coffeyville Community College	@Blaisekeita15	blaise.keita
24		Jeffrey Grace III	G	6-3	195	RFr.	Elmhurst, Ill.	Arizona State		
25		Emmanuel Bandoumel	G	6-4	187	Sr.	Quebec City, Quebec	SMU	@EBandou5	emanb13
30	*	Keisei Tominaga	G	6-2	175	Jr.	Moriyama Nagoya Aichi, Japan	Ranger College	@KeiseiTominaga	keisei.kbz30
31		Cale Jacobsen	G	6-4	194	Fr.	Ashland, Neb.	Ashland-Greenwood	@calejacobsen_	calejacobsen_
32	*	Wilhelm Breidenbach	F	6-10	231	So.	Rancho Santa Margarita, Calif.	Mater Dei	@wilhelmd13	wil.helm
33		Oleg Kojenets	F	7-0	232	RFr.	Kaunas, Lithuania	Western Reserve Academy		
35		Henry Burt	F	6-6	216	Fr.	Omaha, Neb.	Elkhorn South	@HenryBurt15	henryburt0

#### 2022-23 NEBRASKA BASKETBALL COACHING STAFF

#### **Head Coach**

Fred Hoiberg, fourth season (Iowa State, 1995)

#### **Assistant Coaches**

Adam Howard, first season (Western Kentucky, 2008) Nate Loenser, second season (Iowa State, 2002) Ernie Zeigler, first season (Cleary, 1994)

#### **Support Staff**

Director of Men's Basketball Strength & Conditioning: Kurt Joseph Video Coordinator: Matt Holt Luca Virgilio Dir. of Basketball Strategies & Business Operations: Assistant Director of Basketball Operations:

Graduate Managers: Athletic Trainer: Team Nutritionist: Sports Psychologist: NAPL Director: Matt Thome

Sheryl Burbach Director of Player Development: **Emmanuel Tommy** Michael Bania, Padyn Borders R.J. Pietig Jake Blattner **Brett Haskell** 

PRONUNCIATION GUIDE	
Name	Pronunciation
Wilheim Breidenbach	
Emmanuel Bandoumel	ban-do-mel
Juwan Gary	Juh-WAHN
Sam Griesel	GREE-sull
Blaise Keita	KAY-tuh
Oleg Kojenets	Oh-leg Co-yah-nets
Quaran McPherson	kr-aan
Keisei Tominaga	
C.J. Wilcher	WILL-chur

### **HUSKERS RADIO NETWORK**



Equipment Manager:

#### **KENT PAVELKA**

- Is in his 36th season of calling Husker men's basketball
- Called NU basketball for two stretches from 1974-1996 before returning to play-by-play duties full time in 2006-07

Pat Norris

- Called his 1,000th Husker basketball game in 2018-19
- Six-time Nebraska Sportscaster of the Year who was inducted into the Nebraska Broadcasters Hall of Fame in 2019



#### **JAKE MUHLEISEN**

- Is in his fifth season as full-time color analyst after serving in a part-time basis for five seasons
- Was a four-year starter at guard for Nebraska from 2002-05
- Three-year team captain and started 98 games in his career
- Served as a graduate assistant at Creighton from 2005-07

City	Station	Frequency
Ainsworth	KBRB	1400 AM
Alliance	KCOW	1400 AM
Beatrice	KWBE	1450 AM
Broken Bow	KBBN	95.3 FM
Chadron	KCSR	610 AM
Columbus	KJSK	900 AM
Cozad	KAMI	1580 AM
Fairbury	KGMT	1310 AM
Falls City	KTNC	1230 AM
Fremont	KFMT	105.5 FM
Grand Island	KRGI	1430 AM
Hastings	KHAS	1230 AM
Hastings	KLIQ	94.5 FM
Holdrege	KUVR	1380 AM
Imperial	KADL	102.9 FM
Kearney	KGFW	1340 AM
Lexington	KRVN	880 AM
Lincoln	KLIN	1400 AM
Lincoln	KLIN	99.3 FM
McCook	KSWN	93.9 FM

McCook	.KZMC	102.1 FM
Nebraska City	.KNCY	1600 AM
Norfolk	.KNEN	94.7 FM
North Platte	.KODY	1240 AM
Omaha	. KXSP	590 AM
Scottsbluff	.KNEB	960 AM
Scottsbluff	.KNEB	94.1 FM
Sidney	.KSID	1340 AM
Superior	. KRFS	1600 AM
Superior	.KRFS	103.9 FM
Valentine	.KVSH	940 AM
West Point	. KTIC	840 AM

Also available nationwide on Huskers.com and the Huskers App. Inside Pinnacle Bank Arena, fans can listen on 87.7 FM.

#### PROBABLE STARTERS VS. PENN STATE



#### SAM GRIESEL | G | SR. | 6-7 | 216 | LINCOLN, NEB.

2022-23 Averages: PPG: 11.5 | RPG: 5.4 | APG: 4.1 | SPG: 1.4

Worth Noting: Grad transfer who played four years at NDSU...Led NU with 21 points and added six rebounds at Illinois.. Finished with 17 points, six rebounds and five caroms at Minnesota... Posted his second double-double (12 pts./10 reb.) of 2022-23 vs. Iowa...Totaled 18 points, 12 rebounds and seven assists at No. 7 Creighton...Had 13 points and nine assists vs. Florida State....First-team All-Summit League in 2021-22, averaging 14.3 points, 6.6 rebounds and 3.4 assists...Second-team all-conf. in 2020-21 (11.5 ppg, 6.4 rpg, 3.0 apg)...Started 22 games at NDSU in 2018-19, as Bison won in the First Four before losing to Duke...Played at Lincoln East, where he earned first-team Super State honors (17.1 ppg and 6.1 rpg).

Career Bests (includes NDSU): Pts: 26 | Reb: 14 | Ast: 12 | Stl: 5 | Bl: 3



#### SAM HOIBERG | G | RFR. | 6-0 | 180 | LINCOLN, NEB.

2022-23 Averages: PPG: 2.3 | RPG: 1.1

Worth Noting: Walk-on who made his first career start at Illinois, grabbing a rebound in 10 minutes... Enjoyed a career afternoon against Maryland with 15 points on 6-of-8 shooting, including 3-of-3 from 3-point range, in 25 minutes...Saw his first extensive action against Northwestern with six points and six rebounds in 18 minutes...Saw limited action until Emmanuel Bandoumel's season-ending injury...Redshirted in 2021-22...Earned honorable-mention all-state honors as a senior, averaging 14.9 points, 4.2 rebounds and 3.8 assists at Lincoln Pius X High School in 2020-21...Father (Fred, Iowa State) and brother (Jack, Michigan State and UT-Arlington) both played D-1 basketball and the trio has combined for 2,144 career points.

Career Bests: Pts: 15 | Reb: 6 | Ast: 1 | Stl: 1



#### #10 JAMARQUES LAWRENCE | G | FR. | 6-3 | 185 | PLAINFIELD, N.J.

**2022-23 Averages: PPG**: 2.9 | **RPG**: 1.2

Worth Noting: Started last three games, averaging 8.0 ppg and 2.0 apg...Had five points and two rebounds at Illinois...Had seven points and three assists at Maryland...Made his first career start against Northwestern, totaling career highs in points (12), assists (three) and minutes (33)...Had five points, including a go-ahead 3-pointer, and four boards in 19 minutes vs. Ohio State...Scored nine points, including 2-of-3 from 3-point range, and had five rebounds at Kansas State...Starred at Roselle (N.J.) Catholic, helping the school to a 29-3 record, a state title and a top-10 national finish in 2021-22...Earned first-team all-state honors as a senior, averaging 15.9 points, 5.0 rebounds and 3.5 assists per game.

Career Bests: Pts: 12 | Reb: 4 | Ast: 3 (2x) | BI: 1 | St: 1 (3x)



#### #12 DENIM DAWSON | G/F | RFR. | 6-6 | 193 | SAN BERNARDINO, CALIF.

2022-23 Averages: PPG: 2.0 | RPG: 2.0

Worth Noting: Redshirt freshman is one of NU's best defenders...Started NU's last six games...Grabbed five rebounds at Illinois...Totaled four points in 23 minutes at Maryland...Had five points and a pair of rebounds vs. Northwestern...Grabbed a career-high nine rebounds in 39 minutes at Penn State... Had seven points and eight boards vs. OSU, while helping limit Brice Sensabaugh to 6-of-16 shooting... Scored a season-high eight points against Omaha on Nov. 10...Redshirted in 2021-22, as he enrolled in December of 2021 after spending the fall at Southern California Academy...Averaged 16.5 points and 5.5 rebounds per game as a senior at Orange Lutheran High School in 2020-21.

Career Bests: Pts: 8 | Reb: 7 | Ast: 2 (2x) | BI: 1 (5x) | St: 1 (6x)



#### #13 DERRICK WALKER | F | JR. | 6-9 | 239 | KANSAS CITY, MO.

**2022-23 Averages: PPG**: 13.4 | **RPG**: 7.4 | **APG**: 3.4

Worth Noting: Three double-doubles in 2022-23 & six in his career...Held to eight points at Illinois...Totaled 16 points and eight boards at Maryland...Led NU with 20 points, six boards and six dimes at Penn State...Tied or set career highs in points (22) and assists (seven) at Minnesota...Posted a career-high 22 points at No. 7 Creighton... Had 20 points on 10-of-12 shooting and 13 boards vs. Florida State...Averaged 9.5 points and 6.0 rebounds in 32 starts in 2021-22...Set a school record by shooting 68.3% from the field...Started NU's final 16 games of 2020-21, averaging 5.9 ppg...Was a reserve on Tennessee's 2018-19 Sweet 16 team...MOKAN Elite AAU teammates with NBA stars Trae Young and Michael Porter Jr....May 2021 graduate, the first member of family to graduate college.

Career Bests (includes Tenn.): Pts: 22 (2x) | Reb: 13 (2x) | Ast: 7 | Bl: 3 (2x) | St: 4

#### NATIONAL POLLS

AS	SOCIATED F	PRESS (JAN.	30)	
No	Team (1st)	Record	Points	Prev.
1	Purdue (62)	21-1	1,550	1
2	Tennessee	18-3	1,443	4
3	Houston	20-2	1,415	3
4	Alabama	18-3	1,312	2
5	Arizona	19-3	1,310	6
6	Virginia	16-3	1,258	7
7	Kansas State	18-3	1,190	5
8	Kansas	17-4	1,034	9
9	UCLA	17-4	993	8
10	Texas	17-4	939	10
11	Baylor	16-5	905	17
12	Gonzaga	18-4	837	14
13	Iowa State	15-5	832	12
14	Marquette	17-5	769	16
15	TCU	16-5	752	11
16	Xavier	17-5	689	13

17

18

19

20

21

22

23

24

25

Providence

Clemson

Indiana

UConn

Auburn

Saint Mary's

Florida Atlantic

San Diego State

Miami (Fla.)

Others receiving votes: Missouri 74, Charleston 68, Illinois 56, Creighton 51, New Mexico 47, North Carolina 47, North Carolina State 39, Boise State 31, Duke 24, Rutgers 17, Texas A&M 16, Northwestern 13, Memphis 10, Arkansas 9, Pittsburgh 9, West Virginia 2, Nevada 2, Oral Roberts 2, Saint

17-5

19-4

21-1

18-4

15-6

17-4

16-5

16-6

16-5

438

419

392

340

250

170

146

131

117

23

22

21

24

NR

NR

20

19

#### **USA TODAY COACHES (JAN. 30)**

No	Team (1st)	Record	Points	Prev.
1	Purdue (32)	21-1	800	1
2	Tennessee	18-3	731	4
3	Houston	20-2	708	3
4	Virginia	16-3	662	6
5	Alabama	18-3	659	2
6	Kansas State	18-3	649	5
7	Arizona	19-3	605	8
8	Kansas	17-4	557	9
9	UCLA	17-4	508	7
9	Texas	17-4	508	10
11	Baylor	16-5	428	17
12	Marquette	17-5	411	15
13	Iowa State	15-5	410	13
14	Gonzaga	18-4	393	14
15	Xavier	17-5	364	12
16	TCU	16-5	349	11
17	Providence	17-5	279	21
18	Saint Mary's	19-4	269	22
19	Clemson	18-4	212	23
20	Florida Atlantic	21-1	162	24
21	Miami (Fla.)	16-5	97	19
22	Indiana	15-6	93	NR
23	Connecticut	16-6	81	20
23	Auburn	16-5	81	16
25	Illinois	15-6	67	NR

Others receiving votes: San Diego St. 51; Charleston 45; Duke 38; NC State 33; Creighton 26; Rutgers 24; Texas A&M 21; North Carolina 16; Missouri 16; New Mexico 12; Southern California 11; Northwestern 9; Boise St. 6; Michigan St. 3; Saint Louis 2; Pittsburgh 2; UC Santa Barbara 1; Temple 1.

#### **BIG TEN STANDINGS (AS OF FEB. 3)**

Team	B1G	Pct.	Overall	Pct.
Purdue	11-1	.917	22-1	.957
Illinois	7-4	.636	16-6	.727
Rutgers	7-4	.636	15-7	.682
Indiana	6-5	.545	15-7	.682
Maryland	6-5	.545	15-7	.682
Northwestern	6-5	.545	15-7	.682
Iowa	6-5	.545	14-8	.636
Michigan State	6-5	.545	14-8	.636
Michigan	6-5	.545	12-10	.545
Penn State	5-6	.455	14-8	.636
Wisconsin	5-6	.455	13-8	.619
Ohio State	3-8	.273	11-11	.500
Nebraska	3-9	.250	10-13	.435
Minnesota	1-10	.091	7-14	.333

#### **Upcoming Schedule/Results**

Date	Matchup or Result	Time
Jan. 31	Maryland 66, Indiana 55	
	Iowa 86, Northwestern 70	
Feb. 1	Purdue 80, Penn State 60	
	Rutgers 90, Minnesota 55	
Feb. 2	Michigan 68, Northwestern 51	
	Wisconsin 65, Ohio State 60	
Feb. 4	Michigan State at Rutgers	11 a.m.
	Illinois at Iowa	1:30 p.m.
	Purdue at Indiana	3 p.m.
	Maryland at Minnesota	8 p.m.
Feb. 5	Ohio State at Michigan	Noon
	Penn State at Nebraska	3:30 p.m.
	Northwestern at Wisconsin	5:30 p.m.
Feb. 7	Rutgers at Indiana	5:30 p.m.
	Minnesota at Illinois	7:30 p .m.
	Maryland at Michigan State	8 p.m.
Feb. 8	Nebraska at Michigan	5:30 p.m.
	Wisconsin at Penn state	7:30 p.m.
Feb. 9	Iowa at Purdue	6 p.m.
	Northwestern at Ohio State	7 p.m.
Feb. 11	Penn State at Maryland	11 a.m.
	Rutgerd at Illinois	1 p.m.
	Wisconsin at Nebraska	3 p.m.
	Indiana at Michigan	6 p.m.
Feb. 12	Iowa at Minnesota	Noon
	Michigan State at Ohio State	Noon
	Purdue at Northwestern	1 p.m.
Feb. 14	Illinois at Penn State	6 p.m.
	Nebraska at Rutgers	7 p.m.
	Michigan at Wisconsin	8 p.m.
Feb. 15	Minnesota at Michigan State	6 p.m.
	Indiana at Northwestern	8 p.m.

		NUMBERS			
Nebraska Cornhuskers 2022-23 Team Statistics (Reco	rd: 10-13, 3-9)		Penn State Nittany Lions 2022-23 Team Statistics (Record: 14-8, 5-6		
Category	Nebraska	OPP	Category	PSU	
SCORING	1505	1577	SCORING	1605	
Points per game	65.4	68.6	Points per game	73.0	
Scoring margin	-3.1	-	Scoring margin	+5.8	
FIELD GOALS-ATT	570-1289	585-1376	FIELD GOALS-ATT	593-1281	
Field goal pct	.442	.425	Field goal pct	.463	
3 POINT FG-ATT	145-468	191-594	3 POINT FG-ATT	236-613	
3-point FG pct	.310	.322	3-point FG pct	.385	
3-pt FG made per game	6.3	8.3	3-pt FG made per game	10.7	
FREE THROWS-ATT	220-347	216-314	FREE THROWS-ATT	183-238	
Free throw pct	.634	.688	Free throw pct	.769	
_F-Throws made per game	9.6	9.4	F-Throws made per game	8.3	
REBOUNDS	808	811	REBOUNDS	718	
Rebounds per game	35.1	35.3	Rebounds per game	32.6	
Rebounding margin	-0.1		Rebounding margin	-3.5	
ASSISTS	301	343	ASSISTS	323	
Assists per game	13.1	14.9	Assists per game	14.7	
TURNOVERS	305	281	TURNOVERS	190	
Turnovers per game	13.3	12.2	Turnovers per game	8.6	
Turnover margin	-1.0	-	Turnover margin	+1.0	
Assist/turnover ratio	1.0	1.2	Assist/turnover ratio	1.7	
STEALS	127	169	STEALS	111	
Steals per game	5.5	7.3	Steals per game	5.0	
BLOCKS	54	98	BLOCKS	49	
Blocks per game	2.3	4.3	Blocks per game	2.2	

#### **ABOUT PENN STATE**

Penn State comes into Sunday's matchup with a 14-8 record following Wednesday's 80-60 loss at No. 1 Purdue. Micah Shrewsberry is in his second year at Penn State. Before taking the Penn State job, he had two stints as an assistant at Purdue (2011-13, 2019-21) and was with the Boston Celtics (2013-19) on Brad Stevens' staff.

The Nittany Lions are 11-2 at home, but just 1-4 in true road games this season with the lone win coming at Illinois in December. PSU relies on its 3-point shooting, as the Nittany Lions average 10.7 3-pointers per game while shooting 38.5 percent from beyond the arc. PSU also leads the Big Ten in fewest turnovers at 8.6 per game and has not had more than 10 turnovers in a game in Big Ten play

Penn State is an experienced team with four senior starters, including a pair of fifth-year performers and a seventh-year senior. Jalen Pickett is the headliner of the PSU attack, as he ranks in the top 10 in the conference in scoring, rebounding and assists. He has five doubledoubles this season, including a triple-double against Butler (15 points, 10 rebounds, 11 assists). PSU's other double-figure scorers are also excellent shooters in Seth Lundy (14.3 ppg, 43% from 3) and Andrew Funk (12.7 ppg, 40% from 3). PSU has gone with a smaller lineup the last two games with Michael Henn moving into the lineup. Henn has averaged 10.5 ppg, including 5-8 from 3-point range in that span.

Series History: Sunday's game is the 26th meeting with Penn State holding a 14-11 advantage. Since Nebraska joined the Big Ten, the Huskers are 10-12 against the Nittany Lions (10-9 in regular season; 0-3 in Big Ten Tournament). The teams played three times before Nebraska joined the Big Ten, a home-and-home series in 1980 and 1981 and in the second round of the 1995 NIT. The last meeting in Lincoln came during the 2020-21 season when Teddy Allen scored a career-high 41 points in an 86-83 loss to the Nittany Lions.

Last meeting: Derrick Walker had 20 points to lead four Huskers in double figures, but Penn State shot 68 percent

#### SERIES AT A GLANCE

OPP

1479

67.2

.421

.338

7.5

.700 10.5

794

36.1

306

13.9

212

9.6

1.4

96

4.4

67

3.0

541-1284

166-491

231-330

Penn State leads, 14-11

In Lincoln: Nebraska leads, 8-3

At Pinnacle Bank Arena: Nebraska leads, 5-2

- In State College: Penn State leads 8-3
- Bryce Jordan Center: Penn State leads, 7-3 • In Big Ten Conference games: Nebraska leads, 10-9
- In Big Ten Tournament games: Penn State leads, 3-0

#### **Husker-Nittany Lion Superlatives**

- Most consecutive wins (year ended): Nebraska 2 (2013; 2018-19); Penn State 2 (1981-1995; 2015; 2019-20; 2021)
- Most points scored: Nebraska, 93, at University Park, Pa., Feb. 27, 2022; Penn State, 95, at University Park, Pa., Feb. 19, 2019
- Highest combined score: 169, Penn State 86, Nebraska 83, at Lincoln, Neb., Feb. 12, 2021.
- Biggest winning margin: Nebraska, 25, at Lincoln, Neb., Dec. 9, 1980; Penn State, 24, at University Park, Pa., Feb. 19, 2019

#### SERIES HISTORY

Date	Site	Rankings	Result	Neb.	PSU
12-9-80	Н	-/-	W	75	50
12-21-81	Α	-/-	L	58	60
3-21-95	Н	-/-	L	59	65
1-11-12	Н	-/-	W	70	58
2-11-12	Α	-/-	L	51	67
1-19-13	Α	-/-	W	68	64
2-9-13	Н	-/-	W	67	53
1-23-14	Α	-/-	L	54	58
2-20-14	Н	-/-	W	80	67
2-7-15	Α	-/-	L	43	56
3-11-15	N	-/-	L	65	68
2-13-16	Н	-/-	W	70	54
2-25-16	Α	-/-	L	55	56
2-14-17	Н	-/-	W	82	66
3-8-17	N	-/-	L (OT)	67	76
1-12-18	Α	-/-	L (OT)	74	76
2-25-18	Н	-/-	W	76	64
1-10-19	Н	-/-	W	70	64
2-19-19	Α	-/-	L	71	95
2-1-20	Н	-/24	L	64	76
2-14-21	Α	-/-	W	62	61
2-23-21	Н	-/-	L	83	86
3-10-21	N	-/-	L	66	72
2-27-22	Α	-/-	W	93	70
1-21-23	Α	-/-	L	65	76

#### **CAREER TOTALS VS. PENN STATE**

Player	GP-GS	Min-Avg	FG-FGA	Pct	3FG-FGA	Pct	FT-FTA	Pct	Off	Def	Tot	Avg	PF	Α_	TO	Blk	Stl	Pts	Avg
Walker	5-5	144-28.8	24-36	.667	0-0	.000	7-11	.636	14	15	29	5.8	14	18	8	2	2	55	11.0
Griesel	1-1	38-38.0	3-9	.333	0-4	.000	5-6	.833	0	5	5	5.0	1	4	2	1	5	11	11.0
Wilcher	2-0	51-25.5	7-10	.700	6-8	.750	0-1	.000	0	4	4	2.0	2	0	4	0	2	20	10.0
Tominaga	2-1	30-15.0	4-10	.400	2-7	.286	3-3	1.000	0	4	4	2.0	4	2	0	0	0	13	6.5
Dawson	1-1	39-39.0	1-4	.250	1-2	.500	1-4	.250	3	6	9	9.0	2	1	0	0	1	4	4.0
Bandoumel	1-1	7-7.0	1-2	.500	0-1	.000	0-0	.000	0	0	0	0.0	1	0	0	0	0	2	2.0
Breidenbach	1-0	11-11.0	0-4	.000	0-3	.000	2-2	1.000	0	2	2	2.0	0	1	1	0	0	2	2.0
Lawrence	1-0	15-15.0	1-3	.333	0-0	.000	0-5	.000	1	3	4	4.0	1	0	0	0	0	2	2.0

in the second half in a 76-65 win on Jan. 21. Walker paced the Huskers with 20 points and added six rebounds and six assists. Keisei Tominaga had 13 points, while C.J. Wilcher and Sam Griesel chipped in 11 markers apiece, as Nebraska shot 45 percent from the field, but went just 13-of-24 from the foul line.

Andrew Funk had 23 points, including five 3-pointers, while Seth Lundy added 13 of his 16 points in the second half. Jalen Pickett added 12 points and 13 rebounds for Penn State. The Nittany Lions shot 49 percent, including 11 3-pointers, and out-rebounded the Huskers, 33-31.

Nebraska, which overcame a 10-point first-half deficit, trailed 33-26 early in the second half before the Huskers used a 7-0 spurt on a pair of Walker baskets and a 3-pointer from Wilcher to knot the score at 33 apiece with 16:45 remaining. The Huskers stayed in striking distance and trailed 45-41 before a Kayne Clary driving basket and a 3-pointer from Lundy stretched the lead to 50-41 with 12:22 remaining. Trailing 52-41, Tominaga got the Huskers back into the game, scoring 11 points in a 13-5 spurt that pulled the Huskers within 57-54 with 8:13 left. That would be as close as Nebraska would get as PSU used a 13-4 run to pull away.

Penr	State Starters						2022-		
No.	Name	Pos.	Yr.	Ht.	Wt.	G/GS	PPG	RPG	Other
22	Jalen Pickett	G	Sr.	6-4	209	22/22	17.4	7.8	7.0 apg
10	Andrew Funk	G	Sr.	6-5	200	22/22	12.7	2.6	1.3 apg
1	Seth Lundy	G/F	Sr.	6-6	220	21/31	14.3	6.0	1.0 apg
4	Caleb Dorsey	F	Jr.	6-7	235	15/8	2.5	2.3	0.5 apg
24	Michael Henn	F	Sr.	6-8	244	14/2	3.4	0.8	.613 FG Pc

#### HUSKERS TO HONOR WILBUR WOOD WITH SPECIAL EDITION JERSEY

The Huskers and adidas have combined for a special jersey that the Nebraska basketball program will wear three times this month. The Huskers' cream-colored jersey features two distinct pieces. The multi-color pastels along the sides represent the tearing down of obstacles to create something beautiful, while the goldenrods on the lettering show gratitude and appreciation for the contributions of Black individuals within the program over the years. The goldenrod is the state flower of Nebraska.

The men's jersey honors the first African American basketball player in school history, Wilbur Wood. Wood was one of the first black players nationally to gain prominence in collegiate hoops playing for the Huskers from 1908 to 1910. He helped the Huskers to three straight second-place finishes in the Missouri Valley Conference and later coached the Husker freshman team following his college career. The N logo on the front of the jersey is modeled after the jerseys the Huskers wore during Wood's tenure.

#### **WORTH NOTING**

- A win on Sunday would allow the Huskers to exceed their win total from last season and match Nebraska's number of Big Ten wins from a year ago. It would also give Nebraska Head Coach Fred Hoiberg his 150th collegiate victory. NU also looks to snap a two-game home losing streak to Penn State dating back to 2020.
- Sam Griesel's 20-point game at Illinois marked the 10th 20-point game by a Husker this season. It marked his first since the season opener, when he had 22 points in the win over Maine. It was his 15th career 20-point game.
- Nebraska started a lineup with three freshmen at Illinois (Sam Hoiberg, Jamarques Lawrence and Denim Dawson), marking the first time since the 2015-16 that the Huskers had

Dawson), marking the first time since the 2015-16 that the Huskers had three freshmen in the starting lineup.

That season, Michael Jacobson and Glynn Watson Jr. and Jack McVeigh started four straight games during Big Ten play following an injury to Shavon Shields. It is the only other time in the Huskers' Big Ten era where Nebraska started three freshmen.

• Nebraska has now started multiple freshmen in each of the last three contests following Emmanuel Bandoumel's knee injury on Jan. 21.

Last year, NU had six games with multiple freshmen in the lineup (Bryce McGowens and either Keon Edwards or C.J. Wilcher). Both Edwards and

Wilcher were second-year freshmen who took advantage of the NCAA eligibility freeze because of COVID-19 in 2020-21. In Fred Hoiberg's first season, NU started multiple freshmen on four occasions (Penn State, at Michigan, at Minnesota, vs. Indiana).

• Over the last three games, Nebraska's freshmen have accounted for 36.4 percent of the team's minutes, including 40 percent at Maryland on Jan. 28.

8,138

Miles that Nebraska basketball has traveled in January. Nebraska played its 10th road game of the season at Illinois on Tuesday. As of Feb. 3, the Huskers are the only power conference team to play 10 road games so far this season.

#### TOP-10 PBA CROWDS

No.	Attend.	Opponent	Date
1.	15,998	Wisconsin	March 9, 2014
2.	15,991	Penn State	Feb. 25, 2018
3.	15,987	Tennessee-Martin	Nov. 28, 2014
4.	15,978	Northwestern	March 1, 2014
5.	15,960	Iowa	Feb. 25, 2022
6.	15,952	Iowa	Jan. 27, 2018
7.	15,950	Creighton	Dec. 8, 2018
8.	15,949	Arkansas State	Dec. 14, 2013
9.	15,946	South Dakota State	Nov. 15, 2019
10	15,945	Minnesota	Jan. 26, 2014

#### RECORD AT PINNACLE BANK ARENA

Season	Wins	Losses	Pct.
2013-14	15	1	.938
2014-15	10	6	.625
2015-16	10	8	.556
2016-17	8	8	.500
2017-18	16	1	.941
2018-19	13	5	.722
2019-20	5	11	.313
2020-21	6	9	.400
2021-22	7	11	.368
2022-23	7	3	.700
Totals	97	64	.602

#### 2022-23 MISC, STATS

#### TEAM LEADERS

TEAM LEADERS
Double-Figure Scoring Games:. Walker-13; Tominaga-13; Griesel-12;
10+ Rebounding Games:Walker-4; Gary-3; Keita-2; Griesel-2
10+ Assist Games: N/A
Double-Doubles:Walker-3; Griesel-2; Gary-1; Keita-1;
Triple-Doubles:N/A
20-Point Games: Walker-4; Wilcher-2; Tominaga-2; Griesel-2;
30-Point Games: None
40-Point Games: None
Games Leading NU in Scoring:* Walker-7; Griesel-5; Tominaga-4Gary-3; Wilcher-2; Bandoumel-1; Breidenbach-1
Games Leading NU in Rebounding:*Walker-9; Gary-4; Griesel-4;Keita-3; Bandoumel-2; Dawson-1; Hoiberg 1
Games Leading NU in Assists:*
Games Leading NU in Blocks*

#### **HUSKER DOUBLE-DOUBLES IN 2022-23**

Games Leading NU in Steals ......Gary-9; Griesel-8; Walker-1;

Bandoumel-5; Wilcher-3; Tominaga-3; Breidenbach-1; Grace-1

Player	Opponent	Totals
Gary	Maine	14 pts./11 reb.
Keita	Arkansas-Pine Bluff	14 pts./10 reb.
Walker	Memphis	15 pts./12 reb.
Walker	Florida State	20 pts./13 reb.
Griesel	Creighton	18 pts./12 reb.
Walker	Purdue	14 pts/10 reb.
Griesel	lowa	12 pts./10 reb.

#### **HUSKER DOUBLE-DOUBLES BOARD**

Player	2022-23	Career
Walker	3	6
Griesel	2	5
Gary	1	3
Bandoumel	0	1
Keita	1	1
*-Includes previo	ous D-1 school	

Year 2022-23

2021-22

2020-21

2019-20

2018-19

2017-18

2016-17

Games w/Multiple Freshman Starters

0

0

4 (2 true)

No. (Freshmen)

3 (1 true + 1 redshirt)

6 (1 true + 1 covid year)

#### 2022-23 MBB QUICK FACTS

#### **BASKETBALL HISTORY**

First year of basketball	1896-97
Regular-season conference titles (last)	7 (1950)
Postseason conference titles (last)	1 (1994)
All-time postseason appearances	26
All-time postseason record	24-25
NCAA Appearances (last)	7 (2014)
NIT Appearances (last)	19 (2019)

#### **BASKETBALL STAFF**

Head CoachFred Hoiberg
Alma Mater (Year)lowa State (1995)
Assistant CoachesAdam Howard (1st season)
Nate Loenser (2nd season)
Ernie Zeigler (1st season)
Director of Men's Basketball Strength and Conditioning
Director of Basketball Strategies & Business Operations
Luca Virgilio
Asst. Director of OperationsSheryl Burbach
Video Coordinator
Director of Player DevelopmentEmmanuel Tommy
Graduate Managers Michael Bania and Padyn Borders
Assistant Athletic Trainer
Equipment ManagerPat Norris

#### 2022-23 TEAM INFORMATION

2021-22 Record	. 10-22 (7-12 H, 3-8 A, 0-2 N)
Big Ten Record (Finish)	4-16 (t-13th)
Big Ten Championship0-1	, lost to Northwestern, 71-69
Postseason	None
Starters Returning/Lost	1/4
Lettermen Returning/Lost	4/10
Scholarship Newcomers	6

#### COMMUNICATIONS INFORMATION

Associate A.D./Communications	Keith Mann
Office Phone	(402) 472-2263
Sr. Assoc. Director/MBB Contact	Shamus McKnight
Office/Cell Phone(402)	472-7772/ (402) 540-0268
E-Mail	. smcknight@huskers.com
Press Row Phone	(402) 904-5925
<b>Communications Mailing Address</b>	P.O. Box 880123,
800 Stadium Driv	re, Lincoln, NE 68588-0123

#### **MEDIA WEBSITE**

Media can access Nebraska's media site for headshots, the digital media guide, press conference video and more.

Huskers.com/media

- · Nebraska got some good news on the health front on Tuesday, as Blaise Keita returned to action for the first time since Jan. 13. Keita, a 6-foot-11 sophomore, had been slowed since suffering an ankle injury in the first half of Nebraska's game against Queens on Dec. 20. Keita had four rebounds and a blocked shot in 11 minutes of action, his longest stint of action since Dec. 10.
- Nebraska has nine active scholarship players following season-ending injuries to Juwan Gary (shoulder), Emmanuel Bandoumel (knee) and Quaran McPherson (knee). In addition, Ramel Lloyd Jr. will redshirt this season.
- Since Nebraska joined the Big Ten, the Huskers have had 21 freshmen (true, redshirt or covid year) start at least one game, and Jarmarques Lawrence became just the second Husker to reach double figures in his first start with 12 points against Northwestern. He joined Bryce McGowens (25 vs. Western Illinois, 2021) as the only two freshmen to score double figures in their first career start since 2011-12.
- With his 15-point effort at Maryland on Jan. 28, Sam Hoiberg became the 10th different Husker to score in double figures. Hoiberg set season bests in points (15), 3-pointers (three) and minutes (26) in the loss to the Terrapins.
- Nebraska has faced one of the nation's toughest schedules in 2022-23. As of Feb. 2, Nebraska's NET strength of schedule is third nationally. Michigan State (fifth), Wisconsin (seventh) and Ohio State (10th) and give the Big Ten four teams in the top 10 nationally in strength of schedule in the NET. NU has played a Big Ten-high 11 Quad 1 games as of Feb. 3.
- NU's strength of schedule is second in KenPom as of Feb. 2, which would mark the third time in Fred Hoiberg's four seasons that the Huskers have had a SOS in the top 10 (2019-20, 8th; 2020-21, 4th). Looking to Rebound w/o Gary
- Juwan Gary's injury in the first meeting against Illinois has hampered the Huskers' rebounding efforts. In Big Ten play, NU is 3-0 when out-rebounding opponents, but winless in conference play when being out-rebounded.

NU had a +2.5 rebounding margin in the 17 games that Gary was in the lineup and the Huskers were on track for their first positive rebounding

margin since the 2016-17 season. Since then, NU has been out-rebounded by 7.6 rebounds per game.

- Derrick Walker is averaging a team-high 7.5 rebounds per game to rank 10th in the Big Ten in rebounding as of Feb. 2. It is on pace to be NU's highest rebounding average since the 2007-08 season. Since 2000, only five Huskers - Ed Morrow Jr. (2016-17), Aleks Maric (2005-06, 2006-07, 2007-08), Andrew Drevo (2002-03), Kimani Ffriend (1999-2000, 2000-01) - have averaged at least seven rebounds per game.
- Derrick Walker is one of only two Big Ten players this

  B1G players w/ 20+ pts., 8+ reb., 7+ asst. (since 2020-21) year to have a game of at least 20 points, eight rebounds and seven assists as he did against Minnesota o Jalen Pickett has done it twice (vs. Quinnipiac or and Jan. 8 vs. Purdue). Over the last three seaso 21 to 2022-23), it has happened just six times, in twice by Husker players.

rebounds	Player (School)	Opponent (Date)	Pts	Reb.	Asst.
on Jan. 7.	Jalen Pickett (PSU)	Purdue (1/8/23)	26	9	8
n Dec. 22	Derrick Walker (NEB)	at Minn. (1/7/23)	22	8	7
	Jalen Pickett (PSU)	Quinnipiac (12/22/22)	21	12	9
ons (2020-	Alonzo Verge (NEB)	at NC State (12/1/21)	25	9	11
including	Trevion William (PUR)	vs. NC State (12/12/21)	22	12	9
	Ayo Dosunmu (ILL)	Wisconsin (2/6/21)	21	12	12
Dec /					

Season

With Gary

Since Gary's injury

NET SOS (Feb. 3)

Kansas

Baylor

Nebraska

West Virginia

Michigan State

Reb Margin (B1G Rk.)

vs. Others (21 GP)

30.7

23.0

+2.5

-7.6

No. School

• Nebraska's 63-53 win at No. 7 Creighton on Dec. 4 marked the program's fourth-ever road win over a top-10 team and marked the Huskers' first win at Creighton since the 2004 NIT. The No. 7 Bluejays were the highest ranked opponent that NU beat on the road since 1997. As of Feb. 2, it is Creighton's only home loss of the season.

GP

MPG

PPG

20 + games

• Nebraska has been the one team to keep Zach Edey in Edey's two lowest scoring percentages came in the two

check in 2022-23, holding the national player of the year frontrunner to just 11.5 points per game in two contests. games against Nebraska.

• Nebraska's win over Ohio State on Jan. 18 marked the Huskers' first win over the Buckeyes in Lincoln since the 2014 campaign and marked the first time NU had beaten the Buckeyes in consecutive games.

• The Huskers broke a couple of overtime losing streaks in the win at Minnesota on Jan. 7. The win snapped a six-game losing streak in overtime games dating back to the 2019-20 season and marked NU's first road OT win in conference play since Feb. 17, 2001.

#### LAST TIME OUT

Sam Griesel had a game-high 21 points, but a secondhalf cold spell proved costly in Nebraska's 72-56 loss at Illinois Tuesday evening. Nebraska used a 9-0 run to take a 50-48 lead after a 3-pointer from Keisei Tominaga with 11:57 remaining but hit two field goals the rest of the way to fall to 10-13 overall and 3-9 in the Big Ten.

Griesel finished with 21 points and six rebounds in his highest scoring game since the season opener, while Keisei Tominaga added 11 points off the bench, including 3-of-4 from 3-point range. Nebraska shot just 28 percent in the second half after shooting 52 percent in the

#### Postgame Notes

**Keeping Edey in Check** 

 Nebraska started three freshmen (Jamarques Lawrence, Denim Dawson and Sam Hoiberg) for the first time since Feb. 20, 2016.

vs. NEB (2 GP)

38.0

11.5

- Sam Hoiberg becomes the 11th different Husker to start a game this season, as Nebraska used its seventh different lineup of the season.
- Blaise Keita saw his first action since Jan. 13, as he missed NU's last four games with an ankle injury. He finished with four rebounds in 11 minutes.
- Sam Griesel reached double figures for the 12th time this season and posted his second 20-point game of the season.
- · Keisei Tominaga had 11 points off the bench, his 13th double-figure game and ninth off the bench in 2022-23.He also matched his career high with three steals.

### NEBRASKA BASKETBALL PRO BIG RED

17.5

Derrick Walker has been a weekend warrior for the Huskers this season. In seven weekend games (Saturday/Sunday), Walker is averaging 17.2 points per game on 62 percent shooting, 8.4 rebounds and 3.6 assists per game.

opening 20 minutes. NU also had 13 of its 19 turnovers in the second half, as Illinois converted the turnovers into 20 points in the win.

Matthew Mayer led four Illinois players in double figures with 16 points, while Terrence Shannon Jr. (13) and Jayden Epps (12) combined for 25 points.

Nebraska, which trailed by one going into halftime, got off to a slow start in the second stanza as Illinois stretched the lead to 46-39 after opening the half on an 8-2 run. The Huskers trailed 48-41 before blitzing the Illini with a 9-0 run over the next minute. Keisei Tominaga and C.J. Wilcher combined for a trio of 3-pointers, as NU took a 50-48 lead with 11:47 remaining.

Illinois responded with an 8-0 run of its own as a Shannon basket and two hoops by Sencire Harris extended the lead to 56-50 with 7:57 left. The Huskers kept battling behind Griesel as he got NU within 59-54 with a basket with 6:27 left. NU trailed 63-56 with just less than four minutes remaining before the Illini closed the game with a 9-0 run in building its largest lead of the night.

#### **MAKING STRIDES ON DEFENSE**

Nebraska has made significant improvement on the defensive end this season, which is a big reason why the Huskers have already matched their 2021-22 win total.

2.

4.

5.

PPP

0.683

0.718

0.732

0.760

Biggest Decrease in Opponent PPG (as of Feb. 2)

NU's Most Efficient Defensive Efforts since 2019-20

Date

12/29/19

11/25/20

12/4/22

12/29/22

**OPP PPG Decrease** 

-12.2

-11.6

-10.9

-10.4

-10.1

-9.9

School (Conf.)

Oregon St. (Pac-12)

Bucknell (Patriot)

Georgia (SEC)

Opponent

TAMU-CC

McNeese

lowa

at Creighton

Southern Miss. (Sun Belt)

Ark.-Pine Bluff (SWAC)

Nebraska (Big Ten)

- Nebraska has climbed from No. 178 to No. 50 nationally in defensive efficiency in KenPom. NU was 35th in defensive efficiency entering the Penn State game when Emmanuel Bandoumel suffered his season-ending injury.
- The jump is more impressive when you consider that Nebraska has played 12 games against teams currently in the top-50 nationally in offensive efficiency as of Feb. 2.
- Nebraska is allowing 9.9 points per game less than last season, a decrease which is sixth nationally.
- Nebraska has held 12 opponents to 1.0 point per possession or less.
- The Huskers held Ohio State to a season-low 60 points in NU's 63-60 win on Jan. 18.
- In the overtime loss to No. 4 Purdue on Dec. 10, Nebraska held the Boilermakers to 0.99 points per

possession. Purdue is second nationally in offensive efficiency as of Feb. 4

- Nebraska held lowa, which is currently fifth in offensive efficiency to 0.76 per possession and just 26 percent shooting on Dec. 29
- In NU's win at No. 7 Creighton on Dec. 4, the Huskers limited the Bluejays to 0.73 points per possession, the Huskers' best performance in a road game in over a decade.

### GARY, BANDOUMEL TO MISS REMAINDER OF 2022-23 SEASON

The last two weeks have been tough on the injury front, as NU has two starters out with season-ending injuries.

- On Jan. 25, Juwan Gary had season-ending surgery on his left shoulder. He is expected to return to action in 5-6 months. Gary had started NU's first 17 games before suffering the injury against Illinois on Jan. 10. He was averaging 9.5 points, 6.5 rebounds and a team-high 1.4 steals per game. He ranked in the top 15 in the Big Ten in steals (seventh) and rebounding (15th) at the time of his injury and totaled nine double-figure games. He had a season-high 18 points in Nebraska's win at Minnesota on Jan. 7.
- Senior guard Emmanuel Bandoumel joined Gary on the sideline, as he suffered a knee injury in the first half of Nebraska's game at Penn State on Jan. 21 and had surgery on Jan. 26th. Bandoumel started NU's first 20 games and averaged 8.4 points, 4.8 rebounds, 2.3 assists and 1.0 steals per game. He was second on the team in minutes per game (31.1) and ranked third on the team in both assists and steals. He totaled nine double figure games, including 18 points apiece against Memphis and Omaha.
- Entering the Penn State game, NU players have missed a combined 45 games this season: Quaran McPherson (23); Derrick Walker (5); Blaise Keita (6); Juwan Gary (6), Sam Griesel (2) and Emmanuel Bandoumel (3). McPherson had season-ending knee surgery in September.

### **HOMETOWN KID MAKING GOOD**

Sam Griesel has enjoyed quite the homecoming, averaging 11.5 points, 4.1 assists, 5.4 rebounds and 1.4 steals per game from his point guard spot. Griesel spent the last four seasons at North Dakota State, earning All-Summit League honors in 2021 and 2022 before returning to Lincoln for his senior year.

Griesel in Big Ten Rankings				
Category	No.	Rank		
Assists	4.1	8th		
Asst-to-TO Radio	1.7	11th		
Steals	1.4	8th		
Minutes	32.9	11th		

- Griesel comes of a 21-point performance at Illinois on Tuesday, his second 20-point game of 2022-23.
- He ranks in the top 10 in both steals and assists and is 11th in assist-to-turnover ratio and minutes.
- Griesel has 12 double-figure games this season, including seven straight games from Dec. 20 to Jan. 21.

# NBA/G LEAGUE PLAYERS

Player (Years at NU)	Team
Dalano Banton (2020-21)	Toronto Raptors
Isaiah Roby (2017-19)	San Antonio Spurs
Bryce McGowens (2022)	Charlotte Hornets

#### **HUSKERS PLAYING OVERSEAS**

HOSKERS PLATING OVERSE	AS
Player (Years at NU)	Country
Caleb Walker (2011-12)	France
Jorge Brian Diaz (2010-12)	Puerto Rico
Ray Gallegos (2010-14)	Mexico
Terran Petteway (2014-15)	Isreal
Shavon Shields (2013-16)	Italy
Leslee Smith (2014-15)	England
Tai Webster (2014-17)	Australia
Jack McVeigh (2016-18)	Australia
Duby Okeke (2018)	Spain
Anton Gill (2017-18)	Columbia
Evan Taylor (2017-18)	Austria
Glynn Watson Jr. (2016-19)	Lithuania
James Palmer Jr. (2018-19)	France
Isaac Copeland Jr. (2018-19)	Argentina
Dachon Burke Jr. (2019-20)	Isreal
Haanif Cheatham (2020)	Puerto Rico
Thorir Thorbjarnarson (2018-21)	Spain
Shamiel Stevenson (2010-21)	Romania
Kobe Webster (2021-22)	Netherlands
Alonzo Verge Jr. (2022)	Greece
Lat Mayen (2021-22)	Australia

#### **HUSKER BASKETBALL RADIO SHOW**

The Husker Basketball Radio Show airs throughout the 2022-23 season across the Huskers Radio Network. Join hosts Greg Sharpe and Jessica Coody with Head Coach Fred Hoiberg or a member of the Husker Basketball Coaching staff each week. The show typically airs on Monday nights during the season. A complete schedule is below.

The hour-long show can be heard across Huskers Radio Network stations and for free on Huskers.com. Fans are encouraged to call or text (402) 413-2400 and join the discussion. Husker fans can also watch for free on the internet at YouTube.com/Huskers.

Date	Time
Tuesday, October 25	6 p.m.
Monday, October 31	7 p.m.
Monday, November 14	7 p.m.
Monday, November 21	7 p.m.
Tuesday, Nov. 29	
Monday, December 5	-
Monday, December 12	•
Monday, December 19	
Wednesday, January 4	
Monday, January 9	
Monday, January 16	
Monday, January 23	•
Thursday, Feb. 2	•
	o p (.apca)
Upcoming Shows	
Date	Timo
Date	

#### **HOIBERG'S HUSKER TIES**

Monday, February 20 (Hoiberg) ...... 6 p.m.

Monday, February 27 (assistant) ...... 7 p.m.

Monday, March 6 (Hoiberg) ...... 6 p.m.

While Fred Hoiberg grew up in Ames and played his high school (Ames High School) and college basketball (Iowa State) there, he was born in Lincoln and has numerous ties to the city and to the University of Nebraska.

- Fred's father (Eric) and mother (Karen) both earned their undergraduate degrees from Nebraska in 1966. In fact, Eric earned his undergraduate degree, Master's degree, and Ph.D. in sociology from the university.
- His maternal grandfather was former Husker basketball coach Jerry Bush. Known as the "Big Bear of the Coliseum," Bush guided NU from 1955 to 1963, and directed two of the greatest upsets ever - a 43-41 victory over top-ranked Kansas and Wilt Chamberlain, and a 55-48 victory over No. 4 Kansas State and Olympian Bob Boozer during the 1957-58 campaign.
- His paternal grandfather (Otto) received his Master's Degree and Ph.D from Nebraska. He joined the faculty of the University of Nebraska in 1948, where he taught sociology and served as director of the community development program in the University of Nebraska Extension Division.
- Fred's son (Sam) is in his second season on the Husker basketball team after walking on. Fred and Sam are one of 22 father-son duos in Division I this season.

- He has been active on the defensive end in recent games, totaling 11 steals in the last four contests, including
- The senior came up big in the win at Minnesota with 17 points, six rebounds and five assists, while going 6-of-
- (10) and assists (five).
- The Huskers' first scholarship recruit from Lincoln since Jake Muhleisen in the early 2000s, Griesel keyed NU's win at No. 7 Creighton with 18 points, a season-high 12 rebounds and seven assists.

#### WALKER PUTS TOGETHER STRONG SENIOR SEASON

Derrick Walker has made a significant impact on the Huskers since returning to action on Nov. 25. Walker has been a force, averaging 13.4 points on 60 percent shooting, 7.4 rebounds and 3.4 assists per game.

The 6-foot-9 senior forward was NU's only returning starter entering 2022-23 and has 13 double-figure efforts in 18 contests.

- . He is one of just 14 players nationally averaging at least 13 points, 7.0 rebounds and 3.0 assists per game as of Feb. 2.
- •Walker ranks among the Big Ten leaders in field goal percentage (second), rebounding (10th), assists (12th) and scoring (16th) entering Sunday's game with Penn State.
- Walker has a team-high three double-doubles (Memphis, Florida State and No. 4 Purdue) and six for his
- He had his fourth career 20-point game at Penn State on Jan. 21 with 20 points on 9-of-14 shooting, six rebounds and six assists.
- Walker had a strong performance at No. 3 Purdue with 19 points, six rebounds and four assists, while helping limit Zach Edey to 12 points on seven shots.
- Walker had one of the finest games of his career in NU's OT win at Minnesota on Jan. 7 with 22 points, eight rebounds and seven assists. He set or tied personal bests in both points and assists.
- His most recent double-double was a 14-point, 10-rebound effort against No. 4 Purdue on Dec. 10. He also helped limit Zach Edey to a season-low 11 points, snapping his streak of eight straight 20-point games.
- He keyed NU's win over No. 7 Creighton with a career-high 22 points on 11-of-16 shooting and eight rebounds against Ryan Kalkbrenner, the reigning Big East
- Defensive Player of the Year. Walker's efforts helped NU enjoy a 46-16 advantage in points in the paint. • Walker posted his first career 20-point game in a win over Florida State on Nov. 27, with 20 points on 10-of-12
- shooting and matched his career high with 13 rebounds.
  - He made his 2022-23 debut against Memphis and had 15 points and 12 boards in a loss to the Tigers.
- Walker averaged 9.5 ppg and 6.0 rpg in 2022, breaking NU's single-season field goal percentage mark by shooting 68.3 percent from the field.

#### **WALKER VS. THE BIGS**

Nebraska's Derrick Walker has battled three of the nation's top centers this year in Creighton's Ryan Kalkbrenner, Indiana's Trayce Jackson-Davis and Purdue's Zach Edey. Kalkbrenner was the Big East Defensive Player of the Year in 2022, while Jackson-Davis and Edey are both on the Wooden Award late season list. In four games against those teams - all of them against teams ranked in the top 15 at game time, Walker averaged 16.5 ppg on 62 percent shooting, while limiting the All-American candidates to 11.3 points per game.

#### Centers of Attention

Name	PPG	FG Pct.	RPG	APG
Walker (NEB)	16.5	.627	6.8	3.5
Kalkbrenner (CREI) Edey (PUR), Jackson-Davis (IND)	11.3	.743	12.5	3.3



Prior to Saturday's loss at Maryland, Nebraska was 6-0 this season when shooting at least 50 percent and had won eight straight games when shooting 50 percent or better dating back to last season.

- 6 from the foul line.
- Griesel collected his second double-double in the win over lowa with 12 points and team highs in rebounds
- Against Maine, Griesel scored a season-high 22 points and grabbed nine rebounds while also chipping in 18 points in the win over Omaha.

Climbing with Walker						
Years	MPG	PPG	FG Pct.	RPG	APG	
2017-21	9.9	2.3	.588	2.3	0.5	
2021-22	26.2	9.5	.683	6.0	1.4	
2022-23	28.9	13.4	606	7.4	3.4	

1					
	Walker in Big Ten Rankings				
	Category	No.	Rank		
	Scoring	13.4	16th		
	Rebounds	7.4	10th		
	FG Pct.	.603	2nd		
	Assists	3.4	12th		

NU Single-Season Field Goal Percentage Leaders					
No.	Player (Year)	Pct.			
1.	Derrick Walker (2021-22)	.683			
2.	Larry Cox (1975-76)	.672			
3.	Dave Hoppen (1984-85)	.646			
4.	Kimani Ffriend (2000-01)	.623			
5.	Dave Hoppen (1985-86)	.616			
6.	Andre Smith (1979-80)	.611			
-	Derrick Walker (2022-23)	.605			
7.	Steffon Bradford (2000-01)	.603			

NU Career Field Goal Percentage Leaders										
No.	Player (Year)	Pct.								
-	Derrick Walker (2021-Pres)	.637								
1.	Larry Cox (1974-76)	.625								
2.	Dave Hoppen (1983-86)	.600								
3.	Andre Smith (1978-81)	.586								
4.	Kimani Ffriend (2000-01)	.580								
5.	Rich King (1988-91)	.564								

2

Nebraska's Sam Griesel is one of only two Big Ten players - and 20 players across all of Division I as of Feb. 3 - averaging at least 10.0 points, 5.0 rebounds and 4.0 assists per game. He joins Penn State's Jalen Pickett among Big Ten players to achieve the combined numbers.

#### TOMINAGA MOVES INTO STARTING ROLE

Whether starting or off the bench, Keisei Tominaga has been a spark for the Huskers' attack this season. The 6-foot-2 guard is third on the team in scoring at 10.3 points per game while averaging 21 minutes per contest.

١	Keisei's Improvement												
١	Year	PPG	FG Pct.	3Pt Pct.									
١	2021-22	5.7	.373	.330									
١	2022-23	10.3	.467	.380									

- Tominaga leads the Huskers in both 3-pointers (38) and 3-point percentage (.380).
- He has 13 double figure games and was among the Big Ten's leaders in bench scoring before he was inserted in the lineup on Jan. 18. Tominaga came off the bench in Tuesday's game at Illinois and finished with 11 points, including a trio of 3-pointers.
- Tominaga posted his second 20-point game of the year against Northwestern, finishing with 22 points on 9-of-17 shooting. He scored NU's first 12 points and had 15 first-half points against the Wildcats.
- Tominaga posted a 16-point effort at No. 3 Purdue on Jan. 13, hitting 5-of-8 shots from the field, including four 3-pointers.
- He enjoyed one of his best efforts of the year in NU's 65-62 loss to No. 4 Purdue on Dec. 10 with 19 points, including four 3-pointers. He sent the game to OT with a 3-pointer with 9.1 seconds left in regulation.
- Of Tominaga's 20 career double-figure games at Nebraska, 12 have come off the bench, including 23-point efforts against Boston College on Nov. 29 and against South Dakota last season.
- Tominaga shined in NU's win over Boston College on Nov. 30. He tied his career high of 23 points on just eight field goal attempts (7-8 FG, 4-5 3PT; 5-5 FT) for his second career 20-point game. He had 17 of his 23 markers in the first half, including 11 straight NU points.
- Tominaga also had a team-high 15 points at St. John's and a 19-point effort against Maine. In the game against Maine, he connected on 7-of-12 shots from the field in 20 minutes of work.
- Over the summer, Tominaga was with the Japanese National Team, making his debut in the FIBA World Cup Asia qualifier in early July and then starred for Japan in the 2022 Asia Cup. In seven games with the Senior National Team, Tominaga averaged 15.9 points per game while shooting 39.3 percent from the 3-point line. His best performance came against Australia in the Asia Cup quarterfinals, when he poured in 33 points on 12-of-20 shooting, including 8-of-15 from 3-point range.

#### A CHANGE OF PACE

One typical trait of a Fred Hoiberg team is to play at a fast pace. The Huskers led the Big Ten in pace in each of the last three seasons according to KenPom, including top-20 rankings in 2019-20 (16th) and 2021-22 (19th). NU has been the only Big Ten team to rank in the top 50 in any of the past three seasons.

• The 2022-23 team has been completely different, as NU is 247th nationally in pace as of Feb. 2. NU has had just eight games with 70+ possessions this season (St. John's, Florida State, Creighton, Indiana, Kansas State, Queens, Ohio State and at Illinois), and only one of those opponents finished above 1.0 point per possession.

#### Playing with Pace (Adjusted Tempo per KenPom)

Year	Hoiberg-Coached Team	Big Ten Leader
2019-20	Nebraska (16th/1st)	Same
2020-21	Nebraska (35th/1st)	Same
2021-22	Nebraska (19th/1st)	Same
2022-23	Nehraska (247th/8th)	Iowa (46th)

#### **REVAMPED HUSKER COACHING STAFF**

In addition to nine new faces on the Husker roster (six scholarship players and three walk-ons), the Husker staff also has several new faces this season.

- Assistant Coach **Adam Howard** comes to Nebraska after spending the last four seasons at South Alabama, helping the program to 75 wins in that span after the program had seven straight losing seasons. Last year, South Alabama won 21 games, the school's highest total since 2008. Howard also coached at Troy, Tennessee, Southern Miss and Morehead State after playing collegiately at Western Kentucky.
- Assistant Coach **Ernie Zeigler** comes to Lincoln after spending six years on Ben Howland's staff at Mississippi State. The Bulldogs had four postseason appearances between 2018-22. Zeiger spent six seasons as the head coach at Central Michigan (2007-12) and previously served stints at UCLA, Pittsburgh, Kansas State, Detroit and Bowling Green.

#### **THREE HUSKERS ON NBA ROSTERS IN 2022-23**

Nebraska is well represented on 2022-23 NBA rosters with Isaiah Roby (San Antonio), Dalano Banton (Toronto) and Bryce McGowens (Charlotte). The group is joined by Tyronn Lue, who begins his third season as head coach of the Los Angeles Clippers.

- Nebraska's three active NBA players is the most since the 2007-07 season (Eric Piatkowski, Mikki Moore and Lue)
- McGowens became the 15th former Husker to make his NBA debut on Oct. 19, as he saw action in Charlotte's win over San Antonio.
  - Four members of the 2021-22 team are playing professionally, including Bryce McGowens (NBA), Lat Mayen

#### **HUSKERS POST GSR RATE OF 95%**

Nebraska student-athletes continued the Huskers' tradition of being a national leader in the classroom, posting a 95 percent NCAA Graduation Success Rate (GSR) for the second straight year in the most recent data released on Nov. 15.

The 95 percent rate ties for the highest in school history and marks the fifth consecutive year the rate has been at 90 percent or higher. Nebraska's 95 percent all student-athlete rate ties for third in the Big Ten and ranks second among 110 public Football Bowl Subdivision (FBS) institutions. Among all 131 FBS schools, Nebraska's overall 95 percent rate ranks ninth nationally.

The Huskers' record-high GSR score includes 10 programs that achieved a perfect 100 percent GSR while all of Nebraska's had at least an 88 percent GSR score

#### Big Ten All Student-Athlete Graduation Success Rates

No.	School	All Student-Athlete GSR
1.	Northwestern	98
2.	Michigan	96
3.	Nebraska	95
4.	Illinois	94
5.	Minnesota	94

#### Big Ten Men's Basketball GSR Rate

No.	School	MBB GSR
t1.	Northwestern	100
t1.	Michigan State	100
t1.	Michigan	100
t1.	Rutgers	100
5.	Nebraska	92

#### **ELI RICE SIGNS WITH NEBRASKA**

Nebraska Men's Basketball Coach Fred Hoiberg announced Nov. 9 that Eli Rice (Gallatin, Tenn.) has signed a National Letter-of-Intent to play for the Husker basketball program in 2023-24. Rice is a 6-foot-7, 195-pound guard who will play for IMG Academy's postgraduate team this season after spending his senior year at Beech (Tenn.) High School. A three-star recruit by 247Sports, Rivals and On3, he was rated No. 194 nationally in the 247Sports composite rankings and among the top 25 recruits in the state of Florida by 247Sports.

Rice, who turned 18 in August, starred at Beech High School in 2021-22, averaging 17.2 points, 7.1 rebounds, 2.4 assists and 1.1 blocks per game. He helped Coach Kip Brown's team to a 34-2 record, including a 33-game win streak, and the school's first appearance in the state tournament since 2010. For his efforts, Rice was named to the Tennessee Sports Writers Association's all-state high school boys basketball team in Class 4A and was named the Sumner County Player of the Year.

#### SUCCESS IN THE CLASSROOM

Nebraska has enjoyed success in the classroom under Fred Hoiberg. Over the past three years, NU has had nine players earn Academic All-Big Ten honors, including four in each of the past two years.

Four members of the 2021-22 squad (Trevor Lakes, Lat Mayen, Chris McGraw and Kobe Webster) received either undergraduate or graduate degrees. In addition, Shamiel Stevenson, who played at NU in Hoiberg's first two seasons, finished his degree while playing overseas.

#### RAMEL LLOYD JR. TO REDSHIRT

Fred Hoiberg announced following the Maine game that freshman Ramel Lloyd Jr. would likely redshirt the 2022-23 season. Lloyd averaged 11.6 points, 4.0 rebounds and 1.9 assists per game at Sierra Canyon (Calif.) High School last season. He was one of five 2022 Sierra Canyon seniors who are in the Division I ranks this season.

#### **WALKER'S BUSY SUMMER**

Sixth-year senior Derrick Walker has taken advantage of his final year of college, immersing in a number of different activities since the end of last season.

- In July, Walker was one of a select group of Big Ten student-athletes, coaches, administrators, conference staff, and other key stakeholders to participate in the Big Life Series: Selma to Montgomery. The trip was a journey to Selma and Montgomery, Ala., for an immersive and educational experience at a key center of the civil rights movement. The group participated in a variety of activities including marching across the Edmund Pettus Bridge, site of the 1965 Bloody Sunday attack.
- He organized the inaugural Hoops with the Huskers Special Olympics camp, which allowed members of the Husker basketball program to work with more than 40 Special Olympians on shooting, basketball drills and one-on-one competitions.
- Walker also started "Tall Boy Trucking" in the offseason, after he purchased a semi-truck last year. Walker hired a driver and the company makes deliveries from coast to coast.

#### **JERSEYS FEATURE GRADUATE PATCHES**

For the second straight year, Nebraska's jerseys will feature graduate patches for the student-athletes who have already received their undergradudate degrees. Nebraska will have three college graduates on its 2022-23 roster in Derrick Walker, Sam Griesel and Emmanual Bandoumel. Walker, who graduated in May of 2021, is in his fourth season at Nebraska while Griesel (North Dakota State) and Bandoumel (SMU) both received their undergraduate degrees in May of 2022.

(Australia), Alonzo Verge Jr. (Poland) and Kobe Webster (Netherlands). Trey McGowens was with the Long Island Nets in the NBA G-League, but was cut last week.

#### **HUSKERS ANNUALLY RANK AMONG NCAA ATTENDANCE LEADERS**

Since moving into Pinnacle Bank Arena, the Huskers have been among the national leaders in attendance. The Huskers have ranked in the top 15 in attendance every year since 2013-14, ranking in the top 10 on three occasions including last year. Nebraska is one of eight schools in the country to average 15,000+ fans per contest in each of the last seven seasons (2014-20, 2022), joining Kentucky, Syracuse, North Carolina, Wisconsin, Indiana, Kansas and Creighton. The NCAA did not

Filling Up Pinnacle Bank Arena										
Season Average NCAA Ranl										
2016-17	15,427	11th								
2017-18	15,494	11th								
2018-19	15,341	10th								
2019-20	15,605	11th								
2021-22	15,283	10th								

count attendance figures during the 2020-21 season because of Covid-19.

#### **HUSKER ROSTER HAS INTERNATIONAL FLAVOR**

Nebraska's 2022-23 roster has an international flavor, as it features a quartet of international players in Emmanuel Bandoumel (Canada), Blaise Keita (Mali), Keisei Tominaga (Japan) and Oleg Kojenets (Lithuania). During Fred Hoiberg's four seasons at Nebraska, the Huskers have had players from nine countries (Australia, Canada, England, France, Iceland, Japan, Lithuania, Mali and Slovenia).

#### NU ATHLETICS AND SAM GRIESEL TO HOST BLOOD DRIVE ON FEB. 17

Nebraska Athletics and Sam Griesel will host a community blood drive with the American Red Cross on Friday, February 17th from Noon to 6 p.m. The drive will take place in the West Stadium Club of Memorial Stadium.

In November of 2021, while playing for North Dakota State, Griesel suffered a bleeding stomach ulcer that resulted in him needing a blood transfusion. Griesel returned to the starting lineup for the Bison just weeks later thanks to a successful four-hour transfusion. Now playing for his hometown school, Griesel wants to bring awareness to the national blood shortage and encourage members of the community to donate blood at the drive on February 17th.



Donors with all blood types are needed, especially those with types O negative, A negative and B negative.

#### **ALL IN THE FAMILY**

Several members of the 2022-23 Huskers have family members who have played basketball at the college or professional levels. The list is led by Fred Hoiberg, who played in the NBA for a decade after a standout career at lowa State. In addition, Ramel Lloyd was a Parade All-American who scored over 1,600 points at the college level at Syracuse and Long Beach State. Both Aleh Kojenets and Jurga Paliaukaite played at UNC Wilmington, while Paliaukaite holds the UNC Wilmington women's record with 10 blocked shots in a game. Keisei Tominaga's father didn't play college basketball but was a center on the Japanese national team at the 1998 FIBA World Championship and played professionally in Japan for a decade.

Player	Relative	College (Sport)
Sam Hoiberg	Fred (Father)	Iowa State/NBA (MBB)
	Jack (Brother)	Michigan State/UT-Arlington (MBB)
Oleg Kojenets	Aleh (Father)	UNC Wilmingon (MBB)
	Jurga Paliaukaite (Mother)	UNC Wilmington (WBB)
Keisei Tominaga	Hiroyuki (Father)	Played Internationally for Japan (MBB)
C.J. Wilcher	Sergio (Father)	Morgan State (MBB)
Ramel Lloyd Jr.	Ramel Sr. (Father)	Syracuse/Long Beach State (MBB)
Emmanuel Bandoumel	Djim (Brother)	Idaho State (MBB)

#### NBA COACHES: BACK TO SCHOOL

Fred Hoiberg is one of eight active NCAA coaches to have coached in the NBA, as he spent three-plus seasons with the Chicago Bulls from 2015 to 2018. Hoiberg's 270 regular-season NBA games rank third among the eight former NBA coaches in the collegiate ranks. Hoiberg is also one of former 23 former NBA players as Division I head coaches in 2022-23.

### Division I Coaches with NBA Head Coaching Experience

Coach, School	NBA Head Coach, Years
John Calipari, Kentucky	New Jersey, 1996-99
Leonard Hamilton, Miami	Washington, 2000-01
Fred Hoiberg, Nebraska	Chicago, 2015-18
Eric Musselman, Arkansas	Golden State, 2002-04; Sacramento, 2006-07
Rick Pitino, Iona	New York, 1987-89; Boston, 1997-2001
Reggie Theus, Bethune-Cookman	Sacramento, 2007-09
Darrell Walker, Arkansas Little Rock	Toronto, 1996-98; Washington, 1999-2000
Mike Woodson, Indiana	Atlanta 2004-2010; New York, 2011-14

# **NEBRASKA BASKETBALL RADIO/TV ROSTER**



0 | C.J. WILCHER So. | G | 6-5 | 208



**1 | SAM HOIBERG** *RFr. | G | 6-0 | 180* 



**2 | RAMEL LLOYD JR.** Fr. | G | 6-6 | 204



**3 | QUARAN MCPHERSON** *RFr.* | *G* | *6-*3 | 197



**4 | JUWAN GARY** Jr. | F | 6-6 | 215



**5 | SAM GRIESEL** Sr. | G | 6-7 | 216



10 | JAMARQUES LAWRENCE Fr. | G | 6-3 | 185



DAWSON

RFr. | G/F | 6-6 | 193



13 | DERRICK WALKER Sr. | F | 6-9 | 245



**15 | BLAISE KEITA** So. | F | 6-11 | 241



**24 | JEFFREY GRACE III** *RFr.* | *G* | 6-3 | 195



**25 | EMMANUEL BANDOUMEL** *Sr. | G | 6-4 | 187* 



**30 | KEISEI TOMINAGA** Jr. | G | 6-2 | 175



**31 | CALE JACOBSEN** Fr. | G | 6-4 | 194



**32 | WILHELM BREIDENBACH** So. | F | 6-10 | 231



**33 | OLEG KOJENETS** *RFr. | F | 7-0 | 232* 



**35 | HENRY BURT** Fr. | F | 6-6 | 216



FRED HOIBERG Head Coach



ADAM HOWARD

Assistant Coach



**NATE LOENSER**Assistant Coach



**ERNIE ZEIGLER**Assistant Coach



MATT HOLT Video Coordinator



KURT JOSEPH
Director of Men's
Basketball Strength &
Conditioning



**LUCA VIRGILIO**Director of Basketball
Strategies & Business
Operations



EMMANUEL TOMMY Director of Player Development



SHERYL BURBACH
Assistant Director of
Basketball Operations



R.J. PIETIG Athletic Trainer



**PAT NORRIS**Equipment Manager



JAKE BLATTNER
Performance
Nutrition Coordinator



MATT THOME NAPL Director



**MICHAEL BANIA**Graduate Manager



**PADYN BORDERS** *Graduate Manager* 

# **NEBRASKA HEAD COACH FRED HOIBERG**

#### **NEBRASKA (2019-PRESENT)**

- Hired as Nebraska's 28th men's basketball coach on March 30, 2019, a position his grandfather (Jerry Bush) held for nine seasons from 1954 to 1963.
- Is the only coach in school history with two road wins against top-10 teams

• Guided Nebraska to three consecutive road wins over ranked opponents (No. 23 Ohio State and No. 10 Wisconsin in 2021-22 and No. 7 Creighton in 2022-23) for the first time in school history

 Brought in the highest-ranked recruiting class in school history, as his 2021 class was ranked 13th nationally by ESPN.com

 Had NBA Draft Picks in both 2021 (Dalano Banton) and 2022 (Bryce McGowens) and now has produced 12 players who have reached the NBA

#### **CHICAGO BULLS (2015-18)**

- Coached the Chicago Bulls for three-plus seasons, posting a 115-155 record.
- Became just the fifth coach in franchise history to post a winning record in his debut season.
- Took the Bulls to the 2017 NBA Playoffs where they won the first two games against the top-seeded Boston Celtics, as the Bulls were the first No. 8 seed to take a 2-0 lead against a No. 1 seed since 1993.
- Was the fifth coach in NBA history to have each of his first two career playoff victories come on the road.

#### IOWA STATE (2010-15)

Served as head coach at his alma mater for five seasons, posting a 115-56 record, which is the top winning
percentage in school history (.673).

• Led the Cyclones to four straight NCAA Tournament appearances - a program record - while his 115 wins were the most in a five-year stretch in school history.

• Guided Iowa State to back-to-back Big 12 Tournament titles in 2014 and 2015.

• Produced four All-Americans, 12 All-Big 12 honorees and 10 players who played in the NBA.

 Named Big 12 Coach of the Year in 2012, as the Cyclones went from three conference wins to 12 in one season.

• Won 28 games and reached the NCAA Sweet 16 in 2014.

 Led the Big 12 in scoring offense in two of his last four seasons and topped the conference in 3-pointers four times in five years.

#### **MINNESOTA TIMBERWOLVES (2005-10)**

 Served as Vice President of Basketball Operations in 2009-10, overseeing the day-today operations of basketball programs including college and pro scouting, salary cap management and NBA Draft preparations.

 Was the Assistant General Manager for three seasons, helping the Timberwolves orchestrate a draft-day trade for five-time all-star Kevin Love in 2008.

#### **AS AN NBA PLAYER (1995-2005)**

- Spent 10 years in the NBA with the Indiana Pacers (four seasons), Chicago Bulls (four seasons) and Minnesota Timberwolves (two seasons) after being selected in the second round of the 1995 NBA Draft.
- Was a member of three NBA Playoff Teams, including a Timberwolves team that reached the 2004 Western Conference Finals.
- Shot 40 percent from 3-point range during his career and led the NBA in 3-point shooting in his final season (48.3, 2004-05).
- Ended his NBA career abruptly at the age of 33 after undergoing open-heart surgery to repair an aneurysm in his aortic root.

#### AS A PLAYER AT IOWA STATE (1991-95)

- Started all four seasons at lowa State, averaging 15.8 points, 6.9 rebounds,
   2.8 assists and 1.6 steals per game in his collegiate career.
- His No. 32 was retired by Iowa State in 1997 and Hoiberg is a member of the Iowa State Hall of Fame.
- Garnered third-team All-America honors as a senior in 1994-95, averaging 19.9 points per game to help the Cyclones win a then-schoolrecord 23 games and was named Big Eight Co-Male Athlete of the Year in 1995.
- Two-time Academic All-American who was inducted into the CoSIDA Academic Hall of Fame in 2016.

# FRED HOIBERG'S COLLEGIATE COACHING RECORD

Year	School	Overall Record	Pct.	Conf. Record	Pct	Conf. Finish	Postseason		
2010-11	Iowa State	16-16	.500	3-13	.188	12th	None		
2011-12	Iowa State	23-11	.676	12-6	.677	T-3rd	NCAA Third Round		
2012-13	Iowa State	23-12	.657	11-7	.611	511 T-4th NCAA Third Rou		611 T-4th NCAA Th	NCAA Third Round
2013-14	Iowa State	28-8	.778	11-7	.611	T-3rd	NCAA Sweet 16		
2014-15	Iowa State	25-9	.735	12-6	.677	T-2nd	NCAA Second Round		
2019-20	Nebraska	7-25	.219	2-18	.100	14th	None		
2020-21	Nebraska	7-20	.259	3-16	.158	14th	None		
2021-22	Nebraska	10-22	.313	4-16	.200	T-13th	None		
2022-23	Nebraska	10-13	.435	3-9	.250				
Totals		149-136	.523	61-98	.384				

# THE LAST TIME...

Nebraska Team Pankad in the ten 5 (AR Poll)	Never Happened
	March 1, 1966
	Jan. 2, 1995 Dec. 31, 2018 (No. 24)
	Dec. 31, 2018 (No. 24)
Named in the top 25 (03A loudy coatnes roll).	Dec. 31, 2018 (NO. 23)
Played AP Poll No. 1 ranked team	lost at No. 1 Indiana (47-76), 2/13/2013
Defeated AP Poll No. 1 ranked team	at No. 1 Missouri (67-51), 2/6/1982
Played AP Poll No. 2 ranked team	lost at No. 2 Michigan (47-62), 1/9/13
Defeated AP Poll No. 2 ranked team	vs. No. 2 Oklahoma State (85-69), 2/5/1992
Played Team Ranked 1-5 by AP	lost at No. 3 Purdue (55-73), 1/13/2023
Defeated Team Ranked 1-5 by AP	vs. No. 3 Texas (70-67), 2/19/2011
Played Team Ranked 6-10 by AP	won at No. 7 Creighton (63-53), 12/4/2022
Defeated Team Ranked 6-10 by AP	at No. 7 Creighton (63-53), 12/4/2022
Defeated Team Ranked 11-25 by AP	at No. 23 Ohio State (78-70), 3/1/2022
	at No. 7 Creighton (63-53), 12/4/2022
Defeated Ranked Team by AP on Road	at 7 Creighton (65-63), 12/4/2022
Scored 100 or more points	
·	
·	
·	
•	
·	750, vs. Nebraska-Omaha (42-56), 1/25/1988 \$
	723; vs. UNC Wilmington (34-47), 12/5/1997
Made 50 or more free throws	Never Happened
	43, vs. Texas (43-59), 1/3/1996 -\$
	25; vs. Maryland (25-31), 2/18/2022
	60, vs. Kansas State (36-60), 1/11/1954 -\$
•	50, vs. UTSA (37-50), 12/20/2017
-	50, vs. UTSA (37-50), 12/20/2017
·	31; vs. Omaha (18-31), 11/10/2022
·	
, , ,	
	913; vs. Oklahoma State (21-23), 12/16/2018
	Never Happened
	15; vs. Kennesaw State (15-29), 12/22/2021
Made 0 3-pointers	0; vs. Jacksonville State (0-5), 12/18/2012
· · · · · · · · · · · · · · · · · · ·	0; Southeastern Louisiana, 11/22/2015
	41; vs. Nevada (9-41), 11/26/2020 \$
Attempted 30 or more 3-pointers	32; vs. Purdue (9-32), 12/20/2022
	.750, vs. UT-Pan American (9-12), 12/2/2009 - \$
Shot 50% from 3-point range (min. 10 att)	650; at Penn State (13-20), 2/27/22
Shot 50% from 3-point range (min. 20 att)	
Had 60 or more rebounds	
Had 60 or more rebounds Had 50 or more rebounds	
Had 60 or more rebounds Had 50 or more rebounds Had 30 or more assists	
Had 60 or more rebounds Had 50 or more rebounds Had 30 or more assists Had 25 or more assists	
Had 60 or more rebounds	

Nebraska Player
Had 20 or more points:22; Sam Griesel at Illinois, 1/31/202
Had 25 or more points:26; Alonzo Verge Jr. at Wisconsin, 3/6/202
Had 30 or more points:
Had 40 or more points:
Had 20 or more points in a half:20; Lat Mayen vs. Rutgers (1st), 3/1/202
Had No Player in Double Figures:vs. Ohio State, 1/21/201
Had Five Players with 10 or more pointslowa, 12/29/202
Had Six Players with 10 or more pointsvs. McNeese State, 11/25/2020
Teddy Allen (14); Trey McGowens (14); Shamiel Stevenson (14) Dalano Banton
Two Huskers with 20 or more points, same game: at NC State, 12/1/202
Alonzo Verge Jr. (25), Bryce McGowens (24
Two Huskers with 25 or more points, same game:vs. Western Illinois, 11/9/2
Alonzo Verge Jr. (26), Bryce McGowens (25 Three Huskers with 20 or more points, same game:lowa, 3/10/201
James Palmer Jr. (30), Glynn Watson Jr. (23), Isaiah Roby (23
Two Huskers with 30 or more points, same game:vs. Oregon, 11/25/199.
Had 10 or more rebounds:
Had 15 or more rebounds:
Had 20 or more rebounds:21, Kimani Ffriend vs. Oral Roberts, 12/22/199
Had 25 or more rebounds:
Two Huskers with 10 or more rebounds, same game:at Northwestern, 2/22/202
Three Huskers with 10 or more rebounds, same game:vs. Texas Tech, 1/19/200
Had 5 or more 3-pointers:
Had 6 or more 3-pointers:
Had 7 or more 3-pointers:
- ad 6 of more 3-pointers
Had 5 or more assists:6; Sam Griesel at Maryland, 1/28/202
Had 10 or more assists:
Had 15 or more assists:
Had 18 or more assists:
Had 5 or more blocked shots: 5; Isaiah Roby vs. Northwestern, 2/16/201
Had 6 or more blocked shots:6; Isaiah Roby vs. Eastern Illinois, 11/11/201
Had 7 or more blocked shots:
Had 9 or more blocked shots:9; Mikki Moore vs. Coppin State, 12/6/1996 -
Had 10 or more blocked shots:
Had Flavore steeler
Had 5 or more steals:
Had 7 or more steals:
Had 8 or more steals: 8, Cookie Belcher vs. Oklahoma St., 2/7/2001
Had 10 or more steals: Never Happener
Had Triple-Double (Points/Rebounds/Assists):
Had Double-Double (Points/Assists):Alonzo Verge Jr. at NC State (25/11), 12/1/202
Had Double-Double (Points/Rebounds):
Had Double-Double (Points/Steals):
Had Double-Double (Points/Blocks):
•

\$ - School Record - #- Tied School record As of 2/1/2023

2022-23 GAME BY GAME															
<u>Team</u> Maine at Nebraska	<b>FG-FGA</b> 26-55 30-65	Pct. .473 .462	<b>3FG-3FGA</b> 12-29 7-22	.414 .318	<b>FT-FTA</b> 2-10 12-16	Pct. .200 .750	<b>O-D</b> 5-22 16-28	<b>Reb.</b> 27 44	PF 18 10	16 12	<b>TO</b> 15 13	7 2	<b>S</b> 7 2	<b>Pts.</b> 66 79	W/L W
Omaha	24-58	.414	5-17	.294	8-10	.800	9-26	35	28	9	16	2	4	61	W
at Nebraska	25-50	.500	7-19	.368	18-31	.581	8-27	35	15	12	11	5	6	75	
at St.John's	29-74	.392	5-21	.238	7-14	.500	21-32	53	17	14	13	7	10	70	L
Nebraska	19-62	.297	5-27	.185	7-14	.500	18-28	46	13	9	17	2	5	50	
Arkansas-Pine Bluff	22-54	.407	11-24	.458	3-3	1.000	8-17	25	19	13	18	2	7	58	
at Nebraska	29-54	.537	7-19	.368	17-26	.654	13-24	37	6	17	10	0	8	82	W
vs. Oklahoma	29-57	.509	9-20	.450	2-3	.667	4-19	23	19	17	7	6	6	69	L
Nebraska	21-50	.420	3-14	.214	11-19	.579	11-24	35	9	12	11	4	4	53	
vs. Memphis	29-59	.492	9-22	.409	6-11	.545	11-19	30	15	17	13	5	13	73	L
Nebraska	22-51	.431	9-24	.375	8-12	.667	11-22	33	13	17	20	1	8	61	
vs. Florida State	23-59	.390	3-21	.143	9-15	.600	13-21	34	11	17	19	6	6	58	W
Nebraska	33-66	.500	6-24	.250	3-5	.600	13-25	38	12	22	14	0	8	75	
Boston College	24-54	.444	8-22	.364	11-15	.733	9-17	26	18	12	10	2	4	67	W
at Nebraska	32-52	.615	12-23	.522	12-18	.667	7-22	29	18	21	10	1	7	88	
at No. 7 Creighton	20-65	.308	10-40	.250	3-5	.600	10-27	37	10	15	15	2	9	53	W
Nebraska	28-59	.475	3-12	.250	4-7	.571	5-37	42	9	12	13	1	8	63	
at No. 14 Indiana	32-60	.533	11-25	.440	6-8	.750	7-28	35	15	22	15	6	8	81	L
Nebraska	24-56	.429	6-23	.261	11-14	.786	4-21	25	11	10	13	1	6	65	
No. 4 Purdue	23-58	.397	7-29	.241	12-20	.600	14-32	46	17	10	12	7	3	65	L (OT)
at Nebraska	23-72	.319	9-32	.281	7-10	.700	19-25	44	23	11	9	3	6	62	
vs. Kansas State	24-60	.400	10-28	.357	13-19	.684	12-28	40	15	20	14	3	5	71	L
Nebraska	18-56	.321	4-21	.190	16-22	.727	13-26	39	18	9	18	5	8	56	
Queens	22-65	.338	7-29	.241	14-22	.636	11-24	35	12	12	10	2	9	65	W
at Nebraska	31-59	.525	6-23	.261	7-10	.700	5-36	41	15	15	13	4	4	75	
Iowa	19-73	.260	7-28	.250	5-8	.625	17-23	40	14	12	6	4	7	50	W
at Nebraska	24-59	.407	8-22	.364	10-14	.714	14-40	54	12	14	14	7	4	66	
at Michigan State Nebraska	31-65 23-55	.477 .418	8-25 2-16	.320 .125	4-6 8-20	.667 .400	14-32 8-21	46 29	17 14	24 10	9	4 3	7 5	74 56	L
at Minnesota	31-64	.484	10-27	.370	7-10	.700	7-21	28	20	20	7	6	5	70	W (OT)
Nebraska	30-59	.508	5-15	.333	16-21	.762	11-27	38	13	18	11	1	4	81	
Illinois	28-61	.459	8-29	.276	12-18	.667	13-28	41	21	15	11	7	12	76	L
at Nebraska	20-54	.370	4-14	.545	6-11	.545	9-24	33	17	8	17	2	3	50	
at No. 3 Purdue Nebraska	23-52 23-53	.442 .434	11-29 7-16	.379 .438	16-20 2-3	.800 .667	12-26 4-15	38 19	13 19	12 9	12 10	3	6 5	73 55	L
Ohio State	20-56	.357	5-17	.294	15-23	.652	6-32	38	16	9	11	5	6	60	W
at Nebraska	23-56	.411	6-21	.286	11-17	.647	4-35	39	17	11	13	3	5	63	
at Penn State Nebraska	27-55 23-51	.491 .451	11-30 6-22	.364	11-14 13-24	.786 .542	4-29 5-26	33 31	22 12	12 14	10 9	0	4 6	76 65	L
Northwestern	29-56	.518	11-30	.367	9-12	.750	9-26	35	13	15	15	3	8	78	L
at Nebraska	25-53	.472	9-25	.360	4-8	.500	5-18	23	11	14	16	2	7	63	
at Maryland Nebraska	25-56 24-45	.446 .533	8-23 6-14	.348 .429	24-26 9-15	.923 .600	11-20 4-21	31 25	16 18	16 15	10 15	4 1	8	82 63	L
at Illinois	25-60	.417	5-29	.172	17-22	.773	9-27	36	14	14	13	4	9	72	L
Nebraska	20-50	.400	8-20	.400	8-10	.800	3-26	29	20	19	19	2	5	56	

			GAME BY	GAME STAR	TERS		
Opponent	Date	Result	Guard	Guard	Guard/Forward	Forward	Forward
Maine	11/7	W, 79-66	Griesel	Bandoumel	Wilcher	Gary	Keita
Omaha	11/10	W, 75-51	Griesel	Bandoumel	Wilcher	Gary	Keita
at St. John's	11/17	L, 50-70	Griesel	Bandoumel	Wilcher	Gary	Keita
Arkansas-Pine Bluff	11/20	W, 82-58	Griesel	Bandoumel	Wilcher	Gary	Keita
vs. Oklahoma	11/24	L, 56-69	Griesel	Bandoumel	Wilcher	Gary	Keita
vs. Memphis	11/25	L, 61-73	Griesel	Bandoumel	Wilcher	Gary	Walker
vs. Florida State	11/27	W, 75-58	Griesel	Bandoumel	Wilcher	Gary	Walker
Boston College	11/30	W, 88-67	Griesel	Bandoumel	Wilcher	Gary	Walker
at No. 7 Creighton	12/4	W, 63-53	Griesel	Bandoumel	Wilcher	Gary	Walker
at No. 14 Indiana	12/7	L, 65-81	Bandoumel	Tominaga	Wilcher	Gary	Walker
at No. 4 Purdue	12/10	L, 62-65 (OT)	Griesel	Bandoumel	Wilcher	Gary	Walker
vs. Kansas State	12/17	L, 56-71	Griesel	Bandoumel	Wilcher	Gary	Walker
Queens	12/20	W, 75-65	Griesel	Bandoumel	Wilcher	Gary	Walker
lowa	12/29	W, 66-50	Griesel	Bandoumel	Wilcher	Gary	Walker
at Michigan State	1/3	L, 56-74	Griesel	Bandoumel	Wilcher	Gary	Walker
at Minnesota	1/7	W, 81-79 (OT)	Griesel	Bandoumel	Wilcher	Gary	Walker
Illinois	1/10	L, 50-76	Griesel	Bandoumel	Wilcher	Gary	Walker
at No. 3 Purdue	1/13	L, 55-73	Bandoumel	Dawson	Wilcher	Breidenbach	Walker
Ohio State	1/18	W, 63-60	Griesel	Bandoumel	Tominaga	Dawson	Walker
at Penn State	1/21	L, 65-76	Griesel	Bandoumel	Tominaga	Dawson	Walker
Northwestern	1/25	L, 63-78	Griesel	Lawrence	Tominaga	Dawson	Walker
at Maryland	1/28	L, 63-82	Griesel	Lawrence	Tominaga	Dawson	Walker
at Illinois	1/31	L, 56-72	Griesel	Lawrence	Hoiberg	Dawson	Walker

# 2022-23 SUPERLATIVES

NEBRA	ISKATEAM GAN	ME HIGHS
POINTS	88	BOSTON COLLEGE (11/30/22)
	82	ARKPINE BLUFF (11/20/22)
	81	at Minnesota (1/7/23)
	79	MAINE (11/07/22)
FIELD GOALS MADE	33	vs Florida St. (11/27/22)
	32	BOSTON COLLEGE (11/30/22)
FIELD GOAL ATTEMPTS	72	PURDUE (12/10/22)
	66	vs Florida St. (11/27/22)
FIELD GOAL PERCENTAGE	.615 (32-52)	BOSTON COLLEGE (11/30/22)
	.537 (29-54)	ARKPINE BLUFF (11/20/22)
3 PT FIELD GOALS MADE	12	BOSTON COLLEGE (11/30/22)
	9	NORTHWESTERN (01/25/23)
	9	PURDUE (12/10/22)
	9	vs Memphis (11/25/22)
3 PT FG ATTEMPTS	32	PURDUE (12/10/22)
	27	at St. John's (11/17/22)
3 PT FG PERCENTAGE	.522 (12-23)	BOSTON COLLEGE (11/30/22)
	.438 (7-16)	at Purdue (01/13/23)
FREE THROWS MADE	18	OMAHA (11/10/22)
	17	ARKPINE BLUFF (11/20/22)
FREE THROW ATTEMPTS	31	OMAHA (11/10/22)
	26	ARKPINE BLUFF (11/20/22)
FREE THROW PERCENTAGE	.800 (8-10)	at Illinois (01/31/23)
	.786 (11-14)	at Indiana (12/7/22)
REBOUNDS	54	IOWA (12/29/22)
	46	at St. John's (11/17/22)
ASSISTS	22	vs Florida St. (11/27/22)
	21	BOSTON COLLEGE (11/30/22)
STEALS	8	Five times
BLOCKED SHOTS	7	IOWA (12/29/22)
	5	at Kansas St. (12/17/22)
	5	OMAHA (11/10/22)
TURNOVERS	20	vs Memphis (11/25/22)
	19	at Illinois (01/31/23)
FOULS	23	PURDUE (12/10/22)
	20	at Illinois (01/31/23)

OPPON	IENT TEAM GAN	ME HIGHS
POINTS	82	at Maryland (01/28/23)
	81	at Indiana (12/7/22)
	79	at Minnesota (1/7/23)
FIELD GOALS MADE	32	at Indiana (12/7/22)
	31	at Minnesota (1/7/23)
	31	at Michigan St. (1/3/23)
FIELD GOAL ATTEMPTS	74	at St. John's (11/17/22)
	73	IOWA (12/29/22)
FIELD GOAL PERCENTAGE	.533 (32-60)	at Indiana (12/7/22)
	.518 (29-56)	NORTHWESTERN (01/25/23)
3 PT FIELD GOALS MADE	12	MAINE (11/07/22)
	11	Five times
3 PT FG ATTEMPTS	40	at Creighton (12/04/22)
	30	NORTHWESTERN (01/25/23)
	30	at Penn St. (01/21/23)
3 PT FG PERCENTAGE	.458 (11-24)	ARKPINE BLUFF (11/20/22)
	.450 (9-20)	vs Oklahoma (11/24/22)
FREE THROWS MADE	24	at Maryland (01/28/23)
	17	at Illinois (01/31/23)
FREE THROW ATTEMPTS	26	at Maryland (01/28/23)
	23	OHIO ST. (01/18/23)
FREE THROW PERCENTAGE	1.000 (3-3)	ARKPINE BLUFF (11/20/22)
	.923 (24-26)	at Maryland (01/28/23)
REBOUNDS	52	at St. John's (11/17/22)
	46	at Michigan St. (1/3/23)
	46	PURDUE (12/10/22)
ASSISTS	24	at Michigan St. (1/3/23)
	22	at Indiana (12/7/22)
STEALS	13	vs Memphis (11/25/22)
	12	ILLINOIS (01/10/23)
BLOCKED SHOTS	7	Four times
TURNOVERS	19	vs Florida St. (11/27/22)
	18	ARKPINE BLUFF (11/20/22)
FOULS	28	OMAHA (11/10/22)
	22	at Penn St. (01/21/23)

NEBR	ASKA TEAM GAN	ME LOWS
POINTS	50	at St. John's (11/17/22)
	50	ILLINOIS (01/10/23)
	55	at Purdue (01/13/23)
FIELD GOALS MADE	18	at Kansas St. (12/17/22)
	19	at St. John's (11/17/22)
FIELD GOAL ATTEMPTS	45	at Maryland (01/28/23)
	50	Three times
FIELD GOAL PERCENTAGE	.297 (19-64)	at St. John's (11/17/22)
	.319 (23-72)	PURDUE (12/10/22)
3 PT FIELD GOALS MADE	2	at Michigan St. (1/3/23)
	3	vs Oklahoma (11/24/22)
	3	at Creighton (12/04/22)
3 PT FG ATTEMPTS	12	at Creighton (12/04/22)
	14	Three times
3 PT FG PERCENTAGE	.125 (2-16)	at Michigan St. (1/3/23)
	.185 (5-27)	at St. John's (11/17/22)
FREE THROWS MADE	2	at Purdue (01/13/23)
	3	vs Florida St. (11/27/22)
FREE THROW ATTEMPTS	3	at Purdue (01/13/23)
	5	vs Florida St. (11/27/22)
FREE THROW PERCENTAGE	.400 (8-20)	at Michigan St. (1/3/23)
	.500 (4-8)	NORTHWESTERN (01/25/23)
	.500 (7-14)	at St. John's (11/17/22)
REBOUNDS	19	at Purdue (01/13/23)
	23	NORTHWESTERN (01/25/23)
ASSISTS	8	ILLINOIS (01/10/23)
	9	Four times
STEALS	2	MAINE (11/07/22)
	3	Two times
BLOCKED SHOTS	0	ARKPINE BLUFF (11/20/22)
	0	vs Florida St. (11/27/22)
TURNOVERS	9	Three times

6 9

FOULS

OPPON	IENT TEAM GAI	ME LOWS
POINTS	50	IOWA (12/29/22)
	53	at Creighton (12/04/22)
	58	ARKPINE BLUFF (11/20/22)
FIELD GOALS MADE	19	IOWA (12/29/22)
	20	at Creighton (12/04/22)
	20	OHIO ST. (01/18/23)
FIELD GOAL ATTEMPTS	52	at Purdue (01/13/23)
	54	ARKPINE BLUFF (11/20/22)
	54	BOSTON COLLEGE (11/30/22)
FIELD GOAL PERCENTAGE	.260 (19-73)	IOWA (12/29/22)
	.308 (20-65)	at Creighton (12/04/22)
3 PT FIELD GOALS MADE	3	vs Florida St. (11/27/22)
	5	Four times
3 PT FG ATTEMPTS	17	OMAHA (11/10/22)
	17	OHIO ST. (01/18/23)
3 PT FG PERCENTAGE	.143 (3-21)	vs Florida St. (11/27/22)
	.172 (5-29)	at Illinois (01/31/23)
FREE THROWS MADE	2	MAINE (11/07/22)
	2	vs Oklahoma (11/24/22)
FREE THROW ATTEMPTS	3	ARKPINE BLUFF (11/20/22)
	3	vs Oklahoma (11/24/22)
FREE THROW PERCENTAGE	.200 (2-10)	MAINE (11/07/22)
	.500 (7-14)	at St. John's (11/17/22)
REBOUNDS	23	vs Oklahoma (11/24/22)
	25	ARKPINE BLUFF (11/20/22)
ASSISTS	9	OMAHA (11/10/22)
	9	OHIO ST. (01/18/23)
STEALS	3	PURDUE (12/10/22)
	4	Three times
BLOCKED SHOTS	0	at Penn St. (01/21/23)
	2	Five Times
TURNOVERS	6	IOWA (12/29/22)
	7	vs Oklahoma (11/24/22)
	7	at Minnesota (1/7/23)
FOULS	10	at Creighton (12/04/22)
	11	vs Florida St. (11/27/22)

ARK.-PINE BLUFF (11/20/22)

# 2022-23 SUPERLATIVES

	WON/LOSS MARGIN																				
	1	2	3	4	5	6	7	8	9	10	11	12	13	14	15	16	17	18	19	20	+20
Husker Wins	0	1	1	0	0	0	0	0	0	2	0	0	1	1	0	1	0	1	0	1	1
Husker Losses	0	0	1	0	0	0	0	0	0	0	1	1	1	0	2	2	0	2	1	1	1

20	022-23 IND	IVIDUAL GAME HIGHS	2022-23	OPPONE	NT INDIVIDUAL GAME HIGHS
Points	23	Keisei Tominaga vs Boston College (11/30/22)	Points	27	Fletcher Loyer at Purdue (01/13/23)
	22	Keisei Tominaga vs Northwestern (01/25/23)		26	Ty Berry vs Northwestern (01/25/23)
	22	Derrick Walker at Minnesota (1/7/23)		25	Terrence Shannon Jr. vs Illinois (01/10/23)
	22	C.J. Wilcher at Indiana (12/7/22)		23	Andrew Funk at Penn St. (01/21/23)
	22	Derrick Walker at Creighton (12/04/22)		23	Keyontae Johnson at Kansas St. (12/17/22)
	22	Sam Griesel vs Maine (11/07/22)	Field Goals Made	10	Ty Berry vs Northwestern (01/25/23)
Field Goals Made	11	Derrick Walker at Creighton (12/04/22)	rieid doals Made		
	10	Derrick Walker vs Florida St. (11/27/22)	F: 110 140	10	Terrence Shannon Jr. vs Illinois (01/10/23)
Field Goal Att.	17	Sam Griesel at Illinois (01/31/23)	Field Goal Att.	21	Jamison Battle at Minnesota (1/7/23)
	17	Keisei Tominaga vs Northwestern (01/25/23)		21	Fletcher Loyer vs Purdue (12/10/22)
	17	Derrick Walker at Minnesota (1/7/23)	FG Pct (min 5 made)	1.000 (5-5)	Jaxon Kohler at Michigan St. (1/3/23)
FG Pct (min 5 made)	1.000 (5-5)	Juwan Gary at Creighton (12/04/22)		.875 (7-8)	Tanner Groves vs Oklahoma (11/24/22)
	.875 (7-8)	Keisei Tominaga vs Boston College (11/30/22)	3-Point FG Made	6	Ty Berry vs Northwestern (01/25/23)
3-Point FG Made	4	Six times		6	Fletcher Loyer at Purdue (01/13/23)
3-Point FG Att.	10	Emmanuel Bandoumel vs Purdue (12/10/22)		6	Gedi Juozapaitis vs Maine (11/07/22)
	9	Keisei Tominaga vs Northwestern (01/25/23)	3-Point FG Att.	13	Jamison Battle at Minnesota (1/7/23)
3-Pt FG Pct (min 2 made)	1.000 (3-3)	Sam Hoiberg at Maryland (01/28/23)	5 / 5 7 /	12	Ty Berry vs Northwestern (01/25/23)
	1.000 (3-3)	C.J. Wilcher vs ArkPine Bluff (11/20/22)		12	Fletcher Loyer at Purdue (01/13/23)
Free Throws Made	8	Sam Griesel vs Omaha (11/10/22)	2 Dt FC Det (min 2 made)		
	6	Sam Griesel at Minnesota (1/7/23)	3-Pt FG Pct (min 2 made)	1.000 (4-4)	Donald Carey at Maryland (01/28/23)
	6	C.J. Wilcher at Indiana (12/7/22)		1.000 (3-3)	Tanner Groves vs Oklahoma (11/24/22)
Fues Thues Att	6	Emmanuel Bandoumel vs Oklahoma (11/24/22)		1.000 (2-2)	Alex Lomax vs Memphis (11/25/22)
Free Throw Att.	12 9	Sam Griesel vs Omaha (11/10/22)	Free Throws Made	9	Jahmir Young at Maryland (01/28/23)
FT Det (min 2 made)	1.000 (6-6)	Sam Griesel vs Illinois (01/10/23) Sam Griesel at Minnesota (1/7/23)		7	Hakim Hart at Maryland (01/28/23)
FT Pct (min 3 made)	1.000 (6-6)	C.J. Wilcher at Indiana (12/7/22)	Free Throw Att.	9	Jahmir Young at Maryland (01/28/23)
	1.000 (6-6)	Keisei Tominaga vs Boston College (11/30/22)		7	Hakim Hart at Maryland (01/28/23)
	1.000 (3-3)	Sam Griesel at Maryland (01/28/23)		7	Frankie Fidler vs Omaha (11/10/22)
	1.000 (4-4)	Emmanuel Bandoumel vs Iowa (12/29/22)	FT Pct (min 3 made)	1.000 (9-9)	Jahmir Young at Maryland (01/28/23)
Rebounds	13	Derrick Walker vs Florida St. (11/27/22)	,	1.000 (7-7)	Hakim Hart at Maryland (01/28/23)
nebounus	12	Sam Griesel at Creighton (12/04/22)		1.000 (6-6)	Coleman Hawkins at Illinois (01/31/23)
	12	Derrick Walker vs Memphis (11/25/22)	Rebounds	18	Joel Soriano at St. John's (11/17/22)
	12	Blaise Keita vs Omaha (11/10/22)	Reboullus		, , , ,
Assists	9	Sam Griesel vs Florida St. (11/27/22)		17	Zach Edey vs Purdue (12/10/22)
7.00.000	7	Derrick Walker at Minnesota (1/7/23)	Assists	10	Trayce Jackson-Davis at Indiana (12/7/22)
	7	Sam Griesel at Creighton (12/04/22)		9	A.J. Hoggard at Michigan St. (1/3/23)
	7	Sam Griesel vs ArkPine Bluff (11/20/22)	Steals	6	Jahmir Young at Maryland (01/28/23)
Steals	5	Sam Griesel at Penn St. (01/21/23)		4	Terrence Shannon Jr. vs Illinois (01/10/23)
	4	Sam Griesel vs Northwestern (01/25/23)		4	Keyontae Johnson at Kansas St. (12/17/22)
	4	Juwan Gary at Kansas St. (12/17/22)		4	Baylor Scheierman at Creighton (12/04/22)
Blocked Shots	2	Eight times		4	Alex Lomax vs Memphis (11/25/22)
Turnovers	9	Derrick Walker vs Memphis (11/25/22)		4	Andre Curbelo at St. John's (11/17/22)
	8	Sam Griesel at St. John's (11/17/22)	Blocked Shots	7	Zach Edey vs Purdue (12/10/22)
Fouls	5	Derrick Walker at Illinois (01/31/23)	Bioched Silots	4	Zach Edey at Purdue (01/13/23)
	5	Derrick Walker vs Ohio St. (01/18/23)	Turnovers	7	
Minutes	40	Derrick Walker at Minnesota (1/7/23)	Turnovers		Jalen Pickett at Penn St. (01/21/23)
	39	Denim Dawson at Penn St. (01/21/23)		7	Xavier Johnson at Indiana (12/7/22)
	39	Sam Griesel at Minnesota (1/7/23)	Fouls	5	Evan Mahaffey at Penn St. (01/21/23)
	39	Emmanuel Bandoumel vs Purdue (12/10/22)		5	Brice Sensabaugh vs Ohio St. (01/18/23)
	39	Sam Griesel at Creighton (12/04/22)		5	Dawson Garcia at Minnesota (1/7/23)
				5	Mady Sissoko at Michigan St. (1/3/23)
				5	Chris Greene vs ArkPine Bluff (11/20/22)
				_	

	2022-23 HUSKER LINEUPS	
No.	Starting Lineup	Record
1.	Bandoumel, Gary, Griesel, Keita, Wilcher	3-2
2.	Bandoumel, Gary, Griesel, Walker, Wilcher	6-5
3.	Bandoumel, Gary, Tominaga, Walker, Wilcher	0-1
4.	Bandoumel, Breidenbach, Dawson, Walker, Wilcher	0-1
5.	Bandoumel, Dawson, Griesel, Tominaga, Walker	1-1
6.	Dawson, Griesel, Lawrence, Tominaga, Walker	0-2
7.	Dawson, Griesel, Hoiberg, Lawrence, Walker	0-1

5

Frankie Fidler vs Omaha (11/10/22)

2022-23 GAME RECAPS									
					(	Nebraska Individua	al Leaders	)	
ate	Opponent	Result	Record (B1G)	Attend.	Points	Rebounds	Assists	Steals	
1/7	Maine	W, 79-66	1-0 (0-0)	12,875	Griesel (22)	Gary (11)	3 players (3)	Gary, Breidenbach (1)	
1/10	Omaha	W, 75-61	2-0 (0-0)	13,449	Wilcher (21)	Keita (12)	Griesel, Bandoumel (3)	Bandoumel (2)	
1/17	at St. John's	L, 50-70	2-1 (0-0)	3,933	Tominaga (15)	Gary (11)	Griesel (4)	Gary (3)	
1/20	Arkansas-Pine Bluff	W, 82-58	3-1 (0-0)	13,262	Gary (17)	Keita (10)	Griesel (7)	Gary (3)	
1/24	vs. Oklahoma	L, 56-69	3-2 (0-0)	1,621	Gary (16)	Griesel (8)	Bandoumel (5)	Wilcher (2)	
1/25	vs. Memphis	L, 61-73	3-3 (0-0)	1,396	Bandoumel (18)	Walker (12)	Bandoumel (5)	Gary (3)	
1/27	vs. Florida State	W, 75-58	4-3 (0-0)	1,087	Walker (20)	Walker (13)	Griesel (9)	Gary (3)	
1/30	Boston College	W, 88-67	5-3 (0-0)	13,080	Tominaga (23)	Keita (8)	Bandoumel, Griesel (6)	Griesel (3)	
2/4	at No. 7 Creighton	W, 63-53	6-3 (0-0)	17,352	Walker (22)	Griesel (12)	Griesel (7)	Bandoumel (3)	
.2/7	at No. 14 Indiana	L, 65-81	6-4 (0-1)	17,222	Wilcher (22)	Gaey (7)	Walker (5)	Gary, Walker (2)	
2/10	No. 4 Purdue	L, 62-65 (OT)	6-5 (0-2)	14,236	Tominaga (19)	Walker (10)	Griesel (4)	Gary, Griesel, Bandoumel (2)	
2/17	vs. Kansas State^	L, 56-71	6-6 (0-2)	13,184	Breidenbach (13)	Gary (11)	Walker (3)	Gary (4)	
2/20	Queens#	W, 75-65	7-6 (0-2)	2,523	Griesel (16)	Bandoumel (8)	Walker (6)	Walker (2)	
2/29	lowa	W, 66-50	8-6 (1-2)	14,920	Gary (14)	Griesel (10)	Griesel (5)	Four players (1)	
./3	at Michigan State	L, 56-74	8-7 (1-3)	14,797	Walker (15)	Walker (9)	Walker, Griesel (3)	Griesel (2)	
./7	at Minnesota	W, 81-79 (OT)	9-7 (2-3)	10,948	Walker (22)	Walker (8)	Walker (7)	Four players (1)	
/10	Illinois	L, 50-76	9-8 (2-4)	12,756	Griesel (12)	Bandomel (7)	Walker (3)	Walker, Bandouel, Tominaga (	
/13	at No. 3 Purdue	L, 55-73	9-9 (2-5)	14,876	Walker (19)	Walker (6)	Walker (4)	Walker (2)	
/18	Ohio State	W, 63-60	10-9 (3-5)	12,918	Griesel (15)	Walker (10)	Walker (4)	Bandoumel (3)	
/21	at Penn State	L, 65-76	10-10 (3-6)	11,297	Walker (20)	Dawson (9)	Walker (6)	Griesel (5)	
/25	Northwestern	L, 63-68	10-11 (3-7)	13,205	Tominaga (22)	Hoiberg (5)	Walker (4)	Griesel (4)	
/28	at Maryland	L, 63-82	10-12 (3-8)	15,864	Walker (16)	Walker (8)	Griesel (6)	Walker, Griesel, Grace (1)	
/31	at Illinois	L, 56-72	10-13 (3-9)	15,544	Griesel (21)	Walker, Griesel (6)	Walker (4)	Tominaga (3)	
-T-Mol	bile Center (Kansas City	, Mo.); #-Battle in	the Vault (Linco	In, Neb.)					

THE LAST TIME								
	Nebraska	A Nebraska Opponent						
Scored 100 or more points	100; at NC State, 12/1/21	102; Michigan, 12/7/21						
Scored 90 or more points	93; at Penn State, 12/27/22	90; at Maryland, 2/18/22						
Scored 41 to 50 points	50; Illinois, 1/10/23	50; Iowa, 12/29/22						
Scored 40 or fewer points	38; at Oregon, 12/15/12	38; Southwest Minnesota State, 12/28/18						
Shot 70% from the field		.723; Kansas, 2/2/85 (34-47)						
Shot 60% from the field		.630; Michigan, 3/5/17 (34-54)						
Shot 90% from the free throw line (Min 10 attempts)	, , , , , , , , , , , , , , , , , , , ,	.923; at Maryland, 1/28/22 (24-26)						
Made 10, 3-Point Field Goals	12; at Boston College, 11/30/2022 (12-23)	11, Northwestern, 1/24/23 (11-30)						
Had 60 rebounds	60; vs. Oral Roberts, 12/22/99	70; at NC State, 12/1/21						
Had 50 rebounds	54; Iowa, 12/29/22	52; at St. John's, 11/17/22						
Had 30 assists	35, vs. Northeastern Illinois, 12/21/94	32; at Minnesota, 3/8/20						
Had 15 steals	16, vs. McNeese State, 11/25/20	16; at Creighton, 12/11/2020						
Had 10 blocked shots	14; at Northwestern, 1/2/18	11; at NC State, 12/1/21						
Had 10 or fewer turnovers	9; at Penn State, 1/21/23	10; at Maryland, 1/28/23						
Had 20 or more turnovers	20; vs. Memphis, 11/25/00	21; Kennesaw State, 12/22/21						
Had three players with 20 points	vs. Iowa, 3/10/19	Michigan, 1/14/17						
	(Palmer Jr. 27; Watson Jr. 23; Roby 23)	(Wagner 23, Irvin 21, Walton 20)						
Had three players with 10 rebounds	vs. Texas Tech, 1/19/00	at Kansas, 1/9/02						
	, , , , , , , , , , , , , , , , , , , ,	(Collison 13, Gooden 12, Simien 10)						
Had five players reach double-figure points		lowa, 1/28/23						
	(Tominaga-23; Wilcher-14; Bandoumel-12; Gary-10; Walker-10)	(Young-18; Carey-16; Scott-12; Hart-11; Emilien-10)						
Had a player score 40 points	41; Teddy Allen vs. Penn State 2/23/21	41; Marcus Carr, Minnesota, 2/27/21						
Had a player score 30 points		37. Keegan Murray, Iowa, 2/13/22						
Had a player grab 15 rebounds	19; Yvan Ouedraogo vs. Northwestern, 3/1/20	15; Dawson Garcia, at Minnesota, 1/7/23						
Had a player dish out 10 assists		10; Trayce Jackson-Davis, Indiana, 11/7/22						
Had a player collect five steals		6; Jamhir Young, at Maryland, 1/28/23						
Had a player block five shots		7; Zach Edey, Purdue, 12/10/2022						
Had a player with a triple double	13 pt/11 reb/10 asst.; Dalano Banton vs. Doane, 12/17/20	12 pt/11 reb.10 asst.; Trayce Jackson-David, Indiana, 12/7/22						


# SPECALITY STATS

						MIS	C. REVIEW							
Nebraska Record When:	All (W)	All(L)	H(W)	H(L)	A (W)	A (L)	Rebounds are Even	1	0	1	0	0	0	
Ahead at Halftime	7	2	5	1	2	1	Committing More TOs than Opp	4	8	3	2	1	6	
Behind at Halftime	3	11	2	2	1	9	Committing Fewer TOs than Opp	5	5	3	1	2	4	
Tied at Halftime	0	0	0	0	0	0	Turnovers are Even	1	0	1	0	0	0	
Bench Outscores Opponent's	4	5	2	1	2	4	Leading with 5:00 left	9	0	7	0	2	0	
Opponent Bench Outscores NU	5	8	4	2	1	6	Trailing with 5:00 left	0	13	0	3	0	10	
Bench scoring is even	1	0	1	0	0	0	Tied with 5:00 left	1	0	0	0	1	0	
Shooting 50% or Better	6	1	4	0	2	1	In Overtime	0	1	0	1	0	0	
Shooting Under 50%	4	12	3	3	1	9	Scoring 80 or more points	3	0	2	0	1	0	
Opp. Shoots 50% or Better	0	3	0	1	0	2	Scoring 61 to 79 points	7	7	5	2	2	5	
Opp. Shoots Under 50%	10	10	7	2	3	8	Scoring 60 or fewer points	0	6	0	1	0	5	
Outshooting Opponent (pct.)	9	1	6	0	3	1	Allowing 80 or more points	0	2	0	0	0	2	
Outshot by Opponent (pct.)	1	12	1	3	0	9	Allowing 61 to 79 points	5	11	4	3	1	8	
Shooting is even	0	0	0	0	0	0	Allowing 60 or fewer points	5	0	3	0	2	0	
Outrebounding Opponent	9	2	6	0	3	2								
Outrebounded by Opponent	0	11	0	3	0	8								

Biggest margin of victory	24, Arkansas-Pine Bluff (11/20)
Biggest margin of defeat	
Largest deficit overcome in win	
Largest halftime deficit overcome in win	
Largest lead surrendered in loss	10: at St. John's (11/17)

Largest halftime lead surrendered in loss	7; at St. John's (11/17)
Largest lead at any time	24, Arkansas-Pine Bluff (11/20); Iowa (12/29)
Largest deficit at any time	
Largest runs without opponent scoring	
Largest opponent run without NU scoring	17 at Purdue (!st, 1:32-2nd, 16:16)

				SPECIALI	TY STATS			
Onnonent	NU-Opp	NU-Opp	NU-Opp	NU-Opp	lawaat laad	Laurant Deficit	T:	1 at C h (a)
Opponent	Paint	off TO	2nd Ch.	Bench	Largest Lead	Largest Deficit	Tip	1st Sub(s)
Maine	42-16	11-6	16-5	28-10	15 (1st, 2:24)	-	W	Breidenbach
Omaha	36-34	13-8	7-14	9-21	19 (2nd, 2:01)	-	L	Breidenbach
St. John's	22-40	2-21	9-21	25-10	10 (1st, 5:07)	25 (2nd, 2:14)	L	Breidenbach
Arkansas-Pine Bluff	38-14	25-9	15-4	22-28	24 (2nd, 2:17)	8 (2nd, 18:10)	W	Tominaga, Breidenbach
Oklahoma	30-38	10-12	8-2	8-11	4 (1st, 18:40)	16 (2nd, 1:04)	L	Breidenbach
Memphis	22-32	9-19	18-9	13-14	1 (1st, 18:12)	16 (2nd, 3:15)	L	Dawson, Keita
Florida State	50-30	17-9	12-11	17-14	20 (2nd, 3:39)	6 (1st, 13:10)	L	Keita
Boston College	40-28	9-11	13-10	34-34	28 (2nd, 6:56)	5 (1st, 3:11)	L	Keita
at No. 7 Creighton	46-16	8-5	5-10	5-16	12 (2nd, 2:22)	4 (1st, 14:09)	L	Keita, Breidenbach
at No. 14 Indiana	30-38	13-14	4-11	4-23	-	22 (2nd, 8:44)	L	Dawson, Breidenbach
No. 4 Purdue	22-24	14-8	9-12	23-15	1 (1st OT, 2:38)	15 (2nd, 15:00)	L	Tominaga
vs. Kansas State	28-22	13-19	13-13	27-7	2 (1st, 19:08)	19 (2nd, 8:56)	L	Kieta
Queens	40-28	15-13	2-7	19-24	17 (1st, 1:33)	-	L	Lawrence
lowa	24-24	9-13	10-10	7-11	24 (2nd, 14:56)	3 (1st, 18:17)	W	Tominaga, Breidenbach
at Michigan State	40-20	13-13	5-18	19-25	1 (1st, 18:08)	23 (2nd, 3:19)	L	Breidenbach
at Minnesota	48-34	14-14	10-11	12-8	7 (2nd, 12:52)	7 (1st, 10:42)	L	Keita, Tominaga
Illinois	32-30	6-16	10-17	20-25	2 (1st, 17:45)	26 (2nd, 0:370	L	Breidenbach
at Purdue	28-20	11-14	9-4	24-16	-	22 (2nd, 1616)	L	Lawrence
Ohio State	32-16	8-8	0-5	16-12	6 (1st, 4:28)	5 (2nd, 16:10)	W	Wilcher
at Penn State	32-24	6-12	2-0	15-19	-	13 (2nd, 3:05)	L	Wilcher
Northwestern	30-26	18-22	4-16	9-12	3 (1st, 8:01)	23 (2nd, 12:51)	W	Wilcher
at Maryland	30-30	6-20	5-11	25-17	5 (1st, 14:08)	22 (2nd, 5:50)	L	Wilcher
at Illinois	22-36	19-20	3-11	20-17	7 (1st, 13:03)	16 (2nd, 0:32)	L	Tominaga



# **C.J. WILCHER**

#### SOPHOMORE · GUARD · 6-5 · 208 · PLAINFIELD, N.J. · ROSELLE CATHOLIC/XAVIER

- Worked hard to reshape his body in the offseason, losing 15 pounds with Intermittent fasting, which has helped his quickness and explosiveness
- Came off the bench for 11 points, including 3-of-4 from 3-point range, at Penn State
- Broke his career high for the second time in 2022-23, finishing with 22 points at No. 14 Indiana
- Had a then-career-high 21 points on 8-of-12 shooting and a pair of blocked shots against Omaha
- Played in all 32 games in 2021-22, averaging 8.1 points and 2.3 rebounds per game as the Huskers' sixth man
- Paced NU in 3-pointers (52) and 3-point percentage (.406), while he also shot 43 percent from long range in Big Ten play
- Had a 2021-22 season-high 17 points, including 4-of-6 from 3-point range against No. 18 Auburn
  Spent the 2020-21 season at Xavier, playing in 15 games and averaging 3.3 points and 1.1 rebounds per game
- Was a four-star recruit who ranked No. 81 by ESPN in the class of 2021
- Playing for Dave Boff at Roselle Catholic, averaging 18.8 points, 4.5 rebounds and 2.8 assists per game to earn first-team all-state honors
- Has been a member of the Nebraska Scholar-Athlete honor roll in both semesters at Nebraska

### HONORS

- Nebraska Scholar-Athlete Honor Roll (Fall, 2021)
- Nebraska Scholar-Athlete Honor Roll (Spring, 2022)

MISC. STATS			
Category	2021-22	2022-23	Career'
10+ Points	13	7	21
20+ Points	0	2	2
30+ Points	0	0	0
40+ Points	0	0	0
Double-Doubles	0	0	0
10+ Rebounds	0	0	0
10+ Assists	0	0	0
Led NU in Scoring	2	2	4
Led NU in Rebounding	0	0	0
Led NU in Assists	1	0	1
*Includes Xavier			

SEASON/CAREER	HIGHS
Points	
Season:	22, at Indiana (12/7/22)
College Career:	Same
Rebounds	
Season:	5, Two times (last, 1/7/23)
College Career:	6, Two times (last, 1/29/22)
Field Goals	
Season:	8, vs. Omaha (11/10/22)
College Career:	Same
3-Point Field Goals	
Season:	4, Two times (last, 11/30/22)
College Career:	4, Three times (last, 11/30/22)
Free Throws	
Season:	6, at Indiana (12/7/22)
College Career:	same
Free Throw Attempts	
Season:	6, at Indiana (12/7/22)
College Career:	same
Assists	
Season:	4, vs. Memphis (11/25/22)
College Career:	4, Two times (11/25/22)
Steals	
Season:	2, Three times (last, 11/24/22)
College Career:	3, Idaho State (11/19/21)
Blocks	
Season:	2 vs. Omaha (11/10/22)
College Career:	Same
Minutes Played	
Season:	38, at Minnesota (1/7/23)

38, at NC State (12/1/21)

Season: College Career:

							202	22-2	23 GA	ME	BY (	<b>GAME</b>	TO	TAL:										
				TO	TAL			3-PTS						REBOU	NDS									
Opponent	Date	GS	Min	FG	FGA	.Pct	3FG	FGA	.Pct	FT	FTA	.Pct	Off	Def	Tot	Avg	PF	FO	Α	TO	Blk	Stl	Pts	Avg
Maine	11/7/22	*	24	2	8	.250	1	5	.200	2	2	1.000	1	0	1	1.0	2	0	1	0	0	0	7	7.0
Omaha	11/10/22	*	32	8	12	.667	4	7	.571	1	3	.333	0	1	1	1.0	0	0	2	0	2	0	21	14.0
at St. John's	11/17/22	*	28	2	8	.250	1	6	.167	1	1	1.000	1	0	1	1.0	1	0	1	0	1	1	6	11.3
Arkansas-Pine Bluff	11/20/22	*	32	5	9	.556	3	3	1.000	2	3	.667	1	1	2	1.3	0	0	3	2	0	1	15	12.3
vs. Oklahoma	11/24/22	*	35	4	10	.400	0	3	.000	1	3	.333	4	1	5	2.0	2	0	0	4	0	2	9	11.6
vs. Memphis	11/25/22	*	32	2	7	.286	1	5	.200	0	0	.000	0	3	3	2.2	0	0	4	2	0	1	5	10.5
vs. Florida State	11/27/22	*	32	5	10	.500	3	6	.500	0	2	.000	0	1	1	2.0	0	0	3	2	0	0	13	10.9
Boston College	11/30/22	*	28	5	11	.455	4	7	.571	0	2	.000	1	2	3	2.1	3	0	0	0	0	0	14	11.3
at No. 7 Creighton	12/4/22	*	34	1	7	.143	0	5	.000	0	0	.000	0	4	4	2.3	1	0	1	4	0	1	2	10.2
at No. 14 Indiana	12/7/22	*	32	7	13	.538	2	6	.333	6	6	1.000	1	1	2	2.3	0	0	0	2	0	1	22	11.4
No. 4 Purdue	12/10/22	*	37	0	6	.000	0	3	.000	0	0	.000	1	0	1	2.2	3	0	3	0	0	0	0	10.4
at Kansas State	12/17/22	*	26	1	7	.143	1	4	.250	0	0	.000	0	4	4	2.3	1	0	1	2	0	0	3	9.8
Queens	12/20/22	*	21	2	8	.250	2	7	.286	0	0	.000	0	4	4	2.5	2	0	1	3	0	0	6	9.5
lowa	12/29/22	*	30	4	8	.500	3	6	.500	2	2	1.000	0	1	1	2.4	0	0	3	1	1	1	13	9.7
at Michigan State	1/3/23	*	28	2	9	.222	1	4	.250	1	2	.500	1	2	3	2.4	3	0	2	0	0	0	6	9.5
at Minnesota	1/7/23	*	38	2	5	.400	0	3	.000	1	2	.500	0	5	5	2.6	2	0	2	0	0	1	5	9.2
Illinois	1/10/23	*	32	4	8	.500	0	1	.000	0	0	.000	3	1	4	2.6	1	0	0	3	0	0	8	9.1
at Purdue	1/13/23	*	20	1	4	.250	0	1	.000	0	0	.000	0	1	1	2.6	1	0	0	2	0	0	2	8.7
Ohio State	1/18/23		20	2	8	.250	1	4	.250	1	2	.500	1	3	4	2.6	1	0	0	1	0	0	6	8.6
at Penn State	1/21/23		30	4	6	.667	3	5	.600	0	0	.000	0	2	2	2.6	1	0	0	3	0	0	11	8.7
Northwestern	1/25/23		19	1	3	.333	1	3	.333	0	0	.000	0	1	1	2.5	0	0	0	1	0	0	3	8.4
at Maryland	1/28/23		24	1	5	.200	0	2	.000	2	3	.667	0	1	1	2.5	3	0	3	0	0	0	4	8.2
at Illinois	1/31/23		26	3	7	.429	2	4	.500	0	0	.000	0	1	1	2.4	3	0	1	3	0	1	8	8.2
Totals		18	660	68	179	.380	33	100	.330	20	33	.606	15	40	55	2.4	30	0	31	35	4	10	189	8.2

CAREE	R T	OTA	LS																						
					Tota	l								Reb	ound	S									
Year	GP	GS	Min	Avg	FG	FGA	.Pct	3FG	3FGA	.Pct	FT	FTA	.Pct	Off	Def	Tot	Avg	PF	FO	Ast	TO	Blk	Stl	Pts	Avg
2020-21*	14	1	131	9.4	17	39	.436	10	26	.385	2	2	1.000	4	6	10	0.7	8	0	4	6	0	4	46	3.3
2021-22	32	2	786	24.6	92	199	.462	52	128	.406	22	35	.629	17	56	73	2.3	42	1	26	31	3	25	258	8.1
2022-23	23	18	660	28.7	68	179	.380	33	100	.330	20	33	.606	15	40	55	2.4	30	0	31	35	4	10	189	8.2
TOTAL	55	20	1446	26.3	160	378	.423	85	228	.373	42	68	.618	32	96	128	2.3	72	1	57	66	7	35	447	8.1
All*	69	21	1577	22.9	177	417	.424	95	254	.374	44	70	.629	36	102	138	2.0	80	1	61	72	7	39	493	7.1
*-Statistics fr	om Xav	/ier																							



# **SAM HOIBERG**

REDSHIRT FRESHMAN · GUARD · 6-0 · 180 · LINCOLN, NEB. · PIUS X

- Walk-on who made his college debut against Omaha on Nov. 10 and has played in 12 contests, including one start
- Poured in a career-high 15 points on 6-of-8 shooting in 26 minutes at Maryland
- Totaled six points and six rebounds in 18 minutes against Northwestern after playing just 12 minutes in his first nine games
- Connected on a pair of free throws at No. 14 Indiana and went 3-of-4 from the line at Michigan State
- Redshirted in 2021-22 as he ran the scout team in practice
- Garnered honorable-mention all-state honors as a senior, averaging 14.9 points, 4.2 rebounds and 3.8 assists at Lincoln Pius X High School in 2020-21, helping the school to an 18-4 record and a berth in the Class A (largest class) state tournament
- Is an accomplished golfer who helped Pius X to state runner-up honors in 2021
- Sports and Media Communications major who hosts his own weekly radio show
- Is the son of NU Head Coach Fred Hoiberg, who played collegiately at Iowa State and in the NBA for a decade, while his oldest brother Jack played at both Michigan State (2017-21) and Texas Arlington (2021-22) and works in the San Antonio Spurs organization

### HONORS

- Nebraska Scholar-Athlete Honor Roll (Fall, 2021)
- Nebraska Scholar-Athlete Honor Roll (Spring, 2022)

MISC. STATS		
Category	2022-23	Career
10+ Points	1	1
20+ Points	0	0
30+ Points	0	0
40+ Points	0	0
Double-Doubles	0	0
10+ Rebounds	0	0
10+ Assists	0	0
Led NU in Scoring	0	0
Led NU in Rebounding	1	1
Led NU in Assists	0	0

SEASON/CAREER	RHIGHS
Points	
Season:	15, at Maryland (1/28/23)
College Career:	Same
Rebounds	
Season:	6, vs. Northwestern (1/25/23)
College Career:	Same
Field Goals	
Season:	6, at Maryland (1/28/23)
College Career:	Same
3-Point Field Goals	
Season:	3, at Maryland (1/28/23)
College Career:	Same
Free Throws	
Season:	3, at Michigan State (1/3/23)
College Career:	Same
Free Throw Attempts	
Season:	4, at Michigan State (1/3/23)
College Career:	Same
Assists	
Season:	1, vs. Northwestern (1/25/23)
College Career:	Same
Steals	
Season:	1, Arkansas-Pine Bluff (11/20/22)
College Career:	Same
Blocks	
Season:	None
College Career:	Same
Minutes Played	00 114 1 1/4/22/22
Season:	26, at Maryland (1/28/23)

College Career:

							202	22-2	23 GA	ME	BY (	SAME	TO	TAL:										
				TO	TAL			3-PTS						REBOU	NDS									
Opponent	Date	GS	Min	FG	FGA	.Pct	3FG	FGA	.Pct	FT	FTA	.Pct	Off	Def	Tot	Avg	PF	FO	Α	TO	Blk	Stl	Pts	Avg
Maine	11/7/22		DNP																					
Omaha	11/10/22		1	0	0	.000	0	0	.000	0	0	.000	0	0	0	0.0	0	0	0	0	0	0	0	0.0
at St. John's	11/17/22		2	0	1	.000	0	1	.000	0	0	.000	0	0	0	0.0	1	0	0	0	0	0	0	0.0
Arkansas-Pine Bluff	11/20/22		2	1	2	.500	0	1	.000	0	0	.000	0	1	1	0.3	0	0	0	0	0	1	2	0.7
vs. Oklahoma	11/24/22		1	0	0	.000	0	0	.000	0	0	.000	0	0	0	0.3	0	0	0	0	0	0	0	0.5
vs. Memphis	11/25/22		DNP																					
vs. Florida State	11/27/22		DNP																					
Boston College	11/30/22		1	0	0	.000	0	0	.000	0	0	.000	0	0	0	0.2	0	0	0	0	0	0	0	0.4
at No. 7 Creighton	12/4/22		DNP																					
at No. 14 Indiana	12/7/22		1	0	0	.000	0	0	.000	2	2	1.000	1	0	1	0.3	0	0	0	0	0	0	2	0.7
No. 4 Purdue	12/10/22		DNP																					
at Kansas State	12/17/22		DNP																					
Queens	12/20/22		DNP																					
lowa	12/29/22		1	0	1	.000	0	1	.000	0	0	.000	0	1	1	0.4	0	0	0	0	0	0	0	0.6
at Michigan State	1/3/23		2	0	0	.000	0	0	.000	3	4	.750	0	0	0	0.4	1	0	0	0	0	0	3	0.9
at Minnesota	1/7/23		DNP																					
Illinois	1/10/23		1	0	0	.000	0	0	.000	0	0	.000	0	0	0	0.3	0	0	0	0	0	0	0	0.8
at Purdue	1/13/23		DNP																					
Ohio State	1/18/23		DNP																					
at Penn State	1/21/23		DNP																					
Northwestern	1/25/23		18	3	5	.600	0	2	.000	0	0	.000	2	4	6	0.9	0	0	1	0	0	0	6	1.3
at Maryland	1/28/23		26	6	8	.750	3	3	1.000	0	0	.000	1	2	3	1.1	2	0	0	1	0	0	15	2.5
at Illinois	1/31/23	*	11	0	1	.000	0	0	.000	0	0	.000	0	1	1	1.1	0	0	0	1	0	0	0	2.3
Totals		1	67	10	18	.556	3	8	.375	5	6	.833	4	9	13	1.1	4	0	1	2	0	1	28	2.3

CAREE	ER TO	ATC	LS																							
					Tota	I								Reb	ound:	S										
Year	GP	GS	Min	Avg	FG	FGA	.Pct	3FG	3FGA	.Pct	FT	FTA	.Pct	Off	Def	Tot	Avg	PF	FO	Ast	TO	Blk	Stl	Pts	Avg	
2022-23	12	1	67	5.6	10	18	.556	3	8	.375	5	6	.833	4	9	13	1.1	4	0	1	2	0	1	28	2.3	
TOTAL	12	1	67	5.6	10	18	.556	3	8	.375	5	6	.833	4	9	13	1.1	4	0	1	2	0	1	28	2.3	



# **JUWAN GARY**

JUNIOR · FORWARD · 6-6 · 215 · COLUMBIA, S.C. · LIBERTY HEIGHTS/ALABAMA

- Starting forward who will miss the remainder of the 2022-23 season following a left shoulder injury suffered on Jan. 10
- Had nine double-figure games and three games with 10+ rebounds in 17 contests
- · Had a season-high 18 points, including the go-ahead basket with 55 seconds left in OT, and six boards at Minnesota
- Totaled 14 points, including a pair of 3-pointers, and nine rebounds in the win over Iowa
- Posted 12 points on 5-of-5 shooting and nine rebounds in the win over No. 7 Creighton
- Posted a double-double against Maine (14 points, 11 rebounds) and had 11 boards at St. John's
- Played in 29 games in 2021-22, averaging 6.5 points per game on 51 percent shooting and 3.4 rebounds per game
- Totaled eight double-figure efforts, including a career-high 19 points in wins over both Houston and at Florida, and two double-doubles
- · Helped Alabama to an SEC title and an NCAA Sweet 16 berth in 2020-21, playing in 30 games, including two starts, as Alabama went 26-7
- Suffered a torn right ACL in October of 2019 and missed the entire season
- Ranked No. 64 overall by ESPN and was No. 82 in the RSCI Composite after averaging 25 points, seven rebounds and two blocks per game for Liberty Heights Charter School

#### **HONORS**

MISC. STATS Category

10+ Points

20+ Points

30+ Points 40+ Points

Double-Doubles

Led NU in Scoring

Led NU in Assists

\*Includes Alabama

College Career: Minutes Played

Season: College Career:

Led NU in Rebounding

10+ Rebounds

10+ Assists

23	Career*
	20
	0
	0
	0
	3
	5
	0
	3
	4
	Λ

2022-

9

0

0

1

3

0

3

4

0

3, Two times (last, 3/18/22)

37, Iowa (12/29/22)

SFΔ	so	N/	CΔ	RF	FR	ш	G	HS

SEASON/CAREER	HIGHS
Points	
Season:	18, at Minnesota (1/7/23)
College Career:	19, Two times (last, 1/5/22)
Rebounds	
Season:	11, Three times (last, 12/17/22)
College Career:	Same
Field Goals	
Season:	7, Two times (last, 1/7/23)
College Career:	7, Four times (last, 1/7/23)
3-Point Field Goals	
Season:	2, Five times (last, 12/29/22)
College Career:	3 vs. Davidson (12/21/21)
Free Throws	
Season:	3, Three times (last, 1/4/23)
College Career:	6 vs. Houston (12/11/21)
Free Throw Attempts	c (44/7/20)
Season:	6, vs. Maine (11/7/22)
College Career:	9 vs. Houston (12/11/21)
Season:	2 Florido Stato (11/27/22)
College Career:	3, vs. Florida State (11/27/22)
Steals	same
Season:	4, at Kansas State (12/17/22)
College Career:	same
Blocks	Saille
Season:	2, Two times (last, 1/10/23)
Jeason.	2, 1WO times (last, 1/10/23)

							202	22-:	23 GA	ME	BY (	GAME	TO	TAL										
				TO	TAL			3-PTS						REBOL	INDS									
Opponent	Date	GS	Min	FG	FGA	.Pct	3FG	FGA	.Pct	FT	FTA	.Pct	Off	Def	Tot	Avg	PF	FO	Α	TO	Blk	Stl	Pts	Avg
Maine	11/7/22	*	30	5	15	.333	1	4	.250	3	6	.500	8	3	11	11.0	0	0	0	1	0	1	14	14.0
Omaha	11/10/22	*	17	0	2	.000	0	0	.000	0	0	.000	0	1	1	6.0	2	0	0	3	0	1	0	7.0
at St. John's	11/17/22	*	31	4	14	.286	0	5	.000	0	0	.000	5	6	11	7.7	3	0	0	0	0	3	8	7.3
Arkansas-Pine Bluff	11/20/22	*	31	6	10	.600	2	5	.400	3	6	.500	2	5	7	7.5	1	0	2	0	0	3	17	9.8
vs. Oklahoma	11/24/22	*	34	7	13	.538	2	5	.400	0	0	.000	3	4	7	7.4	2	0	0	2	1	0	16	11.0
vs. Memphis	11/25/22	*	32	2	11	.182	2	7	.286	0	0	.000	0	4	4	6.8	3	0	2	0	0	3	6	10.2
vs. Florida State	11/27/22	*	28	5	8	.625	0	1	.000	0	0	.000	1	3	4	6.4	4	0	3	0	0	3	10	10.1
Boston College	11/30/22	*	27	4	9	.444	1	4	.250	1	1	1.000	1	3	4	6.1	0	0	0	3	1	0	10	10.1
at No. 7 Creighton	12/4/22	*	35	5	5	1.000	1	1	1.000	1	2	.500	0	9	9	6.4	0	0	1	1	0	1	12	10.3
at No. 14 Indiana	12/7/22	*	31	1	6	.167	0	2	.000	2	2	1.000	1	6	7	6.5	2	0	0	0	0	2	4	9.7
No. 4 Purdue	12/10/22	*	33	2	7	.286	2	6	.333	0	1	.000	2	6	8	6.6	4	0	2	1	1	2	6	9.4
at Kansas State	12/17/22	*	29	3	9	.333	0	2	.000	2	2	1.000	5	6	11	7.0	3	0	1	2	1	4	8	9.3
Queens	12/20/22	*	29	4	7	.571	0	2	.000	3	4	.750	0	7	7	7.0	2	0	1	0	0	0	11	9.4
lowa	12/29/22	*	37	6	11	.545	2	5	.400	0	2	.000	3	6	9	7.1	2	0	1	0	1	1	14	9.7
at Michigan State	1/3/23	*	29	2	6	.333	0	2	.000	0	0	.000	1	0	1	6.7	2	0	0	0	2	0	4	9.3
at Minnesota	1/7/23	*	33	7	11	.636	1	4	.250	3	3	1.000	3	3	6	6.7	1	0	1	0	0	0	18	9.9
Illinois	1/10/23	*	16	1	3	.333	1	2	.500	0	0	.000	0	3	3	6.5	1	0	0	2	2	0	3	9.5
Out for Season																								
Totals		17	502	64	147	.435	15	57	.263	18	29	.621	35	75	110	6.5	32	0	14	15	9	24	161	9.5

CAREE	R T	OTA	LS																						
					Tota	l								Reb	ounds	;									
Year	GP	GS	Min	Avg	FG	FGA	.Pct	3FG	3FGA	.Pct	FT	FTA	.Pct	Off	Def	Tot	Avg	PF	FO	Ast	TO	Blk	Stl	Pts	Avg
2020-21*	30	2	283	9.4	48	89	.539	1	9	.111	18	34	.529	40	45	85	2.8	40	1	5	13	12	14	115	3.8
2021-22*	29	16	453	15.6	73	142	.514	9	41	.220	33	54	.611	49	50	99	3.4	61	1	9	19	16	17	188	6.5
2022-23	17	17	502	29.5	64	147	.435	15	57	.263	18	29	.621	35	75	110	6.5	32	0	14	15	9	24	161	9.5
TOTAL	17	17	502	29.5	64	147	.435	15	57	.263	18	29	.621	35	75	110	6.5	32	0	14	15	9	24	161	9.5
All*	76	35	1238	16.3	185	378	.489	25	107	.234	69	117	.590	124	170	294	3.9	133	2	28	47	37	55	464	6.1
*_Statistics for	om Ala	hama																							



# **SAM GRIESEL**

SENIOR · GUARD · 6-7 · 216 · LINCOLN, NEB. · EAST/NORTH DAKOTA STATE

- Fifth-year senior who graduated from North Dakota State in May of 2022 and transferred to Nebraska for his final year
- Has two double-doubles this year (12 pts./10 asst. vs. Iowa; 18 pts./12 reb. at Creighton)
- Leads team in assists (4.1) and averages 11.5 points and 5.4 rebounds per game
- Reached double figures 12 times, including a season-high 22-point, nine rebound effort against Maine
- Has 21 points and six assists in the Huskers' loss at Illinois
- Keyed NU's overtime win at Minnesota with 17 points, six rebounds and five assists
- Recorded his first double-double of the season in the win at No. 7 Creighton with 18 points, 12 boards and seven assists
- Dished out a season-high nine assists and had 13 points in the win over Florida State
- Was a first-team All-Summit League performer (14.3 ppg, 6.6 rpg, 3.4 apg) in 2021-22, ranking in the top five in the conference in both rebounds and assists
- Played for the German U-20 team at the 2019 European Championships, helping the team to a third-place finish
- Played both soccer and basketball at Lincoln East, earning first-team honors as a senior (17.1 ppg, 6.1 rpg)

### HONORS • 2021-22 First-Team All-Summit League

- 2020-21 Second-Team All-Summit League
- U-20 German National Team (2019)

MISC. STATS		
Category	2022-23	Career'
10+ Points	12	53
20+ Points	2	15
30+ Points	0	0
40+ Points	0	0
Double-Doubles	2	5
10+ Rebounds	2	12
10+ Assists	0	1
Led NU in Scoring	5	5
Led NU in Rebounding	4	4
Led NU in Assists	11	11
*Includes North Dakota State		
SEASON/CAREER HIGH	lS .	

Points	
Season:	22, vs. Maine (11/7/22)
College Career:	26, Two times (last, 3/7/22)
Rebounds	
Season:	12, at Creighton (12/4/22)
College Career:	14, at UMKC (1/30/21)
Field Goals	
Season:	8, vs. Maine (11/7/22)
College Career:	12, vs. Oral Roberts (3/7/22)
3-Point Field Goals	
Season:	3, vs. Florida State (11/27/22)
College Career:	4, Two times (last, 12/30/21)
Free Throws	
Season:	8, vs. Omaha 11/10/22)
College Career:	12, at South Dakota (1/27/22)
Free Throw Attempts	
Season:	12, vs. Omaha 11/10/22
College Career:	13, Two times (last, 1/27/22)

7331363	
Season:	9, vs. Florida State (11/27/22)
College Career:	12, at TCU (12/22/20)
Steals	
Season:	5, at Penn State (1/21/23)
College Career:	Same
Blocks	
Season:	1, Six times (last, 1/28/23)
College Career:	3, vs. St. Thomas (1/25/22)
Minutes Played	
Season:	39, Two times (last, 1/7/23)
College Career:	47 vs. Western Illinois (2/10/22)

**Assists** 

							202	22-2	23 GA	ME	BAC	эAME	: 10	IAL										
				TO	TAL			3-PTS						REBOU	NDS									
Opponent	Date	GS	Min	FG	FGA	.Pct	3FG	FGA	.Pct	FT	FTA	.Pct	Off	Def	Tot	Avg	PF	FO	Α	TO	Blk	Stl	Pts	Av
Maine	11/7/22	*	37	8	12	.667	1	2	.500	5	6	.833	2	7	9	9.0	2	0	3	3	0	0	22	22.
Omaha	11/10/22	*	33	5	10	.500	0	3	.000	8	12	.667	1	6	7	8.0	2	0	3	0	0	1	18	20.
at St. John's	11/17/22	*	31	2	4	.500	0	0	.000	2	2	1.000	0	4	4	6.7	2	0	4	8	0	1	6	15.
Arkansas-Pine Bluff	11/20/22	*	32	2	5	.400	0	0	.000	3	4	.750	0	4	4	6.0	1	0	7	2	0	0	7	13.
vs. Oklahoma	11/24/22	*	27	2	6	.333	0	0	.000	2	5	.400	1	7	8	6.4	0	0	4	4	0	1	6	11.
vs. Memphis	11/25/22	*	32	1	4	.250	0	1	.000	2	3	.667	0	3	3	5.8	0	0	1	2	0	2	4	10.
vs. Florida State	11/27/22	*	30	4	9	.444	2	5	.400	3	3	1.000	0	1	1	5.1	4	0	9	2	0	2	13	10.
Boston College	11/30/22	*	27	3	4	.750	1	2	.500	1	2	.500	0	2	2	4.8	0	0	6	2	0	3	8	10.
at No. 7 Creighton	12/4/22	*	39	7	13	.538	1	1	1.000	3	5	.600	0	12	12	5.6	2	0	7	2	0	2	18	11.
at No. 14 Indiana	12/7/22		DNP																					
No. 4 Purdue	12/10/22	*	38	2	14	.143	0	3	.000	1	3	.333	1	7	8	5.8	2	0	4	1	1	2	5	10.
at Kansas State	12/17/22	*	24	2	4	.500	0	1	.000	0	1	.000	0	0	0	5.3	1	0	1	2	0	1	4	10.
Queens	12/20/22	*	31	6	9	.667	1	1	1.000	3	4	.750	0	3	3	5.1	2	0	3	3	0	0	16	10.
lowa	12/29/22	*	34	3	10	.300	2	3	.667	4	6	.667	0	10	10	5.5	0	0	5	2	1	1	12	10.
at Michigan State	1/3/23	*	33	4	7	.571	0	0	.000	2	4	.500	0	3	3	5.3	1	0	3	2	0	2	10	10.
at Minnesota	1/7/23	*	39	5	14	.357	1	3	.333	6	6	1.000	1	5	6	5.3	0	0	5	0	0	1	17	11.
Illinois	1/10/23	*	32	4	11	.364	0	3	.000	4	9	.444	0	6	6	5.4	2	0	2	4	0	0	12	11.
at Purdue	1/13/23		DNP																					
Ohio State	1/18/23	*	32	4	9	.444	2	3	.667	5	8	.625	0	7	7	5.5	2	0	3	2	1	1	15	11.
at Penn State	1/21/23	*	38	3	9	.333	0	4	.000	5	6	.833	0	5	5	5.4	1	0	4	2	1	5	11	11.
Northwestern	1/25/23	*	34	3	5	.600	0	1	.000	2	4	.500	1	4	5	5.4	4	0	3	4	1	4	8	11.
at Maryland	1/28/23	*	33	2	4	.500	0	0	.000	4	4	1.000	0	4	4	5.4	1	0	6	1	1	1	8	11.0
at Illinois	1/31/23	*	35	7	17	.412	2	5	.400	5	6	.833	0	6	6	5.4	4	0	2	3	0	0	21	11.
Totals		21	691	79	180	.439	13	41	.317	70	103	.680	7	106	113	5.4	33	0	85	51	6	30	241	11.

CAREE	R T	OTA	LS																						
					Tota	l								Reb	ounds	6									
Year	GP	GS	Min	Avg	FG	FGA	.Pct	3FG	3FGA	.Pct	FT	FTA	.Pct	Off	Def	Tot	Avg	PF	FO	Ast	TO	Blk	Stl	Pts	Avg
2018-19*	24	22	614	25.6	57	123	.463	8	32	.250	25	43	.581	24	67	91	3.8	36	0	35	31	2	13	147	6.1
2019-20*	22	13	530	24.1	55	130	.423	9	33	.273	27	40	.675	41	81	122	5.5	36	0	20	28	4	10	146	6.6
2020-21*	27	27	916	33.9	105	261	.402	19	56	.339	82	118	.695	30	144	174	6.4	60	1	82	56	7	26	311	11.5
2021-22*	26	25	869	33.4	124	257	.482	22	58	.379	102	135	.756	27	144	171	6.6	49	1	88	51	10	20	372	14.3
2022-23	21	21	691	32.9	79	180	.439	13	41	.317	70	103	.680	7	106	113	5.4	33	0	85	51	6	30	241	11.5
TOTAL	21	21	691	32.9	79	180	.439	13	41	.317	70	103	.680	7	106	113	5.4	33	0	85	51	6	30	241	11.5
All*	120	108	3620	30.2	420	951	.442	71	220	.323	306	439	.697	129	542	671	5.6	214	2	310	217	29	99	1217	10.1
* Statistics fr	om No	rth Dal	kota Stat	e																					



# **JAMARQUES LAWRENCE**

FRESHMAN · GUARD · 6-3 · 185 · PLAINFIELD, N.J. · ROSELLE CATHOLIC

- True freshman who has seen more extensive action since injuries to Emmanuel Bandoumel and Juwan Gary
- Had seven points and three assists while battling foul trouble at Maryland and playing just 22 minutes
- Made his first career start against Northwestern and had career highs of 12 points and three assists in 33 minutes
- Had five points, including a go-ahead 3-pointer, and four boards in 19 minutes vs. Ohio State
- That live points, including a go allead 5 pointer, and four boards in 15 minutes vs.
- Finished with six points and a pair of rebounds in 22 minutes at No. 3 Purdue
- Scored nine points, including 2-of-3 from 3-point range, and five boards in 19 minutes at Kansas State
- Ranked among the top 150 seniors in the nation by Rivals.com in 2022
- Starred at Roselle (N.J.) Catholic, helping the school to a 29-3 record, a state title and a top-10 national finish in 2021-22
- Earned first-team all-state honors as a senior, averaging 15.9 points, 5.0 rebounds and 3.5 assists per game
- Attended the same high school as C.J. Wilcher, although their tenures at the school did not overlap
- Totaled 1,447 points, including over 200 3-pointers, as well as 280 rebounds and 250 assists during his high school career
- Chose Nebraska over a host of schools including Wake Forest, DePaul, Virginia Tech, Cal and Wichita State

#### **HONORS**

MISC. STATS		
Category	2022-23	Caree
10+ Points	1	1
20+ Points	0	0
30+ Points	0	0
40+ Points	0	0
Double-Doubles	0	0
10+ Rebounds	0	0
10+ Assists	0	0
Led NU in Scoring	0	0
Led NU in Rebounding	0	0
Led NU in Assists	0	0

SEASON/CAREER H	HIGHS
Points	
Season:	12, vs. Northwestern (1/23/23)
College Career:	Same
Rebounds	
Season:	5, at Kansas State (12/17/22)
College Career:	Same
Field Goals	
Season:	4, vs. Northwestern (1/23/23)
College Career:	Same
3-Point Field Goals	
Season:	1, vs. Northwestern (1/23/23)
College Career:	Same
Free Throws	
Season:	1, Two times (last, 12/17/22)
College Career:	Same
Free Throw Attempts	
Season:	5, at Penn State (1/21/23)
College Career:	Same
Assists	
Season:	2, vs. Northwestern (1/23/23)
College Career:	Same
Steals	
Season:	1, Two times (last, 12/17/22)
College Career:	Same
Blocks	
Season:	1, Queens (12/20/22)
College Career:	Same
Minutes Played	
Season:	33. vs. Northwestern (1/23/23)

College Career:

							204	22-	23 GA	IMIE	BYC	JAME	10	IAL										
				TO	TAL			3-PTS						REBOU	NDS									
Opponent	Date	GS	Min	FG	FGA	.Pct	3FG	FGA	.Pct	FT	FTA	.Pct	Off	Def	Tot	Avg	PF	FO	Α	TO	Blk	Stl	Pts	Avg
Maine	11/7/22		DNP																					
Omaha	11/10/22		15	0	0	.000	0	0	.000	1	2	.500	0	0	0	0.0	1	0	0	0	0	1	1	1.0
at St. John's	11/17/22		8	1	4	.250	1	3	.333	0	0	.000	0	0	0	0.0	0	0	0	1	0	0	3	2.0
Arkansas-Pine Bluff	11/20/22		5	0	1	.000	0	1	.000	0	0	.000	0	0	0	0.0	0	0	0	0	0	0	0	1.3
vs. Oklahoma	11/24/22		1	0	0	.000	0	0	.000	0	0	.000	0	0	0	0.0	0	0	0	0	0	0	0	1.0
vs. Memphis	11/25/22		DNP																					
vs. Florida State	11/27/22		5	0	1	.000	0	1	.000	0	0	.000	0	0	0	0.0	0	0	1	1	0	0	0	0.8
Boston College	11/30/22		9	0	0	.000	0	0	.000	0	0	.000	0	0	0	0.0	0	0	0	0	0	0	0	0.7
at No. 7 Creighton	12/4/22		DNP																					
at No. 14 Indiana	12/7/22		14	0	3	.000	0	1	.000	0	0	.000	0	0	0	0.0	1	0	0	1	0	0	0	0.6
No. 4 Purdue	12/10/22		2	0	1	.000	0	0	.000	0	0	.000	0	0	0	0.0	1	0	0	0	0	0	0	0.5
at Kansas State	12/17/22		19	3	4	.750	2	3	.667	1	2	.500	0	5	5	0.6	3	0	1	0	0	1	9	1.4
Queens	12/20/22		10	0	2	.000	0	1	.000	0	0	.000	1	1	2	0.7	3	0	1	0	1	1	0	1.3
lowa	12/29/22		4	1	1	1.000	1	1	1.000	0	0	.000	0	1	1	0.7	1	0	0	1	0	0	3	1.5
at Michigan State	1/3/23		6	0	0	.000	0	0	.000	0	0	.000	0	0	0	0.7	0	0	1	1	0	0	0	1.3
at Minnesota	1/7/23		DNP																					
Illinois	1/10/23		15	1	4	.250	1	3	.333	0	0	.000	0	1	1	0.7	2	0	1	1	0	0	3	1.5
at Purdue	1/13/23		22	3	7	.429	0	2	.000	0	0	.000	1	1	2	0.8	3	0	0	0	0	0	6	1.8
Ohio State	1/18/23		19	2	3	.667	1	2	.500	0	0	.000	0	4	4	1.0	0	0	0	2	0	0	5	2.0
at Penn State	1/21/23		15	1	3	.333	0	0	.000	0	5	.000	1	3	4	1.2	1	0	0	0	0	0	2	2.0
Northwestern	1/25/23	*	33	4	9	.444	4	8	.500	0	0	.000	0	2	2	1.2	2	0	3	1	0	0	12	2.6
at Maryland	1/28/23	*	22	3	4	.750	1	2	.500	0	0	.000	0	0	0	1.2	3	0	3	2	0	0	7	2.8
at Illinois	1/31/23	*	24	2	6	.333	1	5	.200	0	0	.000	1	1	2	1.2	4	0	0	2	0	0	5	2.9
Totals		3	248	21	53	.396	12	33	.364	2	9	.222	4	19	23	1.2	25	0	11	13	1	3	56	2.9

CAREE	K I	JIA	LS																						
					Tota	I								Reb	ound	S									
Year	GP	GS	Min	Avg	FG	FGA	.Pct	3FG	3FGA	.Pct	FT	FTA	.Pct	Off	Def	Tot	Avg	PF	FO	Ast	TO	Blk	Stl	Pts	Avg
2022-23	19	3	248	13.1	21	53	.396	12	33	.364	2	9	.222	4	19	23	1.2	25	0	11	13	1_	3	56	2.9
TOTAL	19	3	248	13.1	21	53	.396	12	33	.364	2	9	.222	4	19	23	1.2	25	0	11	13	1	3	56	2.9



# **DENIM DAWSON**

REDSHIRT FRESHMAN · G/F · 6-6 · 193 · SAN BERNARDINO, CALIF. · SOUTHERN CALIFORNIA ACADEMY

- Redshirt freshman who is the Huskers' top perimeter defender and is an excellent athlete
- Grabbed a career-high nine rebounds in the loss at Penn State on Jan. 21 and has started the last five games
- Had seven points and a season-high eight rebounds in a career-high 30 minutes in the win over Ohio State
- Made his first career start at No. 3 Purdue with three rebounds and two assists in 25 minutes
- Had eight points, three rebounds and a pair of assists in 21 minutes against Omaha
- Enrolled at NU in December of 2022 and was on the scout team for the second semester as he adjusted to Division I hoops
- Spent part of 2021-22 at Southern California Academy before enrolling early
- Was a three-star recruit who played high school basketball at Orange (Calif.) Lutheran High School, averaging 16.5 ppg and 5.0 rpg as a senior in the spring of 2021
- Played AAU ball with the California Stars and Coach Julius von Hanzlik, and selected NU over a host of schools, including Georgia Tech, Virginia Tech, DePaul, Pepperdine and Iona
- Got the name Denim from his mother (Keyona Hamilton), who was a fashion designer and model
- Father (Alvoid Hamilton) served in the U.S. Military and talked to the team prior to Veteran's Day

#### **HONORS**

MISC. STATS

Category 10+ Points

20+ Points

30+ Points

40+ Points

10+ Assists

Blocks

Season: College Career: Minutes Played

Season: College Career:

Double-Doubles

10+ Rebounds

Led NU in Scoring

Led NU in Assists

Led NU in Rebounding

• Nebraska Scholar-Athlete Honor Roll (Spring, 2022)

Career	
0	
0	
0	
0	
0	
0	
0	
0	
1	
0	

2022-23

0

0

0

0

0

0

0

0

1

0

SEASON/CAREER H	HIGHS
Points	
Season:	8, vs. Omaha (11/10/22)
College Career:	Same
Rebounds	
Season:	9, at Penn State (1/21/23)
College Career:	Same
Field Goals	
Season:	3, vs. Ohio State (1/18/28)
College Career:	Same
3-Point Field Goals	
Season:	1, Five times (last, 1/25/23)
College Career:	Same
Free Throws	
Season:	3 vs. Omaha (11/10/22)
College Career:	Same
Free Throw Attempts	
Season:	4, Three times (last, 1/21/23)
College Career:	Same
Assists	
Season:	2, Two times (last, 1/23/23)
College Career:	Same
Steals	
Season:	1, Six times (last, 1/21/23)
College Career:	Same

							202	22-:	23 GA	ME	BY	GAME	E TO	TAL										
				TO	TAL			3-PTS						REBOL	INDS									
Opponent	Date	GS	Min	FG	FGA	.Pct	3FG	FGA	.Pct	FT	FTA	.Pct	Off	Def	Tot	Avg	PF	FO	Α	TO	Blk	Stl	Pts	Avg
Maine	11/7/22		24	0	0	.000	0	0	.000	0	0	.000	1	0	1	1.0	2	0	1	2	0	0	0	0.0
Omaha	11/10/22		21	2	4	.500	1	2	.500	3	4	.750	2	1	3	2.0	2	0	2	1	1	1	8	4.0
at St. John's	11/17/22		14	2	3	.667	0	0	.000	1	4	.250	2	0	2	2.0	0	0	1	1	0	0	5	4.3
Arkansas-Pine Bluff	11/20/22		15	0	0	.000	0	0	.000	1	2	.500	0	0	0	1.5	1	0	0	1	0	1	1	3.5
vs. Oklahoma	11/24/22		12	0	1	.000	0	0	.000	0	0	.000	0	0	0	1.2	0	0	0	0	0	0	0	2.8
vs. Memphis	11/25/22		5	0	1	.000	0	1	.000	0	0	.000	0	0	0	1.0	2	0	1	2	0	0	0	2.3
vs. Florida State	11/27/22		4	0	0	.000	0	0	.000	0	0	.000	0	1	1	1.0	1	0	0	0	0	0	0	2.0
Boston College	11/30/22		5	1	3	.333	1	2	.500	0	0	.000	0	0	0	0.9	1	0	0	0	0	1	3	2.1
at No. 7 Creighton	12/4/22		0	0	0	.000	0	0	.000	0	0	.000	0	0	0	0.8	0	0	0	0	0	0	0	1.9
at No. 14 Indiana	12/7/22		11	0	1	.000	0	1	.000	0	0	.000	0	1	1	0.8	1	0	0	0	0	0	0	1.7
No. 4 Purdue	12/10/22		2	0	1	.000	0	1	.000	0	0	.000	0	0	0	0.7	1	0	0	0	0	0	0	1.5
at Kansas State	12/17/22		DNP																					
Queens	12/20/22		DNP																					
lowa	12/29/22		7	0	1	.000	0	0	.000	0	0	.000	0	1	1	0.8	1	0	1	0	1	0	0	1.4
at Michigan State	1/3/23		10	1	1	1.000	0	0	.000	0	1	.000	0	1	1	0.8	1	0	0	0	0	1	2	1.5
at Minnesota	1/7/23		15	0	0	.000	0	0	.000	0	0	.000	0	3	3	0.9	0	0	0	0	0	0	0	1.4
Illinois	1/10/23		16	0	2	.000	0	0	.000	0	0	.000	1	1	2	1.0	4	0	0	1	0	0	0	1.3
at Purdue	1/13/23	*	25	0	3	.000	0	1	.000	0	0	.000	1	2	3	1.1	2	0	2	1	0	0	0	1.2
Ohio State	1/18/23	*	30	3	4	.750	1	1	1.000	0	0	.000	2	6	8	1.5	2	0	0	1	1	1	7	1.5
at Penn State	1/21/23	*	39	1	4	.250	1	2	.500	1	4	.250	3	6	9	1.9	2	0	1	0	0	1	4	1.7
Northwestern	1/25/23	*	21	2	4	.500	1	1	1.000	0	0	.000	1	1	2	1.9	2	0	0	2	1	0	5	1.8
at Maryland	1/28/23	*	23	2	6	.333	0	2	.000	0	0	.000	0	1	1	1.9	4	0	0	1	0	0	4	2.0
at Illinois	1/31/23	*	31	0	4	.000	0	1	.000	2	2	1.000	2	3	5	2.0	2	0	1	3	1	0	2	2.0
Totals		6	330	14	43	.326	5	15	.333	8	17	.471	15	28	43	2.0	31	0	10	16	5	6	41	2.0

CAREE	R T	ATC	LS																							
					Tota	ıl								Reb	ound	S										
Year	GP	GS	Min	Avg	FG	FGA	.Pct	3FG	3FGA	.Pct	FT	FTA	.Pct	Off	Def	Tot	Avg	PF	FO	Ast	TO	Blk	Stl	Pts	Avg	
2022-23	21	6	330	15.7	14	43	.326	5	15	.333	8	17	.471	15	28	43	2.0	31	0	10	16	5	6	41	2.0	
TOTAL	21	6	330	15.7	1/1	/13	326	5	15	333	Q	17	471	15	28	/13	2.0	21	Λ	10	16	5	6	/11	2.0	

1, Five times (last, 1/31/23)

39, at Penn State (1/21/23)



# **DERRICK WALKER**

SENIOR · FORWARD · 6-9 · 245 · KANSAS CITY, MO. · SUNRISE CHRISTIAN/TENNESSEE

- Sixth-year senior who leads team in scoring and rebounding and is second in assists
- Reached double figures a team-high 13 times and is shooting over 60 percent from the field
- Posted his fourth 20-point game at Penn State with 20 points, six rebounds and six assists
- Had a team-high 19 points, six rebounds and four assists at No. 3 Purdue, while helping limit Zach Edey to 12 points
- Tied his career high with 22 points and added a career-best seven assists and eight rebounds in the OT win at Minnesota
- Led NU to a win at No. 7 Creighton with a career-high 22 points on 11-of-16 shooting and eight rebounds
- Had 20 points on 8-of-10 shooting and matched his career best with 13 boards vs. Florida State
- Started all 32 games in 2021-22, averaging 9.5 points per game on 68.3 percent shooting to break NU's single-season mark which had stood since 1975-76 while grabbing a team-high 6.0 rebounds per game
- Began his career by playing two seasons at Tennessee, helping the Volunteers to an SEC title in 2017-18
- Attended Sunrise (Kan.) Christian Academy as a senior, averaging 14 points and seven rebounds per game in 2016-17
- Played for the MOKAN Elite AAU program with NBA stars Trae Young and Michael Porter Jr., winning the 2016 EYBL Peach Jam

2022-23 GAME BY GAME TOTALS

- Graduated from Nebraska in May of 2021 and was the first member of his family to earn a college degree
- Participated in the inaugural Big Life Series trip to Selma and Montgomery, Ala., in July of 2022

#### **HONORS**

- University of Nebraska Graduate (May, 2021)
- School Record Holder for Most Consecutive Field Goals (15, Nov. 21-27, 2021)
- School Record Holder for Single-Season Field Goal Percentage (.683, 2021-22)
- Academic All-Big Ten (2021, 2022)
- NU Academic Medallion (2022, Bronze)
- 4x Nebraska Scholar-Athlete Honor Roll
- Tom Osborne Citizenship Team (2020, 2022)
- Big Ten Sportsmanship Award Nominee (2022)

				TO:	TAL			3-PTS						REBOL	INDS									
Opponent	Date	GS	Min	FG	FGA	.Pct	3FG	FGA	.Pct	FT	FTA	.Pct	Off	Def	Tot	Avg	PF	FO	Α	TO	Blk	Stl	Pts	Avg
Maine	11/7/22		DNP																					
Omaha	11/10/22		DNP																					
at St. John's	11/17/22		DNP																					
Arkansas-Pine Bluff	11/20/22		DNP																					
vs. Oklahoma	11/24/22		DNP																					
vs. Memphis	11/25/22	*	34	7	11	.636	0	1	.000	1	2	.500	6	6	12	12.0	2	0	3	9	1	1	15	15.0
vs. Florida State	11/27/22	*	32	10	12	.833	0	0	.000	0	0	.000	6	7	13	12.5	1	0	4	1	0	0	20	17.5
Boston College	11/30/22	*	18	5	6	.833	0	0	.000	0	0	.000	1	4	5	10.0	3	0	0	0	0	0	10	15.0
at Creighton	12/4/22	*	23	11	16	.688	0	0	.000	0	0	.000	4	4	8	9.5	3	0	2	3	0	0	22	16.8
at No. 14 Indiana	12/7/22	*	33	5	7	.714	0	0	.000	1	4	.250	1	4	5	8.6	1	0	5	5	0	2	11	15.6
No. 4 Purdue	12/10/22	*	33	7	13	.538	0	0	.000	0	0	.000	6	4	10	8.8	4	0	1	2	1	0	14	15.3
at Kansas State	12/17/22	*	27	1	5	.200	0	0	.000	5	6	.833	1	5	6	8.4	4	0	3	5	2	0	7	14.1
Queens	12/20/22	*	28	6	8	.750	0	0	.000	1	2	.500	1	5	6	8.1	2	0	6	1	2	2	13	14.0
lowa	12/29/22	*	21	5	9	.556	0	0	.000	0	0	.000	2	6	8	8.1	4	0	0	4	1	1	10	13.6
at Michigan State	1/3/23	*	29	7	13	.538	0	0	.000	1	8	.125	2	7	9	8.2	1	0	3	3	1	1	15	13.7
at Minnesota	1/7/23	*	40	9	17	.529	0	0	.000	4	6	.667	3	5	8	8.2	2	0	7	4	1	1	22	14.5
Illinois	1/10/23	*	19	2	7	.286	0	0	.000	1	1	1.000	3	1	4	7.8	2	0	3	3	0	1	5	13.7
at Purdue	1/13/23	*	37	9	15	.600	1	1	1.000	0	1	.000	1	5	6	7.7	1	0	4	2	0	2	19	14.1
Ohio State	1/18/23	*	23	4	8	.500	0	0	.000	0	0	.000	1	9	10	7.9	5	1	4	4	1	0	8	13.6
at Penn State	1/21/23	*	34	9	14	.643	0	0	.000	2	4	.500	1	5	6	7.7	2	0	6	3	0	0	20	14.1
Northwestern	1/25/23	*	29	3	6	.500	0	0	.000	1	2	.500	0	4	4	7.5	1	0	4	5	0	1	7	13.6
at Maryland	1/28/23	*	30	8	12	.667	0	0	.000	0	2	.000	0	8	8	7.5	0	0	2	5	0	1	16	13.8
at Illinois	01/31/23	*	23	4	6	.667	0	0	.000	0	0	.000	0	6	6	7.4	5	1	4	6	0	1	8	13.4
Totals		18	513	112	185	.605	1	2	.500	17	38	.447	39	95	134	7.4	43	2	61	65	10	14	242	13.4

# MISC. STATS

Category	2020-21	2021-22	2022-23	Career'
10+ Points	3	18	13	37
20+ Points	0	0	4	4
30+ Points	0	0	0	0
40+ Points	0	0	0	0
Double-Doubles	0	3	3	6
10+ Rebounds	0	4	4	8
10+ Assists	0	0	0	0
Led NU in Scoring	0	3	7	10
Led NU in Reboundin	g 4	18	9	31
Led NU in Assists *Includes Tennessee	2	3	10	15

**Blocks** Season:

College Career:

Minutes Played

College Career:

SEASON/CAREER	HIGHS
Points	
Season:	22, Two times (last, 1/7/23)
College Career:	Same
Rebounds	
Season:	13, vs. Florida State (11/27/22
College Career:	13, Two times (last, 11/27/22)
Field Goals	
Season:	11, at Creighton (12/4/22)
College Career:	Same
3-Point Field Goals	
Season:	1, at Purdue (1/13/23)
College Career:	Same
Free Throws	
Season:	5, at Kansas State (12/17/22
College Career:	8, vs. Northwestern (3/9/22)
Free Throw Attempts	
Season:	8, at Michigan State (1/3/23)
College Career:	9, vs. Northwestern (3/9/22)
Assists	
Season:	7, at Minnesota (1/7/23)
College Career:	Same
Steals	
Season:	2, Three times (last, 1/13/23)
College Career::	4, Ohio State (1/2/22)

2, Two times (last, 12/20/22)

3, Two Times (last, 12/22/21)

40, at Minnesota (1/7/23)

50, at NC State (12/1/21)

CAREE	R TC	ATC	LS																						
					Total									Reb	ounds	;									
Year	GP	GS	Min	Avg	FG	FGA	.Pct	3FG	3FGA	.Pct	FT	FTA	.Pct	Off	Def	Tot	Avg	PF	FO	Ast	TO	Blk	Stl	Pts	Avg
2017-18*	34	0	299	8.8	28	47	.596	0	0	.000	10	25	.400	29	46	75	2.2	43	0	9	21	7	3	66	1.9
2018-19*	30	0	160	5.3	10	19	.526	0	0	.000	5	19	.263	8	24	32	1.1	28	0	7	6	3	6	25	0.8
2020-21	16	16	332	20.8	42	70	.600	0	1	.000	10	22	.455	23	52	75	4.7	48	1	25	26	13	13	94	5.9
2021-22	32	32	843	26.3	129	189	.683	0	1	.000	45	62	.726	65	128	193	6.0	93	4	45	53	29	24	303	9.5
2022-23	18	18	513	28.5	112	185	.605	1	2	.500	17	38	.447	39	95	134	7.4	43	2	61	65	10	14	242	13.4
TOTAL	66	66	1688	25.6	283	444	.637	1	4	.250	72	122	.590	127	275	402	6.1	184	7	131	144	52	51	639	9.7
All*	130	66	2147	16.5	321	510	.629	1	4	.250	87	166	.524	164	345	509	3.9	255	7	147	171	62	60	730	5.6
* Statistics fr	om Ter	nesse	e																						



# **BLAISE KEITA**

#### SOPHOMORE · FORWARD · 6-11 · 241 · BAMAKO, MALI · COFFEYVILLE COMMUNITY COLLEGE

- Junior college transfer who anchors the Huskers' interior defense and is a solid rebounder
- Played just nine minutes from Dec. 29 to Jan. 28 after injuring his ankle on Dec. 20 before returning to action at Illinois
- Had four rebounds and a blocked shot in 11 minutes off the bench
- Played a significant role in the win over Boston College with five points, eight boards and two assists in 18 minutes
- Recorded his first double-double with 14 points on 6-of-7 shooting and 10 rebounds vs. Arkansas-Pine Bluff
- Nearly posted a double-double in the Huskers' win over Omaha with nine points and 12 rebounds
- Was ranked among the top five junior college players in the nation by 247Sports and JUCORecruiting.com
- Averaged 12.8 points on 52 percent shooting and 9.8 rebounds per game at Coffeyville CC, missing the first 13 games of the season because of injury
- Led Coffeyville to a 26-3 record and the 2021 NJCAA National Title, averaging 10.5 points, 7.8 rebounds and 1.6 blocks per game
- Had 27 points on 13-of-16 shooting with nine rebounds and four blocked shots against Cowley County CC in the title game
- Played for the Mali U19 team and with MOKAN Elite on the AAU circuit

#### **HONORS**

MISC. STATS		
Category	2022-23	Caree
10+ Points	1	1
20+ Points	0	0
30+ Points	0	0
40+ Points	0	0
Double-Doubles	1	1
10+ Rebounds	2	2
10+ Assists	0	0
Led NU in Scoring	0	0
Led NU in Rebounding	3	3
Led NU in Assists	0	0

SEASON/CARE	EER HIGHS
Points	
Season:	14, vs. Arkansas-Pine Bluff (11/20/22)
College Career:	Same
Rebounds	
Season:	12, vs. Omaha (11/10/22)
College Career:	Same
Field Goals	
Season:	6, vs. Arkansas-Pine Bluff (11/20/22)
College Career:	Same
3-Point Field Goals	
Season:	None
College Career:	Same
Free Throws	
Season:	2, vs. Arkansas-Pine Bluff (11/20/22)
College Career:	Same
Free Throw Attempts	
Season:	5, vs. Arkansas-Pine Bluff (11/20/22)
College Career:	Same
Assists	
Season:	2, Three times (last, 11/30/22)
College Career:	Same
Steals	
Season:	1, Two times (last, 11/30/22)
College Career:	Same
Blocks	
Season:	2, vs. Oklahoma (11/24/22)

College Career: **Minutes Played** 

Season: College Career:

Opponent	Date 11/7/22	GS		TO	TAI																			
		GS			IAL			3-PTS						REBOU	NDS									
	11/7/22		Min	FG	FGA	.Pct	3FG	FGA	.Pct	FT	FTA	.Pct	Off	Def	Tot	Avg	PF	FO	Α	TO	Blk	Stl	Pts	Avg
Maine		*	10	1	3	.333	0	0	.000	0	0	.000	1	0	1	1.0	0	0	1	0	0	0	2	2.0
Omaha	11/10/22	*	27	4	6	.667	0	0	.000	1	2	.500	2	10	12	6.5	3	0	1	4	0	0	9	5.5
at St. John's	11/17/22	*	11	0	3	.000	0	0	.000	0	3	.000	1	4	5	6.0	3	0	0	1	0	0	0	3.7
Arkansas-Pine Bluff	11/20/22	*	24	6	7	.857	0	0	.000	2	5	.400	4	6	10	7.0	0	0	2	1	0	1	14	6.3
vs. Oklahoma	11/24/22	*	19	2	4	.500	0	0	.000	0	1	.000	3	2	5	6.6	0	0	2	0	2	0	4	5.8
vs. Memphis	11/25/22		2	0	0	.000	0	0	.000	0	0	.000	0	1	1	5.7	1	0	0	0	0	0	0	4.8
vs. Florida State	11/27/22		2	0	0	.000	0	0	.000	0	0	.000	0	0	0	4.9	1	0	0	0	0	0	0	4.1
Boston College	11/30/22		18	2	2	1.000	0	0	.000	1	2	.500	4	4	8	5.3	3	0	2	1	0	1	5	4.3
at Creighton	12/4/22		7	0	1	.000	0	0	.000	0	0	.000	0	1	1	4.8	0	0	0	0	0	0	0	3.8
at No. 14 Indiana	12/7/22		6	1	1	1.000	0	0	.000	0	0	.000	0	0	0	4.3	0	0	0	0	0	0	2	3.6
No. 4 Purdue	12/10/22		12	1	2	.500	0	0	.000	0	0	.000	2	3	5	4.4	2	0	0	0	0	0	2	3.5
at Kansas State	12/17/22		2	0	0	.000	0	0	.000	0	0	.000	0	0	0	4.0	1	0	0	1	0	0	0	3.2
Queens	12/20/22		7	0	0	.000	0	0	.000	0	0	.000	1	1	2	3.8	1	0	1	0	1	0	0	2.9
lowa	12/29/22		DNP																					
at Michigan State	1/3/23		DNP																					
at Minnesota	1/7/23		3	0	0	.000	0	0	.000	0	0	.000	0	0	0	3.6	0	0	0	1	0	0	0	2.7
Illinois	1/10/23		4	0	2	.000	0	0	.000	0	0	.000	0	1	1	3.4	0	0	1	0	0	0	0	2.5
at Purdue	1/13/23		2	0	0	.000	0	0	.000	0	0	.000	0	0	0	3.2	1	0	0	0	0	0	0	2.4
Ohio State	1/18/23		DNP																					
at Penn State	1/21/23		DNP																					
Northwestern	1/25/23		DNP																					
at Maryland	1/28/23		DNP																					
at Illinois	1/31/23		11	0	0	.000	0	0	.000	1	2	.500	0	4	4	3.2	1	0	0	0	1	0	1	2.3
Totals		5	167	17	31	.548	0	0	.000	5	15	.333	18	37	55	3.2	17	0	10	9	4	2	39	2.3

CAREE	R T	ATC	LS																						
					Tota	ıl								Reb	ound	S									
Year	GP	GS	Min	Avg	FG	FGA	.Pct	3FG	3FGA	.Pct	FT	FTA	.Pct	Off	Def	Tot	Avg	PF	FO	Ast	TO	Blk	Stl	Pts	Avg
2022-23	17	5	167	9.8	17	31	.548	0	0	.000	5	15	.333	18	37	55	3.2	17	0	10	9	4	2	39	2.3
TOTAL	17	5	167	9.8	17	31	.548	0	0	.000	5	15	.333	18	37	55	3.2	17	0	10	9	4	2	39	2.3

27, vs. Omaha (11/10/22)



# **JEFFREY GRACE III**

REDSHIRT FRESHMAN · GUARD · 6-3 · 195 · ELMHURST, ILL. · YORK/ARIZONA STATE

- Walk-on who transferred after spending the 2021-22 season at Arizona State
- Scored his first collegiate points with a putback rebound against Arkansas-Pine Bluff
- Was a two-time all-conference pick at York (III.) High School, averaging 11 points, five rebounds and three assists per game as a senior
- Played AAU basketball with the Breakaway Basketball program where he played with Sam Hoiberg

#### HONORS

Category	2022-23	Caree
Double-Doubles	0	0
10+ Rebounds	0	0
10+ Assists	0	0
Led NU in Scoring	0	0
Led NU in Rebounding	0	0
Led NU in Assists	0	0
10+ Points	0	0
20+ Points	0	0
30+ Points	0	0
40+ Points	0	0

SEASON/CAREE	R HIGHS
Points	
Season:	2, vs. Arkansas-Pine Bluff (11/20/22)
College Career:	Same
Rebounds	Sume
Season:	1, Two times (last, 1/25/23)
College Career:	Same
Field Goals	
Season:	1, vs. Arkansas-Pine Bluff (11/20/22)
College Career:	Same
3-Point Field Goals	
Season:	None
College Career:	Same
Free Throws	
Season:	None
College Career:	Same
Free Throw Attempts	
Season:	2 at Maryland (1/28/23)
College Career:	Same
Assists	
Season:	1, Boston College (11/30/22)
College Career:	Same
Steals	
Season:	1 at Maryland (1/28/23)
College Career:	Same
Blocks	
Season:	None
College Career:	Same
Minutes Played Season:	2 Two times (last 1/29/22)
	2, Two times (last. 1/28/23) Same
College Career:	Same

							202	22-2	3 GA	ME	BY G	AME	TO	TAL:										
				TO	ΓAL			3-PTS						REBOU	NDS									
Opponent	Date	GS	Min	FG	FGA	.Pct	3FG	FGA	.Pct	FT	FTA	.Pct	Off	Def	Tot	Avg	PF	FO	Α	TO	Blk	Stl	Pts	Avg
Maine	11/7/22		DNP																					
Omaha	11/10/22		1	0	1	.000	0	1	.000	0	0	.000	0	0	0	0.0	0	0	0	0	0	0	0	0.0
at St. John's	11/17/22		DNP																					
Arkansas-Pine Bluff	11/20/22		1	1	1	1.000	0	0	.000	0	0	.000	1	0	1	0.5	0	0	0	1	0	0	2	1.0
vs. Oklahoma	11/24/22		DNP																					
vs. Memphis	11/25/22		DNP																					
vs. Florida State	11/27/22		1	0	0	.000	0	0	.000	0	0	.000	0	0	0	0.3	0	0	0	0	0	0	0	0.7
Boston College	11/30/22		1	0	0	.000	0	0	.000	0	0	.000	0	0	0	0.3	0	0	1	0	0	0	0	0.5
at No. 7 Creighton	12/4/22		DNP																					
at No. 14 Indiana	12/7/22		DNP																					
No. 4 Purdue	12/10/22		DNP																					
at Kansas State	12/17/22		DNP																					
Queens	12/20/22		DNP																					
lowa	12/29/22		1	0	0	.000	0	0	.000	0	0	.000	0	0	0	0.2	0	0	0	0	0	0	0	0.4
at Michigan State	1/3/23		2	0	0	.000	0	0	.000	0	0	.000	0	0	0	0.2	0	0	0	0	0	0	0	0.3
at Minnesota	1/7/23		DNP																					
Illinois	1/10/23		1	0	0	.000	0	0	.000	0	0	.000	0	0	0	0.1	0	0	0	0	0	0	0	0.3
at Purdue	1/13/23		DNP																					
Ohio State	1/18/23		DNP																					
at Penn State	1/21/23		DNP																					
Northwestern	1/25/23		1	0	0	.000	0	0	.000	0	0	.000	1	0	1	0.3	0	0	0	0	0	0	0	0.3
at Maryland	1/28/23		2	0	0	.000	0	0	.000	0	2	.000	0	0	0	0.2	0	0	0	1	0	1	0	0.2
at Illinois	1/31/23		DNP																					
Totals		0	11	1	2	.500	0	1	.000	0	2	.000	2	0	2	0.2	0	0	1	2	0	1	2	0.2

CAREE	R T	ATC	LS																						
					Tota	ı								Reb	ound	S									
Year	GP	GS	Min	Avg	FG	FGA	.Pct	3FG	3FGA	.Pct	FT	FTA	.Pct	Off	Def	Tot	Avg	PF	FO	Ast	TO	Blk	Stl	Pts	Avg
2022-23	9	0	11	1.2	1	2	.500	0	1	.000	0	2	.000	2	0	2	0.2	0	0	1	2	0	1	2	0.2
TOTAL	9	0	11	1.2	1	2	.500	0	1	.000	0	2	.000	2	0	2	0.2	0	0	1	2	0	1	2	0.2



# **EMMANUEL BANDOUMEL**

SENIOR · GUARD · 6-4 · 187 · QUEBEC CITY, QUEBEC · HILL COLLEGE/ SMU

- Graduate transfer who was NU's best defender and one of the best in the Big Ten before suffering a knee injury on Jan. 21
- Reached double figures nine times, including a pair of 18-point efforts
- Totaled six points, four assists and three steals in the win over Ohio State
- Nearly posted a double-double vs. Queens with 10 points and eight rebounds
- Matched season highs in both points (18) and assists (five) in the loss to Memphis
- Posted a season-high 18 points, six rebounds and three assists in the win over Maine
- Was a three-year starter at SMU who started his final 64 games for the Mustangs, helping the school to NIT appearances in 2021 and 2022
- Was a double-figure scorer for the Mustangs in each of the last two seasons
- Averaged 10.6 points, 3.8 rebounds and 1.8 assists per game in 2021-22, ranking second with 70 3-pointers while reaching double figures on 18 occasions
- Received his undergraduate degree in sports performance leadership from SMU in May of 2022 and is working on a master's degree in applied science
- His older brother (Djim) played collegiately at Idaho State and overseas for several years

#### **HONORS**

• SMU Graduate (May, 2022)

MISC. STATS		
Category	2022-23	Career
10+ Points	9	45
20+ Points	0	2
30+ Points	0	0
40+ Points	0	0
Double-Doubles	0	1
10+ Rebounds	0	1
10+ Assists	0	0
Led NU in Scoring	1	1
Led NU in Rebounding	2	2
Led NU in Assists *Includes SMU	6	6

OFAC	ONLIC	ABE	-B I II	01.10

Minutes Played

Season: College Career:

SEASON/CAREER H	HIGHS
Points	
Season:	18, Two times (last, 11/25/22)
College Career:	23, at East Carolina (2/12/22)
Rebounds	
Season:	9, at St. John's (11/10/22)
College Career:	10, vs. Cincinnati (3/3/22)
Field Goals	
Season:	6, vs. Omaha (11/10/22)
College Career:	6, Eight times (last, 11/10/22)
3-Point Field Goals	
Season:	3, Three times (last, 12/10/22)
College Career:	6, at East Carolina (2/12/22)
Free Throws	
Season:	6, vs. Oklahoma (11/24/22)
College Career:	7, at Tulane (12/19/20)
Free Throw Attempts	
Season:	8, vs. Oklahoma (11/24/22)
College Career:	10, at Tulane (12/5/20)
Assists	
Season:	6, Boston College (11/30/22)
College Career:	6, Two times (last, 11/30/22)
Steals	
Season:	3, vs. Ohio State (1/18/23)
College Career:	3, Four times (last, 1/18/23)
Blocks	
Season:	1, Five times (last, 1/13/23)
College Career:	1, 21 times (last, 1/13/23)

2022-23 GAME BY GAME TOTALS																								
				TO	TAL			3-PTS						REBOU	NDS									
Opponent	Date	GS	Min	FG	FGA	.Pct	3FG	FGA	.Pct	FT	FTA	.Pct	Off	Def	Tot	Avg	PF	FO	Α	TO	Blk	Stl	Pts	Avg
Maine	11/7/22	*	33	3	9	.333	0	3	.000	0	0	.000	0	8	8	8.0	1	0	3	2	1	0	6	6.0
Omaha	11/10/22	*	34	6	11	.545	2	4	.500	4	6	.667	1	5	6	7.0	3	0	3	1	1	2	18	12.0
at St. John's	11/17/22	*	27	2	10	.200	0	3	.000	1	2	.500	4	5	9	7.7	1	0	3	3	0	0	5	9.7
Arkansas-Pine Bluff	11/20/22	*	32	2	7	.286	1	4	.250	2	2	1.000	0	4	4	6.8	0	0	3	0	0	1	7	9.0
vs. Oklahoma	11/24/22	*	35	3	8	.375	1	4	.250	6	8	.750	0	4	4	6.2	1	0	5	0	0	1	13	9.8
vs. Memphis	11/25/22	*	30	5	9	.556	3	4	.750	5	7	.714	3	2	5	6.0	4	0	5	2	0	1	18	11.2
vs. Florida State	11/27/22	*	30	1	8	.125	0	5	.000	0	0	.000	0	7	7	6.1	0	0	1	4	0	1	2	9.9
Boston College	11/30/22	*	29	4	7	.571	1	3	.333	3	3	1.000	0	6	6	6.1	3	0	6	3	0	1	12	10.1
at Creighton	12/4/22	*	35	2	6	.333	0	2	.000	0	0	.000	0	5	5	6.0	0	0	0	2	0	3	4	9.4
at No. 14 Indiana	12/7/22	*	35	5	11	.455	3	8	.375	0	0	.000	0	3	3	5.7	3	0	2	3	1	0	13	9.8
No. 4 Purdue	12/10/22	*	39	4	13	.308	3	10	.300	3	3	1.000	0	1	1	5.3	4	0	0	4	0	2	14	10.2
at Kansas State	12/17/22	*	33	2	10	.200	0	3	.000	3	6	.500	2	1	3	5.1	1	0	2	2	1	1	7	9.9
Queens	12/20/22	*	34	5	10	.500	0	4	.000	0	0	.000	0	8	8	5.3	1	0	1	2	0	1	10	9.9
lowa	12/29/22	*	37	3	8	.375	0	2	.000	4	4	1.000	0	4	4	5.2	0	0	3	3	0	0	10	9.9
at Michigan State	1/3/23	*	29	1	6	.167	0	4	.000	0	0	.000	1	5	6	5.3	2	0	1	1	0	1	2	9.4
at Minnesota	1/7/23	*	32	3	6	.500	1	3	.333	0	1	.000	0	3	3	5.1	3	0	2	2	0	0	7	9.3
Illinois	1/10/23	*	25	1	5	.200	0	1	.000	0	0	.000	0	7	7	5.2	2	0	1	2	0	1	2	8.8
at Purdue	1/13/23	*	36	4	9	.444	2	4	.500	0	0	.000	1	2	3	5.1	2	0	1	1	0	1	10	8.9
Ohio State	1/18/23	*	31	2	9	.222	0	4	.000	2	2	1.000	0	3	3	5.0	0	0	4	2	0	3	6	8.7
at Penn State	1/21/23	*	7	1	2	.500	0	1	.000	0	0	.000	0	0	0	4.8	1	0	0	0	0	0	2	8.4
Out for Season																								
Totals		20	623	59	164	.360	17	76	.224	33	44	.750	12	83	95	4.8	32	0	46	39	4	20	168	8.4

CAREE	CAREER TOTALS																								
Total												Reb	ounds	;											
Year	GP	GS	Min	Avg	FG	FGA	.Pct	3FG	3FGA	.Pct	FT	FTA	.Pct	Off	Def	Tot	Avg	PF	FO	Ast	TO	Blk	Stl	Pts	Avg
2019-20*	30	18	681	22.7	58	166	.349	23	103	.223	51	66	.773	19	60	79	2.6	62	0	33	38	2	17	190	6.3
2020-21*	17	17	487	28.6	56	137	.409	28	77	.364	33	45	.733	12	38	50	2.9	36	0	23	28	5	8	173	10.2
2021-22*	33	33	1018	30.8	114	316	.361	70	199	.352	51	62	.823	26	101	127	3.8	55	1	58	42	9	20	349	10.6
2022-23	20	20	623	31.2	59	164	.360	17	76	.224	33	44	.750	12	83	95	4.8	32	0	46	39	4	20	168	8.4
TOTAL	20	20	623	31.2	59	164	.360	17	76	.224	33	44	.750	12	83	95	4.8	32	0	46	39	4	20	168	8.4
All*	100	88	2809	28.1	287	783	.367	138	455	.303	168	217	.774	69	282	351	3.5	185	1	160	147	20	65	880	8.8
*-Statistics fr	rom SM	U																							

39, Purdue (12/10/22)

39, Two times (last, 12/10/22)



# **KEISEI TOMINAGA**

JUNIOR · GUARD · 6-2 · 175 · MORIYAMA NAGOYA AICHI, JAPAN · SAKURAGAOKA GAKUEN/RANGER COLLEGE

- Junior guard who was NU's sixth man for most of the season before moving into the starting lineup on Jan. 18
- Has 13 double-figure efforts this season, including a 22-point point effort against Northwestern on Jan. 25
- Had 16 points off the bench, including 4-of-5 from 3-point range, in the loss to No. 3 Purdue
- Led NU with 19 points against No. 4 Purdue, including a game-tying 3-pointer with 9.1 seconds remaining in regulation
- Had a career-high 23 points on 7-of-8 shooting against Boston College, hitting four 3-pointers and adding two assists
- Spent the summer with the Japanese Senior National Team, averaging 16.6 ppg in six games at the Asia Cup and Asian Qualifier for the FIBA Basketball World Cup
- Played in 30 games in 2021-22 averaging 5.7 points per game while ranking third on the team with 36 3-pointers
- Represented Japan in 3x3 Basketball in the 2020 Tokyo Olympics, finishing third in scoring (6.9 ppg), fourth in 1-point shooting (74 percent) and seventh in 3-point shooting (36 percent) in helping Japan to the medal round
- Spent two seasons at Ranger (Texas) College, earning second-team NJCAA All-America honors in 2020-21, averaging 16.3 points per game on 51 percent shooting, ranking ninth in 3-pointers per game (3.4/gm) and 19th in 3-point percentage (48.7)
- His father (Hiroyuki) was a center on the Japan national team and played in the 1998 FIBA World Championship and played professionally in Japan for a decade

#### **HONORS**

- •2022 Japan Senior National Team
- •2020 Olympian (Japan, 3x3 Basketball)
- Nebraska Scholar-Athlete Honor Roll (Fall, 2021)

MISC. STATS			
Category	2021-22	2022-23	Caree
10+ Points	7	13	20
20+ Points	1	2	3
30+ Points	0	0	0
40+ Points	0	0	0
Double-Doubles	0	0	0
10+ Rebounds	0	0	0
10+ Assists	0	0	0
Led NU in Scoring	3	4	7
Led NU in Rebounding	0	0	0
Led NU in Assists	0	0	0

							202	22-2	23 GA	ME	BY	<b>SAME</b>	TO	TAL:										
				то	TAL			3-PTS						REBOU	NDS									
Opponent	Date	GS	Min	FG	FGA	.Pct	3FG	FGA	.Pct	FT	FTA	.Pct	Off	Def	Tot	Avg	PF	FO	Α	TO	Blk	Stl	Pts	Avg
Maine	11/7/22		20	7	12	.583	3	7	.429	2	2	1.000	1	1	2	2.0	0	0	0	2	1	0	19	19.0
Omaha	11/10/22		10	0	2	.000	0	1	.000	0	0	.000	0	0	0	1.0	0	0	1	0	0	0	0	9.5
at St. John's	11/17/22		24	5	8	.625	3	6	.500	2	2	1.000	0	2	2	1.3	0	0	0	1	0	0	15	11.3
Arkansas-Pine Bluff	11/20/22		13	2	7	.286	1	4	.250	2	2	1.000	2	0	2	1.5	2	0	0	1	0	0	7	10.3
vs. Oklahoma	11/24/22		23	2	5	.400	0	2	.000	2	2	1.000	0	2	2	1.6	0	0	1	0	0	0	6	9.4
vs. Memphis	11/25/22		24	4	6	.667	3	5	.600	0	0	.000	0	1	1	1.5	0	0	1	1	0	0	11	9.7
vs. Florida State	11/27/22		23	6	14	.429	1	6	.167	0	0	.000	1	2	3	1.7	0	0	1	1	0	2	13	10.1
Boston College	11/30/22		25	7	8	.875	4	5	.800	5	5	1.000	0	0	0	1.5	1	0	2	1	0	1	23	11.8
at Creighton	12/04/22		14	1	5	.200	0	0	.000	0	0	.000	0	0	0	1.3	1	0	1	0	0	1	2	10.7
at No. 14 Indiana	12/7/22	*	26	5	11	.455	1	3	.333	0	0	.000	0	2	2	1.4	1	0	2	1	0	1	11	10.7
No. 4 Purdue	12/10/22		26	6	12	.500	4	8	.500	3	3	1.000	0	3	3	1.5	1	0	1	0	0	0	19	11.5
at Kansas State	12/17/22		19	1	8	.125	0	4	.000	3	3	1.000	0	3	3	1.7	1	0	0	1	0	0	5	10.9
Queens	12/20/22		24	6	12	.500	3	7	.429	0	0	.000	0	1	1	1.6	0	0	0	2	0	0	15	11.2
lowa	12/29/22		13	1	5	.200	0	3	.000	0	0	.000	0	0	0	1.5	0	0	1	1	0	0	2	10.6
at Michigan State	1/3/23		12	1	4	.250	0	3	.000	0	0	.000	0	0	0	1.4	0	0	0	1	0	0	2	10.0
at Minnesota	1/7/23		12	2	4	.500	1	1	1.000	0	0	.000	1	0	1	1.4	3	0	1	1	0	1	5	9.7
Illinois	1/10/23		25	3	5	.600	0	1	.000	0	0	.000	0	0	0	1.3	0	0	0	0	0	1	6	9.5
at Purdue	1/13/23		26	5	8	.625	4	5	.800	2	2	1.000	0	1	1	1.3	1	0	1	1	0	1	16	9.8
Ohio State	1/18/23	*	24	4	12	.333	1	6	.167	2	3	.667	0	1	1	1.3	3	0	0	0	0	0	11	9.9
at Penn State	1/21/23	*	26	4	9	.444	2	7	.286	3	3	1.000	0	3	3	1.4	4	0	2	0	0	0	13	10.1
Northwestern	1/25/23	*	33	9	17	.529	3	9	.333	1	2	.500	0	1	1	1.3	0	0	2	1	0	1	22	10.6
at Maryland	1/28/23	*	22	1	3	.333	1	3	.333	0	0	.000	0	2	2	1.4	3	0	0	2	0	0	3	10.3
at Illinois	1/31/23		29	4	7	.571	3	4	.750	0	0	.000	0	0	0	1.3	1	0	1	1	0	3	11	10.3
Totals		5	493	86	184	.467	38	100	.380	27	29	.931	5	25	30	1.3	22	0	18	19	1	12	237	10.3

Season: College Career:

Blocks Season

College Career:

Minutes Played Season:

College Career:

OF A CONTOA DEED IN	0110
SEASON/CAREER HI	GHS
Points	
Season:	23, Boston College (11/30/22)
College Career:	23, Two times (last, 11/30/22)
Rebounds	
Season:	3, Four times (last, 1/23/23)
College Career:	4, Kansas State (12/19/21)
Field Goals	
Season:	9, vs. Northwestern (1/25/23)
College Career:	Same
3-Point Field Goals	
Season:	4, Three times (last, 1/13/23)
College Career:	5, Two Times (last, 12/1/21)
Free Throws	
Season:	5, Boston College (11/30/22)
College Career:	Same
Free Throw Attempts	
Season:	5, Boston College (11/30/22)
College Career:	Same
Assists	
Season:	2, Four times (last 1/25/23)
College Career:	2, Six times (last, 1/25/23)
Steals	

3. at Illinois (1/31/23)

1, vs. Maine (11/7/22)


3, Four times (last, 1/31/23)

1, Two times (last, 11/7/22)

43, at NC State (12/1/21)

33, vs. Northwestern (1/25/23)

CAREE	R T	OTA	LS																						
					Tota	I								Reb	ound	5									
Year	GP	GS	Min	Avg	FG	FGA	.Pct	3FG	3FGA	.Pct	FT	FTA	.Pct	Off	Def	Tot	Avg	PF	FO	Ast	TO	Blk	Stl	Pts	Avg
2021-22	30	11	496	16.5	59	158	.373	36	109	.330	16	19	.842	8	37	45	1.5	20	0	18	10	1	23	170	5.7
2022-23	23	5	493	21.4	86	184	.467	38	100	.380	27	29	.931	5	25	30	1.3	22	0	18	19	1	12	237	10.3
TOTAL	53	16	989	18.7	145	342	.424	74	209	.354	43	48	.896	13	62	75	1.4	42	0	36	29	2	35	407	7.7



# **WILHELM BREIDENBACH**

SOPHOMORE · FORWARD · 6-10 · 231 · RANCHO SANTA MARGARITA, CALIF. · MATER DEI

- Sophomore forward who can stretch defenses and possesses a high basketball IQ
- Scored all 11 of his points in the second half, including a personal 8-0 run, in the loss to Illinois
- Reached double figures at Michigan State with 10 points and four boards in 18 minutes
- Grabbed seven rebounds, including five offensive boards, and blocked two shots in 12 minutes against lowa
- Scored a career-high 13 points on 5-of-9 shooting and added five boards at Kansas State
- Scored a then-career high 10 points on 4-of-5 shooting in 11 minutes against Arkansas-Pine Bluff
- Played in 10 games in 2021-22 before suffering a season-ending injury against Michigan on Dec. 7, 2021
- Was a four-year starter at Mater Dei High School and legendary Coach Gary McKnight, scoring nearly 1,300 points and more than 750 rebounds in his prep career
- Was a four-star recruit who was No. 75 in the 2021 ESPN100 and was ranked No. 97 nationally in the 247Sports Composite
- Starred in a frontcourt with three Division I signees, averaging 15.5 points, 7.0 rebounds and 2.8 assists per game in 21 contests before suffering a season-ending knee injury after Mater Dei was 24-0

#### **HONORS**

MISC, STATS			
Category	2021-22	2022-23	Caree
10+ Points	0	4	4
20+ Points	0	0	0
30+ Points	0	0	0
40+ Points	0	0	0
Double-Doubles	0	0	0
10+ Rebounds	0	0	0
10+ Assists	0	0	0
Led NU in Scoring	0	1	1
Led NU in Rebounding	0	0	0
Led NU in Assists	0	0	0

Lea NO III Assists	0 0	
SEASON/CAREER H	HIGHS	
Points		
Season:	13, at Kansas State (12/17/	22)
College Career:	Sa	me
Rebounds		
Season:	7, Three times (last, 12/29/	22)
College Career:	Sa	ıme
Field Goals		
Season:	5, at Kansas State (12/17/	22)
College Career:	Sa	me
3-Point Field Goals		
Season:	2, Illinois (1/10/	
College Career:	2, Two times (last, 1/10/	21)
Free Throws		
Season:	2, Three times (last, 1/7/	
College Career:	3, South Dakota (11/27/	21)
Free Throw Attempts		
Season:	3, at Minnesota (1/7/	
College Career:	5, South Dakota (11/27/	21)
Assists		/a.a.\
Season:	4, Boston College (11/30/	
College Career:	29	me
Steals	4.5 // 44/05/	(22)
Season:	1, Four times (last, 11/25/	
College Career: Blocks	5, South Dakota (11/27/	21)
	2 T	(22)
Season:	2, Two times (last, 1/13/	
College Career: Minutes Played	2, Three times (last, 1/13/	231
Season:	23, at Purdue (last, 1/13/	(22)
College Career:		me
Conege Career.	Sa	iiie

							202	22-2	23 GA	ME	BY (	GAME	TO	TAL										
				TO	TAL			3-PTS						REBOL	INDS									
Opponent	Date	GS	Min	FG	FGA	.Pct	3FG	FGA	.Pct	FT	FTA	.Pct	Off	Def	Tot	Avg	PF	FO	Α	TO	Blk	Stl	Pts	Avg
Maine	11/7/22		17	4	6	.667	1	1	1.000	0	0	.000	1	6	7	7.0	3	0	3	1	0	1	9	9.0
Omaha	11/10/22		8	0	2	.000	0	1	.000	0	2	.000	0	3	3	5.0	2	0	0	1	1	0	0	4.5
at St. John's	11/17/22		22	1	8	.125	0	3	.000	0	0	.000	1	2	3	4.3	2	0	0	0	1	0	2	3.7
Arkansas-Pine Bluff	11/20/22		11	4	5	.800	0	1	.000	2	2	1.000	1	2	3	4.0	1	0	0	2	0	0	10	5.3
vs. Oklahoma	11/24/22		13	1	3	.333	0	0	.000	0	0	.000	0	3	3	3.8	4	0	0	0	1	0	2	4.6
vs. Memphis	11/25/22		9	1	2	.500	0	0	.000	0	0	.000	0	0	0	3.2	1	0	0	2	0	0	2	4.2
vs. Florida State	11/27/22		11	2	4	.500	0	0	.000	0	0	.000	2	0	2	3.0	1	0	0	2	0	0	4	4.1
Boston College	11/30/22		11	1	2	.500	0	0	.000	0	1	.000	0	1	1	2.8	2	0	4	0	0	0	2	3.9
at Creighton	12/04/22		13	1	6	.167	1	3	.333	0	0	.000	0	0	0	2.4	2	0	0	1	1	0	3	3.8
at No. 14 Indiana	12/7/22		10	0	3	.000	0	2	.000	0	0	.000	0	3	3	2.5	2	0	1	0	0	0	0	3.4
No. 4 Purdue	12/10/22		3	1	3	.333	0	1	.000	0	0	.000	1	0	1	2.4	1	0	0	0	0	0	2	3.3
at Kansas State	12/17/22		21	5	9	.556	1	4	.250	2	2	1.000	3	2	5	2.6	3	0	0	1	1	1	13	4.1
Queens	12/20/22		16	2	3	.667	0	1	.000	0	0	.000	1	6	7	2.9	2	0	1	2	0	0	4	4.1
lowa	12/29/22		12	1	5	.200	0	1	.000	0	0	.000	5	2	7	3.2	4	0	0	0	2	0	2	3.9
at Michigan State	1/3/23		19	4	8	.500	1	3	.333	1	1	1.000	2	2	4	3.3	3	0	0	1	0	0	10	4.3
at Minnesota	1/7/23		13	2	2	1.000	1	1	1.000	2	3	.667	0	1	1	3.1	2	0	0	2	0	0	7	4.5
Illinois	1/10/23		13	4	7	.571	2	3	.667	1	1	1.000	0	1	1	3.0	3	0	0	1	0	0	11	4.9
at Purdue	1/13/23	*	23	0	6	.000	0	2	.000	0	0	.000	0	2	2	2.9	4	0	1	1	2	1	0	4.6
Ohio State	1/18/23		16	1	2	.500	0	1	.000	1	2	.500	0	0	0	2.8	4	0	0	1	0	0	3	4.5
at Penn State	1/21/23		11	0	4	.000	0	3	.000	2	2	1.000	0	2	2	2.8	0	0	1	1	0	0	2	4.4
Northwestern	1/25/23		11	0	4	.000	0	1	.000	0	0	.000	0	0	0	2.6	2	0	1	2	0	1	0	4.2
at Maryland	1/28/23		11	1	2	.500	1	2	.500	0	0	.000	0	3	3	2.6	1	0	1	1	0	0	3	4.1
at Illinois	1/31/23		10	0	2	.000	0	1	.000	0	0	.000	0	2	2	2.6	0	0	0	0	0	0	0	4.0
Totals		1	304	36	98	.367	8	35	.229	11	16	.688	17	43	60	2.6	49	0	13	22	9	4	91	4.0

CARE	ER TO	ATC	LS																						
					Tota	ı								Reb	ound	S									
Year	GP	GS	Min	Avg	FG	FGA	.Pct	3FG	3FGA	.Pct	FT	FTA	.Pct	Off	Def	Tot	Avg	PF	FO	Ast	TO	Blk	Stl	Pts	Avg
2021-22	10	0	157	15.7	14	39	.359	3	20	.150	6	12	.500	7	20	27	2.7	33	2	6	7	6	10	37	3.7
2022-23	23	1	304	13.2	36	98	.367	8	35	.229	11	16	.688	17	43	60	2.6	49	0	13	22	9	4	91	4.0
ΤΟΤΔΙ	33	1	461	1/1 0	50	127	365	11	55	200	17	28	607	2/	63	97	2.6	22	2	10	20	15	1/1	122	3 0



# **OLEG KOJENETS**

#### REDSHIRT FRESHMAN · FORWARD · 7-0 · 232 · KAUNAS, LITHUANIA · WESTERN RESERVE ACADEMY

- Seven-foot center who provides frontcourt depth and has shown a deft touch in the post
- Tallied three points and a rebound in seven minutes at Maryland
- Played a significant role off the bench against Ohio State with two points in five minutes as NU was +6 with him on the floor
- Grabbed three rebounds in three minutes against Iowa, as he saw action in the first half against the Hawkeyes
- Was a three-star recruit by both 247Sports and Rivals and was the No. 26 center nationally in the 247Sports Composite
- Represented Lithuania at the 2019 FIBA U16 European Championships, averaging 9.1 points, 6.3 rebounds and 1.7 blocked shots per game while shooting 49 percent from the field
- Both parents played at UNC Wilmington, as his father (Aleh) was a 6-foot-11 center who played in 114 games and an NCAA Tournament appearance in 2000 before playing professionally overseas
- His mother (Jurgita), was a 6-foot-6 center who holds the school record with 10 blocked shots in a game and ranks in the top-five at UNCW for blocks in a season (71, 1998-99) and career (122, 1997-2000)
- Computer science major who carries better than a 3.50 GPA and made the NU Scholar-Athlete Honor Roll in both 2021-22 semesters

#### **HONORS**

- Nebraska Scholar-Athlete Honor Roll (Fall, 2021)
- Nebraska Scholar-Athlete Honor Roll (Spring, 2022)

MISC. STATS		
Category	2022-23	Caree
10+ Points	0	0
20+ Points	0	0
30+ Points	0	0
40+ Points	0	0
Double-Doubles	0	0
10+ Rebounds	0	0
10+ Assists	0	0
Led NU in Scoring	0	0
Led NU in Rebounding	0	0
Led NU in Assists	0	0

OE A CONVICA DEED LUCI	UO.
SEASON/CAREER HIG	HS
Points	
Season:	3, at Maryland (1/28/23)
College Career:	Same
Rebounds	
Season:	3, Iowa (12/29/22)
College Career:	Same
Field Goals	
Season:	1, Two times (1/18/22)
College Career:	Same
3-Point Field Goals	
Season:	None
College Career:	Same
Free Throws	
Season:	3, at Maryland (1/28/13)
College Career:	Same
Free Throw Attempts	
Season:	4, at Maryland (1/28/13)
College Career:	Same
Assists	
Season:	None
College Career:	Same
Steals	
Season:	None
College Career:	Same
Blocks	
Season:	1, at Purdue (1/13/23)
College Career:	Same
Minutes Played	
Season:	8, at Purdue (1/13/23)
College Career:	Same

							202	22-2	3 GA	ME	BY C	SAME	TO	TAL:										
				TO	TAL			3-PTS						REBOU	NDS									
Opponent	Date	GS	Min	FG	FGA	.Pct	3FG	FGA	.Pct	FT	FTA	.Pct	Off	Def	Tot	Avg	PF	FO	Α	TO	Blk	Stl	Pts	Avg
Maine	11/7/22		5	0	0	.000	0	0	.000	0	0	.000	0	1	1	1.0	0	0	0	0	0	0	0	0.0
Omaha	11/10/22		1	0	0	.000	0	0	.000	0	0	.000	1	0	1	1.0	0	0	0	1	0	0	0	0.0
at St. John's	11/17/22		2	0	1	.000	0	0	.000	0	0	.000	2	0	2	1.3	0	0	0	1	0	0	0	0.0
Arkansas-Pine Bluff	11/20/22		2	0	0	.000	0	0	.000	0	0	.000	0	1	1	1.3	0	0	0	0	0	0	0	0.0
vs. Oklahoma	11/24/22		DNP																					
vs. Memphis	11/25/22		DNP																					
vs. Florida State	11/27/22		2	0	0	.000	0	0	.000	0	0	.000	0	2	2	1.4	0	0	0	1	0	0	0	0.0
Boston College	11/30/22		1	0	0	.000	0	0	.000	1	2	.500	0	0	0	1.2	1	0	0	0	0	0	1	0.2
at No. 7 Creighton	12/4/22		DNP																					
at No. 14 Indiana	12/7/22		1	0	0	.000	0	0	.000	0	0	.000	0	0	0	1.0	0	0	0	0	0	0	0	0.1
No. 4 Purdue	12/10/22		DNP																					
at Kansas State	12/17/22		DNP																					
Queens	12/20/22		DNP																					
lowa	12/29/22		3	0	0	.000	0	0	.000	0	0	.000	1	2	3	1.3	0	0	0	1	0	0	0	0.1
at Michigan State	1/3/23		1	1	1	1.000	0	0	.000	0	0	.000	0	0	0	1.1	0	0	0	0	0	0	2	0.3
at Minnesota	1/7/23		DNP																					
Illinois	1/10/23		1	0	0	.000	0	0	.000	0	0	.000	0	0	0	1.0	0	0	0	0	0	0	0	0.3
at Purdue	1/13/23		9	1	1	1.000	0	0	.000	0	0	.000	0	0	0	0.9	4	0	0	1	1	0	2	0.5
Ohio State	1/18/23		5	1	1	1.000	0	0	.000	0	0	.000	0	0	0	0.8	0	0	0	0	0	0	2	0.6
at Penn State	1/21/23		DNP																					
Northwestern	1/25/23		1	0	0	.000	0	0	.000	0	0	.000	0	0	0	0.8	0	0	0	0	0	0	0	0.5
at Maryland	1/28/23		7	0	1	.000	0	0	.000	3	4	.750	1	0	1	0.8	1	0	0	1	0	0	3	0.7
at Illinois	1/31/23		DNP																					
Totals		0	41	3	5	.600	0	0	.000	4	6	.667	5	6	11	0.8	6	0	0	6	1	0	10	0.7

CAREE	R T	ATC	LS																						
					Tota	ıl								Reb	ound	S									
Year	GP	GS	Min	Avg	FG	FGA	.Pct	3FG	3FGA	.Pct	FT	FTA	.Pct	Off	Def	Tot	Avg	PF	FO	Ast	TO	Blk	Stl	Pts	Avg
2022-23	14	0	41	2.9	3	5	.600	0	0	.000	4	6	.667	5	6	11	0.8	6	0	0	6	1	0	10	0.7
TOTAL	14	0	41	2.9	3	5	.600	0	0	.000	4	6	.667	5	6	11	0.8	6	0	0	6	1	0	10	0.7



# RAMEL LLOYD JR.

FRESHMAN · GUARD · 6-6 · 204 · WOODLAND HILLS, CALIF. · SIERRA CANYON

- · Llovd will likely redshirt this season
- Four-star recruit who was ranked No. 88 nationally by ESPN and was in the top-100 in the 247Sports Composite
- Helped Sierra Canyon to a 26-5 record after averaging 11.6 points, 4.0 rebounds and 1.9 assists per game
- Played on a Sierra Canyon team which had five D-1 players playing in Division I basketball in 2022-23
- Father (Ramel Sr.) played collegiately at Syracuse and Long Beach State before playing professionally
- Selected Nebraska over Arkansas, Oregon, Arizona State and Georgetown





# **QUARAN MCPHERSON**

REDSHIRT FRESHMAN · GUARD · 6-3 · 197 · QUEENS, N.Y. · LINK YEAR PREP

- Will miss the 2022-23 season following a knee injury in August and subsequent surgery in September
- Redshirted in 2021-22
- Spent 2020-21 at Link Year (Mo.) School, helping the program to a 26-4 record and a runner-up finish at the 2021 Post-Grad **Nationals**
- Averaged 19 points and four assists per game at Link Year
- Had offers from Arizona State, Georgia, St. John's and other high-major programs before choosing Nebraska
- Named to the Nebraska Scholar-Athlete Honor Roll in Spring of 2022



# **CALE JACOBSEN**

FRESHMAN · GUARD · 6-4 · 194 · ASHLAND, NEB. · ASHLAND-GREENWOOD

- Walk-on who is expected to redshirt in 2022-23
- Averaged 17.9 points, 6.1 assists, 5.8 rebounds and 3.6 steals per game as a senior in leading Ashland-Greenwood High School to a 27-1 record and a state title in 2021-22
- Set the Class C-1 state tournament record with a 43-point performance in a win over Kearney Catholic and was tabbed to the all-tournament team covering all six classes
- Totaled 1,481 career points despite suffering a torn ACL in his first game of his junior season and elected to walk on after receiving scholarship offers from North Dakota and Holy Cross
- Multi-sport athlete who played football (QB and WR) in high school



# **HENRY BURT**

FRESHMAN · FORWARD · 6-6 · 216 · OMAHA, NEB. · ELKHORN SOUTH

- Walk-on who is expected to redshirt in 2022-23
- Averaged 12.6 points and 6.1 rebounds per game as a senior at Elkhorn South, helping the school make its first-ever Class A state tournament

#### **NEBRASKA 79, MAINE 66**

NC44

NO. Name

11 Kristians Feierbergs
11 Kellen Tynes
2 JarShord Wright-Mcleis
3 Jaden Clayton
22 Ged Juozapatis
12 Milos Nernadic
44 Peter Filipovity
5 Adefolairin Adetogun
21 Keelan Steele
21 LeChaun DuHart

13 LeChaun DuHart

Official Basketball Box Score - Final Maine at Nebraska
11/07/22 Pinnacie Bank Arena, Lincoln
Nebraska vs Maine

NC44

						Offici	als: Ci	ris Beaver,	Luke	Schumer,	Leon Wilso
s D	ΤP	AS	то	ST	Blo	cks BA	+/-	Sh 1 <sup>st</sup> FG		ng By Pe	riod 52.4%
2	16	1	0	1	1	0	-7	3P	T%	5-12	41.7%
3	8	4	5	1	2	1	-11	FT	%	1-6	16.7%
)	9	4	0	2	0	1	-9	2 <sup>nd</sup> FG	i%	15-34	44.1%
2	3	7	0	1	0	0	-14	3P	T%	7-17	41.2%
ı	20	0	4	1	0	0	-12	FT	%	1-4	25%
2	3	0	2	0	3	0	-2	GM FG	i%	26-55	47.3%
)	4	0	1	1	0	0	1	3P	T%	12-29	41.4%
)	0	0	0	0	0	0	-9	FT	%	2-10	20.0%
)	0	0	0	0	1	0	-4		ead	Ball Rebo	unds: 4, 0
)	3	0	0	0	0	0	2				
	0		3								
0	66	16	15	7	7	2	-13				

FT%	1-6	16.7%
2 <sup>nd</sup> FG%	15-34	44.1%
3PT%	7-17	41.2%
FT%	1-4	25%
GM FG%	26-55	47.3%
3PT%	12-29	41.4%
FT%	2-10	20.0%
Dead	Ball Reb	ounds: 4, 0

													16	ecnn	ical	roul	s::N	JME
Nebra	ska - 79		Re	cord: 1-	_					_		_		_	_	_		_
				FG	3P	FT	Re	bou	ınds	Fo	uls	ТР	۸s	то	ет	Blo	cks	+/-
NO.	Name		Min	M-A	M-A	M-A	OR	DR	TOT	PF	FD		70		٥.	BS	BA	T/-
4	Juwan Gary	F	29:33	5-15	1-4	3-6	8	3	11	0	7	14	0	1	1	0	2	16
15	Blaise Keita	F	10:20	1-3	0-0	0-0	1	0	1	0	0	2	1	0	0	0	0	9
0	C.J. Wilcher	G	23:53	2-8	1-5	2-2	1	0	1	2	1	7	1	0	0	0	1	6
5	Sam Griesel	G	36:59	8-12	1-2	5-6	2	7	9	2	8	22	3	3	0	0	0	12
25	Emmanuel Bandoumel	G	32:50	3-9	0-3	0-0	0	8	8	1	0	6	3	2	0	1	2	9
32	Wilhelm Breidenbach		17:15	4-6	1-1	0-0	1	6	7	3	1	9	3	1	1	0	1	7
12	Denim Dawson		23:22	0-0	0-0	0-0	1	0	1	2	0	0	1	2	0	0	0	6
30	Keisei Tominaga		20:27	7-12	3-7	2-2	1	1	2	0	1	19	0	2	0	1	1	7
33	Oleg Kojenets		05:21	0-0	0-0	0-0	0	1	1	0	0	0	0	0	0	0	0	-7
Tear	n						1	2	3			0		2				
Tota	ls			30-65	7-22	12-16	16	28	44	10	18	79	12	13	2	2	7	13

FG M-A 6-9 4-9 4-11 1-4 7-10 1-4 2-5 0-2 0-0 1-1

Min

F 24:18 G 32:16 G 31:07 G 33:47 G 33:26 11:56 19:51 07:46 03:25

Shooti	ing By Pe	eriod										
1 <sup>st</sup> FG%	16-37	43.2%										
3PT%	5-15	33.3%										
FT%	3-4	75%										
2 <sup>nd</sup> FG%	14-28	50.0%										
3PT%	2-7	28.6%										
FT%	9-12	75%										
GM FG%	30-65	46.2%										
3PT%	7-22	31.8%										
FT% 12-16 75.0%												

Snooti	ng By Pe	rioa
1 <sup>st</sup> FG%	16-37	43.2%
3PT%	5-15	33.3%
FT%	3-4	75%
2 <sup>nd</sup> FG%	14-28	50.0%
3PT%	2-7	28.6%
FT%	9-12	75%
GM FG%	30-65	46.2%
3PT%	7-22	31.8%
FT%	12-16	75.0%
Dead	Ball Rebo	unds: 1, 0

,	F1%	3-4	75%
ò	2 <sup>nd</sup> FG%	14-28	50.0%
2	3PT%	2-7	28.6%
)	FT%	9-12	75%
•	GM FG%	30-65	46.2%
,	3PT%	7-22	31.8%
,	FT%	12-16	75.0%
7	Dead	Ball Reb	ounds: 1. 0

Te	echni	cal	Foul	s::N	ONE

	MAINE	NEB					
Biggest lead	0 (1 <sup>st</sup> 20:00)	15 (1 <sup>st</sup> 2:24)	ŀ				
Best Scoring Run	10(2 <sup>nd</sup> 17:39)	12(2 <sup>nd</sup> 8:35)	İ				
Lead Changes	0	i					
Times Tied	0		Ī				
Time with Lead	00:00	39:33	Ī				

oints from	MAINE	NEB	Period by	/ Per	iod S	coring
urnovers	6	11		1st	2nd	TOT
aint	16	42	MAINE	3	38	66
econd Chance	5	16	MAINE	26	30	99
ast Breaks	3	2	NEB	40	39	79
ench	10	28	NED	40	39	75

#### **NEBRASKA 75, OMAHA 61**

Official Basketball Box Score - Final Omaha at Nebraska 11/10/22 Phnacle Bank Arena, Lincoln Nebraska vs. Omaha

41.4% 42.9% 80% 41.4% 20.0% 80% 41.4% 29.4% 80.0%

IO. Name  10 Marquel Sutton			FG																	
				3P	FT	Re	bou	ınds	Fo	uls	TP	AS	то	ςт	Blo	cks	+/-	Shooti	ng By Pe	eriod
10 Marquel Sutton		Min	M-A	M-A	M-A	OR	DR	TOT	PF	FD		~		٥.	BS	BA	.,-	1st FG%	12-29	41.49
	F	29:31	7-12	0-1	0-1	2	4	6	4	4	14	0	1	0	0	2	-17	3PT%	3-7	42.99
23 Frankie Fidler	F	27:18	1-8	0-2	6-7	1	2	3	5	5	8	0	3	1	1	1	-17	FT%	4-5	80%
14 Dylan Brougham	С	11:27	0-0	0-0	0-0	0	1	1	4	1	0	0	1	0	0	0	-11	2 <sup>nd</sup> FG%	12-29	41.49
1 JJ White	G	18:20	1-4	0-2	0-0	1	2	3	4	0	2	2	3	0	0	0	-3	3PT%	2-10	20.09
2 Jaeden Marshall	G	32:35	6-13	3-7	1-1	0	4	4	1	2	16	1	3	0	0	0	-17	FT%	4-5	809
4 Kennedy Brown		12:04	3-4	0-0	0-0	1	5	6	3	1	6	0	0	0	0	0	-4	GM FG%	24-58	41.49
<ol> <li>Luke Jungers</li> </ol>		20:59	3-6	2-3	0-0	1	3	4	2	1	8	1	2	0	0	0	1	3PT% FT%	5-17 8-10	29.49
32 Tony Osbum		19:41	2-6	0-1	1-1	0	2	2	2	0	5	0	2	2	1	1	-9			
11 La'Mel Robinson		09:44	0-3	0-1	0-0	0	1	1	1	1	0	2	0	0	0	0	-7	Dead	Ball Rebo	ounds: 0,
5 Ja'Sean Glover		15:42	0-1	0-0	0-0	1	0	1	2	0	0	3	1	1	0	1	11			
12 Zander Beard		00:53	0-0	0-0	0-0	0	0	0	0	0	0	0	0	0	0	0	1			
15 Grant Frickenstein	1	00:53	1-1	0-0	0-0	0	0	0	0	0	2	0	0	0	0	0	1			
20 Louis Fidler		00:53	0-0	0-0	0-0	0	0	0	0	0	0	0	0	0	0	0	1			
eam			-			2	2	4			0		0							
otals			24-58	5-17	8-10	9	26	35	28	15	61	9	16	4	2	5	-14			

recrinical Fours: NONE																			
le bra	ıska - 75		Re	cord: 2	-0														
				FG	3P	FT	Re	bou	nds	Fo	uls	тр	Δ\$	то	ςт	Blo	cks	+/-	Н
NO.	Name		Min	M-A	M-A	M-A	OR	DR	TOT	PF	FD		~		٥.	BS	BA	.,-	H
4	Juwan Gary	F	17:22	0-2	0-0	0-0	0	1	1	2	2	0	0	3	1	0	0	18	Н
15	Blaise Keita	F	26:40	4-6	0-0	1-2	2	10	12	3	4	9	1	4	0	0	0	19	Н
0	C.J. Wilcher	G	31:54	8-12	4-7	1-3	0	1	1	0	2	21	2	0	0	2	0	11	Н
5	Sam Griesel	G	33:40	5-10	0-3	8-12	1	6	7	2	9	18	3	0	1	0	1	20	Н
25	Emmanuel Bandoumel	G	34:17	6-11	2-4	4-6	1	5	6	3	4	18	3	1	2	1	1	13	Н
32	Wilhelm Breidenbach		07:58	0-2	0-1	0-2	0	3	3	2	2	0	0	1	0	1	0	-5	Ш
30	Keisei Tominaga		09:54	0-2	0-1	0-0	0	0	0	0	1	0	1	0	0	0	0	-2	Н
12	Denim Dawson		21:17	2-4	1-2	3-4	2	1	3	2	3	8	2	1	1	1	0	-8	L
10	Jamarques Lawrence		14:19	0-0	0-0	1-2	0	0	0	1	1	1	0	0	1	0	0	9	
1	Sam Hoiberg		00:53	0-0	0-0	0-0	0	0	0	0	0	0	0	0	0	0	0	-2	
24	Jeff Grace		00:53	0-1	0-1	0-0	0	0	0	0	0	0	0	0	0	0	0	-2	
33	Oleg Kojenets		00:53	0-0	0-0	0-0	1	0	1	0	0	0	0	1	0	0	0	-1	l
Tear	n						1	0	1			0		0					
Tota	ls			25-50	7-19	18-31	8	27	35	15	28	75	12	11	6	5	2	14	l

Shooti	ng By Pe	riod
1st FG%	13-26	50.0%
3PT%	5-9	55.6%
FT%	10-16	62.5%
2 <sup>nd</sup> FG%	12-24	50.0%
3PT%	2-10	20.0%
FT%	8-15	53.3%
GM FG%	25-50	50.0%
3PT%	7-19	36.8%
FT%	18-31	58.1%
Dead	Ball Rebo	unds: 4. 0

	OMA	NEB
Biggest lead	0 (1 st 20:00)	19 (2 nd 2:01)
Best Scoring Run	11 (1 <sup>st</sup> 5:15)	11 (1 st 15:44)
Lead Changes		0
Times Tied		0
Time with Lead	00:00	38:40

Technical Fouls: Breidenbach 2 <sup>nd</sup> 8:02																	
oints from	OMA	NEB	EB Period by Period Scoring														
urnovers	8	13			1st	2nd	TOT	ľ									
Paint	34	36		ОМА	31	-00	61										
Second Chance	14	7		OMA	31	30	61										
ast Breaks	3	15		NEB	41	34	75	Ī									
Bench	21	9		INED	41	34	75										

#### ST. JOHN'S 70, NEBRASKA 50



Official Basketball Box Score - Final Nebraska at St. John's (NY) 11/17/22 Carnesecca Arena, Queens, N.Y. 2022-23 Men's Basketball

Officials: DJ Carstensen, Brian Dorsey, Don Daily

Nebra	ska - 50		Re	cord: 2-	1														
				FG	3P	FT	Re	bou	nds	Fo	uls	TP	AS	τ0	ОТ.	Blo	cks		Sho
NO.	Name		Min	M-A	M-A	M-A	OR	DR	TOT	PF	FD	IP	AS	10	51	BS	BA	+/-	1st FG9
4	Juwan Gary	F	30:40	4-14	0-5	0-0	5	6	11	3	0	8	0	0	3	0	2	-18	3PT
15	Blaise Keita	F	11:14	0-3	0-0	0-3	1	4	5	3	3	0	0	1	0	0	2	-7	FT%
0	C.J. Wilcher	G	27:24	2-8	1-6	1-1	1	0	1	1	2	6	1	0	1	1	0	-22	2 <sup>nd</sup> FG9
5	Sam Griesel	G	31:35	2-4	0-0	2-2	0	4	4	2	3	6	4	8	1	0	1	-17	3РТ
25	Emmanuel Bandoumel	G	27:01	2-10	0-3	1-2	4	5	9	1	3	5	3	3	0	0	1	-17	FT%
32	Wilhelm Breidenbach		21:21	1-8	0-3	0-0	1	2	3	2	1	2	0	0	0	1	1	-13	GM FG9
12	Denim Dawson		14:44	2-3	0-0	1-4	2	0	2	0	3	5	1	1	0	0	0	-7	3РТ
30	Keisei Tominaga		24:03	5-8	3-6	2-2	0	2	2	0	2	15	0	1	0	0	0	-11	FT%
10	Jamarques Lawrence		07:50	1-4	1-3	0-0	0	0	0	0	0	3	0	1	0	0	0	2	De
1	Sam Hoiberg		02:04	0-1	0-1	0-0	0	0	0	1	0	0	0	0	0	0	0	5	
33	Oleg Kojenets		02:04	0-1	0-0	0-0	2	0	2	0	0	0	0	1	0	0	0	5	
Tear	n			-		•	2	5	7			0		1		•			
Tota	ls			19-64	5-27	7-14	18	28	46	13	17	50	9	17	5	2	7	-20	
					•	•							Т	echr	nical	Fou	ls::N	ONE	

Shootii	ng By Pe	eriod
1 <sup>st</sup> FG%	11-32	34.4%
3PT%	3-13	23.1%
FT%	2-7	28.6%
2 <sup>nd</sup> FG%	8-32	25.0%
3PT%	2-14	14.3%
FT%	5-7	71.4%
GM FG%	19-64	29.7%
3PT%	5-27	18.5%
FT%	7-14	50.0%

ot. Ju	hn's (NY) - 70		nec	ord: 4-0		_	-		-	-								_
				FG	3P	FT			nds	-	uls	TP	AS	то	ST		cks	+/-
NO.	Name		Min	M-A	M-A	M-A	OR	DR	TOT	PF	FD			•	,	BS	BA	
11	Joel Soriano	F	32:17	7-13	0-0	3-6	6	12	18	1	6	17	0	1	0	3	1	20
23	David Jones	F	22:31	6-15	3-8	0-1	4	4	8	3	3	15	0	1	2	0	0	23
0	Posh Alexander	G	31:59	5-11	0-2	3-5	3	0	3	1	3	13	2	5	1	1	0	21
3	Andre Curbelo	G	29:02	3-10	1-1	0-0	0	4	4	2	0	7	7	2	4	0	0	11
10	Montez Mathis	G	26:46	4-8	0-1	0-0	1	2	3	3	0	8	2	1	1	0	1	11
4	O'Mar Stanley		14:43	1-3	0-0	1-2	3	2	5	1	1	3	1	0	0	3	0	4
5	Dylan Addae-Wusu		16:10	1-6	0-3	0-0	2	2	4	3	0	2	1	2	1	0	0	18
2	AJ Storr		14:27	2-5	1-4	0-0	0	1	1	3	0	5	1	0	1	0	0	8
24	Rafael Pinzon		03:05	0-1	0-1	0-0	0	1	1	0	0	0	0	1	0	0	0	-2
34	Mohamed Keita		04:14	0-0	0-0	0-0	0	0	0	0	0	0	0	0	0	0	0	-7
12	Kolby King		02:42	0-2	0-1	0-0	0	0	0	0	0	0	0	0	0	0	0	-2
55	Drissa Traore		01:25	0-0	0-0	0-0	0	0	0	0	0	0	0	0	0	0	0	-5
30	Parker Williams		00:39	0-0	0-0	0-0	0	0	0	0	0	0	0	0	0	0	0	0
Tear	n						2	3	5			0		0				

Shooti	ng By Pe	riod
1 <sup>st</sup> FG%	8-34	23.5%
3PT%	0-10	0.0%
FT%	4-6	66.7%
2 <sup>nd</sup> FG%	21-40	52.5%
3PT%	5-11	45.5%
FT%	3-8	37.5%
GM FG%	29-74	39.2%
3PT%	5-21	23.8%
FT%	7-14	50.0%

#### Technical Fouls: Alexander 2<sup>nd</sup>17:16

	NEB	SJU
Biggest lead	10 (1st 5:07)	25 (2 <sup>nd</sup> 2:14)
Best Scoring Run	7(1 <sup>st</sup> 5:07)	10(2 <sup>nd</sup> 10:20)
Lead Changes		4
Times Tied		5
Time with Lead	12:51	22:17

oints from	NEB	SJU	Period by Period Scorin									
urnovers	2	21		1st	2nd	TOT						
aint	22	40	NEB	27	23	50						
econd Chance	9	21	NEB	2/	23	50						
ast Breaks	7	11	SJU	20	50	70						
ench	25	10	330	20	30	70						

#### **NEBRASKA 82, ARKANSAS-PINE BLUFF 58**

Official Basketball Box Score - Final **Ark.-Pine Bluff at Nebraska** 11/20/22 Pinnacle Bank Arena, Lincoln Nebraska vs Arkansas-Pine Bluff NCAA

8 (2 <sup>nd</sup> 18:10) 24 (2 <sup>nd</sup> 2:17)

30:29

Best Scoring Run 11 (2 <sup>nd</sup> 18:10) 10 (2 <sup>nd</sup> 2:17)

05:11

Lead Changes Times Tied

Time with Lead

	· ·															Offic	ials: Br	ian McNutt, Alfre	d Smith, B	ryan Anslinge	
ArkF	Pine Bluff - 58		Re	cord: 1	6																
				FG	3P	FT	Re	bou	nds	Fo	uls	TD	40	то	ст	Blo	cks	+/-	Shooti	ng By P	eriod
NO.	Name	M	lin	M-A	M-A	M-A	OR	DR	TOT	PF	FD	IP	AS	10	31	BS	BA	+/-	1st FG%	14-29	48.3%
13	Chris Greene	F 13:	:18	3-7	2-3	0-0	1	1	2	5	1	8	2	3	0	0	0	-5	3PT%	8-12	66.7%
45	Ismael Plet	F 24:	:27	1-4	0-0	0-0	2	2	4	1	0	2	1	2	1	0	0	-13	FT%	3-3	100%
1	Kylen Milton	G 29:	:44	4-10	0-1	0-0	1	2	3	2	2	8	5	3	3	0	0	-9	2 <sup>nd</sup> FG%	8-25	32.0%
14	Brahm Harris	30:	:17	0-6	0-5	0-0	0	3	3	4	0	0	1	3	0	1	0	-19	3PT%	3-12	25.0%
21	Shaun Doss Jr.	35	:30	5-10	2-3	0-0	1	2	3	1	1	12	1	1	2	0	0	-22	FT%	0-0	0%
24	AC Curry	08:	:35	0-1	0-0	0-0	2	0	2	1	0	0	0	1	0	0	0	-17	GM FG%	22-54	40.7%
22	Robert Lewis	19:	:05	3-6	2-5	0-0	0	0	0	2	0	8	0	2	0	1	0	-8	3PT%	11-24	45.8%
2	Zach Reinhart	30:	:03	5-7	4-6	3-3	0	3	3	1	1	17	1	1	0	0	0	-15	FT%	3-3	100.0%
12	Samuel Da Cruz	05:	:55	0-2	0-0	0-0	0	0	0	0	0	0	1	0	0	0	0	-10	Dead	Ball Rebo	ounds: 0, 0
5	Rafael Martinez	03:	:06	1-1	1-1	0-0	0	1	1	2	1	3	1	1	1	0	0	-2			
Tear	n						1	3	4			0		1		•					
Tota	ıls			22-54	11-24	3-3	8	17	25	19	6	58	13	18	7	2	0	-24			
						•							Т	ech	nical	For	ile. V	IONE			

Nebraska - 82 Record: 3-1																		
				FG	3P	FT	Re	bou	nds	Fo	uls	ΤD	40	то	СТ	Blo	cks	+/-
NO.	Name		Min	M-A	M-A	M-A	OR	DR	TOT	PF	FD	IP	AS	10	31	BS	BA	Ψ/-
4	Juwan Gary	F	30:38	6-10	2-5	3-6	2	5	7	1	4	17	2	0	3	0	0	17
15	Blaise Keita	F	23:52	6-7	0-0	2-5	4	6	10	0	5	14	2	1	1	0	0	25
0	C.J. Wilcher	G	32:20	5-9	3-3	2-3	1	1	2	0	2	15	3	2	1	0	2	22
5	Sam Griesel	G	32:14	2-5	0-0	3-4	0	4	4	1	2	7	7	2	0	0	0	15
25	Emmanuel Bandoumel	G	31:39	2-7	1-4	2-2	0	4	4	0	2	7	3	0	1	0	0	16
30	Keisei Tominaga		12:25	2-7	1-4	2-2	2	0	2	2	1	7	0	1	0	0	0	16
32	Wilhelm Breidenbach		11:26	4-5	0-1	2-2	1	2	3	1	2	10	0	2	0	0	0	1
12	Denim Dawson		14:54	0-0	0-0	1-2	0	0	0	1	1	1	0	1	1	0	0	8
10	Jamarques Lawrence		04:58	0-1	0-1	0-0	0	0	0	0	0	0	0	0	0	0	0	-5
1	Sam Hoiberg		02:17	1-2	0-1	0-0	0	1	1	0	0	2	0	0	1	0	0	1
33	Oleg Kojenets		02:17	0-0	0-0	0-0	0	1	1	0	0	0	0	0	0	0	0	0
24	Jeff Grace		01:00	1-1	0-0	0-0	1	0	1	0	0	2	0	1	0	0	0	4
Tean	n						2	0	2			0		0				
Tota	ıls			29-54	7-19	17-26	13	24	37	6	19	82	17	10	8	0	2	24

			Te	chni	cal Fou	10M :alı
Points from	ARK	NEB	Period	by Pe	eriod S	coring
Turnovers	9	25		1st	2nd	TOT
Paint	14	38				
Second Chance	4	15	ARK	39	19	58
Fast Breaks	2	13	NEB	36	46	82
Bench	28	22	NED	30	46	02

Shooting By Period
19t FGW 13-26 50.0%
3PTW 5-13 38.5%
FTW 5-10 60%
2nd FGW 16-28 57.1%
3PTW 2-6 33.3%
FTW 12-16 75%
GM FGW 29-54 53.7%
3PTW 7-19 38.8%
FFW 17-26 65.4%
Deat Relia Rebrundet 4.0% Shooting By Period

Officials: Rick Crawford, Tyler Kumpf, Shane Staggs

FG% 3PT% FT% d FG%

### **2022-23 BOXSCORES**

#### **OKLAHOMA 69, NEBRASKA 56**

NC44

NO. Name 1 Jalen Hil

1 Jalen Hill 35 Tanner Groves 22 CJ Noland 25 Grant Sherfield 34 Jacob Groves 4 Joe Bamisile 10 Sam Godwin 12 Milos Uzan 3 Otaga Owen

Otega Oweh 14 Bijan Cortes Official Basketball Box Score - Final Oklahoma at Nebraska
State Farm Field House, Lake Buena Vista, Fla. 2022-23 Men's Basketball

Game Time: 5:00 PM Game Duration: 1:49

	40	то	ст	Blo	cks	.,	Shoot	ing By Pe	eriod
	AS	10	31	BS	BA	+/-	1st FG%	16-30	53.3%
	4	1	3	0	0	14	3PT%	7-12	58.3%
	1	0	0	3	1	18	FT%	2-3	66.7%
	0	2	1	0	0	1	2 <sup>nd</sup> FG%	13-27	48.1%
1	8	2	2	0	1	19	3PT%	2-8	25.0%
	2	1	0	0	0	7	FT%	0-0	0%
	0	0	0	0	0	3	GM FG%	29-57	50.9%
	0	0	0	1	1	-5	3PT%	9-20	45.0%
	0	0	0	2	0	2	FT%	2-3	66.7%
	0	0	0	0	1	3	Dead	Ball Rebo	unds: 1, 2
	2	0	0	0	0	3			
		1							

3PT% FT% nd FG% 3PT% FT% iM FG% 3PT% FT% 2-5 8-13 9-26 1-9 3-6 21-50 3-14 11-19 40.0% 61.5% 34.6% 11.1% 50% 42.0% 21.4% 57.9%

		2 <sup>nd</sup> 6-35

	Technical Fours: Groves 2 *** 6:35																	
Nebraska - 56 Record: 3-2																		
		3P	FT	Rebounds		Fouls		тп	AS	то	ст	Blo	cks	+/-				
NO.	Name		Min	M-A	M-A	M-A	OR	DR	TOT	PF	FD	11-	AS	10	31	BS	BA	+/-
4	Juwan Gary	F	34:20	7-13	2-5	0-0	3	4	7	2	1	16	0	2	0	1	1	÷
15	Blaise Keita	F	18:33	2-4	0-0	0-1	3	2	5	0	4	4	2	0	0	2	1	-3
0	C.J. Wilcher	G	34:43	4-10	0-3	1-3	4	1	5	2	2	9	0	4	2	0	3	-10
5	Sam Griesel	G	27:12	2-6	0-0	2-5	1	7	8	0	4	6	4	4	1	0	1	-19
25	Emmanuel Bandoumel	G	35:09	3-8	1-4	6-8	0	4	4	1	5	13	5	0	1	0	0	-15
32	Wilhelm Breidenbach		13:03	1-3	0-0	0-0	0	3	3	4	1	2	0	0	0	1	0	-1
12	Denim Dawson		12:54	0-1	0-0	0-0	0	0	0	0	0	0	0	0	0	0	0	-5
30	Keisei Tominaga		22:40	2-5	0-2	2-2	0	2	2	0	2	6	1	0	0	0	0	-12
1	Sam Hoiberg		00:43	0-0	0-0	0-0	0	0	0	0	0	0	0	0	0	0	0	3
10	Jamarques Lawrence		00:43	0-0	0-0	0-0	0	0	0	0	0	0	0	0	0	0	0	3
Tean	n						0	1	1			0		1				
Tota	ls			21-50	3-14	11-19	11	24	35	9	19	56	12	11	4	4	6	-13

| Food | Food | Food | Food | Food | Food | Food | Food | Food | Food | Food | Food | Food | Food | Food | Food | Food | Food | Food | Food | Food | Food | Food | Food | Food | Food | Food | Food | Food | Food | Food | Food | Food | Food | Food | Food | Food | Food | Food | Food | Food | Food | Food | Food | Food | Food | Food | Food | Food | Food | Food | Food | Food | Food | Food | Food | Food | Food | Food | Food | Food | Food | Food | Food | Food | Food | Food | Food | Food | Food | Food | Food | Food | Food | Food | Food | Food | Food | Food | Food | Food | Food | Food | Food | Food | Food | Food | Food | Food | Food | Food | Food | Food | Food | Food | Food | Food | Food | Food | Food | Food | Food | Food | Food | Food | Food | Food | Food | Food | Food | Food | Food | Food | Food | Food | Food | Food | Food | Food | Food | Food | Food | Food | Food | Food | Food | Food | Food | Food | Food | Food | Food | Food | Food | Food | Food | Food | Food | Food | Food | Food | Food | Food | Food | Food | Food | Food | Food | Food | Food | Food | Food | Food | Food | Food | Food | Food | Food | Food | Food | Food | Food | Food | Food | Food | Food | Food | Food | Food | Food | Food | Food | Food | Food | Food | Food | Food | Food | Food | Food | Food | Food | Food | Food | Food | Food | Food | Food | Food | Food | Food | Food | Food | Food | Food | Food | Food | Food | Food | Food | Food | Food | Food | Food | Food | Food | Food | Food | Food | Food | Food | Food | Food | Food | Food | Food | Food | Food | Food | Food | Food | Food | Food | Food | Food | Food | Food | Food | Food | Food | Food | Food | Food | Food | Food | Food | Food | Food | Food | Food | Food | Food | Food | Food | Food | Food | Food | Food | Food | Food | Food | Food | Food | Food | Food | Food | Food | Food | Food | Food | Food | Food | Food | Food | Food | Food | Food | Food | Food | Food | Food | Food | Food | Food | Food | Food | Food | Food | Food | Food | Food | Food | Food | Food | Food | Food | Food | Food | Food | Food | Food | Food |

Min 31:48

F 31:48 F 25:39 G 17:31 3 35:58 G 32:46 04:48 14:21 14:23 05:25

12	11	4	4	ь	-13	
To	echn	ical	Fou	le::N	ONE	

	OKLA	NEBR	P
Biggest lead	16 (2 <sup>nd</sup> 1:04)	4 (1 <sup>st</sup> 18:30)	
Best Scoring Run	7(1 <sup>st</sup> 10:04)	7(1st 2:04)	Р
Lead Changes	1		S
Times Tied	3	}	F
Time with Lead	34:15	03:34	В

oints from	OKLA	NEBR		Period b	y Pei	riod S	coring
irnovers	12	10			1st	2nd	TOT
aint	38	30		OKLA	41		69
econd Chance	2	8	1	OKLA	41	28	69
ist Breaks	10	7	1	NEBR	24	22	56
ench	11	8	1	NEDN	34	22	36

#### **MEMPHIS 73, NEBRASKA 61**



0 C.J. Wilcher 5 Sam Griesel

15 Blaise Keita

rflicial Basketball Box Score - Fin: Nebraska at Memphis

12-29 6-14 0-0 10-22

41.4% 42.9% 0% 45.5% 30.0% 66.7% 43.1% 37.5% 66.7%

| New Year | New Year | New Year | New Year | New Year | New Year | New Year | New Year | New Year | New Year | New Year | New Year | New Year | New Year | New Year | New Year | New Year | New Year | New Year | New Year | New Year | New Year | New Year | New Year | New Year | New Year | New Year | New Year | New Year | New Year | New Year | New Year | New Year | New Year | New Year | New Year | New Year | New Year | New Year | New Year | New Year | New Year | New Year | New Year | New Year | New Year | New Year | New Year | New Year | New Year | New Year | New Year | New Year | New Year | New Year | New Year | New Year | New Year | New Year | New Year | New Year | New Year | New Year | New Year | New Year | New Year | New Year | New Year | New Year | New Year | New Year | New Year | New Year | New Year | New Year | New Year | New Year | New Year | New Year | New Year | New Year | New Year | New Year | New Year | New Year | New Year | New Year | New Year | New Year | New Year | New Year | New Year | New Year | New Year | New Year | New Year | New Year | New Year | New Year | New Year | New Year | New Year | New Year | New Year | New Year | New Year | New Year | New Year | New Year | New Year | New Year | New Year | New Year | New Year | New Year | New Year | New Year | New Year | New Year | New Year | New Year | New Year | New Year | New Year | New Year | New Year | New Year | New Year | New Year | New Year | New Year | New Year | New Year | New Year | New Year | New Year | New Year | New Year | New Year | New Year | New Year | New Year | New Year | New Year | New Year | New Year | New Year | New Year | New Year | New Year | New Year | New Year | New Year | New Year | New Year | New Year | New Year | New Year | New Year | New Year | New Year | New Year | New Year | New Year | New Year | New Year | New Year | New Year | New Year | New Year | New Year | New Year | New Year | New Year | New Year | New Year | New Year | New Year | New Year | New Year | New Year | New Year | New Year | New Year | New Year | New Year TP AS TO ST NO. Name

4 Juwan Gary
13 Derrick Walker 25 Emmanuel Bandoumel 12 Denim Dawson 30 Keisei Tominaga 32 Wilhelm Breidenbach

-9	2110 FG%	10-22	45.5%
-10	3PT%	3-10	30.0%
-5	FT%	8-12	66.7%
-6	GM FG%	22-51	43.1%
-5	3PT%	9-24	37.5%
-5	FT%	8-12	66.7%
2	Dead	Ball Rebo	ounds: 3, 0

Memp	his - 73		Red	ord: 3-2	2													
				FG	3P	FT	Re	bou	nds	Fo	uls	TP	•	то	от.	Blo	cks	+/-
NO.	Name		Min	M-A	M-A	M-A	OR	DR	TOT	PF	FD	IP	AS	10	31	BS	BA	+/-
4	Chandler Lawson	F	19:58	0-1	0-0	0-0	0	2	2	2	0	0	2	1	1	0	0	6
12	DeAndre Williams	F	32:14	6-12	0-4	4-4	3	4	7	3	3	16	1	1	2	0	0	15
2	Alex Lomax	G	33:13	5-8	2-2	1-2	1	4	5	1	2	13	3	2	4	0	0	6
3	Kendric Davis	G	37:26	9-19	2-5	1-5	1	1	2	4	5	21	7	3	3	0	1	15
25	Jayden Hardaway	G	16:36	3-6	3-5	0-0	1	1	2	1	0	9	1	1	1	0	0	-3
1	Keonte Kennedy		18:37	4-8	2-5	0-0	1	2	3	0	1	10	0	0	2	0	0	11
23	Malcolm Dandridge		16:46	1-1	0-0	0-0	1	3	4	3	2	2	1	2	0	3	0	10
11	Johnathan Lawson		11:05	0-3	0-1	0-0	0	0	0	0	0	0	1	1	0	0	0	9
5	Kaodirichi Akobundu- Ehiogu		09:40	0-0	0-0	0-0	1	0	1	1	0	0	1	0	0	2	0	-4
0	Elijah McCadden		04:25	1-1	0-0	0-0	0	1	1	0	0	2	0	1	0	0	0	-5
Tean	n						2	1	3			0		1				
Tota	ls			29-59	9-22	6-11	11	19	30	15	13	73	17	13	13	5	1	12

1st FG%	14-29	48.3%
3PT%	5-12	41.7%
FT%	0-3	0%
2 <sup>nd</sup> FG%	15-30	50.0%
3PT%	4-10	40.0%
FT%	6-8	75%
GM FG%	29-59	49.2%
3PT%	9-22	40.9%
FT%	6-11	54.5%
Dead	Ball Rebo	unds: 2, 0

Technical Fouls::NONE

17 20 8 1 5 -12

	NEB	MEM			
			Points from	NEB	MEM
Biggest lead	2 (1 <sup>st</sup> 18:12)	16 (2 <sup>nd</sup> 3:15)	Turnovers	9	19
Best Scoring Run	8(1st 8:53)	11(1st 12:46)	Paint	22	32
Lead Changes		1	Second Chanc	e 18	9
Times Tied		2	Fast Breaks	5	14
Time with Lead	00:21	34:29	Bench	13	14

Period I	by Pe	riod S	coring
	1st	2nd	TOT
NEB	30	31	61
MEM	33	40	73

#### **NEBRASKA 75, FLORIDA STATE 58**



Totals

Official Basketball Box Score - Final Florida St. at Nebraska 11/27/22 State Farm Field House, Lake Buena Vista, Fla. 2022-23 Men's Basketball

Floric	ia St 58	Re	cord: 1-	7																
			FG	3P	FT	Re	eboι	ınds	Fo	uls	TP	40	то	ст	Blo	cks	+/-	Shooti	ng By Pe	eriod
NO.	Name	Min	M-A	M-A	M-A	OR	DR	TOT	PF	FD	11	АЗ	10	31	BS	BA	+/-	1 <sup>st</sup> FG%	11-26	42.3%
21	Cam'Ron Fletcher F	26:12	4-12	1-6	1-2	2	6	8	2	2	10	3	1	2	1	0	-6	3PT%	2-12	16.7%
24	Naheem McLeod C	14:18	1-3	0-0	0-0	2	3	5	0	1	2	0	0	0	2	0	-7	FT%	2-3	66.7%
4	Caleb Mills G	25:57	3-8	0-3	3-5	0	0	0	2	3	9	6	2	1	2	0	-18	2 <sup>nd</sup> FG%	12-33	36.4%
22	Darin Green Jr. G	32:09	3-11	0-5	0-0	2	3	5	1	0	6	2	3	1	0	0	-16	3PT%	1-9	11.1%
35	Matthew Cleveland G	30:47	6-11	0-1	5-6	4	2	6	1	4	17	1	5	0	0	0	-15	FT%	7-12	58.3%
1	Jalen Warley	23:55	1-4	0-2	0-2	2	2	4	1	1	2	3	5	1	0	0	0	GM FG%	23-59	39.0%
5	De'Ante Green	07:12	3-3	1-1	0-0	0	1	1	1	0	7	0	0	1	0	0	4	3PT%	3-21	14.3%
3	Cameron Corhen	21:14	1-3	0-0	0-0	0	1	1	1	1	2	1	1	1	1	0	-15	FT%	9-15	60.0%
0	Chandler Jackson	09:13	0-0	0-0	0-0	0	1	1	2	0	0	0	0	1	0	0	-1	Dead	Ball Rebo	unds: 4, 0
12	Tom House	09:03	1-4	1-3	0-0	0	0	0	0	0	3	1	1	0	0	0	-11			
Tear	n					1	2	3			0		1							
Tota	ls		23-59	3-21	9-15	13	21	34	11	12	58	17	19	8	6	0	-17			

																	U L			
ska - 75		Red	ord: 4-3																	
			FG	3P	FT	Re	ebou	nds	Fo	uls	TD		τ0	СТ	Blo	cks		Shoot	ing By P	eriod
Name		Min	M-A	M-A	M-A	OR	DR	TOT	PF	FD	IP	AS	10	51	BS	BA	+/-	1 <sup>st</sup> FG%	15-33	45.5%
Juwan Gary	F	28:43	5-8	0-1	0-0	1	3	4	4	0	10	3	0	3	0	0	15	3PT%	3-12	25.0%
Derrick Walker	F	32:04	10-12	0-0	0-0	6	7	13	1	2	20	4	1	0	0	1	24	FT%	0-2	0%
C.J. Wilcher	G	31:42	5-10	3-6	0-2	0	1	1	0	1	13	3	2	0	0	1	15	2 <sup>nd</sup> FG%	18-33	54.5%
Sam Griesel	G	30:28	4-9	2-5	3-3	0	1	1	4	5	13	9	2	2	0	2	16	3PT%	3-12	25.0%
Emmanuel Bandoumel	G	29:09	1-8	0-5	0-0	0	7	7	0	0	2	1	4	1	0	0	9	FT%	3-3	100%
Blaise Keita		02:26	0-0	0-0	0-0	0	0	0	1	0	0	0	0	0	0	0	-3	GM FG%	33-66	50.0%
Keisei Tominaga		22:52	6-14	1-6	0-0	1	2	3	0	3	13	1	1	2	0	0	7	3PT%	6-24	25.0%
Wilhelm Breidenbach		11:18	2-4	0-0	0-0	2	0	2	1	0	4	0	2	0	0	2	3	FT%	3-5	60.0%
Jamarques Lawrence		04:35	0-1	0-1	0-0	0	0	0	0	0	0	1	1	0	0	0	5	Dead	Ball Reb	ounds: 1, 0
Denim Dawson		04:30	0-0	0-0	0-0	0	1	1	1	0	0	0	0	0	0	0	-5			
Oleg Kojenets		01:38	0-0	0-0	0-0	0	2	2	0	0	0	0	1	0	0	0	-1			
Jeff Grace		00:35	0-0	0-0	0-0	0	0	0	0	0	0	0	0	0	0	0	0			
n		•				3	1	4			0		0							
ls			33-66	6-24	3-5	13	25	38	12	11	75	22	14	8	0	6	17			
	Derrick Walker C.J. Wilcher Sam Griesel Emmanuel Bandoumel Blaise Keita Keisei Tominaga Wilhelm Breidenbach Jamarques Lawrence Denim Dawson Oleg Kojenets	Name  Juwan Gary F Derrick Walker C J. Wilcher G Sam Griesel Emmanuel Bandoumel G Blais Keita Keisei Tominaga Kwisei Tominaga Wilhelm Breidenbach Jamarques Lawrence Derim Dawson Oleg Kojenets Jeff Grace n n n n	Name	Name	Name	Name	Mane	Name	Name	Name	Name         Min         Factor (Mark)         Factor (Mark)         Fouls         Fouls <td>  Mane   Min   FG   3P   FT   Re&gt;umbox   Fouls   The property   Fouls   The property   The prop</td> <td>  Name</td> <td>  Name</td> <td>  Name</td> <td>  Name</td> <td>  Name</td> <td>  Name</td> <td>  Name   Min   Factor   Factor</td> <td>  Name</td>	Mane   Min   FG   3P   FT   Re>umbox   Fouls   The property   Fouls   The property   The prop	Name	Name	Name	Name	Name	Name	Name   Min   Factor   Factor	Name

	FSU	NEB	Points from	ECII	NEB				
Biggest lead	0.4814040	20 (2 <sup>nd</sup> 3:39)			INED	Period	by P	eriod S	coring
	- , ,	,	Turnovers	9	17		1st	2nd	TOT
Best Scoring Run	8(2 <sup>nd</sup> 7:56)	10(1 <sup>st</sup> 8:31)	Paint	30	50				
Lead Changes		4	Second Chance	11	12	FSU	26	32	58
Times Tied		6	Fast Breaks	8	4	NEB	33	42	75
Time with Lead	06:42	29:09	Bench	14	17	NED	33	42	/5

#### **NEBRASKA 88, BOSTON COLLEGE 67**



Official Basketball BoxScore - Final Boston College at Nebraska 11/30/22 Finnacle Bank Arena, Lincoln Nebraska vs Boston College

Officials: D.J. Carstensen, Kelly Pfeifer, Brian Dorsey

Bosto	n College - 67		Re	cord: 5	-3													
				FG	3P	FT	Re	bou	ınds	Fo	uls	ΤP	Λς.	то	ет	Blo	cks	+/-
NO.	Name		Min	M-A	M-A	M-A	OR	DR	TOT	PF	FD	11	~	10	31	BS	BA	+/-
1	T.J. Bickerstaff	F	13:51	0-0	0-0	0-0	0	2	2	2	0	0	1	0	0	1	0	-18
24	CJ Penha	F	26:56	5-8	2-4	1-3	1	1	2	3	3	13	2	1	0	0	0	-7
3	Jaeden Zackery	G	29:41	2-8	0-2	0-0	1	1	2	4	3	4	0	2	1	0	0	-21
11	Makai Ashton-Langford	G	23:37	2-11	2-5	3-4	0	1	1	2	4	9	2	3	0	1	1	-5
45	Mason Madsen	G	19:47	2-5	1-3	2-2	0	3	3	1	2	7	1	0	0	0	0	-23
5	DeMarr Langford Jr.		31:32	2-4	0-1	0-0	1	2	3	1	1	4	4	2	0	0	0	-8
00	Chas Kelley III		25:14	4-9	2-6	0-0	0	2	2	0	0	10	2	1	2	0	0	-15
21	Devin McGlockton		26:07	7-9	1-1	5-6	6	5	11	4	4	20	0	1	1	0	0	0
2	Armani Mighty		03:15	0-0	0-0	0-0	0	0	0	1	0	0	0	0	0	0	0	-8
Tear	n						0	0	0			0		0				
Tota	ls			24-54	8-22	11-15	9	17	26	18	17	67	12	10	4	2	1	-21
													т	echi	nical	For	le: N	ONE

Shooti	ng By Pe	eriod
1st FG%	12-25	48.0%
3PT%	5-10	50.0%
FT%	5-9	55.6%
2 <sup>nd</sup> FG%	12-29	41.4%
3PT%	3-12	25.0%
FT%	6-6	100%
GM FG%	24-54	44.4%
3PT%	8-22	36.4%
FT%	11-15	73.3%
Dead	Ball Rebo	unds: 3, 0

Nebr	aska - 88		R	ecord: 5	5-3								-					
				FG	3P	FT	Re	bοι	ınds	Fo	uls	TP	40	то	ст	Blo	cks	+/-
NO.	Name		Min	M-A	M-A	M-A	OR	DR	TOT	PF	FD	112	AS	10	31	BS	BA	<b>T/-</b>
4	Juwan Gary	F	26:41	4-9	1-4	1-1	1	3	4	0	1	10	0	3	0	1	1	0
13	Derrick Walker	F	17:53	5-6	0-0	0-0	1	4	5	3	1	10	0	0	0	0	0	9
0	C.J. Wilcher	G	27:56	5-11	4-7	0-2	1	2	3	3	3	14	0	0	0	0	1	17
5	Sam Griesel	G	27:04	3-4	1-2	1-2	0	2	2	0	1	8	6	2	3	0	0	21
25	Emmanuel Bandoumel	G	29:08	4-7	1-3	3-3	0	6	6	3	3	12	6	3	1	0	0	23
15	Blaise Keita		18:00	2-2	0-0	1-2	4	4	8	3	5	5	2	1	1	0	0	14
30	Keisei Tominaga		25:04	7-8	4-5	5-5	0	0	0	1	2	23	2	1	1	0	0	21
32	Wilhelm Breidenbach		10:17	1-2	0-0	0-1	0	1	1	2	1	2	4	0	0	0	0	16
10	Jamarques Lawrence		08:33	0-0	0-0	0-0	0	0	0	0	0	0	0	0	0	0	0	-2
12	Denim Dawson		04:54	1-3	1-2	0-0	0	0	0	1	0	3	0	0	1	0	0	-10
1	Sam Hoiberg		01:30	0-0	0-0	0-0	0	0	0	0	0	0	0	0	0	0	0	-1
24	Jeff Grace		01:30	0-0	0-0	0-0	0	0	0	0	0	0	1	0	0	0	0	-2
33	Oleg Kojenets		01:30	0-0	0-0	1-2	0	0	0	1	1	1	0	0	0	0	0	-1
Tear	m						0	0	0			0		0				
Tota	als			32-52	12-23	12-18	7	22	29	17	18	88	21	10	7	1	2	21

1st FG%	13-24	54.2%
3PT%	3-10	30.0%
FT%	8-10	80%
2nd FG%	19-28	67.9%
3PT%	9-13	69.2%
FT%	4-8	50%
GM FG%	32-52	61.5%
3PT%	12-23	52.2%
FT%	12-18	66.7%
Dead	Ball Rebo	unds: 2, 0

10	7	1	2	21
ohr	sical	Ear	do: N	

									Juio. 110
	BOS	NEB							
Biggest lead			Points from	BOS	NFR	Perio	d by Po	eriod S	Scoring
biggest lead	5 (1 ° 3:11)	28 (2 nd 6:56)	Turnovers	11	9		1st	2nd	TOT
Best Scoring Run	8 (2 nd 3:58)	12 (2 nd 17:49)	Paint	28	40		T		
Lead Changes		8	Second Chance	10	13	BOS	34	33	67
Times Tied		4	Fast Breaks	5	0	NEB	0.7		00
Time with Lead	05:36	30:42	Bench	34	34	NEB	37	51	88

NO. Name

Totals

24 Arthur Kaluma 11 Ryan Kalkbrenner

2 Ryan Nembhard 23 Trey Alexander 55 Baylor Scheierman 33 Fredrick King

5 Francisco Farabello 13 Mason Miller

4 Shereef Mitchell

### **2022-23 BOXSCORES**

#### NEBRASKA 63, NO. 7 CREIGHTON 53

Official Basketball Box Score - Final Nebraska at #7 Creighton 12/04/22 CH Health Center Omaha, Omaha 2022-23 Creighton Men's Basketball Game Time: 3:35 PM Game Duration: 1:43 Attendance: 17,352

### NC44 Officials: Bert Smith, Earl Walton, Roger Ayers

NO. Name

4 Juwan Gary

13 Derrick Walker

0 C.J. Wilcher

25 Emmanuel Bandou

30 Keisei Tominaga 12 Denim Dawson 32 Wilhelm Breidenbach 10 Jamarques Lawrence 15 Blaise Keita 1 Sam Hoiberg 33 Oleg Kojenets

NC44

#### NO. 14 INDIANA 81, NEBRASKA 65

Official Basketball Box Score - Fi
Nebraska at Indiana

TP AS TO ST Blocks

-2 -13 -9 -11 -13 -7 -5 -16 1

Officials: Rob Riley, Don Daily, Edwin Young

Nebra	aska - 63		Re	ecord: 6	-3														
				FG	3P	FT	Re	bou	ınds	Fo	ouls	TP	40	то	от	Blo	cks	+/-	
NO.	Name		Min	M-A	M-A	M-A	OR	DR	TOT	PF	FD	11	AS	10	31	BS	BA	T/-	1 <sup>st</sup>
4	Juwan Gary	F	35:20	5-5	1-1	1-2	0	9	9	0	1	12	1	1	1	0	0	11	H
13	Derrick Walker	F	22:50	11-16	0-0	0-0	4	4	8	3	3	22	2	3	0	0	2	17	1
0	C.J. Wilcher	G	33:32	1-7	0-5	0-0	0	4	4	1	0	2	1	4	1	0	0	2	2 <sup>nd</sup>
5	Sam Griesel	G	38:32	7-13	1-1	3-5	0	12	12	2	5	18	7	2	2	0	0	14	1
25	Emmanuel Bandoumel	G	34:50	2-6	0-2	0-0	0	5	5	0	1	4	0	2	3	0	0	8	
15	Blaise Keita		06:59	0-1	0-0	0-0	0	1	1	0	0	0	0	0	0	0	0	-9	GM
32	Wilhelm Breidenbach		13:28	1-6	1-3	0-0	0	0	0	2	0	3	0	1	0	1	0	0	H
30	Keisei Tominaga		14:16	1-5	0-0	0-0	0	0	0	1	0	2	1	0	1	0	0	7	ı
12	Denim Dawson		00:13	0-0	0-0	0-0	0	0	0	0	0	0	0	0	0	0	0	0	1
Tear	n						1	2	3			0		0					1
Tota	als			28-59	3-12	4-7	5	37	42	9	10	63	12	13	8	1	2	10	

Nebr	aska - 63		Re	cord: 6	-3																
				FG	3P	FT	Re	bou	ınds	Fo	ouls	TD	AC	то	от	Blo	cks	+/-	Shootii	ng By Po	eriod
NO.	Name		Min	M-A	M-A	M-A	OR	DR	TOT	PF	FD	11	AS	10	31	BS	BA	+/-	1st FG%	11-26	42.3%
4	Juwan Gary	F	35:20	5-5	1-1	1-2	0	9	9	0	1	12	1	1	1	0	0	11	3PT%	2-7	28.6%
13	Derrick Walker	F	22:50	11-16	0-0	0-0	4	4	8	3	3	22	2	3	0	0	2	17	FT%	1-2	50%
0	C.J. Wilcher	G	33:32	1-7	0-5	0-0	0	4	4	1	0	2	1	4	1	0	0	2	2nd FG%	17-33	51.5%
5	Sam Griesel	G	38:32	7-13	1-1	3-5	0	12	12	2	5	18	7	2	2	0	0	14	3PT%	1-5	20.0%
25	Emmanuel Bandoumel	G	34:50	2-6	0-2	0-0	0	5	5	0	1	4	0	2	3	0	0	8	FT%	3-5	60%
15	Blaise Keita		06:59	0-1	0-0	0-0	0	1	1	0	0	0	0	0	0	0	0	-9	GMFG%	28-59	47.5%
32	Wilhelm Breidenbach		13:28	1-6	1-3	0-0	0	0	0	2	0	3	0	1	0	1	0	0	3PT%	3-12	25.0%
30	Keisei Tominaga		14:16	1-5	0-0	0-0	0	0	0	1	0	2	1	0	1	0	0	7	FT%	4-7	57.1%
12	Denim Dawson		00:13	0-0	0-0	0-0	0	0	0	0	0	0	0	0	0	0	0	0	Dead E	lall Rebo	unds: 2, 0
Tear	n		•		•		1	2	3			0		0		•					
Tota	als			28-59	3-12	4-7	5	37	42	9	10	63	12	13	8	1	2	10			
													Te	echn	ical	Fou	ls: N	ONE			
#7 Cr	eighton - 53		Re	cord: 6	-3																
							_		-	-						_					

											Τe	chn	ical	Fou	ls: N	ONE				
	R	ecord: 6	6-3																	
		FG	3P	FT	Re	bou	nds	Fo	uls	7	2	то	от.	Blo	cks	.,	Sho	oti	ng By P	eriod
	Min	M-A	M-A	M-A	OR	DR	TOT	PF	FD	IP	AS	10	31	BS	BA	+/-	1st FG	%	8-31	25.8%
F	29:01	0-8	0-6	2-2	2	3	5	3	1	2	2	1	0	0	0	2	3P		5-17	29.4%
С	32:16	5-8	0-1	0-1	5	5	10	0	4	10	2	2	1	1	0	-17	FT		2-3	66.7%
G	36:49	3-13	0-6	0-0	0	2	2	2	1	6	4	4	1	1	0	-8	2 <sup>nd</sup> FG	%	12-34	35.3%
G	31:48	3-12	3-8	0-0	0	5	5	2	0	9	0	1	1	0	0	0	3P		5-23	21.7%
G	32:19	4-12	2-9	0-1	1	10	11	2	1	10	5	3	4	0	0	-11	FT		1-2	50%
	05:23	0-1	0-0	0-0	1	0	1	1	0	0	0	0	0	0	1	5	GMFG		20-65	30.8%
	22:10	5-10	5-9	1-1	0	1	1	0	1	16	0	1	1	0	0	-12	3P1		10-40	25.0%
	07:03	0-1	0-1	0-0	0	0	0	0	0	0	1	1	0	0	0	-7	FT	_	3-5	60.0%
	03:11	0-0	0-0	0-0	0	0	0	0	1	0	1	1	1	0	0	-2	Dea	nd E	Ball Rebo	unds: 0, 0
					1	1	2			0		1								
		20-65	10-40	3-5	10	27	37	10	9	53	15	15	9	2	1	-10				

Shooti	ng By Po	eriod
1st FG%	8-31	25.8%
3PT%	5-17	29.4%
FT%	2-3	66.7%
2 <sup>nd</sup> FG%	12-34	35.3%
3PT%	5-23	21.7%
FT%	1-2	50%
GMFG%	20-65	30.8%
3PT%	10-40	25.0%
FT%	3-5	60.0%
Dead B	Ball Rebo	unds: 0, 0

ndiar	na - 81		Red	ord: 8-1	(1-1)													
				FG	3P	FT	Re	bou	nds	Fo	uls	TP		то	СТ	Blo	cks	+/-
NO.	Name		Min	M-A	M-A	M-A	OR	DR	TOT	PF	FD	IP	AS	10	31	BS	BA	+/-
12	Miller Kopp	F	33:40	6-11	1-5	0-0	1	3	4	3	0	13	3	1	1	0	0	8
23	Trayce Jackson-Davis	F	36:00	4-6	0-0	4-5	2	9	11	2	7	12	10	4	3	3	0	23
25	Race Thompson	F	25:17	4-7	1-2	0-0	1	5	6	1	1	9	1	0	1	1	0	9
0	Xavier Johnson	G	29:13	2-8	0-3	0-0	0	1	1	2	0	4	4	7	1	0	1	13
32	Trey Galloway	G	27:10	7-10	4-6	2-3	0	4	4	2	2	20	1	1	0	0	0	15
53	Tamar Bates		24:27	7-12	5-8	0-0	1	3	4	0	0	19	2	0	0	1	0	10
5	Malik Reneau		11:21	2-2	0-0	0-0	0	1	1	3	1	4	1	1	1	1	0	10
22	Jordan Geronimo		09:03	0-2	0-0	0-0	0	0	0	1	0	0	0	0	0	0	0	-4
10	Kaleb Banks		01:22	0-1	0-0	0-0	0	0	0	0	0	0	0	0	0	0	0	-1
11	CJ Gunn		01:22	0-1	0-1	0-0	0	0	0	0	0	0	0	1	1	0	0	-1
4	Michael Shipp		01:05	0-0	0-0	0-0	0	0	0	1	0	0	0	0	0	0	0	-2
Tean	n						2	2	4			0		0				
Tota	ls			32-60	11-25	6-8	7	28	35	15	11	81	22	15	8	6	1	16
	_												Te	echn	ical	Foul	s::N	ONE

PT M-A 2-2 1-4 6-6 0-0 0-0 0-0 0-0 0-0 0-0 2-2 0-0

24-56 6-23 11-14 4 21 25 11 15 65 10 13 6 1 6 -16

-/-	Shootii	ng By Pe	riod
	1st FG%	17-32	53.1%
8	3PT%	4-11	36.4%
23	FT%	1-1	100%
9	2 <sup>nd</sup> FG%	15-28	53.6%
13	3PT%	7-14	50.0%
15	FT%	5-7	71.4%
10	GM FG%	32-60	53.3%
10	3PT%	11-25	44.0%
4	FT%	6-8	75.0%
-1	Dead	Ball Rebo	unds: 2, 0
4			

Biggest lead	12 (2 nd 2:22)	4 (1 <sup>st</sup> 14:09)
Best Scoring Run	8 (2 <sup>nd</sup> 18:01)	8 (1 <sup>st</sup> 14:09)
Lead Changes		5
Times Tied		5
Time with Lead	28:31	04:58

- 1	NEB	CREI			
-			Points from	NEB	CREI
_	12 (2 nd 2:22)	(,	Turnovers	10	5
ın	8 (2 nd 18:01)	8 (1 st 14:09)	Paint	46	16
	5	5	Second Chance	5	10
	5		Fast Breaks	8	2
	28:31	04:58	Bench	5	16

Period I	by Pe	riod S	coring
	1st	2nd	TOT
NEB	25	38	63
CREI	23	30	53

	NEB	IU	Points from	NEB	IU	<b>.</b>			
Biggest lead	0 (481 20:00)	22 (2 <sup>nd</sup> 8:44)			_	Period	by Pe	erioa S	
	,		Turnovers	13	14		1st	2nd	TOT
Best Scoring Run	7(2 <sup>nd</sup> 13:35)	14(2 <sup>nd</sup> 9:23)	Paint	30	38				0.5
Lead Changes		0	Second Chance	4	11	NEB	26	39	65
Times Tied		0	Fast Breaks	6	4	IU	39	42	81
Time with Lead	00:00	39:06	Bench	4	23	10	39	42	81
							1		

#### NO. 4 PURDUE 65, NEBRAKA 62 (OT) Official Basketball Box Score - Final Purdue at Nebraska 12/10/22 Phnacle Bank Arena, Lincoln Nebraska vs. Purdue NC44 Purdue - 65 ng By Period 14-28 50.0% 4-12 33.3% 2-6 33.3% Shooti st FG% 3PT% FT% NO. Name 1 Caleb Furst 15 Zach Edey 2 Fletcher Loyer 0 0 1 0 7 0 1 0 1 1 0 1 1 0 0 0 0 0 1 0 0 0 0 0 0 0 0 0 0 7 10 0 3 1 5 0 3 3 2 2 5 0 3 0 1 1-3 5-7 9-21 F 20:55 C 42:35 0-0 1-4 2-3 5-6 1-2 1-3 2-2 0-0 FT% 2-6 2nd FG% 7-24 3PT% 3-14 FT% 5-8 OT FG% 2-6 3PT% 0-3 FT% 5-6 GM FG% 23-58 3PT% 7-29 FT% 12-20 29.2% 21.4% 62.5% 33.3% 0.0% 83.3% 39.7% 24.1% 60.0% 2 Fletcher Loyer 3 Braden Smith 25 Ethan Morton 4 Trey Kaufman-Renn 5 Brandon Newman 14 David Jenkins Jr. 11 Brian Waddell 1-4 2-6 2-4 1-6 2-7 1-2 2-6 1-2 0-4 1-5 G 32:49 G 35:32 17:24 21:54 18:15 0-0 0-0 23-58 7-29 12-20 14 32 46 17 23 65 10 12 3 7 d 1.3% 3.3% 0% 3.3% 70% 0.0% 0.0% 0.0% 1.9% 8.1% 0.0%

														ecii	IIICai	Fou	115. IV	OINE			
Nebra	aska - 62		Re	ecord: 6	-5 (0-2)																
				FG	3P	FT	Re	bou	ınds	Fo	uls	TP	40	то	ст	Blo	cks	+/-	Shooti	ng By Pe	eriod
NO.	Name		Min	M-A	M-A	M-A	OR	DR	TOT	PF	FD	IP	AS	10	31	BS	BA	<b>+/-</b>	1st FG%	10-32	31.
4	Juwan Gary	F	32:46	2-7	2-6	0-1	2	6	8	4	2	6	2	1	2	1	0	5	3PT%	4-12	33.
13	Derrick Walker	F	32:40	7-13	0-0	0-0	6	4	10	4	0	14	1	2	0	1	2	-3	FT%	0-0	
0	C.J. Wilcher	G	37:34	0-6	0-3	0-0	1	0	1	3	2	0	3	0	0	0	1	2	2 <sup>nd</sup> FG%	10-30	33.
5	Sam Griesel	G	37:43	2-14	0-3	1-3	1	7	8	2	4	5	4	1	2	1	2	-8	3PT%	5-15	33.
25	Emmanuel Bandoumel	G	38:13	4-13	3-10	3-3	0	1	1	4	4	14	0	4	2	0	1	-3	FT%	7-10	7
30	Keisei Tominaga		26:43	6-12	4-8	3-3	0	3	3	1	3	19	1	0	0	0	0	2	OT FG%	3-10	30.
10	Jamarques Lawrence		02:25	0-1	0-0	0-0	0	0	0	1	0	0	0	0	0	0	0	-2	3PT%	0-5	0.0
15	Blaise Keita		12:04	1-2	0-0	0-0	2	3	5	2	2	2	0	0	0	0	1	0	FT%	0-0	
32	Wilhelm Breidenbach		02:41	1-3	0-1	0-0	1	0	1	1	0	2	0	0	0	0	0	-2	GM FG% 3PT%	23-72 9-32	31. 28.
12	Denim Dawson		02:11	0-1	0-1	0-0	0	0	0	1	0	0	0	0	0	0	0	-6	FT%	7-10	70.
Tear	n						6	1	7			0		1						Ball Rebo	
Tota	ils			23-72	9-32	7-10	19	25	44	23	17	62	11	9	6	3	7	-3	Doud	Dan Factor	Jul 100.
													T	ech	nical	Fou	ls: N	ONE			

Totals		23-72	9-32	7-10	19	25	44	23	17	62	11	9	6	3	7	-3
											Т	echi	nical	Fouls	: NC	ONE
	PUR	NEB	F	oints	fron	1	PU	IR	NEB	1 6	Perio	d by	Peri	od Sc	ori	na
Biggest lead	14 (2 <sup>nd</sup> 15:00)	1 (1 st OT 2:38		urnov			8	_	14	1 f	6110			OT1		
Best Scoring Run	10 (1 st 3:18)	10 (2 <sup>nd</sup> 12:05	5) P	aint			24	4	22	1 t.						
Lead Changes	4	4	S	econ	d Ch	ance	12	2	9	] [	PUR	34	22	9	6	5
Times Tied	4	4	_ F	ast Bı	reak:	s	4		7	J T.	NEB	24	32	6	6	_
Time with Lead	36:59	00:39	E	ench			15	5	23	IJĽ	NED	24	32	0	Ó	2

# KANSAS STATE 71, NEBRASKA 56

Official Basketball Box Score - Fina **Nebraska at Kansas St.** 12/17/22 T-Mobile Center, Kansas City 2022-23 Men's Basketball

Officials: Kipp Kissinger, Chance Moore, Kelly Pfeiffe

Nebra	ıska - 56		Re	cord: 6-	6																
				FG	3P	FT	Re	bou	nds	Fo	uls	тп	AS	то	ст	Blo	cks	+/-	Shooti	ng By Pe	riod
NO.	Name		Min	M-A	M-A	M-A	OR	DR	TOT	PF	FD	11-	AS	10	31	BS	BA	+/-	1 <sup>st</sup> FG%	9-30	30.0%
4	Juwan Gary	F	29:17	3-9	0-2	2-2	5	6	11	3	2	8	1	2	4	1	1	-5	3PT%	1-8	12.5%
13	Derrick Walker	F	26:34	1-5	0-0	5-6	1	5	6	4	3	7	3	5	0	2	0	-6	FT%	7-7	100%
0	C.J. Wilcher	G	25:59	1-7	1-4	0-0	0	4	4	1	0	3	1	2	0	0	1	-12	2 <sup>nd</sup> FG%	9-26	34.6%
5	Sam Griesel	G	23:51	2-4	0-1	0-1	0	0	0	1	3	4	1	2	1	0	0	-13	3PT%	3-13	23.1%
25	Emmanuel Bandoumel	G	33:32	2-10	0-3	3-6	2	1	3	1	4	7	2	2	1	1	0	-17	FT%	9-15	60%
15	Blaise Keita		02:00	0-0	0-0	0-0	0	0	0	1	0	0	0	1	0	0	0	-3	GM FG%	18-56	32.1%
30	Keisei Tominaga		18:52	1-8	0-4	3-3	0	3	3	1	1	5	0	1	0	0	1	-9	3PT%	4-21	19.0%
10	Jamarques Lawrence		18:23	3-4	2-3	1-2	0	5	5	3	1	9	1	0	1	0	0	2	FT%	16-22	72.7%
32	Wilhelm Breidenbach		21:32	5-9	1-4	2-2	3	2	5	3	1	13	0	1	1	1	0	-12	Dead	Ball Rebo	unds: 3, 0
Tear	n						2	0	2			0		2							
Tota	ls			18-56	4-21	16-22	13	26	39	18	15	56	9	18	8	5	3	-15			
													Te	echn	ical	Fou	ls::N	ONE			

													Te	chni	ical	Foul	s::N	ONE				
Kansa	ıs St 71		Re	cord: 10	)-1																	
				FG	3P	FT	Re	bou	nds	Fo	uls	70	•	то	ОТ.	Blo	cks	+/-		Shootii	ng By Pe	eriod
NO.	Name		Min	M-A	M-A	M-A	OR	DR	тот	PF	FD	IP	AS	10	31	BS	BA	+/-	1 <sup>st</sup>	FG%	15-31	48.4%
3	David N'Guessan	F	30:31	1-4	0-0	1-3	3	5	8	3	5	3	3	1	1	1	0	16		3PT%	6-15	40.0%
11	Keyontae Johnson	F	34:00	9-13	2-3	3-6	5	6	11	1	3	23	2	4	4	0	1	19		FT%	3-6	50%
35	Nae'Qwan Tomlin	F	34:04	6-10	2-5	1-2	1	6	7	3	1	15	2	0	2	2	0	17	2 <sup>nd</sup>	FG%	9-29	31.0%
1	Markquis Nowell	G	37:00	3-14	3-11	4-4	0	1	1	1	4	13	7	2	2	0	2	14		3PT%	4-13	30.8%
5	Cam Carter	G	26:19	3-10	2-5	2-2	0	2	2	3	2	10	2	2	0	0	1	8		FT%	10-13	76.9%
13	Desi Sills		28:01	1-6	1-3	2-2	0	4	4	3	2	5	4	2	0	0	0	5	GM	FG%	24-60	40.0%
4	Tykei Greene		10:05	1-3	0-1	0-0	1	1	2	1	1	2	0	1	0	0	1	-4		зрт%	10-28	35.7%
Tean	ı			•	•		2	3	5			0		2						FT%	13-19	68.4%
Tota	ls			24-60	10-28	13-19	12	28	40	15	18	71	20	14	9	3	5	15		Dead	Ball Rebo	ounds: 4, 0
													Te	chni	ical	Foul	s::N	ONE				

						Т	echn	ical F	ouls::N	ION
	NU	KState	Points from	NU	KState	Period b	, Dos	iod C	ooring	ı
Biggest lead	2 (1st 19:08)	19 (2 <sup>nd</sup> 8:56)		13	19	Period D	_	2nd	TOT	ì
Best Scoring Run	10(2 <sup>nd</sup> 3:55)	8(1st 15:09)	Paint	28	22					ı
Lead Changes		1	Second Chance	13	13	NU	26	30	56	1
Times Tied		0	Fast Breaks	9	4	KState	39	32	71	1
Time with Lead	00:28	38:40	Bench	27	7	Rotate	39	32	7.1	1

### **NEBRASKA 75, QUEENS 65**

Official Basketball Box Score - Final Queens (NC) at Nebraska 12/20/22 Prinacle Bank Arena, Lincoln University of Nebraska vs Queens University

Officials: Gary Maxwell, Kelly Self, Bret Smith

Quee	ns (NC) - 65	R	ecord: 9	1-3														_
NO.	Name	Min	FG M-A	3P M-A	FT M-A			inds TOT		uls FD	ΤP	AS	то	ST	Blo BS	cks BA	+/-	H
2	Jay'Den Turner F	22:11	3-6	0-1	0-0	0	5	5	3	0	6	1	2	2	0	0	-2	ıΙ
4	Gavin Rains F	28:40	1-4	0-0	0-0	3	8	11	1	1	2	1	0	2	0	1	-23	ı
3	Kalib Mathews G	26:33	2-9	1-6	2-2	0	1	1	2	1	7	1	1	2	1	1	-14	
5	AJ McKee G	32:54	4-12	1-5	4-4	3	2	5	3	3	13	2	2	0	0	0	-8	ı
15	Kenny Dye G	37:36	5-14	0-3	3-6	2	5	7	2	3	13	7	2	1	0	0	-5	ı
10	Quan McCluney	16:03	3-9	2-7	2-3	0	0	0	0	2	10	0	0	0	1	1	-6	
23	BJ McLaurin	15:56	1-4	0-1	3-5	2	2	4	0	4	5	0	0	1	0	1	3	ı
11	Chris Ashby	17:45	3-7	3-6	0-0	0	0	0	1	0	9	0	1	1	0	0	2	ı, I
1	Mike Fowler	01:59	0-0	0-0	0-2	0	0	0	0	1	0	0	0	0	0	0	3	1
22	Elijah Wyche	00:23	0-0	0-0	0-0	0	1	1	0	0	0	0	0	0	0	0	0	1
Tear	n					1	0	1			0		2					ı
Tota	ils		22-65	7-29	14-22	11	24	35	12	15	65	12	10	9	2	4	-10	ı

Shooti	ng By Pe	eriod
1st FG%	9-35	25.7%
3PT%	4-16	25.0%
FT%	4-9	44.4%
2 <sup>nd</sup> FG%	13-30	43.3%
3PT%	3-13	23.1%
FT%	10-13	76.9%
GM FG%	22-65	33.8%
3PT%	7-29	24.1%
FT%	14-22	63.6%
Dead	Ball Rebo	unds: 4, 0

0	0	0	0	0	0	0	
0		2					
65	12	10	9	2	4	-10	
	Т	echr	nical	Fou	ıls: N	ONE	

Nepra	ska - 75		RE	cord: 7		_	_			_	_	_	_		_			
				FG	3P	FT	Re	por	ınds	Fo	uls	TP	40	то	ст	Blo	cks	+/
NO.	Name		Min	M-A	M-A	M-A	OR	DR	TOT	PF	FD	IP	AS	10	31	BS	BA	Τ/
4	Juwan Gary	F	29:40	4-7	0-2	3-4	0	7	7	2	2	11	1	0	0	0	0	6
13	Derrick Walker	F	27:56	6-8	0-0	1-2	1	5	6	2	1	13	6	1	2	2	0	15
0	C.J. Wilcher	G	20:36	2-8	2-7	0-0	0	4	4	2	0	6	1	3	0	0	1	6
5	Sam Griesel	G	30:55	6-9	1-1	3-4	0	3	3	2	2	16	3	3	0	0	0	-1
25	Emmanuel Bandoumel	G	34:24	5-10	0-4	0-0	0	8	8	1	3	10	1	2	1	0	0	15
10	Jamarques Lawrence		10:16	0-2	0-1	0-0	1	1	2	3	1	0	1	0	1	1	0	1
15	Blaise Keita		06:46	0-0	0-0	0-0	1	1	2	1	1	0	1	0	0	1	0	0
30	Keisei Tominaga		23:49	6-12	3-7	0-0	0	1	1	0	1	15	0	2	0	0	1	9
32	Wilhelm Breidenbach		15:38	2-3	0-1	0-0	1	6	7	2	1	4	1	2	0	0	0	-1
Tear	n				•		1	0	1			0		0				
Tota	ls			31-59	6-23	7-10	5	36	41	15	12	75	15	13	4	4	2	10
					•								Т	echr	nical	Fou	ls: N	ON

Shooti	ng By Pe	eriod
1st FG%	18-32	56.3%
3PT% FT%	5-15 2-2	33.3% 100%
2 <sup>nd</sup> FG%	13-27	48.1%
3PT%	1-8	12.5%
FT%	5-8	62.5%
GM FG%	31-59	52.5%
3PT%	6-23	26.1%
FT%	7-10	70.0%
Dead	Ball Rebo	unds: 2, 0

	QUEENS	NEB
Biggest lead	0 (1 st 20:00)	17 (1 st 1:33)
Best Scoring Run	6 (1 st 13:45)	11 (1 st 16:04)
Lead Changes		0
Times Tied		0
Time with Lead	00:00	38:29

oints from	QUEENS	NEB	Period by Period Scoring									
urnovers	13	15		1st	2nd	TOT						
aint	28	40	OUEFNO			05						
econd Chance	7	2	QUEENS	26	39	65						
ast Breaks	8	4	NEB	43	32	75						
ench	24	19	NED	43	32	75						

### NEBRASKA 66, IOWA 50

Official Basketball Box Score - Final **Iowa at Nebraska** 12/29/22 Pinnacle Bank Arena, Lincoln 2022-23 Men's Basketball

Game Time: 6:05 PM Game Duration: 1:52 Attendance: 14,920

Officials: Paul Szelc, Kipp Kissinger, Don Daily

lowa	owa - 50 Record: 8-5 (0-2)																
			FG	3P	FT	Re	ροι	ınds	Fo	uls	ŦD	40	то	ОТ	Blo	cks	+/-
NO.	Name	Mir	M-A	M-A	M-A	OR	DR	TOT	PF	FD	11	AS	10	31	BS	BA	<b>+/-</b>
0	Filip Rebraca	F 31:5	1 8-16	0-1	0-2	4	9	13	2	5	16	2	1	1	0	2	-12
22	Patrick McCaffery	F 28:1	7 1-9	1-4	0-0	0	3	3	0	1	3	2	0	1	0	2	-16
24	Kris Murray	F 35:4	2 6-15	3-8	2-2	4	4	8	1	2	17	2	2	1	3	1	-11
1	Ahron Ulis	3 17:3	3 0-4	0-2	0-0	1	2	3	1	0	0	1	0	0	0	0	-8
11	Tony Perkins	3 21:0	1 1-6	1-1	0-0	2	0	2	3	0	3	2	0	0	0	0	-17
30	Connor McCaffery	25:1	3 2-8	1-6	0-0	0	4	4	4	2	5	2	0	3	0	0	-8
20	Payton Sandfort	09:1	0-9	0-3	0-0	1	0	1	2	0	0	0	2	0	0	1	-10
5	Dasonte Bowen	11:4	0-4	0-2	1-2	1	0	1	1	1	1	0	0	0	0	1	1
4	Josh Dix	18:0	7 1-2	1-1	2-2	0	0	0	0	1	5	1	0	1	1	0	0
14	Carter Kingsbury	01:1	4 0-0	0-0	0-0	0	0	0	0	0	0	0	0	0	0	0	1
Tear	n					4	1	5			0		1				
Tota	ıls		19-73	7-28	5-8	17	23	40	14	12	50	12	6	7	4	7	-16

ng By P	erioa
8-39	20.5%
6-19	31.6%
4-4	100%
11-34	32.4%
1-9	11.1%
1-4	25%
19-73	26.0%
7-28	25.0%
5-8	62.5%
all Rebo	unds: 0, 0
	8-39 6-19 4-4 11-34 1-9 1-4 19-73 7-28 5-8

Technical Fouls: Rebraca 2 nd 15:23

vebr	FG 3P FT Rebounds Fouls TP AS TO ST Blocks +/-																		
				FG	3P	FT	Re	bοι	ınds	Fo	uls	ΤD	40	то	от	Blo	cks	+/-	
NO.	Name		Min	M-A	M-A	M-A	OR	DR	TOT	PF	FD	112	AS	10	31	BS	BA	<b>T/-</b>	
4	Juwan Gary	F	36:27	6-11	2-5	0-2	3	6	9	2	1	14	1	0	1	1	1	17	
13	Derrick Walker	F	21:18	5-9	0-0	0-0	2	6	8	4	1	10	0	4	1	1	1	0	
0	C.J. Wilcher	G	29:58	4-8	3-6	2-2	0	1	1	0	1	13	3	1	1	1	1	20	
5	Sam Griesel	G	34:15	3-10	2-3	4-6	0	10	10	0	4	12	5	2	1	1	1	11	
25	Emmanuel Bandoumel	G	36:42	3-8	0-2	4-4	0	4	4	0	4	10	3	3	0	0	0	12	
30	Keisei Tominaga		12:51	1-5	0-3	0-0	0	0	0	0	0	2	1	1	0	0	0	5	
32	Wilhelm Breidenbach		11:35	1-5	0-1	0-0	5	2	7	4	2	2	0	0	0	2	0	7	
33	Oleg Kojenets		03:29	0-0	0-0	0-0	1	2	3	0	0	0	0	1	0	0	0	1	
10	Jamarques Lawrence		03:55	1-1	1-1	0-0	0	1	1	1	0	3	0	1	0	0	0	4	
12	Denim Dawson		07:03	0-1	0-0	0-0	0	1	1	1	0	0	1	0	0	1	0	4	
1	Sam Hoiberg		01:14	0-1	0-1	0-0	0	1	1	0	0	0	0	0	0	0	0	-1	
24	Jeff Grace		01:14	0-0	0-0	0-0	0	0	0	0	0	0	0	0	0	0	0	0	
Tear	m						3	6	9			0		1					
Tota	als			24-59	8-22	10-14	14	40	54	12	13	66	14	14	4	7	4	16	
													Ta	اسطم	inal I	Earl	c. N	ONE	

Shootin	ng By P	eriod						
1st FG%	14-28	50.0%						
3PT% FT%	6-9 4-6	66.7% 66.7%						
2 <sup>nd</sup> FG%	10-31	32.3%						
3PT%	2-13	15.4%						
FT%	6-8	75%						
GM FG%	24-59	40.7%						
3PT%	8-22	36.4%						
FT%	10-14	71.4%						
Dead Ball Rebounds: 2, 0								

Poir Turi Pair Sec Fast Ben

IOW	NEB					
3 (1 st 18:17)	24 (2 <sup>nd</sup> 14:56)					
8 (1 st 3:31)	20 (1 st 5:48)					
1						
	0					
00:59	37:18					
	3 (1 <sup>st</sup> 18:17) 8 (1 <sup>st</sup> 3:31)					

nts from	IOW	NEB	Period by Period Scoring										
novers	13	9		1st	2nd	TOT							
nt	24	24	IOW	26	04								
cond Chance	10	10	IOW	26	24	50							
t Breaks	2	4	NEB	20	28	66							
nch	11	7	INED	30	20	00							

# MICHIGAN STATE 74, NEBRASKA 56

Official Basketball BoxScore - Final **Nebraska at Michigan St.** 01/03/23 Breslin Events Center, East Lansing, Mch. 2022-23 Men's Basketball

Game Time: 7:00 PM Game Duration: 1:50 Attendance: 14,797

Officials: Brian Dorsey, D.J. Carstensen, Don Daily

Nebra	aska - 56		R	ecord: 8	3-7 (1-3	3)															
				FG	3P	FT	Re	bου	ınds	Fo	uls	ΤD	AC	то	от	Blo	cks	+/-	Shootin	ng By Pe	eriod
NO.	Name		Min	M-A	M-A	M-A	OR	DR	TOT	PF	FD	11	AS	10	31	BS	BA	+/-	1st FG%	8-29	27.6%
4	Juwan Gary	F	28:35	2-6	0-2	0-0	1	0	1	2	0	4	0	0	0	2	0	-6	3PT%	1-11	9.1%
13	Derrick Walker	F	29:41	7-13	0-0	1-8	2	7	9	1	6	15	3	3	1	1	2	-20	FT%	0-2	0%
0	C.J. Wilcher	G	27:48	2-9	1-4	1-2	1	2	3	3	1	6	2	0	0	0	2	-13	2 <sup>nd</sup> FG%	15-26	57.7%
5	Sam Griesel	G	33:20	4-7	0-0	2-4	0	3	3	1	5	10	3	2	2	0	0	-8	3PT%	1-5	20.0%
25	Emmanuel Bandoumel	G	29:50	1-6	0-4	0-0	1	5	6	2	1	2	1	1	1	0	0	-18	FT%	8-18	44.4%
32	Wilhelm Breidenbach		18:21	4-8	1-3	1-1	2	2	4	3	1	10	0	1	0	0	0	-18	GMFG%	23-55	41.8%
30	Keisei Tominaga		11:18	1-4	0-3	0-0	0	0	0	0	0	2	0	1	0	0	0	-14	3PT%	2-16	12.5%
10	Jamarques Lawrence		06:16	0-0	0-0	0-0	0	0	0	0	0	0	1	1	0	0	0	-9	FT%	8-20	40.0%
12	Denim Dawson		09:38	1-1	0-0	0-1	0	1	1	1	1	2	0	0	1	0	0	5	Dead B	all Rebo	unds: 4,
1	Sam Hoiberg		01:50	0-0	0-0	3-4	0	0	0	1	2	3	0	0	0	0	0	3			
24	Jeff Grace		01:50	0-0	0-0	0-0	0	0	0	0	0	0	0	0	0	0	0	3			
33	Oleg Kojenets		01:33	1-1	0-0	0-0	0	0	0	0	0	2	0	0	0	0	0	5			
Tear	n						1	1	2			0		0							
Tota	als			23-55	2-16	8-20	8	21	29	14	17	56	10	9	5	3	4	-18			

100	113		23-33	2-10	0-20	0	21	23	14	- 17	30	10	5	5	3	4	- 10			
												T	echr	ical	Fou	ls: N	ONE			
Michi	gan St 74	R	ecord: 1		-1) FT	De	hai	ınds	E	ula					DI	ocks		Shootin	og Dy D	oriod
NO	Name	Min	M-A		M-A						TP	AS	то	ST	BS	BA	+/-	1 <sup>St</sup> FG%	17-34	50.09
		_	_	2-7	_	_		10	0		10	4	_	3	0	0		3PT%	5-12	41.79
10	,				0-0		8		-	3			1	-	-	-	14	FT%	0-0	41.77
22		21:36		0-0	1-1		5	10	5	3	5	0	2	0	3	0	16	2 <sup>nd</sup> FG%		
2		30:47		3-6	0-0		2	2	2	1	21	3	0	1	0	1	13		14-31	45.2%
3	Jaden Akins (	3 28:35	4-12	1-5	0-0	0	5	5	0	0	9	3	3	1	0	0	26	3PT%	3-13	23.1%
11	A.J. Hoggard (	3 29:38	1-6	0-1	2-2	0	3	3	2	3	4	9	1	0	1	1	14	FT%	4-6	66.7%
0	Jaxon Kohler	14:08	5-5	0-0	0-1	1	2	3	2	1	10	1	1	1	0	0	0	GMFG%	31-65	47.7%
1	Pierre Brooks	10:11	3-5	2-3	0-0	0	2	2	3	0	8	1	0	0	0	0	4	3PT%	8-25	32.0%
5	Tre Holloman	07:42	1-2	0-0	0-0	0	0	0	1	0	2	1	0	1	0	1	7	FT%	4-6	66.7%
25	Malik Hall	18:37		0-2	1-1	2	2	4	0	2	5	2	1	0	0	0	16	Dead B	all Rebo	unds: 0,
14	Davis Smith	01:50			0-0	0	0	0	0	0	0	0	0	0	0	0	-3			
15	Carson Cooper	01:50	0-0	0-0	0-0	0	0	0	1	0	0	0	0	0	0	0	-3			
13	Steven Izzo	01:33	0-2	0-1	0-1	1	0	1	1	1	0	0	0	0	0	0	-5			
43	Jason Whitens	01:33		0-0	0-0		0	0	0	0	0	0	0	0	0	0	-5			
20	Nick Sanders	01:12	0-0	0-0	0-0	0	0	0	0	0	0	0	0	0	0	0	-4			
Tear	n					3	3	6	m		0		0							
Tota	als		31-65	8-25	4-6	14	32	46	17	14	74	24	9	7	4	3	18			
												To	echr	ical	Fou	ls: N	ONE			
				_																

	NEB	MSU
Biggest lead	1 (1 st 18:08)	23 (2 nd 3:19)
Best Scoring Run	6 (2 <sup>nd</sup> 17:16)	13 (1 st 1:15)
Lead Changes		2
Times Tied		1
Time with Lead	00:20	39:10

Points from	NEB	MSU	Perio
Turnovers	13	13	
Paint	40	20	
Second Chance	5	18	NEE
Fast Breaks	6	8	MSL
Bench	19	25	MSC

Period	by Pe	riod S	coring
	1st	2nd	TOT
NEB	17	39	56
MSU	39	35	74

# NEBRASKA 81, MINNESOTA 79 (OT)

VC.	an					13	Ne	bras 723 y	ska a Visins NZ3Mi	Ares	linn u M	10SC	ta				DH	data:	Rolling, Over	Garne Tir Garne D Attend	ancer 1
Vebr	aska - 81	-	R	FG 1	3P	FT	Re	hirm	muts	Fo	ots					Bio	cks		Shootii	ny By Pe	niod
NO.	Name		Min	M-A	M-A	M-A			TOT		FD	TP	AS	то	ST	BS	BA	+/-	1st FG%	14-27	51.9
4	Juwan Garv	F	32:43	7-11	1-4	3-3	3	3	6	1	3	18	1	0	0	0	1	-4	3PT%	3-9	33.3
13	Derrick Walker		39:55	9-17	0-0	4-6	3	5	8	2	6	22	7	4	1	1	1	7	FT%	2-3	66.7
0	C.J. Wilcher	G		2-5	0-3	1-2	0	5	5	2	2	5	2	0	1	0	0	3	2 <sup>nd</sup> FG%	13-26	50.0
5	Sam Griesel		39:26	5-14	1-3	6-6	1	5	6	0	6	17	5	0	1	0	2	-2	3PT%	2-5	40.0
25	Emmanuel Bandoumel		31:50	3-6	1-3	0-1	0	3	3	3	1	7	2	2	0	0	0	8	FT%	6-7	85.7
15	Blaise Keita		02:59	0-0	0-0	0-0	0	0	0	0	0	0	0	1	0	0	0	-6	OT FG%	3-6	50.0
30	Keisei Tominaga		11:50	2-4	1-1	0-0	1	0	1	3	0	5	1	1	1	0	2	3	3PT%	0-1	0.0
12	Denim Dawson		15:01	0-0	0-0	0-0	0	3	3	0	0	0	0	0	0	0	0	0	FT%	8-11	72.7
32	Wilhelm Breidenbach		13:12	2-2	1-1	2-3	0	1	1	2	2	7	0	2	0	0	0	1	GM FG%	30-59	50.
Tear	m	_					3	2	5			0		1					3PT% FT%	5-15 16-21	33.3 76.2
Tota	als			30-59	5-15	16-21	11	27	38	13	20	81	18	11	4	1	6	2		all Rebo	
Minn	esota - 79		R	cord: (									Te	chni	cal	Foul		ONE			
				FG	3P	FT	Re	bour	ınds	E	ıls					Blo	rke		Shootin	na By Pr	boins
												TP	AS	TO	ST			+/-			
NO.	Name		Min	M-A	M-A	M-A	OR	DR	TOT	PF	FD		-		-	BS	BA		1 <sup>st</sup> FG%	14-28	50.0
1	Joshua Ola-Joseph		31:56	M-A 6-8	M-A 0-1	<b>M-A</b>	OR 1	DR 0	TOT 1	PF 4	FD 0	12	1	1	1	BS 1	BA 0	8	3PT%	6-12	50.0 50.0
1	Joshua Ola-Joseph Dawson Garcia	F	31:56 35:51	<b>M-A</b> 6-8 6-15	M-A 0-1 2-3	M-A 0-0 5-6	OR 1 2	0 13	1 1 15	PF 4 5	<b>FD</b> 0 5	12 19	1 3	1 0	1 0	BS 1 1	0 1	8	3PT% FT%	6-12 5-6	50.0 50.0 83.3
1	Joshua Ola-Joseph Dawson Garcia Jamison Battle	F	31:56 35:51 43:15	M-A 6-8 6-15 8-21	M-A 0-1 2-3 4-13	M-A 0-0 5-6 0-0	0R 1 2 1	0 13 1	1 15 2	9F 4 5 4	FD 0	12 19 20	1 3 3	1 0 2	1 0 0	1 1 0	0 1 0	8 4 2	3PT% FT% 2 <sup>nd</sup> FG%	6-12 5-6 13-28	50.0 50.0 83.3 46.4
1 3 10 0	Joshua Ola-Joseph Dawson Garcia Jamison Battle Taurus Samuels	F	31:56 35:51 43:15 32:28	M-A 6-8 6-15 8-21 3-7	M-A 0-1 2-3 4-13 2-5	M-A 0-0 5-6 0-0 0-0	0R 1 2 1	0 13 1 2	1 15 2 3	9F 4 5 4 2	0 5 1	12 19 20 8	1 3 3 2	1 0 2 0	1 0 0 1	1 1 0 0	0 1 0 0	8 4 2 1	3PT% FT% 2 <sup>nd</sup> FG% 3PT%	6-12 5-6 13-28 2-11	50.0 50.0 83.3 46.4 18.2
1 3 10 0 55	Joshua Ola-Joseph Dawson Garcia Jarnison Battle Taurus Samuels Ta'lon Cooper	F	31:56 35:51 43:15 32:28 38:57	M-A 6-8 6-15 8-21 3-7 5-7	M-A 0-1 2-3 4-13 2-5 2-4	M-A 0-0 5-6 0-0 0-0 0-0	0R 1 2 1 1 0	0 13 1 2 2	1 15 2 3 2	9F 4 5 4 2	0 5 1 1 2	12 19 20 8 12	1 3 3 2 4	1 0 2 0 3	1 0 0 1	1 1 0 0 3	0 1 0 0 0	8 4 2 1 -10	3PT% FT% 2 <sup>nd</sup> FG% 3PT% FT%	6-12 5-6 13-28 2-11 0-2	50.0 50.0 83.3 46.4 18.2
1 3 10 0 55 4	Joshua Ola-Joseph Dawson Garcia Jamison Battle Taurus Samuels Ta'lon Cooper Braeden Carrington	F	31:56 35:51 43:15 32:28 38:57 08:35	M-A 6-8 6-15 8-21 3-7 5-7 0-0	M-A 0-1 2-3 4-13 2-5 2-4 0-0	M-A 0-0 5-6 0-0 0-0 0-0 0-0	1 2 1 1 0 0	0 13 1 2 2 0	TOT 1 15 2 3 2 0	4 5 4 2 0	0 5 1 1 2 0	12 19 20 8 12 0	1 3 3 2 4 1	1 0 2 0 3 0	1 0 0 1 0	1 1 0 0 3 1	0 1 0 0 0 0	8 4 2 1 -10 0	3PT% FT% 2 <sup>nd</sup> FG% 3PT% FT% OT FG%	6-12 5-6 13-28 2-11 0-2 4-8	50.0 50.0 83.3 46.4 18.2 50.0
1 3 10 0 55 4 21	Joshua Ola-Joseph Dawson Garcia Jamison Battle Taurus Samuels Talron Cooper Braeden Carrington Pharrel Payne	F	31:56 35:51 43:15 32:28 38:57 08:35 20:27	M-A 6-8 6-15 8-21 3-7 5-7 0-0 1-2	M-A 0-1 2-3 4-13 2-5 2-4 0-0 0-0	M-A 0-0 5-6 0-0 0-0 0-0 0-0 2-4	1 2 1 1 0 0	0 13 1 2 2	TOT 1 15 2 3 2 0 2	9F 4 5 4 2 0 1	0 5 1 1 2 0 4	12 19 20 8 12 0 4	1 3 3 2 4 1 3	1 0 2 0 3 0	1 0 0 1 0 0 2	1 1 0 0 3 1 0	0 1 0 0 0 0 0	8 4 2 1 -10 0 -16	3PT% FT% 2 <sup>nd</sup> FG% 3PT% FT%	6-12 5-6 13-28 2-11 0-2	50.0 50.0 83.3 46.4 18.2
1 3 10 0 55 4 21 24	Joshua Ola-Joseph Dawson Garcia Jamison Battle Taurus Samuels Talon Cooper Braeden Carrington Pharrel Payne Jaden Henley	F	31:56 35:51 43:15 32:28 38:57 08:35 20:27 11:45	M-A 6-8 6-15 8-21 3-7 5-7 0-0 1-2 2-4	M-A 0-1 2-3 4-13 2-5 2-4 0-0 0-1	M-A 0-0 5-6 0-0 0-0 0-0 0-0 2-4 0-0	0R 1 2 1 1 0 0 1 0	0 13 1 2 2 0	1 15 2 3 2 0 2	9F 4 5 4 2 2 0 1	0 5 1 1 2 0 4 0	12 19 20 8 12 0 4 4	1 3 3 2 4 1 3 3	1 0 2 0 3 0 1	1 0 0 1 0 0 2	1 1 0 0 3 1 0 0	BA 0 1 0 0 0 0 0 0 0 0	8 4 2 1 -10 0 -16 1	3PT% FT% 2 <sup>nd</sup> FG% 3PT% FT% OT FG% 3PT%	6-12 5-6 13-28 2-11 0-2 4-8 2-4	50.0 83.3 46.4 18.2 50.0 50.0
1 3 10 0 55 4 21 24 42	Joshua Ola-Joseph Dawson Garcia Jamison Battle Taurus Samuels Ta'lon Cooper Braeden Carrington Pharrel Payne Jaden Henley Treyton Thompson	F	31:56 35:51 43:15 32:28 38:57 08:35 20:27	M-A 6-8 6-15 8-21 3-7 5-7 0-0 1-2	M-A 0-1 2-3 4-13 2-5 2-4 0-0 0-0	M-A 0-0 5-6 0-0 0-0 0-0 0-0 2-4	0R 1 2 1 1 0 0 1 0 0	DR 0 13 1 2 2 0 1 1	TOT 1 15 2 3 2 0 2 1 1	9F 4 5 4 2 0 1	0 5 1 1 2 0 4	12 19 20 8 12 0 4 4 0	1 3 3 2 4 1 3	1 0 2 0 3 0 1 0	1 0 0 1 0 0 2	1 1 0 0 3 1 0	0 1 0 0 0 0 0	8 4 2 1 -10 0 -16	3PT% FT% 2nd FG% 3PT% FT% OT FG% 3PT% FT%	6-12 5-6 13-28 2-11 0-2 4-8 2-4 2-2 31-64 10-27	50.0 83.3 46.4 18.2 50.0 50.0 48.4 37.0
1 3 10 0 55 4 21 24	Joshua Ola-Joseph Dawson Garcia Jamison Battle Taurus Samuels Ta'lon Cooper Braeden Carrington Pharrel Payne Jaden Henley Treyton Thompson m	F	31:56 35:51 43:15 32:28 38:57 08:35 20:27 11:45 01:46	M-A 6-8 6-15 8-21 3-7 5-7 0-0 1-2 2-4	M-A 0-1 2-3 4-13 2-5 2-4 0-0 0-0 0-1 0-0	M-A 0-0 5-6 0-0 0-0 0-0 2-4 0-0 0-0	OR 1 2 1 1 0 0 1 0 1	0 13 1 2 2 0	TOT 1 15 2 3 2 0 2 1 1	9F 4 5 4 2 2 0 1 1	0 5 1 1 2 0 4 0	12 19 20 8 12 0 4 4 0	1 3 3 2 4 1 3 3	1 0 2 0 3 0 1	1 0 0 1 0 0 2	1 1 0 0 3 1 0 0	BA 0 1 0 0 0 0 0 0 0 0	8 4 2 1 -10 0 -16 1	3PT% FT% 2nd FG% 3PT% FT% OT FG% 3PT% FT% GM FG%	6-12 5-6 13-28 2-11 0-2 4-8 2-4 2-2 31-64	50.0 83.3 46.4 18.2 50.0 50.0

Minn	sota - 79		R	ecord: 6	6-8 (0-4)													
				FG	3P	FT	Re	boι	ınds	Fo	uls	TD	AC	то	от	Blo	cks	+/-
NO.	Name		Min	M-A	M-A	M-A	OR	DR	TOT	PF	FD	IP	AS	10	31	BS	BA	+/-
1	Joshua Ola-Joseph	F	31:56	6-8	0-1	0-0	1	0	1	4	0	12	1	1	1	1	0	8
3	Dawson Garcia	F	35:51	6-15	2-3	5-6	2	13	15	5	5	19	3	0	0	1	1	4
10	Jamison Battle	F	43:15	8-21	4-13	0-0	1	1	2	4	1	20	3	2	0	0	0	2
0	Taurus Samuels	G	32:28	3-7	2-5	0-0	1	2	3	2	1	8	2	0	1	0	0	1
55	Ta'lon Cooper	G	38:57	5-7	2-4	0-0	0	2	2	2	2	12	4	3	0	3	0	-10
4	Braeden Carrington		08:35	0-0	0-0	0-0	0	0	0	0	0	0	1	0	0	1	0	0
21	Pharrel Payne		20:27	1-2	0-0	2-4	1	1	2	1	4	4	3	1	2	0	0	-16
24	Jaden Henley		11:45	2-4	0-1	0-0	0	1	1	1	0	4	3	0	1	0	0	1
42	Treyton Thompson		01:46	0-0	0-0	0-0	0	1	1	1	0	0	0	0	0	0	0	0
Tear	n						1	0	1			0		0				
Tota	ils			31-64	10-27	7-10	7	21	28	20	13	79	20	7	5	6	1	-2

						Tech	nica	Fou	ls: NC	NE
	NEB	UMN	Points from	NEB	UMN	Perio	d by	Peri	od Sc	oring
gest lead	7 (2 <sup>nd</sup> 12:52)	7 (1 st 10:42)	Turnovers	14	14					TOT
st Scoring Run	12 (2 nd 12:52)	11 (1 st 0:56)	Paint	48	34					
ad Changes	15	5	Second Chance	10	11	NEB	33	34	14	81
nes Tied	8		Fast Breaks	5	8	UMN	20	20	40	79
ne with Lead	19:37	18:42	Bench	12	8	UMN	39	28	12	79

#### **ILLINOIS 76, NEBRASKA 50**

NC44 Ilinois - 76

NO. Name

24 Matthew Mayer

33 Coleman Hawkins

42 Dain Dainja

0 Terrence Shannon

1 Sencire Harris

3 Jayden Enns

3 Jayden Epps 15 RJ Melendez

20 Ty Rodgers
5 AJ Redd
12 Brandon Lieb
22 Paxton Warder

Min

F 25:03 F 35:08 F 16:01 G 34:48 G 19:43 27:22

23:02 15:56

00:59 00:59 00:59

M-A 2-10 5-9 1-1 10-17 0-6 5-6 4-9 1-2 0-1 0-0

20-54

Turnovers Paint

Paint	30	32
Second Chance	17	10
Fast Breaks	12	2
Bench	25	20

26 (2<sup>nd</sup> 0:37) 2 (1<sup>st</sup> 17:45)

Best Scoring Run 13(2<sup>nd</sup> 0:37) 8(2<sup>nd</sup> 9:09)

Illinois at Nebraska /10/23 Pinnacle Bank Arena, Lincoln 2022-23 Men's Basketball

										Onic	ilais: (	Jourtn	ey c	ree	m, Hob N	ueneman, (	unad Bano
	Re	bou	ınds	Fo	uls	ΤP	40	то	ST	Blo	cks	+/-	ı			ng By Pe	riod
١	OR	DR	TOT	PF	FD	11	AS	10	31	BS	BA	+/-	1	st	FG%	10-30	33.3%
5	0	4	4	3	2	10	2	1	1	2	0	0	Ш		зрт%	4-16	25.0%
2	0	3	3	2	2	12	5	2	1	1	0	20	Ш		FT%	10-16	62.5%
2	3	4	7	4	2	4	0	2	0	3	0	11	2	nd	FG%	18-31	58.1%
5	4	7	11	2	6	25	4	0	4	0	0	25	Ш		3PT%	4-13	30.8%
)	0	2	2	2	1	0	0	2	3	0	1	16	Ш		FT%	2-2	100%
)	0	2	2	3	0	11	3	1	1	0	0	17	0	ЗM	FG%	28-61	45.9%
)	2	1	3	3	2	10	0	2	1	0	0	17	Ш		3PT%	8-29	27.6%
1	4	3	7	2	2	4	1	0	1	1	1	18	Ш		FT%	12-18	66.7%
)	0	0	0	0	0	0	0	0	0	0	0	2	-		Dead	Ball Rebo	unds: 2, 0
)	0	0	0	0	0	0	0	0	0	0	0	2					
)	0	0	0	0	0	0	0	0	0	0	0	2					
	0	2	2			0		1									
10	10	00	44	01	17	70	45	4.4	10	7	^	20					

Tota	ıls			28-61	8-29	12-18	13	3 28	41	21	17	76	15	11	12	7	2	26	
													T	echr	nical	Fou	ıls::N	ONE	
Nebra	aska - 50		Re	cord: 9-			_			_					_				
				FG	3P	FT			ınds		uls	TP	AS	то	ST		ocks	+/-	H
NO.	Name		Min	M-A	M-A	M-A	OR	DR	TOT	PF	FD				-	BS	BA		Н
4	Juwan Gary	F	16:16	1-3	1-2	0-0	0	3	3	1	1	3	0	2	0	2	0	-8	H
13	Derrick Walker	F	19:15	2-7	0-0	1-1	3	1	4	2	2	5	3	3	1	0	2	-22	H
0	C.J. Wilcher	G	32:01	4-8	0-1	0-0	3	1	4	1	0	8	0	3	0	0	0	-27	ı
5	Sam Griesel	G	31:58	4-11	0-3	4-9	0	6	6	2	7	12	2	4	0	0	- 1	-25	H
25	Emmanuel Bandoumel	G	24:32	1-5	0-1	0-0	0	7	7	2	6	2	1	2	1	0	1	-7	ı
32	Wilhelm Breidenbach		13:01	4-7	2-3	1-1	0	1	1	3	1	11	0	1	0	0	0	-8	ı
30	Keisei Tominaga		25:17	3-5	0-1	0-0	0	0	0	0	2	6	0	0	1	0	0	-16	ı
12	Denim Dawson		16:47	0-2	0-0	0-0	1	1	2	4	0	0	0	1	0	0	-1	-9	ı
15	Blaise Keita		03:33	0-2	0-0	0-0	0	1	1	0	0	0	1	0	0	0	1	-2	Ι'
10	Jamarques Lawrence		14:23	1-4	1-3	0-0	0	1	1	2	2	3	1	1	0	0	-1	0	l
1	Sam Hoiberg		00:59	0-0	0-0	0-0	0	0	0	0	0	0	0	0	0	0	0	-2	l
24	Jeff Grace		00:59	0-0	0-0	0-0	0	0	0	0	0	0	0	0	0	0	0	-2	l
33	Oleg Kojenets		00:59	0-0	0-0	0-0	0	0	0	0	0	0	0	0	0	0	0	-2	

M-A 4-5

1-2 2-2 3-5 0-0 0-0 0-0 2-4 0-0 0-0

0-0 0-0 0-0 0-0

								- 1	ecnr	ııcaı	rou	IS::N	ONE
								_			F	I N I	ONE
4-14	6-11	9	24	33	17	21	50	8	17	3	2	7	-26
		2	2	4			0		0				
0-0	0-0	0	0	0	0	0	0	0	0	0	0	0	-2
0-0	0-0	0	0	0	0	0	0	0	0	0	0	0	-2
0-0	0-0	0	0	0	0	0	0	0	0	0	0	0	-2

1st 2nd TOT

76

ILL 34 42

NEB 23 27

Shooti	ng By Pe	eriod
1 <sup>st</sup> FG%	9-25	36.0%
3PT%	2-7	28.6%
FT%	3-7	42.9%
2 <sup>nd</sup> FG%	11-29	37.9%
3PT%	2-7	28.6%
FT%	3-4	75%
GM FG%	20-54	37.0%
3PT%	4-14	28.6%
FT%	6-11	54.5%

-2	Dead Ball Rebounds: 2
0	

#### NO. 3 PURDUE 73, NEBRASKA 55

NC44

Official Basketball Box Score - Fi **Nebraska at Purdue** 01/13/23 Mackey Arena, West Lafay

Officials: Rob Riley, Brooks Wells, John Floyd

Nebra	ıska - 55		Rec	ord: 9-9	(2-5)																	
				FG	3P	FT	Re	bou	nds	Fo	uls	TP	40	то	ст	Blo	cks	+/-		Shootir	ng By Pe	riod
NO.	Name		Min	M-A	M-A	M-A	OR	DR	TOT	PF	FD	11	AS	10	31	BS	BA	+/-	1 <sup>st</sup>	FG%	11-24	45.8%
13	Derrick Walker	F	37:13	9-15	1-1	0-1	1	5	6	1	4	19	4	2	2	0	3	-18		3PT%	2-4	50.0%
32	Wilhelm Breidenbach	F	22:15	0-6	0-2	0-0	0	2	2	4	2	0	1	1	1	2	0	-14		FT%	0-0	0%
0	C.J. Wilcher	G	20:21	1-4	0-1	0-0	0	1	1	1	0	2	0	2	0	0	0	-15	2 <sup>nd</sup>	FG%	12-29	41.4%
12	Denim Dawson	G	25:45	0-3	0-1	0-0	1	2	3	2	0	0	2	1	0	0	0	-21		3PT%	5-12	41.7%
25	Emmanuel Bandoumel	G	36:16	4-9	2-4	0-0	1	2	3	2	2	10	1	1	1	0	1	-24		FT%	2-3	66.7%
10	Jamarques Lawrence		21:42	3-7	0-2	0-0	1	1	2	3	1	6	0	0	0	0	0	6	GM	FG%	23-53	43.4%
30	Keisei Tominaga		26:17	5-8	4-5	2-2	0	1	1	1	3	16	1	1	1	0	0	-5		3PT%	7-16	43.8%
15	Blaise Keita		01:46	0-0	0-0	0-0	0	0	0	1	0	0	0	0	0	0	0	-3		FT%	2-3	66.7%
33	Oleg Kojenets		08:25	1-1	0-0	0-0	0	0	0	4	1	2	0	1	0	1	0	4		Dead I	Ball Rebo	unds: 0, 1
Tear	n						0	1	1			0		1								
Tota	ls			23-53	7-16	2-3	4	15	19	19	13	55	9	10	5	3	4	-18				
														echr	nical	Fou	leV	IONE				

Tota	als			23-53	7-16	2-3	4 1	5 1	9 1	9 1	13 5	55	9	10	5	3	4	-18			
													Te	chni	ical	Foul	s::N	ONE			
urd	ue - 73		Re	cord: 16	6-1 (5-1)																
				FG	3P	FT	Re	ebou	ınds	Fo	ouls	TD	AS	τ0	СТ	Blo	cks	+/-	Shoot	ing By Pe	eriod
NO.	Name		Min	M-A	M-A	M-A	OR	DR	TOT	PF	FD	IP	AS	10	31	BS	BA	+/-	1st FG%	12-30	40.
1	Caleb Furst	F	20:27	2-6	1-2	0-0	0	6	6	0	0	5	1	0	1	0	1	19	3PT%	7-19	36.
15	Zach Edey	С	32:43	4-7	0-0	4-5	7	6	13	1	8	12	1	3	0	4	2	21	FT%	4-6	66.7
2	Fletcher Loyer	G	34:25	8-15	6-12	5-6	0	0	0	0	4	27	3	3	0	0	0	16	2 <sup>nd</sup> FG%	11-22	50.
3	Braden Smith	G	30:51	4-5	1-2	1-1	1	4	5	2	2	10	4	1	1	0	0	23	3PT%	4-10	40.
25	Ethan Morton	G	30:17	1-4	1-3	0-0	0	4	4	2	0	3	1	0	2	0	0	22	FT%	12-14	85.
0	Mason Gillis		19:33	3-5	1-3	3-4	2	3	5	1	2	10	0	0	0	0	0	-1	GM FG%	23-52	44.3
5	Brandon Newman		12:26	1-6	1-4	0-0	0	1	1	2	0	3	0	1	0	0	0	-2	3PT%	11-29	37.
4	Trey Kaufman-Renn		07:17	0-1	0-0	2-2	2	1	3	3	2	2	0	3	1	0	0	-3	FT%	16-20	80.
14	David Jenkins Jr.		12:01	0-3	0-3	1-2	0	0	0	2	1	1	2	1	1	0	0	-5	Dead	Ball Rebo	ounds:
Tea	m						0	1	1			0		0							

23-52 11-29 16-20 12 26 38 13 19 73 12 12 6 4 3 18

							Tec	hnical	Fouls::N
	NEB	PUR	Points from	NEB	PUR	Dariod	hy D	oriod 9	Scoring
Biggest lead	0 (1st 20:00)	22 (2 <sup>nd</sup> 16:16)	Turnovers	14	11	renou	1st	2nd	TOT
Best Scoring Run	5(2 <sup>nd</sup> 11:43)	17(2 <sup>nd</sup> 16:16)	Paint	28	20	T			
Lead Changes		0	Second Chance	4	9	NEB	24	31	55
Times Tied		0	Fast Breaks	0	0	PUR	35	38	73
Time with Lead	00:00	39:40	Bench	24	16	FUR	35	36	13

#### **NEBRASKA 63, OHIO STATE 60**

16 9 30 32



Biggest lead

Lead Changes

ficial Basketball Box Score - Final Ohio St. at Nebraska 23 Pinnacie Bank Arena, Nebraska vs. Ohio State

Officials: D.J, Carstensen, Don Daily, Chad Barlow

st FG% 9-30
3PT% 2-14
FT% 1-4
and FG% 14-26
3PT% 4-7
FT% 10-13
3M FG% 23-56
3PT% 6-21
FT% 11-17

14.3%

53.8% 57.1% 76.9% 41.1% 28.6% 64.7%

Ohio	St 60		Re	cord: 10	0-8 (2-5	)																
				FG	3P	FT	Re	bou	nds	Fo	uls	ΤD	AS	τ0	от.	Blo	cks	+/-	Sho	otir	ng By Pe	riod
NO.	Name		Min	M-A	M-A	M-A	OR	DR	TOT	PF	FD	IP	AS	10	51	BS	BA	+/-	1 <sup>st</sup> FG	16	8-30	26.7%
10	Brice Sensabaugh	F	24:14	6-16	3-7	3-4	1	9	10	5	3	18	0	1	1	0	0	-8	3P1	%	1-7	14.3%
14	Justice Sueing	F	28:57	1-6	0-0	2-4	2	2	4	4	2	4	4	4	0	0	1	4	FT9	6	5-6	83.3%
23	Zed Key	F	29:23	4-10	0-0	3-5	3	7	10	1	6	11	0	0	1	3	2	-7	2 <sup>nd</sup> FG	%	12-26	46.2%
2	Bruce Thornton	G	32:42	1-6	0-2	0-0	0	3	3	1	1	2	2	1	1	0	0	-3	3P1	7%	4-10	40.0%
4	Sean McNeil	G	31:45	4-10	2-7	3-6	0	3	3	2	2	13	2	2	0	0	0	-1	FT9	6	10-17	58.8%
0	Tanner Holden		19:53	1-3	0-1	4-4	0	1	1	0	3	6	0	1	2	0	0	-3	GM FG	%	20-56	35.7%
3	Eugene Brown III		06:33	0-0	0-0	0-0	0	1	1	0	0	0	0	0	0	2	0	6	3P1	7%	5-17	29.4%
13	Isaac Likekele		13:08	2-3	0-0	0-0	0	2	2	2	0	4	1	1	1	0	0	2	FT9	6	15-23	65.2%
34	Felix Okpara		05:07	0-0	0-0	0-0	0	1	1	1	0	0	0	0	0	0	0	-2	D	ead E	Ball Rebo	unds: 3, 0
1	Roddy Gayle Jr.		08:18	1-2	0-0	0-0	0	1	1	0	0	2	0	1	0	0	0	-3				
Tear	n		•				0	2	2			0		0								
Tota	ls			20-56	5-17	15-23	6	32	38	16	17	60	9	11	6	5	3	-3				
													Te	echn	ical	Foul	s::N(	ONE				

													•			· ou.		,,,,,
Nebra	ska - 63		Re	cord: 10	-9 (3-5	)												
				FG	3P	FT	Re	bou	ınds	Fo	uls	ΤP	AS	τ0	от.	Blo	cks	+/-
NO.	Name		Min	M-A	M-A	M-A	OR	DR	TOT	PF	FD	IP	AS	10	31	BS	BA	+/-
13	Derrick Walker	H	22:31	4-8	0-0	0-0	1	9	10	5	1	8	4	4	0	1	1	7
5	Sam Griesel	G	32:30	4-9	2-3	5-8	0	7	7	2	6	15	3	2	1	1	1	1
12	Denim Dawson	G	29:53	3-4	1-1	0-0	2	6	8	2	1	7	0	1	1	1	0	4
25	Emmanuel Bandoumel	G	31:02	2-9	0-4	2-2	0	3	3	0	2	6	4	2	3	0	0	6
30	Keisei Tominaga	G	23:48	4-12	1-6	2-3	0	1	1	3	3	11	0	0	0	0	2	6
0	C.J. Wilcher		20:06	2-8	1-4	1-2	1	3	4	1	1	6	0	1	0	0	1	-2
10	Jamarques Lawrence		18:40	2-3	1-2	0-0	0	4	4	0	1	5	0	2	0	0	0	-5
32	Wilhelm Breidenbach		16:27	1-2	0-1	1-2	0	0	0	4	1	3	0	1	0	0	0	-8
33	Oleg Kojenets		05:03	1-1	0-0	0-0	0	0	0	0	0	2	0	0	0	0	0	6
Tear	n						0	2	2			0		0				
Tota	ls			23-56	6-21	11-17	4	35	39	17	16	63	11	13	5	3	5	3

						Tecl	nnica	l Fouls	:Team	2 <sup>nd</sup> 12:32
	OSU	NEB	Points from	OSII	NEB	Period	b D.	!		ì
Biggest lead	5 (2 <sup>nd</sup> 16:10)	6 (1st 4:28)	Turnovers	8	8	Period	1st	2nd	TOT	
Best Scoring Run	7(1st 1:46)	8(2 <sup>nd</sup> 5:14)	Paint	16	32	<b>—</b>				
Lead Changes	13	3	Second Chance	5	0	OSU	22	38	60	
Times Tied	8		Fast Breaks	3	8	NEB	21	42	63	Ì
Time with Lead	08:33	26:35	Bench	12	16	NEB	21	42	63	

### PENN STATE 76, NEBRASKA 65

Official Basketball Box Score - Final **Nebraska at Penn St.** 01/21/23 Bryce Jordan Center, State College 2022-23 Men's Basketball NC44

Game Time: 2:15 PM Game Duration: 1:51 Attendance: 11 297

10-10 (3-6) 3 3P 4 0-0 9 0-4 4 1-2 2 0-1 9 2-7 6 3-5 3 0-0 Nebraska - 6 FT Rebounds Fouls

MA OR DR TOT PF FD

2-4 1 5 6 2 6

5-6 0 5 5 1 5

1-4 3 6 9 2 3

0-0 0 0 0 1 0

3-3 0 3 3 4 3

0-0 0 2 2 1 0

0-5 1 3 4 1 3

2-2 0 2 2 0 2 0 TP AS TO ST Blocks
BS BA
20 6 3 0 0 0 Shooting By Period t FG% 8-23 34.89 NO. Name

13 Derrick Walker
5 Sam Griesel
12 Denim Dawson
25 Emmanuel Bandoumel
30 Keisei Tominaga
0 C.J. Wilcher
10 Jamarques Lawrence
32 Wilhelm Breidenbach Shooting By Period
1st FG% 8-23 34.8%
3PT% 2-9 22.2%
FT% 5-11 45.5%
2nd FG% 15-28 53.6%
3PT% 4-13 30.8%
FT% 8-13 61.5%
GM FG% 23-51 45.1%
3PT% 6-22 27.3%
FT% 13-24 54.2% Min 34:34 9-14 3-9 1-4 1-2 4-9 4-6 1-3 11:00 0-4 0-3 2-2 0

23-51 6-22 13-24 5 26 31 12 22 65 14 9 6 1 0 -11

Penn	St 76		Re	cord: 13	-6 (4-4)													
				FG	3P	FT	Re	bou	nds	Fo	uls	ΤP	40	то	ст	Blo	cks	+/-
NO.	Name		Min	M-A	M-A	M-A	OR	DR	TOT	PF	FD	ir.	AS	10	31	BS	BA	+/-
1	Seth Lundy	F	27:46	5-10	3-7	3-4	0	2	2	2	1	16	2	0	2	0	0	10
3	Kebba Njie	F	05:09	0-1	0-0	0-0	0	1	1	1	0	0	1	0	0	0	1	2
10	Andrew Funk	G	36:49	8-13	5-10	2-2	0	2	2	1	3	23	1	1	1	0	0	13
11	Camren Wynter	G	25:27	3-7	0-3	0-0	0	3	3	2	1	6	0	1	0	0	0	0
22	Jalen Pickett	G	34:07	6-8	0-2	0-1	0	13	13	4	1	12	5	7	0	0	0	9
0	Kanye Clary		18:47	2-4	0-0	2-3	0	3	3	2	4	6	3	1	0	0	0	10
2	Myles Dread		23:27	1-5	1-5	2-2	0	2	2	2	1	5	0	0	1	0	0	9
24	Michael Henn		00:54	0-0	0-0	0-0	0	1	1	0	0	0	0	0	0	0	0	0
12	Evan Mahaffey		09:26	0-1	0-0	0-0	2	0	2	5	0	0	0	0	0	0	0	1
4	Caleb Dorsey		09:11	0-2	0-0	2-2	2	1	3	1	1	2	0	0	0	0	0	0
23	Dallion Johnson		08:57	2-4	2-3	0-0	0	0	0	2	0	6	0	0	0	0	0	1
Tear	n						0	1	1			0		0				
Tota	ls			27-55	11-30	11-14	4	29	33	22	12	76	12	10	4	0	1	11

NEB	PSU	Dointe from	NER	DCII				
0 (48) 20:00)	12 (2nd 2-ne)				Period	by P	erioa S	coring
. ( ,	- ( /	Turnovers	6	12		1st	2nd	TOT
8(1st 15:11)	10(1st 17:44)	Paint	32	24				
	0	Second Chance	2	0	NEB	23	42	65
	2	Fast Breaks	0	10	DOLL	-00	47	76
00:00	39:04	Bench	15	19	PSU	29	4/	76
	8(1 <sup>st</sup> 15:11)	0 (1 <sup>st</sup> 20:00) 13 (2 <sup>nd</sup> 3:05) 8(1 <sup>st</sup> 15:11) 10(1 <sup>st</sup> 17:44) 0 2	0 (1st 20:00) 13 (2 <sup>nd</sup> 3:05) Turnovers 8(1st 15:11) 10(1st 17:44) Paint 0 Paint Second Chance 2 Fast Breaks	0 (1st 20:00) 13 (2 <sup>nd</sup> 3:05) 8(1 <sup>st</sup> 15:11) 10(1 <sup>st</sup> 17:44) 10 0 Second Chance 2 Fast Breaks 0	0 (1st 20:00) 13 (2nd 3:05) Turnovers 6 12 8(1st 15:11) 10(1st 17:44) Paint 32 24 9 2 Second Chance 2 0 Fast Breaks 0 10	O(1 <sup>82</sup> (20:00)   13 (2 <sup>04</sup> (3:05)   O(1 <sup>82</sup> (15:11)   O(1 <sup>81</sup> (17:44)   O(1 <sup>81</sup> (17:44)   O(1 <sup>81</sup> (17:44)   O(1 <sup>81</sup> (18:14)   O(1	O(1st 20:00)   13 (2st 3:05)   Points from   NEB   PSU   Period by P	0 (1st 20:00) 13 (2st 3:05) Refs from NEB PSU Period by Period 2 Refs 15:11) 10(1st 17:44) Second Chance 2 0 Second Chance 2 0 Fast Breaks 0 10

#### **NORTHWESTERN 78, NEBRASKA 63**

NCAA

Official Basketball Box Score - Final Northwestern at Nebraska 01/25/23 Phrnacle Bank Arena, Lincoln Nebraska vs. Northwestern

															<b>~</b> (1-1	-I D		1/	evin Brill. L	
	р.	cord: 1	4 E (E 2)												Oma	ais: D.	J, Cars	ieriseri, N	eviri Brill, D	ewis Ger
		FG.	3P	FT	Re	bou	ınds	Fo	uls	тр	20	то	٩т		cks	+/-			ng By Pe	
	Min	M-A	M-A	M-A	OR	DR	TOT	PF	FD		~		٥.	BS	BA	.,-	1 <sup>st</sup>	FG%	17-31	54.89
F	24:04	0-3	0-3	0-0	0	3	3	0	0	0	3	0	1	0	0	24		3PT%	8-15	53.39
С	20:27	3-3	0-0	2-4	1	4	5	1	2	8	1	1	0	2	0	8		FT%	1-2	509
G	35:41	5-9	3-5	4-4	1	4	5	2	2	17	2	2	0	0	0	9	2 <sup>nd</sup>	FG%	12-25	48.09
G	34:00	6-11	1-4	2-2	2	4	6	2	4	15	4	5	2	0	0	19		3PT%	3-15	20.09
G	33:10	10-17	6-12	0-0	0	3	3	3	1	26	2	1	2	0	0	12		FT%	8-10	809
	23:51	2-8	1-6	1-2	2	6	8	2	2	6	2	4	1	1	1	2	GM	FG%	29-56	51.89
	18:11	1-2	0-0	0-0	1	1	2	2	0	2	1	0	1	0	1	5		3PT%	11-30	36.79
	10:36	2-3	0-0	0-0	0	1	1	1	0	4	0	2	1	0	0	-4		FT%	9-12	75.09
					2	n	2	Ĺ	_	0	Ť	0				-		Dead	Ball Rebo	unds: 3

NO.	Name		Min	FG M-A	3P M-A	FT M-A			Inds TOT	Fo PF	uls FD	ΤP	AS	то	ST	Blo BS	cks BA	+/
31	Robbie Beran	F	24:04	0-3	0-3	0-0	0	3	3	0	0	0	3	0	1	0	0	24
34	Matthew Nicholson	С	20:27	3-3	0-0	2-4	1	4	5	1	2	8	1	1	0	2	0	8
0	Boo Buie	G	35:41	5-9	3-5	4-4	1	4	5	2	2	17	2	2	0	0	0	9
1	Chase Audige	G	34:00	6-11	1-4	2-2	2	4	6	2	4	15	4	5	2	0	0	19
3	Ty Berry	G	33:10	10-17	6-12	0-0	0	3	3	3	1	26	2	1	2	0	0	12
13	Brooks Barnhizer		23:51	2-8	1-6	1-2	2	6	8	2	2	6	2	4	1	1	1	2
10	Tydus Verhoeven		18:11	1-2	0-0	0-0	1	1	2	2	0	2	1	0	1	0	1	5
2	Nick Martinelli		10:36	2-3	0-0	0-0	0	1	1	1	0	4	0	2	1	0	0	-4
Tear	n						2	0	2			0		0				
Tota	als			29-56	11-30	9-12	9	26	35	13	11	78	15	15	8	3	2	15
							•						Т	echi	nical	Foul	s: N	ON

Nebra	ıska - 63		Re	cord: 10	)-11 (3	7)								ı ecn				
NO.	Name		Min	FG M-A	3P M-A	FT M-A			nds TOT	Fo PF	uls FD	TP	AS	то	ST	Blo	cks BA	+/-
13	Derrick Walker	F	28:58	3-6	0-0	1-2	0	4	4	1	2	7	4	5	1	0	0	-12
5	Sam Griesel	G	33:21	3-5	0-1	2-4	1	4	5	4	4	8	3	4	4	1	1	-19
10	Jamarques Lawrence	G	33:04	4-9	4-8	0-0	0	2	2	2	2	12	3	1	0	0	0	-18
12	Denim Dawson	G	21:03	2-4	1-1	0-0	1	1	2	2	0	5	0	2	0	1	1	1
30	Keisei Tominaga	G	33:17	9-17	3-9	1-2	0	1	1	0	3	22	2	1	1	0	1	-16
0	C.J. Wilcher		18:59	1-3	1-3	0-0	0	1	1	0	0	3	0	1	0	0	0	-14
32	Wilhelm Breidenbach		11:36	0-4	0-1	0-0	0	0	0	2	1	0	1	2	1	0	0	-6
1	Sam Hoiberg		17:50	3-5	0-2	0-0	2	4	6	0	1	6	1	0	0	0	0	11
33	Oleg Kojenets		01:08	0-0	0-0	0-0	0	0	0	0	0	0	0	0	0	0	0	-2
24	Jeff Grace		00:44	0-0	0-0	0-0	1	0	1	0	0	0	0	0	0	0	0	0
Tean	n						0	1	1			0		0				
Tota	İs			25-53	9-25	4-8	5	18	23	11	13	63	14	16	7	2	3	-15
														Tech	nica	ΙFοι	ıls: N	ION

т	Re	bοι	ınds	Fo	uls	TP	40	то	СТ	Blo	cks	+/-	Shooting By Period
-A	OR	DR	TOT	PF	FD	IP	AS	10	31	BS	BA	<b>+/-</b>	1st FG% 12-24 50.0%
-2	0	4	4	1	2	7	4	5	1	0	0	-12	3PT% 5-10 50.0%
-4	1	4	5	4	4	8	3	4	4	1	1	-19	FT% 1-2 50%
-0	0	2	2	2	2	12	3	1	0	0	0	-18	2nd FG% 13-29 44.8%
-0	1	1	2	2	0	5	0	2	0	1	1	1	3PT% 4-15 26.7%
-2	0	1	1	0	3	22	2	1	1	0	1	-16	FT% 3-6 50%
-0	0	1	1	0	0	3	0	1	0	0	0	-14	GM FG% 25-53 47.2%
-0	0	0	0	2	1	0	1	2	1	0	0	-6	3PT% 9-25 36.0% FT% 4-8 50.0%
-0	2	4	6	0	1	6	1	0	0	0	0	11	
-0	0	0	0	0	0	0	0	0	0	0	0	-2	Dead Ball Rebounds: 1, 0
-0	1	0	1	0	0	0	0	0	0	0	0	0	
	0	1	1			0		0					1
-8	5	18	23	11	13	63	14	16	7	2	3	-15	1

NOR	NEB
	INCD
23 (2 <sup>nd</sup> 12:51)	3 (1 st 8:01)
12 (2 <sup>nd</sup> 19:42)	9 (1 <sup>st</sup> 8:01)
3	
5	
33:20	02:38
	12 (2 <sup>nd</sup> 19:42) 3 5

oints from	NOR	NEB	Peri	iod	by Pe	riod S	coring
urnovers	22	18			1st	2nd	TOT
aint	26	30	NC		43	0.5	70
econd Chance	16	4	NC	R	43	35	78
ast Breaks	6	5	NE	.n	30	33	63
Bench	12	9	NE	:Б	30	33	63

### MARYLAND 82, NEBRASKA 63

NC44

Official Basketball Box Score - Final **Nebraska at Maryland**01/28/23 XFINITY Center, College Park 2022-23 Men's Basketball

Officials: Paul Szelc, Bill Ek, Edwin Young

lebraska - 63		Re	cord: 10	-12 (3-	8)															
			FG	3P	FT	Re	ebou	ınds	Fo	uls	TD	AS	τ0	ОТ.	Blo	cks		Shooti	ng By Pe	riod
NO. Name		Min	M-A	M-A	M-A	OR	DR	TOT	PF	FD	IP	AS	10	31	BS	BA	+/-	1st FG%	13-26	50.0%
13 Derrick Walker	F	30:11	8-12	0-0	0-2	0	8	8	0	4	16	2	5	1	0	1	-16	3PT%	4-11	36.4%
5 Sam Griesel	G	32:25	2-4	0-0	4-4	0	4	4	1	5	8	6	1	1	1	2	-16	FT%	0-1	0%
10 Jamarques Lawrence	G	22:15	3-4	1-2	0-0	0	0	0	3	1	7	3	2	0	0	0	-8	2 <sup>nd</sup> FG%	11-19	57.9%
12 Denim Dawson	G	23:28	2-6	0-2	0-0	0	1	1	4	1	4	0	1	0	0	0	-18	3PT%	2-3	66.7%
30 Keisei Tominaga	G	21:42	1-3	1-3	0-0	0	2	2	3	1	3	0	2	0	0	0	-13	FT%	9-14	64.3%
0 C.J. Wilcher		23:53	1-5	0-2	2-3	0	1	1	3	1	4	3	0	0	0	0	-11	GM FG%	24-45	53.3%
32 Wilhelm Breidenbach		11:48	1-2	1-2	0-0	0	3	3	1	0	3	1	1	0	0	0	-8	3PT%	6-14	42.9%
1 Sam Hoiberg		25:55	6-8	3-3	0-0	1	2	3	2	0	15	0	1	0	0	0	-3	FT%	9-15	60.0%
33 Oleg Kojenets		06:43	0-1	0-0	3-4	1	0	1	1	2	3	0	1	0	0	1	0	Dead	Ball Rebo	unds: 2,
24 Jeff Grace		01:40	0-0	0-0	0-2	0	0	0	0	1	0	0	1	1	0	0	-2			
Team						2	0	2			0		0							
Totals			24-45	6-14	9-15	4	21	25	18	16	63	15	15	3	1	4	-19			
						_			_		•		•	•	•		_			

+/-				
	1 <sup>st</sup>	FG%	13-26	50.0%
-16		3PT%	4-11	36.4%
-16		FT%	0-1	0%
-8	2 <sup>n</sup>	FG%	11-19	57.9%
-18		3PT%	2-3	66.7%
-13		FT%	9-14	64.3%
-11	GM	IFG%	24-45	53.3%
-8		3PT%	6-14	42.9%
-3		FT%	9-15	60.0%
0	_	Dead	Ball Rebo	unds: 2, 0
-2				

		recnnical Fours: whicher 2 *** 6:41
Maryland - 82	Record: 14-7 (5-5)	

				FG	3P	FT	Re	bou	ınds	Fo	uls	TP	AS	то	ет	Blo	cks	+/-
NO.	Name		Min	M-A	M-A	M-A	OR	DR	TOT	PF	FD	11-	AS	10	31	BS	BA	+/-
10	Julian Reese	Ŧ	13:56	4-6	0-0	0-2	3	2	5	4	3	8	0	2	0	0	0	1
24	Donta Scott	F	34:40	4-14	2-7	2-2	2	4	6	0	1	12	2	1	0	1	1	19
0	Donald Carey	G	28:41	5-8	4-4	2-2	0	0	0	1	1	16	1	1	0	0	0	18
1	Jahmir Young	G	30:32	4-9	1-3	9-9	0	3	3	0	5	18	7	2	6	1	0	19
13	Hakim Hart	G	31:28	2-7	0-4	7-7	2	2	4	2	4	11	5	1	0	0	0	17
15	Patrick Emilien		25:26	3-4	0-1	4-4	3	4	7	3	2	10	0	0	1	1	0	19
23	Ian Martinez		11:19	0-3	0-1	0-0	0	1	1	2	1	0	0	0	1	0	0	1
2	Jahari Long		09:28	2-2	1-1	0-0	0	0	0	1	0	5	1	1	0	0	0	0
11	Noah Batchelor		08:09	0-2	0-2	0-0	0	2	2	1	0	0	0	1	0	0	0	0
20	Ike Cornish		04:25	1-1	0-0	0-0	0	0	0	1	0	2	0	1	0	0	0	0
35	Caelum Swanton-Rodger		01:56	0-0	0-0	0-0	0	2	2	1	0	0	0	0	0	1	0	1
Tear	Feam						1	0	1			0		0				
Tota	otals			25-56	8-23	24-26	11	20	31	16	17	82	16	10	8	4	1	19

S	hooti	ng By Pe	riod
1 <sup>st</sup> F	G%	11-24	45.8%
31	PT%	5-10	50.0%
F	Т%	13-13	100%
2 <sup>nd</sup> F	G%	14-32	43.8%
31	PT%	3-13	23.1%
F	Т%	11-13	84.6%
GM F	G%	25-56	44.6%
31	PT%	8-23	34.8%
F	Г%	24-26	92.3%

Technical Fouls:Scott 1st1:43

	NEB	Terps							
			Points from	NEB	Terps	Period b	v Pe	rind S	coring
Biggest lead	5 (1 <sup>st</sup> 14:08)	22 (2 <sup>nd</sup> 5:50)	Turnovers	6	20		1st	2nd	TOT
Best Scoring Run	6(2 <sup>nd</sup> 1:40)	10(1 <sup>st</sup> 11:48)	Paint	30	30				
Lead Changes		4	Second Chance	5	11	NEB	30	33	63
Times Tied		2	Fast Breaks	4	22	Ŧ	40	42	82
Time with Lead	04:13	34:21	Bench	25	17	Terps	40	42	82

### **ILLINOIS 72, NEBRASKA 56**



Official Basketball Box Score - Final Nebraska at Illinois

Nebra	ska - 56		Re	cord: 10	-13 (3-	9)															
				FG	3P	FT	Re	bou	nds	Fo	uls	Ŧ	AS	τ0	ОТ.	Blo	cks		Shooti	ng By Pe	riod
NO.	Name		Min	M-A	M-A	M-A	OR	DR	тот	PF	FD	IP	AS	10	51	BS	BA	+/-	1st FG%	13-25	52.0%
13	Derrick Walker	F	22:48	4-6	0-0	0-0	0	6	6	5	1	8	4	6	1	0	1	10	3PT%	5-11	45.5%
1	Sam Hoiberg	G	10:45	0-1	0-0	0-0	0	1	1	0	0	0	0	1	0	0	0	2	FT%	6-8	75%
5	Sam Griesel	G	35:50	7-17	2-5	5-6	0	6	6	4	8	21	2	3	0	0	0	-28	2 <sup>nd</sup> FG%	7-25	28.0%
10	Jamarques Lawrence	G	23:10	2-6	1-5	0-0	1	1	2	4	0	5	0	2	0	0	0	-14	3PT%	3-9	33.3%
12	Denim Dawson	G	30:43	0-4	0-1	2-2	2	3	5	2	1	2	1	3	0	1	1	0	FT%	2-2	100%
30	Keisei Tominaga		29:39	4-7	3-4	0-0	0	0	0	1	1	11	1	1	3	0	1	-12	GM FG%	20-50	40.0%
0	C.J. Wilcher		25:50	3-7	2-4	0-0	0	1	1	3	1	8	1	3	1	0	1	-7	3PT%	8-20	40.0%
32	Wilhelm Breidenbach		10:23	0-2	0-1	0-0	0	2	2	0	0	0	0	0	0	0	0	-19	FT%	8-10	80.0%
15	Blaise Keita		10:52	0-0	0-0	1-2	0	4	4	1	2	1	0	0	0	1	0	-12	Dead	Ball Rebo	unds: 1,
Tear	n						0	2	2			0		0		•					
Tota	ls			20-50	8-20	8-10	3	26	29	20	14	56	9	19	5	2	4	-16			

									Te	chn	ical	Foul	s::N	ONE				
Illino	s - 72		Re	cord: 16	-6 (7-4	)												
				FG	3P	FT	Re	bou	nds	Fo	uls	7	AS	τ0	ОТ.	Blo	cks	+/-
NO.	Name		Min	M-A	M-A	M-A	OR	DR	TOT	PF	FD	IP	AS	10	51	BS	BA	+/-
24	Matthew Mayer	F	29:31	4-14	3-11	5-6	2	4	6	3	5	16	0	2	0	2	0	16
33	Coleman Hawkins	F	35:40	2-6	0-3	6-6	0	8	8	1	4	10	3	3	2	1	0	9
42	Dain Dainja	F	24:41	2-5	0-0	0-0	0	5	5	2	0	4	0	0	0	1	0	7
0	Terrence Shannon Jr.	G	32:11	5-13	2-8	1-2	0	2	2	3	2	13	5	3	3	0	0	16
3	Jayden Epps	G	30:25	4-10	0-4	4-6	1	2	3	1	3	12	3	2	0	0	1	12
15	RJ Melendez		15:03	1-5	0-3	0-0	0	1	1	1	2	2	0	0	0	0	1	-9
20	Ty Rodgers		18:46	3-3	0-0	1-2	6	1	7	2	3	7	1	0	2	0	0	18
1	Sencire Harris		13:43	4-4	0-0	0-0	0	3	3	1	1	8	2	2	2	0	0	11
Team							0	1	1			0		1				
Tota	Totals 25-60 5-29 17-						9	27	36	14	20	72	14	13	9	4	2	16

		- n n	
+/-	Shootii	ng By Pe	erioa
	1st FG%	13-34	38.2%
16	3PT%	4-17	23.5%
9	FT%	8-9	88.9%
7	2 <sup>nd</sup> FG%	12-26	46.2%
16	3PT%	1-12	8.3%
12	FT%	9-13	69.2%
-9	GM FG%	25-60	41.7%
18	3PT%	5-29	17.2%
11	FT%	17-22	77.3%
	Dead	Ball Rebo	unds: 5, 1
16			

NEB   ILL   Points from   NEB   ILL     Points from   NEB   ILL     Points from   NEB   ILL     Points from   NEB   ILL     Points from   NEB   ILL   Points from   NEB   ILL   Points from   NEB								160	Jiiiica	rouis
Biggest lead   7 (1st 13:03)   16 (2nd 0:32)     Turnovers   19   20		NEB	ILL	Dainta frans	NED		-			
Best Scoring Run   9(2 <sup>nd</sup> 12:00)   9(1 <sup>st</sup> 10:13)   Paint   22   36     NEB   37   19   56     Times Tied   3   Second Chance   3   Fest Breaks   2   12   19   19   19   19   19   19	Biggest lead	7 (1 <sup>st</sup> 13:03)	16 (2 <sup>nd</sup> 0:32)				Period			
Lead Changes         7         Second Chance         3         11         NEB         37         19         56           Times Tied         3         Fast Breaks         2         12		,	. ,	Turriovers				1st	2nd	TOT
Lead Changes 7 Second Chance 3 11 Second Changes 7 Second Chance 3 11 Second Changes 7 Seco		9(2" 12:00)	9(15110:13)			36	NFR	37	19	56
Times Tied 3   Fast Breaks   2   12			7		_	11		٥,		0
	Times Tied		3	Fast Breaks	2	12	ILL	38	34	72
Time with Lead 09:46 28:12 Bench 20 17 LL 38 34 72	Time with Lead	09:46	28:12	Bench	20	17	ILL	30	34	12



## 2022-23 Nebraska Men's Basketball Combined Team Statistics In Conference games

Page 1/1 as of Feb 01, 2023

**Game Records** 

Record	Overall	Home	Away	Neutral
ALL GAMES	3-9	2-3	1-6	0-0
CONFERENCE	3-9	2-3	1-6	0-0
NON-CONFERENCE	0-0	0-0	0-0	0-0

Score by Periods				
Team	1st	2nd	ОТ	тот
Nebraska	326	399	20	745
Opponents	418	427	21	866

**Team Box Score** 

NI.	Diaman				Tota	ıl	3-Poi	nt	F-Thre	ow		Rebo	ounds									
NO.	Player	GP-GS	MIN	AVG	FG-FGA	FG%	3FG-3FGA	3FG%	FT-FTA	FT%	OFF	DEF	TOT	AVG	PF	DQ	Α	то	BLK	STL	PTS	AVG
13	WALKER, Derrick	12-12	351:19	29.3	72-127	.567	1-1	1.000	10-28	.357	20	64	84	7.0	28	2	43	46	5	11	155	12.9
5	GRIESEL, Sam	10-10	348:24	34.8	37-100	.370	7-25	.280	38-56	.679	3	57	60	6.0	17	0	37	21	6	17	119	11.9
30	TOMINAGA, Keisei	12-5	274:41	22.9	45-97	.464	20-53	.377	11-13	.846	1	13	14	1.2	17	0	11	9	0	8	121	10.1
4	GARY, Juwan	6-6	177:23	29.6	19-44	.432	6-21	.286	5-8	.625	10	24	34	5.7	12	0	4	3	6	5	49	8.2
25	BANDOUMEL, Emmanuel	9-9	269:43	30.0	24-69	.348	9-37	.243	9-10	.900	2	28	30	3.3	17	0	14	18	1	8	66	7.3
0	WILCHER, C.J.	12-7	336:35	28.0	31-82	.378	13-42	.310	13-17	.765	7	19	26	2.2	18	0	14	16	1	4	88	7.3
10	LAWRENCE, Jamarques	11-3	175:05	15.9	17-41	.415	9-24	.375	0-5	.000	3	13	16	1.5	18	0	8	11	0	0	43	3.9
1	HOIBERG, Sam	7-1	59:54	8.6	9-15	.600	3-6	.500	5-6	.833	4	8	12	1.7	3	0	1	2	0	0	26	3.7
32	BREIDENBACH, Wilhelm	12-1	152:09	12.7	14-48	.292	5-21	.238	7-9	.778	8	18	26	2.2	26	0	5	10	4	2	40	3.3
12	DAWSON, Denim	12-6	232:01	19.3	9-31	.290	3-10	.300	3-7	.429	10	26	36	3.0	22	0	5	9	4	3	24	2.0
33	KOJENETS, Oleg	8-0	28:24	3.6	3-4	.750	0-0	.000	3-4	.750	2	2	4	0.5	5	0	0	3	1	0	9	1.1
15	KEITA, Blaise	6-0	37:54	6.3	2-5	.400	0-0	.000	1-2	.500	2	8	10	1.7	4	0	1	1	1	0	5	0.8
24	GRACE, Jeff	5-0	06:27	1.3	0-0	.000	0-0	.000	0-2	.000	1	0	1	0.2	0	0	0	1	0	1	0	0.0
Tea	ım										17	19	36					5				
Tot	al	12	2450		282-663	.425	76-240	.317	105-167	.629	90	299	389	32.4	187	2	143	155	29	59	745	62.1
Op	ponents	12	2450		313-716	.437	102-321	.318	138-187	.738	123	324	447	37.3	198	4	181	131	54	83	866	72.2

### **Team Statistics**

	NEBR	OPP
Scoring	745	866
Points per game	62.1	72.2
Scoring margin	-10.1	-
Field goals-att	282-663	313-716
Field goal pct	.425	.437
3 point fg-att	76-240	102-321
3-point FG pct	.317	.318
3-pt FG made per game	6.3	8.5
Free throws-att	105-167	138-187
Free throw pct	.629	.738
F-Throws made per game	8.8	11.5
Rebounds	389	447
Rebounds per game	32.4	37.3
Rebounding margin	-4.8	-
Assists	143	181
Assists per game	11.9	15.1
Turnovers	155	131
Turnovers per game	12.9	10.9
Turnover margin	-2.0	-
Assist/turnover ratio	0.9	1.4
Steals	59	83
Steals per game	4.9	6.9
Blocks	29	54
Blocks per game	2.4	4.5
Winning streak	0	-
Home win streak	0	-
Attendance	68035	100548
Home games-Avg/Game	5-13607	7-14364
Neutral site-Avg/Game	-	0-0

### **Team Results**

Date	Opponent	Score	Att.	
12/07/2022	at Indiana	L	65-81	17222
12/10/2022	Purdue	Lot	62-65	14236
12/29/2022	lowa	w	66-50	14920
01/03/2023	at Michigan St.	L	56-74	14797
01/07/2023	at Minnesota	Wot	81-79	10948
01/10/2023	Illinois	L	50-76	12756
01/13/2023	at Purdue	L	55-73	14876
01/18/2023	Ohio St.	W	63-60	12918
01/21/2023	at Penn St.	L	65-76	11297
01/25/2023	Northwestern	L	63-78	13205
01/28/2023	at Maryland	L	63-82	15864
01/31/2023	at Illinois	L	56-72	15544





## 2022-23 Nebraska Men's Basketball Combined Team Statistics All games

Page 1/1 as of Feb 01, 2023

**Game Records** 

Record	Overall	Home	Away	Neutral
ALL GAMES	10-13	7-3	2-8	1-2
CONFERENCE	3-9	2-3	1-6	0-0
NON-CONFERENCE	7-4	5-0	1-2	1-2

Score by Periods

	Team	1st	2nd	ОТ	тот
	Nebraska	698	787	20	1505
l	Opponents	758	798	21	1577

**Team Box Score** 

N <sub>0</sub>	Diover				Tota		3-Poi	nt	F-Thre	ow		Rebo	unds	;								
NO.	Player	GP-GS	MIN	AVG	FG-FGA	FG%	3FG-3FGA	3FG%	FT-FTA	FT%	OFF	DEF	TOT	AVG	PF	DQ	Α	то	BLK	STL	PTS	AVG
13	WALKER, Derrick	18-18	513:17	28.5	112-185	.605	1-2	.500	17-38	.447	39	95	134	7.4	43	2	61	65	10	14	242	13.4
5	GRIESEL, Sam	21-21	693:15	33.0	79-180	.439	13-41	.317	70-103	.680	7	106	113	5.4	33	0	85	51	6	30	241	11.5
30	TOMINAGA, Keisei	23-5	492:18	21.4	86-184	.467	38-100	.380	27-29	.931	5	25	30	1.3	22	0	18	19	1	12	237	10.3
4	GARY, Juwan	17-17	502:29	29.6	64-147	.435	15-57	.263	18-29	.621	35	75	110	6.5	32	0	14	15	9	24	161	9.5
25	BANDOUMEL, Emmanuel	20-20	621:14	31.1	59-164	.360	17-76	.224	33-44	.750	12	83	95	4.8	32	0	46	39	4	20	168	8.4
0	WILCHER, C.J.	23-18	657:52	28.6	68-179	.380	33-100	.330	20-33	.606	15	40	55	2.4	30	0	31	35	4	10	189	8.2
32	BREIDENBACH, Wilhelm	23-1	303:46	13.2	36-98	.367	8-35	.229	11-16	.688	17	43	60	2.6	49	0	13	22	9	4	91	4.0
10	LAWRENCE, Jamarques	19-3	244:42	12.9	21-53	.396	12-33	.364	2-9	.222	4	19	23	1.2	25	0	11	13	1	3	56	2.9
1	HOIBERG, Sam	12-1	67:22	5.6	10-18	.556	3-8	.375	5-6	.833	4	9	13	1.1	4	0	1	2	0	1	28	2.3
15	KEITA, Blaise	17-5	167:13	9.8	17-31	.548	0-0	.000	5-15	.333	18	37	55	3.2	17	0	10	9	4	2	39	2.3
12	DAWSON, Denim	21-6	334:00	15.9	14-43	.326	5-15	.333	8-17	.471	15	28	43	2.0	31	0	10	16	5	6	41	2.0
33	KOJENETS, Oleg	14-0	42:07	3.0	3-5	.600	0-0	.000	4-6	.667	5	6	11	0.8	6	0	0	6	1	0	10	0.7
24	GRACE, Jeff	9-0	10:25	1.2	1-2	.500	0-1	.000	0-2	.000	2	0	2	0.2	0	0	1	2	0	1	2	0.2
Tea	m										32	32	64					11				
Tot	al	23	4650		570-1289	.442	145-468	.310	220-347	.634	210	598	808	35.1	324	2	301	305	54	127	1505	65.4
Op	ponents	23	4650		585-1376	.425	191-594	.322	216-314	.688	236	575	811	35.3	380	6	343	281	98	169	1577	68.6

#### **Team Statistics**

	NEBR	OP
Scoring	1505	1577
Points per game	65.4	68.0
Scoring margin	-3.1	
Field goals-att	570-1289	585-1370
Field goal pct	.442	.42!
3 point fg-att	145-468	191-59
3-point FG pct	.310	.322
3-pt FG made per game	6.3	8.
Free throws-att	220-347	216-314
Free throw pct	.634	.68
F-Throws made per game	9.6	9.
Rebounds	808	81:
Rebounds per game	35.1	35.
Rebounding margin	-0.1	
Assists	301	343
Assists per game	13.1	14.9
Turnovers	305	28
Turnovers per game	13.3	12.
Turnover margin	-1.0	
Assist/turnover ratio	1.0	1.3
Steals	127	169
Steals per game	5.5	7.
Blocks	54	98
Blocks per game	2.3	4.
Winning streak	0	
Home win streak	0	
Attendance	123222	13501
Home games-Avg/Game	10-12322	10-1350
Neutral site-Avg/Game	-	3-136

#### **Team Results**

realli Results				
Date	Opponent		Score	Att.
11/07/2022	Maine	W	79-66	12875
11/10/2022	Omaha	w	75-61	13447
11/17/2022	at St. John's (NY)	L	50-70	3933
11/20/2022	ArkPine Bluff	w	82-58	13262
11/24/2022	vs Oklahoma	L	56-69	1621
11/25/2022	vs Memphis	L	61-73	1396
11/27/2022	vs Florida St.	l w	75-58	1087
11/30/2022	Boston College	w	88-67	13080
12/04/2022	at Creighton	w	63-53	17352
12/07/2022	at Indiana	L	65-81	17222
12/10/2022	Purdue	Lot	62-65	14236
12/17/2022	at Kansas St.	L	56-71	13184
12/20/2022	Queens (NC)	w	75-65	2523
12/29/2022	lowa	w	66-50	14920
01/03/2023	at Michigan St.	L	56-74	14797
01/07/2023	at Minnesota	Wot	81-79	10948
01/10/2023	Illinois	L	50-76	12756
01/13/2023	at Purdue	L	55-73	14876
01/18/2023	Ohio St.	w	63-60	12918
01/21/2023	at Penn St.	L	65-76	11297
01/25/2023	Northwestern	L	63-78	13205
01/28/2023	at Maryland	L	63-82	15864
01/31/2023	at Illinois	L	56-72	15544

