

COPPIN STATE UNIVERSITY

2017-18 Men's Basketball Notes

Athletics Twitter: @CoppinSports | MBB Twitter: @CoppinMBB #CoppinNation | #CoppinProud

2017-18 SCHEDULE

NOVEMBER

Fri	10	at Oregon (PAC-12)	L, 70-54
Sun	12	at East Carolina #	L, 76-50
Thu	16	at #12 Cincinnati (ESPN3)	L, 97-54
Fri	17	at Cleveland St#	L, 80-56
Sun	19	at Rutgers # (BTN Plus)	L, 64-39
Tue	21	at Central Connecticut St. #	L, 74-71 (ot)

DECEMBER

⊢rı	1	at Ohio University	L, 80-37
Sun	3	at Georgetown (FS1)	L, 76-60
WED	6	NAVY	L, 70-53
Sat	9	at Connecticut (ESPNU ESPN2)	L, 72
Tue	12	at UMBC (ESPN3)	L, 8
Wed	20	at #10 West Virginia	L, 7
FRI	22	MOUNT ST. MARY'S	L, 6
Wed	27	at Georgia Tech (ACC)	L, 76-02
Sat.	30	at Penn State (BTN Plus)	1:00 pm

JANUARY

Wed	3	at Norfolk St *	7:30 pm
SAT	6	SAVANNAH ST *	4:00 PM
MON	8	FLORIDA A&M *	7:30 PM
Sat	13	at North Carolina Central *	4:00 pm
Mon	15	at North Carolina A&T *	7:30 pm
SAT	20	MORGAN ST *	4:00 PM
SAT	27	SOUTH CAROLINA ST *	4:00 PM
MON	29	MD EASTERN SHORE *	7:30 PM
Wed	31	at Hampton *	7:30 pm

FEBRUARY

Sat	3	at Bethune Cookman *	4:00 pm
Mon	5	at South Carolina St *	7:30 pm
MON	12	HAMPTON *	7:30 PM
SAT	17	BETHUNE COOKMAN *	4:00 PM
Mon	19	at Delaware St *	7:30 pm
Mon	26	at Morgan St *	7:30 pm

MARCH

THU 1 HOWARD * 7:30 F

2018 MEAC Tournament (Norfolk, Va.)

Mon	5	Opening Round	TBA
Tue	6	Opening Round	TBA
Wed	7	Quarterfinals	TBA
Thu	8	Quarterfinals	TBA
Fri	9	Semifinal	TBA
Sat	10	Championship Game	TBA

ALL TIMES ET | * - MEAC GAME # SHOWCASE ON THE BANKS

ATHLETIC COMMUNICATIONS

Men's Basketball Contact: Steve Kramer Email: skramer@coppin.edu Office Phone: (410) 951-3729 Mobile Phone: (301) 512-0419 Mailing Address: 2500 West North Avenue Baltimore, MD 21216

Athletics Website: www.CoppinStateSports.com



Coppin State Eagles

2017-18 Record: 0-14 Coach: Juan Dixon Record at CSU: 0-14 Year at CSU: 1st Career Record: 0-14 2017-18 Season | Game 15 Coppin State (0-14) at Penn State (10-4)

Saturday, December 30, 2017 | 1:00 PM Bryce Jordan Center (15,261) | State College, Pa.

Radio: Fox Sports Williamsport & WNST

Live Stats, Audio & Video is available on CoppinStateSports.com



Penn State Nittany Lions

2017-18 Record: 10-4 Coach: Pat Chambers Record at PSU: 97-113 (7th)

Career Record: 139-141

F		5	STAR	TER	S (ba	sed o	n las	st game)
		YR.	POS.	HT.	ŴT.	PPG	RPG	NOTE
To large	<u>aore</u>	Jr.	F	6-5	215	6.9	6.1	S-High 14 points and 3 assists at UMBC
	Council	Jr.	F	6-8	210	4.3	3.2	S-High 17 pts & five 3's at Ga Tech
10	Karonn Davis	Gr.	G	6-2	205	9.6	3.8	C-High 22 pts last game at UMBC
20	Jordan Hardwick	Fr	F	6-7	197	3.7	2.7	4 pts, 4 rbs, 2 bks in debut at WVU
າາ	Lamar Morgan	Ir	C/F	6-6	185	0.2	10	30 nts & seven 3's at LIConn

RESERVES

NO.	NAME	YR.	POS.	HT.	WT.	PPG	RPG	NOTE
1	Chad Andrews-Fulton	Jr.	F	6-7	215	3.4	3.2	S-High 8 Points last game vs The Mount
2	Tagwain Drummond	Fr.	G	6-4	180	2.7	1.8	Defensive stopper, scored 1,000 pts in HS
3	Dejuan Clayton	So.	G	6-2	175	10.2	1.8	MEAC All-Rookie Team in 2016-17
4	Tre' Thomas	Sr.	G	6-3	180	6.7	2.3	Started last 2 of last 3 games
<u>15</u>	Blake Simpson	Sr.	F	6-7	230	1.7	1.2	6 pts, 4 reb in season debut at Ohio U
21	Lucian Brownlee	Jr.	G	6-2	165	2.0	0.4	4.4 ppg, 42.7% from three in 16-17
24	KeAndre Fair	Fr.	G	6-1	190	4.9	1.3	52-of-59 shot attempts this year are 3's
32	Donnell Frayer	Fr.	F	6-2	170	0.0	0.0	Walk-On Guard added to the roster late
1	•							

Eagles News & Notes . . .

- The Coppin State men's basketball team is in the midst of its 53rd season in school-history and travels to face Penn State on Saturday, December 30.
- This is the second meeting ever between Coppin State and Penn State with the Nittany Lions victorious, 66-49 on December 28, 2001 at the Golden Bear Classic at Haas Pavilion in Berkeley, Calif.
- In the last nine games, grad student **Karonn Davis** is averaging 12.8 points, 4.9 rebounds and 4.3 assists per game.
- Sparked by a 30 pt game at UConn, Lamar Morgan is averaging 15.4 points the last 5 games.
- The Eagles have used eight different starting lineups through 14 games.
- Local Legend and Baltimore native Head Coach **Juan Dixon** is in his 1st year as head coach of the Eagles. Dixon was a two-time All-American and all-time leading scorer at Maryland, led the Terrapins to the 2002 National Championship and played nine seasons in the NBA.
- The Eagles return just four players (**Dejuan Clayton**, **Tre' Thomas**, **Blake Simpson** & **Lucian Brownlee**) from last year's squad and feature nine newcomers with four true freshman, four junior college transfers and a graduate transfer.
- The nine scholarship newcomers is the fourth-most in NCAA Division I behind Pittsburgh (11) and both Arkansas-Little Rock (10) and Robert Morris (10). Like Coppin, South Florida also features nine scholarship-newcomers.
- Among that list of teams with the most scholarship newcomers, CSU's four JUCO transfers is the most.
- With Clayton injured and Thomas, Simpson and Brownlee all coming off the bench in all but two games this season (Thomas at WVU), it is likely that Coppin will start a lineup with five players new to the program this season.
- Clayton was a member of the MEAC All-Rookie Team last year and was voted to the Preseason All-MEAC Team. Clayton is injured and is not likely to play today.
- The Eagles were picked 12th out of 13 teams in the MEAC Preseason Poll.

2017-18 Coppin State Men's Basketball Roster

No.	Player	Pos.	Ht.	Wt.	CI.	Hometown / H.S. / Previous School
0	Adam Traore (Tray-ORE)	F	6-5	215	Jr.	New York, NY / Hudson Catholic
1	Chad Andrews-Fulton	F	6-7	215	Jr.	Philadelphia, PA / Constitution HS / Baltimore City CC
2	Taqwain Drummond (Tay-Kwon)	G	6-4	180	Fr.	Newport News, VA / Woodside HS
3	Dejuan Clayton (De-Juan)	G	6-2	175	So.	Bowie, MD / St. John's College HS
4	Tre' Thomas (Trey)	G	6-3	180	Sr.	Largo, MD / Riverdale Baptist HS / Baltimore City CC
5	Cedric Council Jr.	F	6-8	210	Jr.	Kennesaw, GA / North Cobb HS / Gordon State College
10	Karonn Davis (Ka-RON)	G	6-2	205	Gr.	Philadelphia, PA / Friend's Central HS / Niagara University
15	Blake Simpson	F	6-7	230	Sr.	Cincinnati, OH / La Salle HS
20	Jordan Hardwick	F	6-7	197	Fr.	Wethersfield, CT / Springfield Commonwealth Academy
21	Lucian Brownlee	G	6-2	165	Jr.	Lawnside, NJ / Haddon Heights HS
22	Lamar Morgan	G/F	6-6	185	Jr.	Willingboro, NJ / Burlington County Institute of Tech. / Mineral Area Coll.
24	KeAndre Fair (Key-ANDRE)	G	6-1	190	Fr.	Hartford, CT / Weaver HS
32	Donnell Frayer	G	6-2	170	Fr.	Upper Marlboro, Md. / The Landon School

Men's Basketball Coaching Staff

Head Coach: Juan Dixon (Maryland '02) - 1st Season Associate Head Coach: John Auslander (Maryland '14) - 1st Season Assistant Coach: Philip Gaetano (Sacred Heart '14) - 1st Season Dir. of Basketball Operations: Charles Agumagu (Barry '15) - 1st Season Dir. of Basketball Performance: Vincent Williams (Towson '11) - 1st Season Athletic Trainer: Aisha Russell

Coppin State Quick Facts
General Information
Location
Founded
Enrollment
Nickname
Colors Navy & Metallic Gold
Mascot EZ The Eagles
President Dr. Maria Thompson
Athletic Director: Derek Carter
Faculty Rep Dr. Irving Smith
Conference Mid-Eastern Athletic
Facility PEC Arena (4,100)
All-Time Records
First Year of Men's Basketball
All-Time Record (Years) 768-720 (53 yrs.)
NCAA Appearances 4; 1990, 1993, 1997, 2008
NCAA Record
MEAC Championships (reg. season)
MEAC Tourney Title Game Appearances/Titles 4
Last NCAA Appearance
Lost to Mount St. Mary 5, 69-69 in Opening Rd.
Team Information
2016-17 Overall Record 8-24
2016-17 MEAC Record
2016-17 Postseason MEAC Tournament
Lettermen Returning/Lost
Starters Returning/Lost
Newcomers

MEAC Preseason Poll	
	Points
1. Morgan State (13)	. 305
2. Norfolk State (3)	. 292
3. N.C. Central (6)	. 279
4. Hampton (2)	
5. Savannah State (1)	. 195
6. Maryland Eastern Shore	
7. S.C. State (1)	
8. Howard	
9. Bethune-Cookman	
10. Delaware State	
11. Florida A&M	
12. Coppin State	
13. North Carolina A&T	79
Preseason POTY: Phillip Carr, Morgan S	ΣĬ
F - Phillip Carr Morgan	State
G - Tiwian Kendley Morgan	State
G - Zaynah Robinson Norfolk	
G - Brandon Tabb Bethune-Coo	
F - Charles Williams	oward
Second Team	
G - Jermaine Marrow Ha	mpton
G - Jermaine Marrow Ha G - Dexter McClanahan Savannah	State
G - Jermaine Marrow	State a A&M
G - Jermaine Marrow Ha G - Dexter McClanahan Savannah F - Desmond Williams Florida G - Ryan Andino Maryland Eastern	State a A&M Shore
G - Jermaine Marrow	State a A&M Shore
G - Jermaine Marrow Ha G - Dexter McClanahan Savannah F - Desmond Williams Florida G - Ryan Andino Maryland Eastern	State a A&M Shore
G - Jermaine Marrow	State a A&M Shore State
G - Jermaine Marrow	State a A&M Shore c State
G - Jermaine Marrow	State a A&M Shore c State State
G - Jermaine Marrow	State a A&M Shore a State State a A&T Central

MEAC STANDINGS										
(Through games on 12/27) Team MEAC Overall										
North Carolina A&T	,									
North Carolina Central										
Bethune Cookman										
Hampton										
Morgan State										
South Carolina State										
Maryland Eastern Shore										
Savannah State										
Howard										
Delaware State										
Norfolk State										
Florida A&M										
Coppin State										
Saturday, December 30 Coppin State at Penn State Norfolk State at Stony Brook St. Andrews at NC Central. Hampton at UTRGV Morgan State at CSU Northrid		. 7 pm . 7 pm . 8 pm								
Wednesday, January 3 SC State at Bethune Cookma NC Central at Delaware State MD Eastern Shore at Morgan Coppin State at Norfolk Sta Howard at Florida A&M	State	7:30 pm 7:30 pm . 8 pm								

Head Coach Juan Dixon



Coppin State University Director of Athletics Derek Carter announced on Wednesday, April 26, 2017 that Juan Dixon has been named the seventh head coach in Coppin State University men's basketball history.

Dixon comes to Baltimore from the University of the District of Columbia, where he posted a 3-25 record in his only season with the Firebirds women's basketball team in 2016-17.

Prior to UDC, Dixon served as the Special Assistant to the Head Coach on the Men's Basketball coaching staff at his alma mater, University of Maryland. There he supported 2015 Big 10 Conference Coach of the Year, Mark Turgeon, by enhancing game plans and strategizing how to attack opponents offensively and defensively. He helped implement offensive sets and defensive principles, analyzed and broke down film, and mentored, motivated, counseled and developed student-athletes, including future NBA players Alex Len, Diamond Stone, Jake Layman and Robert Carter, Jr.

Dixon also coached DMV's Finest and Team Maryland during The Basketball Tournament (TBT) in Philadelphia, PA, and directs his own Juan Dixon Basketball Camp and Premier Basketball Camp, both in Baltimore. MD.

One of the most celebrated student-athletes in Maryland history, Dixon remains the all-time leading scorer in program history (2,269 points) after leading the Terrapins to their first national title in 2002 as a senior. He holds six different records in program history, ranging from points, games played, steals and 3-pointers.

The Most Outstanding Player of the 2002 NCAA Final Four and ACC Player of the Year, Dixon earned two All-America selections, three First Team All-ACC selections and two All-ACC Tournament selections throughout his illustrious career. He averaged 16.1 points, 4.2 rebounds, 2.6 assists, and 2.4 steals in 141 games from 1998-2002.

Dixon was drafted with the 17th pick of the 2002 NBA draft by the Washington Wizards, where he spent three seasons. He signed with the Portland Trailblazers in 2005, and he averaged a career-high 12.3 points during his first season with the team. After stops in Toronto and Detroit, Dixon wrapped up his nine-year NBA career with the Wizards in 2008-09.

Throughout his NBA career, Dixon played under Hall of Fame Player Doug Collins and Patrick Ewing (Wizards), Monty Williams and Nate Mc-Millan (Trail Blazers), 2007 NBA Coach of the Year Sam Mitchell (Toronto Raptors), Flip Saunders (Detroit Pistons), and Eddie Jordan (Wizards). He also played alongside the following: Charles Oakley, Jerry Stackhouse, Gilbert Arenas, Antawn Jamison, Christian Laettner, Tyronn Lue, (former Maryland backcourt-mate) Steve Blake, Zach Randolph, Theo Ratliff, Chris Bosh, TJ Ford, José Calderón, Chauncey Billups, Richard Hamilton, Rasheed Wallace, Antonio McDyess and Caron Butler. During his first stint with the Wards, he was also teammates with and mentored by NBA legend Michael Jordan.

Dixon, a graduate of Calvert Hall College High School in Towson, MD, earned his Bachelor of Science degree in Family Science in 2013 from the University of Maryland.

During his student-athlete career at Maryland he earned numerous distinctions including: NCAA Senior CLASS Award (2002), Chip Hilton Award (2002), ESPN Shooting Guard of the Year (2002), Wooden Player of the Year Award candidate (2002), Third Team NABC All-American (2001) and Third Team USBWA All-American (2001). He was inducted into the University of Maryland Athletics Hall of Fame in October 2012, and he was selected as one of 75 All-Time March Madness Players in 2012.

Associate Head Coach John Auslander



John Auslander is in his first season as the associate head coach at Coppin State where he is responsible for assisting in the overall management, supervision and coordination of the men's basketball program.

Auslander came to Coppin after serving a season as an assistant coach with the Maine Red Claws, a Boston Celtics affiliate in the NBA Developmental League. With the Red Claws who won a Division Title and advanced to the Conference Finals, he was primarily responsible for

the defense which finished sixth in the League which was ranked 17th at the time of takeover. He also assisted in the development of game plans, develop and present opponent scouting reports, edit and conduct player and team film sessions and conduct both individual and team player development sessions.

Prior to working with the Red Claws, Auslander was a graduate assistant at his alma mater, University of Maryland from 2014 to 2016. With the Terrapins, who set a regular season wins record in 2015 and reached the Sweet Sixteen in 2016, Auslander was responsible for monitoring the team's academic progress and assisted with travel arrangements. He also assisted in implementing offensive and defensive sets and principles, analyze and edit film and skill development for Washington Wizards Player Development Coach David Adkins.

While concurrently assisting with the Terps, Auslander also spent two summers as the head coach of DMV's Finest which consisted of several professional players and worked as a NBA Player Development Coach for potential Boston Celtics and Washington Wizards draftees and free agents, including former Terrapins Melo Trimble, Jake Layman and Alex Len.

After transferring from Division III Greensboro College, Auslander was a fouryear letterwinner and twice named team captain at Maryland where he earned the Tom McMillen Academic Excellence award as a sophomore and the Greivis Vasquez Award for Most Inspirational Player as a senior. A roommate of Len's at College Park, Auslander was a member of the Atlantic Coast Conference Academic Honor Roll all four years.

A native of Herndon, Va., Auslander was a standout at Herndon High School before being named the Most Valuable Player at West Nottingham Academy.

Assistant Coach Phil Gaetano



Philip Gaetano joined the Coppin State men's basketball coaching staff in June 2017 and is in his first season with the Eagles. His responsibilities include recruiting, player development, film breakdown, opponent scouting, and various other aspects.

Gaetano comes to Coppin after spending the previous season as an assistant coach with the Maine Red Claws in the NBA Development League. He handled player development, scouting, video breakdown and other duties for the Red Claws. The Red Claws went on to win a playoff series

for the first time in their history in 2016-17.

Prior to working with the Red Claws, Gaetano served as a graduate assistant at his alma mater, Sacred Heart University for the 2015-16 season. In his graduate assistant role, Gaetano was responsible for video breakdown, scouting reports, coordinating team travel. That season, Gaetano worked closely with All-NEC selection Cane Broome as well as All-Rookie selection Quincy McKnight.

Gaetano was a standout student-athlete at Sacred Heart University from 2011-2015. Known for his high basketball IQ and passing ability, Gaetano holds the career assist record in the Division I era for the Pioneers. In 2012-13, Gaetano finished second in the nation with 7.9 assists per game. Gaetano led the Pioneers to two Northeast Conference Tournament appearances during his tenure.

Off the floor, Gaetano was equally impressive as he was named NEC Scholar Athlete of the Year for three consecutive seasons, a first for the league. Gaetano earned his bachelor's degree in business administration in 2014 and completed his master's in business administration in 2015.

A Wallingford, Connecticut native, Gaetano led Sheehan High School to its lone state championship his senior season. That same year he was named a McDonald's All-American nominee and still holds the career assist record at Sheehan.

COPPIN'S RECOR Record by Venue	ט WHE I Overall	N MEAG
Overall	0-14	0-0
Home (PEC)	0-2	0-0
Away .	0-12	0-0
Neutral Record by Half	0-0	0-0
When leading	0-2	0-0
Vhen trailing	0-12	0-0
Vhen tied	0-0	0-0
Riggest halftime lead	5	N/A
owest halftime lead Biggest halftime deficit	0 29	N/A N/A
owest halftime deficit	<u>29</u>	N/A N/A
Miscellaneous		14// (
argest Lead	13	N/A
argest Deficit	43	N/A
Vhen making 10+ 3-pointers	0-3	0-0
eading w/ 5 minutes remaining Games decided by 10+ points	<u>0-1</u> 0-12	<u>0-0</u> 0-0
Sames decided by 10+ points Sames decided by 6-9 points	0-12 0-1	0-0
Sames decided by 1-5 points	0-1	0-0
Record by Scoring Offense		
Vhen CSU scores 100+ points	0-0	0-0
Vhen CSU scores 90-99 points	0-0	0-0
When CSU scores 80-89 points	0-0 0-2	<u>0-0</u> 0-0
When CSU scores 70-79 points When CSU scores 60-69 points	<u> </u>	0-0
When CSU scores 50-59 points	0- <u>2</u> 0-7	0-0
When CSU scores 30-49 points	0-3	0-0
Record by Scoring Defense		
When opponent scores 100+ points	0-0	0-0
When opponent scores 90-99 points	0-1	0-0
When opponent scores 80-89 points	0-3 0-8	<u>0-0</u> 0-0
When opponent scores 70-79 points When opponent scores 60-69 points	0-6 0-2	0-0
Vhen opponent scores 50-59 points	0-0	0-0
Vhen opponent scores 30-49 points	0-0	0-0
Overtime Record		
Overtime	0-1	0-0
Field Goal Percentage	0-3	0-0
When Coppin leads in FG% When Opponent leads in FG%	0-3 0-11	0-0
When both tie in FG%	0-0	0-0
3-Point FG Percentage		
When Coppin leads in 3FG%	0-6	0-0
When Opponent leads in 3FG%	0-8	0-0
When both tie in 3FG%	0-0	0-0
Free Throw Percentage When Coppin leads in FT%	0-7	0-0
When Opponent leads in FT%	0-7 0-7	0-0
When both tie in FT%	0-0	0-0
Rebounding		
When Coppin leads in Rebounds	0-1	0-0
When Opponent leads in Rebounds	0-13	0-0
When both tie in Rebounds	0-0	0-0
Turnovers Nhen Coppin has more turnovers	0-8	0-0
When Opponent has more turnovers	0-5	0-0
When both tie in turnovers	0-1	0-0
Record by Month		
November	0-6	0-0
<u>December</u>	0-8	0-0
lanuary February	0-0 0-0	<u>0-0</u> 0-0
-ebruary March	<u> </u>	0-0
Record by Day	- 0 0	<u> </u>
Sunday	0-3	0-0
Monday	0-0	0-0
Tuesday	0-2	0-0
Nednesday Flywaday	0-3	0-0
Thursday	0-1	0-0
Friday	0-4	0-0

Davis Adds a Veteran Presence to Backcourt

Karonn Davis provides the most experience on the roster despite this being with Coppin since the beginning of the season. A graduate transfer, Davis played his first two seasons with Niagara University where he started 28 games, including 26 games as a freshman in the 2014-15 season. As a freshman, Davis averaged 7.3 points and 2.8 rebounds to go with a team-high 81 assists. His playing time diminished as a sophomore before transferring to Division II Bloomsburg for his junior season.

In the last eight games, Davis is putting up 12.8 points, 4.8 rebounds and 4.3 assists per game.

Returning Backcourt Duo

Despite both players being at Coppin just one season, the Eagles will need to rely heavily on senior **Tre' Thomas** and sophomore **Dejuan Clayton** to lead the team in 2017-18. Clayton was a MEAC All-Rookie Team performer last year while averaging 12.4 points and leading the team in assists as a freshman. Clayton averaged over 15 points in conference play. Thomas averaged nearly 10 points last year after transferring nearby Baltimore City CC. Out of the four returning players from last year, Clayton and Thomas account for 79 percent of the point production.

Lights Out Lamar

At the University of Connecticut, junior college transfer **Lamar Morgan** went off for 30 points on 8-of-12 shooting while making 7-of-11 from three-point range as well as 7-of-8 from the free throw line. Morgan went into the game averaging just 5.3 points per game. Morgan is the first Eagles men's basketball player to score 30 points in a game since **Michael Harper** tallied 30 points on January 23, 2012 against North Carolina A&T. Morgan's seven triples were the most for a CSU player since **Andre Armstrong** made eight against North Carolina A&T on January 28, 2013.

Council's Block Party(s)

Junior **Cedric Council, Jr.**, blocked a season-high five shots in a loss at Ohio University. Council's five blocks were the most for an Eagle in nearly four years when Brandon St. Louis blocked five shots against UMBC on December 11, 2013. The game against the Bobcats thrusted Council to among the nation's leaders in blocked shots as he averages nearly a blocked shot per game.

This last game at Georgia Tch, which was a homecoming of sorts for Council who had about 20 family members and friends in attendance, Council went off for a season-high 17 points along with five 3-pointers. Council also tallied three blocks and a season-high three steals. Council grew up just minutes from the Georgia Tech campus in Kennesaw, Ga.

Productive in Their Season Debuts

After missing the first 11 games of the season with an injury, freshman **Jordan Hardwick** made his collegiate debut at West Virginia on December 20. Coming off the bench, Hardwick recorded four points, including a dunk, as well as four rebounds and a pair of blocked shots.

Making his first appearance of the season at Ohio University on December 1, senior **Blake Simpson** scored six points while grabbing four rebounds and blocking a shot against the Bobcats. Simpson's three made field goals were a career-high and the Eagles recorded what were then season-highs in both rebounds (37) and blocked shots (seven). At six-foot-seven, 230 pounds, Simpson adds a different dimension to the CSU lineup with his size and experience at the Division I level.

New England Freshman Duo

The duo of freshmen **KeAndre Fair** and **Jordan Hardwick** all hail from the New England area . **Fair** played in four consecutive state championship games and won a state title in 2015 with two losses coming in overtime. He was named first-

team All-State for all four years of his high school career, a two-time New Haven Register first team All-State selection, and the 2015 Hartford Courant Player of the Year. He is Weaver High School's all-time leading scorer with over 2,000 career points. **Hardwick** played at prep school powerhouse Springfield Commonwealth Academy, which won over 20 games and qualified for its first National Prep Championship his senior season.

Strong at the Free Throw Line

Through 14 games this season, one of the team's strengths has been at the charity stripe where the Eagles are shooting 76.0% as a team, ranking 25th in the nation. Junior **Adam Traore** was nationally ranked in the category for several weeks but has cooled off. **Karonn Davis** is shooting 80% from the line this season, and after his big game at UConn where he made 7-of-8 from the stripe, **Lamar Morgan** is now shooting 90.3% from the line (28-of-31).

Second Half Team

In all but three games this season (at Georgetown, Connecticut & Georgia Tech) which were arguably three of the best games CSU has played this year, the Eagles have shot better from the field in the second half. In the first half of games, Coppin is shooting just 28.9% from the field compared to 36.2% in the second half. Prior to the game at Georgia Tech where the Eagles went cold in the 2nd half, this stat also applied to 3-point and free throw shooting.

	FG%	3PT%	FT%
1st Half	28.9%	28.5%	76.7
2nd Half	36.2%	28.2%	75.7

Live & Die By the Three

Lacking in size inside, Coppin has taken a large number of three-pointers this season with 47.5% of their field goals coming from behind-the-arc. This is the second-highest percentage of any team in the MEAC while Savannah State has taken the most 3-point attempts in the nation coming into tonight.

Individually, **KeAndre Fair** and **Lamar Morgan** take the most percentage of their shots from three with Fair taking 88.1% (52-of-59) and Morgan taking 85.4% (88-of-103) of their shots from distance. **Lucian Brownlee** and **Taqwain Drummond** also take a majority of their shots from deep.

Strength of Schedule

In the latest rankings published by ESPN.com, Coppin has played the 42nd toughest schedule in the Nation. This is the 3rd hardest among MEAC Teams (Savannah State - 5th; Maryland Eastern Shore - 19th). Texas Southern hs the hardest strength of schedule according to the report on:

http://www.espn.com/mens-college-basketball/rpi/_/sort/sos

Every Tuesday on WNST 1570 AM

Every Tuesday morning during the season, head coach Juan Dixon will be interviewed on WNST 1570 AM. WNST will air all Coppin home men's and women's basketball games this season as well as selected road games. Games wil also be aired on Fox Sports Williamsport as well as CSU's UStream channel.

Preseason Projections

Coppin State was picked to finish 12th of 13 teams in the MEAC Preseason Poll. **Dejuan Clayton**, a member of the 2016-17 All-Rookie Team was named a 3rd Team Preseason All-Conference selection.

Morgan Sate was picked to win the conference with 13 first place tallies in voting conducted between the leagues' head coaches and sports information directors. Six teams received at least one first place vote.

MEAC & NATIO	NAL	RANKI	NGS
Category	Nat'l	MEAC	Value
3-pt FG Attempts (351 ranked)	19	2	377
Assist Turnover Ratio (351 ranked)	341	12	0.68
Assists Per Game (351 ranked)	349	13	9.4
Blocks Per Game (351 ranked)	278	8	2.6
Def Rebounds/Game (351 ranked)	230	5	24.71
Fewest Fouls (351 ranked)	329	11	293
Fewest Turnovers (351 ranked)	258	5	192
Field-Goal Percentage (351 ranked)	351	13	32.8
FG Percentage Defense (351 ranke	d)178	3	43.5
Free Throw Attempts (351 ranked)	340	13	175
Free Throws Made (351 ranked)	324	13	133
Free-Throw Percentage (351 ranked	3) 31	2	76.0
Off Rebounds/Game (351 ranked)	345	13	6.71
Fouls Per Game (351 ranked)	308	11	20.9
Rebound Margin (351 ranked)	350	12	-13.6
Scoring Defense (351 ranked)	252	2	75.6
Scoring Margin (351 ranked)	347	12	-21.4
Scoring Offense (351 ranked)	351	13	54.3
Steals Per Game (351 ranked)	326	12	4.6
Three Pt FG Defense (351 ranked)	101	2	32.7
3Pt Field Goals/Game (351 ranked)	184	4	7.6
3-Point Field-Goal Pct (351 ranked)	342	12	28.4
Total 3-point FGM (351 ranked)	127	4	107
Total Assists (351 ranked)	340	12	131
Total Blocks (351 ranked)	242	8	36
Total Rebounds (351 ranked)	239	11	440
Rebounds Per Game (351 ranked)	335	12	31.43
Total Steals (351 ranked)	297	12	65
Turnover Margin (349 ranked)	310	11	-2.3
Turnovers Forced (351 ranked)	324	12	11.43
Turnovers Per Game (351 ranked)	190	3	13.7

Individual Category	Nat'l	MEAC	Value
Adam Traore			
Total Rebounds	229	10	86
Lamar Morgan 3-Pt FG Attempts	99	5	88
Karonn Davis Total Assists	203	8	48
Cedric Council Total Blocks	224	8	14

Last Time They Met

## Player Name	VISITORS: Coppin State Col				DDI	- OTTENDO							
TOTAL FG% 1st Half: 8-24 33.3% 2nd Half: 11-26 42.3% Game: 38.0% DEADE Throw % 1st Half: 5-10 50.0% 2nd Half: 4-8 50.0% Game: 50.0% 4,1 TOTAL FG% 1st Half: 9-10 50.0% 2nd Half: 14-5 3 3 6 2 13 2 3 1 1 2 0 0 0 0 0 0 0 0 0 0 0 0 0 0 0 0 0	III 22 37						n. m						
33 Boykin, Jimmy f 5-14 2-10 0-1 0 3 3 1 12 1 5 0 2 2 3 Thomas, Donnell c 1-4 0-0 0-1 3 0 3 5 2 0 2 2 0 0 2 Smith, Robert g 0-7 0-5 0-0 0 1 1 4 0 2 6 0 4 2 2 0 2 2 0 20 Smith, Robert g 0-7 0-5 0-0 0 1 1 4 0 2 6 0 4 0 4 2 1 Poster, Michael g 3-5 0-1 2-2 1 1 2 4 8 2 2 0 0 2 4 Ferreira, Alexy 0-1 0-0 0-0 0 2 2 2 0 0 0 2 0 0 0 3 1 Cagle, Drew 0-1 0-0 0-0 0 0 1 1 1 0 0 0 0 0 0 0 0 0													
23 Thomas, Donnell c 1-4 0-0 0-1 3 0 3 5 2 0 2 2 0 2 0 Smith, Robert g 0-7 0-5 0-0 0 1 1 4 0 2 6 0 4 4 21 Poster, Michael g 3-5 0-1 2-2 1 1 2 4 8 2 2 0 0 0 2 2 4 Ferreira, Alexy 0-1 0-0 0-0 0 2 2 0 0 0 0 2 2 0 0 0 0 2 3 0 0 0 0	00 0 11 21		0 10	0 1		2 2	-	1.0	-	_		_	-
Totals	33 BOYKIN, JIMMY I	3-14	2-10	0-1	0	3 3	Τ.	12	Τ	0	0	2	2
Totals	23 Thomas, Donnell C	1-4	0-0	0 0	3	1 1	2	2	0	2	2	U	3
Totals	20 Smith, Robert g	0-7	0-5	0-0	1	1 2	4	0	2	9	0	4	2
Totals	21 Poster, Michael g	0 1	0 0	2-2	Τ	2 2	4	8	2	2	0	0	1
Totals	24 Ferreira, Alexy	0-1	0-0	0-0	0	1 1	0	0	0	2	0	0	1
Totals	OI Cagie, Diew	1 1	0-0	0-0	0	U U	0	2	0	0	0	0	
Totals	50 Wright, Terek	1 1	0-0	1 2	1	0 0	1	2	0	0	1	0	1
Totals	DZ COILEI, Helliy	1-1	0-0	1-2	7	2 5	±	3	U	U	Τ.	U	1
3-Pt. FG% 1st Half: 2-12 16.7% 2nd Half: 0-6 0.0% Game: 11.1% REBS F Throw % 1st Half: 5-10 50.0% 2nd Half: 4-8 50.0% Game: 50.0% 4,1 **MOME TEAM: Penn State 4-6					-								
REBS: FT. FG% 1st Half: 2-12 16.7% 2nd Half: 0-6 0.0% Game: 11.1% REBS: FT. Throw % 1st Half: 5-10 50.0% 2nd Half: 4-8 50.0% Game: 50.0% 4,1 **Throw % 1st Half: 5-10 50.0% 2nd Half: 4-8 50.0% Game: 50.0% 4,1 **Throw % 1st Half: 5-10 50.0% 2nd Half: 4-8 50.0% Game: 50.0% 4,1 **Throw % 1st Half: 5-10 50.0% 2nd Half: 4-8 50.0% Game: 50.0% 4,1 **Throw % 1st Half: 5-10 50.0% 2nd Half: 13-28 46.4% Game: 39.7% DEADE **Throw % 1st Half: 10-30 33.3% 2nd Half: 13-28 46.4% Game: 39.7% DEADE **Torrow % 1st Half: 10-30 33.3% 2nd Half: 13-28 46.4% Game: 39.7% DEADE **Torrow % 1st Half: 10-30 33.3% 2nd Half: 13-28 46.4% Game: 39.7% DEADE **Torrow % 1st Half: 10-30 33.3% 2nd Half: 13-28 46.4% Game: 39.7% DEADE **Torrow % 1st Half: 10-30 33.3% 2nd Half: 13-28 46.4% Game: 39.7% DEADE **Torrow % 1st Half: 10-30 33.3% 2nd Half: 13-28 46.4% Game: 39.7% DEADE **Torrow % 1st Half: 10-30 33.3% 2nd Half: 13-28 46.4% Game: 39.7% DEADE **Torrow % 1st Half: 10-30 33.3% 2nd Half: 13-28 46.4% Game: 39.7% DEADE **Torrow % 1st Half: 10-30 33.3% 2nd Half: 13-28 46.4% Game: 39.7% DEADE **Torrow % 1st Half: 10-30 33.3% 2nd Half: 13-28 46.4% Game: 39.7% DEADE **Torrow % 1st Half: 10-30 33.3% 2nd Half: 13-28 46.4% Game: 39.7% DEADE **Torrow % 1st Half: 10-30 33.3% 2nd Half: 13-28 46.4% Game: 39.7% DEADE **Torrow % 1st Half: 10-30 33.3% 2nd Half: 13-28 46.4% Game: 39.7% DEADE **Torrow % 1st Half: 10-30 33.3% 2nd Half: 13-28 46.4% Game: 39.7% DEADE **Torrow % 1st Half: 10-30 33.3% 2nd Half: 13-28 46.4% Game: 39.7% DEADE **Torrow % 1st Half: 10-30 33.3% 2nd Half: 13-28 46.4% Game: 39.7% DEADE **Torrow % 1st Half: 10-30 33.3% 2nd Half: 13-28 46.4% Game: 39.7% DEADE **Torrow % 1st Half: 10-30 33.3% 2nd Half: 13-28 46.4% Game: 39.7% DEADE **Torrow % 1st Half: 10-30 33.3% 2nd Half: 13-28 46.4% Game: 39.7% DEADE **Torrow % 1st Half: 10-30 33.3% 2nd Half: 13-28 46.4% Game: 39.7% DEADE **Torrow % 1st Half: 10-30 33.3% 2nd Half: 13-28 46.4% Game: 39.7% DEADE **Torrow % 1st Half: 10	POTAL FG% 1st Half: 8-24	33 3%	2nd H	alf. 11	-26	42 3%	Gar	ne•	3.8	0%	DE	A D F	2
Throw % 1st Half: 5-10 50.0% 2nd Half: 4-8 50.0% Game: 50.0% 4,1 Comparison Co													
Player Name	Throw % 1st Half: 5-10	50.0%	2nd H	alf: 4	-8	50.0%	Gar	ne:	50	.0%	4	, 1	
OTAL FG% 1st Half: 10-30 33.3% 2nd Half: 13-28 46.4% Game: 39.7% DEADE	1 Tate, Jamaal f	3-14	1-7	2-2	4	5 9	1	9	1	2	0	1	3
	Totals	23-58	7-23	13-15	18	26 44	19	66	13	20	5	9	20
Throw % 1st Half: 7-7 100 % 2nd Half: 6-8 75.0% Game: 86.7% 1	Totals	23-58	7-23 2nd H	13-15 alf: 13	18 -28	26 44 46.4%	19 Gar	66 ne:	13 39	20	5 DE	9 ADE	20
Inflow to 15th mail: /-/ 100 to 2mg mail: 0-0 /3.00 Game: 00.75 1	Totals COTAL FG% 1st Half: 10-30 B-Pt. FG% 1st Half: 2-11	23-58 33.3% 18.2%	7-23 2nd H 2nd H	13-15 alf: 13 alf: 5	18 -28 -12	26 44 46.4% 41.7%	19 Gar Gar	66 ne:	13 39 30	20 .7% .4%	5 DE	9 ADE	20

From GoPSUSports.com

The Penn State Nittany Lions overcame cold shooting in the first half to out-hustle the Coppin State Eagles on route to a 66-49 win in the first round of the California Golden Bear Classic.

Freshman Jan Jagla, making his second straight start, had nine points and a team-high nine rebounds in the game. He also lead Penn State with three assists and two blocks.

Sharif Chambliss and Tyler Smith both hit for 13 points each with Chambliss grabbing a game-high four steals. Chambliss, continuing his torrid shooting from long range, hit three of eight treys in the game.

Other fine individual performances for Penn State included Jamaal Tates nine points and nine rebounds and Daren Tielschs six points and eight boards.

Penn State opened the game with an 8-0 run and never trailed. The Eagles would cut the lead to as little as four at various spots in the first half but the Nittany Lions would take a 29-23 lead into the halftime lockerroom, despite hitting only 10 of 30 field goals in the first stanza.

The second half saw a better shooting PSU squad take the floor as the team hit 13 of 28 field goals and led by as many as 20 points. Coppin State hit only eight of 24 field goals in the first half and 19 of 50 overall. Penn State committed 20 turnovers in the contest while CSU had 19 but the Lions were dominant on the boards, out-rebounding Coppin State 44-27.

Larry Tucker led Coppin State with 22 points and nine rebounds while Jimmy Boykin also finished in double figures with 12 points.


Coppin Leaders	& Misc. Stats 17-18 Career
Times as CSU's Top Scorer	17-10 Career
Dejuan Clayton	2 15
Tre' Thomas	3 8 6 6 2 2 2 2 1 1
Karonn Davis Adam Traore	2 2
Lamar Morgan	2 2
Cedric Council	<u>1</u> 1
Times as CSU's Top Rebounder	
Adam Traore	8 8
Blake Simpson Karonn Davis	$\frac{0}{2}$ $\frac{7}{2}$
Lamar Morgan	0 7 2 2 2 2 1 1
Chad Andrews-Fulton	1 1
Cedric Council	1 1
Double Digit Scoring Games	0 00
Dejuan Clayton Karonn Davis	2 23 7 20
Tre Thomas	4 20
Lamar Morgan	4 4 3 3
Adam Traore KeAndre Fair	3 3
Tagwain Drummond	1 1
Cedric Council	1 1
20-Point Games	
Dejuan Clayton	1 8
Karonn Davis	1 8 2 3 0 2
Tre Thomas Lamar Morgan	0 2
10+ Rebound Games Blake Simpson	0 4
Lamar Morgan	<u>0 4</u> 1
<u>Double-Doubles</u> No Active Player has ever recorded a	double double
No Active Flayer has ever recorded a	double-double
Campin St	14
Coppin St	PARTERS
at Orogon - Clayton	Povos Morgan Traore Council
at Oregon Clayton, at East Carolina Clayton,	Boyce, Morgan, Traore, Council
at East Carolina Clayton, at Cincinnati Clayton,	Boyce, Morgan, Traore, Council Boyce, Morgan Traore, Council Davis, Morgan, Traore, Council
at East Carolina Clayton, at Cincinnati Clayton, at Cleveland St Clayton,	Boyce, Morgan, Traore, Council Boyce, Morgan Traore, Council Davis, Morgan, Traore, Council Davis, Morgan, Traore, Council
at East Carolina Clayton, at Cincinnati Clayton, at Cleveland St Clayton, at Rutgers Clayton,	Boyce, Morgan, Traore, Council Boyce, Morgan Traore, Council Davis, Morgan, Traore, Council Davis, Morgan, Traore, Council Davis, Morgan, Traore, Council
at East Carolina Clayton, at Cincinnati Clayton, at Cleveland St Clayton, at Rutgers Clayton, at Central Conn. Clayton, Davis at Ohio Davi	Boyce, Morgan, Traore, Council Boyce, Morgan Traore, Council Davis, Morgan, Traore, Council Davis, Morgan, Traore, Council Davis, Morgan, Traore, Council s, Fair, Andrews-Fulton, Council s, Fair, Morgan, Traore, Council
at East Carolina Clayton, at Cincinnati Clayton, at Cleveland St Clayton, at Rutgers Clayton, at Central Conn. Clayton, Davis at Ohio Davis at Georgetown Davis, Drum	Boyce, Morgan, Traore, Council Boyce, Morgan Traore, Council Davis, Morgan, Traore, Council Davis, Morgan, Traore, Council Davis, Morgan, Traore, Council s, Fair, Andrews-Fulton, Council s, Fair, Morgan, Traore, Council
at East Carolina Clayton, at Cincinnati Clayton, at Cleveland St Clayton, at Rutgers Clayton, at Central Conn. Clayton, Davis at Ohio Davi at Georgetown Davis, Drum NAVY Davis, Drum	Boyce, Morgan, Traore, Council Boyce, Morgan Traore, Council Davis, Morgan, Traore, Council Davis, Morgan, Traore, Council Davis, Morgan, Traore, Council s, Fair, Andrews-Fulton, Council s, Fair, Morgan, Traore, Council Imond, Morgan, Traore, Council
at East Carolina Clayton, at Cincinnati Clayton, at Cleveland St Clayton, at Rutgers Clayton, at Central Conn. Clayton, Davis at Ohio Davi at Georgetown Davis, Drum NAVY Davis, Drum at Connecticut Davi at UMBC Davi	Boyce, Morgan, Traore, Council Boyce, Morgan Traore, Council Davis, Morgan, Traore, Council Davis, Morgan, Traore, Council Davis, Morgan, Traore, Council s, Fair, Andrews-Fulton, Council s, Fair, Morgan, Traore, Council Imond, Morgan, Traore, Council s, Fair, Morgan, Traore, Council s, Fair, Morgan, Traore, Council s, Fair, Morgan, Traore, Council
at East Carolina Clayton, at Cincinnati Clayton, at Cleveland St Clayton, at Rutgers Clayton, at Central Conn. Clayton, Davis at Ohio Davis, Drum NAVY Davis, Drum at Connecticut Davi at UMBC Davis, The	Boyce, Morgan, Traore, Council Boyce, Morgan Traore, Council Davis, Morgan, Traore, Council Davis, Morgan, Traore, Council Davis, Morgan, Traore, Council s, Fair, Andrews-Fulton, Council s, Fair, Morgan, Traore, Council mond, Morgan, Traore, Council s, Fair, Morgan, Traore, Council s, Fair, Morgan, Traore, Council s, Fair, Morgan, Traore, Council s, Fair, Morgan, Traore, Council lomas, Morgan, Traore, Council
at East Carolina Clayton, at Cincinnati Clayton, at Cleveland St Clayton, at Rutgers Clayton, at Central Conn. Clayton, Davis at Ohio Davis, Drum NAVY Davis, Drum at Connecticut at UMBC Davis, Thomas, Marsh Marys Davis, Thomas, Marsh Marys	Boyce, Morgan, Traore, Council Boyce, Morgan Traore, Council Davis, Morgan, Traore, Council Davis, Morgan, Traore, Council Davis, Morgan, Traore, Council s, Fair, Andrews-Fulton, Council s, Fair, Morgan, Traore, Council mond, Morgan, Traore, Council mond, Morgan, Traore, Council s, Fair, Morgan, Traore, Council s, Fair, Morgan, Traore, Council omas, Morgan, Traore, Council Morgan, Traore, Council
at East Carolina Clayton, at Cincinnati Clayton, at Cleveland St Clayton, at Rutgers Clayton, at Central Conn. Clayton, Davis at Ohio Davis, Drum NAVY Davis, Drum at Connecticut at UMBC Davis, Thomas, Marsh Marys Davis, Thomas, Marsh Marys	Boyce, Morgan, Traore, Council Boyce, Morgan Traore, Council Davis, Morgan, Traore, Council Davis, Morgan, Traore, Council Davis, Morgan, Traore, Council s, Fair, Andrews-Fulton, Council s, Fair, Morgan, Traore, Council mond, Morgan, Traore, Council s, Fair, Morgan, Traore, Council s, Fair, Morgan, Traore, Council s, Fair, Morgan, Traore, Council s, Fair, Morgan, Traore, Council lomas, Morgan, Traore, Council
at East Carolina at Cincinnati at Cleveland St clayton, at Cleveland St clayton, at Rutgers clayton, at Central Conn. at Ohio Davis, Drum at Connecticut at UMBC at West Virginia MT ST MARYS at Georgia Tech at Penn State at Norfolk St	Boyce, Morgan, Traore, Council Boyce, Morgan Traore, Council Davis, Morgan, Traore, Council Davis, Morgan, Traore, Council Davis, Morgan, Traore, Council s, Fair, Andrews-Fulton, Council s, Fair, Morgan, Traore, Council mond, Morgan, Traore, Council mond, Morgan, Traore, Council s, Fair, Morgan, Traore, Council s, Fair, Morgan, Traore, Council omas, Morgan, Traore, Council Morgan, Traore, Council
at East Carolina at Cincinnati at Cleveland St at Cleveland St at Rutgers Clayton, at Central Conn. at Georgetown NAVY Davis, Drum NAVY Davis, Drum At UMBC Davis at West Virginia Davis, Thomas, Mat Georgia Tech at Penn State at Norfolk St SAVANNAH ST	Boyce, Morgan, Traore, Council Boyce, Morgan Traore, Council Davis, Morgan, Traore, Council Davis, Morgan, Traore, Council Davis, Morgan, Traore, Council s, Fair, Andrews-Fulton, Council s, Fair, Morgan, Traore, Council mond, Morgan, Traore, Council mond, Morgan, Traore, Council s, Fair, Morgan, Traore, Council s, Fair, Morgan, Traore, Council omas, Morgan, Traore, Council Morgan, Traore, Council
at East Carolina at Cincinnati at Cleveland St at Cleveland St at Rutgers Clayton, at Central Conn. at Ohio at Georgetown NAVY Davis, Drum AVY Davis, Drum at Connecticut at UMBC Davi at West Virginia MT ST MARYS Davis, Thomas, N at Georgia Tech at Penn State at Norfolk St SAVANNAH ST FLORIDA A&M	Boyce, Morgan, Traore, Council Boyce, Morgan Traore, Council Davis, Morgan, Traore, Council Davis, Morgan, Traore, Council Davis, Morgan, Traore, Council s, Fair, Andrews-Fulton, Council s, Fair, Morgan, Traore, Council mond, Morgan, Traore, Council mond, Morgan, Traore, Council s, Fair, Morgan, Traore, Council s, Fair, Morgan, Traore, Council omas, Morgan, Traore, Council Morgan, Traore, Council
at East Carolina at Clayton, at Cincinnati Clayton, at Cleveland St Clayton, at Rutgers Clayton, at Central Conn. Clayton, Davis at Ohio Davis Drum NAVY Davis, Drum at Connecticut at UMBC Davis at West Virginia Davis, Thomas, Nat Georgia Tech at Penn State at Norfolk St SAVANNAH ST FLORIDA A&M at NC Central at NC A&T	Boyce, Morgan, Traore, Council Boyce, Morgan Traore, Council Davis, Morgan, Traore, Council Davis, Morgan, Traore, Council Davis, Morgan, Traore, Council s, Fair, Andrews-Fulton, Council s, Fair, Morgan, Traore, Council mond, Morgan, Traore, Council mond, Morgan, Traore, Council s, Fair, Morgan, Traore, Council s, Fair, Morgan, Traore, Council omas, Morgan, Traore, Council Morgan, Traore, Council
at East Carolina at Cincinnati at Cleveland St clayton, at Cleveland St clayton, at Rutgers clayton, at Central Conn. at Ohio at Georgetown NAVY Davis, Drum at Connecticut at UMBC at West Virginia MT ST MARYS at Georgia Tech at Penn State at Norfolk St SAVANNAH ST FLORIDA A&M at NC Central at NC Central at NC Gentral at NC Central at NC Central at NC Central at NC CA&T MORGAN ST	Boyce, Morgan, Traore, Council Boyce, Morgan Traore, Council Davis, Morgan, Traore, Council Davis, Morgan, Traore, Council Davis, Morgan, Traore, Council s, Fair, Andrews-Fulton, Council s, Fair, Morgan, Traore, Council mond, Morgan, Traore, Council mond, Morgan, Traore, Council s, Fair, Morgan, Traore, Council s, Fair, Morgan, Traore, Council omas, Morgan, Traore, Council Morgan, Traore, Council
at East Carolina at Clayton, at Cincinnati Clayton, at Cleveland St Clayton, at Rutgers Clayton, at Central Conn. Clayton, Davis at Ohio Davis Drum NAVY Davis, Drum at Connecticut at UMBC Davis at West Virginia Davis, Thomas, Nat Georgia Tech at Penn State at Norfolk St SAVANNAH ST FLORIDA A&M at NC Central at NC A&T	Boyce, Morgan, Traore, Council Boyce, Morgan Traore, Council Davis, Morgan, Traore, Council Davis, Morgan, Traore, Council Davis, Morgan, Traore, Council s, Fair, Andrews-Fulton, Council s, Fair, Morgan, Traore, Council mond, Morgan, Traore, Council mond, Morgan, Traore, Council s, Fair, Morgan, Traore, Council s, Fair, Morgan, Traore, Council omas, Morgan, Traore, Council Morgan, Traore, Council
at East Carolina at Cincinnati at Cleveland St at Cleveland St at Rutgers Clayton, at Central Conn. Clayton, Davis at Ohio Davis, Drum NAVY Davis, Drum NAVY Davis, Drum AT Connecticut at UMBC Davis, Thomas, N at Georgia Tech at Penn State at Norfolk St SAVANNAH ST FLORIDA A&M at NC Central at NC A&T MORGAN ST SC STATE UMES at Hampton	Boyce, Morgan, Traore, Council Boyce, Morgan Traore, Council Davis, Morgan, Traore, Council Davis, Morgan, Traore, Council Davis, Morgan, Traore, Council s, Fair, Andrews-Fulton, Council s, Fair, Morgan, Traore, Council mond, Morgan, Traore, Council mond, Morgan, Traore, Council s, Fair, Morgan, Traore, Council s, Fair, Morgan, Traore, Council omas, Morgan, Traore, Council Morgan, Traore, Council
at East Carolina at Cincinnati at Cleveland St clayton, at Cleveland St clayton, at Rutgers clayton, at Central Conn. clayton, Davis at Ohio deformed Davis, Drum at Connecticut deformed Davis, Trum at Connecticut deformed Davis, Trum at Connecticut deformed Davis, Trum at UMBC deformed Davis, Trum at West Virginia deformed Davis, Trum at Georgia Tech deformed Davis, Mo at Georgia Tech deformed Davis, Mo at Penn State deformed	Boyce, Morgan, Traore, Council Boyce, Morgan Traore, Council Davis, Morgan, Traore, Council Davis, Morgan, Traore, Council Davis, Morgan, Traore, Council s, Fair, Andrews-Fulton, Council s, Fair, Morgan, Traore, Council mond, Morgan, Traore, Council mond, Morgan, Traore, Council s, Fair, Morgan, Traore, Council s, Fair, Morgan, Traore, Council omas, Morgan, Traore, Council Morgan, Traore, Council
at East Carolina at Cincinnati at Cleveland St clayton, at Cleveland St clayton, at Rutgers clayton, at Central Conn. clayton, Davis at Ohio at Georgetown NAVY Davis, Drum at Connecticut Davi at UMBC Davis, Th MT ST MARYS Davis, Thomas, N at Georgia Tech at Penn State at Norfolk St SAVANNAH ST FLORIDA A&M at NC Central at NC Central at NC Central at NC Central at NC Cest STATE UMES at Hampton at Bethune Cookman at SC State	Boyce, Morgan, Traore, Council Boyce, Morgan Traore, Council Davis, Morgan, Traore, Council Davis, Morgan, Traore, Council Davis, Morgan, Traore, Council s, Fair, Andrews-Fulton, Council s, Fair, Morgan, Traore, Council mond, Morgan, Traore, Council mond, Morgan, Traore, Council s, Fair, Morgan, Traore, Council s, Fair, Morgan, Traore, Council omas, Morgan, Traore, Council Morgan, Traore, Council
at East Carolina at Cincinnati at Cleveland St clayton, at Cleveland St clayton, at Rutgers clayton, at Central Conn. clayton, Davis at Ohio Davis, Drum NAVY Davis, Thomas, Nat Georgia Tech Davis, Mo at Penn State at Norfolk St SAVANNAH ST FLORIDA A&M at NC Central at NC A&T MORGAN ST SC STATE UMES at Hampton at Bethune Cookman at SC State HAMPTON BETHUNE COOKMAN	Boyce, Morgan, Traore, Council Boyce, Morgan Traore, Council Davis, Morgan, Traore, Council Davis, Morgan, Traore, Council Davis, Morgan, Traore, Council s, Fair, Andrews-Fulton, Council s, Fair, Morgan, Traore, Council mond, Morgan, Traore, Council mond, Morgan, Traore, Council s, Fair, Morgan, Traore, Council s, Fair, Morgan, Traore, Council omas, Morgan, Traore, Council Morgan, Traore, Council
at East Carolina at Cincinnati at Cleveland St clayton, at Cleveland St clayton, at Rutgers clayton, at Ohio at Georgetown NAVY Davis, Drum NAVY Davis, Thomas, M At Georgia Tech Davis, Mo At Penn State At Norfolk St SAVANNAH ST FLORIDA A&M At NC Central At NC Central At NC A&T MORGAN ST SC STATE UMES At Hampton At Bethune Cookman At SC State HAMPTON BETHUNE COOKMAN At Delaware St	Boyce, Morgan, Traore, Council Boyce, Morgan Traore, Council Davis, Morgan, Traore, Council Davis, Morgan, Traore, Council Davis, Morgan, Traore, Council s, Fair, Andrews-Fulton, Council s, Fair, Morgan, Traore, Council mond, Morgan, Traore, Council mond, Morgan, Traore, Council s, Fair, Morgan, Traore, Council s, Fair, Morgan, Traore, Council omas, Morgan, Traore, Council Morgan, Traore, Council
at East Carolina at Cincinnati at Cleveland St clayton, at Cleveland St clayton, at Rutgers clayton, at Central Conn. clayton, Davis at Ohio Davis, Drum NAVY Davis, Thomas, Nat Georgia Tech Davis, Mo at Penn State at Norfolk St SAVANNAH ST FLORIDA A&M at NC Central at NC A&T MORGAN ST SC STATE UMES at Hampton at Bethune Cookman at SC State HAMPTON BETHUNE COOKMAN	Boyce, Morgan, Traore, Council Boyce, Morgan Traore, Council Davis, Morgan, Traore, Council Davis, Morgan, Traore, Council Davis, Morgan, Traore, Council s, Fair, Andrews-Fulton, Council s, Fair, Morgan, Traore, Council mond, Morgan, Traore, Council mond, Morgan, Traore, Council s, Fair, Morgan, Traore, Council s, Fair, Morgan, Traore, Council omas, Morgan, Traore, Council Morgan, Traore, Council
at East Carolina at Cincinnati at Cleveland St clayton, at Cleveland St clayton, at Rutgers clayton, at Central Conn. clayton, Davis at Ohio Davis, Drum AVY Davis, Drum at Connecticut Davi at UMBC Davis, Thomas, M at Georgia Tech Davis, Thomas, M at Georgia Tech Davis, Thomas, M at Penn State at Norfolk St SAVANNAH ST FLORIDA A&M at NC Central at NC A&T MORGAN ST SC STATE UMES at Hampton at Bethune Cookman at SC State HAMPTON BETHUNE COOKMAN at Delaware St at Morgan St HOWARD	Boyce, Morgan, Traore, Council Boyce, Morgan Traore, Council Davis, Morgan, Traore, Council Davis, Morgan, Traore, Council Davis, Morgan, Traore, Council s, Fair, Andrews-Fulton, Council s, Fair, Morgan, Traore, Council imond, Morgan, Traore, Council is, Fair, Morgan, Traore, Council s, Fair, Morgan, Traore, Council omas, Morgan, Traore, Council organ, Traore, Andrews-Fulton rgan, Traore, Hardwick, Council
at East Carolina at Cincinnati at Cleveland St clayton, at Cleveland St clayton, at Rutgers clayton, at Ohio at Georgetown NAVY Davis, Drum NAVY NAVY Davis, Drum NAVY NAVY Davis, Drum NAVIS NAVIS, Thomas, Navis, Mo NAVIS, No NAVI	Boyce, Morgan, Traore, Council Boyce, Morgan Traore, Council Davis, Morgan, Traore, Council Davis, Morgan, Traore, Council Davis, Morgan, Traore, Council S., Fair, Andrews-Fulton, Council S., Fair, Morgan, Traore, Council Immond, Morgan, Traore, Council Immond, Morgan, Traore, Council S., Fair, Morgan, Traore, Council S., Fair, Morgan, Traore, Council S., Fair, Morgan, Traore, Council Morgan, Traore, Andrews-Fulton Traore, Hardwick, Council Morgan, Traore,
at East Carolina at Cincinnati at Cleveland St clayton, at Cleveland St clayton, at Rutgers clayton, at Central Conn. clayton, Davis at Ohio at Georgetown NAVY Davis, Drum at Connecticut Davi at UMBC Davis at West Virginia Davis, Thomas, Nat Georgia Tech Davis, Thomas, Nat Georgia Tech Davis, Moat Penn State at Norfolk St SAVANNAH ST FLORIDA A&M at NC Central at NC A&T MORGAN ST SC STATE UMES at Hampton at Bethune Cookman at SC State HAMPTON BETHUNE COOKMAN BETHUNE COOKMAN at Delaware St at Morgan St HOWARD Starting Lineup Clayton, Davis, To	Boyce, Morgan, Traore, Council Boyce, Morgan Traore, Council Davis, Morgan, Traore, Council Davis, Morgan, Traore, Council Davis, Morgan, Traore, Council S., Fair, Andrews-Fulton, Council s., Fair, Morgan, Traore, Council Imond, Morgan, Traore, Council Imond, Morgan, Traore, Council s., Fair, Morgan, Traore, Council s., Fair, Morgan, Traore, Council s., Fair, Morgan, Traore, Council Morgan, Traore, Andrews-Fulton organ, Traore, Hardwick, Council Morgan, Traore, Council Morgan
at East Carolina at Cincinnati at Cleveland St clayton, at Cleveland St clayton, at Rutgers clayton, at Central Conn. clayton, Davis at Ohio at Georgetown NAVY Davis, Drum at Connecticut Davi at UMBC Davis, Th MT ST MARYS Davis, Thomas, N at Georgia Tech at Penn State at Norfolk St SAVANNAH ST FLORIDA A&M at NC Central at NC A&T MORGAN ST SC STATE UMES at Hampton at Bethune Cookman at SC State HAMPTON BETHUNE COOKMAN at Delaware St at Morgan St HOWARD Starting Lineup Clayton, Boyce, Morgan, Traore, Coun Clayton, Davis, Morgan, Traore, Coun	Boyce, Morgan, Traore, Council Boyce, Morgan Traore, Council Davis, Morgan, Traore, Council Davis, Morgan, Traore, Council Davis, Morgan, Traore, Council S., Fair, Andrews-Fulton, Council S., Fair, Morgan, Traore, Council Imond, Morgan, Traore, Council Imond, Morgan, Traore, Council S., Fair, Morgan, Traore, Council S., Fair, Morgan, Traore, Council S., Fair, Morgan, Traore, Council Morgan, Traore, Hardwick, Council Morgan, Traore, Hardwick, Council Morgan, Traore, Hardwick, Council Morgan, Traore, Hardwick, Council Council Morgan, Traore, Hardwick, Council Morgan, Traore, Andrews-Fulton Morgan, Traore, Council Morgan, Traore, Counc
at East Carolina at Cincinnati at Cleveland St clayton, at Cleveland St clayton, at Rutgers clayton, at Central Conn. clayton, Davis at Ohio at Georgetown NAVY Davis, Drum at Connecticut Davi at UMBC Davis, Th MT ST MARYS Davis, Thomas, N at Georgia Tech at Norfolk St SAVANNAH ST FLORIDA A&M at NC Central at NC A&T MORGAN ST SC STATE UMES at Hampton at Bethune Cookman at SC State HAMPTON BETHUNE COOKMAN at Delaware St at Morgan St HOWARD Starting Lineup Clayton, Boyce, Morgan, Traore, Coun Clayton, Davis, Morgan, Traore, Coun Clayton, Davis, Fair, Andrews-Fulton, Clayton, Clayton, Davis, Fair, Andrews-Fulton, Clayton, Clayton, Davis, Fair, Andrews-Fulton, Clayton, Cl	Boyce, Morgan, Traore, Council Boyce, Morgan Traore, Council Davis, Morgan, Traore, Council Davis, Morgan, Traore, Council Davis, Morgan, Traore, Council S., Fair, Andrews-Fulton, Council S., Fair, Morgan, Traore, Council Imond, Morgan, Traore, Council Imond, Morgan, Traore, Council S., Fair, Morgan, Traore, Council S., Fair, Morgan, Traore, Council S., Fair, Morgan, Traore, Council Morgan, Traore, Andrews-Fulton Traore, Andrews-Fulton Traore, Hardwick, Council Morgan, Traore, Hardwick, Council Council Morgan, Traore, Morgan, Traore, Ouncil Morgan, Traore, Hardwick, Council Morgan, Traore, Hardwick, Council Morgan, Traore, Hardwick, Council Morgan, Traore, Hardwick, Council Morgan, Traore, Morgan, Traore, Hardwick, Council Morgan, Traore, Morgan, Traore, Council Morgan, Traore, Ouncil Morgan, Traore, Council
at East Carolina at Cincinnati at Cleveland St clayton, at Cleveland St clayton, at Rutgers Clayton, Davis at Ohio Davis, Drum NAVY Davis, Thomas, Mat Georgia Tech Davis, Mo at Penn State at Norfolk St SAVANNAH ST FLORIDA A&M at NC Central at NC A&T MORGAN ST SC STATE UMES at Hampton at Bethune Cookman at SC State HAMPTON BETHUNE COOKMAN at Delaware St at Morgan St HOWARD Starting Con Starting Lineup Clayton, Davis, Fair, Andrews-Fulton, Clayton, Davis, Fair, Morgan, Traore, Council Davis, Drummond, Morgan, Traore, Council	Boyce, Morgan, Traore, Council Boyce, Morgan Traore, Council Davis, Morgan, Traore, Council Davis, Morgan, Traore, Council Davis, Morgan, Traore, Council s, Fair, Andrews-Fulton, Council s, Fair, Morgan, Traore, Council mond, Morgan, Traore, Council s, Fair, Morgan, Traore, Council s, Fair, Morgan, Traore, Council s, Fair, Morgan, Traore, Council dorgan, Traore, Andrews-Fulton rgan, Traore, Hardwick, Council forgan, Traore, Hardwick, Council cil cil cil cil cil cil cil cil cil
at East Carolina at Cincinnati at Cleveland St clayton, at Cleveland St clayton, at Rutgers Clayton, Davis at Ohio Davis, Drum NAVY Davis, Thomas, Mat Georgia Tech Davis, Mo at Penn State at Norfolk St SAVANNAH ST FLORIDA A&M at NC Central at NC A&T MORGAN ST SC STATE UMES at Hampton at Bethune Cookman at SC State HAMPTON BETHUNE COOKMAN at Delaware St at Morgan St HOWARD Starting Con Starting Lineup Clayton, Davis, Fair, Andrews-Fulton, Clayton, Davis, Fair, Morgan, Traore, Council Davis, Drummond, Morgan, Traore, Council	Boyce, Morgan, Traore, Council Boyce, Morgan Traore, Council Davis, Morgan, Traore, Council Davis, Morgan, Traore, Council Davis, Morgan, Traore, Council s, Fair, Andrews-Fulton, Council s, Fair, Morgan, Traore, Council mond, Morgan, Traore, Council s, Fair, Morgan, Traore, Council s, Fair, Morgan, Traore, Council s, Fair, Morgan, Traore, Council dorgan, Traore, Andrews-Fulton rgan, Traore, Hardwick, Council forgan, Traore, Hardwick, Council cil cil cil cil cil cil cil cil cil
at East Carolina at Cincinnati at Cleveland St clayton, at Cleveland St clayton, at Rutgers Clayton, at Central Conn. clayton, Davis at Ohio at Georgetown NAVY Davis, Drum NAVY Davis, Drum NAVY Davis, Drum NAVY Davis, Drum NAVY Davis, Thomas, Mat Georgia Tech Davis, Thomas, Mat Georgia Tech Davis, Thomas, Mot Penn State at Norfolk St SAVANNAH ST FLORIDA A&M At NC Central at NC A&T MORGAN ST SC STATE UMES at Hampton at Bethune Cookman at SC State HAMPTON BETHUNE COOKMAN at Delaware St at Morgan St HOWARD Starting Lineup Clayton, Davis, Morgan, Traore, Coun Clayton, Davis, Morgan, Traore, Coun Clayton, Davis, Morgan, Traore, Coun Clayton, Davis, Fair, Andrews-Fulton, O Davis, Fair, Morgan, Traore, Council	Boyce, Morgan, Traore, Council Boyce, Morgan Traore, Council Davis, Morgan, Traore, Council Davis, Morgan, Traore, Council Davis, Morgan, Traore, Council s, Fair, Andrews-Fulton, Council s, Fair, Morgan, Traore, Council Imond, Morgan, Traore, Council s, Fair, Morgan, Traore, Council monas, Morgan, Traore, Council Morgan, Traore, Andrews-Fulton rgan, Traore, Hardwick, Council cil 0-2 cil 0-3 Council 0-1 cul 0-3 council 0-2 cil 0-1 ews-Fulton 0-1

The Last Time Coppin State

100 Points Scored By Coppin State	Made 15 or More 3-Pointers By Coppin State 17-of-30 at lowa State (12/30/15) By Opponent 16-of-25 at Mount St. Mary's (12/22/16)
40+ Point Victory By Coppin State 53 (103-50) vs. Goldey-Beacom (12/1/14) By Opponent	Made Zero 3-Pointers By Coppin State None Since 2008 By Opponent 0-for-17 at lowa (12/22/12)
30+ Point Victory By Coppin State By Opponent	Attempted 30 or More 3-Pointers By Coppin State 32 (9-of-32) vs Mount St. Mary's (12/22/17) By Opponent
20+ Point Victory By Coppin State	Shot Over 60 Percent From 3-Point Range By Coppin State
Overtime Game Coppin State Win	Shot Less Than 20 Percent From 3-Point Range By Coppin State 15.0 (3-of-20) at West Virginia (12/20/17) By Opponent
Double Overtime Game Coppin State Win 102-99 vs. Southeast Missouri State (11/23/07) Coppin State Loss 62-64 at Maryland Eastern Shore (2/18/13)	Made 30-39 Free Throws By Coppin State
Four or More Players in Double Figure Scoring By Coppin State	Made 40 or More Free Throws By Coppin State
Zero Players in Double Figure Scoring By Coppin State	Made 5 or Fewer Free Throws By Coppin State 2 at Georgia Tech (12/27/17) By Opponent 5 vs. South Carolina State (1/4/17)
Made 30-35 Field Goals By Coppin State	Had 40-49 Free Throw Attempts By Coppin State
Made 35 or more Field Goals By Coppin State By Opponent	Shot 80 Percent or Better From the Free Throw Line By Coppin State
Made Fewer Than 20 Field Goals By Coppin State	Shot 90 Percent or Better From the Free Throw Line By Coppin State
Had 70-79 Field Goal Attempts By Coppin State	Shot 100 Percent From the Free Throw Line By Coppin State(12-of-12) at Cincinnati (11/16/17) By Opponent
Had 80-89 Field Goal Attempts By Coppin State	Had 50-59 Rebounds By Coppin State By Opponent
Shot 50 Percent or Better From The Field By Coppin State	Had 60 or More Rebounds By Coppin State By Opponent
Shot 60 Percent or Better From The Field By Coppin State By Opponent	Had 20-29 Assists 20 at lowa State (12/30/15) By Opponent
Shot Less Than 30 Percent From The Field By Coppin State	Had 10 or More Blocks By Coppin State By Opponent
Made 10 or More 3-Pointers By Coppin State12-of-26 at Georgia Tech (12/27/17) By Opponent14-of-34, at UMBC (12/12/17)	Had 15 or More Steals By Coppin State 16 vs. Evansville (12/28/14) By Opponent

The Last Time A Player

30 or More Points Scored By Coppin State 30, Lamar Morgan at Connecticut (12/9/17) By Opponent 30, Tiwian Kendley, Morgan State (1/28/17)	Two Players Had 10 or More Rebounds By Coppin State
35 or More Points Scored By Coppin State	Two or More Players Had Double-Doubles By Coppin State By Opponent
Two or More Players Scored 20+ Points By Coppin State Tre' Thomas (25), Terry Harris Jr. (21) vs. Goldey-Beacom (12/19/16) By Opponent Patrick Cole (27), Dajuan Graf (25), vs. NC Central (2/6/17)	Shot 100 Percent From the Field (min. 5 attempts) By Coppin State By Opponent
Made 10 or More Field Goals By Coppin State 11 (11-15), Dejuan Clayton, at Howard (1/16/17) By Opponent 10 (10-17), Kenny Carpenter at Cleveland St (11/17/17)	Shot 100 Percent from 3-Point Range (min. 5 attempts) By Coppin State
Made 15 or More Field Goals By Coppin State	Had 10 or more Assists By Coppin State Taariq Cephas, 12, at North Carolina Central (1/24/15) By Opponent Monte Morris, 11, Iowa State (12/30/15)
Made 5 or More 3-Pointers By Coppin State Cedric Council, 5-for-6 at Georgia Tech (12/27/17) By Opponent Joe Sherburne & Jairus Lyles at UMBC (12/12/17)	Had 15 or more Assists By Coppin State
Made 6 or More 3-Pointers By Coppin State Lamar Morgan, 7-for-11, at Connecticut (12/9/17) By Opponent Kenny Carpenter, 6-for-11, at Cleveland St (11/17/17)	Had 20+ Points and 10+ Rebounds By Coppin State Terry Harris, Jr. (26 pts, 10 rbs), vs. Goldey-Beacom (11/18/15) By Opponent Ben Lammers (22 pts, 11 rbs), at Georgia Tech (12/27/17)
Made 7 or More 3-Pointers By Coppin StateLamar Morgan, 7-for-11, at Connecticut (12/9/17) By OpponentRodney Pryor, 7-for-8, Georgetown (11/30/16)	Had 5 or More Steals By Coppin State Taariq Cephas, 6, vs. Florida A&M (1/19/15) By Opponent Hasan Abdullah, 6, vs Navy (12/6/17)
Made 8 or More 3-Pointers By Coppin State Andre Armstrong, 8-for-12, at NC A&T 1/28/13) By Opponent Ryan Andino, 8-for-17, at MDES (2/4/17)	Had 5 or More Blocks By Coppin State Cedric Council, 5, at Ohio (12/1/717) By OpponentBen Lammers, 6, at Georgia Tech (12/27/17)
Made 10 or More Free Throws By Coppin State Karonn Davis, 10-of-12, at Georgetown (12/3/17) By Opponent Jairus Lyles, 10-of-12, at UMBC (12/12/17)	Played 45 or More Minutes By Coppin State . Keith Shivers (45), vs Maryland E. Shore (1/30/16) By Opponent
Made 15 or More Free Throws By Coppin State By Opponent James Daniel III, 17-of-19, Howard (2/13/16)	Scored 20 or More Points off the Bench By Coppin State By Opponent Teddy Allen (24), at West Virginia (12/20/17)
Was Perfect With 10 or More Free Throws By Coppin State	Scored 25 or More Points off the Bench By Coppin State By Opponent Jairus Lyles (27), at UMBC (12/12/17)
Had 15 or More Rebounds By Coppin State Michael Murray, 15, vs. Cheyney (11/24/12) By Opponent	Recorded 10 or More Rebounds off the Bench By Coppin State By Opponent Jessie Govan (11), at Georgetown (11/30/16)
Had 20 or More Rebounds By Coppin StateAntonio Williams, 21, vs. Hampton (1/4/12) By OpponentRokas Gustys, 23, at Hofstra (11/11/16)	



#0 ADAM TRAORE

JR | Forward 6-5 | 215 New York, N.Y. Hudson Catholic HS Broward CC

SEASON HIGHTRAORE'S
14 at UMBC (12/12/17)
32 at UMBC (12/12/17) MINUTES
6 at UMBC (12/12/17)
11 at UMBC (12/12/17)
1 (6x, last at Georgia Tech (12/27/17) 3FG MADE
3 (2x, last at Cleveland State (11/17/17) 3FG ATT
7 (2x, last at Cleveland State (11/17/17) FT MADE
8, at East Carolina (11/12/17) FT ATT
9 at Ohio (12/1/17) REBOUNDS
3 (2x, last at Georgia Tech (12/27/17) ASSISTS
1 (2x, last at Georgetown (12/3/17) STEALS
1 (4x, last at Georgia Tech (12/27/17) BLOCKS

2017-18 Coppin State Men's Basketball Coppin State Individual Game-by-Game (as of Dec 27, 2017) All games

#00 TRAORE, Adam

				Tota	ıl	3-Poin	ters	Free th	rows		Rebou	nds								
Opponent	Date	gs	min	fg-fga	pct	3fg-fga	pct	ft-fta	pct	off	def	tot	avg	pf	а	t/o	blk	stl	pts	avg
at Oregon	11/10/17	*	29	2-8	.250	0-2	.000	5-5	1.000	0	7	7	7.0	4	0	2	0	1	9	9.0
at East Carolina	11/12/17	*	29	1-6	.167	1-3	.333	7-8	.875	1	5	6	6.5	4	1	5	0	0	10	9.5
at #12 Cincinnati	11/16/17	*	22	3-6	.500	1-1	1.000	1-1	1.000	0	3	3	5.3	5	0	2	0	0	8	9.0
at Cleveland State	11/17/17	*	29	2-5	.400	1-3	.333	7-7	1.000	0	8	8	6.0	4	2	4	0	0	12	9.8
at Rutgers	11/19/17	*	21	1-6	.167	0-1	.000	0-0	.000	3	3	6	6.0	5	0	4	0	0	2	8.2
at Central Connecticut	11/21/17		24	3-4	.750	0-1	.000	1-2	.500	0	3	3	5.5	2	0	1	0	0	7	8.0
at Ohio	12/01/17	*	22	2-9	.222	1-1	1.000	3-5	.600	4	5	9	6.0	4	0	1	0	0	8	8.0
at Georgetown	12/03/17	*	28	0-7	.000	0-3	.000	4-4	1.000	2	4	6	6.0	5	2	2	0	1	4	7.5
NAVY	12/06/17	*	25	1-6	.167	0-1	.000	1-2	.500	1	2	3	5.7	4	2	4	0	0	3	7.0
at UCONN	12/09/17	*	31	2-6	.333	0-2	.000	3-3	1.000	1	7	8	5.9	4	2	3	1	0	7	7.0
at UMBC	12/12/17	*	32	6-11	.545	1-2	.500	1-3	.333	4	3	7	6.0	5	3	4	0	0	14	7.6
at #10 West Virginia	12/20/17	*	22	0-2	.000	0-0	.000	1-2	.500	1	6	7	6.1	5	1	2	1	0	1	7.1
MOUNT ST. MARY'S	12/22/17	*	27	1-5	.200	0-2	.000	1-3	.333	0	8	8	6.2	2	2	1	1	0	3	6.8
at Georgia Tech	12/27/17	*	31	4-8	.500	1-2	.500	0-1	.000	3	2	5	6.1	4	3	2	1	0	9	6.9
Totals		13	372	28-89	.315	6-24	.250	35-46	.761	20	66	86	6.1	57	18	37	4	2	97	6.9

Games played: 14 Minutes/game: 26.6 Points/game: 6.9 FG Pct: 31.5 3FG Pct: 25.0 FT Pct: 76.1 Rebounds/game: 6.1 Assists/game: 1.3 Turnovers/game: 2.6 Assist/turnover ratio: 0.5 Steals/game: 0.1 Blocks/game: 0.3



#1 CHAD ANDREWS-FULTON

JR | Forward 6-7 | 215 Philadelphia, Pa. Constitution HS Baltimore City CC


SEASON HIGH ANDREWS-FULTON'S
8 vs Mount St. Mary's (12/22/17) POINTS
26 at Connecticut (12/9/17) MINUTES
3 vs Mount St. Mary's (12/22/17) FG MADE
6 (2x, last at Georgia Tech (12/27/17) FG ATT
N/A
1 at Georgia Tech (12/27/17) 3FG ATT
4 vs Navy (12/6/17)
4 (2x, last at Connecticut (12/9/17) FT ATT
7, at Cincinnati (11/16/17) REBOUNDS
2 at Connecticut (12/9/17) ASSISTS
1 (3x, last at Connecticut (12/9/17) STEALS
1 (5x, last at Georgia Tech (12/27/17) BLOCKS

2017-18 Coppin State Men's Basketball Coppin State Individual Game-by-Game (as of Dec 27, 2017) All games

#01 ANDREWS-FULTON, Chad

				Tota	ı	3-Point	ers	Free th	rows		Rebou	nds								
Opponent	Date	gs	min	fg-fga	pct	3fg-fga	pct	ft-fta	pct	off	def	tot	avg	pf	а	t/o	blk	stl	pts	avg
at Oregon	11/10/17		8	0-1	.000	0-0	.000	0-0	.000	0	4	4	4.0	4	0	1	0	0	0	0.0
at East Carolina	11/12/17		15	1-3	.333	0-0	.000	1-1	1.000	2	3	5	4.5	2	0	0	1	0	3	1.5
at #12 Cincinnati	11/16/17		19	1-2	.500	0-0	.000	0-0	.000	3	4	7	5.3	2	0	1	0	1	2	1.7
at Cleveland State	11/17/17		14	1-4	.250	0-0	.000	0-2	.000	2	2	4	5.0	1	0	0	0	0	2	1.8
at Rutgers	11/19/17		17	1-3	.333	0-0	.000	0-0	.000	1	1	2	4.4	5	0	0	0	0	2	1.8
at Central Connecticut	11/21/17	*	20	2-5	.400	0-0	.000	2-3	.667	3	0	3	4.2	4	0	2	0	0	6	2.5
at Ohio	12/01/17		11	0-0	.000	0-0	.000	0-0	.000	0	1	1	3.7	3	0	1	1	0	0	2.1
at Georgetown	12/03/17		dnp	-	-	-	-	-	-	-	-	-	-	-	-	-	-	-	-	-
NAVY	12/06/17		13	1-2	.500	0-0	.000	4-4	1.000	1	1	2	3.5	3	0	0	1	1	6	2.6
at UCONN	12/09/17		26	2-3	.667	0-0	.000	1-4	.250	1	0	1	3.2	5	2	2	1	1	5	2.9
at UMBC	12/12/17		20	1-2	.500	0-0	.000	0-0	.000	0	3	3	3.2	4	1	0	0	0	2	2.8
at #10 West Virginia	12/20/17		14	1-2	.500	0-0	.000	2-2	1.000	0	2	2	3.1	3	0	1	0	0	4	2.9
MOUNT ST. MARY'S	12/22/17	*	22	3-6	.500	0-0	.000	2-2	1.000	3	2	5	3.3	1	0	0	0	0	8	3.3
at Georgia Tech	12/27/17		10	2-6	.333	0-1	.000	0-0	.000	0	2	2	3.2	3	1	0	1	0	4	3.4
Totals		2	209	16-39	.410	0-1	.000	12-18	.667	16	25	41	3.2	40	4	8	5	3	44	3.4

Games played: 13 Minutes/game: 16.1 Points/game: 3.4 FG Pct: 41.0 3FG Pct: 0.0 FT Pct: 66.7 Rebounds/game: 3.2 Assists/game: 0.3 Turnovers/game: 0.6 Assist/turnover ratio: 0.5 Steals/game: 0.2 Blocks/game: 0.4



#2 TAQWAIN DRUMMOND

FR | Guard 6-4 | 180 Newport News, Va. Woodside HS


SEASON HIGHDRUMMOND'S
10 at Georgetown (12/3/17) POINTS
30 at Georgetown (12/3/17) MINUTES
3 at Georgetown (12/3/17)
6 (2x, last at Georgetown (12/3/17) FG ATT
3 at Georgetown (12/3/17) 3FG MADE
5 at Georgetown (12/3/17) 3FG ATT
1 at Georgetown (12/3/17) FT MADE
2 at Georgetown (12/3/17)
4, at Cincinnati (11/16/17) REBOUNDS
2 at Ohio (12/1/17)
2 (2x, last vs Navy (12/6/17)
1 (2x, last at CCSU (11/21/17)

2017-18 Coppin State Men's Basketball Coppin State Individual Game-by-Game (as of Dec 27, 2017) All games

#02 DRUMMOND, Taqwain

				Tota	ıl	3-Pointers		Free th	rows		Rebou	nds								
Opponent	Date	gs	min	fg-fga	pct	3fg-fga	pct	ft-fta	pct	off	def	tot	avg	pf	а	t/o	blk	stl	pts	avg
at Oregon	11/10/17		12	0-2	.000	0-2	.000	0-0	.000	1	0	1	1.0	3	0	0	0	0	0	0.0
at East Carolina	11/12/17		14	1-4	.250	1-2	.500	0-0	.000	0	2	2	1.5	1	0	0	1	0	3	1.5
at #12 Cincinnati	11/16/17		10	0-2	.000	0-1	.000	0-0	.000	0	4	4	2.3	1	0	2	0	0	0	1.0
at Cleveland State	11/17/17		24	2-6	.333	1-4	.250	0-0	.000	0	1	1	2.0	0	0	0	0	0	5	2.0
at Rutgers	11/19/17		11	0-2	.000	0-1	.000	0-0	.000	0	0	0	1.6	3	0	0	0	0	0	1.6
at Central Connecticut	11/21/17		16	2-3	.667	0-0	.000	0-0	.000	0	1	1	1.5	3	0	0	1	0	4	2.0
at Ohio	12/01/17		19	1-5	.200	0-1	.000	0-0	.000	1	2	3	1.7	1	2	2	0	0	2	2.0
at Georgetown	12/03/17	*	30	3-6	.500	3-5	.600	1-2	.500	0	1	1	1.6	2	0	1	0	2	10	3.0
NAVY	12/06/17	*	12	0-2	.000	0-2	.000	0-0	.000	1	2	3	1.8	2	0	2	0	2	0	2.7
at UCONN	12/09/17		dnp	-	-	-	-	-	-	-	-	-	-	-	-	-	-	-	-	-
at UMBC	12/12/17		dnp	-	-	-	-	-	-	-	-	-	-	-	-	-	-	-	-	-
at #10 West Virginia	12/20/17		dnp	-	-	-	-	-	-	-	-	-	-	-	-	-	-	-	-	-
MOUNT ST. MARY'S	12/22/17		dnp	-	-	-	-	-	-	-	-	-	-	-	-	-	-	-	-	-
at Georgia Tech	12/27/17		dnp	-	-	-	-	-	-	-	-	-	-	-	-	-	-	-	-	-
Totals		2	148	9-32	.281	5-18	.278	1-2	.500	3	13	16	1.8	16	2	7	2	4	24	2.7

Games played: 9 Minutes/game: 16.4 Points/game: 2.7 FG Pct: 28.1 3FG Pct: 27.8 FT Pct: 50.0 Rebounds/game: 1.8 Assists/game: 0.2 Turnovers/game: 0.8 Assist/turnover ratio: 0.3 Steals/game: 0.4 Blocks/game: 0.2



SO | Guard 6-2 | 175 Bowie, Md. St. John's College HS

SEASON HIGH
20 at Cleveland State (11/17/17) POINTS
36 (2x, last at Cleveland St (11/17/17)MINUTES
9 at Cleveland State (11/17/17) FG MADE 11, at Howard (1/16/17)
19 at Cleveland State (11/17/17) FG ATT . 19 at Cleveland State (11/17/17)
2 (3x, last at Rutgers (11/19/17) 3FG MADE 4, at Howard (1/16/17)
9, at Oregon (11/10/17) 3FG ATT 9 (2x, last at Oregon (11/10/17)
5, at Oregon (11/10/17) FT MADE 11, at South Carolina St (2/18/17)
6, at Oregon (11/10/17) FT ATT 18, vs, Howard (3/7/17)
4 at Cleveland State (11/17/17) REBOUNDS .5, (3x, last at Hampton (1/30/17)
3 at Cincinnati (11/16/17) ASSISTS . 8, vs. Goldey Beacom (12/15/16)
3, at Oregon (11/10/17) STEALS 3 (2x, last at Oregon (11/10/17)
1 at Central Connecticut St (11/21/17)BLOCKS2, vs Delaware State (2/13/17)

#03 CLAYTON, Dejuan

				Tota	ıl	3-Point	ers	Free th	rows		Rebou	nds								
Opponent	Date	gs	min	fg-fga	pct	3fg-fga	pct	ft-fta	pct	off	def	tot	avg	pf	а	t/o	blk	stl	pts	avg
at Oregon	11/10/17	*	36	3-15	.200	2-9	.222	5-6	.833	0	0	0	0.0	1	2	1	0	3	13	13.0
at East Carolina	11/12/17	*	34	2-5	.400	1-4	.250	3-4	.750	0	2	2	1.0	4	2	3	0	2	8	10.5
at #12 Cincinnati	11/16/17	*	31	3-10	.300	1-2	.500	2-2	1.000	0	3	3	1.7	1	3	1	0	1	9	10.0
at Cleveland State	11/17/17	*	36	9-19	.474	2-7	.286	0-3	.000	2	2	4	2.3	3	2	4	0	0	20	12.5
at Rutgers	11/19/17	*	33	2-10	.200	2-4	.500	0-0	.000	0	2	2	2.2	1	1	2	0	0	6	11.2
at Central Connecticut	11/21/17	*	9	2-4	.500	1-2	.500	0-0	.000	0	0	0	1.8	2	1	0	1	0	5	10.2
at Ohio	12/01/17		dnp	-	-	-	-	-	-	-	-	-	-	-	-	-	-	-	-	-
at Georgetown	12/03/17		dnp	-	-	-	-	-	-	-	-	-	-	-	-	-	-	-	-	-
NAVY	12/06/17		dnp	-	-	-	-	-	-	-	-	-	-	-	-	-	-	-	-	-
at UCONN	12/09/17		dnp	-	-	-	-	-	-	-	-	-	-	-	-	-	-	-	-	-
at UMBC	12/12/17		dnp	-	-	-	-	-	-	-	-	-	-	-	-	-	-	-	-	-
at #10 West Virginia	12/20/17		dnp	-	-	-	-	-	-	-	-	-	-	-	-	-	-	-	-	-
MOUNT ST. MARY'S	12/22/17		dnp	-	-	-	-	-	-	-	-	-	-	-	-	-	-	-	-	-
at Georgia Tech	12/27/17		dnp	-	-	-	-	-	-	-	-	-	-	-	-	-	-	-	-	-
Totals		6	179	21-63	.333	9-28	.321	10-15	.667	2	9	11	1.8	12	11	11	1	6	61	10.2

Games played: 6 Minutes/game: 29.8 Points/game: 10.2 FG Pct: 33.3 3FG Pct: 32.1 FT Pct: 66.7

Rebounds/game: 1.8 Assists/game: 1.8 Turnovers/game: 1.8 Assist/turnover ratio: 1.0 Steals/game: 1.0 Blocks/game: 0.2

			Total		3-Point		F-Throw	'S		Rebo	unds								Scori	ing
Season	gp-gs	min/avg	fg-fga	pct	fg-fga	pct	ft-fta	pct	off	def	tot	avg	pf	fo	ast	to	blk	stl	pts	avg
2016-17	32-23	1037/32.4	120-292	.411	48-138	.348	110-153	.719	19	49	68	2.1	65	0	99	64	5	31	398	12.4
2017-18	6-6	179/29.8	21-63	.333	9-28	.321	10-15	.667	2	9	11	1.8	12	0	11	11	1	6	61	10.2
TOTAL	38_20	1216/32.0	141-355	.397	57-166	.343	120-168	.714	21	58	79	2 1	77	0	110	75	6	37	150	12.1



SR | Guard 6-3 | 180 Largo, Md. Riverdale Baptist HS Baltimore City CC

SEASON HIGH THOMAS' CAREER HIGH
13 (2x, last at Georgetown (12/3/17) POINTS 25, vs Goldey Beacom (12/15/16)
32 at UMBC (12/12/17)
6 at Georgetown (12/3/17) FG MADE 7 (3x, last vs Hampton (3/2/17)
14 at UMBC (12/12/17) FG ATT 17, at Coastal Carolina (11/16/16)
3, at Oregon (11/10/17) 3FG MADE 6 (2x, last vs Goldey Beacom (12/15/16)
8, at ECU (11/12/17) 3FG ATT 14, at Coastal Carolina (11/16/16)
2 (4x, last at West Virginia (12/20/17) .FT MADE 5, vs Goldey Beacom (12/15/16)
2 (5x, last vs Mount St. Mary's (12/22/17) FT ATT 6, vs Goldey Beacom (12/15/16)
5 at UMBC (12/12/17) REBOUNDS 8, vs Delaware State (2/13/17)
3, at ECU (11/12/17) ASSISTS 4, vs Delaware State (2/13/17)
3 at UMBC (12/12/17) STEALS 3 at UMBC (12/12/17)
1, at ECU (11/12/17) BLOCKS 1 (2x, last at ECU (11/12/17)


#04 THOMAS,Tre'

				Tota		3-Pointers		Free th	rows		Rebou	nds								
Opponent	Date	gs	min	fg-fga	pct	3fg-fga	pct	ft-fta	pct	off	def	tot	avg	pf	а	t/o	blk	stl	pts	avg
at Oregon	11/10/17		25	4-9	.444	3-6	.500	2-2	1.000	0	1	1	1.0	0	1	0	0	0	13	13.0
at East Carolina	11/12/17		25	2-10	.200	1-8	.125	0-0	.000	0	4	4	2.5	4	3	0	1	0	5	9.0
at #12 Cincinnati	11/16/17		25	4-12	.333	1-4	.250	0-0	.000	0	2	2	2.3	1	0	1	0	0	9	9.0
at Cleveland State	11/17/17		24	1-5	.200	0-2	.000	2-2	1.000	0	2	2	2.3	1	2	2	0	0	4	7.8
at Rutgers	11/19/17		20	4-8	.500	1-2	.500	1-1	1.000	0	2	2	2.2	1	0	3	0	0	10	8.2
at Central Connecticut	11/21/17		31	3-13	.231	0-5	.000	0-0	.000	0	1	1	2.0	1	1	1	0	0	6	7.8
at Ohio	12/01/17		24	1-5	.200	0-1	.000	2-2	1.000	0	3	3	2.1	3	0	3	0	0	4	7.3
at Georgetown	12/03/17		25	6-13	.462	1-5	.200	0-0	.000	1	2	3	2.3	2	1	1	0	1	13	8.0
NAVY	12/06/17		26	1-5	.200	1-3	.333	0-0	.000	0	3	3	2.3	1	1	2	0	1	3	7.4
at UCONN	12/09/17		24	1-6	.167	1-3	.333	0-0	.000	0	2	2	2.3	1	1	2	0	0	3	7.0
at UMBC	12/12/17		32	5-14	.357	1-6	.167	0-0	.000	0	5	5	2.5	4	2	4	0	3	11	7.4
at #10 West Virginia	12/20/17	*	29	3-11	.273	1-6	.167	2-2	1.000	0	1	1	2.4	4	2	4	0	1	9	7.5
MOUNT ST. MARY'S	12/22/17	*	25	0-7	.000	0-4	.000	1-2	.500	0	2	2	2.4	4	2	3	0	0	1	7.0
at Georgia Tech	12/27/17		24	1-5	.200	1-3	.333	0-0	.000	1	0	1	2.3	2	2	0	0	0	3	6.7
Totals		2	359	36-123	.293	12-58	.207	10-11	.909	2	30	32	2.3	29	18	26	1	6	94	6.7

Games played: 14 Minutes/game: 25.6 Points/game: 6.7 FG Pct: 29.3 3FG Pct: 20.7 FT Pct: 90.9

Rebounds/game: 2.3 Assists/game: 1.3 Turnovers/game: 1.9 Assist/turnover ratio: 0.7 Steals/game: 0.4 Blocks/game: 0.1

			Total		3-Point		F-Throw	'S		Rebo	unds								Scori	ng
Season	gp-gs	min/avg	fg-fga	pct	fg-fga	pct	ft-fta	pct	off	def	tot	avg	pf	fo	ast	to	blk	stl	pts	avg
2016-17	32-25	829/25.9	105-292	.360	64-181	.354	38-53	.717	14	58	72	2.3	54	0	26	34	1	4	312	9.8
2017-18	14-2	359/25.6	36-123	.293	12-58	.207	10-11	.909	2	30	32	2.3	29	0	18	26	1	6	94	6.7
TOTAL	46-27	1188/25.8	141-415	.340	76-239	.318	48-64	.750	16	88	104	2.3	83	0	44	60	2	10	406	8.8



#5 CEDRIC COUNCIL, JR.

JR | Forward 6-8 | 210 Kennesaw, Ga. North Cobb HS Gordon State College

SEASON HIGHCOUNCIL'S
17 at Georgia Tech (12/27/17) POINTS
34 at Georgia Tech (12/27/17) MINUTES
6 at Georgia Tech (12/27/17) FG MADE
10 at Georgia Tech (12/27/17) FG ATT
5 at Georgia Tech (12/27/17) 3FG MADE
6 at Georgia Tech (12/27/17) 3FG ATT
2 at Ohio (12/1/17) FT MADE
2 (2x, last vs Navy (12/6/17) FT ATT
6, at Oregon (11/10/17) REBOUNDS
1 (4x, last at Georgia Tech (12/27/17) ASSISTS
3 at Georgia Tech (12/27/17)
5 at Ohio (12/1/17)

#05 COUNCIL, Cedric

				Tota	ıl	3-Point	ers	Free th	irows		Rebou	nds								
Opponent	Date	gs	min	fg-fga	pct	3fg-fga	pct	ft-fta	pct	off	def	tot	avg	pf	а	t/o	blk	stl	pts	avg
at Oregon	11/10/17	*	31	3-8	.375	1-3	.333	1-1	1.000	2	4	6	6.0	3	0	1	1	1	8	8.0
at East Carolina	11/12/17	*	19	1-5	.200	1-5	.200	0-0	.000	1	3	4	5.0	5	0	1	1	2	3	5.5
at #12 Cincinnati	11/16/17	*	16	1-3	.333	1-3	.333	0-0	.000	0	1	1	3.7	5	0	1	0	0	3	4.7
at Cleveland State	11/17/17	*	23	1-3	.333	0-2	.000	0-0	.000	0	1	1	3.0	1	0	0	0	0	2	4.0
at Rutgers	11/19/17	*	13	0-5	.000	0-2	.000	0-0	.000	1	1	2	2.8	5	0	1	2	0	0	3.2
at Central Connecticut	11/21/17	*	32	3-5	.600	1-2	.500	0-0	.000	1	1	2	2.7	3	0	1	0	0	7	3.8
at Ohio	12/01/17	*	26	0-8	.000	0-5	.000	2-2	1.000	0	4	4	2.9	0	0	1	5	0	2	3.6
at Georgetown	12/03/17	*	15	1-4	.250	0-2	.000	0-0	.000	2	3	5	3.1	5	1	0	0	0	2	3.4
NAVY	12/06/17	*	30	3-8	.375	1-2	.500	1-2	.500	2	3	5	3.3	1	1	0	0	0	8	3.9
at UCONN	12/09/17	*	15	2-3	.667	0-0	.000	0-0	.000	1	0	1	3.1	5	1	1	1	0	4	3.9
at UMBC	12/12/17	*	20	2-7	.286	0-1	.000	0-2	.000	2	3	5	3.3	1	0	1	0	2	4	3.9
at #10 West Virginia	12/20/17	*	16	0-2	.000	0-0	.000	0-0	.000	0	4	4	3.3	3	0	0	1	1	0	3.6
MOUNT ST. MARY'S	12/22/17		14	0-7	.000	0-1	.000	0-0	.000	4	0	4	3.4	0	0	0	0	0	0	3.3
at Georgia Tech	12/27/17	*	34	6-10	.600	5-6	.833	0-0	.000	0	1	1	3.2	1	1	1	3	3	17	4.3
Totals		13	304	23-78	.295	10-34	.294	4-7	.571	16	29	45	3.2	38	4	9	14	9	60	4.3

Games played: 14 Minutes/game: 21.7 Points/game: 4.3 FG Pct: 29.5 3FG Pct: 29.4 FT Pct: 57.1 Rebounds/game: 3.2 Assists/game: 0.3 Turnovers/game: 0.6 Assist/turnover ratio: 0.4 Steals/game: 0.6 Blocks/game: 1.0



#10 KARONN DAVIS

GR | Guard 6-2 | 205 Philadelphia, Pa. Friend's Central HS Niagara University

SEASON HIGH DAVIS' CAREER HIGH
22 at UMBC (12/12/17) POINTS 22 at UMBC (12/12/17)
37 (2x, last vs Mount St. Mary's (12/22/17) . MINUTES 42, vs. Quinnipiac (2/1/15)
9 at UMBC (12/12/17)
17 at Georgia Tech (12/27/17) FG ATT 17 at Georgia Tech (12/27/17)
3 (2x, last vs Mt St. Mary's (12/22/17). 3FG MADE 4, vs. Canisius (3/3/16)
7 (2x, last vs Mt St. Mary's (12/22/17) . 3FG ATT 8 (2x, last vs. Canisius (3/3/16)
10 at Georgetown (12/3/17) FT MADE 10 at Georgetown (12/3/17)
12 at Georgetown (12/3/17) FT ATT 12 at Georgetown (12/3/17)
8 at Georgetown (12/3/17) REBOUNDS 8 at Georgetown (12/3/17)
7 at Connecticut (12/9/17) ASSISTS . 9, vs. Quinnipiac (2/1/15)
3 (2x, last vs Mt St. Mary's (12/22/17) . STEALS .3 (3x, last vs Mt St. Mary's (12/22/17)
1 at Rutgers (11/19/17) BLOCKS 1 (5x, last at Rutgers (11/19/17)

2017-18 Coppin State Men's Basketball Coppin State Individual Game-by-Game (as of Dec 27, 2017) All games


#10 DAVIS, Karonn

				Tota		3-Pointers		Free th	rows		Rebou	nds								
Opponent	Date	gs	min	fg-fga	pct	3fg-fga	pct	ft-fta	pct	off	def	tot	avg	pf	а	t/o	blk	stl	pts	avg
at Oregon	11/10/17		11	0-2	.000	0-0	.000	0-0	.000	0	0	0	0.0	0	2	0	0	0	0	0.0
at East Carolina	11/12/17		13	1-5	.200	0-3	.000	0-0	.000	1	1	2	1.0	2	1	0	0	0	2	1.0
at #12 Cincinnati	11/16/17	*	23	3-9	.333	0-2	.000	4-4	1.000	1	2	3	1.7	3	2	2	0	0	10	4.0
at Cleveland State	11/17/17	*	14	0-3	.000	0-2	.000	0-0	.000	0	0	0	1.3	2	0	1	0	1	0	3.0
at Rutgers	11/19/17	*	26	3-7	.429	2-3	.667	0-0	.000	0	4	4	1.8	3	4	1	1	0	8	4.0
at Central Connecticut	11/21/17	*	35	5-13	.385	2-4	.500	2-3	.667	0	7	7	2.7	2	3	2	0	1	14	5.7
at Ohio	12/01/17	*	29	4-13	.308	0-3	.000	0-0	.000	0	2	2	2.6	1	2	1	0	2	8	6.0
at Georgetown	12/03/17	*	37	4-11	.364	2-5	.400	10-12	.833	2	6	8	3.3	2	4	1	0	2	20	7.8
NAVY	12/06/17	*	36	6-13	.462	3-7	.429	3-3	1.000	1	3	4	3.3	1	6	3	0	2	18	8.9
at UCONN	12/09/17	*	34	2-10	.200	1-2	.500	1-1	1.000	1	4	5	3.5	3	7	4	0	3	6	8.6
at UMBC	12/12/17	*	31	9-16	.563	2-4	.500	2-3	.667	1	4	5	3.6	3	4	2	0	1	22	9.8
at #10 West Virginia	12/20/17	*	28	2-9	.222	0-3	.000	1-2	.500	0	5	5	3.8	4	1	11	0	0	5	9.4
MOUNT ST. MARY'S	12/22/17	*	37	4-10	.400	3-7	.429	1-2	.500	1	3	4	3.8	2	6	5	0	3	12	9.6
at Georgia Tech	12/27/17	*	36	4-17	.235	2-6	.333	0-0	.000	0	4	4	3.8	0	6	1	0	0	10	9.6
Totals		12	390	47-138	.341	17-51	.333	24-30	.800	8	45	53	3.8	28	48	34	1	15	135	9.6

Games played: 14 Minutes/game: 27.9 Points/game: 9.6 FG Pct: 34.1 3FG Pct: 33.3 FT Pct: 80.0 Rebounds/game: 3.8 Assists/game: 3.4 Turnovers/game: 2.4 Assist/turnover ratio: 1.4 Steals/game: 1.1 Blocks/game: 0.1

DAVIS' CAREER STATISTICS * at Niagara University | ^ at Bloomsburg

			Tota	I	3PT		F-Thr	ows		Reb	ounds	S							Sco	ring
Season	gp-gs	min/avg	fg-fga	pct	fg-fga	pct	ft-fta	pct	off	def	tot	avg	pf	fo	ast	to	blk	stl	pts	avg
2014-15*	29-26	886/30.6	67-197	.340	35-108	.324	44-58	.759	16	65	81	2.8	70	1	81	31	3	18	213	7.3
2015-16*	28-2	573/20.5	38-143	.266	23-75	.307	21-31	.677	14	45	59	2.1	49	2	54	25	1	12	120	4.3
2016-17^	7-7	196/28.0	28-71	.394	7-31	.226	14-16	.875	5	13	18	2.6	13	1	29	15	1	13	77	11.0
2017-18	14-12	390/27.9	47-138	.341	17-51	.333	24-30	.800	8	45	53	3.8	28	0	48	34	1	15	135	9.6
Totals	78-47	2045/26.2	180-549	.328	82-265	.309	103-13	5 .763	43	168	211	2.7	160	4	212	105	6	58	545	7.0



#15 BLAKE SIMPSON

SR | Forward 6-7 | 230 Cincinnati, Ohio La Salle HS

SEASON HIGH	.SIMPSON'S CAREER HIGH
6 at Ohio (12/1/17)	POINTS . 8 (2x, last at South Carolina St (3/10/16)
21 at Georgetown (12/3/17)	. MINUTES 34, at Bethune Cookman (1/16/16)
3 at Ohio (12/1/17)	. FG MADE 3 at Ohio (12/1/17)
5 at Georgetown (12/3/17)	FG ATT 5 (4x, last at Georgetown (12/3/17)
N/A	. 3FG MADE
N/A	3FG ATT 2, vs Bethune Cookman (2/11/17)
2 at West Virginia (12/20/17)	. FT MADE 5, vs Chestnut Hill (11/23/15)
2 at West Virginia (12/20/17).	FT ATT 8, vs Chestnut Hill (11/23/15)
4 at Ohio (12/1/17)	. REBOUNDS 13, at Florida A&M (1/18/16)
1 at Georgetown (12/3/17)	. ASSISTS 2 (2x, last at Florida A&M (1/18/16)
N/A	STEALS 3, at Akron (12/2/15)
1 (2x, last at WVU (12/20/17) .	. $$ BLOCKS $$ 4, vs South Carolina St (3/10/16)

2017-18 Coppin State Men's Basketball Coppin State Individual Game-by-Game (as of Dec 27, 2017) All games

#15 SIMPSON, Blake

				Total		3-Point	ers	Free th	rows	Rebounds										
Opponent	Date	gs	min	fg-fga	pct	3fg-fga	pct	ft-fta	pct	off	def	tot	avg	pf	а	t/o	blk	stl	pts	avg
at Oregon	11/10/17		dnp	-	-	-	-	-	-	-	-	-	-	-	-	-	-	-	-	-
at East Carolina	11/12/17		dnp	-	-	-	-	-	-	-	-	-	-	-	-	-	-	-	-	-
at #12 Cincinnati	11/16/17		dnp	-	-	-	-	-	-	-	-	-	-	-	-	-	-	-	-	-
at Cleveland State	11/17/17		dnp	-	-	-	-	-	-	-	-	-	-	-	-	-	-	-	-	-
at Rutgers	11/19/17		dnp	-	-	-	-	-	-	-	-	-	-	-	-	-	-	-	-	-
at Central Connecticut	11/21/17		dnp	-	-	-	-	-	-	-	-	-	-	-	-	-	-	-	-	-
at Ohio	12/01/17		11	3-4	.750	0-0	.000	0-0	.000	2	2	4	4.0	1	0	0	1	0	6	6.0
at Georgetown	12/03/17		21	1-5	.200	0-0	.000	0-0	.000	0	1	1	2.5	5	1	2	0	0	2	4.0
NAVY	12/06/17		4	0-0	.000	0-0	.000	0-0	.000	0	1	1	2.0	2	0	0	0	0	0	2.7
at UCONN	12/09/17		4	0-0	.000	0-0	.000	0-0	.000	0	0	0	1.5	0	0	0	0	0	0	2.0
at UMBC	12/12/17		dnp	-	-	-	-	-	-	-	-	-	-	-	-	-	-	-	-	-
at #10 West Virginia	12/20/17		10	0-0	.000	0-0	.000	2-2	1.000	0	1	1	1.4	1	0	0	1	0	2	2.0
MOUNT ST. MARY'S	12/22/17		dnp	-	-	-	-	-	-	-	-	-	-	-	-	-	-	-	-	-
at Georgia Tech	12/27/17		2	0-0	.000	0-0	.000	0-0	.000	0	0	0	1.2	1	0	0	0	0	0	1.7
Totals		0	52	4-9	.444	0-0	.000	2-2	1.000	2	5	7	1.2	10	1	2	2	0	10	1.7

Games played: 6 Minutes/game: 8.7 Points/game: 1.7 FG Pct: 44.4 FT Pct: 100.0 Rebounds/game: 1.2 Assists/game: 0.2 Turnovers/game: 0.3 Assist/turnover ratio: 0.5 Blocks/game: 0.3

			Total		3-Point		F-Throv	VS		Rebo	ounds								Scori	ng
Season	gp-gs	min/avg	fg-fga	pct	fg-fga	pct	ft-fta	pct	off	def	tot	avg	pf	fo	ast	to	blk	stl	pts	avg
2014-15	25-0	225/9.0	7-29	.241	0-0	.000	11-21	.524	24	19	43	1.7	43	0	4	15	8	1	25	1.0
2015-16	29-25	575/19.8	14-41	.341	0-0	.000	29-48	.604	48	72	120	4.1	102	6	10	24	21	11	57	2.0
2016-17	31-14	528/17.0	15-49	.306	0-3	.000	23-43	.535	52	73	125	4.0	84	1	9	18	15	8	53	1.7
2017-18	6-0	52/8.7	4-9	.444	0-0	.000	2-2	1.000	2	5	7	1.2	10	1	1	2	2	0	10	1.7
TOTAL	91-39	1380/15.2	40-128	.313	0-3	.000	65-114	.570	126	169	295	3.2	239	8	24	59	46	20	145	1.6



#20 JORDAN HARDWICK

FR | Forward 6-7 | 197 Wethersfield, Conn. Springfield Commonwealth Acad.

SEASON HIGH HARDWICK'S
5 vs Mt St. Mary's (12/22/17)
17 at West Virginia (12/20/17) MINUTES
2 (2x, last vs Mt St. Mary's (12/22/17) FG MADE
7 at West Virginia (12/20/17) FG ATT
N/A
1 (2x, last at Georgia Tech (12/27/17) 3FG ATT
1 vs Mt St. Mary's (12/22/17)
1 vs Mt St. Mary's (12/22/17)
4 at West Virginia (12/20/17) REBOUNDS
N/A
N/A
2 at West Virginia (12/20/17) BLOCKS

2017-18 Coppin State Men's Basketball Coppin State Individual Game-by-Game (as of Dec 27, 2017) All games

#20 HARDWICK, Jordan

				Tota	al	3-Point	ers	Free th	rows	Rebounds										
Opponent	Date	gs	min	fg-fga	pct	3fg-fga	pct	ft-fta	pct	off	def	tot	avg	pf	а	t/o	blk	stl	pts	avg
at Oregon	11/10/17		dnp	-	-	-	-	-	-	-	-	-	-	-	-	-	-	-	-	-
at East Carolina	11/12/17		dnp	-	-	-	-	-	-	-	-	-	-	-	-	-	-	-	-	-
at #12 Cincinnati	11/16/17		dnp	-	-	-	-	-	-	-	-	-	-	-	-	-	-	-	-	-
at Cleveland State	11/17/17		dnp	-	-	-	-	-	-	-	-	-	-	-	-	-	-	-	-	-
at Rutgers	11/19/17		dnp	-	-	-	-	-	-	-	-	-	-	-	-	-	-	-	-	-
at Central Connecticut	11/21/17		dnp	-	-	-	-	-	-	-	-	-	-	-	-	-	-	-	-	-
at Ohio	12/01/17		dnp	-	-	-	-	-	-	-	-	-	-	-	-	-	-	-	-	-
at Georgetown	12/03/17		dnp	-	-	-	-	-	-	-	-	-	-	-	-	-	-	-	-	-
NAVY	12/06/17		dnp	-	-	-	-	-	-	-	-	-	-	-	-	-	-	-	-	-
at UCONN	12/09/17		dnp	-	-	-	-	-	-	-	-	-	-	-	-	-	-	-	-	-
at UMBC	12/12/17		dnp	-	-	-	-	-	-	-	-	-	-	-	-	-	-	-	-	-
at #10 West Virginia	12/20/17		17	2-7	.286	0-1	.000	0-0	.000	1	3	4	4.0	1	0	0	2	0	4	4.0
MOUNT ST. MARY'S	12/22/17		9	2-2	1.000	0-0	.000	1-1	1.000	1	0	1	2.5	0	0	0	0	0	5	4.5
at Georgia Tech	12/27/17	*	14	1-3	.333	0-1	.000	0-0	.000	0	3	3	2.7	1	0	0	0	0	2	3.7
Totals		1	40	5-12	.417	0-2	.000	1-1	1.000	2	6	8	2.7	2	0	0	2	0	11	3.7

Games played: 3 Minutes/game: 13.3 Points/game: 3.7 FG Pct: 41.7 3FG Pct: 0.0 FT Pct: 100.0 Rebounds/game: 2.7 Blocks/game: 0.7



#21 LUCIAN BROWNLEE

JR | Guard 6-2 | 165 Lawnside, N.J. Haddon Heights HS

SEASON HIGH	BROWNLEE'S	CAREER HIGH
9 at CCSU (11/21/17)	POINTS	16, vs Howard (3/7/17)
17 at Georgia Tech (12/27/1	7) MINUTES	. 27, at Savannah St (2/18/16)
4 at CCSU (11/21/17)	FG MADE	4 (7x, last at CCSU (11/21/17)
7 at Ohio (12/1/17)	FG ATT	11, at Fordham (12/13/15)
2 at UMBC (12/12/17)	3FG MADE	4, at Savannah St (2/20/17)
5 at Ohio (12/1/17)	3FG ATT	7, at Savannah St (2/20/17)
1 at Ohio (12/1/17)	FT MADE	.5 (3x, last vs Howard (3/7/17)
2 at Ohio (12/1/17)	FT ATT	.6 (4x, last vs Howard (3/7/17)
3 at Georgia Tech (12/27/17) REBOUNDS 4, a	at Eastern Kentucky (11/13/15)
3 (2x, last at Ga Tech (12/27	7/17) ASSISTS 3, (3x, last at Ga Tech (12/27/17)
N/A	STEALS 2 (2	x, last at Co. Carolina (11/16/16)
N/A	BLOCKS 1, v	s North Carolina A&T (1/27/16)

2017-18 Coppin State Men's Basketball Coppin State Individual Game-by-Game (as of Dec 27, 2017) All games

#21 BROWNLEE, Lucian

			Tot	al	3-Poin	iters	Free th	rows		Rebou	nds								
Opponent	Date	gs min	fg-fga	pct	3fg-fga	pct	ft-fta	pct	off	def	tot	avg	pf	а	t/o	blk	stl	pts	avg
at Oregon	11/10/17	dnp	-	-	-	-	-	-	-	-	-	-	-	-	-	-	-	-	-
at East Carolina	11/12/17	7	1-3	.333	1-3	.333	0-0	.000	0	0	0	0.0	0	0	0	0	0	3	3.0
at #12 Cincinnati	11/16/17	7	0-3	.000	0-1	.000	0-0	.000	0	0	0	0.0	0	0	0	0	0	0	1.5
at Cleveland State	11/17/17	4	0-1	.000	0-1	.000	0-0	.000	0	0	0	0.0	1	0	1	0	0	0	1.0
at Rutgers	11/19/17	2	0-0	.000	0-0	.000	0-0	.000	0	0	0	0.0	0	0	1	0	0	0	8.0
at Central Connecticut	11/21/17	15	4-4	1.000	1-1	1.000	0-0	.000	0	2	2	0.4	1	3	0	0	0	9	2.4
at Ohio	12/01/17	14	0-7	.000	0-5	.000	1-2	.500	0	0	0	0.3	1	0	1	0	0	1	2.2
at Georgetown	12/03/17	dnp	-	-	-	-	-	-	-	-	-	-	-	-	-	-	-	-	-
NAVY	12/06/17	3	0-1	.000	0-0	.000	0-0	.000	0	0	0	0.3	1	0	0	0	0	0	1.9
at UCONN	12/09/17	1	0-0	.000	0-0	.000	0-0	.000	0	0	0	0.3	0	0	0	0	0	0	1.6
at UMBC	12/12/17	7	2-3	.667	2-2	1.000	0-0	.000	0	0	0	0.2	1	0	0	0	0	6	2.1
at #10 West Virginia	12/20/17	5	0-2	.000	0-2	.000	0-0	.000	0	0	0	0.2	0	1	2	0	0	0	1.9
MOUNT ST. MARY'S	12/22/17	4	0-1	.000	0-1	.000	0-0	.000	0	0	0	0.2	0	0	0	0	0	0	1.7
at Georgia Tech	12/27/17	17	2-4	.500	1-2	.500	0-0	.000	0	3	3	0.4	0	3	0	0	0	5	2.0
Totals		0 86	9-29	.310	5-18	.278	1-2	.500	0	5	5	0.4	5	7	5	0	0	24	2.0

Games played: 12 Minutes/game: 7.2 Points/game: 2.0 FG Pct: 31.0 3FG Pct: 27.8 FT Pct: 50.0 Rebounds/game: 0.4 Assists/game: 0.6 Turnovers/game: 0.4 Assist/turnover ratio: 1.4

			Total		3-Point		F-Throw	s		Rebo	unds							1	Scori	ng
Season	gp-gs	min/avg	fg-fga	pct	fg-fga	pct	ft-fta	pct	off	def	tot	avg	pf	fo	ast	to	blk	stl	pts	avg
2015-16	31-0	363/11.7	39-112	.348	20-59	.339	32-42	.762	4	23	27	0.9	40	0	13	33	1	7	130	4.2
2016-17	31-0	337/10.9	45-103	.437	32-75	.427	13-18	.722	6	21	27	0.9	21	1	11	25	0	8	135	4.4
2017-18	12-0	86/7.2	9-29	.310	5-18	.278	1-2	.500	0	5	5	0.4	5	0	7	5	0	0	24	2.0
TOTAL	74-0	786/10.6	93-244	.381	57-152	.375	46-62	.742	10	49	59	0.8	66	1	31	63	1	15	289	3.9



#22 LAMAR MORGAN

JR | Guard/Forward 6-6 | 185 Willingboro, N.J. Burlington County Inst. of Tech Mineral Area College

SEASON HIGH
30 at Connecticut (12/9/17) POINTS
38 at Connecticut (12/9/17) MINUTES
8 at Connecticut (12/9/17) FG MADE
13 at Georgetown (12/3/17) FG ATT
7 at Connecticut (12/9/17)
12 at Georgetown (12/3/17) 3FG ATT
7 at Connecticut (12/9/17) FT MADE
8 at Connecticut (12/9/17) FT ATT
11 at Rutgers (11/19/17) REBOUNDS
2 at UMBC (12/12/17) ASSISTS
3 at UMBC (12/12/17)
1 (4x, last vs Mt St. Mary's (12/22/17) BLOCKS

#22 MORGAN,Lamar

				Tota	ı	3-Point	ers	Free throws			Rebou	nds								
Opponent	Date	gs	min	fg-fga	pct	3fg-fga	pct	ft-fta	pct	off	def	tot	avg	pf	а	t/o	blk	stl	pts	avg
at Oregon	11/10/17	*	29	2-9	.222	2-8	.250	0-0	.000	0	4	4	4.0	0	0	2	1	1	6	6.0
at East Carolina	11/12/17	*	24	1-9	.111	1-6	.167	2-2	1.000	0	1	1	2.5	3	0	4	0	0	5	5.5
at #12 Cincinnati	11/16/17	*	24	2-5	.400	0-2	.000	4-4	1.000	0	2	2	2.3	2	1	0	1	0	8	6.3
at Cleveland State	11/17/17	*	18	1-7	.143	1-6	.167	0-0	.000	0	2	2	2.3	1	0	0	0	0	3	5.5
at Rutgers	11/19/17	*	33	2-8	.250	1-7	.143	0-0	.000	0	11	11	4.0	2	0	1	1	1	5	5.4
at Central Connecticut	11/21/17		dnp	-	-	-	-	-	-	-	-	-	-	-	-	-	-	-	-	_
at Ohio	12/01/17	*	20	1-5	.200	1-5	.200	0-0	.000	1	6	7	4.5	1	1	4	0	0	3	5.0
at Georgetown	12/03/17	*	33	2-13	.154	2-12	.167	0-0	.000	0	4	4	4.4	4	0	3	0	2	6	5.1
NAVY	12/06/17	*	26	2-6	.333	2-6	.333	0-0	.000	0	4	4	4.4	4	0	1	0	0	6	5.3
at UCONN	12/09/17	*	38	8-12	.667	7-11	.636	7-8	.875	0	5	5	4.4	2	0	2	0	0	30	8.0
at UMBC	12/12/17	*	36	2-6	.333	2-6	.333	4-5	.800	0	6	6	4.6	4	2	0	0	3	10	8.2
at #10 West Virginia	12/20/17	*	34	1-6	.167	0-5	.000	5-6	.833	0	8	8	4.9	4	0	4	0	0	7	8.1
MOUNT ST. MARY'S	12/22/17	*	36	5-10	.500	4-9	.444	4-4	1.000	0	6	6	5.0	4	1	3	1	0	18	8.9
at Georgia Tech	12/27/17	*	32	4-7	.571	2-5	.400	2-2	1.000	0	2	2	4.8	2	0	0	0	0	12	9.2
Totals		13	383	33-103	.320	25-88	.284	28-31	.903	1	61	62	4.8	33	5	24	4	7	119	9.2

Games played: 13 Minutes/game: 29.5 Points/game: 9.2 FG Pct: 32.0 3FG Pct: 28.4 FT Pct: 90.3 Rebounds/game: 4.8 Assists/game: 0.4 Turnovers/game: 1.8 Assist/turnover ratio: 0.2 Steals/game: 0.5 Blocks/game: 0.3



FR | Guard 6-1 | 190

SEASON HIGH FAIR'S
11 at Central Connecticut State (11/21/17) POINTS
34 at Central Connecticut State (11/21/17) MINUTES
4 at Central Connecticut State (11/21/17) FG MADE
8 at Connecticut (12/9/17) FG ATT
3 (2x, last vs Navy (12/6/17) 3FG MADE
8 at Connecticut (12/9/17) 3FG ATT
2 at UMBC (12/12/17) FT MADE
3 at UMBC (12/12/17) FT ATT
3 (3x, last at West Virginia (12/20/17) REBOUNDS
2 (3x, last at Connecticut (12/9/17) ASSISTS
3 at Connecticut (12/9/17)
N/A

#24 FAIR, Keandre

				Tota	al	3-Poin	ters	Free th	rows		Rebou	nds								
Opponent	Date	gs	min	fg-fga	pct	3fg-fga	pct	ft-fta	pct	off	def	tot	avg	pf	а	t/o	blk	stl	pts	avg
at Oregon	11/10/17		dnp	-	-	-	-	-	-	-	-	-	-	-	-	-	-	-	-	-
at East Carolina	11/12/17		8	2-3	.667	2-3	.667	0-0	.000	0	0	0	0.0	0	0	1	0	0	6	6.0
at #12 Cincinnati	11/16/17		7	0-4	.000	0-3	.000	0-0	.000	0	0	0	0.0	3	0	0	0	0	0	3.0
at Cleveland State	11/17/17		10	2-6	.333	2-5	.400	0-0	.000	0	2	2	0.7	1	0	0	0	0	6	4.0
at Rutgers	11/19/17		9	0-3	.000	0-3	.000	0-0	.000	0	0	0	0.5	0	2	0	0	1	0	3.0
at Central Connecticut	11/21/17	*	34	4-6	.667	3-5	.600	0-0	.000	0	1	1	0.6	2	2	0	0	2	11	4.6
at Ohio	12/01/17	*	24	1-5	.200	1-4	.250	0-0	.000	0	1	1	0.7	1	0	1	0	0	3	4.3
at Georgetown	12/03/17		11	1-1	1.000	1-1	1.000	0-0	.000	0	0	0	0.6	1	1	0	0	0	3	4.1
NAVY	12/06/17		25	3-7	.429	3-7	.429	0-0	.000	0	3	3	0.9	0	1	0	0	0	9	4.8
at UCONN	12/09/17	*	27	1-8	.125	1-8	.125	1-2	.500	0	2	2	1.0	3	2	0	0	3	4	4.7
at UMBC	12/12/17	*	22	1-3	.333	1-3	.333	2-3	.667	0	3	3	1.2	1	1	1	0	2	5	4.7
at #10 West Virginia	12/20/17		25	2-6	.333	2-3	.667	0-0	.000	0	3	3	1.4	1	1	1	0	0	6	4.8
MOUNT ST. MARY'S	12/22/17		25	2-7	.286	2-7	.286	0-0	.000	0	1	1	1.3	1	0	1	0	1	6	4.9
at Georgia Tech	12/27/17		dnp	-	-	-	-	-	-	-	-	-	-	-	-	-	-	-	-	-
Totals		4	227	19-59	.322	18-52	.346	3-5	.600	0	16	16	1.3	14	10	5	0	9	59	4.9

Games played: 12 Minutes/game: 18.9 Points/game: 4.9 FG Pct: 32.2 3FG Pct: 34.6 FT Pct: 60.0

Rebounds/game: 1.3 Assists/game: 0.8 Turnovers/game: 0.4 Assist/turnover ratio: 2.0 Steals/game: 0.8

Official Basketball Box Score -- Game Totals -- Final Statistics Coppin State vs Oregon 11-10-17 9:06 PM at Matthew Knight Arena, Eugene, Ore.

Coppin State 54 ● 0-1

			Total	3-Ptr		Rel	ooun	ds							
##	Player		FG-FGA	FG-FGA	FT-FTA	Off	Def	Tot	PF	TP	Α	TO	Blk	Stl	Min
00	TRAORE,Adam	f	2-8	0-2	5-5	0	7	7	4	9	0	2	0	1	29
05	COUNCIL,Cedric	f	3-8	1-3	1-1	2	4	6	3	8	0	1	1	1	31
03	CLAYTON, Dejuan	g	3-15	2-9	5-6	0	0	0	1	13	2	1	0	3	36
11	BOYCE,Joel	g	2-3	0-0	1-2	0	3	3	2	5	0	2	0	0	19
22	MORGAN,Lamar	g	2-9	2-8	0-0	0	4	4	0	6	0	2	1	1	29
01	ANDREWS-FULTON,Cha		0-1	0-0	0-0	0	4	4	4	0	0	1	0	0	8
02	DRUMMOND, Taqwain		0-2	0-2	0-0	1	0	1	3	0	0	0	0	0	12
04	THOMAS,Tre'		4-9	3-6	2-2	0	1	1	0	13	1	0	0	0	25
10	DAVIS,Karonn		0-2	0-0	0-0	0	0	0	0	0	2	0	0	0	11
	Team					0	2	2							
	Totals		16-57	8-30	14-16	3	25	28	17	54	5	9	2	6	200

FG % 1st Half: 4-28 14.3% 2nd half: 12-29 41.4% Game: 16-57 28.1% 3FG % 1st Half: 2-13 15.4% 2nd half: 6-17 35.3% Game: 8-30 26.7% FT% 1st Half: 4-5 80.0% 2nd half: 10-11 90.9% Game: 14-16 87.5% Deadball Rebounds 2,2

Debounds

Total 3-Ptr

Oregon 70 • 1-0

		local	, 3=PU		, Rei	Jour	ius .							
##	Player	FG-FGA	FG-FGA	FT-FTA	Off	Def	Tot	PF	TP	Α	TO	Blk	Stl	Min
00	Brown, Troy f	6-12	2-7	4-4	0	5	5	0	18	2	3	0	1	33
22	McIntosh, Mikyle f	3-11	0-5	0-0	1	3	4	3	6	2	1	1	0	25
41	Sorkin, Roman f	8-9	4-5	3-3	1	6	7	4	23	2	2	1	0	24
03	Pritchard, Payton g	4-7	2-4	0-1	0	8	8	1	10	4	1	0	1	32
05	Brown, Elijah g	2-10	0-4	0-0	3	1	4	0	4	4	1	0	1	31
01	Wooten, Kenny	1-1	0-0	3-4	0	2	2	1	5	1	2	1	0	16
10	Bailey Jr., Victor	0-3	0-2	0-0	2	3	5	2	0	0	0	0	0	13
11	Smith, Keith	1-2	0-1	0-0	0	4	4	2	2	0	3	0	1	13
24	Kigab, Abu	1-4	0-1	0-1	1	3	4	3	2	0	0	0	0	13
	Team				0	0	0							
	Totals	26-59	8-29	10-13	8	35	43	16	70	15	13	3	4	200

FG % 1st Half: 15-30 50.0% 2nd half: 11-29 37.9% Game: 26-59 44.1% 3FG % 1st Half: 6-18 33.3% 2nd half: 2-11 18.2% Game: 8-29 27.6% FT % 1st Half: 6-7 85.7% 2nd half: 4-6 66.7% Game: 10-13 76.9%

Officials: Tom O'Neill, D.G. Nelson, SirAllen Conner Technical fouls: Coppin State-None. Oregon-None. Attendance: 7232

Score by periods	1st	2nd	Total
Coppin State	14	40	54
Oregon	42	28	70

Official Basketball Box Score -- Game Totals -- Final Statistics Coppin State vs ECU 11/12/17 5 p.m. at Greenville, N.C. (Minges Coliseum)

Coppin State 50 ● 0-2

ı				Total	3-Ptr		Rel	ooun	ds							
ı	##	Player		FG-FGA	FG-FGA	FT-FTA	Off	Def	Tot	PF	TP	Α	TO	Blk	Stl	Min
ı	00	TRAORE,Adam	*	1-6	1-3	7-8	1	5	6	4	10	1	5	0	0	29
ı	03	CLAYTON, Dejuan	*	2-5	1-4	3-4	0	2	2	4	8	2	3	0	2	34
ı	05	COUNCIL,Cedric	*	1-5	1-5	0-0	1	3	4	5	3	0	1	1	2	19
ı	11	BOYCE,Joel	*	1-4	0-2	0-2	1	1	2	1	2	1	2	0	1	12
ı	22	MORGAN,Lamar	*	1-9	1-6	2-2	0	1	1	3	5	0	4	0	0	24
ı	01	ANDREWS-FULTON,Cha		1-3	0-0	1-1	2	3	5	2	3	0	0	1	0	15
ı	02	DRUMMOND, Taqwain		1-4	1-2	0-0	0	2	2	1	3	0	0	1	0	14
ı	04	THOMAS,Tre'		2-10	1-8	0-0	0	4	4	4	5	3	0	1	0	25
ı	10	DAVIS,Karonn		1-5	0-3	0-0	1	1	2	2	2	1	0	0	0	13
ı	21	BROWNLEE,Lucian		1-3	1-3	0-0	0	0	0	0	3	0	0	0	0	7
ı	24	FAIR,Keandre		2-3	2-3	0-0	0	0	0	0	6	0	1	0	0	8
ı		Team					2	0	2				1			
ı		Totals		14-57	9-39	13-17	8	22	30	26	50	8	17	4	5	200

FG % 1st Halfr. 5-27 18.5% 2nd halfr. 9-30 30.0% Game: 14-57 24.6% 3FG % 1st Halfr. 4-20 20.0% 2nd halfr. 5-19 26.3% Game: 9-39 23.1% FT % 1st Halfr. 4-6 66.7% 2nd halfr. 9-11 81.8% Game: 13-17 76.5% Deadball Rebounds 2,3

ECU 76 • 1-0

ı		Total	3-Ptr		Re	bour	ıds .							
##	Player	FG-FGA	FG-FGA	FT-FTA	Off	Def	Tot	PF	TP	Α	TO	Blk	Stl	Min
00	FLEMING, Isaac *	4-9	0-1	4-5	0	1	1	1	12	4	4	0	0	28
15	BARKLEY, Kentrell *	5-7	0-1	4-4	2	5	7	3	14	2	2	1	1	20
21	TYSON, B.J. *	1-6	0-2	6-6	0	3	3	0	8	3	2	0	0	25
25	CRAIG, Jabari *	2-4	0-0	0-1	0	4	4	5	4	0	1	0	0	21
32	SPASOJEVIC, Dimitri *	1-2	0-0	0-0	2	1	3	5	2	1	2	0	0	15
02	DAVIS, K.J.	2-7	1-4	0-0	1	3	4	1	5	0	0	0	0	13
10	JACKSON, Aaron	1-3	0-2	1-4	1	3	4	1	3	0	0	0	0	12
13	WHATLEY, Justin	3-5	1-3	1-2	2	4	6	1	8	3	2	0	0	28
24	WHITLEY, John	0-0	0-0	0-0	0	1	1	0	0	0	0	0	0	3
35	HARUNA, Usman	2-4	0-0	0-0	2	4	6	1	4	0	0	2	2	12
41	HILL, Addison	0-0	0-0	0-0	0	2	2	0	0	1	0	0	0	3
52	OBASOHAN, Justice	1-2	0-0	0-0	0	0	0	0	2	0	0	0	0	3
55	WILLIAMS, Shawn	4-9	2-5	4-5	0	4	4	0	14	0	2	0	0	17
	Team				0	2	2							
	Totals	26-58	4-18	20-27	10	37	47	18	76	14	15	3	3	200

FG % 1st Half: 15-33 45.5% 2nd half: 11-25 44.0% Game: 26-58 44.8% 3FG % 1st Half: 3-12 25.0% 2nd half: 1-6 16.7% Game: 4-18 22.2% FT % 1st Half: 7-10 70.0% 2nd half: 13-17 76.5% Game: 20-27 74.1% Deadball Rebounds

Officials: Doug Shows, Peter Juzenas, Alfred Smith Technical fouls: Coppin State-MORGAN, Lamar. ECU-None. Attendance: 3228

Score by periods	1st	2nd	Total
Coppin State	18	32	50
ECU	40	36	76

Official Basketball Box Score -- Game Totals -- Final Statistics Coppin State vs Cincinnati 11/16/17 7:00 PM at BB&T Arena (Highland Heights, Ky.)

Coppin State 54 ● 0-3

CO	ppin State 54 • U-3														
			Total	3-Ptr		Reb	oun	ds							
##	Player		FG-FGA	FG-FGA	FT-FTA	Off	Def	Tot	PF	TP	Α	TO	Blk	Stl	Min
00	TRAORE,Adam	f	3-6	1-1	1-1	0	3	3	5	8	0	2	0	0	22
05	COUNCIL,Cedric	f	1-3	1-3	0-0	0	1	1	5	3	0	1	0	0	16
03	CLAYTON, Dejuan	g	3-10	1-2	2-2	0	3	3	1	9	3	1	0	1	31
10	DAVIS,Karonn	g	3-9	0-2	4-4	1	2	3	3	10	2	2	0	0	23
22	MORGAN,Lamar	g	2-5	0-2	4-4	0	2	2	2	8	1	0	1	0	24
01	ANDREWS-FULTON, Chad		1-2	0-0	0-0	3	4	7	2	2	0	1	0	1	19
02	DRUMMOND, Taqwain		0-2	0-1	0-0	0	4	4	1	0	0	2	0	0	10
04	THOMAS,Tre'		4-12	1-4	0-0	0	2	2	1	9	0	1	0	0	25
11	BOYCE, Joel		2-4	0-0	1-1	0	1	1	1	5	1	0	0	2	16
21	BROWNLEE,Lucian		0-3	0-1	0-0	0	0	0	0	0	0	0	0	0	7
24	FAIR,Keandre		0-4	0-3	0-0	0	0	0	3	0	0	0	0	0	7
	Team					0	1	1				1			
	Totals		19-60	4-19	12-12	4	23	27	24	54	7	11	1	4	200
3FG	6 % 1st Half: 9-31 29.0% 6 % 1st Half: 2-12 16.7% 7 % 1st Half: 6-6 100.0	2nc		-29 34.5 -7 28.6 -6 100	5% Gan		.9-60 4-19 .2-12	21	.7% .1% 00.0						Deadball tebounds 0,1

Cincinnati 97 • 3-0

CIF	icinnati 97 ● 3-0														
			Total	3-Ptr		Rel	boun	ds							
##	Player		FG-FGA	FG-FGA	FT-FTA	Off	Def	Tot	PF	TP	Α	TO	Blk	Stl	Min
11	CLARK, Gary	f	5-8	1-3	1-2	5	4	9	2	12	2	0	0	1	17
24	WASHINGTON, Kyle	f	5-11	0-1	1-4	1	5	6	1	11	1	0	2	0	20
01	EVANS, Jacob	g	2-4	1-2	6-6	1	1	2	1	11	4	0	1	0	17
15	BROOME, Cane	g	1-3	0-1	2-4	0	1	1	0	4	2	1	0	1	21
34		g	7-14	4-10	1-4	1	8	9	0	19	3	0	1	0	25
02	WILLIAMS, Keith		2-6	0-2	0-3	0	2	2	0	4	2	2	0	1	18
03	JENIFER, Justin		4-5	4-5	4-4	1	1	2	1	16	2	0	0	1	22
05	MOORE, Trevor		1-3	1-3	2-4	1	1	2	1	5	0	1	0	2	14
13	SCOTT, Tre		2-2	0-0	2-2	2	3	5	0	6	3	0	0	1	12
14	BART, Jackson		0-0	0-0	0-0	0	0	0	0	0	0	0	0	0	1
20	DIARRA, Mamoudou		1-5	1-2	2-2	1	2	3	0	5	1	1	1	0	9
22	NSOSEME, Eliel		1-1	0-0	0-1	1	4	5	3	2	2	1	0	0	13
31	MARTIN, Sam		0-0	0-0	0-0	0	0	0	0	0	0	0	0	0	1
32	KOZ, John		0-0	0-0	0-0	0	0	0	0	0	0	0	0	0	1
33	BROOKS, Nysier		1-1	0-0	0-0	0	2	2	1	2	1	1	0	0	9
	Team					1	2	3							
	Totals		32-63	12-29	21-36	15	36	51	10	97	23	7	5	7	200

FG % 1st Half: 19-38 50.0% 2nd half: 13-25 52.0% Game: 32-63 50.8% 3FG % 1st Half: 9-18 50.0% 2nd half: 3-11 27.3% Game: 12-29 41.4% FT % 1st Half: 8-14 57.1% 2nd half: 13-22 59.1% Game: 21-36 58.3% Deadball Rebounds 7,1

Officials: Tony Greene, Bart Lenox, Tommy Short Technical fouls: Coppin State-None. Cincinnati-None. Attendance: 7158

Score by periods	1st	2nd	Total
Coppin State	26	28	54
Cincinnati	55	42	97

Official Basketball Box Score -- Game Totals -- Final Statistics Coppin State vs Cleveland State 11/17/17 7:00 pm at Cleveland, Ohio | Wolstein Center

Coppin State 56 • 0-4

			TOLAI	3-PLF		Rei	Jour	ius .							
##	Player		FG-FGA	FG-FGA	FT-FTA	Off	Def	Tot	PF	TP	Α	TO	Blk	Stl	Min
00	TRAORE,Adam	f	2-5	1-3	7-7	0	8	8	4	12	2	4	0	0	29
05	COUNCIL,Cedric	f	1-3	0-2	0-0	0	1	1	1	2	0	0	0	0	23
03	CLAYTON, Dejuan	g	9-19	2-7	0-3	2	2	4	3	20	2	4	0	0	36
10	DAVIS,Karonn	g	0-3	0-2	0-0	0	0	0	2	0	0	1	0	1	14
22	MORGAN,Lamar	g	1-7	1-6	0-0	0	2	2	1	3	0	0	0	0	18
01	ANDREWS-FULTON,Cha		1-4	0-0	0-2	2	2	4	1	2	0	0	0	0	14
02	DRUMMOND, Taqwain		2-6	1-4	0-0	0	1	1	0	5	0	0	0	0	24
04	THOMAS,Tre'		1-5	0-2	2-2	0	2	2	1	4	2	2	0	0	24
11	BOYCE,Joel		1-1	0-0	0-0	1	0	1	1	2	0	1	0	0	4
21	BROWNLEE,Lucian		0-1	0-1	0-0	0	0	0	1	0	0	1	0	0	4
24	FAIR,Keandre		2-6	2-5	0-0	0	2	2	1	6	0	0	0	0	10
	Team					4	2	6							
	Totals		20-60	7-32	9-14	9	22	31	16	56	6	13	0	1	200

FG % 1st Half: 8-26 30.8% 2nd half: 12-34 35.3% Game: 20-60 33.3% 3FG % 1st Half: 3-14 21.4% 2nd half: 4-18 22.2% Game: 7-32 21.9% Game: 9-14 64.3% Deadball Rebounds

Cleveland State 80 ● 1-2

			Total	3-Ptr		Rel	ooun	ıds							
##	Player		FG-FGA	FG-FGA	FT-FTA	Off	Def	Tot	PF	TP	Α	TO	Blk	Stl	Min
02	WRIGHT, Anthony	f	3-6	1-2	0-0	3	7	10	2	7	2	3	1	2	29
13	KENIC, Stefan	f	5-9	2-6	1-2	0	3	3	2	13	3	3	0	0	31
01	THOMAS, Kasheem	g	2-4	1-3	3-4	0	5	5	1	8	5	0	0	1	22
04	CARPENTER, Kenny	g	10-17	6-11	0-0	0	11	11	0	26	3	0	1	3	36
20	WORD, Bobby	g	3-7	2-5	4-4	0	2	2	1	12	2	3	1	0	23
05	APPLEBY, Tyree		2-3	1-2	2-2	0	0	0	4	7	1	3	0	0	17
11	HALES, Terrell		0-0	0-0	0-1	0	0	0	1	0	0	0	1	2	19
12	CHRISTIAN, Shawn		0-1	0-1	0-0	0	0	0	1	0	0	0	0	0	2
22	CLAYBORNE, Evan		0-0	0-0	0-0	0	0	0	4	0	0	1	0	0	6
23	HAIRSTON, Jamarcus		3-3	1-1	0-0	0	4	4	2	7	1	0	0	0	14
25	PAYNE, David		0-1	0-1	0-0	0	1	1	0	0	0	0	0	0	1
	Team					0	1	1							
	Totals		28-51	14-32	10-13	3	34	37	18	80	17	13	4	8	200

FG % 1st Half: 16-27 59.3% 2nd half: 12-24 50.0% Game: 28-51 54.9% 3FG % 1st Half: 7-14 50.0% 2nd half: 7-18 38.9% Game: 14-32 43.8% FT % 1st Half: 2-2 10.00. 2nd half: 8-11 72.7% Game: 10-13 76.9% Game: 10-13

Officials: Bill Ek, Kelly Pfeifer, Rob Snedden Technical fouls: Coppin State-None. Cleveland State-None. Attendance: 1931

Score by periods	1st	2nd	Total
Coppin State	24	32	56
Cleveland State	41	39	80

Official Basketball Box Score -- Game Totals -- Final Statistics Coppin State vs Rutgers 11/19/17 12:30 p.m. at The RAC

Coppin State 39 ● 0-5

			Total	3-Ptr		Re	bour	nds							
##	Player		FG-FGA	FG-FGA	FT-FTA	Off	Def	Tot	PF	TP	Α	TO	Blk	Stl	Min
00	TRAORE,Adam	f	1-6	0-1	0-0	3	3	6	5	2	0	4	0	0	21
05	COUNCIL,Cedric	f	0-5	0-2	0-0	1	1	2	5	0	0	1	2	0	13
03	CLAYTON, Dejuan	g	2-10	2-4	0-0	0	2	2	1	6	1	2	0	0	33
10	DAVIS,Karonn	g	3-7	2-3	0-0	0	4	4	3	8	4	1	1	0	26
22	MORGAN,Lamar	g	2-8	1-7	0-0	0	11	11	2	5	0	1	1	1	33
01	ANDREWS-FULTON,Cha		1-3	0-0	0-0	1	1	2	5	2	0	0	0	0	17
02	DRUMMOND, Tagwain		0-2	0-1	0-0	0	0	0	3	0	0	0	0	0	11
04	THOMAS,Tre'		4-8	1-2	1-1	0	2	2	1	10	0	3	0	0	20
11	BOYCE,Joel		3-3	0-0	0-0	0	2	2	2	6	0	2	0	1	15
21	BROWNLEE,Lucian		0-0	0-0	0-0	0	0	0	0	0	0	1	0	0	2
24	FAIR,Keandre		0-3	0-3	0-0	0	0	0	0	0	2	0	0	1	9
	Team					0	5	5				2			
	Totals		16-55	6-23	1-1	5	31	36	27	39	7	17	4	3	200

FG % 1st Half: 9-31 29.0% 2nd half: 7-24 29.2% Game: 16-55 29.1% 3FG % 1st Half: 412 33.3% 2nd half: 2-11 18.2% Game: 6-23 26.1% FT% 1st Half: 0-0 0.0% 2nd half: 1-1 100.0 Game: 1-1 100.0

Deadball

Deadball Rebounds

Rutgers 64 • 4-0

			Total	3-Ptr		Rei	oour	as .							
##	Player		FG-FGA	FG-FGA	FT-FTA	Off	Def	Tot	PF	TP	Α	TO	Blk	Stl	Min
21	Doucoure, Mamadou	f	0-0	0-0	2-4	3	5	8	3	2	1	1	0	0	15
33	Freeman, Deshawn	f	4-9	0-2	2-4	1	6	7	0	10	1	0	2	1	28
00	Baker, Geo	g	5-10	1-3	0-1	0	5	5	1	11	2	2	0	0	32
05	Williams, Mike	g	1-10	0-6	1-2	2	2	4	2	3	0	0	2	1	23
35	Thiam, Issa	g	2-6	1-3	1-2	0	6	6	1	6	0	0	1	1	31
01	Sa, Candido		0-1	0-0	0-0	1	2	3	1	0	0	0	1	0	9
03	Sanders, Corey		5-14	0-2	3-3	1	4	5	1	13	2	2	0	0	23
10	Dadika, Jake		0-1	0-0	0-0	0	1	1	0	0	0	0	0	0	2
11	Omoruyi, Eugene		7-11	0-0	5-12	6	2	8	2	19	3	2	1	0	25
22	Downes, Joey		0-1	0-1	0-0	0	0	0	0	0	0	0	0	0	1
24	Smith, Aaren		0-1	0-0	0-0	1	0	1	0	0	0	0	0	0	1
44	Mensah, Souf		0-2	0-0	0-0	1	1	2	1	0	1	1	0	0	9
55	Nathan, Luke		0-0	0-0	0-0	0	0	0	0	0	0	0	0	0	1
	Team					2	0	2							
	Totals	Ξ	24-66	2-17	14-28	18	34	52	12	64	10	8	7	3	200

FG % 1st Half: 11-35 31.4% 2nd half: 13-31 41.9% Game: 24-66 36.4% 3FG % 1st Half: 1-8 12.5% 2nd half: 1-9 11.1% Game: 2-17 11.8% FT % 1st Half: 5-13 38.5% 2nd half: 9-15 60.0% Game: 14-28 50.0% Officials: Lewis Garrison, Brian O'Connell, Courtney Green Technical fouls: Coppin State-TEAM. Rutgers-None. Attendance: 3514 1st Half - 9:18 - Unsportsmanlike Technical Foul on Coach Dixon (Coppin St)

Score by periods	1st	2nd	Total
Coppin State	22	17	39
Rutgers	28	36	64

Official Basketball Box Score -- Game Totals -- Final Statistics Coppin State vs Central Connecticut 11/21/17 7:00 PM at New Britain, CT (Detrick Gymnasium)

Coppin State 71 ● 0-6

			Total	3-Ptr		Rel	oour	ıds							
##	Player		FG-FGA	FG-FGA	FT-FTA	Off	Def	Tot	PF	TP	Α	TO	Blk	Stl	Min
01	ANDREWS-FULTON,Cha	*	2-5	0-0	2-3	3	0	3	4	6	0	2	0	0	20
03	CLAYTON, Dejuan	*	2-4	1-2	0-0	0	0	0	2	5	1	0	1	0	9
05	COUNCIL,Cedric	*	3-5	1-2	0-0	1	1	2	3	7	0	1	0	0	32
10	DAVIS,Karonn	*	5-13	2-4	2-3	0	7	7	2	14	3	2	0	1	35
24	FAIR,Keandre	*	4-6	3-5	0-0	0	1	1	2	11	2	0	0	2	34
00	TRAORE,Adam		3-4	0-1	1-2	0	3	3	2	7	0	1	0	0	24
02	DRUMMOND, Taqwain		2-3	0-0	0-0	0	1	1	3	4	0	0	1	0	16
04	THOMAS,Tre'		3-13	0-5	0-0	0	1	1	1	6	1	1	0	0	31
11	BOYCE, Joel		1-3	0-0	0-0	0	3	3	1	2	1	4	0	0	9
21	BROWNLEE,Lucian		4-4	1-1	0-0	0	2	2	1	9	3	0	0	0	15
	Team					1	5	6							
	Totals		29-60	8-20	5-8	5	24	29	21	71	11	11	2	3	225

Central Connecticut 74 ● 2-3

		lotai	3-Ptr		. Rei	boun	ıds							
##	Player	FG-FGA	FG-FGA	FT-FTA	Off	Def	Tot	PF	TP	Α	TO	Blk	Stl	Min
01	KOHL, Tyler *	6-13	2-4	5-6	3	7	10	2	19	4	2	0	1	42
03	JONES, Mustafa *	5-11	0-1	0-0	2	7	9	2	10	2	0	1	0	40-
10	NEHLS, Austin *	2-9	0-6	4-4	0	2	2	0	8	2	1	1	2	39
15	LANEY, Shakaris *	1-3	0-2	0-2	0	2	2	1	2	3	0	0	0	26
21	HUGLEY, Joe *	5-9	2-2	3-4	3	3	6	2	15	0	2	1	0	20
05	BOWLES, Eric	3-10	0-2	0-3	2	1	3	1	6	4	1	0	2	36
14	BUTE, Deion	5-8	0-0	4-6	4	4	8	5	14	0	5	2	0	22
	Team				1	3	4				1			
	Totals	27-63	4-17	16-25	15	29	44	13	74	15	12	5	5	225

FG % 1st Half: 9-27 33.3% 2nd half: 15-30 50.0% OT: 3-6 50.0% Game: 27-63 42.9% Deadball 3FG % 1st Half: 3-8 37.5% 2nd half: 1-8 12.5% OT: 0-1 0.0% Game: 4-17 23.5% Rebounds FT % 1st Half: 5-8 62.5% OT: 0-6 66.7% Game: 16-25 64.0% 6

Officials: Kevin Harrington, James Ostwalt, Douglas Hopper Technical fouls: Coppin State-None. Central Connecticut-None. Attendance: 1212

Score by periods	1st	2nd	ОТ	Total
Coppin State	31	31	9	71
Central Connecticut	26	36	12	74

Official Basketball Box Score -- Game Totals -- Final Statistics Coppin State vs Ohio 12/01/17 7 p.m. ET at Athens, Ohio (Convocation Center)

Coppin State 37 • 0-7

	FF														
			Total	3-Ptr		Reb	oun	ds							
##	Player		FG-FGA	FG-FGA	FT-FTA	Off I	Def	Tot	PF	TP	Α	TO	Blk	Stl	Min
00	TRAORE,Adam	f	2-9	1-1	3-5	4	5	9	4	8	0	1	0	0	22
05	COUNCIL,Cedric	f	0-8	0-5	2-2	0	4	4	0	2	0	1	5	0	26
22	MORGAN,Lamar	f	1-5	1-5	0-0	1	6	7	1	3	1	4	0	0	20
10	DAVIS,Karonn	g	4-13	0-3	0-0	0	2	2	1	8	2	1	0	2	29
24	FAIR,Keandre	g	1-5	1-4	0-0	0	1	1	1	3	0	1	0	0	24
01	ANDREWS-FULTON, Cha		0-0	0-0	0-0	0	1	1	3	0	0	1	1	0	11
02	DRUMMOND, Tagwain		1-5	0-1	0-0	1	2	3	1	2	2	2	0	0	19
04	THOMAS,Tre'		1-5	0-1	2-2	0	3	3	3	4	0	3	0	0	24
15	SIMPSON,Blake		3-4	0-0	0-0	2	2	4	1	6	0	0	1	0	11
21	BROWNLEE,Lucian		0-7	0-5	1-2	0	0	0	1	1	0	1	0	0	14
	Team					1	2	3							
	Totals		13-61	3-25	8-11	9	28	37	16	37	5	15	7	2	200
3FG	6 % 1st Half: 2-12 16.7%	2nc	half: 1	-30 23.3 -13 7.7 i-6 83.3	% Gan	ne: 3	3-61 3-25 3-11	12	.3% .0% .7%						Deadball ebounds 2

Ohio 80 • 4-3

On	10 80 • 4-3														
			Total	3-Ptr		Rel	ooun	ds							
##	Player		FG-FGA	FG-FGA	FT-FTA	Off	Def	Tot	PF	TP	Α	TO	Blk	Stl	Min
22	BLOCK, Gavin	f	1-3	1-2	0-0	0	0	0	1	3	3	0	1	1	19
45	TAYLOR, Doug	f	2-5	0-0	1-1	3	7	10	0	5	2	1	0	1	19
04	KIRK, Teyvion	g	3-9	0-1	3-4	3	5	8	0	9	1	3	1	2	23
24	LASTER, Mike	g	8-12	2-4	0-0	0	0	0	1	18	2	2	0	1	27
35	DARTIS, Jordan	g	3-5	3-5	0-0	0	3	3	0	9	3	0	0	0	17
00	BUTLER, Zach		1-9	0-1	1-2	0	5	5	2	3	1	2	0	1	28
03	GOLLON, James		2-4	1-1	6-6	1	7	8	1	11	1	1	0	1	16
10	BISUTTI, Antonio		0-2	0-1	0-0	0	0	0	0	0	1	0	0	0	7
15	MCDONALD, Jaylin		0-1	0-0	0-0	1	1	2	0	0	0	0	0	1	7
21	FRAYER, Sam		1-3	1-2	0-0	0	3	3	0	3	0	0	0	0	7
23	MICKLE, Kevin		6-8	0-1	3-5	2	3	5	1	15	2	1	1	3	15
25	DOZIER, Ellis		2-8	0-2	0-0	2	2	4	2	4	0	0	0	0	15
	Team					4	4	8							
	Totals		29-69	8-20	14-18	16	40	56	8	80	16	10	3	11	200

FG % 1st Half: 17-35 48.6% 2nd half: 12-34 35.3% Game: 29-69 42.0% 3FG % 1st Half: 7-12 58.3% 2nd half: 1-8 12.5% Game: 8-20 40.0% FT % 1st Half: 4-6 66.7% 2nd half: 10-12 83.3% Game: 14-18 77.8%

Officials: Bill Ek, Brian McAnally, Jesse Joseph Technical fouls: Coppin State-DAVIS,Karonn. Ohio-None. Attendance: 4137

Score by periods	1st	2nd	Total
Coppin State	17	20	37
Ohio	45	35	80

Official Basketball Box Score -- Game Totals -- Final Statistics Coppin State vs Georgetown 12/03/17 6:30 PM at Washington, D.C. (Capital One Arena)

Coppin State 60 • 0-8

			Total	3-Ptr		Ret	oun	ıds							
##	Player		FG-FGA	FG-FGA	FT-FTA	Off	Def	Tot	PF	TP	Α	TO	Blk	Stl	Min
00	TRAORE,Adam	f	0-7	0-3	4-4	2	4	6	5	4	2	2	0	1	28
05	COUNCIL,Cedric	f	1-4	0-2	0-0	2	3	5	5	2	1	0	0	0	15
02	DRUMMOND, Taqwain	g	3-6	3-5	1-2	0	1	1	2	10	0	1	0	2	30
10	DAVIS,Karonn	g	4-11	2-5	10-12	2	6	8	2	20	4	1	0	2	37
22	MORGAN,Lamar	g	2-13	2-12	0-0	0	4	4	4	6	0	3	0	2	33
04	THOMAS,Tre'		6-13	1-5	0-0	1	2	3	2	13	1	1	0	1	25
15	SIMPSON,Blake		1-5	0-0	0-0	0	1	1	5	2	1	2	0	0	21
24	FAIR,Keandre		1-1	1-1	0-0	0	0	0	1	3	1	0	0	0	11
32	FRAYER, Donnell		0-0	0-0	0-0	0	0	0	0	0	0	0	0	0	0+
	Team					0	0	0				3			
	Totals		18-60	9-33	15-18	7	21	28	26	60	10	13	0	8	200

FG % 1st Half: 10-29 34.5% 2nd half: 8-31 25.8% Game: 18-60 30.0% 3FG % 1st Half: 5-15 33.3% 2nd half: 4-18 22.2% Game: 9-33 27.3% FT % 1st Half: 2-2 10.00. 2nd half: 13-16 81.3% Game: 15-18 83.2%

Georgetown 76 • 6-0

			Total	3-Ptr		Rel	ooun	ids							
##	Player		FG-FGA	FG-FGA	FT-FTA	Off	Def	Tot	PF	TP	Α	TO	Blk	Stl	Min
01	PICKETT, Jamorko	f	5-10	3-5	0-2	0	4	4	0	13	2	2	0	1	29
24	DERRICKSON, Marcus	f	5-8	2-4	1-2	1	3	4	4	13	0	4	0	0	25
15	GOVAN, Jessie	С	7-12	1-1	11-14	4	12	16	2	26	0	0	1	0	36
02	MULMORE, Jonathan	g	0-1	0-1	7-10	0	3	3	4	7	5	4	0	2	28
32	JOHNSON, Kaleb	g	1-3	0-2	1-2	0	4	4	0	3	5	0	1	0	28
00	BLAIR, Jahvon		0-3	0-3	0-0	0	1	1	2	0	0	2	0	0	12
04	MOSELY, Jagan		2-4	0-1	0-1	0	4	4	0	4	1	0	0	0	19
05	WALKER, Antwan		2-3	0-0	0-0	1	1	2	1	4	0	1	0	0	11
13	DICKERSON, Trey		1-2	0-1	4-5	0	1	1	2	6	2	3	0	1	12
	Team					0	1	1							
	Totals		23-46	6-18	24-36	6	34	40	15	76	15	16	2	4	200

FG % 1st Half: 11-23 47.8% 2nd half: 12-23 52.2% Game: 23-46 50.0% 3FG % 1st Half: 3-9 33.3% 2nd half: 3-9 33.3% Game: 6-18 33.3% FT % 1st Half: 12-16 75.0% 2nd half: 12-20 60.0% Game: 24-36 66.7%

Officials: Bill Covington Jr., Bo Boroski, Don Daily Technical fouls: Coppin State-None. Georgetown-MULMORE, Jonathan. Attendance: 6335 2017 BBRT Classic Flagrant Personal Foul (#22 Morgan CSU; 00:26 2nd)

Score by periods	1st	2nd	Total
Coppin State	27	33	60
Georgetown	37	39	76

Last FG - CSUM 2nd-00:33, GU 2nd-02:23. Largest lead - CSUM None, GU by 17 2nd-05:01. CSUM led for 00:00. GU led for 39:32. Game was tied for 00:28.
 In
 Off Paint
 2nd
 Fast Paint

 Paint
 T/O
 Chance Break Bench

 8
 22
 5
 0
 18

 30
 16
 11
 12
 14

Score tied - 0 times Lead changed - 0 times.

Official Basketball Box Score -- Game Totals -- Final Statistics Navy vs Coppin State 12/06/17 7:00 pm at Baltimore, Md. (PEC Arena)

Navy 70 • 8-3

14 Dulin, Bryce g 6-12 1-5 0-1 3 2 5 2 13 4 1 0 20 Anderson, Shawn g 3-7 0-1 1-3 2 5 7 0 7 3 4 0 0 Fox, Nourse 1-1 0-0 1-2 0 1 1 2 3 0 0 0	
01 Lacey, Tom f 5-8 0-0 3-5 0 5 5 2 13 1 2 0 40 Wieck, Evan c 1-3 0-0 0-0 1 1 2 2 0 0 0 1 1 2 2 0 0 0 1 1 2 2 0 0 0 1 1 2 2 0 0 0 0 1 1 2 2 0 0 0 0 1 1 2 2 0 0 0 0 1 1 2 2 0 0 0 0 0 1 1 2 2 0	
40 Wieck, Evan c 1-3 0-0 0-0 1 1 2 2 2 0 0 0 02 Abdullah, Hasan g 3-8 1-5 3-5 0 5 5 2 10 4 3 0 14 Dulin, Bryce g 6-12 1-5 0-1 3 2 5 2 13 4 1 0 20 Anderson, Shawn g 3-7 0-1 1-3 2 5 7 0 7 3 4 0 00 Fox, Nourse 1-1 0-0 1-2 0 1 1 2 3 0 0	l Min
02 Abdullah, Hasan	28
14 Dulin, Bryce g 6-12 1-5 0-1 3 2 5 2 13 4 1 0 20 Anderson, Shawn g 3-7 0-1 1-3 2 5 7 0 7 3 4 0 0 Fox, Nourse 1-1 0-0 1-2 0 1 1 2 3 0 0 0	. 25
20 Anderson, Shawn g 3-7 0-1 1-3 2 5 7 0 7 3 4 0 00 Fox, Nourse 1-1 0-0 1-2 0 1 1 2 3 0 0 0	32
00 Fox, Nourse 1-1 0-0 1-2 0 1 1 2 3 0 0 0	. 31
	. 37
	8
05 Pearson, Ryan 0-0 0-0 2-2 0 0 0 0 2 0 0 0	2
10 Mathis, JR 0-0 0-0 0-0 0 0 0 0 0 0 0	1
15 Antonelli, Dominick 0-0 0-0 0-0 0 0 0 0 0 0 0 0	1
21 Kiernan, George 7-11 3-7 0-0 1 5 6 2 17 2 0 0	25
22 Davis, Cam 1-2 1-1 0-0 0 0 0 0 0 3 0 1 0	8
41 Riemersma, Tyler 0-0 0-0 0-0 0 0 0 0 0 0 0 0) 2
Totals 27-52 6-19 10-18 8 27 35 12 70 14 11 0	200

FG % 1st Half: 13-24 54.2% 2nd half: 14-28 50.0% Game: 27-52 51.9% Deadball 3FG % 1st Half: 4-12 33.3% 2nd half: 2-7 28.6% Game: 6-19 31.6% Rebounds FT % 1st Half: 5-9 55.6% 2nd half: 5-9 55.6% Game: 10-18 55.6% 1

Coppin State 53 • 0-9

			Total	3-Ptr		Rel	oour	ıds .							
##	Player		FG-FGA	FG-FGA	FT-FTA	Off	Def	Tot	PF	TP	Α	TO	Blk	Stl	Min
00	TRAORE,Adam	f	1-6	0-1	1-2	1	2	3	4	3	2	4	0	0	25
05	COUNCIL,Cedric	f	3-8	1-2	1-2	2	3	5	1	8	1	0	0	0	30
02	DRUMMOND, Taqwain	g	0-2	0-2	0-0	1	2	3	2	0	0	2	0	2	12
10	DAVIS,Karonn	g	6-13	3-7	3-3	1	3	4	1	18	6	3	0	2	36
22	MORGAN,Lamar	g	2-6	2-6	0-0	0	4	4	4	6	0	1	0	0	26
01	ANDREWS-FULTON,Cha		1-2	0-0	4-4	1	1	2	3	6	0	0	1	1	13
04	THOMAS,Tre'		1-5	1-3	0-0	0	3	3	1	3	1	2	0	1	26
15	SIMPSON,Blake		0-0	0-0	0-0	0	1	1	2	0	0	0	0	0	4
21	BROWNLEE,Lucian		0-1	0-0	0-0	0	0	0	1	0	0	0	0	0	3
24	FAIR,Keandre		3-7	3-7	0-0	0	3	3	0	9	1	0	0	0	25
	Team					1	1	2							
	Totals		17-50	10-28	9-11	7	23	30	19	53	11	12	1	6	200

FG % 1st Half: 6-28 21.4% 2nd half: 11-22 50.0% Game: 17-50 34.0% Deadball 3FG % 1st Half: 2-14 14.3% 2nd half: 8-14 57.1% Game: 10-28 35.7% Rebounds FT % 1st Half: 0-0 0.0% 2nd half: 9-11 81.8% Game: 9-11 81.8% 1

Officials: Que'z Crawford, Ernest Provost, Joseph Palacz Technical fouls: Navy-None. Coppin State-None. Attendance: 1462

Score by periods	1st	2nd	Total
Navy	35	35	70
Coppin State	14	39	53

Last FG - NAVY 2nd-01:28, CSUM 2nd-00:27. Largest lead - NAVY by 26 2nd-16:06, CSUM None. NAVY led for 37:57. CSUM led for 00:00. Game was tied for 02:03.

Points NAVY CSUM	In Paint 38 10	Off T/O 17 10	2nd Chance 6 4	Fast Break 2 0	Bench 25 18
------------------------	-------------------------	------------------------	-------------------------	-------------------------	-------------------

Score tied - 1 time. Lead changed - 0 times.

Official Basketball Box Score -- Game Totals -- Final Statistics Coppin State vs UCONN

12/9/17 2:00 p.m. at Gampel Pavilion - Storrs, Conn.

Coppin State 59 • 0-10

			Total	3-Ptr		Rel	bour	ıds							
##	Player		FG-FGA	FG-FGA	FT-FTA	Off	Def	Tot	PF	TP	Α	TO	Blk	Stl	Min
00	TRAORE,Adam	f	2-6	0-2	3-3	1	7	8	4	7	2	3	1	0	31
05	COUNCIL,Cedric	f	2-3	0-0	0-0	1	0	1	5	4	1	1	1	0	15
22	MORGAN,Lamar	f	8-12	7-11	7-8	0	5	5	2	30	0	2	0	0	38
10	DAVIS,Karonn	g	2-10	1-2	1-1	1	4	5	3	6	7	4	0	3	34
24	FAIR,Keandre	g	1-8	1-8	1-2	0	2	2	3	4	2	0	0	3	27
01	ANDREWS-FULTON,Cha		2-3	0-0	1-4	1	0	1	5	5	2	2	1	1	26
04	THOMAS,Tre'		1-6	1-3	0-0	0	2	2	1	3	1	2	0	0	24
15	SIMPSON,Blake		0-0	0-0	0-0	0	0	0	0	0	0	0	0	0	4
21	BROWNLEE,Lucian		0-0	0-0	0-0	0	0	0	0	0	0	0	0	0	1
	Team					1	1	2				2			
	Totals		18-48	10-26	13-18	5	21	26	23	59	15	16	3	7	200

FG % 1st Half: 9-20 45.0% 2nd half: 9-28 32.1% Game: 18-48 37.5% Deadbal 3FG % 1st Half: 7-14 50.0% 2nd half: 3-12 25.0% Game: 10-26 38.5% Rebound FT % 1st Half: 6-7 85.7% 2nd half: 7-11 63.6% Game: 13-18 72.2% 1

UCONN 72 • 7-3

ı				lotai	3-Ptr		. Kei	ooun	ıas							
	##	Player		FG-FGA	FG-FGA	FT-FTA	Off	Def	Tot	PF	TP	Α	TO	Blk	Stl	Min
:	21	DIARRA, Mamadou	f	0-4	0-0	0-0	3	2	5	2	0	0	1	1	0	11
:	23	COBB, Eric	f	0-0	0-0	0-0	1	1	2	0	0	0	3	0	0	5
	00	ANDERSON, Antwoine	g	3-6	1-2	2-3	2	3	5	3	9	1	0	0	1	29
	01	VITAL, Christian	g	4-11	0-3	5-6	1	6	7	0	13	2	4	0	0	30
(04	ADAMS, Jalen	g	5-18	1-6	4-4	1	4	5	1	15	8	1	0	1	37
	05	WHALEY, Isaiah		2-3	0-0	4-6	5	3	8	3	8	2	1	1	1	24
:	12	POLLEY, Tyler		1-2	1-1	2-2	1	1	2	1	5	0	1	0	0	8
:	22	LARRIER, Terry		5-12	4-8	0-0	0	1	1	1	14	0	3	0	1	33
:	25	CARLTON, Josh		2-3	0-0	1-2	3	4	7	2	5	0	0	0	0	13
:	34	ONUORAH, David		1-3	0-1	1-2	3	3	6	2	3	0	1	0	0	10
I _		Team					1	1	2							
Ι -		Totals		23-62	7-21	19-25	21	29	50	15	72	13	15	2	4	200

FG % 1st Half: 14-34 41.2% 2nd half: 9-28 32.1% Game: 23-62 37.1% Deadball 3FG % 1st Half: 4-12 33.3% 2nd half: 3-9 33.3% Game: 7-12 33.3% Rebounds FT% 1st Half: 4-6 67-7% 2nd half: 15-19 78.9% Game: 12-25 76.0% 3

Officials: Bill Jacobson, Nate Green, Jon Campbell Technical fouls: Coppin State-None. UCONN-None. Attendance: 3046

Score by periods	1st	2nd	Total
Coppin State	31	28	59
UCONN	36	36	72

Last FG - CSUM 2nd-04:46, UCONN 2nd-03:05. Largest lead - CSUM by 8 1st-17:53, UCONN by 13 2nd-01:25. CSUM led for 08:08. UCONN led for 28:20. Game was tied for 02:58. | In Off 2nd Fast | Points | Points | Point | CSUM | 16 | 12 | 7 | 7 | 8 | UCONN | 26 | 16 | 21 | 6 | 35 |

Score tied - 4 times. Lead changed - 3 times.

Official Basketball Box Score -- Game Totals -- Final Statistics Coppin State vs UMBC Retrievers 12/12/17 7:00 p.m. at Baltimore, Md. (RAC Arena)

Coppin State 74 ● 0-11

			Total	3-Ptr		Rel	boun	ds .							
##	Player		FG-FGA	FG-FGA	FT-FTA	Off	Def	Tot	PF	TP	Α	TO	Blk	Stl	Min
00	TRAORE,Adam	f	6-11	1-2	1-3	4	3	7	5	14	3	4	0	0	32
05	COUNCIL,Cedric	f	2-7	0-1	0-2	2	3	5	1	4	0	1	0	2	20
10	DAVIS,Karonn	g	9-16	2-4	2-3	1	4	5	3	22	4	2	0	1	31
22	MORGAN,Lamar	g	2-6	2-6	4-5	0	6	6	4	10	2	0	0	3	36
24	FAIR,Keandre	g	1-3	1-3	2-3	0	3	3	1	5	1	1	0	2	22
01	ANDREWS-FULTON,Cha		1-2	0-0	0-0	0	3	3	4	2	1	0	0	0	20
04	THOMAS,Tre'		5-14	1-6	0-0	0	5	5	4	11	2	4	0	3	32
21	BROWNLEE,Lucian		2-3	2-2	0-0	0	0	0	1	6	0	0	0	0	7
	Team					0	1	1							
	Totals		28-62	9-24	9-16	7	28	35	23	74	13	12	0	11	200

FG % 1st Half: 11-29 37.9% 2nd half: 17-33 51.5% Game: 28-62 45.2% Deadball Game: 9-24 37.5% Rebounds FT % 1st Half: 4-10 40.0% 2nd half: 5-14 35.7% Game: 9-24 37.5% Rebounds FT % 1st Half: 3-4 75.0% 2nd half: 6-12 50.0% Game: 9-16 56.3% 4

UMBC Retrievers 81 • 7-5

			Total	3-Ptr		Rel	boun	ds							
##	Player		FG-FGA	FG-FGA	FT-FTA	Off	Def	Tot	PF	TP	Α	TO	Blk	Stl	Min
13	Sherburne, Joe	f	5-12	5-10	0-0	0	2	2	2	15	1	2	0	0	28
33	Lamar, Arkel	f	6-12	2-5	0-0	3	10	13	2	14	3	2	1	1	30
35	Gerrity, Nolan	С	3-5	0-0	0-0	0	2	2	0	6	4	0	1	0	22
05	Grant, Jourdan	g	3-9	2-5	2-5	2	5	7	2	10	2	4	0	0	29
11	Maura, K.J.	g	0-2	0-2	6-6	2	3	5	1	6	8	3	0	2	33
10	Lyles, Jairus		6-11	5-9	10-12	1	5	6	2	27	2	2	0	0	29
12	Horvath, Brandon		1-4	0-3	1-2	1	1	2	0	3	0	0	0	0	12
30	Akin, Daniel		0-3	0-0	0-0	2	1	3	1	0	0	1	0	0	13
34	Portmann, Max		0-2	0-0	0-0	0	1	1	0	0	0	0	0	0	4
	Team					2	0	2							
	Totals		24-60	14-34	19-25	13	30	43	10	81	20	14	2	3	200

Officials: Earl Walton, Bill McCarthy, Andy O'Brien Technical fouls: Coppin State-None. UMBC Retrievers-None. Attendance: 1166 CSU #00 Traore fouled out with 31.1 left in 2nd

Score by periods	1st	2nd	Total
Coppin State	29	45	74
UMBC Retrievers	43	38	81

Last FG - CSUM 2nd-00:24, UMBC 2nd-02:21. Largest lead - CSUM by 4 1st-11:04, UMBC by 19 2nd-19:00. CSUM led for 05:57. UMBC led for 30:40. Game was tied for 03:23. | In Off | 2nd | Fast | Points | Paint | T/O | Chance | Break | Bench | CSUM | 26 | 22 | 10 | 6 | 19 | UMBC | 18 | 22 | 14 | 2 | 30 |

Score tied - 4 times. Lead changed - 4 times.

Official Basketball Box Score -- Game Totals -- Final Statistics Coppin State vs #10 West Virginia 12-20-17 7:00 p.m. at WVU Coliseum, Morgantown, W.Va.

Coppin State 38 • 0-12

			Total	3-Ptr		Rel	ooun	ıds ˌ							
##	Player		FG-FGA	FG-FGA	FT-FTA	Off	Def	Tot	PF	TP	Α	TO	Blk	Stl	Min
00	TRAORE,Adam	f	0-2	0-0	1-2	1	6	7	5	1	1	2	1	0	22
05	COUNCIL,Cedric	f	0-2	0-0	0-0	0	4	4	3	0	0	0	1	1	16
04	THOMAS,Tre'	g	3-11	1-6	2-2	0	1	1	4	9	2	4	0	1	29
10	DAVIS,Karonn	g	2-9	0-3	1-2	0	5	5	4	5	1	11	0	0	28
22	MORGAN,Lamar	g	1-6	0-5	5-6	0	8	8	4	7	0	4	0	0	34
01	ANDREWS-FULTON,Cha		1-2	0-0	2-2	0	2	2	3	4	0	1	0	0	14
15	SIMPSON,Blake		0-0	0-0	2-2	0	1	1	1	2	0	0	1	0	10
20	HARDWICK, Jordan		2-7	0-1	0-0	1	3	4	1	4	0	0	2	0	17
21	BROWNLEE,Lucian		0-2	0-2	0-0	0	0	0	0	0	1	2	0	0	5
24	FAIR,Keandre		2-6	2-3	0-0	0	3	3	1	6	1	1	0	0	25
	Team					4	2	6				3			
	Totals		11-47	3-20	13-16	6	35	41	26	38	6	28	5	2	200

FG % 1st Half: 4-23 17.4% 2nd half: 7-24 29.2% Garne: 11-47 23.4% Deadball 3FG % 1st Half: 1-12 8.3% 2nd half: 2-8 25.0% Garne: 3-20 15.0% Rebounds FT% 1st Half: 9-12 75.0% 2nd half: 4-4 10.0 Garne: 13-16 81.3% 2

Total 3-Dtr

#10 West Virginia 77 • 10-1

		. 100	dl	3-PLF		. Kei	oouri	ius .							
##	Player	FG-F	GΑ	FG-FGA	FT-FTA	Off	Def	Tot	PF	TP	Α	TO	Blk	Stl	Min
21	Harris, Wesley	0-	6	0-4	2-4	0	5	5	2	2	0	2	1	0	19
50	Konate, Sagaba	1-	5	0-0	1-2	1	5	6	2	3	0	2	0	0	15
02	Carter, Jevon	4-	9	0-2	6-8	2	5	7	3	14	4	1	1	3	31
04	Miles Jr., Daxter	4-1	.3	3-7	0-3	1	4	5	2	11	1	1	0	4	30
14	Harler, Chase	1-	5	0-3	0-0	0	1	1	1	2	1	0	0	3	24
03	Bolden, James	3-1	0	1-6	5-5	3	5	8	1	12	1	0	1	1	19
11	Hunter, D'Angelo	0-	3	0-2	0-0	0	4	4	1	0	1	0	0	0	15
13	Allen, Teddy	8-1	9	2-5	6-7	7	2	9	3	24	1	2	0	2	23
25	Bender, Maciej	2-	4	0-0	1-4	2	0	2	1	5	0	0	2	0	13
31	Routt, Logan	1-	3	0-0	2-4	6	0	6	1	4	0	0	0	0	11
	Team					3	0	3							
	Totals	24-	77	6-29	23-37	25	31	56	17	77	9	8	5	13	200

Officials: Gerry Pollard, Patrick Adams, Jeb Hartness Technical fouls: Coppin State-DAVIS, Karonn; TEAM. #10 West Virginia-Konate, Sagaba. Attendance: 8102

Attendance: 8102 Flagrant 1 foul on Konate (WVU) with 8:45 in the first half. Flagrant 1 foul on Davis (CSU) with 16:23 in the second half. Traore (CSU) fouled out with 9:50 remaining in the game.

Score by periods	1st	2nd	Total
Coppin State	18	20	38
#10 West Virginia	42	35	77

Last FG - CSUM 2nd-02:16, WVU 2nd-01:04. Largest lead - CSUM by 1 1st-16:17, WVU by 39 2nd-01:04. CSUM led for 00:20. WVU led for 36:25. Game was tied for 02:52. In Off 2nd Fast
Points Paint T/O Chance Break Bench
CSUM 10 7 2 0 16
WVU 28 29 24 4 45

Score tied - 0 times. Lead changed - 2 times.

Official Basketball Box Score -- Game Totals -- Final Statistics Mount St. Mary's vs Coppin State 12/22/17 7 pm at Baltimore, Md. (PEC Arena)

Mount St. Mary's 66 ● 6-7

			Total	1 1 1			our	ıds							
##	Player		FG-FGA	FG-FGA	FT-FTA	Off	Def	Tot	PF	TP	Α	TO	Blk	Stl	Min
05	WRAY, Chris	f	4-5	0-0	0-0	3	8	11	2	8	1	2	2	0	31
54	GOMES, Ryan	С	4-5	0-0	0-0	0	4	4	3	8	0	2	1	1	14
00	ROBINSON, Junior	g	8-19	2-5	5-6	2	3	5	2	23	8	3	0	2	37
03	ANTONIO, Jonah	g	1-7	1-6	0-0	1	1	2	0	3	1	0	0	0	25
10	CAREY, Donald	g	2-7	0-2	1-1	0	1	1	1	5	1	2	0	1	32
01	PLANUTIS, Bobby		2-3	1-1	0-0	0	2	2	1	5	0	2	1	2	19
04	WEST IV, James		1-2	1-2	0-0	0	1	1	0	3	1	0	0	0	7
13	HABWE, Omar		1-2	0-0	0-0	0	0	0	0	2	0	0	0	0	5
15	LEFTWICH, Brandon		0-0	0-0	0-0	0	0	0	0	0	0	0	0	0	0+
23	ALEXANDER, Greg		3-7	3-6	0-0	0	5	5	4	9	1	0	1	1	30
	Team					2	3	5				1			
	Totals		26-57	8-22	6-7	8	28	36	13	66	13	12	5	7	200

Deadball Rebounds 0

Coppin State 53 ● 0-13

Co	ppin State 53 • 0-13														
			Total	3-Ptr		Rel	boun	ıds							
##	Player		FG-FGA	FG-FGA	FT-FTA	Off	Def	Tot	PF	TP	Α	TO	Blk	Stl	Min
00	TRAORE,Adam	f	1-5	0-2	1-3	0	8	8	2	3	2	1	1	0	27
01	ANDREWS-FULTON, Cha	f	3-6	0-0	2-2	3	2	5	1	8	0	0	0	0	22
04	THOMAS,Tre'	g	0-7	0-4	1-2	0	2	2	4	1	2	3	0	0	25
10	DAVIS,Karonn	g	4-10	3-7	1-2	1	3	4	2	12	6	5	0	3	37
22	MORGAN,Lamar	g	5-10	4-9	4-4	0	6	6	4	18	1	3	1	0	36
05	COUNCIL,Cedric		0-7	0-1	0-0	4	0	4	0	0	0	0	0	0	14
20	HARDWICK, Jordan		2-2	0-0	1-1	1	0	1	0	5	0	0	0	0	9
21	BROWNLEE,Lucian		0-1	0-1	0-0	0	0	0	0	0	0	0	0	0	4
24	FAIR,Keandre		2-7	2-7	0-0	0	1	1	1	6	0	1	0	1	25
32	FRAYER, Donnell		0-1	0-1	0-0	0	0	0	0	0	0	0	0	0	1
	Team					5	2	7				1			
	Totals		17-56	9-32	10-14	14	24	38	14	53	11	14	2	4	200

FG % 1st Half: 7-26 26.9% 2nd half: 10-30 33.3% Game: 17-56 30.4% 3FG % 1st Half: 5-14 35.7% 2nd half: 4-18 22.2% Game: 9-32 28.1% FT % 1st Half: 2-2 100.0 2nd half: 8-12 66.7% Game: 10-14 71.4%

Officials: Que'z Crawford, Freddie Williams, Fred Gaines Technical fouls: Mount St. Mary's-None. Coppin State-None. Attendance: 725

Score by periods	1st	2nd	Total
Mount St. Mary's	33	33	66
Coppin State	21	32	53

Last FG - MOUNT 2nd-03:01, CSUM 2nd-00:41. Largest lead - MOUNT by 21 2nd-04:17, CSUM by 2 1st-16:57. MOUNT led for 33:59. CSUM led for 01:40. Game was tied for 04:21.

Points	In Paint	Off T/O	2nd Chance	Fast Break	Bench
MOUNT	20	13	11	0	19
CSUM	12	12	9		11

Score tied - 2 times. Lead changed - 5 times.

Official Basketball Box Score -- Game Totals -- Final Statistics Coppin State vs Georgia Tech 12/27/17 7:30 p.m. at McCamish Pavilion, Atlanta, Ga.

Coppin State 62 • 0-14

			Total	3-Ptr				ds							
##	Player		FG-FGA	FG-FGA	FT-FTA	Off	Def	Tot	PF	TP	Α	TO	Blk	Stl	Min
00	TRAORE,Adam	*	4-8	1-2	0-1	3	2	5	4	9	3	2	1	0	31
05	COUNCIL,Cedric	*	6-10	5-6	0-0	0	1	1	1	17	1	1	3	3	34
10	DAVIS,Karonn	*	4-17	2-6	0-0	0	4	4	0	10	6	1	0	0	36
20	HARDWICK, Jordan	*	1-3	0-1	0-0	0	3	3	1	2	0	0	0	0	14
22	MORGAN,Lamar	*	4-7	2-5	2-2	0	2	2	2	12	0	0	0	0	32
01	ANDREWS-FULTON, Cha		2-6	0-1	0-0	0	2	2	3	4	1	0	1	0	10
04	THOMAS,Tre'		1-5	1-3	0-0	1	0	1	2	3	2	0	0	0	24
15	SIMPSON,Blake		0-0	0-0	0-0	0	0	0	1	0	0	0	0	0	2
21	BROWNLEE,Lucian		2-4	1-2	0-0	0	3	3	0	5	3	0	0	0	17
	Team					1	2	3	1						
	Totals		24-60	12-26	2-3	5	19	24	15	62	16	4	5	3	200

FG % 1st Half: 13-32 40.6% 2nd half: 11-28 39.3% Game: 24-60 40.0% 3FG % 1st Half: 7-15 46.7% 2nd half: 5-11 45.5% Game: 12-26 46.2% FT % 1st Half: 0-0 0.0% 2nd half: 2-3 66.7% Game: 2-3 66.7% Deadball Rebounds 0,1

Georgia Tech 76 • 6-6

Ge	orgia recii 76 • 6-6														
			Total	3-Ptr		Rel	bour	ds .							
##	Player		FG-FGA	FG-FGA	FT-FTA	Off	Def	Tot	PF	TP	Α	TO	Blk	Stl	Min
04	Alston, Brandon	*	2-7	2-4	4-5	0	1	1	0	10	4	1	0	0	38
05	Okogie, Josh	*	3-10	1-3	6-6	0	6	6	2	13	1	0	0	0	38
10	Alvarado, Jose	*	3-5	0-1	2-2	0	3	3	0	8	0	1	0	1	22
12	Wright, Moses	*	2-6	0-0	0-0	2	2	4	0	4	1	1	0	0	21
44	Lammers, Ben	*	9-16	0-0	4-4	4	7	11	0	22	3	1	6	0	38
01	Jackson, Tadric		6-10	1-2	4-4	3	6	9	2	17	3	2	0	0	28
03	Cole, Evan		1-2	0-0	0-0	1	5	6	3	2	0	0	0	0	15
	Team					1	0	1							
	Totals		26-56	4-10	20-21	11	30	41	7	76	12	6	6	1	200

FG % 1st Half: 12-32 37.5% 2nd half: 14-24 58.3% Game: 26-56 46.4% 3FG % 1st Half: 2-5 40.0% 2nd half: 2-5 40.0% Game: 4-10 40.0% FT % 1st Half: 4-4 100.0 2nd half: 16-17 94.1% Game: 20-21 95.2% Deadball Rebounds 0,2

Officials: Ron Groover, Tony Greene, Doug Shows Technical fouls: Coppin State-TEAM. Georgia Tech-None. Attendance: 5341

y periods	1st	2nd	Total		In	Off	2nd	Fast	
pin State	33	29	62	Points	Paint	T/O	Chance	Break	B€
rgia Tech	30	46	76	CSUM GT	18 40	6	16	8	

Last FG - CSUM 2nd-02:34, GT 2nd-01:22. Largest lead - CSUM by 6 1st-04:06, GT by 14 2nd-01:22. CSUM led for 19:22. GT led for 15:31. Game was tied for 05:07.

Score tied - 6 times. Lead changed - 5 times.

2017-18 Coppin State Men's Basketball Coppin State Team Game-by-Game Comparison (as of Dec 27, 2017) All games

Opponent	1st 2	nd	Score	Mar	Total FG	FG Pct	3-Pointers	3FG Pct	Free Throws	FT Pct	Rebo	unds	Assist	T/Over	Block	Steal	Fouls
Oregon	14/42 40	/28	54-70	(16)	16-57/26-59	.281/.441	8-30/8-29	.267/.276	14-16/10-13	.875/.769	28/43	(15)	5/15	9/13	2/3	6/4	17/16
East Carolina	18/40 32	/36	50-76	(26)	14-57/26-58	.246/.448	9-39/4-18	.231/.222	13-17/20-27	.765/.741	30/47	(17)	8/14	17/15	4/3	5/3	26/18
#12 Cincinnati	26/55 28	/42	54-97	(43)	19-60/32-63	.317/.508	4-19/12-29	.211/.414	12-12/21-36	1000/.583	27/51	(24)	7/23	11/7	1/5	4/7	24/10
Cleveland State	24/41 32	/39	56-80	(24)	20-60/28-51	.333/.549	7-32/14-32	.219/.438	9-14/10-13	.643/.769	31/37	(6)	6/17	13/13	0/4	1/8	16/18
Rutgers	22/28 17	/36	39-64	(25)	16-55/24-66	.291/.364	6-23/2-17	.261/.118	1-1/14-28	1000/.500	36/52	(16)	7/10	17/8	4/7	3/3	27/12
Central Connecticut	31/26 31	/36	71-74	(3)	29-60/27-63	.483/.429	8-20/4-17	.400/.235	5-8/16-25	.625/.640	29/44	(15)	11/15	11/12	2/5	3/5	21/13
Ohio	17/45 20	/35	37-80	(43)	13-61/29-69	.213/.420	3-25/8-20	.120/.400	8-11/14-18	.727/.778	37/56	(19)	5/16	15/10	7/3	2/11	16/8
Georgetown	27/37 33	/39	60-76	(16)	18-60/23-46	.300/.500	9-33/6-18	.273/.333	15-18/24-36	.833/.667	28/40	(12)	10/15	13/16	0/2	8/4	26/15
NAVY	14/35 39	/35	53-70	(17)	17-50/27-52	.340/.519	10-28/6-19	.357/.316	9-11/10-18	.818/.556	30/36	(6)	11/14	12/11	1/0	6/9	19/12
UCONN	31/36 28	/36	59-72	(13)	18-48/23-62	.375/.371	10-26/7-21	.385/.333	13-18/19-25	.722/.760	26/50	(24)	15/13	16/15	3/2	7/4	23/15
UMBC	29/43 45	/38	74-81	(7)	28-62/24-60	.452/.400	9-24/14-34	.375/.412	9-16/19-25	.563/.760	35/43	(8)	13/20	12/14	0/2	11/3	23/10
#10 West Virginia	18/42 20	/35	38-77	(39)	11-47/24-77	.234/.312	3-20/6-29	.150/.207	13-16/23-37	.813/.622	41/56	(15)	6/9	28/8	5/5	2/13	26/17
MOUNT ST. MARY'S	21/33 32	/33	53-66	(13)	17-56/26-57	.304/.456	9-32/8-22	.281/.364	10-14/6-7	.714/.857	38/36	+2	11/13	14/12	2/5	4/7	14/13
Georgia Tech	33/30 29	/46	62-76	(14)	24-60/26-56	.400/.464	12-26/4-10	.462/.400	2-3/20-21	.667/.952	24/41	(17)	16/12	4/6	5/6	3/1	15/7

Note: Game totals are displayed in the format TEAM/OPPONENT for each category

2017-18 Coppin State Men's Basketball Coppin State Combined Team Statistics (as of Dec 27, 2017) All games

RECORD:	OVERALL	HOME	AWAY	NEUTRAL
ALL GAMES	0-14	0-2	0-12	0-0
CONFERENCE	0-0	0-0	0-0	0-0
NON-CONFERENCE	0-14	0-2	0-12	0-0

					Total		3-Poir	nt	F-Thro	W		Rebou	ınds									
##	Player	gp-gs	min	avg	fg-fga	fg%	3fg-fga	3fg%	ft-fta	ft%	off	def	tot	avg	pf	dq	а	to	blk	stl	pts	avg
03	CLAYTON,Dejuan	6-6	179	29.8	21-63	.333	9-28	.321	10-15	.667	2	9	11	1.8	12	0	11	11	1	6	61	10.2
10	DAVIS,Karonn	14-12	390	27.9	47-138	.341	17-51	.333	24-30	.800	8	45	53	3.8	28	0	48	34	1	15	135	9.6
22	MORGAN,Lamar	13-13	383	29.5	33-103	.320	25-88	.284	28-31	.903	1	61	62	4.8	33	0	5	24	4	7	119	9.2
00	TRAORE,Adam	14-13	372	26.6	28-89	.315	6-24	.250	35-46	.761	20	66	86	6.1	57	5	18	37	4	2	97	6.9
04	THOMAS,Tre'	14-2	359	25.6	36-123	.293	12-58	.207	10-11	.909	2	30	32	2.3	29	0	18	26	1	6	94	6.7
24	FAIR,Keandre	12-4	227	18.9	19-59	.322	18-52	.346	3-5	.600	0	16	16	1.3	14	0	10	5	0	9	59	4.9
05	COUNCIL,Cedric	14-13	304	21.7	23-78	.295	10-34	.294	4-7	.571	16	29	45	3.2	38	5	4	9	14	9	60	4.3
20	HARDWICK, Jordan	3-1	40	13.3	5-12	.417	0-2	.000	1-1	1.000	2	6	8	2.7	2	0	0	0	2	0	11	3.7
11	BOYCE, Joel	6-2	75	12.5	10-18	.556	0-2	.000	2-5	.400	2	10	12	2.0	8	0	3	11	0	4	22	3.7
01	ANDREWS-FULTON,C	13-2	209	16.1	16-39	.410	0-1	.000	12-18	.667	16	25	41	3.2	40	2	4	8	5	3	44	3.4
02	DRUMMOND, Taqwain	9-2	148	16.4	9-32	.281	5-18	.278	1-2	.500	3	13	16	1.8	16	0	2	7	2	4	24	2.7
21	BROWNLEE,Lucian	12-0	86	7.2	9-29	.310	5-18	.278	1-2	.500	0	5	5	0.4	5	0	7	5	0	0	24	2.0
15	SIMPSON,Blake	6-0	52	8.7	4-9	.444	0-0	.000	2-2	1.000	2	5	7	1.2	10	1	1	2	2	0	10	1.7
32	FRAYER,Donnell	2-0	1	0.5	0-1	.000	0-1	.000	0-0	.000	0	0	0	0.0	0	0	0	0	0	0	0	0.0
	Team										20	26	46		1			13				
	Total	14	2825		260-793	.328	107-377	.284	133-175	.760	94	346	440	31.4	293	13	131	192	36	65	760	54.3
	Opponents	14	2825		365-839	.435	103-315	.327	226-329	.687	178	454	632	45.1	184	3	206	160	52	82	1059	75.6

TEAM STATISTICS	CSUM	OPP
SCORING	760	1059
Points per game	54.3	75.6
Scoring margin	-21.4	-
FIELD GOALS-ATT	260-793	365-839
Field goal pct	.328	.435
3 POINT FG-ATT	107-377	103-315
3-point FG pct	.284	.327
3-pt FG made per game	7.6	7.4
FREE THROWS-ATT	133-175	226-329
Free throw pct	.760	.687
F-Throws made per game	9.5	16.1
REBOUNDS	440	632
Rebounds per game	31.4	45.1
Rebounding margin	-13.7	-
ASSISTS	131	206
Assists per game	9.4	14.7
TURNOVERS	192	160
Turnovers per game	13.7	11.4
Turnover margin	-2.3	-
Assist/turnover ratio	0.7	1.3
STEALS	65	82
Steals per game	4.6	5.9
BLOCKS	36	52
Blocks per game	2.6	3.7
ATTENDANCE	2187	52402
Home games-Avg/Game	2-1094	12-4367
Neutral site-Avg/Game	-	0-0

Score by Periods	1st	2nd	OT	Totals
Coppin State	325	426	9	760
Opponents	533	514	12	1059

Date	Opponent		Score	Att.
11/10/17	at Oregon	L	54-70	7232
11/12/17	at East Carolina	L	50-76	3228
11/16/17	at #12 Cincinnati	L	54-97	7158
11/17/17	at Cleveland State	L	56-80	1931
11/19/17	at Rutgers	L	39-64	3514
11/21/17	at Central Connecticut	Lot	71-74	1212
12/01/17	at Ohio	L	37-80	4137
12/03/17	at Georgetown	L	60-76	6335
12/06/17	NAVY	L	53-70	1462
12/09/17	at UCONN	L	59-72	3046
12/12/17	at UMBC	L	74-81	1166
12/20/17	at #10 West Virginia	L	38-77	8102
12/22/17	MOUNT ST. MARY'S	L	53-66	725
12/27/17	at Georgia Tech	L	62-76	5341

^{* -} Conference game