

# BASKETBA

**#PSUMBB GAME 12** 

## PENN STATE (8-3) vs. rv/rv Colorado (10-1)

TUEDAY, DEC. 22 » ORLEANS ARENA » LAS VEGAS » 10:30 P.M. ET/7:30 PT

### THE MATCHUP



	W, 63-57 at Drexel (12/19/15)
Points Leader	Brandon Taylor (6.4 rpg) Shep Garner (2.8 apg)

All-Time Series	0-1
Away	0-0
Home	

COLORADO BUFFALOS CUBuffs.com

Head CoachCareer Record	
Rebounds Leader Assists Leader	Josh Scott (19.0 ppg) Josh Scott (9.3 rpg) Dominique Collier (3.9 apg) Wesley Gordon (2.5 bpg)
Neutral	0-1

Chambers vs. Opponent ......First Meeting

......CU, 29-26; 1/2/1939 (Hershey, Pa.)

## **STORYLINES**

- Penn State (8-3) heads into the semifinals of the Continental Tire Las Vegas Classic at Orleans Arena against Colorado (10-1), who is receiving votes in both polls as of Dec. 14. The Nittany Lions will then face either No. 18 SMU (9-0) or Kent State (7-2) Wednesday.
- Penn State has won sox of its last seven games, including each of the last three.
- The two games in Las Vegas as part of the Continental Tire Las Vegas Classic are the first trip to the Pacific Time Zone for the Nittany Lions since playing in the Golden Bear Classic to close out the non-conference slate during 2001-02 season.
- The Lions are away from home for a five-game stretch after wrapping up the non-conference slate with Drexel (W, 63-57; 12/19) and the two Vegas Classic contests before opening the Big Ten schedule with back-to-back road games. They will return to the BJC Jan. 5 against Minnesota.
- Three Nittany Lions are averaging in double-figures in scoring: Brandon Taylor (15.6 ppg), Shep Garner (14.6) and Payton Banks (11.8) with Garner also leading in assists (2.8) and steals (1.8), and Taylor controlling the boards (6.4).

### LAST GAME STARTERS



### **#33** SHEP **GARNER**

So. | G | 6-1 | 185 | **GP/GS: 11/11** 14.6 ppg 2.9 rpg 1.8 spg 35.0 mpg

- Second on squad in points (14.6); first in assists (2.8) and steals (1.8)
- Steals are tied for second in the Big Ten
- Hit eight 3-pointers against BC (12/2), the second-most in a #PSUMBB game in program history, and ended night with career-high 30 points



#### **#0 PAYTON BANKS**

So. | F | 6-6 | 220 | GP/GS: 11/11

11.8 ppg 5.0 rpg 1.4 apg 29.9 mpg • Had 13 second-half points vs. E. Michigan (12/5), ending game with 17

- Third on team in scoring with 11.8 ppg after first career 20-point outing at Drexel (12/19), including 16 in the second half
- Averages 7.2 ppg in the second half, compared to 4.6 in first
- **#10 BRANDON TAYLOR**

*Sr.* | *F* | 6-6 | 225 | **GP/GS: 11/11** 

15.6 ppg 6.4 rpg 73 FT% 29.7 mpg •

- First on team in scoring (15.6 ppg) and rebounds (6.4 rpg)
- Has tallied double-doubles in two games w/ career-high 27 pts and 12 rbds vs. E. Michigan (12/5) and 19 pts, 11 rbds vs. Bucknell
- Has led team in scoring in six games (5-1) • Has started each of the last three games



Sr. | F | 6-9 | 210 | **GP/GS: 11/3** 

4.1 ppg 2.6 rpg 4 blcks 13.4 mpg

- Averaged 8.0 points and 5.0 rebounds per game in the three games leading up to the Rec Hall game against Canisius (12/10)
- Ranks No. 8 on Penn State's all-time career blocks chart with 86



### #32 JORDAN DICKERSON

Sr. | C | 7-1 | 245 | **GP/GS: 11/6** 

3.1 ppg 4.0 rpg 2.4 bpg 18.7 mpg

- Averaging 2.4 bpg after 7 vs. ULM (12/12) and 14 in last 3 games
- Has 108 career blocks in third season at PSU, good for fourth all-time
- Tied and topped career-high scoring when coming off bench
- Led the team w/53 blocks in 14-15, tied for No. 8 spot in a single season

#### 2015-16 » SCHEDULE & RESULTS

>>	OVERALL RECORD	8-3
RECORDS	BIG TEN	0-0
三	NON-CONFERENCE	8-3
<u>ස</u>	HOME	6-1
문	AWAY	2-2
	NEUTRAL	0-0

DAT	E	OPPONENT	TV	TIME
N14	Sat.	VMI	BTN Plus	W, 62-50
N17	Tue.	DePAUL 1	ESPNU	W, 68-62
N20	Fri.	at Duquesne		L, 78-52
N24	Tue.	RADFORD	BTN	L, 86-74
N28	Sat.	BUCKNELL	BTN Plus	W, 62-58
D2	Wed.	at Boston College <sup>2</sup>	ESPNU	W, 67-58
D5	Sat.	EASTERN MICHIGAN	BTN	W, 81-70
D8	Tue.	at No. rv/rv Geo.Washingtor	n CSN	L, 76-66
D10	Thu.	CANISIUS <sup>2</sup>	BTN Plus	W, 81-67
D12	Sat.	LOUISIANA - MONROE <sup>3</sup>	BTN	W, 54-50
D19	Sat.	at Drexel <sup>4</sup>		W, 63-57
D22	Tue.	vs. No. rv/rv Colorado 5		10:30 p.m.
D23	Wed.	vs. No. 18 SMU / Kent St. 5	FoxSports1	8 / 10:30 p.m.
D30	Wed.	at Maryland	ESPN2	5 p.m.
J2	Sat.	at Michigan	BTN	Noon
J5	Tue.	MINNESOTA	BTN	7 p.m.
J10	Sun.	MICHIGAN STATE	BTN	Noon
J13	Wed.	at Purdue	BTN	8:30 p.m.
J16	Sat.	at Northwestern	ESPNU	8:30 p.m.
J21	Thu.	WISCONSIN	BTN	8 p.m.
J25	Mon.	at Ohio State	BTN	7 p.m.
J30	Sat.	vs. MICHIGAN <sup>6</sup>	BTN	Noon
F3	Wed.	at lowa	ESPNU	7 p.m.
F6	Sat.	INDIANA	BTN	8 p.m.
F13	Sat.	at Nebraska	ESPNU	6 p.m.
F17	Wed.	IOWA	BTN	6:30 p.m.
F20	Sat.	at Rutgers	ESPNU	1 p.m.
F25	Thu.	NEBRASKA	ESPNU	7 p.m.
F28	Sun.	at Michigan State	BTN	Noon
M3	Thu.	NORTHWESTERN	ESPNU	9 p.m.
M6	Sun.	ILLINOIS	BTN	Noon
M9-1	3	Indianapolis, Ind. (Bankers	Life Fieldhou	se)

- Gavitt Tipoff Games - B1G/ACC Challenge - Return to Rec /Las Vegas Classic - The Palestra (Philadelphia)

5 - Las Vegas Classic (Orleans Arena) 6 - Hoops & Hockey Doubleheader Madison Square Garden; New York

#### **HOW TO FOLLOW**







@PennStateMBB

**CONTACT:** Alissa Clendenen | AlissaC@psu.edu | 814-777-5126

# **ROSTER** & INFO

NUMERICAL ROSTER							
No.	Name	Pos.	Elg.	Ht.	Wt.	Hometown	High School (Last School)
0	Payton Banks	F	So.	6-6	220	Orange, Calif.	Lutheran
1	Deividas "Davis" Zemgulis	F	Fr.	6-6	220	Kaunas, Lithuania	St. Mary Ryken (Md.)
3	Devin Foster	G	Sr.	6-2	205	Dayton, Ohio	Jefferson Township (Vincennes JC)
5	Donovon Jack	F	Sr.	6-9	210	Reading, Pa.	Berks Catholic
10	Brandon Taylor	F	Sr.	6-6	225	Tabernacle, N.J.	Trenton Catholic
11	Sam Halle	G	Jr.	6-0	185	Springfield, Va.	West Springfield
13	Terrence Samuel#	G	Jr.	6-4	205	Brooklyn, N.Y.	Victory Collegiate (UConn)
21	Isaiah Washington	G	R-Fr.	6-3	160	Williamsport, Pa.	Williamsport
23	Josh Reaves	G	Fr.	6-4	190	Fairfax, Va.	Oak Hill Academy (Va.)
24	Mike Watkins	F	Fr.	6-8	225	Philadelphia, Pa.	Phelps School
32	Jordan Dickerson	C	Sr.	7-1	245	Brooklyn, N.Y.	IMG Academy/Abraham Lincoln (SMU)
33	Shep Garner	G	So.	6-1	185	Chester, Pa.	Roman Catholic
44	Julian Moore	F	So.	6-10	235	Philadelphia, Pa.	Germantown Academy

# will sit out the 2015-16 season to satisfy NCAA transfer rules and have two years of eligibility remaining

#### **COACHING STAFF**

Head Coach	Patrick Chambers (Philadelphia '94)
Associate Head Coach	Keith Urgo (Fairfield '02)
Assistant Coach	Dwayne Anderson (Villanova '09)
Assistant Coach	Ross Condon (Villanova '07)
Director of Basketball Ops	David Caporaletti (Philadelphia '9)
Director of Player Development	Ryan Devlin (Pittsburgh '05)
Athletic Trainer	Jon Salazer (Penn State '93)
Strength & Conditioning Coach	Brandon Spayd (Juniata '10)

#### **PRONUNCIATION GUIDE**

Sam HALLE	Hallie
Davis ZEMGULISzir	n-gool-iss

ΡI	AYERS BY MAJOR	PL	AYERS BY HEIGHT	PL	AYERS BY STA	١T
0	Payton BanksIntegrative Arts	32	Jordan Dickerson7-1	CAI	LIFORNIA (1)	
32	Jordan DickersonCommunications	44	Julian Moore6-10	0	Payton Banks	ľ
3	Devin Foster Health Policy & Admin.	5	Donovon Jack6-9			
33	Shep Garner Undecided	24	Mike Watkins6-8	PE	NNSYLVANIA (5)	
11	Sam HalleKinesiology	0	Payton Banks6-6	5	Donovon Jack	1
5	Donovon JackKinesiology - Fitness Studies	1	Deividas Zemgulis6-6	21	Isaiah Washington	:
44	Julian MooreInformation Systems & Tech.	10	Brandon Taylor6-6	24	Mike Watkins	١.
23	Josh ReavesCriminology	23	Josh Reaves6-4	33	Shep Garner	'
	Terrence SamuelSociology	13		44	Julian Moore	l.
10	Brandon TaylorBroadcast Journalism	21	Isaiah Washington6-3			ŀ
21	Isaiah Washington Health Policy & Admin.	3	Devin Foster6-2		W JERSEY (1)	l.
24	Mike WatkinsUndecided	33	Shep Garner6-1	10	Brandon Taylor	
1	Deividas Zemgulis . Hospitality Management	11	Sam Halle6-0			

# NEW YORK (2)

)	Payton Banks	13	lettelice Salli
		25	Jordan Dickers
El	NNSYLVANIA (5)		
5	Donovon Jack	OH	IO (1)
21	Isaiah Washington	3	Devin Foster
24	Mike Watkins		
33	Shep Garner	VIE	RGINIA (2)

## 11 Sam Halle 23 Josh Reaves

### LITHUANIA (1) 1 Deividas Zemgulis

Letterwinners Returning/Lost	7/6
Starters Returning/Lost	3/2
2014-15	18-16 (H: 10-6; A: 3-8; N: 5-2)
2015 Big Ten Finish	4-14, 13th
2015 Big Ten Tournament	Quarterfinals, 2-1, L 64-54 vs Purdue

#### RADIO NETWORKS

times.

The Penn State Sports Network originates from the first row of Booth C23 in the press area. Visiting radio stations are located on the first row of Booth C22 in the press area. Visiting radio is provided one phone line and one ISDN line.

A photo pass must be issued to gain access courtside in the Bryce Jordan Cen-

ter. Please contact Alissa Clendenen one week in advance for photo passes.

Courtside photographers must follow NCAA guidelines, which prohibit entry

to the bench areas and the stands. Photographers must remain seated at all

#### PRESS ROW SEATING

To access the press seating area, turn left out of the media room, walk down the hallway and take the elevator to the Concourse level. Please allow several minutes when taking the elevator to the press room or the media room. When leaving the elevator, turn right. The press area is at Portal 23.

#### WEEKLY RADIO SHOW

"The Penn State Coaches Show — Featuring Pat Chambers and Presented by Pepsi" with Steve Jones and Roger Corey, airs live from Lettermans Sports Grill in State College Thursday nights from 6:05-7:00 pm beginning Dec. 3, 2015 and ending in early March. The live show features head coach Patrick Chambers and Nittany Lion players answering questions from the audience at LettermanS or via GoPSUsports.com. "The Penn State Coaches Show" and game broadcasts can also be heard viaGoPSUsports.com/allaccess.

2015-16 PENN STATE BASKETBALL | GOPSUSPORTS.COM » @PENNSTATEMBB | PAGE 2

## **QUICK FACTS**

THE UNIVERSITY	
Name	The Pennsylvania State University
Location	University Park, Pa. 16802
Founded	1855
Enrollment	46,068 (40,541 undergrad)
Nickname	Nittany Lions
Colors	Blue & White
Conference	Big Ten Conference
Division	NCAA Division I
Home Court (capacity):	Bryce Jordan Center (15,261)
President	Dr. Eric Barron
Athletic Director	Sandy Barbour
Deputy Athletic Director/COO	Phil Esten
Ticket Office Phone	

#### **BASKETBALL HISTORY**

First Year of Basketball:	1897
No. of Seasons	120th
All-Time Record	1,412 - 1,124
Big Ten Record	129-290 (24th Season)
Record In BJC	197-124 (20th Season)
NCAA Tourney Years (Record)	9 (9-11); Last: 2011
NIT Years (Record)	10 (22-9); Last: 2009 Champs
CBI Years (Record)	1 (1-1); Last: 2014

#### **COACHING STAFF**

2015-16 TEAM

STRATEGIC COMMUNICATIONS

Head Coach	Patrick Chambers
Alma Mater	Philadelphia Univ. '94
Overall Record (yrs)	106-106 (7th year)
Record at Penn State	64-78 (5th year)
Basketball Office	814-865-5494
Associate Head Coach	Keith Urgo (Fairfield '02)
Assistant Coach	Dwayne Anderson (Villanova '09)
Assistant Coach	Ross Condon (Villanova '07)
Director of Operations	. David Caporaletti (Philadelphia '93)
Director of Player Development	Ryan Devlin
Director of On-Campus Recruitin	gNicholas Colella
Athletic Trainer	Jon Salazer
Strength & Conditioning Coach	Brandon Spayd

JINAIL COMMONICATION	1.7
Assoc. Dir. Strategic Comm./MBB	Contact: Alissa Clendenen
E-Mail	AlissaC@psu.edu
Office / Cell	814-863-3163 / 814-777-5126
Twitter:	@PennStateMBB & @GoPSUAlissaC
MBB Secondary Contact	Arielle Sargent
E-Mail	ans26@psu.edu
Cell	814-321-8286
Athletic Strategic Communication	ons Office814-865-1757
Bryce Jordan Center Press Row	814-863-3294
Website	GoPSUsports.com
Address 101 D Bryce Jordan Cer	nter, University Park, PA 16802-7101

## **WEEKLY MEDIA SCHEDULE**

Tuesday, Dec. 22	Nittany Lions vs. Colorado - 10:30 p.m. ET
Wednesday, Dec. 23	Nittany Lions vs. SMU/Kent State - 8/10:30 p.m. ET
	🔀 HAPPY HOLIDAYS 🅰
Dec. 28/29	TBD Media Availability via teleconference
Wednesday, Dec. 30	Nittany Lions at Maryland - 5 p.m. (ESPN2)
Friday, Jan. 1	TBD Media Availability via teleconference

**MEDIA INFORMATION** 

held after each game, home and away.

All interview requests for head coach Patrick Chambers should be directed

to Alissa Clendenen in the Strategic Communications office. Coach Chambers

will hold weekly press conferences and teleconferences during the season.

A schedule will be emailed out every Monday. Coach Chambers will not be

available on game day prior to tip-off. Post game press conferences will be

All player interviews must be arranged through Alissa Clendenen in the Stra-

tegic Communications office at least two days in advance. Players will gen-

erally be available on a weekly basis throughout the season, in conjunction

with head coach Patrick Chambers' weekly press conference. Interviews will

not be granted on game day prior to tip-off. Player phone numbers will not

be released. Following games, requested Penn State players will be brought

to the postgame media interview room. The Penn State locker room is closed.

Single game and season press credentials are issued to accredited members

of the working media only. Requests for credentials should be directed to

Alissa Clendenen. Please submit requests for game credentials at least one

week in advance of each game. Press credentials can be picked up at Media

Will Call, which is located at the Media/Team entrance, on the south side of

the Bryce Jordan Center, near Parking Lot 8. Penn State is a member of the

Big Ten Conference and all press box and game day policies will conform to

CHAMBERS AVAILABILITY

**PLAYER INTERVIEWS** 

Big Ten guidelines.

## **GAMEDAY INFO**

	GAMEDAY NOTES								
TALE O	F THE TAPE STAT	CU	PSU	STAT	CU				
66.4	Points Per Game	85.7	67.4	Free-Throw Percentage	74.5				
64.7	Opponent Points Per Game	70.1	37.2	Rebounds Per Game	45.1				
40.5	Field-Goal Percentage	47.5	35.3	Opponent Rebounds Per Game	33.1				
39.5	Opponent Field-Goal Percentage	40.7	9.8	Assists Per Game	17.1				
6.1	3-pointers Per Game	8.8	11.0	Turnovers Per Game	13.7				
31.0	3-point Field Goal Percentage	40.8	5.5	Steals Per Game	5.3				
35.2	Opponent 3-point Field Goal %	37.0	5.1	Blocks Per Game	5.8				

#### **SCOUTING COLORADO**

After dropping its season opener to lowa State, Colorado has won each of its last 10 games, and is receiving votes in both the *USA Today* and *ESPN* polls release Dec. 14. The win streak included two as part of the Continental Tire Las Vegas Classic. The Buffs downed both Nicholls State (85-68) and Hampton (95-53) in the on-campus contests of the tourney.

Through Saturday night games, Colorado has the 15th-ranked scoring offense in the country at 85.7 points per game, having scored no fewer than 81 points during the 10-game win streak. In the same 10-game stretch, opponents are averaging just over 70 points per game. Colorado is winning games by an average of 15.6 points after a season-high 42-point win over Hampton Saturday.

Three players are averaging double-figures for the Buffs, led by Josh Scott's 19.0 ppg and 9.3 rpg. Scott has five of the team's eight double-doubles this season. Tory Miller, who averages just 6.0 ppg, had the most recent double-double to date, posting 19 points and 10 boards in the win over Hampton Saturday. George King (15.4 ppg) and Josh Fortune (11.5) also average 10-plus points a night. Anchored by Scott's 9.3 rpg, Colorado is a top-five rebounding team in the nation, coming in at No. 4 in boards per game and third in defensive rebounds.

### **SERIES HISTORY**

- » Penn State is 0-1 in the all-time series vs. Colorado with the lone meeting taking place during the 1938-39 season.
- » The Buffs won 29-26 in a neutral-site game played in Hershey, Pa. on Jan. 2, 1939.
- » Penn State is 3-10 vs. current members of the Pacific-12 Conference with the last meeting taking place during the Charleston Classic last season. The Nittany Lions edged USC, 63-61, Nov. 23, 2014.

### LAST TIME OUT

**PHILADELPHIA (Dec. 19, 2015)** - Payton Banks scored 20 points and keyed a second-half rally as Penn State overcame a 17-point

deficit to beat Drexel 63-57 Saturday night at the Palestra in the largest PSU comeback in at least 15 years. Brandon Taylor and Shep Garner added 11 points apiece for the Nittany Lions (8-3), who have won three straight and six of their last seven. Terrell Allen scored 18 points and Tavon Allen had 16 for Drexel (1-8), which shot just 23.1 percent from the field in the second half. [More/Box/Notes: Page 36]

#### **UP NEXT**

Penn State will then face either No. 18 SMU (9-0) or Kent State (7-2) Wednesday. The championship game tips at 10:30 p.m. CT/7:30 p.m. PT with the third-place game preceding it at 8 p.m. CT/5 p.m. PT.

**SMU:** This would be the fourth meeting against the Mustangs, with each of the last two played at neutral sites, and the first in 33 years. **Record:** 2-1; H: 1-0; A: 0-0; N: 1-1

12/6/1980	H - Rec Hall	72	50	W
12/11/1981	N - Indiana Cl. (Bloomington)	65	53	W
12/18/1982	N - Dallas Morning News Cl. (Dallas)	68	75	L

**KENT STATE:** Penn State leads the all-time series with the Flashes 12-3 with the last meeting taking place in Bryce Jordan Center during the 2000 NIT en route to the Nittany Lions advancing to the consolation game and finishing in third place. The teams have never met on a neutral floor.

### **Record:** 12-3; H: 7-0; A: 5-3; N: 0-0

12/31/1937	Α	47	34	W	2/29/1972	Н	61	51	W
1/3/1940	Α	36	31	W	12/18/1972	Α	49	46	W
2/8/1966	Н	94	72	W	12/21/1973	Н	62	53	W
1/7/1967	Α	70	62	W	1/8/1975	Α	59	61	L
1/6/1968	Н	52	50	W	12/16/1975	Н	65	63	W
12/14/1968	Α	63	49	W	12/9/1976	Α	70	73	L
12/3/1969	Н	61	57	W	3/22/2000	Н	81	74 W	-NIT
3/2/1971	Α	85	86	L-OT					

VS. 20	15-16 OI	PPONENTS
TEAM	SERIES	LAST
VMI	4-1	PSU, 62-50 (11/14/2015)
DePaul	1-6	PSU, 68-62 (11/17/2015)
Duquesne	27-20	DUQ, 78-52 (11/20/2015)
Radford	1-1	RU, 86-74 (11/24/15)
Bucknell	78-25	PSU, 62-58 (11/28/2015)
Boston College	7-7	PSU, 67-58 (12/2/2015)
Eastern Michigan	1-1	PSU, 81-70 (12/5/2015)
George Washington	20-12	GW, 76-66 (12/8/2015)
Canisius	3-0	PSU, 93-40 (11/26/1918)
Louisiana-Monroe	1-0	PSU, 54-50 (12/12/15)
DREXEL	6-0	PSU, 63-57 (12/19/15)
COLORADO	0-1	CU, 29-26 (1/2/1939)
SMU	2-1	SMU, 75-68 (12/18/1982)
Kent State	12-3	PSU, 81-74 (3/22/2000)

#### **BIG TEN TEAMS**

Illinois	13-28	ILL, 60-58 (1/31/15)
Indiana	10-35	IU, 76-73 (1/13/2015)
IIIuIaIIa	10-33	10,70-73 (1/13/2013)
lowa	14-27	PSU, 67-58 (3/12/2015)
Maryland	8-11	MD, 76-73 (2/14/2015)
Michigan	12-31	MICH, 73-64 (1/6/2015)
Michigan State	7-34	MSU, 66-60 (1/21/15)
Minnesota	12-32	PSU, 79-76 (3/8/2015)
Nebraska	6-5	PSU, 68-65 (3/11/2015)
Northwestern	28-16	NU, 60-39 (2/21/15)
Ohio State	15-34	OSU, 77-67 (3/4/2015)
Purdue	12-32	PUR, 64-59 (3/13/2015)
Rutgers	38-30	PSU, 79-51 (1/24/2015)
Wisconsin	10-33	WIS, 55-47 (2/18/2015)

						AT A GLANCE
#	PLAYER	GP-GS	PPG	RPG	MISC	SEASON NOTES
0	Payton Banks (6-6, 220, F, R-Fr.)	11-11	11.8	5.0	1.4 apg	3rd on team in scoring and 2nd rebounds; Career-high 20 pts at Drexel (12/19)
1	Deividas Zemgulis (6-6, 220, F, Fr.)	8-0	2.0	1.5	8.1 mpg	Missed 2 games w/ knee injury; first career FG vs. EMU (12/5), 3FG @ GW (12/8)
3	Devin Foster (6-2, 205, G, Sr.)	11-0	2.7	2.9	18.2 mpg	Averaging 3.1 ppg in last 3 gms; Career-high 10 pts vs Radford (11/24)
5	Donovon Jack (6-9, 210, F, Sr.)	11-3	4.1	2.6	13.4 mpg	Has started last 3 games; No. 8 PSU career blocks (85)
10	Brandon Taylor (6-6, 225, F, Jr.)	11-11	15.6	6.4	42 FG%	Double-Doubles in 2 games; Career high 27 pts, 12 rbds vs EMU (12/5)
11	Sam Halle (6-0, 185, G, Jr.)					Added to PSU roster as walk-on
13	Terrence Samuel (6-4, 205, G, Jr.	)			I	UConn transfer; Will sit out 2015-16 and have two years of eligibility remaining
21	Isaiah Washington (6-3, 160, G, R-F	r.) 9-0	1.4	0.9	1 blck	First PSU FG vs. VMI; Knocked down 3-pointer vs. Bucknell
23	Josh Reaves (6-4, 190, G, Fr.)	11-8	6.4	4.2	1.1 bpg	Second on team in blocks (12); Career rebs, assts, stls vs. Canius (12/10)
24	Mike Watkins (6-8, 245, F, Fr.)					Was not cleared by the NCAA to compete this season
32	Jordan Dickerson (7-1, 245, C, Sr.)	11-6	3.1	4.0	1.8 bpg	No. 4 PSU career blocks (108); Career-high 9 pts vs. Boston College (12/2)
33	Shep Garner (6-1, 185, G, So.)	11-11	15.8	3.2	3.1 apg	16.3 ppg over last 6 gms; 30-pt game vs. BC (12/2); 2nd B1G in steals (1.8 spg)
35	Alex Zhao (6-6, 220, F, Fr.)					Joined team as walk-on in fall; cleared for competition beginning 12/19
44	Julian Moore (6-10, 235, C, So.)	11-5	5.4	4.4	50 FG%	vs. Canisius: 5-6 Career/team-high 16 vs. Radford (11/24)



- Banks scored a career-high 20 points in the comeback win at Drexel (12/19), including 16 in the second half alone
- Averaging 7. 4 points in the second half of games this season, compared to 4.6 in first
- He also was 5-5 from the FT line
- Averaging 13.6 ppg over the last five games, tied for second on the team with Shep Garner in that stretch

## THIS & THAT

**EARLY-SEASON TOURNEYS** » Penn State is 75-87 in early-season tournaments. The Lions have participated in at least one each season since 1981 and have captured 10 tourney championships, 12 second-place and 26 third-place finishes.

Last season, Penn State finished the Charleston Classic with 3-1 record, defeating Akron on campus (78-72) in addition to Cornell (72-71) and Southern California (63-61) in Charleston. The loss came to Charlotte, in a double-overtime thriller in Charleston (106-97).

**WEST COAST LOVE** » The two games scheduled in Las Vegas as part of the Continental Tire Las Vegas Classic are the first trip to the Pacific Time Zone for the Nittany Lions since playing in the Golden Bear Classic to close out the non-conference slate during 2001-02 season. They defeated Coppin State, 66-49, Dec. 28 before falling to host Cal, 76-73, Dec. 29.

**COMEBACK** » Penn State battled back from a 17-point deficit against Drexel Saturday night in Philadelphia, its largest comeback for a win in at least 15 years. Since the 2000-01 season, the Nittany Lions have come back from at least 14 points down to win 10 times, three under head coach Patrick Chambers [Chart: Page 5]

**UNDER 40** » Seven of Penn State's eight wins this season have come when holding opponents below 40 percent shooting. Foes are shooting at at a 35.2 percent clip in PSU victories with the Nittany Lions hitting 41 percent of shots in the same games. Penn State holds a 43-15 record under head coach Patrick Chambers when limiting opponents to a sub-40 percent field-goal percentage, and a 7-0 mark this season.

**POINTS IN PAINT** » The Nittany Lions are averaging 33.6 points in the paint over the last five games with a season-high 50 vs. Canisius Dec. 10, the most since March 2, 2014, against Wisconsin (50). They are averaging 29.8 paint ppg on the season.

### **QUOTABLE**

I wanted to reward the seniors for their loyalty and their commitment to this program. I felt like starting three of the four would be special because they were all here the first time around. Devin (Foster) was not here, Jordan (Dickerson) was here sitting out, Donovon (Jack) was here and Brandon Taylor was here, so I thought it was important for those guys to hear their 33 names being called to start.

Head coach Patrick Chambers 12/10/15 vs. Canisius **LINEUPS** » Penn State has used three different starting line-up combinations this season and over 60 different in-game combinations. The lineup of Shep Garner, Payton Banks, Brandon Taylor, Donovon Jack and Jordan Dickerson started Dec. 10 vs. Canisius for the first time and has been used in the last three games. [Game-by-Game starters: Page 10]

**BOSTON THREE PARTY** » Shep Garner's performance at Boston College Dec. 2 produced eight 3-pointers, the second-most in a single game for a Nittany Lion in program history, trailing just Pete Lisicky's nine tallied vs. Penn in 1996. The effort tied the Conte Forum record, set previously by two players.

**BLUE STEAL** » Shep Garner leads the Blue and White, and the Big Ten, with 1.8 steals per game through 10 games.

**BOARD-ER PATROL** » The Nittany Lions are averaging 39.5 rebounds per game over the last six games, highlighted by a 49-rebound showing against Eastern Michigan (12/5). After out-rebounding Drexel 40-32, Penn State moved to 5-1 on the year when grabbing more boards than its opponent. The only loss came in their last road contest against George Washington.

**CLOSE CALLS** » Penn State's four-point win over Louisiana-Monroe Dec. 12 was the eighth-consecutive win in non-conference play decided by five points or fewer, dating back to last season. The Nittany Lions had six non-conference games separated by 1-5 points in 2014-15, winning each of them, and are 2-0 so far this season, also winning vs. Bucknell (62-58).

	CAREER STARTS										
PLA	PLAYER 12-13 13-14 14-15 15-16 TOT Strk Gms										
10	Brandon Taylor	18	30	25	11	84	11	108			
33	Shep Garner			33	11	44	14	45			
5	Donovon Jack		27	12	3	42	3	96			
32	Jordan Dickerson	0*	7	19	6	32	3	93 (67 PSU)			
0	Payton Banks				11	11	11	40			
23	Josh Reaves				8	8	-	11			
44	Julian Moore		0	1	5	5	-	51			

<sup>\*</sup> at previous school

	CAREER BLOCKS						
	BPG	BLK					
Calvin Booth, 1995-99	3.8	428	1.				
John Amaechi, 1993-95	2.3	191	2.				
Jan Jagla, 2002-04	1.4	110	3.				
Jordan Dickerson, 2014-	1.8	108	4.				
G. Cline-Heard, 1998-2001	0.8	107	5.				
Carvin Jefferson, 1976-79	0.9	99	6.				
Ed Fogell, 1986-90	0.7	90	7.				
Donovon Jack, 2013-	0.9	86	8.				
Jeff Brooks, 2008-11	0.6	80	9.				
Brandon Taylor, 2013-	0.7	79	10.				



### JORDAN DICKERSON

 Has blocked multiple shots in three games this season, against DePaul (11/17), Bucknell (11/28) and Canisius (12/10). He has 17 this season and 99 in 2.5 seasons.

## **BIG TEN STANDINGS** (THRU 12/19 GAMES)

STANDINGS	CONF.	PCT.	PF	PA	OVERALL	PCT.	PF	PA	HOME	AWAY	NEUTRAL	LAST 10	STREAK
Michigan State	0-0	.000	0.0	0.0	12-0	1.000	79.7	56.9	7-0	1-0	4-0	10-0	W10
Purdue	0-0	.000	0.0	0.0	11-1	.917	82.1	58.9	8-0	1-0	2-1	9-1	L1
Maryland	0-0	.000	0.0	0.0	10-1	.909	79.5	64.0	7-0	0-1	3-0	9-1	W4
Northwestern	0-0	.000	0.0	0.0	10-1	.909	78.4	63.8	7-0	2-0	1-1	9-1	W7
Indiana	0-0	.000	0.0	0.0	9-3	.750	88.3	69.8	7-0	0-1	2-2	7-3	W4
Michigan	0-0	.000	0.0	0.0	9-3	.750	78.0	60.8	6-1	1-1	2-1	7-3	W3
lowa	0-0	.000	0.0	0.0	8-3	.727	82.4	68.4	5-0	1-1	2-2	7-3	W1
PENN STATE	0-0	.000	0.0	0.0	8-3	.727	66.4	64.7	6-1	2-2	0-0	7-3	W3
Illinois	0-0	.000	0.0	0.0	7-5	.583	77.2	75.3	3-1	0-1	4-3	6-4	W4
Nebraska	0-0	.000	0.0	0.0	7-5	.583	73.1	66.8	6-2	0-2	1-1	6-4	L1
Wisconsin	0-0	.000	0.0	0.0	7-5	.583	69.4	63.8	5-3	1-1	1-1	6-4	W1
Minnesota	0-0	.000	0.0	0.0	6-5	.545	74.4	72.3	5-3	0-0	1-2	5-5	W1
Ohio State	0-0	.000	0.0	0.0	6-5	.545	72.1	65.2	5-3	0-1	1-1	5-5	W2
Rutgers	0-0	.000	0.0	0.0	4-7	.364	67.9	73.0	4-3	0-2	0-2	3-7	L2

## THIS & THAT

**SINGLE-DIGIT SEPARATION** » Penn State is 5-0 this season in games separated by nine or fewer points after defeating Drexel by six, 63-57. Last season, the Nittany Lions had 24 of 34 games decided by single-digits with the team going 13-11 in those contests (8-1 in non-conference play).

**CENTURY MARK** » Brandon Taylor played in his 100th career game against Bucknell Nov. 28 and has now seen action in 108. He has started 84 games, the most of any current Nittany Lion, and is averaging 8.7 points per game over his four-year career. [Taylor Career Stats: Page 26]

**DOUBLE-DOUBLES** » Brandon Taylor tallied his second double-double of the year against Eastern Michigan Dec. 5 with career highs in points (27) and rebounds (12). He previously hit double-figures in both categories with 19 points and 11 rebounds in the win over Bucknell Nov. 28. His previous double-double was vs. Drexel last season (12/20/14) with 14 points and 11 rebounds. Taylor has led the team in scoring in four games this season with the Lions holding a 3-1 record in those contests.

**IN THE CHALLENGE** » With the win over Boston College Dec. 2, Penn State moves to 6-3 in its last nine Big Ten/ACC Challenge games and has won four of its last five Big Ten/ACC Challenge road games.

The Lions hold a 7-8 record in 15 Challenge appearances. The Big Ten has retained the Challenge cup for each of the last seven seasons after winning eight of 14 games this year. Penn State's last two Big Ten/ACC Challenge outings have both been decided by fewer than 10 points, with PSU edging VT 61-58 at home last year.

#### **SEASON OPENERS**

Penn State has won its last 11 season openers dating to 2005, including all five under Patrick Chambers. The Lions are 89-30 overall in season openers and 79-10 in home season openers. *Under Chambers:* 

11/14/15	vs. VMI	W, 62-50
11/14/2014	vs. Morgan State	W, 61-48
11/9/2013	vs. Wagner	W, 74-62
11/9/2012	vs. St. Francis (Pa.)	W, 65-58
11/12/2011	vs. Hartford	W, 70-55

## COMEBACKS (SINCE 2000-01)

-	OPPONENT	<b>DEFICIT</b>	TIME	FINAL
17	at Drexel, 12/19/15	15-32	5:53 (1st)	63-57
16	at Illinois, 2/4/06	20-36	3:58 (1st)	66-65
15	vs. Michigan, 2/27/13	51-64	10:39 (2nd)	84-78
15	vs. Seton Hall, 12/8/07	35-50	1:34 (1st)	89-86
15	vs. UMKC, 12/7/05	0-15	12:26 (1st)	75-71
15	vs. Northeastern, 12/4/02	6-21	8:58 (1st)	79-67

-	OPPONENT	DEFICIT	TIME	FINAL
14	vs. Akron, 11/25/14	18-32	6:30 (1st)	78-72
14	vs. Iowa, 1/24/09	33-47	12:35 (2nd)	63-59
14	vs. Buffalo, 1/4/03	24-38	1:52 (1st)	68-60
14	vs. Northwestern, 1/13/0	1 33-47	16:31 (2nd)	73-66

**BOLD** under head coach Patrick Chambers

PLAYER ACCOMP	LISHMENT	S
SCORING DOUBLE-DIGITS	15-16	CAREER
Brandon Taylor	10	46
Shep Garner	9	24
Payton Banks	9	9
Donovon Jack	-	6
Julian Moore	2	3
Josh Reaves Devin Foster	1	1 1
DCAILL LOSICI	I	I
REBOUNDING DOUBLE-DIGITS	15-16	CAREER
Brandon Taylor	2	4
Donovon Jack	-	1
DAUDI F DAUDI FC	45.44	CARFER
<b>DOUBLE-DOUBLES</b> Brandon Taylor	<b>15-16</b> 2	CAREER 3
DIAIIUUII IAYIUI		
20-POINT GAMES	15-16	CAREER
Brandon Taylor	2	3
Shep Garner	2	
Payton Banks	1	1
30-POINT GAMES	15-16	CAREER
Shep Garner	1	1
LED TEAM IN SCORING	15-16	CAREER
Brandon Taylor	6	10
Shep Garner	3	4
Donovon Jack	-	1
Payton Banks	1	1
Julian Moore	11	1
LED TEAM IN REBOUNDING	15-16	CAREER
Brandon Taylor	5	22
Donovon Jack	1	6
Payton Banks	3	3
Josh Reaves	2	2
Julian Moore	2	2
Devin Foster	-	1
LED TEAM IN ACCIETS	45.44	CARFER
LED TEAM IN ASSISTS Shan Garner	<u>15-16</u>	CAREER 18
Shep Garner Brandon Taylor	6 5	18 5
Donovon Jack	-	4
Josh Reaves	4	4
Payton Banks	2	2
Julian Moore	2	2
Jordan Dickerson	1	1
LED TEAM IN BLOCKS	15-16	CAREER
Jordan Dickerson	6	37
Brandon Taylor	11	25
Donovon Jack	-	24
Julian Moore Josh Reaves	1 3	6 3
אסטוו ווכעעכט	ر	ر
LED TEAM IN STEALS	15-16	CAREER
Shep Garner	7	15
Brandon Taylor	2	12
Donovon Jack	-	6
Jordan Dickerson	-	5
Josh Reaves	4	4
Devin Foster	1	2

# **SEASON NOTES**

#### **CHAMBERS TAKES ON YEAR FIVE**

The 2015-16 season marks the fifth year at the helm of the Nittany Lions for head coach Patrick Chambers. The Philly native is coming off his best season in University Park after posting a win total (18) that had been topped just twice in the last decade and four times since 2000. Chambers has seen his overall win total climb each of the last three years and has continued to make waves in Big Ten play.

#### SUITS AND SNEAKERS

Head coach Patrick Chambers will don suits and sneakers for every game during the 2015-16, in honor of the 20th season of Coaches vs. Cancer - Penn State. The school's chapter of CVC is consistently ranks among the Top 10 CVC organizations in the nation. It was started in 1995 under then head coach Bruce Parkhill and raises funds to support the American Cancer Society as well as the Bob Perks Fund (BPF), a local initiative that provides direct support for community members and families fighting cancer. Coaches vs. Cancer - Penn State has raised nearly \$2.5 million to date through a series of year-round events. To get involved please visit CVCPENNSTATE.ORG or call 814-234-1023.

#### **FACILITY UPGRADES**

The Penn State basketball program recently moved into new training table and video room facilities in the Bryce Jordan Center. The \$1.2 million project was propelled by a generous gift from Peter and Ann Tombros and allows the Nittany Lions to utilize state of the art technologies. The concourse of the BJC also got a makeover in the offseason, and features Nittany and Lady Lion basketball graphics surrounding the circumference, as well at the main entrances.

#### **SENIOR LEADERSHIP**

A pair of four-year players — Brandon Taylor and Donovon Jack—were selected team captains for the season by a player vote. Combined with Jordan Dickerson, who has played a year and a half in Happy Valley, and Devin Foster, who joined the Lions last year, the group makes up the 2015-16 senior class. Taylor and Jack have been a part of 44 wins in their first three years, the most since the 2011-12 class entered its final year with 57 victories.

#### **ROOKIE RECOGNITION**

The freshman class of Josh Reaves, Mike Watkins and Deividas Zemgulis make up the most heralded group to sign at Penn State to date. The trio was rated as the No. 28 class in the nation by 247 Sports, marking the first Top 30 group to join the Nittany Lions. Both four-star players, Reaves and Watkins were each ranked among the Top 100 players in the country by ESPN with Reaves holding the No. 81 spot and Watkins coming in at No. 89 at the time of their signing. Zemgulis was a three-star recruit and a Top 12 prospect from Maryland.

#### **LIONS GAIN UCONN TRANSFER**

Terrence Samuel joined the Nittany Lions in July after playing two years at the University of Connecticut. He will have two seasons of eligibility remaining after sitting out the 2015-16 campaign to satisfy NCAA transfer rules. A member of the Huskies' 2014 NCAA Championship team, Samuel saw action in 65 career games with eight starts as a sophomore. He averaged 3.6 points and 2.5 rebounds per game in his second season in Storrs with career averages of 3.0 ppg and 1.7 rpg.

#### **BLOCK PARTY**

The Nittany Lions have a total of three players in the Penn State Top 10 in the blocks category. Donovon Jack and Jordan Dickerson entered the season tied at No. 8 with 82 career blocks, while Brandon Taylor was 10th with 74. Jack and Dickerson also share the No. 8 position in single-season blocks with 53 after putting up the total in 2013-14 and 2014-15, respectively. It was the first time Penn State had a player produce more than 50 blocks in back-to-back seasons since 1998 and 1999 when Calvin Booth did so.

#### RETURN TO REC ... TIMES TWO

Penn State's non-conference schedule is highlighted by two games to be played in historic Rec Hall. The Nittany Lions will take on Canisius and Louisiana-Monroe Dec. 10 and 12, respectively, as part of the second Return to Rec. Penn State last played in Rec Hall during the 2013-14 season in a Return to Rec event that marked the first men's basketball game played there since the Nittany Lions defeated Wisconsin, 79-50, in the building on Jan. 7, 1996. From 1926-96, the Lions compiled a stellar 514-183 (73.7%) record in Rec Hall, including a 45-game win streak from 1951-55.

#### **PSU TAKES NYC**

The Nittany Lion basketball and men's hockey programs will take over Madison Square Garden Jan. 30 in the first Big Ten Super Saturday - Hoops and Hockey doubleheader. The teams will both take on Michigan with tip slated for noon and puck drop scheduled for 7 p.m., both on Big Ten Network. in the first of four annual events at "The World's Most Famous Arena," which also will host the 2018 Big Ten Men's Basketball Tournament Feb. 28-March 4 of that year. Big Ten men's basketball and hockey programs will play regular-season games at Madison Square Garden in late January or early February in 2016 through 2019.

#### LAS VEGAS CLASSIC

Penn State will take part in the Continental Tire Las Vegas Classic Dec. 22-23 at the Orleans Arena in Las Vegas. THe Nittany Lions will open action by taking on Colorado at 10:30 p.m. ET Tuesday, Dec. 22. The winner of the Penn State-Colorado game will play the winner of the SMU vs. Kent State matchup at 10:30 p.m. ET Dec. 23 on FoxSports1. The losers in each game will play each other at 8 p.m. ET, also on FoxSports1. Each team will play four games in the Classic — the first two at on-campus sites and the final two rounds at the Orleans Arena. Penn State's two games are vs. Canisus and Louisiana-Monroe in the Return to Rec series.

#### STAFF CHANGES

Head coach Patrick Chambers announced a series of staff changes in the offseason, beginning with the move by Ross Condon from director of operations to assistant coach in wake of the departure of Brian Daly. David Caporaletti, who previously spent four seasons as the director of on-campus recruiting, filled Condon's former post. Nicholas Colella then moved into the recruiting role and graduate managers Evann Baker and Kevin Hacke were added to the mix.

#### NCAA ANNIVERSARIES

The 2015-16 marks significant anniversaries for each of the last four NCAA tournament appearances by the Nittany Lions.

2011	NCAA First Round	5 Years
2001	Sweet Sixteen	15 Years
1996	NCAA First Round	20 Years
1991	NCAA Second Round	25 Years

#### TWENTY SEASONS IN THE BJC

The 2015-16 campaign will be the 20th season in the Bryce Jordan Center. Since opening its doors to basketball Jan. 7, 1996, with a 79-50 win over Wisconsin, the BJC has hosted 316 Nittany Lion games with the team holding a winning percentage of 61.1 in those contests. Penn State has won at least 10 home games in four of the last five seasons.

#### 120TH SEASON PENN STATE BASKETBALL

The Nittany Lions embark on the 120th season of basketball at Penn State and their 25th as a member of the Big Ten in 2015-16. The Lions began play in 1897 with a pair of contests vs. Bucknell, who they will face for the fourth-consecutive season and the 102nd time overall. Penn State has made 13 postseason appearances in the last 27 years (4 NCAA, 8 NIT, 1 CBI) and a total of 20 (9 NCAA, 10 NIT, 1 CBI) overall.

#### **SEASON OPENERS**

Penn State has won its last 11 season openers dating to 2005, including all five under Patrick Chambers. The Lions are 89-30 overall in season openers and 79-10 in home season openers.

### **CLASS OF 2015 UPDATE**



## KEVIN MONTMINY

Graduate student in Penn State's Smeal College of Business finishing master's in accounting as part of joint program with bachelor's in finance.



## D.J. NEWBILL

Playing professionally with ASVEL Basket located outside Lyon, France. The team competes in the French Pro A league.
Tallied 33 points in first-round win of FIBA World Cup Dec. 1.



#### **ROSS TRAVIS**


Member of the Kansas City Chiefs (yes, NFL) practice squad.



### ALAN WISNIEWSKI

Manufacturing engineer for Ford Motor Company as a part of the Ford College Graduate program. Currently working as a Virtual Assembly Engineer.

# **SIGNING** DAY



Penn State men's basketball coach Patrick Chambers inked the highest-rated recruiting class in program history, signing four standout players to NCAA Letters of Intent to play for the Nittany Lions on Nov. 11.

Nazeer Bostick, Tony Carr and Lamar Stevens, all products of Philadelphia's Roman Catholic and AAU Team Final, along with Oak Hill/DC Premier export Joe Hampton will join the Penn State squad for the 2016-17 season. The group is touted as the sixth-ranked class in the country according to ESPN at the start of the day, which also ranked three of the individuals among their Top 100 players.

"Today marks the culmination of three years of hard work and dedication by this coaching staff to building relationships with these players and their families," Chambers said. "We are excited to watch these four guys come together and are impressed with their dedication to directing the course of Penn State basketball.

"All four believe in the vision we have for this program — in building it piece by piece and achieving success while earning degrees, developing men and serving our community. I want to welcome Nazeer, Tony, Joe and Lamar to the Penn State family."

The signing of the class was celebrated with an event the night of Nov. 11 with season ticket holders and invited guests. All four members of the 2016-17 class participated via Skype.

#### WATCH VIDEO OF EVENT:

https://youtu.be/YTV2WczWmP



#### Nazeer BOSTICK | 6-4 | 170 | F | Philadelphia, Pa. (Roman Catholic)

- · ESPN three-star recruit
- ESPN No. 7-rated player from Pennsylvania
- Led Roman Catholic to a PIAA AAAA State Championship with a 31-2 record his junior season
- Third team selection to 2015 PIAA Class AAAA all-state team
- One of three 2016 recruits from Roman Catholic (Lamar Stevens, Tony Carr)
- · Played with AAU team "Team Final"

**Chambers on Bostick:** "Nazeer's nickname is "Horse" for a reason — he takes pride in doing the heavy lifting and the dirty work. He is the heart and soul of this Roman Catholic team, driven by being a fierce competitor with a tremendous amount of passion for the game."

#### Tony CARR | 6-3 | 170 | G | Philadelphia, Pa. (Roman Catholic)

- Ranked No. 50 in 2016 ESPN Top 100 recruits
- ESPN four-star recruit
- ESPN top-rated player from Pennsylvania
- Led Roman Catholic to a PIAA AAAA State Championship with a 31-2 record his junior season
- · First-team selection to the 2015 PIAA Class AAAA all-state team
- Named 2015 PIAA Class AAAA player of the year
- One of three 2016 recruits from Roman Catholic (Lamar Stevens, Nazeer Bostick)
- Played with AAU team "Team Final" in which he led in assists and finished second in scoring behind Lamar Stevens

**Chambers on Carr:** "Tony is the leader of his team — like a quarterback who is steady and poised while working to make everyone around him better. He can undoubtedly score, but his focus is on being a pass-first point guard and to create winning plays."

## Joe HAMPTON | 6-7 | 275 | F | Mouth of Wilson, Va. (Oak Hill (Va.))

- Ranked No. 98 in 2016 ESPN Top 100 recruits
- ESPN four-star recruit
- ESPN fourth-rated player from Virginia
- Played two seasons at DeMatha Catholic
- Transferred to Oak Hill Academy (Va.) before junior season
- Led Oak Hill Academy alongside current Penn State freshman Josh Reaves to a record-setting 47-1 mark the 2014-15 season
- Played with AAU team "DC Premier"

**Chambers on Hampton:** "Joe is a skilled big man, who can shoot 3's and also get inside. With a high basketball IQ, he simply has a knack for scoring and stretching the floor while playing hard at all times."

#### Lamar STEVENS | 6-6 | 215 | F | Philadelphia, Pa. (Roman Catholic)

- Ranked No. 100 in 2016 ESPN Top 100 recruits
- ESPN four-star recruit
- ESPN No. 3-rated player from Pennsylvania
- Played at Haverford during his sophomore and junior seasons
- Earned third and then second team honors on the 2013 and 2014 PIAA Class AAAA all-state team respectively
- Transferred to Roman Catholic for his senior season
- One of three 2016 recruits from Roman Catholic (Tony Carr, Nazeer Bostick)
- Played with AAU team "Team Final" in which he led in scoring, rebounding, and blocked shots

**Chambers on Stevens:** "Lamar is going to thrive in the Big Ten with his talent and physical abilities. He creates a mismatch no matter who is guarding him and has the skillset to do a little bit of everything."

# **2015-16** STATISTICS

RECORD:	OVERALL	HOME	AWAY	NEUTRAL
ALL GAMES	8-3	6-1	2-2	0-0
CONFERENCE	0-0	0-0	0-0	0-0
NON-CONFERENCE	8-3	6-1	2-2	0-0

					Total		3-Poi	nt	F-Thro	w		Rebou	ınds									
<u>##</u>	Player	gp-gs	min	avg	fg-fga	fg%	3fg-fga	3fg%	ft-fta	ft%	off	def	tot	avg	pf	dq	а	to	blk	stl	pts	avg
10	Taylor, Brandon	11-11	335	30.5	55-133	.414	17-45	.378	45-62	.726	18	52	70	6.4	29	0	19	29	5	8	172	15.6
33	Garner, Shep	11-11	385	35.0	52-124	.419	27-63	.429	30-41	.732	2	30	32	2.9	18	0	31	18	2	20	161	14.6
00	Banks, Payton	11-11	329	29.9	47-113	.416	12-45	.267	24-33	.727	14	41	55	5.0	23	0	15	17	1	7	130	11.8
23	Reaves, Josh	11-8	279	25.4	29-89	.326	3-25	.120	9-13	.692	14	32	46	4.2	25	0	21	12	12	14	70	6.4
44	Moore, Julian	11-5	175	15.9	22-44	.500	0-2	.000	15-21	.714	20	28	48	4.4	18	0	5	6	5	3	59	5.4
05	Jack, Donovon	11-3	147	13.4	15-36	.417	3-8	.375	12-25	.480	8	21	29	2.6	26	0	4	9	4	1	45	4.1
32	Dickerson, Jordan	11-6	206	18.7	11-20	.550	0-0	.000	12-17	.706	19	25	44	4.0	34	1	6	8	26	2	34	3.1
03	Foster, Devin	11-0	200	18.2	10-25	.400	2-4	.500	8-17	.471	11	21	32	2.9	16	0	6	9	0	5	30	2.7
01	Zemgulis, Davis	8-0	65	8.1	6-13	.462	2-8	.250	2-3	.667	5	7	12	1.5	6	0	0	6	0	0	16	2.0
21	Washington, Isaiah	9-0	79	8.8	4-23	.174	1-16	.063	4-7	.571	3	5	8	0.9	13	0	1	5	1	1	13	1.4
	Team										15	18	33					2				
	Total	11	2200		251-620	.405	67-216	.310	161-239	.674	129	280	409	37.2	208	1	108	121	56	61	730	66.4
	Opponents	11	2200		235-595	.395	80-227	.352	162-229	.707	109	279	388	35.3	216	6	128	137	34	56	712	64.7

TEAM STATS								
TEAM STATISTICS	PSU	OPP						
SCORING	730	712						
Points per game	66.4	64.7						
Scoring margin	+1.6	-						
FIELD GOALS-ATT	251-620	235-595						
Field goal pct	.405	.395						
3 POINT FG-ATT	67-216	80-227						
3-point FG pct	.310	.352						
3-pt FG made per game	6.1	7.3						
FREE THROWS-ATT	161-239	162-229						
Free throw pct	.674	.707						
F-Throws made per game	14.6	14.7						
REBOUNDS	409	388						
Rebounds per game	37.2	35.3						
Rebounding margin	+1.9	-						
ASSISTS	108	128						
Assists per game	9.8	11.6						
TURNOVERS	121	137						
Turnovers per game	11.0	12.5						
Turnover margin	+1.5	-						
Assist/turnover ratio	0.9	0.9						
STEALS	61	56						
Steals per game	5.5	5.1						
BLOCKS	56	34						
Blocks per game	5.1	3.1						
ATTENDANCE	40390	11980						
Home games-Avg/Game	7-5770	4-2995						
Neutral site-Avg/Game	-	0-0						

Score by Periods	1st	2nd	Totals
Penn State	338	392	730
Opponents	329	383	712

15-16 RESULTS							
Date	Opponent		Score	Att.			
11/14/15	VMI	W	62-50	5959			
11/17/15	DEPAUL	W	68-62	5023			
11/20/15	at Duquesne	L	52-78	3520			
11/24/15	RADFORD	L	74-86	4675			
11/28/15	BUCKNELL	W	62-58	5097			
12/02/15	at Boston College	W	67-58	2165			
12/05/15	EASTERN MICHIGAN	W	81-70	10303			
12/08/15	at GW	L	66-76	3262			
12/10/15	CANISIUS	W	81-67	4509			
12/12/15	ULM	W	54-50	4824			
12/19/15	at Drexel	W	63-57	3033			

<sup>\* =</sup> Conference game

# THE LAST TIME

TEAM WON/LOSS				
BEAT TOP 25 TEAM	2/27/14 vs. No. 22 Ohio State (65-63)			
BEAT TOP 25 TEAM ROAD	1/29/14 at No. 24 Ohio State (71-70(ot))			
BEAT TOP 10 TEAM	2/1/09 at No. 9 Michigan State (72-68)			
BEAT TOP 5 TEAM	2/27/13 vs. No. 4 Michigan (84-78)			
BEAT A BIG TEN TEAM BY 20+	1/24/15 vs. Rutgers (28, 79-51)			
WON IN OVERTIME	1/29/14 at No. 24 Ohio State (71-70(ot))			
LOST IN OVERTIME	2/28/15 vs. lowa (81-77 (ot))			
PLAYED DOUBLE OVERTIME	11/20/14 vs. Charlotte (L, 106-97 (2ot))			
CAME FROM 20+ DOWN TO WIN	3/15/95 (NIT) vs Miami (62-56) (-20)			
CAME FROM 15+ DOWN TO WIN	12/19/15 at Drexel (63-57) (-17)			
CAME FROM 10-14 DOWN TO WIN	11/25/14 vs Akron (78-72) (-14)			
WON BIG TEN ROAD	3/8/15 at Minnesota (79-76)			
WON TOP 25 BIG TEN ROAD	1/29/14 at No. 24 Ohio State (71-70(ot))			
WON NON-CONFERENCE ROAD	12/19/15 at Drexel (63-57)			
WON NON-CONFERENCE NEUTRAL	11/23/14 vs. Southern California (63-61), Charleston Classic			
	3/12/15 vs. lowa (67-58), Big Ten Tournament			
LOST BIG TEN AT HOME	3/4/15 vs. Ohio State (77-67)			
LOST NON-CONFERENCE AT BJC	11/24/15 vs. Radford (86-74)			
LOST NON-CONFERENCE AT REC HALL	12/14/13 vs. Princeton (71-69(ot)) - at Rec Hall			

TEAM SCORING				
SCORED 100+	12/19/09 vs. Gardner-Webb (104)			
ALLOWED 100+	11/20/14 vs. Charlotte (106)			
SCORED 90+	11/20/14 vs. Charlotte (97)			
ALLOWED 90+	11/20/14 vs. Charlotte (106)			
SCORED 80+	12/10/15 vs. Canisius (81)			
SCORED 80+ IN BIG TEN	2/27/13 vs. No. 4 Michigan (84)			
CONSECUTIVE GAMES SCORING 80+				
3, 11/24/13 vs. Longwood (93)	), 11/26/13 vs. Monmouth (84), 11/29/13 vs. St. John's (89)			
SCORED UNDER 50	2/18/15 vs. Wisconsin (47)			
SCORED UNDER 40	2/21/15 at Northwestern (39)			
SCORED 60+ IN A HALF	12/19/09 vs. Gardner-Webb (60 2nd)			
SCORED 50+ IN A HALF	12/22/13 vs Mount St. Mary's (55, 2nd half)			
BENCH SCORED 50+	12/7/05 vs. UMKC (50)			
OPP SCORED 45 OR LESS	2/7/15 vs. Nebraska (43)			
CONSECUTIVE OPP BELOW 45	2009 atTemple (45) & UMBC (42)			
OPP SCORED 40 OR LESS	3/6/14 at Northwestern (32)			
CONSECUTIVE OPP BELOW 40	2007 vs. Princeton (38) & Denver (39)			
OPP SCORED 10 OR LESS IN HALF	12/15/07 Denver (10)			
OPP SCORED 15 OR LESS IN HALF	2/7/15 Nebraska (13)			

TEAM SHOOTING			
SHOT 60%+ FG	11/25/09 vs. Sacred Heart (63.8%)		
SHOT 60%+ FG IN BIG TEN	1/3/06 vs Northwestern (64.0%)		
SHOT 50%+ FG IN BIG TEN	1/24/15 vs. Rutgers (29-57, 50.9%)		
SHOT 70% IN HALF	12/30/06 vs. VMI (26-37, 70.3%)		
SHOT UNDER 30%	11/20/15 at Duquesne (19-64, 29.7%)		
SHOT 70%+ FROM 3PT	12/28/05 vs. St. Francis (9-12, 75.0%)		
SHOT 60%+ FROM 3PT	11/28/10 vs. Furman (12-19, 63.2%)		
SHOT 50%+ FROM 3PT	11/28/14 at Bucknell (8-15, 53.3%)		
SHOT 95%+ FROM FT	3/13/11 vs Ohio State (9-9, 100%)		
SHOT 85%+ FROM FT	12/10/15 vs Canisius (22-26, 84.6%)		
SHOT 50% OR LESS FT	1/3/12 at Wisconsin (0-1, 0.0%)		
OPP SHOT 60%+ FG	12/31/14 at Wisconsin (63.8%)		
OPP SHOT BELOW 30% FG	11/28/15 vs. Bucknell (17-57; 29.8%)		
OPP SHOT 0.0% 3FG	12/14/14 vs. George Washington (0-8)		

TEAM REBOUNDING			
50+ REBOUNDS	12/29/12 vs. Duquesne (50)		
45+ REBOUNDS 12/5/15 vs. Eastern Michigan (4			
20+ OFFENSIVE REBS	12/7/11 vs. Lafayette (20)		
20 OR LESS REBOUNDS	2/29/12 at Purdue (17)		
OPP LESS THAN 20 REBS	1/19/11 vs. Purdue (19)		

TEAM STEALS, ASSISTS, TURNOVERS, BLOCKS		
15+ STEALS	11/12/11 vs. Hartford (15)	
10+ STEALS	1/28/15 vs. Minnesota (10)	
30+ ASSISTS	12/30/06 vs. VMI (36)	
20+ ASSISTS	12/7/13 vs. Marshall (20)	
15+ ASSISTS	12/10/15 vs. Cansius (16)	
5 OR FEWER TURNOVERS	11/24/15 vs. Radford (5)	
20 + TURNOVERS	12/10/15 vs Canisius (21)	
OPP 25+ TURNOVERS	11/12/11 vs. Hartford (26)	
10+ BLOCKS	12/12/15 vs. Louisiana-Monroe (12)	
10 PLAYERS 10+ MINUTES	12/19/09 vs. Gardner-Webb (10)	

INDIVIDUAL SCUKING				
PLAYER 40+ POINTS	Jesse Arnelle (40) vs. Temple, 1/29/1955			
PLAYER 35+ POINTS	D.J. Newbill (37) vs. Purdue, 1/17/2015 (BJC Record)			
PLAYER 30-34 POINTS	Shep Garner (31) at Boston College, 12/2/2015			
3 PLAYERS 20+ POINTS	Claxton, Cornley, Hassell vs. VMI, 12/30/06			
2 PLAYERS 20+ POINTS	Tim Frazier (24), D.J. Newbill (24) vs. Princeton (12/14/13)			
6+ PLAYERS 10+ POINTS	1/13/15 at Indiana (6)			
5+ PLAYERS 10+ POINTS	11/24/15 vs Radford (5)			

MISC. INDIVIDUAL			
PLAYER 20+ REBOUNDS	A. Johnson (20) vs. Sacred Heart, 11/27/04		
PLAYER 15+ REBOUNDS	Geary Claxton (15) at Purdue, 2/18/06		
PLAYER 10+ ASSISTS	Tim Frazier (13) at Duquesne, 12/11/13		
PLAYER 5+ STEALS	Jermaine Marshall (5) vs. UNH , 12/23/12		
PLAYER 5+ BLOCKS	Jordan Dickerson (7) vs Louisiana-Monroe (12/12/15)		
PLAYER 6+ THREES	Shep Garner (8) at Boston College (12/2/2015)		

# **PSU CHARTS**

At home at Rec Hall

On road

Neutral

PENN STATE'S RECORD WHEN

6-1

2-0

2-2

	G	G	F	F	F/C	RECORD
	Garner	Reaves	Banks	Taylor	Dickerson	1-0
	Garner	Reaves	Banks	Taylor	Dickerson	2-0
ne	Garner	Reaves	Banks	Taylor	Dickerson	2-1
	Garner	Reaves	Banks	Taylor	Moore	0-1
	Garner	Reaves	Banks	Taylor	Moore	1-1
College	Garner	Reaves	Banks	Taylor	Moore	2-1
n	Garner	Reaves	Banks	Taylor	Moore	3-1
ington	Garner	Reaves	Banks	Taylor	Moore	3-2
	Garner	Banks	Taylor	Moore	Dickerson	1-0
e	Garner	Banks	Taylor	Moore	Dickerson	2-0
	Garner	Banks	Taylor	Moore	Dickerson	3-0
0						
St.						
d						
n						
ì						
State						
estern						
te						
an						
a						
n State						
tern						

	OPP.	RESULT	POINTS	REBOUNDS	ASSISTS	BLOCKS
11/11	VMI	W, 62-50	Garner: 15	Three w/6	Four w/ 1	Reaves: 3
11/17	DePaul	W, 68-60	Taylor: 22	Moore: 8	Garner: 5	Dickerson: 4
11/20	@Duquesne	L, 78-52	Taylor: 14	Banks: 6	Taylor: 2	Reaves: 2
11/24	Radford	L, 86-74	Moore: 16	Banks: 8	Garner: 8	Moore/Reaves: 1
11/28	Bucknell	W, 62-58	Taylor: 19	Taylor: 11	Four w/ 2	Dickerson: 4
12/2	@Boston College	W, 67-58	Garner: 30	Jack: 8	Garner: 3	Jack: 2
12/5	E. Michigan	W, 81-70	Taylor: 27	Taylor: 12	Garner: 6	
2/8	Geo. Washington	L, 76-66	Garner: 22	Garner/Taylor: 6	Three w/ 3	Dickerson: 3
12/10	Canisius	W, 81-67	Taylor: 18	Reaves: 10	Reaves: 7	Dickerson: 4
12/12	LaMonroe	W, 54-50	Taylor: 16	Taylor: 7	Tayor: 3	Dickerson: 7
12/18	@Drexel	W, 63-57	Banks: 20	Reaves: 7	There w/ 2	Dickerson/Taylor: 2
12/22	vs Colorado					•
2/23	SMU/Kent St.					
2/30	@Maryland				•••••	
1/2	@Michigan					
1/5	Minnesota					
1/10	Michigan State				•••••	
1/13	@Purdue					
1/16	@Northwestern					
1/21	Wisconsin					
1/25	@Ohio State					
1/30	vs Michigan					
2/3	@lowa					
2/6	Indiana					
2/13	@Nebraska					
2/17	lowa				•••••	
2/20	@Rutgers					
2/25	Nebraska					
2/28	@Michigan State					
3/3	Northwestern					
3/6	Illinois					

T., 25 h	
vs. Top 25 teams	
Leading at the half Trailing at the half	6-0 2-3
Tied at halftime	
ned de nancine	······
Leading with 5:00 to play	7-0
Trailing with 5:00 to play	1-3
Tied with 5:00 to play	
***************************************	
Shoot 40% or above from field	4-3
Shoot less than 40% from field	4-1
Opp. shoots 40% or above	1-3
Opp. shoots less than 40%	7-0
PSU outshoots opp.	5-0
Opp. outshoots PSU	2-3
Both teams shoot same from floor	
PSU outrebounds opp.	5-1
Opp. outrebounds PSU	2-2
Rebounds are equal	1-0
Tresourius dre equal	
PSU has more turnovers	3-1
Opp. has more turnovers	5-2
Turnovers are equal	
Game decided by 1-5 pts	2-0
Game decided by 6-10 pts	3-1
Game decided by 11-15 pts	2-1
Game decided by 16+ pts	0-1
PSU scores fewer than 60 pts	1-1
PSU scores 60-69 pts	5-1
PSU scores 70-79 pts	0-1
PSU scores 80+ pts	2-0
O	F 0
Opponent scores fewer than 60 pts Opponent scores 60-69 pts	5-0 2-0
Opponent scores 70-79 pts	1-2
Opponent scores 80+ pts	0-1
oppoliciti scores ou + pts	0-1
In overtime(s)	
In single overtime	
In double overtime	
One PSU player scores 10+	2-0
Two PSU players score 10+	1-0
Three PSU players score 10+	3-2
Four PSU players score 10+	2-0
Five PSU players score 10+	0-1
Wears white	5-1
Wears gray	
Wears blue	2-2
Wears pink and black	1-0
In November	3-2
In December	5-1
In January	
In February	
In March	

POINT DIFFERENTIAL			
MARGIN	W	L	
4	2	0	
6		0	
9	1	0	
10	0	1	
11	1	0	
12	1	1	
17	1	0	
26	0	1	

	BENCH P	OINTS	
	TEAM	PSU	OPP
11/11	VMI	16	12
11/17	DePaul	8	22
11/20	@Duquesne	8	16
11/24	Radford	13	33
11/28	Bucknell	15	13
12/2	@Boston College	20	8
12/5	E. Michigan	12	16
12/8	Geo. Washington	14	20
12/10	Canisius	32	14
12/12	LaMonroe	10	2
12/18	@Drexel	19	5
12/22	vs Colorado		
12/23	SMU/Kent St.		
12/30	@Maryland		
1/2	@Michigan		
1/5	Minnesota		
1/10	Michigan State		
1/13	@Purdue		
1/16	@Northwestern		
1/21	Wisconsin		
1/25	@Ohio State		
1/30	vs Michigan		
2/3	@lowa		
2/6	Indiana		
2/13	@Nebraska		
2/17	lowa		
2/20	@Rutgers		
2/25	Nebraska		
2/28	@Michigan State		
3/3	Northwestern		
3/6	Illinois		
PSU Be	nch Advantage: 6-0	)	

Opp. Bench Advantage: 2-3

# **SEASON HIGHS** & LOWS

## PENN STATE TOTALS

HIGHS		
POINTS	81	CANISIUS (12/10/15)
	81	EASTERN MICHIGAN (12/5/15)
FGs MADE	28	CANISIUS (12/10/15)
	28	RADFORD (11/24/15)
FG ATTEMPTS	64	at Duquesne (11/20/15)
FG%	46.7 (28-60)	RADFORD (11/24/15)
3FG MADE	10	at Boston College (12/2/15)
	10	DEPAUL (11/17/15)
3 PT FG ATTS	26	at GW (12/8/15)
3 PT FG%	47.6 (10-21)	DEPAUL (11/17/15)
PTs in PAINT	50	CANISIUS (12/10/15)
FTs MADE	28	EASTERN MICHIGAN (12/5/15)
FT ATTEMPTS	38	EASTERN MICHIGAN (12/5/15)
FT%	84.6 (22-26)	CANISIUS (12/10/15)
REBOUNDS	49	EASTERN MICHIGAN (12/5/15)
ASSISTS	16	CANISIUS (12/10/15)
STEALS	7	DEPAUL (11/17/15)
BLOCKED SHOTS	9	BUCKNELL (11/28/15)
TURNOVERS	21	CANISIUS (12/10/15)
FOULS	25	EASTERN MICHIGAN (12/5/15)

LOWS		
POINTS	52	at Duquesne (11/20/15)
FGs MADE	18	ULM (12/12/15)
FG ATTEMPTS	51	at Boston College (12/2/15)
FG%	29.7 (19-64)	at Duquesne (11/20/15)
3FG MADE	3	ULM (12/12/15)
	3	CANISIUS (12/10/15)
3 PT FG ATTS	18	BUCKNELL (11/28/15)
3 PT FG %	23.8 (5-21)	at Duquesne (11/20/15)
PTs in PAINT	20	DEPAUL (11/17/15)
FTs MADE	9	at GW (12/8/15)
	9	at Duquesne (11/20/15)
FT ATTEMPTS	15	at GW (12/8/15)
FT%	52.9	at Duquesne (11/20/15)
REBOUNDS	29	RADFORD (11/24/15)
ASSISTS	4	VMI (11/14/15)
STEALS	4	EASTERN MICHIGAN (12/5/15)
BLOCKED SHOTS	0	EASTERN MICHIGAN (12/5/15)
TURNOVERS	5	RADFORD (11/24/15)
FOULS	11	ULM (12/12/15)

PLAYER HIG	HS	_
Points	30	Shep Garner at Boston College (12/2/15)
FGs Made	10	Shep Garner at Boston College (12/2/15)
Field Goal Att.	16	Shep Garner at Boston College (12/2/15)
FG Pct (min 5)	70.0 (7-10)	Brandon Taylor vs DePaul (11/17/15)
3FG Made	8	Shep Garner at Boston College (12/2/15)
3FG Att.	12	Shep Garner at Boston College (12/2/15)
3FG % (min 3)	66.7 (8-12)	Shep Garner at Boston College (12/2/15)
	66.7 (4-6)	Shep Garner vs VMI (11/14/15)
FTs Made	12	Brandon Taylor vs. Canisius (12/10/15)
FT Attempts	15	Brandon Taylor vs. Canisius (12/10/15)
FT Pct (min 5)	1.00 (8-8)	Shep Garner vs. E. Michigan (12/5/15)
	1.00 (6-6)	Julian Moore vs. Canisius (12/10/15)
	1.00 (5-5)	Payton Banks at Drexel (12/19/15)
	1.00 (5-5)	Brandon Taylor vs. E. Michigan (12/5/15)
Rebounds	12	Brandon Taylor vs. E. Michigan (12/5/15)
Assists	8	Shep Garner vs Radford (11/24/15)
Steals	4	Josh Reaves vs. Canisius (12/10/15)
	4	Shep Garner at Duquesne (11/20//15)
Blocked Shots	7	Jordan Dickerson vs ULM (12/12/15)
Turnovers	6	Brandon Taylor vs DePaul (11/17/15)
Fouls	5	Jordan Dickerson vs E. Michigan (12/5/15)
Minutes	40	Shep Garner at Boston College (12/2/15)

## **OPPONENT TOTALS**

HIGHS		
POINTS	86	RADFORD (11/24/15)
FGs MADE	31	RADFORD (11/24/15)
FG ATTEMPTS	65	CANISIUS (12/10/15)
FG%	56.4	RADFORD (11/24/15)
3FGs MADE	17	at Duquesne (11/20/15)
3 PT FG ATTS	34	at Duquesne (11/20/15)
3 PT FG %	54.5	RADFORD (11/24/15)
FTs MADE	21	at GW (12/8/15)
FT ATTEMPTS	31	EASTERN MICHIGAN (12/5/15)
FT%	83.3 (20-24)	DEPAUL (11/17/15)
REBOUNDS	47	ULM (12/12/15)
ASSISTS	20	at Duquesne (11/20/15)
STEALS	12	CANISIUS (12/10/15)
BLOCKED SHOTS	9	at Duquesne (11/20/15)
TURNOVERS	18	ULM (12/12/15)
<u></u>	18	at Duquesne (11/20/15)
FOULS	26	EASTERN MICHIGAN (12/5/15)

LOWS		
POINTS	50	ULM (12/12/15)
	50	VMI (11/14/15)
FGs MADE	16	at Drexel (12/19/15)
FG ATTEMPTS	47	at Boston College (12/2/15)
FG%	29.8 (17-57)	BUCKNELL (11/28/15)
3 FGs MADE	2	ULM (12/12/15)
	2	DEPAUL (11/17/15)
3 PT FG ATTS	11	DEPAUL (11/17/15)
3 PT FG %	.154 (2-13)	ULM (12/12/15)
FTs MADE	7	at Duquesne (11/20/15)
	7	VMI (11/14/15)
FT ATTEMPTS	10	ULM (12/12/15)
FT%	53.8 (7-13)	at Duquesne (11/20/15)
REBOUNDS	27	at Boston College (12/2/15)
ASSISTS	4	DEPAUL (11/17/15)
STEALS	3	ULM (12/12/15)
	3	at Boston College (12/2/15)
	3	RADFORD (11/24/15)
	3	at Duquesne (11/20/15)
	3	VMI (11/14/15)
BLOCKED SHOTS	0	BUCKNELL (11/28/15)
	0	VMI (11/14/15)
TURNOVERS	6	at Boston College (12/2/15)
FOULS	15	BUCKNELL (11/28/15)

PLAYER HIG	HS	
Points	26	Derrick Colter at Duguesne (11/20/15)
FGs Made	10	Derrick Colter at Duquesne (11/20/15)
FG Att.	18	Derrick Colter at Duquesne (11/20/15)
	18	QJ Peterson vs VMI (11/14/15)
FG % (min 5)	.778 (7-9)	Myke Henry vs DePaul (11/17/15)
3FG Made	6	Derrick Colter at Duquesne (11/20/15)
3FG Att.	10	Micah Mason at Duquesne (11/20/15)
	10	QJ Peterson vs VMI (11/14/15)
3FG % (min 2)	.750 (3-4)	Julian Eleby vs VMI (11/14/15)
FTs Made	10	James Thompson vs E. Michigan (12/5/15)
FT Att.	14	James Thompson vs E. Michigan (12/5/15)
FT % (min 5)	1.000 (8-8)	Billy Garrett vs DePaul (11/17/15)
	1.000 (6-6)	Chris Hass vs Bucknell (11/28/15)
	1.000 (5-5)	Terrell Allen at Drexel (12/19/15)
Rebounds	14	James Thompson vs E. Michigan (12/5/15)
Assists	9	Rashun Davis vs Radford (11/24/15)
Steals	3	Kevin Bleeker vs Canius (12/10/15)
	3	Jamal Reynolds vs Canisius (12/10/15)
Blocked Shots	3	Jamaal Samuel vs ULM (12/12/15)
	3	Brandon Holcomb vs Radford (11/24/15)
	3	Darius Lewis at Duquesne (11/20/15)
	3	Nakye Sanders at Duquesne (11/20/15)
Turnovers	5	Rashann London at Drexel (12/19/15)
	5	Jamaal Samuel vs ULM (12/12/15)
Fouls	5	Kazembe Abif at Drexel (12/19/15)
	5	DeMondre Harvey vs ULM (12/12/15)
	5	Tim Bond vs E. Michigan (12/5/15)
	5	Willie Mangum vs E. Michigan (12/5/15)
		rvins Meznieks at Boston College (12/2/15)
	5	Darius Lewis at Duquesne (11/20/15)



# #0 PASTON BANKS

Sophomore | Forward | 6-6 / 220 Orange, Calif. | Lutheran HS | Major: Integrative Arts

- » Has started all 11 games of the 2015-16 season
- » Has seen action in 40 career games over last two seasons after redshirting his freshman campaign in 2013-14
- » Averaging 7.2 ppg in the second half, compared to 4.6 in first
- » Scored a career-high 20 points against Drexel (12/19), with 16 of them coming in the second half

**EARNED THE ROLE** » Payton Banks earned his role in the starting lineup in the final week of the preseason after not starting in either of the team's two secret scrimmages. He made the most of his first career start, producing a then-career high 12 points and a then-high six rebounds in the season opener vs. VMI (11/14).

**EMU SECOND HALF** » Banks scored 13 of 17 points in the second half against Eastern Michigan (12/5). He shot 50 percent from the field and converting on a career-high 5-7 free throws.

**REBOUND EFFORT** » Banks has led the team in rebounding in three games this season and is second on the team with 5.0 per game. He grabbed a career-high eight vs. Radford (11/24).

### **BANKS' CAREER STATS**

			Total		3-Point		F-Throws Rebounds						Scoring							
Season	gp-gs	min/avg	fg-fga	pct	fg-fga	pct	ft-fta	pct	off	def	tot	avg	pf	fo	ast	to	blk	stl	pts	avg
2014-15	29-0	252/8.7	15-53	.283	11-39	.282	8-16	.500	6	32	38	1.3	24	0	2	12	2	7	49	1.7
2015-16	11-11	329/29.9	47-113	.416	12-45	.267	24-33	.727	14	41	55	5.0	23	0	15	17	1	7	130	11.8
TOTAL	40-11	581/14.5	62-166	.373	23-84	.274	32-49	.653	20	73	93	2.3	47	0	17	29	3	14	179	4.5

#### **BIG TEN CAREER STATS**

			Total		3-Point		F-Throw	Rebounds									Scoring			
Season	gp-gs	min/avg	fg-fga	pct	fg-fga	pct	ft-fta	pct	off	def	tot	avg	pf	fo	ast	to	blk	stl	pts	avg
2014-15	17-0	185/10.9	11-39	.282	8-28	.286	2-6	.333	4	23	27	1.6	17	0	1	10	1	4	32	1.9
TOTAL	17-0	185/10.9	11-39	.282	8-28	.286	2-6	.333	4	23	27	1.6	17	0	1	10	1	4	32	1.9

## **SEASON & CAREER HIGHS**

DAINTC	
<b>POINTS 2015-16</b> 20, at Drexel (12/19/15)	-
<b>Career</b>	
<b>B1G Career</b>	
7 vs. (1/20/15)	
REBOUNDS	
<b>2015-16</b>	_
Career	
<b>B1G Career</b> 4, vs. Maryland (2/14/15)	
ASSISTS	
<b>2015-16</b> 3, 2x, last vs. Canisius (12/10/15)	
<b>Career</b>	
<b>B1G Career</b>	
2122	
BLOCKS	_
<b>2015-16</b> , at George Washington (12/8/15)	
Career	
<b>B1G Career</b> 1, at Northwestern (2/21/15)	
STEALS	
<b>2015-16</b> 2, at George Washington (12/8/15)	-
Career	
<b>B1G Career</b>	
,, ,, ,, ,, ,, ,, ,, ,, ,	
MINUTES	
<b>2015-16</b>	_
Career34, at Drexel (12/19/15)	
<b>B1G Career</b> 16, vs. Maryland (2/14/15)	
FIELD GOALS - MADE	_
<b>2015-16</b> 7, at Drexel (12/19/15)	
<b>2015-16</b>	
<b>2015-16</b> 7, at Drexel (12/19/15)	
<b>2015-16</b>	
2015-16	_
2015-16	- -
2015-16	- -
2015-16	- -
2015-16	<u> </u>
2015-16	<u></u>
2015-16	- - - -
2015-16	- - - -
2015-16	- - - -
2015-16	- - - - -
2015-16	
2015-16	
2015-16	
2015-16	
2015-16	
2015-16	
2015-16	
2015-16	
2015-16	
2015-16	
2015-16	
2015-16	

## PAYTON BANKS 15-16 GAME-BY-GAME

				Total		3-Point	ers	Free th	rows		Rebou	nds	1							
Opponent	Date	gs	min	fg-fga	pct	3fg-fga	pct	ft-fta	pct	off	def	tot	avg	pf	а	t/o	blk	stl	pts	avg
VMI	11/14/15	*	30	4-10	.400	1-6	.167	3-4	.750	1	5	6	6.0	0	1	2	0	0	12	12.0
DEPAUL	11/17/15	×	33	4-9	.444	2-4	.500	0-0	.000	0	2	2	4.0	3	1	2	0	1	10	11.0
at Duquesne	11/20/15	×	30	4-10	.400	1-4	.250	3-5	.600	3	3	6	4.7	1	1	2	0	1	12	11.3
RADFORD	11/24/15	×	27	4-10	.400	1-4	.250	1-2	.500	2	6	8	5.5	3	1	1	0	0	10	11.0
BUCKNELL	11/28/15	*	29	3-8	.375	1-2	.500	2-2	1.000	1	1	2	4.8	2	1	1	0	1	9	10.6
at Boston College	12/02/15	×	22	3-8	.375	1-3	.333	2-2	1.000	3	2	5	4.8	3	1	2	0	1	9	10.3
EASTERN MICHIGAN	12/05/15	×	33	5-10	.500	2-4	.500	5-7	.714	1	3	4	4.7	3	1	2	0	0	17	11.3
at GW	12/08/15	×	32	4-13	.308	1-7	.143	1-3	.333	0	5	5	4.8	3	3	2	1	2	10	11.1
CANISIUS	12/10/15	×	29	5-7	.714	1-3	.333	0-0	.000	1	6	7	5.0	3	3	3	0	0	11	11.1
ULM	12/12/15	×	30	4-12	.333	0-4	.000	2-3	.667	0	4	4	4.9	0	2	0	0	1	10	11.0
at Drexel	12/19/15	×	34	7-16	.438	1-4	.250	5-5	1.000	2	4	6	5.0	2	0	0	0	0	20	11.8
Totals		11	329	47-113	.416	12-45	.267	24-33	.727	14	41	55	5.0	23	15	17	1	7	130	11.8



- » Has started six of 11 games this season, including each of the last three
- » Has seen action in 67 career games at Penn State since transferring from SMU, starting 32 of them
- » Currently sits in the No. 4 spot on the PSU all-time career blocks chart with 108 and needs three to take over the No. 3 position from Jan Jagla (110; 2002-04), Penn State's last 7-footer

**BLOCK PARTY** » Jordan Dickerson tallied seven against Louisiana-Monroe (12/12), the 11th time in his career he has produced three or more blocks in a single game. He averaged 6.0 blocks per game in the two Rec Hall games. His career average of 1.6 per game ranks third all-time, while the overall figure (108) is fourth all-time.

**OFF THE BENCH** » Dickerson tied and topped his career-high scoring total in the three games after moving into a reserve role. He tallied eight in the win over Bucknell (11/28) before producing a personal-best nine in the victory at Boston College (12/2).

#### CAREER BLOCKS

	BLK	BPG	
1.	428	3.8	Calvin Booth, 1995-99
2.	191	2.3	John Amaechi, 1993-95
3.	110	1.4	Jan Jagla, 2002-04
4.	108	1.6	Jordan Dickerson, 2014-
5.	107	0.8	G. Cline-Heard, 1998-2001

### **DICKERSON'S CAREER STATS**

			Total		3-Point		F-Throw	s	Rebounds									Scoring		
Season	gp-gs	min/avg	fg-fga	pct	fg-fga	pct	ft-fta	pct	off	def	tot	avg	pf	fo	ast	to	blk	stl	pts	avg
2012-13*	26-0	92/3.5	4-11	.364	0-0	.000	5-7	.714	7	16	23	0.9	13	0	3	5	9	0	13	0.5
2013-14	22-7	285/13.0	13-26	.500	0-1	.000	7-11	.636	18	25	43	2.0	51	1	0	14	29	3	33	1.5
2014-15	34-19	582/17.1	33-68	.485	0-1	.000	24-40	.600	42	71	113	3.3	105	3	9	23	53	10	90	2.6
2015-16	11-6	206/18.7	11-20	.550	0-0	.000	12-17	.706	19	25	44	4.0	34	1	6	8	26	2	34	3.1
TOTAL	67-32	1073/16.0	57-114	.500	0-2	.000	43-68	.632	79	121	200	3.0	190	5	15	45	108	15	157	2.3
All*	93-32	1165/12.5	61-125	.488	0-2	.000	48-75	.640	86	137	223	2.4	203	5	18	50	117	15	170	1.8

<sup>\*</sup> Statistics from prior team/school

### **BIG TEN CAREER STATS**

			Total		3-Point		F-Throw	s		Rebo	unds							- [	Scori	ng
Season	gp-gs	min/avg	fg-fga	pct	fg-fga	pct	ft-fta	pct	off	def	tot	avg	pf	fo	ast	to	blk	stl	pts	avg
2013-14	18-4	227/12.6	11-20	.550	0-0	.000	3-6	.500	15	18	33	1.8	45	1	0	12	23	2	25	1.4
2014-15	18-10	338/18.8	18-34	.529	0-0	.000	12-18	.667	25	33	58	3.2	55	2	6	12	31	8	48	2.7
TOTAL	36-14	565/15.7	29-54	.537	0-0	.000	15-24	.625	40	51	91	2.5	100	3	6	24	54	10	73	2.0

## **SEASON & CAREER HIGHS**

POINTS
<b>2015-16</b>
<b>Career</b>
<b>B1G Career</b> 6, 4x, last at Minnesota (3/8/15)
REBOUNDS
<b>2015-16</b>
Career
and the second s
<b>B1G Career</b>
A CC LCTC
ASSISTS
<b>2015-16</b>
Career
<b>B1G Career</b>
BLOCKS
<b>2015-16</b>
Career
<b>B1G Career</b>
STEALS
<b>2015-16</b>
Career
<b>B1G Career</b>
MINUTES
<b>2015-16</b>
<b>Career</b> 37, vs. Radford (11/24/15)
<b>B1G Career</b> 28, vs. lowa (2/28/15)
FIELD GOALS - MADE
<b>2015-16</b> 3, 2x, last vs. Canisius (12/10/15)
<b>Career</b> 3, 3x, last vs. Canisius (12/10/15)
<b>B1G Career</b> 3, at Northwestern (3/6/14)
,
FIFI D GOALS - ATTEMPTED
FIELD GOALS - ATTEMPTED  One 16 At Parton College (12/2)/15
<b>2015-16</b>
<b>2015-16.</b>
2015-16
2015-16
2015-16
2015-16
2015-16
2015-16
2015-16
2015-16
2015-16
2015-16
2015-16
2015-16
2015-16
2015-16
2015-16
2015-16
2015-16
2015-16

## JORDAN DICKERSON 15-16 GAME-BY-GAME

				Tota	al	3-Point	ters	Free th	rows		Rebou	nds								
Opponent	Date	gs	min	fg-fga	pct	3fg-fga	pct	ft-fta	pct	off	def	tot	avg	pf	а	t/o	blk	stl	pts	avg
VMI	11/14/15	*	18	0-0	.000	0-0	.000	0-0	.000	2	3	5	5.0	3	1	1	1	0	0	0.0
DEPAUL	11/17/15	*	23	0-2	.000	0-0	.000	2-2	1.000	1	4	5	5.0	3	1	0	4	1	2	1.0
at Duquesne	11/20/15	*	16	1-2	.500	0-0	.000	0-0	.000	1	4	5	5.0	3	0	1	0	0	2	1.3
RADFORD	11/24/15		10	0-1	.000	0-0	.000	0-0	.000	1	0	1	4.0	2	0	1	0	0	0	1.0
BUCKNELL	11/28/15		20	2-2	1.000	0-0	.000	4-6	.667	1	2	3	3.8	4	0	2	3	0	8	2.4
at Boston College	12/02/15		30	3-6	.500	0-0	.000	3-5	.600	3	3	6	4.2	1	1	1	1	1	9	3.5
EASTERN MICHIGAN	12/05/15		11	0-0	.000	0-0	.000	0-0	.000	2	0	2	3.9	5	2	0	0	0	0	3.0
at GW	12/08/15		14	0-0	.000	0-0	.000	0-0	.000	1	2	3	3.8	3	0	0	3	0	0	2.6
CANISIUS	12/10/15	*	26	3-3	1.000	0-0	.000	1-2	.500	2	4	6	4.0	4	1	2	5	0	7	3.1
ULM	12/12/15	*	26	2-3	.667	0-0	.000	2-2	1.000	4	1	5	4.1	2	0	0	7	0	6	3.4
at Drexel	12/19/15	*	12	0-1	.000	0-0	.000	0-0	.000	1	2	3	4.0	4	0	0	2	0	0	3.1
Totals		6	206	11-20	.550	0-0	.000	12-17	.706	19	25	44	4.0	34	6	8	26	2	34	3.1

# **SEASON/CAREER** SNAPSHOTS



- » Has taken the court in all 11 games so far this season, averaging 18.2 minutes and 2.7 points per game
- » Has scored in each of the last three games, averaging 3.1 ppg in the stretch
- » Grabbed a career-high six rebounds in the win at Drexel (12/19)
- » Has seen action 30 career games since coming to Penn State from Vincennes Junior College in Indiana prior to last season

**RADFORD EFFORT** » Devin Foster produced a career-high 10 points against Radford (11/24), with a 2-2 showing from behind the arc.

## **FOSTER'S CAREER STATS**

			Total		3-Point		F-Throw	s		Rebo	unds								Scori	ng
Season	gp-gs	min/avg	fg-fga	pct	fg-fga	pct	ft-fta	pct	off	def	tot	avg	pf	fo	ast	to	blk	stl	pts	avg
2014-15	19-0	243/12.8	19-33	.576	2-5	.400	12-19	.632	14	24	38	2.0	21	0	11	15	1	6	52	2.7
2015-16	11-0	200/18.2	10-25	.400	2-4	.500	8-17	.471	11	21	32	2.9	16	0	6	9	0	5	30	2.7
TOTAL	30-0	443/14.8	29-58	.500	4-9	.444	20-36	.556	25	45	70	2.3	37	0	17	24	1	11	82	2.7

### **BIG TEN CAREER STATS**

			Total		3-Point		F-Throw	s		Rebo	unds								Scori	ng
Season	gp-gs	min/avg	fg-fga	pct	fg-fga	pct	ft-fta	pct	off	def	tot	avg	pf	fo	ast	to	blk	stl	pts	avg
2014-15	14-0	190/13.6	17-28	.607	1-4	.250	8-11	.727	13	13	26	1.9	14	0	9	13	1	5	43	3.1
TOTAL	14-0	190/13.6	17-28	.607	1-4	.250	8-11	.727	13	13	26	1.9	14	0	9	13	1	5	43	3.1

## **SEASON & CAREER HIGHS**

POINTS	
2015-16	10, vs. Radford (11/24/15)
Career	
B1G Career	8, vs. Minnesota (1/28/15)
DEDAUNDS	
REBOUNDS	( -+ D
2015-16 Career	
B1G Career5,	
<b>5 10 441 401</b>	acga state (1, = 1, 13)
ASSISTS	
<b>2015-16</b> 2, 2x, last	
<b>Career</b> 2, 4x, last	
B1G Career	2, 2x, last vs. Iowa (2/28/15)
BLOCKS	
2015-16	
Career	
B1G Career	
STEALS	
2015-16	
CareerB1G Career	
Did Career	1, 3x, last vs. lowa (2/20/13)
MINUTES	
2015-16	27, vs. Bucknell (11/28/15)
<b>Career</b> 27, 2x	x, last at Bucknell (11/28/15)
B1G Career	27, at Illinois (1/31/15)
FIFI D GOALS - MADE	
FIELD GOALS - MADE	
FIELD GOALS - MADE 2015-16 Career	4, vs. Radford (11/24/15)
2015-16	4, vs. Radford (11/24/15) 4, vs. Radford (11/24/15)
2015-16	4, vs. Radford (11/24/15) 4, vs. Radford (11/24/15) ex, last at Maryland (2/4/15)
2015-16	4, vs. Radford (11/24/15) 4, vs. Radford (11/24/15) ex, last at Maryland (2/4/15)
2015-16	4, vs. Radford (11/24/15) 4, vs. Radford (11/24/15) 2x, last at Maryland (2/4/15) ED , last vs. Canisius (12/10/15)
2015-16	4, vs. Radford (11/24/15)4, vs. Radford (11/24/15) 2x, last at Maryland (2/4/15)  ED , last vs. Canisius (12/10/15) , last vs. Canisius (12/10/15)
2015-16	4, vs. Radford (11/24/15)4, vs. Radford (11/24/15) 2x, last at Maryland (2/4/15)  ED , last vs. Canisius (12/10/15) , last vs. Canisius (12/10/15)
2015-16	4, vs. Radford (11/24/15)4, vs. Radford (11/24/15)4, last at Maryland (2/4/15)  D . last vs. Canisius (12/10/15) ., last at Ohio State (2/11/15)
2015-16	4, vs. Radford (11/24/15)4, vs. Radford (11/24/15) 2x, last at Maryland (2/4/15)  ED , last vs. Canisius (12/10/15) , last vs. Canisius (12/10/15) , last at Ohio State (2/11/15)  IADE2, vs. Radford (11/24/15)
2015-16	4, vs. Radford (11/24/15)4, vs. Radford (11/24/15) 2x, last at Maryland (2/4/15) 2b, last vs. Canisius (12/10/15) , last vs. Canisius (12/10/15) , last at Ohio State (2/11/15)  IADE2, vs. Radford (11/24/15)2, vs. Radford (11/24/15)
2015-16	4, vs. Radford (11/24/15)4, vs. Radford (11/24/15) 2x, last at Maryland (2/4/15) 2b, last vs. Canisius (12/10/15) , last vs. Canisius (12/10/15) , last at Ohio State (2/11/15)  IADE2, vs. Radford (11/24/15)2, vs. Radford (11/24/15)
2015-16	4, vs. Radford (11/24/15)4, vs. Radford (11/24/15) 2x, last at Maryland (2/4/15) 2b, last vs. Canisius (12/10/15) , last vs. Canisius (12/10/15) , last at Ohio State (2/11/15)  IADE2, vs. Radford (11/24/15)1, vs. lowa (2/28/15)
2015-16	4, vs. Radford (11/24/15)4, vs. Radford (11/24/15) 2x, last at Maryland (2/4/15) 2b, last vs. Canisius (12/10/15) , last vs. Canisius (12/10/15) , last at Ohio State (2/11/15)  IADE2, vs. Radford (11/24/15)1, vs. lowa (2/28/15)  TTEMPTED
2015-16	4, vs. Radford (11/24/15)4, vs. Radford (11/24/15) 2x, last at Maryland (2/4/15) 2b, last vs. Canisius (12/10/15) , last vs. Canisius (12/10/15) , last at Ohio State (2/11/15)  IADE2, vs. Radford (11/24/15)1, vs. lowa (2/28/15)  TTEMPTED2, vs. Radford (11/24/15)
2015-16	4, vs. Radford (11/24/15)4, vs. Radford (11/24/15)4, vs. Radford (11/24/15)4, last at Maryland (2/4/15)4, last vs. Canisius (12/10/15)1, last vs. Canisius (12/10/15)1, last at Ohio State (2/11/15)2, vs. Radford (11/24/15)2, vs. Radford (11/24/15)1, vs. lowa (2/28/15)2, vs. Radford (11/24/15)2, vs. Radford (11/24/15)2, vs. Radford (11/24/15)2, vs. Radford (11/24/15)3, last vs. Radford (11/24/15)4, last vs. Radford (11/24/15)
2015-16	4, vs. Radford (11/24/15)4, vs. Radford (11/24/15)4, vs. Radford (11/24/15)4, last at Maryland (2/4/15)4, last vs. Canisius (12/10/15)1, last vs. Canisius (12/10/15)1, last at Ohio State (2/11/15)2, vs. Radford (11/24/15)2, vs. Radford (11/24/15)1, vs. lowa (2/28/15)2, vs. Radford (11/24/15)2, vs. Radford (11/24/15)2, vs. Radford (11/24/15)2, vs. Radford (11/24/15)3, last vs. Radford (11/24/15)4, last vs. Radford (11/24/15)
2015-16	4, vs. Radford (11/24/15)4, vs. Radford (11/24/15)4, vs. Radford (11/24/15)5 4, vs. Radford (11/24/15)5 5 6 2, vs. Radford (11/24/15)1, vs. lowa (2/28/15) 2, vs. Radford (11/24/15)1, vs. Radford (11/24/15)
2015-16	4, vs. Radford (11/24/15)4, vs. Radford (11/24/15) ex, last at Maryland (2/4/15) ex, last at Maryland (2/4/15) ex, last vs. Canisius (12/10/15) ex, last vs. Canisius (12/10/15) ex, last at Ohio State (2/11/15) ex. Canisius (12/10/15) ex. Canisius (12/10/15) ex. Canisius (12/10/15) ex. Last vs. Radford (11/24/15) ex. Canisius (12/10/15) ex. Canisius (12/
2015-16	4, vs. Radford (11/24/15)4, vs. Radford (11/24/15)4, vs. Radford (11/24/15)4, last at Maryland (2/4/15)4, last vs. Canisius (12/10/15)1, last vs. Canisius (12/10/15)1, last at Ohio State (2/11/15)2, vs. Radford (11/24/15)2, vs. Radford (11/24/15)1, vs. lowa (2/28/15)2, vs. Radford (11/24/15)2, vs. Radford (11/24/15)2, vs. Radford (11/24/15)2, vs. Radford (11/24/15)2, vs. lowa (2/28/15)2, vs. lowa (2/28/15)2, vs. lowa (2/28/15)2, vs. lowa (2/28/15)2, vs. lowa (2/28/15)
2015-16	4, vs. Radford (11/24/15)4, vs. Radford (11/24/15)4, vs. Radford (11/24/15)4, last at Maryland (2/4/15)4, last vs. Canisius (12/10/15)1, last vs. Canisius (12/10/15)1, last at Ohio State (2/11/15)2, vs. Radford (11/24/15)2, vs. Radford (11/24/15)1, vs. lowa (2/28/15)2, vs. Radford (11/24/15)2, vs. Radford (11/24/15)2, vs. Radford (11/24/15)2, vs. Radford (11/24/15)2, vs. lowa (2/28/15)2, vs. lowa (2/28/15)2, vs. lowa (2/28/15)2, vs. lowa (2/28/15)2, vs. lowa (2/28/15)
2015-16	4, vs. Radford (11/24/15)4, vs. Radford (11/24/15) 2x, last at Maryland (2/4/15) 2x, last at Maryland (2/4/15) 2x, last vs. Canisius (12/10/15) 3x, last vs. Canisius (12/10/15) 3x, last at Ohio State (2/11/15) 3x, last vs. Radford (11/24/15) 3x, last vs. Radford (11/24/15) 3x, last at Drexel (12/19/15) 3x, last at Drexel (12/19/15) 3x last vs. Ohio State (3/4/15)
2015-16	4, vs. Radford (11/24/15)4, vs. Radford (11/24/15) 2x, last at Maryland (2/4/15) 2x, last at Maryland (2/4/15) 2x, last vs. Canisius (12/10/15) 2x, last vs. Canisius (12/10/15) 2x, last vs. Canisius (12/10/15) 2x, last at Ohio State (2/11/15)  IADE2, vs. Radford (11/24/15)1, vs. lowa (2/28/15)  TTEMPTED2, vs. Radford (11/24/15) 2x, last at Drexel (12/19/15) 2x last vs. Ohio State (3/4/15)  TED 3x, last at Drexel (12/19/15) 3x, last at Drexel (12/19/15)
2015-16	4, vs. Radford (11/24/15)4, vs. Radford (11/24/15) 2x, last at Maryland (2/4/15) 2x, last at Maryland (2/4/15) 2x, last vs. Canisius (12/10/15) 3x, last at Ohio State (2/11/15)  IADE2, vs. Radford (11/24/15)2, vs. Radford (11/24/15)1, vs. lowa (2/28/15)  TTEMPTED2, vs. Radford (11/24/15)2, vs. Radford (11/24/15)2, vs. Radford (11/24/15)2, vs. Radford (11/24/15)2, vs. Radford (11/24/15) x, last at Drexel (12/19/15) 8x, last at Drexel (12/19/15) xx last at Drexel (12/19/15) 4x, last at Drexel (12/19/15) 4x, last at Drexel (12/19/15)

## **DEVIN FOSTER** 15-16 GAME-BY-GAME

				Total	1	3-Point	ers	Free th	rows		Reboui	nds								
Opponent	Date	gs	min	fg-fga	pct	3fg-fga	pct	ft-fta	pct	off	def	tot	avg	pf	а	t/o	blk	stl	pts	avg
VMI	11/14/15		21	1-2	.500	0-0	.000	2-4	.500	0	3	3	3.0	1	0	0	0	0	4	4.0
DEPAUL	11/17/15		13	0-1	.000	0-0	.000	0-0	.000	0	1	1	2.0	1	0	0	0	0	0	2.0
at Duquesne	11/20/15		10	0-3	.000	0-1	.000	0-0	.000	1	0	1	1.7	0	0	1	0	0	0	1.3
RADFORD	11/24/15		18	4-5	.800	2-2	1.000	0-2	.000	0	1	1	1.5	2	0	0	0	1	10	3.5
BUCKNELL	11/28/15		27	2-4	.500	0-0	.000	0-0	.000	1	3	4	2.0	1	2	1	0	2	4	3.6
at Boston College	12/02/15		25	0-0	.000	0-0	.000	2-2	1.000	0	5	5	2.5	1	2	2	0	0	2	3.3
EASTERN MICHIGAN	12/05/15		18	0-3	.000	0-0	.000	0-0	.000	3	1	4	2.7	4	0	2	0	0	0	2.9
at GW	12/08/15		6	0-0	.000	0-0	.000	0-0	.000	0	1	1	2.5	3	0	2	0	0	0	2.5
CANISIUS	12/10/15		21	2-5	.400	0-1	.000	1-1	1.000	0	2	2	2.4	2	2	0	0	0	5	2.8
ULM	12/12/15		20	0-0	.000	0-0	.000	1-4	.250	2	2	4	2.6	1	0	0	0	1	1	2.6
at Drexel	12/19/15		21	1-2	.500	0-0	.000	2-4	.500	4	2	6	2.9	0	0	1	0	1	4	2.7
Totals		0	200	10-25	.400	2-4	.500	8-17	.471	11	21	32	2.9	16	6	9	0	5	30	2.7



- » Has started all but one career game as a Nittany Lion (senior day last season)
- » Second on team in points (14.6) and leads squad in assists (2.8) and steals (1.8) per game; Steal total is tied for second in the Big Ten
- » Averaging 16.3 points over the last six games, since scoring 30 at Boston College, and has hit 22-25 free-throw attempts in that stretch

**BOSTON THREE PARTY** » Shep Garner's performance at Boston College Dec. 2 produced eight 3-pointers, the second-most in a single game for a Nittany Lion in program history, trailing just Pete Lisicky's nine tallied vs. Penn in 1996. The effort tied the Conte Forum record, set previously by two players.

**BIG WEEK** » Garner averaged 23.3 points per game in wins over Boston College (12/2) and Eastern Michigan (12/5) with a 30-point performance vs. BC and 16 against EMU. He has tallied the game high twice so far this season, in the opener vs. VMI (11/14) and at Boston College (12/2).

**EFFICIENCY** » Garner is shooting 42 percent from the field and 43 from behind the arc, 6 and 10 percent above his final field-goal percentages from last season. He has shot 50 percent or better from 3-point range in five games this season with 67 percent showings against VMI (4-6) and Boston College (8-12) among games with more than three attempts. He was 2-2 against Louisiana-Monroe (12/12).

### **GARNER'S CAREER STATS**

			Total		3-Point		F-Throw	rs		Rebo	unds								Scori	ng
Season	gp-gs	min/avg	fg-fga	pct	fg-fga	pct	ft-fta	pct	off	def	tot	avg	pf	fo	ast	to	blk	stl	pts	avg
2014-15	34-33	979/28.8	104-286	.364	59-175	.337	46-58	.793	17	75	92	2.7	69	2	77	48	2	33	313	9.2
2015-16	11-11	385/35.0	52-124	.419	27-63	.429	30-41	.732	2	30	32	2.9	18	0	31	18	2	20	161	14.6
TOTAL	45-44	1364/30.3	156-410	.380	86-238	.361	76-99	.768	19	105	124	2.8	87	2	108	66	4	53	474	10.5

### **BIG TEN CAREER STATS**

			Total		3-Point	t	F-Throw	rs		Rebo	unds								Scori	ng
Season	gp-gs	min/avg	fg-fga	pct	fg-fga	pct	ft-fta	pct	off	def	tot	avg	pf	fo	ast	to	blk	stl	pts	avg
2014-15	18-17	540/30.0	54-165	.327	28-97	.289	21-29	.724	11	44	55	3.1	45	2	43	25	0	19	157	8.7
TOTAL	18-17	540/30.0	54-165	.327	28-97	.289	21-29	.724	11	44	55	3.1	45	2	43	25	0	19	157	8.7

## **SEASON & CAREER HIGHS**

POINTS	
	30, at Boston College (12/2/15)
Career	30, at Boston College (12/2/15)
B1G Career	17, vs. lowa (2/28/15)
REBOUNDS	
	2x, last at George Washington (12/8/15)
	4x, last at George Washington (12/8/15)
B1G Career	6, at Minnesota (3/8/15)
ASSISTS	
	8, vs. Radford (11/24/15)
	8, vs. Radford (11/24/15)
B1G Career	5, 2x, last at Northwestern (2/21/15)
DIACKS	
BLOCKS	4 D L H (44 (20 (45)
	1, vs. Bucknell (11/28/15)
B1G Career	
CTFALC	
STEALS	4 at Director (44/30/45)
BIG Career	2, 7x, last at Northwestern (2/21/15)
MINUTES	
Did Career	36, at Minnesota (3/8/15)
FIELD GOALS -	MADE
	10, at Boston College (12/2/15)
212 341 331 1111	
FIELD GOALS -	ATTEMPTED
	16, at Boston College (12/2/15)
	16, 2x, at Boston College (12/2/15)
	16, at Indiana (1/13/15)
	,
<b>3-POINT FIELD</b>	GOALS - MADE
2015-16	
	8, at Boston College (12/2/15)
B1G Career	4, vs. Iowa (2/28/15)
3-POINT FIELD	GOALS - ATTEMPTED
	12, at Boston College (12/2/15)
Career	12, at Boston College (12/2/15)
B1G Career	10, at Indiana (1/13/15)
FREE THROWS	
B1G Career	4, vs. Ohio State (3/4/15)
PD PP 9/15 41/15	477740770
FREE THROWS	
B1G Career	5, at Maryland (2/4/15)

## **SHEP GARNER** 15-16 GAME-BY-GAME

				Total	- 1	3-Point	ers	Free th	rows		Rebou	nds								
Opponent	Date	gs	min	fg-fga	pct	3fg-fga	pct	ft-fta	pct	off	def	tot	avg	pf	а	t/o	blk	stl	pts	avg
VMI	11/14/15	×	31	5-11	.455	4-6	.667	1-1	1.000	1	2	3	3.0	0	0	2	0	2	15	15.0
DEPAUL	11/17/15	×	37	5-14	.357	3-6	.500	3-6	.500	0	2	2	2.5	1	5	1	0	2	16	15.5
at Duquesne	11/20/15	×	37	4-15	.267	2-7	.286	2-5	.400	0	4	4	3.0	1	1	2	0	4	12	14.3
RADFORD	11/24/15	×	38	4-10	.400	1-5	.200	2-4	.500	0	3	3	3.0	1	8	2	0	2	11	13.5
BUCKNELL	11/28/15	×	31	4-7	.571	1-3	.333	0-0	.000	0	1	1	2.6	4	0	1	1	1	9	12.6
at Boston College	12/02/15	×	40	10-16	.625	8-12	.667	2-2	1.000	1	3	4	2.8	2	3	2	0	2	30	15.5
EASTERN MICHIGAN	12/05/15	×	39	3-11	.273	2-6	.333	8-8	1.000	0	6	6	3.3	2	6	1	0	2	16	15.6
at GW	12/08/15	×	38	7-13	.538	3-6	.500	5-7	.714	0	6	6	3.6	1	3	0	0	0	22	16.4
CANISIUS	12/10/15	×	32	4-9	.444	1-4	.250	2-2	1.000	0	0	0	3.2	2	2	2	1	1	11	15.8
ULM	12/12/15	×	27	3-7	.429	0-3	.000	2-2	1.000	0	0	0	2.9	2	1	2	0	2	8	15.0
at Drexel	12/19/15	×	35	3-11	.273	2-5	.400	3-4	.750	0	3	3	2.9	2	2	3	0	2	11	14.6
Totals		11	385	52-124	.419	27-63	.429	30-41	.732	2	30	32	2.9	18	31	18	2	20	161	14.6



- » Has started each of the last three games after coming off the bench in the previous eight contests
- » Has seen action in 96 career games with 42 total starts
- » Averaged 8.0 points and 5.0 rebounds per game in the three games leading up to the Rec Hall game against Canisius (12/10)
- » Ranks No. 8 on Penn State's all-time career blocks chart with 86

**BC EFFORT** » Had best outing of the season against Boston College (12/2), finishing with nine points, eight rebounds, two blocks and an assist in 23 minutes of action.

CAR	EER BL	DCKS	
	BLK	BPG	
1.	428	3.8	Calvin Booth, 1995-99
2.	191	2.3	John Amaechi, 1993-95
3.	110	1.4	Jan Jagla, 2002-04
4.	107	0.8	G. Cline-Heard, 1998-2001
5.	99	0.9	Carvin Jefferson, 1976-79
6.	94	1.5	Jordan Dickerson, 2014-
7.	90	0.7	Ed Fogell, 1986-90
8.	86	0.9	Donovon Jack, 2013-
9.	80	0.6	Jeff Brooks, 2008-11
10.	77	0.8	Brandon Taylor, 2013-

## **JACK'S CAREER STATS**

			Total		3-Point		F-Throw	s		Rebo	unds								Scori	ng
Season	gp-gs	min/avg	fg-fga	pct	fg-fga	pct	ft-fta	pct	off	def	tot	avg	pf	fo	ast	to	blk	stl	pts	avg
2012-13	17-0	112/6.6	11-23	.478	1-2	.500	6-9	.667	5	12	17	1.0	17	0	0	7	3	2	29	1.7
2013-14	34-27	672/19.8	81-180	.450	19-63	.302	30-51	.588	47	81	128	3.8	113	6	27	16	53	14	211	6.2
2014-15	34-12	444/13.1	43-95	.453	3-18	.167	30-40	.750	36	57	93	2.7	97	4	10	22	26	15	119	3.5
2015-16	11-3	147/13.4	15-36	.417	3-8	.375	12-25	.480	8	21	29	2.6	26	0	4	9	4	1	45	4.1
TOTAL	96-42	1375/14.3	150-334	.449	26-91	.286	78-125	.624	96	171	267	2.8	253	10	41	54	86	32	404	4.2

### **BIG TEN CAREER STATS**

			Total		3-Point		F-Throv	vs		Rebo	ounds								Scori	ng
Season	gp-gs	min/avg	fg-fga	pct	fg-fga	pct	ft-fta	pct	off	def	tot	avg	pf	fo	ast	to	blk	stl	pts	avg
2012-13	8-0	56/7.0	3-11	.273	1-2	.500	2-2	1.000	2	4	6	0.8	9	0	0	5	1	0	9	1.1
2013-14	18-14	354/19.7	43-105	.410	10-41	.244	13-24	.542	33	43	76	4.2	60	3	19	7	21	10	109	6.1
2014-15	18-5	211/11.7	17-35	.486	2-7	.286	16-21	.762	16	20	36	2.0	43	1	4	13	10	7	52	2.9
TOTAL	44-19	621/14.1	63-151	.417	13-50	.260	31-47	.660	51	67	118	2.7	112	4	23	25	32	17	170	3.9

## **SEASON & CAREER HIGHS**

POINTS	
<b>2015-16</b>	oston College (12/2/15)
Career 18, 2x, las	st vs. Marshall (12/7/13)
<b>B1G Career</b> 12	2, at Michigan (1/15/14)
REBOUNDS	
<b>2015-16</b>	oston College (12/2/15)
Career12,	at Duquesne (12/11/13)
B1G Career	9, at Nebraska (2/20/14)
ASSISTS	
<b>2015-16</b> 1, 3x, last at B	
<b>Career</b> 4, at	
<b>B1G Career</b> 4, at	Northwestern (3/6/14)
DIACKC	
BLOCKS	
<b>2015-16</b>	
Career	
<b>B1G Career</b> 5, 2x,	iast at Purque (1/18/14)
STEALS	
2015-16	
Career3, 2x, l	
B1G Career3, 2x, 1	
DIG Career	ast at iliulalia (2/12/14)
MINUTES	
2015-16	23 at Roston College
Career36,	
B1G Career	
FIELD GOALS - MADE	
TIEED GOMES MIMEL	
<b>2015-16</b>	oston College (12/2/15)
<b>2015-16</b>	3, vs. Marshall (12/7/13)
2015-16	3, vs. Marshall (12/7/13)
2015-16	3, vs. Marshall (12/7/13) 5, at Michigan (1/14/14)
2015-16	3, vs. Marshall (12/7/13) 5, at Michigan (1/14/14) tern Michigan (12/5/15)
2015-16	3, vs. Marshall (12/7/13) 5, at Michigan (1/14/14) tern Michigan (12/5/15) 2, vs. Marshall (12/7/13)
2015-16	3, vs. Marshall (12/7/13) 5, at Michigan (1/14/14) tern Michigan (12/5/15) 2, vs. Marshall (12/7/13)
2015-16	8, vs. Marshall (12/7/13) 5, at Michigan (1/14/14) tern Michigan (12/5/15) 2, vs. Marshall (12/7/13) last vs. Illinois (2/9/14)
2015-16	8, vs. Marshall (12/7/13) 5, at Michigan (1/14/14) tern Michigan (12/5/15) 2, vs. Marshall (12/7/13) last vs. Illinois (2/9/14)
2015-16	8, vs. Marshall (12/7/13) 5, at Michigan (1/14/14) tern Michigan (12/5/15) 2, vs. Marshall (12/7/13) last vs. Illinois (2/9/14) E oston College (12/2/15)
2015-16	8, vs. Marshall (12/7/13) 5, at Michigan (1/14/14) tern Michigan (12/5/15) 2, vs. Marshall (12/7/13) 1, last vs. Illinois (2/9/14) E oston College (12/2/15) 4, vs. La Salle (11/19/13)
2015-16	8, vs. Marshall (12/7/13) 5, at Michigan (1/14/14) tern Michigan (12/5/15) 2, vs. Marshall (12/7/13) 1, last vs. Illinois (2/9/14) E oston College (12/2/15) 4, vs. La Salle (11/19/13)
2015-16	8, vs. Marshall (12/7/13) 5, at Michigan (1/14/14) tern Michigan (12/5/15) 2, vs. Marshall (12/7/13) . last vs. Illinois (2/9/14) E oston College (12/2/15) 4, vs. La Salle (11/19/13) chigan State (12/31/13)
2015-16	8, vs. Marshall (12/7/13) 5, at Michigan (1/14/14) tern Michigan (12/5/15) 2, vs. Marshall (12/7/13) 1, last vs. Illinois (2/9/14) E oston College (12/2/15) 4, vs. La Salle (11/19/13) chigan State (12/31/13)
2015-16	8, vs. Marshall (12/7/13) 5, at Michigan (1/14/14)  tern Michigan (12/5/15) 2, vs. Marshall (12/7/13) 2, vs. Marshall (12/7/13) 2, vs. Millinois (2/9/14)  E  oston College (12/2/15) 4, vs. La Salle (11/19/13) chigan State (12/31/13)  MPTED  oston College (12/2/15)
2015-16	8, vs. Marshall (12/7/13) 5, at Michigan (1/14/14)  tern Michigan (12/5/15) 2, vs. Marshall (12/7/13) last vs. Illinois (2/9/14)  E  oston College (12/2/15) 4, vs. La Salle (11/19/13) chigan State (12/31/13)  MPTED  oston College (12/2/15) last vs. Purdue (2/2/14)
2015-16	8, vs. Marshall (12/7/13) 5, at Michigan (1/14/14)  tern Michigan (12/5/15) 2, vs. Marshall (12/7/13) last vs. Illinois (2/9/14)  E  oston College (12/2/15) 4, vs. La Salle (11/19/13) chigan State (12/31/13)  MPTED  oston College (12/2/15) last vs. Purdue (2/2/14)
2015-16	8, vs. Marshall (12/7/13) 5, at Michigan (1/14/14)  tern Michigan (12/5/15) 2, vs. Marshall (12/7/13) last vs. Illinois (2/9/14)  E  oston College (12/2/15) 4, vs. La Salle (11/19/13) chigan State (12/31/13)  MPTED  oston College (12/2/15) last vs. Purdue (2/2/14)
2015-16	8, vs. Marshall (12/7/13) 5, at Michigan (1/14/14)  tern Michigan (1/14/14)  2, vs. Marshall (12/7/13) 1, last vs. Illinois (2/9/14)  E  oston College (12/2/15) 14, vs. La Salle (11/19/13) chigan State (12/31/13)  MPTED  oston College (12/2/15) last vs. Purdue (2/2/14) 6, vs. Purdue (2/2/14)
2015-16	8, vs. Marshall (12/7/13) 5, at Michigan (1/14/14)  tern Michigan (1/14/14) 2, vs. Marshall (12/7/13) 2, vs. Marshall (12/7/13) 3, last vs. Illinois (2/9/14)  E  oston College (12/2/15) 4, vs. La Salle (11/19/13) chigan State (12/31/13)  MPTED  oston College (12/2/14) 6, vs. Purdue (2/2/14)  tern Michigan (12/5/15)
2015-16	8, vs. Marshall (12/7/13) 5, at Michigan (1/14/14)  tern Michigan (1/14/14)  2, vs. Marshall (12/7/13) 2, vs. Marshall (12/7/13) 3, last vs. Illinois (2/9/14)  E  oston College (12/2/15) 4, vs. La Salle (11/19/13) chigan State (12/31/13)  MPTED  oston College (12/2/14) 6, vs. Purdue (2/2/14) 6, vs. Purdue (2/2/14)  tern Michigan (12/5/15) ss. Duquesne (12/10/14)
2015-16	8, vs. Marshall (12/7/13) 5, at Michigan (1/14/14)  tern Michigan (1/14/14)  2, vs. Marshall (12/7/13) 2, vs. Marshall (12/7/13) 3, last vs. Illinois (2/9/14)  E  oston College (12/2/15) 4, vs. La Salle (11/19/13) chigan State (12/31/13)  MPTED  oston College (12/2/14) 6, vs. Purdue (2/2/14) 6, vs. Purdue (2/2/14)  tern Michigan (12/5/15) ss. Duquesne (12/10/14)
2015-16	8, vs. Marshall (12/7/13) 5, at Michigan (1/14/14)  tern Michigan (1/14/14)  2, vs. Marshall (12/7/13) 2, vs. Marshall (12/7/13) 3, last vs. Illinois (2/9/14)  E  oston College (12/2/15) 4, vs. La Salle (11/19/13) chigan State (12/31/13)  MPTED  oston College (12/2/14) 6, vs. Purdue (2/2/14) 6, vs. Purdue (2/2/14)  tern Michigan (12/5/15) ss. Duquesne (12/10/14)
2015-16	8, vs. Marshall (12/7/13) 5, at Michigan (1/14/14)  tern Michigan (1/14/14)  2, vs. Marshall (12/7/13) 2, vs. Marshall (12/7/13) 3, last vs. Illinois (2/9/14)  E  oston College (12/2/15) 4, vs. La Salle (11/19/13) chigan State (12/31/13)  MPTED  oston College (12/2/15) last vs. Purdue (2/2/14) 6, vs. Purdue (2/2/14)  tern Michigan (12/5/15) rs. Duquesne (12/10/14) , last vs. Iowa (2/15/14)
2015-16	8, vs. Marshall (12/7/13) 5, at Michigan (1/14/14)  tern Michigan (1/14/14)  2, vs. Marshall (12/7/13) 2, vs. Marshall (12/7/13) 3, last vs. Illinois (2/9/14)  E  oston College (12/2/15) 4, vs. La Salle (11/19/13) chigan State (12/31/13)  MPTED  oston College (12/2/15) last vs. Purdue (2/2/14) 6, vs. Purdue (2/2/14) 6, vs. Purdue (2/2/14)  tern Michigan (12/5/15) rs. Duquesne (12/10/14) last vs. lowa (2/15/14)
2015-16	8, vs. Marshall (12/7/13) 5, at Michigan (1/14/14)  tern Michigan (1/14/14)  2, vs. Marshall (12/7/13) 2, vs. Marshall (12/7/13) 3, last vs. Illinois (2/9/14)  E  oston College (12/2/15) 4, vs. La Salle (11/19/13) chigan State (12/31/13)  MPTED  oston College (12/2/15) last vs. Purdue (2/2/14) 6, vs. Purdue (2/2/14) 6, vs. Purdue (2/2/14)  tern Michigan (12/5/15) tern Michigan (12/5/15) tern Michigan (12/5/15) tern Michigan (12/5/15)

## **DONOVON JACK** 15-16 GAME-BY-GAME

				Tota	ıl	3-Poin	ters	Free th	rows		Rebou	nds								
Opponent	Date	gs	min	fg-fga	pct	3fg-fga	pct	ft-fta	pct	off	def	tot	avg	pf	а	t/o	blk	stl	pts	avg
VMI	11/14/15		18	2-2	1.000	0-0	.000	0-0	.000	0	1	1	1.0	3	0	1	0	0	4	4.0
DEPAUL	11/17/15		12	1-3	.333	1-2	.500	1-2	.500	0	2	2	1.5	4	0	0	1	0	4	4.0
at Duquesne	11/20/15		14	1-3	.333	0-0	.000	2-3	.667	0	4	4	2.3	3	1	0	0	0	4	4.0
RADFORD	11/24/15		14	0-3	.000	0-2	.000	1-2	.500	0	2	2	2.3	3	1	0	0	0	1	3.3
BUCKNELL	11/28/15		7	0-0	.000	0-0	.000	0-0	.000	1	2	3	2.4	1	0	2	0	0	0	2.6
at Boston College	12/02/15		23	3-7	.429	1-2	.500	2-6	.333	1	7	8	3.3	4	1	1	2	0	9	3.7
EASTERN MICHIGAN	12/05/15		19	2-7	.286	0-0	.000	4-7	.571	2	1	3	3.3	2	1	1	0	1	8	4.3
at GW	12/08/15		15	3-5	.600	1-1	1.000	0-1	.000	3	1	4	3.4	2	0	2	0	0	7	4.6
CANISIUS	12/10/15	*	5	1-2	.500	0-1	.000	0-0	.000	0	0	0	3.0	3	0	1	0	0	2	4.3
ULM	12/12/15	*	9	1-2	.500	0-0	.000	2-4	.500	0	1	1	2.8	1	0	1	0	0	4	4.3
at Drexel	12/19/15	*	11	1-2	.500	0-0	.000	0-0	.000	1	0	1	2.6	0	0	0	1	0	2	4.1
Totals		3	147	15-36	.417	3-8	.375	12-25	.480	8	21	29	2.6	26	4	9	4	1	45	4.1



- » Has started five games this season and seen action in all 11
- » Averaging 5.4 points per game on the season and 6.2 ppg as a starter this season
- » Has seen action in 51 career games with six total starts
- » Third on the team in rebounding with 4.4 per game

**ALMOST PERFECT** » Had an almost perfect shooting night going 4 of 5 from the field and 6 of 6 from the stripe against Canisius (12/10) ... Production from the foul line resulted in career highs in both attempts and makes ... 14 points were second on the team.

**FIRST START** » Julian Moore made the most of his first start of this season against Radford (11/24), tallying a game and career-high 16 points on 7-11 shooting.

### **MOORE'S CAREER STATS**

			Total		3-Poin	t	F-Throw	vs		Rebo	unds								Scorin	ng	
Season	gp-gs	min/avg	fg-fga	pct	fg-fga	pct	ft-fta	pct	off	def	tot	avg	pf	fo	ast	to	blk	stl	pts	avg	
2013-14	7-0	68/9.7	2-6	.333	0-0	.000	4-4	1.000	1	10	11	1.6	12	1	1	0	3	2	8	1.1	
2014-15	33-1	250/7.6	21-40	.525	1-1	1.000	7-18	.389	18	36	54	1.6	34	0	1	17	12	3	50	1.5	
2015-16	11-5	175/15.9	22-44	.500	0-2	.000	15-21	.714	20	28	48	4.4	18	0	5	6	5	3	59	5.4	
TOTAL	51-6	493/9.7	45-90	.500	1-3	.333	26-43	.605	39	74	113	2.2	64	1	7	23	20	8	117	2.3	

### **BIG TEN CAREER STATS**

			Total		3-Point	t	F-Throw	s		Rebo	unds								Scori	ng
Season	gp-gs	min/avg	fg-fga	pct	fg-fga	pct	ft-fta	pct	off	def	tot	avg	pf	fo	ast	to	blk	stl	pts	avg
2014-15	17-1	157/9.2	15-29	.517	1-1	1.000	5-12	.417	14	21	35	2.1	22	0	0	12	6	2	36	2.1
TOTAL	17-1	157/9.2	15-29	.517	1-1	1.000	5-12	.417	14	21	35	2.1	22	0	0	12	6	2	36	2.1

## **SEASON & CAREER HIGHS**

POINTS	
<b>2015-16</b>	11/24/15)
Career	
B1G Career	
To, de limios	(1/31/13)
REBOUNDS	
2015-16	(12/5/15)
Career	(12/5/15)
B1G Career5, vs. Rutgers	(1/24/15)
ASSISTS	
<b>2015-16</b> 2, vs. Bucknell (	
Career2, vs. Bucknell (	11/28/15)
B1G Career	•••••
BLOCKS	
<b>2015-16</b>	11/28/15)
Career	
<b>B1G Career</b>	
2,2,7,1,2,5,4,6,1,1,1,1,1,1,1,1,1,1,1,1,1,1,1,1,1,1	a (5, 6, 15)
STEALS	
<b>2015-16</b>	
Career	11/28/15)
B1G Career1, 2x, last Nebrask	a (2/7/15)
MINUTES	
<b>2015-16</b> 25, vs. Radford (	
Career25, vs. Radford (	
<b>B1G Career</b> 22, vs. Rutgers	(1/24/15)
FIFI D GOALS - MADE	
FIELD GOALS - MADE 2015-16	11/24/15)
FIELD GOALS - MADE  2015-16	
<b>2015-16</b> 7, vs. Radford (	11/24/15)
<b>2015-16</b>	11/24/15)
<b>2015-16</b>	11/24/15) (1/31/15)
<b>2015-16</b>	11/24/15) (1/31/15) 11/24/15)
2015-16	11/24/15) (1/31/15) 11/24/15) 11/24/15)
<b>2015-16</b>	11/24/15) (1/31/15) 11/24/15) 11/24/15)
2015-16	11/24/15) (1/31/15) 11/24/15) 11/24/15)
2015-16	11/24/15) (1/31/15) 11/24/15) 11/24/15)
2015-16       7, vs. Radford (         Career       7, vs. Radford (         B1G Career       4, at Illinois         FIELD GOALS - ATTEMPTED         2015-16       11, vs. Radford (         Career       11, vs. Radford (         B1G Career       7, at Illinois         3-POINT FIELD GOALS - MADE         2015-16	11/24/15) (1/31/15) 11/24/15) 11/24/15) (1/31/15)
2015-16	11/24/15) (1/31/15) 11/24/15) 11/24/15) (1/31/15) (1/31/15)
2015-16	11/24/15) (1/31/15) 11/24/15) 11/24/15) (1/31/15) (1/31/15)
2015-16	11/24/15) (1/31/15) 11/24/15) 11/24/15) (1/31/15) (1/31/15) (2/18/15) (2/18/15)
2015-16	11/24/15) (1/31/15) 11/24/15) 11/24/15) (1/31/15) (2/18/15) (2/18/15) (2/18/15)
2015-16	11/24/15) (1/31/15) 11/24/15) 11/24/15) (1/31/15) (2/18/15) (2/18/15) (2/18/15) 11/24/15)
2015-16	11/24/15) (1/31/15) 11/24/15) 11/24/15) (1/31/15) (2/18/15) (2/18/15) (2/18/15) 11/24/15)
2015-16	11/24/15) (1/31/15) 11/24/15) 11/24/15) (1/31/15) (2/18/15) (2/18/15) (2/18/15) 11/24/15)
2015-16	11/24/15) (1/31/15) 11/24/15) (1/31/15) (1/31/15) (2/18/15) (2/18/15) (2/18/15) (2/18/15) (2/18/15)
2015-16	11/24/15) (1/31/15) 11/24/15) 11/24/15) (1/31/15) (2/18/15) (2/18/15) (2/18/15) (2/18/15) (2/18/15)
2015-16	11/24/15) (1/31/15) 11/24/15) 11/24/15) (1/31/15) (2/18/15) (2/18/15) (2/18/15) (2/18/15) (2/18/15) (2/18/15)
2015-16	11/24/15) (1/31/15) 11/24/15) 11/24/15) (1/31/15) (2/18/15) (2/18/15) (2/18/15) (2/18/15) (2/18/15) (2/18/15)
2015-16	11/24/15) (1/31/15) 11/24/15) 11/24/15) (1/31/15) (2/18/15) (2/18/15) (2/18/15) (2/18/15) (2/18/15) (2/18/15)
2015-16	11/24/15) (1/31/15) 11/24/15) 11/24/15) (1/31/15) (2/18/15) (2/18/15) (2/18/15) 11/24/15) (2/18/15) (2/18/15) 12/10/15) a (2/7/15)
2015-16	11/24/15) (1/31/15) 11/24/15) (1/31/15) (1/31/15) (1/31/15) (2/18/15) (2/18/15) (2/18/15) (2/18/15) (2/18/15) (2/18/15) (2/18/15) (2/18/15) (2/18/15) (2/18/15)
2015-16	11/24/15) (1/31/15) 11/24/15) (1/31/15) (1/31/15) (1/31/15) (2/18/15) (2/18/15) (2/18/15) (2/18/15) (2/18/15) (2/18/15) (2/18/15) (2/18/15) (2/18/15) (2/18/15) (2/18/15) (2/18/15) (2/18/15)

## JULIAN MOORE 15-16 GAME-BY-GAME

				Tota	al	3-Point	ters	Free th	rows		Rebou	nds								
Opponent	Date	gs	min	fg-fga	pct	3fg-fga	pct	ft-fta	pct	off	def	tot	avg	pf	а	t/o	blk	stl	pts	avg
VMI	11/14/15		14	2-3	.667	0-0	.000	0-1	.000	3	3	6	6.0	2	1	1	0	0	4	4.0
DEPAUL	11/17/15		19	1-4	.250	0-0	.000	2-2	1.000	4	4	8	7.0	1	1	0	0	0	4	4.0
at Duquesne	11/20/15		13	1-5	.200	0-0	.000	0-0	.000	3	1	4	6.0	2	0	1	0	0	2	3.3
RADFORD	11/24/15	*	25	7-11	.636	0-1	.000	2-3	.667	2	1	3	5.3	3	0	0	1	1	16	6.5
BUCKNELL	11/28/15	*	20	3-6	.500	0-1	.000	0-2	.000	2	5	7	5.6	0	2	0	1	1	6	6.4
at Boston College	12/02/15	*	9	0-2	.000	0-0	.000	0-0	.000	1	2	3	5.2	1	1	0	0	0	0	5.3
EASTERN MICHIGAN	12/05/15	*	13	1-3	.333	0-0	.000	4-5	.800	2	6	8	5.6	4	0	2	0	0	6	5.4
at GW	12/08/15	*	17	1-1	1.000	0-0	.000	1-2	.500	1	1	2	5.1	2	0	0	0	0	3	5.1
CANISIUS	12/10/15		20	4-5	.800	0-0	.000	6-6	1.000	0	3	3	4.9	0	0	1	1	0	14	6.1
ULM	12/12/15		8	0-1	.000	0-0	.000	0-0	.000	1	0	1	4.5	1	0	0	1	1	0	5.5
at Drexel	12/19/15		17	2-3	.667	0-0	.000	0-0	.000	1	2	3	4.4	2	0	1	1	0	4	5.4
Totals		5	175	22-44	.500	0-2	.000	15-21	.714	20	28	48	4.4	18	5	6	5	3	59	5.4



- » Has started eight games of his freshman season and seen action in all 11
- » Shines when turning his defense (second on team in blocks and steals) into fast-break offense
- » Averaging 8.7 points and 7.3 rebounds over the last three games
- » Produced career highs in rebounds (10), assists (7) and steals (4) against Canisius (12/10), narrowly missing first career double-double with eight points
- » Knocked down first career 3-pointer in win over Eastern Michigan (12/5)

**OPENING ACTION** » Reaves opened scoring for Penn State in each of his first two career games with a steal and dunk. He is second on the team in steals with 11 after tallying seven in the last five games.

**BLOCK PARTY** » Reaves second on the team in blocks with 12 and has tallied at least one in six games this season. He has a season-high three in both the opener against VMI (11/14) and the last game vs. Louisiana-Monroe.

## **REAVES' CAREER STATS**

			Total		3-Point		F-Throw	s		Rebo	unds								Scori	ng
Season	gp-gs	min/avg	fg-fga	pct	fg-fga	pct	ft-fta	pct	off	def	tot	avg	pf	fo	ast	to	blk	stl	pts	avg
2015-16	11-8	279/25.4	29-89	.326	3-25	.120	9-13	.692	14	32	46	4.2	25	0	21	12	12	14	70	6.4
TOTAL	11-8	279/25.4	29-89	.326	3-25	.120	9-13	.692	14	32	46	4.2	25	0	21	12	12	14	70	6.4

## **SEASON/CAREER HIGHS**

DAINTS	
POINTS	
2015-16	10, vs. DePaul (11/17/15)
B1G	
REBOUNDS	
2015-16	10, vs. Canisius (12/10/15)
B1G	
ASSISTS	
2015-16	7, vs. Canisius (12/10/15)
B1G	
BLOCKS	
<b>2015-16</b> 3, 2x, last v	s. Louisiana-Monroe (12/12/15)
STEALS	
	4, vs. Canisius (12/10/15)
MINUTES	
2015-16	37, vs. Radford (11/24/15)
DIQ	
FIELD GOALS - MADE	
2015-16	4, 5x, last at Drexel (12/19/15)
	+, 5x, last at bicker (12/15/15)
DIG	
FIELD GOALS - ATTEM	DTEN
	s. Louisiana-Monroe (12/12/15)
DIU	
3-POINT FIELD GOALS	- MADE
	. 1, 3x, last at Drexel (12/19/15)
DIU	
2-DOINT FIELD COALC	- ATTEMPTED
3-POINT FIELD GOALS	
	s. Louisiana-Monroe (12/12/15)
B1G	
EDECTION AND	
FREE THROWS - MADE	
	4, vs. Bucknell (11/28/15)
R1@	
FREE THROWS - ATTEN	
2015-16	5, vs. Bucknell (11/28/15)
B1G	

## JOSH REAVES 15-16 GAME-BY-GAME

				Tota	ı	3-Point	ters	Free th	rows		Rebou	nds								
Opponent	Date	gs	min	fg-fga	pct	3fg-fga	pct	ft-fta	pct	off	def	tot	avg	pf	а	t/o	blk	stl	pts	avg
VMI	11/14/15	*	26	3-6	.500	0-1	.000	0-0	.000	2	3	5	5.0	2	0	0	3	2	6	6.0
DEPAUL	11/17/15	*	34	4-10	.400	0-1	.000	2-2	1.000	1	2	3	4.0	1	2	1	0	2	10	8.0
at Duquesne	11/20/15	*	24	2-9	.222	0-1	.000	0-0	.000	2	1	3	3.7	4	1	2	2	0	4	6.7
RADFORD	11/24/15	*	37	4-10	.400	0-4	.000	1-2	.500	0	1	1	3.0	2	2	1	1	0	9	7.3
BUCKNELL	11/28/15	*	21	0-6	.000	0-3	.000	4-5	.800	1	4	5	3.4	4	2	1	2	0	4	6.6
at Boston College	12/02/15	*	18	2-5	.400	0-3	.000	2-2	1.000	0	2	2	3.2	3	1	0	1	1	6	6.5
EASTERN MICHIGAN	12/05/15	*	13	1-6	.167	1-2	.500	0-0	.000	1	1	2	3.0	1	0	0	0	1	3	6.0
at GW	12/08/15	*	17	1-6	.167	0-3	.000	0-0	.000	2	1	3	3.0	2	3	0	0	1	2	5.5
CANISIUS	12/10/15		33	4-7	.571	0-0	.000	0-0	.000	4	6	10	3.8	1	7	5	0	4	8	5.8
ULM	12/12/15		29	4-13	.308	1-4	.250	0-2	.000	0	5	5	3.9	1	1	1	3	0	9	6.1
at Drexel	12/19/15		27	4-11	.364	1-3	.333	0-0	.000	1	6	7	4.2	4	2	1	0	3	9	6.4
Totals		8	279	29-89	.326	3-25	.120	9-13	.692	14	32	46	4.2	25	21	12	12	14	70	6.4



- » Has started all 11 games and 84 total in his four-year career, playing in 108 total games
- » Owns No. 10 spot in Penn State all-time career blocks with 79. He needs two to take over the No. 9 position from Jeff Brooks (80, 2008-11)
- » Has converted on more free throws (45) than were even attempted (30) last season ... Shooting 73percent from charity stripe, as opposed to 63.3 percent as a junior
- » Has led the team in scoring six times this season, most recently vs. ULM (16 pts), with the team holding a 5-1 record in those contests

**DOUBLE-DOUBLES** » Brandon Taylor is the lone player on the team to produce a double-double this season and has done so in two games this season. He tallied career highs in both points (27) and rebounds (12) in the win over Eastern Michigan (12/5) for his third career double-double.

**CENTURY MARK** » Brandon Taylor played in his 100th career game at Duquesne Nov. 20 and has now seen action in 108. He has started 84 games, the most of any current Nittany Lion, and is averaging 8.7 points per game over his four-year career.

DOU	BLE-DOUB	BLES
PTS	RBS	GAME
2014	-15 (1)	
14	11	vs. Drexel, 12/20/14
2015	-16 (2)	
19	11	vs. Bucknell, 11/28/15
27	12	vs. Eastern Michigan, 12/5/15

#### **CAREER BLOCKS**

	BLK	BPG	
1.	428	3.8	Calvin Booth, 1995-99
2.	191	2.3	John Amaechi, 1993-95
3.	110	1.4	Jan Jagla, 2002-04
4.	107	0.8	G. Cline-Heard, 1998-2001
5.	99	0.9	Carvin Jefferson, 1976-79
6.	94	1.5	Jordan Dickerson, 2014-
7.	90	0.7	Ed Fogell, 1986-90
8.	85	0.9	Donovon Jack, 2013-
9.	80	0.6	Jeff Brooks, 2008-11
10.	77	0.8	Brandon Taylor, 2013-

### **TAYLOR'S CAREER STATS**

			Total		3-Point		F-Throw	s		Rebo	unds								Scori	ng
Season	gp-gs	min/avg	fg-fga	pct	fg-fga	pct	ft-fta	pct	off	def	tot	avg	pf	fo	ast	to	blk	stl	pts	avg
2012-13	31-18	626/20.2	61-175	.349	32-112	.286	11-16	.688	27	75	102	3.3	84	4	8	31	13	9	165	5.3
2013-14	34-30	848/24.9	105-266	.395	46-143	.322	57-65	.877	41	126	167	4.9	98	4	19	33	36	5	313	9.2
2014-15	32-25	860/26.9	109-294	.371	54-161	.335	19-30	.633	28	142	170	5.3	65	1	29	55	25	17	291	9.1
2015-16	11-11	335/30.5	55-133	.414	17-45	.378	45-62	.726	18	52	70	6.4	29	0	19	29	5	8	172	15.6
TOTAL	108-84	2669/24.7	330-868	.380	149-461	.323	132-173	.763	114	395	509	4.7	276	9	75	148	79	39	941	8.7

### **BIG TEN CAREER STATS**

			Total		3-Point		F-Throw	s		Rebo	unds								Scorin	ng	
Season	gp-gs	min/avg	fg-fga	pct	fg-fga	pct	ft-fta	pct	off	def	tot	avg	pf	fo	ast	to	blk	stl	pts	avg	
2012-13	18-10	353/19.6	28-101	.277	15-67	.224	1-3	.333	16	41	57	3.2	49	3	4	18	7	6	72	4.0	
2013-14	18-14	434/24.1	47-128	.367	22-68	.324	29-33	.879	25	53	78	4.3	47	1	9	24	16	4	145	8.1	
2014-15	16-12	412/25.8	48-137	.350	28-81	.346	8-11	.727	11	56	67	4.2	24	0	16	21	5	6	132	8.3	
TOTAL	52-36	1199/23.1	123-366	.336	65-216	.301	38-47	.809	52	150	202	3.9	120	4	29	63	28	16	349	6.7	

## **SEASON & CAREER HIGHS**

POINTS
<b>2015-16</b> 27, vs. Eastern Michigan (12/5/15)
<b>Career</b>
<b>B1G Career</b>
REBOUNDS
<b>2015-16</b>
Career
<b>B1G Career</b> 10, vs. Wisconsin (3/2/14)
ASSISTS
<b>2015-16</b> 3, vs. Eastern Michigan (12/5/15)
<b>Career</b>
<b>B1G Career</b>
BLOCKS
<b>2015-16</b>
<b>Career</b>
4, V5. IVIIIIICSULA (1/0/14)
STEALS
<b>2015-16</b>
Career2, 7x, vs. VMI (11/14/15)
<b>B1G Career</b>
MAINITEC
<b>MINUTES 2015-16</b> 37, vs. Eastern Michigan (12/5/15)
<b>Career</b> 40, 2x, last Charlotte (20t) (11/20/14)
<b>B1G Career</b>
51, at 0110 state (1/25/11)
FIELD GOALS - MADE
<b>2015-16</b> 9, vs. Eastern Michigan (12/5/15)
<b>Career</b>
<b>B1G Career</b> 7, at Ohio State (1/29/14)
FIELD GOALS - ATTEMPTED
<b>2015-16</b>
<b>Career</b>
<b>B1G Career</b> 15, at Indiana (1/13/15)
3-POINT FIELD GOALS - MADE
<b>2015-16</b>
<b>Career</b>
4, at Oilio State (1/29/14)
3-POINT FIELD GOALS - ATTEMPTED
<b>2015-16</b>
Career
<b>B1G Career</b>
EDEL TUDOMS MADE
FREE THROWS - MADE 2015-1612, vs. Canisius (12/10/15)
<b>Career</b>
<b>B1G Career</b>
2.2. Lar Cer
FREE THROWS - ATTEMPTED
<b>2015-16</b>
<b>Career</b>
<b>B1G Career</b> 6, 2x, last vs. Purdue (2/2/14)

## **BRANDON TAYLOR** 15-16 GAME-BY-GAME

				Total	- 1	3-Point	ers	Free th	rows		Rebou	nds								
Opponent	Date	gs	min	fg-fga	pct	3fg-fga	pct	ft-fta	pct	off	def	tot	avg	pf	а	t/o	blk	stl	pts	avg
VMI	11/14/15	×	30	4-14	.286	0-2	.000	5-8	.625	3	3	6	6.0	1	1	1	1	2	13	13.0
DEPAUL	11/17/15	×	26	7-10	.700	4-7	.571	4-6	.667	0	2	2	4.0	3	2	6	0	1	22	17.5
at Duquesne	11/20/15	×	30	6-12	.500	2-4	.500	0-2	.000	1	3	4	4.0	2	2	3	0	1	14	16.3
RADFORD	11/24/15	×	25	5-9	.556	2-3	.667	3-4	.750	3	4	7	4.8	4	1	0	0	0	15	16.0
BUCKNELL	11/28/15	×	33	6-15	.400	2-6	.333	5-7	.714	2	9	11	6.0	2	2	1	0	0	19	16.6
at Boston College	12/02/15	×	18	1-5	.200	0-2	.000	0-0	.000	0	3	3	5.5	4	2	1	1	0	2	14.2
EASTERN MICHIGAN	12/05/15	*	37	9-19	.474	4-8	.500	5-5	1.000	3	9	12	6.4	1	3	3	0	0	27	16.0
at GW	12/08/15	×	34	6-13	.462	1-3	.333	2-3	.667	1	5	6	6.4	4	0	3	0	2	15	15.9
CANISIUS	12/10/15	×	28	3-10	.300	0-2	.000	12-15	.800	2	4	6	6.3	4	1	6	0	0	18	16.1
ULM	12/12/15	×	36	4-14	.286	2-6	.333	6-8	.750	3	4	7	6.4	2	3	3	1	1	16	16.1
at Drexel	12/19/15	×	38	4-12	.333	0-2	.000	3-4	.750	0	6	6	6.4	2	2	2	2	1	11	15.6
Totals		11	335	55-133	.414	17-45	.378	45-62	.726	18	52	70	6.4	29	19	29	5	8	172	15.6



- » Has seen action in nine games this season
- » Scored first career field goals in the season opener against VMI (11/14)
- » Hit first career 3-pointer in win over Bucknell (11/28)
- » Played in one game last season before redshirting the year

## **WASHINGTON'S CAREER STATS**

			Total		3-Point		F-Throw	s		Rebo	unds								Scori	ng
Season	gp-gs	min/avg	fg-fga	pct	fg-fga	pct	ft-fta	pct	off	def	tot	avg	pf	fo	ast	to	blk	stl	pts	avg
2014-15	1-0	3/3.0	0-0	.000	0-0	.000	1-2	.500	0	0	0	0.0	0	0	0	0	0	0	1	1.0
2015-16	9-0	79/8.8	4-23	.174	1-16	.063	4-7	.571	3	5	8	0.9	13	0	1	5	1	1	13	1.4
TOTAL	10-0	82/8.2	4-23	.174	1-16	.063	5-9	.556	3	5	8	0.8	13	0	1	5	1	1	14	1.4

## **SEASON & CAREER HIGHS**

POINTS	
	4, vs. VMI (11/14/15)
B1G Career	
REBOUNDS	
	3, at Duquesne (11/20/15)
BIG Career	
ASSISTS	
	vs. Louisiana-Monroe (12/12/15)
Career	
B1G Career	
DI A 4V4	
BLOCKS	1 -+ 0 (11/20/15)
STEALS	
	1, vs. Radford (11/24/15)
	1, vs. Radford (11/24/15)
B1G Career	
MINUTES	
	12, vs. Bucknell (11/28/15)
	12, vs. Bucknell (11/28/15)
B1G Career	
FIELD GOALS - MADE	2 100 (44 (44 (45)
	2, vs. VMI (11/14/15)
	2 vs VMI (11/14/1E)
	2, vs. VMI (11/14/15)
B1G Career	
### B1G Career    FIELD GOALS - ATTEN   2015-16	IPTED 5, 2x, last vs. Bucknell (11/28/15)
FIELD GOALS - ATTEN 2015-16	IPTED 5, 2x, last vs. Bucknell (11/28/15) 5, 2x, last vs. Bucknell (11/28/15)
FIELD GOALS - ATTEN 2015-16	IPTED 5, 2x, last vs. Bucknell (11/28/15)
FIELD GOALS - ATTEN 2015-16 Career B1G Career	IPTED 5, 2x, last vs. Bucknell (11/28/15) 5, 2x, last vs. Bucknell (11/28/15)
FIELD GOALS - ATTEN 2015-16	IPTED 5, 2x, last vs. Bucknell (11/28/15) 5, 2x, last vs. Bucknell (11/28/15)
FIELD GOALS - ATTEN 2015-16	IPTED 5, 2x, last vs. Bucknell (11/28/15) 5, 2x, last vs. Bucknell (11/28/15)
FIELD GOALS - ATTEN 2015-16	IPTED  5, 2x, last vs. Bucknell (11/28/15) 5, 2x, last vs. Bucknell (11/28/15)  5 - MADE
FIELD GOALS - ATTEN 2015-16	S - MADE
FIELD GOALS - ATTEN 2015-16	S - MADE
FIELD GOALS - ATTEN 2015-16	S - MADE  1, vs. Bucknell (11/28/15)  2, vs. Bucknell (11/28/15)  3, vs. Bucknell (11/28/15)
FIELD GOALS - ATTEN 2015-16	S - MADE  5. 2x, last vs. Bucknell (11/28/15) 5. 2x, last vs. Bucknell (11/28/15) 5 MADE
FIELD GOALS - ATTEN 2015-16	S - MADE  1, vs. Bucknell (11/28/15)  2, vs. Bucknell (11/28/15)  3, vs. Bucknell (11/28/15)
FIELD GOALS - ATTEN 2015-16	S - MADE  1, vs. Bucknell (11/28/15)  1, vs. Bucknell (11/28/15)  1, vs. Bucknell (11/28/15)  5 - ATTEMPTED  4, at Duquesne (11/20/15)  4, at Duquesne (11/20/15)
B1G Career	IPTED  5, 2x, last vs. Bucknell (11/28/15) 5, 2x, last vs. Bucknell (11/28/15)  5 - MADE
B1G Career	IPTED  5, 2x, last vs. Bucknell (11/28/15) 5, 2x, last vs. Bucknell (11/28/15)  5 - MADE
B1G Career	IPTED  5, 2x, last vs. Bucknell (11/28/15) 5, 2x, last vs. Bucknell (11/28/15)  5 - MADE
B1G Career	IPTED  5, 2x, last vs. Bucknell (11/28/15) 5, 2x, last vs. Bucknell (11/28/15)  5 - MADE
B1G Career	IPTED  5, 2x, last vs. Bucknell (11/28/15) 5, 2x, last vs. Bucknell (11/28/15)  5, 2x, last vs. Bucknell (11/28/15)  5 - MADE
B1G Career	### IPTED  5, 2x, last vs. Bucknell (11/28/15) 5, 2x, last vs. Bucknell (11/28/15)  5, 2x, last vs. Bucknell (11/28/15)  5 - MADE  1, vs. Bucknell (11/28/15)  5 - ATTEMPTED  4, at Duquesne (11/20/15)  4, at Duquesne (11/20/15)  E  #################################
B1G Career	IPTED  5, 2x, last vs. Bucknell (11/28/15) 5, 2x, last vs. Bucknell (11/28/15) 5, 2x, last vs. Bucknell (11/28/15)  5 - MADE

## ISAIAH WASHINGTON 15-16 GAME-BY-GAME

				Tota	ı	3-Point	ters	Free th	rows		Rebou	nds								
Opponent	Date	gs	min	fg-fga	pct	3fg-fga	pct	ft-fta	pct	off	def	tot	avg	pf	а	t/o	blk	stl	pts	avg
VMI	11/14/15		9	2-4	.500	0-2	.000	0-0	.000	1	1	2	2.0	1	0	1	0	0	4	4.0
DEPAUL	11/17/15		3	0-1	.000	0-1	.000	0-0	.000	0	1	1	1.5	1	0	0	0	0	0	2.0
at Duquesne	11/20/15		19	0-5	.000	0-4	.000	0-0	.000	2	1	3	2.0	2	0	2	1	0	0	1.3
RADFORD	11/24/15		6	0-1	.000	0-1	.000	2-2	1.000	0	1	1	1.8	1	0	0	0	1	2	1.5
BUCKNELL	11/28/15		12	1-5	.200	1-3	.333	0-0	.000	0	0	0	1.4	1	0	0	0	0	3	1.8
at Boston College	12/02/15		8	0-1	.000	0-0	.000	0-0	.000	0	0	0	1.2	3	0	0	0	0	0	1.5
EASTERN MICHIGAN	12/05/15		6	0-1	.000	0-1	.000	2-5	.400	0	0	0	1.0	2	0	2	0	0	2	1.6
at GW	12/08/15		11	1-4	.250	0-3	.000	0-0	.000	0	1	1	1.0	2	0	0	0	0	2	1.6
CANISIUS	12/10/15		dnp	-	-	-	-	-	-	-	-	-	-	-	-	-	-	-	-	-
ULM	12/12/15		5	0-1	.000	0-1	.000	0-0	.000	0	0	0	0.9	0	1	0	0	0	0	1.4
at Drexel	12/19/15		dnp	-	-	-	-	-	-	-	-	-	-	-	-	-	-	-	-	-
Totals		0	79	4-23	.174	1-16	.063	4-7	.571	3	5	8	0.9	13	1	5	1	1	13	1.4



- » Has seen action in eight games this season, missing two with a knee injury
- » Has tallied a 3-pointer in two of the last four games
- » Knocked down first career three-pointer at George Washington (12/8) and ended night with multiple FGs (2) for first time
- » Scored first career field goal in win over Eastern Michigan (12/5)
- » Scored first career points on a pair of FTs at Duquesne (11/20)

## **ZEMGULIS' CAREER STATS**

			Total		3-Point		F-Throw	s		Rebo	unds								Scorii	ng
Season	gp-gs	min/avg	fg-fga	pct	fg-fga	pct	ft-fta	pct	off	def	tot	avg	pf	fo	ast	to	blk	stl	pts	avg
2015-16	8-0	65/8.1	6-13	.462	2-8	.250	2-3	.667	5	7	12	1.5	6	0	0	6	0	0	16	2.0
TOTAL	8-0	65/8.1	6-13	.462	2-8	.250	2-3	.667	5	7	12	1.5	6	0	0	6	0	0	16	2.0

## **SEASON/CAREER HIGHS**

POINTS	
	5, 2x, last vs. Canisius (12/10/15)
DIG	
DEDOUNDS	
REBOUNDS	last at George Washington (12/8/15)
B1G	
ACCICTC	
ASSISTS	
B1G	
BLOCKS	
2015-16	
B1G	
STEALS	
2015-16	
B1G	
MINUTES	
2015-16	16, at George Washington (12/8/15)
B1G	
FIELD GOALS - MA	<b>NDE</b>
2015-16	2, 2x, last vs. Canisius (12/10/15)
	2, 2x, last vs. Canisius (12/10/15)
B1G	2, 2x, last vs. Canisius (12/10/15)
FIELD GOALS - AT	2, 2x, last vs. Canisius (12/10/15)
FIELD GOALS - AT 2015-16	2, 2x, last vs. Canisius (12/10/15)
FIELD GOALS - AT 2015-16	TEMPTED 4, at George Washington (12/8/15)
FIELD GOALS - AT 2015-16	TEMPTED 4, at George Washington (12/8/15)
FIELD GOALS - AT 2015-16	TEMPTED 4, at George Washington (12/8/15)
FIELD GOALS - AT 2015-16	TEMPTED4, at George Washington (12/8/15)
FIELD GOALS - AT 2015-16	TEMPTED4, at George Washington (12/8/15)
FIELD GOALS - AT 2015-16	TEMPTED4, at George Washington (12/8/15) DALS - MADE1, 2x, last vs. Canisius (12/10/15)
### FIELD GOALS - AT 2015-16	TEMPTED4, at George Washington (12/8/15) DALS - MADE1, 2x, last vs. Canisius (12/10/15)
### FIELD GOALS - AT 2015-16	TEMPTED4, at George Washington (12/8/15) DALS - MADE1, 2x, last vs. Canisius (12/10/15) DALS - ATTEMPTED3, at George Washington (12/8/15)
### FIELD GOALS - AT 2015-16	TEMPTED4, at George Washington (12/8/15) DALS - MADE1, 2x, last vs. Canisius (12/10/15)
### FIELD GOALS - AT 2015-16	TEMPTED4, at George Washington (12/8/15) DALS - MADE1, 2x, last vs. Canisius (12/10/15) DALS - ATTEMPTED3, at George Washington (12/8/15)
### FREE THROWS - MT	TEMPTED4, at George Washington (12/8/15)  DALS - MADE1, 2x, last vs. Canisius (12/10/15)  DALS - ATTEMPTED3, at George Washington (12/8/15)
### FREE THROWS - M 2015-16	TEMPTED
### FREE THROWS - M 2015-16	TEMPTED4, at George Washington (12/8/15)  DALS - MADE1, 2x, last vs. Canisius (12/10/15)  DALS - ATTEMPTED3, at George Washington (12/8/15)
### FIELD GOALS - AT 2015-16	TEMPTED
### FREE THROWS - ATT   ### ATT   ##	TEMPTED
### FREE THROWS - A TO	TEMPTED

## DAVIS ZEMGULIS 15-16 GAME-BY-GAME

				Tota	al	3-Poin	ters	Free th	irows		Rebou	nds								
Opponent	Date	gs r	nin	fg-fga	pct	3fg-fga	pct	ft-fta	pct	off	def	tot	avg	pf	а	t/o	blk	stl	pts	avg
VMI	11/14/15		3	0-2	.000	0-2	.000	0-0	.000	0	0	0	0.0	3	0	0	0	0	0	0.0
DEPAUL	11/17/15	C	Inp	-	-	-	-	-	-	-	-	-	-	-	-	-	-	-	-	-
at Duquesne	11/20/15		7	0-0	.000	0-0	.000	2-2	1.000	0	0	0	0.0	0	0	0	0	0	2	1.0
RADFORD	11/24/15	C	Inp	-	-	-	-	-	-	-	-	-	-	-	-	-	-	-	-	-
BUCKNELL	11/28/15	C	Inp	-	-	-	-	-	-	-	-	-	-	-	-	-	-	-	-	-
at Boston College	12/02/15		7	0-1	.000	0-0	.000	0-0	.000	0	2	2	0.7	0	0	0	0	0	0	0.7
EASTERN MICHIGAN	12/05/15		11	1-1	1.000	0-0	.000	0-1	.000	2	2	4	1.5	1	0	2	0	0	2	1.0
at GW	12/08/15		16	2-4	.500	1-3	.333	0-0	.000	1	3	4	2.0	0	0	2	0	0	5	1.8
CANISIUS	12/10/15		6	2-2	1.000	1-1	1.000	0-0	.000	1	0	1	1.8	1	0	1	0	0	5	2.3
ULM	12/12/15		10	0-2	.000	0-2	.000	0-0	.000	1	0	1	1.7	1	0	1	0	0	0	2.0
at Drexel	12/19/15		5	1-1	1.000	0-0	.000	0-0	.000	0	0	0	1.5	0	0	0	0	0	2	2.0
Totals		0	65	6-13	.462	2-8	.250	2-3	.667	5	7	12	1.5	6	0	6	0	0	16	2.0



# PATRICK CHAMBERS

Fifth Season | Philadelphia '94 | Career Record: 106-106 | PSU Record: 64-78

Newtown Square, Pa. | Wife: Courtney | Children: Grace, Caitlyn, Ryan and Patrick

Over the last three seasons, Patrick Chambers has reinvigorated Penn State basketball. Since being named the 12th head coach in program history June 6, 2011, the Philly native quickly energized his players and staff, as well as the Penn State fan base with his passion, enthusiasm and his team's all-out style of play.

He has seen his team's win total, both overall and in the power-packed Big Ten, climb each season, racking up a sweep of Top 25-ranked Ohio State and a road win at Indiana last season. In both victory and defeat, Chambers' teams are heralded for their work ethic, perseverance and relentless attitude.

During his time with the Nittany Lions, Chambers has guided three players to a combined five All-Big Ten honors, including Tim Frazier's first-team nod in 2011. Frazier ended his career as the all-time leader in assists at Penn State — a record Chambers holds to this date at his alma mater Philadelphia — before going on to earn a spot on the Boston Celtics training camp roster.

To Penn State students, Chambers is known around campus for his infectious energy. He ordered up a pair of golf carts and began making spur-of-the-moment trips around the University Park campus distributing t-shirts. In his first few years, he visited amusement parks, pep rallies, student groups, and classes and threw out first pitches. Chambers even went as far as to go behind the counter to serve free Big Macs to students at State College's downtown McDonald's and donned a Penn State football jersey and helmet to fire up the famed "Nittanyville" student campout.

The youngest of 12 children (nine boys, three girls) from a Philadelphia Irish Catholic family so large it ate dinner in shifts, Chambers' route to Penn State was anything but usual and stands as a testament to the values of family, faith and attitude, which he holds dear. It was a path shaped by 2011 Naismith Hall of Fame inductee Herb Magee, Philadelphia high school coaching legend Dan Dougherty and highly successful Villanova coach Jay Wright. It also was shaped by a life altering attack that nearly claimed his life 10 years prior to his accepting the Nittany Lion post.

Chambers rise in coaching has been meteoric. He served as a part-time assistant at Episcopal Academy (HS), Director of Operations at Villanova, assistant coach at Villanova, associate head coach on Jay Wright's 2009 NCAA Final Four team and head coach at Boston University in a short seven years prior to leading a Big Ten program. The dizzying pace is reflective of his no holds barred approach to every day.

		CO	ACHING	HISTO	RY	
BOSTON	UNIVERSITY	1				
Year	Record	Pct.	Conf.	Pct.	Season <b>Finish</b>	Postseason
2009-10	21-14	60.0	11-5	68.8	4th	CBI Semifinals
2010-11	21-14	60.0	12-4	75.0	2nd	NCAA 2nd Round
TOTALS	42-28	60.0	23-9	71.9		
7	0 Games		32 Games			
PENN ST/	ATE					
Year	Record	Pct.	Conf.	Pct.	Finish	Postseason
2011-12	12-20	37.5	4-14	22.2	t-11th	
2012-13	10-21	32.2	2-16	11.1	12th	
2013-14	16-18	47.0	6-12	33.3	t-10th	CBI Quarterfinals
2014-15	18-16	52.9	4-14	22.2	13th	
2015-16	4-2	66.7				
TOTALS	64-78	45.1	16-56	22.2		
14	2 Games		72 Games			
TOTALS						
7th Year	106-106	50.0	39-65	36.5	1 title	1 NCAA, 2 CBI
21	2 Games	10	04 Games			

RECO	RDS VS. OPPONE	ENTS
Akron1-1	lowa2-5	Ohio State2-4
Albany4-0	Kansas0-1	Oregon State1-0
Army1-0	Kansas State0-1	Penn2-0
Binghampton4-0	Kentucky0-2	Pittsburgh0-1
Boston College 2-1	Lafayette0-1	Princeton0-1
Bucknell4-2	La Salle1-2	Providence1-0
Canisius2-0	LIU1-0	Purdue2-5
Charlotte0-1	LaMonroe1-0	Quinnipiac0-1
Colorado	Longwood1-0	Radford1-1
Connecticut0-1	Maine2-2	Rutgers1-1
Cornell3-0	Marist2-0	Saint Francis1-0
Dartmouth1-0	Marshall2-0	St. John's1-0
Dayton0-1	Maryland0-2	Saint Joseph's1-1
Delaware1-0	Massachusetts0-1	Siena0-1
Delaware State 1-0	Michigan1-6	USC1-0
DePaul1-0	Michigan State0-5	South Florida1-0
Drexel2-0	Minnesota2-5	Stony Brook4-2
Duquesne3-2	Mississippi0-2	UMBC3-1
Eastern Michigan 1-0	Monmouth1-0	VCU0-1
Fordham1-0	Morehead State 1-0	Vermont2-3
Geo. Washington2-2	Morgan State1-0	Villanova0-1
Georgia Tech0-1	Mount St. Mary's3-0	VMI1-0
Hampton1-1	Nebraska4-4	Virginia Tech1-0
Hartford6-1	Nevada1-0	Wagner1-0
Harvard0-2	New Hampshire5-1	Wisconsin0-7
Illinois1-4	N.C. State0-1	Youngstown State1-0
Indiana2-7	Northeastern1-1	
lona0-1	Northwestern2-4	

#### DYK PATRICK CHAMBERS ...

- Has three of his former student-athletes on staff: Dwayne Anderson (asst. coach), Ross Condon (asst. coach) and Nicholas Colella (dir. of on-campus recruiting).
- Has been on coaching staffs that have made six NCAA Tournament appearances (17 games) in his 10 seasons in collegiate coaching.
- Is the youngest of 12 children
- Has 3 of 11 siblings who graduated from Penn State.
- Spent 10 years as a highly-successful salesman and part owner of his family's printing business in Philadelphia.
- Was in collegiate coaching just five years before earning his first head coaching position at Boston University.
- Played in college for 2011 Naismith
   Hall of Fame inductee Herb Magee, also
   known as "The Shot Doctor."
- Helped lead Villanova to five straight NCAA Tournament appearances and the 2009 Final Four.
- Was instrumental in recruiting the No.
   3 ranked recruiting class in the nation according to ESPN.com to Villanova in 2009.
- Has an older brother, Tim, who was the 1984 lvy League Player of the Year in football and led Penn to three-straight lvy League titles. He is now a writer, producer and director and released the film "Mighy Macs" about the Immaculata women's 1972 NCAA championship team.
- Has an older brother, Paul, who was a three-year starter at point guard for the Penn Quakers.

# **Game 1: Penn State 62, VMI 50**Nov. 14, 2015 @ Bryce Jordan Center (University Park, Pa.)

٧r	II 50 • 0-1			0.00											
			Total	3-Ptr			oun			1				1	
00	Player	_		FG-FGA					PF	TP			Blk		Min
15	Trey Chapman	f	4-7	1-2	0-1	0	4	4	3	9	0	4	0	1	26
32	Phillip Anglade	f	4-6	0-0	0-3	4	2	6	3	8	0	1	0	0	37
22	QJ Peterson	g	3-18	2-10	0-0	1	4	5	1	8	4	3	0	0	30
23	Tim Marshall	g	0-2	0-2	0-0	1	2	3	4	0	1	0	0	1	17
35	Julian Eleby	g	4-7	3-4	2-2	0	3	3	3	13	2	1	0	1	34
00	Austin Vereen		0-0	0-0	1-2	0	0	0	0	1	0	1	0	0	11
03	Adrian Rich		2-7	0-2	2-2	0	4	4	2	6	0	2	0	0	28
05	Fred Iruafemi		0-0	0-0	2-2	0	0	0	1	2	0	0	0	0	3
21	Armani Branch		0-1	0-1	0-0	0	1	1	2	0	0	0	0	0	3
40	Jordan Weethee		1-1	1-1	0-0	1	3	4	2	3	0	2	0	0	11
	Team					3	0	3							
	Totals		18-49	7-22	7-12	10	23	33	21	50	7	14	0	3	200
			half: 5	i-8 37.5 i-8 62.5		ne:	7-22 7-12	58	.8% .3%					ю	ebour 1
Pe	r% 1st Half: 2-4 50.0% nn State 62 • 1-0		Total	3-Ptr	% Gan	ne: 7	7-12 oun	58 ds	.3%	1					1
Pe	r% 1st Half: 2-4 50.0%  nn State 62 • 1-0  Player	2nd	half: 5 Total FG-FGA	-8 62.5 3-Ptr FG-FGA	% Gan	Reb	oun Def	58 ds Tot	.3% PF	TP			Blk	Sti	1 Mir
Pe	nn State 62 • 1-0  Player Banks, Payton	2nd	Total FG-FGA 4-10	-8 62.5 3-Ptr FG-FGA 1-6	% Gan	Reb Off I	oun Def	ds Tot	.3% PF 0	12	1	2	0	Stl 0	Mir 30
## 00 10	nn State 62 • 1-0  Player Banks, Payton Taylor, Brandon	f f	Total FG-FGA 4-10 4-14	3-Ptr FG-FGA 1-6 0-2	% Gan	Reb Off I	oun Def 5	ds Tot 6	PF 0	12 13	1	2	0	Stl 0	1 Mir 30 30
## 00 10 32	nn State 62 • 1-0  Player Banks, Payton Taylor, Brandon Dickerson, Jordan	f f c	Total FG-FGA 4-10 4-14 0-0	3-Ptr FG-FGA 1-6 0-2 0-0	FT-FTA 3-4 5-8 0-0	Reb Off I	7-12 oun Def 5 3	58 ds Tot 6 6	PF 0 1 3	12 13 0	1 1 1	1 1	0 1 1	Stl 0 2 0	Mir 30 30
## 00 10 32 23	nn State 62 • 1-0  Player Banks, Payton Taylor, Brandon Dickerson, Jordan Reaves, Josh	f f c	Total FG-FGA 4-10 4-14 0-0 3-6	3-Ptr FG-FGA 1-6 0-2 0-0 0-1	% Gan	Reb Off I 1 3 2	0un Def 5 3 3	58 ds Tot 6 6 5	PF 0 1 3 2	12 13 0 6	1 1 1 0	2 1 1 0	0 1 1 3	Stl 0 2 0 2 2	Mir 30 30 18 26
Pe 00 10 32 23 33	nn State 62 • 1-0  Player Banks, Payton Taylor, Brandon Dickerson, Jordan Reaves, Josh Garner, Shep	f f c	Total FG-FGA 4-10 4-14 0-0 3-6 5-11	3-Ptr FG-FGA 1-6 0-2 0-0 0-1 4-6	% Gan	Reb Off 1 3 2 2	0un Def 5 3 3	58 Tot 6 6 5 5	PF 0 1 3 2 0	12 13 0 6 15	1 1 1 0 0	2 1 1 0 2	0 1 1 3 0	Stl 0 2 0 2 2 2	Mir 30 30 18 26 31
## 00 10 32 23 33 01	nn State 62 • 1-0  Player  Banks, Payton Taylor, Brandon Dickerson, Jordan Reaves, Josh Garner, Shep Zemgulis, Davis	f f c	Total FG-FGA 4-10 4-14 0-0 3-6 5-11 0-2	3-Ptr FG-FGA 1-6 0-2 0-0 0-1 4-6 0-2	% Gan	Reb Off I 3 2 2 1	0 oun Def 5 3 3 2	58 ds Tot 6 6 5 5 3	PF 0 1 3 2 0 3	12 13 0 6 15	1 1 0 0	2 1 1 0 2	0 1 1 3 0	Stl 0 2 0 2 2 0 0	Mir 30 30 18 26 31
F Pe 00 10 32 23 33 01 03	r % ist Half: 2-4 50.0%  nn State 62 • 1-0  Player  Banks, Payton  Taylor, Brandon  Dickerson, Jordan  Reaves, Josh  Garner, Shep  Zemgulis, Davis Foster, Devin	f f c	Total FG-FGA 4-10 4-14 0-0 3-6 5-11 0-2 1-2	3-Ptr FG-FGA 1-6 0-2 0-0 0-1 4-6 0-2 0-0	FT-FTA 3-4 5-8 0-0 0-0 1-1 0-0 2-4	Reb Off I 3 2 2 1 0	oun Def 5 3 3 2 0 3	58 Tot 6 6 5 5 3 0	PF 0 1 3 2 0 3	12 13 0 6 15 0 4	1 1 1 0 0 0	1 1 0 2 0 0	0 1 1 3 0 0	Stl 0 2 0 2 2 0 0 0	Mir 30 30 18 26 31
Pe 00 10 32 23 33 01 03 05	r % 1st Half: 2-4 50.0%  nn State 62 • 1-0  Player  Banks, Payton Taylor, Brandon Dickerson, Jordan Reaves, Josh Garner, Shep Zemgulis, Davis Foster, Devin Jack, Donovon	f f c	Total FG-FGA 4-10 4-14 0-0 3-6 5-11 0-2 1-2 2-2	3-Ptr FG-FGA 1-6 0-2 0-0 0-1 4-6 0-2 0-0 0-0	% Gan  FT-FTA  3-4  5-8  0-0  0-0  1-1  0-0  2-4  0-0	Reb Off 1 3 2 2 1 0 0	7-12 oun Def 5 3 3 2 0 3	58 Tot 6 6 5 3 0 3	PF 0 1 3 2 0 3 1 3	12 13 0 6 15 0 4	1 1 1 0 0 0 0	1 1 0 2 0 0	0 1 1 3 0 0 0	Stl 0 2 0 2 2 0 0 0 0	Mir 30 30 18 26 31 21
## 00 10 32 23 33 01 03 05 21	r % 1st Helf: 2-4 50.0%  nn State 62 ◆ 1-0  Player  Banks, Payton Taylor, Brandon Dickerson, Jordan Reaves, Josh Garner, Shep Zemgulis, Davis Foster, Devin Jack, Donovon Washington, Isalah	f f c	Total FG-FGA 4-10 4-14 0-0 3-6 5-11 0-2 1-2 2-2 2-4	3-Ptr FG-FGA 1-6 0-2 0-0 0-1 4-6 0-2 0-0 0-0 0-0	FT-FTA 3-4 5-8 0-0 0-0 1-1 0-0 2-4 0-0 0-0	Reb Off I 3 2 2 1 0 0	7-12 oun Def 5 3 3 2 0 3 1	58 Tot 6 6 5 5 3 0 3	PF 0 1 3 2 0 3 1 3 1	12 13 0 6 15 0 4 4	1 1 0 0 0 0 0	2 1 1 0 2 0 0 1 1	0 1 1 3 0 0 0 0	Sti 0 2 0 0 0 0 0 0 0	Min 30 30 18 26 31 31 21 18
Pe 00 10 32 23 33 01 03 05	r % 1st Half: 2-4 50.0%  nn State 62 • 1-0  Player  Banks, Payton Taylor, Brandon Dickerson, Jordan Reaves, Josh Garner, Shep Zemgulis, Davis Foster, Devin Jack, Donovon Washington, Isalah Moore, Julian	f f c	Total FG-FGA 4-10 4-14 0-0 3-6 5-11 0-2 1-2 2-2	3-Ptr FG-FGA 1-6 0-2 0-0 0-1 4-6 0-2 0-0 0-0	% Gan  FT-FTA  3-4  5-8  0-0  0-0  1-1  0-0  2-4  0-0	Reb Off 1 3 2 2 1 0 0 0 1 3	oun Def 5 3 3 2 0 3 1 1 3	58 ds Tot 6 6 5 5 3 0 3 1 2 6	PF 0 1 3 2 0 3 1 3	12 13 0 6 15 0 4	1 1 1 0 0 0 0	1 1 0 2 0 0	0 1 1 3 0 0 0	Stl 0 2 0 2 2 0 0 0 0	Min 30 30 18 26 31 31 21 18
## 00 10 32 23 33 01 03 05 21	r% ist Haff: 2-4 50.0% nn State 62 • 1-0  Player Banks, Payton Taylor, Brandon Taylor, Brandon Taylor, Brandon Garner, Shep Zemgulis, Davis Foster, Devin Jack, Donovom Washington, Isalah Moore, Julian Team	f f c	Total FG-FGA 4-10 0-0 3-6 5-11 0-2 1-2 2-2 2-4 2-3	3-Ptr FG-FGA 1-6 0-2 0-0 0-1 4-6 0-2 0-0 0-0 0-2	FT-FTA 3-4 5-8 0-0 0-0 1-1 0-0 2-4 0-0 0-1	Reb Off I 3 2 2 1 0 0 0 1 3	oun Def 5 3 3 2 0 3 1 1 3	58 ds Tot 6 6 5 5 3 0 3 1 2 6	PF 0 1 3 2 0 3 1 3 1 2	12 13 0 6 15 0 4 4 4	1 1 0 0 0 0 0 0	1 1 0 2 0 0 1 1	0 1 1 3 0 0 0 0 0	Stl 0 2 2 0 0 0 0 0 0 0	Min 30 30 18 26 31 3 21 18 9
## 00 10 32 23 33 01 03 05 21	r % 1st Half: 2-4 50.0%  nn State 62 • 1-0  Player  Banks, Payton Taylor, Brandon Dickerson, Jordan Reaves, Josh Garner, Shep Zemgulis, Davis Foster, Devin Jack, Donovon Washington, Isalah Moore, Julian	f f c	Total FG-FGA 4-10 4-14 0-0 3-6 5-11 0-2 1-2 2-2 2-4	3-Ptr FG-FGA 1-6 0-2 0-0 0-1 4-6 0-2 0-0 0-0 0-0	FT-FTA 3-4 5-8 0-0 0-0 1-1 0-0 2-4 0-0 0-0	Reb Off I 3 2 2 1 0 0 0 1 3	oun Def 5 3 3 2 0 3 1 1 3	58 ds Tot 6 6 5 5 3 0 3 1 2 6	PF 0 1 3 2 0 3 1 3 1 2	12 13 0 6 15 0 4 4	1 1 0 0 0 0 0	2 1 1 0 2 0 0 1 1	0 1 1 3 0 0 0 0	Stl 0 2 2 0 0 0 0 0 0 0	Mir 30 30 18 26 31 31 18 9
FPe 00 10 32 23 33 01 03 05 21 44	r% ist Haft: 2-4 50.0%  Name Sate 62 • 1-0  Player  Banks, Payton  Taylor, Brandon  Dickerson, Jordan  Reaves, Josh  Garner, Shep  Zemgulis, Davis  Foster, Devin  Foster, Devin  Tostals  Totals  Totals  Totals	f f c g	Total FG-FGA 4-10 0-0 3-6 5-11 0-2 1-2 2-2 2-4 2-3	3-Ptr FG-FGA 1-6 0-2 0-0 0-1 4-6 0-2 0-0 0-0 0-2 0-0 0-2 0-0 0-2 0-0	% Gan  FT-FTA 3-4 5-8 0-0 0-0 1-1 0-0 2-4 0-0 0-1 11-18 % Gan	Reb Off 1 3 2 2 1 0 0 0 1 3 0	7-12 oun Def 5 3 3 2 0 3 1 1 3 1 25 3-54	58 ds Tot 6 6 5 5 3 0 3 1 2 6 1 3 8	PF 0 1 3 2 0 3 1 1 3 1 2 16 .6%	12 13 0 6 15 0 4 4 4	1 1 0 0 0 0 0 0	1 1 0 2 0 0 1 1	0 1 1 3 0 0 0 0 0	Stl 0 2 2 0 0 0 0 0 0 0 6	Mir 30 30 18 26 31 32 11 18 9
FPe 00 10 32 23 33 01 03 05 21 44 FC 3FC	r% ist Heff: 2-4 50.0%  nn State 62 • 1-0  Player  Banks, Payton Taylor, Brandon Taylor, Brandon Taylor, Brandon Taylor, Brandon Taylor, Brandon Washington, Jordan Reaves, Josh Germoulis, Davis Foster, Devin Jack, Donovon Washington, Isalah Moore, Julian Team Team Team  Totals % ist Heff: 11-26 42.3% % ist Heff: 11-16 42.3% % ist Heff: 11-16 42.3%	f f c g g	Total FG-FGA 4-10 4-14 0-0 3-6 5-11 0-2 1-2 2-2 2-4 2-3 23-54 half: 12 half: 12	3-Ptr FG-FGA 1-6 0-2 0-0 1 4-6 0-2 0-0 0-0 0-2 0-0 0-2 0-0	% Gan  FT-FTA  3-4  5-8  0-0  1-1  0-0  2-4  0-0  0-1  11-18  Gan  % Gan	Reb Off 1 3 2 2 1 0 0 0 1 3 0	7-12 oun Def 5 3 3 2 0 3 1 1 3 1 25 3-54 3-19	58 ds Tot 6 6 5 5 3 0 3 1 2 6 1 3 8	PF 0 1 3 2 0 3 1 1 2 16 .6% 3%	12 13 0 6 15 0 4 4 4	1 1 0 0 0 0 0 0	1 1 0 2 0 0 1 1	0 1 1 3 0 0 0 0 0	Stl 0 2 2 0 0 0 0 0 0 0 6	Mir 30 30 18 26 31 21 18

**UNIVERSITY PARK, Pa. (AP)** - Shep Garner scored 10 of his 15 points in the second half and Penn State beat VMI 62-50 on Saturday in the season opener for both teams.

Garner hit back-to-back 3-pointers, including a 4-point play, to extend Penn State's lead to 51-31 midway through the second half. Garner finished with four of Penn State's five 3-pointers.

Penn State led 29-24 at halftime and opened the second half on a 15-4 run to build a 44-28 lead. Brandon Taylor added 13 points for Penn State and Payton Banks had 12. Julian Eleby led VMI with 13 points and Trey Chapman added nine. The Keydets were held to 18-of-49 shooting (37 percent) and turned it over 14 times.

#### **POSTGAME NOTES**

Score by periods VMI

- Penn State has now won its last 11 season openers, including each of last five under head coach Patrick Chambers.
- Penn State moves to 90-30 all-time in season openers and 80-10 in home season openers.
- After giving up 24 points in the first half, Penn State allowed only 4 points in the first 10 minutes of the second. VMI shot
- Penn State had three players in double-figures, marketing the seventh-consecutive game (dating back to last season) that at least two players scored 10 points or more.
- The Nittany Lions improve their advantage to 4-1 in the all-time series against VMI including 4-0 at home.
- Penn State moves to 9-1 all-time against current squads in the Southern Conference.
- Josh Reaves made his first collegiate start for the Nittany Lions against VMI. This is the second-straight season opener featuring a true freshman in the starting lineup with Shep Garner starting last season ... In his first college game, Reaves filled the stat sheet with six points, five rebounds, two steals and three blocks.
- Shep Garner made his second consecutive season opening start for the Nittany Lions against VMI ... Garner was the lone bright spot from behind the arc going 4-6, leading the team with 15 points. It is the second time in his career he led the team in scoring (at Indiana, 1/13/15).
- Payton Bank notched his first collegiate start and had a personal record day, including a team of high plus/minus of plus 17 ... Banks notched 12 points setting a career high. His previous high was 7 points against Drexel (12/20/14). He also set a career high in rebounds with 6.

### Game 2: Penn State 68, DePaul 62 Nov. 17, 2015 @ Bryce Jordan Center (University Park, Pa.) Gavitt Tipoff Games | ESPN Tip-off Marathon

De	Paul 62 • 1-1														
			Total	3-Ptr			ooun								
	Player		FG-FGA	FG-FGA	FT-FTA					TP		TO	Blk		
03	Stimage,Rashaun	f	0-3	0-0	2-2	2	2	4	2	2	0	1	1	0	21
04	Henry, Myke	f	7-9	0-1	3-6	4	5	9	4	17	0	3	0	0	28
02	Hamilton,Tommy	с	2-7	0-2	3-3	0	9	9	2	7	0	4	0	0	37
05	Garrett,Billy	9	3-10	0-0	8-8	1	3	4	3	14	2	2	1	0	24
23	Gazi,Erten	9	0-1	0-1	0-0	1	0	1	3	0	0	1	0	2	21
01	Wood,Darrick		0-5	0-3	2-2	0	4	4	0	2	0	0	0	0	13
11	Cain,Eli		6-14	1-3	0-0	0	3	3	2	13	2	2	0	2	28
15	Simpson, Aaron		2-4	1-1	2-3	0	1	1	3	7	0	0	1	0	23
30	Ryckbosch,Peter		0-0	0-0	0-0	1	0	1	0	0	0	0	0	0	5
	Team					2	1	3							
	Totals		20-53	2-11	20-24	11	28	39	19	62	4	13	3	4	200
3FC	6 % 1st Half: 7-26 26.9% 6 % 1st Half: 1-7 14.3% 7 % 1st Half: 10-11 90.9% nn State 68 • 2-0	2no	i half: 13 i half: 1 i half: 10	-4 25.0	9% Gar	ne: 2 ne: 2	2-11	18	1.7% 1.2% 1.3%						Deadball ebounds 3
			Total	3-Ptr			ooun								
	Player		FG-FGA	FG-FGA	FT-FTA	Off	Def	Tot	PF	TP	Α	то	Blk	Stl	Min
00	Banks, Payton	f	4-9	2-4	0-0	0	2	2	3	10	1	2	0	1	33
10	Taylor, Brandon	f	7-10	4-7	4-6	0	2	2	3	22	2	6	0	1	26
32	Dickerson, Jordan	c	0-2	0-0	2-2	1	4	5	3	2	1	0	4	1	23
23	Reaves, Josh	9	4-10	0-1	2-2	1	2	3	1	10	2	1	0	2	34
33	Garner, Shep	9	5-14	3-6	3-6	0	2	2	1	16	5	1	0	2	37
03	Foster, Devin		0-1	0-0	0-0	0	1	1	1	0	0	0	0	0	13
05	Jack, Donovon		1-3	1-2	1-2	0	2	2	4	4	0	0	1	0	12
21	Washington, Isaiah		0-1	0-1	0-0	0	1	1	1	0	0	0	0	0	3
44	Moore, Julian Team		1-4	0-0	2-2	4	4	8	1	4	1	0	0	0	19
	Totals		22-54	10-21	14-20	7	23	30	18	68	12	10	5	7	200
3FC	6 % 1st Half: 11-31 35.5% 6 % 1st Half: 6-13 46.2% 7 % 1st Half: 3-4 75.0% cials: Ed Corbett, John Gaffn	2no 2no	half: 11	-8 50.0	0% Gar	ne: 2 ne: 1 ne: 1	10-21	47	.6%						Deadball ebounds 3
Tecl Atte Gav	nais: Ed Corpett, John Garm hnical fouls: DePaul-None. P endance: 5023 itt Tipoff Games N Tip-off Marathon														
Sco	ore by periods	1st		otal					In	Of		2nd		ist	
DeF	Paul n State	25 31		52			Point	s	Paint 30	T/		hano		eak 2	Bench 22

**UNIVERSITY PARK, Pa. (AP)** - Helped out by double figure scoring from four Nittany Lions, Penn State men's basketball (2-0) took down DePaul (1-1) 68-62 Tuesday evening at the Bryce Jordan Center. After picking up two fouls early, Brandon Taylor scored 19 of his 22 points in the second half and Penn State led DePaul whistle to whistle in the Gavitt Tipoff Series.

Shep Garner added 7 of his 16 points in the final two minutes to keep the Blue Demons at bay. Penn State jumped out to an early lead when Josh Reaves and Garner turned back-to-back steals into easy layups. The Nittany Lion guards combined to score the next eight points, giving Penn State it's largest lead of the half 11-2.

#### **POSTGAME NOTES**

Last FG - DPU 2nd-00:04, PSU 2nd-00:44. Largest lead - DPU None, PSU by 10 2nd-18:31. DPU led for 00:00. PSU led for 37:53. Game was tied for 01:53.

- Penn State never trailed on the way to a 68-62 victory against DePaul Tuesday evening at the Bryce Jordan Center. It was the first time since Nov. 28, 2014, that the Nittany Lions did not relinguish a lead.
- Four Nittany Lions fueled the offense with double-digit scoring, led by a 22-point performance from senior Brandon Taylor.
   Sophomore Shep Garner finished with 16 points, while junior Payton Banks and freshman Josh Reaves totaled 10 points each.
- With the win against DePaul, Penn State has won each of its last 12 regular-season non-conference games. The win also stretches the Penn State Bryce Jordan Center home winning streak to 13 in a row against non-league foes.
- Penn State shot a season-high 48 percent (10-21) from 3-point range in the win against DePaul, helped out by multiple treys from three different Nittany Lions. Taylor knocked down a teamhigh four triples, while Garner added three and Banks had two.
- Penn State limited the Blue Demons to a season-low 38 percent shooting from the field (20-53), after holding DePaul to 27 percent (7-26) in the first half. PSU also limited the Blue Demons to just 18 percent shooting from three-point range (2-11).
- Head coach Patrick Chambers earned his 100th career win as a collegiate head coach in the victory against DePaul. Chambers has led the Nittany Lions to a 2-0 start for the third time in his PSU career and each of the last two seasons.
- The Nittany Lions earned their first program victory against DePaul, to move to 1-6 in the all-time series against the Blue Demons ...PSU also moves to 36-41 all-time against current teams in the Big East conference, having played its first Big East conference opponent since 2013.

## Game 3: Duquesne 78, Penn State 52 Nov. 20, 2015 @ CONSOL Energy Center (Pittsburgh, Pa.)

		•			37			٠,				3	<i>,</i> .		
Pe	nn State 52 • (2-1)														
			Total	3-Ptr		Reh	nound	ls							
	Player		FG-FGA	FG-FGA	FT-FTA	Off	Def 1	rot	PF	TP	Α	TO	Blk	StI	Mir
nn	Banks, Payton	f	4-10	1-4	3-5	3	3	6	1	12	1	2	0	1	30
10	Taylor, Brandon	f	6-12	2-4	0-2	1	3	4	2	14	2	3	0	1	30
32			1-2	0-0	0-2	1	4	5	3	2	0	1	0	0	16
	Dickerson, Jordan	c	2-9	0-0	0-0	2	1	3	4	4	1	2	2	0	24
23	Reaves, Josh	9													
33	Garner, Shep	q	4-15 0-0	2-7 0-0	2-5	0	4	4	1	12	0	0	0	4	37
01	Zemgulis, Davis									2					
03	Foster, Devin		0-3	0-1	0-0	1	0	1	0	0	0	1	0	0	10
05	Jack, Donovon		1-3	0-0	2-3	0	4	4	3	4	1	0	0	0	14
21	Washington, Isaiah		0-5	0-4	0-0	2	1	3	2	0	0	2	1	0	19
44	Moore, Julian		1-5	0-0	0-0	3	1	4	2	2	0	1	0	0	13
	Team					2	1	3							
	Totals		19-64	5-21	9-17	15	22 :	37	18	52	6	14	3	6	200
FG % 1st Half: 10-35 28.6% 2nd half: 9-29 31.0% Game: 19-64 29.7% Deadsall 3/G % six Half: 3-13 23.1% 2nd half: 2-8 25.9% Game: 5-21 23.8% Rebounds Tr % six Half: 3-15 05.0% 2nd half: 6-11 3-4.5% Game: 9-21 52.9% 3															
Du	quesne 78 • (3-0)		Total	3-Ptr		Pot	nound								
					l — —.					1				1	
12	Player				FT-FTA		Def 1		PF	TP			Blk	Stl	Mir
23	JONES, Jeremiah	f	3-5	3-5	2-4	0	4	4	3	11	2	2	0	1	33
33	GILL, L.G.	f	3-9	2-7	1-1	1	5	6	4	9	1	3	1	0	28
00	LEWIS, Darius	c	1-1	0-0	0-0	0	5	5	5	2	1	3	3	0	21
01	COLTER, Derrick	g	10-18	6-9	0-0	1	2	3	1	26	4	1	1	0	36
22	MASON, Micah	g	5-14	4-10	0-0	0	4	4	1	14	7	3	0	1	35
02	JAMES, Eric		1-1	0-0	3-4	1	0	1	0	5	2	1	1	0	13
04	CASTRO, Rene		1-2	1-2	0-0	0	1	1	0	3	0	1	0	0	2
20	SANDERS, Nakye		1-1	0-0	0-2	1	9	10	2	2	3	2	3	0	17
30	STEEL, Josh		1-2	1-1	0-0	0	0	0	3	3	0	1	0	1	q
55	ROBINSON, Jordan		1-1	0-0	1-2	0	1	1	1	3	0	1	0	0	6
,,	Team					3	4	7	-			-			,
_	Totals	_	27-54	17-34	7-13	7		42	20	78	20	18	9	3	200
3FG	% 1st Half: 13-31 41.9% % 1st Half: 7-17 41.2% % 1st Half: 4-7 57.1%	2nd	i half: 14 i half: 10	-23 60.9	9% Gan 3% Gan	ne: 2 ne: 1 ne:	7-54	50 50	.0%	,					Deadb ebour 4
Tech Atte	ials: Brian Dorsey, D.J. Cars inical fouls: Penn State-None nacne: 3520 Up: Duquesne vs Pepperdir State vs. Radford 11/24	. Du	quesne-No	one.	owcase)										
		1st	2nd Te	otal					In	Off		2nd	Fi	ıst	
		26		2			Points		Paint	T/0	0	hanc	e Br	eak	Bench
	uesne	37		78			PSU		22 16	8 13		11		5	8 16
-	ucanc	٠,					DUQ		16	13		/		.2	16
arg	FG - PSU 2nd-00:50, DUQ 2nd- est lead - PSU by 2 1st-08:50, D ed for 04:03. DUQ led for 33:20	UQ b	28 2nd-09		,.					ore tie sad cha				s.	

**PITTSBURGH (AP)** - Penn State (2-1) fell short to hot-shooting Duquesne (3-0) on the road at the CONSOL Energy Center Friday evening. Senior Brandon Taylor led Penn State with 14 points. Sophomores Payton Banks and Shep Garner added 12 points apiece. The trio of double figure scorers marks the third straight game the Nittany Lions have ahaed at least three with 10 or more points. Penn State led by one with 3:14 remaining in the first half by hitting back-to-back 3-pointers. The Dukes answered with a 12-0 run to close the half and did not relinquish the lead. The Dukes finished 50 percent from behind the arc, where they took 34 of their 54 shots, while the Nittany Lions made 29.7 percent of their field goals.

- Penn State fell short to hot-shooting Duquesne in a 78-52 decision at the CONSOL Energy Center, moving the Nittany Lions to 2-1 on the year.
- Three Nittany Lions recorded double digit scoring, led by a teamhigh 14 points from Brandon Taylor. Sophomores Payton Banks and Shep Garner added 12 points apiece. The trio of double figure scorers marks the third straight game PSU has had at least three Nittany Lions with 10 or more points.
- Eight of 10 Nittany Lions who saw action against the Dukes put up at least two points.
- Penn State posted its second-highest rebounding total of the season, grabbing 37 rebounds, helped out by at least four boards from six of 10 Nittany Lions to see the court. Banks led the team for the second time this season with six rebounds.
- Penn State totaled a 6-3 advantage in steals against the Dukes, led by a career-high four steals from Garner. Taylor and Banks chipped in one each.
- The Nittany Lions posted a 22-16 advantage against Duquesne in points scored in the paint.
- Penn State moves to 27-20 in the all-time series against Duquesne and 4-2 in the most recent six outings against the Dukes, surrendering its first loss since 2011.
- The Nittany Lions also slide to 115-78 against Atlantic 10 teams.
   PSU is set to meet A10 team, George Washington on the road next month, Tuesday, Dec. 8.

# Game 4: Radford 74, Penn State 68 Nov. 24, 2015 @ Bryce Jordan Center (University Park, Pa.)

Player
00 BROWN, Kloin         r         1-6         0-0         0-0         0         1         1         2         2         1         0         0         0         1         1         2         2         1         0         0         0         0         1         1         2         2         1         3         0         3         2         2         2         2         1         3         0         3         0         0         2         0         2         0         2         0         2         0         0         2         0         0         2         0
S5 HOLCOMB, Brandon
03 JONES, Cameron 9 8-11 5-7 2-3 0 4 4 2 2 3 1 3 0 0 0 1
30 DAVIS, Rashum         9         7-10         2-2         2-4         0         3         3         2         18         9         2         0         2         0         3         3         2         18         9         2         0         2         0         2         0         2         0         2         0         2         0         2         0         0         2         0         0         0         0         2         0         1         2         0         0         0         0         0         0         0         0         0         0         0         2         0         0         0
13 COUSIN, Justin
01 OWENS, Taj
10 TANNER, Caleb
11 ANDERSON, YaYa
23 CHRISTY, Sterling
24 POLITE   R. Ed
25 LUTETE, Christian  9-3 0-3 0-0 0 1 1 0 0 0 0 0 0 0 Team  Team  1-1 0-0 0 1 2 3 2 2 0 1 0 0 0 0 0 Team  Totals  1-1 0-0 0 1 2 3 3 2 2 0 1 0 0 0 0 0 0 0 0 0 0 0 0 0 0 0 0
45 BOLSTAD, Darius
Team
FG % 1st Haff: 1.26 50.0%, 2nd haff: 18-20 52.1%, Game: 31.55 56.4%, Page 376% ist Haff: 7.54 66.7%, 2nd haff: 57 71.4%, Game: 12.25 55.5%, Page 576% ist Haff: 7.54 66.7%, 2nd haff: 8-11 72.7%, Game: 12.25 63.2%, Page 176 18-18-18-18-18-18-18-18-18-18-18-18-18-1
FG % 1st Haff: 1.26 50.0%, 2nd haff: 18-20 52.1%, Game: 31.55 56.4%, Page 376% ist Haff: 7.54 66.7%, 2nd haff: 57 71.4%, Game: 12.25 55.5%, Page 576% ist Haff: 7.54 66.7%, 2nd haff: 8-11 72.7%, Game: 12.25 63.2%, Page 176 18-18-18-18-18-18-18-18-18-18-18-18-18-1
00 Banks, Payton
10 Taylor, Brandon f 5-9 2-3 3-4 3 4 7 4 15 1 0 0 0
44 Moore, Julian c 7-11 0-1 2-3 2 1 3 3 16 0 0 1 1
23 Reaves, Josh g 4-10 0-4 1-2 0 1 1 2 9 2 1 1 0
33 Garner, Shep 9 4-10 1-5 2-4 0 3 3 1 11 8 2 0 2
03 Foster, Devin 4-5 2-2 0-2 0 1 1 2 10 0 0 0 1 0 1 0 1 1 1 2 10 0 0 0
Team 0 2 2

**UNIVERSITY PARK, Pa. (AP)** - Despite double figure scoring from five Nittany Lions, Penn State (2-2) fell short in an 86-54 decision to Radford (4-2) Tuesday evening at the Bryce Jordan Center. There were four ties and 17 lead changes in the game. Jones and Anderson scored eight points apiece during a 22-9 run the Highlanders used to take control with 8:03 to play. Penn State chipped away and made it a two-possession game with 3:36 left but Davis hit his second 3-pointer with 3:17 remaining to put it out of reach. Julian Moore led a group of five Nittany Lion double digit scorers with a career-high 16 points. Brandon Taylor finished with 15 points, including a 2-for-3 mark from three point range. Shep Garner tallied 11 points to go along with a career-high eight assists.

#### **POSTGAME NOTES**

- Five Nittany Lions turned in double figure scoring performances, marking the first time Penn State has had five reach double figures in a non-conference outing since Dec. 22, 2013 against Mount St. Mary's. Penn State had at least five in double figures most recently in a Big Ten conference game at Indiana January 13, 2015 (6).
- The group of double digit scorers marks the ninth-consecutive game (dating back to last season) that at least two Nittany Lions have scored 10 or more points.
- Junior Julian Moore led the team with a career-high 16 points, while senior Brandon Taylor finished with 15 points, including a 2-for-3 mark from three-point range. Sophomore Shep Garner tallied 11 points, while senior Devin Foster and junior Payton Banks posted 10 points each.
- Sophomore Shep Garner dished out a career-high eight assists, marking the most for a Nittany Lion since Tim Frazier passed out eight against Minnesota at home January 8, 2014.
- Junior Payton Banks recorded a team-high eight rebounds, marking the third game he's led the Nittany Lions in the category. Senior Brandon Taylor finished second on the team with a season-high seven boards.
- Penn State scored a season-high 42 points in the paint, the most since producing 46 against Indiana last season on Jauary 13, 2015.
- The Nittany Lions committed a season-low five turnovers, marking the first time the Nittany Lions have had five or fewer turnovers in a regular season game since playing Nebraska at home January 23, 2014.
- Penn State logged a season-high 47 percent shooting from the field, finishing 28-for-60 on the night.

### Game 5: Penn State 62, Bucknell 58 Nov. 28, 2015 @ Bryce Jordan Center (University Park, Pa.)

			Total	3-Ptr		Ret	oun	ds							
	Player		FG-FGA	FG-FGA	FT-FTA	Off	Def	Tot	PF	TP	Α	то	Blk	Stl	Mir
23	Thomas, Zach	f	4-9	1-3	5-6	1	3	4	3	14	0	2	0	1	25
20	Foulland, Nana	c	2-9	0-0	4-7	1	8	9	2	8	0	0	0	0	27
02	Brown, Stephen	g	1-6	0-2	0-0	1	3	4	1	2	5	2	0	0	28
14	Hass, Chris	9	5-17	2-8	6-6	1	3	4	3	18	0	1	0	2	32
32	Frazier, Ryan	g	1-3	1-2	0-0	0	1	1	0	3	0	1	0	1	31
00	MacLeay, D.J.		2-4	1-1	1-1	2	3	5	1	6	1	2	0	0	13
01	Mackenzie, Kimbal		0-3	0-1	0-0	0	2	2	2	0	1	0	0	0	11
05	Azzinaro, John		0-2	0-1	0-0	0	0	0	2	0	0	1	0	0	8
15	Jones, Nate		0-1	0-1	0-0	0	0	0	0	0	0	0	0	0	10
50	Hoffman, Dom		2-3	1-1	2-2	1	3	4	1	7	1	0	0	1	15
	Team					5	0	5				2			
	Totals		17-57	6-20	18-22	12	26	38	15	58	8	11	0	5	200
	% 1st Half: 10-28 35.7%			-29 24.1 -14 21.4			7-57 6-20		1.8%						ebour
	% 1st Half: 6-8 75.0%			-14 85.7		ne: 1			.8%						3

Pel	in State 62 • 3-2														
			Total	3-Ptr			oun								
00	Player		FG-FGA	FG-FGA	FT-FTA	Off	Def	Tot	PF	TP	Α	TO	Blk	Stl	Min
00	Banks, Payton	f	3-8	1-2	2-2	1	1	2	2	9	1	1	0	1	29
10	Taylor, Brandon	f	6-15	2-6	5-7	2	9	11	2	19	2	1	0	0	33
44		c	3-6	0-1	0-2	2	5	7	0	6	2	0	1	1	20
23	Reaves, Josh	9	0-6	0-3	4-5	1	4	5	4	4	2	1	2	0	21
33		9	4-7	1-3	0-0	0	1	1	4	9	0	1	1	1	31
03	Foster, Devin		2-4	0-0	0-0	1	3	4	1	4	2	1	0	2	27
05	Jack, Donovon		0-0	0-0	0-0	1	2	3	1	0	0	2	0	0	7
21	Washington, Isaiah		1-5	1-3	0-0	0	0	0	1	3	0	0	0	0	12
32	Dickerson, Jordan		2-2	0-0	4-6	1	2	3	4	8	0	2	3	0	20
	Team					1	1	2							
	Totals		21-53	5-18	15-22	10	28	38	19	62	9	9	7	5	200
3FG		nd	half: 1-	-30 33.3 10 10.0	% Gan	ne: 2	5-18	27	1.6%						Deadb ebour 3.1

Officials: Pat Driscoll, Bill Ek, Steve McJunkins Technical fouls: Bucknell-None. Penn State-None.

Score by periods	1st	2nd	Total		In	Off	2nd
ucknell 29 29 <b>58</b>				Points	Paint	T/O	Chance
Penn State	30	32	62	BUCKNE PSU	22 28	12	12 13
Last FG - BUCKNELL 2nd-05:37 Largest lead - BUCKNELL by 8 2 BUCKNELL led for 14:44, PSU le	nd-05:37,	PSU b	y 5 1st-00:59.				l - 10 time iged - 13 i

**UNIVERSITY PARK, Pa. (AP)** - Brandon Taylor scored 19 points, Payton Banks added nine and Penn State overcame an 8-point deficit over the final 5:30 to beat Bucknell 62-58 on Saturday. Banks was quiet in the second half but drilled a 3-pointer with 23 seconds to play. It broke a 58-58 tie and secured the win for Penn

seconds to play. It broke a 58-58 tie and secured the win for Penn State (3-2). Chris Haas led Bucknell (3-3) with 18 points. Nine of them came over a 1:24 span that gave Bucknell its 8-point lead, the largest for either team, with 5:37 to play. But Haas missed what would've been the tying 3-pointer with 2.9 seconds left. Taylor came down with the rebound, drew a foul and made a free

#### POSTGAME NOTES

throw to seal it.

- Penn State closed the game on a 13-1 run to overcome an eightpoint deficit at 5:30 and defeat Bucknell 62-58.
- Payton Banks knocked a 3-pointer with 23 seconds to play to break a 58-58 tie. Brandon Taylor hit 1-of-2 free throws with :03 on clock to make it a two-possession game and secure the win.
- Penn State finished with nine turnovers, the third time this season it has made single-digit miscues.
- Bucknell shot 29.8 percent for the game, a season-low by a PSU opponent this season. The last opponent held below 30 percent shooting was lowa in the Big Ten tournament last season (26.3%, 3/12/15).
- The Bison came in to the game averaging 86.2 points per game and shooting 49.8 percent from field/37.9 percent from behind the arc. They were limited to 58 points, 29.8 percent shooting and 30.0 percent from 3-point range. The last time Bucknell was held under 60 points was Feb. 11, 2015 in a 52-51 win over Navy.
- This was the 103rd meeting between Penn State and Bucknell, dating back to 1897. Bucknell is one of four opponents Penn State has faced over 100 times, trailing only Pittsburgh (147), West Virginia (119) and Syracuse (105).
- The Nittany Lions hold a 78-25 advantage in the all-time series with the Bison, including wins in 14 of the last 15 meetings.
- Brandon Taylor finished with 19 points and 11 rebounds for his second career double-double and a tie for his career high in boards. His previous double-double was vs. Drexel last season (12/20/14) with 14 points and 11 rebounds.
- Jordan Dickerson had a career-high eight points vs. Bucknell, topping his previous high of 6 set four times.

With three blocks, Dickerson now has 90 for his career and holds on to a tie for No. 6 all-time at Penn State with Ed Fogell for the No. 6 spot (90, 1986-90).

#### Game 6: Penn State 67, Boston College 58 Dec. 2, 2015 @ Conte Forum (Chestnut Hill, Mass.)

Total 3-Ptr Rebounds FG-FGA FG-FGA FT-FTA Off Def Tot PF TP A TO Blk Stl Min

00	Banks, Payton	f	3-8	1-3	2-2	- 3	- 2	5	3	9		- 2	U	1	
10	Taylor, Brandon	f	1-5	0-2	0-0	0	3	3	4	2	2	1	1	0	1
44	Moore, Julian	f	0-2	0-0	0-0	1	2	3	1	0	1	0	0	0	
23	Reaves, Josh	g	2-5	0-3	2-2	0	2	2	3	6	1	0	1	1	1
33	Garner, Shep	g	10-16	8-12	2-2	1	3	4	2	30	3	2	0	2	41
01	Zemgulis, Davis		0-1	0-0	0-0	0	2	2	0	0	0	0	0	0	
03	Foster, Devin		0-0	0-0	2-2	0	5	5	1	2	2	2	0	0	- 2
05	Jack, Donovon		3-7	1-2	2-6	1	7	8	4	9	1	1	2	0	- 2
21	Washington, Isaiah		0-1	0-0	0-0	0	0	0	3	0	0	0	0	0	
32	Dickerson, Jordan		3-6	0-0	3-5	3	3	6	1	9	1	1	1	1	3
	Team					0	2	2				1			
	Totals		22-51	10-22	13-19	9	31	40	22	67	12	10	5	5	20
3FG	6 % 1st Half: 9-28 32.1% 6 % 1st Half: 6-12 50.0% 7 % 1st Half: 5-7 71.4%	2nd	half: 13 half: 4 half: 8	10 40.0	0% Gar	ne: 2 ne: 1 ne: 1	0-22	45	.5%						ebo 1
Во	ston College 58 • 3-4														
Во	ston College 58 • 3-4		Total	3-Ptr			oun								
Bo	Player		FG-FGA	FG-FGA	FT-FTA	Off	Def	Tot		TP			Blk		
	Player Garland Owens	f	FG-FGA 1-2	FG-FGA 0-0	2-4	Off 1	Def 4	Tot 5	3	4	1	0	0	0	- 2
	Player Garland Owens A.J. Turner	f	FG-FGA 1-2 3-9	FG-FGA 0-0 3-7	2-4 6-8	Off 1 0	Def 4 5	Tot 5	3	4 15	1 2	0	0	0	14 11
## 05	Player Garland Owens A.J. Turner Dennis Clifford	f	1-2 3-9 6-10	FG-FGA 0-0 3-7 0-0	2-4 6-8 5-7	Off 1 0 1	Def 4 5	Tot 5 5	3 1 4	4 15 17	1 2 0	0 0 1	0 1	1 0	14 1114
05 11 24	Player Garland Owens A.J. Turner Dennis Clifford Jerome Robinson	f	1-2 3-9 6-10 3-9	0-0 3-7 0-0 1-4	2-4 6-8 5-7 0-0	Off 1 0 1	Def 4 5 5	Tot 5 5	3 1 4	4 15 17 7	1 2 0 6	0 0 1 2	0 1 1 0	0 1 0	14 17 14 17
## 05 11 24	Player Garland Owens A.J. Turner Dennis Clifford Jerome Robinson Eli Carter	f	1-2 3-9 6-10 3-9 2-8	FG-FGA 0-0 3-7 0-0 1-4 1-4	2-4 6-8 5-7 0-0 2-4	Off 1 0 1 0 0	Def 4 5 5 2 2	Tot 5 5 6 2 2	3 1 4 0	4 15 17 7	1 2 0 6 3	0 0 1 2 2	0 1 1 0 0	0 1 0 0 2	14 17 14 17 17
05 11 24	Player Garland Owens A.J. Turner Dennis Clifford Jerome Robinson Eli Carter Idy Diallo	f c g	FG-FGA 1-2 3-9 6-10 3-9 2-8 0-3	FG-FGA 0-0 3-7 0-0 1-4 1-4 0-0	2-4 6-8 5-7 0-0 2-4 0-0	Off 1 0 1 0 0	Def 4 5 5 2 2	Tot 5 5 6 2 2	3 1 4 0 1	4 15 17 7 7	1 2 0 6 3	0 1 2 2	0 1 1 0 0	0 1 0 0 2	2 3 3 3 3 3 3 3 3 3 3 3 3 3 3 3 3 3 3 3
05 11 24 01	Player Garland Owens A.J. Turner Dennis Clifford Jerome Robinson Eli Carter Idy Diallo Ervins Meznieks	f c g	FG-FGA 1-2 3-9 6-10 3-9 2-8 0-3 1-2	FG-FGA 0-0 3-7 0-0 1-4 1-4 0-0 1-2	2-4 6-8 5-7 0-0 2-4 0-0 0-1	Off 1 0 1 0 0 1	Def 4 5 5 2 2 3	Tot 5 5 6 2 2 4 1	3 1 4 0 1 1 5	4 15 17 7 7 0 3	1 2 0 6 3 1	0 0 1 2 2 0 0	0 1 1 0 0 1	0 1 0 0 2 0	14 17 14 17 17
## 05 11 24 01 03 04 10 22	Player Garland Owens A.J. Turner Dennis Clifford Jerome Robinson Eli Carter Idy Diallo Ervins Meznieks Matt Millon	f c g	FG-FGA 1-2 3-9 6-10 3-9 2-8 0-3 1-2 0-0	FG-FGA 0-0 3-7 0-0 1-4 1-4 0-0 1-2 0-0	2-4 6-8 5-7 0-0 2-4 0-0 0-1 0-0	Off 1 0 1 0 0 1 0 0	Def 4 5 5 2 2 3 1	Tot 5 5 6 2 2 4 1 0	3 1 4 0 1 1 5	4 15 17 7 7 0 3	1 2 0 6 3 1 1	0 0 1 2 2 0 0	0 1 1 0 0 1 0	0 1 0 0 2 0 0	
05 11 24 01 03 04 10	Player Garland Owens A.J. Turner Dennis Clifford Jerome Robinson Eli Carter Idy Diallo Ervins Meznieks Matt Milon S. Barnes-Thompkins	f c g	FG-FGA 1-2 3-9 6-10 3-9 2-8 0-3 1-2	FG-FGA 0-0 3-7 0-0 1-4 1-4 0-0 1-2	2-4 6-8 5-7 0-0 2-4 0-0 0-1	Off 1 0 1 0 0 0 1 0 0	Def 4 5 5 2 2 3 1 0 2	Tot 5 5 6 2 2 4 1 0 2	3 1 4 0 1 1 5	4 15 17 7 7 0 3	1 2 0 6 3 1	0 0 1 2 2 0 0	0 1 1 0 0 1	0 1 0 0 2 0	
## 05 11 24 01 03 04 10 22	Player Garland Owens A.J. Turner Dennis Clifford Jerome Robinson Eli Carter Idy Diallo Ervins Meznieks Matt Milon S. Barnes-Thompkins Team	f c g	FG-FGA 1-2 3-9 6-10 3-9 2-8 0-3 1-2 0-0 2-4	FG-FGA 0-0 3-7 0-0 1-4 1-4 0-0 1-2 0-0 0-1	2-4 6-8 5-7 0-0 2-4 0-0 0-1 0-0 1-1	Off 1 0 1 0 0 1 0 0 0 0	Def 4 5 5 2 2 3 1 0 2	Tot 5 6 2 2 4 1 0 2	3 1 4 0 1 1 5 1 4	4 15 17 7 7 0 3 0 5	1 2 0 6 3 1 1 0	0 0 1 2 2 0 0 0 0	0 1 1 0 0 1 0 0	0 0 0 0 0 0 0	
## 05 11 24 01 03 04 10 22	Player Garland Owens A.J. Turner Dennis Clifford Jerome Robinson Eli Carter Idy Diallo Ervins Meznieks Matt Milon S. Barnes-Thompkins	f c g	FG-FGA 1-2 3-9 6-10 3-9 2-8 0-3 1-2 0-0	FG-FGA 0-0 3-7 0-0 1-4 1-4 0-0 1-2 0-0	2-4 6-8 5-7 0-0 2-4 0-0 0-1 0-0	Off 1 0 1 0 0 0 1 0 0	Def 4 5 5 2 2 3 1 0 2	Tot 5 5 6 2 2 4 1 0 2	3 1 4 0 1 1 5 1 4	4 15 17 7 7 0 3 0 5	1 2 0 6 3 1 1	0 0 1 2 2 0 0 0	0 1 1 0 0 1 0	0 1 0 0 2 0 0	

CHESTNUT HILL, Mass. (AP) - Shep Garner hit 8-of-12 on 3-point shots and finished with a career-high 30 points, carrying Penn State to 67-58 victory over Penn State Wednesday in the ACC/Big Ten Challenge. Garner fell one 3-point basket away from the school record, set by Pete Lisicky in 1996. Jordan Dickerson, Payton Banks and Donovan Jack each scored nine points for the Nittany Lions (4-2). Dennis Clifford led the Eagles (3-4) with 17 points. A.J. Turner scored 15. BC now has lost four straight. The Nittany Lions trailed 38-31 before Garner hit three straight from beyond the arc in a 64-second span during a 15-2 run that pushed Penn State ahead by six. The Eagles closed it to 48-47 on Jerome Robinson's driving basket, but Penn State took charge by scoring the next seven points.

- Behind a career-high shooting performance from sophomore Shep Garner,
   Penn State pushed past Boston College, 67-58, on the road at Conte Forum in the Big Ten/ACC Challenge.
- -Garner powered the offense with a career-high 30 points, finishing 10-for-16 from the field and 8-for-12 from 3-point range. He's the first Nittany Lion to record a 30-point outing since D.J. Newbill totaled 31 points in the regular-season finale at Minnesota last season.
- -With eight triples, Garner produced the second-most 3-pointers in Penn State history, trailing only Pete Lisicky's record-setting nine 3-pointers against Penn in 1996. Garner's effort also tied a Conte Forum record, which was originally set by Jose Powell (New Hampshire) in 1991 and matched again by Tyrese Rice (BC) March 1, 2008.
- -Penn State shot 32 percent from the field in the first half, before improving to 57 percent in second half to finish with a 43 percent clip (22-51).
- •The Nittany Lions tied a season-high mark with 10 3-pointers, finishing 46 percent from behind the arc (10-22). Penn State opened the game shooting 50 percent from the 3-point line in the first half, helped out by five triples from Garner in the first 10 minutes of the game.
- •The Nittany Lion bench outscored the Boston College bench with a season-high 20 points. Penn State's bench has contributed double digit scoring in each of the last three games, averaging 13.3 points per game on the year.
- -The Penn State defense limited BC's leading scorer, Eli Carter (18.0) to just seven points, including a 3-for-9 mark from the field and 1-for-4 showing from 3-point range.
- Penn State out-rebounded Boston College 40-27,a season high for the Lions, helped out by at least five boards from four Nittany Lions. Donovon Jack led the team with eight rebounds, while Jordan Dickerson had six. Payton Banks and Devin Foster added five each.
- Penn State moves to 6-3 in its last nine Big Ten/ACC Challenge games and has won four of its last five Big Ten/ACC Challenge road games.
- -Penn State's last two Big Ten/ACC Challenge outings have both been decided by fewer than 10 points, with PSU edging VT 61-58 at home last year.

#### Game 7: Penn State 81, E. Michigan 70 Dec. 5, 2015 @ Bryce Jordan Center (University Park, Pa.)

Eastern Michigan 70														
		Total	3-Ptr			ooun								
## Player		FG-FGA	FG-FGA	FT-FTA	Off	Def	Tot	PF	TP	Α	TO	Blk	StI	Min
04 NAZIONE, Brandon	f	2-4	0-0	3-4	0	6	6	4	7	0	2	0	2	24
02 THOMPSON, James	c	4-5	0-0	10-14	5	9	14	4	18	1	3	2	2	39
01 BOND, Tim	9	3-6	0-1	0-0	0	0	0	5	6	5	2	0	0	30
10 MANGUM, Willie	9	7-14	1-4	0-0	0	1	1	5	15	1	1	0	2	29
32 TONEY, Ty	9	2-10	0-2	4-9	0	5	5	3	8	1	3	0	2	32
oo LEE, Raven		3-8	1-3	1-2	1	2	3	3	8	0	2	1	2	17
os PRICE, Jodan		2-7	2-7	2-2	0	0	0	2	8	0	0	0	1	27
15 NOBLES, Jordan		0-0	0-0	0-0	0	0	0	0	0	0	0	0	0	2
Team					0	3	3							
Totals		23-54	4-17	20-31	6	26	32	26	70	8	13	3	11	200
FG % 1st Half: 9-28 32. 3FG % 1st Half: 1-8 12. FT % 1st Half: 5-13 38.	5% 2ni	d half: 14 d half: 3 d half: 15	-9 33.3	% Gar	ne: 2 ne: 4 ne: 2	4-17	23	1.6% 1.5% 1.5%						ebouni 5,1
Penn State 81 • 5-2														
		Total	3-Ptr			oun			1					
## Player			FG-FGA		Off				TP	Α		Blk		
oo Banks, Payton	f	5-10	2-4	5-7	1	3	4	3	17	1	2	0	0	33
10 Taylor, Brandon	f	9-19	4-8	5-5	3	9	12	1	27	3	3	0	0	37

**	Player		FG-FGA	FG-FGA	FT-FTA	Off	Def	Tot	PF	TP	Α	TO	Blk	StI	Min
00	Banks, Payton	f	5-10	2-4	5-7	1	3	4	3	17	1	2	0	0	33
10	Taylor, Brandon	f	9-19	4-8	5-5	3	9	12	1	27	3	3	0	0	37
44	Moore, Julian	f	1-3	0-0	4-5	2	6	8	4	6	0	2	0	0	13
23	Reaves, Josh	9	1-6	1-2	0-0	1	1	2	1	3	0	0	0	1	13
33	Garner, Shep	9	3-11	2-6	8-8	0	6	6	2	16	6	1	0	2	39
01	Zemgulis, Davis		1-1	0-0	0-1	2	2	4	1	2	0	2	0	0	11
03	Foster, Devin		0-3	0-0	0-0	3	1	4	4	0	0	2	0	0	18
05	Jack, Donovon		2-7	0-0	4-7	2	1	3	2	8	1	1	0	1	19
21	Washington, Isaiah		0-1	0-1	2-5	0	0	0	2	2	0	2	0	0	6
32	Dickerson, Jordan		0-0	0-0	0-0	2	0	2	5	0	2	0	0	0	11
	Team					3	1	4				1			
	Totals		22-61	9-21	28-38	19	30	49	25	81	13	16	0	4	200
	6 % 1st Half: 11-33 33.3% 6 % 1st Half: 4-10 40.0%		i half: 11 i half: 5	-28 39.3 -11 45.5		ne: I	22-61 9-21		.1%						Deadball Sebounds

Officials: Lewis Garrison, Todd Williams, Brandon Williams Technical fouls: Eastern Michigan-THOMPSON, James. Penn State-None. Attendance: 10303

Score by periods	1st	2nd	Total		In	Off	2nd	
astern Michigan 24 46 70				Points	Paint	T/O	Chance	ı
Penn State	34	EMU PSU	34 24	16 13	17			
Last FG - EMU 2nd-01:03, P. Largest lead - EMU by 4 1st- EMU led for 04:51, PSU led t	07:24, PSU b	y 23 2					l - 4 times iged - 5 tii	

**UNIVERSITY PARK, Pa. (AP)** - Brandon Taylor scored 14 of his 27 points in the second half and Penn State beat Eastern Michigan 81-70 on Saturday. Taylor found his shot midway through the first half when he made his first of four 3-pointers to tie it 19-19. He drilled his second moments later to spark a 15-5 run the Nittany Lions (5-2) used to take a 34-24 halftime lead. Penn State led the entire second half and built a 23-point lead with 11:47 to play. Payton Banks added 17 points and Shep Garner finished with 16 for the Nittany Lions who won their third straight. James Thompson led Eastern Michigan with 18 points. Willie Mangum added 15 for the Eagles (5-3) who had a three-game winning streak snapped.

#### **POSTGAME NOTES**

- Led by three double figure scorers, Penn State downed Eastern Michigan,81-70, in front of a season-high crowd of 10,303 fans at the Bryce Jordan Center. Penn State improves to 5-2 on the year, having won each of its last three games.
- Brandon Taylor led the way with his third career and second double-double in the last three games. He finished with a career-high 27 points for his second 20-point performance of the season, while also leading the team with a career-high 12 rebounds.
- Payton Banks tallied a career-high 17 points, while Shep Garner added 16 to mark the fifth time the Nittany Lions have had at least three post double figures in scoring this season.
- Penn State shot 43 percent from 3-point range, helped out by triples from four Nittany Lions. Penn State has totaled at least nine triples in each of the last two games.
- Penn State grabbed a season-high 49 rebounds, out-rebounding Eastern Michigan 49-32, including a 19-6 advantage on the offensive glass. The board total is the most since grabbing 50 on Dec. 29, 2012, vs. Duquesne.
- Ten of 11 Nittany Lions to see the court tallied at least two rebounds, with Julian Moore finishing second on the team with eight.
- The Nittany Lions out-scored the Eagles in the paint, putting up a 34-24 advantage.
- The Penn State bench totaled double digit points for the fourth consecutive outing, out-scoring the EMU bench, 16-12. On the year, the Nittany Lion bench is averaging 13.7 points per game.
- The Nittany Lions shot a season-high 74 percent (28-38) from the free throw line, helped out by perfect performance at the charity stripe from both Taylor (5-5) and Garner (8-8).
- Penn State's season-high attendance of 10,303 marks the largest Nittany Lion crowd for a non-conference matchup since PSU drew 11,237 to the Bryce Jordan Center against Virginia Tech Dec. 12, 2009.

# Game 8: Geo. Wash. 76, Penn State 66 Dec. 8, 2015 @ Smith Center (Washington)

Pe	nn State 66 • (5-3)													
		Total	3-Ptr			oun	ds							
	Player	FG-FGA	FG-FGA	FT-FTA	Off	Def	Tot	PF	TP	A	TO	Blk	StI	Min
00	Banks, Payton	4-13	1-7	1-3	0	5	5	3	10	3	2	1	2	32
10	Taylor, Brandon	6-13	1-3	2-3	1	5	6	4	15	0	3	0	2	34
44	Moore, Julian	1-1	0-0	1-2	1	1	2	2	3	0	0	0	o	17
23	Reaves, Josh	1-6	0-3	0-0	2	1	3	2	2	3	0	0	1	17
33	Garner, Shep		3-6	5-7	0	6	6	1	22	3	0	0	o	38
01	Zemgulis, Davis	2-4	1-3	0-0	1	3	4	0	5	0	2	0	0	16
03	Foster, Devin	0-0	0-0	0-0	0	1	1	3	0	0	2	0	o	6
05	Jack, Donovon	3-5	1-1	0-1	3	1	4	2	7	0	2	0	0	15
21	Washington, Isaiah	1-4	0-3	0-0	0	1	1	2	2	0	0	0	o	11
32	Dickerson, Jordan	0-0	0-0	0-0	1	2	3	3	0	0	0	3	0	14
	Team				2	0	2							
	Totals	25-59	7-26	9-16	11	26	37	22	66	9	11	4	5	200
3FG FT	% 1st Half: 5-12 41.7% 2		1-33 42.4 -14 14.3 3-6 50.0	3% Gar	ne: 2 ne: ne:	7-26	26	.4% i.9% i.3%						ebouni 1
	70 (0-1)	Total	3-Ptr		0-1	noun								
	Plaver		IFG-FGA	l				PF	TP	l A	то.	Blk	cul	Min
_			4-7	0-2	011	5	5	2	14	3	1	OIK O	0	33
12	WATANABE, Yuta			2-2	2	5	7	2	6	5	4	0	1	36
21	LARSEN, Kevin		0-0											
34	CAVANAUGH, Tyler		1-2	7-9	2	8	10	2	18	2	2	0	0	34
13	GARINO, Patricio		0-2				2	2	2		1	1		
22	McDONALD, Joe	1-3	0-1	8-9	0	6	6	1	16	3	0	0	0	31 7
01	MITOLA, Alex	4-5	2-3	1-2	0	1	1	2	11		1	0	0	17
03	JORGENSEN, Paul SWAN, Anthony	0-0	0-0	0-0	0	0	0	2	0	1	0	0	0	6
04	ROLAND, Jordan	0-0	0-0	0-0	0	0	0	1	0	0	0	0	0	3
14	HART, Matt	1-2	1-2	2-2	0	0	0	1	5	0	1	0	0	7
30		0-0	0-0	0-0	0	0	0	1	0	0	0	0	0	2
33	GOSS, Collin Team	0-0	0-0	0-0	0	2	2	1	U	U	U	U	۷	
	Totals	23-49	9-20	21-28	6	28	34	19	76	16	10	1	5	200
3FG	6 % 1st Half: 13-25 52.0% 26 6 % 1st Half: 7-14 50.0% 26	nd half: 10	)-24 41.1 2-6 33.1	7% Gar 3% Gar	ne: 2 ne: 2 ne: 2	3-49 9-20	46	i.9% i.0%	,,	10	10			eadba ebound 1,1
Tech Atte Sco	cials: Mike Eades, Brian Dorsey,       nnical fouls: Penn State-None. G       ndance: 3262       ere by periods     1st       n State     33	W-None.	otal 56 76			Point PSU GW	ts	In Paint 32	0 T/ 1	0 0	2nd hanc 9	e Br	ist nak 2	Bench 14 20
arge	FG - PSU 2nd-01:10, GW 2nd-03:02 est lead - PSU by 2 1st-14:14, GW b led for 01:52. GW led for 35:57. Ga	y 18 2nd-15							core t				-	

**WASHINGTON (AP)** - Shep Garner led Penn State (5-3) with 22 points as the Nittany Lions fell to George Washington 76-66 Tuesday night. Penn State could get no closer than 71-62 in the second half on 3-pointer by Brandon Taylor with 4:09 remaining. The Colonials (8-1) led by 18 after two Joe McDonald free throws made it 56-38 early in the second half. After trading lead changes over the first six minutes, George Washington took the lead for good at 13-12 on Alex Mitola's 3-pointer with 13:24 left. George Washington hit on 7 of 14 first-half 3-pointers in taking a 40-33 advantage into halftime.

#### **POSTGAME NOTES**

- After trailing by as many as 18, Penn State trimmed the deficit to single digits but could not complete the comeback, falling to George Washington 76-66 on the road at the Smith Center.
- Three Nittany Lions finished with double figure scoring, marking the sixth time this season Penn State has had at least three in double digits.
- Shep Garner led the group of double digit performers with his second 20-point game of the season, recording a game-high 22 points. Brandon Taylor tallied 15 points, while Payton Banks added 10.
- Five Nittany Lions knocked down at least one 3-pointer against George Washington, led by three from Garner. Penn State sunk five triples in the first half alone, marking the fifth straight game Penn State has put up at least four treys in the first half.
- The Nittany Lions held GW leading scorer Patricio Garino to just two points, including a 1-for-5 showing from the field and an 0-for-2 mark from 3-point range.
- All 10 Nittany Lions to see the court grabbed at least one rebound as Penn State out-rebounded George Washington 37-34. Taylor and Garner led the way with six boards each, while Banks chipped in five.
- GW is 31-3 on its home court over the last three seasons and 5-0 this season, including a win over then-No. 6 Virginia.
- Penn State moves to 20-12 in the all-time series against George Washington, having lost to the Colonels for the first time since 1991.
- The Nittany Lions also move to 115-79 all-time against teams in the current Atlantic 10 Conference.
- Shep Garner logged his second 20-point performance of the season, finishing with 22 points, including a 3-for-6 mark from 3-point range and a 5-for-7 showing from the free throw line.
- Davis Zemgulis had a career-high outing, totaling five points in 16 minutes on the court. He highlighted night with first career triple.

#### Game 9: Penn State 81, Canisius 67 Dec. 10, 2015 @ Rec Hall (University Park, Pa.)

Canisius 67 • 3-5

			Total	3-Ptr			oun								
22	Player	1	FG-FGA	FG-FGA	FT-FTA	Off	Def	Tot	PF	TP	Α	TO	Blk	StI	Min
22	Valenti, Phil	f	8-17	3-6	5-6	2	1	3	4	24	1	4	0	0	27
14	Bleeker, Kevin	٠	0-2	0-1	2-2	0	0	0	4	2	0	0	1	3	17
01	McMillan, Malcolm		3-11	2-7	3-6	1	2	3	4	11	6	2	0	1	34
05	Robertson, Kassius		4-9	1-6	0-1	3	1	4	2	9	0	1	0	1	34
23	Reynolds, Jamal	ál	3-5	0-0	1-2	4	2	6	3	7	1	3	0	3	26
02	Crumpton, Jermaine	1	3-12	1-5	3-4	0	4	4	3	10	3	1	0	1	29
04	Douse, Keifer	-	0-1	0-0	0-0	1	0	1	0	0	1	0	0	0	2
11	Atkinson, Chris	١	0-3	0-2	0-0	0	0	0	1	0	0	0	0	1	11
13	Gurley, Isaiah	-	1-3	1-2	0-0	1	1	2	1	3	0	1	1	0	11
25	Weir, Adam		0-2	0-2	1-2	0	0	0	1	1	0	0	0	2	9
	Team	4				6	0	6				1			
	Totals	I	22-65	8-31	15-23	18	11	29	23	67	12	13	2	12	200
3FG FT	% 1st Half: 3-15 20.0% 2r	nd		-16 31.3 -13 69.2	% Gan	ne: 2 ne: 1 ne: 1	3-31	25	.8% .8% .2%					R	ebour 6
rei	iiii State 01 • 0-5		Total	3-Ptr		Dak	oun	de							
	Dievee	1		FG-FGA					PF	TP		то.	Blk	Stil	
33	Player Banks, Payton		5-7	1-3	0-0	1	<u>0er</u>	7	3	11	_A	3	0 BIK	Sti O	Mir 29
00		f f	1-2	0-1	0-0	0	0	0	3	2	0	1	0	0	25
10	Taylor, Brandon		3-10	0-1	12-15	2	4	6	4	18	1	6	0	0	28
32	Dickerson, Jordan		3-10	0-2	1-2	2	4	6	4	7	1	2	5	0	26
32	Garner, Shep		4-9	1-4	2-2	0	0	0	2	11	2	2	1	1	32
01	Zemgulis, Davis	9	2-2	1-1	0-0	1	0	1	1	5	0	1	0	0	6
03	Foster, Devin	1	2-5	0-1	1-1	Ô	2	2	2	5	2	Ô	0	0	21
23	Reaves, Josh	1	4-7	0-0	0-0	4	6	10	1	8	7	5	0	4	33
44	Moore, Julian	1	4-5	0-0	6-6	ó	3	3	Ô	14	ó	1	1	ó	20
	Team	1	-			3	2	5	-	1	Ī	_	_	- 1	
	Totals	T	28-50	3-12	22-26	13	27	40	20	81	16	21	7	5	200
3FG FT	% 1st Half: 2-6 33.3% 2r % 1st Half: 6-7 85.7% 2r	nd	half: 16	-6 16.7 i-19 84.2	% Gan	ne: 2 ne: : ne: 2	3-12	25	.0%						Deadb ebour 2
Tech Atter Retu Cont	ials: Larry Scirotto, Brian Dorse inical fouls: Canisius-None. Penr ndance: 4509 irn to Rec tinental Tire Las Vegas Classic re by periods	1 5	itate-Non	Junkins ie.					In	Of		2nd		wst	
				57			Point		In Paint	Of T/		2nd hanc			Bench
				31			CAN	-	28	19	9	15		2	14
ren	n State 40	1	41 6	1			PSU		50	19	9	12	1	16	32
arge	FG - CAN 2nd-00:54, PSU 2nd-04:1: est lead - CAN None, PSU by 17 2nd- led for 00:00, PSU led for 39:42, Ga	-19		d for 00:18						core ti					

**UNIVERSITY PARK, Pa. (AP)** - Brandon Taylor scored 10 of his 18 points in the second half and Penn State beat Canisius 81-67 on Thursday night. Taylor went 6 for 6 from the free-throw line in the final minute to pad Penn State's lead in a game the Nittany Lions never trailed. Julian Moore scored 14 points and Payton Banks and Shep Garner each added 11 points for Penn State (6-3) to help secure the Nittany Lions' first win at Rec Hall since 1996. Phil Valenti led Canisius (3-5) with 24 points, scoring 18 in the second half. The Golden Griffins pulled within nine twice in the final 10 minutes but couldn't get any closer.

- Penn State returned to Rec Hall for the first time since 2013 for its game vs. Canisius. This victory marks the first for the Blue and White in Rec Hall, since beating Wisconsin 79-50 on January 7th, 1996. The Nittany Lions are now 515-184 when playing in the venue.
- With 6:26 left in the first half and leading 17-16, Penn State finished the half on a 23-9 run. The Nittany Lions shot 64 percent from the field in the first half highlighted by 28 points scored in the paint.
- The Nittany Lions spread the ball as around and for the first time this season, all nine Lions who saw minutes during the game scored.
   Eight of the nine also scored at least 5 points.
- Shooting 56 percent from the field, the Nittany Lions enjoyed their best shooting performance of the season. Attributing to their shooting success, Penn State also scored a season-high 50 points in the paint.
- Penn State set a season-high in free throw shooting, going 22-26 from the line for 85%. This was the first time Penn State shot 85% from the line since shooting 13-14 for 92.9% in a game against Minnesota (3/13/14).
- Defensively, Penn State held a Canisius squad who coming into the game was averaging 87.3 points per game ranking 11th in the country to a season-low 67 points. Additionally, Malcolm McMillian entered the game 20th in the country in scoring average with 21.3 points per game and was held to only 11 points on 3 of 11 shooting.
- Canisius ended the night with eight 3-pointers, two shy of its season average of 10.4 per game on 31 attempts resulting in a season low 25.8 percent.
- Four Nittany Lions finished with double-figure scoring, marking the third time this season Penn State has had at least four in double digits. Taylor led the way with 18, followed by Moore with 14, and Banks and Garner each added 11 as well.
- Penn State outrebounded Canisius 40-29, marking the fifth game this season the Nittany Lions have outrebounded their opponents.

# Game 10: Penn State 54, La.-Monroe 50 Dec. 12, 2015 @ Rec Hall (University Park, Pa.)

υL	M 50 • 4-4			0.00											
	eu.		Total	3-Ptr	FT-FTA		boun			-mal				oul	
00	Player						Def			TP			Blk		Min
01	Munnings, Travis	f	8-14	1-1	5-6	4	6	10	4	22	3	2	0	2	38
02	Harvey, DeMondre	f	1-4	0-0	0-0	3	5	8	5	2	1	3	0	1	26
05	Samuel, Jamaal	f	4-11	0-5	3-4	1	6	7	2	11	2		3	0	35
11	Coppola, Nick	9	2-12	0-5	0-0	1	3	4	2	4	4	3	0	0	37
32	Roberson, Justin	9	4-11	1-1	0-0	0	4	4	1	0	1	0	0	0	34
03	Washington, Marcus		0-1	0-0	0-0	0	0	0	2	0	0	0	0	0	8
04	Foster, Mack		1-4	0-0	0-0	0	2	2	2	2	0	2	0	0	
14	Cooper, Prince					0	0	0	1	0	0	0	0	0	20
22	Richard, Lance		0-1	0-1	0-0	0	0	0	0	0	0	0	0	0	1
24	Taylor, Roderick		0-0	0-0	0-0	1	0	1	0	0	0	0	0	0	0+
25	Martin, Wade		0-1	0-0	0-0	8	3	11	U	U	U	3	U	U	1
	Team Totals		20-59	2-13	8-10	18	29	47	20	50	11	18	3	3	200
	Totals		20-39	2-13	0-10	1 10	29	٦/	20	50	-1	10	3	2	200
	% 1st Half: 10-26 38.5%		half: 10				20-59		.9%						Deadbal
	% 1st Half: 1-5 20.0% % 1st Half: 3-4 75.0%			-8 12.5 -6 83.3		ne:	2-13 8-10		1.0%					R	ebound 3
ri	70 ISL FIBIT: 3-4 /5.0%	∠no	main: 5	-u 83.2	on Gan	ie:	0-10	al	1.0%						-
Pe	nn State 54 • 7-3														
			Total	3-Ptr		Rel	boun	ds							
	Player		FG-FGA	FG-FGA	FT-FTA	Off	Def	Tot	PF	TP	Α	TO	Blk	Stil	Min
00	Banks, Payton	f	4-12	0-4	2-3	0	4	4	0	10	2	0	0	1	30
05	Jack, Donovon	f	1-2	0-0	2-4	0	1	1	1	4	0	1	0	Ô	9
10	Taylor, Brandon	Ť	4-14	2-6	6-8	3	4	7	2	16	3	3	1	1	36
32	Dickerson, Jordan		2-3	0-0	2-2	4	1	5	2	6	0	0	7	Ô	26
33	Garner, Shep	g	3-7	0-3	2-2	0	0	0	2	8	1	2	0	2	27
01	Zemqulis, Davis	_	0-2	0-2	0-0	1	0	1	1	0	0	1	0	0	10
03	Foster, Devin		0-0	0-0	1-4	2	2	4	1	1	0	0	0	1	20
21	Washington, Isaiah		0-1	0-1	0-0	0	0	0	0	0	1	0	0	0	5
23	Reaves, Josh		4-13	1-4	0-2	0	5	5	1	9	1	1	3	0	29
44	Moore, Julian		0-1	0-0	0-0	1	0	1	1	0	0	0	1	1	8
	Team					0	3	3							
	Totals		18-55	3-20	15-25	11	20	31	11	54	8	8	12	6	200
	0.4-11-15-0.24-25-001	2		24 44 -				-	70/					- 1	
	i % 1st Half: 8-31 25.8% i % 1st Half: 3-14 21.4%		i half: 10 i half: 0	-24 41.7 -6 0.0		ne: :	18-55		.7%						Deadbal ebound
	% 1st Half: 6-10 60.0%			15 60.0		ne: :	15-25								7
	ials: Bill Ek, Gene Steratore, inical fouls: ULM-None, Penn			en											
	ndance: 4824	Stat	e-wone.												
	inental Tire Las Vegas Classi	ic													
	rn to Rec														
Retu	- to a dealer	1st	2nd Te	otal					In	Of		2nd	Fa		
							Point	-	Paint	T/4		hano	e Bro	eak	Bench
Sco		24													
Sco	1	24		14			ULM		20	4		18	-		2
Sco	1	24 25		64					20 30	16		18 8	2		2 10

**UNIVERSITY PARK, Pa. (AP)** - Brandon Taylor scored 16 points and Penn State beat Louisiana-Monroe 54-50 on Saturday. Taylor sparked Penn State's comeback when he made a second-chance layup with 11:10 to play. It started a 22-13 run the Nittany Lions (7-3) used to take the lead for good after their 25-24 halftime advantage disappeared quickly. Travis Munnings led Louisiana-Monroe (4-4) with 22 points and 10 rebounds. Jamaal Samuel added 11 for the Warhawks, who took a six-point lead with 16:13 to play despite missing top scorer Majok Deng, who sat out with a lower leg injury. Taylor made two free throws and Donovon Jack added another in the final minute to seal the win. Jordan Dickerson had seven blocks for Penn State, who outscored the Warhawks 30-20 in the paint and 16-4 in points off of turnovers.

#### **POSTGAME NOTES**

- Led by double figure scoring from Brandon Taylor and Payton Banks, Penn State pushed past Louisiana-Monroe, 54-50, to close out its two-game Return to Rec series. With the victory, Penn State improves to 516-184 all-time when playing at Rec Hall and 2-1 since moving to the Bryce Jordan Center in 1996.
- Taylor posted 16 points, while also leading the team in rebounds (7) and assists (3). Payton Banks tallied 10 points, while also adding four rebounds and two assists.
- Penn State held Louisiana-Monroe well below its season scoring average, as the Warhawks totaled 50 points, having entered the game averaging 70.7 on the year.
- The Nittany Lions also limited the Warhawk offense to 34 percent shooting from the field and 15 percent from 3-point range. Six of Penn State's seven wins this season have come when holding opponents below 40 percent shooting.
- $\bullet$  Penn State is 42-15 under head coach Patrick Chambers when limiting its opponent to below 40% from the field and 6-0 this season.
- Penn State out-blocked Louisiana-Monroe 12-3, powered by a career-high seven blocks from Jordan Dickerson. Four Nittany Lions helped PSU to the season-high total with at least one block. Josh Reaves matched a career-high mark with three blocks while Brandon Taylor and Julian Moore had one block apiece.
- PSU's 12 blocks are the most for the Nittany Lions since Penn State had 16 in last year's Big Ten Tournament victory over Nebraska March 11, 2015.
- The Nittany Lions out-scored Louisiana-Monroe in the paint, 30-20, marking the second consecutive game Penn State has scored at least 30 points in the paint.

## Game 11: Penn State 63, Drexel 57

D	nn State 63 • 8-3														
	iii State 05 • 0-5		Total	3-Ptr		Reh	oun	ds							
	Plaver			IFG-FGA	FT-FTA				PF	TP	Α	то	Blk	Stil	Min
00	Banks, Payton	f	7-16	1-4	5-5	2	4	6	2	20	0	0	0	0	34
05	Jack, Donovon	f	1-2	0-0	0-0	1	0	1	0	2	0	0	1	0	11
10	Taylor, Brandon	f	4-12	0-2	3-4	0	6	6	2	11	2	2	2	1	38
32	Dickerson, Jordan	c	0-1	0-0	0-0	1	2	3	4	0	0	0	2	0	12
33	Garner, Shep	g	3-11	2-5	3-4	0	3	3	2	11	2	3	0	2	35
01	Zemqulis, Davis		1-1	0-0	0-0	0	0	0	0	2	0	0	0	0	5
03	Foster, Devin		1-2	0-0	2-4	4	2	6	0	4	0	1	0	1	21
23	Reaves, Josh		4-11	1-3	0-0	1	6	7	4	9	2	1	0	3	27
44	Moore, Julian		2-3	0-0	0-0	1	2	3	2	4	0	1	1	0	17
	Team					3	2	5							
	Totals		23-59	4-14	13-17	13	27	40	16	63	6	8	6	7	200
					9% Gar	iie. 1	J 1,	,,	.5%						4,1
Dr	exel 57 • 1-8		Total	3-Ptr		Reb	oun	ds .							
	Player		FG-FGA	FG-FGA	FT-FTA	Reb	oun	ds Tot	PF	TP		то			Min
##	Player Bah, Mohamed	f	FG-FGA	FG-FGA 0-0	FT-FTA	Reb Off	oun Def	ds Tot	PF 3	6	1	1	2	0	Min 31
## 15 32	Player Bah, Mohamed Abif, Kazembe	f	FG-FGA 1-4 2-12	0-0 0-2	FT-FTA 4-6 2-3	Reb Off 1 2	oun Def 4 3	ds Tot 5	PF 3 5	6	1 2	1	2 0	0	Min 31 31
## 15 32	Player Bah, Mohamed Abif, Kazembe Allen, Tavon	f	FG-FGA 1-4 2-12 4-15	0-0 0-2 3-9	FT-FTA 4-6 2-3 5-6	Reb Off 1 2	Def 4 3	ds Tot 5	PF 3 5 4	6 6 16	1 2 2	1 1 0	2 0 1	0 1 1	Min 31 31 34
## 15 32 11	Player Bah, Mohamed Abif, Kazembe Allen, Tavon Allen, Terrell	f q g	1-4 2-12 4-15 6-15	0-0 0-2 3-9 1-4	FT-FTA 4-6 2-3 5-6 5-5	Reb Off 1 2 1	Def 4 3 4 3	ds Tot 5 5 5	PF 3 5 4 2	6 6 16 18	1 2 2 1	1 1 0 2	2 0 1 0	0 1 1 1	Min 31 31 34 37
## 15 32 11 12	Player Bah, Mohamed Abif, Kazembe Allen, Tavon Allen, Terrell London, Rashann	f	1-4 2-12 4-15 6-15 2-4	FG-FGA 0-0 0-2 3-9 1-4 2-3	FT-FTA 4-6 2-3 5-6 5-5 0-0	Ret Off 1 2 1 0	Def 4 3 4 3 2	ds Tot 5 5 5 3	PF 3 5 4 2 0	6 6 16 18 6	1 2 2 1	1 1 0 2 5	2 0 1 0 0	0 1 1 1	Min 31 31 34 37 30
## 15 32 11 12 13	Player Bah, Mohamed Abif, Kazembe Allen, Tavon Allen, Terrell London, Rashann Mojica, Sammy	f q g	1-4 2-12 4-15 6-15 2-4 1-3	FG-FGA 0-0 0-2 3-9 1-4 2-3 1-1	FT-FTA 4-6 2-3 5-6 5-5 0-0 0-0	Ret Off 1 2 1 0 0	Def 4 3 4 3 2	ds Tot 5 5 5 3 2	PF 3 5 4 2 0 1	6 16 18 6 3	1 2 2 1 2 2	1 0 2 5 0	2 0 1 0 0	0 1 1 1 1 0	Min 31 31 34 37 30 23
## 15 32 11 12 13	Player Bah, Mohamed Abif, Kazembe Allen, Tavon Allen, Terrell London, Rashann Mojica, Sammy Myles, Tyshawn	f q g	1-4 2-12 4-15 6-15 2-4	FG-FGA 0-0 0-2 3-9 1-4 2-3	FT-FTA 4-6 2-3 5-6 5-5 0-0	Ret Off 1 2 1 0 0 2 2	Def 4 3 4 3 2 3	ds Tot 5 5 5 3 2 5	PF 3 5 4 2 0	6 6 16 18 6	1 2 2 1	1 0 2 5 0	2 0 1 0 0	0 1 1 1	Min 31 31 34 37 30
## 15 32 11 12 13	Player Bah, Mohamed Abif, Kazembe Allen, Tavon Allen, Terrell London, Rashann Mojica, Sammy Myles, Tyshawn Team	f q g	FG-FGA 1-4 2-12 4-15 6-15 2-4 1-3 0-0	FG-FGA 0-0 0-2 3-9 1-4 2-3 1-1 0-0	FT-FTA 4-6 2-3 5-6 5-5 0-0 0-0 2-2	Reb Off 1 2 1 0 0 2 2 2 2	Def 4 3 4 3 2 3 1	ds Tot 5 5 3 2 5 3 4	PF 3 5 4 2 0 1	6 16 18 6 3 2	1 2 2 1 2 2 0	1 0 2 5 0 0	2 0 1 0 0 1 2	0 1 1 1 1 0 0	Min 31 34 37 30 23 14
## 15 32 11 12 13 02 55	Player Bah, Mohamed Abif, Kazembe Allen, Tavon Allen, Terrell London, Rashann Mojica, Sammy Myles, Tyshawn Team Totals	f q g	FG-FGA 1-4 2-12 4-15 6-15 2-4 1-3 0-0	FG-FGA 0-0 0-2 3-9 1-4 2-3 1-1 0-0	FT-FTA 4-6 2-3 5-6 5-5 0-0 0-0 2-2	Reb Off 1 2 1 0 0 2 2 2 2	Def 4 3 4 3 2 3 1 2	ds Tot 5 5 5 3 2 5 3 4 32	PF 3 5 4 2 0 1 1	6 16 18 6 3	1 2 2 1 2 2 0	1 0 2 5 0	2 0 1 0 0	0 1 1 1 1 0 0	Min 31 31 34 37 30 23 14
## 15 32 11 12 13 02 55	Player Bah, Mohamed Abif, Kazembe Allen, Tavon Allen, Terrell London, Rashann Mojica, Sammy Myles, Tyshawn Team Totals % 1st Half: 10-27 37.09	f q g g q	FG-FGA 1-4 2-12 4-15 6-15 2-4 1-3 0-0 16-53 d half: 6	FG-FGA 0-0 0-2 3-9 1-4 2-3 1-1 0-0 7-19	FT-FTA 4-6 2-3 5-6 5-5 0-0 0-0 2-2 18-22	Reb Off 1 2 1 0 0 2 2 2 2 10	Def 4 3 4 3 2 3 1 2 2 2 2 6-53	ds Tot 5 5 5 5 3 2 5 3 4 32	PF 3 5 4 2 0 1 1	6 16 18 6 3 2	1 2 2 1 2 2 0	1 0 2 5 0 0	2 0 1 0 0 1 2	0 1 1 1 1 0 0	Min 31 31 34 37 30 23 14 200
15 32 11 12 13 02 55	Player Bah, Mohamed Abif, Kazembe Allen, Tavon Allen, Terrell London, Rashann Mojica, Sammy Myles, Tyshawn Team Totals	f q 9 q q	FG-FGA 1-4 2-12 4-15 6-15 2-4 1-3 0-0 16-53 d half: 6	FG-FGA 0-0 0-2 3-9 1-4 2-3 1-1 0-0	FT-FTA 4-6 2-3 5-6 5-5 0-0 0-0 2-2 18-22	Reb Off 1 2 1 0 0 2 2 2 2	Def 4 3 4 3 2 3 1 2 2 2 6-53 7-19	ds Tot 5 5 5 5 3 2 5 3 4 32 30 36	PF 3 5 4 2 0 1 1 16	6 16 18 6 3 2	1 2 2 1 2 2 0	1 0 2 5 0 0	2 0 1 0 0 1 2	0 1 1 1 1 0 0	Min 31 31 34 37 30 23 14 200
## 15 32 11 12 13 02 55 FG 3FG FG	Player Bah, Mohamed Abif, Kazembe Allen, Tavon Allen, Terell London, Rashann Mojica, Sammy Myles, Tyshawn Team Totals % 1st Half: 10-27 37.0% 1st Half: 4-10 40.0%	f q g g q q No 2n No 2n No 2n none, G	FG-FGA 1-4 2-12 4-15 6-15 2-4 1-3 0-0 16-53 d half: 6 d half: 8	FG-FGA 0-0 0-2 3-9 1-4 2-3 1-1 0-0 7-19 7-26 23. 3-9 33. 3-9 33.	FT-FTA 4-6 2-3 5-6 5-5 0-0 0-0 2-2 18-22	Reb Off 1 2 1 0 0 2 2 2 2 10	Def 4 3 4 3 2 3 1 2 2 2 6-53 7-19	ds Tot 5 5 5 5 3 2 5 3 4 32 30 36	PF 3 5 4 2 0 1 1 16	6 16 18 6 3 2	1 2 2 1 2 2 0	1 0 2 5 0 0	2 0 1 0 0 1 2	0 1 1 1 1 0 0	Min 31 34 37 30 23 14 200
## 15 32 11 12 13 02 55 FI Office Atte	Player Bah, Mohamed Abif, Kazembe Allen, Tavon Allen, Terrell London, Rashann Mojica, Sammy Myles, Tyshawn Team Totals % 1st Half: 10-27 37.0° % 1st Half: 4-10 40.0° % 1st Half: 10-11 90.9° labi: Matt Smith, Mike Milli	f g g g g g g g g g g g g g g g g g g g	FG-FGA 1-4 2-12 4-15 6-15 2-4 1-3 0-0 16-53 d half: 6 d half: 8 sary Duda exel-None	FG-FGA 0-0 0-2 3-9 1-4 2-3 1-1 0-0 7-19 -26 23.3-9 33.9-11 72	FT-FTA 4-6 2-3 5-6 5-5 0-0 0-0 2-2 18-22	Reb Off 1 2 1 0 0 2 2 2 2 10	Def 4 3 4 3 2 3 1 2 2 2 2 6-53 7-19 8-22	ds Tot 5 5 5 3 2 5 3 4 32 30 36 81	PF 3 5 4 2 0 1 1 1 16 .2% .8% .8%	6 6 16 18 6 3 2	1 2 2 1 2 2 0	1 1 0 2 5 0 0 1 10	2 0 1 0 0 1 2	0 1 1 1 1 1 0 0 0	Min 31 31 34 37 30 23 14 200 Deadba
## 15 32 11 12 13 02 55 FI Office Atte	Player Bah, Mohamed Abif, Kazembe Allen, Tavon Allen, Terrell London, Rashann Mojica, Sammy Mojica, Sammy Team Totals % 1st Half: 10-27 37.0* % 1st Half: 10-11 90.9* initial foots: Penn State-Nor Indiance: 3033 reb by periods n State	f g g q % 2n % 2n one, G	FG-FGA 1-4 2-12 4-15 6-15 2-4 1-3 0-0 16-53 d half: 6 d half: 8 dary Duda exel-None	FG-FGA 0-0 0-2 3-9 1-4 2-3 1-1 0-0 7-19 -26 23.3-9 33.3-1 172.3	FT-FTA 4-6 2-3 5-6 5-5 0-0 0-0 2-2 18-22	Reb Off 1 2 1 0 0 2 2 2 2 10	Def 4 3 4 3 2 3 1 2 2 2 6-53 7-19	ds Tot 5 5 5 3 2 5 3 4 32 30 36 81	PF 3 5 4 2 0 1 1 1 16 .2% .8%	6 6 16 18 6 3 2	1 2 2 1 2 2 2 0	1 1 0 2 5 0 0 1 10	2 0 1 0 0 1 2 6	0 1 1 1 1 1 0 0 0	Min 31 34 37 30 23 14 200

**PHILADELPHIA (AP)** - Payton Banks scored 20 points and keyed a second-half rally as Penn State overcame a 17-point deficit to beat Drexel 63-57 Saturday night at the Palestra. Brandon Taylor and Shep Garner added 11 points apiece for the Nittany Lions (8-3), who have won three straight and six of their last seven. Terrell Allen scored 18 points and Tavon Allen had 16 for Drexel (1-8), which shot just 23.1 percent from the field in the second half. Penn State took its first lead of the game with five minutes remaining on Taylor's spinning drive. Moments later, Garner hit a transition layup and Banks followed with a 3-point play with 4:06 left to cap a 15-3 run and put the Nittany Lions ahead 53-47. Banks scored the next six points for his team, including an acrobatic drive with 50 seconds left, to help the Nittany Lions close it out.

- Penn State rallied from down by as many as 17 points to top Drexel 63-57 on the road at the Palestra Saturday evening. The comefrom-behind victory marks the largest comeback for the Nittany Lions in at least 15 years.
- Payton Banks, Brandon Taylor and Shep Garner all reached double figures in scoring, powered by a career-high 20 points from Banks.
   Taylor and Garner finished tied for second with 11 points each.
- After trailing by as many as 17 in the first half, Penn State cut the
  deficit back to seven, 34-27, at halftime, holding the Dragons
  without a field goal for the final 5:53 of the frame while going
  on a 12-0 run. The Nittany Lions took their first lead of the game,
  following a layup from Taylor with 5:07 remaining in the second
  half and did not relinquish the advantage.
- The Nittany Lions held Drexel to its second-lowest scoring clip of the season, as the Dragons finished 30.2 percent from the field. Drexel shot just 23.1 percent (6-26) in the second half.
- Seven of Penn State's eight wins this season have come when holding opponents below 40% shooting. The Nittany Lions improve to 43-15 under head coach Patrick Chambers when keeping opponents to a sub-40% FG percentage and a 7-0 this year.
- Penn State was helped out by 19 points from the bench, marking the ninth outing of the season the Nittany Lion bench has contributed at least 12 points. The Drexel bench produced five points, making Penn State 6-0 on the year with the higher-scoring reserves.
- The Nittany Lions out-scored Drexel 32-14 in total points in the paint. They now average 29.8 paint points per game.
- PSU also led 40-32 on the boards, led by seven rebounds from Josh Reaves. Penn State moved to 5-1 on the year when out-rebounding its opponent. In the last five games, the Nittany Lions are averaging 39.4 rebounds per game.

# **HEADSHOT** ROSTER



So. | F | 6-6 | 220 Orange, Calif.



Fr. | F | 6-6 | 220 Kaunas, Lithuania



Sr. | G | 6-2 | 205 Dayton, Ohio



Sr. | F | 6-9 | 210 Reading, Pa.




Sr. | F | 6-6 | 225 Tabernacle, N.J.



Jr. | G | 6-0 | 185 Springfield, Va.



Jr. | G | 6-4 | 205 Brooklyn, N.Y.



R-Fr. | G | 6-3 | 160 Williamsport, Pa.




Fr. | G | 6-4 | 190 Fairfax, Va.



Fr. | F | 6-8 | 245 Philadelphia, Pa.



Sr. | C | 7-1 | 245 Brooklyn, N.Y.



So. | G | 6-1 | 185 Chester, Pa.



So. | F | 6-10 | 235 Philadelphia, Pa.





Assoc. Head Coach | Fifth Season



Assistant Coach | Third Season





RYAN DEVLIN Dir. of Player Development | Third Season









