NIVERSITY OF WASHINGTON

USKY VOLLEYBALL 2016



Contact: Michael Bruscas • Tel: 206-714-5556 • E-Mail: mbruscas@uw.edu • www.GoHuskies.com

2016 Schedule and Results Overall: 28-4 Pac-12: 16-4

(Jve	rall: 28-4 Pac-12: 1	16-4				
A27	at	James Madison	W, 3-0				
A28	at	American	W, 3-2				
S1	at	Seattle U	W, 3-0				
S2	VS	IDAH0	W, 3-1				
S2	VS	VILLANOVA	W, 3-0				
ου	TRIGG	EER RESORTS CHALLENGE (Honolulu	, Hawaii)				
S9	VS	Utah Valley	W, 3-0				
S10	VS	Northern Illinois	W, 3-0				
S11	at	#14 Hawaii	W, 3-2				
	PA	C-12 CHALLENGE (Los Angeles at US	SC)				
S15	VS	Maryland (PAC-12)	W, 3-0				
S16	VS	Oklahoma (PAC-12)	W, 3-1				
S21	vs	WASHINGTON ST.* (PAC-12)	L, 1-3				
S23	at	#21 USC* (PAC-12)	W, 3-0				
S28	VS	#9 STANFORD* (PAC-12)	L, 2-3				
S29	VS	CALIFORNIA*	W, 3-1				
07	at	#20 Oregon* (ESPNU)	W, 3-0				
09	at	Oregon State* (PAC-12)	W, 3-1				
014	VS	#21 UTAH* (PAC-12)	W, 3-0				
016	VS	COLORADO*	W, 3-0				
021	at	Arizona State* (PAC-12)	W, 3-0				
023		Arizona* (PAC-12)	W, 3-1				
026	at	#17 Stanford* (PAC-12)	L, 0-3				
028	at	California* (PAC-12)	W, 3-0				
N4	VS	#20 OREGON* (PAC-12)	L, 0-3				
N6	VS	OREGON STATE*	W, 3-1				
N10	VS	#25 ARIZONA* (PAC-12)	W, 3-0				
N13	VS	ARIZONA STATE*	W, 3-0				
N18	at	Colorado* (PAC-12)	W, 3-1				
N20	at	#16 Utah*	W, 3-1				
N23	VS	#8 UCLA* (PAC-12)	W, 3-1				
N26	at	#25 Washington St* (PAC-12)	W, 3-0				
NC	AA CH	HAMPIONSHIP 1ST & 2ND ROUNDS	(Seattle)				
D2		TEXAS A&M-CC (PAC-12)					
D3	VS	KENTUCKY (PAC-12)	7:30 PM				
		CHAMPIONSHIP REGIONALS (Lincoln					
			11:30 am				
		Nebraska or Penn St. (ESPNU					
		CHAMPIONSHIP FINALS (Columbus					
D15		NCAA Semifinals	TBA				

All times Pacific and subject to change Pac-12 Conference matches

NCAA Finals

D17

(PAC-12) - Matches televised live on Pac-12 Network (ESPNU) - Matches televised live on ESPNU

TBA

(ESPN3) - Match streamed online on ESPN3

Home matches in bold ALL CAPS

Dawgs Return To Regionals With Familiar Foes

NCAA CHAMPIONSHIPS • REGIONALS

LINCOLN, NEB. - DEVANEY CENTER



FRIDAY, DECEMBER 9 • ROUND OF 16

(1) Nebraska vs. (16) Penn State • 9:00 a.m. PT (8) WASHINGTON vs. Arizona • 11:30 a.m. PT





SATURDAY, DECEMBER 10 • QUARTERFINALS

Winner Match 1 vs. Winner Match 2 • 1:00 p.m. PT



THIS WEEK: Sixteen teams remain in the NCAA Volleyball title hunt, and four of those teams will meet in Lincoln, Nebraska this week to fight for a spot in the Final Four. For the fifth straight season, the Huskies are still standing with just two weeks left in the season, as the Pac-12 Champions aim to reach their first Final Four since 2013.

The Lincoln Regional will have a Big Ten battle followed by a Pac-12 showcase in Friday's round of 16 matches. First up will be the No. 1-seeded and defending champion Nebraska on its home court, the Devaney Center, facing off with 16th-seeded Penn State, with an 11 a.m. local start time, 9 a.m. Pacific. The eighth-seeded Huskies will then take on unseeded Arizona, which knocked off No. 9 Michigan State last week to earn its first Sweet 16 appearance since 2005. Washington and Arizona's first serve will be Friday at 1:30 p.m. Central/11:30 a.m. Pacific.

While the Nebraska-Penn State match will be televised on ESPNU, Washington's match will be online only via ESPN3. Saturday's Elite Eight match, scheduled for 1 p.m. Pacific time, will be live on ESPNU regardless of teams.

The Lincoln Regional field has quite a lot of recent tradition. Nebraska and Penn State features the 2015 national champions against the 2013 and 2014 champs. In fact, going back to Washington's NCAA title in 2005, the Huskies, Huskers, and Nittany Lions have combined for nine of the past 11 NCAA titles, six going to Penn State, two to Nebraska, and one to Washington.

This is the 15th consecutive NCAA tournament appearance for the Huskies, the fifth-straight trip to the round of 16, and the 11th time in the past 14 years that the Dawgs have reached at least the round of 16. Washington won its NCAA opener at home in a sweep over Southland Conference champion Texas A&M-Corpus Christi, and then hit .337 in a strong performance to knock off Kentucky in the second round in another straight setter. UW will be looking to continue its staunch play away from home, as the Dawgs are 4-0 this year on neutral courts and 13-1 in true road matches for a 17-1 mark away from Alaska Airlines Arena.

THE 2016 WASHINGTON HUSKIES

No.	Name	Pos.	Ht.	CI.	Hometown	Last School	Pronunciation
2	Shayne McPherson	L	5-6	Fr.	Seattle, Wash.	Kennedy Catholic HS	
4	Courtney Schwan	OH	6-1	Jr.	Auburn, Wash.	Bellarmine Prep	
6	Avie Niece	MB	6-0	Fr.	Bellevue, Wash.	Newport HS	A.V. Neese
7	Kameron McLain	MB	6-1	Sr.	Bellevue, Wash.	Boston College	
9	Maria Bogomolova	OH	6-1	Fr.	Saint Petersburg, Russia	Gymnasium #7	Bo-go-muh-LOW-vuh
12	Carly DeHoog	OH	6-4	Jr.	Ontario, Calif.	Ontario Christian HS	Duh-HOGUE
13	Bailey Tanner	S	6-1	Jr.	San Clemente, Calif.	San Clemente HS	
14	Cailin Onosko	L	5-6	Fr.	San Diego, Calif.	Torrey Pines HS	CAY-lin Oh-NOSS-ko
15	Kara Bajema	MB	6-2	Fr.	Lynden, Wash.	Lynden Christian HS	CARR-uh BADGE-uh-muh
18	Destiny Julye	OH	5-11	So.	Tehachapi, Calif.	Tehachapi HS	July
20	Tia Scambray	OH	6-0	Jr.	Dana Point, Calif.	Dana Hills HS	
22	Jade Finau	S	5-8	Jr	Marysville, Wash.	Juanita HS	Fee-now
28	Crissy Jones	OH	6-2	Jr.	Los Alamitos, Calif.	Los Alamitos HS	

Head Coach: Keegan Cook, 2nd Season

Associate Head Coach: Leslie Gabriel, 16th Season; Assistant Coach: Jonathan Winder, 2nd Season Volunteer Assistant: Hardy Wooldridge; Director of Operations: Bobbi Sumpter; Athletic Trainer: Jen Stueckle

2016 UW QUICK FACTS

University
LocationSeattle, Wash.
FoundedNov. 4, 1861
Enrollment42,000 (29,000 undergraduate)
NicknameHuskies
Colors: Purple and Gold
Conference Dec 10
Conference Pac-12
Home FacilityAlaska Airlines Arena (10,000)
Websitewww.GoHuskies.com
PresidentAna Marie Cauce
Athletics DirectorJennifer Cohen
Volleyball Staff
Head CoachKeegan Cook
Alma MaterSt. Mary's, 2007
Record at Washington 31-3 (2nd season)
Career Record31-3 (2nd season)
Associate Head Coach
Leslie GabrielWashington, 2000
Assistant Coach
Jonathan WinderPepperdine, 2008
Discrete of Weller half Occasions - Bakki Consultan
Director of Volleyball Operations Bobbi Sumpter
Sr. Assoc. Athletic Director for VBTBA
Volleyball Office Phone(206) 543-0432
2016 Team Information
Letterwinners Returning/Lost7/6
Starters Returning/Lost4/3 + Libero
9,
2015 Newcomers 5 Freshmen and 1 Transfer
2015 Newcomers 5 Freshmen and 1 Transfer 2015 Record
2015 Newcomers 5 Freshmen and 1 Transfer 2015 Record
2015 Newcomers
2015 Newcomers
2015 Newcomers
2015 Newcomers5 Freshmen and 1 Transfer 2015 Record
2015 Newcomers

FOLLOW THE HUSKIES...



@UWVolleyBALL



FACEBOOK.COM/UWHUSKYVOLLEYBALL



@UWVolleyBALL

SERIES HISTORY

vs. Arizona - Huskies lead 39-25

Streak: Huskies won 11 Last Meeting: Huskies won 3-0 in Seattle (11/10/16) NCAA History: First meeting

vs. Nebraska - Cornhuskers lead 5-2

Streak: Cornhuskers won 3 Last Meeting: Cornhuskers won 3-1 in 2015 Elite Eight NCAA History: Cornhuskers lead 4-2 (2005 - W - NCAA final; 2008 - L; 2010 - W; 2012 - L; 2014 - L; 2015 - L)

vs. Penn State - Tied 2-2

Streak: Nittany Lions won 1

Last Meeting: Nittany Lions won 3-0 in 2013 Final Four NCAA History: Tied 1-1 (UW Elite Eight win in 2006)

WASHINGTON'S 2016 RECORD WHEN...

Overall Record......28-4

Pac-12 Record 16-4 At Home 11-3 Away 13-1
Away13-1
Neutral Site4-0
In Three-Set Matches17-2
In Four-Set Matches9-1
In Five-Set Matches2-1
Winning Set One28-2
Losing Set One0-2
Leading 2-018-0
Trailing 0-20-2
Tied 1-110-2
Leading 2-110-0
Trailing 1-21-2
Tied 2-22-1
Hitting below .2000-3
Hitting .2002496-1
Hitting .25029910-0
Hitting .30039912-0
Hitting .400 or better0-0
Opponent hits .300 or better0-2
Opponent hits .2502992-0
Opponent hits .2002493-1
Opponent hits .10020018-1
Opponent hits below .1005-0
Leading in service aces25-1
Trailing in service aces2-3
Tied in service aces1-0 Leading in digs17-0
Trailing in digs9-4
Tied in digs2-0
Leading in blocks24-1
Trailing in blocks3-2
Tied in blocks1-1
In August2-0
In September10-2
In October7-1
In November7-1
In December2-0
Day games11-0
Night games17-4
Versus ranked opponents9-3
Versus top-10 opponents1-1
Versus opponents receiving votes1-1

KEEGAN COOK



Keegan Cook's first season as Head Coach of Husky Volleyball continued the tremendous success UW had enjoyed in his previous two years as assistant coach ... the first time Head Coach guided Washington to a 31-3 record, a Pac-12 Champion-

ship, and a trip to the Elite Eight in 2015, and he was named AVCA Pacific North Region Coach of the Year in the summer of 2016, was head coach of the USA Collegiate National Team on a tour of China ... since Cook joined UW as an assistant in 2013, UW has won 30+ matches each year, won two Pac-12 titles, and gone to a Final Four, an Elite Eight, and a Sweet 16 ... Cook officially took the reins as the Head Coach of Husky Volleyball in January of 2015, following two seasons as an assistant that produced two of the best years in Washington history ... in a whirlwind first year on staff as an assistant coach, Cook helped the Huskies advance to the 2013 Final Four indoors and then was named Head Coach of the new Beach Volleyball program which played its inaugural matches in April of 2014 ... Cook's second season saw the Huskies roll to a 25-0 record to start the season, the longest win streak in program history. The Huskies went 31-3 and made the NCAA round of 16 ... working with the Husky offense, specifically the setters and middles, Cook helped produce big improvements, going from .251 the year before Cook's arrival to .274 and 14th in the NCAA in 2013, to .311 and a fourthplace national ranking in 2014, then to No. 2 in the nation at .305 in 2015 ... got his start in collegiate coaching at St. Mary's, going from a volunteer assistant up to the top assistant coach ... over Cook's final five years at St. Mary's, the Gaels advanced to the NCAA Championships three times, including a trip to the second round in his last season in 2012 ... helped lead the Gaels to their first West Coast Conference title in program history in 2009 and another NCAA second round appearance ... Cook's teams have consistently been among the best serving teams in the nation. Washington led the Pac-12 in aces per set in 2013 and 2014 and ranked second in 2015, and the Gaels led the West Coast Conference at the service line every year from 2009-12.

KEEGAN COOK'S COACHING RECORD

<u>Year</u>	School	Record
2007	St. Mary's - Assistant	15-13
2008	St. Mary's - Assistant	20-8*
2009	St. Mary's - Assistant	23-5*
2010	St. Mary's - Assistant	20-8
2011	St. Mary's - Assistant	17-12
2012	St. Mary's - Assistant	18-11*
2013	Washington - Assistant	30-3*#^
2014	Washington - Assistant	31-3*
2015	Washington - Head Coach	31-3*#
2016	Washington - Head Coach	28-4
Asst + Head	9+ Years	233-70 (.769)
Head Coach	1+ Years	59-7 (.894)
At St. Mary's	6 Years	113-57 (.665)
At UW	3+ years	120-13 (.902)
* Qualified for N	CAA Championships	
^ Reached NCAA	A Final Four	
# Won Pac-12 Ch	nampionship	

MATCH-BY-MATCH STATISTICAL LEADERS

Opponent	Score	Kills	Assists	Service Aces	Digs	Blocks	Points
A27 at James Madison	W, 3-0	Schwan 13	Tanner 29	McPherson 4	McPherson 17	Niece 6	Scambray 14.5
A28 at American	W, 3-2	Schwan 21	Tanner 48	CS/BT/CJ/TS 1	Jones 19	Niece 5	Schwan 23.0
S1 at Seattle U	W, 3-0	Schwan 12	Tanner 29	Jones 3	Scambray 14	Bajema 3	Schwan 13.0
S2 vs. Idaho	W, 3-1	Jones 16	Tanner 45	Bajema/Scambray/Jones 2	Schwan 14	Bajema 6	Jones 20.5
S2 vs. Villanova	W, 3-0	Schwan 15	Tanner 38	Jones 2	CS/TS/SM 8	Schwan/Bajema 3	Schwan 17.5
S9 vs. Utah Valley	W, 3-0	Jones 11	Tanner 23	Schwan 2	McPherson 13	Jones 8	Jones 15.0
S10 vs. Northern Illinois	W, 3-0	Jones 12	Tanner 36	Bajema 2	Jones 14	Bajema 6	Jones 13.5
S11 at #14 Hawaii	W, 3-2	Jones 22	Tanner 56	Julye 3	Scambray 22	Bajema 6	Jones 25.5
S15 vs. Maryland	W, 3-0	Scambray 9	Tanner 27	Jones/DeHoog 1	McPherson 10	Bajema/Jones 6	Jones 12.0
S16 vs. Oklahoma	W, 3-1	Schwan 17	Tanner 51	Jones 3	McPherson/Scambray 14	Bajema/Jones 7	Jones 21.5
S21 vs. Washington State	L, 1-3	Schwan 15	Tanner 40	Tanner/Scambray 1	McPherson 20	Bajema 12	Schwan 15.5
S23 at #21 USC	W, 3-0	Schwan 13	Tanner 38	Schwan/Bajema/Jones 2	Schwan/McPherson 9	Scambray 6	Schwan/Jones 15.5
S28 vs. #9 Stanford	L, 2-3	Jones 24	Tanner 46	Tanner 4	McPherson 24	Niece 11	Jones 29.0
S29 vs. California	W, 3-1	Schwan 18	Tanner 51	6 players with 1	Scambray 19	Tanner 4	Schwan 19.5
07 at #20 Oregon	W, 3-0	Schwan 14	Tanner 30	5 players with 1	McPherson 22	Bajema/Niece 3	Schwan 16.5
09 at Oregon State	W, 3-1	Schwan 21	Tanner 40	Jones 3	McPherson 21	Niece 8	Schwan 21.5
014 vs. #21 Utah	W, 3-0	Scambray 12	Tanner 27	McPherson 3	Schwan 10	DeHoog/Bajema/Jones 3	Scambray 14.0
O16 vs. Colorado	W, 3-0	Schwan 15	Tanner 37	Tanner/Scambray/Julye 1	Tanner 11	Jones 9	Jones 16.5
021 at Arizona State	W, 3-0	Schwan/DeHoog 8	Tanner 30	Schwan/Julye 1	Schwan 14	Bajema/Scambray 4	Bajema/Scambray 9.5
023 at Arizona	W, 3-1	Schwan/Jones 14	Tanner 51	Julye 2	McPherson/Scambray 14	Jones 12	Jones 21.5
026 at #17 Stanford	L, 0-3	Schwan/Jones/Scambray 9	Tanner 30	Jones 2	Schwan 8	Jones 4	Jones 13.0
028 at California	W, 3-0	Schwan 11	Tanner 35	McPherson 3	McPherson 11	Bajema 6	Schwan/Bajema 11
N4 vs. #20 Oregon	L, 0-3	Scambray 11	Tanner 23	Tanner/Bajema 1	Schwan/McPherson 7	Scambray 2	Scambray 12.5
N6 vs. Oregon State	W, 3-1	Schwan 16	Tanner 50	Tanner 2	Scambray 19	Niece 5	Schwan 17.5
N10 vs. #25 Arizona	W, 3-0	Schwan 14	Tanner 35	Bajema/Jones/Julye 1	McPherson 15	Niece 5	Schwan 14.5
N13 vs. Arizona State	W, 3-0	Scambray 20	Tanner 37	Scambray 2	Jones 11	Tanner 3	Scambray 22.0
N18 at Colorado	W, 3-1	Jones 19	Tanner 55	Julye 3	Jones 22	Bajema 7	Jones 22.0
N20 at #16 Utah	W, 3-1	Schwan/Scambray 19	Tanner 44	Schwan/Julye/McPherson 1	McPherson 12	Bajema 9	Schwan/Scambray 20.0
N23 vs. #8 UCLA	W, 3-1	Schwan 27	Tanner 51	Tanner 2	Jones 19	Niece 7	Schwan 28.5
N26 at #25 Washington St.		Scambray 14	Tanner 36	C.J./D.J./B.T./S.M. 1	McPherson 11	Bajema 5	Scambray 16.0
D2 vs. A&M-Corpus Christi		Jones/Bajema 10	Tanner 29	Scambray 3	Scambray 12	Bajema 5	Bajema 13.5
D3 vs. #24 Kentucky	W, 3-0	Schwan 14	Tanner 35	Bajema 2	Jones 10	Bajema 5	Schwan 15.5

Held or Shared Team Lead...

Kills Leader: Schwan 20, Jones 9, Scambray 7, Bajema 1, DeHoog 1

Assists Leader: Tanner 32

the Week

Aces Leader: Jones 13, Tanner 9, Bajema 8, Julye 8, Scambray 8, McPherson 7, Schwan 7, DeHoog 1

Digs Leader: McPherson 16, Scambray 8, Schwan 7, Jones 6, Tanner 1

Blocks Leader: Bajema 17, Niece 8, Jones 7, Scambray 3, Tanner 2, DeHoog 1, Schwan 1

Points Leader: Schwan 14, Jones 12, Scambray 7, Bajema 3

2016 HONORS

AVCA All-Region Team Nov. 28 - Jones Jones, Schwan, Tanner Pac-12 Freshman of the Pac-12 Player of the Year Schwan Nov. 28 - Niece; Oct. 10 - McPherson; Sept. 12 -All-Pac-12 Team Bajema Jones, Schwan, Tanner, Bajema (HM) Pac-12 Showcase All-Tourney Team Pac-12 All-Freshman Team Jones, Tanner Bajema Outrigger Resorts Invite Pac-12 Offensive Player of All-Tourney Team the Week Jones (MOP), Scambray, Nov. 28 - Schwan; Nov. Schwan 14 - Scambray; Oct. 10 -Schwan; Sept. 12 - Jones Preseason All-Pac-12 Jones, Scambray Pac-12 Defensive Player of

POLLS

<u> </u>	<u>ILLU</u>
AVCA Top-25	<u>RPI</u>
Preseasont7	Oct. 311
Aug. 295	Oct. 1011
Sept. 56	Oct. 177
Sept. 125	Oct. 247
Sept. 194	Oct. 3110
Sept. 267	Nov. 7 13
Oct. 38	Nov. 1413
Oct. 107	Nov. 2111
Oct. 177	Nov. 28*6
Oct. 247	*Final regular season
Oct. 318	
Nov. 711	
Nov. 148	
Nov. 217	
Nov. 28*7	

PAC-12 STANDINGS

Team	Conf	Overall
#7 Washington*^9	% 16-4	<i>28-4</i>
#8 UCLA^%	15-5	26-6
#9 Stanford^%	15-5	23-7
#19 Oregon^	13-7	21-10
#25 Washington St	tate^ 11-9	22-12
#22 Utah^	11-9	20-12
RV Arizona [^] %	10-10	20-14
RV USC^	10-10	18-14
Colorado	6-14	14-16
Oregon State	5-15	13-18
Arizona State	5-15	12-20
California	3-17	9-21
*Pac-12 Champion	NCAA Selection	
%NCAA Regional Particip	ant	

*Final regular season

15 • Kara Bajema • FR • Middle Blocker • 6-2 • Lynden, Wash. (Lynden Christian)



Season Match Highs

Kills	14 (11/18/16 at Colorado)
	22, 2x (last 11/18/16 at Colorado)
Hitting Pct	733 [12-1-15] (10/23/16 at Arizona)
Assists	1, 2x (last 9/28/16 vs Stanford)
Aces	
Digs	5 (9/16/16 vs Oklahoma)
Blocks [BS-BA]	12 [0-12] (9/21/16 vs Washington St)
Points	18.0 (11/18/16 at Colorado)

Career Match Highs

Kills	14 (11/18/16 at Colorado)
Attacks	22, 2x (last 11/18/16 at Colorado)
Hitting Pct	733 [12-1-15] (10/23/16 at Arizona)
Assists	1, 2x (last 9/28/16 vs Stanford)
Aces	
Digs	5 (9/16/16 vs Oklahoma)
Blocks [BS-BA]	12 [0-12] (9/21/16 vs Washington St)
Points	18.0 (11/18/16 at Colorado)

Career Stats

• 2016 Pac-12 All-Freshman Team

• 2016 All-Pac-12 Honorable Mention • Pac-12 Freshman of the Week (9/12)

Year	SP	K	K/S	Ε	TA	Pct	Α	A/S	SA	SA/S	SE	DIG	D/S	RE	BS	BA	TB	B/S	BE	Points	Pts/S
2016	102	192	1.88	60	374	.353	2	0.02	20	0.20	30	44	0.43	0	10	126	136	1.33	9	285.0	2.79
Total	102	192	1.88	60	374	353	2	0.02	20	0.20	30	44	0.43	0	10	126	136	1.33	9	285.0	2.79

2016: Led team in blocks with 5 and aces with 2 in 3-0 win over Kentucky in the NCAA second round (12/3) ... tied for the team lead in kills for the first time in 3-0 win over Texas A&M-Corpus Christi in the first round of NCAAs (12/2), killing 10 on 17 swings with 2 errors for a .471 percentage ... blocked five balls and had 3 kills in 3-0 win at WSU (11/26) to clinch outright Pac-12 title ... four kills, 4 blocks, and 4 digs in 3-1 win over No. 8 UCLA on 11/23 ... stuffed a match-high 9 blocks and had 7 kills in 3-1 win at No. 16 Utah (11/20) ... raised her career-high to 14 kills with just 1 error on 22 swings for a .591 attack percentage in 3-1 win at Colorado (11/28), adding 7 blocks for a new career-high 18.0 points ... in sweep of ASU (11/13) had 5 kills on a .400 Att% with an ace and 2 blocks ... a career-high 3 solo blocks with 5 kills in 3-0 win over No. 25 Arizona (11/10) ... had 7 kills on 14 swings with 3 errors (.286 Att%) in 3-1 win over Oregon State on 11/6 ... 4 kills and an ace in the 3-0 loss to No. 20 Oregon (11/4) ... kept her hot hitting going with a .583 mark with 8 kills on 12 swings and just 1 error plus a team-high 6 blocks in road sweep at Cal (10/28) ... hit .444 with 4 kills on 9 swings, an ace and 2 blocks in loss at No. 17 Stanford (10/26) ... posted 12 kills in win at Arizona (10/23) and hit a new career-high of .733 with just 1 error on 15 attempts ... connected on 7 kills on 15 swings with 2 errors for a .333 percentage and 4 blocks in 3-0 win at ASU (10/21) ... had 4 blocks and 3 kills as UW blocked 14 Colorado shots in three set win (10/16) ... hit 333 with 3 kills and 3 blocks in 3-0 win over No. 21 Utah (10/14) ... a breakout match in road win at No. 20 Oregon as she upped her season-high to 12 kills, hitting .450 (12-3-20), with an ace and 3 blocks ... hit .400 with 9 kills plus an ace and 3 blocks in the 3-1 win over Cal (9/29) ... a line of 6-5-15 with 2 blocks in five set loss against No. 9 Stanford (9/28) ... big effort in road win at USC (9/23) hit .438 with 9 kills on 16 swings with 5 blocks and 2 aces for 13.5 points ... tied for the fifth-most block assists in the rally scoring era with 12 in the 3-1 loss to Washington State (9/21) and added 7 kills but had 7 errors ... in back-to-back wins over Maryland (9/15) and Oklahoma (9/16) had 6 kills with no errors in each match, hitting .632 combined with 6 blocks vs Maryland and 7 vs Oklahoma ... named Pac-12 Freshman of the Week on 9/12 after averaging 1.73 blocks per set and 1.73 kills per set in UW's 3-0 week in Hawaii ... in the 3-2 win at No. 14 Hawaii (9/11) had 9 kills hitting .200 with 6 blocks ... scored 10.5 points with 5 kills, 6 blocks, and first 2 aces in 3-0 win over Northern Illinois (9/10) ... had 7 blocks in just 3 sets in sweep of Utah Valley (9/9) ... scored 5.5 points on 3 kills, 3 blocks and an ace in 3-0 win over Villanova (9/2) ... a breakout match in 3-1 win over Idaho (9/2) with 8 kills on 14 swings and 1 error (.500 Att%) with 6 blocks and 2 aces for 13.0 points ... hit .444 with 5 kills on 9 swings plus 3 blocks in 3-0 win at Seattle (9/1) ... got her first start in the five set win at American (8/28) and had her first kill and a block for 1.5 points.

High School and Personal: Born in Bellingham, Wash. ... parents are Beth and Shane Bajema ... has one older sister, Coryn, and one younger brother, Colson ... sister Caryn played collegiate soccer at South Carolina from 2012-16 ... rated as one of the top small school players in the country, as she was a MaxPreps Small Schools First Team All-American in 2015 ... ranked 91st in PrepVolleyball.com's list of Senior Aces ... led her high school to back-to-back state titles at the 1A level as a junior and a senior ... back-to-back league MVP her final two seasons ... an UnderArmour AVCA All-America honorable mention in 2015 ... the Whatcom County Player of the Year ... played two years for the Puget Sound Volleyball Academy and one year for the Washington Volleyball Academy ... helped WVBA win the silver bracket at the 2016 JVA World Challenge in Kansas City ... also lettered four years in basketball and won two more state titles, earning state MVP honors as a sophomore and a senior and was First Team All-League all four years.

9 • Maria Bogomolova • FR • Outside Hitter • 6-1 • Saint Petersburg, Russia (Gymnasium #7)

1	
66	

Season Match Highs	Career Match Highs
(ills	Kills
Attacks	Attacks
litting Pct	Hitting Pct.
Assists	Assists
Aces	Aces
Digs	Digs
Blocks [BS-BA]	Blocks [BS-BA]
Points	Points

Career Stats

Year	SP	K	K/S	Ε	TA	Pct	Α	A/S	SA	SA/S	SE	DIG	D/S	RE	BS	BA	TB	B/S	BE	Points	Pts/S
2016																					
Total	0	0	0	0	0	0	0	0	0	0	0	0	0	0	0	0	0	0	0	0	0

High School and Personal: Born in Saint Petersburg, Russia ... parents are Ksenia and Alexander Bogomolov ... has one younger brother, Max, and one younger sister, Ann ... her father Alexander had a long professional volleyball career and recently moved to coaching ... her mother Ksenia played basketball and her brother Max also plays volleyball ... high school was located on the outskirts of Moscow ... a member of the Russian U18 National Team that competed at the World Championships in 2015 in Peru, finishing in seventh-place ... played for VC Zarechie-Odincovo and was a captain in 2013 and 2014 ... her team won the 2014 and 2015 Eastern European Volleyball Zonal Association (EEVZA) tournament ... played in the Russian Cup from 2012-2016 with best finishes of third-place in 2012 and 2013 and she was named Best Freshman ... loves to play basketball, video games, watch Marvel and DC films, and is addicted to chocolate.

12 • Carly DeHoog • JR • Outside Hitter • 6-4 • Ontario, Calif. (Ontario Christian)



Season Match Highs

Kills	8, 2x (last 10/23/16 at Arizona)
Attacks	25 (10/23/16 at Arizona)
Hitting Pct	667 [5-1-6] (9/1/16 at Seattle U)
Assists	
	1 (9/15/16 vs Maryland)
Digs	3 (10/21/16 at Arizona St)
Blocks [BS-BA]	5, 2x (last 10/23/16 at Arizona)
Points	10.5 (10/23/16 at Arizona)

Career Match Highs

Kills	9, 2x (last 10/16/15 vs. Oregon)
Attacks	25, 2x (last 10/23/15 at Arizona)
Hitting Pct	818 [9-0-11] (10/16/15 vs. Oregon)
Assists	1, 2x (last 10/4/15 at USC)
Aces	1 (9/15/16 vs Maryland)
Digs	3, 2x (last 10/21/16 at Arizona St)
Blocks [BS-BA]	6 [1-5] (9/18/15 at Oklahoma)
Points	10.5, 2x (last 10/23/16 at Arizona)

Career Stats

Year	SP	K	K/S	E	TA	Pct	A	A/S	SA		SE		D/S	RE	BS	ВА	ТВ	B/S	BE	Points	Pts/S
2013										K	ledshi	rtea									
2014	5	7	1.40	3	17	.235	0	0.00	0	0.00	0	3	0.60	0	0	2	2	0.40	1	8.0	1.60
2015	51	100	1.96	20	227	.352	2	0.04	0	0.00	0	12	0.24	0	1	35	36	0.71	4	118.5	2.31
2016	48	64	1.33	21	163	.264	0	0.00	1	0.02	1	10	0.21	0	1	27	28	0.58	4	79.5	1.65
Total	104	171	1.64	44	407	.312	2	0.02	1	0.01	1	25	0.24	0	2	64	66	0.63	9	206.0	1.98

2016: Checked in late in sweep at Cal (10/28) and had 1 kill on 2 swings ... in 3-1 win at Arizona (10/23) had 8 kills and 5 blocks to tie her career-high with 10.5 points ... tied for the team lead with 8 kills against ASU (10/21) hitting .438 and adding 3 digs and 2 blocks ... put away 5 kills on 11 swings without a miss (.455 Att%) with 3 blocks in 3-0 win over No. 21 Utah ... a big contribution in 3-1 win at Oregon State (10/9) with 6 kills (.188 Att%) and a season-high 5 blocks ... checked in for two sets in 3-2 loss to No. 9 Stanford (9/28) with 2 kills and a block on 8 swings ... subbed for one point and ended it with a kill in win at No. 21 USC (9/23) ... provided a major spark despite loss to Washington State on 9/21 as she had 7 kills and no errors on 13 swings to hit .538 and had 3 blocks for 9.0 points ... on just 4 swings had 3 kills without an error and a block in 3-1 win over Oklahoma (9/16) ... Had 4 kills in 1 set of action in 3-0 win over Northern Illinois (9/10) ... hit .625 with 5 kills and no errors on 8 swings plus 2 blocks in 3-0 win over Utah Valley (9/9) ... killed 5 on 6 swings with 1 error for a .667 attack percentage in 3-0 win at Seattle (9/1) adding 2 blocks ... on the opening road trip to the East Coast, had 1 kill in the win at James Madison (8/27) and 1 kill in the win at American (8/28).

2015: Had been enjoying a breakout season before an ankle injury suffered in practice cut her season short ... her .352 attack percentage was highest among outside hitters ... final match was 3-0 win over Oregon on 10/16 in which she led UW in kills for the first time with 9 and had no errors on 11 swings for a career-high .818 attack percentage ... hit .400 with 6 kills and no errors on 15 swings in sweep of Oregon State (10/14) ... killed 4 of 8 swings and had 2 blocks in 3-0 win over No. 5 Arizona State (10/9) ... had 8 kills in the 3-1 win over No. 14 Arizona at home on 10/7 ... was error-free with 5 kills on 12 swings (.417 Att%) with 2 blocks in 3-1 setback at No. 2 USC (10/4) ... second on the team with 8 kills, hitting a career-best .500 [8-1-14] in a big 3-0 win at No. 11 UCLA ... put down 8 kills without an error on 19 swings (.421 Att%) plus 4 blocks in 3-2 win at Washington State (9/24) ... a great week at the Oklahoma Invitational, hitting .429 over the two wins over Maryland (9/17) and Oklahoma (9/18) with 6 kills against the Terrapins and 7 against the Sooners plus a career-high 6 blocks ... upped her career-high to 9 kills in 3-0 win over St. Mary's (9/11) hitting .438 ... had 7 kills in just two sets, hitting .429 (7-1-14) with 3 blocks in sweep of Cal State Northridge (9/10) ... finished 4 kills on 9 swings (.333 Att%) with 2 digs, 1 block in sweep of Murray State (9/4) ... had 3 kills in the 3-0 win over Boise State (8/29) ... opened the season with career-highs in kills, attacks and points in the 3-0 win over Gonzaga (8/28) with 4 kills on 13 swings and 4 block assists for 6.0 points.

2014: Appeared in four matches during her redshirt freshman season ... in 3-0 win over UC Davis (9/12) killed her only swing of the match and had 1 block assist ... had 1 kill on 3 swings in 3-0 win over UMBC (9/6) ... hit .500 with 3 kills on 6 swings plus 3 digs in sweep of Utah Valley (9/6) ... made her collegiate debut in the opening 3-0 win vs. Portland State (8/29) and had 2 kills and 2 errors on 7 swings.

2013: Redshirted the season.

High School and Personal: Born in Upland, Calif. ... parents are Joy and Joe DeHoog ... has two older brothers, Ryan and Caleb, and one older sister, Rachel ... father played football at Cal Lutheran ... one of the top right-side hitter recruits in the country, she was ranked No. 18 on the annual Senior Aces list put out by PrepVolleyball. com, fourth among opposites ... a member of Volleyball Magazine's Fab 50 list of the nation's top senior recruits ... also ranked in the top-50 junior class recruits by PrepVolleyball.com at the end of 2011 ... led her high school team to consecutive Ambassador League titles her junior and senior seasons ... was the Ambassador League MVP as a junior and senior, also earning All-Inland Valley and All-State honors ... her high school team made the CIF-SS semifinals in 2012 ... played club volleyball for Club West from 2008-13 ... her club's best finish at Junior Nationals came in June of 2013 as they finished 22nd overall in the 18 Open division ... also played basketball as a freshman and sophomore and softball as a freshman, and she was named All-League in basketball both years and league MVP as a sophomore ... graduated with a 4.0 GPA.

22 • Jade Finau • JR • Setter • 5-8 • Marysville, Wash. (Juanita)



Season Match Highs

V:II.	
Attacks	
Hitting Pct	
Aces	
Digs	2 (9/2/16 vs Idaho)
Points	

Career Match Highs

Kills	
	1, 2x (last 11/18/15 at Oregon St)
Hitting Pct	
-	23 (12/6/14 vs. Hawaii)
Aces	2, 2x (last 11/18/15 at Oregon St)
Digs	9 (12/5/14 vs. New Hampshire)
Blocks [BS-BA]	
	2.0, 2x (last 11/18/15 at Oregon St)

Career Stats

Year 2013	SP	K	K/S	E	TA	Pct	Α	A/S	SA	SA/S	SE ledshi		D/S	RE	BS	ВА	ТВ	B/S	BE	Points	Pts/S
2014 2015	26 14	0	0.00	1	-	-1.000 .000	127 37	4.88 2.64	4	0.15	13	38	1.46 0.64	0	0	0	0	0.00	1 0	4.0 2.0	0.15 0.14
2015	24	0	0.00	0	2 0	.000	61	2.54	2 0	0.14 0.00	2 2		0.04	0	0 0	0	0 0	0.00	0	0.0	0.14
Total	64	0	0.00	1	3	333	225	3.52	6	0.09	17	53	0.83	0	0	0	0	0.00	1	6.0	0.09

2016: Subbed in during 3-0 NCAA tourney win over Texas A&M-Corpus Christi (12/2), getting 2 assists ... came in during third set of sweep at ASU (10/21) and had 4 assists to finish things off ... 10 assists over 2 sets in 3-1 win at Oregon State (10/9) ... checked in during five set loss to No. 9 Stanford as UW ran a 6-2 for a stretch, and had 6 assists ... subbed in for just one point but had an assist in the rally during 3-0 win at USC (9/23) ... checked into the fourth set of 3-1 loss to Washington State (9/21) and notched 5 assists and a dig ... in 3-0 win over Northern Illinois (9/10), gave 7 assists in one set ... 9 assists in 2 sets in sweep of Utah Valley (9/9) helping Huskies hit .337 ... had 2 assists in both home-opening double-header wins over Villanova and Idaho on 9/2 ... recorded 6 assists in 3-0 win at Seattle U (9/1) in one set ... Appeared in 2 sets in 3-2 win at American (8/28) passing 4 assists ... had 3 assists in 2 sets in 3-0 win at James Madison in the season-opener.

2015: Appeared in 11 matches and 14 sets on the season ... had 3 assists and 2 digs in NCAA first round win over Denver (12/4) ... season-high of 13 assists and 4 digs and served 2 aces in 3-0 win at Oregon State(11/18) as UW hit .396 ... played one set in 3-0 win over Cal (11/15) and had 3 assists ... checked in during 3-0 win at No. 20 ASU (11/6) and had 1 assist ... made first Pac-12 appearance in 3-0 win at Cal (10/23) and picked up an assist late in set two ... played one set in sweep of Cal State Northridge (9/11) posting 3 assists and 2 digs ... had 5 assists in one set in sweep of CSUN (9/10) ... checked in late in sweep of Murray State (9/4) earning one assist ... played one set in the 3-0 win over Portland State (8/29), posting 6 assists and 1 dig.

2014: Stepped into the rotation for the NCAA tournament after Katy Beals injured her knee in the regular season finale, splitting time at setter with Bailey Tanner ... posted 19 assists and 6 digs in the season-ending 3-1 defeat to Nebraska in the round of 16 ... set a season-high 23 assists with 7 digs in the 3-1 win over Hawaii (12/6) in the NCAA second round ... got her first start of the year in the NCAA opening win over New Hampshire (12/5) and posted 19 assists and a season-high 9 digs as UW hit .451 ... checked into the regular season finale against Washington State (11/28) after an injury to Katy Beals, and had 2 assists and a dig in her first action in over two months ... played one set in the 3-0 win over Maryland (9/18) and had 6 assists and 2 aces on her first two serves ... posted 17 assists and 5 digs in sweep of UNLV (9/12) as UW hit .319 ... helped pace the Huskies to a .412 Att% with a team-best 17 assists, an ace, and 3 digs in win over UC Davis (9/12) ... played the full match in the 3-0 win over UMBC (9/6), posting 13 assists, serving an ace, and adding 3 digs ... made her collegiate debut in the season-opener against Portland State (8/29), serving and playing setter.

2013: Redshirted the season after joining the squad midway through the fall.

High School and Personal: Born in Seattle ... parents are Lynette and Paul Finau ... has one older brother, Jarett, and one younger brother Paul Jr. ... brother Jarett currently plays defensive end on the Washington football team ... mother also attended UW ... a three-time First Team All-KingCo selection and named to the All-State team as a senior ... unanimous KingCo MVP her senior year ... named to the Seattle Times All-Area Team as a senior ... rated a Senior Ace by PrepVolleyball.com in the 101-250 range ... played club volleyball with Washington Volleyball Academy coached by Dave Weitl from 2008-12 and the Seattle Juniors from 2012-13 under coaches Dave Morehouse and Kari Kockler ... finished second with her club team at the Far Westerns 15 Open division in 2010 ... at the 2011 Junior Olympics, club tied for fifth in the 16 Club division ... also lettered her senior year in basketball ... has played piano for ten years.

28 • Crissy Jones • JR • Outside Hitter • 6-2 • Los Alamitos, Calif. (Los Alamitos)



Season Match Highs

Kills	24 (9/28/16 vs Stanford)
Attacks	67 (9/28/16 vs Stanford)
Hitting Pct588 [10-	-0-17] (12/2/16 vs Texas A&M-CC)
Assists	4 (9/11/16 at Hawaii)
Aces	3, 3x (last 10/9/16 at Oregon St)
	22 (11/18/16 at Colorado)
Blocks [BS-BA]	12 [1-11] (10/23/16 at Arizona)
Points	29.0 (9/28/16 vs Stanford)

Career Match Highs

Kills	24 (9/28/16 vs Stanford)
Attacks	67 (9/28/16 vs Stanford)
Hitting Pct	700 [7-0-10] (10/1/14 vs USC)
Assists	4 (9/11/16 at Hawaii)
Aces	3, 3x (last 10/9/16 at Oregon St)
Digs	22 (11/18/16 at Colorado)
	12 [1-11] (10/23/16 at Arizona)
Points	29.0 (9/28/16 vs Stanford)

• 2016 All-Pac-12 Team • 2015 All-Pac-12 Honorable Mention									• Pac-12 Offensive POTW (9/12) • Pac-12 Defensive POTW (11/28) • 2014 Pac-12 All-Freshman Team												
Year	SP	K	K/S	E	TA	Pct	Α	A/S	SA	SA/S	SE	DIG	D/S	RE	BS	ВА	ТВ	B/S	BE	Points	Pts/S
2014	96	144	1.50	42	366	.279	6	0.06	0	0.00	0	30	0.31	1	4	84	88	0.92	7	190.0	1.98
2015	115	239	2.08	65	631	.276	5	0.04	2	0.02	1	50	0.43	2	2	108	110	0.96	4	297.0	2.58
2016	112	343	3.06	82	926	.282	26	0.23	36	0.32	21	259	2.31	1	8	107	115	1.03	22	440.5	3.93
Total	323	726	2.25	189	1923	.279	37	0.11	38	0.12	22	339	1.05	4	14	299	313	0.97	33	927.5	2.87

2016: In round two win over Kentucky (12/3) had a double-double with 11 kills and 10 digs, hitting .320 ... hit .588 with 10 kills and no errors on 17 swings plus 7 digs and 4 blocks in NCAA opening win over TAMCC (12/2) ... helped UW clinch Pac-12 outright in sweep at WSU (11/26) with 8 kills, hitting .280, with 1 ace, 5 digs and 4 blocks ... a double-double with 11 kills and a team-best 19 digs plus 5 blocks in 3-1 win over No. 8 UCLA (11/23) ... in four set win at No. 16 Utah (11/20) put down 7 kills, all in the final two sets, with 10 digs ... one kill away from a 20-20 match with 19 kills and a career-high 22 digs, hitting at a .447 rate witih 2 service aces ... one kill off a double-double with 9 kills and a team-leading 11 digs in 3-0 win over Arizona State (11/13) ... in sweep of No. 25 Arizona (11/10) had 6 kills, 7 digs, 3 blocks, and an ace ... hit .333 with 11 kills with 12 digs for a double-double plus an ace in the 3-1 win over Oregon State (11/6) ... all-around effort in sweep at Cal (10/28) with 7 kills, 8 digs, and 5 blocks ... led the team with 13.0 points with 9 kills, 2 aces, and 4 blocks, hitting .333 in loss at No. 17 Stanford (10/26) ... set new career-high with 12 blocks in 3-1 win at Arizona (10/23) with 14 kills, 5 digs, and an ace ... 7 kills on 14 error-free swings for a .500 percentage in sweep at Arizona State (10/21) ... notched a career-high 9 blocks playing middle blocker in 3-0 win over Colorado (10/14) and hit for 11 kills on a .524 attack percentage ... in 3-1 win at Oregon State (10/9) had 12 kills, hitting .324, and had 3 aces, including two in a row that saved OSU set points as UW won final six points to win first set, 26-24 ... got hot in final two sets of 3-1 win over Cal (9/29) with 11 of her 14 kills in those two frames ... an outstanding effort vs No. 9 Stanford (9/28) with new career-highs of 24 kills and 29.0 points, hitting .299 with 12 digs, 2 aces, and 6 blocks ... racked up 12 kills with just 2 errors on 26 swings (.385 Att%) and served 2 aces in big 3-0 road win over No. 21 USC (9/23) ... had 10 kills and 7 digs plus 3 blocks but was held to .093 hitting in 3-1 loss to Washington State (9/21) ... named to All-Tourney Team at Pac-12 Challenge (wins over Maryland, Oklahoma) ... Great line of 15 kills (.306 Att%) with 3 aces, 7 blocks, and 4 digs in 3-1 win over Oklahoma (9/16) ... in sweep of Maryland (9/15) had 8 kills and 6 stuffs with an ace, hitting .286 ... Earned the first Pac-12 Offensive Player of the Week award of her career on 9/12 after leading UW to the Outrigger Resorts Invitational tourney title in Hawaii, where she was named Most Outstanding Player averaging 4.09 kills per set hitting .380 plus 2.45 digs and 1.09 blocks per set ... upped her then-career-high to 22 kills on 60 attempts (.300 Att%) in dramatic 3-2 win at No. 14 Hawaii (9/11) and served 2 aces with 4 assists and 9 digs ... rolled to 12 kills on 20 swings with just 1 error for a .550 Att% plus 14 digs for a double-double in sweep of Northern Illinois (9/10) ... 11 digs and 8 blocks in sweep of Utah Valley (9/9) hitting .450 ... 7 kills and 7 digs plus 2 aces in win over Villanova (9/2) hitting .294 ... a big double-double in the win over Idaho (9/2) with 16 kills and 12 digs, hitting .371 and adding 2 aces and 3 blocks for a career-high 20.5 points ... struggled offensively but served 3 aces and had 8 digs to go with 5 kills in 3-0 win at Seattle U (9/1) ... her first career double-double came in a big way in the 3-2 win at American (8/28) as she had new career-highs in both kills (17) and digs (19) while hitting .310 and adding an ace and 2 blocks for 19.0 points ... American match was her first time ever leading the team in digs ... in the season opener at James Madison, had 7 kills and a then-career-high 10 digs plus an ace and 3 blocks ... a 2016 Preseason All-Pac-12 Team pick.

2015: Upped her production across the board in her sophomore season and earned All-Pac-12 honorable mention ... a Pac-12 All-Academic honorable mention ... fourth on the team with 239 kills and 2.08 kills per set, and third on the squad with 0.96 blocks per set ... recorded 7 kills and 3 blocks in Elite Eight defeat to Nebraska (12/12) ... put away 9 kills with 5 blocks and a .304 Att% in 3-1 win over Michigan State in NCAA round two (12/5) ... a .583 attack percentage in sweep of Denver in NCAA first round with 7 kills, no errors, on 12 swings ... hit .444 with 9 kills on 18 swings in sweep of WSU (11/28) that clinched share of Pac-12 title ... chalked up 8 kills on a .318 attack percentage in the 3-0 win at Utah (11/25) ... scored a season-high 13.5 points in 3-1 win at Oregon (11/20) with 10 kills and 7 block assists, hitting .214 ... hit over .400 for the fourth straight match at Oregon State (11/18) with a line of 9-1-19 (.421) with 4 blocks ... 10 kills for the second time in past three matches with a 10-0-24 (.417 Att%) line in sweep of Cal (11/15) ... hit .412 with 8 kills and 2 blocks in 3-1 win over No. 6 Stanford (11/12) ... led the Dawgs in kills and points for the first time all season in 3-0 win at No. 19 Arizona (11/8) with 10 kills (.450 Att%) and 4 blocks for 12.0 points ... a 4 kill, 2 block line with an assist in 3-0 win at No. 20 ASU (11/6) .. put away 9 kills without an error on 24 swings for a .375 hit percentage with 5 blocks in 3-1 win over No. 8 UCLA (11/1) ... in the 3-0 win over undefeated No. 1 USC (10/30) had 7 kills on a .217 attack percentage ... notched 7 kills on 19 swings (.263 Att%) in sweep at Cal (10/23) ... hit .368 with 8 kills and tied career-high with 8 blocks in 2-3 loss at No. 11 Stanford (10/21) ... in sweep of No. 24 Oregon (10/16) had 7 kills, hitting .286 with 2 blocks ... put away 6 kills and had 2 blocks against Oregon State in 3-0 win (10/14) ... had 6 kills on a .312 percentage in sweep of No. 5 Arizona State (10/9) ... posted 6 kills, 5 blocks in 3-1 win over No. 14 Arizona (10/7) ... tallied 9 kills in the 3-1 setback at No. 2 USC (10/4) on a career-high 40 swings ... was a dominant force at net in the 3-0 win at No. 11 UCLA (10/2) with 8 blocks, matching her career-high ... hit .500 with 5 kills and 4 blocks in sweep of Colorado (9/27) ... scored 10.5 points with 8 kills and 5 block assists in 3-2 win at Washington State (9/24) ... put away 9 kills on a .333 attack percentage in 3-1 win at Oklahoma (9/18) ... had 6 kills and 5 blocks, hitting .429 in 3-0 win over Maryland (9/17) ... stuffed 5 blocks plus 6 kills (.333 Att%) in sweep of St. Mary's (9/11) ... put down 7 kills in 3-0 win over Cal St. Northridge (9/11) ... posted 7 kills (.294 Att%) plus 3 blocks in sweep of

Continued...

Jones continued

Murray State (9/4) ... just 3 kills but served up her first career ace and had 4 digs in sweep of Buffalo (9/4) ... a great season-opening weekend at the Northwest Challenge, averaging 3.00 kills per set and hitting .440 in wins against Gonzaga, Boise State, and Portland State, with a high of 10 kills and 4 blocks against the Broncos.

2014: Earned a regular spot in the rotation as a right side attacker, and was named to the Pac-12 All-Freshman Team as her play consistently improved as she learned the new position ... her .318 attack percentage in Pac-12 matches led all outside hitters on the team ... had 1.50 kills per set for the season and 0.92 blocks per set, hitting .279 ... had 8 kills and just 1 error, hitting .333, in the NCAA round of 16 loss against Nebraska ... in the NCAA round two win over Hawaii (12/6) had 5 blocks and added 3 kills ... returned to action in the NCAA opener against New Hamsphire (12/5) after a four-match absence due to an ankle injury, earning 2 kills in one set of play ... raised her season-high to 11 kills on 24 swings (.250 Att%) with 5 blocks in the five-set loss at Utah (11/15) ... had a season-high 8 blocks with 8 kills and 5 digs in 2-3 setback at Colorado (11/13) ... a big match in 3-0 win over No. 11 Oregon (11/7) with 8 kills on a .467 attack percentage with 3 blocks ... three kills and 3 blocks in Husky sweep at No. 16 UCLA (10/31) ... hit .385 with 6 kills in the straight set win over No. 20 USC (10/29) in L.A. ... great match at home vs. Colorado with 8 kills, no errors, on 15 swings (.533) as UW won in straight sets ... in sweep of Utah (10/24) came away with a 4-1-10 line (.300 Att%) ... added 7 kills and 4 blocks including two solo stuffs in 3-1 win at No. 16 Arizona (10/19) ... hit .375 with 8 kills in the sweep at No. 17 Arizona State (10/17) ... in the 3-1 win at No. 11 Oregon (10/12) posted 6 blocks and 4 kills ... a 4 kill, 4 block night in the four-set win at Oregon State (10/10) ... had 5 kills and 6 block assists in the comeback 3-2 win over No. 20 UCLA (10/3) with all 5 kills coming over her last 8 attempts ... had a season-high .700 attack percentage in sweep of No. 19 USC (10/1) with 7 kills on 10 swings without a miss to go with 4 blocks ... broke out with 6 kills on 11 swings (.545 Att%) with 4 blocks in 3-2 win at Cal (9/26) her first kills since 9/12 ... in the five-set win over No. 4 Wisconsin (9/19) scored 4 block assists and 1 dig ... had 4 kills on 10 swings with 1 error (.300 Att%) in sweep of UNLV (9/12) ... hit .500 with 6 kills plus 3 block assists against UC Davis (9/12) ... a pair of kills and digs in 3-0 win over Seattle U (9/11) ... notched 4 kills and 4 blocks in 3-0 win over UMBC (9/6) ... played a key role in five-set win over No. 10 BYU, the first ever for UW against the Cougars, earning 9 kills and 7 blocks for 12.5 points ... appeared in all three matches as UW opened the year at the Northwest Challege in Boise, getting wins over Portland State, Gonzaga, and Boise State, averaging 1.22 kills per set and hitting .257, with highs of 6 kills and 3 blocks against Gonzaga.

High School and Personal: Born in Long Beach, California ... parents are Stephanie and Derek Jones ... has one older brother, Joel, and one younger brother, Jadon ... mother played basketball at Boise State and father played basketball at Cal State Fullerton ... one of the nation's top recruits, a consensus high school All-American, landing on the 2013-14 AVCA All-America First Team ... ranked No. 14 overall on PrepVolleyball.com's Senior Aces list ... was named the ESPNHS National Sophomore of the Year in 2011 ... selected to Volleyball Magazine's Fab 50 list of the nation's top recruits ... named a First Team All-American in 2013 by MaxPreps ... led her high school team all the way to the California state championship in the top division as a senior, finishing runner-up, but earning CIF 1AA co-Player of the Year honors ... also named All-CIF as a senior and Sunset Leave MVP ... played three years for Tstreet coached by Troy Tanner where she was a teammate of fellow incoming freshman Tia Scambray ... helped Tstreet 18s take third at the 2013 Junior Nationals in Texas after also taking third in the 17s in 2012 ... part of the 2012 USA Volleyball Youth National Training Team and won gold with Team USA at the 2012 NORCECA U18 Championships ... Tstreet finished 9th at Junior Nationals in Minnesota in 2014 ... also a standout sand volleyball player, as she was one half of the top U.S. duo competing at the 2014 FIVB U19 World Championships in Portugal, finishing in a tie for fifth out of the international field ... graduated with a 3.875 GPA ... also considered California, Washington State, and Minnesota.

18 • Destiny Julye • SO • Outside Hitter • 5-11 • Tehachapi, Calif. (Tehachapi)



Season Match Highs

Kills	11 (9/29/16 vs California)
Attacks	24, 2x (last 9/29/16 vs California)
Hitting Pct	
Assists	1, 3x (last 12/3/16 vs Kentucky)
Aces	3, 2x (last 11/18/16 at Colorado)
Digs	9, 2x (last 10/16/16 vs Utah)
Blocks [BS-BA]	5 [0-5] (9/9/16 vs Utah Valley)
Points	13.5 (9/9/16 vs Utah Valley)

Career Match Highs

Ville	15 (10/4/15 at USC)
Attacks	38 (10/4/15 at USC)
Hitting Pct	714 [5-0-7] (9/10/15 vs. Cal St Northridge)
Assists	1, 4x (last 12/3/16 vs Kentucky)
Aces	
Digs	9, 2x (last 10/16/16 vs Utah)
Blocks [BS-E	3A]5 [0-5] (9/9/16 vs Utah Valley)
Points	17.0 (10/4/15 at USC)

Career Stats

• 2015 Pac-12 All-Freshman Honorable Mention

Year	SP	K	K/S	E	TA	Pct	Α	A/S	SA	SA/S	SE	DIG	D/S	RE	BS	ВА	TB	B/S	BE	Points	Pts/S
2015	70	133	1.90	57	318	.239	1	0.01	0	0.00	0	15	0.21	1	3	17	20	0.29	1	144.5	2.06
2016	88	53	0.60	35	142	.127	5	0.06	18	0.20	16	70	0.80	2	0	10	10	0.11	1	76.0	0.86
Total	158	186	1.18	92	460	204	6	0.04	18	0.11	16	85	0.54	3	3	27	30	0.19	2	220.5	1.39

2016: In NCAA round two win over Kentucky (12/3) earned 1 kill, 1 ace, 1 dig, and 1 assist ... had 1 kill and 1 ace in 3-0 win at No. 25 Washington State (11/26) that clinched outright Pac-12 title ... equaled her career-high with 3 aces in the 3-1 win at Colorado (11/18) ... served an ace in sweep of No. 25 Arizona (11/10) ... played two sets in 3-0 loss to Oregon (11/4) with 4 digs ... served a pair of aces and added 8 digs in 3-1 win at Arizona (10/23) ... in road sweep at Arizona State (10/21) had 3 kills on 5 swings (.600 Att%) with an ace and 4 digs ... 8 digs with an ace and 2 kills in sweep of Colorado (10/16) ... had 2 kills on 2 swings, plus 2 aces and 9 digs, and served a 9-0 run at the end of the first set in 3-0 win over No. 21 Utah (10/14) ... did not have a kill but had a big career-high 9 digs in 3-1 win at Oregon State (10/9) ... saw significant action in 3-1 win over Cal (9/29) with 11 kills on 24 attempts, hitting .167 ... had just 1 career ace before match at No. 14 Hawaii where she served 3 aces in 3-2 win ... had 5 kills on a .333 percentage in sweep of Northern Illinois (9/10) ... put down 10 kills in sweep of Utah Valley (9/9) hitting .292 with career-high 5 blocks and an ace for 13.5 points ... notched 3 kills on 7 swings in 3-0 win over Villanova (9/2) ... hit .500 with 5 kills, 1 error, on 8 swings in 3-1 win over Idaho (9/2) ... on the opening East Coast road trip, had 2 kills in the win at American (8/28) and 4 kills on 7 swings (.429 Att%) in sweep at James Madison (8/27).

2015: Played in 30 of the 34 matches and started seven in her first season, earning Pac-12 All-Freshman honorable mention ... had 133 kills and a 1.90 kills per set average that ranked sixth on the team ... led the team in kills twice on the year ... subbed in all four sets in Elite Eight loss to Nebraska (12/12) with 1 kill on 4 attempts ... in NCAA opener vs. Denver had 5 kills on 12 swings with 2 errors (.250 Att%) ... had 4 kills, several in key moments, in 3-1 win at Oregon (11/20) hitting .500 ... a big performance in road sweep at Oregon State (11/18) with 8 kills on 12 swings without a miss (.667 Att%) ... had 2 kills on 5 swings in home win over Cal (11/15) ... provided 4 kills and a block to the 3-0 win at No. 19 Arizona (11/8) ... in win at No. 20 Arizona State (11/6) had 5 kills on 9 swings with just 1 error (.444 Att%) ... tallied 9 kills (.294 Att%) with a block as UW earned a 3-1 win over No. 8 UCLA (11/1) ... in 2-3 setback at No. 11 Stanford (10/21) had 8 kills on 21 swings with 5 errors (.143 Att%) ... totaled 7 kills on a .294 hitting percentage in 3-0 win over No. 24 Oregon (10/16) ... finished with 5 kills in the 3-0 win over Oregon State (10/14) on a .167 attack percentage ... led the team with 10 kills, with 3 errors on 18 swings for .389 attack percentage and 2 blocks in sweep of No. 5 Arizona State (10/9) ... notched 11 kills in the four set win over Arizona (10/7) with 3 blocks ... a huge match at No. 2 USC (10/4), leading the Dawgs in kills and points for the first time, as she had 15 kills on 38 swings (.263 Att%) after her previous highs were 6 kills and 19 swings, while adding 5 digs and 3 blocks for 17.0 points ... stepped up in a big moment at No. 11 UCLA (10/2) when Courtney Schwan left due to an injury in the first set, and contributed 5 kills, including one to win both the first and second sets, on a season-high swings in the 3-0 victory ... 1 kill on 3 swings in win over Colorado on 9/27 ... checked in and terminated her only swing in the 3-2 win at Washington State (9/24)

High School and Personal: Born in Los Angeles ... parents are Yvette and Andrew Julye ... has one older sister, Jasmine, and one younger brother, Andrew ... named to the Volleyball Magazine 2015 Fab 50 list of the top seniors in the nation ... ranked No. 79 overall in the PrepVolleyball.com list of Senior Aces ... earned South Yosemite League First Team honors as a senior as her team went 26-9 and 8-2 in league play ... as a junior in 2013, led Tehachapi to a 32-4 record and a runner-up finish in the Central Section Division II finals, and was named the South Yosemite League Player of the Year ... was named the Player of the Year by the Bakersfield Californian as a junior and senior ... also named to the MaxPreps California All-State Team in 2013 and 2014 ... a SEYL First Team All-Area pick as a freshman and sophomore ... competed for the Bakersfield Volleyball Club from 2012-15 coached by Judy Rexroth ... helped her club team take first at the 2014 Girls Junior National Championships in the 18s USA division in Minneapolis, earning All-Tourney Team honors ... in April of 2015, club team won the 18s American Junior Nationals Qualifier in L.A. ... placed ninth at the Junior National Championships 18s America bracket in New Orleans in July of 2015 ... earned All-Tournament Team honors as BVC won the 2014 Farwesterns 18s USA title in Reno, Nevada ... also was fifth at the 2012 JNC's in the 16s America division, held in Ohio ... graduated with a 3.5 GPA.

7 • Kameron McLain • SR • Middle Blocker • 6-1 • Bellevue, Wash. (Boston College)



Season Match Highs

Kills	4 (9/2/16 vs Idaho)
Attacks	7 (9/2/16 vs Idaho)
Hitting Pct	.750 [3-0-4] (11/13/16 vs Arizona St)
Assists	
	1 (10/9/16 at Oregon St)
Digs	2 (10/9/16 at Oregon St)
Blocks [BS-BA]	
Points	5.0 (10/9/16 at Oregon St)

Career Match Highs

15, 2x (last 9/19/15 at Harvard)
28, 2x (last 9/25/15 at Syracuse)
.571 [5-1-7] (8/29/15 vs Sacred Heart)
1, 7x (last 11/15/15 at Duke)
1, 3x (10/9/16 at Oregon St)
5, 2x (last 11/14/14 at Georgia Tech)
9, 2x (last 9/5/15 vs Marshall)
18.5 (9/25/15 at Syracuse)

Career Stats

Year	SP	K	K/S	Ε	TA	Pct	Α	A/S	SA	SA/S	SE	DIG	D/S	RE	BS	ВА	ТВ	B/S	BE	Points	Pts/S
2012	100	139	1.39	97	452	.093	1	0.01	0	0.00	0	21	0.21	0	7	50	57	0.57	13	171.0	1.71
2013										R	edshi	rted									
2014	51	95	1.86	35	224	.268	1	0.02	0	0.00	0	17	0.33	1	8	33	41	0.80	6	119.5	2.33
2015	91	164	1.80	70	385	.244	5	0.05	2	0.02	7	31	0.34	2	21	75	96	1.05	9	224.5	2.46
2016	16	16	1.00	5	28	.393	0	0.00	1	0.06	1	5	0.31	0	0	7	7	0.44	4	20.5	1.25
Total	258	414	1.60	207	1089	.190	7	0.03	3	0.01	8	74	0.29	3	36	165	201	0.78	32	535.5	2.08

Joining Washington for her final season of eligibility and will enter the Communication Leadership Program to pursue a Master of Communications in Communities and Networks.

2016: Checked in during third set of NCAA win over Texas A&M-Corpus Christi (12/2) and had 1 block assist ... entered the third set of the 3-0 win over Arizona State (11/13) and had 3 kills on 4 swings for a .750 percentage plus a block ... started and had 3 kills on 4 swings, served up just the 3rd ace of her career, and had 2 blocks in win at Oregon State (10/9) ... made first appearance in over a month in 3-0 win at No. 20 Oregon (10/7), having missed 9 matches due to ankle ... suffered an ankle injury prior to road matches in Hawaii that kept her out of action ... hit .429 with 4 kills on 7 swings plus a block in 3-1 win over Idaho (9/2) ... 2 kills on 4 swings without an error in sweep at Seattle U (9/1) ... started the season-opening win at James Madison (8/27) and had 3 kills on 4 swings with 1 error to hit .500.

2015 (At Boston College): Had career highs in kills, blocks, and points in her final season with the Eagles, and started 17 of 28 matches she appeared in ... had a career-best 164 kills, averaging 1.80 kills per set on a .244 attack percentage ... led the squad in blocks with 96 total blocks, 21 solo and 75 assists, averaging 1.05 blocks per set ... named MVP of the New England Challenge ... matched her career-high with 15 kills, hitting .321, at Harvard on 9/19 ... followed that up with 14 kills on 9/25 at Syracuse, hitting .357 ... nearly a double-double in a match against Marshall, as she had a season-high 9 blocks and 11 kills.

2014 (At Boston College): Saw action in 14 matches and 51 sets ... averaged 1.86 kills per set and hit .268 while also adding 0.80 blocks per set ... had a career-high 15 kills in a match against Virginia Tech on 11/28 ... had career-best nine block assists against Wake Forest on 10/17 ... matched her career-best with five digs at Georgia Tech on 11/14.

2013 (At Boston College): Redshirted the season.

2012 (At Boston College): Played in 31 matches as a freshman, appearing in 100 sets, and starting 16 matches ... had 139 kills for an average of 1.39 kills per set ... totaled 57 blocks for 0.57 blocks per set ... had a season-high 11 kills in a match against Maryland on 11/24.

High School and Personal: Parents are Stacy Levine and Jerry McLain ... father Jerry played football at Washington, lettering from 1977-80 and starting 16 career games at linebacker ... has five brothers and sisters, Tiana, Robb, Danielle, Skyler, and Jessie ... completed her Bachelors of the Arts Degree in Communication at Boston College in 2016 ... a prep standout in Washington state for Eastside Catholic, leading them to three appearances in the state championship match in 2008, 2010, and her senior season in 2011 ... was a First Team All-State selection and co-MVP of the Metro League ... a 2011 Under Armour All-America honorable mention ... was ranked No. 62 on the PrepVolleyball.com Senior Aces list ... played club ball for WVBA.

2 • Shayne McPherson • FR • Libero • 5-6 • Seattle, Wash. (Kennedy Catholic)



Season Match Highs

Kills	1 (9/1/16 at Seattle U)
Attacks	1 (9/1/16 at Seattle U)
Hitting Pct	
	5 (11/13/16 vs Arizona St)
Aces	4 (8/27/16 at James Madison)
Digs	24 (9/28/16 vs Stanford)
Blocks [BS-BA]	
	4.0 (8/27/16 at James Madison)

Career Match Highs

Kills	1 (9/1/16 at Seattle U)
Attacks	1 (9/1/16 at Seattle U)
Hitting Pct	
	5 (11/13/16 vs Arizona St)
Aces	4 (8/27/16 at James Madison)
Digs	24 (9/28/16 vs Stanford)
Blocks [BS-BA]	
Points	4.0 (8/27/16 at James Madison)

Career Stats

• Pac-12 Freshman of the Week (10/10)

Year	SP	K	K/S	E	TA	Pct	Α	A/S	SA	SA/S	SE	DIG	D/S	RE	BS	BA	TB	B/S	BE	Points	Pts/S
2016	112	1	0.01	0	1	1.000	33	0.29	20	0.18	38	383	3.42	35	0	0	0	0.00	0	21.0	0.19
Total	112	1	0.01	0	1	1.000	33	0.29	20	0.18	38	383	3.42	35	0	0	0	0.00	0	21.0	0.19

2016: An 11 dig effort in sweep of Texas A&M-Corpus Christi in the NCAA opening win (12/2) ... posted 11 digs and an ace in the 3-0 win at Washington State (11/26) that clinched the outright Pac-12 title ... solid passing helped UW hit .310 in 3-1 win over No. 8 UCLA (11/23) adding 13 digs ... a team-high 12 digs in 3-1 win at No. 16 Utah (11/20) with 1 ace ... dug 10 balls in 3-1 win at Colorado (11/18) ... a new career-high of 5 assists in sweep of Arizona State (11/13) plus 9 digs ... led the team with 15 digs in the 3-0 win over No. 25 Arizona (11/10) ... notched 15 digs in 3-1 win over Oregon State (11/6) with an ace and 2 assists ... served up all 3 of UW's aces in 3-0 win at Cal (10/28) and had 11 digs ... in 3-1 road win at Arizona, shared team high with 14 digs and had 2 assists ... posted 12 digs in 3-0 win at Arizona State (10/21) helping hold ASU to .074 hitting ... served up 3 aces and had 7 digs in sweep of No. 21 Utah on 10/14 ... named Pac-12 Freshman of the Week on 10/10 after 2-0 oregon road trip, averaging 6.14 digs per set in the wins ... had a match-high 21 digs in 3-1 win at Oregon State on 10/9 ... huge effort in road win at No. 20 Oregon (10/7) with 22 digs in just three sets and strong passing plus an ace ... an ace and 10 digs with 3 assists in the home win over Cal on 9/29 ... raised her season-high to 24 digs in the five set loss to No. 9 Stanford (9/28) ... had 9 digs and 2 assists with no reception errors as UW swept USC on 9/23 ... her first 20 dig effort came in 3-1 setback to Washington State on 9/21 ... shared team lead with 14 digs and served an ace in win over Oklahoma (9/16) ... led team with 10 digs in sweep of Northern Illinois (9/10) ... led the team with 13 digs in sweep of Utah Valley on 9/9 ... earned 11 digs and an ace in 3-1 win over Idaho (9/2) ... served a pair of aces and had 8 digs as UW swept Seattle on 9/1 ... collected 11 digs in the five-set win at American (8/28) ... great first match of her college career as she started at libero and had a match-high 17 dig

High School and Personal: Born in Seattle ... parents are Jennifer and Bruce McPherson ... has one older sister, Jennica, who played volleyball at Western Washington from 2011-15 ... great grandmother, Helen Slater, graduated from UW in 1932 and played basketball, volleyball, and baseball ... named the 2015-16 Gatorade Player of the Year for Washington after leading Kennedy Catholic to the 3A state championship as a senior in 2015, playing outside hitter ... was named MVP of the state tournament in 2015 ... her team went undefeated in the Seamount League all four years and she was named league MVP as a sophomore, junior, and senior ... a 2015 AVCA All-America honorable mention ... a three-time Defensive Dandy from PrepVolleyball.com, which also ranked her in the Next 150 in its 2015 Senior Aces ... a Third Team All-American from MaxPreps in its medium schools category ... a 2015 Star Times All-Area selection by the Seattle Times ... made the Emerald City Classic All-Tournament Team in 2014 and 2016 and won Libero Award in 2015 ... won WIAA Athlete of the Week as a junior ... played club for Sudden Impact, PSVBA, and ITVC ... an experienced beach volleyball player, winning Puget Sound Region Beach Team of the Year and AVA Junior Beach Team of the Year in 2013 ... was Kennedy Catholic's Homecoming Queen ... graduated with a 3.7 grade point average.

6 • Avie Niece • FR • Middle Blocker • 6-0 • Bellevue, Wash. (Newport)



Season Match Highs

Attacks	
	1, 2x (last 10/26/16 at Stanford)
Digs Blocks [BS-BA]	2, 2x (last 10/28/16 at California) 11 [1-10] (9/28/16 vs Stanford) 10.5 (11/6/16 vs Oregon St)

Career Match Highs

Kills	8 (11/6/16 vs Oregon St)
Attacks	15 (10/9/16 at Oregon St)
Hitting Pct	667, 2x (last 11/23/16 vs UCLA)
Assists	1, 2x (last 10/26/16 at Stanford)
Aces	
Digs	2, 2x (last 10/28/16 at California)
Blocks [BS-BA]	11 [1-10] (9/28/16 vs Stanford)
Points	10.5 (11/6/16 vs Oregon St)

Career Stats

• Pac-12 Freshman of the Week (11/28)

Year	SP	K	K/S	Ε	TA	Pct	Α	A/S	SA	SA/S	SE	DIG	D/S	RE	BS	BA	TB	B/S	BE	Points	Pts/S
2016	86	90	1.05	33	220	.259	3	0.03	0	0.00	0	12	0.14	0	4	92	96	1.12	23	140.0	1.63
Total	86	90	1.05	33	220	.259	3	0.03	0	0.00	0	12	0.14	0	4	92	96	1.12	23	140.0	1.63

2016: 3 blocks in 3-0 win over Kentucky in the NCAA second round (12/3) ... had 4 kills and 2 stuffs in sweep over TAMCC in the NCAA opener (12/2) ... connected for 4 kills on 7 swings (.571 Att%) and had 4 blocks in 3-0 win at WSU (11/26) to clinch outright Pac-12 title ... a big match in 3-1 win over No. 8 UCLA with 6 kills on 9 swings (.667 Att%) with team-leading 7 blocks ... earned 3 kills on 8 swings without an error in 3-1 win at No. 16 Utah (11/20) ... 4 kills and 2 blocks in 3-1 win at Colorado (11/18) ... put down 5 blocks in 3-0 win over No. 25 Arizona (11/10) with 3 kills ... upped her season-high to 8 kills, hitting .426 (8-2-13) in 3-1 win over Oregon State (11/6) and added 5 blocks for 10.5 points ... returned to starting lineup in 3-0 win at Cal (10/28) and had 5 kills and 3 blocks ... returned to action in loss at Stanford on 10/26 after missing previous four matches due to a shin injury, playing 1 set and getting 1 block ... put down 8 block assists and added 5 kills in 3-1 road victory over Oregon State (10/9) ... in road sweep at No. 20 Oregon (10/7) had 3 kills on 10 swings without an error plus 3 blocks ... put down 6 kills on 14 swings, hitting .286, and adding 3 blocks in the 3-1 win over Cal (9/29) ... a big night at the net with 11 blocks against No. 9 Stanford (9/28) with 3 kills in 2-3 defeat ... blocked 5 balls and added 2 kills on 4 attempts in 3-0 win at No. 21 USC (9/23) ... killed 6 balls on 9 swings without an error for an impressive .667 percentage in 3-1 loss to Washington State (9/21) ... stopped 5 Sooner swings for blocks, plus 4 kills in the 3-1 win ... hit .625 with 5 kills on 8 swings plus 4 blocks for 8.0 points in sweep of Maryland (9/15) ... checked in 4 sets in 3-2 win at No. 14 Hawaii (9/11) and added 3 blocks ... posted 2 kills and 3 blocks in sweep of Northern Illinois (9/10) ... in sweep of Villanova (9/2), contributed 4 kills and 2 blocks ... earned 3 kills on 7 swings with 1 error (.286) in sweep at Seattle U (9/1) ... a team-best 5 blocks plus 4 kills in the

High School and Personal: Born in Seattle ... mother, Melodie Gilman, played field hockey in college ... has one older sister, Malena ... was ranked No. 87 nationally in PrepVolleyball.com's list of Senior Aces ... only picked up the sport at the start of high school, playing three years of varsity and earning All-KingCo First Team honors as a junior and a senior ... helped her team to the KingCo league title as a sophomore and senior, with a best state tourney finish of fourth in 2013 ... competed four years for the Sudden Impact Volleyball Club, competing at Junior Nationals all four years ... spent 13 years in a Spanish immersion program.

14 • Cailin Onosko • FR • Libero • 5-6 • San Diego, Calif. (Torrey Pines)



Season Match Highs

Kills	
Hitting Pct	
Aces	2 (9/1/16 at Seattle U)
Digs	2, 3x (last 9/15/16 vs Maryland)
	2.0 (9/1/16 at Seattle U)

Career Match Highs

Kills	
Attacks	
	2 (9/1/16 at Seattle U
	2, 3x (last 9/15/16 vs Maryland
	2.0 (9/1/16 at Seattle U

Career Stats

Year	SP	K	K/S	Ε	TA	Pct	Α	A/S	SA	SA/S	SE	DIG	D/S	RE	BS	BA	TB	B/S	BE	Points	Pts/S
2016	14	0	0.00	0	0	.000	0	0.00	2	0.14	3	8	0.57	0	0	0	0	0.00	0	2.0	0.14
Total	14	0	0.00	0	0	.000	0	0.00	2	0.14	3	8	0.57	0	0	0	0	0.00	0	2.0	0.14

2016: Came in during third set of NCAA opening round win over Texas A&M-Corpus Christi, earning 1 dig ... checked in two sets in 3-0 win at ASU (10/21) with UW scoring 4 points on her serve ... a serving sub in 3-1 win at Oregon State, getting one point on serve in two attempts ... subbed in for a set in sweep of Maryland (9/15) and got 2 digs ... came in during 1 set of sweep of Utah Valley (9/9) and earned 2 digs ... checked in to serve in one set in both home wins over Villanova and Idaho on 9/2 ... served first 2 career aces in 3-0 win at Seattle U on 9/1 ... made her collegiate debut in the 3-2 comeback win over American (8/28) and had 2 digs plus served 12 times without an error.

High School and Personal: Born in San Diego, Calif. ... parents are Holly Scaglione and David Onosko ... has one older sister, Taylor ... the 2015 San Diego Libero of the Year, leading one of the top high school teams as well as club teams in California ... ranked in "The 150" of PrepVolleyball.com's list of Senior Aces, one of 23 liberos in that group, and named a Defensive Dandy by the same site ... helped her high school squad to a 34-1 record and fifth-place in the state tournament as a senior ... was named All-Tournament Team at the 2015 Tournament of Champions and the California Challenge, both of which were won by Torrey Pines ... won multiple Palomar League titles and was named Most Defensive Player in 2014 ... spent nine years with Coast Volleyball Club, and was a co-captain in 2015-16 ... helped her club place fifth at 2016 Junior Nationals in Minneapolis and third at 2016 AAU Nationals in Orlando ... Coast was ranked No. 1 in Southern California in 2015 and finished ninth at Junior Nationals ... went on a 10-day Europe trip in April of 2016 with her club team playing several international teams ... graduated with a 4.29 grade point average and earned numerous scholastic awards including the Principal's Honor Court, California Scholastic Federation membership, Golden State Seal Merit Diploma, and Avid Seniors Award.

20 • Tia Scambray • JR • Outside Hitter • 6-0 • Dana Point, Calif. (Dana Hills)



Season Match Highs

• Pac-12 Offensive Player of the Week (11/14)

Kills	20 (11/13/16 vs Arizona St)
Attacks	48 (11/20/16 at Colorado)
Hitting Pct	579 [13-2-19] (9/2/16 vs Villanova)
Assists	4, 2x (last 11/23/16 vs UCLA)
Aces	
Digs	22, 2x (last 9/28/16 vs Stanford)
Blocks [BS-BA]	
Points	22.0 (11/13/16 vs Arizona St)

Career Match Highs

Kills	20 (11/13/16 vs Arizona St)
Attacks	49 (11/13/14 at Colorado)
Hitting Pct	1.000 [7-0-7] (8/29/14 vs. Portland St)
Assists	4, 2x (last 11/23/16 vs UCLA)
Aces	3, 6x (last 12/2/16 vs Texas A&M-CC)
Digs	22, 2x (last 9/28/16 vs Stanford)
Blocks [BS-BA]	7 [0-7] (10/23/16 at Arizona)
Points	22.0 (11/13/16 vs Arizona St)

• 2015 All-Pac-12 honorable mention

Care	er Sta	ats	• 2014 Pac-12 All-Freshman Team • 2x Pac-12 Freshman of the Week (2014)																		
Year	SP	K	K/S	Е	TA	Pct	Α	A/S	SA	SA/S	SE	DIG	D/S	RE	BS	ВА	ТВ	B/S	BE	Points	Pts/S
2014	113	262	2.32	97	721	.229	20	0.18	32	0.28	41	252	2.23	27	3	59	62	0.55	32	326.5	2.88
2015	115	300	2.61	118	805	.226	17	0.15	40	0.35	45	269	2.34	24	11	61	72	0.63	14	381.5	3.31
2016	112	347	3.10	158	950	.199	48	0.43	25	0.22	42	333	2.97	14	5	71	76	0.68	17	412.5	3.68
Total	340	909	2.67	373	2476	.216	85	0.25	97	0.29	128	854	2.51	65	19	191	210	0.62	63	1120.5	3.29

• 2016 Preseason All-Pac-12 Team

2016: A great night in NCAA round two sweep of Kentucky (12/3) hitting .450 with 10 kills on 20 swings plus 9 digs ... had 3 aces and a team-high 12 digs in 3-0 win over TAMCC (12/2) in the opening NCAA match ... led the Dawgs to the 3-0 win at Washington State (11/26) to win Pac-12 outright, posting 14 kills (.229 Att %) with 4 blocks and 6 digs ... hit for 13 kills on a .200 percentage with 10 digs and 4 assists in 3-1 win over No. 8 UCLA (11/23) to clinch share of Pac-12 title ... racked up 19 kills on a .250 attack percentage in 3-1 win at No. 16 Utah (11/20) ... a double-double with 13 kills and 10 digs plus 2 aces and 2 blocks in four set win at Colorado on 11/18 ... named Pac-12 Offensive Player of the Week for the first time on 11/14, and ESPNW National Player of the Week, following wins over Arizona schools, averaging 5.50 kills per set and a .443 attack percentage ... a new career high with 20 kills in just three sets, hitting .567 (20-3-30) in sweep of ASU (11/13) and served 2 aces for 22 points ... hit .323 with 13 kills on 31 attempts plus 8 digs in 3-0 win over No. 25 Arizona (11/10) ... went over 1,000 career points in 3-1 win over Oregon State (11/6) with 12 kills and a team-high 19 digs ... a team-best 11 kills and 2 blocks in 3-0 defeat to No. 20 Oregon (11/4) ... hit .364 with 9 kills, adding 8 digs and 2 blocks in 3-0 road win over California (10/28) ... in 3-0 loss at No. 17 Stanford (10/26) shared team lead with 9 kills but had 9 errors ... blocked a career-high 7 balls with 8 kills, 14 digs and an ace in 3-1 win at Arizona (10/23) ... scored 9.5 points with 7 kills, 1 block solo and 3 block assists and had 7 digs in 3-0 win at ASU (10/21) ... strong all-around stat line with 7 kills (.238 Att%), 8 digs, 3 blocks and an ace in 3-0 win over Colorado (10/16) ... led the team with 12 kills (.238 Att%), 8 digs, 3 blocks and an ace in 3-0 win over Colorado (10/16) ... led the team with 12 kills (.238 Att%), 8 digs, 3 blocks and an ace in 3-0 win over Colorado (10/16) ... led the team with 12 kills (.238 Att%), 8 digs, 3 blocks and an ace in 3-0 win over Colorado (10/16) ... led the team with 12 kills (.238 Att%), 8 digs, 3 blocks and an ace in 3-0 win over Colorado (10/16) ... led the team with 12 kills (.238 Att%), 8 digs, 3 blocks and an ace in 3-0 win over Colorado (10/16) ... led the team with 12 kills (.238 Att%), 8 digs, 3 blocks and an ace in 3-0 win over Colorado (10/16) ... led the team with 12 kills (.238 Att%), 8 digs, 3 blocks and an ace in 3-0 win over Colorado (10/16) ... led the team with 12 kills (.238 Att%), 8 digs, 3 blocks and an ace in 3-0 win over Colorado (10/16) ... led the team with 12 kills (.238 Att%), 8 digs, 3 blocks and an ace in 3-0 win over Colorado (10/16) ... led the team with 12 kills (.238 Att%), 8 digs, 3 blocks and a ce in 3-0 win over Colorado (10/16) ... led the team with 12 kills (.238 Att%), 8 digs, 3 blocks and a ce in 3-0 win over Colorado (10/16) ... led the team with 12 kills (.238 Att%), 8 digs, 3 blocks and 3 digs, a pair of aces, and 3 assists in sweep of No. 21 Utah (10/14) ... a double-double with 13 kills and 11 digs, 3 assists, 2 blocks, and an ace on set point in the third set of 3-1 win at Oregon State (10/9) ... posted 9 kills and 8 digs with an ace and 2 blocks in big 3-0 win at No. 20 Oregon (10/7) ... in the 3-1 win over Cal (9/29) played two sets at libero for the first time in her career, and then switched to outside hitter, finishing with 19 digs, and 3 kills on 7 attempts ... tied her career-high with 22 digs in 2-3 loss to Stanford (9/28) with 8 kills and an ace ... matched career-high with 6 blocks and had 10 kills, hitting .304, with 7 digs in big 3-0 win at No. 21 USC (9/23) ... had 8 kills, 13 digs, and matched her career-high with 6 blocks but held to an .062 attack percentage in 1-3 defeat vs Washington State (9/21) ... double-double in 3-1 win over Oklahoma (9/16) with 13 kills and 14 digs plus an ace and 3 blocks ... led team with 9 kills and had 5 digs, 2 blocks, sweeping Maryland on 9/15 ... named to the All-Tournament Team at the Outrigger Resorts Invitational at Hawaii, averaging 2.91 kills and 3.27 digs in the three wins ... double-double in 3-2 win at No. 14 Hawaii (9/11) with 16 kills and career-high 22 digs plus 2 aces and 4 blocks for 20.5 points ... another double-double with 10 kills and 10 digs, hitting .261, in sweep of Northern Illinois (9/10) ... a terrific line of 13 kills on 19 swings with 2 errors for a .579 percentage in 3-0 win over Villanova (9/2) ... led the team with 14 digs and added 9 kills on a .286 percentage in 3-0 win at Seattle U (9/1) ... upped her career-high in kills to 19 and tied her digs career-high with 18 in the 3-2 win at American (8/28) plus an ace and 2 blocks for a career-best 21.0 points ... posted 12 kills in the season-opener at James Madison (8/27) hitting .276 with 6 digs and 3 blocks ... a 2016 Preseason All-Pac-12 Team pick.

2015: Continued to develop into one of the best all-around players in the Pac-12, earning All-Pac-12 honorable mention and AVCA All-Region honorable mention ... second on the squad in kills with 300 and kills per set at 2.61 ... led the team and ranked second in the Pac-12 with 40 aces, a 0.35 per set average ... a Pac-12 All-Academic honorable mention ... led the team in kills in seven matches, led in aces in 18 matches, and led in digs in four matches ... had eight double-doubles in kills and digs ... six kills and an ace in the season-ending 3-1 loss to Nebraska in the Elite Eight (12/12) ... tallied 7 kills with 2 aces, 12 digs and 4 blocks in five set win over Ohio State in the round of 16 (12/11) ... connected for 10 kills (.261 Att%) with an ace and 8 digs in 3-1 win over Michigan State in NCAA round two ... hit .350 with 10 kills in tourney opening sweep of Denver (12/4) and served 2 aces ... in Pac-12 clinching sweep of WSU (11/28) had 10 kills on a .333 hit percentage and 4 digs ... filled stat sheet in sweep at Utah (11/25) with 10 kills (.280 Att%), 2 aces, 6 digs and 4 blocks for team-high 14.0 points ... a double-double with 11 kills and 14 digs plus 2 aces and 2 blocks in 3-1 win at Oregon (11/20) ... led UW with 10 kills on 19 swings with just 1 error (.474 Att%) plus an ace and 2 blocks in sweep at Oregon State (11/18) ... notched 8 kills on a .292 percentage with an ace in sweep of Cal (11/15) ... big match in 3-1 win over No. 6 Stanford (11/12) with 11 kills (.333 Att%) and 12 digs, a career-high 5 blocks and an ace ... a 7 kill, 6 dig, 2 block outing in 3-0 win at No. 19 Arizona (11/8) ... posted 15.0 points in just 3 sets in sweep at No. 20 Arizona State (11/6) with 10 kills (.444 Att%) 2 aces and 3 solo blocks plus 10 digs for a double-double ... hit for 10 kills, served 3 aces, had 13 digs and 2 solo blocks for 15.0 points in 3-1 win over No. 8 UCLA (11/1) ... tallied a double-double in the straight set upset win over No. 1 USC (10/30) with 13 kills and 12 digs, hitting .235 ... hammered 9 kills without a miss on 18 swings (.500 Att%) and tossed in 2 aces and 3 blocks ... matched career-high with 15 kills, hitting .250, with 2 aces and 2 blocks for a career-high 18.0 points in 2-3 loss at No. 11 Stanford (10/21) ... all-around strong match with 7 kills, 11 digs, an ace and 3 blocks in 3-0 win over No. 24 Oregon (10/16) ... led the Dawgs with 12 kills on a .381 attack percentage and served 2 aces to go with 7 digs in 3-0 win over Oregon State (10/14) ... strong all-around match with 8 kills, 7 digs, 3 blocks and an ace in 3-0 win over No. 5 Arizona State (10/9) ... hit .241 with 9 kills and 14 digs with 4 blocks and an ace in 3-1 win over No. 14 Arizona (10/7) ... had

Continued...

Scambray continued

13 digs and 2 blocks but struggled attacking with 9 errors to 5 kills in 3-1 setback at No. 2 USC (10/4) ... a great defensive effot in the win at No. 11 UCLA (10/2) with 5 block assists and 12 digs, adding 4 kills in the sweep ... delivered 13 kills and 13 igs for a double-double in the 3-2 win at Washington State (9/24) with one ace ... a great match at Oklahoma (9/18) with 13 kills and season-high 14 digs, hitting .400 with an ace and 3 blocks in four set win ... had a double-double with 11 kills and 12 digs and tossed in 2 aces and 2 assists in sweep of St. Mary's (9/11) ... had a team-high 9 digs and 2 aces in 3-0 win over Cal St. Northridge (9/10) ... served up 3 aces and had 10 digs plus 5 kills in 3-0 win over Murray State (9/4) ... hit .353 with 7 kills in sweep of Buffalo Bulls (9/4) ... averaged 3.33 kills per set in the three wins at the Norhtwest Challenge in Spokane, hitting .300 for the weekend and adding 1.44 digs per set and 4 aces ... led the win over Boise State with 13 kills on a .476 Att% with 2 aces and had 27 receptions without an error.

2014: An outstanding freshman season that saw her named to the Pac-12 All-Freshman Team and rank third on the team in points ... one of just two six-rotation players during the year along with Krista Vansant, averaging 2.32 kills per set and 2.23 digs per set, while handling the most serve-receive attempts on the team ... one of the top servers in the Pac-12, ranking fifth overall with 0.28 aces per set ... reached double-figure kill totals 10 times and double-figure digs 12 times, four times in the same match ... totaled 12 digs with 7 kills in the season-ending loss to Nebraska in the round of 16 ... had 8 kills without a miss on 28 swings (.286 Att%) with a season-high 18 digs in the 3-1 win over Hawaii (12/6) in the NCAA second round ... in the NCAA opener against New Hampshire, had 5 kills and 7 digs with 2 aces ... notched 5 kills and 11 digs with an ace in the sweep at Washington State (11/28) ... played a key role in the 3-1 win over No. 1 Stanford (11/26) with a double-double of 12 kills and 11 digs, hitting .290 and adding 3 blocks ... had 10 kills and 8 digs and an ace in the home sweep of the Sun Devils (11/23) ... just 4 kills but 12 digs in 3-0 win over No. 13 Arizona (11/21) ... a double-double with 14 kills on a career-high 49 swings and 12 digs but hit just .143 in the five-set defeat at Colorado (11/13) ... hit .333 with 7 kills, 2 aces, and 3 blocks in the 3-0 win over Oregon State (11/9) ... contributed 8 kills and 6 digs as UW swept No. 11 Oregon on 11/7 ... had 4 kills, 4 blocks, 4 digs and an ace as UW swept UCLA in L.A. on 10/31 ... in sweep at No. 20 USC (10/29) put down 9 kills and dug 5 balls ... connected for 12 kills on 27 swings with 2 errors (.370 Att%) with 7 digs in win over Buffs (10/26) ... a great night hitting with 9 kills at a .500 attack percentage and an ace in 3-0 win over Utah (10/24) ... on the road trip to Arizona, she had 8 kills at ASU and 7 kills at Arizona as the Huskies won both ... had 10 kills (.286 Att%) and served 3 aces for the third straight match in the 3-1 win over No. 11 Oregon (10/12) ... totaled 13 kills and 3 aces hitting .250 in 3-1 win at Oregon State (10/10) ... hit for 9 kills and served up 3 aces for 13.0 points in comeback over No. 20 UCLA (10/3) ... killed 8 balls and had 7 digs and a season-best 3 assists while hitting .267 in 10/3 sweep of No. 19 USC ... upped her season-best in kills to 15 in a great effort against the Bears (9/26), hitting .355 with 10 digs in the five-set win ... great first Pac-12 match with 12 kills on 18 swings with just 1 error for a .611 attack percentage in sweep of Washington State (9/24), plus 2 aces and 7 digs ... earned first Pac-12 Freshman of the Week honor on 9/22 after her role in the wins over Maryland and No. 4 Wisconsin ... against the Badgers (9/19) just missed a double-double with 9 kills and 10 digs and added 6 blocks for 12.5 points ... hit .476 against Maryland (9/18) with 10 kills on 21 swings with no errors and had 5 blocks ... tallied 9 kills on a .412 attack percentage with 4 blocks for 11.5 points in 3-0 win over UNLV (9/12) ... in sweep of Seattle U (9/11) posted 5 kills on 11 swings with 1 error (.364) and dug 6 balls ... played a big role in the 3-2 win at No. 10 BYU to snap BYU's 26-match home win streak, earning her first career double-double with 10 kills and 11 digs plus 4 block assists and an ace, totaling 13.0 points ... was named to the All-Tournament Team at the Northwest Challenge in her first weekend of competition ... had 5 kills against Boise State (8/30) with 27 receptions without an error ... in 3-2 win over Gonzaga (8/30) had 4 kills, 6 blocks, and 9 digs ... in her first college match, against Portland State (8/29), hit 1.000 with 7 kills on 7 swings plus an ace.

High School and Personal: Born in Torrance, California ... parents are Lora Miller and Mark and Tracy Scambray ... her father played football at Fresno State ... has one older brother, Shane, who plays football at Sacred Heart University ... one of the top recruits in her class having earned international experience with the U.S. Youth National Team ... a key part of the U.S. team that won silver at the 2013 FIVB Girls U18 World Championships in Thailand, becoming the first U.S. team of either gender to medal at the youth or junior level ... also a member of Team USA for the 2013 U23 World Championships, one of just four high school players, that competed in Mexico and was coached by U.S. National Coach Karch Kiraly ... ranked as the No. 9 overall player in her class in Prepvolleyball.com's Senior Aces list ... a Volleyball Magazine Fab-50 recruit ... led her high school to consecutive South Coast League titles and was named League MVP as a junior and a senior ... a 2013 All-CIF Division 1-AA First Team selection as a senior ... a member of the 2012 USA Youth National Training Team ... played eight years for the Tstreet volleyball club where she was a teammate of fellow incoming freshman Crissy Jones ... helped Tstreet 18s take third at the 2013 Junior Nationals in Texas after also taking third in the 17s in 2012 ... her club took 9th at Junior Nationals in Minnesota in 2014 ... graduated with a 3.5 GPA ... also considered California and Texas.

4 • Courtney Schwan • JR • Outside Hitter • 6-1 • Auburn, Wash. (Bellarmine Prep)



Season Match Highs

• 2016 Pac-12 Player of the Year

Kills	27 (11/23/16 vs UCLA)
Attacks	50, 2x (last 11/23/16 vs UCLA)
Hitting Pct	556 [15-0-27] (9/2/16 vs Villanova)
Assists	4, 3x (last 11/23/16 vs UCLA)
Aces	2, 3x (last 9/23/16 at USC)
Digs	20 (9/11/16 at Hawaii)
Blocks [BS-BA]	5 [2-3] (9/15/16 vs Maryland)
Points	28.5 (11/23/16 vs UCLA)

Career Match Highs

Kills	27 (11/23/16 vs UCLA)
	50, 2x (last 11/23/16 vs UCLA)
Hitting Pct	833 [10-0-12] (8/29/15 vs. Portland St)
Assists	4, 3x (last 11/23/16 vs UCLA)
Aces	2, 8x (last 9/23/16 at USC)
Digs	20, 2x (last 9/11/16 at Hawaii)
-	5 [2-3] (9/15/16 vs Maryland)
Points	28 5 (11/23/16 vs. IICI Δ)

Care	er Sta	ats	• 2016 Pac-12 Player of the Year • 2x Pac-12 Offensive Player of the Week (11/28 & 10/10)																		
Year	SP	K	K/S	E	TA	Pct	Α	A/S	SA	SA/S	SE	DIG	D/S	RE	BS	ВА	ТВ	B/S	BE	Points	Pt
2014	44	72	1.64	22	202	.248	4	0.09	3	0.07	3	41	0.93	7	1	30	31	0.70	4	91.0	2
0015	00	270	0.00	0.4	000	010		0.05	10	0.10	4.4	0.45	0.47	10		07	40	0.40	4.4	001 5	_

Pts/S 2.07 3.24 2015 99 279 2.82 64 693 .310 0.05 19 0.19 245 2.47 42 0.4211 321.5 5 11 13 37 37 43 7 463.5 2016 420 3.75 102 1020 .312 62 0.55 19 0.17 19 311 2.78 16 6 0.38 4.13 112 41 36 Total 255 771 3.02 188 1915 .304 71 0.28 0.16 33 597 2.34 12 104 116 0.45 22 876.0 3.44

• 2016 All-Pac-12 Team

2016: Posted team-leading 14 kills on a .440 Att% (14-3-25) in 3-0 win over Kentucky (12/3) in the NCAA second round ... in opening round NCAA tourney win over TAMCC, had 7 kills, 10 digs, and 3 blocks ... helped UW win Pac-12 outright with sweep at Washington State (11/26) with 10 kills and 9 digs, hitting .280 ... a career night in the huge 3-1 win over No. 8 UCLA that clinched a share of the Pac-12 title, as she had 27 kills on 50 attempts, breaking her previous career-best of 21 kills, while hitting .440 and adding 9 digs ... shared team lead with 19 kills, making just 2 errors on 37 swings for a .459 percentage, serving an ace and digging 7 in key 3-1 road win over No. 16 Utah (11/20) ... in four set win at Colorado (11/18) had 13 kills and 13 digs with 3 assists ... notched 5 kills, 8 digs, 3 assists and an ace in sweep of Arizona State (11/13) ... put down 14 kills on a .353 percentage (14-2-34) in sweep of No. 25 Arizona (11/10) with 8 digs ... a double-double with 16 kills and 13 digs plus an ace in 3-1 win over Oregon State (11/6) ... in loss to Oregon (11/4) had 6 kills and 7 digs, hitting .208 ... amassed team-high 11 kills, hitting .267, in 3-0 win at Cal on 10/28 ... had 9 kills, 8 digs, an ace and 2 assists in 3-0 loss at No. 17 Stanford (10/26) hitting .208 ... a 14 kill, 8 dig effort in 3-1 win over Arizona (10/23) hitting .333 ... hit .333 with 8 kills and led the team with 14 digs in sweep at Arizona State (10/21) ... racked up 15 kills with just 1 error on 28 swings for a .500 attack percentage, adding 10 digs and 2 blocks in sweep of Colorado (10/16) ... in 3-0 win over No. 21 Utah (10/14), had 9 kills and 10 digs, hitting .292 ... earned first career Pac-12 Offensive Player of the Week on 10/10 after averaging 5.00 kills and 3.86 digs per set, hitting .338 over two road wins at Oregon schools ... matched her career-high with 21 kills plus 17 digs, hitting a stellar .421 and added 4 assists in 3-1 win at Oregon State (10/9) ... a match-high 14 kills on 42 swings with 3 errors (.262 Att%) with 10 digs, an ace, and 2 blocks as UW knocked off No. 20 Oregon in Eugene (10/7) ... led the Dawgs with 18 kills and hit .421 (18-2-38) in four set victory over Cal (9/29) ... a double-double with 15 kills and 13 digs, hitting .240, plus an ace and 2 blocks in five set setback to No. 9 Stanford (9/28) ... in sweep at No. 21 USC (9/23) led UW with 13 kills and added 9 digs plus 2 aces and a block ... a double-double of 15 kills and 12 digs, hitting .220, but came in a 3-1 loss to Washington State (9/21) ... tallied 17 kills with 3 errors on 33 swings (.424) with 2 aces, 8 digs, and 3 blocks in 3-1 win over Oklahoma (9/16) ... new career-high 5 blocks, 2 solos, plus 6 kills in 3-0 win over Maryland (9/15) ... helped the Huskies to the Outrigger Resorts Invite title in Hawaii and was named to the All-Tournament Team with 3.09 kills/set and 3.36 digs/set in the tourney ... capped off the Outrigger tourney with 19 kills, hitting .415, with a career-high-tying 20 digs in five set win over No. 14 Hawaii (9/11) ... posted 9 kills and 7 digs in sweep of Northern Illinois (9/10) ... in sweep of Utah Valley (9/9) had 6 kills without a miss on 14 swings (.429) plus 3 assists, 2 aces and 10 digs ... churned out 15 kills without an error on 27 swings for a .556 attack percentage with 8 digs and 3 blocks in 3-0 win over Villanova (9/2) ... had 9 kills and 14 digs with 3 assists in 3-1 win over Idaho (9/2) ... hit .500 with 12 kills, 1 error, on 22 swings plus 2 blocks in 3-0 win at Seattle U (9/1) ... a big career-best in the 3-2 win at American (8/28) with 21 kills, most by a Husky since 2014, hitting .370 (21-4-46) plus 14 digs and a career-high 4 assists ... led the team with 13 kills, hitting .323, in the 3-0 win at James Madison to start the year, also getting 9 digs and 3 assists.

2015: Stepped up into a lead role and responded with a great season, leading the team with a 2.82 kills per set average and ranking third with 279 total kills ... second on the squad with 2.47 digs per set and had 19 aces to just 11 service errors ... led the team in kills in 15 matches, more than any other player, and led in digs in five matches ... had four double-doubles on the year ... five kills with 9 digs in the 3-1 loss to Nebraska in the NCAA quarterfinals (12/12) ... put down 9 kills with a team-high 15 digs and an ace in the 3-2 victory over Ohio State in the round of 16 on 12/11 ... finished with 9 kills on a .381 attack perncetage in four set win over Michigan State in NCAA second round (12/5) ... matched season-high with 16 kills in NCAA opening win over Denver (12/4) hitting .615 (16-0-26) and adding 9 digs ... great line against the Cougars with 11 kills on 19 swings and 1 error for a .526 Att% plus 8 digs as UW clinched share of Pac-12 title ... notched 8 kills with 10 digs and 2 aces in road sweep of the Utes (11/25) ... had a team-high 12 kills on a career-high 44 swings in 3-1 win at Oregon (11/20) with 9 digs and 4 blocks ... posted 9 kills and 9 digs with an ace and 2 blocks in sweep at Oregon State (11/18) ... in sweep of Cal (11/15) hit .400 with 7 kills on 15 swings with 11 digs and 2 blocks ... an 8 kill and 11 dig effort in 3-1 win over No. 6 Stanford (11/12) ... one kill off a double-double in sweep at No. 19 Arizona (11/8) as she had 9 kills (.308 Att%) and 13 digs ... shared team lead in kills with 10 at No. 20 Arizona State (11/6) hitting .250 with 8 digs ... posted a double-double with 11 kills and 12 digs, hitting .321 with an ace in 3-1 win over No. 8 UCLA (11/1) ... a great defensive effort with 11 digs, 10 in the first two sets, in the 3-0 win over No. 1-ranked USC (10/30) with 5 kills as well ... had 7 kills in just two sets, hitting .417 with 2 aces in sweep at Cal (10/23) ... contributed 4 kills and 3 blocks in 2-3 loss at No. 11 Stanford (10/21) ... had a kill and a block in limited time in 3-0 win over No. 24 Oregon (10/16) ... returned to action after missing three full matches against Oregon State (10/14) and had a kill and a solo block in limited action ... started and had 3 kills early in win at No. 11 UCLA (10/2) but suffered a foot injury in the first set and did not return ... hit .429 with a team-high 10 kills, tossing in 2 aces as well in the sweep of Colorado on 9/27 ... a career-high 20 digs and 14 kills plus 3 blocks in the five-set win at Washington State (9/24) ... upped her career-high to 16 kills and added 11 digs, hitting .467 in the 3-1 win at Oklahoma (9/18) ... in the sweep of Maryland (9/17) earned 8 kills (.389 Att%) with 7 digs ... put down 14 kills

Continued...

Schwan continued

and 12 digs for her first ever double-double in the 3-0 win over St. Mary's (9/11) ... hit over .700 with 10+ kills for the second time in the season in 3-0 win over Cal St. Northridge (9/11), as she had a line of 11-1-14 plus 2 aces and 6 digs ... had 10 kills and 6 digs, hitting .474 in sweep of Cal St. Northridge (9/10) ... shared team lead with 10 kills on a .381 percentage with 7 digs in sweep of Murray State (9/4) ... hit .429 with team-high 9 kills in sweep of Buffalo (9/4) and served up 2 aces ... had double-figure kills totals in all three matches of the Northwest Challenge, earning tournament MVP honors as she averaged 4.00 kills/set and hit .444 ... had 10 kills on 12 swings with no errors in just 2 sets in the sweep of Portland State (8/29) for a .833 attack percentage that ranks third-best at UW in the rally scoring era ... opened the season with a new career-high 12 kills with 2 errors on 20 swings for a .500 attack percentage plus 9 digs in the sweep of Gonzaga (8/28).

2014: Appeared in 20 matches in her first season, starting six, and averaged 1.64 kills per set, hitting .248 ... checked into the NCAA match against Nebraska and had 1 kill on 4 swings with 3 blocks ... a pair of kills in the NCAA opening sweep of New Hampshire (12/5) ... five kills, 4 digs and 2 blocks in the regular season finale, a 3-0 win, at Washington State (11/28) ... added 5 kills and a block assist to the 3-1 upset win over No. 1 Stanford (11/26) ... followed up big Arizona match with 8 kills on a .333 percentage with 3 blocks in sweep of Arizona State (11/23) ... saw first action in 13 matches in home match against No. 13 Arizona, and had the best match of her career to that point with 9 kills and no errors on 15 swings for a .600 attack percentage ... checked in to provide a lift in the come-from-behind 3-2 win over No. 20 UCLA (10/3) getting 2 kills on 13 swings without an error ... a pair of kills and a pair of blocks in sweep of Washington State (9/24) ... hit .500 with 4 kills on 8 swings in the 3-0 win over Maryland (9/18) ... started and had 5 kills on 16 swings without a miss plus 7 digs, an ace and 2 blocks in win over UC Davis (9/12) ... led the team in kills for the first time with 10 against UMBC (9/6) adding 7 digs and an ace and hitting .421 ... started the win over Utah Valley (9/6) contributing 6 kills and 7 digs and 3 blocks ... totaled 7 kills while hitting .333 in her first weekend of action at the Northwest Challenge, getting 3 kills apiece in wins over Portland State and Boise State and an ace against PSU, plus 1 kill and 4 digs in one set vs. Gonzaga.

High School and Personal: Born in Spokane, Washington ... parents are Paula and Kurt Schwan ... has one older sister, Alexiya, and one younger sister, McKenzie ... mother played volleyball and dad played basketball both at Lewis-Clark State College ... the two-time Gatorade State Player of the Year for Washington, winning the honor as a junior and senior as she led Bellarmine Prep to consecutive state titles ... ranked 19th on PrepVolleyball.com's annual Senior Aces list of the top recruits in the country ... an AVCA First Team All-American for 2013-14 ... a member of Volleyball Magazine's 2013-14 Fab 50 ... a 2013 MaxPreps First Team All-American ... three times named the Tacoma News Tribune's All-Area player of the Year ... received the USA Today Inspiration Award in 2013 ... played for the USA Junior National Team at the 2014 NORCECA U20 Championships and was named Best Spiker of the tournament as the U.S. won gold ... also played on the U.S. Youth National Team that won the 2012 NORCECA U18 Championship ... played six years for the Kent Juniors Volleyball Club coached by Paula Schwan and Bill Callier ... led her team to wins at the Emerald City Classic in 2013 and 2014 ... Kent Juniors took 25th at Junior Nationals in 2014 in Minneapolis ... also lettered four years in softball and two years in basketball ... graduated with a 3.53 GPA ... also considered California, Oregon, and Washington State.

13 • Bailey Tanner • JR • Setter • 6-1 • San Clemente, Calif. (San Clemente)



Season Match Highs

Kills	4, 3x (last 10/23/16 at Arizona)
Attacks	9 (11/23/16 vs UCLA)
Hitting Pct	800 [4-0-5] (9/2/16 vs Idaho)
Assists	56 (9/11/16 at Hawaii)
Aces	4 (9/28/16 vs Stanford)
Digs	13 (8/28/16 at American)
Blocks [BS-BA]	6, 2x (last 11/20/16 at Utah)
Points	7.5 (10/9/16 at Oregon St)

Career Match Highs

Kills	13, 2x (last 11/15/15 vs California)
Attacks	32 (10/30/15 vs USC)
Hitting Pct	632 [13-1-19] (11/15/15 vs California)
Assists	56 (9/11/16 at Hawaii)
Aces	4 (9/28/16 vs Stanford)
Digs	18 (11/13/14 at Colorado)
Blocks [BS-BA]	6, 2x (last 11/20/16 at Utah)
Points	15.0 (10/30/15 vs USC)

Care	er Sta	its	• 2016 All-Pac-12 Team • 2014 Pac-12 All-Freshman Honorable Mention								• 2015 All-Pac-12 Honorable Mention												
Year	SP	K	K/S	Е	TA	Pct	Α	A/S	SA	SA/S	SE	DIG	D/S	RE	BS	ВА	ТВ	B/S	BE	Points	Pts/S		
2013										R	edsh	irted											
2014	110	1	0.01	2	5	200	629	5.72	17	0.15	30	184	1.67	1	0	0	0	0.00	0	18.0	0.16		
2015	114	98	0.86	38	263	.228	648	5.68	22	0.19	31	196	1.72	1	0	37	37	0.32	6	138.5	1.21		
2016	112	66	0.59	21	150	.300	1231	10.99	24	0.21	34	228	2.04	1	9	60	69	0.62	5	129.0	1.15		
Total	336	165	0.49	61	418	.249	2508	7.46	63	0.19	95	608	1.81	3	9	97	106	0.32	11	285.5	0.85		

2016: Guided team to a .337 Att% in 3-0 win over Kentucky in NCAA round two (12/3) with 35 assists, an ace, and 3 blocks, and had 3 kills on 3 attempts ... 29 assists and a pair of aces in sweep of Texas A&M-Corpus Christi (12/2) in NCAA round one ... totaled 36 assists and 9 digs in 3-0 win at WSU (11/26) that clinched the Pac-12 outright ... set the Dawgs to a .310 attack percentage with 51 assists, 2 aces and 3 blocks, in 3-1 win over No. 8 UCLA that clinched a share of the Pac-12 ... in 3-1 win at No. 16 Utah (11/20) had 44 assists, 8 digs, and tied career-high with 6 blocks ... a double-double with 55 assists and 11 digs, helping UW hit .294 in 3-1 win at Colorado (11/18) ... set the Dawgs to a .350 attack percentage in sweep of Arizona State (11/13) with 37 assists, 9 digs, 3 blocks, an ace and 2 kills ... tallied 35 assists in 3-0 win over No. 25 Arizona (11/10) with 6 digs and 3 blocks ... racked up 50 assists with 5 digs and fired 2 aces in 3-1 win over Oregon State (11/6) ... a double-double with 34 assists and 10 digs as the Dawgs hit .272 in sweep of Cal (10/28) ... totaled 30 assists with 5 digs and 4 kills (.375 Att%) in defeat at No. 17 Stanford (10/26) ... passed 2,000 career assists in 3-1 win at Arizona with 51 assists plus 4 kills and 9 digs ... a 30 assist night with 2 kills and 2 blocks in road sweep at Arizona State (10/21) ... helped run a .365 attacking effort in 3-0 win over Colorado (10/16) with 37 assists, a team-high 11 digs, and also a career-best 6 blocks ... had 27 assists in sweep of Utah (10/14) with 4 kills on 8 attacks to hit .500 plus 4 digs ... scored a season-best 7.5 points in 3-1 win at Oregon State (10/9) with 4 kills (.667 Att%), 2 aces, and 3 blocks, while adding 40 assists and 9 digs ... distributed 30 assists in three sets as UW beat No. 20 Oregon in Eugene on 10/7 ... set the Huskies to a .328 Att% with 51 assists in just four sets in 3-1 win over Cal (9/29) and added 11 digs and 4 blocks ... had 46 assists and served a career-high 4 aces plus several long serving runs in 2-3 loss vs No. 9 Stanford (9/28) ... led UW to a .340 attack percentage in 3-0 win at No. 21 USC with 38 assists with an ace, 5 digs, and 2 blocks ... posted 40 assists, 3 kills on 5 swings (.600 Att%) with an ace, 8 digs, and 3 blocks in 1-3 setback to WSU (9/21) ... named to All-Tournament Team at Pac-12 Challenge where UW beat Maryland, Oklahoma ... dished 51 assists in 3-1 win over Sooners (9/16) to go with 6 digs, 2 blocks, 2 kills ... 27 assists and 8 digs in sweep of Maryland ... raised her career-high in assists to 56 in 3-2 win at No. 14 Hawaii (9/11) and added 10 digs, an ace, 2 kills and 2 blocks ... helped UW hit .324 in sweep of Northern Illinois (9/10) with 36 assists and 4 blocks ... paced the offense to a .393 attack percentage in win over Villanova (9/2) with 38 assists and 2 blocks ... a double-double with 45 assists and 10 digs plus 3 blocks and 4 kills on 5 swings as UW beat Idaho in four (9/2) ... 29 assists helping the team hit .323 in sweep at Seattle U (9/1) ... increased her career-high for assists by 18 in one match, as she had 48 in the five set win over American on 8/28 and added 13 digs for a double-double ... opened the season with 29 assists and 8 digs in the 3-0 win at James Madison (8/27).

2015: One of two setters in the 6-2 rotation and midway through the season began to play in the front row as an outside hitter as well ... earned All-Pac-12 honorable mention ... setting helped the Huskies rank second in the NCAA with a .305 attack percentage ... had 98 kills after one as a redshirt freshman and ranked third on the team with 22 aces ... led the team in assists in 17 matches, and led in kills in 2 matches, including win over No. 1 USC, and aces in 8 matches ... had eight doubledoubles, two in kills-assists and six in assists-digs ... a Pac-12 All-Academic honorable mention ... a double-double in season finale with 25 assists, a season-high 12 digs, a career-high 5 blocks, 6 kills and an ace in four set loss to Nebraska in the Elite Eight (12/12) ... in 3-2 win over Ohio State (12/11) in the NCAA round of 16, had 6 kills, 21 assists, 6 digs, 2 blocks and an ace ... a team-high 23 assists plus 6 kills, 3 digs, 3 blocks, and an ace in 3-1 win over Michigan State (12/5) in NCAA second round ... helped UW hit .429 with 19 assists and hit .444 herself with 6 kills, adding 2 blocks in 3-0 win over Denver in NCAA opener (12/4) ... a double-double with 23 assists and 10 digs plus 7 kills and an ace in sweep of WSU (11/28) that clinched share of Pac-12 title ... a line of 16 assists, 2 kills and 6 digs in sweep at Utah (11/25) ... recorded 23 assists and 9 digs with an ace and 5 kills as UW beat Oregon, 3-1 on 11/20 ... led the team with 13 kills on 19 swings with just 1 error for a career-best .632 percentage, adding 18 assists in 3-0 win over Cal (11/15) ... matched career-high with 30 assists and had 10 digs for a double-double, adding 5 kills, 4 blocks, and an ace in 3-1 win over No. 6 Stanford (11/12) ... great all-around match at No. 19 Arizona (11/8) with 24 assists, 4 kills on 8 swings, 5 digs and 2 blocks in sweep ... helped Huskies hit .289 with 16 assists and 8 digs in 3-0 road win at No. 20 ASU (11/6) ... in 3-1 home win over No. 8 UCLA (11/1) had season-high 28 assists and 11 digs for a double-double, adding 4 kills and 2 blocks ... was featured on offense and led UW in points for the first time ever in the 3-0 win over No. 1-ranked USC (10/30) as she had 13 kills (.250 Att%) on a career-high 32 attacks (previous high was 14) with 16 assists, 6 digs, and an ace ... a team-high 23 assists in 3-0 win over Cal (10/23) with 5 digs and 2 blocks ... put up 26 assists and had her most effective night as an attacker with a career-high 8 kills, hitting .357, in 2-3 loss at No. 11 Stanford (10/21) ... posted 19 assists, served 2 aces, had a kill, a block, and 5 digs in sweep of No. 24 Ducks (10/16) ... helped the Huskies hit .295 in sweep of Oregon State (10/14) with 17 assists ... a team-high 19 assists in the 3-0 win over No. 5 Arizona State (10/9) with 2 kills and 2 blocks ... a 21 assists, 6 dig line in 3-1 win over No. 14 Arizona (10/7) ... led the team with 24 assists and added 10 digs for a double-double, plus 3 kills and 2 blocks for a career-high 4.0 points in 3-1 setback at No.

Continued...

Tanner continued

2 USC (10/4) ... continued to progress as a hitter in 3-0 win at No. 11 UCLA (10/2), getting a career-high 3 kills on 5 swings without an error and adding 15 assists and 11 digs for a double-double ... 12 assists and a kill to close out the first set in 3-0 win over Colorado (9/27) ... a team-high 26 assists, plus a kill and her first two career blocks in 3-2 win at Washington State (9/24) ... piloted the offense to a .402 attack percentage, with 24 assists, in 3-1 win at Oklahoma (9/18) ... put up 17 assists with 6 digs and an ace in 3-0 win over Maryland (9/17) ... had 18 assists and 8 digs in 3-0 win over St. Mary's (9/11) as UW hit .336 ... in second win over Matadors (9/11) had 16 assists, 8 digs and 2 aces in three sets ... helped the Dawgs hit .500 in a sweep of Buffalo (9/4) with 17 assists ... posted 14 assists an ace and 5 digs in 3-0 win over Murray State (9/4) as UW hit .411 ... averaged 5.38 assists per set and had 4 aces over the season-opening Northwest Challenge, as the Huskies swept Gonzaga, Boise State, and Portland State in Spokane, helping the team hit .363 for the weekend.

2014: Appeared in 30 of 34 matches during her redshirt freshman year as one of two setters in UW's 6-2 rotation ... helped set the Huskies to a .311 attack percentage for the year and was named Pac-12 All-Freshman Team honorable mention ... led the team in assists in 14 matches during the year and had three double-doubles ... had 26 assists and 5 digs in the season-ending loss to Nebraska in the round of 16 ... a double-double in the NCAA round two win over Hawaii with 25 assists and 12 digs ... served a pair of aces and had 16 assists, helping UW hit .451 in the 3-0 win over New Hampshire in the NCAA opener (12/5) ... notched 21 assists with an ace in the sweep of WSU (11/28) ... had a double-double with 26 assists and 10 digs in the 3-1 victory against No. 1-ranked Stanford (11/26) helping the Huskies hit .331 ... a team-high 22 assists in 3-0 win over No. 22 Arizona State as UW hit .376 ... set 18 assists with 5 digs in home sweep of No. 13 Arizona on 11/21 ... doubled her career-high for digs with 18 to go with 26 assists and 2 aces in the five-set setback at Colorado (11/13) ... a 19 assist and 3 digs line in 3-0 win over Oregon State (11/9) as UW hit .344 ... helped pace the team to a .366 mark in the 3-0 win over No. 11 Oregon (11/7) with a team-high 22 assists and season-best 9 digs ... set the team to a scorching .455 hitting percentage in a sweep at No. 16 UCLA (10/31) with 12 assists ... shared team lead with 23 assists as the Huskies sweet on the road at No. 20 USC (10/29) ... team-highs in assists with 21 and digs with 9 in sweep of Colorado (10/26) ... helped the Huskies hit .446 in the 3-0 win over Utah (10/24) with 20 assists ... posted 28 assists and a season-best 9 digs in the 3-1 win at No. 16 Arizona (10/19) as the Huskies hit .295 ... team-best 23 assists with 6 digs as UW swept No. 17 Arizona State (10/17) ... set 18 assists and added 8 digs and an ace in the 3-1 win at No. 11 Oregon (10/12) ... in 3-1 win over Oregon State (10/10) posted 22 assists and 8 digs ... a team-high 26 assists in the five-set win over No. 20 UCLA (10/3) and dug a season-high 8 balls ... in the 3-0 win over No. 19 USC (10/1) had a team-high 20 assists and added 4 digs ... in 3-2 road win over Cal (9/26) had 27 assists as the team hit .318 and added a pair of aces ... led the team with 19 assists in 3-0 win over Washington State (9/24) as UW hit .350 ... set 15 assists and added 1 ace and 3 digs in the huge 3-2 win over No. 4 Wisconsin (9/19) ... served a pair of aces and had 15 assists plus 6 digs in sweep of Maryland (9/18) ... hit the 30 assist mark for the first time in UW's five-set win over No. 10 BYU (9/5) in Provo, helping the Huskies hit .284 as a team and adding 5 digs ... served an ace to go with 14 assists and 7 digs in the 3-0 sweep of Utah Valley (9/6) ... made her collegiate debut in UW's three matches at the Northwest Challenge, helping the team to wins over Portland State, Gonzaga, and Boise State, averaging 4.82 assists per set with highs of 24 assists and 7 digs in the 3-2 win over Gonzaga.

2013: Redshirted the season while rehabbing from a foot injury.

High School and Personal: Born in Laguna Beach, Calif. ... parents are Desiree and Troy Tanner ... has twin older brothers Carson and Riley ... father, Troy, is a volleyball great who won gold for Team USA in the 1988 Olympics as a player, and coached Misty May and Kerri Walsh to their beach volleyball gold medal in the 2008 Olympics, as well as winning two NCAA titles as an assistant coach for the BYU men's team ... was ranked 15th on the 2012 Senior Aces list by PrepVolleyball.com and third among S/OH combos ... a 2013 selection in Volleyball Magazine's annual Fab 50 list of the top recruits ... also a top-50 junior class recruit by PrepVolleyball for the 2011 fall season ... played setter as well as outside hitter for the Tstreet club which also produced Huskies Cassie Strickland, Crissy Jones, and Tia Scambray ... helped Tstreet 18s to the semis of the 2013 USAV nationals, and a victory at the prestigious Las Vegas Classic as the team was ranked No. 1 nationally for much of the season, finishing No. 4 according to PrepVolleyball.com ... her Tstreet 17s team took bronze at Junior Nationals and silver at the Las Vegas Classic in the 17 Open division and was ranked third nationally in the final 2012 club rankings ... Tstreet won the SoCal Qualifier in 2012 and 2013 ... enjoys going to the beach, bodysurfing, and spending time with family, friends, and dogs Fish, Bamboo, Leo, and Cracker.

Volleyball Box Score 2016 Washington Volleyball Washington vs James Madison (Aug 27, 2016 at Harrisonburg, Va.)

		Attack						Serve				Block				
#	Washington	S K E TA Pct Ast					SA	SE	RE	Dig	BS	BA	BE	BH	Pts	
4	Schwan, Courtney	3	13	3	31	.323	3	0	0	1	9	0	1	0	0	13.5
6	Niece, Avie	3	3	2	11	.091	0	0	0	0	1	0	6	0	0	6.0
7	McLain, Kameron	2	3	1	4	.500	0	0	0	0	1	0	0	0	0	3.0
13	Tanner, Bailey	3	0	0	1	.000	29	0	0	0	8	0	1	0	1	0.5
20	Scambray, Tia	3	12	4	29	.276	1	1	1	0	6	0	3	1	0	14.5
28	Jones, Crissy	3	7	4	35	.086	0	1	0	0	10	1	2	0	0	10.0
2	McPherson, Shayne	3	0	0	0	.000	1	4	4	1	17	0	0	0	0	4.0
12	DeHoog, Carly	2	1	0	2	.500	0	0	0	0	1	0	0	0	0	1.0
18	Julye, Destiny	3	4	1	7	.429	0	0	1	0	1	0	1	0	0	4.5
22	Finau, Jade	2	0	0	0	.000	3	0	0	0	0	0	0	0	0	0.0
	Team									3						
	Totals	3	43	15	120	.233	37	6	6	5	54	1	14	1	1	57.0

TOTAL TEAM BLOCKS: 8.0

	Tear	n Att	ac	k B	y Set		
	Set	K	Ε	TΑ	Pct	Sideout	Pct
Ī	1	13	6	40	.175	11-20	55%
	2	18	4	48	.292	14-25	56%
	3	12	5	32	.219	10-16	62%
						25.61	E 70/

SET SCORES	1	2	3	Team Records:
Washington (3)	25	27	25	1-0
James Madison (0)	19	25	15	3-1

				At	tack			Sei	rve			E	Block	(
#	James Madison	s	K	E	TA	Pct	Ast	SA	SE	RE	Dig	BS	BA	BE	ВН	Pts
1	Goodman, Janey	3	10	8	41	.049	0	1	1	0	3	0	4	0	0	13.0
6	Gail, Taylor	3	5	1	16	.250	0	0	0	0	0	0	5	0	0	7.5
8	Recker, Bryn	3	7	5	22	.091	2	1	0	0	5	0	1	1	0	8.5
15	Yaglioglu, Tilbe	3	0	0	0	.000	10	0	1	0	5	0	0	0	0	0.0
16	Vahos, Kelly	3	3	2	10	.100	0	1	0	1	8	0	0	0	0	4.0
17	Robertson, Kelly	3	2	0	6	.333	0	0	2	0	2	0	1	0	0	2.5
2	Brind'Amour, Briley	1	0	0	0	.000	0	0	0	0	0	0	0	0	0	0.0
3	Driscoll, Sarah	3	0	0	0	.000	0	0	1	2	5	0	0	0	0	0.0
7	Whitmire, Kate	2	4	2	7	.286	0	0	0	0	0	0	1	0	0	4.5
10	Martin, Sarah	3	0	0	5	.000	16	1	1	1	6	0	0	0	1	1.0
12	Austin, Taylor	3	1	0	1	1.000	3	1	0	2	16	0	0	0	0	2.0
	Totals	3	32	18	108	.130	31	5	6	6	50	0	12	1	1	43.0

Team Attack By Set

Jet	- 1	L 1/A	rct	Jideout	rct	
1	8	4 35	.114	10-24	41%	
2	17	6 48	.229	14-27	51%	
3	7	8 25	040	9-24	37%	
				33-75	43%	

TOTAL TEAM BLOCKS: 6.0

Site: Harrisonburg, Va. (Sinclair Gym)
Date: Aug 27, 2016 Attend: 512 Time: 1:31
Referees: Monica Deckers, Dustin Crosby

	1	2	3	Total
Tie scores	3	13	3	19
Lead change	2	7	Ω	9

Volleyball Box Score 2016 Washington Volleyball #7 Washington vs American (Aug 28, 2016 at Washington, D.C.)

		-		At	tack			Se	rve			E	Block	c		
#	Washington	s	K	E	TA	Pct	Ast	SA	SE	RE	Dig	BS	ВА	BE	вн	Pts
4	Schwan, Courtney	5	21	4	46	.370	4	1	2	0	14	0	2	0	0	23.0
6	Niece, Avie	5	4	2	7	.286	0	0	0	0	2	0	5	2	0	6.5
13	Tanner, Bailey	5	3	2	6	.167	48	1	3	0	13	0	0	0	1	4.0
15	Bajema, Kara	2	1	1	6	.000	0	0	1	0	0	0	1	0	0	1.5
20	Scambray, Tia	5	19	9	47	.213	3	1	3	3	18	0	2	0	0	21.0
28	Jones, Crissy	5	17	4	42	.310	1	1	1	0	19	0	2	0	0	19.0
2	McPherson, Shayne	5	0	0	0	.000	1	0	3	1	11	0	0	0	0	0.0
7	McLain, Kameron	3	1	1	3	.000	0	0	0	0	0	0	0	1	0	1.0
12	DeHoog, Carly	2	1	0	1	1.000	0	0	0	0	1	0	0	0	0	1.0
14	Onosko, Cailin	5	0	0	0	.000	0	0	0	0	2	0	0	0	0	0.0
18	Julye, Destiny	3	2	5	8	375	0	0	1	0	2	0	0	0	0	2.0
22	Finau, Jade	2	0	0	0	.000	4	0	0	0	0	0	0	0	1	0.0
	Team									2						
	Totals	5	69	28	166	247	61	4	14	6	82	n	12	3	2	70 N

Team Attack By Set

6-10 60% 63-100 62% 3 26 .346

SET SCORES

1 2 3 4 5 25 19 17 25 15 17 25 25 23 10

TOTAL TEAM BLOCKS: 6.0

				At	tack			Se	rve			E	Block	k		
#	American	s	K	Е	TA	Pct	Ast	SA	SE	RE	Dig	BS	BA	BE	вн	Pts
1	Kazala, Aleksandra	5	17	1	45	.356	1	1	2	3	17	0	1	1	0	18.5
5	Webb, Shannon	5	11	7	55	.073	2	3	5	1	8	0	1	0	0	14.5
12	Etheridge, Kennedy	5	2	0	12	.167	39	1	0	0	13	0	4	1	0	5.0
16	McKenzie, Loren	5	2	0	6	.333	0	0	0	0	0	1	5	1	0	5.5
18	Kurdziuk, Julita	3	1	1	2	.000	0	0	0	0	0	0	0	0	0	1.0
19	McBride, Vela	5	11	3	19	.421	0	0	0	0	1	0	2	0	0	12.0
3	Vlaanderen, Shelby	1	0	0	0	.000	0	0	0	0	1	0	0	0	0	0.0
6	Ellison, Jasmine	5	0	0	0	.000	0	0	1	0	1	0	0	0	0	0.0
10	Sochacka, Aleksandra	5	4	4	22	.000	0	0	3	0	7	0	1	2	0	4.5
11	Largay, Kristen	5	0	0	0	.000	2	1	0	0	17	0	0	0	0	1.0
	Totals	5	48	16	161	.199	44	6	11	4	65	1	14	5	0	62.0

Team Attack By Set

Set	K	E TA	Pct	Sideout	Pct
1	9	3 34	.176	12-24	50%
2	13	4 40	.225	12-20	60%
3	11	3 30	.267	16-17	94%
4	10	3 33	.212	17-25	68%
5	5	3 24	.083	6-15	40%
				63-101	62%

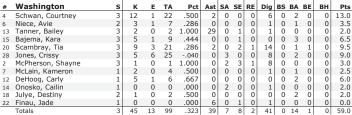
TOTAL TEAM BLOCKS: 8.0

Site: Washington, D.C. Date: Aug 28, 2016 Attend: 2039 Time: 2:15 Referees: Charles Ezigbo, Chad Zimmerman

3 2 0 5 Total 1 16 1 6 1 0 0 **2** 7 4 4 6 1 Tie scores Lead change



Volleyball Box Score 2016 Washington Volleyball #5 Washington vs Seattle U (Sep 01, 2016 at Seattle, WA)



Team Attack By Set

Set		LIA	ru.	Sideout	PUL
1	17	5 40	.300	15-25	60%
2	15	3 30	.400	6-10	60%
3	13	5 29	.276	12-16	75%
				33-51	64%

TOTAL TEAM BLOCKS: 7.0

1 2 26 25 24 10 **3** 25 15 SET SCORES Washington (3) Seattle U (0)

		1		Att	tack			Sei	ve			E	Block	c		
#	Seattle U	s	K	E	TA	Pct	Ast	SA	SE	RE	Dig	BS	BA	BE	ВН	Pts
6	Stojanovic, Maja	3	6	3	14	.214	0	0	2	0	1	0	3	0	0	7.5
12	Mamic, Matea	3	5	8	26	115	1	0	0	2	8	0	1	0	0	5.5
13	Harris, Shae	3	0	1	3	333	21	1	0	1	6	0	1	0	0	1.5
16	Glavinic, Katarina	3	1	0	6	.167	0	0	0	0	0	1	1	0	0	2.5
17	Duarte, Mila	3	4	3	13	.077	0	1	1	0	3	0	0	0	0	5.0
18	Marinkovic, Katarina	3	9	3	25	.240	0	0	0	1	4	0	2	0	1	10.0
2	Lane, Kerry	1	0	0	0	.000	0	0	1	0	0	0	0	0	0	0.0
3	Borje-Bonkowski, Aly	3	0	0	0	.000	0	0	0	0	4	0	0	0	0	0.0
10	Ivanis, Iris	3	0	0	0	.000	1	0	1	2	8	0	0	0	0	0.0
11	Pehanick, Gabrielle	1	0	0	0	.000	0	0	0	0	0	0	0	0	0	0.0
	Team									1						
	Totals	3	25	18	87	.080	23	2	5	7	34	1	8	0	1	32.0

Team Attack By Set

K E TA Pct Sideout Pct 13 5 29 .276 14-25 56% 7 5 33 .061 6-25 23% 5 8 25 -.120 11-24 45%

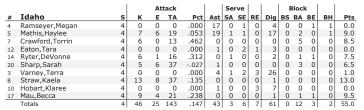
TOTAL TEAM BLOCKS: 5.0

Site: Seattle, WA (Connolly Complex)
Date: Sep 01, 2016 Attend: 537 Time: 1:25
Referees: Robyn Filimaua, Allan Chinn, McIntosh, Anagnos

2 4 3 Tie scores 0 Lead change



Volleyball Box Score 2016 Washington Volleyball Idaho vs #5 Washington (Sep 02, 2016 at Seattle, Wash.)



		y Jei	L D	Lac	III AL	i ea
Pct	Sideout	Pct	TA	Е	K	Set
58%	14-24	.114	35	7	11	1
64%	13-20	.128	39	6	11	2
58%	14-24	.188	32	5	11	3
47%	12-25	.162	37	7	13	4
560%	E2 02					

TOTAL TEAM BLOCKS: 6.0

3 2 4 SET SCORES Team Records: Idaho (1) Washington (3) 18 25 21 16 3-1 25 19 25 25 4-0

				At	tack			Sei	rve			E	Block	k		
#	Washington	S	K	E	TA	Pct	Ast	SA	SE	RE	Dig	BS	BA	BE	BH	Pts
4	Schwan, Courtney	4	9	6	35	.086	3	0	1	1	14	0	1	0	0	9.5
7	McLain, Kameron	3	4	1	7	.429	0	0	0	0	1	0	1	3	0	4.5
13	Tanner, Bailey	4	4	0	5	.800	45	0	2	0	10	1	2	0	1	6.0
15	Bajema, Kara	4	8	1	14	.500	0	2	0	0	3	0	6	1	0	13.0
20	Scambray, Tia	4	8	7	33	.030	1	2	1	1	9	1	2	1	0	12.0
28	Jones, Crissy	4	16	3	35	.371	1	2	0	0	12	2	1	0	0	20.5
2	McPherson, Shayne	4	0	0	0	.000	0	1	3	1	11	0	0	0	0	1.0
12	DeHoog, Carly	3	0	2	8	250	0	0	0	0	0	0	0	0	0	0.0
14	Onosko, Cailin	1	0	0	0	.000	0	0	1	0	0	0	0	0	0	0.0
18	Julye, Destiny	4	5	1	8	.500	0	0	0	0	0	0	1	0	0	5.5
22	Finau, Jade	3	0	0	0	.000	2	0	0	0	2	0	0	0	0	0.0
	Totals	4	54	21	145	.228	52	7	8	3	62	4	14	5	1	72.0

Team Attack By Set
 K
 E
 TA
 Pct
 Sir

 11
 1
 26
 .385
 1

 10
 11
 47
 -.021
 1

 20
 7
 45
 .289
 1

 13
 2
 27
 .407
 1
 15-22 68%

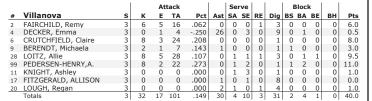
12-16 75%

Site: Seattle, Wash. (Alaska Airlines) Date: Sep 02, 2016 Attend: 1170 Time: 1:53 Referees: Rusty Wellman, Dale Goodwin

TOTAL TEAM BLOCKS: 11.0

0 0 1 0 Lead change

Volleyball Box Score 2016 Washington Volleyball Villanova vs #5 Washington (Sep 02, 2016 at Seattle, Wash.)



Team Attack By Set

 Team Attack By Set

 Set
 K
 ETM
 Pct
 Sideout
 Pct

 1
 10
 3
 35
 200
 15-25
 60%

 2
 11
 6
 29
 1.72
 13-24
 54%

 3
 11
 8
 37
 .081
 13-25
 51%

 41-74
 55%

TOTAL TEAM BLOCKS: 4.0

1 2 3 20 19 19 25 25 25 SET SCORES Villanova (0) 5-0 Washington (3)

		1		Att	tack			Se	rve			E	Bloc	k		
#	Washington	s	K	Е	TA	Pct	Ast	SA	SE	RE	Dig	BS	ВА	BE	ВН	Pts
4	Schwan, Courtney	3	15	0	27	.556	1	0	3	0	8	2	1	0	0	17.5
6	Niece, Avie	3	4	4	10	.000	0	0	0	0	0	0	2	3	0	5.0
13	Tanner, Bailey	3	0	0	1	.000	38	0	0	0	4	0	2	0	0	1.0
15	Bajema, Kara	3	3	0	6	.500	0	1	1	0	3	0	3	0	0	5.5
20	Scambray, Tia	3	13	2	19	.579	1	0	1	1	8	1	0	0	0	14.0
28	Jones, Crissy	3	7	2	17	.294	1	2	2	0	7	0	2	0	0	10.0
2	McPherson, Shayne	3	0	0	0	.000	0	0	3	3	8	0	0	0	0	0.0
7	McLain, Kameron	1	0	0	0	.000	0	0	0	0	0	0	1	0	0	0.5
12	DeHoog, Carly	2	0	1	2	500	0	0	0	0	1	0	0	0	0	0.0
14	Onosko, Cailin	1	0	0	0	.000	0	0	0	0	0	0	0	0	0	0.0
18	Julye, Destiny	2	3	1	7	.286	0	0	0	0	1	0	1	0	0	3.5
22	Finau, Jade	2	0	0	0	.000	2	0	0	0	0	0	0	0	1	0.0
	Totals	3	45	10	89	.393	43	3	10	4	40	3	12	3	1	57.0

Team Attack By Set

 K
 E
 TA
 Pct
 Sideout
 Pct

 20
 4
 35
 .457
 15-20
 75%

 15
 2
 31
 .419
 14-20
 69%

 10
 4
 23
 .261
 13-19
 68%
 Set 42-59 71%

TOTAL TEAM BLOCKS: 9.0

Site: Seattle, Wash. (Alaska Airlines) Date: Sep 02, 2016 Attend: 1540 Time: 1:28 Referees: Dale Goodwin, Rusty Wellman

3 Total 2 6 1 1 1 1 0 **2** 3 0 Tie scores Lead change

Volleyball Box Score 2016 Washington Volleyball Utah Valley vs #6 Washington (Sep 09, 2016 at Honolulu, HI)

				At	tack			Se	rve			E	Block	k		
#	Utah Valley	S	K	Е	TA	Pct	Ast	SA	SE	RE	Dig	BS	BA	BE	ВН	Pts
2	Starley, Sierra	3	1	0	6	.167	24	1	2	0	4	0	2	0	0	3.0
6	Vernon, Kiahna	2	2	1	13	.077	0	0	0	0	0	0	0	0	0	2.0
9	Taylor, Brighton	3	6	2	13	.308	0	0	0	0	0	1	0	0	0	7.0
11	Hinton, Izzie	1	0	1	4	250	0	0	0	0	0	0	0	0	0	0.0
17	Thompson, Lexi	2	6	5	20	.050	0	0	0	2	5	0	1	0	0	6.5
3	Bodily, Brooklynn	3	0	0	0	.000	0	0	1	0	5	0	0	0	0	0.0
4	Tagge, Lindsey	3	0	0	0	.000	0	0	0	1	2	0	0	0	0	0.0
7	Willden, Nakisha	3	0	0	0	.000	0	0	0	0	10	0	0	0	0	0.0
13	Munk, Kelcee	2	1	2	6	167	0	0	0	0	0	0	0	0	0	1.0
15	Davies, Alexis	3	9	5	25	.160	0	0	1	1	2	1	2	0	0	11.0
16	Wardle, Madi	3	0	0	0	.000	1	1	1	0	7	0	0	0	0	1.0
18	Dennison, Madison	3	3	2	11	.091	0	0	0	1	2	0	5	0	0	5.5
	Totals	3	28	18	98	.102	25	2	5	5	37	2	10	0	0	37.0

Team Attack By Set

K E TA Pct Sideout Pct 6 5 27 .037 8-24 33% 6 30 .133 7 41 .122 14-25 56% 12-24 50% 46% 34-73

TOTAL TEAM BLOCKS: 7.0

1 2 10 20 **3** 17 SET SCORES Team Records: Utah Valley (0) Washington (3) 25 25 25 6-0

				Att	tack			Sei	rve			E	Block	k		
#	Washington	s	K	E	TA	Pct	Ast	SA	SE	RE	Dig	BS	BA	BE	ВН	Pts
4	Schwan, Courtney	3	6	0	14	.429	3	2	0	1	10	0	2	0	0	9.0
13	Tanner, Bailey	3	1	0	1	1.000	23	1	0	0	7	0	1	0	0	2.5
15	Bajema, Kara	3	5	4	10	.100	0	0	2	0	1	0	7	0	0	8.5
18	Julye, Destiny	3	10	3	24	.292	1	1	2	1	3	0	5	0	0	13.5
20	Scambray, Tia	3	6	2	21	.190	0	1	0	0	4	0	1	0	0	7.5
28	Jones, Crissy	3	11	2	20	.450	0	0	0	0	4	0	8	1	0	15.0
2	McPherson, Shayne	3	0	0	0	.000	1	0	0	0	13	0	0	0	0	0.0
12	DeHoog, Carly	2	5	0	8	.625	0	0	0	0	0	0	2	0	0	6.0
14	Onosko, Cailin	1	0	0	0	.000	0	0	1	0	2	0	0	0	0	0.0
22	Finau, Jade	2	0	0	0	.000	9	0	1	0	1	0	0	0	0	0.0
	Totals	3	44	11	98	.337	37	5	6	2	45	0	26	1	0	62.0

Team Attack By Set

K E TA Pct Sideout Pct
15 1 23 .609 10-11 90%
15 7 39 .205 14-20 69%
14 3 36 .306 13-18 72% 37-49

TOTAL TEAM BLOCKS: 13.0

Site: Honolulu, HI (Stan Sheriff Center) Date: Sep 09, 2016 Attend: Time: 1:15 Referees: Dan Hironaka, Wayne Lee

1 0 0 **2** 3 2 **3** 2 1 Lead change

Volleyball Box Score 2016 Washington Volleyball Northern Illinois vs #6 Washington (Sep 10, 2016 at Honolulu, HI) Some Plack |

				Ati	аск			Sei	rve			1	SIOCI	•		
#	Northern Illinois	S	K	Е	TA	Pct	Ast	SA	SE	RE	Dig	BS	BA	BE	ВН	Pts
5	RADTKE, Jenna	3	4	3	14	.071	1	0	1	0	0	0	2	1	0	5.0
6	KINLEY, Chandler	3	0	0	0	.000	14	0	2	0	5	0	0	0	0	0.0
8	KRAGE, Taylor	3	4	7	23	130	0	0	0	2	1	0	1	0	0	4.5
17	ZIELINSKI, Lauren	3	8	1	18	.389	1	0	0	0	0	0	0	0	0	8.0
18	WOLOWICZ, Meg	2	0	2	8	250	0	0	0	0	1	0	0	0	0	0.0
20	KELLY, Mary Grace	3	3	1	16	.125	0	0	2	2	9	0	1	1	0	3.5
1	GABEL, Malia	2	0	0	0	.000	0	0	0	0	0	0	0	0	0	0.0
2	DANKER, Sydney	2	0	0	0	.000	0	0	0	0	2	0	0	0	0	0.0
3	HORWATH, Bri	3	6	2	12	.333	0	0	0	0	2	0	1	1	0	6.5
7	BRERETON, Anna	3	0	0	0	.000	0	1	0	0	10	0	0	0	0	1.0
10	McALPIN, Chrystal	2	2	1	5	.200	0	0	0	0	0	0	1	1	0	2.5
14	MARTIN, Autumn	1	1	0	1	1.000	0	0	0	0	0	0	0	0	0	1.0
15	BOEVER, Sam	3	0	0	0	.000	10	0	0	0	3	0	0	0	0	0.0
	Totals	3	28	17	97	.113	26	1	5	4	33	0	6	4	0	32.0

Team Attack By Set

TOTAL TEAM BLOCKS: 3.0

10 8 10 E TA Pct Sideout Pct 8 34 .059 11-25 43% 6 29 .069 8-24 33% 3 34 .206 17-25 68%

1 2 3 16 14 21 25 25 25 SET SCORES Northern Illinois (0) Washington (3) 5-4 7-0

				At	tack			Se	rve			E	Block			
#	Washington	s	K	E	TA	Pct	Ast	SA	SE	RE	Dig	BS	BA	BE	ВН	Pts
4	Schwan, Courtney	3	9	4	23	.217	3	0	1	0	7	0	1	0	0	9.5
13	Tanner, Bailey	3	2	0	4	.500	36	1	1	0	4	0	4	0	0	5.0
15	Bajema, Kara	3	5	2	11	.273	0	2	2	0	1	1	5	3	0	10.5
18	Julye, Destiny	3	5	2	9	.333	0	0	1	0	1	0	0	1	0	5.0
20	Scambray, Tia	3	10	4	23	.261	0	0	0	0	10	0	1	1	0	10.5
28	Jones, Crissy	3	12	1	20	.550	1	1	1	0	14	0	1	0	0	13.5
2	McPherson, Shayne	3	0	0	0	.000	0	0	0	1	9	0	0	0	0	0.0
6	Niece, Avie	2	2	1	5	.200	0	0	0	0	1	1	2	1	0	4.0
12	DeHoog, Carly	1	4	2	7	.286	0	0	0	0	0	0	0	0	0	4.0
22	Finau, Jade	1	0	0	0	.000	7	0	0	0	1	0	0	0	0	0.0
	Totals	3	49	16	102	.324	47	4	6	1	48	2	14	6	0	62.0

 Team Attack By Set

 Set
 K
 E TA
 Pct Sideout
 Pct

 1
 14
 6 32
 .250
 11-6
 68%

 2
 15
 33
 .303
 9-15
 60%

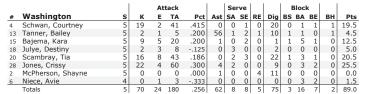
 3
 20
 5
 37
 .405
 17-21
 80%
 9-15 60% 17-21 80% 37-52 71%

TOTAL TEAM BLOCKS: 9.0

Site: Honolulu, HI (Stan Sheriff Center) Date: Sep 10, 2016 Attend: Time: 1 Referees: Dan Hironaka, Ernest Ho

3 Total 6 10 1 4 <u>2</u> Tie scores 3

Volleyball Box Score 2016 Washington Volleyball #6 Washington vs #14 Hawaii (Sep 11, 2016 at Honolulu, HI)



Team Attack By Set

8-13 61% 63-112 56%

TOTAL TEAM BLOCKS: 11.0

 1
 2
 3
 4
 5

 25
 17
 28
 23
 15

 23
 25
 26
 25
 13
 5 Team Records: SET SCORES Washington (3) Hawaii (2) 8-0 5-4

Attack Block # Hawaii RE Dig BS BA BE Granato, McKenna 17 45 .200 0 53 3 2 0 1 0 0 19.0 0 0 0 10 Iosia, Norene 11 Greeley, Kalei 14 Taylor, Nikki .600 .100 .257 0 4.5 4.0 3 0 20 0 2 0 0 2 10 11 70 0 7 5 5 0 0 29 33.5 Castillo, Casev .000 0 Maglio, Emily Koelsch, Kendra Anderson,Clare-Marie .500 .000 .000 0 0 11 20 0 0 0 0.0 0.0 0.0 0.5 9.5 0 1 0 0 1 0 9 Smith, Emma 0 0 .000 0 0 0 9 0 0 0 0 2 .000 .348 .000 Burns, Natasha Sibley, Kirsten 0 23 9 0 0 Guinasso, Gianna 0 2.0 Kahakai, Savanah .000

 Team Attack By Set

 Set
 K
 E TA
 Pct Sideout

 1
 15
 5
 35
 .286
 11-24
 17 4 38 .342 5 46 .196 5 41 .293 5 25 .200 14-18 77% 15-27 55% 15-24 62% 8-15 53% 10

TOTAL TEAM BLOCKS: 12.0

Site: Honolulu, HI (Stan Sheriff Center) Date: Sep 11, 2016 Attend: 6856 Tin Referees: Ernest Ho, Wayne Lee

1 0 **3** 6 2 8 4 <u>1</u> 3 Tie scores Lead change

Volleyball Box Score 2016 Washington Volleyball #5 Washington vs Maryland (Sep 15, 2016 at Los Angeles, Calif.)

				Att	ack			Sei	rve			E	Block			
#	Washington	s	K	E	TA	Pct	Ast	SA	SE	RE	Dig	BS	BA	BE	ВН	Pts
4	Schwan, Courtney	3	6	3	21	.143	3	0	4	0	4	2	3	0	0	9.5
6	Niece, Avie	3	5	0	8	.625	1	0	0	0	0	2	2	0	0	8.0
13	Tanner, Bailey	3	2	2	5	.000	27	0	1	0	8	0	0	0	0	2.0
15	Bajema, Kara	3	6	0	9	.667	0	0	1	0	1	0	6	0	0	9.0
20	Scambray, Tia	3	9	7	25	.080	1	0	2	0	5	0	2	1	0	10.0
28	Jones, Crissy	3	8	2	21	.286	1	1	0	0	4	0	6	0	0	12.0
2	McPherson, Shayne	3	0	0	0	.000	1	0	0	0	10	0	0	0	0	0.0
12	DeHoog, Carly	3	1	1	4	.000	0	1	0	0	0	0	1	1	0	2.5
14	Onosko, Cailin	1	0	0	0	.000	0	0	1	0	2	0	0	0	0	0.0
18	Julye, Destiny	3	0	0	0	.000	0	0	1	0	1	0	0	0	0	0.0
	Totals	3	37	15	93	.237	34	2	10	0	35	4	20	2	0	53.0

Team Attack By Set TOTAL TEAM BLOCKS: 14.0

SET SCORES Washington (3) 25 25 25 17 21 17 9-0 7-3 Maryland (0)

				At	tack			Sei	rve			E	Block	κ .		
#	Maryland	s	K	E	TA	Pct	Ast	SA	SE	RE	Dig	BS	BA	BE	ВН	Pts
3	Higginbothem, Sam	3	0	0	0	.000	0	0	0	1	7	0	0	0	0	0.0
7	Smith, Taylor	3	0	2	3	667	20	0	2	0	4	0	0	1	1	0.0
8	Wicinski, Kelsey	3	0	0	0	.000	1	0	2	0	9	0	0	0	0	0.0
11	Myers, Katie	2	2	4	9	222	0	0	1	0	0	0	1	0	0	2.5
14	Milana, Gia	3	10	6	28	.143	0	0	1	1	4	0	3	1	0	11.5
18	MacGregor, Ashlyn	3	1	2	10	100	0	0	1	0	3	1	3	0	0	3.5
1	McTigue, Megan	2	0	0	1	.000	0	0	1	0	1	0	0	0	0	0.0
2	Murray, Hailey	3	7	1	14	.429	0	0	0	0	0	0	5	1	0	9.5
6	Drummey, Nell	1	0	0	0	.000	0	0	1	0	2	0	0	0	0	0.0
12	Twilley, Liz	3	8	1	15	.467	0	0	0	0	1	0	2	0	0	9.0
13	Gaskin, Angel	3	1	9	17	471	0	0	0	0	0	0	5	0	0	3.5
29	Craigo, Whitney	2	0	0	0	.000	8	0	0	0	4	0	0	1	0	0.0
	Totals	3	29	25	97	041	29	0	9	2	35	1	19	4	- 1	39.5

Team Attack By Set

K E TA Pct Sideout Pct
11 6 26 .192 13-24 54%
9 9 36 .000 14-25 56% Set 11 9 9 10 35 -.029 14-24 58% 41-73

TOTAL TEAM BLOCKS: 10.5

Site: Los Angeles, Calif. (Galen Center) Date: Sep 15, 2016 Attend: 55 Time: 1:22 Referees: Kevin Cull, Tony Chan Line Judges: Tom Ulibarri, Rena Smith Official Scorer: Cathy Fischer

Libero Tracker: Sue Lemaire

Volleyball Box Score 2016 Washington Volleyball #5 Washington vs Oklahoma (Sep 16, 2016 at Los Angeles, Calif.)

				At	tack			Sei	rve			E	Block	(
#	Washington	S	K	Е	TA	Pct	Ast	SA	SE	RE	Dig	BS	BA	BE	ВН	Pts
4	Schwan, Courtney	4	17	3	33	.424	0	2	0	1	8	0	3	0	0	20.5
6	Niece, Avie	4	4	1	11	.273	0	0	0	0	0	0	5	0	0	6.5
13	Tanner, Bailey	4	2	1	5	.200	51	0	0	0	6	0	2	2	0	3.0
15	Bajema, Kara	4	6	0	10	.600	0	2	1	0	5	0	7	0	0	11.5
20	Scambray, Tia	4	13	6	38	.184	3	1	2	0	14	0	3	0	0	15.5
28	Jones, Crissy	4	15	4	36	.306	1	3	0	0	4	0	7	1	0	21.5
2	McPherson, Shayne	4	0	0	0	.000	0	1	2	1	14	0	0	0	0	1.0
12	DeHoog, Carly	2	3	0	4	.750	0	0	1	0	0	0	1	0	0	3.5
18	Julye, Destiny	1	1	2	5	200	0	0	0	0	0	0	0	0	0	1.0
	Totals	1	61	17	1/17	210	55	٥	6	2	51	0	20	2	0	94.0

Team Attack By Set

K E TA Pct Sideout Pct 16 2 29 .483 13-17 76% 13 6 48 .146 15-25 60% 15 5 33 .303 11-15 73% 17 4 32 .406 11-16 68%

 1
 2
 3
 4

 25
 21
 25
 25

 17
 25
 15
 15
 SET SCORES Washington (3) Oklahoma (1)

				At	tack			Sei	ve			B	Block			
#	Oklahoma	s	K	E	TA	Pct	Ast	SA	SE	RE	Dig	BS	BA	BE	ВН	Pts
5	Gardiner, Kimmy	4	2	4	13	154	0	0	0	2	16	0	2	0	0	3.0
6	Hazelwood, Marion	4	11	1	18	.556	0	0	1	0	0	0	5	0	0	13.5
10	Spann, Micaela	4	8	3	22	.227	0	0	0	0	2	0	1	1	1	8.5
15	Kelly, Emma	4	0	0	0	.000	2	0	0	1	6	0	0	0	0	0.0
17	Alford, Audrey	4	1	0	4	.250	42	0	0	0	4	0	1	1	0	1.5
22	Ward, Madison	4	6	7	27	037	0	0	0	5	5	0	1	0	0	6.5
3	Manriquez, Rachel	4	0	0	0	.000	1	1	0	0	10	0	0	0	0	1.0
4	Higgins, Abbie	4	0	0	0	.000	0	0	0	0	3	0	0	0	0	0.0
11	Drescher, Madison	2	1	2	5	200	0	0	0	0	0	0	2	0	0	2.0
19	Enneking, Alyssa	4	18	5	46	.283	0	1	1	1	7	0	0	0	0	19.0
25	Cheek, Cathryn	1	0	0	0	.000	0	0	0	0	0	0	0	0	0	0.0
	Totals	4	47	22	135	.185	45	2	2	9	53	0	12	2	1	55.0

Team Attack By Set
 K
 E
 TA
 Pct
 Sideout
 Pct

 12
 6
 32
 .188
 13-25
 51%

 18
 4
 42
 .333
 15-21
 71%

 9
 6
 30
 .100
 11-25
 43%
 6 31 .065 10-24 41%

TOTAL TEAM BLOCKS: 6.0

TOTAL TEAM BLOCKS: 14.0

Site: Los Angeles, Calif. (Galen Center) Date: Sep 16, 2016 Attend: 108 Tim Referees: Glenn Sapp, Tony Chan Line Judges: Nikki Resch, Tom Ulibarri Official Scorer: Cathy Fischer Libero Tracker: Sue Lemaire

2 0 <u>3</u> 4 Total Tie scores

Volleyball Box Score 2016 Washington Volleyball Washington State vs #4 Washington (Sep 21, 2016 at Seattle, Wash.) Serve | Block

	1	,,,				00								
Washington State s	K	E	TA	Pct	Ast	SA	SE	RE	Dig	BS	BA	BE	ВН	Pts
Woodford, McKenna 4	12	8	38	.105	0	0	0	1	6	0	2	0	0	13.0
Mims, Taylor 4	8	2	19	.316	0	0	0	0	3	0	5	0	0	10.5
Martin, Claire 4	3	2	11	.091	0	0	0	0	2	0	7	1	0	6.5
MacDonald, Haley 4	0	1	2	500	23	1	2	0	10	0	0	1	0	1.0
Schoenlein, Casey 4	6	3	16	.188	0	0	0	0	0	1	6	0	0	10.0
Holt, Kyra 4	21	7	53	.264	0	0	0	0	14	0	1	0	0	21.5
Rigoni, Nicole 4	0	0	0	.000	24	1	0	0	7	0	0	1	0	1.0
Dirige, Alexis 4	1	0	1	1.000	5	2	1	1	24	0	0	0	0	3.0
Stephens, Tani 4	0	0	0	.000	0	1	1	0	5	0	0	0	0	1.0
Bethune, Hailey 4	6	5	20	.050	0	0	0	0	1	0	4	0	0	8.0
Totals 4	57	28	160	.181	52	5	4	2	72	1	25	3	0	75.5
	Woodford, McKenna	Woodford, McKenna	Washington State s k E Woodford, McKenna 4 12 8 Mirms, Taylor 4 8 2 Martin, Claire 4 3 2 MacDonald, Haley 4 0 1 Schoenlein, Casey 4 6 3 Holt, Kyra 4 21 7 Rigoni, Nicole 4 0 0 Dirige, Alexis 4 1 0 Stephens, Tani 4 0 0 Bethune, Halley 4 6 5	Woodford, McKenna	Washington State s k e TA Pct Woodford, McKenna 4 12 8 38 105 Mims, Taylor 4 8 2 19 316 Martin, Claire 4 3 2 11 .091 MacDonald, Haley 4 6 3 16 .188 Holt, Kyra 4 21 7 53 .264 Rigoni, Nicole 4 0 0 0 000 Dirige, Alexis 4 1 0 1 1,000 Stephens, Tani 4 6 5 20 .050	Washington State S K E TA Pct Ast Woodford, McKenna 4 12 8 38 .105 0 Mims, Taylor 4 8 2 19 .316 0 Martin, Claire 4 3 2 11 .091 0 MacDonald, Haley 4 0 1 2 -500 23 Schoenlein, Casey 4 6 3 16 .188 0 Holt, Kyra 4 21 7 53 .264 0 Holt, Kyra 4 21 7 53 .264 0 0 0 0 0 0 0 0 0 0 0 0 0 0 0 0 2 4 1 0 1 1.000 5 5 2 1 1 1.000 5 5 1 1 1.000 0 0 0 0 0 0	Washington State S K E TA Pct Ast SA Woodford, McKenna 4 12 8 38 .105 0 0 Mims, Taylor 4 8 2 19 .316 0 0 Martin, Claire 4 3 2 11 .091 0 0 MacDonald, Haley 4 0 1 2 -500 23 1 Schoenlein, Casey 4 6 3 16 .188 0 0 Holt, Kyra 4 21 7 53 .264 0 0 Rigoni, Nicole 4 0 0 0 0 0 0 0 Stephens, Tani 4 1 0 1 1.000 5 2 2 5 0 0 0 0 0 0 0 0 0 0 0 0 0 0 0 0 <td>Washington State S K E TA Pct Ast SA SE Woodford, McKenna 4 12 8 38 1.05 0<td>Washington State S K E TA Pct Ast SA SE RE Woodford, McKenna 4 12 8 38 1.05 0<!--</td--><td>Washington State s k e TA Pct Ast SA SE RE Dig Woodford, McKenna 4 12 8 38 .105 0</td><td>Washington State s k e TA Pet Ast SA SE RE Dig BS Woodford, McKenna 4 12 8 38 .105 0 0 0 1 6 3 3 0 0 0 0 3 3 0 3 1 0 0 0 0 0 3 3 0</td><td>Washington State S K E TA Pet Ast S RE Dig BS BA Woodford, McKenna 4 12 8 38 .105 0 0 0 1 6 0 2 Mims, Taylor 4 8 2 19 .316 0 0 0 0 2 3 3 0 5 0 0 0 0 0 0 2 0 7 0<td>Washington State S K E TA Pet Ast S RE Dig BS BA BE Woodford, McKenna 4 12 8 38 .105 0 0 0 1 6 0 2 0 Mims, Taylor 4 8 2 19 .316 0 0 0 0 2 0 7 1 0 Martin, Claire 4 3 2 11 .091 0</td><td>Washington State s k e TA Pct Ast SA SE RE Dig BS BA BB BH Woodford, McKenna 4 12 8 38 .105 0 0 0 1 6 0 2 0 0 Mims, Taylor 4 8 2 19 .316 0 0 0 0 2 0 7 1 0 Martin, Claire 4 3 2 11 .091 0<!--</td--></td></td></td></td>	Washington State S K E TA Pct Ast SA SE Woodford, McKenna 4 12 8 38 1.05 0 <td>Washington State S K E TA Pct Ast SA SE RE Woodford, McKenna 4 12 8 38 1.05 0<!--</td--><td>Washington State s k e TA Pct Ast SA SE RE Dig Woodford, McKenna 4 12 8 38 .105 0</td><td>Washington State s k e TA Pet Ast SA SE RE Dig BS Woodford, McKenna 4 12 8 38 .105 0 0 0 1 6 3 3 0 0 0 0 3 3 0 3 1 0 0 0 0 0 3 3 0</td><td>Washington State S K E TA Pet Ast S RE Dig BS BA Woodford, McKenna 4 12 8 38 .105 0 0 0 1 6 0 2 Mims, Taylor 4 8 2 19 .316 0 0 0 0 2 3 3 0 5 0 0 0 0 0 0 2 0 7 0<td>Washington State S K E TA Pet Ast S RE Dig BS BA BE Woodford, McKenna 4 12 8 38 .105 0 0 0 1 6 0 2 0 Mims, Taylor 4 8 2 19 .316 0 0 0 0 2 0 7 1 0 Martin, Claire 4 3 2 11 .091 0</td><td>Washington State s k e TA Pct Ast SA SE RE Dig BS BA BB BH Woodford, McKenna 4 12 8 38 .105 0 0 0 1 6 0 2 0 0 Mims, Taylor 4 8 2 19 .316 0 0 0 0 2 0 7 1 0 Martin, Claire 4 3 2 11 .091 0<!--</td--></td></td></td>	Washington State S K E TA Pct Ast SA SE RE Woodford, McKenna 4 12 8 38 1.05 0 </td <td>Washington State s k e TA Pct Ast SA SE RE Dig Woodford, McKenna 4 12 8 38 .105 0</td> <td>Washington State s k e TA Pet Ast SA SE RE Dig BS Woodford, McKenna 4 12 8 38 .105 0 0 0 1 6 3 3 0 0 0 0 3 3 0 3 1 0 0 0 0 0 3 3 0</td> <td>Washington State S K E TA Pet Ast S RE Dig BS BA Woodford, McKenna 4 12 8 38 .105 0 0 0 1 6 0 2 Mims, Taylor 4 8 2 19 .316 0 0 0 0 2 3 3 0 5 0 0 0 0 0 0 2 0 7 0<td>Washington State S K E TA Pet Ast S RE Dig BS BA BE Woodford, McKenna 4 12 8 38 .105 0 0 0 1 6 0 2 0 Mims, Taylor 4 8 2 19 .316 0 0 0 0 2 0 7 1 0 Martin, Claire 4 3 2 11 .091 0</td><td>Washington State s k e TA Pct Ast SA SE RE Dig BS BA BB BH Woodford, McKenna 4 12 8 38 .105 0 0 0 1 6 0 2 0 0 Mims, Taylor 4 8 2 19 .316 0 0 0 0 2 0 7 1 0 Martin, Claire 4 3 2 11 .091 0<!--</td--></td></td>	Washington State s k e TA Pct Ast SA SE RE Dig Woodford, McKenna 4 12 8 38 .105 0	Washington State s k e TA Pet Ast SA SE RE Dig BS Woodford, McKenna 4 12 8 38 .105 0 0 0 1 6 3 3 0 0 0 0 3 3 0 3 1 0 0 0 0 0 3 3 0	Washington State S K E TA Pet Ast S RE Dig BS BA Woodford, McKenna 4 12 8 38 .105 0 0 0 1 6 0 2 Mims, Taylor 4 8 2 19 .316 0 0 0 0 2 3 3 0 5 0 0 0 0 0 0 2 0 7 0 <td>Washington State S K E TA Pet Ast S RE Dig BS BA BE Woodford, McKenna 4 12 8 38 .105 0 0 0 1 6 0 2 0 Mims, Taylor 4 8 2 19 .316 0 0 0 0 2 0 7 1 0 Martin, Claire 4 3 2 11 .091 0</td> <td>Washington State s k e TA Pct Ast SA SE RE Dig BS BA BB BH Woodford, McKenna 4 12 8 38 .105 0 0 0 1 6 0 2 0 0 Mims, Taylor 4 8 2 19 .316 0 0 0 0 2 0 7 1 0 Martin, Claire 4 3 2 11 .091 0<!--</td--></td>	Washington State S K E TA Pet Ast S RE Dig BS BA BE Woodford, McKenna 4 12 8 38 .105 0 0 0 1 6 0 2 0 Mims, Taylor 4 8 2 19 .316 0 0 0 0 2 0 7 1 0 Martin, Claire 4 3 2 11 .091 0	Washington State s k e TA Pct Ast SA SE RE Dig BS BA BB BH Woodford, McKenna 4 12 8 38 .105 0 0 0 1 6 0 2 0 0 Mims, Taylor 4 8 2 19 .316 0 0 0 0 2 0 7 1 0 Martin, Claire 4 3 2 11 .091 0 </td

Team Attack By Set
 Set
 K
 E TA
 Pct Sideout
 Pct

 1
 9
 9
 32
 .000
 11-24
 45%

 2
 16
 5
 48
 .229
 12-23
 52%

 3
 17
 5
 41
 .293
 14-24
 58%
 9 39 .154 14-20 69% 51-91 56%

SET SCORES 2 3 16 25 26 25 25 22 24 19 11-2, 1-0 Pac-12 10-1, 0-1 Pac-12 Washington State (3) Washington (1)

TOTAL TEAM BLOCKS: 13.5

Attack Block Ast SA SE RE Dig BS BA BE 15.5 7.0 5.5 13.0 Washington E TA ВН Pct 0 1 0 0 2 0 0 3 0 0 12 0 0 6 1 0 3 1 0 0 0 1 2 0 0 0 0 Schwan, Courtney Niece, Avie 0 0 0 0 0 0 5 0 0 .667 Tanner, Bailey Bajema, Kara 1 1 0 0 22 15 .000 0 0 0 0 0 8 10 0 7 0 Scambray, Tia Jones, Crissy McPherson, Shayne 6 32 6 43 0 0 0 13 .062 .093 .000 13 7 20 12.0 11.5 0.0 0 0 0 1 0 0 0 0 0 0 0 5 12 DeHoog, Carly .538 2 9.0 18 Julye, Destiny 22 Finau, Jade Totals -1 000 0.0

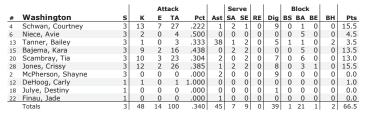
Team Attack By Set Set

50-91

TOTAL TEAM BLOCKS: 15.5 Site: Seattle, Wash. (Alaska Airlines) Date: Sep 21, 2016 Attend: 2127 Referees: Jason Olson, Ami Filimaua

3 10 6 Lead change

Volleyball Box Score 2016 Washington Volleyball #4 Washington vs #21 USC (Sep 23, 2016 at Los Angeles, Calif.)



Team Attack By Set
 Set
 K
 E TA
 Pct Sideout
 Pct

 1
 18
 7 43
 .256
 15-27
 55%

 2
 13
 3 28
 .357
 13-16
 81%

 3
 17
 4 29
 .448
 15-19
 78%

1 2 3 Team Records: 28 25 25 11-1, 1-1 Pac-12 SET SCORES Washington (3) 26 16 18 8-5, 0-2 Pac-12 USC (0)

TOTAL TEAM BLOCKS: 11.5

				Att	ack			Sei	rve			E	Block	(
#	USC	S	K	Е	TA	Pct	Ast	SA	SE	RE	Dig	BS	ВА	BE	BH	Pts
1	Ford, Alyse	3	6	2	19	.211	0	0	1	3	7	0	0	1	0	6.0
5	Dunn, Jordan	3	4	2	9	.222	0	0	0	0	1	0	1	0	0	4.5
6	Abercrombie, Brittany	3	7	2	17	.294	0	0	0	0	1	0	2	0	0	8.0
11	Ruddins, Elise	3	1	1	4	.000	0	0	1	0	0	0	5	1	0	3.5
14	Meyer-Whalley, Reni	3	0	0	0	.000	15	0	1	0	6	0	0	0	0	0.0
16	Lanier, Khalia	3	6	5	23	.043	0	0	2	1	4	0	1	0	0	6.5
3	Withers, Niki	3	10	5	21	.238	0	0	0	0	2	0	3	0	0	11.5
4	Garrick, Victoria	3	0	0	1	.000	3	0	0	3	13	0	0	0	0	0.0
12	Pizzasegola, Alice	3	0	0	0	.000	15	0	0	0	2	0	0	0	1	0.0
23	Livingston, Sarah	1	0	0	0	.000	0	0	0	0	1	0	0	0	0	0.0
	Totals	3	34	17	94	.181	33	0	5	7	37	0	12	2	1	40.0

Team Attack By Set
 K
 E
 TA
 Pct
 Sideout
 Pct

 I
 8
 38
 132
 14-27
 51%

 12
 4
 29
 .276
 13-25
 51%

 9
 5
 27
 .148
 14-24
 58%
 Set 12

TOTAL TEAM BLOCKS: 6.0 Site: Los Angeles, Calif. (Galen Center)

Date: Sep 23, 2016 Attend: 727 Time: 1:27 Referees: Patsy Malta, Syd Church Line Judges: Heather Pickett, Rodante Saballa Official Scorer: Cathy Fischer Libero Tracker: Katie Smith

2 1 0 3 Total 0 15 0 7 Tie scores 15 7 Lead change

Volleyball Box Score 2016 Washington Volleyball #9 Stanford vs #7 Washington (Sep 28, 2016 at Seattle, Wash.)

		-		At	tack			Sei	ve			E	Block	۱		
#	Stanford	s	K	Е	TA	Pct	Ast	SA	SE	RE	Dig	BS	BA	BE	ВН	Pts
4	Humphreys, Kelsey	5	0	0	0	.000	23	0	0	0	11	0	0	0	0	0.0
7	Vanjak, Ivana	5	8	2	24	.250	0	0	1	0	7	0	2	0	0	9.0
8	Keefe, Michaela	5	7	5	32	.062	1	1	1	4	17	0	1	0	0	8.5
12	Ajanaku, Inky	5	13	4	31	.290	0	0	0	0	0	2	4	3	0	17.0
17	Lutz, Merete	5	9	2	29	.241	0	0	0	0	0	0	2	0	0	10.0
24	Fitzmorris, Audriana	5	9	1	23	.348	1	1	2	0	4	1	6	2	0	14.0
1	Gray, Jenna	5	0	0	0	.000	35	1	2	0	11	0	0	0	0	1.0
2	Plummer, Kathryn	5	18	7	41	.268	0	0	0	0	2	0	5	0	0	20.5
9	Hentz, Morgan	5	1	0	1	1.000	1	0	2	3	25	0	0	0	0	1.0
14	McKenna, Halland	5	0	0	0	.000	0	1	2	1	13	0	0	0	0	1.0
	Team									1						
	Totals	5	65	21	181	.243	61	4	10	9	90	3	20	5	0	82.0

TOTAL TEAM BLOCKS: 13.0

Set	K	E TA	Pct	Sideout	Pct	
1	15	6 43	.209	10-24	41%	SET S
2	16	2 36	.389	16-21	76%	Stanfo
3	15	7 49	.163	10-21	47%	Washir
4	7	4 30	.100	8-25	31%	
5	12	2 23	.435	7-9	77%	
				51-100	50%	

SET SCORES	1	2	3	4	5	Team Records:
Stanford (3)	21	25	25	17	15	9-2, 3-0 Pac-12
Washington (2)	25	20	21	25	9	11-2, 1-2 Pac-12

			Attack			Serve			E	Block	k					
#	Washington	s	K	E	TA	Pct	Ast	SA	SE	RE	Dig	BS	BA	BE	ВН	Pts
4	Schwan, Courtney	5	15	3	50	.240	2	1	0	1	13	0	2	0	0	17.0
6	Niece, Avie	5	3	1	8	.250	0	0	0	0	0	1	10	3	0	9.0
13	Tanner, Bailey	5	2	1	5	.200	46	4	2	0	7	0	1	0	3	6.5
15	Bajema, Kara	5	6	5	15	.067	1	0	0	0	1	0	2	0	0	7.0
20	Scambray, Tia	5	8	6	35	.057	1	1	2	0	22	0	2	0	0	10.0
28	Jones, Crissy	5	24	4	67	.299	0	2	2	0	12	0	6	1	0	29.0
2	McPherson, Shayne	5	0	0	0	.000	0	1	2	1	24	0	0	0	0	1.0
12	DeHoog, Carly	2	2	2	8	.000	0	0	0	0	0	0	1	0	0	2.5
18	Julye, Destiny	4	0	0	2	.000	0	0	0	0	0	0	0	0	0	0.0
22	Finau, Jade	2	0	0	0	.000	6	0	0	0	0	0	0	0	1	0.0
	Team									2						
	Totals	5	60	22	190	.200	56	9	8	4	79	1	24	4	4	82.0

Team	Attack	Βv	Set

Team Attack By Set

Set	K	E IA	Pct S	Sideout	Pct
1	14	3 47	.234	11-22	50%
2	16	5 37	.297	15-24	62%
3	10	7 52	.058	10-25	40%
4	15	7 37	.216	8-17	47%
5	5	0 17	.294	7-15	46%
				51-103	49%

TOTAL TEAM BLOCKS: 13.0

Site: Seattle, Wash. (Alaska Airlines) Date: Sep 28, 2016 Attend: 2923 Time: 2:28 Referees: Brian Brink, Michael Yoshikawa

	1	2	3	4	5	Total
Tie scores	2	10	7	1	0	20
Lead change	2	5	5	1	0	13

Volleyball Box Score 2016 Washington Volleyball California vs #7 Washington (Sep 29, 2016 at Seattle, Wash.)

			Attack			Serve				Block						
#	California	s	K	E	TA	Pct	Ast	SA	SE	RE	Dig	BS	BA	BE	ВН	Pts
2	Alftin,Christine	4	10	5	30	.167	0	0	2	4	9	0	2	0	0	11.0
8	Castillo,Belen	4	3	2	14	.071	0	0	0	0	1	1	3	1	0	5.5
10	Jensen, Alyssa	4	0	0	1	.000	26	1	2	0	10	0	0	0	0	1.0
11	Jordan,Jenelle	4	4	3	14	.071	0	1	0	0	1	0	2	1	0	6.0
15	Gaffney,Jessica	4	1	0	2	.500	1	3	1	1	13	0	0	0	0	4.0
20	Huizenga,Bailee	4	12	5	31	.226	0	0	0	0	1	1	2	0	0	14.0
4	Haynes, Maddie	4	9	6	34	.088	0	0	0	0	0	0	0	0	0	9.0
6	Smith-Gooden, Ashten	4	14	1	27	.481	0	0	0	0	1	0	1	2	0	14.5
9	Kerr, Maddy	4	0	0	0	.000	6	0	0	1	15	0	0	0	0	0.0
21	Albrecht, Mackenzie	4	0	2	2	-1.000	20	0	2	0	4	0	0	0	1	0.0
24	Annevelink,Carmen	1	1	0	1	1.000	0	0	0	0	0	0	0	0	0	1.0
	Totals	4	54	24	156	.192	53	5	7	6	55	2	10	4	1	66.0

Team Attack By Set

Set	K	Е	TΑ	Pct	Sideout	Pct	
1	15	3	35	.343	16-25	63%	
2	16	6	43	.233	16-25	63%	
3	8	10	35	057	6-25	23%	
4	15	5	43	.233	13-24	54%	
					51-99	51%	

TOTAL TEAM BLOCKS: 7.0

 1
 2
 3
 4
 Team Records:

 23
 27
 12
 19
 6-7, 0-3 Pac-12

 25
 25
 25
 12-2, 2-2 Pac-12
 SET SCORES California (1)

				At	tack			Sei	rve			E	Block	k		
#	Washington	s	K	Е	TA	Pct	Ast	SA	SE	RE	Dig	BS	BA	BE	ВН	Pts
4	Schwan, Courtney	4	18	2	38	.421	2	1	0	1	6	0	1	2	0	19.5
6	Niece, Avie	4	6	2	14	.286	0	0	0	0	1	0	3	1	0	7.5
13	Tanner, Bailey	4	1	1	6	.000	51	1	0	0	11	0	4	0	1	4.0
15	Bajema, Kara	4	9	3	15	.400	0	1	2	0	2	0	3	0	0	11.5
18	Julye, Destiny	3	11	7	24	.167	0	0	1	0	2	0	0	0	0	11.0
28	Jones, Crissy	4	14	2	32	.375	1	1	0	0	8	0	2	0	0	16.0
2	McPherson, Shayne	4	0	0	0	.000	3	1	0	1	10	0	0	0	0	1.0
12	DeHoog, Carly	1	0	0	1	.000	0	0	0	0	0	0	0	0	0	0.0
20	Scambray, Tia	4	3	0	7	.429	2	1	0	2	19	0	1	1	0	4.5
22	Finau, Jade	1	0	0	0	.000	0	0	0	0	0	0	0	0	0	0.0
	Team									1						
	Totals	4	62	17	137	.328	59	6	3	5	59	0	14	4	1	75.0

Team Attack By Set

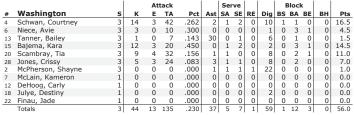
Set	K	E IA	Pct	Sideout	Pct	
1	19	4 37	.405	16-23	69%	
2	13	8 44	.114	16-27	59%	
3	14	3 22	.500	6-12	50%	
4	16	2 34	.412	14-20	69%	
				52-82	63%	

TOTAL TEAM BLOCKS: 7.0

Site: Seattle, Wash. (Alaska Airlines) Date: Sep 29, 2016 Attend: 1183 Time: 1:55 Referees: Michael Yoshikawa, Brian Brink

	1	2	3	4	Total
Tie scores	4	10	0	7	21
Lead change	1	4	0	3	8

Volleyball Box Score 2016 Washington Volleyball #8 Washington vs #20 Oregon (Oct 07, 2016 at Eugene, Ore.)



ream Attack by Set													
Set	K	Ε	TA	Pct	Sideout	Pct							
1	15	5	42	.238	13-20	64%							
2	16	4	41	.293	13-19	68%							
3	13	4	52	.173	16-23	69%							

TOTAL TEAM BLOCKS: 7.0

SET SCORES	1	2	3	Team Records:
Washington (3)		25		13-2, 3-2 Pac-12
Oregon (0)	20	18	23	11-3, 4-1 Pac-12

				At	tack			Se	rve			E	Bloc	k		
#	Oregon	s	K	Е	TA	Pct	Ast	SA	SE	RE	Dig	BS	BA	BE	ВН	Pts
3	Scott, Maggie	3	0	0	0	.000	20	0	0	0	9	0	0	0	0	0.0
6	Page, Lauren	2	3	0	9	.333	0	0	0	0	0	0	2	0	0	4.0
7	Agost, Taylor	3	8	3	24	.208	0	0	0	0	2	0	0	0	0	8.0
8	Vander Weide, Lindsey	3	8	4	25	.160	0	0	4	3	12	0	1	0	0	8.5
15	Rasmussen, Jolie	3	7	2	27	.185	0	0	2	0	5	0	1	1	0	7.5
17	Stone, Ronika	3	3	3	11	.000	0	0	1	0	2	0	1	0	0	3.5
1	Gill, Sumeet	2	3	3	6	.000	0	0	0	0	0	0	0	0	0	3.0
4	Johnson, Willow	3	5	2	21	.143	0	0	0	0	1	0	1	0	0	5.5
5	Van Sickle, Brooke	3	0	0	0	.000	0	0	0	1	8	0	0	0	0	0.0
9	Nady, Kacey	1	3	0	5	.600	0	0	0	0	1	0	0	0	0	3.0
10	Benson, Amanda	3	0	0	2	.000	3	0	1	1	22	0	0	0	0	0.0
16	Raskie, August	3	0	0	0	.000	16	1	0	0	2	0	0	0	0	1.0
	Totals	3	40	17	130	.177	39	1	8	5	64	0	6	1	0	44.0

Team Attack By Set

 K
 E
 TA
 Pct
 Sideout
 Pct

 12
 5
 40
 .175
 13-25
 51%

 10
 6
 33
 .121
 12-24
 50%

 18
 6
 57
 .211
 16-25
 63%

TOTAL TEAM BLOCKS: 3.0

Site: Eugene, Ore. (Matthew Knight Arena) Date: Oct 07, 2016 Attend: 3136 Time: 1:39 Referees: Donna Hess, Pii Aiu

1 2 3 Total 2 2 13 17 1 0 3 4 Tie scores Lead change

Volleyball Box Score 2016 Washington Volleyball



				At	tack			Sei	ve			E	Block	k		
#	Washington s	Ŀ	K	Е	TA	Pct	Ast	SA	SE	RE	Dig	BS	BA	BE	ВН	Pts
4	Schwan, Courtney 4	·	21	5	38	.421	4	0	0	0	17	0	1	0	0	21.5
6	Niece, Avie 4		5	3	15	.133	0	0	0	0	0	0	8	0	0	9.0
7	McLain, Kameron 2	!	3	1	4	.500	0	1	1	0	2	0	2	0	0	5.0
13	Tanner, Bailey 4		4	0	6	.667	40	2	2	0	9	0	3	1	2	7.5
20	Scambray, Tia 4		13	8	39	.128	3	1	2	3	11	0	2	1	0	15.0
28	Jones, Crissy 4		12	1	34	.324	0	3	1	0	2	1	1	2	0	16.5
2	McPherson, Shayne 4		0	0	0	.000	1	0	2	0	21	0	0	0	0	0.0
12	DeHoog, Carly 4		6	3	16	.188	0	0	0	0	0	0	5	0	0	8.5
14	Onosko, Cailin 1	П	0	0	0	.000	0	0	0	0	0	0	0	0	0	0.0
18	Julye, Destiny 3		0	1	1	-1.000	1	0	0	0	9	0	0	0	0	0.0
22	Finau, Jade 2	1	0	0	0	.000	10	0	0	0	0	0	0	0	0	0.0
	Totals 4	ī	64	22	153	.275	59	7	8	3	71	1	22	4	2	83.0

Team Attack By Set Set K E TA Pct Sideout Pct 20 7 46 .283 15-25 60% 9 5 31 .129 10-24 41% 19 5 46 .304 14-25 56% 16 5 30 .367 8-12 66%

TOTAL TEAM BLOCKS: 12.0 **1 2 3 4** 26 17 26 25 24 25 24 12 **Team Records:** 14-2, 4-2 Pac-12 8-9, 1-5 Pac-12 SET SCORES Washington (3) Oregon State (1)

		Attack			Sei	ve			E	Block						
#	Oregon State	s	K	Е	TA	Pct	Ast	SA	SE	RE	Dig	BS	BA	BE	ВН	Pts
2	Toner, Lila	4	4	2	18	.111	2	0	0	0	11	0	1	0	0	4.5
5	Hollingsworth, M.	4	2	1	4	.250	27	2	1	0	7	0	1	1	2	4.5
11	Reagan, Lanesha	4	17	7	50	.200	1	0	0	2	8	1	1	2	0	18.5
14	Cheshire, Kory	4	6	2	18	.222	0	0	0	0	4	0	3	0	0	7.5
15	Marshall, Mary-Kate	4	14	4	43	.233	2	0	0	2	6	0	3	1	0	15.5
20	Vargas, Daniela	4	3	1	9	.222	1	0	0	0	0	1	4	0	0	6.0
1	Wilmes, Emilie	1	0	1	3	333	0	0	0	0	0	0	0	0	0	0.0
7	Buehner, Rachel	1	0	0	0	.000	0	0	0	1	1	0	0	0	0	0.0
12	Driscoll, Katelyn	3	3	2	10	.100	0	0	0	0	1	0	1	0	0	3.5
21	Rouleau, Sam	3	0	0	0	.000	8	0	0	0	4	0	0	0	0	0.0
22	Ellis, Kayla	4	0	0	0	.000	1	1	0	2	19	0	0	0	0	1.0
	Totals	4	49	20	155	.187	42	3	1	7	61	2	14	4	2	61.0

Team Attack By Set

 K
 E
 TA
 Pct
 Sideout
 Pct

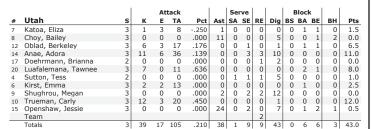
 13
 1
 38
 .316
 14-25
 56%

 17
 6
 36
 .306
 11-18
 61%
 16 6 50 .200 13-25 51% 3 7 31 -.129 8-25 31% 46-93 49% TOTAL TEAM BLOCKS: 9.0

Site: Corvallis, Ore. (Gill Coliseum) Date: Oct 09, 2016 Attend: 923 T Referees: Ray Mink, Paula Martin Time: 2:00

1 9 3 2 3 0 12 0 5 Tie scores Lead change

Volleyball Box Score 2016 Washington Volleyball #21 Utah vs #7 Washington (Oct 14, 2016 at Seattle, Wash.)



 Team Attack By Set

 Set
 K
 E TA
 Pct Sideout
 Pct

 1
 15
 6 37
 .243
 13-24
 54%

 2
 9
 8 37
 .027
 9-25
 36%
 12-24 50% 34-73 46% 15 3 31 .387

TOTAL TEAM BLOCKS: 3.0

1 2 3 21 15 18 25 25 25 Utah (0) 13-5, 4-3 Pac-12 15-2, 5-2 Pac-12 Washington (3)

				Att	ack			Se	rve			E	Block	(
#	Washington	S	K	Е	TA	Pct	Ast	SA	SE	RE	Dig	BS	ВА	BE	ВН	Pts
4	Schwan, Courtney	3	9	2	24	.292	0	1	0	0	10	0	1	0	0	10.5
12	DeHoog, Carly	3	5	0	11	.455	0	0	0	0	0	0	3	1	0	6.5
13	Tanner, Bailey	3	4	0	8	.500	27	0	1	0	4	0	1	0	0	4.5
15	Bajema, Kara	3	3	1	6	.333	0	0	0	0	0	0	3	0	0	4.5
20	Scambray, Tia	3	12	5	29	.241	4	2	1	0	9	0	0	0	0	14.0
28	Jones, Crissy	3	2	1	15	.067	0	1	0	0	3	1	2	3	0	5.0
2	McPherson, Shayne	3	0	0	0	.000	2	3	1	1	7	0	0	0	0	3.0
18	Julye, Destiny	3	2	0	2	1.000	0	2	1	0	9	0	0	0	0	4.0
	Totals	3	37	9	95	.295	33	9	4	1	42	1	10	4	0	52.0

Team Attack By Set

Set E TA Pct Sideout 3 29 .207 14-22 14-22 63% 9-15 60% 13-19 68% 4 36 .222 2 30 .467 36-56 64%

TOTAL TEAM BLOCKS: 6.0

Site: Seattle, Wash. (Alaska Airlines) Date: Oct 14, 2016 Attend: 2133 Time: 1:25 Referees: Glen Sapp, Rusty Wellman

Tie scores Lead change

Volleyball Box Score 2016 Washington Volleyball Colorado vs #7 Washington (Oct 16, 2016 at Seattle, Wash.)

				At	tack			Sei	rve			E	Block	k		
#	Colorado	s	K	E	TA	Pct	Ast	SA	SE	RE	Dig	BS	ВА	BE	ВН	Pts
2	Shadley, Stephanie	3	5	5	31	.000	1	1	0	2	13	0	0	0	0	6.0
4	Pfefferle, Anna	3	1	0	2	.500	0	0	0	0	0	0	1	0	0	1.5
7	Smith, Alexa	3	7	8	23	043	1	0	0	0	6	0	1	0	0	7.5
11	McKibben, Kiara	3	1	0	1	1.000	14	0	0	0	9	0	0	0	0	1.0
13	Simpson, Gabby	3	10	5	25	.200	14	0	1	0	7	0	1	0	0	10.5
14	Abu, Naghede	3	0	6	10	600	0	0	0	0	0	1	1	1	0	1.5
3	Carta-Samuels, Gabby	2	0	0	0	.000	1	1	0	0	2	0	0	0	0	1.0
5	Spann, Justine	2	1	1	6	.000	0	0	0	0	0	0	0	0	0	1.0
8	Cuff, Katelyn	3	11	0	17	.647	0	0	0	0	0	0	0	0	0	11.0
10	Simpson, Cierra	3	0	0	0	.000	3	0	2	0	10	0	0	0	0	0.0
	Team									1						
	Totals	3	36	25	115	.096	34	2	3	3	47	1	4	1	0	41.0

Team Attack By Set

 K
 E
 TA
 Pct
 Sideout
 Pct

 8
 8
 37
 .000
 11-25
 43%

 10
 9
 31
 .032
 13-24
 54%

 18
 8
 47
 .213
 13-25
 51%

 37-74
 50%

SET SCORES Colorado (0) Washington (3)

TOTAL TEAM BLOCKS: 3.0 **Team Records:** 11-7, 3-5 Pac-12 16-2, 6-2 Pac-12 1 2 12 16 25 25 25

			Attack			Sei	rve			E	Block	(
#	Washington	S	K	Е	TA	Pct	Ast	SA	SE	RE	Dig	BS	ВА	BE	ВН	Pts
4	Schwan, Courtney	3	15	1	28	.500	1	0	0	1	10	0	2	1	0	16.0
12	DeHoog, Carly	3	4	3	18	.056	0	0	0	0	1	0	1	0	0	4.5
13	Tanner, Bailey	3	2	0	2	1.000	37	1	0	0	11	1	5	0	0	6.5
15	Bajema, Kara	3	3	0	9	.333	0	0	0	0	1	0	4	0	0	5.0
20	Scambray, Tia	3	7	2	21	.238	2	1	1	0	8	0	3	0	0	9.5
28	Jones, Crissy	3	11	0	21	.524	0	0	0	0	1	2	7	3	0	16.5
2	McPherson, Shayne	3	0	0	0	.000	3	0	3	1	6	0	0	0	0	0.0
18	Julye, Destiny	3	2	0	5	.400	0	1	1	0	8	0	0	0	0	3.0
	Totals	3	44	6	104	.365	43	3	5	2	46	3	22	4	0	61.0

Team Attack By Set

| K | E | TA | Pct | Sideout | Pct | 16 | 2 | 34 | 412 | 11-12 | 91% | 15 | 2 | 31 | 419 | 14-17 | 82% | 13 | 2 | 39 | 282 | 13-21 | 61% | 15

TOTAL TEAM BLOCKS: 14.0

Site: Seattle, Wash. (Alaska Airlines) Date: Oct 16, 2016 Attend: 2129 Time: 1:22 Referees: Rusty Wellman, Glen Sapp

<u>1</u> 2 2 3 Total 1 2 5 Tie scores Lead change 1 0



Volleyball Box Score 2016 Washington Volleyball #7 Washington vs Arizona State (Oct 21, 2016 at Tempe, Ariz.)



Team Attack By Set

 Set K E TA Pct Sideout

 1
 14
 4
 35
 .286
 15-18

 2
 14
 5
 36
 .250
 13-22
 13-22 59% 3 28 .393 13-14 92% 41-54 75% TOTAL TEAM BLOCKS: 9.0

SET SCORES 17-2, 7-2 Pac-12 Washington (3) Arizona State (0) 18 21 14 8-14, 1-9 Pac-12

		1		At	tack			Sei	rve			E	Block			
#	Arizona State	s	K	Е	TA	Pct	Ast	SA	SE	RE	Dig	BS	ВА	BE	вн	Pts
4	Pickrell, Kylie	3	0	2	4	500	27	0	0	0	8	0	0	0	0	0.0
12	Koonts, Jasmine	3	4	4	15	.000	0	0	0	0	0	1	0	0	0	5.0
14	MacLean, Lexi	2	1	2	11	091	0	0	1	0	1	0	0	0	0	1.0
18	Okaro, Oluoma	3	7	2	13	.385	0	0	3	0	1	0	2	0	0	8.0
21	Jeremic, Ivana	3	6	6	29	.000	0	0	2	0	8	0	0	0	0	6.0
22	Pickrell, Cassidy	3	9	4	21	.238	0	0	0	0	1	0	2	0	0	10.0
1	Leffel, Courtney	3	0	0	0	.000	0	0	0	1	3	0	0	0	0	0.0
3	McClendon, Maya	2	5	3	14	.143	1	0	0	1	2	0	0	0	0	5.0
6	Peterson, Nicole	1	0	0	0	.000	0	0	0	0	0	0	0	0	0	0.0
13	Harker, Halle	3	0	1	1	-1.000	3	0	0	0	10	0	0	0	0	0.0
15	Johnson, Halle	3	0	0	0	.000	0	0	0	0	6	0	0	0	0	0.0
	Totals	3	32	24	108	.074	31	0	6	2	40	1	4	0	0	35.0

Team Attack By Set

 K
 E
 TA
 Pct
 Sideout
 Pct

 8
 8
 40
 .000
 15-25
 60%

 13
 7
 34
 .176
 12-24
 50%

 11
 9
 34
 .059
 13-25
 51%
 Set

TOTAL TEAM BLOCKS: 3.0

Site: Tempe, Ariz. (Wells Fargo Arena) Date: Oct 21, 2016 Attend: 1596 Time: 1:34 Referees: Tony Chan, Gary Houghton

3 Total 3 13 1 4 **1** 5 **2** 5 2 Tie scores Lead change



Volleyball Box Score 2016 Washington Volleyball #7 Washington vs Arizona (Oct 23, 2016 at Tucson, Ariz.)

				At	tack			Sei	rve			E	Block	k		
#	Washington	s	K	E	TA	Pct	Ast	SA	SE	RE	Dig	BS	BA	BE	ВН	Pts
4	Schwan, Courtney	4	14	2	36	.333	2	0	1	0	8	0	1	0	0	14.5
12	DeHoog, Carly	4	8	3	25	.200	0	0	0	0	1	0	5	1	0	10.5
13	Tanner, Bailey	4	4	1	6	.500	51	0	1	0	9	1	1	0	1	5.5
15	Bajema, Kara	4	12	1	15	.733	0	1	1	0	2	1	3	0	1	15.5
20	Scambray, Tia	4	8	6	32	.062	2	1	1	0	14	0	7	0	0	12.5
28	Jones, Crissy	4	14	4	43	.233	0	1	1	0	5	1	11	0	0	21.5
2	McPherson, Shayne	4	0	0	0	.000	2	0	0	3	14	0	0	0	0	0.0
18	Julye, Destiny	4	0	2	4	500	0	2	2	0	8	0	0	0	0	2.0
	Team									1						
	Totals	4	60	19	161	.255	57	5	7	4	61	3	28	1	2	82.0

Team Attack By Set K E TA Pct Sideout Pct 14 2 35 .343 16-25 63% Set

12 5 38 .184 11-24 45% 20 7 49 .265 19-27 70% 14 5 39 .231 14-20 69% 60-96

SET SCORES Washington (3) Arizona (1)

TOTAL TEAM BLOCKS: 17.0 **1 2 3 4** 26 23 28 25 Team Records: 18-2, 8-2 Pac-12 24 25 26 20 13-9, 5-5 Pac-12

		-		At	tack			Sei	rve			E	Block	k		
#	Arizona	s	K	Е	TA	Pct	Ast	SA	SE	RE	Dig	BS	ВА	BE	ВН	Pts
6	Pilepic, Katarina	3	6	4	11	.182	0	0	0	0	1	0	1	0	0	6.5
8	Dahlke, Kendra	4	15	5	40	.250	2	0	0	1	8	1	2	0	0	17.0
10	Mau, Kalei	4	23	8	51	.294	1	0	0	2	20	0	1	0	0	23.5
13	Cross, Devyn	4	7	3	19	.211	0	0	0	0	0	0	0	0	1	7.0
18	Jacobson, McKenzie	4	4	5	16	062	1	0	0	0	2	1	0	0	0	5.0
20	Snuka, Penina	4	3	1	7	.286	54	0	2	0	13	0	0	0	0	3.0
2	Painton, McKenna	4	0	0	0	.000	1	2	0	0	5	0	0	0	0	2.0
11	Larson, Laura	4	0	0	0	.000	2	1	1	2	23	0	0	0	0	1.0
12	Killeen, Reilly	4	0	0	0	.000	0	1	0	0	2	0	0	0	0	1.0
22	Martin, Makenna	4	0	0	1	.000	0	0	0	0	3	0	0	0	0	0.0
33	Turner, Jade	2	0	0	2	.000	0	0	0	0	0	0	3	0	0	1.5
35	Spriggs, Tyler	3	4	5	19	053	0	0	0	0	0	0	0	0	0	4.0
	Totals	4	62	31	166	.187	61	4	3	5	77	2	7	0	1	71.5

Team Attack By Set

K E TA Pct Sideout Pct 19 7 41 .293 15-25 60% 15 10 38 .132 12-24 50% 17 5 47 .255 18-27 66% 11 9 40 .050 14-25 56% 59-101

TOTAL TEAM BLOCKS: 5.5

Site: Tucson, Ariz. (McKale Center) Date: Oct 23, 2016 Attend: 1406 Time: 2:09 Referees: Kim Pickering, Lara Donaldson

1 8 5 **3** 6 2 Tie scores Lead change

Volleyball Box Score 2016 Washington Volleyball #7 Washington vs #17 Stanford (Oct 26, 2016 at Stanford, Calif.)

			Attack			Sei	rve			E	Block					
#	Washington	s	K	E	TA	Pct	Ast	SA	SE	RE	Dig	BS	BA	BE	вн	Pts
4	Schwan, Courtney	3	9	4	24	.208	2	1	1	3	8	0	1	0	0	10.5
12	DeHoog, Carly	2	1	1	5	.000	0	0	0	0	0	0	1	0	0	1.5
13	Tanner, Bailey	3	4	1	8	.375	30	0	1	0	5	0	0	0	0	4.0
15	Bajema, Kara	3	4	0	9	.444	0	1	0	0	1	0	2	0	0	6.0
20	Scambray, Tia	3	9	9	33	.000	1	0	0	0	4	0	1	0	0	9.5
28	Jones, Crissy	3	9	1	24	.333	0	2	1	0	2	0	4	0	0	13.0
2	McPherson, Shayne	3	0	0	0	.000	1	0	1	1	7	0	0	0	0	0.0
6	Niece, Avie	1	0	2	2	-1.000	1	0	0	0	1	0	1	0	0	0.5
18	Julye, Destiny	3	0	1	5	200	0	0	0	1	5	0	0	0	0	0.0
	Totals	3	36	19	110	.155	35	4	4	5	33	0	10	0	0	45.0

Team Attack By Set

K E TA Pct Sideout Pct
10 6 33 .121 13-25 51%
11 4 32 .219 13-24 54%
15 9 45 .133 11-26 42%

SET SCORES Washington (0) Stanford (3) **1 2 3** 16 20 24 25 25 26 18-3, 8-3 Pac-12 13-6, 7-4 Pac-12

TOTAL TEAM BLOCKS: 5.0

			Attack					Sei	rve			E	Bloc	k		
#	Stanford	s	K	E	TA	Pct	Ast	SA	SE	RE	Dig	BS	BA	BE	ВН	Pts
1	Gray, Jenna	3	3	0	5	.600	42	1	1	0	7	0	4	0	0	6.0
2	Plummer, Kathryn	3	11	5	31	.194	2	1	1	1	15	0	0	0	0	12.0
4	Humphreys, Kelsey	3	0	0	0	.000	0	0	0	0	6	0	0	0	0	0.0
12	Ajanaku, Inky	3	11	0	14	.786	0	0	0	0	1	1	3	0	0	13.5
14	McKenna, Halland	3	0	0	1	.000	0	1	0	3	4	0	0	0	0	1.0
24	Fitzmorris, Audriana	3	6	3	12	.250	0	1	0	0	1	0	4	1	0	9.0
7	Vanjak, Ivana	3	8	4	18	.222	0	0	0	0	1	0	0	0	0	8.0
9	Hentz, Morgan	3	0	0	0	.000	0	1	1	0	12	0	0	0	0	1.0
17	Lutz, Merete	3	8	2	14	.429	0	0	0	0	0	0	3	0	0	9.5
	Totals	3	47	14	95	.347	44	5	3	4	47	1	14	1	0	60.0

 Team Attack By Set

 Set
 K
 E TA
 Pct
 Sideout

 1
 17
 2
 28
 .536
 13-16

 2
 16
 7
 31
 .290
 14-21
 13-16 81% 14-21 66% 14 5 36 .250 11-24 45% 38-61 62% TOTAL TEAM BLOCKS: 8.0

Site: Stanford, Calif. (Maples Pavilion) Date: Oct 26, 2016 Attend: 1338 Time: 1:27 Referees: Evan Cull, Michael Yoshikawa

Tie scores 0 Lead change

Volleyball Box Score 2016 Washington Volleyball #7 Washington vs California (Oct 28, 2016 at Berkeley, Calif.)

				At	tack			Sei	rve			E	Block	k		
#	Washington	s	K	E	TA	Pct	Ast	SA	SE	RE	Dig	BS	ВА	BE	ВН	Pts
4	Schwan, Courtney	3	11	3	30	.267	3	0	0	0	5	0	0	0	0	11.0
6	Niece, Avie	3	5	4	13	.077	0	0	0	0	2	0	3	0	0	6.5
13	Tanner, Bailey	3	2	0	5	.400	34	0	2	0	10	0	2	0	0	3.0
15	Bajema, Kara	3	8	1	12	.583	0	0	1	0	1	0	6	0	0	11.0
20	Scambray, Tia	3	9	1	22	.364	1	0	1	0	8	0	2	0	0	10.0
28	Jones, Crissy	3	7	2	26	.192	1	0	1	0	8	0	5	0	0	9.5
2	McPherson, Shayne	3	0	0	0	.000	1	3	1	0	11	0	0	0	0	3.0
12	DeHoog, Carly	1	1	0	2	.500	0	0	0	0	0	0	0	0	0	1.0
18	Julye, Destiny	1	0	1	4	250	1	0	0	0	0	0	0	0	0	0.0
	Totals	2	12	12	11/	272	41	2	6	0	45	0	10	0	0	55.0

Team Attack By Set

K E TA Pct Sideout Pct
14 4 41 .244 13-19 68%
15 3 33 .364 15-23 65%
14 5 40 .225 15-20 75%

SET SCORES Washington (3) California (0) **1 2 3** 25 25 18 23 19 Team Records: 19-3, 9-3 Pac-12 8-13, 2-9 Pac-12

TOTAL TEAM BLOCKS: 9.0

				At	tack			Se	rve			E	Block	k		
#	California	s	K	E	TA	Pct	Ast	SA	SE	RE	Dig	BS	BA	BE	ВН	Pts
2	Alftin,Christine	3	11	6	40	.125	1	0	1	1	5	0	1	0	0	11.5
4	Haynes, Maddie	3	7	5	19	.105	0	0	0	0	0	0	0	0	0	7.0
8	Castillo,Belen	3	5	5	15	.000	0	0	1	0	0	0	1	0	0	5.5
10	Jensen,Alyssa	3	4	0	5	.800	35	0	0	0	14	0	0	0	1	4.0
11	Jordan,Jenelle	3	8	3	18	.278	0	0	0	0	3	2	0	0	0	10.0
20	Huizenga,Bailee	2	4	3	13	.077	0	0	0	0	1	0	0	0	0	4.0
3	Blackwell,Sabrina	1	0	0	0	.000	0	0	1	0	2	0	0	0	0	0.0
9	Kerr, Maddy	3	0	0	0	.000	2	0	0	1	11	0	0	0	1	0.0
15	Gaffney,Jessica	3	0	0	0	.000	1	0	0	1	12	0	0	0	0	0.0
16	Rennie,Savannah	1	2	1	4	.250	0	0	0	0	0	0	0	0	0	2.0
18	Dempi,Antzela	2	0	0	0	.000	0	0	0	0	0	0	0	0	0	0.0
22	Kirtley,Amanda	2	0	0	0	.000	2	0	0	0	3	0	0	0	0	0.0
24	Annevelink,Carmen	1	1	0	8	.125	0	0	0	0	0	1	0	0	0	2.0
	Totals	3	42	23	122	.156	41	0	3	3	51	3	2	0	2	46.0

Team Attack By Set

K E TA Pct Sideout Pct

11 5 36 .167 12-24 50%

18 7 38 .289 15-25 60%

13 11 48 .042 14-24 58%

TOTAL TEAM BLOCKS: 4.0

Site: Berkeley, Calif. (Haas Pavilion) Date: Oct 28, 2016 Attend: 630 Time: 1:34

3 Total 1 10 0 5 1 1 0 Tie scores Lead change

Volleyball Box Score 2016 Washington Volleyball #20 Oregon vs #8 Washington (Nov 04, 2016 at Seattle, Wash.) Serve Block

#	Oregon	s	K	E	TA	Pct	Ast	SA	SE	RE	Dig	BS	BA	BE	ВН	Pts
3	Scott, Maggie	3	1	1	2	.000	26	0	1	0	1	0	0	1	0	1.0
7	Agost, Taylor	3	11	1	20	.500	0	0	0	0	3	0	1	1	0	11.5
8	Vander Weide,Lindsey	3	14	3	28	.393	1	0	2	1	4	0	2	0	0	15.0
9	Nady, Kacey	3	4	1	8	.375	0	0	0	0	0	0	4	0	0	6.0
15	Rasmussen, Jolie	3	9	3	23	.261	0	3	1	0	5	0	2	0	0	13.0
17	Stone, Ronika	3	5	1	11	.364	1	1	0	0	4	0	2	0	0	7.0
4	Johnson, Willow	3	5	1	11	.364	0	0	0	0	0	0	1	0	0	5.5
5	Van Sickle, Brooke	3	0	2	2	-1.000	0	0	0	0	2	0	0	0	0	0.0
10	Benson, Amanda	3	0	0	0	.000	4	0	2	0	22	0	0	0	0	0.0
12	Hall-Poirier, Marine	1	0	0	0	.000	0	0	0	0	0	0	0	0	0	0.0
16	Raskie, August	3	0	0	0	.000	17	0	0	0	7	0	0	0	1	0.0
	Team									1						
	Totals	3	49	13	105	.343	49	4	6	2	48	0	12	2	1	59.0

Team Attack By Set

E TA Pct Sideout Pct 6 45 .244 11-21 52% 17 14 2 18 .667 8-9 88% 18 5 42 .310 15-22 68% 34-52 65% TOTAL TEAM BLOCKS: 6.0

SET SCORES Team Records: Oregon (3) Washington (0) 16-6, 9-4 Pac-12 19-4, 9-4 Pac-12 8 22

				At	tack			Se	rve			E	Block	k	ı l	
#	Washington	S	K	E	TA	Pct	Ast	SA	SE	RE	Dig	BS	BA	BE	ВН	Pts
4	Schwan, Courtney	3	6	1	24	.208	1	0	0	0	7	0	0	1	1	6.0
6	Niece, Avie	2	1	0	3	.333	0	0	0	0	0	0	1	1	0	1.5
13	Tanner, Bailey	3	2	1	5	.200	23	1	0	0	6	0	0	0	0	3.0
15	Bajema, Kara	3	4	2	11	.182	0	1	0	0	1	0	1	0	0	5.5
20	Scambray, Tia	3	11	7	29	.138	1	0	1	1	5	1	1	0	0	12.5
28	Jones, Crissy	3	4	4	22	.000	2	0	2	1	1	0	0	0	0	4.0
2	McPherson, Shayne	3	0	0	0	.000	0	0	0	2	7	0	0	0	0	0.0
12	DeHoog, Carly	2	1	1	5	.000	0	0	0	0	0	0	1	0	0	1.5
18	Julye, Destiny	2	0	0	0	.000	0	0	1	0	4	0	0	0	0	0.0
22	Finau, Jade	1	0	0	0	.000	0	0	0	0	0	0	0	0	1	0.0
	Totals	3	20	16	aa	131	27	2	4	4	31	1	4	2	2	34.0

Team Attack By Set

 K
 E TA
 Pct Sideout
 Pct

 12
 3 41 .220 11-25 43%

 4
 8 21 -.190 7-24 29%

 13
 5 37 .216 15-25 60%
 4 8 21 -.190 13 5 37 .216 33-74 44%

TOTAL TEAM BLOCKS: 3.0

Site: Seattle, Wash. (Alaska Airlines) Date: Nov 04, 2016 Attend: 3434 Time: 1:28 Referees: Michael Yoshikawa, Dale Goodwin

3 Total 10 17 4 6 3 2 Tie scores Lead change

Volleyball Box Score 2016 Washington Volleyball Oregon State vs #8 Washington (Nov 06, 2016 at Seattle, Wash.)

				At	tack			Sei	ve			E	Block	k		
#	Oregon State	s	K	Е	TA	Pct	Ast	SA	SE	RE	Dig	BS	ВА	BE	ВН	Pts
2	Toner, Lila	4	10	6	28	.143	1	0	0	0	7	0	1	0	0	10.5
5	Hollingsworth, M.	4	2	1	6	.167	34	2	4	0	2	0	0	0	4	4.0
11	Reagan, Lanesha	4	12	4	35	.229	0	0	2	1	16	0	0	0	0	12.0
14	Cheshire, Kory	4	7	0	14	.500	0	0	1	0	2	2	1	1	0	9.5
15	Marshall, Mary-Kate	4	13	1	40	.300	0	0	2	3	9	0	2	0	0	14.0
24	Bruin, Serena	4	3	3	7	.000	0	0	0	0	0	0	3	0	0	4.5
7	Buehner, Rachel	1	0	0	0	.000	0	0	0	0	1	0	0	0	0	0.0
12	Driscoll, Katelyn	3	2	3	11	091	0	0	0	0	1	0	1	0	0	2.5
21	Rouleau, Sam	3	0	0	1	.000	9	0	0	0	2	0	0	0	0	0.0
22	Ellis, Kayla	4	0	0	0	.000	3	0	1	2	15	0	0	0	0	0.0
	Team									1						
	Totals	4	49	18	142	.218	47	2	10	7	55	2	8	1	4	57.0

Team Attack By Set

 Set
 K
 E TA
 Pct Sideout
 Pct

 1
 7
 7
 33
 .000
 13-24
 54%

 2
 18
 4
 38
 .368
 15-21
 71%

 3
 9
 1
 30
 .267
 13-24
 54%
 15 6 41 .220 12-25 47%

SET SCORES Oregon State (1)

 1
 2
 3
 4
 Team Records:

 20
 25
 19
 19
 10-15, 3-11 Pac-12

 25
 20
 25
 25
 20-4, 10-4 Pac-12
 Washington (3)

TOTAL TEAM BLOCKS: 6.0

				At	tack			Sei	rve			E	Block			
#	Washington	s	K	Е	TA	Pct	Ast	SA	SE	RE	Dig	BS	ВА	BE	ВН	Pts
4	Schwan, Courtney	4	16	8	48	.167	0	1	0	0	13	0	1	0	0	17.5
6	Niece, Avie	4	8	2	13	.462	0	0	0	0	0	0	5	0	0	10.5
13	Tanner, Bailey	4	2	1	5	.200	50	2	1	0	5	1	1	0	1	5.5
15	Bajema, Kara	4	7	3	14	.286	0	1	0	0	1	0	1	1	0	8.5
20	Scambray, Tia	4	12	6	40	.150	1	1	2	1	19	0	4	0	0	15.0
28	Jones, Crissy	4	11	3	24	.333	1	1	1	0	12	0	0	2	0	12.0
2	McPherson, Shayne	4	0	0	0	.000	2	1	2	1	15	0	0	0	0	1.0
	Totals	4	56	23	144	.229	54	7	6	2	65	1	12	3	1	70.0

Team Attack By Set

 N Attack By Set

 R
 TA
 Pct Sideout
 Pct

 12
 8 34
 .118
 14-21
 66%

 12
 4 30
 .267
 14-24
 58%

 15
 9 41
 .146
 14-20
 69%

 17
 2 39
 .385
 12-19
 63%
 54-84 64%

TOTAL TEAM BLOCKS: 7.0

Site: Seattle, Wash. (Alaska Airlines) Date: Nov 06, 2016 Attend: 2727 Time: 1:54 Referees: Dale Goodwin, Michael Yoshikawa

1 2 3 4 Total 8 5 7 4 24 1 2 4 2 9 Tie scores Lead change

Volleyball Box Score 2016 Washington Volleyball #25 Arizona vs #11 Washington (Nov 10, 2016 at Seattle, Wash.)

				At	tack			Sei	ve			E	Block	k		
#	Arizona	s	K	Е	TA	Pct	Ast	SA	SE	RE	Dig	BS	ВА	BE	вн	Pts
6	Pilepic, Katarina	3	10	4	26	.231	0	0	0	0	2	0	2	1	0	11.0
8	Dahlke, Kendra	3	8	6	27	.074	1	0	3	0	4	0	0	0	0	8.0
10	Mau, Kalei	3	11	4	37	.189	0	0	0	0	12	0	1	0	0	11.5
13	Cross, Devyn	2	4	5	13	077	0	0	0	0	1	0	3	1	0	5.5
18	Jacobson, McKenzie	3	5	3	11	.182	1	0	0	0	0	0	1	0	0	5.5
20	Snuka, Penina	3	1	1	4	.000	34	1	0	0	12	1	1	0	0	3.5
2	Painton, McKenna	3	0	0	0	.000	1	0	2	2	6	0	0	0	0	0.0
11	Larson, Laura	3	0	0	0	.000	3	2	0	0	10	0	0	0	0	2.0
12	Killeen, Reilly	3	0	0	0	.000	0	0	0	0	0	0	0	0	0	0.0
22	Martin, Makenna	1	0	0	0	.000	0	0	0	0	3	0	0	0	0	0.0
33	Turner, Jade	1	4	0	6	.667	0	0	0	0	0	0	0	1	0	4.0
35	Spriggs, Tyler	1	0	0	1	.000	0	0	0	0	0	0	0	0	0	0.0
	Team									1						
	Totals	3	43	23	125	160	40	3	- 5	ч	50	1	8	'n	0	51.0

Team Attack By Set K E TA Pct Sideout Pct 15 11 44 .091 15-24 62% 13 10 41 .073 14-25 56% 15

Arizona (0) Washington (3) 25 25 25 21-4, 11-4 Pac-12 2 40 .325 14-24 58%

				At	tack			Sei	rve			E	Block	k		
#	Washington	5	K	Е	TA	Pct	Ast	SA	SE	RE	Dig	BS	BA	BE	ВН	Pts
4	Schwan, Courtney	3	14	2	34	.353	3	0	0	1	8	0	1	1	0	14.5
6	Niece, Avie	3	3	0	12	.250	0	0	0	0	0	0	5	5	0	5.5
13	Tanner, Bailey	3	2	2	7	.000	35	0	0	0	6	1	2	0	0	4.0
15	Bajema, Kara	3	5	2	9	.333	0	1	2	0	2	3	1	0	0	9.5
20	Scambray, Tia	3	13	3	31	.323	2	0	2	0	8	0	0	0	0	13.0
28	Jones, Crissy	3	6	2	18	.222	2	1	0	0	7	0	3	0	0	8.5
2	McPherson, Shayne	3	0	0	0	.000	0	0	2	1	15	0	0	0	0	0.0
18	Julye, Destiny	3	0	0	1	.000	0	1	0	0	1	0	0	0	0	1.0
	Team									1						
	Totals	3	43	11	112	.286	42	3	6	3	47	4	12	6	0	56.0

Team Attack By Set

 K
 E
 TA
 Pct
 Sideout
 Pct

 12
 6
 39
 .154
 16-24
 66%

 11
 3
 33
 .242
 14-20
 69%

 20
 2
 40
 .450
 15-21
 71%
 45-65 69%

TOTAL TEAM BLOCKS: 10.0

TOTAL TEAM BLOCKS: 5.0

Site: Seattle, Wash. (Alaska Airlines) Date: Nov 10, 2016 Attend: 1728 Time: 1:36 Referees: Donna Hess, Marsha Costley

11 6

Volleyball Box Score 2016 Washington Volleyball Arizona State vs #11 Washington (Nov 13, 2016 at Seattle, Wash.)

				At	tack			Sei	rve			1	3locl	K		
#	Arizona State	s	K	Е	TA	Pct	Ast	SA	SE	RE	Dig	BS	BA	BE	ВН	Pts
1	Leffel, Courtney	3	0	0	0	.000	0	0	1	2	2	0	0	0	0	0.0
4	Pickrell, Kylie	3	0	0	5	.000	34	0	0	0	6	0	0	0	0	0.0
8	Nwoke, Mmachi	3	7	0	13	.538	0	0	0	0	0	0	2	1	0	8.0
18	Okaro, Oluoma	3	6	1	13	.385	0	0	1	0	3	0	3	0	0	7.5
21	Jeremic, Ivana	3	12	2	24	.417	0	0	3	0	6	0	3	0	0	13.5
22	Pickrell, Cassidy	3	1	3	8	250	0	0	0	0	0	0	0	0	0	1.0
2	Robalin, Blair	2	0	0	0	.000	0	0	0	0	3	0	0	0	0	0.0
3	McClendon, Maya	3	4	7	20	150	0	0	0	0	4	1	2	0	0	6.0
6	Peterson, Nicole	2	0	0	0	.000	0	0	1	0	0	0	0	0	0	0.0
13	Harker, Halle	3	0	0	0	.000	2	0	1	1	7	0	0	0	0	0.0
14	MacLean, Lexi	3	8	2	19	.316	0	0	0	0	0	0	0	0	0	8.0
15	Johnson, Halle	3	0	0	0	.000	1	0	1	2	8	0	0	0	0	0.0
	Totals	3	38	15	102	.225	37	0	8	5	39	1	10	1	0	44.0

Team Attack By Set

 K
 E
 TA
 Pct
 Sideout
 Pct

 13
 8
 34
 .147
 15-24
 62%

 13
 6
 31
 .226
 15-25
 60%

 12
 1
 37
 .297
 10-24
 41%

SET SCORES

1 1- 1 1 1 -- 1

1 2 3 Team Records:20 21 14 9-19, 2-14 Pac-12
25 25 25 22-4, 12-4 Pac-12 Arizona State (0) Washington (3)

				At	tack			Se	rve			E	Block	۱ ۱		
#	Washington	s	K	Е	TA	Pct	Ast	SA	SE	RE	Dig	BS	BA	BE	вн	Pts
4	Schwan, Courtney	3	5	3	25	.080	3	1	0	0	8	0	0	1	0	6.0
6	Niece, Avie	3	2	1	6	.167	0	0	0	0	0	0	2	0	0	3.0
13	Tanner, Bailey	3	2	0	4	.500	37	1	1	0	9	0	3	0	0	4.5
15	Bajema, Kara	3	5	1	10	.400	0	1	1	0	1	0	2	1	0	7.0
20	Scambray, Tia	3	20	3	30	.567	0	2	2	0	8	0	0	0	0	22.0
28	Jones, Crissy	3	9	3	21	.286	1	0	1	0	11	0	2	1	0	10.0
2	McPherson, Shayne	3	0	0	0	.000	5	0	0	0	9	0	0	0	0	0.0
7	McLain, Kameron	1	3	0	4	.750	0	0	0	0	0	0	1	0	0	3.5
18	Julye, Destiny	3	0	0	0	.000	0	0	1	0	0	0	0	0	0	0.0
	Totals	3	46	11	100	.350	46	5	6	0	46	0	10	3	0	56.0

Team Attack By Set

42-57 73%

TOTAL TEAM BLOCKS: 5.0

TOTAL TEAM BLOCKS: 6.0

Site: Seattle, Wash. (Alaska Airlines) Date: Nov 13, 2016 Attend: 2446 Time: 1:30 Referees: Marcia Costley, Donna Hess

Lead change

Volleyball Box Score 2016 Washington Volleyball #8 Washington vs Colorado (Nov 18, 2016 at Boulder, Colo.) Serve Block

#	Washington	s	K	E	TA	Pct	Ast	SA	SE	RE	Dig	BS	BA	BE	ВН	Pts
4	Schwan, Courtney	4	13	7	39	.154	3	0	0	2	13	0	1	0	0	13.5
6	Niece, Avie	4	4	3	10	.100	0	0	0	0	0	0	2	0	0	5.0
13	Tanner, Bailey	4	2	1	7	.143	55	0	1	0	11	0	5	1	0	4.5
15	Bajema, Kara	4	14	1	22	.591	0	0	0	0	3	1	6	1	0	18.0
20	Scambray, Tia	4	13	6	37	.189	2	2	2	0	10	0	2	0	0	16.0
28	Jones, Crissy	4	19	2	38	.447	0	2	1	0	22	0	2	0	0	22.0
2	McPherson, Shayne	4	0	0	0	.000	1	0	0	1	10	0	0	0	0	0.0
18	Julye, Destiny	4	0	0	0	.000	0	3	0	0	1	0	0	0	0	3.0
	Totals	4	65	20	153	.294	61	7	4	3	70	1	18	2	0	82.0

Team Attack By Set
 M Attack By Set

 K
 E
 TA
 Pct Sideout
 Pct

 19
 5 47
 .298
 .17-23
 .73%

 14
 4 29
 .345
 .11-14
 .78%

 15
 8 45
 .156
 .15-24
 .62%

 17
 3 32
 .438
 .10-16
 .62%

SET SCORES Washington (3) Colorado (1)

53-77 68%

TOTAL TEAM BLOCKS: 10.0

1 2 3 4 Team Records: 25 25 21 25 23-4, 13-4 Pac 23-4, 13-4 Pac-12 23 13 25 15 13-14, 5-12 Pac-12

				At	tack			Sei	rve			E	Block	•		
#	Colorado	3	K	Е	TA	Pct	Ast	SA	SE	RE	Dig	BS	BA	BE	ВН	Pts
2	Shadley, Stephanie 3	3	8	6	33	.061	1	0	0	4	6	0	0	0	0	8.0
4	Pfefferle, Anna 4	ŀ	1	2	8	125	0	0	0	0	3	1	1	0	0	2.5
7	Smith, Alexa 4	ŀ	14	2	39	.308	1	0	1	1	9	0	2	0	0	15.0
11	McKibben, Kiara 4	ŀ	1	1	2	.000	23	1	0	0	4	0	0	0	0	2.0
14	Abu, Naghede 4	ŀ	5	1	12	.333	0	0	0	0	1	0	2	1	0	6.0
22	Hayes, Joslyn 4	ŀ	7	3	19	.211	2	0	0	0	5	0	0	0	0	7.0
5	Spann, Justine 3	3	6	5	22	.045	1	1	0	1	5	0	1	0	0	7.5
8	Cuff, Katelyn 4	ŀ	5	0	9	.556	0	0	0	0	2	0	0	0	0	5.0
9	Zimmerman, Marie 4	ŀ	0	0	0	.000	13	0	0	0	6	0	0	0	1	0.0
10	Simpson, Cierra 4	ŀ	0	0	0	.000	3	1	2	0	18	0	0	0	0	1.0
	Team									1						
	Totals	ŀ	47	20	144	.188	44	3	3	7	59	1	6	1	1	54.0

Team Attack By Set

 K
 E
 TA
 Pct
 Sideout
 Pct

 15
 3
 43
 .279
 17-25
 68%

 8
 7
 32
 .031
 10-24
 41%

 16
 3
 34
 .382
 16-22
 72%

 8
 7
 35
 .029
 9-24
 37%
 52-95

TOTAL TEAM BLOCKS: 4.0

Site: Boulder, Colo. (Coors Events Center) Date: Nov 18, 2016 Attend: Time: 2:01 Referees: Lydia Godshall, Patsy Malta

1 2 3 6 5 26 2 1 2 1 6 Tie scores Lead change

Volleyball Box Score 2016 Washington Volleyball #8 Washington vs #16 Utah (Nov 20, 2016 at Salt Lake City, Utah)

		- 1	Attack			Serve			Block							
#	Washington	s	K	Е	TA	Pct	Ast	SA	SE	RE	Dig	BS	BA	BE	ВН	Pts
4	Schwan, Courtney	4	19	2	37	.459	2	1	0	0	7	0	0	0	0	20.0
6	Niece, Avie	4	3	0	8	.375	0	0	0	0	1	0	0	0	0	3.0
13	Tanner, Bailey	4	1	2	6	167	44	0	1	0	8	0	6	0	0	4.0
15	Bajema, Kara	4	7	3	17	.235	0	0	0	0	0	0	9	0	0	11.5
20	Scambray, Tia	4	19	7	48	.250	2	0	2	1	6	0	2	1	1	20.0
28	Jones, Crissy	4	7	1	27	.222	1	0	0	0	10	0	1	2	0	7.5
2	McPherson, Shayne	4	0	0	0	.000	0	1	3	0	12	0	0	0	0	1.0
18	Julye, Destiny	4	0	0	0	.000	1	1	0	0	2	0	0	0	0	1.0
	Totals	4	56	15	143	.287	50	3	6	1	46	0	18	3	1	68.0

 Team Attack By Set

 Set
 K
 E TA
 Pct Sideout
 Pct

 1
 17
 5 41
 .293
 14-22
 63%

 2
 10
 3 33
 .212
 12-24
 50%

 3
 14
 4 37
 .270
 15-23
 65%

 4
 15
 3 32
 .375
 14-18
 77%
 55-87

TOTAL TEAM BLOCKS: 9.0

1 2 3 4 Team Records: 25 21 25 25 24-4, 14-4 Pac-12 20 25 22 18 20-9, 11-7 Pac-12 SET SCORES Washington (3) Utah (1)

			Attack			Sei	rve			E	Block	(
#	Utah	s	K	Е	TA	Pct	Ast	SA	SE	RE	Dig	BS	BA	BE	ВН	Pts
7	Katoa, Eliza	4	8	1	15	.467	0	0	0	0	0	0	1	0	0	8.5
8	Choy, Bailey	4	1	0	1	1.000	29	0	1	0	1	0	0	0	0	1.0
9	Shughrou, Megan	4	0	0	0	.000	0	0	2	1	13	0	0	0	0	0.0
12	Oblad, Berkeley	4	4	4	15	.000	0	0	2	0	1	0	2	0	0	5.0
14	Anae, Adora	4	20	10	48	.208	2	0	1	1	17	0	1	0	0	20.5
20	Luafalemana, Tawnee	4	8	2	14	.429	0	0	0	0	1	0	2	2	0	9.0
1	Legerski, Madison	3	1	1	2	.000	0	0	0	0	1	0	2	0	0	2.0
3	Glasker, Torre	2	0	0	0	.000	0	0	0	0	1	0	0	0	0	0.0
5	Koenig, Alyssa	1	1	0	3	.333	0	0	0	0	0	0	1	0	0	1.5
6	Kirst, Emma	2	1	2	4	250	0	0	0	0	0	0	0	0	1	1.0
10	Trueman, Carly	4	16	5	34	.324	1	0	0	0	3	1	2	0	0	18.0
15	Openshaw, Jessie	4	2	1	4	.250	22	1	2	0	5	0	0	0	1	3.0
17	Doehrmann, Brianna	4	0	0	1	.000	3	0	1	1	9	0	0	0	0	0.0
	Totals	4	62	26	141	.255	57	1	9	3	52	1	11	2	2	69.5

Team Attack By Set

 Set
 K
 E TA
 Pct Sideout

 1
 13
 5
 34
 .235
 12-23
 Sideout Pct 12-23 52% 21 5 36 .444 13-22 59% 17 10 37 .189 14-24 58% 11 6 34 .147 14-25 56% 53-94

TOTAL TEAM BLOCKS: 6.5

Site: Salt Lake City, Utah (Huntsman Center) Date: Nov 20, 2016 Attend: 1310 Time: 1:52 Referees: Robert Okamura, Pii Aiu

Tie scores 5 Lead change 3 2 3 2 10 2 6

Volleyball Box Score 2016 Washington Volleyball #8 UCLA vs #7 Washington (Nov 23, 2016 at Seattle, Wash.)

		Attack			Serve			E	Block	k						
#	UCLA	3	K	Е	TA	Pct	Ast	SA	SE	RE	Dig	BS	ВА	BE	вн	Pts
1	Anderson, Jordan 4	ıΓ	9	4	28	.179	0	0	0	0	6	0	1	0	0	9.5
2	Rogers, Kyra 4	ŀ	4	3	24	.042	0	0	0	0	1	0	1	0	0	4.5
3	Buechler, Reily 4	ŀ	8	10	40	050	1	1	0	2	14	1	1	0	0	10.5
5	Van Winden, Torrey 4	1	11	5	25	.240	0	1	1	0	8	0	1	1	0	12.5
10	Frager, Jennie 4	ŀ	5	3	19	.105	0	0	0	0	0	0	2	0	0	6.0
12	Chandler, Ryann 4	1	0	0	0	.000	19	0	0	0	7	0	0	0	0	0.0
6	Miller, Kylie 4	ŀ	0	0	0	.000	18	0	2	0	5	0	0	0	0	0.0
7	Muno, Zana 3	3	0	0	0	.000	0	0	1	0	0	0	0	0	0	0.0
8	Felix, Claire 4	ŀ	7	0	15	.467	0	0	0	0	1	0	2	1	0	8.0
11	Formico, Taylor 4	1	0	0	1	.000	6	0	0	1	8	0	0	0	0	0.0
	Totals 4	ı	44	25	152	125	44	2	4	3	50	1	8	2	0	51.0

Tea	Team Attack By Set														
Set	K	Е	TA	Pct	Sideout	Pct									
1	7	7	25	.000	11-24	45%									
2	15	6	45	.200	11-23	47%									
3	11	8	47	.064	12-24	50%									
4	11	4	35	.200	10-25	40%									

44-96 45%

TOTAL TEAM BLOCKS: 5.0

SET SCORES	1	2	3	4	Team Records:
UCLA (1)	11	25	22	15	23-6, 14-5 Pac-12
Washington (3)	25	22	25	25	25-4, 15-4 Pac-12

				At	tack			Sei	rve			E	Bloc	k		
# Washii	ngton	s	K	E	TA	Pct	Ast	SA	SE	RE	Dig	BS	BA	BE	ВН	Pts
4 Schwan,	Courtney	4	27	5	50	.440	4	1	0	1	9	0	1	0	0	28.5
6 Niece, A	vie	4	6	0	9	.667	0	0	0	0	1	0	7	2	0	9.5
13 Tanner,	Bailey	4	3	3	9	.000	51	2	2	0	8	1	2	1	0	7.0
15 Bajema,	Kara	4	4	1	8	.375	0	0	3	0	4	1	3	0	0	6.5
20 Scambra	ay, Tia	4	13	6	35	.200	4	0	0	0	10	0	2	0	0	14.0
28 Jones, C	rissy	4	11	5	29	.207	1	0	1	0	19	0	5	0	0	13.5
2 McPhers	on, Shayne	4	0	0	0	.000	1	0	0	1	13	0	0	0	0	0.0
18 Julye, D	estiny	4	0	0	2	.000	0	0	0	0	0	0	0	0	0	0.0
Totals		4	64	20	142	.310	61	3	6	2	64	2	20	3	0	79.0

		ttack E			
Se	et K	E TA	Pct	Sideout	Pct
1	16	1 25	.600	12-12	100%
2	13	8 38	.132	10-24	41%
3	17	8 47	.191	13-23	56%
4	18	3 32	.469	10-15	66%
				45-74	60%

TOTAL TEAM BLOCKS: 12.0

Site: Seattle, Wash. (Alaska Airlines) Date: Nov 23, 2016 Attend: 3474 Time: 1:54 Referees: Margie Ray, Paula Martin

	1	2	3	4	Total
Tie scores	1	2	14	11	28
Lead change	0	1	7	7	15

Volleyball Box Score 2016 Washington Volleyball Washington vs #25 Washington State (Nov 26, 2016 at Pullman, Wash.)

				At	tack			Sei	rve			E	Bloc	k		
#	Washington	s	K	E	TA	Pct	Ast	SA	SE	RE	Dig	BS	BA	BE	ВН	Pts
4	Schwan, Courtney	3	10	3	25	.280	1	0	0	1	9	0	1	0	0	10.5
13	Tanner, Bailey	3	1	0	2	.500	36	1	0	0	9	0	2	0	1	3.0
15	Bajema, Kara	3	3	3	8	.000	0	0	2	0	0	1	4	0	0	6.0
18	Julye, Destiny	3	1	1	3	.000	0	1	0	0	1	0	0	0	0	2.0
20	Scambray, Tia	3	14	6	35	.229	0	0	1	0	6	0	4	1	0	16.0
28	Jones, Crissy	3	8	1	25	.280	1	1	2	0	5	0	4	1	0	11.0
2	McPherson, Shayne	3	0	0	0	.000	0	1	1	1	11	0	0	0	0	1.0
6	Niece, Avie	3	4	0	7	.571	0	0	0	0	0	0	4	0	0	6.0
	Totals	3	41	14	105	.257	38	4	6	2	41	1	19	2	1	55.5

Team Attack By Set

Set	K	E TA	Pct	Sideout	Pct	
1	14	5 36	.250	12-21	57%	
2	16	4 39	.308	15-23	65%	
3	11	5 30	.200	16-22	72%	
				43-66	65%	

TOTAL TEAM BLOCKS: 10.5

SET SCORES	1	2	3	Team Records:
Washington (3)	25	25	25	26-4, 16-4
Washington State (0)	20	23	21	21-11, 11-9

			Attack				Serve				E	Block				
#	Washington State	S	K	Е	TA	Pct	Ast	SA	SE	RE	Dig	BS	BA	BE	ВН	Pts
10	Mims, Taylor	3	5	2	15	.200	0	0	0	0	0	1	2	2	0	7.0
12	Martin, Claire	3	4	0	6	.667	0	0	0	0	1	0	4	0	0	6.0
14	MacDonald, Haley	3	0	0	0	.000	22	0	1	0	5	0	0	0	1	0.0
17	Stephens, Tani	3	0	0	0	.000	0	0	2	1	7	0	0	0	0	0.0
21	Schoenlein, Casey	3	9	4	19	.263	0	0	0	0	0	0	3	1	0	10.5
22	Holt, Kyra	3	11	10	39	.026	0	1	1	2	3	0	0	0	0	12.0
3	Rigoni, Nicole	3	0	0	0	.000	12	0	1	0	5	0	0	0	0	0.0
4	Dirige, Alexis	3	0	0	0	.000	2	1	1	0	15	0	0	0	0	1.0
5	Woodford, McKenna	3	7	4	19	.158	0	0	0	1	5	0	2	0	0	8.0
20	Bethune, Hailey	3	5	2	11	.273	0	0	0	0	0	0	1	0	0	5.5
	Totals	3	41	22	109	.174	36	2	6	4	41	1	12	3	1	50.0

n Attack By Set K E TA Pct Sideout Pct 11 6 32 .156 11-24 45% 17 7 43 .233 15-25 50% 13 9 34 .118 15-24 62% 41-73 56%

TOTAL TEAM BLOCKS: 7.0

Site: Pullman, Wash. (Bohler Gym) Date: Nov 26, 2016 Attend: 1908 Time: 1:30 Referees: Paula Martin, Margie Ray

Lead change

Volleyball Box Score 2016 Washington Volleyball TAM-Corpus Christi vs #7 Washington (Dec 02, 2016 at Seattle, Wash.)

			Attack				Serve				E	Block	•			
#	TAM-Corpus Christi	s	K	Е	TA	Pct	Ast	SA	SE	RE	Dig	BS	BA	BE	BH	Pts
1	Woods, Madison	3	0	1	1	-1.000	1	0	2	1	4	0	0	0	0	0.0
2	Gilpin, Brittany	3	5	4	30	.033	2	0	1	5	5	0	1	1	0	5.5
5	Doud, Madeleine	3	2	1	9	.111	2	0	0	0	2	0	2	1	0	3.0
6	Carlson, Morgan	3	7	6	21	.048	2	0	1	2	3	0	0	0	0	7.0
14	Nicholson, Kristyn	3	6	0	10	.600	16	1	1	0	6	1	0	0	0	8.0
20	Fitzsimmons, Madison	3	5	4	15	.067	0	0	0	0	0	0	1	2	0	5.5
3	Green, Madison	3	0	1	1	-1.000	3	0	1	0	0	0	0	0	0	0.0
4	Karsten, Claire	3	1	1	2	.000	0	0	0	0	1	0	1	1	0	1.5
7	Mulcahey, Erin	1	2	0	2	1.000	0	0	0	0	0	0	0	0	0	2.0
9	Williams, Morgan	2	0	0	0	.000	1	0	0	0	0	0	0	0	0	0.0
11	Klepetka, Kate	3	0	0	1	.000	0	0	1	0	14	0	0	0	0	0.0
12	Overstreet, Naomi	1	0	0	0	.000	0	0	0	0	0	0	0	0	0	0.0
13	Moran, Mallory	3	1	4	12	250	1	0	0	0	2	0	1	0	0	1.5
	Team									1						
	Totals	3	29	22	104	.067	28	1	7	9	37	1	6	5	0	34.0

Tear	n Ati	ack B	y Set		
Set	K	E TA	Pct	Sideout	Pct
1	12	7 37	.135	10-25	40%
2	7	6 39	.026	9-24	37%
3	10	9 28	.036	9-25	36%

28-74 37%

TOTAL TEAM BLOCKS: 4.0

SET SCORES	1	2	3	Team Records:
TAM-Corpus Christi (0)	18	14	14	24-8, 16-0 Southland
Washington (3)	25	25	25	27-4, 16-4 Pac-12

			Attack			Serve			E	Block	(
#	Washington	s	K	E	TA	Pct	Ast	SA	SE	RE	Dig	BS	BA	BE	вн	Pts
4	Schwan, Courtney	3	7	3	21	.190	0	1	0	1	10	1	2	0	0	10.0
13	Tanner, Bailey	3	0	1	2	500	29	2	2	0	0	0	0	0	0	2.0
15	Bajema, Kara	3	10	2	17	.471	0	1	0	0	1	0	5	0	0	13.5
18	Julye, Destiny	3	0	1	1	-1.000	0	1	0	0	1	0	0	0	0	1.0
20	Scambray, Tia	3	4	3	17	.059	0	3	1	0	12	0	2	3	0	8.0
28	Jones, Crissy	3	10	0	17	.588	0	1	0	0	7	0	4	0	0	13.0
2	McPherson, Shayne	3	0	0	0	.000	0	0	0	0	11	0	0	0	0	0.0
6	Niece, Avie	3	4	2	9	.222	0	0	0	0	0	0	2	1	0	5.0
7	McLain, Kameron	1	0	1	2	500	0	0	0	0	0	0	1	0	0	0.5
12	DeHoog, Carly	1	0	0	0	.000	0	0	0	0	0	0	0	0	0	0.0
14	Onosko, Cailin	1	0	0	0	.000	0	0	0	0	1	0	0	0	0	0.0
22	Finau, Jade	1	0	0	0	.000	2	0	0	0	0	0	0	0	0	0.0
	Totals	3	35	13	86	.256	31	9	3	1	43	1	16	4	0	53.0

Team Attack By Set

Set K E TA 1 8 4 28 2 14 7 33 10-15 66% 9-14 64% 29-47 61% TOTAL TEAM BLOCKS: 9.0

Site: Seattle, Wash. (Alaska Airlines) Date: Dec 02, 2016 Attend: 2042 Time: 1:20 Referees: Margie Ray, Marcia Costley, Buck/Argotow

NCAA DI Women's Volleyball Championship - Round 1

Volleyball Box Score 2016 Washington Volleyball #24 Kentucky vs #7 Washington (Dec 03, 2016 at Seattle, Wash.)

			Attack												1	
				At	tack			Sei	rve			6	Block	(
#	Kentucky	S	K	Е	TA	Pct	Ast	SA	SE	RE	Dig	BS	BA	BE	BH	Pts
2	McKenzie Watson	3	0	0	0	.000	1	0	1	2	6	0	0	0	0	0.0
7	Kaz Brown	3	9	0	17	.529	0	0	0	0	0	1	3	0	0	11.5
11	Emily Franklin	3	2	2	8	.000	0	1	0	0	1	0	2	1	0	4.0
13	Leah Edmond	3	11	7	31	.129	0	0	1	0	3	0	3	0	0	12.5
15	Brooke Morgan	3	2	2	5	.000	0	0	0	0	1	0	1	0	0	2.5
20	Olivia Dailey	3	1	0	2	.500	32	0	1	0	2	0	1	1	0	1.5
4	Anni Thomasson	3	3	2	11	.091	0	0	0	1	6	0	0	1	0	3.0
5	Ashley Dusek	3	0	0	0	.000	0	0	1	0	12	0	0	0	0	0.0
8	Darian Mack	3	5	5	17	.000	0	0	0	2	0	0	0	0	0	5.0
14	Harper Hempel	1	0	0	0	.000	0	0	0	0	0	0	0	0	0	0.0
	Team									1						
	Totals	3	33	1.8	91	165	33	1	4	6	31	1	10	3	0	40.0

rear	Set K E TA Pct Sideout Pct													
Set	K	Ε	TA	Pct	Sideout	Pct								
1	13	5	33	.242	15-24	62%								
2	8	8	31	.000	9-25	36%								
3	12	5	27	.259	14-24	58%								
					38-73	52%								

TOTAL TEAM BLOCKS: 6.0

35	K	E	IΑ	PCt	Sideout	PCt					
	13	5	33	.242	15-24	62%	SET SCORES	1	2	3	Team Records:
2	8	8	31	.000	9-25	36%	Kentucky (0)	21	11	20	23-8, 15-3 SEC
3	12	5	27	.259	14-24	58%	Washington (3)	25	25	25	28-4, 16-4 Pac-12
					38-73	52%					

			Attack			Serve SA SE RE				Block						
#	Washington	S	K	Е	TA	Pct	Ast	SA	SE	RE	Dig	BS	BA	BE	BH	Pts
4	Schwan, Courtney	3	14	3	25	.440	1	1	0	0	5	0	1	0	0	15.5
6	Niece, Avie	3	0	1	6	167	1	0	0	0	0	0	3	1	0	1.5
13	Tanner, Bailey	3	3	0	3	1.000	35	1	2	0	6	0	3	0	0	5.5
15	Bajema, Kara	3	5	3	9	.222	0	2	1	0	1	0	5	0	0	9.5
20	Scambray, Tia	3	10	1	20	.450	1	0	1	0	9	0	1	2	0	10.5
28	Jones, Crissy	3	11	3	25	.320	0	1	0	0	10	0	3	1	0	13.5
2	McPherson, Shayne	3	0	0	0	.000	2	0	0	1	5	0	0	0	0	0.0
18	Julye, Destiny	3	1	2	4	250	1	1	1	0	1	0	0	0	0	2.0
	Totals	3	44	13	92	.337	41	6	5	1	37	0	16	4	0	58.0

Team Attack By Set

Set	K	Ε	TA	Pct	Sideout	Pct
1	13	5	33	.242	16-22	72%
2	15	2	25	.520	9-11	81%
3	16	6	34	.294	15-21	71%
					40-54	74%

TOTAL TEAM BLOCKS: 8.0

Site: Seattle, Wash. (Alaska Airlines)
Date: Dec 03, 2016 Attend: 2572 Time: 1:24 Referees: Margie Ray, Paula Martin, Buck/Jones

NCAA DI Women's Volleyball Championship - Round 2

1 2 3 Total 2 0 0 2 0 0 0 Lead change

2016 WASHINGTON HUSKIES AT A GLANCE



Shayne McPherson
5-6 • Fr. • L
Seattle, Wash.



4 Courtney Schwan 6-1 • Jr. • OH Auburn, Wash.



Avie Niece 6-0 • Fr. • MB Bellevue, Wash. (A.V. Neese)



Kameron McLain 6-1 • Sr. • MB Bellevue, Wash.



Maria Bogomolova 6-1 • Fr. • OH Saint Petersburg, Russia (Bo-go-muh-LOW-vuh)



12 Carly DeHoog 6-4 • Jr. • OH Ontario, Calif. (Duh-HOGUE)



1 3 Bailey Tanner 6-1 • Jr. • S San Clemente, Calif.



14 Cailin Onosko 5-6 • Fr. • L San Diego, Calif. (Oh-NOSS-ko)



15 Kara Bajema 6-2 • Fr. • OH/MB Lynden, Wash. (CARR-uh BADGE-uh-muh)



Destiny Julye
5-11 • So. • OH
Tehachapi, Calif.
(July)



Tia Scambray
6-0 • Jr. • OH
Dana Point, Calif.



Jade Finau 5-8 • Jr. • S Marysville, Wash. (FEE-now)



Crissy Jones 6-2 • Jr. • OH/MB Los Alamitos, Calif.



Keegan Cook Head Coach (2nd year)



Leslie Gabriel Associate Head Coach (16th year)



Jonathan Winder Assistant Coach (2nd year) (WIN-dur)

2016 Washington Volleyball Washington Combined Team Statistics (as of Dec 04, 2016) All matches

RECORD:	OVERALL	HOME	AWAY	NEUTRAL
ALL GAMES	28-4	11-3	13-1	4-0
CONFERENCE	16-4	7-3	9-1	0-0
NON-CONFERENCE	12-0	4-0	4-0	4-0

				ļ	Attack			S	et		Serve			D	ig .		В	locking				
##	Player	sp	k	k/s	е	ta	pct	a	a/s	sa	se	sa/s	re	dig	dig/s	bs	ba	total	blk/s	be	bhe	points
2	McPherson, Shayne	112	1	0.01	0	1	1.000	33	0.29	20	38	0.18	35	383	3.42	0	0	0	0.00	0	0	21.0
4	Schwan, Courtney	112	420	3.75	102	1020	.312	62	0.55	19	19	0.17	16	311	2.78	6	37	43	0.38	7	2	463.5
6	Niece, Avie	86	90	1.05	33	220	.259	3	0.03	0	0	0.00	0	12	0.14	4	92	96	1.12	23	0	140.0
7	McLain, Kameron	16	16	1.00	5	28	.393	0	0.00	1	1	0.06	0	5	0.31	0	7	7	0.44	4	0	20.5
12	DeHoog, Carly	48	64	1.33	21	163	.264	0	0.00	1	1	0.02	0	10	0.21	1	27	28	0.58	4	0	79.5
13	Tanner, Bailey	112	66	0.59	21	150	.300	1231	10.99	24	34	0.21	1	228	2.04	9	60	69	0.62	5	16	129.0
14	Onosko, Cailin	14	0	0.00	0	0	.000	0	0.00	2	3	0.14	0	8	0.57	0	0	0	0.00	0	0	2.0
15	Bajema, Kara	102	192	1.88	60	374	.353	2	0.02	20	30	0.20	0	44	0.43	10	126	136	1.33	9	1	285.0
18	Julye, Destiny	88	53	0.60	35	142	.127	5	0.06	18	16	0.20	2	70	0.80	0	10	10	0.11	1	0	76.0
20	Scambray, Tia	112	347	3.10	158	950	.199	48	0.43	25	42	0.22	14	333	2.97	5	71	76	0.68	17	1	412.5
22	Finau, Jade	24	0	0.00	0	0	.000	61	2.54	0	2	0.00	0	6	0.25	0	0	0	0.00	0	4	0.0
28	Jones, Crissy	112	343	3.06	82	926	.282	26	0.23	36	21	0.32	1	259	2.31	8	107	115	1.03	22	0	440.5
	TEAM	-	-	-	-	-	-	-	-	-	-	-	10	-	-	-	-	-	-	-	-	-
	WASHINGTON	112	1592	14.21	517	3974	.271	1471	13.13	166	207	1.48	79	1669	14.90	43	537	311.5	2.78	92	24	2069.5
	Opponents	112	1380	12.32	663	4014	.179	1310	11.70	79	189	0.71	166	1624	14.50	34	334	201.0	1.79	75	25	1660.0

	'		'	'	•	•	'	,
Team Statistics	WASH	OPP	Date	Opponent		Score	Score by set	Att.
ATTACK			Aug 27	at James Madison	W	3-0	25-19,27-25,25-15	512
Kills	1592	1380	Aug 28	at American	W	3-2	25-17,19-25,17-25,25-23,15-10	2039
Errors	517	663	Sep 01	at Seattle U	W	3-0	26-24,25-10,25-15	537
Total Attacks	3974	4014	Sep 02	IDAHO	W	3-1	25-18,19-25,25-21,25-16	1170
Attack Pct	.271	.179	Sep 02	VILLANOVA	W	3-0	25-20,25-19,25-19	1540
Kills/Set	14.2	12.3	!Sep 09	vs Utah Valley	W	3-0	25-10,25-20,25-17	117
SET			!Sep 10	vs Northern Illinois	W	3-0	25-16,25-14,25-21	82
Assists	1471	1310	!Sep 11	at #14 Hawaii	W	3-2	25-23,17-25,28-26,23-25,15-13	6856
Assists/Set	13.1	11.7	@Sep 15	vs Maryland	W	3-0	25-17,25-21,25-17	55
SERVE			@Sep 16	vs Oklahoma	W	3-1	25-17,21-25,25-15,25-15	108
Aces	166	79	*Sep 21	WASHINGTON STATE	L	1-3	25-16,22-25,24-26,19-25	2127
Errors	207	189	*Sep 23	at #21 USC	W	3-0	28-26,25-16,25-18	727
Attempts	2626	2259	*Sep 28	#9 STANFORD	L	2-3	25-21,20-25,21-25,25-17,9-15	2923
Serve Pct	.921	.916	*Sep 29	CALIFORNIA	W	3-1	25-23,25-27,25-12,25-19	1183
Aces/Set	1.5	0.7	⁺Oct 07	at #20 Oregon	W	3-0	25-20,25-18,25-23	3136
SERVE RECEPTIONS			*Oct 09	at Oregon State	W	3-1	26-24,17-25,26-24,25-12	923
Errors	79	166	*Oct 14	#21 UTAH	W	3-0	25-21,25-15,25-18	2133
Errors/Set	0.7	1.5	*Oct 16	COLORADO	W	3-0	25-12,25-16,25-21	2129
Attempts	2069	2416	*Oct 21	at Arizona State	W	3-0	25-18,25-21,25-14	1596
Reception Pct	.962	.931	*Oct 23	at Arizona	W	3-1	26-24,23-25,28-26,25-20	1406
DEFENSE			*Oct 26	at #17 Stanford	L	0-3	16-25,20-25,24-26	1338
Digs	1669	1624	*Oct 28	at California	W	3-0	25-18,25-23,25-19	630
Digs/Set	14.9	14.5	*Nov 04	#20 OREGON	L	0-3	21-25,8-25,22-25	3434
BLÖCKING			*Nov 06	OREGON STATE	W	3-1	25-20,20-25,25-19,25-19	2727
Block Solo	43	34	*Nov 10	#25 ARIZONA	W	3-0	25-23,25-20,25-20	1728
Block Assist	537	334	*Nov 13	ARIZONA STATE	W	3-0	25-20,25-21,25-14	2446
Total Blocks	311.5	201.0	*Nov 18	at Colorado	W	3-1	25-23,25-13,21-25,25-15	1318
Blocks/Set	2.8	1.8	*Nov 20	at #16 Utah	W	3-1	25-20,21-25,25-22,25-18	1310
Block Errors	92	75	*Nov 23	#8 UCLA	W	3-1	25-11,22-25,25-22,25-15	3474
Ball handling errors	24	25	*Nov 26	at #25 Washington State	W	3-0	25-20,25-23,25-21	1908
ATTENDANCE			\$Dec 02	A&M-CORPUS CHRISTI	W	3-0	25-18,25-14,25-14	2042
Total	31628	24236	\$Dec 03	#24 KENTUCKY	W	3-0	25-21,25-11,25-20	2572
Dates/Avg Per Date	14/2259	14/1731	,= :: 30	2 2	**		, , , , , , , , , , , , , , , , , , , ,	
Neutral site #/Avg	4/90		! - Outrigger	Resorts Invite (Honolulu, Hawaii))			
Current win streak	9	_		Challenge (Los Angeles at USC)	,			
II I I	,			Januari de la				

^{@ -} Pac-12 Challenge (Los Angeles at USC)

Record in 3-set matches: 17-2 Record in 4-set matches: 9-1 Record in 5-set matches: 2-1

Home win streak

^{\$ -} NCAA 1st and 2nd Rounds (Seattle)

2016 Washington Volleyball Washington Combined Team Statistics (as of Nov 26, 2016) **Conference matches**

RECORD:	OVERALL	HOME	AWAY	NEUTRAL
ALL GAMES	16-4	7-3	9-1	0-0
CONFERENCE	16-4	7-3	9-1	0-0
NON-CONFERENCE	0-0	0-0	0-0	0-0

				1	Attack			S	et .		Serve			D	ig ,		В	locking				
##	Player	sp	k	k/s	е	ta	pct	a	a/s	sa	se	sa/s	re	dig	dig/s	bs	ba	total	blk/s	be	bhe	points
2	McPherson, Shayne	70	0	0.00	0	0	.000	26	0.37	12	20	0.17	21	255	3.64	0	0	0	0.00	0	0	12.0
4	Schwan, Courtney	70	272	3.89	70	681	.297	39	0.56	12	7	0.17	11	196	2.80	1	17	18	0.26	6	1	293.5
6	Niece, Avie	54	61	1.13	18	143	.301	1	0.02	0	0	0.00	0	7	0.13	1	61	62	1.15	13	0	92.5
7	McLain, Kameron	5	6	1.20	1	8	.625	0	0.00	1	1	0.20	0	2	0.40	0	3	3	0.60	0	0	8.5
12	DeHoog, Carly	29	44	1.52	14	121	.248	0	0.00	0	0	0.00	0	7	0.24	1	21	22	0.76	3	0	55.5
13	Tanner, Bailey	70	45	0.64	14	110	.282	785	11.21	17	20	0.24	0	151	2.16	7	44	51	0.73	3	12	91.0
14	Onosko, Cailin	3	0	0.00	0	0	.000	0	0.00	0	0	0.00	0	0	0.00	0	0	0	0.00	0	0	0.0
15	Bajema, Kara	66	129	1.95	41	253	.348	1	0.02	10	18	0.15	0	27	0.41	8	73	81	1.23	4	1	183.5
18	Julye, Destiny	53	19	0.36	14	59	.085	3	0.06	12	9	0.23	1	57	1.08	0	0	0	0.00	0	0	31.0
20	Scambray, Tia	70	218	3.11	102	614	.189	35	0.50	14	25	0.20	8	202	2.89	2	50	52	0.74	6	1	259.0
22	Finau, Jade	10	0	0.00	0	0	.000	26	2.60	0	0	0.00	0	1	0.10	0	0	0	0.00	0	2	0.0
28	Jones, Crissy	70	202	2.89	47	573	.271	16	0.23	18	17	0.26	1	151	2.16	5	66	71	1.01	17	0	258.0
	TEAM	-	-	-	-	-	-	-	-	-	-	-	5	-	-	-	-	-	-	-	-	-
	WASHINGTON	70	996	14.23	321	2562	.263	932	13.31	96	117	1.37	47	1056	15.09	25	335	192.5	2.75	52	17	1284.5
	Opponents	70	930	13.29	423	2607	.194	883	12.61	47	113	0.67	96	1078	15.40	24	199	123.5	1.76	42	19	1100.5

Team Statistics	WASH	OPP
ATTACK		
Kills	996	930
Errors	321	423
Total Attacks	2562	2607
Attack Pct	.263	.194
Kills/Set	14.2	13.3
SET		
Assists	932	883
Assists/Set	13.3	12.6
SERVE		
Aces	96	47
Errors	117	113
Attempts	1639	1463
Serve Pct	.929	.923
Aces/Set	1.4	0.7
SERVE RECEPTIONS		
Errors	47	96
Errors/Set	0.7	1.4
Attempts	1350	1520
Reception Pct	.965	.937
DEFENSE		
Digs	1056	1078
Digs/Set	15.1	15.4
BLOCKING		
Block Solo	25	24
Block Assist	335	199
Total Blocks	192.5	123.5
Blocks/Set	2.8	1.8
Block Errors	52	42
Ball handling errors	17	19
ATTENDANCE		
Total	24304	14292
Dates/Avg Per Date	10/2430	10/1429
Neutral site #/Avg	0/0	
Current win streak	7	-
Home win streak	4	-

Date	Opponent	Score	Score by set	Att.
*Sep 21	WASHINGTON STATE L	1-3	25-16,22-25,24-26,19-25	2127
*Sep 23	at #21 USC w	3-0	28-26,25-16,25-18	727
*Sep 28	#9 STANFORD L	2-3	25-21,20-25,21-25,25-17,9-15	2923
*Sep 29	CALIFORNIA w	3-1	25-23,25-27,25-12,25-19	1183
*Oct 07	at #20 Oregon w	3-0	25-20,25-18,25-23	3136
*Oct 09	at Oregon State w	3-1	26-24,17-25,26-24,25-12	923
*Oct 14	#21 UTAH w	3-0	25-21,25-15,25-18	2133
*Oct 16	COLORADO w	3-0	25-12,25-16,25-21	2129
*Oct 21	at Arizona State w	3-0	25-18,25-21,25-14	1596
*Oct 23	at Arizona w	3-1	26-24,23-25,28-26,25-20	1406
*Oct 26	at #17 Stanford	0-3	16-25,20-25,24-26	1338
*Oct 28	at California w	3-0	25-18,25-23,25-19	630
*Nov 04	#20 OREGON L	0-3	21-25,8-25,22-25	3434
*Nov 06	OREGON STATE w	3-1	25-20,20-25,25-19,25-19	2727
*Nov 10	#25 ARIZONA w	3-0	25-23,25-20,25-20	1728
*Nov 13	ARIZONA STATE w	3-0	25-20,25-21,25-14	2446
*Nov 18	at Colorado w	3-1	25-23,25-13,21-25,25-15	1318
*Nov 20	at #16 Utah w	3-1	25-20,21-25,25-22,25-18	1310
*Nov 23	#8 UCLA w	3-1	25-11,22-25,25-22,25-15	3474
*Nov 26	at #25 Washington State w	3-0	25-20,25-23,25-21	1908

^{! -} Outrigger Resorts Invite (Honolulu, Hawaii) @ - Pac-12 Challenge (Los Angeles at USC)

Record in 3-set matches: 9-2 Record in 4-set matches: 7-1 Record in 5-set matches: 0-1

2016 Washington Volleyball Washington Combined Team Statistics (as of Dec 04, 2016)

RECORD:	OVERALL	HOME	AWAY	NEUTRAL
ALL GAMES	2-0	2-0	0-0	0-0
CONFERENCE	0-0	0-0	0-0	0-0
NON-CONFERENCE	2-0	2-0	0-0	0-0

				Α	ttack			S	et ,		Serve			D	ig ˌ		В	locking				
##	Player	sp	k	k/s	е	ta	pct	a	a/s	sa	se	sa/s	re	dig	dig/s	bs	ba	total	blk/s	be	bhe	points
2	McPherson, Shayne	6	0	0.00	0	0	.000	2	0.33	0	0	0.00	1	16	2.67	0	0	0	0.00	0	0	0.0
4	Schwan, Courtney	6	21	3.50	6	46	.326	1	0.17	2	0	0.33	1	15	2.50	1	3	4	0.67	0	0	25.5
6	Niece, Avie	6	4	0.67	3	15	.067	1	0.17	0	0	0.00	0	0	0.00	0	5	5	0.83	2	0	6.5
7	McLain, Kameron	1	0	0.00	1	2	500	0	0.00	0	0	0.00	0	0	0.00	0	1	1	1.00	0	0	0.5
12	DeHoog, Carly	1	0	0.00	0	0	.000	0	0.00	0	0	0.00	0	0	0.00	0	0	0	0.00	0	0	0.0
13	Tanner, Bailey	6	3	0.50	1	5	.400	64	10.67	3	4	0.50	0	6	1.00	0	3	3	0.50	0	0	7.5
14	Onosko, Cailin	1	0	0.00	0	0	.000	0	0.00	0	0	0.00	0	1	1.00	0	0	0	0.00	0	0	0.0
15	Bajema, Kara	6	15	2.50	5	26	.385	0	0.00	3	1	0.50	0	2	0.33	0	10	10	1.67	0	0	23.0
18	Julye, Destiny	6	1	0.17	3	5	400	1	0.17	2	1	0.33	0	2	0.33	0	0	0	0.00	0	0	3.0
20	Scambray, Tia	6	14	2.33	4	37	.270	1	0.17	3	2	0.50	0	21	3.50	0	3	3	0.50	5	0	18.5
22	Finau, Jade	1	0	0.00	0	0	.000	2	2.00	0	0	0.00	0	0	0.00	0	0	0	0.00	0	0	0.0
28	Jones, Crissy	6	21	3.50	3	42	.429	0	0.00	2	0	0.33	0	17	2.83	0	7	7	1.17	1	0	26.5
	#TM	-	-	-	-	-	-	-	-	-	-	-	0	-	-	-	-	-	-	-	-	-
	WASHINGTON	6	79	13.17	26	178	.298	72	12.00	15	8	2.50	2	80	13.33	1	32	17.0	2.83	8	0	111.0
	Opponents	6	62	10.33	40	195	.113	61	10.17	2	11	0.33	15	68	11.33	2	16	10.0	1.67	8	0	74.0

Team Statistics	WASH	OPP
ATTACK		
Kills	79	62
Errors	26	40
Total Attacks	178	195
Attack Pct	.298	.113
Kills/Set	13.2	10.3
SET		
Assists	72	61
Assists/Set	12.0	10.2
SERVE		
Aces	15	2
Errors	8	11
Attempts	147	101
Serve Pct	.946	.891
Aces/Set	2.5	0.3
SERVE RECEPTIONS		
Errors	2	15
Errors/Set	0.3	2.5
Attempts	90	139
Reception Pct	.978	.892
DEFENSE		
Digs	80	68
Digs/Set	13.3	11.3
BLOCKING		
Block Solo	1	2
Block Assist	32	16
Total Blocks	17.0	10.0
Blocks/Set	2.8	1.7
Block Errors	8	8
Ball handling errors	0	0
ATTENDANCE	· ·	J
Total	4614	0
Dates/Avg Per Date	2/2307	0/0
Neutral site #/Avg	0/0	0,0
Current win streak	2	
Home win streak	2	_
Home will streak	_	

Date	Opponent		Score	Score by set	Att.
\$Dec 02	A&M-CORPUS CHRISTI	W	3-0	25-18,25-14,25-14	2042
\$Dec 03	#24 KENTUCKY	W	3-0	25-21,25-11,25-20	2572

- ! Outrigger Resorts Invite (Honolulu, Hawaii) @ Pac-12 Challenge (Los Angeles at USC) \$ NCAA 1st and 2nd Rounds (Seattle)

Record in 3-set matches: 2-0 Record in 4-set matches: 0-0 Record in 5-set matches: 0-0

2016 Washington Volleyball Washington Team Match-by-Match Comparison (as of Dec 04, 2016) All matches

Date	Opponent	Score	Kills	Errors	TA	Hit%	Assists	SA	SE	RE	Digs	Blocks	BS	ВА	BE	BHE
Aug 27, 2016		3-0	43 / 32	15 / 18	120 / 108	.233 / .130	37 / 31	6/5	6/6	5/6	54 / 50	8.0 / 6.0	1/0	14 / 12	1/1	1/1
Aug 28, 2016	at American	3-2	69 / 48	28 / 16	166 / 161	.247 / .199	61 / 44	4/6	14 / 11	6/4	82 / 65	6.0 / 8.0	0/1	12 / 14	3/5	2/0
Sep 01, 2016	at Seattle U	3-0	45 / 25	13 / 18	99 / 87	.323 / .080	39 / 23	7/2	8/5	2/7	41 / 34	7.0 / 5.0	0/1	14/8	1/0	0/1
Sep 02, 2016	IDAHO	3-1	54 / 46	21 / 25	145 / 143	.228 / .147	52 / 43	7/3	8/6	3/7	62 / 61	11.0 / 6.0	4/0	14 / 12	5/3	1/2
Sep 02, 2016	VILLANOVA	3-0	45 / 32	10 / 17	89 / 101	.393 / .149	43 / 30	3 / 4	10 / 10	4/3	40 / 31	9.0 / 4.0	3/2	12 / 4	3 / 1	1/0
Sep 09, 2016	vs Utah Valley	3-0	44 / 28	11 / 18	98 / 98	.337 / .102	37 / 25	5/2	6/5	2/5	45 / 37	13.0 / 7.0	0/2	26 / 10	1/0	0/0
Sep 10, 2016	vs Northern Illinois	3-0	49 / 28	16 / 17	102 / 97	.324 / .113	47 / 26	4/1	6/5	1 / 4	48 / 33	9.0 / 3.0	2/0	14/6	6/4	0/0
Sep 11, 2016		3-2	70 / 73	24 / 24	180 / 185	.256 / .265	62 / 70	8/5	8/6	5/8	75 / 79	11.0 / 12.0	3/1	16 / 22	7/5	2/0
Sep 15, 2016	vs Maryland	3-0	37 / 29	15 / 25	93 / 97	.237 / .041	34 / 29	2/0	10 / 9	0/2	35 / 35	14.0 / 10.5	4 / 1	20 / 19	2/4	0/1
Sep 16, 2016	vs Oklahoma	3-1	61 / 47	17 / 22	142 / 135	.310 / .185	55 / 45	9/2	6/2	2/9	51 / 53	14.0 / 6.0	0/0	28 / 12	3/2	0/1
Sep 21, 2016	WASHINGTON STATE	1-3	56 / 57	26 / 28	166 / 160	.181 / .181	51 / 52	2/5	4 / 4	5/2	66 / 72	15.5 / 13.5	1/1	29 / 25	2/3	0/0
Sep 23, 2016	at USC	3-0	48 / 34	14 / 17	100 / 94	.340 / .181	45 / 33	7/0	9/5	0/7	39 / 37	11.5 / 6.0	1/0	21 / 12	1/2	2/1
Sep 28, 2016	STANFORD	2-3	60 / 65	22 / 21	190 / 181	.200 / .243	56 / 61	9 / 4	8 / 10	4/9	79 / 90	13.0 / 13.0	1/3	24 / 20	4/5	4/0
Sep 29, 2016	CALIFORNIA	3-1	62 / 54	17 / 24	137 / 156	.328 / .192	59 / 53	6/5	3/7	5/6	59 / 55	7.0 / 7.0	0/2	14 / 10	4 / 4	1/1
Oct 07, 2016	at Oregon	3-0	44 / 40	13 / 17	135 / 130	.230 / .177	37 / 39	5/1	7/8	1/5	59 / 64	7.0 / 3.0	1/0	12/6	3 / 1	0/0
Oct 09, 2016	at Oregon State	3-1	64 / 49	22 / 20	153 / 155	.275 / .187	59 / 42	7/3	8/1	3/7	71 / 61	12.0 / 9.0	1/2	22 / 14	4 / 4	2/2
Oct 14, 2016	UTAH	3-0	37 / 39	9 / 17	95 / 105	.295 / .210	33 / 38	9/1	4/9	1/9	42 / 43	6.0 / 3.0	1/0	10/6	4/6	0/3
Oct 16, 2016	COLORADO	3-0	44 / 36	6 / 25	104 / 115	.365 / .096	43 / 34	3/2	5/3	2/3	46 / 47	14.0 / 3.0	3/1	22 / 4	4 / 1	0/0
Oct 21, 2016	at Arizona State	3-0	42 / 32	12 / 24	99 / 108	.303 / .074	37 / 31	2/0	8/6	0/2	46 / 40	9.0 / 3.0	3 / 1	12 / 4	1/0	1/0
Oct 23, 2016	at Arizona	3-1	60 / 62	19 / 31	161 / 166	.255 / .187	57 / 61	5/4	7/3	4/5	61 / 77	17.0 / 5.5	3/2	28 / 7	1/0	2/1
Oct 26, 2016	at Stanford	0-3	36 / 47	19 / 14	110 / 95	.155 / .347	35 / 44	4/5	4/3	5/4	33 / 47	5.0 / 8.0	0/1	10 / 14	0/1	0/0
Oct 28, 2016	at California	3-0	43 / 42	12 / 23	114 / 122	.272 / .156	41 / 41	3/0	6/3	0/3	45 / 51	9.0 / 4.0	0/3	18 / 2	0/0	0/2
Nov 04, 2016	OREGON	0-3	29 / 49	16 / 13	99 / 105	.131 / .343	27 / 49	2/4	4/6	4/2	31 / 48	3.0 / 6.0	1/0	4 / 12	2/2	2/1
Nov 06, 2016	OREGON STATE	3-1	56 / 49	23 / 18	144 / 142	.229 / .218	54 / 47	7/2	6 / 10	2/7	65 / 55	7.0 / 6.0	1/2	12/8	3 / 1	1 / 4
Nov 10, 2016	ARIZONA	3-0	43 / 43	11 / 23	112 / 125	.286 / .160	42 / 40	3/3	6/5	3/3	47 / 50	10.0 / 5.0	4 / 1	12 / 8	6/3	0/0
Nov 13, 2016	ARIZONA STATE	3-0	46 / 38	11 / 15	100 / 102	.350 / .225	46 / 37	5/0	6/8	0/5	46 / 39	5.0 / 6.0	0/1	10 / 10	3/1	0/0
Nov 18, 2016	at Colorado	3-1	65 / 47	20 / 20	153 / 144	.294 / .188	61 / 44	7/3	4/3	3/7	70 / 59	10.0 / 4.0	1/1	18 / 6	2/1	0/1
Nov 20, 2016	at Utah	3-1	56 / 62	15 / 26	143 / 141	.287 / .255	50 / 57	3/1	6/9	1/3	46 / 52	9.0 / 6.5	0/1	18 / 11	3/2	1/2
Nov 23, 2016	UCLA	3-1	64 / 44	20 / 25	142 / 152	.310 / .125	61 / 44	3/2	6/4	2/3	64 / 50	12.0 / 5.0	2/1	20/8	3/2	0/0
Nov 26, 2016	at Washington State	3-0	41 / 41	14 / 22	105 / 109	.257 / .174	38 / 36	4/2	6/6	2/4	41 / 41	10.5 / 7.0	1/1	19 / 12	2/3	1/1
Dec 02, 2016	A&M-CORPUS CHRISTI	3-0	35 / 29	13 / 22	86 / 104	.256 / .067	31 / 28	9/1	3/7	1/9	43 / 37	9.0 / 4.0	1/1	16 / 6	4/5	0/0
Dec 03, 2016	KENTUCKY	3-0	44 / 33	13 / 18	92 / 91	.337 / .165	41 / 33	6/1	5/4	1/6	37 / 31	8.0 / 6.0	0/1	16 / 10	4/3	0/0

Note: Match totals are displayed in the format TEAM/OPPONENT for each category