

# 2023 PENN STATE BASEBALL

# PENN STATE VS. NIU, MAINE, MONMOUTH | FEB. 24-26, 2023 | CARY, N.C.

### 2023 SCHEDULE

Time/Result

### Date Opponent

	••	-
FEB	RUARY	
17	at #22 Miami (ACCNX)	W, 9-5
18	at #22 Miami (ACCNX)	L, 2-10
19	at #22 Miami (ACCNX)	Ĺ, 2-3
24	vs. Northern Illinois <sup>1</sup> (DH)	1 p.m.
25	vs. Maine <sup>1</sup>	ŤВА
26	vs. Monmouth <sup>1</sup>	10 a.m.

#### MARCH

<b>ITIAR</b>		
4 4 5 6 8 10 11 12 5 17 18 19 21 24 25 26 28 31	vs. Wagner <sup>1</sup> vs. Dartmouth <sup>1</sup> vs. Holy Cross <sup>1</sup> vs. Holy Cross <sup>1</sup> at #12 North Carolina vs. Brown <sup>1</sup> (DH) vs. Brown <sup>1</sup> (DH) vs. Brown <sup>1</sup> <b>NAVY</b> <b>GEORGETOWN</b> <b>GEORGETOWN</b> <b>BINGHAMTON</b> at Michigan* at Michigan* at Michigan* <b>PITT</b> <b>INDIANA</b> *	11 a.m. 2 p.m. 1 p.m. 4 p.m. 2 p.m. noon 11 a.m. <b>5 p.m.</b> <b>5 p.m.</b> <b>1 p.m.</b> 4 p.m. 2 p.m. 1 p.m. <b>6 p.m.</b> <b>6 p.m.</b>
APRI	l i i i i i i i i i i i i i i i i i i i	
<b>APRII</b> 1 2 4 6 7 8 11 14 15 16 18 21 22 23 25 28 29 30	L INDIANA* INDIANA* BUCKNELL DELAWARE STATE DELAWARE STATE DELAWARE STATE WEST VIRGINIA at Purdue* at Purdue* at Purdue* YOUNGSTOWN STATE OHIO STATE* OHIO STATE* OHIO STATE* at West Virginia IOWA* (BTN) IOWA*	2 p.m. 1 p.m. 6 p.m. 6 p.m. 6 p.m. 6 p.m. 2 p.m. 1 p.m. 6 p.m. 6 p.m. 2 p.m. 1 p.m. 6 p.m. 5 p.m. 2 p.m. 1 p.m.
MAY		
5 6 7 10 12 13 14 16 18 19 20 24-28	at Rutgers* at Rutgers* at Rutgers* at Omaha at Nebraska* at Nebraska* (BTN) at Nebraska* (ESPN2) at Pitt <sup>2</sup> #13 MARYLAND* #13 MARYLAND* #13 MARYLAND* Big Ten Tournament <sup>3</sup>	6 p.m. 6 p.m. 2 p.m. 8 p.m. 7:05 p.m. 7 p.m. 7 p.m. 6 p.m. 6 p.m. 1 p.m. TBD
<sup>1</sup> USA B	aseball Complex (Cary, N.C.)	

<sup>2</sup>PNC Park (Pittsburgh, Pa.)

<sup>3</sup> Charles Schwab Field (Omaha, Neb.)

All Times Eastern

Rankings are D1Baseball

#### STRATEGIC COMMUNICATIONS

Primary ContactPa Cell Phone814 Email	777-7604
---	----------



#### PENN STATE NITTANY LIONS (1-2, 0-0 BIG TEN) VS.



**NIU, MAINE, MONMOUTH** (0-4, 0-0 MAC)/(2-1, 0-0 A-EAST)/(0-3, 0-0 CAA)


GOPSUSPORTS.COM | @PENNSTATEBASE | USA Baseball Complex (Coleman Field) USABASEBALL.TV | RADIO: ESPN Radio 103.7/1450 (Brian Tripp)

ONLINE | Links to live video, live audio and live stats available at GoPSUSports.com

### **LEADING OFF**

- Penn State travels to Cary, N.C. for the first of three weekends playing at the USA Baseball complex.
- The Nittany Lions are set to play four games in three days, taking on Northern Illinois in a doubleheader on Friday, Maine on Saturday and Monmouth on Sunday.
- The Nittany Lions opened the 2023 campaign with a 9-5 win over No. 22 Miami last Friday. PSU collected nine runs on 16 hits.
- Penn State earned its first win over a ranked non-Big Ten team since March 2, 2019 against Duke (8-7).
- Travis Luensmann fired five innings, allowing just one run, to earn the win, while Jay Harry had a three-run double and Kyle Hannon and Tayven Kelley launched solo homers.
- On Sunday, Tommy Molsky threw five shutout innings and struck out five against the Hurricanes.
- PSU starting pitchers combined for 13.1 innings, a 2.70 ERA and a .170 opponent batting average on opening weekend.

### **PROJECTED STARTERS**



Travis Luensmann RHP | Jr. | 6-6 | 234 Altoona, Pa. 1 Appearance/1 Start 1-0, 1.80 ERA, 4K/2BB



ТВА

тва

**POTENTIAL LINEUP** 

No.	Name	Pos.	B/T	Ht./Wt.	Yr.	AVG	HR	RBI
41	Josh Spiegel	С	R/R	6-3/230	R-Sr.	.214	0	0
30	Anthony Steele	1B	L/L	6-4/230	So.	.167	0	0
2	Kyle Hannon	2B	L/R	5-10/186	Jr.	.333	1	3
1	Jay Harry	SS	L/R	6-0/177	Jr.	.333	0	4
0	Grant Norris	ЗB	R/R	6-1/192	Gr.	.000	0	0
13	Tayven Kelley	LF	R/R	6-3/198	Sr.	.273	1	2
22	Johnny Piacentino	CF	R/R	5-11/186	Sr.	.364	0	1
35	Billy Gerlott	RF	R/R	6-1/181	So.	.250	0	0
3	Thomas Bramley	DH	L/R	5-10/180	Gr.	.273	0	1
Other P	ossible Starters:							
4	Tyson Cooper	С	S/R	5-9/209	R-Jr.	.000	0	0
19	Derek Cease	2B	R/R	5-8/150	So.	.000	0	0
23	Jake Cooper	IF	R/R	5-9/199	R-Fr.	.000	0	0
28	Bobby Marsh	1B/OF	L/L	6-3/194	Fr.	.500	0	0

### PAGE 2 | PENN STATE VS. NORTHERN ILLINOIS, MAINE, MONMOUTH

No.	Name	Pos.	B/T	Yr.	Ht.	Wt.	Hometown/High School/Last School		
0	Grant Norris	IF	R/R	Gr.	6-1	192	Somerset, Pa./Somerset Area/Duke	AL	PHABETICAL ROSTER
1	Jay Harry	IF	L/R	Jr.	6-0	177	Metuchen, N.J./Metuchen	3	Thomas Bramley
2	Kyle Hannon	IF/OF	L/R	Jr.	5-10	186	Harrisburg, Pa./Red Land	34	CJ Carmichael
3	Thomas Bramley	IF/C	L/R	Gr.	5-10	180	Elizabethtown, Pa./Lower Dauphin/Mount St. Mary's	19	Derek Cease
4	Tyson Cooper	C/UT	S/R	R-Jr.	5-9	209	State College, Pa./State College Area	43	Jacob Coffin
5	Carson Ertter	P	L/L	Sr.	5-10	175	Ebensburg, Pa./Bishop Carroll Catholic	36	Aiden Coleman
7	C.J. Pittaro	IF	L/R	Jr.	6-1	204	Hamilton, N.J./Steinert/Vanderbilt	23	Jake Cooper
8	Jimmy Nugent	C	R/R	Fr.	6-2	211	Hamilton, Ohio/Badin	4	Tyson Cooper
9	Connor Throneberry		R/R	So.	6-6	235	St. Louis, Mo./Marguette Senior	10	Ben DeMell
10	Ben DeMell	Ρ	L/R	So.	6-5	205	Concord, Ohio/Gilmour Academy	5	Carson Ertter
11	Chad Rogers	P	R/R	Jr.	6-5	236	Mentor, Ohio/Mentor	15	Brenden Franks
12	Kellan Tulio	Р	, L/L	Sr.	6-2	225	Emmaus, Pa./Emmaus/Louisville	35 17	Billy Gerlott
13	Tayven Kelley	OF	, R/R	Sr.	6-3	198	Boiling Springs, Pa./Cedar Cliff	17 2	Seneca Gregory
15	Brenden Franks	1B	R/R	Sr.	6-3	205	State College, Pa./State College	2 1	Kyle Hannon Jay Harry
17	Seneca Gregory	P	R/R	R-Fr.		212	Stafford, Va./Mountain View	1 24	Jaden Henline
19	Derek Cease	IF/P	, R/R	So.	5-8	150	Plymouth, Pa./Greater Nanticoke Area	24 40	Ben Kailher
20	Blaise Sclafani	P	R/R	Sr.+	6-6	198	Souderton, Pa./Souderton/UMass Lowell	40 13	Tayven Kelley
21	Steven Miller	Р	Ŕ/R	Sr.+	6-1	197	Pittsburgh, Pa./North Hills	29	Carson Kohls
22	Johnny Piacentino	OF	R/R	Sr.	5-11	186	Cherry Hill, N.J./Bishop Eustace Prep	49	James Lordi
23	Jake Cooper	IF	, R/R	R-Fr.	5-9	199	State College, Pa./State College Area	33	Travis Luensmann
24	Jaden Henline	Р	, L/R	Jr.	6-2	170	New Cumberland, Pa./Red Land	28	Bobby Marsh
25	Chase Renner	Р	, R/R	So.	6-4	200	Alburtis, Pa./Brandywine Heights	21	Steven Miller
27	Tommy Molsky	Р	R/R	So.	6-1	160	Dillsburg, Pa./Northern York County	27	Tommy Molsky
28	Bobby Marsh	OF/1B	L/L	Fr.	6-3	194	Bellefonte, Pa./Bellefonte Area/Florida Atlantic	37	Jordan Morales
29	Carson Kohls	P	R/R	Jr.	6-0	209	Sacramento, Calif./El Camino	0	Grant Norris
30	Anthony Steele	1B/OF/P	L/L	So.	6-4	230	Shelton, Conn./Shelton	8	Jimmy Nugent
31	Ryan Partridge	Ρ	R/L	Sr.	6-3	230	Wexford, Pa./North Allegheny	44	Daniel Ouderkirk
32	Ty Torti	IF	S/R	Fr.	5-11	192	Raleigh, N.C./Pro5 Baseball Academy	31	Ryan Partridge
33	Travis Luensmann	Р	R/R	Jr.	6-6	234	Altoona, Pa./Bellewood-Antis/South Carolina	22	Johnny Piacentino
34	CJ Carmichael	SS	R/R	Fr.	6-1	170	Lancaster, Ohio/Bloom Carroll	7	C.J. Pittaro
35	Billy Gerlott	OF/1B	R/R	R-So.	6-1	181	Auburn, Pa./Blue Mountain	25	Chase Renner
36	Aiden Coleman	Р	R/R	Fr.	5-10	163	Tyrone, Pa./Tyrone Area	11	Chad Rogers
37	Jordan Morales	Р	R/L	Sr.	5-9	168	Souderton, Pa./Souderton/LaSalle	20	Blaise Sclafani
40	Ben Kailher	IF	R/R	Sr.	5-8	160	Rumford, R.I./Providence Country Day	41	Josh Spiegel
41	Josh Spiegel	C/1B	R/R	R-Sr.	6-3	230	Jennette, Pa./Penn Trafford/Oklahoma State	30	Anthony Steele
42	Brandon Wingenroth	IF/P	R/R	Fr.	6-1	170	Manheim, Pa./Lancaster Catholic	9	Connor Throneberry
43	Jacob Coffin	P	s/L	Fr.	6-0	161	Apex, N.C./Pro5 Baseball Academy	32	Ty Torti
44	Daniel Ouderkirk	Р	R/R	Gr.	6-9	256	Penn Laird, Va./Spotswood/West Virginia	12	Kellan Tulio
49	James Lordi	Р	L/L	Fr.	6-0	192	Jim Thorpe, Pa./Jim Thorpe Area	42	Brandon Wingenroth

#### PRONUNCIATION GUIDE

19	Derek <b>Cease</b>
40	Ben <b>Kailher</b>
33	Travis <b>Luensmann</b>
44	Daniel <b>Ouderkirk</b>
22	Johnny Piacentino
7	C.J. Pittaro
41	Josh <b>Spiegel</b>
12	Kellan <b>Tulio</b>

See-ce Kal-er Lunns-min Oh-der-kirk Pea-ess-en-tee-no Pi-TAR-o Spee-gol TOO-lee-oh

#### **ROSTER BREAKDOWN BY STATE**

California - 1	Ohio - 4
Connecticut - 1	Pennsylvania - 24
Missouri - 1	Rhode Island - 1
New Jersey - 3	Virginia - 2
North Carolina - 2	

#### **ROSTER BREAKDOWN BY ELIGIBILITY**

Freshmen - 10 Sophomores - 7

- Juniors 8
- Seniors/Graduates 14

#### **ROSTER BREAKDOWN BY POSITION**

Catchers - 4	Left
Infielders - 18	Right
Dutfielders - 6	

Left-Handed Pitchers - 7 Right-Handed Pitchers - 15

🄰 @PennState<u>Base</u>

**#WEARE** 

🖸 @pennstatebase

#### PENN STATE QUICK FACTS

#### **GENERAL INFORMATION**

Location	University Park, Pa.		
Founded			
Enrollment			
Colors			
Conference	Big Ten		
Nickname	Nittany Lions		
President	.Dr. Neeli Bendapudi		
VP for Intercolleigate AthleticsDr. Patrick Kraft			

.

#### **TEAM INFORMATION**

2023 Record 1-2 2022 Big Ten Record/Finish 11-13/6th Big Ten Tournament (1-2) Postseason All-Time Record (Years) 2,106-1,553-21 (134) All-Time Big Ten Record (Years) 333-428 (31) NCAA Tournament Appearances 19 NCAA Tournament Record 25-24 NCAA Super Regional Appearances 1 College World Series Appearances 5 (1952, 1957, 1959, 1963, 1973) Best CWS Finish Second (1957) Last NCAA Tournament Appearance 2000

#### **BASEBALL STAFF**

Head Coach PSU Record (Years)	
Career Record (Years)	
Assistant Coaches	
Josh New	
Sean N	
Volunteer Asst. Coach	
Dallas Burke (Hi	<u> </u>
Dir. of Operations/Player [	
	Jake Stone
Athletic Trainer	
Performance Enhancemen	ntJared Jarvi

#### **STADIUM INFORMATION**

Home Stadium Medlar Field	l at Lubrano Park
First Season	2007
Capacity	5,406
Press Box Phone (	814) 441-9145

#### **MEDIA RELATIONS INFORMATION**

Baseball Contact	Paul Marboe
Cell Phone	(814) 777-7604
Email	prm5118@psu.edu
Website	GoPSUsports.com
Twitter	@PennStateBASE
Instagram	@PennStateBASE
Facebook Page	facebook.com/
pennstatebaseball	

Nittany Lions Return Experienced Pitching Staff

- The Nittany Lions welcome back an experienced pitching staff.
- Penn State pitchers had a strong start to the 2023 season at No. 22 Miami.
  The Nittany Lions' starting pitchers, Travis Luensmann, Daniel Ouderkirk and Tommy Molsky, combined to throw 13.1 innings, allowing eight hits and four earned runs, while striking out 13 batters.
- The three starters recorded a 2.70 ERA and held Miami hitters to a .170 batting average.
  - On Friday, Luensmann threw five innings to earn the win. He allowed just one run on two hits, while striking out four. Luensmann held Miami's lineup to a .125 average.
- Luensmann led the Nittany Lions with 78 strikeouts and 67.2 innings in 2022 and sat fifth in the Big Ten with a 3.25 ERA against conference opponents and 10th in the conference with 10.37 strikeouts per nine innings.
- He was ranked as the No. 110 starting pitcher by D1Baseball in the preseason.
- Tommy Molsky fired five shutout frames on Sunday, giving up just three hits and striking out five. He limited Miami hitters to a .176 average.
- Grad transfer Daniel Ouderkirk made his PSU debut on Saturday, striking out three in 3.1 innings.
- Ouderkirk joined the pitching staff after throwing in 23 games over the last two seasons at West Virginia.
- Steven Miller threw 4.2 innings in relief and stirking out four.
- Freshman Jacob Coffin pitched 1.1 scoreless frames in his first appearance as a Nittany Lion.
- Penn State set a program record with 503 strikeouts in 2022 as six members of the staff recorded at least 40 strikeouts.
- The Nittany Lions return 406 of their 503 strikeouts (81 percent) from last year.
- Penn State is one of nine Power Five programs, and the only Big Ten school, returning 400+ strikeouts from last season.
- Among Power Five schools returning 400+ strikeouts, only Wake Forest (92%) returns a higher percentage of strikeouts returning.
- In 49 of 55 games last season, Penn State's starting pitcher was a Pennsylvania native.
- Penn State's pitching staff takes a versatile approach with eight different pitchers recording both a start and a save in 2022.
- Since 2016, eight Penn State pitchers have been selected in the MLB Draft, including Conor Larkin (9th round, Toronto Blue Jays), Kyle Virbitsky (17th round, Oakland A's) and Bailey Dees (18th round, New York Yankees) in 2021.

#### **Spiegel Leads Catchers**

- The Penn State roster features three experienced catchers and a talented freshman.
- Redshirt senior Josh Spiegel made two starts behind the plate and one at DH last weekend, tallying three hits.
- Spiegel, a second-team All-Big Ten selection in 2022, led Penn State with 17 doubles in 2022 to go with a .300 average, 62 hits, two triples, 10 homers and 43 RBI.
- Entering the 2023 campaign, Spiegel held the seventh-best slugging percentage (.504) in program history.
- Grad transfer Thomas Bramley started Saturday's game at catcher and Friday and Sunday contests at DH against Miami.
- Bramley recorded three hits, including two doubles, two runs and an RBI. He also drew four walks to finish the weekend with a .467 on-base percentage.
- The Mount St. Mary's transfer was tabbed as the 19th-best catcher in the nation by D1Baseball in their preseason player rankings.
- Bramley joins the Penn State roster after starting 112 games at Mount St. Mary's, splitting time between catcher and third base.
- Tyson Cooper has appeared in 31 games as a Nittany Lion, making 10 starts.
- Penn State welcomes freshman Jimmy Nugent, who was named Ohio's Johnny Bench Award winner.
- The Nittany Lions will look to replace the production of Matt Wood, who won the Big Ten Batting Average title in the regular season and became the highest position player drafted in program history when he was selected in the fourth round (132nd overall) by the Milwaukee Brewers in the 2022 MLB Draft.

#### PAGE 4 | PENN STATE VS. NORTHERN ILLINOIS, MAINE, MONMOUTH

#### Harry Highlights Deep Infield

- Junior Jay Harry has started 98 games at shortstop as a Nittany Lion and was ranked among D1Baseball's Top 50 SS in the preseason.
- He began the year going 5-for-15 against Miami with a double, a run and four RBI. He had one of the biggest hits of the weekend, a bases-clearing, three-run double to give Penn State a lead in the second inning on Friday.
- Harry had two multi-hit games last weekend, with two hits in each game on Friday and Saturday.
- The New Jersey native owns a .308 career average, 114 hits, 63 runs and 48 RBI. Harry's 114 career hits include 21 doubles, two triples and six homers. In 2022, Harry batted .333 with 71 hits, 20 multi-hit games and six multi-RBI games.
- Kyle Hannon also batted .333 on opening weekend, tallying four hits. He launched a solo homer on Friday and ended the weekend with two runs and three RBI. Hannon started all three games at second base.
- After earning All-Big Ten Freshman honors in 2022, Steele started all three games at first base and collected two hits.
- Grad transfer Grant Norris made his PSU debut on Friday and started all three contests at third base.

#### **Three Starters Return In Outfield**

- Penn State returns experience and pop in its outfield with Billy Gerlott, Tayven Kelley and Johnny Piacentino.
- Piacentino, who owns 94 career starts, went 4-of-11 (.364) at the plate against Miami while scoring two runs and driving in one.
- Kelley blasted a solo homer to left in Friday's win over Miami and finished the weekend with three hits, two runs and two RBI.
- Gerlott had three hits, drew three walks, and scored a run against the Hurricanes.
- Freshman and Bellefonte native Bobby Marsh joined the Nittany Lions as a transfer from Florida Atlantic. He had a pinch-hit double and scored a run in Saturday's contest at Miami.

### THE OPPOSITION

#### Scouting Maine, NIU, Monmouth

- Maine is coached by Nick Derba, in his sixth season. The Black Bears are 2-1 after opening the season with a series win over Pitt. After falling 11-10 on Friday, Maine bounced back for an 11-7 victory on Saturday and an 8-5 win on Sunday.
- Maine batted .336 as a team with four players recording at least five hits. Jake Rainess leads the squad with seven hits, including two doubles and a homer. Jeremiah Jenkins hit two homers on opening weekend, while Connor Goodman drove in nine runs.
- Northern Illinois is led by head coach Mike Kunigonis, in his ninth year. The Huskies are 0-4 after playing Oral Roberts last weekend.
- Matt Salomonson threw six shutout innings in a start, while striking out seven, while Brandon McPherson threw three scoreless frames and struck out three in his start.
- Monmouth head coach Dean Ehehalt is in his 30th year leading the program. The Hawks dropped all three games against FAU last weekend.
- Austin Denlinger led the team with seven hits, while Phil Stahl and Harry Padden each had a homer.

#### Against The Black Bears, Huskies, Hawks

- Penn State meets Maine for the eighth time in program history. PSU leads 4-3 in the series.
- The Nittany Lions won two of three games against the Black Bears in 2022.
- Penn State takes on Northern Illinois for the first time between the schools.
- Penn State leads the all-time series, 5-4, against Monmouth.
- The Nittany Lions fell 10-1 in last year's matchup, but won the previous four contests in 2019 and 2020.

### **BY THE NUMBERS**

	Penn State	Maine/NIU/Mon	Overall: Last Meeting:	Penn State Leads, 4-3 W, 9-3; February 26, 2022
Batting Average	.259	.336/.214/.243	Current Streak:	W, 9-3; February 26, 2022 W, 1
<u>Slugging Percentage</u>	.352	.555/.270/.383	At Home:	0-0
<u>On-Base Percentage</u>	.344	.468/.315/.287	At Maine:	0-0
Runs Scored	13	29/7/12	Neutral Site:	4-3
Hits	28	37/27/26		
Doubles	4	6/5/3	Overall:	First Meeting
Triples	0	0/1/0	Last Meeting: Current Streak:	N/A N/A
Home Runs	2	6/0/4	At Home:	0-0
<u>Stolen Bases-Attempts</u>	0-1	<u>2-2/4-6/0-0</u>	At Northern Illinois:	0-0
ERA	5.61	6.58/6.82/13.50	Neutral Site:	0-0
<u>Strikeouts</u>	23	28/19/15	<b>0</b> "	
<u>Opponent Batting Avera</u>	ge .242	.311/.313/.368	Overall: Last Meeting:	Penn State Leads, 5-4 L, 1-10; February 18, 2022
<u>Fielding Percentage</u>	.954	.974/.957/.979	Current Streak:	L, 1-10, February 18, 2022 L, 1
Errors	5	3/6/2	At Home:	0-0
			At Monmouth:	0-0
			Neutral Site:	5-4

INSIDE THE SERIES

εφαρφινό τι		nn st	ATE VS	. NORT	HERN	ILLINO	IS, MAII	NE, MC	DNMOU	TH   PAGE
STARTING LI	REUP5	1B	2B	3B	SS	LF	CF	RF	DH	SP
at Miami (2/17) at Miami (2/18)	Spiegel Bramley	Steele Steele	Hannon Hannon	Norris Norris	Harry Harry	Kelley Kelley	Piacentino Piacentino	Gerlott Gerlott	Bramley Spiegel	Luensmann Ouderkirk

Harry

Kelley

Piacentino

Gerlott

Norris

at Miami (2/19)

Spiegel

Steele

Hannon

Bramley

Molsky

### PAGE 6 | PENN STATE VS. NORTHERN ILLINOIS, MAINE, MONMOUTH BATTING ORDER

OPPONENT	1	2	3	4	5	6	7	8	9
at Miami (2/17)	Harry	Bramley	Spiegel	Gerlott	Hannon	Piacentino	Steele	Norris	Kelley
at Miami (2/18)	Harry	Bramley	Spiegel	Gerlott	Hannon	Piacentino	Steele	Norris	Kelley
at Miami (2/19)	Harry	Bramley	Spiegel	Gerlott	Hannon	Piacentino	Steele	Norris	Kelley

#### PENN STATE VS. NORTHERN ILLINOIS, MAINE, MONMOUTH | PAGE 7 **AWARDS/HONORS NATIONAL POLLS**

#### D1Baseball (2/20)

Rank	Team	Record	Prev.
1.	LSU	3-0	1
2.	Stanford	2-1	3
3.	Tennessee	1-2	2
4.	Ole Miss	3-0	2 4 5
5.	Texas A&M	3-0	5
6.	Wake Forest	4-0	6
7.	Florida	3-0	7
<u>8.</u>	TCU	2-1	15
9.	Arkansas	2-1	8
<u>10.</u>	Vanderbilt	2-1	10
<u>11.</u>	ECU	3-0	11
<u>12.</u>	North Carolina	2-1	12
<u>13.</u>	Maryland	2-1	13
<u>14.</u>	Virginia Tech	2-1	14
<u>15.</u>	Oklahoma State	1-2	9
<u>16.</u>	Louisville	3-0	16
17.	UCLA	3-0	17
<u>18.</u>	Southern Miss	3-0	18
<u>19.</u>	Virginia	3-0	19
<u>20.</u>	Alabama	3-0	20
<u>21.</u>	NC State	3-0	21
<u>22.</u>	Miami	2-1	22
<u>23.</u>	South Carolina	3-0	23
<u>24.</u>	Texas Tech	3-0	24
<u>25.</u>	Oregon	4-0	25

	Baseball Amer	ica (2/20)	
	Team	Record	Prev.
1.	LSU	3-0	1
2.	Florida	3-0	3
3.	Stanford	2-1	4
4.	Louisville	3-0	<u>4</u> 5
5.	Vanderbilt	2-1	6
6.	Tennessee	1-2	2
7.	Texas A&M	3-0	7
8.	Wake Forest	4-0	9
9.	Ole Miss	3-0	10
10.	TCU	2-1	14
<u>11.</u>	Arkansas	2-1	11
12.	Miami	2-1	8
<u>13.</u>	UCLA	3-0	12
14.	Virginia Tech	2-1	13
<u>15.</u>	Maryland	2-1	16
<u>16.</u>	North Carolina	2-1	17
17.	Virginia	3-0	19
18.	Southern Miss	3-0	21
<u>19.</u>	Oregon State	2-1	18
<u>20.</u>	Oregon	4-0	22
<u>21.</u>	Oklahoma State	1-2	15
<u>22.</u>	Texas Tech	3-0	23
<u>23.</u>	Auburn	2-1	22
<u>24.</u>	ECU	3-0	24
25.	NC State	3-0	25

<u>Jay Harry</u> Big Ten Player To Watch

<u>Travis Luensmann</u> Big Ten Player To Watch

<u>Josh Spiegel</u> Big Ten Player To Watch

	Coaches Poll ()	Preseasor	<b>ນ</b>
Rank	Team	Record	Prev.
1.	LSU	3-0	-
2.	Tennessee	1-2	-
3.	Stanford	2-1	-
4.	Texas A&M	3-0	-
5.	Florida	3-0	-
6.	Arkansas	2-1	-
7.	Ole Miss	3-0	-
8.	Oklahoma State	1-2	-
9.	Vanderbilt	2-1	-
10.	Wake Forest	4-0	-
<u>11.</u>	Louisville	3-0	
<u>12.</u>	North Carolina	2-1	-
<u>13.</u>	ECU	3-0	-
<u>14.</u>	Maryland	2-1	-
<u>15.</u>	UCLA	3-0	-
<u>16.</u>	Virginia Tech	2-1	-
<u>17.</u>	TCU	2-1	-
<u>18.</u>	Miami	2-1	-
<u>19.</u>	Southern Miss	3-0	-
<u>20.</u>	Virginia	3-0	-
<u>21.</u>	Texas Tech	3-0	-
<u>22.</u>	NC State	3-0	-
<u>23.</u>	Oregon State	3-1	-
<u>24.</u>	Texas	0-3	-
<u>25.</u>	Oregon	4-0	-

aches Poll	(Preseason)
	Decerd Drey

<u>19.</u>	Oregon State	2-1	18
<u>20.</u>	Oregon	4-0	22
<u>21.</u>	Oklahoma State	1-2	15
<u>22.</u>	Texas Tech	3-0	23
<u>23.</u>	Auburn	2-1	22
<u>24.</u>	ECU	3-0	24
<u>25.</u>	NC State	3-0	25
	4		
	NCBWA (i	2/20]	
Rank	Team	Record	Prev.
1.	LSU	3-1	1
2.	Stanford	2-1	3
3.	Florida	3-0	4
4.	Texas A&M	3-0	4 5 7
<u>4.</u> 5.	Ole Miss	3-0	7
6.	Wake Forest	4-0	8
7.	Arkansas	2-1	6
8.	TCU	2-1	16
9.	Vanderbilt	2-1	9
10.	Louisville	3-0	10
<u>11.</u>	Tennessee	1-2	2
12.	ECU	3-0	12
<u>13.</u>	UCLA	3-0	14
	North Carolina	2-1	13
<u>15.</u>	Southern Miss	3-0	20
16.	Maryland	2-1	15
<u>17.</u>	Virginia	3-0	19
<u>18.</u>	Virginia Tech	2-1	18
<u>19.</u>	Oklahoma State	1-2	11
<u>20.</u>	Texas Tech	3-0	22
21.	Alabama	3-0	25
<u>22.</u>	NC State	3-0	24
<u>23.</u>	Miami	2-1	17
	Oregon	4-0	21
<u>25.</u>	South Carolina	3-0	28
	Oregon State	2-1	23
<u>27.</u>	Arizona	2-1	33
28.	Auburn	2-1	27
	Grand Canyon		NR
<u>30.</u>	Florida State	3-0	32

### PAGE 8 | PENN STATE VS. NORTHERN ILLINOIS, MAINE, MONMOUTH **MULTI-HIT/RBI GAMES/STREAKS**

41 Spiegel, Josh

2 Hannon, Kyle

0 Norris, Grant

35 Gerlott, Billy

13 Kelley, Tayven

28 Marsh, Bobby

30 Steele, Anthony

22 Piacentino, Johnny

3 Bramley, Thomas

1 Harry, Jay

Multiple Hit Games	2	3	4	5+	Total
1 Harry, Jay	2	-	-	-	2
30 Steele, Anthony	1	-	-	-	1
41 Spiegel, Josh	1	-	-	-	1
22 Piacentino, Johnny	-	1	-	-	1
2 Hannon, Kyle	1	-	-	-	1
35 Gerlott, Billy	-	1	-	-	1
13 Kelley, Tayven	1	-	-	-	1
3 Bramley, Thomas	1	-	-	-	1
TEAM	7	2	0	0	9

Hitting Streaks	Longest	Current
2 Hannon, Kyle	3	3
1 Harry, Jay	3	3
3 Bramley, Thomas	2	-
35 Gerlott, Billy	1	-
22 Piacentino, Johnny	1	1
41 Spiegel, Josh	1	1
28 Marsh, Bobby	1	-
30 Steele, Anthony	1	-
13 Kelley, Tayven	1	1

Multiple RBI Games	2	3	4	5+	Total
1 Harry, Jay	-	1	-	-	1
2 Hannon, Kyle	1	-	-	-	1
TEAM	1	1	0	0	2

Reached Base Streaks Longest Current

3

3

3

3

1

1

1

1

1

1

3

3

3

3

1

1

1

-

-

1

### **BIG TEN STANDINGS** (AS OF 2/22/23)

	Big	Ten	Ove	rall
	W-L	Pct.	W-L	Pct.
lowa	0-0	.000	3-0	1.000
Purdue	0-0	.000	3-1	.750
Illinois	0-0	.000	2-2	.500
Indiana	0-0	.000	2-2	.500
Maryland	0-0	.000	2-2	.500
Michigan	0-0	.000	2-2	.500
Michigan State	e O-O	.000	2-2	.500
Ohio State	0-0	.000	2-2	.500
Penn State	0-0	.000	1-2	.333
Rutgers	0-0	.000	1-2	.333
Nebraska	0-0	.000	0-3-1	.000
Northwestern	0-0	.000	0-3	.000
Minnesota	0-0	.000	0-4	.000



#### **This Week Around the BIG**

February 24-26

Illinois: at Southern Miss

Indiana: at Texas

lowa:

vs. Sam Houston State, LSU, Kansas State

Maryland: at Ole Miss

Michigan: at Cal State Fullerton

**gan <u>State:</u>** C Upstate, at Gardner-Webb, sbyerterian

sota: int Louis

aska: uth Alabama

nwestern: ardner-Webb, vs. Presbyterian, C Upstate

State: and Canyon, vs. Gonzaga

<u>State:</u> orthern Illinois, Maine, Monmouth

le: ЛΤ

Rutgers: vs. Canisius, Ball State, Boston College

**NITTANY LIONS IN PROS** 

Level TRIPLE-A	Years at PSU	2022 Team	Organization	Michig
Justin Hagenman, P Jim Haley, 3B	2016-18 2014-16	Oklahoma City Durham	Los Angeles Dodgers Philadelphia Phillies	at USC at Pres
DOUBLE-A		(Rays org.)		<u>Minnes</u> vs. Sair
Dante Biasi, P Taylor Lehman, P	2017-18 2015-18	NW Arkansas Reading	Kansas City Royals Philadelphia Phillies	Nebras at Sout
HIGH-A	2010 10	Rodaniy		Northy vs. Gar at USC
Bailey Dees, P	2018-21	Hudson Valley	New York Yankees	
Conor Larkin, P Kyle Virbitsky, P	2018-21 2018-21	Vancouver Lansing	Toronto Blue Jays Baltimore Orioles	<u>Ohio S</u> at Grar
		(A's org.)		<u>Penn S</u> vs. Nor
Justin Williams, 3B	2019-21	Asheville	Houston Astros	
ROOKIE				Purdue vs. NJI
Matt Wood, C	2020-22	ACL Brewers	Milwaukee Brewers	Rutger

\*As of 2/13/23

**#WEARE** 

### THE LAST TIME...

A Penn State Team	
Won 10 or more consecutive games Scored 10 or more runs in a game	April 14-30, 2000
Scored 10 or more runs in a game	19, at Pitt; May 17, 2022
Scored 20 or more runs in a game	
Had a 10+ run inning	
Did not strikeout	vs. Niagara; March 18, 2016
Turned a triple play	8th inning, Michigan State; May 16, 2014
Shut out an opponent	vs. UMass (1-0); March 13, 2022
Shut out consecutive opponentsvs. Monmouth (1-0); Fe	bruary 15, 2019/vs. Monmouth (7-0), February 16, 2019
Was shut out at home	Milwaukee (12-0); March 20, 2022
Was shut out on the road	at Ohio State (11-0); May 14, 2022
Was shut out in consecutive gamesat Delaware (	5-0); March 18, 2017/Delaware (8-0); March 19, 2017
Swept a three-game series at home	Michigan State; May 8-9, 2022
Swept a three-game series on the road	at Northwestern; April 15-17, 2016
Swept a three-game conference series at home	Michigan State; May 8-9, 2022
Swept a three-game conference series on the road	
Beat a ranked opponent	
Beat a ranked opponent on the road	
Beat a Top-5 ranked opponent	
Won a series against a ranked opponent	at #16 Michigan (four games); April 12-13, 2007
Won a series against a ranked opponent on the road	at #16 Michigan (four games); April 12-13, 2007
Played an extra-inning game	vs. Rutgers (L, 4-5, 10); May 27, 2022
Played a 12+ inning game	Iowa (W, 5-4, 12); May 20, 2016
Played a 15+ inning game	Illinois (L, 4-2, 15); April 25, 2015

#### A Penn State Player

A Pellin State Player	
	Billy Gerlott/Kyle Hannon/Matt Wood (2), at Ohio State; May 13, 2022
Two players with two home runs in a game	Billy Gerlott/Kyle Hannon/Matt Wood (2), at Ohio State; May 13, 2022
Hit three home runs in a game	Johnny Piacentino (3), vs. Northwestern; March 7, 2021
Led off game with a home run	Gavin Homer, at Rutgers; April 4, 2021
Hit a grand slam	Justin Williams, Rutgers, May 17, 2021
Hit back-to-back homers	Billy Gerlott/Kyle Hannon (1st), at Ohio State; May 13, 2022
	Curtis Robison, Wagner; February 23, 2020
	Billy Gerlott, at Minnesota; April 24, 2022
	Kris Kremer, Pittsburgh; April 10, 2019
	Aaron Novak (8), at Charleston Southern; March 8, 2015
	Cole Bartels (4), Illinois; May 19, 2022
	Jay Harry (6), Michigan State; May 9, 2022
	Jay Harry (6), Michigan State; May 9, 2022
	Johnny Piacentino, at Pitt (9th); May 17, 2022
	Greg Guers, Bucknell; April 19, 2016
Had 10 or more strikeouts	Kyle Virbitsky (12), vs. Minnesota; May 29, 2021
	Jaden Henline, Michigan State; May 8, 2022
	Jaden Henline, Michigan State; May 8, 2022
	utMason Mellott/Tyler Shingledecker/Jaden Henline, vs. UMass; March 13, 2022
	butGreg Welsh, Michigan State; May 17, 2013
	Steven Hill, at Iowa; April 21, 2012

\*Active Streak

### PAGE 10 | PENN STATE VS. NORTHERN ILLINOIS, MAINE, MONMOUTH HITTING/PITCHING CAREER BESTS



#### **#3 THOMAS BRAMLEY**

Career Bests					
Hits	4*	vs. LIU	5/20/22		
Runs	4*	at Coppin State	4/27/22		
Doubles	2*	vs. Sacred Heart	4/11/21		
Triples	1*	2x, last vs. Fairleigh Dickinson	3/26/22		
Home Runs	2*	2x, last vs. George Mason	5/4/22		
RBI	5*	vs. George Mason	5/4/22		
Walks	4*	at Coppin State	4/27/22		
Stolen Bases	5 1*	5x, last at Wagner	5/19/22		
*At Mount Ct Ma					



**#34 CJ CARMICHAEL** 

Career BestsHitsn/aRunsn/aDoublesn/aTriplesn/aHome Runsn/aRBIn/aWalksn/aStolen Basesn/a





#### **#19 DEREK CEASE**





#### #43 JACOB COFFIN

Career Bests			
IP	1.1	at Miami	2/18/23
Longest Start	n/a		
Longest Relief	1.1	at Miami	2/18/23
Hits	0	at Miami	2/18/23
Runs	0	at Miami	2/18/23
Earned Runs	0	at Miami	2/18/23
Walks	0	at Miami	2/18/23
Strikeouts	1	at Miami	2/18/23



#### **#36 AIDEN COLEMAN**

Career BestsIPn/aLongest Startn/aLongest Reliefn/aHitsn/aRunsn/aEarned Runsn/aWalksn/aStrikeoutsn/a



#### **#23 JAKE COOPER**

Career Bests	
Hits	n/a
Runs	n/a
Doubles	n/a
Triples	n/a
Home Runs	n/a
RBI	n/a
Walks	n/a
Stolen Bases	n/a

**#WEARE** 

### PENN STATE VS. NORTHERN ILLINOIS, MAINE, MONMOUTH | PAGE 11 **HITTING/PITCHING CAREER BESTS**



**#4 TYSON COOPER** 

Career Bests					
Hits	2	vs. Bucknell	4/6/22		
Runs	2	vs. Mount St. Mary's	4/20/22		
Doubles	1	vs. Michigan State	5/2/21		
Triples	n/a				
Home Runs	n/a				
RBI	1	2x, last vs. Michigan State	5/2/21		
Walks	3	vs. Michigan	3/27/21		
Stolen Bases	5 1	at Rutgers	4/4/21		



**Career Bests** IP 1.2 vs. LIU 2/19/22 Longest Start n/a Longest Relief 1.2 vs. LIU 2/19/22 2/19/22 Hits 1 vs. LIU Runs 0 vs. LIU 2/19/22 Earned Runs O vs. LIU 2/19/22 Walks 3 2/19/22 vs. LIU Strikeouts 2 vs. LIU 2/19/22



#### **#5 CARSON ERTTER**

Career Bests					
IP	0.1	vs. Illinois	5/19/22		
Longest Start	n/a				
Longest Relief	f 0.1	vs. Illinois	5/19/22		
Hits	0	vs. Illinois	5/19/22		
Runs	0	vs. Illinois	5/19/22		
Earned Runs	5 O	vs. Illinois	5/19/22		
Walks	1	vs. Illinois	5/19/22		
Strikeouts	1	vs. Illinois	5/19/22		



#### **#15 BRENDEN FRANKS**

	Career Best	S		
/19/22	Hits	1	2x, last vs. Princeton	2/29/20
	Runs	1	3x, last vs. Illinois	5/21/22
/19/22	Doubles	n/a		
/19/22	Triples	n/a		
/19/22	Home Runs	n/a		
/19/22	RBI	n/a		
/19/22	Walks	1	vs. LIU	2/19/22
/19/22	Stolen Bases	s n/a		



**#35 BILLY GERLOTT** 



#### Career Bests **Career Bests** 5/13/22 IP 3/12/22 4 at Ohio State 2.1 vs. UMass 3 at Ohio State 5/13/22 Longest Start n/a Doubles 2 at Ohio State 5/13/22 Longest Relief 2.1 vs. UMass 3/12/22 1 Hits O at VMI Triples 2x, last at West Virginia 4/27/22 3/8/22 at Ohio State Home Runs 2 5/13/22 Runs 0 3x, last vs. St. Bonaventure 3/30/22 Earned Runs O RBI 5 at Ohio State 5/13/22 3x, last vs. St. Bonaventure 3/30/22 Walks 2 5x, last at Miami 2/19/23 Walks 0 3x, last vs. St. Bonaventure 3/30/22 Stolen Bases 1 4x, last vs. Bucknell 4/26/22 Strikeouts 4 vs. UMass 3/12/22



Hits

Runs

### PAGE 12 | PENN STATE VS. NORTHERN ILLINOIS, MAINE, MONMOUTH **HITTING/PITCHING CAREER BESTS**



#### **#2 KYLE HANNON**

Career Bests					
Hits	3	at Virginia	3/5/22		
Runs	3	at Pitt	5/17/22		
Doubles	1	8x, last vs. Illinois	5/20/22		
Triples	1	2x, last vs. Milwaukee	3/19/22		
Home Runs	2	at Ohio State	5/13/22		
RBI	3	at Ohio State	5/13/22		
Walks	2	4x, last vs. Iowa	5/28/22		
Stolen Bases	s 2	at Pitt	5/17/22		



#### **#1 JAY HARRY**

Career Bests					
Hits	6	vs. Michigan State	5/9/22		
Runs	3	3x, last at Ohio State	5/13/22		
Doubles	2	vs. Northwestern	3/7/21		
Triples	1	2x, last at Minnesota	4/24/22		
Home Runs	2	vs. Rutgers	3/25/22		
RBI	6	vs. Michigan State	5/1/21		
Walks	2	3x, last at Ohio State	5/13/22		
Stolen Bases	s 1	5x, last vs. Omaha	4/29/22		



**#24 JADEN HENLINE** 

#### Career Bests

IΡ 9.0 Longest Start 9.0 Longest Relief 4.2 0 Hits 0 Runs Earned Runs O Walks 0 Strikeouts 6

#### vs. Michigan State vs. Michigan State vs. Omaha 5x, last at Miami 10x, last at Miami 11x, last at Miami 14x, last at Miami 3x, last vs. Michigan State



#### **#40 BEN KAILHER**

	#40 BEN KAILHER					
Career Best	Career Bests					
Hits	2	3x, last at Minnesota	4/23/22			
Runs	2	vs. Mount St. Mary's	4/20/22			
Doubles	1	2x, last at West Virginia	4/27/22			
Triples	1	vs. Fairleigh Dickinson	3/8/20			
Home Runs	n/a					
RBI	2	vs. Princeton	2/28/20			
Walks	2	3x, last vs. Mount St. Mary's	4/20/22			
Stolen Bases	s 2	vs. Mount St. Mary's	4/20/22			



#### **#13 TAYVEN KELLEY**

Career Best	Career Bests					
Hits	3	vs. Michigan State	5/8/22			
Runs	3	vs. Michigan State	5/8/22			
Doubles	1	17x, last vs. Michigan State	5/9/22			
Triples	1	5x, last at Pitt	5/17/22			
Home Runs	1	2x, last at Miami	2/17/23			
RBI	3	2x, last at Pitt	5/17/22			
Walks	2	2x, last at Pitt	5/17/22			
Stolen Bases	s 1	2x, last at Ohio State	5/14/22			



#### **#29 CARSON KOHLS**

Career Best	Career Bests					
IP	3.2	vs. West Virginia	4/12/22			
Longest Star	t 2.2	vs. Mount St. Mary's	4/20/22			
Longest Relie	ef 3.2	vs. West Virginia	4/12/22			
Hits	0	4x, last vs. Illinois	5/21/22			
Runs	0	9x, last vs. Rutgers	5/27/22			
Earned Run	s O	13x, last vs. Iowa	5/28/22			
Walks	0	8x, last vs. Illinois	5/21/22			
Strikeouts	5	vs. Bucknell	4/6/22			

5/8/22

5/8/22

4/29/22

2/17/23

2/17/23

2/17/23

2/17/23

5/8/22

### PENN STATE VS. NORTHERN ILLINOIS, MAINE, MONMOUTH | PAGE 13 **HITTING/PITCHING CAREER BESTS**



#### **#49 JAMES LORDI**

**Career Bests** IΡ n/a Longest Start n/a Longest Relief n/a Hits n/a Runs n/a Earned Runs n/a Walks n/a Strikeouts n/a



#### **#33 TRAVIS LUENSMANN**

Career Bests	5		
IP	6.0	3x, last at Minnesota	4/23/22
Longest Start	6.0	3x, last at Minnesota	4/23/22
Longest Relief	3.1	vs. Iowa	5/26/22
Hits	0*	2x, last at Winthrop	3/2/21
Runs	0	5x, last vs. Iowa	5/26/22
Earned Runs	0	7x, last vs. Iowa	5/26/22
Walks	0	5x, last at Northwestern	4/9/22
Strikeouts	8	vs. Maine	2/25/22
*At South Carolin	ia (2021)		



#### **#28 BOBBY MARSH**

**Career Bests\*** Hits 1 Runs 1 Doubles 1 Triples n/a Home Runs n/a RBI n/a Walks n/a

Stolen Bases n/a

at Miami at Miami at Miami

2/18/23
2/18/23
2/18/23



#### **#21 STEVEN MILLER**

Career Bests	
IP	4.1
Longest Start	3.0
Longest Relief	4.1
Hits	0
Runs	0
Earned Runs	0
Walks	0
Strikeouts	6

at Maryland
at Northwestern
at Maryland
10x, last at Miami
23x, last at Miami
25x, last at Miami
20x, last at Miami
vs. Milwaukee

4/2/22

4/10/22

4/2/22

2/17/23

2/17/23

2/17/23

2/17/23

3/19/22



**#27 TOMMY MOLSKY** 

Career Best	s		
IP	6.0	vs. Northeastern	2/20/22
Longest Start	6.0	vs. Northeastern	2/20/22
Longest Relie	f 4.0	vs. Mount St. Mary's	4/20/22
Hits	0	2x, last vs. St. Bonaventure	3/30/22
Runs	0	4x, last at Miami	2/19/23
Earned Runs	5 O	5x, last at Miami	2/19/23
Walks	0	4x, last vs. West Virginia	4/12/22
Strikeouts	6	2x, last vs. UMass	3/12/22



#### **#37 JORDAN MORALES**

<b>Career Bests</b>	;		
IP	7.0*	vs. St. Bonaventure	4/24/21
Longest Start	7.0*	vs. St. Bonaventure	4/24/21
Longest Relief	3.0	3x, last vs. Omaha	4/30/22
Hits	0	11x, last vs. Omaha	4/30/22
Runs	0	24x, last vs. Rutgers	5/27/22
Earned Runs	0	26x, last vs. Rutgers	5/27/22
Walks	0	27x, last at Ohio State	5/13/22
Strikeouts	9*	vs. Saint Joseph's	5/8/21
*At LaSalle (2020	)-21)		



### PAGE 14 | PENN STATE VS. NORTHERN ILLINOIS, MAINE, MONMOUTH **HITTING/PITCHING CAREER BESTS**



#### **#0 GRANT NORRIS**

Career Bests					
Hits	1*	5x, last at Pitt	5/8/22		
Runs	1*	8x, last vs. Davidson	5/17/22		
Doubles	n/a				
Triples	n/a				
Home Runs	1*	vs. Bucknell	3/6/22		
RBI	1*	4x, last vs. Bucknell	3/6/22		
Walks	2*	vs. Army	2/15/20		
Stolen Bases n/a *At Duke (2020-22)					



**#8 JIMMY NUGENT** 

Career Bests				
Hits	n/a			
Runs	n/a			
Doubles	n/a			
Triples	n/a			
Home Runs	n/a			
RBI	n/a			
Walks	n/a			
Stolen Bases	n/a			

Caroor Bosts



#### **#44 DANIEL OUDERKIRK**

Career Bests				
IP	3.1	at Miami	2/18/23	
Longest Start	3.1	at Miami	2/18/23	
Longest Relief	3.0*	vs. Central Michigan	3/13/21	
Hits	0*	9x, last vs. Oklahoma State	4/17/22	
Runs	0*	8x, last vs. Charleston (W. Va.)	5/4/22	
Earned Runs	0*	10x, last vs. Charleston (W. Va.)	5/4/22	
Walks	0*	7x, last vs. Charleston (W. Va.)	5/4/22	
Strikeouts	5*	vs. Central Michigan	3/13/21	
*At West Virginia	(2021-22)			



#### **#31 RYAN PARTRIDGE**

3.1	vs. Illinois	5/19/22
n/a		
3.1	vs. Illinois	5/19/22
0	9x, last vs. Purdue	4/15/22
0	17x, last at Ohio State	5/15/22
0	18x, last at Ohio State	5/15/22
0	13x, last vs. Iowa	5/28/22
3	vs. West Virginia	4/12/22
	3.1 n/a 3.1 0 0	3.1vs. Illinoisn/a3.1vs. Illinois09x, last vs. Purdue017x, last at Ohio State018x, last at Ohio State013x, last vs. Iowa



#### **#22 JOHNNY PIACENTINO**

Career Best	s		
Hits	5	vs. Michigan State	5/1/21
Runs	4	2x, last vs. Michigan State	5/1/21
Doubles	3	vs. Michigan State	5/1/21
Triples	1	4x, last vs. Illinois	5/21/22
Home Runs	3	vs. Northwestern	3/7/21
RBI	5	2x, last vs. Michigan State	5/1/21
Walks	2	7x, last at Ohio State	5/15/22
Stolen Base	s 2	vs. Princeton	2/29/20



#### **#7 CJ PITTARO**

Career Best	5		
Hits	2	3x, last at Northwestern	4/9/22
Runs	2	2x, last vs. Rutgers	3/25/22
Doubles	1	3x, last at Northwestern	4/9/22
Triples	n/a		
Home Runs	n/a		
RBI	3	2x, last vs. Rutgers	3/26/22
Walks	2	2x, last vs. Purdue	4/14/22
Stolen Bases	5 1	vs. Bucknell	4/6/22



### PENN STATE VS. NORTHERN ILLINOIS, MAINE, MONMOUTH | PAGE 15 HITTING/PITCHING CAREER BESTS



#### **#25 CHASE RENNER**

<b>Career Best</b>	Career Bests											
IP	2.2	at Miami	2/18/23									
Longest Start	: 1.0	vs. Rutgers	3/25/22									
Longest Relie	ef 2.2	at Miami	2/18/23									
Hits	0	4x, last vs. West Virginia	4/10/22									
Runs	0	7x, last vs. Iowa	5/28/22									
Earned Run	sО	7x, last vs. Iowa	5/28/22									
Walks	0	4x, last at Minnesota	4/22/22									
Strikeouts	4	vs. Bucknell	4/6/22									



#### #11 CHAD ROGERS

Career Bests			
IP	3.0	vs. Northwestern	3/7/21
Longest Start	n/a		
Longest Relief	3.0	vs. Northwestern	3/7/21
Hits	0	at Ohio State	4/24/21
Runs	0	3x, last at Georgetown	5/10/22
Earned Runs	0	3x, last at Georgetown	5/10/22
Walks	0	at Georgetown	5/10/22
Strikeouts	4	at Georgetown	5/10/22



#### **#20 BLAISE SCLAFANI**

Career Bests	;		
IP	3.0*	vs. Northeastern	4/30/19
Longest Start	n/a		
Longest Relief	3.0*	vs. Northeastern	4/30/19
Hits	0	7x, last vs. Rutgers	3/26/22
Runs	0*	10x, last vs. Rutgers	3/26/22
Earned Runs	0	12x, last vs. Rutgers	3/26/22
Walks	0	9x, last vs. Rutgers	3/26/22
Strikeouts	3*	3x, last vs. Canisius	2/15/20
*At UMass Lowell	(2020-21)		



#### **#41 JOSH SPIEGEL**

Career Bests	5		
Hits	4	vs. Purdue	4/16/22
Runs	3	2x, last at Pitt	5/17/22
Doubles	2	4x, last at Ohio State	5/13/22
Triples	1	3x, last vs. Bucknell	4/26/22
Home Runs	2	vs. Northwestern	3/5/21
RBI	4	2x, last at Pitt	5/17/22
Walks	3	vs. Minnesota	5/29/21
Stolen Bases	s 1	at Illinois	5/23/21



#### **#30 ANTHONY STEELE**



#### **#30 ANTHONY STEELE (P)**

Career Best	ts			Career Bes	ts		
Hits	3	vs. Maine	2/25/22	IP	1.0	3x, last at Ohio State	5/14/22
Runs	1	6x, last at Miami	2/17/23	Longest Sta	rt 0.2	vs. Bucknell	4/6/22
Doubles	1	vs. West Virginia	4/10/22	Longest Reli	ief 1.0	3x, last at Ohio State	5/14/22
Triples	1	vs. Maine	2/26/22	Hits	0	vs. Youngstown State	3/22/22
Home Runs	1	at VMI	3/8/22	Runs	0	3x, last vs. Youngstown State	3/22/22
RBI	2	2x, last vs. Iowa	5/26/22	Earned Rur	ns O	4x, last at Ohio State	5/14/22
Walks	2	at Minnesota	4/23/22	Walks	0	3x, last at Ohio State	5/14/22
Stolen Base	es 1	vs. Maine	2/25/22	Strikeouts	2	2x, last vs. Youngstown State	3/22/22



## PAGE 16 | PENN STATE VS. NORTHERN ILLINOIS, MAINE, MONMOUTH HITTING/PITCHING CAREER BESTS



#### **#9 CONNOR THRONEBERRY**

**Career Bests** IΡ n/a Longest Start n/a Longest Relief n/a Hits n/a Runs n/a Earned Runs n/a Walks n/a Strikeouts n/a



Career Bests Hits n/a Runs n/a Doubles n/a Triples n/a Home Runs n/a RBI n/a Walks n/a Stolen Bases n/a



#### **Career Bests** IP

Caleel Desis		
IP	6.0	vs. Maine
Longest Start	6.0	vs. Maine
Longest Relief	2.1	2x, last vs. Michigan
Hits	0	8x, last vs. St. Bonave
Runs	0	8x, last vs. St. Bonave
Earned Runs	0	8x, last vs. St. Bonave
Walks	0	5x, last vs. St. Bonave
Strikeouts	7	at Northwestern

#### **#12 KELLAN TULIO**

rs. Maine	2/26/22
rs. Maine	2/26/22
2x, last vs. Michigan State	5/9/22
3x, last vs. St. Bonaventure	3/30/22
3x, last vs. St. Bonaventure	3/30/22
3x, last vs. St. Bonaventure	3/30/22
5x, last vs. St. Bonaventure	3/30/22
it Northwestern	4/9/22



#### **#42 BRANDON WINGENROTH**

**Career Bests** IP n/a Longest Start n/a Longest Relief n/a Hits n/a Runs n/a Earned Runs n/a Walks n/a Strikeouts n/a

### **CAREER STATS**

*3 Th	OMA	S BRA	IML	EY	II	<b>:/</b> C		L/	R		SR.	-	-10	/18	30	E	Zŀ	(1)	THT	OW	IN, I	24	
Year	Avg	GP-GS	AB	R	н	2B	3B	HR	RBI	ТВ	SLG%	BB	HBP	SO	GDP	<b>OB</b> %	SF	SH	SB-ATT	PO	Α	Е	FLD%
2020*	.211	11-11	38	8	8	2	0	1	2	10	.342	8	0	8	0	.348	0	0	0-0	61	7	0	1.000
2021*	.212	29-24	66	11	14	3	0	3	14	18	.394	12	3	30	0	.358	0	2	1-1	179	20	2	.990
2022*	.307	48-48	176	41	54	4	2	11	38	95	.540	41	4	34	1	.444	2	0	4-5	185	72	7	.973
2023	.273	3-3	11	2	3	2	0	0	1	5	.455	4	0	2	1	.467	0	0	0-0	6	0	0	1.000
TOTAL	.271	91-86	291	62	79	11	2	15	55	128	.478	65	7	74	2	.414	2	0	5-6	431	99	9	.983
at PSU	.273	3-3	11	2	3	2	0	0	1	5	.455	4	0	2	1	.467	2	0	0-0	6	0	0	1.000
*1+1101	unt Ct A	1-	20 22	)																			

\*At Mount St. Mary's (2020-22)

#34 C	J CA	(RIMI(	C;;/	191	Į			R/	/R	E	R.	6	<b>-1/</b> ]	170	)	LA	NC	A	STER	l, O	I <b>;I</b> (		
Year	Avg	GP-GS	AB	R	Н	2B	3B	HR	RBI	ΤВ	SLG%	BB	HBP	SO	GDP	OB%	SF	SH	SB-ATT	PO	Α	Е	FLD%
2023	-	-	-	-	-	-	-	-	-	-	-	-	-	-	-	-	-	-	-	-	-	-	-
TOTAL	-	-	-	-	-	-	-	-	-	-	-	-	-	-	-	-	-	-	-	-	-	-	-

‡19 D	ERE	K CI	3/A(S	E	I.	F/P		R/R FR.			5-8/150				PLYMOUTH, PA.								
Year	Avg	GP-GS	AB	R	н	2B	3B	HR	RBI	тв	SLG%	BB	HBP	so	GDP	<b>OB</b> %	SF	SH	SB-ATT	PO	A	Е	FLD%
2022	.226	43-28	93	17	21	2	0	0	7	23	.247	19	2	20	1	.368	0	0	3-3	38	76	8	.934
<u>2023</u>	-	1-0	-	-	-	-	-	-	-	-	-	-	-	-	-	-	-	-	-	0	0	0	.000
TOTAL	.226	44-28	93	17	21	2	0	0	7	23	.247	19	2	20	1	.368	0	0	3-3	38	76	8	.934
Year	ERA	W-L	APP	GS	CG	SHO	SV	IP	н	R	ER	BB	SO	2B	3B	HR	BF	BAA	WP	HBP	BK	SFA	SHA
2022	0.00	0-0	1	0	0	0/0	0	1.0	1	1	0	3	1	0	0	0	7	.250	0	0	0	0	0
2023	-	-	-	-	-	-	-	-	-	-	-	-	-	-	-	-	-	-	-	-	-	-	-
TOTAL	0.00	0-0	1	0	0	0/0	0	1.0	1	1	0	3	1	0	0	0	7	.250	0	0	0	0	0

#43 ]	43 JACOB COFFI							S/	L	F	R.	6	-0/	16	L	AF	ΈŻ	K, N.	C.				
Year	ERA	W-L	APP	GS	CG	SHO	SV	IP	н	R	ER	BB	SO	2B	3B	HR	BF	BAA	WP	HBP	BK	SFA	SHA
2023	0.00	0-0	1	0	0	0/0	0	1.1	0	0	0	0	1	0	0	0	4	.000	0	0	0	0	0
ΤΟΤΑ	L 0.00	0-0	1	0	0	0/0	0	1.1	0	0	0	0	1	0	0	0	4	.000	0	0	0	0	0

#36 <i>I</i>	#36 AIDEN COLEMAN P								'R	F	R.	5	-10	/16	33	ΤŸ	R	DNF	, P/	¥.			
Year	ERA	W-L	APP	GS	CG	SHO	sv	IP	н	R	ER	BB	SO	2B	3B	HR	BF	BAA	WP	HBP	BK	SFA	SHA
2023	-	-	-	-	-	-	-	-	-	-	-	-	-	-	-	-	-	-	-	-	-	-	-
TOTAL		-	-	-	-	-	-	-	-	-	-	-	-	-	-	-	-	-	-	-	-	-	-

#23 J	AKE	CO0	R	ЦŲ:			R/	/R	I	R.	5	<b>;-9/</b>	19	9	ST	AI	Έ	COLI	15(6	Е,	PA	<b>i</b> .	
Year	Avg	GP-GS	AB	R	н	2B	3B	HR	RBI	тв	SLG%	BB	HBP	so	GDP	<b>OB</b> %	SF	SH	SB-ATT	PO	Α	Е	FLD%
2022	.000	8-4	14	0	0	0	0	0	0	0	.000	0	0	6	0	.000	0	1	0-0	1	10	1	.917
<u>2023</u>	-	1-0	-	-	-	-	-	-	-	-	-	-	-	-	-	-	-	-	-	-	-	-	-
TOTAL	.000	9-4	14	0	0	0	0	0	0	0	.000	0	0	6	0	.000	0	1	0-0	1	10	1	.917

#4 TY	<b>750</b> 1	ER	C,	/IF		S/	'R	I	₹-JR.	5	<b>-9/</b>	20	9	ST	AI	E	COLI	EG	Е, І	P4			
Year	Avg	GP-GS	AB	R	н	2B	3B	HR	RBI	тв	SLG%	BB	HBP	so	GDP	<b>OB</b> %	SF	SH	SB-ATT	PO	A	Е	FLD%
2021	.111	11-3	18	2	2	1	0	0	2	3	.167	6	0	8	0	.333	0	0	1-1	16	1	0	1.000
2022	.111	19-10	36	3	4	0	0	0	0	4	.111	6	0	7	1	.238	0	2	0-2	53	12	2	.970
2023	-	1-0	-	-	-	-	-	-	-	-	-	-	-	-	-	-	-	-	-	1	0	0	1.000
TOTAL	111	31-13	54	5	6	1	0	0	2	6	.130	12	0	15	1	.273	0	2	1-3	70	13	2	.976

#49 BEN DEMELL								<b>L/</b>	R	F	-FR	<b>.</b> 6	-5/	20	5	CO	N	COR	D, (	)##(	D		
Year	ERA	W-L	APP	GS	CG	SHO	sv	IP	н	R	ER	BB	SO	2B	3B	HR	BF	BAA	WP	HBP	BK	SFA	SHA
2022	0.00	0-0	1	0	0	0/0	0	1.2	0	0	0	0	0	0	0	0	0	.000	0	0	0	0	0
2023	-	-	-	-	-	-	-	-	-	-	-	-	-	-	-	-	-	-	-	-	-	-	-
TOTAL	0.00	0-0	1	0	0	0/0	0	1.2	0	0	0	0	0	0	0	0	0	.000	0	0	0	0	0

## PAGE 18 | PENN STATE VS. NORTHERN ILLINOIS, MAINE, MONMOUTH CAREER STATS

#5 CA	irs0	<b>DN E</b>	RT'I	FR	P			L/	L	S	R.	5	-10	/17	75		]EN	ISB	ÜR	G, P	A.		
Year	ERA	W-L	APP	GS	CG	SHO	sv	IP	Н	R	ER	BB	so	2B	3B	HR	BF	BAA	WP	HBP	BK	SFA	SHA
2020	-	-	-	-	-	-	-	-	-	-	-	-	-	-	-	-	-	-	-	-	-	-	-
2021	-	-	-	-	-	-	-	-	-	-	-	-	-	-	-	-	-	-	-	-	-	-	-
2022	0.00	0-0	1	0	0	0/0	0	0.1	0	0	0	1	1	0	0	0	3	.000	1	1	0	0	0
2023	-	-	-	-	-	-	-	-	-	-	-	-	-	-	-	-	-	-	-	-	-	-	-
TOTAL	0.00	0-0	1	0	0	0/0	0	0.1	0	0	0	1	1	0	0	0	3	.000	1	1	0	0	0

#15 BRENDEN FRANKS IF									′R	5	SR.	6	<b>;-3/</b>	20	5	ST	AT	E	COLI	EG	<b>E</b> , 1	P	<b>.</b>
Year	Avg	GP-GS	AB	R	н	2B	3B	HR	RBI	ТВ	SLG%	BB	HBP	SO	GDP	<b>OB</b> %	SF	SH	SB-ATT	PO	Α	Е	FLD%
2020	.667	4-0	3	1	2	0	0	0	0	2	.667	0	0	1	0	.667	0	0	0-0	2	0	0	1.000
2021	.000	4-0	3	1	0	0	0	0	0	0	.000	0	1	2	0	.250	0	0	0-0	4	0	0	1.000
2022	.000	10-0	5	1	0	0	0	0	0	0	.000	1	0	2	1	.167	0	0	0-0	0	0	0	1.000
2023	-	-	-	-	-	-	-	-	-	-	-	-	-	-	-	-	-	-	-	-	-	-	-
TOTAL	.182	18-0	11	3	2	0	0	0	0	2	.182	1	1	5	1	.308	0	0	0-0	6	0	0	1.000

#35 E	#35 BILLY GERLOTI						В	R/	<b>R</b>	F	<b>{-SO</b>	. 6	<b>-1/</b> ]	181	1	AU	Bl	JRI	<b>N, PA</b>				
Year	Avg	GP-GS	AB	R	н	2B	3B	HR	RBI	ТВ	SLG%	BB	HBP	so	GDP	<b>OB</b> %	SF	SH	SB-ATT	PO	A	Е	FLD%
2021	-	-	-	-	-	-	-	-	-	-	-	-	-	-	-	-	-	-	-	-	-	-	-
2022	.237	54-51	190	25	45	12	2	6	33	79	.416	23	5	52	7	.332	2	0	4-6	83	3	1	.989
2023	.250	3-3	12	1	3	0	0	0	0	3	.250	3	0	5	0	.400	0	0	0-0	6	1	0	1.000
TOTAL	238	57-54	202	26	48	12	2	6	33	82	.406	26	5	57	7	.336	2	0	4-6	89	4	1	.989

#17 SENECA GREGORY RHP									'n	Ę	-FR	l. 6	-4/	21	2	ST	AF	FO	RD,	VA.	I		
Year	ERA	W-L	APP	GS	CG	SHO	sv	IP	н	R	ER	BB	SO	2B	3B	HR	BF	BAA	WP	HBP	BK	SFA	SHA
2022	10.80	0-0	6	0	0	0/0	0	6.2	10	9	8	4	7	2	0	0	36	.345	1	2	0	0	1
2023	-	-	-	-	-	-	-	-	-	-	-	-	-	-	-	-	-	-	-	-	-	-	-
TOTAL	. 10.80	0-0	6	0	0	0/0	0	6.2	10	9	8	4	7	2	0	0	36	.345	1	2	0	0	1

#2 KYLE HANNON IF							F	L	/R		JR.	ł	5-10	)/1	86	H/	١R	RI	SBUI	łG,	PA	ί.	
Yea	r Avg	GP-GS	AB	R	н	2B	3B	HR	RBI	ТВ	SLG%	BB	HBP	SO	GDP	<b>OB</b> %	SF	SH	SB-ATT	PO	Α	Е	FLD%
202	1 .133	12-9	30	3	4	1	1	0	1	7	.233	2	0	12	0	.188	0	1	0-0	15	0	0	1.000
202	2 .230	36-34	126	20	29	7	1	4	19	51	.397	15	2	34	3	.319	1	0	7-7	30	72	14	.879
<u>202</u>	3.333	3-3	12	2	4	0	0	1	3	7	.583	1	0	3	0	.385	0	0	0-0	8	9	1	.944
TOT	AL .220	51-46	168	25	37	8	2	5	23	65	.381	18	2	49	3	.302	1	1	7-7	53	81	15	.899

#1	JA	7 H <i>I</i>			IF			L/	R	J	R.	6	-0/	17	7	MI	T	IJC	HEN,	, <b>N</b> .	J.			
Ye	ear	Avg	GP-GS	AB	R	н	2B	3B	HR	RBI	тв	SLG%	BB	HBP	SO	GDP	<b>OB</b> %	SF	SH	SB-ATT	PO	A	Е	FLD%
20	021	.268	42-42	142	22	38	10	0	1	18	51	.359	12	4	25	2	,335	3	0	1-1	58	101	11	.935
20	022	.333	54-53	213	40	71	10	2	5	26	101	.469	23	7	24	0	.414	1	0	4-7	63	164	11	.954
<u>20</u>	023	.333	3-3	15	1	5	1	0	0	4	6	.400	0	0	2	0	.333	0	0	0-0	7	8	2	.882
Т	OTAL	.308	99-98	370	63	114	21	2	6	48	158	.424	35	11	51	2	.381	4	0	5-8	128	273	24	.944

#24 J	#24 JADEN HENLINE P								'n	J	R.	E	<b>j-2</b> /	/17	D	N	W	CUN	/IB)Þ	RLA	NΠ	, P/	<b>A</b> .
Year	ERA	W-L	App	GS	CG	SHO	sv	IP	н	R	ER	BB	SO	2B	3B	HR	BF	B/Avg	WP	HBP	BK	SFA	SHA
2021	3.72	0-0	9	3	0	0/0	0	19.1	17	8	8	8	22	2	0	2	86	.230	1	3	0	0	1
2022	5.64	2-3	17	7	1	0/1	3	59.0	74	44	37	16	55	18	4	6	263	.310	6	3	0	1	4
2023	0.00	0-0	1	0	0	0	0	0.1	0	0	0	0	0	0	0	0	2	.000	1	1	0	0	0
TOTAL	5.15	2-3	27	10	1	0/1	3	78.2	91	52	45	24	77	20	4	8	351	.290	8	7	0	1	5

**#WEARE** 

### **CAREER STATS**

#40 E	IEN	KAII		R	I			R/	/R	5	SR.	5	<b>-8/</b>	16	0	RÜ	IМ	FO	RD, I	R.I.			
Year	Avg	GP-GS	AB	R	н	2B	3B	HR	RBI	ΤВ	SLG%	BB	HBP	SO	GDP	<b>OB</b> %	SF	SH	SB-ATT	PO	Α	Е	FLD%
2020	.222	9-6	18	4	4	1	2	0	4	9	.500	2	2	6	2	.333	2	0	2-2	3	9	2	.857
2021	.143	11-0	7	3	1	0	0	0	0	1	.143	0	0	2	0	.143	0	0	1-1	0	2	0	1.000
2022	.205	32-20	73	12	15	1	0	0	2	16	.219	15	2	18	1	.356	0	0	5-6	23	52	4	.949
2023	-	-	-	-	-	-	-	-	-	-	-	-	-	-	-	-	-	-	-	-	-	-	-
TOTAL	.204	52-26	98	19	20	2	2	0	6	26	.265	17	4	26	3	.339	2	0	8-9	26	63	6	.937

#1	3 T.	AYV	'EN K	( H A	LEY		5		R/	/R	5	R.	6	-3/	19	8	BO	IL.I	IN(C	; SPR	IIN(C	<b>is</b> , 1	P;	
١	/ear	Avg	GP-GS	AB	R	н	2B	3B	HR	RBI	тв	SLG%	BB	HBP	SO	GDP	<b>OB</b> %	SF	SH	SB-ATT	PO	Α	Е	FLD%
2	2020	.188	9-4	16	4	3	2	0	0	1	5	.313	3	1	8	0	.350	0	0	0-0	10	0	0	1.000
2	2021	.238	28-27	101	8	24	8	2	1	9	39	.386	10	1	37	2	.313	0	3	0-2	53	1	4	.931
2	2022	.192	49-43	172	20	33	6	4	0	20	47	.273	9	1	66	4	.236	0	1	2-3	92	2	6	.940
2	2023	.273	3-3	11	2	3	0	0	1	2	6	.545	1	0	4	0	.333	0	0	0-0	7	0	0	1.000
1	OTAL	.210	89-77	300	34	63	16	6	2	32	97	.323	23	3	115	6	.273	0	4	2-5	162	3	10	.943

#29	3 C	ARS	ON 1	KO);	ILS	R	HP		R/	R	J	R.	6	-0/	20	9	SA		RAN	151	TO,	C/		15.
Ye	ar	ERA	W-L	Арр	GS	CG	SHO	sv	IP	н	R	ER	BB	SO	2B	3B	HR	BF	B/Avg	WP	HBP	BK	SFA	SHA
20	21	3.18	0-0	5	0	0	0/0	0	5.2	7	3	2	2	4	1	1	1	27	.304	1	2	0	0	0
20	22	4.60	2-0	18	1	0	0/0	0	29.1	29	20	15	21	25	1	2	1	136	.269	5	4	1	1	2
20	23	27.00	0-0	1	0	0	0/0	0	0.2	1	2	2	1	1	0	0	1	4	.333	0	0	0	0	0
то	TAL	4.79	2-0	24	1	0	0/0	0	35.2	37	25	19	24	30	2	3	3	167	.276	6	6	1	1	2

#49 J	AME	:S L	DRI	DI	Р			<b>L/</b> ]	i.	F	R.	6	-0/	19	2	JII	U I	<b>'HO</b>	RP	E, P	<b>A</b> .		
Year	ERA		APP																				
	-																			-	-	-	
TOTAL	-	-	-	-	-	-	-	-	-	-	-	-	-	-	-	-	-	-	-	-	-	-	-

33 1	RAVI	S LUE	NSM	141NI	N F			R/	/R	J	R.	6	<b>;-6</b> /		34	A	HT (	DON	<b>A</b> , 1	PA.			
Year	ERA	W-L	Арр	GS	CG	SHO	sv	IP	н	R	ER	BB	so	2B	3B	HR	BF	B/Avg	WP	HBP	BK	SFA	SHA
2021*	15.43	0-1	4	0	0	0/0	0	2.1	4	6	4	1	2	2	0	0	12	.333	0	0	1	0	0
2022	4.52	2-3	15	12	0	0/0	2	67.2	68	43	34	34	78	5	3	3	313	.256	7	5	0	3	5
2023	1.80	1-0	1	1	0	0/0	0	5.0	2	1	1	2	4	0	0	1	19	.125	1	1	0	0	0
TOTAL	4.68	3-4	20	13	0	0/0	2	75.0	80	50	39	37	84	7	3	4	344	.273	8	6	1	3	5
at PSU	4.33	3-3	16	13	0	0/0	2	72.2	70	44	35	36	82	5	3	4	332	.248	8	6	0	3	5
*At Sou	th Carol	lina (202	71)																				

<b>#28</b>	BOBI	BY M/	4R[	ЭH		F/1	B	L/	<b>L</b>		FR.	6	<b>;-3/</b>	19	4	BE	LL	EF	ONT	E, I	А.			
Year	Avg	GP-GS	AB	R	н	2B	3B	HR	RBI	тв	SLG%	BB	HBP	SO	GDP	<b>OB</b> %	SF	SH	SB-ATT	PO	Α	Е	FLD%	
<u>2023</u>	.500	2-0	2	1	1	1	0	0	0	2	1.000	0	0	0	0	.500	0	0	0-0	-	-	-	-	
TOTA	L .500	2-0	2	1	1	1	0	0	0	2	1.000	0	0	0	0	.500	0	0	0-0	-	-	-	-	

#21 S	TEV	EN N	ЛПЛ	ER	R	HP		R/	R	S	<b>R.</b> +	6	-1/]	L97	7	PI	ТТ	SBĽ	JRC	H, I	PA		
Year	ERA	W-L	Арр	GS	CG	SHO	sv	IP	н	R	ER	BB	SO	2B	3B	HR	BF	B/Avg	WP	HBP	BK	SFA	SHA
2019	3.86	0-0	3	0	0	0/0	0	2.1	4	1	1	1	1	3	0	0	12	.364	1	0	0	0	0
2020	2.70	0-0	3	0	0	0/1	0	3.1	2	1	1	1	6	1	0	0	13	.167	0	0	0	0	0
2021	3.29	0-1	12	0	0	0/2	2	13.2	12	8	5	7	17	2	0	0	58	.245	2	2	0	0	0
2022	6.35	3-4	22	2	0	0/0	1	39.2	52	29	28	22	31	6	1	3	191	.323	4	4	0	3	1
<u>2023</u>	3.86	0-1	2	0	0	0/0	0	4.2	6	3	2	1	4	0	0	1	20	.316	0	0	0	0	0
TOTAL	5.23	3-6	42	2	0	0/3	3	63.2	76	42	37	32	59	12	1	4	294	.302	7	6	0	3	1

### PAGE 20 | PENN STATE VS. NORTHERN ILLINOIS, MAINE, MONMOUTH CAREER STATS

#27 ]	<b>FOM</b>	MY N	IOLS	κy	R	HP		R/	'R	5	0.	6	-1/]	160	ו	DI		<b>BBU</b>	JRC	, PA	ί.		
Year	ERA	W-L	APP	GS	CG	SHO	SV	IP	н	R	ER	BB	SO	2B	3B	HR	BF	BAA	WP	HBP	BK	SFA	SHA
2022	6.84	0-6	16	12	0	0/0	1	52.2	66	52	40	25	47	14	2	4	270	.295	8	16	0	2	3
2023	0.00	0-0	1	1	0	0/0	0	5.0	3	0	0	5	5	0	0	0	22	.176	0	0	0	0	0
ΤΟΤΑ	L 6.24	0-6	17	13	0	0/0	1	57.2	69	52	40	30	52	14	2	4	292	.286	8	16	0	2	3

#37 J	DRD/	AN M	ORA	IE		HP		R/	L	5	R.	5	-9/	16	B	SC	Ù	DER	TO	N, P.	А.		
Year	ERA	W-L	App	GS	CG	SHO	SV	IP	н	R	ER	BB	SO	2B	3B	HR	BF	B/Avg	WP	HBP	BK	SFA	SHA
2020*	2.16	0-2	5	0	0	0/1	2	8.1	5	4	2	3	14	1	0	1	37	.167	3	1	1	1	2
2021*	6.11	2-6	16	7	1	0/0	2	45.2	60	35	31	23	49	10	2	4	226	.313	2	8	2	3	0
2022	3.64	3-0	26	2	0	0/0	0	42.0	42	22	17	12	60	6	1	3	182	.258	6	2	3	0	5
2023	4.00	0-0	1	0	0	0/0	0	2.2	4	4	4	1	3	1	0	2	15	.308	1	1	0	0	0
TOTAL	4.93	5-8	48	9	1	0/1	4	98.2	111	65	54	39	126	18	3	10	461	.278	12	12	6	4	7
at PSU	4.23	3-0	27	2	0	0/0	0	44.2	46	26	21	13	63	7	1	5	197	.261	7	3	3	0	5
*At LaS	alle (20.	20-21)																					

R/R 6-1/192 **#**0 **GRANT NORRIS** ΠF GR. SOMERSET, PA Year Avg GP-GS AB R н 2B 3B HR **RBI TB SLG% BB HBP SO GDP OB% SF** SH SB-ATT PO A E FLD% .111 2020\* 18 2 0 0 4 9 0 .346 1 0-0 .971 10-7 3 0 2 2 .111 3 0 15 18 1 2021\* .000 0 0 0 .000 0 1.000 11-3 2 0 0 3 0 8 0 .176 0 0-0 14 0 0 1 6 2022\* .300 11-0 10 3 3 0 2 6 .600 1 0 5 0 .364 0 0-0 1 .833 0 1 0 3 2 2023 .000 3-3 8 0 0 0 0 0 0 0 .000 2 0 5 0 .200 0 0-1 0 2 0 1.000 0 **TOTAL .100** 35-13 50 85 0 0 1 4 8.160 10 3 27 0 .281 1 0 0-1 19 28 2 .958 0.000 .200 0 at PSU .000 0 0 0 0 2 0 5 0 0-1 0 2 0 1.000 3-3 8 0 0 0

\*At Duke (2020-22)

#8 JII/	ЛM	' NUG	) H (	Т	C			R/	<b>R</b>	I	R.	6	-2/	21	L	H/A	М	14	'ON,	DH	[0]		
Year	Avg	GP-GS	AB	R	н	2B	3B	HR	RBI	ΤВ	SLG%	BB	HBP	SO	GDP	<b>OB</b> %	SF	SH	SB-ATT	PO	Α	Е	FLD%
2023	-	-	-	-	-	-	-	-	-	-	-	-	-	-	-	-	-	-	-	-	-	-	-
TOTAL	-	-	-	-	-	-	-	-	-	-	-	-	-	-	-	-	-	-	-	-	-	-	-

44 D	ANIE	L OUI	DERK	KIRJ	K P			R/	<b>Ľ</b>	C	R.	6	-9/	25	6	PE	NN	J LA	<b>MR</b>	D, V	A.		
Year	ERA	W-L	Арр	GS	CG	SHO	SV	IP	н	R	ER	BB	SO	2B	3B	HR	BF	B/Avg	WP	HBP	BK	SFA	SHA
2019*	-	-	-	-	-	-	-	-	-	-	-	-	-	-	-	-	-	-	-	-	-	-	-
2020*	-	-	-	-	-	-	-	-	-	-	-	-	-	-	-	-	-	-	-	-	-	-	-
2021*	7.94	0-0	14	1	0	0	0	17.0	17	17	15	19	23	6	1	1	88	.262	6	3	0	1	0
2022*	6.75	1-0	9	0	0	0	0	8.0	6	9	6	10	15	0	0	1	40	.214	3	0	0	2	0
2023	8.10	0-1	1	1	0	0	0	3.1	3	4	3	4	3	0	0	1	19	.214	1	1	0	0	0
TOTAL	7.62	1-1	24	2	0	0	0	28.1	26	30	24	33	41	6	1	3	147	.243	10	4	0	3	0
at PSU	8.10	0-1	1	1	0	0	0	3.1	3	4	3	4	3	0	0	1	19	.214	1	1	0	0	0

\*At West Virginia (2019-22)

#31 R	YAN	<b>PAR</b>	TRII	JGF	L	ΗP		R/	ľ.	5	R.	6	-3/	23	0	W	EX	FOR	D, 1	PA.			
Year	ERA	W-L	SHO	sv	IP	н	R	ER	BB	so	2B	3B	HR	BF	B/Avg	WP	HBP	BK	SFA	SHA			
2020	0.00	0-0	2	0	0	0/0	0	2.0	1	0	0	0	2	0	0	0	6	.167	0	0	0	0	0
2021	0.00	0-0	5	0	0	0/0	0	2.2	4	2	0	3	4	1	0	0	16	.333	0	0	0	1	0
2022	6.94	0-0	20	0	0	0/0	0	23.1	23	18	18	18	18	6	1	1	115	.261	4	6	0	2	1
2023	-	0-0	1	0	0	0/0	0	0.0	1	1	1	1	0	1	0	0	2	1.000	1	0	0	0	0
TOTAL	6.11	0-0	28	0	0	0/0	0	28.0	29	21	19	22	24	8	1	1	139	.271	5	6	0	3	1

### **CAREER STATS**

#22	#22 JOHNNY PIACENTINO OF									/R	9	SR.	5	-11/	/18	86	CH	EF	R	Y HIII	<b>L</b> , 1	N.J.		
Yea	r.	Avg	GP-GS	AB	R	н	2B	3B	HR	RBI	тв	SLG%	BB	HBP	so	GDP	<b>OB</b> %	SF	SH	SB-ATT	РО	Α	Е	FLD%
202	0.	.400	13-10	35	11	14	4	0	2	11	24	.686	10	0	4	0	.511	2	0	4-4	27	0	0	1.000
202	1.	.284	42-42	162	30	46	15	0	8	32	85	.525	17	0	40	4	.350	1	1	0-2	83	0	3	.965
202	2	.267	41-41	161	17	43	7	4	2	29	64	.398	16	3	41	4	.339	3	1	1-1	78	0	2	.975
<u>202</u>	3.	.364	3-3	11	2	4	0	0	0	1	4	.364	2	0	2	0	.462	0	0	0-0	7	1	0	1.000
TOT	AL .	.290	99-96	369	60	107	26	4	12	73	177	.480	45	3	87	8	.366	6	2	5-7	195	1	5	.975

#7 C.J	. PI	TTAF	<b>10</b>		•		L/	Ŕ	J	R.	6	-1/	204	4	HIA	Μ	IL	CON,	N.J				
Year	Avg	GP-GS	AB	R	н	2B	3B	HR	RBI	тв	SLG%	BB	HBP	so	GDP	<b>OB</b> %	SF	SH	SB-ATT	PO	A	Е	FLD%
2021*	.333	5-0	3	0	1	0	0	0	3	1	.333	0	0	0	0	.333	0	0	0-0	0	1	0	1.000
2022	.238	31-22	80	14	19	3	0	0	10	22	.275	11	1	23	1	.337	0	0	1-2	15	32	5	.904
2023	-	-	-	-	-	-	-	-	-	-	-	-	-	-	-	-	-	-	-	-	-	-	_
TOTAL	.241	36-22	83	14	20	3	0	0	13	23	.277	11	1	23	1	.337	0	0	1-2	15	33	5	.906
at PSU	.238	31-22	80	14	19	3	0	0	10	22	.275	11	1	23	1	.337	0	0	1-2	15	33	5	.906
*At Van	derbilt	(2021)																					

\*At Vanderbilt (2021)

#2	#25 CHASE RENNER								<b>R/</b> ]	R	S	0.	6	-4/	20(		AL	BÜ	RT	<b>IS</b> , 1	PA.			
	Year	ERA	W-L	APP	GS	CG	SHO	sv	IP	н	R	ER	BB	so	2B	3B	HR	BF	BAA	WP	HBP	BK	SFA	SHA
	2022	6.19	2-2	13	1	0	0/0	1	16.0	17	14	11	16	19	4	0	0	80	.283	4	1	0	1	2
	2023	10.12	0-0	1	0	0	0/0	0	2.2	4	3	3	3	2	0	0	2	14	.364	0	0	0	0	0
	TOTAL	6.75	2-2	14	1	0	0/0	1	18.2	21	17	14	19	21	4	0	2	94	.296	4	1	0	1	2

#11 C	HAD	S	Р			R/	<b>R</b>	J	R.	6	-5/	23	6	M	ΞN	TOF	<b>1, O</b>	HIO					
Year	ERA	W-L	Арр	GS	CG	SHO	sv	IP	н	R	ER	BB	SO	2B	3B	HR	BF	B/Avg	WP	HBP	BK	SFA	SHA
2021	13.50	1-0	3	0	0	0/0	0	4.0	8	6	6	7	1	2	0	0	25	.471	0	0	1	1	0
2022	13.86	0-0	8	0	0	0/0	0	12.1	22	19	19	9	10	4	1	0	71	.400	3	3	0	4	0
2023	-	-	-	-	-	-	-	-	-	-	-	-	-	-	-	-	-	-	-	-	-	-	-
TOTAL	. 13.78	1-0	11	0	0	0/0	0	16.1	30	25	25	16	11	6	1	0	96	.417	3	3	1	5	0

20 B	LAIS	e sc	LAF	ANI	i <b>P</b>			R/	R	5	R.+	6	-6/	19	8	SO	Ú	DER	TO	N, P	A.		
Year	ERA	W-L	Арр	GS	CG	SHO	sv	IP	н	R	ER	BB	SO	2B	3B	HR	BF	B/Avg	WP	HBP	BK	SFA	SHA
2019*	4.42	1-0	12	0	0	0/0	0	18.1	12	11	9	19	14	2	0	1	60	.200	2	6	0	3	0
2020*	4.76	0-0	4	0	0	0/0	0	5.2	5	4	3	2	5	0	0	0	20	.250	3	2	0	0	0
2021	18.00	0-0	2	0	0	0/0	0	1.0	2	2	2	4	1	0	0	0	10	.500	2	1	0	1	0
2022	0.00	0-0	4	0	0	0/0	0	1.1	2	1	0	3	1	0	0	1	9	.400	0	1	0	0	0
2023	-	-	-	-	-	-	-	-	-	-	-	-	-	-	-	-	-	-	-	-	-	-	-
TOTAL	4.78	1-0	22	0	0	0/0	0	26.1	21	18	14	28	21	2	0	0	99	.368	7	10	0	4	0
at PSU	7.71	0-0	6	0	0	0/0	0	2.1	4	3	2	7	2	0	0	1	19	.444	2	2	0	1	0
* 1 + 1 11 1-		11 (2010	201			-																	

\*At UMass Lowell (2019-20)

41 JC	<b>JSH</b>	SPIE	C H		C/	<b>/1</b> E	}	R/	/R	Ę	l-SR	. 6	<b>;-3/</b>	23	0	JE	41N	NE	TTE,	, PA			
Year	Avg	GP-GS	AB	R	н	2B	3B	HR	RBI	ТВ	SLG%	BB	НВР	SO	GDP	<b>OB</b> %	SF	SH	SB-ATT	РО	Α	Е	FLD%
2019*										Di	d Not P	lay											
2020*	.500	3-0	4	0	2	0	0	0	1	2	.500	0	0	1	0	.500	0	0	0-0	7	0	0	1.000
2021	.261	38-38	134	19	35	10	1	4	22	59	.440	10	2	43	3	.320	1	2	1-1	134	12	4	.973
2022	.300	55-53	207	34	62	17	2	10	43	113	.546	22	4	62	5	.374	2	0	0-0	307	10	8	.975
2023	.214	3-3	14	1	3	0	0	0	0	3	.214	1	0	4	0	.267	0	0	0-0	15	3	1	.947
TOTAL	.284	99-94	359	54	102	27	3	14	66	176	.493	33	6	110	8	.352	3	2	1-1	463	25	13	.974
at PSU	.282	96-94	355	54	100	27	3	14	65	174	.493	33	6	109	8	.350	3	2	1-1	456	25	13	.974
*At Okla	ahoma S	State (201	19-20)																				

### PAGE 22 | PENN STATE VS. NORTHERN ILLINOIS, MAINE, MONMOUTH CAREER STATS

30 A	NTH	ONY 9	STIE	S A S	1	B/O	<b>F/</b> ]	P		Ι	/L	S	0.	6	-4/	230		SH		JN,	CO	NN	
Year	ERA	W-L	APP	GS	CG	SHO	sv	IP	н	R	ER	BB	so	2B	3B	HR	BF	BAA	WP	HBP	BK	SFA	SHA
2022	15.19	0-0	7	1	0	0/0	0	5.1	10	11	9	7	9	1	1	0	40	.370	2	6	0	0	0
2023	-	-	-	-	-	-	-	-	-	-	-	-	-	-	-	-	-	-	-	-	-	-	_
TOTAL	15.19	0-0	7	1	0	0/0	0	5.1	10	11	9	7	9	1	1	0	40	.370	2	6	0	0	0
Year	Avg	GP-GS	AB	R	н	2B	3B	HR	RBI	тв	SLG%	BB	НВР	so	GDP	OB%	SF	SH	SB-ATT	PO	A	Е	FLD%
2022	.237	38-28	97	5	23	1	1	1	10	29	.299	12	2	30	1	.333	0	0	1-1	38	0	3	.927
2023	.167	3-3	12	1	2	0	0	0	0	2	.167	0	0	3	1	.167	0	0	0-0	19	1	0	1.000
TOTAL	.229	41-31	109	6	25	1	1	1	10	31	.284	12	2	33	2	.317	0	0	1-1	57	1	3	.951

‡9 co	NNO	R THR	ONE	8) 21;	RY	<b>1</b> B	/P				R/R	I	R.	E	<b>5-6/</b>	235	5	51	r. Lo	UI(S	i, I	10	
Year	ERA	W-L	APP	GS	CG	SHO	sv	IP	н	R	ER	BB	so	2B	3B	HR	BF	BA	A WP	HBP	BK	SFA	SHA
2022	-	-	-	-	-	-	-	-	-	-	-	-	-	-	-	-	-	-	-	-	-	-	-
2023	-	-	-	-	-	-	-	-	-	-	-	-	-	-	-	-	-	-	-	-	-	-	-
TOTAL	-	-	-	-	-	-	-	-	-	-	-	-	-	-	-	-	-	-	-	-	-	-	-
Year	Avg	GP-GS	AB	R	н	2B	3B	HR	RBI	ΤВ	SLG%	BB	HBP	SO	GDP	<b>OB</b> %	SF	SH	SB-ATT	PO	A	Е	FLD%
2022	.333	3-0	3	1	1	0	0	0	0	1	.333	0	0	2	0	.333	0	0	0-0	3	0	0	1.000
2023	-	-	-	-	-	-	-	-	-	-	-	-	-	-	-	-	-	-	-	-	-	-	
TOTAL	.333	3-0	3	1	1	0	0	0	0	1	.333	0	0	2	0	.333	0	0	0-0	3	0	0	1.000

#32 T	Y T	ORTI	1		I					S	5/R	F	R.	5	-11/	192		R/	LEI(	GH,	N.	C.		
Year	Avg	GP-GS	AB	R	Н	2B	3B	HR	RBI	тв	SLG%	BB	HBP	SO	GDP	<b>OB</b> %	SF	SH	SB-ATT	PO	A	Е	FLD%	
<u>2023</u>	-	-	-	-	-	-	-	-	-	-	-	-	-	-	-	-	-	-	-	-	-	-	-	
TOTAL	-	-	-	-	-	-	-	-	-	-	-	-	-	-	-	-	-	-	-	-	-	-	-	

5 KI	EINI	AN I	ľUL	IO	Ы	ΗP		<b>L/</b>	L	J	R.	6	-2/	22	5	EN	ЛŅ	AU	5, P	A.			
Year	ERA	W-L	APP	GS	CG	SHO	sv	IP	н	R	ER	BB	SO	2B	3B	HR	BF	BAA	WP	HBP	BK	SFA	SHA
2020*	6.75	0-0	4	0	0	0/0	0	2.2	4	2	2	2	2	0	0	0	13	.364	0	0	1	0	0
2021* `	15.43	0-0	4	0	0	0/0	0	2.1	3	4	4	3	1	0	0	0	14	.300	1	1	0	0	0
2022	6.15	2-3	14	9	0	0/0	1	33.2	32	29	23	25	41	7	1	3	164	.248	4	7	0	1	2
2023	-	-	-	-	-	-	-	-	-	-	-	-	-	-	-	-	-	-	-	-	-	-	-
TOTAL	6.75	2-3	22	9	0	0/0	1	38.2	39	35	29	30	44	7	1	3	191	.260	5	8	0	1	2
at PSU	6.15	2-3	14	9	0	0/0	1	33.2	32	29	23	25	41	7	1	3	164	.248	4	7	0	1	2

#42 B	RANI	DON W	IN(C):	INRO	DTH	IF		R/	/R	I	R.	-	-11	/17	0	M	١N	:::>	IM, I	PA.			
Year	Avg	GP-GS	AB	R	н	2B	3B	HR	RBI	ΤВ	SLG%	BB	HBP	SO	GDP	<b>OB</b> %	SF	SH	SB-ATT	PO	Α	Е	FLD%
2023	-	-	-	-	-	-	-	-	-	-	-	-	-	-	-	-	-	-	-	-	-	-	-
TOTAL	-	-	-	-	-	-	-	-	-	-	-	-	-	-	-	-	-	-	-	-	-	-	-

### HEAD COACH ROB COOPER



16

ROB COOPER MIAMI (FLA.), 1994 OVERALL: 460-477 (18TH YR) PSU: 174-247 (10TH YR)

#### **Head Coach**

The 2023 baseball season is Rob Cooper's 10th as head coach of the Nittany Lion baseball program. Cooper was selected as the 14th head baseball coach in Penn State history on August 9, 2013. Not shy about stating his ultimate goal of returning Penn State to Omaha in June, the Lions have made significant strides under his leadership.

Under his tutelage, 12 players have been drafted and 13 total have signed with MLB teams in the last five seasons with a full draft. However, his strong belief in the first part of the term "student-athlete" is perhaps the top reason he has proven to be an excellent fit at Penn State. Even with state-of-the-art facilities, the chance to take on elite competition and a program history that includes five trips to the College World Series, Cooper cites the value of a Penn State degree as one of the top reasons to play baseball at Penn State.

In 2022, Cooper led the Nittany Lions to their first Big Ten Tournament appearance since 2012. Penn State finished the season with a 26-29 record, including an 11-13 mark in the Big Ten. The Nittany Lions earned the No. 6 seed in the Big Ten Tournament, picking up a 5-2 win over No. 3 seed lowa to open the tournament.

The Nittany Lions won Big Ten series against Purdue, Minnesota and Michigan State, sweeping the Spartans. Penn State also earned a win in each series against Rutgers, No. 23 Maryland, Northwestern and Ohio State.

In non-conference action, the Nittany Lions' wins included an 8-4 win at West Virginia and a 19-6 win over Pitt in PNC Park, highlighted by a 14-run top of the ninth.

Penn State had two All-Big Ten selections, led by first team selection Matt Wood. The junior catcher won the Big Ten batting average title in the regular season (.395) and led the Nittany Lions in average (.379), hits (75), runs (55), homers (12), RBI (53), total bases (132), slugging percentage (.667), on-base percentage (.480) and walks (36). Wood's incredible season included a 26-game hit streak and a 36-game reached-base streak. Wood was PSU's first All-Big Ten first-team selection since Jordan Steranka in 2012) and Penn State's 16th first team selection in program history and the third catcher to earn first team honors.

Wood finished the season ranking fourth at PSU in runs (55), sixth in total bases (132), tied seventh in walks (36), tied eighth in hits (75) and RBI (53) and ninth in homers (12) and slugging percentage (.667).

Wood was selected in the fourth round (132nd overall) by the Milwaukee Brewers in the 2022 MLB Draft. Wood is the highest-selected position player in program history. The previous highest was catcher Ben Heath (fifth round, 153rd overall) by the Houston Astros.

In 24 Big Ten regular season games, Penn State collected 83 extra-base hits, including 43 doubles, 11 triples and 29 homers. Penn State set a program record with 19 triples in 2022, bettering the previous record of 18 in 1986, 2007 and 2010.

On the mound, the Nittany Lions' pitching staff set a program record with 503 strikeouts. Penn State tallied 21 games with 10+ strikeouts and 16 games allowing three or less earned runs. Six pitchers recorded at least 40 strikeouts. In 49 of 55 games, Penn State's starting pitcher was a Pennsylvania native.

In the classroom, Wood was a third-team CoSIDA Academic All-American.

The Nittany Lions finished the 2021 season with an 18-24 record, playing against exclusively Big Ten opponents. The wins included a 3-2 victory over No. 18 Michigan on March 26 and a series sweep over Michigan State in which Penn State out-scored the Spartans, 39-13. The Nittany Lions also won two series against Rutgers. Penn State scored 10 or more runs in six games, Penn State's most against Big Ten opponents since 2008 (8) and the most in a

season since 2016.

Penn State had four players drafted from the 2021 squad. Conor Larkin was selected in the ninth round (272nd overall) by the Toronto Blue Jays. Justin Williams was a 17th round selection (508th overall) by the Houston Astros and Kyle Virbitsky followed, being selected 518th overall by the Oakland A's. Bailey Dees was drafted in the 18th round (543rd overall) by the New York Yankees. All three members of the starting rotation were drafted, making Penn State one of only four schools to accomplish that in 2021.

Penn State baseball's trip to Cuba prior to the 2016 season is perhaps the best example of Cooper's commitment to the first part of the "studentathlete" term. The Nittany Lions attended academic lectures and toured Havana, becoming the first NCAA Division I team to compete against a Cuban National Series team, the first U.S. team at any level to defeat a Cuban National Series team, the first U.S. baseball team to play in Cuba since restoration of diplomatic ties with Cuba, the second NCAA team to play in Cuba since restoration of diplomatic ties (Coastal Carolina men's basketball, August 2015) and the fifth NCAA Division I baseball team to compete in post-revolutionary Cuba. The harmony between academics and athletics was on full display, as multiple Penn State professors and a group of journalism students also joined the travel party.

The rare, once-in-a-lifetime experience helped bring a young Penn State team together, and the Lions went on to earn their first winning record (overall and in conference) since 2012. The starting lineup included at least three freshmen in all but six games and five to six freshmen in 19 games, and took on nine eventual NCAA tournament teams, including a three-game series at home against College World Series participant TCU. The Lions' 28 wins were a 10-win improvement over the previous season, and its 12 Big Ten wins doubled the 2015 total. Haley and Anderson were the first drafted out of Penn State since 2012, and Anderson and senior outfielder Greg Guers became the program's first All-Big Ten picks also since 2012. Pitcher Justin Hagenman became Penn State's first Louisville Slugger Freshman All-American since 1997.

Shortly after Cooper accepted the PSU head coaching position in 2014, the California native traveled to Taichung, Taiwan to serve as the head coach of USA Baseball's 18U National Team at the IBAF U18 World Cup. Cooper steered Team USA to an 8-1 record in World Cup play, including seven consecutive victories to win the gold medal.

Not long after the triumph in Taiwan, Cooper received one of the highest honors bestowed in the profession, as he was announced as the Rod Dedeaux USA Baseball Coach of the Year. With the honor, Cooper became just the 16th individual in the award's history to receive the accolade, joining the likes of Scott Brosius, Davey Johnson and Tommy Lasorda.

Cooper was also a member of the coaching staff for the 2007 and 2009 USA College National teams. The 2007 team earned a silver medal at the Pan Am Games in Rio de Janeiro, Brazil. Fourteen of the 20 players on the 2007 team reached the Major Leagues, including 2013 All-Star Pedro Alvarez. Fourteen of the 22 members of the 2009 team also reached the Major Leagues, including three-time All-Star Gerrit Cole.

Cooper brought an accomplished resume to Penn State that included three NCAA Tournament appearances as a head coach at Wright State and five more at various stops as an assistant coach, including two trips to the College World Series with Miami (Florida). Cooper was twice named the Horizon League Coach of the Year and guided Wright State to three league tournament championships and two regular-season championships after the team suffered six losing seasons in the seven years before his arrival.

Cooper began his coaching career at national power Miami, spending two seasons (1994-95) as a student/graduate assistant on the Hurricanes' staff. While at Miami, Cooper helped the Hurricanes to College World Series berths in 1994 and 1995. Cooper spent the 1996 season as an assistant and team academic coordinator at Wake Forest, then moved on to Tulane for the next two seasons, serving as the Green Wave's hitting coach. In 1997, the Green Wave won the Conference USA regular-season crown, and in 1998, they advanced to the NCAA Tournament. Cooper left Tulane following the 1998 season and returned to Sacramento City College, where he starred in the early 1990's before lettering at Miami in 1993.

Along with his college coaching experience, Cooper also was an associate scout for the Los Angeles Dodgers from 1990-92 and has been selected to four coaching stints with USA Baseball in 2000, 2007, 2009 and 2013.

Cooper earned his bachelor's degree in psychology from Miami in 1994 and a master's in sports sciences/administration from Miami in 1996. He is married to his wife, Maureen, and has two sons, Jake and Tyson, who are both current members of the Penn State baseball team.

### PAGE 24 | PENN STATE VS. NORTHERN ILLINOIS, MAINE, MONMOUTH **OVERALL STATS**

#### The Automated ScoreBook Overall Statistics for Penn State (as of Feb 20, 2023) (All games Sorted by Batting avg)

Player	avo	gp-gs	ab	r	h	2b	3b	hr	rbi	tb	slg%	bb	hp	50	qdp	ob%	sf	sh	sb-att	ро	а	e fld%
22 Piacentino, Johnny	.364	3-3	11	2	4	0	0	0	1	4	.364	2	0	2	0	.462	0	0	0-0	7	1	0 1.000
1 Harry, Jay	.333	3-3	15	1	5	1	0	0	4	6	.400	0	0	2	0	.333	0	0	0-0	7	8	2.882
2 Hannon, Kyle	.333	3-3	12	2	4	0	0	1	3	7	.583	1	0	3	0	.385	0	0	0-0	8	9	1 .944
13 Kelley, Tayven	.273	3-3	11	2	3	0	0	1	2	6	.545	1	0	4	0	.333	0	0	0-0	7	0	0 1.000
3 Bramley, Thomas	.273	3-3	11	2	3	2	0	0	1	5	.455	4	0	2	1	.467	0	0	0-0	6	0	0 1.000
35 Gerlott, Billy	.250	3-3	12	1	3	0	0	0	0	3	.250	3	0	5	0	.400	0	0	0-0	6	1	0 1.000
41 Spiegel, Josh	.214	3-3	14	1	3	0	0	0	0	3	.214	1	0	4	0	.267	0	0	0-0	15	3	1 .947
30 Steele, Anthony	.167	3-3	12	1	2	0	0	0	0	2	.167	0	0	3	1	.167	0	0	0-0	19	1	0 1.000
0 Norris, Grant	.000	3-3	8	0	0	0	0	0	0	0	.000	2	0	5	0	.200	0	0	0-1	0	2	0 1.000
28 Marsh, Bobby	.500	2-0	2	1	1	1	0	0	0	2	1.000	0	0	1	0	.500	0	0	0-0	0	0	0 .000
19 Cease, Derek	.000	1-0	0	0	0	0	0	0	0	0	.000	0	0	0	0	.000	0	0	0-0	0	0	0 .000
23 Cooper, Jake	.000	1-0	0	0	0	0	0	0	0	0	.000	0	0	0	0	.000	0	0	0-0	0	0	0 .000
4 Cooper, Tyson	.000	1-0	0	0	0	0	0	0	0	0	.000	0	0	0	0	.000	0	0	0-0	1	0	0 1.000
Totals	.259	3	108	13	28	4	0	2	11	38	.352	14	0	31	2	.344	0	0	0-1	77	26	5 .954
Opponents	.242	3	99	18	24	2	0	8	16	50	.505	18	4	23	2	.380	0	0	1-2	81	23	2 .981

Record: 1-2 Home: 0-0 Away: 1-2 Conference: 0-0

LOB - Team (28), Opp (26). DPs turned - Team (3), Opp (2). IBB - Team (1), Piacentino 1.

#### Player app gs cg sho bb 2b 3b hr b/avg wp hp bk sfa sha era w-l sv ip h r er so 27 Molsky, Tommy 0.00 0-0 1 1 0 0/0 0 5.0 3 0 0 5 5 0 0 0 .176 0 0 0 0 0 0 5.0 2 2 0 1 .125 33 Luensmann, Travis 1.80 1-0 1 1 0 0/0 1 1 4 0 1 1 0 0 0 21 Miller, Steven 2 0 0/0 0 4.2 3 1 4 0 0 .316 0 0 0 0 3.86 0-1 0 6 2 1 0 3 44 Ouderkirk, Daniel 8.10 0-1 1 1 0 0/0 0 3.1 3 4 3 4 0 0 1 .214 1 1 0 0 0 ------43 Coffin, Jacob 0.00 0-0 1 0 0 0/0 0 1.10 0 0 0 1 0 0 0 .000 0 0 0 0 0 0.00 0 0/0 0 0.1 0 0 0 0 0 0 0 0 .000 0 24 Henline, Jaden 0-0 1 0 1 1 0 0 25 Renner, Chase 10.12 0-0 1 0 0 0/0 0 2.2 4 3 3 3 2 0 0 2.364 0 0 0 0 0 2 37 Morales, Jordan 13.50 0-0 1 0 0 0/0 0 2.2 4 4 4 1 3 1 0 .308 1 1 0 0 0 29 Kohls, Carson 27.00 0-0 1 0 0 0/0 0 0.2 1 2 2 1 1 0 0 1 .333 0 0 0 0 0 0 1.000 31 Partridge, Ryan 99.00 0-0 1 0 0 0/0 0 0.0 1 1 1 1 0 1 0 1 0 0 0 0 3 0 25.2 18 23 2 0 8 .242 5 4 0 0 0 Totals 5.61 1-2 3 0/0 24 18 16 0 0/0 0 27.0 28 31 4 0 2 .259 5 0 0 Opponents 4.00 2-1 3 3 0 13 12 14 0 0

(All games Sorted by Earned run avg)

PB - Team (1), Bramley, T. 1, Opp (1). SBA/ATT - Spiegel, J. (1-2), Miller, S. (1-2).

#### **CONFERENCE STATS (2022)**

#### The Automated ScoreBook Conference statistics for Penn State (as of May 21, 2022) (Conference games only Sorted by Batting avg)

Record: 11-13 Home: 6-6 Away: 5-7 Conference: 11-13

Player	avg	gp-gs	ab	r	h	2b	Зb	hr	rbi	tb	slg%	bb	hp	so	gdp	ob%	sf	sh	sb-att	ро	а	е	fld%
14 Wood, Matt	.413	24-24	92	21	38	7	2	7	29	70	.761	12	2	10	0	.468	5	2	2-4	196	14	3	.986
1 Harry, Jay	.347	24-24	98	21	34	6	2	4	9	56	.571	8	3	12	0	.409	1	0	0-2	36	73	5	.956
7 Pittaro, C.J.	.293	15-11	41	8	12	2	0	0	4	14	.341	6	0	10	1	.383	0	0	0-0	7	16	3	.885
41 Spiegel, Josh	.278	24-23	97	16	27	7	1	6	22	54	.557	6	2	29	1	.330	1	0	0-0	83	1	0	1.000
3 Bartels, Cole	.274	24-24	95	18	26	5	0	1	9	34	.358	12	6	7	2	.386	1	0	2-2	152	7	3	.981
22 Piacentino, Johnny	.258	24-24	93	11	24	3	3	2	17	39	.419	10	3	25	3	.343	2	0	0-0	50	0	1	.980
30 Steele, Anthony	.237	16-10	38	1	9	0	0	0	3	9	.237	7	0	13	1	.356	0	0	0-0	1	0	0	1.000
35 Gerlott, Billy	.235	24-22	85	15	20	6	1	6	20	46	.541	10	1	17	5	.320	1	0	2-2	34	1	1	.972
13 Kelley, Tayven	.234	19-16	64	11	15	4	2	0	7	23	.359	3	0	30	0	.269	0	1	2-2	31	1	1	.970
40 Kailher, Ben	.222	14-9	36	4	8	0	0	0	2	8	.222	5	0	10	1	.317	0	0	1-2	13	25	3	.927
2 Hannon, Kyle	.179	10-9	39	7	7	2	0	3	6	18	.462	3	0	12	0	.238	0	0	2-2	7	16	5	.821
19 Cease, Derek	.157	21-16	51	8	8	1	0	0	3	9	.176	10	0	14	1	.295	0	0	1-1	20	51	6	.922
4 Cooper, Tyson	.125	10-4	16	1	2	0	0	0	0	2	.125	2	0	4	0	.222	0	0	0-0	7	7	2	.875
15 Franks, Brendan	.000	5-0	2	1	0	0	0	0	0	0	.000	0	0	1	1	.000	0	0	0-0	0	0	0	.000
23 Cooper, Jake	.000	1-0	1	0	0	0	0	0	0	0	.000	0	0	0	0	.000	0	0	0-0	0	0	0	.000
46 Burke, Noah	.000	2-0	1	0	0	0	0	0	0	0	.000	1	0	0	0	.500	0	0	0-0	0	0	0	.000
Totals	.271	24	849	143	230	43	11	29	131	382	.450	95	17	194	16	.352	11	3	12-17	645	249	37	.960
Opponents	.299	24	871	176	260	50	9	22	149	394	.452	107	32	204	14	.391	10	15	33-41	646	234	24	.973

LOB - Team (186), Opp (214). DPs turned - Team (17), Opp (17). IBB - Team (5), Wood, M. 4, Gerlott, B. 1, Opp (6).

#### (Conference games only Sorted by Earned run avg)

Player	era	w-l	app gs	cg	sho	sv	ip	h	r	er	bb	so	2b	3b	hr	b/avg	wp	hp	bk s	sfa s	sha
33 Luensmann, Travis	3.25	2-1	86	0	0/0	1	36.0	32	17	13	14	33	4	0	0	.235	5	4	0	2	3
36 Shingledecker, Tyler	3.33	3-2	91	0	0/0	1	27.0	24	11	10	13	33	4	2	2	.229	6	3	0	0	0
24 Henline, Jaden	6.75	1-2	87	1	0/0	0	36.0	52	30	27	11	30	15	3	5	.347	3	2	0	1	2
20 Sclafani, Blaise	0.00	0-0	1 0	0	0/0	0	0.1	0	0	0	0	1	0	0	0	.000	0	0	0	0	0
5 Ertter, Carson	0.00	0-0	1 0	0	0/0	0	0.1	0	0	0	1	1	0	0	0	.000	1	1	0	0	0
31 Partridge, Ryan	3.38	0-0	60	0	0/0	0	8.0	6	3	3	5	4	2	0	0	.222	0	2	0	0	0
37 Morales, Jordan	4.32	0-0	11 1	0	0/0	0	16.2	22	10	8	5	21	4	0	3	.314	5	0	3	0	2
18 Mellott, Mason	6.56	1-2	11 0	0	0/0	1	23.1	24	18	17	7	20	4	2	3	.250	6	2	0	0	3
12 Tulio, Kellan	6.75	1-2	74	0	0/0	1	17.1	19	19	13	14	25	3	1	3	.275	3	5	0	1	1
25 Renner, Chase	7.20	0-1	4 1	0	0/0	0	5.0	11	7	4	2	3	2	0	0	.478	1	1	0	1	1
21 Miller, Steven	7.66	3-2	11 2	0	0/0	0	22.1	31	19	19	16	15	5	0	3	.337	3	1	0	2	1
29 Kohls, Carson	9.00	0-0	4 0	0	0/0	0	6.0	4	6	6	6	3	0	0	1	.200	2	1	0	0	1
27 Molsky, Tommy	11.70	0-1	42	0	0/0	0	10.0	15	14	13	7	9	2	0	2	.349	5	5	0	1	1
30 Steele, Anthony	16.20	0-0	2 0	0	0/0	0	1.2	3	4	3	2	2	1	0	0	.375	0	4	0	0	0
11 Rogers, Chad	31.50	0-0	30	0	0/0	0	4.0	12	14	14	3	3	4	1	0	.522	3	1	0	2	0
17 Gregory, Seneca	36.00	0-0	1 0	0	0/0	0	1.0	5	4	4	1	1	0	0	0	.714	1	0	0	0	0
Totals	6.45	11-13	24 24	1	0/0	4	215.0	260	176	154	107	204	50	9	22	.299	44	32	3	10	15
Opponents	5.22	13-11	24 24	0	1/1	3	215.1	230	143	125	95	194	43	11	29	.271	19	17	7	11	3

PB - Team (3), Wood, M. 3, Opp (6). Pickoffs - Team (1), Luensmann, T 1. SBA/ATT - Wood, M. (32-39), Luensmann, T (7-9), Tulio, K. (6-6), Miller, S. (6-6), Henline, J. (3-5), Mellott, M. (5-5), Shingledeck (3-3), Rogers, C. (2-2), Morales, J. (0-2), Gregory, S. (0-1), Spiegel, J. (1-1), Renner, C. (0-1), Molsky, T. (1-1).

### PAGE 26 | PENN STATE VS. MIAMI RADIO/TV ROSTER



0 Grant Norris IF, Gr.



8 Jimmy Nugent C, Fr.



17 Seneca Gregory RHP, R-Fr.



25 Chase Renner RHP, So.



33 Travis Luensmann RHP, Jr.



Harry IF, Jr.



V

9 Connor Throneberry 1B/P, R-Fr.

19 Derek

Cease

IF/P, So.



10 Ben

DeMell

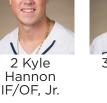
RHP, R-Fr.

20 Blaise Sclafani RHP, Sr.+

1

28 Bobby

Marsh







11 Chad Rogers RHP, Jr.



21 Steven Miller RHP, Sr.+

29 Carson

Kohls

RHP, Jr.

36 Aiden

Coleman

RHP, Fr.


1



4 Tyson Cooper C/IF, R-Jr.



12 Kellan Tulio LHP, Sr.



22 Johnny Piacentino OF, Sr.

1

Steele

1B/OF/P, Fr.



Ertter LHP, Sr.

Kelley

OF, Sr.

23 Jake

Cooper




15 Brenden Franks 1B, Sr.

7 C.J.

Pittaro







Partridge



Torti IF, Fr.





-

27 Tommy

Molsky

34 CJ Carmichael IF, Fr.



35 Billy Gerlott OF/1B, R-So.



Wingenroth ⊘IF/P, Fr.



43 Jacob Coffin LHP, Fr.



44 Daniel Ouderkirk RHP, Gr.



Morales LHP, Sr.



49 James Lordi LHP, Fr.





Spiegel C/IB, R-Sr.

