

Date Opponent

2023 PENN STATE BASEBALL

PENN STATE AT MIAMI | FEB. 17-19, 2023 | CORAL GABLES, FLA

2023 SCHEDULE

FEBRUARY at #22 Miami (ACCNX) at #22 Miami (ACCNX) at #22 Miami (ACCNX) 7 p.m. 7 p.m. 18 19

Time/Result

p.m. vs. Maine1 1 p.m. vs. Northern Illinois¹ (DH) noon vs. Monmouth¹ 10 a.m.

MARCH

ITIME	СП	
4 4 5 6 8 10	vs. Wagner ¹	11 a.m.
4	vs. Dartmouth ¹	2 p.m.
5	vs. Holy Cross ¹	1 p.m.
6	vs. Holy Cross ¹	1 p.m.
8	at #12 North Carolina	4 p.m.
10	vs. Brown ¹	2 p.m.
11	vs. Brown' (DH)	noon
12	vs. Brown ¹	11 a.m.
15	NAVY	5 p.m.
17	GEORGETOWN	5 p.m.
18	GEORGETOWN	1 p.m.
19	GEORGETOWN	noon
21	BINGHAMTON	5 p.m.
24	at Michigan*	4 p.m.
25	at Michigan*	2 p.m.
26	at Michigan*	1 p.m.
28	PITT	6 p.m.
31	INDIANA*	6 p.m.

A DDII

APK	IL .	
1	INDIANA*	2 p.m.
2	INDIANA*	1 p.m.
4	BUCKNELL	6 p.m.
4 6	DELAWARE STATE	6 p.m.
7	DELAWARE STATE	6 p.m.
8	DELAWARE STATE	2 p.m.
11	WEST VIRGINIA	6 p.m.
14	at Purdue*	6 p.m.
15	at Purdue*	2 p.m.
16	at Purdue*	1 p.m.
18	YOUNGSTOWN STATE	6 p.m.
21	OHIO STATE*	6 p.m.
22	OHIO STATE*	2 p.m.
23	OHIO STATE*	1 p.m.
25	at West Virginia	6:30 p.m.
28	IOWA*	6 p.m.
29	IOWA*	2 p.m.
30	IOWA*	1 p.m.

MAY

at Dutgare*	E n m
	6 p.m.
at Rutgers*	6 p.m.
at Rutgers*	2 p.m.
at Omaha	8 p.m.
at Nebraska*	7:05 p.m.
	7 p.m.
	noon
	6 p.m.
	6 p.m.
#13 MARYLAND*	6 p.m.
#13 MARYLAND*	1 p.m.
Big Ten Tournament ³	TBD
	at Omaha at Nebraska* at Nebraska* at Nebraska* at Pitt² #13 MARYLAND* #13 MARYLAND* #13 MARYLAND*

¹USA Baseball Complex (Cary, N.C.) ² PNC Park (Pittsburgh, Pa.) ³ Charles Schwab Field (Omaha, Neb.)

All Times Fastern Rankings are D1Baseball

STRATEGIC COMMUNICATIONS

Primary Contact	Paul Marboe
Cell Phone	
Email	prm5118@psu.edu

PENN STATE NITTANY LIONS

(0-0, 0-0 BIG TEN)

VS.

#22 MIAMI HURRICANES

(0-0, 0-0 ACC)




GOPSUSPORTS.COM | @PENNSTATEBASE | ALEX RODRIGUEZ PARK AT MARK LIGHT FIELD ACCNX | RADIO: ESPN Radio 103.7/1450 (Brian Tripp)

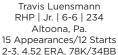
ONLINE | Links to live video, live audio and live stats available at GoPSUSports.com

LEADING OFF

- Penn State opens the 2023 campaign on the road against Miami.
- The Nittany Lions are 0-4 all-time against the Hurricanes with the last meeting coming in 2010.
- Penn State head coach Rob Cooper is a Miami alum, graduating in 1994.
- Cooper spent the 1994 and 1995 seasons on the Miami coaching staff, as a student/graduate assistant, helping the Hurricanes to back-to-back College World
- The Nittany Lions' newcomers include transfers Thomas Bramley (Mount St. Mary's), Bobby Marsh (Florida Atlantic), Grant Norris (Duke) and Daniel Ouderkirk (West Virginia).
- At the plate, Jay Harry (.333, 5 HR, 26 RBI) and Josh Spiegel (.300, 17 2B, 10 HR, 43 RBI) lead the returners.
- On the mound, Penn State set a program record with 503 strikeouts as six pitchers recorded at least 40 strikeouts, led by Travis Luensmann's 78.
- The Nittany Lions tallied 10+ strikeouts in 21 games last season.

PROJECTED STARTERS (2022 STATS)









TBA TBA

	POTENT	ΤΔΤ.Τ.	IINIETII	o fans	э ст	лтеј		
	LOILMI	TUT T		- LLOL	LUL	aro,		
No.	Name	Pos.	B/T	Ht./Wt.	Yr.	AVG	HR	RBI
4	Tyson Cooper	С	S/R	5-9/200	R-Jr.	.111	0	4
41	Josh Spiegel	1B	R/R	6-3/206	R-Sr.	.300	10	43
19	Derek Cease	2B	R/R	5-8/150	So.	.226	0	7
1	Jay Harry	SS	L/R	6-0/195	Jr.	.333	5	26
2	Kyle Hannon	3B	L/R	5-10/194	Jr.	.230	4	19
13	Tayven Kelley	LF	R/R	6-3/200	Sr.	.192	0	20
22	Johnny Piacentino	CF	R/R	5-11/185	Sr.	.267	2	29
35	Billy Gerlott	RF	R/R	6-1/195	So.	.237	6	33
30	Anthony Steele	DH	L/L	6-4/225	So.	.237	1	10
Other I	Possible Starters:							
0	Grant Norris	IF	R/R	6-1/192	Gr.	.300	1	2*
3	Thomas Bramley	IF	L/R	5-10/180	Gr.	.307	11	38^
7	C.J. Pittaro	IF	L/R	6-1/204	Jr.	.238	0	10
23	Jake Cooper	IF	R/R	5-9/199	R-Fr.	.000	0	0
28	Bobby Marsh	1B/0F	L/L	6-3/194	Fr.	.000	0	0
40	Ben Kailher	IF	R/R	5-8/160	Sr.	.205	0	2

*Stats at Duke; ^ Stats at Mount St. Mary's

PAGE 2 | PENN STATE VS. MIAMI

No.	Name	Pos.	B/T	Yr.	Ht.	Wt.	Hometown/High School/Last School	AI	DUADETICAL DOCTED
0	Grant Norris	IF	R/R	Gr.	6-1	192	Somerset, Pa./Somerset Area/Duke		PHABETICAL ROSTER
1	Jay Harry	IF	L/R	Jr.	6-0	177	Metuchen, N.J./Metuchen	3	Thomas Bramley
2	Kyle Hannon	IF/OF	L/R	Jr.	5-10	186	Harrisburg, Pa./Red Land	34	CJ Carmichael
3	Thomas Bramley	IF/C	L/R	Gr.	5-10	180	Elizabethtown, Pa./Lower Dauphin/Mount St. Mary's	19	Derek Cease
4	Tyson Cooper	C/UT	S/R	R-Jr.	5-9	209	State College, Pa./State College Area	43	Jacob Coffin Aiden Coleman
5	Carson Ertter	Р	L/L	Sr.	5-10	175	Ebensburg, Pa./Bishop Carroll Catholic	36 23	
7	C.J. Pittaro	IF	L/R	Jr.	6-1	204	Hamilton, N.J./Steinert/Vanderbilt		Jake Cooper
8	Jimmy Nugent	С	R/R	Fr.	6-2	211	Hamilton, Ohio/Badin	4 10	Tyson Cooper Ben DeMell
9	Connor Throneberry	1B/P	R/R	So.	6-6	235	St. Louis, Mo./Marquette Senior	5	
10	Ben DeMell	Р	L/R	So.	6-5	205	Concord, Ohio/Gilmour Academy	5 15	Carson Ertter Brenden Franks
11	Chad Rogers	Р	R/R	Jr.	6-5	236	Mentor, Ohio/Mentor	35	Billy Gerlott
12	Kellan Tulio	Р	L/L	Sr.	6-2	225	Emmaus, Pa./Emmaus/Louisville	35 17	Seneca Gregory
13	Tayven Kelley	OF	R/R	Sr.	6-3	198	Boiling Springs, Pa./Cedar Cliff	2	Kyle Hannon
15	Brenden Franks	1B	R/R	Sr.	6-3	205	State College, Pa./State College	1	Jay Harry
17	Seneca Gregory	Р	R/R	R-Fr.	6-4	212	Stafford, Va./Mountain View	24	Jaden Henline
19	Derek Cease	IF/P	R/R	So.	5-8	150	Plymouth, Pa./Greater Nanticoke Area	40	Ben Kailher
20	Blaise Sclafani	P	R/R	Sr.+	6-6	198	Souderton, Pa./Souderton/UMass Lowell	13	Tayven Kelley
21	Steven Miller	Р	R/R	Sr.+	6-1	197	Pittsburgh, Pa./North Hills	29	Carson Kohls
22	Johnny Piacentino	OF	R/R	Sr.	5-11	186	Cherry Hill, N.J./Bishop Eustace Prep	49	James Lordi
23	Jake Cooper	IF	R/R	R-Fr.	5-9	199	State College, Pa./State College Area	33	Travis Luensmann
24	Jaden Henline	Р	L/R	Jr.	6-2	170	New Cumberland, Pa./Red Land	28	Bobby Marsh
25	Chase Renner	Р	R/R	So.	6-4	200	Alburtis, Pa./Brandywine Heights	21	Steven Miller
27	Tommy Molsky	Р	R/R	So.	6-1	160	Dillsburg, Pa./Northern York County	27	Tommy Molsky
28	Bobby Marsh	OF/1B	,	Fr.	6-3	194	Bellefonte, Pa./Bellefonte Area/Florida Atlantic	37	Jordan Morales
29	Carson Kohls	P	R/R	Jr.	6-0	209	Sacramento, Calif./El Camino	0	Grant Norris
30	Anthony Steele	1B/OF/P	L/L	So.	6-4	230	Shelton, Conn./Shelton	8	Jimmy Nugent
31	Ryan Partridge	P	R/L	Sr.	6-3	230	Wexford, Pa./North Allegheny	44	Daniel Ouderkirk
32	Ty Torti	IF	s/R	Fr.	5-11	192	Raleigh, N.C./Pro5 Baseball Academy	31	Ryan Partridge
33	Travis Luensmann		R/R	Jr.	6-6	234	Altoona, Pa./Bellewood-Antis/South Carolina	22	Johnny Piacentino
34	CJ Carmichael	SS	R/R	Fr.	6-1	170	Lancaster, Ohio/Bloom Carroll	7	C.J. Pittaro
35	Billy Gerlott	OF/1B	R/R	R-So.	6-1	181	Auburn, Pa./Blue Mountain	25	Chase Renner
36	Aiden Coleman	Ρ	R/R	Fr.	5-10	163	Tyrone, Pa./Tyrone Area	11	Chad Rogers
37	Jordan Morales	Р	R/L	Sr.	5-9	168	Souderton, Pa./Souderton/LaSalle	20	Blaise Sclafani
40	Ben Kailher	IF	R/R	Sr.	5-8	160	Rumford, R.I./Providence Country Day	41	Josh Spiegel
41	Josh Spiegel	 C/1B	R/R	R-Sr.		230	Jennette, Pa./Penn Trafford/Oklahoma State	30	Anthony Steele
42	Brandon Wingenroth	,	R/R	Fr.	6-1	170	Manheim, Pa./Lancaster Catholic	9	Connor Throneberry
43	Jacob Coffin	P	S/L	Fr.	6-0	161	Apex, N.C./Pro5 Baseball Academy	32	Ty Torti
44	Daniel Ouderkirk	Р	R/R	Gr.	6-9	256	Penn Laird, Va./Spotswood/West Virginia	12	Kellan Tulio
49	James Lordi	P	L/L	Fr.	6-0	192	Jim Thorpe, Pa./Jim Thorpe Area	42	Brandon Wingenroth
	- 300 = 0101	•	-, -						

PRONUNCIATION GUIDE				
19	Derek Cease	See-ce		
40	Ben Kailher	Kal-er		
33	Travis Luensmann	Lunns-min		
44	Daniel Ouderkirk	Oh-der-kirk		
22	Johnny Piacentino	Pea-ess-en-tee-no		
7	C.J. Pittaro	Pi-TAR-o		
41	Josh Spiegel	Spee-gol		
12	Kellan Tulio	TOO-lee-oh		

ROSTER BREAKDOWN BY STATE California - 1 Ohio - 4 Connecticut - 1 Pennsylvania - 24 Missouri - 1 Rhode Island - 1 New Jersey - 3 Virginia - 2 North Carolina - 2

ROSTER BREAKDOWN BY ELIGIBILITY

Freshmen - 10 Sophomores - 7 Juniors - 8 Seniors/Graduates - 14 **ROSTER BREAKDOWN BY POSITION**

Catchers - 4 Left-Handed Pitchers - 7
Infielders - 18 Right-Handed Pitchers - 15

Outfielders - 6

PENN STATE VS. MIAMI | PAGE 3

PENN STATE QUICK FACTS

GENERAL INFORMATION

Location	University Park, Pa.
Founded	1855
Enrollment	45,901
Colors	Blue and White
Conference	Big Ten
Nickname	Nittany Lions
President	.Dr. Neeli Bendapudi
VP for Intercolleigate At	hleticsDr. Patrick Kraft

TEAM INFORMATION

2022 Record 26-29 2022 Big Ten Record/Finish 11-13/6th Big Ten Tournament (1-2) Postseason All-Time Record (Years) 2,105-1,551-21 (134) All-Time Big Ten Record (Years) 333-428 (31) NCAA Tournament Appearances 19 NCAA Tournament Record 25-24 NCAA Super Regional Appearances 1 College World Series Appearances 5 (1952, 1957, 1959, 1963, 1973) Best CWS Finish Second (1957) Last NCAA Tournament Appearance 2000

BASEBALL STAFF

Head Coach	Rob Cooper
PSU Record (Years)	173-245 (9)
Career Record (Years)	459-475 (17)
Assistant Coaches	
Josh N	ewman (Pitching)
Sea	
Volunteer Asst. Coach	
Dallas Burke	(Hitting/Catchers)
Dir. of Operations/Play	
	Jake Stone
Athletic Trainer	
Performance Enhancer	nent Jared Jarvi

STADIUM INFORMATION

Medlar Field at Lubrano Park
2007
5,406
(814) 441-9145

MEDIA RELATIONS INFORMATION

Baseball Contact	Paul Marboe
Cell Phone	(814) 777-7604
Email	prm5118@psu.edu
Website	GoPSUsports.com
Twitter	@PennStateBASE
Instagram	@PennStateBASE
Facebook Page	facebook.com/
pennstatebaseball	

Nittany Lions Return Experienced Pitching Staff

- The Nittany Lions welcome back an experienced pitching staff.
- Penn State set a program record with 503 strikeouts in 2022 as six members of the staff recorded at least 40 strikeouts.
- The Nittany Lions return 406 of their 503 strikeouts (81 percent) from last year.
- Penn State is one of nine Power Five programs, and the only Big Ten school, returning 400+ strikeouts from last season.
- Among Power Five schools returning 400+ strikeouts, only Wake Forest (92%) returns a higher percentage of strikeouts returning.
- In 49 of 55 games last season, Penn State's starting pitcher was a Pennsylvania native.
- Penn State's pitching staff takes a versatile approach with eight different pitchers recording both a start and a save in 2022.
- Travis Luensmann led the Nittany Lions with 78 strikeouts and 67.2 innings in 2022 and sat fifth in the Big Ten with a 3.25 ERA against conference opponents and 10th in the conference with 10.37 strikeouts per nine innings.
- Luensmann tallied six or more strikeouts in nine of his 15 appearances last season.
- He was ranked as the No. 110 starting pitcher by D1Baseball in the preseason.
- Jaden Henline struck out 56 batters in 17 appearances (seven starts) last year, while Tommy Molsky made 12 starts and struck out 47.
- Henline finishes sixth in the Big Ten with a 3.5 strikeout-to-walk ratio in 2022.
- On May 8, 2022, Henline threw a complete game against Michigan State.
- Jordan Morales returns after leading Penn State with 26 appearances in 2022. Morales recorded a 3.64 ERA and 60 strikeouts in 42 innings.
- Morales did not allow an earned run in 15 appearances last season.
- Carson Kohls (18 appearances), Steven Miller (22), Ryan Partridge (20), Chase Renner (13) and Kellan Tulio (14) also saw significant time on the mound last season.
- Grad transfer Daniel Ouderkirk joins the pitching staff after throwing in 23 games over the last two seasons at West Virginia. Ouderkirk collected 38 strikeouts in 25 innings. He did not allow an earned run in six of nine appearances in 2022.
- Since 2016, eight Penn State pitchers have been selected in the MLB Draft, including Conor Larkin (9th round, Toronto Blue Jays), Kyle Virbitsky (17th round, Oakland A's) and Bailey Dees (18th round, New York Yankees) in 2021.

Spiegel Leads Catchers

- The Penn State roster features three experienced catchers and a talented freshman.
- Redshirt senior Josh Spiegel led Penn State with 17 doubles in 2022 to go with a .300 average, 62 hits, two triples, 10 homers and 43 RBI.
- Spiegel was a second-team All-Big Ten selection in 2022 while seeing time at catcher, first base and designated hitter.
- Seven doubles, six homers and 22 RBI came against Big Ten opponents last season.
- Spiegel tallied 22 multi-hit games and 10 multi-RBI games.
- Entering the 2023 campaign, Spiegel holds the seventh-best slugging percentage (.504) in program history.
- Tyson Cooper had appeared in 30 games as a Nittany Lion and made 10 starts last season.
- Grad transfer Thomas Bramley joins the Penn State roster after starting in 112 games at Mount St. Mary's, splitting time between catcher and third base.
- Bramley was tabbed as the 19th-best catcher in the nation by D1Baseball in their preseason player rankings.
- In his Mount St. Mary's career, Bramley notched 109 hits, including 16 doubles, two triples and 20 homers, to go with 76 RBI and 77 runs.
- As a senior in 2022, Bramley blasted 11 homers and drove in 38 runs.
- Bramley was All-Star Game MVP in the NECBL this summer.
- Penn State welcomes freshman Jimmy Nugent, who was named Ohio's Johnny Bench Award winner.
- The Nittany Lions will look to replace the production of Matt Wood, who won the Big
 Ten Batting Average title in the regular season and became the highest position player
 drafted in program history when he was selected in the fourth round (132nd overall) by
 the Milwaukee Brewers in the 2022 MLB Draft.

PAGE 4 | PENN STATE VS. MIAMI

Harry Highlights Deep Infield

- Junior Jay Harry has started 95 games at shortstop as a Nittany Lion and was ranked among D1Baseball's Top 50 SS in the preseason.
- The New Jersey native owns a .307 career average, 109 hits, 62 runs and 44 RBI. Harry's 109 career hits include 20 doubles, two triples and six homers.
- In 2022, Harry batted .333 with 71 hits, 20 multi-hit games and six multi-RBI games.
- Kyle Hannon started 24 games between second base and third base last season, tallying 28 hits, seven doubles, four homers, 19 RBI and 20 runs. He went seven-for-eight in last year's series at Virginia, including six-for-six against left-handed pitchers.
- Derek Cease (21 hits, 17 runs) and Anthony Steele (23 hits, 10 RBI) both made significant contributions as freshmen in 2022 with Steele earning All-Big Ten Freshman team honors.
- C.J. Pittaro (22 starts) and Ben Kailher (20 starts) provide significant experience.
- Grad transfer Grant Norris played in 32 games, including 10 starts, at Duke. He batted .300 with a homer, three runs and two RBI in 2022.

Three Starters Return In Outfield

- Penn State returns experience and pop in its outfield with Billy Gerlott, Tayven Kelley and Johnny Piacentino.
- Piacentino owns 93 career starts, mostly in center field. In 2022, he tied for the team-lead and third in the Big Ten with four triples to go with seven doubles and two homers. In 2021, Piacentino led Penn State with 15 doubles and eight homers.
- Gerlott collected 45 hits last season, including 12 doubles, two triples and six homers.
- Kelley tallied 33 hits, with six doubles and team high-tying four triples, in 2022.
- Freshman and Bellefonte native Bobby Marsh joins the Nittany Lions as a transfer from Florida Atlantic.

THE OPPOSITION

Scouting Miami

- Miami is coached by Gino DiMare.
- In four seasons at Miami, DiMare owns a 126-65 mark and has led the Hurricanes to three NCAA Regional appearances.
- Miami finished the 2022 campaign with a 40-20 record and hosted the Coral Gables Regional.
- The Hurricanes averaged 7.6 runs per game and batted .288 as a team last season.
- Third baseman Yohandy Morales was tabbed Preseason All-America by Collegiate Baseball and Perfect Game after leading the Hurricanes in doubles (17), homers (18), RBI (59), slugging percentage (.650) and OPS (1.061) in 2022.
- First baseman CJ Kayfus was a second-team All-ACC selection after pacing the Hurricanes with a .366 average and 16 steals.

Miami

- On the mound, Miami finished sixth in the nation averaging 10.8 strikeouts per nine innings and 15th in strikeout-to-walk ratio (2.86).
- · Closer Andrew Walters also picked up Preseason All-America honors after leading the ACC with 14 saves, good for fifth in the country.
- Walters was a finalist for the NCBWA Stopper of the Year last season after collecting 62 strikeouts and a 1.65 ERA in 32.2 innings.

Against The Hurricanes

- Penn State meets Miami for the fifth time in program history.
- The Nittany Lions are 0-4 in previous meetings.
- In the last meeting, on March 11, 2008, Penn State was held to four hits in a 10-0 setback.
- Penn State is 128-101-3 all-time against current members of the ACC with 136 of those games against Pitt. The Nittany Lions hold a 39-55-2 record against non-Pitt members of the ACC.

Batting Average	.265	.288
Slugging Percentage	.399	.480
On-Base Percentage	.358	.392
Runs Scored	302	457
Hits	501	597
Doubles	90	106
Triples	19	11
Home Runs	42	90
Stolen Bases-Attemnts	38-53	53-68

BY THE NUMBERS (2022 STATS)

Penn State

Stolen Bases-Attempts	38-53	53-68
ERA	5.82	4.52
Strikeouts	503	640
Opponent Batting Average	e .279	.249
Fielding Percentage	.960	.970
Errors	84	<u>65</u>

INSIDE THE SERIES

	Miami Leads 4-0
	L, 0-10; March 11, 2008
	L, 4
	0-0
	0-3
	0-1
N	L, 0-10
Α	L, 3-11
Α	L, 0-1
Α	L, 1-6
	A A

PENN STATE VS. MIAMI | PAGE 5

STARTING LINEUPS

OPPONENT	С	1B	2B	3B	SS	LF	CF	RF	DH	SP	
at Miami (2/17)	-	-	-	-	-	-	-	-	-	-	
at Miami (2/18)	-	-	-	-	-	-	-	-	-	-	
at Miami (2/19)	-	-	-	-	-	-	-	-	-	-	

PAGE 6 | PENN STATE VS. MIAMI **BATTING ORDER**

OPPONENT	1	2	3	4	5	6	7	8	9	
at Miami (2/17)	-	-	-	-	-	-	-	-	-	
at Miami (2/18)	-	-	-	-	-	-	-	-	-	
at Miami (2/19)	-	-	-	-	-	-	-	-	-	

PENN STATE VS. MIAMI | PAGE 7 **AWARDS/HONORS**

NATIONAL POLLS

	D1Baseball (Preseason)							
Rank	Team	Record P	rev.					
1.	LSU	0-0	_					
2.	Tennessee	0-0	_					
<u> 5.</u>	Stanford	0-0						
4.	Ole Miss	0-0						
5.	Texas A&M	0-0						
6.	Wake Forest	0-0						
7.	Florida	0-0	_					
8.	Arkansas	0-0	_					
9.	Oklahoma State	0-0	_					
10.	Vanderbilt	0-0	_					
11.	East Carolina	0-0	_					
12.	North Carolina	0-0	_					
<u>13.</u>	Maryland	0-0						
<u>14.</u>	Virginia Tech	0-0						
<u>15.</u>	TCU	0-0						
<u>16.</u>	Louisville	0-0						
<u>17.</u>	UCLA	0-0						
<u>18.</u>	Southern Miss	0-0						
<u>19.</u>	Virginia	0-0						
20.	Alabama	0-0						
21.	NC State	0-0	_					
22.		0-0						
23.	South Carolina	0-0	_					
24.	Texas Tech	0-0	_					
25.	Oregon	0-0	_					

Bas	seball America	(Preseason)
Rank	Team	Record Prev.
1.	LSU	0-0 -
2.	Tennessee	0-0 -
3.	Florida	0-0 -
4.	Stanford	0-0 -
5.	Louisville	0-0 -
6.	Vanderbilt	0-0 -
7.	Texas A&M	0-0 -
8.	Miami	0-0 -
9.	Wake Forest	0-0 -
10.	Ole Miss	0-0 -
<u>11.</u>	Arkansas	0-0 -
12.	UCLA	0-0 -
<u>13.</u>	Virginia Tech	0-0 -
14.	TCU	0-0 -
<u>15.</u>	Oklahoma State	0-0 -
<u>16.</u>		0-0 -
<u>17.</u>	North Carolina	0-0 -
<u>18.</u>	Oregon State	0-0 -
<u>19.</u>	Virginia	0-0 -
<u>20.</u>	Oregon	0-0 -
21.	Southern Miss	0-0 -
<u>22.</u>	Auburn	0-0 -
<u>23.</u>	Texas Tech	0-0 -
<u>24.</u>	ECU	0-0 -
25.	NC State	0-0 -

Jay Harry Big Ten Player To Watch
<u>Travis Luensmann</u> Big Ten Player To Watch

<u>Josh Spiegel</u> Big Ten Player To Watch

	Coaches Poll (1	Preseasor	1)
Rank	Team	Record	Prev.
1.	LSU	0-0	_
2.	Tennessee	0-0	-
3.	Stanford	0-0	
4.	Texas A&M	0-0	
5.	Florida	0-0	
6.	Arkansas	0-0	
7.	Ole Miss	0-0	
8.	Oklahoma State	0-0	
9.	Vanderbilt	0-0	
<u>10.</u>	Wake Forest	0-0	
<u>11.</u>	Louisville	0-0	
<u>12.</u>	North Carolina	0-0	
<u>13.</u>	ECU	0-0	
<u>14.</u>	Maryland	0-0	
<u>15.</u>	UCLA	0-0	
<u>16.</u>	Virginia Tech	0-0	
<u>17.</u>	TCU	0-0	
<u>18.</u>	Miami	0-0	
<u>19.</u>	Southern Miss	0-0	
<u>20.</u>	Virginia	0-0	
<u>21.</u>	Texas Tech	0-0	
<u>22.</u>	NC State	0-0	
<u>23.</u>	Oregon State	0-0	
<u>24.</u>	Texas	0-0	
25.	Oregon	0-0	

NCBWA (Preseason)						
Rank	Team	Record	Prev.			
1.	LSU	0-0	-			
2.	Tennessee	0-0	-			
3.	Stanford	0-0	-			
4.	Florida	0-0	_			
5.	Texas A&M	0-0	_			
6.	Arkansas		_			
7.	Ole Miss	0-0				
8.	Wake Forest	0-0				
9.	Vanderbilt	0-0				
10.	Louisville	0-0				
<u>11.</u>	Oklahoma State	0-0				
12.	ECU	0-0				
<u>13.</u>	North Carolina	0-0	-			
<u>14.</u>	UCLA	0-0				
<u>15.</u>	Maryland	0-0				
<u>16.</u>	TCU	0-0	-			
<u>17.</u>	Miami	0-0				
<u>18.</u>	Virginia Tech					
<u>19.</u>	Virginia	0-0				
20.	Southern Miss	0-0	-			
21.	Oregon	0-0	-			
22.	Texas Tech	0-0				
23.	Oregon State	0-0				
24.	NC State	0-0	-			
<u>25.</u>	Alabama	0-0				
<u> 26.</u>	Texas	0-0	-			
27.	Auburn	0-0				
28.	South Carolina	0-0				
<u> 29. </u>	UCSB	0-0	-			
<u>30.</u>	UConn	0-0	-			
31.	Mississippi State		-			
32.	Florida State	0-0	-			
<u>33.</u>	Arizona	0-0	-			
<u>34.</u>	Notre Dame	0-0	-			
<u>35.</u>	Rutgers	0-0	-			

PAGE 8 | PENN STATE VS. MIAMI

MULTI-HIT/RBI GAMES/STREAKS (2022 STATS)

Multiple Hit Games	2	3	4	5+	Total
14 Wood, Matt	18	6	-	-	24
41 Spiegel, Josh	20	1	1	-	22
1 Harry, Jay	16	3	-	1	20
3 Bartels, Cole	11	2	1	-	14
22 Piacentino, Johnny	8	3	-	-	11
35 Gerlott, Billy	7	2	1	-	10
2 Hannon, Kyle	7	1	-	-	8
13 Kelley, Tayven	5	1	-	-	6
19 Cease, Derek	4	1	-	-	5
30 Steele, Anthony	2	1	-	-	3
7 Pittaro, C.J.	3	-	-	-	3
40 Kailher, Ben	2	-	-	-	2
4 Cooper, Tyson	1	-	-	-	1
TEAM	104	21	3	1	129

Multiple RBI Games	2	3	4	5+	Total
14 Wood, Matt	6	3	2	1	12
41 Spiegel, Josh	5	3	2	-	10
22 Piacentino, Johnny	6	1	1	-	8
35 Gerlott, Billy	4	2	-	1	7
1 Harry, Jay	4	2	-	-	6
13 Kelley, Tayven	4	2	-	-	6
3 Bartels, Cole	4	-	1	-	5
2 Hannon, Kyle	2	1	-	1	4
7 Pittaro, C.J.	1	2	-	-	3
30 Steele, Anthony	1	1	-	-	2
19 Cease, Derek	1	-	-	-	1
TEAM	38	17	6	3	64
19 Cease, Derek	38	17	6	3	1 64

Hitting Streaks	Longest	Current
14 Wood, Matt	26	-
3 Bartels, Cole	16	9
1 Harry, Jay	14	4
41 Spiegel, Josh	7	1
7 Pittaro, C.J.	7	-
35 Gerlott, Billy	7	-
2 Hannon, Kyle	6	-
30 Steele, Anthony	6	-
19 Cease, Derek	5	1
22 Piacentino, Johnny	4	4
13 Kelley, Tayven	4	-
40 Kailher, Ben	3	-
4 Cooper, Tyson	2	-
9 Throneberry, Conno	1	1

Reached Base Streaks	Longest	Current
14 Wood, Matt	36	-
35 Gerlott, Billy	19	19
3 Bartels, Cole	17	9
1 Harry, Jay	16	16
41 Spiegel, Josh	11	7
22 Piacentino, Johnny	9	9
19 Cease, Derek	8	1
30 Steele, Anthony	7	-
2 Hannon, Kyle	7	2
7 Pittaro, C.J.	7	-
40 Kailher, Ben	6	-
13 Kelley, Tayven	5	-
4 Cooper, Tyson	5	-
46 Burke, Noah	1	-
9 Throneberry, Conno	1	1
15 Franks, Brendan	1	-

NITTANY LIONS IN PROS Level **Years at PSU Organization 2022 Team** TRIPLE-A 2016-18 Oklahoma City Los Angeles Dodgers Justin Hagenman, P Jim Haley, 3B 2014-16 Durham Philadelphia Phillies (Rays org.) **DOUBLE-A** Dante Biasi, P 2017-18 NW Arkansas Kansas City Royals Taylor Lehman, P 2015-18 Philadelphia Phillies Reading HIGH-A Bailey Dees, P 2018-21 Hudson Valley New York Yankees Conor Larkin, P 2018-21 Vancouver Toronto Blue Jays Kyle Virbitsky, P 2018-21 Lansing **Baltimore Orioles** (A's org.) Justin Williams, 3B Houston Astros 2019-21 Asheville ROOKIE Matt Wood, C 2020-22 **ACL** Brewers Milwaukee Brewers

BIG TEN STANDINGS

	Big	Ten	Ove	erall
	W-L	Pct.	W-L	Pct.
Illinois	0-0	.000	0-0	.000
Indiana	0-0	.000	0-0	.000
lowa	0-0	.000	0-0	.000
Maryland	0-0	.000	0-0	.000
Michigan	0-0	.000	0-0	.000
Michigan State	0-0	.000	0-0	.000
Minnesota	0-0	.000	0-0	.000
Nebraska	0-0	.000	0-0	.000
Northwestern	0-0	.000	0-0	.000
Ohio State	0-0	.000	0-0	.000
Penn State	0-0	.000	0-0	.000
Purdue	0-0	.000	0-0	.000
Rutgers	0-0	.000	0-0	.000



This Week Around the B1G

February 17-19

Illinois:

vs. Youngstown State, at Wake Forest

<u>Indiana:</u>

at Auburn

lowa:

vs. Indiana State, vs. Quinnipiac

Maryland:

at USF

Michigan:

vs. Fresno State, Michigan State, UC San Diego, Grand Canyon

Michigan State:

at Grand Canyon

Minnesota:

vs. UC Santa Barbara, Oregon State, New Mexico

Nebraska:

at San Diego

Northwestern:

at Texas State

Ohio State:

at UConn

<u>Penn State:</u> at Miami

Purdue:

vs. Holy Cross

Rutgers:

at Campbell

*As of 2/13/23

THE LAST TIME...

A Penn State Team	
Won 10 or more consecutive games	April 14-30, 2000
Scored 10 or more runs in a game	19, at Pitt; May 17, 2022
Scored 20 or more runs in a game	27, Michigan State; May 1, 2021
Had a 10+ run inning	14 (1st), at Pitt; May 17, 2022
Did not strikeout	vs. Niagara; March 18, 2016
Turned a triple play	8th inning, Michigan State; May 16, 2014
Shut out an opponent	vs. UMass (1-0); March 13, 2022
Shut out consecutive opponentsvs. Mor	nmouth (1-0); February 15, 2019/vs. Monmouth (7-0), February 16, 2019
	Milwaukee (12-0); March 20, 2022
	at Ohio State (11-0); May 14, 2022
	at Delaware (5-0); March 18, 2017/Delaware (8-0); March 19, 2017
	Michigan State; May 8-9, 2022
	at Northwestern; April 15-17, 2016
	homeMichigan State; May 8-9, 2022
	the roadat Northwestern; April 15-17, 2016
	at #23 Maryland (6-4, 10 inn); April 2, 2022
	at #23 Maryland (6-4, 10 inn); April 2, 2022
	at #1 North Carolina (3-2); March 3, 2007
	at #16 Michigan (four games); April 12-13, 2007
	on the roadat #16 Michigan (four games); April 12-13, 2007
	vs. Rutgers (L, 4-5, 10); May 27, 2022
	lowa (W, 5-4, 12); May 20, 2016
Played a 15+ inning game	
A Penn State Player	
Hit two home runs in a gameBilly	Gerlott/Kyle Hannon/Matt Wood (2), at Ohio State; May 13, 2022
	Billy Gerlott/Kyle Hannon/Matt Wood (2), at Ohio State; May 13, 2022
Hit three home runs in a game	Johnny Piacentino (3), vs. Northwestern; March 7, 2021
	Gavin Homer, at Rutgers; April 4, 2021
	Justin Williams, Rutgers, May 17, 2021
	Billy Gerlott/Kyle Hannon (1st), at Ohio State; May 13, 2022
	Curtis Robison, Wagner; February 23, 2020
	Billy Gerlott, at Minnesota; April 24, 2022
	Kris Kremer, Pittsburgh; April 10, 2019
	Kyle Hannon (5), at Pitt; May 17, 2022
	Aaron Novak (8), at Charleston Southern; March 8, 2015
	Cole Bartels (4), Illinois; May 19, 2022
	Jay Harry (6), Michigan State; May 9, 2022
	Jay Harry (6), Michigan State; May 9, 2022
	Johnny Piacentino, at Pitt (9th); May 17, 2022
	Matt Wood (26); March 25-May 9, 2022
Had a 20-game hit streak	Matt Wood (26); March 25-May 9, 2022
Had 10 or more strikeouts	Kyle Virbitsky (12), vs. Minnesota; May 29, 2021
	Jaden Henline, Michigan State; May 8, 2022
	Jaden Henline, Michigan State; May 8, 2022
	Mason Mellott/Tyler Shingledecker/Jaden Henline, vs. UMass; March 13, 2022
	Greg Welsh, Michigan State; May 17, 2013
	Steven Hill, at Iowa; April 21, 2012

^{*}Active Streak

PAGE 10 | PENN STATE VS. MIAMI HITTING/PITCHING CAREER BESTS



#3 THOMAS BRAMLEY

Career Bests					
Hits	4*	vs. LIU	5/20/22		
Runs	4*	at Coppin State	4/27/22		
Doubles	2*	vs. Sacred Heart	4/11/21		
Triples	1*	2x, last vs. Fairleigh Dickinson	3/26/22		
Home Runs	2*	2x, last vs. George Mason	5/4/22		
RBI	5*	vs. George Mason	5/4/22		
Walks	4*	at Coppin State	4/27/22		
Stolen Bases	s 1*	5x, last at Wagner	5/19/22		

*At Mount St. Mary's (2020-22)



#34 CJ CARMICHAEL

Career Bests	
Hits	n/a
Runs	n/a
Doubles	n/a
Triples	n/a
Home Runs	n/a
RBI	n/a
Walks	n/a
Stolen Bases	n/a



#19 DEREK CEASE

Career Bests				
Hits	3	at Pitt	5/17/22	
Runs	2	3x, last vs. Omaha	4/30/22	
Doubles	1	2x, last vs. Michigan State	5/8/22	
Triples	n/a			
Home Runs	n/a			
RBI	2	at Pitt	5/17/22	
Walks	2	3x, last vs. Iowa	5/28/22	
Stolen Bases	: 1	3x, last vs. Michigan State	5/8/22	



#43 JACOB COFFIN

Career Bests	
IP	n/a
Longest Start	n/a
Longest Relief	n/a
Hits	n/a
Runs	n/a
Earned Runs	n/a
Walks	n/a
Strikeouts	n/a



#36 AIDEN COLEMAN

Career Bests				
IP	n/a			
Longest Start	n/a			
Longest Relief	n/a			
Hits	n/a			
Runs	n/a			
Earned Runs	n/a			
Walks	n/a			
Strikeouts	n/a			



#23 JAKE COOPER

Career Bests	
Hits	n/a
Runs	n/a
Doubles	n/a
Triples	n/a
Home Runs	n/a
RBI	n/a
Walks	n/a
Stolen Bases	n/a

HITTING/PITCHING CAREER BESTS



#4 TYSON COOPER

Career Bests				
Hits	2	vs. Bucknell	4/6/22	
Runs	2	vs. Mount St. Mary's	4/20/22	
Doubles	1	vs. Michigan State	5/2/21	
Triples	n/a			
Home Runs	n/a			
RBI	1	2x, last vs. Michigan State	5/2/21	
Walks	3	vs. Michigan	3/27/21	
Stolen Bases	: 1	at Rutgers	4/4/21	



Career Bests			
IP	1.2	vs. LIU	2/19/22
Longest Start	n/a		
Longest Relief	1.2	vs. LIU	2/19/22
Hits	1	vs. LIU	2/19/22
Runs	0	vs. LIU	2/19/22
Earned Runs	0	vs. LIU	2/19/22
Walks	3	vs. LIU	2/19/22
Strikeouts	2	vs. LIU	2/19/22



#5 CARSON ERTTER

Career Bests				
IP	0.1	vs. Illinois	5/19/22	
Longest Start	n/a			
Longest Relief	0.1	vs. Illinois	5/19/22	
Hits	0	vs. Illinois	5/19/22	
Runs	0	vs. Illinois	5/19/22	
Earned Runs	0	vs. Illinois	5/19/22	
Walks	1	vs. Illinois	5/19/22	
Strikeouts	1	vs. Illinois	5/19/22	



#15 BRENDEN FRANKS

	#15 DREIDEN FRANKS			
Career Best	s			
Hits	1	2x, last vs. Princeton	2/29/20	
Runs	1	3x, last vs. Illinois	5/21/22	
Doubles	n/a			
Triples	n/a			
Home Runs	n/a			
RBI	n/a			
Walks	1	vs. LIU	2/19/22	
Stolen Bases	s n/a			



#35 BILLY GERLOTT

Career Best	Career Bests			
Hits	4	at Ohio State	5/13/22	
Runs	3	at Ohio State	5/13/22	
Doubles	2	at Ohio State	5/13/22	
Triples	1	2x, last at West Virginia	4/27/22	
Home Runs	2	at Ohio State	5/13/22	
RBI	5	at Ohio State	5/13/22	
Walks	2	4x, last vs. Illinois	5/21/22	
Stolen Bases	s 1	4x, last vs. Bucknell	4/26/22	



#17 SENECA GREGORY

#1/ SLINECA ORLOOK!			
Career Best	s		
IP	2.1	vs. UMass	3/12/22
Longest Start	t n/a		
Longest Relie	ef 2.1	vs. UMass	3/12/22
Hits	0	at VMI	3/8/22
Runs	0	3x, last vs. St. Bonaventure	3/30/22
Earned Run	s 0	3x, last vs. St. Bonaventure	3/30/22
Walks	0	3x, last vs. St. Bonaventure	3/30/22
Strikeouts	4	vs. UMass	3/12/22

PAGE 12 | PENN STATE VS. MIAMI **HITTING/PITCHING CAREER BESTS**



#2 KYLE HANNON

Career Bests				
Hits	3	at Virginia	3/5/22	
Runs	3	at Pitt	5/17/22	
Doubles	1	8x, last vs. Illinois	5/20/22	
Triples	1	2x, last vs. Milwaukee	3/19/22	
Home Runs	2	at Ohio State	5/13/22	
RBI	3	at Ohio State	5/13/22	
Walks	2	4x, last vs. Iowa	5/28/22	
Stolen Bases	5 2	at Pitt	5/17/22	



#1 JAY HARRY

Career Bests				
Hits	6	vs. Michigan State	5/9/22	
Runs	3	3x, last at Ohio State	5/13/22	
Doubles	2	vs. Northwestern	3/7/21	
Triples	1	2x, last at Minnesota	4/24/22	
Home Runs	2	vs. Rutgers	3/25/22	
RBI	6	vs. Michigan State	5/1/21	
Walks	2	3x, last at Ohio State	5/13/22	
Stolen Bases	: 1	5x, last vs. Omaha	4/29/22	



#24 JADEN HENLINE

Career Bests				
IP	9.0	vs. Michigan State	5/8/22	
Longest Start	9.0	vs. Michigan State	5/8/22	
Longest Relief	4.2	vs. Omaha	4/29/22	
Hits	0	4x, last vs. UMass	3/13/22	
Runs	0	9x, last vs. Omaha	4/29/22	
Earned Runs	0	10x, last vs. Omaha	4/29/22	
Walks	0	13x, last at Ohio State	5/13/22	
Strikeouts	6	3x, last vs. Michigan State	5/8/22	



#40 BEN KAILHER			
Career Bests	5		
Hits	2	3x, last at Minnesota	4/23/22
Runs	2	vs. Mount St. Mary's	4/20/22
Doubles	1	2x, last at West Virginia	4/27/22
Triples	1	vs. Fairleigh Dickinson	3/8/20
Home Runs	n/a		
RBI	2	vs. Princeton	2/28/20
Walks	2	3x, last vs. Mount St. Mary's	4/20/22
Stolen Bases	2	vs. Mount St. Mary's	4/20/22



#13 TAYVEN KELLEY

Career Best	Career Bests				
Hits	3	vs. Michigan State	5/8/22		
Runs	3	vs. Michigan State	5/8/22		
Doubles	1	17x, last vs. Michigan State	5/9/22		
Triples	1	5x, last at Pitt	5/17/22		
Home Runs	1	at Ohio State	4/25/21		
RBI	3	2x, last at Pitt	5/17/22		
Walks	2	2x, last at Pitt	5/17/22		
Stolen Bases	s 1	2x, last at Ohio State	5/14/22		



#29 CARSON KOHLS			
Career Bests	;		
IP	3.2	vs. West Virginia	4/12/22
Longest Start	2.2	vs. Mount St. Mary's	4/20/22
Longest Relief	3.2	vs. West Virginia	4/12/22
Hits	0	4x, last vs. Illinois	5/21/22
Runs	0	9x, last vs. Rutgers	5/27/22
Earned Runs	0	13x, last vs. Iowa	5/28/22
Walks	0	8x, last vs. Illinois	5/21/22
Strikeouts	5	vs. Bucknell	4/6/22

HITTING/PITCHING CAREER BESTS



#49 JAMES LORDI

Career Bests ΙP n/a Longest Start n/a Longest Relief n/a Hits n/a Runs n/a Earned Runs n/a

Strikeouts n/a

n/a

Walks



#33 TRAVIS LUENSMANN

Career Best	s		
IP	6.0	3x, last at Minnesota	4/23/22
Longest Start	6.0	3x, last at Minnesota	4/23/22
Longest Relie	f 3.1	vs. Iowa	5/26/22
Hits	0*	2x, last at Winthrop	3/2/21
Runs	0	5x, last vs. Iowa	5/26/22
Earned Runs	s O	7x, last vs. Iowa	5/26/22
Walks	0	5x, last at Northwestern	4/9/22
Strikeouts	8	vs. Maine	2/25/22
*At South Carolii	na (2021)		



#28 BOBBY MARSH

Career Bests*				
n/a				



#21 STEVEN MILLER

		#ZI SILVLIN IIILLLIN	
Career Bests			
IP	4.1	at Maryland	4/2/22
Longest Start	3.0	at Northwestern	4/10/22
Longest Relief	4.1	at Maryland	4/2/22
Hits	0	9x, last vs. Michigan State	5/9/22
Runs	0	22x, last at Pitt	5/17/22
Earned Runs	0	24x, last at Pitt	5/17/22
Walks	0	19x, last vs. Rutgers	5/27/22
Strikeouts	6	vs. Milwaukee	3/19/22



#27 TOMMY MOLSKY

Career Best	s		
IP	6.0	vs. Northeastern	2/20/22
Longest Start	6.0	vs. Northeastern	2/20/22
Longest Relie	ef 4.0	vs. Mount St. Mary's	4/20/22
Hits	0	2x, last vs. St. Bonaventure	3/30/22
Runs	0	3x, last at Pitt	5/17/22
Earned Run	s O	4x, last at Pitt	5/17/22
Walks	0	4x, last vs. West Virginia	4/12/22
Strikeouts	6	2x, last vs. UMass	3/12/22



	#5	/ JORDAN MORALES	
Career Best	s		
IP	7.0*	vs. St. Bonaventure	4/24/21
Longest Start	7.0*	vs. St. Bonaventure	4/24/21
Longest Relie	f 3.0	3x, last vs. Omaha	4/30/22
Hits	0	11x, last vs. Omaha	4/30/22
Runs	0	24x, last vs. Rutgers	5/27/22
Earned Runs	s 0	26x, last vs. Rutgers	5/27/22
Walks	0	27x, last at Ohio State	5/13/22
Strikeouts	9*	vs. Saint Joseph's	5/8/21
*At LaSalle (202	0-21)		

PAGE 14 | PENN STATE VS. MIAMI **HITTING/PITCHING CAREER BESTS**



#0 GRANT NORRIS

Career Best	s		
Hits	1*	5x, last at Pitt	5/8/22
Runs	1*	8x, last vs. Davidson	5/17/22
Doubles	n/a		
Triples	n/a		
Home Runs	1*	vs. Bucknell	3/6/22
RBI	1*	4x, last vs. Bucknell	3/6/22
Walks	2*	vs. Army	2/15/20
Stolen Bases n/a			
*At Duke (2020-	22)		



#8 JIMMY NUGENT

Career Bests	
Hits	n/a
Runs	n/a
Doubles	n/a
Triples	n/a
Home Runs	n/a
RBI	n/a
Walks	n/a
Stolen Bases	n/a



#44 DANIEL OUDERKIRK

Career Bests	;		
IP	3.0*	vs. Central Michigan	3/13/21
Longest Start	1.2*	vs. Dayton	5/6/21
Longest Relief	3.0*	vs. Central Michigan	3/13/21
Hits	0*	9x, last vs. Oklahoma State	4/17/22
Runs	0*	8x, last vs. Charleston (W. Va.)	5/4/22
Earned Runs	0*	10x, last vs. Charleston (W. Va.)	5/4/22
Walks	0*	7x, last vs. Charleston (W. Va.)	5/4/22
Strikeouts	5*	vs. Central Michigan	3/13/21
*At West Virginia	(2021-22)		



#31 RYAN PARTRIDGE

		, o , , , , , , , , , , , , , , , , , ,	
Career Bests	;		
IP	3.1	vs. Illinois	5/19/22
Longest Start	n/a		
Longest Relief	3.1	vs. Illinois	5/19/22
Hits	0	9x, last vs. Purdue	4/15/22
Runs	0	17x, last at Ohio State	5/15/22
Earned Runs	0	18x, last at Ohio State	5/15/22
Walks	0	13x, last vs. Iowa	5/28/22
Strikeouts	3	vs. West Virginia	4/12/22



#22 JOHNNY PIACENTINO

Career Best	s		
Hits	5	vs. Michigan State	5/1/21
Runs	4	2x, last vs. Michigan State	5/1/21
Doubles	3	vs. Michigan State	5/1/21
Triples	1	4x, last vs. Illinois	5/21/22
Home Runs	3	vs. Northwestern	3/7/21
RBI	5	2x, last vs. Michigan State	5/1/21
Walks	2	7x, last at Ohio State	5/15/22
Stolen Bases	s 2	vs. Princeton	2/29/20



#7 CJ PITTARO

Career Best	s		
Hits	2	3x, last at Northwestern	4/9/22
Runs	2	2x, last vs. Rutgers	3/25/22
Doubles	1	3x, last at Northwestern	4/9/22
Triples	n/a		
Home Runs	n/a		
RBI	3	2x, last vs. Rutgers	3/26/22
Walks	2	2x, last vs. Purdue	4/14/22
Stolen Bases	s 1	vs. Bucknell	4/6/22

PENN STATE VS. MIAMI | PAGE 15

HITTING/PITCHING CAREER BESTS



#25 CHASE RENNER

Career Bests					
IP	2.0	3x, last vs. Bucknell	4/6/22		
Longest Start	1.0	vs. Rutgers	3/25/22		
Longest Relief	2.0	3x, last vs. Bucknell	4/6/22		
Hits	0	4x, last vs. West Virginia	4/10/22		
Runs	0	7x, last vs. Iowa	5/28/22		
Earned Runs	0	7x, last vs. Iowa	5/28/22		
Walks	0	4x, last at Minnesota	4/22/22		
Strikeouts	4	vs. Bucknell	4/6/22		



#11 CHAD ROGERS

		#II CIIAD KOOLKS	
Career Bests			
IP	3.0	vs. Northwestern	3/7/21
Longest Start	n/a		
Longest Relief	3.0	vs. Northwestern	3/7/21
Hits	0	at Ohio State	4/24/21
Runs	0	3x, last at Georgetown	5/10/22
Earned Runs	0	3x, last at Georgetown	5/10/22
Walks	0	at Georgetown	5/10/22
Strikeouts	4	at Georgetown	5/10/22



#20 BLAISE SCLAFANI

Career Bests	5		
IP	3.0*	vs. Northeastern	4/30/19
Longest Start	n/a		
Longest Relief	3.0*	vs. Northeastern	4/30/19
Hits	0	7x, last vs. Rutgers	3/26/22
Runs	0*	10x, last vs. Rutgers	3/26/22
Earned Runs	0	12x, last vs. Rutgers	3/26/22
Walks	0	9x, last vs. Rutgers	3/26/22
Strikeouts	3*	3x, last vs. Canisius	2/15/20
*At UMass Lowell	(2020-21)		



#41 JOSH SPIEGEL

		#41 JOSH SPIEGEL	
Career Best	S		
Hits	4	vs. Purdue	4/16/22
Runs	3	2x, last at Pitt	5/17/22
Doubles	2	4x, last at Ohio State	5/13/22
Triples	1	3x, last vs. Bucknell	4/26/22
Home Runs	2	vs. Northwestern	3/5/21
RBI	4	2x, last at Pitt	5/17/22
Walks	3	vs. Minnesota	5/29/21
Stolen Bases	s 1	at Illinois	5/23/21



#30 ANTHONY STEELE

Career Best	s		
Hits	3	vs. Maine	2/25/22
Runs	1	5x, last vs. Purdue	4/14/22
Doubles	1	vs. West Virginia	4/10/22
Triples	1	vs. Maine	2/26/22
Home Runs	1	at VMI	3/8/22
RBI	2	2x, last vs. Iowa	5/26/22
Walks	2	at Minnesota	4/23/22
Stolen Bases	s 1	vs. Maine	2/25/22



	#30 A	NIHONY SIEELE (P)	
Career Bests	5		
IP	1.0	3x, last at Ohio State	5/14/22
Longest Start	0.2	vs. Bucknell	4/6/22
Longest Relief	f 1.O	3x, last at Ohio State	5/14/22
Hits	0	vs. Youngstown State	3/22/22
Runs	0	3x, last vs. Youngstown State	3/22/22
Earned Runs	0	4x, last at Ohio State	5/14/22
Walks	0	3x, last at Ohio State	5/14/22
Strikeouts	2	2x, last vs. Youngstown State	3/22/22

PAGE 16 | PENN STATE VS. MIAMI **HITTING/PITCHING CAREER BESTS**

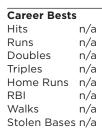






#32 TY TORTI

Career Bests	
IP	n/a
Longest Start	n/a
Longest Relief	n/a
Hits	n/a
Runs	n/a
Earned Runs	n/a
Walks	n/a
Strikeouts	n/a





#12 KELLAN TULIO



	#42	BRANDON	WINGENROTH
Career Bests	5		
IP	n/a		
Longest Start	n/a		
Longest Relief	f n/a		
Hits	n/a		
Runs	n/a		
Earned Runs	n/a		
Walks	n/a		
Strikeouts	n/a		

		#IZ KEELAN IOLIO	
Career Bests	5		
IP	6.0	vs. Maine	2/26/22
Longest Start	6.0	vs. Maine	2/26/22
Longest Relief	2.1	2x, last vs. Michigan State	5/9/22
Hits	0	8x, last vs. St. Bonaventure	3/30/22
Runs	0	8x, last vs. St. Bonaventure	3/30/22
Earned Runs	0	8x, last vs. St. Bonaventure	3/30/22
Walks	0	5x, last vs. St. Bonaventure	3/30/22
Strikeouts	7	at Northwestern	4/9/22

CAREER STATS

TH	AMO	S BR <i>i</i>	AIVII.	ΕŸ	ļ	- /C		L/	R		R.	Ð	-10	/18	30	Ħ	VA!	1:)>	44:44		N,	PA	-
Year	Avg	GP-GS	AB	R	н	2B	3B	HR	RBI	ТВ	SLG%	ВВ	НВР	so	GDP	ОВ%	SF	SH	SB-ATT	РО	A	Ε	FLD%
2020*	.211	11-11	38	8	8	2	0	1	2	10	.342	8	0	8	0	.348	0	0	0-0	61	7	0	1.000
2021*	.212	29-24	66	11	14	3	0	3	14	18	.394	12	3	30	0	.358	0	2	1-1	179	20	2	.990
2022*	.307	48-48	176	41	54	4	2	11	38	95	.540	41	4	34	1	.444	2	0	4-5	185	72	7	.973
2023	-	-	-	-	-	-	-	-	-	-	-	-	-	-	-	-	-	-	-	-	-	-	
TOTAL	.271	88-83	280	60	76	9	2	15	54	123	.479	61	7	72	1	.411	2	0	5-6	425	99	9	.983
at PSU	-	-	-	-	-	-	-	-	-	-	-	-	-	-	-	-	-	-	-	-	-	-	-
*At Mou	ınt St. №	1ary's (20)20-22,)																			
34 C	J CA	RMI	CH/	11	- 11			R	/R	F	R.	6	-1/1	170		LA	NC	AS	TER	ì, O	ΗI(
Year 2023	Avg	GP-GS	AB	R	Н	2B	3B	HR	RBI	ТВ	SLG%	ВВ	НВР	so	GDP	ОВ%	SF	SH	SB-ATT	РО	A	E	FLD%
TOTAL	-	-	-	-	-	-	-	-	-	-	-	-	-	-	-	-	•	-	-	-	-	-	
9 D	ed 0 1	K CI	-}/{-	1 -	111	:/P		R	/D	1	R.		-8/	TA	<u> </u>	DI	VΝ	//OT	JTH.	PΑ	,		
						_		<u>_</u>														-	
Year	Avg	GP-GS		R	H	2B	3B	HR	RBI		SLG%	BB	HBP	SO	GDP	OB%	SF		SB-ATT	PO	A	E	FLD%
2022	.226	43-28	93	17	21	2	0	0	7	23	.247	19	2	20	1	.368	0	0	3-3	38	76	8	.934
2023	-	47.30	-	-	-	-	-	-	-	-	247	- 10	-	-	-	760	-	-		-	-	-	
TOTAL	.226	43-28	93	17	21	2	0	0	7	23	.247	19	2	20	1	.368	0	0	3-3	38	76 DV	8	.934
Year	ERA	W-L	APP	GS	CG	SHO		IP 10	H	R	ER	BB	SO	2B	3B	HR	BF	BAA	WP	HBP		SFA	
2022	0.00	0-0	1	0	0	0/0	0	1.0	1	1	0	3	1	0	0	0	7	.250	0	0	0	0	0
2023 TOTAL	-	0-0	1	0	0	0/0	0	1.0	1	1	0	3	1	0	0	0	7	.250	0	0	0	0	
TOTAL	0.00	0-0	•	U	U	0/0	U	1.0	'		U	3	•	U	U	U	,	.250	U	U	U	U	U
!3 J/	ACO	B CC)FF	IN	P			S/	L	F	R.	6	-0/	16	1	AP	E	K, N	.C.				
Year	ERA	W-L	APP	GS	CG	SHO	sv	IP	Н	R	ER	ВВ	so	2B	3B	HR	BF	BAA	WP	НВР	BK	SFA	SHA
2023 TOTAL	-	-	-	-	-	-	-	-	-	-	-	-	-	-	-	-	-	-	-	-	-	-	
TOTAL	-	-	-	-	-	•	-	-	-	•	-	-	-	-	-	-	-	-	-	•	-	-	-
RS A	111) 5	N CO	I-I='N	ЛΔТ	J P			R	/B	1	R.	-	-10	/1 F	32	ТΥ	Bl)NI:	: PA				
Year	ERA	W-L	APP	GS		SHO	SV	IP	Н	R	ER	BB	so	2B	3B	HR	BF	BAA	WD	HBP	RK	SFA	SHA
2023	-	-	AF F	-	-	-	-			-	-	-	-	-	-	-	_	-	-	-	-	-	-
TOTAL	-	-	-	-	-	-	-	-	-	-	-	-	-	-	-	-	-	-	-	-	-	-	-
3 J	/	COC	101=	D				R	/D		R.		-9/	10	-	СТ	7 7 -L 1	TE C	:01.1	EC	E .	DΛ	
		GP-GS					70				SLG%					OB%					Ε,	-	EL DO
Year	Avg			R	Н	2B	3B	HR	RBI			BB	HBP		GDP		SF		SB-ATT	PO	10	E 1	FLD%
2022 2023	.000	8-4	14	0	0	0	0	0	0	0	.000	-	0	6	0	.000	0	1	0-0	1	10	1	.917
TOTAL	.000	8-4	14	0	0	0	0	0	0	0	.000	0	0	6	0	.000	0	1	0-0	1	10	1	.917
						/											_						
H	50 1	1 CO	015):	11	C	/IF		S/	R	Ŀ	R-JR.	-5	-9/	担)	9			EU	COLI	15(6	Ε,	P\	
Year	Avg	GP-GS		R	Н	2B	3B	HR	RBI		SLG%		HBP			OB%			SB-ATT		Α	Е	FLD%
2021	.111	11-3	18	2	2	1	0	0	2	3	.167	6	0	8	0	.333	0	0	1-1	16	1	0	1.000
2022	.111	19-10	36	3	4	0	0	0	0	4	.111	6	0	7	1	.238	0	2	0-2	53	12	2	.970
2023 TOTAL	- 111	30-13	- 54	<u>-</u> 5	- 6	1	0	0	2	- 6	.130	- 12	0	- 15	1	.273	0	2	1-3	- 69	13	2	<u>-</u> .976
. VIAL		JU-1J	J-1	3	3	•	•	3	-	J		.2	•		•	.2/3	•	-		33	13	-	.570
!9 E	EN	DEM	136	L	P			L/	R	F	R-FR	. 6	-5 <u>/</u>	5 0	5_	CO	NC	OF	ID, O	1:11	0		
Year	ERA	W-L	ADD	GS	CG	SHO	CV/	ΙP	н	R	ER	ВВ	so	2B	3B	HR	DE.	BAA	WP	НВР	Pν	SEA	SHA
2022	0.00	0-0	1	0	0	0/0		1.2	0	0	0	0	0	0 2B	0	0	0	.000	0	0	0	5FA	SHA
2027		-	-	-	-	-	-	-	-	-	-	-	-	-	-	-	-	-	-	-	-	-	
2023 TOTAL	-	0-0	1	0	0	0/0	0	1.2	0	0	0	0	0	0	0	0	0	.000	0	0	0	0	0

	IRSC)N E	?T'I	Н,	P			L/	L	9	R.	5	-10	/17	5	EB	EN	ISB	URC	i, P	A.		
Year 2020	ERA -	W-L	APP -	GS -	CG -	SHO	sv	IP -	H	R -	ER -	BB -	SO -	2B -	3B -	HR -	BF -	BAA -	WP -	НВР	BK -	SFA	SHA -
2021 2022	- 0.00	- 0-0	- 1	- 0	- 0	- 0/0	- 0	- 0.1	- 0	- 0	- 0	- 1	- 1	- 0	- 0	- 0	- 3	.000	- 1	- 1	- 0	- 0	- 0
2023 TOTAL	- 0-00	0-0	1	- 0	- 0	0/0	- 0	0.1	- 0	- 0	- 0	1	1	- 0	0	- 0	3	.000	1	1	- 0	- 0	
. •	0.00					0,0		•															
5 B	REN	DEN E	RA	NI‡€	3 II			R	R	9	R.	6	-3/	<u> 20</u>	5	ST	ΑI	E C	OLI	EG	Ε,	PA	_
Year	Avg	GP-GS	AB	R	н	2B	3B	HR	RBI	ТВ	SLG%	BB	HBP	SO	GDP	OB%	SF	SH S	SB-ATT	PO	A	Е	FLD%
2020	.667	4-0	3	1	2	0	0	0	0	2	.667	0	0	1	0	.667	0	0	0-0	2	0	0	1.000
2021	.000	4-0	3	1	0	0	0	0	0	0	.000	0	1	2	0	.250	0	0	0-0	4	0	0	1.000
2022	.000	10-0	5	1	0	0	0	0	0	0	.000	1	0	2	1	.167	0	0	0-0	0	0	0	1.000
2023 TOTAL	.182	18-0	11	3	2	0	0	0	0	2	.182	1	1	5	1	.308	0	0	0-0	6	0	0	1.000
						-/-			/					_									
) M N					F/1		<u> </u>	/R		R- S 0		;-1/					URN	•				
Year 2021	Avg -	GP-GS	AB -	R -	H -	2B -	3B -	HR -	RBI -	TB -	SLG%	BB -	HBP -	SO -	GDP -	OB% -	SF -	SH -	SB-AT1	- PO	A	E .	FLD9
2022 2023	.237	54-51 -	190	25 -	45 -	12	2	6	33	79 -	.416 -	23	5	52 -	7	.332	2	0	4-6 -	83	3	1	.989
TOTAL	237	54-51	190	25	45	12	2	6	33	79	.416	23	5	52	7	.332	2	0	4-6	83	3	1	.989
										_													
75	크/1크	CA GF	{EG	1	$^\prime$ R	HP		R	R	ŀ	₹-FR	. 6	-4/	21	1	ST	ΑĿ	FO	RD,	VA.			
Year	ERA	W-L	APP	GS	CG	SHO		ΙP	Н	R	ER	BB	SO	2B	3B	HR	BF	BAA	WP	HBP			SHA
2022	10.80	0-0	6	0	0	0/0	0	6.2	10	9	8	4	7	2	0	0	36	.345	1	2	0	0	1
<u>2023</u> TOTAL	10.80	0-0	6	0	0	0/0	0	6.2	10	9	8	4	7	2	0	0	36	.345	1	2	0	0	
KY	/LE	HAN	NO	N	П	:/ 01	F	L/	R	J	R.	5	-10	/18	36	HA	R	RIS	BUF	lG,	PA		
ear/	Avg	GP-GS	AB	R	н	2B	3B	HR	RBI	TB	SLG%	BB	HBP	SO	GDP	OB%	SF	SH S	B-ATT	PO	A	E	FLD%
2021	.133	12-9	30	3	4	1	1	0	1	7	.233	2	0	12	0	.188	0	1	0-0	15	0	0	1.000
2022	.230	36-34	126	20	29	7	1	4	19	51	.397	15	2	34	3	.319	1	0	7-7	30	72	14	.879
023	-	- 40.47	-	-	-	-	-	-	-	-	-	-	-	-	-	-	-	-		-	-	-	
OTAL	.212	48-43	156	23	33	8	2	4	20	58	.365	17	2	46	3	.295	1	1	7-7	45	72	14	.893
								L/	R	J	R.	6	-0/	17'	7	ME	11	UCI	IEN	, N.	J.		
	Y H	IRR Y	7																			E	FLD%
JA				R			3B	HR	RBI	TB	SLG%	BB	HBP	SO	GDP	OB%	SF	SH S	SB-ATT	PΟ	Α		/
	Avg .268	GP-GS 42-42	AB	R 22		2B 10	3B	HR	RBI 18	TB 51	SLG% .359	BB 12	HBP 4		GDP 2	OB%	SF 3	SH S	SB-ATT 1-1	PO 58	A 101		.935
1)	Avg	GP-GS	AB 142	22	н	2B				51				SO 25 24							101	11	.935 .954
J/A\ Year 2021 2022	Avg .268	GP-GS 42-42	AB 142	22 40 -	H 38 71 -	2B 10	0 2 -	1	18 26 -	51 101 -	.359 .469 -	12	4	25	2	,335 .414 -	3	0	1-1	58	101	11	
Year 2021 2022 2023	Avg .268 .333 -	GP-GS 42-42 54-53	AB 142 213 -	22 40 -	H 38	2B 10	0	1	18 26 -	51 101 -	.359 .469	12 23	4 7	25	2	,335 .414 -	3	0	1-1 4-7	58 63	101 164 -	11 11 -	.954 -
Year 2021 2022 2023 TOTAL	.268 .333 -	GP-GS 42-42 54-53 - 96-95	AB 142 213 - 355	22 40 - 62	H 38 71 - 109	2B 10 10 - 20	0 2 -	1 5 - 6	18 26 - 44	51 101 - 152	.359 .469 - .425	12 23 - 35	4 7 - 11	25 24 - 49	2 0 -	,335 .414 - .383	3 1 -	0	1-1 4-7 - 5-8	58 63 - 121	101 164 - 265	11 11 - 5 22	.954 .946
JAN Year 2021 2022 2023 TOTAL	Avg .268 .333 - .307	GP-GS 42-42 54-53 - 96-95	AB 142 213 - 355	22 40 - 62	H 38 71 - 109	2B 10 10 - 20	0 2 -	1 5 - 6	18 26 - 44	51 101 - 152	.359 .469 - .425	12 23 - 35	4 7 - 11	25 24 - 49	2 0 -	,335 .414 - .383	3 1 - 4	0 0 - 0	1-1 4-7 - 5-8	58 63 - 121	101 164 - 265	11 11 - 22	.954 . 946
Year 2021 2022 2023 TOTAL	.307	GP-GS 42-42 54-53 - 96-95	AB 142 213 - 355	22 40 - 62 \\ =	H 38 71 - 109	2B 10 10 - 20	0 2 - 2 SV	1 5 - 6 L /	18 26 - 44 R	51 101 - 152 R	.359 .469 - .425	12 23 - 35	4 7 	25 24 - 49	2 0 - 2 3B	,335 .414 - .383	3 1 - 4 W (0 0 - 0	1-1 4-7 - 5-8 / :}=	58 63 - 121 HBP	101 164 - 265	11 11 - 22 FP	.954 .946
JAN Year 2021 2022 2023 TOTAL	Avg .268 .333 - .307	GP-GS 42-42 54-53 - 96-95	AB 142 213 - 355	22 40 - 62	H 38 71 - 109	2B 10 10 - 20 SHO 0/0	0 2 - 2 SV 0	1 5 - 6 L / IP 19.1	18 26 - 44	51 101 - 152	.359 .469 - .425	12 23 - 35	4 7 - 11	25 24 - 49	2 0 -	,335 .414 - .383 HR 2	3 1 - 4 W (BF I 86	0 0 - 0 PUIV B/Avg	1-1 4-7 - 5-8	58 63 - 121	101 164 - 265	11 11 - 22	.954 . 946
Year 2021 2022 2023 TOTAL 241 Jy Year 2021	Avg .268 .333 - .307 - .307 ERA 3.72	GP-GS 42-42 54-53 - 96-95 W-L 0-0	AB 142 213 - 355	22 40 - 62 \\ = GS 3	H 38 71 - 109 CG 0	2B 10 10 - 20	0 2 - 2 SV 0	1 5 - 6 L /	18 26 - 44 IR H 17	51 101 - 152 R 8	.359 .469 - .425	12 23 - 35 BB 8	4 7 	25 24 - 49 LT (2B 2	2 0 - 2 3B 0	,335 .414 - .383 HR 2	3 1 - 4 W (BF I 86	0 0 - 0	1-1 4-7 - 5-8 (1:) 3:	58 63 - 121 *********************************	101 164 - 265 BK 0	11 11 - 5 22 , P): SFA O	.954 .946 SHA

CAREER STATS

2020 2.22 9-6 18 4 4 1 1 2 0 4 9 500 2 2 6 2.333 2 0 2-2 3 9 2 87 2021 145 11-0 7 3 12 15 1 0 0 0 1 145 0 0 2 0 145 30 0 1-1 0 2 0 1 0 100 2022 2.05 32-20 73 12 15 1 0 0 0 2 1 16 219 15 2 18 1 356 0 0 5-6 23 52 4 949 2023	40 E	EN	KAII	A:1:	R	I			R	R	3	R.	5	-8/	16	0	RU	M	FO	RD, I	₹.I.			
2021 1435 11-0 7 3 1 0 0 0 0 1 1435 0 0 2 0 345 0 0 1-1 0 2 20 10000000000000000000000	Year	Avg	GP-GS	AB	R	н	2B	3B	HR	RBI	ТВ	SLG%	ВВ	НВР	SO	GDP	OB%	SF	SH	SB-ATT	РО	A	Е	FLD%
2022 205 \$2-20 73 12 15 1 0 0 0 2 16 219 15 2 18 1 15 50 0 0 5-6 23 \$2 4 949 2023	2020			18	-	4		2	0	-	9	.500	2			2		2	0	2-2	3	_	2	
TOTAL 2004 52-26 98 19 20 2 2 0 6 26 265 17 4 26 3 339 2 0 8-9 26 63 6 937 STYAVVEN KELLEY OF R/R SR. 6-3/198 BOILING SIPRINGS, PA. Vear Avg 6P-65 AB R H 28 38 HR RRI TB SLGW BB HBP 50 GDP 08% SF SH SB-ATT PO A E FLDW 2022 1938 28-27 101 8 24 8 2 1 9 39 386 10 1 37 2 335 0 0 0 0-0 10 0 0 100 2021 238 28-27 101 8 24 8 2 1 9 9 39 386 10 1 37 2 335 0 0 0 0-0 10 0 0 100 2022 1938 28-27 101 8 24 8 2 1 9 9 39 386 10 1 3 37 2 335 0 0 0 0-0 55 3 1 4 931 2022 1945 1945 1972 1973 1974 1975 1975 1975 1975 1975 1975 1975 1975	2021					-																	0	
STANDIS				73	12	15	1	0	0	2	16	.219	15	2	18	1		0	0	5-6	23	52	4	
3 YAVVEN KELLEY OF R/R SR. 6-3/198 BOILING SIPRINGS, PA. Veor Avg GP-GS AB R H 2B 3B HR RBI TB SLGW BB HBP SO GDP 08% SF SH SB-ATT PO A E FLOW 2021 328 28-27 101 8 24 8 2 1 9 39 38 610 11 37 2 335 0 0 0 0-0 10 0 0 100 2021 328 28-27 101 8 24 8 2 1 9 39 38 610 11 37 2 335 0 0 0 0-0 10 0 0 100 2022 399 2 49-45 172 2 0 35 6 4 0 20 47 273 9 1 66 4 236 0 1 2-5 155 3 10 940 2023				-	10	-	-	-	_	-	26	265	17	-	26	7		- 2	_	9_0	26	- 67	-	
Year Avg GP-GS AB R H 28 38 HR RBI TB SLG% BB HBP SO GDP OB% SF SH SB-ATT PO A E FLD%	IOIAL	.204	32-20	30	19	20	2	2	U	0	20	.205	17	4	20	3	.339	2	U	0-9	20	03	0	.33/
2020 188 9-4 16 4 3 2 2 0 0 1 5 313 3 1 8 0 350 0 0 0 -0 10 0 0 1000 2021 238 28-27 101 8 24 48 2 1 9 39 386 10 1 37 2 313 0 3 0-2 53 1 4 933 2022 192 49-43 172 20 35 6 4 0 20 47 273 9 1 66 4 236 0 1 2-3 92 2 6 940 2023 -	13 T	AYV	EN K	∮ ≓∄	ή÷,	? O	F		R/	R	5	R.	6	-3/	19	8	BO	ЩĀ	NG	SPR	IINC	35,	PA	_
2021 2.38	Year	-												НВР										
2022 3.92 49-43 172 20 33 6 4 0 20 47 273 9 1 66 4 236 0 1 2-3 92 2 6 940 2023 - TOTAL 208 86-74 289 32 60 16 6 1 30 91 315 22 3 111 6 271 0 4 2-5 155 3 10 940 23 CARSON KOHLS RHP R/R JR. G-0/209 SACRAMENTO, CALIF. Vear ERA W-L App 65 C6 SHO SV IP H R ER BB 50 2B 3B HR BF B/Ayg WP HBP BK SFA SHA 2023 3-10 0 0/0 0 55.0 36 23 17 23 29 2 3 2 153 275 6 6 1 1 2 24 9 JAMES LORDI P L/L FR. G-0/192 JIM THORPE, PA. Vear ERA W-L App 65 C6 SHO SV IP H R ER BB 50 2B 3B HR BF B/Ayg WP HBP BK SFA SHA 2021 318 0 0 5 0 0 0/0 0 25.0 36 23 17 23 29 2 3 2 153 275 6 6 1 1 2 25 JAMES LORDI P L/L FR. G-6/234 ALTOONA, PA. Vear ERA W-L App 65 C6 SHO SV IP H R ER BB 50 2B 3B HR BF B/Ayg WP HBP BK SFA SHA 2022 154 30 0 0 0 0 0 0/0 0 2 67.2 68 43 34 34 37 78 5 3 3 315 256 7 5 0 3 5 5 26 SHO SV IP H R BR B SO 2B 3B HR BF B/Ayg WP HBP BK SFA SHA 2022 154 30 0 0 0 0 0/0 0 2 67.2 68 43 34 34 37 78 5 3 3 315 256 7 5 0 3 5 5 27 SH SOUTH CARONIA (2021) 28 BOBBY MARSH DF/IB L/L FR. G-3/194 BFILEFONTE, PA. Vear ERA W-L App 65 C6 SHO SV IP H R BR B SO 2B 3B HR BF B/Ayg WP HBP BK SFA SHA 2022 154 30 0 1 4 0 0 0 0/0 0 2 67.2 68 43 34 34 37 78 5 3 3 315 256 7 5 0 3 5 5 28 BOBBY MARSH DF/IB L/L FR. G-3/194 BFILEFONTE, PA. Vear ERA W-L App 65 C6 SHO SV IP H R BR B SO 2B 3B HR BFB/Ayg WP HBP BK SFA SHA 2022 155 15 12 0 0/0 2 67.2 68 43 34 34 37 78 5 3 3 315 256 7 5 0 3 5 5 20 STRUMBER BB SO 2B 3B HR BFB/Ayg WP HBP BK SFA SHA 2022 154 20 2-3 15 12 0 0/0 2 67.2 68 43 34 34 34 78 5 3 3 315 256 7 5 0 3 5 5 20 STRUMBER BB SO 2B 3B HR BFB/Ayg WP HBP BK SFA SHA 2023					-					-								-				-		
TOTAL .208 86-74 289 32 60 16 6 1 30 91 .315 22 3 111 6 .271 0 4 2-5 155 3 10 .940 PARSON KOHLS RHP									-									-						
TOTAL 2.08 86-74 289 32 60 16 6 1 30 91 .315 22 3 111 6 .271 0 4 2-5 155 3 10 .940 CARSON KOHLS RHP						33	6	4	0		4/	.2/3		 -	66	-		-	-		92	2	6	.940
Year ERA W-L App GS CG SHO SV P H R ER BB SO 28 38 HR BF B/Avg WP HBP BK SFA SHA						60	16	6	1		91	.315		3	111			0	4		155	3	10	.940
Year ERA W-L App GS CG SHO SV P H R ER BB SO 2B 3B HR BF B/Avg WP HBP BK SFA SHA										_									•				_	
2021 3.18 0.0 5 0 0 0/0 0 5.2 7 3 2 2 4 1 1 1 1 27 304 1 2 0 0 0 0 0 2022 4.60 2.0 18 1 0 0/0 0 291 29 20 15 21 25 1 2 1 136 .269 5 4 1 1 1 2 2022 2023																								
2022 4.60 2-0 18 1 0 0/0 0 291 29 20 15 21 25 1 2 1 136 269 5 4 1 1 1 2 2 2 2 2 3 2 163 .275 6 6 1 1 2 2 2 2 3 2 2 163 .275 6 6 1 1 2 2 3 2 3 2 163 .275 6 6 1 1 2 2 3 3 2 3 2 3 2 3 2 3 2 3 2 3 2 3																			, -					
TOTAL 4.37						-	,										-						1	
TOTAL 4.37 2-0 23 1 0 0/0 0 35.0 36 23 17 23 29 2 3 2 163 .275 6 6 1 1 2 19 JAMIES LORDI P				10	-	-	0/0	-	29.1	29	20	15		25	-		-	130	.269	5	4	-	-	_
Part				23	1	0	0/0	0	35.0	36	23	17		29	2	3	2	163	.275	6	6	1	1	2
Year ERA W-L APP GS CG SHO SV IP H R ER BB SO 2B 3B HR BF BAA WP HBP BK SFA SHA STA SHA STA SHA STA SHA STA ST							-, -																	
TOTAL								CV.													,		CEA	CULA
TOTAL			- AA-F	APP -	-	-	эп о -	3 V	- IP	-	- K	- EK	- -	-	2D -	- -		- DF	DAA -	- VV P	пвр	- DR	JFA	ЭПА -
Vear ERA W-L App GS CG SHO SV IP H R ER BB SO 2B 3B HR BF B/Avg WP HBP BK SFA SHA	TOTAL	-	-	-	-	-	-	-	-	-	-	-	-	-	-	-	-	-	-	-	-	-	-	-
Vear ERA W-L App GS CG SHO SV IP H R ER BB SO 2B 3B HR BF B/Avg WP HBP BK SFA SHA	23 T	DAVA	STHE	NICIV	MININ	ı D			R	B	T	B	E	-6/	22	4	ΔT		אחו	л р	Т			
2021* 15.43							SHU	sv														BK	SEA	CHV
2022 4.52 2-3 15 12 0 0/0 2 67.2 68 43 34 34 78 5 3 3 313 .256 7 5 0 3 5 2023																								
TOTAL 4.89				-			- /					•					-							
The state of the s	2023			-	-	-	_	-	-	-	-	_	-	-	_	_	-			-	-	_	-	
PART South Carolina (2021) PART Avg GP-GS AB R H 2B 3B HR RBI TB SLG% BB HBP SO GDP OB% SF SH SB-ATT PO A E FLD% PART Avg GP-GS AB R H 2B 3B HR RBI TB SLG% BB HBP SO GDP OB% SF SH SB-ATT PO A E FLD% PART Avg GP-GS AB R H 2B 3B HR RBI TB SLG% BB HBP SO GDP OB% SF SH SB-ATT PO A E FLD% PART Avg GP-GS AB R H 2B 3B HR SF SH SB-ATT PO A E FLD% PART Avg GP-GS AB R H 2B 3B HR SF SH SB-ATT PO A E FLD% PART Avg GP-GS AB R H 2B 3B HR BF SB-ATT PO A E FLD% PART Avg GP-GS AB R H 2B 3B HR BF SB-ATT PO A E FLD% PART Avg GP-GS AB R H 2B 3B HR SF SH SB-ATT PO A E FLD% PART Avg GP-GS AB R H 2B 3B HR SF SH SB-ATT PO A E FLD% PART Avg GP-GS AB R H 2B 3B HR SF SH SB-ATT PO A E FLD% PART Avg GP-GS AB R H 2B 3B HR SF SH SB-ATT PO A E FLD% PART Avg GP-GS AB R H 2B 3B HR SF SH SB-ATT PO A E FLD% PART Avg GP-GS AB R H 2B 3B HR SF SH SB-ATT PO A E FLD% PART Avg GP-GS AB R H 2B SH SH SH SH SH SH SH S	TOTAL	4.89	2-4	19	12	0	0/0	2	70.0	78	49	38	35	80	7	3	3	325	.282	7	5	1	3	5
28 BOBBY MARSH OF/1B L/L FR. 6-3/194 BELLEFONTE, PA. Year Avg GP-GS AB R H 2B 3B HR RBI TB SLG% BB HBP SO GDP OB% SF SH SB-ATT PO A E FLD% 2023					12	0	0/0	2	67.2	68	43	34	34	78	5	3	3	313	.256	7	5	0	3	5
Year Avg GP-GS AB R H 2B 3B HR RBI TB SLG% BB HBP SO GDP OB% SF SH SB-ATT PO A E FLD% 2023 -	*At Sout	th Caroli	na (2021))																				
Year Avg GP-GS AB R H 2B 3B HR RBI TB SLG% BB HBP SO GDP OB% SF SH SB-ATT PO A E FLD% 2023 -	28 E	(O)E}E	Y M	ARS	H	0	F/1	В	L/	I.	1	R.	6	-3/	19	4	BE		135	ONT	E. I	DA.		
TOTAL	Year																							FLD%
PISTIBURGH, PA. Year ERA W-L App GS CG SHO SV IP H R ER BB SO 2B 3B HR BF B/Avg WP HBP BK SFA SHA 2019 3.86 0-0 3 0 0 0/0 0 2.1 4 1 1 1 1 3 0 0 12 .364 1 0 0 0 0 2020 2.70 0-0 3 0 0 0/1 0 3.1 2 1 1 1 6 1 0 0 13 .167 0 0 0 0 2021 3.29 0-1 12 0 0 0/2 2 13.2 12 8 5 7 17 2 0 0 58 .245 2 2 0 0 0				-					-	-		-			-	-	-	-		-	-			
Year ERA W-L App GS CG SHO SV IP H R ER BB SO 2B 3B HR BF B/Avg WP HBP BK SFA SHA 2019 3.86 0-0 3 0 0 0/0 0 2.1 4 1 1 1 3 0 0 12 .364 1 0 <	TOTAL	-	-	-	-	-	-	•	-	-	-	-	-	-	-	-	•	•	•	-	-	-	•	-
Year ERA W-L App GS CG SHO SV IP H R ER BB SO 2B 3B HR BF B/Avg WP HBP BK SFA SHA 2019 3.86 0-0 3 0 0 0/0 0 2.1 4 1 1 1 3 0 0 12 .364 1 0 <					4 -4 -	R	HP		R/	R_	C	R.+	Į.	-1 /:	Įg)	7	PΓ		SRI	IIRG	H.	DΙ		
2019 3.86	71 S	111574	ENN	/	п 🕶 -		T T T								7-1				اعت	-711	77			
2020 2.70 0-0 3 0 0 0/1 0 3.1 2 1 1 1 6 1 0 0 13 .167 0 0 0 0 0 2021 3.29 0-1 12 0 0 0/2 2 13.2 12 8 5 7 17 2 0 0 58 .245 2 2 0 0 0								sv	ΙÞ	н	R	ER	BB	SO	2B	3B	HR	BF	B/Avo	. WP	HBP	BK	SFA	SHA
2021 3.29 0-1 12 0 0 0/2 2 13.2 12 8 5 7 17 2 0 0 58 .245 2 2 0 0 0	Year	ERA	W-L	Арр	GS	CG	SHO												-					
	P1 5 Year 2019 2020	ERA 3.86	W-L 0-0	App 3	GS 0	CG	SHO 0/0	0	2.1	4	1	1	1	1	3	0	0	12	.364	1	0	0	0	0
	Year 2019	ERA 3.86 2.70	W-L 0-0 0-0	App 3 3	GS 0 0	CG 0 0	SHO 0/0 0/1	0	2.1 3.1	4 2	1 1	1 1	1 1	1	3 1	0	0	12 13	.364 .167	1 0	0	0	0	0

TOTAL 5.34 3-5 40 2 0 0/3 3 59.0 70 39 35 31 55 12 1 3 274 .300 7 6 0 3 1

PAGE 20 | PENN STATE VS. MIAMI CAREER STATS

7 T		/IY M		KY	R	#P		R/	R	Ξ	0.	6	-1/ 1	.6 0		11)1	A A	BU	RG,	ΡĄ			
Year 2022	ERA 6.84	W-L 0-6	APP 16	GS 12	CG	SHO 0/0	SV	IP 52.2	H 66	R 52	ER 40	BB 25	SO 47	2B 14	3B 2	HR 4	BF 270	BAA .295	WP 8	HBP 16	BK 0	SFA 2	SHA 3
2023	-	-	-	-	-	-	-	-	-	-	-	-	-	-	-	-	-	-	- 8	-	-	-	
TOTAL	0.64	0-6	16	12	0	0/0	1	52.2	66	52	40	25	47	14	2	4	270	.295	0	16	0	2	3
37 J	ORD/	AN M	ORA	/#	L	HP		R/	L	9	R.	5	-9/	16	В	SO)ÜI)ER	TOI	1, P	A.		
Year	ERA	W-L	App	GS	CG	SHO	SV	IP	Н	R	ER	BB	so	2B	3B	HR	BF	B/Avg	WP	HBP	BK	SFA	SHA
2020*	2.16	0-2	5	0	0	0/1	2	8.1	5	4	2	3	14	1	0	1	37	.167	3	1	1	1	2
2021*	6.11	2-6	16	7	1	0/0	2	45.2	60	35	31	23	49	10	2	4	226		2	8	2	3	0
2022	3.64	3-0 -	26	2	0	0/0	0	42.0	42	22	17	12	60	6	1	3	182	.258	6	2	3	0	5
2023 TOTAL		5-8	47	9	1	0/1	4	96.0	107	61	50	38	123	17	3	8	446	.277	11	11	6	4	
at PSU		3-0	26	2	Ö	0/0	0	42.0	42	22	17	12	60	6	1	3		.258	6	2	3	0	5
	Salle (20.			_		5, 5									-				·	_			
) G	RAN	T NO	ORR	IS	I			R/	R	[R.	E	-1/:	19:	2	S 0]Mį	RS	211	PA.			
Year	Avg	GP-GS	AB	R	Н	2B	3B	HR	RBI	ТВ	SLG%	ВВ	НВР	so	GDP	OB%	SF	SH S	B-ATT	РО	Α	Е	FLD9
2020*	.111	10-7	18	3	2	0	0	0	2	2	.111	4	3	9	0	.346	1	0	0-0	15	18	1	.971
2021*	.000	11-3	14	2	0	0	0	0	0	0	.000	3	0	8	0	.176	0	0	0-0	1	6	0	1.000
2022*	.300	11-0	10	3	3	0	0	1	2	6	.600	1	0	5	0	.364	0	0	0-0	3	2	1	.833
2023	-	-	-	-	-	-	-	-	-	-	-	-	-	-	-	-	-	-	-	-		-	
TOTAL		32-10	42	8	5	0	0	1	4	8	.190	8	3	22	0	.296	1	0	0-0	19	26	2	.957
at PSU	-	-	-	-	-	-	-	-	-	-	-	-	-	-	-	-	-	-	-	-	-	-	-
JJII\ Year	VIVA [†] Avg	GP-GS		R	C H	2B	3B	R/	RBI		SLG%	BB	-2/ HBP	21	GDP	0B%		SH (ON, B-ATT		() () () () () () () () () ()	E	FLD9
<u>2023</u>	AV9	- GP-G3	- AD	- -	-	-	-	- -	-	-	- -	-	-	-	-	- -	Э Г	э п з	- -	-	-	-	
TOTAL		-	-	-	-	-	-	-	•	-	-	-	-	-	-	-	-	-	-	-	-	-	-
)ANII:	L OUI	0취원	KURE	ΚP			R/	L	(R.	6	-9/	25	6	PE	1/1	N LA	MR)), V	A.		
14 D						SHO	sv	IP	Н	R	ER	ВВ	so	2B	3B	HR	BF	B/Avg	WP	НВР	ВК	SFA	SHA
Year	ERA	W-L	App	GS	CG	3110							-	-	-	-	-	-	-	-	-	-	-
Year 2019*	ERA -	-	App -	GS -	-	-	-	-	-	-	-	-									-	-	-
Year 2019* 2020*	ERA - -	-	-	-	-	-	-	- -	- -	- -	- -	-	-	-	-	-	-	-	-	-	_	- 1	
Year 2019* 2020* 2021*	ERA - - 7.94	- - 0-0	- - 14	- - 1	- - 0	- - 0	- 0	- 17.0	- - 17	- 17	- - 15	- 19	- 23	6	1	- 1 1	- 88	.262	- 6 7	3	0	1	0
Year 2019* 2020* 2021* 2022*	ERA 7.94 6.75	-	-	-	-	-	0 0	- 17.0 8.0	- 17 6	- 17 9	- 15 6	-	- 23 15	6	1 0	1 1	- 88 40	- .262 .214	6	3 0	0	1 2	0
Year 2019* 2020* 2021* 2022* 2023	ERA 7.94 6.75 -	- 0-0 1-0 -	- 14 9	- 1 0	- 0 0	- 0 0	0	8.0	6	9	6	- 19 10 -	15 -	0	0 -	1 -	40	.214	3 -	0	0	2	0 <u>-</u>
Year 2019* 2020* 2021* 2022* 2023 TOTAL	FRA 7.94 6.75 - 7.56	- - 0-0	- - 14	- - 1	- - 0	- - 0	-					- 19						.214					
Year 2019* 2020* 2021* 2022* 2023 TOTAL at PSU	FRA 7.94 6.75 - 7.56	- 0-0 1-0 -	14 9 -	- 1 0	- 0 0	- 0 0	0	8.0	6	9	6	- 19 10 -	15 -	0	0 -	1 -	40	.214	3 -	0	0	2	0 <u>-</u>
Year 2019* 2020* 2021* 2022* 2023 TOTAL at PSU *At We	ERA - 7.94 6.75 - 7.56 - sst Virgin	0-0 1-0 - 1-0 -	14 9 - 23 -	- 1 0 -	0 0 -	0 0 -	0	8.0 - 25.0	6 - 23 -	9 - 26 -	6 - 21 -	- 19 10 - 29	15 - 38 -	6 -	0 - 1 -	1 - 2 -	40 - 128	.214 - -247 -	3 - 9	0 - 3 -	0	2	0 <u>-</u>
Year 2019* 2020* 2021* 2022* 2023 TOTAL at PSU *At We	ERA 7.94 6.75 - 7.56 - sst Virgin	0-0 1-0 - 1-0 - 1-0 - Dia (2019-	14 9 - 23 -	1 0 - 1 -	- 0 0 - 0 -	- 0 0 - 0 -	0 - 0 -	8.0 25.0	6 - 23 -	9 - 26 -	6 - 21 -	19 10 - 29	15 - 38 -	° <u>-</u> 6 -	1 -	2 -	40 - 128 -	.214 - .247 -	3 - 9 -	0 - 3 -	0 - 0 -	3	0 - 0 -
Year 2019* 2020* 2021* 2022* 2023 TOTAL at PSU *At We	ERA - 7.94 6.75 - 7.56 - sst Virgin	0-0 1-0 - 1-0 - 1-0 - Dia (2019-	14 9 - 23 -	- 1 0 -	- 0 0 - 0 -	0 0 -	0 - 0 -	8.0 - 25.0	6 - 23 -	9 - 26 -	6 - 21 -	- 19 10 - 29	15 - 38 -	6 -	0 - 1 -	1 - 2 -	40 - 128 -	.214 - .247 - - B/Avg	3 - 9 -	0 - 3 -	0 - 0 -	3	0 <u>-</u>
Year 2019* 2020* 2021* 2022* 2023 TOTAL at PSU *At We	ERA 7.94 6.75 - 7.56 - sst Virgin		14 9 - 23 - -22)	1 0 - 1 -	0 0 -	0 0 -	0 - 0 -	25.0 -	6 - 23 -	9 - 26 - R	6 - 21 -	- 19 10 - 29 -	15 - 38 - -	0 - 6 - 2B	0 - 1 -	2 -	40 - 128 - - BF	.214 - .247 - EDI: B/Avg	3 - 9 - WP	0 - 3 - HBP	0 - 0 -	3 -	0 - 0 -
Year 2019* 2020* 2021* 2022* 2023 TOTAL at PSU *At We Year 2020 2021 2022	7.94 6.75 - 7.56 - sst Virgin		14 9 - 23 - -22)	- - 1 0 - 1 - - GS	- 0 0 - 0 -	0 0 - 0 - SHO 0/0	0 - 0 - sv 0	8.0 - 25.0 - IP 2.0	6 - 23 - L	9 - 26 - R 0	6 - 21 - ER 0	- 19 10 - 29 - BB	15 - 38 - - - so 2	0 - 6 - 2B 0	0 - 1 - 3B 0	2 - - - HR 0	40 128 BF 6	.214 - .247 - - B/Avg	3 - 9 - WP 0	0 - 3 - HBP 0	0 - 0 - BK	3 - 3 -	0 - 0 - SHA
Year 2019* 2020* 2021* 2022* 2023 TOTAL at PSU *At We Year 2020 2021	7.94 6.75 - 7.56 - sst Virgin ERA 0.00 0.00 6.94		14 9 - 23 - -22) App 2 5	1 0 - 1 - GS 0	- 0 0 - 0 -	0 0 - 0 - sho 0/0 0/0	0 - 0 - sv 0 0	8.0 - 25.0 - IP 2.0 2.2	6 - 23 - TL H 1 4	9 - 26 - R 0 2	21 - ER. O	- 19 10 - 29 - BB 0	15 - 38 - - so 2 4	0 - 6 - 23 2B 0 1	0 - 1 - 3B 0	2 - - - - - - - 0	40 - 128 - BF 6 16 115 -	.214 .247 - - B/Avg .167 .333	3 - 9 - WP 0	0 - 3 - HBP 0	0 - 0 - BK 0	3 - 3 -	0 - 0 - SHA 0 0

CAREER STATS

Year	Avg	GP-GS	AB	R	Н	2B	3B	HR	RBI	ТВ	SLG%	ВВ	HBP	so	GDP	OB%	SF	SH	SB-ATT	PO	A	Ε	FLD%
2020	.400	13-10	35	11	14	4	0	2	11	24	.686	10	0	4	0	.511	2	0	4-4	27	0	0	1.000
2021	.284	42-42	162	30	46	15	0	8	32	85	.525	17	0	40	4	.350	1	1	0-2	83	0	3	.965
2022	.267	41-41	161	17	43	7	4	2	29	64	.398	16	3	41	4	.339	3	1	1-1	78	0	2	.975
2023	-	-	-	-	-	-	-	-	-	-	-	-	-	-	-	-	-	-	-	-	-	-	
TOTAL	.288	96-93	358	58	103	26	4	12	72	173	.483	43	3	85	8	.363	6	2	5-7	188	0	5	.974

7 C.J	. PI	I'TAF	10		H	1		L/	R	J	R.	6	-1/2	20	4	HA	M	Ш	CON,	N.J			
Year	Avg	GP-GS	AB	R	н	2B	3B	HR	RBI	ТВ	SLG%	ВВ	НВР	so	GDP	ОВ%	SF	SH	SB-ATT	РО	A	Е	FLD%
2021*	.333	5-0	3	0	1	0	0	0	3	1	.333	0	0	0	0	.333	0	0	0-0	0	1	0	1.000
2022	.238	31-22	80	14	19	3	0	0	10	22	.275	11	1	23	1	.337	0	0	1-2	15	32	5	.904
2023	-	-	-	-	-	-	-	-	-	-	-	-	-	-	-	-	-	-	-	-	-	-	
TOTAL	.241	36-22	83	14	20	3	0	0	13	23	.277	11	1	23	1	.337	0	0	1-2	15	33	5	.906
at PSU	.238	31-22	80	14	19	3	0	0	10	22	.275	11	1	23	1	.337	0	0	1-2	15	33	5	.906
*At Vand	derbilt	(2021)																					

#25 C	; / <u>(</u> (5)	वसिव	\ \ \ =	R	P			R/	R	5	0.	6	-4/	20	D	AL	Bü	RT	IS, I	PA.			
Year	ERA	W-L	APP	GS	CG	SHO	SV	IP	н	R	ER	ВВ	so	2B	3B	HR	BF	BAA	WP	HBP	ВК	SFA	SHA
2022	6.19	2-2	13	1	0	0/0	1	16.0	17	14	11	16	19	4	0	0	80	.283	4	1	0	1	2
2023	-	-	-	-	-	-	-	-	-	-	-	-	-	-	-	-	-	-	-	-	_		
TOTAL	6.19	2-2	13	1	0	0/0	1	16.0	17	14	11	16	19	4	0	0	80	.283	4	1	0	1	2

#11 C	1 CHAD ROGERS Year ERA W-L App G				P			R/	R	J,	R.	6	-5/	23	6	M	₹/	TOF	ł, O	HIO			
Year	ERA	W-L	App	GS	CG	SHO	SV	IP	Н	R	ER	ВВ	so	2B	3B	HR	BF	B/Avg	WP	HBP	BK	SFA	SHA
2021	13.50	1-0	3	0	0	0/0	0	4.0	8	6	6	7	1	2	0	0	25	.471	0	0	1	1	0
2022	13.86	0-0	8	0	0	0/0	0	12.1	22	19	19	9	10	4	1	0	71	.400	3	3	0	4	0
2023	-	-	-	-	-	-	-	-	-	-	-	-	-	-	-	-	-	-	-	-	-	-	
TOTAL	13.78	1-0	11	0	0	0/0	0	16.1	30	25	25	16	11	6	1	0	96	.417	3	3	1	5	0

20 BLAISE SCLAFANI P								R/	R	5	R. +	6	-6/	19	8	50	<u>] [] [</u>)ER	TO	N, P	A.		
Year	ERA	W-L	App	GS	CG	SHO	SV	IP	н	R	ER	ВВ	so	2B	3B	HR	BF	B/Avg	WP	НВР	BK	SFA	SHA
2019*	4.42	1-0	12	0	0	0/0	0	18.1	12	11	9	19	14	2	0	1	60	.200	2	6	0	3	0
2020*	4.76	0-0	4	0	0	0/0	0	5.2	5	4	3	2	5	0	0	0	20	.250	3	2	0	0	0
2021	18.00	0-0	2	0	0	0/0	0	1.0	2	2	2	4	1	0	0	0	10	.500	2	1	0	1	0
2022	0.00	0-0	4	0	0	0/0	0	1.1	2	1	0	3	1	0	0	1	9	.400	0	1	0	0	0
2023	-	_	-	-	-	-	-	-	-	-	-	-	-	-	-	_	-	-	-	-	-	-	
TOTAL	4.78	1-0	22	0	0	0/0	0	26.1	21	18	14	28	21	2	0	0	99	.368	7	10	0	4	0
at PSU	7.71	0-0	6	0	0	0/0	0	2.1	4	3	2	7	2	0	0	1	19	.444	2	2	0	1	0
*At UM	lass Lowe	ell (2019	-20)																				

ISH	SPIE	GEI		C	/1E		R	R	F	I-SR	. 6	:-3/	23	0	IJĦ	41	NE	TILE	PA			
Avg	GP-GS	AB	R	Н	2B	3B	HR	RBI	ТВ	SLG%	ВВ	НВР	so	GDP	OB%	SF	SH	SB-ATT	РО	Α	Е	FLD%
									Di	d Not P	lay											
.500	3-0	4	0	2	0	0	0	1	2	.500	0	0	1	0	.500	0	0	0-0	7	0	0	1.000
.261	38-38	134	19	35	10	1	4	22	59	.440	10	2	43	3	.320	1	2	1-1	134	12	4	.973
.300	55-53	207	34	62	17	2	10	43	113	.546	22	4	62	5	.374	2	0	0-0	307	10	8	.975
-	-	-	-	-	-	-	-	-	-	-	-	-	-	-	-	-	-	-	-	-	-	
.287	96-91	345	53	99	27	3	14	66	173	.504	32	6	106	8	.355	3	2	1-1	448	22	12	.975
.284	93-91	341	53	97	27	3	14	65	171	.504	32	6	105	8	.353	3	2	1-1	441	22	12	.975
	.500 .261 .300 -	Avg GP-GS .500 3-0 .261 38-38 .300 55-53 .287 96-91	Avg GP-GS AB .500 3-0 4 .261 38-38 134 .300 55-53 207 - - - .287 96-91 345	.500 3-0 4 0 .261 38-38 134 19 .300 55-53 207 34 	Avg GP-GS AB R H .500 3-0 4 0 2 .261 38-38 134 19 35 .300 55-53 207 34 62 - - - - - .287 96-91 345 53 99	Avg GP-GS AB R H 2B .500 3-0 4 0 2 0 .261 38-38 134 19 35 10 .300 55-53 207 34 62 17 - - - - - - .287 96-91 345 53 99 27	Avg GP-GS AB R H 2B 3B .500 3-0 4 0 2 0 0 .261 38-38 134 19 35 10 1 .300 55-53 207 34 62 17 2 - - - - - - - - .287 96-91 345 53 99 27 3	Avg GP-GS AB R H 2B 3B HR .500 3-0 4 0 2 0 0 0 .261 38-38 134 19 35 10 1 4 .300 55-53 207 34 62 17 2 10 - - - - - - - - - .287 96-91 345 53 99 27 3 14	Avg GP-GS AB R H 2B 3B HR RBI .500 3-0 4 0 2 0 0 0 1 .261 38-38 134 19 35 10 1 4 22 .300 55-53 207 34 62 17 2 10 43 - - - - - - - - - .287 96-91 345 53 99 27 3 14 66	Avg GP-GS AB R H 2B 3B HR RBI TB .500 3-0 4 0 2 0 0 0 1 2 .261 38-38 134 19 35 10 1 4 22 59 .300 55-53 207 34 62 17 2 10 43 113 - - - - - - - - - - - - .287 96-91 345 53 99 27 3 14 66 173	Avg GP-GS AB R H 2B 3B HR RBI TB SLG% .500 3-0 4 0 2 0 0 0 1 2 .500 .261 38-38 134 19 35 10 1 4 22 59 .440 .300 55-53 207 34 62 17 2 10 43 113 .546 - - - - - - - - - - .287 96-91 345 53 99 27 3 14 66 173 .504	Avg GP-GS AB R H 2B 3B HR RBI TB SLG% BB .500 3-0 4 0 2 0 0 0 1 2 .500 0 .261 38-38 134 19 35 10 1 4 22 59 .440 10 .300 55-53 207 34 62 17 2 10 43 113 .546 22 	Avg GP-GS AB R H 2B 3B HR RBI TB SLG% BB HBP .500 3-0 4 0 2 0 0 0 1 2 .500 0 0 .261 38-38 134 19 35 10 1 4 22 59 .440 10 2 .300 55-53 207 34 62 17 2 10 43 113 .546 22 4 - <t< td=""><td>Avg GP-GS AB R H 2B 3B HR RBI TB SLG% BB HBP SO .500 3-0 4 0 2 0 0 0 1 2 .500 0 0 1 .261 38-38 134 19 35 10 1 4 22 59 .440 10 2 43 .300 55-53 207 34 62 17 2 10 43 13 .546 22 4 62 . 1 1 2 1 2 1 2 1 2 1 2 1 2 1 2 1 3 1 2 2 4 6 2 2 4 6 1 3 1 1 4 1 2 2 4 6 2 2 4 6 2 4 6 1 6 1 3 5 4 1 6 1 6 1 <td< td=""><td>Avg GP-GS AB R H 2B 3B HR RBI TB SLG% BB HBP SO GPP </td><td>Avg GP-GS AB R H 2B 3B HR RBI TB \$LG% BB HBP SO GDP OB% </td><td>Avg GP-GS AB R H 2B 3B HR RBI 15 SLG% BB HBP SO GDP OB% SF Di Not Plant S</td><td>Avg GP-GS AB R H 2B 3B HR RBI TB LG% BB HBP SO GDP OB% SF SH SO SO SO SO SO SO SO S</td><td>Avg GP-GS AB R H 2B 3B HR RBI TB SLG% BB HBP SO GDP OB% SF SH SB-ATT DIVIDIDIDIDIDIDIDIDIDIDIDIDIDIDIDIDIDID</td><td>Avg GP-GS AB R H 2B 3B HR RBI TB LG% BB HBP SO GDP OB% SF SH SB-ATT PO DISTRICT NOT PICTURE TO THE STATE OF T</td><td>Avg GP-GS AB R H 2B 3B HR RBI TB SLG% BB HBP SO GDP OB% SF SH SB-ATT PO A SO SO SO SO SO SO SO S</td><td>Avg GP-GS AB R H 2B 3B HR RBI 18 SLG% BB HBP SO GDP OB% SF SH SB-ATT PO A E SO SO SO SO SO SO SO S</td></td<></td></t<>	Avg GP-GS AB R H 2B 3B HR RBI TB SLG% BB HBP SO .500 3-0 4 0 2 0 0 0 1 2 .500 0 0 1 .261 38-38 134 19 35 10 1 4 22 59 .440 10 2 43 .300 55-53 207 34 62 17 2 10 43 13 .546 22 4 62 . 1 1 2 1 2 1 2 1 2 1 2 1 2 1 2 1 3 1 2 2 4 6 2 2 4 6 1 3 1 1 4 1 2 2 4 6 2 2 4 6 2 4 6 1 6 1 3 5 4 1 6 1 6 1 <td< td=""><td>Avg GP-GS AB R H 2B 3B HR RBI TB SLG% BB HBP SO GPP </td><td>Avg GP-GS AB R H 2B 3B HR RBI TB \$LG% BB HBP SO GDP OB% </td><td>Avg GP-GS AB R H 2B 3B HR RBI 15 SLG% BB HBP SO GDP OB% SF Di Not Plant S</td><td>Avg GP-GS AB R H 2B 3B HR RBI TB LG% BB HBP SO GDP OB% SF SH SO SO SO SO SO SO SO S</td><td>Avg GP-GS AB R H 2B 3B HR RBI TB SLG% BB HBP SO GDP OB% SF SH SB-ATT DIVIDIDIDIDIDIDIDIDIDIDIDIDIDIDIDIDIDID</td><td>Avg GP-GS AB R H 2B 3B HR RBI TB LG% BB HBP SO GDP OB% SF SH SB-ATT PO DISTRICT NOT PICTURE TO THE STATE OF T</td><td>Avg GP-GS AB R H 2B 3B HR RBI TB SLG% BB HBP SO GDP OB% SF SH SB-ATT PO A SO SO SO SO SO SO SO S</td><td>Avg GP-GS AB R H 2B 3B HR RBI 18 SLG% BB HBP SO GDP OB% SF SH SB-ATT PO A E SO SO SO SO SO SO SO S</td></td<>	Avg GP-GS AB R H 2B 3B HR RBI TB SLG% BB HBP SO GPP	Avg GP-GS AB R H 2B 3B HR RBI TB \$LG% BB HBP SO GDP OB%	Avg GP-GS AB R H 2B 3B HR RBI 15 SLG% BB HBP SO GDP OB% SF Di Not Plant S	Avg GP-GS AB R H 2B 3B HR RBI TB LG% BB HBP SO GDP OB% SF SH SO SO SO SO SO SO SO S	Avg GP-GS AB R H 2B 3B HR RBI TB SLG% BB HBP SO GDP OB% SF SH SB-ATT DIVIDIDIDIDIDIDIDIDIDIDIDIDIDIDIDIDIDID	Avg GP-GS AB R H 2B 3B HR RBI TB LG% BB HBP SO GDP OB% SF SH SB-ATT PO DISTRICT NOT PICTURE TO THE STATE OF T	Avg GP-GS AB R H 2B 3B HR RBI TB SLG% BB HBP SO GDP OB% SF SH SB-ATT PO A SO SO SO SO SO SO SO S	Avg GP-GS AB R H 2B 3B HR RBI 18 SLG% BB HBP SO GDP OB% SF SH SB-ATT PO A E SO SO SO SO SO SO SO S

*At Oklahoma State (2019-20)

PAGE 22 | PENN STATE VS. MIAMI CAREER STATS

30 A	1744	IONY	STE			B/O]4/	P			L/L		3O.	=	-4/	230)	5);	i si fi ji	DN,	CO	1717	
Year	ERA	W-L	APP	GS	CG	SHO	sv	ΙP	н	R	ER	ВВ	so	2B	3B	HR	BF	BAA	WP	НВР	ВК	SFA	SHA
2022	15.19	0-0	7	1	0	0/0	0	5.1	10	11	9	7	9	1	1	0	40	.370	2	6	0	0	0
2023	-	-	-	-	-	-	-	-	-	-	-	-	-	-	-	-	-	-	-	-	-	-	
TOTAL	15.19	0-0	7	1	0	0/0	0	5.1	10	11	9	7	9	1	1	0	40	.370	2	6	0	0	0
Year	Avg	GP-GS	AB	R	Н	2B	3B	HR	RBI	ТВ	SLG%	ВВ	НВР	so	GDP	ОВ%	SF	SH	SB-ATT	РО	A	Е	FLD%
2022	.237	38-28	97	5	23	1	1	1	10	29	.299	12	2	30	1	.333	0	0	1-1	38	0	3	.927
2023	-						-	-	-		-	-											 _
TOTAL	.237	38-28	97	5	23	1	1	1	10	29	.299	12	2	30	1	.333	0	0	1-1	38	0	3	.927
COI	NNOF	R THR	0)N[=	BER	RY	1B/	P				R/R	Ŀ	R.	6	-6/	235		ST	. LOI	JIS	, IV	IO.	
⁄ear	ERA	W-L	APP	GS	CG	SHO	sv	ΙP	н	R	ER	ВВ	so	2B	3B	HR	BF	BAA	WP	НВР	вк	SFA	SHA
2022	-	-	-	-	-	-	-	-	-	-	-	-	-	-	-	-	-	-	-	-	-	-	-
2023	-	-	-	-	-	-	-	-	-	-	-	-	-	-	-	-	-	-	-	-		-	
TOTAL	-	-	-	-	-	-	-	-	-	-	-	-	-	-	-	-	-	-	-	-	-	-	-
'ear	Avg	GP-GS	AB	R	Н	2B	3B	HR	RBI	TB	SLG%	BB	HBP	SO	GDP	OB%	SF		SB-ATT	PO	A		FLD%
022	.333	3-0	3	1	1	0	0	0	0	1	.333	0	0	2	0	.333	0	0	0-0	3	0	0	1.000
023 OTAL	-	3-0	3	1	1	0	0	0	0	1	.333	0	0	2	0	.333	0	0	0-0	3	0	0	 I.000
VIAL	.333	3-0	3	•	•	v	•	v	v	•	.555	•	•	_	Ü	.333	•	•	0-0	3	•		1.000
32 T	Y T	ORT			10						5/R	ŀ	R.	5	-11	/19:	2	RA	MH(GH,	N.	C.	
Year	Avg	GP-GS	AB	R	Н	2B	3B	HR	RBI	ТВ	SLG%	ВВ	НВР	so	GDP	ОВ%	SF	SH	SB-ATT	РО	A	E	FLD%
2023	-	-	-	-	-	-	-	-	-	-	-	-	-	-	-	-	-	-	-	-	-	-	
TOTAL	-	-	-	-	-	-	•	-	-	-	-	-	•	-	-	-	-	-	-	-	-	-	•
2 K	EL.	AN T	411	ΤΠ	TA	HP		L/	Τ.	1	R.	F	;-2/	22	5	ΕV	тM	7 411	S. P	A_			
Year	ERA	W-L	APP	GS		SHO	ςν	IP	Н	R	ER	ВВ	so	2B	3B	HR	BF	BAA		НВР	DV	CEA	SHA
2020*	6.75	0-0	4	0	0	0/0	0	2.2	4	2	2	2	2	0	0	0	13	.364	0	0	1	0	0
2021*	15.43	0-0	4	0	0	0/0	0	2.1	3	4	4	3	1	0	0	0	14	.300	1	1	0	0	0
2022	6.15	2-3	14	9	0	0/0	1	33.2	32	29	23	25	41	7	1	3	164	.248	4	7	0	1	2
2023	-		-	-	-	-	-	-	-	-	-		-	-	-	-	-		-	-	-	-	
TOTAL		2-3	22	9	0	0/0	1	38.2		35	29	30	44	7	1	3	191		5	8	0	1	2
at PSU		2-3	14	9	0	0/0	1	33.2	32	29	23	25	41	7	1	3	164	.248	4	7	0	1	2
AL LUUI	ISVIIIE (2	2020-21)																					
12 B	RANI	OON W	IIN(G):	iNIR()) () () ()	ΙF		R	/R		R.	-	-11	/17	0	M	410	HE	IM,	PA.			
			4.5	_		20	70	ш	DDI	TD	CI CO/	-	LIDD	60	CDD	OB0/	-	CII	CD 477	-		-	EL B0/
Year	Avg	GP-GS	AB	R	н	2B	3B	HK	KBI	ΙB	SLG%	RR	HBP	20	GDP	OB%	SF	SH	SB-ATT	PO	Α	E	FLD%

HEAD COACH ROB COOPER





ROB COOPER MIAMI (FLA.), 1994 OVERALL: 459-475 (18TH YR) PSU: 173-245 (10TH YR)

Head Coach

The 2023 baseball season is Rob Cooper's 10th as head coach of the Nittany Lion baseball program. Cooper was selected as the 14th head baseball coach in Penn State history on August 9, 2013. Not shy about stating his ultimate goal of returning Penn State to Omaha in June, the Lions have made significant strides under his leadership.

Under his tutelage, 12 players have been drafted and 13 total have signed with MLB teams in the last five seasons with a full draft. However, his strong belief in the first part of the term "student-athlete" is perhaps the top reason he has proven to be an excellent fit at Penn State. Even with state-of-the-art facilities, the chance to take on elite competition and a program history that includes five trips to the College World Series, Cooper cites the value of a Penn State degree as one of the top reasons to play baseball at Penn State.

In 2022, Cooper led the Nittany Lions to their first Big Ten Tournament appearance since 2012. Penn State finished the season with a 26-29 record, including an 11-13 mark in the Big Ten. The Nittany Lions earned the No. 6 seed in the Big Ten Tournament, picking up a 5-2 win over No. 3 seed lowa to open the tournament.

The Nittany Lions won Big Ten series against Purdue, Minnesota and Michigan State, sweeping the Spartans. Penn State also earned a win in each series against Rutgers, No. 23 Maryland, Northwestern and Ohio State.

In non-conference action, the Nittany Lions' wins included an 8-4 win at West Virginia and a 19-6 win over Pitt in PNC Park, highlighted by a 14-run top of the ninth.

Penn State had two All-Big Ten selections, led by first team selection Matt Wood. The junior catcher won the Big Ten batting average title in the regular season (.395) and led the Nittany Lions in average (.379), hits (75), runs (55), homers (12), RBI (53), total bases (132), slugging percentage (.667), on-base percentage (.480) and walks (36). Wood's incredible season included a 26-game hit streak and a 36-game reached-base streak. Wood was PSU's first All-Big Ten first-team selection since Jordan Steranka in 2012) and Penn State's 16th first team selection in program history and the third catcher to earn first team honors.

Wood finished the season ranking fourth at PSU in runs (55), sixth in total bases (132), tied seventh in walks (36), tied eighth in hits (75) and RBI (53) and ninth in homers (12) and slugging percentage (.667).

Wood was selected in the fourth round (132nd overall) by the Milwaukee Brewers in the 2022 MLB Draft. Wood is the highest-selected position player in program history. The previous highest was catcher Ben Heath (fifth round, 153rd overall) by the Houston Astros.

In 24 Big Ten regular season games, Penn State collected 83 extra-base hits, including 43 doubles, 11 triples and 29 homers. Penn State set a program record with 19 triples in 2022, bettering the previous record of 18 in 1986, 2007 and 2010.

On the mound, the Nittany Lions' pitching staff set a program record with 503 strikeouts. Penn State tallied 21 games with 10+ strikeouts and 16 games allowing three or less earned runs. Six pitchers recorded at least 40 strikeouts. In 49 of 55 games, Penn State's starting pitcher was a Pennsylvania native.

In the classroom, Wood was a third-team CoSIDA Academic All-American. The Nittany Lions finished the 2021 season with an 18-24 record, playing against exclusively Big Ten opponents. The wins included a 3-2 victory over No. 18 Michigan on March 26 and a series sweep over Michigan State in which Penn State out-scored the Spartans, 39-13. The Nittany Lions also won two series against Rutgers. Penn State scored 10 or more runs in six games, Penn State's most against Big Ten opponents since 2008 (8) and the most in a

season since 2016.

Penn State had four players drafted from the 2021 squad. Conor Larkin was selected in the ninth round (272nd overall) by the Toronto Blue Jays. Justin Williams was a 17th round selection (508th overall) by the Houston Astros and Kyle Virbitsky followed, being selected 518th overall by the Oakland A's. Bailey Dees was drafted in the 18th round (543rd overall) by the New York Yankees. All three members of the starting rotation were drafted, making Penn State one of only four schools to accomplish that in 2021.

Penn State baseball's trip to Cuba prior to the 2016 season is perhaps the best example of Cooper's commitment to the first part of the "student-athlete" term. The Nittany Lions attended academic lectures and toured Havana, becoming the first NCAA Division I team to compete against a Cuban National Series team, the first U.S. team at any level to defeat a Cuban National Series team, the first U.S. baseball team to play in Cuba since restoration of diplomatic ties with Cuba, the second NCAA team to play in Cuba since restoration of diplomatic ties (Coastal Carolina men's basketball, August 2015) and the fifth NCAA Division I baseball team to compete in post-revolutionary Cuba. The harmony between academics and athletics was on full display, as multiple Penn State professors and a group of journalism students also joined the travel party.

The rare, once-in-a-lifetime experience helped bring a young Penn State team together, and the Lions went on to earn their first winning record (overall and in conference) since 2012. The starting lineup included at least three freshmen in all but six games and five to six freshmen in 19 games, and took on nine eventual NCAA tournament teams, including a three-game series at home against College World Series participant TCU. The Lions' 28 wins were a 10-win improvement over the previous season, and its 12 Big Ten wins doubled the 2015 total. Haley and Anderson were the first drafted out of Penn State since 2012, and Anderson and senior outfielder Greg Guers became the program's first All-Big Ten picks also since 2012. Pitcher Justin Hagenman became Penn State's first Louisville Slugger Freshman All-American since 1997.

Shortly after Cooper accepted the PSU head coaching position in 2014, the California native traveled to Taichung, Taiwan to serve as the head coach of USA Baseball's 18U National Team at the IBAF U18 World Cup. Cooper steered Team USA to an 8-1 record in World Cup play, including seven consecutive victories to win the gold medal.

Not long after the triumph in Taiwan, Cooper received one of the highest honors bestowed in the profession, as he was announced as the Rod Dedeaux USA Baseball Coach of the Year. With the honor, Cooper became just the 16th individual in the award's history to receive the accolade, joining the likes of Scott Brosius, Davey Johnson and Tommy Lasorda.

Cooper was also a member of the coaching staff for the 2007 and 2009 USA College National teams. The 2007 team earned a silver medal at the Pan Am Games in Rio de Janeiro, Brazil. Fourteen of the 20 players on the 2007 team reached the Major Leagues, including 2013 All-Star Pedro Alvarez. Fourteen of the 22 members of the 2009 team also reached the Major Leagues, including three-time All-Star Gerrit Cole.

Cooper brought an accomplished resume to Penn State that included three NCAA Tournament appearances as a head coach at Wright State and five more at various stops as an assistant coach, including two trips to the College World Series with Miami (Florida). Cooper was twice named the Horizon League Coach of the Year and guided Wright State to three league tournament championships and two regular-season championships after the team suffered six losing seasons in the seven years before his arrival.

Cooper began his coaching career at national power Miami, spending two seasons (1994-95) as a student/graduate assistant on the Hurricanes' staff. While at Miami, Cooper helped the Hurricanes to College World Series berths in 1994 and 1995. Cooper spent the 1996 season as an assistant and team academic coordinator at Wake Forest, then moved on to Tulane for the next two seasons, serving as the Green Wave's hitting coach. In 1997, the Green Wave won the Conference USA regular-season crown, and in 1998, they advanced to the NCAA Tournament. Cooper left Tulane following the 1998 season and returned to Sacramento City College, where he starred in the early 1990's before lettering at Miami in 1993.

Along with his college coaching experience, Cooper also was an associate scout for the Los Angeles Dodgers from 1990-92 and has been selected to four coaching stints with USA Baseball in 2000, 2007, 2009 and 2013.

Cooper earned his bachelor's degree in psychology from Miami in 1994 and a master's in sports sciences/administration from Miami in 1996. He is married to his wife, Maureen, and has two sons, Jake and Tyson, who are both current members of the Penn State baseball team.

The Automated ScoreBook Overall Statistics for Penn State (as of May 28, 2022) (All games Sorted by Batting avg)

Record: 26-29 Home: 13-10 Away: 6-12 Neutral: 7-7 Conference: 11-13

Player	avg	gp-gs	ab	r	h	2b	3b	hr	rbi	tb	slg%	bb	hp	so	gdp	ob%	sf	sh	sb-att	ро	а	<u>e</u>	fld%
14 Wood, Matt	.379	54-54	198	55	75	15	3	12	53	132	.667	36	7	26	6	.480	5	3	5-8	359	28	9	.977
1 Harry, Jay	.333	54-53	213	40	71	10	2	5	26	100	.469	23	7	24	0	.414	1	0	4-7	63	164	11	.954
41 Spiegel, Josh	.300	55-53	207	34	62	17	2	10	43	113	.546	22	4	62	5	.374	2	0	0-0	307	10	8	.975
3 Bartels, Cole	.276	55-55	217	38	60	9	0	2	22	75	.346	28	9	24	2	.377	3	0	5-6	270	12	3	.989
22 Piacentino, Johnny	.267	41-41	161	17	43	7	4	2	29	64	.398	16	3	41	4	.339	3	1	1-1	78	0	2	.975
30 Steele, Anthony	.237	35-27	97	5	23	1	1	1	10	29	.299	12	2	30	1	.333	0	0	1-1	38	0	3	.927
35 Gerlott, Billy	.237	54-51	190	25	45	12	2	6	33	79	.416	23	5	52	7	.332	2	0	4-6	83	3	1	.989
2 Hannon, Kyle	.230	36-34	126	20	29	7	1	4	19	50	.397	15	2	34	3	.319	1	0	7-7	30	72	14	.879
19 Cease, Derek	.226	42-28	93	17	21	2	0	0	7	23	.247	19	2	20	1	.368	0	0	3-3	38	76	8	.934
13 Kelley, Tayven	.192	49-43	172	20	33	6	4	0	20	47	.273	9	1	66	4	.236	0	1	2-3	92	2	6	.940
9 Throneberry, Connor	.333	3-0	3	1	1	0	0	0	0	1	.333	0	0	2	0	.333	0	0	0-0	3	0	0	1.000
7 Pittaro, C.J.	.238	32-22	80	14	19	3	0	0	10	22	.275	11	1	23	1	.337	0	0	1-2	15	32	5	.904
40 Kailher, Ben	.205	32-20	73	12	15	1	0	0	2	16	.219	15	2	18	1	.356	0	0	5-7	23	52	4	.949
4 Cooper, Tyson	.111	19-10	36	3	4	0	0	0	0	4	.111	6	0	7	1	.238	0	2	0-2	53	12	2	.970
23 Cooper, Jake	.000	8-4	14	0	0	0	0	0	0	0	.000	0	0	6	0	.000	0	1	0-0	1	10	1	.917
46 Burke, Noah	.000	6-0	5	0	0	0	0	0	0	0	.000	1	1	3	0	.286	0	0	0-0	0	0	0	.000
15 Franks, Brendan	.000	10-0	5	1	0	0	0	0	0	0	.000	1	0	2	1	.167	0	0	0-0	0	0	0	.000
34 Paltridge, Richie	.000	1-0	1	0	0	0	0	0	0	0	.000	0	0	1	0	.000	0	0	0-0	1	0	0	1.000
Totals	.265	55	1891	302	501	90	19	42	274	755	.399	237	46	441	37	.358	17	8	38-53	1470	541	84	.960
Opponents	.279	55	1943	378	542	91	22	32	323	773	.398	263	71	503	36	.381	20	33	59-69	1456	534	55	.973

LOB - Team (441), Opp (482). DPs turned - Team (41), Opp (39). IBB - Team (8), Wood, M. 6, Gerlott, B. 1, Hannon, K. 1, Opp (8). Picked off - Hannon, K. 1, Cease, D. 1, Kelley, T. 1, Pittaro, CJ 1.

(All games Sorted by Earned run avg)

Player	era	w-l	app gs	cg	sho	sv	ip	h	r	er	bb	so	2b	3b	hr	b/avg	wp	hp	bk s	fa s	sha_
33 Luensmann, Travis	4.52	2-3	15 12	0	0/0	2	67.2	68	43	34	34	78	5	3	3	.256	7	5	0	3	5
24 Henline, Jaden	5.64	2-3	17 7	1	0/1	3	59.0	74	44	37	16	56	18	4	6	.310	6	3	0	1	4
49 DeMell, Ben	0.00	0-0	1 0	0	0/0	0	1.2	1	0	0	3	2	0	0	0	.167	0	1	0	0	0
20 Sclafani, Blaise	0.00	0-0	4 0	0	0/0	0	1.1	2	1	0	3	1	0	0	1	.400	0	1	0	0	0
19 Cease, Derek	0.00	0-0	1 0	0	0/0	0	1.0	1	1	0	3	1	0	0	0	.250	0	0	0	0	0
5 Ertter, Carson	0.00	0-0	1 0	0	0/0	0	0.1	0	0	0	1	1	0	0	0	.000	1	1	0	0	0
36 Shingledecker, Tyler	3.10	7-3	21 4	0	0/1	1	52.1	44	22	18	18	60	6	2	3	.226	7	4	0	1	2
37 Morales, Jordan	3.64	3-0	26 2	0	0/0	0	42.0	42	22	17	12	60	6	1	3	.258	6	2	3	0	5
29 Kohls, Carson	4.60	2-0	18 1	0	0/0	0	29.1	29	20	15	21	25	1	2	1	.269	5	4	1	1	2
12 Tulio, Kellan	6.15	2-3	14 9	0	0/0	1	33.2	32	29	23	25	41	7	1	3	.248	4	7	0	1	2
25 Renner, Chase	6.19	2-2	13 1	0	0/0	1	16.0	17	14	11	16	19	4	0	0	.283	4	1	0	1	2
21 Miller, Steven	6.35	3-4	22 2	0	0/0	1	39.2	52	29	28	22	31	6	1	3	.323	4	4	0	3	1
18 Mellott, Mason	6.70	3-5	22 4	0	0/1	2	41.2	45	34	31	18	34	9	3	4	.269	6	4	0	1	5
27 Molsky, Tommy	6.84	0-6	16 12	0	0/0	1	52.2	66	52	40	25	47	14	2	4	.295	8	16	0	2	3
31 Partridge, Ryan	6.94	0-0	20 0	0	0/0	0	23.1	23	18	18	18	18	6	1	1	.261	4	6	0	2	1
17 Gregory, Seneca	10.80	0-0	6 0	0	0/0	0	6.2	10	9	8	4	7	2	0	0	.345	1	2	0	0	1
11 Rogers, Chad	13.86	0-0	8 0	0	0/0	0	12.1	22	19	19	9	10	4	1	0	.400	3	3	0	4	0
10 Folds, Tanner	14.73	0-0	6 0	0	0/0	0	3.2	2	7	6	6	3	1	0	0	.154	1	1	0	0	0
30 Steele, Anthony	15.19	0-0	7 1	0	0/0	0	5.1	10	11	9	7	9	1	1	0	.370	2	6	0	0	0
8 DeMarco, Patrick	81.00	0-0	1 0	0	0/0	0	0.1	2	3	3	2	0	1	0	0	.667	1	0	0	0	0
Totals	5.82	26-29	55 55	1	1/1	12	490.0	542	378	317	263	503	91	22	32	.279	70	71	4	20	33
Opponents	4.95	29-26	55 55	0	3/3	10	485.1	501	302	267	237	441	90	19	42	.265	47	46	16	17	8

PB - Team (12), Wood, M. 6, Cooper, T. 4, Spiegel, J. 2, Opp (9). Pickoffs - Team (5), Kohls, C. 2, Miller, S. 1, Luensmann, T 1, Mellott, M. 1, Opp (3). SBA/ATT - Wood, M. (46-53), Spiegel, J. (12-13), Luensmann, T (9-11), Tulio, K. (9-9), Miller,

The Automated ScoreBook Conference statistics for Penn State (as of May 21, 2022) (Conference games only Sorted by Batting avg)

Record: 11-13 Home: 6-6 Away: 5-7 Conference: 11-13

Player	avg	gp-gs	ab	r	h	2b	3b	hr	rbi	tb	slg%	bb	hp	so	gdp	ob%	sf	sh	sb-att	ро	а	е	fld%
14 Wood, Matt	.413	24-24	92	21	38	7	2	7	29	70	.761	12	2	10	0	.468	5	2	2-4	196	14	3	.986
1 Harry, Jay	.347	24-24	98	21	34	6	2	4	9	56	.571	8	3	12	0	.409	1	0	0-2	36	73	5	.956
7 Pittaro, C.J.	.293	15-11	41	8	12	2	0	0	4	14	.341	6	0	10	1	.383	0	0	0-0	7	16	3	.885
41 Spiegel, Josh	.278	24-23	97	16	27	7	1	6	22	54	.557	6	2	29	1	.330	1	0	0-0	83	1	0	1.000
3 Bartels, Cole	.274	24-24	95	18	26	5	0	1	9	34	.358	12	6	7	2	.386	1	0	2-2	152	7	3	.981
22 Piacentino, Johnny	.258	24-24	93	11	24	3	3	2	17	39	.419	10	3	25	3	.343	2	0	0-0	50	0	1	.980
30 Steele, Anthony	.237	16-10	38	1	9	0	0	0	3	9	.237	7	0	13	1	.356	0	0	0-0	1	0	0	1.000
35 Gerlott, Billy	.235	24-22	85	15	20	6	1	6	20	46	.541	10	1	17	5	.320	1	0	2-2	34	1	1	.972
13 Kelley, Tayven	.234	19-16	64	11	15	4	2	0	7	23	.359	3	0	30	0	.269	0	1	2-2	31	1	1	.970
40 Kailher, Ben	.222	14-9	36	4	8	0	0	0	2	8	.222	5	0	10	1	.317	0	0	1-2	13	25	3	.927
2 Hannon, Kyle	.179	10-9	39	7	7	2	0	3	6	18	.462	3	0	12	0	.238	0	0	2-2	7	16	5	.821
19 Cease, Derek	.157	21-16	51	8	8	1	0	0	3	9	.176	10	0	14	1	.295	0	0	1-1	20	51	6	.922
4 Cooper, Tyson	.125	10-4	16	1	2	0	0	0	0	2	.125	2	0	4	0	.222	0	0	0-0	7	7	2	.875
15 Franks, Brendan	.000	5-0	2	1	0	0	0	0	0	0	.000	0	0	1	1	.000	0	0	0-0	0	0	0	.000
23 Cooper, Jake	.000	1-0	1	0	0	0	0	0	0	0	.000	0	0	0	0	.000	0	0	0-0	0	0	0	.000
46 Burke, Noah	.000	2-0	1	0	0	0	0	0	0	0	.000	1	0	0	0	.500	0	0	0-0	0	0	0	.000
Totals	.271	24	849	143	230	43	11	29	131	382	.450	95	17	194	16	.352	11	3	12-17	645	249	37	.960
Opponents	.299	24	871	176	260	50	9	22	149	394	.452	107	32	204	14	.391	10	15	33-41	646	234	24	.973

LOB - Team (186), Opp (214). DPs turned - Team (17), Opp (17). IBB - Team (5), Wood, M. 4, Gerlott, B. 1, Opp (6).

(Conference games only Sorted by Earned run avg)

Player	era	w-l	app gs	сg	sho	sv	ip	h	r	er	bb	so	2b	3b	hr l	b/avg	wp	hp	bk:	sfa s	<u>sha</u>
33 Luensmann, Travis	3.25	2-1	8 6	0	0/0	1	36.0	32	17	13	14	33	4	0	0	.235	5	4	0	2	3
36 Shingledecker, Tyler	3.33	3-2	9 1	0	0/0	1	27.0	24	11	10	13	33	4	2	2	.229	6	3	0	0	0
24 Henline, Jaden	6.75	1-2	8 7	1	0/0	0	36.0	52	30	27	11	30	15	3	5	.347	3	2	0	1	2
20 Sclafani, Blaise	0.00	0-0	1 0	0	0/0	o	0.1	0	0	0	0	1	0	0	0	.000	0	0	0	0	0
5 Ertter, Carson	0.00	0-0	1 0	0	0/0	0	0.1	0	0	0	1	1	0	0	0	.000	1	1	0	0	0
31 Partridge, Ryan	3.38	0-0	6 0	0	0/0	0	8.0	6	3	3	5	4	2	0	0	.222	0	2	0	0	0
37 Morales, Jordan	4.32	0-0	11 1	0	0/0	0	16.2	22	10	8	5	21	4	0	3	.314	5	0	3	0	2
18 Mellott, Mason	6.56	1-2	11 0	0	0/0	1	23.1	24	18	17	7	20	4	2	3	.250	6	2	0	0	3
12 Tulio, Kellan	6.75	1-2	7 4	0	0/0	1	17.1	19	19	13	14	25	3	1	3	.275	3	5	0	1	1
25 Renner, Chase	7.20	0-1	4 1	0	0/0	0	5.0	11	7	4	2	3	2	0	0	.478	1	1	0	1	1
21 Miller, Steven	7.66	3-2	11 2	0	0/0	0	22.1	31	19	19	16	15	5	0	3	.337	3	1	0	2	1
29 Kohls, Carson	9.00	0-0	4 0	0	0/0	0	6.0	4	6	6	6	3	0	0	1	.200	2	1	0	0	1
27 Molsky, Tommy	11.70	0-1	4 2	0	0/0	0	10.0	15	14	13	7	9	2	0	2	.349	5	5	0	1	1
30 Steele, Anthony	16.20	0-0	2 0	0	0/0	0	1.2	3	4	3	2	2	1	0	0	.375	0	4	0	0	0
11 Rogers, Chad	31.50	0-0	3 0	0	0/0	0	4.0	12	14	14	3	3	4	1	0	.522	3	1	0	2	0
17 Gregory, Seneca	36.00	0-0	1 0	0	0/0	0	1.0	5	4	4	1	1	0	0	0	.714	1	0	0	0	0
Totals	6.45	11-13	24 24	1	0/0	4	215.0	260	176	154	107	204	50	9	22	.299	44	32	3	10	15
Opponents	5.22	13-11	24 24	0	1/1	3	215.1	230	143	125	95	194	43	11	29	.271	19	17	7	11	3

PB - Team (3), Wood, M. 3, Opp (6). Pickoffs - Team (1), Luensmann, T 1. SBA/ATT - Wood, M. (32-39), Luensmann, T (7-9), Tulio, K. (6-6), Miller, S. (6-6), Henline, J. (3-5), Mellott, M. (5-5), Shingledeck (3-3), Rogers, C. (2-2), Morales, J. (0-2), Gregory, S. (0-1), Spiegel, J. (1-1), Renner, C. (0-1), Molsky, T. (1-1).

PAGE 26 | PENN STATE VS. MIAMI RADIO/TV ROSTER



O Grant Norris IF, Gr.



1 Jay Harry IF, Jr.



2 Kyle Hannon IF/OF, Jr.



3 Thomas Bramley IF/C, Gr.



4 Tyson Cooper C/IF, R-Jr.



5 Carson Ertter LHP, Sr.



7 C.J. Pittaro IF, Jr.



8 Jimmy Nugent C, Fr.



9 Connor Throneberry 1B/P, R-Fr.



10 Ben DeMell RHP, R-Fr.



11 Chad Rogers RHP, Jr.



12 Kellan Tulio LHP, Sr.



13 Tayven Kelley OF, Sr.



15 Brenden Franks 1B, Sr.



17 Seneca Gregory RHP, R-Fr.



19 Derek Cease IF/P, So.



20 Blaise Sclafani RHP, Sr.+



21 Steven Miller RHP, Sr.+



22 Johnny Piacentino OF, Sr.



23 Jake Cooper IF, R-Fr.



24 Jaden Henline RHP, Jr.



25 Chase Renner RHP, So.



27 Tommy Molsky RHP, So.



28 Bobby Marsh OF/1B, Sr.



29 Carson Kohls RHP, Jr.



30 Anthony Steele 1B/OF/P, Fr.



31 Ryan Partridge LHP, Jr.



32 Ty Torti IF, Fr.



33 Travis Luensmann RHP, Jr.



34 CJ Carmichael IF, Fr.



35 Billy Gerlott OF/1B, R-So.



36 Aiden Coleman RHP, Fr.



37 Jordan Morales LHP, Sr.



40 Ben Kailher IF, Sr.



41 Josh Spiegel C/1B, R-Sr.



42 Brandon Wingenroth IF/P, Fr.



43 Jacob Coffin LHP, Fr.



44 Daniel Ouderkirk RHP, Gr.



49 James Lordi LHP, Fr.