

# 2014-15 @PENNSTATEMBB NOTES

GoPSUsports.com / pennstatebasketball @PennStateMBB

CONTACT: Alissa Clendenen | 814-863-3163 (o) | 814-777-5126 (c) | @GoPSUAlissaC

### **PENN STATE vs. RUTGERS**

Saturday, Jan. 24, 2015 | Noon | Bryce Jordan Center | University Park, Pa.

### SCHEDULE/RESULTS

N14         Fri.         MORGAN STATE         BTN+         W, 61-48           N16         Sun.         FORDHAM         BTN         W, 73-54           N20         Thu.         vs. Charlotte <sup>1</sup> ESPNU         L, 106-97 (2ot)           N21         Fri.         vs. Cornell <sup>1</sup> ESPN3         W, 72-71           N23         Sun.         Southern California <sup>1</sup> ESPN3         W, 63-61           N25         Tue.         AKRON <sup>2</sup> ESPNU         W, 61-58           D6         Sat.         at Marshall         CBSS         W, 73-69           D10         Wed.         DUQUESNE         BTN         W, 64-62           D14         Sun.         GEORGE WASHINGTON         ESPN3         W, 73-68           D20         Sat.         DREXEL (PPL Center)         ESPN3         W, 73-68           D21         Wed.         at Wisconsin         BTN         L, 89-72           J3         Sat.         at Rutg	DATE		OPPONENT TV TIM		TIME/RESULT
N20         Thu.         vs. Charlotte <sup>1</sup> ESPNU         L, 106-97 (2ct)           N21         Fri.         vs. Cornell <sup>1</sup> ESPN3         W, 72-71           N23         Sun.         Southern California <sup>1</sup> ESPN3         W, 63-61           N25         Tue.         AKRON <sup>2</sup> ESPN3         W, 63-61           N25         Tue.         AKRON <sup>2</sup> ESPN3         W, 72-72           N28         Fri.         at Bucknell          W, 88-80           D3         Wed.         VIRGINIA TECH <sup>3</sup> ESPNU         W, 61-58           D6         Sat.         at Marshall         CBSS         W, 73-69           D10         Wed.         DUQUESNE         BTN         W, 64-62           D14         Sun.         GEORGE WASHINGTON         ESPN3         W, 73-68           D20         Sat.         DREXEL (PPL Center)         ESPN3         W, 73-64           D3         Wed.         at Rutgers         ESPN2         L, 50-46           J6         Tue.         MICHIGAN         BTN         L, 76-73           J17         Sat.         at Indiana         BTN         L, 76-73           J17         Sat.         PUR	N14	Fri.	MORGAN STATE	BTN+	W, 61-48
N21         Fri.         vs. Cornell <sup>1</sup> ESPN3         W, 72-71           N23         Sun.         Southern California <sup>1</sup> ESPN3         W, 63-61           N25         Tue.         AKRON <sup>2</sup> ESPN3         W, 78-72           N28         Fri.         at Bucknell          W, 88-80           D3         Wed.         VIRGINIA TECH <sup>3</sup> ESPNU         W, 61-58           D6         Sat.         at Marshall         CBSS         W, 73-69           D10         Wed.         DUQUESNE         BTN         W, 64-62           D14         Sun.         GEORGE WASHINGTON         ESPN3         W, 64-51           D20         Sat.         DREXEL (PPL Center)         ESPN3         W, 73-68           D22         Mon.         DARTMOUTH         BTN+         W, 69-49           D31         Wed.         at Wisconsin         BTN         L, 89-72           J3         Sat.         at Rutgers         ESPN2         L, 50-46           J6         Tue.         MICHIGAN         BTN         L, 76-73           J17         Sat.         PURDUE         ESPNU         L, 84-77 (ot)           J21         Wed.         at Michigan S	N16	Sun.	FORDHAM	BTN	W, 73-54
N23         Sun.         Southern California <sup>1</sup> ESPN3         W, 63-61           N25         Tue.         AKRON <sup>2</sup> ESPN3         W, 78-72           N28         Fri.         at Bucknell          W, 88-80           D3         Wed.         VIRGINIA TECH <sup>3</sup> ESPNU         W, 61-58           D6         Sat.         at Marshall         CBSS         W, 73-69           D10         Wed.         DUQUESNE         BTN         W, 64-62           D14         Sun.         GEORGE WASHINGTON         ESPN3         W, 64-51           D20         Sat.         DREXEL (PPL Center)         ESPN3         W, 73-68           D22         Mon.         DARTMOUTH         BTN+         W, 69-49           D31         Wed.         at Wisconsin         BTN         L, 89-72           J3         Sat.         at Rutgers         ESPN2         L, 50-46           J6         Tue.         MICHIGAN         BTN         L, 76-73           J17         Sat.         PURDUE         ESPNU         L, 84-77 (ot)           J21         Wed.         at Michigan State         BTN         1, 66-60           J24         Sat.         RUTGERS	N20	Thu.	vs. Charlotte <sup>1</sup>	ESPNU	L, 106-97 (2ot)
N25         Tue.         AKRON <sup>2</sup> ESPN3         W, 78-72           N28         Fri.         at Bucknell          W, 88-80           D3         Wed.         VIRGINIA TECH <sup>3</sup> ESPNU         W, 61-58           D6         Sat.         at Marshall         CBSS         W, 73-69           D10         Wed.         DUQUESNE         BTN         W, 64-62           D14         Sun.         GEORGE WASHINGTON         ESPN3         W, 64-51           D20         Sat.         DREXEL (PPL Center)         ESPN3         W, 73-68           D22         Mon.         DARTMOUTH         BTN+         W, 69-49           D31         Wed.         at Wisconsin         BTN         L, 89-72           J3         Sat.         at Rutgers         ESPN2         L, 50-46           J6         Tue.         MICHIGAN         BTN         L, 76-73           J17         Sat.         PURDUE         ESPNU         L, 84-77 (ot)           J21         Wed.         at Michigan State         BTN         1, 66-60           J24         Sat.         RUTGERS         ESPNU         Noon           J28         Wed.         MINNESOTA         BTN<	N21	Fri.	vs. Cornell <sup>1</sup>	ESPN3	
N28         Fri.         at Bucknell          W, 88-80           D3         Wed.         VIRGINIA TECH <sup>3</sup> ESPNU         W, 61-58           D6         Sat.         at Marshall         CBSS         W, 73-69           D10         Wed.         DUQUESNE         BTN         W, 64-62           D14         Sun.         GEORGE WASHINGTON         ESPN3         W, 64-51           D20         Sat.         DREXEL (PPL Center)         ESPN3         W, 73-68           D22         Mon.         DARTMOUTH         BTN+         W, 69-49           D31         Wed.         at Wisconsin         BTN         L, 89-72           J3         Sat.         at Rutgers         ESPN2         L, 50-46           J6         Tue.         MICHIGAN         BTN         L, 76-73           J17         Sat.         PURDUE         ESPNU         L, 84-77 (ot)           J21         Wed.         at Michigan State         BTN         L, 66-60           J24         Sat.         RUTGERS         ESPNU         Noon           J28         Wed.         MINNESOTA         BTN         1 p.m.           F4         Wed.         at Illinois         BTN <td>N23</td> <td>Sun.</td> <td>Southern California<sup>1</sup></td> <td>ESPN3</td> <td>W, 63-61</td>	N23	Sun.	Southern California <sup>1</sup>	ESPN3	W, 63-61
D3         Wed.         VIRGINIA TECH <sup>3</sup> ESPNU         W, 61-58           D6         Sat.         at Marshall         CBSS         W, 73-69           D10         Wed.         DUQUESNE         BTN         W, 64-62           D14         Sun.         GEORGE WASHINGTON         ESPN3         W, 64-51           D20         Sat.         DREXEL (PPL Center)         ESPN3         W, 73-68           D22         Mon.         DARTMOUTH         BTN+         W, 69-49           D31         Wed.         at Wisconsin         BTN         L, 89-72           J3         Sat.         at Rutgers         ESPN2         L, 50-46           J6         Tue.         MICHIGAN         BTN         L, 73-64           J13         Tue.         at Indiana         BTN         L, 76-73           J17         Sat.         PURDUE         ESPNU         L, 66-60           J24         Sat.         RUTGERS         ESPNU         Noon           J28         Wed.         MINNESOTA         BTN         7 p.m.           J31         Sat.         at Illinois         BTN         9 p.m.           F4         Wed.         at Maryland         BTN <t< td=""><td>N25</td><td>Tue.</td><td>AKRON<sup>2</sup></td><td>ESPN3</td><td>W, 78-72</td></t<>	N25	Tue.	AKRON <sup>2</sup>	ESPN3	W, 78-72
D6         Sat.         at Marshall         CBSS         W, 73-69           D10         Wed.         DUQUESNE         BTN         W, 64-62           D14         Sun.         GEORGE WASHINGTON         ESPN3         W, 64-62           D14         Sun.         GEORGE WASHINGTON         ESPN3         W, 64-51           D20         Sat.         DREXEL (PPL Center)         ESPN3         W, 73-68           D22         Mon.         DARTMOUTH         BTN+         W, 69-49           D31         Wed.         at Wisconsin         BTN         L, 89-72           J3         Sat.         at Rutgers         ESPN2         L, 50-46           J6         Tue.         MICHIGAN         BTN         L, 73-64           J13         Tue.         at Indiana         BTN         L, 76-73           J17         Sat.         PURDUE         ESPNU         L, 84-77 (ot)           J21         Wed.         at Michigan State         BTN         L, 66-60           J24         Sat.         RUTGERS         ESPNU         Noon           J28         Wed.         MINNESOTA         BTN         1p.m.           F4         Wed.         at Illinois         BTN </td <td>N28</td> <td>Fri.</td> <td>at Bucknell</td> <td></td> <td>W, 88-80</td>	N28	Fri.	at Bucknell		W, 88-80
D10         Wed.         DUQUESNE         BTN         W, 64-62           D14         Sun.         GEORGE WASHINGTON         ESPN3         W, 64-51           D20         Sat.         DREXEL (PPL Center)         ESPN3         W, 73-68           D22         Mon.         DARTMOUTH         BTN+         W, 69-49           D31         Wed.         at Wisconsin         BTN         L, 89-72           J3         Sat.         at Rutgers         ESPN2         L, 50-46           J6         Tue.         MICHIGAN         BTN         L, 73-64           J13         Tue.         at Indiana         BTN         L, 66-60           J24         Sat.         RUTGERS         ESPNU         L, 66-60           J24         Sat.         RUTGERS         ESPNU         Noon           J28         Wed.         MINNESOTA         BTN         1, p.m.           J31         Sat.         at Illinois         BTN         1, p.m.           J31         Sat.         at Maryland         BTN         8:30 p.m.           J24         Sat.         At Maryland         BTN         8:30 p.m.           J31         Sat.         At Ohio State         BTN	D3	Wed.	VIRGINIA TECH <sup>3</sup>	ESPNU	W, 61-58
D14         Sun.         GEORGE WASHINGTON         ESPN3         W, 64-51           D20         Sat.         DREXEL (PPL Center)         ESPN3         W, 73-68           D22         Mon.         DARTMOUTH         BTN+         W, 69-49           D31         Wed.         at Wisconsin         BTN         L, 89-72           J3         Sat.         at Rutgers         ESPN2         L, 50-46           J6         Tue.         MICHIGAN         BTN         L, 73-64           J13         Tue.         at Indiana         BTN         L, 76-73           J17         Sat.         PURDUE         ESPNU         L, 66-60           J24         Sat.         RUTGERS         ESPNU         Noon           J28         Wed.         MINNESOTA         BTN         1, p.m.           J31         Sat.         at Ullinois         BTN         1, p.m.           F4         Wed.         at Maryland         BTN         8:30 p.m.           F7         Sat.         NEBRASKA         ESPNU         4 p.m.           F11         Wed.         at Ohio State         BTN         7 p.m.           F13         Sat.         MARYLAND         BTN         7 p.m	D6	Sat.	at Marshall	CBSS	W, 73-69
D20         Sat.         DREXEL (PPL Center)         ESPN3         W, 73-68           D22         Mon.         DARTMOUTH         BTN+         W, 69-49           D31         Wed.         at Wisconsin         BTN         L, 89-72           J3         Sat.         at Rutgers         ESPN2         L, 50-46           J6         Tue.         MICHIGAN         BTN         L, 73-64           J13         Tue.         at Indiana         BTN         L, 76-73           J17         Sat.         PURDUE         ESPNU         L, 84-77 (ot)           J21         Wed.         at Michigan State         BTN         L, 66-60           J24         Sat.         RUTGERS         ESPNU         Noon           J28         Wed.         MINNESOTA         BTN         7 p.m.           J31         Sat.         at Illinois         BTN         1 p.m.           F4         Wed.         at Maryland         BTN         8:30 p.m.           F7         Sat.         NEBRASKA         ESPNU         4 p.m.           F11         Wed.         at Ohio State         BTN         7 p.m.           F13         Sat.         At Northwestern         ESPNU	D10	Wed.	DUQUESNE	BTN	W, 64-62
D22         Mon.         DARTMOUTH         BTN+         W, 69-49           D31         Wed.         at Wisconsin         BTN         L, 89-72           J3         Sat.         at Rutgers         ESPN2         L, 50-46           J6         Tue.         MICHIGAN         BTN         L, 73-64           J13         Tue.         at Indiana         BTN         L, 76-73           J17         Sat.         PURDUE         ESPNU         L, 84-77 (ot)           J21         Wed.         at Michigan State         BTN         L, 66-60           J24         Sat.         RUTGERS         ESPNU         Noon           J28         Wed.         MINNESOTA         BTN         7 p.m.           J31         Sat.         at Illinois         BTN         1 p.m.           F4         Wed.         at Maryland         BTN         8:30 p.m.           F7         Sat.         NEBRASKA         ESPNU         4 p.m.           F11         Wed.         at Ohio State         BTN         7 p.m.           F13         Sat.         MARYLAND         BTN         8:30 p.m.           F14         Sat.         MARYLAND         BTN         7 p.m.	D14	Sun.	GEORGE WASHINGTON	ESPN3	W, 64-51
D31         Wed.         at Wisconsin         BTN         L, 89-72           J3         Sat.         at Rutgers         ESPN2         L, 50-46           J6         Tue.         MICHIGAN         BTN         L, 73-64           J13         Tue.         at Indiana         BTN         L, 76-73           J17         Sat.         PURDUE         ESPNU         L, 84-77 (ot)           J21         Wed.         at Michigan State         BTN         L, 66-60           J24         Sat.         RUTGERS         ESPNU         Noon           J28         Wed.         MINNESOTA         BTN         7 p.m.           J31         Sat.         at Illinois         BTN         1 p.m.           F4         Wed.         at Maryland         BTN         8:30 p.m.           F7         Sat.         NEBRASKA         ESPNU         4 p.m.           F11         Wed.         at Ohio State         BTN         7 p.m.           F14         Sat.         MARYLAND         BTN         7 p.m.           F21         Sat.         at Northwestern         ESPNU         3 p.m.           F28         Sat.         IOWA         ESPNU         6 p.m.	D20	Sat.	DREXEL (PPL Center)	ESPN3	W, 73-68
J3         Sat.         at Rutgers         ESPN2         L, 50-46           J6         Tue.         MICHIGAN         BTN         L, 73-64           J13         Tue.         at Indiana         BTN         L, 76-73           J17         Sat.         PURDUE         ESPNU         L, 84-77 (ot)           J21         Wed.         at Michigan State         BTN         L, 66-60           J24         Sat.         RUTGERS         ESPNU         Noon           J28         Wed.         MINNESOTA         BTN         7 p.m.           J31         Sat.         at Illinois         BTN         1 p.m.           F4         Wed.         at Maryland         BTN         8:30 p.m.           F7         Sat.         NEBRASKA         ESPNU         4 p.m.           F11         Wed.         at Ohio State         BTN         7 p.m.           F13         Sat.         MARYLAND         BTN         8:30 p.m.           F14         Sat.         MARYLAND         BTN         7 p.m.           F21         Sat.         at Northwestern         ESPNU         3 p.m.           F28         Sat.         IOWA         ESPNU         6 p.m. <td>D22</td> <td>Mon.</td> <td>DARTMOUTH</td> <td>BTN+</td> <td>W, 69-49</td>	D22	Mon.	DARTMOUTH	BTN+	W, 69-49
J6Tue.MICHIGANBTNL, 73-64J13Tue.at IndianaBTNL, 76-73J17Sat.PURDUEESPNUL, 84-77 (ot)J21Wed.at Michigan StateBTNL, 66-60J24Sat.RUTGERSESPNUNoonJ28Wed.MINNESOTABTN7 p.m.J31Sat.at IllinoisBTN1 p.m.F4Wed.at MarylandBTN8:30 p.m.F7Sat.NEBRASKAESPNU4 p.m.F11Wed.at Ohio StateBTN7 p.m.F14Sat.MARYLANDBTN8:30 p.m.F18Wed.WISCONSINBTN7 p.m.F21Sat.at NorthwesternESPNU3 p.m.F28Sat.IOWAESPNU6 p.m.M4Wed.OHIO STATEBTN6 p.m.	D31	Wed.	at Wisconsin	BTN	L, 89-72
J13Tue.at IndianaBTNL, 76-73J17Sat.PURDUEESPNUL, 84-77 (ot)J21Wed.at Michigan StateBTNL, 66-60J24Sat.RUTGERSESPNUNoonJ28Wed.MINNESOTABTN7 p.m.J31Sat.at IllinoisBTN1 p.m.F4Wed.at MarylandBTN8:30 p.m.F7Sat.NEBRASKAESPNU4 p.m.F11Wed.at Ohio StateBTN7 p.m.F14Sat.MARYLANDBTN8:30 p.m.F18Wed.WISCONSINBTN7 p.m.F21Sat.at NorthwesternESPNU3 p.m.F28Sat.IOWAESPNU6 p.m.M4Wed.OHIO STATEBTN6 p.m.	J3	Sat.	at Rutgers	ESPN2	
J17Sat.PURDUEESPNUL, 84-77 (ot)J21Wed.at Michigan StateBTNL, 66-60J24Sat.RUTGERSESPNUNoonJ28Wed.MINNESOTABTN7 p.m.J31Sat.at IllinoisBTN1 p.m.F4Wed.at MarylandBTN8:30 p.m.F7Sat.NEBRASKAESPNU4 p.m.F11Wed.at Ohio StateBTN7 p.m.F14Sat.MARYLANDBTN8:30 p.m.F18Wed.WISCONSINBTN7 p.m.F21Sat.at NorthwesternESPNU3 p.m.F28Sat.IOWAESPNU6 p.m.M4Wed.OHIO STATEBTN6 p.m.	J6	Tue.	MICHIGAN	BTN	L, 73-64
J21Wed.at Michigan StateBTNL, 66-60J24Sat.RUTGERSESPNUNoonJ28Wed.MINNESOTABTN7 p.m.J31Sat.at IllinoisBTN1 p.m.F4Wed.at MarylandBTN8:30 p.m.F7Sat.NEBRASKAESPNU4 p.m.F11Wed.at Ohio StateBTN7 p.m.F14Sat.MARYLANDBTN8:30 p.m.F15Sat.MARYLANDBTN7 p.m.F16Sat.MARYLANDBTN7 p.m.F21Sat.at NorthwesternESPNU3 p.m.F28Sat.IOWAESPNU6 p.m.M4Wed.OHIO STATEBTN6 p.m.	J13	Tue.	at Indiana	BTN	L, 76-73
J24Sat.RUTGERSESPNUNoonJ28Wed.MINNESOTABTN7 p.m.J31Sat.at IllinoisBTN1 p.m.F4Wed.at MarylandBTN8:30 p.m.F7Sat.NEBRASKAESPNU4 p.m.F11Wed.at Ohio StateBTN7 p.m.F14Sat.MARYLANDBTN8:30 p.m.F18Wed.WISCONSINBTN7 p.m.F21Sat.at NorthwesternESPNU3 p.m.F28Sat.IOWAESPNU6 p.m.M4Wed.OHIO STATEBTN6 p.m.	J17	Sat.		ESPNU	L, 84-77 (ot)
J28Wed.MINNESOTABTN7 p.m.J31Sat.at IllinoisBTN1 p.m.F4Wed.at MarylandBTN8:30 p.m.F7Sat.NEBRASKAESPNU4 p.m.F11Wed.at Ohio StateBTN7 p.m.F14Sat.MARYLANDBTN8:30 p.m.F18Wed.WISCONSINBTN7 p.m.F21Sat.at NorthwesternESPNU3 p.m.F28Sat.IOWAESPNU6 p.m.M4Wed.OHIO STATEBTN6 p.m.	J21	Wed.	at Michigan State	BTN	L, 66-60
J31Sat.at IllinoisBTN1 p.m.F4Wed.at MarylandBTN8:30 p.m.F7Sat.NEBRASKAESPNU4 p.m.F11Wed.at Ohio StateBTN7 p.m.F14Sat.MARYLANDBTN8:30 p.m.F18Wed.WISCONSINBTN7 p.m.F21Sat.at NorthwesternESPNU3 p.m.F28Sat.IOWAESPNU6 p.m.M4Wed.OHIO STATEBTN6 p.m.	J24	Sat.	RUTGERS	ESPNU	Noon
F4Wed.at MarylandBTN8:30 p.m.F7Sat.NEBRASKAESPNU4 p.m.F11Wed.at Ohio StateBTN7 p.m.F14Sat.MARYLANDBTN8:30 p.m.F18Wed.WISCONSINBTN7 p.m.F21Sat.at NorthwesternESPNU3 p.m.F28Sat.IOWAESPNU6 p.m.M4Wed.OHIO STATEBTN6 p.m.	J28	Wed.	MINNESOTA	BTN	7 p.m.
F7Sat.NEBRASKAESPNU4 p.m.F11Wed.at Ohio StateBTN7 p.m.F14Sat.MARYLANDBTN8:30 p.m.F18Wed.WISCONSINBTN7 p.m.F21Sat.at NorthwesternESPNU3 p.m.F28Sat.IOWAESPNU6 p.m.M4Wed.OHIO STATEBTN6 p.m.	J31	Sat.	at Illinois	BTN	1 p.m.
F11Wed.at Ohio StateBTN7 p.m.F14Sat.MARYLANDBTN8:30 p.m.F18Wed.WISCONSINBTN7 p.m.F21Sat.at NorthwesternESPNU3 p.m.F28Sat.IOWAESPNU6 p.m.M4Wed.OHIO STATEBTN6 p.m.	F4	Wed.	at Maryland	BTN	8:30 p.m.
F14Sat.MARYLANDBTN8:30 p.m.F18Wed.WISCONSINBTN7 p.m.F21Sat.at NorthwesternESPNU3 p.m.F28Sat.IOWAESPNU6 p.m.M4Wed.OHIO STATEBTN6 p.m.		Sat.	NEBRASKA	ESPNU	4 p.m.
F18Wed.WISCONSINBTN7 p.m.F21Sat.at NorthwesternESPNU3 p.m.F28Sat.IOWAESPNU6 p.m.M4Wed.OHIO STATEBTN6 p.m.	F11	Wed.	at Ohio State	BTN	
F21Sat.at NorthwesternESPNU3 p.m.F28Sat.IOWAESPNU6 p.m.M4Wed.OHIO STATEBTN6 p.m.	F14	Sat.	MARYLAND	BTN	8:30 p.m.
F28Sat.IOWAESPNU6 p.m.M4Wed.OHIO STATEBTN6 p.m.		Wed.			7 p.m.
M4 Wed. OHIO STATE BTN 6 p.m.	F21	Sat.	at Northwestern	ESPNU	
	F28		IOWA	ESPNU	6 p.m.
M8 Sun. at Minnesota CBS/BTN TBA	M4	Wed.		BTN	6 p.m.
	M8	Sun.	at Minnesota	CBS/BT	N TBA

GAME 20	
PENN STATE	
NITTANY LIONS	
2014-15 Record:	12



SETTING THE SCENE | After opening with four of six games on the

road, the Penn State men's basketball team returns to the Bryce

Jordan Center for a two-game homestand beginning at noon Sat-

urday vs. Rutgers. The game vs. the Scarlet Knights marks the first

The Nittany Lions remain in the hunt for their first Big Ten win af-

ter each of the the last five games were decided by single digits,

**RUTGERS** | The Scarlet Knights are 10-10 overall and 2-5 in the Big

Ten with losses in each of their last three games. [MORE: Page 2]

THE SERIES | Penn State and Rutgers have met 67 times, dating back to 1922. The Lions hold a 37-30 advantage in the series and a

24-8 mark when playing in University Park. [MORE: Page 2]

repeat league opponent for Penn State this season.

an average of fewer than six points (5.8).

Shep GARNER Fr. | G

9.4 ppg, 2.3 apg, 41% FG

Last Game L, 66-60 at Michigan Sta

Patrick Chambe **Head Coach** 92-94/6th seaso Career Record Record @ PSU 50-66/4th seaso

### **Top Players**

D.J. Newbill (21.9 ppg, 4.5 rpg, 3.1 apg) Brandon Taylor (9.6 ppg, 6.0 rpg, 0.9 bpg)

	SCARLET KNIG	hts 🔣
en	2014-15 Record:	10-10, 2-5 Big Ten
te	Last Game	L, 54-50 vs. Michigan
ers on	Head Coach Career Record	Eddie Jordan 22-30/second season
on	Record @ School	same

DIITCEDO

**Top Players** Myles Mack (14.7 ppg, 4.8 rpg, 4.4 apg) Kadeem Jack (12.8 ppg, 6.5 rpg, 1.2 spg)

**OUICK HITS** 

GAMEDAY
INFO



TV	ESPNU
	Clay Matvick (play-by-play)
	Sean Harrington (analysis)
Radio	Penn State Sports Network
	Steve Jones (play-by-play)
	Dick Jerardi (analysis)
Sirius / XM	132 / 196
Series	PSU leads, 37-30
Live Stats	GoPSUsports.com
Twitter	@PennStateMBB

LAST FIVE GAMES | In the last five games, all decided by average of 5.8 points, D.J. Newbill is averaging 22.0 ppg with Brandon Taylor and Shep Garner each providing 8.4 ppg. Five players are shooting 45 percent or better from field, including Donovon Jack who is 10-14 and hitting 71.4 percent of shots.

LEADER | Senior guard D.J. Newbill, the top scorer among the Power 5 conferences and fourth in Division I, has paced the Nittany Lions throughout the season with 21.9 ppg. He has scored 64 points in the last two games and has 11 outings of 20-plus points and two with more than 30. He is 9th all-time in PSU career scoring and has the record for a three-year player. [MORE: 17]

37 POINTS | D.J. Newbill scored a record-setting 37 points in Penn State's overtime loss to Purdue, 84-77, Jan. 17 in the Bryce Jordan Center. Newbill's effort is an arena record, record vs. a Big Ten team, eighth-most all-time and the most for a PSU player since 1965. It also is a season high for any Big Ten player. [RECAP: Page 35]

Ross TRAVIS Sr. | F

4.8 ppg, 7.0 rpg

Brandon TAYLOR Jr. | F

9.6 ppg, 6.0 rpg, 0.9 bpg

### B1G TOURNAMENT - Chicago, Ill. (United Center)

M11	Wed.	First Round	
M12	Thu.	Second Round	
M13	Fri.	Quarterfinals	
M14	Sat.	Semifinals	
M15	Sun.	Final	
		sic (Charleston, S.C.)	SINGLE PLAYS

 Charleston Classic (University Park, Pa.) 3 - B1G/ACC Challenge (University Park, Pa.)

Michigan Indiana Purdue Michigan State Nebraska Illinois Northwestern

lowa


IABLE OF CONTENTS			
Schedule, Results & Main Storylines1	Devin Foster11	Brandon Taylor18	Records Watch24
Gameday Info2	Shep Garner12	Geno Thorpe 19	2014-15 Statistics & Leaders25
Notes and Media Info3-6	Donovon Jack13	Ross Travis20	2014-15 Big Ten Stats & Starters
Roster, Breakdown & Headshots7-8	John Johnson14	Isaiah Washington21	Highs & Lows27
PLAYER NOTES9-22	Kevin Montminy15	Alan Wisniewski22	Specialty Stats/Charting PSU28
Payton Banks9	Julian Moore16	HEAD COACH PATRICK CHAMBERS	The Last Time29
Jordan Dickerson10	D.J. Newbill17	STATISTICS24-29	BOX SCORES

21.9 ppg, 45 rpg, 3.1 apg



### **POSSIBLE STARTERS**

8.1 ppg, 2.2 rpg, 0.9 spg



## **GAMEDAY** INFO

### THE MATCHUP

### SCOUTING RUTGERS

- The Scarlet Knights are 10-10 on the season with a 2-5 mark in the Big Ten. Penn State fell to Rutgers in the teams' first meeting Jan. 3 in Piscataway.
- Rutgers also defeated No. 4 Wisconsin, 67-62, in the RAC and have losses to Northwestern, Nebraska, Maryland, Minnesota and Michigan. The Knights are 0-3 on the road in Big Ten play.
- All but one Big Ten game has been decided by single digits with Rutgers' last three losses being separated by an average of 7.0 points
- Myles Mack leads Rutgers with 14.7 ppg on the season, an average that went up to 16.3 ppg in conferencer play.
- Rutgers' top 3 scorers are meeting or exceeding their overall scoring average vs. league opponents. In seven Big Ten games, Mack, Kadeem Jack and Bishop Daniels are all producing double-figure scoring.

### 14-15 PLAYERS VS. THE KNIGHTS

The matchup Jan. 3 was the only meeting with Rutgers by current players. D.J. Newbill finished with 14 points and four assists, while Brandon Taylor joined him in double figures with 10 points and added a team-high seven rebounds.

### SERIES HISTORY

- Penn State and Rutgers have met 67 times previously with the Lions holding a 37-30 advantage in the series.
- Rutgers captured the first meeting this season with a 50-46 decision in Piscataway.
- The Nittany Lions hold a 24-8 advantage playing in University Park with the last home meeting taking place in 2006. Penn State fell, 76-71, in NIT first-round action in the Bryce Jordan Center
- The Scarlet Knights and Nittany Lions were both members of the Atlantic 10 Conference from 1976-79 and from 1982-1991. Penn State was 11-12 vs. Rutgers as an A10 conference foe.

### LAST TIME VS. RUTGERS

#

0

1

2

3

PISCATAWAY, N.J. (Jan. 3, 2015) - Despite trailing by as many as 14 in the first half and 11 at halftime. Penn State men's basketball rallied within one in the final minute of play, but could not complete the comeback in a 50-46 setback on the road at Rutgers Saturday evenina.

D.J. Newbill scored 14 for the Nittany Lions (12-3, 0-2), who have dropped two straight. It was the second-lowest scoring output this season for Newbill, who entered the game with Big Ten-leading 21.9 average.

### Myles Mack had 10 points and seven rebounds for the Scarlet Knights (9-6, 1-1 Big Ten), who gained their first Big Ten victory since joining the conference this season. [RECAP/BOX: Page 34]

### **THREE MORE NOTABALE GAMES**

Dec. 1, 2004 (PSU, 83-80): Then-freshman Geary Claxton scored 10 of his 17 points in the second half, including two decisive late-game foul shots, to give Penn State its third-consecutive win of the 2003-04 season. This was Penn State's last visit to the RAC.

Feb. 27, 1991 (RU, 92-70): Rutgers handed Penn State its largest loss of the season in the regular-season finale in Piscataway before the Nittany Lions went on a four-game winning streak through the Atlantic 10 tournament and the second round of the NCAA tournament.

March 21, 1990 (PSU, 58-55): In the National Invitational Tournament quarterfinal in Piscataway, Penn State rallied from a second-half deficit to defeat Rutgers for its first trip to the NIT semifinals.

### **NITTANY LIONS IN THE B1G**

First Season	
Regular-Season Record	115-267 (23rd Season)
Home Record	
Road Record	
Openers	
Home Openers	
Most Wins (season)	12-6 (1996); 2nd place finish
.500+ Seasons	
Last Year	6-12 (10th)
Best Start	
Longest Win Streak	
Longest Home Win Streak	
	12 (two seasons) 1995 & 1996
Most Road Wins	
Longest Road Win Streak	2 (3x), last 2010
B1G Tournament Record	9-17

#### AT A GLANCE PLAYER GP-GS PPG RPG MISC NOTES Career-high 7 pts vs Drexel; All but two FGs from 3-range Payton Banks (6-6, 220, F, R-Fr.) 16-0 1.6 0.9 3 steals John Johnson (6-1, 185, G, Sr.) 16-0 7.4 43% FG As of 1/12, suspended from team; Scored 10+ in 5 gms 1.7 D.J. Newbill (6-4, 205, G, Sr.) 19-19 Top NCAA Power 5 in scoring; 37 pts vs PUR; No. 9 in PSU career pts 21.9 4.5 3.1 apg Devin Foster (6-2, 205, G, Jr.) 5-0 2.2 1.6 6 pts, 5 rbds, 2 assts /Sportscenter Top play at MSU; first FG vs Purdue Donovon Jack (6-9, 210, F Jr.) 19-9 4.9 9-11 from field, 8-9 FTs in last 4 gms; No. 9 PSU career blocks (70) 5 3.6 0.9 bpg Brandon Taylor (6-6, 225, F, Jr.) 2nd on team in scoring, rebounds & blocks; 1st career D-D vs. Drexel 10 19-19 9.6 6.0 0.7 bpg 13 Geno Thorpe (6-3, 180, G, So.) 19-2 8.1 87% FT Top scorer off bench, Career-high 19 pts vs. Duquesne, 10+ in 6 gms 2.2 Kevin Montminy (6-3, 185, G, Sr.) 2-0 0.0 0.0 Nominee for NABC Good Works Team, 4.0 GPA last 6 semesters 14 ---21 Isaiah Washington (6-3, 160, G, Fr.) 1-0 1.0 0.0 1-2 FTs Scored first PSU point on FT vs. Fordham 32 Jordan Dickerson (7-1, 245, C, Jr.) 19-9 2.2 1.3 bpa Has started 9 gms; Had career-high 6 blocks vs. GW 3.1 19-19 2nd on team in assists/3rd in scoring; 10+ in 10 career games **33** Shep Garner (6-1, 185, G, Fr.) 9.4 2.7 2.3 apg 34 Alan Wisniewski (6-10, 235, F, Sr.) 5-0 0.0 1.0 Spells big men when in foul trouble ---Ross Travis (6-6, 225, F, Sr.) 19-18 4.8 7.0 15 steals 4th in B1G rebounding; Had season-high14 pts @ Bucknell, Indiana 43 Has seen action in 18 games; Averaging 5.3 minutes Julian Moore (6-10, 235, C, R-Fr.) 18-0 0.8 5 blocks 44 1.1

### TALE OF THE TAPE

B1G	STAT (14-15)	B1G	RU
65.3	Points Per Game	58.3	59.7
73.0	Opponent Points Per Game	62.9	62.3
43.6	Field-Goal Percentage	40.3	39.8
47.2	Opponent Field-Goal Percentage	40.5	39.9
6.0	3-pointers Per Game	4.4	4.9
30.0	3-point Field Goal Percentage	30.7	30.2
41.0	Opponent 3-point Field Goal %	30.9	31.0
68.0	Free-Throw Percentage	62.9	67.1
29.7	Rebounds Per Game	36.1	35.8
34.0	Opponent Rebounds Per Game	34.1	36.3
9.3	Assists Per Game	8.7	10.5
11.7	Turnovers Per Game	13.1	12.9
6.5	Steals Per Game	3.9	5.7
1.8	Blocks Per Game	2.9	4.4
	65.3           73.0           43.6           47.2           6.0           30.0           41.0           68.0           29.7           34.0           9.3           11.7           6.5	65.3       Points Per Game         73.0       Opponent Points Per Game         43.6       Field-Goal Percentage         47.2       Opponent Field-Goal Percentage         6.0       3-pointers Per Game         30.0       3-point Field Goal Percentage         41.0       Opponent 3-point Field Goal %         68.0       Free-Throw Percentage         29.7       Rebounds Per Game         34.0       Opponent Rebounds Per Game         9.3       Assists Per Game         11.7       Turnovers Per Game         6.5       Steals Per Game	65.3Points Per Game58.373.0Opponent Points Per Game62.943.6Field-Goal Percentage40.347.2Opponent Field-Goal Percentage40.56.03-pointers Per Game4.430.03-point Field Goal Percentage30.741.0Opponent 3-point Field Goal %30.968.0Free-Throw Percentage62.929.7Rebounds Per Game36.134.0Opponent Rebounds Per Game34.19.3Assists Per Game8.711.7Turnovers Per Game13.16.5Steals Per Game3.9

### **B1G STANDINGS** (thru 1/22 games)

	0vei	Conference	
	W-L	%	W-L %
Wisconsin	17-2	.895	5-1 .833
Indiana	15-4	.789	5-1 .833
Maryland	17-3	.850	5-2 .714
Michigan	12-7	.632	5-2 .714
lowa	13-6	.684	4-2 .667
Michigan State	13-6	.684	4-2 .667
Ohio State	15-5	.750	4-3 .571
Nebraska	11-7	.611	3-3 .500
Purdue	11-8	.579	3-3 .500
Illinois	13-7	.650	3-4 .429
Rutgers	10-10	.500	2-5 .286
Northwestern	10-9	.526	1-5 .167
Minnesota	12-8	.600	1-6 .143
PENN STATE	12-7	.632	0-6 .000

### **ALL-TIME VS. THE B1G**

TEAM	RECORD	LAST
Illinois	13-27	ILL, 60-55 (2/9/2014)
Indiana	10-35	IU, 76-73 (1/13/2015)
lowa	13-26	IOWA, 82-70 (2/15/2014)
Maryland	8-9	MD, 62-39 (12/1/2010)
Michigan	12-31	MICH, 73-64 (1/6/2015)
Michigan State	7-34	MSU, 66-60 (1/21/15)
Minnesota	10-32	MINN, 63-56 (3/13/2014)
Nebraska	4-5	NEB, 80-67 (2/20/2014)
Northwestern	28-15	PSU, 59-32 (3/6/2014)
Ohio State	15-32	PSU, 65-63 (2/27/2014)
Purdue	12-31	PUR, 84-77 1/17/2015)
Rutgers	37-30	RU, 50-46 (1/3/2015)
Wisconsin	10-32	WIS, 89-72 (12/31/2014)

### THIS WEEK IN THE B1G

Tue, Jan. 20	Michigan at Rutgers, 6:30 p.m.	MICH, 54-40
	Minnesota at Nebraska, 8:30 p.m.	NEB, 52-49
	#25 -/ Iowa at #6/5 Wisconsin, 9 p.m.	WIS, 82-50
Wed, Jan. 21	Penn State at Michigan State, 7 p.m	MSU, 66-60
	Purdue at Illinois, 9 p.m.	ILL, 66-57
Thu, Jan. 22	Ohio State at Northwestern, 7 p.m.	OSU, 69-67
	#13/8 Maryland at #23/23 Indiana, 9 p.m	n. IU, 89-70
Sat, Jan. 24	Rutgers at Penn State, Noon	ESPNU
	#25/- Iowa at Purdue, Noon	BTN
	Illinois at Minnesota, 2:15 p.m.	BTN
	Michigan State at Nebraska, 4 p.m.	ESPN/2
	#6/5 Wisconsin at Michigan, 7 p.m.	ESPN
Sun, Jan. 25	#23/23 Indiana at Ohio State, 1:30 p.m.	. CBS
	Northwestern at #13/8 Maryland, 7:30	p.m. BTN

2 Stay #relentless.

## **TEAM** NOTABLES

### **NATIONAL POLLS**

AP T	OP 25 (Jan. 12)					
1	Kentucky (63)	17-0	1,623			
2	Virginia (2)	17-0	1,562			
3	Gonzaga	18-1	1,467			
4	Villanova	17-1	1,429			
5	Duke	15-2	1,345			
6	Wisconsin	16-2	1,282			
7	Arizona	16-2	1,228			
8	Notre Dame	17-2	1,055			
9	Iowa State	13-3	1,004			
10	Louisville	15-3	1,003			
11	Kansas	14-3	943			
12	Utah	14-3	940			
13	Maryland	17-2	937			
14	Wichita St	16-2	857			
15	North Carolina	14-4	803			
16	Va. Commonwealth	15-3	670			
17	Texas	13-4	554			
18	West Virginia	15-3	501			
19	Oklahoma	12-5	445			
20	Northern Iowa	16-2	387			
21	Baylor	13-4	260			
22	Dayton	15-2	241			
23	Indiana	14-4	93			
24	Seton Hall	13-4	91			
25	lowa	13-5	85			
Othe	ers receiving votes:	Oklahoma St	47, Miami			
(FL) 4	41, San Diego St 34, G	eorgetown 33	8, Stanford			
31, Saint Mary's 18, Providence 17, Colorado St						
16, <i>I</i>	16, Arkansas 15, Georgia 13, SMU 11, Butler 11,					
Michigan St 8   SII 6 Old Dominion 5 Wyoming 4						

2         Virginia (1)         17-0         768           3         Gonzaga         18-1         723           4         Villanova         17-1         697           5         Wisconsin         16-2         654           6         Duke         15-2         653           7         Arizona         16-2         602           8         Maryland         17-2         514           9         Notre Dame         17-2         504           10         Louisville         15-3         502           11         Utah         14-3         473           12         lowa State         13-3         443           13         Wichita St         16-2         424           14         Kansas         14-3         473           13         Wichita St         16-2         422           15         North Carolina         14-4         390           16         Va. Commonwealth         15-3         273           18         Texas         13-4         233           19         Northern Iowa         16-2         202           20         Oklahoma         12-5 <td< th=""><th>USA</th><th>TODAY COACHES PO</th><th>)LL (Ja</th><th>n. 12)</th></td<>	USA	TODAY COACHES PO	)LL (Ja	n. 12)
B         Gonzaga         18-1         723           4         Villanova         17-1         697           5         Wisconsin         16-2         654           6         Duke         15-2         653           7         Arizona         16-2         602           8         Maryland         17-2         514           9         Notre Dame         17-2         504           10         Louisville         15-3         502           11         Utah         14-3         473           12         lowa State         13-3         443           13         Wichita St         16-2         424           14         Kansas         14-3         422           15         North Carolina         14-4         390           16         Va. Commonwealth         15-3         2173           18         Texas         13-4         233           19         Northern Iowa         16-2         202           20         Oklahoma         12-5         195           21         Baylor         13-4         120           22         Dayton         15-2         100 <th>1</th> <th>Kentucky (31)</th> <th>17-0</th> <th>799</th>	1	Kentucky (31)	17-0	799
4         Villanova         17-1         697           5         Wisconsin         16-2         654           6         Duke         15-2         653           7         Arizona         16-2         602           8         Maryland         17-2         514           9         Notre Dame         17-2         504           10         Louisville         15-3         502           11         Utah         14-3         473           12         lowa State         13-3         443           13         Wichita St         16-2         424           14         Kansas         14-3         422           15         North Carolina         14-4         390           16         Va. Commonwealth         15-3         213           17         West Virginia         15-3         273           18         Texas         13-4         233           19         Northern Iowa         16-2         202           20         Oklahoma         12-5         195           21         Baylor         13-4         120           22         Dayton         15-2         1	2	Virginia (1)	17-0	768
Wisconsin         16-2         654           6         Duke         15-2         653           7         Arizona         16-2         602           8         Maryland         17-2         514           9         Notre Dame         17-2         504           10         Louisville         15-3         502           11         Utah         14-3         473           12         Iowa State         13-3         443           13         Wichita St         16-2         424           14         Kansas         14-3         422           15         North Carolina         14-4         390           16         Va. Commonwealth         15-3         273           18         Texas         13-4         233           19         Northern Iowa         16-2         202           20         Oklahoma         12-5         195           21         Baylor         13-4         120           22         Dayton         15-2         100           23         Indiana         14-4         56           24         Seton Hall         13-4         40	3	Gonzaga	18-1	723
5         Duke         15-2         653           7         Arizona         16-2         602           8         Maryland         17-2         514           9         Notre Dame         17-2         504           10         Louisville         15-3         502           11         Utah         14-3         473           12         Iowa State         13-3         443           13         Wichita St         16-2         424           14         Kansas         14-3         422           15         North Carolina         14-4         390           16         Va. Commonwealth         15-3         213           19         Northern Iowa         16-2         202           20         Oklahoma         12-5         195           21         Baylor         13-4         120           22         Dayton         15-2         100           23         Indiana         14-4         56           24         Seton Hall         13-4         40	4		17-1	697
7         Arizona         16-2         602           8         Maryland         17-2         514           9         Notre Dame         17-2         504           10         Louisville         15-3         502           11         Utah         14-3         473           12         Iowa State         13-3         443           13         Wichita St         16-2         424           14         Kansas         14-3         422           15         North Carolina         14-4         390           16         Va. Commonwealth         15-3         2173           17         West Virginia         15-3         273           18         Texas         13-4         233           19         Northern Iowa         16-2         202           20         Oklahoma         12-5         195           21         Baylor         13-4         120           22         Dayton         15-2         100           23         Indiana         14-4         56           24         Seton Hall         13-4         40	5	Wisconsin	16-2	654
8         Maryland         17-2         514           9         Notre Dame         17-2         504           10         Louisville         15-3         502           11         Utah         14-3         473           12         Iowa State         13-3         443           13         Wichita St         16-2         424           14         Kansas         14-3         422           15         North Carolina         14-4         390           16         Va. Commonwealth         15-3         317           17         West Virginia         15-3         273           18         Texas         13-4         233           19         Northern Iowa         16-2         202           20         Oklahoma         12-5         195           21         Baylor         13-4         120           22         Dayton         15-2         100           23         Indiana         14-4         56           24         Seton Hall         13-4         40	6	Duke	15-2	653
9         Notre Dame         17-2         504           10         Louisville         15-3         502           11         Utah         14-3         473           12         Iowa State         13-3         443           13         Wichita St         16-2         424           14         Kansas         14-3         422           15         North Carolina         14-4         390           16         Va. Commonwealth         15-3         317           17         West Virginia         15-3         273           18         Texas         13-4         233           19         Northern Iowa         16-2         202           20         Oklahoma         12-5         195           21         Baylor         13-4         120           22         Dayton         15-2         100           23         Indiana         14-4         56           24         Seton Hall         13-4         40	7	Arizona	16-2	602
10         Louisville         15-3         502           11         Utah         14-3         473           12         Iowa State         13-3         443           13         Wichita St         16-2         424           14         Kansas         14-3         422           15         North Carolina         14-4         390           16         Va. Commonwealth         15-3         273           17         West Virginia         15-3         273           18         Texas         13-4         233           19         Northern Iowa         16-2         202           20         Oklahoma         12-5         195           21         Baylor         13-4         120           22         Dayton         15-2         100           23         Indiana         14-4         56           24         Seton Hall         13-4         40	8	Maryland	17-2	514
11     Utah     14-3     473       12     Iowa State     13-3     443       13     Wichita St     16-2     424       14     Kansas     14-3     422       15     North Carolina     14-4     390       16     Va. Commonwealth     15-3     317       17     West Virginia     15-3     273       18     Texas     13-4     233       19     Northern Iowa     16-2     202       20     Oklahoma     12-5     195       21     Baylor     13-4     120       22     Dayton     15-2     100       23     Indiana     14-4     56       24     Seton Hall     13-4     40	9	Notre Dame	17-2	504
Iowa State         13-3         443           12         Iowa State         13-3         443           13         Wichita St         16-2         424           14         Kansas         14-3         422           15         North Carolina         14-4         390           16         Va. Commonwealth         15-3         317           17         West Virginia         15-3         273           18         Texas         13-4         233           19         Northern Iowa         16-2         202           20         Oklahoma         12-5         195           21         Baylor         13-4         120           22         Dayton         15-2         100           23         Indiana         14-4         56           24         Seton Hall         13-4         40	10	Louisville	15-3	502
13         Wichita St         16-2         424           14         Kansas         14-3         422           15         North Carolina         14-4         390           16         Va. Commonwealth         15-3         317           17         West Virginia         15-3         273           18         Texas         13-4         233           19         Northern Iowa         16-2         202           20         Oklahoma         12-5         195           21         Baylor         13-4         120           22         Dayton         15-2         100           23         Indiana         14-4         56           24         Seton Hall         13-4         40	11	Utah	14-3	473
14         Kansas         14-3         422           15         North Carolina         14-4         390           16         Va. Commonwealth         15-3         317           17         West Virginia         15-3         273           18         Texas         13-4         233           19         Northern Iowa         16-2         202           20         Oklahoma         12-5         195           21         Baylor         13-4         120           22         Dayton         15-2         100           23         Indiana         14-4         56           24         Seton Hall         13-4         40	12	Iowa State	13-3	443
IS         North Carolina         14-4         390           16         Va. Commonwealth         15-3         317           17         West Virginia         15-3         273           18         Texas         13-4         233           19         Northern Iowa         16-2         202           20         Oklahoma         12-5         195           21         Baylor         13-4         120           22         Dayton         15-2         100           23         Indiana         14-4         56           24         Seton Hall         13-4         40	13	Wichita St	16-2	424
16     Va. Commonwealth 15-3     317       17     West Virginia     15-3     273       18     Texas     13-4     233       19     Northern Iowa     16-2     202       20     Oklahoma     12-5     195       21     Baylor     13-4     120       22     Dayton     15-2     100       23     Indiana     14-4     56       24     Seton Hall     13-4     40	14	Kansas	14-3	422
17         West Virginia         15-3         273           18         Texas         13-4         233           19         Northern Iowa         16-2         202           20         Oklahoma         12-5         195           21         Baylor         13-4         120           22         Dayton         15-2         100           23         Indiana         14-4         56           24         Seton Hall         13-4         40	15	North Carolina	14-4	390
Item         Item <th< td=""><td>16</td><td>Va. Commonwealth</td><td>15-3</td><td>317</td></th<>	16	Va. Commonwealth	15-3	317
Northern Iowa         16-2         202           20         Oklahoma         12-5         195           21         Baylor         13-4         120           22         Dayton         15-2         100           23         Indiana         14-4         56           24         Seton Hall         13-4         40	17	West Virginia	15-3	273
20         Oklahoma         12-5         195           21         Baylor         13-4         120           22         Dayton         15-2         100           23         Indiana         14-4         56           24         Seton Hall         13-4         40	18	Texas	13-4	233
21         Baylor         13-4         120           22         Dayton         15-2         100           23         Indiana         14-4         56           24         Seton Hall         13-4         40	19	Northern Iowa	16-2	202
Z2         Dayton         15-2         100           Z3         Indiana         14-4         56           Z4         Seton Hall         13-4         40	20	Oklahoma	12-5	195
23         Indiana         14-4         56           24         Seton Hall         13-4         40	21	Baylor	13-4	120
24 Seton Hall 13-4 40	22	Dayton	15-2	100
	23	Indiana	14-4	56
25 Stanford 13-4 33	24	Seton Hall	13-4	40
	25	Stanford	13-4	33

Michigan St 8, LSU 6, Old Dominion 5, Wyoming 4, Ohio State 3, Louisiana Tech 2, Tennessee 2, George Washington 1, Washington 1, St. John's 1

Others receiving votes: Arkansas 29, San Diego St 28, lowa 27, Colorado St 26, Oklahoma St 24, Michiaan St 17, Ohio State 15, Wyoming 14, Miami (FL) 13, SMU 12, Old Dominion 11, Georgetown 11, NC State 5, Butler 5, Saint Mary's 5, Valparaiso 4, Providence 4, Ole Miss 4, Kansas St 3, Stephen F. Austin 3, LSU 2, St. John's 1

### **RATINGS PERCENTAGE INDEX**

SOURCE	RANK	SOS	SOURCE	RANK	SOS
ESPN	98	156	Yahoo	103	135
NCAA	103		RealTime	104	135
			as of 1/19		



### WELCOME. ISAAC!

Following Penn State's win over Dartmouth Dec. 22, head coach Patrick Chambers added a top recruit who signed a letter of intent to join the Nittany Lions for life.

Isaac Bennett, a native of Hollidaysburg, Pa., was presented with a No. 1 jersey and a Certificate of Relentlessness in the postgame ceremony.

Bennett has a non-cancerous, but aggressive brain tumor and signed with Penn State through the Friends of Jaclyn program, which places children battling brain tumors with college and high school sports teams.

For more information about the program, visit: www.friendsofjaclyn.org

**CLOSE CALLS** The last five games have been decided by an average of fewer than six points (5.8) with two of them being separated by three and four points. The Nittany Lions lost to Rutgers, 50-46, and to Indiana, 76-73, both on the road. Of the four Big Ten teams (joining Minnesota, Nebraska, Rutgers) without an in-conference road win, the Nittany Lions are the only one to have at least two games decided by four points or fewer.

NON-CONFERENCE WINS The 12 non-conference wins were the most for the Nittany Lions in program history, breaking the previous high of 11 set during the 2008-09 season. In the Big Ten era, Penn State was undefeated in conference play in 1995-96 (9-0) and had one-loss seasons in 2000-01 (9-1) and 1994-95 (8-1).

**ONE-POSSESSION GAMES** | Five games this season have been separated by one possession with Penn State winning the first four before falling to Indiana, 76-73, Jan. 13 in Bloomington. A year ago, the Lions had eight games decided by three points or fewer in the regular season. They lost each of the first five and won the last three, giving them a seven-game win streak in regular-season, one-possession games.

FIVE-POINT GAMES | Through 19 games, Penn State has had eight decided by five points or fewer, winning each of the first six. The Jan. 3 loss vs. Rutgers was decided by four points, 50-46, and the loss at Indiana was separated by three points, 76-73. Last season, the Lions were 4-8 in regular-season games decided by the same margin.

**OFFENSIVE OUTPUT** | The Lions currently are producing 69.9 ppg overall and 65.3 in conference play, battling last year's totals for the highest-scoring offensive marks since the 2000-01 team put up 76.8 and 73.8 points per contest. Penn State ended 2013-14 with averages of 70.9 ppg overall and 65.3 ppg in league games.

### **TOP 10 POINTS PER GAME - BIG TEN SEASON**

Season	PPG	B1G PPG	DIFF	Season	PPG	B1G PPG	DIFF
2000-01	76.8	73.8	-3.0	2013-14	70.9	65.3	-5.6
1995-96	74.8	69.9	-4.9	2014-15	69.9	65.3	-4.6
1999-00	73.5	73.8	+0.3	1998-99	69.2	70.4	+1.2
1997-98	72.9	72.1	-0.8	2005-06	67.4	63.8	-3.6
1994-95	71.3	68.4	-2.9	2002-03	63.1	63.0	-0.1
1993-94	70.9	68.4	-2.5				

Despite falling to Wisconsin, 89-72, New Year's Eve in Madison, the team shot 53.7 percent from the field (29-54), the highest clip vs. a B1G opponent since 2011 and the seventh-best against a conference foe in 15 years. D.J. Newbill powered PSU with 29 points to make Penn State just the second team to score 70 or more points vs. Wisconsin this season, joining Duke.

FIELD-GOAL DEFENSE | Penn State's opponents are scoring on 40.5 percent of their total shots and 33.2 percent of 3-point attempts, defensive marks which stand as third and sixth all-time since 1965 (among full-season figures). [Page 137 of Media Guide]

**BENCH MOB** | The PSU bench - which has dubbed itself the Bench Mob - is averaging 20.7 ppg this season, up from 14.7 ppg last season, and has outscored the opponent's bench in 10 games. Reserve players have combined to score more than 30 points in four games this season: Duguesne (35), Michigan (33), Marshall (32) and Dartmouth (31). [MORE: Page 28]

WIN STREAK | Wisconsin snapped Penn State's 10-game winning streak, which was the longest for a PSU team since the 1995-96 squad opened the year going 13-0. The longest single-season win streak in program history was 15 games (1952).

CHAIRMEN OF THE BOARDS | Penn State is sixth among league teams in rebounds with 36.2 per game, up from 35.2 last season. The Lions have outrebounded its opponent in 10 games, going 9-1 in those contests. The loss at Indiana (37-30 rebounds) was the first.

COMEBACKS | The Lions have battled back from second-half deficits of 14 (Akron), 13 (Cornell), 8 (Virginia Tech) and 6 (Southern California) in wins this season. They trailed Rutgers by 14 Jan. 3 and came to within one late in the second half, and were down 12 to Indiana before closing it to three, but were not able to complete either comeback.

CHARLESTON CLASSIC | The two wins at the Charleston Classic stand as the first multi-win performance at a neutral-site, regular-season tournament for Penn State since the 2000 ECAC Holiday Classic.

## **PLAYER** SPOTLIGHTS

D.J. NEWBILL | is averaging 21.9 ppg, tops in Division I among Power 5 conferences and fourth overall, and 23.2 ppg in Big Ten games only. He has scored 64 points in the last two games combined and has 11 outings of at least 20 points with two topping 30, most recently with a record-setting 37-point vs. Purdue Jan. 17. The effort stands as:

- BJC arena record
- PSU single-game record vs. Big Ten
- 8th-most points in a game all-time
- Most since 1965 (Dick Weiss vs. Duke, 38)

With 1,525 career points at Penn State, Newbill holds the record among players to spend just three years in the Blue and White and is No. 9 all-time overall. He is averaging 18.2 ppg over his three seasons with Penn State, a career scoring average which is second among 1,000-point scorers, behind only Jesse Arnelle (1952-55; 21.0 ppg; 2,138 points). [More: Page 17]

**BRANDON TAYLOR** | produced the team's first double-double of the season and the first of his career with 14 points and 11 rebounds in the win vs. Drexel Dec. 20. He has produced double-figures in seven of the last 11 games and is second on the team in scoring with 9.6 points per game. [MORE: Page 18]

**SHEP GARNER** | is third on the team in both scoring (9.4 ppg) and assists (2.3 apg) as a freshman. He has scored 10+ in all but eight games this season, but has seen increased assist and rebound numers when limited in scoring. [More: Page 12]

JORDAN DICKERSON | has blocked multiple shots in five of the last nine games, including a career-high six in the win over George Washington Dec. 14. He leads the team with 25 and is 11th in the Big Ten with 1.3 per game.

**DONOVON JACK** | is 9-11 from the field and 8-9 from the free-throw line in the last four games combined. He was 3-3 and 4-4 for 10 points at Indiana, following a 4-4 performance from the field vs. Michigan with one made free throw attempt for nine points. Jack played 21 minutes vs. the Wolverines and did not pick up a foul, the first time in 50 games played without a personal foul. [MORE: Page 13]

**GENO THORPE** | led the Lions with a career-high 19 points vs. Duquesne Dec. 10 and has been the top scorer off the bench with 8.4 points per game as a reserve. He started vs. Rutgers Jan. 3, his first start of the season and fourth of his career.

Thorpe has produced and then topped career highs twice this season. He leads the team and is fourth in the Big Ten with 87 percent free-throw shooting (among players with at least 40 attempts). He is 60-69 from the line after going 2-2 from the charity stripe vs. Purude. He has hit each of his last 11 shots and 20 and his last 22. [MORE: Page 19]

**DEVIN FOSTER** | finished the Michigan State game Jan. 21 with six points, five rebounds and two assists, the latter two of which were tied for the team lead. Foster saw action in just two non-conference games while getting up to speed after transferring from a junior college this semester. Over the last two games, Foster is fourth on the team in scoring with 4.5 ppg while also grabbing 4.0 rebounds.

**ROSS TRAVIS** | is fourth in the Big Ten in rebounding with 7.0 per game after averaging 8.3 in the last three games and leading the team in 11 games this season. Travis is seventh all-time at Penn State with 736 boards and with his career average produced this season, will end up in the Top 3. [More: Page 20]

### **CAREER STARTS**

	PLAYER				13-14		TOT	Strk	Gms Played
2	D.J. Newbill	32*	DNP	31	34	19	116	84	116 (84 PSU)
43	R. Travis		16	27	26	18	87	4	116
10	B. Taylor			18	30	19	67	26	84
5	D. Jack				27	9	36		70
33	S. Garner					19	19	19	18
32	J. Dickerson			*	7	9	16		67 (41 PSU)
13	G. Thorpe				3	2	5	1	51
1	J. Johnson		2*		2		4		76 (37 PSU)

\* at previous school

### **CAREER DOUBLE-DOUBLES**

Penn State is 6-7 when one of the current players ROSS TRAVIS (3-6) finishes with a double-double and 1-0 this season. Brandon Taylor secured the first one of the season and the first one of his career vs. Drexel.

### D.J. NEWBILL (2-1)

Pts/Rbs . Game	Result
23/2 vs. Duquesne, 12/29/12 V	N, 84-74
18/11 vs. Wagner, 11/9/13	N, 74-62
17/10 at Purdue, 1/18/14	L, 65-64

### **BRANDON TAYLOR (1-0)**

Pts/Rbs . Game .....Result

### 14/11 ..... vs. Drexel, 12/20/14 ..... W, 73-68

Pts/Rbs . GameResult
11/10 vs. Akron, 11/18/12 L, 86-60
14/10 vs. Army, 12/8/12 W, 78-70
11/10 @ Michigan, 2/17/13 L, 79-71
15/12 vs. Michigan, 2/27/13 W, 84-78
12/11 vs. Michigan, 3/14/13 L, 83-66
11/13 vs. Longwood, 11/24/13 W, 93-67
17/13 vs. Mississippi, 11/30/13 L, 79-76
15/12 vs. Princeton, 12/14/13 L, 81-79 (ot)
18/13 vs. Minnesota, 1/8/14 L, 68-65

### **BEFORE & AFTER**

### LAST TIME OUT

EAST LANSING, Mich. (AP) - Despite a game-high 27 points from D.J. Newbill, Michigan State slipped past Penn State in a 66-60 decision on the road in East Lansing Wednesday evening.

Newbill, the nation's No. 4 scorer, had 18 of his 27 points in the second half and nearly gave the Nittany Lions (12-7, 0-6) their first win since Dec. 22.

Branden Dawson had 12 points, 10 rebounds and three blocked shots to help Michigan State outlast Penn State. Gavin Schilling added 11 points and 10 rebounds for the Spartans (13-6, 4-2 Big Ten). Denzel Valentine scored 11 points and Travis Trice and Matt Costello 10 each.

The Nittany Lions battled back from an eight-point first half deficit to tie the game at 37-37 in the opening part of the second half.

[Recap, Notes & Box: Page 36]

### **UP NEXT**

The Nittany Lions remain at home for a 7 p.m. Wednesday night matchup with Minnesota on BTN. The Gophers are 12-8 on the season and 1-6 in the Big Ten (0-4 on the road in league games). They have a weekend game vs. Illinois at home before making the trip to University Park.

It's Dietz & Watson Dollar Dog Night Wednesday vs. the Gophers. Also, all fans in attendance will receive a free bucket of balls to the Blue White Courses for 2015.

### **D.J. NEWBILL**

### **21.9 POINTS PER GAME**

- 1st in the Big Ten | 4th in Division I (1st in Power 5)
- No. 4 in DI total points (417) | No. 3 in Made FGs (143)
- 11 20+ point games | 31 Career • 37 pts vs Purdue | 14th most in NCAA 1st B1G | 8th-most all-time at PSU,

most since 1965 | BJC arena record 1.525 PSU

**CAREER POINTS** • No. 9 all-time

Holds 3-year player record

1.818 NCAA **CAREER POINTS** 

• No. 8 among active DI players

## SEASON NOTES

### PENN STATE AND THE BIG TEN TAKE NYC

The Big Ten Conference announced a four-year men's basketball and men's hockey doubleheader series in Madison Square Garden, set to begin in 2016 with Penn State vs. Michigan Jan. 30. Big Ten men's basketball and hockey programs will play regular-season games in late January or early February in 2016 through 2019.

Additionally, the 2018 Big Ten Tournament will take place in MSG, scheduled for Feb. 28-March 4 with all 14 conference programs competing for the Big Ten's automatic berth to the NCAA Tournament. The 2018 event will be held one week earlier than previous tournaments, ending seven days before NCAA Tournament Selection Sunday.

### **THROWBACK UNIS**

Penn State wore new throwback uniforms at Bucknell Nov. 28 and. vs. Virginia Tech Dec. 3, going 2-0. The unis are black and pink, honoring the school's original school colors established in 1887. The color pairing lasted just 2.5 years. Problems arose when the pink faded to white after several weeks of exposure to the sun. The students then opted for blue, rather than black, and white. The official announcement of the new choice was made on March 18, 1890.

### PLAYER LEADERSHIP

The team elected four captains prior to the start of the season -- D.J. Newbill, who is in his third season as a captain, along with two-time captain Ross Travis, Brandon Taylor and Kevin Montminy. Those four, along with Alan Wisniewski, make up Patrick Chambers' Leadership Council, which the staff relies on for decision making, providing guidance and helping everyone be the best possible teammate.

### **CHAMBERS BEGINS YEAR FOUR**

The 2014-15 season marks the fourth in University Park for head coach Patrick Chambers. The Philly native has seen his win total, both overall and in the power-packed Big Ten, climb each season as he racked up a sweep of Top 25-ranked Ohio State, a road win at Indiana and his first PSU postseason appearance last season.

### **ROOKIES LOOK TO MAKE IMPACT**

Three new faces join the veteran core of Nittany Lions. Devin Foster, a junior college transfer, along with freshmen Shep Garner and Isaiah Washington as Penn State rookies. Garner (Chester, Pa.) and Washington (Williamsport, Pa.) bring the number of Pennsylvania natives on the roster to eight, including four from the Philadelphia area.

### **MONTMINY EARNS SCHOLARSHIP**

Kevin Montminy was awarded a scholarship for the 2014-15 season, Patrick Chambers announced in early August. A three-year walk-on, Montminy has seen action in 40 career games over the last three seasons with 24 total points and 10 rebounds. With a 4.0 grade-point average in each of the last five semesters, Montminy is a Big Ten Distinguished Scholar, Academic All-Big Ten honoree and the team's Academic Award recipient.

### **CHARLESTON CLASSIC**

The Nittany Lions are slated to take part in the 2014 Charleston Classic, Nov. 20-23 in Charleston, S.C. They will open play in the tourney by taking on Charlotte at 5 p.m. Thursday, Nov. 20 on ESPNU and then will face either South Carolina or Cornell on the second day of the three-day event. The remaining teams in the field include Akron, Drexel, Miami (Fla.), and Southern California.

### **OFFSEASON TRAINING**

The Nittany Lions made headlines with their extensive offseason-training regimen. Strength coach Brandon Spayd designed a three-part workout challenge for team members called the Yoke Zone Challenge. Players pushed cars, crawled through sandpits and completed a number of demanding stations in an obstacle course setting. Kevin Montminy and Jordan Dickerson were the top pair among players completed the entire course each week.

Patrick Chambers and his staff also brought in The Program, a leadership development and team building program created and executed by former military personnel. Players completed two days of extensive mental and physical tasks designed to build better leaders and more cohesive teams.

### CHAMBERS ADDS ANOTHER FORMER PLAYER TO STAFF

D.J. Irving, a four-year member of the men's basketball team at Boston University, joined the Penn State staff as a graduate manager for the 2014-15 season. He replaced Andrew Jones, who is an assistant coach with the Oklahoma City Thunder's D-League team. Irving is the fourth player coached by Chambers to join his staff. Assistant coach Dwayne Anderson and Ross Condon, director of operations, both played at Villanova with Chambers as an assistant and associate head coach. Irving came into the fold at Boston University and fellow PSU graduate manager Nicholas Colella played two seasons for Chambers as a Lion.

### PENN STATE OPENS THE 119TH SEASON

Penn State is competing in its 119th season on the hardwood and its 23rd as a member of the Big Ten conference. The Lions began play in 1897 with a pair of contests vs. Bucknell, which returns to the schedule for the third year in a row. The Lions have made 13 postseason appearances in the last 26 years (4 NCAA, 8 NIT, 1 CBI) and a total of 20 (9 NCAA, 10 NIT, 1 CBI) overall.

### PENN STATE'S 2014-15 RECORD WHEN

At home	7-2
On road	2-4
Neutral	3-1
Leading at the half	10-1
Trailing at the half	2-6
Tied at halftime	
Leading with 5:00 to play	10-1
Trailing with 5:00 to play	1-6
Tied with 5:00 to play	1-0
Shoot 50% or above from field	1-1
Shoot less than 50% from field	11-6
Opp. shoots 50% or above	0-2
Opp. shoots less than 50%	12-5
PSU outshoots opp.	10-0
Opp. outshoots PSU	2-6
Both teams shoot same from floor	0-1
PSU outrebounds opp. Opp. outrebounds PSU	9-1 2-6
Rebounds are equal	1-0
PSU has more turnovers	5-1
Opp. has more turnovers	4-3
Turnovers are equal	3-3
Game decided by 1-5 pts	6-2
Game decided by 6-10 pts	2-4
Game decided by 11-15 pts	2-0
Game decided by 16+ pts	2-1
PSU scores fewer than 60 pts	0-1
PSU scores fewer than 60 pts PSU scores 60-69 pts	0-1 6-2
PSU scores fewer than 60 pts PSU scores 60-69 pts PSU scores 70-79 pts	0-1 6-2 5-3
PSU scores fewer than 60 pts PSU scores 60-69 pts	0-1 6-2
PSU scores fewer than 60 pts PSU scores 60-69 pts PSU scores 70-79 pts	0-1 6-2 5-3
PSU scores fewer than 60 pts PSU scores 60-69 pts PSU scores 70-79 pts PSU scores 80+ pts Opponent scores fewer than 60 pts Opponent scores 60-69 pts	0-1 6-2 5-3 1-1 5-1 4-1
PSU scores fewer than 60 pts PSU scores 60-69 pts PSU scores 70-79 pts PSU scores 80+ pts Opponent scores fewer than 60 pts Opponent scores 60-69 pts Opponent scores 70-79 pts	0-1 6-2 5-3 1-1 5-1 4-1 2-2
PSU scores fewer than 60 pts PSU scores 60-69 pts PSU scores 70-79 pts PSU scores 80+ pts Opponent scores fewer than 60 pts Opponent scores 60-69 pts	0-1 6-2 5-3 1-1 5-1 4-1
PSU scores fewer than 60 pts PSU scores 60-69 pts PSU scores 70-79 pts PSU scores 80+ pts Opponent scores fewer than 60 pts Opponent scores 60-69 pts Opponent scores 70-79 pts Opponent scores 80+ pts In overtime(s)	0-1 6-2 5-3 1-1 5-1 4-1 2-2
PSU scores fewer than 60 pts PSU scores 60-69 pts PSU scores 70-79 pts PSU scores 80+ pts Opponent scores fewer than 60 pts Opponent scores 60-69 pts Opponent scores 70-79 pts Opponent scores 80+ pts In overtime(s) In single overtime	0-1 6-2 5-3 1-1 5-1 4-1 2-2 1-3 0-2 0-1
PSU scores fewer than 60 pts PSU scores 60-69 pts PSU scores 70-79 pts PSU scores 80+ pts Opponent scores fewer than 60 pts Opponent scores 60-69 pts Opponent scores 70-79 pts Opponent scores 80+ pts In overtime(s)	0-1 6-2 5-3 1-1 5-1 4-1 2-2 1-3 0-2
PSU scores fewer than 60 pts PSU scores 60-69 pts PSU scores 70-79 pts PSU scores 80+ pts Opponent scores fewer than 60 pts Opponent scores 60-69 pts Opponent scores 70-79 pts Opponent scores 80+ pts In overtime(s) In single overtime	0-1 6-2 5-3 1-1 5-1 4-1 2-2 1-3 0-2 0-1
PSU scores fewer than 60 pts PSU scores 60-69 pts PSU scores 70-79 pts PSU scores 80+ pts Opponent scores fewer than 60 pts Opponent scores 60-69 pts Opponent scores 70-79 pts Opponent scores 80+ pts In overtime(s) In single overtime In double overtime One PSU player scores 10+ Two PSU players score 10+	0-1 6-2 5-3 1-1 5-1 4-1 2-2 1-3 0-2 0-1 0-1 0-1 3-3
PSU scores fewer than 60 pts PSU scores 60-69 pts PSU scores 70-79 pts PSU scores 80+ pts Opponent scores fewer than 60 pts Opponent scores 60-69 pts Opponent scores 70-79 pts Opponent scores 80+ pts In overtime(s) In single overtime In double overtime One PSU player scores 10+ Two PSU players score 10+ Three PSU players score 10+	0-1 6-2 5-3 1-1 5-1 4-1 2-2 1-3 0-2 0-1 0-1 0-1 3-3 5-1
PSU scores fewer than 60 pts PSU scores 60-69 pts PSU scores 70-79 pts PSU scores 80+ pts Opponent scores fewer than 60 pts Opponent scores 60-69 pts Opponent scores 70-79 pts Opponent scores 80+ pts In overtime(s) In single overtime In double overtime In double overtime One PSU player scores 10+ Two PSU players score 10+ Three PSU players score 10+ Four PSU players score 10+	0-1 6-2 5-3 1-1 5-1 4-1 2-2 1-3 0-2 0-1 0-1 0-1 3-3 5-1 4-1
PSU scores fewer than 60 pts PSU scores 60-69 pts PSU scores 70-79 pts PSU scores 80+ pts Opponent scores fewer than 60 pts Opponent scores 60-69 pts Opponent scores 70-79 pts Opponent scores 80+ pts In overtime(s) In single overtime In double overtime One PSU player scores 10+ Two PSU players score 10+ Three PSU players score 10+	0-1 6-2 5-3 1-1 5-1 4-1 2-2 1-3 0-2 0-1 0-1 0-1 3-3 5-1
PSU scores fewer than 60 pts PSU scores 60-69 pts PSU scores 70-79 pts PSU scores 80+ pts Opponent scores fewer than 60 pts Opponent scores 60-69 pts Opponent scores 70-79 pts Opponent scores 80+ pts In overtime(s) In single overtime In double overtime One PSU player scores 10+ Two PSU players score 10+ Three PSU players score 10+ Four PSU players score 10+ Five PSU players score 10+ Five PSU players score 10+ Wears white	0-1 6-2 5-3 1-1 5-1 4-1 2-2 1-3 0-2 0-1 0-1 0-1 3-3 5-1 4-1
PSU scores fewer than 60 pts PSU scores 60-69 pts PSU scores 70-79 pts PSU scores 80+ pts Opponent scores fewer than 60 pts Opponent scores 60-69 pts Opponent scores 70-79 pts Opponent scores 80+ pts In overtime(s) In single overtime In double overtime One PSU player scores 10+ Two PSU players score 10+ Three PSU players score 10+ Five PSU players score 10+ Five PSU players score 10+ Five PSU players score 10+ Five PSU players score 10+ Wears white Wears gray	0-1 6-2 5-3 1-1 5-1 4-1 2-2 1-3 0-2 0-1 0-1 0-1 3-3 5-1 4-1 0-1 6-2 2-0
PSU scores fewer than 60 pts PSU scores 60-69 pts PSU scores 70-79 pts PSU scores 80+ pts Opponent scores fewer than 60 pts Opponent scores 60-69 pts Opponent scores 70-79 pts Opponent scores 80+ pts In overtime(s) In single overtime In double overtime One PSU player scores 10+ Two PSU players score 10+ Three PSU players score 10+ Five PSU players score 10+ Five PSU players score 10+ Five PSU players score 10+ Wears white Wears gray Wears blue	0-1 6-2 5-3 1-1 5-1 4-1 2-2 1-3 0-2 0-1 0-1 0-1 0-1 3-3 5-1 4-1 0-1 6-2 2-0 2-5
PSU scores fewer than 60 pts PSU scores 60-69 pts PSU scores 70-79 pts PSU scores 80+ pts Opponent scores fewer than 60 pts Opponent scores 60-69 pts Opponent scores 70-79 pts Opponent scores 80+ pts In overtime(s) In single overtime In double overtime One PSU player scores 10+ Two PSU players score 10+ Three PSU players score 10+ Five PSU players score 10+ Five PSU players score 10+ Five PSU players score 10+ Five PSU players score 10+ Wears white Wears gray	0-1 6-2 5-3 1-1 5-1 4-1 2-2 1-3 0-2 0-1 0-1 0-1 3-3 5-1 4-1 0-1 6-2 2-0
PSU scores fewer than 60 pts PSU scores 60-69 pts PSU scores 70-79 pts PSU scores 80+ pts Opponent scores fewer than 60 pts Opponent scores 60-69 pts Opponent scores 70-79 pts Opponent scores 80+ pts In overtime(s) In single overtime In double overtime One PSU player scores 10+ Two PSU players score 10+ Three PSU players score 10+ Five PSU players score 10+ Five PSU players score 10+ Five PSU players score 10+ Wears white Wears gray Wears blue Wears pink and black In November	0-1 6-2 5-3 1-1 5-1 4-1 2-2 1-3 0-2 0-1 0-1 0-1 0-1 3-3 5-1 4-1 0-1 6-2 2-0 2-5 2-0 6-1
PSU scores fewer than 60 pts PSU scores 60-69 pts PSU scores 70-79 pts PSU scores 80+ pts Opponent scores fewer than 60 pts Opponent scores 60-69 pts Opponent scores 70-79 pts Opponent scores 80+ pts In overtime(s) In single overtime In double overtime One PSU player scores 10+ Two PSU players score 10+ Three PSU players score 10+ Five PSU pla	0-1 6-2 5-3 1-1 5-1 4-1 2-2 1-3 0-2 0-1 0-1 0-1 0-1 3-3 5-1 4-1 0-1 6-2 2-0 2-5 2-0 6-1 6-1 6-1
PSU scores fewer than 60 pts PSU scores 60-69 pts PSU scores 70-79 pts PSU scores 80+ pts Opponent scores fewer than 60 pts Opponent scores 60-69 pts Opponent scores 70-79 pts Opponent scores 80+ pts In overtime(s) In single overtime In double overtime One PSU player scores 10+ Two PSU players score 10+ Three PSU players score 10+ Four PSU players score 10+ Five PSU pla	0-1 6-2 5-3 1-1 5-1 4-1 2-2 1-3 0-2 0-1 0-1 0-1 0-1 3-3 5-1 4-1 0-1 6-2 2-0 2-5 2-0 6-1
PSU scores fewer than 60 pts PSU scores 60-69 pts PSU scores 70-79 pts PSU scores 80+ pts Opponent scores fewer than 60 pts Opponent scores 60-69 pts Opponent scores 70-79 pts Opponent scores 80+ pts In overtime(s) In single overtime In double overtime One PSU player scores 10+ Three PSU players score 10+ Three PSU players score 10+ Four PSU players score 10+ Five PSU players score 10+ Five PSU players score 10+ Five PSU players score 10+ Five PSU players score 10+ Wears white Wears gray Wears blue Wears pink and black In November In December	0-1 6-2 5-3 1-1 5-1 4-1 2-2 1-3 0-2 0-1 0-1 0-1 0-1 3-3 5-1 4-1 0-1 6-2 2-0 2-5 2-0 6-1 6-1 6-1

## **MEDIA** INFORMATION

TOTAL

B1G

STAT

NCAA

(Top 100)

### PENN STATE IN THE B1G & NCAA (thru 1/19 games)

STAT	Total	B1G	NCAA (Top 100)	PLAYER
>> W-L Percentage	66.7	6th	88th	» J. Dickerson
>> Scoring	70.4	10th		
Scoring Defense	67.8	13th		>> Shep Garner
Scoring Margin	+2.6	12th		>> D.J. Newbill
>> Field Goal Percentage	43.6	8th		
Field Goal Pct. Defense	40.4	7th	90th	
>> 3-Pointers	116	10th		
3-Pointers Per Game	6.4	10th		
3-Point Percentage	31.7	11th		
3-Point Pct. Defense	33.3	8th		
>> Free Throw Percentage	69.9	10th		
Free Throws (made)	270	6th		>> Brandon Taylo
Free Throws (attempted)	386	6th		
>> Total Rebounds	661	9th	97th	>> Geno Thorpe
<b>Rebounds Per Game</b>	37.2	6th	90th	22 dello morpe
Rebounding Margin	+1.6	9th		>> Ross Travis
>> Blocks Per Game	3.9	8th		>> KUSS IIdVIS
>> Assists Per Game	10.1	14th		
Assist/Turnover Ratio	0.79	13th		
>> Turnovers Per Game	12.6	10th		·
>> Steals Per Game	6.1	6th		
	••••••			

>>	J. Dickerson	Blocks PG	1.39	11th	
		Total Blocks	25	10th	
>>	Shep Garner	Total 3FGs	30	T-15th	
>>	D.J. Newbill	Total Points	390	1st	6th
		Points PG	21.7	1st	4th
		Total FGs	133	1st	11th
		FG Pct	47.0	6th	
		FTs Made	97	3rd	17th
		FTs Atts	129	3rd	17th
		Total Steals	26	12th	
		MinutesPG	37:30	1st	8th
>>	Brandon Taylor	DefRbsPG	4.8	10th	
		Total Rbs	128	6th	
>>	Geno Thorpe	FT Pct	87.0	4th	38th
		FTs Made	60	9th	
>>	Ross Travis	Rbs PG	7.1	4th	
		OffRbsPG	2.4	4th	
		DefRbsPG	4.7	11th	
		Total Rbs	128	6th	

### **CHAMBERS INKS THREE FOR 2015**

"We are ecstatic about the direction of our program. The diversity of this class is something that really excites me. Our staff has worked so hard over the past three years, especially in the Philly and DC areas, to get our program to this level." - Patrick Chambers

Patrick Chambers and his staff inked the best recruiting class in the program's history with the signing of three elite high school players National Letters of Intent. The trio is rated as the No. 28 class in the nation by 247 Sports, marking the first Top 30 group to head to Penn State.

Josh Reaves (Fairfax, Va./Oak Hill Academy), Mike Watkins (Philadelphia, Pa./The Phelps School) and Deividas Zemgulas (Kaunas, Lithuania/ St. Mary Ryken (Md.)) will join the Nittany Lions for the 2015-16 season.

Reaves and Watkins are both ranked among the Top 100 players in the country by ESPN with Reaves holding the No. 81 spot and Watkins coming in at No. 89.

### Josh REAVES | 6-4 | 185 | G | Fairfax, Va.

- · Ranked No. 71 in 2015 ESPN Top 100 recruits
- · ESPN four-star recruit
- Earned First Team All-Met honors at Paul VI Catholic High
- Played three seasons at Paul VI, leading team to Washington Catholic Athletic Conference title as a junior
- $\cdot\;$  Transferred to Oak Hill Academy (Va.) for senior season
- $\cdot~$  Played with AAU team "Team Takeover"

Chambers on Reaves: "Josh is a high-level player whose versatility on the floor makes him a guy who I expect to be a stat sheet stuffer for us. His athleticism and speed make him an excellent defender, which allows him to get out in transition and attack the rim – where he is at his best!"

### Mike WATKINS | 6-8 | 225 | F | Philadelphia, Pa.

- · Ranked No. 89 in 2015 ESPN Top 100 recruits
- · ESPN four-star recruit
- Played three seasons Math, Civics & Science Charter, leading team to PIAA Class A championship game
- $\cdot \,$  Transferred to Phelps School for senior season
- · Played with AAU team "Team Philly"
- Sixth player from the Philadelphia-area brought in by Patrick Chambers in the last 3.5 years

Chambers on Watkins: "Mike is an elite athlete who will provide us another rim protector. He excels at running the floor in transition and is a phenomenal finisher. It's great to have another Philly product in our program."

### Deividas ZEMGULIS | 6-6 | 220 | F | Kaunas, Lithuania · Goes by "Davis"

- Played with Lithuanian U16 team at the European Championships in August 2013 before coming to the U.S. as exchange student
- · ESPN three-star recruit
- Helped St. Mary Ryken (Leonardtown, Md.) to appearance in the Washington Catholic Athletic Conference quarterfinals in 2014
- $\cdot\,$  Scored more than 13 points per game in 29 contests at St. Mary Ryken
- · Played with AAU club team "Threat 220"

Chambers on Zemgulis: "Davis brings us a bigger wing who is a premier three-point shooter with unlimited range. His competiveness and toughness are things our staff loves about him. His high basketball IQ will help us from day one."

### PENN STATE BASKETBALL SHOW



The "Penn State Basketball Show," Coach Patrick Chambers' weekly call-in radio show, broadcasts live from Damon's Grill in State College beginning Thursday, Dec. 4.

Hosted by Steve Jones, the "Penn State Basketball Show" will air live from the clubhouse at Damon's (1031 E. College Ave.) Thursday nights from 6:05 to 7:00 p.m. Fans are encouraged to ask questions of the coach live and in-person or by calling 1-800-52LIONS (525-4667). Questions will also be taken via twitter at @PennStateMBB. The show can be heard on more than 40 radio stations on the Penn State Sports Network and online at GoPSUsports.com.

### **MEDIA INFORMATION**

Penn State will hold in-person press conferences with head coach Patrick Chambers at 2:30 p.m. primarily on Mondays (with some exceptions) and teleconferences at 11 a.m. on most Fridays throughout the year.

Penn State players will be available immediately following most Monday press conferences for 15-20 minutes prior to practice and at selected times throughout the week.

Coach Chambers will also be available Monday mornings at 10:40 a.m. (ET) via the BIG TEN TELECONFERENCE, beginning Jan 5, 2015.

### **AVAILABILITY SCHEDULE**

Press Conferences	Chambers Teleconference
2:30 p.m., BJC Green Room	11 a.m., # available upon request
Monday, Jan. 19	Friday, Jan. 23
Monday, Jan. 26	Friday, Jan. 30
Monday, Feb. 2	Friday, Feb. 6
Monday, Feb. 9	Friday, Feb. 13
Monday, Feb. 16	Friday, Feb. 20
Thursday, Feb. 26	Friday, Feb. 27
Monday, March 2	Friday, March 6
Monday, March 9	

### **LOOKING AHEAD**

<b>21 - WEDNESDAY</b> Nittany Lions at Michigan State, 7 p.m., BTN	<b>22 - THURSDAY</b> PSUMBB Radio Show @ Damon's, 6-7 p.m.
<b>23 - FRIDAY</b> Patrick Chambers teleconference @ 11 a.m.	24 - SATURDAY Nittany Lions vs. Rutgers, Noon, ESPNU ALUMNI DAY
<b>26 - MONDAY</b> Chambers on B1G teleconfer- ence, 10:48 a.m. ET; Weekly availability, 2:30 p.m., BJC	<b>28 - WEDNESDAY</b> Nittany Lions vs. Minnesota, 7 p.m., BTN



## 2014-15 ROSTER / BREAKDOWN

### NUMERICAL

NO.	NAME	POS.	ELG.	HGT.	WGT.	HOMETOWN	HIGH SCHOOL / LAST SCHOOL
0	Payton Banks	F	RS FR	6-6	220	Orange, Calif.	Lutheran
1	John Johnson	G	SR	6-1	185	Philadelphia, Pa.	Life Center Academy (N.J.) (Pittsburgh)
2	D.J. Newbill	G	SR	6-4	210	Philadelphia, Pa.	Strawberry Mansion HS (So. Miss.)
3	Devin Foster	G	JR	6-2	205	Dayton, Ohio	Jefferson Township (Vincennes JC)
5	Donovon Jack	F	JR	6-9	210	Reading, Pa.	Berks Catholic
10	Brandon Taylor	F	JR	6-6	225	Tabernacle, N.J.	Trenton Catholic
13	Geno Thorpe	G	SO	6-3	180	Pittsburgh, Pa.	Shaler
14	Kevin Montminy	G	SR	6-3	185	Centre Hall, Pa.	Penns Valley Area
21	Isaiah Washington	G	FR	6-3	160	Williamsport, Pa.	Williamsport
32	Jordan Dickerson	C	JR	7-1	245	Brooklyn, N.Y.	IMG Academy/Abraham Lincoln (SMU)
33	Shep Garner	G	FR	6-1	185	Chester, Pa.	Roman Catholic
34	Alan Wisniewski	F	SR	6-10	235	Sterling Heights, Mich.	Bishop Foley Catholic
43	Ross Travis	F	SR	6-7	235	Chaska, Minn.	Chaska HS
44	Julian Moore	F	RS FR	6-10	235	Philadelphia, Pa.	Germantown Academy

### **COACHING STAFF**

Head Coach: Patrick Chambers (4th at PSU, 6th overall, Philadelphia University '94) Associate Head Coaches: Keith Urgo (Fairfield, '02) & Brian Daly (Saint Joseph's' 92) Assistant Coaches: Dwayne Anderson (Villanova '07) Director of Basketball Operations: Ross Condon (Villanova '07) Director of Player Development: Ryan Devlin (Pittsburgh '05) Strength Coach: Brandon Spayd (Juniata College '10) Athletic Trainer: Jon Salazer (Penn State '93)

### **PLAYERS BY MAJOR**

0	Payton Banks Integrative Arts
32	Jordan DickersonCommunication Arts & Sciences
3	Devin Foster Health Policy & Administration
33	Shep Garner Communication Arts & Sciences
5	Donovon Jack Kinesiology - Fitness Studies
1	John JohnsonCommunication Arts & Sciences
14	Kevin MontminyFinance (undergraduate) & Accounting (graduate)
44	Julian MooreInformation Systems & Technology
2	D.J. NewbillCommunication Arts & Sciences
10	Brandon TaylorBroadcast Journalism
13	Geno Thorpe Communication Arts & Sciences
43	Ross Travis Telecommunications
21	Isaiah Washington Health Policy & Administration
34	Alan WisniewskiIndustrial Engineering

### PLAYERS BY HEIGHT

32	Jordan Dickerson	
44	Julian Moore	6-10
34	Alan Wisniewski	6-10
5	Donovon Jack	6-9
43	Ross Travis	6-7
0	Payton Banks	6-6
10	Brandon Taylor	6-6
2	D.J. Newbill	6-4
14	Kevin Montminy	6-3
13	Geno Thorpe	6-3
21	Isaiah Washington	
3	Devin Foster	6-2
33	Shep Garner	6-1
1	John Johnson	6-1

### **BY ELIGIBILITY**

SENIORS (5) John Johnson.....G 1 2 D.J. Newbill.....G 14 Kevin Montminy ....G

- 34 Alan Wisniewski..... F
- 43 Ross Travis..... F

### JUNIORS (4)

- Devin Foster.....G 3 5 Donovon Jack...... F
- 10 Brandon Taylor...... F
- Jordan Dickerson....C 25

### SOPHOMORES (1)

13 Geno Thorpe ......G

### **FRESHMEN (4)**

- Payton Banks ...... F 0
- Isaiah Washington .G 21
- 33 She
- 44 Juli

### **NEW YORK (1)**

**BY STATE** 

**CALIFORNIA (1)** 

0

1

2

5

13

14

21

33

44

34

43

Payton Banks

**PENNSYLVANIA (8)** 

John Johnson

D.J. Newbill

Donovon Jack

Geno Thorpe

Shep Garner

Julian Moore

Alan Wisniewski

**MICHIGAN (1)** 

**MINNESOTA (1)** 

Ross Travis

Kevin Montminy

Isaiah Washington

3

### PRONUNCIATIONS

**ALAN WISNIEWSKI** 

WI7-new-SKI

MONT-minny

**KEVIN MONTMINY** 

### THE UNIVERSITY

Name	The Pennsylvania State University		
Location	University Park, Pa. 16802		
Founded	1855		
Enrollment 43,831 (38,205 und			
Nickname	Nittany Lions		
Colors	Blue & White		
Conference	Big Ten Conference		
Division	NCAA Division I		
Home Court (capacity):	Bryce Jordan Center (15,261)		
President	Dr. Eric Barron		
Athletic Director	Sandy Barbour		
Ticket Office Phone	1-800-NITTANY		

### **BASKETBALL HISTORY**

First Year of Basketball:	1897	
No. of Seasons	119th	
All-Time Record	1,399 - 1,113	
Big Ten Record	115-267 (23rd season) 180-110(18th season)	
Record In BJC		
NCAA Tourney Years (Record)	9 (9-11); Last: 2011	
NIT Years (Record) 10 (22-9); Last: 2009 Ch		
CBI Years (Record)	1 (1-1); Last: 2014	

### **QUICK FACTS**

COACHING STAFF	
Head Coach	Patrick Chambers
Alma Mater	Philadelphia Univ. '94
Overall Record (yrs)	92-94 (6th year)
Record at Penn State	50-66 (4th year)
Deskathall Off co	814-865-5494
Contact	811-863-3163 (SID)
Associate Head Coaches	Keith Urgo (Fairfield '02)
	Brian Daly (Saint Joseph's '92)
Assistant Coach	Dwayne Anderson (Villanova '09)
Director of Basketball Ops	Ross Condon (Villanova '07)
Director of Player Developr	nent Ryan Devlin
Athletic Trainer	Jon Salazer
Strength & Conditioning Co	bach Brandon Spayd
2014-15 TEAM	
Latternation and Datamatic of	+ 0/4

Letterwinners Returning/Lost		
Starters Returning/Lost	4/1	
2013-14	16-18 (H: 10-8; A: 5-8; N: 1-2)	
2014 Big Ten Finish	10th 6-12	
2014 Big Ten Tournament	0-1, L, 63-56 vs (7) Minnesota	

### **ATHLETIC COMMUNICATIONS**

Assoc. Dir. Athleti	c Comm./MBB Contact:	Alissa Clendenen
E-Mail		akc16@psu.edu
Office		814-863-3163
Cell		814-777-5126
Twitter:	@PennStateMBB	& @GoPSUAlissaC

BB Secondary Contact	Arielle Sargent
E-Mail	ans26@psu.edu
Cell	814-321-8286

Athletic Media Relations Office 814-865-		
<b>Bryce Jordan Center Press Row</b>	814-863-3294	
Website	GoPSUsports.com	
Address	101 D Bryce Jordan Center,	
U	niversity Park, PA 16802-7101	

ep GarnerG	NEW	JERSEY (1)
ian Moore F	10	Brandon Taylor

Jordan Dickerson 25

### OHIO (1)

**Devin Foster** 



### TV / RADIO ROSTER



**Payton BANKS** R-Fr. | F | 6-6 | 220 Orange, Calif.



John JOHNSON Sr. | G | 6-1 | 185 Philadelphia, Pa.



**D.J. NEWBILL** Sr. | G | 6-4 | 210 Philadelphia, Pa.



**Devin FOSTER** Jr. | G | 6-2 | 205 Dayton, Ohio



**Donovon JACK** Jr. | F | 6-9 | 210 Reading, Pa.



**Brandon TAYLOR** Jr. | F | 6-6 | 225 Tabernacle, N.J.



**Geno THORPE** So. | G | 6-3 | 180 Pittsburgh, Pa.



Kevin MONTMINY Sr. | G | 6-3 | 185 Centre Hall, Pa.



**Isaiah WASHINGTON** Fr. | G | 6-3 | 160 Williamsport, Pa.




Jordan DICKERSON Jr. | C | 7-1 | 245 Brooklyn, N.Y.



Shep GARNER Fr. | G | 6-1 | 185 Chester, Pa.



Alan WISNIEWSKI Sr. | F | 6-10 | 235 Sterling Hgts., Mich.



**Ross TRAVIS** Sr. | F | 6-7 | 235 Chaska, Minn.



Julian MOORE R-Fr. | F | 6-10 | 235 Philadelphia, Pa.



Patrick CHAMBERS Head Coach Fourth Season



Keith URGO Associate Head Coach Fourth Season



Jon SALAZER Athletic Trainer 18th Season



Brian DALY Associate Head Coach Fourth Season



**Brandon SPAYD** Strength Coach Second Season



Dwayne ANDERSON Assistant Coach Second Season



Dr. Greg BILLY Team Physician Fourth Season



Ross CONDON **Director of Operations** Fourth Season



On-Campus Recruiting Coord. Fourth Season




Ryan DEVLIN Dir. of Player Development Second Season



Dave CAPORALETTI







## PAYTON BANKS

Forward | 6-6/220 | R - Freshman | Orange, Calif. | Lutheran HS | Major: Integrative Arts

.7, vs. Drexel (12/20/14)

... 6, vs. Purdue (1/17/15)

...... 2, vs. Purdue (1/17/15)

......2 (3x), last vs. Purdue (1/17/15) ......2 (2x), last vs. Purdue (1/17/15)

..... 2, vs. Purdue (1/17/15)

....3, vs. Drexel (12/20/14)

### AS A REDSHIRT FRESHMAN (2014-15)

- Has seen action in 16 games this season, including each of the last 12
- Has tallied points in seven of the last 11 games
- Drained a pair of 3-pointers on only two shots of the day vs. Purdue (1/17/15)
- Scored career-high 7 points in 15 minutes vs. Drexel (12/20) ... Was 2-2 from floor with one trey
- Played three minutes vs. George Washington (12/14), tallying a 3-pointer on only shot attempt on the day
- Produced first career block, two steals and a 2-2 showing from FT line in 6 minutes vs. Duquesne (12/10)
- Hit first career FG at Marshall (12/6), draining a 3-pointer at the 6:37 mark of the first half to give the Lions a 19-17 lead ... The team would not trail again
- Saw first career action in first half vs. Fordham (11/16) and has taken the court in seven games this season
- Scored first career point on a free throw vs. the Rams (11/16)

### AS A FRESHMAN (2013-14)

- Redshirted the 2013-14 season to gain experience and has four seasons of eligibility remaining
- Did not see any game action

### **PRIOR TO PENN STATE**

- Rated three-star recruit by Scout.com and 247Sports
- Was a two-time First Team All-CIF Southern Section Division 1AA and Second Team All-Orange County selection
- Averaged 17.9 points, 7.4 rebounds, 1.7 steals and 1.5 assists per game as a senior
- Recorded 466 points and made 33 3-pointers during his senior season
- Scored 20 or more points in 10 games

Full bio page 7 of media guide

# CAREER HIGHS Points Career..... BIG.....

3-Point Field Goals - Made

**3-Point Field Goals - Attempted** 

Career..... B1G .....

B1G ..

Career.

B1G.

Career..... B1G .....

Free Throws - Made

Free Throws - Attempted

Repoullus
Career5, vs. Virginia Tech (12/3/14)
B1G2, at Indiana (1/13/15)
, ,
Assists
Career1 (2x), last vs. Purdue (1/17/15)
B1G 1, vs. Purdue (1/17/15)
bid 1, vs. 1 uldue (1/17/15)
Blocks
Career1, vs. Duquesne (12/10/14)
B1G
Charle
Steals
Career2, vs. Duquesne (12/10/14)
B1G
Minutes
Career15, vs. Drexel (12/20/14)
B1G 14, vs. Purdue (1/17/15)
Field Goals - Made
Career2, vs. Drexel (12/20/14)
B1G 2, vs. Purdue (1/17/15)
2, vs. ruruue (1/1/13)
Field Goals - Attompted
Field Goals - Attempted
Career2 (2x), last vs. Drexel (12/20/14)
B1G 2, vs. Purdue (1/17/15)

Орро	nent	Min	FG	3FG	FT	O-D-R	PF	A	TO	B	S	Pts
11/14	Morgan St.		Di	id Not P	lay							
11/16	Fordham	6	0-1	0-0	1-2	0-0-0	0	0	0	0	0	1
11/20	Charlotte	3	0-1	0-1	0-0	0-1-1	-	-	-	-	1	0
11/21	vs. Cornell	4	0-1	0-1	0-0	0-0-0	0	0	0	0	0	0
11/23	vs. USC	3	0-2	0-2	0-0	0-0-0	1	0	0	0	0	0
11/25	Akron		Di	id Not P	lay							
11/28	@Bucknell		Di	id Not P	lay							
12/3	Va. Tech	12	0-2	0-2	0-1	1-4-5	1	0	0	0	0	0
12/6	@Marshall	4	1-1	1-1	0-0	0-0-0	1	0	1	0	0	3
12/10	Duquesne	6	0-2	0-1	2-2	1-2-3	0	0	1	1	2	2
12/14	Geo. Wash.	2	1-1	1-1	0-0	0-2-2	2	0	0	0	0	3
12/20	Drexel	15	2-2	1-1	2-3	0-0-0	1	0	0	0	0	7
12/22	Dartmouth	9	0-1	0-1	1-2	0-0-0	1	1	0	0	0	1
12/31	@Wisconsir	1 4	0-0	0-0	0-0	0-0-0	0	0	0	0	0	0
1/3	@Rutgers	9	1-1	0-0	0-0	0-1-1	0	0	1	0	0	2
1/6	Michigan	2	0-0	0-0	0-0	0-0-0	0	0	0	0	0	0
1/13	@Indiana	13	0-2	0-2	0-0	0-2-2	3	0	0	0	0	0
1/17	Purdue	14	2-2	2-2	0-0	1-0-1	1	1	2	0	0	6
1/21	at Mich. St.	10	0-1	0-1	0-0	0-0-0	2	0	0	0	0	0
1/24	Rutgers											
1/28	Minnesota											
1/31	at Illinois											
2/4	@Maryland											
2/7	Nebraska											
2/11	at Ohio St.											
2/14	Maryland											
2/18	Wisconsin											
2/21	@N'western											
2/28	lowa											
3/4	Ohio St.											
3/8	@Minnesot	а										

BANKS' CARE	BANKS' CAREER STATISTICS																									
					T0	TAL			3-P0	INT					REE	BOUN	DS									
YEAR	GP	GS	MIN	AVG	FG	FG/	A PCT	FG	FG/	A PCT	F1	F	TA	PCT	OFI	DE	F TOTAL	AVG	PF	FO	Α	<b>TO</b>	BLK	STL	POINTS	AVG
2014-15	16	0	116	7.3	7	20	.350	5	16	.313	6	1	0	.600	3	12	15	0.9	13	0	2	5	1	3	25	1.6
BIG TEN STATIS	ICS					TOT/	AL .		3-P0	INT					REE	BOUN	DS									
YEAR	GP	GS	MIN	AVG	FG	FG/	A PCT	FG	FG/	A PCT	F1	F	TA	PCT	OFI	DE	F TOTAL	AVG	PF	FO	Α	<b>TO</b>	BLK	STL	POINTS	AVG
2014-15	6	0	52	8.7	3	6	.500	2	5	.400	0	0	)	.000	1	3	4	0.7	6	0	1	3	0	0	8	1.3



# JORDAN DICKERSON

Center | 7-1/250 | Junior | Brooklyn, N.Y. | IMG Academy (SMU) | Major: Communications

### AS A JUNIOR (2014-15)

- Has seen action in all 19 games, starting nine ... 16 total starts at Penn State
- Has had multiple blocks in six of the last 10 games and leads the team with 25 ... 1.3 blocks per game is 11th in B1G
- Came up with career-high six blocks vs. George Washington, adding to six boards and two dunks
- Pulled down career-high eight boards vs. the Hokies (12/3) ... Had a second-half dunk for lone two points
- Posted four blocks in win vs. Akron (11/25/14), one off career high, and gradded a season-high six rebounds
- Tallied two blocks in the season opener vs. Morgan State (11/14), 10th multi-block game of career

### AS A SOPHOMORE (2013-14)

- Saw action in each of the last 22 games of the season, tallying a total of 33 points and 29 blocks
- Started each of the final seven games of the season ... Made first career start vs. Ohio State (2/27/14), ending night with one thunderous dunk and career-high tying four rebounds in 21 minutes of action
- As a starter in seven games, produced 3.1 ppg and 2.9 rpg, compared to 1.5 ppg and 2.0 rpg on the season
- Saw first PSU action against Mount St. Mary's (12/22/13), tallying two blocks in eight minutes of action
- Transferred to Penn State in June of 2013 and was cleared Dec. 20, 2013 by the NCAA to begin play immediately for the Nittany Lions
- Penn State submitted a Legislative Relief Waiver to the NCAA requesting it waive the year in residence requirement that generally applies to transfers in basketball

Full bio page 8-9 of media guide

### **CAREER HIGHS**

Points	(2)
BIG	
Rebounds	
	(2x), last vs. Ohio State (2/27/14)
010	(2x), last vs. onlo state (2/2// 14)
Assists	
Career	
	, , ,
Blocks	
	vs. George Washington (12/14/14)
B1G	
Steals	
	1 (3x), last vs. Purdue (1/18/14)
B1C	1 (3x), last vs. Purdue (1/18/14)
Minutos	
Minutes	vs. George Washington (12/14/14)
DIG	
Field Goals - Made	
	,,,,,,,,,,,,,,,,,,,,,,,,,,,,,,,,,,,,,,,
Field Goals - Attempt	hod
	leu
Career	5, at Northwestern (3/6/14)
Career B1G	
B1G	5, at Northwestern (3/6/14) 5, at Northwestern (3/6/14)
B1G <b>3-Point Field Goals -</b> J	5, at Northwestern (3/6/14) 5, at Northwestern (3/6/14) Made
B1G <b>3-Point Field Goals -</b> Career	5, at Northwestern (3/6/14) 5, at Northwestern (3/6/14) Made
B1G <b>3-Point Field Goals -</b> Career	5, at Northwestern (3/6/14) 5, at Northwestern (3/6/14) Made
B1G 3-Point Field Goals -   Career B1G	5, at Northwestern (3/6/14) 5, at Northwestern (3/6/14) Made
B1G 3-Point Field Goals -   Career B1G 3-Point Field Goals - /	5, at Northwestern (3/6/14) 5, at Northwestern (3/6/14) Made 
B1G 3-Point Field Goals - / Career B1G 3-Point Field Goals - / Career	5, at Northwestern (3/6/14) 5, at Northwestern (3/6/14) Made Attempted
B1G 3-Point Field Goals - / Career B1G 3-Point Field Goals - / Career	5, at Northwestern (3/6/14) 5, at Northwestern (3/6/14) Made 
B1G 3-Point Field Goals - / Career B1G 3-Point Field Goals - / Career B1G Free Throws - Made	5, at Northwestern (3/6/14) 5, at Northwestern (3/6/14) Made Attempted
B1G	5, at Northwestern (3/6/14) 5, at Northwestern (3/6/14) Made Attempted (3x)*, last vs. Hampton (3/19/14)
B1G	5, at Northwestern (3/6/14) 5, at Northwestern (3/6/14) Made Attempted
B1G	5, at Northwestern (3/6/14) 5, at Northwestern (3/6/14) Made Attempted (3x)*, last vs. Hampton (3/19/14) 2 vs. lowa (2/15/14)
B1G	5, at Northwestern (3/6/14) 5, at Northwestern (3/6/14) Made Attempted (3x)*, last vs. Hampton (3/19/14) 2 vs, lowa (2/15/14) pted
B1G	5, at Northwestern (3/6/14) 5, at Northwestern (3/6/14) Made Attempted (3x)*, last vs. Hampton (3/19/14) 2 vs. lowa (2/15/14) pted 4, vs. lowa (2/15/14)
B1G	5, at Northwestern (3/6/14) 5, at Northwestern (3/6/14) Made Attempted (3x)*, last vs. Hampton (3/19/14) 2 vs, lowa (2/15/14) pted
BIG	5, at Northwestern (3/6/14) 5, at Northwestern (3/6/14) Made Attempted (3x)*, last vs. Hampton (3/19/14) 2 vs. lowa (2/15/14) pted 4, vs. lowa (2/15/14)
B1G	5, at Northwestern (3/6/14) 5, at Northwestern (3/6/14) Made Attempted (3x)*, last vs. Hampton (3/19/14) 2 vs. lowa (2/15/14) pted 4, vs. lowa (2/15/14)

Opponent         Min         FG         3FG         FT         0-D-R         PF         A         TO         B         S         Pts           11/14         Morgan St.         15         2-3         0-0         0-1         0-2-2         3         1         2         2         0         4           11/16         Fordham         13         0-2         0-0         1-2-3         4         0         0         0         0         3           11/20         Charlotte         9         1-2         0-0         1-2-3         4         0         0         0         2           11/2         Vs. Cornell         0         0-3         0-0         1-2         1-1-2         1         0         0         0         1         0         0         1         0         0         1         0         0         0         1         0         0         0         1         0         0         0         1         0         0         0         0         0         0         0         0         0         0         0         0         0         0         0         0         0         0         0         <	2014-15 GA	2014-15 GAME-BY-GAME Opponent Min FG 3FG FT O-D-R PF A TO B S Pts													
11/16 Fordham       13       0-2       0-0       3-4       1-2-3       4       0       0       0       0       2         11/20 Charlotte       9       1-2       0-0       0-0       1-2-3       4       0       0       0       0       2         11/21 vs. Cornell       10       0-3       0-0       1-2       1-1-2       1       0       1       0       0       3         11/23 vs. USC       10       1-1       0-0       0-2       2-1-1       3       0       1       0       0       3         11/25 Akron       16       1-4       0-0       0-0       2-4-6       3       0       2       1       0       0       1         12/8 @Bucknell       7       0-0       0-0       1-2       1-1-2       4       0       0       0       1       1       0       0       1       1       1       1       0       0       1       1       1       0       0       1       1       0       0       1       1       1       0       0       1       1       0       0       1       1       0       0       1       1	Opponent	Min	FG	3FG	FT	0-D-R	PF	A	TO	B	S	Pts			
11/20       Charlotte       9       1-2       0-0       1-2-3       4       0       0       0       0       1         11/21       vs. Cornell       10       0-3       0-0       1-2       1-1-2       1       0       1       0       0       1         11/23       vs. USC       10       1-1       0-0       1-2       0-1-1       3       0       1       0       0       3         11/25       Akron       16       1-4       0-0       0-2       2-6-8       3       0       2       1       0       0       2         11/28       @Bucknell       7       0-0       0-0       0-2       2-6-8       2       0       2       1       0       0       0       1       1       0       2       1       0       0       1       1       0       0       1       1       0       0       1       1       0       0       1       1       1       0       0       0       1       1       0       0       1       2       0       0       1       1       0       0       1       1       0       0       1	11/14 Morgan St.	15	2-3	0-0	0-1	0-2-2	3	1	2	2	0	4			
11/21 vs. Cornell       10       0-3       0-0       1-2       1-1-2       1       0       1       0       0       3         11/23 vs. USC       10       1-1       0-0       1-2       0-1-1       3       0       1       0       0       3         11/25 Akron       16       1-4       0-0       0-0       2-4-6       3       0       2       1       0       0       3         11/25 Akron       16       1-4       0-0       0-0       2-4-6       3       0       2       1       0       0         11/28 @Bucknell       7       0-0       0-0       0-2       2-6-8       2       0       2       1       0       0       0       1       2       1       2       1       0       2       1       0       0       0       1       1       0       0       1       1       0       0       1       2       0       5       1       1       0       0       1       1       0       0       1       2       0       0       1       1       1       0       0       1       1       1       0       0       0 <td>11/16 Fordham</td> <td>13</td> <td>0-2</td> <td>0-0</td> <td>3-4</td> <td>1-2-3</td> <td>4</td> <td>0</td> <td>0</td> <td>0</td> <td>0</td> <td>3</td>	11/16 Fordham	13	0-2	0-0	3-4	1-2-3	4	0	0	0	0	3			
11/23       vs. USC       10       1-1       0-0       1-2       0-1-1       3       0       1       0       0       3         11/25       Akron       16       1-4       0-0       0-0       2-4-6       3       0       0       4       0       2         11/25       @Bucknell       7       0-0       0-0       0-0       0-2       2-6-8       2       0       2       1       0       0       2         12/3       Va. Tech       16*       1-1       0-0       0-2       2-6-8       2       0       2       1       0       2         12/6       @Marshall       17*       0-1       0-1       1-2       1-1-2       4       0       0       0       1       1       0       0       1       1       0       0       1       1       0       0       1       1       0       0       1       1       0       0       1       1       0       0       0       1       1       0       0       1       1       0       0       1       1       0       0       1       1       0       0       1       1	11/20 Charlotte	9	1-2	0-0	0-0	1-2-3	4	0	0	0	0	2			
11/25       Akron       16       1-4       0-0       0-0       2-4-6       3       0       0       4       0       2         11/28       @Bucknell       7       0-0       0-0       0-2       2-6-8       2       0       2       1       0       0         12/3       Va. Tech       16*       1-1       0-0       0-2       2-6-8       2       0       2       1       0       2         12/6       @Marshall       17*       0-1       0-1       1-2       1-1-2       4       0       0       0       0       1         12/10       Duquesne       19*       2-3       0-0       1-2       0-3-3       3       0       1       2       0       5         12/10       Duquesne       19*       2-3       0-0       0-0       2-4-6       2       0       0       6       0       4         12/20       Drexel       18*       2-3       0-0       0-0       3-3-6       3       0       1       1       0       0       2       0       0       1       2       0       0       1       1       0       0       2       <	11/21 vs. Cornell	10	0-3	0-0	1-2	1-1-2	1	0	1	0	0	1			
11/28 @Bucknell       7       0-0       0-0       0-22       3       0       2       1       0       0         12/3 Va. Tech       16*       1-1       0-0       0-2       2-6-8       2       0       2       1       0       2         12/6 @Marshall       17*       0-1       0-1       1-2       1-1-2       4       0       0       0       0       1         12/10       Duquesne       19*       2-3       0-0       1-2       0-3-3       3       0       1       2       0       5         12/14       Geo. Wash.       24*       2-2       0-0       0-0       2-4-6       2       0       0       0       1       2       0       4         12/20       Drexel       18*       2-3       0-0       0-0       2-1-3       3       0       1       2       0       0       1       2         1/3       @Rutgers       20*       0-1       0-0       0-0       2-1-3       3       0       1       1       0       0       2       0       2       0       2       0       2       1       0       1       1       0	11/23 vs. USC	10	1-1	0-0	1-2	0-1-1	3	0	1	0	0	3			
12/3       Va. Tech       16*       1-1       0-0       0-2       2-6-8       2       0       2       1       0       2         12/6       @Marshall       17*       0-1       0-1       1-2       1-1-2       4       0       0       0       1         12/6       @Marshall       17*       0-1       0-1       1-2       1-1-2       4       0       0       0       1         12/10       Duquesne       19*       2-3       0-0       1-2       0-3-3       3       0       1       2       0       5         12/14       Geo. Wash.       24*       2-2       0-0       0-0       2-4-6       2       0       0       6       0       4         12/20       Drexel       18*       2-3       0-0       0-0       3-3-6       3       0       0       1       2       0       0       1       2         12/20       Drexel       13*       1-1       0-0       0-0       1-2-3       4       2       0       0       0       2       0       2       0       2       0       2       1       0       0       2       1	11/25 Akron	16	1-4	0-0	0-0	2-4-6	3	0	0	4	0	2			
12/6       @Marshall       17*       0-1       0-1       1-2       1-1-2       4       0       0       0       1         12/10       Duquesne       19*       2-3       0-0       1-2       0-3-3       3       0       1       2       0       5         12/14       Geo. Wash.       24*       2-2       0-0       0-0       2-4-6       2       0       0       6       0       4         12/20       Drexel       18*       2-3       0-0       0-0       3-3-6       3       0       0       2       0       4         12/20       Drexel       18*       2-3       0-0       0-0       3-3-6       3       0       0       2       0       4         12/20       Drexel       13*       1-1       0-0       0-0       1-2-3       4       2       0       0       2       1       2       1/3       @Rutgers       20*       0-1       0-0       0-0       2-1-3       3       0       1       1       0       0       2       0       2       0       2       0       2       1       0       1/3       1       0       0	11/28 @Bucknell	7	0-0	0-0	0-0	0-2-2	3	0	2	1	0	0			
12/10       Duquesne       19*       2-3       0-0       1-2       0-3-3-3       3       0       1       2       0       5         12/14       Geo. Wash.       24*       2-2       0-0       0-0       2-4-6       2       0       0       6       0       4         12/20       Drexel       18*       2-3       0-0       0-0       3-3-6       3       0       0       2       0       4         12/20       Drexel       18*       2-3       0-0       0-0       3-3-6       3       0       0       1       2       0       4         12/20       Drexel       18*       2-3       0-0       0-0       0-4-4       4       0       0       0       1       2         12/21       Dartmouth       13*       1-1       0-0       0-0       1-2-3       4       2       0       0       2       0       2       1       1       1       0       0       1       1       0       0       2       0       2       0       2       1       1       1       0       0       2       1       1       1       0       0 <t< td=""><td>12/3 Va. Tech</td><td>16*</td><td>1-1</td><td>0-0</td><td>0-2</td><td>2-6-8</td><td>2</td><td>0</td><td>2</td><td>1</td><td>0</td><td>2</td></t<>	12/3 Va. Tech	16*	1-1	0-0	0-2	2-6-8	2	0	2	1	0	2			
12/14       Geo. Wash.       24*       2-2       0-0       0-0       2-4-6       2       0       0       6       0       4         12/20       Drexel       18*       2-3       0-0       0-0       3-3-6       3       0       0       2       0       4         12/20       Drexel       18*       1-1       0-0       0-0       0-4-4       4       0       0       0       1       2         12/21       Dartmouth       13*       1-1       0-0       0-0       1-2-3       4       2       0       0       0       2       1       2         1/3       @Rutgers       20*       0-1       0-0       0-0       2-1-3       3       0       1       1       0       0       2       1       0       1       1       0       0       2       1       0       1       1       0       0       2       0       2       0       2       1       0       1       1       0       0       2       1       0       1       1       0       0       2       1       0       1       1       0       0       2       1	12/6 @Marshall	17*	0-1	0-1	1-2	1-1-2	4	0	0	0	0	1			
12/20 Drexel       18*       2-3       0-0       0-0       3-3-6       3       0       0       2       0       4         12/22 Dartmouth       13*       1-1       0-0       0-0       0-4-4       4       0       0       0       1       2         12/21 @Wisconsin       16*       1-2       0-0       0-0       1-2-3       4       2       0       0       0       2       1       2         1/3       @Rutgers       20*       0-1       0-0       0-0       2-1-3       3       0       1       1       0       0       1       0       0       1       1       0       0       1       1       0       0       1       1       0       0       1       1       0       0       1       1       0       0       1       1       0       0       1       1       0       0       1       1       0       0       1       1       0       0       1       0       0       1       1       0       0       1       1       1       0       1       1       1       0       1       1       1       1       0	12/10 Duquesne	19*	2-3	0-0	1-2	0-3-3	3	0	1	2	0	5			
12/22 Dartmouth       13*       1-1       0-0       0-0       0-4-4       4       0       0       1       2         12/31       @Wisconsin       16*       1-2       0-0       0-0       1-2-3       4       2       0       0       0       2         1/3       @Rutgers       20*       0-1       0-0       0-0       2-1-3       3       0       1       1       0       0       2       1       0         1/6       Michigan       19*       1-4       0-0       0-0       0-0       1       0       0       2       0       2       0       2       0       2       0       2       0       2       0       2       0       2       0       2       0       2       0       2       0       2       0       2       0       2       0       2       0       2       0       2       1       0       1       0       0       2       1       0       1       1       0       0       2       1       0       1       1       0       0       2       1       1       1       0       0       2       1       <	12/14 Geo. Wash.	24*	2-2	0-0	0-0	2-4-6	2	0	0	6	0	4			
12/31 @Wisconsin 16*       1-2       0-0       0-0       1-2-3       4       2       0       0       0       2         1/3 @Rutgers       20*       0-1       0-0       0-0       2-1-3       3       0       1       1       0       0         1/6       Michigan       19*       1-4       0-0       0-0       0-0       1       0       0       2       0       2       0       2         1/13       @Indiana       16       1-1       0-0       0-0       2-1-3       4       0       0       2       0       2       0       2       1       0       1       1       0       0       2       0       2       0       2       0       2       0       2       0       2       0       2       0       2       0       2       0       2       0       2       0       2       1       0       1       0       0       2       1       0       1       0       0       2       1       0       1       1       0       0       2       1       1       1       0       0       2       1       0       1	12/20 Drexel	18*	2-3	0-0	0-0	3-3-6	3	0	0	2	0	4			
1/3       @Rutgers       20*       0-1       0-0       2-1-3       3       0       1       1       0       0         1/6       Michigan       19*       1-4       0-0       0-0       0-0-0       1       0       0       2       0       2         1/13       @Indiana       16       1-1       0-0       0-0       2-1-3       4       0       0       2       0       2         1/17       Purdue       24       0-0       0-0       0-1       1       5       0       3       2       1       0         1/21       @Mich.St.       9       0-0       0-0       0-1       4       0       1       0       0       2         1/24       Rutgers       -       0       0-0       2-2       0-0-0       4       0       1       0       0       2         1/24       Rutgers       -       <	12/22 Dartmouth	13*	1-1	0-0	0-0	0-4-4	4	0	0	0	1	2			
1/6       Michigan       19*       1-4       0-0       0-0       0-0       1       0       0       2       0       2         1/13       @Indiana       16       1-1       0-0       0-0       2-1-3       4       0       0       2       0       2         1/17       Purdue       24       0-0       0-0       0-1       1       5       0       3       2       1       0         1/21       @Mich.St.       9       0-0       0-0       0-1       1       5       0       3       2       1       0         1/21       @Mich.St.       9       0-0       0-0       0-0       0-0       4       0       1       0       0       2         1/24       Rutgers	12/31 @Wisconsin	16*	1-2	0-0	0-0	1-2-3	4	2	0	0	0	2			
1/13       @Indiana       16       1-1       0-0       0-0       2-1-3       4       0       0       2       0       2         1/17       Purdue       24       0-0       0-0       0-0       0-1       1       5       0       3       2       1       0         1/21       @Mich.St.       9       0-0       0-0       2-2       0-0-0       4       0       1       0       0       2         1/24       Rutgers       1       0       0-0       2-2       0-0-0       4       0       1       0       0       2         1/28       Minnesota       1/31       @Illinois       1       0       0       2       1/2         2/4       @Maryland       1       0       0       1       0       0       2       1/2         2/7       Nebraska       1       0       1       0       1/2 <t< td=""><td>1/3 @Rutgers</td><td>20*</td><td>0-1</td><td>0-0</td><td>0-0</td><td>2-1-3</td><td>3</td><td>0</td><td>1</td><td>1</td><td>0</td><td>0</td></t<>	1/3 @Rutgers	20*	0-1	0-0	0-0	2-1-3	3	0	1	1	0	0			
1/17       Purdue       24       0-0       0-0       0-1-1       5       0       3       2       1       0         1/21       @Mich. St.       9       0-0       0-0       2-2       0-0-0       4       0       1       0       0       2         1/24       Rutgers       0       0       0       0       2       0-0-0       4       0       1       0       0       2         1/24       Rutgers       0       0       0       0       2       0-0-0       4       0       1       0       0       2         1/28       Minnesota       0       0       0       0       0       0       0       1       0       0       2         1/31       @Illinois       0       <	1/6 Michigan	19*	1-4	0-0	0-0	0-0-0	1	0	0	2	0	2			
1/21       @Mich. St.       9       0-0       0-2-2       0-0-0       4       0       1       0       0       2         1/24       Rutgers       1/21       Rutgers       1/21	1/13 @Indiana	16	1-1	0-0	0-0	2-1-3	4	0	0	2	0	2			
1/24       Rutgers         1/28       Minnesota         1/31       Ølllinois         2/4       @Maryland         2/7       Nebraska         2/11       @Ohio St.         2/14       Maryland         2/14       Maryland         2/18       Wisconsin         2/21       @N'western         2/28       Iowa         3/4       Ohio St.	1/17 Purdue	24	0-0	0-0	0-0	0-1-1	5	0	3	2	1	0			
1/28       Minnesota         1/31       @Illinois         2/4       @Maryland         2/7       Nebraska         2/11       @Ohio St.         2/14       Maryland         2/18       Wisconsin         2/21       @N'western         2/28       Iowa         3/4       Ohio St.	1/21 @Mich. St.	9	0-0	0-0	2-2	0-0-0	4	0	1	0	0	2			
1/31       @llinois         2/4       @Maryland         2/7       Nebraska         2/11       @Ohio St.         2/14       Maryland         2/18       Wisconsin         2/21       @N'western         2/28       Iowa         3/4       Ohio St.	1/24 Rutgers														
2/4       @Maryland         2/7       Nebraska         2/11       @Ohio St.         2/14       Maryland         2/18       Wisconsin         2/21       @N'western         2/28       Iowa         3/4       Ohio St.	1/28 Minnesota														
2/7         Nebraska           2/11         @Ohio St.           2/14         Maryland           2/18         Wisconsin           2/21         @N'western           2/28         Iowa           3/4         Ohio St.	1/31 @Illinois														
2/11       @Ohio St.         2/14       Maryland         2/18       Wisconsin         2/21       @N'western         2/28       Iowa         3/4       Ohio St.	2/4 @Maryland														
2/14     Maryland       2/18     Wisconsin       2/21     @N'western       2/28     Iowa       3/4     Ohio St.	2/7 Nebraska														
2/18     Wisconsin       2/21     @N'western       2/28     Iowa       3/4     Ohio St.	2/11 @Ohio St.														
2/21 @N'western 2/28 Iowa 3/4 Ohio St.	2/14 Maryland														
2/28 lowa 3/4 Ohio St.	2/18 Wisconsin														
3/4 Ohio St.	2/21 @N'western														
	2/28 lowa														
3/8 @Minnesota	3/4 Ohio St.														
	3/8 @Minnesot	a													

						TOTAL			3-POIN	Г			R	EBOUN	DS										
YEAR	GP	GS	MIN	AVG	FG	FGA	PCT	FG	FGA	PCT	FT	FTA	PCT	OFF	DEF	TOT	AVG	PF	FO	Α	<b>TO</b>	BLK	STL	PTS	AVG
2012-13*	26	0	92	3.5	4	11	.364	0	0	.000	5	7	.714	7	16	23	0.9	13	0	3	5	9	0	13	0.5
2013-14	22	7	285	13.0	13	26	.500	0	1	.000	7	11	.636	18	25	43	2.0	51	1	0	14	29	3	33	1.5
2014-15	19	9	291	15.3	16	34	.471	0	1	.000	9	17	.529	18	40	58	3.1	60	1	1	14	25	2	41	2.2
PSU	41	16	576	14.0	29	60	.483	0	2	.000	16	28	.571	36	65	101	2.5	111	2	1	28	54	5	74	1.8
TOTAL*	67	16	668	10.0	33	71	.465	0	2	.000	21	35	.600	43	81	124	1.9	124	2	4	33	63	5	87	1.3
at SMU																									

<b>BIG TEN S</b>	TATIST	ICS				TOTAL	3	B-POIN	Г			R	EBOUNI	)S											
YEAR	GP	GS	MIN	AVG	FG	FGA	PCT	FG	FGA	PCT	FT	FTA	PCT	OFF	DEF	TOTAL	AVG	PF	FO	Α	<b>TO</b>	BLK	STL	POINTS	AVG
2013-14	18	4	227	12.6	11	20	.550	0	0	.000	3	6	.500	15	18	33	1.8	45	1	0	12	23	2	25	1.4
2014-15	6	3	104	17.3	3	8	.375	0	0	.000	2	2	1.000	5	5	10	1.7	21	1	0	5	7	1	8	1.3
TOTAL	24	7	331	13.8	14	28	.500	0	0	.000	5	8	.625	20	23	43	1.8	66	2	0	17	30	3	33	1.4



# DEVIN FOSTER

Guard | 6-2/205 | Junior | Dayton, Ohio | Jefferson Twp. (Vincennes JC) Major: Health Policy & Administration

**CAREER NOTE:** Transferred to Penn State in Summer 2014 after a two-year junior college career at Vincennes University (Ind.)

### AS A JUNIOR (2015-15)

- Had a career game at Michigan State (1/21/15), posting personal bests in nine categories, including 6 points, 5 rebounds and 2 assists ... Rebounds and assists were tied for the team lead.
- Was No. 3 on Sportscenter top plays for layup at Michigan State, while falling to the floor
- Scored first PSU career field goal vs. Purdue (1/17/15) and converted on the and-1 for three points ... Also tallied first steal
- Played nine minutes vs. Dartmouth (12/22/14), tallying first career points on a pair of FTs while also grabbing 3 rebounds
- Saw first PSU career action vs. Fordham (11/16/14)

### AS A SOPHOMORE AT VINCENNES (2013-14)

- Earned Second Team JUCO All-America honors
- Led the Trail Blazers to a 34-3 record and a third-place finish in the 2014 NJCAA Division I Tournament
- Tallied 12.2 points and 4.8 assists per game with an assist-to-turnover ratio of 3.1
- Shot 39 percent from behind the arc, ending the season with 59 3-pointers and an average of 1.6 per contest

### AS A FRESHMAN AT VINCENNES (2012-13)

 Helped Trailblazers to a 33-4 record and an appearance in the semifinals of the 2014 NJCAA Division I Tournament

Full bio page 10 of media guide

ENCTEDS' CADEED STATISTICS

### **CAREER HIGHS**

Points           Career6, at Michigan State (1/21/15)           B1G6, at Michigan State (1/21/15)	
Rebounds           Career5, at Michigan State (1/21/15)           B1G5, at Michigan State (1/21/15)	
Assists           Career         2, at Michigan State (1/21/15)           B1G         2, at Michigan State (1/21/15)	
Blocks Career	
<b>Steals</b> Career1 (2x), last at Michigan State (1/21/15) B1G1 (2x), last at Michigan State (1/21/15)	
Minutes           Career	
Field Goals - Made Career2, at Michigan State (1/21/15) B1G2, at Michigan State (1/21/15)	
Field Goals - Attempted Career	
3-Point Field Goals - Made Career	
3-Point Field Goals - Attempted Career	
Free Throws - Made Career	
Free Throws - Attempted Career	

Opponent	Min	FG	3FG	FT	O-D-R	PF	A	T0	B	S	Pts
11/14 Morga	an St.	Di	d Not P	lay							
11/16 Fordh	am 3	0-0	0-0	0-0	0-0-0	0	0	0	0	0	0
11/20 Charle	otte	Di	d Not P	lay							
11/21 vs. Co	rnell		d Not P								
11/23 vs. US	C	Di	d Not P	lay							
11/25 Akron											
11/28 @Buc	knell	Di	d Not P	lay							
12/3 Va. Te	ch	Di	d Not P	lay							
12/6 @Mar	shall	Di	d Not P	lay							
12/10 Duqu	esne	Di	d Not P	lay							
12/14 Geo. V	Vash.	Di	d Not P	lay							
12/20 Drexe	I	Di	d Not P	lay							
12/22 Dartn	nouth 9	0-0	0-0	2-2	0-3-3	0	0	2	0	0	2
12/31 @Wis	consin 1	0-0	0-0	0-0	0-0-0	0	0	0	0	0	0
1/3 @Rut	gers	Di	d Not P	lay							
1/6 Michi	gan	Di	d Not P	lay							
1/13 @Indi	ana	Di	d Not P	lay							
1/17 Purdu	e 4	1-1	0-0	1-1	0-0-0	0	0	0	0	1	3
1/21 @ Mic	:h. St. 22	2-2	0-0	2-2	3-2-5	0	2	0	0	1	6
1/24 Rutge	rs										
1/28 Minne	esota										
1/31 @ Illir	nois										
2/4 @Mar	yland										
2/7 Nebra	iska										
2/11 @0hi	o St.										
2/14 Maryl	and										
2/18 Wisco	nsin										
2/21 @N'w	estern										
2/28 lowa											
3/4 Ohio 9	St.										
3/8 @Min	nesota										

<b>FUDIER</b>	J LAR	EEK 3	DIAIIS	IICS																					
						TOTAL			3-POIN	Т				R	EBOUN	DS									
YEAR	GP	GS	MIN	AVG	FG	FGA	PCT	FG	FGA	PCT	FT	FTA	PCT	OFF	DEF	TOT	AVG	PF	FO	Α	TO	BLK	STL	PTS	AVG
2014-15	5	0	39	7.8	3	3	1.000	0	0	.000	5	5	1.000	3	5	8	1.6	0	0	2	2	0	2	11	2.2
BIG TEN S	TATIST	ICS				TOTAL	. 3	B-POIN	Т			R	EBOUNI	)S											
YEAR	GP	GS	MIN	AVG	FG	FGA	PCT	FG	FGA	PCT	FT	FTA	PCT	OFF	DEF	TOTAL	AVG	PF	FO	Α	T0	BLK	STL	POINTS	AVG
2014-15	3	0	27	9.0	3	3	1 000	0	0	000	3	3	1 000	3	2	5	17	0	0	2	0	0	2	9	3.0



HEP GARNER

Guard | 6-1/185 | Freshman | Chester, Pa. | Roman Catholic | Major: Communications

### AS A FRESHMAN (2014-15)

- Has started all 19 games, averaging 9.4 ppg, 2.7 rpg, 2.3 apg
- Shooting 76 percent (22-29) from the FT line
- Has at least one 3-pointer in all but one game this season and multiple treys in 10 games
- In Big Ten games, scoring 9.8 ppg in four road contests, compared to 5.5 ppg in the two home games
- Tied career high and shared the team lead with 14 points at Indiana (1/13/15)
- Ended first career Big Ten game at Wisconsin (12/31/14) with 11 points
- Produced career-high four assists in back-to-back games, vs. Duquesne (12/10) and Marshall (12/6)
- Returned to double figures vs. Virginia Tech (12/3), going 4-4 from the FT line and hitting at least four FGs for the fifth time this season
- Limited to 5 points vs. Akron (11/25/14), but posted early career highs in rebounds (3), assists (3), steals (2)
- Hit four-consecutive 3-point field goals in the first half vs. USC (11/23), ending night with 13 points
- Had 10 points and two steals vs. Cornell (11/21/), none more important than the theft on the inbounds pass to set up Newbill's game-winning layup at the buzzer
- Hit all 7 FT attempts in 20T loss to Charlotte (11/20)
- Scored 14 points in the season opener vs. Morgan State (11/14), shooting 67 percent
- Became the first freshman to start in the season opener since Trey Lewis in 2011

### PRIOR TO PENN STATE

- Was a three-time All-Catholic, all-state selection at Roman Catholic in Philadelphia
- Averaged just under 16 points per outing over his career, topping 1,000 points
- Led the Cahillites to the District 12-AAAA title and the state playoffs, finishing with a 19-7 record
- Advanced to the semifinals of the Peach Jam with Nike EYBL Finals, tallying 8.7 points, 5.5 assists and four rebounds per game

Full bio page 11 of media guide

### **GARNERS' CAREER STATISTICS**

### CAREER HIGHS

Points           Career	
Rebounds           Career6, at Marshall (12/6/14)           B1G5, at Rutgers (1/3/15)	
Assists           Career         4 (2x), last vs. Duquesne (12/10/14)           B1G         3, vs. Michigan (1/6/15)	
Blocks Career1 (2x), last vs. George Washington (12/14/14) B1G	
Steals           Career	
Minutes           Career	
Field Goals - Made           Career	
Field Goals - Attempted           Career	
<b>3-Point Field Goals - Made</b> Career	
<b>3-Point Field Goals - Attempted</b> Career10, at Indiana (1/13/15) B1G10, at Indiana (1/13/15)	
Free Throws - Made           Career7, vs. Charlotte (11/20/14)           B1G1, at Rutgers (1/3/15)	
Free Throws - Attempted           Career	
	1

2017 13 04		יט	UAN								
Opponent	Min	FG	3FG	FT	O-D-R	PF	A	T0	В	S	Pts
11/14 Morgan St.	29*	6-9	2-5	0-0	0-2-2	1	2	3	0	1	14
11/16 Fordham	23*	4-8	4-8	0-0	0-1-1	2	2	2	0	0	12
11/20 Charlotte	39*	3-11	1-6	7-7	0-3-3	4	2	1	0	1	14
11/21 vs. Cornell	19*	4-7	2-3	0-0	0-0-0	0	0	2	0	2	10
11/23 vs. USC	32*	4-7	4-6	1-2	0-1-1	1	2	1	0	0	13
11/25 Akron	23*	2-11	1-4	0-0	2-1-3	1	3	3	0	2	5
11/28 @Bucknell	22*	3-4	2-3	0-0	0-1-1	2	2	1	0	0	8
12/3 Va. Tech	25*	4-10	1-6	4-4	1-1-2	1	2	3	0	1	13
12/6 @Marshall	26*	0-2	0-2	3-4	1-5-6	2	4	1	0	0	3
12/10 Duquesne	37*	5-10	3-8	0-0	0-4-4	0	4	0	1	0	13
12/14 Geo. Wash.	25*	4-11	2-7	0-0	0-3-3	0	2	2	1	1	10
12/20 Drexel	28*	2-5	1-2	3-4	0-4-4	2	3	1	0	1	8
12/22 Dartmouth	17*	1-3	1-3	0-0	1-2-3	2	2	1	0	0	3
12/31 @Wisconsin	26*	5-8	1-2	0-0	0-0-0	5	2	1	0	0	11
1/3 @Rutgers	29*	3-10	1-7	1-2	1-4-5	2	1	2	0	0	5
1/6 Michigan	22*	2-3	2-3	0-0	0-2-2	4	3	1	0	2	6
1/13 @Indiana	30*	6-16	2-10	0-0	1-3-4	1	2	2	0	1	14
1/17 Purdue	35*	1-9	1-6	2-2	2-2-4	2	4	2	0	0	5
1/21 @ Mich. St.	29*	3-7	2-5	1-4	1-3-4	4	2	1	0	2	9
1/24 Rutgers											
1/28 Minnesota											
1/31 @Illinois											
2/4 @Maryland											
2/7 Nebraska											
2/11 @Ohio St.											
2/14 Maryland											
2/18 Wisconsin											
2/21 @N'western											
2/28 Iowa											
3/4 Ohio St.											
3/8 @Minnesota	3										

UANNLI		NLLN	JIAII.																						
						TOTAL			3-POIN	Т				R	EBOUN	DS									
YEAR	GP	GS	MIN	AVG	FG	FGA	PCT	FG	FGA	PCT	FT	FTA	PCT	OFF	DEF	TOT	AVG	PF	FO	Α	<b>TO</b>	BLK	STL	PTS	AVG
2014-15	19	19	516	27.2	62	151	.411	33	96	.344	22	29	.759	10	42	52	2.7	36	1	44	30	2	14	179	9.4
<b>BIG TEN S</b>	STATIST	ICS				TOTAL		3- <b>POI</b> N	Т			R	EBOUN	DS											
YEAR	GP	GS	MIN	AVG	FG	FGA	PCT	FG	FGA	PCT	FT	FTA	PCT	OFF	DEF	TOTAL	AVG	PF	FO	Α	<b>TO</b>	BLK	STL	POINTS	AVG
2014-15	6	6	171	28.5	20	53	.377	9	33	.273	4	8	.500	5	14	19	3.2	18	1	14	9	0	5	53	8.8



## DONOVON JACK

Forward | 6-9/210 | Junior | Reading, Pa. | Berks Catholic | Major: Kinesiology

### AS A JUNIOR (2014-15)

- Entered the Top 10 in career blocks at Penn State with a single stop vs. Fordham (11/16) ... Now in ninth place with 70 for career [Block Chart: Page 24]
- Has started in 9 of 19 games this season
- One of three players scoring at a higher average in Big Ten play, compared to non-conference ... Producing 5.3 ppg, compared to 4.9 overall
- Combined 9-11 from the field and 8-9 from the FT line in the last four games
- Went 4-4 from the field vs. Michigan (1/6/15) and hit lone free throw attempt for nine points ... Also had four rebounds ... First time in 50 games played without a personal foul vs. the Wolverines
- Well-rounded performance vs. Drexel (12/20/14) with 8 points, 7 rebounds and 2 blocks
- Produced fourth career double-digit scoring outing with 11 vs. Duquesne (12/10), shooting 3-4 from field and 5-6 from FT line
- Had a 30-second span late in the game at Marshall (12/6) with a put-back, defensive rebound and two FTs to help secure win
- Came off the bench vs. Virginia Tech and posted seven boards and four points
- Has been strong in second half of games this season
- Had a huge second half vs. USC (11/23), picking up seven of eight rebounds to go with with eight total points ... No two points were bigger than a tip-in with 2:22 to play to give Penn State a four-point lead, 58-54

ΤΟΤΛΙ

*Full bio page 12-14 of media guide* 

**JACK'S CAREER STATISTICS** 

### **CAREER HIGHS**

	1.1
Points	1.
Career	13
B1G	11
DTG12, at Michigan (1/14/14)	
Rebounds	
Career	1.1
B1G	1
D TG9, dt NeDfdSKd (2/20/14)	11
Assists	
	1.
Career	1.1
B1G4, at Northwestern (3/6/14)	
Blocks	
	1.
Career7, vs. Marshall (12/7/13) B1G5 (2x), last at Purdue (1/18/14)	1
D TG	11
Steals	
Career	· -
	1.1
B1G3 (2x), last at Indiana (2/12/14)	1.1
Mantas	
Minutes	
Career	1.
B1G 31, at Purdue (1/18/14)	1.1
THE LUI	
Field Goals - Made	
Career	1.1
B1G5, at Michigan (1/14/14)	1.1
Cald Carls Attempted	
Field Goals - Attempted Career12, vs. Marshall (12/7/13)	1.
B1G 10 (2x), last vs. Illinois (2/9/14)	1.1
D TG TU (ZX), IdSL VS. IIIIITOIS (2/9/14)	11
3-Point Field Goals - Made	
Career	1.
B1G	1.1
D TO	
3-Point Field Goals - Attempted	
Career	
B1G 6, vs. Purdue (2/2/14)	1
DIG	1
Free Throws - Made	
Career	1
	1
B1G4, vs. Iowa (2/15/14)	
Free Throws - Attempted	
Career	
B1G4, vs. lowa (2/15/14)	1 *
0104, vs. 10Wd (2/15/14)	
	3
	1

### 2014-15 GAME-BY-GAME

2014-15 04	VIVI E	-1 <b>D</b> -	UAN								
Opponent	Min	FG	3FG	FT	O-D-R	PF	A	T0	B	S	Pts
11/14 Morgan St.	17*	1-4	0-0	1-2	1-3-4	3	1	3	1	2	3
11/16 Fordham	19*	0-0	0-0	0-0	0-4-4	2	0	0	1	0	0
11/20 Charlotte	10*	2-5	0-0	0-1	2-0-2	4	0	0	1	0	4
11/21 vs. Cornell	20*	0-1	0-0	0-0	0-3-3	3	1	0	1	1	0
11/23 vs. USC	23*	4-8	0-2	0-0	3-5-8	3	0	2	2	1	8
11/25 Akron	12*	1-1	0-0	2-2	0-1-1	3	0	0	1	1	4
11/28 @Bucknell	19*	2-4	0-1	1-2	2-1-3	5	0	0	0	1	5
12/3 Va. Tech	16	2-5	0-2	0-0	1-6-7	4	0	1	0	0	4
12/6 @Marshall	17	2-6	0-0	2-2	2-2-4	3	2	0	1	1	6
12/10 Duquesne	12	3-4	0-0	5-6	2-1-3	3	1	1	0	1	11
12/14 Geo. Wash.	8	1-2	0-0	0-0	2-1-3	5	0	1	2	0	2
12/20 Drexel	18	3-5	0-0	2-2	2-5-7	5	0	1	2	0	8
12/22 Dartmouth	21	3-6	0-0	0-0	2-1-3	3	1	0	1	0	6
12/31 @Wisconsir	n 10	2-2	0-0	0-2	0-1-1	3	1	0	0	1	4
1/3 @Rutgers	18	1-3	0-1	0-0	1-3-4	4	0	0	0	0	2
1/6 Michigan	21	4-4	0-0	1-1	1-3-4	0	1	0	1	0	9
1/13 @Indiana	14*	3-3	0-0	4-4	3-1-4	3	2	2	0	0	10
1/17 Purdue	17*	2-3	0-0	1-2	1-1-2	5	0	3	0	1	5
1/21 at Mich. St.	12	0-1	0-0	2-2	1-1-2	2	0	1	0	0	2
1/24 Rutgers											
1/28 Minnesota											
1/31 at Illinois											
2/4 @Maryland											
2/7 Nebraska											
2/11 at Ohio St.											
2/14 Maryland											
2/18 Wisconsin											
2/21 @N'western											
2/28 lowa											
<u>3/4 Ohio St.</u>											
3/8 @Minnesot	d										

					IUIAL		3-PUINT				n	EBUUN	כע												
YEAR	GP	GS	MIN	AVG	FG	FGA	PCT	FG	FGA	PCT	FT	FTA	PCT	OFF	DEF	TOT	AVG	PF	FO	Α	T0	BLK	STL	PTS	AVG
2012-13	17	0	112	6.6	11	23	.478	1	2	.500	6	9	.667	5	12	17	1.0	17	0	0	7	3	2	29	1.7
2013-14	34	27	672	19.8	81	180	.450	19	63	.302	30	51	.588	47	81	128	3.8	113	6	27	16	53	14	211	6.2
2014-15	19	9	304	16.0	36	67	.537	0	6	.000	21	28	.750	26	43	69	3.6	63	4	10	15	14	11	93	4.9
TOTAL	70	36	1088	15.5	128	270	.474	20	71	.282	57	88	.648	78	136	214	3.1	193	10	37	38	70	27	333	4.8
<b>BIG TEN S</b>	TATIST	ICS				TOTAL	3	B-POIN	т			R	EBOUNI	)S											
BIG TEN S Year	TATIST GP	ICS GS	MIN	AVG	FG	TOTAL Fga	3 PCT	B-POIN FG	T Fga	РСТ	FT	R FTA	EBOUNI PCT	OS OFF	DEF	TOTAL	AVG	PF	FO	А	TO	BLK	STL	POINTS	AVG
			<b>MIN</b> 56	<b>AVG</b> 7.0	<b>FG</b>		-		-	<b>PCT</b> .500	<b>FT</b> 2				<b>DEF</b> 4	<b>TOTAL</b> 6	<b>AVG</b> 0.8	<b>PF</b> 9	<b>FO</b>	<b>A</b>	<b>TO</b>	<b>BLK</b>	<b>STL</b>	<b>POINTS</b> 9	<b>AVG</b>
YEAR					<b>FG</b> 3 43		PCT		-		<b>FT</b> 2 13		PCT		<b>DEF</b> 4 43	<b>TOTAL</b> 6 76			<b>FO</b> 0 3	<b>A</b> 0 19	<b>TO</b> 5 7	<b>BLK</b> 1 21	<b>STL</b> 0 10	<b>POINTS</b> 9 109	11
<b>YEAR</b> 2012-13	<b>GP</b> 8	<b>GS</b> 0	56	7.0	3	<b>FGA</b> 11	<b>PCT</b> .273	<b>FG</b>	<b>FGA</b> 2	.500	<b>FT</b> 2 13 8	<b>FTA</b> 2	<b>PCT</b> 1.000	<b>OFF</b> 2	4	6	0.8	9	<b>FO</b> 0 3 1	<b>A</b> 0 19 4	<b>TO</b> 5 7 6	<b>BLK</b> 1 21 1	0	9	1.1

DEDAUNDO



# JOHN JOHNSON

Guard | 6-1/185 | Senior | Philadelphia, Pa. | Life Center Academy (Pittsburgh)

Major: Communications

Announced Jan. 12: Johnson has been suspended from the team for because of conduct not consistent with team standards and values. He remains a part of the program, but will not participate in team activities during the suspension.

### AS A SENIOR (2014-15)

- Saw action in the first 16 games this season, averaging 7.4 ppg and 1.7 rpg
- Made multiple 3-pointers for the third time this season vs. Michigan (1/6/15), finishing with a career-high tying four 3-pointers and 16 points
- Tied a season high with 17 points at Marshall (12/6) with a career-high tying five rebounds in just 22 minutes
- Tallied season-high 17 points vs. Cornell, with 13 of them coming in the second half ... Nailed a 3-pointer with :04 on the clock to make it a one-point game, 71-70 Cornell
- Only 3 points scored vs. Charlotte (11/20) were on the game-tying 3-pointer with 3 seconds remaining in regulation to force the first of two overtimes
- Took 11 FT attempts vs. Fordham (11/16/14), tied for the most of any player in the Big Ten to start the season

### AS A JUNIOR (2013-14)

- Played in 21 contests with an average of 6.9 points per game
- Started in the final two games of the season, the first vs. Hampton (3/19/14) in first round of CBI action, ending night with two points
- One of the first players off the bench in first 19 games once becoming eligible
- Led team in scoring in two games, including his first appearance as a Nittany Lion against Mount St. Mary's (12/22/13) with 20 points
- Sat out the first half of the season before becoming eligible

Full bio page 15-17 of media guide

### JOHNSON'S CAREER STATISTICS

GAREER HIG	<b>HS</b> (* Pitt statistics)
Points	
DIU	10, dt 11111015 (1/4/14)
Rebounds	
DTG	
Assists	
010	
Blocks	
D I U	1, vs. Purdue (2/2/14)
Steals	
D I G	
Minutes	
БІб	
Field Goals - Ma	
D I G	6, at Illinois (1/4/14)
Field Goals - At	
DIU	
3-Point Field G	
D I G	4 (2x), last vs. Michigan (1/6/15)
	oals - Attempted
D I G	
Free Throws - N	
БІб	
Free Throws - A	
B1G	6, vs. Purdue (2/2/14)

2011 15 0											
Opponent	Min	FG	3FG	FT	O-D-R	PF	A	T0	B	S	Pts
11/14 Morgan St.	23	1-3	0-0	4-4	0-2-2	1	1	2	0	0	6
11/16 Fordham	25	2-8	0-2	7-11	0-2-2	0	3	1	0	2	11
11/20 Charlotte	19	1-4	1-3	0-0	0-1-1	3	4	3	0	1	3
11/21 vs. Cornell	25	6-9	1-3	4-4	0-3-3	3	1	0	0	0	17
11/23 vs. USC	15	0-1	0-0	0-0	1-1-2	1	0	2	0	1	0
11/25 Akron	22	3-5	0-0	2-4	0-2-2	0	0	0	0	0	8
11/28 @Bucknell	22	1-3	1-2	4-4	0-2-2	1	1	0	0	1	8
12/3 Va. Tech	23	2-4	0-1	1-2	0-1-1	2	1	1	0	0	5
12/6 @Marshall	22	4-7	2-3	7-12	2-3-5	0	0	2	0	1	17
12/10 Duquesne	12	1-2	0-0	0-1	0-0-0	1	0	2	0	0	2
12/14 Geo. Wash.	20	0-3	0-3	0-0	0-1-1	0	0	2	0	0	2
12/20 Drexel	14	1-3	0-2	1-2	0-0-0	3	1	2	0	0	3
12/22 Dartmouth	22	2-5	2-3	4-5	0-0-0	2	0	0	0	0	10
12/31 @Wisconsin	n 16	2-4	1-2	0-0	1-2-3	2	2	0	0	0	5
1/3 @Rutgers	23	2-5	1-3	3-4	0-1-1	0	2	1	0	2	8
1/6 Michigan	27	5-11	4-8	2-2	1-0-1	3	3	1	0	1	16
1/13 @Indiana		Di	id Not F	Play							
1/17 Purdue		Di	id Not F	Play							
1/21 at Mich. St.		Di	id Not F	Play							
1/24 Rutgers											
1/28 Minnesota											
1/31 at Illinois											
2/4 @Maryland	l										
2/7 Nebraska											
2/11 at Ohio St.											
2/14 Maryland											
2/18 Wisconsin											
2/21 @N'western											
2/28 lowa											
3/4 Ohio St.											
3/8 @Minnesot	a										

JOIII130	11 2 4	11166	JIAI	131IC	J																				
					TOTAL		3-POINT				R	EBOUN	DS												
YEAR	GP	GS	MIN	AVG	FG	FGA	PCT	FG	FGA	PCT	FT	FTA	PCT	OFF	DEF	TOT	AVG	PF	FO	Α	T0	BLK	STL	PTS	AVG
2011-12*	39	2	550	14.1	53	132	.402	33	86	.384	25	30	.833	4	21	25	0.6	54	2	46	35	0	12	164	4.2
2013-14	21	2	429	20.4	51	135	.378	21	66	.318	17	22	.773	4	31	35	1.7	42	1	12	26	1	6	140	6.7
2014-15	16	0	330	20.6	33	77	.429	13	35	.371	39	55	.709	6	21	27	1.7	20	0	23	17	0	11	118	7.4
PSU	37	2	759	20.5	84	212	.396	34	101	.337	56	77	.727	10	52	62	1.7	62	1	35	43	1	17	258	7.0
TOTAL*	76	4	1309	17.2	137	344	.398	67	187	.358	81	107	.757	14	73	87	1.1	116	3	81	78	1	29	422	5.6
* at Pitt																									

<b>BIG TEN S</b>	TATIST	ICS				TOTAL	3	B-POIN	г			R	EBOUNI	DS											
YEAR	GP	GS	MIN	AVG	FG	FGA	PCT	FG	FGA	PCT	FT	FTA	PCT	OFF	DEF	TOTAL	AVG	PF	FO	Α	T0	BLK	STL	POINTS	AVG
2013-14	17	0	341	20.1	38	108	.352	16	57	.281	15	19	.789	4	28	32	1.9	33	1	10	21	1	5	107	6.3
2014-15	3	0	66	22.0	9	20	.450	6	13	.462	5	6	.833	2	3	5	1.7	5	0	7	2	0	3	29	9.7
TOTAL	20	0	407	20.4	47	128	.367	22	70	.314	20	25	.800	6	31	37	1.9	38	1	17	23	1	8	136	6.8



# KEVIN MONTMINY

Guard | 6-3/185 | Senior | Centre Hall, Pa. | Penns Valley Major: MAAC Program -- Finance (Bachelor's) / Accounting (Master's)

**CAREER NOTE:** Earned a scholarship prior to the 2014-15 season after spending three seasons as a walk-on.

### AS A SENIOR (2014-15)

- Has taken the court in each of the last two games
- Earned sixth-consecutive semester with 4.0 GPA
- Nominated for the NABC Good Works Team, a prestigious community service award
- Serves as president of the student chapter of Coaches vs. Cancer - Penn State

### AS A JUNIOR (2013-14)

- Big Ten Distinguished Scholar and Academic All-Big Ten selection
- Earned team's Scholastic Achievement Award
- Took the court in four Big Ten games, including three of the final five regular-season league contests

Full bio page 18-20 of media guide

CAREER HIGHS
Points           Career
Rebounds           Career
Blocks           Career
Steals
Minutes           Career
Field Goals - Made           Career
Field Goals - Attempted           Career
<b>3-Point Field Goals - Made</b> Career1 (4x), last at lowa (2/14/13) B1G1 (3x), last at lowa (2/14/13)
<b>3-Point Field Goals - Attempted</b> Career2 (2x), last at lowa (1/31/13) B1G2, at lowa (1/31/13)
Free Throws - Made           Career
Free Throws - Attempted           Career

### 2014-15 GAME-BY-GAME

201	- 15 GAI								70		~	
		۸in	FG	3FG		0-D-R	PF	A	TO	В	S	Pts
	Morgan St.			d Not P								
	Fordham			d Not P								
	Charlotte			d Not P								
	vs. Cornell			d Not P								
	vs. USC			d Not P								
11/25	Akron		Di	d Not P	lay							
11/28	@Bucknell			d Not P								
12/3	Va. Tech		Di	d Not P	lay							
12/6	@Marshall		Di	d Not P	lay							
12/10	Duquesne		Di	d Not P	lay							
12/14	Geo. Wash.		Di	d Not P	lay							
12/20	Drexel		Di	d Not P	lay							
12/22	Dartmouth	1	0-1	0-0	0-0	0-0-0	0	0	0	0	0	0
12/31	@Wisconsin	0+	0-0	0-0	0-0	0-0-0	0	0	0	0	0	0
1/3	@Rutgers		Di	d Not P	lay							
1/6	Michigan		Di	d Not P	lay							
1/13	@Indiana		Di	d Not P	lay							
1/17	Purdue		Di	d Not P	lay							
1/21	at Mich. St.		Di	d Not P	lay							
1/24	Rutgers											
1/28	Minnesota											
1/31	at Illinois											
2/4	@Maryland											
2/7	Nebraska											
2/11	at Ohio St.											
2/14	Maryland											
2/18	Wisconsin											
2/21	@N'western											
2/28	lowa											
3/4	Ohio St.											
3/8	@Minnesota											

### **MONTMINY'S CAREER STATISTICS**

					TOTAL		3-POINT				R	EBOUNI	DS												
YEAR	GP	GS	MIN	AVG	FG	FGA	PCT	FG	FGA	PCT	FT	FTA	PCT	OFF	DEF	TOT	AVG	PF	FO	Α	<b>TO</b>	BLK	STL	PTS	AVG
2011-12	9	0	10	1.1	1	2	.500	0	1	.000	0	0	.000	1	0	1	0.1	0	0	0	0	0	0	2	0.2
2012-13	23	0	71	3.1	7	15	.467	4	11	.364	2	5	.400	4	4	8	0.3	15	1	0	2	1	2	20	0.9
2013-14	8	0	14	1.8	1	1	1.000	0	0	.000	0	0	.000	1	0	1	0.1	2	0	0	0	0	0	2	0.3
2014-15	2	0	1	0.5	0	1	.000	0	0	.000	0	0	.000	0	0	0	0.0	0	0	0	0	0	0	0	0.0
TOTAL	42	0	96	2.3	9	19	.474	4	12	.333	2	5	.400	6	4	10	0.2	17	1	0	2	1	2	24	0.6

<b>BIG TEN S</b>	TATIST	ICS				TOTAL	3	-POIN	Г			R	EBOUN	)S											
YEAR	GP	GS	MIN	AVG	FG	FGA	PCT	FG	FGA	PCT	FT	FTA	PCT	OFF	DEF	TOTAL	AVG	PF	FO	Α	T0	BLK	STL	POINTS	AVG
2011-12	5	5	1.0	0	0	1	.000	0	1	.000	0	0	.000	0	0	0	0.0	0	0	0	0	0	0	0	0.0
2012-13	15	0	57	3.8	6	10	.600	3	7	.429	1	2	.500	3	2	5	0.3	14	1	0	2	1	2	16	1.1
2013-14	4	0	6	1.5	0	0	.000	0	0	.000	0	0	.000	0	0	0	0.0	0	0	0	0	0	0	0	0.0
2014-15	1	0	0	0.0	0	0	.000	0	0	.000	0	0	.000	0	0	0	0.0	0	0	0	0	0	0	0	0.0
TOTAL	25	0	68	2.7	6	11	.545	3	8	.375	1	2	.500	3	2	5	0.2	14	1	0	2	1	2	16	0.6



# JULIAN MOORE

Forward | 6-10/235 | R-Freshman | Philadelphia, Pa. | Germantown Academy Major: Information Systems & Technology

### AS A REDSHIRT FRESHAMN (2014-15)

- Has seen action in 17 games this season, tallying a total of 15 points, 19 rebounds and 5 blocks
- Produced first Big Ten block at Indiana (1/13/15)
- Saw first career Big Ten action at Wisconsin (12/31/14), tallying personal-best tying 4 points on 2-2 shooting

### AS A FRESHAMN (2013-14)

- Received a medical hardship waiver for the 2013-14 season and has four seasons of eligibility remaining
- Broke nose prior to the Dec. 14, 2013, Princeton game and was unable to compete for the remainder of the season because of various complications stemming from the injury
- Has added nearly 20 pounds of muscle to his frame and has worked tirelessly in the gym and weight room throughout the summer

Full bio page 21-22 of media guide

#### **CAREER HIGHS** Points Career. ..4 (2x), last at Wisconsin (12/31/14) B1G.. ......4, at Wisconsin (12/31/14) Rebounds . 6, vs. Longwood (11/24/13) ...2, at Wisconsin (12/31/14) Career. B1G .... Assists Career . ... 1, at Penn (11/16/13) B1G.. Blocks ..1 (8x), last at Indiana (1/13/15) Career. ... 1, at Indiana (1/13/15) B1G ... Steals ..1 (4x), last at Indiana (1/13/15) Career. B1G. 1, at Indiana (1/13/15) Minutes ..... 19, vs. Longwood (11/24/13) Career. B1G.. Field Goals - Made ...2 (2x), last at Wisconsin (12/31/14) Career... B1G ..... Field Goals - Attempted ..3, vs. Fordham (11/16/14) Career..... B1G ... ..2, at Wisconsin (12/31/14) 3-Point Field Goals - Made Career.... B1G.. **3-Point Field Goals - Attempted** Career... B1G ..... Free Throws - Made Career...... 2 (2x), last vs. vs. Monmouth (11/26/13) B1G. Free Throws - Attempted . 2, at Indiana (1/13/15) B1G ....

2014-15 QA		-1 D	UAN	IC							
Opponent	Min	FG	3FG	FT	0-D-R	PF	A	T0	B	S	Pts
11/14 Morgan St.	8	0-0	0-0	0-1	1-3-4	0	0	1	0	0	0
11/16 Fordham	15	2-3	0-0	0-1	0-2-2	0	0	0	1	0	4
11/20 Charlotte	4	0-0	0-0	0-0	0-1-1	2	0	1	0	0	0
11/21 vs. Cornell	1	0-1	0-0	0-0	0-0-0	0	0	0	0	0	0
11/23 vs. USC	4	0-0	0-0	0-0	0-0-0	0	0	0	1	0	0
11/25 Akron	2	0-1	0-0	0-0	1-0-1	0	0	1	0	0	0
11/28 @Bucknell	7	1-1	0-0	0-0	0-0-0	1	0	1	0	1	2
12/3 Va. Tech	2	0-0	0-0	0-0	0-1-1	0	0	0	1	0	0
12/6 @Marshall	5	1-1	0-0	0-0	0-2-2	2	0	0	0	0	2
12/10 Duquesne	6	0-0	0-0	1-3	0-2-2	3	0	0	0	0	1
12/14 Geo. Wash.	4	0-1	0-0	0-0	0-1-1	0	0	0	1	0	0
12/20 Drexel	3	0-0	0-0	0-0	0-0-0	0	0	0	0	0	0
12/22 Dartmouth	6	0-0	0-0	0-0	0-1-1	0	0	0	0	0	0
12/31 @Wisconsin	8	2-2	0-0	0-0	1-1-2	1	0	0	0	0	4
1/3 @Rutgers	3	0-0	0-0	0-0	0-0-0	0	0	0	0	0	0
1/6 Michigan		Di	d Not P	lay							
1/13 @Indiana	9	0-0	0-0	0-2	1-0-1	3	0	0	1	1	0
1/17 Purdue	2	0-0	0-0	0-0	0-0-0	0	0	0	0	0	0
1/21 at Mich. St.	6	1-2	0-0	0-0	0-1-1	2	0	1	0	0	2
1/24 Rutgers											
1/28 Minnesota											
1/31 at Illinois											
2/4 @Maryland											
2/7 Nebraska											
2/11 at Ohio St.											
2/14 Maryland											
2/18 Wisconsin											
2/21 @N'western											
2/28 Iowa											
3/4 Ohio St.											
3/8 @Minnesot	a										

MOORE	'S CAR	EER S	STATIS	TICS																					
					TOTA	L	3-POIN	ſ			F	EBOUN	DS												
YEAR	GP	GS	MIN	AVG	FG	FGA	PCT	FG	FGA	PCT	FT	FTA	PCT	OFF	DEF	TOT	AVG	PF	FO	Α	TO	BLK	STL	PTS	AVG
2013-14	7	0	68	9.7	2	6	.333	0	0	.000	4	4	1.000	1	10	11	1.6	12	1	1	0	3	2	8	1.1
2014-15	18	0	95	5.3	7	12	.583	0	0	.000	1	7	.143	4	15	19	1.1	14	0	0	5	5	2	15	0.8
TOTAL	25	0	163	6.5	9	18	.500	0	0	.000	5	11	.455	5	25	30	1.2	26	1	1	5	8	4	23	0.9
<b>BIG TEN S</b>	STATIST	ICS				TOTAL		3-POIN	т			R	EBOUN	DS											
YEAR	GP	GS	MIN	AVG	FG	FGA	PCT	FG	FGA	PCT	FT	FTA	PCT	OFF	DEF	TOTAL	AVG	PF	FO	Α	TO	BLK	STL	POINTS	AVG
2014-15	5	0	28	5.6	3	4	.750	0	0	.000	0	2	.000	2	2	4	0.8	6	0	0	1	1	1	6	1.2





Guard | 6-4/210 | Senior | Philadelphia, Pa. | Strawberry Mansion HS (So. Miss.)

**Major: Communications** 

1,

### **CAREER HONORS**

2014-15: B1G Player of the Week (Dec. 1) 2013-14: Second Team All-Big Ten (Coaches & Media) | B1G Player of the Week (Feb. 3) | Barclays Center Classic all-tourney team

2012-13: Honorable Mention All-Big Ten

2010-11 (at So. Miss): Conference USA All-Freshman Team

**CAREER HIGHS** 

### **CAREER NOTES**

- Owns No. 9 spot in career scoring at Penn State (1,525 points) in just his third season in the program ... Needs 17 points to move into eighth place with Geary Claxton (1,542; 2005-08) [MORE: Page 24]
- Averaging 18.2 ppg over three seasons at Penn State, a career averag es which is second all-time among 1,000-point scorers
- Has the PSU record for most points by a three-year player
- Has the 8th-most career points (1,818; including So. Miss.) of any active Division I player

### 2014-15 HIGHLIGHTS

- Averaging 21.9 ppg, 4.5 rpg and 3.1 apg through 19 games ... 21.9 ppg is tops among players in the Big Ten, 4th in NCAA Div I (first among Power 5 conference schools)
- Has 4th-most points (417); 3rd-most made FGs (143) of any DI player Scored 20-plus points in five-consecutive games, 11 times this season,
- including six of the last nine games ... Two 30-plus point games 37 points vs. Purdue stand as BJC record, single-game record vs. Big Ten, 8th-most points in a game all-time and most since 1965
- Moved into No. 9 in PSU career scoring with 12 points at Indiana (1/13/15) ... Had a team season-high six assists vs. the Hoosiers
- Tallied then-Big Ten career-high 29 pts in loss at Wisconsin
- Moved into Top 10 in career scoring with 17 vs. Dartmouth (12/22/14)
- Limited to 18 points vs. Virginia Tech 12/3) with 13 coming in second half ... After trailing by 8, scored go-ahead layup at 9:32 to put Lion on top for good
- Named B1G Player of the Week (12/1) after producing 28.5 ppg in wins over Akron and at Bucknell
- Finished the Charleston Classic with 83 total points (27.7 ppg), set ting a tournament record for the three-game span
- Shot 50 percent from 3-point range and 47 percent from the field throughout tourney
- Had 26 points vs. Cornell (11/21), including the game-winning buck et at the buzzer, andc areer-high tying four steals
- Scored 35 points in 20T loss to Charlotte (11/20), the fourth-mos points scored by a Division I player to date this season and the mos among Big Ten players
- The 35 points also are the most since Joe Crispin tallied 35 vs. low Jan. 6, 2001 ... Took 33 field-goal attempts in the process, the sec ond-most attempts in program history (second only to Gene Harris 37 vs. Holy Cross in 1962)
- Started his 100th career game vs. the 49ers ... Has started every game of his career (105)

Full bio page 23-26 of media guide

Pts/Rbs

#### **CAREER DOUBLE-DOUBLES** MISCELLANEOUS Game Career 20-Pt Games:

23/12	vs. Duquesne, 12/29/12	last vs. Michigan (20; 1/6/15)
18/11	vs. Wagner, 11/9/13	-
17/10	at Purdue, 1/18/14	Career 30-Pt Games
		vs. Charlotte (35; 11/20/14)

### NEWRILL'S CAREER STATISTICS

s) III	OAILEITIIIUIIO	
into	Points	
24]	Career	
rag-	B1G	
5	DIG	
	Rebounds	
any		
any	Career12, vs. Duquesne (12/29/12)	
	B1G 10, at Purdue (1/18/14)	
	Assists	
21.9	Career7 (3x), last vs. Longwood (11/24/13)	
(first	B1G7, vs. Purdue (2/5/13)	
(IIISC		
	Blocks	
ayer	Career1 (19x), last vs. Hampton (3/19/14)	
ison,	B1G 1 (9x), last at Nebraska (2/20/14)	
. Big	Steals	
. big	Career	
	B1G4, at Indiana (1/23/13)	
liana		
	Minutes	
	Career	
(/14)	B1G	
cond		
ions	Field Goals - Made	
.10115	Career	
	B1G13, vs. Purdue (1/17/15)	
og in	b10	
	Field Goals - Attempted	
set-	Career	
	B1G23 (2x), last vs. Purdue (1/17/15)	
field	bid	
neiu	3-Point Field Goals - Made	
	Career	
uck-	B1G	
	D 10	
nost	3-Point Field Goals - Attempted	
nost	Career	
	B1G	
0.00	D TO 7 (ZX), Idst dt Nebraska (2/20/14)	
owa	Free Throws, Made	
sec-	Free Throws - Made	:
arris'	Career	
	B1G11 (2x), last Ohio State (2/27/14)	
very	Free Three Assessments of	
,	Free Throws - Attempted	
	Career	:
	B1G15, vs. Michigan State (1/16/13)	
29,		
		:

2014-15 0	AIVIE	-D1-	GAN								
Opponent	Min	FG	3FG	FT	O-D-R	PF	A	T0	B	S	Pts
11/14 Morgan St	. 36*	4-10	2-3	7-8	1-6-7	1	3	4	0	0	17
11/16 Fordham	32*	7-15	2-4	2-2	1-2-3	1	5	1	0	1	18
11/20 Charlotte	50*	14-33	4-11	3-5	2-6-8	4	1	2	0	2	35
11/21 vs. Cornell	39*	9-16	4-5	4-4	2-4-6	3	2	2	0	4	26
11/23 vs. USC	39*	8-17	2-4	4-4	2-2-4	4	4	2	0	1	22
11/25 Akron	39*	8-12	1-3	12-15	0-5-5	3	5	3	0	1	29
11/28 @Bucknell	36*	9-17	1-2	9-12	1-5-6	1	2	3	0	1	28
12/3 Va. Tech	37*	6-14	1-4	5-9	1-3-4	1	1	2	0	1	18
12/6 @Marshall	36*	5-11	0-3	7-9	3-4-7	4	4	4	0	3	17
12/10 Duquesne	38*	5-17	1-6	0-0	2-3-5	2	2	3	0	0	11
12/14 Geo. Wash	. 39*	6-17	1-5	7-7	2-1-3	3	4	2	0	2	20
12/20 Drexel	37*	5-7	1-1	9-12	0-2-2	0	4	1	0	1	20
12/22 Dartmout	n 30*	7-12	2-5	1-2	0-2-2	1	4	2	0	1	17
12/31 @Wisconsi	in 38*	11-18	2-3	5-8	0-2-2	2	1	3	0	2	29
1/3 @Rutgers	36*	4-17	1-6	5-9	1-4-5	1	4	1	0	3	14
1/6 Michigan	34*	7-12	1-4	5-9	2-4-6	4	1	4	0	1	20
1/13 @Indiana	37*	5-15	0-4	2-3	0-5-5	2	6	1	0	1	12
1/17 Purdue	39*	13-23	1-4	10-11	0-3-3	1	4	2	0	0	37
1/21 at Mich. St	. 37*	10-22	2-6	5-8	0-2-2	3	2	5	0	1	27
1/24 Rutgers											
1/28 Minnesota	1										
1/31 at Illinois											
2/4 @Marylan	d										
2/7 Nebraska											
2/11 at Ohio St.											
2/14 Maryland											
2/18 Wisconsin											
2/21 @N'wester	n										
2/28 lowa											
3/4 Ohio St.											
3/8 @Minneso	ita										

INLIVUDIL		INLLN	JIAI	DIIC	•																				
						TOTAL			3-POIN	Г				R	BOUN	DS									
YEAR	GP	GS	MIN	AVG	FG	FGA	PCT	FG	FGA	PCT	FT	FTA	PCT	OFF	DEF	TOT	AVG	PF	FO	Α	<b>TO</b>	BLK	STL	PTS	AVG
2010-11*	32	32	977	30.5	100	187	.535	6	14	.429	87	126	.690	97	102	199	6.2	89	2	52	60	3	24	293	9.2
2012-13	31	31	1133	36.5	175	432	.405	20	75	.267	134	196	.684	48	107	155	5.0	90	2	125	120	8	36	504	16.3
2013-14	34	34	1171	34.4	209	462	.452	46	141	.326	140	186	.753	61	106	167	4.9	96	3	58	72	11	27	604	17.8
2014-15	19	19	712	37.5	143	305	.469	29	83	.349	102	137	.745	20	65	85	4.5	41	0	59	47	0	27	417	21.9
PSU	84	84	3016	35.9	527	1199	.440	95	299	.318	376	519	.724	129	278	407	4.8	227	5	242	239	19	90	1525	18.2
TOTAL*	116	116	3993	34.4	627	1386	.452	101	313	.323	463	645	.718	226	380	606	5.2	316	7	294	299	22	114	1818	15.7
* at So. Miss.																									

<b>BIG TEN S</b>	TATIST	ICS				TOTAL	3	B-POIN	Г			R	EBOUN	S											
YEAR	GP	GS	MIN	AVG	FG	FGA	PCT	FG	FGA	PCT	FT	FTA	PCT	OFF	DEF	TOTAL	AVG	PF	FO	Α	TO	BLK	STL	POINTS	AVG
2012-13	18	18	666	37.0	102	264	.386	13	45	.289	78	110	.709	25	50	75	4.2	54	1	75	73	5	24	295	16.4
2013-14	18	18	613	34.1	106	244	.434	23	75	.307	71	93	.763	28	43	71	3.9	51	1	23	36	4	12	306	17.0
2014-15	6	6	224	37.3	50	107	.467	7	27	.259	32	48	.667	3	20	23	3.8	13	0	18	16	0	9	139	23.2
TOTAL	42	42	1503	35.8	258	615	.420	43	147	.293	181	251	.721	56	113	169	4.0	118	2	116	125	9	45	740	17.6



## BRANDON **TAYLOR**

Forward | 6-6/225 | Junior | Tabernacle, N.J. | Trenton Catholic | Major: Broadcast Journalism

### AS A JUNIOR (2014-15)

- Has started each of the first 19 games with 9.6 ppg and 6.0 rpg to credit
- Currently second on the team in scoring, rebounds and blocks
- Needs two blocks to enter the Top 10 in career blocks at Penn State
- Has scored in double-figures in six of the last nine games
- Has shot 60 percent from 3-range in last two games
- Went 3-3 from behind the arc vs. Purdue (1/17/15)
- Tallied 11 points, five rebounds and a career-high four assists at Indiana (1/13/15)
- Produced the team's first double-double of the season and the first of his career with 14 points, 11 rebounds vs. Drexel (12/20/14)
- Shared the team lead in scoring with 17-point showing at Marshall (12/6/14)
- Had a team-high eight boards and four blocks at Bucknell (11/28/14)
- Averaged 10.7 ppg and 5.3 rpg through three Charleston Classic games
- Had 19 points and team-high tying 9 rebounds vs. Charlotte (11/20/14)
- Shot 5-6 from the field vs. Fordham (11/16) for 11 pts

### **CAREER DOUBLE-DOUBLES**

Pts/Rbs	Game
14/11	vs. Drexel, 12/20/14

Full bio page 27-29 of media guide

**TAYLOR'S CAREER STATISTICS** 

2013-14

2014-15

TOTAL

18

6

42

14

6

30

434

182

969

24.1

30.3

23.1

47

16

91

128

59

288

.367

.271

.316

22

9

46

68

31

166

.324

.290

.277

29

3

33

CAREER H	IIGHS
----------	-------

Career	Points	25
Career.       11, vs. Drexel (12/20/14)         B1G       10, vs. Wisconsin (3/2/14)         Assists       2         Career       4, at Indiana (1/13/15)         B1G       4, at Indiana (1/12/14)         Steals       4, Minnesota (1/29/14)         Career.       2, at Ohio State (1/29/14)         B1G       2, at Ohio State (1/29/14)         B1G       2, at Ohio State (1/29/14)         B1G       37, at Ohio State (1/29/14)         B1G       37, at Ohio State (1/29/14)         B1G       7, at Ohio State (1/29/14)         Field Goals - Made       7, at Ohio State (1/29/14)         Gareer.       16, vs. Longwood (11/24/13)         B1G       15, at Indiana (1/13/15)         S-Point Field Goals - Made       5, vs. Longwood (11/24/13)         Gareer       5, vs. Longwood (11/24/13)         B1G       15, at Indiana (1/13/15)         S-Point Field Goals - Made       Career         Career       14, at Ohio State (1/29/14)         <	Career B1G	
B1G	Rebounds	
Assists         Career       4, at Indiana (1/13/15)         BIG       4, at Indiana (1/13/15)         Blocks       4, at Indiana (1/13/15)         Blocks       4, at Indiana (1/13/15)         Blocks       4, at Indiana (1/13/15)         Steals       4, Minnesota (1/29/14)         Steals       2, at Ohio State (1/29/14)         Steals       2, at Ohio State (1/29/14)         Steaer       2, at Ohio State (1/29/14)         BIG       37, at Ohio State (1/29/14)         Field Goals - Made       37, at Ohio State (1/29/14)         Field Goals - Made       7, at Ohio State (1/29/14)         Field Goals - Attempted       15, at Indiana (1/13/15)         B-Point Field Goals - Made       2         Career       5, vs. Longwood (11/24/13)         BIG       15, at Indiana (1/13/15)         B-Point Field Goals - Made       2         Career       5, vs. Longwood (11/24/13)         BIG       11, vs. Akron (11/25/14)         BIG       38 (1/29/14)         S-Point Field Goals - Attempted         Career       6, vs. Michigan State (12/31/13)         BIG       6, vs. Michigan State (12/31/13)         BIG       6, vs. Michigan State (2/2/14) <td>Career</td> <td> 11, vs. Drexel (12/20/14)</td>	Career	11, vs. Drexel (12/20/14)
Career       4, at Indiana (1/13/15)         Blocks       4, distribution         Career       4, 3(3), last at Bucknell (11/28/14)         Steals       2, at Ohio State (1/29/14)         Steals       2, at Ohio State (1/29/14)         Blocks       2, at Ohio State (1/29/14)         Steals       37, at Ohio State (1/29/14)         Steals       37, at Ohio State (1/29/14)         Field Goals - Made       7, at Ohio State (1/29/14)         Gareer       9, vs. Longwood (11/24/13)         BlG       16, vs. Longwood (11/24/13)         BlG       16, vs. Longwood (11/24/13)         BlG       5, vs. Longwood (11/24/13)         BlG       16, vs. Longwood (11/24/13)         BlG       16, vs. Longwood (11/24/13)         BlG       17, vs. Akron (11/25/14)         BlG       11, vs. Akron (11/25/14)	B1G	10, vs. Wisconsin (3/2/14)
B1G       4, at Indiana (1/13/15)         Blocks       Gareer         Career       4 (3x), last at Bucknell (11/28/14)         B1G       4, Minnesota (1/8/14)         Steals       2, at Ohio State (1/29/14)         B1G       37, at Ohio State (1/29/14)         Field Goals - Made       37, at Ohio State (1/29/14)         Field Goals - Made       7, at Ohio State (1/29/14)         Field Goals - Attempted       15, at Indiana (1/13/15)         B1G       5, vs. Longwood (11/24/13)         B1G       15, at Indiana (1/13/15)         B-Point Field Goals - Made       11, vs. Akron (11/25/14)         B1G       4, at Ohio State (1/26/13)         Free Throws - Made       2         Gareer       6, vs. Michigan State (1	Assists	
Blocks           Career.         4 (3x), last at Bucknell (11/28/14)           B1G         4, Minnesota (1/8/14)           Steals         4, Minnesota (1/29/14)           Career.         2, at Ohio State (1/29/14)           B1G         2, at Ohio State (1/29/14)           B1G         2, at Ohio State (1/29/14)           Minutes         37, at Ohio State (1/29/14)           Field Goals - Made         9, vs. Longwood (11/24/13)           B1G         7, at Ohio State (1/29/14)           Field Goals - Attempted         15, at Indiana (1/13/15)           B-Point Field Goals - Made         2           Career.         5, vs. Longwood (11/24/13)           B1G         15, at Indiana (1/13/15)           B-Point Field Goals - Made         2           Career.         5, vs. Longwood (11/24/13)           B1G         11, vs. Akron (11/25/14)           B1G         8, vs. Ohio State (1/29/14)           B-Point Field Goals - Attempted         2           Career.         6, vs. Michigan State (12/31/13)           B1G         6, vs. Michigan State (12/31/13)           Steree Throws - Attempted         2           Career.         6 (2x), last vs. Purdue (2/2/14)		
Career	B1G	4, at Indiana (1/13/15)
81G       4, Minnesota (1/8/14)         Steals       2, at Ohio State (1/29/14)         81G       2, at Ohio State (1/29/14)         81G       2, at Ohio State (1/29/14)         81G       2, at Ohio State (1/29/14)         Minutes       37, at Ohio State (1/29/14)         81G       37, at Ohio State (1/29/14)         Field Goals - Made       37, at Ohio State (1/29/14)         Field Goals - Made       7, at Ohio State (1/29/14)         Field Goals - Attempted       7, at Ohio State (1/24/13)         81G       15, at Indiana (1/1/24/13)         81G       5, vs. Longwood (11/24/13)         81G       4, at Ohio State (1/29/14)         84G       6, vs. Nichigan State (1/29/14)         84G       6, vs. Michigan State (12/31/13)         84G       6, vs. Michigan State (12/31/13)         84G       6, vs. Michigan State (2/2/14)	Blocks	
Steals         Career	Career	4 (3x), last at Bucknell (11/28/14)
Career       2, at Ohio State (1/29/14)         B1G       2, at Ohio State (1/29/14)         B1G       2, at Ohio State (1/29/14)         Minutes       37, at Ohio State (1/29/14)         Career       40 (2x), last vs. Charlotte (11/20/14)         B1G       37, at Ohio State (1/29/14)         Field Goals - Made       9, vs. Longwood (11/24/13)         B1G       7, at Ohio State (1/29/14)         Field Goals - Attempted       7, at Ohio State (1/29/14)         S1G       15, at Indiana (1/13/15)         3-Point Field Goals - Made       5, vs. Longwood (11/24/13)         B1G       6, vs. No thor State (1/29/14)         3-Point Field Goals - Attempted       6, vs. Nichigan State (12/31/13)         Free Throws - Made       6, vs. Michigan State (12/31/13)         Free Throws - Attempted       6 (2x), last vs. Purdue (2/2/14)	B1G	4, Minnesota (1/8/14)
81G	Steals	
Minutes           Career	Career	2, at Ohio State (1/29/14)
Career	B1G	2, at Ohio State (1/29/14)
B1G       37, at Ohio State (1/29/14)         Field Goals - Made       9, vs. Longwood (11/24/13)         B1G       7, at Ohio State (1/29/14)         Field Goals - Attempted       7, at Ohio State (1/29/14)         Field Goals - Attempted       16, vs. Longwood (11/24/13)         B1G       16, vs. Longwood (11/24/13)         B1G       15, at Indiana (1/13/15)         B-Point Field Goals - Made       5, vs. Longwood (11/24/13)         B1G       4, at Ohio State (1/29/14)         B-Point Field Goals - Attempted       4, at Ohio State (1/26/13)         Freer       11, vs. Akron (11/25/14)         B1G       8, vs. Ohio State (1/26/13)         Free Throws - Made       Career         Career       6, vs. Michigan State (12/31/13)         B1G       6, vs. Michigan State (12/31/13)         Free Throws - Attempted       Career         Career       6 (2x), last vs. Purdue (2/2/14)	Minutes	
Field Goals - Made         Career	Career	. 40 (2x), last vs. Charlotte (11/20/14)
Career	B1G	
B1G		
Field Goals - Attempted           Career	Career	9, vs. Longwood (11/24/13)
Career	B1G	7, at Ohio State (1/29/14)
B1G		
3-Point Field Goals - Made           Career	Career	16, vs. Longwood (11/24/13)
Career.	B1G	15, at Indiana (1/13/15)
B1G		
B-Point Field Goals - Attempted           Career		
Career	B1G	4, at Ohio State (1/29/14)
B1G         81 K         81 K		
Free Throws - Made Career6, vs. Michigan State (12/31/13) 31G		
Career	B1G	
B1G6, vs. Michigan State (12/31/13)           Free Throws - Attempted           Career		
Free Throws - Attempted Career	Career	6, vs. Michigan State (12/31/13)
Career	B1G	6, vs. Michigan State (12/31/13)
Career		
81G 6 (2x), last vs. Purdue (2/2/14)	Career	6 (2x), last vs. Purdue (2/2/14)
	B1G	6 (2x), last vs. Purdue (2/2/14)

11/16 Fordham       21*       5-6       1-2       0-0       0-6-6       3       1       3       0       0       11         11/20 Charlotte       40*       6-15       4-10       3-5       1-8-9       5       0       1       1       0       19         11/21 vs. Cornell       24*       4-9       0-4       0-0       1-5-6       4       0       1       2       0       8         11/23 vs. USC       26*       2-8       1-6       0-2       0-2-2       4       2       4       1       0       5         11/25 Akron       32*       5-13       4-11       0-0       2-5-7       2       3       2       3       0       14         11/28 @Bucknell       34*       5-11       1-3       1-2       4-4-8       3       1       2       4       2       12         12/3 Va. Tech       25*       2-7       1-3       2-3       1-6-7       3       0       2       2       1       7         12/6 @Marshall       33*       7-16       3-9       0-1       0-4-4       3       1       4       0       2       0       1         12/10	2014-15 G	AME	-BY-	GAN	E							
11/16 Fordham       21*       5-6       1-2       0-0       0-6-6       3       1       3       0       0       11         11/20 Charlotte       40*       6-15       4-10       3-5       1-8-9       5       0       1       1       0       19         11/21 vs. Cornell       24*       4-9       0-4       0-0       1-5-6       4       0       1       2       0       8         11/23 vs. USC       26*       2-8       1-6       0-2       0-2-22       4       2       4       1       0       5         11/25 Akron       32*       5-13       4-11       0-0       2-5-7       2       3       2       3       0       14         11/28 @Bucknell       34*       5-11       1-3       1-2       4-4-8       3       1       2       4       2       12         12/3 Va. Tech       25*       2-7       1-3       2-3       1-6-7       3       0       2       17         12/0 Quaesne       17*       0-5       0-2       0-0       0-11-13       1       2       0       2       17         12/20 Drexel       30*       5-13       4-9<	Opponent	Min	FG	3FG	FT	O-D-R	PF	A	TO	B	S	Pts
11/20 Charlotte       40*       6-15       4-10       3-5       1-8-9       5       0       1       1       0       19         11/21 vs. Cornell       24*       4-9       0-4       0-0       1-5-6       4       0       1       2       0       8         11/23 vs. USC       26*       2-8       1-6       0-2       0-2-2       4       2       4       1       0       5         11/25 Akron       32*       5-13       4-11       0-0       2-5-7       2       3       2       3       0       14         11/28 @Bucknell       34*       5-11       1-3       1-2       4-4-8       3       1       2       4       2       12         12/3 Va. Tech       25*       2-7       1-3       2-3       1-6-7       3       0       2       17         12/6       @Marshall       33*       7-16       3-9       0-1       0-4-4       3       1       4       0       2       17         12/10 Duquesne       17*       0-5       0-2       0-0       0-1-11       3       1       2       0       2       17         12/20 Drexel       30*	11/14 Morgan St.	31*	2-10	0-3	0-0	3-6-9	4	1	1	1	0	4
11/21 vs. Cornell       24*       4-9       0-4       0-0       1-5-6       4       0       1       2       0       8         11/23 vs. USC       26*       2-8       1-6       0-2       0-2-2       4       2       4       1       0       5         11/23 vs. USC       26*       2-8       1-6       0-2       0-2-2       4       2       4       1       0       5         11/25 Akron       32*       5-13       4-11       0-0       2-5-7       2       3       2       3       0       14         11/28 @Bucknell       34*       5-11       1-3       1-2       4-4-8       3       1       2       4       2       12         12/3 Va. Tech       25*       2-7       1-3       2-3       1-6-7       3       0       2       1       7         12/10 Duquesne       17*       0-5       0-2       0-0       0-11-11       3       1       2       0       2       17         12/20 Drexel       30*       5-13       4-9       0-0       0-11-11       2       0       3       0       0       1       1       0       2       17	11/16 Fordham	21*	5-6	1-2	0-0	0-6-6	3	1	3	0	0	11
11/23       vs. USC       26*       2-8       1-6       0-2       0-2-2       4       2       4       1       0       5         11/25       Akron       32*       5-13       4-11       0-0       2-5-7       2       3       2       3       0       14         11/28       @Bucknell       34*       5-11       1-3       1-2       4-4-8       3       1       2       4       2       12         12/3       Va. Tech       25*       2-7       1-3       2-3       1-6-7       3       0       2       2       1       7         12/6       @Marshall       33*       7-16       3-9       0-1       0-4-4       3       1       4       0       2       17         12/10       Duquesne       17*       0-5       0-2       0-0       0-11-11       3       1       2       0       2       1       1         12/10       Duquesne       17*       0-5       0-2       0-0       0-11-11       2       0       3       0       0       1       1       1       1       1       1       0       2       1       1       0 <td< td=""><td>11/20 Charlotte</td><td>40*</td><td>6-15</td><td>4-10</td><td>3-5</td><td>1-8-9</td><td>5</td><td>0</td><td>1</td><td>1</td><td>0</td><td>19</td></td<>	11/20 Charlotte	40*	6-15	4-10	3-5	1-8-9	5	0	1	1	0	19
11/25 Akron       32*       5-13       4-11       0-0       2-5-7       2       3       2       3       0       14         11/28 @Bucknell       34*       5-11       1-3       1-2       4-4-8       3       1       2       4       2       12         12/3       Va. Tech       25*       2-7       1-3       2-3       1-6-7       3       0       2       2       1       7         12/6       @Marshall       33*       7-16       3-9       0-1       0-4-4       3       1       4       0       2       0       1         12/10       Duquesne       17*       0-5       0-2       0-0       0-1-1       3       1       2       0       2       1       1         12/10       Duquesne       17*       0-5       0-2       0-0       0-11-11       3       1       2       0       2       1       10         12/20       Drexel       30*       5-13       4-9       0-0       0-11-11       2       0       3       0       0       1       1       1       0       1       1       1       0       1       1       1	11/21 vs. Cornell	24*	4-9	0-4	0-0	1-5-6	4	0	1	2	0	8
11/28 @Bucknell       34*       5-11       1-3       1-2       4-4-8       3       1       2       4       2       12         12/3       Va. Tech       25*       2-7       1-3       2-3       1-6-7       3       0       2       2       1       7         12/6       @Marshall       33*       7-16       3-9       0-1       0-4-4       3       1       4       0       2       1       7         12/0       Duquesne       17*       0-5       0-2       0-0       0-1-1       3       1       2       0       2       0       1         12/10       Duquesne       17*       0-5       0-2       0-0       0-1-11       3       1       2       0       2       0       1         12/10       Duquesne       17*       0-5       0-0       0-0       3-5-8       2       1       2       0       2       1       10         12/20       Drexel       30*       5-13       4-9       0-0       0-11-11       2       0       3       0       0       1       1       1       0       1       1       1       0       1 <td< td=""><td>11/23 vs. USC</td><td>26*</td><td>2-8</td><td>1-6</td><td>0-2</td><td>0-2-2</td><td>4</td><td>2</td><td>4</td><td>1</td><td>0</td><td>5</td></td<>	11/23 vs. USC	26*	2-8	1-6	0-2	0-2-2	4	2	4	1	0	5
12/3       Va. Tech       25*       2-7       1-3       2-3       1-6-7       3       0       2       2       1       7         12/6       @Marshall       33*       7-16       3-9       0-1       0-4-4       3       1       4       0       2       17         12/6       @Marshall       33*       7-16       3-9       0-1       0-4-4       3       1       4       0       2       17         12/10       Duguesne       17*       0-5       0-2       0-0       0-1-1       3       1       2       0       2       0       17         12/10       Duguesne       17*       0-5       0-2       0-0       0-11-1       3       1       2       0       2       1       1         12/20       Drexel       30*       5-13       4-9       0-0       0-11-11       2       0       3       0       0       14       10       2       1       10       1       10       1       10       1       10       1       10       1       10       1       10       1       10       1       10       1       1       0       1       <	11/25 Akron	32*	5-13	4-11	0-0	2-5-7	2	3	2	3	0	14
12/6       @Marshall       33*       7-16       3-9       0-1       0-4-4       3       1       4       0       2       17         12/10       Duquesne       17*       0-5       0-2       0-0       0-1-1       3       1       2       0       2       0         12/10       Duquesne       17*       0-5       0-2       0-0       0-1-1       3       1       2       0       2       0         12/14       Geo. Wash.       30*       7-13       3-6       0-0       3-5-8       2       1       2       0       2       17         12/20       Drexel       30*       5-13       4-9       0-0       0-11-11       2       0       3       0       0       14         12/20       Drexel       30*       5-13       4-9       0-0       0-11-11       2       0       3       0       0       14         12/20       Drexel       30*       5-13       4-9       0-0       2-0-2       1       0       1       10       1       0       2       113       1       0       2       11       1       0       1       1       0	11/28 @Bucknell	34*	5-11	1-3	1-2	4-4-8	3	1	2	4	2	12
12/10       Duquesne       17*       0-5       0-2       0-0       0-1-1       3       1       2       0       2       0         12/14       Geo. Wash.       30*       7-13       3-6       0-0       3-5-8       2       1       2       0       2       17         12/20       Drexel       30*       5-13       4-9       0-0       0-11-11       2       0       3       0       0       14         12/20       Drexel       30*       5-13       4-9       0-0       0-11-11       2       0       3       0       0       14         12/20       Drexel       30*       5-13       4-9       0-0       0-11-11       2       0       3       0       0       14         12/20       Dartmouth       29*       3-11       1-5       3-4       1-7-8       1       1       4       2       1       10         12/14       @Rutgers       29*       3-11       2-9       2-2       0-7-7       4       0       1       1       0       0       11       1       0       0       11       1       0       0       11       1       1	12/3 Va. Tech	25*	2-7	1-3	2-3	1-6-7	3	0	2	2	1	7
12/14 Geo. Wash.       30*       7-13       3-6       0-0       3-5-8       2       1       2       0       2       17         12/20 Drexel       30*       5-13       4-9       0-0       0-11-11       2       0       3       0       0       14         12/20 Drexel       30*       5-13       4-9       0-0       0-11-11       2       0       3       0       0       14         12/20 Drexel       30*       5-13       4-9       0-0       2-0-2       1       0       1       0       0       2         12/31 @Wisconsin 29*       1-7       0-3       0-0       2-0-2       1       0       1       0       1       10       1       0       2       1/3       @Rutgers       29*       3-11       2-9       2-2       0-7-7       4       0       1       0       0       11       1       0       2       1       10       1       1       0       2       1       1       1       0       2       1       1       0       1       1       1       0       0       11       1       1       0       0       10       1       1	12/6 @Marshall	33*	7-16	3-9	0-1	0-4-4	3	1	4	0	2	17
12/20 Drexel       30*       5-13       4-9       0-0       0-11-11       2       0       3       0       0       14         12/22 Dartmouth       29*       3-11       1-5       3-4       1-7-8       1       1       4       2       1       10         12/21 @Wisconsin       29*       1-7       0-3       0-0       2-0-2       1       0       1       0       0       2         1/3       @Rutgers       29*       3-11       2-9       2-2       0-7-7       4       0       1       0       1       0       2         1/13       @Indiana       28*       5-15       1-6       0-0       2-3-5       2       0       1       1       0       0       11         1/17       Purdue       29*       3-8       3-3       0-1       1-3-4       3       0       1       1       1       9         1/21       at Mich.St.       33*       3-8       3-7       1-2       0-5-5       1       1       1       0       0       10         1/24       Rutgers       1       1       0       0       10       1       1       1 <t< td=""><td>12/10 Duquesne</td><td>17*</td><td>0-5</td><td>0-2</td><td>0-0</td><td>0-1-1</td><td>3</td><td>1</td><td>2</td><td>0</td><td>2</td><td>0</td></t<>	12/10 Duquesne	17*	0-5	0-2	0-0	0-1-1	3	1	2	0	2	0
12/22       Dartmouth       29*       3-11       1-5       3-4       1-7-8       1       1       4       2       1       10         12/31       @Wisconsin       29*       1-7       0-3       0-0       2-0-2       1       0       1       0       0       2         1/3       @Rutgers       29*       3-11       2-9       2-2       0-7-7       4       0       1       0       1       10       1       0       1       10       1       0       1       10       1       10       1       10       1       10       1       10       1       10       1       10       1       10       1       10       1       10       1       10       1       10       1       10       1       10       1       10       1       10       1       10       1       10       11       10       11       10       11       1       10       11       1       10       10       11       11       10       10       11       11       10       10       10       11       11       10       10       11       11       10       10       10 <td>12/14 Geo. Wash.</td> <td>30*</td> <td>7-13</td> <td>3-6</td> <td>0-0</td> <td>3-5-8</td> <td>2</td> <td>1</td> <td>2</td> <td>0</td> <td>2</td> <td>17</td>	12/14 Geo. Wash.	30*	7-13	3-6	0-0	3-5-8	2	1	2	0	2	17
12/31 @Wisconsin 29*       1-7       0-3       0-0       2-0-2       1       0       1       0       0       2         1/3       @Rutgers       29*       3-11       2-9       2-2       0-7-7       4       0       1       0       1       10       1       10         1/6       Michigan       34*       1-10       0-3       0-0       2-3-5       2       0       1       1       0       2         1/13       @Indiana       28*       5-15       1-6       0-0       2-3-5       0       4       1       0       0       11         1/17       Purdue       29*       3-8       3-3       0-1       1-3-4       3       0       1       1       1       9         1/21       at Mich. St.       33*       3-8       3-7       1-2       0-5-5       1       1       1       0       0       10         1/24       Rutgers       1/31       at Illinois       2/4       @Maryland       2/4       @Maryland       2/7       Nebraska       2/1       4       2/14       Maryland       2/14       Maryland       2/14       Wisconsin       2/21       @Wiwestern	12/20 Drexel	30*	5-13	4-9	0-0	0-11-11	2	0	3	0	0	14
1/3       @Rutgers       29*       3-11       2-9       2-2       0-7-7       4       0       1       0       1       10         1/6       Michigan       34*       1-10       0-3       0-0       2-3-5       2       0       1       1       0       2         1/13       @Indiana       28*       5-15       1-6       0-0       2-3-5       0       4       1       0       0       11         1/17       Purdue       29*       3-8       3-3       0-1       1-3-4       3       0       1       1       1       9         1/21       at Mich.St.       33*       3-8       3-7       1-2       0-5-5       1       1       1       0       0       10         1/24       Rutgers       1       1       0       0       10       1       1       0       0       10         1/24       Rutgers       1       1       1       0       0       10       1       1       0       0       10         1/24       Rutgers       1       1       1       0       0       10       1       1       1       0       0	12/22 Dartmouth	29*	3-11	1-5	3-4	1-7-8	1	1	4	2	1	10
1/6       Michigan       34*       1-10       0-3       0-0       2-3-5       2       0       1       1       0       2         1/13       @Indiana       28*       5-15       1-6       0-0       2-3-5       0       4       1       0       0       11         1/17       Purdue       29*       3-8       3-3       0-1       1-3-4       3       0       1       1       1       9         1/21       at Mich. St.       33*       3-8       3-7       1-2       0-5-5       1       1       1       0       0       10         1/24       Rutgers       1/28       Minnesota       1       1       1       0       0       10         1/28       Minnesota       1/31       at Illinois       2/4       @Maryland       2/7       Nebraska         2/1       @Maryland       2/7       Nebraska       2/1       4       Wisconsin         2/21       @N'western       2/21       @N'western       2/21       Wisconsin       2/21       3/4       Ohio St.	12/31 @Wisconsi	n 29*	1-7	0-3	0-0	2-0-2	1	0	1	0	0	2
1/13       @Indiana       28*       5-15       1-6       0-0       2-3-5       0       4       1       0       0       11         1/17       Purdue       29*       3-8       3-3       0-1       1-3-4       3       0       1       1       1       9         1/21       at Mich. St.       33*       3-8       3-7       1-2       0-5-5       1       1       1       0       0       10         1/24       Rutgers       1       1       1       0       0       10         1/28       Minnesota       1       1       1       0       0       10         1/31       at Illinois       2/4       @Maryland       2/7       Nebraska       2/11       at Ohio St.         2/14       Maryland       2/18       Wisconsin       2/21       @Wiwestern       2/21       @Wiwestern         2/28       Iowa       3/4       Ohio St.       2/3       10       1       1       1       1       1       1       1       1       1       1       1       1       0       0       1       1       1       1       1       0       1       1 <t< td=""><td>1/3 @Rutgers</td><td>29*</td><td>3-11</td><td>2-9</td><td>2-2</td><td>0-7-7</td><td>4</td><td>0</td><td>1</td><td>0</td><td>1</td><td>10</td></t<>	1/3 @Rutgers	29*	3-11	2-9	2-2	0-7-7	4	0	1	0	1	10
1/17       Purdue       29*       3-8       3-3       0-1       1-3-4       3       0       1       1       1       9         1/21       at Mich. St.       33*       3-8       3-7       1-2       0-5-5       1       1       1       0       0       10         1/24       Rutgers       1/24       Rutgers       1       1       1       0       0       10         1/24       Minnesota       1       1       1       0       0       10         1/31       at Illinois       1       1       1       0       0       10         2/7       Nebraska       1 <t< td=""><td>1/6 Michigan</td><td>34*</td><td>1-10</td><td>0-3</td><td>0-0</td><td>2-3-5</td><td>2</td><td>0</td><td>1</td><td>1</td><td>0</td><td>2</td></t<>	1/6 Michigan	34*	1-10	0-3	0-0	2-3-5	2	0	1	1	0	2
1/21       at Mich. St. 33* 3-8       3-7       1-2       0-5-5       1       1       1       0       0       10         1/24       Rutgers       1/28       Minnesota       1/21       1       1       0       0       10         1/24       Rutgers       1/21       At Minesota       1/21       1       1       0       0       10         1/24       Rutgers       1       1       1       0       0       10         1/28       Minnesota       1       1       1       0       0       10         1/31       at Illinois       2/4       @Maryland       2/7       Nebraska       2/1       1       1       0       0       10         2/7       Nebraska       2/1       at Ohio St.       2/14       Maryland       2/14       Maryland       2/18       1<	1/13 @Indiana	28*	5-15	1-6	0-0	2-3-5	0	4	1	0	0	11
1/24       Rutgers         1/28       Minnesota         1/31       at Illinois         2/4       @Maryland         2/7       Nebraska         2/11       at Ohio St.         2/14       Maryland         2/18       Wisconsin         2/21       @N'western         2/28       Iowa         3/4       Ohio St.	1/17 Purdue	29*	3-8	3-3	0-1	1-3-4	3	0	1	1	1	9
1/28       Minnesota         1/31       at Illinois         2/4       @Maryland         2/7       Nebraska         2/11       at Ohio St.         2/14       Maryland         2/18       Wisconsin         2/21       @N'western         2/28       Iowa         3/4       Ohio St.	1/21 at Mich. St.	33*	3-8	3-7	1-2	0-5-5	1	1	1	0	0	10
1/31       at Illinois         2/4       @Maryland         2/7       Nebraska         2/11       at Ohio St.         2/14       Maryland         2/18       Wisconsin         2/21       @N'western         2/28       Iowa         3/4       Ohio St.	1/24 Rutgers											
2/4       @Maryland         2/7       Nebraska         2/11       at Ohio St.         2/14       Maryland         2/18       Wisconsin         2/21       @N'western         2/28       Iowa         3/4       Ohio St.	1/28 Minnesota											
2/7         Nebraska           2/11         at Ohio St.           2/14         Maryland           2/18         Wisconsin           2/21         @N'western           2/28         Iowa           3/4         Ohio St.	1/31 at Illinois											
2/11 at Ohio St.         2/14 Maryland         2/18 Wisconsin         2/21 @N'western         2/28 Iowa         3/4 Ohio St.	2/4 @Maryland	1										
2/14     Maryland       2/18     Wisconsin       2/21     @N'western       2/28     Iowa       3/4     Ohio St.	2/7 Nebraska											
2/18     Wisconsin       2/21     @N'western       2/28     Iowa       3/4     Ohio St.	2/11 at Ohio St.											
2/21 @N'western 2/28 Iowa 3/4 Ohio St.	2/14 Maryland											
2/28 Iowa 3/4 Ohio St.	2/18 Wisconsin											
3/4 Ohio St.	2/21 @N'westerr	1										
	2/28 lowa											
	3/4 Ohio St.											
		a										

9 24

0 5 6

4 18 48

16

2

25

4

2

12

145

44

261

8.1

7.3

6.2

					TOTAL		3-POIN	Г			R	EBOUN	DS												
YEAR	GP	GS	MIN	AVG	FG	FGA	PCT	FG	FGA	PCT	FT	FTA	PCT	OFF	DEF	TOT	AVG	PF	FO	Α	T0	BLK	STL	PTS	AVG
2012-13	31	18	626	20.2	61	175	.349	32	112	.286	11	16	.688	27	75	102	3.3	84	4	8	31	13	9	165	5.3
2013-14	34	30	848	24.9	105	266	.395	46	143	.322	57	65	.877	41	126	167	4.9	98	4	19	33	36	5	313	9.2
2014-15	19	19	554	29.2	69	196	.352	32	104	.308	12	22	.545	23	91	114	6.0	50	1	17	37	17	12	182	9.6
TOTAL	84	67	2028	24.1	235	637	.369	110	359	.306	80	103	.777	91	292	383	4.6	232	9	44	101	66	26	660	7.9
<b>BIG TEN S</b>	STATIST	ICS				TOTAL	. :	3-POIN	Г			R	EBOUNI	DS											
YEAR	GP	GS	MIN	AVG	FG	FGA	PCT	FG	FGA	PCT	FT	FTA	PCT	OFF	DEF	TOTAL	AVG	PF	FO	Α	TO	BLK	STL	POINTS	AVG
2012-13	18	10	353	19.6	28	101	.277	15	67	.224	1	3	.333	16	41	57	3.2	49	3	4	18	7	6	72	4.0

33

5

41

.879

.600

.805

25 53 78 4.3 47

7 21 28 4.7 11

48 115

163 3.9 107

### 18 Stay #relentless.



## GENO THORPE

Guard | 6-3/180 | Sophomore | Pittsburgh, Pa. | Shaler | Major: Communications

2014-15 GAME-RY-GAME

### 2014-15 HIGHLIGHTS

- Has seen action in all 19 games, making two starts, at Rutgers (1/3/15) and Michigan State (1/21/15)
- Averaging 8.1 ppg and 2.2 rpg ... Has been top scorer off the bench prior to appearance in starting lineup
- Shooting 87 percent from the FT line (60-69), which stands as fourth in the B1G ... Has shot 100 percent from the charity stripe in 11 games this season, most recently vs. Purdue (1/17/15; 2-2) ... Has hit each of his last 11 FT attempts
- Has made all 11 FTs in Big Ten play and 20 of last 22
- Produced double figures for eighth time this season with 10 at Indiana (1/13/15)
- Had 11 points at Wisconsin (12/31/14), a Big Ten career high
- Tallied career-high and team-leading 19 points with 11-14 shooting from FT line and personal-best 4 rebounds in win over Duquesne (12/10/14)
- Played career-high 30 minutes at Bucknell (11/28/14), scoring in double-figures in back-to-back games for the firset time in his career
- Hit all three shot attempts vs. Akron (11/25/14), finishing with 10 points
- Scored then-career high 14 points in 20T loss to Charlotte (11/20), off strength of 9-10 FT shooting
- Missed first FT of the season vs. 49ers, dropping average to 93 percent (13-14)
- Tallied then-career-high 11 points in win over Morgan State (11/14/14), going 4-7 from the field

*Full bio page 30-31 of media guide* 

**THORPE'S CAREER STATISTICS** 

### CAREER HIGHS

Points	
B1G	11, at Wisconsin (12/31/14)
Rebounds	
Career	4 (4x), last vs. Dartmouth (12/22/14)
	4, vs. Indiana (1/11/14)
Assists	
Career	
B1G	4, at Minnesota (3/9/14)
Steals	
Career	
B1G	
Minutes	
B1G	29, vs. Minnesota (1/8/14
Field Goals - Ma	
B1G	4, at Indiana (1/13/15)
Field Goals - Att	empted
B1G	7, vs. Minnesota (1/8/14)
3-Point Field Go	als - Made
	1 (9x), last at Wisconsin (12/31/14)
B1G	1 (2x), last at Wisconsin (12/31/14)
3-Point Field Go	als - Attempted
Career	3, vs. Cornell (11/21/14) 2 (2x), last at Wisconsin (12/31/14)
B1G	2 (2x), last at Wisconsin (12/31/14)
Free Throws - M	ade
Career	
B1G	4 (2x), last at Wisconsin (12/31/14)
Free Throws - At	44 D ((********
	14, vs. Duquesne (12/10/14)

2014-15 GAME-BY-GAME												
Opponent	Min	FG	3FG	FT	0-D-R	PF	A	T0	B	S	Pts	
11/14 Morgan S	it. 19	4-7	1-2	2-2	2-0-2	4	0	1	0	2	11	
11/16 Fordham	16	1-5	0-2	2-2	1-2-3	0	1	3	0	2	4	
11/20 Charlotte	30	2-4	1-2	9-10	0-2-2	3	2	0	0	1	14	
11/21 vs. Corne	II 28	1-5	0-3	4-4	0-3-3	3	2	2	1	2	6	
11/23 vs. USC	21	3-7	0-1	0-0	3-1-4	2	2	1	0	0	6	
11/25 Akron	21	3-3	1-1	3-5	0-2-2	0	1	2	0	0	10	
11/28 @Buckne	II 30	3-7	1-1	5-6	2-2-4	3	0	1	0	0	12	
12/3 Va. Tech	17	1-5	0-2	4-4	1-1-2	1	0	3	0	1	6	
12/6 @Marsha	II 17	2-6	0-0	0-0	0-3-3	2	2	1	0	0	4	
12/10 Duquesn	e 28	4-9	0-2	11-14	4-0-4	4	0	1	0	1	19	
12/14 Geo. Was	h. 25	3-9	0-2	2-2	1-0-1	4	1	2	0	0	8	
12/20 Drexel	21	1-3	0-1	2-2	0-0-0	4	1	4	0	2	4	
12/22 Dartmou	th 21	3-5	1-1	5-7	1-3-4	2	1	1	0	1	12	
12/31 @Wiscon	sin 23	3-6	1-2	4-4	0-2-2	2	0	1	0	0	11	
1/3 @Rutgers	5 14*	1-3	0-1	0-0	0-1-1	4	1	4	0	0	2	
1/6 Michigan	23	2-6	0-2	4-4	0-2-2	4	2	1	0	1	8	
1/13 @Indiana	ı 21	4-6	1-2	1-1	0-2-2	2	0	3	0	3	10	
1/17 Purdue	19	1-3	1-3	2-2	0-0-0	4	0	2	0	0	5	
1/21 at Mich. 9	St. 12*	1-2	0-0	0-0	0-0-0	4	0	0	0	1	2	
1/24 Rutgers												
1/28 Minnesot	a											
1/31 at Illinois												
2/4 @Maryla	nd											
2/7 Nebraska												
2/11 at Ohio S												
2/14 Maryland												
2/18 Wisconsi	1											
2/21 @N'weste	rn											
2/28 Iowa												
3/4 Ohio St.												
3/8 @Minnes	ota											

						TOTAL			3-POIN	Г				RI	BOUN	IDS									
YEAR	GP	GS	MIN	AVG	FG	FGA	PCT	FG	FGA	PCT	FT	FTA	PCT	OFF	DEF	TOT	AVG	PF	FO	Α	<b>TO</b>	BLK	STL	PTS	AVG
2013-14	32	3	379	11.8	31	57	.544	3	10	.300	38	55	.691	13	39	52	1.6	42	0	17	20	0	16	103	3.2
2014-15	19	2	406	21.4	43	101	.426	8	30	.267	60	69	.870	17	24	41	2.2	55	0	16	33	1	17	154	8.1
TOTAL	51	5	785	15.4	74	158	.468	11	40	.275	98	124	.790	30	63	93	1.8	97	0	33	53	1	33	257	5.0
<b>BIG TEN S</b>	TATIST	ICS				TOTAL	3	B-POIN <sup>.</sup>	т			R	EBOUN	DS											
BIG TEN S Year	TATIST GP	ICS GS	MIN	AVG	FG	TOTAL Fga	PCT	B-POIN <sup>-</sup> Fg	T FGA	РСТ	FT	R FTA	EBOUNI PCT	DS OFF	DEF	TOTAL	AVG	PF	FO	A	TO	BLK	STL	POINTS	AVG
			<b>MIN</b> 188	<b>AVG</b> 11.8	<b>FG</b> 14					<b>PCT</b> .250	<b>FT</b> 18				<b>DEF</b> 20	<b>TOTAL</b> 26	<b>AVG</b> 1.6	<b>PF</b> 22	<b>FO</b> 0	<b>A</b> 9	<b>TO</b> 11	<b>BLK</b> 0	<b>STL</b> 10	<b>POINTS</b> 47	<b>AVG</b> 2.9
YEAR	GP			<b>AVG</b> 11.8 18.7	<b>FG</b> 14 12		PCT				<b>FT</b> 18 11	FTA	PCT		<b>DEF</b> 20 7		1.0	<b>PF</b> 22 20	<b>FO</b> 0	<b>A</b> 9 3	<b>TO</b> 11 11	<b>BLK</b> 0 0			



## ROSS TRAVIS

**CAREER HIGHS** 

Forward | 6-7/235 | Senior | Chaska, Minn. | Chaska | Major: Telecommunications

### AS A SENIOR (2014-15)

- Entered the Top 10 of all-time career rebounders at Penn State and show finish among the Top 3 ... Now ranks No. 7 with 736 [More: Page 24]
- Has started 18 of 19 games with 4.8 ppg and 7.0 rpg
- Leads the team and is fourth in the Big Ten with 7.0 rpg
- Averaging 8.3 rpg in the last three games
- Grabbed 12 rebounds vs. Purdue (1/17/15), the teamhigh for the season and one off career high
- Tied season high with 14 points at Indiana (1/13/15) on a career-high 7 made field goals ... Also had a Big Ten season-high 8 boards vs. the Hoosiers.
- Came up with season-high 10 rebounds vs. George Washington (12/14) and Virginia Tech (12/3)
- Of the 10 boards vs. the Hokies, had six off the offensive glass
- Set a season high in scoring with 14 points at Bucknell (11/28), finishing 6-7 from field ... Shot 5-5 from field and 2-2 from 3-point range in first half
- Has had 9 rebounds in four of the last six games
- Tacked on 6 points and team-high tying 4 assists vs. Charlotte (11/20/14)
- Put in steady effort vs. Fordham (11/16) with 8 pts, 9 rbds
- Among the top rebounders in the B1G after finishing fourth last season with 7.0 per game

Full bio page 32-35 of media guide

### DOUBLE - DOUBLES

Pts/Rbs	Game	Pts/Rbs Game
11/10	vs. Akron, 11/18/12	11/13vs. Longwood, 11/24/13
14/10	vs. Army, 12/8/12	17/13 vs. Mississippi, 11/30/13
11/10	@ Michigan, 2/17/13	15/12vs. Princeton, 12/14/13
15/12	vs. Michigan, 2/27/13.	18/13 vs. Minnesota, 1/8/14
12/11	vs. Michigan, 3/14/13.	

### **TRAVIS' CAREER STATISTICS**

Points	
Career	13)
B1G18, vs. Minnesota (1/8/	
	,
Rebounds	
Career	14)
B1G 13 (2x), last vs. Minnesota (1/8/	14)
Assists	
	14)
Career	
B1G4, vs. Michigan (2/27/	13)
Blocks	
Career3, vs. Indiana (3/8/	
B1G3, vs. Indiana (3/8/	12)
Steals	
Career4, vs. Michigan (2/27/	13)
B1G4, vs. Michigan (2/27/	13)
	ĺ.
Minutes	
Career 40 (3x), last vs. Charlotte (11/20/	14)
B1G	
57, V3. Tulude (1/1/)	13)
Field Goals - Made	
Career	15)
B1G7, at Indiana (1/13/	15)
Field Cools, Attempted	
Field Goals - Attempted	12)
Career17, vs. Indiana (1/7/	
B1G17, vs. Indiana (1/7/	13)
3-Point Field Goals - Made	
Career 2 (4x), last at Bucknell (11/28/1	
B1G2 (2x), last Indiana (1/11/	14)
3-Point Field Goals - Attempted	
Career	13)
B1G5, Indiana (1/7/	13)
Free Throws - Made	
Career	13)
B1G 8 (2x), last at Michigan State (2/6/	14)
,,, ,, ,, ,, ,, ,, ,, ,, ,, ,, ,, ,, ,,	,
Free Throws - Attempted	
Career12, at Northwestern (3/7/	13)

2014-15 UAME-DT-UAME													
Opponent	Min	FG	3FG	FT	O-D-R	PF	A	T0	B	S	Pts		
11/14 Morgan St	. 22*	1-2	0-0	0-5	4-1-5	0	1	1	0	0	2		
11/16 Fordham	22*	4-5	0-0	0-1	3-6-9	3	1	4	0	2	8		
11/20 Charlotte	40*	3-7	0-1	0-0	5-4-9	5	4	3	0	2	6		
11/21 vs. Cornell	30*	2-5	0-2	0-3	5-4-9	2	1	2	0	0	4		
11/23 vs. USC	27*	3-8	0-1	0-0	1-5-6	0	0	2	1	0	6		
11/25 Akron	33*	3-7	0-0	0-0	3-6-9	1	1	1	1	0	6		
11/28 @Bucknell	23*	6-7	2-3	0-0	0-5-5	4	0	3	0	0	14		
12/3 Va. Tech	27*	2-6	1-4	1-5	6-4-10	3	0	3	0	0	6		
12/6 @Marshall	23*	1-4	0-1	1-2	1-8-9	5	0	0	0	0	3		
12/10 Duquesne	25*	0-1	0-0	0-0	1-5-6	1	0	0	1	0	0		
12/14 Geo. Wash	. 23*	0-3	0-0	0-0	5-5-10	2	1	1	1	0	0		
12/20 Drexel	16*	2-6	0-1	1-2	0-4-4	2	0	0	0	2	5		
12/22 Dartmout	n 21*	3-4	0-1	0-2	2-3-5	1	3	1	1	1	6		
12/31 @Wisconsi	n 30*	2-5	0-0	0-0	0-5-5	3	1	3	0	2	4		
1/3 @Rutgers	19	0-1	0-0	0-0	1-4-5	2	0	0	0	0	0		
1/6 Michigan	18*	0-3	0-0	1-2	0-2-2	2	1	1	0	0	1		
1/13 @Indiana	32*	7-8	0-0	0-1	2-6-8	0	0	0	0	2	14		
1/17 Purdue	39*	3-7	0-0	1-2	4-8-12	4	0	2	0	2	7		
1/21 at Mich. St	. 30*	0-2	0-0	0-2	2-3-5	2	0	2	0	2	0		
1/24 Rutgers													
1/28 Minnesota													
1/31 at Illinois													
2/4 @Marylan	d												
2/7 Nebraska													
2/11 at Ohio St.													
2/14 Maryland													
2/18 Wisconsin													
2/21 @N'wester	n												
2/28 Iowa													
3/4 Ohio St.													
3/8 @Minneso	ta												

INAVIS	CAREI	CN DI	ALISTI	S																					
					TOTAL		3-POINT	•			R	EBOUN	DS												
YEAR	GP	GS	MIN	AVG	FG	FGA	PCT	FG	FGA	PCT	FT	FTA	PCT	OFF	DEF	TOT	AVG	PF	FO	Α	<b>TO</b>	BLK	STL	PTS	AVG
2011-12	32	16	574	17.9	57	127	.449	4	24	.167	24	50	.480	57	78	135	4.2	69	3	13	24	8	16	142	4.4
2012-13	31	27	972	31.4	78	222	.351	5	40	.125	56	84	.667	67	162	229	7.4	82	4	20	43	12	20	217	7.0
2013-14	34	26	999	29.4	100	228	.439	9	30	.300	75	109	.688	64	175	239	7.0	77	2	33	51	12	19	284	8.4
2014-15	19	18	499	26.3	42	91	.462	3	14	.214	5	27	.185	45	88	133	7.0	42	2	14	29	5	15	92	4.8
TOTAL	116	87	3044	26.2	277	668	.415	21	108	.194	160	270	.593	233	503	736	6.3	270	11	80	147	37	70	735	6.3

<b>BIG TEN S</b>	TATIST	CS				TOTAL	3	B-POIN <sup>.</sup>	Г			R	EBOUNI	DS											
YEAR	GP	GS	MIN	AVG	FG	FGA	PCT	FG	FGA	PCT	FT	FTA	PCT	OFF	DEF	TOTAL	AVG	PF	FO	Α	T0	BLK	STL	POINTS	AVG
2011-12	18	8	322	17.9	27	60	.450	0	4	.000	16	24	.667	31	35	66	3.7	37	2	7	10	1	7	70	3.9
2012-13	18	15	561	31.2	40	122	.328	3	19	.158	31	45	.689	33	96	129	7.2	45	3	13	21	8	13	114	6.3
2013-14	18	12	505	28.1	44	106	.415	2	8	.250	31	45	.689	29	82	111	6.2	38	1	16	18	8	10	121	6.7
2014-15	6	5	167	27.8	12	26	.462	0	0	.000	2	7	.286	9	28	37	6.2	13	0	2	8	0	8	26	4.3
TOTAL	60	40	1555	25.9	123	314	.392	5	31	.161	80	121	.661	102	241	343	5.7	133	6	38	57	17	38	331	5.5



## SAIAH **Washington**

Guard | 6-3/160 | Freshman | Williamsport, Minn. | Williamsport Major: Health Policy & Administration

### **AS A FRESHMAN**

• Saw first career action vs. Fordham (11/16), tallying first PSU point off a free throw in the second half

### **PRIOR TO PENN STATE**

- Finished career at Williamsport ranked first all time in steals, made/attempted free throws and is in the Top 5 of games played
- Averaged 22 points per game as a senior after putting • up 16.6 ppg during his junior season at Williamsport in 2012-13, guiding the Millionaires to a 23-3 record
- Earned a District 2/4-AAAA crown before advancing to the second round of the PIAA Class AAAA playoffs
- · Started all four seasons for coach Allen Taylor's squad, ending his career as a two-time all-state selection
- Was a former AAU teammate of PSU redshirt-freshman • Julian Moore, spending several seasons with We R 1

CAREER HIGHS	2014-15 GAM	E-BY-GAME
Points	Opponent Mir	n FG 3FG F
Career B1G	11/14 Morgan St.	Did Not Play
	11/16 Fordham	
Rebounds Career	11/20 Charlotte	D' I N + DI -
B1G	11/21 vs. Cornell	
Assists	11/23 vs. USC	
Career	11/25 Akron	D: J Net Die
B1G	11/28 @Bucknell	
Blocks Career	12/2 Va Tach	Did Not Play
BIG	12/C OMembell	
Steals	12/10 Duquesne	
Career	12/14 Geo. Wash.	Did Not Play
B1G		
Minutes	12/20 Drexel	
Career	12/22 Dartmouth	Did Not Play
		Did Not Play
Field Goals - Made Career	1/3 @Rutgers	
B1G	1/6 Michigan	
Field Goals - Attempted	1/13 @Indiana	
Career	1/17 Purdue	
		Did Not Play
3-Point Field Goals - Made Career	1/24 Rutgers	
BIG	1/28 Minnesota	
3-Point Field Goals - Attempted	1/31 at Illinois	
Career	2/4 @Maryland	
B1G	2/7 Nehracka	
Free Throws - Made	2/11 at Ohio St.	
Career B1G	2/14 Maryland	
	2/18 Wisconsin	
Free Throws - Attempted Career	2/21 @N'western	
B1G	2/28 lowa	
	2/4 Obio St	

2014-15 GAME-BY-GAME												
Opponent	Min	FG	3FG	FT	O-D-R	PF	A	T0	B	S	Pts	
11/14 Morgan St.		Di	d Not P	lay								
11/16 Fordham	3	0-0	0-0	1-2	0-0-0	0	0	0	0	0	1	
11/20 Charlotte		Di	d Not P	lay								
11/21 vs. Cornell		Di	d Not P	lay								
11/23 vs. USC		Di	d Not P	lay								
11/25 Akron		Di	d Not P	lay								
11/28 @Bucknell		Di	d Not P	lay								
12/3 Va. Tech		Di	d Not P	lay								
12/6 @Marshall		Di	d Not P	lay								
12/10 Duquesne												
12/14 Geo. Wash.		Di	d Not P	lay								
12/20 Drexel		Di	d Not P	lay								
12/22 Dartmouth		Di	d Not P	lay								
12/31 @Wisconsii	n	Di	d Not P	lay								
1/3 @Rutgers		Di	d Not P	lay								
1/6 Michigan			d Not P									
1/13 @Indiana		Di	d Not P	lay								
1/17 Purdue		Di	d Not P	lay								
1/21 at Mich. St.		Di	d Not P	lay								
1/24 Rutgers												
1/28 Minnesota												
1/31 at Illinois												
2/4 @Maryland	1											
2/7 Nebraska												
2/11 at Ohio St.												
2/14 Maryland												
2/18 Wisconsin												
2/21 @N'western	I											
2/28 lowa												
3/4 Ohio St.												
3/8 @Minnesot	a											

WASHIN	WASHINGTON'S CAREER STATISTICS TOTAL 3-POINT REBOUNDS																								
YEAR	GP	GS	MIN	AVG	FG	FGA	PCT	FG	FGA	РСТ	ст Г	FTA	PCT	OFF	DEF	тот	AVG	PF	FO	٨	то	BLK	STL	PTS	AVG
2014-15	<u>ur</u> 1	0	2	3.0	<u>ru</u> 0	<u>- FUA</u> 0	.000	0	<u>- FUA</u> 0	.000	<u> </u>	2	.500	<u>0</u>		0	0.0	<u> </u>	<u>ru</u>	<u> </u>	0		<u></u>	1	1.0
2014 15				5.0			.000			.000		<u> </u>	.500				0.0						0		1.0
<b>BIG TEN S</b>	STATIST	ICS				TOTAL		3-POIN1	Г			R	EBOUNI	DS											
YEAR	GP	GS	MIN	AVG	FG	FGA	PCT	FG	FGA	PCT	FT	FTA	PCT	OFF	DEF	TOTAL	AVG	PF	FO	Α	<b>TO</b>	BLK	STL	POINTS	AVG
2014-15																									



## LAN WISNIEWSKI

**CAREER HIGHS** 

Forward | 6-10/235 | Senior | Sterling Heights, Mich. | Bishop Foley Catholic Major: Industrial Engineering

### AS A SENIOR (2014-15)

• Has seen action in five games this season, often spelling Donovon Jack or Jordan Dickerson when in foul trouble

### AS A JUNIOR (2013-14)

- Saw action in 20 game last season and 10 Big Ten contests, scoring on lone shot attempts vs. Marshall (12/7/13), Princeton (12/14/13) and Nebraska (2/20/14)
- Took the court in four of the last five regular-season games
- Knocked back two free throws vs. Indiana (1/11/14), his first B1G points of season

### AS A SOPHOMORE (2012-13)

- Played in 12 games on the season, 11 in Big Ten play, and saw action in seven of the Lions' last nine games
- Saw the first significant action of his career playing 17 minutes while posting career highs of six points and eight rebounds at Nebraska (2/9), his first points and rebounds in a PSU uniform

### AS A REDSHIRT FRESHMAN (2011-12)

• Saw limited action in six games but continued to be a hard working and positive presence in practice

### AS A FRESHMAN (2010-11)

• Hit the weight room and added nearly 30 pounds of muscle to his frame during a redshirt season

Points	1
Career 6, at Nebraska (2/9/13)	
B1G6, at Nebraska (2/9/13)	
Rebounds	1
Career	
B1G	1
510	
Assists	
Career1 (2x), last at Michigan State (2/6/14)	
B1G 1, at Michigan State (2/6/14)	1
Blocks	
Career2, vs. Wagner (11/9/13)	
B1G 1 (2x), last at Northwestern (3/7/13)	
	1
Minutes	
Career 17, at Nebraska (2/9/13)	1
B1G 17, at Nebraska (2/9/13)	
Field Goals - Made	
Career	
B1G	1
DIG	
Field Goals - Attempted	
Career	
B1G 3, at Nebraska (2/9/13)	1
3-Point Field Goals - Made	1
Career	
B1G	
	1
3-Point Field Goals - Attempted	
Career	1
B1G	
Free Throws - Made	
Career	
B1G	1
DTG Z (ZX), IdSt VS. IIIUIdIId (1/11/14)	
Free Throws - Attempted	1

Free Inrows - Attempted	
Career	
B1G	

2014-15 GA	WE	-BÅ-	GAN	IE .							
Opponent	Min	FG	3FG	FT	O-D-R	PF	A	TO	B	S	Pts
11/14 Morgan St.	0+	0-0	0-0	0-0	0-0-0	0	0	0	0	0	0
11/16 Fordham	2	0-0	0-0	0-0	0-2-2	0	0	0	0	0	0
11/20 Charlotte	6	0-0	0-0	0-0	2-0-2	0	0	0	0	0	0
11/21 vs. Cornell		Di	d Not P	lay							
11/23 vs. USC		Di	d Not P	lay							
11/25 Akron		Di	d Not P	lay							
11/28 @Bucknell		Di	d Not P	lay							
12/3 Va. Tech		Di	d Not P	lay							
12/6 @Marshall		Di	d Not P	lay							
12/10 Duquesne		Di	d Not P	lay							
12/14 Geo. Wash.		Di	d Not P	lay							
12/20 Drexel		Di	d Not P	lay							
12/22 Dartmouth	1	0-0	0-0	0-0	0-1-1	0	0	0	0	0	0
12/31 @Wisconsir	n 0+	0-0	0-0	0-0	0-0-0	0	0	0	0	0	0
1/3 @Rutgers		Di	d Not P	lay							
1/6 Michigan		Di	d Not P	lay							
1/13 @Indiana		Di	d Not P	lay							
1/17 Purdue		Di	d Not P	lay							
1/21 at Mich. St.		Di	d Not P	lay							
1/24 Rutgers											
1/28 Minnesota											
1/31 at Illinois											
2/4 @Maryland	l										
2/7 Nebraska											
2/11 at Ohio St.											
2/14 Maryland											
2/18 Wisconsin											
2/21 @N'western											
2/28 Iowa											
3/4 Ohio St.											
3/8 @Minnesot	a										

WISNIE	WSKI	5 САК	EEK S	IAIIS	IICS																				
					TOTAL		3-POINT	Г			R	EBOUN	DS												
YEAR	GP	GS	MIN	AVG	FG	FGA	PCT	FG	FGA	PCT	FT	FTA	РСТ	OFF	DEF	TOT	AVG	PF	FO	Α	TO	BLK	STL	PTS	AVG
2011-12	6	0	4	0.7	0	0	.000	0	0	.000	0	0	.000	0	0	0	0.0	1	0	0	1	0	0	0	0.0
2012-13	12	0	41	3.4	2	3	.667	0	0	.000	3	9	.333	6	2	8	0.7	8	0	0	2	2	0	7	0.6
2013-14	20	0	88	4.4	4	7	.571	0	0	.000	4	6	.667	5	14	19	1.0	23	0	2	2	4	0	12	0.6
2014-15	5	0	9	1.8	0	0	.000	0	0	.000	0	0	.000	2	3	5	1.0	0	0	0	0	0	0	0	0.0
TOTAL	43	0	142	3.3	6	10	.600	0	0	.000	7	15	.467	13	19	32	0.7	32	0	2	5	6	0	19	0.4

<b>BIG TEN S</b>	TATIST	ICS				TOTAL	3	-POIN	г			R	EBOUND	S											
YEAR	GP	GS	MIN	AVG	FG	FGA	PCT	FG	FGA	PCT	FT	FTA	PCT	OFF	DEF	TOTAL	AVG	PF	FO	Α	TO	BLK	STL	POINTS	AVG
2011-12	3	0	3	1.0	0	0	.000	0	0	.000	0	0	.000	0	0	0	0.0	1	0	0	0	0	0	0	0.0
2012-13	10	0	38	3.8	2	3	.667	0	0	.000	3	9	.333	6	2	8	0.8	8	0	0	2	2	0	7	0.7
2013-14	10	0	28	2.8	1	1	1.000	0	0	.000	2	2	1.000	1	4	5	0.5	7	0	1	1	0	0	4	0.4
2014-15	1	0	0	0.0	0	0	.000	0	0	.000	0	0	.000	0	0	0	0.0	0	0	0	0	0	0	0	0.0
TOTAL	24	0	69	2.9	3	4	.750	0	0	.000	5	11	.455	7	6	13	0.5	16	0	1	3	2	0	11	0.5

## PATRICK CHAMBERS, HEAD COACH

Fourth Season | Philadelphia '94 | Career Record: 92-94 | PSU Record: 50-66 Newtown Square, Pa. | Wife: Courtney | Children: Grace, Caitlyn & Ryan

Over the last three seasons, Patrick Chambers has reinvigorated Penn State basketball. Since being named the 12th head coach in program history June 6, 2011, the Philly native guickly energized his players and staff, as well as the Penn State fan base with his passion, enthusiasm and his team's all-out style of play.

He has seen his team's win total, both overall and in the power-packed Big Ten, climb each season, racking up a sweep of Top 25-ranked Ohio State and a road win at Indiana last season. In both victory and defeat, Chambers' teams are heralded for their work ethic, perseverance and relentless attitude.

During his time with the Nittany Lions, Chambers has guided three players to a combined five All-Big Ten honors, including Tim Frazier's first-team nod in 2011. Frazier ended his career as the all-time leader in assists at Penn State – a record Chambers holds to this date at his alma mater Philadelphia – before going on to earn a spot on the Boston Celtics training camp roster.

To Penn State students, Chambers is known around campus for his infectious energy. He ordered up a pair of golf carts and began making spur-of-the-moment trips around the University Park campus distributing t-shirts. In his first few years, he visited amusement parks, pep rallies, student groups, and classes and threw out first pitches. Chambers even went as far as to go behind the counter to serve free Big Macs to students at State College's downtown McDonald's and donned a Penn State football jersey and helmet to fire up the famed "Nittanyville" student campout.

The youngest of 12 children (nine boys, three girls) from a Philadelphia Irish Catholic family so large it ate dinner in shifts, Chambers' route to Penn State was anything but usual and stands as a testament to the values of family, faith and attitude, which he holds dear. It was a path shaped by 2011 Naismith Hall of Fame inductee Herb Magee, Philadelphia high school coaching legend Dan Dougherty and highly successful Villanova coach Jay Wright. It was also shaped by a life altering attack that nearly claimed his life 10 years prior to his accepting the Nittany Lion post.

Chambers rise in coaching has been meteoric. He served as a part-time assistant at Episcopal Academy (HS), Director of Operations at Villanova, assistant coach at Villanova, associate head coach on Jay Wright's 2009 NCAA Final Four team and head coach at Boston University in a short seven years prior to leading a Big Ten program. The dizzying pace is reflective of his no holds barred approach to every day.

Year	Record	Pct.	Conf.	Pct.	Finish	Postseason
2009-10	21-14	.600	11-5	.688	4th/2nd in Tourn.	CBI Semifinals
2010-11	21-14	.600	12-4	.750	2nd/Won Tourn.	NCAA 2nd Round
TOTALS	42-28	.600	23-9	.719		
PENN STAT	E					
Year	Record	Pct.	Conf.	Pct.	Finish	Postseason
2011-12	12-20	.375	4-14	.222	t-11th	
2012-13	10-21	.322	2-16	.111	12th	
2013-14	16-18	.470	6-12	.333	t-10th	CBI Quarterfinals
2014-15	12-1	.919	0-0	.000		
TOTALS	50-66	.431	12-48	.200		
TOTALS						
6 Years	92-94	40.4	38-65	.369	1 Tournament Title	1 NCAA, 2 CBI

### **CHAMBERS VS. OPPONE**

	ONENTO
Akron 1-1	Michigan State0-5
Albany 4-0	Minnesota0-5
Army1-0	Mississippi 0-2
Binghampton 4-0	Monmouth 1-0
Boston College 1-1	Morehead State 1-0
Bucknell3-2	Morgan State 1-0
Canisius1-0	Mount St. Mary's 3-0
Charlotte0-1	Nebraska2-4
Connecticut0-1	Nevada 1-0
Cornell 3-0	New Hampshire 5-1
Dartmouth1-0	N.C. State 0-1
Dayton 0-1	Northeastern 1-1
Delaware 1-0	Northwestern 2-3
Delaware State 1-0	Ohio State 2-2
Duquesne3-1	Oregon State 1-0
Drexel 1-0	Penn 2-0
Fordham 1-0	Pittsburgh0-1
George Washington 2-1	Princeton 0-1
Georgia Tech 0-1	Providence 1-0
Hampton1-1	Purdue 2-5
Hartford 6-1	Quinnipiac0-1
Harvard 0-2	Radford 1-0
Illinois 1-3	Rutgers 0-1
Indiana 2-7	Saint Francis 1-0
lona0-1	St. John's 1-0
lowa1-4	Saint Joseph's 1-1
Kansas0-1	Siena0-1
Kansas State0-1	Soutern California 1-0
Kentucky0-2	South Florida 1-0
Lafayette0-1	Stony Brook 4-2
La Salle 1-2	UMBC
LIU 1-0	VCU0-1
Longwood1-0	Vermont
Maine2-2	Villanova0-1
Marist 2-0	Virginia Tech 1-0
Marshall2-0	Wagner 1-0
Massachusetts0-1	Wisconsin0-6
Michigan1-6	Youngstown State 1-0
	-

NTS	
chigan State0-5	
nnesota0-5	
ssissippi0-2	
onmouth 1-0	
orehead State 1-0	
organ State 1-0	
ount St. Mary's 3-0	
braska2-4	
vada 1-0	
w Hampshire 5-1	
C. State 0-1	
rtheastern1-1	
rthwestern 2-3	
io State 2-2	
egon State 1-0	
nn	
tsburgh0-1	
nceton 0-1	
ovidence 1-0	
rdue 2-5	
innipiac0-1	
dford 1-0	
tgers 0-1	
int Francis 1-0	
John's 1-0	
int Joseph's1-1	
ena0-1	
utern California 1-0	
uth Florida 1-0	
ony Brook 4-2	
ЛВС 3-1	

### **DYK PATRICK CHAMBERS ...**

- · Has four of his former student-athletes on staff: Dwayne Anderson (asst. coach), Ross Condon (Dir. of Ops), Nick Collela and D.J. Irving (grad. managers).
- Has been on coaching staffs that have made six NCAA Tournament appearances (17 games) in his 10 seasons in collegiate coaching.
- Is the youngest of 12 children
- · Has 3 of 11 siblings who graduated from Penn State.
- Spent 10 years as a highly-successful salesman and part owner of his family's printing business in Philadelphia.
- · Was in collegiate coaching just five years before earning his first head coaching position at Boston University.
- Played in college for 2011 Naismith Hall of Fame inductee Herb Magee, also known as "The Shot Doctor."
- Helped lead Villanova to five straight NCAA Tournament appearances and the 2009 Final Four.
- Was instrumental in recruiting the No. 3 ranked recruiting class in the nation according to ESPN.com to Villanova in 2009.
- Has an older brother, Tim, who was the 1984 Ivy League Player of the Year in football and led Penn to three-straight Ivy League titles. He is now a writer, producer and director and released the film "Mighy Macs" about the Immaculata women's 1972 NCAA championship team.
- Has an older brother, Paul, who was a three-year starter at point guard for the Penn Quakers.

### RECORDS WATCH

### CARFER SCORING

CAR	EEK SCUI	KING	
	PTS.	FGM	FTM
1.	2,213	722	452Talor Battle, 2008-11
2.	2,138	738	662Jesse Arnelle, 1952-55
3.	1,986	615	448 Joe Crispin, 1998-2001
4.	1,605	525	223 Pete Lisicky, 1995-98
5.	1,579	644	269 Jamelle Cornley, 2006-09
6.	1,570	661	229DeRon Hayes, 1990-93
7.	1,543	508	453Tim Frazier, 2010-14
8.	1,542	545	378 Geary Claxton, 2005-08
9.	*1,525	527	376 D.J. Newbill, 2013-present
10.	1,459	532	223Tom Hovasse, 1986-89
11.	1,372	539	288 Jarrett Stephens, 1996-2000
12.	1,369	413	337Titus Ivory, 1997-2001
13.	1,342	367	447Freddie Barnes, 1989-92
14.	1,329	489	351Ed Fogell, 1986-90
15.	1,310	406	477 John Amaechi, 1993-95
16.	1,288	500	287 Calvin Booth, 1995-1999
17.	1,256	389	284 Dan Earl, 1993-1999
18.	1,244	442	262Monroe Brown, 1989-92
19.	1,184	521	142Ron Brown, 1972-74
20.	1,165	485	185 Carver Clinton, 1964-66
21.	1,139	431	277 Mark DuMars, 1959-61
22.	1,091	430	231 Bob Weiss, 1963-65
23.	1,090	419	252Jeff Persson, 1966-68
24.	1,058	377	303 Gyasi Cline-Heard, 1998-01
25.	1,057	429	199 Steve Kuhn, 1977-80

### **CAREER SCORING AVERAGE**

	PPG	PTS	GMS
1.	21.0	2,138	102Jesse Arnelle, 1952-55
2.	18.2	1,525	84 Newbill, D.J., 2013-present
3.	17.8	1,139	64 Mark DuMars, 1959-61
4.	16.5	2,213	134Talor Battle, 2008-11
5.	16.4	1,165	71 Carver Clinton, 16.4

### **CAREER FREE THROWS - MADE**

	FTM	FTA	%
1.	662	992	66.7Jesse Arnelle, 1952-55
2.	*477	687	69.4 John Amaechi, 1993-95
3.	453	585	77.4Tim Frazier, 2010-14
4.	452	634	71.3Talor Battle, 2008-11
5.	448	506	88.5 Joe Crispin, 1998-2001
6.	447	554	80.7Freddie Barnes, 1989-92
7.	378	581	65.1 Geary Claxton, 2005-08
8.	376	519	72.4 D.J. Newbill, 2013-present
9.	351	465	75.5Ed Fogell, 1986-90
10.	337	403	83.6 Titus Ivory, 1997-2001

### **CAREER FREE THROWS - ATTEMPTED**

	FTA	FTM	%
1.	992	662	66.7 Jesse Arnelle, 1952-55
2.	*687	477	69.4 John Amaechi, 1993-95
3.	634	452	71.3Talor Battle, 2008-11
4.	585	453	77.4Tim Frazier, 2010-14
5.	581	378	65.1 Geary Claxton, 2005-08
6.	554	447	80.7Freddie Barnes, 1989-92
7.	519	376	72.4 D.J. Newbill, 2013-present
8.	506	448	88.5 Joe Crispin, 1998-2001
9.	496	303	61.1 Gyasi Cline-Heard, 1998-2001
10.	465	351	75.5Ed Fogell, 1986-90

### SINGLE-GAME POINTS

	PTS.	FGM	FTM
1.	46	17	12Gene Harris, Holy Cross, 1962
2.	44	20	4 Jesse Arnelle, Bucknell, 1955
3.	41	17	7 Jesse Arnelle, Rutgers, 1955
4.	40	15	10 Jesse Arnelle, Georgetown, 1952
	40	11	18Jesse Arnelle, Temple, 1955
б.	38	10	18Jesse Arnelle, Syracuse, 1955
	38	17	4Bob Weiss, Duke, 1965
8.	37	13	10 D.J. Newbill, Purdue, 2015#

### # BJC Record

PSU Record vs. Big Ten Most by Big Ten player in 2014-15

### **SINGLE-GAME FIELD GOAL ATTEMPTS**

	FGA	
1.	37	Gene Harris, Holy Cross, 1962
2.	33	D.J. Newbill, Charlotte, 2014
3.	31	Jesse Arnelle, Bucknell, 1955
	31	Bob Weiss, Duke, 1965
	31	Ron Brown, Army, 1972

### **CAREER REBOUNDS**

FFK KFROI	JNDS	
RBD	RPG	
1,238	12.3	Jesse Arnelle, 1952-55
912	8.3	Mike Lang, 1980-83
762	11.0	Gene Harris, 1960-62
755	7.4	Geary Claxton, 2005-08
755	6.2	Jamelle Cornley, 2006-09
745	8.9	John Amaechi, 1993-95
736	6.3	Ross Travis, 2012-present
734	10.3	Carver Clinton, 1964-66
728	6.4	Calvin Booth, 1995-99
713	6.8	Carvin Jefferson, 1976-79
	RBD           1,238           912           762           755           755           745           736           734           728	1,238         12.3           912         8.3           762         11.0           755         7.4           755         6.2           745         8.9           736 <b>6.3</b> 734         10.3           728         6.4

### **CAREER BLOCKS**

	BLK	BPG	
1.	428	3.8Calvin Booth, 1995	-99
2.	191	2.3John Amaechi, 1993	-95
3.	110	1.4 Jan Jagla, 2002	-04
4.	107	0.8G. Cline-Heard, 1998-20	001
5.	99	0.9Carvin Jefferson, 1976	-79
6.	90	0.7 Ed Fogell, 1986	-90
7.	80	0.6Jeff Brooks, 2008-	-11
8.	74	0.7 Geary Claxton, 2005	-08
9.	70	1.0 Donovon Jack, 2013-prese	ent
10.	68	0.7Frank Brickowki, 1978	-81

66 0.8.....Brandon Taylor, 2013-present

\*3-year player record

### SCORING

D.J. Newbill has 1,525 points in his third season wearing the Blue and White and ranks No. 9 all-time in career scoring. He also holds the record for scoring among three-year players, passing John Amaechi's 1,310 points with 17 at Marshall Dec. 6.

With his junior point total (604) replicated, Newbill would enter the Top 4 at Penn State. With at least a 500-point season, Newbill would become just the second PSU player to do so in three-consecutive seasons, joining Talor Battle.

### REBOUNDS

Ross Travis, who has led the Nittany Lions in rebounding each of the last two seasons and is among the top returning rebounders in the Big Ten, entered the Top 10 in career boards at Penn State. He curently has 736 and owns the No. 7 spot after a five rebound showing at Michigan State.

By producing the average of his last two seasons (7.2), Travis will entrench himself in the No. 3 spot all-time.

### BLOCKS

Donovon Jack entered Penn State's Top 10 with one block vs. Fordham (11/16). He now has 70 with all but three coming after his freshman season. His 53 blocks as a sophomore are the eighth-most in a single season and the most since the 1998-99 season. Only Calvin Booth, who owns positions 1-4, and John Amaechi (spots 5-7) rank above Jack.

Brandon Taylor needs two blocks to enter the Top 10 at Penn State. He is second on the team this season with 17 (0.9 per game).

Jordan Dickerson has 25 blocks this season and is averaging 1.3 per game, which ranks 11th in the Big Ten. Last season, Dickerson produced 29 blocks in the 22 games he was eligible to compete last season, an average of 1.3 per game. That average would have placed him among the Top 10 in the Big Ten last season had he reached the minimum number of games to be ranked.

## 2014-15 STATISTICS

### **OVERALL STATS**

					Total		3-Poir	3-Point F-Throw Reb		Rebou	inds											
<u>##</u>	Player	gp-gs	min	avg	fg-fga	fg%	3fg-fga	3fg%	ft-fta	ft%	off	def	tot	avg	pf	dq	а	to	blk	stl	pts	avg
02	Newbill, D.J.	19-19	712	37.5	143-305	.469	29-83	.349	102-137	.745	20	65	85	4.5	41	0	59	47	0	27	417	21.9
10	Taylor, Brandon	19-19	554	29.2	69-196	.352	32-104	.308	12-22	.545	23	91	114	6.0	50	1	17	37	17	12	182	9.6
33	Garner, Shep	19-19	516	27.2	62-151	.411	33-96	.344	22-29	.759	10	42	52	2.7	36	1	44	30	2	14	179	9.4
13	Thorpe, Geno	19-2	406	21.4	43-101	.426	8-30	.267	60-69	.870	17	24	41	2.2	55	0	16	33	1	17	154	8.1
01	Johnson, John	16-0	330	20.6	33-77	.429	13-35	.371	39-55	.709	6	21	27	1.7	20	0	23	17	0	11	118	7.4
05	Jack, Donovon	19-9	304	16.0	36-67	.537	0-6	.000	21-28	.750	26	43	69	3.6	63	4	10	15	14	11	93	4.9
43	Travis, Ross	19-18	499	26.3	42-91	.462	3-14	.214	5-27	.185	45	88	133	7.0	42	2	14	29	5	15	92	4.8
03	Foster, Devin	5-0	39	7.8	3-3	1.000	0-0	.000	5-5	1.000	3	5	8	1.6	0	0	2	2	0	2	11	2.2
32	Dickerson, Jordan	19-9	291	15.3	16-34	.471	0-1	.000	9-17	.529	18	40	58	3.1	60	1	1	14	25	2	41	2.2
00	Banks, Payton	16-0	116	7.3	7-20	.350	5-16	.313	6-10	.600	3	12	15	0.9	13	0	2	5	1	3	25	1.6
21	Washington, Isaiah	1-0	3	3.0	0-0	.000	0-0	.000	1-2	.500	0	0	0	0.0	0	0	0	0	0	0	1	1.0
44	Moore, Julian	18-0	95	5.3	7-12	.583	0-0	.000	1-7	.143	4	15	19	1.1	14	0	0	5	5	2	15	0.8
14	Montminy, Kevin	2-0	1	0.5	0-1	.000	0-0	.000	0-0	.000	0	0	0	0.0	0	0	0	0	0	0	0	0.0
34	Wisniewski, Alan	5-0	9	1.8	0-0	.000	0-0	.000	0-0	.000	2	3	5	1.0	0	0	0	0	0	0	0	0.0
	Team										31	30	61		1			8				
	Total	19	3875		461-1058	.436	123-385	.319	283-408	.694	208	479	687	36.2	395	9	188	242	70	116	1328	69.9
	Opponents	19	3875		433-1069	.405	119-358	.332	302-442	.683	223	449	672	35.4	372	-	209	233	69	100	1287	67.7

### TEAM STATS

TEAM STATISTICS			PS	U	OPP
SCORING			132	28	1287
Points per game			69	.9	67.7
Scoring margin			+2	.2	-
FIELD GOALS-ATT		4	61-105	58	433-1069
Field goal pct			.43	36	.405
3 POINT FG-ATT			123-38	35	119-358
3-point FG pct			.31	19	.332
3-pt FG made per game	Э		6	.5	6.3
FREE THROWS-ATT			283-40	)8	302-442
Free throw pct			.69	94	.683
F-Throws made per gar	ne		14	.9	15.9
REBOUNDS			68	37	672
Rebounds per game			36	.2	35.4
Rebounding margin			+0	.8	-
ASSISTS			18	38	209
Assists per game			-	.9	11.0
TURNOVERS			24		233
Turnovers per game			12	.7	12.3
Turnover margin			-0		-
Assist/turnover ratio			•	.8	0.9
STEALS				16	100
Steals per game			-	.1	5.3
BLOCKS				70	69
Blocks per game			•	.7	3.6
ATTENDANCE			6701		74772
Home games-Avg/Gam	e		9-744	16	6-11020
Neutral site-Avg/Game				-	4-2163
Score by Periods	1st	2nd	OT	OT2	Totals
Penn State	614	690	17	7	1328
Opponents	585	662	24	16	1287

### **GAME-BY-GAME LEADERS**

DATE	OPPONENT	RESULT	PTS. LEADER	RBS. LEADER	ASSISTS LEADER
11/14	Morgan State	W, 61-48	Newbill (17)	Taylor (9)	Newbill (3)
11/16	Fordham	W, 73-54	Newbill (18)	Travis (9)	Newbill (5)
11/20	vs Charlotte	L, 106-97 (2ot)	Newbill (35)	Travis/Taylor (9)	Travis/Johnson (4)
11/21	vs Cornell	W, 72-71	Newbill (26)	Travis (9)	NewbillThorpe (2)
11/23	vs Southern Cal.	W, 63-61	Newbill (22)	Jack (8)	Newbill (4)
11/25	Akron	W, 78-72	Newbill (29)	Travis (9)	Newbill (5)
11/28	at Bucknell	W, 88-80	Newbill (28)	Taylor (8)	Newbill/Garner (2)
12/3	Virginia Tech	W, 61-58	Newbill (18)	Travis (10)	Garner (2)
12/6	at Marshall	W, 73-69	Newbill/Johnson/Taylor (17)	Travis (9)	Newbill/Garner (4)
12/10	Duquesne	W, 64-62	Thorpe (19)	Travis (6)	Garner (4)
12/14	Geo. Washington	W, 64-51	Newbill (20)	Travis (10)	Newbill (4)
12/20	vs. Drexel	W, 73-68	Newbill (20)	Taylor (11)	Newbill (4)
12/22	Dartmouth	W, 69-49	Newbill (17)	Taylor (8)	Newbill (4)
12/31	at Wisconsin	L, 89-72	Newbill (29)	Travis (5)	Garner/Johnson (2)
1/3	at Rutgers	L, 50-46	Newbill (14)	Taylor (7)	Newbill (4)
1/6	Michigan	L, 73-64	Newbill (20)	Newbill (6)	Garner/Johnson (3)
1/13	at Indiana	L, 76-73	Garner/Travis (14)	Travis (8)	Newbill (6)
1/17	Purdue	L, 84-77 (ot)	Newbill (37)	Travis (12)	Newbill/Garner (4)
1/21	at Michigan St.	L, 66-60	Newbill (27)	Taylor/Travis/Foster (5)	Newbill/Garner/Foster (2)
1/24	Rutgers				
1/28	Minnesota				
1/31	at Illinois				
2/4	at Maryland				
2/7	Nebraska				
2/11	at Ohio St.				
2/14	Maryland				
2/18	Wisconsin				
2/21	at N'western				
2/28	lowa				
3/4	Ohio St.				
3/8	at MInnesota				

### **OWN/SHARE TEAM LEAD**

POINTS: Newbill (17), Garner (1), Johnson (1), Taylor (1), Thorpe (1), Travis (1) REBOUNDS: Travis (12), Taylor (7), Foster (1), Jack (1), Newbill (1) ASSISTS: Newbill (13), Garner (8), Johnson (3), Foster (1), Thorpe (1), Travis (1)



## 2014-15 STATISTICS

### **BIG TEN STATS**

					Total		3-Poi	nt	F-Thro	w	I	Rebou	nds									
##	Player	gp-gs	min	avg	fg-fga	fg%	3fg-fga	3fg%	ft-fta	ft%	off	def	tot	avg	pf	dq	а	to	blk	stl	pts	avg
02	Newbill, D.J.	6-6	224	37.3	50-107	.467	7-27	.259	32-48	.667	3	20	23	3.8	13	0	18	16	0	9	139	23.2
01	Johnson, John	3-0	66	22.0	9-20	.450	6-13	.462	5-6	.833	2	3	5	1.7	5	0	7	2	0	3	29	9.7
33	Garner, Shep	6-6	171	28.5	20-53	.377	9-33	.273	4-8	.500	5	14	19	3.2	18	1	14	9	0	5	53	8.8
10	Taylor, Brandon	6-6	182	30.3	16-59	.271	9-31	.290	3-5	.600	7	21	28	4.7	11	0	5	6	2	2	44	7.3
13	Thorpe, Geno	6-2	112	18.7	12-26	.462	3-10	.300	11-11	1.000	0	7	7	1.2	20	0	3	11	0	5	38	6.3
05	Jack, Donovon	6-2	92	15.3	12-16	.750	0-1	.000	8-11	.727	7	10	17	2.8	17	1	4	6	1	3	32	5.3
43	Travis, Ross	6-5	167	27.8	12-26	.462	0-0	.000	2-7	.286	9	28	37	6.2	13	0	2	8	0	8	26	4.3
03	Foster, Devin	3-0	27	9.0	3-3	1.000	0-0	.000	3-3	1.000	3	2	5	1.7	0	0	2	0	0	2	9	3.0
32	Dickerson, Jordan	6-3	104	17.3	3-8	.375	0-0	.000	2-2	1.000	5	5	10	1.7	21	1	0	5	7	1	8	1.3
00	Banks, Payton	6-0	52	8.7	3-6	.500	2-5	.400	0-0	.000	1	3	4	0.7	6	0	1	3	0	0	8	1.3
44	Moore, Julian	5-0	28	5.6	3-4	.750	0-0	.000	0-2	.000	2	2	4	0.8	6	0	0	1	1	1	6	1.2
34	Wisniewski, Alan	1-0	0	0.0	0-0	.000	0-0	.000	0-0	.000	0	0	0	0.0	0	0	0	0	0	0	0	0.0
14	Montminy, Kevin	1-0	0	0.0	0-0	.000	0-0	.000	0-0	.000	0	0	0	0.0	0	0	0	0	0	0	0	0.0
	Team										13	6	19		1			3				
	Total	6	1225		143-328	.436	36-120	.300	70-103	.680	57	121	178	29.7	131	3	56	70	11	39	392	65.3
	Opponents	6	1225		146-309	.472	41-100	.410	105-150	.700	60	144	204	34.0	99	-	79	75	23	26	438	73.0

### **BIG TEN TEAM STATS**

TEAM STATISTICS			PSI	J	OPP
SCORING			39	2	438
Points per game			65.	3	73.0
Scoring margin			-7.	7	-
FIELD GOALS-ATT			143-32	8	146-309
Field goal pct			.43	6	.472
3 POINT FG-ATT			36-12	0	41-100
3-point FG pct			.30	0	.410
3-pt FG made per game	Э		6.	0	6.8
FREE THROWS-ATT			70-10	3	105-150
Free throw pct			.68	0	.700
F-Throws made per gar	me		11.	7	17.5
REBOUNDS			17	8	204
Rebounds per game			29.	7	34.0
Rebounding margin			-4.	3	-
ASSISTS			5	6	79
Assists per game			9.	3	13.2
TURNOVERS			7	0	75
Turnovers per game			11.	7	12.5
Turnover margin			+0.	8	-
Assist/turnover ratio			0.	8	1.1
STEALS			3	9	26
Steals per game			6.	5	4.3
BLOCKS			1	1	23
Blocks per game			1.	8	3.8
ATTENDANCE			1429	1	56706
Home games-Avg/Gam	e		2-714	6	4-14176
Neutral site-Avg/Game				-	0-0
Score by Periods	1st	2nd	ОТ	Tota	ls
Penn State	180	202	10	39	2
Opponents	203	218	17	43	88

### **GAME-BY-GAME STARTERS**

DATE	OPPONENT	G	G	F/G	F	F/C	<b>RECORD W</b> /
11/14	Morgan State	Garner	Newbill	Taylor	Travis	Jack	1-0
11/16	Fordham	Garner	Newbill	Taylor	Travis	Jack	2-0
11/20	vs Charlotte	Garner	Newbill	Taylor	Travis	Jack	2-1
11/21	vs Cornell	Garner	Newbill	Taylor	Travis	Jack	3-1
11/23	vs Southern Cal	Garner	Newbill	Taylor	Travis	Jack	4-1
11/25	Akron	Garner	Newbill	Taylor	Travis	Jack	5-1
11/28	at Bucknell	Garner	Newbill	Taylor	Travis	Jack	6-1
12/3	Virginia Tech	Garner	Newbill	Taylor	Travis	Dickerson	1-0
12/6	at Marshall	Garner	Newbill	Taylor	Travis	Dickerson	2-0
12/10	Duquesne	Garner	Newbill	Taylor	Travis	Dickerson	3-0
12/14	Geo. Washington	Garner	Newbill	Taylor	Travis	Dickerson	4-0
12/20	Drexel	Garner	Newbill	Taylor	Travis	Dickerson	5-0
12/22	Dartmouth	Garner	Newbill	Taylor	Travis	Dickerson	6-0
12/31	at Wisconsin	Garner	Newbill	Taylor	Travis	Dickerson	6-1
1/3	at Rutgers	Garner	Newbill	Thorpe	Taylor	Dickerson	0-1
1/6	Michigan	Garner	Newbill	Taylor	Travis	Dickerson	6-2
1/13	at Indiana	Garner	Newbill	Taylor	Travis	Jack	6-2
1/17	Purdue	Garner	Newbill	Taylor	Travis	Jack	6-3
1/21	at Michigan St.	Garner	Newbill	Thorpe	Travis	Taylor	0-1
1/24	Rutgers						
1/28	Minnesota						
1/31	at Illinois						
2/4	at Maryland						
2/7	Nebraska						
2/11	at Ohio St.						
2/14	Maryland						
2/18	Wisconsin						
2/21	at N'western						
2/28	lowa						
3/4	Ohio St.						

## **SEASON** HIGHS & LOWS

### **PENN STATE TOTALS**

HIGHS			LOWS			<b>PLAYER HIG</b>	HS	
POINTS	97	vs Charlotte (11/20/14)	POINTS	46	at Rutgers (1/3/15)	POINTS	37	Newbill, D.J. vs. Purdue (1/17/15)
FG MADE	32	vs Charlotte (11/20/14)	FG MADE	15	at Rutgers (1/3/15)	FG MADE	14	Newbill, D.J. vs Charlotte (11/20/14)
FG ATTEMPTS	82	vs Charlotte (11/20/14)	FG ATTEMPTS	47	vs Drexel (12/20/14)	FG ATTEMPTS	33	Newbill, D.J. vs Charlotte (11/20/14)
FG PCT.	.556 (30-54)	at Bucknell (11/28/14)	FG PCT.	.288 (15-52)	at Rutgers (1/3/15)	FG PCT (min 5)	.857 (7-8)	Travis, Ross at Indiana (1/13/15)
3FG MADE	11	vs Charlotte (11/20/14)	3FG MADE	4	at Indiana (1/13/15)	25614125	.857 (6-7)	Travis, Ross at Bucknell (11/28/14)
3FG ATTEMPTS	34	vs Charlotte (11/20/14)		4	DUQUESNE (12/10/14)	3FG MADE	4, 8x , last	
3FG PCT.	.533 (8-15)	at Bucknell (11/28/14)		4	VIRGINIA TECH (12/3/14)	3FG ATTEMPTS	11 11	Taylor, Brandon vs Akron (11/25/14)
FT MADE	22	vs Charlotte (11/20/14)	3FG ATTEMPTS	12	at Wisconsin (12/31/14)	3FG PCT (min 2)		Newbill, D.J. vs Charlotte (11/20/14) Taylor, Brandon (1/17/15)
FT ATTEMPTS	32	at Marshall (12/6/14)	3FG PCT.	.167 (4-24)	at Indiana (1/13/15)	510101(11112)	1.000 (3-3)	Banks, Payton vs Purdue (1/17/15)
FT PCT.	1.00 (9-9)	GEO. WASHINGTON (12/14/14)		.167 (4-24)	VIRGINIA TECH (12/3/14)		.800 (4-5)	Newbill, D.J. vs Cornell (11/21/14)
	.810 (17-21)	PURDUE (1/17/15)	FT MADE	6	vs USC (11/23/14)	FT MADE	12	Newbill, D.J. vs Akron (11/25/14)
REBOUNDS	47	VIRGINIA TECH (12/3/14)	FT ATTEMPTS	9	GEO. WASHINGTON (12/14/14)	FT ATTEMPTS	15	Newbill, D.J. vs Akron (11/25/14)
ASSISTS	15	DARTMOUTH (12/22/14)	FT PCT.	.567 (17-30)	VIRGINIA TECH (12/3/14)	FT PCT (min 5)	1.000 (9-9)	Newbill, D.J. vs. Geo. Wash. (12/14/14)
STEALS	9	vs Cornell (11/21/14)	REBOUNDS	22	at Wisconsin (12/31/14)		1.000 (7-7)	Garner, Shep vs Charlotte (11/20/14)
BLOCKS	11	GEO. WASHINGTON (12/14/14)	ASSISTS	4	VIRGINIA TECH (12/3/14)	REBOUNDS	12	Travis, Ross (1/17/15)
TURNOVERS	18	MORGAN STATE (11/14/14)	STEALS	3	vs USC (11/23/14)	ASSISTS	6	Newbill, D.J. at Indiana (1/13/15)
FOULS	34	vs Charlotte (11/20/14)	BLOCKS	0	at Michigan State (1/21/15)		5	Newbill, D.J. vs Akron (11/25/14)
TUULS	J-		DLOCKS	0	at Wisconsin (12/31/14)	675 N 6	5	Newbill, D.J. vs Fordham (11/16/14)
			TURNOVERS	9	at Indiana (1/13/15)	STEALS	4	Newbill, D.J. vs Cornell (11/21/14)
			TURNUVERS			BLOCKS		ickerson, Jordan vs. Geo. Wash. (12/14/14)
			FOULC	9	at Wisconsin (12/31/14)	TURNOVERS MINUTES	5	Newbill, D.J. at Michigan State (1/21/15)
			FOULS	15	DARTMOUTH (12/22/14)	INTINUTES	50	Newbill, D.J. vs Charlotte (11/20/14)
				15	AKRON (11/25/14)			

### **OPPONENT TOTALS**

HIGHS			LOWS			PLAYER HIG	HS	
POINTS	106	vs Charlotte (11/20/14)	POINTS	48	MORGAN STATE (11/14/14)	POINTS	26	Ogbueze, Braxton vs Charlotte (11/20/14)
FG MADE	32	vs Charlotte (11/20/14)	FG MADE	15	at Rutgers (1/3/15)	FG MADE	9	Thorne Jr., Mike vs Charlotte (11/20/14)
FG ATTEMPTS	66	vs USC (11/23/14)	FG ATTEMPTS	45	MICHIGAN (1/6/15)	FG ATTEMPTS	15	Robotham, Noah vs Akron (11/25/14)
FG PCT.	.638 (30-47)	at Wisconsin (12/31/14)	FG PCT.	.273 (18-66)	vs USC (11/23/14)		15	Reinhardt, Katin vs USC (11/23/14)
3FG MADE	10	PURDUE (1/17/15)	3FG MADE	0	GEO. WASHINGTON (12/14/14)		15	Thorne Jr., Mike vs Charlotte (11/20/14)
	10	at Bucknell (11/28/14)	<b>3FG ATTEMPTS</b>	8	GEO. WASHINGTON (12/14/14)	FG PCT (min 5)	.778 (7-9)	Hayes, Nigel at Wisconsin (12/31/14)
<b>3FG ATTEMPTS</b>	27	FORDHAM (11/16/14)	3FG PCT.	.000 (0-8)	GEO. WASHINGTON (12/14/14)	3FG MADE	6	Stephens, Kendall vs Purdue (1/17/15)
3FG PCT.	.625 (10-16)	at Bucknell (11/28/14)	FT MADE	4	VIRGINIA TECH (12/3/14)	3FG ATTEMPTS	12	Stephens, Kendall vs Purdue (1/17/15)
FT MADE	33	vs Charlotte (11/20/14)	FT ATTEMPTS	12	MORGAN STATE (11/14/14)	3FG PCT. (min 2)	12	Lee, Damion vs Drexel (12/20/14) Dawkins, Aubrey vs Michigan (1/6/15)
FT ATTEMPTS	46	vs Charlotte (11/20/14)	FT PCT.	.286 (4-14)	VIRGINIA TECH (12/3/14)		1.000 (2-2)	LeVert, Caris vs Michigan (1/6/15)
FT PCT.	.955 (21-22)	vs Cornell (11/21/14)	REBOUNDS	25	at Wisconsin (12/31/14)		1.000 (2-2)	Jackson, Traevon at Wisconsin (12/31/14)
REBOUNDS	.999 (21-22) 51	vs USC (11/23/14)	ASSISTS		· · · ·		1.000 (2-2)	Manning, Tamron at Marshall (12/6/14)
ASSISTS		, ,	STEALS	6	at Rutgers (1/3/15)	FT MADE	12	Cancer, Galal vs Cornell (11/21/14)
	18	PURDUE (1/17/15)		1	at Rutgers (1/3/15)	FT ATTEMPTS	12	Cancer, Galal vs Cornell (11/21/14)
STEALS	8	PURDUE (1/17/15)	BLOCKS	1	at Indiana (1/13/15)		12	Thorne Jr., Mike vs Charlotte (11/20/14)
	8	VIRGINIA TECH (12/3/14)		1	MICHIGAN (1/6/15)	FT PCT (min 5)	1.000 (12-1	
	8	FORDHAM (11/16/14)		1	vs Drexel (12/20/14)		1.000 (11-1	1) Ogbueze, Braxton vs Charlotte (11/20/14)
	8	MORGAN STATE (11/14/14)		1	DUQUESNE (12/10/14)		1.000 (7-7)	Walton Jr., Derrick vs Michigan (1/6/15)
BLOCKS	6	GEO. WASHINGTON (12/14/14)		1	VIRGINIA TECH (12/3/14)		1.000 (6-6)	Robinson, Stanford at Indiana (1/13/15)
	6	AKRON (11/25/14)		1	vs Charlotte (11/20/14)		1.000 (6-6)	Daniels, Bishop at Rutgers (1/3/15)
	6	FORDHAM (11/16/14)	TURNOVERS	8	VIRGINIA TECH (12/3/14)		1.000 (6-6)	Jackson, Traevon at Wisconsin (12/31/14)
TURNOVERS	17	FORDHAM (11/16/14)	FOULS	13	at Wisconsin (12/31/14)		1.000 (5-5)	Garino, Patrico vs. Geo. Wash. (12/14/14)
FOULS	24	at Bucknell (11/28/14)		13	GEO. WASHINGTON (12/14/14)		1.000 (5-5)	Hatter, Robert vs Cornell (11/21/14)
	24	vs Charlotte (11/20/14)					1.000 (5-5)	Benkovic, Ivan vs Charlotte (11/20/14)
						REBOUNDS	16	Thorne Jr., Mike vs Charlotte (11/20/14)
						ASSISTS	7	Octeus, Jon vs Purdue (1/17/15)
						STEALS	5	Pretlow,Donte vs Morgan State (11/14/14)

BLOCKS

TURNOVERS 7

4

Larsen, Kevin vs. Geo. Wash. (12/14/14)

Hammons, A.J. vs Purdue (1/17/15)

## **CHARTING** PSU

### **SPECIALTY STATS**

		P	DINTS OFF							
Opponent	T/0	2ndCh	Paint	FastB	Bench	Ties	Leads	WL	Score	Leads overcome
Morgan State	17	5	26	9	21	2	1	W	61-48	trailed by 81st-11:12
Fordham	17	6	28	10	24	1	2	W	73-54	trailed by 5 1st-16:22
vs Charlotte	15	15	28	8	19	3	4	L	97-106	lost 5 1st-12:32
vs Cornell	10	17	30	4	24	6	2	W	72-71	trailed by 13 1st-05:11
vs USC	14	10	28	4	9	1	5	W	63-61	trailed by 6 2nd-10:30
Akron	7	6	30	15	20	2	2	W	78-72	trailed by 14 1st-06:30
at Bucknell	15	11	30	2	21	0	0	W	88-80	did not trail
Virginia Tech	8	16	30	0	15	2	2	W	61-58	trailed by 8 2nd-11:39
at Marshall	11	12	28	6	32	2	2	W	73-69	trailed by 6 1st-16:19
Duquesne	12	11	26	4	35	2	4	W	64-62	trailed by 4 1st-18:49
George Washingto	on 9	8	26	6	13	1	3	W	64-51	trailed by 7 1st-14:57
Drexel	16	4	30	4	22	0	1	W	73-68	trailed by 2 1st-19:08
Dartmouth	17	9	24	10	31	1	1	W	69-49	trailed by 2 1st-15:48
at Wisconsin	10	12	34	4	24	2	4	L	72-89	lost 3 1st-08:59
at Rutgers	16	6	18	4	12	0	0	L	46-50	never led
Michigan	11	5	24	6	33	2	1	L	64-73	lost 4 1st-07:17
at Indiana	11	15	46	13	12	2	3	L	73-76	lost 4 1st-18:47
vs Purdue	19	10	28	8	14	5	5	L	77-84 (ot)	lost 9 1st - 00:40
at Michigan State	15	5	16	4	12	7	0	L	60-66	never led
Totals	250	183	530	121	393	41	42			
Average/Game	13.2	9.6	27.9	6.4	20.7	2.2	2.2			
Opponent	283	213	484	100	372	31	37			
Average/Game	14.9	11.2	25.5	5.3	19.6	1.6	1.9			

### **POINT DIFFERENTIAL**

MARGIN	W	L
1	1	
2	2	
3	1	1
4	1	1
5	1	
6	1	1
7	-	1
8	1	
9		2
13	2	
17	-	1
19	1	
20	1	

### **BENCH SCORING**

TEAM	PSU	OPP
Morgan State	21	16
Fordham	24	12
Charlotte	19	34
Cornell	24	11
USC	9	15
Akron	20	19
Bucknell	21	20
Virginia Tech	15	30
Marshall	32	37
Duquesne	35	33
George Washington	13	б
Drexel	22	23
Dartmouth	31	11
Wisconsin	24	9
Rutgers	12	13
Michigan	33	18
Indiana	12	15
Purdue	14	28
Michigan State	12	22
Penn State bench leads:	8-2	
Opponent bench leads:	4-5	

28 Stay #relentless.

## THE LAST TIME PENN STATE ...

### TEAM WON/LOST

BEAT TOP 25 TEAM	2/27/14 vs. No. 22 Ohio State (65-63)
BEAT TOP 25 TEAM ROAD	1/29/14 at No. 24 Ohio State (71-70(ot))
BEAT TOP 10 TEAM	2/1/09 at No. 9 Michigan State (72-68)
BEAT TOP 5 TEAM	2/27/13 vs. No. 4 Michigan (84-78)
BEAT A BIG TEN TEAM by 20+	3/6/14 at Northwestern (59-32)
WON IN OVERTIME	1/29/14 at No. 24 Ohio State (71-70(ot))
LOST IN OVERTIME	1/17/15 vs Purdue (84-77 (ot))
PLAYED DOUBLE OVERTIME	11/20/14 vs. Charlotte (L, 106-97 (2ot))
CAME FROM 10+DOWN TO WIN	11/25/14 vs Akron (78-72) (-14)
WON BIG TEN ROAD	3/6/14 at Northwestern (59-32)
WON Top 25 BIG TEN ROAD	1/29/14 at No. 24 Ohio State (71-70(ot))
WON NON-CONFERENCE ROAD	12/6/14 at Marshall (73-69)
WON NON-CONFERENCE NEUTRAL	11/23/14 vs. Southern California (63-61), Charleston Classic
LOST BIG TEN AT HOME	1/17/14 vs Purdue (84-77 (ot))
LOST NON-CONFERENCE AT BJC	11/13/14 vs. Bucknell (90-80)
LOST NON-CONFERENCE AT HOME	12/14/13 vs. Princeton (71-69(ot)) - at Rec Hall

### **TEAM SCORING**

SCORED 100+	12/19/09 vs. Gardner-Webb (104)
ALLOWED 100+	11/20/14 vs. Charlotte (106)
SCORED 90+	11/20/14 vs. Charlotte (97)
ALLOWED 90+	11/20/14 vs. Charlotte (106)
SCORED 80+	11/28/14 at Bucknell (88)
SCORED 80+ IN BIG TEN	2/27/13 vs. No. 4 Michigan (84)
CONSECUTIVE GAMES SCORING 80+	
3, 11/24 vs. Longwood (9	3), 11/26 vs. Monmouth (84), 11/29 vs. St. John's (89)
SCORED UNDER 50	1/3/15 at Rutgers (46)
SCORED UNDER 40	3/11/11 at BTT v. Wisconsin (36)
SCORED 60+ IN A HALF	12/19/09 vs. Gardner-Webb (60 2nd)
SCORED 50+ IN A HALF	12/22/13 vs Mount St. Mary's (55, 2nd half)
BENCH SCORED 50+	12/7/05 vs. UMKC (50)
OPP SCORED 45 OR LESS	3/6/14 at Northwestern (32)
CONSECUTIVE OPP BELOW 45	2009 atTemple (45) & UMBC (42)
OPP SCORED 40 OR LESS	3/6/14 at Northwestern (32)
CONSECUTIVE OPP BELOW 40	2007 vs. Princeton (38) & Denver (39)
OPP SCORED 10 OR LESS IN HALF	12/15/07 Denver (10)

### **NOTING THE BJC**

(arena records: page 155 of team guide)

### **RECORD IN BJC:**

180-111 (18th Season) (62%) (290 games) OPENED: Jan. 11, 1996 vs. Minnesota (W, 76-51) CAPACITY: 15,261 MOST CONTESTS IN A SEASON: 20 (2008-09)

**100TH WIN:** 56-55 over Hartford, Dec. 6, 2006 **LONGEST WIN STREAK:** 14; 1/11/96 - 12/27/97 **SEASON HOME WINS RECORD:** 17-3 (2008-09) **SEASON BEST START:** 8-0, 2007-08 & 1996 **TOP SEASON WIN MARKS:** 

17-3 (2008-09); 13-4 (2007-08); 13-4 (1999-2000); 13-5 (2010-11); 12-2 (1997-98);

**TOP SEASON WIN PERCENTAGES:** 100.0, 8-0 (1996) .862, 17-3 (2008-09) .857, 12-2 (1997-98)

### TOP 10 CROWDS:

1. 15,472 vs. Purdue, 2/1/1997 2. 15,464 vs. Indiana, 1/26/1997 3. 15,455 vs. Ohio State, 3/1/1999 4. 15,435 vs. Ohio State, 2/27/1999 5. 15,420 vs. Indiana, 1/8/2000 6. 15,403 vs. No. 1 Ohio State 3/1/2011 7. 15,389 vs. Northwestern, 2/15/1997 8. 15,377 vs. Michigan State, 2/24/2001 9. 15,355 vs. Indiana, 1/31/1999 10. 15, 232 vs. Indiana, 2/3/2001

### **TOP CROWDS BY SEASON**

2012-13: 11,212 vs. No. 14 Ohio State 1/26 2011-12: 13,103 vs. Nebraska, 2/11 2011-12: 15,403 vs. No. 1 Ohio State, 3/1 2009-10: 14,017 vs. Michigan State, 2/13 2008-09: 15,035 vs. Indiana, 2/28 2007-08: 11,159 vs. Michigan State, 2/2

### **TEAM SHOOTING**

SHOT 60%+ FG	11/25/09 vs. Sacred Heart (63.8)
SHOT 60%+ FG IN BIG TEN	1/3/06 vs Northwestern (64.0)
SHOT 50%+ FG IN BIG TEN	12/31/14 at Wisconsin (29-54, 53.7%)
SHOT 70% IN HALF	12/30/06 vs. VMI (26-37, 70.3%)
SHOT UNDER 30%	1/3/15 at Rutgers (15-52, 28.8%)
SHOT 70%+ FROM 3PT	12/28/05 vs. St. Francis (9-12, 75.0%)
SHOT 60%+ FROM 3PT	11/28/10 vs. Furman (12-19, 63.2%)
SHOT 50%+ FROM 3PT	11/28/14 at Bucknell (8-15, 53.3%)
SHOT 95%+ FROM FT	3/13/11 vs Ohio State (9-9, 100%)
SHOT 85%+ FROM FT	3/13/14 vs. Minnesota (13-14, 92.9%)
SHOT 50% OR LESS FT	1/3/12 at Wisconsin (0-1, 0.0%)
OPP SHOT 60%+ FG	12/31/14 at Wisconsin (63.8%)
OPP SHOT BELOW 30% FG	11/16/14 vs. Fordham (29.3%)
OPP SHOT 0.0% 3FG	12/14/14 vs. George Washington (0-8)

### TEAM REBOUNDING

50+ REBOUNDS	12/29/12 vs. Duquesne (50)
45+ REBOUNDS	12/3/14 vs. Virginia Tech (47)
20+ OFFENSIVE REBS	12/7/11 vs. Lafayette (20)
20 OR LESS REBOUNDS	2/29/12 at Purdue (17)
OPP LESS THAN 20 REBS	1/19/11 vs. Purdue (19)

### TEAM STEALS, ASSISTS, TURNOVERS, BLOCKS

15+ STEALS	11/12/11 vs. Hartford (15)
10+ STEALS	2/12/14 at Indiana (11)
30+ ASSISTS	12/30/06 vs. VMI (36)
20+ ASSISTS	12/7/13, vs. Marshall (20)
5 OR FEWER TURNOVERS	11/29/13 vs. St. John's (4), 1/23/14 vs. Nebraska (5)
20 + TURNOVERS	12/10/11 at Duquesne (23)
OPP 25+ TURNOVERS	11/12/11 vs. Hartford (26)
10+ BLOCKS	12/11/13 at Duquense (13)
10 PLAYERS 10+ MINUTES	12/19/09 vs. Gardner-Webb (10)

### **INDIVIDUAL SCORING**

PLAYER 40+ POINTS	Jesse Arnelle (40) vs. Temple, 1/29/1955
PLAYER 35+ POINTS	D.J. Newbill (37) vs. Purdue, 1/17/2015 (BJC Record)
PLAYER 30+ POINTS	D.J. Newbill (35) vs. Charlotte, 11/20/14
3 PLAYERS 20+ POINTS	Claxton, Cornley, Hassell vs. VMI, 12/30/06
2 PLAYERS 20+ POINTS	Tim Frazier (24), D.J. Newbill (24) vs. Princeton (12/14/13)
6+ PLAYERS 10+ POINTS	1/13/15 at Indiana (6)
5+ PLAYERS 10+ POINTS	1/13/15 at Indiana (6)
	12/22/13 vs. Mount St. Mary's (5)

### INDIVIDUAL, MISC.

PLAYER 20+ REBOUNDS	A. Johnson (20) vs. Sacred Heart, 11/27/04
PLAYER 15+ REBOUNDS	Geary Claxton (15) atPurdue, 2/18/06
PLAYER 10+ ASSISTS	Tim Frazier (13) at Duquesne, 12/11/13
PLAYER 5+ STEALS	Jermaine Marshall (5) vs. UNH , 12/23/12
PLAYER 5+ BLOCKS	Jordan Dickerson (5) at Ohio State (1/29/14)
PLAYER 6+ THREES	Talor Battle (6) atMichigan State (2/1/09)

Game 1: Penn State 61, Morgan State 48 Nov. 14, 2014 @ Bryce Jordan Center, University Park, Pa.

an State 48 • 0-1

			Total	3-Ptr		Reb	ioun	ds							
	Plaver		FG-FGA	FG-FGA	FT-FTA	Off	Def	Tot	PF	TP	А	то	Blk	Sti	Min
34	BLOSSOM, Cedric	f	3-10	0-0	4-4	1	5	6	2	10	0	0	2	0	33
50		c	2-2	0-0	2-3	2	2	4	3	6	Ő	2	2	ő	16
01		q	1-8	0-2	0-0	2	1	3	1	2	3	5	õ	5	32
03		g	2-5	1-3	0-1	0	1	1	4	5	1	1	0	1	21
22		9 9	3-13	0-6	3-4	1	3	4	0	9	2	1	0	1	35
04	CORNISH, Cliff	9	0-5	0-0	0-0	0	4	4	2	ő	0	1	0	0	11
04	CHAMBERS.Conrad		2-3	1-1	0-0	0	0	4	0	5	0	1	0	0	5
10	MATEY, Emmanuel		0-0	0-0	0-0	0	0	0	0	0	0	0	0	0	3
	VAUGHAN JR., Clive		0-2	0-2	0-0	0	0	0	0	0	0	0	0	0	7
11			2-4	1-3	0-0	1	0	1	0	5	0	0	0	0	8
12	REDMOND, jamar							3		2				0	
21	THOMAS, Kyle		1-3	0-1	0-0	2	1		1		1	0	0		12
33	CURTIS, Jeremiah		0-1	0-0	0-0	0	1	1	1	0	0	1	0	0	10
42	OMOGBEHIN, Jordan		2-2	0-0	0-0	1	0	1	3	4	0	0	0	1	7
	Team	_				5	3	8				2			
	Totals		18-58	3-18	9-12	15	21	36	17	48	7	14	4	8	200
FG	6 % 1st Half: 10-36 27.8% 2	2nc	I half: 8	22 36.4	% Gan	ne: 1	8-58	31	.0%						Deadb
				-9 22.2		ne: 1			.7%						ebour
FT	% 1st Half: 4-4 100.0 2	2nc	I half: 5	-8 62.5	% Gan	ne: 9	9-12	75	.0%						0
_															
Pe	nn State 61 • 1-0														
			Total	3-Ptr			oun								
**	Player			FG-FGA					PF	TP		TO		Stl	Mir
05	Jack, Donovon	f	1-4	0-0	1-2	1	3	4	3	3	1	3	1	2	17
10	Taylor, Brandon	f	2-10	0-3	0-0	3	6	9	4	4	1	1	1	0	31
43	Travis, Ross	f	1-2	0-0	0-5	4	1	5	0	2	1	1	0	0	22
02	Newbill, D.J.	q	4-10	2-3	7-8	1	6	7	1	17	3	4	0	0	36
33		q	6-9	2-5	0-0	0	2	2	1	14	2	3	0	1	29
01	Johnson, John	Ť.	1-3	0-0	4-4	0	2	2	1	6	1	2	0	0	23
13	Thorpe, Geno		4-7	1-2	2-2	2	õ	2	4	11	Ô	ĩ	õ	2	19
32	Dickerson, Jordan		2-3	0-0	0-1	õ	2	2	3	4	1	2	2	õ	15
34	Wisniewski, Alan		0-0	0-0	0-0	0	0	0	0	0	0	õ	0	0	0+
44	Moore, Julian		0-0	0-0	0-1	1	3	4	0	ŏ	0	1	0	0	5
4.4	Team		0-0	0.0	0-1	0	3	3	0	9	0	-	0	0	0
		-	21-48	5-13			28	40	17	61	10	18	4	5	200
	Totals			1 2-12	14-23	12	28	40	1/	01	10	10		-	
	6 % 1st Half: 10-24 41.7% 2		half: 11	-24 45.8	% Gan	ne: 2	1-48	43	.8%	01	10	10			
3FG	6 % 1st Half: 10-24 41.7% 2 6 % 1st Half: 1-7 14.3% 2	2nc	half: 11 half: 4	-24 45.8 -6 66.7	1% Gan 1% Gan	ne: 2 ne: 1	1-48	43	.8%	01	10	10			eboun
3FG	6 % 1st Half: 10-24 41.7% 2 6 % 1st Half: 1-7 14.3% 2	2nc	half: 11 half: 4	-24 45.8	1% Gan 1% Gan	ne: 2	1-48	43	.8%	01	10	10			
3FG FT	6 % 1st Half: 10-24 41.7% 2 6 % 1st Half: 1-7 14.3% 2	2nd 2nd	i half: 11 I half: 4 I half: 4	-24 45.8 -6 66.7	1% Gan 1% Gan	ne: 2 ne: 1	1-48	43	.8%	01	10	10			ebour
3FG FT Offic Tech	i % 1st Half: 10-24 41.7% 2 % 1st Half: 1-7 14.3% 2 % 1st Half: 1-7 14.3% 2 % 1st Half: 10-14 71.4% 2 ials: Pat Driscoll, Bill Ek, Brett 4 nical fouls: Morgan State-None	2nd 2nd Ge	l half: 11 I half: 4 I half: 4 arhart	-24 45.8 -6 66.7 -9 44.4	1% Gan 1% Gan	ne: 2 ne: 1	1-48	43	.8%	01	10	10			ebour
3FG FT Offic Tech	i % 1st Half: 10-24 41.7% 2 i % 1st Half: 1-7 14.3% 2 % 1st Half: 10-14 71.4% 2 ials: Pat Driscoll, Bill Ek, Brett (	2nd 2nd Ge	l half: 11 I half: 4 I half: 4 arhart	-24 45.8 -6 66.7 -9 44.4	1% Gan 1% Gan	ne: 2 ne: 1	1-48	43	.8%	01	10	10			Deadba eboun 3
3FG FT Offic Tech Atte	96 1st Half: 10-24         41.7%         2           96 1st Half: 1-7         14.3%         2           96 1st Half: 10-14         71.4%         2           ials: Pat Driscoll, Bill Ek, Brett 4         1         1           inical fouls: Morgan State-None         State-None         1	Cnc Ge	I half: 11 I half: 4 I half: 4 arhart 'enn State	-24 45.8 -6 66.7 -9 44.4 e-None.	1% Gan 1% Gan	ne: 2 ne: 1	1-48	43	.8% .5% .9%					E R	eboun
3FG FT Offic Tech Atte	% 1st Half:         10-24         41.7%         2           % 1st Half:         1-7         14.3%         2           % 1st Half:         10-14         71.4%         2           ials:         Pat Driscoll, Bill Ek, Brett i         inical fouls:         Norgan State-None           indance:         7402         7402         1st	End End Ge	I half: 11 I half: 4 I half: 4 arhart 'enn State 2nd Te	-24 45.8 -6 66.7 -9 44.4 -None.	1% Gan 1% Gan	ne: 2 ne: 1	1-48	43 38 60	.8%	of	f	2nd	Fi	R	eboun 3
3FG FT Offic Tech Atte	% 1st Half:         10-24         41.7%         2           % 1st Half:         1-7         14.3%         2           % 1st Half:         1-14         71.4%         2           % 1st Half:         10-14         71.4%         2           inical fouls:         Moral State         None         None           ndance:         7402         Te by periods         1s           gan State         25         12         12	Ge	I half: 11 I half: 4 I half: 4 arhart 'enn State 2nd Te 23 4	-24 45.8 -6 66.7 -9 44.4 None.	1% Gan 1% Gan	ne: 2 ne: 1	1-48 5-13 4-23 Poin MST	43 38 60	.8% .5% .9% In Paint 20	Of T/0 20	f c	2nd hance 13	Fi 8 Br	I R nst nak 2	Bench
3FG FT Offic Tech Atte	% 1st Half:         10-24         41.7%         2           % 1st Half:         1-7         14.3%         2           % 1st Half:         10-14         71.4%         2           ials:         Pat Driscoll, Bill Ek, Brett i         inical fouls:         Norgan State-None           indance:         7402         7402         1st	Ge	I half: 11 I half: 4 I half: 4 arhart 'enn State 2nd Te 23 4	-24 45.8 -6 66.7 -9 44.4 -None.	1% Gan 1% Gan	ne: 2 ne: 1	1-48 5-13 4-23 Poin	43 38 60	.8% .5% .9% In Paint	Of T/0	f c	2nd	Fi 8 Br	E R ast cak	eboun 3 Bench
3FG F1 Offic Tech Atte <u>Sco</u> Mor Pen	% 1st Half:         10-24         41.7%         2           % 1st Half:         1-7         14.3%         2         %           % 1st Half:         1-7         14.3%         2         %         <	ence ence Ge t. F	I half:         11           I half:         4           I half:         4           arhart         4           Yenn State         1           23         4           30         0	-24 45.8 -6 66.7 -9 44.4 None.	1% Gan 1% Gan	ne: 2 ne: 1	1-48 5-13 4-23 Poin MST	43 38 60	.8% .5% .9% In Paint 20 26	Of T/0 20 17	f c	2nd hance 13 5	Fi Br	I R nst nak 2	Bench
3FG FT Offic Tech Atte Mor Pen ast arg	% 1st Half:         10-24         41.7%         2           % 1st Half:         1-7         14.3%         2           % 1st Half:         1-14         71.4%         2           % 1st Half:         10-14         71.4%         2           inical fouls:         Moral State         None         None           ndance:         7402         Te by periods         1s           gan State         25         12         12	2nc 2nc Ge 57	I half:         1           I half:         4           I half:         4           arhart         4           'enn State         23           23         4           30         6           (16 2nd-0)         16 2nd-0	-24 45.8 -6 66.7 -9 44.4 -None. 	1% Gan 1% Gan 1% Gan	ne: 2 ne: 1	1-48 5-13 4-23 Poin MST	43 38 60	.8% .5% .9% In Paint 20 26	Of T/0 20	f o c	2nd hanci 13 5 5 time	Fi Br	I R ast eak 2 9	Bench

UNIVERSITY PARK, Pa. - Behind a trio of double-digit scorers, Penn State men's basketball (1-0) earned a 61-48 season-opening victory against Morgan State (0-1) Friday evening at the Bryce Jordan Center. Senior D.J. Newbill (Philadelphia, Pa.) scored 17 points, while freshman Shep Garner (Chester, Pa.) added 14.

Morgan State was led by Cedric Blossom's 10 points and Blake Bozeman's 9. The Bears shot just 18 of 58 from the field and were only 3 of 18 on their 3-point attempts.

Tied at 4-4 in the opening half, Morgan State used a 12-4 run to go up by as many as eight, 16-8, with 9:41 remaining in the frame. Penn State rallied back with a 12-2 stretch to lift the Nittany Lions on top, 21-18, with six minutes left in the period. The Bears answered with a 5-2 strike to keep the frame knotted, 23-23, but PSU regrouped with an 8-2 run to go up by as many as six, 31-25, heading into the intermission.

Garner came out firing to start the second half with his first 3-pointer for a nine-point Penn State lead. Bolstering the lead to as many as 16 in the second half, the Nittany Lions did not let the advantage dip below 10 as PSU powered to a 61-48 win.

### **POSTGAME NOTES**

- Penn State has now won its last 10 season openers. Having not lost a season-opening contest since 2004, the win also marks the fourth consecutive for head coach Patrick Chambers.
- · Penn State moves to 89-30 all-time in season openers and 79-10 in yearly home openers.
- The Nittany Lions improve their advantage to 5-0 in all-time series against Morgan State.
- Penn State moves to 13-1 all-time against current squads in the Mid-Eastern Athletic Conference.
- Shep Garner made his first collegiate start for the Nittany Lions against Morgan State. Garner is the first true freshman to start in a season opener since Trey Lewis in 2011, who made his rookie debut for the Nittany Lions Nov. 12, 2011 vs. Hartford. Both Garner (14) and Lewis (17) recorded double figure scoring in their debut outings for PSU.
- D.J. Newbill hit the court for his 66th consecutive start in the Blue and White, as he's started every single contest since arriving on campus as a sophomore transfer.
- With 17 points, Newbill recorded his 10th consecutive double-digit scoring outing, having posted double figures in every game since notching 22 against Iowa Feb. 15, 2014.
- With 1,125 career points, Newbill needs just 14 more points to move to No. 20 on the Penn State all-time career scoring list.
- Geno Thorpe set a career-high mark with 11 points against Morgan State breaking his previous high (9) that he set last season against Ohio State (2/27/14).

## BOX SCORES

### Game 2: Penn State 73, Fordham 54

Nov. 16, 2014 @ Bryce Jordan Center, University Park, Pa.

0 R 3 SI 3 Z/ 4 P/	ayer HOOMES, Ryan ENGFELDER, Chris		Total	3-Ptr			nun								
0 R 3 SI 3 Z/ 4 P/	HOOMES, Ryan			EC.ECA	FT-FTA	Off			PF	TP		то	Blk	Stl	Min
3 SI 3 Z/ 4 P/		f	3-6	0-0	2-2	3	5	8	3	8	0	0	3	3	32
3 Z/ 4 P/		f	3-6	1-2	3-6	4	4	8	2	10	2	1	0	0	31
4 P/	ARKOVIC, Nemanja		3-9	2-3	6-8	1	1	2	1	14	2	2	0	1	32
	ASCHALL, Eric	9 a	3-10	1-5	0-0	1	0	1	5	7	0	4	0	1	19
4 SI	MITH, Bryan		1-5	1-3	0-0	1	5	6	4	3	3	1	1	0	28
	NDERSON, Antwoine	9	0-0	0-0	1-2	1	1	2	0	1	0	4	0	0	20
	HOMAS, Mandell		3-12	2-7	0-1	1	4	2	3	1	1	1	0	1	27
	EVERE, Jon		0-5	0-3	0-0	0	0	0	1	ő	0	3	0	2	11
			1-5	1-3	0-0	0	0	0	4	3	0	0	2	2	8
4 SI	UAREZ, Manny ATTEE-ASTON, Dekeb		0-0	0-0	0-0	0	2	2	4	0	1	0	0	0	7
			0-0	0-0	0-0	2	2	2	U	0	1	1	0	U	/
	eam	_	12 50	8-27	10.10		23			54			-		
10	otals		17-58	8-27	12-19	14	23	3/	23	54	9	17	6	8	200
	state 73 • 2-0	2nd	I half: 6	-11 54.5 3-Ptr	o‰ Gan	ne: 1 Ref	2-19		.2%						3
# Pl	aver				FT-FTA				PF	тр		то	Blk	CHI	Min
	ack, Donovon	ŕ	0-0	0-0	0-0	0	4	4	2	0	0	0	1	0	19
	aylor, Brandon	f	5-6	1-2	0-0	0	6	6	3	11	1	3	0	0	21
	ravis, Ross	F.	4-5	0-0	0-0	3	6	9	3	8	1	4	0	2	21
	ewbill, D.J.		7-15	2-4	2-2	1	2	3	1	18	5	1	0	1	32
	arner, Shep	9 0	4-8	4-8	0-0	0	1	- 3	2	12	2	2	0	0	23
	anks, Payton	9	0-1	0-0	1-2	0	0	Ô	0	1	0	0	0	0	6
	ohnson, John		2-8	0-2	7-11	0	2	2	0	11	3	1	0	2	25
	oster, Devin		0-0	0-2	0-0	0	0	2	0	0	0	0	0	0	23
	horpe, Geno		1-5	0-2	2-2	1	2	3	3	4	1	3	0	2	16
	ashington, Isaiah		0-0	0-2	1-2	0	0	0	0	1	0	0	0	0	3
	ickerson, Jordan		0-0	0-0	3-4	1	2	3	4	3	0	0	0	0	13
	/isniewski, Alan		0-2	0-0	0-0	0	2	2	0	0	0	0	0	0	2
	loore, Julian		2-3	0-0	0-1	0	2	2	0	4	0	0	1	0	15
	eam		2-5	0-0	0-1	3	2	5	0	-	0	0	-	0	15
	otals	-	25-53	7-18	16-25	9	31	40	18	72	13	14	2	7	200
FG %	1st Half: 12-28 42.9%	2nd	i half: 13 I half: 3		0% Gan 5% Gan	ne: 2 ne: 3 ne: 1	5-53 7-18	47	.2%	10	15	14	2		Deadb lebour 5

UNIVERSITY PARK, Pa. - Four Nittany Lions scored in double figures as Penn State men's basketball (2-0) powered to a 73-54 victory against Fordham (1-1) Sunday evening at the Bryce Jordan Center. Senior D.J. Newbill scored 18 points, freshman Shep Garner added 12 on four 3-pointers, junior Brandon Taylor and senior John Johnson each scored 11 as the Nittany Lions sank 25 of 53 field-goal attempts and seven of 18 3-pointers. The Lions held the Rams to 17of-55 shooting, including just 8-of-26 3-pointers.

Nemania Zarkovic scored 14 points for Fordham and Chris Sengfelder added 10.

The Nittany Lions won the rebounding battle (40-37) and held the Rams' Eric Paschall to just seven points. Paschall, who scored 31 against New York Institute of Technology Friday night, fouled out with 12:56 remaining. Senior Ross Travis had nine rebounds and eight points.

Tied up at 10-10 in the first half after some early back-and-forth action, senior John Johnson sparked a 6-0 run with a three-point play that lifted the Nittany Lions ahead by as many as six, 16-10. The Rams cut off the streak with a free throw, but Penn State surged ahead with eight more unanswered points capped off with a dunk by Newbill to stretch the advantage to double-digits, 24-11.

#### **POSTGAME NOTES**

- PSU limited Fordham to 29.3 percent shooting from the field marking the first time that the Nittany Lions have held a team to less than 30 percent from the field since Dec. 23, 2012 against New Hampshire (22.6%).
- · Four Nittany Lions recorded double-figure scoring in the win including, D.J. Newbill (18), Shep Garner (12), John Johnson (11) and Brandon Taylor (11).
- Penn State's four-guard rotation of Newbill, Garner, Thorpe and Johnson combined for 62 percent of the Nittany Lions' offense scoring 45 of 73 total points.
- The Penn State victory extended the Nittany Lion winning streak to six straight when playing on Nov. 16, as PSU moved to 7-1 all-time on the day.
- Penn State improved to 3-2 in the all-time series against the Rams in the first meeting between the two teams since 1973. The Nittany Lions also move to 1-1 at home in the series against Fordham.
- The Nittany Lions move to 113-77 all-time against Atlantic 10 teams. Penn State has two games remaining against A-10 opponents including Duquesne (Dec. 10) and George Washington (Dec. 14).
- With 1,141 career points, Newbill moved into 20th place all-time, passing Mark DuMars (1,139; 1959-61). He now needs 24 to move into a tie for 19th place with Carver Clinton (1964-66).
- With one block, Jack broke into Penn State's all-time Top 10 in the category. With 58 blocks he's tied for 10th on the record list with Tom Hovasse (1986-89).

### Game 3: Charlotte 106, Penn State (97)

Nov. 20, 2014 @ Charleston Classic, TD Arena (Charleston, S.C.)

Per	nn State 97 • 2-1														
			Total	3-Ptr			oun	ds							
55	Player	FC	G-FGA	FG-FGA	FT-FTA	Off	Def	Tot	PF	TP	A	TO	Blk		Min
05	Jack, Donovon f	Г	2-5	0-0	0-1	2	0	2	4	4	0	0	1	0	10
10	Taylor, Brandon f	10	5-15	4-10	3-5	1	8	9	5	19	0	1	1	0	40
43	Travis, Ross f	1	3-7	0-1	0-0	5	4	9	5	6	4	3	0	2	40-
02	Newbill, D.J. g	1	4-33	4-11	3-5	2	6	8	4	35	1	2	0	2	50
33	Garner, Shep g	1:	3-11	1-6	7-7	0	3	3	4	14	2	1	0	1	39
00	Banks, Payton		0-1	0-1	0-0	0	1	1	0	0	0	0	0	1	3
01	Johnson, John	1	1-4	1-3	0-0	1	1	2	3	3	4	3	0	1	19
13	Thorpe, Geno		2-4	1-2	9-10	0	2	2	3	14	2	0	0	1	30
32	Dickerson, Jordan	1	1-2	0-0	0-0	1	2	3	4	2	0	0	0	0	9
34	Wisniewski, Alan		0-0	0-0	0-0	2	0	2	0	0	0	0	0	0	6
44	Moore, Julian	1	0-0	0-0	0-0	0	1	1	2	0	0	1	0	0	4
	Team					3	1	4				1			
	Totals	3	2-82	11-34	22-28	17	29	46	34	97	13	12	2	8	250
FG	% 1st Half: 13-33 39.4% 2n		alf- 14	-34 41.2	2% OT:	5-1	5 3	3.39		ame:	37.	.87	39.09		Deadba
			alf: 6			1-5		0.09		ame:					eboun
FT	% 1st Half: 4-5 80.0% 2n	d h	alf: 15	-18 83.3	3% OT:	3-5	6	0.0%	6 G	ame:	22-	28	78.69	6	3
Chi	arlotte 106 • 2-0		Total	3-Ptr			oun								
55	Player	FC	G-FGA	FG-FGA	FT-FTA		Def	Tot		TP			Blk		Min
21	CLAYTON, Willie f		1-6	0-0	0-1	5	1	6	5	2	1	3	0	0	18
12	THORNE JR., Mike c	1 9	9-15	0-0	5-12	3	13	16	3	23	0	1	0	0	43
01	OGBUEZE, Braxton g		7-11	1-3	11-11	0	2	2	2	26	3	2	0	0	37
14	WILLIAMS, Terrence g		4-7	2-3	3-4	0	2	2	5	13	4	3	0	2	26
15	HENRY, Pierria g		2-9	0-3	4-5	1	6	7	5	8	5	2	0	0	29
02	DORN, Torin		3-7	3-5	3-4	1	3	4	1	12	1	3	0	1	33
05	WOODS, Keyshawn		4-7	2-3	1-2	0	2	2	0	11	0	1	0	1	37
11	BENKOVIC, Ivan		1-2	1-2	5-5	0	1	1	3	8	1	0	0	1	11
20	BLAKLEY, Cameron		1-1	0-0	1-2	0	2	2	0	3	0	0	1	0	16
	Team					1	4	5							
	Totals	3	2-65	9-19	33-46	11	36	47	24	106	15	15	1	5	250
FG	% 1st Half: 15-26 57.7% 2n	d h	alf: 11	-26 42.3	3% OT:	6-1	34	6.29	6 6	ame:	32-	65	49.29	6 0	Deadb
			alf: 3-			0-1		0.0%		iame:			47.49		eboun
FT	% 1st Half: 4-8 50.0% 2n	d h	alf: 18	-24 75.0	0% OT:	11-1	4 7	8.6%	6 G	iame:	33-	46	71.79	6	6
Offic	ials: Mark Whitehead, Doug Show	vs.	John G	affnev											
	nical fouls: Penn State-None. Ch	aríc	tte-No	ne.											
Atte	ndance: 2517														
Sco	re by periods 1st	21	d OT	OT2	Total				In	0		2nd		ist	
Pen	n State 34	4	9 7	7	97		Point	s	Paint				e Br		Bench
Cha	flotte 40	4	3 7	16	106		PSU CHA		28 30	1		15 9		3	19 34
Large	FG - PSU OT2-00:42, CHA OT2-00:1 st lead - PSU by 5 1st-12:32, CHA b ed for 04-16, CHA led for 43:08, Gau	y 1	7 2nd-1	1:48.	_				4	icore ti .ead ch	ed -		es.		

CHARLESTON, S.C. (AP) - Led by a career-high 35 points from senior D.J. Newbill, Penn State men's basketball (2-1) fell short in a 106-97, double overtime loss to Charlotte (2-0) on the road in the Charleston Classic Thursday evening at TD Arena. The Nittany Lions rallied back from behind by as many as 17 points in the second half to send the game into two overtimes.

Four Nittany Lions posted double digit scoring, led by Newbill's career-high mark. Newbill is the first Nittany Lion to notch 35 points since Pete Lisicky put up the tally against Penn in 1996. Junior Brandon Taylor finished second on the squad with 19 points, including 11 in the first half.

Sophomore Geno Thorpe finished third on the team with a career-high 14 points, while freshman Shep Garner rounded out the group with 12 points. Senior Ross Travis and Taylor led the team with nine rebounds apiece.

This one looked like a runaway with Charlotte up 63-46 with 11:46 left in regulation. But Penn State used a 37-20 run to the buzzer and tied the game on senior John Johnson's 3-pointer with 1.6 seconds left.

Penn State had a chance to win in the first overtime, but Newbill's drive to the basket with the game tied at 90-all was blocked by Cameron Blakley. Ogbueze got the 49ers going in the second extra session. Thorne added two foul shots and a jam and Charlotte was up 97-93.

- · Penn State erased a 17-point deficit in the second half to force the game into overtime (83-83) with a clutch three-pointer from John Johnson with two seconds remaining.
- A second overtime was forced (90-90), marking the first double-overtime game for Penn State since March 7, 2009 vs. Iowa (Iowa, 75-67).
- · With a career-high 35 points, senior D.J. Newbill notched his first career 30-point game. The 35 points stand as the most by a Penn State player since Joe Crispin tallied 35 vs. Iowa Jan. 6, 2001.
- · Newbill used 33 field-goal attempts in the process, the second-most in program history behind only Gene Harris' 37 vs. Holy Cross in 1962
- · Newbill has 1,178 career points, which vaults him into 19th place on the Penn State all-time list. He needs just six more points to match Ron Brown (1972-74) for 18th all-time.
- · Sophomore Geno Thorpe finished third on the team with a career-high 14 points, marking the second time this season he's reach double figure scoring.
- · Senior John Johnson scored his only three points of the game with a clutch 3-pointer with two seconds remaining in regulation to send the contest into overtime.

### Game 4: Penn State 72, Cornell 71

Nov. 21, 2014 @ Charleston Classic, TD Arena (Charleston, S.C.)

	nn State 72 • 3-1														
			Total	3-Ptr			ooun	ds .							
22	Player		FG-FGA	FG-FGA	FT-FTA	Off	Def			TP	A	то	Blk		
05	Jack, Donovon	f	0-1	0-0	0-0	0	3	3	3	0	1	0	1	1	20
10	Taylor, Brandon	f	4-9	0-4	0-0	1	5	6	4	8	0	1	2	0	24
43	Travis, Ross	f	2-5	0-2	0-3	5	4	9	2	4	1	2	0	0	30
02	Newbill, D.J.	q	9-16	4-5	4-4	2	4	6	3	26	2	2	0	4	39
33	Garner, Shep	g	4-7	2-3	0-0	0	0	0	0	10	0	2	0	2	19
00	Banks, Payton		0-1	0-1	0-0	0	0	0	0	0	0	0	0	0	4
01	Johnson, John		6-9	1-3	4-4	0	3	3	3	17	1	0	0	0	25
13	Thorpe, Geno		1-5	0-3	4-4	2	1	3	1	6	2	2	1	2	28
32	Dickerson, Jordan		0-3	0-0	1-2	1	1	2	1	1	0	1	0	0	10
44	Moore, Julian		0-1	0-0	0-0	0	0	0	0	0	0	0	0	0	1
	Team					2	3	5	-	-	-	2	-	-	-
	Totals		26-57	7-21	13-17	13	24	37	17	72	7	12	4	9	200
	Totalo		120 57	1 / 22	1 10 17	110	~ .	5/1	- /						200
			half: 1			ne: 2									Deadba
				-9 44.4		ne:			.3%					F	2 tebound
FI	F % 1st Half: 7-9 77.8%	2nc	i half: 6	5-8 75.0	J% Gar	ne: 1	3-17	76	.5%						2
<b>~</b> ~	rnell 71 • 2-3														
	men /1 • 2-5		Total	3-Ptr		01	ooun								
	<b>P</b> (				-				05	-		-		~	
**	Player			FG-FGA			Def			TP			Blk		
00	Onuorah, David	f	0-1	0-0	0-0	0	5	5	4	0	0	0	1	0	20
32	Miller, Shonn	f	7-12	1-3	0-0	1	2	3	2	15	0	3	2	2	34
05	Hatter, Robert	q	4-12	4-8	5-5	0	2	2	0	17	1	1	0	0	30
13	Cherry, Devin	g	4-11	1-6	2-3	0	7	7	1	11	6	3	0	0	36
23	Cancer, Galal	g	2-7	1-2	12-12	2	1	3	2	17	2	2	0	2	36
01	Smith, Darryl		0-0	0-0	0-0	0	0	0	0	0	0	1	0	0	0
04	LaMore, Dave		3-6	0-0	0-0	3	1	4	2	6	0	1	1	0	15
12	Abdur-Ra'oof, Jordan		0-0	0-0	0-0	0	0	ol	0	0	0	0	0	0	1
20	Bathurst, Wil		0-0	0-0	0-0	0	0	0	0	0	0	0	0	0	2
25	Fallas, JoJo		1-2	1-2	2-2	1	1	2	1	5	1	0	0	0	16
35	Tomic, Ned		0-1	0-0	0-0	0	0	0	2	õ	0	1	ō	õ	7
	Giddens, Deion		0-0	0-0	0-0	0	0	ō	0	0	0	0	0	0	3
	Team					1	1	2		-		1			-
	Totals		21-52	8-21	21-22	8	20	28	14	71	10	13	4	4	200
	Totalo		122 22	0 21			20	201	• •		10				200
FG				-22 36.4		ne: 2									Deadba
	5 % 1st Half: 5-11 45.5%			-10 30.0 5-16 93.8		ne: 1 ne: 2			.1%					F	lebound 0
	F % 1st Half: 6-6 100.0	2nc	i nair: 1:	10 55.0	// Gui										
FT	F % 1st Half: 6-6 100.0				no dui										
FT Offic Tech	ials: Tony Greene, John Hamp nnical fouls: Penn State-None.	ton	, Kelly Se	:If											
FT Offic Tech	ials: Tony Greene, John Hamp	ton	, Kelly Se	:If	du du										
FT Offic Tech Atte	cials: Tony Greene, John Hamp nnical fouls: Penn State-None. ndance:	ton Cor	, Kelly Se nell-None	elf 6.					1-			244			
FT Offic Tech Atte	cials: Tony Greene, John Hamp nnical fouls: Penn State-None. ndance: pre by periods 1:	ton Cor st	, Kelly Se nell-None	otal			Point	2	In Paint	0			Fa Bre	est sak	Bench
FT Offic Tech Atte	cials: Tony Greene, John Hamp inical fouls: Penn State-None. indance: re by periods 1: n State 2	ton Cor st	, Kelly Se nell-None 2nd T 44	elf 6.				5			0 0		e Bre	sak	Bench 24 11

Last FG - PSU 2nd-00:00, COR 2nd-00:44. Largest lead - PSU by 2 1st-17:38, COR by 13 1st-05:11. PSU led for 00:07. COR led for 32:39. Game was tied for 07:10.

**Charleston, S.C. (AP)** - D.J. Newbill had 26 points including the driving layup as the buzzer sounded to lift Penn State to a 72-71 victory over Cornell at the Charleston Classic on Friday night.

The Big Red (2-3) were up 71-70 with four seconds left but threw the inbounds pass into the backcourt to beat the five-second clock. Geno Thorpe picked it up and passed to Newbill on the left side. Newbill dribbled the baseline and went up for the winning shot before time ran out.

It was the first lead for Penn State (3-1) since going up 4-2 less than three minutes into the game.

John Johnson had 17 points, including a high arcing 3-pointer with 4.5 seconds left that drew the Nittany Lions to 71-70.

Galal Cancer and Robert Hatter had 17 points each for Cornell, which faces Drexel for seventh place game Sunday.

It was a dramatic change of fortune for the Nittany Lions in Charleston. They rallied from 17 points down against Charlotte on Thursday night only to fall 106-97 in double overtime.

### POSTGAME NOTES

- Penn State trailed by as many as 13 before erasing an 11-point second-half deficit to earn the win with a buzzer-beating layup from D.J. Newbill.
- The 13-point deficit is the largest comeback for a win since the Nittany Lions overcame a 13-point disadvantage to defeat Indiana on the road, 66-65, Feb. 12, 2014.
- Penn State led for all of :07 in the entire contest. The game-winning bucket was its first advantage since the 17:38 mark in the first half.
- The game featured seven ties and three lead changes. Cornell led for 32:39 of the game
- Penn State moves to 6-5 all-time against the Big Red, while head coach Patrick Chambers moves to 3-0 against Cornell in his career at both Penn State and Boston University.
- With 26 points, D.J. Newbill recorded his second-consecutive 20-plus point outing this season and 22nd of his career.
- Newbill tallied 15 first-half points going 3-3 from 3-point range and 4-8 from the field. He finished the evening 4-5 from the 3-point line.
- John Johnson set a season-high mark with 17 points, shooting 6-9 from the field and 4-4 from the free-throw line.
- Thirteen of Johnson's 17 points came in the second half, including a 3-pointer with :04 on the clock to make it a one-point game, 71-70
- Shep Garner put up double-figure scoring (10) for the fourth consecutive game of his career.
- With two steals, his final steal of the evening led to Newbill's game-winning buzzer-beater.

## BOX SCORES

### Game 5: Penn State 72, Cornell 71

Nov. 23, 2014 @ Charleston Classic, TD Arena (Charleston, S.C.)

	Plaver		Total	3-Ptr FG-FGA	ET-ETA		oun		DE	тр		то	Blk	CHI	Mir
<i>33</i>	Clark, Darion	f	2-8	0-0	2-5	5	3	10t 8	1	6	A	3	0	0	20
32	Jovanovic, Nikola	r f	3-7	0-1	3-5	3	4	7	3	9	0	3	3	0	25
32			4-15	4-10	2-2	0	3	3	2	14	4	2	0	0	3
		9	4-15	2-4	2-2	3	3	6	0	12	4	3	0	3	34
11 30		9	2-7	2-4	0-0	0	2	2	1	12	4	0	1	1	26
		9	1-3	0-1	0-0	2	1	3	3	2	0	1	1	0	20
14	Jacobs, Julian Gavrilovic, Strahinj		2-10	0-0	9-10	6	4	10	4	13	1	0	0	2	21
	Marquetti, Malik		0-4	0-0	0-1	2	4	20	4	13	0	1	0	1	10
24			0-4	0-0	0-1	2	2		0	0	U	1	U	- 1	10
	Team Totals	_	18-66	7-22	18-27			10 51		61	11	13	5	7	200
	Totals		18-00	/-22	18-27	29	22	21	14	61	11	13	э	- 1	200
3F( F	5 % 1st Half: 3-10 30.0% 2	2nd	I half: 8- I half: 4- I half: 11		% Gan	ne: 1 ne: 7 ne: 1	7-22	31	.8%					R	ebou 5
			Total	3-Ptr		Reb	oun	ds							
	Player		EC-ECA	FG-FGA	ET-ETA	Off	Dof	Tot	DE	TP		то	Blk	CHI	Mi
05	Jack, Donovon	f	4-8	0-2	0-0	3	5	8	3	8	0	2	2	1	2
10	Taylor, Brandon	f	2-8	1-6	0-2	0	2	2	4	5	2	4	1	Ó	21
43	Travis, Ross	r f	3-8	0-1	0-2	1	5	6	4	6	0	2	1	0	20
43			8-17	2-4	4-4	2	2	4	4	22	4	2	0	1	3
33		9	8-17	2-4	4-4	2	2	4	4	13	2	2	0	0	3
33	Banks, Payton	9	4-7	0-2	0-0	0	0	0	1	13	0	0	0	0	3
00	Johnson, John		0-2	0-2	0-0	1	1	2	1	0	0	2	0	1	19
	Thorpe, Geno		3-7	0-1	0-0	3	1	4	2	6	2	1	0	0	21
32	Dickerson, Jordan		1-1	0-0	1-2	0	1	1	3	3	0	1	0	0	1
32 44	Moore, Julian		0-0	0-0	0-0	0	0	0	0	0	0	1	1	0	1
44	Team		0-0	0-0	0-0	4	5	9	0	0	0	0	1	9	
	Totals	-	25-59	7-22	6-10	4	23	37	19	63	10	15	5	3	200
3F0	5 % 1st Half: 13-26 50.0% 2 5 % 1st Half: 5-13 38.5% 2	2nd	half: 12	-33 36.4 -9 22.2	% Gan % Gan	ne: 2 ne: 7 ne: 6	5-59	42		0.01	10	15	5		Deadb ebour 2
Tec Atte		t	2nd To 31 (	btal 51 53			Point USC PSU	з	In Paint 20 28	0f T/0 11	0 ( 7	2nd 1hanc 23 10	Fz e Bro	aak 1	Bend 15 9
Per															

**Charleston, S.C. (AP)** - If Penn State wanted to close the Charleston Classic with a victory, coach Pat Chambers knew D.J. Newbill would have to make the biggest plays.

Newbill came through with 16 of his 22 points in the second half in the Nittany Lions' 63-61 win over Southern Cal in Sunday's fifth place game. He finished the three games with 83 points to set the tournament scoring mark, surpassing the 78 scored by St. Joseph's Carl Jones in 2011.

Penn State opened 4-1 for the third time in Chambers' four seasons.

After the Trojans (2-3) built a 49-43 lead with just under 10 minutes left, Newbill scored 10 of Penn State's next 13 points in their go-ahead run. His second 3-pointer put the Nittany Lions ahead to stay at 56-54.

Southern Cal was still within 62-60 on Jordan McLaughlin's foul shot with 1.3 seconds left. But Shep Garner made a foul shot with 0.7 seconds left to provide the final point.

### **POSTGAME NOTES**

- The two wins at the 2014 Charleston Classic mark the first time Penn State has won at least two games at a neutral site tournament since the 2000 ECAC Holiday Classic at Madison Square Garden. The Nittany Lions knocked off Princeton, 65-52, Dec. 26 and Hofstra, 74-71, Dec. 27 before going on to the NCAA Sweet 16 that season.
- The Nittany Lions limited the Trojans to 27.3 percent from the field marking the second time this season Penn State has held a team to less than 30 percent from the field.
- PSU matched a season-high mark with seven team 3-pointers, marking the second-consecutive game the Nittany Lions have reached the mark.
- The Nittany Lions did not attempt a free-throw until the 7:57 mark of the second half. USC had a 22-0 advantage in free-throw attempts to that point and finished with a 27-10 margin.
- With 83 points across all three games of the Charleston Classic, D.J. Newbill now holds the scoring record for the most points in tournament history. The previous record was held by Saint Joseph's Carl Jones (2011) with 78 points.
- Newbill averaged 27.7 points, 6.0 rebounds, 2.3 assists and 2.3 steals over the last three games, while shooting 50 percent from 3-point range, 47 percent from the field and 85 percent from the free-throw line.
- Shep Garner registered 12 points in the first half, shooting 4-5 from both the field and 3-point range. He concluded the night ranked second on the team in scoring with 13 points.

### Game 6: Penn State 78, Akron 72

Nov. 25, 2014 @ Bryce Jordan Center, University Park, Pa.

Ak	ron 72 • 3-2													
		Total	3-Ptr			ooun								
55	Player	FG-FGA	FG-FGA	FT-FTA	Off				TP			Blk		
02	CHEATHAM, Jr., Kwan f	4-9	1-3	0-0	0	3	3	3	9	0	2	2	0	27
21	McADAMS, Reggie f	3-7	3-6	0-0	0	1	1	2	9	0	0	2	0	19
34	FORSYTHE, Pat c	4-9	0-0	4-4	2	7	9	3	12	2	2	2	0	33
03	EVANS, Nyles g	2-7	1-4	0-0	0	1	1	1	5	1	0	0	1	18
14	ROBOTHAM, Noah g	6-15	2-5	4-4	1	0	1	3	18	1	1	0	0	35
04	IBITAYO, Deji	4-7	1-2	8-9	2	4		3	17	0	1	0	1	22
05	GLADDEN, B.J.	0-2	0-0	0-0	2	1		2	0	0	0	0	1	
15	KRETZER, Jake	0-2	0-2	0-0	1	3	4	3	0	3	1	0	2	25
23	JOHNSON, Isaiah	1-3	0-0	0-0	0	0	0	1	2	0	1	0	0	7
55	$ \begin{array}{cccccccccccccccccccccccccccccccccccc$													
	Team				3	1	4				1			
	Totals	24-62	8-23	16-17	11	22	33	21	72	7	10	6	5	200
EC	0/ 1ct Holf: 17 30 E8 69/ 30	d.halfi 7		196 Car		4 67		70/						
Per	nn State 78 • 5-1													
55		FG-FGA	FG-FGA		Off		Tot					Blk		Min
05						1		3						
10			4-11	0-0				2	14					
43	Travis, Ross f	3-7	0-0	0-0		6	9							33
02	Newbill, D.J. g	8-12	1-3	12-15	0			3		5	3			39
33	Garner, Shep g	2-11	1-4	0-0			3							
01		3-5	0-0						8					
13	Thorpe, Geno	3-3	1-1	3-5			2							21
32	Dickerson, Jordan	1-4	0-0		2		6	3	2		0			16
44	Moore, Julian	0-1	0-0	0-0		0		0	0	0	1	0	0	2
	Team					1								
	Totals	26-57	7-19	19-26	12	27	39	15	78	13	12	9	4	200
EC	0/ 1ct Holfs 13 25 34 20/ 3e	dhalfi ta				6 57		60.						
														eboun
FT	% 1st Half: 4-5 80.0% 2n	d half: 15	5-21 71.4	1% Gar	ne: 1	9-26	73	1.1%						3
Unic	nical foule: Akron-10HNSON Tea	iah Penn	yborg State-Tho	rne Gen										
		un. runn	State mo	ipe, dem										
	·· ·· · · ·													
$ \begin{array}{c c c c c c c c c c c c c c c c c c c $														
Pen	n State 32	46	78											20
	C AVRON 2-4 00-17 DOU 2-4 00										2 4 4			
.ast Laror	est lead - AKRON by 14 1st-06:30 P	.uz. SII by 8.2n	4-03-08											
				:30.										

**UNIVERSITY PARK, Pa. (AP)** -- Patrick Chambers made it clear to his Penn State players that their first 20 minutes of play against Akron Tuesday night were not acceptable.

His players made it clear in the second half that they heard him. D.J. Newbill scored 29 points, Penn State outscored Akron by 19 points in the second half and the Nittany Lions defeated the Zips 78-72.

Brandon Taylor was 4 of 11 from 3-point range and added 14 for the Lions, who trailed 45-32 at the half. Geno Thorpe scored 10 points. Penn State (5-1) opened the second half by holding Akron (3-2) scoreless for 6:19 and built a 47-45 lead off a 15-0 run.

Deji Ibitayo scored 17 points and Noah Robotham 16 for the Zips, but Akron's second-half shooting woes opened the door for the Nittany Lions.

The Zips, who shot 58.6 percent from the field in the first half, went 6 of 29 in the second (21.2 percent). Penn State was 14 of 22 and shot 45.6 percent overall.

The Lions also got four blocked shots from Jordan Dickerson and three more from Taylor as Penn State increased its pressure on Akron around the rim.

- Penn State trailed 45-32 at the half, but came out of the break scoring 16 unanswered points and took a 48-45 lead with 13:55 left in regulation.
- The game featured three ties and three lead changes with Penn State taking the lead for good with 8:56 to play (56-54).
- After allowing Akron to shoot 17-of-29 (58.6 percent) in the first half, the Nittany Lions held the Zips to 7-of-33 (21.2 percent) shooting in the second half.
- The Nittany Lions have battled back from deficits of 14 (Akron), 6 (Southern California) and 13 (Cornell) in its three-game winning streak.
- Penn State had a 46-27 advantage in the second half. The Lions are outscoring opponents 236-191 (+45) in the second frame through six games this season, opposed to being outscored 198-194 (-4) in the first period.
- Penn State improved to 5-2 all-time against Akron and 3-0 in games played at home.
- With a game-high 29 points, D.J. Newbill moved into 17th place on Penn State's career scoring list with 1,255 points.
- Newbill posted his fourth-consecutive 20-plus scoring outing and 24th of his career.
- Brandon Taylor had 14 pts, third double-figure scoring game of season.
- Four of Taylor's five field goals were from 3-point range.
- With nine rebounds, Travis moved into 13th place on Penn State's alltime rebounding list with 650 for his career.
- Dickerson posted a career-high tying six rebounds ... He also totaled a season-high four blocks, one off his career high.

### Game 7: Penn State 88, Bucknell 80 Nov. 28, 2014 @ Sojka Pavilion (Lewisburg, Pa.)

#### Penn State 88 • 6-1

Player     Jack, Donovon     Taylor, Brandon     Travis, Ross	f	Total FG-FGA	3-Ptr FG-FGA	FT-FTA		boun		PF	TP					
5 Jack, Donovon 0 Taylor, Brandon	f											Blk	Stl	Min
<ul> <li>Taylor, Brandon</li> </ul>		2-4	0-1	1-2	2	1	3	5	5	0	0	0	1	19
	f	5-11	1-3	1-2	4	4	8	3	12	1	2	3	2	34
	f	6-7	2-3	0-0	0	5	5	4	14	0	3	0	2	27
2 Newbill, D.J.		9-17	1-2	9-12	1	5	6	1	28	2	3	0	1	36
3 Garner, Shep	9	3-4	2-3	0-0	0	1	1	2	20	2	1	0	0	22
1 Johnson, John	9	1-3	1-2	4-4	0	2	2	1	7	1	0	0	1	22
3 Thorpe, Geno		3-7	1-2	5-6	2	2	4	3	12	0	1	0	0	30
2 Dickerson, Jordan		0-0	0-0	0-0	0	2	2	3	0	0	2	1	0	50
4 Moore, Julian		1-1	0-0	0-0	0	ő	ó	1	2	0	1	ô	1	- 1
Team			00	00	0	1	1	-	~		-	0	-	- í
Totals	-	30-54	8-15	20-26	9	23	32	23	88	6	13	4	6	200
FG % 1st Half: 6-7 85.7%	2nd	half: 15 half: 2 half: 17	-8 25.0	9% Gan	ne: 3 ne: 1 ne: 2	8-15	53	.6% .3% .9%						Deadb ebour 2
Juckneil 60 v 2-5		Total	3-Ptr		Rok	oun	de							
# Plaver				FT-FTA				PF	тр	А	то	Blk	C+1	Mir
<ul> <li>Hoffman, Dom</li> </ul>	f	2-6	0-0	1-2	1	4	5	2	5	3	3	2	<u>5u</u>	2
<ul> <li>Foulland, Nana</li> </ul>	c	5-7	0-0	4-8	1	1	2	2	14	0	0	2	1	26
s Azzinaro, John	a	6-11	4-7	2-2	0	2	2	3	18	2	2	2	0	34
4 Hass, Chris	q	5-11	3-4	1-1	0	1	1	4	14	2	2	0	2	20
2 Frazier, Rvan	9	2-2	1-1	4-4	0	0	Ó	4	9	2	3	0	0	17
o MacLeay, D.J.	9	1-3	0-0	0-0	0	2	2	2	2	1	0	0	0	1
2 Brown, Stephen		0-0	0-0	0-0	õ	0	õ	2	õ	Ô	0	0	0	-
3 Kaspar, Steven		0-2	0-0	0-1	1	0	1	1	ő	2	1	0	1	14
2 Show, J.C.		3-5	2-4	2-2	Ô	1	1	1	10	3	ź	ŏ	ô	24
2 Starkey, Corv		1-4	0-0	4-4	2	6	8	3	6	1	1	0	0	16
4 Oberfeld, Ben		1-2	0-0	0-0	0	1	1	0	2	Ô	Ô	0	õ	6
Team					2	1	3		~				Ŭ	
Totals	-	26-53	10-16	18-24	7	19	26	24	80	16	14	4	4	200
FG % 1st Half: 5-8 62.5% FT % 1st Half: 4-7 57.1%	2nd 2nd	half: 14	-8 62.5 -17 82.4	% Gan	ne: 2 ne: 1 ne: 1	0-16	62	.5%						Deadb ebour 3
fficials: Bill McCarthy, Jeff Janosik echnical fouls: Penn State-None. E ttendance: 4257 th largest crowd in Sojka Pavilion	Buc his	knell-Non tory	e.											
icore by periods 1s			otal			Point	-	In Paint	Of T/0		2nd hanc		st	Benc
enn State 3			88			PSU		30	15		11	÷ .	2	21
lucknell 3.	3	47 8	30			BUCH	KNE	24	17		5	ē		20
ast FG - PSU 2nd-01:25, BUCKNELL 2 argest lead - PSU by 12 1st-06:18, BU	JCK			. 00.38					ore tie					

Lewisburg, Pa. (AP) - D.J. Newbill had 28 points and Penn State pulled away late for an 88-80 victory over Bucknell on Friday. The Nittany Lions (6-1) never trailed but never led by more than 12.

Bucknell (2-5) tied the game once, at 66-all, with 6:19 to play. Penn State answered with a 12-4 run and held steady from there with Newbill scoring six of the Nittany Lions' last 10 points to secure the win.

Ross Travis added 14 points, and Brandon Taylor and Geno Thorpe had 12 apiece. Penn State was 8 of 15 from 3-point range and 30 of 54 from the field.

The Bison used a 16-6 run to pull even late in the second half, but Chris Hass and John Azzinaro turned the ball over on consecutive possessions to halt the momentum.

Haas cut the deficit to 83-78 on a 3-poiner with 1:07 left and the Bison would get no closer. Penn State led 39-33 at halftime, and Newbill scored 21 of his 28 in the second half. Taylor's 3-pointer with 6:18 left in the first half gave Penn State its largest lead at 31-19. The Bison answered with nine straight points.

#### **POSTGAME NOTES**

- With the 88-80 win on the road at Bucknell, Penn State improves to 6-1on the year, marking the second consecutive year PSU has opened the year with a 6-1 mark under head coach Patrick Chambers.
- The Nittany Lions are 3-1 away from the Bryce Jordan Center and 1-0 after their first true road game. The team has won their first true away game in each of the last two seasons.
- · The win also extends the current Nittany Lion winning streak to four straight, marking the third consecutive season PSU has put together a four-game winning streak.
- The Nittany Lions went 30-54 from the field for a season-high 56 percent mark in the win. Penn State also made 20 of 26 attempts from the free throw line for a season-high 77 percent from the charity stripe.
- In the first half alone, Penn State shot 86 percent from the 3-point line, nailing six three's, while also shooting 54 percent from the field in the opening half.
- Penn State made eight 3-pointers for a season-high mark during requlation games. Eight treys also marks the fourth-consecutive game the Nittany Lions have netted at least seven 3's. Penn State finished the night 8-15 (53%) from 3-point range marking the first time PSU has shot 50 percent from three since 2/27/13 against Michigan (10-20, 50%).
- · Ross Travis set a season-high in scoring with 14 points, finishing the evening 6-7 from the field. He reached the mark early in the first half with 12 points, shooting 5-5 from the field and 2-2 from three-point range heading into the intermission.
- D.J. Newbill had a game-high 28 points for his fifth-consecutive 20-plus scoring outing and 25th of his career.
- With 1,283 career points, Newbill moves up to No. 16 on the Penn State all-time scoring list, passing Dan Earl (1993-99). He needs just five more points to match Calvin Booth (1995-1999) for No. 15th all-time.

## BOX SCORES

### Game 8: Penn State 61, Virginia Tech 58 Dec. 3, 2014 @ Bryce Jordan Center (University Park, Pa.)

	ginia Tech 58 • 4-3														
			Total	3-Ptr		Ret	boun	ds							
	Player		FG-FGA	FG-FGA	FT-FTA	Off	Def	Tot	PF	TP	Α	то	Blk	Stl	Min
00	Shane Henry	f	2-5	0-0	0-0	1	2	3	1	4	0	0	0	1	8
13	Ahmed Hill	f	2-8	1-3	1-2	1	8	9	4	6	2	2	0	0	34
01	Malik Muller	a	0-5	0-1	0-0	0	2	2	3	0	2	0	0	1	16
10	Justin Bibbs	9	5-12	3-5	3-5	1	4	5	5	16	1	0	0	2	37
11	Devin Wilson	a .	1-6	0-1	0-0	2	2	4	2	2	3	3	0	3	28
02	Joey van Zegeren	Ĩ.,	9-14	0-0	0-7	4	6	10	5	18	0	2	0	1	22
03	Adam Smith	Т	2-8	0-4	0-0	0	0	0	2	4	1	0	0	0	30
21	Satchel Pierce		1-3	0-0	0-0	0	1	1	2	2	0	1	1	0	8
23	Jalen Hudson		3-4	0-0	0-0	0	0	0	0	6	2	0	0	0	15
25	Will Johnston		0-0	0-0	0-0	Ō	ō	Ō	1	ō	0	Ö	Ő	ō	2
	Team					3	1	4		-				-	
_	Totals	-	25-65	4-14	4-14	12	26	38	25	58	11	8	1	8	200
		- 1	half: 17			ne: 7			5%			-	-		Deadb
	r% 1st Half: 0-8 0.0% 2 nn State 61 ● 7-1	nd		-6 66.7	™ Gan	ne: ·			.6%						5,2
		1	Total	3-Ptr	ler er:		boun			-		**		I	
8.8	Player				FT-FTA		Def			TP	A		Blk	Stl	Mir
10	Taylor, Brandon	f	2-7	1-3	2-3	1	6	7	3	7	0	2	2	1	25
43	Travis, Ross	f	2-6	1-4	1-5	6	4	10	3	6	0	3	0	0	27
32	Dickerson, Jordan	с	1-1	0-0	0-2	2	6	8	2	2	0	2	1	0	16
02		9	6-14	1-4	5-9	1	3	4	1	18	1	2	0	1	37
33	Garner, Shep	9	4-10	1-6	4-4	1	1	2	1	13	2	3	0	1	25
00	Banks, Payton		0-2	0-2	0-1	1	4	5	1	0	0	0	0	0	12
01	Johnson, John		2-4	0-1	1-2	0	1	1	2	5	1	1	0	0	23
05	Jack, Donovon		2-5	0-2	0-0	1	6	7	4	4	0	1	0	0	16
13	Thorpe, Geno		1-5	0-2	4-4	1	1	2	1	6	0	3	0	1	17
44	Moore, Julian		0-0	0-0	0-0	0	1	1	0	0	0	0	1	0	2
	Team					0	0	0							
	Totals	- 1	20-54	4-24	17-30	14	33	47	18	61	4	17	4	4	200
3FC FT	5 % 1st Half: 3-12 25.0% 2 F % 1st Half: 9-13 69.2% 2	nd	half: 8	12 8.3 17 47.1	% Gan	ne: 2 ne: 4 ne: 1	4-24	16	.7%						Deadb lebour 5
	cials: D.J. Carstensen, Pat Drisc nnical fouls: Virginia Tech-None ndance: 7326	. Pe	enn State	-None.											
Atte		2		otal			Poin	-	In Paint	Of T/I		2nd	Fa e Bri		Bench
Atte							VT					15			
Atte Scc Virc	nia Tech 27 n State 30			51			PSU		40	15				9	30 15
Atte Scc				58											

UNIVERSITY PARK, Pa. (AP) - Patrick Chambers was eager to point out that Penn State's defense played a huge role in the Nittany Lions' 61-58 ACC-Big Ten Challenge victory over Virginia Tech Wednesday night. D.J. Newbill scored 18 points and Shep Garner added 13 for Penn State (7-1), but the Lions crafted a 47-38 edge in rebounding. They were led by 10 from Ross Travis, eight from Jordan Dickerson and seven each from Brandon Taylor and Donovon Jack.

Penn State limited the Hokies (4-3) to 38.5 percent shooting from the field and 28.6 from 3-point range during the back-andforth game in which a 16-2 second-half run turned momentum in Penn State's favor. It was the fourth one-possession game Penn State has played this season.

Joey van Zegeren scored 18 points for the Hokies and Justin Bibbs added 16. But Tech hit only 4 of 14 free throws and 4 of 14 3-pointers. The Hokies (4-3) led by as many as eight points early in the second half but Penn State's Newbill scored 13 second-half points after a 1-of-5 first-half shooting performance.

#### **POSTGAME NOTES**

- The Penn State victory extends the Nittany Lions winning streak to five in a row, putting PSU out to its best start (7-1) under head coach Patrick Chambers and for the program since the 2008-09 campaign.
- · Eight different Nittany Lions contributed at least two points in the win, led by D.J. Newbill and Shep Garner, who each recorded double figure scorina.
- · Powered by a 16-2 run in the second half, Penn State came from behind by as many eight, marking the fourth time this season the Nittany Lions have come back from down by more than six to win (14 vs. Akron, 6 vs. USC and 13 vs. Cornell).
- Penn State trailed by as many as seven in the first half (17-10, 10:38), before closing out the opening frame with nine unanswered points to enter the intermission with a three-point lead, 30-27.
- Penn State out-rebounded Virginia Tech 47-38, posting a season-high mark on the boards and the most since Dec. 7, 2013 vs. Marshall.
- · Penn State wore its throwback uniform for the second time this season, improving to 2-0. The pink and black jerseys honor the original schools colors of the University, which were established in 1887.
- · Penn State moves to 6-8 in its 14th Challenge appearance, winning its first since 2011.
- With 1,301 career points, Newbill moves into the No. 15 spot on the Penn State all-time scoring list. He needs nine more points to match John Amaechi (1,310; 1993-95) for No. 14 and for the record among players to spend just three years of action at Penn State.

### Game 9: Penn State 73, Marshall 69

Dec. 6, 2014 @ Henderson Center (Huntington, W. Va.)

Pe	nn State 73 • 8-1														
			Total	3-Ptr			ooun								
**	Player		FG-FGA	FG-FGA	FT-FTA	Off	Def	Tot	PF	TP	A	то	Blk	Stl	Min
10	Taylor, Brandon	f	7-16	3-9	0-1	0	4	4	3	17	1	4	0	2	33
43	Travis, Ross	f	1-4	0-1	1-2	1	8	9	5	3	0	0	0	0	23
32	Dickerson, Jordan	с	0-1	0-1	1-2	1	1	2	4	1	0	0	0	0	17
02	Newbill, D.J.	9	5-11	0-3	7-9	3	4	7	4	17	4	4	0	3	36
33	Garner, Shep	9	0-2	0-2	3-4	1	5	6	2	3	4	1	0	0	26
00	Banks, Payton		1-1	1-1	0-0	0	0	0	1	3	0	1	0	0	4
01	Johnson, John		4-7	2-3	7-12	2	3	5	0	17	0	2	0	1	22
05	Jack, Donovon		2-6	0-0	2-2		2	4	3	6	2	0	1	1	17
13	Thorpe, Geno Moore, Julian		2-6	0-0	0-0	0	2	2	2	2	2	0	0	0	1/
44	Team		1-1	0-0	0-0	1	2	4	2	2	0	1	0	0	5
_	Totals		22-55	6-20	21-32		35	46	26	72	12	14	1	7	200
										/ 5	115	14	-		
														F	
	70 13c 100.			50 05.2	001			. 03							
Ma	rshall 69 • 3-5														
			Total	3-Ptr		Rel	ooun	ds							
	Player		FG-FGA	FG-FGA	FT-FTA	Off	Def	Tot	PF	TP	A	то	Blk	Stl	Min
05	SANE, Cheikh	f	0-3	0-1	1-3	1	2	3	2	1	0	1	0	0	19
25	TAYLOR, Ryan	f	3-9	0-2	4-7	1	6		4	10	1	5	0	0	28
21	NIKOLIC, Aleksa	9	4-11	1-4	1-2	0			4	10	2	2	0	0	29
23	EDMONDS, Justin	9	1-4	1-3									0		15
35		9													
03															
32			5-8	2=2	0-1				2	12	2	1	0	2	22
_			22.57	7.05	10.33				27	60	0				200
	Iotais		22-57	/-25	18-32	1 9	26	35	27	69	9	11	4	4	200
														F	
E FI	% 1st Half: 6-14 42.9%	2nd	1 half: 12	-18 66./	% Gar	ne: 1	8-32	56	.3%						3
Offic	ials: Paul Janssen, Bert Smi	th, St	eve Pyatt												
		erson	, Jordan.	Marshall-1	TAYLOR, P	Ryan.									
				de left in I	he Ted										
							Delet		In			2nd			Beech
							PSU		28	i	1	12			32
Mar	shall	24	45 (	59			MAR		24	2	2	5		4	37
FG % 15 Haff 1-2-04 (0.0%) 2arb Mir: 19-25 40.0% Game: 2-25 (0.1%) Gam															
Large	est lead - PSU by 13 2nd-17:17	, MAR	by 6 1st-1	6:19.											
PSU	led for 27.19 MAR led for 08-4	5 Gat	ne was tie	d for 03-5	3										

HUNTINGTON, W. Va. (AP) - D.J. Newbill, John Johnson and Brandon Taylor each scored 17 points, leading Penn State to a 73-69 win over Marshall on Saturday night. Penn State (8-1) is off to its best start since going 9-1 in the 2000-01 season. Newbill added seven rebounds with four assists and Ross Travis grabbed nine boards.

The Nittany Lions opened the second half with a quick 6-0 run, pushing their lead to 13 after Newbill's three-point play and a split pair of free throws from Jordan Dickerson. Marshall stormed back to pull within one after Jay Johnson's free throws with 1:12 left. Donovan Jack followed with a putback and hit two free throws after Johnson's missed 3-pointer to withstand the rally.

Johnson led Marshall with 19 points. Tamron Manning scored 12 while Ryan Taylor and Aleksa Nikolic had 10 points apiece.

- The Nittany Lions improved to 8-1 on the season with the win over Marshall, securing the program's best start since the 2000-01 Sweet 16 season.
- · Penn State has now won six-consecutive games, its longest streak since the 2007-08 campaign. The six-game streak is the longest active winning stretch among all 14 Big Ten teams.
- Penn State has won two true road games in 2014-15 and is 4-1 in games played away from the Bryce Jordan Center.
- The Lions have played in four games decided by five points or fewer so far this season, winning all of them.
- The Lions are 6-0 when leading at the half and with 5:00 remaining on the clock this season.
- D.J. Newbill, Brandon Taylor and John Johnson all tallied 17 points in the win. It is the fourth time this season three players have scored in double-figures.
- Payton Banks hit his first FG of his Penn State career, a 3-pointer at the 6:37 mark of the first half to give the Lions a 19-17 lead. The team would not trail again.
- Marshall's last lead of the game was at 7:52 of the first half (17-16).
- The Penn State bench produced a season-high 32 points, led by Johnson's 17. All 10 players to see action for PSU tallied at least one point.
- With 17 points, D.J. Newbill now has 1,318 career points at Penn State, taking over the point-scoring record for players to spend just three years in the Blue and White, as well as the No. 14 spot all-time from John Amaechi (1,310; 1993-95). Newbill needs 11 to move into 13th-place with Ed Fogell (1,329; 1986-90).
- · Newbill has led, or shared the team lead in points in all nine games this season.

### Game 10: Penn State 64, Duquesne 62

Dec. 10, 2014 @ Bryce Jordan Center (University Park, Pa.)

Duquesne 62 • 3-3														
		Total	3-Ptr		Reb	oun	ds							
## Player		FG-FGA	FG-FGA	FT-FTA	Off	Def	Tot	PF	TP	А	то	Blk	StI	Min
os POWELL, TySean	f	4-7	0-0	3-6	3	1	4	4	11	0	0	0	0	22
33 GILL, L.G.	f	1-4	0-2	0-0	1	2	3	5	2	0	4	0	0	30
		2-5	1-1	0-0	0	0	0	2	5	4	1	ō	õ	28
		2-9	1-7	0-0	1	4	5	2	5	0	2	0	0	28
		2-6	1-2	1-2	1	5		2			0	0		23
		1-3	0-1	1-2	0	2		1		0	1	0	2	15
		0-1	0-0	1-2	Ő	1		2		1	1	ō	0	10
			1-6	3-4		1					1	0	1	
		4-4	0-0	1-3		5		4	9	0	0	0	0	
	$\begin{array}{c c c c c c c c c c c c c c c c c c c $													
		01	00	~ ~				5	~	0	-	-		
Totals		23-57	4-19	12-21	13	25		25	62	10	11	1	5	200
op         OVELL TySean         r         4-7         0-0         3-6         3         1         4         4         1         0														
11 /0 134 1001. 5 12 41.77	0 210			001	n		57.	1.10						
Penn State 64 • 9-1														
		Total	3-Ptr		Reb	oun	ds							
a Player		EG-EGA	EG-EGA	ET-ETA	Off	Def	Tot	PF	TP	А	то	Blk	Stil	Mir
	6							3	0					
	9													
		0-0	0-0	1-2				2	1	0	0	0	0	
		20 52	4.10	20.20				20	64	0	11	F	6	200
Iotais		20-53	4-19	20-28	11	22	331	20	64	8	11	5	0	200
													R	
FT % 1st Half: 5-10 50.0%	6 2nd	1 nalf: 1:	5-18 83.2	s% Gar	ne: 2	0-28	/1.	4%						3,2
Officials: Terry Wymer, Rob Rile	v. Bri	an Dorsev	,											
	e. Peni	n State-N	one.											
Attendance: 6565														
	$ \begin{array}{c c c c c c c c c c c c c c c c c c c $													
Score by periods														
	28							30	15		9			33
Duquesne			64											
			64					26			11		4	35
Duquesne Penn State .ast FG - DUQ 2nd-00:55, PSU 2nd	29	35							12				4	35
Duquesne Penn State .ast FG - DUQ 2nd-00:55, PSU 2nc .argest lead - DUQ by 4 1st-18:49,	29 -05:30 PSU b	35 y 10 2nd-	15:59.					s	12 ore ti	ed -	4 tim	es.		35

**UNIVERSITY PARK, Pa. (AP)** - Penn State has gotten off to its best start in more than a decade because it's been able to finish.

The Nittany Lions took the lead late in the first half and never trailed in the second en route to a 64-62 victory over Duquesne Wednesday night. Their seventh straight victory is the longest streak since 2007-08 and is the longest active streak among Big Ten teams.

Geno Thorpe scored a career-high 19 points, freshman Shep Garner added 13 and Penn State upped its record to 9-1, its best start since the Lions' 2000-01 Sweet 16 season.

The Dukes (3-3), who were led by 18 points from Jordan Stevens and 11 from TySean Powell, took a potential game-winning shot at the final buzzer, but Micah Mason's 3-pointer fell short.

D.J. Newbill and Donovon Jack each added 11 for Penn State, and Jack made good on four free throws in the final two minutes.

Penn State, after a 5-of-10 first-half performance at the free throw line, sank 15 of 18 in the final 20 minutes. Penn State led by 10 early in the second half but Powell and Stevens teamed up for an 8-2 Duquesne run to close to 46-42, and Duquesne got to within 52-51 when Darius Lewis made good on a three-point play.

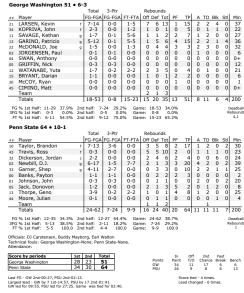
### **POSTGAME NOTES**

- Penn State matches its best start, 9-1, since the 2000-01 team also started 9-1. That team finished 21-12 and made an appearance in the NCAA Tournament Sweet Sixteen.
- Penn State has now won seven straight games, its most since winning seven in a row in 2007-08 and the longest active streak among Big Ten teams.
- The Lions have had five games decided by five or fewer points and four by just one possession. They have won all of them this season and have been victorious in each of their last seven games decided by three or fewer points, dating back to last season.
- The Nittany Lions held Duquesne to just 4-of-19 from beyond the arc (21.1 percent). The Dukes came into the game shooting 45.8 percent collectively from 3-point range.
- The 35 bench points for Penn State are the most since posting 44 vs. Central Connecticut State on Nov. 22, 2010.
- The Nittany Lions, who led by just one (29-28) at the midpoint, started the second half on an 11-2 run to take a 40-30 lead at the 15:59 mark in the second half.
- Penn State improved to 27-19 all-time against Duquesne.
- Geno Thorpe scored 19 points, a career high. His previous best was 14 against Charlotte on Nov. 20, 2014.
- Shep Garner had 13 points in the game and has now scored in double figures seven times in 10 games this season.
- Garner posted four assists, tying his personal best, which he also did at Marshall (Dec. 6, 2014).

## **BOX** SCORES

### Game 11: Penn State 64, Geo. Wash. 51 Dec. 14, 2014 @ Bryce Jordan Center (University Park, Pa.)

Dec. 14, 2014 @ Bryce Jordan Center (University Park,



**UNIVERSITY PARK, Pa. (AP)** - A solid defensive effort enabled Penn State to inch closer to its coach's season-long goal of playing a complete, 40-minute game on Sunday. DJ. Newbill scored 20 points, Brandon Taylor added 17, and Penn State defeated GW 64-51 for its eighth straight win. The Nittany Lions (10-1), who also got 10 points from Shep Garner, shot 38.7 percent (18 of 53) from the field and were 9 of 9 from the free throw line. But six blocks from Jordan Dickerson - out of 11 total blocks - and 10 rebounds from Ross Travis helped shut down a Colonials team that averaged nearly 74 points per game.

George Washington (6-3), which was led by 15 points each from Kevin Larsen and Patricio Garino, consistently shot from under the basket but made good on only 18 of 53 shots for 34 percent. The Colonials failed to score on eight 3-point shots and were just 15 of 23 from the free throw line.

Penn State's start is its best since the 1995-96 team jumped to a 13-0 record and ultimately advanced to the NCAA Tournament. The Nittany Lions outrebounded GW 40-35. Its 16 offensive rebounds, many of which came late in the second half, enabled Penn State to kick the ball out to the backcourt and kill time while holding leads that ranged from 10 to 15 points down the stretch.

#### **POSTGAME NOTES**

- Penn State extends its winning streak to eight in a row with the win against George Washington to move to 10-1 on the year, marking the best start for the Nittany Lions since the 1995-96 season. The streak also is the longest for the Nittany Lions since the 1995-96 season (13).
- Having posted wins in its last eight non-conference games, Penn State's 10 non-conference wins are also the most for PSU since the 2008-09 season (11).
- PSU's eight-game winning stretch is the longest among all 14 Big Ten teams.
- The Nittany Lions registered a season-high mark with 11 blocks in the win, marking the most for PSU since posting 13 against Duquesne in 2013.
- Penn State grabbed a season-high 16 offensive rebounds, posting a 40-35 advantage against GW on the glass.
- GW did not hit a 3-point field goal in the game, going 0-8 from behind the arc. The last time Penn State held an opponent without a trey was Feb. 5, 2013 vs. Purdue.
- Penn State held the Colonials to 34 percent shooting on the game, its fourth opponent to shoot below 35 percent this season, and to a stifling 29 percent in the second half.
- Improving to 20-11 all-time against the Colonials, Penn State has won eight of the last 10 games in the series, having claimed a win in the first meeting between the two teams since 1991.
- The Nittany Lions also improve to 6-0 at home, having won its last 11 non-conference games in the Bryce Jordan Center.

### Game 12: Penn State 73, Drexel 68 Dec. 20, 2014 @ PPL Center (Allentown, Pa.)

vec. 20, 2014 @ FFL Center (Allentown, Fa.

Drexel 68 • 2-8														
		Total	3-Ptr			bour								
## Player			FG-FGA	FT-FTA				PF	TP	A		Blk	Stl	
15 Bah, Mohamed	f	5-8	0-0	0-0	4	4	8	1	10	0	3	0	1	3
24 Williams, Rodney	f	0-4	0-0	1-2	3	5	8	4	1	0	2	1	0	1
11 Allen, Tavon	q	5-10	3-4	2-2	0	0	0	4	15	1	2	0	1	2
13 London, Rashann	a	3-7	0-2	0-0	0	5	5	2	6	2	2	0	1	2
14 Lee, Damion	g	3-15	2-12	5-6	1	4	5	4	13	3	1	0	1	3
01 Wilson, Freddie		1-4	1-3	1-2	0	1	1	0	4	2	0	0	1	2
02 Mojica, Sammy		5-10	2-5	2-5	1	2	3	5	14	1	0	0	1	2
ss Myles, Tyshawn		2-2	0-0	1-2	1	2	3	5	5	0	0	0	0	1
Team					1	0	1	-	- 1	-	-	-	- 1	
Totals		24-60	8-26	12-19	11	23	34	25	68	9	10	1	6	20
FG % 1st Half: 10-26 38.5%	2	half: 14	-34 41.2		ne: J									
FG % 1st Half: 10-26 38.5% 3FG % 1st Half: 3-12 25.0%			-34 41.2		ne: . ne:			.0%						Dead ebou
FT % 1st Half: 5-8 62.5%			-11 63.6		ne: 1									3
Penn State 73 • 11-1														
		Total	3-Ptr			boun								
## Player		FG-FGA	FG-FGA	FT-FTA	Off	Def	Tot	PF	TP	Α	то	Blk	Stl	M
10 Taylor, Brandon	f	5-13	4-9	0-0	0	11	11	2	14	0	3	0	0	3
43 Travis, Ross	f	2-6	0-1	1-2	0	4	4	2	5	0	0	Ő	2	1
32 Dickerson, Jordan	c	2-3	0-0	0-0	3	3	6	3	4	õ	Ő	2	0	1
02 Newbill, D.J.	9	5-7	1-1	9-12	0	2	2	0	20	4	1	0	1	3
33 Garner, Shep	9	2-5	1-2	3-4	0	4	4	2	8	3	1	ŏ	1	2
00 Banks, Payton	a	2-2	1-1	2-3	0	0	0	1	7	0	0	0	Ô	
01 Johnson, John		1-3	0-2	1-2	ő	ŏ	ŏ	3	3	1	2	ŏ	ŏ	1
os Jack, Donovon		3-5	0-0	2-2	2	5	7	5	8	0	1	2	ŏ	1
13 Thorpe, Geno		1-3	0-1	2-2	0	0	ó	4	4	1	4	0	2	2
44 Moore, Julian		0-0	0-0	0-0	0	0	0	0	0	0	0	0	0	- 2
Team		0=0	0-0	0-0	0	0	0	U	0	0	0	0	9	
Totals		23-47	7-17	20-27	5	29	34	22	73	9	12	4	6	20
					-				12	9	12	4	0	20
FG % 1st Half: 13-26 50.0%			-21 47.6		ne: 2									Dead
3FG % 1st Half: 7-13 53.8% FT % 1st Half: 3-4 75.0%			-4 0.0		ne: ne: 7	7-17		2%					R	ebou 3
FI % 15t Hall: 3-4 /5.0%	Zno	nair: 17	-23 /3.5	r% Gan	ie: 4	20-23	/ /4	170						
Officials: Terry Wymer, Paul Szelc	.Ger	ald Williar	ns											
Fechnical fouls: Drexel-Mojica, Sa	amm	y. Penn S	tate-John:	son, John.										
Attendance: 4914														
Score by periods	1et	2nd T	otal					In	0	¥	2nd	E.	tze	
	28		58			Poin		Paint	T/	οo	hand			Ben
Drevel								24	- i:		10		4	23
Drexel		27	72			DRE	XEL							
Drexel	36	37	73			PSU	XEL	30	10		4		4	22
Drexel	36		73				XEL	30		5	4			22

**ALLENTOWN, Pa. (AP)** - D.J. Newbill scored 20 points, Brandon Taylor had 14 and 11 rebounds and Penn State won its ninthstraight game 73-68 over Drexel on Saturday at the PPL Center.

The Nittany Lions (11-1) made 7 of 8 free throws in the final minute to hold off the Dragons (2-8), who lost their fourth straight. Tavon Allen had 15 points for Drexel with Sammy Mojica adding 14 off the bench, Damion Lee getting 13 and Mohamed Bah 10.

Penn State led 58-38 on a Newbill jumper with 7:23 left before Drexel made a final run. Allen hit the first of two straight 3-pointers at 6:58 and Freddie Wilson followed with a third to fuel a 15-0 run that cut it to 58-53 with 4:13 left.

Newbill hit two free throws, Donovon Jack had a tip-in and the Dragons never got closer until a 3 by Rashann London with 1 second left.

The Dragons got within 40-35 early in the second half before a Newbill layup and four free throws pushed Penn State ahead 46-35. That was the start of a 14-1 run that gave Penn State a 55-36 lead with nine minutes left.

Penn State finished 20 of 27 from the foul line to 12 of 19 for the Dragons, who shot 40 percent from the field while the Nittany Lions were at 49 percent. The rebounding battle was even but Drexel had an 11-5 advantage in offensive boards.

- The Nittany Lions improve to 11-1 on the season, continuing their best start since the 1995-96 season (13-0) and extending their winning streak to nine games.
- The 11 non-conference wins tie the program record set in the 2008-09 season (11-2).
- The nine-game win streak is the longest since the 13-0 start to the 1995-96 season and is the longest active streak among all Big Ten teams.
- Penn State is the first Big Ten team to 11 wins and stands atop the standings with a 91.7 win percentage.
- As a team, Penn State shot 48.9 percent from the field, its second-highest showing this season (55.6 vs. Bucknell).
- Drexel attempted 47 field goals, a season low by a Penn State opponent.
- The Dragons' Damion Lee entered the game averaging 20.7 points per game, but was held to 13 points (4 in first half) on 33 percent shooting (3-15).
- Penn State has had six games decided by five or fewer points this season. It has won all of them after going 4-8 in similar games a year ago.
- The Nittany Lions improve to 5-0 all-time vs. Drexel with a win in the first meeting between the teams since 1992. It was the first neutral-site meeting in the series.
- Brandon Taylor finished with 14 points and 11 rebounds for his first career double-double and the first for a PSU player this season. The 11 rebounds are a career high.



### Game 13: Penn State 69, Dartmouth 49 Dec. 22, 2014 @ Bryce Jordan Center (University Park, Pa.)

Dartmouth 49 • 5-6 Player Boehm, Connor Golden, John Mitola, Alex Wirqht, Miles Carpenter, Tommy Smith, Cameron Ngwudo, Ike Johnson, Taylor Gill, Malik Crescenzi, Kevin Dickinson, Wesley Wolf, Alex Harrison, Cole Team Off Def Tot Min 28 24 23 34 16 9 5 7 10 11 18 7 4-0 1-3 2-7 5-11 2-8 1-5 1-1 0-1 2-5 0-2 0-3 1-1 0-0 0-1 0-0 0-2 0-0 1-7 0-3 0-1 0-0 0-0 1-3 0-2 0-2 0-2 0-0 0-0 0-0 341 2 0 0 0 1 2 0 0 0 0 0 0 0 0 0 0 0 0 2 1 2 0 2 3 1 2 1 3 2 0 0 Team Totals 19-54 2-20 9-16 6 200 
 FG %
 1st Half:
 7-24
 29.2%
 2nd half:
 12-30
 40.0%
 Game:
 19-54
 35.2%

 3FG %
 1st Half:
 0-9
 0.0%
 2nd half:
 2-11
 18.2%
 Game:
 2-20
 10.0%

 FF %
 1st Half:
 2-4
 50.0%
 2nd half:
 5-12
 58.3%
 Game:
 9-6
 56.3%
 Deadbal Rebound Penn State 69 • 12-1 Player Tavlor, Brandon Travis, Ross Dickerson, Jordan Newbill, D.J. Garner, Shep Banks, Payton Johnson, John Foster, Devin Jack, Donovon Thorpe, Geno Montminy, Kevin Wisniewski, Alan Moore, Julian Team Min 29 21 13 30 17 9 22 9 21 21 1 1 6 3-11 3-4 1-1 7-12 1-3 0-1 2-5 0-0 3-6 3-5 0-1 0-0 0-0 0-0 1-5 0-1 0-0 2-5 1-3 0-1 2-3 0-0 0-0 1-1 0-0 0-0 0-0 0-0 8 5 4 2 3 0 0 3 3 4 0 1 10 6 2 17 3-4 0-2 0-0 1-2 4-5 2-2 0-0 5-7 0-0 5-7 0-0 0-0 0-0 4 1 0 2 1 2 0 1 3 0 4 1 0 0 0 0 0 0 0 3 10 2 6 12 0 0 0 1 0 0 2 1 0 0 1 0 0 Team 23-49 7-19 16-24 5 200 FG % 1st Half: 15-26 57.7% 2nd half: 8-23 34.8% Game: 23-49 46.9% 3FG % 1st Half: 4-10 40.0% 2nd half: 3-9 33.3% Game: 16-24 66.7% FT % 1st Half: 7-7 100.0 2nd half: 9-17 52.9% Game: 16-24 66.7% Dea Officials: Lamont Simpson, Evon Burroughs, Courtney G Technical fouls: Dartmouth-None. Penn State-None. Attendance: 6127 Score by periods 
 1st
 2nd
 Total

 16
 33
 49

 41
 28
 69
 Off 2nd Fast T/O Chance Break Bench 9 6 7 11 17 9 10 31 Points Paint DART 26 PSII 24 Last FG - DART 2nd-00:29, PSU 2nd-05:41. Largest lead - DART by 2 1st-15:48, PSU by 26 2nd-17:05. DART led for 00:24. PSU led for 34:51. Game was tied for 04:45.

**UNIVERSITY PARK, Pa. (AP)** - D.J. Newbill scored 17 points, Geno Thorpe added 12 and Penn State defeated Dartmouth 69-49 Monday for its 10th straight win and a school-record 12th non-conference victory.

John Johnson and Brandon Taylor each added 10 points for Penn State (12-1), which held Dartmouth to 19 of 54 from the field and 2 of 20 from 3-point range. The Nittany Lions shot 47 percent from the field and had a 38-30 edge in rebounding. Alex Mitola had 13 points and Gabas Maldunas had nine to lead Dartmouth (5-6).

Dartmouth opened the second half with more energy, outscoring the Lions 15-11 over the initial 7 1/2 minutes. But the Big Green struggled to stay consistent and remained cold from long range as well as at the foul line. Penn State led by 25 with 10:30 remaining but Maldunas was good on four free throws and Malik Gill lobbed a pass over the basket that Wesley Dickinson slammed through to close Dartmouth's deficit to 60-42. Newbill followed with a driving layup, got the ball from Ross Travis on a team and fed Travis for an easy slam and a 64-42 advantage.

### **POSTGAME NOTES**

- The win against Dartmouth marked the 12th non-conference victory of the season, a program-best mark for Penn State.
- The Nittany Lions extended their winning streak to 10 in a row with a victory against the Big Green. The winning streak is the longest since the 1995-96 season when PSU opened the season 13-0. The 12-1 start also is the best mark since the 1995-96 campaign.
- The 10-game win streak is the longest among all 14 Big Ten teams. Penn State is the first conference team to reach 12 wins this season.
- Penn State limited Dartmouth to a season-low 16 first-half points marking the fewest amount of points allowed in the first half since Northwestern scored 15 on March 16, 2014. The 69-49 final score also marks the first time the Nittany Lions have recorded a 20-point margin of victory since defeating the Wildcats 59-32 in 2014.
- The Nittany Lion bench contributed 31 points in the win, led by double figure scoring from John Johnson (10) and Geno Thorpe (12). Having recorded more than 20 points in nine games this season, the Nittany Lion bench is averaging 22.0 ppg this season. Non-starters produced 15.1 ppg a year ago.
- Along with Johnson and Thorpe, D.J. Newbill and Brandon Taylor posted double figures with 17 and 10, respectively, marking the fifth time this season the Nittany Lions have had four record double digit scoring.
- Penn State improves to 7-0 in the Bryce Jordan Center, marking the most consecutive victories at home for the Nittany Lions since 2007-08, when PSU recorded eight in a row from Nov. 12 – Dec. 31, 2007. They have won each of their last 12 non-conference games in the BJC.
- A season-high tying 13 players saw action for the Nittany Lions with 10 of them tallying points. Thirteen players also took the court opening weekend vs. Fordham.

### **BOX** SCORES Game 14: No. 4 Wisconsin 89, Penn State 72

Dec. 31, 2014 @ Kohl Center (Madison, Wis.)

Total       Per result of the total per t															
Total         3-Ptr         Bebunds         Mebunds         Mebunds         Mebunds           10         Tarlor, Brandon         (         1.7         0.3         0.0         2         2         1         1         0         10         0.0         2         0.1         1         0.0         2         0.1         1         0.0         2         0.1         0.0         2         0.1         0.0         2         0.1         0.0         2         0.1         0.0         2         0.1         0.0         2         0.1         0.0         2         0.0															
								3							
		g													
		q													
00	Banks, Payton			0-0	0-0							0			4
01	Johnson, John		2-4	1-2	0-0										16
03	Foster, Devin		0-0	0-0	0-0	0	0	0	0	0	0	0	0	0	1
05	Jack, Donovon		2-2	0-0	0-2							0			
13	Thorpe, Geno		3-6	1-2	4-4	0	2	2	2	11	0	1	0	0	23
14			0-0	0-0	0-0	0	0				0	0	0		0+
34	Wisniewski, Alan		0-0	0-0	0-0	0	0	0	0	0	0	0	0	0	0+
44			2-2	0-0	0-0	1	1	2	1	4	0	0	0	0	8
						2	0							-	
-			29-54	5-12	9-14	7	15		23	72	7	9	0	5	200
3FC F1	5 % 1st Half: 2-6 33.3 F % 1st Half: 2-3 66.7	% 2nd % 2nd	i half: 3	-6 50.0	9% Gan	ne: 5	5-12	41.	7%						eboun
•••			Total	3.Ptr		Reh	hound	le							
	Diama								05	TO		то	0.0.	CH	Min
_															
								2							
15		f													
12		9													
		9													
05	Moesch, Aaron														
13															
24															
30	Brown, Vitto		0-1	0-0	0-0										7
35	Dearring, Riley		0-0	0-0	0-0				0	0	0	0	0	0	1
	Team					0	0	0							
	Totals		30-47	6-13	23-28	5	20	25	13	89	9	9	3	4	200
3FG FT	а % 1st Half: 3-9 33.3 Г % 1st Half: 8-10 80.0 cials: Gene Steratore, Lam	% 2nd % 2nd ont Sim	I half: 3 I half: 15 pson, Lev	-4 75.0 -18 83.3 vis Garriso	1% Gan 1% Gan	ne: 6	5-13	46.	2%						eboun
	ndance: 17279											2nd	Fa	st	
Sco									Paint		¢				
		43		39			PSU WIS		34 36	10 16		12		1	24 9
Pen												8			
	consin	43	101						30					·	

**MADISON, Wis. (AP)** - Frank Kaminsky had 18 points and 14 rebounds, Nigel Hayes scored 21 points and No. 4 Wisconsin shot a blistering 63 percent from the field to beat Penn State 89-72 on Wednesday. The Badgers (13-1) won their sixth straight with Kaminsky leading a balanced attack. The preseason All-American had secured his sixth double-double of the season by midway through the second half with Wisconsin comfortably ahead by double digits.

D.J. Newbill scored 29 points for Penn State (12-2), which had its 10-game winning streak snapped. The Big Ten's leading scorer was 5-of-11 shooting in the second half after going 6 of 7 in the first. Wisconsin's athletic frontcourt asserted control after halftime, with Kaminsky and Hayes getting to the basket at will.Forward Sam Dekker scored 17 after shooting 7 of 10 from the field.

The Nittany Lions withered on both ends of the court to start the second half, when Wisconsin went on an 8-2 run to take a 51-38 lead with 17:03 left on Traevon Jackson's 3-pointer. It was in sharp contrast to the opening 20 minutes, when Penn State stayed step-for-step for much of the time with Wisconsin.

#### **POSTGAME NOTES**

- The Nittany Lions scored more points against Wisconsin than any other team this season. As one of two teams to score 70 points against the Badgers, only Duke has been able to put up at least 70 points.
- The Penn State bench tallied 28 points, led by 11 points from Geno Thorpe. The PSU bench is averaging 22.0 ppg this season, up from 15.1 ppg in non-conference games last season.
- Penn State shot 53.7 percent from the field (29-54) against the Badgers, marking a season-best for the Nittany Lions. PSU opened the game shooting 64 percent in the first half alone.
- Three Nittany Lions recorded double figures, led by D.J. Newbill, who put up a team-high 29 points.
- Penn State's 10-game winning streak came to an end as the Nittany Lions move to 12-2 on the year with the loss.
- Penn State moves to 2-1 in true road games this season and 7-16 in Big Ten openers.
- The Badgers also move to 32-10 in the all-time series against the Nittany Lions.
- D.J. Newbill led the team in scoring with 29, including 15 first-half points, going 6-7 from the field in the opening frame ... His 29 points is his eighth 20-point scoring outing of the season.
- With 1,415 career points, he ranks 10th all-time on the Penn State alltime list. He needs 44 points to points to match Tom Hovassee (1986-89) for ninth all-time at 1,459.
- Ross Travis finished with five rebounds to take over the No. 10 spot alltime with 704 career rebounds.

### Game 15: Rutgers 50, Penn State 46 Jan. 3, 2015 @ The RAC (Piscataway, N.J.)

111. 5, 2015 @ THE NAC (FISCalaway, N.J.

	nn State 46 • 12-3, 0-2													
		Total	3-Ptr			oun								
22	Player	FG-FGA	FG-FGA	FT-FTA	Off			PF	TP		то	Blk		Min
10	Taylor, Brandon	3-11	2-9	2-2	0	7	7	4	10	0	1	0	1	29
32	Dickerson, Jordan		0-0	0-0	2	1	3	3	0	0	1	1	0	20
02	Newbill, D.J.	4-17	1-6	5-9	1	4	5	1	14	4	1	0	3	36
13	Thorpe, Geno	1-3	0-1	0-0	0	1	1	4	2	1	4	0	0	14
33	Garner, Shep	3-10	1-7	1-2	1	4				1		0		29
00	Banks, Payton	1-1	0-0	0-0	$\begin{array}{c ccccccccccccccccccccccccccccccccccc$	9								
01	Johnson, John													
05	Jack, Donovon													
13	Travis, Ross	$ \begin{array}{c c c c c c c c c c c c c c c c c c c $												
14	Moore, Julian													
	Team													
	Totals	15-52	5-27	11-17	8	28	36	20	46	8	12	1	7	200
FG	% 1st Half: 5-26 19.2% 2r	d half: 10	-26 38.5	5% Gan	ne: 1	5-52	28	.8%					1	Deadba
													F	
FT	% 1st Half: 8-11 72.7% 2r	d half: 3	8-6 50.0	9% Gan	ne: 1	1-17	64	.7%						3
-cu	tgers 50 • 9-6, 1-1													
									1					
\$														
0								3						
1														
15														
14														
05														
)2														
2														
33														
10		1-1	0-0	0-1				1	2	0	1	2	0	10
		15 50	2.42	17.20				16	50	-	10	-		200
	lotais	15-50	3-13	1/-28	13	31	44	16	50	6	13	8	1	200
FG	% 1st Half: 11-25 44.0% 2r	d half: 4	-25 16.0	9% Gan	ne: 1	5-50	30	.0%						Deadba
													F	
		d half: 11	-19 57.9	% Gan	ne: 1	7-28	60	.7%						5,1
r I	10 13c 11011. 0 5 00.770 21													
		Gerald W	illiams											
Offic	tials: Pat Driscoll, DJ Carstensen, mical fouls: Penn State-None. Ru													
Offic	$ \begin{array}{c ccccccccccccccccccccccccccccccccccc$													
Offic Tech	ials: Pat Driscoll, DJ Carstensen, nical fouls: Penn State-None. Ru ndance: 7158	tgers-Non	e.					In	06	,	2nd		urt.	
Offic Tech Atte	ials: Pat Driscoll, DJ Carstensen, inical fouls: Penn State-None. Ru ndance: 7158 re by periods 1st	tgers-Non	e. otal				s	Paint	T/0	5 o	hanc	e Bri	ak	
Offic Tech Atter Sco Pen	ials: Pat Driscoll, DJ Carstensen, inical fouls: Penn State-None. Ru ndance: 7158 re by periods 1st n State 19	tgers-Non	e. otal 16			PSU		Paint 18	T/0 16	5 o	hanc 6	e Br	ak 1	12
Offic Tech Atter Sco Pen	ials: Pat Driscoll, DJ Carstensen, inical fouls: Penn State-None. Ru ndance: 7158 re by periods 1st n State 19	tgers-Non	e. otal 16			PSU		Paint 18	T/0 16	5 o	hanc 6	e Br	ak 1	12
Offic Tech Atter Sco Pen Ruto ast	ials: Pat Driscoll, DJ Carstensen, inical fouls: Penn State-None. Ru ndance: 7158 re by periods 1st n State 19	tgers-Non 2nd T 27 4 20 9 01:31.	e. 9tal 16 50			PSU		Paint 18 18 Se	T/0 16 7	5 (	thanc 6 12 0 tim	e Br	ak 1 1	12

**PISCATAWAY, N.J. (AP)** - Despite trailing by as many as 14 in the first half and 11 at halftime, Penn State men's basketball rallied within one in the final minute of play, but could not complete the comeback in a 50-46 setback on the road at Rutgers.

D.J. Newbill scored 14 for the Nittany Lions (12-3, 0-2), who have dropped two straight. It was the second-lowest scoring output this season for Newbill, who entered the game with Big Ten-leading 21.9 average.

Myles Mack had 10 points and seven rebounds for the Scarlet Knights (9-6, 1-1 Big Ten), who gained their first Big Ten victory since joining the conference this season. Rutgers led the entire game and had its biggest advantage at 30-16 near the end of the first half. Penn State got within one twice, at 45-44 and 47-46. Mack hit two foul shots to put Rutgers up 49-46 with 27.0 to play.

Newbill missed a 3-pointer and Jack was fouled on the rebound. He made 1 of 2 free throws with 9.8 seconds remaining to clinch it. The Nittany Lions return home to the Bryce Jordan Center Tuesday, Jan. 6 to host Michigan in its Big Ten home opener.

- D.J. Newbill and Brandon Taylor led the offense with double digit scoring. Newbill led all scorers with a game-high 14 points.
- Through 15 games, Penn State has had seven decided by five points or fewer, having won all but tonight's matchup against the Scarlet Knights.
- PSU limited the Scarlet Knights to 16 percent from the field in the second half (4-25), while also holding Rutgers to 17 percent from behind the arc (1-6).
- Despite trailing by as many as 14 in the first half and 11 at the intermission, Penn State rallied within one, 47-46, in the final minute of play, but could not complete the comeback in a 50-46 setback to the Scarlet Knights.
- In the 67th meeting between the two teams, Penn State moved to 37-30 all-time in the series against Rutgers.
- The Scarlet Knights also maintain a 21-13 edge at home in the RAC.
- D.J. Newbill overcame a slow offensive first half to finish with a gamehigh 14 points. He's recorded double-figure scoring in all 15 games this season.
- With 1,429 career points, Newbill remains 10th all-time on the PSU career scoring list, just 30 points away from matching Tom Hovassee (1986-89) for 9th.
- Newbill also finished tied for second on the squad with five rebounds.
- Geno Thorpe entered the starting lineup for the first time this season and fourth of his career
- Brandon Taylor finished second on the team with 10 points, marking his ninth double figure scoring outing of the season.
- Taylor also led the team in rebounding with seven boards.



### Game 16: Michigan 73, Penn State 64

### Jan. 6, 2015 @ Bryce Jordan Center (University Park, Pa.)

Mie	chigan 73 • 9-6, 2-1														
			Total	3-Ptr											
**	Player	_											Blk		Mir
32			3-5	0-0	2-2	0					0	2	0	1	33
02	Albrecht, Spike g	1	0-4	0-2	0-0	0					6	2	0	0	33
10	Walton Jr., Derrick g		2-7	1-3	7-7	0					3	4	0	1	36
21	Irvin, Zak g		6-9	2-4	3-5	3					2	3	0	1	37
23	LeVert, Caris g		6-8	2-2	4-5	0	4	4	3	18	2	3	1	1	25
03	Chatman, Kameron		2-5	1-1	0-0	1	0	1	0	5	0	0	0	0	6
12	Abdur-Rahkman, M-A		1-1	1-1	0-0	0	0	0	1	3	1	1	0	0	6
24	Dawkins, Aubrey		3-4	2-2	0-0	0	2	2	2	8	0	0	0	0	10
34	Donnal, Mark		0-1	0-0	0-0	0	0	0	1	0	0	0	0	0	
Jav Payer         F           2 Doyle, Ricky         f           2 Doyle, Ricky         f           2 Doyle, Ricky         f           2 Mator, Dynerick         g           1 Waton Jr., Derrick         g           2 More, N., Derrick         g           21 Trinn, Zak         g           21 Chartman, Nameron         g           21 Chartman, Nameron         g           22 Obulkr, Rahkman, M-A         34           24 Bieffeld, Max         g           Totals         Abdur-Rahkman, M-A           24 Bieffeld, Max         g           Totals         -7 557% 2004           Trins ist nait:         -2 557% 2004           17% ist nait:         -6 7 557% 2004           10 Taylor, Foradon         f           10 Same, Snovon         g           13 Torpe, Geno         1           Toral         -8 32.1% 2014           13 Torpe, Geno         1           Toral         -8 32.1% 2014           10 Toral         -8 32.1% 2		1-1	0-0	0-0	0	1	1	2	2	0	0	0	0	7	
$\begin{array}{c c c c c c c c c c c c c c c c c c c $															
_	Totals		24-45	9-15	16-19	6	25	31	14	73	14	15	1	4	200
3FG FT	% 1st Half: 6-7 85.7% 2n % 1st Half: 6-7 85.7% 2n	d	half: 3	-8 37.5	% Gan	ne:	9-15	60	.0%						
$\begin{array}{cccccccccccccccccccccccccccccccccccc$															
	Playor	1		EC-ECA	ET-ETA				DE	тр		то	DIL	C+I	Mi
								2	2						
		1													
		1													
13			2-0	0-2	4-4				4	8	2		0	1	2.
_		-	22-52	7-20	12-19				20	64	11		4	5	200
3FG	· · · · · · · · · · · · · · · · · · ·	d	half: 13 half: 4	-25 52.0 -11 36.4	I% Gan	ne: 2 ne:	22-53 7-20	41	.5%	0.1		10	İ		Deadt
Fech Atte	nical fouls: Michigan-None. Penn ndance: 5342 re by periods 1st higan 36	13	2nd Te	ne. otal					Paint	T/	0 0	2nd	e Bri	ist	Benc
	n State 29	I		54			PSU	1	24	1	1	9 5		5	18 33
Large	FG - MICH 2nd-00:40, PSU 2nd-00:3 est lead - MICH by 10 2nd-14:52, PS I led for 33:39. PSU led for 03:57. G	iu	by 4 1st-	07:17. ed for 02:2	14.					ore ti ad ch			es. times		

**UNIVERSITY PARK, Pa. (AP)** - D.J. Newbill scored 20 points and John Johnson added 16, but the Penn State men's basketball team fell to Michigan 73-64, Tuesday night at the Bryce Jordan Center.

The Wolverines' Caris LeVert scored 18 points, while Zak Irvin added 17 and Michigan converted on free throws down the stretch to hold off the Nittany Lions. Michigan also had a 31-26 rebounding edge on Penn State as Irvin pulled down nine.

It was the Big Ten home opener for Penn State, which fell to 0-3 in conference play and 12-4 overall. Michigan (9-6, 2-1 Big Ten), relied on 3-point shooting from Irvin, LeVert and Aubrey Dawkins who each had two as the Wolverines were 9 of 13 from 3-point range and 24 of 45 overall.

Each team was stale offensively to open the second half, but Penn State rallied with a 12-2 run that featured slams from Donovon Jack and Jordan Dickerson, and a Newbill 3-pointer and a nifty drive through the lane to tie the game at 53 at the 7:36 mark.

### **POSTGAME NOTES**

- The Nittany Lions had an eight-game Bryce Jordan Center winning streak snapped, dating back to the CBI last season. They opened the year 7-0 on their home floor.
- Penn State earned its first lead of the game following a 14-4 run during a seven-minute stretch in the first half to go up 21-17 after trailing 13-7.
- The Lions went on another lengthy run, this time 12-2 during a four minute stretch midway through the second half, tying the contest at 53 after being down 51-41.
- With D.J. Newbill's 20 points and John Johnson's 16, the Lions have now had at least a pair of players in double-digits in each game this season.
- In the teams' 43rd all-time meeting Penn State now moves to 12-31 vs. Michigan and 1-6 under head coach Patrick Chambers.
- The Nittany Lions are now 7-12 at home vs. the Wolverines.
- DJ. Newbill finished the contest with 20 points, his ninth game with 20plus points this season and 29th on his career... He now has scored in double-digits in all of Penn State's 16 games this season.
- Newbill remains in 10th place in all-time career scoring at Penn State, now with 1,449 points. He needs 10 to reach the No. 8 spot with Tom Hovasse (1,459; 1986-89).
- He also led the team in rebounding with six, the first time he has led the team on the boards this season.
- John Johnson equaled his career best for 3-pointers made with four; he previously hit four treys at Illinois, Jan. 4, 2014.
- Johnson tallied 16 points, one off his season high, and the fifth time with double-digits this season.
- Donvovon Jack recorded his 70th career block making him the ninth Nittany Lion to swat 70 or more shots in a career.
- Jack needs four blocks to move into No. 8 all-time at Penn State with Geary Claxton (74; 2005-08).

### BOX SCORES

Game 17: Indiana 76, Penn State 73 Jan. 13, 2015 @ Assembly Hall (Bloomington, Ind.)

Penn State 73 • 12-5, 0-4 B1G

			Total	3-Ptr			ound								
	Player		FG-FGA	FG-FGA	FT-FTA	Off	Def '	Tot	PF	TP	A	то	Blk	Stl	Mi
05	Jack, Donovon	f	3-3	0-0	4-4	3	1	4	3	10	2	2	0	0	14
10	Taylor, Brandon	f	5-15	1-6	0-0	2	3	5	0	11	4	1	0	0	21
43	Travis, Ross	f	7-8	0-0	0-1	2	6	8	0	14	0	0	0	2	3
02	Newbill, D.J.	g	5-15	0-4	2-3	0	5	5	2	12	6	1	0	1	3
33	Garner, Shep	9	6-16	2-10	0-0	1	3	4	1	14	2	2	0	1	3
00	Banks, Payton	,	0-2	0-2	0-0	0	2	2	3	0	0	0	0	0	1
13	Thorpe, Geno		4-6	1-2	1-1	ō	2	2	2	10	ō	3	õ	3	2
32	Dickerson, Jordan		1-1	0-0	0-0	2	1	3	4	2	0	0	2	0	1
44	Moore, Julian		0-0	0-0	0-2	1	0	1	3	õ	0	0	1	1	-
	Team		0.0	0.0	02	2	1	3	5	Ŭ		0	-	-	
-	Totals		31-66	4-24	7-11	13			18	72	14	9	3	8	20
										, 51			2		
	5 % 1st Half: 15-33 45.5 % 1st Half: 2-13 15.4			-33 48.5 -11 18.2			1-66								Dead
	5 % 1st Half: 2-13 15.4 5 % 1st Half: 2-5 40.0		i half: 2- i half: 5	-11 18.4			4-24 7-11							к	2.1
	1 % 15c Hall. 2-5 40.0	20 2110	a nan	-0 03.2	170 Gali	ne.	/-11	05.	0.70						
In	diana 76 • 13-4, 3-1	B1G													
			Total	3-Ptr		Ret	ound	1s							
	Plaver				FT-FTA				DE	тр		то	Blk	C+1	М
05	Williams, Troy	f	7-12	0-0	1-1	0	4	4	2	15	2	2	0	0	3
30	Hartman, Collin	f f	2-6	2-4	2-2	2	3	5	4	15	3	3	0	0	2
							6	6				2	0		2
01	Blackmon Jr., James	9	4-12	2-6	1-2	0		2	1	11 20	1			1	
04	Johnson, Robert	9	7-11	4-6	2-4	0	2				1	0	0	2	2
11	Ferrell, Kevin (Yogi)	9	3-8	1-5	0-0	1	2	3	2	7	6	2	0	0	3
02	Zeisloft, Nick		0-0	0-0	0-0	0	0	0	1	0	0	0	0	0	
03	Hoetzel, Max		0-0	0-0	2-4	0	1	1	0	2	0	0	0	0	
10			0-0	0-0	0-0	3	0	3	2	0	1	0	0	0	
22	Robinson, Stanford		3-6	0-0	6-6	0	4	4	2	12	1	0	1	0	1
25	Holt, Emmitt		0-0	0-0	1-2	0	0	0	2	1	1	0	0	1	1
	Team					0	2	2							
	Totals		26-55	9-21	15-21	6	24	30	16	76	16	9	1	4	20
FO	% 1st Half: 13-28 46.4	% 2nd	I half: 13	-27 48.1	% Gan	ne: Z	6-55	47.	3%						Dead
	5 % 1st Half: 3-11 27.3			10 60.0			9-21							R	lebou
FT	% 1st Half: 10-13 76.9	% 2nd	i half: 5	-8 62.5	5% Gan	ne: 1	5-21	71.	4%						4
	ials: Mark Whitehead. Eric	C	Chuis Res												
	nical fouls: Penn State-No														
	ndance: 17472														
Atte															
				otal 73			Point	-	In Paint	0 T/		2nd	Fa B B	ist	Bend
Sco	re by periods						- OILIC				~ `				12
Scc Pen	n State	34					PSU		46	1		15		3	
Scc Pen		34 39		76			IND		46 26	1		15 7		.3	12
Scc Pen Ind	n State iana	39							26	1	3	7	1		
Sco Pen Ind	n State	39	37 3	76					26 Sc	1 ore t		7 3 time	i s.	2	

**BLOOMINGTON, Ind. (AP)** - Penn State was led by Ross Travis and Shep Garner, who each had 14, but a late charge from Indiana was enough to hold off the Nittany Lions 76-73 on Tuesday.

The Hoosiers (13-4, 3-1 Big Ten) have won two straight but had to survive a replay review on Brandon Taylor's 3-pointer that would have forced overtime. Officials determined the shot came after the buzzer.

It was not quite enough to snap a four-game losing streak, but Penn State (12-5, 0-4) certainly had a chance. The Nittany Lions cut a 12-point deficit to 76-73 on Travis' basket with 53.1 seconds to go. After a defensive stop, they took possession on a jump ball with 14.6 seconds left. But D.J. Newbill's contested 3 from the left wing was off and after Taylor grabbed the rebound, raced to the arc and made the shot, the refs waved it off.

### **POSTGAME NOTES**

- The Nittany Lions starting lineup of D.J. Newbill, Donovon Jack, Brandon Taylor, Shep Garner and Ross Travis took the court for the eighth time this season (6-2). All five starters finished in double-figure scoring.
- Geno Thorpe posted 10 points, making him the sixth Nittany Lion with double figure scoring, marking the first time PSU has had six in double figures since 12/19/2009 vs. Gardner Webb.
- Penn State scored 18 of its 39 first-half points in the paint, finishing the game with a season-high 46 points in the paint. The mark is the highest since 3/2/14 vs. Wisconsin when the Nittany Lions tallied 50.
- The Nittany Lions have had five one-possession games this season with this standing as the first loss. They won each of their last three games decided by three points or fewer last season for a seven-game streak.
- Eight games this season have been decided by five or fewer points with Penn State winning the first six in non-conference play and dropping the last two to Big Ten teams.
- PSU picked up eight steals against the Hoosiers, marking the fourth time this season the Nittany Lions have recorded at least eight steals.
- D.J. Newbill finished second on the team with 12 points, scoring 10 in the first half alone for his 17th consecutive double-figure scoring outing of the season.
- With 1,461 career points, Newbill moved into ninth on the Penn State career scoring list. He needs 81 more points to match Geary Claxton (2005-08) for eighth all-time.
- Ross Travis finished tied for first on the team with a season-high tying 14 points. It is the first time he has led or shared the lead in the team in scoring since Dec. 7, 2013 when he tallied 20 points vs. Marshall.
- Travis led the team with eight rebounds, including six on the defensive glass. He has led the team in rebounding in 10 of 17 games this season.

### Game 18: Purdue 84, Penn State 77 (ot)

Jan. 17, 2015 @ Bryce Jordan Center (University Park, Pa.)

			Total	3-Ptr			ouni	ds .							
22	Player			FG-FGA	FT-FTA	Off	Def '	Tot		TP		TO	Blk		Mir
12	Edwards, Vince	f	4-8	1-4	2-3	0	1	1	0	11	2	2	0	1	39
44	Haas, Isaac	с	2-3	0-0	1-2	0	1	1	3	5	0	1	1	0	12
00	Octeus, Jon	g	4-7	2-4	3-6	1	3	4	2	13	7	1	0	4	4
21	Stephens, Kendall	g	7-16	6-12	2-5	2	2	4	1	22	3	1	0	0	3
35	Davis, Rapheal	g	2-5	0-1	1-2	3	2	5	5	5	1	1	0	2	3
01	Scott, Bryson		0-0	0-0	0-0	0	0	0	2	0	1	1	0	0	
03	Thompson, P.J.		0-0	0-0	0-0	0	0	0	2	0	0	2	0	0	
05	Smotherman, Basil		0-2	0-0	0-0	0	1	1	0	0	0	0	0	0	
20	Hammons, A.J.		7-11	0-0	7-9	4		12	4	21	0	7	3	0	3
31	Mathias, Dakota		2-6	1-4	2-2	0	0	0	1	7	4	0	1	1	2
	Team					4	3	7							
	Totals		28-58	10-25	18-29	14	21	35	20	84	18	16	5	8	22!
	% 1st Half: 2-3 66.7% nn State 77 • 12-6, 0-		I half: 5-		"% OT:		4 78		6 G	ame:	18-	29 (	52.19	16	8,1
			Total	3-Ptr			ouni								
==	Player		FG-FGA	FG-FGA	FT-FTA	Off	Def '	Tot	PF	TP	A	то	Blk	Stl	Mi
05	Jack, Donovon	f	2-3	0-0	1-2	1	1	2	5	5	0	3	0	1	1
10	Taylor, Brandon	f	3-8	3-3	0-1	1	3	4	3	9	0	1	1	1	29
43	Travis, Ross	f	3-7	0-0	1-2	4		12	4	7	0	2	0	2	3
02	Newbill, D.J.	g	13-23	1-4	10-11	0	3	3	1	37	4	2	0	1	4
33	Garner, Shep	g	1-9	1-6	2-2	2	2	4	2	5	4	2	0	0	3
00	Banks, Payton		2-2	2-2	0-0	1	0	1	1	6	1	2	0	0	14
03	Foster, Devin		1-1	0-0	1-1	0	0	0	0	3	0	0	0	1	4
13	Thorpe, Geno		1-3	1-3	2-2	0	0	0	4	5	0	2	0	0	19
32	Dickerson, Jordan		0-0	0-0	0-0	0	1	1	5	0	0	3	2	1	24
44	Moore, Julian Team		0-0	0-0	0-0	0	0	0	0	0	0	0	0	0	
	Totals		26-56	8-18	17-21	12	19	31	25	77	9	17	3	7	22!
3FG FT Offic Tech	% 1st Half:         12-20         60.0%           % 1st Half:         4-8         50.0%           % 1st Half:         6-7         85.7%           ials:         Glenn Mayborg, Rob Rile         Rob Rile           nical fouls:         Purdue-None.         Per           nical fouls:         Purdue-None.         Per	2nd 2nd	half: 7	-7 57.1 -9 77.8 ey	% OT:	3-1 0-3 4-5	6 0	0.09 0.09 0.09	Ğ	ame: ame: ame:	8-1	8	44.49	16 R	Deadt ebou 0
Flagi Sco	rant 1 Foul on PSU #13 at 12	:03 Lst 25	2nd OT	Total	7		Point		In Paint	0		2nd	Fa	ist	Benc
Purc		34	42 17 33 10		-		PURC		30	i	8	19		4	28
ren	n State	<b>5</b> 4	22 10	1 //			PSU		28	1	9	10	1	в	14

**UNIVERSITY PARK, Pa. (AP)** - Despite 37 points from D.J. Newbill, Purdue slipped past Penn State for an 84-77 overtime victory Saturday afternoon at the Bryce Jordan Center.

Newbill's effort stands as the eighth-most points in a Penn State game all-time and is the most since 1965. Purdue's Kendall Stephens scored 22 points, including a game-tying 3-pointer that sent the game to overtime.

The Boilermakers (11-7, 3-2 Big Ten) trailed throughout the second half, save for one tie, but Stephens' shot from the left corner knotted the score before Purdue outscored Penn State (12-6, 0-5) 17-10 in overtime.

In overtime, Hammons drained a 6-footer and Octeus and Hammons each converted a pair of free throws to give the Boilermakers a 73-67 lead. In the interim, Penn State's Donovon Jack and Jordan Dickerson fouled out and Newbill missed a pair of short, open looks.

- D.J. Newbill led all scorers with a career-high 37 points, setting the record for single-game points by a Penn State player in the Big Ten, passing Joe Crispin's 35 against lowa Jan. 6, 2001. The 37 points stand as the eighthmost scored all-time and the most since 1965 when Bob Weiss tallied 38 vs. Duke.
- With 1,498 total points, Newbill needs 44 points to match Geary Claxton (2005-08) for eighth all-time on the Penn State career scoring list.
- Penn State shot 60 percent from the field in the first half and 50 percent from three-point range, marking the fourth half this season PSU has shot 60 percent or better in a half.
- Devin Foster scored his first career field goal, finishing with career-high three points.
- Ross Travis finished one shy of a career-high mark with a team-high 12 rebounds, grabbing eight in the first half alone.
- With 731 career rebounds, Travis moves into eighth place on the Penn State all-time list, passing Calvin Booth (1995-99). He needs just three more to move into seventh, matching Carver Clinton (1964-66).
- With a team-high two blocks, Jordan Dickerson has blocked multiple shots in five of the last eight games, including a career-high six in the win over George Washington Dec. 14th.

### BOX SCORES

### Game 19: Michigan State 66, Penn State 60

Jan. 22, 2015 @ Breslin Center (East Lansing, Mich.)

			Total	3-Ptr		Reb	ounds							
	Plaver		FG-FGA	FG-FGA	FT-FTA	Off [	Def To	t PF	TP	А	то	Blk	Stil	Min
)2	Newbill, D.J.		10-22	2-6	5-8	0		2 3	27	2	5	0	1	37
10	Taylor, Brandon		3-8	3-7	1-2	0	5	5 1	10	1	1	0	0	33
3	Thorpe, Geno		1-2	0-0	0-0	0	0 1	0 4	2	0	0	0	1	12
13	Garner, Shep		3-7	2-5	1-4	1		4 4	9	2	1	0	2	29
3	Travis, Ross		0-2	0-0	0-2	2		5 2	0	0	2	0	2	30
0	Banks, Payton		0-1	0-1	0-0	0		0 2	0	0	0	0	0	10
13	Foster, Devin		2-2	0-0	2-2	3		5 0	6	2	0	0	1	22
15	Jack, Donovon		0-1	0-0	2-2	1		2 2	2	0	1	0	0	12
12	Dickerson, Jordan		0-0	0-0	2-2	0		0 4	2	0	1	0	0	9
14	Moore, Julian		1-2	0-0	0-0	0		1 2	2	0	1	0	0	6
	Team					1		2 1		-	1	_	-	
	Totals		20-47	7-19	13-22	8	18 2	6 25	60	7	13	0	7	200
FT	i % 1st Half: 3-13 23.1 % 1st Half: 7-12 58.3 chigan State 66 • 13	% 2n	d half: 6	-6 66.7 -10 60.0		ne: 7 ne: 1	3-22	36.8% 59.1%					ĸ	eboun 5
			Total	3-Ptr		Reb								
	Player				ET-ETA			t PF	TP	A	то	Blk	Stil	Min
	Player Bess, Javon			3-Ptr FG-FGA 0-0	FT-FTA 0-0		Def To		TP	A 0		Blk	Stl	Min 11
12	Bess, Javon	•	FG-FGA	FG-FGA		Off [	Def To 2				TO 3 0			11
12 10			FG-FGA 0-1	FG-FGA 0-0	0-0	Off [	Def To 2	23	0	0	3	0	0	11 32
12 10	Bess, Javon Trice, Travis		FG-FGA 0-1 4-10	FG-FGA 0-0 1-4	0-0 1-4	0 off 1	2 2 5	2 3 6 1 0 1	0 10 12 11	0	3 0	0	0 2	11 32 35
12 10 12	Bess, Javon Trice, Travis Dawson, Branden Schilling, Gavin Valentine, Denzel		FG-FGA 0-1 4-10 4-9	FG-FGA 0-0 1-4 0-0 0-0 0-2	0-0 1-4 4-6 3-4 3-5	Off [ 0 1 5 6 0	2 5 1 5 1 4 1	2 3 6 1 0 1 0 2 5 4	0 10 12 11 11	0 2 2 1 4	3 0 3 1 3	0 0 3 1 0	0 2 2 1 0	11 32 35 21 25
12 10 12 14	Bess, Javon Trice, Travis Dawson, Branden Schilling, Gavin Valentine, Denzel Clark Jr., Marvin		FG-FGA 0-1 4-10 4-9 4-9 4-8 0-0	FG-FGA 0-0 1-4 0-0 0-0 0-2 0-0	0-0 1-4 4-6 3-4 3-5 2-2	Off I 0 1 5 6 0 1	2 5 5 4 1 5	2 3 5 1 0 1 0 2 5 4 2 1	0 10 12 11 11 2	0 2 2 1 4 0	3 0 3 1 3 0	0 0 3 1	0 2 2 1 0 0	11 32 35 21 25 2
12 12 14 15	Bess, Javon Trice, Travis Dawson, Branden Schilling, Gavin Valentine, Denzel Clark Jr., Marvin Ellis III, Alvin		FG-FGA 0-1 4-10 4-9 4-9 4-9 4-8 0-0 0-2	FG-FGA 0-0 1-4 0-0 0-0 0-2 0-0 0-1	0-0 1-4 4-6 3-4 3-5 2-2 0-0	0ff [ 0 1 5 6 0 1 0	Def To 2 5 5 4 1 5 1 0	2 3 6 1 0 1 0 2 5 4 2 1 0 0	0 10 12 11 11 2 0	0 2 2 1 4 0	3 0 3 1 3 0 1	0 0 3 1 0 0 0	0 2 1 0 0	11 32 35 21 25 2 5
02 20 22 34 45 10 13 15	Bess, Javon Trice, Travis Dawson, Branden Schilling, Gavin Valentine, Denzel Clark Jr., Marvin Ellis III, Alvin Forbes, Bryn		FG-FGA 0-1 4-10 4-9 4-9 4-8 0-0 0-2 3-7	FG-FGA 0-0 1-4 0-0 0-0 0-2 0-0 0-1 3-6	0-0 1-4 4-6 3-4 3-5 2-2 0-0 0-0	Off I 0 1 5 6 0 1 0 0 0	Def To 2 5 5 1 4 1 5 1 1 0	2 3 6 1 0 2 5 4 2 1 0 0 1 1	0 10 12 11 11 2 0 9	0 2 2 1 4 0 0	3 0 3 1 3 0 1 2	0 3 1 0 0 0 0	0 2 1 0 0 0 0	11 32 35 21 25 2 5 28
02 20 22 34 45 10 13 15 10	Bess, Javon Trice, Travis Dawson, Branden Schilling, Gavin Valentine, Denzel Clark Jr., Marvin Ellis III, Alvin Forbes, Bryn Costello, Matt		FG-FGA 0-1 4-10 4-9 4-9 4-9 4-8 0-0 0-2 3-7 4-8	FG-FGA 0-0 1-4 0-0 0-0 0-2 0-0 0-1 3-6 0-0	0-0 1-4 4-6 3-4 3-5 2-2 0-0 0-0 0-0 2-2	Off I 0 1 5 6 0 1 0 0 1 0 0 2	Def To 2 5 5 1 4 1 5 1 0 1 0	2 3 6 1 0 1 0 2 5 4 2 1 0 0 1 1 2 4	0 10 12 11 11 2 0 9 10	0 2 1 4 0 0 1 3	3 0 3 1 3 0 1 2 0	0 0 3 1 0 0 0 0 0	0 2 1 0 0 0 0 0	111 32 35 21 25 2 5 28 19
02 20 22 34 45 10 13 15 10	Bess, Javon Trice, Travis Dawson, Branden Schilling, Gavin Valentine, Denzel Clark Jr., Marvin Elis III, Alvin Forbes, Bryn Costello, Matt Nairn Jr., Lourawls		FG-FGA 0-1 4-10 4-9 4-9 4-8 0-0 0-2 3-7	FG-FGA 0-0 1-4 0-0 0-0 0-2 0-0 0-1 3-6	0-0 1-4 4-6 3-4 3-5 2-2 0-0 0-0	Off I 0 1 5 6 0 1 0 0 2 0	Def To 2 5 5 1 4 1 5 1 0 1 0 0	2 3 6 1 0 1 0 2 5 4 2 1 0 0 1 1 2 4 0 3	0 10 12 11 11 2 0 9	0 2 2 1 4 0 0	3 0 3 1 3 0 1 2	0 3 1 0 0 0 0	0 2 1 0 0 0 0	11 32 35 21 25 2 5
12 12 14 15 10 13 15 15	Bess, Javon Trice, Travis Dawson, Branden Schilling, Gavin Valentine, Denzel Clark Jr., Marvin Ellis III, Alvin Forbes, Bryn Costello, Matt Nairn Jr., Lourawls Team		FG-FGA 0-1 4-10 4-9 4-9 4-8 0-0 0-2 3-7 4-8 0-0	FG-FGA 0-0 1-4 0-0 0-2 0-0 0-1 3-6 0-0 0-0	0-0 1-4 4-6 3-4 3-5 2-2 0-0 0-0 2-2 1-2	Off I 0 1 5 6 0 1 0 1 0 2 0 1	Def To 2 5 5 1 4 1 5 1 0 1 0 0 0	2 3 6 1 0 1 0 2 5 4 2 1 0 0 1 1 2 4 0 3 1	0 10 12 11 11 2 0 9 10 10	0 2 1 4 0 1 3 3	3 0 3 1 3 0 1 2 0 0	0 0 3 1 0 0 0 0 1 0	0 2 1 0 0 0 0 0	111 322 355 211 255 25 28 19 222
22 20 22 34 45 30 33 5 10 11 FG 3FG FT	Bess, Javon Trice, Travis Dawson, Branden Schilling, Gavin Valentine, Denzel Cark Jr., Marvin Ellis III, Alvin Forbes, Bryn Costello, Matt Nairn Jr., LouravIs Team Totals % Ist Haff: 1-6 12.5% % Ist Haff: 1-14 78.6%	* * * % 2n % 2n	FG-FGA 0-1 4-10 4-9 4-9 4-8 0-0 0-2 3-7 4-8 0-0 23-54 d half: 14 d half: 5	FG-FGA 0-0 1-4 0-0 0-0 0-2 0-0 0-1 3-6 0-0 0-0 0-0 4-13	0-0 1-4 4-6 3-4 3-5 2-2 0-0 0-0 2-2 1-2 16-25 7% Gan	Off [ 0 1 5 6 0 1 0 0 1 0 2 0 1 16 he: 2 he: 4	Def To 2 5 5 4 1 5 1 5 1 5 1 5 1 5 1 5 1 4 1 5 1 5	2 3 6 1 0 1 0 2 5 4 2 1 0 0 1 1 2 4 0 3 1 9 20 42.6% 30.8%	0 10 12 11 11 2 0 9 10	0 2 1 4 0 1 3 3	3 0 3 1 3 0 1 2 0	0 0 3 1 0 0 0 0 0	022100000000000000000000000000000000000	111 322 35 211 25 28 19 222 200 200
22 20 22 34 15 35 10 35 10 11 FG 3FG FT 0ffic ech 4att	Bess, Javon Trice, Travis Dawson, Branden Schilling, Gavin Valentine, Denzel Clark Jr., Marvin Ellis III, Alvin Forbes, Bryn Costelio, Matt Nairn Jr., Lourawls Team Totals % ist Haif: 1-8 12,57 % ist haif: 9-24 37,57 % ist haif: 1-8 12,57 % ist haif: 1-14 78,67 hait Diran Dorsey, Bill Ex, Itala: Bran Dorsey, Bill Ex, Itala: Bran Dorsey, Bill Ex,	* * * % 2n % 2n % 2n % 2n % 2n % 1st	FG-FGA           0-1           4-10           4-9           4-9           4-9           4-9           23-54           d half: 14           d half: 5           prelifer           pss; TEAM	FG-FGA           0-0           1-4           0-0           0-0           0-1           3-6           0-0           0-1           3-6           0-0           0-1           3-6           0-0           0-1           3-6           0-1           3-6           0-1           3-6           0-1           3-6           0-1           3-6           0-1           3-6           0-1           3-6           0-1           3-6           0-1           3-5           60.0           -11           45.5           Michigar           otal	0-0 1-4 4-6 3-4 3-5 2-2 0-0 0-0 2-2 1-2 16-25 7% Gan 5% Gan	Off I 0 1 5 6 0 1 0 0 2 0 1 1 6 0 0 2 0 1 1 6 0 0 1 1 6 0 0 2 0 1 1 5 5 6 0 1 1 5 6 0 1 1 5 6 0 1 1 5 6 0 1 1 5 6 7 6 1 1 0 1 5 5 6 7 1 1 1 5 7 6 7 1 1 1 5 7 7 7 7 7 7 7 7 7 7 7 7 7 7 7	Def To 2 : 5 10 5 11 4 10 5 1 1 : 0 1 1 : 0 : 0 : 0 : 0 : 0 : 0 : 0 : 0	2 3 5 1 0 1 2 5 4 2 1 0 0 1 1 2 4 0 3 1 9 20 42.6% 30.8% 54.0%	0 10 12 11 11 2 0 9 9 10 10 1 1 666	0 2 1 4 0 0 1 3 3 3 16	3 0 3 1 2 0 0 0 1 3 3 2 0 0 0 1 3 2 1 3	0 0 3 1 0 0 0 0 0 0 1 0 5	0 2 2 1 0 0 0 0 0 0 0 0 0 0 0 0 0 0 0 0	111 322 355 21 25 28 19 22 200 200 200 200 200 6
3FG FT Offic ech (att (tter Sco	Bess, Javon Trice, Travis Dawson, Branden Schilling, Gavin Valentine, Denzel Clark Jr., Marvin Ellis III, Alvin Bellis III, Alvin Costello, Matt Nairn Jr., Lourawis Team Totals % Ist Hair: 1-8 12,57 % Ist Hair: 1-14 78,67 % Ist Hair: 1-14 78,67	* * * % 2n % 2n % 2n % 2n % 2n % 2n % 2n % 2n	FG-FGA           0-1           4-10           4-9           4-8           0-0           23-54           d half: 14           d half: 5           Preifer           >>s; TEAM           32	FG-FGA 0-0 1-4 0-0 0-2 0-0 0-2 0-0 0-1 3-6 0-0 0-0 4-13 i-30 46.7 i-5 60.0 -11 45.5	0-0 1-4 4-6 3-4 3-5 2-2 0-0 0-0 2-2 1-2 16-25 7% Gan 5% Gan	Off I 0 1 5 6 0 1 0 0 2 0 1 1 6 0 0 2 0 1 1 6 0 0 1 1 5 6 0 0 1 1 5 6 0 0 1 1 5 6 0 0 1 1 5 6 0 0 1 1 5 6 0 0 1 1 5 6 0 0 1 1 5 6 0 0 1 1 5 6 0 0 1 1 5 6 6 0 0 1 1 5 6 6 0 0 1 1 5 6 6 0 0 1 1 5 6 6 0 0 1 1 5 6 6 0 0 0 1 1 5 6 6 0 0 0 1 1 5 6 6 0 0 0 1 1 5 6 6 0 0 0 1 1 5 6 6 0 0 0 1 1 5 6 6 0 0 0 1 1 5 7 6 7 6 7 6 7 7 7 7 7 7 7 7 7 7 7 7 7	Def To 2 5 5 1 5 1 5 1 1 0 1 0 1 0 0 23 3 -54 -13 5 6-25 0	2 3 5 1 0 1 0 2 5 4 2 1 0 0 1 1 2 4 0 3 1 9 20 42.6% 30.8% 54.0%	0 10 12 11 11 2 0 9 9 10 10 1 1 666	0 2 2 1 4 0 0 1 3 3 16	3 0 3 1 2 0 0 1 3 1 2 0 0 1 3	0 0 3 1 0 0 0 0 0 1 0 5	0 2 2 1 0 0 0 0 0 0 0 0 0 0 0 0 0 0 0 0	111 322 355 21 255 28 19 222 200 Deadba

**EAST LANSING, Mich. (AP)** - Despite a game-high 27 points from D.J. Newbill, Michigan State slipped past Penn State in a 66-60 decision on the road in East Lansing Wednesday evening.

Newbill, the nation's No. 4 scorer, had 18 of his 27 points in the second half and nearly gave the Nittany Lions (12-7, 0-6) their first win since Dec. 22.

Branden Dawson had 12 points, 10 rebounds and three blocked shots to help Michigan State outlast Penn State. Gavin Schilling added 11 points and 10 rebounds for the Spartans (13-6, 4-2 Big Ten). Denzel Valentine scored 11 points and Travis Trice and Matt Costello 10 each.

The Nittany Lions battled back from an eight-point first half deficit to tie the game at 37-37 in the opening part of the second half. Despite keeping it tight, a technical foul on frustrated Penn State coach Patrick Chambers helped Michigan State pull away when the game was tied for the final time at 51. A short jumper from Valentine with 4:04 left gave the Spartans the lead for good at 53-51.

- D.J. Newbill and Brandon Taylor paced the offense with double figure scoring, led by a game-high 27 points from Newbill.
- Eight different Nittany Lions contributed at least two points, with a total of 10 seeing time on the court.
- The Nittany Lions trailed by as many as eight, but tied up the game seven times in the second half alone. They were never able to take the lead.
- The last five games have been decided by an average of fewer than six points (5.8), with two being separated by three and four points (Rutgers, Indiana).
- Penn State committed just three turnovers in the opening frame while converting eight points off of eight MSU miscues in the first half.
- The Nittany Lions shot 42.6 percent from the floor for the game and 57.9
  percent in the second half.
- After shooting 23 percent from behind the arc in the first half, the Nittany Lions improved to 67 percent in the second half, going 4-for-6 from 3-point range.
- Big Ten leading scorer D.J. Newbill posted his 19th consecutive double digit scoring outing, leading the team with 27 points.
- With 27 points, he has recorded 20-plus scoring 11 times this season, including in four of the last six games.
- With 1,525 career points, Newbill remains in sole possession of ninth place on the Penn State scoring list. He needs just 17 more points to match Geary Claxton (2005-08) for eighth all-time. He is one of nine players score at least 1,500 points in their Penn State career.
- Newbill has tallied 64 points in his last two games (37 vs. Purdue).
  Devin Foster came off the bench for a career-high night, seeing 22 min-
- tes on the court.
  Foster posted a career-high six points by going 2-2 from the floor and 2-2
- from the free throw lineFoster shared the team highs in rebounds (5) and assists (2).