

IOWA HAWKEYES

12-12 Overall, 3-8 Big Ten

3 FINAL FOURS | 8 BIG TEN CHAMPIONSHIPS | 2 BIG TEN TOURNAMENT TITLES | 25 NCAA TOURNAMENTS

IOWA (12-12, 3-8) vs. PENN STATE (15-9, 5-6)

Feb. 3, 2018 // University Park, Pa. // Bryce Jordan Center // 5:07 p.m. CT

IOWA HAWKEYES

Pos.	No.	Name	Ht.	Wt.	Yr.	Hometown	Statistical Summary
G	3	Jordan Bohannon	6-0	190	So.	Marion, Iowa	14.0 ppg, 2.0 rpg, 5.4 apg
G	4	Isaiah Moss	6-5	205	RS-So.	Chicago, III.	11.2 ppg, 2.1 rpg, 2.0 apg
F	51	Nicholas Baer	6-7	210	RS-Jr.	Bettendorf, Iowa	6.3 ppg, 5.2 rpg, 1.8 apg
F	5	Tyler Cook	6-9	255	So.	St. Louis, Mo.	15.1 ppg, 6.8 rpg, 1.5 apg
С	55	Luka Garza	6-11	235	Fr.	Washington, D.C.	11.0 ppg, 6.7 rpg, 1.2 bpg
Head Coach: Fran McCaffery (Penn, 1979); Eighth Season at Iowa (149-113); 21st Season Overall (400-290)							

PENN STATE NITTANY LIONS

Pos.	No.	Name	Ht.	Wt.	Yr.	Hometown	Statistical Summary
G	10	Tony Carr	6-3	198	So.	Philadelphia, Pa.	19.6 ppg, 4.5 rpg, 4.9 apg
G	33	Shep Garner	6-2	187	Sr.	Chester, Pa.	10.2 ppg, 2.0 rpg, 1.4 apg
F	23	Josh Reaves	6-4	210	Jr.	Fairfax, Va.	11.7 ppg, 4.6 rpg, 2.5 spg
F	24	Mike Watkins	6-9	246	RS-So.	Philadelphia, Pa.	12.9 ppg, 9.9 rpg, 2.7 bpg
F	22	Lamar Stephens	6-7	218	So.	North Wales, Pa.	15.3 ppg, 6.3 rpg, 1.8 apg
Head Coach: Pat Chambers (Philadelphia, 1994): Seventh Season at Penn State (102-118): Ninth Season Overall (144-146)							

GAME #25 STORYLINES

- Fran McCaffery won his 400th career game in 22 seasons as a head coach with Tuesday night's 94-80 triumph over Minnesota.
- All 12 of lowa's wins this season have come when scoring 80 points or more. lowa has scored 94+ points in multiple Big Ten games in the same season (Illinois and Minnesota) for the first time since 1994-95.
- Jordan Bohannon has made five or more 3-pointers in each of lowa's last five true road games. He made five at Iowa State, at Maryland, Illinois, at Rutgers, and six at Nebraska last Saturday. Bohannon is the sixth player and the only from a major conference to make five or more triples in five straight road games over the last 20 years. He ranks ninth in career 3-pointers made at lowa, making 158 triples in his first 58 games.
- Six Hawkeyes scored in double figures in Tuesday's win over Minnesota, marking the second time this season and first time since the opener versus Chicago State (Nov. 11).
- lowa made 12 3-pointers in Tuesday's victory over Minnesota. The 12 triples are the most by the Hawkeyes in a Big Ten game this season and second highest total of the season (13 vs. Southern).
- Sophomore Jordan Bohannon enters Saturday's game at Penn State having made 30 consecutive free throw attempts, dating back to Jan. 4 (Ohio State). Chris Street is Iowa's record holder, making 34 straight free throws in 1993.
- Luka Garza is a two-time Big Ten Freshman of the Week honoree (Nov. 13 and Jan. 2). Garza ranks first among Big Ten freshmen in rebounding (6.7) and second in field goal percentage (.574).
- Freshman forward Luka Garza has scored in double figures in nine of the last 14 games.
- Jordan Bohannon has six 10+ assists games in his career, which ties Cal Wulfsberg for the most by a Hawkeye in program history. Bohannon's six career double-doubles -- all in points and assists -- are the most in program history.
- Tyler Cook has 46 dunks this season, including a season-best six in a win over Drake.
- lowa has played only two games this year with a full roster (Drake and Southern Utah).
- lowa's top four scorers are underclassmen, with all four averaging double figures.
- The Hawkeyes registered their third largest comeback in school history, and second largest on the road, when they rallied from a 20-point deficit at Illinois on Jan. 11.

2017-18 SCHEDULE/RESULTS

<u>Date</u>	Opponent (TV)	<u>Time</u>
Nov. 10	Chicago State	W, 95-62
Nov. 12	Alabama State ^	W, 92-58
Nov. 16	Grambling State	W, 85-74
Nov. 20	vs. Louisiana #	L, 71-80
Nov. 21	vs. South Dakota State #	L, 72-80
Nov. 22	vs. UAB #	W, 95-85
Nov. 28	at Virginia Tech %	L, 55-79
Dec. 2	Penn State	L, 73-77
Dec. 4	at Indiana	L, 64-77
Dec. 7	at Iowa State +	L, 78-84
Dec. 10	Southern	W, 91-60
Dec. 16	vs. Drake *	W, 94-60
Dec. 19	Southern Utah	W, 92-64
Dec. 22	vs. Colorado!	W, 80-73
Dec. 29	Northern Illinois	W, 98-75
Jan. 2	Michigan	L, 68-75
Jan. 4	Ohio State	L, 81-92
Jan. 7	at Maryland	L, 73-91
Jan. 11	at Illinois	W, 104-97 (OT)
Jan. 17	at Rutgers	L, 64-80
Jan. 20	#3/3 Purdue	L, 64-87
Jan. 23	Wisconsin	W, 85-67
Jan. 27	at Nebraska	L, 84-98
Jan. 30	Minnesota	W, 94-80
Feb. 3	at Penn State (BTN)	5:07 p.m.
Feb. 6	Michigan State (ESPN)	8 p.m.
Feb. 10	at Ohio State (BTN)	5:07 p.m.
Feb. 14	at Michigan (BTN)	5:31 p.m.
Feb. 17	Indiana (ESPN/2)	1 p.m.
Feb. 21	at Minnesota (BTN)	8 p.m.
Feb. 25	Northwestern (BTN)	6:30 p.m.

all times listed are central

- ^ -- Cayman Islands Classic Preliminary Game
- # -- Cayman Islands Classic Cayman Islands
- % -- Big Ten/ACC Challenge
- + -- Iowa Corn Cy-Hawk Series
- * -- The Hy-Vee Classic Des Moines, Iowa
- ! -- Played in Sioux Falls, South Dakota
- \$ -- Big Ten Tournament New York City

PRONUNCIATION GUIDE

Kirk Speraw	SPEAR-awe
Nicholas Baer	BAY-IR
Maishe Dailey	MAY-she
Luka Garza	LOU-kah
Ryan Kriener	KREEN-ir
Jack NungeNONE-gee (rhymes	with bungee)
Cordell Pemsl	PEM-sul
Dom Uhl	YULE

MULTIMEDIA GAME INFORMATION

TELEVISION

• BTN

Wayne Randazzo (PxP) Jon Crispin (analyst)

MOBILE APPS/ONLINE BTN2GO

- Hawkeye Radio Network
- Sirius 83, XM 83

Gary Dolphin (PxP) Bob Hansen (analyst)

LIVE STATISTICS

Gametracker

hawkeyesports.com







	INSIDE T	ie num	BERS
		IOWA	PSU
	Scoring Average	81.2	76.0
	Scoring Defense	77.5	67.2
	Scoring Margin	+3.7	+8.8
	FG%	.482	.465
	FG% Defense	.451	.418
	FT%	.685	.700
	3-PT FG%	.385	.379
	3-PT FG% Defense	.361	.349
	Rebound Margin	+5.3	+3.3
	Assists Per Game	18.8	14.1
	Turnovers Per Game	13.4	12.8
	Steals Per Game	5.5	7.9
	Blocks Per Game	4.6	5.6
I			

Blocks Per Gam		4.6			5.6
MISCE	i,I,E,	ANO	US S	TAT	5
Double-Figure Sco	oring Ga	mes			
Player Tyler Cook	1/1/1	15 16	16-17	17-18	
Tyler Cook				18	37
Jordan Bohannon Isaiah Moss			17 9	16 15	33 24
Cardall Damel			15	7	22
Nicholac Paor		5	10	7 5	20
Luka Garza	1			13	13
Dom Uhl Brady Ellingson	1	7 1 1	1 6	1	9 8
Brady Ellingson Ahmad Wagner		1	4		6
Jack Nunge				1 6	6
Jack Nunge Maishe Dailey Ryan Kriener			2	3	3 2
20-Point Scoring (Samos				
Player	14-15	15-16	16-17	17-18	Career
Jordan Bohannon Tyler Cook Isaiah Moss			5	6	11
Tyler Cook			2	7	9
Brady Ellingson		1	1 1	2	3 2
Luka Garza				2	2
Double-Figure Rel	boundii	ng Game	es		
Player Nicholas Baer	14-15	15-16	16-17	17-18	Career
Nicholas Baer			6	3	9
Tyler Cook			3	5 5	8 5
Cordell Pemsl			2	1	3
Dom Uhl		1	1		2
Double-Doubles					
Player	14-15	15-16		17-18	Career
Tyler Cook Jordan Bohannon			2	5 3	7 6
Michalac Rage			3	1	4
Luka Garza				4	4
Dom Uhl Cordell Pemsl		1	1		1
Corden Perrisi			1		1
4+ Three-Pointer	Games.				
Player	14-15	15-16	16-17 8	17-18 11	
Jordan Bohannon Isaiah Moss			2	4	6
Isaiah Moss Nicholas Baer Brady Ellingson		1	3		4
Brady Ellingson			2		2
5+ Assists Games.					_
Player Jordan Bohannon	14-15	15-16	16-17 20	17-18 14	
Brady Ellingson			20	14	3
			2	1	3
Isaiah Moss			1	2 1	3 2
Ahmad Wagner			1 1	1	1
Isaiah Moss Cordell Pemsl Ahmad Wagner Dom Uhl			1		1
Tyler Cook				1	1
3+ Steals Games					
Plaver	14-15	15-16			
Nicholas Baer Jordan Bohannon				8	8
Cordell Pemsl				3 2	3 2
Jack Nunge				2	2
Tyler Cook				2	2
Isaiah Moss Dom Uhl			1	2	2 1
Ahmad Wagner			1		1
Luka Garza				1	1
3+ Blocks Games.					
Player	14-15	15-16	16-17	17-18	Career
Nicholas Baer		1	6	1	8
Luka Garza Dom Uhl		1	1	4	4 2
Ryan Kriener			2		2
Jack Nunge				2	2
Ahmad Wagner Cordell Pemsl			1 1		1 1
zorach zenior			-		-
			_		

2017-18 MARGIN OF VICTORY/DEFEAT												
Points	1	2	3	4	5	6	7	8	9	10+	15+	20+
Wins	0	0	0	0	0	1	1	0	0	3	1	6
Losses	0	0	0	1	0	1	1	1	1	4	1	2

THE SETTING

Iowa (12-12, 3-8) hits the road this weekend with a contest at Penn State (15-9, 5-6). Tipoff is set for 5:07 p.m. (CT) on Saturday inside the Bryce Jordan Center in University Park, Pennsylvania.

ON THE AIR

Radio: Iowa games are broadcast on the Hawkeye Radio Network. Gary Dolphin handles the play-by-play, along with color commentator Bob Hansen. The network includes more than 40 stations that blanket the state of Iowa and include portions of Illinois, Nebraska, Minnesota, Missouri and Wisconsin. The Hawkeye Radio Network coverage includes a 60-minute pregame show.

TV: Saturday's game will be televised nationally on BTN (BTN2GO). Wayne Randazzo and Jon Crispin will call the action.

<u>HAWKEYES TOP MINNESOTA TUESDAY NIGHT IN IOWA CITY</u>

Six Hawkeyes scored in double figures in a 94-80 win over Minnesota Tuesday night on Mediacom Court at Carver-Hawkeye Arena in Iowa City.

- · For the second time this season and first time since the season opener on Nov. 11, six Hawkeyes netted double figures: Jordan Bohannon (20), Tyler Cook (17), Isaiah Moss (16), Nicholas Baer (10), Luka Garza (10), and Cordell Pemsl (10).
- · Cook posted his team-leading fifth double-double of the season and seventh of his career (17 points and 10 rebounds). Cook has posted double-doubles in four of the last six games (Illinois, Rutgers, Nebraska, and Minnesota).
- In addition to his team-best 20 points, Bohannon was credited with a game-high 10 assists for his sixth career double-double -- all in points and assists. His six career double-doubles in points and assists are the most in program history.
- lowa shot a blistering 55 percent from the field (33-of-60) and 48 percent from 3-point range (12-of-25), while Minnesota shot 44.8 percent from the field (30-of-67) and 28 percent from 3-point range (7-of-25). The Hawkeyes' 12 triples are the most they have sank in a Big Ten game this season and second highest total overall (13 vs. Southern).
- lowa scored 57 second-half points, the most points scored in the second half of a Big Ten game since scoring 62 at Illinois on March 4, 1990.
- Redshirt junior Brady Ellingson (concussion) and sophomore forward Ryan Kriener (concussion) did not play. Kriener has missed the last four games, while Ellingson has missed the last three.
- Three Gophers scored double figures: Jordan Murphy (21), Davonte Fitzgerald (16), and Isaiah Washington (15). Murphy also pulled down a game-best 17 rebounds. Minnesota only played eight players. Amir Coffey and Gaston Diedhiou did not play due to injury.

2017_1	e tov	TA HAV	MEVE	: DAG	1050

No.	Name	Pos.	Ht.	Wt.	Yr.	Hometown (High School)
0	Ahmad Wagner	F	6-7	235	Jr.	Yellow Springs, Ohio (Wayne)
1	Maishe Dailey	G	6-7	195	So.	Beachwood, Ohio (Beachwood)
2	Jack Nunge	F	6-11	225	Fr.	Newburgh, Ind. (Castle)
3	Jordan Bohannon	G	6-0	180	So.	Marion, Iowa (Linn-Mar)
4	Isaiah Moss	G	6-5	205	So.^	Chicago, III. (Simeon)
5	Tyler Cook	F	6-9	255	So.	St. Louis, Mo. (Chaminade Prep)
11	Charlie Rose	G	6-4	190	Sr.	Elmhurst, Ill. (York Community)
13	Austin Ash	G	6-2	160	Fr.	Cedar Rapids, Iowa (Mount Vernon)
15	Ryan Kriener	F	6-9	250	So.	Spirit Lake, Iowa (Spirit Lake)
20	Riley Till	F	6-7	200	Fr.^	Dubuque, Iowa (Wahlert)
24	Brady Ellingson	G	6-4	196	Jr.^	Menomonee Falls, Wis. (Hamilton)
25	Dom Uhl	F	6-9	220	Sr.	Frankfurt, Germany (Point Pleasant Beach, NJ)
30	Connor McCaffery	G	6-5	200	Fr.	Iowa City, Iowa (West)
35	Cordell Pemsl	F	6-8	240	So.	Dubuque, Iowa (Wahlert)
51	Nicholas Baer	F	6-7	210	Jr.^	Bettendorf, Iowa (Bettendorf)
55	Luka Garza	F	6-11	235	Fr.	Washington, D.C. (Maret)

Head Coach: Fran McCaffery

Assistant Coaches: Kirk Speraw, Sherman Dillard, Andrew Francis



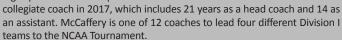


HEAD COACH FRAN McCAFFERY

Fran McCaffery, who is signed through the 2023 season, is in his eighth season as the head basketball coach at the University of Iowa and his 22nd year overall as a college head coach. McCaffery has reached the 20-win plateau eight of the last 11 seasons, including four of the last five years.

McCaffery spent five seasons (2005-10) as the head coach at Siena, six years at UNC-Greensboro (1999-2005) and three seasons at Lehigh (1985-88) before joining the Hawkeyes.

McCaffery has three decades of Division I coaching experience. He completed his 35th season as a



McCaffery, 57, holds a career mark of 400-289 (.580) and guided his teams to 11 postseason appearances (seven NCAA and four NIT). He is 149-113 (.569) at Iowa. McCaffery led Iowa to NCAA Tournament victories in two of the last three years (2015 and 2016), the first time Hawkeye teams have won tournament games in consecutive seasons since 1996-97.

Since taking over the Iowa program in 2010, the Hawkeyes have earned six postseason tournament berths (3 NCAA, 3 NIT). McCaffery coached Iowa to 25 victories in 2013, equaling the second-most win total in program history. McCaffery has guided five different Hawkeyes to all-conference honors, including four straight first team honorees. The last time Iowa had four consecutive first-team all-league honorees was 1945-48.

McCaffery has posted upper division finishes in each of the past five seasons at Iowa and 17 of 21 seasons as a head coach. He has posted 20 wins or more eight of the last 11 seasons, including four of the last five years at lowa (2013, 2014, 2015, and 2016).

McCaffery and the Hawkeyes have made Carver-Hawkeye Arena one of the most feared arenas to play nationally. Fans have embraced McCaffery and his team's style of play with attendance increasing by more than 50 percent since 2010. The Hawkeyes boast a 73-17 (.811) home record the last five seasons, which includes a school-record 18 wins in 2014.

McCaffery's five years at Siena were the best in its 70-year history. He led the Saints on an incredible run that ended with three straight Metro Atlantic Athletic Conference championships and NCAA Tournament appearances. In so doing, Siena became the only program in the country to win its regular season and postseason title 2008-10.

McCaffery's Saints owned a 112-51 (.687) record in his five years with the program. He guided the Saints to four consecutive 20-win seasons.

The 2009 MAAC Coach of the Year and 2010 District I Coach of the Year is the third winningest coach, by percentage, in league history (68-22, .756). He is the only coach to guide a MAAC program to two NCAA Tournament wins. McCaffery led his 2008 and 2009 teams to first round NCAA Tournament victories over Vanderbilt and Ohio State, respectively.

In his final two seasons at Siena, he coached the Saints to back-to-back 27-win campaigns and boasted a combined 39-3 (.929) record against MAAC opponents, which included MAAC Tournament contests.

McCaffery began his coaching career as an assistant at Penn (1982-83) and Lehigh (1983-85). After three seasons as head coach at Lehigh, he spent 11 seasons as an assistant at Notre Dame (1988-99).

McCaffery played basketball at Wake Forest his freshman year (1977-78) and then concluded his collegiate playing career at Penn his final three seasons (1979-82).

He earned his B.S. degree in Economics from The Wharton School (Penn) in 1982. McCaffery also earned a Master of Education from Lehigh in 1985.

COACHING HONORS

NABC District I Coach of the Year, 2009-10 MAAC Coach of the Year, 2008-09

HEAD COACHING EXPERIENCE

Lehigh (1985-88):	.49-39 (.557); 8-6 (.571) League
UNC-Greensboro (1999-05)	.90-87 (.508); 49-47 (.510) League
Siena (2005-10)	.112-51 (.687); 68-22 (.756) League
Iowa (2010-present):	. 149-113 (.569); 67-70 (.489) League



Born: May 23, 1959 Philadelphia, Pa. Hometown: **High School:** LaSalle, 1977

College: B.S. in Economics, The Wharton School (Penn), 1982

Master of Education, Lehigh, 1985

Family: Wife, Margaret

Sons, Connor, Patrick and Jonathan Francis

Daughter, Marit Katherine

Brother, Jack (sportswriter in Philadelphia area)

Coaching Honors

MAAC Coach of the Year, 2009

NABC District I Coach of the Year, 2009-10

Coaching History (30 years)

1982-83	Assistant Coach, Penn
1983-85	Assistant Coach, Lehigh
1985-88	Head Coach, Lehigh

1988-99 Assistant Coach, Notre Dame 1999-05 Head Coach, UNC-Greensboro

2005-10 Head Coach, Siena

2010-present Head Coach, University of Iowa

Coaching Chart

Overall (21 seasons): 400-290 (.580) At Iowa (eight seasons): 149-113 (.569) At Siena (five seasons): 112-51 (.688) At UNCG (six seasons): 90-87 (.508) At Lehigh (three seasons): 49-40 (.551) NCAA Tournament (eight appearances*): 4-8

NIT (four appearances): 6-4

*McCaffery is the first coach to bring three different programs from one-bid leagues to the NCAA Tournament (conferences that sent just one team the year his program advanced).

McCaffery in Postseason Play

1988	NCAA Tournament Lehigh
1989	NCAA Tournament Notre Dame
1990	NCAA Tournament Notre Dame

1992 NIT - - Notre Dame 1997 NIT - - Notre Dame

2001 NCAA Tournament -- UNC-Greensboro

NIT - - UNC-Greensboro 2002 2008 NCAA Tournament -- Siena 2009 NCAA Tournament -- Siena 2010 NCAA Tournament -- Siena

NIT -- Iowa 2012 2013 NIT -- Iowa

2014 NCAA Tournament -- Iowa 2015 NCAA Tournament -- Iowa 2016 NCAA Tournament -- Iowa

2017 NIT -- Iowa

Playing Experience

Wake Forest, 1977-78 Penn, 1979-82







Big Ten Standings/Schedule

Team	Big Ten	Pct.	Overall	Pct.
Purdue	11-0	1.000	22-2	.917
Ohio State	10-1	.909	19-5	.792
Michigan State	e 9-2	.818	21-3	.875
Nebraska	7-4	.636	16-8	.667
Michigan	6-4	.600	17-6	.739
Penn State	5-6	.455	15-9	.625
Indiana	5-6	.455	12-11	.522
Northwestern	4-5	.444	13-9	.591
Maryland	4-7	.364	15-9	.625
Wisconsin	3-6	.333	10-12	.455
Minnesota	3-8	.273	14-10	.583
IOWA	3-8	.273	12-12	.500
Illinois	2-8	.200	12-11	.522
Rutgers	2-9	.182	12-12	.500

Thursday, Feb. 1

Northwestern at Wisconsin, 7:30 p.m.

Saturday, Feb. 3

Minnesota at Michigan, 1:30 p.m. Purdue at Rutgers, 3 p.m.

IOWA at Penn State, 5 p.m.

Michigan State at Indiana, 7 p.m.

Sunday, Feb. 4

Illinois at Ohio State, 11 a.m. Wisconsin at Maryland, Noon

Monday, Feb. 5

Indiana at Rutgers, 6 p.m.

All times are central

	National 1	Rank	ings
AP I	Poll	USA	A Today Poll
Jan.	29	Jan.	. 29
1.	Villanova	1.	Villanova
2.	Virginia	2.	Virginia
3.	Purdue	3.	Purdue
4.	Duke	4.	Michigan State
5.	Michigan State	5.	Duke
6.	Xavier	6.	Xavier
7.	Kansas	7.	Kansas
8.	Cincinnati	8.	Cincinnati
9.	Arizona	9.	Arizona
10.	Texas Tech	10.	Texas Tech
11.	Auburn	11.	West Virginia
12.	Oklahoma	12.	Gonzaga
13.	Saint Mary's	13.	Auburn
14.	Gonzaga	14.	Saint Mary's
15.	West Virginia	15.	Oklahoma
16.	Wichita State	16.	Wichita State
17.	Ohio State	17.	North Carolina
18.	Tennessee	18.	Ohio State
19.	North Carolina	19.	Tennessee
20.	Clemson	20.	Clemson
21.	Kentucky	21.	Rhode Island
22.	Rhode Island	22.	Kentucky

2017-18 IOWA CAPTAINS

Iowa captains are senior Dom Uhl and junior Nicholas Baer.

ALL-TIME SERIES RECORDS

Iowa holds a 29-16 advantage in the series versus Penn State. The Hawkeyes have won nine of the last 14 meetings. Penn State won this season's Big Ten opener in Iowa City, 77-73, on Dec. 2, 2017.

Penn State holds a slim 11-9 edge in games played at University Park. Iowa, on Jan. 4, 1997, was the first visiting team to win (67-59) in Penn State's new arena (Bryce Jordan Center). The Nittany Lions posted a narrow 79-75 triumph over the Hawkeyes in the last meeting at University Park, Pa., on Feb. 17, 2016. Iowa's last victory at Penn State came on Feb. 28, 2015 (81-77 in overtime).

SCOUTING PENN STATE

- Penn State is rated No. 110 in the latest RPI entering Saturday's game versus Iowa. Eleven of the Nittany Lions' 15 victories have come inside the Bryce Jordan Center.
- Penn State was edged, 76-68, in its last game at nationally-ranked Michigan State played Wednesday evening in East Lansing, Michigan. The Nittany Lions led by as many as 12 points in the second half; Michigan State scored 52 second-half points to tally for the win. Tony Carr (28) and Lamar Stephens (18) led the squad in scoring in defeat.
- Wednesday's game at Michigan State concluded a stretch of playing three of four games away from home. Saturday's contest versus lowa begins a stretch of three of four at home for the Nittany Lions.
- All five Nittany Lion starters average double figures: Tony Carr (19.6), Lamar Stephens (15.3), and Mike Watkins (12.9), Josh Reaves (10.7), and Shep Garner (10.2).
- Penn State has lost seven games since Dec. 1, with all but one defeat coming by single digits. The one double-digit defeat came in overtime at home to Minnesota (95-84) on
- Penn State ranks first in the Big Ten in steals (7.9), third in blocked shots (5.6), and fifth in rebounding margin (+3.3). Tony Carr ranks first in the league in scoring (19.6), third in minutes played (34.0), and fifth in assists per game (4.9). Mike Watkins is second in field goal percentage (.682), rebounding (9.9), and blocked shots (3.3), while Josh Reaves is first in steals (2.5). Watkins' field goal percentage ranks fourth nationally.
- The Nittany Lions have seven players who are averaging 17 minutes or more.
- Patrick Chambers is in his seventh season as head coach at Penn State (102-118, .464).

LAST MEETING

Penn State never trailed in a 77-73 win over lowa on Mediacom Court inside Carver-Hawkeye Arena on Dec. 2, 2017, in the Big Ten opener for both teams.

- All 77 of Penn State's points were scored by their starting five, with Lamar Stevens netting a team-best 22 points.
- Tyler Cook posted his first career double-double, registering game bests in scoring (23) and rebounding (12). He also dished out a career-best four assists.
- lowa had the scoring edge around the basket outscoring the Nittany Lions, 42-26, however Penn State drained a season-best 12 triples while limiting Iowa to just four. Penn State made 52 percent of its 3-point attempts.
- Nicholas Baer started his first game of the season. The redshirt junior had five rebounds, two blocked shots, and scored four points.

BIG SECOND HALVES FOR THE HAWKEYES

lowa has scored 50 or more second-half points five times this season, including each of the last two games (50 at Nebraska and 57 versus Minnesota). The 57 second-half points against the Gophers are the most in the second half of a Big Ten game since scoring 62 at Illinois on March 4, 1990.

The last time low ascored 57 or more points in the second half of a Big Ten game, Cheers was the No. 1 rated television show, Pretty Woman was released in the movie theaters, gas was \$1.06/gallon, and minimum wage was \$3.80.

lowa shot 60 percent from the field in the second half against the Gophers and 56 percent against in the final 20 minutes against the Huskers.

Other Iowa games this season in which the Hawkeyes netted 50 points or more include Louisiana (54), Southern (50), and Drake (50).

23. Arizona State

24. Florida

25. Michigan



23. Florida

24. Michigan

25. Arizona State

GARZA SHINES IN FRESHMAN CAMPAIGN

Freshman Luka Garza leads the team in blocked shots (1.2), and is second in rebounding (6.7), double-doubles (4), and field goal percentage (.574), second in free throws made (68) and attempts (105), and is fourth in scoring (11.2). His 6.7 rebounding average and 57.4 shooting percentage ranks first and second, respectively, among Big Ten freshmen this season.

Garza has made 52 of his last 66 free throws (.788), including a stretch of making 14 straight free throws, after starting the season 16-of-39 (.410) from the charity stripe. Additionally, he has shot 50 percent or better from the field in 12 of the last 17 games. Garza posted a team-high 19 and 17 points against No. 3 Purdue and Wisconsin, respectively, on Jan. 20 and Jan. 23. He also snagged 16 boards to register his team-leading fourth double-double in the victory over Wisconsin; the 16 rebounds are the most by a Hawkeye in a single game since Adam Woodbury had 18 against the Badgers on Feb. 24, 2016.

Garza has netted double figures in nine of Iowa's last 14 games. Garza netted 17 of his 19 points in the second half and overtime and snagged 11 rebounds for his team-leading third double-double in Iowa's come-from-behind-victory at Illinois. He was a perfect 9-of-9 from the foul line against the Fighting Illini.

Garza had his best game as a collegiate player against Northern Illinois, going 8-of-8 from the field, including making all three 3-pointers, and 6-of-8 from the charity stripe, scoring a personalbest 25 points. He also denied a season-best five shots. His efforts garnered the forward Big Ten Freshman of the Week accolades for the second time this season (Nov. 13 and Jan. 2).

Against Chicago State on Nov. 10, Garza became the second Hawkeye in the last 20 years to register 16 points and five rebounds in their debut (Aaron White in 2011).

Garza followed up that performance against Chicago State (16 points, 5 rebounds) with a double-double against Alabama State. The native of Washington, D.C., had 11 points and a game-best 13 rebounds. Garza is the fifth Hawkeye to post a double-double in either his first or second game over the last 20 years, joining Dean Oliver, Reggie Evans, Devon Archie, and Aaron White. Garza's efforts in those first two wins garnered the forward Big Ten Freshman of the Week accolades.

COOKIN' WITH TYLER

Tyler Cook ranks first on the team in scoring (15.1), rebounding (6.8), and free throws made (88) and attempted (129).

He had the best game of his collegiate career against UAB (29 points on 8-of-11 shooting from the field and 13-of-16 from the free throw line).

Cook has registered 46 dunks this season (1.9 per game), including a season-best six in Iowa's win over Drake on Dec. 16. Cook had another five dunks in the Hawkeyes' last Saturday at Nebraska.

Cook is tied for seventh in the league in field goal accuracy (.576) and is 12th in rebounding (6.8). The native of St. Louis has a teambest five double-doubles to his credit this season (Penn State, Illinois, Rutgers, Nebraska, and Minnesota). Cook has registered four double-doubles in the last six contests.

Not only has Cook done a good job getting to the free throw line, but making his foul shots. Cook ranks 81st nationally in free throw attempts (129) and 119th in free throw makes (88). He also ranks 36th in field goal percentage (.576).

MAKING THE FREEBIES

Jordan Bohannon has boosted his overall season free throw percentages the last couple weeks by sinking all of his free throws.

Bohannon enters Saturday's contest at Penn State having made 30 straight, dating back to the Ohio State game on Jan. 4. Bohannon's season percentage (.894) ranks second in the Big Ten behind Michigan State's Miles Bridges.

The legendary Chris Street owns the consecutive free throws made school record, making 34 straight over a span of six games (Jan. 2-16, 1993). Street's streak ended when he was killed in an auto accident on Jan. 19, 1993.

MISSING IN ACTION

lowa has played two games this season with a full active roster of 16 (Drake and Southern Utah).

- Connor McCaffery: 20 games (combination of ankle, mono, tonsils)
- Nicholas Baer: first six games (finger)
- Ahmad Wagner: UAB (shoulder) and Colorado (ankle)
- Ryan Kriener: five games (concussion)
- Cordell Pemsl: Southern University (leg laceration)
- Brady Ellingson: three games (concussion)

	LAST THREE GAMES STATISTICS																					
Total 3-Point F-Throw Rebounds																						
##	Player	gp-gs	min	avg	fg-fga	fg%	3fg-fga	3fg%	ft-fta	ft%	off	def	tot	avg	pf	dq	а	to	blk	stl	pts	avg
05	Cook, Tyler	3-3	88	29.3	26-40	.650	0-0	.000	6-11	.545	9	16	25	8.3	9	0	4	4	2	3	58	19.3
03	Bohannon, Jordan	3-3	116	38.7	19-38	.500	11-25	.440	8-8	1.000	0	3	3	1.0	4	0	28	4	0	5	57	19.0
55	Garza, Luka	3-3	73	24.3	12-23	.522	2-5	.400	9-13	.692	8	19	27	9.0	12	1	3	2	2	1	35	11.7
04	Moss, Isaiah	3-3	72	24.0	11-28	.393	7-11	.636	4-4	1.000	1	7	8	2.7	3	0	9	4	0	5	33	11.0
35	Pemsl, Cordell	3-0	68	22.7	11-12	.917	0-0	.000	9-12	.750	1	14	15	5.0	8	0	5	5	1	0	31	10.3
51	Baer, Nicholas	3-3	75	25.0	7-20	.350	3-14	.214	3-5	.600	4	7	11	3.7	9	0	9	2	3	3	20	6.7
02	Nunge, Jack	3-0	38	12.7	4-11	.364	3-5	.600	2-2	1.000	4	3	7	2.3	3	0	2	1	3	1	13	4.3
01	Dailey, Maishe	3-0	37	12.3	4-8	.500	1-4	.250	0-0	.000	0	4	4	1.3	1	0	1	2	0	1	9	3.0
00	Wagner, Ahmad	3-0	24	8.0	3-4	.750	0-0	.000	1-2	.500	1	1	2	0.7	5	0	0	1	0	0	7	2.3
25	Uhl, Dom	2-0	9	4.5	0-2	.000	0-0	.000	0-0	.000	1	0	1	0.5	2	0	1	0	0	0	0	0.0
	Team										0	1	1					3				
	Total	3	600		97-186	.522	27-64	.422	42-57	.737	29	75	104	34.7	56	1	62	28	11	19	263	87.7
	Opponents	3	600		86-184	.467	22-62	.355	51-70	.729	35	72	107	35.7	51	2	50	29	10	18	245	81.7



IOWA IN BIG TEN STATISTICS

	All G	ames	Conf	Only	NCAA			
Category	Stat	Rank	Stat	Rank	Stat	Rank		
Assists	18.8	2nd	17.2	3rd	18.8	5th		
Scoring Offense	81.2	3rd	77.6	2nd	81.2	41st		
Rebound Margin	+5.3	4th	+2.4	3rd	+5.3	47th		
3-Pt. Field Goal %	.385	4th	.403	2nd	.385	49th		
Field Goal %	.482	4th	.471	4th	.482	32nd		
3-Pt. FG Per Game	8.1	5th	7.8	3rd	8.1	128th		
Assist/TO Ratio	1.4	5th	1.3	5th	1.4	21st		
Blocked Shots	4.6	7th	4.1	8th	4.6	48th		
Steals	5.5	10th	4.9	12th	5.5	264th		
Free Throw %	.685	11th	.704	12th	.685	259th		
Scoring Margin	+3.7	11th	-6.1	11th	+3.7	142nd		
3-PT FG Defense	.361	12th	.425	14th	.361	259th		
Turnover Margin	-1.7	12th	-3.0	13th	-1.7	291st		
FG% Defense	.451	12th	.491	13th	.451	247th		
Scoring Defense	77.5	14th	83.7	14th	77.5	300th		

		All G	ames	NCA	AA
Category	Player	Stat	Rank	Stat	Rank
FG%	Tyler Cook	.576	T-7th	.576	36th
	Luka Garza	.574	9th		
Rebounding	Tyler Cook	6.8	12th	6.8	227th
	Luka Garza	6.7	13th	6.7	242nd
Scoring	Tyler Cook	15.1	T-12th		
	Jordan Bohannon	14.0	T-18th		
Free Throw%	Jordan Bohannon	.894	2nd		
Assists	Jordan Bohannon	5.4	3rd	5.4	45th
3-point FG%	Jordan Bohannon	.437	10th	.437	33rd
3-pointers	Jordan Bohannon	2.88	1st	2.88	52nd
Blocked Shots	Luka Garza	1.2	T-10th	1.2	183rd
Assist/TO Ratio	Jordan Bohannon	2.6	7th	2.6	46th

<u>IOWA'S 2017-18 STATISTICAL COMPARISONS</u>

	All Games	Big Ten	Home Games	Away Games	lowa Wins	lowa Losses
Record	12-12	3-8	8-4	4-8	12-0	0-12
Points	81.2	77.6	84.8	77.5	91.8	70.6
Opp. Pts	77.5	83.7	72.6	82.3	71.6	83.3
FG%	.482	.471	.504	.461	.528	.438
FG Def.	.451	.491	.429	.474	.413	.492
3-PT%	.385	.402	.402	.367	.394	.374
3-pt. Def.	.361	.425	.361	.362	.307	.419
FT%	.685	.704	.679	.693	.714	.629
REB	39.0	36.0	39.5	38.5	40.8	37.2
AST	18.8	17.2	21.5	16.2	21.6	16.1
TO	13.4	13.6	11.5	15.3	12.2	14.7
STL	5.5	4.9	6.2	4.9	6.9	4.2
BLK	4.6	4.1	5.6	3.5	5.3	3.9

HAWKEYES GO UNDEFEATED IN EUROPE

Iowa finished its European Tour with a perfect record in August notching wins in Germany, Switzerland, and Italy.

Four Hawkeyes averaged in double figures in the four games. Freshman Luka Garza averaged a double-double (22.5 points, 10.3 rebounds), sophomore Isaiah Moss averaged 12.5 points, Cook averaged 12.3 points, while Ryan Kriener averaged 11.3 points. As a team, the Hawkeyes shot 48.6 percent from the field, out-rebounded their opponents by 18, and had a +5.8 turnover margin.

lowa played its first game in Germany, the home of Hawkeye senior Dom Uhl. The native of Frankfurt, Germany, had seven points, seven rebounds, three assists, two steals, and a block in his home-

Garza led the team in scoring in all four games.

FRAN McCAFFERY TO BE INDUCTED INTO SIENA HALL OF FAME

The Siena Athletics Hall of Fame Class of 2017 includes former men's basketball head coach Fran McCaffery. McCaffery and three others, including former player Ronald Moore (2009-12), will be enshrined in a special ceremony on Feb. 18 at the Times Union Center, prior to the men's basketball game versus Monmouth.

McCaffery led Siena to the most decorated five-year run in program history, which culminated with the Saints being the only Division I program to win both their regular season and tournament championships for three consecutive years from 2008-10. The Philadelphia native amassed a 112-51 (.687) overall record from 2005-10, including a 68-22 (.756) mark in the MAAC. McCaffery guided Siena to four straight 20-win seasons and MAAC Tournament Championship Game appearances. Named the 2009-10 NABC District I Coach of the Year and 2008-09 MAAC Coach of the Year, he led Siena to school record-tying 27-win seasons in each of his last two years at the helm, which included a program record 15-game winning streak in his final campaign. McCaffery both recruited and coached four fellow Siena Athletics Hall of Famers, and three of the top-five scorers in program history.

BOHANNON NAMED CANDIDATE FOR BOB COUSY AWARD

Sophomore Jordan Bohannon is on the 20-player watch list for the 2018 Bob Cousy Point Guard of the Year Award. The annual honor recognizes the top point guards in Division I men's college basketball. A national committee comprised of top college basketball personnel determined the watch list of 20 candidates.

Bohannon has six 10+ assists games in his career (Indiana, South Dakota, TCU, Ohio State, and Wisconsin), which ties Cal Wulfsberg for the most by a Hawkeye in program history.

The native of Marion, Iowa, has had a solid sophomore campaign, dishing out a team-best 129 assists, and averaging 14 points. He is averaging 2.88 3-pointers made per game, which ranks first in the league and 52nd in the country. He has made five 3-pointers or more in a game six times, including four of Iowa's last seven contests (at Maryland; at Illinois; at Rutgers; at Nebraska).

Bohannon's six career double-doubles -- all in points and assists -- are the most in program history.

Bohannon, one of five players named to the All-Big Ten Freshman Team in 2017, led the Hawkeyes in assists (175) and 3-pointers made (89), and was third in scoring (10.9 ppg). He was one of only two freshmen in the nation over the last 25 seasons to register 175+ assists and 85+ 3-pointers. His 89 triples shattered lowa's singleseason freshman record, besting Matt Gatens' previous mark of 52 set in 2009. Bohannon's 175 assists are the most by an Iowa rookie and rank eighth-best by any Hawkeye player in a single season. He finished the season by posting a school-record three straight double-doubles in points and assists (Indiana, South Dakota, and TCU).

COACHING EXPERIENCE

Fran McCaffery has the most experienced coaching staffs in the country. The Iowa men's basketball staff has 58 years of combined collegiate head coaching experience and more than 125 years of collegiate coaching under their belts. Listed below are the number of years of head coaching experience on the Iowa staff.

Coach	Years
Fran McCaffery	21 years
Kirk Speraw	_ 20 years
Sherman Dillard	10 years
Andrew Francis	_ 2 years
Al Seibert	5 years





IOWA SIGNS 2 PREP STANDOUTS

Joe Wieskamp and C.J. Fredrick signed a National Letter of Intent to attend the University of Iowa on Nov. 8, 2017.

C.J. Fredrick

Guard, 6-foot-4, 185 pounds Cincinnati, Ohio (Covington Catholic High School)

- Averaged 19.7 ppg, 3.2 rpg, and 1.5 spg in 19 games as a junior
- Helped led Covington HS to district championship & regional runners-up honors... team ranked sixth in the state both his junior & senior seasons
- Team captain as a junior and senior
- Made 134-of-246 field goal attempts (.545), including 38-of-94 (.404) from 3-point range as a junior
- Averaged 10.7 ppg, 2.7 rpg, and 1.6 apg as a sophomore
- 2017 Most Outstanding Player 35th District Boys Basketball Tournament
- Helped his team place third at the 2016 King of the Bluegrass Tournament, while earning all-tournament team accolades
- Played on the Indian Elite AAU squad and head coach Mike Fox
- 2016 and 2017 All-Conference Division 1 All-Star Team
- 2016 & 2017 Northern Kentucky Coaches Association All-Star Team
- 2017 Adidas AAU No. 1 Class of 2018 Top 3-Point Percentage Shooter

FRAN McCAFFERY ON C.J. FREDRICK

"C.J. is a good shooter and scorer, but also is a good ball handler and creates shots for other people. He's equally adept at making plays for himself and his teammates that help you win. C.J. is fiercely competitive and can play multiple positions. He felt comfortable here during the recruiting process, watched us on TV, and really studied our program. I coached his uncle and have known his father for a long time."

Joe Wieskamp (pronounced WEEZ-kamp) Guard, 6-foot-7, 195 pounds

Muscatine, Iowa (Muscatine High School)

- School record holder in career points (1,573), points in a single-game (50), 3-pointers in a single-season (62), scoring average (30.4 ppg), and career rebounds
- Averaged a school-record 30.4 points per game as a junior
- Made a school-record 62 3-pointers last season as a junior
- Team captain his senior year
- Two-time first team all-state honoree
- 2017 Iowa Gatorade Player of the Year
- Currently ranked 40th and 68th by Rivals and ESPN, respectively, in the Class of 2018
- Averaged 18.6 points as a freshman, 21.6 points as a sophomore, and 30.4 points as a junior
- 2017 All-Iowa Boys Basketball Elite Team (Des Moines Register)
- MAC Player of the Year as a junior
- Three-time first-team All-MAC Player
- Also played on the Iowa Barnstormers AAU program
- Member of the Adidas US-Select Team
- NBPA Top 100 All-Tournament Team
- Excels in the classroom, boasting a 4.0 GPA
- National Honor Society member

FRAN McCAFFERY ON JOE WIESKAMP

"Not only is Joe is an incredibly versatile player, but he is a person with terrific character, basketball intellect, and commitment to the team. He has one of the best 3-point shooting strokes I have ever seen. We could not be more thrilled because he epitomizes everything you look for. He understands how to win and does what it takes to win."

HAWKEYE FASTBREAKS

- Iowa is 76-17 when scoring 80 points or more, the last eight seasons. The Hawkeyes are 67-2 when holding opponents to fewer than 61 points, the last eight years.
- Iowa trailed Illinois, 49-29, with 3:53 left in the first half and ultimately prevailed in overtime. The 20-point comeback is its third largest in school history and second largest on the road. Iowa had a 22-point comeback, also at Illinois, in 1987. The largest comeback in program history is 23 points against Gardner-Webb in 2012 in Iowa City.
- Iowa's 104 points are the most it has ever scored against Illinois in the 109-year series history. Iowa's 104 points are the most it has scored in a Big Ten game since 1995 against Northwestern (W, 116-77). Iowa topped 100 points in a Big Ten road game for the first time since beating Michigan State, 103-87, on March 3, 1998.
- Iowa's 18-point victory is over Wisconsin on Jan. 23 (85-67), is its largest margin of victory since beating the Badgers by 25 points (78-53) on Jan. 11, 1997.
- Iowa was credited with 34 assists on 36 field goals in its nonconference finale against Northern Illinois. The 34 assists tie the school single-game record previously set on Dec. 1, 1984 against George Mason and are the most by a Big Ten team this season.
- Iowa is one of only three teams (Michigan State and Wisconsin) to have posted a Big Ten record of .500 or better each of the last five seasons (2013-17).
- Iowa has won 51 of its last 55 nonconference home games, dating back to 2012.
- Fran McCaffery and his coaching staff are the first in program history to win 18 games or more in six straight seasons. McCaffery's 137 victories rank second behind Tom Davis (152) for most in the first seven seasons as Iowa's head coach.
- Fran McCaffery has guided Iowa to upper division finishes in the Big Ten in each of the last five seasons. McCaffery has accumulated 17 first division finishes in 21 years as a head coach.

RECENT GRADUATES PLAYING PROFESSIONAL BASKETBALL

A number of recent Iowa basketball graduates are playing professionally: Melsahn Basabe (Poland), Anthony Clemmons (Kazakhstan), Gabriel Olaseni (Spain), Jarrod Uthoff (NBA G League: Fort Wayne Mad Ants), Peter Jok (NBA G League: Northern Arizona Suns), Josh Oglesby (NAPB: Rochester RazorSharks); Adam Woodbury (NBA G League: Westchester Knicks), and Aaron White (Lithuania).

WEEKLY NEWS CONFERENCE SCHEDULE

Head coach Fran McCaffery will hold a weekly news conference and teleconferences to discuss his team preview upcoming games. Below are the upcoming dates:

News Conference Schedule (2 p.m.)

Feb. 5 (Mon); Feb. 16 (Fri.); Feb. 23 (Fri.)

Teleconferences (10:30 a.m.)

Feb. 2 (Fri.); Feb. 9 (Fri.); Feb. 13 (Tues.); Feb. 20 (Tues.)

IOWA HEADSHOTS AVAILABLE ONLINE

Up-to-date head shots of all Iowa players and coaches are available on the internet at pics.hawkeyesports.com.

ON THE HORIZON

Iowa returns home on Tuesday to host nationally-ranked Michigan State. Tipoff is slated for 8 p.m. (CT) on Mediacom Court at Carver-Hawkeye Arena. The game will be televised on ESPN.









POINTS

SEASON: 11, 2x, LAST AT RUTGERS (1/17/18) CAREER: 20 VS. PENN STATE (3/5/17)

SEASON: 14 VS. DRAKE (12/16/17) CAREER: 14 VS. DRAKE (12/16/17)

SEASON: 5, 2x, LAST AT NEBRASKA (1/27/18) CAREER: 6 VS. SAVANNAH STATE (11/13/16)

SEASON: 3 AT INDIANA (12/4/17) CAREER: 6, 2x, LAST AT NEBRASKA (1/5/17)

SEASON: 5 VS. DRAKE (12/16/17) CAREER: 5 VS. DRAKE (12/16/17)

MINUTES

SEASON: 29 AT ILLINOIS (1/11/18) CAREER: 35 VS. INDIANA (2/21/17)

FIELD GOALS MADE

SEASON: 5 VS. DRAKE (12/16/17) CAREER: 8 vs. TENNESSEE TECH (12/22/15)

FIELD GOALS ATTEMPTED

SEASON: 12 VS. DRAKE (12/16/17) CAREER: 13 VS. VILLANOVA (3/20/16)

3-POINT FIFLD GOALS MADE

SEASON: 3 AT RUTGERS (1/17/18) CAREER: 4, 4x, LAST VS. TCU (3/19/17)

3-POINT FIELD GOALS ATTEMPTED

SEASON: 6 VS. WISCONSIN (1/23/18) CAREER: 7, 2x, LAST VS. ILLINOIS (2/18/17)

FREE THROWS MADE

SEASON: 4 AT ILLINOIS (1/11/18) CAREER: 6 VS. IOWA STATE (12/8/16)

FREE THROWS ATTEMPTED

SEASON: 6 AT ILLINOIS (1/11/18) CAREER: 7 VS. IOWA STATE (12/8/16)

2017-18 GAME-BY-GAME STATS

				Tota	al	3-Pointers		Free throws			Rebou	nds								
Opponent	Date	gs	min	fg-fga	pct	3fg-fga	pct	ft-fta	pct	off	def	tot	avg	pf	а	t/o	blk	stl	pts	avg
at Virginia Tech	11/28/17		22	2-9	.222	1-5	.200	0-0	.000	1	3	4	4.0	2	0	2	0	1	5	5.0
PENN STATE	12/02/17	*	26	2-7	.286	0-3	.000	0-0	.000	3	2	5	4.5	1	0	2	2	0	4	4.5
at Indiana	12/04/17		14	1-3	.333	1-3	.333	0-0	.000	0	3	3	4.0	4	1	3	3	1	3	4.0
at Iowa State	12/07/17		21	3-7	.429	2-5	.400	0-0	.000	5	2	7	4.8	4	2	2	0	0	8	5.0
SOUTHERN	12/10/17	*	12	1-3	.333	1-2	.500	1-3	.333	1	2	3	4.4	2	2	1	0	1	4	4.8
vs Drake	12/16/17	*	23	5-12	.417	1-4	.250	0-1	.000	5	9	14	6.0	1	5	2	1	5	11	5.8
SOUTHERN UTAH	12/19/17	*	21	2-4	.500	0-2	.000	1-1	1.000	3	7	10	6.6	1	2	2	1	2	5	5.7
vs Colorado	12/22/17	*	19	1-5	.200	0-2	.000	0-0	.000	0	3	3	6.1	2	1	1	1	2	2	5.3
NORTHERN ILLINOIS	12/29/17	*	12	2-3	.667	1-2	.500	0-0	.000	1	1	2	5.7	1	0	0	0	1	5	5.2
MICHIGAN	01/02/18	*	26	1-1	1.000	1-1	1.000	0-2	.000	3	4	7	5.8	2	2	2	1	2	3	5.0
OHIO STATE	01/04/18	*	24	4-7	.571	2-4	.500	0-0	.000	1	1	2	5.5	5	1	1	1	1	10	5.5
at Maryland	01/07/18	*	28	3-6	.500	1-2	.500	0-0	.000	4	7	11	5.9	2	4	0	2	0	7	5.6
at Illinois	01/11/18	*	29	2-7	.286	2-5	.400	4-6	.667	2	2	4	5.8	2	2	0	0	1	10	5.9
at Rutgers	01/17/18	*	26	4-6	.667	3-5	.600	0-0	.000	1	0	1	5.4	2	0	2	1	0	11	6.3
PURDUE	01/20/18	*	26	3-6	.500	0-2	.000	0-0	.000	5	2	7	5.5	0	2	0	1	0	6	6.3
WISCONSIN	01/23/18	*	23	2-8	.250	1-6	.167	0-0	.000	1	2	3	5.4	4	2	0	1	1	5	6.2
at Nebraska	01/27/18	*	25	2-6	.333	1-4	.250	0-0	.000	2	2	4	5.3	3	5	2	1	2	5	6.1
MINNESOTA	01/30/18	*	27	3-6	.500	1-4	.250	3-5	.600	1	3	4	5.2	2	2	0	1	0	10	6.3
Totals		15	404	43-106	.406	19-61	.311	9-18	.500	39	55	94	5.2	40	33	22	17	20	114	6.3

- Started 15 games, including the last 14 (eight wins)
- Missed Iowa's first six games due to a broken pinky finger in non-shooting hand (left)
- Led team in assists (5) and steals (2) in road game at Nebraska; the five assists equaled a season high
- Made a season-high three 3-pointers and tied a season high with 11 points at Rutgers
- Made at least one 3-pointer in 14 of 18 games played
- $Grabbed\ a\ game-high\ 11\ rebounds,\ along\ with\ seven\ points,\ four\ assists,\ and\ no\ turnovers\ at\ Maryland$
- Stuffed the stat sheet in win over Drake with a career-high 14 rebounds and five steals, while also being credited with five assists and 11 points
- Started first game of the year posting season bests in rebounds (5) and blocks (2) versus Penn State
- Awarded the 2017 Big Ten Sixth Man of the Year as a sophomore
- Only Division I player in 2016-17 and only Big Ten player over the last 25 seasons to amass 250 points, 45 steals, 45 3-pointers, and 40+ blocked shots in a season

	Season	Career
Scored 10+ Points:	6	21
Scored 15+ Points:	0	4
Scored 20+ Points:	0	1
Had 5+ Assists:	2	4
Had 3+ Blocks:	1	8
Had 3+ Steals:	1	8
Made 3+ 3-Pointers:	1	11
Led Team in Scoring:	0	2
Led Team in Rebounding:	4	17
Led Team in Assists:	0	1
Led Team in Steals:	7	20
Led Team in Blocks:	9	30
Double-Double:	1	4



CAREER	STATE															
YEAR	G/GS	FG-A	PCT	3-PT	PCT	FT-A	PCT	RB	AVG	PF-FO	AS	то	ВК	ST	PTS	AVG
Fresh.	33/0	61-123	.496	26-66	.394	10-15	.667	85	2.6	49-0	17	17	19	23	158	4.8
Soph.	34/10	91-203	.448	46-116	.397	27-44	.614	197	5.8	78-1	59	27	43	48	255	7.5
Junior	18/15	43-106	.406	19-61	.311	9-18	.500	94	5.2	40-1	33	22	17	20	114	6.3
TOTALS	85/25	195-432	.451	91-243	.374	46-77	.597	376	4.4	167-2	109	66	79	91	527	6.2



OHIO STATE

at Maryland

at Illinois

at Rutgers

PURDUE

Free throws

Rebounds

24 4 10

23

2.2 3 2 4 0

2.2

0 0

٥

0 2

2.3 3 5 6 0 0

4 0 9.7

15 11 8

17 12 1

29 13 0

23 13.5



POINTS

SEASON: 30 vs. UAB (11/22/17) CAREER: 30 VS. UAB (11/22/17)

REBOLINDS

SEASON: 6 VS. COLORADO (12/22/17) CAREER: 6 VS. COLORADO (12/22/17)

SEASON: 11 vs. WISCONIN (1/23/18) CAREER: 13 VS. TCU (3/19/17)

BLOCKS

SEASON: - - -

CAREER: 1, 2x, LAST AT MINNESOTA (2/8/17)

SEASON: 3 vs. MINNESOTA (1/30/18) CAREER: 4, 2x, LAST VS. INDIANA (2/21/17)

SEASON: 41 AT ILLINOIS (1/11/18) CAREER: 45 AT MINNESOTA (2/8/17)

FIELD GOALS MADE

SEASON: 9 vs. UAB (11/22/17) CAREER: 9 VS. UAB (11/22/17)

FIFLD GOALS ATTEMPTED

SEASON: 16, 2x, LAST AT ILLINOIS (1/11/18) CAREER: 18 AT NOTRE DAME (11/29/16)

3-POINT FIFLD GOALS MADE

SEASON: 6, 2x, LAST AT NEBRASKA (1/27/18) CAREER: 8 AT MARYLAND (2/25/17)

3-POINT FIFLD GOALS ATTEMPTED

SEASON: 12 AT ILLINOIS (1/11/18) CAREER: 15 AT NOTRE DAME (11/29/16)

FREE THROWS MADE

SEASON: 10 AT ILLINOIS (1/11/18) CAREER: 10 AT ILLINOIS (1/11/18)

FREE THROWS ATTEMPTED

SEASON: 10, 2x, LAST AT ILLINOIS (1/11/18) CAREER: 10, 2x, LAST AT ILLINOIS (1/11/18)

Date fa-faa 3fq-fqa ft-fta pct def tot ava a t/o blk CHICAGO STATE 11/10/17 21 0-0 12 12.0 4-10 .400 4-7 .571 .000 1 1.0 6 0 0 ALABAMA STATE 11/12/17 1-4 1 000 5 85 18 250 1-4 250 2-2 1 10 1 6 1 0 0 GRAMBLING STATE 11/16/17 28 1-7 .143 1-4 .250 9-10 .900 2 1.3 2 7 0 2 12 vs Louisiana 11/20/17 36 7-16 .438 4-9 444 3-4 750 1 1.3 0 0 21 12.5 vs South Dakota State 11/21/17 32 .400 2-5 400 .500 0 2-5 vs UAB 11/22/17 35 9-12 .750 6-8 750 6-6 1.000 13 0 1.4 at Virginia Tech 11/28/17 4-12 .333 4-8 .000 3 2 0 .500 0 2 0 34 3-6 2-4 .500 0-0 .000 1.5 3

3-Pointers

Total

30 14 5 12 14.1 PENN STATE 12/02/17 .500 4 0 8 13.4 12/04/17 .250 2-6 0 at Iowa State 12/07/17 31 7-13 .538 5-10 .500 1.7 2 0 SOUTHERN 12/10/17 1-6 .167 0-3 .000 5 vs Drake 12/16/17 29 .750 3-4 .750 0-1 .000 2 1.8 0 7 0 0 6-8 SOUTHERN UTAH 12/19/17 29 .143 .250 .000 2.1 0 0 3 11.9 1-7 1-4 0-0 vs Colorado 12/22/17 1-4 6 2.4 2 2 3 0 27 4-7 .571 .250 5-7 .714 6 1 14 12.1 NORTHERN ILLINOIS 12/29/17 21 2-7 .286 1-5 .200 0-0 .000 2.3 0 7 0 0 0 5 11.6 MICHIGAN 01/02/18 33 .364 4-7 .000 0 4-11 .571 0-0 2.4 3 3 2 0 12 11.6

> 200 2-2 1 000

500 2-2

417 10-10 1.000

.556 6-6 1.000

.200

2-2

1.000

1.000

0 2 2

- WISCONSIN 01/23/18 38 5-12 .417 1-6 .167 2-2 1.000 0 3 3 2.2 1 11 2 0 13 13.3 at Nebraska 01/27/18 .533 6-11 545 1.000 2.1 0 MINNESOTA 01/30/18 38 6-11 .545 4-8 .500 1.000 0 2.0 1 10 2 0 3 104-241 .432 69-158 59-66 2.0 41 129 50 0 16 336 14.0
- In B1G stats, ranks first in 3-poiners made (2.88), second in free throw accuracy (.894), and third in assists (5.38)
- His six double-doubles in points/assists are the most in program history

2017-18 GAME-BY-GAME STATS

01/04/18

01/07/18

01/11/18

01/17/18

01/20/18

30

36

41

37

33

6-13

5-13

7-16

6-13

3-9

462 1-5

385 5-10

438 5-12

462 5-9

.333

1-5

- Averaging 19 points and 9.3 assists over the last three games (50% FG, 44% 3-point range, 100% FT)
- One of six players nationally, and only player from a major conference, to make five or more 3-pointers in five straight true road games (Iowa State, Maryland, Illinois, Rutgers, Nebraska) over the last 20 years
- Made 30 straight free throw attempts, dating back to the Ohio State game on Jan. 4
- His 69 3-pointers are for third most in program history by a sophomore; one behind Kent McCausland for second
- Credited with seven or more assists nine times this season, including a season-best 11 versus Wisconsin
- Made all 10 FT attempts and drained five triples, scoring a game-high 29 points, in an overtime win at Illinois
- Posted first double-double of the season versus Ohio State (15 points, 10 assists)
- Tallied a team-best 19 points, bolstered by 5-of-10 shooting from 3-point range, at Iowa State
- Posted career bests in free throws made (9) and attempted (10) in win over Grambling State
- Scored a career-best 30 points, bolstered by 6-of-8 shooting from 3-point range, in win over UAB His 175 assists are most by a Hawkeye freshman in a single-season, besting Jeff Horner's 140 in 2003

	Season	Career
Scored 10+ Points:	17	34
Scored 15+ Points:	11	21
Scored 20+ Points:	7	12
Had 5+ Assists:	13	32
Had 3+ Blocks:	0	0
Had 3+ Steals:	1	3
Made 3+ 3-Pointers:	12	25
Led Team in Scoring:	7	14
Led Team in Rebounding:	0	0
Led Team in Assists:	20	43
Led Team in Steals:	6	13
Led Team in Blocks:	0	0
Double-Double:	3	6



CAREER	STATS															
YEAR	G/GS	FG-A	PCT	3-PT	PCT	FT-A	PCT	RB	AVG	PF-FO	AS	то	ВК	ST	PTS	AVG
Fresh.	34/28	118-304	.388	89-214	.416	47-55	.855	76	2.2	55-0	175	76	2	29	372	10.9
Soph.	24/24	104-241	.432	69-158	.437	59-66	.894	49	2.0	41-0	129	50	0	16	336	14.0
TOTALS	58/52	222-545	.407	158-372	.425	106-121	.876	125	2.2	96-0	304	126	2	45	708	12.2







POINTS

SEASON: 29 VS. UAB (11/22/17) CAREER: 29 VS. UAB (11/22/17)

RFBOUNDS

SEASON: 13 AT ILLINOIS (1/11/18) CAREER: 13 AT ILLINOIS (1/11/18)

ASSISTS

SEASON: 5 AT IOWA STATE (12/7/17) CAREER: 5 AT IOWA STATE (12/7/17)

BLOCKS

SEASON: 2, 5x, LAST AT NEBRASKA (1/27/18) CAREER: 2, 5x, LAST AT NEBRASKA (1/27/18)

STEALS

SEASON: 3 AT ILLINOIS (1/11/18) CAREER: 3, 2x, LAST AT ILLINOIS (1/11/18)

MINUTES

SEASON: 39 AT ILLINOIS (1/11/18) **SEASON: 39 AT ILLINOIS (1/11/18)**

FIELD GOALS MADE

SEASON: 11 AT NEBRASKA (1/27/18) CAREER: 11 AT NEBRASKA (1/27/18)

FIELD GOALS ATTEMPTED

SEASON: 18 AT NEBRASKA (1/27/18) CAREER: 18 AT NEBRASKA (1/27/18)

3-POINT FIELD GOALS MADE

SEASON: 1 AT INDIANA (12/4/17) CAREER: 1, 2x, LAST AT INDIANA (12/4/16)

3-POINT FIELD GOALS ATTEMPTED

SEASON: 2 AT IOWA STATE (12/7/17) CAREER: 3 VS. SETON HALL (11/17/16)

FREE THROWS MADE

SEASON: 13 VS. UAB (11/22/17) CAREER: 13 VS. UAB (11/22/17)

FREE THROWS ATTEMPTED

SEASON: 13, 2X LAST VS. PENN STATE (12/2/17) CAREER: 13, 2X LAST VS. PENN STATE (12/2/17)

2017-18 GAME-BY-GAME STATS

				Tota	1	3-Poin	ters	Free th	rows	Rebound		nds								
Opponent	Date	gs	min	fg-fga	pct	3fg-fga	pct	ft-fta	pct	off	def	tot	avg	pf	а	t/o	blk	stl	pts	avg
CHICAGO STATE	11/10/17	*	21	4-4	1.000	0-0	.000	4-7	.571	2	4	6	6.0	1	3	0	0	1	12	12.0
ALABAMA STATE	11/12/17	*	16	4-8	.500	0-1	.000	2-4	.500	2	4	6	6.0	2	2	0	0	1	10	11.0
GRAMBLING STATE	11/16/17	*	29	4-6	.667	0-0	.000	7-8	.875	4	3	7	6.3	4	1	3	1	1	15	12.3
vs Louisiana	11/20/17	*	22	2-5	.400	0-0	.000	2-2	1.000	2	4	6	6.3	2	0	0	0	0	6	10.8
vs South Dakota State	11/21/17	*	28	4-10	.400	0-0	.000	3-4	.750	1	5	6	6.2	5	1	1	2	0	11	10.8
vs UAB	11/22/17	*	35	8-11	.727	0-0	.000	13-16	.813	1	5	6	6.2	4	1	3	0	0	29	13.8
at Virginia Tech	11/28/17	*	29	6-10	.600	0-0	.000	4-6	.667	1	8	9	6.6	3	1	2	2	0	16	14.1
PENN STATE	12/02/17	*	34	7-13	.538	0-0	.000	9-13	.692	7	5	12	7.3	1	4	5	0	1	23	15.3
at Indiana	12/04/17	*	14	4-8	.500	1-1	1.000	0-0	.000	4	1	5	7.0	3	0	3	0	1	9	14.6
at Iowa State	12/07/17	*	25	1-5	.200	0-2	.000	0-2	.000	4	4	8	7.1	2	5	3	0	0	2	13.3
SOUTHERN	12/10/17	*	17	3-5	.600	0-0	.000	2-2	1.000	0	4	4	6.8	4	0	1	2	0	8	12.8
vs Drake	12/16/17	*	26	10-13	.769	0-1	.000	3-3	1.000	1	3	4	6.6	3	3	6	0	1	23	13.7
SOUTHERN UTAH	12/19/17	*	22	7-12	.583	0-0	.000	2-4	.500	1	6	7	6.6	2	1	0	1	0	16	13.8
vs Colorado	12/22/17	*	31	4-7	.571	0-0	.000	4-8	.500	3	3	6	6.6	2	0	4	2	0	12	13.7
NORTHERN ILLINOIS	12/29/17	*	17	6-7	.857	0-0	.000	5-7	.714	2	1	3	6.3	0	3	3	0	0	17	13.9
MICHIGAN	01/02/18	*	34	10-15	.667	0-0	.000	8-11	.727	0	8	8	6.4	1	1	4	1	1	28	14.8
OHIO STATE	01/04/18	*	27	7-15	.467	0-0	.000	7-8	.875	6	3	9	6.6	3	0	1	1	0	21	15.2
at Maryland	01/07/18	*	27	3-7	.429	0-0	.000	1-4	.250	0	1	1	6.3	5	1	3	0	1	7	14.7
at Illinois	01/11/18	*	39	9-14	.643	0-1	.000	3-5	.600	1	12	13	6.6	2	3	1	1	3	21	15.1
at Rutgers	01/17/18	*	29	5-15	.333	0-0	.000	0-0	.000	3	7	10	6.8	3	1	5	0	1	10	14.8
PURDUE	01/20/18	*	26	3-8	.375	0-0	.000	3-4	.750	0	2	2	6.6	0	1	4	1	1	9	14.5
WISCONSIN	01/23/18	*	24	8-13	.615	0-0	.000	1-2	.500	3	2	5	6.5	2	1	2	0	1	17	14.6
at Nebraska	01/27/18	*	35	11-18	.611	0-0	.000	2-5	.400	5	5	10	6.7	3	0	1	2	1	24	15.0
MINNESOTA	01/30/18	*	29	7-9	.778	0-0	.000	3-4	.750	1	9	10	6.8	4	3	1	0	1	17	15.1
Totals		24	636	137-238	.576	1-6	.167	88-129	.682	54	109	163	6.8	61	36	56	16	16	363	15.1

- Posted double-doubles in four of the last six games (Illinois, Rutgers, Nebraska, Minnesota)
- In B1G stats, ranks seventh in field goal percentage (.576), 12th in rebounds (6.8), and 12th in scoring (15.1)
- Dunked the ball 46 times this season, including a season-best six in win over Drake on Dec. 16
- Scored in double figures a team-best 18 times, including 11 of the last 13 contests
- Recorded 17 points (7-9 FG, 3-4 FT) and 10 rebounds in win over Minnesota on Tuesday in Iowa City
- Totaled 24 points and 10 rebounds in Iowa's road game at Nebraska last Saturday
- Tallied second straight double-double and third of the season at Rutgers (10 points & 10 rebounds)
- Posted second double-double of the season in OT win at Illinois with 21 points and a career-high 13 rebounds
- Led team in scoring (21) and rebounds (9) versus Ohio State, including making 7-of-8 free throws
- Registered game highs in scoring (28) and rebounds (8) versus Michigan
- Posted first double-double of the season, totaling game bests in scoring (23) and rebounding (12) vs. Penn State
- Poured in a career-best 29 points (8-of-11 FG, 13-of-16 FT) in win over UAB
- His 13 free throws made versus UAB are the fourth most in the Fran McCaffery era (2010-present)
- Made 22 consecutive field goals spanning the end of his freshman year and the start of his sophomore season

	Season	Career
Scored 10+ Points:	19	38
Scored 15+ Points:	13	20
Scored 20+ Points:	7	9
Had 5+ Assists:	0	0
Had 3+ Blocks:	0	0
Had 3+ Steals:	1	2
Made 3+ 3-Pointers:	0	0
Led Team in Scoring:	5	7
Led Team in Rebounding:	11	21
Led Team in Assists:	1	2
Led Team in Steals:	6	9
Led Team in Blocks:	8	15
Double-Double:	5	7



CAREE	R STATS															
YEAR	G/GS	FG-A	PCT	3-PT	PCT	FT-A	PCT	RB	AVG	PF-FO	AS	то	ВК	ST	PTS	AVG
Fresh.	27/26	128-231	.554	2-8	.250	73-122	.598	143	5.3	67-0	26	65	11	18	331	12.3
Soph.	24/24	137-238	.576	1-6	.167	88-129	.682	163	6.8	61-2	36	56	16	16	363	15.1
TOTALS	51/50	265-469	.565	3-14	.214	161-251	.641	306	6.0	128-2	62	121	27	34	694	13.6





MAISHE DAILEY

Sophomore • Guard • 6-7 • 195 Beachwood, Ohio • Beachwood HS

Total

2017-18 GAME-BY-GAME STATS

01/23/18

01/27/18

01/30/18

12

10

15

380

1-2

1-1

2-5

43-100

.500 0-1

1.000 0-0

.400

.430 21-51

1-3



POINTS

SEASON: 16 VS. COLORADO (12/22/17) CAREER: 16 VS. COLORADO (12/22/17)

RFBOUNDS

SEASON: 6 AT IOWA STATE (12/7/17) CAREER: 7 VS. DELAWARE STATE (12/22/16)

SEASON: 4, 2x, LAST VS. N. ILLINOIS (12/29/17) CAREER: 8 VS. ALABAMA STATE (11/12/17)

BLOCKS

SEASON: 1 AT ILLINOIS (1/11/18) CAREER: 1, 2x, LAST AT ILLINOIS (1/11/18)

STEALS

SEASON: 2 VS. ALABAMA STATE (11/12/17) CAREER: 2, 2x, LAST VS. ALABAMA ST (11/12/17)

MINUTES

SEASON: 27 VS. COLORADO (12/22/17) CAREER: 27 VS. COLORADO (12/22/17)

FIELD GOALS MADE

SEASON: 5 VS. COLORADO (12/22/17) CAREER: 5 VS. COLORADO (12/22/17)

FIELD GOALS ATTEMPTED

SEASON: 10, 2x, LAST VS. OHIO STATE (1/4/18) CAREER: 10, 2x, LAST VS. OHIO STATE (1/4/18)

3-POINT FIELD GOALS MADE

SEASON: 3 vs. SOUTHERN (12/10/17) CAREER: 3 vs. SOUTHERN (12/10/17)

3-POINT FIELD GOALS ATTEMPTED

SEASON: 6, 2x, LAST VS. SOUTHERN (12/10/17) CAREER: 7 vs. DELAWARE STATE (12/22/16)

FREE THROWS MADE

SEASON: 4, 2x, LAST VS. COLORADO (12/22/17) CAREER: 4, 2x, LAST VS. COLORADO (12/22/17)

FREE THROWS ATTEMPTED

SEASON: 6 VS. COLORADO (12/22/17) CAREER: 6 vs. COLORADO (12/22/17)

Date min fg-fga 3fg-fga ft-fta def tot Opponent avg CHICAGO STATE 11/10/17 18 3-5 .600 1-2 500 3-3 1 000 2 2.0 3 0 0 10 10.0 ALARAMA STATE 11/12/17 20 4-10 .400 2-6 .333 1-2 .500 2 2 2.0 0 3 0 0 2 11 10.5 **GRAMBLING STATE** 11/16/17 1-2 .500 .500 .000 0 0 1.3 0 0 0 0 3 1-2 0 8.0 vs Louisiana 11/20/17 17 1-2 500 0-1 000 2-2 1.000 Λ 1.3 0 2 0 0 0 4 7.0 vs South Dakota State 11/21/17 0-2 .000 0 0 0 0-2 .000 .000 0 0 0 1.0 0 0 0 11/22/17 vs UAB 20 1-2 .500 1-1 1.000 4-4 1.000 2 1.2 at Virginia Tech 11/28/17 12 .400 0-2 .000 PENN STATE 12/02/17 0-0 .000 0-0 .000 0-0 .000 0 0.9 0 0 0 12/04/17 .250 .000 at Indiana .143 1-4 1.3 0 0 1-7 0-0 at Iowa State 12/07/17 18 2-4 .500 2-3 .667 0-0 .000 6 1.8 0 0 0 6

Free throws

Rebounds

3-Pointers

4.9 4.7 4.8 SOUTHERN 12/10/17 3-9 .333 .500 .000 2 2.0 0 2 21 3-6 0-0 0 0 0 5.2 12/16/17 13 0-1 .000 0-1 .000 0-0 .000 1.9 0 0 0 4.8 vs Drake SOUTHERN UTAH 12/19/17 18 3-6 .500 2-4 .500 0-0 .000 3 2.0 0 2 0 5.0 vs Colorado 12/22/17 27 5-7 .714 2-3 .667 4-6 .667 2.2 0 1 0 0 0 16 5.8 NORTHERN ILLINOIS 12/29/17 12 3-3 1 000 1-1 1 000 1-2 500 0 0 21 0 4 0 0 0 59 MICHIGAN 01/02/18 16 2-4 .500 1-2 .500 0-0 .000 0 2.0 2 3 0 0 5.9 OHIO STATE 01/04/18 23 4-10 .400 500 2.1 0 1-2 .000 3 0 at Maryland 01/07/18 22 2-6 .333 1-2 .500 3 2.2 0 3 0 0 0 0-1 .000 01/11/18 at Illinois 17 0-1 .000 0-1 .000 2-4 2.2 at Rutgers 01/17/18 0-0 .000 2.2 0 3 13 1-2 .500 0-2 .000 01/20/18 **PURDUE** .250 .500 2.2 0 0 0

> .000 0-0

.000 0-0

.333 0-0

.412 17-29 .000

.000

.000

.586

3 2.3 0

0 0

46

2.2 0

2.1

0

0

5.2

0

1

0 0 0

51 2.1 6 36 16 1 5 124 5.2

- Posted career bests in scoring (16), minutes played (27), and free throws made (4) and attempted (6) in win over
- Played double-digit minutes in 21 of 24 games, including 20 minutes or more in seven games in 2017-18
- Sank at least one 3-pointer in 15 contests this year, including a career-best three in win over Southern Univ.
- Contributed nine points and three rebounds in 23 minutes versus Ohio State
- Pulled down a season-best six rebounds to go along with six points at Iowa State
- Tied a career best playing 21 minutes at Indiana, while dishing out a season-best four assists with zero turnovers
- Scored seven points, including crucial 3-pointer from the baseline late in the game, in win over UAB
- Netted double figures in two of lowa's first six games, including scoring a career-high 11 points vs. Alabama State

PRODUCTION TRACKER

WISCONSIN

at Nebraska

MINNESOTA

Totals

	Season	Career
Scored 10+ Points:	3	3
Scored 15+ Points:	1	1
Scored 20+ Points:	0	0
Had 5+ Assists:	0	0
Had 3+ Blocks:	0	0
Had 3+ Steals:	0	0
Made 3+ 3-Pointers:	1	1
Led Team in Scoring:	1	1
Led Team in Rebounding:	1	1
Led Team in Assists:	3	3
Led Team in Steals:	2	2
Led Team in Blocks:	1	1
Double-Double:	0	0



CAREE	R STATS															
YEAR	G/GS	FG-A	PCT	3-PT	PCT	FT-A	PCT	RB	AVG	PF-FO	AS	то	вк	ST	PTS	AVG
Fresh.	12/0	10-22	.455	4-12	.333	3-6	.500	19	1.6	6-0	5	5	1	4	27	2.3
Soph.	24/0	43-100	.430	21-51	.412	17-29	.586	51	2.1	6-0	36	16	1	5	124	5.2
TOTALS	36/0	53-122	.434	25-63	.397	20-35	.571	70	1.9	12-0	41	21	2	9	151	4.2







Rebounds

0.9 0 0 0

0 1 0 0 0

16 0.8 5 27 13 2 7

3.6

1 0.9



POINTS

SEASON: 16 AT INDIANA (12/4/17) CAREER: 23 VS. SAVANNAH STATE (11/13/16)

SEASON: 4 AT IOWA STATE (12/7/17) CAREER: 4, 3x, LAST AT IOWA STATE (12/7/17)

SEASON: 5 AT IOWA STATE (12/7/17) CAREER: 5, 3x, LAST AT IOWA STATE (12/7/17)

BLOCKS

SEASON: 1, 2x, LAST AT INDIANA (12/4/17) CAREER: 1, 2x, LAST AT INDIANA (12/4/17)

SEASON: 2 AT IOWA STATE (12/7/17) CAREER: 2, 2x, LAST AT IOWA STATE (12/7/17)

SEASON: 30 AT IOWA STATE (12/7/17) CAREER: 30 AT IOWA STATE (12/7/17)

FIFLD GOALS MADE

SEASON: 6 AT INDIANA (12/4/17) CAREER: 7, 2x, LAST VS. SAVANNAH ST (11/13/16)

FIELD GOALS ATTEMPTED

SEASON: 11 AT IOWA STATE (12/7/17) CAREER: 11 AT IOWA STATE (12/7/17)

3-POINT FIELD GOALS MADE

SEASON: 3, 3x, LAST AT INDIANA (12/4/17) CAREER: 5 VS. OHIO STATE (1/28/17)

3-POINT FIELD GOALS ATTEMPTED

SEASON: 6 AT IOWA STATE (12/7/17) CAREER: 7 VS. OHIO STATE (1/28/17)

FREE THROWS MADE

SEASON: 1, 2x, LAST VS. SOUTHERN UTAH (12/19/17) CAREER: 5, 2x, LAST VS. SAVANNAH ST (11/13/16)

FREE THROWS ATTEMPTED

SEASON: 2 AT INDIANA (12/4/17) CAREER: 6 VS. COPPIN STATE (11/15/15)

Opponent	Date	gs	min	fg-fga	pct	3fg-fga	pct	ft-fta	pct	off	def	tot	avg	pf	а	t/o	blk	stl	pts	avg
CHICAGO STATE	11/10/17		28	3-5	.600	3-5	.600	0-0	.000	0	1	1	1.0	0	4	1	0	0	9	9.0
ALABAMA STATE	11/12/17		20	3-6	.500	3-5	.600	0-0	.000	0	1	1	1.0	0	4	0	0	0	9	9.0
GRAMBLING STATE	11/16/17		15	1-3	.333	0-2	.000	0-0	.000	0	2	2	1.3	0	3	1	0	0	2	6.7
vs Louisiana	11/20/17		10	0-3	.000	0-2	.000	0-0	.000	0	1	1	1.3	0	0	0	0	1	0	5.0
vs South Dakota State	11/21/17		9	0-1	.000	0-1	.000	0-0	.000	0	1	1	1.2	0	0	2	0	0	0	4.0
vs UAB	11/22/17		6	0-1	.000	0-1	.000	0-0	.000	0	0	0	1.0	0	0	1	0	1	0	3.3
at Virginia Tech	11/28/17		7	0-2	.000	0-2	.000	0-0	.000	0	0	0	0.9	2	0	0	1	1	0	2.9
PENN STATE	12/02/17		6	0-0	.000	0-0	.000	0-0	.000	0	0	0	0.8	1	3	0	0	0	0	2.5
at Indiana	12/04/17		24	6-9	.667	3-4	.750	1-2	.500	0	1	1	8.0	1	4	0	1	1	16	4.0
at Iowa State	12/07/17	*	30	3-11	.273	1-6	.167	0-1	.000	0	4	4	1.1	1	5	2	0	2	7	4.3
SOUTHERN	12/10/17		15	3-5	.600	2-4	.500	0-0	.000	0	1	1	1.1	0	1	0	0	0	8	4.6
vs Drake	12/16/17		12	1-3	.333	0-0	.000	0-0	.000	0	0	0	1.0	0	0	0	0	0	2	4.4
SOUTHERN UTAH	12/19/17		3	1-1	1.000	0-0	.000	1-1	1.000	0	0	0	0.9	0	0	0	0	0	3	4.3
vs Colorado	12/22/17		1	0-0	.000	0-0	.000	0-0	.000	0	0	0	0.9	0	0	1	0	0	0	4.0
NORTHERN ILLINOIS	12/29/17		17	2-4	.500	2-4	.500	0-0	.000	0	2	2	0.9	0	2	1	0	1	6	4.1

.000 0-0

.395 2-4

0-0

000

.000

0 16

3-Pointers Free throws

at Maryland 01/07/18 at Illinois 01/11/18 .000 at Rutgers 01/17/18 0-2 .000 .000 0-0 0.8 0 0 0-0 .000 PURDUE 01/20/18 .800 1.000 0.8 WISCONSIN 01/23/18 dnp at Nebraska 01/27/18 dnp MINNESOTA 01/30/18 dnp

- Missed last three games (Wisconsin, Nebraska, Minnesota) due to a concussion suffered in practice on Jan. 22
- Thirty eight of his 68 field goal attempts have come from 3-point territory
- Tallied nine points versus #3 Purdue last Saturday -- the most since netting 16 at Indiana on Dec. 4
- Shifted from shooting guard to point guard the first 10 games due to Connor McCaffery missing time
- Played only three minutes and one minute versus Southern Utah and Colorado, respectively, due to injury (ankle)
- Started first game in his 78 career game played at Iowa State on Dec. 7
- Registered season bests in rebounds (4), assists (5), and blocks (1) at Iowa State
- Tallied a game and season-best 16 points, while being credited with four assists at Indiana

PRODUCTION TRACKER

	Season	Career
Scored 10+ Points:	1	8
Scored 15+ Points:	1	4
Scored 20+ Points:	0	2
Had 5+ Assists:	0	2
Had 3+ Blocks:	0	0
Had 3+ Steals:	0	0
Made 3+ 3-Pointers:	0	5
Led Team in Scoring:	0	3
Led Team in Rebounding:	0	0
Led Team in Assists:	2	4
Led Team in Steals:	2	5
Led Team in Blocks:	0	0
Double-Double:	0	0

2017-18 GAME-BY-GAME STATS

01/02/18

01/04/18

10

6

MICHIGAN

OHIO STATE

Totals

Total

.000 0-0

.412 15-38

0-2 000 0-1

0-2

28-68



CAREER	STATS															
YEAR	G/GS	FG-A	PCT	3-PT	PCT	FT-A	PCT	RB	AVG	PF-FO	AS	то	ВК	ST	PTS	AVG
Fresh.	7/0	4-8	.500	4-6	.667	1-2	.500	0	0.0	1-0	4	1	0	1	13	1.9
RS-Fresh.	27/0	28-61	.459	12-44	.273	7-10	.700	18	0.7	21-0	12	11	0	5	75	2.9
Soph.	34/0	49-111	.441	32-68	.471	18-18	1.000	39	1.1	28-0	37	14	0	11	148	4.4
Junior	20/1	28-68	.412	15-38	.395	2-4	.500	16	8.0	5-0	27	13	2	7	73	3.7
TOTALS	88/1	109-248	.440	63-156	.404	28-34	.824	73	8.0	55-0	80	39	2	24	309	3.5





2017-18 GAME-BY-GAME STATS



SEASON: 25 vs. NORTHERN ILLINOIS (12/29/17)

REBOUNDS

SEASON: 16 vs. WISCONSIN (1/23/17)

ASSISTS

SEASON: 3, 2x, LAST VS. MINNESOTA (1/30/18)

SEASON: 5 vs. NORTHERN ILLINOIS (12/29/17)

STEALS

SEASON: 3 VS. DRAKE (12/16/17)

MINUTES

SEASON: 30 AT ILLINOIS (1/11/18)

FIELD GOALS MADE

SEASON: 8, 2x, LAST VS. PURDUE (1/20/18)

FIELD GOALS ATTEMPTED

SEASON: 10, 2x, LAST VS. PURDUE (1/20/18)

3-POINT FIELD GOALS MADE

SEASON: 3 vs. NORTHERN ILLINOIS (12/29/17)

3-POINT FIELD GOALS ATTEMPTED

SEASON: 3, 3x, LAST AT NEBRASKA (1/23/18)

FREE THROWS MADE

SEASON: 9 AT ILLINOIS (1/11/18)

FREE THROWS ATTEMPTED

SEASON: 11 VS. ALABAMA STATE (11/12/17)

				Tota	ıl	3-Poin	ters	Free the	rows		Rebou	nds								
Opponent	Date	gs	min	fg-fga	pct	3fg-fga	pct	ft-fta	pct	off	def	tot	avg	pf	а	t/o	blk	stl	pts	av
CHICAGO STATE	11/10/17	*	18	6-6	1.000	0-0	.000	4-8	.500	1	4	5	5.0	1	1	1	3	0	16	16.0
ALABAMA STATE	11/12/17	*	19	2-8	.250	0-1	.000	7-11	.636	5	8	13	9.0	1	1	1	2	0	11	13.5
GRAMBLING STATE	11/16/17	*	28	6-9	.667	0-1	.000	1-4	.250	2	7	9	9.0	3	2	2	3	2	13	13.3
vs Louisiana	11/20/17	*	12	0-2	.000	0-1	.000	0-0	.000	1	4	5	8.0	2	2	2	0	1	0	10.0
vs South Dakota State	11/21/17	*	28	2-7	.286	0-2	.000	0-3	.000	2	8	10	8.4	1	1	0	1	0	4	8.8
vs UAB	11/22/17	*	29	6-8	.750	0-0	.000	2-3	.667	2	5	7	8.2	4	1	1	3	0	14	9.7
at Virginia Tech	11/28/17	*	14	2-6	.333	0-0	.000	0-2	.000	2	2	4	7.6	2	0	0	1	0	4	8.9
PENN STATE	12/02/17	*	14	2-4	.500	0-1	.000	2-4	.500	0	3	3	7.0	0	0	0	0	1	6	8.8
at Indiana	12/04/17	*	15	3-4	.750	0-0	.000	0-2	.000	1	2	3	6.6	2	1	1	0	0	6	8.2
at Iowa State	12/07/17		7	1-1	1.000	0-0	.000	0-2	.000	1	3	4	6.3	2	1	2	0	0	2	7.6
SOUTHERN	12/10/17		19	7-10	.700	1-1	1.000	8-10	.800	6	7	13	6.9	3	2	1	1	0	23	9.0
vs Drake	12/16/17		17	4-8	.500	1-2	.500	4-6	.667	3	4	7	6.9	3	1	0	0	3	13	9.3
SOUTHERN UTAH	12/19/17		19	5-9	.556	0-1	.000	7-8	.875	3	2	5	6.8	1	1	2	2	0	17	9.9
vs Colorado	12/22/17		11	1-4	.250	0-1	.000	0-0	.000	2	2	4	6.6	3	2	1	0	0	2	9.4
NORTHERN ILLINOIS	12/29/17		16	8-8	1.000	3-3	1.000	6-8	.750	0	7	7	6.6	2	1	1	5	0	25	10.4
MICHIGAN	01/02/18		21	3-8	.375	0-0	.000	0-0	.000	3	2	5	6.5	1	0	1	1	1	6	10.1
OHIO STATE	01/04/18	*	26	4-7	.571	1-3	.333	6-8	.750	2	4	6	6.5	2	0	0	1	0	15	10.4
at Maryland	01/07/18	*	16	3-3	1.000	0-0	.000	0-0	.000	0	1	1	6.2	3	0	2	1	0	6	10.2
at Illinois	01/11/18	*	30	5-8	.625	0-1	.000	9-9	1.000	7	4	11	6.4	3	1	1	1	0	19	10.6
at Rutgers	01/17/18	*	23	3-9	.333	0-2	.000	2-2	1.000	5	3	8	6.5	3	3	2	0	0	8	10.5
PURDUE	01/20/18	*	20	8-10	.800	2-3	.667	1-2	.500	3	0	3	6.3	1	2	2	1	1	19	10.9
WISCONSIN	01/23/18	*	28	6-9	.667	1-1	1.000	4-6	.667	4	12	16	6.8	3	0	1	1	1	17	11.2
at Nebraska	01/27/18	*	18	2-5	.400	1-3	.333	3-4	.750	1	3	4	6.7	5	0	1	0	0	8	11.0
MINNESOTA	01/30/18	*	27	4-9	.444	0-1	.000	2-3	.667	3	4	7	6.7	4	3	0	1	0	10	11.0
Totals		17	475	93-162	.574	10-28	.357	68-105	.648	59	101	160	6.7	55	26	25	28	10	264	11.0

- Two-time Big Ten Freshman of the Week (Nov. 13 and Jan. 2)
- Ranks first among B1G freshmen in rebounding (6.7) and second in field goal percentage (.574)
- In B1G stats, ranks ninth in field goal accuracy (.574), 10th in blocked shots (1.2), and 13th in rebounding (6.7)
- Netted a team-best 19 points, bolstered by 8-of-10 shooting from the field, against #3 Purdue
- Was 16-of-39 (.410) from the foul line the first 10 games; made 52 of last 66 (.788) the last 14 games combined
- Shot 50 percent or better from the field in 12 of the last 17 games
- Posted team-leading fourth double-double in win over Wisconsin (17 points, 16 rebounds); the 16 rebounds are the most by a Hawkeye in a single game since Adam Woodbury snagged 18 versus Wisconsin on Feb. 24, 2016
- Scored 17 of his 19 points in the second half and overtime, while also snagging 11 rebounds for his team-best third double-double of the season in a come-from-behind overtime victory at Illinois
- Contributed 15 points (4-7 FGs, 6-8 FTs) versus Ohio State, along with six rebounds
- Registered personal bests in scoring (25), blocked shots (5), and 3-pointers (3) in win over Northern Illinois
- Fifth Hawkeye to post a double-double in either his first or second game over the last 20 years (Dean Oliver, Reggie Evans, Devon Archie, Aaron White)


	Season	Career
Scored 10+ Points:	13	13
Scored 15+ Points:	8	8
Scored 20+ Points:	2	2
Had 5+ Assists:	0	0
Had 3+ Blocks:	4	4
Had 3+ Steals:	1	1
Made 3+ 3-Pointers:	0	0
Led Team in Scoring:	5	5
Led Team in Rebounding:	8	8
Led Team in Assists:	2	2
Led Team in Steals:	2	2
Led Team in Blocks:	10	10
Double-Double:	4	4



HARIPP	R STATS															
YEAR	G/GS	FG-A	PCT	3-PT	PCT	FT-A	PCT	RB	AVG	PF-FO	AS	то	ВК	ST	PTS	AVG
Fresh.	24/17	93-162	.574	10-28	.357	68-105	.648	160	6.7	55-1	26	25	28	10	264	11.0







POINTS

SEASON: 6, VS. SOUTHERN (12/10/17) CAREER: 14, 2x, LAST VS. OHIO STATE (1/28/17)

RFBOUNDS

SEASON: 4, 5x, LAST AT ILLINOIS (1/11/18) CAREER: 7 VS. OHIO STATE (1/28/17)

SEASON: 4 VS. ALABAMA STATE (11/12/17) CAREER: 4 VS. ALABAMA STATE (11/12/17)

SEASON: 2 VS. CHICAGO STATE (11/10/17) CAREER: 3, 2x, LAST VS. INDIANA (2/21/17)

SEASON: 2, 3x, LAST VS. SOUTHERN (12/10/17) CAREER: 2, 3x, LAST VS. SOUTHERN (12/10/17)

SEASON: 26 VS. LOUISIANA (11/20/17) CAREER: 26 vs. LOUISIANA (11/20/17)

FIELD GOALS MADE

SEASON: 3 vs. SOUTHERN (12/10/17) CAREER: 6, 2x, LAST VS. OHIO STATE (1/28/17)

FIELD GOALS ATTEMPTED

SEASON: 6, 2x LAST VS. DRAKE (12/16/17) CAREER: 7, 2x, LAST VS. OHIO STATE (1/28/17)

3-POINT FIELD GOALS MADE

SEASON: 1, 2x, LAST VS. PENN STATE (12/2/17) CAREER: 1, 3x, LAST VS. PENN STATE (12/2/17)

3-POINT FIELD GOALS ATTEMPTED

SEASON: 1, 4x, LAST VS. DRAKE (12/16/17) CAREER: 1, 5x, LAST VS. DRAKE (12/16/17)

FREE THROWS MADE

SEASON: 1, 4x, LAST AT ILLINOIS (1/11/18) CAREER: 2, 3x, LAST VS. OHIO STATE (1/28/17)

FREE THROWS ATTEMPTED

SEASON: 3 VS. LOUISANA (11/20/17) CAREER: 3, 3x, LAST VS. LOUISIANA (11/20/17)

3-Pointers Rebounds Total Free throws Date 3fg-fga ft-fta def tot t/o blk Opponent CHICAGO STATE 11/10/17 14 2-3 .667 0-0 .000 0-1 .000 0 1 1.0 3 2 3 2 0 4 4.0 ALARAMA STATE 11/12/17 17 2-2 1.000 0-0 .000 0-0 .000 4 2.5 4 4 0 0 1 4 4.0 **GRAMBLING STATE** 11/16/17 2-2 1.000 0-0 .000 .000 2.0 0 4.0 0-0 vs Louisiana 11/20/17 26 1-5 .200 0-0 000 1-3 333 4 25 5 2 0 1 2 3 3.8 vs South Dakota State 11/21/17 1.000 2.2 10 2-2 1.000 vs UAB 11/22/17 1.000 .000 2.0 11 1-1 0-0 0-0 .000 4 0 2 3.7 at Virginia Tech 11/28/17 .000 .000 PENN STATE 12/02/17 2-3 .667 1-1 1.000 2.0 at Indiana 12/04/17 at Iowa State 12/07/17 6 1-4 .250 0-1 .000 0-0 .000 2.1 3.2 SOUTHERN 2.2 12/10/17 3-6 .500 0-1 .000 .000 0-0 3.5 12 vs Drake 12/16/17 15 2-6 .333 0-1 .000 0-0 .000 2 2.2 2 0 0 0 4 3.5 SOUTHERN UTAH 12/19/17 2.3 2-3 .667 .500 3 3.7 10 0-0 .000 1-2 vs Colorado 12/22/17 5 1-1 1.000 0-0 .000 0-0 .000 2 2.3 0 1 2 0 0 2 3.5 NORTHERN ILLINOIS 12/29/17 17 2-5 .400 0-1 .000 1-2 .500 2.4 0 3.6 MICHIGAN 01/02/18 4 0-1 .000 0-0 .000 0-0 .000 0 0 2.2 0 1 0 0 0 OHIO STATE 01/04/18 0-0 000 0-0 000 0-0 000 22 0 0 32 at Maryland 01/07/18 5 1-2 500 0-0 000 0-0 .000 Ω 0 0 2.1 3 0 1 0 0 2 3.1 at Illinois 01/11/18 12 2-2 1.000 0-0 .000 1-2 500 22 at Rutgers 01/17/18 11 .333 0-0 .000 0-0 1-3 PURDUE 01/20/18 dnp WISCONSIN 01/23/18 dnp

Missed five games due to a concussion (Indiana, Purdue, Wisconsin, Nebraska, and Minnesota)

.519 2-6

Scored four points or more in 10 games this season

01/27/18

01/30/18

dnp

dnp

2017-18 GAME-BY-GAME STATS

Tallied five crucial points in the second half and equaled a season high with four boards in overtime win at Illinois

4-10

16 25 41 2.2 32 23 16 7 10

- Netted five points and had three rebounds in victory over Northern Illinois
- Scored a season-high six points and led team in steals with two in win over Southern University
- Tallied five points, four rebounds, one block, and one steal before leaving game in the second half due to injury Saturday versus Penn State
- Dished out a career-best four assists in win over Alabama State
- Led team in steals (2) at Virginia Tech

at Nebraska

MINNESOTA

- Netted a season-best five points, sinking second career 3-pointer, versus SDSU at Cayman Islands Classic
- Led team in steals (2), assists (2), and blocked shots) versus Louisiana

	Season	Career
Coored 10: Doints		
Scored 10+ Points:	0	2
Scored 15+ Points:	0	0
Scored 20+ Points:	0	0
Had 5+ Assists:	0	0
Had 3+ Blocks:	0	2
Had 3+ Steals:	0	0
Made 3+ 3-Pointers:	0	0
Led Team in Scoring:	0	1
Led Team in Rebounding:	0	0
Led Team in Assists:	0	0
Led Team in Steals:	4	4
Led Team in Blocks:	3	6
Double-Double:	0	0



CAREE	R STATS	i														
YEAR	G/GS	FG-A	PCT	3-PT	PCT	FT-A	PCT	RB	AVG	PF-FO	AS	то	вк	ST	PTS	AVG
Fresh.	28/0	38-69	.551	1-5	.200	9-15	.600	61	2.2	39-0	11	18	9	6	86	3.1
Soph.	19/0	27-52	.519	2-6	.333	4-10	.400	41	2.2	32-1	23	16	7	10	60	3.2
TOTALS	47/0	65-121	.537	3-11	.273	13-25	.520	102	2.2	71-1	34	34	16	16	146	3.1







2017-18 GAME-BY-GAME STATS

				Tota	al	3-Poin	ters	Free th	rows		Rebou	nds								
Opponent	Date	gs	min	fg-fga	pct	3fg-fga	pct	ft-fta	pct	off	def	tot	avg	pf	а	t/o	blk	stl	pts	avg
SOUTHERN	12/10/17		17	1-1	1.000	1-1	1.000	2-3	.667	0	3	3	3.0	0	4	1	0	1	5	5.0
vs Drake	12/16/17		9	0-0	.000	0-0	.000	0-0	.000	0	0	0	1.5	0	0	0	0	0	0	2.5
SOUTHERN UTAH	12/19/17		15	0-1	.000	0-1	.000	0-0	.000	0	1	1	1.3	1	2	0	0	0	0	1.7
vs Colorado	12/22/17		12	1-1	1.000	0-0	.000	1-1	1.000	0	0	0	1.0	1	1	3	0	1	3	2.0
Totals		0	53	2-3	.667	1-2	.500	3-4	.750	0	4	4	1.0	2	7	4	0	2	8	2.0

SEASON: 5 vs. SOUTHERN (12/10/17)

REBOUNDS

SEASON: 3 vs. SOUTHERN (12/10/17)

SEASON: 4 VS. SOUTHERN (12/10/17)

BLOCKS

SEASON: - - -

SEASON: 1 vs. SOUTHERN (12/10/17)

SEASON: 17 VS. SOUTHERN (12/10/17)

FIELD GOALS MADE

SEASON: 1 vs. SOUTHERN (12/10/17)

FIELD GOALS ATTEMPTED

SEASON: 1, 2x, LAST VS. SOUTHERN UTAH (12/19/17)

3-POINT FIELD GOALS MADE

SEASON: 1 vs. SOUTHERN (12/10/17)

3-POINT FIELD GOALS ATTEMPTED

SEASON: 1, 2x, LAST VS. SOUTHERN UTAH (12/19/17)

FREE THROWS MADE

SEASON: 2 VS. SOUTHERN (12/10/17)

FREE THROWS ATTEMPTED

SEASON: 3 VS. SOUTHERN (12/10/17)

- Underwent tonsillectomy on Dec. 26; out indefinetly
- Missed first two games due to a sprained ankle
- Missed following eight outings due to illness (mono)
- Played in first collegiate game on Dec. 10 in win over Southern University, collecting five points, four assists, three rebounds, and one steal

	Season	Career
Scored 10+ Points:	0	0
Scored 15+ Points:	0	0
Scored 20+ Points:	0	0
Had 5+ Assists:	0	0
Had 3+ Blocks:	0	0
Had 3+ Steals:	0	0
Made 3+ 3-Pointers:	0	0
Led Team in Scoring:	0	0
Led Team in Rebounding:	0	0
Led Team in Assists:	0	0
Led Team in Steals:	0	0
Led Team in Blocks:	0	0
Double-Double:	0	0



CAREE	R STATS	5														
YEAR	G/GS	FG-A	PCT	3-PT	PCT	FT-A	PCT	RB	AVG	PF-FO	AS	то	ВК	ST	PTS	AVG
Fresh.	4/0	2-3	.667	1-2	.500	3-4	.750	4	1.0	2-0	7	4	0	2	8	2.0





ISAIAH MOSS

RS-Sophomore • Guard • 6-5 • 205 Chicago, Illinois • Simeon HS



POINTS

SEASON: 25 AT MARYLAND (1/7/18) CAREER: 25 AT MARYLAND (1/7/18)

REBOUNDS

SEASON: 4, 3x, LAST VS. OHIO STATE (1/4/18) CAREER: 6 VS. STETSON (12/5/16)

ASSISTS

SEASON: 5, 2x, LAST VS. PURDUE (1/20/18) CAREER: 5, 3X, LAST VS. PURDUE (1/20/18)

SEASON: 1, 5x, LAST AT RUTGERS (1/17/18) CAREER: 2, 3x, LAST VS. S. DAKOTA (3/15/17)

SEASON: 3 VS. WISCONSIN (1/23/18) CRAEER: 5 VS. INDIANA (3/9/17)

SEASON: 33 AT ILLINOIS (1/11/18) CAREER: 37 AT NEBRASKA (1/5/17)

FIELD GOALS MADE

SEASON: 10 AT MARYLAND (1/7/18) CAREER: 10 AT MARYLAND (1/7/18)

FIELD GOALS ATTEMPTED

SEASON: 17 VS. LOUISIANA (11/20/17) CAREER: 17 VS. LOUISIANA (11/20/17)

3-POINT FIELD GOALS MADE

SEASON: 4, 4x LAST VS. MINNESOTA (1/30/18) CAREER: 5 vs. STETSON (12/5/16)

3-POINT FIELD GOALS ATTEMPTED

SEASON: 9 vs. SOUTHERN (12/10/17) CAREER: 9, 2x, LAST VS. SOUTHERN (12/10/17)

FREE THROWS MADE

SEASON: 10 VS. LOUISIANA (11/20/17) CAREER: 10 vs. LOUISIANA (11/20/17)

FREE THROWS ATTEMPTED

SEASON: 10 VS. LOUISIANA (11/20/17) CAREER: 10 VS. LOUISIANA (11/20/17)

2017-18 GAME-BY-GAME STATS

				Total		3-Point	ers	Free th	rows		Rebou	nds								
Opponent	Date	gs	min	fg-fga	pct	3fg-fga	pct	ft-fta	pct	off	def	tot	avg	pf	а	t/o	blk	stl	pts	avg
CHICAGO STATE	11/10/17	*	13	5-7	.714	4-6	.667	0-0	.000	0	1	1	1.0	2	1	1	0	1	14	14.0
ALABAMA STATE	11/12/17	*	18	4-7	.571	2-5	.400	2-2	1.000	0	2	2	1.5	3	1	2	1	0	12	13.0
GRAMBLING STATE	11/16/17	*	30	4-9	.444	3-6	.500	4-4	1.000	0	2	2	1.7	3	1	0	0	2	15	13.7
vs Louisiana	11/20/17	*	20	6-17	.353	2-5	.400	10-10	1.000	2	1	3	2.0	4	1	1	0	0	24	16.3
vs South Dakota State	11/21/17	*	32	8-16	.500	2-7	.286	0-0	.000	0	2	2	2.0	1	3	4	0	2	18	16.6
vs UAB	11/22/17	*	32	5-11	.455	1-2	.500	1-2	.500	0	2	2	2.0	2	4	1	0	1	12	15.8
at Virginia Tech	11/28/17	*	22	1-6	.167	0-2	.000	0-0	.000	0	2	2	2.0	2	1	4	0	0	2	13.9
PENN STATE	12/02/17	*	31	6-13	.462	1-3	.333	0-0	.000	0	3	3	2.1	2	2	4	0	1	13	13.8
at Indiana	12/04/17	*	17	1-5	.200	0-1	.000	0-0	.000	0	4	4	2.3	0	1	2	0	0	2	12.4
at Iowa State	12/07/17	*	17	2-8	.250	0-4	.000	0-0	.000	0	2	2	2.3	0	1	1	1	0	4	11.6
SOUTHERN	12/10/17	*	21	4-10	.400	4-9	.444	0-0	.000	1	1	2	2.3	0	2	0	0	1	12	11.6
vs Drake	12/16/17	*	22	4-8	.500	1-4	.250	0-0	.000	0	0	0	2.1	1	2	0	0	1	9	11.4
SOUTHERN UTAH	12/19/17	*	24	6-14	.429	3-8	.375	1-1	1.000	1	2	3	2.2	2	1	1	0	2	16	11.8
vs Colorado	12/22/17	*	32	5-12	.417	0-4	.000	6-8	.750	0	4	4	2.3	4	2	3	0	0	16	12.1
NORTHERN ILLINOIS	12/29/17	*	25	4-7	.571	3-4	.750	0-0	.000	0	1	1	2.2	0	5	1	0	1	11	12.0
MICHIGAN	01/02/18	*	23	2-4	.500	0-2	.000	2-2	1.000	0	0	0	2.1	2	1	1	1	0	6	11.6
OHIO STATE	01/04/18	*	21	3-10	.300	1-2	.500	0-2	.000	2	2	4	2.2	2	3	2	1	0	7	11.4
at Maryland	01/07/18	*	32	10-16	.625	4-6	.667	1-1	1.000	0	1	1	2.1	0	2	1	0	1	25	12.1
at Illinois	01/11/18	*	33	4-11	.364	0-4	.000	4-4	1.000	0	2	2	2.1	1	0	1	0	1	12	12.1
at Rutgers	01/17/18	*	22	1-6	.167	0-3	.000	0-0	.000	0	0	0	2.0	0	1	0	1	0	2	11.6
PURDUE	01/20/18	*	15	1-7	.143	1-3	.333	0-0	.000	1	2	3	2.0	0	5	0	0	0	3	11.2
WISCONSIN	01/23/18	*	30	5-12	.417	3-4	.750	2-2	1.000	0	3	3	2.1	0	4	1	0	3	15	11.4
at Nebraska	01/27/18	*	18	1-6	.167	0-1	.000	0-0	.000	1	1	2	2.1	1	4	1	0	1	2	11.0
MINNESOTA	01/30/18	*	24	5-10	.500	4-6	.667	2-2	1.000	0	3	3	2.1	2	1	2	0	1	16	11.2
Totals		24	574	97-232	.418	39-101	.386	35-40	.875	8	43	51	2.1	34	49	34	5	19	268	11.2

- Ranks third on the team, averaging 11.2 points per game
- Scored in double figures 15 times, third most on the squad
- Tallied 16 points, 13 in the second half, bolstered by 4-of-6 shooting from 3-point range in win over Minnesota
- Credited with a season-high three steals, all in the first half, while also scoring 15 points in win over Wisconsin
- Dished out a team-best five assists with zero turnovers against #3 Purdue
- Missed only five free throw attempts this season (35-of-40, .875)
- Netted a career-best 25 points, bolstered by 4-of-6 shooting from 3-point territory, at Maryland
- Tied career high with five assists and netted 11 points, bolstered by 3-of-4 shooting from 3-point range, in win over NIU
- Voted to the Cayman Islands Classic All-Tournament Team, averaging 18 points in three games played
- Poured in a career-best 24 points, bolstered by a perfect 10-of-10 at the FT line, versus Louisiana

Registered team bests in scoring (18) and steals (2) versus South Dakota State

	Season	Career
Scored 10+ Points:	15	24
Scored 15+ Points:	8	12
Scored 20+ Points:	2	3
Had 5+ Assists:	2	3
Had 3+ Blocks:	0	0
Had 3+ Steals:	1	2
Made 3+ 3-Pointers:	6	10
Led Team in Scoring:	4	4
Led Team in Rebounding:	0	0
Led Team in Assists:	3	3
Led Team in Steals:	6	9
Led Team in Blocks:	4	11
Double-Double:	0	0



	1	ш			c	ы	J	7	ь	u	c
-1	4	R	ь.	1.0	-		r	٠	v	u	S

UARLLI	· JIAIJ															
YEAR	G/GS	FG-A	PCT	3-PT	PCT	FT-A	PCT	RB	AVG	PF-FO	AS	то	ВК	ST	PTS	AVG
Fresh.	34/28	84-204	.412	29-81	.358	23-31	.742	55	1.6	42-1	29	36	13	19	220	6.5
Soph.	24/24	97-232	.418	39-101	.386	35-40	.875	51	2.1	34-0	49	34	5	19	268	11.2
TOTALS	58/52	181-436	.415	68-182	.374	58-71	.817	106	1.8	76-1	78	70	18	38	488	8.4







2 JACK NUNGE

Freshman • Forward • 6-11 • 225 Newburgh, Indiana • New Castle HS



POINTS

SEASON: 17 VS. GRAMBLING STATE (11/16/17)

RFBOUNDS

SEASON: 8 AT IOWA STATE (12/7/17)

SEASON: 4, 2x, LAST VS. SOUTHERN UTAH (12/19/17)

BLOCKS

SEASON: 4 VS. SOUTHERN (12/10/17)

SEASON: 4 VS. CHICAGO STATE (11/10/17)

SEASON: 28 VS. LOUISIANA (11/20/17)

FIELD GOALS MADE

SEASON: 7 AT IOWA STATE (12/7/17)

FIELD GOALS ATTEMPTED

SEASON: 14 AT IOWA STATE (12/7/17)

3-POINT FIELD GOALS MADE

SEASON: 3 VS. GRAMBLING STATE (11/16/17) 3-POINT FIELD GOALS ATTEMPTED

SEASON: 5, 2x, LAST AT IOWA STATE (12/7/17)

FREE THROWS MADE

SEASON: 6, 2x, LAST VS. SOUTHERN (12/10/17)

FREE THROWS ATTEMPTED


SEASON: 7 vs. CHICAGO STATE (11/10/17)

				Tota	ıl	3-Poin	ters	Free th	rows		Rebou	nds								
Opponent	Date	gs	min	fg-fga	pct	3fg-fga	pct	ft-fta	pct	off	def	tot	avg	pf	а	t/o	blk	stl	pts	avg
CHICAGO STATE	11/10/17		19	2-4	.500	0-1	.000	6-7	.857	1	3	4	4.0	1	0	2	1	4	10	10.0
ALABAMA STATE	11/12/17		20	2-6	.333	2-4	.500	0-0	.000	2	3	5	4.5	1	1	1	2	3	6	8.0
GRAMBLING STATE	11/16/17		27	6-8	.750	3-5	.600	2-4	.500	1	6	7	5.3	0	2	0	1	0	17	11.0
vs Louisiana	11/20/17		28	3-6	.500	0-1	.000	3-5	.600	2	0	2	4.5	1	0	4	0	1	9	10.5
vs South Dakota State	11/21/17		25	5-5	1.000	2-2	1.000	2-4	.500	1	1	2	4.0	2	1	2	0	1	14	11.2
vs UAB	11/22/17	*	14	0-3	.000	0-1	.000	0-0	.000	1	2	3	3.8	2	3	0	0	0	0	9.3
at Virginia Tech	11/28/17		20	2-4	.500	0-1	.000	0-0	.000	2	4	6	4.1	1	0	1	0	1	4	8.6
PENN STATE	12/02/17		15	1-1	1.000	0-0	.000	0-0	.000	0	1	1	3.8	2	0	2	3	0	2	7.8
at Indiana	12/04/17	*	26	4-8	.500	2-4	.500	2-2	1.000	1	5	6	4.0	3	1	0	1	1	12	8.2
at Iowa State	12/07/17	*	23	7-14	.500	1-5	.200	1-3	.333	4	4	8	4.4	4	4	0	1	0	16	9.0
SOUTHERN	12/10/17	*	20	2-5	.400	1-2	.500	6-6	1.000	0	2	2	4.2	1	2	1	4	0	11	9.2
vs Drake	12/16/17	*	10	2-3	.667	0-0	.000	1-1	1.000	0	0	0	3.8	2	0	2	1	0	5	8.8
SOUTHERN UTAH	12/19/17	*	21	4-5	.800	0-1	.000	1-2	.500	0	4	4	3.8	0	4	1	1	0	9	8.8
vs Colorado	12/22/17	*	10	1-2	.500	0-1	.000	1-1	1.000	0	1	1	3.6	0	1	0	0	0	3	8.4
NORTHERN ILLINOIS	12/29/17	*	21	3-8	.375	1-4	.250	0-0	.000	1	1	2	3.5	0	1	1	2	2	7	8.3
MICHIGAN	01/02/18	*	8	1-3	.333	0-2	.000	0-0	.000	0	0	0	3.3	1	2	0	0	0	2	7.9
OHIO STATE	01/04/18		8	1-3	.333	1-1	1.000	0-0	.000	1	1	2	3.2	1	0	2	0	0	3	7.6
at Maryland	01/07/18		3	0-0	.000	0-0	.000	0-0	.000	0	1	1	3.1	0	0	0	0	0	0	7.2
at Illinois	01/11/18		3	0-0	.000	0-0	.000	0-0	.000	0	0	0	2.9	2	0	1	0	1	0	6.8
at Rutgers	01/17/18		10	1-2	.500	0-0	.000	0-0	.000	1	1	2	2.9	3	0	1	0	0	2	6.6
PURDUE	01/20/18		12	0-3	.000	0-2	.000	0-0	.000	1	1	2	2.9	1	2	1	1	2	0	6.3
WISCONSIN	01/23/18		2	1-1	1.000	0-0	.000	0-0	.000	0	0	0	2.7	1	0	0	0	0	2	6.1
at Nebraska	01/27/18		22	1-5	.200	1-2	.500	2-2	1.000	1	3	4	2.8	1	1	1	1	1	5	6.0
MINNESOTA	01/30/18		14	2-5	.400	2-3	.667	0-0	.000	3	0	3	2.8	1	1	0	2	0	6	6.0
Totals		9	381	51-104	.490	16-42	.381	27-37	.730	23	44	67	2.8	31	26	23	21	17	145	6.0

- Ranks second on the team in blocked shots (21) and third in steals (17)
- Led team in blocks (2), while also making two 3-pointers and grabbing three rebounds in win over Minnesota
- Played 22 minutes at Nebraska, the most minutes since Dec. 7 at Iowa State (23 minutes)
- Scored in double figures for the sixth time, and third straight game, with 11 points and denied a game and personal-best four shots in win over Southern University (Dec. 10)
- Grabbed a game-high eight rebounds to go along with 16 points at Iowa State
- Netted 12 points and snagged a team-best six rebounds at Indiana
- Rejected a game-best three shots and made only field goal attempt versus Penn State
- Netted double figures in three of Iowa's first six games (Chicago State, Grambling State, South Dakota State)
- Dished out a career-best three assists in first career start in Iowa's win over UAB
- Scored 14 points, bolstered by 5-of-5 shooting from the field and 2-of-2 from 3-point range, versus SDSU
- Posted season bests in scoring (17), rebounding (7), and 3-pointers made (3) in win over Grambling State

j	3		1	Π,	7			•		 J	7	E	,		i	•
	м	ш	, ,		П	L	ш	м	1	R		ш	К	ч	ь.	N.

	Season	Career
Scored 10+ Points:	6	6
Scored 15+ Points:	2	2
Scored 20+ Points:	0	0
Had 5+ Assists:	0	0
Had 3+ Blocks:	0	0
Had 3+ Steals:	2	2
Made 3+ 3-Pointers:	1	1
Led Team in Scoring:	1	1
Led Team in Rebounding:	2	2
Led Team in Assists:	0	0
Led Team in Steals:	5	5
Led Team in Blocks:	7	7
Double-Double:	0	0



CAREE	R STATS															
YEAR	G/GS	FG-A	PCT	3-PT	PCT	FT-A	PCT	RB	AVG	PF-FO	AS	то	ВК	ST	PTS	AVG
Fresh.	24/9	51-104	.490	16-42	.381	27-37	.730	67	2.8	31-0	26	23	21	17	145	6.0







POINTS

SEASON: 15 VS. ALABAMA STATE (11/12/17) CAREER: 21 vs. STETSON (12/5/16)

SEASON: 14 AT VIRGINIA TECH (11/28/17) CAREER: 14 AT VIRGINIA TECH (11/28/17)

SEASON: 6 AT VIRGINIA TECH (11/28/17) CAREER: 6 AT VIRGINIA TECH (11/28/17)

SEASON: 2 VS. COLORADO (12/22/17) CAREER: 3 vs. RUTGERS (1/8/17)

SEASON: 2 VS. COLORADO (12/22/17) CAREER: 4 VS. SOUTH DAKOTA (3/15/17)

SEASON: 29 VS. WISCONSIN (1/23/18) CAREER: 34 AT NEBRASKA (1/5/17)

FIFLD GOALS MADE

SEASON: 6 VS. ALABAMA STATE (11/12/17) CAREER: 9 vs. STETSON (12/5/16)

FIELD GOALS ATTEMPTED

SEASON: 9 VS. ALABAMA STATE (11/12/17) CAREER: 12 VS. INDIANA (3/9/17)

3-POINT FIELD GOALS MADE

SEASON: - - -CAREER: ---

3-POINT FIELD GOALS ATTEMPTED

SEASON: - - -

CAREER: 1 vs. SETON HALL (11/17/16)

FREE THROWS MADE

SEASON: 7 VS. WISCONSIN (1/23/18) CAREER: 7 VS. WISCONSIN (1/23/18)

FREE THROWS ATTEMPTED

SEASON: 8, 2x, LAST VS. WISCONSIN (1/23/18) CAREER: 8, 3x, LAST VS. WISCONSIN (1/23/18)

2017-18 GAME-BY-GAME STATS

				Tota	1	3-Point	ers	Free th	rows		Rebou	nds								
Opponent	Date	gs	min	fg-fga	pct	3fg-fga	pct	ft-fta	pct	off	def	tot	avg	pf	а	t/o	blk	stl	pts	avg
CHICAGO STATE	11/10/17		13	2-5	.400	0-0	.000	1-3	.333	1	4	5	5.0	4	1	2	0	0	5	5.0
ALABAMA STATE	11/12/17		24	6-9	.667	0-0	.000	3-8	.375	4	1	5	5.0	1	1	2	1	1	15	10.0
GRAMBLING STATE	11/16/17		13	0-0	.000	0-0	.000	3-4	.750	1	1	2	4.0	1	1	3	0	0	3	7.7
vs Louisiana	11/20/17		18	2-3	.667	0-0	.000	0-0	.000	1	7	8	5.0	2	1	2	1	0	4	6.8
vs South Dakota State	11/21/17		12	0-1	.000	0-0	.000	2-2	1.000	0	3	3	4.6	1	2	1	0	0	2	5.8
vs UAB	11/22/17		16	0-1	.000	0-0	.000	1-4	.250	0	5	5	4.7	0	4	0	1	0	1	5.0
at Virginia Tech	11/28/17		21	2-8	.250	0-0	.000	2-2	1.000	7	7	14	6.0	1	6	0	1	0	6	5.1
PENN STATE	12/02/17		19	4-6	.667	0-0	.000	2-4	.500	0	5	5	5.9	2	1	2	0	0	10	5.8
at Indiana	12/04/17		18	1-4	.250	0-0	.000	0-1	.000	0	2	2	5.4	2	1	2	1	1	2	5.3
at Iowa State	12/07/17		17	5-6	.833	0-0	.000	0-0	.000	4	4	8	5.7	1	3	1	0	0	10	5.8
vs Drake	12/16/17		12	2-3	.667	0-0	.000	2-3	.667	3	5	8	5.9	1	1	1	0	0	6	5.8
SOUTHERN UTAH	12/19/17		9	3-3	1.000	0-0	.000	2-2	1.000	0	4	4	5.8	1	0	1	0	1	8	6.0
vs Colorado	12/22/17		25	3-7	.429	0-0	.000	4-5	.800	4	4	8	5.9	1	2	1	2	0	10	6.3
NORTHERN ILLINOIS	12/29/17		23	4-8	.500	0-0	.000	1-2	.500	0	4	4	5.8	2	4	1	1	1	9	6.5
MICHIGAN	01/02/18		17	2-3	.667	0-0	.000	2-2	1.000	0	4	4	5.7	2	2	0	0	0	6	6.5
OHIO STATE	01/04/18		18	0-1	.000	0-0	.000	1-2	.500	0	5	5	5.6	1	1	2	0	0	1	6.1
at Maryland	01/07/18		21	0-2	.000	0-0	.000	2-2	1.000	0	2	2	5.4	1	2	3	0	0	2	5.9
at Illinois	01/11/18		7	2-2	1.000	0-0	.000	0-0	.000	2	1	3	5.3	4	0	2	0	0	4	5.8
at Rutgers	01/17/18		17	2-3	.667	0-0	.000	0-0	.000	2	4	6	5.3	1	1	0	0	0	4	5.7
PURDUE	01/20/18		18	1-3	.333	0-0	.000	0-0	.000	2	4	6	5.4	2	0	1	0	0	2	5.5
WISCONSIN	01/23/18		29	2-2	1.000	0-0	.000	7-8	.875	1	6	7	5.4	4	1	3	1	0	11	5.8
at Nebraska	01/27/18		18	5-6	.833	0-0	.000	0-1	.000	0	2	2	5.3	2	2	1	0	0	10	6.0
MINNESOTA	01/30/18		21	4-4	1.000	0-0	.000	2-3	.667	0	6	6	5.3	2	2	1	0	0	10	6.1
Totals		0	406	52-90	.578	0-0	.000	37-58	.638	32	90	122	5.3	39	39	32	9	4	141	6.1

- Averaged 10.3 points and five rebounds, making 11-of-12 (.917) from the field over the last three games
- Attempted at least one free throw in 18 of 23 games played
- Ranks third on the squad in rebounding, pulling down 5.3 per contest
- Tallied double figures in each of the last three games (Wisconsin, Nebraska, and Minnesota)
- Grabbed eight rebounds and scored six points in 26-point win over Drake
- Posted team highs in rebounding (8), assists (2), and blocks (2) while also scoring 10 points in win over Colorado
- Missed Southern University game due to deep laceration of right leg sustained at Iowa State
- Registered 10 points, three assists, and a team-best eight rebounds before leaving game due to injury at ISU
- Posted game and career highs in rebounding (14) and assists (6) at Virginia Tech
- Tallied a game-best 15 points, bolstered by 6-of-9 shooting from the field, in Iowa's win over Alabama State
- Shared team high assists honors with a season-best four in Iowa's win over UAB
- Made a school single-season record 61.7 percent of his field goal attempts as a freshman, besting Russ Millard's 60.9 percent set in 1996

	Season	Career
Scored 10+ Points:	6	21
Scored 15+ Points:	1	6
Scored 20+ Points:	0	1
Had 5+ Assists:	1	2
Had 3+ Blocks:	0	1
Had 3+ Steals:	0	0
Made 3+ 3-Pointers:	0	0
Led Team in Scoring:	1	3
Led Team in Rebounding:	4	10
Led Team in Assists:	3	3
Led Team in Steals:	1	6
Led Team in Blocks:	3	12
Double-Double:	0	1



CAREE	R STATS															
YEAR	G/GS	FG-A	PCT	3-PT	PCT	FT-A	PCT	RB	AVG	PF-FO	AS	то	ВК	ST	PTS	AVG
Fresh.	34/14	116-188	.617	0-1	.000	69-120	.575	169	5.0	84-0	37	53	24	25	301	8.9
Soph.	23/0	52-90	.578	0-0	.000	37-58	.638	122	5.3	39-0	39	32	9	4	141	6.1
TOTALS	57/14	168-278	.604	0-1	.000	106-178	.596	291	5.1	123-0	76	85	33	29	442	7.8



11 CHARLIE ROSE

Senior • Guard • 6-4 • 190 Elmhurst, Illinois • York Community



2017-18 GAME-BY-GAME STATS

				Tot	al	3-Point	ters	Free th	rows		Rebou	nds								
Opponent	Date	gs	min	fg-fga	pct	3fg-fga	pct	ft-fta	pct	off	def	tot	avg	pf	а	t/o	blk	stl	pts	avg
CHICAGO STATE	11/10/17		3	0-0	.000	0-0	.000	0-0	.000	0	0	0	0.0	1	0	0	0	0	0	0.0
ALABAMA STATE	11/12/17		4	1-2	.500	0-1	.000	0-0	.000	1	0	1	0.5	0	0	1	0	0	2	1.0
SOUTHERN	12/10/17		2	0-1	.000	0-1	.000	0-0	.000	0	1	1	0.7	0	0	0	0	0	0	0.7
vs Drake	12/16/17		1	1-1	1.000	0-0	.000	0-0	.000	0	0	0	0.5	0	0	0	0	0	2	1.0
SOUTHERN UTAH	12/19/17		2	0-1	.000	0-1	.000	0-0	.000	0	1	1	0.6	0	1	1	0	0	0	0.8
NORTHERN ILLINOIS	12/29/17		2	0-0	.000	0-0	.000	0-0	.000	0	0	0	0.5	0	1	0	0	0	0	0.7
PURDUE	01/20/18		0	1-1	1.000	0-0	.000	0-0	.000	0	0	0	0.4	0	0	0	0	0	2	0.9
Totals		0	14	3-6	.500	0-3	.000	0-0	.000	1	2	3	0.4	1	2	2	0	0	6	0.9

POINTS

SEASON: 2, 2x, LAST VS. PURDUE (1/20/18) CAREER: 3 vs. North Dakota St (11/17/14)

SEASON: 1, 3x, LAST VS. SOUTHERN UTAH (12/19/17) CAREER: 1, 4x, LAST VS. SOUTHERN UTAH (12/19/17)

SEASON: 1, 2x, LAST VS. N. ILLINOIS (12/29/17) CAREER: 1, 3x, LAST VS. SOUTHERN UTAH (12/19/17)

SEASON: - - -CAREER: - - -

STEALS

SEASON: - - -CAREER: - - -

MINUTES

SEASON: 3 vs. CHICAGO STATE (11/10/17) CAREER: 3, 4x, LAST VS. CHICAGO ST (11/10/17)

FIELD GOALS MADE

SEASON: 1, 2x, LAST VS. PURDUE (1/20/18) CAREER: 1, 4x, LAST VS. PURDUE (1/20/18)

FIELD GOALS ATTEMPTED

SEASON: 2 VS. ALABAMA STATE (11/12/17) CAREER: 2, 2x, LAST VS. ALABAMA ST (11/12/17)

3-POINT FIELD GOALS MADE

SEASON: ---

CAREER: 1 vs. NORTH DAKOTA ST (11/17/14)

3-POINT FIELD GOALS ATTEMPTED

SEASON: 1, 3x, LAST VS. SOUTHERN UTAH (12/19/17) CAREER: 1, 4x, LAST VS. SOUTHERN UTAH (12/19/17)

FREE THROWS MADE

SEASON: - - -CAREER: - - -

FREE THROWS ATTEMPTED

SEASON: - - -CAREER: - - -

- Non-scholarship athlete
- Scored a basket in last Saturday's game against #3 Purdu
- Had an assist in victory over Northern Illinois
- Played in seven games this season, scoring his first bucket in win over Alabama State
- Scored a bucket in the remaining seconds in Iowa's 26-point win over Drake

	Season	Caree
Scored 10+ Points:	0	0
Scored 15+ Points:	0	0
Scored 20+ Points:	0	0
Had 5+ Assists:	0	0
Had 3+ Blocks:	0	0
Had 3+ Steals:	0	0
Made 3+ 3-Pointers:	0	0
Led Team in Scoring:	0	0
Led Team in Rebounding:	0	0
Led Team in Assists:	0	0
Led Team in Steals:	0	0
Led Team in Blocks:	0	0
Double-Double:	0	0



CAREE	R STATS	5														
YEAR	G/GS	FG-A	PCT	3-PT	PCT	FT-A	PCT	RB	AVG	PF-FO	AS	то	вк	ST	PTS	AVG
Fresh.	8/0	1-1	1.000	1-1	1.000	0-0	.000	0	0.0	0-0	1	1	0	0	3	0.4
Junior	7/0	1-3	.333	0-1	.000	0-0	.000	1	0.2	3-0	1	1	0	0	2	0.3
Senior	7/0	3-6	.500	0-3	.000	0-0	.000	3	0.4	1-0	2	2	0	0	6	0.9
TOTALS	22/0	5-10	.500	1-5	.200	0-0	.000	4	0.2	4-0	4	4	0	0	11	0.5







2017-18 GAME-BY-GAME STATS

				Tota	al	3-Point	ers	Free th	rows		Rebou	nde	1							
Opponent	Date	gs	min	fg-fga	pct	3fg-fga	pct	ft-fta	pct	off	def	tot	avg	pf	а	t/o	blk	stl	pts	avg
CHICAGO STATE	11/10/17		5	0-0	.000	0-0	.000	0-0	.000	0	1	1	1.0	0	0	1	0	1	0	0.0
ALABAMA STATE	11/12/17		4	0-1	.000	0-1	.000	0-0	.000	0	0	0	0.5	0	0	0	0	0	0	0.0
vs South Dakota State	11/21/17		0	0-0	.000	0-0	.000	0-0	.000	0	0	0	0.3	0	0	0	0	0	0	0.0
SOUTHERN	12/10/17		4	0-2	.000	0-2	.000	0-0	.000	0	0	0	0.3	1	0	0	0	0	0	0.0
vs Drake	12/16/17		2	0-0	.000	0-0	.000	0-0	.000	0	0	0	0.2	0	0	0	0	0	0	0.0
SOUTHERN UTAH	12/19/17		3	1-1	1.000	0-0	.000	0-0	.000	0	0	0	0.2	1	0	0	0	0	2	0.3
NORTHERN ILLINOIS	12/29/17		2	0-1	.000	0-1	.000	0-0	.000	0	0	0	0.1	0	0	0	0	1	0	0.3
PURDUE	01/20/18		2	0-0	.000	0-0	.000	0-0	.000	0	0	0	0.1	0	0	0	0	0	0	0.3
Totals		0	22	1-5	.200	0-4	.000	0-0	.000	0	1	1	0.1	2	0	1	0	2	2	0.3

SEASON: 2 vs. Southern Utah (12/19/17)

REBOUNDS

SEASON: 1 VS. ALABAMA STATE (11/12/17)

ASSISTS

SEASON: - - -

BLOCKS

SEASON: - - -

SEASON: 1, 2x, LAST VS. N. ILLINOIS (12/29/17)

SEASON: 5 VS. CHICAGO STATE (11/10/17)

FIELD GOALS MADE

SEASON: 1 VS. SOUTHERN UTAH (12/19/17)

FIELD GOALS ATTEMPTED

SEASON: 2 vs. SOUTHERN (12/10/17)

3-POINT FIELD GOALS MADE

SEASON: ---

3-POINT FIELD GOALS ATTEMPTED

SEASON: 2 VS. SOUTHERN (12/10/17)

FREE THROWS MADE

SEASON: - - -


FREE THROWS ATTEMPTED

SEASON: - - -

- Non-scholarship athlete
- Played limited minutes in eight games this season
- Redshirted last season as a true freshman

PR	յոլոր	TIUN	TRA	HKIPR

	Season	Caree
Scored 10+ Points:	0	0
Scored 15+ Points:	0	0
Scored 20+ Points:	0	0
Had 5+ Assists:	0	0
Had 3+ Blocks:	0	0
Had 3+ Steals:	0	0
Made 3+ 3-Pointers:	0	0
Led Team in Scoring:	0	0
Led Team in Rebounding:	0	0
Led Team in Assists:	0	0
Led Team in Steals:	0	0
Led Team in Blocks:	0	0
Double-Double:	0	0



CAREE	R STATS	•														
YEAR	G/GS	FG-A	PCT	3-PT	PCT	FT-A	PCT	RB	AVG	PF-FO	AS	то	вк	ST	PTS	AVG
Fresh.	8/0	1-5	.200	0-4	.000	0-0	.000	1	0.1	2-0	0	1	0	2	2	0.3





25 DOM UHL

Senior • Forward • 6-9 • 220 Frankfurt, Germany • Point Pleasant Beach HS (NJ)



2017-18 GAME-BY-GAME STATS

				Tota	ıl	3-Point	ters	Free th	rows		Rebou	nds								
Opponent	Date	gs	min	fg-fga	pct	3fg-fga	pct	ft-fta	pct	off	def	tot	avg	pf	а	t/o	blk	stl	pts	avg
CHICAGO STATE	11/10/17		8	0-1	.000	0-1	.000	1-2	.500	0	3	3	3.0	2	0	2	1	0	1	1.0
ALABAMA STATE	11/12/17		8	1-2	.500	0-0	.000	0-2	.000	2	2	4	3.5	0	1	0	0	0	2	1.5
vs South Dakota State	11/21/17		2	0-0	.000	0-0	.000	0-0	.000	0	0	0	2.3	0	0	0	0	0	0	1.0
vs UAB	11/22/17		2	0-0	.000	0-0	.000	0-0	.000	0	0	0	1.8	0	0	1	0	0	0	0.8
at Indiana	12/04/17		2	0-1	.000	0-0	.000	0-0	.000	0	0	0	1.4	0	0	1	0	0	0	0.6
SOUTHERN	12/10/17		4	0-0	.000	0-0	.000	0-0	.000	0	1	1	1.3	0	0	0	0	0	0	0.5
vs Drake	12/16/17		2	0-0	.000	0-0	.000	0-0	.000	0	0	0	1.1	0	0	1	0	0	0	0.4
SOUTHERN UTAH	12/19/17		3	0-0	.000	0-0	.000	0-0	.000	0	1	1	1.1	0	1	0	1	0	0	0.4
NORTHERN ILLINOIS	12/29/17		4	0-0	.000	0-0	.000	0-0	.000	0	0	0	1.0	0	0	0	0	0	0	0.3
at Rutgers	01/17/18		3	0-0	.000	0-0	.000	0-0	.000	0	0	0	0.9	1	0	0	0	0	0	0.3
PURDUE	01/20/18		8	1-2	.500	0-0	.000	0-0	.000	0	2	2	1.0	1	1	1	0	0	2	0.5
at Nebraska	01/27/18		7	0-1	.000	0-0	.000	0-0	.000	1	0	1	1.0	2	1	0	0	0	0	0.4
MINNESOTA	01/30/18		2	0-1	.000	0-0	.000	0-0	.000	0	0	0	0.9	0	0	0	0	0	0	0.4
Totals		0	55	2-8	.250	0-1	.000	1-4	.250	3	9	12	0.9	6	4	6	2	0	5	0.4

SEASON: 2, 2x, LAST VS. PURDUE (1/20/18) CAREER: 18 VS. COPPIN STATE (11/15/15)

SEASON: 4 VS. ALABAMA STATE (11/12/17) CAREER: 10, 2x, LAST VS. SETON HALL (11/17/16)

SEASON: 1, 4x, LAST AT NEBRASKA (1/27/18) CAREER: 6 VS. OHIO STATE (1/28/17)

BLOCKS

SEASON: 1, 2x, LAST VS. SOUTHERN UTAH (12/19/17) CAREER: 5 vs. RUTGERS (1/8/17)

STEALS

SEASON: - - -

CAREER: 3 AT MARQUETTE (11/19/15)

SEASON: 8, 3x, LAST VS. PURDUE (1/20/18) CAREER: 28 VS. DRAKE (12/19/15)

FIELD GOALS MADE

SEASON: 1, 2x, LAST VS. PURDUE (1/20/18) CAREER: 7 VS. COPPIN STATE (11/15/15)

FIELD GOALS ATTEMPTED

SEASON: 2 2x, LAST VS. PURDUE (1/20/18) CAREER: 10, 2x, LAST VS. UMKC (12/5/15)

3-POINT FIELD GOALS MADE

SEASON: - - -

CAREER: 3 VS. COPPIN STATE (11/15/15)

3-POINT FIELD GOALS ATTEMPTED

SEASON: 2 VS. ALABAMA STATE (11/12/17) CAREER: 5, 2x, LAST VS. COPPIN ST (11/15/15)

FREE THROWS MADE

SEASON: 1 VS. CHICAGO STATE (11/10/17) CAREER: 6, 2x, LAST VS. KENN. St. (11/11/16)

FREE THROWS ATTEMPTED

SEASON: 2, 2x, LAST VS. ALABAMA ST (11/12/17) CAREER: 10, 2x, LAST VS. KENN. St. (11/11/16) Seen limited minutes in 13 games

PRODUCTION TRACKER

	Season	Career
Scored 10+ Points:	0	9
Scored 15+ Points:	0	2
Scored 20+ Points:	0	0
Had 5+ Assists:	0	1
Had 3+ Blocks:	0	2
Had 3+ Steals:	0	1
Made 3+ 3-Pointers:	0	1
Led Team in Scoring:	0	1
Led Team in Rebounding:	0	5
Led Team in Assists:	0	0
Led Team in Steals:	0	5
Led Team in Blocks:	0	8
Double-Double:	0	1



CAREER STATS

YEAR	G/GS	FG-A	PCT	3-PT	PCT	FT-A	PCT	RB	AVG	PF-FO	AS	то	ВК	ST	PTS	AVG
Fresh.	33/0	26-72	.361	5-27	.185	11-21	.524	61	1.8	25-0	14	23	7	8	68	2.1
Soph.	33/1	69-166	.416	27-60	.450	34-58	.586	119	3.6	40-0	27	25	12	16	199	6.0
Junior	32/7	34-97	.351	10-42	.238	35-52	.673	102	3.2	31-0	38	31	9	5	113	3.5
Senior	13/0	2-8	.250	0-1	.000	1-4	.250	12	0.9	6-0	4	6	2	0	5	0.4
TOTALS	111/8	131-343	.382	42-130	.323	81-135	.600	294	2.6	102-0	83	85	30	29	385	3.5

AHMAD WAGNER

Junior • Forward • 6-7 • 235 Yellow Springs, Ohio • Wayne HS



SEASON: 11 vs. SDSU (11/21/17) CAREER: 12, 4x, LAST AT ILLINOIS (1/25/17)

SEASON: 7 VS. ALABAMA STATE (11/12/17) CAREER: 9, 2x, LAST VS. SAVANNAH ST (11/13/16)

SEASON: 4, 2x, LAST VS. N. ILLINOIS (12/29/17) CAREER: 5 AT NORTHWESTERN (1/15/17)

BLOCKS

SEASON: 1, 2x, LAST AT IOWA STATE, 12/7/17 CAREER: 4 vs. KENNESAW STATE (11/11/16)

STFALS

SEASON: 1, 5x, LAST AT INDIANA (12/4/17) CAREER: 3 vs. NORTHWESTERN (1/31/16)

SEASON: 20 AT INDIANA (12/4/17) CAREER: 26 vs. NORTHERN IOWA (12/17/16)

FIELD GOALS MADE

SEASON: 5 vs. SDSU (11/21/17) CAREER: 5, 3x, LAST VS. SDSU (11/21/17)

FIFLD GOALS ATTEMPTED

SEASON: 8 AT INDIANA (12/4/17) CAREER: 8, 2x, LAST AT INDIANA (12/4/17)

3-POINT FIELD GOALS MADE

SEASON: 1, 2x, LAST VS. SDSU (11/21/17) CAREER: 1, 2x, LAST VS. SDSU (11/21/17)

3-POINT FIELD GOALS ATTEMPTED

SEASON: 1, 4x, LAST VS. DRAKE (12/16/17) CAREER: 1, 7x, LAST VS. DRAKE (12/16/17)

FREE THROWS MADE

SEASON: 2 VS. CHICAGO STATE (11/10/17) CAREER: 6 VS. MARYLAND (1/19/17)

FREE THROWS ATTEMPTED

SEASON: 4 VS. CHICAGO STATE (11/10/17) CAREER: 8 VS. MARYLAND (1/19/17)

2017-18 GAME-BY-GAME STATS

				Tota	al	3-Poin	ters	Free th	rows		Rebou	nds								
Opponent	Date	gs	min	fg-fga	pct	3fg-fga	pct	ft-fta	pct	off	def	tot	avg	pf	а	t/o	blk	stl	pts	avg
CHICAGO STATE	11/10/17	*	19	0-2	.000	0-0	.000	2-4	.500	2	4	6	6.0	2	4	1	0	0	2	2.0
ALABAMA STATE	11/12/17	*	12	2-3	.667	1-1	1.000	0-2	.000	4	3	7	6.5	1	1	1	0	1	5	3.5
GRAMBLING STATE	11/16/17	*	12	0-0	.000	0-0	.000	1-2	.500	0	1	1	4.7	0	1	2	1	1	1	2.7
vs Louisiana	11/20/17	*	11	0-1	.000	0-0	.000	0-0	.000	0	1	1	3.8	1	1	2	0	1	0	2.0
vs South Dakota State	11/21/17	*	17	5-6	.833	1-1	1.000	0-0	.000	2	1	3	3.6	3	1	1	0	1	11	3.8
at Virginia Tech	11/28/17	*	12	1-3	.333	0-0	.000	0-0	.000	1	1	2	3.3	1	0	1	0	0	2	3.5
PENN STATE	12/02/17		10	1-2	.500	0-0	.000	0-0	.000	0	1	1	3.0	2	0	0	0	0	2	3.3
at Indiana	12/04/17		20	2-8	.250	0-1	.000	0-0	.000	4	0	4	3.1	4	0	1	0	1	4	3.4
at Iowa State	12/07/17		5	1-1	1.000	0-0	.000	0-0	.000	0	1	1	2.9	0	0	1	1	0	2	3.2
SOUTHERN	12/10/17		11	0-0	.000	0-0	.000	1-2	.500	0	3	3	2.9	3	0	1	0	0	1	3.0
vs Drake	12/16/17		7	0-1	.000	0-1	.000	0-0	.000	1	0	1	2.7	1	1	0	0	0	0	2.7
SOUTHERN UTAH	12/19/17		1	0-0	.000	0-0	.000	0-0	.000	0	0	0	2.5	0	0	0	0	0	0	2.5
NORTHERN ILLINOIS	12/29/17		11	0-1	.000	0-1	.000	0-0	.000	1	2	3	2.5	2	4	0	0	0	0	2.3
MICHIGAN	01/02/18		8	0-0	.000	0-0	.000	0-0	.000	0	0	0	2.4	1	1	0	0	0	0	2.1
OHIO STATE	01/04/18		9	0-0	.000	0-0	.000	0-1	.000	2	1	3	2.4	2	1	0	0	0	0	2.0
at Maryland	01/07/18		10	1-2	.500	0-1	.000	0-0	.000	1	1	2	2.4	1	0	1	0	0	2	2.0
at Illinois	01/11/18		2	0-0	.000	0-0	.000	0-0	.000	0	0	0	2.2	1	0	1	0	0	0	1.9
at Rutgers	01/17/18		3	0-0	.000	0-0	.000	0-0	.000	0	0	0	2.1	0	0	0	0	0	0	1.8
PURDUE	01/20/18		7	0-1	.000	0-0	.000	0-1	.000	0	0	0	2.0	1	0	1	0	0	0	1.7
WISCONSIN	01/23/18		14	1-1	1.000	0-0	.000	1-2	.500	1	0	1	2.0	2	0	0	0	0	3	1.8
at Nebraska	01/27/18		7	2-3	.667	0-0	.000	0-0	.000	0	1	1	1.9	3	0	0	0	0	4	1.9
MINNESOTA	01/30/18		3	0-0	.000	0-0	.000	0-0	.000	0	0	0	1.8	0	0	1	0	0	0	1.8
Totals		6	211	16-35	.457	2-6	.333	5-14	.357	19	21	40	1.8	31	15	15	2	5	39	1.8

- Tied a career high with four assists in win over Northern Illinois
- Started the first five games of the season
- Missed two games due to injury: UAB (shoulder) and Colorado (ankle)
- Made his first career 3-pointer in the first half of win over Alabama State
- Netted a season-best 11 points, including making second career triple, versus SDSU at Cayman Islands Classic

	Season	Career
Scored 10+ Points:	1	6
Scored 15+ Points:	0	0
Scored 20+ Points:	0	0
Had 5+ Assists:	0	1
Had 3+ Blocks:	0	1
Had 3+ Steals:	0	1
Made 3+ 3-Pointers:	0	0
Led Team in Scoring:	0	0
Led Team in Rebounding:	1	2
Led Team in Assists:	0	2
Led Team in Steals:	1	7
Led Team in Blocks:	1	6
Double-Double:	0	0



CAREER STATS																
YEAR	G/GS	FG-A	PCT	3-PT	PCT	FT-A	PCT	RB	AVG	PF-FO	AS	то	ВК	ST	PTS	AVG
Fresh.	32/0	32-47	.681	0-1	.000	19-37	.514	84	2.6	49-2	6	11	13	9	83	2.6
Soph.	34/18	63-123	.512	0-2	.000	38-82	.463	116	3.4	71-0	46	30	14	27	164	4.8
Junior	22/6	16-35	.457	2-6	.333	5-14	.357	40	1.8	31-0	15	15	2	5	39	1.8
TOTALS	88/24	111-205	.541	2-9	.222	62-133	.466	240	2.7	151-2	67	56	29	41	286	3.3





GAME-BY-GAME RESULTS

Overall:	12-12 Big Ter	n: 3-8	Home:	8-4 Away:	1-6	Neutral:	3-2
Date	Opponent	Result	Attend.	Top Scorer		Top Rebounder	
Nov. 10	Chicago State	W, 95-62	12,100	Luka Garza, 16		Wagner/Cook, 6	
Nov. 12	Alabama State	W, 92-58	11,637	Cordell Pemsl, 15		Luka Garza, 13	
Nov. 16	Grambling State	W, 85-74	10,540	Jack Nunge, 17		Luka Garza, 9	
^ Nov. 20	vs. Louisiana	L, 71-80	1,200	Isaiah Moss, 24		Cordell Pemsl, 8	
^ Nov. 21	vs. South Dakota State	L, 72-80	1,275	Isaiah Moss, 18		Luka Garza, 10	
^ Nov. 22	vs. UAB	W, 95-85	1,020	Jordan Bohannon, 30		Luka Garza, 7	
\$ Nov. 28	at Virginia Tech	L, 55-79	7,101	Tyler Cook, 16		Cordell Pemsl, 14	
* Dec. 2	Penn State	L, 73-77	12,805	Tyler Cook, 23		Tyler Cook, 12	
* Dec. 4	at Indiana	L, 64-77	17,222	Brady Ellingson, 16		Jack Nunge, 6	
+ Dec. 7	at Iowa State	L, 78-84	14,384	Jordan Bohannon, 19		Nunge/Cook/Pemsl, 8	
Dec. 10	Southern	W, 91-60	11,397	Luka Garza, 23		Luka Garza, 13	
# Dec. 16	vs. Drake	W, 90-64	13,828	Tyler Cook, 23		Nicholas Baer, 14	
Dec. 19	Southern Utah	W, 92-64	10,220	Luka Garza, 17		Nicholas Baer, 10	
@ Dec. 22	vs. Colorado	W, 80-73	3,250	Moss/Dailey, 16		Cordell Pemsl, 8	
Dec. 29	Northern Illinois	W, 98-75	14,665	Luka Garza, 25		Luka Garza, 7	
* Jan. 2	Michigan	L, 68-75	11,363	Tyler Cook, 28		Tyler Cook, 8	
* Jan. 4	Ohio State	L, 81-92	10,933	Tyler Cook, 21		Tyler Cook, 9	
* Jan. 7	at Maryland	L, 73-91	13,352	Isaiah Moss, 25		Nicholas Baer, 11	
* Jan. 11	at Illinois	W, 104-97	11,326	Jordan Bohannon, 29		Tyler Cook, 13	
* Jan. 17	at Rutgers	L, 64-80	4,002	Jordan Bohannon, 23		Tyler Cook, 10	
* Jan. 20	#3/3 Purdue	L, 64-87	14,822	Luka Garza, 19		Nicholas Baer, 7	
* Jan. 23	Wisconsin	W, 85-67	11,563	Cook/Garza, 17		Luka Garza, 16	
* Jan. 27	at Nebraska	L, 84-98	15,268	Bohannon/Cook, 24		Tyler Cook, 10	
* Jan. 30	Minnesota	W, 94-80	10,371	Jordan Bohannon, 20		Tyler Cook, 10	

^{^ -} Cayman Islands Classic -- George Town, Cayman Islands

^{% -} Big Ten Tournament -- New York City

Attendance Summary	Games	Totals	Average
Home	12	142,416	11,868
Away	7	82,655	11,808
Neutral	5	20,573	4,114
Totals	24	245,644	10,235





^{\$ -} Big Ten/ACC Challenge

^{+ -} Iowa Corn Cy-Hawk Series

^{# -} The Hy-Vee Classic -- Des Moines, Iowa

^{@ -}Played in Sioux Falls, South Dakota

^{* -} Big Ten Conference Game



GAME-BY-GAME STATISTICS

Team	Score	FG-A	PCT	3-PT. FG	PCT	FT-A	PCT	REB	PF	AS	то	BS	ST
at Iowa	95	31-52	.596	12-22	.545	21-35	.600	38	19	23	17	7	8
Chicago State	62	23-61	.377	6-26	.231	10-18	.556	33	33	10	20	2	9
at Iowa	92	32-68	.471	11-29	.379	17-33	.515	53	14	25	9	6	9
Alabama State	58	24-64	.375	4-14	.286	6-11	.545	38	22	10	17	6	5
at Iowa	85	25-46	.543	8-20	.400	27-36	.750	36	14	20	13	6	8
Grambling State	74	29-68	.426	10-24	.417	6-6	1.000	27	25	19	11	2	7
lowa	71	22-60	.367	6-19	.316	21-26	.808	39	19	10	15	2	6
vs. Louisiana	80	30-61	.492	5-21	.238	15-22	.682	39	23	25	13	5	9
lowa	72	28-55	.509	8-21	.381	8-15	.533	35	17	16	15	3	4
vs. South Dakota Stat	e 80	27-61	.443	10-20	.500	16-19	.842	32	15	10	11	1	9
lowa	95	30-50	.600	8-13	.615	27-35	.771	29	18	18	11	4	3
vs. UAB	85	31-69	.449	7-25	.280	16-18	.889	35	22	15	9	1	7
lowa	55	22-66	.333	5-20	.250	6-10	.600	44	20	11	14	5	5
at Virginia Tech	79	25-58	.431	7-23	.304	22-28	.786	40	13	15	10	4	6
at Iowa	73	28-55	.509	4-12	.333	13-21	.619	39	15	16	18	6	5
Penn State	77	28-64	.438	12-23	.522	9-11	.818	30	22	19	14	7	8
lowa	64	25-65	.385	10-24	.417	4-9	.444	42	20	17	18	6	6
at Indiana	77	27-66	.409	8-21	.381	15-23	.652	47	16	14	10	6	11
lowa	78	33-74	.446	11-36	.306	1-8	.125	53	19	23	18	3	2
at Iowa State	84	30-65	.462	9-27	.333	15-20	.750	31	13	16	8	1	9
at Iowa	91	28-63	.444	13-32	.406	22-28	.786	46	15	22	7	8	6
Southern	60	21-70	.300	3-21	.143	15-20	.750	45	22	4	11	2	4
lowa	90	37-67	.552	6-18	.333	10-15	.667	41	14	23	14	2	10
vs. Drake	64	24-55	.436	9-26	.346	7-9	.778	24	17	14	19	2	6
at Iowa	92	35-67	.522	6-22	.273	16-21	.762	48	11	25	12	6	7
Southern Utah	64	24-61	.393	8-26	.308	8-14	.571	29	22	17	12	0	6
lowa	80	26-53	.491	3-15	.200	25-36	.694	43	15	13	19	5	4
vs. Colorado	73	29-68	.426	6-23	.261	9-17	.529	31	25	10	11	2	12
at Iowa	98	36-62	.581	12-26	.462	14-21	.667	35	8	34	8	8	7
Northern Illinois	75	30-69	.435	8-22	.364	7-10	.700	35	17	13	12	1	8
at Iowa	68	25-52	.481	6-15	.400	12-17	.706	31	14	16	13	4	4
<u>Michigan</u>	75	28-57	.491	11-25	.440	8-10	.800	30	15	18	10	0	8
at Iowa	81	29-68	.426	7-17	.412	16-23	.696	40	20	17	11	5	1
Ohio State	92	35-66	.530	7-20	.350	15-23	.652	38	22	16	9	5	6
lowa	73	28-57	.491	11-2	.524	6-10	.600	28	10	17	17	3	2
at Maryland	91	34-60	.567	4-17	.235	19-25	.760	31	14	19	9	1	2
lowa	104	32-64	.500	7-24	.292	33-40	.825	45	17	14	17	4	8
at Illinois (OT)	97	36-74	.486	14-30	.467	11-14	.786	26	31	22	14	3	<u>5</u>
lowa	64	24-61	.393	8-19	.421	8-10	.800	35	17	12	17	2	3
at Rutgers	80	29-54	.537	7-16	.438	15-20	.750	31	16	18	11	1	9
at Iowa	64	26-59	.441	6-18	.333	6-12	.500	32	7	18	11	4	6
#3/3 Purdue	87	33-59	.559	20-33	.606	1-4	.250	30	17	23	11	5	4
at Iowa	85	31-60	.517	6-18	.333	17-22	.773	41	17	20	11	3	7
Wisconsin	67	26-65	.400	4-18	.222	11-14	.786	32	20	15	10	1	7
lowa	84	33-66	.500	9-21	.429	9-14	.643	28	22	20	9	3	6
at Nebraska	98	30-52	.577	11-19	.579	27-36	.750	37	14	18	11	4	<u>5</u>
at Iowa	94	33-60	.550	12-25	.480	16-21	.762	35	17	22	8	4	6
Minnesota	80	30-67	.448	7-25	.280	13-20	.650	38	17	17	8	5	6







SEASON & CAREER BESTS/THE LAST TIME...

Season Bests

Player	Points	3-Pointers	Rebounds	Assists	Blocks	<u>Steals</u>
Nicholas Baer	11, Drake	2, Iowa State	14, Drake	5, Drake	3, Indiana	5, Drake
Jordan Bohannon	30, UAB	6, twice	6, Colorado	11, Wisconsin		3, Minnesota
Tyler Cook	29, UAB	1, Indiana	13, Illinois	5, Iowa State	2, five times	3, Illinois
Maishe Dailey	16, Colorado	3, Southern	6, Iowa State	4, twice	1, Illinois	2, Alabama State
Brady Ellingson	16, Indiana	3, three times	4, Iowa State	5, Iowa State	1, twice	2, Iowa State
Luka Garza	25, NIU	3, NIU	16, Wisconsin	3, twice	5, NIU	2, Grambling St
Ryan Kriener	6, Southern	1, twice	4, five times	4, Alabama State	2, Chicago State	3, Drake
Connor McCaffery	5, Southern	1, Southern	3, Southern	4, Southern		1, twice
Isaiah Moss	25, Maryland	4, four times	4, twice	5, twice	1, four times	3, Wisconsin
Jack Nunge	17, Grambling St	3, Grambling St	8, Iowa State	4, twice	4, Southern	4, Chicago State
Cordell Pemsl	15, Alabama State		14, Virginia Tech	6, Virginia Tech	2, Colorado	1, four times
Charlie Rose	2, three times		1, three times	1, twice		
Riley Till	2, Southern Utah		1, Chicago State			1, twice
Dom Uhl	2, Alabama State		4, Alabama State	1, twice	1, twice	
Ahmad Wagner	11, SDSU	1, twice	7, Alabama State	4, twice	1, twice	1, five times

Career Bests

Player	Points	3-Pointers	Rebounds	Assists	Blocks	Steals
Nicholas Baer	20, Penn State, '17	4, three times	14, Drake, '17	6, Savannah St, '16	6, twice	5, Drake, '17
Jordan Bohannon	30, UAB, '17	8, Maryland, '17	6, Colorado, '17	13, TCU, '17	1, Nebraska '17	4, twice
Tyler Cook	29, UAB, '17	1, three times	13, Illinois '18	5, Iowa State, '17	2, five times	3, twice
Maishe Dailey	16, Colorado, '17	3, Southern, '17	7, Delaware St, '16	4, twice	1, twice	2, twice
Brady Ellingson	23, Savannah St, '16	5, Ohio State, '17	4, twice	5, three times	1, twice	2, twice
Luka Garza	25, NIU, '17	3, NIU, '17	16, Wisconsin, '18	3, Rutgers, '18	5, NIU, '17	3, Drake, '17
Ryan Kriener	14, twice	1, three times	7, Ohio State	4, Alabama St, '17	3, twice	2, three times
Connor McCaffery	5, Southern, '17	1, Southern, '17	3, Southern, '17	4, Southern, '17		1, twice
Isaiah Moss	25, Maryland, '18	5, Stetson, '16	6, Stetson, '16	5, twice	2, three times	5, Indiana, '17
Jack Nunge	17, Grambling St, '17	3, Grambling St, '17	8, Iowa State, '17	4, twice	4, Southern, '17	4, Chicago St, '17
Cordell Pemsl	21, Stetson, '16		14, Virginia Tech, '17	6, Virginia Tech, '17	3, Rutgers, '17	4, South Dakota, '17
Charlie Rose	3, NDSU, '14	1, NDSU, '14	1, four times	1, four times		
Riley Till			1, Chicago St, '17			1, twice
Dom Uhl	18, Coppin St, '15	3, Coppin St, '15	10, twice	6, Ohio State, '17	5, Rutgers, '17	3, Marquette, '15
Ahmad Wagner	12, four times	1, twice	9, twice	5, Northwestern, '17	' 4, KSU, '16	3, Northwestern, '16

The Last Time a Player . . .

Had 30 or more points

Iowa -- 30, Jordan Bohannon vs. UAB, 11/22/17 Opponent -- 34, Glynn Watson Jr., Nebraska, 1/5/17

Made at least 90% of his FGA (10 att.)

Iowa -- .900 (9-10), Aaron White vs. Md.-Eastern Shore, 11/14/13 Opponent -- .900 (9-10), E.J. Singler, Oregon, 3/18/12

Made 100% of his FTA (10 att.)

Iowa -- 1.000 (10-10), Jordan Bohannon at Illinois 1/11/18 Opponent -- 1.000 (12-12), Bonzie Colson, Notre Dame, 11/29/16

Had 15 or more rebounds

Iowa -- 16, Luka Garza vs. Wisconsin, 1/23/18 Opponent --17, Jordan Murphy, Minnesota 1/30/18

Had 10 or more assists

Iowa -- 10, Jordan Bohannon vs. Minnesota, 1/30/18 Opponent -- 10, Nick Weiler-Babb, Iowa State, 12/7/17

Had 5 or more blocks

Iowa -- 5, Luka Garza vs. Northern Illinois, 12/29/17 Opponent -- 5, Alex Olah, Northwestern, 2/15/15

Had 5 or more steals

Iowa -- 5, Nicholas Baer vs. Drake, 12/16/17 Opponent -- 5, Tevin King, South Dakota State, 11/21/17

The Last Time a Team . . .

Scored 100 or more points

Iowa -- 104 at Illinois, 1/11/18 Opponent -- 101 by Minnesota, 2/8/17

Scored 40 or fewer points

Iowa -- 40 at Wisconsin, 3/3/10 Opponent -- 39 by UNC Wilmington, 11/8/13

Won an overtime game

Iowa -- 104-97 (OT) at Illinois, 1/11/18 Opponent -- 95-92 (OT) by TCU, 3/19/17

Made at least 60% of its FGA (20 att.)

Iowa -- .600 (30-50) vs. UAB, 11/22/17 Opponent -- .603 (35-58) by Indiana, 3/9/17

Made at least 50% of its 3-pt. FGA (8 att.)

lowa -- .615 (13-18) vs. UAB, 11/22/17 Opponent -- .579 (11-19) by Nebraska, 1/27/18

Made at least 90% of its FTA (10 att.)

Iowa -- 1.000 (13-13) at Purdue, 12/28/16 Opponents -- .939 (15-16) by Illinois, 2/25/15







SEASON HIGHS & LOWS/SPECIALITY STATS

CATEGORY			IOWA		OPPONENTS
<u>Points</u>	High	104	Illinois	98	Nebraska
	Low	55	Virginia Tech	58	Alabama State
FG Made	High	37	Drake	36	Illinois
	Low	22	Louisiana/Virginia Tech	21	Southern
FG Att.	High	74	Iowa State	70	Southern
	Low	46	Grambling State	52	Nebraska
<u>FG%</u>	High	.600	UAB	.577	Nebraska
	Low	.333	Virginia Tech	.300	Southern
3FG Made	High	13	Southern	20	Purdue
	Low	3	Colorado	3	Southern
3FG Att.	High	36	Iowa State	33	Purdue
	Low	12	Penn State	14	Alabama State
3FG%	High	.615	UAB	.606	Purdue
	Low	.200	Colorado	.143	Southern
<u>FTM</u>	High	33	Illinois	27	Nebraska
	Low	1	Iowa State	1	Purdue
<u>FTA</u>	High	40	Illinois	36	Nebraska
	Low	8	Iowa State	4	Purdue
FT% (min. 10)	High	.825	Illinois	.889	UAB
	Low	.515	Alabama State	.529	Colorado
Off. Reb.	High	22	Alabama State	16	Indiana/Southern
	Low	4	UAB	3	Southern Utah
Def. Reb.	High	38	Southern Utah	31	Virginia Tech/Indiana
	Low	17	Nebraska	14	Grambling State/Illinois
Total Reb.	High	53	Alabama State/Iowa State	47	Indiana
	Low	28	Maryland/Nebraska	23	Alabama State
<u>Assists</u>	High	34	Northern Illinois	25	Louisiana
	Low	10	Louisiana	4	Southern
<u>Steals</u>	High	10	Drake	12	Colorado
	Low	1	Ohio State	2	Maryland
<u>Blocks</u>	High	8	Southern/Northern Illinois	7	Penn State
	Low	2	Louisiana/Drake/Rutgers	0	Southern Utah/Michigan
<u>Turnovers</u>	High	19	Colorado	20	Chicago State
	Low	7	Southern	8	Iowa State/Minnesota
<u>Fouls</u>	High	22	Nebraska	33	Chicago State
	Low	7	Purdue	13	Virginia Tech/Iowa State

		Pts. Off	Pts. in	2nd	Benc
		TO's	Paint	Chance	Point
<u>Date</u>	<u>Opponent</u>				
11/10	Chicago State	15	30	17	39
11/12	Alabama State	33	38	27	49
11/16	Grambling State	12	30	13	29
11/20	vs. Louisiana	14	26	13	20
11/21	vs. South Dakota St	15	28	6	21
11/22	vs. UAB	13	36		10
11/28	at Virginia Tech	3	30	13	19
12/2	Penn State	14	42	13	19
12/4	at Indiana	10	26	12	28
12/7	at Iowa State	9	38	16	30
12/10	Southern	14	24	17	52
12/16	vs. Drake	25	52	19	27
12/19	Southern Utah	15	52	13	43
12/22	vs. Colorado	15	34	15	33
12/29	Northern Illinois	21	42	2	53
1/2	Michigan	9	30	2	17
1/4	Ohio State	8	26	24	13
1/7	at Maryland	15	22	15	11
1/11	at Illinois	15	38	18	13
1/17	at Rutgers	6	22	13	10
1/20	#3/3 Purdue	10	24	9	18
1/23	Wisconsin	14	44	12	18
1/27	at Nebraska	18	42	8	21
1/30	Minnesota	10	38	11	21
AVG.		13.9	33.9	13.0	25.6

IOWA AND OPPONENT INDIVIDUAL HIGH PERFORMANCES

CATEGORY		IOWA		OPPONENTS
<u>Points</u>	30	Jordan Bohannon vs. UAB	28	Jame Palmer Jr. (Nebraska)
Field Goals Made	11	Tyler Cook at Nebraska	10	2x, last by Trent Frazier (Illinois)
Field Goals Attempted	18 (11-18)	Tyler Cook at Nebraska	20	Trent Frazier (Illinois)
Field Goal Percentage (min. 5 made)	1.000 (8-8)	Luka Garza vs. Northern Illinois	1.000 (6-6)	Bryce Washington (Louisiana)
3-Point Field Goals Made	6 (6-11)	2x, last by Jordan Bohannon at Nebra	aska 7	Trent Frazier (Illinois)
3-Point Field Goals Attempted	12	Bohannon at Illinois	11 (7-11)	Trent Frazier (Illinois)
3-Point Field Goals Pct. (min. 4 made)	.750 (6-8)	Jordan Bohannon vs. UAB	1.000 (4-4)	Davonte Fitzgerald (Minnesota)
Free Throws Made	13 (13-16)	Tyler Cook vs. UAB	11	James Palmer Jr. (Nebraska)
Free Throws Attempted	16 (13-16)	Tyler Cook vs. UAB	14 (11-14)	James Palmer Jr. (Nebraska)
Free Throw Pct. (min. 7 made)	1.000 (10-10)	Moss vs. Louisiana/Bohannon at Illin	ois .875 (7-8)	Chris Cokely (UAB)
Offensive Rebounds	7	3x, last by Luka Garza at Illinois	7	Jordan Murphy (Minnesota)
Defensive Rebounds	12	Cook at Illinois/Garza vs. Wisconsin	12	Keita Bates-Diop (Ohio State)
<u>Total Rebounds</u>	16	Luka Garza vs. Wisconsin	17	Jordan Murphy (Minnesota)
<u>Assists</u>	11	Jordan Bohannon vs. Wisconsin	11	Marcus Stroman (Louisiana)
<u>Steals</u>	5	Nicholas Baer vs. Drake	5	Tevin King (South Dakota State)
<u>Blocks</u>	5	Luka Garza vs. Northern Illinois	4	3x, last by De'Ron Davis (Indiana)
<u>Turnovers</u>	6	Tyler Cook vs. Drake	7	Graham Woodward (Drake)





2017-18 IOWA RECORD WHEN...

When playing at home:	8-4	When leading at the	half: 11-1	When wearing	White:	8-4
When playing on the road:		When trailing at the h		When wearing		3-8
When playing on a neutral court:		When tied at the half		When wearing		1-0
. , 5				J		
When Iowa scores 100 points or more	:	1-0		ercentage at home:	359-712	.504
When Iowa scores 90-99 points:		8-0		ercentage on road:	340-738	.461
When Iowa scores 80-89 points:		3-2	Iowa 3-point perd		103-256	.402
When Iowa scores 70-79 points:		0-5	Iowa 3-point per		92-251	.367
When Iowa scores under 70 points:		0-5		percentage at home:	197-290	.679
W/		0.0	lowa free throw p	percentage on road:	158-228	.693
When opponent scores 100 points or	more:	0-0	O C	2.4		
When opponent scores 90-99 points:		1-3	On Sunday:	2-1 0-2		
When opponent scores 80-89 points: When opponent scores 70-79 points:		2-5 3-4	On Monday: On Tuesday:	0-2 3-3		
When opponent scores 60-69 points:		5-4 5-0	On Wednesday:	5-5 1-1		
When opponent scores fewer than 60	noints	1-0	On Thursday:	2-2		
When opponent scores lewer than oo	points.	1-0	On Friday:	3-0		
When Iowa shoots at least 50% from t	he field:	9-3	On Saturday:	1-3		
When Iowa shoots less than 50% from		3-9	on sataraay.	10		
When opponent shoots at least 50% f			On BTN:	5-4		
When opponent shoots less than 50%			On CBS:	0-0		
When Iowa has higher FG% than oppo		12-2	On ESPN:	0-1		
When opponent has higher FG%:		0-10	On ESPN2:	1-3		
When FG% is equal:		0-0	On ESPNU:	0-1		
			On BTN Plus:	4-0		
			On FS1	1-1		
			On CBS SN:	0-0		
When Iowa outrebounds opponent:		9-8	On NBC SN:	0-0		
When opponent has more rebounds:		2-3	truTV:	0-0		
When rebounds are equal:		1-1				
When Iowa shoots at least 80% from t		1-2		Half: 56 vs. Northern		
When Iowa shoots less than 80% from		11-10		rst Half: 17 vs. Louisia		
When opponent shoots at least 80% f				ved, First Half: 54 by I		_
When opponent shoots less than 80% When lowa shoots more free throws t				wed, First Half: 22 vs. A		e
When opponent shoots more free throws to		0-7		ond Half: 57 vs. Minne cond Half: 17 at Virgi		
When free throws attempts are equal:		0-7 0-1		ved, Second Half: 50 k		
When lowa has higher FT% than oppo		7-4		owed, Second Half: 27		n
When opponent has higher FT%:	meme.	6-9		Advantage: 25 vs. Chica		
When FT% is equal:		0-0		Deficit: 31 vs. Purdue	ago st/Alabai	illa St
en i , a i e equali				20		
When Iowa shoots at least 50% from 3	3-point rang	e:	2-1			
When Iowa shoots less than 50% from			10-11			
When opponent shoots at least 50% f			0-4			
When opponent shoots less than 50%			12-8			
When Iowa has a higher 3-point FG%		ent:	8-3			
When opponent has a higher 3-point	FG%:		4-9			
When 3-point FG% is equal:			0-0			
When lowa has more assists than opp	onent:		11-5			
When opponent has more assists:			1-7			
When assists are equal:			0-0			
When Iowa has fewer turnovers than	opponent:		5-1			
When opponent has fewer turnovers:			5-10			
When turnovers are equal:			2-1			
When Iowa has more steals than oppo	nent:		5-2			
When opponent has more steals:			5-9			
When steals are equal:			2-1			







UNDER McCAFFERY... IOWA RECORD WHEN...

When playing at home: When playing on the road: When playing on a neutral court:	29-52 Wh	en leading at the en trailing at the en tied at the ha	half:	127-31 18-79 3-2	When wearing When wearing When wearing	Black:	96-38 36-68 17-6
When Iowa scores 100 points or m When Iowa scores 90-99 points: When Iowa scores 80-89 points: When Iowa scores 70-79 points: When Iowa scores under 70 points	ore:	7-0 25-4 46-11 46-31 25-67	Iowa f Iowa f Iowa 3 Iowa f	ield goal perd ield goal perd 3-point perce 3-point perce ree throw pe	centage at home: centage on road: ntage at home: ntage on road: rcentage at home:	3705-7951 3124-7303 907-2500 769-2266 2380-3341	.466 .428 .363 .339 .712
When opponent scores 100 points When opponent scores 90-99 poin When opponent scores 80-89 poin When opponent scores 70-79 poin When opponent scores 60-69 poin When opponent scores fewer than When lowa shoots at least 50% fro When lowa shoots less than 50% fro When opponent shoots at least 50% when opponent shoots at least 50% fro When opponent shoots at least 50% when opponent shoots at least 50% fro When opponent shoots at least 50% when opponent shoots at least 50% fro When opponent shoots at least 50% when opponent shoots at least 50% fro When opponent shoots at least 50% when opponent shoots at least 50% fro When opponent shoots at least 50% when opponent shoots at least 5	ts: ts: ts: ts: 60 points: m the field: com the field:	0-4 3-17 4-27 37-40 48-23 57-2 47-11 102-102 3-46	On Sur On Mo On Tuo On We On Th On Fri	nday: onday: esday: ednesday: ursday: day: turday:	27-20 10-4 23-17 15-18 20-25 17-10 35-18	1707-2397	.712
When opponent shoots less than 5 When lowa has higher FG% than of When opponent has higher FG%: When FG% is equal:	0% from the field: oponent:	146-67 132-19 16-91 2-2		PN: PN2: PNU: 1 ediacom:	1-2 10-14 13-16 14-9 2-1 12-0		
When lowa outrebounds opponent When opponent has more rebound When rebounds are equal:		112-46 34-62 3-5	On CB ON NE truTV:	BC SN:	1-3 2-1 1-0		
When lowa shoots at least 80% fro When lowa shoots less than 80% fro When opponent shoots at least 80% When opponent shoots less than 80% When lowa shoots more free throw When opponent shoots more free When free throws attempts are equiver lowa has higher FT% than opponent has higher FT%: When FT% is equal:	om the line: % from the line: 0% from the line: vs than opponent: throws: ual:	36-21 113-90 29-23 121-89 123-49 20-60 6-4 96-50 50-60 3-3	Fewes Most I Fewes Most I Fewes Larges	t Points, First Points Allowe t Points Allow Points, Secon t Points, Seco Points Allowe t Points Allow t Halftime Ad	alf: 59 vs. Savannah Half: 14 vs. Indiana d, First Half: 55 vs. I ved, First Half: 12 vs. d Half: 58 vs. SIU-Ed and Half: 15 vs. Nort d, Second Half: 61 a ved, Second Half: 16 dvantage: 37 vs. Arka eficit: 31 vs. Purdue,	n, '13 Michigan Stat UNC Wilming Iwardsville, '1 thern Iowa, '1 at Oregon, '12 5 vs. UNI, '10 ansas-Pine Blu	gton, '13 0 14 2
When Iowa shoots at least 50% fro When Iowa shoots less than 50% fr When opponent shoots at least 50' When opponent shoots less than 5 When Iowa has a higher 3-point FG When opponent has a higher 3-poi When 3-point FG% is equal:	om 3-point range: % from 3-point ran 0% from 3-point ra % than opponent:	ge: ange:	20-8 28-106 2-21 148-92 107-37 37-78 0-1				
When lowa has more assists than own when opponent has more assists: When assists are equal:	ppponent:	<u>:</u>	114-29 30-73 5-10				
When lowa has fewer turnovers the When opponent has fewer turnovers When turnovers are equal: When lowa has more steals than of When opponent has more steals: When steals are equal:	ers:		98-39 42-62 10-11 90-39 43-63 16-10				







IOWA SUPERLATIVES UNDER McCAFFERY

Most Points Scored

- 1. 116 -- Savannah State (11/13/16)
- 111 -- SIU Edwardsville (11/26/10)
- 3. 109 -- Md. Eastern Shore (11/14/13)
- 4. 105 Central Arkansas (12/19/11)
- 5. 104 -- Illinois (1/11/18)

Fewest Points Allowed

- 36 -- Howard (11/15/12)
- 39 -- UNC Wilmington (11/8/13)
- 39 -- Northern Iowa (12/7/10)
- 4. 40 Louisiana Monroe (11/16/10)
- 5. 41 -- Abilene Christian (11/17/13)

Field Goals Made

- 1. 42 -- Savannah State (11/13/16)
- 42 -- Central Arkansas (12/19/11) 40 -- Coppin State (11/15/15)
- 38 -- Abilene Christian (11/17/13)
- 5. 37 -- Drake (12/16/17)
 - 37 SIU Edwardsville (11/26/10)
 - 37 Oregon (3/18/12)

Field Goals Attempted

- 1. 87 -- Savannah State (11/13/16)
- 77 -- Nebraska (1/5/17)
- 79 -- Oregon (3/18/12) 76 -- Central Arkansas (12/19/11)
- 76 -- South Dakota (12/4/12)

Field Goal Percentage (20 Made)

- 1. .643 -- Maryland (2/8/15)
- 2. .630 Indiana (1/29/12)
- 3. .627 -- Michigan (2/5/15)
- 4. .623 -- Abilene Christian (11/17/13)
- 5. .617 -- Arkansas-Pine Bluff (12/22/13)

3-Point Field Goals Made

- 1. 18 -- Savannah State (11/13/16) *
- 2. 16 -- Maryland (2/25/17) 16 -- TCU (3/19/17)
- 4. 14 -- Omaha (12/3/16)
- 13 -- Southern (12/10/17)
 - 13 -- Northern Illinois (11/17/11)

3-Point Field Goals Attempted

- 1. 43 -- Savannah State (11/13/16) *
- 2. 36 -- Iowa State (12/7/17)
- 35 -- Notre Dame (11/29/16)
- 4. 34 -- Omaha (12/3/16)
- 5. 32 -- Southern (12/10/17)

3-Point FG Percentage (10 Made)

- 1. .619 (13-21) Northern Illinois (11/17/11)
- 2. .615 (16-26) Maryland (2/25/17)
- 3. .611 (11-18) Rutgers (1/31/17)
- 4. .588 (10-17) Arkansas-Pine Bluff (12/22/13) .588 (10-17) Michigan (2/1/14)

Free Throws Made

- 39 -- Indiana (2/21/17)
 38 -- Omaha (11/10/13)
- 33 -- Illinois (1/11/18)
- 4. 32 -- Md. Eastern Shore (11/14/13)
- 5. 31 -- Penn State (2/15/14)
 - 31 -- Wichita State (11/21/12)
 - 31 -- Penn State (1/31/13)
 - 31 -- Nebraska (1/5/15)

Free Throws Attempted

- 1. 49 -- Omaha (11/10/13)
- 2. 47 -- Indiana (2/21/17)
- 43 -- UM Eastern Shore (11/14/13)
- 43 -- Michigan State (1/28/14)
- 40 -- Illinois (1/11/18)
- 40 -- Penn State (2/15/14)

Free Throw Percentage (10 Made)

- 1. 1.000 (15-15) Virginia (3/27/13) 2. 1.000 (13-13) Purdue (12/28/16)
- .929 (26-28) North Florida (12/22/14)
- .926 (25-27) Penn State (2/28/15)
- 5. .923 (12-13) Iowa State (12/12/14)
- 6. .917 (11-12) Michigan St (3/15/13)

Most Rebounds

- 1. 57 -- Md. Eastern Shore (11/14/13)
- 2. 56 -- UNC Wilmington (11/8/13)
 - 56 Brown (12/3/11)
 - 56 -- SC State (12/19/12)
- 54 -- Fairleigh Dickinson (12/9/13)
 - 54 -- Coppin State (12/22/12)

Most Assists

- 1. 34 -- Northern Illinois (12/29/17)
- 33 -- Savannah State (11/13/16)
- 3. 32 -- Central Arkansas (12/19/11)
- 4. 31 -- Coppin State (11/15/15)
- 26 -- Northern Illinois (11/17/11)
- 26 -- TCU (3/19/17)
- 25 -- Southern Utah (12/19/17)
 - 25 -- Alabama State (11/12/17)
- 25 -- Abilene Christian (11/17/13)

- 1. 19 SIU Edwardsville (11/26/10)
- 2. 16 -- UMBC (12/6/14)
- 3. 15 -- Rutgers (1/31/17)
- 4. 14 -- Maryland (1/19/17)
 - 14 -- Marquette (11/19/15)
 - 14 -- Penn (11/22/13)
 - 14 Idaho St (12/4/10)
 - 14 Chicago St (11/11/11)
 - 13 -- Rutgers (2/19/15)
 - 13 IPFW (11/26/11)
 - 13 -- UT-Pan American (11/9/12)

Most Blocked Shots

- 1. 14 -- Drake (12/19/15) *
- 2. 13 -- Illinois (3/5/13)
- 3. 12 -- UNC Wilmington (11/8/13)
- 12 -- Northern Illinois (11/26/14) 5. 11 -- Michigan State (12/29/15)
- 6. 10 -- Penn State (2/15/14)
- 10 -- UT-Pan American (11/9/12)

Fewest Turnovers

- 1. 3 -- Temple (3/18/16)
- 3 -- Drake (12/19/15)
- 3. 4 -- Michigan (1/17/16)
- 4 -- Northwestern (2/15/15)
- 5. 5 -- Stetson (12/5/16)
 - 5 -- Davidson (3/20/15)
 - 5 -- Abilene Christian (11/17/13)

 - 5 -- Drake (12/7/13)
 - 5 -- UTEP (11/29/13)
 - 5 -- Purdue (3/2/14) 5 - Boise St (12/22/11)
- * -- denotes school record

INDIVIDUAL

Most Points:

- 1. 42 -- Peter Jok vs. Memphis (11/26/16)
- 35 -- Peter Jok vs. Indiana (2/21/17)
- 34 -- Peter Jok vs. Nebraska (1/5/17)
- 33 -- Peter Jok vs. Omaha (12/3/16) 33 -- Matt Gatens vs. Wisconsin (2/23/12)
- 32 -- Jarrod Uthoff vs. Iowa State (12/10/15) 7. 31 -- Devyn Marble vs. Oregon (3/18/12)

- Field Goals Made

 1. 12 -- Jarrod Uthoff vs. Iowa State (12/10/15)
 12 -- Matt Gatens vs Wisconsin (2/23/12)
 12 -- Peter Jok vs. Nebraska (1/5/17)

 4. 11 -- Jarrod Uthoff vs. Michigan (3/5/16)
 11 -- Aaron White vs. Davidson (3/20/15)
 11 -- Aaron White vs. Iowa State (12/13/13)
 11 -- Peter Jok vs. Memphis (11/26/16)
 11 -- Peter Jok vs. Seton Hall (11/17/16)
 11 -- Peter Jok vs. Kennesaw St. (11/11/16)
 11 -- Peter Jok vs. Purdue (1/12/17)
- **Field Goals Attempted**

- 24 -- Devyn Marble vs. Wisconsin (1/5/14)
 24 -- Peter Jok vs. Nebraska (1/5/17)
 23 -- Devyn Marble vs. Xavier (11/28/13)
 23 -- Devyn Marble vs. Villanova (11/30/13)
 21 -- Jarrod Uthoff vs. Temple (3/18/16)
 21 -- Matt Gatens vs. Minnesota (1/16/11)
 21 -- Peter Jok vs. Seton Hall (11/17/16)
 21 -- Peter Jok vs. Omaha (12/3/16)

- 3-Point FG Made Point FG Made

 8 -- Peter Jok vs. Memphis (11/26/16)

 8 -- Jordan Bohannon vs. Maryland (2/25/17)

 7 -- Jordan Bohannon vs Notre Dame (11/29/16)

 7 -- Jordan Bohannon vs TCU (3/19/17)

 7 -- Devyn Marble vs Oregon (3/18/12)

 7 -- Matt Gatens vs Wisconsin (2/23/12)

 7 -- Matt Gatens vs Indiana (2/19/12)

- 3-Point Field Goals Attempted
 1. 15 Jordan Bohannon at Notre Dame (12/3/16)
 2. 12 Jordan Bohannon at Illinois (1/11/18)
 12 Jordan Bohannon vs. Omaha (12/3/16)
 4. 11 Jordan Bohannon vs. Indiana (3/9/17)
 11 Jordan Bohannon vs. Indiana (3/9/17)
 11 Peter Jok at Notre Dame (11/29/16)
 11 Peter Jok vs. Memphis (11/26/16)
 11 Peter Jok vs. Nebraska (1/5/17)
 11 Peter Jok vs. Penn State (2/17/16)

- Free Throws Made
 1. 22 -- Peter Jok vs. Indiana (2/21/17) *
 2. 14 -- Roy Devyn Marble vs. UNI (12/15/12) 14 -- Aaron White vs. Texas (11/20/14)
 4. 13 -- Tyler Cook vs. UAB (11/22/17) 13 -- Aaron White vs. Wisconsin (1/19/13) 6. 12 -- Peter Jok vs. Omaha (12/3/16) 12 -- Peter Jok vs. Memphis (11/26/16) 12 -- Devyn Marble vs. Indiana (12/31/12) 12 -- Aaron White vs. Nebraska (1/5/15) 12 -- Gabriel Olaseni vs. Nebraska (1/5/15)

- 12 -- Gabriel Olaseni vs. Nebraska (1/5/15)

- ost Rebounds:

 18 Adam Woodbury vs. Wisconsin (2/24/16)
 17 Aaron White vs. Iowa State (12/13/13)

 16 Luka Garza vs. Wisconsin (1/23/18)
 16 Gabriel Olaseni at Purude (1/24/15)
 15 Jarrod Uthoff vs. Minnesota (2/14/16)
 15 Adam Woodbury vs. Indiana (2/11/16)
 15 Adam Woodbury vs. Penn State (2/3/16)
 15 Aaron White vs. Omaha (11/10/13)

- Most Assists
 1. 13 -- Jordan Bohannon vs. TCU (3/19/17)
 2. 12 -- Mike Gesell vs. Minnesota (2/14/16)
 12 -- Mike Gesell vs. Coppin State (11/15/15)
 4. 11 -- Jordan Bohannon vs. Wisconsin (1/23/18)
 11 -- Jordan Bohannon vs. South Dakota (3/15/17)
 11 -- Mike Gesell vs. Michigan (3/5/16)
 11 -- Devyn Marble vs. Wisconsin (2/22/14)
 11 -- Bryce Cartwright vs. Dayton (3/13/12)
 9. 10 -- Jordan Bohannon vs. Minnesota (1/30/18)
 10 -- Jordan Bohannon vs. Ohio State (1/4/18)
 10 -- Jordan Bohannon vs. Indiana (3/9) 17)
 10 -- Mike Gesell vs. Nebraska (1/5/16)
 10 -- Mike Gesell vs. Tenn. Tech (12/22/15) **Most Assists**

- ost Steals
 7 -- Eric May vs SIUE (11/26/10)
 6 -- Roy Devyn Marble vs. Penn (11/22/13)
 6 -- Eric May at Wake Forest (11/30/10)
 5 -- Nicholas Baer vs. Drake (12/16/17)
 5 -- Isaiah Moss vs. Indiana (3/9/17)
 5 -- Jarryd Cole at Mich St (3/2/11)
 5 -- Matt Gatens vs. Idaho St (12/4/10)
 5 -- Aaron White vs. North Florida (12/22/14)
 5 -- Mike Gesell at Penn State (2/28/15)

- **Most Blocks**
- ost Blocks
 7 -- Melsahn Basabe vs. Iowa St (12/10/10)
 7 -- Gabriel Olaseni vs. Illinois (3/5/13)
 6 -- Nicholas Baer at Nebraska (1/5/17)
 6 -- Jarrod Uthoff vs. Minnesota (2/14/16)
 6 -- Jarrod Uthoff vs. Michigan State (12/29/15)
 6 -- Nicholas Baer vs. Drake (12/19/15)
 6 -- Melsahn Basabe vs. Ohio St (1/4/11)







Game 1 - Iowa 95, Chicago State 62

Official Basketball Box Score -- Game Totals -- Final Statistics Chicago State vs Iowa 11/10/17 8:05 p.m. at Carver-Hawkeye Arena - Iowa City, IA

Chicago State 62 • 0-1

		Total	3-Ptr		Reb	ooun	ds							
##	Player	FG-FGA	FG-FGA	FT-FTA	Off	Def	Tot	PF	TP	Α	TO	Blk	Stl	Min
10	Harris, Anthony	3-4	1-2	0-1	1	2	3	4	7	1	3	0	1	24
23	Szpir, Patrick	2-6	0-1	2-2	3	3	6	4	6	1	4	0	0	19
00	Burns, Glen	0-1	0-1	2-2	1	0	1	4	2	2	2	0	1	19
14	Sims, Jr., Fred	6-16	2-8	1-2	0	2	2	2	15	0	0	0	0	29
35	Shaw, Rob	5-11	0-3	0-0	0	1	1	2	10	6	3	0	4	30
02	Pruitt, Jelani	1-4	0-0	2-2	2	1	3	2	4	0	1	0	0	11
03	Simmons, Deionte	1-2	0-0	2-3	1	1	2	4	4	0	0	0	0	5
11	Townsen, Jr., Nathan	1-1	1-1	0-2	0	0	0	1	3	0	0	0	0	3
15	Henton, Simeon	0-1	0-0	1-2	0	0	0	0	1	0	0	0	1	6
21	Bowles, Cameron	1-4	0-1	0-2	2	1	3	3	2	0	2	1	1	12
30	Bell, Travon	0-5	0-4	0-0	0	3	3	1	0	0	0	0	0	11
32	Byrd, Montana	0-1	0-1	0-0	0	0	0	1	0	0	1	0	0	5
33	Joyce, John	2-4	2-4	0-0	1	0	1	2	6	0	1	0	1	14
42	Stephens-Holmes, Jale	1-1	0-0	0-0	1	2	3	3	2	0	2	1	0	12
	Team				3	2	5				1			
	Totals	23-61	6-26	10-18	15	18	33	33	62	10	20	2	9	200

FG % 1st Half: 11-37 29.7% 2nd half: 12-24 50.0% 3FG % 1st Half: 0-14 0.0% 2nd half: 6-12 50.0% FT % 1st Half: 5-7 71.4% 2nd half: 5-11 45.5% Game: 23-61 37.7% Game: 6-26 23.1% Game: 10-18 55.6%

Iowa 95 • 1-0

		· IOCAI	J-FU		. IVE	Journ	us .							
##	Player	FG-FGA	FG-FGA	FT-FTA	Off	Def	Tot	PF	TP	Α	TO	Blk	Stl	Min
00	Wagner, Ahmad f	0-2	0-0	2-4	2	4	6	2	2	4	1	0	0	19
05	Cook, Tyler f	4-4	0-0	4-7	2	4	6	1	12	3	0	0	1	21
55	Garza, Luka c	6-6	0-0	4-8	1	4	5	1	16	1	1	3	0	18
03	Bohannon, Jordan g	4-10	4-7	0-0	0	1	1	1	12	6	0	0	1	21
04	Moss, Isaiah g	5-7	4-6	0-0	0	1	1	2	14	1	1	0	1	13
01	Dailey, Maishe	3-5	1-2	3-3	1	1	2	1	10	1	3	0	0	18
02	Nunge, Jack	2-4	0-1	6-7	1	3	4	1	10	0	2	1	4	19
11	Rose, Charlie	0-0	0-0	0-0	0	0	0	1	0	0	0	0	0	3
15	Kriener, Ryan	2-3	0-0	0-1	0	1	1	3	4	2	3	2	0	14
20	Till, Riley	0-0	0-0	0-0	0	1	1	0	0	0	1	0	1	5
24	Ellingson, Brady	3-5	3-5	0-0	0	1	1	0	9	4	1	0	0	28
25	Uhl, Dom	0-1	0-1	1-2	0	3	3	2	1	0	2	1	0	8
35	Pemsl, Cordell	2-5	0-0	1-3	1	4	5	4	5	1	2	0	0	13
	Team				2	0	2							
	Totals	31-52	12-22	21-35	10	28	38	19	95	23	17	7	8	200

FG % 1st Half: 19-31 61.3% 2nd half: 12-21 57.1% Game: 31-52 59.6% 3FG % 1st Half: 7-14 50.0% 2nd half: 5-8 62.5% Game: 12-22 54.5% FT % 1st Half: 7-14 50.0% 2nd half: 14-21 66.7% Game: 21-35 60.0% 2nd half: 14-21 66.7% Game: 21-35 60.0% 2nd half: 14-21 67.7% Candidate (1-2) 50.0% 2nd

Officials: Glenn Mayborg, Lewis Garrison, Brooks Wells Technical fouls: Chicago State-None. Iowa-None. Attendance: 12100

Score by periods	1st	2nd	Total
Chicago State	27	35	62
Iowa	52	43	95

Last FG - CSU 2nd-00:14, IOWA 2nd-00:24. Largest lead - CSU by 2 1st-19:39, IOWA by 40 2nd-09:36. CSU led for 00:45. IOWA led for 38:54. Game was tied for 00:21.

Off T/O 14 15 2nd Fast Chance Break 8 14 17 5

Score tied - 0 times. Lead changed - 1 time.

Game 2 - Iowa 92, Alabama State 58

Official Basketball Box Score -- Game Totals -- Final Statistics Alabama State vs Iowa 11/12/17 3:00 p.m. at Carver-Hawkeye Arena - Iowa City, IA

-..

Alabama State 58 • 0-2

			lotai	3-Ptr		. Kei	ooun	as							
#	# Player		FG-FGA	FG-FGA	FT-FTA	Off	Def	Tot	PF	TP	Α	TO	Blk	Stl	Min
1	4 Jones, Ed	f	2-8	0-1	1-1	1	1	2	5	5	0	0	1	0	23
2	4 Johnsen, Branden	f	6-8	0-0	1-4	0	7	7	3	13	0	1	4	2	34
0	3 Davis, Gene	g	3-6	2-2	0-1	1	1	2	1	8	2	4	0	0	21
0		g	6-14	0-0	1-2	4	6	10	4	13	4	1	0	2	32
1	2 Gee, Reginald	g	5-12	2-4	3-3	3	5	8	0	15	0	1	0	0	26
0	 Johnson, Micah 		1-1	0-0	0-0	0	1	1	1	2	2	3	0	0	7
1	 Ross, Jacoby 		0-3	0-3	0-0	0	0	0	0	0	1	1	0	0	12
1	1 Rogers, Austin		0-2	0-1	0-0	0	0	0	2	0	0	1	0	0	12
1	3 Deneus, Fredens		0-0	0-0	0-0	0	0	0	0	0	0	0	0	0	2
1	5 Pichardo, Fausto		0-1	0-0	0-0	0	0	0	4	0	0	1	0	0	5
2	 Wright, Marice 		1-4	0-1	0-0	4	2	6	1	2	1	0	1	1	15
3			0-4	0-2	0-0	1	0	1	1	0	0	2	0	0	7
5	2 Rogers, Steve		0-1	0-0	0-0	0	0	0	0	0	0	1	0	0	4
	Team					1	0	1				1			
	Totals		24-64	4-14	6-11	15	23	38	22	58	10	17	6	5	200

FG % 1st Half: 10-34 29.4% 2nd half: 14-30 46.7% 3FG % 1st Half: 1-8 12.5% 2nd half: 3-6 50.0% FT % 1st Half: 1-4 25.0% 2nd half: 5-7 71.4%

Iowa 92 • 2-0

l Min
1 12
1 16
19
18
18
2 20
3 20
) 4
1 17
) 4
20
8 (0
1 24
200
1

FG % 1st Half: 14-31 45.2% 2nd half: 18-37 48.6% 3FG % 1st Half: 5-11 45.5% 2nd half: 6-18 33.3% FT % 1st Half: 14-23 60.9% 2nd half: 3-10 30.0%

Officials: Bill Ek, Rob Riley, Brian McNutt Technical fouls: Alabama State-None. Iowa-None. Attendance: 11637 Cayman Islands Classic Preliminary Game Fouled Out - Alabama State: Jones (1:09)

1st 2nd Total Score by periods

Alabama State 22 36 **58** 47 45 **92** Last FG - ALST 2nd-00:42, IOWA 2nd-00:18. Largest lead - ALST by 2 1st-19:02, IOWA by 42 2nd-11:12. ALST led for 00:48. IOWA led for 37:37. Game was tied for 01:35.

Score tied - 1 time. Lead changed - 3 times.

Game 3 - Iowa 85, Grambling State 74

Official Basketball Box Score -- Game Totals -- Final Statistics Grambling State vs Iowa 11/16/17 7:00 p.m. at Carver-Hawkeye Arena - Iowa City, IA

Grambling State 74 ● 0-2

			TOLAI	J=PU		Rei	Jour	ius							
_1	##	Player	FG-FGA	FG-FGA	FT-FTA	Off	Def	Tot	PF	TP	Α	TO	Blk	Stl	Min
	11	Mpoyo, Axel f	8-18	1-1	4-4	5	1	6	1	21	2	1	1	2	35
	32	Jackson, DeVante f	0-2	0-1	0-0	0	1	1	3	0	1	0	0	0	15
(01	Smith, Jr., Ivy g	3-7	1-1	0-0	1	1	2	4	7	8	1	0	0	30
	04	Gaston, Anthony g	6-14	4-10	0-0	2	1	3	4	16	4	1	0	1	37
(05	Thomas, Shirmane g	2-6	1-3	0-0	1	4	5	3	5	2	3	0	1	25
	02	Ribeiro, Nigel	5-9	2-3	0-0	0	0	0	2	12	2	0	0	1	16
(03	Wright, Kareem	0-1	0-1	0-0	0	0	0	0	0	0	0	0	0	2
	10	Wilks, Drake	0-2	0-2	0-0	0	0	0	1	0	0	1	0	0	6
	12	Jackson, Bobby	0-2	0-0	0-0	2	4	6	3	0	0	1	1	1	14
- 2	23	Wol, Diing Diing	0-0	0-0	0-0	0	0	0	0	0	0	1	0	1	4
- :	24	Jones, Diontae	5-7	1-2	2-2	0	2	2	4	13	0	2	0	0	16
		Team				2	0	2							
		Totals	29-68	10-24	6-6	13	14	27	25	74	19	11	2	7	200

FG % 1st Half: 14-32 43.8% 2nd half: 15-36 41.7% 3FG % 1st Half: 5-10 50.0% 2nd half: 5-14 35.7% FT % 1st Half: 2-2 100.0 2nd half: 4-4 100.0 Game: 10-24 41.7% Game: 6-6 100.0

Iowa 85 • 3-0

		rotai	3-Ptr		Rei	oun	us							
##	Player	FG-FGA	FG-FGA	FT-FTA	Off	Def	Tot	PF	TP	Α	TO	Blk	Stl	Min
00	Wagner, Ahmad f	0-0	0-0	1-2	0	1	1	0	1	1	2	1	1	12
05	Cook, Tyler f	4-6	0-0	7-8	4	3	7	4	15	1	3	1	1	29
55	Garza, Luka c	6-9	0-1	1-4	2	7	9	3	13	2	2	3	2	28
03	Bohannon, Jordan g	1-7	1-4	9-10	1	1	2	2	12	7	1	0	2	28
04	Moss, Isaiah g	4-9	3-6	4-4	0	2	2	3	15	1	0	0	2	30
01	Dailey, Maishe	1-2	1-2	0-0	0	0	0	0	3	1	0	0	0	7
02	Nunge, Jack	6-8	3-5	2-4	1	6	7	0	17	2	0	1	0	27
15	Kriener, Ryan	2-2	0-0	0-0	1	0	1	1	4	1	1	0	0	11
24	Ellingson, Brady	1-3	0-2	0-0	0	2	2	0	2	3	1	0	0	15
35	Pemsl, Cordell	0-0	0-0	3-4	1	1	2	1	3	1	3	0	0	13
	Team				0	3	3							
	Totals	25-46	8-20	27-36	10	26	36	1//	85	20	13	- 6	Ω	200

FG % 1st Half: 12-22 54.5% 2nd half: 13-24 54.2% Game: 25-46 54.3% 3FG % 1st Half: 6-14 42.9% 2nd half: 2-6 33.3% Game: 8-20 40.0% FT % 1st Half: 13-18 72.2% 2nd half: 14-18 77.8% Game: 27-36 75.0%

Officials: Keith Kimble, Edwin Young, John Floyd Technical fouls: Grambling State-None. Iowa-None. Attendance: 10540

Score by periods	1st	2nd	Total
Grambling State	35	39	74
Iowa	43	42	85

Last FG - GRAMMBB 2nd-00:31, IOWA 2nd-02:49. Largest lead - GRAMMBB by 3 2nd-10:58, IOWA by 13 2nd-02:49. GRAMMBB led for 01:14. IOWA led for 32:41. Game was tied for 06:05.

Score tied - 7 times. Lead changed - 4 times.

Game 4 - Louisiana 80, Iowa 71

Official Basketball Box Score -- Game Totals -- Final Statistics Louisiana vs Iowa

11/20/17 Noon at Cayman Islands Classic

Louisiana 80 • 3-1

		Total	3-PLF		Rei	oour	us .							
##	Player	FG-FGA	FG-FGA	FT-FTA	Off	Def	Tot	PF	TP	Α	TO	Blk	Stl	Min
01	Marquetti, Malik f	2-8	1-4	1-2	1	3	4	4	6	1	2	0	0	28
23	Gant, JaKeenan f	7-11	0-1	2-3	0	4	4	4	16	2	2	4	0	18
32	Washington, Bryce f	6-6	0-0	3-4	0	10	10	4	15	1	1	0	2	32
04	Bartley, Frank g	7-13	2-6	1-4	1	3	4	4	17	4	1	1	2	30
35	Stroman, Marcus g	0-8	0-4	2-3	1	2	3	2	2	11	4	0	4	33
00	Russell, Cedric	2-6	1-4	0-0	0	0	0	2	5	3	0	0	0	22
03	Miller, Justin	4-6	0-0	6-6	3	4	7	2	14	2	3	0	1	25
15	Hardy, P.J.	1-2	1-2	0-0	0	2	2	0	3	1	0	0	0	7
33	Stalcup, Larenz	1-1	0-0	0-0	1	0	1	1	2	0	0	0	0	5
	Team				3	1	4							
	Totals	30-61	5-21	15-22	10	29	39	23	80	25	13	5	9	200

FG % 1st Half: 16-31 51.6% 2nd half: 14-30 46.7% Game: 30-61 49.2% 3FG % 1st Half: 3-8 37.5% 2nd half: 2-13 15.4% Game: 5-21 23.8% FT % 1st Half: 2-3 66.7% 2nd half: 13-19 68.4% Game: 15-22 68.7%

Iowa 71 • 3-1

		lotai	3-Ptr		. Kei	ooun	ıas į							
##	Player	FG-FGA	FG-FGA	FT-FTA	Off	Def	Tot	PF	TP	Α	TO	Blk	StI	Min
00	Wagner, Ahmad f	0-1	0-0	0-0	0	1	1	1	0	1	2	0	1	11
05	Cook, Tyler f	2-5	0-0	2-2	2	4	6	2	6	0	0	0	0	22
55	Garza, Luka f	0-2	0-1	0-0	1	4	5	2	0	2	2	0	1	12
03	Bohannon, Jordan g	7-16	4-9	3-4	0	1	1	2	21	1	4	0	0	36
04	Moss, Isaiah g	6-17	2-5	10-10	2	1	3	4	24	1	1	0	0	20
01	Dailey, Maishe	1-2	0-1	2-2	0	1	1	0	4	2	0	0	0	17
02	Nunge, Jack	3-6	0-1	3-5	2	0	2	1	9	0	4	0	1	28
15	Kriener, Ryan	1-5	0-0	1-3	1	3	4	5	3	2	0	1	2	26
24	Ellingson, Brady	0-3	0-2	0-0	0	1	1	0	0	0	0	0	1	10
35	Pemsl, Cordell	2-3	0-0	0-0	1	7	8	2	4	1	2	1	0	18
	Team				4	3	7							
	Totals	22-60	6-19	21-26	13	26	39	19	71	10	15	2	6	200

FG % 1st Half: 7-27 25.9% 2nd half: 15-33 45.5% Game: 22-60 36.7% 3FG % 1st Half: 1-9 11.1% 2nd half: 5-10 50.0% Game: 6-19 31.6% FT% 1st Half: 2-4 50.0% 2nd half: 19-22 86.4% Game: 21-26 80.6%

Deadball Rebounds 1

Officials: Doug Shows, Steve Olsen, Rob Kuenenan Technical fouls: Louisiana-None. Iowa-None. Attendance: 1200 2017 Cayman Islands Classic Game #1

 1st
 2nd
 Total

 37
 43
 80

 17
 54
 71
 Score by periods Iowa

Last FG - LA 2nd-00:33, IOWA 2nd-00:19. Largest lead - LA by 24 2nd-18:06, IOWA by 2 1st-18:51. LA led for 31:15. IOWA led for 04:46. Game was tied for 03:59.

Off 2nd Fast T/O Chance Break 16 13 16 14 16 7

Score tied - 5 times. Lead changed - 1 time









Official Basketball Box Score -- Game Totals -- Final Statistics

Iowa vs South Dakota State 11/21/17 Noon at Cayman Island Classic

Iowa 72 • 3-2

			Total	3-Ptr		Rel	oour	ıds							
##	Player	F	G-FGA	FG-FGA	FT-FTA	Off	Def	Tot	PF	TP	Α	TO	Blk	Stl	Min
00	Wagner, Ahmad	f	5-6	1-1	0-0	2	1	3	3	11	1	1	0	1	17
05	Cook, Tyler	f	4-10	0-0	3-4	1	5	6	5	11	1	1	2	0	28
55	Garza, Luka	f	2-7	0-2	0-3	2	8	10	1	4	1	0	1	0	28
03	Bohannon, Jordan	g	2-5	2-5	1-2	1	1	2	3	7	7	1	0	0	32
04	Moss, Isaiah	g	8-16	2-7	0-0	0	2	2	1	18	3	4	0	2	32
01	Dailey, Maishe		0-2	0-2	0-0	0	0	0	0	0	0	0	0	0	5
02	Nunge, Jack		5-5	2-2	2-4	1	1	2	2	14	1	2	0	1	25
15	Kriener, Ryan		2-2	1-1	0-0	0	1	1	1	5	0	3	0	0	10
20	Till, Riley		0-0	0-0	0-0	0	0	0	0	0	0	0	0	0	0+
24	Ellingson, Brady		0-1	0-1	0-0	0	1	1	0	0	0	2	0	0	9
25	Uhl, Dom		0-0	0-0	0-0	0	0	0	0	0	0	0	0	0	2
35	Pemsl, Cordell		0-1	0-0	2-2	0	3	3	1	2	2	1	0	0	12
	Team					2	3	5							
	Totals	1	28-55	8-21	8-15	9	26	35	17	72	16	15	3	4	200

South Dakota State 80 ● 4-2

		lotal	3-Ptr		Rei	ooun	ıds .							
##	Player	FG-FGA	FG-FGA	FT-FTA	Off	Def	Tot	PF	TP	Α	TO	Blk	Stl	Min
23	Reed Tellinghuisen	4-12	2-4	5-5	0	3	3	3	15	2	0	0	0	36
24	Mike Daum	4-11	1-3	1-2	1	2	3	2	10	4	4	0	1	31
45	Ian Theisen	2-2	1-1	0-0	2	7	9	4	5	0	0	0	2	20
02	Tevin King	7-13	1-3	1-2	2	5	7	0	16	3	0	0	5	33
03	Chris Howell	0-4	0-0	0-0	0	0	0	0	0	1	1	0	0	11
00	Brandon Key	1-2	0-0	0-0	0	2	2	1	2	0	2	0	1	7
01	Skyler Flatten	0-1	0-0	0-0	0	0	0	0	0	0	0	0	0	6
05	David Jenkins Jr.	7-12	3-7	6-7	1	2	3	2	23	0	1	0	0	28
25	Lane Severyn	2-4	2-2	3-3	2	1	3	3	9	0	1	1	0	28
	Team				2	0	2				2			
	Totals	27-61	10-20	16-19	10	22	32	15	80	10	11	1	9	200

Officials: Ron Groover, Steve Olsen, Rob Kuenenar Technical fouls: Iowa-None. South Dakota State-None. Attendance: 1275

Score by periods	1st	2nd	Total
Iowa	33	39	72
South Dakota State	36	44	80

Last FG - IOWA 2nd-00:13, SDSU 2nd-02:08. Largest lead - IOWA by 6 1st-18:16, SDSU by 9 2nd-00:42. IOWA led for 09:22. SDSU led for 26:25. Game was tied for 04:13.

Deadball Rebounds 1

Game 6 - Iowa 95, UAB 85

Official Basketball Box Score -- Game Totals -- Final Statistics Iowa vs UAB 11/22/17 Noon at Cayman Island Classic

Towa 95 • 4-2

		Total	3-Ptr		Rel	boun	ds							
##	Player	FG-FGA	FG-FGA	FT-FTA	Off	Def	Tot	PF	TP	Α	TO	Blk	Stl	Min
02	Nunge, Jack f	0-3	0-1	0-0	1	2	3	2	0	3	0	0	0	14
05	Cook, Tyler f	8-11	0-0	13-16	1	5	6	4	29	1	3	0	0	35
55	Garza, Luka f	6-8	0-0	2-3	2	5	7	4	14	1	1	3	0	29
03	Bohannon, Jordan g	9-12	6-8	6-6	0	1	1	1	30	4	2	0	1	35
04	Moss, Isaiah g	5-11	1-2	1-2	0	2	2	2	12	4	1	0	1	32
01	Dailey, Maishe	1-2	1-1	4-4	0	2	2	1	7	1	0	0	0	20
15	Kriener, Ryan	1-1	0-0	0-0	0	1	1	4	2	0	2	0	0	11
24	Ellingson, Brady	0-1	0-1	0-0	0	0	0	0	0	0	1	0	1	6
25	Uhl, Dom	0-0	0-0	0-0	0	0	0	0	0	0	1	0	0	2
35	Pemsl, Cordell	0-1	0-0	1-4	0	5	5	0	1	4	0	1	0	16
	Team				0	2	2							
	Totals	30-50	8-13	27-35	4	25	29	18	95	18	11	4	3	200

FG % 1st Half: 15-27 55.6% 2nd half: 15-23 65.2% Game: 30-50 60.0% 3FG % 1st Half: 4-7 57.1% 2nd half: 4-6 66.7% Game: 8-13 61.5% FT % 1st Half: 15-18 83.3% 2nd half: 21-17 70.6% Game: 27-35 77.1%

UAB 85 • 3-3

			Total	3-PLF		Rei	Dour	us							
##	Player		FG-FGA	FG-FGA	FT-FTA	Off	Def	Tot	PF	TP	Α	TO	Blk	Stl	Min
03	COKLEY, Chris	f	9-15	0-0	7-8	3	5	8	2	25	0	0	0	1	31
34	LEE, William	f	3-12	0-3	0-0	3	2	5	5	6	0	2	1	2	28
01	BRYANT, Zack	g	4-10	0-3	1-2	2	1	3	3	9	5	3	0	1	31
02	NORTON, Nick	g	3-7	2-6	2-2	0	1	1	2	10	5	3	0	1	21
13	DARLING, Nate	g	5-11	1-5	2-2	0	3	3	3	13	3	0	0	1	31
05	LAVENDER, Deion		0-0	0-0	0-0	0	0	0	2	0	0	0	0	0	4
11	GUEYE, Makhtar		0-0	0-0	0-0	0	0	0	2	0	0	0	0	0	5
21	PERRY, Jalen		3-9	3-6	4-4	0	5	5	0	13	2	1	0	1	31
23	SULLIVAN, Lewis		4-5	1-2	0-0	3	1	4	3	9	0	0	0	0	15
33	SMALLWOOD, Thomas		0-0	0-0	0-0	0	1	1	0	0	0	0	0	0	3
	Team					3	2	5							
	Totals		31-69	7-25	16-18	14	21	35	22	85	15	9	1	7	200

FG % 1st Half: 16-33 48.5% 2nd half: 15-36 41.7% Game: 31-69 44.9% 3FG % 1st Half: 3-11 27.3% 2nd half: 4-14 28.6% Game: 7-25 28.0% FT% 1st Half: 2-3 66.7% 2nd half: 14-15 93.3% Game: 16-18 88.9%

Deadball Rebounds

Officials: Pat Adams, Eric Curry, Mark Riggs Technical fouls: Iowa-None. UAB-TEAM. Attendance: 1020

Score by periods	1st	2nd	Total
Iowa	49	46	95
UAB	37	48	85

Last FG - IOWA 2nd-00:42, UAB 2nd-02:42. Largest lead - IOWA by 15 2nd-16:59, UAB by 9 1st-06:35. IOWA led for 33:04. UAB led for 05:22. Game was tied for 01:34.

Off 2nd Fast T/O Chance Break Bench 13 5 14 10 11 20 0 22 In Paint

Score tied - 4 times. Lead changed - 2 times.

Game 7 - Virginia Tech 79, Iowa 55

Official Basketball Box Score -- Game Totals -- Final Statistics Iowa vs Virginia Tech 11/28/17 9:00 PM at Cassell Coliseum, Blacksburg, Va.

Iowa 55 • 4-3

		Total	3-Ptr		Reb	oun	ıds							
##	Player	FG-FGA	FG-FGA	FT-FTA	Off	Def	Tot	PF	TP	Α	TO	Blk	Stl	Min
00	Wagner, Ahmad *	1-3	0-0	0-0	1	1	2	1	2	0	1	0	0	12
03	Bohannon, Jordan *	4-12	4-8	0-0	0	2	2	1	12	3	2	0	0	36
04	Moss, Isaiah *	1-6	0-2	0-0	0	2	2	2	2	1	4	0	0	22
05	Cook, Tyler *	6-10	0-0	4-6	1	8	9	3	16	1	2	2	0	29
55	Garza, Luka *	2-6	0-0	0-2	2	2	4	2	4	0	0	1	0	14
01	Dailey, Maishe	2-5	0-2	0-0	0	0	0	1	4	0	2	0	0	12
02	Nunge, Jack	2-4	0-1	0-0	2	4	6	1	4	0	1	0	1	20
15	Kriener, Ryan	0-1	0-0	0-0	0	0	0	3	0	0	0	0	2	5
24	Ellingson, Brady	0-2	0-2	0-0	0	0	0	2	0	0	0	1	1	7
35	Pemsl, Cordell	2-8	0-0	2-2	7	7	14	1	6	6	0	1	0	21
51	Baer, Nicholas	2-9	1-5	0-0	1	3	4	2	5	0	2	0	1	22
	Team				1	0	1	1						
	Totals	22-66	5-20	6-10	15	29	44	20	55	11	14	5	5	200

FG % 1st Half: 15-29 51.7% 2nd half: 7-37 18.9% Game: 22-66 33.3% 3FG % 1st Half: 4-8 50.0% 2nd half: 1-12 8.3% Game: 5-20 25.0% FT % 1st Half: 4-4 100.0 2nd half: 2-6 33.3% Game: 6-10 60.0%

Virginia Tech 79 • 6-1

		Total	3-Ptr		Rel	oour	ıds ˌ							
##	Player	FG-FGA	FG-FGA	FT-FTA	Off	Def	Tot	PF	TP	Α	TO	Blk	Stl	Min
04	N. Alexander-Walker *	1-4	1-2	2-2	0	4	4	2	5	1	2	2	0	22
05	Justin Robinson *	2-8	0-1	0-0	2	5	7	2	4	6	3	0	2	30
10	Justin Bibbs *	4-13	2-7	4-4	0	3	3	1	14	2	1	0	0	28
13	Ahmed Hill *	6-13	3-9	3-5	1	6	7	2	18	2	0	0	1	30
24	Kerry Blackshear Jr. *	2-3	0-1	3-4	3	7	10	3	7	0	1	1	0	17
01	Tyrie Jackson	0-0	0-0	0-0	0	2	2	0	0	1	0	0	0	5
03	Wabissa Bede	0-0	0-0	0-0	0	1	1	0	0	0	0	0	0	2
11	Devin Wilson	1-1	0-0	1-2	0	0	0	1	3	1	1	0	1	18
14	P.J. Horne	6-7	0-0	4-6	2	0	2	2	16	0	0	0	0	21
15	Chris Clarke	3-8	1-3	5-5	1	2	3	0	12	2	1	1	2	25
21	Nick Fullard	0-0	0-0	0-0	0	0	0	0	0	0	0	0	0	1
22	Justin Ammerman	0-1	0-0	0-0	0	0	0	0	0	0	0	0	0	1
	Team				0	1	1				1			
	Totals	25-58	7-23	22-28	9	31	40	13	79	15	10	4	6	200

FG % 1st Half: 11-27 40.7% 2nd half: 14-31 45.2% Game: 25-58 43.1% 3FG % 1st Half: 5-12 41.7% 2nd half: 2-11 18.2% Game: 7-23 30.4% FT % 1st Half: 11-15 73.3% 2nd half: 11-13 84.6% Game: 22-28 78.6%

Deadball Rebounds 0,1

Officials: Roger Ayers, Lee Cassell, Pat Driscoll Technical fouls: Iowa-TEAM. Virginia Tech-None. Attendance: 7101 Big Ten/ACC Challenge

Score by periods	1st	2nd	Total
Iowa	38	17	55
Virginia Tech	38	41	79

Last FG - IOWA 2nd-02:35, VT 2nd-02:08. Largest lead - IOWA by 5 1st-15:52, VT by 27 2nd-04:35. IOWA led for 11:34. VT led for 24:40. Game was tied for 03:46.

Game 8 - Penn State 77, Iowa 73

Official Basketball Box Score -- Game Totals -- Final Statistics Penn State vs Iowa

12/02/17 4 p.m. at Carver-Hawkeye Arena - Iowa City, IA

Penn State 77 • 7-2, 1-0

		Total	3-Ptr		Rei	Journ	us							
##	Player	FG-FGA	FG-FGA	FT-FTA	Off	Def	Tot	PF	TP	Α	то	Blk	Stl	Min
11	Stevens, Lamar f	7-15	2-4	6-6	2	3	5	3	22	0	1	2	2	28
24	Watkins, Mike f	9-13	0-0	1-3	3	4	7	4	19	0	3	3	1	36
10	Carr, Tony g	5-15	4-6	2-2	2	4	6	2	16	9	2	0	1	39
23	Reaves, Josh g	3-9	2-5	0-0	1	2	3	4	8	3	0	1	2	31
33	Garner, Shep g	4-7	4-6	0-0	0	2	2	4	12	2	4	0	1	27
03	Pierce, Satchel	0-1	0-0	0-0	1	1	2	3	0	0	1	0	0	5
04	Bostick, Nazeer	0-1	0-0	0-0	0	1	1	0	0	1	1	0	1	8
05	Wheeler, Jamari	0-3	0-2	0-0	0	1	1	0	0	4	1	0	0	20
21	Harrar, John	0-0	0-0	0-0	0	0	0	2	0	0	0	0	0	3
44	Moore, Julian	0-0	0-0	0-0	0	1	1	0	0	0	0	1	0	3
	Team				2	0	2				1			
	Totals	28-64	12-23	9-11	11	19	30	22	77	19	14	7	8	200

FG % 1st Half: 15-31 48.4% 2nd half: 13-33 39.4% Game: 28-64 43.8% 3FG % 1st Half: 7-12 58.3% 2nd half: 5-11 45.5% Game: 12-23 52.2% FT % 1st Half: 2-2 100.0 2nd half: 7-9 77.8% Game: 9-11 81.8%

Iowa 73 • 4-4, 0-1

10Wa 73 • 4-4, 0-1															
			Total	3-Ptr		Reb	ooun	ds							
##	Player		FG-FGA	FG-FGA	FT-FTA	Off	Def	Tot	PF	TP	Α	TO	Blk	Stl	Min
05	Cook, Tyler	f	7-13	0-0	9-13	7	5	12	1	23	4	5	0	1	34
51	Baer, Nicholas	f	2-7	0-3	0-0	3	2	5	1	4	0	2	2	0	26
55	Garza, Luka	С	2-4	0-1	2-4	0	3	3	0	6	0	0	0	1	14
03	Bohannon, Jordan	g	3-6	2-4	0-0	0	2	2	2	8	4	3	0	1	34
04	Moss, Isaiah	g	6-13	1-3	0-0	0	3	3	2	13	2	4	0	1	31
00	Wagner, Ahmad		1-2	0-0	0-0	0	1	1	2	2	0	0	0	0	10
01	Dailey, Maishe		0-0	0-0	0-0	0	0	0	0	0	0	0	0	0	4
02	Nunge, Jack		1-1	0-0	0-0	0	1	1	2	2	0	2	3	0	15
15	Kriener, Ryan		2-3	1-1	0-0	3	1	4	2	5	2	0	1	1	7
24	Ellingson, Brady		0-0	0-0	0-0	0	0	0	1	0	3	0	0	0	6
35	Pemsl, Cordell		4-6	0-0	2-4	0	5	5	2	10	1	2	0	0	19
	Team					1	2	3							
	Totals		28-55	4-12	13-21	14	25	39	15	73	16	18	6	5	200

FG % 1st Half: 13-29 44.8% 2nd half: 15-26 57.7% Game: 28-55 50.9% 3FG % 1st Half: 1-5 20.0% 2nd half: 3-7 42.9% Game: 4-12 33.3% FT % 1st Half: 7-11 63.6% 2nd half: 6-10 60.0% Game: 13-21 61.3%

Officials: D.J. Carstensen, Larry Scirotto, Bill Ek Technical fouls: Penn State-None. Iowa-None. Attendance: 12805

Score by periods	1st	2nd	Total
Penn State	39	38	77
Iowa	34	39	73

Last FG - PSU 2nd-00:20, IOWA 2nd-00:04. Largest lead - PSU by 10 1st-17:14, IOWA None. PSU led for 39:17. IOWA led for 00:00. Game was tied for 00:43.

Score tied - 1 time. Lead changed - 0 times.







Game 9 - Indiana 77, Iowa 64

Official Basketball Box Score -- Game Totals -- Final Statistics Iowa vs Indiana 12/04/17 8:00 p.m. at Simon Skjodt Assembly Hall

Iowa 64 • 4-5, 0-2

			Total	3-Ptr		Ret	oun	ds							
##	Player		FG-FGA	FG-FGA	FT-FTA	Off	Def	Tot	PF	TP	Α	TO	Blk	StI	Min
02	Nunge, Jack	f	4-8	2-4	2-2	1	5	6	3	12	1	0	1	1	26
05	Cook, Tyler	f	4-8	1-1	0-0	4	1	5	3	9	0	3	0	1	14
55	Garza, Luka	f	3-4	0-0	0-2	1	2	3	2	6	1	1	0	0	15
03	Bohannon, Jordan	g	2-8	2-6	1-2	0	4	4	1	7	4	5	0	0	29
04	Moss, Isaiah	g	1-5	0-1	0-0	0	4	4	0	2	1	2	0	0	17
00	Wagner, Ahmad		2-8	0-1	0-0	4	0	4	4	4	0	1	0	1	20
01	Dailey, Maishe		1-7	1-4	0-0	0	5	5	0	3	4	0	0	0	21
24	Ellingson, Brady		6-9	3-4	1-2	0	1	1	1	16	4	0	1	1	24
25	Uhl, Dom		0-1	0-0	0-0	0	0	0	0	0	0	1	0	0	2
35	Pemsl, Cordell		1-4	0-0	0-1	0	2	2	2	2	1	2	1	1	18
51	Baer, Nicholas		1-3	1-3	0-0	0	3	3	4	3	1	3	3	1	14
	Team					4	1	5							
	Totals		25-65	10-24	4-9	14	28	42	20	64	17	18	6	6	200
3FC	6 % 1st Half: 9-31 29.0 6 % 1st Half: 6-14 42.9 7 % 1st Half: 2-5 40.0	% 2nd		-34 47.1 -10 40.0 -4 50.0	% Gan	ne: 1	5-65 0-24 4-9	41	.5% .7% .4%						Deadball ebounds 0

FG % 1st Half: 9-31 29.0% 2nd half: 16-34 47.1% 3FG % 1st Half: 6-14 42.9% 2nd half: 4-10 40.0% FT % 1st Half: 2-5 40.0% 2nd half: 2-4 50.0% Indiana 77 • 5-4, 1-1

Total FG-FGA FG-FGA FT-FTA Off Def Tot A TO Blk Stl Min 13 Morgan, Juwan 20 Davis, De'Ron 0 3 15 0 13 6 10 1 1 2 4 2 2 1 2 1 0 0 1 1 1 0 0 1 5-11 0-0 3-9 4 6 18 3-7 2-5 2-9 0-0 1-2 4-4 3 0 1 Aljami Durham 1-3 1-1 7 6 9 0 12 2 0 0 13 1 2 0 1 2 1 0 2 0 0 0 0 1 0 0 02 Newkirk, Josh 28 32 Johnson Robert 1-6 Smith, Justin 0-4 0-0 0-0 0 1 0 4 1 0 2 2 2 10 Jager, Johnny 0-0 0-0 2-4 0-0 2-2 0 0 0 2 2 2 0 5 0 Green, Devonte McRoberts, Zach 4-8 1-2 11 25 0-0 0-0 12 15 0-1 0-1 4-9 0 0 0 0 0 0 21 McSwain Jr., Freddie 0-0 0-0 0-0 3-6 0-0 2-2 0 2 0 Moore, Clifton 0 1 2 Hartman, Collin 20 Priller, Tim 0-0 0-0 0-0 n 0 0 0 0 0+ Team Totals 0 2 31 47 16 27-66 8-21 15-23 16 77 14 10 6 11 200

Officials: Bo Boroski, Gene Steratore, Keith Kimble Technical fouls: Iowa-None. Indiana-None. Attendance: 17222

Score by periods	1st	2nd	Total
Iowa	26	38	64
Indiana	41	36	77

Last FG - IOWA 2nd-00:19, IND 2nd-03:06. Largest lead - IOWA by 3 1st-19:41, IND by 22 2nd-03:06. IOWA led for 04:06. IND led for 34:52. Game was tied for 01:02.

Off T/O 10 22 2nd Fast Chance Break 12 7 12 15

Score tied - 3 times. Lead changed - 9 times.

Game 10 - Iowa State 84, Iowa 78

Official Basketball Box Score -- Game Totals -- Final Statistics Iowa vs Iowa State 12/07/17 7:01 p.m. at Hilton Coliseum - Ames, Iowa

Iowa 78 • 4-6

		Total	3-Ptr		Ret	ooun	ds							
##	Player	FG-FGA	FG-FGA	FT-FTA	Off	Def	Tot	PF	TP	Α	TO	Blk	StI	Min
02	Nunge, Jack *	7-14	1-5	1-3	4	4	8	4	16	4	0	1	0	23
03	Bohannon, Jordan *	7-13	5-10	0-0	0	1	1	3	19	2	4	0	0	31
04	Moss, Isaiah *	2-8	0-4	0-0	0	2	2	0	4	1	1	1	0	17
05	Cook, Tyler *	1-5	0-2	0-2	4	4	8	2	2	5	3	0	0	25
24	Ellingson, Brady *	3-11	1-6	0-1	0	4	4	1	7	5	2	0	2	30
00	Wagner, Ahmad	1-1	0-0	0-0	0	1	1	0	2	0	1	1	0	5
01	Dailey, Maishe	2-4	2-3	0-0	0	6	6	1	6	0	1	0	0	18
15	Kriener, Ryan	1-4	0-1	0-0	2	1	3	1	2	0	0	0	0	6
35	Pemsl, Cordell	5-6	0-0	0-0	4	4	8	1	10	3	1	0	0	17
51	Baer, Nicholas	3-7	2-5	0-0	5	2	7	4	8	2	2	0	0	21
55	Garza, Luka	1-1	0-0	0-2	1	3	4	2	2	1	2	0	0	7
	Team				0	1	1				1			
	Totals	33-74	11-36	1-8	20	33	53	19	78	23	18	3	2	200

FG % 1st Half: 17-40 42.5% 2nd half: 16-34 47.1% 3FG % 1st Half: 7-18 38.9% 2nd half: 4-18 22.2% FT % 1st Half: 0-5 0.0% 2nd half: 1-3 33.3% Game: 33-74 44.6% Game: 11-36 30.6% Game: 1-8 12.5% Deadball Rebounds 3

Iowa State 84 ● 6-2

		lotai	3-Ptr		Ker	ooun	as .							
##	Player	FG-FGA	FG-FGA	FT-FTA	Off	Def	Tot	PF	TP	Α	TO	Blk	StI	Min
01	Weiler-Babb, Nick *	5-10	1-3	4-5	0	6	6	1	15	10	3	0	4	37
04	Jackson, Donovan *	4-13	2-8	2-2	0	1	1	3	12	0	2	0	1	34
05	Wigginton, Lindell *	9-18	4-8	2-3	0	2	2	2	24	2	0	0	0	37
33	Young, Solomon *	4-8	0-0	0-1	2	5	7	2	8	0	0	0	1	28
55	Beverly, Jeff *	3-4	0-1	0-0	1	2	3	1	6	1	1	1	0	13
02	Lard, Cameron	3-5	0-0	0-1	3	0	3	3	6	0	1	0	0	12
13	Long, Jakolby	0-0	0-0	0-0	0	0	0	0	0	0	0	0	0	3
24	Lewis, Terrence	2-5	2-5	2-2	0	1	1	0	8	0	0	0	1	9
30	Brase, Hans	0-2	0-2	5-6	0	7	7	1	5	3	1	0	2	27
	Team				0	1	1							
	Totals	30-65	9-27	15-20	6	25	31	13	84	16	8	1	9	200

FG % 1st Half: 15-34 44.1% 2nd half: 15-31 48.4% 3FG % 1st Half: 3-13 23.1% 2nd half: 6-14 42.9% FT % 1st Half: 3-5 60.0% 2nd half: 12-15 80.0%

Deadball Rebounds

Officials: Tom Eades, Mike Eades, Keith Kimble Technical fouls: Iowa-None. Iowa State-None. Attendance: 14384 Iowa Corn Cy-Hawk Series

Score by periods	1st	2nd	Total
Iowa	41	37	78
Iowa State	36	48	84

Last FG - IOWA 2nd-00:06, ISU 2nd-00:01 Largest lead - IOWA by 5 1st-00:36, ISU by 10 2nd-04:20. IOWA led for 15:20. ISU led for 21:21. Game was tied for 03:14. Off T/O 9 28 2nd Fast Chance Break 16 2 6 2

Lead changed - 17 times

Game 11 - Iowa 91, Southern 60

Official Basketball Box Score -- Game Totals -- Final Statistics Southern vs Iowa 12/10/17 4 p.m. at Carver-Hawkeye Arena - Iowa City, IA

Southern 60 • 2-8, 0-0

			Total	3-Ptr		Rel	ooun	ds							
##	Player		FG-FGA	FG-FGA	FT-FTA	Off	Def	Tot	PF	TP	Α	TO	Blk	Stl	Min
02	Emanuel Sheperd	f	0-4	0-0	2-2	3	3	6	2	2	1	1	1	0	22
12	Jared Sam	f	3-10	0-0	5-6	2	8	10	2	11	1	1	0	1	36
03	Eddie Reese	g	3-9	1-5	1-2	1	4	5	0	8	1	3	0	1	26
04	Chris Thomas	g	4-10	1-3	1-2	2	1	3	3	10	0	1	0	1	26
10	Jamar Sandifer	g	1-6	0-2	0-0	1	4	5	4	2	0	0	0	0	15
00	Richard Lee		1-5	0-3	0-0	0	2	2	2	2	0	0	0	0	8
01	LaQuentin Collins		0-3	0-1	2-2	0	1	1	0	2	0	1	0	0	14
14	Aaron Ray		4-7	1-2	3-4	0	0	0	4	12	0	0	0	1	21
22	Shaquille Benson		3-7	0-0	1-2	5	1	6	1	7	0	0	1	0	15
30	DeRias Johnson		2-8	0-5	0-0	1	1	2	1	4	1	1	0	0	10
44	Mubashar Ali		0-1	0-0	0-0	0	1	1	3	0	0	1	0	0	7
	Team					1	3	4				2			
	Totals		21-70	3-21	15-20	16	29	45	22	60	4	11	2	4	200

FG % 1st Half: 10-33 30.3% 2nd half: 11-37 29.7% 3FG % 1st Half: 1-8 12.5% 2nd half: 2-13 15.4% FT % 1st Half: 10-14 71.4% 2nd half: 5-6 83.3% Game: 21-70 30.0%

Deadball Rebounds

Deadball Rebounds

Iowa 91 ● 5-6, 0-2

		Total	3-Ptr		Rel	ooun	ds							
##	Player	FG-FGA	FG-FGA	FT-FTA	Off	Def	Tot	PF	TP	Α	то	Blk	Stl	Min
02	Nunge, Jack f	2-5	1-2	6-6	0	2	2	1	11	2	1	4	0	20
05	Cook, Tyler f	3-5	0-0	2-2	0	4	4	4	8	0	1	2	0	17
51	Baer, Nicholas f	1-3	1-2	1-3	1	2	3	2	4	2	1	0	1	12
03	Bohannon, Jordan g	1-6	0-3	2-2	0	3	3	1	4	5	0	0	1	25
04	Moss, Isaiah g	4-10	4-9	0-0	1	1	2	0	12	2	0	0	1	21
00	Wagner, Ahmad	0-0	0-0	1-2	0	3	3	3	1	0	1	0	0	11
01	Dailey, Maishe	3-9	3-6	0-0	2	2	4	0	9	2	0	0	0	21
11	Rose, Charlie	0-1	0-1	0-0	0	1	1	0	0	0	0	0	0	2
15	Kriener, Ryan	3-6	0-1	0-0	0	3	3	0	6	2	1	1	2	12
20	Till, Riley	0-2	0-2	0-0	0	0	0	1	0	0	0	0	0	4
24	Ellingson, Brady	3-5	2-4	0-0	0	1	1	0	8	1	0	0	0	15
25	Uhl, Dom	0-0	0-0	0-0	0	1	1	0	0	0	0	0	0	4
30	McCaffery, Connor	1-1	1-1	2-3	0	3	3	0	5	4	1	0	1	17
55	Garza, Luka	7-10	1-1	8-10	6	7	13	3	23	2	1	1	0	19
	Team				0	3	3							
	Totals	28-63	13-32	22-28	10	36	46	15	91	22	7	8	6	200

FG % 1st Half: 12-29 41.4% 2nd half: 16-34 47.1% 3FG % 1st Half: 7-15 46.7% 2nd half: 6-17 35.3% FT % 1st Half: 10-13 76.9% 2nd half: 12-15 80.0% Officials: Mike Eades, Kelly Pfeifer, John Gaffney Technical fouls: Southern-None. Iowa-Cook, Tyler. Attendance: 11397

Score by periods	1	st	2nd	Total
Southern	3	1	29	60
Iowa	4	1	50	91

Last FG - SOUTHERN 2nd-00:46, IOWA 2nd-02:51. Largest lead - SOUTHERN by 6 1st-08:28, IOWA by 35 2nd-01:46. SOUTHERN led for 05:38. IOWA led for 31:41. Game was tied for 02:41.

Chance Break 13 6 17 12 T/O 11 14

Score tied - 4 times. Lead changed - 3 times.

Game 12 - Iowa 90, Drake 64

Official Basketball Box Score -- Game Totals -- Final Statistics 12/16/17 1:04 p.m. at Wells Fargo Arena (Des Moines, Iowa)

Iowa 90 • 6-6

			Total	3-Ptr		Ret	ooun	ds							
##	Player		FG-FGA	FG-FGA	FT-FTA	Off	Def	Tot	PF	TP	Α	TO	Blk	Stl	Min
02	Nunge, Jack	f	2-3	0-0	1-1	0	0	0	2	5	0	2	1	0	10
05	Cook, Tyler	f	10-13	0-1	3-3	1	3	4	3	23	3	6	0	1	26
51	Baer, Nicholas	f	5-12	1-4	0-1	5	9	14	1	11	5	2	1	5	23
03	Bohannon, Jordan	g	6-8	3-4	0-1	0	2	2	0	15	7	1	0	0	29
04	Moss, Isaiah	g	4-8	1-4	0-0	0	0	0	1	9	2	0	0	1	22
00	Wagner, Ahmad		0-1	0-1	0-0	1	0	1	1	0	1	0	0	0	7
01	Dailey, Maishe		0-1	0-1	0-0	0	1	1	0	0	1	1	0	0	13
11	Rose, Charlie		1-1	0-0	0-0	0	0	0	0	2	0	0	0	0	1
15	Kriener, Ryan		2-6	0-1	0-0	0	2	2	2	4	2	0	0	0	15
20	Till, Riley		0-0	0-0	0-0	0	0	0	0	0	0	0	0	0	2
24	Ellingson, Brady		1-3	0-0	0-0	0	0	0	0	2	0	0	0	0	12
25	Uhl, Dom		0-0	0-0	0-0	0	0	0	0	0	0	1	0	0	2
30	McCaffery, Connor		0-0	0-0	0-0	0	0	0	0	0	0	0	0	0	9
35	Pemsl, Cordell		2-3	0-0	2-3	3	5	8	1	6	1	1	0	0	12
55	Garza, Luka		4-8	1-2	4-6	3	4	7	3	13	1	0	0	3	17
	Team					1	1	2							
	Totals		37-67	6-18	10-15	14	27	41	14	90	23	14	2	10	200

FG % 1st Half: 18-36 3FG % 1st Half: 2-8 FT % 1st Half: 2-2 50.0% 2nd half: 19-31 61.3% 25.0% 2nd half: 4-10 40.0% 100.0 2nd half: 8-13 61.5% Game: 37-67 55.2% Game: 6-18 33.3% Game: 10-15 66.7%

Drake 64 • 5-6

			Total	3-Ptr		Reb	oun	ds							
##	Player		FG-FGA	FG-FGA	FT-FTA	Off	Def	Tot	PF	TP	Α	TO	Blk	StI	Min
35	McGlynn, Nick	f	7-8	0-1	0-0	1	0	1	4	14	0	1	0	1	15
00	Rivers, C.J.	g	1-2	0-0	0-0	1	3	4	1	2	2	0	0	0	25
03	Woodward, Graham	g	2-3	2-3	0-0	0	3	3	1	6	2	7	0	1	15
04	McMurray, De'Antae	g	3-9	3-6	2-2	1	4	5	1	11	4	4	0	0	30
12	Timmer, Reed	g	5-14	2-7	1-3	0	1	1	0	13	3	1	0	0	34
02	Gibbs, Jalen		1-3	0-2	0-0	0	2	2	2	2	0	1	0	1	13
14	Thomas, Noah		2-7	1-4	0-0	0	2	2	0	5	3	3	0	2	22
22	Schlatter, Casey		0-2	0-0	0-0	0	0	0	4	0	0	1	0	0	15
23	Arogundade, Ore		3-7	1-3	0-0	0	2	2	1	7	0	1	1	1	21
32	Kuenstling, Kory		0-0	0-0	4-4	1	1	2	3	4	0	0	1	0	10
	Team					1	1	2							
	Totals		24-55	9-26	7-9	- 5	19	24	17	64	14	19	2	6	200

FG % 1st Half: 12-27 44.4% 2nd half: 12-28 42.9% Game: 24-55 43.6% 3FG % 1st Half: 6-12 50.0% 2nd half: 3-14 21.4% Game: 9-26 34.6% FT % 1st Half: 3-4 75.0% 2nd half: 4-5 80.0% Game: 7-9 77.86

Deadball

Officials: Bo Boroski, Owen Shortt, Buddy Mayborg Technical fouls: Iowa-None. Drake-None.

Attendance: 13828

Score by periods	1st	2nd	Total
Iowa	40	50	90
Drake	33	31	64

Last FG - IOWA 2nd-00:29, DU 2nd-00:16. Largest lead - IOWA by 28 2nd-01:54, DU by 4 1st-07:15. IOWA led for 31:24. DU led for 05:55. Game was tied for 02:41.

T/O 25 12 Chance 19 7 Score tied - 5 times. Lead changed - 9 times







Game 13 - Iowa 92, Southern Utah 64

Official Basketball Box Score -- Game Totals -- Final Statistics

12/19/17 8:05 p.m. at Carver-Hawkeye Arena - Iowa City, IA

Southern Utah 64 • 6-5, 0-0

		Total	3-Ptr		Reb	ooun	ds							
##	Player	FG-FGA	FG-FGA	FT-FTA	Off	Def	Tot	PF	TP	Α	TO	Blk	Stl	Min
10	Calloway, Jacob	3-6	2-4	0-2	1	1	2	2	8	2	3	0	2	18
34	Musoko, Christian	2-2	0-0	0-0	0	1	1	4	4	0	1	0	0	15
04	Marin, Dre	3-8	0-3	0-0	0	6	6	1	6	3	3	0	1	34
12	Cohee, Jadon	5-14	1-4	1-2	1	5	6	0	12	5	2	0	0	34
14	McGee, James	2-7	2-7	0-0	0	1	1	3	6	4	1	0	0	31
02	Better, Brandon	3-11	2-6	4-4	0	0	0	4	12	1	0	0	0	17
05	Lyons, Jordan	0-0	0-0	0-0	0	0	0	0	0	1	0	0	0	9
15	Aytes, Jamal	4-9	0-0	0-0	0	3	3	3	8	0	1	0	0	15
22	Madunic, Ivan	1-2	1-2	2-4	0	5	5	4	5	1	1	0	3	16
33	Johnson, Matthew	0-0	0-0	0-0	0	0	0	1	0	0	0	0	0	2
44	Swallow, Joel	1-2	0-0	1-2	1	1	2	0	3	0	0	0	0	9
	Team				0	3	3							
	Totals	24-61	8-26	8-14	3	26	29	22	64	17	12	0	6	200

Deadball Rebounds

Iowa 92 • 7-6, 0-2

		lotal	3-Ptr		Rei	ooun	ds							
##	Player	FG-FGA	FG-FGA	FT-FTA	Off	Def	Tot	PF	TP	Α	TO	Blk	Stl	Min
02	Nunge, Jack	4-5	0-1	1-2	0	4	4	0	9	4	1	1	0	21
05	Cook, Tyler	7-12	0-0	2-4	1	6	7	2	16	1	0	1	0	22
51	Baer, Nicholas	2-4	0-2	1-1	3	7	10	1	5	2	2	1	2	21
03	Bohannon, Jordan	1-7	1-4	0-0	1	4	5	2	3	7	2	0	0	29
04	Moss, Isaiah	6-14	3-8	1-1	1	2	3	2	16	1	1	0	2	24
00	Wagner, Ahmad	0-0	0-0	0-0	0	0	0	0	0	0	0	0	0	1
01	Dailey, Maishe	3-6	2-4	0-0	0	3	3	0	8	2	1	0	1	18
11	Rose, Charlie	0-1	0-1	0-0	0	1	1	0	0	1	1	0	0	2
15	Kriener, Ryan	2-3	0-0	1-2	1	3	4	0	5	3	1	0	1	10
20	Till, Riley	1-1	0-0	0-0	0	0	0	1	2	0	0	0	0	3
24	Ellingson, Brady	1-1	0-0	1-1	0	0	0	0	3	0	0	0	0	3
25	Uhl, Dom	0-0	0-0	0-0	0	1	1	0	0	1	0	1	0	3
30	McCaffery, Connor	0-1	0-1	0-0	0	1	1	1	0	2	0	0	0	15
35	Pemsl, Cordell	3-3	0-0	2-2	0	4	4	1	8	0	1	0	1	9
55	Garza, Luka	5-9	0-1	7-8	3	2	5	1	17	1	2	2	0	19
	Team				0	0	0							
	Totals	35-67	6-22	16-21	10	38	48	11	92	25	12	6	7	200

FG % 1st Half: 17-32 53.1% 2nd half: 18-35 51.4% Game: 35-67 52.2% 3FG % 1st Half: 4-10 40.0% 2nd half: 21-2 16.7% Game: 6-22 27.3% FT % 1st Half: 13-16 81.3% 2nd half: 3-5 60.0% Game: 16-21 76.2%

Deadball Rebounds 1

Officials: Gene Steratore, Steve McJunkins, Bill Ek Technical fouls: Southern Utah-None. Iowa-None. Attendance: 10220

Score by periods	1st	2nd	Total
Southern Utah	31	33	64
Iowa	51	41	92

Last FG - SUU 2nd-01:47, IOWA 2nd-01:12 Largest lead - SUU by 1 1st-18:04, IOWA by 30 2nd-03:34, SUU led for 00:15. IOWA led for 38:34. Game was tied for 01:11.

	In	Off	2nd	Fast	
Points	Paint	T/O	Chance	Break	Bench
SUU	24	15	3	4	28
IOWA	52	15	13	15	43

Score tied - 0 times. Lead changed - 2 times.

Game 14 - Iowa 80, Colorado 73

Official Basketball Box Score -- Game Totals -- Final Statistics Colorado vs Iowa 12/22/17 8:10 p.m. at Sioux Falls, SD (Sanford Pentagon)

Colorado 73 • 8-4

		Total	3-Ptr		Rel	ooun	ds							
##	Player	FG-FGA	FG-FGA	FT-FTA	Off	Def	Tot	PF	TP	Α	TO	Blk	Stl	Min
00	Schwartz, D'Shawn *	1-4	0-2	0-0	1	3	4	2	2	0	1	0	0	20
01	Bey, Tyler *	2-7	0-0	1-4	4	3	7	2	5	1	2	1	1	25
05	Brown, Deleon *	2-5	1-3	0-0	0	1	1	4	5	1	4	0	2	20
24	King, George *	5-11	0-4	0-0	1	3	4	4	10	0	0	0	3	20
25	Wright, McKinley *	6-11	3-5	6-8	1	1	2	0	21	6	0	0	3	35
11	Nikolic, Lazar	0-0	0-0	0-0	0	1	1	1	0	0	0	0	0	7
13	Wright, Namon	5-15	1-5	1-3	1	4	5	3	12	0	0	0	1	23
15	Collier, Dominique	1-4	0-3	0-0	0	1	1	1	2	2	0	0	1	18
23	Siewert, Lucas	1-1	1-1	0-0	0	1	1	5	3	0	1	0	0	11
35	Walton, Dallas	6-10	0-0	1-2	1	1	2	3	13	0	0	1	1	21
	Team				3	0	3				3			
	Totals	29-68	6-23	9-17	12	19	31	25	73	10	11	2	12	200

FG % 1st Half: 12-29 41.4% 2nd half: 17-39 43.6% Game: 29-68 42.6% FG % 1st Half: 1-8 12.5% 2nd half: 5-15 33.3% Game: 6-23 26.1% FT % 1st Half: 6-10 60.0% 2nd half: 3-7 42.9% Game: 9-17 52.9%

Iowa 80 • 8-6

TO	va ou ♥ o-u														
			Total	3-Ptr		Rel	ooun	ds							
##	Player		FG-FGA	FG-FGA	FT-FTA	Off	Def	Tot	PF	TP	Α	TO	Blk	Stl	Min
02	Nunge, Jack	*	1-2	0-1	1-1	0	1	1	0	3	1	0	0	0	10
03	Bohannon, Jordan	*	4-7	1-4	5-7	0	6	6	2	14	2	3	0	1	27
04	Moss, Isaiah	*	5-12	0-4	6-8	0	4	4	4	16	2	3	0	0	32
05	Cook, Tyler	*	4-7	0-0	4-8	3	3	6	2	12	0	4	2	0	31
51	Baer, Nicholas	*	1-5	0-2	0-0	0	3	3	2	2	1	1	1	2	19
01	Dailey, Maishe		5-7	2-3	4-6	1	4	5	0	16	1	0	0	0	27
15	Kriener, Ryan		1-1	0-0	0-0	1	1	2	0	2	1	2	0	0	5
24	Ellingson, Brady		0-0	0-0	0-0	0	0	0	0	0	0	1	0	0	1
30	McCaffery, Connor		1-1	0-0	1-1	0	0	0	1	3	1	3	0	1	12
35	Pemsl, Cordell		3-7	0-0	4-5	4	4	8	1	10	2	1	2	0	25
55	Garza, Luka		1-4	0-1	0-0	2	2	4	3	2	2	1	0	0	11
	Team					1	3	4							
	Totals	Ī	26-53	3-15	25-36	12	31	43	15	80	13	19	5	4	200

FG % 1st Half: 11-27 40.7% 2nd half: 15-26 57.7% Game: 26-53 49.1% 3FG % 1st Half: 2-8 25.0% 2nd half: 1-7 14.3% Game: 3-15 20.0% FT % 1st Half: 8-10 80.0% 2nd half: 17-26 65.4% Game: 25-36 69.4%

Officials: Terry Wymer, DJ Carstensen, Donnie Eppley Technical fouls: Colorado-TEAM. Iowa-None. Attendance: 3250

Score by periods	1st	2nd	Total
Colorado	31	42	73
Iowa	32	48	80

Last FG - COLO 2nd-00:17, IOWA 2nd-01:14. Largest lead - COLO by 5 2nd-15:36, IOWA by 10 1st-12:35. COLO led for 06:55. IOWA led for 30:02. Game was tied for 03:03.

Off 2nd Fast T/O Chance Break 23 7 16 15 15 2

Score tied - 5 times. Lead changed - 4 times.

Game 15 - Iowa 98, Northern Illinois 75

Official Basketball Box Score -- Game Totals -- Final Statistics Northern Illinois vs Iowa 12/29/17 7:05 p.m. at Carver-Hawkeye Arena - Iowa City, IA

Northern Illinois 75 • 7-6, 0-0

			Total	3-Ptr		Rel	ooun	ds .							
##	Player		FG-FGA	FG-FGA	FT-FTA	Off	Def	Tot	PF	TP	Α	TO	Blk	StI	Min
04	James, Lacey	f	0-1	0-0	1-2	2	2	4	4	1	0	1	0	0	12
42	Bradley, Levi	f	1-8	0-2	0-0	3	0	3	2	2	0	1	0	2	23
00	Thorpe, Dante	g	5-10	1-2	0-0	1	3	4	0	11	1	2	0	0	22
02	Daow, Gairges	g	5-8	2-4	0-0	1	5	6	1	12	2	3	0	2	23
10	German, Eugene	g	8-15	2-5	2-2	0	3	3	0	20	3	3	0	1	23
05	Thomas, Justin		6-11	2-4	2-2	0	2	2	1	16	2	0	0	1	29
11	McCarty, Noah		0-1	0-0	0-0	1	0	1	4	0	0	0	0	0	11
12	Demogerontas, A.		0-3	0-1	1-2	0	2	2	1	1	3	2	0	1	17
22	Henry-Hayes, Rod		1-3	1-3	0-0	0	1	1	0	3	0	0	1	0	14
32	Zelis, Andrew		1-3	0-0	0-0	1	0	1	0	2	1	0	0	0	4
33	Hamilton, Owen		3-6	0-1	1-2	2	4	6	4	7	1	0	0	1	21
55	Danowski, Brandon		0-0	0-0	0-0	0	0	0	0	0	0	0	0	0	1
	Team					2	0	2							
	Totals		30-69	8-22	7-10	13	22	35	17	75	13	12	1	8	200

FG % 1st Half: 13-33 39.4% 2nd half: 17-36 47.2% Game: 30-69 43.5% 3FG % 1st Half: 3-11 27.3% 2nd half: 5-11 45.5% Game: 8-22 36.4% FT % 1st Half: 3-4 75.0% 2nd half: 4-6 66.7% Game: 7-10 70.0%

Iowa 98 • 9-6, 0-2

		Total	3-Ptr		Reb	oun	ds .							
##	Player	FG-FGA	FG-FGA	FT-FTA	Off	Def	Tot	PF	TP	Α	TO	Blk	Stl	Min
02	Nunge, Jack f	3-8	1-4	0-0	1	1	2	0	7	1	1	2	2	21
51	Baer, Nicholas f	2-3	1-2	0-0	1	1	2	1	5	0	0	0	1	12
05	Cook, Tyler c	6-7	0-0	5-7	2	1	3	0	17	3	3	0	0	17
03	Bohannon, Jordan g	2-7	1-5	0-0	0	2	2	0	5	7	0	0	0	21
04	Moss, Isaiah g	4-7	3-4	0-0	0	1	1	0	11	5	1	0	1	25
00	Wagner, Ahmad	0-1	0-1	0-0	1	2	3	2	0	4	0	0	0	11
01	Dailey, Maishe	3-3	1-1	1-2	0	0	0	0	8	4	0	0	0	12
11	Rose, Charlie	0-0	0-0	0-0	0	0	0	0	0	1	0	0	0	2
15	Kriener, Ryan	2-5	0-1	1-2	2	1	3	1	5	2	0	0	0	17
20	Till, Riley	0-1	0-1	0-0	0	0	0	0	0	0	0	0	1	2
24	Ellingson, Brady	2-4	2-4	0-0	0	2	2	0	6	2	1	0	1	17
25	Uhl, Dom	0-0	0-0	0-0	0	0	0	0	0	0	0	0	0	4
35	Pemsl, Cordell	4-8	0-0	1-2	0	4	4	2	9	4	1	1	1	23
55	Garza, Luka	8-8	3-3	6-8	0	7	7	2	25	1	1	5	0	16
	Team				0	6	6							
	Totals	36-62	12-26	14-21	7	28	35	8	98	34	8	8	7	200

FG % 1st Half: 20-30 66.7% 2nd half: 16-32 50.0% Game: 36-62 58.1% 3FG % 1st Half: 7-13 53.8% 2nd half: 5-13 38.5% Game: 12-26 46.2% FT % 1st Half: 9-11 81.8% 2nd half: 5-10 50.0% Game: 14-21 66.7%

Officials: Paul Szelc, Lamont Simpson, Chris Beaver Technical fouls: Northern Illinois-None. Iowa-None. Attendance: 14665

Score by periods	1st	2nd	Total
Northern Illinois	32	43	75
Iowa	56	42	98

Last FG - NIU 2nd-00:03, IOWA 2nd-00:27. Largest lead - NIU None, IOWA by 32 2nd-11:35. NIU led for 00:00. IOWA led for 39:43. Game was tied for 00:17.

Game 16 - Michigan 75, Iowa 68

Official Basketball Box Score -- Game Totals -- Final Statistics Michigan vs Iowa 01/02/18 6 p.m. at Carver-Hawkeye Arena - Iowa City, IA

Michigan 75 • 13-3, 2-1

			Total	3-Ptr		Rel	bour	ıds							
##	Player		FG-FGA	FG-FGA	FT-FTA	Off	Def	Tot	PF	TP	Α	TO	Blk	Stl	Min
13	Wagner, Moritz	f	2-6	0-1	0-0	2	2	4	2	4	0	2	0	0	16
22	Robinson, Duncan	f	1-5	1-3	2-2	0	0	0	3	5	2	1	0	0	13
01	Matthews, Charles	g	5-11	1-4	3-4	0	7	7	3	14	0	2	0	1	36
12	Abdur-Rahkman, M-A	g	5-13	3-8	2-2	1	6	7	1	15	6	0	0	2	37
55	Brooks, Eli	g	0-0	0-0	0-0	0	0	0	0	0	0	1	0	0	8
02	Poole, Jordan		1-2	1-2	0-0	0	0	0	1	3	0	0	0	1	5
03	Simpson, Zavier		6-9	2-4	1-2	0	3	3	1	15	7	0	0	2	32
04	Livers, Isaiah		5-6	3-3	0-0	1	1	2	1	13	3	1	0	2	27
15	Teske, Jon		3-5	0-0	0-0	2	5	7	3	6	0	0	0	0	24
23	Watson, Ibi		0-0	0-0	0-0	0	0	0	0	0	0	0	0	0	2
	Team					0	0	0				3			
	Totals		28-57	11-25	8-10	6	24	30	15	75	18	10	0	8	200

FG % 1st Half: 18-29 62.1% 2nd half: 10-28 35.7% Game: 28-57 49.1% 3FG % 1st Half: 8-15 53.3% 2nd half: 3-10 30.0% Game: 11-25 44.0% FT % 1st Half: 4-5 80.0% 2nd half: 4-5 80.0% Game: 8-10 80.0%

Iowa 68 • 9-7, 0-3

		Total	3-Ptr		Rel	bour	ıds							
##	Player	FG-FGA	FG-FGA	FT-FTA	Off	Def	Tot	PF	TP	Α	TO	Blk	Stl	Min
02	Nunge, Jack f	1-3	0-2	0-0	0	0	0	1	2	2	0	0	0	8
05	Cook, Tyler f	10-15	0-0	8-11	0	8	8	1	28	1	4	1	1	34
51	Baer, Nicholas f	1-1	1-1	0-2	3	4	7	2	3	2	2	1	2	26
03	Bohannon, Jordan g	4-11	4-7	0-0	0	4	4	3	12	3	2	0	0	33
04	Moss, Isaiah g	2-4	0-2	2-2	0	0	0	2	6	1	1	1	0	23
00	Wagner, Ahmad	0-0	0-0	0-0	0	0	0	1	0	1	0	0	0	8
01	Dailey, Maishe	2-4	1-2	0-0	0	1	1	1	5	2	3	0	0	16
15	Kriener, Ryan	0-1	0-0	0-0	0	0	0	0	0	1	0	0	0	4
24	Ellingson, Brady	0-2	0-1	0-0	0	1	1	0	0	1	0	0	0	10
35	Pemsl, Cordell	2-3	0-0	2-2	0	4	4	2	6	2	0	0	0	17
55	Garza, Luka	3-8	0-0	0-0	3	2	5	1	6	0	1	1	1	21
	Team				1	0	1							
	Totals	25-52	6-15	12-17	7	24	31	14	68	16	13	4	4	200

FG % 1st Half: 12-27 44.4% 2nd half: 13-25 52.0% Game: 25-52 48.1% 3FG % 1st Half: 3-10 30.0% 2nd half: 3-5 60.0% Game: 15-5 40.0% FT % 1st Half: 9-11 81.8% 2nd half: 3-6 50.0% Game: 12-17 70.6%

Deadball Rebounds 1

Officials: Gene Steratore, Keith Kimble, Steve McJunkins Technical fouls: Michigan-None. Iowa-None. Attendance: 11363

Score by periods	1st	2nd	Total
Michigan	48	27	75
Iowa	36	32	68

Last FG - MICH 2nd-00:15, IOWA 2nd-00:01. Largest lead - MICH by 18 1st-02:34, IOWA by 3 1st-16:34. MICH led for 33:17. IOWA led for 04:12. Game was tied for 02:31.

Off 2nd Fast T/O Chance Break Bench 18 7 10 37 9 2 2 17 28 30

Score tied - 2 times Lead changed - 3 times.





Game 17 - Ohio State 92, Iowa 81

Official Basketball Box Score -- Game Totals -- Final Statistics Ohio State vs Iowa 01/04/18 6 p.m. at Carver-Hawkeye Arena - Iowa City, IA

Ohio State 92 • 12-4, 3-0

		Total	3-Ptr		Re	boun	ıds							
##	Player	FG-FGA	FG-FGA	FT-FTA	Off	Def	Tot	PF	TP	Α	TO	Blk	Stl	Min
01	Tate, Jae'Sean f	6-12	1-2	5-7	0	7	7	1	18	0	4	1	1	34
33	Bates-Diop, Keita f	10-17	2-6	5-6	1	12	13	2	27	1	0	2	1	34
34	Wesson, Kaleb f	4-6	0-0	2-2	2	1	3	5	10	1	0	0	0	19
03	Jackson, C.J.	5-10	1-3	1-2	2	0	2	3	12	4	3	0	1	22
15	Williams, Kam g	5-8	3-6	0-1	0	3	3	1	13	0	1	1	1	26
00	Potter, Micah	3-7	0-1	0-0	3	2	5	4	6	0	0	0	0	15
02	Jallow, Musa	1-2	0-1	0-0	0	0	0	0	2	3	0	0	1	8
13	Dakich, Andrew	1-2	0-0	0-1	1	1	2	2	2	6	0	0	1	26
24	Wesson, Andre	0-1	0-1	1-2	0	0	0	3	1	1	1	1	0	12
25	Young, Kyle	0-1	0-0	1-2	1	1	2	1	1	0	0	0	0	4
	Team				0	1	1							
	Totals	35-66	7-20	15-23	10	28	38	22	92	16	9	5	6	200

FG % 1st Half: 18-33 54.5% 2nd half: 17-33 51.5% Game: 35-66 53.0% 3F6 % 1st Half: 5-13 38.5% 2nd half: 2-7 28.6% Game: 7-20 35.0% FT % 1st Half: 5-6 83.3% 2nd half: 10-17 58.8% Game: 15-23 65.2%

Total 3-Dtr

Deadball Rebounds

Iowa 81 • 9-8, 0-4

		Total	3-PLF		Rei	oun	ius ,							
##	Player	FG-FGA	FG-FGA	FT-FTA	Off	Def	Tot	PF	TP	Α	TO	Blk	Stl	Min
05	Cook, Tyler f	7-15	0-0	7-8	6	3	9	3	21	0	1	1	0	27
51	Baer, Nicholas f	4-7	2-4	0-0	1	1	2	5	10	1	1	1	1	24
55	Garza, Luka f	4-7	1-3	6-8	2	4	6	2	15	0	0	1	0	26
03	Bohannon, Jordan g	6-13	1-5	2-2	0	1	1	4	15	10	1	0	0	30
04	Moss, Isaiah	3-10	1-2	0-2	2	2	4	2	7	3	2	1	0	21
00	Wagner, Ahmad	0-0	0-0	0-1	2	1	3	2	0	1	0	0	0	9
01	Dailey, Maishe	4-10	1-2	0-0	0	3	3	0	9	1	0	0	0	23
02	Nunge, Jack	1-3	1-1	0-0	1	1	2	1	3	0	2	0	0	8
15	Kriener, Ryan	0-0	0-0	0-0	1	1	2	0	0	0	1	1	0	8
24	Ellingson, Brady	0-2	0-0	0-0	0	0	0	0	0	0	0	0	0	6
35	Pemsl, Cordell	0-1	0-0	1-2	0	5	5	1	1	1	2	0	0	18
	Team				0	3	3				1			
	Totals	29-68	7-17	16-23	15	25	40	20	81	17	11	5	1	200

FG % 1st Half: 12-29 41.4% 2nd half: 17-39 43.6% Game: 29-68 42.6% 3FG % 1st Half: 3-7 42.9% 2nd half: 4-10 40.0% Game: 7-17 41.2% FT % 1st Half: 5-11 45.5% 2nd half: 11-12 91.7% Game: 16-23 69.6%

Deadball Rebounds

Officials: Terry Wymer, Larry Scirotto, Brooks Wells Technical fouls: Ohio State-None. Iowa-None. Attendance: 10933 Fouled Out - Ohio State: Wesson (00:43); Iowa: Baer (00:09)

Score by periods	1st	2nd	Total
Ohio State	46	46	92
Iowa	32	49	81
IUWd	32	47	L

Last FG - OSU 2nd-00:51, IOWA 2nd-00:20. Largest lead - OSU by 17 1st-01:20, IOWA by 3 1st-17:58. OSU led for 35:08. IOWA led for 01:50. Game was tied for 03:02.

2nd Fast Chance Break 14 8 24 2

Score tied - 4 times. Lead changed - 1 time.

Game 18 - Maryland 91, Iowa 73

Official Basketball Box Score -- Game Totals -- Final Statistics s Maryland 01/07/18 8:00 pm at College Park, Md.

Iowa 73 • 9-9 (0-5)

		Total	3-Ptr		Rel	boun	ıds							
##	Player	FG-FGA	FG-FGA	FT-FTA	Off	Def	Tot	PF	TP	Α	TO	Blk	Stl	Min
05	Cook, Tyler f	3-7	0-0	1-4	0	1	1	5	7	1	3	0	1	27
51	Baer, Nicholas f	3-6	1-2	0-0	4	7	11	2	7	4	0	2	0	28
55	Garza, Luka f	3-3	0-0	0-0	0	1	1	3	6	0	2	1	0	16
03	Bohannon, Jordan g	5-13	5-10	2-2	0	2	2	3	17	5	6	0	0	36
04	Moss, Isaiah g	10-16	4-6	1-1	0	1	1	0	25	2	1	0	1	32
00	Wagner, Ahmad	1-2	0-1	0-0	1	1	2	1	2	0	1	0	0	10
01	Dailey, Maishe	2-6	1-2	0-1	1	3	4	0	5	3	0	0	0	22
02	Nunge, Jack	0-0	0-0	0-0	0	1	1	0	0	0	0	0	0	3
15	Kriener, Ryan	1-2	0-0	0-0	0	0	0	3	2	0	1	0	0	5
35	Pemsl, Cordell	0-2	0-0	2-2	0	2	2	1	2	2	3	0	0	21
	Team				3	0	3	2						
	Totals	28-57	11-21	6-10	9	19	28	20	73	17	17	3	2	200

FG % 1st Half: 16-29 55.2% 2nd half: 12-28 42.9% Game: 28-57 49.1% FG % 1st Half: 7-10 70.0% 2nd half: 4-11 36.4% Game: 11-21 52.4% FT % 1st Half: 5-7 71.4% 2nd half: 1-3 33.3% Game: 6-10 60.0%

Maryland 91 • 14-4 (3-2)

			TOLAT	3-PU		Rei	Journ	us							
##	Player		FG-FGA	FG-FGA	FT-FTA	Off	Def	Tot	PF	TP	Α	TO	Blk	Stl	Min
04	Kevin Huerter	f	4-9	2-5	2-2	1	5	6	2	12	6	1	0	0	34
15	Michal Cekovsky	f	5-5	0-0	3-5	1	1	2	3	13	1	5	0	0	23
23	Bruno Fernando	С	8-11	0-0	5-7	2	5	7	2	21	2	2	1	0	34
01	Anthony Cowan	g	4-11	0-4	7-9	0	1	1	2	15	7	0	0	1	37
10	Darryl Morsell	g	6-12	0-1	2-2	2	6	8	3	14	3	1	0	1	31
05	Dion Wiley		4-5	2-3	0-0	0	2	2	0	10	0	0	0	0	15
11	Jared Nickens		0-4	0-4	0-0	0	0	0	2	0	0	0	0	0	14
33	Joshua Tomaic		3-3	0-0	0-0	3	1	4	0	6	0	0	0	0	11
	Team					0	1	1							i
	Totals		34-60	4-17	19-25	9	22	31	14	91	19	9	1	2	199
FG	% 1st Half: 16-28 57.1%	2nc	half: 18	-32 56.3	8% Gan	ne: 3	34-60	56	.7%					г	Deadhall

FG % 1st Half: 16-28 57.1% 2nd half: 18-32 56.3% Game: 34-60 56.7% 3FG % 1st Half: 3-8 37.5% 2nd half: 1-9 11.1% Game: 4-17 23.5% FT % 1st Half: 13-19 68.4% 2nd half: 6-6 100.0 Game: 19-25 76.0%

Officials: Bo Boroski, Rob Riley, Donnie Eppley
Technical fouls: Iowa-Cook, Tyler; TEAM 2. Maryland-Bruno Fernando.
Attendance: 13352
(2) Technical fouls on Iowa Coach @ :44.9 of the 1st. Coach was ejected.
Technical fou

Techincal foul on Maryland #23 at 6:15 of the 2nd.

Score by periods	1st	2nd	Total
Iowa	44	29	73
Maryland	48	43	91

Last FG - IOWA 2nd-03:05, UMD 2nd-00:59. Largest lead - IOWA by 10 1st-14:50, UMD by 18 2nd-00:59. IOWA led for 11:16. UMD led for 25:02. Game was tied for 03:19.

Off 2nd Fast T/O Chance Break 15 15 9 21 12 9

Score tied - 4 times. Lead changed - 8 times.

Game 19 - Iowa 104, Illinois 97 (OT)

Pohoundo

Official Basketball Box Score -- Game Totals -- Final Statistics Iowa vs Illinois

Total 3-Dtr

01/11/18 7 p.m. at State Farm Center; Champaign, Ill.

Iowa 104 • 10-9, 1-5

		Total	. 3-PLF		. Kei	oour	ius .							
##	Player	FG-FGA	FG-FGA	FT-FTA	Off	Def	Tot	PF	TP	Α	TO	Blk	Stl	Min
05	Cook, Tyler f	9-14	0-1	3-5	1	12	13	2	21	3	1	1	3	39
51	Baer, Nicholas f	2-7	2-5	4-6	2	2	4	2	10	2	0	0	1	29
55	Garza, Luka c	5-8	0-1	9-9	7	4	11	3	19	1	1	1	0	30
03	Bohannon, Jordan g	7-16	5-12	10-10	0	1	1	1	29	5	4	0	1	41
04	Moss, Isaiah g	4-11	0-4	4-4	0	2	2	1	12	0	1	0	1	33
00	Wagner, Ahmad	0-0	0-0	0-0	0	0	0	1	0	0	1	0	0	2
01	Dailey, Maishe	0-1	0-1	2-4	0	3	3	0	2	3	2	1	0	17
02	Nunge, Jack	0-0	0-0	0-0	0	0	0	2	0	0	1	0	1	3
15	Kriener, Ryan	2-2	0-0	1-2	2	2	4	1	5	0	0	1	1	12
24	Ellingson, Brady	1-3	0-0	0-0	0	0	0	0	2	0	3	0	0	12
35	Pemsl, Cordell	2-2	0-0	0-0	2	1	3	4	4	0	2	0	0	7
	Team				3	1	4				1			
	Totals	32-64	7-24	33-40	17	28	45	17	104	14	17	4	8	225

FG % 1st Half: 13-29 44.8% 2nd half: 16-30 53.3% OT: 3-5 60.0% Game: 32-64 50.0% Deadball 3FG % 1st Half: 1-8 12.5% 2nd half: 5-15 33.3% OT: 1-1 100.0 Game: 7-24 29.2% Rebounds FT % 1st Half: 14-14 100.0 2nd half: 12-15 80.0% OT: 7-11 63.6% Game: 33-40 82.5% 6

Illinois 97 • 10-8, 0-5

		lotai	3-Ptr		. Ker	ooun	ıas į							
##	Player	FG-FGA	FG-FGA	FT-FTA	Off	Def	Tot	PF	TP	Α	TO	Blk	Stl	Min
12	Black, Leron f	8-12	0-0	2-3	2	1	3	5	18	0	0	0	0	18
43	Finke, Michael f	2-7	0-3	0-0	2	2	4	3	4	2	0	0	1	21
01	Frazier, Trent g	10-20	7-11	0-1	0	2	2	2	27	3	3	0	1	40-
20	Williams, Da'Monte g	1-3	1-2	1-1	0	2	2	5	4	3	3	0	0	27
24	Alstork, Mark g	1-3	1-2	0-0	0	1	1	5	3	3	3	1	0	21
02	Nichols, Kipper	3-7	1-2	6-6	2	3	5	5	13	2	2	1	1	22
11	Eboigbodin, Greg	4-7	0-0	0-1	3	1	4	2	8	2	0	0	0	25
13	Smith, Mark	1-5	0-2	0-0	1	1	2	2	2	3	1	0	1	17
23	Jordan, Aaron	6-10	4-8	2-2	2	0	2	2	18	4	1	1	1	34
	Team				0	1	1				1			
	Totals	36-74	1/1-30	11_1/	12	1/1	26	31	97	22	1/1	3	- 5	225

FG % 1st Half: 20-37 54.1% 2nd half: 13-26 50.0% OT: 3-11 27.3% Game: 36-74 48.6% Deadball 3FG % 1st Half: 9-15 60.0% 2nd half: 48-8 50.0% OT: 1-7 14.3% Game: 14-30 46.7% Rebounds FT % 1st Half: 5-6 83.3% 2nd half: 6-8 75.0% OT: 0-0 0.0% Game: 11-14 78.6% 1,2

Officials: Paul Szelc, Lamont Simpson, Bill Ek Technical fouls: Iowa-None. Illinois-None. Attendance: 11326

Score by periods	1st	2nd	ОТ	Total
Iowa	41	49	14	104
Illinois	54	36	7	97

Last FG - IOWA OT-01:45, ILL OT-00:14. Largest lead - IOWA by 10 OT-01:12, ILL by 20 1st-03:53. IOWA led for 08:42. ILL led for 34:21. Game was tied for 01:57.

Score tied - 5 times. Lead changed - 2 times.

Game 20 - Rutgers 80, Iowa 64

Doboundo

Official Basketball Box Score -- Game Totals -- Final Statistics **Iowa vs Rutgers** 1/17/18 7 p.m. at The RAC

Total 3-Dtr

Iowa 64 • 10-10, 1-6

		Total	3=PU		Ker	Journ	ius ,							
##	Player	FG-FGA	FG-FGA	FT-FTA	Off	Def	Tot	PF	TP	Α	TO	Blk	Stl	Min
05	Cook, Tyler f	5-15	0-0	0-0	3	7	10	3	10	1	5	0	1	29
51	Baer, Nicholas f	4-6	3-5	0-0	1	0	1	2	11	0	2	1	0	26
55	Garza, Luka f	3-9	0-2	2-2	5	3	8	3	8	3	2	0	0	23
03	Bohannon, Jordan g	6-13	5-9	6-6	0	1	1	3	23	2	4	0	1	37
04	Moss, Isaiah g	1-6	0-3	0-0	0	0	0	0	2	1	0	1	0	22
00	Wagner, Ahmad	0-0	0-0	0-0	0	0	0	0	0	0	0	0	0	3
01	Dailey, Maishe	1-2	0-0	0-2	0	1	1	0	2	3	1	0	1	13
02	Nunge, Jack	1-2	0-0	0-0	1	1	2	3	2	0	1	0	0	10
15	Kriener, Ryan	1-3	0-0	0-0	1	1	2	1	2	1	1	0	0	11
24	Ellingson, Brady	0-2	0-0	0-0	0	1	1	0	0	0	1	0	0	6
25	Uhl, Dom	0-0	0-0	0-0	0	0	0	1	0	0	0	0	0	3
35	Pemsl, Cordell	2-3	0-0	0-0	2	4	6	1	4	1	0	0	0	17
	Team				2	1	3							
	Totals	24-61	8-19	8-10	15	20	35	17	64	12	17	2	3	200

FG % 1st Half: 10-28 35.7% 2nd half: 14-33 42.4% 3FG % 1st Half: 4-11 36.4% 2nd half: 4-8 50.0% FT % 1st Half: 0-0 0.0% 2nd half: 8-10 80.0%

Deadball Rebounds

Rutgers 80 • 12-8, 2-5

		Tota	al 3-Ptr		Rel	bour	nds							
##	Player	FG-F	GA FG-FGA	FT-FTA	Off	Def	Tot	PF	TP	Α	TO	Blk	Stl	Min
21	Doucoure, Mamadou	0-2	0-0	0-0	0	4	4	2	0	0	1	0	0	10
33	Freeman, Deshawn	6-1	1 0-1	2-2	2	6	8	0	14	2	1	0	1	26
00	Baker, Geo	6-1	0 3-5	2-2	1	4	5	3	17	5	3	0	4	35
03	Sanders, Corey	6-1	3 0-3	6-7	0	2	2	0	18	8	2	0	2	39
35	Thiam, Issa	5-9	4-6	2-3	0	2	2	2	16	1	1	0	0	35
01	Sa, Candido	2-3	0-0	2-4	2	1	3	4	6	0	2	1	1	19
02	Doorson, Shaquille	0-0	0-0	1-2	1	1	2	2	1	0	1	0	0	6
10	Dadika, Jake	0-0	0-0	0-0	0	0	0	1	0	0	0	0	0	3
11	Omoruyi, Eugene	3-4	0-0	0-0	3	2	5	2	6	1	0	0	1	17
13	Bullock, Matt	1-2	0-1	0-0	0	0	0	0	2	1	0	0	0	8
44	Mensah, Souf	0-0	0-0	0-0	0	0	0	0	0	0	0	0	0	2
	Team				0	0	0							
	Totals	29-5	7-16	15-20	9	22	31	16	80	18	11	1	9	200

FG % 1st Half: 16-32 50.0% 2nd half: 13-22 59.1% Game: 29-54 53.7% FG % 1st Half: 6-10 60.0% 2nd half: 1-6 16.7% Game: 7-16 43.8% FT % 1st Half: 0-2 0.0% 2nd half: 15-18 83.3% Game: 15-20 75.0%

Deadball Rebounds 1,1

Officials: Terry Oglesby, Tom Eades, Lewis Garrison Technical fouls: Iowa-None. Rutgers-None. Attendance: 4002

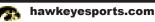
Score by periods	1st	2nd	Total
Iowa	24	40	64
Rutgers	38	42	80

Last FG - IOWA 2nd-00:07, RUTGERS 2nd-00:21. Largest lead - IOWA by 2 1st-12:04, RUTGERS by 23 2nd-14:31. IOWA led for 01:29. RUTGERS led for 36:21. Game was tied for 02:10.

Score tied - 2 times. Lead changed - 2 times.







Game 21 - #3 Purdue 87, Iowa 64

Official Basketball Box Score -- Game Totals -- Final Statistics 01/20/18 11:01 a.m. at Carver-Hawkeye Arena - Iowa City, IA

Purdue 87 • 19-2, 8-0

		Total	3-Ptr		Rel	ooun	ıds							
##	Player	FG-FGA	FG-FGA	FT-FTA	Off	Def	Tot	PF	TP	Α	TO	Blk	Stl	Min
12	Edwards, Vincent	8-11	3-5	0-0	0	3	3	0	19	2	2	2	0	28
44	Haas, Isaac	1-1	0-0	1-4	2	1	3	3	3	0	1	1	0	18
03	Edwards, Carsen	8-15	6-9	0-0	1	2	3	3	22	8	0	0	2	28
11	Thompson, P.J.	5-7	4-6	0-0	1	1	2	2	14	1	0	0	0	22
31	Mathias, Dakota	4-8	4-6	0-0	0	5	5	0	12	5	1	0	2	30
14	Cline, Ryan	3-6	3-6	0-0	0	0	0	0	9	2	0	0	0	18
15	Luce, Tommy	0-1	0-0	0-0	0	0	0	0	0	0	1	0	0	1
20	Eastern, Nojel	1-3	0-0	0-0	1	1	2	3	2	2	0	0	0	18
23	Taylor, Jacquil	0-1	0-0	0-0	0	0	0	2	0	0	1	0	0	8
24	Eifert, Grady	0-2	0-0	0-0	1	2	3	1	0	0	1	0	0	12
32	Haarms, Matt	3-4	0-1	0-0	1	3	4	3	6	3	2	2	0	17
	Team				1	4	5				2			
	Totals	33-59	20-33	1-4	8	22	30	17	87	23	11	5	4	200

FG % 1st Half: 20-29 69.0% 2nd half: 13-30 43.3% Game: 33-59 55.9% 3FG % 1st Half: 11-16 68.8% 2nd half: 91-7 52.9% Game: 20-33 60.6% 7F % 1st Half: 0-0 0.0% 2nd half: 1-4 25.0% Game: 1-4 25.0%

Iowa 64 • 10-11, 1-7

		lotal												
##	Player	FG-FGA	FG-FGA	FT-FTA	Off	Def	Tot	PF	TP	Α	TO	Blk	Stl	Min
05	Cook, Tyler f	3-8	0-0	3-4	0	2	2	0	9	1	4	1	1	26
51	Baer, Nicholas f	3-6	0-2	0-0	5	2	7	0	6	2	0	1	0	26
55	Garza, Luka f	8-10	2-3	1-2	3	0	3	1	19	2	2	1	1	20
03	Bohannon, Jordan g	3-9	1-5	2-2	0	2	2	1	9	4	0	0	2	33
04	Moss, Isaiah g	1-7	1-3	0-0	1	2	3	0	3	5	0	0	0	15
00	Wagner, Ahmad	0-1	0-0	0-1	0	0	0	1	0	0	1	0	0	7
01	Dailey, Maishe	1-4	1-2	0-3	0	4	4	0	3	1	0	0	0	19
02	Nunge, Jack	0-3	0-2	0-0	1	1	2	1	0	2	1	1	2	12
11	Rose, Charlie	1-1	0-0	0-0	0	0	0	0	2	0	0	0	0	0+
20	Till, Riley	0-0	0-0	0-0	0	0	0	0	0	0	0	0	0	2
24	Ellingson, Brady	4-5	1-1	0-0	0	0	0	0	9	0	0	0	0	14
25	Uhl, Dom	1-2	0-0	0-0	0	2	2	1	2	1	1	0	0	8
35	Pemsl, Cordell	1-3	0-0	0-0	2	4	6	2	2	0	1	0	0	18
	Team				1	0	1				1			
	Totals	26-59	6-18	6-12	13	19	32	7	64	18	11	4	6	200

FG % 1st Half: 8-32 25.0% 2nd half: 18-27 66.7% 3FG % 1st Half: 2-12 16.7% 2nd half: 4-6 66.7% FT % 1st Half: 2-2 100.0 2nd half: 4-10 40.0%

Officials: Terry Wymer, Larry Scirotto, Bill Ek Technical fouls: Purdue-None. Iowa-None. Attendance: 14822

Score by periods	1st	2nd	Total
Purdue	51	36	87
Iowa	20	44	64

Last FG - PURDUE 2nd-01:50, IOWA 2nd-00:05. Largest lead - PURDUE by 37 2nd-16:22, IOWA by 3 1st-17:50. PURDUE led for 36:10. IOWA led for 00:35. Game was tied for 03:15.

Off 2nd Fast T/O Chance Break 21 5 5 10 9 2

Score tied - 2 times. Lead changed - 1 time.

Game 23 - Nebraska 98, Iowa 84

Official Basketball Box Score -- Game Totals -- Final Statistics vs Nebraska 01/27/18 7:12 p.m. at Pinnacle Bank Arena (Lincoln, Neb.)

Iowa 84 • 11-12, 2-8

		Total	3-Ptr		Rel	oour	ıds							
##	Player	FG-FGA	FG-FGA	FT-FTA	Off	Def	Tot	PF	TP	Α	TO	Blk	Stl	Min
05	Cook, Tyler f	11-18	0-0	2-5	5	5	10	3	24	0	1	2	1	35
51	Baer, Nicholas f	2-6	1-4	0-0	2	2	4	3	5	5	2	1	2	25
55	Garza, Luka f	2-5	1-3	3-4	1	3	4	5	8	0	1	0	0	18
03	Bohannon, Jordan	8-15	6-11	2-2	0	0	0	2	24	7	0	0	1	40
04	Moss, Isaiah	1-6	0-1	0-0	1	1	2	1	2	4	1	0	1	18
00	Wagner, Ahmad	2-3	0-0	0-0	0	1	1	3	4	0	0	0	0	7
01	Dailey, Maishe	1-1	0-0	0-0	0	0	0	0	2	0	1	0	0	10
02	Nunge, Jack	1-5	1-2	2-2	1	3	4	1	5	1	1	1	1	22
25	Uhl, Dom	0-1	0-0	0-0	1	0	1	2	0	1	0	0	0	7
35	Pemsl, Cordell	5-6	0-0	0-1	0	2	2	2	10	2	1	0	0	18
	Team				0	0	0				1			
	Totals	33-66	9-21	9-14	11	17	28	22	84	20	9	4	6	200

FG % 1st Half: 14-32 43.8% 2nd half: 19-34 55.9% Game: 33-66 50.0% 3FG % 1st Half: 4-9 44.4% 2nd half: 5-12 41.7% Game: 9-14 42.9% FT % 1st Half: 2-5 40.0% 2nd half: 7-9 77.8% Game: 9-14 63.9%

Nebraska 98 • 16-8, 7-4

			Total	3-Ptr		Rel	ooun	ds							
##	Player		FG-FGA	FG-FGA	FT-FTA	Off	Def	Tot	PF	TP	Α	TO	Blk	Stl	Min
14	Copeland, Isaac	f	8-11	4-5	3-6	4	7	11	1	23	2	0	1	1	31
15	Roby, Isaiah	f	5-10	1-1	6-8	3	5	8	3	17	2	1	3	2	30
05	Watson Jr., Glynn	g	0-3	0-0	4-4	0	3	3	1	4	4	2	0	1	33
13	Gill, Anton	g	1-3	1-3	0-0	0	1	1	1	3	1	3	0	0	21
24	Palmer Jr., James	g	7-12	3-6	11-14	0	2	2	1	28	5	3	0	1	34
11	Taylor, Evan		4-5	1-1	0-0	0	3	3	3	9	3	1	0	0	23
12	Allen, Thomas		1-3	1-3	0-0	0	0	0	0	3	0	0	0	0	9
32	Tshimanga, Jordy		4-5	0-0	3-4	4	4	8	4	11	1	1	0	0	19
	Team					0	1	1							
	Totals		30-52	11-19	27-36	11	26	37	14	98	18	11	4	5	200

FG % 1st Half: 15-27 55.6% 2nd half: 15-25 60.0% Game: 30-52 57.7% 3FG % 1st Half: 5-11 45.5% 2nd half: 6-8 75.0% Game: 11-19 57.9% FT % 1st Half: 13-16 81.3% 2nd half: 14-20 70.0% Game: 27-36 75.0%

Officials: D.J. Carstensen, Pat Driscoll, Donnie Eppley Technical fouls: Iowa-None. Nebraska-None. Attendance: 15952 ACTUAL ATTENDANCE: 15268

Score by periods	1st	2nd	Total
Iowa	34	50	84
Nebraska	48	50	98

Last FG - IOWA 2nd-00:12, NEB 2nd-01:03. Largest lead - IOWA by 5 1st-16:54, NEB by 17 2nd-01:03. IOWA led for 02:19, NEB led for 35:45. Game was tied for 01:56.

Off 2nd Fast T/O Chance Break 18 8 6 12 10 6

Game 22 - Iowa 85, Wisconsin 67

Official Basketball Box Score -- Game Totals -- Final Statistics Wisconsin vs Iowa 01/23/18 6:01 p.m. at Carver-Hawkeye Arena - Iowa City, IA

Wisconsin 67 • 10-11, 3-5

			Total	3-Ptr	1										
##	Player		FG-FGA	FG-FGA	FT-FTA	Off	Def	Tot	PF	TP	Α	TO	Blk	Stl	Min
21	Iverson, Khalil	f	7-16	0-3	3-5	1	6	7	0	17	4	2	1	1	31
22	Happ, Ethan	f	8-14	0-0	5-5	2	8	10	5	21	5	4	0	3	30
35	Reuvers, Nate	f	1-7	0-0	3-4	3	1	4	2	5	2	0	0	0	25
01	Pritzl, Brevin	g	2-8	1-6	0-0	0	1	1	5	5	2	1	0	1	25
34	Davison, Brad	g	2-10	2-6	0-0	1	1	2	3	6	2	3	0	2	31
02	Ford, Aleem		1-2	1-1	0-0	0	1	1	1	3	0	0	0	0	20
05	Moesch, Aaron		0-0	0-0	0-0	0	0	0	0	0	0	0	0	0	4
15	Thomas, Charles		5-5	0-0	0-0	2	3	5	3	10	0	0	0	0	17
20	Schlundt, T.J.		0-1	0-1	0-0	0	0	0	1	0	0	0	0	0	10
25	Illikainen, Alex		0-2	0-1	0-0	0	0	0	0	0	0	0	0	0	7
	Team					1	1	2							
	Totals		26-65	4-18	11-14	10	22	32	20	67	15	10	1	7	200

FG % 1st Half: 12-31 38.7% 2nd half: 14-34 41.2% Game: 26-65 40.0% 3FG % 1st Half: 2-7 28.6% 2nd half: 2-11 18.2% Game: 4-18 22.2% FT % 1st Half: 2-5 40.0% 2nd half: 9-9 10.00 Game: 11-14 78.6%

Towa 85 • 11-11, 2-7

Deadball Rebounds

Deadball Rebounds

Deadball Rebounds

		Total	3-Ptr		Rel	ooun	ids .							
##	Player	FG-FGA	FG-FGA	FT-FTA	Off	Def	Tot	PF	TP	Α	TO	Blk	Stl	Min
05	Cook, Tyler f	8-13	0-0	1-2	3	2	5	2	17	1	2	0	1	24
51	Baer, Nicholas f	2-8	1-6	0-0	1	2	3	4	5	2	0	1	1	23
55	Garza, Luka f	6-9	1-1	4-6	4	12	16	3	17	0	1	1	1	28
03	Bohannon, Jordan g	5-12	1-6	2-2	0	3	3	1	13	11	2	0	1	38
04	Moss, Isaiah g	5-12	3-4	2-2	0	3	3	0	15	4	1	0	3	30
00	Wagner, Ahmad	1-1	0-0	1-2	1	0	1	2	3	0	0	0	0	14
01	Dailey, Maishe	1-2	0-1	0-0	0	3	3	0	2	1	1	0	0	12
02	Nunge, Jack	1-1	0-0	0-0	0	0	0	1	2	0	0	0	0	2
35	Pemsl, Cordell	2-2	0-0	7-8	1	6	7	4	11	1	3	1	0	29
	Team				0	0	0				1			
	Totals	31-60	6-18	17-22	10	31	41	17	85	20	11	3	7	200

FG % 1st Half: 15-32 46.9% 2nd half: 16-28 57.1% Game: 31-60 51.7% 3F6 % 1st Half: 3-10 30.0% 2nd half: 3-8 37.5% Game: 6-18 33.3% FT % 1st Half: 4-6 66.7% 2nd half: 13-16 81.3% Game: 17-22 77.3% Deadball Rebounds 2

Officials: Bo Boroski, Kelly Pfeifer, Rob Riley Technical fouls: Wisconsin-None. Iowa-None. Attendance: 11563 Fouled Out - Wisconsin: Pritzl (02:29), Happ (01:24)

Score by periods 1st 2nd Total 28 39 67 Wisconsin 28 39 **67** 37 48 **85**

Last FG - WIS 2nd-00:27, IOWA 2nd-04:11. Largest lead - WIS None, IOWA by 22 2nd-04:42. WIS led for 00:00. IOWA led for 38:44. Game was tied for 01:16.

Off 2nd Fast T/O Chance Break 14 6 2 14 12 10 Points

Score tied - 0 times. Lead changed - 0 times.

Game 24 - Iowa 94, Minnesota 80

Official Basketball Box Score -- Game Totals -- Final Statistics 01/30/18 8:12 p.m. at Carver-Hawkeye Arena - Iowa City, IA

Minnesota 80 • 14-10, 3-8

			Total	3-Ptr		Rel	ooun	ıds							
##	Player		FG-FGA	FG-FGA	FT-FTA	Off	Def	Tot	PF	TP	Α	TO	Blk	Stl	Min
03	Murphy, Jordan	f	9-14	0-0	3-6	7	10	17	3	21	1	2	0	2	32
42	Hurt, Michael	f	3-3	1-1	0-1	2	0	2	0	7	2	1	1	0	29
21	Konate, Bakary	С	1-2	0-0	1-2	1	3	4	4	3	0	1	1	0	18
01	McBrayer, Dupree	g	2-8	1-5	3-4	0	2	2	2	8	1	0	0	1	23
02	Mason, Nate	g	2-13	0-6	3-4	1	1	2	1	7	3	2	0	2	35
04	Harris, Jamir		1-4	1-4	0-0	0	1	1	1	3	0	0	0	0	11
11	Washington, Isaiah		6-15	0-5	3-3	1	0	1	2	15	7	1	0	1	25
20	Fitzgerald, Davonte		6-8	4-4	0-0	0	6	6	4	16	3	1	3	0	27
_	Team					2	1	3							
	Totals		30-67	7-25	13-20	14	24	38	17	80	17	8	5	6	200

Iowa 94 • 12-12, 3-8

		Total	3-Ptr											
##	Player	FG-FGA	FG-FGA	FT-FTA	Off	Def	Tot	PF	TP	Α	TO	Blk	Stl	Min
05	Cook, Tyler	7-9	0-0	3-4	1	9	10	4	17	3	1	0	1	29
51	Baer, Nicholas	3-6	1-4	3-5	1	3	4	2	10	2	0	1	0	27
55	Garza, Luka	4-9	0-1	2-3	3	4	7	4	10	3	0	1	0	27
03	Bohannon, Jordan	6-11	4-8	4-4	0	0	0	1	20	10	2	0	3	38
04	Moss, Isaiah	5-10	4-6	2-2	0	3	3	2	16	1	2	0	1	24
00	Wagner, Ahmad	0-0	0-0	0-0	0	0	0	0	0	0	1	0	0	3
01	Dailey, Maishe	2-5	1-3	0-0	0	1	1	1	5	0	0	0	1	15
02	Nunge, Jack	2-5	2-3	0-0	3	0	3	1	6	1	0	2	0	14
25	Uhl, Dom	0-1	0-0	0-0	0	0	0	0	0	0	0	0	0	2
35	Pemsl, Cordell	4-4	0-0	2-3	0	6	6	2	10	2	1	0	0	21
	Team				0	1	1				1			
	Totals	33-60	12-25	16-21	8	27	35	17	94	22	8	4	6	200

FG % 1st Half: 13-27 48.1% 2nd half: 20-33 60.6% Game: 33-60 55.0% 3FG % 1st Half: 5-11 45.5% 2nd half: 7-14 50.0% Game: 12-25 48.0% FT % 1st Half: 6-8 75.0% 2nd half: 10-13 76.9% Game: 16-21 76.8%

Officials: Lamont Simpson, Mike Eades, Tom Eades Technical fouls: Minnesota-None. Iowa-None. Attendance: 10371

Score by periods	1st	2nd	Total
Minnesota	33	47	80
Iowa	37	57	94

Last FG - MINN 2nd-01:01, IOWA 2nd-00:12. Largest lead - MINN by 3 1st-08:36, IOWA by 14 2nd-00:12. MINN led for 02:25. IOWA led for 35:29. Game was tied for 02:06.

Off 2nd Fast T/O Chance Break 11 12 7 10 11 8

Score tied - 5 times. Lead changed - 6 times.







2017-18 IOWA HAWKEYES



#0 AHMAD WAGNER F, 6-7, 235, Jr.



#1 MAISHE DAILEY G, 6-7, 195, So.



#2 JACK NUNGE F, 6-11, 225, Fr.



#3 JORDAN BOHANNON G, 6-0, 180, So.



#4 ISAIAH MOSS G, 6-5, 205, RS-So.



#5 TYLER COOK F, 6-9, 255, So.



#11 CHARLIE ROSE G, 6-4, 190, Sr.



#13 AUSTIN ASH G, 6-2, 160, Fr.



#15 RYAN KRIENER F, 6-9, 250, So.



#20 RILEY TILL F, 6-7, 200, RS-Fr.



#24 BRADY ELLINGSON G, 6-4, 196, RS-Jr.



#25 DOM UHL F, 6-9, 220, Sr.



#30 CONNOR MCCAFFERY G, 6-5, 200, Fr.



#35 CORDELL PEMSL F, 6-8, 240, So.



#51 NICHOLAS BAER F, 6-7, 210, RS-Jr.



#55 LUKA GARZA F, 6-11, 235, Fr.



FRAN MCCAFFERY Head Coach



KIRK SPERAW Assistant Coach



SHERMAN DILLARD Assistant Coach



ANDREW FRANCIS
Assistant Coach

IOWA HAWKEYE BASKETBALL Iowa Combined Team Statistics (as of Jan 30, 2018) Conference games only

RECORD:	OVERALL	HOME	AWAY	NEUTRAL
ALL GAMES	3-8	2-4	1-4	0-0
CONFERENCE	3-8	2-4	1-4	0-0
NON-CONFERENCE	0-0	0-0	0-0	0-0

					Total		3-Poir	nt	F-Thro	W	I	Rebou	nds									
##	Player	gp-gs	min	avg	fg-fga	fg%	3fg-fga	3fg%	ft-fta	ft%	off	def	tot	avg	pf	dq	а	to	blk	stl	pts	avg
05	Cook, Tyler	11-11	318	28.9	74-135	.548	1-2	.500	37-56	.661	30	55	85	7.7	27	1	15	30	6	12	186	16.9
03	Bohannon, Jordan	11-11	389	35.4	55-127	.433	36-83	.434	31-32	.969	0	20	20	1.8	22	0	65	29	0	10	177	16.1
55	Garza, Luka	11-10	238	21.6	43-76	.566	5-15	.333	29-40	.725	29	38	67	6.1	27	1	10	11	7	4	120	10.9
04	Moss, Isaiah	11-11	266	24.2	39-100	.390	14-35	.400	11-13	.846	4	21	25	2.3	10	0	24	15	3	8	103	9.4
51	Baer, Nicholas	11-10	274	24.9	27-63	.429	13-39	.333	7-13	.538	23	28	51	4.6	27	1	21	12	14	8	74	6.7
35	Pemsl, Cordell	11-0	203	18.5	23-36	.639	0-0	.000	16-23	.696	7	41	48	4.4	23	0	13	17	2	1	62	5.6
24	Ellingson, Brady	7-0	78	11.1	11-23	.478	4-6	.667	1-2	.500	0	3	3	0.4	2	0	8	4	1	1	27	3.9
01	Dailey, Maishe	11-0	172	15.6	15-42	.357	6-17	.353	2-10	.200	1	24	25	2.3	2	0	18	8	1	2	38	3.5
02	Nunge, Jack	11-2	123	11.2	12-31	.387	6-14	.429	4-4	1.000	8	13	21	1.9	16	0	7	8	8	5	34	3.1
15	Kriener, Ryan	6-0	47	7.8	6-11	.545	1-1	1.000	1-2	.500	7	5	12	2.0	7	0	4	3	3	2	14	2.3
11	Rose, Charlie	1-0	0	0.0	1-1	1.000	0-0	.000	0-0	.000	0	0	0	0.0	0	0	0	0	0	0	2	2.0
00	Wagner, Ahmad	11-0	93	8.5	7-17	.412	0-2	.000	1-4	.250	8	4	12	1.1	17	0	2	5	0	1	15	1.4
25	Uhl, Dom	5-0	22	4.4	1-5	.200	0-0	.000	0-0	.000	1	2	3	0.6	4	0	2	2	0	0	2	0.4
20	Till, Riley	1-0	2	2.0	0-0	.000	0-0	.000	0-0	.000	0	0	0	0.0	0	0	0	0	0	0	0	0.0
	Team										15	9	24		2			6				
	Total	11	2225		314-667	.471	86-214	.402	140-199	.704	133	263	396	36.0	186	3	189	150	45	54	854	77.6
	Opponents	11	2224		336-684	.491	105-247	.425	144-200	.720	116	254	370	33.6	204	7	199	117	38	71	921	83.7

TEAM STATISTICS	IOWA	OPP
SCORING	854	921
Points per game	77.6	83.7
Scoring margin	-6.1	-
FIELD GOALS-ATT	314-667	336-684
Field goal pct	.471	.491
3 POINT FG-ATT	86-214	105-247
3-point FG pct	.402	.425
3-pt FG made per game	7.8	9.5
FREE THROWS-ATT	140-199	144-200
Free throw pct	.704	.720
F-Throws made per game	12.7	13.1
REBOUNDS	396	370
Rebounds per game	36.0	33.6
Rebounding margin	+2.4	-
ASSISTS	189	199
Assists per game	17.2	18.1
TURNOVERS	150	117
Turnovers per game	13.6	10.6
Turnover margin	-3.0	-
Assist/turnover ratio	1.3	1.7
STEALS	54	71
Steals per game	4.9	6.5
BLOCKS	45	38
Blocks per game	4.1	3.5
ATTENDANCE	71857	61854
Home games-Avg/Game	6-11976	5-12371
Neutral site-Avg/Game	-	0-0

Score by Periods	1st	2nd	ОТ	Totals
lowa	365	475	14	854
Opponents	474	440	7	921

_	Date	Opponent		Score	Att.
*	12/02/17	PENN STATE	L	73-77	12805
*	12/04/17	at Indiana	L	64-77	17222
*	01/02/18	MICHIGAN	L	68-75	11363
*	01/04/18	OHIO STATE	L	81-92	10933
*	01/07/18	at Maryland	L	73-91	13352
*	01/11/18	at Illinois	Wot	104-97	11326
*	01/17/18	at Rutgers	L	64-80	4002
*	01/20/18	PURDUE	L	64-87	14822
*	01/23/18	WISCONSIN	W	85-67	11563
*	01/27/18	at Nebraska	L	84-98	15952
*	01/30/18	MINNESOTA	W	94-80	10371

^{# =} Cayman Islands Classic, George Town, Cayman Islands
% = The Hy-Vee Classic, Des Moines, Iowa
+ = Played in Sioux Falls, South Dakota
^ = Big Ten Tournament, New York City
* = Conference game

IOWA HAWKEYE BASKETBALL Iowa Combined Team Statistics (as of Jan 30, 2018) All games

RECORD:	OVERALL	HOME	AWAY	NEUTRAL
ALL GAMES	12-12	8-4	1-6	3-2
CONFERENCE	3-8	2-4	1-4	0-0
NON-CONFERENCE	9-4	6-0	0-2	3-2

					Total		3-Poir	nt	F-Thro	W		Rebou	nds									
##	Player	gp-gs	min	avg	fg-fga	fg%	3fg-fga	3fg%	ft-fta	ft%	off	def	tot	avg	pf	dq	а	to	blk	stl	pts	avg
05	Cook, Tyler	24-24	636	26.5	137-238	.576	1-6	.167	88-129	.682	54	109	163	6.8	61	2	36	56	16	16	363	15.1
03	Bohannon, Jordan	24-24	757	31.5	104-241	.432	69-158	.437	59-66	.894	3	46	49	2.0	41	0	129	50	0	16	336	14.0
04	Moss, Isaiah	24-24	574	23.9	97-232	.418	39-101	.386	35-40	.875	8	43	51	2.1	34	0	49	34	5	19	268	11.2
55	Garza, Luka	24-17	475	19.8	93-162	.574	10-28	.357	68-105	.648	59	101	160	6.7	55	1	26	25	28	10	264	11.0
51	Baer, Nicholas	18-15	404	22.4	43-106	.406	19-61	.311	9-18	.500	39	55	94	5.2	40	1	33	22	17	20	114	6.3
35	Pemsl, Cordell	23-0	406	17.7	52-90	.578	0-0	.000	37-58	.638	32	90	122	5.3	39	0	39	32	9	4	141	6.1
02	Nunge, Jack	24-9	381	15.9	51-104	.490	16-42	.381	27-37	.730	23	44	67	2.8	31	0	26	23	21	17	145	6.0
01	Dailey, Maishe	24-0	380	15.8	43-100	.430	21-51	.412	17-29	.586	5	46	51	2.1	6	0	36	16	1	5	124	5.2
24	Ellingson, Brady	20-1	251	12.6	28-68	.412	15-38	.395	2-4	.500	0	16	16	8.0	5	0	27	13	2	7	73	3.7
15	Kriener, Ryan	19-0	206	10.8	27-52	.519	2-6	.333	4-10	.400	16	25	41	2.2	32	1	23	16	7	10	60	3.2
30	McCaffery, Connor	4-0	53	13.3	2-3	.667	1-2	.500	3-4	.750	0	4	4	1.0	2	0	7	4	0	2	8	2.0
00	Wagner, Ahmad	22-6	211	9.6	16-35	.457	2-6	.333	5-14	.357	19	21	40	1.8	31	0	15	15	2	5	39	1.8
11	Rose, Charlie	7-0	14	2.0	3-6	.500	0-3	.000	0-0	.000	1	2	3	0.4	1	0	2	2	0	0	6	0.9
25	Uhl, Dom	13-0	55	4.2	2-8	.250	0-1	.000	1-4	.250	3	9	12	0.9	6	0	4	6	2	0	5	0.4
20	Till, Riley	8-0	22	2.8	1-5	.200	0-4	.000	0-0	.000	0	1	1	0.1	2	0	0	1	0	2	2	0.3
	Team										27	35	62		3			7				
	Total	24	4825		699-1450	.482	195-507	.385	355-518	.685	289	647	936	39.0	389	5	452	322	110	133	1948	81.2
	Opponents	24	4824		683-1514	.451	197-545	.361	296-412	.718	257	552	809	33.7	473	10	377	281	67	168	1859	77.5

TEAM STATISTICS	IOWA	OPP
SCORING	1948	1859
Points per game	81.2	77.5
Scoring margin	+3.7	-
FIELD GOALS-ATT	699-1450	683-1514
Field goal pct	.482	.451
3 POINT FG-ATT	195-507	197-545
3-point FG pct	.385	.361
3-pt FG made per game	8.1	8.2
FREE THROWS-ATT	355-518	296-412
Free throw pct	.685	.718
F-Throws made per game	14.8	12.3
REBOUNDS	936	809
Rebounds per game	39.0	33.7
Rebounding margin	+5.3	-
ASSISTS	452	377
Assists per game	18.8	15.7
TURNOVERS	322	281
Turnovers per game	13.4	11.7
Turnover margin	-1.7	-
Assist/turnover ratio	1.4	1.3
STEALS	133	168
Steals per game	5.5	7.0
BLOCKS	110	67
Blocks per game	4.6	2.8
ATTENDANCE	142416	103912
Home games-Avg/Game	12-11868	7-11906
Neutral site-Avg/Game	-	5-4115

Score by Periods	1st	2nd	OT	Totals
lowa	905	1029	14	1948
Opponents	900	952	7	1859

	Date	Opponent		Score	Att.
_	11/10/17	CHICAGO STATE	W	95-62	12100
	11/12/17	ALABAMA STATE	W	92-58	11637
	11/16/17	GRAMBLING STATE	W	85-74	10540
#	11/20/17	vs Louisiana	L	71-80	1200
#	11/21/17	vs South Dakota State	L	72-80	1275
	11/22/17	vs UAB	W	95-85	1020
	11/28/17	at Virginia Tech	L	55-79	7101
*	12/02/17	PENN STATE	L	73-77	12805
*	12/04/17	at Indiana	L	64-77	17222
	12/07/17	at Iowa State	L	78-84	14384
	12/10/17	SOUTHERN	W	91-60	11397
%	12/16/17	vs Drake	W	90-64	13828
	12/19/17	SOUTHERN UTAH	W	92-64	10220
+	12/22/17	vs Colorado	W	80-73	3250
	12/29/17	NORTHERN ILLINOIS	W	98-75	14665
*	01/02/18	MICHIGAN	L	68-75	11363
*	01/04/18	OHIO STATE	L	81-92	10933
*	01/07/18	at Maryland	L	73-91	13352
*	01/11/18	at Illinois	Wot	104-97	11326
*	01/17/18	at Rutgers	L	64-80	4002
*	01/20/18	PURDUE	L	64-87	14822
*	01/23/18	WISCONSIN	W	85-67	11563
*	01/27/18	at Nebraska	L	84-98	15952
*	01/30/18	MINNESOTA	W	94-80	10371

^{# =} Cayman Islands Classic, George Town, Cayman Islands
% = The Hy-Vee Classic, Des Moines, Iowa
+ = Played in Sioux Falls, South Dakota
^ = Big Ten Tournament, New York City
* = Conference game