**WISCONSIN BASKETBALL** 



#### **2014-15 SCHEDULE**

	2014-13 3011L	DULL
Date	Opp. (AP/Coaches)	Time/Result
NOV. 14	NO. KENTUCKY	W, 62-31
NOV. 16	CHATTANOOGA	W, 89-45
NOV. 19		W, 84-60
NOV. 22	BOISE STATE	W, 78-54
Battle 4	Atlantis – Paradise Isl	and, Bahamas
Nov. 26	vs. UAB	W, 72-43
Nov. 27	vs. Georgetown	W, 68-65
Nov. 28	vs. Oklahoma [-/21]	W, 69-56
DEC. 3	DUKE [4/2]	L, 70-80
Dec. 6	at Marguette	W, 49-38
Dec. 10	at Milwaukee	W, 93-54
DEC. 13	NICHOLLS	W, 86-43
Dec. 22	at California	W, 68-56
DEC. 28	BUFFALO	W, 68-56
DEC. 31	PENN STATE	W, 89-72
Jan. 4	at Northwestern	W, 81-58
JAN. 7	PURDUE	W, 62-55
Jan. 11	at Rutgers	L, 62-67
JAN. 15	NEBRASKA	W, 70-55
JAN. 20	IOWA [25/-]	W, 82-50
Jan. 24	at Michigan	W, 69-64 (ot
Jan. 31	at Iowa	W, 74-63
FEB. 3	INDIANA [-/25]	W, 92-78
FEB. 7	NORTHWESTERN	W, 65-50
Feb. 10	at Nebraska	W, 65-55
FEB. 15	ILLINOIS	W, 68-49
Feb. 18	at Penn State	6 pm
FEB. 21	MINNESOTA	11 am
Feb. 24	at Maryland	6 pm
MAR. 1	MICHIGAN STATE	3 pm
Mar. 5	at Minnesota	6 pm
Mar. 8	at Ohio State	3:30 p.m.

**Big Ten Tourn. – Chicago, III. (United Center)** M 11-15 at Big Ten Tournament

#### NCAA Tournament

M 17-18Round 1M 19-22Rounds 2-3M 26-29Sweet 16/Elite 8April 4-6Final Four (Indianapolis, Ind.)

All times Central

#### TWITTER: #BADGERS

Official Account.....@BadgerMBB

#### **ONLINE:** UWBADGERS.COM

UWBadgers.com offers the most complete and comprehensive coverage of the Badgers.

#### **MOBILE APP:** BADGER GAMEDAY

Improved for the 2014 season, the free Badger Gameday app for iPhone, iPad and Android devices offers fans a wide variety of information on the Badgers.

# #5/4 WISCONSIN (23-2, 11-1) at PENN STATE (15-11, 3-10)

WEDNESDAY, FEB. 18, 2015 • 6 P.M. (CT) • UNIVERSITY PARK, PA. • BRYCE JORDAN CENTER • BIG TEN NETWORK

Location	
TVBig Ten Network (Eric Collins & Stephen Bardo) RadioBadger Sports Network (Matt Lepay & Mike Lucas)	
All-Time vs. Penn State WIS leads, 32-10	



#### WISCONSIN

Rankings (AP/Coaches)	5/4
Record (Big Ten)	(11-1)
Head CoachE	30 Ryan
Record at WIS (Years)	3 (14th)



#### PENN STATE

Rankings (AP/Coaches)	/
Record (Big Ten)	15-11 (3-10)
Head Coach	Patrick Chambers
Record at PSU (Years)	53-70 (4th)

# UW HEADS TO PSU LOOKING FOR 9TH-STRAIGHT B1G WIN

► At 23-2, UW has equaled the best 25-game start in program history. The Badgers own a 3-game lead in the Big Ten loss column and travel to Penn State on Wednesday. UW has won 8 straight Big Ten games for the first time since the 1940-41 season.

#### **TOP NOTES TO KNOW**

**HISTORIC START:** At 23-2, UW has equaled its best start in program history (also 23-2 in 2006-07). The Badgers' 11-1 mark in the B1G equals its best start since 1914.

**2 WIN-SCONSIN:** UW has clinched a winning Big Ten record for the 15th straight season. Among major conference teams, only Kansas (26) has a longer streak.

**3 CALL TO THE HALL:** Bo Ryan has been named one of 12 finalists for the Naismith Hall of Fame. The Class of 2015 inductees will be announced on April 6.

**4 SPECIAL K-AMINSKY:** Kaminsky is putting together a National Player of the Year type season and has elevated his game during conference play, averaging 18.8 ppg and 8.9 rpg while shooting 56.7%. Overall, he leads the B1G with 10 double-doubles.

5 "CAPTAIN AMERICA": UW's all-time starts leader (129), Josh Gasser is 7 points away from joining Michael Finley as the only Badgers to post 1,000 points, 500 rebounds and 250 assists.

**6 POINT TAKEN:** Since taking over as starting PG, Bronson Koenig has averaged 13.0 ppg, shooting 21-for-39 (.538) on 3FGs. On the season, his 3.9 A/TO ratio is 2nd in the NCAA (min. 30 assists).

**7 NATION'S BEST OFFENSE:** According to Ken Pomeroy's efficiency rankings, the Badgers are the nation's No. 1 offense, averaging 125.5 points per 100 possessions. During Big Ten play, UW leads the conference in scoring (73.2 ppg), FG% (.484) and assist-to-turnover margin (2.0), while ranking 2nd in the league in 3FG% (.374) and FT% (.768).

**8 DEKKER MAKING ALL-B1G PUSH:** With 21 points, 8 rebounds Tuesday at Nebraska, junior Sam Dekker is emerging as one of the Big Ten's elite. He is averaging 14.1 ppg and 6.2 rpg while shooting 53.7% during Big Ten play.

**9** HAYES' EXPANDED GAME: The 2014 Sixth Man of the Year, Nigel Hayes is averaging 12.4 ppg and 6.2 rpg this season as a starter. He is shooting 52.8% on the season and 47.8% (11-23) on 3FGs during B1G play.

**10** UW DOESN'T BEAT ITSELF: UW leads the nation in fewest fouls (13.1 avg.), fewest turnovers (7.4 TOs avg.) and fewest opposing FTAs per game (12.4). The Badgers also rank 8th in NCAA in scoring D (55.9 ppg).

**11 AT HOME ON THE ROAD:** Wisconsin is 26-6 (.813) away from home over the last two seasons, owning the most road/neutral wins and 2nd-best win pct. away from home among major conference teams.

No.	Name	Pos.	Yr.	Pts.	Reb.	Ast.	Notes
10	Nigel Hayes	F	So.	12.4	6.2	2.0	Shooting .505 FG% & .478 3FG% in B1G play; 4 double-doubles
15	Sam Dekker	F	Jr.	13.0	5.2	1.1	Preseason All-Big Ten; Matched career-high with 21 pts at NEB
21	Josh Gasser	G	R-Sr.	7.3	3.4	1.5	2014 Big Ten All-Defensive Team; Shooting 37.9% on 3FGs (33-87)
24	Bronson Koenig	G	So.	7.5	1.5	2.2	13.0 ppg in 8 starts at PG; 3.9 A/TO ratio this season is 2nd in NCAA
44	Frank Kaminsky	F	Sr.	17.6	8.4	2.5	Big Ten-best 10 double-doubles; .548 FG%, .400 3FG%, .754 FT%
44 WIS	Frank Kaminsky SCONSIN'S KE <sup>v</sup>		•	17.6	8.4	2.5	Big Ten-best 10 double-doubles; .548 FG%, .400 3FG%, .754 FT%
WIS	,		•	17.6 Pts.	8.4 <b>Reb.</b>	2.5 Ast.	Big Ten-best 10 double-doubles; .548 FG%, .400 3FG%, .754 FT%
WIS No.	SCONSIN'S KEY	Y RESE	ERVES				
WIS	SCONSIN'S KEY Name	Y RESE Pos.	ERVES Yr.	Pts.	Reb.	Ast.	Notes



Reigning Big Ten Player of the Week Frank Kaminsky is the only player in the nation averaging at least 17.0 points, 8.0 rebounds, 2.0 assists and 1.5 blocks per game.

# WISCONSIN BASKETBALL



Jordan Smith G, R-Jr., 6-3, 180 Orono, Minn.





**2** Traevon Jackson G, Sr., 6-3, 207 Westerville, Ohio



**Bronson Koenig** G, So., 6-4, 190 La Crosse, Wis.





Duje Dukan 3 F, R-Sr., 6-10, 218 Deerfield, III.



30 Vitto Brown F, So., 6-8, 237 Bowling Green, Ohio



**Matt Ferris** G, Fr., 6-6, 195 Appleton, Wis.



Sam Dekker 5 F, Jr., 6-9, 230 Sheboygan, Wis.



**Riley Dearring** G, R-Fr., 6-5, 180 Minnetonka, Minn.



**Aaron Moesch** 

F, R-Fr., 6-8, 215

Green Bay, Wis.

5

T.J. Schlundt 20 G, Fr., 6-5, 182 Oconomowoc, Wis.



Frank Kaminsky F, Sr., 7-0, 234 Lisle, III.





**Nigel Hayes** 

F, So., 6-8, 235

Toledo, Ohio

Port Washington, Wis.

Bo Ryan

Head Coach



Jordan Hill

G. So., 6-3, 175

**22** Ethan Happ F, Fr., 6-9, 230 Milan, III.



WISCONSIN PRONUNCIATIONS

Vitto Brown . . . . . . . . . . . . . . . VEE-toe

Riley Dearring ..... DEAR-ring

Josh Gasser ..... GAH-sir

Traevon Jackson ..... TRAY-von

Frank Kaminsky. . . . . . . . . . kuh-MIN-ski

Bronson Koenig. ..... KAY-nig

Aaron Moesch..... MAY-shh



35



\* letters earned | (+) will redshirt in 2014-15

Head Coach: Bo Ryan (14th season at UW)

Associate Head Coach: Greg Gard (14th), Assistant Coaches: Gary Close (12th), Lamont Paris (5th) Director of Basketball Operations: Katherine Vosters, Strength & Conditioning Coach: Erik Helland Athletic Trainer: Henry Perez-Guerra, Video Coordinator: A.J. Van Handel

# QUICK FACTS

University of Wisconsin



Madison, WI 53711	
Founded	
Enrollment	
Nickname	Badgers
School Colors	Cardinal and White
Affiliation	NCAA Division I
Conference	
Chancellor	Rebecca Blank
Director of Athletics .	Barry Alvarez
Athletic Dept. Phone	608-262-1866
Ticket Office Phone.	
Website	www.UWBadgers.com
Twitter	@BadgerMBB
Facebook	/WisconsinMensBasketball

#### **HEAD COACH - BO RYAN**

Seasons	.14th at UW/31st overall
Overall Record	727-226 (.763)
Record at Wisconsin	
Big Ten Record	167-67 (.714)
NCAA Tournament Rec	ord 20-13 (.606)

#### **KOHL CENTER**

Opened Jan. 17, 1998
Seasons16th
Capacity 17,279
Student SectionGrateful Red
Overall record at Kohl Center 244-34 (.878)
Kohl Center Record under Ryan 208-22 (.904)

#### **ALL-TIME RECORD**

- ▶ 117th season of basketball
- Years: 1898 to present
- Overall record: 1,515-1,157 (.567)
- ▶ Big Ten record: 774-823 (.485)
- NCAA tournament record: 29-19 (.604)
- ▶ Big Ten tournament record: 18-15 (.545)

#### **BIG TEN CHAMPIONSHIPS (17)**

**Titles:** 1906-07, 1907-08, 1911-12, 1912-13, 1913-14, 1915-16, 1917-18, 1920-21, 1922-23, 1923-24, 1928-29, 1934-35, 1940-41, 1946-47, 2001-02, 2002-03, 2007-08

#### **BIG TEN TOURNEY CHAMPIONSHIPS (2)**

Titles: 2004, 2008

#### NCAA TOURNAMENT HISTORY

**Appearances (20):** 1941, 1947, 1994, 1997, 1999, 2000, 2001, 2002, 2003, 2004, 2005, 2006, 2007, 2008, 2009, 2010, 2011, 2012, 2013, 2014

National Championship: 1941 Final Four: 1941, 2000, 2014 Elite Eight: 1941, 1947, 2000, 2005, 2014 Sweet 16: 1941, 2000, 2003, 2005, 2008, 2011, 2012, 2014

#### **NIT TOURNAMENT HISTORY**

Appearances (4): 1989, 1991, 1993, 1996

# **BADGERS MATCH BEST START IN PROGRAM HISTORY**

► The Badgers are off to a 23-2 start, equaling the best start in 117 years of UW Basketball.

#### Best Starts in UW history (thru 25 games)

Year	25 games	Final
1. 2014-15	23-2	??
2006-07	23-2	30-6
3. 2007-08	21-4	31-5
4. 1998-99	20-5	22-10

Over the last 20 seasons, a Big Ten team has started 23-2 or better just 5 times. UW is the only school to do it twice.

#### Most wins thru 25 games, Big Ten last 20 years

Year	Team	Start	
2004-05	Illinois	25-0*	
2010-11	Ohio State	24-1	
2014-15	Wisconsin	23-2	
2006-07	Wisconsin	23-2	
1996-97	Minnesota	23-2*	* reached Final Four

# HISTORICAL WIN STREAK

Wisconsin is in the midst of an 8-game Big Ten win streak, the school's longest since winning the final 11 games of the 1940-41 season. The Badgers went on to win the 1941 National Championship.

▶ With a win at Penn State on Wednesday, the Badgers would join some exclusive company. Over the last 8 seasons, only 4 teams have owned a Big Ten win streak of at least 9 games.

The last Big Ten team to win at least 9 conference games was Ohio State's 11 game winning streak to open the 2010-11 season.

#### Longest Big Ten win streaks, since 2007-08

Cons. Wins	Team	Season			
11	PUR	2007-08			
11	OSU	2010-11			
10	PUR	2009-10			
9	MSU	2009-10			

# **RESUME WINS**

▶ Wisconsin is 13-1 against the NCAA's official RPI top-100 this season, including 5 wins over the top 50. Only Kansas (15) and Kentucky (14) have more wins over teams ranked in the top 100.

► The Badgers are 3-1 this season against teams ranked in either the AP or Coaches poll.

► Over the last 2 seasons, Wisconsin is 9-3 (.750) vs. teams ranked in the AP Top 25, owning the 2nd-best winning pct. in the nation.

#### Best Record vs. AP Top 25 (min. 2 games) (thru 2/15/15)

Team	W-L	Pct.
1. Arizona	5-1	.833
2. Wisconsin	9-3	.750
Cincinnati	6-2	.750
4. Iowa State	14-6	.700
5. Stanford	7-3	.700

► The Badgers' 9 wins over the AP Top 25 ranks 4th in the nation. Only Iowa State (14), Kansas (14) and UConn (11) have more wins in the last 2 years. ► At 11-1 in the Big Ten, UW has equaled the program's best 12-game start since 1914. UW also began 11-1 in 1916, 1923, 1941 and 2007.

#### Best 12-Game Starts in UW history, Big Ten only

Year	12-gm	Final	Year	12-gm	Final
2007	11-1	13-3	1914	12-0	12-0*
1941	11-1	11-1*	1913	11-1	11-1*
1923	11-1	11-1*	1912	12-0	12-0*
1916	11-1	11-1*			

\* Big Ten Champions

▶ With a win at Penn State, Wisconsin would improve to 12-1 in Big Ten play. Since the Big Ten schedule expanded to 18 games in 1974-75, the Badgers have started 12-1 just once in the 2007 season. UW has never begun the season 13-1.

# **NATION'S BEST OFFENSE**

A program known for defense, Wisconsin has steadily become one of the nation's most potent offenses. According to Ken Pomeroy, the Badgers rank No. 1 in offensive efficiency this season, averaging 125.5 points per 100 possessions.

If the season ended today, UW's 125.5 efficiency rating would be the highest since Pomeroy began tracking the stat in 2002.

► The Badgers also lead the nation averaging 1.22 Points Per Possession. That is on pace for the highest PPP number of the Bo Ryan era.

#### Offensive Points per Possession (Ryan era)

	Pts/Poss		Pts/Poss		Pts/Poss
2014-15	1.22	2009-10	1.10	2004-05	1.06
2013-14	1.19	2008-09	1.03	2003-04	1.09
2012-13	1.04	2007-08	1.06	2002-03	1.09
2011-12	1.12	2006-07	1.10	2001-02	1.01
2010-11	1.16	2005-06	1.05		

► Last season, the Badgers scored 73.5 points per game, which was the school's highest average in 20 years when UW tallied 77.9 ppg in 1993-94. This season, UW is right at last year's pace at 73.4 ppg.

► Through 12 Big Ten games, the Badgers lead the conference in scoring (73.2 ppg). UW has not led the Big Ten in scoring during conference play since 1947.

▶ UW is shooting 48.4% from the field this season, which would rank as the 4th-highest mark in school history. The Badgers' 75.5% free throw percentage would be the 3rd-highest in UW history.

# **BIG TEN BEASTS**

Wisconsin has increased its production during Big Ten play, ranking among the leaders in several categories.

	Avg.	Rank	
Scoring Offense	73.2	1st	
FG Pct.	.484	1st	
3FG Pct.	.374	3rd	
FT Pct.	.768	3rd	
Assist-TO Ratio	2.0	1st	
Scoring Defense	59.7	1st	

# LET'S BE FRANK

# WISCONSIN'S KAMINSKY IS NATION'S BEST

"Kaminsky continues to do what Kaminsky always does - demoralize his opponents and win games in a plethora of ways. He still is the only guy playing who is above the 70th percentile nationally in every statistical rating breakdown. That's pretty amazing." — The Sporting News (Jan. 28, 2015)

► Just the 3rd AP Preseason All-American in UW history, **Frank Kaminsky** is putting together a Player of the Year-caliber season. ESPN.com, *Sports Illustrated* and NBC.com list Kaminsky No. 1 on their Wooden Award Watch Lists. Ken Pomeroy has Kaminsky as the leader in his Player of the Year race.

► Simply put, Kaminsky is doing it all for Wisconsin. He leads the Badgers in points (17.6), rebounds (8.4), assists (59), blocks (38) and FG% (.548). He is also 2nd on the team in steals (20) while shooting 40.0% on 3FGs and 76.5% on FTs.

► The senior forward is the <u>only</u> player in NCAA Div. 1 averaging at least 17.0 points, 8.0 rebounds, 2.0 assists and 1.5 blocks per game.

► Kaminsky might not only be the best player in college basketball, but also the most <u>valuable</u>. He did not play in the Badgers' only Big Ten loss (at Rutgers). UW is 14-0 this season when Kaminsky leads the team in scoring.

*With Kaminsky on the floor, the Badgers have out-scored their opponents by 424 points.* Without Kaminsky on the court, UW has scored just 14 more points than its foes.

Kaminsky owns a +17.7 plus/minus ratio. UW is just +0.6 plus/minus without Kaminsky.

► Kaminsky has <u>increased</u> his productivity during conference play, averaging 18.8 ppg and 8.9 rpg.

#### Kaminsky Splits, Non-Con and Big Ten Play

	PPG	RPG	FG Pct.	FTs	FT Pct.
Non-Con (13 gms)	16.5	7.9	.533	37-51	.754
Big Ten (11 gms)	18.8	8.9	.567	55-71	.775

► He has eclipsed the 20-point mark in 6 of UW's last 9 games and 9 times on the season.

The former Naismith Trophy National Player of the Week (Jan. 5), Kaminsky has scored in double figures in 18 straight games and 23 out of 24 games played this season.

# **KAMINSKY'S MIDSEASON RESUME**

- Wooden Award Late Season Top 20
- Naismith Award Midseason Top 30
- Senior CLASS Final 10
- Naismith Trophy National Player of the Week (1/5)
- Kareem Abdul-Jabbar Award Final 15
- 3-time Big Ten Player of the Week (11/24, 12/29, 2/16)

# ESPN.COM EFFICIENCY RATINGS

 Developed by Memphis Grizzlies President John Hollinger, ESPN.com's Player Efficiency Rating (PER) measure a player's impact based on scoring, rebounds, assists and turnovers.

	PLAYER	MPG	PER
1	Frank Kaminsky, Wisconsin	31.7	36.04
2	Seth Tuttle, No. Iowa	29.7	33.58
3	Jahlil Okafor, Duke	30.5	32.81
4	Derrick Marks, Boise St	31.3	31.52
5	Kyle Wiltjer, Gonzaga	26.5	31.08

# **KEN POM PLAYER OF THE YEAR**

Acclaimed statistician Ken Pomeroy's National Player of the Year rankings.

PLAYER	RATING
Frank Kaminsky, Wisconsin	2.356
Delon Wright, Utah	1.984
Jahlil Okafor, Duke	1.836
Stanley Johnson, Arizona	1.801
Seth Tuttle, Northern Iowa	1.782
	Frank Kaminsky, Wisconsin Delon Wright, Utah Jahlil Okafor, Duke Stanley Johnson, Arizona

Kaminsky has steadily improved every season.

#### Kaminsky Year-by-Year Development

nannisn	y i cai	Ny 100	Deve	ohuneu				
	FG%	Pts	Rebs	Asts	3PT%	Blocks	Steals	Dbi-Dbis
2014-15	.548	17.6	8.4	2.5	.400	1.6	0.8	10
2013-14	.528	13.9	6.3	1.3	.378	1.7	0.7	2
2012-13	.439	4.2	1.8	0.5	.311	0.8	0.4	0
2011-12	.411	1.8	1.4	0.3	.286	0.4	0.1	0

► Kaminsky has posted a Big Ten-leading 10 double-doubles on the season and is the only player to rank among the Big Ten's top 5 in both points and rebounds.

► The 5th 7-footer in UW history, Kaminsky is the only player in the Big Ten averaging 15.0 points and 7.0 rebounds and the only player in the top 5 of both categories. In fact, he ranks among the Big Ten leaders in nearly every category.

#### Kaminsky on Big Ten Leaderboard

	Avg.	UW	B1G	
Points	17.6	1st	4th	
Rebounds	8.4	1st	2nd	
Assists	59	1st		
FG Pct.	.548	1st	4th	1
3-pt FG Pct.	.400	2nd	16th	12
FT Pct.	.754	4th	14th	-
Blocks	38	1st	6th	6
Steals	20	2nd		
Dble-Dbles	10	1st	1st	

► Kaminsky is currently 27th in UW annals with 1,148 career points. With 547 rebounds, he just the 2nd player in Wisconsin history to tally 1,000 points, 500 rebounds and 100 blocks (Mike Wilkinson had 1,532 points, 856 reb. and 117 blocks).

WHAT OPPOSING COACHES ARE SAYING ABOUT FRANK

"His transformation has been remarkable. He can go right, he can go left, he can shoot 3s, he can go off the dribble. For the caliber of player he is, he is very unselfish. He makes winning plays."

- Penn State coach Patrick Chambers

"There's really no one like him in the country. His ability to step out, pass, put it on the floor, shoot ... he's tremendous."

- Northwestern coach Chris Collins

"Frank (Kaminsky) is a Player of the Year guy, in my mind." - Nebraska coach Tim Miles "Frank's a great player, he's worked really hard. He can hurt you in so many ways. It's easy to say how to stop him, but it's really hard to do. He can dribble, and he's not just a one-way driver. He can play in the mid-post, low-post, he can play on the perimeter." - Purdue coach Matt Painter

"A lot of people respect how good he is on offense, but he gave us problems at the rim converting with his length. He's a terrific player."

- Buffalo coach Bobby Hurley

"I thought Kaminsky was terrific. He scored at all three levels of the court, he made very difficult shots, he passed well. I've watched him play a lot and I certainly think he is one of the country's best players." - Illinois coach John Groce

llinois coach John Groo

#### SITUATIONAL RECORDS

Under Ryar
278-31
56-84
10-8
213-18
129-105
254-12
86-109
3-2
260-40
149-22
194-101
246-107
98-16
204-58
113-14
228-108
244-33
103-90
258-71
86-52
253-71
91-52
4-17
26-52
120-40
127-10
55-4
12-0
92-3
129-22
94-48
26-33
3-12
1-4
13-8
58-56
208-22
54-31
137-41
207-82

#### GAMES DECIDED BY...

3 points or less	1-0	40-26
4-5 points	1-1	55-33
6-10 points	2-1	65-42
11-19 points	10-0	107-32
20 or more points	9-0	103-4

#### **TELEVISED GAMES..**

CBS	2-0	34-22
Big Ten Network	9-1	95-19
BigTenNetwork.com	0-0	4-0
ESPN	7-1	49-32
ESPN2	3-0	26-15
ESPNU	0-0	3-1
ESPN Plus	0-0	54-17
ESPNews	1-0	1-0
ESPN3.com	0-0	18-0
Fox Sports Net	0-0	9-4
Fox College Sports	0-0	1-0
AXS TV	1-0	1-0
CBS Sports Network	0-0	3-1
TBS	0-0	2-1
TNT	0-0	3-0
truTV	0-0	2-1
TWSports32	0-0	2-0
UPN-14	0-0	0-1
Versus	0-0	0-1

# ALL-TIME VS. PENN STATE

Wednesday's game against the Nittany Lions marks the 43rd all-time meeting between Wisconsin and Penn State with the Badgers owning a 32-10 advantage in the all-time series.

► The Badgers have won the last 6 meetings with the Nittany Lions, including an 89-72 win earlier this season in Madison.

Wisconsin has won 3 straight at Penn State and 9 of the last 10 meetings in University Park, Pennsylvania Last year, the Badgers claimed a 71-66 win at PSU in the season's only meeting.

▶ UW has won 19 of the last 21 against PSU overall. Penn State's last win over the Badgers came in the 2011 Big Ten Tournament.

► Bo Ryan, a native of Chester, Pa. is 20-4 vs. Penn State all-time, including 9-3 in Univ. Park, Pa.

▶ UW has won 20 straight games vs. PSU when scoring at least 60 points, going 19-0 in such games under Bo Ryan.

▶ Ryan's 20-4 record against Penn State is tied for his best winning percentage against any of the Big Ten teams (also 20-4 against Indiana).

# **NOTES FROM UW'S LAST GAME**

#### #5/4 UW 68, ILL 49 - 2/15/15 - Kohl Center

► The Badgers won their 8th straight vs. Illinois, the team's longest win streak vs. the Illini, with a 68-49 win Sunday at the Kohl Center.

► Wisconsin snapped Illinois' 4-game win streak by holding the Illini to 49 points, UW's fewest points allowed during Big Ten play.

► The Badgers shot 50.9% from the field and committed just 4 turnovers, including just 1 in the second half. UW grabbed 15 offensive rebounds to Illinois' 14 defensive rebounds. The Badgers also owned a 36-14 edge on points in the paints.

► **Frank Kaminsky** posted his 10th double-double of the season with 23 points and 11 rebounds, going 11-for-16 from the field.

► Bronson Koenig matched his career high with 15 points, plus 4 assists and 0 turnovers. He went 3-for-5 from 3-point range. Nigel Hayes scored 14 points, while Sam Dekker added 10 points and 3 steals.

# WINNING B1G

• Of Wisconsin's 23 wins, 20 have come by double digits.

► UW has won 5 consecutive games by double figures, equaling the longest-such streak in school history. The Badgers have had four 5-game win streaks by 10 or more points with three of them coming in the Bo Ryan era.

► During conference play, the Badgers lead the Big Ten with a +13.6 scoring margin. No other team in the league is higher than +7.0.

Wisconsin has only trailed in the second half of 4 games all season, and only once during Big Ten play (at Rutgers).

The Badgers' only second-half deficits were in their losses to Duke and Rutgers and in wins over Buffalo and Georgetown.

#### **HISTORY VS. PENN STATE**

- Overall: WIS leads, 32-10
   In Univ. Park: WIS leads, 13-7
- Bo Ryan vs. PSU: 20-4



#### LAST 15 MEETINGS (UW is 13-2)

LAST IS IN		•	· ·	Location
Date	Rank	Result	Score	Location
2/17/07	3/	W	75-49	Madison
1/15/08	17/	W	80-55	Univ. Park.
3/5/08	10/	W	77-41	Madison
1/3/09	/	W	65-61	Madison
2/8/09	/	W	54-44	Univ. Park.
1/3/10	23/	W	63-46	Univ. Park.
1/24/10	18/	W+	79-71	Madison
1/29/11	17/	L	52-56	Univ. Park
2/20/11	10/	W	76-66	Madison
3/11/11	13/	L	33-36	Indianapolis
1/31/12	19/	W	52-46	Univ. Park
2/19/12	15/	W	65-55	Madison
1/3/13	/	W	60-51	Madison
3/10/13	22/	W	63-60	Univ. Park
3/2/14	14/	W	71-66	Univ. Park
12/31/14	4/	W	89-72	Madison

# LAST MEETING: #7 UW 89, PSU 72

Dec. 31, 2014 | Kohl Center, Madison, Wis.

	nn State 72 • 12-2,		Total	3-Ptr		Ret	oun	ds							
	Player			EG-EGA	FT-FTA				DE	TP	۵	то	Blk	SH	Min
	Taylor, Brandon	ſ	1-7	0-3	0-0	2	0	2	1	2	0	1	0	0	29
43	Travis, Ross		2-5	0-3	0-0	ő	5	2	3	4	1	3	0	2	30
	Dickerson, Jordan		1-2	0-0	0-0	1	2	3	4	2	0	0	0	0	16
32 02	Newbill, D.J.	c q	11-18	2-3	5-8	0	2	2	2	29	1	3	ŏ	2	38
33	Garner, Shep		5-8	1-2	0-0	0	0	0	5	11	2	1	0	0	26
33 00	Banks, Payton	9	0-0	0-0	0-0	0	0	0	0	0	2	0	0	0	20
00	Johnson, John		2-4	1-2	0-0	1	2	3	2	5	2	0	0	0	16
			0-0	0-0	0-0	0	2	0	2	0	2	0	0	0	10
03						0		1	3	4					
05	Jack, Donovon		2-2	0-0	0-2	0	1	2	3		1	0	0	1	10
13	Thorpe, Geno		3-6	1-2	4-4			2		11		1	0		23
14	Montminy, Kevin		0-0	0-0	0-0	0	0		0	0	0	0	0	0	0+
	Wisniewski, Alan		0-0	0-0	0-0	0	0	0	0	0	0	0	0	0	0+
44	Moore, Julian		2-2	0-0	0-0	1	1	2	1	- 4	0	0	0	0	8
_	Team					2	0	2		_	_	_	_	_	
	Totals		29-54	5-12	9-14	7	15	22	23	72	7	9	0	5	201
3FG FT	3 % 1st Half: 16-25 64.0 5 % 1st Half: 2-6 33.1 7 % 1st Half: 2-3 66.1 sconsin 89 • 13-1.	3% 2n 7% 2n	d half: 13 d half: 3 d half: 7	-6 50.0	0% Gar	ne: 2 ne: 1 ne: 1	5-12	41	.7% .7% .3%						Deadb Debour 3
~~ .	sconsin 89 • 15-1,	1-0	Total	3-Ptr			oun								
	Plaver				FT-FTA				PF	TP	А	то	Blk	Sti	Min
10	Haves, Nigel	ſ	7-9	2-3	5-6	1	1	2	1	21	3	1	1	0	31
15	Dekker, Sam		7-10	1-3	2-3	2	3	5	2	17	1	Ô	Ô	ŏ	20
44	Kaminsky, Frank	c	7-13	0-2	4-4	2	12	14	1	18	2	2	0	1	33
12	Jackson, Traevon	9	4-6	2-2	6-6	0	2	2	2	16	1	3	1	2	31
21	Gasser, Josh		2-3	1-2	3-4	0	0	0	4	8	0	1	0	1	31
	Smith, Jordan	9	0-0	0-0	0-0	0	0	0	4	0	0	0	0	0	1
02				0-0	1-2	0	0	0	0	1	0	0	0	0	
03			0-0		0-0	0	0	0	0						2
04	Ferris, Matt Moesch, Aaron		0-0	0-0	0-0	0	0	0	0	0	0	0	1	0	1
05			2-4			0	0	0	0	6	2		0	0	17
13	Dukan, Duje			0-1	2-3				2			2			
24	Koenig, Bronson		1-1	0-0	0-0	0	0	0		2	0	0	0	0	15
30	Brown, Vitto		0-1	0-0	0-0	0		2	1	0	0	0	0	0	7
35			0-0	0-0	0-0	0	0	0	0	0	0	0	0	0	1
_	Team		30-47			0	0	25	13	89	9	9	3		
Totals         30-47         6-13         23-28         5         20         25         13         89         9         9         3         4         2000           56<% 12 Hell															
ech tte Sco Pen	cials: Gene Steratore, Lan nnical fouls: Penn State-N ndance: 17279 In by periods n State	one. Wis	2nd T 36	one. otal 72	n		Poin PSU	ts	In Paint 34	01 T/ 10		2nd hanc 12	e Bri	4	Benct 24
Wis	consin	43	46 1	39			WIS		36	16		8		i i	9
Largest lead - PSU by 3 1st-08:59, WIIS by 22 2nd-07.35.         WIIS 3st 1b 80 9         9															

# **STARTING FAST**

Over the last 7 games, Wisconsin has been making a habit of starting fast.

► The Badgers have out-scored their opponents 65-23 during the opening 4:00 of the last 7 games, holding an average lead of 9.3 to 3.3. UW has led after 4:00 in each of the last 7 games.

▶ Over the last 3 games, the starts have been even more dramatic, out-scoring foes 25-4 over the opening 4:00.

▶ UW has not trailed in the second half of any of its 11 Big Ten wins. In fact, the Badgers have not trailed, period, in 5 of those 11 wins.

# CHARTING THE BADGERS

#### **CAREER GAMES PLAYED**

	Games	Starts	Cons. Starts
Josh Gasser	133	129	63
Frank Kaminsky	129	64	8
Traevon Jackson	107	84	0
Sam Dekker	98	66	63
Duje Dukan	82	0	0
Nigel Hayes	63	25	25
Bronson Koenig	62	9	9
Zak Showalter	43	0	0
Vitto Brown	37	0	0
Jordan Smith	27	0	0
Jordan Hill	11	0	0
Riley Dearring	11	0	0
Aaron Moesch	11	0	0
Matt Ferris	8	0	0
Ethan Happ	0	0	0
T.J. Schlundt	0	0	0

#### **DOUBLE-DIGIT SCORING GAMES**

	Career	'14-15	Cons.
Sam Dekker	69 (57-12)	20 (19-1)	9
Frank Kaminsky	52 (47-5)	23 (22-1)	18
Josh Gasser	47 (41-6)	6 (6-0)	0
Traevon Jackson	37 (31-6)	6 (5-1)	0
Nigel Hayes	31 (27-4)	17 (16-1)	1
Bronson Koenig	14 (12-2)	10 (9-1)	4
Duje Dukan	5 (5-0)	4 (4-0)	0
Vitto Brown	1 (1-0)	1 (1-0)	0

#### **20-POINT SCORING GAMES**

	Career	'14-15	Cons.
Frank Kaminsky	16 (15-1)	9 (9-0)	1
Sam Dekker	4 (3-1)	1 (1-0)	0
Nigel Hayes	2 (2-0)	2 (2-0)	0
Josh Gasser	1 (1-0)	0	0
Traevon Jackson	2 (0-2)	1 (0-1)	0

#### DOUBLE-DIGIT REBOUNDING GAMES

	Career	'14-15	Cons.
Frank Kaminsky	15 (14-1)	10 (10-0)	2
Sam Dekker	5 (4-1)	0	0
Nigel Hayes	5 (4-1)	5 (4-1)	0
Josh Gasser	1 (1-0)	0	0
Traevon Jackson	1 (1-0)	0	0

# **DOUBLE-DIGIT ASSIST GAMES**

	Career	'14-15	Con
Josh Gasser	1 (1-0)	0	

0

#### DOUBLE-DOUBLES

	Career	'14-15	Cons.
Frank Kaminsky	12 (12-0)	10 (10-0)	2
Sam Dekker	5 (4-1)	0	0
Nigel Hayes	4 (3-1)	4 (3-1)	0
Josh Gasser	1 (1-0)	0	0

#### **TRIPLE-DOUBLES**

	Career	'14-15	Cons.
Josh Gasser	1 (1-0)	0	0

#### 2014-15 LINEUP RECORD

Jackson, Gasser, Dekker, Hayes, Kaminsky . . 15-1 Koenig, Gasser, Dekker, Hayes, Kaminsky . . . . 8-0 Jackson, Gasser, Koenig, Dekker, Hayes . . . . . 0-1

Record in those contests in parentheses

# TAKING THE SHOW ON THE ROAD

UW is renowned for its incredible home success, but it has been just as good on the road lately.

▶ Wisconsin is 26-6 (.813) away from home since the beginning of last season, going 11-2 at neutral sites and 15-4 in road venues.

► The Badgers are 10-1 away from home this season, including a mark of 7-1 in true road games.

► Among major conference teams, UW owns the most wins and the 2nd-best win percentage away from home over the last 2 seasons.

#### Most Wins Road/Neutral, Major Conf. (Last 2 Yrs)

	Team	Road	Neutral	Total	Pct.
1.	Wisconsin	15-4	11-2	<b>26-6</b>	.813
2.	Virginia	16-4	10-1	26-5	.839
3.	Arizona	13-6	10-2	23-8	.742
	Florida	12-8	11-3	23-11	.676
	Michigan State	11-6	12-4	23-10	.697
	Villanova	16-4	7-2	23-6	.793

#### Best Win Pct. Road/Neutral, Major Conf. (Last 2 Yrs)

Team	Road	Neutra	Total	Pct.
1. Virginia	16-4	10-1	26-5	.839
2. Wisconsin	15-4	11-2	26-6	.813
<ol><li>Villanova</li></ol>	16-4	7-2	23-6	.793
4. Louisville	14-4	8-2	22-6	.786
5. Arizona	13-6	10-2	23-8	.742
			* Updated tl	hru 2/16/15

► During the Bo Ryan era, the Badgers lead the Big Ten and rank 8th among major conference schools with 82 true road wins. In the Ryan era, Wisconsin owns the most true road wins (82) and best win pct. (.539) among Big Ten teams.

## B1G'S BEST ROAD RECORDS Since 2001-02 (thru 2/15/15)

Overall	<b>Road Wins</b>	Overall	Road Win %
Wisconsin	82	Wisconsin	.539 (82-70)
Michigan S	tate71	Michigan St	.504 (71-70)
Ohio State	69	Ohio State	.486 (69-73)
Illinois	65	Illinois	.464 (65-75)
Michigan .	52	Michigan	.351 (52-96)

# **BO RYAN ON HALL OF FAME DOORSTEP**



► The author of more than 700 wins, 17 championships and countless conference and national coach of the year accolades, Bo Ryan has certainly put together one of the more decorated coaching careers in history. On Feb. 14 that was validated as Ryan was named one of 12 finalists to be considered for election in the Class of 2015 for the Naismith Memorial Basketball Hall of Fame.

"I'm extremely humbled and honored just to be mentioned with the other names on the nominee list," Ryan said. "The Hall of Fame holds so many revered legends of basketball and many of the individuals who originally sparked my love for the game.

When I first planted my coaching roots years ago at the junior high level, I did so to be a teacher and help kids like my father did so selflessly. I never had intentions or even thoughts of being on Hall of Fame lists, but it's quite an honor and I'm grateful to all of the players and coaches who have helped along the way.

I have been blessed to work at some prestigious institutions that were willing to take a chance on me. I am thankful to so many individuals who granted me opportunities and trusted in me."

▶ In addition to Ryan, this year's finalists are NBA referee Dick Bavetta, Kentucky's John Calipari, former NBA coach Bill Fitch, high school coach Robert Hughes, high school coach Leta Andrews, Dikembe Mutumbo, Tim Hardaway, Kevin Johnson, Jo Jo White, Spencer Haywood and Lisa Leslie.

► The Class of 2015 will be announced on Monday, April 6, at a press conference in Indianapolis prior to the NCAA Men's championship game. A finalist needs 18 of 24 votes from the Honors Committee for election into the Naismith Memorial Basketball Hall of Fame. The Class of 2015 will be enshrined during festivities in Springfield, Massachusetts, on September 10-11.

• Ryan was the 34th coach in history and is 1 of just 7 active Div. I coaches with 700 wins.

#### Most Career Wins, Active Div. I (thru 2/16/15)

WUSL GAICEI WINS, AGLIVE DIV. I (UNTU 2/10/15)							
	Head Coach	Yrs	W-L	Pct.			
1.	Mike Krzyzewski (Duke)	40	1005-309	.765			
2.	Jim Boeheim (Syracuse)	39	963-328	.746			
3.	Bob Huggins (W. Virginia)	31	760-308	.712			
4.	Roy Williams (N. Carolina)	27	741-197	.790			
5.	Bo Ryan (Wisconsin)	31	727-226	.763			
6.	John Beilein (Michigan)	37	714-425	.627			
7.	Rick Pitino (Louisville)	30	715-250	.741			

# **RYAN SETS UW WINS RECORDS**

With the win over Purdue on Jan. 7, Bo Ryan earned his 159th career Big Ten win, setting the UW record for conference wins. Ryan passed Hall of Famer Walter Meanwell (158 wins from 1912-17, '21-34), breaking a record that had stood for 80 years.

• Ryan's 167 Big Ten wins rank 2nd among active coaches (Tom Izzo, 229) and place him 9th in conference history.

#### TIMES LED UW IN SCORING

	ooonna	
	2014-15	Career
Frank Kaminsky	14 (14-0)	27 (25-2)
Sam Dekker	8 (7-1)	21 (16-5)
Josh Gasser	0	9 (7-2)
Traevon Jackson	1 (0-1)	8 (4-4)
Nigel Hayes	4 (3-1)	7 (5-2)
Bronson Koenig	1 (1-0)	1 (1-0)
TIMES LED UW IN	REBOUNDI	NG

#### 2014-15 Career Frank Kaminsky 16(15-1)29 (25-4) Sam Dekker 3 (3-0) 18 (14-4) Josh Gasser 1 (1-0) 16 (10-6) Nigel Hayes 8 (7-1) 9 (8-1) Traevon Jackson 2 (2-0) 0 Duje Dukan 2 (1-1) 0

#### TIMES LED UW IN ASSISTS

	2014-15	Career
Traevon Jackson	8 (8-0)	47 (36-11)
Josh Gasser	2 (1-1)	15 (10-5)
Frank Kaminsky	8 (8-0)	11 (9-2)
Sam Dekker	1 (1-0)	10 (8-2)
Nigel Hayes	8 (7-1)	9 (8-1)
Bronson Koenig	3 (3-0)	3 (3-0)
Sam Dekker	Ú.	1 (1-0)

#### TIMES LED UW IN MINUTES

	2014-15	Career
Josh Gasser	8 (7-1)	33 (24-9)
Traevon Jackson	3 (3-0)	12 (10-2)
Frank Kaminsky	10 (10-0)	10 (10-0)
Nigel Hayes	7 (6-1)	7 (6-1)
Sam Dekker	1 (1-0)	2 (1-1)
Duje Dukan	1 (1-0)	1 (1-0)
Bronson Koenig	1 (1-0)	1 (1-0)

#### **CHARGES TAKEN**

	2014-15	Career
Josh Gasser	4	19
Traevon Jackson	0	12
Frank Kaminsky	3	7
Zak Showalter	5	5
Nigel Hayes	2	3
Sam Dekker	2	3
Duje Dukan	2	3
Jordan Smith	1	1

Record in those contests in parentheses

#### **ACTIVE WIN/LOSS STREAKS**

Overall
Vs. Unranked teams (AP) Won 7
Vs. Ranked teams (AP) Won 1
At Home Won 9
At Home vs. Big Ten Won 11
At Home vs. ranked Big Ten Won 2
At Home vs. unranked Big Ten Won 9
At Home vs. non-conference Won 2
At Home vs. ranked opp Won 1
On Road Won 3
On Road vs. Big Ten Won 3
On Road vs. ranked opp Won 2
On Road vs. unranked opp Won 3
Neutral Won 3
Neutral vs. ranked opp Won 2
Neutral vs. unranked opp Won 3

# **BIG TEN CONSISTENCY**

Since Bo Ryan took over, Wisconsin has won 5 Big Ten titles - 3 regular season, 2 tournament (only OSU has more since 2002).

#### Most Big Ten Championships, Since 2002

School	Titles	Reg. Season	Tourn.
1. Ohio State	10	5	5
2. Wisconsin	5	3	2
Michigan State	5	3	2
Illinois	5	3	2

In 14 seasons at Wisconsin, Bo Ryan has

accumulated the best winning percentage in Big Ten history, going 167-67 (.714).

#### Best Big Ten Win Percentage, All-Time (thru 2/15/15)

Coach	Seasons	Record	Pct.
1. Bo Ryan (WIS)	14	166-67	.712
2. Bob Knight (IND)	29	353-151	.700
3. Thad Matta (OSU)	11	127-58	.686
Tom Izzo (MSU)	20	229-105	.686
5. Ward Lambert (PUR).	29	228-105	.685

► The Badgers will clinch their 15th-consecutive season with a winning conference record. In 108 years of Big Ten basketball, only 1 school has a longer streak of continuous success.

#### Consecutive Winning Seasons, All-Time, Big Ten

Team	Cons. Seasons
1. Purdue	16 (1972-88)
2. Wisconsin	15 (2001-present)
3. Indiana	• • •
4. Purdue	13 (1919-32)

# of 13 consecutive seasons in the Big Ten's top 4 is tied for the longest in league history.

# Consecutive Top-4 Finishes, All-Time, Big Ten

Among the major conferences, only Kansas (26)

has a longer active streak of above .500 seasons.

Wisconsin has <u>never</u> finished lower than 4th in

the Big Ten standings under Ryan. UW's active streak

	Team	Cons. Seasons
1.	Purdue	. 13 (1920-32)
	Wisconsin	. 13 (2002-present)

Illinois . . . . . . . . . 10 (1947-56)

# FINISHING MOVES

▶ Dating back to Feb. of 2011, UW is 106-3 when leading or tied with 5:00 left, including a mark of 23-0 this season. The only losses over the last 5 years have been to Kentucky (led 69-65) and Ohio State last season (led 54-50) and at Minnesota in 2012-13 season (led 49-43).

▶ UW has also won 130 of its last 132 games when shooting a higher FG% than its opponents, including a mark of 20-0 this season and 19-1 last season.

# SLAM DEKKER: JUNIOR FORWARD COMING UP B1G LATELY

▶ Named to the USBWA Oscar Robertson Trophy Midseason Watch List, junior Sam Dekker has elevated his play during Big Ten season. After battling a nagging ankle injury during the non-conference schedule, the junior forward is now healthy and having the most productive stretch of his career.

A preseason All-Big Ten selection, Dekker has scored in double figures in 15 of the last 16 games and is averaging 14.1 points and 6.2 rebounds per game during Big Ten play. Through 12 conference games, Dekker is shooting 53.7% from the field (6th in B1G).

• Dekker is 1 of just 4 players to rank in the conference's top 10 in points and rebounds during Big Ten play, along with teammate Frank Kaminsky, Denzel Valentine (MSU) and D'Angelo Russell (OSU).

Dekker matched his career high with 21 points (8-13 FGs, 2-4 3FGs) on Feb. 10 at Nebraska.

• On the season, Dekker ranks 2nd on the Badgers averaging 13.0 ppg and 3rd with 5.2 rpg. He ranks 7th in the Big Ten shooting 52.6% from the field overall and is shooting 33.3% (28-84) on 3FGs and 69.3% at the FT line (52-75).

#### **Dekker's Non-Con, Big Ten Splits**

	PPG	RPG	FG%	3FG%	Blocks
Non-Con (13 Games)	12.1	4.3	.513 (58/113)	.351 (13/37)	4
Big Ten (12 games)	14.1	6.2	.537 (65-121)	.319 (15-47)	7

• Dekker has been a consistent threat on the glass, posting at least 5 rebounds in 15 of the last 18 games. He is 2nd on the team with 49 offensive rebounds and ranks 4th in the conference with 2.3 offensive boards per game in Big Ten play.

Dekker has improved his shooting overall in 2014-15:

#### Dekker Shooting, Last 2 Seasons

,,,					
	FG Pct.	3PT Pct.	FT Pct.		
2014-15	.526	.333	.693		
2013-14	.469	.326	.686		

Dekker became the 39th member of Wisconsin's 1,000-point club and currently ranks 30th in school annals with 1,133 career points. He needs just 21 rebounds to become the 8th player in UW history to score 1,000 points and grab 500 rebounds in three seasons.

# **2014-15 BIG TEN STANDINGS**

eam	(AP Rank)	Conf.	Overall
1.	Wisconsin (5)	11-1	23-2
2.	Maryland (16)	9-4	21-5
	Purdue	9-4	17-9
4.	Michigan State	8-4	17-8
5.	Ohio State (24)	8-5	19-7
	Indiana	8-5	18-8
7.	Illinois	7-6	17-9
8.	Iowa	6-6	15-10
9.	Michigan	6-7	13-12
10.	Minnesota	5-8	16-10
	Nebraska	5-8	13-12
12.	Penn State	3-10	15-11
13.	Northwestern	2-10	11-14
14.	Rutgers	2-11	10-16

(thru 2/15/15)

# AP TOP 25 (2/16/15)

	Team	Record	Points
1	Kentucky (65)	25-0	1,625
2	Virginia	23-1	1,524
3	Gonzaga	26-1	1,475
4	Duke	22-3	1,449
5	Wisconsin	23-2	1,387
6	Villanova	23-2	1,302
7	Arizona	22-3	1,213
8	Kansas	21-4	1,195
9	Utah	20-4	1,051
10	Notre Dame	22-4	1,038
11	Northern Iowa	24-2	955
12	Louisville	20-5	882
13	Wichita State	23-3	862
14	Iowa State	18-6	761
15	North Carolina	18-7	658
16	Maryland	21-5	640
17	Oklahoma	17-8	554
18	Arkansas	20-5	476
19	Butler	18-7	456
20	Baylor	18-7	364
21	SMU	21-5	299
22	Oklahoma State	17-8	240
23	West Virginia	19-6	154
24	Ohio State	19-7	139
25	VCU	19-6	109

Others top vote-getters: Texas 70, San Diego State 64, Providence 44, Murray St 38, Temple 28, Georgetown 23, Michigan State 17, Dayton 10, Texas A&M 8, Valparaiso 8, Indiana 7

# USA TODAY COACHES POLL (2/16/15)

	Team	Record	Points
1	Kentucky (31)	25-0	799
2	Gonzaga (1)	26-1	745
3	Virginia	23-1	729
4	Wisconsin	23-2	708
5	Duke	22-3	690
6	Villanova	23-2	647
7	Arizona	22-3	589
8	Kansas	21-4	566
9	Utah	20-4	520
10	Notre Dame	22-4	505
11	Northern Iowa	24-2	469
12	Louisville	20-5	444
13	Wichita State	23-3	436
14	Iowa State	18-6	370
15	Maryland	21-5	314
16	North Carolina	18-7	277
17	Arkansas	20-5	257
17	Oklahoma	17-8	257
19	Butler	18-7	226
20	Baylor	18-7	155
21	SMU	21-5	131
22	West Virginia	19-6	119
23	Ohio State	19-7	99
24	Oklahoma State	17-8	69
25	San Diego State	20-6	61

Others top vote-getters: VCU 51, Texas 32, Providence 22, Indiana 20, Michigan State 20, Dayton 17, Georgetown 16, Stephen F. Austin 12, Murray St 10, Valparaiso 8, Texas A&M 3, LSU 2, Iowa 2

# POINT TAKEN: KOENIG STEPS UP

When **Traveon Jackson** went down with a foot injury at Rutgers (1/11), **Bronson Koenig** took over the starting point guard role for the Badgers. The sophomore has flourished in his new role.

▶ In 8 games as the Badgers' starting point guard, Koenig is averaging 13.0 points, 2.3 rebounds and 2.0 assists per game. He has gone 21-for-39 (53.8%) from 3-point range over the last 8 games.

Koenig has turned the ball over just 6 times in 281 minutes as the starting PG (1 every 46.8 min.).

#### Koenig Splits as Starter/Reserve

	First 17 games	As Starting PG (8 gms)
PPG	4.9	13.0
RPG	1.2	2.3
APG	2.1	2.0
MPG	20.5	35.1
FG%		.478 (33/69)
3FG%	318 (14/44)	.538 (21/39)

► Koenig's been even better over the last 4 games, reaching double figures in each outing and averaging 15.5 ppg and 3.0 made 3-point FGs per game.

▶ On the season, Koenig has 54 assists to just 14 turnovers. His 3.9 assist-to-turnover ratio is 2nd in the nation among the NCAA Div. 1 players with at least 30 assists.

#### NCAA Assist-to-Turnover Ratio (Min. 30 assists) (thru 2/15)

	Player	Assists	<b>TO</b> s	Ratio
1.	Monte Morris (Iowa State)	131	28	4.68
2.	Bronson Koenig (Wisconsin)	54	14	3.86
3.	Mike Scott (Idaho)	131	37	3.54
4.	Kevin Pangos (Gonzaga)	130	37	3.51
5.	Fred Van Vleet (Wichita State)	140	40	3.50

# HAYES FOR DAYS

► The 2014 Big Ten Sixth Man of the Year, **Nigel Hayes**, has expanded his game in 2014-15. Hayes is 3rd on the team in points (12.4) and ranks 10th in the Big Ten with 6.2 rebounds per game. He also leads the team in steals (21) and ranks 2nd in blocks (12). He is also 2nd among the Badgers shooting 52.8% from the field, which ranks 7th in the Big Ten.

► Hayes has scored in double figures 19 times this season, and 8 of the last 9, with a career-high 25 points vs. Green Bay.

▶ In Big Ten play, Hayes has increased his scoring production, averaging 12.9 ppg and shooting 47.8% (11-for-23) from 3-point range. His 47.8% shooting from long range would rank 5th in the Big Ten, but he falls one made trey short of qualifying.

► Hayes posted his 4th double-double of the season at Rutgers, leading UW with 15 points and 10 rebounds.

▶ The Toledo, Ohio, native has continued his penchant for getting to the free throw line. As a freshman, Hayes was 2nd on the team with 164 FTAs. This season, he is again 2nd on UW in both FTAs and made FTs, going 83-for-114 (.728).

► The sophomore has made great strides in 3 areas in particular: rebounding, 3 FG% and FT%.

• Hayes averaged just 2.8 rpg last season, but is now 10th in the Big Ten at 6.2 boards per game.

- Hayes did not attempt a 3FG in 2013-14 and is
- 19-for-47 (.404) from long range this season.

• Hayes shot 58.5% from the FT line last season, but is shooting 83-114 (.728) this year.

# **GASSER ON VERGE OF RARE AIR**

► Last week, senior **Josh Gasser** set the UW school record for career starts (currently at 129). This week, Gasser is on the verge of an equally impressive feat.

Gasser is just 7 points shy of joining Wisconsin's 1,000-point club. He would also join Michael Finley as the <u>only</u> Badgers to post 1,000 points, 500 rebounds and 250 assists.

Player	Points	Reb	Assists
Michael Finley	2147	648	371
Josh Gasser	993	520	252

▶ When *Sports Illustrated's* Seth Davis named Josh Gasser to his 2014 'All-Glue' Team last season, he couldn't have picked a more appropriate player. On a Badgers team full of decorated players, Gasser is arguably the team's most valuable and the undeniable team leader.

▶ In addition to passing Alando Tucker (126) for the most starts in Wisconsin program history, Gasser is also on pace to play the most minutes in UW history. He has played (4,232) career minutes, which trails only Tucker (4,297) in program annals.

► In addition, Gasser (133 games played) is on pace to set UW's all-time games played record, currently held by Ryan Evans (138).

► A two-time All-Big Ten Defensive Team honoree, Gasser always draws the assignment of the opposing team's top guard/wing. Among the team leaders in steals and charges drawn, numbers don't fully capture his defensive impact.

"Josh Gasser is one of the best defensive players in the country." - Jay Bilas (ESPN)

• Teammate Frank Kaminsky wrote this about Gasser on his blog (The Moose Basketball):

"Josh is Captain America. I really don't need to say much else besides saying he is our leader. Plus he is one of the most clutch persons I know, so he's got that going for him as well. Josh is like Derek Jeter in the manner that he is popular amongst his peers. It is hard to find someone that hates Jeter, just like it is hard to find someone who hates Josh Gasser."

► The Port Washington, Wisconsin, native simply does everything well. A two-time All-Big Ten Defensive Team selection, the fifth-year senior is 4th on the Badgers shooting 37.9% from 3-point range.

Last season, Gasser ranked 4th in the Big Ten, shooting 43.1% from 3-point range.

► Gasser's 2.17 career assist-to-turnover ratio (252-116) is the third-highest mark in UW history, trailing only Jordan Taylor and Mike Kelley. This season he has 37 assists to just 10 turnovers.

► Gasser's 40.4% career 3-point field goal pct. is the highest among active Big Ten players.

#### **POLL POSITION**

► The Badgers are currently ranked No. 5 in the AP Top 25 and No. 4 in the USA Today Coaches Poll.

► Wisconsin has been ranked in the AP top 10 for 15 consecutive weeks, the longest streak in program history. Prior to this season, the Badgers' longest stay in the top 10 was a streak of 14 straight weeks during the 2006-07 season.

► The Badgers have now spent 25 of the last 31 weeks in the AP top 10.

► In the history of the AP poll, Wisconsin has spent a total of 55 weeks ranked among the top 10 and 30 weeks in the top 5.

► UW entered the season ranked No. 3 in the AP preseason poll, the team's highest-ever ranking to open the season.

## **BADGERS IN THE RANKINGS**

Date	AP	Coaches
Preseason	3	4
Nov. 17	3	4
Nov. 24	2	3
Dec. 1	2	4
Dec. 8	5	6
Dec. 15	5	6
Dec. 22	6	6
Dec. 29	4	4
Jan. 5	4	4
Jan. 12	7	6
Jan. 19	6	5
Jan. 26	5	5
Feb. 2	5	4
Feb. 9	5	4
Feb. 16	5	4
Feb. 23		
March 2		
March 9		

# TOE THE (FT) LINE

▶ Wisconsin has <u>MADE</u> a total of 83 more free throws than its opponents have <u>ATTEMPTED</u> on the season. The Badgers are 392-519 (.755) at the stripe, while foes are just 207-309 (.670).

► UW is one of 14 teams that have made more FTs than its opponent has attempted on the year. The Badgers +83 differential is by far the highest in the nation.

#### Div. I, More FTM Than Opponent FTA, 2014-15

Team	FTM	Opp. FTA	Margin
1. Wisconsin	392	309	+83
2. Duke	422	359	+63
3. Maryland	459	407	+52
<ol><li>Iowa State</li></ol>	367	325	+42
5. Wyoming	355	325	+30
		* Updated	thru 2/16/15

► This season, UW has <u>made</u> more FTs than its opponent has <u>attempted</u> in 17 of 25 games.

▶ UW ranks 2nd in the Big Ten and 14th in the NCAA shooting 75.5% from the charity stripe. If that mark holds, it would equal the 3rd-highest FT percentage in school history.

#### UW Record Book, Highest Single-Season FT Pct.

······································			
	Pct.	Year	
1.	.818 (436-533)	2010-11	
2.	.758 (413-545)	1983-84	
3.	.746 (642-861)	2103-14	
4.	.743 (361-496)	1984-84	
	.755 (392-519)	2014-15	

# **DOGGED DEFENSE**

Wisconsin is allowing just 55.9 points per game, the top mark in the Big Ten and 8th nationally.

▶ UW has led the Big Ten in scoring defense in 8 of the past 12 seasons and finished among the nation's top 10 in 9 of the past 12 years.

Year	Big Ten	NCAA	Pts Per Gm
2014-15	1st	8th	55.9
2013-14	4th	40th	64.0
2012-13	1st	6th	55.9
2011-12	1st	1st	53.2
2010-11	1st	4th	58.6
2009-10	1st	4th	56.9
2008-09	2nd	10th	59.0
2007-08	1st	1st	54.4
2006-07	3rd	10th	57.9
2005-06	6th	97th	65.6
2004-05	1st	12th	60.2
2003-04	1st	4th	57.0
2002-03	1st	6th	59.3

► The Badgers have held 18 of their 25 opponents to 60 points or less this season, something they did 13 times in 2013-14.

▶ UW has limited 8 teams to their lowest point total of the season: N. Kentucky (31), Chattanooga (45), Boise St (54), UAB (43), Marquette (38), Milwaukee (54), Nicholls (43) and Purdue (55).

# **SECURITY SPECIALISTS**

► During the Bo Ryan era, no team has taken better care of the ball than Wisconsin... and it's not close.

► This season, UW leads the nation, averaging a mere 7.40 turnovers per game.

The Badgers are on pace to break the NCAA single-season record for fewest turnovers per game - a mark Wisconsin set in 2010-11. In fact, UW owns 2 of the 3 lowest marks in NCAA history.

NCAA Record Book, Fewest TOs per game				
	TOs per game	Team	Year	
1.	7.59	Wisconsin	2010-11	
2.	7.72	Temple	2005-06	
3.	8.08	Wisconsin	2013-14	
4.	8.09	Georgia State	2013-14	
5.	8.30	Temple	2000-01	
	7.40	Wisconsin	2014-15	

▶ Wisconsin has had single-digit turnovers in all 11 Big Ten games, averaging a mere 6.1 per game.

► Against Iowa (1/20), UW tied the school record with just 1 turnover (a shot clock violation). The Badgers also turned the ball over just once in a game vs. Michigan in 2008.

A major conference team has finished a game with 1 turnover just 3 times since 1996-97, with the Badgers responsible for 2 of those.

► Last year, UW led the NCAA in fewest turnovers for the 3rd time in 5 seasons, averaging just 8.1 per game. The Badgers have ranked among the nation's top 5 in each of the last 5 years.

Year	UW TOs per game	NCAA Rank
2014-15	7.40	1st
2013-14	8.08	1st
2012-13	9.77	4th
2011-12	8.89	2nd
2010-11	7.59 (*NCAA record)	1st
2009-10	8.76	1st

Wisconsin also ranks 2nd in the nation with a 1.71 assist-to-turnover ratio this season, dishing 316 dimes with only 185 turnovers.

If the Badgers can maintain their 1.71 ratio, it would be the second-highest in program history.

# **JACKSON TO MISS TIME (FOOT)**

► Senior guard **Traevon Jackson** injured his right foot during Sunday's game at Rutgers and underwent surgery on Jan. 15. His initial rehab process was scheduled to begin 2-3 weeks following surgery.

"I'm just trying to enjoy the process, learn from this and trust in Christ," Jackson said. "I know my teammates will come together and be stronger because of this. I'm looking forward to coming back mentally stronger than ever and more prepared to win championships and finish off the year and the seniors' careers the right way."

► Jackson has started 84 consecutive games for UW and leads the Badgers with 49 assists on the season. Jackson was averaging 9.4 points per game at the time of the injury and ranked sixth in the Big Ten in free throw accuracy, shooting 85.4%.

# KOHL CENTER AMONG TOUGHEST

► Wisconsin has lost a TOTAL of just 22 home games in the Bo Ryan era.

In 14 seasons under Ryan, the Badgers are an incredible 207-22 (.904) at the Kohl Center. UW's .904 winning percentage since 2001-02 is good for 4th in the nation. Only Kansas, Duke and Gonzaga have better home records in that span (pg 13).

► Three of UW's 5 longest home win streaks have come under Bo Ryan, including the school-record 38 straight from 12/7/2002 to 1/25/2005.

► In 2013-14, the Badgers ranked second in the Big Ten and finished 7th nationally by averaging 17,104 per game. Wisconsin has led the Big Ten in attendance in 9 of the last 12 seasons and has finished among the nation's top 7 in each of the last 14 years.

► This season, the Badgers have sold out every game and currently have a streak of 13 consecutive sellouts. With an average of 17,279, UW ranks 5th in the nation in attendance.

#### NCAA Div. 1 Attendance Average

IOAA DITE I Attoiluu	noo Atorago
Team	Avg. Attendance
1. Kentucky	23,206
2. Syracuse	21,355
3. Louisville	21,094
4. North Carolina	18,775

► Wisconsin also sold out the 2,100-person Grateful Red (the third-largest student section in the Big Ten) in just five minutes.

# **TWO JOIN CENTURY CLUB**

► Frank Kaminsky (1,148) and Sam Dekker (1,133) recently joined the 1,000-point club and currently rank 27th and 30th, respectively, on Wisconsin's all-time scoring list. Dekker is the 17th Badger to join the century club in just three seasons.

► Two other Badgers are within striking distance of joining the 1,000-point club this season. Josh Gasser (993) is 7 points away and **Traevon Jackson** (827) is 173 points shy of 1,000.

► In 14 seasons at Wisconsin, Bo Ryan has now seen 14 players reach the 1,000-point plateau. In fact, 7 of the top 14 scorers in Badgers history have come in the Ryan era.

► Kaminsky also recently became just the 2nd player in UW history to post 1,000 points, 500 rebounds and 100 blocks in his career (Mike Wilkinson is the other).

Dekker needs 21 rebounds to become the 8th player (and just the 2nd, with Wilkinson, in the last 20 years) in UW history to accumulate 1,000 points and 500 rebounds in just 3 seasons.

► In addition to being just 7 points shy of the 1,000-point club, Gasser would also join Michael Finley as the <u>only</u> Badgers to post 1,000 points, 500 rebounds and 250 assists.

# **TRENDS IN 2014-15**

The Badgers are off to a 23-2 start and a few trends have emerged.

► UW has won the rebounding category 19 times and is 2nd in the Big Ten with a +6.3 rebounding margin.

► UW leads the nation in fewest offensive rebounds allowed per game, surrendering just 7.6 per game. Michigan State ranks 2nd in the Big Ten, surrendering 9.2 per game.

The Badgers also lead the Big Ten and rank 3rd in the nation in defensive rebounding percentage, grabbing 76.3% of possible boards at the defensive end.

▶ UW has gone 392-for-519 (.755) at the free throw line, averaging 20.8 FTAs per game. By comparison, the Badgers' opponents are just 207-for-309 (.670).

UW is averaging 8.4 more free throw attempts per game than its opponents.

► Each of the top 8 Badgers, in terms of minutes played, are shooting 69% or better at the charity stripe.

► The Badgers are averaging just 13.1 fouls per game, the lowest mark in the nation. UW opponents are fouling 19.2 times per game.

► Each of the top 7 Badgers in terms of minutes played have hit at least 10 3-pointers on the year. UW also has 2 of the top long-range shooters in the Big Ten: **Bronson Koenig** (.422) ranks 9th and **Frank Kaminsky** (.400) ranks 16th. **Nigel Hayes** (.404) would rank 15th in the league but falls a few makes short of qualifying.

In league play, Koenig ranks 2nd in the Big Ten, shooting 53.2% (25-for-47) from 3-point range. He is also 8th in the conference averaging 2.1 triples per conference game. Hayes (.478) would rank 5th in the league, but is one triple under the minimum to quality.

# **NON-CON NO-CONTEST**

▶ Wisconsin finished the non-conference portion of its schedule with a 12-1 record and has won 28 of its last 29 regular-season, non-conference games dating back to Dec. of 2012.

► The Badgers have also won 51 consecutive regular-season, non-conference games against unranked teams. The last time UW lost to a team that was not ranked in the AP poll was a 58-51 defeat to Notre Dame at the 2010 Old Spice Classic (11/28/10).

► Under Bo Ryan (since 2001-02), UW is 143-31 (.822) in non-conference games, including a mark of 104-8 (.929) at the Kohl Center.

▶ Ryan's teams are 87-2 (.978) at the Kohl Center against teams outside of the 6 major conferences, including a streak of 60 straight wins.

▶ With wins over UAB, Georgetown and Oklahoma in The Bahamas, the Badgers claimed the 2014 Battle 4 Atlantis, a tournament field that boasted 5 teams ranked in one of the two polls.

► The Badgers had 4 players average doublefigure points during the tourney, led by MVP Frank Kaminsky's 13.0 ppg. Nigel Hayes averaged 11.3 ppg, Sam Dekker had 11.0 ppg en route to All-Tournament honors and Duje Dukan chipped in 10.7 ppg.

#### **PRESEASON HONORS**

#### FRANK KAMINSKY

- First-Team All-American (AP)
- Wooden Award Preseason Top 50
- Naismith Trophy Top 50 Watch List
- Lute Olson Award Preseason Candidate
- Big Ten Player of the Year (Big Ten media)
- Consensus All-Big Ten Team (Big Ten media)
- National Player of the Year (Blue Ribbon)
- First-team All-American (Blue Ribbon)
- First-team All-American (Sports Illustrated)
- ► Big Ten Player of the Year (Sports III.)

#### **SAM DEKKER**

- All-Big Ten Team (Big Ten media)
- All-American Honorable Mention (AP)
- Wooden Award Preseason Top 50
- Naismith Trophy Top 50 Watch List
- Lute Olson Award Preseason Candidate
- First-team All-American (USA Today)
- First-team All-American (NBC Sports)
- First-team All-American (Athlon Magazine)
   Big Ten Player of the Year (Athlon Magazing)
- Big Ten Player of the Year (Athlon Magazine)
- ► Big Ten Player of the Year (CBS Sports)
- Second-team All-American (Sports III.)
   Second-team All-American (Blue Ribbon)
- Second-team All-American (Blue Ribboli)
   Second-team All-American (CBS Sports)
- Second-team All-American (Sporting News)

#### **JOSH GASSER**

Allstate NABC Good Works Team Nominee

#### NIGEL HAYES

▶ #85 player in the nation (NBC Sports)

#### **BO RYAN**

- Big Ten Coach of the Year (CBS Sports)
  - Big Ten Coach of the Year (Sports Illustrated)

# 2014-15 TEAM INFO

Starters Returning/Lost: 4/1 Letterwinners Returning/Lost: 11/3

▶ Wisconsin will boast one of the most experienced and decorated teams in the nation in 2014-15. The Badgers return 7 of the top 8 scorers from last season's team that finished 30-8 and reached the 2014 Final Four. The Badgers lose only one starter (Ben Brust) from 2013-14.

► UW's 2014-15 starting lineup entered the season with a combined 414 games played and 252 starts.

# **PRESEASON PRAISE**

▶ Wisconsin will enter the season with its highestever preseason ranking, checking in at No. 3 in the AP Top 25 and No. 4 in the Coaches Poll. UW has only opened the season in AP top-10 on two occasions: No. 9 in 2006 and No. 10 in 1962.

► The Badgers were also tabbed as the preseason favorite to win the Big Ten. This season marks UW's first-ever preseason No. 1 ranking under Bo Ryan. The Badgers have been in the top three of the preseason rankings six times during Ryan's tenure.

► Senior **Frank Kaminsky** was named to the 2014-15 preseason All-American team as announced by the Associated Press. Since 1986-87, when the AP started its preseason squad, Kaminsky is the third player in Wisconsin history to earn such distinction joining Jordan Taylor (2011) and Michael Finley (1994).

Junior **Sam Dekker** also received votes for the AP preseason All-American team.

► Kaminsky was also tabbed the Preseason Big Ten Player of the Year by a panel of conference media members. A unanimous choice for Preseason All-Big Ten, Kaminsky was joined on the All-Conference team by Dekker, marking the first time UW has ever had two players on the preseason list.

# 2013-14 LOOK BACK

Record: 30-8 | Big Ten: 12-6 (T2nd)

▶ With a 64-63 overtime win against No. 1 seeded Arizona in the Elite Eight, Wisconsin advanced to the 2014 Final Four for the third time in school history and the first time since 2000.

The No. 2 seed Badgers would fall to Kentucky, 74-73, in a 2014 National Semifinal game that was witnessed by 79,444 people, the largest-ever crowd for a college basketball game.

Wisconsin advanced to the NCAA tournament for the 16th-straight season (all 13 seasons under Ryan).

► The Badgers won 30 games in 2013-14 for just the 3rd time in school history, one shy of the school record. Bo Ryan-led teams are responsible for each of the 10 highest single-season win totals in Badgers annals. UW finished the season ranked No. 4 in the USA Today Coaches Poll, the highest postseason ranking in school history.

► Wisconsin's entire starting 5 and top reserve were all recognized with 2014 All-Big Ten honors, highlighted by Frank Kaminsky's consensus first-team selection. Sam Dekker was a second-team All-Big Ten pick, while Ben Brust, Josh Gasser and Traevon Jackson earned honorable mention.

Nigel Hayes won Big Ten Sixth Man of the Year and was also named to the Big Ten All-Freshman Team. Josh Gasser was chosen to the Big Ten's All-Defensive Team for the second time in his career.

► Any way you slice it, the Badgers owned one of the nation's top bodies of work in 2013-14. In addition to a trip to the 2014 Final Four, consider this:

- Opened the year 16-0, best start in school history
- UW was 13-5 vs. teams in the NCAAtourney field
- UW was 8-2 against teams in the AP top 25
- UW was 17-1 against teams outside the Big Ten

• UW had wins over 7 conference champs: Arizona (Pac-12), Virginia (ACC), Florida (SEC), Michigan (Big Ten), Saint Louis (A-10), Green Bay (Horizon) & E. Kentucky (OVC)

The 2013-14 Badgers rewrote the reputation of Wisconsin Basketball... sort of. UW still played great defense and led the nation in fewest turnovers (8.1 per game), however the team boasted its best offense since 1994. The Badgers averaged 73.5 ppg while ranking 7th in the nation in offensive efficiency (1.16 points per poss.). UW set school records for points, FGs, FGAs, 3-pt FGs, 3-pt FGAs, FTs and FTAs.

# **MANY HAPPY RETURNS**

UW returns 4 of 5 starters and 7 of its top 8 scorers from 2013-14. Here are the numbers:

Category	'13-14	Returning	Pct.
Starts	190	152	80.0%
Minutes	7,625	6,244	81.9%
Points	2793	2,288	81.9%
Rebounds	1266	1,087	85.9%
3FGs	297	198	66.7%
Free Throws	642	560	87.2%
Assists	468	417	89.1%
Blocks	127	122	96.1%
Steals	183	152	83.1%

# **BADGERS SIGN THREE FOR 2015**

The Badgers have signed HS seniors Brevin Pritzl, Alex Illikainen and Charlie Thomas to national letters of intent to attend UW in the fall of 2015.

#### ► Alex Illikainen (6-9, 225)

Grand Rapids, Minn. (Brewster Academy [N.H.])

Illikainen will spend his senior year playing for Brewster Academy in Wolfeboro, N.H. after being a two-time all-state selection at Grand Rapids HS. He averaged 26.5 ppg and 15.2 rpg as a junior and is the school's all-time leading scorer and rebounder with 2,185 points and 1,402 boards. He is ranked as the No. 95 player in the country by ESPN.com.

#### ▶ Brevin Pritzl (6-3, 185)

De Pere, Wis. (De Pere High School)

Pritzl averaged 20.4 points, 5.2 rebounds and 2.2 assists per game as a junior at De Pere High School last season en route to first-team All-State honors from the WBCA. A shooting guard with deep range, Pritzl has already scored 1,082 points and hit 131 3-pointers in his prep career. Pritzl enters his senior season ranked as the 48th-best player in the country by Scout.com and No. 78 by Rivals.com.

#### ► Charlie Thomas (6-8, 245)

Clarksville, Mary. (River Grove High School)

Thomas averaged 20.2 points, 11.3 rebounds and 2.1 blocks per game as a junior at River Hill High School earning first-team All-County honors from the Baltimore Sun & Howard County Times. The school record-holder in points (1,137), rebounds (612) and blocks (120), Thomas also earned first-team All-County honors as a sophomore.

**TEAM SINGLE SEASON** 

2007-08

2006-07

2013-14

2011-12

2003-04

2004-05

2010-11

2002-03

2009-10

2014-15

**MOST WINS** 

31

30

30

26

25

25

24

10. 23

1.

2.

4.

5. 25

8. 24

2009-13

2006-09

2009-12

2007-10

2003-07

2011-15

2005-08

2007-10

2002-05

2012-15

1999-02

1998-01

1998-01

1998-01

2011-15

2003-07

1998-01

1983-86

1992-95 1987-90

1998-01

1977-80

1987-90

1998-01

# **WISCONSIN IN THE RECORD BOOKS**

**GAMES PLAYED** 

Ryan Evans

Joe Krabbenhoft

Jordan Taylor

138

136

136

1.

2.

4.

5

# **INDIVIDUAL CAREER**

#### SCORING

00	ORINO	, Karala and Andrea		
20.	Dale Ko	behler	1,200	1973-76
21.	Dick Ca	able	1,180	1952-55
22.	Joe Ch	rnelich	1,171	1977-80
23.	Jason E	Bohannon	1,170	2007-10
24.	Don Re	hfeldt	1,169	1945-50
25.	Leon H	oward	1,165	1971-73
26.	Scott R	oth	1,156	1982-85
27.	Frank	Kaminsky	1,148	2012-15
	Ben Bru	ust	1,148	2011-14
29.	James	Johnson	1,147	1967-69
30.	Sam D	ekker	1,133	2013-15
31.	Brian B	utch	1,115	2005-08
32.	Marcus	Landry	1,114	2006-09
33.	Ken Sie	ebel	1,084	1961-63
34.	Tim Lo	cum	1,077	1988-91
35.	Larry P	etty	1,066	1978-81
	Mark V	ershaw	1,066	1998-01
37.	Chuck	Nagle	1,064	1967-69
38.	Sean D	augherty	1,057	1995-98
39.	J.J. We	ber	1,021	1984-87
40.	Willie S	Simms	1,015	1988-91
	Josh (	lasser	993	2011-15
	Traevo	on Jackson	827	2012-15
FIE				
			(min. 500	
1.	.573	Patrick Tomp	okins (306-534)	1988-91
1. 2.	.573 .557	Patrick Tomp Andy Kowski	okins (306-534) e (359-645)	1988-91 1998-01
1. 2. 3.	.573 .557 .554	Patrick Tomp Andy Kowski Rashard Grif	okins (306-534) e (359-645) fith (294-531)	1988-91 1998-01 1994-95
1. 2. 3. 4.	.573 .557 .554 .545	Patrick Tomp Andy Kowski Rashard Grif Willie Simm	okins (306-534) e (359-645) fith (294-531) s (391-717)	1988-91 1998-01 1994-95 1988-91
1. 2. 3. 4. 5.	.573 .557 .554 .545 .535	Patrick Tomp Andy Kowski Rashard Grif Willie Simm Danny Jones	okins (306-534) e (359-645) fith (294-531) s (391-717) s (723-1351)	1988-91 1998-01 1994-95 1988-91 1987-90
1. 2. 3. 4. 5. 6.	.573 .557 .554 .545 .535 .527	Patrick Tomp Andy Kowski Rashard Grif Willie Simm Danny Jones J.J. Weber (4	okins (306-534) e (359-645) fith (294-531) s (391-717) ; (723-1351) 05-768)	1988-91 1998-01 1994-95 1988-91 1987-90 1984-87
1. 2. 3. 4. 5. 6. <b>7.</b>	.573 .557 .554 .545 .535 .527 <b>.516</b>	Patrick Tomp Andy Kowski Rashard Grif Willie Simm Danny Jones J.J. Weber (4 <b>Frank Kam</b>	okins (306-534) e (359-645) fith (294-531) s (391-717) ; (723-1351) 05-768) <b>insky (415-804</b>	1988-91 1998-01 1994-95 1988-91 1987-90 1984-87 19 <b>2012-15</b>
1. 2. 3. 4. 5. 6. <b>7.</b> 8.	.573 .557 .554 .545 .535 .527 <b>.516</b> .512	Patrick Tomp Andy Kowski Rashard Grif Willie Simm Danny Jones J.J. Weber (4 <i>Frank Kam</i> Joe Chrnelic	bkins (306-534) e (359-645) fith (294-531) s (391-717) ; (723-1351) 05-768) <b>insky (415-804</b> h (465-908)	1988-91 1998-01 1994-95 1988-91 1987-90 1984-87 19 <b>2012-15</b> 1977-80
1. 2. 3. 4. 5. 6. <b>7.</b>	.573 .557 .554 .545 .535 .527 <b>.516</b> .512 .493	Patrick Tomp Andy Kowski Rashard Grif Willie Simm Danny Jones J.J. Weber (4 <i>Frank Kam</i> Joe Chrnelic Brad Sellers	bkins (306-534) e (359-645) fith (294-531) s (391-717) e (723-1351) 05-768) <b>insky (415-804</b> h (465-908) (356-723)	1988-91 1998-01 1994-95 1988-91 1987-90 1984-87 <b>9) 2012-15</b> 1977-80 1982-83
1. 2. 3. 4. 5. 6. <b>7.</b> 8.	.573 .557 .554 .545 .535 .527 <b>.516</b> .512	Patrick Tomp Andy Kowski Rashard Grif Willie Simm Danny Jones J.J. Weber (4 <i>Frank Kam</i> Joe Chrnelic	bkins (306-534) e (359-645) fith (294-531) s (391-717) e (723-1351) 05-768) <b>insky (415-804</b> h (465-908) (356-723)	1988-91 1998-01 1994-95 1988-91 1987-90 1984-87 19 <b>2012-15</b> 1977-80
1. 2. 3. 4. 5. 6. <b>7.</b> 8. 9.	.573 .557 .554 .545 .535 .527 <b>.516</b> .512 .493 .493	Patrick Tomp Andy Kowski Rashard Grif Willie Simm Danny Jones J.J. Weber (4 <i>Frank Kam</i> Joe Chrnelic Brad Sellers Mike Heiner	bkins (306-534) e (359-645) fith (294-531) s (391-717) e (723-1351) 05-768) <b>insky (415-804</b> h (465-908) (356-723)	1988-91 1998-01 1994-95 1988-91 1987-90 1984-87 <b>9 2012-15</b> 1977-80 1982-83 1984-87
1. 2. 3. 4. 5. 6. <b>7.</b> 8. 9.	.573 .557 .554 .545 .535 .527 <b>.516</b> .512 .493 .493	Patrick Tomp Andy Kowski Rashard Grif Willie Simm Danny Jones J.J. Weber (4 <i>Frank Kam</i> Joe Chrnelic Brad Sellers Mike Heiner	bkins (306-534) e (359-645) fith (294-531) s (391-717) : (723-1351) 05-768) <i>insky (415-804</i> h (465-908) (356-723) nan (262-532) (min. 100 a	1988-91 1998-01 1994-95 1988-91 1987-90 1984-87 <b>9 2012-15</b> 1977-80 1982-83 1984-87
1. 2. 3. 4. 5. 6. <b>7.</b> 8. 9.	.573 .557 .554 .545 .535 .527 .516 .512 .493 .493	Patrick Tomp Andy Kowske Rashard Grif Willie Simm Danny Jones J.J. Weber (4 <i>Frank Kam</i> Joe Chrnelic Brad Sellers Mike Heiner	bkins (306-534) e (359-645) fith (294-531) s (391-717) : (723-1351) 05-768) <b>insky (415-804</b> h (465-908) (356-723) nan (262-532) <b>(min. 100 a</b> 227-481)	1988-91 1998-01 1994-95 1988-91 1987-90 1984-87 1977-80 1982-83 1984-87
1. 2. 3. 4. 5. 6. <b>7.</b> 8. 9. <b>3-F</b> 1.	.573 .557 .554 .545 .535 .527 .512 .493 .493 .493	Patrick Tomp Andy Kowski Rashard Griff Willie Simmes Danny Jones J.J. Weber (4 <i>Frank Kam</i> Joe Chrnelic Brad Sellers Mike Heinem	bkins (306-534) a (359-645) filth (294-531) s (391-717) (723-1351) 05-768) <b>insky (415-804</b> h (465-908) (356-723) nan (262-532) (min. 100 a 227-481) n (193-430)	1988-91 1998-01 1994-95 1988-91 1987-90 1984-87 <b>9 2012-15</b> 1977-80 1982-83 1984-87
1. 2. 3. 4. 5. 6. <b>7.</b> 8. 9. <b>3-F</b> 1. 2.	.573 .557 .554 .545 .535 .527 .516 .512 .493 .493 .493	Patrick Tomp Andy Kowski Rashard Grif Willie Simm Danny Jones J.J. Weber (4 <i>Frank Kam</i> Joe Chrnelic Brad Sellers Mike Heinem <b>FGE PCT</b> Tim Locum ( Trent Jackso	kins (306-534) 2 (359-645) ith (294-631) 5 (391-717) (723-1351) 05-768) <b>insky (415-804</b> h (465-908) (356-723) nan (262-532) <b>(min. 100 a</b> 227-481) n (193-430) 94-218)	1988-91 1998-01 1998-05 1988-91 1987-90 1984-87 1987-80 1982-83 1982-83 1984-87 <b>itt.)</b> 1988-91 1988-89
1. 2. 3. 4. 5. 6. <b>7.</b> 8. 9. <b>3.</b> <b>1</b> . 2. 3.	.573 .557 .554 .545 .535 .527 .516 .512 .493 .493 .493 <b>POINT</b> .472 .449 .431	Patrick Tomp Andy Kowski Rashard Grif Willie Simm: J.J. Weber (4 Frank Kam Joe Chrnelic Brad Sellers Mike Heinerr F <b>G PCT</b> Tim Locum ( Trent Jackso Brian Good (	kins (306-534) 3 (359-645) ith (294-531) 5 (391-717) : (723-1351) <b>5</b> :768) <b>insky (415-804</b> h (465-908) (356-723) <b>an</b> (262-532) <b>(min. 100 a</b> 227-481) n (193-430) 94-218) h (59-139)	1988-91 1998-01 1994-95 1988-91 1987-90 1984-87 1982-83 1982-83 1984-87 <b>1984-87</b> <b>1984-87</b> <b>1988-91</b> 1988-91 1988-92
1. 2. 3. 4. 5. 6. <b>7.</b> 8. 9. <b>3.</b> <b>1</b> . 2. 3. 4.	.573 .557 .554 .545 .535 .527 .516 .512 .493 .493 .493 .493 .472 .472 .449 .431 .424	Patrick Tomp Andy Kowski Rashard Grif Willie Simm: Danny Jones J.J. Weber ( Frank Kam Joe Chrnelic Brad Sellers Mike Heinen <b>FG PCT</b> Tim Locum ( Trent Jackso Brian Good ( Shelton Smil Keaton Nank	kins (306-534) 3 (359-645) ith (294-531) 5 (391-717) : (723-1351) <b>5</b> :768) <b>insky (415-804</b> h (465-908) (356-723) <b>an</b> (262-532) <b>(min. 100 a</b> 227-481) n (193-430) 94-218) h (59-139)	1988-91 1998-01 1994-95 1988-91 1984-87 1984-87 1977-80 1982-83 1984-87 1984-87 1984-87 1988-91 1988-91 1986-89 1989-92 1985-87
1. 2. 3. 4. 5. 6. <b>7.</b> 8. 9. <b>3-F</b> 1. 2. 3. 4. 5.	.573 .557 .554 .545 .535 .527 <b>.516</b> .512 .493 .493 .493 <b>POINT</b> .472 .449 .431 .424 .420	Patrick Tomp Andy Kowski Rashard Grif Willie Simm: Danny Jones J.J. Weber ( Frank Kam Joe Chrnelic Brad Sellers Mike Heinen <b>FG PCT</b> Tim Locum ( Trent Jackso Brian Good ( Shelton Smil Keaton Nank	kins (306-534) 2 (359-645) (311) (294-531) 3 (391-717) (723-1351) 05-768) <b>insky (415-804</b> h (465-908) (356-723) taan (262-532) <b>(min. 100 a</b> 227-481) n (193-430) 94-218) h (59-139) hi (192-219) son (93-222)	1988-91 1998-01 1994-95 1988-91 1987-90 1987-85 1977-80 1982-83 1984-87 1984-87 1988-91 1986-89 1988-91 1986-89 1989-92 1985-87 2008-11
1. 2. 3. 4. 5. 6. <b>7.</b> 8. 9. <b>3.</b> <b>-F</b> 1. 2. 3. 4. 5. 6.	.573 .557 .554 .545 .535 .527 <b>.516</b> .512 .493 .493 .493 <b>POINT</b> .472 .449 .431 .424 .420 .419	Patrick Tomp Andy Kowski Rashard Grif Willie Simm Danny Jones Johny Jones Johny Jones Johny Jones Frank Kam Joe Chrnelic Brad Sellers Mike Heinem <b>FG PCT</b> Tim Locum ( Trent Jackso Brian Good ( Shelton Smit Keaton Nank Clayton Han:	kins (306-534) 2 (359-645) itith (294-531) s (391-717) 05-768) <b>insky (415-804</b> h (465-908) (356-723) ian (262-532) <b>(min. 100 a</b> 227-481) n (193-430) 94-218) th (59-139) ivil (92-219) so (192-219) so (192-388)	1988-91 1998-01 1994-95 1988-91 1987-90 1984-87 1987-80 1982-83 1987-80 1982-83 1984-87 1988-91 1988-91 1986-89 1988-92 1985-87 2008-11 2002-05
1. 2. 3. 4. 5. 6. <b>7.</b> 8. 9. <b>3.</b> <b>4.</b> 5. 6. 7.	.573 .557 .554 .545 .535 .527 .516 .512 .493 .493 .493 .493 .472 .449 .431 .424 .420 .419 .418	Patrick Tomp Andy Kowsk Rashard Grif Willie Simm Juny Jones J.J. Weber (4 Frank Kam Joe Chrnelic Brad Sellers Mike Heiner <b>FG PCT</b> Tim Locum ( Trent Jackso Brian Good ( Shelton Smit Keaton Nank Clayton Ham Andy Kilbrid	kins (306-534) 2 (359-645) ithi (294-631) 5 (391-717) (723-1351) 105-768) <b>insky (415-804</b> h (465-908) (356-723) <b>inan</b> (262-532) <b>(min. 100 z</b> 227-481) h (59-139) 44-218) h (59-139) son (93-222) 5 (162-388) (42-102)	1988-91 1998-01 1998-01 1998-95 1988-91 1987-90 1984-87 1977-80 1982-83 1984-87 1988-83 1988-87 1988-89 1986-89 1985-87 2008-11 2002-05 1992-95

(min. 175 att.)           (299)         1983-86           194)         1988-91           (228-269)         2007-10           80-333)         2011-12           73-334)         1978-80           214)         1966-68           307)         1954-56           (310-390)         2004-07           -418)         1995-99           -3-477)         2009-12           (218-279)         2012-12
999)         1983-86           194)         1988-91           (228-269)         2007-10           80-333)         2017-12           73-334)         1978-80           -214)         1966-68           307)         1954-56           (310-390)         2004-07           -418)         1995-99           3-477)         2009-12           (218-279)         2012-15
194)         1988-91           (228-269)         2007-10           80-333)         2017-12           73-334)         1978-80           214)         1966-68           307)         1954-56           (310-390)         2004-07           -418)         1995-99           3-477)         2009-12           (218-279)         2012-15
(228-269) 2007-10 <b>80-333) 2011-19</b> 73-334) 1978-80 214) 1966-68 307) 1954-56 (310-390) 2004-07 -418) 1995-99 3-477) 2009-12 <b>(218-279) 2012-19</b>
20-333)         2011-12           73-334)         1978-80           214)         1966-68           307)         1954-56           (310-390)         2004-07           -418)         1995-99           3-477)         2009-12           (218-279)         2012-15
73-334)         1978-80           -214)         1966-68           307)         1954-56           (310-390)         2004-07           -418)         1995-99           3-477)         2009-12           (218-279)         2012-15
214)         1966-68           307)         1954-56           (310-390)         2004-07           -418)         1995-99           '3-477)         2009-12           (218-279)         2012-15
307)         1954-56           (310-390)         2004-07           -418)         1995-99           '3-477)         2009-12           (218-279)         2012-15
(310-390) 2004-07 (-418) 1995-99 (3-477) 2009-12 (218-279) 2012-15
(2418) 1995-99 (3-477) 2009-12 (218-279) 2012-15
3-477) 2009-12 ( <b>218-279) 2012-15</b>
(218-279) 2012-15
ER RATIO
ER RATIO
n Taylor 2009-12
n Taylor 2009-12 Kelley 1998-01
Gasser 2011-15
Davis 1999-02
Heineman 1984-87
Webster 1992-94
Vebster 1992-94 Volaski 1986-89
/ade 2003-04
Harris 2002-04 rust 2011-14
rust 2011-14 Jackson 2011-15
1992-94
2009-12
1984-87
1992-95
1998-01
1986-89
1998-01
on 2012-15
2002-04
1977-80

**BLOCKS** 144

120 4. 5. 117

1. 134

2. 124

3.

6. 102

7. 99

8. 96

9. 95

10. 92

Jared Berggren

Rashard Griffith

Mike Wilkinson

Kurt Portman

Marcus Landry

Greg Stiemsma

J.J. Weber

Louis Ely

Brad Sellers

Frank Kaminsky

2009-13

2012-15

1994-95

1982-83

2002-05 1987-90

2006-09

2005-08

1984-87

1991-93

1966-68	6.	133	Josh Gasser
1954-56		133	Michael Flowers
2004-07	8.	132	Trevon Hughes
1995-99	9.	130	Mike Wilkinson
2009-12	10.	129	Frank Kaminsk
2012-15		129	Charlie Wills
	12.	128	Mike Kelley
-		128	Andy Kowske
0		128	Mark Vershaw
2009-12			
1998-01	GA	MES S	STARTED
2011-15	1.	129	Josh Gasser
1999-02	2.	126	Alando Tucker
1984-87	3.	116	Mike Kelley
1992-94	4.	112	Rick Olson
1986-89		112	Michael Finley
2003-04	6.	109	Danny Jones
2002-04		109	Andy Kowske
2011-14	8.	108	Joe Chrnelich
2011-15	9.	100	Trevon Hughes
	10.	99	Larry Petty
992-94			
2009-12	MI	NUTE	S PLAYED
984-87	1.	4,297	Alando Tucker
992-95	2.	4,232	Josh Gasser
998-01	3.	4,023	Mike Wilkinson
986-89	4.	3,962	Rick Olson
998-01	5.	3,950	Jordan Taylor
2012-15	6.	3,945	Michael Finley
2002-04	7.	3,759	Jason Bohannon
977-80	8.	3,712	Mike Kelley
	9.	3,632	Danny Jones

#### 135 Jason Bohannon 134 Alando Tucker osh Gasser ael Flowers on Hughes Wilkinson nk Kaminsky lie Wills Kelley Kowske Vershaw RTED h Gasser do Tucker Kelley Olson nael Finley ny Jones Kowske Chrnelich on Hughes Petty AYED. do Tucker h Gasser Wilkinson Olson an Taylor nael Finley

10. 3,466 Mark Vershaw

1311 00		
2007-10	1.	.50
1978-81	2.	.50
	3.	.48
	4.	.4
	5.	.48
2003-07	6.	.47
2011-15	Big	Ten:
2002-05		
1983-86		
2009-12	FR	EE
1992-95	1.	.8
2007-10	2.	.75
1998-01	3.	.7

23	2012-13	
WEOT		
		S PEK GAME
	2009-10	
	2011-12	
9.8	2012-13	
Fen: 5.1	in 2013	
6.1	in 2015	
		* NCAA record
		7405
	,	1990-91
	'	1988-89
		1984-85
		2014-15
		1985-86
		1986-87
.48	4 (293-605) in 201	5
EE TI	HROW PERCE	NTAGE
.818 (	436-533)	2010-11
.758 (	413-545)	1983-84
.755	(392-519)	2014-15
		2013-14
		1984-85
.740 (	413-558)	1998-99
Fen: .85 <sup>-</sup>	l (235-276) in 2011	
	WES1 7.4 7.6 8.1 8.8 9.8 9.8 9.8 9.8 9.8 9.8 9.8 9.8 9.8	TURNOVER           7.4         2014-15           7.6         2010-11*           8.1         2013-14           8.8         2009-10

AS	SIST-	TU-TURNUV	ER RATIO
1.	1.71	(442-258)	2010-11
2.	1.71	(316-185)	2014-15
3.	1.52	(468-307)	2013-14
4.	1.43	(412-289)	2009-10
5.	1.36	(465-342)	2012-13
ô.	1.34	(428-320)	2011-12
Big <sup>-</sup>	Ten: 1.43	in 2014	

1.97 in 2015

# Wisconsin Program Notes

16 straight NCAA tournaments • 5 Big Ten trophies in last 13 years • 20 wins in 11 of last 12 seasons

#### WINNING AT WISCONSIN

► The Badgers won 30 games for just the third time in school history. Bo Ryan-led teams own each of the top 10 spots in the UW record book for single-season wins.

#### Wisconsin Record Book, Single-Season Wins

1.	31	2007-08	8. 24	2002-03
2.	30	2006-07	24	2009-10
	30	2013-14	10. 23	2012-13
4.	26	2011-12		
5.	25	2003-04		
	25	2004-05		
	25	2010-11		

► Including this season, Ryan's teams have won at least 20 games in 12 of his 14 seasons at UW. Illinois (10) is the only other Big Ten team with 10 20-win seasons since 2001-02. Prior to Ryan's arrival, the Badgers had just four 20-win seasons in 103 years of basketball.

UW has won at least 20 games in each of the last 8 seasons, the 2nd-longest active streak in the Big Ten.

Team	Consecutive 20-win seasons
Ohio State	
Wisconsin	
Illinois	

#### **BIG TEN, BIG RESULTS**

► Since Bo Ryan took over in 2001, UW has won 5 Big Ten championships (3 regular season and 2 tourn.). Only OSU (10; 5 regular season, 5 tourn.) has won more titles during Ryan's tenure. ILL also has 5, but no other school has more than 3 over that span.

▶ Ryan's teams have posted a 156-66 (.703) Big Ten record, the best mark in the conference over the last 13 seasons. Michigan St. is second at 149-73 (.671) and Ohio St. is third at 145-77 (.653).

► This season, Wisconsin posted a 12-6 record in the Big Ten, finishing in second place. The Badgers have notched double-digit conference wins in 12 of 13 years under Bo Ryan and have <u>never finished lower</u> <u>than fourth place</u> in the Big Ten standings. ▶ UW has posted a winning conference record in each of the last 14 seasons. Among the 6 major conferences, only Kansas (23 seasons) has a longer active streak of finishing above .500 in league play.

## ALL WE DO IS WIN, WIN, WIN

Over the Bo Ryan era (since 2001-02), Wisconsin has accumulated an overall record of 335-122 (.735). That win total and percentage puts the Badgers in pretty exclusive company.

Wisconsin's .733 win percentage ranks 10th among all NCAA Div. I teams in that span.

#### NCAA Leaderboard - Best Winning Pct. (since '01-02)

(through 1/5/15 - courtesy of STATS, Inc.)

	School	Record	Pct.	
1.	Kansas	399-83	.828	
2.	Duke	390-83	.825	
3.	Gonzaga	365-85	.811	
4.	Memphis	369-103	.782	
5.	Pittsburgh	355-111	.762	
6.	Kentucky	358-114	.758	
7.	Syracuse	358-116	.755	
8.	Louisville	354-118	.750	
9.	Florida	356-119	.749	
1 <b>0</b> .	Wisconsin	335-122	.733	
11.	Ohio State	342-125	.732	
12.	Connecticut	337-125	.729	
13.	North Carolina	344-129	.727	
14.	Utah State	322-123	.724	
15.	VCU	324-126	.720	

#### NCAA TOURNEY REGULARS

► UW has qualified for the NCAA tournament in each of Bo Ryan's 13 seasons in Madison, posting a 20-12 record over that span. Under Ryan, UW has won at least one game in 11 of the 13 NCAA appearances. Among Big Ten teams, only MSU (24) has won more NCAA tourney games than UW since 2001-02.

▶ UW has made 16 consecutive NCAA tourneys - 1 of just 6 schools with an active streak of at least 16 years: Kansas (25), Duke (19), Mich St. (17) & Gonzaga (16).

► Wisconsin has advanced to the Final Four for the third time in school history and the first since 2000.

	Badge	rs in the NI	BA	_	1. Duke (4.5) 2. North Carol
NBA	Team	UW Ye			3. Gonzaga (8
Devin Harris	Dallas Mavericks	2002-0	4		4. Davidson (1
Jon Leuer	Memphis Grizzlies	2008-1	1		5. Wisconsin
Greg Stiemsma	Toronto Raptors	2005-0	8		Here were the second
	Badge	ers Oversea	IS		were evaluated v
Overseas	UW Years	Country	Team	NBA	<ul> <li>Head coach</li> </ul>
Jared Berggren	2010-13	Belgium	Telenet BC Oostende		<ul> <li>Winning pc</li> </ul>
Mike Bruesewitz	2010-13	Slovenia	GA Grosuplje		• NBA Player
Ben Brust	2011-14	Lithuania	Pieno Zvaigzdes		Federal Gra
Brian Butch	2005-08	United Arab Emir	Al Sharjah		<ul> <li>Academic r</li> <li>Program closed</li> </ul>
Jason Chappell	2003-07	Austria	Xion Dukes Klosterneuburg		- i rogram un
Ryan Evans	2010-13	Hungary	Atomeromu		
Trevon Hughes	2007-10	Germany	Medi Bayreuth		
Marcus Landry	2006-09	Spain	CAI Zaragoza		
Keaton Nankivil	2008-11	Spain	Río Natura Monbús		
Ray Nixon	2003-06	Japan	Shiga Lakestars		
Kirk Penney	2000-03	Spain	Balonces Sevilla		
Jordan Taylor	2009-12	Israel	Hapoel Holon		
Alando Tucker	2004-07	France	SO Maritime Boulogne		

• Only Duke (8), Kansas (8) and Michigan State (8) have been to more Sweet 16s in the last 11 years than UW (6).

#### **BADGERS ATTENDANCE IS B1G**

In 2013-14, the Badgers ranked second in the Big Ten and finished 7th nationally by averaging 17,104 per game.

▶ Wisconsin has led the Big Ten in attendance in 9 of the last 12 seasons and has finished among the nation's top 7 in each of the last 14 years.

#### Wisconsin Attendance (Kohl Center era: 2000-2014)

Year	Average	Big Ten Rank	NCAA Rank
1997-98*	13,335	7th	22nd
1998-99	15,770	2nd	10th
1999-00	16,163	3rd	11th
2000-01	16,811	2nd	7th
2001-02	15,528	3rd	6th
2002-03	16,930	1st	6th
2003-04	17,142	1st	6th
2004-05	17,142	1st	5th
2005-06	17,142	1st	7th
2006-07	17,190	2nd	7th
2007-08	17,190	1st	7th
2008-09	17,230	1st	6th
2009-10	17,230	1st	6th
2010-11	17,230	1st	7th
2011-12	17,181	1st	5th
2012-13	16,843	2nd	7th
2013-14	17,104	2nd	7th

\* Wisconsin played 8 of its 15 home games at the UW Field House (capacity 11,500)

#### **AMONG NATION'S BEST PROGRAMS?**

Every five years *Basketball Times* Magazine publishes an analytical ranking of the best Division I programs in college basketball. Only teams that have won twothirds of their games over the last decade are considered, and those qualifiers are ranked on six criteria.

▶ When the six criteria were averaged in the 2012 issue of *Basketball Times*, UW was named the nation's 5th-best program, with an average score of 10.7.

#### **Basketball Times' Best of the Best (score)**

1. Duke (4.5)	6.	Butler (11.0)
2. North Carolina (6.8)	7.	Michigan State (11.5)
3. Gonzaga (8.0)	8.	Kansas (13.0)
4. Davidson (10.0)	9.	BYU (15.2)
5. Wisconsin (10.7)		Creighton (15.2)

► Here were the six criteria by which programs were evaluated with Wisconsin's ranking:

- Head coach ranking: Bo Ryan (4th)
- Winning pct.: UW was 10th at .739
- NBA Players: UW was 14th with 5
- Federal Graduation Rate: UW was 27th
- Academic reputation (USNWR): UW tied for 3rd
- Program cleanliness: UW was 6th

# **Home Sweet Home**

The Badgers are VERY good at the Kohl Center



# WISCONSIN AT HOME Under bo ryan

208-22 (.904)	Overall Home Record
104-14 (.881)	vs. Big Ten teams
104-8 (.929)	vs. non-conference teams
77-5 (.939)	vs. unranked Big Ten teams
35-13 (.729)	vs. teams ranked in the AP top 25
26-2 (.929)	vs. in-state teams
Undefeated	vs. PSU (12-0), IND (11-0), NEB (3-0)
One-loss	vs. IOWA (11-1), NW (11-1), MICH (10-1), MINN (10-1)

◆ In Bo Ryan's 14 seasons as Wisconsin's head coach, the Badgers have compiled a 208-22 (.904) record at the Kohl Center, including an 104-14 (.881) record in Big Ten home games.

• In Ryan's first 10 seasons, the Badgers lost at TOTAL of 11 home games.

• Four of the 8 longest home winning streaks in UW history have happened with Bo Ryan on the sidelines, including the school-record 38-game winning streak from 2002 to 2005.

• Over the last 14 seasons, 154 of the Badgers' 208 home wins have come by at least 10 points (74.0 percent).

• Wisconsin has trailed at halftime in only 42 of 230 home games under Ryan. UW has come back to win 27 of those 42 games.

• UW had a streak of 143 consecutive sellouts at the Kohl Center snapped in 2011 (vs. Green Bay). Wisconsin sold out every game from 2003 until midway through the 2011-12 season.

# HOME COOKING

In Bo Ryan's 14 years as head coach, the Badgers have amassed a 208-22 (.904) record at home, the 4th-best winning percentage in the country.

	Team	Record	Pct.
1.	Kansas	221-12	.948
2.	Duke	207-13	.941
3.	Gonzaga	185-13	.934
4.	Wisconsin	208-22	.904
5.	Memphis	234-29	.890
6.	BYU	189-24	.887
7.	Michigan State	196-26	.883
		(records throug	gh 2/15/15)

◆ In 2013-14, the Badgers ranked 2nd in the Big Ten and 7th nationally in attendance (17,104 per game). UW has led the Big Ten in attendance in 9 of the last 12 seasons and has finished among the nation's top 7 in each of the last 14 years.

• This season, the Badgers sold out the 2,100-person Grateful Red (third-largest student section in the Big Ten) in exactly five minutes.

# STREAKING

Three of the five longest home winning streaks in Wisconsin history have occurred during the Bo Ryan era. Here is a look at the longest home winning streaks in UW history:

No.	Began	Ended
38	12/7/2002 (UNLV)	1/25/2005 (Illinois)
33	3/8/1911 (NW)	1/23/1915 (Chicago)
28	2/8/2006 (Ind.)	12/8/2007 (Marq.)
24	1/14/1929 (Ind.)	2/14/1931 (Minn.)
23	2/13/2010 (Ind.)	12/3/11 (Marq.)
18	2/27/1909 (Pur.)	3/1/1911 (Minn.)
18	2/19/1915 (Pur.)	1/26/1917 (Chicago)
18	2/5/2009 (III.)	2/9/2010 (Illinois)

Bold indicates during Bo Ryan era

# **BIG WINS AT THE KOHL CENTER**

The following is a list of some of the more memorable home wins of the Bo Ryan era:

Dec. 1, 2001 - UW 70, UW-Green Bay 57 Bo Ryan's first victory at the Kohl Center

Dec. 22, 2001 - UW 86, #14 MU 63 Kirk Penney scores 33 points in UW's first win over a ranked team under Bo Ryan

Jan. 5, 2002 - UW 72, #7 Illinois 66 Ryan's first win over a top-10 team at UW

Feb. 27, 2002 - UW 74, Michigan 54 Wisconsin clinches a share of its first Big Ten title since 1947

**Dec. 7, 2002 - UW 91, UNLV 74** UW begins school-record 38-game home win streak - Alando Tucker 24 points, 18 rebounds

March 5, 2003 - UW 60, #14 Illinois 59 Devin Harris makes 1-of-2 FTs with 0.4 seconds left to clinch outright Big Ten title

Dec. 23, 2004 - UW 85, UNC Green. 53 UW wins a school-record 34th-straight home game

Jan. 16, 2005 - UW 62, #15 Mich. St. 59 Wisconsin overcomes 8-point deficit with 1:58 remaining to win its 38th-straight home game

Feb. 9, 2005 - UW 72, Iowa 69 UW overcomes a 13-point deficit with 12:27 remaining in the game

March 1, 2005 - UW 62, Indiana 60 Alando Tucker's putback as time expires gives UW the win

Feb. 15, 2006 - UW 78, #12 Ohio St. 73 UW overcomes a nine-point halftime deficit to beat No. 12 Ohio State

Dec. 16, 2006 - UW 89, #2 Pitt 75 Alando Tucker and Brian Butch combine for 59 points as UW beats No. 2 Pitt

Jan. 9, 2007 - UW 72, #5 Ohio St. 69 Badgers win the first matchup in school history of top-five teams

March 3, 2007 - UW 52, Michigan St. 50 Kammron Taylor's 3-pointer with 3.9 seconds left gives UW the win

Dec. 2, 2009 - UW 73, #6 Duke 69 Trevon Hughes scores 26 as UW's win clinches Big Ten's first Big Ten/ACC title

Jan. 9, 2010 - UW 73, #4 Purdue 66 Jordan Taylor (23) and Jason Bohannon (20) help end Purdue's undefeated season

Feb. 2, 2010 - UW 67, #5 Michigan State 49 Badgers end MSU's 9-0 Big Ten start

Feb. 12, 2011 - UW 71, #1 Ohio State 67 Stopped OSU's 24-0 start and UW's first win over AP No. 1 since 1962

Feb. 9, 2013 - UW 65, #2 Michigan 62 (0T) Ben Brust's half-court buzzer-beater sends game to overtime where UW wins

Nov. 19, 2013 - UW 103, North Dakota 85 UW's first 100-point game since 1995, Frank Kaminsky scores UW single-game record 43 points

Feb. 9, 2014 - UW 60, #8 Michigan State 58 Treavon Jackson hits game-winning jumper with 2.1 seconds left in Bo Ryan's 150th Big Ten win

# The Bo Ryan Years

#### Ryan has taken UW to new heights

• With 344 wins, Bo Ryan has surpassed Hall of Famer Harold "Bud" Foster (265) to become UW's all-time career wins leader. This season, Ryan also supplanted Hall of Famer Walter Meanwell (158 wins) as the school's leader in conference wins.

	Coach	Overall Record	Big Ten Record
1.	Bo Ryan (2002-present)	. 344-123 (.737)	167-67 (.714)
2.	Bud Foster (1935-59)	. 265-267 (.498)	143-182 (.440)
3.	Walter Meanwell (1912-17, '21-34)	. 246-99 (.713)	158-80 (.660)

• Ryan set the UW wins record in just 365 games and 11 seasons. Foster reached the milestone in 532 games and 25 seasons.

• Bo Ryan became the 34th NCAA coach to reach the 700-win plateau and is 1 of just 5 active Division I coaches to reach that hallowed ground. Ryan's career winning percentage of .763 is 3rd only to North Carolina's Roy Williams (.790) and Duke's Mike Krzyzewski (.765) among active coaches with 600 wins. Among all-time coaches with 600 career wins (regardless of NCAA classification), Ryan's winning percentage ranks 10th.

• Ryan tied legendary Indiana coach Branch McCracken as the 2nd-fastest coach in conference history to record 100 Big Ten wins, doing so in 140 games. Only Bob Knight did it faster (131 games).

• Ryan's .714 (167-67) win percentage in conference games is the best mark in Big Ten history, surpassing legendary Indiana coach Bob Knight (353-151, .700).

**BIG TEN RECORD** 

School

2.

3.

4.

5.

6

7.

8. Iowa

9

1. Wisconsin

Illinois

Purdue

Michigan

Minnesota

11. Northwestern

Marvland

Rutgers

Indiana

10. Nebraska

12. Penn State

Ohio State

Michigan State

Following are the Big Ten conference records

W-I

167-67

157-77

153-82

133-102

123-112

119-116

117-118

99-135

97-138

75-159

61-174

9-4

2-11

25-42

Pct.

.714

.671

.651

.566

.523

.506

.498

.423

.413

.373

.321

.260

.692

.154

since 2001-02 (records through 2/15/15).

• Indiana's Bob Knight (327) and Purdue's Ward Lambert (331) are the only coaches in Big Ten history to reach 250 wins faster than Bo Ryan, who did it in 343 games.

• Ryan won his third Big Ten Coach of the Year honor in 2013. Only Purdue's Gene Keady (7) and Indiana's Bob Knight (5) have won the honor more times than Ryan.

#### WINNINGEST BIG TEN HEAD COACHES

Following is a list of the coaches with the best all-time winning percentages in Big Ten play (min. 5 years) - through 2/15/15

Coach (School)	Yrs.	Record	Pct.
1. Bo Ryan (WIS)	14	<i>167-67</i>	.714
2. Bob Knight (IND)	29	353-151	.700
3. Thad Matta (OSU)	11	127-58	.686
Tom Izzo (MSU)	20	229-105	.686
5. Ward Lambert (PUR)	29	228-105	.685

#### ACTIVE DIVISION I HEAD COACHES WITH 600 WINS

The top 5 winning percentages among active Division I head coaches with at least 600 career victories (thru 2/16/15).

<b>Coach (Current School)</b>	<b>Yrs.</b>	<b>2014-15</b>	<b>Overali</b>	<b>Pct.</b>
1. Roy Williams (North Carolina)	27	18-7	741-197	.790
2. Mike Krzyzewski (Duke)	40	22-3	1005-309	.765
<i>3. Bo Ryan (Wisconsin)</i>	<b>31</b>	<b>23-2</b>	<b>727-226</b>	. <b>763</b>
4. Jim Boeheim (Syracuse)	39	16-9	963-328	.746
5. Rick Pitino (Louisville)	30	20-5	715-250	.741

#### **ALL-TIME HEAD COACHES WITH 650 WINS**

Following is a list of the top winning percentages among all-time head coaches with at least 650 career victories (regardless of NCAA classification - through 2/16/15. \* - active

Coa	ach (Schools) Yrs.	Record	Pct.
1.	Adolph Rupp (Kentucky) 41	876-190	.822
2.	John Wooden (Indiana St., UCLA)	664-162	.804
3.	Roy Williams (Kansas, North Carolina)*	741-197	.790
4.	Dave Robbins (Virginia Union)	713-194	.786
5.	Jerry Tarkanian (Long Beach State, UNLV, Fresno State) 31	729-201	.784
6.	Dean Smith (North Carolina)	879-254	.776
7.	Mike Krzyzewski (Army, Duke)* 40	1005-309	.765
8.	Bo Ryan (UW-Platteville, Milwaukee, Wisconsin)* 31	727-226	.763



#### **The Ryan Notebook**

- Born Dec. of 1947 in Chester, Pa.
- B.S. in business administration, Wilkes (Pa.) University, 1969
- Family: wife, Kelly; children, Megan, Will, Matt, Brenna and Mairin
- Career Record: 727-226 (31st year)
- UW Record: 344-123 (14th year)

#### **Overall Record**

#### UW pre-Bo Ryan: 1,172-1,035 (.531) UW with Bo Ryan: 344-123 (.737)

With 344 wins, Ryan is the all-time wins leader in Wisconsin history, surpassing Hall of Famer Bud Foster (265). Prior to Ryan's hire at UW in 2001-02, the Badgers had four 19-win seasons (high of 22) in 103 years.

Including this season, Ryan has now led the UW to at least 19 wins in each of his 14 seasons at UW and owns 12 seasons of 20+ wins. In fact, Ryan's teams have accounted for the 11 winningest seasons in school annals.

UW has averaged 24.7 wins per season during the Ryan era with three 30-win seasons.

# **Big Ten Record**

#### UW pre-Bo Ryan: 607-757 (.445) UW with Bo Ryan: 167-67 (.714)

In the first 96 years of Big Ten play, Wisconsin won at least 11 Big Ten games 9 times (just once from 1941-2001). Including this season, Ryan has led the Badgers to at least 11 conference wins in 12 of 14 seasons. He was the first Big Ten coach to win at least 11 league games in each of his first four years.

With 167 wins, Ryan owns the most Big Ten wins in UW history and ranks 9th on the conference's all-time list. He has led UW to a 167-67 (.714) conference record, the highest win percentage of any coach in Big Ten history.

Ryan's teams own a winning record against every other team in the Big Ten.

Ryan is the fastest coach in UW history to reach 100 Big Ten wins, doing so in 140 games. That also ties Branch McCracken as the 2nd-fastest in conference history. Only Bob Knight (131 games) did it faster.

Including last season, UW has finished among the top 4 in the Big Ten in each of Ryan's 13 seasons. That 13-year stretch of top-4 finishes equals the longest in Big Ten history (PUR had a run of 13 years, 1920-32).

#### **NCAA Tournament Record**

#### UW pre-Bo Ryan: 7 appearances / 9-6 UW with Ryan: 13 appearances / 20-13

Ryan led the Badgers to the 2014 Final Four, the school's first appearance since 2000.

Wisconsin made 7 appearances in the first 63 years of the NCAA tournament. Since Bo Ryan took over as head coach, the Badgers have earned 13 consecutive tournament bids and advanced to the Sweet 16 six times.

UW has won 20 NCAA tournament games under Ryan, surpassing the Badgers' total of 9 in the 63 years prior to Ryan.

# **Bo Ryan All-Time Coaching Record**

Year	University	Record	Pct.	Conf.	Record	Place	Postseason
1984-85	UW-Platteville	9-17	.346	WIAC	4-12	7th	
1985-86	UW-Platteville	16-11	.593	WIAC	8-8	5th	NAIA 1st Round
1986-87	UW-Platteville	14-11	.560	WIAC	6-10	T5th	
1987-88	UW-Platteville	24-5	.828	WIAC	14-2	1st	NAIA 3rd Round
1988-89	UW-Platteville	24-5	.828	WIAC	13-3	3rd	NAIA 3rd Round
1989-90	UW-Platteville	26-3	.897	WIAC	15-1	1st	NAIA 3rd Round
1990-91	UW-Platteville	28-3	.903	WIAC	13-3	2nd	NCAA Champion
1991-92	UW-Platteville	27-4	.871	WIAC	13-3	2nd	NCAA 3rd place
1992-93	UW-Platteville	24-4	.857	WIAC	13-3	T1st	NCAA Quarterfinals
1993-94	UW-Platteville	23-5	.821	WIAC	13-3	2nd	NCAA Sweet 16
1994-95	UW-Platteville	31-0	1.000	WIAC	16-0	1st	NCAA Champion
1995-96	UW-Platteville	23-3	.885	WIAC	15-1	1st	NCAA 2nd Round
1996-97	UW-Platteville	24-3	.888	WIAC	14-2	1st	NCAA 2nd Round
1997-98	UW-Platteville	30-0	1.000	WIAC	16-0	1st	NCAA Champion
1998-99	UW-Platteville	30-2	.938	WIAC	15-1	1st	NCAA Champion
1999-00	UW-Milwaukee	15-14	.517	MCC	6-8	T4th	
2000-01	UW-Milwaukee	15-13	.536	MCC	7-7	5th	
2001-02	Wisconsin	19-13	.594	Big Ten	11-5	T1st	NCAA 2nd Round
2002-03	Wisconsin	24-8	.750	Big Ten	12-4	1st	NCAA Sweet 16
2003-04	Wisconsin	25-7	.781	Big Ten	12-4	T2nd	NCAA 2nd Round
2004-05	Wisconsin	25-9	.735	Big Ten	11-5	3rd	NCAA Elite Eight
2005-06	Wisconsin	19-12	.613	Big Ten	9-7	T4th	NCAA 1st Round
2006-07	Wisconsin	30-6	.833	Big Ten	13-3	2nd	NCAA 2nd Round
2007-08	Wisconsin	31-5	.861	Big Ten	16-2	1st	NCAA Sweet 16
2008-09	Wisconsin	20-13	.606	Big Ten	10-8	T4th	NCAA 2nd Round
2009-10	Wisconsin	24-9	.727	Big Ten	13-5	4th	NCAA 2nd Round
2010-11	Wisconsin	25-9	.735	Big Ten	13-5	3rd	NCAA Sweet 16
2011-12	Wisconsin	26-10	.722	Big Ten	12-6	4th	NCAA Sweet 16
2012-13	Wisconsin	23-12	.657	Big Ten	12-6	4th	NCAA 2nd Round
2013-14	Wisconsin	30-8	.789	Big Ten	12-6	2nd	NCAA Final Four
2014-15	Wisconsin	23-2	.920	Big Ten	11-1		
Career rec	ord (31 seasons)	727-226	.763				
	UW (14 seasons)	344-123	.737	Big Ten	167-67	.714	

# **BO RYAN ERA AT WISCONSIN (2002-15)**

#### **COACH OF THE YEAR HONORS**

• 2002 Big	Ten	Conference
------------	-----	------------

- 2003 Big Ten Conference
- 2003 NABC District 11
- 2004 Guardian of the Game
- 2007 Clair Bee National
- 2007 Rupp Cup National
- 2008 Jim Phelan National
- 2008 NABC District 11
- 2013 Big Ten Conference • 4-time NABC Division III
- National (UW-Platteville)
- 6-time Wis. Intercollegiate
   Athletic Conf. (UW-Plattevill)

# NBA PLAYERS

• Brian Bulch (2010)	
	Denver
• Devin Harris (2005-preser	nt)
Dallas, New Jersey, Utah,	Atlanta
Marcus Landry (2009-13)	

New York, Boston, L.A. Lakers • Jon Leuer (2011-Present)

# Milwaukee, Cleveland, Memphis

• Kirk Penney (2004)

- Miami • Greg Stiemsma (2010-present) Boston, Minnesota,
- New Orleans, Toronto
- Alando Tucker (2008-10)

#### Phoenix, Minnesota

BO RYAN VS. THE BIG TEN											
School	Overall	Home	Away	Neutral							
Illinois	19-11	10-3	6-6	3-2							
Indiana	20-4	11-0	7-3	2-1							
lowa	19-7	11-1	7-5	1-1							
Maryland	2-2	1-0	0-1	1-1							
Michigan	17-6	9-1	7-5	1-0							
Michigan State	14-12	9-2	2-8	3-2							
Minnesota	18-6	10-1	6-5	2-0							
Nebraska	6-1	3-0	3-1	0-0							
Northwestern	18-5	10-1	8-4	0-0							
Ohio State	15-11	9-2	5-5	1-4							
Penn State	20-4	11-0	9-3	0-1							
Purdue	10-10	7-3	3-7	0-0							
Rutgers	2-1	1-0	1-1	0-0							

#### AP ALL-AMERICANS

2003	Kirk Penney (Hon. Men.)
2004	Devin Harris (2nd)
2007	Alando Tucker (1st)
2011	Jordan Taylor (2nd)
	Jon Leuer (Hon. Men.)
2012	Jordan Taylor (Hon. Men.)

#### FIRST-TEAM ALL-BIG TEN

- 2002 Kirk Penney 2003 Kirk Penney
- 2004 Devin Harris\*
- 2005 Mike Wilkinson
- 2006 Alando Tucker
- 2007 Alando Tucker'
- 2008 Brian Butch 2011 Jon Leuer
- Jordan Taylor
- 2012 Jordan Taylor
- 2014 Frank Kaminsky
  - \* Big Ten Player of the Year

#### **Career Highlights**

- Career record of 719-225 (.761) 3rd-highest winning pct. of any active Division I coach with at least 600 wins
- Became the 34th coach in NCAA history to reach 700 career wins
- Is a member of five Halls of Fame: Pennsylvania Sports HOF, Delaware County (Pa.) Sports HOF, Wilkes College Athletic HOF, Wisconsin Basketball Coach Association (WBCA) HOF and Wisconsin Intercollegiate Athletic Conference (WIAC) HOF
- Has won 11 conference titles in 30 seasons
- 13-year overall record of 331-122 (.731) at UW
- Big Ten record of 156-66 (.703) the best conference winning pct. in Big Ten history (min. 5 years coached)
- Has coached UW to the 10 highest single-season win totals in school history, including school-record 31 wins in 2007-08
- One of just 12 coaches with 150 Big Ten wins
- Tied Branch McCracken as the second-fastest coach to win 100 Big Ten games, doing so in 140 games (Bob Knight did it in 131 games)
- Winningest coach in UW history with 316 overall wins and ranks second in UW annals with 156 Big Ten wins (school record is 158)
- Has led UW to the NCAA tournament in each of his 13 seasons (6 NCAA Sweet 16s, 2 Elite Eights and the 2013 Final Four)
- 20 career NCAA tournament wins are most in UW history
- One of just three coaches to lead their team to the NCAA tournament in each of first 13 seasons
- UW has never finished lower than fourth in the Big Ten standings in 13 seasons under Ryan, equaling the conference's longest such streak (Purdue 13, 1920-32)
- Led UW to three Big Ten titles (2002, 2003, 2008)
- Guided UW to 2 Big Ten tournament titles (2004, 2008)
- One of four coaches in Big Ten history to win conference titles in each of his first two seasons
- Led the Badgers to first back-to-back conference titles since 1923 and 1924
- Only coach in Big Ten history to win at least 11 conference games in each of his first four seasons
- Led UW to first No. 1 ranking in school history (2/19/07)
- Guided UW to just its second-ever win over AP No. 1 team with 71-67 victory over Ohio State on Feb. 12, 2011
- Has coached five players to All-America mention and 11
   first-team All-Big Ten honorees
- · Seven of his UW players have reached the NBA
- Has led UW to 195-21 (.903) home record, including 97-14 (.874) in Big Ten home contests
- Has also led UW to the most road wins (75) and best road win percentage (.517) in the Big Ten
- UW has led the Big Ten in attendance in eight of the last 10 seasons and has finished among the nation's top seven in each of Ryan's 12 years
- Wisconsin has finished among the nation's top 10 in scoring defense in nine of the last 11 years, leading the NCAA in 2008 and 2012
- All-time highest winning percentage in Division III history (353-76, .822)
- Led UW-Platteville to four Div. III national titles
- Coached Team USA in the World University Games to a bronze medal in the summer of 2009 in Serbia



# **PLAYER PROFILE**

► Seeing an average of 8.1 minutes per game from off the bench, while averaging 2.5 points and 1.4 rebounds.

► New to the lead reserve guard role since senior Traevon Jackson suffered a foot injury, Showalter is averaging 37.5% FG shooting (15-40) so far this season.

► Has played 9+ minutes in 10 games this season, including 5 of the last 8 games.

Has made the most of his time, scoring 5+ points in 6 of the 10 games he has played 9+ minutes.

Prior to redshirting his sophomore season, averaged 6.7 minutes per game as a true freshman. Finished the 2012-13 season averaging 1.7 points and 1.0 rebounds per game, while also tallying 12 assists and 7 steals.

#### 2014-15 TOP PERFORMANCES

Scored a career-high 9 points (3-4 FG), while also adding 2 assists and 2 steals in 14 minutes vs. Indiana (2/3).

▶ Played a season-high 18 minutes vs. Iowa (1/20), adding 5 points, 3 rebounds, 2 assists and 1 steal in UW's win.

► Contributed 10 key minutes at Michigan (1/24) when UW ran into foul trouble. Finished with 3 rebounds and 1 assist.

- ▶ Tied season-high 7 points; also 2 steals vs. UAB (11/26).
- Scored a season-high 7 points on 3-for-5 shooting vs. Chattanooga (11/16).

# ZAK SHOWALTER

#### SHOWALTER'S CAREER AT A GLANCE

• Has played in 43 career games, including 22 games as a true freshman in 2012-13 and 18 games so far this season

• Averaged 6.7 minutes per game as a true freshman and finished the season 2012-13 season averaging 1.7 points and 1.0 rebounds per game, while totalling 12 assists and 7 steals

CADEED INCHS

• So far this season, averaging 8.1 minutes per game and posting an average of 2.5 points and 1.4 rebounds per game. Has 10 assists, 8 steals and 4 blocks

R-Sophomore 
Guard
6-2 
185 
Germantown, Wis.

	CAREER HIGHS	
POINTS:	9 vs. Indiana (2/3/15)	
FIELD GOALS:	3 (4x) MR vs. Indiana (2/3/15)	5+ P
FG ATTEMPTS:	6 vs. Iowa (1/20/15)	10+
3-POINT FGS:	1 (3x) MR vs. Iowa (1/20/15)	3+ R
3-POINT FGAS:	3 vs. Northwestern (2/7/15)	2+ A
FREE THROWS:	4 vs. Nicholls (12/13/14)	2+ S
FT ATTEMPTS:	5 vs. California (12/2/12)	CHA
REBOUNDS:	4 (4x) MR at Rutgers (1/11/15)	LED
ASSISTS:	3 (2x) MR vs. Green Bay (12/12/12)	LED
BLOCKS:	1 (5x) MR vs. Northwestern (2/7/15)	
STEALS:	2 (4x) MR vs. Indiana (2/3/15)	
MINUTES:	23 vs. Green Bay (12/12/12)	

	SEASON	CAREER
5+ POINTS:	6	10
10+ POINTS:	0	0
3+ REBOUNDS:	5	9
2+ ASSISTS	4	9
2+ STEALS:	2	4
CHARGES TAKEN:	4	4
LED UW IN POINTS:	0	0
LED UW IN ASSISTS:	0	0

SUPERLATIVES

#### 2014-15 GAME-BY-GAME STATS

				Tota	al I	3-Point	ers	Free th	rows		Rebou	nds								
Opponent	Date	gs	min	fg-fga	pct	3fg-fga	pct	ft-fta	pct	off	def	tot	avg	pf	а	t/o	bik	stl	pts	avg
NORTHERN KENTUCKY	11/14/14		11	0-1	.000	0-1	.000	1-2	.500	0	4	4	4.0	0	2	1	1	1	1	1.0
CHATTANOOGA	11/16/14		11	3-5	.600	0-1	.000	1-2	.500	0	0	0	2.0	4	0	0	0	0	7	4.0
GREEN BAY	11/19/14		2	0-0	.000	0-0	.000	2-2	1.000	0	0	0	1.3	1	0	0	0	0	2	3.3
BOISE STATE	11/22/14		3	0-1	.000	0-1	.000	0-0	.000	0	1	1	1.3	0	1	0	0	0	0	2.5
vs UAB	11/26/14		12	2-3	.667	0-0	.000	3-3	1.000	1	0	1	1.2	4	0	0	0	2	7	3.4
vs Georgetown	11/27/14		3	0-0	.000	0-0	.000	2-2	1.000	1	0	1	1.2	0	0	0	0	0	2	3.2
vs Oklahoma	11/28/14		1	0-2	.000	0-1	.000	0-0	.000	0	1	1	1.1	0	0	0	0	0	0	2.7
at Milwaukee	12/10/14		14	3-5	.600	0-0	.000	0-0	.000	0	2	2	1.3	1	0	0	1	0	6	3.1
NICHOLLS STATE	12/13/14		12	1-1	1.000	0-0	.000	4-4	1.000	1	0	1	1.2	3	0	0	1	1	6	3.4
at California	12/22/14		2	0-0	.000	0-0	.000	0-0	.000	0	0	0	1.1	0	0	0	0	0	0	3.1
PENN STATE	12/31/14		2	0-0	.000	0-0	.000	1-2	.500	0	0	0	1.0	0	0	0	0	0	1	2.9
at Northwestern	01/04/15		2	0-0	.000	0-0	.000	2-2	1.000	0	1	1	1.0	0	0	0	0	0	2	2.8
at Rutgers	01/11/15		7	0-1	.000	0-0	.000	2-2	1.000	2	2	4	1.2	1	0	1	0	0	2	2.8
NEBRASKA	01/15/15		9	0-2	.000	0-1	.000	0-0	.000	1	0	1	1.2	2	0	0	0	1	0	2.6
IOWA	01/20/15		18	2-6	.333	1-2	.500	0-0	.000	2	1	3	1.3	1	2	0	0	1	5	2.7
at Michigan	01/24/15		10	0-0	.000	0-0	.000	0-0	.000	1	2	3	1.4	0	1	0	0	0	0	2.6
at Iowa	01/31/15		8	1-1	1.000	0-0	.000	0-0	.000	0	1	1	1.4	1	2	0	0	0	2	2.5
INDIANA	02/03/15		14	3-4	.750	0-1	.000	3-3	1.000	0	0	0	1.3	2	2	1	0	2	9	2.9
NORTHWESTERN	02/07/15		18	0-4	.000	0-3	.000	0-0	.000	1	1	2	1.4	1	0	0	1	0	0	2.7
at Nebraska	02/10/15		8	0-3	.000	0-1	.000	0-0	.000	2	1	3	1.5	1	0	0	0	0	0	2.6
ILLINOIS	02/15/15		4	0-1	.000	0-0	.000	0-0	.000	1	0	1	1.4	1	0	0	0	0	0	2.5
Totals		0	171	15-40	.375	1-12	.083	21-24	.875	13	17	30	1.4	23	10	3	4	8	52	2.5

#### **GET TO KNOW ZAK**

- One of the most athletic players on the team, known for energy and spirited play off the bench.
- Capable of producing highlight plays when on the court, as seen by his SportsCenter Top 10, put-back dunk vs. UAB (11/26/14).
- Entered the Wisconsin program as a walk-on, but subsequently earned a scholarship.
- Won the Wisconsin state championship as a prep at Germantown, playing for his father, Steve, who served as his high school coach and also played for Bo Ryan at UW-Platteville ('85-89).
- Earned Wisconsin Basketball Coaches' Association and AP first-team all-state honors during his senior season at Germantown, averaging 22 points, 5.5 assists and 4 rebounds per game.
- Finished his school career as Germantown's all-time leading scorer.
- Has one brother, Jake, who is currently a freshman on the North Dakota State basketball team.

# NIGEL HAYES

Hayes' complete bio

#### PLAYER PROFILE

▶ Ranks 2nd on the team in rebounds (6.2), 3rd in points (12.4). Leads UW in steals (21) and 2nd in blocks (12); 2nd on team in FG% (.528), ranks 6th in the Big Ten.

► Has tallied his first four career double-doubles this season: 15pts, career-high 13reb vs. Chattanooga; careerhigh 25pts, 11reb vs. Green Bay; 17pts, career-high 13reb at Cal; 15pts, 10reb, career-high 5ast at Rutgers.

▶ Did not attempt a single 3-point field goal last season, but is 19-for-47 (.404) so far from distance this season.

► Hayes has scored in double figures in 8 of the last 9 games and a total of 18 times on the season, including a career-high 25 points vs. Green Bay.

▶ In Big Ten play, Hayes has increased his scoring production, averaging 12.9 ppg and shooting 50.5% FG (48-95) and 47.8% 3FG (11-23).

▶ 2nd on the team in free throw attempts (83-114, .728).

► Named the 2014 Big Ten Sixth Man of the Year, just the second UW player to earn the honor in school history.

► The 2014 All-Big Ten Freshman Team honoree and four-time Big Ten Freshman of the Week became the first Badgers player to earn the weekly award multiple times.

Hayes appeared in all 38 games and averaged 7.7 points and 2.8 rebounds per game in 17.7 minutes per game last season. He increased his scoring average to 9.8 ppg during Big Ten play, shooting 54.6% from the field.

► Hayes scored in double figures 12 times last season, including a then-career-high 19 points in his first-ever Big Ten game at Northwestern. His 164 free throw attempts ranked second on the team and were the most-ever by a UW freshman. He also led UW with 32 steals and was third with 20 blocks.

# **2014-15 TOP PERFORMANCES**

 Kaminsky sidelined, Hayes stepped up to tally 15 points, 10 rebounds and a career-high 5 assists at Rutgers (1/11).

Racked up a team-high 21 points (7-9 FG, 2-3 3PT, 5-6 FT), plus 3 assists and 2 rebounds vs. Penn State (12/31).

► Led the Badgers with both a game-high 17 points and career-high 13 rebounds for a double-double at Cal (12/22).

► Had 15 points (5-7 FG, 1-1 3PT, 4-5 FT) and 7 rebounds in UW's 68-65 comeback win over Georgetown (11/27).

► Scored a career-high 25 points on 8-for-11 shooting, including 2-for-2 from 3-point range, to go with 11 rebounds against Green Bay (11/19/14).

► Tallied 15 points and a career-high 13 rebounds vs. Chattanooga (11/16/14) for his first career double-double.

#### HAYES' CAREER AT A GLANCE

 Earned 2014 Big Ten Sixth Man of the Year honors, named to Big Ten All-Freshman Team
 Has appeared in 63 career games with 25 career starts

#### **CAREER HIGHS**

POINTS: 25 vs. Green Bay (11/19/14) FIELD GOALS: 8 (2x) MR vs. Green Bay (11/19/14) FG ATTEMPTS: 13 at Cal (12/22/14) 3-POINT FGS: 2 (4x) MR vs. Illinois (2/15/15) 3-POINT FGAS: 4 at Rutgers (1/11/15) FREE THROWS: 13 vs. Eastern Kentucky (12/14/13) FT ATTEMPTS: 17 vs. Eastern Kentucky (12/14/13) REBOUNDS: 13 (2x) MR at Cal (12/22/14) ASSISTS: 5 at Rutgers (1/11/15) BLOCKS: 3 vs. Prairie View A&M (12/28/13) 3 vs. UAB (11/26/14) STEALS: MINUTES: 42 at Michigan (1/24/15)

• Earned Big Ten Freshman of the Week four times last season (Dec. 30, Jan. 6, Feb. 10, Feb. 17). Also became the first player in conference history to earn back-to-back Big Ten Freshman of the Week honors on multiple occasions

Sophomore 
Forward

6-8 = 235 = Toledo, Ohio

SUPERLATIVES												
SEASON CAREER												
10+ POINTS:	18	30										
20+ POINTS:	2	2										
DOUBLE-DOUBLES:	4	4										
5+ REBOUNDS:	18	26										
5+ FTAS:	13	28										
2+ STEALS:	5	15										
2+ BLOCKS:	3	7										
LED UW IN POINTS:	4	7										
LED UW IN REBOUNDS:	9	10										
CHARGES TAKEN:	2	3										

#### 2014-15 GAME-BY-GAME STATS

				ı																
•	<b>.</b> .			Tota	- 1	3-Poin		Free th			Rebou									
Opponent	Date	gs *	min	fg-fga	pct	3fg-fga	pct	ft-fta	pct	off	def	tot	avg	pf	<u>a</u>	t/o	blk		pts	avg
NORTHERN KENTUCKY	11/14/14		29	3-6	.500	0-1	.000	0-0	.000	2	8	10	10.0	1	2	1	2	1	6	6.0
CHATTANOOGA	11/16/14		30	4-9	.444	1-2	.500	6-9	.667	5	8	13	11.5	1	2	1	1	1	15	10.5
GREEN BAY	11/19/14		34	8-11	.727	2-2	1.000	7-11	.636	2	9	11	11.3	0	1	1	1	0	25	15.3
BOISE STATE	11/22/14	*	32	4-6	.667	1-3	.333	6-6	1.000	1	4	5	9.8	0	2	0	0	1	15	15.3
vs UAB	11/26/14		30	3-6	.500	0-2	.000	3-6	.500	1	4	5	8.8	1	4	0	1	3	9	14.0
vs Georgetown	11/27/14	*	37	5-7	.714	1-1	1.000	4-5	.800	3	4	7	8.5	1	1	3	0	0	15	14.2
vs Oklahoma	11/28/14	*	32	5-10	.500	0-3	.000	0-0	.000	1	6	7	8.3	4	1	1	1	1	10	
DUKE	12/03/14	*	23	1-5	.200	0-1	.000	2-3	.667	1	1	2	7.5	4	0	1	0	2	4	12.4
at Marquette	12/06/14	*	36	2-8	.250	1-3	.333	0-0	.000	3	6	9	7.7	0	3	2	2	1	5	11.6
at Milwaukee	12/10/14	*	26	6-8	.750	0-1	.000	1-1	1.000	3	4	7	7.6	2	0	1	0	1	13	11.7
NICHOLLS STATE	12/13/14	*	24	5-5	1.000	1-1	1.000	1-4	.250	2	6	8	7.6	2	0	1	0	1	12	11.7
at California	12/22/14	*	35	6-13	.462	0-2	.000	5-5	1.000	2	11	13	8.1	3	1	1	0	0	17	12.2
BUFFALO	12/28/14	*	32	4-8	.500	1-2	.500	0-0	.000	3	1	4	7.8	3	2	0	0	0	9	11.9
PENN STATE	12/31/14	*	31	7-9	.778	2-3	.667	5-6	.833	1	1	2	7.4	1	3	1	1	0	21	12.6
at Northwestern	01/04/15	*	28	5-5	1.000	0-0	.000	0-1	.000	0	2	2	7.0	0	3	2	0	0	10	12.4
PURDUE	01/07/15	*	35	1-5	.200	1-3	.333	4-4	1.000	1	4	5	6.9	3	2	2	2	1	7	12.1
at Rutgers	01/11/15	*	38	6-12	.500	2-4	.500	1-4	.250	4	6	10	7.1	2	5	0	0	0	15	12.2
NEBRASKA	01/15/15	*	33	4-10	.400	1-3	.333	4-6	.667	1	6	7	7.1	1	4	0	0	0	13	12.3
IOWA	01/20/15	*	32	5-9	.556	0-1	.000	6-8	.750	3	2	5	6.9	0	1	0	0	1	16	12.5
at Michigan	01/24/15	*	42	3-10	.300	1-2	.500	3-3	1.000	3	2	5	6.9	1	3	2	0	2	10	12.4
at lowa	01/31/15	*	36	6-10	.600	1-1	1.000	1-3	.333	2	0	2	6.6	2	3	3	0	2	14	12.4
INDIANA	02/03/15	*	35	5-5	1.000	1-1	1.000	5-6	.833	0	0	0	6.3	2	3	2	1	0	16	
NORTHWESTERN	02/07/15	*	33	2-7	.286	0-0	.000	7-8	.875	3	5	8	6.4	1	2	2	0	0	11	12.5
at Nebraska	02/10/15	*	34	0-6	.000	0-3	.000	8-10	.800	1	4	5	6.3	4	1	1	0	2	8	12.3
ILLINOIS	02/15/15		34	4-7	.571	2-2	1.000	4-5	.800	3	1	4	6.2	3	2	2	0	1	14	12.4
Totals		25	811	104-197	.528	19-47	.404	83-114	.728	51	105	156	6.2	42	51	30	12	21	310	12.4

#### **GET TO KNOW NIGEL**

- ESPN Top-100 recruit averaged 15.4 points, 8.7 rebounds, 4.3 assists and 2.2. blocks per game during senior season at Whitmer High School in Toledo, Ohio
- Comes from a family of avid Ohio State fans; brother, Kenny, played football for Buckeyes
- Played football growing up until his senior year of high school
- Has a playful, comical personality that rubs off on teammates
- Enjoys random facts and trivia; his self-proclaimed "BARZ" rap group also features Sam Dekker
- Major is undecided

CARFFR

37

2

17

22

16

24

9

48

2

12

# **TRAEVON JACKSON**

Senior 
Guard 6-3 = 207 Westerville, Ohio

Jackson's complete bio

## **PLAYER PROFILE**

Injured right foot at Rutgers (1/11). Underwent surgery Jan. 15; initial rehab process set to begin 2-3 weeks after.

Prior to his injury at Rutgers, led UW with 49 assists this season, while also averaging 9.4 ppg and 1.7 rpg.

Nearly perfect at the free throw line (35-41, .854), while Þ also shooting 45.6% from the floor.

Scored a career-high 25 points on 7-for-12 shooting (3-5 3FG and 8-8 FTs) against Duke (12/3).

Jackson established himself as one of the better point guards in the Big Ten last season earning 2014 All-Big Ten honorable mention. Led the Badgers with 151 assists, the fourth-highest single-season total in school history. His 1.8 assist-to-turnover ratio ranked sixth in the Big Ten.

Stepped up his game in the 2014 NCAA tournament, ► averaging 12.6 points, 5.2 rebounds and 4.2 assists en route to earning All-Region honors

Improved his 3-point field goal percentage from 29.3% as a sophomore to 38.2% in his junior season, the secondlargest increase among Big Ten players.

Needs just 10 more assists to pass Mark Vershaw ► ('98-01) for 7th in program history.

Has connected on four game-winning or game-tying shots in the final minute during his career: made gamewinning jumper with 2.1 seconds left in win over Minnesota (1/26/13), hit the game-tying 3-pointer with 29 seconds left to force overtime in a win over Iowa (2/6/13), drained a 25-foot 3-pointer as time expired to win at Penn State (3/10/13) and knocked down a game-winning 12-foot jumper with 2.1 seconds left to beat Michigan State (2/9/14).

The son of Ohio State and NBA All-Star Jimmy Jackson, Traevon has trained in each of the last few summers in Ohio with Trey Burke and MSU's Travis Trice among others.

Traveled on a basketball and faith mission trip with ► Athletes in Action to the Philippines in the summer of 2014.

#### 2014-15 TOP PERFORMANCES

Scored 13 points, 11 in the second half alone, plus 2 rebounds, 2 assists and 2 steals vs. Purdue (1/7).

Poured in a career-high 25 points (7-12 FG), including three 3-pointers, which tied a career high, vs. Duke (12/4). Trae scored 17 of his points in the second half alone.

Tied career-highs with 8 assists and 3 steals, while also scoring 13 points in the Battle 4 Atlantis championship game against Oklahoma (11/28).

#### 2013-14 TOP PERFORMANCES

- Tallied 10 points & 5 assists in Elite 8 vs. Arizona (3/29).
- 16 points (9-11 FT) vs. Oregon (3/22) in Round of 32.

#### **JACKSON'S CAREER AT A GLANCE**

- Named a 2014 honorable mention All-Big Ten honoree (M)
- Earned 2014 NCAA All-West Region Team honors
- Has played in 107 career games (84 starts)
- 37 career double-digit scoring games

**CAREER HIGHS** POIN<sup>®</sup> FIELD FG AT 3-P0I 3-P0I FREE FT AT REBO ASSIS BI OC

Tournament Team honors									
<ul> <li>Named to the 2013 Big Ten Tournament All-</li> </ul>									
Tournament Team after averaging 11.0 ppg and									
3.0 rpg during the three games									
SUPERLATIVES									

SEASON

Ranks 8th in UW history 302 career assists.

Vershaw ('98-01) for 7th in program history.

Needs just 10 more assists to pass Mark

Earned 2013 Cancun Challenge All-

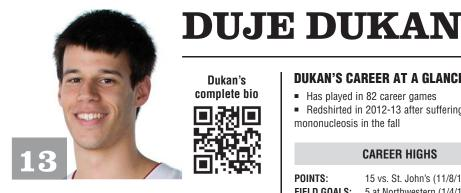
POINTS:	25 vs. Duke (12/3/14)		SE
FIELD GOALS:	9 at Indiana (1/14/14)	10+ POINTS:	6
FG ATTEMPTS:	14 vs. Arizona (3/29/14)	20+ POINTS:	1
3-POINT FGS:	3 (3x) MR vs. Duke (12/3/14)	2+ MADE 3-POINTERS:	2
3-POINT FGAS:	6 at Minnesota (2/14/13)	5+ ASSISTS:	5
FREE THROWS:	9 (2x) MR vs. Oregon (3/22/14)	5+ REBOUNDS:	0
FT ATTEMPTS:	11 (2x) MR vs. Oregon (3/22/14)	2+ STEALS:	6
REBOUNDS:	10 vs. West Virginia (11/27/13)	LED UW IN POINTS:	1
ASSISTS:	8 (3x) MR vs. Oklahoma (11/28/14)	LED UW IN ASSISTS:	8
BLOCKS:	2 vs. Saint Louis (11/26/13)	LED UW IN REBOUNDS:	0
STEALS:	3 (5x) MR at Milwaukee (12/10/14)	CHARGES TAKEN:	0
MINUTES:	43 vs. Iowa (2/06/13)		

# 2014-15 GAME-BY-GAME STATS

				Total		3-Poin	ters	Free th	rows		Rebou	nds								
Opponent	Date	gs	min	fg-fga	pct	3fg-fga	pct	ft-fta	pct	off	def	tot	avg	pf	a	t/o	bik	sti	pts	avg
NORTHERN KENTUCKY	11/14/14	*	27	2-7	.286	1-2	.500	4-4	1.000	0	1	1	1.0	1	1	0	0	0	9	9.0
CHATTANOOGA	11/16/14	*	24	6-10	.600	0-1	.000	4-4	1.000	0	1	1	1.0	1	3	0	0	0	16	12.5
GREEN BAY	11/19/14	*	26	1-4	.250	0-0	.000	2-2	1.000	0	0	0	0.7	1	5	2	0	2	4	9.7
BOISE STATE	11/22/14	*	27	5-7	.714	1-2	.500	0-0	.000	0	3	3	1.3	1	5	2	0	0	11	10.0
vs UAB	11/26/14	*	20	2-6	.333	0-3	.000	0-0	.000	0	2	2	1.4	1	0	0	0	2	4	8.8
vs Georgetown	11/27/14	*	17	0-2	.000	0-0	.000	2-2	1.000	1	2	3	1.7	4	0	3	0	0	2	7.7
vs Oklahoma	11/28/14	*	29	6-12	.500	1-4	.250	0-1	.000	0	1	1	1.6	3	8	3	0	3	13	8.4
DUKE	12/03/14	*	32	7-12	.583	3-5	.600	8-8	1.000	0	1	1	1.5	3	2	2	0	0	25	10.5
at Marquette	12/06/14	*	32	3-10	.300	0-5	.000	1-2	.500	0	0	0	1.3	3	2	3	0	1	7	10.1
at Milwaukee	12/10/14	*	26	4-6	.667	0-1	.000	1-2	.500	0	2	2	1.4	0	3	0	0	3	9	10.0
NICHOLLS STATE	12/13/14	*	24	2-4	.500	1-3	.333	2-2	1.000	0	1	1	1.4	2	2	3	1	1	7	9.7
at California	12/22/14	*	29	1-6	.167	0-1	.000	0-0	.000	1	3	4	1.6	1	4	3	0	1	2	9.1
BUFFALO	12/28/14	*	33	3-9	.333	0-0	.000	0-0	.000	0	4	4	1.8	0	5	1	1	1	6	8.8
PENN STATE	12/31/14	*	31	4-6	.667	2-2	1.000	6-6	1.000	0	2	2	1.8	2	1	3	1	2	16	9.4
at Northwestern	01/04/15	*	29	3-11	.273	1-4	.250	1-1	1.000	0	2	2	1.8	1	6	1	0	0	8	9.3
PURDUE	01/07/15	*	33	5-8	.625	0-2	.000	3-5	.600	0	2	2	1.8	1	2	1	0	2	13	9.5
at Rutgers	01/11/15	*	26	3-5	.600	0-0	.000	1-2	.500	0	0	0	1.7	0	0	1	0	0	7	9.4
Totals		17	465	57-125	.456	10-35	.286	35-41	.854	2	27	29	1.7	25	49	28	3	18	159	9.4

#### GET TO KNOW TRAEVON

- Father, Jim Jackson, was the fourth overall pick in the 1992 NBA Draft and played 14 seasons for 12 different teams
- AAU teammates with Trey Burke (Michigan; Utah Jazz) and Jared Sullinger (Ohio State; Boston Celtics)
- Converted 2-guard never played PG until his sophomore season at UW
- Endeared himself to the Badgers coaching staff early on with his defensive intensity
- A gym-rat, Jackson is consistently the last player off the court following the team's practices
- Lives with UW football player Ethan Hemer



# PLAYER PROFILE

During three-game Battle 4 Atlantis tournament. averaged 10.6 ppg on 58.8% FG and 54.5% 3FG shooting, while also hauling down 4.0 rpg (11/26-28).

Dukan's

Scored in double figures twice during the Battle ► 4 Atlantis, including 13 points and 6 rebounds in the championship game vs. Oklahoma. Had just one doubledigit scoring game prior to the tournament.

Regained a fourth year of competition but was withheld from the first 2 games of the season per NCAA rules due to exhibition participation during redshirt season of 2012-13.

Appeared in all 38 games off the bench last season. averaging 2.8 points and 1.5 rebounds per game. Bookended last season with a career-high 15 points and 5 rebounds in the opener vs. St. John's and 8 points, 5 rebounds in the Final Four vs. UK.

► Dukan earned his undergraduate degree in international studies in May of 2014 and is currently pursuing a master's degree in educational leadership and policy.

 Last season, Dukan set career highs in points (15) and then-record for minutes played (21) against St. John's (Nov. 8) in last season's opener. Dukan went 2-for-3 from 3-point range and 5-for-6 at the line that night.

# 2014-15 TOP PERFORMANCES

Chicago-land native had a season-high 14 points (5-7 FG, 2-3 3FG), plus 4 rebounds, 2 assists at Northwestern (1/4).

► Tallied 6 points and matched a career-high with 7 rebounds in 16 minutes off the bench vs. Nicholls (12/13).

Drained a career-high three 3-point FGs (3-5 3FG) and ► scored a season-high 13 points, plus 6 rebounds in a careerhigh 33 minutes played, to help UW top Oklahoma in the Battle 4 Atlantis championship game (11/28).

A perfect 2-for-2 from 3-point range to score 8 points and added 3 rebounds in 21 minutes to help UW complete a second-half comeback, 68-65 win vs. Georgetown (11/27).

▶ Finished with 11 points and 3 rebounds vs. UAB (11/26).

# 2013-14 TOP PERFORMANCES

Tallied 5 points in the Sweet 16 vs. Baylor (3/27), chip-► ping in a rebound and an assist.

Tallied 7 points and 3 rebounds in Big Ten opener at ► Northwestern (1/2).

Scored 7 points and added 3 rebounds against Saint Louis (11/27) in the semifinals of the 2013 Cancun Challenge.

Set career highs in points (15) against St. John's (11/8) in the season opener. Went 2-for-3 from 3-point range and 5-for-6 at the line that night.

# **DUKAN'S CAREER AT A GLANCE**

- Has played in 82 career games
- Redshirted in 2012-13 after suffering from mononucleosis in the fall

#### **CAREER HIGHS**

POINTS:	15 vs. St. John's (11/8/13)
FIELD GOALS:	5 at Northwestern (1/4/15)
FG ATTEMPTS:	8 vs. Boise State (11/22/14)
3-POINT FGS:	3 vs. Oklahoma (11/28/14)
3-POINT FGAS:	6 vs. Boise State (11/22/14)
3-POINT FGS:	3 vs. Oklahoma (11/28/14)
3-POINT FGAS:	6 vs. Boise State (11/22/14)
FREE THROWS:	5 vs. St. John's (11/8/13)
FT ATTEMPTS:	6 vs. St. John's (11/8/13)
REBOUNDS:	7 (2x) MR vs. Nicholls (12/13/14)
ASSISTS:	3 at Michigan (1/24/15)
BLOCKS:	1 (3x) MR vs. Nebraska (1/15/15)
STEALS:	2 (2x) MR vs. Oklahoma (11/28/14)
MINUTES:	33 vs. Oklahoma (11/28/14)

Regained a fourth year of competition but was withheld from the first 2 games of the season per NCAA rules due to exhibition participation during his redshirt season of 2012-13

R-Senior - Forward 6-10 = 218 = Deerfield, Ill.

#### **SUPERLATIVES**

	054000	
	SEASON	CAREER
10+ POINTS:	4	5
20+ POINTS:	0	0
2+ 3-POINTERS MADE:	5	7
5+ REBOUNDS:	5	7
5+ FTAS:	2	3
2+ STEALS:	1	2
CHARGES TAKEN:	2	3

#### 2014-15 GAME-BY-GAME STATS

			1	1				1				1							
			Tota		3-Poin		Free th			Rebou									
Opponent	Date gs	min	fg-fga	pct	3fg-fga	pct	ft-fta	pct	off	def	tot	avg	pf	a	_	blk		pts	avg
GREEN BAY	11/19/14	16	2-3	.667	1-2	.500	0-2	.000	1	5	6	6.0	1	0	0	0	0	5	5.0
BOISE STATE	11/22/14	20	2-8	.250	1-6	.167	0-0	.000	0	1	1	3.5	1	1	0	0	1	5	5.0
vs UAB	11/26/14	27	4-7	.571	1-4	.250	2-5	.400	1	2	3	3.3	0	0	3	0	1	11	7.0
vs Georgetown	11/27/14	21	2-3	.667	2-2	1.000	2-3	.667	1	2	3	3.3	3	1	1	0	1	8	7.3
vs Oklahoma	11/28/14	33	4-7	.571	3-5	.600	2-2	1.000	0	6	6	3.8	2	2	0	0	2	13	8.4
DUKE	12/03/14	18	2-6	.333	1-3	.333	0-0	.000	2	2	4	3.8	2	1	2	0	0	5	7.8
at Marquette	12/06/14	17	1-5	.200	1-5	.200	0-0	.000	0	6	6	4.1	3	0	1	0	1	3	7.1
at Milwaukee	12/10/14	22	2-6	.333	2-4	.500	0-0	.000	0	6	6	4.4	0	0	0	0	0	6	7.0
NICHOLLS STATE	12/13/14	16	2-5	.400	0-1	.000	2-4	.500	3	4	7	4.7	1	1	1	0	1	6	6.9
at California	12/22/14	13	1-3	.333	0-0	.000	1-1	1.000	1	0	1	4.3	2	0	0	0	0	3	6.5
BUFFALO	12/28/14	15	2-5	.400	0-3	.000	1-1	1.000	2	2	4	4.3	1	0	3	1	0	5	6.4
PENN STATE	12/31/14	17	2-4	.500	0-1	.000	2-3	.667	0	0	0	3.9	0	2	2	0	0	6	6.3
at Northwestern	01/04/15	23	5-7	.714	2-3	.667	2-2	1.000	2	2	4	3.9	0	2	0	0	0	14	6.9
PURDUE	01/07/15	9	0-1	.000	0-1	.000	0-0	.000	0	0	0	3.6	3	0	1	0	0	0	6.4
at Rutgers	01/11/15	19	1-5	.200	1-4	.250	0-0	.000	0	2	2	3.5	1	1	1	0	0	3	6.2
NEBRASKA	01/15/15	13	2-4	.500	2-3	.667	4-5	.800	0	1	1	3.4	2	1	0	1	0	10	6.4
IOWA	01/20/15	18	3-6	.500	0-1	.000	2-2	1.000	1	0	1	3.2	0	1	0	0	0	8	6.5
at Michigan	01/24/15	15	0-2	.000	0-1	.000	0-0	.000	1	1	2	3.2	1	3	0	0	0	0	6.2
at lowa	01/31/15	14	0-4	.000	0-2	.000	2-2	1.000	0	1	1	3.1	1	0	1	0	0	2	5.9
INDIANA	02/03/15	15	1-3	.333	0-1	.000	2-2	1.000	0	3	3	3.1	1	1	0	0	0	4	5.9
NORTHWESTERN	02/07/15	16	0-2	.000	0-2	.000	0-0	.000	0	2	2	3.0	1	1	0	0	0	0	5.6
at Nebraska	02/10/15	13	1-2	.500	1-2	.500	0-0	.000	0	2	2	3.0	0	0	1	0	0	3	5.5
ILLINOIS	02/15/15	12	0-3	.000	0-2	.000	3-4	.750	1	1	2	2.9	0	0	1	0	0	3	5.3
Totals	0	402	39-101	.386	18-58	.310	27-38	.711	16	51	67	2.9	26	18	18	2	7	123	5.3

#### **GET TO KNOW DUJE**

- Born in Split, Croatia, and raised in the Chicago area, Dukan grew up in the Bulls locker room as his father, lvica Dukan, has worked in the team's scouting department since 1992
- Spent the summer of 2011 playing with the Croatian National Team in the U-20 European Championships in Bilbao, Spain
- Pronounced DOO-yay DOOK-in
- Speaks three languages fluently
- Graduated in May of 2014 with a degree in international studies and is currently pursuing his master's in educational policy and leadership analysis

# 15

#### **PLAYER PROFILE**

► A preseason Wooden and Naismith Award candidate, Dekker is 2nd among Badgers averaging 13.0 ppg, while shooting 52.6% from the field (3rd on UW).

▶ During Big Ten play, Dekker is one of just 4 players averaging at least 14.0 points and 6.0 rebounds per game.

► Scored at least 11 points in 5 of the first 7 games before an ankle injury limited his minutes and production vs. Duke and Marquette. Since fully returning to practice, he's scored 11+ points with 5+ rebounds in 14 of the last 16 games.

► A second-team All-Big Ten pick a year ago, Dekker was a 2014 Preseason All-Big Ten pick and also received votes for AP Preseason All-American.

Started all 38 games for Wisconsin in 2013-14 and was one of just 6 players in the Big Ten to average at least 12 points and 6 rebounds per game.

► Impressed at both the Kevin Durant and LeBron James Skills Academies during summer of 2014.

► Having recently reached 1,000 career points, now needs just 21 rebounds to become the 8th player in UW history to record 1,000 points and 500 rebounds in just three seasons.

# **2014-15 TOP PERFORMANCES**

Matched a career high with 21 points (8-13 FG, 2-4 3FG), and added 8 rebounds at Nebraska (2/10).

► Game-high 17pts (6-9 FG, 2-4 3FG), 8reb, 2ast, 2stl and 1blk vs. Iowa (1/20).

► Tied a career-high with 4 3FGS and finished with a team-high 16 points, plus 7 rebounds at Northwestern (1/4).

► Tallied 17 points (7-10 FG) and 5 rebounds to lead the Badgers vs. Penn State (12/31).

Scored a team-high 17 points with 5 rebounds, 3 assists and 2 blocks vs. Nicholls (12/13).

► Led UW with 17 points, including 10 in the second half, plus 6 rebounds to spark a 68-65 comeback win over Georgetown (11/27).

► Recorded a season-high 19 points with 4 rebounds against Green Bay (11/19).

Scored 18 points (7-for-10 FG), going 2-for-4 from 3-point range, with 4 rebounds vs. Chattanooga (11/16).

# **DEKKER'S CAREER AT A GLANCE**

**SAM DEKKER** 

Dekker's

complete bio

- 2014-15 Preseason All-Big Ten and Preseason Wooden Award Top 50 candidate
- A 2014 second-team All-Big Ten honoree (M) & third-team All-Big Ten selection (C)
- Has played in 98 career games (66 starts)
- Das playeu III 90 Calleel gallies (00 Stalls)
   2014 Processon bonore: Wooden Award

• 2014 Preseason honors: Wooden Award candidate, All-Big Ten, votes for AP All-American

#### **CAREER HIGHS**

POINTS: 21 (2x) MR at Nebraska (2/10/15) FIELD GOALS: 8 (2x) MR at Nebraska (2/10/15) FG ATTEMPTS: 16 vs. Northwestern (2/7/15) 3-POINT FGS: 4 (3x) MR at Northwestern (1/4/15) 3-POINT FGAS: 10 vs. Ole Miss (3/22/13) FREE THROWS: 8 at Purdue (1/25/14) FT ATTEMPTS: 11 at Purdue (1/25/14) **REBOUNDS:** 12 vs. WVU (11/27/13) ASSISTS: 6 vs. Milwaukee (12/11/13) BLOCKS: 3 vs. Indiana (2/25/14) STEALS: 3 (3x) MR vs. Illinois (2/15/15) MINUTES: 38 vs. Florida (11/12/13)

#### Junior ■ Forward 6-9 ■ 230 ■ Sheboygan, Wis.

• Named to 2013-14 Wooden Midseason Top 25 list & the Naismith Award Preseason Watch List

Named MVP of the 2013 Cancun Challenge

• One of just four true freshmen to start under Bo Ryan (joining Devin Harris, Alando Tucker and Josh Gasser)

• Earned honorable mention All-Big Ten & Big Ten All-Freshman Team honors in 2012-13

SUPER	LATIVES	
	SEASON	CAREER
10+ POINTS:	20	66
20+ POINTS:	1	4
DOUBLE-DOUBLES:	0	5
2+ 3-POINTERS MADE:	7	33
5+ REBOUNDS:	17	53
5+ FTAS:	7	25
2+ STEALS:	2	13
LED UW IN POINTS:	8	21
LED UW IN REBOUNDS:	3	18
CHARGES TAKEN:	2	3

#### 2014-15 GAME-BY-GAME STATS

				Total		3-Poin	ters	Free th	rows		Rebou	nds								
Opponent	Date	gs	min	fg-fga	pct	3fg-fga	pct	ft-fta	pct	off	def	tot	avg	pf	a	t/o	bik	stl	pts	avg
NORTHERN KENTUCKY	11/14/14	*	23	5-9	.556	0-2	.000	5-6	.833	2	0	2	2.0	1	2	2	0	0	15	15.0
CHATTANOOGA	11/16/14	*	24	7-10	.700	2-4	.500	2-4	.500	1	3	4	3.0	1	2	2	0	1	18	16.5
GREEN BAY	11/19/14	*	32	6-12	.500	1-4	.250	6-9	.667	1	3	4	3.3	0	1	1	0	0	19	17.3
BOISE STATE	11/22/14	*	24	2-4	.500	0-2	.000	0-0	.000	0	5	5	3.8	2	1	2	0	0	4	14.0
vs UAB	11/26/14	*	15	2-6	.333	1-2	.500	0-0	.000	1	0	1	3.2	3	1	1	0	0	5	12.2
vs Georgetown	11/27/14	*	32	6-11	.545	1-4	.250	4-5	.800	3	3	6	3.7	1	1	2	1	1	17	13.0
vs Oklahoma	11/28/14	*	29	5-10	.500	1-3	.333	0-0	.000	1	2	3	3.6	1	1	2	0	0	11	12.7
DUKE	12/03/14	*	24	2-5	.400	1-1	1.000	0-0	.000	2	2	4	3.6	0	1	1	0	0	5	11.8
at Marguette	12/06/14	*	22	1-5	.200	0-2	.000	0-0	.000	5	0	5	3.8	3	3	2	0	0	2	10.7
at Milwaukee	12/10/14	*	20	7-10	.700	2-2	1.000	1-1	1.000	0	5	5	3.9	2	0	0	0	1	17	11.3
NICHOLLS STATE	12/13/14	*	26	6-10	.600	1-2	.500	4-6	.667	2	3	5	4.0	0	3	1	2	0	17	11.8
at California	12/22/14	*	30	5-10	.500	0-2	.000	4-5	.800	1	5	6	4.2	2	0	1	1	0	14	12.0
BUFFALO	12/28/14	*	32	4-11	.364	3-7	.429	2-2	1.000	2	4	6	4.3	0	0	1	0	1	13	12.1
PENN STATE	12/31/14	*	29	7-10	.700	1-3	.333	2-3	.667	2	3	5	4.4	2	1	0	0	0	17	12.4
at Northwestern	01/04/15	*	28	6-8	.750	4-6	.667	0-2	.000	2	5	7	4.5	1	2	1	1	0	16	12.7
PURDUE	01/07/15	*	34	2-7	.286	0-2	.000	2-2	1.000	2	3	5	4.6	1	1	1	1	0	6	12.3
at Rutgers	01/11/15	*	37	6-15	.400	0-4	.000	3-5	.600	2	4	6	4.6	3	0	1	2	0	15	12.4
NEBRASKA	01/15/15	*	32	4-7	.571	1-3	.333	2-4	.500	0	6	6	4.7	0	1	1	0	0	11	12.3
IOWA	01/20/15	*	28	6-9	.667	2-4	.500	3-4	.750	3	5	8	4.9	1	2	0	1	2	17	12.6
at Michigan	01/24/15	*	33	6-11	.545	1-6	.167	2-3	.667	1	3	4	4.9	1	0	1	0	0	15	12.7
at Iowa	01/31/15	*	30	3-9	.333	1-5	.200	4-4	1.000	5	3	8	5.0	2	1	1	1	1	11	12.6
INDIANA	02/03/15	*	34	5-7	.714	1-2	.500	3-3	1.000	2	4	6	5.0	1	1	0	1	0	14	12.7
NORTHWESTERN	02/07/15	*	31	7-16	.438	2-6	.333	0-1	.000	4	3	7	5.1	0	1	0	0	0	16	12.8
at Nebraska	02/10/15	*	32	8-13	.615	2-4	.500	3-4	.750	2	6	8	5.3	2	0	1	0	1	21	13.2
ILLINOIS	02/15/15	*	34	5-9	.556	0-2	.000	0-2	.000	3	1	4	5.2	1	2	1	0	3	10	13.0
Totals		25	715	123-234	.526	28-84	.333	52-75	.693	49	81	130	5.2	31	28	26	11	11	326	13.0

#### **GET TO KNOW SAM**

- Has added 30 lbs to his frame since arriving on campus in 2012
- Played for his father, Todd, at Sheboygan Lutheran High, where he led the Crusaders to their first-ever state title in 2012
- Scored 12 points in the final 40 seconds and nailed the game-winning 3-pointer at the buzzer to seal the win in the state title game vs. Racine Lutheran
- Spent the summer with the U.S. U-18 National Team, winning a goal medal at the 2012 FIBA Americas Championships
- Wears the number 15 for his older brother, John, who played at Division 3 Lawrence
- The Milwaukee Brewers fanatic has a refreshingly carefree attitude despite his popularity

# **JOSH GASSER**

Gasser's complete bio

# **PLAYER PROFILE**

An all-around player at guard, Gasser is averaging 7.3 points, 3.4 rebounds and has 38 assists on the season.

Ranks 4th for 3FG% among Badgers (33-87, .379). Gasser has also made 42.7% of his FGs (50-117).

Two-time All-Big Ten Defensive Team selection (2012 and 2014), Gasser has appeared in all 133 games of his career, including 129 starts. He holds UW's career starts record and is on pace to set UW's record for games (138).

▶ Led the Big Ten in 3-point shooting (49.2%) and free throw shooting (87.9%) during conference play last season, earning All-Big Ten honorable mention.

▶ Missed the entire 2012-13 season after suffering a torn left ACL. Returned last season and started every game, playing the second-most minutes on the team.

Named to Seth Davis' "2014 All-Glue Team" for his ability to do everything well.

Owns the only triple-double in school history and first Big Ten freshman to do it since Magic Johnson in 1977 with 10 pts., 12 reb. and 10 ast. at Northwestern (1/23/11).

Now needs just 7 points to join Michael Finley as the only two Badgers in program history with 1,000 points, 500 rebounds and 250 assists.

# 2014-15 TOP PERFORMANCES

▶ Hit a 3-pointer just over a minute into overtime that game UW a 6-point lead and helped the Badgers pull out a win at Michigan (1/24); had 9 points, 3 rebounds, 2 steals in 40 min.

► Tallied 15 points on 4-for-7 (.571) shooting, plus 5-for-6 at the FT line, while also recording 4 assists vs. Purdue (1/7).

Racked up 12 points on 4-for-8 (.500) 3-point shooting, while adding 4 rebounds and 3 assists at Marguette (12/6).

Scored 10 points (2-2 3FG) with 3 rebounds and 2 assists vs. UAB (11/7) in Battle 4 Atlantis opening game.

# 2013-14 TOP PERFORMANCES

Had 8 points, 9 rebounds and 3 assists with 0 turnovers in 35 minutes vs. Northwestern (2/7).

Scored 13 points, added 5 rebounds in Round of 32 vs. Oregon (3/22).

Scored 11 points at Nebraska (3/9), adding 9 rebounds and 5 assists in 37 minutes.

Went 4-for-5 (.800) from 3-point range, scoring 12 points and adding 2 rebounds and a pair of assists at Iowa (2/22).

Scored a team-high 16 points on 4-for-5 (.800) shooting from 3-point range against Michigan (1/18).

Led the Badgers with 19 points and 8 rebounds in 35 minutes during the season opener vs. St. John's (11/8).

#### **GASSER'S CAREER AT A GLANCE**

- 2014 hon. mention All-Big Ten selection (M)
- Two-time (2014, 2012) All-Big Ten Defensive Team selection
- Has played in all 133 career games (129 starts) of his eligible seasons: recently set UW's career record for games started (127)
- Career A/TO ratio (2.17) is 3rd in UW history

#### **CAREER HIGHS**

**R-Senior Guard** 6-4 = 192 = Port Washington, Wis.

 Became 1st Big Ten freshman to record an official triple-double and 1st since Earvin "Magic" Johnson did it in 1977

 1st UW freshman to hit a game-winning buzzer beater (final second or as time expired) with his 3-pointer at the buzzer to win at Michigan (2/23/11)

SUPERLATIVES										
	SEASON	CAREER								
10+ POINTS:	6	47								
20+ POINTS:	0	1								
2+ 3-POINTERS MADE:	10	37								
5+ REBOUNDS:	5	48								
2+ STEALS:	5	16								
LED UW IN POINTS:	0	9								
LED UW IN REBOUNDS:	1	16								
LED UW IN ASSISTS:	3	15								
CHARGES TAKEN:	2	17								

#### 2014-15 GAME-BY-GAME STATS

					1		1		1											
				Tota	-	3-Poin		Free th			Rebou									
Opponent	Date	gs	min	fg-fga	pct	3fg-fga	pct	ft-fta	pct	off	def	tot	avg	pf	a	t/o	blk	sti	pts	avg
NORTHERN KENTUCKY	11/14/14	*	27	2-4	.500	2-3	.667	0-0	.000	0	5	5	5.0	0	0	2	0	0	6	6.0
CHATTANOOGA	11/16/14	*	29	3-3	1.000	1-1	1.000	2-2	1.000	0	5	5	5.0	1	4	1	0	0	9	7.5
GREEN BAY	11/19/14	*	29	2-4	.500	2-3	.667	1-2	.500	0	2	2	4.0	4	2	0	0	0	7	7.3
BOISE STATE	11/22/14	*	30	1-6	.167	1-3	.333	0-0	.000	2	0	2	3.5	3	2	0	1	1	3	6.3
vs UAB	11/26/14	*	24	3-3	1.000	2-2	1.000	2-2	1.000	3	0	3	3.4	1	2	0	0	0	10	7.0
vs Georgetown	11/27/14	*	22	1-2	.500	0-1	.000	2-2	1.000	0	0	0	2.8	4	0	1	0	2	4	6.5
vs Oklahoma	11/28/14	*	33	0-5	.000	0-4	.000	2-2	1.000	1	3	4	3.0	3	1	1	0	3	2	5.9
DUKE	12/03/14	*	38	2-4	.500	1-3	.333	2-2	1.000	0	3	3	3.0	1	3	0	0	0	7	6.0
at Marquette	12/06/14	*	31	4-9	.444	4-8	.500	0-1	.000	1	3	4	3.1	2	3	0	1	0	12	6.7
at Milwaukee	12/10/14	*	22	2-3	.667	1-2	.500	0-0	.000	0	1	1	2.9	1	2	0	0	4	5	6.5
NICHOLLS STATE	12/13/14	*	26	3-5	.600	1-3	.333	7-7	1.000	1	3	4	3.0	2	1	1	0	2	14	7.2
at California	12/22/14	*	30	2-3	.667	1-2	.500	2-2	1.000	0	1	1	2.8	1	1	0	0	0	7	7.2
BUFFALO	12/28/14	*	34	1-5	.200	1-4	.250	2-2	1.000	1	3	4	2.9	2	0	1	0	0	5	7.0
PENN STATE	12/31/14	*	31	2-3	.667	1-2	.500	3-4	.750	0	0	0	2.7	4	0	1	0	1	8	7.1
at Northwestern	01/04/15	*	30	3-6	.500	3-6	.500	0-0	.000	1	3	4	2.8	3	3	1	0	0	9	7.2
PURDUE	01/07/15	*	34	4-7	.571	2-4	.500	5-6	.833	0	4	4	2.9	3	0	0	0	1	15	7.7
at Rutgers	01/11/15	*	32	1-6	.167	0-5	.000	2-3	.667	1	1	2	2.8	5	2	0	0	1	4	7.5
NEBRASKA	01/15/15	*	31	0-1	.000	0-1	.000	3-4	.750	0	2	2	2.8	2	0	1	0	0	3	7.2
IOWA	01/20/15	*	26	2-5	.400	2-5	.400	0-0	.000	0	1	1	2.7	1	2	0	0	0	6	7.2
at Michigan	01/24/15	*	40	3-7	.429	3-7	.429	0-1	.000	0	3	3	2.7	3	0	0	0	2	9	7.3
at lowa	01/31/15	*	37	3-5	.600	2-4	.500	3-4	.750	0	6	6	2.9	1	1	0	0	0	11	7.4
INDIANA	02/03/15	*	31	2-4	.500	1-2	.500	6-6	1.000	0	3	3	2.9	4	2	0	1	1	11	7.6
NORTHWESTERN	02/07/15	*	35	2-7	.286	2-7	.286	2-2	1.000	1	8	9	3.1	2	3	0	0	0	8	7.6
at Nebraska	02/10/15	*	38	1-5	.200	0-2	.000	3-4	.750	1	7	8	3.3	1	2	1	1	0	5	7.5
ILLINOIS	02/15/15	*	38	1-5	.200	0-3	.000	1-1	1.000	2	2	4	3.4	2	2	0	0	1	3	7.3
Totals		25	778	50-117	.427	33-87	.379	50-59	.847	15	69	84	3.4	56	38	11	4	19	183	7.3

#### **GET TO KNOW JOSH**

- Was set to take over PG reigns prior to tearing ACL in left knee on Oct. 27, 2012
- Tough-minded guard started 66 games in first two seasons at UW
- Teammates have nicknamed Gasser, "Captain America," as the team's unprecedented leader because of his ability to lead by example, with his play and for his overall, well-rounded game
- UW's best defender, Gasser is routinely assigned to guard opposing teams' best player
- A former high school quarterback, Gasser has earned a reputation as one of the toughest players in the Big Ten
- During the 2012 NCAA Tournament, Gasser held SEC leading scorer, John Jenkins, to 3-of-13 shooting while battling a flu that kept him out of practice and awake the night before
- Became just 3rd UW freshman to start under Bo Ryan, joining Devin Harris in 2001-02 and Alando Tucker in 2002-03



Sophomore 
Guard

# **BRONSON KOENIG**

# **PLAYER PROFILE**

Began the season averaging 19.8 minutes per game in a lead reserve role, but then made his first career start at Rutgers, and now figures to remain in the starting lineup for the time being in place of injured guard Traevon Jackson.

Koenig's

complete bio

In his first career start, stepped in and recorded 12 points on 5-for-7 shooting (2-4 3FG), plus 3 assists to just 1 turnover, in a career-high 31 minutes at Rutgers (1/11).

▶ In 8 games as the Badgers' starting point guard, Koenig is averaging 13.0 points, 2.3 rebounds and 2.0 assists per game. He has gone 21-for-39 (53.8%) from 3-point range over the last 8 games.

Koenig has turned the ball over just 6 times in 281 minutes as the starting PG (1 every 46.8 min.).

Koenig's been even better over the last 4 games, ► reaching double figures in each outing and averaging 15.5 ppg and 3.0 made 3-point FGs per game.

On the season, Koenig has 54 assists to just 14 turnovers. His 3.9 assist-to-turnover ratio is 2nd in the nation among the NCAA Div. 1 players with at least 30 assists.

Koenig had big games on big stages last season, scoring 12 points in a win at Iowa, 14 points (4-for-4 from 3FGs) vs. Minnesota in the Big Ten Tournament and 11 points in the first half of the Final Four vs. Kentucky.

Earned immediate playing time as a true freshman, appearing in 37 of 38 games, averaging 15.5 min per game.

► A proud member of the Ho-Chunk Indian Tribe, Koenig was a two-time state champion at La Cross Aquinas High School.

# 2014-15 TOP PERFORMANCES

Recorded 15 points (6-10 FG, 3-5 3FG) and had 4 assists ► with 0 turnovers in 37 minutes vs. Illinois (2/15).

Racked up four 3-pointers and had a career-high 16 ► points, plus 2 ast., 2 reb., 1 stl., 0 TOs vs. Northwestern (2/7).

Played a career-high 31 minutes in his first career start at Rutgers (1/11), recording 12 points on 5-for-7 shooting (2-4 3FG) and 3 assists to just 1 turnover.

Tied then-career high with 14 points on 6-of-10 shooting, ► while also tallying four assists in 27 minutes played against Georgetown (11/27).

Dished out a career-high five assists and recorded a career-high two steals to help UW win the Battle 4 Atlantis title against Oklahoma (11/28).

# 2013-14 TOP PERFORMANCES

Poured in career-high 14 points vs. Minnesota (3/14) in BTT, going perfect from field (5-5) & 3FG range (4-4).

## **KOENIG'S CAREER AT A GLANCE**

Has played in a total of 62 games with 9

career starts; played 37 games as true freshman Made first career start at Rutgers (1/11/15),

tallying 12 points (5-7 FG) and three assists

#### **CAREER HIGHS**

POINTS: 16 vs. Northwestern (2/7/15) FIELD GOALS: 6 (3x) MR vs. Illinois (2/15/15) FG ATTEMPTS: 11 (2x) MR vs. Indiana (2/3/15) 3-POINT FGS: 4 (2x) MR vs. Northwestern (2/7/15) 3-POINT FGAS: 8 vs. Northwestern (2/7/15) FREE THROWS: 5 at Nebraska (2/10/15) FT ATTEMPTS: 6 at Nebraska (2/10/15) REBOUNDS: 5 vs. Green Bay (11/19/14) ASSISTS: 5 vs. Oklahoma (11/28/14) BLOCKS: 1 (9x) MR vs. Indiana (2/3/15) STEALS: 2 (4x) MR vs. Oklahoma (11/28/14) MINUTES: 40 at Michigan (1/24/15)

Averaging 25.2 minutes per game so far this season, producing 7.5 ppg and 2.2 apg Has turned the ball over just 6 times in 281 minutes as starting PG (1 every 46.83 minutes)

6-4 • 190 La Crosse, Wis.

SUPER	RLATIVES	
	SEASON	CAREER
10+ POINTS:	10	14
2+ 3-POINTERS MADE:	11	15
3+ ASSISTS:	6	9
2+ STEALS:	1	4
LED UW IN POINTS:	1	1
LED UW IN ASSISTS:	3	3

#### 2014-15 GAME-BY-GAME STATS

				Tota	al	3-Poin	iters	Free th	rows		Rebou	nds								
Opponent	Date	gs	min	fg-fga	pct	3fg-fga	pct	ft-fta	pct	off	def	tot	avg	pf	a	t/o	bik	sti	pts	avg
NORTHERN KENTUCKY	11/14/14		26	1-3	.333	0-2	.000	0-0	.000	0	1	1	1.0	0	2	1	0	0	2	2.0
CHATTANOOGA	11/16/14		21	1-4	.250	1-3	.333	0-0	.000	0	0	0	0.5	0	3	0	0	0	3	2.5
GREEN BAY	11/19/14		19	0-4	.000	0-2	.000	0-0	.000	2	3	5	2.0	2	2	0	0	1	0	1.7
BOISE STATE	11/22/14		15	3-4	.750	1-2	.500	0-0	.000	0	1	1	1.8	2	2	1	0	0	7	3.0
vs UAB	11/26/14		20	1-3	.333	0-2	.000	0-1	.000	0	1	1	1.6	1	2	0	0	0	2	2.8
vs Georgetown	11/27/14		27	6-10	.600	2-4	.500	0-0	.000	1	0	1	1.5	1	4	1	1	0	14	4.7
vs Oklahoma	11/28/14		18	1-4	.250	1-4	.250	0-0	.000	0	0	0	1.3	2	5	0	1	2	3	4.4
DUKE	12/03/14		25	1-7	.143	1-4	.250	0-0	.000	1	1	2	1.4	4	2	0	0	0	3	4.3
at Marquette	12/06/14		24	1-6	.167	1-6	.167	2-2	1.000	1	0	1	1.3	2	2	1	0	0	5	4.3
at Milwaukee	12/10/14		19	4-4	1.000	2-2	1.000	0-0	.000	0	1	1	1.3	1	2	1	0	0	10	4.9
NICHOLLS STATE	12/13/14		19	1-5	.200	0-2	.000	0-0	.000	0	0	0	1.2	1	2	1	1	0	2	4.6
at California	12/22/14		19	2-4	.500	1-2	.500	2-2	1.000	0	2	2	1.3	0	1	1	0	0	7	4.8
BUFFALO	12/28/14		14	2-4	.500	0-1	.000	1-1	1.000	0	1	1	1.2	2	2	0	1	0	5	4.8
PENN STATE	12/31/14		15	1-1	1.000	0-0	.000	0-0	.000	0	0	0	1.1	2	0	0	0	0	2	4.6
at Northwestern	01/04/15		21	2-5	.400	2-4	.500	0-0	.000	0	2	2	1.2	1	1	0	0	0	6	4.7
PURDUE	01/07/15		15	0-1	.000	0-0	.000	0-0	.000	0	0	0	1.1	0	1	0	0	1	0	4.4
at Rutgers	01/11/15	*	31	5-7	.714	2-4	.500	0-0	.000	1	1	2	1.2	1	3	1	0	0	12	4.9
NEBRASKA	01/15/15	*	37	4-5	.800	3-4	.750	0-0	.000	0	4	4	1.3	1	1	1	0	0	11	5.2
IOWA	01/20/15	*	34	4-11	.364	3-6	.500	2-2	1.000	1	2	3	1.4	0	2	0	0	1	13	5.6
at Michigan	01/24/15	*	40	4-7	.571	2-5	.400	3-4	.750	0	1	1	1.4	5	4	1	1	0	13	6.0
at Iowa	01/31/15	*	35	2-8	.250	1-3	.333	3-4	.750	2	0	2	1.4	3	1	0	0	1	8	6.1
INDIANA	02/03/15	*	34	4-11	.364	3-4	.750	4-4	1.000	0	3	3	1.5	1	2	2	1	0	15	6.5
NORTHWESTERN	02/07/15	*	29	6-10	.600	4-8	.500	0-0	.000	1	1	2	1.5	2	2	0	0	1	16	6.9
at Nebraska	02/10/15	*	35	3-7	.429	2-4	.500	5-6	.833	0	0	0	1.5	2	2	2	0	0	13	7.2
ILLINOIS	02/15/15	*	37	6-10	.600	3-5	.600	0-0	.000	1	2	3	1.5	2	4	0	0	0	15	7.5
Totals		9	629	65-145	.448	35-83	.422	22-26	.846	11	27	38	1.5	38	54	14	6	7	187	7.5

#### **GET TO KNOW BRONSON**

Possesses remarkable vision; Bo Ryan says he has best vision of any guard he's ever coached

- Named Wisconsin Player of the Year by the Associated Press during senior campaign
- Led La Crosse Aquinas to its second WIAA Division 3 state championship in three seasons, scoring 16 points and adding five assists in the 2013 title game
- Member of the Ho-Chunk tribe; very proud and open about his Native American roots
- Last name pronounced "KAY-nig"

# **VITTO BROWN**

Sophomore 
Forward 6-8 = 237 = Bowling Green, Ohio

Brown's complete bio

# PLAYER PROFILE

Seeing an average of 7.7 minutes per game from off the bench, and is averaging 2.3 points and 1.5 rebounds.

Grabbed 12 rebounds all of last season, but has pulled ► down 37 in 24 games played this season, including a careerhigh 9 rebounds vs. Chattanooga (11/16).

Efficient with his scoring opportunities, Brown has made 23-of-49 (.469) field goals so far this season.

 Owning the longest wingspan on UW (7-foot-3), Brown appeared in 14 games as a true freshman last season.

An accomplished singer and performer, Brown sang the ► national anthem prior to Wisconsin's game vs. Boise State this season and also prior to UW's game vs. Indiana last season.

# **2014-15 TOP PERFORMANCES**

Scored a career-high 10 points (6-8 FTs) to go with 6 rebounds and 2 steals vs. Nicholls (12/13).

Made the most of his 11 minutes played at Milwaukee (12/10), scoring 6 points on 3-for-4 shooting and added 3 rebounds, 2 assists and 1 steal.

Scored 4 points on 2-for-3 shooting and added 1 block in 5 minutes vs. Duke (12/3).

Recorded a career-high 7 points on perfect 3-for-3 FG shooting, while also grabbing 4 rebounds in the season opener against Northern Kentucky (11/14).

Snagged a career-high 9 rebounds and added 6 points against Chattanooga (11/16).

#### **BROWN'S CAREER AT A GLANCE**

- Has played in 38 career games, including 14 last season as a true freshman
- Averaged just 3.1 minutes per game last sea-
- son, posting a total of 6 points and 12 rebounds
- This season, averaging 7.7 minutes per game
- and posting an average of 2.3 ppg, 1.5 rpg

	CAREER HIGHS
POINTS:	10 vs. Nicholls (12/13/14)
FIELD GOALS:	3 (3x) MR at Milwaukee (12/10/14)
FG ATTEMPTS:	6 vs. Chattanooga (11/16/14)
3-POINT FGS:	
3-POINT FGAS:	
FREE THROWS:	6 vs. Nicholls (12/13/14)
FT ATTEMPTS:	8 vs. Nicholls (12/13/14)
REBOUNDS:	9 vs. Chattanooga (11/16/14)
ASSISTS:	2 at Milwaukee (12/10/14)
BLOCKS:	1 (5x) MR vs. Nebraska (1/15/15)
STEALS:	2 vs. Nicholls (12/13/14)
MINUTES:	20 vs. Chattanooga (11/16/14)

	SEASON	CAREER
5+ POINTS:	5	5
10+ POINTS:	1	1
DOUBLE-DOUBLES:	0	0
5+ REBOUNDS:	2	2
2+ STEALS:	1	1
LED UW IN POINTS:	0	0
LED UW IN REBOUNDS:	0	0

SUPERLATIVES

#### 2014-15 GAME-BY-GAME STATS

				Tota	al	3-Point	ers	Free th	rows		Rebou	nds								
Opponent	Date	gs m	in	fg-fga	pct	3fg-fga	pct	ft-fta	pct	off	def	tot	avg	pf	a	t/o	bik	sti	pts	avg
NORTHERN KENTUCKY	11/14/14	1	4	3-3	1.000	0-0	.000	1-4	.250	0	4	4	4.0	2	0	0	0	0	7	7.0
CHATTANOOGA	11/16/14	2	0	3-6	.500	0-0	.000	0-0	.000	2	7	9	6.5	2	1	1	1	1	6	6.5
GREEN BAY	11/19/14		В	0-0	.000	0-0	.000	2-3	.667	1	1	2	5.0	3	0	2	0	0	2	5.0
BOISE STATE	11/22/14	1	0	1-2	.500	0-0	.000	0-0	.000	0	1	1	4.0	1	0	0	0	0	2	4.3
vs UAB	11/26/14	1	4	2-4	.500	0-0	.000	1-1	1.000	1	3	4	4.0	0	0	1	1	0	5	4.4
vs Georgetown	11/27/14		4	0-0	.000	0-0	.000	0-0	.000	0	0	0	3.3	0	0	0	0	0	0	3.7
vs Oklahoma	11/28/14		1	0-1	.000	0-0	.000	0-0	.000	1	0	1	3.0	0	0	1	0	0	0	3.1
DUKE	12/03/14	!	5	2-3	.667	0-0	.000	0-0	.000	0	0	0	2.6	1	0	0	1	0	4	3.3
at Milwaukee	12/10/14	1	1	3-4	.750	0-0	.000	0-0	.000	1	2	3	2.7	2	2	0	0	1	6	3.6
NICHOLLS STATE	12/13/14	1	7	2-4	.500	0-0	.000	6-8	.750	2	4	6	3.0	2	1	0	0	2	10	4.2
at California	12/22/14		9	1-2	.500	0-0	.000	0-0	.000	0	1	1	2.8	0	0	0	0	0	2	4.0
BUFFALO	12/28/14		2	0-1	.000	0-0	.000	0-0	.000	0	1	1	2.7	2	0	0	0	0	0	3.7
PENN STATE	12/31/14		7	0-1	.000	0-0	.000	0-0	.000	0	2	2	2.6	1	0	0	0	0	0	3.4
at Northwestern	01/04/15	1	0	0-2	.000	0-0	.000	0-1	.000	0	0	0	2.4	0	0	1	1	0	0	3.1
PURDUE	01/07/15		4	0-1	.000	0-0	.000	0-0	.000	0	1	1	2.3	1	0	1	0	0	0	2.9
at Rutgers	01/11/15	1	0	2-5	.400	0-0	.000	0-0	.000	1	1	2	2.3	1	0	0	0	0	4	3.0
NEBRASKA	01/15/15		7	0-1	.000	0-0	.000	0-0	.000	0	0	0	2.2	3	0	1	1	0	0	2.8
IOWA	01/20/15		6	1-1	1.000	0-0	.000	0-0	.000	0	0	0	2.1	4	0	0	0	1	2	2.8
at Michigan	01/24/15		2	0-1	.000	0-0	.000	0-0	.000	0	0	0	1.9	0	0	2	0	0	0	2.6
at Iowa	01/31/15		4	1-1	1.000	0-0	.000	0-0	.000	0	0	0	1.9	2	0	0	0	1	2	2.6
INDIANA	02/03/15		7	0-2	.000	0-0	.000	0-0	.000	0	0	0	1.8	3	1	1	0	0	0	2.5
NORTHWESTERN	02/07/15		7	1-1	1.000	0-0	.000	0-0	.000	0	0	0	1.7	2	0	0	0	0	2	2.5
at Nebraska	02/10/15		2	1-1	1.000	0-0	.000	0-0	.000	0	0	0	1.6	0	0	0	0	0	2	2.4
ILLINOIS	02/15/15		4	0-2	.000	0-0	.000	0-0	.000	0	0	0	1.5	1	0	0	0	0	0	2.3
Totals		0 1	85	23-49	.469	0-0	.000	10-17	.588	9	28	37	1.5	33	5	11	5	6	56	2.3

# **GET TO KNOW VITTO**

- First name pronouced, "Vee-toe"
- An accomplished singer, Vitto has been in a singing group with his family called "Shades of Brown" ever since he was a young boy. He has sang the national anthem prior to each of the Badgers' last two Red/White Scrimmages and his family has sung the anthem once last year as well as prior to the Boise State game this season
- Owns the largest wingspan on the team, spanning 7-foot-3
- Older brother, Xavier, plays basketball at Wooster College
- Majoring in life sciences communication



## PLAYER PROFILE

▶ Senior leads UW in points (17.6), rebounds (8.4), assists (59), blocks (38), FG% (.548); also 2nd in steals (20); 3rd in 3FG% (.400).

Has a Big Ten-best 10 double-doubles this season.

Kaminsky's

complete bio

A consistent force, Kaminsky has scored in double figures in 18 straight games and 23 out of 24 games played. He has eclipsed the 20-point mark in 6 of UW's last 9 games and 8 times this season.

► Preseason Wooden and Naismith Award candidate is the *only* player in NCAA Division I averaging at least 17.0 points, 8.0 rebounds, 2.0 assists and 1.5 blocks per game.

▶ With 22 points, 9 rebounds at Michigan (1/24), Kaminsky became just the 2nd player in UW history to tally 1,000 points, 500 rebounds and 100 blocked shots in his career. Only other, Mike Wilkinson ('02-05).

▶ Named 2014-15 Preseason AP All-American, just the third in UW history. Also became the third Badger to earn Big Ten Preseason Player of the Year.

3x Big Ten Player of the Week (11/24, 12/29, 2/16), most recently earning it after recording back-to-back double-doubles in wins at Nebraska and vs. Illinois.

Moved into 2nd in UW history with 134 career blocks. Jared Berggren owns the school record with 144 swats.

Just the fifth 7-footer in UW history. Kaminsky has a knack for elevating his play at the biggest moments. including 25 points and 11 rebounds in the Badgers' win at No. 15 Michigan (2/16)14 or 28 points, 11 rebounds vs. No. 1 Arizona in the 2014 NCAA Tournament Elite Eight en route to being named West Regional Most Outstanding Player.

Few players in the country had a breakout season like Kaminsky in 2013-14. After averaging just 10.3 minutes and 4.2 points per game as a sophomore, he became a consensus first-team All-Big Ten pick in 2014 after leading the Badgers in points (13.9) and rebounds (6.3) and posting the third-highest block total in UW history (66).

# 2014-15 TOP PERFORMANCES

Had 23 pts. (11-16 FG), 11 reb. against Illinois (2/15).

Scored a game-high 22 points, including 8 in OT alone to ► outscore Michigan, plus 9 reb to lead UW to a win (1/24).

- Double-double (13p, 11r), while also tying a career-high with 6 ast vs. Iowa (1/20).
- Scored 17 points, including a pair of 3-pointers, and hauled down 9 rebounds for UW against Duke (12/3).

Posted a season-high 26 points on 11-for-13 shooting. including 4-for-5 from behind the arc, to go with 5 rebounds, 3 blocks and 2 steals vs. Boise State (11/22).

▶ Tallied 20 points, a career-high 15 rebounds and careerbest 7 blocks vs. Green Bay (11/19).

## **KAMINSKY'S CAREER AT A GLANCE**

- 2014-15 Preseason AP All-American, just the
- 3rd in UW history, also Wooden Award Top 20
- 2014-15 Preseason Big Ten Player of the Year,
- also just the 3rd in UW annals Earned the NCAA West Region's Most
- Outstanding Player award

2014 Battle 4 Atlantis Tournament MVP

# 

 2014 first-team All-Big Ten selection (C/M), 8th player to do so in Bo Ryan era

Senior 
Forward 7-0 = 242 = Lisle. Ill.

- Has played in 129 career games (64 starts)
- Owns UW single-game scoring record, pouring in 43 points vs. North Dakota (11/19/13)

Earned Big Ten Player of the Week five times

(11/18/13, 2/17/14, 11/24/14, 12/29/14, 2/16/15)

**SUPERLATIVES** 

Ranks 2nd in UW annals with 134 blocks

	CAREER HIGHS
POINTS:	43 vs. North Dakota (11/19/13)
FIELD GOALS:	16 vs. North Dakota (11/19/13)
FG ATTEMPTS:	20 vs. Arizona (3/29/14)
3-POINT FGS:	6 vs. North Dakota (11/19/13)
<b>3-POINT FGAS:</b>	6 (2x) MR at Nebraska (3/9/14)
FREE THROWS:	12 at Illinois (02/03/13)
FT ATTEMPTS:	14 (2x) MR vs. Purdue (1/7/15)
REBOUNDS:	15 vs. Green Bay (11/19/14)
ASSISTS:	6 (2x) MR vs. Iowa (1/20/15)
BLOCKS:	7 vs. Green Bay (11/19/14)
STEALS:	4 at Marquette (12/6/14)
MINUTES:	43 at Michigan (1/24/15)

	SEASON	CAREER
10+ POINTS:	23	52
20+ POINTS:	9	16
DOUBLE-DOUBLES:	10	12
2+ 3-POINTERS MADE:	6	18
5+ REBOUNDS:	20	51
2+ BLOCKS:	8	32
LED UW IN POINTS:	14	27
LED UW IN REBOUNDS:	16	29
LED UW IN ASSISTS:	8	11

#### 2014-15 GAME-BY-GAME STATS

					1		1	<b>F</b>			<b>D</b>		1							
Opponent	Date	as	min	Total fg-fga	pct	3-Poin 3fg-fga	pct	Free th ft-fta	rows pct	off	Rebou def	nas tot	avo	pf	а	t/o	bik	eti	pts	avg
NORTHERN KENTUCKY	11/14/14	<u>y</u> s *	31	7-12	.583		.200	1-4	.250	0	11	11	11.0	2	<u>a</u> 4	2	1	<u> </u>	16	
CHATTANOOGA	11/16/14	*	26	5-11	.455	3-5	.600	2-2	1.000	2	8	10	10.5	2	4	1	0	1	15	
GREEN BAY	11/19/14	*	32	8-13	.615	0-3	.000	4-6	.667	5	10	15	12.0	1	2	1	7	1	20	
BOISE STATE	11/22/14	*	30	11-13	.846	4-5	.800	0-0	.000	2	3	5	10.3	1	1	0	3	2	26	
vs UAB	11/26/14	*	27	7-12	.583	0-1	.000	2-2	1.000	0	8	8	9.8	2	3	4	3	0	16	
vs Georgetown	11/27/14	*	37	1-8	.125	0-4	.000	4-8	.500	0	4	4	8.8	3	2	2	1	2	6	
vs Oklahoma	11/28/14	*	24	6-11	.545	3-4	.750	2-3	.667	2	6	8	8.7	3	1	2	1	1	17	16.6
DUKE	12/03/14	*	35	5-12	.417	2-4	.500	5-8	.625	2	7	9	8.8	2	2	2	1	0	17	16.6
at Marquette	12/06/14	*	38	5-9	.556	1-1	1.000	4-4	1.000	2	8	10	8.9	2	1	2	3	4	15	16.4
at Milwaukee	12/10/14	*	23	7-14	.500	0-1	.000	4-4	1.000	0	4	4	8.4	1	1	1	1	0	18	16.6
NICHOLLS STATE	12/13/14	*	23	5-8	.625	0-0	.000	0-0	.000	0	0	0	7.6	0	4	1	0	1	10	16.0
at California	12/22/14	*	31	5-13	.385	1-2	.500	3-3	1.000	1	7	8	7.7	2	1	0	1	1	14	15.8
BUFFALO	12/28/14	*	38	9-16	.563	1-3	.333	6-7	.857	3	8	11	7.9	3	2	2	6	1	25	16.5
PENN STATE	12/31/14	*	33	7-13	.538	0-2	.000	4-4	1.000	2	12	14	8.4	1	2	2	0	1	18	16.6
at Northwestern	01/04/15	*	24	6-13	.462	0-2	.000	4-6	.667	1	9	10	8.5	2	6	0	1	2	16	16.6
PURDUE	01/07/15	*	36	5-9	.556	0-2	.000	11-14	.786	1	3	4	8.2	0	0	2	1	1	21	16.9
NEBRASKA	01/15/15	*	30	7-11	.636	4-5	.800	4-4	1.000	3	2	5	8.0	1	2	2	2	0	22	17.2
IOWA	01/20/15	*	30	5-10	.500	1-3	.333	2-3	.667	3	8	11	8.2	2	6	0	1	0	13	16.9
at Michigan	01/24/15	*	43	8-13	.615	0-0	.000	6-8	.750	2	7	9	8.2	1	1	2	0	0	22	17.2
at Iowa	01/31/15	*	36	7-14	.500	2-4	.500	8-9	.889	1	8	9	8.3	3	1	1	0	0	24	17.6
INDIANA	02/03/15	*	30	9-12	.750	0-0	.000	5-7	.714	1	5	6	8.1	1	3	0	2	0	23	17.8
NORTHWESTERN	02/07/15	*	31	3-7	.429	1-2	.500	5-6	.833	1	6	7	8.1	3	5	3	0	0	12	17.5
at Nebraska	02/10/15	*	38	4-9	.444	0-2	.000	5-7	.714	2	10	12	8.3	2	4	1	3	0	13	17.3
ILLINOIS	02/15/15	*	35	11-16	.688	0-0	.000	1-3	.333	2	9	11	8.4	1	1	0	0	1	23	17.6
Totals		24	761	153-279	.548	24-60	.400	92-122	.754	38	163	201	8.4	41	59	33	38	20	422	17.6

# **GET TO KNOW FRANK**

- Athleticism runs in his family as his father, Frank, finished as Lewis University's seventhleading scorer (1,521) in school history; mother, Mary, played volleyball at Northwestern; uncle, Jim Stack is the 5th-leading scorer (1,583 points) in Northwestern history
- High school teammates with Northwestern's Dave Sobolewski
- Filled in at the point guard spot for Benet Academy during his senior year after Sobolewski went down with season-ending injury
- Just the fifth 7-footer in UW history

#### 2 Jordan Smith, R-Jr., G, 6-3, 180 Orono, Minn. (HS)

Walk-on shooting guard who redshirted last season as a junior ... has appeared in 28 career games ... father, Gregg, played football at the University of Minnesota ... Smith was a high school teammate of former Badger Jon Leuer from 2006-07 ... Smith also played in the same AAU program, 43 Hoops, as former teammate Mike Bruesewitz ... majoring in personal finance.

#### 4 Matt Ferris, Fr., G, 6-6, 195 Appleton, Wis. (Xavier)

Walk-on freshman was a three-sport (football, basketball, baseball) prep star at Xavier High School in Appleton, Wis. ... a former QB, he set state records as a senior for passing yards (3,949) and TD passes (50) ... three-year starter in basketball at Xavier High School, culminating in Eastern Valley Conference player of the year honors as a senior ... led the Hawks to an 18-5 record and league title in his final prep campaign, avg. 14.8 ppg, 6.5 rpg and 6.4 asp.

#### 5 Aaron Moesch, R-Fr., F, 6-8, 215 Green Bay, Wis. (Southwest)

Walk-on forward who redshirted as a true freshman last season ... has appeared in 11 games this season ... was a 1,000-point scorer at Green Bay Southwest High School ... honorable mention WBCA Division 1 all-state honoree as a senior after finishing second in the Fox Valley Conference in scoring at 18.4 ppg ... also lettered in soccer.

#### 30 Riley Dearring, R-Fr., G, 6-5, 182 Minnetonka, Minn. (HS)

After redshirting his true freshman season, Dearring returns to the active roster in 2014-15 ... has appeared in 12 career games ... a long, athletic guard, Dearring has added 10 pounds to his 6-foot-5 frame since arriving on campus ... Minnesota Mr. Basketball finalist in 2013, was rated as the second-best prospect in Minnesota's Class of 2013 by ESPN Recruiting Nation ... father, Darren, played basketball at the University of Virginia ... involved in the Feed My Starving Children community service program.

#### SMITH'S 2014-15 GAME-BY-GAME STATS

				Tota	I	3-Point	ers	Free th	rows		Rebou	nds								
Opponent	Date	gs	min	fg-fga	pct	3fg-fga	pct	ft-fta	pct	off	def	tot	avg	pf	a	t/o	blk	stl	pts	avg
NORTHERN KENTUCKY	11/14/14		4	0-1	.000	0-1	.000	0-0	.000	0	0	0	0.0	0	0	0	0	0	0	0.0
CHATTANOOGA	11/16/14		4	0-1	.000	0-0	.000	0-0	.000	0	0	0	0.0	0	0	0	0	0	0	0.0
BOISE STATE	11/22/14		3	0-2	.000	0-1	.000	0-0	.000	1	0	1	0.3	0	0	0	0	0	0	0.0
vs UAB	11/26/14		3	0-0	.000	0-0	.000	0-0	.000	0	1	1	0.5	0	0	0	0	0	0	0.0
at Milwaukee	12/10/14		4	0-2	.000	0-2	.000	0-0	.000	0	0	0	0.4	2	0	0	0	0	0	0.0
NICHOLLS STATE	12/13/14		6	0-2	.000	0-1	.000	0-0	.000	0	0	0	0.3	0	0	0	0	0	0	0.0
PENN STATE	12/31/14		1	0-0	.000	0-0	.000	0-0	.000	0	0	0	0.3	0	0	0	0	0	0	0.0
at Northwestern	01/04/15		1	0-0	.000	0-0	.000	0-0	.000	0	0	0	0.3	1	0	0	0	0	0	0.0
NEBRASKA	01/15/15		2	0-0	.000	0-0	.000	0-0	.000	0	0	0	0.2	0	0	0	0	0	0	0.0
IOWA	01/20/15		2	0-0	.000	0-0	.000	0-0	.000	0	0	0	0.2	0	0	0	0	0	0	0.0
ILLINOIS	02/15/15		1	0-0	.000	0-0	.000	0-0	.000	0	0	0	0.2	0	0	0	0	0	0	0.0
Totals		0	31	0-8	000	0-5	000	0-0	000	1	1	2	0.2	3	0	0	0	0	0	0.0

#### FERRIS' 2014-15 GAME-BY-GAME STATS

				Tota	ı	3-Point	ers	Free th	rows		Rebou	nds								
Opponent	Date	gs	min	fg-fga	pct	3fg-fga	pct	ft-fta	pct	off	def	tot	avg	pf	a	t/o	blk	sti	pts	avg
NORTHERN KENTUCKY	11/14/14		2	0-0	.000	0-0	.000	0-0	.000	1	0	1	1.0	1	0	0	0	0	0	0.0
CHATTANOOGA	11/16/14		1	0-0	.000	0-0	.000	0-0	.000	0	1	1	1.0	0	0	0	0	0	0	0.0
BOISE STATE	11/22/14		2	0-0	.000	0-0	.000	0-0	.000	2	0	2	1.3	0	0	0	0	0	0	0.0
at Milwaukee	12/10/14		3	0-0	.000	0-0	.000	0-0	.000	0	1	1	1.3	0	0	0	0	0	0	0.0
NICHOLLS STATE	12/13/14		3	1-2	.500	0-1	.000	0-0	.000	0	0	0	1.0	0	0	1	0	1	2	0.4
PENN STATE	12/31/14		1	0-0	.000	0-0	.000	0-0	.000	0	0	0	0.8	0	0	0	1	0	0	0.3
NEBRASKA	01/15/15		2	0-1	.000	0-0	.000	0-0	.000	0	0	0	0.7	0	0	0	0	0	0	0.3
IOWA	01/20/15		2	0-0	.000	0-0	.000	0-0	.000	0	0	0	0.6	0	0	0	0	0	0	0.3
Totals		0	16	1-3	.333	0-1	.000	0-0	.000	3	2	5	0.6	1	0	1	1	1	2	0.3

#### **MOESCH'S 2014-15 GAME-BY-GAME STATS**

				Tota	al	3-Point	ers	Free th	rows		Rebou	nds								
Opponent	Date	gs	min	fg-fga	pct	3fg-fga	pct	ft-fta	pct	off	def	tot	avg	pf	a	t/o	bik	stl	pts	avg
NORTHERN KENTUCKY	11/14/14		2	0-1	.000	0-0	.000	0-0	.000	0	0	0	0.0	1	0	0	1	0	0	0.0
CHATTANOOGA	11/16/14		3	0-0	.000	0-0	.000	0-0	.000	0	2	2	1.0	0	0	1	0	0	0	0.0
BOISE STATE	11/22/14		2	0-1	.000	0-1	.000	0-0	.000	0	0	0	0.7	0	1	0	0	0	0	0.0
vs UAB	11/26/14		3	0-0	.000	0-0	.000	0-2	.000	0	0	0	0.5	2	2	1	0	0	0	0.0
at Milwaukee	12/10/14		4	0-0	.000	0-0	.000	0-0	.000	0	0	0	0.4	0	0	0	0	0	0	0.0
NICHOLLS STATE	12/13/14		4	0-3	.000	0-0	.000	0-0	.000	1	2	3	0.8	0	0	0	0	0	0	0.0
at California	12/22/14		1	1-1	1.000	0-0	.000	0-0	.000	1	0	1	0.9	0	0	0	0	0	2	0.3
PENN STATE	12/31/14		1	0-0	.000	0-0	.000	0-0	.000	0	0	0	0.8	0	0	0	0	0	0	0.3
at Northwestern	01/04/15		2	0-0	.000	0-0	.000	0-0	.000	0	0	0	0.7	0	0	0	0	0	0	0.2
NEBRASKA	01/15/15		2	0-0	.000	0-0	.000	0-0	.000	0	0	0	0.6	1	0	0	0	0	0	0.2
IOWA	01/20/15		2	1-1	1.000	0-0	.000	0-0	.000	0	0	0	0.5	0	0	0	0	0	2	0.4
Totals		0	26	2-7	.286	0-1	.000	0-2	.000	2	4	6	0.5	4	3	2	1	0	4	0.4

#### DEARRING'S 2014-15 GAME-BY-GAME STATS

				Tota	al	3-Poin	ters	Free th	rows		Rebou	nds								
Opponent	Date	gs	min	fg-fga	pct	3fg-fga	pct	ft-fta	pct	off	def	tot	avg	pf	a	t/o	bik	sti	pts	avg
NORTHERN KENTUCKY	11/14/14		4	0-0	.000	0-0	.000	0-0	.000	0	1	1	1.0	0	0	0	0	0	0	0.0
CHATTANOOGA	11/16/14		7	0-1	.000	0-1	.000	0-0	.000	0	0	0	0.5	1	1	2	0	1	0	0.0
GREEN BAY	11/19/14		2	0-1	.000	0-1	.000	0-0	.000	0	0	0	0.3	0	0	0	0	0	0	0.0
BOISE STATE	11/22/14		2	2-2	1.000	1-1	1.000	0-0	.000	0	0	0	0.3	0	0	0	0	0	5	1.3
vs UAB	11/26/14		5	1-2	.500	1-2	.500	0-0	.000	0	0	0	0.2	0	0	0	0	0	3	1.6
at Milwaukee	12/10/14		6	1-2	.500	1-1	1.000	0-1	.000	0	1	1	0.3	1	0	1	0	0	3	1.8
at California	12/22/14		1	0-0	.000	0-0	.000	0-0	.000	0	0	0	0.3	1	0	0	0	0	0	1.6
PENN STATE	12/31/14		1	0-0	.000	0-0	.000	0-0	.000	0	0	0	0.3	0	0	0	0	0	0	1.4
at Northwestern	01/04/15		2	0-0	.000	0-0	.000	0-0	.000	0	0	0	0.2	0	0	1	0	0	0	1.2
NEBRASKA	01/15/15		2	0-1	.000	0-1	.000	0-0	.000	0	0	0	0.2	1	0	0	0	0	0	1.1
IOWA	01/20/15		2	0-1	.000	0-0	.000	0-0	.000	0	0	0	0.2	0	0	0	0	0	0	1.0
ILLINOIS	02/15/15		1	0-0	.000	0-0	.000	0-0	.000	0	0	0	0.2	0	0	0	0	0	0	0.9
Totals		0	35	4-10	.400	3-7	.429	0-1	.000	0	2	2	0.2	4	1	4	0	1	11	0.9

# Wisconsin Coaching Staff

#### **BO RYAN HEAD COACH**

Since being hired as the head coach at Wisconsin, Bo Ryan has elevated the program to heights previously unseen in Madison. In 2014, Ryan and the Badgers climbed even higher, reaching the



program's first Final Four since 2000 and winning 30 games for just the third time in school history.

With over 700 wins, 17 championships and countless conference and national coach of the year accolades, there is little doubt that Ryan is among the great coaches in college basketball history.

Now as Ryan enters his 31st season as a head coach in 2014-15 - his 14th atop the Wisconsin program - it's difficult to decide which is more impressive, his incredible longevity or his unparalleled success. It is, however, safe to say that the combination of the two is what elevates Ryan among college basketball's elite.

Owning the most wins in UW annals (321 entering 2014-15), Ryan became the 34th NCAA coach to reach the 700-win plateau and is one of just five active Division I coaches to reach that hallowed ground. Ryan's career winning percentage of .759 (704-224) is seventh all-time among coaches with 700 career wins.

A member of five Halls of Fame. Rvan has been enshrined into the Wilkes College Athletic Hall of Fame (2003), the Delaware County Chapter of the Pennsylvania Sports Hall of Fame (2008), the Pennsylvania Sports Hall of Fame (2011), the Wisconsin Basketball Coaches Association Hall of Fame (2011) and the Wisconsin Intercollegiate Athletic Conference Hall of Fame (2012).

One of the most respected coaches in college basketball, Ryan was awarded the NABC Guardians of the Game Award for Service in 2004. In 2009, the NABC presented Ryan with the Outstanding Service Award "for his actions inside and outside the lines of coaching that have distinguished him as a valuable member of his community."

Ryan is one of college basketball's most active participants when it comes to improving the game. In the past, Ryan has served on the NCAA Division I Men's Basketball Issues Committee and on the Academic Progress Rate committee. Ryan currently serves on the board of directors for both the NABC and the Wisconsin Basketball Coaches Assoc. (WBCA).

In 2013, Ryan was given the Coaches vs. Cancer Champion Award, rewarding his dedication to such a worthy cause. Since joining Coaches vs. Cancer in 2007, Ryan has raised over \$1.5 million to support the American Cancer Society. His team of coaches in Wisconsin transformed the Coaches vs. Cancer Wisconsin Gala from a small local fundraiser into the largest Coaches vs. Cancer gala in the nation.

Ryan and his wife, Kelly, have also hosted a Shooting Down Cancer at UW in each of the last three years, donating over \$160,000 to the American Cancer Society based on UW student's participation and ability to make a free throw or halfcourt shot. Ryan is also very active in numerous other national and local charity efforts including the Juvenile Diabetes Research Foundation (JDRF), the UW Children's Hospital and the Memorial Veterans Hospital.

#### **PERSONAL FILE**

• Born: Chester, Pa. in 1947

• Family: Wife: Kelly, children: Megan, Will, Matt, Brenna and Mairin, five grandchildren • Education: Bachelor's degree in business admin.

from Wilkes (Pa.) University, 1969

#### **Coaching Experience**

- Assistant Coach: College of Racine
- Head Coach: Sun Valley (Pa.) High School
- Assistant Coach: Wisconsin (1976-85)
- Head Coach: UW-Platteville (1984-99)
- Head Coach: UW-Milwaukee (1999-01)
- Head Coach: Wisconsin (2001-present)

#### **BO RYAN'S COACHING TREE**

Since Bo Ryan took over at Wisconsin in 2001, four of his former assistant coaches have gone on to take over Division I head coaching positions: Tony Bennett (Virginia), Rob Jeter (Milwaukee), Saul Phillips (Ohio) and Howard Moore (Illinois-Chicago).



#### **GREG GARD** ASSOCIATE HEAD COACH - 14TH SEASON AT UW

Greg Gard, a veteran of 21 seasons with Wisconsin coach Bo Ryan, is in his 14th season on the Badger basketball staff in 2014-15. After spending seven seasons as an assistant coach at Wisconsin he was named associate head coach in July of 2008.

In 2011, Gard was voted as one of the top three assistant coaches in Big Ten in a poll of Big Ten coaches done by Jeff Goodman of FoxSports.com.



#### **GARY CLOSE** ASSISTANT COACH - 12TH SEASON AT UW

Gary Close, in his 28th season in Division I, is in his 12th season with the Badgers. Close was an assistant for 16 years at Iowa and Stanford before joining UW's staff in the spring of 2003.

- Hometown: Moorsetown, N.J.
- Family: Wife, Kellie, Son, Sam; daughter, Ellen

- Hometown: Cobb, Wis.
- Family: Wife: Michelle, Daughters, Mackenzie and Peyton; son, Isaac
- Education: B.S., Physical & Health Education, UW-Platteville, 1995
  - M.S.E. Counselor Education, UW-Platteville, 2007

#### **Coaching Experience**

- Assistant Coach, Southwestern [Wis.] H.S. (1990-93)
- Assistant Coach, UW-Platteville (1993-99)
- Assistant Coach, UW-Milwaukee (1999-2001)
- Assistant Coach, Wisconsin (2001-present)
- Education: B.S., Business-Agriculture (P.E. minor), Arizona St., 1978 M.S. Athletic Administration & Coaching, Arizona St., 1982

#### **Coaching Experience**

- Assistant Coach, Stanford (1983-86)
- Assistant Coach, Iowa (1986-99)
- Head Coach, Regina [lowa] H.S. (2000-03)
- · Assistant Coach, Wisconsin (2003-present)



# LAMONT PARIS **ASSISTANT COACH - 5TH SEASON AT UW**

Lamont Paris is in his fifth season on the UW coaching staff after being hired in 2010. An 18-year coaching veteran, Paris joined the Badgers' bench after a 6-year stint as an assistant coach at Akron.

# • Hometown: Findlay, Ohio

• Education: B.S., Business-Economics, Wooster, 1996 M.S. Recreation & Sports Mngmnt, Indiana St., 2000

#### **Coaching Experience**

- Assistant Coach, Wooster (1997-98)
- Assistant Coach, DePauw (1999-00)
- Assistant Coach, Indiana Univ.-Pennsylvania (2001-04)
- Assistant Coach, Akron (2005-10)
- Assistant Coach, Wisconsin (2010-present)

- Assistant Coach, Platteville [Wis.] H.S. (1993-94)

# **2014-15 Season Statistics**

Updated through February 15, 2015

	RECO	ORD:			ov	'ERA	LL	н	OME		A	WAY	,		NEU	TR	۹L	_				
	ALL C	GAMES				23-2			13-1			7-1			3	-0						
	CONF	ERENC	E			11-1			7-0			4-1			0	-0						
	NON-	CONFE	RENC	Έ		12-1			6-1			3-0			3	-0						
					Total		3-Poir	nt	F-Thro	w		Rebou	inds									
##	Player	gp-gs	min	avg		fg%		 3fg%		ft%	off	def	tot	ava	pf	dq	а	to	blk	sti	pts	avg
44	Kaminsky, Frank	<u>99 93</u> 24-24	761		153-279	.548	24-60	.400		.754	38	163	201	8.4	41	0	59	33	38	20	422	17.6
15	Dekker, Sam	25-25	715		123-234	.526		.333	52-75	.693	49	81	130	5.2	31	0	28	26	11	11	326	13.0
10	Hayes, Nigel	25-25	811		104-197	.528	19-47	.404	83-114	.728	51	105	156	6.2	42	0	51	30	12	21	310	12.4
12	Jackson, Traevon	17-17	465		57-125	.456	10-35	.286	35-41	.854	2	27	29	1.7	25	0	49	28	3	18	159	9.4
24	Koenig, Bronson	25-9	629		65-145	.448	35-83	.422	22-26	.846	11	27	38	1.5	38	1	54	14	6	7	187	7.5
21	Gasser, Josh	25-25			50-117	.427	33-87	.379	50-59	.847	15	69	84	3.4	56	1	38	11	4	19	183	7.3
13	Dukan, Duje	23-0	402	17.5		.386	18-58	.310	27-38	.711	16	51	67	2.9	26	0	18	18	2	7	123	5.3
03	Showalter, Zak	21-0	171	8.1	15-40	.375	1-12	.083	21-24	.875	13	17	30	1.4	23	0	10	3	4	8	52	2.5
30	Brown, Vitto	24-0	185	7.7	23-49	.469	0-0	.000	10-17	.588	9	28	37	1.5	33	0	5	11	5	6	56	2.3
35	Dearring, Riley	12-0	35	2.9	4-10	.400	3-7	.429	0-1	.000	0	2	2	0.2	4	0	1	4	0	1	11	0.9
05	Moesch, Aaron	11-0	26		2-7	.286	0-1	.000	0-2	.000	2	4	6	0.5	4	0	3	2	1	0	4	0.4
04	Ferris, Matt	8-0	16		1-3	.333	0-1	.000	0-0	.000	3	2	5	0.6	1	0	0	1	1	1	2	0.3
02	Smith, Jordan	11-0	31	2.8	0-8	.000	0-5	.000	0-0	.000	1	1	2	0.2	3	0	0	0	0	0	0	0.0
	Team										29	33	62					4				
	Total	25	5025		636-1315	.484	171-480	.356	392-519	.755	239	610		34.0	327	2	316	185	87	119	1835	73.4
	Opponents	25	5025		532-1290	.412	126-352	.358	207-309	.670	190	502	692	27.7	480	-	207	265	39	95	1397	55.9

TEAM STATISTICS	WIS	OPP	_	Date	Opponent		Score	Att.
SCORING	1835	1397		11/14/14	NORTHERN KENTUCKY	W	62-31	17279
Points per game	73.4	55.9		11/16/14	CHATTANOOGA	W	89-45	17279
Scoring margin	+17.5	-		11/19/14	GREEN BAY	W	84-60	17279
FIELD GOALS-ATT	636-1315	532-1290		11/22/14	BOISE STATE	W	78-54	17279
Field goal pct	.484	.412		11/26/14	vs UAB	W	72-43	2633
3 POINT FG-ATT	171-480	126-352		11/27/14	vs Georgetown	W	68-65	3204
3-point FG pct	.356	.358		11/28/14	vs Oklahoma	W	69-56	2667
3-pt FG made per game	6.8	5.0		12/03/14	DUKE	L	70-80	17279
FREE THROWS-ATT	392-519	207-309		12/06/14	at Marquette	W	49-38	18573
Free throw pct	.755	.670		12/10/14	at Milwaukee	W	93-54	10120
F-Throws made per game	15.7	8.3		12/13/14	NICHOLLS STATE	W	86-43	17279
REBOUNDS	849	692		12/22/14	at California	W	68-56	11877
Rebounds per game	34.0	27.7		12/28/14	BUFFALO	W	68-56	17279
Rebounding margin	+6.3	-	*	12/31/14	PENN STATE	W	89-72	17279
ASSISTS	316	207	*	01/04/15	at Northwestern	W	81-58	8117
Assists per game	12.6	8.3	*	01/07/15	PURDUE	W	62-55	17279
TURNOVERS	185	265	*	01/11/15	at Rutgers	L	62-67	6987
Turnovers per game	7.4	10.6	*	01/15/15	NEBRASKA	W	70-55	17279
Turnover margin	+3.2	-	*	01/20/15	IOWA	W	82-50	17279
Assist/turnover ratio	1.7	0.8	*	01/24/15	at Michigan	Wot	69-64	12579
STEALS	119	95	*	01/31/15	at Iowa	W	74-63	15400
Steals per game	4.8	3.8	*	02/03/15	INDIANA	W	92-78	17279
BLOCKS	87	39	*	02/07/15	NORTHWESTERN	W	65-50	17279
Blocks per game	3.5	1.6	*	02/10/15	at Nebraska	W	65-55	15701
ATTENDANCE	241906	107858	*	02/15/15	ILLINOIS	W	68-49	17279
Home games-Avg/Game	14-17279	8-12419						
Neutral site-Avg/Game	-	3-2835	*	- Conference	game			

Score by Periods	1st	2nd	ОТ	Totals
Wisconsin	902	921	12	1835
Opponents	613	777	7	1397

# **2014-15 Conference Statistics**

Updated through February 15, 2015

	RECO	ORD:			ov	/ERA	LL	н	OME		A	WAY	,		NEU	TRA	۸L	_				
	ALL C	GAMES				11-1			7-0			4-1			0	-0		_				
	CONF	ERENC	E			11-1			7-0			4-1			0	-0						
	NON-	CONFE	RENC	E		0-0			0-0			0-0			0	-0						
					Total		3-Poi	nt	F-Thro	w		Rebou	Inds									
##	Player	gp-gs	min	avg	fg-fga	fg%	3fg-fga	3fg%	ft-fta	ft%	off	def	tot	avg	pf	dq	а	to	blk	stl	pts	avg
44	Kaminsky, Frank	11-11	366	33.3	72-127	.567	8-22	.364	55-71	.775	19	79	98	8.9	17	0	31	13	10	5	207	18.8
15	Dekker, Sam	12-12	382	31.8	65-121	.537	15-47	.319	24-37	.649	28	46	74	6.2	15	0	12	8	7	7	169	14.1
10	Hayes, Nigel	12-12	411	34.2	48-95	.505	11-23	.478	48-64	.750	22	33	55	4.6	20	0	32	17	4	9	155	12.9
12	Jackson, Traevon	4-4	119	29.8	15-30	.500	3-8	.375	11-14	.786	0	6	6	1.5	4	0	9	6	1	4	44	11.0
24	Koenig, Bronson	12-9	363	30.3	41-83	.494	25-47	.532	17-20	.850	6	16	22	1.8	20	1	23	7	2	4	124	10.3
21	Gasser, Josh	12-12	403	33.6	24-61	.393	16-48	.333	28-35	.800	6	40	46	3.8	31	1	17	4	2	7	92	7.7
13	Dukan, Duje	12-0	184	15.3	15-43	.349	6-23	.261	17-20	.850	5	15	20	1.7	10	0	12	7	1	0	53	4.4
03	Showalter, Zak	11-0	100	9.1	6-22	.273	1-8	.125	8-9	.889	10	9	19	1.7	10	0	7	2	1	4	21	1.9
30	Brown, Vitto	12-0	70	5.8	6-19	.316	0-0	.000	0-1	.000	1	4	5	0.4	18	0	1	6	2	2	12	1.0
05	Moesch, Aaron	4-0	7	1.8	1-1	1.000	0-0	.000	0-0	.000	0	0	0	0.0	1	0	0	0	0	0	2	0.5
35	Dearring, Riley	5-0	8	1.6	0-2	.000	0-1	.000	0-0	.000	0	0	0	0.0	1	0	0	1	0	0	0	0.0
04	Ferris, Matt	3-0	5	1.7	0-1	.000	0-0	.000	0-0	.000	0	0	0	0.0	0	0	0	0	1	0	0	0.0
02	Smith, Jordan	5-0	7	1.4	0-0	.000	0-0	.000	0-0	.000	0	0	0	0.0	1	0	0	0	0	0	0	0.0
	Team										15	14	29					2				
	Total	12	2425		293-605	.484	85-227	.374	208-271	.768	112	262	374	31.2	148	2	144	73	31	42	879	73.2
	Opponents	12	2425		277-620	.447	63-168	.375	99-144	.688	97	226	323	26.9	240	-	104	102	20	35	716	59.7

TEAM STATISTICS	WIS	OPP		Date	Opponent		Score	Att.
SCORING	879	716	*	12/31/14	PENN STATE	W	89-72	17279
Points per game	73.2	59.7	*	01/04/15	at Northwestern	W	81-58	8117
Scoring margin	+13.6	-	*	01/07/15	PURDUE	W	62-55	17279
FIELD GOALS-ATT	293-605	277-620	*	01/11/15	at Rutgers	L	62-67	6987
Field goal pct	.484	.447	*	01/15/15	NEBRĂSKA	W	70-55	17279
3 POINT FG-ATT	85-227	63-168	*	01/20/15	IOWA	W	82-50	17279
3-point FG pct	.374	.375	*	01/24/15	at Michigan	Wot	69-64	12579
3-pt FG made per game	7.1	5.3	*	01/31/15	at Iowa	W	74-63	15400
FREE THROWS-ATT	208-271	99-144	*	02/03/15	INDIANA	W	92-78	17279
Free throw pct	.768	.688	*	02/07/15	NORTHWESTERN	W	65-50	17279
F-Throws made per game	17.3	8.3	*	02/10/15	at Nebraska	W	65-55	15701
REBOUNDS	374	323	*	02/15/15	ILLINOIS	W	68-49	17279
Rebounds per game	31.2	26.9						
Rebounding margin	+4.3	-	*	- Conference	game			
ASSISTS	144	104			5			
Assists per game	12.0	8.7						
TURNOVERS	73	102						
Turnovers per game	6.1	8.5						
Turnover margin	+2.4	-						
Assist/turnover ratio	2.0	1.0						
STEALS	42	35						
Steals per game	3.5	2.9						
BLOCKS	31	20						
Blocks per game	2.6	1.7						
ATTENDANCE	120953	58784						
Home games-Avg/Game	7-17279	5-11757						
Neutral site-Avg/Game	-	0-0						
Score by Periods 1st		tals_						
Wisconsin 433	434 12	879						
Opponents 304	405 7	716						

# **Game-by-Game Statistics**

Updated through February 15, 2015

#### TEAM STATISTICS

				Total		3-Pointe	ers	Free th	rows		Rebou	nds	Í							
Opponent	Date	Score		fg-fga	pct	3fg-fga	pct	ft-fta	pct	off	def	tot	avg	pf	а	t/o	blk	stl	pts	avg
NORTHERN KENTUCKY	11/14/14	62-31	W	23-47	.489	4-17	.235	12-20	.600	7	35	42	42.0	9	13	9	5	3	62	62.0
CHATTANOOGA	11/16/14	89-45	W	32-60	.533	8-18	.444	17-23	.739	11	38	49	45.5	13	20	9	2	5	89	75.5
GREEN BAY	11/19/14	84-60	W	27-52	.519	6-17	.353	24-37	.649	12	33	45	45.3	13	13	7	8	4	84	78.3
BOISE STATE	11/22/14	78-54	W	31-56	.554	10-27	.370	6-6	1.000	8	21	29	41.2	11	16	5	4	5	78	78.2
vs UAB	11/26/14	72-43	W	27-52	.519	5-18	.278	13-22	.591	9	24	33	39.6	15	14	10	5	8	72	77.0
vs Georgetown	11/27/14	68-65	W	21-43	.488	6-16	.375	20-27	.741	10	16	26	37.3	17	9	14	3	6	68	75.5
vs Oklahoma	11/28/14	69-56	W	27-62	.435	9-28	.321	6-8	.750	7	25	32	36.6	18	19	11	3	12	69	74.6
DUKE	12/03/14	70-80	L	22-54	.407	9-21	.429	17-21	.810	10	17	27	35.4	17	11	8	2	2	70	74.0
at Marquette	12/06/14	49-38	W	17-52	.327	8-30	.267	7-9	.778	14	27	41	36.0	15	14	11	6	7	49	71.2
at Milwaukee	12/10/14	93-54	W	39-64	.609	8-16	.500	7-9	.778	5	29	34	35.8	13	10	4	2	10	93	73.4
NICHOLLS STATE	12/13/14	86-43	W	28-54	.519	4-14	.286	26-35	.743	14	27	41	36.3	13	14	10	5	10	86	74.5
at California	12/22/14	68-56	W	24-55	.436	3-11	.273	17-18	.944	8	31	39	36.5	12	8	6	2	2	68	74.0
BUFFALO	12/28/14	68-56	W	25-59	.424	6-20	.300	12-13	.923	12	25	37	36.5	13	11	8	9	3	68	73.5
PENN STATE	12/31/14	89-72	W	30-47	.638	6-13	.462	23-28	.821	5	20	25	35.7	13	9	9	3	4	89	74.6
at Northwestern	01/04/15	81-58	W	30-57	.526	12-25	.480	9-15	.600	8	29	37	35.8	9	23	7	3	2	81	75.1
PURDUE	01/07/15	62-55	W	17-39	.436	3-14	.214	25-31	.806	4	17	21	34.9	12	6	8	4	6	62	74.2
at Rutgers	01/11/15	62-67	L	24-56	.429	5-21	.238	9-16	.563	12	19	31	34.6	14	11	5	2	1	62	73.5
NEBRASKA	01/15/15	70-55	W	21-43	.488	11-21	.524	17-23	.739	5	22	27	34.2	14	9	6	4	1	70	73.3
IOWA	01/20/15	82-50	W	29-59	.492	9-22	.409	15-19	.789	15	22	37	34.4	9	16	1	2	6	82	73.8
at Michigan	01/24/15	69-64	Wot	24-51	.471	7-21	.333	14-19	.737	9	21	30	34.2	12	12	8	1	4	69	73.6
at Iowa	01/31/15	74-63	W	23-52	.442	7-19	.368	21-26	.808.	15	20	35	34.2	15	9	6	1	5	74	73.6
INDIANA	02/03/15	92-78	W	29-48	.604	6-11	.545	28-31	.903	3	19	22	33.6	15	15	6	6	3	92	74.4
NORTHWESTERN	02/07/15	65-50	W	21-54	.389	9-28	.321	14-17	.824	13	26	39	33.9	12	14	5	1	1	65	74.0
at Nebraska	02/10/15	65-55	W	18-46	.391	5-18	.278	24-31	.774	8	30	38	34.0	12	9	8	4	3	65	73.6
ILLINOIS	02/15/15	68-49	W	27-53	.509	5-14	.357	9-15	.600	15	17	32	34.0	11	11	4	0	6	68	73.4
Wisconsin		1835		636-1315	.484	171-480	.356	392-519	.755	239	610	849	34.0	327	316	185	87	119	1835	73.4
Opponents		1397		532-1290	.412	126-352	.358	207-309	.670	190	502	692	27.7	480	207	265	39	95	1397	55. <b>9</b>

# **Game-by-Game Statistics**

Updated through February 15, 2015

#### **OPPONENT STATISTICS**

				Total		3-Point	ers	Free three	ows		Rebou	nds	Í							
Opponent	Date	Score		fg-fga	pct	3fg-fga	pct	ft-fta	pct	off	def	tot	avg	pf	a	t/o	blk	stl	pts	avg
NORTHERN KENTUCKY	11/14/14	62-31	W	14-53	.264	2-16	.125	1-5	.200	6	22	28	28.0	19	4	10	1	5	31	31.0
CHATTANOOGA	11/16/14	89-45	W	18-56	.321	6-22	.273	3-10	.300	3	18	21	24.5	19	7	11	4	7	45	38.0
GREEN BAY	11/19/14	84-60	W	23-65	.354	2-12	.167	12-18	.667	12	19	31	26.7	26	13	6	3	4	60	45.3
BOISE STATE	11/22/14	78-54	W	21-49	.429	7-11	.636	5-9	.556	9	16	25	26.3	15	8	11	0	3	54	47.5
vs UAB	11/26/14	72-43	W	18-51	.353	4-19	.211	3-8	.375	11	21	32	27.4	20	7	19	0	4	43	46.6
vs Georgetown	11/27/14	68-65	W	25-47	.532	6-11	.545	9-13	.692	9	17	26	27.2	22	7	15	1	8	65	49.7
vs Oklahoma	11/28/14	69-56	W	17-46	.370	5-20	.250	17-19	.895	5	30	35	28.3	16	6	21	2	5	56	50.6
DUKE	12/03/14	70-80	L	30-46	.652	7-12	.583	13-18	.722	3	25	28	28.3	18	11	10	1	6	80	54.2
at Marquette	12/06/14	49-38	W	13-45	.289	6-14	.429	6-9	.667	5	23	28	28.2	13	9	10	0	4	38	52.4
at Milwaukee	12/10/14	93-54	W	18-52	.346	6-16	.375	12-17	.706	6	22	28	28.2	14	10	14	0	3	54	52.6
NICHOLLS STATE	12/13/14	86-43	W	18-52	.346	2-10	.200	5-8	.625	9	17	26	28.0	28	8	21	1	5	43	51.7
at California	12/22/14	68-56	W	21-54	.389	5-12	.417	9-13	.692	5	24	29	28.1	15	7	6	3	4	56	52.1
BUFFALO	12/28/14	68-56	W	19-54	.352	5-9	.556	13-18	.722	10	22	32	28.4	15	6	9	3	2	56	52.4
PENN STATE	12/31/14	89-72	W	29-54	.537	5-12	.417	9-14	.643	7	15	22	27.9	23	7	9	0	5	72	53.8
at Northwestern	01/04/15	81-58	W	24-61	.393	4-14	.286	6-8	.750	9	23	32	28.2	16	16	9	0	1	58	54.1
PURDUE	01/07/15	62-55	W	25-49	.510	2-5	.400	3-7	.429	7	19	26	28.1	24	10	12	0	3	55	54.1
at Rutgers	01/11/15	62-67	L	25-46	.543	5-11	.455	12-15	.800	5	23	28	28.1	18	8	7	1	2	67	54.9
NEBRASKA	01/15/15	70-55	W	21-50	.420	5-17	.294	8-14	.571	8	16	24	27.8	18	9	5	0	5	55	54.9
IOWA	01/20/15	82-50	W	20-46	.435	6-15	.400	4-10	.400	6	17	23	27.6	16	7	9	4	0	50	54.6
at Michigan	01/24/15	69-64	Wot	23-54	.426	7-20	.350	11-12	.917	11	22	33	27.9	20	8	9	1	2	64	55.1
at Iowa	01/31/15	74-63	W	23-48	.479	4-7	.571	13-20	.650	7	17	24	27.7	21	11	8	3	4	63	55.5
INDIANA	02/03/15	92-78	W	28-57	.491	13-24	.542	9-11	.818	9	16	25	27.5	23	11	11	1	2	78	56.5
NORTHWESTERN	02/07/15	65-50	W	19-48	.396	4-14	.286	8-12	.667	5	20	25	27.4	20	8	5	4	2	50	56.2
at Nebraska	02/10/15	65-55	W	22-62	.355	4-18	.222	7-10	.700	12	24	36	27.8	25	5	8	5	6	55	56.2
ILLINOIS	02/15/15	68-49	W	18-45	.400	4-11	.364	9-11	.818	11	14	25	27.7	16	4	10	1	3	49	55.9
Opponents		1397		532-1290	.412	126-352	.358	207-309	.670	190	502	692	27.7	480	207	265	39	95	1397	55.9
Wisconsin		1835		636-1315	.484	171-480	.356	392-519	.755	239	610	849	34.0	327	316	185	87	119	1835	73.4

#### GAME 1: #3 WISCONSIN 62, N. KENTUCKY 31 Nov. 14, 2014 • Madison, Wis. • Kohl Center

Northern Kentucky 31 • 0-0, 0-1 Total 3-Ptr Rebounds Player GIESLER, Jake JACKSON, Chad PERSONS, Tayler MURRAY, Cole MONACO, Anthony WHITE, Tyler COLE, Deontae GARNETT, Jordan JACKSON, Jordan JACKSON, Jordan BILLUPS, Jalen DILUPS, Jalen PF TP A 0 0 
 TO
 Blk

 1
 0

 0
 0

 1
 0

 0
 0

 0
 0

 0
 0

 0
 0

 0
 0

 0
 0

 0
 0

 0
 0

 0
 0

 0
 0

 1
 1
 Stl Min ## 2 2 0 2 3 3 3 0 8 6 0 0 0 0 20 00 25 33 03 04 05 11 13 1 21 22 28 15 31 15 3 2 5 15 17 17 17 9 0 4 2 0 1 2 3 0 2 1 0 0 0 0 0 0 3 0 0 0 0 0 0 0 1 0 21 23 44 JOHNSON, Todd 0 2 DANOS, Dean Team Totals 14-53 1-5 5 200 2-16 22 28 19 31 4 6 
 FG % 1st Half:
 7-25
 28.0%
 2nd half:

 3FG % 1st Half:
 1-6
 16.7%
 2nd half:

 FT % 1st Half:
 0-2
 0.0%
 2nd half:
 7-28 25.0% 1-10 10.0% 1-3 33.3% Game: Game: Game: 14-53 26.4% 2-16 12.5% 1-5 20.0% Dea Reb adball ounds Wisconsin 62 • 0-0, 1-0 3-Ptr Total Rebounds 
 ##
 Player

 10
 Hayes, Nigel

 15
 Dekker, Sam

 4
 Kaminsky, Frank

 12
 Jackson, Traevon

 21
 Gasser, Josh

 02
 Smith, Jordan

 03
 Showalter, Zak
 Player FG-FGA FG-FGA FT-FTA Off Def Tot PF TP A TO BIK Stl Min 2 2 3-6 5-9 0-1 0-2 1-5 1-2 2-3 0-1 0-1 0-0 0-0 0-2 0-0 8 0 11 5 0 4 0 0 1 4 1 4 1 6 15 16 9 6 0 1 0 0 2 7 0 2 0 1 0 0 0 29 23 31 27 27 4 11 2 2 2 0-0 5-6 1-4 4-4 0-0 0-0 1-2 0-0 0-0 0-0 0-0 1-4 1 2 1 0 0 0 1 1 2 4 1 0 2 0 2 0 0 2 0 0 0 2 0 0 0 2 7-12 2-7 2-4 0-1 0-1 0-0 0-1 1-3 3-3 0 0 0 0 11 5 0 4 1 0 1 4 1 4 202 21 02 03 04 05 24 30 Ferris, Matt 0 1 0 0 0 0 1 0 Moesch, Aaron 0 0 0 020 Koenig, Bronson Brown, Vitto 26 14 4 0-0 0-0 0-0 35 Dearring, Riley Team Totals 0 35 2 42 23-47 4-17 12-20 9 3 200 62 13 
 FG % 1st Half:
 11-24
 45.8%
 2nd half:
 12-23
 52.2%

 3FG % 1st Half:
 3-11
 27.3%
 2nd half:
 1-6
 16.7%

 FT % 1st Half:
 3-7
 42.9%
 2nd half:
 9-13
 69.2%
 Game: 23-47 48.9% Game: 4-17 23.5% Game: 12-20 60.0% Deadball Rebounds 3 Officials: Ray Perone, Steve McJunkins, Kyle Smith Technical fouls: Northern Kentucky-None. Wisconsin-None Attendance: 17279 Score by periods 1st 2nd Total Off 2nd Fast T/O Chance Break 4 3 6 11 2 4 In Paint 16 34 Bench 23 10 15 16 **31** 28 34 **62** Northern Kentucky Wisconsin Last FG - NKU 2nd-00:17, WIS 2nd-05:11. Largest lead - NKU by 2 1st-19:07, WIS by 37 2nd-05:11. NKU led for 01:59. WIS led for 35:49. Game was tied for 02:00. Score tied - 2 times. Lead changed - 1 time

NOTES: Wisconsin opens regular season with win for 13th-straight season ... Frank Kaminsky notches his third-career double-double with 16 pts, 11 reb ... UW held N. Kentucky to 31 points, the fewest UW has given up since Nov. 22, 2011 (vs. UMKC).

#### GAME 2: #3 WISCONSIN 89, CHATTANOOGA 45 Nov. 16, 2014 • Madison, Wis. • Kohl Center

Chattanooga 45 • 1-1													
	Total	3-Ptr		Reb	oun	ds							
## Player	FG-FGA	FG-FGA	FT-FTA	Off I	Def	Tot	PF	TP	Α	то	Blk	StI	Min
00 Ester, Chuck f	1-1	0-0	0-1	0	0	0	4	2	0	1	0	0	14
24 Jones, Casey f	5-14	0-0	2-2	0	2	2	3	12	2	3	0	0	28
05 Tuoyo, Justin c	4-8	2-5	1-3	0	3	3	3	11	0	0	3	1	29
01 Pryor, Greg g	0-4	0-3	0-0	1	0	1	2	0	0	1	0	1	19
23 McLean, Tre' g	0-6	0-2	0-0	0	4	4	1	0	3	2	0	0	26
03 Stokes, Lance	0-0	0-0	0-0	0	2	2	0	0	1	0	0	2	19
11 White, Ronrico	6-13	3-7	0-2	0	1	1	1	15	0	1	0	1	25
12 Bates, K.J.	0-0	0-0	0-0	0	0	0	0	0	0	0	0	0	1
14 Bran, Alex	1-2	1-2	0-0	0	1	1	0	3	0	0	1	0	4
15 Robertson, Eric	0-2	0-0	0-0	1	1	2	1	0	1	0	0	0	15
20 Ethridge, Duke	1-4	0-3	0-0	0	2	2	3	2	0	2	0	1	12
22 Preston, Shaq	0-2	0-0	0-2	0	0	0	1	0	0	1	0	1	8
Team				1	2	3							
Totals	18-56	6-22	3-10	3	18	21	19	45	7	11	4	7	200
FG % 1st Half: 8-28 28.6% 2n	d half: 10	-28 35.7	% Gan	ne: 1	8-56	32	.1%					(	Deadball
		-13 30.8			5-22		.3%					R	ebounds
FT % 1st Half: 3-5 60.0% 2n	d half: C	0-5 0.0	0% Gan	ne: 3	8-10	30	.0%						3,1
Wisconsin 89 • 2-0													
	Total	3-Ptr		Reb	oun	ds							
## Player	FG-FGA	FG-FGA	FT-FTA	Off I	Def	Tot	PF	TP	А	то	Blk	Stl	Min
10 Hayes, Nigel f	4-9	1-2	6-9	5	8	13	1	15	2	1	1	1	30

Dekker, Sam Kaminsky, Frank Jackson, Traevon 2 0 24 26 24 29 4 11 1 2-2 4-4 8 1 10 1 5 0 0 1 2 0 9 0 4 3 0 0 5-11 6-10 3-5 0-1 2 1 15 16 1 0 2 0 0 12 

 3
 0

 4
 1

 0
 0

 0
 0

 0
 1

 3
 0

 1
 1

 2

 3-3 0-1 3-5 0-0 0-0 1-4 Gasser, Josh 1-1 2-2 5 0 0 0 0 0 2 0 9 7 0 3 6 0 1 0 0 1 0 0 0 0 0 00000 21 02 03 04 0-0 0-1 0-0 0-0 1-3 0-0 0-0 1-2 0-0 0-0 0-0 Smith, Jordan 0 1 2 0 0 4 0 0 Showalter, Zak Ferris, Matt Moesch, Aaron 05 24 0 3 21 Koenig, Bronson 30 35 Brown, Vitto 3-6 0-1 0-0 7 0 2 1 20 7 Dearring, Riley 0-1 0-0 0 3 38 17-23 32-60 8-18 89 20 200 FG % 1st Half: 18-31 58.1% 2nd half: 14-29 3FG % 1st Half: 6-11 54.5% 2nd half: 2-7 FT % 1st Half: 10-14 71.4% 2nd half: 7-9 48.3% 28.6% 77.8% Game: Game: Game: 32-60 8-18 17-23 53.3% 44.4% 73.9% Deadball Rebounds 4,1 Officials: Larry Scriotto, Bill Ek, Edwin Young Technical fouls: Chattanooga-None. Wisconsin-None

core by periods	1st	2nd	Total		In	Off	2nd	Fast	
Chattanooga	21	24	45	Points	Paint	T/O	Chance		Ber
Wisconsin	52	37	89	UTC	18 42	15	11	0 10	20

NOTES: Wisconsin out-rebounded Chattanooga, 49-21, including 38-18 in defensive rebounds ... Badgers' +28 rebounding margin highest since posting a +35 margin (51-16) against Prairie View A&M on Nov. 14, 2010 ... UW scored 52 pts in the first half after scoring 50 points or more in a half four times last season.

# GAME 3: #3 WISCONSIN 84, GREEN BAY 60

Nov. 19, 2014 • Madison, Wis. • Kohl Center

	en Bay 60 • 1-1, 0-0													
			Total	3-Ptr		Reboun	ds							
##	Player		FG-FGA	FG-FGA	FT-FTA	Off Def	Tot	PF	TP	А	то	Blk	Stl	Min
15	MAYS, Greg	f	3-7	0-2	2-3	0 0	0	5	8	0	1	0	0	16
45	LOWE, Kenneth	f	2-8	0-0	0-0	1 1	2	2	4	2	0	2	0	23
04	FOUSE, Jordan	g	2-7	0-2	2-2	2 8	10	4	6	2	0	0	2	27
12	LOVE, Carrington	g	0-8	0-2	1-2	0 2	2	1	1	4	0	0	0	27
24	SYKES, Keifer	g	9-17	0-2	2-2	1 2	3	2	20	1	1	0	0	34
01	KANTER, Kerem		2-4	0-2	2-4	2 0	2	1	6	0	1	0	1	6
02	BOTZ, Turner		1-3	1-1	0-0	1 0	1	1	3	0	0	0	0	16
03	SMALL, Khalil		0-0	0-0	3-4	0 2	2	0	3	1	1	0	1	6
10	HUMPHREY, Josh		0-0	0-0	0-0	0 0	0	0	0	0	0	0	0	2
23	FRANCIS, Daeshon		2-4	0-0	0-1	2 0	2	2	4	1	0	0	0	17
32	FINDLAY, Tevin		0-2	0-0	0-0	0 0	0	0	0	0	0	0	0	3
34	MCKINNIE, Alfonzo		2-5	1-1	0-0	0 3	3	5	5	0	2	0	0	14
50	UWADIAE, Henry		0-0	0-0	0-0	0 0	0	3	0	1	0	1	0	9
	Team					3 1	4							
_	Totals		23-65	2-12	12-18	12 19	31	26	60	12	6	3	4	200
	FG % 1st Half: 12-33 36.49	( )	nd half: 11	-32 34.	4% Ga	me: 23-65	2	5.4%						eadball
	FG % 1st Half: 1-5 20.09			-7 14.		me: 23-03		6.7%						ebounds
	FT % 1st Half: 4-6 66.79			12 66.		me: 12-18		6.7%						3
Wi	sconsin 84 • 3-0, 0-0													
			Total	3-Ptr		Reboun							I	
##	Player			FG-FGA			Tot	PF	TP	Α	TO	Blk	Stl	Min
10	Hayes, Nigel	f	8-11	2-2	7-11	2 9	11	0	25	1	1	1	0	34
15	Dekker, Sam	f	6-12	1-4	6-9 4-6	1 3	4 15	0	19	1	1	0	0	32
44	Kaminsky, Frank	f	8-13	0-3										32
12	Jackson, Traevon					5 10			20		1	7		
21	o	9	1-4	0-0	2-2	0 0	0	1	4	5	2	0	2	26
	Gasser, Josh	9 9	2-4	2-3	2-2 1-2	0 0 0 2	0	1 4	4 7	5 2	2 0	0 0	2 0	29
03	Showalter, Zak	-	2-4 0-0	2-3 0-0	2-2 1-2 2-2	0 0 0 0 0 0 0 0 0 0 0 0 0 0 0 0 0 0 0 0	0 2 0	1 4 1	4 7 2	5 2 0	2 0 0	0 0 0	2 0 0	29 2
03 13	Showalter, Zak Dukan, Duje	-	2-4 0-0 2-3	2-3 0-0 1-2	2-2 1-2 2-2 0-2	0 0 0 2 0 0 1 5	0 2 0 6	1 4 1 1	4 7 2 5	5 2 0 0	2 0 0 0	0 0 0 0	2 0 0 0	29 2 16
03 13 24	Showalter, Zak Dukan, Duje Koenig, Bronson	-	2-4 0-0 2-3 0-4	2-3 0-0 1-2 0-2	2-2 1-2 2-2 0-2 0-0	0 0 0 2 0 0 1 5 2 3	0 2 0 5	1 4 1 1 2	4 7 2 5 0	5 2 0 2 2	2 0 0 0	0 0 0 0	2 0 0 0 1	29 2 16 19
03 13 24 30	Showalter, Zak Dukan, Duje Koenig, Bronson Brown, Vitto	-	2-4 0-0 2-3 0-4 0-0	2-3 0-0 1-2 0-2 0-0	2-2 1-2 2-2 0-2 0-0 2-3	0 0 0 2 0 0 1 5 2 3 1 1	0 2 0 6 5 2	1 4 1 2 3	4 7 2 5 0 2	5 2 0 2 2 0	2 0 0 0 2	0 0 0 0 0	2 0 0 1 0	29 2 16 19 8
03 13 24	Showalter, Zak Dukan, Duje Koenig, Bronson Brown, Vitto Dearring, Riley	-	2-4 0-0 2-3 0-4	2-3 0-0 1-2 0-2	2-2 1-2 2-2 0-2 0-0	0 0 0 2 0 0 1 5 2 3 1 1 0 0	0 2 0 6 5 2 0	1 4 1 1 2	4 7 2 5 0	5 2 0 2 2	2 0 0 0	0 0 0 0	2 0 0 0 1	29 2 16 19
03 13 24 30	Showalter, Zak Dukan, Duje Koenig, Bronson Brown, Vitto Dearring, Riley Team	-	2-4 0-0 2-3 0-4 0-0 0-1	2-3 0-0 1-2 0-2 0-0 0-1	2-2 1-2 2-2 0-2 0-0 2-3 0-0	0 0 0 2 0 0 1 5 2 3 1 1 0 0 0 0	0 2 0 6 5 2 0 0	1 4 1 2 3 0	4 7 2 5 0 2 0	5 2 0 2 0 0	2 0 0 0 2 0	0 0 0 0 0 0	2 0 0 1 0	29 2 16 19 8 2
03 13 24 30 35	Showalter, Zak Dukan, Duje Koenig, Bronson Brown, Vitto Dearring, Riley Team Totals	-	2-4 0-0 2-3 0-4 0-0	2-3 0-0 1-2 0-2 0-0 0-1 6-17	2-2 1-2 2-2 0-2 0-0 2-3 0-0 2-3 0-0	0 0 0 2 0 0 1 5 2 3 1 1 0 0	0 2 0 6 5 2 0	1 4 1 2 3 0	4 7 2 5 0 2	5 2 0 2 0 0	2 0 0 0 2	0 0 0 0 0	2 0 0 1 0	29 2 16 19 8
03 13 24 30 35	Showalter, Zak Dukan, Duje Koenig, Bronson Brown, Vitto Dearring, Riley Team Totals FG % 1st Half: 12-25 48.09	g 6 2r	2-4 0-0 2-3 0-4 0-0 0-1 27-52 nd half: 15	2-3 0-0 1-2 0-2 0-0 0-1 6-17 i-27 55.1	2-2 1-2 2-2 0-2 0-0 2-3 0-0 24-37 6% Gai	0 0 0 2 0 0 1 5 2 3 1 1 0 0 0 0 12 33 me: 27-52	0 2 6 5 2 0 0 45 5	1 4 1 2 3 0 13	4 7 2 5 0 2 0	5 2 0 2 0 0	2 0 0 0 2 0	0 0 0 0 0 0	2 0 0 1 0 0 4	29 2 16 19 8 2 200
03 13 24 30 35	Showalter, Zak           Dukan, Duje           Koenig, Bronson           Brown, Vitto           Dearring, Riley           Team           Totals           FG % 1st Half: 12-25           48.0°           FG % 1st Half: 15           20.0°	g 6 2r 6 2r	2-4 0-0 2-3 0-4 0-0 0-1 27-52 nd half: 15	2-3 0-0 1-2 0-2 0-0 0-1 6-17 6-17 5-27 55.1 12 41.2	2-2 1-2 2-2 0-2 0-0 2-3 0-0 24-37 8% Gau 7% Gau	0 0 0 2 0 0 1 5 2 3 1 1 0 0 0 0 12 33 me: 27-52 me: 6-17	0 2 0 6 5 2 0 0 45 3	1 4 1 2 3 0 13 1.9% 5.3%	4 7 2 5 0 2 0	5 2 0 2 0 0	2 0 0 0 2 0	0 0 0 0 0 0	2 0 0 1 0 0 4	29 2 16 19 8 2 200 200 200 200
03 13 24 30 35	Showalter, Zak Dukan, Duje Koenig, Bronson Brown, Vitto Dearring, Riley Team Totals FG % 1st Half: 12-25 48.09	g 6 2r 6 2r	2-4 0-0 2-3 0-4 0-0 0-1 27-52 nd half: 15	2-3 0-0 1-2 0-2 0-0 0-1 6-17 6-17 5-27 55.1 12 41.2	2-2 1-2 2-2 0-2 0-0 2-3 0-0 24-37 8% Gau 7% Gau	0 0 0 2 0 0 1 5 2 3 1 1 0 0 0 0 12 33 me: 27-52	0 2 0 6 5 2 0 0 45 3	1 4 1 2 3 0 13	4 7 2 5 0 2 0	5 2 0 2 0 0	2 0 0 0 2 0	0 0 0 0 0 0	2 0 0 1 0 0 4	29 2 16 19 8 2 200
03 13 24 30 35 3 0ffic	Showalier, Zak           Dukan, Duje           Koenig, Bronson           Brown, Vitto           Dearring, Riley           Totals           76 % 1st Half: 12-25           76 % 1st Half: 12-20,00           FT % 1st Half: 13-23           56.57           Mais: Ted Valentine, Tim Clough	6 2r 6 2r 6 2r erty, R	2-4 0-0 2-3 0-4 0-0 0-1 27-52 nd half: 15 nd half: 11 ob Riley	2-3 0-0 1-2 0-2 0-0 0-1 6-17 6-17 5-27 55.1 12 41.2	2-2 1-2 2-2 0-2 0-0 2-3 0-0 24-37 8% Gau 7% Gau	0 0 0 2 0 0 1 5 2 3 1 1 0 0 0 0 12 33 me: 27-52 me: 6-17	0 2 0 6 5 2 0 0 45 3	1 4 1 2 3 0 13 1.9% 5.3%	4 7 2 5 0 2 0	5 2 0 2 0 0	2 0 0 0 2 0	0 0 0 0 0 0	2 0 0 1 0 0 4	29 2 16 19 8 2 200 200 200 200
03 13 24 30 35 3 Offic Tech	Showalier, Zak           Dukan, Duje           Koenig, Bronson           Brown, Vitto           Dearring, Riley           Team           Totals           F6 % 1st Half: 12-25           56 % 1st Half: 13-23           F1 % 1st Half: 13-23	6 2r 6 2r 6 2r erty, R	2-4 0-0 2-3 0-4 0-0 0-1 27-52 nd half: 15 nd half: 11 ob Riley	2-3 0-0 1-2 0-2 0-0 0-1 6-17 6-17 5-27 55.1 12 41.2	2-2 1-2 2-2 0-2 0-0 2-3 0-0 24-37 8% Gau 7% Gau	0 0 0 2 0 0 1 5 2 3 1 1 0 0 0 0 12 33 me: 27-52 me: 6-17	0 2 0 6 5 2 0 0 45 3	1 4 1 2 3 0 13 1.9% 5.3%	4 7 2 5 0 2 0	5 2 0 2 0 0	2 0 0 0 2 0	0 0 0 0 0 0	2 0 0 1 0 0 4	29 2 16 19 8 2 200 200 200 200
03 13 24 30 35 3 Offic Tech	Showalier, Zak           Dukan, Duje           Koenig, Bronson           Brown, Vitto           Dearring, Riley           Totals           76 % 1st Half: 12-25           76 % 1st Half: 12-20,00           FT % 1st Half: 13-23           56.57           Mais: Ted Valentine, Tim Clough	6 2r 6 2r 6 2r erty, R	2-4 0-0 2-3 0-4 0-0 0-1 27-52 nd half: 15 nd half: 11 ob Riley	2-3 0-0 1-2 0-2 0-0 0-1 6-17 6-17 5-27 55.1 12 41.2	2-2 1-2 2-2 0-2 0-0 2-3 0-0 24-37 8% Gau 7% Gau	0 0 0 2 0 0 1 5 2 3 1 1 0 0 0 0 12 33 me: 27-52 me: 6-17	0 2 0 6 5 2 0 0 45 3	1 4 1 2 3 0 13 1.9% 5.3%	4 7 2 5 0 2 0	5 2 0 2 0 0	2 0 0 0 2 0	0 0 0 0 0 0	2 0 0 1 0 0 4	29 2 16 19 8 2 200 200 200 200
03 13 24 30 35 3 0 0 ffic Tech Atten	Showalier, Zak           Dukan, Duje           Koenig, Bronson           Brown, Vitto           Dearring, Riley           Team           Totals           F6 % 1st Half:         1-2-2           76 % 1st Half:         1-3-2           13-2         16-3           13-2         16-3           13-2         16-3           16-6         1-3-2           16-7         15-8           16-7         15-8           16-8         1-9           16-9         1-9           17-9         15-4           18-1         1-9           18-1         1-9           19-1         1-9           19-1         1-9           19-1         1-9           19-1         1-9           19-1         1-9           19-1         1-9           19-1         1-9           19-1         1-9           19-1         1-9	6 2r 6 2r 6 2r erty, R	2-4 0-0 2-3 0-4 0-0 0-1 27-52 nd half: 11 ob Riley sin-None.	2-3 0-0 1-2 0-2 0-0 0-1 6-17 6-17 5-27 55.1 12 41.2	2-2 1-2 2-2 0-2 0-0 2-3 0-0 24-37 8% Gau 7% Gau	0 0 0 2 0 0 1 5 2 3 1 1 0 0 0 0 12 33 me: 27-52 me: 6-17	0 2 0 6 5 2 0 0 45 3	1 4 1 2 3 0 13 1.9% 5.3%	4 7 2 5 0 2 0	5 2 0 2 0 2 0 0 13	2 0 0 0 2 0	0 0 0 0 0 0	2 0 0 1 0 0 4	29 2 16 19 8 2 200 200 200 200
03 13 24 30 35 3 0ffic Tech Atten	Showalier, Zak           Dukan, Duje           Koenig, Bronson           Brown, Vitto           Dearring, Riley           Team           Totals           F6 % 1st Half: 12-25           56 % 1st Half: 13-23           F1 % 1st Half: 13-23	g 6 2r 6 2r 6 2r 6 2r erty, R /iscons	2-4 0-0 2-3 0-4 0-0 0-1 27-52 nd half: 15 nd half: 11 ob Riley sin-None. 2nd T	2-3 0-0 1-2 0-2 0-0 0-1 6-17 -27 55. -12 41. -14 78.	2-2 1-2 2-2 0-2 0-0 2-3 0-0 24-37 8% Gau 7% Gau	0 0 0 0 2 0 0 1 5 2 3 1 1 0 0 0 0 12 33 me: 27-52 me: 6-17 me: 24-37 Poin	0 2 0 6 5 2 0 0 45 3 3 5 5 3 3 6	1 4 1 2 3 0 13 1.9% 5.3% 4.9%	4 7 2 5 0 2 0 2 0 84	5 2 0 2 0 2 0 0 13	2 0 0 0 2 0 7	0 0 0 0 0 0 0 0 8 8	2 0 0 1 0 0 4 8 8 8 8 8 8 8 8 8 8 8 8 8 8 8 8 8	29 2 16 19 8 2 200 200 200 200 200 200 8 eadball ebounds 7
03 13 24 30 35 3 Offic Tech Atten Gre	Showalier, Zak           Dukan, Duje           Koenig, Bronson           Brown, Vitto           Dearring, Riley           Totals           Totals           F6 % 1st Half: 12-25           F6 % 1st Half: 13-23           Mance: 17279           radame: 17279           reb yperiods	g 6 2r 6 2r 6 2r erty, R /iscons	2-4 0-0 2-3 0-4 0-0 0-1 27-52 nd half: 11 dd half: 11 dd half: 11 ob Riley sin-None. 2nd T 31	2-3 0-0 1-2 0-2 0-0 0-1 6-17 6-17 6-17 -12 41. -14 78.	2-2 1-2 2-2 0-2 0-0 2-3 0-0 24-37 8% Gau 7% Gau	0 0 0 0 2 0 0 0 1 5 2 3 1 1 0 0 0 0 12 33 me: 27-52 me: 6-17 me: 24-37	0 2 0 6 5 2 0 0 45 3 3 5 5 3 3 6	1 4 1 2 3 0 1.3 5.3% 4.9%	4 7 2 5 0 2 0 2 0 84	5 2 0 2 0 2 0 0 13	2 0 0 0 2 0 7	0 0 0 0 0 0 8	2 0 0 1 0 0 4 R	29 2 16 19 8 2 200 200 200 200 200

t FG - GB 2nd-01:36, WIS 2nd-02:34. gest lead - GB by 2 1st-19:45, WIS by 27 2nd-06:19. led for 03:14. WIS led for 34:25. Game was tied for 01:43.

0----- D---- 60 - 4 4 . 0.0

NOTES: UW frontcourt trio of Hayes, Kaminsky & Dekker combined for 64 pts, 30 reb, 8 blk ... Hayes career-high 25 pts, second-straight double-double w/11 reb ... Kaminsky 20 pts, career-high 15 reb ... Dekker fourth-straight game w/15+ pts.

Score tied - 3 times. Lead changed - 3 time

#### GAME 4: #3 WISCONSIN 78, BOISE STATE 54 Nov. 22, 2014 • Madison, Wis. • Kohl Center

			Total	3-Ptr		Reb	oun	ds							
##	Player		FG-FGA	FG-FGA	FT-FTA	Off	Def	Tot	PF	TP	А	то	Blk	StI	Min
13	Duncan, Nick	f	1-2	1-2	0-0	0	1	1	2	3	0	1	0	0	27
33	Wacker, David	f	1-3	0-0	0-0	2	2	4	2	2	1	1	0	0	18
02	Marks, Derrick	g	7-16	2-4	0-0	0	2	2	2	16	3	3	0	1	30
03	Drmic, Anthony	g	3-10	1-2	0-0	2	3	5	1	7	1	1	0	2	31
12	Hadziomerovic, Igor	g	0-0	0-0	2-2	0	0	0	1	2	0	0	0	0	10
00	Trent, Dezmyn		2-3	1-1	0-0	0	0	0	0	5	0	0	0	0	3
01	Thompson, Mikey		3-6	1-1	3-7	0	4	4	0	10	2	1	0	0	27
04	Allen, Kevin		1-1	0-0	0-0	0	1	1	2	2	0	2	0	0	11
05	Hanstad, Joe		0-0	0-0	0-0	0	0	0	0	0	0	0	0	0	3
15	Hutchison, Chandler		1-2	0-0	0-0	1	0	1	2	2	0	1	0	0	7
21	Alford, Montigo		2-5	1-1	0-0	0	1	1	0	5	1	1	0	0	13
22	Heyer, Rob		0-1	0-0	0-0	0	0	0	1	0	0	0	0	0	10
23	Webb III, James		0-0	0-0	0-0	0	2	2	2	0	0	0	0	0	8
34	Ness, Jake		0-0	0-0	0-0	0	0	0	0	0	0	0	0	0	2
	Team					4	0	4							
	Totals		21-49	7-11	5-9	9	16	25	15	54	8	11	0	3	200
	% 1st Half: 10-27 37.0% % 1st Half: 2-5 40.0%			-22 50.0			1-49 7-11		.9%						Deadball ebounds
	% 1st Half: 2-4 50.0%			-5 60.0			5-9		.6%						2

Wisconsin 78 • 4-0 Total 3-Ptr Rebounds TP ## Player FG-FGA FG-FGA FT-FTA Off Def Tot PF A TO Blk Stl Min 10 Hayes, Nigel 15 Dekker, Sam 4-6 2-4 11-13 15 4 26 11 0 2 1 1-3 32 24 6-6 0-0 1 0 4 5 3 0 0 1 0 1 1 1 1 0 0 3 0 1 0 0 0 0 0 0 0 0 0 0 0 1 0 2 0 1 0 0 0 0 0 1 0 0 0 0 0-2 Dekker, Sam Kaminsky, Frank Jackson, Traevon Gasser, Josh Smith, Jordan Showalter, Zak Ferris, Matt 4-5 1-2 1-3 0-1 0-1 0-0 0-1 1-6 1-2 0-0 1-1 0-0 44 12 21 02 03 04 05 13 24 30 35 30 27 30 3 3 3 2 5-7 1-6 0-2 0-0 0-0 0-0 0 1 3 0 0 0 1 2 1 0 3 0 0 0 5 7 2 5 2 1 2 0 0 0 0 0 0 0 0 0-1 0-0 0-0 0-0 Perris, Matt Moesch, Aaron Dukan, Duje Koenig, Bronson Brown, Vitto Dearring, Riley Team 0-1 2-8 3-4 1-2 2-2 0-0 0-0 0-0 0-0 0-0 0 2 20 15 10 2 \_ Team Totals 0 31-56 21 6-6 10-27 29 78 16 200 
 FG % 1st Half:
 15-24
 62.5%
 2nd half:
 16-32
 50.0%

 3FG % 1st Half:
 6-11
 54.5%
 2nd half:
 4-16
 25.0%

 FT % 1st Half:
 2-2
 100.0
 2nd half:
 4-4
 100.0
 Game: Game: Game: 31-56 55.4% 10-27 37.0% 6-6 100.0 Deadball Rebounds

Officials: Glenn "Buddy" Mayborg, Chris Beaver, Todd William Technical fouls: Boise State-None. Wisconsin-None. Attendance: 17279

 
 1st
 2nd
 Total

 24
 30
 54

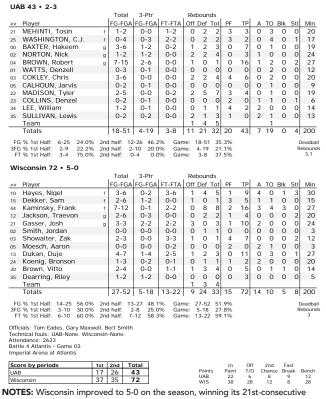
 38
 40
 78
 Score by periods In Paint 20 28 Off T/O 9 18 Points BSU WIS Boise State Wisconsin Last FG - BSU 2nd-00:16, WIS 2nd-00:35. Largest lead - BSU by 2 1st-18:41, WIS by 27 2nd-01:42.

2nd Fast Chance Break 6 2 9 4 Bench 24 10 Score tied - 2 times. Lead changed - 1 time

NOTES: Frank Kaminsky scored season-high 26 points, marking back-to-back 20-point games for second time in career ... UW began season 4-0 for eighth time in 14 seasons under Bo Ryan ... Badgers scored 75+ points for third-straight game.

#### GAME 5: #2 WISCONSIN 72, UAB 43

Nov. 26, 2014 • Paradise Island, Bahamas • Imperial Arena



regular-season non-conference game ... Frank Kaminsky scored at least 15 points for the fifth-straight game on the season ... Duje Dukan scored a season-high 15 points.

#### GAME 6: #2 WISCONSIN 68, GEORGETOWN 65 Nov. 27, 2014 • Paradise Island, Bahamas • Imperial Arena Georgetown 65 · 4-1 Total 3-Ptr Rebounds Player PEAK, L.J. FG-FGA FG-FGA FT-FTA Off Def Tot TP TO BIK StI Min ## А 0 5 3 2 2 10 1 4 2 3 0 3 3 3 1 1 0 2 1 00 1-4 0-2 0-0 1 1 0 0 0 0 0 26 PEAK, L.J. HOPKINS, Mikael SMITH, Joshua SMITH-RIVERA, D. TRAWICK, Jabril CAMPBELL, Tre 2 5 3 5 2 0 28 25 37 23 1-5 0-0 0-0 2 3 SMITH, Joshua SMITH-RIVERA, D. TRAWICK, Jabril CAMPBELL, Tre 3-4 0-0 4-6 3-4 11-18 2-4 1-4 5-6 0-0 1-3 4-6 2-2 0-1 0-0 0000 5 2 29 4 3 0 0 7 8 1 0 0 1 1 0 0 5 4 5 0-0 0-0 05 11 CAMERON, Reggie COPELAND, Isaac 0-0 0-0 0-0 0-0 0 0 0 0 0 1 2 0 0 1 0 0 2-3 4-5 3-3 0-1 WHITE Paul 0-0 0 2 3 3 0 0 26 21 0 23 BOWEN, Aaron 0-0 0 0 Team Totals 8 200 26 22 25 6-11 9-13 15 FG % 1st Half: 15-27 55.6% 3FG % 1st Half: 3-6 50.0% FT % 1st Half: 1-2 50.0% 2nd half: 10-20 50.0% 2nd half: 3-5 60.0% 2nd half: 8-11 72.7% Game: 25-47 53.2% Game: 6-11 54.5% Game: 9-13 69.2% Deadball Rebounds Wisconsin 68 • 5-0 Total 3-Ptr Rebound ## Player FG-FGA FG-FGA FT-FTA Off Def Tot PF TP А TO Blk Stl Min Hayer Hayes, Nigel Dekker, Sam Kaminsky, Frank Jackson, Traevon Gasser, Josh Showalter, Zak 10 15 44 12 5-7 6-11 1-8 1-1 1-4 0-4 4-5 4-5 4-8 15 17 6 2 4 2 8 0 3 3 0 4 3 4 2 0 3 2 2 3 1 0 1 2 0 2 0 37 32 37 17 22 1 3 4 4 0 3 6 4 3 0 1 3 1 0 2 0 0 0-2 1-2 0-0 0-1 2-2 2-2 0 0 0 1 0 1 0 1 21 0-0 0 03 0-0 2-2 2-3 0 0 3 21 Dukan, Duje Koenig, Bronson Brown, Vitto 2-3 2-2 6-10 0-0 2-2 0-0 0-0 0-0 24 30 1 0 0 1 0 14 0 4 0 000 27 4 1 0 Team 0 21-43 6-16 20-27 9 6 200 Totals 10 16 26 17 68 14 FG % 1st Half: 10-23 43.5% 2nd half: 11-20 55.0% 3FG % 1st Half: 2-7 28.6% 2nd half: 4-9 44.4% FT % 1st Half: 13-18 72.2% 2nd half: 7-9 77.8% Game: 21-43 48.8% Game: 6-16 37.5% Game: 20-27 74.1% adbal Rebounds Officials: Jamie Luckie, Mike Roberts, Bert Smith Technical fouls: Georgetown-None. Wisconsin-None. Attendance: 3204 Battle 4 Atlantis - Game 6 Imperial Arena at Atlantis

Score by periods	1st	2nd	Total		In	Off	2nd	Fast	
Georgetown	34	31	65	Points	Paint 32	T/O 17	Chance	Break	Ber
Wisconsin	35	33	68	GU WIS	32	23	9	4	1
Last FG - GU 2nd-01:43, WIS Largest lead - GU by 9 2nd-1 GU led for 26:34. WIS led for	1:36, WIS by	y 7 2ni					d - 6 times nged - 7 ti		

**NOTES:** Sam Dekker scores 17 points, sparks second-half rally in win ... Nigel Hayes tallies 15 points, including last-second tip-in to seal the victory ... Bronson Koenig produces 14 points on 60% shooting (6-10 FG) in 27 minutes from off the bench.

# GAME 7: #2 WISCONSIN 69, OKLAHOMA 56

Nov. 28, 2014 • Paradise Island, Bahamas • Imperial Arena

Ok	lahoma 56 • 4-2														
			Total	3-Ptr		Ret	ooun	ds							
##	Player		FG-FGA	FG-FGA	FT-FTA	Off	Def	Tot	PF	TP	А	то	Blk	StI	Min
00	Spangler, Ryan	f	1-4	0-1	2-2	2	4	6	2	4	0	4	0	1	33
35	Thomas, TaShawn	f	2-3	0-0	2-2	2	6	8	4	6	0	4	2	1	33
10	Woodard, Jordan	q	1-4	0-3	4-4	0	3	3	4	6	3	5	0	Ó	25
11	Cousins, Isaiah	q	3-11	1-4	2-2	0	3	3	1	9	1	1	0	Ō	32
24	Hield, Buddy	q	2-11	2-7	3-3	0	6	6	1	9	0	4	0	1	34
01	Booker, Frank	5	2-3	1-2	1-1	0	1	1	Ó	6	1	0	0	1	9
02	Walker, Dinjiyl		3-6	1-3	3-3	0	3	3	2	10	1	2	Ő	1	20
31	Bennett, D.J.		3-4	0-0	0-2	1	4	5	2	6	0	1	0	0	14
41	Mankin, Austin		0-0	0-0	0-0	0	0	0	0	ő	0	0	0	0	0+
* 1	Team		0-0	0-0	0-0	0	0	0	0	<b>1</b>	0	0	0	0	01
_	Totals	_	17-46	5-20	17-19	5	30	35	16	56	6	21	2	5	200
3FG FT	% 1st Half: 3-11 27.3%	2nc	half: 2	-24 29.2 -9 22.2 -9 77.8	2% Gan	ne: 1 ne: 1 ne: 1	5-20	25	.0%						Deadba Sebouri 1
			Total	3-Ptr		Ret	oun	ds							
##	Player				FT-FTA				PF	TP	۸	то	Blk	Sti	Min
	Hayes, Nigel	f	5-10	0-3	0-0	1	6	7	4	10	1	10	1	1	32
10	Dekker, Sam		5-10	1-3	0-0	1	2	3	4	11	1	2	0	0	29
15		f	5-10 6-11	3-4	2-3	2	2	3	3	17	1	2	1	1	29
44	Kaminsky, Frank					-	-	8	3		8	2	0	3	
12	Jackson, Traevon	g	6-12	1-4	0-1	0	1	4		13	8	3		3	29
21	Gasser, Josh	g	0-5	0-4	2-2	1	3	4	3	2	0		0	3	33
03	Showalter, Zak		0-2	0-1	0-0	0				0		0		2	1
13	Dukan, Duje		4-7	3-5	2-2	0	6	6	2	13	2	0	0		33
24	Koenig, Bronson		1-4	1-4	0-0	0	0	0	2	3	5	0	1	2	18
30	Brown, Vitto		0-1	0-0	0-0	1	0	1	0	0	0	1	0	0	1
	Team					1	0	1				1			
3FG FT	% 1st Half: 6-16 37.5%	2nc 2nc	half: 6	-29 44.8 -12 25.0 -8 75.0	0% Gan	7 ne: 2 ne: 2 ne: 7		32	18 .5% .1% .0%	04	19	11	3		200 Deadba Debound 0
Fech Atte Batt mp	nical fouls: Oklahoma-None. V ndance: 2667 le 4 Atlantis - Game 10 - Chan erial Arena at Atlantis	Viso	onsin-No	ne. me											
		st		otal					In	Of		2nd		st	
-		3		56			Point	IS	Paint 16	T/0 9		Chanc 0	e Bre	eak B	Bench 22
Wis	consin 3	4	35 6	59			wis		26	27		6		0	16
arg	FG - OU 2nd-07:21, WIS 2nd-03: est lead - OU by 4 1st-03:36, WIS ed for 07:36. WIS led for 29:26. G	by								core ti ad ch				15.	

**NOTES:** Frank Kaminsky scored game-high 17 points, tallies 8 rebounds en route to tournament MVP ... five different Badgers scored in double figures ... Wisconsin capped off its tournament title with wins over UAB, Georgetown and Oklahoma.

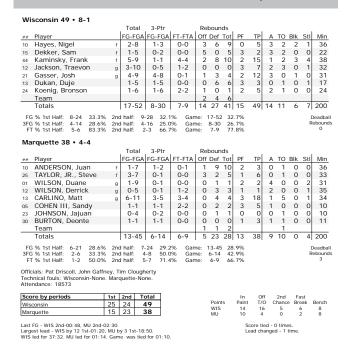
#### GAME 8: #4 DUKE 80, #2 WISCONSIN 70 Dec. 3, 2014 • Madison, Wis. • Kohl Center

		Total	3-Ptr		Reb	ooun	ds							
*#	Player	FG-FGA	FG-FGA	FT-FTA	Off	Def	Tot	PF	TP	А	то	Blk	Stl	Min
12	Justise Winslow f	2-6	1-3	0-0	1	4	5	3	5	3	4	0	1	32
21	Amile Jefferson f	3-4	0-0	0-0	0	4	4	0	6	0	0	0	1	25
15	Jahlil Okafor c	6-8	0-0	1-2	0	6	6	4	13	1	2	1	1	27
02	Quinn Cook g	4-5	2-3	3-4	0	0	0	3	13	1	2	0	1	31
05	Tyus Jones g	7-11	2-3	6-8	0	6	6	2	22	4	1	0	0	37
13	Matt Jones	1-1	0-0	1-2	0	1	1	3	3	0	0	0	1	19
14	Rasheed Sulaimon	5-8	2-3	2-2	0	3	3	1	14	2	1	0	1	21
40	Marshall Plumlee	2-3	0-0	0-0	2	1	3	2	4	0	0	0	0	8
	Team				0	0	0							
	Totals	30-46	7-12	13-18	3	25	28	18	80	11	10	1	6	200
3FG FT	% 1st Half: 5-9 55.6% 2nd		-21 71.4 -3 66.7 -18 72.2	% Gan	ne: 3 ne: 1 ne: 1	7-12	58	.3%						Deadb ebour 1
		Total	3-Ptr		Reb	ooun	ds							
+#	Player	FG-FGA	FG-FGA	FT-FTA	Off	Def	Tot	PF	TP	А	то	Blk	Stl	Min
0	Hayes, Nigel f	1-5	0-1	2-3	1	1	2	4	4	0	1	0	2	23
15	Dekker, Sam f	2-5	1-1	0-0	2	2	4	0	5	1	1	0	0	24
4	Kaminsky, Frank f	5-12	2-4	5-8	2	7	9	2	17	2	2	1	0	35
2	Jackson, Traevon g	7-12	3-5	8-8	0	1	1	3	25	2	2	0	0	32
21	Gasser, Josh g	2-4	1-3	2-2	0	3	3	1	7	3	0	0	0	38
13	Dukan, Duje	2-6	1-3	0-0	2	2	4	2	5	1	2	0	0	18
24	Koenig, Bronson	1-7	1-4	0-0	1	1	2	4	3	2	0	0	0	25
30	Brown, Vitto	2-3	0-0	0-0	0	0	0	1	4	0	0	1	0	5
	Team	00.5	0.01	47.01	2	0	2	47	76			-	6	0.0.7
	Totals	22-54	9-21	17-21	10	17	27	17	/0	11	8	2	2	200
3FG FT	% 1st Half: 4-13 30.8% 2nd	i half: 5 i half: 15	-25 36.0 -8 62.5 -19 78.9	6% Gan 9% Gan	ne: 2 ne: 1 ne: 1	9-21	42	.9%						Deadba Sebouri 1
ech ttei CC,	nical fouls: Duke-None. Wisconsi ndance: 17279 /Big Ten Challenge	n-None.		,										
	re by periods 1st		otal			Point	le le	In Paint	0 T/		2nd		ast Pak	Bench
Duk			30			DU	1.5	32	7		4		9	21
Wise	consin 32	38 7	70			WIS		22	1	2	8		С	12
	FG - DU 2nd-01:23, WIS 2nd-00:52. est lead - DU by 10 2nd-00:10, WIS b	ov 4 1st-15	: 36.						ore ti			es. times		

**NOTES:** Traevon Jackson scored a career-high 25 points, including matching a career high with three 3-pointers ... Frank Kaminsky finishes with 17 points, nine rebounds ... Duke shoots Kohl Center record 65.2 percent from the field.

# GAME 9: #2 WISCONSIN 49, MARQUETTE 38

Dec. 6, 2014 • Milwaukee • BMO Harris Bradley Center



NOTES: Wisconsin earned its 1,500th win in program history, becoming the seventh team in Big Ten history to reach 1,500 victories ... Badgers held Marquette to 15 points in the first half, the fewest by either team in series since at least 1997.

GAME 10: #5 WISCONSIN 93, MILWAUKEE 54

# GAME 11: #5 WISCONSIN 86, NICHOLLS 43

Dec. 13, 2014 • Madison, Wis. • Kohl Center

Nic	bolls State 43 • 1-5														
			Total	3-Ptr		Ret	oun	ds							
##	Player				FT-FTA			,	PF	TP	Δ	то	Blk	Sti	Min
15	McBeath.Sam	f	4-6	1-1	0-0	1	1	2	1	9	0	0	0	0	22
24	Thomas.Liam	c	2-2	0-0	0-0	0	1	1	5	4	0	1	0	0	15
12	Lewis.Richie	q	1-8	0-0	1-2	0	3	3	2	3	1	6	ŏ	2	35
14	Frye, Ja'Dante'	q	0-4	0-0	0-0	2	1	3	4	Ő	0	1	1	0	18
22	Carpenter, TJ	q	2-10	0-2	1-3	2	3	5	3	5	4	7	0	0	31
01	Nelson, Marguis	5	0-1	0-1	0-0	0	Ō	0	0	Ö	0	0	0	Ō	1
05	Torres.Amin		5-11	1-3	3-3	0	1	1	3	14	1	3	0	2	16
10	Young, Zach		0-0	0-0	0-0	0	0	0	0	0	0	0	0	0	3
13	Julien, Travis		1-3	0-0	0-0	0	1	1	3	2	0	0	0	0	10
23	Thomas, Quinton		1-2	0-1	0-0	0	0	0	3	2	0	2	0	1	12
32	Horace, JaMarkus		2-3	0-0	0-0	0	4	4	1	4	2	0	0	0	19
44	Kamber, Luka		0-2	0-2	0-0	1	1	2	3	0	0	1	0	0	18
	Team					3	1	4							
	Totals		18-52	2-10	5-8	9	17	26	28	43	8	21	1	5	200
						· .									
	5 % 1st Half: 7-29 24.1%		i half: 11 i half: 1	-23 47.8 -4 25.0		ne: 1	8-52 2-10		.6%						Deadball ebounds
	% 1st Half: 0-1 0.0%			-7 71.4			5-8		.5%						0
Wi	sconsin 86 • 10-1														
			Total	3-Ptr			oun								
##	Player		FG-FGA	FG-FGA	FT-FTA	Off	Def	Tot	PF	TP	Α	то	Blk	StI	Min
10	Hayes, Nigel	f	5-5	1-1	1-4	2	6	8	2	12	0	1	0	1	24
15	Dekker, Sam	f	6-10	1-2	4-6	2	3	5	0	17	3	1	2	0	26
44	Kaminsky, Frank	f	5-8	0-0	0-0	0	0	0	0	10	4	1	0	1	23
12	Jackson, Traevon	g	2-4	1-3	2-2	0	1	1	2	7	2	3	1	1	24
21	Gasser, Josh	g	3-5	1-3	7-7	1	3	4	2	14	1	1	0	2	26
02	Smith, Jordan		0-2	0-1	0-0	0	0	0	0	0	0	0	0	0	6
03	Showalter, Zak		1-1	0-0	4-4	1	0	1	3	6	0	0	1	1	12
04	Ferris, Matt		1-2	0-1	0-0	0	0	0	0	2	0	1	0	1	3
05	Moesch, Aaron		0-3	0-0	0-0	1	2	3	0	0	0	0	0	0	4
13	Dukan, Duje		2-5	0-1	2-4	3	4	7	1	6	1	1	0	1	16
24	Koenig, Bronson		1-5	0-2	0-0	0	0	0	1	2	2	1	1	0	19
30	Brown, Vitto		2-4	0-0	6-8	2	4	6	2	10	1	0	0	2	17
	Team					2	4	6							
	Totals		28-54	4-14	26-35	14	27	41	13	86	14	10	5	10	200
	5 % 1st Half: 19-27 70.4%														
	5 % 1st Half: 19-27 70.4%			-27 33.3		ne: 2	8-54 4-14		.9%						Deadball ebounds
	% 1st Half: 6-9 66.7%		half: 20			ne: 2			.3%						4,1
	ials: Lewis Garrison, Evon Bu				IS										
	nnical fouls: Nicholls State-Nor ndance: 17279	ne. 1	Nisconsin	-None.											
,															
Sco		st		otal					In	Of		2nd		st	
Nich		5		13			Point		Paint 26	T/ 9		hanc 6	e Bre	eak 2	Bench 22
Wis	consin 4	17	39 8	36			WIS		26	19		17		2 8	22
_		_		-											

Last FG - NICH 2nd-01:37, WIS 2nd-00:13. Largest lead - NICH None, WIS by 45 2nd-01:59. NICH led for 00:00, WIS led for 38:50. Game was tied for 01:10.

10 9

Score tied - 0 times. Lead changed - 0 times

NOTES: UW shot season-high 70.4% in first half, finished 51.9% from field ... Sam Dekker led five Badgers in double figures with game-high 17 points on 6-10 FG.

Score tied - 1 time. Lead changed - 0 times

#### Dec. 10, 2014 • Milwaukee • UWM Panther Arena Wisconsin 93 • 9-1 Total 3-Ptr Rebounds ## Player FG-FGA FG-FGA FT-FTA Off Def Tot PF TP A TO BIK StI Min # Player 0 Hayes, Nigel 15 Dekker, Sam 4 Karnisky, Frank 12 Jackson, Traevon 12 Gasser, Josh 03 Showalter, Zak 04 Ferris, Matt 05 Genris, Matt 06 Genris, Duje 24 Koenig, Bronson 03 Brouny, Vitto 35 Dearring, Riley Team Team 0-1 2-2 13 17 18 9 5 0 6 0 0 6 10 6 3 0 1 0 0 0 0 6-8 7-10 3 4 0 5 2 1 0 1 2 1 0 0 0 1 2 1 2 1 7 5 4 2 1 0 2 1 0 6 1 3 7-14 0-1 0-1 1-2 0-2 0-0 0-0 0-0 2-4 2-2 0-0 1-1 0 0 0 0 0 0 0 0 0 1 4 2 1 2 1 0 6 1 2 0 3 4 0 0 0 0 0 0 0 1 0 1 0 0 1 0 0 0 0 0 0 0 4-6 2-3 0-2 3-5 0-0 2-6 4-4 3-4 1-2 3 2 0 0 0 0 2 2 0 0 0 Team Totals 10 200 39-64 8-16 7.9 13 FG % 1st Half: 18-32 56.3% 2nd half: 21-32 65.6% 3FG % 1st Half: 4-8 50.0% 2nd half: 4-8 50.0% FT % 1st Half: 5-6 83.3% 2nd half: 2-3 65.7% Game: 39-64 60.9% Game: 8-16 50.0% Game: 7-9 77.8% Deadball Rebounds 0,1 Milwaukee 54 • 4-6 3-Ptr Rebounds TP A TO Blk 9 1 2 0 17 2 0 0 0 1 3 0 5 0 3 0 2 0 0 0 5 3 0 0 0 2 0 2 0 0 2 0 0 0 2 0 0 0 1 0 0 0 1 0 0 0 1 0 0 0 1 0 0 0 0 0 Player PANOSKE, J.J. TIBY, Matt WHITE, Trinson McWHORTER, Stee LYLE, J.R. SPRINGS, Akeem WICHMANN, Cody STAMAS, Jimmy JORDAN, Justin STUDER, Dan PDAHL Brett Total Stl Min 0 25 1 28 0 23 1 32 0 22 0 5 0 28 1 3 0 13 0 2 PF ## 23 31 15 25 30 02 05 12 13 21 1 0 3 3 0 1 0 1 0 0 0 1 0 0 0 0 0 0 0 0 0 0 2 0 0 1 1 2 50 PRAHL, Brett 52 PRAHL, Alex 1 2 3 6 22 28 14 Team Totals 18-52 6-16 12-17 10 3 200 54 0 14 FG % 1st Half: 9-27 33.3% 2nd half: 9-25 36.0% 3FG % 1st Half: 3-9 33.3% 2nd half: 3-7 42.9% FT % 1st Half: 3-4 75.0% 2nd half: 9-13 69.2% Game: 18-52 34.6% Deadball Rebounds Game: 6-16 37.5% Game: 12-17 70.6% Officials: Patrick Adams, Randy Heimerman, Kipp Kissinger Technical fouls: Wisconsin-None. Milwaukee-None. Attendance: 10120 1st 2nd Total 45 48 93 24 30 54 Score by periods Off T/O 22 2 2nd Fast Chance Break 4 6 8 0 In Paint 46 18 Bench 31 17 Points WIS UWM Milwaukee

Last FG - WIS 2nd-00:58, UWM 2nd-00:10. Largest lead - WIS by 45 2nd-05:08, UWM None. WIS led for 37:07. UWM led for 00:00. Game was tied for 02:53.

NOTES: Wisconsin won by 39 points, the biggest road winning percentage in UW history  $\ ...\ UW$  scored 93 points, the most on the road by Wisconsin in the Bo Ryan era ... the Badgers shot a season-high 60.9%, a road game high during the Ryan era.

#### GAME 12: #6 WISCONSIN 68, CAL 56 Dec. 22, 2014 • Berkeley, Calif. • Haas Pavilion

			Total	3-Ptr			ooun								
Ø.	Player			FG-FGA				Tot		TP			Blk		
C	Hayes, Nigel f	F	6-13	0-2	5-5	2	11	13	3	17	1	1	0	0	3
5	Dekker, Sam f	F	5-10	0-2	4-5	1	5	6	2	14	0	1	1	0	3
L	Kaminsky, Frank f	F	5-13	1-2	3-3	1	7	8	2	14	1	0	1	1	3
2	Jackson, Traevon g	3	1-6	0-1	0-0	1	3	4	1	2	4	3	0	1	2
	Gasser, Josh g	3	2-3	1-2	2-2	0	1	1	1	7	1	0	0	0	3
3	Showalter, Zak		0-0	0-0	0-0	0	0	0	0	0	0	0	0	0	
5	Moesch, Aaron		1-1	0-0	0-0	1	0	1	0	2	0	0	0	0	
3	Dukan, Duje		1-3	0-0	1-1	1	0	1	2	3	0	0	0	0	1
Ļ	Koenig, Bronson		2-4	1-2	2-2	0	2	2	0	7	1	1	0	0	1
)	Brown, Vitto		1-2	0-0	0-0	0	1	1	0	2	0	0	0	0	
5	Dearring, Riley		0-0	0-0	0-0	0	0	0	1	0	0	0	0	0	
						1	1	2							
	Team	+	24.55	0.11	17.10				10	(0)			~	2	20
FG	Totals           5 % 1st Half:         12-27         44.4%         2n           6 % 1st Half:         1-5         20.0%         2n           7 % 1st Half:         7-7         100.0         2n	nd	24-55 half: 12 half: 2 half: 10	-28 42.9 -6 33.3	% Gan	8 ne: 2	31 4-55 3-11	39 43 27	.6% .3%	68	8	6	2		Deac
FG	Totals 5 % 1st Half: 12-27 44.4% 2n 5 % 1st Half: 1-5 20.0% 2n	nd	half: 12 half: 2 half: 10	-28 42.9 -6 33.3 -11 90.9	% Gan % Gan	8 ne: 2 ne: 1	31 24-55 3-11 7-18	39 43 27 94	.6% .3%	68	8	6	2		Deac
FG FT A	Totals           5 % 1st Half:         12-27         44.4%         2n           5 % 1st Half:         1-5         20.0%         2r           6 % 1st Half:         7-7         100.0         2r           LIFORNIA 56 • 10-2         10-2         10-2         10-2	nd	half: 12 half: 2 half: 10 Total	-28 42.9 -6 33.3 -11 90.9 3-Ptr	1% Gan 1% Gan 1% Gan	ne: 2 ne: 2 ne: 1 ne: 1	31 24-55 3-11 7-18	39 43 27 94 ds	.6% .3% .4%		-	-		R	Dead tebo
FG FG F1 A	Totals         5 % 1st Half:       12-27       44.4%       2n         3 % 1st Half:       1-5       20.0%       2n         7 % 1st Half:       7-7       100.0       2n         LIFORNIA 56 • 10-2       Player	nd	half: 12 half: 2 half: 10 Total FG-FGA	-28 42.9 -6 33.3 -11 90.9 3-Ptr FG-FGA	% Gan % Gan % Gan	8 ne: 2 ne: 1 ne: 1 Ret	31 24-55 3-11 7-18 Doun	39 5 43 27 3 94 ds Tot	.6% .3% .4%	TP	A	то	Blk	Stl	Dead Reboi C
	Totals         3% 1st Half:         12-27         44.4%         2n           3% 1st Half:         1-5         20.0%         2n           5% 1st Half:         1-5         20.0%         2n           5% 1st Half:         1-5         20.0%         2n           1% 1st Half:         7-7         100.0         2n           LIFORNIA 56 • 10-2         Player           BEHRENS, Christian         f	nd	half: 12 half: 2 half: 10 Total FG-FGA 1-4	-28 42.9 -6 33.3 -11 90.9 3-Ptr FG-FGA 0-0	% Gan % Gan % Gan FT-FTA 1-2	8 ne: 2 ne: 1 Ret Off	31 3-11 7-18 00un Def 3	39 5 43 27 3 94 ds Tot 3	.6% .3% .4% PF 3	TP 3	A 0	TO 1	Blk	Stl	Dead tebo
F G F G F G F G F G F G F G F G F G F G	Totals         3% sts Haif:         12-27         44.4%         2n           3% sts Haif:         1-5         20.0%         2n           5% sts Haif:         1-5         20.0%         2n           1% sts Haif:         7-7         100.0         2n           LIFORNIA 56 • 10-2         Player         BEHRENS, Christian         f           KRAVISH, David         f         f         f	nd nd	half: 12 half: 2 half: 10 Total FG-FGA 1-4 4-13	-28 42.9 -6 33.3 -11 90.9 3-Ptr FG-FGA 0-0 0-0	% Gan % Gan % Gan <u>FT-FTA</u> 1-2 0-0	8 ne: 2 ne: 1 ne: 1 Ret Off 0	31 24-55 3-11 7-18 Doun Def 3 3	39 5 43 27 3 94 ds Tot 3 3	.6% .3% .4% PF 3 3	TP 3 8	A 0 0	TO 1 0	Blk 0	Stl 0	Dead tebor C
FG FG F1 A	Totals           3% 1st Half:         12-27         44.4%         20           3% 1st Half:         1-5         20.0%         21           1% 1st Half:         1-5         20.0%         21           1% 1st Half:         1-7         100.0         2n           LIFORNIA 56 • 10-2         Player         BEHRENS, Christian         f           KRAVISH, David         f         SINGER, Sam         g	nd nd	half: 12 half: 2 half: 10 Total FG-FGA 1-4 4-13 1-4	-28 42.9 -6 33.3 -11 90.9 3-Ptr FG-FGA 0-0 0-0 0-1	% Gan % Gan % Gan FT-FTA 1-2 0-0 0-0	8 ne: 2 ne: 1 ne: 1 Ret Off 0 0	31 24-55 3-11 7-18 Doun Def 3 3 5	39 5 43 27 3 94 ds Tot 3 3 5	.6% .3% .4% PF 3 3 2	TP 3 8 2	A 0 0 1	TO 1 0	Blk 0 1	Stl 0 1	M
FC FC F1 # 4	Totals         3% st Half: 12-27         44.4%         2n           3% st Half: 1-5         20.0%         2n           3% st Half: 1-5         100.0         2n           LIFORNIA 56 • 10-2         Player           BEHRENS, Christian         f           KRAVISH, David         f           SINGER, Sam         g           WALLACE, Tyrone         g	nd nd	half: 12 half: 2 half: 10 Total FG-FGA 1-4 4-13 1-4 8-16	-28 42.9 -6 33.3 -11 90.9 3-Ptr FG-FGA 0-0 0-0 0-1 1-4	% Gan % Gan % Gan 1~2 0-0 0-0 0-2	8 ne: 2 ne: 1 Ret Off 0 0 0 1	31 24-55 3-11 7-18 00un Def 3 3 5 5 6	39 43 27 94 ds Tot 3 3 5 7	.6% .3% .4% PF 3 3 2 2	TP 3 8 2 17	A 0 1 2	TO 1 0 4	Blk 0 1 0	Stl 0 1 2	M
FG FG FG FG FG FG FG FG FG FG FG FG FG F	Totals           3% 1st Half:         12-27         44.4%         2n           3% 1st Half:         1-5         20.0%         2n           1% 1st Half:         1-5         20.0%         2n           LIFORNIA 56 • 10-2         Player         BEHRENS, Christian         r           RRAVISH, David         f         SINGER, Sam         g           WALLACE, Tyrone         g         MATHEWS, Jordan         g	nd nd	half: 12 half: 2 half: 10 Total FG-FGA 1-4 4-13 1-4 8-16 3-10	-28 42.9 -6 33.3 -11 90.9 3-Ptr FG-FGA 0-0 0-0 0-1 1-4 2-4	<ul> <li>% Gan</li> <li></li></ul>	8 ne: 2 ne: 1 Ret Off 0 0 0 1 0	31 3-11 7-18 0000 Def 3 3 5 6 3	39 43 27 94 94 ds Tot 3 3 5 7 3	.6% .3% .4% PF 3 3 2 2 1	TP 3 8 2 17 15	A 0 1 2 1	TO 1 0 4 1	Blk 0 1 0 1 0	Stl 0 1 2 0	Dead tebo C
FC FC FT A 4 5 2 3 4 1	Totals         3% ist Half: 12-27         44.4%         2n           3% ist Half: 1-5         20.0%         2n           9% ist Half: 1-5         100.0         2n           LIFORNIA 56 • 10-2         Player           BEHRENS, Christian         r           KRAVISH, David         r           SINGER, Sam         g           MALLACE, Tyrone         g           MATHEWS, Jordan         g           TARWATER, Dwight         g	nd nd	half: 12 half: 2 half: 10 Total FG-FGA 1-4 4-13 1-4 8-16 3-10 1-1	-28 42.9 -6 33.3 -11 90.9 3-Ptr FG-FGA 0-0 0-0 0-1 1-4 2-4 1-1	% Gan % Gan % Gan 1-2 0-0 0-0 0-2 7-7 0-0	8 ne: 2 ne: 1 Ne: 1 Net Off 0 0 0 1 0 1 0	31 24-55 3-11 7-18 00000 Def 3 3 5 6 3 0	39 27 94 ds Tot 3 3 5 7 3 1	.6% .3% .4% PF 3 3 2 2 2 1 0	TP 3 8 2 17 15 3	A 0 1 2 1	TO 1 0 4 1 0	Blk 0 1 0 1 0	Stl 0 1 2 0 0	Dead Reboi C 2 3 3 3 3
	Totals           3% 1st Half:         12-27         44.4%         2n           3% 1st Half:         1-5         20.0%         2n           1% 1st Half:         1-7         100.0         2n           LIFORNIA 56 • 10-2         Player         BEHRENS, Christian         f           RRAVISH, David         f         SINGER, Sam         g           WALLACE, Tyrone         g         MATHEWS, Jordan         g           CHAUCA, Brandon         CHAUCA, Brandon         Prandon	nd nd	half: 12 half: 12 half: 12 half: 10 FG-FGA 1-4 4-13 1-4 8-16 3-10 1-1 0-2	-28 42.9 -6 33.3 -11 90.9 3-Ptr FG-FGA 0-0 0-0 0-1 1-4 2-4 1-1 0-1	FT-FTA 1-2 0-0 0-2 7-7 0-0 0-0 0-2 0-0 0-2	8 ne: 2 ne: 1 Ne: 1 Ne: 1 Net Off 0 0 0 1 0 1 0 1 0	31 24-55 3-11 7-18 00000 Def 3 3 5 6 3 0 1	39 3 43 27 3 94 ds Tot 3 3 5 7 3 1 1	.6% .3% .4% PF 3 3 2 2 1 0 2	TP 3 8 2 17 15 3 0	A 0 1 2 1 1 1	TO 1 0 4 1 0 0	Blk 0 1 0 1 0 0 0	Sti 0 1 2 0 0 0	Dead Reboi C 2 3 3 3 3
	Totals           3% 1st Half:         12-27         44.4%         2n           3% 1st Half:         1-5         20.0%         2n           % 1st Half:         1-5         20.0%         2n           LIFORNIA 56         10-2         2n           Player         BEHRENS, Christian         r           KRAVISH, David         r         s           SINGER, Sam         g         WALLACE, Tyrone         g           MATHEWS, Jordan         a         TARWATER, Dwight         CHAUCA, Brandon           MOUTE A BIDIAS, Roge         BUDIAS, Roge         BUDAS, Roge         S	nd nd	half: 12 half: 12 half: 12 half: 10 FG-FGA 1-4 4-13 1-4 8-16 3-10 1-1 0-2 2-3	-28 42.9 -6 33.3 -11 90.9 -11 90.9 -11 90.9 -0 -0 -0 -0 -0 -1 1-4 2-4 1-1 0-1 1-1	FT-FTA 1-2 0-0 0-0 0-2 7-7 0-0 0-0 0-0 0-0 0-0 0-0	8 ne: 2 ne: 1 Ret Off 0 0 0 1 0 1 0 1 0 2	31 24-55 3-11 7-18 50000 0000 3 3 5 6 3 0 1 2	39 5 43 27 3 94 ds Tot 3 3 5 7 7 3 1 1 4	.6% .3% .4% PF 3 3 2 2 1 0 2 2 1 0 2 2	TP 3 8 2 17 15 3 0 5	A 0 1 2 1 1 1 1	TO 1 0 4 1 0 0 0 0	Blk 0 1 0 1 0 0 0 0	Stil 0 1 2 0 0 0 0 0	M 2 3 3 3 1
	Totals           3% sts Half:         12-27         44.4%         2n           3% sts Half:         1-5         20.0%         2n           1% sts Half:         1-7         100.0         2n           LIFORNIA 56 • 10-2         Player         BEHRENS, Christian         r           RRAVISH, David         r         SINGER, Sam         g           WALLACE, Tyrone         g         MATHEWS, Jordan         g           TARWATER, Dwight         CHAUCA, Brandon         MOUTE A BIDIAS, Roge         MOUTE A BIDIAS, Roge	nd nd	half: 12 half: 22 half: 10 FG-FGA 1-4 4-13 1-4 8-16 3-10 1-1 0-2 2-3 1-1	-28 42.9 6 33.3 -11 90.9 3-Ptr FG-FGA 0-0 0-0 0-1 1-4 2-4 1-1 0-1 1-1 0-0	FT-FTA 6 Gan 6 Gan 7-7 0-0 0-2 7-7 0-0 0-0 0-0 0-0 0-0 0-0 1-2	8 ne: 2 ne: 1 Ret Off 0 0 0 1 0 1 0 1 0 2 1	31 84-55 3-11 7-18 0000 0 0 1 3 3 5 6 3 0 1 2 1	39 5 43 27 3 94 ds Tot 3 3 5 7 3 1 1 4 2	.6% .3% .4% PF 3 3 2 2 1 0 2 2 1 0 2 2 0	TP 3 8 2 17 15 3 0 5 3	A 0 1 2 1 1 1 1 1 0	TO 1 0 4 1 0 0 0 0 0	Blk 0 1 0 1 0 0 0 0 0	Stil 0 1 1 2 0 0 0 0 0 0	Dead Reboi C 2 3 3 3 3
	Totals           3% 1st Half:         12-27         44.4%         2n           3% 1st Half:         1-5         20.0%         2n           % 1st Half:         1-5         20.0%         2n           LIFORNIA 56         10-2         2n           Player         BEHRENS, Christian         r           KRAVISH, David         r         s           SINGER, Sam         g         WALLACE, Tyrone         g           MATHEWS, Jordan         a         TARWATER, Dwight         CHAUCA, Brandon           MOUTE A BIDIAS, Roge         BUDIAS, Roge         BUDAS, Roge         S	nd nd	half: 12 half: 12 half: 12 half: 10 FG-FGA 1-4 4-13 1-4 8-16 3-10 1-1 0-2 2-3	-28 42.9 -6 33.3 -11 90.9 -11 90.9 -11 90.9 -0 -0 -0 -0 -0 -1 1-4 2-4 1-1 0-1 1-1	FT-FTA 1-2 0-0 0-0 0-2 7-7 0-0 0-0 0-0 0-0 0-0 0-0	8 ne: 2 ne: 1 Ret Off 0 0 0 1 0 1 0 1 0 2	31 24-55 3-11 7-18 50000 0000 3 3 5 6 3 0 1 2	39 5 43 27 3 94 ds Tot 3 3 5 7 7 3 1 1 4	.6% .3% .4% PF 3 3 2 2 1 0 2 2 1 0 2 2	TP 3 8 2 17 15 3 0 5	A 0 1 2 1 1 1 1	TO 1 0 4 1 0 0 0 0	Blk 0 1 0 1 0 0 0 0	Stil 0 1 2 0 0 0 0 0	M 2 3 3 3 1

 3FG % 1st Half:
 0-4
 0.0%
 2nd half:
 5-8
 62.5%
 Game:
 5-12
 41.7%

 FT % 1st Half:
 0-1
 0.0%
 2nd half:
 9-12
 75.0%
 Game:
 9-13
 69.2%

Officials: Randy McCall, Verne Harris, Mike Reed Technical fouls: WISCONSIN-Hayes, Nigel. CALIFORNIA-None Attendance: 11877

	In	In Off	In Off 2nd	In Off 2nd Fast
Points				
WIS	WIS 32	WIS 32 8	WIS 32 8 8	WIS 32 8 8 2
CAL	CAI 28	CAI 28 2	CAL 28 2 9	CAL 28 2 9 4

Largest lead - WIS by 19 2nd-02:16, CAL by 2 1st-18:00. WIS led for 36:16. CAL led for 00:23. Game was tied for 02:59.

NOTES: Wisconsin won its 50th consecutive regular-season, non-conference game against an unranked opponent (dating back to 2010) ... UW improved to 22-5 (.815) away from home over the last ttwo seasons ... UW posted a +10 rebounding margin.

# GAME 13: #6 WISCONSIN 68, BUFFALO 56

Dec. 28, 2014 • Madison, Wis. • Kohl Center

			Total	3-Ptr			oun								
##	Player		FG-FGA	FG-FGA	FT-FTA	Off		Tot		TP		то	Blk	StI	Mir
02	Regan, Will	f	2-5	2-3	0-0	1	3	4	2	6	0	0	1	0	34
23	Moss, Justin	f	6-15	0-0	2-4	5	7	12	1	14	0	2	1	0	37
01	Bearden, Lamonte	g	3-10	0-0	7-8	0	2	2	3	13	3	3	1	1	37
11	Evans, Shannon	g	4-14	3-5	1-2	0	3	3	3	12	2	3	0	1	37
20	Wigginton, Rodell	g	0-5	0-1	0-0	0	5	5	1	0	0	1	0	0	21
31	Johnson, Raheem		0-0	0-0	0-0	1	1	2	3	0	1	0	0	0	10
35	Ford, Xavier		4-5	0-0	3-4	3	0	3	2	11	0	0	0	0	24
	Team					0	1	1							
	Totals		19-54	5-9	13-18	10	22	32	15	56	6	9	3	2	200
	% 1st Half: 2-5 40.0%	2nc	I half: 11 Total	-13 84.6	% Gan	ne: 1 Ref	3-18		.2%						3,1
##	Plaver				FT-FTA				PF	TP	Δ	то	Blk	Stil	Min
10	Hayes, Nigel	f	4-8	1-2	0-0	3	1	4	3	9	2	0	0	0	32
15	Dekker, Sam	f	4-0	3-7	2-2	2	4	6	0	13	0	1	0	1	32
44	Kaminsky, Frank	f	9-16	1-3	6-7	3	8	11	3	25	2	2	6	1	38
12	Jackson, Traevon	q	3-9	0-0	0-0	0	4	4	0	6	5	1	1	1	33
21	Gasser, Josh	q	1-5	1-4	2-2	1	3	4	2	5	0	1	0	0	34
13	Dukan, Duie	9	2-5	0-3	1-1	2	2	4	1	5	0	3	1	0	15
24	Koenia, Bronson		2-3	0-1	1-1	0	1	1	2	5	2	0	1	0	14
30	Brown, Vitto		0-1	0-0	0-0	0	1	1	2	ő	0	Ő	0	0	2
	Team					1	1	2						-	
	Totals		25-59	6-20	12-13	12	25	37	13	68	11	8	9	3	200
3FG F1 Offic	% 1st Half: 2-11 18.2%	2nd 2nd ey,	l half: 8 Kelly Pfei	-9 44.4 -8 100	% Gan	ne: 2 ne: 1	5-20	30	.0%						Deadba eboun 0,2
Sco	re by periods 1:	st	2nd To	otal					In	Of		2nd		ast	
Buf				56			Point UB	ts	Paint 22	T/C	0 0	hanc 13			Bench
Wis	consin 2	6	42 6	68			WIS		22	8		13		2 2	11
ast	FG - UB 2nd-01:03. WIS 2nd-03:0								S	ore tie	ed - !	5 tim	es.		

NOTES: Big-Ten leading fifth double-double for Frank Kaminsky (25pts, 11reb) and six blocks ... UW shot 31% FG in the first half, but closed out win with 56% FG in second half ... UW opened season 12-1 for just third time under head coach Bo Ryan.

#### GAME 14: #4 WISCONSIN 89, PENN STATE 72 Dec. 31, 2014 • Madison, Wis. • Kohl Center

Pe	nn State 72 • 12-2, (	)-1													
			Total	3-Ptr		Ret	oun	ds							
##	Player			FG-FGA	FT-FTA	Off	Def	Tot	PF	TP	А	то	Blk	Stil	Min
10	Taylor, Brandon	f	1-7	0-3	0-0	2	0	2	1	2	0	1	0	0	29
43	Travis, Ross	f	2-5	0-0	0-0	Ó	5	5	3	4	1	3	ŏ	2	29
32	Dickerson, Jordan	c	1-2	0-0	0-0	1	2	3	4	2	0	0	õ	õ	16
02	Newbill, D.J.	q	11-18	2-3	5-8	0	2	2	2	29	1	3	Ő	2	38
33	Garner, Shep	a	5-8	1-2	0-0	Ő	õ	õ	5	11	2	1	õ	õ	26
00	Banks, Payton	9	0-0	0-0	0-0	0	0	0	0	0	õ	0	0	Ő	4
01	Johnson, John		2-4	1-2	0-0	1	2	3	2	5	2	ō	õ	Õ	16
03	Foster, Devin		0-0	0-0	0-0	0	0	0	0	0	0	0	0	0	1
05	Jack, Donovon		2-2	0-0	0-2	0	1	1	3	4	1	0	0	1	10
13	Thorpe, Geno		3-6	1-2	4-4	0	2	2	2	11	0	1	0	0	23
14	Montminy, Kevin		0-0	0-0	0-0	0	0	0	0	0	0	0	0	0	0+
34	Wisniewski, Alan		0-0	0-0	0-0	0	0	0	0	0	0	0	0	0	0+
44	Moore, Julian		2-2	0-0	0-0	1	1	2	1	4	0	0	0	0	8
	Team					2	0	2							
	Totals		29-54	5-12	9-14	7	15	22	23	72	7	9	0	5	200
50	% 1st Half: 16-25 64.0%	200	half: 13	-29 44 8	3% Gan	· · ·	9-54	E 2	7%						eadball
	% 1st Half: 2-6 33.3%			-6 50.0			5-12		7%						eaubail
	% 1st Half: 2-3 66.7%			11 63.6			9-14		.3%						3
Wi	sconsin 89 • 13-1, 1	-0													
			Total	3-Ptr		Ret	oun	ds							
**	Player		EG-EGA	FG-FGA	FT-FTA	Off	Def	Tot	PF	TP	А	то	Blk	Sti	Min

10	Hayes, Nigel	f	7-9	2-3	5-6	1	1	2	1	21	3	1	1	0	31
15	Dekker, Sam	f	7-10	1-3	2-3	2	3	5	2	17	1	0	0	0	29
44	Kaminsky, Frank	с	7-13	0-2	4-4	2	12	14	1	18	2	2	0	1	33
12	Jackson, Traevon	g	4-6	2-2	6-6	0	2	2	2	16	1	3	1	2	31
21	Gasser, Josh	g	2-3	1-2	3-4	0	0	0	4	8	0	1	0	1	31
02	Smith, Jordan		0-0	0-0	0-0	0	0	0	0	0	0	0	0	0	1
03	Showalter, Zak		0-0	0-0	1-2	0	0	0	0	1	0	0	0	0	2
04	Ferris, Matt		0-0	0-0	0-0	0	0	0	0	0	0	0	1	0	1
05	Moesch, Aaron		0-0	0-0	0-0	0	0	0	0	0	0	0	0	0	1
13	Dukan, Duje		2-4	0-1	2-3	0	0	0	0	6	2	2	0	0	17
24	Koenig, Bronson		1-1	0-0	0-0	0	0	0	2	2	0	0	0	0	15
30	Brown, Vitto		0-1	0-0	0-0	0	2	2	1	0	0	0	0	0	7
35	Dearring, Riley		0-0	0-0	0-0	0	0	0	0	0	0	0	0	0	1
	Team					0	0	0							
	Totals		30-47	6-13	23-28	5	20	25	13	89	9	9	3	4	200
FC	5 % 1st Half: 16-27	59.3% 2nd	half: 14	-20 70.0	0% Gan	ne: 3	0-47	63	.8%					C	Deadball
3FC	G % 1st Half: 3-9	33.3% 2nd	half: 3	-4 75.0	0% Gan	ne:	6-13	46	.2%					R	ebounds
FI	T % 1st Half: 8-10	80.0% 2nd	d half: 15	-18 83.3	3% Gan	ne: 2	3-28	8 82	.1%						2

Officials: Gene Steratore, Lamont Simpson, Lewis Garrison Technical fouls: Penn State-None. Wisconsin-None. Attendance: 17279

Last FG - PSU 2nd-00:26, WIS 2nd-01:18. Largest lead - PSU by 3 1st-08:59, WIS by 22 2nd-07:35.

NOTES: 89 points marked most UW has ever scored against PSU ... Frank Kaminsky finished with Big Ten-leading sixth double-double of the season ... Nigel Hayes scored 21 points, second-most of his career, on 7-9 FG, 2-3 3PT, 5-6 FT.

Bench 24

# GAME 15: #4 WISCONSIN 81, NORTHWESTERN 58

Jan. 4, 2015 • Evanston, Ill. • Welsh-Ryan Arena

Wi	sconsin 81 • 14-1, 2-0 i	B1	G												
			Total	3-Ptr		Reb	ooun	ds							
##	Player		FG-FGA	FG-FGA	FT-FTA	Off	Def	Tot	PF	TP	Α	то	Blk	StI	Min
10	Hayes, Nigel	f	5-5	0-0	0-1	0	2	2	0	10	3	2	0	0	28
15	Dekker, Sam	f	6-8	4-6	0-2	2	5	7	1	16	2	1	1	0	28
44	Kaminsky, Frank	с	6-13	0-2	4-6	1	9	10	2	16	6	0	1	2	24
12	Jackson, Traevon	q	3-11	1-4	1-1	0	2	2	1	8	6	1	0	0	29
21	Gasser, Josh	q	3-6	3-6	0-0	1	3	4	3	9	3	1	0	0	30
13	Dukan, Duje	1	5-7	2-3	2-2	2	2	4	0	14	2	0	0	0	23
2	Smith, Jordan	П	0-0	0-0	0-0	0	0	0	1	0	0	0	0	0	1
24	Koenig, Bronson		2-5	2-4	0-0	0	2	2	1	6	1	0	0	0	21
3	Showalter, Zak	Т	0-0	0-0	2-2	0	1	1	0	2	Ó	õ	ō	0	2
30	Brown, Vitto		0-2	0-0	0-1	0	0	0	0	0	0	1	1	Ō	10
35	Dearring, Riley	Т	0-0	0-0	0-0	0	õ	ō	0	0	õ	1	0	0	2
5	Moesch, Aaron		0-0	0-0	0-0	0	0	0	0	0	0	0	0	0	2
5	Team		00	00	00	2	3	5	Ŭ	0	0	0	0	0	~
	Totals		30-57	12-25	9-15	8	29	37	9	81	23	7	3	2	200
_								-					2		
			half: 15 half: 4	-29 51.7		ne: 3 ne: 1			2.6% 3.0%						Deadball Jebounds
				-9 44.4		ne: i ne: '			0.0%					R	2
No	rthwestern 58 • 10-5, 1	- 1													
			Total	3-Ptr			ooun								
##	Player		FG-FGA	FG-FGA	FT-FTA	Off	Def	Tot	PF	TP	Α	TO	Blk	Stl	Min
34	Lumpkin, Sanjay	f	0-2	0-1	0-0	0	2	2	3	0	0	1	0	0	24
4	Law, Vic	f	1-7	0-3	1-2	1	3	4	4	3	1	1	0	0	21
22	Olah, Alex	с	3-8	0-1	1-1	3	1	4	2	7	2	1	0	0	21
14	Demps, Tre	g	7-14	1-3	2-2	1	5	6	2	17	4	1	0	0	33
30	McIntosh, Bryant	g	5-11	1-1	2-2	0	3	3	0	13	1	4	0	0	27
0	Vassar, Johnnie		0-2	0-0	0-0	0	0	0	1	0	2	1	0	1	7
20	Lindsey, Scottie		0-5	0-2	0-0	0	2	2	2	0	1	0	0	0	18
23	Cobb, JerShon		1-2	1-2	0-0	1	1	2	0	3	2	0	0	0	13
32	Taphorn, Nathan		4-5	1-1	0-1	1	1	2	1	9	1	0	0	0	13
44	Skelly, Gavin		1-2	0-0	0-0	0	2	2	1	2	1	0	0	0	9
50	Kreisberg, Jeremiah		2-3	0-0	0-0	0	1	1	0	4	1	0	0	0	14
	Team					2	2	4							
	Totals		24-61	4-14	6-8	9	23	32	16	58	16	9	0	1	200
50	0/ 1-1/-K 0.00 00/0/ 0		h = 16 . 4 /												
				-33 48.5		ne: 2	4-01 4-14		9.3% 3.6%						Deadball ebounds
				-3 33.3			4-14 6-8		5.0%						1
	ials: Terry Wymer, Tom Eades,														
	inical fouls: Wisconsin-None. No ndance: 8117	rth	nwestern	None.											
Attel	nuance. 011/														
Sco	re by periods 1st	1	2nd To	otal					In	0		2nd		ist	
	consin 43	T	38 8	31			Poin	ts	Paint	Τ/		hanc			Bench
Nort	thwestern 21		37 5	58			WIS NU		28 24	1		6 15		2	22 18
-									2.4					-	10
	FG - WIS 2nd-03:36, NU 2nd-00:30									core t					
Large	est lead - WIS by 28 2nd-10:46, NL	JN	one.	6 01-21					Le	ad ch	ange	d - 0	times	•	

Last FG - WIS 2nd-03:36, NU 2nd-00:30. Largest lead - WIS by 28 2nd-10:46, NU None. WIS led for 37:48. NU led for 00:00. Game was tied for 01:31.

NOTES: Bo Ryan posted 158th career Big Ten win, which tied Walter Meanwell for the school record ... Kaminsky notched his third straight double-double and Big Tenleading seventh on the season ... four Badgers reached double-digit scoring.

#### GAME 16: #4 WISCONSIN 62, PURDUE 55 Jan. 7, 2015 • Madison, Wis. • Kohl Center

			Total	3-Ptr FG-FGA			oun			-					
##	Player					-				TP			Blk		Mir
12	Edwards, Vince	f	2-6	0-2	0-0 1-3	2	3	5	4	4	4	1	0	0	36
44	Haas, Isaac Octeus, Jon	С	5-7	0-0	1-3	0	8	8	3	11	0	2	0	1	17
	Stephens, Kendall	g	3-6	1-2	0-0	0	0	0	4	7	2	0	0	0	12
21 35	Davis, Rapheal	g	2-7	0-0	0-0	0	1	1	4	4	2	1	0	0	38
35 03	Thompson, P.J.	g	0-1	0-0	0-0	0	0	0	1	0	0	0	0	1	14
05	Smotherman, Basil		0-1	0-0	0-0	0	0	0	2	0	0	0	0	0	(
20	Hammons, A.J.		5-10	0-0	1-2	1	3	4	3	11	0	4	0	0	2
20 31	Mathias, Dakota		1-2	1-1	0-0	0	1	1	2	3	1	1	0	1	10
51	Team		1-2	1-1	0-0	4	1	5	2	5			0		
-	Totals		25-49	2-5	3-7	7	19	26	24	55	10	12	0	3	200
3FC F1	5 % 1st Half: 13-24 54.29 5 % 1st Half: 1-2 50.09 F % 1st Half: 0-0 0.09	6 2nd 6 2nd		-25 48.0 -3 33.3 -7 42.9	% Gan		2-5 2-5 3-7	40	.0% .0% .9%						Deadb ebou 4,1
wı	sconsin 62 • 15-1, 3	-0	Total	3-Ptr		Dek	oun	do.							
	<b>B</b> I			FG-FGA	ET ETA				PF	TO		то		~	
##	Player									TP 7			Blk		Mir
10	Hayes, Nigel	f	1-5 2-7	1-3	4-4	1	4	5 5	3		2	2	2	1	3
15 44	Dekker, Sam Kaminsky, Frank	f	2-7	0-2	2-2 11-14	2	3	5 4	1	6 21	0	1	1	1	34
44 12	Jackson, Traevon		5-9	0-2	3-5	0	2	2	1	13	2	1	0	2	33
12 21	Gasser, Josh	g	4-7	2-4	5-6	0	4	4	3	15	2	0	0	2	34
13	Dukan, Duje	g	0-1	0-1	0-0	0	0	0	3	0	0	1	0	0	0
24	Koenig, Bronson		0-1	0-0	0-0	0	0	0	0	o	1	0	0	1	15
30	Brown, Vitto		0-1	0-0	0-0	0	1	1	1	0	0	1	0	0	2
	Team		0.	00	00	0	0	o		Ŭ	0		0	0	
	Totals		17-39	3-14	25-31	4	17	21	12	62	6	8	4	6	200
3FG F1 Offic	5 % 1st Half: 9-24 37.59 5 % 1st Half: 2-11 18.29 F % 1st Half: 8-10 80.09 cials: John Higgins, Brian De	6 2nd 6 2nd orsey,	i half: 1 i half: 17 John Gaffi	ney	% Gan	ne: 1 ne: 1 ne: 2	3-14	21	.4%						Deadb ebour 4
Atte	nnical fouls: Purdue-Haas, I ndance: 17279 pre by periods	saac. V		None.					In	0	Ŧ	2nd	F	ast	
	due	27		55			Point		Paint	T/	ò c	hanc	e Bre	eak	Bench
	consin	28		52			PUR		38 26	8		6		2	14
Wis									20			3		•	0

NOTES: Bo Ryan earned 159th career Big Ten win at Wisconsin, a school record ... Sam Dekker eclipsed 1,000 career points ... the Badgers improved to a 3-0 start in Big Ten play for the seventh time in 14 seasons under Bo Ryan.

#### GAME 17: RUTGERS 67, #4 WISCONSIN 62

Jan. 11, 2015 • Piscataway, N.J. • Rutgers Athletic Center

			Total	3-Ptr		Reb	ooun	ds							
##	Player		FG-FGA	FG-FGA	FT-FTA	Off	Def	Tot	PF	TP	А	то	Blk	StI	Min
10	Hayes, Nigel	f	6-12	2-4	1-4	4	6	10	2	15	5	0	0	0	38
15	Dekker, Sam	f	6-15	0-4	3-5	2	4	6	3	15	0	1	2	0	37
12	Jackson, Traevon	q	3-5	0-0	1-2	0	0	0	0	7	0	1	0	0	26
21	Gasser, Josh	q	1-6	0-5	2-3	1	1	2	5	4	2	0	0	1	32
24	Koenig, Bronson	q	5-7	2-4	0-0	1	1	2	1	12	3	1	0	0	31
03	Showalter, Zak		0-1	0-0	2-2	2	2	4	1	2	0	1	0	0	7
13	Dukan, Duje		1-5	1-4	0-0	0	2	2	1	3	1	1	0	0	19
30	Brown, Vitto		2-5	0-0	0-0	1	1	2	1	4	0	0	0	0	10
	Team					1	2	3							
	Totals		24-56	5-21	9-16	12	19	31	14	62	11	5	2	1	200
3FG FT	% 1st Half: 2-9 22.2%	2nd	half: 3-	24 37.5 12 25.0 12 50.0	0% Gan		9-16	23	.9% .8% .3%						Deadba ebouni 3
			Total	3-Ptr		Reb	ooun	ds							
##	Player		FG-FGA	FG-FGA	FT-FTA	Off	Def	Tot	PF	TP	А	то	Blk	StI	Min
10	Etou, Junior	f	1-2	0-0	2-2	1	6	7	3	4	1	1	0	0	37
11	Jack, Kadeem	f	8-13	0-0	4-5	0	4	4	3	20	0	3	0	1	30
35	Lewis, Greg	c	2-2	0-0	0-0	2	1	3	4	4	1	õ	õ	0	21
02	Daniels, Bishop	q	4-7	0-0	1-2	0	1	1	1	9	Ó	2	0	1	27
04	MACK, Myles	a	6-16	4-9	5-6	0	2	2	1	21	3	0	0	0	39
00	Kone, Malick	5	3-3	1-1	0-0	Ō	3	3	1	7	3	Ō	0	0	22
05	Williams, Mike		0-2	0-1	0-0	ō	2	2	1	Ó	õ	ō	õ	0	
22	Foreman, D.J.		0-0	0-0	0-0	Ō	0	0	1	Ō	Ō	Ō	0	0	7
40	Doorson, Shaquille		1-1	0-0	0-0	0	4	4	3	2	0	1	1	0	14
	Team					2	0	2		_				-	
	Totals		25-46	5-11	12-15	5	23	28	18	67	8	7	1	2	200
3FG FT	% 1st Half: 0-4 0.0%	2nd 2nd	half: 7	-7 71.4 -9 77.8	% Gan	ne: 2 ne: 1 ne: 1	5-11	45	.3% .5% .0%						Deadba ebound 0,1
Tech Atte	nical fouls: Wisconsin-None. Rindance: 6987	utg	ers-Jack,						In	0	ff	2nd	F,	ast	
	consin 3			2			Poin	ts	Paint	Τ/	0 0	hand	e Bre	eak	Bench
-	gers 23			57			WIS RUT	CED	26 34	8		16 4		0 6	9
		- 1 id-0					201	JLN	34			4		~	7

Last FG - WIS 2nd-00:24, RUTGERS 2nd-00:30. Largest lead - WIS by 14 1st-05:28, RUTGERS by 7 2nd-03:11. WIS led for 29:14. RUTGERS led for 07:19. Game was tied for 03:27.

NOTES: Badgers suffered first loss of Big Ten season ... Frank Kaminsky did not play (concussion) ... Traevon Jackson left game in second half (injury) ... Nigel Hayes posted fourth double-double of career (15p, 10r) ... Sam Dekker also had 15 points.

GAME 18: #7 WISCONSIN 70, NEBRASKA 55

Jan. 15, 2015 • Madison, Wis. • Kohl Center

#### GAME 19: #6 WISCONSIN 82, IOWA 50 Jan. 20, 2015 • Madison, Wis. • Kohl Center

1.00	wa 50 • 13-6, 4-2														
10	wa 50 • 13-6, 4-2		Total	3-Ptr		Bok	oun	de							
	Di			FG-FGA					05	тр		то		~	
##	Player	-								12			Blk		Min
20		f	5-10	2-5	0-0	1	1	2	1		0	1	1	0	29
30		f	2-5	0-1	3-6	0	3	3	2	7	0	0	1	0	26
34		с	0-2	0-0	1-2			5	3	1	0	0	0	0	22
03		g	3-8	1-2	0-0	0	1	1		7	1	0	0	0	23
10		g	1-4	0-2	0-0	2	1	3	1	2	2	3	0	0	17
00	Olaseni, Gabriel		0-0	0-0	0-0	0	2	2	3	0	0	0	1	0	19
02	Oglesby, Josh	_	2-3	0-0	0-0	0	0	0	1	4	1	2	0	0	19
05			2-2	1-1	0-0	0	3	3	2	5	1	1	0	0	15
11	Dickerson, Trey	_	3-5	2-2	0-0	0	0	0	1	8	2	1	0	0	10
25			2-7	0-2	0-2	1	2	3	0	4	0	1	1	0	20
	Team	_				1	0	1						-	
	Totals		20-46	6-15	4-10	6	17	23	16	50	7	9	4	0	200
FG	% 1st Half: 7-25 28.0% 2	nd	half: 13	-21 61.9	% Gan	ne: 2	0-46	43	.5%					(	Deadball
				-8 62.5		ne:			.0%					R	ebounds
FT	% 1st Half: 2-4 50.0% 2	nc	half: 2	-6 33.3	3% Gan	ne:	4-10	40	.0%						4
\A/i	sconsin 82 • 17-2, 5-1														
	30011311102 - 17-2, 3-1		Total	3-Ptr		Bok	oun	de							
	Blauer			FG-FGA					PF	тр		то	Blk	CHI	Min
##	Player		5-9	0-1	6-8	3	2	5	0	16	1	0	0	3u 1	32
10	Hayes, Nigel	f	6-9	2-4	6-8 3-4	3	2	5	1		2	0	1	2	28
15		f								17	_	-			
44	-	с	5-10	1-3	2-3	3	8	11	2	13	6	0	1	0	30
21		g	2-5 4-11	2-5	0-0	0	2	1	1	6 13	2	0	0	0	26 34
24		g	0-0	0-0	0-0	0	2	3	0	13	2	0	0	0	34
02	Smith, Jordan						1					-	-		
03	Showalter, Zak		2-6	1-2	0-0	2	0	3	1	5	2	0	0	1	18
04	Ferris, Matt		0-0	0-0	0-0	0		0	0	0	0	0	0	0	2
05	Moesch, Aaron		1-1	0-0	0-0	0	0	1	0		0	0	0		
13	Dukan, Duje		3-6	0-1	2-2	1	0		0	8	1	0	0	0	18
30	Brown, Vitto		1-1	0-0	0-0	0	0	0	4	2	0	0	0	1	6
35	Dearring, Riley		0-1	0-0	0-0	0	0	0	0	0	0	0	0	0	2
	Team	_	00.50	0.00	45.40	2	-	5	9			1		,	
	Totals		29-59	9-22	15-19	15	22	37	9	82	16	1	2	6	200
FG	i% 1st Half: 11-28 39.3% 2	nd	half: 18	-31 58.1	% Gan	ne: 2	9-59	49	.2%					(	Deadball
				-8 37.5			9-22		.9%					R	ebounds 2
FT	% 1st Half: 7-8 87.5% 2	nc	half: 8	-11 72.7	'% Gan	ne: 1	5-19	78	.9%						2
Offic	ials: Gene Steratore, Lamont S	im	nson Kel	ly Pfeifer											
Tech	nical fouls: Iowa-None. Wiscon			.,											
Atte	ndance: 17279														
500	re by periods 1st		2nd Te	otal					In	Of		2nd	c.	st	
Low				50			Point	ts	Paint	T/			e Bre		Bench
	a 17 consin 35			32			IOW.		12	1		9	1	2	21
VVIS	33	-	4/ C	22			WIS		36	1		9	1	5	17

Last FG - IOWA 2nd-00:03, WIS 2nd-00:10. Largest lead - IOWA None, WIS by 34 2nd-00:10. IOWA led for 00:00. WIS led for 37:54. Game was tied for 02:05. NOTES: Wisconsin posts largest win over Big Ten foe since defeating Northwestern by 32pts (1/23/11) ... UW out-rebounded Iowa, 37-24, the largest edge since outrebounding Northwestern, 47-22, on 2/20/13 ... Kaminsky has eighth double-double.

Score tied - 2 times. Lead changed - 0 times

#### GAME 20: #6 WISCONSIN 69, MICHIGAN 64 (OT) Jan 24 2015 • Ann Arbor Mich • Cristor

			Total	3-Ptr		Reb	ooun	ds							
+#	Player		FG-FGA	FG-FGA	FT-FTA	Off	Def	Tot	PF	TP	А	то	Blk	StI	Min
)2	Rivers, David	f	0-2	0-0	0-0	0	1	1	4	0	1	1	0	1	28
15	Pitchford, Walter	f	3-8	1-5	0-0	Ő	4	4	1	7	1	1	Ő	Ó	30
03	Parker, Benny	g	0-3	0-2	0-0	Ō	2	2	1	Ó	0	0	ō	0	28
5	Petteway, Terran	g	11-20	4-9	1-3	Ő	2	2	4	27	0	2	Ő	1	37
1	Shields, Shavon	g	3-4	0-0	2-2	1	2	3	3	8	6	1	õ	1	30
0	Webster, Tai	9	0-0	0-0	0-1	0	õ	Ő	0	Ő	1	0	Ő	0	2
1	Smith, Tarin		3-7	0-1	0-0	1	0	1	1	6	0	0	0	0	21
2	Abraham, Moses		0-2	0-0	1-2	3	1	4	2	1	0	0	Ő	1	10
2 1	Smith, Leslee		1-4	0-0	3-4	1	2	3	2	5	0	0	0	1	9
3	Fuller, Nick		0-0	0-0	1-2	0	0	0	0	1	0	0	0	0	3
4	Hammond, Jake		0-0	0-0	0-0	0	1	1	0	ò	0	0	0	0	2
*	Team		0-0	0-0	0-0	2	1	3	0		0	0	0	0	2
-	Totals	-	21-50	5-17	8-14	2	16	24	18	55	9	5	0	5	200
	F % 1st Half: 1-2 50.09 sconsin 70 • 16-2, 4			12 58.3	1% Gan		8-14		.1%						4,2
			Total	3-Ptr			ooun								
ø	Player		FG-FGA	FG-FGA	FT-FTA	Off	Def	Tot	PF	TP	Α	TO	Blk	StI	Min
0	Hayes, Nigel	f	4-10	1-3	4-6	1	6	7	1	13	4	0	0	0	33
5	Dekker, Sam	f	4-7	1-3	2-4	0	6	6	0	11	1	1	0	0	32
4	Kaminsky, Frank	f	7-11	4-5	4-4	3	2	5	1	22	2	2	2	0	30
1	Gasser, Josh	g	0-1	0-1	3-4	0	2	2	2	3	0	1	0	0	31
4	Koenig, Bronson	g	4-5	3-4	0-0	0	4	4	1	11	1	1	0	0	37
2	Smith, Jordan		0-0	0-0	0-0	0	0	0	0	0	0	0	0	0	2
3	Showalter, Zak		0-2	0-1	0-0	1	0	1	2	0	0	0	0	1	9
4	Ferris, Matt		0-1	0-0	0-0	0	0	0	0	0	0	0	0	0	2
5	Moesch, Aaron		0-0	0-0	0-0	0	0	0	1	0	0	0	0	0	2
3	Dukan, Duje		2-4	2-3	4-5	0	1	1	2	10	1	0	1	0	13
0	Brown, Vitto		0-1	0-0	0-0	0	0	0	3	0	0	1	1	0	7
5	Dearring, Riley		0-1	0-1	0-0	0	0	0	1	0	0	0	0	0	2
_	Team					0	1	1		_					
	Totals 5 % 1st Half: 15-24 62.59 5 % 1st Half: 6-13 46.29			11-21 19 31.6		5 ne: 2 ne: 1				70	9	6	4		200 Deadba
FI	Г% 1st Half: 1-4 25.0%	6 2nd	half: 16	-19 84.2		ne: 1								K	5,1
ech	cials: Terry Wymer, D.J. Can nnical fouls: Nebraska-TEAN ndance: 17279														
	ore by periods	1st		otal					In	Off		2nd		ast	_
	oraska	27		55			Point NEB	S	Paint 18	T/C	) C	hanc 3		eak 4	Bench 13
lek	consin	37	33 7	70			WIS		12	4		7		4 2	10
-															

NOTES: Badgers shot a season-high 52.4% (6-13) from 3-point range ... Kaminsky finished with 22pts (7-11 FG, 4-5 3FG), 5reb in return (concussion) ... Koenig posts 11pts (4-5 FG, 3-4 3FG), 4reb, 1ast, 1 TO in second-career start (first home start).

	Jan. 24, 20	1	5 • Ar	in Art	oor, IV	lich	•	Cr	Isle	r Ce	ent	er			
Wi	sconsin 69 • 18-2 (6-1)	)													
			Total	3-Ptr		Re	oour	ds							
##	Player		FG-FGA	FG-FGA	FT-FTA	Off	Def	Tot	PF	TP	Α	то	Blk	StI	Min
10	Hayes, Nigel	f	3-10	1-2	3-3	3	2	5	1	10	3	2	0	2	42
15	Dekker, Sam	f	6-11	1-6	2-3	1	3	4	1	15	0	1	0	0	33
44	Kaminsky, Frank	f	8-13	0-0	6-8	2	7	9	1	22	1	2	0	0	43
21	Gasser, Josh	g	3-7	3-7	0-1	0	3	3	3	9	0	0	0	2	40
24	Koenig, Bronson	g	4-7	2-5	3-4	0	1	1	5	13	4	1	1	0	40
03	Showalter, Zak		0-0	0-0	0-0	1	2	3	0	0	1	0	0	0	10
13	Dukan, Duje		0-2	0-1	0-0	1	1	2	1	0	3	0	0	0	15
30	Brown, Vitto		0-1	0-0	0-0	0	0	0	0	0	0	2	0	0	2
	Team					1	2	3							
	Totals		24-51	7-21	14-19	9	21	30	12	69	12	8	1	4	225
EC	% 1st Half- 12-24 50.0%	200	half 10	-22 45 5	% OT-	2-	5 4	0.09	6 6	ame-	24-	51	17 19	6 г	)oadbal

 FG % 1st Half:
 12-24
 50.0%
 2nd half:
 10-22
 45.5%
 OT:
 2-5
 40.0%
 Game:
 24-51
 47.1%
 Deadball

 3FG % 1st Half:
 4-9
 44.4%
 2nd half:
 2-10
 20.0%
 OT:
 1-2
 50.0%
 Game:
 7-21
 33.3%
 Rebundle

 FF % tst Half:
 2-2
 0.00
 2nd half:
 5-8
 62.5%
 07:
 7-97
 7.3%
 Game:
 14-19
 73.7%
 1

Michigan 64 • 12-8 (5-3)

			Total	3-Ptr		Reb	ooun	ds							
#	Player		FG-FGA	FG-FGA	FT-FTA	Off	Def	Tot	PF	TP	Α	то	Blk	StI	Min
2	Doyle, Ricky	f	1-3	0-0	2-2	1	4	5	3	4	0	0	0	0	23
2	Albrecht, Spike	g	1-4	0-2	0-0	0	1	1	0	2	2	1	0	0	25
D	Walton Jr., Derrick	g	4-12	2-5	7-8	2	3	5	4	17	2	5	0	1	40
1	Irvin, Zak	g	5-15	2-6	0-0	1	1	2	0	12	2	1	0	1	40
4	Dawkins, Aubrey	g	1-3	1-3	0-0	0	3	3	4	3	2	0	1	0	24
3	Chatman, Kameron		1-2	0-0	0-0	1	2	3	2	2	0	0	0	0	22
1	Dakich, Andrew		0-0	0-0	0-0	0	0	0	0	0	0	1	0	0	2
2	Abdur-Rahkman, M-A		3-4	1-1	2-2	0	2	2	4	9	0	0	0	0	23
0	Lonergan, Sean		0-0	0-0	0-0	0	0	0	0	0	0	0	0	0	1
4	Donnal, Mark		3-5	0-0	0-0	2	1	3	0	6	0	0	0	0	11
4	Bielfeldt, Max		4-6	1-3	0-0	3	2	5	3	9	0	0	0	0	14
	Team					1	3	4				1			
	Totals		23-54	7-20	11-12	11	22	33	20	64	8	9	1	2	225

 3FG % 1st Half:
 2-8
 25.0%
 2nd half:
 4-8
 50.0%
 OT:
 1-4
 25.0%
 Game:
 7-20
 35.0%
 Rebounds

 FT % 1st Half:
 1-2
 50.0%
 2nd half:
 8-8
 100.0
 OT:
 2-2
 100.0
 Game:
 11-12
 91.7%
 0

Officials: Pat Driscoll, Terry Oglesby, Bill Elk Technical fouls: Wisconsin-None. Michigan-None. Attendance: 12579 Game Duration 2:17

ore by periods	1st	2nd	от	Total		In	Off	2nd	Fast	
isconsin	30	27	12	69	Points	Paint	T/O	Chance		
lichigan	23	34	7	64	WIS MICH	30 22	10 7	16 16	4 0	
ast FG - WIS OT-03:58, MICH OT- argest lead - WIS by 11 2nd-16:0 VIS led for 37:27. MICH led for 03	4, MIC	H by 2						l - 6 times iged - 4 ti		

NOTES: Wisconsin edges Michigan in first overtime game of season ... UW won the sixth of its last seven games at Crisler Center ... four Badgers finished in double-digit scoring (Kaminsky, Dekker, Hayes, Koenig), marking the ninth time on the season.

#### GAME 21: #5 WISCONSIN 74, IOWA 63

Jan. 31, 2015 • Iowa City, Iowa • Carver-Hawkeye Arena

		Total	3-Ptr			ooun	ds							
## Player		FG-FGA	FG-FGA	FT-FTA	Off	Def	Tot	PF	TP	А	то	Blk	StI	Min
10 Hayes, Nigel	f	6-10	1-1	1-3	2	0	2	2	14	3	3	0	2	36
15 Dekker, Sam	f	3-9	1-5	4-4	5	3	8	2	11	1	1	1	1	30
44 Kaminsky, Frank	с	7-14	2-4	8-9	1	8	9	3	24	1	1	0	0	36
21 Gasser, Josh	g	3-5	2-4	3-4	0	6	6	1	11	1	0	0	0	37
24 Koenig, Bronson	q	2-8	1-3	3-4	2	0	2	3	8	1	0	0	1	35
03 Showalter, Zak		1-1	0-0	0-0	0	1	1	1	2	2	0	0	0	8
13 Dukan, Duje		0-4	0-2	2-2	0	1	1	1	2	0	1	0	0	14
30 Brown, Vitto		1-1	0-0	0-0	0	0	0	2	2	0	0	0	1	4
Team					5	1	6		- 1					
Totals		23-52	7-19	21-26		20		15	74	9	6	1	5	200
3FG % 1st Half: 5-11 45.5%	2nc		-24 33.3 -8 25.0 -18 77.8	0% Gan	ne: 2 ne: 7 ne: 2	7-19	36	.2% .8% .8%						Deadba eboun 2
-		Total	3-Ptr		Reb	ooun	ds							
## Player		FG-FGA	FG-FGA	FT-FTA	Off	Def	Tot	PF	TP	А	то	Blk	Stil	Min
20 Uthoff, Jarrod	f	3-9	1-2	2-2	2	1	3	4	9	2	1	0	2	27
												~		
30 White Aaron	f	5-11	2-3	3-6	1	6	7	4	15	2	0	0	0	38
	f	5-11 4-5	2-3	3-6	1	6	7	4	15 8	2	0	0	0	
34 Woodbury, Adam	c	5-11 4-5 2-5	2-3 0-0 1-1	3-6 0-1 1-1	1 1 0	2	3	3	8	0	0	ō	0	18
Woodbury, Adam Jok, Peter	c g	4-5 2-5	0-0 1-1	0-1 1-1	1	2 2	3 2	3	8	0	0	0	0	18 21
Woodbury, Adam Jok, Peter Gesell, Mike	c	4-5	0-0	0-1	1	2	3	3	8	0	Ō	ō	0	18 21 25
<ul> <li>Woodbury, Adam</li> <li>Jok, Peter</li> <li>Gesell, Mike</li> <li>Olaseni, Gabriel</li> </ul>	c g	4-5 2-5 4-11	0-0 1-1 0-1	0-1 1-1 0-0	1 0 0	2 2 1	3 2 1	3 3 1 2	8 6 8 12	0 2 2	0 1 3	0 1 0	0	18 21 25 23
<ul> <li>Woodbury, Adam</li> <li>Jok, Peter</li> <li>Gesell, Mike</li> <li>Olaseni, Gabriel</li> <li>Oglesby, Josh</li> </ul>	c g	4-5 2-5 4-11 4-5	0-0 1-1 0-1 0-0	0-1 1-1 0-0 4-6	1 0 0 3	2 2 1 2	3 2 1 5	3 3 1	8 6 8	0 2 2 0	0 1 3 1	0 1 0 2	000000000000000000000000000000000000000	18 21 25 23 23
<ul> <li>Woodbury, Adam</li> <li>Jok, Peter</li> <li>Gesell, Mike</li> <li>Olaseni, Gabriel</li> <li>Oglesby, Josh</li> <li>Clemmons, Anthony</li> </ul>	c g	4-5 2-5 4-11 4-5 0-1	0-0 1-1 0-1 0-0 0-0	0-1 1-1 0-0 4-6 2-2	1 0 3 0	2 2 1 2 1	3 2 1 5 1	3 3 1 2 2	8 6 8 12 2	0 2 2 0 0	0 1 3 1 1	0 1 0 2 0	0 0 0 0	38 18 21 25 23 23 15 10
<ul> <li>Woodbury, Adam</li> <li>Jok, Peter</li> <li>Gesell, Mike</li> <li>Olaseni, Gabriel</li> <li>Oglesby, Josh</li> <li>Clemmons, Anthony</li> </ul>	c g	4-5 2-5 4-11 4-5 0-1 1-1	0-0 1-1 0-1 0-0 0-0 0-0	0-1 1-1 0-0 4-6 2-2 1-2	1 0 3 0 0	2 2 1 2 1 2 2	3 2 1 5 1 2	3 3 1 2 2 1	8 6 8 12 2 3	0 2 2 0 0 3	0 1 3 1 1 1	0 1 0 2 0 0	0 0 0 1 1	18 21 25 23 23 15
<ul> <li>Woodbury, Adam</li> <li>Jok, Peter</li> <li>Gesell, Mike</li> <li>Olaseni, Gabriel</li> <li>Oglesby, Josh</li> <li>Gelemons, Anthony</li> <li>Uhl, Dom</li> </ul>	c g	4-5 2-5 4-11 4-5 0-1 1-1	0-0 1-1 0-1 0-0 0-0 0-0	0-1 1-1 0-0 4-6 2-2 1-2	1 0 3 0 0 0	2 2 1 2 1 2 2 0	3 2 1 5 1 2 0	3 3 1 2 2 1 1	8 6 8 12 2 3	0 2 2 0 0 3 0	0 1 3 1 1 1	0 1 0 2 0 0	0 0 0 1 1	18 21 25 23 23 15 10
34         Woodbury, Adam           03         Jok, Peter           04         Gesell, Mike           00         Olaseni, Gabriel           02         Oglesby, Josh           05         Clemmons, Anthony           25         Uhi, Dom Team           Totals         FG % 1st Half: 16-25           8/5 % 1st Half: 14-3         75.0%           FT % 1st Half: 1-3         33.3%	c g g 2nd 2nd 2nd	4-5 2-5 4-11 4-5 0-1 1-1 0-0 23-48 half: 7- half: 1 half: 12	0-0 1-1 0-1 0-0 0-0 0-0 0-0 4-7 -23 30.4 -3 33.3 -17 70.6	0-1 1-1 0-0 4-6 2-2 1-2 0-0 13-20 % Gan	1 0 3 0 0 0 0 7 7	2 1 2 1 2 0 0 17	3 2 1 5 1 2 0 0 24 3 47 57	3 3 1 2 2 1 1 1 21 .9% .1%	8 6 8 12 2 3 0	0 2 2 0 0 3 0	0 1 3 1 1 1 0	0 1 0 2 0 0 0	0 0 0 1 1 0 4	18 21 25 23 23 15 10 200
34         Woodbury, Adam           03         Jok, Peter           05         Gesell, Mike           00         Olaseni, Gabriel           02         Oglesby, Josh           05         Clemmons, Anthony           25         Uhl, Dom           Team         Totals           FG % 1st Half:         16-25         64.0%           3FG % 1st Half:         1-4         75.0%           TH         1:1         1-3         3.3%           Officials:         Ferry Wymer, Gene Ster         Fechnical foult: Wisconsin-None, In           Attendance:         15400         15400	c g g 2nc 2nc 2nc ator	4-5 2-5 4-11 4-5 0-1 1-1 0-0 23-48 half: 7- half: 1 half: 12 e, Donnie -None.	0-0 1-1 0-1 0-0 0-0 0-0 0-0 4-7 -23 30.4 -3 33.3 -17 70.6	0-1 1-1 0-0 4-6 2-2 1-2 0-0 13-20 % Gan	1 0 3 0 0 0 0 7 7 ne: 2 ne: 2	2 1 2 1 2 0 0 17	3 2 1 5 1 2 0 0 24 3 47 57	3 3 1 2 2 1 1 1 21 .9% .1%	8 6 8 12 2 3 0	0 2 2 0 0 3 0 11	0 1 3 1 1 1 0	0 1 0 2 0 0 0	0 0 0 1 1 1 0 4	18 21 25 23 23 15 10 200
34         Woodbury, Adam           03         Jok, Peter           10         Gesell, Mike           00         Iolaseni, Gabriel           02         Oglesby, Josh           05         Clemmons, Anthony           25         Uh, Dom           Totals         FG % 151 Half:           14         75.0%           FT % 151 Half:         1-3           153 Half:         1-3           97 Winclais:         Ferry Wymer, Gene Sterr           Gene Sterr         Tetendance:           Score by periods         1	g g 2nd 2nd 2nd 2nd 2nd 2nd	4-5 2-5 4-11 4-5 0-1 1-1 0-0 23-48 half: 7- half: 1 half: 12 e, Donnie I-None. 2nd Tc	0-0 1-1 0-1 0-0 0-0 0-0 0-0 4-7 4-7 4-7 533.3 -17 70.6 Eppley	0-1 1-1 0-0 4-6 2-2 1-2 0-0 13-20 % Gan	1 0 3 0 0 0 0 7 7 ne: 2 ne: 2	2 1 2 1 2 0 0 17	3 2 1 5 1 2 0 0 24 3 477 577 65	3 3 1 2 2 1 1 2 1 1 2 1 2 1 1 2 1 2 1 2	8 6 8 12 2 3 0 63	0 2 2 0 0 3 0 11	0 1 3 1 1 1 1 0 8	0 1 0 2 0 0 0 0 0 3	0 0 0 1 1 1 0 4	18 21 25 23 23 15 10 200

Last FG - WIS 2nd-03:40, IOWA 2nd-00:09. Largest lead - WIS by 15 2nd-01:25, IOWA by 2 1st-18:56. WIS led for 33:42. IOWA led for 02:49. Game was tied for 02:54

NOTES: Frank Kaminsky led all scorers with 24 points, 9 rebounds, the 4th time in last 5 games he reached 20+ pts ... four Badgers reached double-digit scoring in the same game for the 10th time this season ... UW improved to 9-1 away from home.

#### GAME 22: #5/4 WISCONSIN 92, #25 INDIANA 78 Feb. 3, 2015 • Madison, Wis. • Kohl Center Indiana 78 • 16-7, 6-4 Total 3-Ptr Rebounds Player Williams, Troy Hartman, Collin FG-FGA FG-FGA FT-FTA Off Def Tot A TO Blk Stl Min PF IP 5 14 3 11 4 17 2 16 2 13 5 0 0 4 2 3 0 7 3 0 2 0 5-9 4-7 0-1 3-4 4-5 0-0 1 2 1 0 3 2 0 0 25 33 7 3 2 3 2 2 0 3 0-0 0-0 1-2 3-3 0-0 0-0 1-1 3 2 0 0 2 0 2 3 0 4 1 0 1 0 0 0 0 0 0 1 0 Zeisloft, Nick Johnson, Robert Ferrell, Kevin Yogi Hoetzel, Max 6-11 6-10 4-15 0-0 02 5-9 36 30 39 13 11 13 0 2 2 2 0 2 0 2 0 0 0 3-3 2-7 0-0 04 11 1 0 0 1 03 Robinson, Stanford 22 2-4 1-1 0-0 0-0 25 Holt, Emmitt Team Totals \_ 9-11 28-57 13-24 25 23 78 2 200 16 FG % 1st Half: 14-25 56.0% 2nd half: 14-32 43.8% 3FG % 1st Half: 8-11 72.7% 2nd half: 5-13 38.5% FT % 1st Half: 0-0 0.0% 2nd half: 9-11 81.8% Game: 28-57 49.1% Game: 13-24 54.2% Game: 9-11 81.8% Deadball Rebounds 2 Wisconsin 92 • 20-2, 8-1 Total 3-Ptr Rebounds Player Hayes, Nigel Dekker, Sam FG-FGA FG-FGA FT-FTA Off Def Tot TP PF A TO Blk Stl Min 5-5 5-7 1-1 1-2 5-6 3-3 0 0 2 4 0 35 34 2 4 6 1 5 6 0 3 3 0 3 3 0 0 0 0 3 3 0 0 0 0 3 3 0 0 0 0 1 1 0-0 1-2 3-4 0-1 Kaminsky, Frank Gasser, Josh Koenig, Bronson Showalter, Zak 9-12 2-4 4-11 3-4 1-3 5-7 6-6 4-4 3-3 30 31 34 14 15 7 13 Dukan, Duie 0-1 2-2 0-0 0-2 30 Brown, Vitto 0-0 Team Totals 29-48 6-11 28-31 3 . 19 22 15 92 15 6 3 200 6 FG % 1st Half: 17-25 68.0% 2nd half: 12-23 52.2% 3FG % 1st Half: 4-6 66.7% 2nd half: 2-5 40.0% FT % 1st Half: 6-6 100.0 2nd half: 2-25 88.0% Game: 29-48 60.4% Game: 6-11 54.5% Game: 28-31 90.3% Juball ebounds 3,1 Officials: DJ Carstensen, Tim Clougherty, Ray Peron Technical fouls: Indiana-None. Wisconsin-None. Attendance: 17279 Score by periods 1st 2nd Total Off T/O 7 16 Points IND WIS Pain 24 40 8 8 0 Indiana 36 42 **78** 44 48 **92** 11 Wisconsin

Last FG - IND 2nd-00:52, WIS 2nd-02:44. Largest lead - IND by 2 1st-14:19, WIS by 32 2nd-10:40. IND led for 00:15. WIS led for 38:05. Game was tied for 01:40.

NOTES: Wisconsin improved to 20-2 on the season, the second-best 22-game start in program history ... UW recorded its 13th consecutive home win over Indiana (began 2000) ... five players in double-digit scoring, led by Frank Kaminsky (23pts).

Score tied - 1 time.

#### GAME 23: #5 WISCONSIN 65, IOWA 50 Feb. 7, 2015 • Madison, Wis. • Kohl Center

Northwestern 50 • 10-13, 1	-9												
	Total	3-Ptr		Ret	ooun	ds							
## Player	FG-FGA	FG-FGA	FT-FTA	Off	Def		PF	TP	А	то	Blk	Stl	Min
22 Olah, Alex c	6-13	0-1	3-4	0	3	3	3	15	0	0	2	0	32
14 Demps, Tre g	2-7	2-5	1-2	0	2	2	1	7	3	2	0	0	31
20 Lindsey, Scottie g	2-5	0-3	0-0	1	1	2	3	4	0	0	0	0	16
23 Cobb, JerShon g	0-2	0-0	0-0	0	0	0	3	0	0	0	0	0	16
30 McIntosh, Bryant g	6-9	1-2	0-0	0	3	3	0	13	2	2	0	0	33
00 Vassar, Johnnie	0-1	0-0	0-2	0	0	0	0	0	0	0	0	0	2
os Sobolewski, Dave	0-1	0-1	0-0	0	3	3	1	0	1	0	0	0	13
04 Law, Vic	1-6	1-2	0-0	0	5	5	3	3	1	1	1	2	28
34 Lumpkin, Sanjay	1-2	0-0	0-0	0	2	2	4	2	1	0	0	0	20
44 Skelly, Gavin	0-0	0-0	0-0	1	0	1	1	0	0	0	0	0	1
50 Kreisberg, Jeremiah	1-2	0-0	4-4	1	0	1	1	6	0	0	1	0	8
Team	10.40	4-14	0.10	2	1	3	20			-	4	2	200
	19-48 i half: 10 i half: 3			5 ne: 1	20 9-48 4-14		20	50	8	5	4	1	200 Deadball
FT % 1st Half: 2-2 100.0 2nd Wisconsin 65 • 21-2, 9-1	i half: 6	10 60.0	1% Gan	ne:	8-12	66	.7%						1
	Total	3-Ptr			ooun								
## Player		FG-FGA	FT-FTA		Def			TP			Blk		Min
10 Hayes, Nigel f	2-7	0-0	7-8	3	5	8	1	11	2	2	0	0	33
15 Dekker, Sam f	7-16	2-6	0-1	4	3	7	0	16	1	0	0	0	31
44 Kaminsky, Frank f	3-7	1-2	5-6	1	6	7	3	12	5	3	0	0	31
21 Gasser, Josh g	2-7	2-7	2-2	1	8	9	2	8	3	0	0	0	35
24 Koenig, Bronson g	6-10	4-8	0-0	1	1	2	2	16	2	0	0	1	29
03 Showalter, Zak	0-4	0-3	0-0	1	1	2	1	0	0	0	1	0	18
13 Dukan, Duje	0-2	0-2	0-0	0	2	2	1	0		0	0	0	16
30 Brown, Vitto	1-1	0-0	0-0	0	0	2	2	2	0	0	0	0	7
Team Totals	21-54	9-28	14-17	13	26	2 39	12	65	14	5	1	1	200
Totals	21-54	9-28	14-17	13	20	39	12	001	14	5	1	1	200
3FG % 1st Half: 4-12 33.3% 2nd	half: 5	-25 36.0	% Gan	ne: 2 ne: 1	9-28	32	.9% .1%						Deadball Sebounds
FT % 1st Half: 9-10 90.0% 2nd	i half: 5	-7 71.4	% Gan	ne: 1	4-17	82	.4%						3,1
Officials: Glenn "Buddy" Mayborg, Pau Technical fouls: Northwestern-None. N Attendance: 17279			9r										
Score by periods 1st		otal					In	Of		2nd		st	
Northwestern 21		50			Point	ts	Paint 24	T/0 0		hanc 7	e Bre	eak 2	Bench 11
Wisconsin 37	28 6	55			WIS		24 16	7		13		2	2
Last FG - NU 2nd-01:01, WIS 2nd-00:57. Largest lead - NU None, WIS by 22 2nd-1 NU led for 00:00. WIS led for 38:26. Gam		for 01:33						core ti ad ch					

NOTES: Wisconsin improved to 21-2 on season, equaling UW's best 23-game start in program history ... Josh Gasser made 127th career start, passing Alando Tucker (126) for most starts in UW history ... Bronson Koenig had career-high 16 points (4-8 3FG).

GAME 24: #5 WISCONSIN 65, NEBRASKA 55

Feb. 10, 2015 • Lincoln, Neb. • Pinnacle Bank Arena

Wisconsin 65 • 22-2	10-1													
22 2	.,	Total	3-Ptr		Rel	ooun	ds							
## Player			FG-FGA	FT-FTA				PF	TP	Δ	то	Blk	StI	Mi
10 Hayes, Nigel	f	0-6	0-3	8-10	1	4	5	4	8	1	1	0	2	3
15 Dekker, Sam	f	8-13	2-4	3-4	2	6	8	2	21	0	1	0	1	3
44 Kaminsky, Frank	f	4-9	0-2	5-7	2	10	12	2	13	4	1	3	0	3
21 Gasser, Josh	9	1-5	0-2	3-4	1	7	8	1	5	2	1	1	0	3
24 Koenig, Bronson	g	3-7	2-4	5-6	0	0	0	2	13	2	2	0	0	3
3 Showalter, Zak	g	0-3	0-1	0-0	2	1	3	1	0	0	0	0	0	3
13 Dukan, Duie		1-2	1-2	0-0	2	2	2	0	3	0	1	0	0	1
		1-2	0-0	0-0	0	0	0	0	2	0	0	0	0	
30 Brown, Vitto Team		1-1	0-0	0-0	0	0	0	0	- 2	0	1	0	0	
		10.4/	F 10	24.21	8	-		10	15		8		2	20
Totals		18-46	5-18	24-31	8	30	38	12	65	9	8	4	3	20
	0.0% 2nd		-12 33.3 2-27 81.5		ne: ne: 1	5-18 24-31		.8% .4%					F	tebou 3
	1, 5-7	Total	3-Ptr		Del	ooun	da							
			FG-FGA	ET ETA				05	TO		TO	Blk	~	
## Player									TP					
21 Smith, Leslee	f	3-5	0-0	0-0	1	2	3	3	6	0	1	2	2	1
31 Shields, Shavon	f	5-11	0-2	2-4	3	2	5	4	12	1	2	0	1	3
35 Pitchford, Walter	f	1-5	0-4	0-0	2	5	7	3	2	0	0	1	0	3
os Parker, Benny	g	1-5	0-2	2-2	0	3	3	3	4	1	1	0	1	2
os Petteway, Terran	g	9-24	4-9	1-1	3	5	8	4	23	3	4	2	1	3
oo Webster, Tai		2-7	0-1	1-1	0	1	1	5	5	0	0	0	0	
02 Rivers, David		0-2	0-0	0-0	0	1	1	1	0	0	0	0	0	
11 Smith, Tarin		1-2	0-0	1-2	1	3	4	1	3	0	0	0	1	1
12 Abraham, Moses		0-1	0-0	0-0	1	0	1	1	0	0	0	0	0	
Team					1	2	3							
Totals		22-62	4-18	7-10	12	24	36	25	55	5	8	5	6	20
3FG % 1st Half: 1-8 12	2.5% 2nd		-34 47.1 -10 30.0 -10 70.0	% Gan	ne: 2 ne: ne:		22	.2%						Dead Rebou 1
Officials: Gene Steratore, Te Technical fouls: Wisconsin-M Attendance: 15701	lone. Neb	aska-Nor	ne.											
Score by periods	1st		otal			Daia		In	Of T/		2nd	Fa e Br	ast	0
Wisconsin	27		55			Poin		Paint 22	10		hanc: 8		eak 0	Bend 5
Nebraska	13	42 5	55			NEB		30	6		15		2	8
.ast FG - WIS 2nd-04:53, NEB .argest lead - WIS by 17 2nd- WIS led for 39:24, NEB led for	9:45, NEB	None.	d for 00:3						core ti ead ch				i.	

NOTES: Wisconsin improved to 22-2, equalin the best 24-game start in UW history ... UW clinched a winning Big Ten season for the 15th straight season ... Dekker matched a career high with 21 points ... Kaminsky 9th double-double (13pts, 12reb).

### GAME 25: #5 WISCONSIN 68, ILLINOIS 49

Feb. 15, 2015 • Madison, Wis. • Kohl Center

1111	nois 49 • 17-9, 7-6														
			Total	3-Ptr			boun								
##	Player		FG-FGA	FG-FGA	FT-FTA	Off	Def	Tot	PF	TP	Α	TO	Blk	Stl	Min
12	Black, Leron	f	0-0	0-0	0-0	0	0	0	2	0	0	1	0	0	5
32	Egwu, Nnanna	f	3-7	0-0	0-0	5	4	9	2	6	0	1	1	0	37
01	Tate, Jaylon	g	1-1	0-0	0-0	0	0	0	1	2	1	2	0	0	21
21	Hill, Malcolm	q	5-9	2-3	3-4	0	2	2	1	15	0	2	0	0	37
25	Nunn, Kendrick	q	2-10	0-2	3-4	1	2	3	3	7	0	4	0	0	36
03	Starks, Ahmad		1-3	0-0	0-0	0	1	1	1	2	2	0	0	1	18
10	LaTulip, Mike		0-0	0-0	2-2	0	0	0	0	2	0	0	0	0	1
14	Schmidt, Ryan		0-0	0-0	0-0	0	0	0	0	0	0	0	0	0	1
22	Morgan, Maverick		0-1	0-0	0-0	Ō	ō	õ	ō	ō	õ	ō	ō	Õ	3
24	Rice, Rayvonte		4-12	1-5	1-1	1	2	3	4	10	1	0	Ō	2	30
31	Colbert, Austin		2-2	1-1	0-0	2	1	3	2	5	Ó	õ	ō	0	10
45	Liss, Cameron		0-0	0-0	0-0	0	0	0	0	0	0	0	0	0	1
40	Team		0-0	0-0	0-0	2	2	4	0		0	0	0	0	
	Totals		18-45	4-11	9-11	11	14	25	16	49	4	10	1	3	200
FT	% 1st Half: 4-6 66.7% % 1st Half: 0-0 0.0% sconsin 68 • 23-2, 11-	2nc		-5 0.0 -11 81.8			4-11 9-11		.4% .8%					ŀ	tebound 1
			Total	3-Ptr			boun	ds .							
##	Player		FG-FGA	FG-FGA	FT-FTA	Off	Def	Tot	PF	TP	Α	TO	Blk	StI	Min
10	Haves, Nigel	f	4-7	2-2	4-5	3	1	4	3	14	2	2	0	1	34
15	Dekker, Sam	f	5-9	0-2	0-2	3	1	4	1	10	2	1	0	3	34
44	Kaminsky, Frank	f	11-16	0-0	1-3	2	9	11	1	23	1	0	0	1	35
21	Gasser, Josh	g	1-5	0-3	1-1	2	2	4	2	3	2	0	0	1	38
24	Koenig, Bronson	q	6-10	3-5	0-0	1	2	3	2	15	4	0	0	0	37
02	Smith, Jordan		0-0	0-0	0-0	0	0	o	0	0	0	0	0	0	1
03	Showalter, Zak		0-1	0-0	0-0	1	0	1	1	0	0	0	0	0	4
13	Dukan, Duje		0-3	0-2	3-4	1	1	2	0	3	0	1	0	0	12
30	Brown, Vitto		0-2	0-0	0-0	0	Ó	o	1	õ	õ	0	ō	Õ	4
35	Dearring, Riley		0-0	0-0	0-0	0	Ő	Ő	0	0	0	0	0	0	1
00	Team		00	00	00	2	1	3	0	Ŭ	0	0	0	0	
	Totals		27-53	5-14	9-15	15	17	32	11	68	11	4	0	6	200
3FG FT	% 1st Half: 14-24 58.3% % 1st Half: 0-5 0.0% % 1st Half: 4-8 50.0%	2nc 2nc	i half: 5	-9 55.6 -7 71.4	% Gan	ne:	27-53 5-14 9-15	35	.9% .7% .0%						Deadball Rebounds 3
Tech Atter	ials: Terry Wymer, Gene Ster nical fouls: Illinois-None. Wise ndance: 17279	cons	sin-None.												
		st		otal			Point	c	In Paint	Of T/(		2nd hance	Fa Bre		Bench
Illino		24		19			ILL	.5	Paint 14	5		9		7	19
Wisc	consin 3	32	36 6	58			WIS		36	16		12	1	2	3
Large	FG - ILL 2nd-05:55, WIS 2nd-00: ist lead - ILL by 2 1st-08:59, WIS id for 01:50. WIS led for 32:58. (	5 by								core tie ad ch					

**NOTES:** UW won its eighth-straight Big Ten game, its longest streak since 1940-41 ... the Badgers won their fifth-straight Big Ten game by double digits, tying a school record ... Frank Kaminsky posted his Big Ten-leading 10th double-double (23p, 11r).

Updated through February 15, 2015

#### #02 Smith, Jordan

				Tota	ı	3-Point	ers	Free th	rows		Rebou	nds								
Opponent	Date	gs	min	fg-fga	pct	3fg-fga	pct	ft-fta	pct	off	def	tot	avg	pf	а	t/o	blk	stl	pts	avg
NORTHERN KENTUCKY	11/14/14		4	0-1	.000	0-1	.000	0-0	.000	0	0	0	0.0	0	0	0	0	0	0	0.0
CHATTANOOGA	11/16/14		4	0-1	.000	0-0	.000	0-0	.000	0	0	0	0.0	0	0	0	0	0	0	0.0
BOISE STATE	11/22/14		3	0-2	.000	0-1	.000	0-0	.000	1	0	1	0.3	0	0	0	0	0	0	0.0
vs UAB	11/26/14		3	0-0	.000	0-0	.000	0-0	.000	0	1	1	0.5	0	0	0	0	0	0	0.0
at Milwaukee	12/10/14		4	0-2	.000	0-2	.000	0-0	.000	0	0	0	0.4	2	0	0	0	0	0	0.0
NICHOLLS STATE	12/13/14		6	0-2	.000	0-1	.000	0-0	.000	0	0	0	0.3	0	0	0	0	0	0	0.0
PENN STATE	12/31/14		1	0-0	.000	0-0	.000	0-0	.000	0	0	0	0.3	0	0	0	0	0	0	0.0
at Northwestern	01/04/15		1	0-0	.000	0-0	.000	0-0	.000	0	0	0	0.3	1	0	0	0	0	0	0.0
NEBRASKA	01/15/15		2	0-0	.000	0-0	.000	0-0	.000	0	0	0	0.2	0	0	0	0	0	0	0.0
IOWA	01/20/15		2	0-0	.000	0-0	.000	0-0	.000	0	0	0	0.2	0	0	0	0	0	0	0.0
ILLINOIS	02/15/15		1	0-0	.000	0-0	.000	0-0	.000	0	0	0	0.2	0	0	0	0	0	0	0.0
Totals		0	31	0-8	.000	0-5	.000	0-0	.000	1	1	2	0.2	3	0	0	0	0	0	0.0

#### #03 Showalter, Zak

				Tota	al	3-Point	ters	Free th	rows		Rebou	nds	1							
Opponent	Date	gs	min	fg-fga	pct	3fg-fga	pct	ft-fta	pct	off	def	tot	avg	pf	а	t/o	blk	stl	pts	avg
NORTHERN KENTUCKY	11/14/14		11	0-1	.000	0-1	.000	1-2	.500	0	4	4	4.0	0	2	1	1	1	1	1.0
CHATTANOOGA	11/16/14		11	3-5	.600	0-1	.000	1-2	.500	0	0	0	2.0	4	0	0	0	0	7	4.0
GREEN BAY	11/19/14		2	0-0	.000	0-0	.000	2-2	1.000	0	0	0	1.3	1	0	0	0	0	2	3.3
BOISE STATE	11/22/14		3	0-1	.000	0-1	.000	0-0	.000	0	1	1	1.3	0	1	0	0	0	0	2.5
vs UAB	11/26/14		12	2-3	.667	0-0	.000	3-3	1.000	1	0	1	1.2	4	0	0	0	2	7	3.4
vs Georgetown	11/27/14		3	0-0	.000	0-0	.000	2-2	1.000	1	0	1	1.2	0	0	0	0	0	2	3.2
vs Oklahoma	11/28/14		1	0-2	.000	0-1	.000	0-0	.000	0	1	1	1.1	0	0	0	0	0	0	2.7
at Milwaukee	12/10/14		14	3-5	.600	0-0	.000	0-0	.000	0	2	2	1.3	1	0	0	1	0	6	3.1
NICHOLLS STATE	12/13/14		12	1-1	1.000	0-0	.000	4-4	1.000	1	0	1	1.2	3	0	0	1	1	6	3.4
at California	12/22/14		2	0-0	.000	0-0	.000	0-0	.000	0	0	0	1.1	0	0	0	0	0	0	3.1
PENN STATE	12/31/14		2	0-0	.000	0-0	.000	1-2	.500	0	0	0	1.0	0	0	0	0	0	1	2.9
at Northwestern	01/04/15		2	0-0	.000	0-0	.000	2-2	1.000	0	1	1	1.0	0	0	0	0	0	2	2.8
at Rutgers	01/11/15		7	0-1	.000	0-0	.000	2-2	1.000	2	2	4	1.2	1	0	1	0	0	2	2.8
NEBRASKA	01/15/15		9	0-2	.000	0-1	.000	0-0	.000	1	0	1	1.2	2	0	0	0	1	0	2.6
IOWA	01/20/15		18	2-6	.333	1-2	.500	0-0	.000	2	1	3	1.3	1	2	0	0	1	5	2.7
at Michigan	01/24/15		10	0-0	.000	0-0	.000	0-0	.000	1	2	3	1.4	0	1	0	0	0	0	2.6
at Iowa	01/31/15		8	1-1	1.000	0-0	.000	0-0	.000	0	1	1	1.4	1	2	0	0	0	2	2.5
INDIANA	02/03/15		14	3-4	.750	0-1	.000	3-3	1.000	0	0	0	1.3	2	2	1	0	2	9	2.9
NORTHWESTERN	02/07/15		18	0-4	.000	0-3	.000	0-0	.000	1	1	2	1.4	1	0	0	1	0	0	2.7
at Nebraska	02/10/15		8	0-3	.000	0-1	.000	0-0	.000	2	1	3	1.5	1	0	0	0	0	0	2.6
ILLINOIS	02/15/15		4	0-1	.000	0-0	.000	0-0	.000	1	0	1	1.4	1	0	0	0	0	0	2.5
Totals		0	171	15-40	.375	1-12	.083	21-24	.875	13	17	30	1.4	23	10	3	4	8	52	2.5

#### #04 Ferris, Matt

				Total		3-Point	ers	Free th	rows		Rebou	nds								
Opponent	Date	gs	min	fg-fga	pct	3fg-fga	pct	ft-fta	pct	off	def	tot	avg	pf	а	t/o	blk	stl	pts	avg
NORTHERN KENTUCKY	11/14/14		2	0-0	.000	0-0	.000	0-0	.000	1	0	1	1.0	1	0	0	0	0	0	0.0
CHATTANOOGA	11/16/14		1	0-0	.000	0-0	.000	0-0	.000	0	1	1	1.0	0	0	0	0	0	0	0.0
BOISE STATE	11/22/14		2	0-0	.000	0-0	.000	0-0	.000	2	0	2	1.3	0	0	0	0	0	0	0.0
at Milwaukee	12/10/14		3	0-0	.000	0-0	.000	0-0	.000	0	1	1	1.3	0	0	0	0	0	0	0.0
NICHOLLS STATE	12/13/14		3	1-2	.500	0-1	.000	0-0	.000	0	0	0	1.0	0	0	1	0	1	2	0.4
PENN STATE	12/31/14		1	0-0	.000	0-0	.000	0-0	.000	0	0	0	0.8	0	0	0	1	0	0	0.3
NEBRASKA	01/15/15		2	0-1	.000	0-0	.000	0-0	.000	0	0	0	0.7	0	0	0	0	0	0	0.3
IOWA	01/20/15		2	0-0	.000	0-0	.000	0-0	.000	0	0	0	0.6	0	0	0	0	0	0	0.3
Totals		0	16	1-3	.333	0-1	.000	0-0	.000	3	2	5	0.6	1	0	1	1	1	2	0.3

Updated through February 15, 2015

#### #05 Moesch, Aaron

				Tota	al	3-Point	ers	Free th	rows		Rebou	nds								
Opponent	Date	gs	min	fg-fga	pct	3fg-fga	pct	ft-fta	pct	off	def	tot	avg	pf	а	t/o	blk	stl	pts	avg
NORTHERN KENTUCKY	11/14/14		2	0-1	.000	0-0	.000	0-0	.000	0	0	0	0.0	1	0	0	1	0	0	0.0
CHATTANOOGA	11/16/14		3	0-0	.000	0-0	.000	0-0	.000	0	2	2	1.0	0	0	1	0	0	0	0.0
BOISE STATE	11/22/14		2	0-1	.000	0-1	.000	0-0	.000	0	0	0	0.7	0	1	0	0	0	0	0.0
vs UAB	11/26/14		3	0-0	.000	0-0	.000	0-2	.000	0	0	0	0.5	2	2	1	0	0	0	0.0
at Milwaukee	12/10/14		4	0-0	.000	0-0	.000	0-0	.000	0	0	0	0.4	0	0	0	0	0	0	0.0
NICHOLLS STATE	12/13/14		4	0-3	.000	0-0	.000	0-0	.000	1	2	3	0.8	0	0	0	0	0	0	0.0
at California	12/22/14		1	1-1	1.000	0-0	.000	0-0	.000	1	0	1	0.9	0	0	0	0	0	2	0.3
PENN STATE	12/31/14		1	0-0	.000	0-0	.000	0-0	.000	0	0	0	0.8	0	0	0	0	0	0	0.3
at Northwestern	01/04/15		2	0-0	.000	0-0	.000	0-0	.000	0	0	0	0.7	0	0	0	0	0	0	0.2
NEBRASKA	01/15/15		2	0-0	.000	0-0	.000	0-0	.000	0	0	0	0.6	1	0	0	0	0	0	0.2
IOWA	01/20/15		2	1-1	1.000	0-0	.000	0-0	.000	0	0	0	0.5	0	0	0	0	0	2	0.4
Totals		0	26	2-7	.286	0-1	.000	0-2	.000	2	4	6	0.5	4	3	2	1	0	4	0.4

#### #10 Hayes, Nigel

				Tota	ı	3-Poin	ters	Free th	rows		Rebou	nds	1							
Opponent	Date	gs	min	fg-fga	pct	3fg-fga	pct	ft-fta	pct	off	def	tot	avg	pf	а	t/o	blk	stl	pts	avg
NORTHERN KENTUCKY	11/14/14	*	29	3-6	.500	0-1	.000	0-0	.000	2	8	10	10.0	1	2	1	2	1	6	6.0
CHATTANOOGA	11/16/14	*	30	4-9	.444	1-2	.500	6-9	.667	5	8	13	11.5	1	2	1	1	1	15	10.5
GREEN BAY	11/19/14	*	34	8-11	.727	2-2	1.000	7-11	.636	2	9	11	11.3	0	1	1	1	0	25	15.3
BOISE STATE	11/22/14	*	32	4-6	.667	1-3	.333	6-6	1.000	1	4	5	9.8	0	2	0	0	1	15	15.3
vs UAB	11/26/14	*	30	3-6	.500	0-2	.000	3-6	.500	1	4	5	8.8	1	4	0	1	3	9	14.0
vs Georgetown	11/27/14	*	37	5-7	.714	1-1	1.000	4-5	.800	3	4	7	8.5	1	1	3	0	0	15	14.2
vs Oklahoma	11/28/14	*	32	5-10	.500	0-3	.000	0-0	.000	1	6	7	8.3	4	1	1	1	1	10	13.6
DUKE	12/03/14	*	23	1-5	.200	0-1	.000	2-3	.667	1	1	2	7.5	4	0	1	0	2	4	12.4
at Marquette	12/06/14	*	36	2-8	.250	1-3	.333	0-0	.000	3	6	9	7.7	0	3	2	2	1	5	11.6
at Milwaukee	12/10/14	*	26	6-8	.750	0-1	.000	1-1	1.000	3	4	7	7.6	2	0	1	0	1	13	11.7
NICHOLLS STATE	12/13/14	*	24	5-5	1.000	1-1	1.000	1-4	.250	2	6	8	7.6	2	0	1	0	1	12	11.7
at California	12/22/14	*	35	6-13	.462	0-2	.000	5-5	1.000	2	11	13	8.1	3	1	1	0	0	17	12.2
BUFFALO	12/28/14	*	32	4-8	.500	1-2	.500	0-0	.000	3	1	4	7.8	3	2	0	0	0	9	11.9
PENN STATE	12/31/14	*	31	7-9	.778	2-3	.667	5-6	.833	1	1	2	7.4	1	3	1	1	0	21	12.6
at Northwestern	01/04/15	*	28	5-5	1.000	0-0	.000	0-1	.000	0	2	2	7.0	0	3	2	0	0	10	12.4
PURDUE	01/07/15	*	35	1-5	.200	1-3	.333	4-4	1.000	1	4	5	6.9	3	2	2	2	1	7	12.1
at Rutgers	01/11/15	*	38	6-12	.500	2-4	.500	1-4	.250	4	6	10	7.1	2	5	0	0	0	15	12.2
NEBRASKA	01/15/15	*	33	4-10	.400	1-3	.333	4-6	.667	1	6	7	7.1	1	4	0	0	0	13	12.3
IOWA	01/20/15	*	32	5-9	.556	0-1	.000	6-8	.750	3	2	5	6.9	0	1	0	0	1	16	12.5
at Michigan	01/24/15	*	42	3-10	.300	1-2	.500	3-3	1.000	3	2	5	6.9	1	3	2	0	2	10	12.4
at Iowa	01/31/15	*	36	6-10	.600	1-1	1.000	1-3	.333	2	0	2	6.6	2	3	3	0	2	14	12.4
INDIANA	02/03/15	*	35	5-5	1.000	1-1	1.000	5-6	.833	0	0	0	6.3	2	3	2	1	0	16	12.6
NORTHWESTERN	02/07/15	*	33	2-7	.286	0-0	.000	7-8	.875	3	5	8	6.4	1	2	2	0	0	11	12.5
at Nebraska	02/10/15	*	34	0-6	.000	0-3	.000	8-10	.800	1	4	5	6.3	4	1	1	0	2	8	12.3
ILLINOIS	02/15/15	*	34	4-7	.571	2-2	1.000	4-5	.800	3	1	4	6.2	3	2	2	0	1	14	12.4
Totals		25	811	104-197	.528	19-47	.404	83-114	.728	51	105	156	6.2	42	51	30	12	21	310	12.4

# Individual Game by Game Updated through February 15, 2015

#### #12 Jackson, Traevon

				Total	1	3-Poin	ters	Free th	rows		Rebou	nds								
Opponent	Date	gs	min	fg-fga	pct	3fg-fga	pct	ft-fta	pct	off	def	tot	avg	pf	а	t/o	blk	stl	pts	avg
NORTHERN KENTUCKY	11/14/14	*	27	2-7	.286	1-2	.500	4-4	1.000	0	1	1	1.0	1	1	0	0	0	9	9.0
CHATTANOOGA	11/16/14	*	24	6-10	.600	0-1	.000	4-4	1.000	0	1	1	1.0	1	3	0	0	0	16	12.5
GREEN BAY	11/19/14	*	26	1-4	.250	0-0	.000	2-2	1.000	0	0	0	0.7	1	5	2	0	2	4	9.7
BOISE STATE	11/22/14	*	27	5-7	.714	1-2	.500	0-0	.000	0	3	3	1.3	1	5	2	0	0	11	10.0
vs UAB	11/26/14	*	20	2-6	.333	0-3	.000	0-0	.000	0	2	2	1.4	1	0	0	0	2	4	8.8
vs Georgetown	11/27/14	*	17	0-2	.000	0-0	.000	2-2	1.000	1	2	3	1.7	4	0	3	0	0	2	7.7
vs Oklahoma	11/28/14	*	29	6-12	.500	1-4	.250	0-1	.000	0	1	1	1.6	3	8	3	0	3	13	8.4
DUKE	12/03/14	*	32	7-12	.583	3-5	.600	8-8	1.000	0	1	1	1.5	3	2	2	0	0	25	10.5
at Marquette	12/06/14	*	32	3-10	.300	0-5	.000	1-2	.500	0	0	0	1.3	3	2	3	0	1	7	10.1
at Milwaukee	12/10/14	*	26	4-6	.667	0-1	.000	1-2	.500	0	2	2	1.4	0	3	0	0	3	9	10.0
NICHOLLS STATE	12/13/14	*	24	2-4	.500	1-3	.333	2-2	1.000	0	1	1	1.4	2	2	3	1	1	7	9.7
at California	12/22/14	*	29	1-6	.167	0-1	.000	0-0	.000	1	3	4	1.6	1	4	3	0	1	2	9.1
BUFFALO	12/28/14	*	33	3-9	.333	0-0	.000	0-0	.000	0	4	4	1.8	0	5	1	1	1	6	8.8
PENN STATE	12/31/14	*	31	4-6	.667	2-2	1.000	6-6	1.000	0	2	2	1.8	2	1	3	1	2	16	9.4
at Northwestern	01/04/15	*	29	3-11	.273	1-4	.250	1-1	1.000	0	2	2	1.8	1	6	1	0	0	8	9.3
PURDUE	01/07/15	*	33	5-8	.625	0-2	.000	3-5	.600	0	2	2	1.8	1	2	1	0	2	13	9.5
at Rutgers	01/11/15	*	26	3-5	.600	0-0	.000	1-2	.500	0	0	0	1.7	0	0	1	0	0	7	9.4
Totals		17	465	57-125	.456	10-35	.286	35-41	.854	2	27	29	1.7	25	49	28	3	18	159	9.4

### #13 Dukan, Duje

				Total	1	3-Poin	ters	Free th	rows		Reboui	nds								
Opponent	Date	gs	min	fg-fga	pct	3fg-fga	pct	ft-fta	pct	off	def	tot	avg	pf	а	t/o	blk	stl	pts	avg
GREEN BAY	11/19/14		16	2-3	.667	1-2	.500	0-2	.000	1	5	6	6.0	1	0	0	0	0	5	5.0
BOISE STATE	11/22/14		20	2-8	.250	1-6	.167	0-0	.000	0	1	1	3.5	1	1	0	0	1	5	5.0
vs UAB	11/26/14		27	4-7	.571	1-4	.250	2-5	.400	1	2	3	3.3	0	0	3	0	1	11	7.0
vs Georgetown	11/27/14		21	2-3	.667	2-2	1.000	2-3	.667	1	2	3	3.3	3	1	1	0	1	8	7.3
vs Oklahoma	11/28/14		33	4-7	.571	3-5	.600	2-2	1.000	0	6	6	3.8	2	2	0	0	2	13	8.4
DUKE	12/03/14		18	2-6	.333	1-3	.333	0-0	.000	2	2	4	3.8	2	1	2	0	0	5	7.8
at Marquette	12/06/14		17	1-5	.200	1-5	.200	0-0	.000	0	6	6	4.1	3	0	1	0	1	3	7.1
at Milwaukee	12/10/14		22	2-6	.333	2-4	.500	0-0	.000	0	6	6	4.4	0	0	0	0	0	6	7.0
NICHOLLS STATE	12/13/14		16	2-5	.400	0-1	.000	2-4	.500	3	4	7	4.7	1	1	1	0	1	6	6.9
at California	12/22/14		13	1-3	.333	0-0	.000	1-1	1.000	1	0	1	4.3	2	0	0	0	0	3	6.5
BUFFALO	12/28/14		15	2-5	.400	0-3	.000	1-1	1.000	2	2	4	4.3	1	0	3	1	0	5	6.4
PENN STATE	12/31/14		17	2-4	.500	0-1	.000	2-3	.667	0	0	0	3.9	0	2	2	0	0	6	6.3
at Northwestern	01/04/15		23	5-7	.714	2-3	.667	2-2	1.000	2	2	4	3.9	0	2	0	0	0	14	6.9
PURDUE	01/07/15		9	0-1	.000	0-1	.000	0-0	.000	0	0	0	3.6	3	0	1	0	0	0	6.4
at Rutgers	01/11/15		19	1-5	.200	1-4	.250	0-0	.000	0	2	2	3.5	1	1	1	0	0	3	6.2
NEBRASKA	01/15/15		13	2-4	.500	2-3	.667	4-5	.800	0	1	1	3.4	2	1	0	1	0	10	6.4
IOWA	01/20/15		18	3-6	.500	0-1	.000	2-2	1.000	1	0	1	3.2	0	1	0	0	0	8	6.5
at Michigan	01/24/15		15	0-2	.000	0-1	.000	0-0	.000	1	1	2	3.2	1	3	0	0	0	0	6.2
at Iowa	01/31/15		14	0-4	.000	0-2	.000	2-2	1.000	0	1	1	3.1	1	0	1	0	0	2	5.9
INDIANA	02/03/15		15	1-3	.333	0-1	.000	2-2	1.000	0	3	3	3.1	1	1	0	0	0	4	5.9
NORTHWESTERN	02/07/15		16	0-2	.000	0-2	.000	0-0	.000	0	2	2	3.0	1	1	0	0	0	0	5.6
at Nebraska	02/10/15		13	1-2	.500	1-2	.500	0-0	.000	0	2	2	3.0	0	0	1	0	0	3	5.5
ILLINOIS	02/15/15		12	0-3	.000	0-2	.000	3-4	.750	1	1	2	2.9	0	0	1	0	0	3	5.3
Totals		0	402	39-101	.386	18-58	.310	27-38	.711	16	51	67	2.9	26	18	18	2	7	123	5.3

# Individual Game by Game Updated through February 15, 2015

#### #15 Dekker, Sam

				Total		3-Poin	ters	Free th	rows		Rebou	nds								
Opponent	Date	gs	min	fg-fga	pct	3fg-fga	pct	ft-fta	pct	off	def	tot	avg	pf	а	t/o	blk	stl	pts	avg
NORTHERN KENTUCKY	11/14/14	*	23	5-9	.556	0-2	.000	5-6	.833	2	0	2	2.0	1	2	2	0	0	15	15.0
CHATTANOOGA	11/16/14	*	24	7-10	.700	2-4	.500	2-4	.500	1	3	4	3.0	1	2	2	0	1	18	16.5
GREEN BAY	11/19/14	*	32	6-12	.500	1-4	.250	6-9	.667	1	3	4	3.3	0	1	1	0	0	19	17.3
BOISE STATE	11/22/14	*	24	2-4	.500	0-2	.000	0-0	.000	0	5	5	3.8	2	1	2	0	0	4	14.0
vs UAB	11/26/14	*	15	2-6	.333	1-2	.500	0-0	.000	1	0	1	3.2	3	1	1	0	0	5	12.2
vs Georgetown	11/27/14	*	32	6-11	.545	1-4	.250	4-5	.800	3	3	6	3.7	1	1	2	1	1	17	13.0
vs Oklahoma	11/28/14	*	29	5-10	.500	1-3	.333	0-0	.000	1	2	3	3.6	1	1	2	0	0	11	12.7
DUKE	12/03/14	*	24	2-5	.400	1-1	1.000	0-0	.000	2	2	4	3.6	0	1	1	0	0	5	11.8
at Marquette	12/06/14	*	22	1-5	.200	0-2	.000	0-0	.000	5	0	5	3.8	3	3	2	0	0	2	10.7
at Milwaukee	12/10/14	*	20	7-10	.700	2-2	1.000	1-1	1.000	0	5	5	3.9	2	0	0	0	1	17	11.3
NICHOLLS STATE	12/13/14	*	26	6-10	.600	1-2	.500	4-6	.667	2	3	5	4.0	0	3	1	2	0	17	11.8
at California	12/22/14	*	30	5-10	.500	0-2	.000	4-5	.800	1	5	6	4.2	2	0	1	1	0	14	12.0
BUFFALO	12/28/14	*	32	4-11	.364	3-7	.429	2-2	1.000	2	4	6	4.3	0	0	1	0	1	13	12.1
PENN STATE	12/31/14	*	29	7-10	.700	1-3	.333	2-3	.667	2	3	5	4.4	2	1	0	0	0	17	12.4
at Northwestern	01/04/15	*	28	6-8	.750	4-6	.667	0-2	.000	2	5	7	4.5	1	2	1	1	0	16	12.7
PURDUE	01/07/15	*	34	2-7	.286	0-2	.000	2-2	1.000	2	3	5	4.6	1	1	1	1	0	6	12.3
at Rutgers	01/11/15	*	37	6-15	.400	0-4	.000	3-5	.600	2	4	6	4.6	3	0	1	2	0	15	12.4
NEBRĂSKA	01/15/15	*	32	4-7	.571	1-3	.333	2-4	.500	0	6	6	4.7	0	1	1	0	0	11	12.3
IOWA	01/20/15	*	28	6-9	.667	2-4	.500	3-4	.750	3	5	8	4.9	1	2	0	1	2	17	12.6
at Michigan	01/24/15	*	33	6-11	.545	1-6	.167	2-3	.667	1	3	4	4.9	1	0	1	0	0	15	12.7
at Iowa	01/31/15	*	30	3-9	.333	1-5	.200	4-4	1.000	5	3	8	5.0	2	1	1	1	1	11	12.6
INDIANA	02/03/15	*	34	5-7	.714	1-2	.500	3-3	1.000	2	4	6	5.0	1	1	0	1	0	14	12.7
NORTHWESTERN	02/07/15	*	31	7-16	.438	2-6	.333	0-1	.000	4	3	7	5.1	0	1	0	0	0	16	12.8
at Nebraska	02/10/15	*	32	8-13	.615	2-4	.500	3-4	.750	2	6	8	5.3	2	0	1	0	1	21	13.2
ILLINOIS	02/15/15	*	34	5-9	.556	0-2	.000	0-2	.000	3	1	4	5.2	1	2	1	0	3	10	13.0
Totals		25	715	123-234	.526	28-84	.333	52-75	.693	49	81	130	5.2	31	28	26	11	11	326	13.0

#### #21 Gasser, Josh

				Tota	al	3-Poin	ters	Free th	rows		Rebou	nds								
Opponent	Date	gs	min	fg-fga	pct	3fg-fga	pct	ft-fta	pct	off	def	tot	avg	pf	а	t/o	blk	stl	pts	avg
NORTHERN KENTUCKY	11/14/14	*	27	2-4	.500	2-3	.667	0-0	.000	0	5	5	5.0	0	0	2	0	0	6	6.0
CHATTANOOGA	11/16/14	*	29	3-3	1.000	1-1	1.000	2-2	1.000	0	5	5	5.0	1	4	1	0	0	9	7.5
GREEN BAY	11/19/14	*	29	2-4	.500	2-3	.667	1-2	.500	0	2	2	4.0	4	2	0	0	0	7	7.3
BOISE STATE	11/22/14	*	30	1-6	.167	1-3	.333	0-0	.000	2	0	2	3.5	3	2	0	1	1	3	6.3
vs UAB	11/26/14	*	24	3-3	1.000	2-2	1.000	2-2	1.000	3	0	3	3.4	1	2	0	0	0	10	7.0
vs Georgetown	11/27/14	*	22	1-2	.500	0-1	.000	2-2	1.000	0	0	0	2.8	4	0	1	0	2	4	6.5
vs Oklahoma	11/28/14	*	33	0-5	.000	0-4	.000	2-2	1.000	1	3	4	3.0	3	1	1	0	3	2	5.9
DUKE	12/03/14	*	38	2-4	.500	1-3	.333	2-2	1.000	0	3	3	3.0	1	3	0	0	0	7	6.0
at Marquette	12/06/14	*	31	4-9	.444	4-8	.500	0-1	.000	1	3	4	3.1	2	3	0	1	0	12	6.7
at Milwaukee	12/10/14	*	22	2-3	.667	1-2	.500	0-0	.000	0	1	1	2.9	1	2	0	0	4	5	6.5
NICHOLLS STATE	12/13/14	*	26	3-5	.600	1-3	.333	7-7	1.000	1	3	4	3.0	2	1	1	0	2	14	7.2
at California	12/22/14	*	30	2-3	.667	1-2	.500	2-2	1.000	0	1	1	2.8	1	1	0	0	0	7	7.2
BUFFALO	12/28/14	*	34	1-5	.200	1-4	.250	2-2	1.000	1	3	4	2.9	2	0	1	0	0	5	7.0
PENN STATE	12/31/14	*	31	2-3	.667	1-2	.500	3-4	.750	0	0	0	2.7	4	0	1	0	1	8	7.1
at Northwestern	01/04/15	*	30	3-6	.500	3-6	.500	0-0	.000	1	3	4	2.8	3	3	1	0	0	9	7.2
PURDUE	01/07/15	*	34	4-7	.571	2-4	.500	5-6	.833	0	4	4	2.9	3	0	0	0	1	15	7.7
at Rutgers	01/11/15	*	32	1-6	.167	0-5	.000	2-3	.667	1	1	2	2.8	5	2	0	0	1	4	7.5
NEBRASKA	01/15/15	*	31	0-1	.000	0-1	.000	3-4	.750	0	2	2	2.8	2	0	1	0	0	3	7.2
IOWA	01/20/15	*	26	2-5	.400	2-5	.400	0-0	.000	0	1	1	2.7	1	2	0	0	0	6	7.2
at Michigan	01/24/15	*	40	3-7	.429	3-7	.429	0-1	.000	0	3	3	2.7	3	0	0	0	2	9	7.3
at Iowa	01/31/15	*	37	3-5	.600	2-4	.500	3-4	.750	0	6	6	2.9	1	1	0	0	0	11	7.4
INDIANA	02/03/15	*	31	2-4	.500	1-2	.500	6-6	1.000	0	3	3	2.9	4	2	0	1	1	11	7.6
NORTHWESTERN	02/07/15	*	35	2-7	.286	2-7	.286	2-2	1.000	1	8	9	3.1	2	3	0	0	0	8	7.6
at Nebraska	02/10/15	*	38	1-5	.200	0-2	.000	3-4	.750	1	7	8	3.3	1	2	1	1	0	5	7.5
ILLINOIS	02/15/15	*	38	1-5	.200	0-3	.000	1-1	1.000	2	2	4	3.4	2	2	0	0	1	3	7.3
Totals		25	778	50-117	.427	33-87	.379	50-59	.847	15	69	84	3.4	56	38	11	4	19	183	7.3

Updated through February 15, 2015

#### #24 Koenig, Bronson

				Tota	al	3-Poin	ters	Free th	rows		Rebou	nds								
Opponent	Date	gs	min	fg-fga	pct	3fg-fga	pct	ft-fta	pct	off	def	tot	avg	pf	а	t/o	blk	stl	pts	avg
NORTHERN KENTUCKY	11/14/14		26	1-3	.333	0-2	.000	0-0	.000	0	1	1	1.0	0	2	1	0	0	2	2.0
CHATTANOOGA	11/16/14		21	1-4	.250	1-3	.333	0-0	.000	0	0	0	0.5	0	3	0	0	0	3	2.5
GREEN BAY	11/19/14		19	0-4	.000	0-2	.000	0-0	.000	2	3	5	2.0	2	2	0	0	1	0	1.7
BOISE STATE	11/22/14		15	3-4	.750	1-2	.500	0-0	.000	0	1	1	1.8	2	2	1	0	0	7	3.0
vs UAB	11/26/14		20	1-3	.333	0-2	.000	0-1	.000	0	1	1	1.6	1	2	0	0	0	2	2.8
vs Georgetown	11/27/14		27	6-10	.600	2-4	.500	0-0	.000	1	0	1	1.5	1	4	1	1	0	14	4.7
vs Oklahoma	11/28/14		18	1-4	.250	1-4	.250	0-0	.000	0	0	0	1.3	2	5	0	1	2	3	4.4
DUKE	12/03/14		25	1-7	.143	1-4	.250	0-0	.000	1	1	2	1.4	4	2	0	0	0	3	4.3
at Marquette	12/06/14		24	1-6	.167	1-6	.167	2-2	1.000	1	0	1	1.3	2	2	1	0	0	5	4.3
at Milwaukee	12/10/14		19	4-4	1.000	2-2	1.000	0-0	.000	0	1	1	1.3	1	2	1	0	0	10	4.9
NICHOLLS STATE	12/13/14		19	1-5	.200	0-2	.000	0-0	.000	0	0	0	1.2	1	2	1	1	0	2	4.6
at California	12/22/14		19	2-4	.500	1-2	.500	2-2	1.000	0	2	2	1.3	0	1	1	0	0	7	4.8
BUFFALO	12/28/14		14	2-4	.500	0-1	.000	1-1	1.000	0	1	1	1.2	2	2	0	1	0	5	4.8
PENN STATE	12/31/14		15	1-1	1.000	0-0	.000	0-0	.000	0	0	0	1.1	2	0	0	0	0	2	4.6
at Northwestern	01/04/15		21	2-5	.400	2-4	.500	0-0	.000	0	2	2	1.2	1	1	0	0	0	6	4.7
PURDUE	01/07/15		15	0-1	.000	0-0	.000	0-0	.000	0	0	0	1.1	0	1	0	0	1	0	4.4
at Rutgers	01/11/15	*	31	5-7	.714	2-4	.500	0-0	.000	1	1	2	1.2	1	3	1	0	0	12	4.9
NEBRASKA	01/15/15	*	37	4-5	.800	3-4	.750	0-0	.000	0	4	4	1.3	1	1	1	0	0	11	5.2
IOWA	01/20/15	*	34	4-11	.364	3-6	.500	2-2	1.000	1	2	3	1.4	0	2	0	0	1	13	5.6
at Michigan	01/24/15	*	40	4-7	.571	2-5	.400	3-4	.750	0	1	1	1.4	5	4	1	1	0	13	6.0
at Iowa	01/31/15	*	35	2-8	.250	1-3	.333	3-4	.750	2	0	2	1.4	3	1	0	0	1	8	6.1
INDIANA	02/03/15	*	34	4-11	.364	3-4	.750	4-4	1.000	0	3	3	1.5	1	2	2	1	0	15	6.5
NORTHWESTERN	02/07/15	*	29	6-10	.600	4-8	.500	0-0	.000	1	1	2	1.5	2	2	0	0	1	16	6.9
at Nebraska	02/10/15	*	35	3-7	.429	2-4	.500	5-6	.833	0	0	0	1.5	2	2	2	0	0	13	7.2
ILLINOIS	02/15/15	*	37	6-10	.600	3-5	.600	0-0	.000	1	2	3	1.5	2	4	0	0	0	15	7.5
Totals		9	629	65-145	.448	35-83	.422	22-26	.846	11	27	38	1.5	38	54	14	6	7	187	7.5

#### #30 Brown, Vitto

				Tota	al	3-Point	ers	Free th	rows		Rebou	nds								
Opponent	Date	gs	min	fg-fga	pct	3fg-fga	pct	ft-fta	pct	off	def	tot	avg	pf	а	t/o	blk	stl	pts	avg
NORTHERN KENTUCKY	11/14/14		14	3-3	1.000	0-0	.000	1-4	.250	0	4	4	4.0	2	0	0	0	0	7	7.0
CHATTANOOGA	11/16/14		20	3-6	.500	0-0	.000	0-0	.000	2	7	9	6.5	2	1	1	1	1	6	6.5
GREEN BAY	11/19/14		8	0-0	.000	0-0	.000	2-3	.667	1	1	2	5.0	3	0	2	0	0	2	5.0
BOISE STATE	11/22/14		10	1-2	.500	0-0	.000	0-0	.000	0	1	1	4.0	1	0	0	0	0	2	4.3
vs UAB	11/26/14		14	2-4	.500	0-0	.000	1-1	1.000	1	3	4	4.0	0	0	1	1	0	5	4.4
vs Georgetown	11/27/14		4	0-0	.000	0-0	.000	0-0	.000	0	0	0	3.3	0	0	0	0	0	0	3.7
vs Oklahoma	11/28/14		1	0-1	.000	0-0	.000	0-0	.000	1	0	1	3.0	0	0	1	0	0	0	3.1
DUKE	12/03/14		5	2-3	.667	0-0	.000	0-0	.000	0	0	0	2.6	1	0	0	1	0	4	3.3
at Milwaukee	12/10/14		11	3-4	.750	0-0	.000	0-0	.000	1	2	3	2.7	2	2	0	0	1	6	3.6
NICHOLLS STATE	12/13/14		17	2-4	.500	0-0	.000	6-8	.750	2	4	6	3.0	2	1	0	0	2	10	4.2
at California	12/22/14		9	1-2	.500	0-0	.000	0-0	.000	0	1	1	2.8	0	0	0	0	0	2	4.0
BUFFALO	12/28/14		2	0-1	.000	0-0	.000	0-0	.000	0	1	1	2.7	2	0	0	0	0	0	3.7
PENN STATE	12/31/14		7	0-1	.000	0-0	.000	0-0	.000	0	2	2	2.6	1	0	0	0	0	0	3.4
at Northwestern	01/04/15		10	0-2	.000	0-0	.000	0-1	.000	0	0	0	2.4	0	0	1	1	0	0	3.1
PURDUE	01/07/15		4	0-1	.000	0-0	.000	0-0	.000	0	1	1	2.3	1	0	1	0	0	0	2.9
at Rutgers	01/11/15		10	2-5	.400	0-0	.000	0-0	.000	1	1	2	2.3	1	0	0	0	0	4	3.0
NEBRASKA	01/15/15		7	0-1	.000	0-0	.000	0-0	.000	0	0	0	2.2	3	0	1	1	0	0	2.8
IOWA	01/20/15		6	1-1	1.000	0-0	.000	0-0	.000	0	0	0	2.1	4	0	0	0	1	2	2.8
at Michigan	01/24/15		2	0-1	.000	0-0	.000	0-0	.000	0	0	0	1.9	0	0	2	0	0	0	2.6
at Iowa	01/31/15		4	1-1	1.000	0-0	.000	0-0	.000	0	0	0	1.9	2	0	0	0	1	2	2.6
INDIANA	02/03/15		7	0-2	.000	0-0	.000	0-0	.000	0	0	0	1.8	3	1	1	0	0	0	2.5
NORTHWESTERN	02/07/15		7	1-1	1.000	0-0	.000	0-0	.000	0	0	0	1.7	2	0	0	0	0	2	2.5
at Nebraska	02/10/15		2	1-1	1.000	0-0	.000	0-0	.000	0	0	0	1.6	0	0	0	0	0	2	2.4
ILLINOIS	02/15/15		4	0-2	.000	0-0	.000	0-0	.000	0	0	0	1.5	1	0	0	0	0	0	2.3
Totals		0	185	23-49	.469	0-0	.000	10-17	.588	9	28	37	1.5	33	5	11	5	6	56	2.3

Updated through February 15, 2015

#### #35 Dearring, Riley

				Tota	al	3-Poin	ters	Free th	rows		Rebou	nds								
Opponent	Date	gs	min	fg-fga	pct	3fg-fga	pct	ft-fta	pct	off	def	tot	avg	pf	а	t/o	blk	stl	pts	avg
NORTHERN KENTUCKY	11/14/14		4	0-0	.000	0-0	.000	0-0	.000	0	1	1	1.0	0	0	0	0	0	0	0.0
CHATTANOOGA	11/16/14		7	0-1	.000	0-1	.000	0-0	.000	0	0	0	0.5	1	1	2	0	1	0	0.0
GREEN BAY	11/19/14		2	0-1	.000	0-1	.000	0-0	.000	0	0	0	0.3	0	0	0	0	0	0	0.0
BOISE STATE	11/22/14		2	2-2	1.000	1-1	1.000	0-0	.000	0	0	0	0.3	0	0	0	0	0	5	1.3
vs UAB	11/26/14		5	1-2	.500	1-2	.500	0-0	.000	0	0	0	0.2	0	0	0	0	0	3	1.6
at Milwaukee	12/10/14		6	1-2	.500	1-1	1.000	0-1	.000	0	1	1	0.3	1	0	1	0	0	3	1.8
at California	12/22/14		1	0-0	.000	0-0	.000	0-0	.000	0	0	0	0.3	1	0	0	0	0	0	1.6
PENN STATE	12/31/14		1	0-0	.000	0-0	.000	0-0	.000	0	0	0	0.3	0	0	0	0	0	0	1.4
at Northwestern	01/04/15		2	0-0	.000	0-0	.000	0-0	.000	0	0	0	0.2	0	0	1	0	0	0	1.2
NEBRASKA	01/15/15		2	0-1	.000	0-1	.000	0-0	.000	0	0	0	0.2	1	0	0	0	0	0	1.1
IOWA	01/20/15		2	0-1	.000	0-0	.000	0-0	.000	0	0	0	0.2	0	0	0	0	0	0	1.0
ILLINOIS	02/15/15		1	0-0	.000	0-0	.000	0-0	.000	0	0	0	0.2	0	0	0	0	0	0	0.9
Totals		0	35	4-10	.400	3-7	.429	0-1	.000	0	2	2	0.2	4	1	4	0	1	11	0.9

#### #44 Kaminsky, Frank

				Total		3-Poin	ters	Free th	rows		Rebou	nds	1							
Opponent	Date	gs	min	fg-fga	pct	3fg-fga	pct	ft-fta	pct	off	def	tot	avg	pf	а	t/o	blk	stl	pts	avg
NORTHERN KENTUCKY	11/14/14	*	31	7-12	.583	1-5	.200	1-4	.250	0	11	11	11.0	2	4	2	1	1	16	16.0
CHATTANOOGA	11/16/14	*	26	5-11	.455	3-5	.600	2-2	1.000	2	8	10	10.5	2	4	1	0	1	15	15.5
GREEN BAY	11/19/14	*	32	8-13	.615	0-3	.000	4-6	.667	5	10	15	12.0	1	2	1	7	1	20	17.0
BOISE STATE	11/22/14	*	30	11-13	.846	4-5	.800	0-0	.000	2	3	5	10.3	1	1	0	3	2	26	19.3
vs UAB	11/26/14	*	27	7-12	.583	0-1	.000	2-2	1.000	0	8	8	9.8	2	3	4	3	0	16	18.6
vs Georgetown	11/27/14	*	37	1-8	.125	0-4	.000	4-8	.500	0	4	4	8.8	3	2	2	1	2	6	16.5
vs Oklahoma	11/28/14	*	24	6-11	.545	3-4	.750	2-3	.667	2	6	8	8.7	3	1	2	1	1	17	16.6
DUKE	12/03/14	*	35	5-12	.417	2-4	.500	5-8	.625	2	7	9	8.8	2	2	2	1	0	17	16.6
at Marquette	12/06/14	*	38	5-9	.556	1-1	1.000	4-4	1.000	2	8	10	8.9	2	1	2	3	4	15	16.4
at Milwaukee	12/10/14	*	23	7-14	.500	0-1	.000	4-4	1.000	0	4	4	8.4	1	1	1	1	0	18	16.6
NICHOLLS STATE	12/13/14	*	23	5-8	.625	0-0	.000	0-0	.000	0	0	0	7.6	0	4	1	0	1	10	16.0
at California	12/22/14	*	31	5-13	.385	1-2	.500	3-3	1.000	1	7	8	7.7	2	1	0	1	1	14	15.8
BUFFALO	12/28/14	*	38	9-16	.563	1-3	.333	6-7	.857	3	8	11	7.9	3	2	2	6	1	25	16.5
PENN STATE	12/31/14	*	33	7-13	.538	0-2	.000	4-4	1.000	2	12	14	8.4	1	2	2	0	1	18	16.6
at Northwestern	01/04/15	*	24	6-13	.462	0-2	.000	4-6	.667	1	9	10	8.5	2	6	0	1	2	16	16.6
PURDUE	01/07/15	*	36	5-9	.556	0-2	.000	11-14	.786	1	3	4	8.2	0	0	2	1	1	21	16.9
NEBRASKA	01/15/15	*	30	7-11	.636	4-5	.800	4-4	1.000	3	2	5	8.0	1	2	2	2	0	22	17.2
IOWA	01/20/15	*	30	5-10	.500	1-3	.333	2-3	.667	3	8	11	8.2	2	6	0	1	0	13	16.9
at Michigan	01/24/15	*	43	8-13	.615	0-0	.000	6-8	.750	2	7	9	8.2	1	1	2	0	0	22	17.2
at Iowa	01/31/15	*	36	7-14	.500	2-4	.500	8-9	.889	1	8	9	8.3	3	1	1	0	0	24	17.6
INDIANA	02/03/15	*	30	9-12	.750	0-0	.000	5-7	.714	1	5	6	8.1	1	3	0	2	0	23	17.8
NORTHWESTERN	02/07/15	*	31	3-7	.429	1-2	.500	5-6	.833	1	6	7	8.1	3	5	3	0	0	12	17.5
at Nebraska	02/10/15	*	38	4-9	.444	0-2	.000	5-7	.714	2	10	12	8.3	2	4	1	3	0	13	17.3
ILLINOIS	02/15/15	*	35	11-16	.688	0-0	.000	1-3	.333	2	9	11	8.4	1	1	0	0	1	23	17.6
Totals		24	761	153-279	.548	24-60	.400	92-122	.754	38	163	201	8.4	41	59	33	38	20	422	17.6

### 2 • JORDAN SMITH

I			
I	POINTS		POIN
I	Season:		Seaso
I	Career:	5 vs. Mississippi Valley State (12/23/11)	Caree
I	FIELD GOALS		Field
I	Season:		Seaso
I	Career:	2 vs. UMKC (11/22/11)	Caree
I	FIELD GOAL ATT		Field
I	Season:	1 (2x) MR vs. Chattanooga (11/16/14)	Seaso
I	Career:	2 (6x) MR at Milwaukee (12/10/14)	Caree
I	3-POINT FIELD 6	GOALS	3-P0I
I	Season:		Seaso
I	Career:	1 (2x) MR vs. Samford (12/29/12)	Caree
I	3-POINT FIELD 6		3-P0I
I	Season:	1 (2x) MR vs. Boise State (11/22/14)	Seaso
I	Career:	2 (2x) MR at Milwaukee (12/10/14)	Caree
I	FREE THROWS		FREE
I	Season:		Seaso
I	Career:		Caree
I	FREE THROW AT	TEMPTS	FREE
I	Season:		Seaso
I	Career:		Caree
I	REBOUNDS		REBO
I	Season:	1 (2x) MR vs. UAB (11/26/14)	Seaso
I	Career:	1 (8x) MR vs. UAB (11/26/14)	Caree
I	ASSISTS		ASSIS
I	Season:		Seaso
I	Career:	1 vs. Nebraska (2/26/13)	Caree
I	BLOCKED SHOTS	S	BLOC
I	Season:		Seaso
I	Career:		Caree
I	STEALS		STEA
I	Season:		Seaso
I	Career:		Caree
I	MINUTES		MINU
I	Season:	4 (3x) MR at Milwaukee (12/10/14)	Seaso
I	Career:	5 vs. Presbyterian (11/20/12)	Caree
			_

### **3 • ZAK SHOWALTER**

POINTS	
Season:	9 vs. Indiana (2/3/15)
Career:	9 vs. Indiana (2/3/15)
FIELD GOALS	
Season:	3 (3x) MR vs. Indiana (2/3/15)
Career:	3 (4x) MR vs. Indiana (2/3/15)
FIELD GOAL ATTEM	PTS
Season:	6 vs. Iowa (1/20/15)
Career:	6 vs. Iowa (1/20/15)
3-POINT FIELD GOA	
Season:	1 vs. Iowa (1/20/15)
Career:	1 (3x) MR vs. Iowa (1/20/15)
3-POINT FIELD GOA	L ATTEMPTS
Season:	3 vs. Northwestern (2/7/15)
Career:	3 vs. Northwestern (2/7/15)
FREE THROWS	
Season:	4 vs. Nicholls (12/13/14)
Career:	4 vs. Nicholls (12/13/14)
FREE THROW ATTE	
Season:	4 vs. Nicholls (12/13/14)
Career:	5 vs. California (12/2/12)
REBOUNDS	
Season:	4 (4x) MR at Rutgers (1/11/15)
Career:	4 (4x) MR at Rutgers (1/11/15)
ASSISTS	
Season:	2 (3x) MR at Iowa (1/31/15)
Career:	3 (2x) MR vs. Green Bay (12/12/12)
BLOCKED SHOTS	
Season:	1 (4x) MR vs. Northwestern (2/7/15)
Career:	1 (5x) MR vs. Northwestern (2/7/15)
STEALS	
Season:	2 (2x) MR vs. Indiana (2/3/15)
Career:	2 (4x) MR vs. Indiana (2/3/15)
Season:	18 (2x) MR vs. Northwestern (2/7/15)
Career:	23 vs. Green Bay (12/12/12)

### **4** • MATT FERRIS

```
ITS
son:
                2 vs. Nicholls (12/13/14)
                2 vs. Nicholls (12/13/14)
er:
D GOALS
                1 vs. Nicholls (12/13/14)
son.
                1 vs. Nicholls (12/13/14)
er:
D GOAL ATTEMPTS
                2 vs. Nicholls (12/13/14)
son:
                2 vs. Nicholls (12/13/14)
er.
INT FIELD GOALS
son:
er
DINT FIELD GOAL ATTEMPTS
                1 vs. Nicholls (12/13/14)
son.
                1 vs. Nicholls (12/13/14)
er:
E THROW
son:
                ---
er:
E THROW ATTEMPTS
son:
er:
OUNDS
                2 vs. Boise State (11/22/14)
son:
er:
                2 vs. Boise State (11/22/14)
ISTS
son:
er.
CKED SHOTS
son:
                1 vs. Penn State (12/31/14)
                1 vs. Penn State (12/31/14)
er:
ALS
                1 vs. Nicholls (12/13/14)
son:
                1 vs. Nicholls (12/13/14)
er:
UTES
                3 (2x) MR vs. Nicholls (12/13/14)
son:
                3 (2x) MR vs. Nicholls (12/13/14)
er.
```

### **5** • AARON MOESCH

```
POINTS
                     2 (2x) MR vs. Iowa (1/20/15)
  Season:
  Career:
                     2 (2x) MR vs. Iowa (1/20/15)
FIELD GOALS
                     1 (2x) MR vs. Iowa (1/20/15)
  Season:
```

- 1 (2x) MR vs. Iowa (1/20/15) Career. FIELD GOAL ATTEMPTS
- Season: 3 vs. Nicholls (12/13/14) 3 vs. Nicholls (12/13/14) Career: 3-POINT FIELD GOALS

---

---

- Season:
- Career 3-POINT FIELD GOAL ATTEMPTS Season:
- Career.
- FREE THROW
- Season: Career:
- FREE THROW ATTEMPTS 2 vs. UAB (11/26/14) Season:
- Career: 2 vs. UAB (11/26/14) REBOUNDS
  - Season: 3 vs. Nicholls (12/13/14) 3 vs. Nicholls (12/13/14) Career.
- ASSISTS Season: 2 vs. UAB (11/26/14)
- Career: 2 vs. UAB (11/26/14) BLOCKED SHOTS
  - 1 vs. Northern Kentucky (11/14/14) Season: 1 vs. Northern Kentucky (11/14/14)

---

---

STEALS Season:

Career:

- Career.
- MINUTES Season: Career:
  - 4 (2x) MR vs. Nicholls (12/13/14)
- 4 (2x) MR vs. Nicholls (12/13/14)

### **10 • NIGEL HAYES**

	-	
POINTS		
Season:	25 vs. Green Bay (11/19/14)	
Career:	25 vs. Green Bay (11/19/14)	
FIELD GOALS	3	
Season:	8 vs. Green Bay (11/19/14)	
Career:	8 (2x) MR vs. Green Bay (11/19/14)	
FIELD GOAL		
Season:	13 at Cal (12/22/14)	
Season: Career:	13 at Cal (12/22/14)	
3-POINT FIEL	_D GOALS	
Season:	2 (4x) MR vs. Illinois (2/15/15)	
Career:	2 (4x) MR vs. Illinois (2/15/15)	
3-POINT FIEL	D GOAL ATTEMPTS	
Season:	4 at Rutgers (1/11/15)	
Career:	4 at Rutgers (1/11/15)	
FREE THROW	I	
Season:	8 at Nebraska (2/10/15)	
Career:	13 vs. Eastern Kentucky (12/14/13)	
FREE THROW		
Season:	11 vs. Green Bay (11/19/14)	
Career:	17 vs. Eastern Kentucky (12/14/13)	
REBOUNDS		
Season:	13 (2x) MR at Cal (12/22/14)	
Career:	13 (2x) MR at Cal (12/22/14)	
ASSISTS		
Season:	5 at Rutgers (1/11/15)	
Career:	5 at Rutgers (1/11/15)	
BLOCKED SH		
Season:	2 (3x) MR vs. Purdue (1/7/15)	
Career:	3 vs. Prairie View A&M (12/28/13)	
STEALS		
Season:	3 vs. UAB (11/26/14)	
Career:	3 vs. UAB (11/26/14)	
MINUTES		
Season:	42 at Michigan (1/24/15)	
Career:	42 at Michigan (1/24/15)	

### **11 • JORDAN HILL**

POINTS	
Season:	
Career:	4 vs. Minnesota (3/14/14)
FIELD GOALS	
Season:	
Career:	1 vs. Minnesota (3/14/14)
FIELD GOAL ATTE	EMPTS
Season:	
Career:	1 (7x) MR vs. Baylor (3/27/14)
<b>3-POINT FIELD G</b>	OALS
Season:	
Career:	1 vs. Minnesota (3/14/14)
<b>3-POINT FIELD G</b>	
Season:	
Career:	1 (4x) MR vs. Baylor (3/27/14)
FREE THROWS	( ) 3 ( )
Season:	
Career:	2 vs. Milwaukee (12/11/13)
FREE THROW AT	
Season:	
Career:	3 vs. Milwaukee (12/11/13)
REBOUNDS	( , , , , , , , , , , , , , , , , , , ,
Season:	
Career:	1 (3x) MR vs. American (3/20/14)
ASSISTS	
Season:	
Career:	1 vs. Prairie View A&M (12/28/13)
<b>BLOCKED SHOTS</b>	, , , , , , , , , , , , , , , , , , ,
Season:	
Career:	
STEALS	
Season:	
Career:	
MINUTES	
INTINUTES	
Season:	

#### - TRAEVON LACKCON 10

Z • INAE	VUN JAGKSUN
POINTS	
Season:	25 vs. Duke (12/3/14)
Career:	25 vs. Duke (12/3/14)
FIELD GOALS	
Season:	7 vs. Duke (12/3/14)
Career:	9 at Indiana (1/14/14)
FIELD GOAL ATT	EMPTS
Season:	12 (2x) MR vs. Duke (12/3/14)
Career:	14 vs. Arizona (3/29/14)
3-POINT FIELD 0	GOALS
Season:	3 vs. Duke (12/3/14)
Career:	3 (3x) MR vs. Duke (12/3/14)
3-POINT FIELD 0	GOAL ATTEMPTS
Season:	5 (2x) MR at Marquette (12/6/14)
Career:	6 at Minnesota (02/14/13)
FREE THROWS	
Season:	8 vs. Duke (12/3/14)
Career:	9 (2x) MR vs. Oregon (3/22/14)
FREE THROW AT	
Season:	8 vs. Duke (12/3/14)
Career:	11 (2x) MR vs. Oregon (3/22/14)
REBOUNDS	
Season:	4 (2x) MR vs. Buffalo (12/28/14)
Career:	10 vs. West Virginia (11/27/13)
ASSISTS	
Season:	8 vs. Oklahoma (11/28/14)
Career:	8 (3x) MR vs. Oklahoma (11/28/14)
BLOCKED SHOTS	
Season:	1 (3x) MR vs. Penn State (12/31/14)
Career:	2 vs. Saint Louis (11/26/13)
STEALS	
Season:	3 (2x) at Milwaukee (12/10/14)
Career:	3 (5x) at Milwaukee (12/10/14)
MINUTES	

33 (2x) MR vs. Purdue (1/7/15) 43 vs. Iowa (02/06/13)

### 13 • DUJE DUKAN

Season:

Career:

POINTS	
Season:	14 at Northwestern (1/4/15)
Career:	15 vs. St. John's (11/8/13)
FIELD GOALS	
Season:	5 at Northwestern (1/4/15)
Career:	5 at Northwestern (1/4/15)
FIELD GOAL ATTE	MPTS
Season: Career:	8 vs. Boise State (11/22/14)
Career:	8 vs. Boise State (11/22/14)
<b>3-POINT FIELD GO</b>	DALS
Season:	3 vs. Oklahoma (11/28/14)
Career:	3 vs. Oklahoma (11/28/14)
<b>3-POINT FIELD GO</b>	
Season: Career:	6 vs. Boise State (11/22/14)
Career:	6 vs. Boise State (11/22/14)
FREE THROWS	
Season:	4 vs. Nebraska (1/15/15)
Career:	5 vs. St. John's (11/8/13)
FREE THROW ATT	EMPTS
Season:	5 (2x) MR vs. Nebraska (1/15/15)
Career:	6 vs. St. John's (11/8/13)
REBOUNDS	
Season:	7 vs. Nicholls (12/13/14)
Career:	7 (2x) MR vs. Nicholls (12/13/14)
ASSISTS	
Season:	3 at Michigan (1/24/15)
Career:	3 at Michigan (1/24/15)
<b>BLOCKED SHOTS</b>	,
Season:	1 (2x) MR vs. Nebraska (1/15/15)
Career:	1 (3x) MR vs. Nebraska (1/15/15)
STEALS	· · · · · · · · · · · · · · · · · · ·
Season:	2 vs. Oklahoma (11/28/14)
Career:	2 (2x) MR vs. Oklahoma (11/28/14
MINUTES	
MINUTES Season:	33 vs. Oklahoma (11/28/14)

### 15 • SAM DEKKER

POINTS	
Season:	21 at Nebraska (2/10/15)
Career:	21 (2x) MR at Nebraska (2/10/15)
FIELD GOALS	
Season:	8 at Nebraska (2/10/15)
Career:	8 (2x) MR at Nebraska (2/10/15)
FIELD GOAL AT	<b>FEMPTS</b>
Season:	16 vs. Northwestern (2/7/15) 16 vs. Northwestern (2/7/15)
B-POINT FIELD	GOALS
Season:	4 at Northwestern (1/4/15) 4 (3x) MR at Northwestern (1/4/15)
	GOAL ATTEMPTS
Season:	7 vs. Buffalo (12/28/14)
Career:	10 vs. Ole Miss (03/22/13)
FREE THROWS	
Season:	6 vs. Green Bay (11/19/14)
Career:	8 at Purdue (1/25/14)
FREE THROW A	
Season:	9 vs. Green Bay (11/19/14)
Career:	11 at Purdue (1/25/14)
REBOUNDS	
Season:	8 (3x) MR at Nebraska (2/10/15)
Career:	12 vs. West Virginia (11/27/13)
ASSISTS	
Season:	3 (2x) MR vs. Nicholls (12/13/14)
Career:	6 vs. Milwaukee (12/11/13)
BLOCKED SHOT	
Season:	2 (2x) MR at Rutgers (1/11/15)
Career:	3 vs. Indiana (2/25/14)
STEALS	
Season:	3 vs. Illinois (2/15/15)
Career:	3 (3x) MR vs. Illinois (2/15/15)
MINUTES	
Season:	37 at Rutgers (1/11/15)
Career:	38 vs. Florida (11/12/13)

### 21 • JOSH GASSER

POINTS	
Season:	15 vs. Purdue (1/7/15)
Career:	21 vs. PVAMU (11/14/10)
FIELD GOALS	
Season:	4 (2x) MR vs. Purdue (1/7/15)
Career:	7 at Ohio State (3/6/11)
FIELD GOAL ATTE	EMPTS
Season:	9 at Marquette (12/6/14)
Career:	11 at Iowa (2/23/12)
3-POINT FIELD G	OALS
Season:	4 at Marquette (12/6/14)
Career:	4 (5x) MR at Marguette (12/6/14)
<b>3-POINT FIELD G</b>	
Season:	8 at Marguette (12/6/14)
Career:	8 at Marguette (12/6/14)
FREE THROWS	,
Season:	7 vs. Nicholls (12/13/14)
Career:	9 (2x) MR vs. Purdue (3/5/14)
FREE THROW AT	rempts ´
Season:	7 vs. Nicholls (12/13/14)
Career:	10 (3x) MR vs. Purdue (3/5/14)
REBOUNDS	
Season:	9 vs. Northwestern (2/7/15)
Career:	12 at Northwestern (1/23/11)
ASSISTS	
Season:	4 vs. Chattanooga (11/16/14)
Career:	10 at Northwestern (1/23/11)
BLOCKED SHOTS	
Season:	1 (4x) MR at Nebraska (2/10/15)
Career:	2 (2x) MR vs. Illinois (1/8/14)
STEALS	
Season:	4 at Milwaukee (12/10/14)
Career:	4 at Milwaukee (12/10/14)
MINUTES	. ,
Season:	40 at Michigan (1/24/15)
Career:	42 vs. Michigan State (1/3/12)
Gareer.	42 vs. michigan State (1/3/12)

### 24 • BRONSON KOENIG

POINTS	
Season:	16 vs. Northwestern (2/7/15)
Career:	16 vs. Northwestern (2/7/15)
FIELD GOALS	()
Season:	6 (3x) MR vs. Illinois (2/15/15)
Career:	6 (3x) MR vs. Illinois (2/15/15)
FIELD GOAL AT	
Season:	11 (2x) MR vs. Indiana (2/3/15)
Career:	11 (2x) MR vs. Indiana (2/3/15)
<b>3-POINT FIELD</b>	GOALS
Season:	4 vs. Northwestern (2/7/15)
Career:	4 (2x) MR vs. Northwestern (2/7/15)
<b>3-POINT FIELD</b>	GOAL ATTEMPTS
Season:	8 vs. Northwestern (2/7/15)
Career:	8 vs. Northwestern (2/7/15)
FREE THROWS	
Season:	5 at Nebraska (2/10/15)
Career:	5 at Nebraska (2/10/15)
FREE THROW A	
Season:	6 at Nebraska (2/10/15)
Career:	6 at Nebraska (2/10/15)
REBOUNDS	
Season:	5 vs. Green Bay (11/19/14)
Career:	5 vs. Green Bay (11/19/14)
ASSISTS	
Season:	5 vs. Oklahoma (11/28/14)
Career:	5 vs. Oklahoma (11/28/14)
BLOCKED SHO	
Season:	1 (6x) MR vs. Indiana (2/3/15)
Career:	1 (9x) MR vs. Indiana (2/3/15)
STEALS	
Season:	2 vs. Oklahoma (11/28/14)
Career:	2 (4x) MR vs. Oklahoma (11/28/14)
MINUTES	
Season:	40 at Michigan (1/24/15)
Career:	40 at Michigan (1/24/15)
BO • VITT	O BROWN
POINTS	
Season:	10 vs. Nicholls (12/13/14)
Career:	10 vs. Nicholls (12/13/14)
FIELD GOALS	
Season:	3 (3x) MR at Milwaukee (12/10/14)
Career:	3 (3x) MB at Milwaukee (12/10/14)

- Career: 3 (3x) MR at Milwaukee (12/10/14) **FIELD GOAL ATTEMPTS** Season: 6 vs. Chattanooga (11/16/14) Career: 6 vs. Chattanooga (11/16/14) **3-POINT FIELD GOALS**
- Season: --Career: --
- **3-POINT FIELD GOAL ATTEMPTS** Season: --Career: --
- Career: --**FREE THROWS**
- Season: 6 vs. Nicholls (12/13/14) Career: 6 vs. Nicholls (12/13/14) **FREE THROW ATTEMPTS**
- Season: 8 vs. Nicholls (12/13/14) Career: 8 vs. Nicholls (12/13/14) **REBOUNDS** 
  - Season: 9 vs. Chattanooga (11/16/14) Career: 9 vs. Chattanooga (11/16/14)
- ASSISTS Season: Career:
- BLOCKED SHOTS Season:
- Career: **STEALS** Season:
- Career: MINUTES Season: Career:

2 vs. Nicholls (12/13/14) 2 vs. Nicholls (12/13/14)

2 at Milwaukee (12/10/14)

2 at Milwaukee (12/10/14)

20 vs. Chattanooga (11/16/14) 20 vs. Chattanooga (11/16/14)

1 (5x) MR vs. Nebraska (1/15/15) 1 (5x) MR vs. Nebraska (1/15/15)

### 35 • RILEY DEARRING

POINTS	
Sascon	5 vs. Boise State (11/22/14)
Season: Career:	5 vs. Boise State (11/22/14)
FIELD GOALS	5 VS. DUISE State (11/22/14)
	$2_{\rm MO}$ Raise State $(11/22/14)$
Season:	2 vs. Boise State (11/22/14)
Career:	2 vs. Boise State (11/22/14)
FIELD GOAL ATTEM	
Season:	2 (3x) MR at Milwaukee (12/10/14)
Career:	2 (3x) MR at Milwaukee (12/10/14)
3-POINT FIELD GOA	
Season:	1 (3x) MR at Milwaukee (12/10/14)
Career:	1 (3x) MR at Milwaukee (12/10/14)
3-POINT FIELD GOA	
Season:	2 vs. UAB (11/26/14)
Career:	2 vs. UAB (11/26/14)
FREE THROWS	
Season:	
Career:	
FREE THROW ATTE	
Season:	1 at Milwaukee (12/10/14)
Career:	1 at Milwaukee (12/10/14)
REBOUNDS	
Season:	1 (2x) MR at Milwaukee (12/10/14)
Career:	1 (2x) MR at Milwaukee (12/10/14)
ASSISTS	
Season:	1 vs. Chattanooga (11/16/14)
Career:	1 vs. Chattanooga (11/16/14)
BLOCKED SHOTS	
Season:	
Career:	
STEALS	
Season:	1 vs. Chattanooga (11/16/14)
Career:	1 vs. Chattanooga (11/16/14)
MINUTES	
Season:	7 vs. Chattanooga (11/16/14)
Career:	7 vs. Chattanooga (11/16/14)
FRANK	KAMINSKY
2011/20	
	OG vo Boing Ctate (11/00/11)
Season:	26 vs. Boise State (11/22/14)
Season: Career:	26 vs. Boise State (11/22/14) 43 vs. North Dakota (11/19/13)
Season: Career: FIELD GOALS	43 vs. North Dakota (11/19/13)
Season: Career: <b>FIELD GOALS</b> Season:	43 vs. North Dakota (11/19/13) 11 (2x) MR vs. Illinois (2/15/15)
Season: Career: FIELD GOALS Season: Career:	43 vs. North Dakota (11/19/13) 11 (2x) MR vs. Illinois (2/15/15) 16 vs. North Dakota (11/19/13)
Season: Career: FIELD GOALS Season: Career: FIELD GOAL ATTEM	43 vs. North Dakota (11/19/13) 11 (2x) MR vs. Illinois (2/15/15) 16 vs. North Dakota (11/19/13) IPTS
Season: Career: FIELD GOALS Season: Career: FIELD GOAL ATTEM Season:	43 vs. North Dakota (11/19/13) 11 (2x) MR vs. Illinois (2/15/15) 16 vs. North Dakota (11/19/13) IPTS 16 (2x) MR vs. Illinois (2/15/15)
Season: Career: FIELD GOALS Season: Career: FIELD GOAL ATTEM Season: Career:	43 vs. North Dakota (11/19/13) 11 (2x) MR vs. Illinois (2/15/15) 16 vs. North Dakota (11/19/13) IPTS 16 (2x) MR vs. Illinois (2/15/15) 20 vs. Arizona (3/29/14)
Season: Career: FIELD GOALS Season: Career: FIELD GOAL ATTEM Season: Career: 3-POINT FIELD GOA	43 vs. North Dakota (11/19/13) 11 (2x) MR vs. Illinois (2/15/15) 16 vs. North Dakota (11/19/13) IPTS 16 (2x) MR vs. Illinois (2/15/15) 20 vs. Arizona (3/29/14) NLS
Season: Career: FIELD GOALS Season: Career: FIELD GOAL ATTEM Season: Career: 3-POINT FIELD GOA Season:	43 vs. North Dakota (11/19/13) 11 (2x) MR vs. Illinois (2/15/15) 16 vs. North Dakota (11/19/13) IPTS 16 (2x) MR vs. Illinois (2/15/15) 20 vs. Arizona (3/29/14) ALS 4 (2x) MR vs. Nebraska (1/15/15)
Season: Career: FIELD GOALS Season: Career: FIELD GOAL ATTEM Season: Career: 3-POINT FIELD GOA Season: Career:	43 vs. North Dakota (11/19/13) 11 (2x) MR vs. Illinois (2/15/15) 16 vs. North Dakota (11/19/13) IPTS 16 (2x) MR vs. Illinois (2/15/15) 20 vs. Arizona (3/29/14) ALS 4 (2x) MR vs. Nebraska (1/15/15) 6 vs. North Dakota (11/19/13)
Season: Career: FIELD GOALS Season: Career: FIELD GOAL ATTEM Season: Career: 3-POINT FIELD GOA Career: 3-POINT FIELD GOA	43 vs. North Dakota (11/19/13) 11 (2x) MR vs. Illinois (2/15/15) 16 vs. North Dakota (11/19/13) IPTS 16 (2x) MR vs. Illinois (2/15/15) 20 vs. Arizona (3/29/14) LS 4 (2x) MR vs. Nebraska (1/15/15) 6 vs. North Dakota (11/19/13) LA ATTEMPTS
Season: Career: FIELD GOALS Season: Career: FIELD GOAL ATTEM Season: Career: 3-POINT FIELD GOA Season: Career: 3-POINT FIELD GOA Season:	43 vs. North Dakota (11/19/13) 11 (2x) MR vs. Illinois (2/15/15) 16 vs. North Dakota (11/19/13) IPTS 16 (2x) MR vs. Illinois (2/15/15) 20 vs. Arizona (3/29/14) VS 4 (2x) MR vs. Nebraska (1/15/15) 6 vs. North Dakota (11/19/13) VALATEMPTS 5 (4x) MR vs. Nebraska (1/15/15)
Season: Career: FIELD GOALS Season: Career: FIELD GOAL ATTEM Season: Career: 3-POINT FIELD GOA Season: Career: 3-POINT FIELD GOA Season: Career:	43 vs. North Dakota (11/19/13) 11 (2x) MR vs. Illinois (2/15/15) 16 vs. North Dakota (11/19/13) IPTS 16 (2x) MR vs. Illinois (2/15/15) 20 vs. Arizona (3/29/14) LS 4 (2x) MR vs. Nebraska (1/15/15) 6 vs. North Dakota (11/19/13) LA ATTEMPTS
Season: Career: FIELD GOALS Season: Career: FIELD GOAL ATTEM Season: Career: 3-POINT FIELD GOA Season: Career: Career: FREE THROWS	43 vs. North Dakota (11/19/13) 11 (2x) MR vs. Illinois (2/15/15) 16 vs. North Dakota (11/19/13) <b>PTS</b> 16 (2x) MR vs. Illinois (2/15/15) 20 vs. Arizona (3/29/14) <b>ALS</b> 4 (2x) MR vs. Nebraska (1/15/15) 6 vs. North Dakota (11/19/13) <b>AL ATTEMPTS</b> 5 (4x) MR vs. Nebraska (3/9/14)
Season: Career: FIELD GOALS Season: Career: FIELD GOAL ATTEM Season: Career: 3-POINT FIELD GOA Season: Career: Season: Career: FREE THROWS Season:	43 vs. North Dakota (11/19/13) 11 (2x) MR vs. Illinois (2/15/15) 16 vs. North Dakota (11/19/13) IPTS 16 (2x) MR vs. Illinois (2/15/15) 20 vs. Arizona (3/29/14) ALS 4 (2x) MR vs. Nebraska (1/15/15) 6 vs. North Dakota (11/19/13) AL ATTEMPTS 5 (4x) MR vs. Nebraska (3/9/14) 11 vs. Purdue (1/7/15)
Season: Career: FIELD GOALS Season: Career: FIELD GOAL ATTEM Season: Career: 3-POINT FIELD GOA Season: Career: FREE THROWS Season: Career: Career: FREE THROWS	43 vs. North Dakota (11/19/13) 11 (2x) MR vs. Illinois (2/15/15) 16 vs. North Dakota (11/19/13) IPTS 16 (2x) MR vs. Illinois (2/15/15) 20 vs. Arizona (3/29/14) ALS 4 (2x) MR vs. Nebraska (1/15/15) 6 vs. North Dakota (11/19/13) AL ATTEMPTS 5 (4x) MR vs. Nebraska (3/9/14) 11 vs. Purdue (1/7/15) 12 at Illinois (02/03/13)
Season: Career: FIELD GOALS Season: Career: S-POINT FIELD GOA Season: Career: 3-POINT FIELD GOA Season: Career: FREE THROWS Season: Career: FREE THROW ATTE	43 vs. North Dakota (11/19/13) 11 (2x) MR vs. Illinois (2/15/15) 16 vs. North Dakota (11/19/13) <b>IPTS</b> 16 (2x) MR vs. Illinois (2/15/15) 20 vs. Arizona (3/29/14) <b>LS</b> 4 (2x) MR vs. Nebraska (1/15/15) 6 vs. North Dakota (11/19/13) <b>L ATTEMPTS</b> 5 (4x) MR vs. Nebraska (3/9/14) 11 vs. Purdue (1/7/15) 12 at Illinois (02/03/13) <b>MPTS</b>
Season: Career: FIELD GOALS Season: Career: FIELD GOAL ATTEM Season: Career: 3-POINT FIELD GOA Season: Career: Season: Career: FREE THROWS Season: Career: FREE THROW ATTE Season:	43 vs. North Dakota (11/19/13) 11 (2x) MR vs. Illinois (2/15/15) 16 vs. North Dakota (11/19/13) <b>IPTS</b> 16 (2x) MR vs. Illinois (2/15/15) 20 vs. Arizona (3/29/14) <b>VS</b> 4 (2x) MR vs. Nebraska (1/15/15) 6 vs. North Dakota (11/19/13) <b>X ATTEMPTS</b> 5 (4x) MR vs. Nebraska (3/9/14) 11 vs. Purdue (1/7/15) 12 at Illinois (02/03/13) <b>MPTS</b> 14 vs. Purdue (1/7/15)
Season: Career: FIELD GOALS Season: Career: FIELD GOAL ATTEM Season: Career: 3-POINT FIELD GOA Season: Career: FREE THROWS Season: Career: FREE THROW ATTE Season: Career: Season: Career: Season: Career: Season: Career: Season: Career:	43 vs. North Dakota (11/19/13) 11 (2x) MR vs. Illinois (2/15/15) 16 vs. North Dakota (11/19/13) <b>IPTS</b> 16 (2x) MR vs. Illinois (2/15/15) 20 vs. Arizona (3/29/14) <b>LS</b> 4 (2x) MR vs. Nebraska (1/15/15) 6 vs. North Dakota (11/19/13) <b>LATTEMPTS</b> 5 (4x) MR vs. Nebraska (3/9/14) 11 vs. Purdue (1/7/15) 12 at Illinois (02/03/13) <b>MPTS</b>
Season: Career: FIELD GOALS Season: Career: FIELD GOAL ATTEM Season: Career: 3-POINT FIELD GOA Season: Career: FREE THROWS Season: Career: FREE THROW ATTE Season: Career: FREE THROW ATTE Season: Career: REE THROW ATTE Season: Career: REE THROW ATTE Season: Career: REBOUNDS	43 vs. North Dakota (11/19/13) 11 (2x) MR vs. Illinois (2/15/15) 16 vs. North Dakota (11/19/13) <b>IPTS</b> 16 (2x) MR vs. Illinois (2/15/15) 20 vs. Arizona (3/29/14) <b>ALS</b> 4 (2x) MR vs. Nebraska (1/15/15) 6 vs. North Dakota (11/19/13) <b>AL ATTEMPTS</b> 5 (4x) MR vs. Nebraska (3/9/14) 11 vs. Purdue (1/7/15) 12 at Illinois (02/03/13) <b>MPTS</b> 14 vs. Purdue (1/7/15) 14 (2x) MR vs. Purdue (1/7/15)
Season: Career: FIELD GOALS Season: Career: FIELD GOAL ATTEM Season: Career: 3-POINT FIELD GOA Season: Career: FREE THROWS Season: Career: FREE THROWS Season: Career: REE THROW ATTE Season: Career: REE THROW ATTE Season: Career: REBOUNDS Season:	43 vs. North Dakota (11/19/13) 11 (2x) MR vs. Illinois (2/15/15) 16 vs. North Dakota (11/19/13) IPTS 16 (2x) MR vs. Illinois (2/15/15) 20 vs. Arizona (3/29/14) ALS 4 (2x) MR vs. Nebraska (1/15/15) 6 vs. North Dakota (11/19/13) AL ATTEMPTS 5 (4x) MR vs. Nebraska (3/9/14) 11 vs. Purdue (1/7/15) 12 at Illinois (02/03/13) MPTS 14 vs. Purdue (1/7/15) 14 (2x) MR vs. Purdue (1/7/15) 15 vs. Green Bay (11/19/14)
Season: Career: FIELD GOALS Season: Career: FIELD GOAL ATTEM Season: Career: 3-POINT FIELD GOA Season: Career: FREE THROWS Season: Career: FREE THROWS Season: Career: FREE THROW ATTE Season: Career: REBOUNDS Season: Career: Beason: Career:	43 vs. North Dakota (11/19/13) 11 (2x) MR vs. Illinois (2/15/15) 16 vs. North Dakota (11/19/13) <b>IPTS</b> 16 (2x) MR vs. Illinois (2/15/15) 20 vs. Arizona (3/29/14) <b>ALS</b> 4 (2x) MR vs. Nebraska (1/15/15) 6 vs. North Dakota (11/19/13) <b>AL ATTEMPTS</b> 5 (4x) MR vs. Nebraska (3/9/14) 11 vs. Purdue (1/7/15) 12 at Illinois (02/03/13) <b>MPTS</b> 14 vs. Purdue (1/7/15) 14 (2x) MR vs. Purdue (1/7/15)
Season: Career: FIELD GOALS Season: Career: FIELD GOAL ATTEM Season: Career: 3-POINT FIELD GOA Season: Career: FREE THROWS Season: Career: FREE THROWS Season: Career: FREE THROW ATTE Season: Career: Season: Season: Career: Season: Career: Season: Career: Season: Career: Season: Career: Season: Career: Season: Season: Career: Season: Career: Season: Career: Season: Career: Season: Career: Season: Career: Season: Career: Season: Career: Season: Career: Season: Career: Season: Career: Season: Career: Season: Career: Season: Career: Season: Career: Season: Season: Season: Season: Season: Season: Season: Season: Season: Season: Season: Season: Season: Season: Season: Season: Season:	43 vs. North Dakota (11/19/13) 11 (2x) MR vs. Illinois (2/15/15) 16 vs. North Dakota (11/19/13) <b>IPTS</b> 16 (2x) MR vs. Illinois (2/15/15) 20 vs. Arizona (3/29/14) <b>US</b> 4 (2x) MR vs. Nebraska (1/15/15) 6 vs. North Dakota (11/19/13) <b>L ATTEMPTS</b> 5 (4x) MR vs. Nebraska (3/9/14) 11 vs. Purdue (1/7/15) 12 at Illinois (02/03/13) <b>MPTS</b> 14 vs. Purdue (1/7/15) 14 (2x) MR vs. Purdue (1/7/15) 15 vs. Green Bay (11/19/14) 15 vs. Green Bay (11/19/14)
Season: Career: FIELD GOALS Season: Career: FIELD GOAL ATTEM Season: Career: 3-POINT FIELD GOA Season: Career: Season: Career: FREE THROWS Season: Career: FREE THROW ATTE Season: Career: BERE THROW ATTE Season: Career: Car	43 vs. North Dakota (11/19/13) 11 (2x) MR vs. Illinois (2/15/15) 16 vs. North Dakota (11/19/13) <b>IPTS</b> 16 (2x) MR vs. Illinois (2/15/15) 20 vs. Arizona (3/29/14) <b>VS</b> 4 (2x) MR vs. Nebraska (1/15/15) 6 vs. North Dakota (11/19/13) <b>V ATTEMPTS</b> 5 (4x) MR vs. Nebraska (3/9/14) 11 vs. Purdue (1/7/15) 12 at Illinois (02/03/13) <b>MPTS</b> 14 vs. Purdue (1/7/15) 14 (2x) MR vs. Purdue (1/7/15) 15 vs. Green Bay (11/19/14) 15 vs. Green Bay (11/19/14) 6 (2x) MR vs. Iowa (1/20/15)
Season: Career: FIELD GOALS Season: Career: FIELD GOAL ATTEM Season: Career: 3-POINT FIELD GOA Season: Career: FREE THROWS Season: Career: FREE THROW ATTE Season: Career: REBOUNDS Season: Career: ASSISTS Season: Career: Career: Career: Career: Season: Career: Career: Season: Career: Career: Season: Career: Career: Season: Career:	43 vs. North Dakota (11/19/13) 11 (2x) MR vs. Illinois (2/15/15) 16 vs. North Dakota (11/19/13) <b>IPTS</b> 16 (2x) MR vs. Illinois (2/15/15) 20 vs. Arizona (3/29/14) <b>US</b> 4 (2x) MR vs. Nebraska (1/15/15) 6 vs. North Dakota (11/19/13) <b>L ATTEMPTS</b> 5 (4x) MR vs. Nebraska (3/9/14) 11 vs. Purdue (1/7/15) 12 at Illinois (02/03/13) <b>MPTS</b> 14 vs. Purdue (1/7/15) 14 (2x) MR vs. Purdue (1/7/15) 15 vs. Green Bay (11/19/14) 15 vs. Green Bay (11/19/14)
Season: Career: FIELD GOALS Season: Career: FIELD GOAL ATTEM Season: Career: 3-POINT FIELD GOA Season: Career: FREE THROWS Season: Career: FREE THROW ATTE Season: Career: REBOUNDS Season: Career: ASSISTS Season: Career: BLOCKED SHOTS	43 vs. North Dakota (11/19/13) 11 (2x) MR vs. Illinois (2/15/15) 16 vs. North Dakota (11/19/13) <b>IPTS</b> 16 (2x) MR vs. Illinois (2/15/15) 20 vs. Arizona (3/29/14) <b>XLS</b> 4 (2x) MR vs. Nebraska (1/15/15) 6 vs. North Dakota (11/19/13) <b>XLATTEMPTS</b> 5 (4x) MR vs. Nebraska (3/9/14) 11 vs. Purdue (1/7/15) 12 at Illinois (02/03/13) <b>MPTS</b> 14 vs. Purdue (1/7/15) 14 (2x) MR vs. Purdue (1/7/15) 15 vs. Green Bay (11/19/14) 15 vs. Green Bay (11/19/14) 15 (2x) MR vs. Iowa (1/20/15) 6 (2x) MR vs. Iowa (1/20/15)
Season: Career: FIELD GOALS Season: Career: FIELD GOAL ATTEM Season: Career: 3-POINT FIELD GOA Season: Career: FREE THROWS Season: Career: FREE THROWS Season: Career: FREE THROW ATTE Season: Career: FREE THROW ATTE Season: Career: ASSISTS Season: Career: BLOCKED SHOTS Season:	43 vs. North Dakota (11/19/13) 11 (2x) MR vs. Illinois (2/15/15) 16 vs. North Dakota (11/19/13) <b>IPTS</b> 16 (2x) MR vs. Illinois (2/15/15) 20 vs. Arizona (3/29/14) <b>US</b> 4 (2x) MR vs. Nebraska (1/15/15) 6 vs. North Dakota (11/19/13) <b>LATTEMPTS</b> 5 (4x) MR vs. Nebraska (1/15/15) 6 (2x) MR dt Nebraska (3/9/14) 11 vs. Purdue (1/7/15) 12 at Illinois (02/03/13) <b>MPTS</b> 14 vs. Purdue (1/7/15) 14 (2x) MR vs. Purdue (1/7/15) 15 vs. Green Bay (11/19/14) 15 vs. Green Bay (11/20/15) 6 (2x) MR vs. Iowa (1/20/15) 7 vs. Green Bay (11/19/14)
Season: Career: FIELD GOALS Season: Career: BIELD GOAL ATTEM Season: Career: 3-POINT FIELD GOA Season: Career: 3-POINT FIELD GOA Season: Career: FREE THROWS Season: Career: FREE THROW ATTE Season: Career: REBOUNDS Season: Career: ASSISTS Season: Career: BLOCKED SHOTS Season: Career:	43 vs. North Dakota (11/19/13) 11 (2x) MR vs. Illinois (2/15/15) 16 vs. North Dakota (11/19/13) <b>IPTS</b> 16 (2x) MR vs. Illinois (2/15/15) 20 vs. Arizona (3/29/14) <b>XLS</b> 4 (2x) MR vs. Nebraska (1/15/15) 6 vs. North Dakota (11/19/13) <b>XLATTEMPTS</b> 5 (4x) MR vs. Nebraska (3/9/14) 11 vs. Purdue (1/7/15) 12 at Illinois (02/03/13) <b>MPTS</b> 14 vs. Purdue (1/7/15) 14 (2x) MR vs. Purdue (1/7/15) 15 vs. Green Bay (11/19/14) 15 vs. Green Bay (11/19/14) 15 (2x) MR vs. Iowa (1/20/15) 6 (2x) MR vs. Iowa (1/20/15)
Season: Career: FIELD GOALS Season: Career: FIELD GOAL ATTEM Season: Career: 3-POINT FIELD GOA Season: Career: FREE THROWS Season: Career: FREE THROW ATTE Season: Career: FREE THROW ATTE Season: Career: Season: Career: ASSISTS Season: Career: BLOCKED SHOTS Season: Career: SEASU	43 vs. North Dakota (11/19/13) 11 (2x) MR vs. Illinois (2/15/15) 16 vs. North Dakota (11/19/13) <b>IPTS</b> 16 (2x) MR vs. Illinois (2/15/15) 20 vs. Arizona (3/29/14) <b>US</b> 4 (2x) MR vs. Nebraska (1/15/15) 6 vs. North Dakota (11/19/13) <b>LATEMPTS</b> 5 (4x) MR vs. Nebraska (1/15/15) 6 (2x) MR at Nebraska (3/9/14) 11 vs. Purdue (1/7/15) 12 at Illinois (02/03/13) <b>MPTS</b> 14 vs. Purdue (1/7/15) 14 (2x) MR vs. Purdue (1/7/15) 15 vs. Green Bay (11/19/14) 15 vs. Green Bay (11/19/14) 6 (2x) MR vs. Iowa (1/20/15) 6 (2x) MR vs. Iowa (1/20/15) 7 vs. Green Bay (11/19/14) 7 vs. Green Bay (11/19/14)
Season: Career: FIELD GOALS Season: Career: FIELD GOAL ATTEM Season: Career: 3-POINT FIELD GOA Season: Career: S-POINT FIELD GOA Season: Career: FREE THROWS Season: Career: FREE THROW ATTE Season: Career: REBOUNDS Season: Career: ASSISTS Season: Career: BLOCKED SHOTS Season: Career: SEASON: Career: SEASON: Career: SEASON: Career: SEASON: Career: SEASON: Career: SEASON: Career: SEASON: Career: SEASON: Career: SEASON: Career: SEASON: Career: SEASON: Career: SEASON: Career: SEASON: Career: SEASON: Career: STEALS Season:	43 vs. North Dakota (11/19/13) 11 (2x) MR vs. Illinois (2/15/15) 16 vs. North Dakota (11/19/13) <b>IPTS</b> 16 (2x) MR vs. Illinois (2/15/15) 20 vs. Arizona (3/29/14) <b>VS</b> 4 (2x) MR vs. Nebraska (1/15/15) 6 vs. North Dakota (11/19/13) <b>X ATTEMPTS</b> 5 (4x) MR vs. Nebraska (1/15/15) 6 (2x) MR at Nebraska (3/9/14) 11 vs. Purdue (1/7/15) 12 at Illinois (02/03/13) <b>MPTS</b> 14 vs. Purdue (1/7/15) 14 (2x) MR vs. Purdue (1/7/15) 15 vs. Green Bay (11/19/14) 15 vs. Green Bay (11/19/14) 6 (2x) MR vs. Iowa (1/20/15) 6 (2x) MR vs. Iowa (1/20/15) 7 vs. Green Bay (11/19/14) 7 vs. Green Bay (11/19/14) 4 at Marquette (12/6/14)
Season: Career: FIELD GOALS Season: Career: FIELD GOAL ATTEM Season: Career: 3-POINT FIELD GOA Season: Career: FREE THROWS Season: Career: FREE THROW ATTE Season: Career: FREE THROW ATTE Season: Career: REBOUNDS Season: Career: ASSISTS Season: Career: BLOCKED SHOTS Season: Career: STEALS Season: Career: STEALS	43 vs. North Dakota (11/19/13) 11 (2x) MR vs. Illinois (2/15/15) 16 vs. North Dakota (11/19/13) <b>IPTS</b> 16 (2x) MR vs. Illinois (2/15/15) 20 vs. Arizona (3/29/14) <b>US</b> 4 (2x) MR vs. Nebraska (1/15/15) 6 vs. North Dakota (11/19/13) <b>LATEMPTS</b> 5 (4x) MR vs. Nebraska (1/15/15) 6 (2x) MR at Nebraska (3/9/14) 11 vs. Purdue (1/7/15) 12 at Illinois (02/03/13) <b>MPTS</b> 14 vs. Purdue (1/7/15) 14 (2x) MR vs. Purdue (1/7/15) 15 vs. Green Bay (11/19/14) 15 vs. Green Bay (11/19/14) 6 (2x) MR vs. Iowa (1/20/15) 6 (2x) MR vs. Iowa (1/20/15) 7 vs. Green Bay (11/19/14) 7 vs. Green Bay (11/19/14)
Season: Career: FIELD GOALS Season: Career: FIELD GOAL ATTEM Season: Career: 3-POINT FIELD GOA Season: Career: FREE THROWS Season: Career: FREE THROWS Season: Career: FREE THROWS Season: Career: FREE THROW ATTE Season: Career: REBOUNDS Season: Career: BLOCKED SHOTS Season: Career: BLOCKED SHOTS Season: Career: STEALS Season: Career: Stals	43 vs. North Dakota (11/19/13) 11 (2x) MR vs. Illinois (2/15/15) 16 vs. North Dakota (11/19/13) <b>IPTS</b> 16 (2x) MR vs. Illinois (2/15/15) 20 vs. Arizona (3/29/14) <b>XLS</b> 4 (2x) MR vs. Nebraska (1/15/15) 6 vs. North Dakota (11/19/13) <b>XLATTEMPTS</b> 5 (4x) MR vs. Nebraska (3/9/14) 11 vs. Purdue (1/7/15) 12 at Illinois (02/03/13) <b>MPTS</b> 14 vs. Purdue (1/7/15) 14 (2x) MR vs. Purdue (1/7/15) 15 vs. Green Bay (11/19/14) 15 vs. Green Bay (11/19/14) 6 (2x) MR vs. Iowa (1/20/15) 6 (2x) MR vs. Iowa (1/20/15) 7 vs. Green Bay (11/19/14) 7 vs. Green Bay (11/19/14) 4 at Marquette (12/6/14) 4 at Marquette (12/6/14)
Career: FIELD GOALS Season: Career: FIELD GOAL ATTEM Season: Career: 3-POINT FIELD GOA Season: Career: FREE THROWS Season: Career: FREE THROW ATTE Season: Career: FREE THROW ATTE Season: Career: BEBOUNDS Season: Career: ASSISTS Season: Career: BLOCKED SHOTS Season: Career: SEALS Season: Career: BLOCKED SHOTS Season: Career: SEALS SEASCH SEALS SEALS SEALS SEASCH SEALS SEALS SEASCH SEALS SEASCH SEALS SEALS SEALS SEALS SEALS SEALS SEASCH SEALS SEALS SEALS SEALS SEALS SEALS SEASCH SEALS SEALS SEALS SEALS SEALS SEALS SEASCH SEALS SEALS SEALS SEALS SEALS SEALS SEASCH SEALS SE	43 vs. North Dakota (11/19/13) 11 (2x) MR vs. Illinois (2/15/15) 16 vs. North Dakota (11/19/13) <b>IPTS</b> 16 (2x) MR vs. Illinois (2/15/15) 20 vs. Arizona (3/29/14) <b>LS</b> 4 (2x) MR vs. Nebraska (1/15/15) 6 vs. North Dakota (11/19/13) <b>L ATTEMPTS</b> 5 (4x) MR vs. Nebraska (1/15/15) 6 (2x) MR at Nebraska (3/9/14) 11 vs. Purdue (1/7/15) 12 at Illinois (02/03/13) <b>MPTS</b> 14 vs. Purdue (1/7/15) 14 (2x) MR vs. Purdue (1/7/15) 15 vs. Green Bay (11/19/14) 15 vs. Green Bay (11/19/14) 6 (2x) MR vs. Iowa (1/20/15) 6 (2x) MR vs. Iowa (1/20/15) 7 vs. Green Bay (11/19/14) 7 vs. Green Bay (11/19/14) 4 at Marquette (12/6/14) 4 at Marquette (12/6/14) 4 at Michigan (1/24/15)
Season: Career: FIELD GOALS Season: Career: FIELD GOAL ATTEM Season: Career: 3-POINT FIELD GOA Season: Career: FREE THROWS Season: Career: FREE THROWS Season: Career: FREE THROWS Season: Career: FREE THROW ATTE Season: Career: REBOUNDS Season: Career: BLOCKED SHOTS Season: Career: BLOCKED SHOTS Season: Career: STEALS Season: Career: Stals	43 vs. North Dakota (11/19/13) 11 (2x) MR vs. Illinois (2/15/15) 16 vs. North Dakota (11/19/13) <b>IPTS</b> 16 (2x) MR vs. Illinois (2/15/15) 20 vs. Arizona (3/29/14) <b>XLS</b> 4 (2x) MR vs. Nebraska (1/15/15) 6 vs. North Dakota (11/19/13) <b>XL ATTEMPTS</b> 5 (4x) MR vs. Nebraska (3/9/14) 11 vs. Purdue (1/7/15) 12 at Illinois (02/03/13) <b>MPTS</b> 14 vs. Purdue (1/7/15) 14 (2x) MR vs. Purdue (1/7/15) 15 vs. Green Bay (11/19/14) 15 vs. Green Bay (11/19/14) 6 (2x) MR vs. Iowa (1/20/15) 6 (2x) MR vs. Iowa (1/20/15) 7 vs. Green Bay (11/19/14) 7 vs. Green Bay (11/19/14) 4 at Marquette (12/6/14) 4 at Marquette (12/6/14)

## **Individual Career Statistics**

Updated through February 15, 2015

							Brown,	Vitto											
			Total		3-Point		F-Throw	S		Rebo	ounds								Scoring
Season	gp-gs	min/avg	fg-fga	pct	fg-fga	pct	ft-fta	pct	off	def	tot	avg	pf	fo	ast	to	blk	stl	pts avg
2013-14 2014-15	14-0 24-0	44/3.1 185/7.7	3-11 23-49	.273 .469	0-0 0-0	.000. .000.	0-3 10-17	.000 .588	0 9	12 28	12 37	0.9 1.5	5 33	0 0	3 5	2 11	0 5	0 6	6 0.4 56 2.3
TOTAL	38-0	229/6.0	26-60	.433	0-0	.000	10-20	.500	9	40	49	1.3	38	0	8	13	5	6	62 1.6
							Dearring	, Riley											
		1	Total	1	3-Point		F-Throw	s		Rebo	ounds								Scoring
Season	gp-gs	min/avg	fg-fga	pct	fg-fga	pct	ft-fta	pct	off	def	tot	avg	pf	fo	ast	to	blk	stl	pts avg
2014-15	12-0	35/2.9	4-10	.400	3-7	.429	0-1	.000	0 0	2 2	2 2	0.2	4 4	0 0	1 1	4	0 0	1 1	11 0.9
TOTAL	12-0	35/2.9	4-10	.400	3-7	.429	0-1 Dekker,	.000	0	2	2	0.2	4	0	I	4	0	I	11 0.9
		1		I.				1				1						I	
Season	an as	min/avg	Total fg-fga	pct	3-Point fg-fga	pct	F-Throw ft-fta	s pct	off	Rebo def	ounds tot	avg	pf	fo	ast	to	blk	stl	Scoring pts avg
2012-13	gp-gs 35-3	780/22.3	118-247	.478	50-128	.391	49-71	.690	43	75	118	3.4	43	0	47	37	14	23	335 9.6
2013-14	38-38	1134/29.8	168-358	.469	42-129	.326	94-137	.686	65	166	231	6.1	52	0	52	41	22	29	472 12.4
2014-15 TOTAL	25-25 98-66	715/28.6 2629/26.8	123-234 409-839	.526 .487	28-84 120-341	.333 .352	52-75 195-283	.693 .689	49 157	81 322	130 479	5.2 4.9	31 126	0 0	28 127	26 104	11 47	11 63	326 13.0 1133 11.6
TO THE	,,,,,,,,,,,,,,,,,,,,,,,,,,,,,,,,,,,,,,,	202720.0	107 007	. 10/1		.0021	Dukan,			022		1	120	0	127	101	.,	001	1100 11.0
		1	Total	I.	3-Point		F-Throw			Pobe	ounds	1						I	Scoring
Season	qp-qs	min/avg	fg-fga	pct	fg-fga	pct	ft-fta	s pct	off	def	tot	avq	pf	fo	ast	to	blk	stl	pts avg
2010-11	8-0	15/1.9	1-4	.250	0-0	.000	0-0	.000	2	3	5	0.6	1	0	0	0	0	0	2 0.3
2011-12 2013-14	13-0 38-0	41/3.2 309/8.1	4-7 41-82	.571 .500	0-2 15-41	.000 .366	1-4 10-14	.250 .714	1 19	6 38	7 57	0.5 1.5	2 32	0 0	2 11	3 8	0 1	3 3	9 0.7 107 2.8
2013-14	23-0	402/17.5	39-101	.386	18-58	.300	27-38	.714	19	50 51	67	2.9	32 26	0	18	0 18	2	3 7	107 2.8
TOTAL	82-0	767/9.4	85-194	.438	33-101	.327	38-56	.679	38	98	136	1.7	61	0	31	29	3	13	241 2.9
							Ferris,	Matt											
			Total		3-Point		F-Throw	s		Rebo	ounds								Scoring
Season	gp-gs	min/avg	fg-fga	pct	fg-fga	pct	ft-fta	pct	off	def	tot	avg	pf	fo	ast	to	blk	stl	pts avg
2014-15 TOTAL	8-0 8-0	16/2.0 16/2.0	1-3 1-3	.333 .333	0-1 0-1	.000. .000.	0-0 0-0	.000 .000	3 3	2 2	5 5	0.6 0.6	1 1	0 0	0 0	1 1	1 1	1 1	2 0.3 2 0.3
							Gasser,	Josh											
			Total		3-Point		F-Throw	s		Rebo	ounds								Scoring
Season	gp-gs	min/avg	fg-fga	pct	fg-fga	pct	ft-fta	pct	off	def	tot	avg	pf	fo	ast	to	blk	stl	pts avg
2010-11 2011-12	34-30 36-36	957/28.1 1227/34.1	68-144 84-181	.472 .464	19-63 42-93	.302 .452	47-55 65-83	.855 .783	42 31	90 121	132 152	3.9 4.2	80 66	3 0	75 67	30 43	2 3	17 25	202 5.9 275 7.6
2013-14		1270/33.4	84-194	.433	47-109	.431	118-136	.868	21	131	152	4.0	97	2	72	32	6	25	333 8.8
2014-15 TOTAL	25-25	778/31.1	50-117	.427	33-87 141-352	.379	50-59	.847	15	69	84 520	3.4	56	1	38 252	11 114	4 15	19	183 7.3 993 7.5
IUTAL	133-129	4232/31.8	286-636	.450	141-352	.401	280-333	.841	109	411	520	3.9	299	6	202	116	15	86	993 7.5
		1		1		1	Hayes, I	Vigel				1						1	
Season	an ac	min/avg	Total fg-fga	net	3-Point fg-fga	nct	F-Throw ft-fta		off	Rebo def	ounds tot	31/0	nf	fo	act	to	blk	ctl	Scoring pts avg
2013-14	gp-gs 38-0	663/17.4	98-192	<u>pct</u> .510	0-0	pct .000	96-164	.585	34	72	106	avg 2.8	pf 99	<u>fo</u> 1	<u>ast</u> 36	45	20	stl 32	292 7.7
2014-15	25-25	811/32.4	104-197	.528	19-47	.404	83-114	.728	51	105	156	6.2	42	0	51	30	12	21	310 12.4
TOTAL	63-25	1474/23.4	202-389	.519	19-47	.404	179-278	.644	85	177	262	4.2	141	1	87	75	32	53	602 9.6

## **Individual Career Statistics**

Updated through February 15, 2015

							Hill, Joi	rdan											
			Total		3-Point		F-Throw	s		Rebo	ounds								Scoring
Season	gp-gs	min/avg	fg-fga	pct	fg-fga	pct	ft-fta	pct	off	def	tot	avg	pf	fo	ast	to	blk	stl	pts avg
2013-14 TOTAL	11-0 11-0	25/2.3 25/2.3	1-7 1-7	.143 .143	1-4 1-4	.250 .250	4-7 4-7	.571 .571	1 1	2 2	3 3	0.3 0.3	5 5	0 0	1 1	2 2	0 0	0 0	7 0.6 7 0.6
							Jackson, 1	Fraevo	n										
			Total		3-Point		F-Throw	s		Rebo	ounds								Scoring
Season	gp-gs	min/avg	fg-fga	pct	fg-fga	pct	ft-fta	pct	off	def	tot	avg	pf	fo	ast	to	blk	stl	pts avg
2011-12	17-0	92/5.4	7-19	.368	3-8	.375	2-3	.667	6	10	16	0.9	7	0	3	7	1	1	19 1.1
2012-13 2013-14	35-29 38-38	973/27.8 1170/30.8	84-226 122-299	.372 .408	22-75 34-89	.293 .382	52-68 129-167	.765 .772	16 20	72 124	88 144	2.5 3.8	75 88	1 0	99 151	73 82	6 4	35 26	242 6.9 407 10.7
2014-15	17-17	465/27.4	57-125	.456	10-35	.286	35-41	.854	2	27	29	1.7	25	0	49	28	3	18	159 9.4
TOTAL	107-84	2700/25.2	270-669	.404	69-207	.333	218-279	.781	44	233	277	2.6	195	1	302	190	14	80	827 7.7
							Kaminsky	, Fran	k										
			Total		3-Point		F-Throw	s		Rebo	ounds								Scoring
Season	gp-gs	min/avg	fg-fga	pct	fg-fga	pct	ft-fta	pct	off	def	tot	avg	pf	fo	ast	to	blk	stl	pts avg
2011-12 2012-13	35-0 32-2	271/7.7 329/10.3	23-56 43-98	.411 .439	10-35 14-45	.286 .311	7-14 33-43	.500 .767	22 21	28 35	50 56	1.4 1.8	34 40	0 0	10 26	10 9	13 17	4 14	63 1.8 133 4.2
2012-13		1032/27.2	196-371	.528	37-98	.378	101-132	.765	81	159	240	6.3	40 96	1	49	39	66	26	530 13.9
2014-15	24-24	761/31.7	153-279	.548	24-60	.400	92-122	.754	38	163	201	8.4	41	0	59	33	38	20	422 17.6
TOTAL	129-64	2393/18.6	415-804	.516	85-238	.357	233-311	.749	162	385	547	4.2	211	1	144	91	134	64	1148 8.9
							Koenig, B	ronso	n										
			Total		3-Point		F-Throw				ounds								Scoring
Season 2013-14	<u>gp-gs</u> 37-0	min/avg 572/15.5	fg-fga 51-115	pct	fg-fga 22-67	pct .328	<u>ft-fta</u> 6-8	pct .750	<u>off</u> 18	def 28	<u>tot</u> 46	avg 1.2	<u>pf</u> 50	<u>fo</u> 0	<u>ast</u> 41	<u>to</u> 18	blk 3	<u>stl</u>	pts avg 130 3.5
2013-14	37-0 25-9	629/25.2	65-145	.443 .448	35-83	.320	22-26	.750	10	20 27	40 38	1.2 1.5	30 38	1	41 54	10 14	5 6	7	130 3.5 187 7.5
TOTAL	62-9	1201/19.4	116-260	.446	57-150	.380	28-34	.824	29	55	84	1.4	88	1	95	32	9	18	317 5.1
							Moesch,	Aaron											
			Total		3-Point		F-Throw	s		Rebo	ounds								Scoring
Season	gp-gs	min/avg	fg-fga	pct	fg-fga	pct	ft-fta	pct	off	def	tot	avg	pf	fo	ast	to	blk	stl	pts avg
2014-15 TOTAL	11-0 11-0	26/2.4 26/2.4	2-7 2-7	.286 .286	0-1 0-1	.000. .000.	0-2 0-2	.000 .000	2 2	4 4	6 6	0.5 0.5	4 4	0 0	3 3	2 2	1 1	0 0	4 0.4 4 0.4
TOTAL	11-0	20/2.4	2-1	.200	0-1	.0001				4		0.5	4	0	5	Z	I	ų	4 0.4
							Showalte	er, Zak											
0		.,	Total		3-Point		F-Throw				ounds								Scoring
Season 2012-13	gp-gs 22-0	min/avg 147/6.7	fg-fga 11-29	pct .379	fg-fga 2-10	 .200	ft-fta 13-19	pct .684	off 13	def 10	<u>tot</u> 23	avg 1.0	pf 18	<u>fo</u> 0	<u>ast</u> 12	<u>to</u>	blk 1	stl 7	pts avg 37 1.7
2012-15	21-0	171/8.1	15-40	.375	1-12	.083	21-24	.875	13	17	30	1.4	23	0	10	3	4	8	52 2.5
TOTAL	43-0	318/7.4	26-69	.377	3-22	.136	34-43	.791	26	27	53	1.2	41	0	22	11	5	15	89 2.1
							Smith, Jo	ordan											
			Total		3-Point		F-Throw	s		Rebo	ounds								Scoring
Season	gp-gs	min/avg	fg-fga	pct	fg-fga	pct	ft-fta	pct	off	def	tot	avg	pf	fo	ast	to	blk	stl	pts avg
2011-12 2012-13	7-0 10-0	12/1.7 21/2.1	2-3 3-10	.667 .300	1-1 1-7	.143	0-0 0-0	.000 .000	0 2	2 2	2 4	0.3 0.4	0 2	0 0	0 1	0 0	0 0	0 0	5 0.7 7 0.7
2014-15	11-0	31/2.8	0-8	.000	0-5	.000	0-0	.000	1	1	2	0.2	3	0	0	0	0	0	0 0.0
TOTAL	28-0	64/2.3	5-21	.238	2-13	.154	0-0	.000	3	5	8	0.3	5	0	1	0	0	0	12 0.4

## **Team Superlatives**

WISCONSIN	HIGH		LOW	
Points	93	at Milwaukee (12/10/14)	49	at Marquette (12/6/14)
First-Half Points	52	CHATTANOOGA (11/16/14)	25	at Marquette (12/6/14)
Second-Half Points	48	2x; MR INDIANA (2/3/15)	24	at Marquette (12/6/14)
Field Goals Made	39	at Milwaukee (12/10/14)	17	2x; MR PURDUE (1/7/15)
Field Goal Attempts	64	at Milwaukee (12/10/14)	39	PURDUE (1/7/15)
Field Goal Percentage	.638 (30-47)	at Milwaukee (12/10/14)	.327 (17-52)	at Marquette (12/6/14)
3-Point Field Goals Made	12	at Northwestern (12/4/15)	3	2x; MR PURDUE (1/7/15)
3-Point Field Goal Attempts	30	at Marquette (12/6/14)	11	at Cal (12/22/14)
3-Point Field Goal Percentage	.545 (6-11)	INDIANA (2/3/15)	.214 (3-14)	PURDUE (1/7/15)
Free Throws Made	28	INDIANA (2/3/15)	6	2x; MR OKLAHOMA (11/28/14)
Free Throw Attempts	37	GREEN BAY (11/19/14)	6	BOISE STATE (11/22/14)
Free Throw Percentage (min. 12 att.)	.944 (17-18)	at Cal (12/22/14)	.563 (9-16)	at Rutgers (1/11/15)
Offensive Rebounds	15	3x; MR ILLINOIS (2/15/15)	3	INDIANA (2/3/15)
Defensive Rebounds	38	CHATTANOOGA (11/16/14)	16	GEORGETOWN (11/27/14)
Total Rebounds	49	CHATTANOOGA (11/16/14)	21	PURDUE (1/7/15)
Assists	23	at Northwestern (12/4/15)	6	PURDUE (1/7/15)
Steals	12	OKLAHOMA (11/28/14)	1	3x; MR NORTHWESTERN (2/7/15)
Blocked Shots	9	BUFFALO (12/28/14)	0	ILLINOIS (2/15/15)
Turnovers	14	GEORGETOWN (11/27/14)	1	IOWA (1/20/15)
Fouls	18	OKLAHOMA (11/28/14)	9	3x; MR IOWA (1/20/15)
OPPONENTS	HIGH		LOW	
Points	80	DUKE (12/3/14)	31	NORTHERN KENTUCKY (11/14/14)
<ul> <li>First-Half Points</li> </ul>	36	3x; MR INDIANA (2/3/15)	13	at Nebraska (2/10/15)
Second-Half Points	45	DUKE (12/3/14)	16	NORTHERN KENTUCKY (11/14/14)
Field Goals Made	30	DUKE (12/3/14)	13	at Marquette (12/6/14)
Field Goal Attempts	65	GREEN BAY (11/19/14)	45	2x; MR ILLINOIS (2/15/15)
Field Goal Percentage	.652 (30-46)	DUKE (12/3/14)	.264 (14-53)	NORTHERN KENTUCKY (11/14/14)
<ul> <li>3-Point Field Goals Made</li> </ul>	13	INDIANA (2/3/15)	2	3x; MR PURDUE (1/7/15)
<ul> <li>3-Point Field Goal Attempts</li> </ul>	24	INDIANA (2/3/15)	5	PURDUE (1/7/15)
<ul> <li>3-Point Field Goal Percentage</li> </ul>	.636 (7-11)	BOISE STATE (11/22/14)	.125 (2-16)	NORTHERN KENTUCKY (11/14/14)
<ul> <li>Free Throws Made</li> </ul>	17	OKLAHOMA (11/28/14)	1	NORTHERN KENTUCKY (11/14/14)
Free Throw Attempts	20	at Iowa (1/31/15)	5	NORTHERN KENTUCKY (11/14/14)
Free Throw Percentage (min. 12 att.)	.917 (11-12)	at Michigan (1/24/15)	.571 (8-14)	NEBRASKA (1/15/15)
<ul> <li>Offensive Rebounds</li> </ul>	12	2x; at Nebraska (2/10/15)	3	2x; MR DUKE (12/3/14)
<ul> <li>Defensive Rebounds</li> </ul>	30	OKLAHOMA (11/28/14)	15	PENN STATE (12/31/14)
<ul> <li>Total Rebounds</li> </ul>	36	at Nebraska (2/10/15)	21	CHATTANOOGA (11/16/14)
Assists	16	at Northwestern (12/4/15)	4	2x; MR ILLINOIS (2/15/15)
Steals	8	× 7	0	
	5	GEORGETOWN (11/27/14)	0	IOWA (1/20/15)
Blocked Shots	21	at Nebraska (2/10/15)	5	7x; MR NEBRASKA (1/15/15) 2x; MR NORTHWESTERN (2/7/15)
<ul><li>Turnovers</li><li>Fouls</li></ul>	28	2x; MR NICHOLLS (12/13/14) NICHOLLS (12/13/14)	5 13	at Marquette (12/6/14)
	20			,
MISCELLANEOUS		HIGH	2nd-LARG	
UW's Largest Deficit Overcome in Win	0	9 (53-44, 11:36 2H) GEORGETOWN (11/27/14)		1H) BUFFALO (12/28/14)
UW's Largest Deficit Overcome in Win (	, ,	9 (53-44, 11:36 2H) GEORGETOWN (11/27/14)		0 2H) BUFFALO (12/28/14)
UW's Largest Lead Surrendered in Loss		14 (29-15, 5:28 1H) at Rutgers (1/11/15)		IH) DUKE (12/3/14)
UW's Largest Lead Surrendered in Loss	s (2nd Half)	13 (36-23, 19:20 2H) at Rutgers (1/11/15)		9 2H) DUKE (12/3/14)
UW's Largest Halftime Lead		32 NICHOLLS (12/13/14)		OGA (11/16/14)
UW's Largest Halftime Deficit		3 (35-32) DUKE (12/3/14)	. ,	FALO (12/28/14)
UW's Largest Lead		45 3x; MR (1:59, 2H) NICHOLLS (12/13/14)		NORTHERN KENTUCKY (11/14/14)
UW's Largest Deficit		10 (00:10, 2H) DUKE (12/3/14)	9 (53-44, 11:3	6 2H) GEORGETOWN (11/27/14)

## **Individual Superlatives**

WISCONSIN	HIGH		2nd-HIGI	IEST
Points	26	Frank Kaminsky (BOISE STATE - 11/22/14)	25	3x; MR Frank Kaminsky (BUFFALO - 12/28/14)
Field Goals Made	11	2x; MR Frank Kaminsky (ILLINOIS - 2/15/15)	9	2x; MR Frank Kaminsky (INDIANA - 2/3/15)
Field Goal Attempts	16	3x; MR Frank Kaminsky (ILLINOIS - 2/15/15)	15	Sam Dekker (at Rutgers - 1/11/15)
Field Goal Pct. (min. 5 made)	1.000 (5-5)	2x; MR Nigel Hayes (INDIANA - 2/3/15)	.846 (11-13	) Frank Kaminsky (BOISE STATE - 11/22/14)
3-Point Field Goals Made	4	5x; MR Bronson Koenig (NORTHWESTERN - 2/7/15)	3	11x; MR Bronson Koenig (ILLINOIS - 2/15/15)
3-Point Field Goal Attempts	8	2x; MR Bronson Koenig (NORTHWESTERN - 2/7/15)	7	3x; MR Josh Gasser (NORTHWESTERN - 2/7/15)
3-Point FG Pct. (min. 2 made)	1.000 (2-2)	6x; MR Nigel Hayes (ILLINOIS - 2/15/15)	.800 (4-5)	2x; MR Frank Kaminsky (NEBRASKA - 1/15/15)
Free Throws Made	11	Frank Kaminsky (PURDUE - 1/7/15)	8	4x; MR Nigel Hayes (at Nebraska - 2/10/15)
Free Throw Attempts	14	Frank Kaminsky (PURDUE - 1/7/15)	13	Frank Kaminsky (GREEN BAY - 11/19/14)
Free Throw Pct. (min. 7 att.)	1.000 (8-8)	Traevon Jackson (DUKE - 12/3/14)	1.000 (7-7)	Josh Gasser (NICHOLLS - 12/13/14)
Total Rebounds	15	Frank Kaminsky (GREEN BAY - 11/19/14)	14	Frank Kaminsky (PENN STATE - 12/31/14)
Assists	8	Traevon Jackson (OKLAHOMA - 11/28/14)	6	2x; MR Frank Kaminsky (IOWA - 1/20/15)
Steals	4	2x; MR Josh Gasser (at Milwaukee - 12/10/14)	3	5x; MR Sam Dekker (ILLINOIS - 2/15/15)
Blocked Shots	7	Frank Kaminsky (GREEN BAY - 11/19/14)	6	Frank Kaminsky (BUFFALO - 12/28/14)
Turnovers	4	Frank Kaminsky (UAB - 11/26/14)	3	12x; MR Frank Kaminsky (NORTHWESTERN - 2/7/15)
Fouls	5	2x; MR Bronson Koenig (at Michigan - 1/24/15)	4	12x; MR Nigel Hayes (at Nebraska - 2/10/15)

<b>OPPONENTS</b>	HIGH		2nd-HIG	HEST
Points	29	2x; MR D.J. Newbill (PENN STATE - 12/31/14)	27	Terran Petteway (NEBRASKA - 1/15/15)
Field Goals Made	11	3x; MR Terran Petteway (NEBRASKA - 1/15/15)	9	2x; MR Terran Petteway (at Nebraska - 2/10/15)
Field Goal Attempts	24	Terran Petteway (at Nebraska - 2/10/15)	20	Terran Petteway (NEBRASKA - 1/15/15)
Field Goal Pct. (min. 6 made)	.777 (7-9)	Jon Octeus (PURDUE - 1/7/15)	.750 (6-8)	Jahlil Okafor (DUKE - 12/3/14)
3-Point Field Goals Made	5	2x; MR Nick Zeisloft (INDIANA - 2/3/15)	4	3x; MR Terran Petteway (at Nebraska - 2/10/15)
3-Point Field Goal Attempts	9	4x; MR (at Nebraska - 2/10/15)	7	2x; MR Buddy Hield (OKLAHOMA - 11/28/14)
3-Point FG Pct. (min. 2 made)	1.000 (2-2)	2x; MR Trey Dickerson (IOWA - 1/20/15)	.833 (5-6)	D'Vauntes Smith-Rivera (GEORGETOWN - 11/27/14)
Free Throws Made	7	3x; MR Derrick Walton Jr. (at Michigan - 1/24/15)	6	Tyus Jones (DUKE - 12/3/14)
Free Throw Attempts	8	4x; MR Derrick Walton Jr. (at Michigan - 1/24/15)	7	2x; MR Jordan Matthews (at Cal - 12/22/14)
Free Throw Pct. (min. 7 att.)	1.000 (7-7)	Jordan Matthews (at Cal - 12/22/14)	.875 (7-8)	2x; MR Derrick Walton Jr. (at Michigan - 1/24/15)
Total Rebounds	12	Justin Moss (BUFFALO - 12/28/14)	10	2x; MR Juan Anderson (at Marquette - 12/6/14)
Assists	6	Shavon Shields (NEBRASKA - 1/15/15)	4	7x; MR Kevin Yogi Ferrell (INDIANA - 2/3/15)
Steals	3	Todd Johnson (NORTHERN KENTUCKY - 11/14/14)	2	15x; MR Rayvonte Rice (ILLINOIS - 2/15/15)
Blocked Shots	3	Justin Tuoyo (CHATTANOOGA - 11/16/14)	2	6x; MR Petteway, Smith (at Nebraska - 2/10/15)
Turnovers	7	TJ Carpenter (NICHOLLS - 12/13/14)	6	Richie Lewis (NICHOLLS - 12/13/14)
Fouls	5	7x; MR Tai Webster (at Nebraska - 2/10/15)	4	27x; MR Rayvonte Rice (ILLINOIS - 2/15/15)

## The Last Time Wisconsin...

#### Wisconsin Team

UW ranked No. 1 in AP Top 25: (2/19/07) UW ranked in AP Top 25: 5th (2/16/15) UW ranked in ESPN/USA Today Coaches Poll: 4th (2/16/15) Played AP No. 1-ranked opponent: Lost at Ohio State, 93-65 (3/6/11) Defeated AP No. 1-ranked opponent: Ohio State, 71-67 (2/12/11) Played AP No. 2-ranked opponent: Win at Indiana, 64-59 (1/15/13) Defeated opponent ranked 3-10 by AP: No. 8 Michigan State, 60-58 (2/9/14) Defeated opponent ranked 11-25 by AP: No. 25 Iowa, 82-50 (1/20/15) Defeated AP Top 25 opponent on the road: No. 15 Iowa, 79-74 (2/22/14)

#### Scoring

Scored 20 or more points: 23, Frank Kaminsky vs. Illinois (2/15/15)

Scored 30 or more points: 43, Frank Kaminsky vs. North Dakota (11/19/13)

Scored 40 or more points: 43, Frank Kaminsky vs. North Dakota (11/19/13)

**Two or more Badgers scored 30 points, same game:** Joe Franklin (31) and Chuck Nagle (30) vs. Purdue (3/2/68) — only other time this happened in school history was Jack Brens (31) and Ken Siebel (31) vs. Utah (12/28/62)

Two or more Badgers scored 20 points, same game: Nigel Hayes (25), Frank Kaminsky (20) vs. Green Bay (11/19/14)

Three or more Badgers scored 20 points, same game: Jon Leuer (24), Josh Gasser (21), Jordan Taylor (20), vs. PVAMU (11/14/10)

Scored 20 or more points in one half: Frank Kaminsky (22 in 2nd) vs. North Dakota (11/19/13) Scored 20 points/two straight games: Frank Kaminsky (21 vs. Purdue, 1/7/15; 22 vs. Nebraska, 1/15/15)

Scored 20 points/three straight games: Jordan Taylor (28 vs. Indiana, 1/20/11; 22 vs. Illinois, 1/15/11; 21 at Michigan State, 1/11/11; 20 vs. Michigan, 1/5/11)

Scored 20 points/four straight games: Jordan Taylor (28 vs. Indiana, 1/20/11; 22 vs. Illinois, 1/15/11; 21 at Michigan State, 1/11/11; 20 vs. Michigan, 1/5/11)

Scored 30 points/two straight games: Michael Finley (30 at Michigan, 1/29/94; 32 vs. Michigan State, 2/2/94)

No Badger scored in double figures: vs. Marquette (12/8/12)

One Badger scored in double figures: Josh Gasser (11) at Virginia (12/4/13)

**Four players scored in double figures:** Frank Kaminsky (23), Bronson Koenig (15), Nigel Hayes (14), Sam Dekker (10) vs. Illinois (2/15/15)

Five players scored in double figures: Kaminsky (23), Hayes (16), Koenig (15), Dekker (14), Gasser (11) vs. Indiana (2/3/15)

Six players scored in double figures: Ben Brust (19), Sam Dekker (14), Frank Kaminsky (14), Traevon Jackson (13), Josh Gasser (11), Bronson Koenig (19) vs. Bowling Green (11/21/13) UW Scored 70 or more points: 74 at Iowa (1/31/15)

UW Scored 80 or more points: 82 vs. Iowa (1/20/15)

UW Scored 90 or more points: 92 vs. Indiana (2/3/15)

UW Scored 100 or more points: 103 vs. North Dakota (11/19/13)

#### **Field Goal Shooting**

Shot 90 percent or better (min. 10 att.): .900 (9-10), Carlton McGee vs. Michigan (2/26/92) UW shot 50 percent or better: .509, vs. Illinois (2/15/15) UW shot 60 percent or better: .604, vs. Indiana (2/3/15) UW shot 70 percent or better: .744, vs. Army (12/30/79) UW made 30 or more field goals: 30, at Northwestern (1/4/15) UW made 40 or more field goals: 42, vs. Iowa (3/9/94) UW made 50 or more field goals: Has not happened UW attempted 60 or more field goals: 64, at Milwaukee (12/10/14) UW attempted 70 or more field goals: 71, vs. Iowa (2/6/13) UW attempted 80 or more field goals: 102, vs. S. Dakota (12/9/72)

**3-Point Field Goal Shooting** 

Made 5 or more 3-point field goals: 5, Ben Brust vs. Eastern Kentucky (12/14/13) UW shot 40 percent or better (min. 8 att.): .409 vs. Iowa (1/20/15) UW shot 50 percent or better (min. 8 att.): .545 vs. Indiana (2/3/15) UW shot 60 percent or better (min. 8 att.): .600 vs. Eastern Kentucky (12/14/13) UW shot 70 percent or better (min. 8 att.): .727, at Indiana (2/25/10) UW shot 80 percent or better (min. 8 att.): .727, at Indiana (2/25/10) UW shot 90 percent or better (min. 8 att.): .889, vs. North Dakota St. (12/10/86) UW shot 90 percent or better (min. 8 att.): .900, at Illinois (1/25/97) UW made 10 or more 3-point field goals: 11, vs. Nebraska (1/15/15) UW attempted 20 or more 3-point field goals: 28, vs. Northwestern (2/7/15) UW attempted 30 or more 3-point field goals: 30, at Marquette (12/6/14) UW attempted 40 or more 3-point field goals: 40, vs. Temple (12/3/01)

#### Double-Double / Triple-Double

Had a triple-double: Josh Gasser (10 pts., 12 reb., 10 ast.) at Northwestern (1/23/11) Had a double-double (Pts./Ast.): Jordan Taylor (15 pts., 10 ast.) vs. Green Bay (12/7/11) Had a double-double (Pts./Reb.): Frank Kaminsky (23/11) vs. Illinois (1/15/15) Two with double-double: Hayes (25 pt, 11 reb), Kaminsky (20 pt, 15 reb) vs. Green Bay (11/19/14)

#### **Free Throw Shooting**

Perfect at the FT line (min. 10 att.): 10-10, Jordan Taylor at Indiana (3/3/11) UW shot 80 percent or better (min. 12 att.): .824, vs. Northwestern (2/7/15) UW shot 90 percent or better (min. 12 att.): .903, vs. Indiana (2/3/15) UW shot 100 percent (min. 12 att.): .14-14, at Michigan State (2/16/12) UW made 20 or more free throws: 24, at Nebraska (2/10/15) UW made 30 or more free throws: 30, vs. Minnesota (2/13/14) UW made 40 or more free throws: 31, at Nebraska (2/10/15) UW attempted 30 or more free throws: 42, at Illinois (2/3/13) UW attempted 50 or more free throws: 50, at Indiana (2/12/62) UW attempted 60 or more free throws: 50, at Indiana (2/12/53)

#### Rebounds

Had 10 or more rebounds: 11, Frank Kaminsky vs. Illinois (2/15/15) Had 15 or more rebounds: 15, Ryan Evans at Nebraska (1/6/13) Had 20 or more rebounds: 25, Joe Chrnelich vs. St. Mary's (12/2/76) Had 30 or more rebounds: 30, Paul Morrow vs. Purdue (1/3/53) Had 10 or more reb. in consecutive games: Frank Kaminsky 12, 11 (2/10/15, 2/15/15) UW had 40 or more rebounds: 41, vs. Nicholls (12/13/14) UW had 50 or more rebounds: 51, vs. Prairie View A&M (11/14/10)

#### Assists

Had 10 or more assists: 10, Jordan Taylor vs. Green Bay (12/7/11) Had 15 or more assists: Has not happened UW had 20 or more assists: 23, at Northwestern (1/4/15) UW had 30 or more assists: 30, vs. Iowa (3/9/94)

#### **Blocked Shots**

Had 5 or more blocked shots: 6, Frank Kaminsky vs. Buffalo (12/28/14) Had 10 or more blocked shots: Has not happened UW had 10 or more blocked shots: 10, vs. Indiana (3/16/13) UW had 15 or more blocked shots: Has not happened

#### **Steals**

Had 5 or more steals: 5, Ben Brust vs. Northwestern (1/29/14) Had 10 or more steals: 10, Mike Kelley vs. Texas (12/7/99) UW had 10 or more steals: 10, vs. Nicholls (12/13/14) UW had 15 or more steals: 16, (2x) MR vs. California (12/2/12)

#### **Turnovers**

UW had 1 or fewer turnovers: 1, vs. lowa (1/20/15) UW had 5 or fewer turnovers: 4, vs. Illinois (2/15/15) Opponent committed 15 or more turnovers: 15, vs. Georgetown (11/27/14) Opponent committed 20 or more turnovers: 21, vs. Nicholls (12/13/14)

#### **Overtime**

Won a game in overtime: at Michigan, (69-64), 1/24/15 Lost a game in overtime: at Minnesota (53-58), 2/14/13 Played a 2-overtime game: vs. Iowa (74-70), 2/6/13 Played a 3-overtime game: vs. Indiana (85-86), 2/16/87 Played in consecutive OT games: (3) vs. Iowa (2/6/13), vs. Mich. (2/9/13), at Minn. (2/14/13)

#### Miscellaneous

Hit a buzzer beater: at Penn State, 3/10/13 (Traevon Jackson nails 25-foot 3-pointer, UW wins 63-60) Won after trailing by at least 10 points in second half: 15 vs. Ohio State, 2/12/11 (down 47-32. 13:21 remaining - won 71-67)

Won after trailing by at least 15 points in second half: 15 vs. Ohio State, 2/12/11 (down 47-32, 13:21 remaining - won 71-67)

UW scored 10 straight points or more: 11-0 (5:55 to 00:35 2H) vs. Illinois (2/15/15) UW scored 15 straight points or more: 15-0 (1st/2nd half), vs. Indiana (2/3/15) UW held opponent scoreless for 5:00 or longer: 5:41 (5:55 to 0:14 2H), vs. Illinois (2/15/15) UW held opponent scoreless for 8:00 or longer: 8:42 (17:40 to 8:58), vs. Ohio State (11/19/11)

## **2014-15 Season Statistics**

Updated through February 15, 2015

	REC	ORD:			ov	'ERA	LL	н	OME		A	WAY	,		NEU	TR	۹L	_				
	ALL (	GAMES			23-2				13-1 7-1		3-0											
	CON	FERENC	E			11-1			7-0			4-1			0	-0						
	NON	-CONFE	RENC	Έ		12-1			6-1			3-0			3	-0						
					Total		3-Poir	nt	F-Thro	w		Rebou	inds									
##	Player	gp-gs	min	avg		fg%		 3fg%		 ft%	off	def	tot	ava	pf	dq	а	to	blk	stl	pts	avg
44	Kaminsky, Frank	24-24	761		153-279	.548	24-60	.400		.754	38	163	201	8.4	41	0	<u>59</u>	33	38	20	422	17.6
15	Dekker, Sam	25-25	715		123-234	.526		.333	52-75	.693	49	81	130	5.2	31	0	28	26	11	11	326	13.0
10	Hayes, Nigel	25-25	811		104-197	.528	19-47	.404	83-114	.728	51	105	156	6.2	42	0	51	30	12	21	310	12.4
12	Jackson, Traevon	17-17	465		57-125	.456	10-35	.286	35-41	.854	2	27	29	1.7	25	0	49	28	3	18	159	9.4
24	Koenig, Bronson	25-9	629		65-145	.448	35-83	.422	22-26	.846	11	27	38	1.5	38	1	54	14	6	7	187	7.5
21	Gasser, Josh	25-25	778		50-117	.427	33-87	.379	50-59	.847	15	69	84	3.4	56	1	38	11	4	19	183	7.3
13	Dukan, Duje	23-0	402	17.5		.386	18-58	.310	27-38	.711	16	51	67	2.9	26	0	18	18	2	7	123	5.3
03	Showalter, Zak	21-0	171	8.1	15-40	.375	1-12	.083	21-24	.875	13	17	30	1.4	23	0	10	3	4	8	52	2.5
30	Brown, Vitto	24-0	185	7.7	23-49	.469	0-0	.000	10-17	.588	9	28	37	1.5	33	0	5	11	5	6	56	2.3
35	Dearring, Riley	12-0	35	2.9	4-10	.400	3-7	.429	0-1	.000	0	2	2	0.2	4	0	1	4	0	1	11	0.9
05	Moesch, Aaron	11-0	26	2.4	2-7	.286	0-1	.000	0-2	.000	2	4	6	0.5	4	0	3	2	1	0	4	0.4
04	Ferris, Matt	8-0	16	2.0	1-3	.333	0-1	.000	0-0	.000	3	2	5	0.6	1	0	0	1	1	1	2	0.3
02	Smith, Jordan	11-0	31	2.8	0-8	.000	0-5	.000	0-0	.000	1	1	2	0.2	3	0	0	0	0	0	0	0.0
	Team										29	33	62					4				
	Total	25	5025		636-1315	.484	171-480	.356	392-519	.755	239	610	849	34.0	327	2	316	185	87	119	1835	73.4
	Opponents	25	5025		532-1290	.412	126-352	.358	207-309	.670	190	502	692	27.7	480	-	207	265	39	95 <sup>-</sup>	1397	55.9

TEAM STATISTICS	WIS	OPP	_	Date	Opponent		Score	Att.
SCORING	1835	1397	_	11/14/14	NORTHERN KENTUCKY	W	62-31	17279
Points per game	73.4	55.9		11/16/14	CHATTANOOGA	W	89-45	17279
Scoring margin	+17.5	-		11/19/14	GREEN BAY	W	84-60	17279
FIELD GOALS-ATT	636-1315	532-1290		11/22/14	BOISE STATE	W	78-54	17279
Field goal pct	.484	.412		11/26/14	vs UAB	W	72-43	2633
3 POINT FG-ATT	171-480	126-352		11/27/14	vs Georgetown	W	68-65	3204
3-point FG pct	.356	.358		11/28/14	vs Oklahoma	W	69-56	2667
3-pt FG made per game	6.8	5.0		12/03/14	DUKE	L	70-80	17279
FREE THROWS-ATT	392-519	207-309		12/06/14	at Marquette	W	49-38	18573
Free throw pct	.755	.670		12/10/14	at Milwaukee	W	93-54	10120
F-Throws made per game	15.7	8.3		12/13/14	NICHOLLS STATE	W	86-43	17279
REBOUNDS	849	692		12/22/14	at California	W	68-56	11877
Rebounds per game	34.0	27.7		12/28/14	BUFFALO	W	68-56	17279
Rebounding margin	+6.3	-	*	12/31/14	PENN STATE	W	89-72	17279
ASSISTS	316	207	*	01/04/15	at Northwestern	W	81-58	8117
Assists per game	12.6	8.3	*	01/07/15	PURDUE	W	62-55	17279
TURNOVERS	185	265	*	01/11/15	at Rutgers	L	62-67	6987
Turnovers per game	7.4	10.6	*	01/15/15	NEBRASKA	W	70-55	17279
Turnover margin	+3.2	-	*	01/20/15	IOWA	W	82-50	17279
Assist/turnover ratio	1.7	0.8	*	01/24/15	at Michigan	Wot	69-64	12579
STEALS	119	95	*	01/31/15	at Iowa	W	74-63	15400
Steals per game	4.8	3.8	*	02/03/15	INDIANA	W	92-78	17279
BLOCKS	87	39	*	02/07/15	NORTHWESTERN	W	65-50	17279
Blocks per game	3.5	1.6	*	02/10/15	at Nebraska	W	65-55	15701
ATTENDANCE	241906	107858	*	02/15/15	ILLINOIS	W	68-49	17279
Home games-Avg/Game	14-17279	8-12419						
Neutral site-Avg/Game	-	3-2835	*	- Conference	game			

Score by Periods	1st	2nd	ОТ	Totals
Wisconsin	902	921	12	1835
Opponents	613	777	7	1397