

UMBC AT PENN STATE | SAT., DEC.29 | 1:00 P.M. | |BRYCE JORDAN CENTER | BROADCAST: BTN+ (STEVE JONES, DICK JERARDI)



2018-19 UMBC SCHEDULE

IN	U	٧I	ΞI	۷H	BE	:K

Tue. 6	at Marquette	L, 42-67
Sat. 10	Shenandoah	W, 93-45
Mon. 12	Manhattan	W, 75-52
Fri. 16	vs. Air Force +	W, 77-72, 2ot
Sat. 17	vs. High Point+	W, 68-59
Mon. 19	vs. South Dakota +	L, 58-52
Sat. 24	American	L, 73-69
Fri. 30	at Northern Kentucky	L, 78-60

DECEMBER

Mon. 3	at Coppin State	W, 71-60
Sat. 8	at Drexel	W, 91-76
Tue. 11	Towson	L, 80-76, 2ot
Sun. 16	Florida Gulf Coast	L, 76-53
Fri. 21	Hood College	W, 86-65
Sat. 29	at Penn State (BTN+)	1 p.m.
Mon. 31	Centenary (N.J.)	1 p.m.

ΙΔΝΙΙΔΕΥ

JANUANI		
Sat. 5	Maine*	1 p.m.
Wed. 9	at Hartford*	7 p.m.
Sat. 12	at UMass Lowell*	5:30 p.m.
Wed. 16	Binghamton*	7 p.m.
Sat. 19	Albany*	1 p.m.
Wed. 23	at Vermont*	7 p.m.
Sat. 26	at UNH*	1 p.m.
Wed. 30	Stony Brook*	7 p.m.

FFRRUARY

LEDITORI	11	
Wed. 6	Hartford*	7 p.m.
Sun. 10	at Maine*	1 p.m.
Wed. 13	at Binghamton*	7 p.m.
Sat. 16	UMass Lowell*	1 p.m.
Thu. 21	Vermont*	TBA
Sat. 23	at Albany*	7 p.m.
Wed. 27	at Stony Brook*	7 p.m.

MARCH

Sat. 2	UNH*	1 p.m.

⁺ Bimini Jam (Bimini, The Bahamas)

ATHLETIC COMMUNICATIONS

MBB Contact: Steve Levy Phone: 410-455-2197 Email: slevy@umbc.edu Website: umbcretrievers.com Twitter: @UMBCAthletics Facebook: facebook.com/umbcathletics Instagram: **UMBCAthletics**

INSIDE THE MATCHUP



7-6 Overall 0-0 America East Conf.

Last Game: W. vs. Hood (Md.), 86-65, (12.21.18)

Head Coach: Ryan Odom

Alma Mater: Hampden-Sydney, '96

Overall Record: 82-51/5th

at UMBC: 53-30/3rd year

TALE OF THE TAPE

ı	70.2	.PPG	70.1
ı	66.2 (+4.0)	Opp. PPG	67.4 (+2.7
ı	42.1	. FG %	41.1
		Opp FG %	
4	31.6	.3-Pt. %	32.2
		Opp 3-Pt. %	
ı	66.5	FT %	67.9
		Reb. Margin	
ı	14.6	Ast./Gm	12.5
ı	13.2	.TO/Gm	13.1
ı	8.2	. Stl/Gm	8.6
ı	2.3	.Blk/Gm	3.3
ı			

SERIES HISTORY

All-Time Record: Penn State leads, 3-0

Last Meeting: Penn St. 58, UMBC 42 (Dec. 8, 2009)

Current Streak: PSU, +3

Record at PSU: Lions lead, 2-0



6-6 Overall 0-2 Big Ten Conf.

Last Game: L, at Alabama, 73-64 (12.21.18)

Head Coach: **Patrick Chambers**

Alma Mater: Phildelphia,

Overall Record: 161-156/10th season

PSU Record: 119-128/8th

season

HILLTOP HEADLINES

> UMBC LOOKS TO EXTEND ROAD WINNING STREAK IN HAPPY VALLEY

> RETRIEVERS AND LIONS MEET FOR FIRST TIME SINCE 2009 (PAGE 8)

> "WORKING MAN" JOE SHERBURNE **CONTINUES RECORD BOOK CLIMB (PAGE** 13)

















^{*}America East contests (ESPN3/ESPN+)





2018-19 UMBC RETRIEVERS MEN'S BASKETBALL ROSTER

No.	Name	Pos.	CI.	Ht.	Wt.	Hometown/High School/(Previous College)
0	Isaiah Rogers	G	Sr.	6-2	190	West Orange, N.J./Dayton/St. Thomas Univ.
1	Josh Rosario	G	So.	6-2	205	Miami, Fla./Miami Christian
3	K.J. Jackson	G	Jr.	6-2	180	Houston, Texas/Hightower/(Temple College)
5	Jack Schwietz	G	Fr.	6-5	210	Frisco, Texas/Findlay Prep
11	R.J. Eytle-Rock	G	Fr.	6-3	225	London, England/Barking Abbey
12	Brandon Horvath	F	So.	6-10	200	West River, Md./Southern/Kent School
13	Joe Sherburne	F	Grad.	6-6	220	Whitefish Bay, Wisc. / Whitefish Bay
15	Jose Placer	G	Fr.	6-2	185	Orlando, Fla./Master's Academy
21	Sam Schwietz	F/C	Jr.	6-9	225	Frisco, Texas / Johnson Ferry Christian Academy
22	Ricky Council II	G	Jr.	6-5	210	Durham, N.C./Moravian/Providence College
23	Max Curran	F/C	Jr.	6-9	205	Hooksett, N.H./Pembroke Academy
30	Daniel Akin	F/C	So.	6-9	215	London, England/Barking Abbey
33	Arkel Lamar	F	Jr.	6-5	235	Bridgeport, Conn./St. Thomas More
34	Max Portmann	F	Sr.	6-7	220	Wichita Falls, Texas/Rider/Temple College
35	Nolan Gerrity	F/C	Sr.	6-10	235	Cleveland, Ohio / Barea-Midpark
			/**			(0.4)

Head Coach: Ryan Odom, 3rd season (Hampden-Sydney, '96)

Assistants: Nate Dixon (UNCW, '94), Matt Henry (Trinity, '01), Bryce Crawford (Ohio State, '11)

Director of Recruting/Program Development: Colby Lewis (Charlotte, '12)

Graduate Manager: Jake Brudish

Pronunciation Guide:

Daniel Akin AH-kinn

R.J. Eytle-Rock I-tuhl-Rock

Arkel Lamar r-KELL

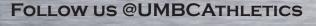
Nolan Gerritty Hard G (Gerrity)

Jose Placer Plah-SAIR

Jack/Sam Schwietz rhymes with rights













UMBC AT PENN STATE | SAT., DEC.29 | 1:00 P.M. | | BRYCE JORDAN CENTER | BROADCAST: BTN+ (STEVE JONES, DICK JERARDI)



HEAD COACH RYAN ODOM



Third Season at UMBC Hampden-Sydney '96 Career Record: 82-51/5 yrs. In April of 2016, UMBC Director of Athletics Tim Hall announced the hiring of Ryan Odom as UMBC's new head men's basketball coach.

In his second year at the helm, Odom and his staff brought the program and the university to a place that even the most ardent Retriever supporter would have thought was impossible. In a six-day span, UMBC won an America East Conference title at prohibitive favorite Vermont and followed up by engineering the first victory for a No. 16 seed over a No. 1 seed in NCAA Men's Basketball Tournament history. UMBC overwhelmed the tournament's top overall seed, Virginia, 74-54, in Charlotte, N.C., earning an ESPY nomination for the "Best Moment" of the year.

The Retrievers won a school-record 25 games (25-11) and Odom earned the 2018 Hugh Durham Award as the nation's top mid-major coach. Odom was the recipient of the 2017 Joe B. Hall Award, which is presented annually to the top first-year coach in Division I. He has compiled a two-year mark of 46-24 at UMBC and a four-year head coaching record of 75-45.

The Durham, N.C. native served as head men's basketball coach at Lenoir-Rhyne (N.C.) University for the 2015-16 season. The Bears (21-10) advanced to the NCAA Division II Regional Finals for the first time in school history.

Prior to earning the position at Lenior-Rhyne, Odom coached at UNC Charlotte from 2010-15. He was named interim head coach at Charlotte for the latter portion of the 2014-15 season. Odom was also an assistant coach at Virginia Tech (2003-10), American (2000-03), UNC Asheville (1999-00), Furman (1997-99), and South Florida (1996-97).

He graduated from Hampden-Sydney in 1996 with a bachelor's degree in economics and was a four-year starting point guard on the men's basketball team. He served as team captain his senior season. Ryan is the son of Dave Odom, who retired in 2008 as the head coach at South Carolina. The elder Odom earned SEC Coach of the Year honors 2004 and ACC Coach of the Year honors in 1991,1994 and 1995, while at Wake Forest University.

Odom, his wife Lucia, and sons Connor and Owen, reside in Annapolis.

QUICK FACTS

General Information:


Location: Baltimore, Md.
Founded:
Enrollment:
Nickname: Retrievers
Colors: Black and Gold
NCAA Affiliation: NCAA Division I
Conference: America East
Home Venue (Capacity): UMBC Event Center (4,753)
President:Dr. Freeman Hrabowski (Hampton, '69)
Director of Athletics:Tim Hall (Toledo, '94)

Men's Basketball Staff:

Head Coach:	. Ryan Odom (Hampden-Sydney, '96)
Assistant Coach:	Nate Dixon (UNCW, '94)
Assistant Coach:	Matt Henry (Trinity, '01)
Assistant Coach:	Bryce Crawford (Ohio State, '11)
Director of Recruiting/	Program Development:
_	Colby Lewis (Charlotte '12)

Basketball Facts:

All-Time Record	513-796 (49th season)
NCAA Appearances:	. Four (1979, 1980, 2008, 2018)
2017-18 Record:	25-11
2017 19 America East Decord	(Einich): 12 4 (2nd)



We Are UMBC

*The full name of our institution is University of Maryland, Baltimore County

*We prefer to simply be called UMBC.

*Please use our full name only on first reference if you must use it at all.

*Please do NOT call us Maryland-BC, UM-Baltimore County, Maryland-Baltimore, Maryland-Balt. Co. or Maryland (Baltimore County).

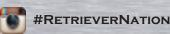


2018-19 MEN'S BASKETBALL

FOLLOW US @UMBCATHLETICS











UMBC AT PENN STATE | SAT., DEC.29 | 1:00 P.M. | |BRYCE JORDAN CENTER | BROADCAST: BTN+ (STEVE JONES, DICK JERARDI)



2018-19 Headline News

- The team played its 2018-19 home opener in the Event Center, the first time since the fall of 1971 that the home schedule did not start at the RAC Arena/UMBC Fieldhouse (same facility).
- Nine letterwinners and three starters will return for UMBC this season and they will be joined by six newcomers/eligible red-shirts. In addition to leading scorer, guard Jairus Lyles (20.2 ppg), guards K.J. Maura (11.3 ppg, 5.0 apg) and Jourdan Grant (7.5 ppg) exhausted their eligibility, while guard/walk-on Ishmail Jabbie (2.3 ppg) decided to devote his final year to his studies within UMBC's Meyerhoff Scholars program.
- UMBC graduate student forward Joe Sherburne was named to the 2017-18 Academic All-America® Division I Men's Basketball First Team. He became the first UMBC and first America East Conference men's basketball player to earn the nation's top academic honor at the NCAA Division I level. Sherburne earned his undergraduate degree in May with a 4.0 grade-point average in the major of financial economics. He is pursuing a Master's degree in data science.
- Red-shirt junior Sam Schwietz will be joined by his brother Jack **Schwietz** and form just the third brother duo to earn letters in school history. Jeff and Kenny Reynolds suited up together in the 1988-89 season, while Howie and Jack Kane, both '79 grads, were the first and only other set of brothers to letter for the Retrievers.
- After going through camp and pre-season with the NBA's Utah Jazz, Lyles is now on the roster of their G-league affiliate, the Salt Lake City Stars. Lyles is averaging 10.7 ppg and scored a season-high 29 points in a come-from-behind win over Rio Grande Valley on Nov. 30.
- America East's nine head men's basketball coaches tabbed defending tournament champion UMBC for third place in its 2018-19 preseason poll. Vermont, last year's regular-season champion, received six-first place votes and topped the poll with 62 points while Hartford matched its best ever predicted finish coming in second after earning the other three first-place tallies and 59 points. UMBC earned 44 points, edging Albany and Stony Brook, who tied for fourth with 40 apiece.

LAST TIME OUT

Brandon Horvath scored 19 points and graduate student forward Joe Sherburne added 15 as UMBC (7-6) defeated Hood (Md.) College, 86-65, at the UMBC Event Center on Dec. 21. Sherburne stuffed the stat sheet with nine rebounds and six assists, while red-shirt junior forward Sam Schwietz corralled a career-high 12 rebounds to spark the Retrievers.

The win snapped a two-game slide and three-game home losing streak for UMBC.

WORTH NOTING

- * Prior to the win over Hood, UMBC had dropped three consecutive home games for the first time in Ryan Odom's tenure. The setbacks to American and Towson occurred when players knocked down treys on their final field goal attempts of the game. The Retrievers attempted 72 treys, making only 19 (26.4 percent) in losses to Towson and FGCU. UMBC is 15th nationally in treys attempted (367, 28.2 per game)
- * Since Jan. 31 of last season, UMBC is 11-3 away from home and 6-5 in ten games at the UMBC Event Center.
- * With 31 points, K.J. Jackson posted UMBC's first 30-point game of

the season, scoring a school-record 27 second half points in the 91-76 win at Drexel on Dec. 8. Jackson's hit 11-of-13 field goal attempts in the second half and his 13 field goals (13-of-17) in a game made is now ninth (tied) on UMBC's all-time list.

- * UMBC shot 60 percent from the floor (60.3 vs. Drexel, Dec. 8) for the first time in 90 games under Ryan Odom. The last time a Retriever team hit that plateau was on Feb. 6, 2016 vs. Maine (33/55, 60 percent) in an 83-79 victory.
- With the victory over High Point, Head Coach Ryan Odom's earned victory No. 50 (53-30) in his brief two-plus year tenure and is "fastest to 50" in school history by a resounding 40 games. Randy Monroe reached victory No. 50 in his 115th game behind the Retriever bench in his fourth season (2006-07).
- * Joe Sherburne's 20-point performance (22) at Coppin State was the sixth of his career. He has passed five players on UMBC's all-time scoring list this season and sits in 11th place with 1,273 points.
- * Sherburne is 21st among all active Division I players in threepoint field goals made. He now has 235, moving into fifth place on UMBC's all-time list. He is also tied for 20th among active players with 115 games played and moved into UMBC's all-time top ten (fifth) with 3,488 minues played.
- * UMBC did not play an overtime game last season. With the 50-minute loss to Towson, UMBC fell to 3-2 in extra-time affairs under Odom.
- *UMBC did not score first in their five games (4-1). Moreover, each of the those Retriever foes opened the scoring with three-balls. UMBC won the tip and scored first in each game of the 3-game slide, but got back on track with a lost tip/3-ball against in the win over Coppin. They are 6-2 when their foe scores first and 1-4 when they do.
- * UMBC has won 13 of the last 17 games when the margin of victory is in single digits, but has dropped the last two. UMBC has also won three of nine this season when trailing at the half and are a solid 9-13 over the last two seasons when behind at intermission.
- * UMBC outscored Coppin State and Drexel by combined 36 points in the second halves and are a +81 after intermission this season. The Retrievers sunk 37-of-57 (64.9%) shot from the floor in the second halves of those road victories.
- * The early season four-game winning streak matches the secondlongest for the Retrievers under Ryan Odom. UMBC got out to a 4-0 start to his tenure in 2016-17, then won six straight, capped by the NCAA Tournament win over Virginia in 2017-18. Through 92 games, UMBC has not experienced a four-game slide (or more) under Coach Odom.
- * UMBC's 64-point second half vs. Shenandoah on Nov. 10 broke the Retrievers' NCAA DI mark for points in a half (59, vs. UML, 2-18-17) and the all-time school record (62 vs. G.Mason, 1-30-78) for points in 20 minutes.
- * UMBC currently leads America East in defense, allowing 66.2 points per game. The Retrievers are also first in turnover margin (3.92) and steals (8.15). They are 24th in the nation in total steals (106) and 26th in turnovers forced (17.3) per game.













UMBC AT PENN STATE | SAT., DEC.29 | 1:00 P.M. | | BRYCE JORDAN CENTER | BROADCAST: BTN+ (STEVE JONES, DICK JERARDI)



2017-18: A YEAR TO REMEMBER

- The 2017-18 UMBC men's basketball team became the first No. 16 seed in the history of the NCAA Men's Basketball Championship to defeat a No. 1 seed when the Retrievers knocked off Virginia, 74-54, March 16, 2018 in Charlotte, N.C. (South Region).
- UMBC's win over Virginia was...

 1. Its first over any ranked team (the Retrievers' only win over a major conference for occurred in December of 2008, when they won at Nebraska, 66-64

 2. Its first over Virginia in four meetings

 3. Its first-ever win over an ACC team (previously 0-19 vs. current ACC roster)

 4. Its first-ever NCAA Division I Tournament win
- UMBC made its second appearance in the NCAA Men's Basketball Division I Championships. Their two America East titles and automatic bids have occurred in 2008 and 2018. In the America East title game, the second-seeded Retrievers snapped a 23-game losing streak at top-seeded Vermont and defeated the Catamounts, 65-62 on a trey by graduate student guard Jairus Lyles with 0.6 left on the clock.
- UMBC's season came to an end with a 50-43 setback to eventual "Elite Eight" squad Kansas State.
- The Retrievers set a school record with 25 victories. The previous mark of 24 was set in the 2007-08 season, when UMBC made its first NCAA DI Tournament appearance.
- UMBC made its third appearance in the America East Championship game and its first since 2009. The Retrievers reached the title contest in both 2008 and 2009, defeating Hartford, 82-65, to win their lone crown in 2008 and falling to Binghamton, 61-51, the following season.
- Under Ryan Odom, for the first time in 32 years of NCAA Division I play, UMBC has posted back-to-back 20-win seasons. They recorded back-to-back double-digit win seasons for the first time since the 2007-08 and 2008-09 campaigns. The 46 wins over the last two seasons has surpassed the program's previous best two-year DI total of 39 ('07-'08/'08-'09). UMBC won a total of 41 games in the seven previous seasons.

- The record of 25-11 marks just the second time in 32 seasons of NCAA Division I competiton that the program has finished the season 14 games over .500. The other year was 2007-08 when the Retrievers were +15 (24-9).
- The 12 America East victories is the second-most in 15 seasons of league play. The 2007-08 title team posted a 13-3 record. The 6-2 conference road record equals the mark of that championship squad.
- UMBC set a school Division I mark with 11 consecutive home victories. The 11-0 start at home in one season sets a new school mark. The 15 home triumphs are the most-ever at the NCAA Division I level and the second-most in school history (16, 1979-80).
- The five consecutive road wins was the longest streak since a four-gamer in 2007-08.
- Jairus Lyles became the first player in school history to record a pair of 500-point seasons.
- UMBC played its 36th game vs. Kansas State, the most in a single season in school history.
- Lyles moved into second-place on the school's career scoring list with 1,751 points. He also set UMBC single-season records for points scored (665) points, scoring average (20.4) and free throws made (380).
- UMBC's defensive scoring average of 68.5 points per game ranked T-73rd in the nation, a far cry of from the ranking of 288 (77.2 ppg) in 2016-17.
- UMBC bid farewell to two basketball staff members were hired as head Division I coaches this past spring and summer. Griff Aldrich is now the head men's basketball coach at Longwood (Va.) University, while Baltimore native Eric Skeeters is the bench boss at Delaware State. No other Division I school has reported that circumstance having two staffers hired as head Division I coaches in the same year. Matt Henry and Colby Lewis have replaced Skeeters and Aldrich respectively on the 2018-19 staff.

RETRIEVERS IN 2018-19 WHEN....

Overall Record	7-6
AE Record	0-0
Home Record	3-3 2-2
Neutral Record	2-2
Day Game	4-1
Night Game	3-5
Overtime Game	0-0
Playing on Sunday	0-1
Playing on Monday	2-1
Playing on TuesdayPlaying on Wednesday	0-2
Playing on Thursday	0-0
Playing on Friday	2-1
Pl1ying on Saturday	3-1
Playing in November	4-4
Playing in December	3-2
Playing in January	0-0
Playing in FebruaryPlaying in March	0-0
Scoring First	1-4
Opponent Scores first	6-2
Leading at Halftime	
Trailing at Halftime	
Tied at Halftime	
Leading with 10 minutes left Trailing with 10 minutes left	
Tied with 10 minutes left	
Leading with 5 minutes left	
Trailing with 5 minutes left	
Tied with 5 minutes left	
Higher shooting %	6-0
Lower shooting %	
Equal shooting %	0-0
Shooting 50% or better	2-0
Shooting 40-49%	
Shooting below 40%	
Opponent shoots 50% or better	1-2
Opponent shoots 40-49%	
Opponent shoots below 40%	3-0
Higher free throw %	3-3 4-3
Equal free throw %	0-0
Outrebounding	3-2
Being Outrebounded	2-3
Equal Rebounds	2-1
Causing more turnovers	7-5
Causing less turnovers	0-1
Equal turnovers	0-0 1-1
Games 6-10	1-1
Games 11 or more	5-3
Games decided in overtime	1-1
Scoring less than 40	0-0
Scoring 40-49	0-1
Scoring 50-59	
Scoring 70-79	1-1 4-1
Scoring 80 or more	
Opponent scores less than 40	
Opponent scores 40-49	1-0
Opponent scores 50-59	2-1
Opponent scores 60-69	
Opponent scores 70-79	2-3 0-1
Opponent scores 80 or more White Uniforms	
Gray Uniforms	
Gold Uniforms	
Black Uniforms	2-1



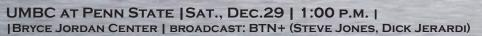














LOTS OF NUMBERS

ALL-TIME SCORING LIST

1. 1,805 Larry Simmons	1986-90
2. 1,751 Jairus Lyles	2015-18
3. 1,728 Rick Moreland	1979-83
4. 1,698. John Goedeke	1975-79
5. 1,692 Terence Ward	1997-01
6. 1,558. Reggie Nance	1977-81
7. 1,472. Brian Hodges	2004-08
8. 1,323. Breck Robinson	1982-86
9. 1,319 Kennedy Okafor	1997-01
10. 1,307 Chase Plummer	2010-14
11. 1,273 Joe Sherburne	2016-
12. 1,253 Jack Kane	1975-79
13. 1,240 Emmerson Small	1970-74
14. 1,228 Skip Saunders	1990-94
15. 1,186 Jay Greene	2005-09
16. 1,148 Kareem Washington	1999-04
17. 1,138 Darryl Proctor	2007-09
18. 1,095 Will Darley	2013-17
19. 1,084 Duane Faust	1986-89
20. 1,039 Brian Watkins	1989-92
21. 1,034 Rodney Elliott	2013-17

3-POINT FIELD GOALS MADE (Career)

 296 Terence 	Ward 1997-01
2 . 261 Brian N	eller 2009-13
3. 250 Larry Si	mmons 1986-90
4. 240 Jay Gree	ene 2005-09
5. 235Joe She	rburne 2015-
6. 231 Skip Sau	unders 1990-94
7. 222 Brian H	odges 2004-08
8. 161 Jairus L	yles 2015-18
9. 155 Will Dai	rley 2013-17
10. 136 Kareem	Washington 1999-04

GAMES PLAYED

Career

1.	129 Jourdan Grant	2014-18
2.	122 Jay Greene	2005-09
3.	120 Brian Neller	2009-13
T4.	119 Matt Spadafora	2006-10
T4.	119 Justin Fry	2006-11
T6.	118 Chase Plummer	2010-14
T6.	118 Kareem Washing	gton1999-04
T8.	116 Brian Hodges	2005-08
T8.	116 Chris Pugh	2003-07
9.	115Joe Sherburne	2015-
10.	114 Terence Ward	1997-01

GAMES STARTED

112...... Terence Ward 1997-01

MINUTES PLAYED

Career

ear eer	
1. 4,213 Jay Greene	2005-09
2. 3,812 Larry Simmons	1986-90
3. 3,715 Terence Ward	1997-01
4. 3,488Joe Sherburne	2015-
5. 3,437 . John Goedeke	1975-79
6. 3,413 . Rick Moreland	1979-83
7. 3,407 Rob Gogerty	2001-05
8. 3,402 Chris Pugh	2003-07
9. 3,380 . Reggie Nance	1977-81
10 3 349 Jourdan Grant	2014-18


MOST DIVISION I WINS		
WinsYear	Coach	Record
1. 252017-18	Odom	25-11
2. 24 2007-08	Monroe	24-9
3. 212016-17	Odom	21-13
4. 20 2001-02	Sullivan	20-9
5. 19 1998-99	Sullivan	19-9
6. 18 2000-01	Sullivan	18-11
7. 17 1988-89	Hawkins	17-11

NATIONAL/CONFERENCE RANKINGS

Category	Value	Nat'l Rank AE Rank
Steals/Game	8.2	50/1
Turnovers Forced	17.3	26/1
Turnover Margin	4.1	29/1
3-Point Attempts	367	15/1
Total Steals	106	24/1

Category	Player/Value	Nat'l/ AE
Steals/Game	K.J. Jackson/2.15	43/3
Total Minutes	Joe Sheburne/463	26/4
Total Steals	K.J. Jackson/28	25/3

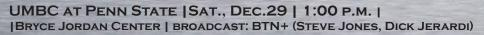














MERICA EAST STUFF

UMBC ALL-TIME AMERICA EAST AWARD WINNERS

2006-07	John Zito
	America East All-Championship Team
	Ray Barbosa America East All-Championship Team
2000.00	Darryl Proctor America East All-Championship Team
2008-09	Darryl ProctorAmerica East Conf. First Team Jay Greene America East Conf. Second Team
	Jay Greene America East All-Championship Team
	Darryl Proctor America East All-Championship Team
	Chauncey Gilliam America East Conf. Third Team
	Adrian SatchellAmerica East All-Rookie Team
	Chris De La Rosa America East Conf. Second Team
	Chase Plummer America East Conf. Second Team
	Ryan Cook America East Conf. Second Team
	Rodney Elliott America East Conf. Third Team America East Rookie of the Year
	Cody Joyce America East Conf. Second Team
201 1 10	coa, so, ce illimini, illicited East colli. Secolid Tealli

2015-16	Jairus Lyles	America East Conf. Second Team
	Joe Sherburne	America East All-Rookie Team
2015-16	Jairus Lyles	America East Conf. Second Team
2016-17	Will Darley	America East Conf. Second Team
	Jairus Lyles	America East Conf. Second Team
		America East All-Defensive Team
	Joe Sherburne	America East All-Academic Team
	Arkel Lamar	America East All-Rookie Team
2017-18	Jairus Lyles	. America East Conf. First Team Team
	K.J. Maura	America East Conf. Third Team Team
	Ame	rica East Defensive Player of the Year
		America East All-Defensive Team
	Joe Sherburne	America East All-Academic Team
	Daniel Akin	America East All-Rookie Team

'18-'19 GAME BY GAME STARTING LINEUP				
Game	Starters (# of lineups) (Record w/)	Overall	AE Record	
Game 11/6 at Marquette	Jackson, Council, Lamar, Sherburne, Curran	0-1		
11/10 Shenandoah	Jackson, Council, Horvath, Sherburne, Curran (1-0)	1-1		
11/12 Manhattan	Jackson, Council, Lamar, Sherburne, Curran	2-1		
11/16 vs. Air Force	Jackson, Council, Lamar, Sherburne, Curran	3-1		
11/17 vs. High Point	Placer, Council, Horvath, Sherburne, Curran (1-0)	4-1		
11/19 vs. South Dakota	Jackson, Council, Lamar, Sherburne, Curran	4-2		
1 L/24 vs. American	Jackson, Council, Lamar, Sherburne, Curran	4-3		
11/30 at NKU	Jackson, Council, Lamar, Sherburne, Curran (2-4)	4-4		
12/3 at Coppin St.	Jackson, Eytle-Rock, Council, Sherburne, Curran	5-4		
12/8 at Drexel	Jackson, Eytle-Rock, Council, Sherburne, Curran	6-4		
12/11 vs. Towson	Jackson, Eytle-Rock, Council, Sherburne, Curran	6-5		
12/16 vs. FGCU	Jackson, Eytle-Rock, Council, Sherburne, Curran (2-2)	6-6		
12/21 vs. Hood	Jackson, Eytle-Rock, Council, Sherburne, Akin (1-0)	7-6	<u> </u>	













UMBC AT PENN STATE |SAT., DEC.29 | 1:00 P.M. | |BRYCE JORDAN CENTER | BROADCAST: BTN+ (STEVE JONES, DICK JERARDI)



A Glance at the Nittany Lions: Penn State has won or lost two straight one time each in a 6-6 start to the season. They are 4-1 at home, with the lone setback occuring vs. Indiana, a 64-62 decision on 4.

In their most recent outing, PSU dropped a 73-64 decision at Alabama on Dec. 21. Sophomore forward Trent Buttrick led the Lions with 13 points off the bench. Junior forward Lamar Stevens added 12, but misfired on 13 of 19 shots from the floor and all six shots from long range. PSU shot just 38.2 percent from the field in the game.

Stevens averages team highs in scoring (19.1) and rebounding (8.3). Freshman guard Rasir Bolton chips in at 13.8 points per game and leads PSU with 27 treys. The Nittany Lions force 15.3 miscues per game.

Series Record/Last Meeting: Penn State has won all three previous meetings, including a 58-42 win at the Bryce Jordan Center in December of 2009. UMBC was en route to a 4-26 campaign.

In the 1991-92 season, the two teams met twice, the first game in University Park and the second, at the Baltimore Arena (now Royal Farms Arena) in downtown Baltimore. UMBC dropped a narrow 81-77 decision as the Lions swept the two-game series.

FAMOUS

Firsts at the UMBC Event Center, from the game played on Feb. 3, 2018. If a Vermont player, the Retriever player follows.

Category	Who Done It
Field Goal	Jairus Lyles, 18:58 (1st)
Free Throw	Trae Bell-Haynes, 17:13 (1st) Arkel Lamar, 14:04 (1st)
Rebound	Daniel Akin, 19:40 (1st)
Assist	Drew Urquhart, 17:56 (1st) K.J. Maura, 13:38 (1st)
Trey	Trae Bell-Haynes, 17:59 (1st) Jourdan Grant, 13:38 (1st)
Steal	Trae Bell-Haynes, 17:26 (1st) Arkel Lamar, 11:07 (1st)
Blocked Shot	Daniel Akin, 17:17 (1st)
Dunk	Drew Urquhart, 14:41 (2nd) Daniel Akin, 5:01 (2nd, vs. Stony Brook, Feb. 21)

All-Time Record vs. Penn State

UMBC trails, 3-0

1991-92 2009-10 1 42-58



2018	-19 AI	MERI	CA E	ST :	STANDINGS	
Team	Conf.	Pct.	Overall	Pct.	Streak	
Stony Brook	0-0	.000	11-3	.786	+1	
Vermont	0-0	.000	9-4	.692	-1	
UMBC	0-0	.000	7-6	.538	+1	
UMass Lowell	0-0	.000	7-7	.500	+1	
Hartford	0-0	.000	5-8	.385	-1	
Albany	0-0	.000	4-9	.308	+1	
Binghamton	0-0	.000	4-9	.308	+1	
UNH	0-0	.000	2-10	.167	-9	
Maine	0-0	.000	2-11	.154	-2	

through games of Dec. 27, 2018













UMBC AT PENN STATE | SAT., DEC.29 | 1:00 P.M. | |BRYCE JORDAN CENTER | BROADCAST: BTN+ (STEVE JONES, DICK JERARDI)



THE LAST TIME....

A RETRIEVER...

12.3.18 Joe Sherburne (22) vs. Coppin State Scored 20+ Points Scored 30+ Points 12.8.18 K.J. Jackson (31) at Drexel Scored 40+ Points 2.15.92 Derell Thompson at Towson (43)

Recorded a Double-Double 11.10.18 Brandon Horvath (19/11) vs. Shenandoah

Made 5+ Three-Point Field Goals 2.27.18 K.J. Maura (6) at Hartford 12.8.18 K.J. Jackson (13) at Drexel Made 10+ Field Goals Attempted 20+ Field Goals 2.11.18 Jairus Lyles (22) vs. Stony Brook

Made 10+ Free Throws 11.30.18 Brandon Horvath (10/15) at No. Kentucky

Recorded 15+ Rebounds 12.19.16 Lyles (20)/Gerrity (15) vs. Citadel Recorded 20+ Rebounds 12.19.16 Jairus Lyles (20) vs. Citadel Recorded 10+ Assists 11.27.17 K.J. Maura vs. Shenandoah (10) Blocked 5+ Shots 12.19.16 Nolan Gerrity (6) vs. Citadel Recorded 5+ Steals 11.24.18 K.J. Jackson vs. American (6) Played 40+ Minutes 11.24.18 Joe Sherburne (40) vs. American Had a Triple-Double 1-16-95 Marc Lay at Coastal Carolina (12-11-10)

Hit Shot in Final 5 Seconds to Win2.12.14 Quentin Jones v. Albany, 2-12-14 Hit FT in Final 5 Seconds to Win 12.30.10 Justin Fry vs. Niagara (4.4)

UMBC...

Scored 80+ Points 12.21.18 vs. Hood (W, 86-65) Scored 90+ Points 12.8.18 at Drexel (W, 91-76) 2.18.17 vs. UML (W, 108-102) Scored 100+ Points 12.21.18 vs. Hood (W, 86-65) Won by 20+ Points Won by 30+ Points 11.10.18 vs. Shenandoah (93-45) Won 5 Straight Games 2.24.18-3.16.18 (6 Straight) 1.13.16-2.3.16 (7 Straight) Lost 5 Straight Games Won 10 Straight Games 1.2.99-2.4.99 (11 Straight) Lost 10 Straight Games 2.15.14-12.10.14 (14 Straight) Scored Less Than 50 Pts. 11.6.18 at Marquette (42-67) Tallied 20+ Assists 12.21.18 vs. Hood (26)

12.8.18 at Drexel (60.3%, 35/58) Shot 30% or Worse 11.6.18 at Marquette (22.6%, 14/62) Committed 20+ Turnovers 3.29.17 vs. TAMCC (21)

Made 10+ Three Pointers 12.21.18 vs.Hood (21)

Shot 50% or Better

Had 5 Players in Double Figures 12.8.18 at Drexel (Jackson 31, Lamar 15, Sherburne 11, Council 11, Curran 10) 11.30.18 No. Kentucky Had 6 Players in Double Figures 12.2.17 vs. Citadel (Sherburne 16, Maura 21, Lamar 11, Curran 13, Horvath 15, Rosario 11) 12.19.16 Citadel (7 players)

Had 2+ Players with 20+ Points 11.19.17 at Colgate (Lyles 26, Lamar 24)

Had 2 Players with 2x-Doubles 1.8.17 vs. Maine (Lyles 17 pts./10 reb.; Maura 13 pts./11 asts.)

Had 2 Players w/2x-Digit Rebs. 12.19.16 vs. Citadel (Lyles 20, Gerrity 15) 11.16.18 vs. Air Force (77-72, 2ot) Played a Double-Overtime Game 12.11.18 vs. Towson (L, 80-76)

AN OPPONENT PLAYER...

12.21.18 Michael Riley (21), Hood 12.11.18 Brian Fobbs (32), Towson 2.12.00 Steven Howard, St. Francis, N.Y. (40)

11.6.18 Theo John, (11/10) Marquette 12.21.18 Michael Riley (5), Hood

11.24.17 L. Rutledge (10) Nicholls 2.24.18 Jahad Thomas (21) UML

11.10.17 Shake Milton (10/10), SMU 12.11.18 Dennis Tunstall (15), Towson

3.2.16 Jameel Warney, Stony Brook (23) 1.28.17 Jaleen Smith, UNH (10)

11.22.14 Maurice Walker, Minnesota (5)

3.29.17 Jake Kocher, TAMCC (7) 2.11.18 Tanner Leissner (40) UNH

12.3.10 Kemba Walker (24 p/13r/10a) U.Conn

11.24.18 Sam Iorio, American (1.8)

1.8.14 John Puk (0.4 ot) AN OPPONENT...

12.11.18 Towson (L, 80-76, 2ot) 11.19.17 Colgate (L, 93-88) 11.12.17 Arizona (L 103-78)

11.6.18 Marquette (L, 67-42) 2.20.16 Albany (L,83-39)

N/A

N/A N/A

11.10.18 Shenandoah (W, 93-45)

1.21.18 Albany (20)

12.16.18 Fla. Gulf Coast (26/51, 51.0%) 11.10.18 Shenandoah (16/59, 27.1%)

1.27.18 Maine (24) 12.16.18 FGCU (13)

12.17.17 NKU (McDonald 24, Williams 21) 1-28-17 vs. UNH (Camara 23/14, Smith 21/10a) 12-19-15 at Howard (Mangham 17, Mingo 10)

12.11.18 vs. Towson, 80-76, L, 2ot



UMBC EVENT CENTER

Pictured left, construction began in March of 2016 on a \$90-million dollar new home for UMBC Basketball and the Department of Athletics. The facility opened on Feb. 3, 2018. when the Retrievers hosted Vermont. The game drew a UMBC Basketball record crowd of 4,753.

The 172,000 square-foot facility is situated adjacent to both the UMBC Stadium Complex and Retriever Soccer Park. Located on the third floor, the UMBC athletics department moved its administrative and coaches' offices into the facility in March of 2018. In addition, The Retriever Room adorns the third floor and is a 2,100-square foot multi-functional space. It serves as a VIP area for basketball games and also provides a great view of events held at UMBC Stadium.

The Retriever Team Store is located on the concourse, adjacent to the ticket office. It features Retriever apparel and other items, many of which commemorate UMBC's historic win over Virginia in the 2018 NCAA Tournament.



2018-19 MEN'S BASKETBALL

FOLLOW US @UMBCATHLETICS







UMBC AT PENN STATE | SAT., DEC.29 | 1:00 P.M. | |BRYCE JORDAN CENTER | BROADCAST: BTN+ (STEVE JONES, DICK JERARDI)



NOLAN GERRIT



6-10 | 235 | Senior | F/C Cleveland, Ohio **Berea-Midpark**

Gerrity's Career Highs

Points 18 (vs. Maine, 1-8-17) **FGM** 9 vs. Maine, 1-8-17) 3FGM

FTM 7 (vs. Citadel, 12-19-16) 15 (vs. Citadel, 12-19-16) Rebounds 4 (vs. Coppin St., 12-12-17) **Assists Blocks** 6 (vs. Citadel, 12-19-16) 2 at Duquesne (11.30.16) Steals Minutes 33 (vs.Citadel, (12-19-16)

*2 double-doubles

Gerrity's Season Highs

Points FGM 3FGM FTM Rebounds

Assists 1 (vs. Hood, 12-21-18) **Blocks** 1 (vs. Hood, 12-21-18) Steals 1 (vs. NKU, 11-30-18)

Minutes 7 (vs. NKU, 11-30-18) Record-Book Material: Set a UMBC DI mark by hitting all nine field goal attempts in career-best 18-point effort versus Maine on Jan. 8, 2017.

2016-17: Led UMBC and finished fourth in America East in blocked shots (0.7) per game.

2017-18: Started the season opener at SMU... Snared four caroms and tied career mark with two helpers at Arizona... Hit all three field goal attempts versus Central Penn... Scored season-high 8 pts. at Towson (Dec. 9)... Recorded season-high 7 rebounds at Maryland (Dec. 29)... Did not dress vs. UNH due to illness... Corralled season-high 10 caroms in 18 minutes vs. Hartford on Jan. 15... Tied season high of 8 pts. (4/5 fg) and converted season high 4 field goals in 16 minutes vs. UML on Feb. 24.

2018-19: Suffered a leg injury in practice (pre-season) and has not dressed for the first seven games... Made season debut at NKU, playing 6:47, but did not dress at Coppin or Drexel, due to another unrelated ailment.


Gerrity Game-by-Game

Opponent	GS	Min.	FG-A	3FG-A	FT-A	Reb.	Ast.	то	Blk.	Stl.	Pts.
at Marguette	DNP-ini										
Shenandoah	DNP-ini										_
Manhattan	DNP-ini										
vs. Air Force	DNP-ini										_
High Point	DNP-inj										_
So. Dakota	DNP-ini										_
American	DNP-inj										
at No. Kentucky	ĺ	7	0-0	0-0	0-0	0	0	1	0	1	0
at Coppin St.	DNP-ini										
at Drexel	DNP-inj										
Towson	DNP-cd										
FGCU	DNP-cd										
Hood		2	0-0	0-0	0-0	0	1	0	1	0	0
at Penn State											
Centenary											
Maine											
at Hartford											
at UML											_
Binghamton											
Albany											
at Vermont											_
at UNH											
Stony Brook											
<u>Hartford</u>											_
at Maine											_
at Binghamton											
UML											_
Vermont											_
at Albany											
at Stony Brook											_
UNH											_
Totals		9	0-0	0-0	0-0	0	1	1	1	1	0
Avgs.		4.5	.000	.000	.000	0.0	0.5	0.5	0.5	1.0	0.0
AE Totals											_
Avgs.											

Gerrity's Career Stats

Year	GP-GS	Min-Avg.	FG-FGA	Pct. 3	BFG-3FGA	Pct.	FT/FTA	Pct.	Off-Def	Tot.	Avg.	PF	FO	Ast.	TO	Blk.	Stl.	Pts.	Avg.
15-16	19-2	220-11.6	23-43	.535	0-0	.000	14-34	.412	21-21	42	2.2	38	2	2	5	11	1	60	3.2
16-17	33-33	538-16.3	76-126	.603	0-0	.000	19-36	.528	41-97	138	4.2	58	0	18	37	24	10	171	5.2
									41-65										
		9-4.5 1197-13.							0-0 103-183										











UMBC AT PENN STATE | SAT., DEC.29 | 1:00 P.M. | | BRYCE JORDAN CENTER | BROADCAST: BTN+ (STEVE JONES, DICK JERARDI)



34

MAX PORTMANN



6-7 | 220 | Senior| Forward Wichita Falls, Texas Temple College

Portmann's Career High

Points 13 (vs. Centenary, 12.31.17) **FGM** 6 (vs. Centenary, 12.31.17) 3FGM 1, 2x (MR vs. Centenary, 12.31.17) FTM 9 (vs. Central Penn, 11.16.17) Rebounds 4,3x (MR vs. Ce't'nary,12.31.17) **Assists** 2 (at Towson, 12-9-17) **Blocks** 2, 2x (MR at UML, 1-13-18) 1, 3x (MR vs. Army, 12.1.17) Steals Minutes 21, 2x (MR at Colgate, 11.19/17)

Background: Averaged 17.3 points and 7.5 rebounds per game in 2016-17 for a Temple College squad which posted a 24-7 record and averaged 109.0 points per game... Father, Kurt, was a four-year basketball player at Wisconsin, averaging 4.3 points and 3.5 rebounds per game in 118 games for the Badgers from 1986-90.

Accolades: (2017-18) Selected to National College Athlete Honor Society.

2017-18: Appeared in his first Retriever game, scoring four points in 17 minutes in his home state (at SMU)... Posted his first game in double figures, hitting 9-of-10 free throw attempts in an 11-point effort versus Central Penn... Tallied season-best 12 points versus Army and converted all five field goal attempts in the two games at The Citadel... Suffered lower body injury in practice prior to Jan. 28 game vs. Binghamton and did not play again until season finale vs. Kansas State.

2018-19: Has not dressed in first 13 contests due to injury.

Portmann Game-by-Game

Opponent	GS	Min.	FG-A	3FG-A FT-A	Reb.	Ast.	то	Blk.	Stl.	Pts.
at Marguette	DNP-ini									
Shenandoah	DNP-inj									_
Manhattan	DNP-ini									
vs. Air Force	DNP-inj									
High Point	_DNP-inj								_	
So. Dakota	DNP-inj									
American	DNP-inj									
at No. Kentucky	DNP-inj									
at Coppin St.	DNP-inj									_
at Drexel	DNP-inj									
Towson	DNP-inj									
FGCU	DNP-inj									_
Hood	DNP-inj									_
at Penn State										
Centenary										_
Maine										_
at Hartford										
at UML										_
Binghamton										_
Albany										_
at Vermont										_
at UNH										_
Stony Brook										
<u>Hartford</u>										_
at Maine										_
at Binghamton										
UML										_
Vermont										_
at Albany										_
at Stony Brook										_
UNH										_
<u>Totals</u>										_
Avgs.										_
AE Totals										_
Avgs.										_

Portmann's Career stats

<u>Year</u>	GP-GS	<u>Min-Avg.</u>	FG-FGA	Pct. 3	BFG-3FGA	Pct.	FT/FTA_	Pct.	Off-Def	Tot.	Avg.	PF	_FO_	Ast.	TO	Blk.	Stl.	Pts.	Avg.
<u>17-18</u>	21-0	229-10.9	33-68	.485	2-5	.400	18-28	.692	18-21	39	1.9	39	0	3	16	7	3	86	4.1













UMBC AT PENN STATE | SAT., DEC.29 | 1:00 P.M. | | BRYCE JORDAN CENTER | BROADCAST: BTN+ (STEVE JONES, DICK JERARDI)



0

ISAIAH ROGERS



6-2 | 190 | Sr. | Guard West Orange, N.J. Jonathan Dayton

Rogers' Career Highs

 Points
 5 (vs. Hood, 12-21-18)

 FGM
 2 (vs. Hood, 12-21-18)

 3FGM
 1 (vs. Hood, 12-21-18)

 FTM

Rebounds 1 (vs. Kansas State, 3-18-18)

Assists Blocks

Steals 1 (vs. Shenandoah, 11-10-18)
Minutes 3 (vs. Shenandoah, 11-10-18)

2017-18: Added to the team roster after the first semester and competed in three games during the campaign... Scored his first collegiate basket - ironically accounting for UMBC's final two points in an historic season - just before the final buzzer of the NCAA Third Round game versus Kansas State.

2018-19: Saw action in the first three contests, playing career-high 3 minutes vs. Shenandoah... Scored a quick, career-high 5 points in 1:43 of playing time vs. Hood... Converted his first career trey.

Rogers Game-by-Game

Opponent	GS	Min.	FG-A	3FG-A	FT-A	Reb.	Ast.	то	Blk.	Stl.	Pts.
at Marquette		1	0-0	0-0	0-0	0	0	0	0	0	0
Shenandoah		3	0-1	0-1	0-0	0	0	1	0	1	0
Manhattan		0+	0-0	0-0	0-0	0	0	0	0	0	0
vs. Air Force		DNP-co									
High Point		DNP-co									
So. Dakota		DNP-co							_		
<u>American</u>		DNP-co									
at No. Kentucky		DNP-co									
at Coppin St.		DNP-co									_
at Drexel		DNP-co									
Towson		DNP-co								_	
FGCU		DNP-co									_
Hood		2	2-3	1-2	0-0	0	0	0	0	0	<u>5</u>
at Penn State											_
Centenary											_
Maine											_
at Hartford											
at UML											_
<u>Binghamton</u>											_
Albany											
at Vermont											_
at UNH											_
Stony Brook											
<u>Hartford</u>											_
at Maine											
at Binghamton											_
UML											_
Vermont											
at Albany											
at Stony Brook											_
UNH											
Totals		6	2-4	1-3	0-0	0	0	1	0	1	5
Avgs.		1.5	.500	.333	.000	0.0	0.0	0.3	0.0	0.3	1.3
AE Totals											_
Avgs.											_

Rogers' Career Stats

Year	GP-GS	Min-Avg.	FG-FGA	Pct. 3	FG-3FGA	Pct.	FT/FTA	Pct.	Off-Def	Tot.	Avg.	PF_	FO	Ast.	TO	Blk.	Stl.	Pts.	Avg.
17-18	3-0	1-0.3	1-2	.500	0-0	.000	0/0	.000	1-0	1	0.3	0	0	0	0	0	0	2	0.7
18-19	4-0	6-1.5	2-4	.500	1-3	.333	0/0	.000	0-0	0	0.0	0	0	0	1	0	1	5	1.3
Totals	7-0	7-1.0	3-6	.500	1-3	.333	0/0	.000	0-0	1	0.1	0	0	0	1	0	1	7	1.0













UMBC AT PENN STATE | SAT., DEC.29 | 1:00 P.M. | |BRYCE JORDAN CENTER | BROADCAST: BTN+ (STEVE JONES, DICK JERARDI)



JOE SHERBURNE



6-6 | 220 | Grad. | F Whitefish Bay, Wisc. **Whitefish Bay**

Sherburne's Career Highs

Points 28 (at Mt. St. Mary's, 12-7-16) **FGM** 10 (at Binghamton, 2-8-18) 3FGM 6, 2x (MR at Mt. Mary's, 12-7-16) FTM 8 (vs. Citadel, 12-19-16) Rebounds 12 (at Maine, 2.6.16) **Assists** 7 (vs. American, 11.24.18) **Blocks** 2 (vs. Mt. St. Mary's, 12.12.15) 5 (at Stony Brook, 1-31-18) Steals Minutes 46 vs. Towson, 12-11-18) *3 double-doubles

Sherburne's Season Highs

Points 24 (vs. Air Force, 11-16-18) FGM 9 (vs. Air Force, 11-16-18) 3FGM 4, 3x (MR vs. FGCU, 12-16-18) FTM 4 (at Coppin St., 12-3-18) 9 (vs. Hood, 12-21-18) Rebounds **Assists** 7 (vs. American, 11.24.18) Blocks Steals 3, 2x (MR vs. FGCU, 12-16-18) Minutes 46 (vs. Towson, 12-11-18)

Entering Senior Year: Actually, will be competing as a graduate student, studying data science at UMBC... Has competed in all 115 games that UMBC has tipped off for in three-plus seasons - now ninth on UMBC's all-time list... Now fourth (passed three players in career-high 46 minutes vs. Towson) in alltime minutes played (3,488).

Accolades: (2015-16) Named to America East All-Rookie Team... (2016-17) Selected to Academic All-District 2 First Team (CoSIDA) and 2017 America East All-Academic Team... (2017-18) Selected to Academic All-District 2 First Team (CoSIDA), America East All-Academic Team in back-to-back years and earned his undergraduate degree with a 4.0 grade-point average in financial economics... First player in league and UMBC men's basketball history to be named to the 2017-18 Academic All America® Division I Men's Basketball First Team... Named an America East Presidential Scholar, one of seven Retrievers to earn that distinction.

Record-Book Material: Placed second for UMBC sophomores with 68 treys... His season mark of 45.0 percent from long range in 17-18 is the third-best single season mark in school history... Became the 21st Retriever and tenth third-year player to reach 1,000 career points (vs. Albany, 2/18) and has now moved into 11th position with 1,273 points... The second player in school history (Terence Ward, '97-2001) to convert 60+ treys in his first 3 seasons... Became the seventh Retriever to convert 200 career treys and moved in 5th place with 235 treys ... His personal best total of 77 in 2017-18 is the ninth-best single season mark in school history and the third most for any Retriever junior... Among current active NCAA DI players, is tied for 20th in games played and 21st in treys made... Needs 22 rebounds and 4 assists to become 3rd UMBC DI player (6th all-time) to record 1,000 points, 500 caroms and 200 assists.

2017-18 Highlights: Scored 14 points, including the first six of the second half to give the Retrievers the lead for good, in NCAA Tournament victory over Virginia... UMBC went 21-1 when he scored in double figures, 4-10 when he did not... Finished fourth in AE in 3-pt. field goal percentage (41.2), fourth in assist-to-turnover ratio (2.1), sixth with 2.1 treys made per game and ninth in field goal percentage (45.3).

2018-19: Played in front of dozens of family members and friends in the opener at Marguette, about 10 minutes from his home in Whitefish Bay... . Scored season-high 24 points in double OT win over Air Force... Made 100th career start vs. South Dakota... Made all 8 FG attempts from inside the arc (0/2 from 3) in 18-point effort at NKU... Scored 22 pts. (7/9 fg, 4/5 3pt. FG, 4/4 ft) in win at Coppin State... Now third in assist-to-turnover ratio (2.1) in America East and fourth in field goal percentage (53.0%), and minutes per game (35.8, 39th nationally).

Sherburne Game-by-Game


Opponent	GS	Min.	FG-A	3FG-A	FT-A	Reb.	Ast.	то	Blk.	Stl.	Pts.
at Marquette	1	32	3-8	2-4	0-0	4	2	2	0	0	8
Shenandoah	1	24	7-10	2-3	0-0	4	3	1	0	1	<u>8</u> 16
Manhattan	1	32	5-11	2-5	1-2	5	4	2	0	1	13 24 9 7
vs. Air Force	1	43	9-14	4-7	2-2	2	1	2	0	0	24
High Point	_1	36	3-8_	3-5	0-0	1	4	0	0	0	9
So. Dakota	1	32	2-6	1-3	2-2	5	2	2	0	0	
American	_1	40	5-13	1-4	0-0	6		2	0	2	11
at No. Kentucky	_1	37	8-10	0-2	2-2	5	1	1	0	0	18 22
at Coppin St.	1	38	7-9	4-5	4-4	5	4	1	0	0	22
<u>at Drexel</u>	_1	31	5-9	1-2	0-0	4	2	3	0	3	11
Towson	_1	46	6-13	2-6	0-0	5	6	2	0	1	14
FGCU	1	37	5-13	4-8	0-0	1	0	1	0	3	14
<u>Hood</u>	1	35	6-10	3-6	0-0	9	6	<u>1</u>	0	0	15
at Penn State											_
Centenary											_
<u>Maine</u>											_
at Hartford											_
at UML											
Binghamton											_
Albany											_
at Vermont											_
at UNH											_
Stony Brook											_
<u>Hartford</u>											_
at Maine											_
at Binghamton											_
UML .											_
Vermont											_
at Albany											_
at Stony Brook											_
UNH Totals	13	463	71-134	20.60	11 12	F.6	42	20	_	11	_100
	13	463 35.6		29-60 .483	.917	56 4.3	42 3.2	20 1.6	0.0	11 0.9	182
Avgs.		33.0	.530	.465	.91/	4.5	5.2	1.0	0.0	0.9	14.0
<u>AE Totals</u>											_

Sherburne's Career Stats

GP-GS	Min-Avg.	FG-FGA	Pct. 3FG-3FGA	Pct.	FT/FTA	Pct.	Off-Def	Tot.	Avg.	PF	FO	Ast.	то	Blk.	Stl.	Pts.	Avg.
7 34-33	931-27.4	132-272	.485 68-151	.450	39-44	.886	32-105	137	4.0	75	2	53	38	7	22	371	10.9
	6 32-32 7 34-33 8 36-29 9 13-13	6 32-32 1026-32.1 7 34-33 931-27.4 8 36-29 1066-29.6 9 13-13 463-35.6	6 32-32 1026-32.1 120-284 7 34-33 931-27.4 132-272 8 36-29 1066-29.6 144-318 9 13-13 463-35.6 71-134	6 32-32 1026-32.1 120-284 .423 61-176 7 34-33 931-27.4 132-272 .485 68-151 8 36-29 1066-29.6 144-318 .453 77-187 9 13-13 463-35.6 71-134 .530 29-60	6 32-32 1026-32.1 120-284 .423 61-176 .347 7 34-33 931-27.4 132-272 .485 68-151 .450 8 36-29 1066-29.6 144-318 .453 77-187 .412 9 13-13 463-35.6 71-134 .530 29-60 .483	6 32-32 1026-32.1 120-284 .423 61-176 .347 35-44 7 34-33 931-27.4 132-272 .485 68-151 .450 39-44 8 36-29 1066-29.6 144-318 .453 77-187 .412 19-29 9 13-13 463-35.6 71-134 .530 29-60 .483 11-12	6 32-32 1026-32.1 120-284 423 61-176 .347 35-44 .795 7 34-33 931-27.4 132-272 485 68-151 .450 39-44 .886 8 36-29 1066-29.6 144-318 .453 77-187 .412 19-29 .655 9 13-13 463-35.6 71-134 .530 29-60 .483 11-12 .917	6 32-32 1026-32.1 120-284 .423 61-176 .347 35-44 .795 31-113 7 34-33 931-27.4 132-272 .485 68-151 .450 39-44 .886 32-105 8 36-29 1066-29.6 144-318 .453 77-187 .412 19-29 .655 28-113 9 13-13 463-35.6 71-134 .530 29-60 .483 11-12 .917 21-35	6 32-32 1026-32.1 120-284 .423 61-176 .347 35-44 .795 31-113 144 7 34-33 931-27.4 132-272 .485 68-151 .450 39-44 .886 32-105 137 8 36-29 1066-29.6 144-318 .453 77-187 .412 19-29 .655 28-113 141 9 13-13 463-35.6 71-134 .530 29-60 .483 11-12 .917 21-35 56	6 32-32 1026-32.1 120-284 .423 61-176 .347 35-44 .795 31-113 144 4.5 7 34-33 931-27.4 132-272 .485 68-151 .450 39-44 .886 32-105 137 4.0 8 36-29 1066-29.6 144-318 .453 77-187 .412 19-29 .655 28-113 141 3.9 9 13-13 463-35.6 71-134 .530 29-60 .483 11-12 .917 21-35 56 4.3	6 32-32 1026-32.1 120-284 .423 61-176 .347 35-44 .795 31-113 144 4.5 74 7 34-33 931-27.4 132-272 .485 68-151 .450 39-44 .886 32-105 137 4.0 75 8 36-29 1066-29.6 144-318 .453 77-187 .412 19-29 .655 28-113 141 3.9 71 9 13-13 463-35.6 71-134 .530 29-60 .483 11-12 .917 21-35 56 4.3 27	6 32-32 1026-32.1 120-284 .423 61-176 .347 35-44 .795 31-113 144 4.5 74 3 7 34-33 931-27.4 132-272 .485 68-151 .450 39-44 .886 32-105 137 4.0 75 2 8 36-29 1066-29.6 144-318 .453 77-187 .412 19-29 .655 28-113 141 3.9 71 0 9 13-13 463-35.6 71-134 .530 29-60 .483 11-12 .917 21-35 56 4.3 27 0	6 32-32 1026-32.1 120-284 .423 61-176 .347 35-44 .795 31-113 144 4.5 74 3 34 7 34-33 931-27.4 132-272 .485 68-151 .450 39-44 .886 32-105 137 4.0 75 2 53 8 36-29 1066-29.6 144-318 .453 77-187 .412 19-29 .655 28-113 141 3.9 71 0 67 9 13-13 463-35.6 71-134 .530 29-60 .483 11-12 .917 21-35 56 4.3 27 0 42	6 32-32 1026-32.1 120-284 .423 61-176 .347 35-44 .795 31-113 144 4.5 74 3 34 34 7 34-33 931-27.4 132-272 .485 68-151 .450 39-44 .886 32-105 137 4.0 75 2 53 38 8 36-29 1066-29.6 144-318 .453 77-187 .412 19-29 .655 28-113 141 3.9 71 0 67 32 9 13-13 463-35.6 71-134 .530 29-60 .483 11-12 .917 21-35 56 4.3 27 0 42 20	6 32-32 1026-32.1 120-284 .423 61-176 .347 35-44 .795 31-113 144 4.5 74 3 34 34 5 7 34-33 931-27.4 132-272 .485 68-151 .450 39-44 .886 32-105 137 4.0 75 2 53 38 7 8 36-29 1066-29.6 144-318 .453 77-187 .412 19-29 .655 28-113 141 3.9 71 0 67 32 10 9 13-13 463-35.6 71-134 .530 29-60 .483 11-12 .917 21-35 56 4.3 27 0 42 20 0	6 32-32 1026-32.1 120-284 .423 61-176 .347 35-44 .795 31-113 144 4.5 74 3 34 34 5 37 7 34-33 931-27.4 132-272 .485 68-151 .450 39-44 .886 32-105 137 4.0 75 2 53 38 7 22 8 36-29 1066-29.6 144-318 .453 77-187 .412 19-29 .655 28-113 141 3.9 71 0 67 32 10 30 9 13-13 463-35.6 71-134 .530 29-60 .483 11-12 .917 21-35 56 4.3 27 0 42 20 0 11	GP-GS Min-Avg. FG-FGA Pct. 3FG-3FGA Pct. FT/FTA Pct. Off-Def Tot. Avg. PF FO Ast. TO Bik. Stl. Pts. 10 1 1 1 1 1 1 1 1 1 1 1 1 1 1 1 1 1 1











UMBC AT PENN STATE | SAT., DEC.29 | 1:00 P.M. | | BRYCE JORDAN CENTER | BROADCAST: BTN+ (STEVE JONES, DICK JERARDI)



21

SAM SCHWIETZ



6-9 | 225 | R-Junior | F/C Frisco, Texas Johnson Ferry Christian Acad. (Ga.)

Schwietz's Career Highs

Points 8 (at Albany, 1.6.16) **FGM** 4 (at Albany, 1.6.16) 3FGM FTM 3 (at Towson, 12.23.15) Rebounds 12 (vs. Hood, 12-21-18) **Assists** 2, 3x MR (vs. Hood, 12-21-18) 4, 2x (MR at Albany, 2-15-17) **Blocks** 2, 3x (MR at NKU, 11.30.18) Steals Minutes 28 (at Albany, 1.6.16)

Schwietz's Season Highs

Points 7 (vs. Hood, 12-21-18) **FGM** 3 (vs. Hood, 12-21-18) 3FGM 2 (vs. High Point, 11-17-18) FTM Rebounds 12 (vs. Hood, 12-21-18) **Assists** 2, 3x (MR vs. Hood, 12-21-18) **Blocks** 1, 4x (MR vs. Hood, 12-21-18) 2 (vs. NKU, 11-30-18) Steals Minutes 17 (at Coppin St., 12-3-18)

2016-17: Came on strong during the second half of the season, playing double-figure minutes in 11 of the final 16 games... Finished third in league games with 1.1 blocked shots per outing.

2017-18: Did not compete due to injury suffered in the pre-season... Underwent successful season-ending ankle surgery in late December and was granted a medical red-shirt season... Brother Jack joined him at UMBC on the squad for the fall 2018 semester.

2018-19: After a year lay-off, has competed in a reserve role in the first eight contests, snaring 5 caroms in 9:29 vs. Shenandoah... Hit both FG attempts in 4-point effort at NKU... Played seasonhigh 17 minutes at Coppin St... Amassed career-high 12 caroms in just 14:22 of playing time vs. Hood... Seven boards were off offensive glass and scored season-best 7 points.

Schwietz Game-by-Game

Opponent	GS	Min.	FG-A	3FG-A	FT-A	Reb.	Ast.	то	Blk.	Stl.	Pts.
at Marquette		11	0-1	0-0	0-0	2	0	0	0	0	0
Shenandoah		9	1-1	0-0	1-2	5	2	2	0	1	<u>0</u> 3
Manhattan		10	0-0	0-0	0-0	3	1	0	0	0	0
vs. Air Force		6	0-0	0-0	0-0	1	0	1	0	0	0
High Point		16	1-1_	0-0	2-4	3	0	2	0	0	4
So. Dakota		10	0-1	0-0	0-0	5	0	0	11	0	0
American		7	0-0	0-0	0-0	0	0	1	0	0	0
at No. Kentucky		11	2-2	0-0	0-0	1	0	0	0	2	4
at Coppin St.		17	0-0	0-0	0-0	5	2	0	11	0	0
at Drexel		15	0-0	0-0	0-0	0	0	0	1	1	2
Towson		4	1-1	0-0	0-0	1	0	0	0	1	
FGCU		12	0-0	0-0	0-0	0	0	1	0	0	0
Hood		14	3-3	0-0	1-3	12	2	0	1	1	7
at Penn State											_
Centenary											_
Maine											_
at Hartford											_
at UML											_
Binghamton											_
Albany											_
at Vermont											_
at UNH											_
Stony Brook											_
Hartford											_
at Maine											_
at Binghamton											_
UML											_
Vermont											_
at Albany											_
at Stony Brook											_
UNH											_
Totals		141	8-10	0-0	4-9	38	7	4	4	6	20
Avgs.		10.8	80.0	00.0	44.4	2.9	0.5	0.3	0.3	0.4	1.5
AE Totals											
Avgs.											

Schwietz's Career stats

<u>Year</u>	GP-GS	Min-Avg.	FG-FGA	Pct. 3	FG-3FGA	Pct.	FT/FTA	Pct.	Off-Def	Tot.	Avg.	PF_	<u> FO</u>	Ast.	<u></u>	Blk.	Stl.	Pts.	Avg.
15-16	27-9	248-9.2	18-34	.529	0-0	.000	8-26	.308	22-21	43	1.7	57	4	3	12	15	7	44	1.6
16-17	20-0	207-10.4	19-30	.633	.0-0	000	2-6	.333	20-34	54	2.7	36	0	5	5	14	4	40	2.0
18-19	13-0	141-10.8	8-10	.800	0-0	.000	4-9	.444	16-22	38	2.9	26	0	7	4	4	6	20	1.5
Total	60-9	5969.9	45-73	.616	0-0	.000	14-41	.341	58-77	135	2.3	119	4	15	21	33	17	104	1.7











UMBC AT PENN STATE | SAT., DEC.29 | 1:00 P.M. | | BRYCE JORDAN CENTER | BROADCAST: BTN+ (STEVE JONES, DICK JERARDI)



22

RICKY COUNCIL II



6-5 | 210 | Junior | Guard Durham, N.C. Moravian/Providence

Council's Career Highs

Points 14 (at Coppin St., 12-3-18) 5 (at Coppin St., 12-3-18) **FGM** 3FGM 4 (at Coppin St., 12-3-18) FTM 3 (vs. DePaul, 2.27.16) Rebounds 5 (at Coppin St., 12-3-18) Assists 1, 3x (MR at Coppin St., 12-3-18) Blocks 2, 2x, MR 3 (vs. Shen., 11-10-18) Steals 2 (at NKU, 11-30-18) Minutes 29 (at Coppin St., 12-3-18)

Council's Season Highs

Points 14 (at Coppin St., 12-3-18) **FGM** 5 (at Coppin St., 12-3-18) 3FGM 4 (at Coppin St., 12-3-18) FTM 2 (vs. So. Dakota, 11-19-18) Rebounds 5 (at Coppin St., 12-3-18) 1, 3x (MR at Coppin St., 12-3-18) **Assists Blocks** 2 (vs. Shenandoah, 11-10-18) Steals 2 (at NKU, 11-30-18) Minutes 29 (at Coppin St., 12-3-18) **Background:** Led Moravian Prep to a 38-7 record in 2015... Averaged 28.3 points per game while shooting over 45 percent from beyond the arc... Named Conference Player of the Year, First Team All-State, and District Player of the Year in 2014... Ranked the eighth- best prospect in North Carolina by Max Preps... Transferred to UMBC because of "amazing opportunity from a great coaching staff and a beautiful campus."

Collegiate: Matriculated at UMBC in 2017-18, but did not compete, due to NCAA transfer rules. Competed in 19 games at Providence, 14 as a freshman and five in his sophomore campaign.

2018-19: After playing just 66 minutes of college basketball since 2015-16, has started the first nine games... Scored in double figures for first time in his career with 10 points vs. South Dakota... Posted career highs in points (14), treys (4) rebounds (5) and minutes (29) in win at Coppin State... Scored 11 second half points (3-for-3 from 3) to key rally... Hit all 3 attempts from long range at Drexel and connected on six in a row in those two games... 68 of his 77 field goal attempts on the year are from behind the arc.

Council Game-by-Game

Opponent	GS	Min.	FG-A	3FG-A	FT-A	Reb.	Ast.	то	Blk.	Stl.	Pts.
at Marguette	1	11	0-4	0-3	0-0	0	0	0	0	0	0
Shenandoah	1	14	3-5	2-4	1-1	0	0	0	0	0	9
Manhattan	1	15	3-8	3-7	0-0	3	0	0	0	0	9
vs. Air Force	1	13	1-5	1-5	0-0	1	0	1	0	0	3
High Point	1	13	1-3_	1-3	0-0	1	0	0	0	0	3
So. Dakota	1	24	3-6	2-6	2-2	1	1	1	1	0	10
American	1	12	2-5	2-4	0-0	1	0	0	0	0	6
at No. Kentucky	1	11	0-3	0-3	0-0	0	1	1	0	2	0
at Coppin St.	1	29	5-7	4-6	0-0	5	1	0	0	0	14
at Drexel	1	15	4-4	3-3	0-0	0	0	1	0	0	11
Towson	1	16	2-5	2-5	0-0	2	1	0	0	1	6
FGCU	1	15	2-8	2-7	2-2	3	0	1	0	0	6
Hood	1	18	2-12	2-12	0-0	1	0	1	1	1	6
at Penn State											
Centenary											
Maine											
at Hartford											
at UML											_
Binghamton											
Albany											_
at Vermont											_
at UNH											_
Stony Brook											_
<u>Hartford</u>											_
at Maine											_
at Binghamton											_
UML											_
Vermont											_
at Albany											_
at Stony Brook											_
UNH											_
Totals	13	208	28-77	24-68		18	4	6	4	4	85
Avgs.		16.0	36.4	35.3	100.0	1.4	0.3	0.5	0.3	0.3	6.5
AE Totals											_
Avgs.											_

Council's Career Stats

Year	GP-GS	Min-Ava.	FG-FGA	Pct.	3FG-3FGA	Pct.	FT/FTA	Pct.	Off-Def	Tot.	Ava.	PF	FO	Ast.	TO	Blk.	Stl.	Pts.	Ava
		_			3-18						_								_
					1-6														
18-19	13-13	208-16.0	28-77	.364	24-68	.353	3-3	1.000	5-13	18	1.4	9	0	4	6	4	4	85	6.5
					28-92														









UMBC AT PENN STATE | SAT., DEC.29 | 1:00 P.M. | | BRYCE JORDAN CENTER | BROADCAST: BTN+ (STEVE JONES, DICK JERARDI)



23

MAX CURRAN



6-9 | 205 | Junior | Forward Hooksett, N.H. Pembroke Academy

Curran's Career Highs

Points 21 (vs. Central Penn, 11.16.17) 8 (vs. American, 11.24.18) **FGM** 3FGM 4 (vs. Central Penn, 11.16.17) FTM 8 (vs. Air Force, 11-16-18) Rebounds 11 (at Citadel, 12-2-17) **Assists** 2 (vs. DSU, 11-16-16) Blocks 2, 4x (MR vs. Am'rican, 11-24-18) Steals 3 (at Navy, 11-23-16) Minutes 38 (vs. Air Force, 11-16-18)

*3 double-doubles

Curran's Season High

Points 20 (vs. American, 11.24.18) **FGM** 8 (vs. American, 11.24.18) 3FGM 2, 2x (MR at Drexel, 12.8.18) FTM 8 (vs. Air Force, 11-16-18) Rebounds 9 (vs. Shenandoah, 11-10-18) **Assists** 2 (vs. Manhattan, 11-12-18) **Blocks** 2 (vs. American, 11.24.18) Steals 2 (vs. Manhattan, 11-12-18) Minutes 27 vs. Manhattan, 11.12.18 **2017-18:** Earned his first collegiate start in the opener at SMU, grabbing four rebounds. .. Smashed career highs in points (21), caroms (10) and treys (4) and posted his first career doubledouble in the victory over Central Penn (Nov. 16)... Recorded the blocked shot which gave UMBC the final possession -leading to Jairus Lyles GWG shot in AE Championship game at Vermont.

2018-19: Has started the first 12 contests... Recorded third double-double with 16 points (career-high 8 fg) and 10 caroms in career-best 38 minutes vs. Air Force... Hit a career-best 8 field goals and scored a season-high 20 points (1 point shy of career high) vs. American... Suffered hand injury early in game vs. FGCU... Did not dress vs. Hood.

Curran Game-by-Game

Opponent	GS	Min.	FG-A	3FG-A	FT-A	Reb.	Ast.	то	Blk.	Stl.	Pts.
at Marquette	1	24	2-8	1-4	2-5	7	0	1	0	0	7
Shenandoah	1	18	6-7	0-0	0-0	9	0	0	0	1	12
Manhattan	1	28	3-6	0-2	1-2	4	2	4	0	2	7
vs. Air Force	1	38	4-5	0-1	8-12	10	1	2	0	1	16
vs. High Point	1	22	4-4	0-0_	2-3	6	0_	3	1	1	10
vs. So. Dakota	1	17	0-2	0-2	0-0	4	0	2	0	0	0
American	1	33	8-14	2-5	2-3	6	0	1	2	0	20
at No. Kentucky	1	22	1-5	0-3	2-3	8	0	2	1	1	4
at Coppin St.	1	20	1-5	0-3	0-0	2	1	2	0	0	2
at Drexel	1	16	3-5	2-3	2-2	2	0	0	0	0	10
Towson	1	18	1-5	0-3	0-1	1	0	1	1	1	2
FGCU	1	4	0-1	0-0	0-0	2	0	0	1	1	0
<u>Hood</u>	dnp-inj.										_
at Penn State											_
Centenary											_
Maine											_
at Hartford											_
at UML											_
<u>Binghamton</u>											_
Albany											_
at Vermont											_
at UNH											_
Stony Brook											_
<u>Hartford</u>											_
<u>at Maine</u>											_
at Binghamton											_
UML											_
Vermont											_
at Albany											_
at Stony Brook											_
UNH											_
Totals	12	262	33-67	5-26	19-31	61	4	18	6	8	90
Avgs.		21.8	49.3	19.2	61.3	5.1	0.3	1.7	0.5	0.7	7.5
<u>AE Totals</u>											_
Avgs.											_

Curran's Career Stats

Year	GP-GS	Min-Ava.	FG-FGA	Pct.	3FG-3FGA	Pct.	FT/FTA	Pct.	Off-Def	Tot.	Ava.	PF	FO	Ast.	TO	Blk.	Stl.	Pts.	Ava
		_							7-34		_								_
<u>17-18</u>	28-10	355-12.0	48-110	.436	14-56	.250	19-36	.528	23-62	85	3.0	54	1	8	17	8	2	129	4.6
18-19	12-12	262-21.8	33-67	.493	5-26	.192	19-31	.613	17-44	61	5.1	37	0	4	18	6	7	90	7.5
Totals	62-22	768-12.4	99-214	.463	23-98	.235	52-82	.634	47-140	187	3.0	115	1	15	48	25	14	283	4.6











^{*1} double-double



UMBC AT PENN STATE | SAT., DEC.29 | 1:00 P.M. | |BRYCE JORDAN CENTER | BROADCAST: BTN+ (STEVE JONES, DICK JERARDI)



K.J. JACKSON



6-2 | 180 | Junior | Guard Houston, Texas **Temple College**

Jackson's Season Highs

31 (at Drexel, 12-8-18) **Points** FGM 13 (at Drexel, 12-8-18) 3FGM 4 (vs. Manhattan, 11-12-18) FTM 5, 2x (MR vs. So. Dakota. 11-19-18) 7 (vs. Manhattan, 11-12-18) Rebounds **Assists** 9 (vs. American, 11.24.18) **Blocks** 2 (vs. Hood, 12-21-18) Steals 6 (vs. American, 11.24.18) Minutes 42 (vs. Air Force, 11-16-18)

Background: Scored the most points in a single season (801, 2017-18) and in Temple College (Texas) school history (1,404) in two junior college campaigns... Finished third in the nation in scoring a season ago, averaging 25.8 points per game for the Leopards... Earned First Team All-Region V and All-Northern Texas Junior College Athletic Conference honors... The Texas junior college Player of the Year, leading the Leopards to a 23-8 record... Full name is Kaelin Jackson.

2018-19: Has started the first three games of his collegiate career... Posted a solid line of 10p-6r-6a in just 21 minutes vs. Shenandoah... Became the first Retriever to score 20 in 2018-19, hitting that mark vs. Manhattan... Swished his first four treys of the night and added team highs of 7 caroms and helpers... Misfired on 16 consecutive trey attempts, until knocking down a pair at NKU... Recorded 16 steals in a four-game stretch, capped by a 6-steal effort vs. American... Added 9 assists vs. the Eagles... Currently ranked 43rd in the nation with 2.15 thefts per game and 25th with 28 total steals... His 27 second-half points is the most-ever by a Retriever in one half of play... Jay Greene (vs. UNH, Feb. 10, 2009) and Derell Thompson (at Towson, Feb. 15, 1992) each had 25 points in a half... His 13 field goals made at Drexel is tied for ninth-most in a game on UMBC's all-time list - the most recent entry was Will Darley (13/16), who netted 38 vs. UML on Feb. 18, 2017... Second in AE in both steals and assists (4.3) per game.

Jackson Game-by-Game

Opponent	GS	Min.	FG-A	3FG-A	FT-A	Reb.	Ast.	то	Blk.	Stl.	Pts.
at Marquette	1	27	1-9	1-2	4-4	3	2	2	0	0	7
Shenandoah	1	21	4-7	2-4	0-2	6	6	2	0	2	10
Manhattan	1	36	7-10	4-7	2-2	7	7	5	0	0	20
vs. Air Force	1	42	3-12	0-5	5-10	2	4	3	0	4	11
vs. High Point		34	2-9	0-3	4-8	1	5	3	0	2	8
So. Dakota	1	24	1-9	0-2	5-8	1	2	4	1	4	7
4American	1	36	1-10	0-3	4-4	5	9	4	1	6	6
at No. Kentucky	1	29	2-7	2-4	1-2	3	0	4	0	1	7
at Coppin St.	1	32	3-8	1-5	1-3	5	5	5	0	4	8
at Drexel	1	28	13-17	2-5	3-3	4	3	4	0	2	31
Towson	1	44	5-15	1-7	6-8	5	4	5	0	2	17
FGCU	1	29	6-13	0-3	0-0	1	5	3	0	1	12
Hood	1	27	4-12	1-5	1-1	4	5	4	2	0	10
at Penn State											_
Centenary											_
Maine											_
at Hartford											_
at UML											_
<u>Binghamton</u>											_
<u>Albany</u>											_
at Vermont											_
at UNH											_
Stony Brook											_
<u>Hartford</u>											_
at Maine											_
at Binghamton											_
UML											_
Vermont											_
at Albany											_
at Stony Brook											_
UNH											
<u>Totals</u>	12	409	52-138	14-55	36-55	47	57	48	4	28	154
Avgs.		31.5	37.7	25.5	65.5	3.6	4.4	3.7	0.3	2.2	11.8
AE Totals											_
Avgs.											_

Jackson's Career Stats

<u>Year GP-GS Min-Avg.</u>	FG-FGA	Pct. 3	FG-3FGA	Pct.	FT/FTA	Pct.	Off-Def	Tot.	Avg.	PF	FO	Ast.	TO	Blk.	Stl.	Pts.	Avg.
<u>18-19 13-12 409-31.5</u>	52-138	.377	14-55	.255	36/55	.655	7-40	47	3.6	25	0	57	48	4	28	154	11.8













UMBC AT PENN STATE | SAT., DEC.29 | 1:00 P.M. | |BRYCE JORDAN CENTER | BROADCAST: BTN+ (STEVE JONES, DICK JERARDI)





6-5 | 235 | Junior | F Bridgeport, Conn. St. Thomas More

Lamar's Career Highs

Points 24 (at Colgate, 11.19.17) **FGM** 10 (at Colgate, 11.19.17) 3FGM 5 (2x, MR at Vermont, 1-6-18) FTM 7 (at SMU, 11.10.17) Rebs 13 (vs. Coppin St., 12.12.17) Assists 4 (at UML, 1.13.18) **Blocks** 3 (at Va. Tech, 12-28-16) Steals 5 (vs. Manhattan, 11-12-18) 45 (vs. Air Force, 11-16-18) Minutes *5 double-doubles

Lamar's Season Highs

Points 15, 3x (MR vs. Towson, 12-11-18) **FGM** 5, 5x (MR vs. Towson, 12-11-18) 3FGM 4 vs. Towson, 12-11-18) FTM 4 (at Drexel, 12-8-18) Rebounds 11 (vs. Air Force, 11-16-18) Assists 3, 2x (MR vs. American, 11-24-18) 1, 3x (MR at Drexel, 12.8.18) Blocks Steals 5 (vs. Manhattan, 11-12-18) 45 vs. Air Force, 11-16-18 Minutes *1 double-double

amar's Career Stats

Accolades: Selected to the 2016-17 America East All-Rookie Team... Named the team's Most Improved Player in his initial campaign... Named MVP of inaugural Bimini Jam, averaging 11.0 ppg and 7.3 rpg in UMBC tournament title run.

Record Book Material: His 2016-17 total of 14 blocked shots ranked fifth amongst UMBC's all-time freshmen... His 195 rebounds in 2017-18 was the fifth most by a Retriever sophomore and the 66 treys converted is now third-most on that list.

2017-18: Scored in double figures in first 12 games... Finished second in America East in 3-pt. percentage (42.8), seventh in rebounding (team high 5.9 per game) and tied for eighth in treys per game (2.0). Averaged 8.7 ppg and 6.0 rpg in the league championships and hit 5-of-10 from long range... Recorded his fifth double-double of the year and led all players with 10 rebounds (12 points) in NCAA Tournament victory over Virginia.

2018-19: Led UMBC at Marquette and was the lone Retriever in double figures with 11 points... Added a season-high 15 points and posted career high 5 steals vs. Manhattan... Posted fifth career double-double in 2OT win over Aif Force with 10 points and 11 caroms... Suspended from team activities and did not compete at Coppin State on Dec. 3... Returned and tied season-high with 15 points at Drexel... Hit 100th trey of his career and buried a season-high four vs. Towson... Suffered leg injury in practice prior to contest vs. Hood and did not dress for that game.

Lamar Game-by-Game

Opponent	GS	Min.	FG-A	3FG-A	FT-A	Reb.	Ast.	TO	Blk.	Stl.	Pts.
at Marguette	1	34	5-14	1-5	0-0	6	1	2	1	0	11
Shenandoah		20	2-5	1-3	0-0	4	2	3	0	2	5
Manhattan	1	28	5-7	3-4	2-2	3	1	0	0	5	15
vs. Air Force	1	45	4-11	2-6	0-1	11	3	3	0	3	10
vs. High Point		32	4-7	0-1	2-4	5	1	0	0	1	10
vs. So. Dakota	1	36	5-10	1-4	2-4	6	0	3	0	3	<u>13</u>
American	1	36	4-8	3-4	1-3	5	3	1	0	1	12
at No. Kentucky	1	30	1-9	0-4	0-0	4	1	1	1	2	2
at Coppin St.	DNP-cd										_
at Drexel		25	5-10	1-4	4-5	4	1	0	1	1	<u> 15</u>
Towson		40	5-13	4-10	1-3	6	2	0	0	1	<u> 15</u>
FGCU		19	1-7	1-6	0-0	1	1	0	0	1	<u>3</u>
Hood	DNP-inj										_
at Penn State											
Centenary											_
Maine											_
at Hartford											
at UML											_
Binghamton											_
Albany											
at Vermont											_
at UNH											_
Stony Brook											
Hartford											_
<u>at Maine</u>											_
at Binghamton											
UML											_
Vermont											_
at Albany											
at Stony Brook											_
UNH											_
<u>Totals</u>	7	344	41-101	17-51	12-22	55	16	13	3	20	111
Avgs.		31.3	40.6	33.3	54.5	5.0	1.4	1.2	0.3	1.8	10.1
<u>AE Totals</u>											
Avgs.											

Year GP-GS Min-Avg. FG-FGA Pct. 3FG-3FGA FT/FTA Off-Def Tot. TO Pct. Ava Ava. <u>16-17 31-1 454-15.3</u> 53-138 .384 18-63 .290 20-30 30-83 3.6 25 144 4.6 <u>17-18 33-30 921-27.9</u> 116-292 .397 66-155 43-79 38-157 5.9 80 39 38 341 10.3 426 195 17 11-6 344-31.3 41-101 .406 17-51 12-22 10-45 111 10.1 Totals 75-37 1720-22.9 210-531.395 101-269 375 75-131 <u> 369</u> 78-285 170 83 596 **7.9**

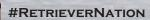














UMBC AT PENN STATE | SAT., DEC.29 | 1:00 P.M. | | BRYCE JORDAN CENTER | BROADCAST: BTN+ (STEVE JONES, DICK JERARDI)



30

DANIEL AKIN



6-9 | 215 | Sophomore | Forward London, England Barking Abbey

Akin's Career Highs

Points 11, 2x (MR vs. UML, 3.3.18) FGM 4, 2x (MR vs. UML, 3.3.18)

3FGM

Minutes

 FTM
 5 (at Maine, 1.10.18)

 Rebounds
 10 (vs. Maine, 1.27.18)

 Assists
 2 (vs. Centenary, 12.31.17)

 Blocks
 2 (vs. UML, 3-3-18)

 Steals
 2, 2x (MR vs. Maine, 1.27.18)

 Minutes
 30 (at Binghamton, 2.8.18)

Akin's Season Highs

Points 7 (vs. Hood, 12-21-18)
FGM 2 (vs. Hood, 12-21-18)
3FGM
FTM 3 (vs. Hood, 12-21-18)
Rebounds 6 (vs. Hood, 12-21-18)
Assists 1 (vs. Hood, 12-21-18)
Blocks
Steals 1 (vs. FGCU, 12.16.18)

24 (vs. FGCU, 12.16.18)

Accolades: Named to 2017-18 America East All-Rookie Team.

2017-18: Earned America East Rookie of the Week honors on Jan. 15 and Jan. 29... Recorded UMBC's first-ever rebound, blocked shot (both on Feb. 3) and dunk (Feb. 21) in the UMBC Event Center... Made 27-of-42 field goal attempts (64.3%) and averaged 5.3 rpg in league play... Scored UMBC's first basket in NCAA Tournament victory over Virginia.

2018-19: Suffered led injury while playing in U-20 European Championships over the summer... Missed the first 11 games, before debuting with 24 minutes played vs. FGCU on Dec. 16... Made first start of the year - replacing an injured Max Curran - and played 22 minutes (7 pts./6 rebs.) vs. Hood.

Akin Game-by-Game

Opponent	GS	Min.	FG-A	3FG-A	A FT-A	Reb.	Ast.	TO	Blk.	Stl.	Pts.
at Marquette	DNP-inj										_
Shenandoah	DNP-inj.										_
<u>Manhattan</u>	DNP-inj.										_
vs. Air Force	DNP-inj.										_
vs. High Point	DNP-inj.										_
vs. So. Dakota	DNP-inj.										_
American	DNP-inj.										_
at No. Kentucky	DNP-inj.										
at Coppin St.	DNP-inj.										_
at Drexel	DNP-inj.										_
Towson	DNP-inj.										
FGCU		24	2-4	0-0	0-0	5	0	1	0	1	4
Hood	1	22	2-2	0-0	3-5	6	1	3	0	0	7
at Penn State											
Centenary											_
Maine											_
at Hartford											
at UML											_
<u>Binghamton</u>											_
Albany											_
at Vermont											_
at UNH											_
Stony Brook											
<u>Hartford</u>											
<u>at Maine</u>											_
at Binghamton											
UML											_
Vermont											_
at Albany											_
at Stony Brook											_
UNH											
<u>Totals</u>	1	46	4-6	0-0	3-5	11	_1	4	0	_1	11
Avgs.		23.0	.667	.000	.600	5.5	0.5	2.0	0.0	0.5	<u>5.5</u>
AE Totals											_
Avgs.											_

Akin's Career Stats

Year	GP-GS	Min-Ava.	FG-FGA	Pct. 3	BFG-3FGA	Pct.	FT/FTA	Pct.	Off-Def	Tot.	Ava.	PF	_FO_	Ast.	<u>TO</u>	Blk.	Stl.	Pts.	Ava.
17-18	36-20	628-17.4	48-74	.649	0-0	.000	30-74	.405	48-73	121	3.4	79	1	12	36	8	12	126	3.5
18-19	2-1	46-23.0	4-6	.667	0-0	.000	3/5	.600	4-7	11	5.5	4	0	_1	4	0	1_	11	5.5
Totals	38-21	674-17.7	52-80	.650	0-0	.000	33-79	.417	52-80	132	3.5	83	1	13	40	8	13	137	3.6













UMBC AT PENN STATE | SAT., DEC.29 | 1:00 P.M. | | BRYCE JORDAN CENTER | BROADCAST: BTN+ (STEVE JONES, DICK JERARDI)



12

BRANDON HORVATH



6-10 | 200 | Sophomore | Forward West River, Md. Southern (Md.)/Kent

Horvath's Career Highs

 Points
 19,3x (MR vs. Hood, 12-21-18)

 FGM
 7,3x (MR vs. Hood, 12-21-18)

 3FGM
 3, 2x (MR vs. Centenary, 12.31.17)

 FTM
 10 (at NKU, 11-30-18)

 Rebounds
 11 (vs. Shen'nd'h, 11-10-18)

 Assists
 3 (vs. Towson, 12.11.18)

 Blocks
 3 (vs. Hood, 12-21-18)

 Steals
 2, 3x (MR vs. So. Dak., 11-19-18)

 Minutes
 38 (vs. Air Force, 11-16-18)

Horvath's Season Highs

Points 19, 3x (MR vs. Hood, 12-11-18) FGM 7,3x (MR vs. Hood, 12-21-18) 3FGM 2,3x (MR vs. Hood, 12-21-18) FTM 10 (at NKU, 11-30-18) Rebounds 11 (vs. Shen'nd'h, 11-10-18) 3 (vs. Towson, 12-11-18) Assists **Blocks** 3 (vs. Hood, 12-21-18) Steals 2, 2x (MR vs. So. Dak., 11-19-18) Minutes 38 (vs. Air Force, 11-16-18) Accolades: Named to All-Tournament Team of the 2018 Bimini Jam.

2017-18: Posted season bests in points (15), rebounds (7) treys (3) and minutes played (23) and was a key player in UMBC's Dec. 2 victory at The Citadel... Earned his first collegiate start vs. Binghamton (Jan. 24) and scored 9 pts. in 16 minutes of playing time... Had missed 8 consecutive treys until burying back-to-back shots to spark second-half rally in win over Albany on Feb. 18.

2018-19: Recorded first career double-double with 19 points and 11 caroms (both career bests) vs. Shenandoah... Competed against his younger brother, Alex, in that contest... Featured on SC Top10 after a thunderous, contested dunk vs. Manhattan... Converted 17-of-25 free throw attempts in games vs. American and No. Kentucky... Made 10 (of 15) at NKU - first Retriever to net 10 since Jairus Lyles did so vs. Norse (10/13) a season ago.... Streak of at least one trey in each game ended at nine when he failed to connect on two attempts at Drexel... Tied career high with 19 points vs. Towson... Scored 19 points for the third time this season vs. Hood and rejected career high 3 Blazer shots... Has already blown by his number of field goals made (45/38) from a year ago... Averaging 14.8 ppg in six home games.

Horvath Game-by-Game

Opponent	GS	Min.	FG-A	3FG-A	FT-A	Reb.	Ast.	то	Blk.	Stl.	Pts.
at Marguette		24	2-8	1-4	2-3	4	0	0	0	0	7
Shenandoah	1	31	7-8	1-2	4-7	11	0	4	0	0	 19
Manhattan		26	3-8	1-2	4-5	6	2	2	0	2	11
vs. Air Force		38	3-9	2-7	3-4	7	1	2	1	1	11
vs. High Point	1	24	4-9	1-3	2-4	7	0	0	0	1	11
vs. So. Dakota		25	2-5	1-3	1-2	6	11	3	0	2	6
American		28	2-5	1-2	7-10	8	0	2	0	0	14
at No. Kentucky		29	3-10	1-4	10-15	5	1	2	0	1	17
at Coppin St.		18	2-10	1-5	1-1	2	0	1	0	1	6
at Drexel		18	1-4	0-2	0-0	3	1	1	1	0	_2
Towson		35	7-13	2-5	3-8	6	3	1	0	1	19
FGCU		14	1-7	0-2	5-6	4	2	1	0	1	
<u>Hood</u>		22	7-12	2-3	3-5	5	2	2	3	1	19
at Penn State											
Centenary											_
Maine											_
at Hartford											_
at UML											_
<u>Binghamton</u>											_
Albany											_
at Vermont											_
at UNH											_
Stony Brook											_
<u>Hartford</u>											_
at Maine											_
at Binghamton											_
UML											_
Vermont											_
at Albany											_
at Stony Brook											_
UNH											_
<u>Totals</u>	2	332	45-110		45-70	74	13	21	5	11	149
Avgs.		25.5	40.9	31.8	64.3	5.7	1.0	1.7	0.4	0.8	11.5
AE Totals											_
Avgs.											_

Horvath's Career Stats

Year	GP-GS	Min-Avg.	FG-FGA	Pct.	3FG-3FGA	Pct.	FT/FTA	Pct.	Off-Def	Tot.	Avg.	PF	FO	Ast.	TO	Blk.	Stl.	Pts.	Avg.
		_			16-55						_								_
18-19	13-2	332-25.5	45-110	.409	14-44	.318	45-70	.646	14-60	74	5.7	26	0	13	21	5	11_	149	11.5
Totals	44-5	648-14.7	83-198	.419	30-99	.303	56-97	.577	31-107	128	2.9	41	0	25	32	10	19	252	5.7



2018-19 MEN'S BASKETBALL





FOLLOW US @UMBCATHLETICS



UMBC AT PENN STATE | SAT., DEC.29 | 1:00 P.M. | | BRYCE JORDAN CENTER | BROADCAST: BTN+ (STEVE JONES, DICK JERARDI)



1



6-2 | 205 | Sophomore | Guard Miami, Fla. Miami Christian

Rosario's Career Highs

Points 13 (at The Citadel, 12.2.17) **FGM** 4 (at The Citadel, 12.2.17) 3FGM 3 (at The Citadel, 12.2.17) FTM 3 (vs. Chicago St., 11-23-17) Rebounds 3 at Marquette, 11.6.18 **Assists** 4 (at The Citadel, 12.2.17) **Blocks** Steals 2 (at Centenary, 12.31.17) Minutes 14 (at The Citadel, 12.2.17)

Rosario's Season Highs

Points 2, 2x (MR vs. Shennd'h, 11-10-18) FGM 1, 2x (MR vs. Shen'nd'h, 11-10-18) 3FGM FTM

Rebounds 3 at Marquette, 11.6.18 Assists 3 (vs. Shenandoah, 11-10-18) Blocks

Steals 1, 2x (MR vs. Shenand'h, 11-10-18) Minutes 12 (vs. Shenandoah, 11-10-18)

Josh Rosario

2017-18: Scored 11 consecutive UMBC points as Retrievers broke the game open in the second half at The Citadel... Finished with season bests in points (13), assists (4), field goals (4), treys (3) and minutes played (14) in the victory... Saw action is seven America East contests.

2018-19: Has competed in the first six games of the season, posting career high 3 caroms at Marquette... Suffered head injury in practice prior to American game and did not dress for three contests before seeing brief action at Drexel.

Rosario Game-by-Game

Opponent	GS	Min.	FG-A	3FG-A	FT-A	Reb.	Ast.	то	Blk.	Stl.	Pts.
at Marquette		10	1-6	0-3	0-0	3	1	1	0	1	2
Shenandoah		12	1-1	0-0	0-0	1	3	1	0	1	2
Manhattan		0+	0-0	0-0	0-0	0	0	0	0	0	0
vs. Air Force		5	0-0	0-0	0-0	0	0	0	0	0	0 0 0
vs. High Point		1	0-0	0-0	0-0	0	0	0	0	0	0
vs. So. Dakota		5	0-0	0-0	0-0	0	0	1	0	0	0
American		DNP-ii									_
at No. Kentucky		DNP-ii									_
at Coppin St.		DNP-ii	nj.								_
at Drexel		0+	0-0	0-0	0-0	0	0	0	0	0	0
Towson		DNP-c	:d								_
FGCU		9	0-1	0-1	0-0	2	0	1	0	0	0
Hood		2	0-0	0-0	0-0	1	0	0	0	0	0
at Penn State											_
Centenary											_
Maine											_
at Hartford											_
at UML											_
<u>Binghamton</u>											_
Albany											_
at Vermont											_
at UNH											_
Stony Brook											_
<u>Hartford</u>											_
<u>at Maine</u>											_
at Binghamton											_
UML											_
Vermont											_
at Albany											_
at Stony Brook											_
UNH											_
<u>Totals</u>		44	2-8	0-4	0-0	7	4	4	0	2	4
Avgs.		4.9	25.0	00.0	00.0	0.8	0.4	0.4	0.0	0.2	0.4
<u>AE Totals</u>											_
Avgs.											_

Rosario's Career Stats

<u>Year</u>	GP-GS	Min-Avg.	FG-FGA	Pct. 3	3FG-3FGA	Pct.	FT/FTA	Pct.	Off-Def	Tot.	Avg.	PF	<u>FO</u>	Ast.	<u>TO</u>	Blk.	Stl.	Pts.	Avg.
17-18	15-0	73-4.6	5-27	.185	3-15	.200	8-11	.727	1-6	7	0.4	6	0	9	10	0	4	21	1.3
18-19	9-0	44-4.9	2-8	.250	0-4	.000	0-0	.000	1-6	7	0.8	8	0	4	4	0	2	4	0.4
Totals	24-0	137-5.7	7-35	.200	3-19	.158	8-11	.727	2-12	14	0.6	14	0	13	14	0	6	25	1.1









UMBC AT PENN STATE | SAT., DEC.29 | 1:00 P.M. | |BRYCE JORDAN CENTER | BROADCAST: BTN+ (STEVE JONES, DICK JERARDI)



R. J. EYTLE-ROCK



6-3 | 225 | Freshman | Guard London, England **Barking Abbey**

Eytle-Rock's Season Highs

Points 12 (at Coppin St., 12-3-18) **FGM** 5 (at Coppin St., 12-3-18) 3FGM 1 (vs. Shenandoah, 11-10-18) FTM 4 (at NKU, 11-30-18) 4 (vs. Towson, 12-11-18) Rebounds 7 (at Drexel, 12-8-18) **Assists Blocks** 1, 3x (MR vs. FGCU, 12-16-18) 2 (at NKU, 11-30-18) Steals Minutes 42 (vs. Towson, 12-11-18)

Background: Has represented Great Britain in multiple FIBA European competitions since 2014... His best effort occurred in 2017, when he averaged 8.7 points and 3.0 assists per game at the U-20 European Championships... Scored a tournament-best 14 points against Lithuania in the summer of 2018... Came from the same Barking Abbey program as UMBC teammate Daniel Akin... Earned EABL First Team honors in 2016-17, when he averaged 10.4 points and 4.3 assists per game... Led team to EABL title and undefeated season... Ranked number one at the inaugural 2016 DENG TOP 50 camp, hosted by Minnesota Timblewolves' forward Luol Deng in London... Spent prep season at The Peddie School (N.J.) in 2017-18... Also played soccer at Reading Academy... Favorite professional teams are NBA's Cleveland Cavaliers and Premier League's Arsenal... Loves watching movies and lists his favorite as The Wolverine... Has a sister, Summer... Son of Ruth Eytle and Rodney Rock.

2018-19: Scored first collegiate points (first FG was a trey) in a 5-point effort vs. Shenandoah... Recorded 6 points, 3 rebounds, 2 assists and a pair of steals in extended second-half minutes at NKU... Got the start in the next game at Coppin State and scored 12 points in 31 minutes of action... Played season-high 36 minutes in second start at Drexel and contributed seven helpers... Has 14 assists and just three turnovers (1.3 tpg projected over 40 minutes per game) in his five

Eytle-Rock Game-by-Game

Opponent	GS	Min.	FG-A	3FG-A	FT-A	Reb.	Ast.	то	Blk.	Stl.	Pts.
at Marquette		2	0-0	0-0	0-0	0	0	0	0	0	0
Shenandoah		18	2-4	1-3	0-0	2	1	0	1	0	<u>0</u> 5
Manhattan		14	0-2	0-1	0-0	0	0	1	1	0	0
vs. Air Force		8	0-2	0-1	0-0	0	1	1	0	1	0
vs. High Point		dnp-c									
vs. High Point		5	0-1	0-1	0-0	0	0	0	0	0	0
American		4	0-0	0-0	0-0	0	0	0	0	0	0
at No. Kentucky		17	1-4	0-1	4-4	3	2	1	0	2	6
at Coppin St.	1	31	5-10	0-4	2-2	2	1	1	0	1	12
at Drexel	1	36	2-4	1-2	1-2	2	7	2	0	1	6
Towson	1	42	0-6	0-3	1-2	4	1	0	0	0	1
FGCU	1	20	1-3	1-1	0-0	2	1	0	1	0	3
<u>Hood</u>	1	26	3-4	1-2	1-1	2	4	0	0	1	8
at Penn State											_
Centenary											_
Maine											_
at Hartford											_
at UML											_
<u>Binghamton</u>											_
Albany											_
at Vermont											_
at UNH											_
Stony Brook											_
<u>Hartford</u>											_
at Maine											_
at Binghamton											_
UML											_
Vermont											_
at Albany											_
at Stony Brook											_
UNH											_
Totals	5	221	14-40	4-19	9-11	17	18	6	3	6	41
Avgs.		18.4	35.0	21.1	81.8	1.4	1.5	0.5	0.3	0.5	3.4
AE Totals											_
Avgs.											_

Eytle-Rock's Career Stats

<u>Year</u>	GP-GS	Min-Avg.	FG-FGA	Pct. 3FG-3FGA	Pct.	FT-FTA	Pct.	Off-Def	Tot.	Avg	PF	_FO_	Ast.	TO	Blk.	<u>_Stl</u>	Pts.	Avg.
<u> 18-19</u>	12-0	221-18.4	14-40	.350 4-19	.211	9-11	.818	2-15	17	1.4	_17_	0	18	6	3	_6_	_41	3.4













UMBC AT PENN STATE | SAT., DEC.29 | 1:00 P.M. | |BRYCE JORDAN CENTER | BROADCAST: BTN+ (STEVE JONES, DICK JERARDI)



José Placer



6-2 | 185 | Freshman | Guard Orlando, Fla. **Master's Academy**

Placer's Season Highs

Points 13 (vs. High Point, 11-17-18) FGM 4 (vs. So. Dakota, 11-19-18) 3FGM 3 (vs. Hood, 12-21-18) FTM 5 (vs. High Point, 11-17-18) Rebounds 4 (vs. So. Dakota, 11-19-18) 5 (vs. Shenandoah, 11-10-18) **Assists** 2 (vs. Hood, 12-21-18) Steals Minutes 29 (vs. Hood, 12-21-18)

Background: Earned Class 4A First Team All-State honors after leading Master's Academy to state championships in the spring of 2018... Scored 28 points in the title game... An Orlando Sentinel All-Area selection in the last two years... Captained Team Puerto Rico in 2018 FIBA U18 Americas Championships... Averaged 11.5 points in the six games as the team finished fourth... Competed in the 2015 U16 Americas Championships and averaged 8.8 points per outing... Considering a major in biology and is interested in attending dental school... Lists favorite professional team as NBA's Orlando Magic and favorite food as pasta a la vodka... Has an older sister, Paola, and younger brother, Eduardo... Son of Yazmin and Carlos Placer, who competed in volleyball at Springfield College.

2018-19: Scored 7 points and added 5 assists (0 miscues) vs. Shenandoah... Broke out with teamhigh 13 points in his first collegiate start, a win over High Point... Posted season highs in treys (3), steals (2) and minutes played (29) vs. Hood.

Placer Game-by-Game

Opponent	GS	Min.	FG-A	3FG-A	FT-A	Reb.	Ast.	то	Blk.	Stl.	Pts.
at Marquette		14	0-3	0-2	0-0	1	2	2	0	0	0
Shenandoah		18	3-7	1-2	0-0	3	5	0	0	1	7
Manhattan		10	0-1	0-1	0-0	0	2	2	0	0	0
vs. Air Force		12	1-4	0-0	0-0	2	1	1	0	0	2
vs. High Point	1	22	3-6_	2-3	5-6	2	2	1	0	0	13
vs. So. Dakota		22	4-10	0-3	1-2	4	0	2	0	0	9
American		4	0-0	0-0	0-0	0	0	1	0	0	0
at No. Kentucky		2	0-1	0-1	2-2	0	0	2	0	0	2
at Coppin St.		15	2-4	1-3	2-2	1	2	0	0	1	7
at Drexel		15	2-5	0-2	1-1	0	0	2	0	0	5
Towson		5	0-1	0-1	0-0	0	0	0	0	0	0
FGCU		19	1-5	0-4	0-0	1	1	0	0	1	2
<u>Hood</u>		29	3-8	3-7	0-0	1	4	1	0	2	9
at Penn State											
Centenary											_
Maine											_
at Hartford											
at UML											_
Binghamton											_
Albany											_
at Vermont											_
at UNH											_
Stony Brook											
Hartford											_
at Maine											_
at Binghamton											
UML											_
Vermont											_
at Albany											
at Stony Brook											_
UNH											_
<u>Totals</u>		186	19-55	7-29	11-13	15	19	14	0	5	56
Avgs.		14.3	34.5	24.1	84.6	1.2	1.4	1.1	0.0	0.4	4.3
AE Totals											_
Avgs.											

Placer's Career stats

Year	GP-GS	Min-Avg.	FG-FGA	Pct. 3	3FG-3FGA	Pct.	FT-FTA_	Pct.	Off-Def	Tot.	Avg.	PF	FO	Ast.	TO	Blk.	Stl.	Pts.	Avg.
18-19	13-1	186-14.3	19-55	.345	7-29	.241	11-13	.846	4-11	15	1.1	19	0	19	14	0	5	56	4.3














UMBC AT PENN STATE | SAT., DEC.29 | 1:00 P.M. | |BRYCE JORDAN CENTER | BROADCAST: BTN+ (STEVE JONES, DICK JERARDI)



JACK SCHWIE



6-5 | 210 | Freshman | Guard Frisco, Texas **Findlay Prep**

J. Schwietz's Season Highs

Points 5 (vs. Shenandoah, 11-10-18) **FGM** 2 (vs. Shenandoah, 11-10-18) 3FGM 1 (vs. Shenandoah, 11-10-18) FTM Rebounds 1, 3x (MR at NKU, 11-30-18) 2 (vs. Shenandoah, 11-10-18) Asts. **Blocks** Steals 1 (vs. Shenandoah, 11-10-18) Minutes 12 (vs. Shenandoah, 11-10-18)

Background: Joins brother Sam at UMBC, becoming the first set of brothers to compete at UMBC since Jeff and Kenny Reynolds suited up together in the 1988-89 season... Howie and Jack Kane, both '79 grads, were the first and only other set of brothers to play for the Retrievers... Averaged 12.0 points per game and shot 55.6 percent from the floor and 45 percent from long distance for Findlay Prep in 2017-18... Posted a seasonhigh 16 points, and added 9 rebounds and 4 assists in tough loss versus Memphis East... Competed with the Oakland Soldiers of the EYBL and team captured the Peach Jam Championship... Named to All-State and All-Region teams when competing for Johnson Ferry Christian Academy (Ga.) in 2015-16...Selected UMBC "because it was a second home to me when I first walked on campus... and I would also get the opportunity to play with my brother..." Lists favorite professional team as the NBA's Los Angeles Lakers... Enjoys cooking and pottery... Son of Mary Houston-Schwietz.

2018-19: Scored his first collegiate points (5) vs. Shenandoah.

J. SCHWIETZ GAME-BY-GAME

Opponent	GS	Min.	FG-A	3FG-A	FT-A	Reb.	Ast.	то	Blk.	Stl.	Pts.
at Marguette		10	0-1	0-1	0-0	1	1	1	0	0	0
Shenandoah		12	2-9	1-6	0-0	1	2	2	0	1	5
Manhattan		0+	0-0	0-0	0-0	0	0	0	0	0	0
vs. Air Force		dnp-co	d								
vs. High Point		dnp-co	d								
vs. So. Dakota		dnp-co	d							_	
American		dnp-co									_
at No. Kentucky		5	0-2	0-1	0-0	1	0	0	0	0	0
at Coppin St.		dnp-co									_
at Drexel		dnp-co									_
Towson		dnp-c									_
FGCU		dnp-co									_
<u>Hood</u>		2	0-0	0-0	0-0	0	11	0	0	0	0
at Penn State											
<u>Centenary</u>											_
Maine											_
at Hartford											_
at UML											_
<u>Binghamton</u>											_
Albany											_
at Vermont											_
at UNH											_
Stony Brook											_
<u>Hartford</u>											_
at Maine											_
at Binghamton											_
UML											_
Vermont											_
at Albany											_
at Stony Brook											_
UNH			2.12	1.0			_			-	
Totals		29	2-12	1-8	0-0	3	4	3	0	1	_5
Avgs.		5.8	16.7	12.5	00.0	0.6	0.8	0.6	0.0	0.2	1.0
AE Totals											_
Avgs.											_

J. Schwietz's Career Stats

<u>Year</u>	GP-GS	Min-Avg.	FG-FGA	Pct. 3	FG-3FGA	Pct.	FT/FTA	Pct.	Off-Def	Tot.	Avg.	PF_	FO	Ast.	TO	Blk.	Stl.	Pts.	Avg.
18-19	5-0	29-5.8	2-12	.167	1-8	.125	0/0	.000	0-2	2	0.7	1	0	4	3	0	_1	5	1.0













UMBC AT PENN STATE | SAT., DEC.29 | 1:00 P.M. | |BRYCE JORDAN CENTER | BROADCAST: BTN+ (STEVE JONES, DICK JERARDI)



GAME 1 - AT MARQUETTE

čikal Bulotal Butano-na LINEIČ at Marquette

By Period

0:35 (25.7)% 4:15 (30.1)% 2-3 (81.7)% 6-27 (18.6)% 2-46 (12.5)% 6-9 (88.7)% 462 (22.67% 848 (21.47% P-12 (89,77%

FORL 18-81 (#1.87%

3PT% 4-17 (20.5)% PT% 7-10 (70)% PMK 11-20(07.0)K 19T% 4-15 (08.7)K FT% 4-6 (08.7)K GE FER 24-60 (47) 371% 5-32 (27) FTS. 11-78-78-80

Jaco	•		Tire!	rt P														
			M	8	F	R	de.		Pe	Ŧ	1		_	_	ă	4	*	- Herritag
MO.		Min.	MA.	MA.	MA.		8	Т	MF	Ð	E	8	ΤΦ			DA.	7	rei FO%
25	CILIFERAN Meta F	22:38	28	14	25	4	3	7	2		7	٥	1		٥	1	-12	371%
8	ANCHONIKA G	26.84	140	142	#	1	2		8	4	7	2	2	•	0	1	-77	FTS
15	OFFICERE LINE OF	55-27	34	24	104	2	2	1	3	1	٠	2	2	•	٥	1	23	
22	COLINCIL Risky G	11:10	04	63	04	<u> </u>	<u> </u>		Б	0	Ь	6	•	П	•		-10	and book
36	LAWAUAN G	34.04	614	14	00	Б	6		1	1	Ħ	1	2	T	1	2	-30	MALE TAN
21	9CHVETZ8mm	16:56	0.1	00	00	1	1	2	2	1	0	0	0	•	0		9	FT%
┰	RCBARIO Jan	(de:50)	14	: 63	: 04	0	8	: 1	2	1	2	-	1	1	a	1	4	GE POX 1
16	PLACER, box	14:10	03	02	00	<u>. 0</u>	1	1	2	0	۰	7	7	₽	0		4	वना%
6	SCHWEIZ.lesk	00:00	01	01	00	0	1	1	1	0	0	1	1	•	0		7	FIS
	EYILE ROCK R.J.	0157	04	00	04	Ō	Ď	1	0	0	٥	a	0	1	4		4	
12	HCRATH Brandon	2428	28	14	23	! D	4	14	2	2	7	•		ī	ā	1	-11	
	NOGERO beign	01:02	00	0.0	00	Ö	0		1	0	0	ò	ū	i	ò		4	
Tien			<u> </u>	<u> </u>	Ė	B	2	ij	Ė	ŕ	ю	Ė	1	Ė	ŕ	Ť	m	
74			14/12	025	0.12	18	25		10	10	2	9	13	2	1		-20	
	_					_	_	_			_	•		-	<u> </u>		_	

No.			There	# 20													
		П	100	*	F			-	Pe	F						ł	
100	Heres	-	¥	监	3	8	DR	TOT	Æ	Œ	Ľ	Ł	ф	71		BA.	1"
1	BALLEY Branden	**	2	1-2	212	o	1	1	1	•	5		ō	1	2		14
×	MORROW BY	05.22	8	8	8	0	0	0	1	۳	Ġ	•	2	•	0		4
•	HOWARD Markets (32:17	510	212	34	i O	ß	i B	1	7	15	7	2		0	i 1	31
2	ANNA BECTE (3313	34	D-2	8	0	2	2	1	ь	•	2	2	1	2		19
10	HALSER San (お押	643	36	8	1	7	В	1	7	18	1	1		0		25
72	HALBER Jany	24.41	245	14	142	2	6	7	2	4	4	a	0		٥		10
4	JOHN Thes	22:57	45	i 00	34	i 5	5	10	4	3	11	•	2	•	3	i	15
23	CAIN James	18:18	34	1-8	8	2	4	B	0	-	7		٥	•	2		8
21	CHARTOUNY Joseph	16.23	03	06	242	0	6	6		7	2	2	1	•	۰		-5
12	HELLTIMAL	01:02	84	i 60	04	i O	D	i D	0	•	4	•	Q	٥	0	ia	2
Term						8	Ď	3			ā		1			_	
Τú			2440	8.52	11-18	15	37	9	18	1	47	12	11	2	٠	1	25
												٦	ě		l Fa		ĐΈ

	UBIC	3	Probrés Serves	line.	MID	ı		hu Pa		_
اسا غديها	0 (12 22:00)	25(2710.47)	Turness	-	7		-	14		TOT
Seet Searing Plan	9 (1 rd 8:35)	10 CFT 0.473	Paini	12	ž					-
Lood Charages	-1	0	Grand Clause	•	11		•	24	18	42
Times Tied		à	Fact Drawler	6	11			_	_	_
Time with Lead	00000	30.65	Death	•	78		-	ar I	30	D.

GAME 3- MANHATTAN



Official Basketball Box Score - Final **Manhattan at UMBC** 11/12/18 UMBC Event Center, Beltimore, Md. 2018-19 Men's Basketball

3PT% FT%

57.7% 53.8% 75% 40.7%

37.5% 77.8% 49.1% 44.8% 76.9%

wann	attan - 52		RE	cora: u	~													
				FG	3P	FT	Re	bou	ınds	Fo	uls	TP	۸0	то	от	Blo	cks	+/-
NO.	Name		Min	M-A	M-A	M-A	OR	DR	TOT	PF	FD	-	2	10	31	BS	BA	-/-
11	Daniel Schreier	F	12:34	0-2	0-2	0-0	0	0	0	2	0	0	1	1	0	0	0	-11
14	Tyler Reynolds	F	15:38	2-5	2-5	0-0	0	1	1	0	0	6	0	2	0	0	0	-5
10	Nehemiah Mack	G	16:09	0-3	0-2	1-2	0	2	2	3	1	1	2	2	1	0	1	0
23	Tykei Greene	G	23:03	2-4	1-2	0-0	0	2	2	2	0	5	0	3	2	0	0	-24
52	Samson Usilo	G	22:46	3-4	0-1	1-4	1	6	7	2	3	7	0	0	1	0	0	-13
12	Christian Hinckson		02:03	0-1	0-1	0-0	0	0	0	0	0	0	0	0	0	0	0	-5
0	Warren Williams		23:46	3-5	0-0	0-1	1	2	3	2	4	6	2	3	0	1	0	-20
22	Thomas Capuano		20:17	3-7	3-6	0-0	0	2	2	2	1	9	0	3	1	0	0	-4
24	Ebube Ebube		13:08	1-3	0-1	0-0	1	0	1	1	1	2	1	0	0	0	0	3
4	Samir Stewart		19:14	2-5	1-2	0-0	0	0	0	4	0	5	1	4	1	0	0	-23
30	Ibrahima Diallo		07:07	0-0	0-0	1-2	2	0	2	1	1	1	0	1	0	0	0	-5
2	Ethan Lasko		02:19	0-0	0-0	0-0	0	1	1	0	0	0	0	0	0	0	0	0
3	Elijah Buchanan		21:56	4-10	2-5	0-0	1	3	4	2	1	10	3	2	1	1	0	-8
Tear	n						2	0	2			0		1				
Tota	ils			20-49	9-27	3-9	8	19	27	21	12	52	10	22	7	2	1	-23
						_	_			_		_	_	_				10115

Tech	nica	I Fo	uls:	NONE

			2-1													
		FG	3P	FT	Re	bou	nds	Fo	uls	тв	۸e	то	ет	Blo	cks	+/-
Name	Min	M-A	M-A	M-A	OR	DR	TOT	PF	FD	1.	~	10	31	BS	BA	
Max Curran F	27:59	3-6	0-2	1-2	1	3	4	4	3	7	2	4	2	0	1	17
K.J. Jackson (36:02	7-10	4-7	2-2	0	7	7	2	6	20	7	5	0	0	0	30
Joe Sherburne C	32:13	5-11	2-5	1-2	2	3	5	0	5	13	4	2	1	0	1	24
Ricky Council C	14:47	3-8	3-7	0-0	2	1	3	0	0	9	0	0	0	0	0	12
Arkel Lamar C	28:13	5-7	3-4	2-2	1	2	3	1	2	15	1	0	5	0	0	11
Brandon Horvath	25:55	3-8	1-2	4-5	1	5	6	3	3	11	2	2	2	0	0	11
R.J. Eytle-Rock	14:26	0-2	0-1	0-0	0	0	0	1	1	0	0	1	0	1	0	5
saiah Rogers	00:16	0-0	0-0	0-0	0	0	0	0	0	0	0	0	0	0	0	0
Josh Rosario	00:16	0-0	0-0	0-0	0	0	0	0	0	0	0	0	0	0	0	0
Jack Schwietz	00:16	0-0	0-0	0-0	0	0	0	0	0	0	0	0	0	0	0	0
Jose Placer	09:40	0-1	0-1	0-0	0	0	0	0	1	0	2	2	0	0	0	1
Sam Schwietz	09:57	0-0	0-0	0-0	2	1	3	2	0	0	1	0	0	0	0	4
					1	3	4			0		2				
S		26-53	13-29	10-13	10	25	35	13	21	75	19	18	10	1	2	23
	Vex Curran F. C.J. Jackson Go Sherburne Cibky Council Kvikel Lamar Grandon Horvath R.J. Eylle-Rock saiah Rogers Josh Rosario Jack Schwietz Jose Placer Sam Schwietz	Wex Curran F 27:59 K.J. Jackson G 30:02 Ges Sherburne G 22:13 Ricky Council G 28:13 Ricky Council G 28:13 Ricky Laman G 28:13 Brancon Horvath 25:55 41:26 Saish Rogers 00:16 16:26 Josh Rosario 00:06 00:06 Jose Placer 09:40 00:07 Sam Schwietz 09:57 00:57	Name Min MA Vex Curran F 27:59 3-6 V.J. Jackson G 36:02 7-10 Joes Sherburne G 32:13 5-11 Kiloky Council G 14:47 3-8 Vikel Lamar G 28:13 5-7 Frandon Horvath 25:55 3-8 X.J. Eylle-Rock 14:26 O-2 Jesh Rosario 00:16 0-0 Josh Rosario 00:16 0-0 Jose Placer 09:40 0-1 Jam Schwietz 09:57 0-0	Name Min MA MA Wasc Curran F 27:59 3-6 0-2 C.J. Jackson G 36:02 7-10 4-7 Joe Sherburne G 32:13 5-7 12-5 Kiloky Council G 14:47 3-8 3-7 3-4 Trandon Horvath 25:55 3-8 1-2 2-1 3-2 3-1 3-4 3-8 3-7 3-4 3-8 3-7 3-4 3-8 3-7 3-4 3-8 3-7 3-4 3-8 <td>Name Min Ms. Ms. Ms. Wasc Curran F 27.59 3-6 0-2 1-2 CLJ. Jackson G 3602 7-10 4-7 2-2 Loe Sherburne G 18.13 5-7 1-2 1-2 Likely Council G 18.13 3-8 3-7 3-4 2-2 zaradon Horvath Z 55 3-8 1-2 0-2 1-2 RJL- ElyeR-Rock 14.26 0-2 0-1 0-0 0-0 0-0 Josa Placer 00.16 0-0 0-0 0-0 0-0 0-0 Jose Placer 98.40 0-1 0-1 0-1 0-0 0-0 Jose Placer 98.57 0-0 0-0 0-0 0-0 0-0 Jose Placer 98.57 0-0 0-0 0-0 0-0 0-0 0-0 0-0 0-0 0-0 0-0 0-0 0-0 0-0 0-0 0-0 0-0</td> <td>Name Min M-A MeA MeA<td>Name Min M-A M-A DRA VB R DR Wash Curran F 27:59 36 22 1-2 1-2 1.0 7 K.J. Jackson G 36:02 7-10 4-7 -22 1.0 7 Joes Sherburne G 32:13 5-11 2-5 1.2 2 1 2 1 2 1 2 1 2 1 2 1 2 1 2 1 2 1 2 1 2 1 1 4 2 1 2 1 1 4 2 1 1 5 1 5 3 1 2 1 1 5 3 1 2 1 1 5 1 5 1 5 1 5 1 5 1 5 1 5 1 5 1 5 1 5 1 5 0 0 <t< td=""><td>Name Min IMA IMA Mo OR DR TOT Wash Curran F 27:59 3-6 1-2 1-2 1 3 4 LL, Jackson G 36:02 7-10 4-7 -2-2 1 3 4 Joes Sherburne G 32:13 5-1 -2-2 1 3 5 Kiley Council G 14:7 -8-3 -3-4 -2-2 1 2 3 5 Armadon Horosth 25:55 -8-8 -3-4 -2-2 1 2 3 - ALL Eylle-Rock 41:26 0-2 0-1 0-0 0</td><td>Name Min Ms. Ms. Ms. Ms. QCR TOT PF Wasc Curran F 27:59 3-6 0-2 1-2 1-3 4 4 CLJ. Jackson G 36:02 7-10 4-7 3-2 0 7 7 2 Joes Sherburne G 32:13 5-11 2-5 1-2 2 3 5 7 2 0 7 7 2 Kibely Council G14:47 -8 3-7 -3 2 1-2 2 3 5 0 1 2 1-3 0 4 2 1 2 3 5 0 1 2 3 5 0 2 1 3 0 4 2 1 2 3 5 0 2 1 3 0 0 0 0 0 1 3 0 0 0 0 0 0</td><td>Name Min MsA MsA OR DET TOT FF 70 Musc Curran F 27:59 3-6 0-2 1-2 1 3 4 F 70 CLJ. Jackson G 30:02 7-10 4-7 2-2 0 7 7 2 2 0 0 2 1 3 4 2 2 1 7 7 2 2 0 0 7 7 2 2 0</td><td>Name Min MA MA MB NB VB VB</td><td>Manne Min M-A M-A OR-A CVR TOT FF D 1P ASS GL, Jackson G 3602 7-10 47 2-2 1 3 4 4 7 2 0 7 7 2 6 20 7 2 0 7 7 2 6 20 7 2 0 7 7 2 6 20 7 2 0 7 7 2 6 20 7 2 0 7 7 2 6 20 7 2 0 7 7 2 6 20 7 2 0 7 7 2 6 20 7 2 0 7 7 2 6 20 7 2 0 0 0 0 0 0 0 0 0 0 0 0 0 0 0 0 <t< td=""><td> Mane</td><td>Name Min MA MA OR OR TOT PF F0 F0 F0 ST OS T0 Marker OS T0 Marker OS T0 ST OS T0 Marker OS T0 Marker OS T0 OS T0 OS OS OS OS OS OS OS O</td><td>Name Min M-A M-A </td><td>Name Min M-A M-A M-A OR DR TOT PF FO TP AS TO ST BS EAL </td></t<></td></t<></td></td>	Name Min Ms. Ms. Ms. Wasc Curran F 27.59 3-6 0-2 1-2 CLJ. Jackson G 3602 7-10 4-7 2-2 Loe Sherburne G 18.13 5-7 1-2 1-2 Likely Council G 18.13 3-8 3-7 3-4 2-2 zaradon Horvath Z 55 3-8 1-2 0-2 1-2 RJL- ElyeR-Rock 14.26 0-2 0-1 0-0 0-0 0-0 Josa Placer 00.16 0-0 0-0 0-0 0-0 0-0 Jose Placer 98.40 0-1 0-1 0-1 0-0 0-0 Jose Placer 98.57 0-0 0-0 0-0 0-0 0-0 Jose Placer 98.57 0-0 0-0 0-0 0-0 0-0 0-0 0-0 0-0 0-0 0-0 0-0 0-0 0-0 0-0 0-0 0-0	Name Min M-A MeA MeA <td>Name Min M-A M-A DRA VB R DR Wash Curran F 27:59 36 22 1-2 1-2 1.0 7 K.J. Jackson G 36:02 7-10 4-7 -22 1.0 7 Joes Sherburne G 32:13 5-11 2-5 1.2 2 1 2 1 2 1 2 1 2 1 2 1 2 1 2 1 2 1 2 1 2 1 1 4 2 1 2 1 1 4 2 1 1 5 1 5 3 1 2 1 1 5 3 1 2 1 1 5 1 5 1 5 1 5 1 5 1 5 1 5 1 5 1 5 1 5 1 5 0 0 <t< td=""><td>Name Min IMA IMA Mo OR DR TOT Wash Curran F 27:59 3-6 1-2 1-2 1 3 4 LL, Jackson G 36:02 7-10 4-7 -2-2 1 3 4 Joes Sherburne G 32:13 5-1 -2-2 1 3 5 Kiley Council G 14:7 -8-3 -3-4 -2-2 1 2 3 5 Armadon Horosth 25:55 -8-8 -3-4 -2-2 1 2 3 - ALL Eylle-Rock 41:26 0-2 0-1 0-0 0</td><td>Name Min Ms. Ms. Ms. Ms. QCR TOT PF Wasc Curran F 27:59 3-6 0-2 1-2 1-3 4 4 CLJ. Jackson G 36:02 7-10 4-7 3-2 0 7 7 2 Joes Sherburne G 32:13 5-11 2-5 1-2 2 3 5 7 2 0 7 7 2 Kibely Council G14:47 -8 3-7 -3 2 1-2 2 3 5 0 1 2 1-3 0 4 2 1 2 3 5 0 1 2 3 5 0 2 1 3 0 4 2 1 2 3 5 0 2 1 3 0 0 0 0 0 1 3 0 0 0 0 0 0</td><td>Name Min MsA MsA OR DET TOT FF 70 Musc Curran F 27:59 3-6 0-2 1-2 1 3 4 F 70 CLJ. Jackson G 30:02 7-10 4-7 2-2 0 7 7 2 2 0 0 2 1 3 4 2 2 1 7 7 2 2 0 0 7 7 2 2 0</td><td>Name Min MA MA MB NB VB VB</td><td>Manne Min M-A M-A OR-A CVR TOT FF D 1P ASS GL, Jackson G 3602 7-10 47 2-2 1 3 4 4 7 2 0 7 7 2 6 20 7 2 0 7 7 2 6 20 7 2 0 7 7 2 6 20 7 2 0 7 7 2 6 20 7 2 0 7 7 2 6 20 7 2 0 7 7 2 6 20 7 2 0 7 7 2 6 20 7 2 0 7 7 2 6 20 7 2 0 0 0 0 0 0 0 0 0 0 0 0 0 0 0 0 <t< td=""><td> Mane</td><td>Name Min MA MA OR OR TOT PF F0 F0 F0 ST OS T0 Marker OS T0 Marker OS T0 ST OS T0 Marker OS T0 Marker OS T0 OS T0 OS OS OS OS OS OS OS O</td><td>Name Min M-A M-A </td><td>Name Min M-A M-A M-A OR DR TOT PF FO TP AS TO ST BS EAL </td></t<></td></t<></td>	Name Min M-A M-A DRA VB R DR Wash Curran F 27:59 36 22 1-2 1-2 1.0 7 K.J. Jackson G 36:02 7-10 4-7 -22 1.0 7 Joes Sherburne G 32:13 5-11 2-5 1.2 2 1 2 1 2 1 2 1 2 1 2 1 2 1 2 1 2 1 2 1 2 1 1 4 2 1 2 1 1 4 2 1 1 5 1 5 3 1 2 1 1 5 3 1 2 1 1 5 1 5 1 5 1 5 1 5 1 5 1 5 1 5 1 5 1 5 1 5 0 0 <t< td=""><td>Name Min IMA IMA Mo OR DR TOT Wash Curran F 27:59 3-6 1-2 1-2 1 3 4 LL, Jackson G 36:02 7-10 4-7 -2-2 1 3 4 Joes Sherburne G 32:13 5-1 -2-2 1 3 5 Kiley Council G 14:7 -8-3 -3-4 -2-2 1 2 3 5 Armadon Horosth 25:55 -8-8 -3-4 -2-2 1 2 3 - ALL Eylle-Rock 41:26 0-2 0-1 0-0 0</td><td>Name Min Ms. Ms. Ms. Ms. QCR TOT PF Wasc Curran F 27:59 3-6 0-2 1-2 1-3 4 4 CLJ. Jackson G 36:02 7-10 4-7 3-2 0 7 7 2 Joes Sherburne G 32:13 5-11 2-5 1-2 2 3 5 7 2 0 7 7 2 Kibely Council G14:47 -8 3-7 -3 2 1-2 2 3 5 0 1 2 1-3 0 4 2 1 2 3 5 0 1 2 3 5 0 2 1 3 0 4 2 1 2 3 5 0 2 1 3 0 0 0 0 0 1 3 0 0 0 0 0 0</td><td>Name Min MsA MsA OR DET TOT FF 70 Musc Curran F 27:59 3-6 0-2 1-2 1 3 4 F 70 CLJ. Jackson G 30:02 7-10 4-7 2-2 0 7 7 2 2 0 0 2 1 3 4 2 2 1 7 7 2 2 0 0 7 7 2 2 0</td><td>Name Min MA MA MB NB VB VB</td><td>Manne Min M-A M-A OR-A CVR TOT FF D 1P ASS GL, Jackson G 3602 7-10 47 2-2 1 3 4 4 7 2 0 7 7 2 6 20 7 2 0 7 7 2 6 20 7 2 0 7 7 2 6 20 7 2 0 7 7 2 6 20 7 2 0 7 7 2 6 20 7 2 0 7 7 2 6 20 7 2 0 7 7 2 6 20 7 2 0 7 7 2 6 20 7 2 0 0 0 0 0 0 0 0 0 0 0 0 0 0 0 0 <t< td=""><td> Mane</td><td>Name Min MA MA OR OR TOT PF F0 F0 F0 ST OS T0 Marker OS T0 Marker OS T0 ST OS T0 Marker OS T0 Marker OS T0 OS T0 OS OS OS OS OS OS OS O</td><td>Name Min M-A M-A </td><td>Name Min M-A M-A M-A OR DR TOT PF FO TP AS TO ST BS EAL </td></t<></td></t<>	Name Min IMA IMA Mo OR DR TOT Wash Curran F 27:59 3-6 1-2 1-2 1 3 4 LL, Jackson G 36:02 7-10 4-7 -2-2 1 3 4 Joes Sherburne G 32:13 5-1 -2-2 1 3 5 Kiley Council G 14:7 -8-3 -3-4 -2-2 1 2 3 5 Armadon Horosth 25:55 -8-8 -3-4 -2-2 1 2 3 - ALL Eylle-Rock 41:26 0-2 0-1 0-0 0	Name Min Ms. Ms. Ms. Ms. QCR TOT PF Wasc Curran F 27:59 3-6 0-2 1-2 1-3 4 4 CLJ. Jackson G 36:02 7-10 4-7 3-2 0 7 7 2 Joes Sherburne G 32:13 5-11 2-5 1-2 2 3 5 7 2 0 7 7 2 Kibely Council G14:47 -8 3-7 -3 2 1-2 2 3 5 0 1 2 1-3 0 4 2 1 2 3 5 0 1 2 3 5 0 2 1 3 0 4 2 1 2 3 5 0 2 1 3 0 0 0 0 0 1 3 0 0 0 0 0 0	Name Min MsA MsA OR DET TOT FF 70 Musc Curran F 27:59 3-6 0-2 1-2 1 3 4 F 70 CLJ. Jackson G 30:02 7-10 4-7 2-2 0 7 7 2 2 0 0 2 1 3 4 2 2 1 7 7 2 2 0 0 7 7 2 2 0	Name Min MA MA MB NB VB VB	Manne Min M-A M-A OR-A CVR TOT FF D 1P ASS GL, Jackson G 3602 7-10 47 2-2 1 3 4 4 7 2 0 7 7 2 6 20 7 2 0 7 7 2 6 20 7 2 0 7 7 2 6 20 7 2 0 7 7 2 6 20 7 2 0 7 7 2 6 20 7 2 0 7 7 2 6 20 7 2 0 7 7 2 6 20 7 2 0 7 7 2 6 20 7 2 0 0 0 0 0 0 0 0 0 0 0 0 0 0 0 0 <t< td=""><td> Mane</td><td>Name Min MA MA OR OR TOT PF F0 F0 F0 ST OS T0 Marker OS T0 Marker OS T0 ST OS T0 Marker OS T0 Marker OS T0 OS T0 OS OS OS OS OS OS OS O</td><td>Name Min M-A M-A </td><td>Name Min M-A M-A M-A OR DR TOT PF FO TP AS TO ST BS EAL </td></t<>	Mane	Name Min MA MA OR OR TOT PF F0 F0 F0 ST OS T0 Marker OS T0 Marker OS T0 ST OS T0 Marker OS T0 Marker OS T0 OS T0 OS OS OS OS OS OS OS O	Name Min M-A M-A	Name Min M-A M-A M-A OR DR TOT PF FO TP AS TO ST BS EAL

19	18	10	1	2	23

					Te	echnical Fo	uls: I	Horvat	h 2''' 7:
	Manhat	UMBC	Points from	Manhat	HMBC	Period by	. D	:I C.	
Biggest lead	3 (1 st 18:49)	24 (2 nd 9:19)	Turnovers	13	26	Period by		2nd	TOT
Best Scoring Run	7 (1 st 0:25)	14 (1 st 4:16)	Paint	20	26				101
Lead Changes		3	Second Chance	8	9	Manhat	30	22	52
Times Tied		1	Fast Breaks	3	8	имвс	40	35	75
Time with Lead	02:35	35:30	Bench	33	11	UWIDC	40	აი	/5

GAME 2 - SHENANDOAH



																		_			
3ther	nerskeh -48		Pa,	-	14																
				PĢ	F	1	R	*	mde	Po	#			то	_		44		Eleccia.	ng Dy P	eriod
NO.	L Name		Min.	MA	-	-	i ca	æ	TOT	ļ.₩	RD.	"	_	٧.	* '	=		++	1º POS.	940	31.0%
4	Alan Dabney	F	21:50	2-8	2-7	24	18	4	7	18	2		2	3	0	0	0	-14	(BET%	4-16	2.7%
1	Jaylan Williams	G	28:46	1-8	0-2	0-0	1 1	1	2	0	0	2	0	3	1	0	1	-28	FT%	2-8	68.7%
1 2	Jelyn Jerrett		20:44	0.3		0-0	Ιà	4	4	Ιě	ŏ	l ō	l ă	4	Ιi	l ě	ò	-19	2" FOR	7-00	23.3%
	Avery White		21:00		0-8			2	2	l a	3	K.	ñ	0	n	l o	ō	-20	20176	2-13	15.4%
22			20:31	6-11	1-2		l i	4	2	١ĭ	ā	12	١ŏ	2	8	١ŏ	ō	-31	FT%	6-9	66
	Japon Hutzler	Ĭ	00:40	03	0-0		l i	4	-	l i	n	<u>ة</u> ا	ň	17	ň	Ĭŏ	o	-16	GM FG%	10-59	27.7%
	Alax Horvath		19:27	1-3	1-2	60	١ŏ	4	- 1	I i	ň	3	ĭŏ	1 6	ň	l ŏ	4	-10	arry.	6-80	21.4%
	Jacon Tate		10:21	44	1-8		Ĭň	i.	- 1	l à	ň	•	Ĭň	l i	ň	l ŏ	ò	-26	FT%	7-12	GI.XX
	Mark Melbourne		09:41	0.3	0-2	0-0	١ŏ	'n	ė	l ŏ	ň	l ŏ	ĭ	l i	ň	ň	4	-14	Desir	Bed Flab	ande 1,0
	Guriavo Gorzalez		10:68	04		2-2		ŏ	ŏ	١ŏ	4	3	l i	1 :	l ŏ	l ŏ	ò	-14			
	Damon Johnson		07:31	64	0-0	13	I۲	- 4		I۲	- 1	1:	١	1:	ı.	١		1-1-1			
							1 .	- 1	- 1	l º	-1	1		11							
12	Herry Wal		11:12		0-1	0-0	Z	1	3	10	1	9	10	2	Z	0	0	-10			
10	Antwan Jarrett		08:18	1-2	1-2		10	0	0	11	0	3	0	0	11	0	0	-12			
24	Luce Debugh		04-04	0.0	I RA	l con	14		•	l n		١.		I۸	1 0	l n		4			

0 1 1 0 0 0 0 16-68 6-28 7-12 8 18 26 13 12 45 7 20 8 0 8 -46

	C-98	- P	1	м																	
			FB	3	FT	R	bau	nds	Fe	Ŧ	f	-	70	ат	Bk	dis	#		-		riod
NO.	. Name	Min	MA.	NA.	84	Œ.		TOT		RD.	1.	~	۳''	۱"'		84	7	100 1	954	12-27	44,45
12	Brandon Horvelh F	30:31	7-8	1-2	47	2	B	11	1	6	19	a	4	٥	۰	a	41		1	3.12	25,05
23	Max Curren F	18.08	6-7	C-0	0-0	3	В	9	1	1	12	a	a	1	0	a	13		174	2-0	33.5
5	K.J. Jackson G	20:37	47	2-4	00	1	6	6	0	2	1D	a	2	2	0	a	23	200	ON.	25-30	68.69
13	Joe Sherburne G	2£51	7-1D	2-3	0-0	2	2	4	0	1	16	3	1	1	0	a	37		176	6-16	60.05
22	Ricky Council G	14:27	3-8	2-4	1-1	a	D	0	0	1	9	a	a	0	2	a	21		TX.	48	98.7 5
33	Artel Lemer	19:52	28	1-3	0-0	a	4	4	8	0	5	2	3	2	0	a	32		906	39-86	69.69
15	Jose Piecer	17:37	3-7	1-2	0-0	1	2	3	2	1	7	9	a	1	0	a	20		_	11-20 6-12	30.20
1 11	R.J. Evilla-Rock	17:45	24	1-3	l œ	l a	2	2	lп	0	5	lı	l a	10	1	a	22	<u>'</u>	тж		
1	Josh Roserto	12:08	1-1	0-0	0-0	a	1	1	2	0	2	а	1	1	0	a	1D				
5	Jack Scholatz	11:58	20	1-8	0-0	a	1	1	0	0	5	2	2	1	0	a	8				
21	Barn Behwielz	08:29	1-1	0-0	1-2	1	4	5	2	1	3	2	2	1	٥	a	7				
D	Indiah Rogara	05:07	0-1	0-1	0-0	a	D	0	0	0	۰	a	1	1	0	0	-8				
	П					a	0	٥			۰		2								
Total	de.		36-66	11-28	6-12	10	36	48	12	13	93	24	18	11	3	a	48				

							Tex		Fou	ie: N
	Shenen	LEGE	ı	Pointe from	-	i sere	Pariod b	D		
Biggest lead	5 (1 st 15:27)	51 (2 rd 3:07)	ı	Turnevers	11	28	- miles is	14.00	1000	TO
Best Sooring Run	e (2 ⁰⁴ 0:81)	24 (2 nd 9:28)	ı	Peint	18	772		╀═	2074	-
Lead Changes	1	3	ı	Second Chance	- 5	12	Simum	24	21	45
Times Tiesi		5	1	Past Breaks	2	7	UMBC	1	-	93
Time with Lead	07:26	25:26	ı	Senah	18	27	-	-	~	₩.

GAME 4- VS. AIR FORCE

Official Basketball Box Score -- Game Totals -- Final Statistics Air Force vs UMBC 11/16/18 3:30 p.m. at Bimini, Bahamas / Gateway Christian Acad

			Total	3-Ptr		Re	bour	ıds							
##	Player		FG-FGA	FG-FGA	FT-FTA	Off	Def	Tot	PF	TP	Α	TO	Blk	StI	Min
03	TOMES, Sid	*	5-15	3-9	7-8	0	4	4	4	20	0	5	0	1	30
12	SCOTTIE, Lavelle	*	2-10	1-6	3-4	0	6	6	2	8	3	4	0	1	46
22	LOUDER, Pervis	*	2-4	0-1	1-2	0	4	4	1	5	1	1	0	0	35
34	SWAN, Ryan	*	7-11	0-3	3-6	4	4	8	3	17	2	3	0	0	39
44	VAN SOELEN, Keaton	*	4-8	0-1	1-1	1	6	7	3	9	0	2	0	1	39
00	MORRIS, Caleb		1-1	0-0	0-0	0	2	2	3	2	0	2	0	0	9
05	JOYCE, Chris		1-3	1-2	0-0	0	2	2	0	3	0	0	1	0	13
10	WALKER, AJ		3-9	0-4	0-0	0	3	3	5	6	4	1	1	2	28
11	AKAYA, Ameka		1-2	0-0	0-0	0	0	0	2	2	0	2	0	0	11
	Team					4	1	5				2			
	Totals		26-63	5-26	15-21	9	32	41	23	72	10	22	2	5	250

		lotai	3-Ptr		Rei	ooun	ıas							
**	Player	FG-FGA	FG-FGA	FT-FTA	Off	Def	Tot	PF	TP	Α	TO	Blk	Stl	Min
03	Jackson, K.J. *	3-12	0-5	5-10	0	2	2	3	11	4	3	0	4	42
13	Sherburne, Joe *	9-14	4-7	2-2	1	1	2	3	24	1	2	0	0	43
22	Council II, Ricky *	1-5	1-5	0-0	0	1	1	1	3	0	1	0	0	13
23	Curran, Max *	4-5	0-1	8-12	2	8	10	4	16	1	2	0	1	38
33	Lamar, Arkel *	4-11	2-6	0-1	2	9	11	3	10	3	3	0	3	45
01	Rosario, Josh	0-0	0-0	0-0	0	0	0	0	0	0	0	0	0	5
11	Eytle-Rock, R.J.	0-2	0-1	0-0	0	0	0	0	0	1	1	0	1	8
12	Horvath, Brandon	3-9	2-7	3-4	1	6	7	1	11	1	2	1	1	38
15	Placer, Jose	1-4	0-0	0-0	0	2	2	2	2	1	1	0	0	12
21	Schwietz, Sam	0-0	0-0	0-0	1	0	1	1	0	0	1	0	0	6
	Team				3	2	5							
	Totals	25-62	9-32	18-29	10	31	41	18	77	12	16	1	10	250


FG % 1st Half: 10-25 40.0% 2nd half: 11-26 42.3% OT: 4-11 36.4% Game: 25-62 40.3% Deadball 3FG % 1st Half: 4-13 30.8% 2nd half: 4-14 28.6% OT: 1-5 20.0% Game: 9-32 28.1% Rebounds FT % 1st Half: 5-6 83.3% 2nd half: 7-11 63.6% OT: 6-12 50.0% Game: 18-29 52.1% 5

Officials: James Ford, Brent Dugas, Brad Ferrie Technical fouls: Air Force-None. UMBC-None. Attendance: 527

Score by periods	1st	2nd	ОТ	OT2	Total
Air Force	33	29	4	6	72
UMBC	29	33	4	11	77















UMBC AT PENN STATE | SAT., DEC.29 | 1:00 P.M. | | BRYCE JORDAN CENTER | BROADCAST: BTN+ (STEVE JONES, DICK JERARDI)



GAME 5 - HIGH POINT

Official Basketball Box Score -- Game Totals -- Final Statistics UMBC vs High Point 11/17/18 8:30 p.m. at Bimini, Bahamas / Gateway Christian Acad

UMBC 68 • 4-1

		· I Utai	J-FU		. INC	Jour	ius							
##	Player	FG-FGA	FG-FGA	FT-FTA	Off	Def	Tot	PF	TP	Α	TO	Blk	Stl	Min
12	Horvath, Brandon *	4-9	1-3	2-4	1	6	7	3	11	0	0	0	1	24
13	Sherburne, Joe *	3-8	3-5	0-0	0	1	1	4	9	4	0	0	0	36
15	Placer, Jose *	3-6	2-3	5-6	0	2	2	1	13	2	1	0	0	22
22	Council II, Ricky *	1-3	1-3	0-0	0	1	1	0	3	0	0	0	0	13
23	Curran, Max *	4-4	0-0	2-3	3	3	6	5	10	0	3	1	1	22
01	Rosario, Josh	0-0	0-0	0-0	0	0	0	0	0	0	0	0	0	1
03	Jackson, K.J.	2-9	0-3	4-8	0	1	1	1	8	5	3	0	2	34
21	Schwietz, Sam	1-1	0-0	2-4	1	2	3	3	4	0	2	0	0	16
33	Lamar, Arkel	4-7	0-1	2-4	0	5	5	1	10	1	0	0	1	32
	Team				3	2	5				1			
	Totals	22-47	7-18	17-29	8	23	31	18	68	12	10	1	5	200

FG % 1st Half: 10-25 40.0% 2nd half: 12-22 54.5% Game: 22-47 46.8% 3FG % 1st Half: 4-14 28.6% 2nd half: 3-4 75.0% Game: 7-18 38.9% FT% 1st Half: 3-8 37.5% 2nd half: 14-21 66.7% Game: 17-29 58.6%

Total 3-Ptr

Deadball Rebounds

High Point 59 • 1-3

##	Player		FG-FGA	FG-FGA	FT-FTA	Off	Def	Tot	PF	TP	Α	TO	Blk	Stl	Min
02	SLAY, Denny	*	1-6	0-4	0-0	0	0	0	2	2	1	2	0	0	17
05	HOLLAND III, Curtis	*	6-10	5-7	1-2	0	2	2	4	18	1	1	1	0	34
13	PROCTOR, Jahaad	*	6-12	2-7	6-7	0	3	3	1	20	3	2	1	1	34
25	MADISON, Ricky	*	0-1	0-0	1-2	4	4	8	4	1	1	3	1	0	19
34	WHITEHEAD, Jordan	*	1-2	0-0	1-3	1	3	4	3	3	0	2	0	0	14
03	WRIGHT, Jamal		3-7	1-2	0-0	0	2	2	2	7	1	0	0	0	22
04	CAMERON, Tim		0-3	0-1	1-2	1	2	3	0	1	2	5	0	1	14
12	GOODING, Dexter		1-2	1-2	0-0	0	2	2	2	3	0	1	0	0	11
22	PETERSON III, Rob		1-1	0-0	0-3	1	0	1	5	2	1	1	0	0	12
33	BERLIN, Sam		0-1	0-0	0-0	0	1	1	2	0	0	0	0	0	7
35	SANCHEZ, Caden		1-2	0-1	0-0	2	1	3	1	2	0	0	0	0	16
	Team					0	2	2							
	Totals	T	20-47	9-24	10-19	9	22	31	26	59	10	17	3	2	200

Rebounds

FG % 1st Half: 9-23 93.1% 2nd half: 11-24 45.8% Game: 20-47 42.6% 3FG % 1st Half: 5-14 35.7% 2nd half: 4-10 40.0% Game: 9-24 37.5% FT % 1st Half: 2-5 40.0% 2nd half: 8-14 57.1% Game: 10-19 52.6%

Officials: Wilson Holland, Brad Gaston, Matt Rukasin Technical fouls: UMBC-None. High Point-None. Attendance: 571

Score by periods 1st 2nd Total

GAME 7 - AMERICAN

NCAA

Official Basketball BoxScore - Final American at UMBC 11/24/18 UMBC Event Center, Baltimore, No. 2018-19 Men's Basketball

Game Time: 1:00 H Game Duration: 2:0 Attendance: 1,03

Officials: John Floyd, Andy O'Brien, Matt Dom

4mer	ican - 73	. К	ecord: 3	-1																
			FG	3P	FT	Re	eboι	ınds	Fo	uls	TD	۸C	то	ет	Blo	cks	+/-	Shooti	ng By Pe	riod
NO.	Name	Min	M-A	M-A	M-A	OR	DR	TOT	PF	FD	IP	AS	10	31	BS	ВА	*/-	1st FG%	11-26	42.3%
12	Yilret Yiljep F	16:40	2-4	1-1	1-2	1	4	5	3	1	6	2	3	1	0	0	-9	3PT%	5-15	33.3%
22	Sam Iorio F	39:40	4-11	3-9	0-0	1	6	7	3	3	11	3	3	2	0	0	4	FT%	0-0	0%
23	Mark Gasperini C	24:15	4-6	0-0	1-3	0	2	2	3	2	9	1	2	1	0	1	6	2 nd FG%	16-28	57.1%
00	Sa'eed Nelson G	30:43	7-13	3-5	1-2	1	6	7	3	2	18	4	3	0	1	1	3	3PT%	8-15	53.3%
5	Larry Motuzis G	13:09	1-3	1-3	0-0	0	1	1	2	0	3	0	0	0	0	0	-6	FT%	6-10	60%
21	Josh Alexander	05:10	0-1	0-0	0-0	0	1	1	1	0	0	1	1	0	0	1	2	GM FG%	27-54	50.0%
13	Marvin Bragg	31:58	2-5	1-4	3-3	0	2	2	2	3	8	2	1	2	1	0	8	3PT%	13-30	43.3%
41	Jacob Boonyasith	11:49	2-3	0-1	0-0	0	1	1	0	1	4	0	1	1	0	0	2	FT%	6-10	60.0%
2	Stacy Beckton Jr.	26:36	5-8	4-7	0-0	0	2	2	1	2	14	1	0	2	2	0	10	Dead	Ball Rebo	unds: 1, 0
Tear	n					3	1	4			0		0							
Tota	ls		27-54	13-30	6-10	6	26	32	18	14	73	14	14	9	4	3	4			

Technical Fouls: NONE

OWR	;-69	K	ecora: 4	-3														
			FG	3P	FT	Re	bou	nds	Fo	uls	ΤP	40	то	ст	Blo	cks	+/-	
NO.	Name	Min	M-A	M-A	M-A	OR	DR	TOT	PF	FD	IF	AS	10	31	BS	BA	"'-	1 st
23	Max Curran F	32:47	8-14	2-5	2-3	2	4	6	4	4	20	0	1	0	2	0	3	ı I
3	K.J. Jackson G	36:19	1-10	0-3	4-4	0	5	5	4	3	6	9	4	6	1	2	-2	L
13	Joe Sherburne G	40:00	5-13	1-4	0-0	3	3	6	0	2	11	7	2	2	0	1	4	2 ^{nc}
22	Ricky Council G	12:08	2-5	2-4	0-0	1	0	1	0	0	6	0	0	0	0	0	5	
33	Arkel Lamar G	36:22	4-8	3-4	1-3	1	4	5	2	2	12	3	1	1	0	0	0	
15	Jose Placer	03:41	0-0	0-0	0-0	0	0	0	0	0	0	0	1	0	0	0	-2	GN
11	R.J. Eytle-Rock	03:38	0-0	0-0	0-0	0	0	0	0	0	0	0	0	0	0	0	-4	ı I
12	Brandon Horvath	27:52	3-7	1-2	7-10	3	5	8	3	7	14	0	2	0	0	1	-9	. └
21	Sam Schwietz	07:13	0-0	0-0	0-0	0	0	0	1	0	0	0	1	0	0	0	-7	
Tear	n					0	2	2			0		0					
Tota	s		23-57	9-22	14-20	10	23	33	14	18	69	19	12	9	3	4	-4	

1st FG% 11-29 37.9% 3PT% 4-11 36.4% FT% 6-8 75% 2nd FG% 12-28 42.9% 3PT% 5-11 45.5% FT% 8-12 66.7% GM FG% 23-57 40.4% 3PT% 9-22 40.9% 3PT% 14-20 70.0%

Dead Ball Rebounds: 4

	Americ	UMBC
Biggest lead	5 (2 nd 5:27)	10 (2 nd 16:39)
Best Scoring Run	7 (2 nd 6:06)	7 (1 st 13:07)
Lead Changes		7
Times Tied		8
Time with Lead	11:01	24:41

Points from	Americ	UMBC		Period by	y Per	iod S	coring
Turnovers	19	15			1st	2nd	TOT
Paint	24	26	li				
Second Chance	9	5		Americ	2/	46	73
Fast Breaks	4	19	l	UMBC	22	27	69
Bench	26	14		UMBC	32	31	69

Technical Fouls: NONE

GAME 6 - SOUTH DAKOTA

Official Basketball Box Score — Game Totals — Final Statistics UMBC vs South Dakota

25 34 **59**

11/19/18 6:30 p.m. at Bimini, Bahamas / Gateway Christian Acad

UMBC 52 • 4-2

		loctail	3-196		. Ke	DOWN	wds .							
**	Player	FG-FGA	FG-FGA	FT-FTA	Off	Def	Tat	PF	TP	Α	TO	Bik	왜	Min
03	Jackson, K.J. *	1-9	0-2	5-8	O	1	1	1	7	2	4	1	4	24
13	Sherburne, Joe *	2-6	1-3	2-2	1	4	5	3	7	2	2	0	0	32
22	Council II, Ricky *	3-8	2-6	2-2	O	1	1	2	10	1	1	1	O	24
23	Curran, Max *	0-2	0-2	0-0	0	4	4	3	0	0	2	0	0	17
33	Lamar, Arkel *	5-10	1-4	2-4	2	4	6	1	13	G	3	Q	3	36
01	Rosario, Josh	0-0	0-0	0-0	0	0	0	3	0	0	1	0	0	5
11	Eytle-Rack, R.J.	0-1	0-1	0-0	O	Ð	G	1	Ð	Œ	0	0	O	5
12	Horvath, Brandon	2-5	1-3	1-2	0	6	6	2	6	1	3	0	2	25
15	Placer, Jose	4-10	0-3	1-2	2	2	4	3	9	O	Z	0	O	22
21	Schwietz, Sam	0-1	0-0	0-0	1	4	5	2	0	0	0	1	0	10
	Team				1	3	4							
	Totals	17-52	5-24	13-20	7	29	36	21	52	6	18	3	9	200

FG % 1st Half: 10-27 37.0% 2nd half: 7-25 28.0% Game: 17-52 32.7% FG % 1st Half: 4-16 25.0% 2nd half: 1-8 12.5% Game: 5-24 20.8% FT % 1st Half: 7-8 87.5% 2nd half: 6-12 50.0% Game: 13-20 65.0% Deadball Rebounds

bounds

South Dakota 58 • 3–2

		- I GEGE	anu		. Me	444	ш.							
**	Player	FG-FGA	FG-FGA	FT-FTA	Off	Def	Tat	PF	TP	Α	TO	Bik	왜	Min
03	Triston Simpson *	3-11	0-4	3-7	G	5	5	4	9	2	6	0	2	35
12	Trey Burch-Manning *	8-10	4-5	0-0	1	4	5	3	20	2	3	0	1	38
13	Matt Johns *	2-2	0-0	2-4	G	Ð	G	0	6	O	0	O	O	24
20	Brandon Armstrong *	2-9	2-6	6-6	0	3	3	2	12	0	3	0	0	35
22	Tyler Peterson *	0-4	0-2	4-4	O-	9	9	4	4	1	5	0	O	25
00	Stanley Umude	2-5	0-0	0-1	1	3	4	4	4	0	2	2	1	16
32	Jay Harvey	0-1	0-0	0-0	1	1	2	1	Ð	Œ	0	0	O	4
33	Logan Power	1-3	1-3	0-0	0	3	3	1	3	2	1	0	2	23
	Team				1	4	5				1			
	Totals	18-45	7-20	15-22	4	32	36	19	58	7	21	2	6	200

FIG % 1st Halfs 12-23 S2.2% 2nd halfs 6-22 27.3% Games 11 3FG % 1st Halfs 4-7 57.1% 2nd halfs 3-13 23.1% Games 7 FT % 1st Halfs 7-11 G.56% 2nd halfs 8-11 72.7% Games 13 Officials Brod Ferrie, Brent Dugas, James Ford Technical foulds UMBC-Rosario, Josh, South Dalota-None.

| In Off 2nd Fast | Points | Points | Points | T/O Chence Brask Berick | USD | 19 4 6 15 | 15 0 000 | 16 11 2 4 7

Score tied - 2 times. Lend changed - 8 tim

GAME 8 - VS. No. KENTUCKY

Official Basketball Box Score — Game Totals — Final Statistics UMBC vs Northern Ky. 11/30/18 7:00 pm at

UMBC 60 • 4-4

		Total	3-Ptr		Rel	ocun	ds .							
**	Player	FG-FGA	FG-FGA	FT-FTA	Off	Def	Tet	PF	TP	A	ΤO	Blk	돼	Min
23	Curran, Max f	1-5	0-3	2-3	Z	- 6	8	4	4	G	Z	1	1	23
03	K.J. Jackson g	2-7	2-4	1-2	0	3	3	1	7	0	4	0	1	29
13	Sherburne, Joe g	8-10	0-2	2-2	1	4	5	3	18	1	1	0	G	36
22	Council II, Ricky g	0-3	0-3	0-0	0	0	0	1	0	1	0	0	2	10
33	Lamar, Arkel g	1-9	0-4	0-0	2	2	4	3	2	1	1	1	2	30
05	Jack Schwietz	0-2	0-1	0-0	1	0	1	0	0	0	0	0	0	5
11	Eytle-Rack, RJ	1-4	0-1	4-4	O	3	3	1	6	Z	1	0	2	17
12	Horvath, Brandon	3-10	1-4	10-15	0	5	5	1	17	1	2	0	1	30
15	Placer, Jose	0-1	0-1	2-2	G	Ð	G	Z	2	G	Z	0	G	Z
21	Schwietz, Sam	2-2	0-0	0-0	0	1	1	2	4	0	0	0	2	11
95	Gerrity, Nolan	0-0	0-0	0-0	0	Ð	0	0	Ð	O	1	0	1	7
	Team				1	2	3				1			
	Totals	18-53	3-23	21-28	7	26	33	18	60	- 6	15	2	12	200

FG % Lts: Half: 8-27 29.5% 2nd half: 10-26 38.5% Game: 18-32 34.9% 376 Lts: Half: 1-12 8.3% 2nd half: 2-11 18.2% Game: 3-23 13.0% FT % Lts: Half: 4-8 50.0% 2nd half: 17-20 85.0% Game: 21-28 75.0%

Rebounds


Northern Ky. 78 • 8-1

			Total	3-Ptr		Rel	baur	ds							
**	Player		FG-FGA	FG-FGA	FT-FTA	Off	Def	Tet	PF	TP	A	TO	PUIk	94	Min
32	Dantez Walton	f	9-13	1-5	0-2	1	4	5	1	19	4	1	2	1	29
34	Drew McDonald	f	6-11	3-6	6-6	0	5	5	3	21	3	4	0	0	32
05	Zaynah Robinson	۰	4-8	2-5	0-0	G	2	2	2	10	6	3	Q	4	28
12	Trevon Faulkner	a	0-0	0-0	0-0	0	3	3	2	0	1	1	1	0	18
15	Tyler Sharpe	á	4-9	3-6	3-4	G	5	- 5	3	14	Z	3	0	3	31
00	Silas Adheke		0-0	0-0	0-0	0	1	1	1	0	1	0	0	0	4
02	Paul Djoko		0-1	0-1	1-2	G	2	Z	Z	1	1	0	0	Z	14
04	Adrian Nelson		1-2	0-0	0-0	1	2	3	1	2	0	0	0	0	9
10	Gerald Gray Jr.		0-0	0-0	0-0	0	Ð	o	0	Ð	0	0	0	o	1
11	Jalen Tate		4-4	0-0	2-3	0	2	2	4	10	2	3	0	1	16
z	Bryant Mocaby		0-2	0-2	0-0	G	1	1	1	Ð	1	0	0	O	7
33	Chris Vogt		0-1	0-0	1-2	0	2	2	5	1	0	1	0	0	10
44	David Wassler		0-0	0-0	0-0	G	Ð	Œ	0	Ð	G	0	0	G	1
	Team					0	1	1				1			
	Totale		70 E1	O 7E	12 10	-	30	22	75	70	71	17	- 2	11	700

FG % 1st Half: 14-26 S3.8% 2nd half: 14-25 56.0% Game: 28-51 54.99 3FG % 1st Half: 2-9 Z2.2% 2nd half: 7-16 43.8% Game: 9-25 36.09 Dendbuil Rebounds

Officials: Ron Tyburski,Donnie Eppley,Kelly Pfeifer Technical fouls: UMBC-None, Northern Ky.-None, Aktendance: 3462 2018-19 Men's Backethall, Round: O. Northern Ky. vs UMBC. Played at .











UMBC AT PENN STATE | SAT., DEC.29 | 1:00 P.M. | |BRYCE JORDAN CENTER | BROADCAST: BTN+ (STEVE JONES, DICK JERARDI)



GAME 9 - AT COPPIN STATE

Total 3-Ptr

Total 3-Ptr

UMBC vs Coppin State 12/03/18 7 pm at Baltimore, Md. (PEC Arena)

UMBC 71 • 5-4

##	Player	FG-FGA	FG-FGA	FT-FTA	Off	Def	Tot	PF	TP	Α	то	Blk	Stl	Min
23	Curran, Max f	1-5	0-3	0-0	0	2	2	3	2	1	2	0	0	20
03	Jackson, K.J.	3-8	1-5	1-3	0	5	5	1	8	5	5	0	4	32
13	Sherburne, Joe	7-9	4-5	4-4	0	5	5	4	22	4	1	0	0	38
22	Council II, Ricky g	5-7	4-6	0-0	0	5	5	2	14	1	0	0	0	29
11	Eytle-Rock, R.J. *	5-10	0-4	2-2	0	2	2	4	12	1	1	0	1	31
12	Horvath, Brandon	2-10	1-5	1-1	0	2	2	1	6	0	1	0	1	18
15	Placer, Jose	2-4	1-3	2-2	0	1	1	2	7	2	0	0	1	15
21	Schwietz, Sam	0-0	0-0	0-0	1	4	5	3	0	2	0	1	0	17
	Team				3	2	5							
	Totals	25-53	11-31	10-12	4	28	32	20	71	16	10	1	7	200

Rebounds

Rehounds

Coppin State 60 • 0-9

			local			INCL	oun	us .							
##	Player		FG-FGA	FG-FGA	FT-FTA	Off	Def	Tot	PF	TP	Α	TO	Blk	Stl	Min
01	ANDREWS-FULTON, Cha	f	3-5	1-1	2-3	3	2	5	2	9	1	3	0	0	33
05	COUNCIL,Cedric	f	1-2	0-1	2-4	2	3	5	1	4	0	3	0	1	25
02	DRUMMOND, Tagwain	g	1-4	0-2	6-8	1	2	3	0	8	0	0	0	1	33
13	CLAYTON, Dejuan	g	3-11	2-7	0-0	0	3	3	2	8	3	2	0	0	33
22	MORGAN,Lamar	g	3-9	1-6	2-3	0	6	6	5	9	0	1	0	1	22
00	WILLIAMS,Ibn		2-4	1-2	1-2	1	1	2	2	6	1	1	0	0	10
11	STEERS, Justin		3-6	0-2	4-9	3	1	4	3	10	1	3	1	0	21
23	AUSLANDER,Kent		2-8	2-6	0-0	1	6	7	1	6	1	2	0	2	23
	Team					1	1	2							
	Totals		18-49	7-27	17-29	12	25	37	16	60	7	15	1	5	200
3FC	6 % 1st Half: 4-13 30.8%	2nd	half: 3-	27 33.3 14 21.4 16 43.8	% Gan	ne: 1 ne: 1	7-27	25	.7% .9% .6%						eadball ebounds 3

Officials: Dwayne Gladden, Chet Walker, Harold Harris Technical fouls: UMBC-None. Coppin State-None. Attendance: 727

Score by periods	1st	2nd	Total
UMBC	30	41	71
Coppin State	32	28	60

Last FG - UMBC 2nd-01:14, CSUM 2nd-00:47 Largest lead - UMBC by 15 2nd-11:04, CSUM by 8 1st-12:45. UMBC led for 19:27. CSUM led for 17:26. Game was tied for 03:07.

GAME 11. TOWSON

NC44

Towson at UMBC 12/11/18 UMBC Event Center, Baltimore, MD 2018-19 Men's Basketball Game Time: 7:00 PM Game Duration: 2:29

Officials: Rob Riley, Ron Tyburski, Edwin Young

OHIS	OII OO			conu. c																	
				FG	3P	FT	Re	bou	ınds	Fo	uls	TD	40	то	СТ	Blo	cks	+/-	Shooti	ng By P	eriod
NO.	Name		Min	M-A	M-A	M-A	OR	DR	TOT	PF	FD	IP	AS	10	31	BS	BA	"	1st FG%	11-22	50.0%
11	Dennis Tunstall	F	40:18	3-3	0-0	0-0	5	10	15	5	3	6	1	1	0	1	0	6	3PT%	3-8	37.5%
22	Solomon Uvaelunmo	F	26:27	2-4	0-0	4-4	2	3	5	3	3	8	0	3	2	1	1	-1	FT%	7-8	87.5%
0	Tobias Howard	С	21:39	0-7	0-4	2-2	0	2	2	1	1	2	2	3	1	0	0	-1	2 nd FG%	8-26	30.8%
2	Jordan McNeil	G	36:51	4-7	2-4	0-0	1	0	1	3	2	10	1	3	0	0	0	5	3PT%	3-10	30.0%
23	Brian Fobbs	G	43:54	8-16	6-12	10-10	0	7	7	3	6	32	0	2	0	0	0	1	FT%	7-8	87.5%
13	Quinton Drayton		08:24	0-4	0-1	0-0	0	1	1	0	1	0	1	0	0	0	0	-2	OT FG%	5-10	50.0%
3	Allen Betrand		10:51	2-3	1-2	0-0	0	3	3	2	0	5	1	1	0	1	0	4	3PT%	3-5	60.0%
20	Nakye Sanders		32:48	4-6	0-0	5-8	1	6	7	3	7	13	2	1	0	0	0	3	FT%	9-12	75%
5	Jakigh Dottin		28:48	1-8	0-0	2-4	1	2	3	3	2	4	4	3	1	0	0	5	GM FG% 3PT%	24-58	41.4%
Tear							1	1	2			0		0					FT%	9-23 23-28	39.1% 82.1%
Tota	als			24-58	9-23	23-28	11	35	46	23	25	80	12	17	4	3	1	4	Dead	Rall Reho	unds: 3.1

Technical Fouls: NONE

UMB	C-76		R	ecord: 6	3 - 5																
				FG	3P	FT	Re	bou	ınds	Fo	uls	тв	۸e	то	ет	Blo	cks	+/-	Shoo	ting By Pe	riod
NO.	Name		Min	M-A	M-A	M-A	OR	DR	TOT	PF	FD	IF	AS	١٠	31	BS	BA	-/-	1st FG%	13-35	37.1%
23	Max Curran	F	18:11	1-5	0-3	0-1	0	1	1	3	4	2	0	1	1	1	0	-8	3PT%		20.0%
3	K.J. Jackson	G.	44:23	5-15	1-7	6-8	3	2	5	4	5	17	4	5	2	0	2	-3	FT%	0-0	0%
11	R.J. Eytle-Rock	G.	41:42	0-6	0-3	1-2	1	3	4	5	4	1	1	0	0	0	1	-3	2 nd FG%	10-25	40.0%
13	Joe Sherburne	G.	46:06	6-13	2-6	0-0	1	4	5	1	3	14	6	2	1	0	0	-3	3PT%		40.0%
22	Ricky Council	G	15:47	2-5	2-5	0-0	1	1	2	1	1	6	1	0	1	0	0	-1	FT%	2-10	20%
15	Jose Placer	ı	05:18	0-1	0-1	0-0	0	0	0	1	0	0	0	0	0	0	0	0	OT FG%	4-12	33,3%
21	Sam Schwietz		03:53	1-1	0-0	0-0	1	0	1	3	0	2	0	0	1	0	0	3	3PT%		20.0%
33	Arkel Lamar		39:52	5-13	4-10	1-3	0	6	6	4	1	15	2	0	1	0	0	-5	FT%	9-12	75%
12	Brandon Horvath	П	34:48	7-13	2-5	3-8	3	3	6	4	5	19	3	1	1	0	0	0	GM FG% 3PT%	27-72	37.5%
Tea	m						2	1	3			0		0				П	5P1%	11-40 11-22	27.5% 50.0%
Tota	als			27-72	11-40	11-22	12	21	33	26	23	76	17	9	8	1	3	-4		d Ball Rebo	

							Cillina		uio. i	ioi va	1112	1.77
	TU	UMBC	Points from	TU	UMBC		Dead	1 1	D.	al a al i	0 1	
Biggest lead	7 (1 st 6:47)	5 (2 nd 7:44)	Turnovers	12	10		Peri					ng TOT
Best Scoring Run	7 (1 st 10:53)	6 (1 st 13:55)		22	30						012	
Lead Changes	1	3	Second Chance	13	10		TU	32	26	13	9	80
Times Tied	1	2	Fast Breaks	5	12	i	UMBC	20	20	13	5	76
Time with Lead	26:34	14:22	Bench	22	36		OIMPC	JU	28	13	l °	10

GAME 10 - AT DREXEL

Official Basketball Box Score -- Game Totals -- Final Statistics UMBC vs Drexel 12/08/18 2:00 pm at

Total 3-Ptr

UMBC 91 • 5-4

		. I Utai	. J-FU			Jour	ius							
##	Player	FG-FGA	FG-FGA	FT-FTA	Off	Def	Tot	PF	TP	Α	TO	Blk	Stl	Min
23	Curran, Max f	3-5	2-3	2-2	0	2	2	4	10	0	0	0	0	16
03	K.J. Jackson g	13-17	2-5	3-3	0	4	4	3	31	3	4	0	2	28
11	Eytle-Rock,RJ g	2-4	1-2	1-2	1	1	2	1	6	7	2	0	1	36
13	Sherburne,Joe g	5-9	1-2	0-0	1	3	4	1	11	2	3	0	3	32
22	Council II, Ricky g	4-4	3-3	0-0	0	0	0	1	11	0	1	0	0	16
01	Josh Rosario	0-0	0-0	0-0	0	0	0	0	0	0	0	0	0	0+
12	Horvath, Brandon	1-4	0-2	0-0	1	2	3	0	2	1	1	1	0	18
15	Placer,Jose	2-5	0-2	1-1	0	0	0	1	5	0	2	0	0	15
21	Schwietz,Sam	0-0	0-0	0-0	0	0	0	2	0	0	0	1	1	14
33	Lamar,Arkel	5-10	1-4	4-5	2	2	4	0	15	1	0	1	1	25
	Team				0	7	7							
	Totals	35-58	10-23	11-13	5	21	26	13	91	14	13	3	8	200

FG % 1st Half: 13-26 50.0% 2nd half: 22-32 68.8% 3FG % 1st Half: 4-11 36.4% 2nd half: 6-12 50.0% FT % 1st Half: 5-7 71.4% 2nd half: 6-6 100.0

Drexel 76 • 5-4

			Total	3-Ptr				ıds .							
##	Player		FG-FGA	FG-FGA	FT-FTA	Off	Def	Tot	PF	TP	Α	TO	Blk	Stl	Min
30	Alihan Demir	f	2-7	1-3	0-0	1	2	3	2	5	4	5	0	1	24
51	James Butler	f	5-5	1-1	2-3	2	6	8	3	13	1	3	0	1	22
03	Troy Harper	g	8-17	2-4	4-6	0	0	0	4	22	2	4	0	1	33
11	Camren Wynter	g	2-8	0-4	0-0	1	3	4	1	4	7	3	0	0	33
23	Trevor John	g	5-10	4-9	0-0	0	2	2	0	14	2	0	0	2	35
00	Coletrane Washingto		1-4	0-3	0-0	0	0	0	1	2	0	0	0	0	10
02	Jarvis Doles		1-1	1-1	0-0	0	1	1	1	3	0	1	0	0	12
13	Tim Perry, Jr.		4-5	0-0	0-0	2	5	7	2	8	0	0	1	0	18
15	Matey Juric		1-1	1-1	2-2	0	0	0	0	5	1	1	0	1	13
	Team					2	1	3							
	Totals		29-58	10-26	8-11	8	20	28	14	76	17	17	1	6	200

FG % 1st Half: 16-31 51.6% 2nd half: 13-27 48.1% Game: 29-58 50.0% 3FG % 1st Half: 5-12 41.7% 2nd half: 5-14 35.7% Game: 10-26 38.5% FT % 1st Half: 6-8 75.0% 2nd half: 2-3 66.7% Game: 8-11 72.7%

Officials: Landon Brandes, Justin Porterfield, Louie Andrakakos Technical fouls: UMBC-None. Drexel-None.

 1st
 2nd
 Total

 35
 56
 91

 43
 33
 76

GAME 12 • FLA. GULF COAST

NC44

2nd Fast Chance Break 5 0 13 0

Score tied - 2 times. Lead changed - 7 times.

Official Basketball Box Score - Final FGCU at UMBC

Game Time: 7:00 PM Game Duration: 1:56 Attendance: 1,204

FGCU - 76 NO. Name F 18:38 3-6 F 20:21 0-1 5 RaySean Sco 21 Brady Ernst G 19:43 3-7 G 15:47 1-2 G 30:59 4-8 19:39 2-2 Christian Carlyle
 Zach Scott 11 Schadrac Casimir 30 Brian Thomas Decardo Day 25:31 1 Troy Baxter Jr 31 Dinero Mercurius 2 Caleb Catto 26-51 13-25 11-15 10 34 44 18 15 76 17 19 5 6 2 23

П		Shooti	ng By Pe	eriod								
Н	1 st	FG%	14-26	53.8%								
П		3PT%	6-10	60.0%								
П		FT%	6-10	60%								
H	2 nd	FG%	12-25	48.0%								
П		3PT%	7-15	46.7%								
П		FT%	5-5	100%								
М	GM	FG%	26-51	51.0%								
П		3PT%	13-25	52.0%								
FT% 11-15 73.3%												
Dead Ball Rebounds: 1, 0												

UMBO	BC - 53 Record: 6-6																	
				FG	3P	FT	Re	bou	ınds	Fo	uls	тп	۸C	то	ст	Blo	cks	+/-
NO.	Name		Min	M-A	M-A	M-A	OR	DR	TOT	PF	FD	_	?	10	31	BS	BA	T/*
23	Max Curran	F	03:59	0-1	0-0	0-0	0	2	2	0	0	0	0	0	1	1	0	0
3	K.J. Jackson	G	28:34	6-13	0-3	0-0	0	1	1	1	2	12	5	3	1	0	1	-17
11	R.J. Eytle Rock	G	19:38	1-3	1-1	0-0	0	2	2	0	0	3	1	0	0	1	1	-10
13	Joe Sherburne	G	36:43	5-13	4-8	0-0	1	0	1	3	2	14	0	1	3	0	1	-21
22	Ricky Council	G	15:22	2-8	2-7	2-2	1	2	3	1	2	8	0	1	0	0	0	-12
21	Sam Schwietz		12:03	0-0	0-0	0-0	0	0	0	2	2	0	0	1	0	0	0	0
33	Arkel Lamar		18:36	1-7	1-6	0-0	0	1	1	1	1	3	1	0	1	0	0	-12
30	Daniel Akin		23:58	2-4	0-0	0-0	2	3	5	2	4	4	0	1	1	0	1	-23
12	Brandon Horvath		13:48	1-7	0-2	5-6	2	2	4	2	3	7	2	1	1	0	2	-8
15	Jose Placer		18:40	1-5	0-4	0-0	0	1	1	2	1	2	1	0	1	0	0	-15
1	Josh Rosario		08:39	0-1	0-1	0-0	1	1	2	1	1	0	0	1	0	0	0	3
Tean	eam							2	4			0		1				
Tota	otals 19-62 8-32 7						9	17	26	15	18	53	10	10	9	2	6	-23
	Technical Fouls: NONE																	

Points from	FGCU	UMBC	Period b	y Per	riod S	coring
Turnovers	13	11		1st	2nd	TOT
Paint	22	20	E0011	40		70
Second Chance	10	7	FGCU	40	36	76
Fast Breaks	11	4	UMBC	00	07	53
Bench	42	16	UMBC	20	21	53

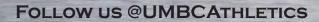
1st FG% 3PT% 6-19 FT% 2-2 31.6% 100% 2nd FG% 10-27 37.0% 3PT% 2-13 FT% 5-6 M FG% 19-62 3PT% 8-32 FT% 7-8 3PT% FT% GM FG% 30.6%



2018-19 MEN'S BASKETBALL

Biggest lead

Lead Changes



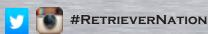


Time with Lead 28:22 09:12



FGCU UMBC

26 (2nd 8:57) 8 (1st 13:32) Best Scoring Run 12 (2nd 19:13) 8 (1st 13:32)







UMBC AT PENN STATE | SAT., DEC.29 | 1:00 P.M. | |BRYCE JORDAN CENTER | BROADCAST: BTN+ (STEVE JONES, DICK JERARDI)



GAME 13 - HOOD

Official Basketball Box Score - Final **Hood at UMBC** 12/21/18 UMBC Event Center, Beltimore, Mt. 2018-19 Men's Basketball

Officials: Jesse Joseph, JimMiler, Robert Rile

lood	- 65		Re	cord: 7	-4													
				FG	3P	FT	Re	ροι	ınds	Fo	uls	ΤD	AC	то	ет	Blo	cks	+/-
NO.	Name		Min	M-A	M-A	M-A	OR	DR	TOT	PF	FD	IP	AS	١٠	31	BS	BA	۳/-
32	an Eversull	F	23:21	3-4	0-1	2-3	1	2	3	2	2	8	1	0	0	0	0	-24
5	Michael Riley	G	31:17	8-20	5-13	0-0	0	4	4	3	2	21	1	1	1	0	0	-6
10	Mason Wang	G	34:02	5-11	2-5	2-2	2	3	5	1	3	14	4	2	2	0	2	-17
11	Jared Ruiz	G	19:51	0-0	0-0	0-0	1	1	2	2	0	0	4	5	0	0	0	-19
12	Evan Wang	G	27:22	2-5	2-4	0-0	0	2	2	2	0	6	2	2	1	0	0	-3
24	Keith Claiborne Jr.		09:22	0-2	0-0	0-0	0	0	0	1	1	0	0	0	0	0	1	-16
2	Kobe Butler		07:46	0-0	0-0	0-0	0	1	1	1	1	0	0	1	0	0	0	-12
22	Tyler Evans		14:01	1-3	0-1	4-4	3	3	6	5	2	6	1	1	0	1	1	5
13	Anthony Pearson		20:45	2-11	0-5	2-3	2	2	4	1	2	6	0	1	2	0	3	-7
1	Brice Moore		01:43	1-1	0-0	0-0	0	1	1	0	0	2	0	0	0	0	0	0
3	Dominic Peterson		01:43	0-0	0-0	0-0	0	0	0	0	0	0	0	0	0	0	0	0
20	Christopher Smalls		04:26	0-1	0-1	0-0	0	0	0	0	0	0	0	0	0	0	0	-4
21	Alex Ischiropoulos		01:43	0-1	0-1	0-0	0	0	0	0	0	0	0	0	0	0	0	0
34	Nicholas Woods		02:15	1-2	0-0	0-0	0	0	0	0	0	2	0	0	0	0	1	-2
14	Nolan Ivey		00:23	0-0	0-0	0-0	0	0	0	0	0	0	0	0	0	0	0	0
Tear	n						3	1	4			0		0				
Tota	ls			23-61	9-31	10-12	12	20	32	18	13	65	13	13	6	1	8	-21

DAID	NECOIG. 1-6																	
				FG	3P	FT				uls	ΤP	ΛC	то	ет	Blo	cks	+/-	
NO.	Name		Min	M-A	M-A	M-A	OR	DR	TOT	PF	FD	15	2	10	31	BS	BA	"/
30	Daniel Akin	F	21:40	2-2	0-0	3-5	2	4	6	2	5	7	1	3	0	0	0	-2
3	K.J. Jackson	G	27:14	4-12	1-5	1-1	2	2	4	1	1	10	5	4	0	2	1	7
11	R.J. Eytle-Rock	k G	25:54	3-4	1-2	1-1	0	2	2	3	1	8	4	0	1	0	0	25
13	Joe Sherburne	G	34:51	6-10	3-6	0-0	6	3	9	2	0	15	6	1	0	0	0	15
22	Ricky Council	G	18:12	2-12	2-12	0-0	0	1	1	0	0	6	0	1	1	1	0	10
15	Jose Placer		28:34	3-8	3-7	0-0	1	0	1	1	2	9	4	1	2	0	0	16
21	Sam Schwietz		14:22	3-3	0-0	1-3	7	5	12	1	5	7	2	0	1	1	0	19
12	Brandon Horva	th	22:21	7-12	2-3	3-5	0	5	5	3	4	19	2	2	1	3	0	15
0	saiah Rogers		01:43	2-3	1-2	0-0	0	0	0	0	0	5	0	0	0	0	0	0
1	Josh Rosario		01:43	0-0	0-0	0-0	0	1	1	0	0	0	0	0	0	0	0	0
5	Jack Schwietz		01:43	0-0	0-0	0-0	0	0	0	0	0	0	1	0	0	0	0	0
35	Nolan Gerrity		01:43	0-0	0-0	0-0	0	0	0	0	0	0	1	0	0	1	0	0
Tear	n						0	1	1			0		0				
Tota	ils	32-66	13-37	9-15	18	24	42	13	18	86	26	12	6	8	1	21		
													Т	echr	nical	Foul	s: N	ON
	Γ	HOOD	UN	MBC	Date			_	100	nlu	MD	a .	_		_		_	
		its irc	s from HOOD UMBC Period by Period Scoring									rinc						

6 (1 st 14:03)	23 (2 nd 1:59)						
11 (2 nd 13:29)	10 (1 st 5:48)						
8							
1							
05:01	33:25						
	11 (2 nd 13:29) 8						

i onito ironi	11000	01111
Turnovers	16	2'
Paint	24	38
Second Chance	13	19
Fast Breaks	13	9
Bench	16	40

вс	Period b			
1		1st	2nd	TOT
3 9	HOOD	32	33	65
)	UMBC	45	41	86

GAME 15 - CENTENTARY

GAME 16 - MAINE

GAME 14 AT PENN STATE



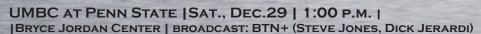














RECORD:	OVERALL	HOME	AWAY	NEUTRAL
ALL GAMES	7-6	3-3	2-2	2-1
CONFERENCE	0-0	0-0	0-0	0-0
NON-CONFERENCE	7-6	3-3	2-2	2-1

					Total		3-Poir	nt	F-Thro	W		Rebou	nds									
##	Player	gp-gs	min	avg	fg-fga	fg%	3fg-fga	3fg%	ft-fta	ft%	off	def	tot	avg	pf	dq	а	to	blk	stl	pts	avg
13	Sherburne, Joe	13-13	463	35.6	71-134	.530	29-60	.483	11-12	.917	21	35	56	4.3	27	0	42	20	0	11	182	14.0
3	K.J. Jackson	13-12	409	31.5	52-138	.377	14-55	.255	36-55	.655	7	40	47	3.6	25	0	57	48	4	28	154	11.8
12	Horvath, Brandon	13-2	332	25.5	45-110	.409	14-44	.318	45-70	.643	14	60	74	5.7	26	0	13	21	5	11	149	11.5
33	Lamar, Arkel	11-6	344	31.3	41-101	.406	17-51	.333	12-22	.545	10	45	55	5.0	20	0	16	13	3	20	111	10.1
23	Curran, Max	12-12	262	21.8	33-67	.493	5-26	.192	19-31	.613	17	44	61	5.1	37	1	4	18	6	8	90	7.5
22	Council II, Ricky	13-13	208	16.0	28-77	.364	24-68	.353	5-5	1.000	5	13	18	1.4	9	0	4	5	4	4	85	6.5
30	Akin,Daniel	2-1	45	22.5	4-6	.667	0-0	.000	3-5	.600	4	7	11	5.5	4	0	1	4	0	1	11	5.5
15	Placer, Jose	13-1	186	14.3	19-55	.345	7-29	.241	11-13	.846	4	11	15	1.2	19	0	19	14	0	5	56	4.3
11	Eytle-Rock, R.J.	12-5	221	18.4	14-40	.350	4-19	.211	9-11	.818	2	15	17	1.4	17	1	18	6	3	7	41	3.4
21	Schwietz, Sam	13-0	141	10.8	8-10	.800	0-0	.000	4-9	.444	16	22	38	2.9	26	0	7	7	4	6	20	1.5
0	Isaiah Rogers	4-0	6	1.5	2-4	.500	1-3	.333	0-0	.000	0	0	0	0.0	1	0	0	1	0	1	5	1.3
5	Jack Schwietz	5-0	29	5.8	2-12	.167	1-8	.125	0-0	.000	1	2	3	0.6	1	0	4	3	0	1	5	1.0
1	Josh Rosario	9-0	44	4.9	2-8	.250	0-4	.000	0-0	.000	1	6	7	8.0	8	0	4	4	0	2	4	0.4
35	Gerrity, Nolan	2-0	9	4.5	0-0	.000	0-0	.000	0-0	.000	0	0	0	0.0	0	0	1	1	1	1	0	0.0
	Team										21	29	50					6				
	Total	13	2699		321-762	.421	116-367	.316	155-233	.665	123	329	452	34.8	220	2	190	171	30	106	913	70.2
	Opponents	13	2699		299-705	.424	114-344	.331	149-223	.668	112	350	462	35.5	250	-	157	225	37	76	861	66.2

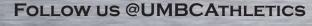
TEAM STATISTICS	UMBC	OPP
SCORING	913	861
Points per game	70.2	66.2
Scoring margin	+4.0	-
FIELD ĞOALS-ATT	321-762	299-705
Field goal pct	.421	.424
3 POINT FG-ATT	116-367	114-344
3-point FG pct	.316	.331
3-pt FG made per game	8.9	8.8
FREE THROWS-ATT	155-233	149-223
Free throw pct	.665	.668
F-Throws made per game	11.9	11.5
REBOUNDS	452	462
Rebounds per game	34.8	35.5
Rebounding margin	-0.8	-
ASSISTS	190	157
Assists per game	14.6	12.1
TURNOVERS	171	225
Turnovers per game	13.2	17.3
Turnover margin	+4.2	-
Assist/turnover ratio	1.1	0.7
STEALS	106	76
Steals per game	8.2	5.8
BLOCKS	30	37
Blocks per game	2.3	2.8
ATTENDANCE	7769	21110
Home games-Avg/Game	6-1295	4-4863
Neutral site-Avg/Game	=	3-553

Score by Periods	1st	2nd	OT	OT2	Totals
UMBC	399	481	17	16	913
Opponents	429	400	17	15	861

Date	Opponent		Score	Att.
11/06/18	at Marquette	L	42-67	14103
11/10/18	SHENANDOAH	W	93-45	1083
11/12/18	MANHATTAN	W	75-52	1164
11/16/18	vs Air Force	Wo2	77-72	527
11/17/18	vs High Point	W	68-59	571
11/19/18	vs South Dakota	L	52-58	561
11/24/18	AMERICAN	L	69-73	1037
11/30/18	at Northern Ky.	L	60-78	3462
12/03/18	at Coppin State	W	71-60	727
12/08/18	at Drexel	W	91-76	1159
12/11/18	TOWSON	Lo2	76-80	2476
12/16/18	FGCU	L	53-76	1204
12/21/18	HOOD	W	86-65	805

^{* -} Conference game















UMBC - INDIVIDUAL GAME HIGHS

Points	31		K.J. Jackson at Drexel (12/08/18)
Tomes	24		Sherburne, Joe vs Air Force (11/16/18)
	22		Sherburne, Joe at Coppin State (12/03/18)
	20		Curran, Max vs American (11/24/18)
	20		K.J. Jackson vs Manhattan (11/12/18)
Field Goals Made	13		K.J. Jackson at Drexel (12/08/18)
Tield Godis Flade	9		Sherburne, Joe vs Air Force (11/16/18)
Field Goal Att.	17		K.J. Jackson at Drexel (12/08/18)
Tield Godi Att.	15		K.J. Jackson vs Towson (12/11/18)
FG Pct (min 5 made)	.875	(7-8)	Horvath, Brandon vs Shenandoah (11/10/18)
roret (mm 5 made)	.857	(6-7)	Curran, Max vs Shenandoah (11/10/18)
3-Point FG Made	.057	(07)	Sherburne, Joe vs FGCU (12/16/18)
5 Tollic Fo Made	4		Lamar, Arkel vs Towson (12/11/18)
	4		Council II,Ricky at Coppin State (12/03/18)
	4		Sherburne, Joe at Coppin State (12/03/18)
	4		Sherburne, Joe vs Air Force (11/16/18)
	4		K.J. Jackson vs Manhattan (11/12/18)
3-Point FG Att.	12		· · · · ·
3-POIIIL FG ALL.			Council II, Ricky vs Hood (12/21/18)
2 Dt FC Dat (min 2 made)	1000	(2.2)	Lamar, Arkel vs Towson (12/11/18)
3-Pt FG Pct (min 2 made)	1.000	(3-3)	Council II, Ricky at Drexel (12/08/18)
Francisco Mada	.800	(4-5)	Sherburne, Joe at Coppin State (12/03/18)
Free Throws Made	10		Horvath, Brandon at Northern Ky. (11/30/18)
For a Thomas Att	8		Curran, Max vs Air Force (11/16/18)
Free Throw Att.	15		Horvath, Brandon at Northern Ky. (11/30/18)
FT Det (***: 2 *** de)	12	(4.4)	Curran, Max vs Air Force (11/16/18)
FT Pct (min 3 made)	1.000	(4-4)	Sherburne, Joe at Coppin State (12/03/18)
	1.000	(4-4)	Eytle-Rock, RJ at Northern Ky. (11/30/18)
	1.000	(4-4)	Jackson, K.J. vs American (11/24/18)
	1.000	(4-4)	K.J. Jackson at Marquette (11/06/18)
	1.000	(3-3)	K.J. Jackson at Drexel (12/08/18)
Rebounds	12		Schwietz,Sam vs Hood (12/21/18)
	11		Lamar, Arkel vs Air Force (11/16/18)
	11		Horvath, Brandon vs Shenandoah (11/10/18)
Assists	9		Jackson, K.J. vs American (11/24/18)
	7		Eytle-Rock,RJ at Drexel (12/08/18)
	7		Sherburne, Joe vs American (11/24/18)
	7		K.J. Jackson vs Manhattan (11/12/18)
Steals	6		Jackson, K.J. vs American (11/24/18)
	5		Lamar, Arkel vs Manhattan (11/12/18)
Blocked Shots	3		Horvath, Brandon vs Hood (12/21/18)
	2		K.J. Jackson vs Hood (12/21/18)
	2		Curran, Max vs American (11/24/18)
	2		Council II, Ricky vs Shenandoah (11/10/18)
Turnovers	5		K.J. Jackson vs Towson (12/11/18)
	5		Jackson, K.J. at Coppin State (12/03/18)
	5		K.J. Jackson vs Manhattan (11/12/18)
Fouls	5		Eytle-Rock,RJ vs Towson (12/11/18)
	5		Curran, Max vs High Point (11/17/18)





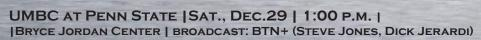














UMBC - TEAM GAME HIGHS

POINTS	93		SHENANDOAH (11/10/18)
	91		at Drexel (12/08/18)
	86		HOOD (12/21/18)
	77		vs Air Force (11/16/18)
	76		TOWSON (12/11/18)
FIELD GOALS MADE	38		SHENANDOAH (11/10/18)
	35		at Drexel (12/08/18)
FIELD GOAL ATTEMPTS	72		TOWSON (12/11/18)
	66		HOOD (12/21/18)
FIELD GOAL PERCENTAGE	.603	(35-58)	at Drexel (12/08/18)
	.585	(38-65)	
3 PT FIELD GOALS MADE	13	(,	HOOD (12/21/18)
	13		MANHATTAN (11/12/18)
3 PT FG ATTEMPTS	40		TOWSON (12/11/18)
	37		HOOD (12/21/18)
3 PT FG PERCENTAGE	.448	(13-29)	
	.435	(10-23)	· , , ,
FREE THROWS MADE	21	,	at Northern Ky. (11/30/18)
	18		vs Air Force (11/16/18)
FREE THROW ATTEMPTS	29		vs High Point (11/17/18)
	29		vs Air Force (11/16/18)
FREE THROW PERCENTAGE	.875	(7-8)	FGCU (12/16/18)
	.846	(11-13)	at Drexel (12/08/18)
REBOUNDS	46	•	SHENANDOAH (11/10/18)
	42		HOOD (12/21/18)
ASSISTS	26		HOOD (12/21/18)
	24		SHENANDOAH (11/10/18)
STEALS	12		at Northern Ky. (11/30/18)
	11		SHENANDOAH (11/10/18)
BLOCKED SHOTS	8		HOOD (12/21/18)
	3		at Drexel (12/08/18)
	3		AMERICAN (11/24/18)
	3		vs South Dakota (11/19/18)
	3		SHENANDOAH (11/10/18)
TURNOVERS	18		vs South Dakota (11/19/18)
	17		MANHATTAN (11/12/18)
	17		SHENANDOAH (11/10/18)
FOULS	26		TOWSON (12/11/18)
	21		vs South Dakota (11/19/18)















UMBC AT PENN STATE | SAT., DEC.29 | 1:00 P.M. | | BRYCE JORDAN CENTER | BROADCAST: BTN+ (STEVE JONES, DICK JERARDI)



				00	01	03	05	11	12	13
Opponent	Date	Score		ROGERS,ISA	ROSARIO,JO	JACKSON,KJ	SCHWIETZ,J	EYTLE-ROCK	HORVATH,BR	SHERBURNE
at Marquette	11/06/18	42-67	L	0-0-0	2-3-1	7-3-2	0-1-1	0-0-0	7-4-0	8-4-2
SHENANDOAH	11/10/18	93-45	W	0-0-0	2-1-3	10-6-6	5-1-2	5-2-1	19-11-0	16-4-3
MANHATTAN	11/12/18	75-52	W	0-0-0	0-0-0	20-7-7	0-0-0	0-0-0	11-6-2	13-5-4
vs Air Force	11/16/18	77-72	W	DNP	0-0-0	11-2-4	DNP	0-0-1	11-7-1	24-2-1
vs High Point	11/17/18	68-59	W	DNP	0-0-0	8-1-5	DNP	DNP	11-7-0	9-1-4
vs South Dakota	11/19/18	52-58	L	DNP	0-0-0	7-1-2	DNP	0-0-0	6-6-1	7-5-2
AMERICAN	11/24/18	69-73	L	DNP	DNP	6-5-9	DNP	0-0-0	14-8-0	11-6-7
at Northern Ky.	11/30/18	60-78	L	DNP	DNP	7-3-0	0-1-0	6-3-2	17-5-1	18-5-1
at Coppin State	12/03/18	71-60	W	DNP	DNP	8-5-5	DNP	12-2-1	6-2-0	22-5-4
at Drexel	12/08/18	91-76	W	DNP	0-0-0	31-4-3	DNP	6-2-7	2-3-1	11-4-2
TOWSON	12/11/18	76-80	L	DNP	DNP	17-5-4	DNP	1-4-1	19-6-3	14-5-6
FGCU	12/16/18	53-76	L	DNP	0-2-0	12-1-5	DNP	3-2-1	7-4-2	14-1-0
HOOD	12/21/18	86-65	W	5-0-0	0-1-0	10-4-5	0-0-1	8-2-4	19-5-2	15-9-6
				15	21	22	23	30	33	35
Opponent	Date	Score		PLACER, JOS	SCHWIETZ,S	COUNCIL II	CURRAN,MAX	AKIN,DANIE	LAMAR,ARKE	GERRITY,NC
at Marquette	11/06/18	42-67	L	0-1-2	0-2-0	0-0-0	7-7-0	DNP	11-6-1	DNP
SHENANDOAH	11/10/18	93-45	W	7-3-5	3-5-2	9-0-0	12-9-0	DNP	5-4-2	DNP
MANHATTAN	11/12/18	75-52	W	0-0-2	0-3-1	9-3-0	7-4-2	DNP	15-3-1	DNP
vs Air Force	11/16/18	77-72	W	2-2-1	0-1-0	3-1-0	16-10-1	DNP	10-11-3	DNP
vs High Point	11/17/18	68-59	W	13-2-2	4-3-0	3-1-0	10-6-0	DNP	10-5-1	DNP
vs South Dakota	11/19/18	52-58	L	9-4-0	0-5-0	10-1-1	0-4-0	DNP	13-6-0	DNP
AMERICAN	11/24/18	69-73	L	0-0-0	0-0-0	6-1-0	20-6-0	DNP	12-5-3	DNP
at Northern Ky.	11/30/18	60-78	L	2-0-0	4-1-0	0-0-1	4-8-0	DNP	2-4-1	0-0-0
at Coppin State	12/03/18	71-60	W	7-1-2	0-5-2	14-5-1	2-2-1	DNP	DNP	DNP
at Drexel	12/08/18	91-76	W	5-0-0	0-0-0	11-0-0	10-2-0	DNP	15-4-1	DNP
TOWSON	12/11/18	76-80	L	0-0-0	2-1-0	6-2-1	2-1-0	DNP	15-6-2	DNP
						V = 1				
FGCU	12/16/18	53-76	L	2-1-1	0-0-0	8-3-0	0-2-0	4-5-0	3-1-1	DNP

7-12-2

6-1-0

DNP

7-6-1

DNP

0-0-1



HOOD












12/21/18

86-65 w

9-1-4







UMBC Men's Basketball UMBC Team Game-by-Game Comparison (as of Dec 21, 2018) All games

Opponent	1st 2nd	Score	War	Total FG	FG Pct	3-Pointers	3FG Pct	Free Throws	FT Pct	Rebo	unds	Assist	T/Over	Block	Steal	Fouls
Marquette	24/37 18/30	42-67	(25)	14-62/24-60	.226/.400	6-28/8-32	.214/.250	8-12/11-16	.667/.688	38/50	(12)	9/12	13/11	1/9	2/2	19/16
SHENANDOAH	29/24 64/21	93-45	+48	38-65/16-59	.585/.271	11-28/6-28	.393/.214	6-12/7-12	.500/.583	46/26	+20	24/7	17/20	3/0	11/8	12/13
MANHATTAN	40/30 35/22	75-52	+23	26-53/20-49	.491/.408	13-29/9-27	.448/.333	10-13/3-9	.769/.333	35/27	+8	19/10	17/22	1/2	10/7	13/21
Air Force	29/33 33/29	77-72	+5	25-62/26-63	.403/.413	9-32/5-26	.281/.192	18-29/15-21	.621/.714	41/41	-	12/10	16/22	1/2	10/5	18/23
High Point	27/25 41/34	68-59	+9	22-47/20-47	.468/.426	7-18/9-24	.389/.375	17-29/10-19	.586/.526	31/31		12/10	10/17	1/3	5/2	18/26
South Dakota	31/35 21/23	52-58	(6)	17-52/18-45	.327/.400	5-24/7-20	.208/.350	13-20/15-22	.650/.682	36/36	-	6/7	18/21	3/2	9/6	21/19
AMERICAN	32/27 37/46	69-73	(4)	23-57/27-54	.404/.500	9-22/13-30	.409/.433	14-20/6-10	.700/.600	33/32	+1	19/14	12/14	3/4	9/9	14/18
Northern Ky.	21/39 39/39	60-78	(18)	18-53/28-51	.340/.549	3-23/9-25	.130/.360	21-28/13-19	.750/.684	33/32	+1	6/21	15/17	2/3	12/11	18/25
Coppin State	30/32 41/28	71-60	+11	25-53/18-49	.472/.367	11-31/7-27	.355/.259	10-12/17-29	.833/.586	32/37	(5)	16/7	10/15	1/1	7/5	20/16
Drexel	35/43 56/33	91-76	+15	35-58/29-58	.603/.500	10-23/10-26	.435/.385	11-13/8-11	.846/.727	26/28	(2)	14/17	13/17	3/1	8/6	13/14
TOWSON	30/32 28/26	76-80	(4)	27-72/24-58	.375/.414	11-40/9-23	.275/.391	11-22/23-28	.500/.821	33/46	(13)	17/12	9/17	1/3	8/4	26/23
FGCU	26/40 27/36	53-76	(23)	19-62/26-51	.306/.510	8-32/13-25	.250/.520	7-8/11-15	.875/.733	26/44	(18)	10/17	9/19	2/6	9/5	15/18
HOOD	45/32 41/33	86-65	+21	32-66/23-61	.485/.377	13-37/9-31	.351/.290	9-15/10-12	.600/.833	42/32	+10	26/13	12/13	8/1	6/6	13/18

Note: Game totals are displayed in the format TEAM/OPPONENT for each category













UMBC AT PENN STATE | SAT., DEC.29 | 1:00 P.M. | |BRYCE JORDAN CENTER | BROADCAST: BTN+ (STEVE JONES, DICK JERARDI)





0



1





5



<u>11</u>

ISAIAH ROGERS G | Sr. | 6-2 West Orange, N.J.

Josh Rosario G | So. | 6-2 Miami, Fla.

K.J. JACKSON G | Jr. | 6-2 **Houston, Texas**

JACK SCHWIETZ G | Fr. | 6-5 Frisco, Texas

R.J. EYTLE-ROCK G | Fr. | 6-3 London, England



12



13



15



21



Brandon Horvath F | So. | 6-10 West River, Md.

Joe Sherburne F | Grad. | 6-6 Whitefish Bay, Wisc.

Jose Placer G | Fr. | 6-2 Orlando, Fla.

SAM SCHWIETZ F | R-Jr. | 6-9 Frisco, Texas

RICKY COUNCIL G | Jr. | 6-5 Durham, N.C.









34



Max Curran F | Jr. | 6-9 Hooksett, N.H.

Daniel Akin F | So. | 6-9 London, England

ARKEL LAMAR F | Jr. | 6-5 Bridgeport, Conn.

Max Portmann F| Sr. | 6-7 Wichita Falls, Texas

NOLAN GERRITY F/C| Sr. | 6-10 Cleveland, Ohio



