2011-12 **ENDEDISTRY LION** BASKETBALL **SPENNSTATE**

39

GAME INFO

TELEVISION: none RADIO: State College Only Local: 1450 AM;

Loren Crispell (p-by-p) & Dick Jerardi (analyst) WEB: Gametracker & Audio at: GoPSUsports.com COACHES:

PENN STATE: Patrick Chambers – 5-1 (1st at PSU); 47-29 (3rd Overall)

St. JOE'S: Phil Martelli – 303-211 (17th at St. Joe's); same overall

NEXT UP: Penn State will complete a run of 4-of-5 games away from the Jordan Center when it takes on Boston College in Chestnut Hill, Mass., Wednesday as part of the Big Ten/ACC Challenge. PSU owns a 4-6 record in Challenge games and has won three of its last four Challenge games, including its last two on the road. PSU is 5-6 all-time vs. B.C., having last faced the Eagles in an 88-65 loss at B.C. in 2001. B.C. has won four of the last five meetings. The Lions last won, 85-57, at home in 1999, and are 2-2 at B.C.

2011-12 SCHEDULE

Record: 5-1 (0-0 Big Ten) Home: 4-0; Road: 0-0; N: 1-1

Date)	Opponent	Time (ET)	TV/Result
		NOVEMBER		
Sat.	5	SLIPPERY ROCK (ex.)	BTN.com	W, 64-47
Sat.	12	HARTFORD	BTN.com	W, 70-55
Mon.	14	RADFORD (HOFT)	BTN.com	W, 62-46
Wed.	16	LONG ISLAND (HOFT)	BTN.com	W, 77-68
(Hall	of Fame Tip-off Tournament, Mohe	gan Sun, Uncasv	ille, Conn.
Sat.	19	vs. #2/2 Kentucky	ESPN3	L, 85-47
Sun.	20	vs. S. Florida/Old Dominion	ESPN3	W, 53-49
Wed.	23	YOUNGSTOWN STATE	BTN.com	W, 82-71
Sat.	26	@ Saint Joseph's	3:30 p.m.	
Wed.	30	@ Boston College	7:15 p.m.	ESPNU
		DECEMBER	•	
Sun.	4	MISSISSIPPI	6:00 p.m.	BTN
Wed.	7	LAFAYETTE	7:00 p.m.	BTN.con
Sat.	10	@ Duquesne (Consol Energy)	7:00 p.m.	
Sun.	18	MOUNT ST. MARY'S	4:00 p.m.	BTN
Wed.	21	CORNELL	7:30 p.m.	TBA
Thur.	29	@Michigan	7:30 p.m.	BTN
		JANUARY		
Sun.	1	@Northwestern	7:00 p.m.	ESPNU
Thur.	5	PURDUE	8:00 p.m.	BTN
Sun.	8	INDIANA	12:00 p.m.	BTN
Wed.	11	@Nebraska	8:30 p.m.	BTN
Sun.	15	MINNESOTA	4:00 p.m.	BTN
Thur.	19	ILLINOIS	9:00 p.m.	ESPN:
Sun.	22	@Indiana	12:00 p.m.	BTN
Wed.	25	@Ohio State	6:30 p.m.	BTN
Tues.	31	WISCONSIN	8:00 p.m.	BTN
		FEBRUARY		
Sat.	4	@lowa	3:00 p.m.	ESPNI
Wed.	8	@Michigan State	6:30 p.m.	BTN
Sat.	11	NEBRASKA (CVC Day)	1:00 p.m.	ESPNI
Thur.	16	IOWA	8:00 p.m.	ESPNI
Sun.	19	@Wisconsin	1/4/6 p.m.	CBS/BTN
Sat.	25	NORTHWESTERN	9:00 p.m.	ESPNI
Wed.	29	@Purdue	6:30 p.m.	BTN
		MARCH		
Sun.	4	MICHIGAN (Senior Day)	12/1/4 p.m.	TB
		2012 Big Ten Tournament, India	anapolis, Ind.	
Thur.	8	First Round		
Fri.	9	Quarterfinals		
Sat.	10	Semifinals		
Sun.	11	Championship		

PENN STATE (5-1; 0-0 Big Ten) @ SAINT JOSEPH'S (3-2; 0-0 A-10)

SATURDAY, NOV. 26, 2011 @ 3:30 P.M. (ET) HAGAN ARENA (4,200) • PHILADELPHIA, PA. Frazier 2nd in Big Ten in scoring, 1st in assists

Follow Nittany Lion Basketball on Twitter: twitter.com/GoPSUHoops

Follow Nittany Lion Basketball on Facebook: facebook.com/pennstatebasketball

THE GAME: Penn State will travel to Saint Joseph's for a Saturday afternoon match-up. The Lions lead the series 14-9 and won the last meeting, 66-57, at the Jordan Center in the second game of last season. PSU lost in its last trip to face St. Joe's in Philadelphia, 79-67, falling in 2007 at the Palestra. PSU is 6-5 all-time at St. Joe's. Saturday's game will be played on campus at Hagan Arena (4,200) and will be the Hawks' first official game there this season. Patrick Chambers' Boston University team downed St. Joe's, 85-79, last year in Boston. Penn State went 0-2 in non-conference road games last year (at Mississippi & Virginia Tech) and has lost its last three. The Lions will be looking for their first non-con road win since winning at Virginia (69-67) on Nov. 30, 2009. Penn State's last win in Philadelphia came with a victory at Penn (85-74) in 2008. This will be the Lions' sixth game in Philadelphia for the'r seasons. Penn State faced Rhode Island and Towson at the Palestra in 2008 as part of the Philly Hoop Group Classic. Penn State is 2-3 in the previous five games, 1-2 vs. Philly schools. Penn State is 25-71 all-time vs. Big Five schools when playing in Philadelphia.

ST. JOE'S TIES: Penn State assistant coach Brian Daly was a four-year letterman at Saint Joseph's from 1988-92 playing for head coach Joe Boyle and then assistant coach Phil Martelli. Daly helped the Hawks earn two Big 5 championships before graduating in 1992. Daly's wife, Tracie, is Boyle's daughter. The Dalys have three children, Ryan, Colin and Keri.

BACK HOME IN PHILLY: Penn State head coach Patrick Chambers, associate head coach Eugene Burroughs and assistant coach Brian Daly are all Philadelphia natives. Chambers and Burroughs both attended Episcopal Academy and played for Dan Dougherty. Daly attended Monsignor Bonner, earning Philadelphia Player-of-the-Year honors in 1988, and later served two stints as head coach at his alma mater (1996-2002 & 2006-09). Chambers, who played for 2011 Basketball Hall of Fame inductee Herb Magee at Philadelphia University (Textile), is expecting around 112 family and friends in attendance at the game while Daly is expecting around 75. One Lion player, Southern Mississippi transfer D.J. Newbill, has Philly roots. Newbill, who is sitting out the season under NCAA transfer rules, earned PIAA Class AA Player-of-the-Year honors and Philadelphia Public League Player-of-the-Year honors at Philadelphia's Strawberry Mansion HS in 2010.

20 & 10 AGAIN!: For the third time in just six games, junior Tim Frazier posted at least 20 points and 10 assists in a game in Penn State's win over Youngstown State. Frazier shot 8-of-11 from the floor for a team-high 26 points and added a career-best 11 assists, tying the eighth best game total in Penn State history. It marked Frazier's fourth career double double (third of the season) and his fifth career 20-point game (4th of the season). Frazier now leads Penn State in points, rebounds, assists, steals and field goal percentage.

FRAZIER IN THE BIG TEN RANKINGS: Junior guard Tim Frazier ranks second in the Big Ten in scoring (21.0), first in assists (7.3) and third in steals (2.5). He has scored in doubledigits in seven straight games, dating to last season, and in eight of his last nine, including five 20-point outings, four this season, and three career-high point totals.

TICKETS: Nittany Lion Basketball single-game tickets can be purchased by calling 1-800-NIT-TANY, visiting GoPSUsports.com or through Ticketmaster. Single-game tickets are \$18 for the lower bowl and \$15 for upper level tickets for adults. Youth tickets (18 and under) are \$7 for the lower bowl and \$5 for upper level seating, while Penn State student tickets (University Park or branch campus) are \$5.

PENN STATE ATHLETIC COMMUNICATIONS:

Brian Siegrist, Associate Director of Athletic Communications/BASKETBALL E-mail: tbs1@psu.edu Cell Phone: 814-777-5126 Office: 814-865-1757 Press Row: 814-863-3294 Twitter: @PSUSTRETCH Website: GoPSUsports.com Address: 101 D. Bryce Jordan Center, University Park, Pa., 16802

LAST TIME OUT

PENN STATE'S LAST GAME SUMMARY

Penn State 82, Youngstown St. 71 Nov. 23, University Park, Pa.

Penn State shot 60 percent from the floor and 7-of-10 from three in the first half to roll to as much as a 21-point first half leading before holding off a hotshooting YSU team in the second half. The Penguins shot 10-of-15 from three in the second half to get within nine three times, but would get no closer as Penn State hit a season-best 56.5 percent from the floor and 11-of-22 (50%) from three. Tim Frazier logged eight first half assists on his way to a careerhigh 11 and his third double-double of the season as he led all scorers with 26 points on 8-of-11 from the floor. Penn State got to the foul line 31 times (hitting 19) and got 30 points off its bench, led by 12 on 3-of-5 from three from freshman Trey Lewis. PSU committed a season-high 18 turnovers in the dame.

OUTLET PASSES

■ Penn State is in the midst of a stretch of 4-of-5 games on the road, the final two coming this week at St. Joe's and at B.C.

■ Penn State has shot better than 50% in three straight halves, including 60% from the floor and 7-of-10 from three in the first half vs. YSU.

■ Tim Frazier is second in the Big Ten in scoring (21.0), first in assists (7.3), and third in steals (2.5). Frazier led Penn State last season with 35 steals and 173 assists. He stands 13th all-time at Penn State in career assists, 1 assist shy of 12th place.

■ Frazier has scored in double-digits in every game this season and in seven straight and eight of his last nine dating to last year. He has five 20-point games in that stretch (4 this season).

Frazier is shooting 61.5% from the floor in the last two games while averaging 26.5 ppg.

■ Jermaine Marshall provided a big spark in the Lions win over USF posting 8 first half points before finishing with 14 pts and three steals on 5-of-9 shooting. He added eight off the bench vs. YSU for 22 points and four threes in his last two games.

Freshman Trey Lewis leads the team with 11 threes and ranks second scoring 8.2 ppg. He has two double-digit outings on the year.

■ Penn State posted its fourth 3-0 start in the last 12 years and eighth since joining the Big Ten in 1993. The Lions have reached the post-season following each of their previous 3-0 starts since joining the Big Ten.

■ Frazier posted back-to-back double-doubles with a career-best 26 points and 10 assists in Penn State's win over LIU. He is the first PSU player to post back-to-back double-doubles since Geary Claxton posted three straight in January of 2008. Frazier now has four career double-doubles, all coming with 10 or more assists.

■ Freshman Trey Lewis led the Lions with 17 points on 3-of-6 from three in his collegiate debut.

■ Senior Cam Woodyard posted career highs in points (14), rebounds (7), threes (4) and steals (4) in the season opener.

■ Penn State logged 15 steals and caused 26 turnovers in the season opener, the most steals for a PSU team since 2001 and the most turnovers by a PSU opponent since 2005. Tim Frazier (5) and Cam Wooyard (4) both posted career highs in steals.

■ Penn State has a 161-74 record in games vs. teams from outside of the Big Ten Conference since joining the Big Ten in the 1992-93 season.

■ Patrick Chambers, 40, is the youngest coach in the Big Ten edging out Purdue's Matt Painter by about three months. Both were born in 1970 – Painter on Aug. 27 and Chambers on Dec. 13.

GAME SET

Website: GoPSUsports.com; Roster Size: 15; Letterman Returning/Lost: 5/4; Starters Returning/Lost: 1/4 PENN STATE PROJECTED STARTERS:

G

G

5 **MATT GLOVER** So. ■ 6-4 ■ 210 ■ Orange, Calif.

 PTS
 REB
 AST
 MIN

 4.5
 3.2
 0.8
 23.8

 Image: System
 Frazier

 Jr.
 6-1
 170
 Houston, Texas

 PTS
 REB
 AST
 MIN

 21.0
 5.2
 7.3
 34.8

 CAREER
 494
 235
 290 (13th)

 Z4
 Cammeron
 Woodyard
 G

 Sr. ■ 6-5
 ■ 210
 Westminster, Md.

 PTS
 REB
 AST
 Min

 7.3
 5.2
 0.3
 24.3



 Sasa Borovnjak

 So. = 6-9
 = 240
 = Belgrade, Serbia

 PTS
 REB
 AST
 Min

 4.0
 4.0
 0.3
 18.3



NOTES: Started vs. South Florida and YSU..9 pts on 3 treys vs. Kentucky..Hit big 3 with 5:00 to play vs. LIU...7 points & 6 rebounds in 31 minutes in opener vs. Hartford...Transfer from Sheridan CC (Wy)...Leads team with 27 reps on 185-pound bench press...Posted 11.8 ppg, 5.3 rpg & 3.8 apg at Sheridan CC last year.

NOTES: 2nd in Big Ten in scoring, 1st in assists and 3rd in steals... Career-best 11 assists vs. YSU...Three double-doubles on the year...Four 20-point games on the year...Three games with 10 plus assists on the year...Career-high 27 pts vs. USF...Needs 1 assist for 12th all-time at PSU..Ranked 4th in the Big Ten in assists last year..173 assists last year are 5th best total in PSU history...Played in every game the last three years...3.2 GPA.

NOTES: Tied for team lead with 5.2 rpg...3rd leading scorer...Has played in 82 career games with 8 career starts and 36 career threes...Posted career highs in points (14), rebounds (7), threes (4) and steals (4) in season-opener...13 points and six rebs in win over LIU...Led team in rebounding with seven vs. Radford...missed first 2 weeks of practice after having left knee scoped Oct. 3.

NOTES: Career high 10 rebounds in win over LIU...16 points (4-8 from three) in exhibition win...Played in 32 games last year, his first healthy season...In 4th year with program after missing two seasons with concussions and chronic headaches...Has added 30 pounds since freshman year...Owns a 3.2 GPA in Finance... An accomplished piano player...Scored a school-record 1,300 points at Chatham HS.

NOTES: Career-high 6 rebounds vs. Kentucky...career-best 9 pts in win over LIU...Missed 2010-11 season with a torn ACL (right knee) suffered in the first pre-season practice...Saw action in 18 games as a true-freshman, scoring in eight games...Added five pounds of muscle and is in the best shape of his career... skilled big man with a strong face-up game...Owns better than a 3.2 GPA in Marketing.

0	OFF THE BENCH						
#	PLAYER	P	CL	HT	PPG	RPG/APG	NOTES
3	Trey Lewis	G	Fr.	6-1	8.2	1.3/1.0 Start	ed first four games Led team with 17 points in season opener
	second on t	eam	ı in s	coring	2011	Ohio Division	I Co-Player-of-the-YearRunner-up for "Mr. Basketball" in Ohio.
11	Jermaine Marshall	G	So.	6-4	5.6	1.0/0.6	14 pts (8 in 1st half) vs. USF
	Career-high 18 pts vs.	Purc	due la	ast yea	ar28 ç	james last yea	r (2.5 ppg)suspended in pre-season for violation of team rules.
	returne	d to	prac	tice N	ov. 10	.suited up for t	first time on season and played in first game vs. Radford (11/14)
25	Jon Graham	F	Fr.	6-8	4.3	4.0/0.0 B	est games: 6 pts & 5 rebs vs. Kentucky & LIU2010-11 redshirt
	Calvert Hall's	sec	ond	all-tim	e caree	r scorer (1,670)son of Maryland great and Philadelphia 76er Ernest Graham
43	Ross Travis	F	Fr.	6-6	4.0	5.2/0.5	Career highs 10 pts, 8 rebs vs. UKtied for team lead in rebs
Started season-opener, led team with 7 boardsLed Chaska HS to a 24-5 record and Minnesota Section 2 finals as a senio				IS to a 24-5 record and Minnesota Section 2 finals as a senior			
	Rated a three-st	ar re	cruit	t by E	3PN.co	m and Rivals.	comHas added 20 pounds of muscle since arriving on campus
20	Nick Colella	G	Jr.	6-3	0.8	0.8/0.0	Walk-on, played two years at Penn State-Behrend
							played 14 minutes and scored 3 points in season-opener
32	Patrick Ackerman	F	Fr.	6-11	0.0	0.0/0.0	Ranked a three-star recruit by Rivals.com
14	Kevin Montminy	G	Fr.	6-3	20.7*	4.4*	Walk-on from nearby Penns Valley HS
34	Alan Wisniewski	F	So.	6-9	0.0	0/0	Walk-on, joined the team in October of 2010
52	Peter Alexis	F	Fr.	6-10	20.2*	10.4 Se	et Holy Redeemer HS records for career and game scoring (41)
2	D.J. Newbill	G	So.	6-4	9.2*	6.2*	Transfer from Southern Mississippi sitting out 2011-12 season
* Hi	High school or previous school stats						

TEAM STATISTICAL COMPARISONS SERIES VS St. JOE'S

PENN STATE Frazier (21.0)	SCORING LEADER	ST. JOE'S Jones (23.8)	
Frazier, Travis &	REBOUND LEADER	Debarte (C.C)	
Woodyard (5.2) Frazier (7.3)	ASSIST LEADER	Roberts (6.6) Wilson (4.1)	I
Fiaziel (7.3) 65.2	SCORING OFFENSE	77.2	I
62.3	SCORING DEFENSE	74.2	I
+2.8	SCORING MARGIN	+3.0	I
36.5	REBOUNDS PER GAME	34.4	I
+4.3	REBOUND MARGIN	-2.0	I
11.7	ASSISTS PER GAME	13.2	I
8.8	STEALS PER GAME	5.0	I
39.7	FIELD GOAL %	50.0	
40.3	FG% DEFENSE	40.5	
34.0	3PT FG%	45.6	I
38.1	3PT FG% DEFENSE	33.0	I
60.0	FREE THROW %	78.8	I
0.9	ASSIST TO TURNOVER	0.9	I
W2	W/L STREAK	L1	I

OFILEO	
OVERALL:	PSU Leads 14-9
LAST MEETING:	Nov. 16, 2010 at PSU
LACT DECIUT	NU 00 57

LAST RESU	LT:	W, 66-57			
CURRENT S	STREAP	W1			
AT PSU:				8	-3
AT SJU:				6	-5
NEUTRAL S	ITE:			0)-1
CHAMBERS	5 VS. S	JU:		1-(
LAST 10 M	EETING	iS:		8	-2
3/7/88	N	78	_85	L	
1/7/89	A	78	_67	W	
1/26/89	H_	80	_78	W	
2/3/90	H	92	_70	W	
2/11/90	A	61	_53	W	
2/9/91	H	84	_68	W	
2/21/91	A	71	_67	W	
11/25/06	H	65	_61	W	
12/1/07	A	67	_79	L	
	н		57	W	

GAME NOTES

SCOUTING St. JOE'S: The Hawks bring a 3-2 mark into Saturday after falling in double overtime at Iona, 104-99, on Wednesday. The Hawks have yet to play a home game, posting victories at Western Kentucky (72-61) and vs. Georgia Tech (66-53) and Tulsa (79-75) in the Charleston Classic. They also fell to Seton Hall (78-70) at the Classic. Four Hawks average double-figures led by Carl Jones posting 23.8 ppg. Jones (8-16), who had 25 in the loss at Iona, and Langston Galloway (17-34) both shoot 50 percent from three. The Hawks are shooting 50 percent from the field and 45.6 percent from three while posting 77.2 ppg. Opponents are scoring 74.2 ppg while shooting 40 percent. The Hawks are being out-rebounded on the year and are commiting 3.4 more turnovers a game than opponents.

GETTING HOT: After struggling shooting for the most of the first five games this season (including 28.9% in the first half), Penn State has hit better than 50 percent from the floor in each of its last three halves to improve to 5-1, including a smoking 60 percent from the floor and 7-of-10 from three in the first half of game six – a win over Youngstown State. Penn State's 56.5 percent shooting for the game vs. YSU is a season high and equaled the Lions' season-best posted last year. The Lions finished 11-of-22 from three in the game, also a season high. Tim Frazier leads the way for Penn State shooting 50.6 percent on the year (6-of-11 from three) and 16-26 (61.5%) from the floor and 3-5 (60%) from three in the last two games.

BOARDIN': Penn State leads the Big Ten posting 14.5 offensive rebounds per game. Penn State had a season-high 18 offensive rebounds vs. Kentucky.

BENCH PLAY: Penn State got a season-best 30 points off the bench vs. YSU and has gotten 20 or more points in the last three games. The Lions bench is averaging 22.8 ppg on the year.

MARSHALL PROVIDES SPARK: Jermaine Marshall came off the bench to post eight first half points on his way to a season-best 14 in Penn State's victory over South Florida. He got eight off the bench in the win over YSU giving him 22 points and four threes in the last two games. Against USF, Marshall had a pair of driving three-point plays in the first half to give Penn State its first lead. He hit a pair of second-half threes to finish 5-of-8 from the floor and 2-of-5 from three while adding three steals a pair of rebounds and a block. The sophomore returned to practice on Nov. 10 and saw action in his first game of the season in Penn State's second contest vs. Radford on Nov. 14. Marshall was suspended prior to the start of pre-season practice due to a violation of team rules and had not participated in any practices or team functions prior to Nov. 10.

NITTANY LIONS DID YOU KNOW?

 Three Nittany Llons own a 3.2 GPA or better (Tim Frazier, Billy Oliver & Sasa Borovnjak)

Tim Frazier owns a team-best 34-inch vertical
 Nittany Lions Billy Oliver and Trey Lewis are both
 accomplished piano players. Oliver is partial to Billy
 Joel tunes while Lewis is partial to jazz and classical.

 Jon Graham is the son of Maryland great and former Philadelphia 76er, Ernest Graham.

• Tim Frazier's sister, Krystal, was an All-Conference USA selection in basketball at Rice.

 Matt Glover is the fifth junior college player to play for Penn State in the last decade.

 Sasa Borovnjak's father, Zoran, played professionally in Europe and his brother, Dejan, currently plays professionally in Italy FRAZIER NAMED TO TIP-OFF TOURNAMEN ALL-TOURNEY TEAM: Tim Frazier average 21.0 ppg, 6.7 apg and 5.8 rpg while posting thre 20-point games, two career-high points totals back-to-back doubles and two career-best assist totals (10) in four games while leading the Lions in scoring in every game to earn All-Tournament Team honors in the Basketball Hall of Fame Tip-off Tournament the week of Nov. 14-20. Frazier logged a then career-high 26 points to go with 10 assists in a win over Long Island, his second-straight 20 & 10 double-double, before bettering his scoring mark with 27 points, 19 in the second half, in a come-from behind win over South Florida. Penn State went 3-1 in the tournament, playing in its first pre-season tournament since the 2009 Charleston Classic. The Lions opened play with victories over Radford and Long Island at home before advancing to the Mohegan Sun Arena in Connecticut where they fell to No. 2 Kentucky but bounced back to down South Florida. Penn State holds a 67-83 all-time record in in-season tournaments, claiming 10 titles and 11 second-place finishes.

TRAVIS & GLOVER SHINE IN SECOND HALF

VS UK: Penn State struggled in the game, but saw two newcomers shine in the second half of the Lions' loss to Kentucky on Saturday. Freshman Ross Travis and sophomore transfer Matt Glover scored all of their career high point totals in the second half vs. Kentucky. Glover hit his first three three-point attempts of the second half before finishing 3-of-4 from three for nine points in 21 minutes. Ross Travis hit a pair of threes in the second half on his way to a career-best 10 points and eight rebounds to lead the Lions on the boards.

3-0 START: Penn State posted a 3-0 start for the second-straight year, but for just the fourth time in the last 12 years and eighth since joining the Big Ten conference in 1993. The Lions have reached the post season every year they have started a season 3-0 since joining the Big Ten including 2011 (NCAA), 2009 (NIT title), 2006 (NIT) and 2000 (NIT) since 2000. Penn State began last season with a 4-0 start.

FRAZIER POSTS BACK-TO-BACK DOUBLE-

DOUBLES: Junior guard Tim Frazier posted back-to-back double-doubles, 20-point games and career-best assist totals in two outings vs. Radford and LIU. He was the first PSU player to post backto-back double-doubles since Geary Claxton posted three straight in January of 2008. Frazier was spectacular in the Lions' win over Long Island posting a then career-high 26 points on 9-of-18 shooting and logging a career-best 10 assists for the second-straight game. Frazier went for 20 points, 10 assists, six rebounds and three steals in the Lions previous victory vs. Radford.

FIVE GAMES IN NINE DAYS TO START: Penn State got the 2011-12 season started with a flurry of games, plahing its first five games of the season in nine days, including four as part of the Basketball Hall of Fame Tip-Off Tournament. Penn State faced two teams (Long Island and Kentucky) that played in the 2011 NCAA Tournament during that stretch.

PENN STATE VS. THE NON-CON: Penn State posted a 7-5 record vs. non-conference teams last year, including a 66-64 loss to Temple in the NCAA Tournament. Penn State has a 161-74 record in games vs. teams from outsided of the Big Ten Conference since joining the Big Ten in the 1992-93 season. The Lions posted a best-ever 16-2 record vs. non-conference teams during the 2008-09 season, which included a run to the 2009 NIT title.

NT	
ed	
ee	
ls.	

2011-12 PENN STATE BASKETBALL

STANDINGS (NOV. 25)

	BIC	G TEN		OVERALL
Team	W-L	%	W-L	%
Illinois	0-0	.000	5-0	1.000
Minnesota	0-0	.000	5-0	1.000
Ohio State	0-0	.000	5-0	1.000
Indiana	0-0	.000	5-0	1.000
Northwestern	0-0	.000	4-0	1.000
Wisconsin	0-0	.000	4-0	1.000
Michigan	0-0	.000	5-1	1.000
Penn State	0-0	.000	5-1	1.000
Purdue	0-0	.000	5-1	1.000
Nebraska	0-0	.000	3-1	1.000
lowa	0-0	.000	3-2	1.000
Michigan State	0-0	.000	3-2	.000

BIG TEN SCHEDULE:

NOV. 25					
Stony Brook at Northwestern	Noon BTN.com				
Valparaiso at Ohio State	6:30 p.m. BTN				
Bradley vs. Wisconsin	8:30 p.m. BTN				
Indiana St. vs. Minnesota [Old Spice] Noon ESPN					
NOV. 26					
IPFW at Iowa 1 p.m. BTN.com					
South Dakota State at Nebraska	2 p.m. BTN.com				
Coppin State at Purdue	2 p.m. BTN.com				
BYU/Nevada vs. Wisconsin [8a]	8 p.m. BTN				
Penn State at St. Joseph's	3:30 p.m.				

WEDNESDAY RESULTS

MICHIGAN STATE (rv/rv) def. Milwaukee, 68-55 #3/3 OHIO STATE def. VMI, 107-74 PENN STATE def. Youngstown State, 82-71 PURDUE (rv/rv) def. Western Michigan, 80-37 Campbell def. IOWA, 77-61 Oregon def. NEBRASKA, 83-76 #15/15 MICHIGAN def. UCLA, 79-63 ILLINOIS def. Illinois State, 63-59

2011-12 Players/Freshmen of the Week

Nov. 14 P: Victor Oladipo, So., IND F: Cody Zeller, IND & Aaron White, IOWA Nov. 21 P: Drew Crawford, Jr., NU

F: Cody Zeller, IND

PENN STATE IN THE BIG TEN

FIRST YEAR: 1992-93 Season REGULAR SEASON RECORD: 103-218 (20th Season) ROAD RECORD: 32-129

HOME RECORD: 71-89

MOST WINS IN A SEASON: 12-6 (1996), 10-8 (2009), 9-9 (2011), 9-9 (1995), 8-8 (1998), 7-9 (2001), 7-11 (2008), 6-10 (2006)

BEST SEASON: 12-6 mark and second place conference finish in the 1995-96 season. **.500+ SEASONS:** 5, last coming in 2010-11

LAST YEAR: 9-9 (T4th)

BEST START: 4-0 in 1995-96 season.

LONGEST WIN STREAK: 4, twice, 1996 & 2009

LONGEST HOME WIN STREAK: 9 (one season), 1996, 12 (two seasons) 1995 & 1996

MOST ROAD WINS IN A SEASON: 3, 7 times, last 2011 LONGEST ROAD WIN STREAK: 2, 3 times, last 2010

PENN STATE BASKETBALL SHOW



The "Penn State Basketball Show," Coach Patrick Chambers' weekly call-in radio show, will be broadcast live from Damon's Grill in State College this season.

Hosted by Steve Jones, the "Penn State Basketball Show" will air live from the clubhouse at Damon's (1031 E. College Ave.) Thursday nights from 6:05 to 7:00 p.m. Fans are encouraged to ask questions of the coach live and in-person or by calling 1-800-52LIONS (525-4667). Questions will also be taken via twitter at @GoPSUHoops. The first "Basketball Show" will be broadcast live from Damon's on Thursday, Dec. 1. The show can be heard on almost 50 radio stations on the Penn State Sports Network and on-line at GoPSUsports.com.

MEDIA INFORMATION

Penn State will hold in-person press conferences with head coach Patrick Chambers at 2:30 p.m. on Mondays (with some exceptions) and phone only teleconferences at 11:00 a.m. on Fridays throughout the year. Penn State players will be available immediately following most Monday press conferences for 15-20 minutes prior to practice and at selected times throughout the week.Coach Chambers will also be available Monday mornings at 10:40 a.m. (ET) via the Big Ten teleconference.

PRESS CONFERENCES

-	11200	
Mon.	Nov. 28	2:30 p.m. BJC Green Room
Mon.	Dec. 5	2:30 p.m. BJC Green Room
Fri.	Dec. 16	2:30 p.m. BJC Green Room
Mon.	Jan. 9	2:30 p.m. BJC Green Room
Mon.	Jan. 16	2:30 p.m. BJC Green Room
Mon.	Jan. 23	2:30 p.m. BJC Green Room
Mon.	Jan. 30	2:30 p.m. BJC Green Room
Mon.	Feb. 6	2:30 p.m. (Location TBA)
Mon.	Feb. 13	2:30 p.m. BJC Green Room
Thur.	Feb. 23	2:30 p.m. BJC Green Room
Mon.	Feb. 27	2:30 p.m. BJC Green Room
Mon.	March 5	2:30 p.m. BJC Green Room

TELECONFERENCES

FRIDAY'S AT 11:00 A.M.

CALL	IN #1 1	-866-493-5099
UALL		-000-433-3033
Fri.	Nov. 25	10:00 a.m.
Fri.	Dec. 2	11:00 a.m.
Fri.	Dec. 9	11:00 a.m.
Fri.	Dec. 30	11:00 a.m.
Wed.	Jan. 4	11:00 a.m.
Fri.	Jan. 13	11:00 a.m.
Fri.	Jan. 20	11:00 a.m.
Fri.	Feb. 3	11:00 a.m.
Fri.	Feb. 10	11:00 a.m.
Fri.	Feb. 17	11:00 a.m.
Fri.	March 2	11:00 a.m.

BIG TEN COACHES TELECONFERENCES WEEKLY: Monday's 10 a.m. - 11:50 a.m ET

Coach Chambers @ 10:40 a.m. (ET) Call In#: 1-800-762-8779.

Weekly passcode e-mailed each Sunday. Available for play-back for 24 hours following call. **To access the play-back:**

FRAZIER LOOKING TO SCORE/2ND IN BIG

TEN: Tim Frazier finished fifth in the Big Ten last year averaging 5.1 asssists per game while taking just 4.8 shot attempts per contest to average 6.3 ppg. Frazier averaged just 4.6 shots per game while playing in every one of Penn State's 65 games over his first two seasons. That changed in his junior campaign as the previously pass-first point-guard has been looked toward as the Lions' most potent scoring option. Frazier currently stands SECOND the Big Ten scoring 21.0 ppg and posting four 20-point games (5 career) while leading the Lions in scoring in five games. Frazier is averaging 14 shots and 7 field goals made per game while shooting a team-best 50.6 percent thus far on the season. He showed glimpses of his scoring ability in the Llons' run to the 2011 NCAA Tournament, including posting a career-high 22 points on a career most nine field goals and 13 field goal attempts vs. Michigan State in a Big Ten Tournament semifinal victory. Frazier followed that up with 15 points vs. Temple in the Lions' NCAA Tournament loss to the Owls.

STEALING: Penn State posted 15 steals in its season opening win vs. Hartford, the most for a Lion team since logging 18 in a 2001 NCAA Tournament victory over North Carolina. Penn State forced Hartford into 26 turnovers, the second most-ever in the Bryce Jordan Center and the most since Nicholls State had 27 in 2005. Tim Frazier (5) and Cammeron Woodyard (4) both posted career highs in steals to lead six Lions who logged a steal.

FRAZIER GOES FOR 20 & 10: Junior guard Tim Frazier posted his second career double-double in the Lions' victory over Radford (11/14) as he logged his second career 20-point game and equaled a career high assist total leading the team with 20 points and 10 assists and adding six rebounds and three steals. Frazier equaled his career-best 10 assists posted at Northwestern last year, also his first double-double. The 6-1, guard hit 9-of-14 from the floor. Frazier scored 11 of the Lions' final 19 points in the first half and assisted for two others as Penn State went from trailing 10-11 to a 29-20 halftime lead.

LEWIS LEADS TEAM IN DEBUT: Freshman Trey Lewis, the runner-up for Ohio's "Mr. Basketball" award in 2011, was outstanding in his first collegiate game leading Penn State to a season-opening victory with a team-high 17 points on 3-of-6 from three. Lewis also added four assists, two boards and two steals in the game in 31 minutes of action after starting the contest. Lewis scored 14 of his 17 points in the second half as Penn State pushed a 10-point halftime lead to as much as 26 and junior guard Tim Frazier spent much of the half on the bench with four fouls. Lewis scored 10-straight points hitting a pair of threes and two lay-ups beginning midway through the half to push Penn State's lead to 18. Lewis finished 7-of-13 from the floor.

SENIOR SUCCESS: Penn State's lone senior, Cammeron Woodyard, spent his first three seasons playing an average of just 8.7 minutes per game (including a high of 10. 4 mpg last year) and never averaged more than the 2.2 ppg he posted in 24 contests as a freshman. He showed that will all

GAME NOTES

DOUBLE-FIGURE SCORING

Career Double-Figure games by Penn State players				
Tim Frazier	16			
Cammeron Woodyard	4			
Jermaine Marshall	2			
Trey Lewis	2			
Billy Oliver	1			
Ross Travis	1			

CAREER HIGHS

Tim Frazier27Jermaine Marshall18Trey Lewis17Cammeron Woodyard14Billy Oliver10Ross Travis10Sasa Borovnjak9Matt Glover9Jon Graham7Nick Colella3Kevin Montminy2 REBOUNDING Billy Oliver10Tim Frazier8Ross Travis8Cammeron Woodyard7Matt Glover6Sasa Boronvjak6Jon Graham5Jermaine Marshall3Trey Lewis3Nick Colella1Kevin Montminy1Assists1Tim Frazier11Trey Lewis3Nick Colella1Kevin Montminy1Assists11Trey Lewis4Dapa Taraja2	SCORING	
Trey Lewis17Cammeron Woodyard14Billy Oliver10Ross Travis10Sasa Borovnjak9Matt Glover9Jon Graham7Nick Colella3Kevin Montminy2REBOUNDINGBilly Oliver10Tim Frazier8Ross Travis8Cammeron Woodyard7Matt Glover6Sasa Boronvjak6Jon Graham5Jermaine Marshall3Trey Lewis3Nick Colella1Kevin Montminy1ASSISTS11Tim Frazier11Trey Lewis4	Tim Frazier	27
Cammeron Woodyard14Billy Oliver10Ross Travis10Sasa Borovnjak9Matt Glover9Jon Graham7Nick Colella3Kevin Montminy2REBOUNDINGBilly Oliver10Tim Frazier8Ross Travis8Cammeron Woodyard7Matt Glover6Sasa Boronvjak6Jon Graham5Jermaine Marshall3Trey Lewis3Nick Colella1Kevin Montminy1ASSISTS11Tim Frazier11Trey Lewis4	Jermaine Marshall	18
Billy Oliver10Ross Travis10Sasa Borovnjak9Matt Glover9Jon Graham7Nick Colella3Kevin Montminy2REBOUNDINGBilly Oliver10Tim Frazier8Ross Travis8Cammeron Woodyard7Matt Glover6Sasa Boronvjak6Jon Graham5Jermaine Marshall3Trey Lewis3Nick Colella1Kevin Montminy1ASSISTS11Tim Frazier11Trey Lewis4	Trey Lewis	17
Ross Travis10Sasa Borovnjak9Matt Glover9Jon Graham7Nick Colella3Kevin Montminy2 REBOUNDING 9Billy Oliver10Tim Frazier8Ross Travis8Cammeron Woodyard7Matt Glover6Sasa Boronvjak6Jon Graham5Jermaine Marshall3Trey Lewis3Nick Colella1Kevin Montminy1 ASSISTS 11Tim Frazier11Trey Lewis4	Cammeron Woodyard	14
Sasa Borovnjak9Matt Glover9Jon Graham7Nick Colella3Kevin Montminy2 REBOUNDING Billy Oliver10Tim Frazier8Ross Travis8Cammeron Woodyard7Matt Glover6Sasa Boronvjak6Jon Graham5Jermaine Marshall3Trey Lewis3Nick Colella1Kevin Montminy1ASSISTS11Tim Frazier11Trey Lewis4	Billy Oliver	10
Matt Glover9Jon Graham7Nick Colella3Kevin Montminy2REBOUNDING8Billy Oliver10Tim Frazier8Ross Travis8Cammeron Woodyard7Matt Glover6Sasa Boronvjak6Jon Graham5Jermaine Marshall3Trey Lewis3Nick Colella1Kevin Montminy1ASSISTS11Tim Frazier11Trey Lewis4	Ross Travis	10
Jon Graham7Nick Colella3Kevin Montminy2REBOUNDINGBilly Oliver10Tim Frazier8Ross Travis8Cammeron Woodyard7Matt Glover6Sasa Boronvjak6Jon Graham5Jermaine Marshall3Trey Lewis3Nick Colella1Kevin Montminy1ASSISTS11Tim Frazier11Trey Lewis4	Sasa Borovnjak	9
Nick Colella3Kevin Montminy2 REBOUNDING Billy Oliver10Tim Frazier8Ross Travis8Cammeron Woodyard7Matt Glover6Sasa Boronvjak6Jon Graham5Jermaine Marshall3Trey Lewis3Nick Colella1Kevin Montminy1ASSISTS11Tim Frazier11Trey Lewis4	Matt Glover	
Kevin Montminy2 REBOUNDING Billy Oliver10Tim Frazier8Ross Travis8Cammeron Woodyard7Matt Glover6Sasa Boronvjak6Jon Graham5Jermaine Marshall3Trey Lewis3Nick Colella1Kevin Montminy1 ASSISTS 1Tim Frazier11Trey Lewis4	Jon Graham	
REBOUNDINGBilly Oliver10Tim Frazier8Ross Travis8Cammeron Woodyard7Matt Glover6Sasa Boronvjak6Jon Graham5Jermaine Marshall3Trey Lewis3Nick Colella1Kevin Montminy1ASSISTS11Trey Lewis4	Nick Colella	
Billy Oliver10Tim Frazier8Ross Travis8Cammeron Woodyard7Matt Glover6Sasa Boronvjak6Jon Graham5Jermaine Marshall3Trey Lewis3Nick Colella1Kevin Montminy1ASSISTS11Tim Frazier11Trey Lewis4	Kevin Montminy	2
Tim Frazier8Ross Travis8Cammeron Woodyard7Matt Glover6Sasa Boronvjak6Jon Graham5Jermaine Marshall3Trey Lewis3Nick Colella1Kevin Montminy1ASSISTS1Tim Frazier11Trey Lewis4	REBOUNDING	
Ross Travis8Cammeron Woodyard7Matt Glover6Sasa Boronvjak6Jon Graham5Jermaine Marshall3Trey Lewis3Nick Colella1Kevin Montminy1Assists1Tim Frazier11Trey Lewis4	Billy Oliver	10
Cammeron Woodyard7Matt Glover6Sasa Boronvjak6Jon Graham5Jermaine Marshall3Trey Lewis3Nick Colella1Kevin Montminy1ASSISTS11Tim Frazier11Trey Lewis4	Tim Frazier	8
Matt Glover6Sasa Boronvjak6Jon Graham5Jermaine Marshall3Trey Lewis3Nick Colella1Kevin Montminy1ASSISTS11Tim Frazier11Trey Lewis4		8
Sasa Boronvjak6Jon Graham5Jermaine Marshall3Trey Lewis3Nick Colella1Kevin Montminy1ASSISTS11Tim Frazier11Trey Lewis4	Cammeron Woodyard	7
Jon Graham5Jermaine Marshall3Trey Lewis3Nick Colella1Kevin Montminy1ASSISTS1Tim Frazier11Trey Lewis4	Matt Glover	6
Jermaine Marshall3Trey Lewis3Nick Colella1Kevin Montminy1ASSISTS1Tim Frazier11Trey Lewis4	Sasa Boronvjak	6
Trey Lewis3Nick Colella1Kevin Montminy1ASSISTS1Tim Frazier11Trey Lewis4	Jon Graham	5
Nick Colella1Kevin Montminy1ASSISTSTim FrazierTim Frazier11Trey Lewis4		3
Kevin Montminy1ASSISTSTim Frazier11Trey Lewis4	Trey Lewis	3
ASSISTS Tim Frazier 11 Trey Lewis 4	Nick Colella	1
Tim Frazier11Trey Lewis4	Kevin Montminy	1
Trey Lewis 4	ASSISTS	
	Tim Frazier	11
Daga Travia	Trey Lewis	4
	Ross Travis	2
Billy Oliver 2	Billy Oliver	
Sasa Borovnjak 2	Sasa Borovnjak	2
Jermaine Marshall 2		
Cammeron Woodyard 2	Cammeron Woodyard	2
Matt Glover 1	Matt Glover	1

CHAMBERS' FORMER BU TEAM PICKED TO

WIN AMERICA EAST: The America East Conference coaches voted Boston University as the favorite to repeat as league champion in 2011-12 with six of eight possible first-place votes and 62 points in a pre-season poll. Patrick Chambers led BU to a 21-14 record last season as the Terriers captured their first league title and made their first NCAA appearance since 2002.

dial: 1-800-406-7325	; PASSCODE: 121473#			<u>OOKING AH</u>	IEAD	
Mon. Nov. 21	Wed. Nov. 23	Fri. Nov. 25	Sat., Nov. 26	Mon. Nov. 28	Tue., Nov. 29	Wed., Nov. 30
Chambers Weekly Press Conference 2:30 p.m. BJC	vs. Youngstown St. @ 7:00 p.m. BTN.com	Chambers Weekly Teleconference 10 a.m.	vs. St. Joseph's @ 3:30 p.m.	Chambers Weekly Press Conference 2:30 p.m. BJC	Depart for Boston	at Boston College @ 7:25 p.m. ESPNU

24

2011-12 NITTANY LION ROSTER

NUMERICAL

NO.	NAME	POS.	HT.	WT.	YR./ELIG.	HOMETOWN/HIGH SCHOOL
2	D.J. Newbill**	G	6-4	210	So./So.	Philadelphia, Pa./Strawberry Mansion
3	Trey Lewis	G	6-1	180	Fr./Fr.	Garfield Heights, Ohio/Garfield Heights
5	Matt Glover	G	6-4	210	So./So.	Orange, Calif./Sheridan CC/Tustin
11	Jermaine Marshall•	G/F	6-4	200	Jr./So.	Etters, Pa./Red Land
14	Kevin Montminy	G	6-3	185	Fr./Fr.	Centre Hall, Pa./Penns Valley Area
20	Nick Colella	G	6-3	195	Sr./Jr.	New Castle, Pa./New Castle/PSU-Behrend
21	Sasa Borovnjak•	F	6-9	240	Jr./So.	Belgrade, Serbia/Veritas Christian (N.C.)
23	Tim Frazier●●	G	6-1	170	Jr./Jr.	Houston, Texas/Strake Jesuit
24	Cammeron Woodyard•	• G	6-5	210	Sr./Sr.	Westminster, Md./Winters Mill
25	Jon Graham	F	6-8	240	So./Fr.	Baltimore, Md./Calvert Hall
32	Patrick Ackerman	F	6-11	230	Fr./Fr.	Rutland, Mass./Worcester Academy
34	Alan Wisniewski	F	6-9	230	So./So.	Sterling Heights, Mich./Bishop Foley
35	Billy Oliver•	F	6-8	230	Sr./Jr.	Chatham, N.J./Chatham
43	Ross Travis	F	6-6	220	Fr./Fr.	Chaska, Minn./Chaska
52	Peter Alexis	F	6-10	255	Fr./Fr.	Wilkes-Barre, Pa./Holy Redeemer

• = Letters Earned

** = Transfer sitting out 2011-12 season

ALPHABETICAL

NO.	NAME	POS.	HT.	WT.	YR./ELIG.	HOMETOWN/HIGH SCHOOL
32	Patrick Ackerman	F	6-11	230	Fr./Fr.	Rutland, Mass./Worcester Academy
52	Peter Alexis	F	6-10	255	Fr./Fr.	Wilkes-Barre, Pa./Holy Redeemer
21	Sasa Borovnjak•	F	6-9	240	Jr./So.	Belgrade, Serbia/Veritas Christian (N.C.)
20	Nick Colella	G	6-3	195	Sr./Jr.	New Castle, Pa./New Castle/PSU-Behrend
23	Tim Frazier••	G	6-1	170	Jr./Jr.	Houston, Texas/Strake Jesuit
5	Matt Glover	G	6-4	210	So./So.	Orange, Calif./Sheridan CC/Tustin
25	Jonathan Graham	F	6-8	240	So./Fr.	Baltimore, Md./Calvert Hall
3	Trey Lewis	G	6-1	180	Fr./Fr.	Garfield Heights, Ohio/Garfield Heights
11	Jermaine Marshall•	G/F	6-4	200	Jr./So.	Etters, Pa./Red Land
14	Kevin Montminy	G	6-3	185	Fr./Fr.	Centre Hall, Pa./Penns Valley Area
2	D.J. Newbill**	G	6-4	210	So./So.	Philadelphia, Pa./Strawberry Mansion
35	Billy Oliver•	F	6-8	230	Sr./Jr.	Chatham, N.J./Chatham
43	Ross Travis	F	6-6	220	Fr./Fr.	Chaska, Minn./Chaska
34	Alan Wisniewski	F	6-9	230	So./So.	Sterling Heights, Mich./Bishop Foley
24	Cammeron Woodyard•	•• G	6-5	210	Sr./Sr.	Westminster, Md./Winters Mill

COACHING & SUPPORT STAFF

Head Coach: Patrick Chambers (1st at PSU, 3rd overall, Philadelphia University, '94)
Associate Head Coach: Eugene Burroughs (Richmond, '94)
Assistant Coaches: Keith Urgo (Fairfield, '02) & Brian Daly (Saint Joseph's, '92)
Director of Basketball Operations: Ross Condon (Villanova, '07)
Strength Coach: Brad Pantall (Penn State, '96)
Athletic Trainer: Jon Salazer (Penn State, '93)
Video Coordinator: Adam Fisher (Penn State, '06)

UNIVERSITY

Name: The Pennsylvania State University Location: University Park, Pa. 16802 Founded: 1855 Enrollment: 44,034 (38,594 undergraduate) Nickname: Nittany Lions Colors: Blue & White Conference: Big Ten Conference Division: NCAA Division I Home Court: Bryce Jordan Center (15,261) Interim President: Dr. Rodney Erickson Athletic Director: Tim Curley Acting Director of Athletics: Dave Joyner, Penn State BS '71, MD '76 Ticket Office Phone: 800-863-3336

QUICK FACTS

BASKETBALL HISTORY

First Year of Basketball: 1897 All-time MBB Record: 1,355-1,046 (116th Season) Record In Jordan Center: 159-93 (16th Season) NCAA Tourn.Years (Record)/Last: 9 (9-11), 2011 NIT Years (Record)/Last: 10 (22-9), 2009 NIT Champions

COACHING STAFF

Head Coach: Patrick Chambers (Philadelphia U. '94) Overall Record (yrs): 47-29 (3rd year) Record at Penn State: 5-1 (1st year) Basketball Office Phone: 814-865-5494 Best To Reach Coach: Through SID (814-865-1757) Associate Head Coach (alma mater): Eugene Burroughs (Richmond, '94) Assistant Coaches (alma mater): Keith Urgo (Fairfield, '02) Brian Daly (Saint Joseph's, '92)

BY ELIGIBILITY SENIORS (1) Cammeron Woodyard ••• JUNIORS (3) Calalla

20	Nick Colella				
23	Tim Frazier••	G			
35	Billy Oliver•	F			
SOPH	OMORES (5)				
2	D.J. Newbill	G			
5	Matt Glover				
11	Jermaine Marshall• G/F				
21	Sasa Borovnjak•F				
34	Alan WisniewskiF				
FRES	HMEN (6)				
5	Trey Lewis	G			
14	Kevin Montminy	G			
25	Jonathan GrahamF				
32	Patrick AckermanF				
43	Ross TravisF				
52	Peter Alexis	F			

G

BY STATE (COUNTRY)

	YLVANIA (5)
2	D.J. Newbill Jermaine Marshall
11	Jermaine Marshall
14	Kevin Montminy
20	Nick Colella
52	Peter Alexis
MARYL	AND (2)
24	Cammeron Woodyard
25	Jon Graham
CALIFO	RNIA (1)
5	Matt Glover
OHIO (1)
3	Trey Lewis
MASS/	ACHUSETTS (1)
32	Patrick Ackerman
MICHIO	GAN (1)
34	Alan Wisniewski
MINNE	SOTA (1)
43	Ross Travis
NEW J	ERSEY (1)
35	Billy Oliver
NORTH	CAROLINA (SERBIA) (1)
21	Sasa Borovnjak
TEXAS	(1)
23	Tim Frazier

PRONUNCIATIONS

SASA BOROVNJAK SAW-sha BOE-rov-KNEE-yak **CAMMERON WOODYARD** WOOD-yard ALAN WISNIEWSKI WIZ-new-SKI

2011-12 TEAM

Letterwinners Returning/Lost: 5/4 Starters Returning/Lost: 1/4 Captains: Cammeron Woodyard (Sr.), Tim Frazier (Jr.) & Billy Oliver (Jr.)

2010-11: 19-15 (H: 13-5; A: 3-8; N: 3-2); NCAA Rd. of 64 2011 Big Ten Finish: T4th (9-9) 2011 Big Ten Tournament: 3-1; Reached Final; 2011 NCAA Tournament: 0-1; L, 64-66 (7) Temple Notable: Reached program's first-ever Big Ten Tournament championship game and made first NCAA Tournament appearance since 2001.

GAME NOT

2011-12 PENN STATE BASKETBALL

AP	TOP 25 (Nov. 21)				US/
1	N. Carolina (62)	3-0	1,621	1	N. (
2	Kentucky	4-0	1,528	2	Ker
2 3	Ohio State (1)	3-0	1,493	3	Ohi
4	Connecticut (2)	4-0	1,426	4	Cor
5 6	Syracuse	4-0	1,353	5 6	Syr
6	Duke	4-0	1,305		Duł
7	Louisville	3-0	1,186	7	Lou
8	Memphis	1-0	1,123	8	Me
9	Baylor	3-0	1,079	9	Flo
10	Florida	2-1	998	10	Bay
11	Wisconsin	3-0	916	11	Wis
12	Xavier	3-0	912	12	Xav
13	Alabama	5-0	820	13	Ala
14	Kansas	1-1	717	14	Kar
	Michigan	3-0	587	15	Mic
16	Marquette	4-0	558	16	Pitt
17	Pittsburgh	2-1	524	17	Ma
18	Vanderbilt	3-1	468	18	Cal
19	Gonzaga	3-0	454	19	Gor
20	California	3-0	420	20	Flo
21	Missouri	3-0	327	21	Mis
22	Florida State	4-0	323	22	Var
23	Arizona	4-1	273	23	Ariz
	Mississippi State	4-1	215	24	Tex
25	Texas A&M	3-1	108	25	Cre

NATIONAL RANKINGS

1 N. Carolina (30) 3-0 774 2 Kentucky (1) 4-0 732 3 Ohio State 3-0 708 4 Connecticut 4-0 668 5 Syracuse 4-0 652 6 Duke 4-0 640 7 Louisville 3-0 555 8 Memphis 1-0 497 9 Florida 2-1 480 10 Baylor 3-0 443 11 Wisconsin 3-0 438 12 Xavier 3-0 394 13 Alabama 5-0 379 14 Kansas 1-1 327 15 Michigan 3-0 288 16 Pittsburgh 2-1 252 17 Marquette 4-0 241 18 California 3-0 208 20 Florida State 4-0 189		USA TODAY/ESP	TOP 2	5
3 Ohio State 3-0 708 4 Connecticut 4-0 668 5 Syracuse 4-0 652 6 Duke 4-0 640 7 Louisville 3-0 555 8 Memphis 1-0 497 9 Florida 2-1 480 10 Baylor 3-0 443 11 Wisconsin 3-0 438 12 Xavier 3-0 394 13 Alabama 5-0 379 14 Kansas 1-1 327 15 Michigan 3-0 288 16 Pittsburgh 2-1 252 17 Marquette 4-0 241 18 California 3-0 208 20 Florida State 4-0 189 21 Missouri 3-0 181 22 Vanderbilt 3-1 179	1	N. Carolina (30)	3-0	774
4 Connecticut 4-0 668 5 Syracuse 4-0 652 6 Duke 4-0 640 7 Louisville 3-0 555 8 Memphis 1-0 497 9 Florida 2-1 480 10 Baylor 3-0 443 11 Wisconsin 3-0 438 12 Xavier 3-0 394 13 Alabama 5-0 379 14 Kansas 1-1 327 15 Michigan 3-0 288 16 Pittsburgh 2-1 252 17 Marquette 4-0 241 18 California 3-0 208 20 Florida State 4-0 189 21 Missouri 3-0 181 22 Vanderbilt 3-1 179 23 Arizona 4-1 134 24 Texas A&M 3-1 65	2	Kentucky (1)	4-0	732
5 Syracuse 4-0 652 6 Duke 4-0 640 7 Louisville 3-0 555 8 Memphis 1-0 497 9 Florida 2-1 480 10 Baylor 3-0 443 11 Wisconsin 3-0 438 12 Xavier 3-0 394 13 Alabama 5-0 379 14 Kansas 1-1 327 15 Michigan 3-0 288 16 Pittsburgh 2-1 252 17 Marquette 4-0 241 18 California 3-0 208 20 Florida State 4-0 189 21 Missouri 3-0 181 22 Vanderbilt 3-1 179 23 Arizona 4-1 134 24 Texas A&M 3-1 65 <td>3</td> <td>Ohio State</td> <td>3-0</td> <td>708</td>	3	Ohio State	3-0	708
6 Duke 4-0 640 7 Louisville 3-0 555 8 Memphis 1-0 497 9 Florida 2-1 480 10 Baylor 3-0 443 11 Wisconsin 3-0 438 12 Xavier 3-0 394 13 Alabama 5-0 379 14 Kansas 1-1 327 15 Michigan 3-0 288 16 Pittsburgh 2-1 252 17 Marquette 4-0 241 18 California 3-0 208 20 Florida State 4-0 189 21 Missouri 3-0 181 22 Vanderbilt 3-1 179 23 Arizona 4-1 134 24 Texas A&M 3-1 65	4	Connecticut	4-0	668
6 Duke 4-0 640 7 Louisville 3-0 555 8 Memphis 1-0 497 9 Florida 2-1 480 10 Baylor 3-0 443 11 Wisconsin 3-0 438 12 Xavier 3-0 394 13 Alabama 5-0 379 14 Kansas 1-1 327 15 Michigan 3-0 288 16 Pittsburgh 2-1 252 17 Marquette 4-0 241 18 California 3-0 208 20 Florida State 4-0 189 21 Missouri 3-0 181 22 Vanderbilt 3-1 179 23 Arizona 4-1 134 24 Texas A&M 3-1 65	5	Syracuse	4-0	652
7 Louisville 3-0 555 8 Memphis 1-0 497 9 Florida 2-1 480 10 Baylor 3-0 443 11 Wisconsin 3-0 438 12 Xavier 3-0 394 13 Alabama 5-0 379 14 Kansas 1-1 327 15 Michigan 3-0 288 16 Pittsburgh 2-1 252 17 Marquette 4-0 241 18 California 3-0 208 20 Florida State 4-0 189 21 Missouri 3-0 181 22 Vanderbilt 3-1 179 23 Arizona 4-1 134 24 Texas A&M 3-1 65	6	Duke	4-0	640
9 Florida 2-1 480 10 Baylor 3-0 443 11 Wisconsin 3-0 438 12 Xavier 3-0 394 13 Alabama 5-0 379 14 Kansas 1-1 327 15 Michigan 3-0 288 16 Pittsburgh 2-1 252 17 Marquette 4-0 241 18 California 3-0 208 20 Florida State 4-0 189 21 Missouri 3-0 181 22 Vanderbilt 3-1 179 23 Arizona 4-1 134 24 Texas A&M 3-1 65	7	Louisville	3-0	555
10Baylor3-044311Wisconsin3-043812Xavier3-039413Alabama5-037914Kansas1-132715Michigan3-028816Pittsburgh2-125217Marquette4-024118California3-021619Gonzaga3-020820FloridaState4-018921Missouri3-018122Vanderbilt3-117923Arizona4-113424Texas A&M3-165	8	Memphis	1-0	497
11Wisconsin3-043812Xavier3-039413Alabama5-037914Kansas1-132715Michigan3-028816Pittsburgh2-125217Marquette4-024118California3-021619Gonzaga3-020820FloridaState4-021Missouri3-018122Vanderbilt3-117923Arizona4-113424Texas A&M3-165	9	Florida	2-1	480
12 Xavier 3-0 394 13 Alabama 5-0 379 14 Kansas 1-1 327 15 Michigan 3-0 288 16 Pittsburgh 2-1 252 17 Marquette 4-0 241 18 California 3-0 208 20 Florida State 4-0 21 Missouri 3-0 181 22 Vanderbilt 3-1 179 23 Arizona 4-1 134 24 Texas A&M 3-1 65	10	Baylor	3-0	443
13 Alabama 5-0 379 14 Kansas 1-1 327 15 Michigan 3-0 288 16 Pittsburgh 2-1 252 17 Marquette 4-0 241 18 California 3-0 216 19 Gonzaga 3-0 208 20 Florida State 4-0 189 21 Missouri 3-0 181 22 Vanderbilt 3-1 179 23 Arizona 4-1 134 24 Texas A&M 3-1 65	11	Wisconsin	3-0	438
14Kansas1-132715Michigan3-028816Pittsburgh2-125217Marquette4-024118California3-021619Gonzaga3-020820Florida State4-018921Missouri3-018122Vanderbilt3-117923Arizona4-113424Texas A&M3-165	12	Xavier	3-0	394
15Michigan3-028816Pittsburgh2-125217Marquette4-024118California3-021619Gonzaga3-020820Florida State4-018921Missouri3-018122Vanderbilt3-117923Arizona4-113424Texas A&M3-165	13	Alabama	5-0	379
16Pittsburgh2-125217Marquette4-024118California3-021619Gonzaga3-020820Florida State4-018921Missouri3-018122Vanderbilt3-117923Arizona4-113424Texas A&M3-165	14	Kansas	1-1	327
17Marquette4-024118California3-021619Gonzaga3-020820Florida State4-018921Missouri3-018122Vanderbilt3-117923Arizona4-113424Texas A&M3-165	15	Michigan	3-0	288
18 California 3-0 216 19 Gonzaga 3-0 208 20 Florida State 4-0 189 21 Missouri 3-0 181 22 Vanderbilt 3-1 179 23 Arizona 4-1 134 24 Texas A&M 3-1 65	16	Pittsburgh	2-1	252
19 Gonzaga 3-0 208 20 Florida State 4-0 189 21 Missouri 3-0 181 22 Vanderbilt 3-1 179 23 Arizona 4-1 134 24 Texas A&M 3-1 65	17	Marquette	4-0	241
20 Florida State 4-0 189 21 Missouri 3-0 181 22 Vanderbilt 3-1 179 23 Arizona 4-1 134 24 Texas A&M 3-1 65	18	California	3-0	216
21 Missouri 3-0 181 22 Vanderbilt 3-1 179 23 Arizona 4-1 134 24 Texas A&M 3-1 65	19	Gonzaga	3-0	208
22 Vanderbilt 3-1 179 23 Arizona 4-1 134 24 Texas A&M 3-1 65	20	Florida State	4-0	189
23 Arizona 4-1 134 24 Texas A&M 3-1 65	21	Missouri	3-0	181
24 Texas A&M 3-1 65	22	Vanderbilt	3-1	179
	23	Arizona	4-1	134
25 Creighton 4-0 62	24	Texas A&M	3-1	65
	25	Creighton	4-0	62



PENN STATE IN THE RPI	
Date Rank RPI	SOS

 Date
 AP
 COACHES

 Last ranked 25th in the final ESPN/ USA Today Coaches Poll of the 2000-01 season (April 4, 2001). Penn State received votes in the national polls on Feb. 2, 2009. The Lions got votes in the Coaches Poll each of the four following weeks.

PENN STATE VS. RANKED ON THE YEAR: 0-1 2010-11: 4-8 (wins over:#18 MSU,

#16 ILL, #15 WISC, #13 WISC) Last WIN VS. RANKED team: 36-33 vs. #13 Wisconsin (3/11/11)Last ROAD win: 38-33 @ #16/18 Illinois (2/18/09)Last HOME win: 56-52 vs. #15 Wisconsin (1/29/11) In the Jordan Center: 14-31 Last NEUTRAL win: 36-33 vs. #13 Wisconsin (3/11/11)WIN vs. Highest Ranked In BJC: #5 Purdue, 74-63, 2/21/98) WIN vs. Highest Ranked On Road: 66-65 at #6/6 Illinois (2/4/06) WIN vs. Highest Ranked Overall: 65-63 vs. #2/3 Michigan State (3/9/01) Big Ten Tourn. **Under Patrick Chambers:** 0-1 (1st season) Since joining BIG TEN (1992-93): 26-101 OVERALL Streak: Lost 2 HOME Streak: Lost 1

STARTS CHART

CAREER STARTS

PLAYER		09-10	10-11	11-12	CAREER	CONS	GAMES
#23 Tim Frazier		10	33	6	49	12	71
#24 Cammeron Woody	/ard		3	5	8	5	82
#35 Billy Oliver				6	6	6	43
#21 Sasa Borovnjak				6	6	6	24
#3 Trey Lewis				4	4	-	6
#5 Matt Glover				2	2	2	6
#43 Ross Travis				1	1	-	6
2011-12 SEASON							
GAME			POSITI	DN		LINE-UP)
	1	2	3	4	5	RECORD)
HARTFORD	23	3	43	35	21	1-0	
RADFORD	23	3	24	35	21		
LONG ISLAND	23	3	24	35	21		
vs Kentucky	23	3	24	35	21	2-1	
vs. South Florida	23	5	24	35	21		
YOUNGSTOWN ST	23	5	24	35	21	2-0	

FIRST SUBSTITUTION
Hartford: 19:24 (Woodyard)
Radford: 16:47 (Glover)
Long Island: 15:50 (Graham)
Kentucky: 17:05 (Glover)
South Florida: 16:46 (Marshall)
Youngstown St: 16:57 (Marshall)

NINE MAN ROTATION: Patrick Chambers has been playing a nine-man rotation in Penn State's first five games with nine Lions averaging 15.0 minutes per game or better on the season.

change this year when he posted career highs in points (14), rebounds (7), threes (4) and steals (4) in 27 minutes of action off the bench in Penn State's season opening victory over Hartford. This despite missing the first two weeks of practice after having minor surgery on his left knee. Woodyard hit 4-of-7 from three in the contest and tied for the team lead in rebounding. He has led Penn State in rebounding in three games this season, posting a career-best equaling seven on each occasion, and currently is tied for the team lead post-ing 5.2 rpg while ranking third in scoring at 7.3 ppg.

OLIVER TWIST: After missing his first two seasons as a Nittany Lion due to concussions and chronic exercise induced headaches and taking a total of 76 shots last year, his first full healthy season, Billy Oliver steps into a much more integral offensive role in his junior campaign and fourth season in the program. That was clearly evident in the Lions' exhibition game win as Oliver hit 4-of-8 from three and 6-of-11 from the floor to score 16 points. He hit two clutch threes late in the second half to finish with nine points and a career-high 10 rebounds in PSU's win over LIU (11/16) and made a big three to give the Lions a 50-44 lead with 3:00 to play vs. USF (11/20). Oliver entered the season as a career 23.9 percent shooter from three having hit 11-of-46 career three-point attempts. However, his confidence soared during off-season and pre-season practices spent getting numerous shot opportunities and constant encouragement to shoot from the coaching staff. Oliver posted a career-best 10 points on six shots in the Lions' esason-opening win vs. Lehigh last year, but only reached that career-high shot total twice more the rest of the year.

CHAMBERS WINS PENN STATE DEBUT: Patrick Chambers won the first season opener of his career in his Penn State debut as the Lions downed Hartford 70-55 on Nov. 12. The 12th head coach in Penn State history, Chambers became just the second of the last six Nittany Lion coaches to win his Penn State debut joining Jerry Dunn (1996) and Bruce Parkhill (1983). Coaches Ed DeChellis (2003), Dick Harter (1978) and John Bach (1968) all fell in their debuts. Eight of Penn State's 12 head coaches have won their debut, including the Lions' first coach Burke Hermann in 1916. Chambers had been 0-2 in season opening games – having lost a pair of road season opening contests in his two seasons as head coach at Boston University.

20th BIG TEN SEASON: Penn State will open its 20th season of Big Ten Conference play with a pair of road games at Michigan (Dec. 29) and at Northwestern (Jan. 1). It marks the second straight season Penn State will open the Big Ten with a pair of road games (winning at Indiana and falling at Michigan last year) and the third straight season opening the Big Ten with a road game (falling at Minnesota in 2009-10). Penn State posted a 9-9 mark during the Big Ten regular season last year to finish in a tie for fourth place. The nine wins marked the fifth time Penn State posted a .500 or better record in Big

GAME NOTES

2011-12 PENN STATE BASKETBALL

Ten play and tied for Penn State's third best Big Ten record ever. It marked the second time in the last three seasons Penn State finished fourth in the Big Ten regular season. Penn State's best Big Ten finish came in 1996 as the Lions went 12-6 to finish second in the conference.

CHAMBERS ERA BEGINS: Patrick Chambers was introduced as the 12th head coach in Nittany Lion basketball history on Monday, June 6, shortly after the departure of Penn State alumnus and eight-year head coach Ed DeChellis for the Navy head job in late May. Chambers introduction took place in front of more than 300 fans and supporters described a "less an introduction than a passionate call to arms," by local media. Chambers wasted little time connecting with the Penn State fan base far and wide. He ordered a pair of golf carts and began making spur-of-the-moment trips around the Penn State campus distributing t-shirts and his infectious energy. He visited amusement parks, pep rallies, student groups, classes, threw out the first pitch for the State College Spikes and even donned a Penn State football jersey and helmet to fire up the famed "Paternoville" student campout just prior to the clash of Joe Paterno's football team with Alabama. He was seemingly everywhere in his first four months on the job, most importantly the recruiting trail, and showed no signs of slowing down.

CLIMBING CAREER CHARTS: Tim Frazier's three games with 10 or more assists, including a career-high 11 vs. YSU, have moved him into 13th all-time in career assists Penn State history. He passed Brandon Watkins (287; 2000-03) on Wednesday. He is on pace to rank among the top 10 all-time in assists at Penn State by the end of his junior season.

PENN STATE CAREER ASSISTS

ASST APG	
1. 600 4.7	Freddie Barnes, 1989-92
7. 443 3.4	Titus Ivory, 1997-2001
8. 418 3.9	Ben Luber, 2004-07
9. 385 3.7	Dwight Gibson, 1982-85
10. 350 4.8	Ron Brown, 1972-74
11. 331 3.6	Tony Ward, 1985-88
12. 291 2.5	Pete Lisicky, 1994-98
14. 290	TIM FRAZIER, 2010-12
13. 287 2.3	Brandon Watkins, 2000-03
15. 267 4.2	Mike Lang, 1980-83

NOTING THE JORDAN CENTER

RECORD IN BJC: 159-92 (17th Season) (62%) (251 games)
OPENED: January 11, 1996 vs. Minnesota (W, 76-51)
CAPACITY: 15,261
MOST CONTESTS IN A SEASON: 20 (2008-09)
100TH WIN: 56-55 over Hartford, Dec. 6, 2006
LONGEST WIN STREAK: 14; Jan. 11, 1996-Dec. 27, 1996
SEASON HOME WINS RECORD: 17-3 (2008-09)
SEASON BEST START: 8-0, 2007-08 & 1996
TOP SEASON WIN MARKS: 17-3 (2008-09); 13-4 (2007-08);
13-4 (1999-2000); 13-5 (2010-11); 12-2 (1997-98);
TOP SEASON WIN PERCENTAGES: 100.0, 8-0 (1996);
.862, 17-3 (2008-09); .857, 12-2 (1997-98);
TOP 10 CROWDS:
1. 15,472 vs. Purdue, 2/1/1997
2. 15,464 vs. Indiana, 1/26/1997
3. 15,455 vs. Ohio State, 3/1/1999
4. 15,435 vs. Ohio State, 2/27/1999
5. 15,420 vs. Indiana, 1/8/2000
6. 15,403 vs. No. 1 Ohio State 3/1/2011
7. 15,389 vs. Northwestern, 2/15/1997
8. 15,377 vs. Michigan State, 2/24/2001
9. 15,355 vs. Indiana, 1/31/1999
10. 15, 232 vs. Indiana, 2/3/2001
TOP 2010-11 CROWD: 15,403 vs. No. 1 Ohio State, 3/1
TOP 2009-10 CROWD: 14,017 vs. Michigan State, 2/13
TOP 2008-09 CROWD: 15,035 vs. Indiana, 2/28
TOP 2007-08 CROWD: 11,159 vs. Michigan State, 2/2
TOP 2006-07 CROWD: 13,347 vs. Michigan State, 1/20

PENN STATE RECORD WHEN:

PENN SIAIE				
	09-10	10-11	11-12	Last 5 Yrs
At Home	7-9	13-5	4-0	54-21
Road	3-8	3-8	-	14-30
Neutral	1-3	3-2	1-1	9-12
vs. Ranked Decided by 3 points or less	0-8	3-6 4-4	-	<u>9-23</u> 13-13
Decided by 3-10 points	1-7	7-4	2-0	28-21
Decided by 11-19 points	6-4	6-5	3-0	24-18
Decided by 20+ points	2-2	2-2	0-1	12-11
Overtime/Double OT (0-1)	0-1	0-0	-	3-2
Leading at HALF	9-4	13-1	3-0	58-8
Tied at HALF	1-2	2-1	2-0	8-6
Trailing at HALF	1-14	4-12	0-1	11-48
Leading with 5:00 TO PLAY	11-4	17-1	4-0	63-8
Tied with 5:00 TO PLAY	0-0	0-1	-	0-1
Trailing with 5:00 TO PLAY PSU SHOOTS 45%+	0-16 8-5	0-13 10-6	1-1 2-0	12-53 46-15
PSU SHOOTS Less Than 45%	3-15	9-9	3-1	31-49
PSU SHOOTS better than OPP	10-4	14-2	4-0	61-7
OPP SHOOTS 45%+	2-11	2-12	0-1	18-46
OPP SHOOTS Less Than 45%	9-8	17-1	5-0	49-15
PSU SHOOTS 40%+ FROM 3PT	6-5	5-3	2-0	32-13
PSU OUT-REBOUNDS Opp	9-11	15-4	5-0	57-24
OPP OUT-REBOUNDS or EVEN	2-9	4-11	0-1	20-39
PSU FREE THROW% 70%+	4-10	10-8	-	28-27
PSU Has MORE FT ATTS	8-8	15-4	4-0	67-19
OPP Has MORE OR = FT ATTS	3-12	4-11	1-1	10-44
PSU Has 15 OR FEWER TOs	11-17	18-15	4-1	73-55
PSU Has LESS TOS THAN OPP	4-5	9-8	4-0	36-23
PSU SCORES 70+	7-2 4-18	4-1 14-14	3-0 2-1	34-7
PSU SCORES 69 OR LESS OPP SCORES 70+	4-18 2-7	14-14	1-1	42-56 10-34
OPP SCORES 69 OR LESS	7-11	18-6	30	62-27
OPP SCORES 59 OR LESS	5-0	11-0	2-0	37-2
OPP SCORES 49 OR LESS	1-1	5-0	2-0	15-1
In NOVEMBER	5-2	5-1	5-1	24-8
In DECEMBER	3-3	3-3	-	17-8
In JANUARY	0-8	5-4	-	10-21
In FEBRUARY	3-4	3-5	-	13-17
In MARCH	0-3	4-3	-	12-10
	0-0	0-0	-	1-0
IN TOURNAMENTS ON TELEVISION	0-1 8-18	3-2 15-12	1-1 -	13-9
vs. BIG TEN	3-16	12-12	-	59-55 33-47
vs. ACC	1-1	0-2	-	00-47
vs. A-10	0-1	2-1	-	
vs. AMERICAN EAST	1-0	0-1	1-0	
vs. BIG EAST	0-0	0-0	1-0	1.1.1.1.1
vs. BIG SOUTH	0-0	0-0	1-0	
vs. BIG 12	0-0	0-0	-	
vs. COLONIAL	0-1	0-0	-	
vs. CONFERENCE USA	0-1	0-0	-	-
vs. HORIZON	0-0	0-0	1-0	and the second second
vs. IVY LEAGUE	1-0	0-0	-	
VS. MID AMERICAN	0-0	0-0	-	
vs. METRO ATLANTIC	0-0	1-0	-	
vs. MCC vs. MID EASTERN ATHLETIC	0-0	0-0	-	
vs. MOUNTAIN WEST	0-0	0-0	-	-
vs. NEC	2-0	2-0	- 1-0	-
vs. OHIO VALLEY	0-0	0-0	-	
vs. PATRIOT	1-0	1-0	-	7 1
vs. SOUTHEASTERN	0-0	0-1	0-1	1
vs. SOUTHLAND	1-0	0-0	-	
vs. SOUTHERN	1-0	1-0	-	
vs. SUN BELT	0-0	0-0	-	
				1

THE LAST TIME:

BEAT at TOP 25 Team	3/11/11 vs. #13 Wisconsin (36-33)
BEAT at TOP 10 Team	2/1/09 @#9 Michigan State (72-68)
	3/01 vs. #5 North Carolina (NCAA) (82-74)
BEAT a BIG TEN TEAM by 20- WON in OVERTIME	
	3/17/09 vs. George Mason (77-73)
	1/2/4/10 @Wisconsin (79-71)
PLAYED DOUBLE OVERTIME	3/7/09 @ Iowa (L, 75-67) N 1/29/11 vs. #15 Wisconsin (-13) (56-52)
SCORED 100+	12/19/09 vs. Gardner-Webb (104)
ALLOWED 100+	12/3/06 vs. VMI (111)
SCORED 90+	12/19/09 vs. Gardner-Webb (104)
ALLOWED 90+	3/3/07 @Indiana (94)
SCORED 80+	11/23/11 vs. YSU (82)
SCORED 80+ IN BIG TEN	2/1710 @Northwestern (81)
SCORED UNDER 50	11/20/11 vs. Kentucky (47)
SCORED UNDER 40	3/11/11 @ BTT v. Wisconsin (36)
SCORED 60+ IN A HALF	12/19/09 vs. Gardner-Webb (60 2nd)
SCORED 50+ IN A HALF	12/19/09 vs. Gardner-Webb (60 2nd)
BENCH Scored 50+	12/7/05 vs. UMKC (50)
OPP SCORED 50 OR LESS	11/20/11 vs. USF (49)
CONSECUTIVE OPP BELOW	50 2009 @Temple (45) & UMBC (42)
OPP SCORED 40 OR LESS	3/11/11 @ BTT v. #13 Wisconsin (33)
CONSECUTIVE OPP BELOW	40 2007 vs. Princeton (38) & Denver (39)
OPP SCORED 10 OR LESS IN	
OPP SHOT BELOW 30%	11/29/08 vs. Towson (29.4)
SHOT 60%+ FG	11/25/09 vs. Sacred Heart (63.8)
SHOT 60%+ FG IN BIG TEN	1/3/06 vs Northwestern (64.0)
SHOT 50%+ FG IN BIG TEN	2/24/11 @ Northwestern (56.5)
OPP SHOT 60%+	1/11/09 @Minnesota (62.5)
SHOT 70% IN HALF	12/30/06 vs. VMI (70.3, 26-37)
SHOT UNDER 30%	11/19/11 vs. Kentucky (26.9%, 18-67)
SHOT 70%+ FROM 3PT	12/28/05 vs. St. Francis (75.0, 9-12)
SHOT 60%+ FROM 3PT	11/28/10 vs. Furman (12-19, 63.2%)
SHOT 50%+ FROM 3PT	11/23/11 vs. YSU (11-22, 50%)
SHOT 95%+ FROM FT	3/13/11 vs Ohio State (9-9, 100%)
SHOT 85%+ FROM FT	3/11/11 vs. Wisconsin (87.5, 7-8)
SHOT 50% OR LESS FT	2/10/11 @Michigan State (36.4, 4-11)
50+ REBOUNDS	11/28/09 vs. UMBC (52)
45+ REBOUNDS	11/16/10 vs. St. Joe's (45)
20+ OFFENSIVE REBS	12/1/10 vs. Maryland (20)
20 OR LESS REBOUNDS	1/20/07 vs. Michigan State (19)
OPP LESS THAN 20 REBS	1/19/11 vs. Purdue (19)
15+ STEALS	11/12/11 vs. Hartford (15)
10+ STEALS	11/20/11 vs. USF (12)
30+ ASSISTS 20+ ASSISTS	12/30/06 vs. VMI (36)
201 7001010	2/17/10 @Northwastarn (21)
5 OB LESS TURNOVERS	2/17/10 @Northwestern (21) 2/17/11 vs. Minnesota (5)
5 OR LESS TURNOVERS 20 + TURNOVERS	2/17/11 vs. Minnesota (5)
20 + TURNOVERS	2/17/11 vs. Minnesota (5) 3/1/08 vs. Michigan (20)
20 + TURNOVERS OPP 25+ TURNOVERS	2/17/11 vs. Minnesota (5) 3/1/08 vs. Michigan (20) 11/12/11 vs. Hartford (26)
20 + TURNOVERS OPP 25+ TURNOVERS WON NON-CON ROAD	2/17/11 vs. Minnesota (5) 3/1/08 vs. Michigan (20) 11/12/11 vs. Hartford (26) 11/30/09 @Virginia (69-66)
20 + TURNOVERS OPP 25+ TURNOVERS WON NON-CON ROAD WON BIG TEN ROAD	2/17/11 vs. Minnesota (5) 3/1/08 vs. Michigan (20) 11/12/11 vs. Hartford (26) 11/30/09 @Virginia (69-66) 3/6/11 @Minnesota (66-63)
20 + TURNOVERS OPP 25+ TURNOVERS WON NON-CON ROAD WON BIG TEN ROAD LOST AT HOME	2/17/11 vs. Minnesota (5) 3/1/08 vs. Michigan (20) 11/12/11 vs. Hartford (26) 11/30/09 @Virginia (69-66) 3/6/11 @Minnesota (66-63) 3/1/11 vs. #1 Ohio State (82-61)
20 + TURNOVERS OPP 25+ TURNOVERS WON NON-CON ROAD WON BIG TEN ROAD	2/17/11 vs. Minnesota (5) 3/1/08 vs. Michigan (20) 11/12/11 vs. Hartford (26) 11/30/09 @Virginia (69-66) 3/6/11 @Minnesota (66-63)
20 + TURNOVERS OPP 25+ TURNOVERS WON NON-CON ROAD WON BIG TEN ROAD LOST AT HOME LOST NON-CON HOME	2/17/11 vs. Minnesota (5) 3/1/08 vs. Michigan (20) 11/12/11 vs. Hartford (26) 11/30/09 @Virginia (69-66) 3/6/11 @Minnesota (66-63) 3/1/11 vs. #1 Ohio State (82-61) 12/21/10 vs. Maine (74-64)
20 + TURNOVERS OPP 25+ TURNOVERS WON NON-CON ROAD WON BIG TEN ROAD LOST AT HOME LOST NON-CON HOME PLAYER 40+ POINTS	2/17/11 vs. Minnesota (5) 3/1/08 vs. Michigan (20) 11/12/11 vs. Hartford (26) 11/30/09 @Virginia (69-66) 3/6/11 @Minnesota (66-63) 3/1/11 vs. #1 Ohio State (82-61) 12/21/10 vs. Maine (74-64) Jesse Arnelle (40) vs. Temple, 1/29/1955
20 + TURNOVERS OPP 25+ TURNOVERS WON NON-CON ROAD WON BIG TEN ROAD LOST AT HOME LOST NON-CON HOME PLAYER 40+ POINTS PLAYER 35+ POINTS PLAYER 30+ POINTS	2/17/11 vs. Minnesota (5) 3/1/08 vs. Michigan (20) 11/12/11 vs. Hartford (26) 11/30/09 @Virginia (69-66) 3/6/11 @Minnesota (66-63) 3/1/11 vs. #1 Ohio State (82-61) 12/21/10 vs. Maine (74-64) Jesse Arnelle (40) vs. Temple, 1/29/1955 Pete Lisicky (35) vs. Penn, 12/9/1995
20 + TURNOVERS OPP 25+ TURNOVERS WON NON-CON ROAD WON BIG TEN ROAD LOST AT HOME LOST NON-CON HOME PLAYER 40+ POINTS PLAYER 35+ POINTS PLAYER 30+ POINTS	2/17/11 vs. Minnesota (5) 3/1/08 vs. Michigan (20) 11/12/11 vs. Hartford (26) 11/30/09 @Virginia (69-66) 3/6/11 @Minnesota (66-63) 3/1/11 vs. #1 Ohio State (82-61) 12/21/10 vs. Maine (74-64) Jesse Arnelle (40) vs. Temple, 1/29/1955 Pete Lisicky (35) vs. Penn, 12/9/1995 Talor Battle (31), vs. Michigan, 2/6/11
20 + TURNOVERS OPP 25+ TURNOVERS WON NON-CON ROAD WON BIG TEN ROAD LOST AT HOME LOST NON-CON HOME PLAYER 40+ POINTS PLAYER 35+ POINTS 9 LAYER 30+ POINTS 3 PLAYERS 20+ POINTS	2/17/11 vs. Minnesota (5) 3/1/08 vs. Michigan (20) 11/12/11 vs. Hartford (26) 11/30/09 @Virginia (69-66) 3/6/11 @Minnesota (66-63) 3/1/11 vs. #1 Ohio State (82-61) 12/21/10 vs. Maine (74-64) Jesse Arnelle (40) vs. Temple, 1/29/1955 Pete Lisicky (35) vs. Penn, 12/9/1995 Talor Battle (31), vs. Michigan, 2/6/11 laxton, Cornley, Hassell vs. VMI, 12/30/06
20 + TURNOVERS OPP 25+ TURNOVERS WON NON-CON ROAD WON BIG TEN ROAD LOST AT HOME LOST NON-CON HOME PLAYER 40+ POINTS PLAYER 35+ POINTS 9 PLAYER 30+ POINTS 3 PLAYERS 20+ POINTS 2 PLAYERS 20+ POINTS	2/17/11 vs. Minnesota (5) 3/1/08 vs. Michigan (20) 11/12/11 vs. Hartford (26) 11/30/09 @Virginia (69-66) 3/6/11 @Minnesota (66-63) 3/1/11 vs. #1 Ohio State (82-61) 12/21/10 vs. Maine (74-64) Jesse Arnelle (40) vs. Temple, 1/29/1955 Pete Lisicky (35) vs. Penn, 12/9/1995 Talor Battle (31), vs. Michigan, 2/6/11 laxton, Cornley, Hassell vs. VMI, 12/30/06 Battle & Frazier @BTT v. MSU (3/12/11)
20 + TURNOVERS OPP 25+ TURNOVERS WON NON-CON ROAD WON BIG TEN ROAD LOST AT HOME LOST NON-CON HOME PLAYER 40+ POINTS PLAYER 35+ POINTS 9 PLAYER 30+ POINTS 3 PLAYERS 20+ POINTS 6+ PLAYERS 10+ POINTS	2/17/11 vs. Minnesota (5) 3/1/08 vs. Michigan (20) 11/12/11 vs. Hartford (26) 11/30/09 @Virginia (69-66) 3/6/11 @Minnesota (66-63) 3/1/11 vs. #1 Ohio State (82-61) 12/21/10 vs. Maine (74-64) Jesse Arnelle (40) vs. Temple, 1/29/1955 Pete Lisicky (35) vs. Penn, 12/9/1995 Talor Battle (31), vs. Michigan, 2/6/11 laxton, Cornley, Hassell vs. VMI, 12/30/06 Battle & Frazier @BTT v. MSU (3/12/11) 12/19/09 vs. Gardner-Webb (6)
20 + TURNOVERS OPP 25+ TURNOVERS WON NON-CON ROAD WON BIG TEN ROAD LOST AT HOME LOST NON-CON HOME PLAYER 40+ POINTS PLAYER 35+ POINTS 9 PLAYER 30+ POINTS 3 PLAYERS 20+ POINTS 6+ PLAYERS 10+ POINTS 4+ PLAYERS 10+ POINTS 10 PLAYERS 10+ MINUTES	2/17/11 vs. Minnesota (5) 3/1/08 vs. Michigan (20) 11/12/11 vs. Hartford (26) 11/30/09 @Virginia (69-66) 3/6/11 @Minnesota (66-63) 3/1/11 vs. #1 Ohio State (82-61) 12/21/10 vs. Maine (74-64) Jesse Arnelle (40) vs. Temple, 1/29/1955 Pete Lisicky (35) vs. Penn, 12/9/1955 Talor Battle (31), vs. Michigan, 2/6/11 laxton, Cornley, Hassell vs. VMI, 12/30/06 Battle & Frazier @BTT v. MSU (3/12/11) 12/19/09 vs. Gardner-Webb (6) 2/24/11 @ Northwestern (4)
20 + TURNOVERS OPP 25+ TURNOVERS WON NON-CON ROAD WON BIG TEN ROAD LOST AT HOME LOST NON-CON HOME PLAYER 40+ POINTS PLAYER 35+ POINTS 9 PLAYER 30+ POINTS 3 PLAYERS 20+ POINTS 6+ PLAYERS 10+ POINTS 4+ PLAYERS 10+ POINTS 10 PLAYERS 10+ MINUTES PLAYER 20+ REBOUNDS A	2/17/11 vs. Minnesota (5) 3/1/08 vs. Michigan (20) 11/12/11 vs. Hartford (26) 11/30/09 @Virginia (69-66) 3/6/11 @Minnesota (66-63) 3/1/11 vs. #1 Ohio State (82-61) 12/21/10 vs. Maine (74-64) Jesse Arnelle (40) vs. Temple, 1/29/1955 Pete Lisicky (35) vs. Penn, 12/9/1995 Talor Battle (31), vs. Michigan, 2/6/11 laxton, Cornley, Hassell vs. VMI, 12/30/06 Battle & Frazier @BTT v. MSU (3/12/11) 12/19/09 vs. Gardner-Webb (6) 2/24/11 @ Northwestern (4) 12/19/09 vs. Gardner-Webb (10) . Johnson (20) vs. Sacred Heart, 11/27/04
20 + TURNOVERS OPP 25+ TURNOVERS WON NON-CON ROAD WON BIG TEN ROAD LOST AT HOME LOST NON-CON HOME PLAYER 40+ POINTS PLAYER 35+ POINTS 9 PLAYER 30+ POINTS 3 PLAYERS 20+ POINTS 6+ PLAYERS 10+ POINTS 4+ PLAYERS 10+ POINTS 10 PLAYERS 10+ MINUTES PLAYER 20+ REBOUNDS A PLAYER 15+ REBOUNDS	2/17/11 vs. Minnesota (5) 3/1/08 vs. Michigan (20) 11/12/11 vs. Hartford (26) 11/30/09 @Virginia (69-66) 3/6/11 @Minnesota (66-63) 3/1/11 vs. #1 Ohio State (82-61) 12/21/10 vs. Maine (74-64) Jesse Arnelle (40) vs. Temple, 1/29/1955 Pete Lisicky (35) vs. Penn, 12/9/1995 Talor Battle (31), vs. Michigan, 2/6/11 laxton, Cornley, Hassell vs. VMI, 12/30/06 Battle & Frazier @BTT v. MSU (3/12/11) 12/19/09 vs. Gardner-Webb (6) 2/24/11 @ Northwestern (4) 12/19/09 vs. Gardner-Webb (10) . Johnson (20) vs. Sacred Heart, 11/27/04 G. Claxton (15) @Purdue, 2/18/06
20 + TURNOVERS OPP 25+ TURNOVERS WON NON-CON ROAD WON BIG TEN ROAD LOST AT HOME LOST NON-CON HOME PLAYER 40+ POINTS PLAYER 35+ POINTS PLAYER 30+ POINTS 3 PLAYERS 20+ POINTS 6+ PLAYERS 10+ POINTS 4+ PLAYERS 10+ POINTS 10 PLAYERS 10+ MINUTES PLAYER 20+ REBOUNDS A PLAYER 15+ REBOUNDS PLAYER 10+ ASSISTS	2/17/11 vs. Minnesota (5) 3/1/08 vs. Michigan (20) 11/12/11 vs. Hartford (26) 11/30/09 @Virginia (69-66) 3/6/11 @Minnesota (66-63) 3/1/11 vs. #1 Ohio State (82-61) 12/21/10 vs. Maine (74-64) Jesse Arnelle (40) vs. Temple, 1/29/1955 Pete Lisicky (35) vs. Penn, 12/9/1995 Talor Battle (31), vs. Michigan, 2/6/11 laxton, Cornley, Hassell vs. VMI, 12/30/06 Battle & Frazier @BTT v. MSU (3/12/11) 12/19/09 vs. Gardner-Webb (6) 2/24/11 @ Northwestern (4) 12/19/09 vs. Gardner-Webb (10) . Johnson (20) vs. Sacred Heart, 11/27/04 G. Claxton (15) @Purdue, 2/18/06 Tim Frazier (11) vs. YSU (11/23/11)
20 + TURNOVERS OPP 25+ TURNOVERS WON NON-CON ROAD WON BIG TEN ROAD LOST AT HOME LOST NON-CON HOME PLAYER 40+ POINTS PLAYER 35+ POINTS 9 PLAYER 30+ POINTS 3 PLAYERS 20+ POINTS 6+ PLAYERS 10+ POINTS 4+ PLAYERS 10+ POINTS 10 PLAYERS 10+ MINUTES PLAYER 20+ REBOUNDS A PLAYER 15+ REBOUNDS	2/17/11 vs. Minnesota (5) 3/1/08 vs. Michigan (20) 11/12/11 vs. Hartford (26) 11/30/09 @Virginia (69-66) 3/6/11 @Minnesota (66-63) 3/1/11 vs. #1 Ohio State (82-61) 12/21/10 vs. Maine (74-64) Jesse Arnelle (40) vs. Temple, 1/29/1955 Pete Lisicky (35) vs. Penn, 12/9/1995 Talor Battle (31), vs. Michigan, 2/6/11 laxton, Cornley, Hassell vs. VMI, 12/30/06 Battle & Frazier @BTT v. MSU (3/12/11) 12/19/09 vs. Gardner-Webb (6) 2/24/11 @ Northwestern (4) 12/19/09 vs. Gardner-Webb (10) . Johnson (20) vs. Sacred Heart, 11/27/04 G. Claxton (15) @Purdue, 2/18/06

GAME NOTES

STILL DISHIN': Despite a new emphasis on scoring, Tim Frazier has posted careerbest assist totals in three games this year, posting at least 10 on each occasion. He leads the Big Ten posting 7.3 apg, two more per game than second place Jordan Taylor of Wisconsin. He has led Penn State in assists in each of the first six games, including 10 vs. Radford and LIU and a career-best 11 vs YSU. Entering the season, he ranked third among Big Ten returners in assists after posting an average of 5.1 per game last year. Frazier's 173 assists last year rank as the fifth best season mark in Penn State history.

FRAZIER & OLIVER LEAD LIONS' EXHIBITION WIN: Juniors Tim Frazier and Billy Oliver paced the Nittany Lions with 19 and 16 points, respectively, in Penn State's 64-47 exhibition game victory over Slippery Rock last Saturday. However, what first-year head coach Patrick Chambers was more concerned with was the Lions' hustle and energy and he was pleased to see his Nittany Lions record 18 charted dives in the game. The Lions recorded 13 of those 18 dives in the second half as Penn State picked up the defensive intensity. Penn State recorded 13 steals in the game and caused 25 Slippery Rock turnovers helping the Lions pull-away to as much as a 21-point second half lead despite shooting just 40 percent from the floor and 7-of-26 from three. The Lions scored 24 points off turnovers, out-scored SRU 16-0 on second chance points, and got 18 more field goal attempts (57-39) in the game. Frazier added a team-high seven assists and six rebounds to his point total. Oliver hit 4-of-8 from three. Freshman guard Trey Lewis added 10 points, while fellow freshman Ross Travis led the team with eight rebounds and numerous hustle plays.

FRAZIER STEPS INTO LEADERSHIP ROLE: Junior guard Tim Frazier took his game to a higher level in Penn State's 2011 run to the NCAA Tournament as he averaged 10.0 ppg, 5.9 apg and 4.6 rgp over the final 11 games, including a career-best 22-point, eight-rebound, six-assist effort in the Lions' Big Ten Tournament semifinal win over Michigan State. With the graduation of four senior starters, Frazier entered the season the most experienced Nittany Lion having played in every game over the previous two seasons and started 43.

CAPTAINS: Penn State named senior Cammeron Woodyard and juniors Tim Frazier and Billy Oliver captains at the beginning of pre-season practice.

WOODYARD RETURNS TO ACTION: Cammeron Woodyard was sidelined for four weeks after undergoing arthroscopic surgery to clean up loose material in his left knee on Oct. 3. Woodyard returned to full participation in Penn State practices on Monday, Oct. 31. He posted career highs in points (14), rebounds (7), threes (4) and steals (4) in Penn State's opener.

CHAMBERS' FIRST TEAM: Penn State coach Patrick Chambers will look to mesh seven Nittany Lion newcomers who could see action this year (including five true freshmen, a transfer and a redshirt freshman) with seven returners, five of which have previously seen action in a Penn State uniform. Just four returning players (Tim Frazier, Billy Oliver, Cammeron Woodyard and Jermaine Marshall) saw action last year. Redshirt sophomore Sasa Borovnjak will return after missing last year with a torn ACL. Penn State will look to replace nearly 80 percent of its scoring and 70 percent of its rebounding lost when five seniors graduated from a team that went 19-15 last year and reached the NCAA Tournament for the first time since 2001. Frazier leads the returners having started 43 career games and played in every game the last two years. Frazier averaged 6.3 points and 3.9 rebounds per game last year and ranked fourth in the Big Ten with 5.1 assists per game. Frazier was big in Penn State's run to the 2011 Big Ten Tournament championship game and NCAA Tournament as he averaged 10 points, 5.9 assists and 4.6 rebounds per game over the final 11 games of 2010-11.

"HOOPS MADNESS" ROCKS REC HALL: It was a a fabulous night in Rec Hall on Wednesday, Nov. 2 when the Nittany Lion and Lady Lion basketball teams hosted "Hoops Madness" with a special performance by top selling rap artist *Fabolous*. The Brooklyn-born *Fabolous* has twice been nominated for a Grammy and has sold more than three million albums with numerous chart topping hits since his debut release in 2001. The venerable former home of Penn State basketball once again shook with hoops hysteria as a lareg crowd turned out to see New Nittany Lion coach Patrick Chambers and the 2011-12 Nittany Lions and fifth-year Lady Lion coach Coquese Washington and a 2011-12 Lady Lion teams introduced. Fans were treated to numerous contests, highlight videos, a slam-dunk contest and one fan in attendance was given a chance to make a half court shot to win \$10,000. Nittany Lion guard Tim Frazier and Lady Lion Maggie Lucas helped instruct the contestant and made back-to-back half court shots on their first attempts to electrify the crowd.

CHAMBERS HITS THE GROUND RUNNING: Coach Chambers wasted no time in getting to know his first Penn State team as he logged 10,500 miles in his first eight days on the job traveling from coast-to-coast to visit current Penn State players and incoming freshmen and their families. Chambers traveled from Massachusetts to California, Minnesota to Texas as he met with every player except Sasa Borovnjak who was at home in Serbia.



PATRICK CHAMBERS HEAD COACH

1ST SEASON PHILADELPHIA UNIVERSITY, '94

CAREER HIGHLIGHTS

· Led Boston University to the 2011 NCAA Tournament - the program's first NCAA berth since 2002.

Led BU to the 2011 America East Tournament Title.

· Posted back-to-back 21-win seasons at BU - the only coach in BU history to earn 20 wins in each of his first two seasons and the fastest to earn a conference championship.

· 42-28 record in two seasons as head coach at BU, leading the Terriers into the post-season both years.

· Associate head coach at Villanova's during the Wildcats 2009 NCAA Final Four run.

· Five seasons on Villanova staff under Jay Wright - helped lead the Wildcats to a 126-45 record (.737), five NCAA Tournament appearances, four NCAA Sweet 16 appearances, a school record 30 wins in 2008-09, won at least 22 games every year.

· Instrumental in building Villanova's 2009 recruiting class which was ranked No. 3 in the nation by ESPN.com.

· Four players coached at Villanova played in the NBA.

· Recruited four McDonald's All-Americans to Villanova.

NOTABLE

The youngest of 12 siblings (nine boys, three girls)

The youngest coach in the Big Ten.

Three siblings are Penn State graduates

• Worked for 10 years in family printing business in Philadelphia. · Played for 2011 Naismith Basketball Hall of Fame inductee Herb Magee at Philadelphia University. Magee, also known as "The Shot Doctor," is college basketball's all-time victories leader (922). · Began his career at Philadelphia U. as a walk-on and went on to become the school's all-time leader in assists.

 Played for legendary Philadelphia coach Dan Dougherty at Episcopal Academy. Dougherty posted 621 victories at Episcopal, the most of any high school coach in Philadelphia history.

CHAMBERS COACHING RECORD

YEAR	OVERALL	PCT.	CONF.	PCT.	FINISH	POST-SEASON
BOSTON U	NIVERSITY		-	-		
2009-10	21-14	.600	11-5	.688	4th/2nd in Tourn.	CBI Semifinals
2010-11	21-14	.600	12-4	.750	2nd/Won Tourn.	NCAA 2nd Round
PENN STAT	TE .		State of the local division of the local div			and street of the local division of the
2011-12	5-1	1.000		THE	CHINA CONTRACTOR	6 211
TOTALS	Contract of the		and the second second		and the second second	the second s
2 Years	47-29	.600	23-9	.718	1 Tournament Tit	le 1 NCAA
			And in case of the local division of the	the second s	the second state of the se	the second se

CHAMBERS FILE

Family: Wife: Courtney; Daughter: Grace; Son: Ryan Hometown: Newtown Square, Pa. College: Philadelphia University, 1994 Date of Birth: Dec. 13, 1970 Hired At Penn State: June 6, 2011 Overall Record: 47-29 (2 years) Post-Season Appearances: 2 1 NCAA (2011); 1 CBI (2010) Record At Penn State: First Year

Collegiate Coaching Experience: 1995-96 Delaware Valley (PA) College (Asst) 2004-05 Villanova (Dir. Ops) 2005-08 Villanova (Asst.) 2008-09 2009-11 ___ Boston University (Head Coach) 2011-present ____ Penn State (Head Coach)

Playing Experience:

1991-94 Philadelphia University

Villanova (Assoc. Head Coach)

All-time career assist record

WWW.GOPSUSPORTS.COM

WHAT THEY ARE SAYING

"Penn State and Pat Chambers are a perfect match class, pride and integrity. Pat is a talented coach and an outstanding recruiter.

I watched him interact with people and I just liked him, liked his energy. I remember seeing him come in from work and into practice in his shirt and tie (at Episcopal). I remember thinking, 'Man, this guy's rushing in from work, coming on the court, bringing energy.' I just really like his passion. As soon as we got him in here. I could tell he was gonna be outstanding. Very detailed, very organized, a relentless worker and a lot of passion." - Jav Wright.

Villanova Head Basketball Coach

"It was clear right away he had a little something extra you don't find in a lot of guys. He wasn't a scoring threat at all. But, I had scorers. But, his ability to lead and defend and do all the things on and off the court that coaches need made me fall in love with the kid. Once he got the job, he never relinquished it."

- Herh Magee Philadelphia University Head Basketball Coach, NCAA All-time Victories Leader 2011 Naismith Basketball Hall of Fame inductee

"He was selling for the family business and doing well. But, I just had that feeling he would make a great coach. He was one of those people who love the game so much and know the game so well. He had that Philly ability to recognize situations and know what people should be doing and know what to do with the ball and that intense desire to win. I loved the way he interacted with the players. He's quick to jump on them if they're not doing everything exactly the right way. There are no short-cuts with him."

- Dan Dougherty, Former Episcopal Academy Head Coach

"Pat Chambers has been fortunate enough to play for and work for some of the most successful coaches in the Philadelphia area - long-time coach Dan Dougherty at celebrated Episcopal Academy, Naismith Hall of Fame coach Herb Magee from Philadelphia University and 2008 NABC National Coach of the Year Jay Wright from Villanova

- Dick "Hoops" Weiss, **New York Daily News**

"It's hard to imagine Penn State finding a more promising coach and better fit than Patrick Chambers. It certainly helps that he worked for one of the best, classiest coaches in Jay Wright, but Patrick showed in his two years at BU that he could stand on his own as a coach. Penn State has every reason to be thrilled about its basketball future "

- Mike DeCourcy, Sporting News/Big Ten Network

"Before I joined ESPN.com, I worked in Philadelphia and watched Chambers tutor alongside Villanova coach Jay Wright. His passion for basketball and his eagerness was so overwhelming that more than one person asked, "Is this guy for real?" The implication being that Chambers' personality might be somewhat disingenuous. It is not. It is who he is.

- Dana O'Neil. ESPN.com

"Chambers to Penn State' is bigger news in Philadelphia than just a Philly guy getting a job - and relevant right now, not just in the winter - because every Division I coach in Philadelphia knows Chambers is at Penn State ... Chambers can walk into any gym in this city and find people he knows. He has relationships with virtually all the AAU movers and shakers."

Mike Jensen. Philadelphia Inquirer

■ Patrick Chambers traveled 10,500 miles visiting players in his first eight days on the job at Penn State

- Patrick Chambers is the youngest of 12 children
- Three of Patrick Chambers 11 siblings graduated from Penn State and he has a nephew, Patrick Flanagan, on the Nittany Lion football team.
- Patrick Chambers spent 10 years as a highly successful salesman and part owner of his family's printing business in Philadelphia.
- Patrick Chambers was in collegiate coaching just five years before earning his first head coaching position at Boston University.
- Patrick Chambers played in college for 2011 Naismith Hall of Fame ctee Herb Magee, also known as "The Shot Doctor
- Patrick Chambers helped lead Villanova to five straight NCAA Tourna-
- Patrick Chambers was instrumental in bringing the No. 3 ranked recruiting class in the nation, according to ESPN.com, to Villanova in 2009
- Patrick Chambers older brother, Tim, was the 1984 Ivy League Player of the Year in football and led Penn to three-straight lvy League titles. He is now a writer, producer and director and just released the film "Mighy Macs" about the Immaculata women's 1972 NCAA championship team.

Patrick Chambers older brother, Paul, was a three-year starter at point guard for the Penn Quakers.

PENN STATE RADIO NETWORK

Entering his 29th season, Steve Jones handles the play-by-play for Nittany Lion basketball and is joined by nationally respected Philadelphia Daily News sportswriter Dick Jerardi. Broadcasts begin 30 minutes prior to tipoff with the "Patrick Chambers Pregame Show." Game telecasts as well as "The Nittany Lion Hotline" call-in show, which airs each Thursday during basketball season, can both also be heard via GoPSUsports.com

De llealu via GOFSUS	spons.com
WEAB (790 AM)	Allentown/Bethleham/Easton
WVAM (1430 AM)	Altoona
WILK (103.1 FM)	Avoca
WAYC (1600 AM)	Bedford
WISR (680 AM)	Butler**
WCPA (900 AM)	Clearfield
WZDB (95.9 FM)	DuBois/Sykesville
WPSE (1450 AM)	Erie
WFRA (1450 AM)	Franklin
WGET (1320 AM)	Gettysburg
WHVR (1280 AM)	Hanover**
WHGB (1400 AM)	Harrisburg
ESPN RADIO (95.3 F	
WKZN (1300 AM)	Hazelton
WLAK (103.5 FM)	Huntingdon
WLPA (1490 AM)	Lancaster
WNPV (1440 AM)	Lansdale
WLBR (1270 AM)	Lebanon
WMRF (95.7 FM)	Lewiston
WMGW (1490 AM)	Meadville
WJST (1280 AM)	New Castle/Sharon**
WVNJ (1160 AM)	New York Metro**
WBYB (96.7 FM)	Olean, NY
WNTP (990 AM)	Philadelphia
KQV (1410 AM)	Pittsburgh
WPPA (1360 AM)	Pottsville
WRAW (1340 AM)	Reading
WBZU (910 AM)	Scranton
WYGL (1240 AM)	Selinsgrove
WBYB (95.3 FM)	Smethport
WQWK (1450 AM)	State College
WKOK (1070 AM)	Sunbury
WTIV (1230 AM)	Titusville
WTZN (1310 AM)	Troy
WTRN (1304 AM)	Tyrone
WTRN (100.7 FM)	Tyrone
WNAE (1301 AM)	Warren
WNBT (104.5 FM)	Wellsboro
WNBQ (92.3 FM)	Wellsboro/Mansfield
WILK (980 AM)	Weilsboro/Marisheid Wilkes-Barre
WRAK (1400 AM)	Williamsport
	Williamsport/Hughesville
WRKK (1200 AM)	York
WSBA (910 AM)	
WJST (1280 AM)	Youngstown, Ohio

** Carries only partial schedule

SEASON SUPERLATIVES

Penn State posted its seventh-straight season opening win a victory over Hartford.

■ Penn State posted its fourth 3-0 start in the last 12 years and eighth since joining the Big Ten in 1993. The Lions have reached the post-season following each of their previous 3-0 starts since joining the Big Ten.

GET ON THE FLOOR: Patrick Chambers places an emphasis on "dives" during a basketball game and has his staff chart them with a goal of achieving at least 14 "dives" per game. The Nittany Lions achieved that goal in their exhibition game recording 18 "dives," 13 of which came in the second half. Chambers has established an "Attitude Club" in which players attempt to record enough hustle points during practices to become a member. Penn State charts "Attitude Points" during every practice and announces winners at the end of every practice. Modeled after similar programs used by longtime NBA coach Pat Riley and Chambers' mentor, Villanova's Jay Wright, the club charts hustle plays, extra passes, charges drawn, dives on the floor.

BJC GETS NEW SCOREBOARD: Penn State partnered with ANC Sports Enterprises to place a new state-of-the-art center hung scoreboard in the Bryce Jordan Center. The board, weighing approximately 22,000 pounds, features high-definition quality visuals across approximately half a million pixels. The new scoreboard, which was installed in October, features four Mitsubishi Electric 10mm Diamond Vision video screens each measuring approximately 12' high x 16' wide and two 16mm Diamond Vision ribbon displays, one on top of the video screens and one at the bottom of the structure. The new center-hung system will include over 1100 square feet of dynamic video capabilities which will provide real-time statistics, team logos, crowd prompts, animated team introductions, student athlete videos and live footage of events at the arena.

STAFF TIES: Patrick Chambers began forming his first Penn State coaching staff by naming his former Episcopal Academy high school teammate Eugene Burroughs as associate head coach, the first of three assistants with strong ties to Philadelphia. Chambers and Burroughs both played for legendary coach Dan Dougherty in Philadelphia in the late 80's early 90's. Burroughs previously had worked as associate head coach at Navy. Former Villanova assistant Keith Urgo also joined the staff as an assistant. The pair worked together on Villanova's 2009 NCAA Final Four staff and Urgo worked under Jay Wright for four seasons. Brian Daly followed Chambers from Boston University where he was associate head coach under Chambers. Daly is a former Philadelphia high school standout and player at Saint Joseph's and was a highly successful high school coach at his alma mater, Monsignor Bonner HS in Philadelphia.

FAMILIAR FOES IN 2011-12: Penn State will face four teams on the 2011-12 season that head coach Patrick Chambers faced last year while leading Boston University. The Nittany Lions will begin the Chambers' Era by facing a very familiar foe in Hartford at the Bryce Jordan Center. Chambers and BU posted a 2-1 mark in three meetings vs. Hartford last year posting victories of 61-50 and 55-49 later in the year after falling, 59-55, in the initial meeting. Chambers went 5-1 in six meetings with Hartford while at BU. The Lions will also face 2011 NCAA Final Four participant Kentucky in the Hall of Fame Tip-off Classic. Chambers and BU fell to Kentucky, 91-57, last year in Lexington. BU also downed Cornell (66-61) and Saint Joseph's (85-79), which appear on the Lions' 2011-12 schedule.

IVES SEASON OUTLOOK NOTES

■ Juniors Tim Frazier and Billy Oliver are expected to step to the forefront as scoring options for Penn State after averaging 6.3 and 2.3 ppg, respectively, last season.

■ Penn State graduated players that accounted for 80% of the scoring and nearly 70% of the rebounding from last year's NCAA Tournament team.

Five senior graduates from the 2010-11 team accounted for 432 career starts and 581 career games played. Among them was all-time leading scorer Talor Battle who posted 2,213 points on his career and led the Lions in scoring each of the past four seasons.

■ Tim Frazier leads all returners having started 45 career games (33 of 34 games last year) and played in every game in the last three seasons.

Penn State returns five players with experience in a Penn State uniform (Frazier, Sasa Borovnjak, Jermaine Marshall, Billy Oliver and Cammeron Woodyard).

GAME NOTES

2011-12 PENN STATE BASKETBALL

PENN STATE SEASON HIGHS

SCORING	
Frazier	27 vs. USF
Lewis	17 vs. Hartford
Marshall	14 vs. USF
Woodyard	14 vs. Hartford
Travis	10 vs. Kentucky
Oliver	9 (2X) last vs. YSU
Borovnjak	9 vs. LIU
Glover	9 vs. Kentucky
Graham	7 vs. Radford
Colella	3 vs. Hartford
Montminy	2 vs. Kentucky

REBOUNDING	
Oliver	10 vs. LIU
Travis	8 vs. Kentucky
Woodyard	7 (3x) last vs. USF
Borovnjak	6 vs. Kentucky
Glover	6 vs. Hartford
Frazier	6 (2X) last vs. USF
Graham	5 (3x) last vs.YSU
Lewis	3 vs. Radford
Marshall	2 vs. USF
Colella	1 (3x) last vs. Kentucky
Montminy	1 vs. Kentucky

ASSISTS	
razier	11 vs. YSU
ewis	4 vs. Hartford
Noodyard	2 vs. Hartford
Fravis	2 vs. Kentucky
Oliver	2 (2X) last vs. YSU
Marshall	2 vs. LIU
Borovnjak	1 (2x) last vs. LIU
Glover	1 (5x) last vs.YSU
Fravis	1 vs. USF

TEALS	
razier	5 vs. Hartford
Voodyard	4 vs. Hartford
/larshall	3 vs. USF
ravis	3 vs. YSU
ewis	2 vs. Hartford
Glover	2 vs. Hartford
Graham	2 vs. Radford
Borovnjak	2 vs. LIU
Dliver	1 (2x) last vs. LIU
Colella	1 (2x) last vs. Kentucky

2011 EARLY SIGNEE

Penn State signed one player in the 2011 NCAA Early Signing Peried that began Nov. 9

BRANDON TAYLOR 6-8, 235, F, Tabernacle, N.J., Trenton Catholic Academy (N.J.) "Brandon is a great kid who comes from a great family and is serious about his academics and getting his degree. Basketball wise, he is a terrific player who can post-up, shoot threes, has a very high basketball IQ and has a Big Ten ready body. He will make an immediate impact in our program." – Patrick Chambers

Taylor helped lead his AAU squad, Team Philly, to several tournament titles over the summer and saw his stock rise as he diversified his game and excelled in several head-to-head battles with other high Division I recruits. His size and strength on the block as well as his ability to stretch defenses on the perimeter and score off the dribble or from the three-point line were on display. He is described as a "prototypical mismatch problem" with "the physical tools and basketball skills to score both inside and out" by ESPN.com. Dave Telep of ESPN.com added, "Penn State has itself a legitimate scoring option on its way to Happy Valley."

Taylor helped Trenton Catholic Academy (N.J.) to a 2010 New Jersey Non-Public B State Championship with a victory over perennial powerhouse St. Anthony and an eventual championship crown in the NJSIAA (all classes) Tournament of Champions as a sophomore. He averaged 11.7 points per game last year as a junior at Trenton Catholic as he helped lead the team to a 19-6 record. The Iron Mikes fell in the semifinals of the NJSIAA Non-Public South B Tournament in a two-point game in which Taylor recorded 14 points and had 15 rebounds. He posted a season high 25 points earlier in the year in a victory over West Windsor South.



IN THE BIG TEN STAT RANKINGS

INDIVIDUAL (NOV. 24) SCORING: OVERAL

SCORING:	OVERALL	Big Ten
Tim Frazier	2nd, 21.0	2.9.00
REBOUNDING:		
Tim Frazier	17th, 5.2	
Ross Travis	17th, 5.2	
FIELD GOAL %:	,	
-		
ASSISTS		
Tim Frazier	1st, 7.3	
FREE THROW %:	,	
-		
3-POINT %:		
Tim Frazier	6th, 54.5	
BLOCKED SHOTS:		
STEALS:		
Tim Frazier	3rd, 2.5	
Cam Woodyard	13th, 1.5	
3-POINTERS MADE:	1011, 110	
Trey Lewis	12th, 1.8	
ASSIST TO TURNOVER:	1200, 100	
Tim Frazier	8th, 2.3	
OFFENSIVE REBOUNDS:		
Jon Graham	4th, 2.7	
Sasa Borovnjak	10th, 2.2	
DEFENSIVE REBOUNDS:		
Cam Woodyard	12th, 4.0	
MINUTES PLAYED:		
Tim Frazier	2nd, 34.8	
TEAM RANKINGS		
SCORING OFFENSE:	12th, 65.2	
SCORING DEFENSE:	10th, 62.3	
FREE THROW %:	11th, 60.0	
FIELD GOAL %:	12th, 39.7	
FIELD GOAL %.	9th, 40.3	
3-POINT FG % :	6th, 34.0	-
3-POINT FG % DEFENSE:	11th, 38.1	
REBOUNDING OFFENSE:	8th, 36.5	
REBOUNDING DEFENSE:	6th, 32.2	
ASSISTS:	11th, 11.7	
ASSIST TO TURNOVER:	9th, 0.9	
STEALS:		
TURNOVER MARGIN:	5th, 8.8	
OFFENSIVE REBOUNDS:	7th, +3.5 1st, 14.5	
DEFENSIVE REBOUNDS:	11th, 22.0	-
		1
3-POINT FG MADE:	6th, 8.2	1

2011-12 PENN STATE RESULTS

DATE	652456	RANK	RANK	W/L	SCORE	RECORD	PSU HIGH SCORER	OPP HIGH SCORER	HIGH REBS	HIGH ASST	ATTENDANCE
11/12	HARTFORD	7-	-	W	70-55	1-0	Lewis (17)	Cole (12)	Travie & Woodyard (7)	Frazier (6)	4,152
11/14	RADFORD	-	-	W	62-46	2-0	Frazier (20)	Smith (16)	Woodyard (7)	Frazier (10)	4,916
11/16	LONG ISLAND	-		W	77-68	3-0	Frazier (26)	Boyd & Culpo (15)	Oliver (10)	Frazier (10)	5,258
11/19	vs Kentucky	-	2	L	47-85	3-1	Frazier (11)	Lamb (26)	Travis (8)	Frazier (6)	4,755
11/20	vs. South Florida	-	-	W	53-49	4-1	Frazier (27)	Blake (14)	Woodyard (7)	5 with (1)	4,755
11/23	YOUNGSTOWN S	т		W	82-71	5-1	Frazier (26)	Allen (25)	four with (5)	Frazier (11)	4,461

POINTS	11-12	CAREER	CONSECUTIVE
Frazier	6	16 7	(incl last year)
Lewis	2	2	1
Woodyard	3	4	1
Marshall	1	2	-
Oliver	1	2	-
Travis	1	1	-
REBOUNDS	11-12	CAREER	CONSECUTIVE
Oliver	1	1	-
	DOUBLE-	DOUBLE	S
POINTS	11-12	CAREER	CONSECUTIVE
Frazier	3	4	1
Last: 26 pts, 1	1 asst vs. Y	SU (11/23/	(11)

20-POINT	GAMES		
POINTS	11-12	CAREER	CONSECUTIVE
Frazier	4	5	2
Last: 26 pts v	/s. YSU (11/2	3/11)	

	30-POINT	GAMES	
POINTS	11-12	CAREER	CONSECUTIVE
-			
Last: -			

2	011- 1	 2 RE	ECOR	D	
	OVER	ALL H	OME	AWAY	NEUTRAL
ALL GAMES	5-	1	4-0	-	1-1
CONFERENCE	-		-	-	-
NON-CON	5-	1	4-0	-	1-1
TOURNAMENT	-		-	-	-
	ORE	RV PI	FRIN	חכ	
	1ST	2ND	OT	20T	TOTAL
PENN STATE	173	218	-		391
OPPONENTS	168	206			374
MA	RGINS	5 OF \	VICT	ORY	
1 2 3 4 5	67	89	10 1	1 12 1	3 14 15+

1 1 1 2 LARGEST: 16 vs. Radford (11/14)

MARGINS OF DEFEAT 1 2 3 4 5 6 7 8 9 10 11 12 13 14 15+ 1

LARGEST: 38 vs Kentucky (11/19)

LARGEST NON-CON LEAD: 26 (2nd) vs. Hartford
LARGEST NON-CON DEFICIT: 41 (2nd) vs.Kentucky
LARGEST BIG TEN LEAD: -
LARGEST BIG TEN DEFICIT: -
LARGEST DEFICIT OVERCOME TO WIN: 6 vs. Radford &
South Florida
LARGEST BIG TEN DEFICIT OVERCOME TO WIN:
-

2	2011-	-12 ATTE	:NDANC	;E
	G	TOTAL	HIGH	AVERAGE
HOME	4	18,787	5,258	4,697
AWAY	-	-	-	-
NEUTRAL	2	9,510	4,755	4,755
TOTAL	6	28,297	5,258	4,716
-				

LED PENN STATE IN:

LC	D FEMM JI		
POINTS	10-11	11-12	CAREER
Frazier	1	5	8
Lewis	-	1	1
REBOUNDS	10-11	11-12	CAREER
Frazier	8	1	9
Woodyard	1	3	4
Travis	-	2	2
Oliver	-	1	1
Graham		1	1
Borovnjak		1	1
Glover		1	1
ASSISTS	10-11	11-12	CAREER
Frazier	28	6	41
Glover		1	1
Oliver		1	1
Marshall		1	1
Travis		1	1
STEALS	10-11	11-12	CAREER
Frazier	15	4	28
Marshall	5	1	6
Oliver	3	1	4
Woodyard	1	1	3
Travis	-	2	2
Borovnjak	-	1	1
Graham	-	1	1
Colella	-	1	1
BLOCKS	10-11	11-12	CAREER
Oliver	4	2	6
Frazier	2	1	4
Woodyard	-	2	3
Graham	-	2	2
Marshall	-	1	1
Borovnjak	-	1	1
Glover	-	1	1
Colella		1	1

GAME NOTES

2011-12 GAME-BY-GAME STATISTICS

		TOTAL				3-POINT				REBOUNDS	5						
OPPONENT	DATE	SCORE	W/L	FG-FGA	PCT	FG-FGA	PCT	FT-FTA	PCT	OFF-DEF	TOTAL	PF	ASST	TO	BLK	STL	POINTS
PENN STATE	11/12	70-55	W	23-64	.359	10-23	.435	14-26	.538	17-23	40	22	12	12	1	15	70
HARTFORD				19-44	.432	8-26	.308	9-16	.563	6-28	34	24	13	26	6	5	55
PENN STATE	11/14	62-46	w	24-53	.453	7-25	.280	7-12	.583	15-23	38	15	11	12	4	7	62
RADFORD				16-47	.340	9-26	.346	5-8	.625	9-16	25	16	9	16	3	3	46
PENN STATE	11/16	77-68	w	27-65	.415	9-27	.333	14-18	.778	15-22	37	25	17	8	5	8	77
LONG ISLAND	כ			17-47	.362	7-20	.350	27-35	.772	11-23	34	19	11	13	2	6	68
PENN STATE	11/19	47-85	L	18-16	.269	7-27	.259	4-12	.333	18-21	39	22	9	12	3	4	47
vs Kentucky				28-53	.528	10-20	.500	19-29	.655	10-35	45	16	19	10	8	7	85
PENN STATE	11/20	53-49	w	17-45	.378	5-20	.250	14-21	.667	11-19	30	19	5	15	1	12	53
vs. S. Florida				14-41	.341	5-20	.250	16-20	.800	11-18	29	23	4	19	2	6	49
PENN STATE	11/23	82-71	w	26-46	.565	11-22	.500	19-31	.613	11-24	35	11	15	18	3	7	82
YOUNGSTOW	/N ST.			24-61	.393	14-27	.519	9-9	1.000	11-15	26	25	15	15	5	7	71



DOUBLE-DOUBLES:

20-POINT GAMES:

30-POINT GAMES:-

DOUBLE-DIGITS:1

10+ REBOUNDS: 5+ ASSISTS:

3+ STEALS: 40-MINUTES: -



#3

Fr. • GUARD • 6-1 • 180 GARFIELD HEIGHTS, OHIO • GARFIELD HEIGHTS • TREY LEWIS UNDECIDED **NOTABLE/CAREER HIGHLIGHTS**

...

1 --

.

...

Runner-up for 2011 Ohio 'Mr. Basketball" honors 2011 Cleveland Plain Dealer Player-of-the-Year I ---Scored 33 points and hit state tournament record eight threes in state semifinals 2011-12 SEASO Led Penn State with 17 points on 3-of-6 from three in a season-opening victory over Hartford (11/12). Came off the bench to score 12 points on 3-of-5 from three in a victory over YSU (11/23) I ---

Started first collegiate game and led Penn State with 17 points

on 3-of-6 from three in the 2011 season opener vs. Hartford.

2011 Division I Co-Player-of-the-Year in Ohio

ON HIGHLIGHTS
-
-
-
-
-
-
-
-

	I
CAREER HIGHS	I
POINTS: 17	I
vs. Hartford (11/12/11)	I
REBOUNDS: 3	
vs. Radford (11/14/11)	
ASSISTS: 4	
vs. Hartford (11/12/11)	
STEALS: 2	
vs. Hartford (11/12/11)	
BLOCKS: -	OPPO
-	HART
MINUTES: 31	RADF
vs. Hartford (11/12/11)	LONG
FIELD GOALS: 7	vs. Ke
vs. Hartford (11/12/11)	vs. S.
FG ATTEMPTS: 13	YSU
vs. Hartford (11/12/11) FG PERCENTAGE: .571 (4-7)	
vs. YSU (11/23/11)	
.538 (7-13)	
vs. Hartford (11/12/11) 3-POINTERS: 3, twice	
vs. YSU (11/23/11)	
3PT ATTEMPTS: 6	
vs. Hartford (11/12/11)	
3PT PERCENTAGE: .600 (3-5)	
vs. YSU (11/23/11)	
FREE THROWS: 3	
vs. Radford (11/14/11)	
FT ATTEMPTS: 4	
vs. Radford (11/14/11)	
FT PERCENTAGE: .750	
vs. Radford (11/14/11)	
PERSONAL FILE	
BIRTHDAY: 10/18/1992	
FAMILY: Nina (Mother), Joe (Father);	
Sisters: Aja and Jazmine	

					20	11-12	2 GAI	ME-B	Y-GAI	ЛE							
TOTAL 3-POINT								FREE TI	IROWS	REBO	UNDS						
PPONENT	DATE	GS	MIN	FG-FGA	PCT	FG-FGA	PCT	FT-FTA	PCT	0-D	TOTAL	PF	A	TO	BLK	STL	PTS
HARTFORD	11/12	*	31	7-13	.538	3-6	.500	0-1	.000	1-1	2	2	4	2	0	2	17
RADFORD	11/14	*	23	2-5	.400	2-5	.400	3-4	.750	2-1	3	1	0	2	0	0	ĉ
ONG ISLAND	11/16	*	15	1-5	.200	1-2	.500	0-0	.000	0-0	0	3	1	0	0	0	3
/s. Kentucky	11/19	*	20	1-9	.111	1-6	.166	0-0	.000	1-1	2 2	2	0	0	0	0	3
/s. S. Florida	11/20		15	2-4	.500	1-3	.333	0-0	.000	0-0	0	2	0	2	0	0	5
/SU	11/23		25	4-7	.571	3-5	.600	1-1	1.000	0-1	1	1	1	2	0	0	12

						C	AREER ST	ATIS	TICS											
			Total		3-Point		F-Throw	s		Rebo	unds								Scori	ng
Season	gp-gs	min/avg	fg-fga	pct	fg-fga	pct	ft-fta	pct	off	def	tot	avg	pf	fo	ast	to	blk	stl	pts	avg
2011-12	6-4	129/21.5	17-43	.395	11-27	.407	4-6	.667	4	4	8	1.3	11	0	6	8	0	2	49	8.2
TOTAL	6-4	129/21.5	17-43	.395	11-27	.407	4-6	.667	4	4	8	1.3	11	0	6	8	0	2	49	8.2

MATT GLOVER

So. • GUARD • 6-4 • 210 Orange, Calif • Sheridan CC (WY.) • TUSTIN HS UNDECIDED



NOTABLE/2011-12 SEASON HIGHLIGHTS I ---

One of the strongest players on the team putting up a team high 27 reps on the 185-pound bench press.

Averaged 11.8 ppg, 5.3 rpg and 3.8 apg while shooting 48

percent from the floor at Sheridan CC last year.

Posted 18.6 ppg, 7.5 rgp and 6.1 apg in senior year at Tustin HS.

2011-12 SEASON HIGHLIGHTS

Scored seven points and grabbed six rebounds and two steals in his first career game at Penn State in the Lions' season-opening win over Hartford.

Hit a big three with 5:00 to play to give Penn State a 66-62 lead and posted seven points in a 77-68 win over LIU (11/16) Hit three second half three-pointers on his way to a careerhigh nine points and 3-of-4 from three vs. Kentucky (11/19). Started his first career game vs. South Florida (11 (in)

I			
	-		
	-		
I			
I			
	-		
	-		
	-		
	-		
	-		
	-		
-			

					20	11-12	: GAI	ME-B'	Y-GAI	ME							
				TOTAL		3-POINT		FREE T	HROWS	REBO	DUNDS						
OPPONENT	DATE	GS	MIN	FG-FGA	PCT	FG-FGA	PCT	FT-FTA	PCT	0-D	TOTAL	PF	A	TO	BLK	STL	PTS
HARTFORD	11/12		31	2-8	.250	1-4	.250	2-7	.286	3-3	6	1	1	1	0	2	7
RADFORD	11/14		22	1-3	.333	0-2	.000	0-0	.000	1-3	4	2	0	2	1	0	2
LONG ISLAND	11/16		19	2-4	.500	1-3	.333	2-3	.667	1-0	1	4	1	1	0	1	7
vs. Kentucky	11/19		21	3-5	.600	3-4	.750	0-0	.000	0-1	1	3	1	4	0	0	9
vs. S. Florida	11/20	*	27	0-2	.000	0-2	.000	1-2	.500	0-2	2	3	1	0	0	1	1
YSU	11/23	*	23	0-2	.000	0-1	.000	1-2	.500	1-4	5	2	1	0	0	1	1



	เนทอ
POINTS:	9
vs. Kentu	cky (11/19/11)
REBOUNDS:	6
vs. Hart	ford (11/12/11)
ASSISTS:	1, five times
last vs. Y	'SU (11/23/11)
STEALS:	2
vs. Hart	ford (11/12/11)
BLOCKS:	1
vs. Radi	ford (11/14/11)
MINUTES:	31
vs. Hart	ford (11/12/11)
FIELD GOALS:	3
vs. Kentu	cky (11/19/11)
FG ATTEMPTS:	8
vs. Hart	ford (11/12/11)
FG PERCENTAGE:	.600 (3-5)
vs. Kentu	cky (11/19/11)
3-POINTERS:	3
vs. Kentu	cky (11/19/11)
3PT ATTEMPTS:	4, twice
last vs. Kentu	cky (11/19/11)
3PT PERCENTAGE:	.750 (3-4)
vs. Kentu	cky (11/19/11)
FREE THROWS:	2
vs. Hart	ford (11/12/11)
FT ATTEMPTS:	7
vs. Hart	ford (11/12/11)
FT PERCENTAGE:	.667 (2-3)
vs. Hart	ford (11/12/11)
DEDCOMAL	EU E 🧹
PERSONAL	
BIRTHDAY:	10/5/1991

FAMILY: Nancy Willson (mother); no siblings

													_							4	
						CA	REER ST	ATIST	ICS												
			Total	1	3-Point	-	F-Throws	s		Rebo	unds	1							Scori	ng	
Season	gp-gs	min/avg	fg-fga	pct	fg-fga	pct	ft-fta	pct	off	def	tot	avg	pf	fo	ast	to	blk	stl	pts	avg	
2011-12	6-2	143/23.8	8-24	.333	5-16	.313	6-14	.429	6	13	19	3.2	15	0	5	8	1	5	27	4.5	
TOTAL	6-2	143/23.8	8-24	.333	5-16	.313	6-14	.429	6	13	19	3.2	15	0	5	8	1	5	27	4.5	

RS-So. • GUARD • 6-4 • 200 ETTERS, PA. • RED LAND UNDECIDED • JERMAINE MARSHALL



CAREER HIGHS

18

3 ī

-

vs. Pudue (1/5/11)

POINTS:

REBOUNDS:

NOTABLE/CAREER HIGHLIGHTS I ---

Totaled 26 points in back-to-back games vs. #10 Purdue and #18 Michigan State last year, including a career-best 18 vs. Purdue

Missed senior season of high school with a torn patella ten don.

Redshirted freshman season as he rehabbed the knee injury and added 15 pounds of muscle.

2011-12 SEAS

...

.

I ---

Suspended prior to the start of pre-season practice for a violation of team rules. Returned to practice on Nov. 10. Dressed for the first time and saw his first action of the season vs. Radford on Nov. 14

Made a pair of three-point plays for eight first half points on his way to 14 points and a career-high three steals on 5-of-9 shooting in 19 minutes vs. South Florida.

Came off the bench to hit a pair of threes and score eight points in a victory over YSU (11/23).

Ι	I HIGHLIGHTS
=	
ī	-
	-
=	
=	-
-	-
=	
-	-
2	

	vs. Maine (1/5/11)	I
ASSISTS:	2, twice	
	vs. LIU (11/16/11)	
STEALS:	3	
VS.	S. Florida (11/20/11)	
BLOCKS:	1, twice	OPPONENT
last vs.	S. Florida (11/20/11)	HARTFORD
MINUTES:	28	RADFORD
	vs. Purdue (1/5/11)	LONG ISLAN
FIELD GOALS:	6, twice	vs. S. Florida
last vs.	S. Florida (11/20/11)	YSU
FG ATTEMPTS:	10	
	vs. Purdue (1/5/11)	
FG PERCENTAGE:	75.0 (3-4)	
vs. I	Vichigan St. (1/8/11)	
3-POINTERS:	2, three times	
last	, vs. YSU (11/23/11)	
3PT ATTEMPTS:	5, twice	
	vs. YSU (11/23/11)	
3PT PERCENTAGE:	50.0 (2-4)	
	vs. Purdue (1/5/11)	
FREE THROWS:	4	
	vs. Purdue (1/5/11)	
FT ATTEMPTS:	5	
	vs. Purdue (1/5/11)	
FT PERCENTAGE:	80.0 (4-5)	
	vs. Purdue (1/5/11)	
PERSO	NAL FILE	
BIRTHDAY:	11/7/90	
FAMILY: Jacke (m	other), Jerome	
(father); Curtis (b	orother), Taehee	

				20	11-12	GAI	ME-B'	/-GAI	ΛE							
			TOTAL		3-POINT		FREE TH	IROWS	REBO	UNDS						
PONENT	DATE	GS MIN	FG-FGA	PCT	FG-FGA	PCT	FT-FTA	PCT	0-D	TOTAL	PF	A	TO	BLK	STL	PTS
ARTFORD		DNP														
ADFORD	11/14	10	1-1	1.0	1-1	1.0	1-2	.500	0-0	0	1	0	2	0	1	4
ONG ISLAND	11/16	19	0-4	.000	0-3	.000	2-2	1.000	1-0	1	3	2	2	0	0	2
. Kentucky	11/19	17	0-4	.000	0-3	.000	0-0	.000	1-0	1	1	0	1	0	1	0
. S. Florida	11/20	19	5-9	.556	2-5	.400	2-2	1.000	0-2	2	3	1	1	1	3	14
SU	11/23	18	2-6	.333	2-5	.400	2-4	.500	0-1	1	2	0	3	0	1	8

DIRTHDAT:		11///90																		
FAMILY: Jacke (mo	other), Jero	ome																		
(father); Curtis (br	other), Ta	ehee																		
(brother)																				
						C/	AREER S	TATIS	TICS											
			Total		3-Point		F-Throw	s		Rebo	unds							1	Scori	na
Season	gp-gs	min/avg	fg-fga	pct	fg-fga	pct	ft-fta	pct	off	def	tot	avg	pf	fo	ast	to	blk	stl		avg
0000011	90 90	minung	19 194	pou	19 194	poq	11.114	por	•	401		arg	Pi		uot		WII	ou		urg
		054/0 0	25-63	.397	6-25	.240	14-22	.636	3	14	17	0.6	35	1	12	13	3	15	70	2.5
2010-11	28-0	251/9.0																	10	2.0
2010-11	28-0 5-0	251/9.0 83/16 6				294	7-10	700	2	3	5	10	10	0	3	9	1	6	28	56
2010-11 2011-12 TOTAL	28-0 5-0 33-0	251/9.0 83/16.6 334/10.1	8-24 33-87	.333 .379	5-17 11-42	.294 .262	7-10 21-32	.700 .656	2 5	3 17	5 22	1.0 0.7	10 45	0 1	3 15	9 22	1 4	6 21	28 98	5.6 3.0

GAME NOTES

#20 • NICK COLELLA

| ---| ---

2011-12 PENN STATE **BASKETBALL** Jr. • GUARD • 6-3 • 195 NEW CASTLE, PA. • NEW CASTLE HS PENN STATE - BEHREND

NOTABLE/CAREER HIGHLIGHTS I Played two seasons at the Penn State - Behrend campus - before transfering to the main campus. - I Averaged 9.8 ppg and 4.4 rpg playing in 16 games as a soph -

Averaged 9.8 ppg and 4.4 rpg playing in 16 games as a sophomore at Penn State - Behrend.

2011-12 SEASON HIGHLIGHTS

Played in his first career game in the season-opening win over Hartford, scoring three points and grabbing one rebound in 14 minutes.

CAREER HIGHS	
POINTS: 3	
vs. Hartford (11/12/11)	_
REBOUNDS: 1, twice	
last vs. Radford (11/14/11)	_
ASSISTS:	
STEALS: 1	_
vs. Hartford (11/12/11)	
BLOCKS: 1	_
vs. Radford (11/14/11)	_
MINUTES: 14	
vs. Hartford (11/12/11)	_
FIELD GOALS: 1	_
vs. Hartford (11/12/11)	-
FG ATTEMPTS: 4	-
vs. Hartford (11/12/11)	_
FG PERCENTAGE: .250 (1-4)	_
vs. Hartford (11/12/11)	-
3-POINTERS: 1	_
vs. Hartford (11/12/11)	_
3PT ATTEMPTS: 2	_
vs. Hartford (11/12/11)	_
3PT PERCENTAGE:	
	_
FREE THROWS:	-
	_
FT ATTEMPTS:	
FT PERCENTAGE:	_
	-
	2
PERSONAL FILE 🧹	
BIRTHDAY: 11/10/1989	
FAMILY: Linda (mother), David (father);
Brothers: David Jr. & Michael	_
	1

	6.00		150																	
						CAR	EER STAT	ISTIC	CS											
			Tetal	1	1Print		F-Brane	s		Relation	-	I						1	Serie	
Second			in in		ig dep		Ma	pet.	-	def -	١		př.	6	æt	1		53		
1									_		_		_	_	_		-	_1	_	
2011-12 Total	- 44	2.6.5	1Hi	.167	ы		F0	.000	z	1		a a	Z	0	0	1	1	- 24	3	28
TOTAL	44	255.5	116	.167	- 13		H0	.000	2	1	3	a	2	0	0	1	1	격	3	28

and the second se

				TOTAL		3-POINT		FREE T	HROWS	REBO	UNDS						
OPPONENT	DATE	GS	MIN	FG-FGA	PCT	FG-FGA	PCT	FT-FTA	PCT	0-D	TOTAL	PF	A	TO	BLK	STL	PTS
HARTFORD	11/12		14	1-4	.250	1-2	.500	0-0	.000	0-1	1	0	0	1	0	1	3
RADFORD	11/14		2	0-0	.000	0-0	.000	0-0	.000	1-0	1	0	0	0	1	0	0
LONG ISLAND	11/16		1	0-0	.000	0-0	.000	0-0	.000	0-0	0	0	0	0	0	0	0
vs. Kentucky	11/19		9	0-2	.000	0-1	.000	0-0	.000	1-0	1	2	0	0	0	1	0
vs. S. Florida	11/20		DNP)													
YSU	11/23		DNP	1													

#21 • SASA BOROVNJAK

R-So. • FORWARD • 6-9 • 240 BELGRADE, SERBIA • VERITAS CHRISTIAN (N.C.) MARKETING

NOTABLE/CAREER HIGHLIGHTS

Played in 18 games as a true-freshman	I
Suffered a torn ACL in right knee on the first day of pre-season	
practice of the 2010-11 season and redshirted the year.	i
■ 3.2 grade-point average	
22 years old	i

I ---

2011-12 SEASON HIGHLIGHTS

Started his first career game in the season opener vs. Hartford Posted career highs of nine points and five rebounds in just 16

minute	s of action in	n a victory	over LIU (11/16).	
-					
-					
I					
					
I					
I		1. 1. 1. 1.			
			(
I		1000			
I					

M HIGHLIGHTS		
	7	
-		
F		
1		

CAREER H	IGHS
POINTS:	9
vs. L	_IU (11/16/11)
Rebounds:	6
vs. Kentud	cky (11/19/11)
Assists:	2
vs. Gardner-We	bb (12/19/09)
Blocks:	1
vs. Hartfo	ord (11/12/11)
Minutes:	25
vs. Hartfe	ord (11/12/11)
Steals:	2
vs. l	_IU (11/16/11)
Field Goals:	4
vs. l	_IU (11/16/11)
Field goal Attempts:	8
vs. l	_IU (11/16/11)
Field goal Percentage:	.500 (4-8)
VS.	LIU (11/16/11
3-PoinTers Made:	0
3-PoinT Attempts:	0
3-Point Percentage:	N/A
Free Throws Made:	3
vs. Northwes	tern (2/28/10)
Free throw Attempts:	4
vs. Northwes	tern (2/28/10)
Free Throw Percentage:	100.0 (2-2)
	four times,
vs. Minnes	sota (3/11/10)
PERSONAL	FILE
BIRTHDAY:	7/30/1989

BIRTHDAY: 7/30/1989 FAMILY: Jasmenka (mother); Zoran (father); Brother: Dejan

	2010-11 GAME-BY-GAME																
	TOTAL 3-POINT FREE THROWS REBOUNDS																
OPPONENT	DATE	GS	MIN	FG-FGA	PCT	FG-FGA	PCT	FT-FTA	PCT	0-D	TOTAL	PF	A	TO	BLK	STL	PTS
HARTFORD	11/12	*	25	2-2	1.000	0-0	.000	0-2	.000	2-1	3	2	0	1	1	0	4
RADFORD	11/14	*	14	1-4	.250	0-0	.000	0-0	.000	2-1	3	1	1	0	0	0	2
LONG ISLAND	11/16	*	16	4-8	.500	0-0	.000	1-2	.500	3-2	5	5	1	0	0	2	9
vs. Kentucky	11/19	*	17	1-5	.200	0-0	.000	1-2	.500	5-1	6	2	0	3	0	0	3
vs. S. Florida	11/20	*	24	0-0	.000	0-0	.000	0-0	.000	0-2	2	2	0	4	0	1	0
YSU	11/23	*	14	2-2	1.000	0-0	.000	2-4	.500	1-4	5	1	0	0	0	0	6

CAREER STATISTICS

			Total		3-Point		F-Throw	s		Rebo	unds								Scori	ng
Season	gp-gs	min/avg	fg-fga	pct	fg-fga	pct	ft-fta	pct	off	def	tot	avg	pf	fo	ast	to	blk	stl	pts	avg
2009-10	18-0	123/6.8	10-23	.435	0-0	.000	12-14	.857	5	15	20	1.1	15	0	4	2	0	1	32	1.8
2011-12 TOTAL	6-6 24-6	110/18.3 233/9.7	10-21 20-44	.476 .455	0-0 0-0	.000 .000	4-10 16-24	.400 .667	13 18	11 26	24 44	4.0 1.8	13 28	1 1	2 6	8 10	1 1	3 4	24 56	4.0 2.3

#23 • TIM FRAZIER Jr. • GUARD • 6-1 • 170 HOUSTON, TEXAS • STRAKE JESUIT

SUPPLY CHAIN & INFORMATION SYSTEMS

DOUBLE-DOUBLES: 4 10+ ASSISTS: 3 20-POINT GAMES: 5 5+ ASSISTS: 17 30-POINT GAMES: 3+ STEALS: 5 DOUBLE-DIGITS: 16 40-MINUTES: 2



CAREER HIGHS

vs. Michigan St. (BTT) (3/11/11)

vs. S. Florida (11/20/11)

vs. YSU (11/23/11)

.727 (8-11) YSU (11/23/11) .833 (5-6)

4

5

10

15

80.0 (4-5)

1.000 (6-6)

vs. Temple (NCAA) (3/17/11)

vs. Robert Morris (11/16/09)

vs.Robert Morris (11/16/09)

vs. Robert Morris (11/16/09)

vs. Northwestern, (2/13/11)

vs. S. Florida (11/20/11)

@ Northwestern (2/24/11))

27

11

8, twice,

POINTS:

REBOUNDS:

ASSISTS:

STEALS:

BLOCKS:

MINUTES:

FIELD GOALS:

FG ATTEMPTS:

FG PERCENTAGE:

3-POINTERS:

3PT ATTEMPTS:

3PT PERCENTAGE:

FREE THROWS:

FT ATTEMPTS:

FT PERCENTAGE:

NOTABLE/CAREER HIGHLIGHTS

■ 2nd the Big Ten in scoring (21.0), 1st in assists (7.3) and 3rd in steals (2.3).

Has 290 career asists to rank 13th all-time in Penn State history.

Ranked 5th in Big Ten with 5.1 assists per game in 2010-11 His 173 assists in 2010-11 rank as the fifth-best season mark in Penn State history.

Averaged 10 ppg, 5.9 apg and 4.6 rpg over final 11 games of 2010-11 season as PSU reached NCAA Tournament. Posted then career-best 22 points and had 8 boards and 6 assists in 2011 Big Ten Tourn. semifinal win over Michigan State. Has played in every game the last three seasons. Started 33 of 34 games last year.

■ 3.2 grade-point average

-12 SEASON HIGHLIGHTS 201

16 points, team-high six assists and career-best five steals in season opener despite foul trouble limiting him to 28 minutes. Posted his second career double-double and tied his career record in assists with a 20-point, 10-assist, 6-rebound effort in Penn State's victory over Radford (11/14).

Posted a then career-high 26 points on 9-of-18 shooting and equaled his career-best 10 assists to log his second-straight double-double and lead Penn State over LIU (11/16)

Scored 19 of his career-high 27 points in the second half to lead Penn State from behind to a victory over S. Florida (11/20). Had eight assists in the first half on his way to a career-best 11 to go with a game-high 26 points for his third double-double of the year. Hit 8-of-11 from the floor and from the line.

	·		
I			
I			
I			
I			
I			
I			
I			
I			
I			
I			
I			

	2011-12 GAME-BY-GAME																
	TOTAL 3-POINT FREE THROWS REBOUNDS																
OPPONENT	DATE	GS	MIN	FG-FGA	PCT	FG-FGA	PCT	FT-FTA	PCT	0-D	TOTAL	PF	A	TO	BLK	STL	PTS
HARTFORD	11/12	*	28	4-11	.364	0-1	.000	8-9	.889	0-4	4	4	6	4	0	5	16
RADFORD	11/14	*	34	9-14	.643	0-0	.000	2-3	.667	2-4	6	2	10	3	1	3	20
LONG ISLAND	11/16	*	35	9-18	.500	3-4	.750	5-6	.833	1-4	5	3	10	4	1	2	26
vs. Kentucky	11/19	*	36	4-14	.286	0-1	.000	3-9	.333	1-5	6	3	6	2	0	0	11
vs. S. Florida	11/20	*	38	8-15	.533	1-3	.333	10-15	.667	2-4	6	3	1	4	0	3	27
YSU	11/23	*	38	8-11	.727	2-2	1.000	8-11	.727	2-2	4	0	11	2	0	2	26

5						20	11-12	2 GAN	AE-B	Y-GAI	ЛE					
vs. Hartford (11/12/11)					TOTAL		3-POINT		FREE TH	IROWS	REBO	UNDS				
1, seven times	OPPONENT	DATE	GS	MIN	FG-FGA	PCT	FG-FGA	PCT	FT-FTA	PCT	0-D	TOTAL	PF	A	TO	BL
vs. LIU (11/16/11)	HARTFORD	11/12	*	28	4-11	.364	0-1	.000	8-9	.889	0-4	4	4	6	4	0
40	RADFORD	11/14	*	34	9-14	.643	0-0	.000	2-3	.667	2-4	6	2	10	3	1
@ Minnesota (3/6/11)	LONG ISLAND	11/16	*	35	9-18	.500	3-4	.750	5-6	.833	1-4	5	3	10	4	1
<u> </u>	vs. Kentucky	11/19	*	36	4-14	.286	0-1	.000	3-9	.333	1-5	6	3	6	2	0
9, three	vs. S. Florida	11/20	*	38	8-15	.533	1-3	.333	10-15	.667	2-4	6	3	1	4	0
vs. LIU (11/16/11)	YSU	11/23	*	38	8-11	.727	2-2	1.000	8-11	.727	2-2	4	0	11	2	0
18																
vs. LIU (11/16/11)																



BIRTHDAY: 11/1/1990 FAMILY: Janice (mother), Billy (father), William (brother), Krystal (sister)

			A			100		1999				1.00							1	11
						CAR	EER STAT	ISTIC	cs									/		
	100		I otal	1	3-Point	1	F-I hrow	s		Kebo	ounds	1	2.2		26.64		5	1	Scori	ng
Season	gp-gs	min/avg	fg-fga	pct	fg-fga	pct	ft-fta	pct	off	def	tot	avg	pf	fo	ast	to	blk	stl	pts	avg
2009-10	31-10	570/18.4	51-132	.386	9-24	.375	43-64	.672	11	61	72	2.3	64	0	73	52	2	23	154	5.0
2010-11	34-33	1048/30.8	71-165	.430	11-32	.344	61-81	.753	21	111	132	3.9	89	1	173	82	4	35	214	6.3
2011-12	6-6	209/34.8	42-83	.506	6-11	.545	36-53	.679	8	23	31	5.2	15	0	44	19	2	15	126	21.0
TOTAL	71-49	1827/25.7	164-380	.432	26-67	.388	140-198	.707	40	195	235	3.3	168	1	290	153	8	73	494	7.0

I ---I ---

#24 CAMMERON WOODYARD

WESTMINSTER, MD. • WINTERS MILL COMMUNICATION



CAREER HIGHS

POINTS:	14
VS	s. Hartford (11/12/11)
REBOUNDS:	7, three times
Vs	s. Radford (11/14/11)
ASSISTS:	2, three times
VS	6. Hartford (11/12/11)
STEALS:	4
VS	s. Hartford (11/12/11)
BLOCKS:	1, three times
V	s. Radford (11/14/11)
MINUTES:	37
	vs. Michigan (2/6/11)
FIELD GOALS:	4, six times
	vs. YSU (11/23/11)
FG ATTEMPTS:	13
VS	s. Hartford (11/12/11)
FG PERCENTAGE:	80.0 (4-5), twice
las	st vs. YSU (11/23/11)
3-POINTERS:	4
VS	s. Hartford (11/12/11)
3PT ATTEMPTS:	8
,	vs. Michigan (2/6/11)
3PT PERCENTAGE	.571 (4-7)
VS	s. Hartford (11/12/11)
FREE THROWS:	5
	. Joseph's (11/16/10)
FT ATTEMPTS:	6
vs. St	. Joseph's (11/16/10)
FT PERCENTAGE:	1.000 (4-4)
	vs. LIU (11/16/11)
PERSO	DNAL FILE
BIRTHDAY:	2/19/1990
FAMILY: Cynthia	(mother), Bruce

(father), Rashad (brother), Kanisha

Frisby (sister)

CAREER STATISTICS 3-Point F-Throws Scoring Total Rebounds min/avg fg-fga ft-fta off def blk pts avg fg-fga tot Season gp-gs pct pct pct avg pf fo ast to stl 2008-09 24-0 161/6.7 18-41 .439 .444 4-6 .667 5 16 21 0.9 8 0 6 9 1 52 2.2 12-27 4 2009-10 24-0 210/8.8 16-54 .296 8-38 .211 0-1 .000 5 13 18 0.8 14 0 10 6 0 5 40 1.7 17-68 2010-11 28-3 292/10.4 .250 7-37 .189 10-12 .833 10 28 38 1.4 5 0 7 9 2 5 51 1.8 2011-12 6-5 146/24.3 14-44 .318 9-26 .346 7-10 .700 7 24 31 5.2 9 0 2 4 2 9 44 7.3 809/9.9 1.3 65-207 .314 .281 21-29 27 81 0 25 28 5 23 187 TOTAL 82-8 36-128 .724 108 36 2.3





2011-12 SEASON HIGHLIGHTS L --

....

...

I ---

I ---

--

I ---

I ---

1 ---

Came off the bench to post career highs in points (14), rebounds (7), threes (4) and steals (4) in the season-opening victory over Hartford (11/12). Hit 4-ol-7 from three on the day. Equaled his career high in rebounds for the second straight game posting a team-high seven in win over Radford (11/14). Scored seven-straight points midway through the second half to steady Penn State and finished with 13 points and six rebounds in a victory over LIU (11/16).

Scored 10 points on a career-best equaling 4-of-5 from the floor in a victory over YSU (11/23).

					20	11-12	: GAN	NE-BY	/-GAI	ME							
				TOTAL		3-POINT		FREE TH	IROWS	REBO	UNDS						
OPPONENT	DATE	GS	MIN	FG-FGA	PCT	FG-FGA	PCT	FT-FTA	PCT	0-D	TOTAL	PF	A	TO	BLK	STL	PTS
HARTFORD	11/12		27	4-13	.308	4-7	.571	2-4	.500	2-5	7	2	2	0	0	4	14
RADFORD	11/14	*	26	2-6	.333	2-5	.400	0-0	.000	2-5	7	2	0	1	1	1	6
LONG ISLAND	11/16	*	35	4-9	.444	1-6	.167	4-4	1.000	0-6	6	2	0	0	0	2	13
vs. Kentucky	11/19	*	18	0-6	.000	0-2	.000	0-0	.000	0-2	2	3	0	0	1	0	0
vs. S. Florida	11/20	*	24	0-5	.000	0-3	.000	1-2	.500	3-4	7	0	0	0	0	2	1
YSU	11/23	*	16	4-5	.800	2-2	1.000	0-0	.000	0-2	2	0	0	3	0	0	10

Sr. • GUARD • 6-5 • 210

#25 • JON GRAHAM

.--

I ---**I** ---I ---...

R-Fr. • FORWARD • 6-8 • 240 Baltimore, MD. • Calvert Hall UNDECIDED

NOTABLE/CAREER HIGHLIGHTS

The son of Maryland great and former Philadelphia 76er Er-**I** ---

nest Graham.

Two-time All-Metro selection Calvert Hall's second all-time leading scorer with 1,670 points Added 30 pounds of muscle during his redshirt season. I ---

.... I ---I ---

2011-12 SEASON HIGHLIGHTS

Posted seven points and four rebounds in a career high 20 minutes in a victory over Radford (11/14) Recorded a career-best three blocks and recorded six points

and five rebounds, all in the first half, in a victory over LIU (11/16).

CAREER HIGHS	5
POINTS:	7
vs. Radford (11	/14/11)
REBOUNDS: 5, three	e times
last vs. YSU (11	/23/11)
ASSISTS:	-
	-
STEALS:	2
vs. Radford (11	/14/11)
BLOCKS:	3
vs. LIU (11	/16/11)
MINUTES:	20
vs. Radford (11	/14/11)
FIELD GOALS: 3	3, twice
vs. LIU (11	/16/11)
FG ATTEMPTS: 6	6, twice
last vs. Kentucky (11	/19/11)
FG PERCENTAGE: .600 (3-5), twice
vs. LIU (11	/16/11)
3-POINTERS:	-
	-
3PT ATTEMPTS:	-
	-
3PT PERCENTAGE:	-
	-
FREE THROWS:	I, twice
vs. Radford (11	/14/11)
FT ATTEMPTS:	3
vs. Radford (11	/14/11)
FT PERCENTAGE:	-
	-
PERSONAL FILI	E /
BIRTHDAY: 10/1	5/1991
FAMILY: Karen (mother), Ernes	
(father); Brother: Ernest, Jr.	

				20	11-12	. GAI	ME-B'	Y-GAI	ME							
			TOTAL		3-POINT		FREE T	HROWS	REBO	DUNDS						
DATE	GS	MIN	FG-FGA	PCT	FG-FGA	PCT	FT-FTA	PCT	0-D	TOTAL	PF	A	TO	BLK	STL	PTS
11/12		9	0-6	.000	0-0	.000	1-2	.500	3-0	3	2	0	2	0	0	1
11/14		20	3-5	.600	0-0	.000	1-3	.333	3-1	4	1	0	1	0	2	7
11/16		13	3-5	.600	0-0	.000	0-0	.000	3-2	5	2	0	0	3	0	6
11/19		19	3-6	.500	0-0	.000	0-0	.000	3-2	5	1	0	0	1	1	6
11/20		11	1-3	.333	0-0	.000	0-0	.000	2-0	2	2	0	0	0	0	2
11/23		18	2-3	.667	0-0	.000	0-0	.000	2-3	5	1	0	3	0	0	4
	11/12 11/14 11/16 11/19 11/20	11/12 11/14 11/16 11/19 11/20	11/12 9 11/14 20 11/16 13 11/19 19 11/20 11	DATE GS MIN FG-FGA 11/12 9 0-6 11/14 20 3-5 11/16 13 3-5 11/19 19 3-6 11/20 11 1-3	TOTAL DATE GS MIN FG-FGA PCT 11/12 9 0-6 .000 11/14 20 3-5 .600 11/16 13 3-5 .600 11/19 19 3-6 .500 11/20 11 1-3 .333	TOTAL 3-POINT DATE GS MIN FG-FGA PCT FG-FGA 11/12 9 0-6 .000 0-0 11/14 20 3-5 .600 0-0 11/16 13 3-5 .600 0-0 11/19 19 3-6 .500 0-0 11/20 11 1-3 .333 0-0	TOTAL 3-POINT DATE GS MIN FG-FGA PCT FG-FGA PCT 11/12 9 0-6 .000 0-00 .000 11/14 20 3-5 .600 0-0 .000 11/16 13 3-5 .600 0-0 .000 11/19 19 3-6 .500 0-0 .000 11/20 11 1-3 .333 0-0 .000	TOTAL 3-POINT FRE TI DATE GS MIN FG-FGA PCT FG-FGA PCT FT-FTA 11/12 9 0-6 .000 0-0 .000 1-2 11/14 20 3-5 .600 0-0 .000 1-3 11/16 13 3-5 .600 0-0 .000 0-0 11/19 19 3-6 .500 0-0 .000 0-0 11/20 11 1-3 .333 0-0 .000 0-0	TOTAL 3-POINT FREE TH-WWS DATE 6S MIN FG-FGA PCT FG-FGA PCT F1-FTA PCT 11/12 9 0-6 .000 0-0 .000 1-2 .500 11/14 20 3-5 .600 0-0 .000 1-3 .333 11/16 13 3-5 .600 0-0 .000 0-0 .000 11/19 19 3-6 .500 0-0 .000 0-0 .000 11/20 11 1-3 .333 0-0 .000 0-0 .000	DATE GS MIN FG-FGA PCT FG-FGA PCT FT-FTA PCT 0-D 11/12 9 0-6 .000 0-0 .000 1-2 .500 3-0 11/14 20 3-5 .600 0-0 .000 1-3 .333 3-1 11/16 13 3-5 .600 0-0 .000 0-0 .000 3-2 11/19 19 3-6 .500 0-0 .000 0-0 .000 3-2 11/20 11 1-3 .333 0-0 .000 0-0 .000 2-0	TOTAL 3-POINT FREE THRWS REBUNDS DATE 6S MIN FG-FGA PCT FG-FGA PCT FT-FTA PCT 0-0 TOTAL 11/12 9 0-6 .000 0-0 .000 1-2 .500 3-0 3 11/14 20 3-5 .600 0-0 .000 1-3 .333 3-1 4 11/16 13 3-5 .600 0-0 .000 0-0 .000 3-2 5 11/19 19 3-6 .500 0-0 .000 0-0 .000 3-2 5 11/20 11 1-3 .333 0-0 .000 0-0 .000 3-2 5	TOTAL 3-POINt FRE THRWS REDUTS DATE 6S MIN FG-FGA PCT FG-AGA PCT FG-AGA PCT FG-AGA PCT O-D TOTAL PF 11/12 9 0-6 .000 0-0 .000 1-2 .500 3-0 3 2 11/14 20 3-5 .600 0-0 .000 1-3 .333 3-1 4 1 11/16 13 3-5 .600 0-0 .000 0-0 .000 3-2 5 2 11/19 19 3-6 .500 0-0 .000 0-0 .000 3-2 5 1 11/20 11 1-3 .333 0-0 .000 0-0 .000 3-20 2 2	TOTAL 3-POINT FREE THRWS REBUINS DATE 6S MIN FG-FGA PCT FG-FGA PCT FG-GA PCT FG-GA PCT 0-0 TOTAL P A 11/12 9 0-6 .000 0-0 .000 1-2 .500 3-0 3 2 0 11/14 20 3-5 .600 0-0 .000 1-3 .333 3-1 4 1 0 11/16 13 3-5 .600 0-0 .000 0-0 .000 3-2 5 2 0 11/170 19 3-6 .500 0-0 .000 0-0 .000 3-2 5 1 0 11/20 11 1-3 .333 0-0 .000 0-0 .000 3-2 2 2 0	TOTAL 3-POINT FREE THROWS REBUINDS DATE 6S MIN FG-FGA PCT FG-FGA PCT FT-FTA PCT 0-D TOTAL PF A TO 11/12 9 0-6 .000 0-0 .000 1-2 .500 3-0 3 2 0 2 11/14 20 3-5 .600 0-0 .000 1-3 .333 3-1 4 1 0 1 11/16 13 3-5 .600 0-0 .000 0-0 .000 3-2 5 2 0 0 11/16 13 3-5 .600 0-0 .000 0-0 .000 3-2 5 2 0 0 11/19 19 3-6 .500 0-0 .000 .000 3-2 5 1 0 0 11/20 11 1-3 .333 0-0 .000 .000 2-0	TOTAL 3-POINT FREE THROWS REBOUNDS DATE 6S MIN FG-FGA PCT FG-FGA PCT FI-FTA PCO TOTAL PF A TO BLK 11/12 9 0-6 .000 0-0 .000 1-2 .500 3-0 3 2 0 2 0 11/14 20 3-5 .600 0-0 .000 1-3 .333 3-1 4 1 0 1 0 1 0 1 0 1 0 1 0 1 0 1 0 1 0 1 0 1 0 1 0 1 0 1 0 1 0 1 0 1 0 1 0 1 0 0 0 0 0 0 0 0 0 0 0 0 0 0 0 0 0 0 0 <td< td=""><td>TOTAL 3-POINT FREE THROWS REBULDS DATE 6S MIN FG-FGA PCT FG-FGA PCT FT-FTA PCT 0-D TOTAL PF A TO BLK STL 11/12 9 0-6 .000 0-0 .000 1-2 .500 3-0 3 2 0 2 0 0 11/14 20 3-5 .600 0-0 .000 1-3 .333 3-1 4 1 0 1 0 2 0 2 1 0 1 0 2 0 0 1 1 0 1 0 2 0 0 2 0 0 2 0 0 2 0 0 2 0 0 2 0 0 0 2 0 0 0 1 0 2 0 0 0 1 1 1 3 3 <</td></td<>	TOTAL 3-POINT FREE THROWS REBULDS DATE 6S MIN FG-FGA PCT FG-FGA PCT FT-FTA PCT 0-D TOTAL PF A TO BLK STL 11/12 9 0-6 .000 0-0 .000 1-2 .500 3-0 3 2 0 2 0 0 11/14 20 3-5 .600 0-0 .000 1-3 .333 3-1 4 1 0 1 0 2 0 2 1 0 1 0 2 0 0 1 1 0 1 0 2 0 0 2 0 0 2 0 0 2 0 0 2 0 0 2 0 0 0 2 0 0 0 1 0 2 0 0 0 1 1 1 3 3 <

		3				CAR	EER STA	TISTI	CS				0			80			1	1
			Total		3-Point		F-Throw	s		Rebo	unds	1						1	Scori	ng
Season	gp-gs	min/avg	fg-fga	pct	fg-fga	pct	ft-fta	pct	off	def	tot	avg	pf	fo	ast	to	blk	stl	pts	avg
2011-12	6-0	90/15.0	12-28	.429	0-0	.000	2-5	.400	16	8	24	4.0	9	0	0	6	4	3	26	4.3
TOTAL	6-0	90/15.0	12-28	.429	0-0	.000	2-5	.400	16	8	24	4.0	9	0	0	6	4	3	26	4.3

....

I ---

GAME NOTES

#35 • BILLY OLIVER

R-Jr. • FORWARD • 6-8 • 230 Chatham, N.J. • Chatham HS Finance



NOTABLE/CAREER HIGHLIGHTS --Redshirted two seasons due to head injuries. A pair of pre- ical-redshirt following t

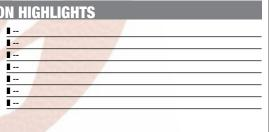
season concussions sidelined him and moved him to redshirt his true-freshman year. Chronic excercise induced headaches caused him to miss all but five games of the 2009-10 season and to be held out of all physical activity from late December through April.

Eligibile to apply for another year of eligibility through a med-

ical-redshirt following the completion of his current eligibility.
Has added 30 pounds of muscle since arriving on campus.
- // /////

2011-12 SEASON HIGHLIGHTS

 Hit two big second half threes to finish with nine points and added a career-best 10 rebounds and two assists in a victory over LIU (11/16).



	_
CAREER HIGHS	
POINTS: 12	2
vs. Radford (11/14/11)	
REBOUNDS: 10	
vs. LIU (11/16/11)	
ASSISTS: 2, four times	-
vs. YSU (11/23/11)	_
STEALS: 2	<u></u>
vs. Ohio State (3/1/11))
BLOCKS: 2, twice	
last vs. YSU (11/23/11)	
MINUTES: 37	_
vs. LIU (11/16/11)	
FIELD GOALS: 3, four times	-
vs. LIU (11/16/11)	<u> </u>
FG ATTEMPTS: 11, twice	
last vs. Radford (11/14/11)	
FG PERCENTAGE: 50.0 (3-6), twice	_
@ Virginia Tech (12/12/10)	
3-POINTERS: 3	<u> </u>
vs. LIU (11/16/11)	
3PT ATTEMPTS: 11	_
vs. Radford (11/14/11)	
3PT PERCENTAGE: 40.0 (2-5)	<u> </u>
vs. Lehigh (11/12/10)	
FREE THROWS: 3, twice	_
last vs. YSU (11/23/11)	<u> </u>
FT ATTEMPTS: 5	_
at Michigan (1/2/11)	
FT PERCENTAGE: .600 (3-5)	_
at Michigan (1/2/11)	
PERSONAL FILE	
BIRTHDAY: 5/12/1990	_
FAMILY: Laura (mother), Bill (father),	
Brian (brother), Kate (sister), Sarah	
(sister).	_

				20	11-12	GAI	ME-B	Y-GAI	ИE							
			TOTAL		3-POINT		FREE TI	ROWS	REBO	UNDS						
DATE	GS	MIN	FG-FGA	PCT	FG-FGA	PCT	FT-FTA	PCT	0-D	TOTAL	PF	Α	TO	BLK	STL	PTS
11/12	*	20	2-4	.500	1-3	.333	1-1	1.000	0-3	3	4	0	0	0	1	6
11/14	*	26	3-11	.272	2-10	.200	0-0	.000	0-2	2	3	0	1	0	0	8
11/16	*	37	3-10	.300	3-8	.375	0-0	.000	5-5	10	1	2	1	0	1	9
11/19	*	16	1-5	.200	1-4	.250	0-0	.000	3-3	6	4	0	1	1	0	3
11/20	*	28	1-4	.250	1-3	.333	0-0	.000	0-2	2	2	1	1	0	0	3
11/23	*	26	2-7	.286	2-7	.286	3-4	.750	1-3	4	2	2	2	2	0	9
	11/12 11/14 11/16 11/19 11/20	11/12 * 11/14 * 11/16 * 11/19 * 11/20 *	11/12 * 20 11/14 * 26 11/16 * 37 11/19 * 16 11/20 * 28	DATE GS MIN FG-FGA 11/12 * 20 2-4 11/14 * 26 3-11 11/16 * 37 3-10 11/19 * 16 1-5 11/20 * 28 1-4	TOTAL DATE CS MIN FG-FGA PCT 11/12 * 20 2-4 .500 11/14 * 26 3-11 .272 11/16 * 37 3-10 .300 11/19 * 16 1-5 .200 11/20 * 28 1-4 .250	TOTAL 3-POINT DATE GS MIN FG-FGA PCT FG-FGA 11/12 * 20 2-4 .500 1-3 11/14 * 26 3-11 .272 2-10 11/16 * 37 3-10 .300 3-8 11/19 * 16 1-5 .200 1-4 11/20 * 28 1-4 .250 1-3	TOTAL 3-POINT DATE GS MIN FG-FGA PCT FG-FGA PCT 11/12 * 20 2-4 .500 1-3 .333 11/14 * 26 3-11 .272 2-10 .200 11/16 * 37 3-10 .300 3-88 .375 11/19 * 16 1-5 .200 1-4 .250 11/20 * 28 1-4 .250 1-3 .333	TOTAL 3-POINT FREE TI DATE GS MIN FG-FGA PCT FG-FGA PCT FT-FAA 11/12 * 20 2-4 .500 1-3 .333 1-1 11/14 * 26 3-11 .272 2-10 .200 0-0 11/16 * 37 3-10 .300 3-8 .375 0-0 11/19 * 16 1-5 .200 1-4 .250 0-0 11/20 * 28 1-4 .250 1-3 .333 0-0	TOTAL 3-POINT FREE THRWS DATE 6S MIN FG-FGA PCT FG-FGA PCT F1-FTA PCT 11/12 * 20 2-4 .500 1-3 .333 1-1 1.000 11/14 * 26 3-11 .272 2-10 .200 0-0 .000 11/16 * 37 3-10 .300 3-8 .375 0-0 .000 11/19 * 16 1-5 .200 1-4 .250 0-0 .000 11/20 * 28 1-4 .250 1-3 .333 0-0 .000	DATE GS MIN FG-FGA PCT FG-FGA PCT FT-FTA PCT 0-D 11/12 * 20 2-4 .500 1-3 .333 1-1 1.000 0-3 11/14 * 26 3-11 .272 2-10 .200 0-0 .000 0-2 11/16 * 37 3-10 .300 3-8 .375 0-0 .000 5-5 11/19 * 16 1-5 .200 1-4 .250 0-0 .000 3-3 11/20 * 28 1-4 .250 1-3 .333 0-0 .000 0-2	TOTAL 3-POINT FREE THR WK REBUNDS DATE 65 MIN FG-FGA PCT FG-FGA PCT FT-FTA PCT 0-0 TOTAL 11/12 * 20 2-4 .500 1-3 .333 1-1 1.000 0-3 3 11/14 * 26 3-11 .272 2-10 .200 0-0 .000 0-2 2 11/16 * 37 3-10 .300 3-8 .375 0-0 .000 5-5 10 11/19 * 16 1-5 .200 1-4 .250 0-0 .000 3-3 11/20 * 28 1-4 .250 1-3 .333 0-0 .000 0-2 2	TOTAL 3-POINT FRE THRWS REBUIDS DATE 6S MIN FG-FGA PCT FG-FGA PCT FD-FTA PCT 0-0 TOTAL PF 11/12 * 20 2-4 .500 1-3 .333 1-1 1.000 0-3 3 4 11/12 * 26 3-11 .272 2-10 .200 0-0 .000 0-2 2 3 11/16 * 37 3-10 .300 3-8 .375 0-0 .000 5-5 100 1 11/19 * 16 1-5 .200 1-4 .250 0-0 .000 .33 6 4 11/20 * 28 1-4 .250 1-3 .333 0-0 .000 0-2 2 2 2	TOTAL 3-POINT FREE THR WS REBUURDS DATE 6S MIN FG-FGA PCT FG-FGA PCT FL-FTA PCT 0-0 TOTAL P A 11/12 * 20 2-4 .500 1-3 .333 1-1 1.000 0-3 3 4 0 11/14 * 26 3-11 .272 2-10 .200 0-0 .000 0-2 2 3 0 11/16 * 37 3-10 .300 3-8 .375 0-0 .000 5-5 10 1 2 11/19 * 16 1-5 .200 1-4 .250 0-0 .000 .33 6 4 0 11/20 * 28 1-4 .250 1-3 .333 0-0 .000 .22 2 2 1	TOTAL 3-POINT FREE THRWS REBUIDS DATE 6S MIN FG-FGA PCT FG-FGA PCT FG-FGA PCT 0-D TOTAL PF A TO 11/12 * 20 2-4 .500 1-3 .333 1-1 1.000 0-3 3.4 4 0 0 11/14 * 26 3-11 .272 2-10 .200 0-0 .000 0-2 2. .3 0 1 11/16 * 37 3-10 .300 3-8 .375 0-0 .000 5-5 100 1 2 1 11/19 * 16 1-5 .200 1-4 .250 .000 .300 3-3 6 4 0 1 11/19 * 28 1-4 .250 1-3 .333 0-0 .0000 0-2 2 2 1 1	TOTAL 3-POINT FREE THROWS REBUINTS DATE 6S MIN FG-FGA PCT FG-FGA PCT FT-FTA PCT 0-D TOTAL PF A TO BLK 11/12 * 20 2-4 .500 1-3 .333 1-1 1.000 0-3 3 4 0 0 0 11/14 * 26 3-11 .272 2-10 .200 0-0 .000 0-2 2 3 0 1 0 11/16 * 37 3-10 .300 3-8 .375 0-0 .000 5-5 10 1 2 1 0 11/19 * 16 1-5 .200 1-4 .250 0-0 .000 3-3 6 4 0 1 1 11/19 * 28 1-4 .250 1-3 .333 0-0 .000 0-2 2 1 1	TOTAL 3-POINT FREE THROWS REBUINDS DATE 65 MIN FG-FGA PCT FG-FGA PCT O-D TOTAL PF A TO BLK STL 11/12 * 20 2-4 .500 1-3 .333 1-1 1.000 0-3 3 4 0 0 0 1 11/14 * 26 3-11 .272 2-10 .200 0-0 .000 0-2 2 3 0 1 0 0 0 11/14 * 26 3-11 .272 2-10 .200 0-0 .000 0-2 2 3 0 1 0 0 0 0 0 0 11/14 * 26 3-10 .300 3-8 .375 0-0 .000 5-5 10 1 2 1 0 1 1 0 1 1 0 1 1 0

						CA	REER ST	ATIST	ICS											
			Total		3-Point		F-Throw	s		Rebo	unds								Scori	ng
Season	gp-gs	min/avg	fg-fga	pct	fg-fga	pct	ft-fta	pct	off	def	tot	avg	pf	fo	ast	to	blk	stl	pts	avg
2009-10 2010-11	5-0 32-0	24/4.8 457/14.3	1-4 24-76	.250 .316	0-2 11-44	.000 .250	1-4 16-24	.250 .667	3 24	3 21	6 45	1.2 1.4	3 74	0 1	2 13	0 24	0 9	1 9	3 75	0.6 2.3
2011-12 TOTAL	6-6 43-6	154/25.7 635/14.8	12-41 37-121	.293 .306	10-35 21-81	.286 .259	4-5 21-33	.800 .636	9 36	18 42	27 78	4.5 1.8	16 93	0 1	5 20	6 30	3 12	2 12	38 116	6.3 2.7

#43 • ROSS TRAVIS

...

10

8

2

Fr. • FORWARD • 6-6 • 220 CHASKA, MINN. • CHASKA HS

NOTADI E/CADEE HIGHLIGHTS

-
36
3
2

CAREER HIGHS

vs. Kentucky (11/19/11)

vs. Kentucky (11/19/11)

vs. Kentucky (11/19/11)

POINTS:

REBOUNDS:

ASSISTS:

NU IADLE/ JAKEE	4i1
Added 20 pounds of muscle since arriving on campus.	I
Tabbed as the top prospect in Minnesota for the class of 2011	
20 ppg, 12 rpg in senior season of HS	
1	
I	
	-

2011-12 SEASON HIGHLIGHTS

Started in his first collegiate game and tied for the team lead with seven rebounds in Penn State's season-opening victory over Hartford (11/12).


Scored all of his career-high 10 points in the second half on a career-best two threes and added a career-best eight rebounds vs. Kentucky (11/19).

Posted a career-high three steals and tied for the team high with five boards to go with six points in a win vs. YSU (11/23). I ---

I		_
I		
I		
		-

I			

					20	11-12	GAI	ME-B	Y-GAI	ME							
				TOTAL		3-POINT		FREE TI	HROWS	REBO	DUNDS						
OPPONENT	DATE	GS	MIN	FG-FGA	PCT	FG-FGA	PCT	FT-FTA	PCT	0-D	TOTAL	PF	A	TO	BLK	STL	PTS
HARTFORD	11/12		13	1-3	.333	0-0	.000	0-0	.000	3-4	7	5	0	1	0	0	2
RADFORD	11/14		18	2-4	.500	0-2	.000	0-0	.000	1-4	5	2	0	0	0	0	4
LONG ISLAND	11/16		10	1-2	.500	0-1	.000	0-1	.000	0-2	2	1	0	0	1	0	2
vs. Kentucky	11/19		25	4-10	.400	2-5	.400	0-1	.000	2-6	8	1	2	1	0	1	10
vs. S. Florida	11/20		14	0-3	.000	0-1	.000	0-0	.000	2-2	4	2	1	1	0	2	0
YSU	11/23		22	2-3	.667	0-0	.000	2-5	.400	2-3	5	2	0	3	1	3	6



PERSONAL FILE

BIRTHDAY: 1/9/1993 FAMILY: Debbie (mother), John (father); Sister: Brittany

			1			CA	REER ST	ATIST	ICS											1
			Total		3-Point		F-Throw	s		Rebo	unds								Scori	ng
Season	gp-gs	min/avg	fg-f <mark>ga</mark>	pct	fg-fga	pct	ft-fta	pct	off	def	tot	avg	pf	fo	ast	to	blk	stl	pts	avg
2011-12	6-1	102/17.0	10-25	.400	2-9	.222	2-7	.286	10	21	31	5.2	13	1	3	6	2	6	24	4.0
TOTAL	6-1	102/17.0	10-25	.400	2-9	.222	2-7	.286	10	21	31	5.2	13	1	3	6	2	6	24	4.0

PENN STATE 70 Hartford 55

PENN STATE LEADERS Scoring Leader: Lewis (17) Rebounding Leader: Woodyard/Travis (7)

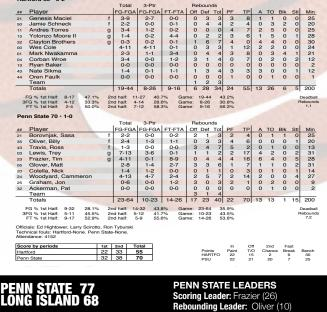
Nov. 12, 2011 @ University Park, Pa.

Nov. 16, 2011 @ University Park, Pa.

Assist Leader: Frazier (6)) Freshman Trey Lewis led Penn State with 17 points, 14 in the second half, in

his first career game as the Lions extended a 10-point halftime lead (32-22) to as much as 26 with 2:21 to play. Tim Frazier added 16 points and Cammeron Woodyard posted career highs in points (14), rebounds (7), threes (4) and steals (4). Frazier's career-best five steals led a 15 steal effort for the Lions, the most by a PSU team since 2001, and helped cause 26 Hartford turnovers, the most for a PSU opponent since 2005. Penn State shot just 36 percent but turned 17 offensive rebounds into a 20-2 edge in second chance points and got 20 more shots (64-44) than Hartford, which was led by 12 points from Wes Cole.

Hartford 55 · 0-2



Trailing 60-56 with 8:22 to play and threatened for the first time on the year, Penn State responded with a 16-4 run to seize control and outscored LIU 21-8 the rest of the way to improve to 3-0. Tim Frazier was again spectacular posting his second-straight double-double with a career-best 26 points and career-best equaling 10 assists. Senior Cam Woodyard added 13 points and six boards and scored seven straight midway through the second half to steady the Penn State ship. Billy Oliver had a career-high 10 rebounds and nine points, including two big threes late. The Lions held LIU to 36% shooting, but LIU hit 27-of-35 at the foul line for a 13-point advantage at the charity stripe. Julian Boyd (15) and Michael Culpo (15) led LIU. Penn State shot 41.5% and 9-of-27 from three.

Assist Leader: Frazier (10)

leland 68 • 0-3 FG-FGA FG-FGA FT-FTA Rebounds Off Def Tot 2 3 5 2 2 4 0 3 3 1 3 4 7 0 3 3 0 1 1 0 1 3 4 7 1 1 0 1 Player OLASEWERE, Jam ... Player OLASEWERE, Jan... BOYD, Julian GARNER, C.J. BRICKMAN, Jason CULPO, Michael MARTIN, Gerell THOMPSON, Brandc MAYORGA, Amold 2 ODCH OPONG, Rc 2 ODYECHI, Kenny 4 JOSEPH, Kurt Team Min 30 32 32 33 12 9 7 3 12 0+ 1-9 5-10 4-7 0-5 4-11 3-3 0-0 0-2 0-0 01 42 03 15 23 04 11 21 0-2 0-0 1-1 0-5 3-7 3-3 0-0 0-2 0-0 0-0 0-0 0-0 7-10 5-6 2-3 2-2 4-6 2 0 1 3 0 0 0 0 1 4 3 2 2 4 2 2 1 0 1 1 0 1 0 0 0 0 0 0 03 1 0 0 15 11 2 15 13 1 0 2 0 0 3 3000000 0 0 0 1 3 0 0 4-6 4-4 1-2 0-0 0-0 0-0 0-0 0-0 2-2 0-0 0 4 0 0 2 0 0 0 2 0 0 JOSL Team Totals 200 17-47 7-20 27-35 10 FG % 1st Half: 9-23 39.1% 3FG % 1st Half: 4-12 33.3% FT % 1st Half: 14-19 73.7% 2nd half: 8-24 33.3% Game: 17-47 36.2% 2nd half: 3-8 37.5% Game: 7-20 35.0% 2nd half: 13-16 81.3% Game: 27-35 77.1% Deadball Rebounds 4,1 Penn State 77 · 3-0 Total 3-Ptr FG-FGA FG-FG/ 4-8 0-0 3-10 3-8 9-18 3-4 4-9 1-6 2-4 1-3 0-4 0-3 0-0 0-0 3-5 0-0 1-2 0-1 Off Def Tot 3 2 5 5 5 10 0 0 0 1 4 5 0 6 6 1 0 1 0 0 0 3 2 5 0 2 2 0 2 2 1 1 2 Player Borovnjak, Sasa Oliver, Billy ## 21 35 Min 16 37 15 35 35 19 19 19 13 10 Sti 2 1 0 2 2 1 0 0 0 0 9 9 3 26 13 7 2 0 6 2 1-2 0-0 5-6 4-4 2-3 2 001 Oliver, Billy Lewis, Trey Frazier, Tim Woodyard, Ca Glover, Matt Marshall, Jern Colella, Nick Graham, Jon Travis, Ross Toom 0 4 0 1 03 23 1 10 0 1 3 2 4 3 0 2 1 0 0 0 3 1 2-2 0-0 0-0 0-1 2 0 0 0000 25 43 Travis, Team 27-65 9-27 14-18 22 8 200 8 FG % 1st Half: 13-33 39.4% 2nd half: 14-32 43.8% Game: 27-65 41.5% 3FG % 1st Half: 3-11 27.3% 2nd half: 6-16 37.5% Game: 9-27 33.3% FT % 1st Half: 7-9 77.8% 2nd half: 7-9 77.8% Game: 14-18 77.8% Deadball Rebounds Officials: Mike Eades, Gene Steratore, Steve McJunkins Technical fouls: Long Island-None. Penn State-TEAM. Score by periods In Off 2nd Fast Paint T/O Chance Break Bench 18 10 9 2 16 34 15 16 6 17 36 32 68 36 41 77 Points LIU PSU Long Island Penn State Last FG - LIU 2nd-08:22, PSU 2nd-01:31. Largest lead - LIU by 4 1st-18:44, PSU by 11 2nd-01:00. Score tied - 9 times. Lead changed - 11 ti

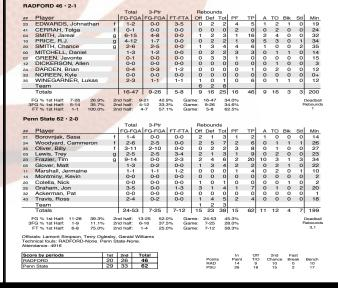
PENN STATE 62 RADFORD 46

Nov. 14, 2011 @ University Park, Pa.

PENN STATE LEADERS Scoring Leader: Frazier (20) Rebounding Leader: Woodyard (7)

Assist Leader: Frazier (10)

Junior Tim Frazier posted his second career double-double and equaled a career high in assists as he led Penn State with 20 points and 10 assists and added six rebounds and three steals. Frazier was the only Lion in doublefigures. Penn State used a 14-0 run and an 8:25 Radford drought to come from 11-5 down to a 19-11 lead in the first half and would never trail again. Leading 29-20 at the half, Penn State got three straight treys from Billy Oliver, Trey Lewis and Cam Woodyard to pusth it's lead to 16. Penn State led by double-digits the rest of the way and by as much as 22. Radford shot just 26.9 percent in the first half and 34 percent for the game and was led by 16 points from Jareal Smith who scored the Highlanders' first 11 points of the game.



#2 KENTUCKY 85 Penn state 47

Nov. 19, 2011 @ Uncasville, Conn.

PENN STATE LEADERS Scoring Leader: Frazier (11) Rebounding Leader: Travis (8) Assist Leader: Frazier (6)

Penn State missed 25 straight shots over 11 minutes of the first half and hit just 16 percent in the first stanza vs. a Kentucky team that was shooting 68 percent midway through the first 20 and raced to a 47-15 halftime lead. Penn State hit just 27 percent for the game, including 7-of-27 from three, and 4-of-12 from the foul line and trailed by as much as 41 midway through the second half. Tim Frazier led Penn State with 11 points and six assists and added six boards, but went 4-of-14 from the floor and 3-of-9 from the line. Freshman Ross Travis had career highs of 10 points, all in the second half, and eight rebounds. Doron Lamb led UK with 26 points and Kyle Wiltjer put in 19 off the bench as Kentucky shot 53 percent and 10-of-20 from three. The 38-point loss marked the Lions' largest since falling by 43 at Illinois in 2004.

enn State 47 • 3-1

			Total	3-Ptr			boun	ds .							
##	Player			FG-FGA	FT-FTA	Off	Def	Tot		TP	А	то	Blk	StI	Min
21	Borovnjak, Sasa	f	1-5	0-0	1-2	5	1	6	2	3	0	3	0	0	17
35	Oliver, Billy	f	1-5	1-4	0-0	3	3	6	4	3	0	1	1	0	16
33	Lewis, Trey	q	1-9	1-6	0-0	1	1	2	2	3	0	0	0	0	20
23	Frazier, Tim	ğ	4-14	0-1	3-9	1	5	6	3	11	6	2	0	Ó	36
24	Woodyard, Cammeron	ğ	0-6	0-3	0-0	0	2	2	3	0	0	0	1	0	18
05	Glover, Matt		3-5	3-4	0-0	0	1	1	3	9	1	4	0	0	21
11	Marshall, Jermaine		0-4	0-3	0-0	1	0	1	1	0	0	1	0	1	17
14	Montminy, Kevin		1-1	0-0	0-0	1	0	1	0	2	0	0	0	0	1
20	Colella, Nick		0-2	0-1	0-0	1	0	1	2	0	0	0	0	1	9
25			3-6	0-0	0-0	3	2	5	1	6	0	0	1	1	19
32	Ackerman, Pat		0-0	0-0	0-0	0	0	0	0	0	0	0	0	0	1
\$3	Travis, Ross		4-10	2-5	0-1	2	6	8	1	10	2	1	0	1	25
	Team					0	0	0							
	Totals		18-67	7-27	4-12	18	21	39	22	47	9	12	3	4	200
FT	6 % 1st Half: 1-15 6.7% 7 % 1st Half: 2-9 22.2% NTUCKY 85 • 3-0			-3 66.7		ne:	7-27 4-12	33	.9% .3%					к	ebound 3,1
			Total	3-Ptr			boun								
#	Player			FG-FGA	FT-FTA	Off	Def	Tot	PF	TP		то	Blk	Stl	Min
4	Kidd-Gilchrist, M.	f	4-5	1-2	0-0	1	2	3	3	9	0	1	1	2	19
3	Davis, Anthony	f	1-2	0-0	1-4	2	4	6	1	3	2	0	3	0	23
13	Jones, Terrence	g	6-8	1-2	2-4	1	8	9	2	15	5	1	0	1	24
0	Lamb, Doron	g	8-13	3-6	7-7	1	3	4	1	26	2	1	0	1	28
25	Teague, Marguis	q	3-6	3-3	0-0	0	1	1	3	9	2	3	2	1	23
01	Miller, Darius		0-3	0-1	0-0	1	3	4	2	0	4	1	0	1	24
15	Polson, Jarrod		0-1	0-0	1-2	0	3	3	0	1	0	1	0	0	10
			0-1	0-0											4
	Malone, Sam				0-0	0	0	0	0	0	0	0	0	0	
80	Vargas, Eloy		0-2	0-1	1-2	1	7	8	ĩ	1	1	1	2	1	13
30 32	Vargas, Eloy Long, Brian		0-2 0-0	0-1 0-0	1-2 2-4	1	7	8	1	1	1	1	2	1	4
0	Vargas, Eloy Long, Brian Wiltjer, Kyle		0-2	0-1	1-2	1 1 1	7 0 1	8 1 2	ĩ	1	1	1	2	1	
30 32	Vargas, Eloy Long, Brian Wiltjer, Kyle Team		0-2 0-0 6-12	0-1 0-0 2-5	1-2 2-4 5-6	1 1 1 1	7 0 1 3	8 1 2 4	1 0 3	1 2 19	1 0 3	1 0 1	2 0 0	1 0 0	4 28
30 32 33 FG 3FG F1	Vargas, Eloy Long, Brian Wiltjer, Kyle <u>Team</u> Totals % 1st Helf: 15-28 53.6% % 1st Helf: 6-10 60.0% % 1st Helf: 11-15 73.3%	2nd 2nd	0-2 0-0 6-12 28-53 half: 13 half: 4 half: 8	0-1 0-0 2-5 10-20 -25 52.0 10 40.0 14 57.1	1-2 2-4 5-6 19-29	1 1 1	7 0 1 35 28-53	8 1 2 4 45 50	1 0 3 16 .8%	1	1	1	2	1 0 0 7	4 28 200
FC FC FC FC FC FC FC FC FC FC FC FC FC F	Vargas, Eloy Long, Brian Wiltger, Kyle Team Totals % 1at Half: 15-28 53.6% % 1at Half: 15-28 53.6% % 1at Half: 11-15 73.3% % 1at Half: 11-15 73.3% ints: Bob Adams, Gary Tracy nical foulis: Penn State-Non ndance: 1 Hall of Fame Tip-Off Tourn	2nd 2nd 2nd 2nd 2nd 2nd 2nd 2nd 2nd 2nd	0-2 0-0 6-12 28-53 half: 13 half: 4 ihalf: 4 iha	0-1 0-0 2-5 10-20 -25 52.0 10 40.0 14 57.1 on one.	1-2 2-4 5-6 19-29	1 1 1 10 10 ne: 2 ne: 1	7 0 1 35 28-53	8 1 2 4 45 50	1 0 3 16 .8%	1 2 19	1 0 3	1 0 1	2 0 0	1 0 0 7	4 28 200 Deadball
30 32 33 FC 3FC FT Offic Atte 201	Vargas, Eloy Long, Brian Wiltjer, Kyle Team Totals 3 % 1 Half: 15-28 53.6% % 1 st Half: 15-28 53.6% % 1 st Half: 15-15 53.6% % 1 st Half: 15-15 53.6% isls: 8bA dams, Gary Trac, isls: 8bA dams, Gary Trac, isls: 8bA dams, Gary Trac, isls: 8bA dams, Gary Trac, near the state of th	2nd 2nd 2nd 2nd 2nd 2nd 2nd 2nd 2nd 2nd	0-2 0-0 6-12 28-53 1 half: 13 1 half: 4 1 half: 8 vin Fergus VTUCKY-N t t 2nd Te	0-1 0-0 2-5 10-20 -25 52.0 10 40.0 14 57.1 on one.	1-2 2-4 5-6 19-29	1 1 1 10 10 ne: 2 ne: 1	7 0 1 35 28-53	8 1 2 4 45 50	1 0 3 16 .8%	1 2 19	1 0 3	1 0 1	2 0 0	1 0 0 7	4 28 200 Deadball
3FG FT Offic Fech Atte 201 Sco Pen	Vargas, Eloy Long, Brian Wiltger, Kyle Team Totals % 1at Half: 15-28 53.6% % 1at Half: 15-28 53.6% % 1at Half: 11-15 73.3% % 1at Half: 11-15 73.3% ints: Bob Adams, Gary Tracy nical foulis: Penn State-Non ndance: 1 Hall of Fame Tip-Off Tourn	2nd 2nd 2nd 2nd 2nd 2nd 2nd 2nd 2nd 2nd	0-2 0-0 6-12 28-53 5 half: 13 5 half: 4 1 half	0-1 0-0 2-5 10-20 -25 52.0 10 40.0 14 57.1 on one.	1-2 2-4 5-6 19-29	1 1 1 10 10 ne: 2 ne: 1	7 0 1 35 28-53	8 1 2 4 45 50	1 0 3 16 .8%	1 2 19	1 0 3	1 0 1	2 0 0	1 0 0 7	4 28 200 Deadball

GAME NOTES

PENN STATE 53 South Florida 49

Nov. 20, 2011 @ Uncasville, Conn.

PENN STATE LEADERS Scoring Leader: Battle (26) Rebounding Leader: Brooks (9) Assist Leader: Frazier (6)

Trailing 43-38 with 5:07 to play, Penn State employed a trapping 1-2-2 press to create a pair of turnovers and reel of a 12-1 run to seize a 50-44 lead after a Billy Oliver top of the key three with 3:03 left. USF got back within three, 50-47, with 1:47 to go but would get no closer. Tim Frazier led Penn State with a career-high 27 points, 19 in the second half. Jermaine Marshall sparked PSU with eight first half points on his way to 14. The Lions shot 52 percent in the second half after both teams struggled at less than 30 percent shooting in the first. Penn State logged 12 steals, led by three each from Frazier and Marshall, and caused 19 USF turnovers. Victor Rudd, Jr. entered the game leading USF averaging 16.5 ppg but was held to just four on 2-of-10 shooting.

Player 01 ANDERSON Jr, Ron * 02 RUDD Jr., Victor * 03 DORITY, LaVonte * 24 GILCHRIST, Augustus * 44 ROBERTSON, Hugh * 55 NASH, Blake 2 22 NORIEGA, Shaun 32 32 FITZPATRICK, Toarlyn Team Total Rebound A TO Blk Stl 0 2 1 0 1 4 0 2 0 3 0 0 0 0 0 0 2 4 0 1 0 3 0 2 1 0 0 0 FG-FGA FG-FGA FT-FTA Off Def Tot TP Min $\begin{array}{c} \mbox{FG-FGA} \mbox{FG-FG} \mbox$ A IO Bik Sti 0 2 1 0 2 0 3 0 2 0 3 0 0 0 0 0 0 0 2 1 0 0 2 1 0 0 2 1 0 0 0 0 0 1</t 31 33 15 13 26 25 28 29 Team Totals 4 19 6 200 2 FG % 1st Half: 4-15 26.7% 2nd half: 10-26 38.5% Game: 14-41 34.1% 3FG % 1st Half: 1-5 20.0% 2nd half: 4-15 26.7% Game: 5-20 25.0% FT % 1st Half: 8-10 80.0% 2nd half: 8-10 80.0% Game: 16-20 80.0% Deadball Rebounds 1,1 Penn State 53 • 4-1 Player Glover, Matt * Borovnjak, Sasa * Frazier, Tim * Woodyard, Cammeon * Oliver, Billy * Lewis, Trey * Marshall, Jermaine Graham, Jon Wisniewski, Alan Travis, Ross Team Rebounds Off Def Tot 0 2 0 2 0 2 0 2 2 4 6 3 4 7 0 2 0 0 2 2 0 0 2 2 0 2 2 0 0 2 2 0 0 0 0 2 0 0 0 2 0 0 0 2 0 0 0 2 0 0 0 0 0 2 1 3 Min 27 24 38 24 28 15 19 11 0 11 ## 1 0 27 1 3 2 0 0 3 0 0 2 2302 27 1 3 5 14 2 0 0 2 3 2 0 2 34 43 Team Totals 17-45 5-20 14-21 11 19 30 19 53 5 15 1 12 200 FG % 1st Half: 5-22 22.7% 2nd half: 12-23 52.2% Game: 17-45 37.8% 3FG % 1st Half: 1-12 8.3% 2nd half: 4-8 50.0% Game: 5-20 25.0% FT % 1st Half: 6-8 75.0% 2nd half: 8-13 61.5% Game: 14-21 66.7% Deadball Rebounds

F 1 % 15t Hair: b-8 / 5.0% 2/hd hair: b-13 b1.5% Game: 14-21 i Officials: Paul Fala, John Gaffney, Ken Clark Technical fouls: SOUTH FLORIDA-None. Penn State-None. Attendance: Source by periods 1st 2nd Total SOUTH FLORIDA 17 32 49 Penn State 17 36 53

PENN STATE @ ST. JOSEPH'S Nov. 26, 2011 @ Philadelphia, Pa. PENN STATE LEADERS Scoring Leader: -Rebounding Leader: -Assist Leader: -

PENN STATE 82 Youngstown state 71

Nov. 23, 2011 @ University Park, Pa.

PENN STATE LEADERS Scoring Leader: Frazier (26) Rebounding Leader: Four with (5) Assist Leader: Frazier (11)

Penn State shot 60 percent from the floor and 7-of-10 from three in the first half to roll to as much as a 21-point first half leading before holding off a hotshooting YSU team in the second half. The Penguins shot 10-of-15 from three in the second half to get within nine three times, but would get no closer as Penn State hit a season-best 56.5 percent from the floor and 11-of-22 (50%) from three. Tim Frazier logged eight first half assists on his way to a career-high 11 and his third double-double of the season as he led all scorers with 26 points on 8-of-11 from the floor. Penn State got to the foul line 31 times (hitting 19) and got 30 points off its bench, led by 12 on 3-of-5 from three from freshman Trey Lewis.

Youngstown State 71 · 3-1 Total 3-Pt ## Player FG-FGA FG-FGA FT-FTA Off Def Tot A TO Blk Stl Min Player EARGLE, Damian BROCKS, DuShawn ALLEN, Blake PERRY, Kendrick WARD, Ashen MAIKER, Shawn CHOJNACKI, Josh CHOJNACKI, Josh ZUIKER, Cale LARSON, Fletcher Team FG-FGA f 3-7 f 3-11 g 9-16 g 6-16 g 2-8 0-0 1-2 0-1 0-0 0-0 0-0 Def Tot 2 5 2 2 3 5 1 1 3 5 0 0 1 1 0 0 1 1 0 0 1 5 A IO 1 4 1 1 3 3 3 4 3 2 1 0 3 0 0 0 0 0 0 1 0-0 0-1 7-12 5-8 1-4 0-0 1-2 0-0 0-0 0-0 0-0 3 2-2 0-0 6-6 0-0 1-1 0-0 0-0 0-0 0-0 8 25 23 5 0 4 0 0 0 20 33 40 38 32 2 11 15 2 7 5 4 4 2 3 0 2 0 0 0 0 0 0 0 0 0 1 3 2 0 1 0 0 0 0 1 0 2 0 2 0 0 0 0 0 0 g g 1 2 0 3 Team Totals 4 26 25 9-9 15 7 200 24-61 14-27 71 15 15 5 FG % 1st Half: 10-32 31.3% 3FG % 1st Half: 4-12 33.3% FT % 1st Half: 2-2 100.0% 2nd half: 14-29 48.3% 2nd half: 10-15 66.7% 2nd half: 7-7 100.0% Game: 24-61 Game: 14-27 Game: 9-9 39.3% 51.9% Penn State 82 · 5-1 ## Player 21 Borovnjak, Sasa 35 Oliver, Billy 05 Giover, Matt 23 Frazier, Tim 24 Woodyard, Cammo 25 Krazier, Tim 24 Woodyard, Cammo 25 Graziam, Jon 26 Grazham, Jon 27 Travis, Ross 10 Totais Total 3-Ptr FG-FGA FG-FGA 2-2 0-0 2-7 2-7 0-2 0-1 8-11 2-2 4-5 2-2 4-7 3-5 2-6 2-3 0-0 2-3 FT-FTA Off Def Tot Min 14 26 23 38 16 25 18 18 22 2-4 3-4 1-2 - - 3 4 4 5 2 4 2 2 1 1 0 2 0 2 3 2 3 3 3 3 2 2 0 0 0 0 0 0 0 1 0 1 2 0 0 1 0 2 2 0 1 2 1 2 8-11 0-0 1-1 2-4 0-0 2-5 200022 26 10 12 8 4 11 0 1 0 0 1 3 3 5 11-22 19-31 200 26-46 15 18 FG % 1st Hall: 15-25 60.0% 2nd hall: 11-21 52.4% Game: 26-46 56.5% 3FG % 1st Hall: 7-10 70.0% 2nd hall: 4-12 33.3% Game: 11-22 50.0% FT % 1st Hall: 7-10 70.0% 2nd hall: 2-12 57.1% Game: 13-24 50.0% Deadball Rebounds Officials: Mike Kitts, Ray Perone, Donnie Eppley Technical fouls: Youngstown State-TEAM. Penn State-None Attendance: 4461 ore by periods ungstown State 26 45 44 38 71

PENN STATE @ Boston College

Nov. 30, 2011 @ Chestnutt Hill, Mass.

PENN STATE LEADERS Scoring Leader: -Rebounding Leader: -Assist Leader: -

WWW.GOPSUSPORTS.COM



2011-12 Penn State Men's Basketball Penn State Combined Team Statistics (as of Nov 23, 2011) All games



RECORD:	OVERALL	HOME	AWAY	NEUTRAL
ALL GAMES	5-1	4-0	0-0	1-1
CONFERENCE	0-0	0-0	0-0	0-0
NON-CONFERENCE	5-1	4-0	0-0	1-1

					Total		3-Poi	nt	F-Thro	w		Rebou	nds									
##	Player	gp-gs	min	avg	fg-fga	fg%	3fg-fga	3fg%	ft-fta	ft%	off	def	tot	avg	pf	dq	а	to	blk	stl	pts	avg
23	Frazier, Tim	6-6	209	34.8	42-83	.506	6-11	.545	36-53	.679	8	23	31	5.2	15	0	44	19	2	15	126	21.0
03	Lewis, Trey	6-4	129	21.5	17-43	.395	11-27	.407	4-6	.667	4	4	8	1.3	11	0	6	8	0	2	49	8.2
24	Woodyard, Cammeron	6-5	146	24.3	14-44	.318	9-26	.346	7-10	.700	7	24	31	5.2	9	0	2	4	2	9	44	7.3
35	Oliver, Billy	6-6	154	25.7	12-41	.293	10-35	.286	4-5	.800	9	18	27	4.5	16	0	5	6	3	2	38	6.3
11	Marshall, Jermaine	5-0	83	16.6	8-24	.333	5-17	.294	7-10	.700	2	3	5	1.0	10	0	3	9	1	6	28	5.6
05	Glover, Matt	6-2	143	23.8	8-24	.333	5-16	.313	6-14	.429	6	13	19	3.2	15	0	5	8	1	5	27	4.5
25	Graham, Jon	6-0	90	15.0	12-28	.429	0-0	.000	2-5	.400	16	8	24	4.0	9	0	0	6	4	3	26	4.3
21	Borovnjak, Sasa	6-6	110	18.3	10-21	.476	0-0	.000	4-10	.400	13	11	24	4.0	13	1	2	8	1	3	24	4.0
43	Travis, Ross	6-1	102	17.0	10-25	.400	2-9	.222	2-7	.286	10	21	31	5.2	13	1	3	6	2	6	24	4.0
14	Montminy, Kevin	2-0	3	1.5	1-1	1.000	0-0	.000	0-0	.000	1	0	1	0.5	0	0	0	0	0	0	2	1.0
20	Colella, Nick	4-0	26	6.5	1-6	.167	1-3	.333	0-0	.000	2	1	3	0.8	2	0	0	1	1	2	3	0.8
32	Ackerman, Pat	3-0	4	1.3	0-0	.000	0-0	.000	0-0	.000	0	0	0	0.0	0	0	0	1	0	0	0	0.0
34	Wisniewski, Alan	1-0	0	0.0	0-0	.000	0-0	.000	0-0	.000	0	0	0	0.0	0	0	0	1	0	0	0	0.0
	Team										9	6	15		1			1				
	Total	6	1199		135-340	.397	49-144	.340	72-120	.600	87	132	219	36.5	114	2	70	78	17	53	391	65.2
	Opponents	6	1200		118-293	.403	53-139	.381	85-117	.726	58	135	193	32.2	123	1	71	99	26	34	374	62.3

TEAM STATISTICS		PSU	OPP	
SCORING		391	374	
Points per game		65.2	62.3	
Scoring margin		+2.8	-	
FIELD GOALS-ATT		135-340	118-293	
Field goal pct		.397	.403	
3 POINT FG-ATT		49-144	53-139	
3-point FG pct		.340	.381	
3-pt FG made per game		8.2	8.8	
FREE THROWS-ATT		72-120	85-117	
Free throw pct		.600	.726	
F-Throws made per game		12.0	14.2	
REBOUNDS		219	193	
Rebounds per game		36.5	32.2	
Rebounding margin		+4.3	-	
ASSISTS		70	71	
Assists per game		11.7	11.8	
TURNOVERS		78	99	
Turnovers per game		13.0	16.5	
Turnover margin		+3.5	-	
Assist/turnover ratio		0.9	0.7	
STEALS		53	34	
Steals per game		8.8	5.7	
BLOCKS		17	26	
Blocks per game		2.8	4.3	
ATTENDANČE		18787	9510	
Home games-Avg/Game		4-4697	0-0	
Neutral site-Avg/Game		-	2-4755	
Score by Periods 1st				
Penn State 173	218	391		
Opponents 168	206	374		

Date	Opponent		Score	Att.
11/12/11	HARTFORD	W	70-55	4152
11/14/11	RADFORD	W	62-46	4916
11/16/11	LONG ISLAND	W	77-68	5258
11/19/11	VS KENTUCKY	L	47-85	4755
11/20/11	vs SOUTH FLORIDA	W	53-49	4755
11/23/11	YOUNGSTOWN STATE	W	82-71	4461

* = Conference game



2011-12 Penn State Men's Basketball Penn State Team High/Low Analysis (as of Nov 25, 2011) All games



Penn State - TEAM GAME HIGHS

POINTS	82		YOUNGSTOWN STATE (11/23/11)
	77		LONG ISLAND (11/16/11)
	70		HARTFORD (11/12/11)
	62		RADFORD (11/14/11)
	53		vs SOUTH FLORIDA (11/20/11)
FIELD GOALS MADE	27		LONG ISLAND (11/16/11)
	26		YOUNGSTOWN STATE (11/23/11)
FIELD GOAL ATTEMPTS	67		vs KENTUCKY (11/19/11)
	65		LONG ISLAND (11/16/11)
FIELD GOAL PERCENTAGE	.565	(26-46)	YOUNGSTOWN STATE (11/23/11)
	.453	(24-53)	RADFORD (11/14/11)
3 PT FIELD GOALS MADE	11	()	YOUNGSTOWN STATE (11/23/11)
	10		HARTFORD (11/12/11)
3 PT FG ATTEMPTS	27		vs KENTUCKY (11/19/11)
	27		LONG ISLAND (11/16/11)
3 PT FG PERCENTAGE	.500	(11-22)	YOUNGSTOWN STATE (11/23/11)
	.435	(10-23)	HARTFORD (11/12/11)
FREE THROWS MADE	19	. ,	YOUNGSTOWN STATE (11/23/11)
	14		vs SOUTH FLORIDA (11/20/11)
	14		LONG ISLAND (11/16/11)
	14		HARTFORD (11/12/11)
FREE THROW ATTEMPTS	31		YOUNGSTOWN STATE (11/23/11)
	26		HARTFORD (11/12/11)
FREE THROW PERCENTAGE	.778	(14-18)	LONG ISLAND (11/16/11)
	.667	(14-21)	vs SOUTH FLORIDA (11/20/11)
REBOUNDS	40		HARTFORD (11/12/11)
	39		vs KENTUCKY (11/19/11)
ASSISTS	17		LONG ISLAND (11/16/11)
	15		YOUNGSTOWN STATE (11/23/11)
STEALS	15		HARTFORD (11/12/11)
	12		vs SOUTH FLORIDA (11/20/11)
BLOCKED SHOTS	5		LONG ISLAND (11/16/11)
	4		RADFORD (11/14/11)
TURNOVERS	18		YOUNGSTOWN STATE (11/23/11)
	15		vs SOUTH FLORIDA (11/20/11)
FOULS	25		LONG ISLAND (11/16/11)
	22		vs KENTUCKY (11/19/11)
	22		HARTFORD (11/12/11)



2011-12 Penn State Men's Basketball Penn State High/Low Analysis (as of Nov 25, 2011) All games



Opponent - GAME HIGHS

POINTS	85		vs KENTUCKY (11/19/11)
	71		YOUNGSTOWN STATE (11/23/11)
	68		LONG ISLAND (11/16/11)
	55		HARTFORD (11/12/11)
	49		vs SOUTH FLORIDA (11/20/11)
FIELD GOALS MADE	28		vs KENTUCKY (11/19/11)
	24		YOUNGSTOWN STATE (11/23/11)
FIELD GOAL ATTEMPTS	61		YOUNGSTOWN STATE (11/23/11)
	53		vs KENTUCKY (11/19/11)
FIELD GOAL PERCENTAGE	.528	(28-53)	vs KENTUCKY (11/19/11)
	.432	(19-44)	HARTFORD (11/12/11)
3 PT FIELD GOALS MADE	14	(YOUNGSTOWN STATE (11/23/11)
	10		vs KENTUCKY (11/19/11)
3 PT FG ATTEMPTS	27		YOUNGSTOWN STATE (11/23/11)
	26		RADFORD (11/14/11)
	26		HARTFORD (11/12/11)
3 PT FG PERCENTAGE	.519	(14-27)	YOUNGSTOWN STATE (11/23/11)
	.500	(10-20)	vs KENTUCKY (11/19/11)
FREE THROWS MADE	27	(/	LONG ISLAND (11/16/11)
	19		vs KENTUCKY (11/19/11)
FREE THROW ATTEMPTS	35		LONG ISLAND (11/16/11)
	29		vs KENTUCKY (11/19/11)
FREE THROW PERCENTAGE	1.000	(9-9)	YOUNGSTOWN STATE (11/23/11)
	.800	(16-20)	vs SOUTH FLORIDA (11/20/11)
REBOUNDS	45	. ,	vs KENTUCKY (11/19/11)
	34		LONG ISLAND (11/16/11)
	34		HARTFORD (11/12/11)
ASSISTS	19		vs KENTUCKY (11/19/11)
	15		YOUNGSTOWN STATE (11/23/11)
STEALS	7		YOUNGSTOWN STATE (11/23/11)
	7		vs KENTUCKY (11/19/11)
BLOCKED SHOTS	8		vs KENTUCKY (11/19/11)
	6		HARTFORD (11/12/11)
TURNOVERS	26		HARTFORD (11/12/11)
	19		vs SOUTH FLORIDA (11/20/11)
FOULS	25		YOUNGSTOWN STATE (11/23/11)
	24		HARTFORD (11/12/11)



2011-12 Penn State Men's Basketball Penn State High/Low Analysis (as of Nov 25, 2011) All games



Penn State - GAME LOWS

POINTS	47		vs KENTUCKY (11/19/11)
	53		vs SOUTH FLORIDA (11/20/11)
	62		RADFORD (11/14/11)
	70		HARTFORD (11/12/11)
	77		LONG ISLAND (11/16/11)
FIELD GOALS MADE	17		vs SOUTH FLORIDA (11/20/11)
	18		vs KENTUCKY (11/19/11)
FIELD GOAL ATTEMPTS	45		vs SOUTH FLORIDA (11/20/11)
	46		YOUNGSTOWN STATE (11/23/11)
FIELD GOAL PERCENTAGE	.269	(18-67)	vs KENTUCKY (11/19/11)
	.359	(23-64)	HARTFORD (11/12/11)
3 PT FIELD GOALS MADE	5	. ,	vs SOUTH FLORIDA (11/20/11)
	7		RADFORD (11/14/11)
	7		vs KENTUCKY (11/19/11)
3 PT FG ATTEMPTS	20		vs SOUTH FLORIDA (11/20/11)
	22		YOUNGSTOWN STATE (11/23/11)
3 PT FG PERCENTAGE	.250	(5-20)	vs SOUTH FLORIDA (11/20/11)
	.259	(7-27)	vs KENTUCKY (11/19/11)
FREE THROWS MADE	4	. ,	vs KENTUCKY (11/19/11)
	7		RADFORD (11/14/11)
FREE THROW ATTEMPTS	12		RADFORD (11/14/11)
	12		vs KENTUCKY (11/19/11)
FREE THROW PERCENTAGE	.333	(4-12)	vs KENTUCKY (11/19/11)
	.538	(14-26)	HARTFORD (11/12/11)
REBOUNDS	30		vs SOUTH FLORIDA (11/20/11)
	35		YOUNGSTOWN STATE (11/23/11)
ASSISTS	5		vs SOUTH FLORIDA (11/20/11)
	9		vs KENTUCKY (11/19/11)
STEALS	4		vs KENTUCKY (11/19/11)
	7		RADFORD (11/14/11)
	7		YOUNGSTOWN STATE (11/23/11)
BLOCKED SHOTS	1		HARTFORD (11/12/11)
	1		vs SOUTH FLORIDA (11/20/11)
TURNOVERS	8		LONG ISLAND (11/16/11)
	12		RADFORD (11/14/11)
	12		vs KENTUCKY (11/19/11)
FOULS	11		YOUNGSTOWN STATE (11/23/11)
	15		RADFORD (11/14/11)



2011-12 Penn State Men's Basketball Penn State High/Low Analysis (as of Nov 25, 2011) All games



Opponent - GAME LOWS

POINTS 46 RADFORD (11/14/11) 49 vs SOUTH FLORIDA (11/20/11) 55 HARTFORD (11/12/11) 68 LONG ISLAND (11/16/11) 71 YOUNGSTOWN STATE (11/23/11) FIELD GOALS MADE 14 vs SOUTH FLORIDA (11/20/11) 6 RADFORD (11/14/11) FIELD GOAL ATTEMPTS 41 vs SOUTH FLORIDA (11/20/11) 6 RADFORD (11/14/11) 7 VS SOUTH FLORIDA (11/20/11) 6 RADFORD (11/14/11) 7 LOROB (11/14/11) 6 RADFORD (11/12/11) 7 LONG ISLAND (11/20/11) 3 PT FIELD GOALS MADE 5 vs SOUTH FLORIDA (11/20/11) 3 PT FG ATTEMPTS 20 LONG ISLAND (11/16/11) 13 PT FG ATTEMPTS 20 LONG ISLAND (11/16/11) 20 vs SOUTH FLORIDA (11/20/11) 20 3 PT FG PERCENTAGE .50 (5-20) vs SOUTH FLORIDA (11/20/11) 3 PT FG PERCENTAGE .508 (8-26) .308 (8-26) HARTFORD (11/12/11) 9 HARTFORD (11/12/11) <
55 HARTFORD (11/12/11) 68 LONG ISLAND (11/16/11) 71 YOUNGSTOWN STATE (11/23/11) FIELD GOALS MADE 14 vs SOUTH FLORIDA (11/20/11) 68 RADFORD (11/14/11) FIELD GOAL ATTEMPTS 41 vs SOUTH FLORIDA (11/20/11) 68 RADFORD (11/14/11) 69 RADFORD (11/12/11) 61 RADFORD (11/12/11) 62 SOUTH FLORIDA (11/20/11) 63 (16-47) 7 LONG ISLAND (11/20/11) 3 PT FIELD GOALS MADE 5 7 LONG ISLAND (11/16/11) 3 PT FG ATTEMPTS 20 20 vs SOUTH FLORIDA (11/20/11) 3 PT FG ATTEMPTS 20 20 vs SOUTH FLORIDA (11/20/11) 3 PT FG PERCENTAGE .250 20 vs SOUTH FLORIDA (11/20/11) 3 PT FG ATTEMPTS 20 20 vs SOUTH FLORIDA (11/20/11) 3 PT FG PERCENTAGE .250 3 PT FG PERCENTAGE .250 4 VS OUNG STATE (11/23/11) 3
68 LONG ISLAND (11/16/11) 71 YOUNGSTOWN STATE (11/23/11) FIELD GOALS MADE 14 vs SOUTH FLORIDA (11/20/11) 16 RADFORD (11/14/11) FIELD GOAL ATTEMPTS 41 vs SOUTH FLORIDA (11/20/11) 16 RADFORD (11/14/11) 17 VS SOUTH FLORIDA (11/20/11) 18 Vs SOUTH FLORIDA (11/20/11) 19 44 HARTFORD (11/14/11) 10 341 11 vs SOUTH FLORIDA (11/20/11) 19 Vs SOUTH FLORIDA (11/20/11) 10 .341 11 vs SOUTH FLORIDA (11/20/11) 11 .341 11 vs SOUTH FLORIDA (11/20/11) 11 .341 11 vs SOUTH FLORIDA (11/20/11) 11 .006 ISLAND (11/16/11) 11 .007 11 .008 ISLAND (11/16/11) 11 .00 vs SOUTH FLORIDA (11/20/11) 11 .00 vs SOUTH FLORIDA (11/20/11) 11 .00 vs SOUTH FLORIDA (11/20/11)
71 YOUNGSTOWN STATE (11/23/11) FIELD GOALS MADE 14 vs SOUTH FLORIDA (11/20/11) 16 RADFORD (11/14/11) FIELD GOAL ATTEMPTS 41 vs SOUTH FLORIDA (11/20/11) 44 HARTFORD (11/12/11) FIELD GOAL PERCENTAGE .340 (16-47) .341 (14-41) vs SOUTH FLORIDA (11/20/11) .341 (14-41) vs SOUTH FLORIDA (11/20/11) 3 PT FIELD GOALS MADE 5 vs SOUTH FLORIDA (11/20/11) 3 PT FG ATTEMPTS 20 LONG ISLAND (11/16/11) 3 PT FG ATTEMPTS 20 LONG ISLAND (11/10/11) 3 PT FG PERCENTAGE .250 (5-20) .20 vs SOUTH FLORIDA (11/20/11) .20 vs SOUTH FLORIDA (11/20/11) .308 (8-26) HARTFORD (11/12/11)
16 RADFORD (11/14/11) FIELD GOAL ATTEMPTS 41 vs SOUTH FLORIDA (11/20/11) 44 HARTFORD (11/12/11) FIELD GOAL PERCENTAGE .340 (16-47) 3 PT FIELD GOALS MADE 5 vs SOUTH FLORIDA (11/20/11) 3 PT FIELD GOALS MADE 5 vs SOUTH FLORIDA (11/20/11) 3 PT FIELD GOALS MADE 5 vs SOUTH FLORIDA (11/20/11) 3 PT FG ATTEMPTS 20 LONG ISLAND (11/16/11) 20 vs SOUTH FLORIDA (11/20/11) 20 3 PT FG ATTEMPTS 20 LONG ISLAND (11/120/11) 3 PT FG PERCENTAGE .250 (5-20) 3 PT FG PERCENTAGE .250 (5-20) 3 PT FG PERCENTAGE .250 (5-20) 3 8 (8-26) HARTFORD (11/12/011) 3 9 YOUNGSTOWN STATE (11/23/11) FREE THROWS MADE 5 RADFORD (11/14/11) 9 YOUNGSTOWN STATE (11/23/11) FREE THROW PERCENTAGE .563 (9-16) 1625 (5-8) RADFORD (11/14/11) 1625 (5-8) RADFORD (11/14/11)<
16 RADFORD (11/14/11) FIELD GOAL ATTEMPTS 41 vs SOUTH FLORIDA (11/20/11) 44 HARTFORD (11/12/11) FIELD GOAL PERCENTAGE .340 (16-47) .341 (14-41) vs SOUTH FLORIDA (11/20/11) .341 (14-41) vs SOUTH FLORIDA (11/20/11) .3 PT FIELD GOALS MADE 5 vs SOUTH FLORIDA (11/20/11) .3 PT FG ATTEMPTS 20 LONG ISLAND (11/16/11) .3 PT FG ATTEMPTS 20 LONG ISLAND (11/120/11) .20 vs SOUTH FLORIDA (11/20/11) .20 vs SOUTH FLORIDA (11/20/11) .3 PT FG PERCENTAGE .250 (5-20) .308 (8-26) HARTFORD (11/12/11) .309 YOUNGSTOWN STATE (11/23/11)
44 HARTFORD (11/12/11) FIELD GOAL PERCENTAGE .340 (16-47) RADFORD (11/14/11) .341 (14-41) vs SOUTH FLORIDA (11/20/11) 3 PT FIELD GOALS MADE 5 vs SOUTH FLORIDA (11/20/11) 3 PT FG ATTEMPTS 20 LONG ISLAND (11/16/11) 3 PT FG ATTEMPTS 20 vs KENTUCKY (11/19/11) 20 vs KENTUCKY (11/19/11) 3 PT FG PERCENTAGE .250 (5-20) .308 (8-26) HARTFORD (11/12/11) FREE THROWS MADE 5 RADFORD (11/12/11) 9 HARTFORD (11/12/11) 9 9 YOUNGSTOWN STATE (11/23/11) FREE THROW ATTEMPTS 8 RADFORD (11/14/11) 9 YOUNGSTOWN STATE (11/23/11) FREE THROW PERCENTAGE .63 (9-16) HARTFORD (11/12/11) .625 6 (9-16) HARTFORD (11/12/11) FREE THROW PERCENTAGE .653 (9-16) 10 .625 (5-8) RADFORD (11/12/11) FREE THROW PERCENTAGE .625 (5-8) <t< td=""></t<>
FIELD GOAL PERCENTAGE .340 (16-47) RADFORD (11/14/11) .341 (14-41) vs SOUTH FLORIDA (11/20/11) 3 PT FIELD GOALS MADE 5 vs SOUTH FLORIDA (11/20/11) 3 PT FG ATTEMPTS 20 LONG ISLAND (11/16/11) 20 vs KENTUCKY (11/19/11) 20 vs KENTUCKY (11/19/11) 3 PT FG PERCENTAGE .250 .308 (8-26) HARTFORD (11/12/11) 9 HARTFORD (11/12/11) 9 YOUNGSTOWN STATE (11/23/11) FREE THROW ATTEMPTS 8 RADFORD (11/14/11) 9 YOUNGSTOWN STATE (11/23/11) FREE THROW PERCENTAGE .563 (9-16) 14ATFORD (11/12/11) .625 9 YOUNGSTOWN STATE (11/23/11) FREE THROW PERCENTAGE .563 (9-16) 14ATFORD (11/14/11) .625 (5-8) RADFORD (11/14/11) .625 .625 8 RADFORD (11/14/11) 9 YOUNGSTOWN STATE (11/23/11) 9 YOUNGSTOWN STATE (11/23/11) 1625 (5-8) RADFORD (11/14/11) 26 YOUNG
.341 (14-41) vs SOUTH FLORIDA (11/20/11) 3 PT FIELD GOALS MADE 5 vs SOUTH FLORIDA (11/20/11) 7 LONG ISLAND (11/16/11) 3 PT FG ATTEMPTS 20 LONG ISLAND (11/16/11) 20 vs KENTUCKY (11/19/11) 20 vs SOUTH FLORIDA (11/20/11) 3 PT FG PERCENTAGE .250 (5-20) .308 (8-26) HARTFORD (11/12/11) FREE THROWS MADE 5 RADFORD (11/12/11) 9 HARTFORD (11/12/11) 9 9 YOUNGSTOWN STATE (11/23/11) FREE THROW ATTEMPTS 8 RADFORD (11/14/11) 9 YOUNGSTOWN STATE (11/23/11) FREE THROW PERCENTAGE .563 (9-16) .625 (5-8) RADFORD (11/14/11) REBOUNDS 25 RADFORD (11/14/11) .625 (5-8) RADFORD (11/14/11) .626 YOUNGSTOWN STATE (11/23/11)
3 PT FIELD GOALS MADE 5 vs SOUTH FLORIDA (11/20/11) 7 LONG ISLAND (11/16/11) 3 PT FG ATTEMPTS 20 LONG ISLAND (11/16/11) 20 vs KENTUCKY (11/19/11) 20 vs SOUTH FLORIDA (11/20/11) 3 PT FG PERCENTAGE .250 (5-20) .308 (8-26) HARTFORD (11/12/11) FREE THROWS MADE 5 RADFORD (11/12/11) 9 YOUNGSTOWN STATE (11/23/11) FREE THROW ATTEMPTS 8 RADFORD (11/14/11) 9 YOUNGSTOWN STATE (11/23/11) FREE THROW PERCENTAGE .563 (9-16) .625 (5-8) RADFORD (11/14/11) .625 (5-8) RADFORD (11/12/11) .625 (5-8) RADFORD (11/12/11) .625 (5-8) RADFORD (11/12/11) .625 (5-8) RADFORD (11/14/11) .625 (5-8) RADFORD (11/14/11) .626 YOUNGSTOWN STATE (11/23/11) .625 .64 YOUNGSTOWN STATE (11/23/11)
7 LONG ISLAND (11/16/11) 3 PT FG ATTEMPTS 20 LONG ISLAND (11/16/11) 20 vs KENTUCKY (11/19/11) 20 vs SOUTH FLORIDA (11/20/11) 3 PT FG PERCENTAGE .250 (5-20) .308 (8-26) HARTFORD (11/12/11) FREE THROWS MADE 5 RADFORD (11/12/11) 9 YOUNGSTOWN STATE (11/23/11) FREE THROW ATTEMPTS 8 RADFORD (11/14/11) 9 YOUNGSTOWN STATE (11/23/11) FREE THROW PERCENTAGE .563 (9-16) .625 (5-8) RADFORD (11/14/11) .625 (5-8) RADFORD (11/14/11) .625 (5-8) RADFORD (11/12/11) .625 (5-8) RADFORD (11/14/11) .625 (5-8) RADFORD (11/14/11) .625 (5-8) RADFORD (11/14/11) .626 YOUNGSTOWN STATE (11/23/11) .625 (5-8) RADFORD (11/14/11) .626 YOUNGSTOWN STATE (11/23/11) .626 YOUNGSTOWN STATE (11/23/11)
3 PT FG ATTEMPTS 20 LONG ISLAND (11/16/11) 20 vs KENTUCKY (11/19/11) 20 vs SOUTH FLORIDA (11/20/11) 3 PT FG PERCENTAGE .250 (5-20) .308 (8-26) HARTFORD (11/12/11) FREE THROWS MADE 5 RADFORD (11/12/11) 9 HARTFORD (11/12/11) 9 YOUNGSTOWN STATE (11/23/11) FREE THROW ATTEMPTS 8 RADFORD (11/12/11) 9 YOUNGSTOWN STATE (11/23/11) FREE THROW PERCENTAGE .563 (9-16) .625 (5-8) RADFORD (11/14/11) .625 (5-8) RADFORD (11/14/11) .625 (5-8) RADFORD (11/12/11) .625 (5-8) RADFORD (11/12/11) .625 (5-8) RADFORD (11/12/11) .625 (5-8) RADFORD (11/14/11) .625 (5-8) RADFORD (11/14/11) .26 YOUNGSTOWN STATE (11/23/11)
20 vs KENTUCKY (11/19/11) 20 vs SOUTH FLORIDA (11/20/11) 3 PT FG PERCENTAGE .250 (5-20) vs SOUTH FLORIDA (11/20/11) 3 PT FG PERCENTAGE .250 (5-20) vs SOUTH FLORIDA (11/20/11) FREE THROWS MADE 5 RADFORD (11/12/11) FREE THROWS MADE 5 RADFORD (11/12/11) 9 YOUNGSTOWN STATE (11/23/11) FREE THROW ATTEMPTS 8 RADFORD (11/14/11) 9 YOUNGSTOWN STATE (11/23/11) FREE THROW PERCENTAGE .563 (9-16) 625 (5-8) RADFORD (11/14/11) .625 (5-8) RADFORD (11/12/11) .625 (5-8) RADFORD (11/12/11) .625 (5-8) RADFORD (11/12/11) .625 (5-8) RADFORD (11/14/11) .625 (5-8) RADFORD (11/14/11) .625 (5-8) RADFORD (11/14/11) .626 YOUNGSTOWN STATE (11/23/11) ASSISTS 4 vs SOUTH FLORIDA (11/20/11)
20 vs SOUTH FLORIDA (11/20/11) 3 PT FG PERCENTAGE .250 (5-20) vs SOUTH FLORIDA (11/20/11) .308 (8-26) HARTFORD (11/12/11) FREE THROWS MADE 5 RADFORD (11/14/11) 9 HARTFORD (11/12/11) 9 YOUNGSTOWN STATE (11/23/11) FREE THROW ATTEMPTS 8 RADFORD (11/14/11) 9 YOUNGSTOWN STATE (11/23/11) FREE THROW PERCENTAGE .563 (9-16) .625 (5-8) RADFORD (11/14/11) .625 (5-8) RADFORD (11/14/11) .625 (5-8) RADFORD (11/14/11) .625 4 vs SOUTH FLORIDA (11/20/11)
3 PT FG PERCENTAGE .250 (5-20) vs SOUTH FLORIDA (11/20/11) .308 (8-26) HARTFORD (11/12/11) FREE THROWS MADE 5 RADFORD (11/14/11) 9 HARTFORD (11/12/11) 9 YOUNGSTOWN STATE (11/23/11) FREE THROW ATTEMPTS 8 RADFORD (11/14/11) 9 YOUNGSTOWN STATE (11/23/11) FREE THROW PERCENTAGE .563 (9-16) .625 (5-8) RADFORD (11/14/11) .625 (5-8) RADFORD (11/14/11) REBOUNDS 25 RADFORD (11/14/11) 26 YOUNGSTOWN STATE (11/23/11) ASSISTS 4 vs SOUTH FLORIDA (11/20/11)
.308 (8-26) HARTFORD (11/12/11) FREE THROWS MADE 5 RADFORD (11/14/11) 9 HARTFORD (11/12/11) 9 YOUNGSTOWN STATE (11/23/11) FREE THROW ATTEMPTS 8 RADFORD (11/14/11) 9 YOUNGSTOWN STATE (11/23/11) FREE THROW PERCENTAGE .563 (9-16) 625 (5-8) RADFORD (11/14/11) 625 (5-8) RADFORD (11/14/11) REBOUNDS 25 RADFORD (11/14/11) 26 YOUNGSTOWN STATE (11/23/11) ASSISTS 4 vs SOUTH FLORIDA (11/20/11)
FREE THROWS MADE 5 RADFORD (11/14/11) 9 HARTFORD (11/12/11) 9 YOUNGSTOWN STATE (11/23/11) FREE THROW ATTEMPTS 8 RADFORD (11/14/11) 9 YOUNGSTOWN STATE (11/23/11) FREE THROW PERCENTAGE .563 (9-16) 625 (5-8) RADFORD (11/14/11) REBOUNDS 25 RADFORD (11/14/11) 26 YOUNGSTOWN STATE (11/23/11) ASSISTS 4 vs SOUTH FLORIDA (11/20/11)
9 HARTFORD (11/12/11) 9 YOUNGSTOWN STATE (11/23/11) FREE THROW ATTEMPTS 8 RADFORD (11/14/11) 9 YOUNGSTOWN STATE (11/23/11) FREE THROW PERCENTAGE .563 (9-16) .625 (5-8) RADFORD (11/12/11) .625 (5-8) RADFORD (11/14/11) REBOUNDS 25 RADFORD (11/14/11) 26 YOUNGSTOWN STATE (11/23/11) ASSISTS 4 vs SOUTH FLORIDA (11/20/11)
9 YOUNGSTOWN STATE (11/23/11) FREE THROW ATTEMPTS 8 RADFORD (11/14/11) 9 YOUNGSTOWN STATE (11/23/11) FREE THROW PERCENTAGE .563 (9-16) .625 (5-8) RADFORD (11/12/11) .625 (5-8) RADFORD (11/14/11) REBOUNDS 25 RADFORD (11/14/11) 26 YOUNGSTOWN STATE (11/23/11) ASSISTS 4 vs SOUTH FLORIDA (11/20/11)
FREE THROW ATTEMPTS 8 RADFORD (11/14/11) 9 YOUNGSTOWN STATE (11/23/11) FREE THROW PERCENTAGE .563 (9-16) .625 (5-8) RADFORD (11/12/11) .625 (5-8) RADFORD (11/14/11) REBOUNDS 25 RADFORD (11/14/11) 26 YOUNGSTOWN STATE (11/23/11) ASSISTS 4 vs SOUTH FLORIDA (11/20/11)
9 YOUNGSTOWN STATE (11/23/11) FREE THROW PERCENTAGE .563 (9-16) HARTFORD (11/12/11) .625 (5-8) RADFORD (11/14/11) REBOUNDS 25 RADFORD (11/14/11) 26 YOUNGSTOWN STATE (11/23/11) ASSISTS 4 vs SOUTH FLORIDA (11/20/11)
FREE THROW PERCENTAGE .563 (9-16) HARTFORD (11/12/11) .625 (5-8) RADFORD (11/14/11) REBOUNDS 25 RADFORD (11/14/11) 26 YOUNGSTOWN STATE (11/23/11) ASSISTS 4 vs SOUTH FLORIDA (11/20/11)
.625 (5-8) RADFORD (11/14/11) REBOUNDS 25 RADFORD (11/14/11) 26 YOUNGSTOWN STATE (11/23/11) ASSISTS 4 vs SOUTH FLORIDA (11/20/11)
REBOUNDS 25 RADFORD (11/14/11) 26 YOUNGSTOWN STATE (11/23/11) ASSISTS 4 vs SOUTH FLORIDA (11/20/11)
26 YOUNGSTOWN STATE (11/23/11) ASSISTS 4 vs SOUTH FLORIDA (11/20/11)
ASSISTS 4 vs SOUTH FLORIDA (11/20/11)
9 RADFORD (11/14/11)
STEALS 3 RADFORD (11/14/11)
5 HARTFORD (11/12/11)
BLOCKED SHOTS 2 LONG ISLAND (11/16/11)
2 vs SOUTH FLORIDA (11/20/11)
TURNOVERS 10 vs KENTUCKY (11/19/11)
13 LONG ISLAND (11/16/11)
FOULS 16 RADFORD (11/14/11)
16 vs KENTUCKY (11/19/11)



2011-12 Penn State Men's Basketball Penn State Player High/Low Analysis (as of Nov 25, 2011) All games



Penn State - INDIVIDUAL GAME HIGHS

Points	27		Frazier, Tim vs SOUTH FLORIDA (11/20/11)
	26		Frazier, Tim vs Youngstown State (11/23/11)
	26		Frazier, Tim vs Long Island (11/16/11)
	20		Frazier, Tim vs RADFORD (11/14/11)
	17		Lewis, Trey vs Hartford (11/12/11)
Field Goals Made	9		Frazier, Tim vs Long Island (11/16/11)
	9		Frazier, Tim vs RADFORD (11/14/11)
Field Goal Att.	18		Frazier, Tim vs Long Island (11/16/11)
Tield Obal All.	15		Frazier, Tim vs SOUTH FLORIDA (11/20/11)
FG Pct (min 5 made)	.727	(8-11)	Frazier, Tim vs Youngstown State (11/23/11)
	.643	(0-11) (9-14)	Frazier, Tim vs RADFORD (11/14/11)
3-Point FG Made	.043	(3-14)	Woodyard, Cammeron vs Hartford (11/12/11)
3-1 ont 1 O Made	3		Lewis, Trey vs Youngstown State (11/23/11)
	3		Glover, Matt vs KENTUCKY (11/19/11)
	3		Frazier, Tim vs Long Island (11/16/11)
			Oliver, Billy vs Long Island (11/16/11)
	3		
3-Point FG Att.	10		Lewis, Trey vs Hartford (11/12/11)
3-FOILT FO All.			Oliver, Billy vs RADFORD (11/14/11)
2 Dt FC Det (min 2 mede)	8	(2, 2)	Oliver, Billy vs Long Island (11/16/11)
3-Pt FG Pct (min 2 made)	1.000	(2-2)	Woodyard, Cammeron vs Youngstown State (11/23/11)
Free Throws Mede	1.000	(2-2)	Frazier, Tim vs Youngstown State (11/23/11)
Free Throws Made	10		Frazier, Tim vs SOUTH FLORIDA (11/20/11)
	8		Frazier, Tim vs Youngstown State (11/23/11)
	8		Frazier, Tim vs Hartford (11/12/11)
Free Throw Att.	15		Frazier, Tim vs SOUTH FLORIDA (11/20/11)
	11	(4 4)	Frazier, Tim vs Youngstown State (11/23/11)
FT Pct (min 3 made)	1.000	(4-4)	Woodyard, Cammeron vs Long Island (11/16/11)
.	.889	(8-9)	Frazier, Tim vs Hartford (11/12/11)
Rebounds	10		Oliver, Billy vs Long Island (11/16/11)
	8		Travis, Ross vs KENTUCKY (11/19/11)
Assists	11		Frazier, Tim vs Youngstown State (11/23/11)
	10		Frazier, Tim vs Long Island (11/16/11)
-	10		Frazier, Tim vs RADFORD (11/14/11)
Steals	5		Frazier, Tim vs Hartford (11/12/11)
	4		Woodyard, Cammeron vs Hartford (11/12/11)
Blocked Shots	3		Graham, Jon vs Long Island (11/16/11)
	2		Oliver, Billy vs Youngstown State (11/23/11)
Turnovers	4		Frazier, Tim vs SOUTH FLORIDA (11/20/11)
	4		Borovnjak, Sasa vs SOUTH FLORIDA (11/20/11)
	4		Glover, Matt vs KENTUCKY (11/19/11)
	4		Frazier, Tim vs Long Island (11/16/11)
	4		Frazier, Tim vs Hartford (11/12/11)
Fouls	5		Borovnjak, Sasa vs Long Island (11/16/11)
	5		Travis, Ross vs Hartford (11/12/11)



2011-12 Penn State Men's Basketball Penn State Opponent High/Low Analysis (as of Nov 25, 2011) All games



OPPONENT INDIVIDUAL GAME HIGHS

Points 26 Lamb, Doron vs KENTUCKY (11/19/11) 25 ALLEN, Blake vs Youngstown State (11/23/11) 23 PERY, Kendrick vs Youngstown State (11/23/11) 19 Wiliger, Kyle vs KENTUCKY (11/19/11) Field Goals Made 9 ALLEN, Blake vs Youngstown State (11/23/11) Field Goal Att. 16 PERY, Kendrick vs Youngstown State (11/23/11) Field Goal Att. 16 PERY, Kendrick vs Youngstown State (11/23/11) FG Pct (min 5 made) .750 (6-8) Jones, Terrence vs KENTUCKY (11/19/11) 3-Point FG Made 7 ALLEN, Blake vs Youngstown State (11/23/11) 3-Point FG Made 7 ALLEN, Blake vs Youngstown State (11/23/11) 3-Point FG Att. 12 ALLEN, Blake vs Youngstown State (11/23/11) 3-Point FG Att. 12 ALLEN, Blake vs Youngstown State (11/23/11) 3-Point FG Att. 12 ALLEN, Blake vs Youngstown State (11/23/11) 3-Point FG Att. 12 ALLEN, Blake vs Youngstown State (11/23/11) 3-Point FG Att. 12 ALLEN, Blake vs Youngstown State (11/23/11) 3-Point FG Att. 10 OLASEWERE, Jamal vs Long Island (11/16/11)
23 PERRY, Kendrick vs Youngstown State (11/23/11) 19 Wiltjer, Kyle vs KENTUCKY (11/19/11) 16 SMITH, Jareal vs RADFORD (11/14/11) Field Goals Made 9 ALLEN, Blake vs Youngstown State (11/23/11) Field Goal Att. 16 PERRY, Kendrick vs Youngstown State (11/23/11) Field Goal Att. 16 PERRY, Kendrick vs Youngstown State (11/23/11) FG Pct (min 5 made) .750 (6-8) Jones, Terrence vs KENTUCKY (11/19/11) 3-Point FG Made 7 ALLEN, Blake vs Youngstown State (11/23/11) 3-Point FG Made 7 ALLEN, Blake vs Youngstown State (11/23/11) 3-Point FG Att. 12 ALLEN, Blake vs Youngstown State (11/23/11) 3-Pt FG Pct (min 2 made) 1.000 (3-3) 1 Wes Cole vs Hartford (11/12/11) 3-Pt FG Pct (min 2 made) 1.000 (3-3) 1.000 (3-3) MARTIN, Gerell vs Long Island (11/16/11) Free Throw Made 7 OLASEWERE, Jamal vs Long Island (11/16/11) Free Throw Att. 10 OLASEWERE, Jamal vs Long Island (11/16/11) 1.000 (6-5) NORIEGA, Shaun vs SOUTH FLORIDA (11/20/11)<
19 Wiltjer, Kyle vs KENTUCKY (11/19/11) 16 SMITH, Jareal vs RADFORD (11/14/11) 16 SMITH, Jareal vs RADFORD (11/14/11) Field Goals Made 9 ALLEN, Blake vs Youngstown State (11/23/11) 17 8 Lamb, Doron vs KENTUCKY (11/19/11) 18 Goal Att. 16 PERRY, Kendrick vs Youngstown State (11/23/11) 19
16 SMITH, Jareal vs RADFORD (11/14/11) Field Goals Made 9 ALLEN, Blake vs Youngstown State (11/23/11) 8 Lamb, Doron vs KENTUCKY (11/19/11) Field Goal Att. 16 PERRY, Kendrick vs Youngstown State (11/23/11) FG Pct (min 5 made) .750 (6-8) Jones, Terrence vs KENTUCKY (11/19/11) FG Pct (min 5 made) .750 (6-8) Jones, Terrence vs KENTUCKY (11/19/11) 3-Point FG Made 7 ALLEN, Blake vs Youngstown State (11/23/11) 3-Point FG Att. 12 ALLEN, Blake vs Youngstown State (11/23/11) 3-Point FG Att. 12 ALLEN, Blake vs Youngstown State (11/23/11) 3-Point FG Att. 12 ALLEN, Blake vs Youngstown State (11/23/11) 3-Point FG Att. 12 ALLEN, Blake vs Youngstown State (11/23/11) 3-Point FG Att. 12 ALLEN, Blake vs Youngstown State (11/23/11) 3-Point FG Att. 10 (3-3) Teague, Marquis vs KENTUCKY (11/19/11) 1.000 (3-3) Teague, Marquis vs KENTUCKY (11/19/11) Teague, Marquis vs KENTUCKY (11/19/11) Free Throws Made 7 Lamb, Doron vs KENTUCKY (11/19/11) Teague, Marquis vs KENTUCKY
Field Goals Made 9 ALLEN, Blake vs Youngstown State (11/23/11) 8 Lamb, Doron vs KENTUCKY (11/19/11) Field Goal Att. 16 PERRY, Kendrick vs Youngstown State (11/23/11) FG Pct (min 5 made) .750 (6-8) Jones, Terrence vs KENTUCKY (11/19/11) 3-Point FG Made 7 ALLEN, Blake vs Youngstown State (11/23/11) 3-Point FG Made 7 ALLEN, Blake vs Youngstown State (11/23/11) 3-Point FG Att. 12 ALLEN, Blake vs Youngstown State (11/23/11) 3-Point FG Att. 12 ALLEN, Blake vs Youngstown State (11/23/11) 3-Point FG Att. 12 ALLEN, Blake vs Youngstown State (11/23/11) 3-Point FG Att. 12 ALLEN, Blake vs Youngstown State (11/23/11) 3-Point FG Att. 12 ALLEN, Blake vs Youngstown State (11/23/11) 3-Pt FG Pct (min 2 made) 1.000 (3-3) Teague, Marquis vs KENTUCKY (11/19/11) Free Throw Made 7 Lamb, Doron vs KENTUCKY (11/19/11) Teague, Marquis vs Long Island (11/16/11) Free Throw Att. 10 OLASEWERE, Jamal vs Long Island (11/16/11) Teamb, Doron vs KENTUCKY (11/19/11) FT Pct (min 3 made) 1.000
8 Lamb, Doron vs KENTUCKY (11/19/11) Field Goal Att. 16 PERRY, Kendrick vs Youngstown State (11/23/11) 16 ALLEN, Blake vs Youngstown State (11/23/11) FG Pct (min 5 made) .750 (6-8) .750 (6-8) Jones, Terrence vs KENTUCKY (11/19/11) 3.Point FG Made 7 ALLEN, Blake vs Youngstown State (11/23/11) 3.Point FG Att. 12 ALLEN, Blake vs Youngstown State (11/23/11) 3.Point FG Att. 12 ALLEN, Blake vs Youngstown State (11/23/11) 3.Point FG Att. 12 ALLEN, Blake vs Youngstown State (11/23/11) 3.Point FG Att. 12 ALLEN, Blake vs Youngstown State (11/23/11) 3.Point FG Att. 11 Wes Cole vs Hartford (11/12/11) 3.Point FG Att. 12 ALLEN, Blake vs Youngstown State (11/23/11) 1 Wes Cole vs KENTUCKY (11/19/11) 1000 1 Wes Cole vs KENTUCKY (11/19/11) 1 Ves Cole vs KENTUCKY (11/19/11) Free Throw Mtt. 10 OLASEWERE, Jamal vs Long Island (11/16/11) 1 000 (7-7) Lamb, Doron vs KENTUCKY (11/19/11) 1
Field Goal Att. 16 PERRY, Kendrick vs Youngstown State (11/23/11) FG Pct (min 5 made) .750 (6-8) Jones, Terrence vs KENTUCKY (11/19/11) 3-Point FG Made 7 ALLEN, Blake vs Youngstown State (11/23/11) 3-Point FG Made 7 ALLEN, Blake vs Youngstown State (11/23/11) 3-Point FG Att. 12 ALLEN, Blake vs Youngstown State (11/23/11) 3-Point FG Att. 12 ALLEN, Blake vs Youngstown State (11/23/11) 3-Point FG Att. 12 ALLEN, Blake vs Youngstown State (11/23/11) 3-Point FG Att. 12 ALLEN, Blake vs Youngstown State (11/23/11) 3-Point FG Att. 10 (3-3) Teague, Marquis vs KENTUCKY (11/19/11) 3-Pt FG Pct (min 2 made) 1.000 (3-3) MARTIN, Gerell vs Long Island (11/16/11) Free Throws Made 7 ClASEWERE, Jamal vs Long Island (11/16/11) Free Throw Att. 10 OLASEWERE, Jamal vs Long Island (11/16/11) Free Throw Att. 10 OLASEWERE, Jamal vs Long Island (11/16/11) 1.000 (6-6) PERRY, Kendrick vs Youngstown State (11/23/11) 1.000 (5-5) NORIEGA, Shaun vs SOUTH FLORIDA (11/20/11)
16 ALLEN, Blake vs Youngstown State (11/23/11) FG Pct (min 5 made) .750 (6-8) Jones, Terrence vs KENTUCKY (11/19/11) 3-Point FG Made 7 ALLEN, Blake vs Youngstown State (11/23/11) 3-Point FG Made 7 ALLEN, Blake vs Youngstown State (11/23/11) 3-Point FG Att. 12 ALLEN, Blake vs Youngstown State (11/23/11) 3-Point FG Att. 12 ALLEN, Blake vs Youngstown State (11/23/11) 3-Point FG Ct (min 2 made) 1.000 (3-3) 11 Wes Cole vs Hartford (11/12/11) 3-Pt FG Pct (min 2 made) 1.000 (3-3) 1000 (3-3) Teague, Marquis vs KENTUCKY (11/19/11) Free Throws Made 7 Lamb, Doron vs KENTUCKY (11/19/11) Free Throw Att. 10 OLASEWERE, Jamal vs Long Island (11/16/11) Free Throw Att. 10 OLASEWERE, Jamal vs Long Island (11/12/11) FT Pct (min 3 made) 1.000 (7-7) Lamb, Doron vs KENTUCKY (11/19/11) 1000 (6-6) PERRY, Kendrick vs Youngstown State (11/23/11) 1.000 1000 (4-4) Yolonzo Moore II vs Hartford (11/12/11) 1.000 </td
FG Pct (min 5 made) .750 (6-8) Jones, Terrence vs KENTUCKY (11/19/11) 3-Point FG Made 7 ALLEN, Blake vs Youngstown State (11/23/11) 3-Point FG Att. 12 ALLEN, Blake vs Youngstown State (11/23/11) 3-Point FG Att. 12 ALLEN, Blake vs Youngstown State (11/23/11) 3-Point FG Att. 12 ALLEN, Blake vs Youngstown State (11/23/11) 3-Point FG Att. 12 ALLEN, Blake vs Youngstown State (11/23/11) 3-Pt FG Pct (min 2 made) 1.000 (3-3) Teague, Marquis vs KENTUCKY (11/19/11) 3-Pt FG Pct (min 2 made) 1.000 (3-3) Teague, Marquis vs KENTUCKY (11/19/11) 5 OLASEWERE, Jamal vs Long Island (11/16/11) 1 0 6 7 Lamb, Doron vs KENTUCKY (11/19/11) 1 7 OLASEWERE, Jamal vs Long Island (11/16/11) 1 1 8 1 000 (7-7) Lamb, Doron vs KENTUCKY (11/19/11) 9 Jones, Terrence vs KENTUCKY (11/19/11) 1 1 1000 (6-6) PERRY, Kendrick vs Youngstown State (11/23/11) 1 1000 (6-5) <td< td=""></td<>
.615 (8-13) Lamb, Doron vs KENTUCKY (11/19/11) 3-Point FG Made 7 ALLEN, Blake vs Youngstown State (11/23/11) 3-Point FG Att. 12 ALLEN, Blake vs Youngstown State (11/23/11) 3-Point FG Att. 12 ALLEN, Blake vs Youngstown State (11/23/11) 3-Point FG Att. 12 ALLEN, Blake vs Youngstown State (11/23/11) 3-Point FG Att. 10 (3-3) Teague, Marquis vs KENTUCKY (11/19/11) 3-Pt FG Pct (min 2 made) 1.000 (3-3) Teague, Marquis vs KENTUCKY (11/19/11) Free Throws Made 7 Lamb, Doron vs KENTUCKY (11/19/11) Free Throw Att. 10 OLASEWERE, Jamal vs Long Island (11/16/11) Free Throw Att. 10 OLASEWERE, Jamal vs Long Island (11/16/11) Free Throw Att. 10 OLASEWERE, Jamal vs Long Island (11/16/11) FT Pct (min 3 made) 1.000 (7-7) Lamb, Doron vs KENTUCKY (11/19/11) FT Pct (min 3 made) 1.000 (6-6) PERRY, Kendrick vs Youngstown State (11/23/11) Image: Source of the state state of the state of the state state of the state of the stat
3-Point FG Made 7 ALLEN, Blake vs Youngstown State (11/23/11) 5 PERRY, Kendrick vs Youngstown State (11/23/11) 3-Point FG Att. 12 ALLEN, Blake vs Youngstown State (11/23/11) 3-Point FG Att. 12 ALLEN, Blake vs Youngstown State (11/23/11) 3-Pt FG Pct (min 2 made) 1.000 (3-3) Teague, Marquis vs KENTUCKY (11/19/11) 1 Wes Cole vs Hartford (11/16/11) 1 Wes Cole vs Hartford (11/16/11) Free Throws Made 7 Lamb, Doron vs KENTUCKY (11/19/11) 1 Free Throw Att. 10 OLASEWERE, Jamal vs Long Island (11/16/11) 1 Free Throw Att. 10 OLASEWERE, Jamal vs Long Island (11/16/11) 1 FT Pct (min 3 made) 1.000 (7-7) Lamb, Doron vs KENTUCKY (11/19/11) 1 1.000 (6-6) PERRY, Kendrick vs Youngstown State (11/23/11) 1 1 1.000 (6-5) NORIEGA, Shaun vs SOUTH FLORIDA (11/20/11) 1 1 1.000 (4-4) MARTIN, Gerell vs Long Island (11/16/11) 1 1 1.000 (4-4) Yolonzo Moore II vs Hartford (11/12/11)
5 PERRY, Kendrick vs Youngstown State (11/23/11) 3-Point FG Att. 12 ALLEN, Blake vs Youngstown State (11/23/11) 1 Wes Cole vs Hartford (11/12/11) 3-Pt FG Pct (min 2 made) 1.000 (3-3) 1 Wes Cole vs Hartford (11/12/11) 3-Pt FG Pct (min 2 made) 1.000 (3-3) 1 Lamb, Doron vs KENTUCKY (11/19/11) Free Throws Made 7 Lamb, Doron vs KENTUCKY (11/19/11) Free Throw Att. 10 OLASEWERE, Jamal vs Long Island (11/16/11) Free Throw Att. 10 OLASEWERE, Jamal vs Long Island (11/16/11) FT Pct (min 3 made) 1.000 (7-7) Lamb, Doron vs KENTUCKY (11/19/11) FT Pct (min 3 made) 1.000 (7-7) Lamb, Doron vs KENTUCKY (11/19/11) FT Pct (min 3 made) 1.000 (7-7) Lamb, Doron vs KENTUCKY (11/19/11) I 1.000 (6-6) PERRY, Kendrick vs Youngstown State (11/23/11) 1.000 I 1.000 (5-5) NORIEGA, Shaun vs SOUTH FLORIDA (11/20/11) 1.000 I 1.000 (4-4) MARTIN, Gerell vs Long Island (11/16/11) 1.000 I 1.000<
3-Point FG Att. 12 ALLEN, Blake vs Youngstown State (11/23/11) 11 Wes Cole vs Hartford (11/12/11) 3-Pt FG Pct (min 2 made) 1.000 (3-3) Teague, Marquis vs KENTUCKY (11/19/11) 1.000 (3-3) MARTIN, Gerell vs Long Island (11/16/11) Free Throws Made 7 Free Throw Adt. 10 OLASEWERE, Jamal vs Long Island (11/16/11) OLASEWERE, Jamal vs Long Island (11/16/11) Free Throw Att. 10 OLASEWERE, Jamal vs Long Island (11/16/11) OLASEWERE, Jamal vs Long Island (11/16/11) FT Pct (min 3 made) 1.000 (7-7) Lamb, Doron vs KENTUCKY (11/19/11) FT Pct (min 3 made) 1.000 (7-7) Lamb, Doron vs KENTUCKY (11/19/11) FT Pct (min 3 made) 1.000 (7-7) Lamb, Doron vs KENTUCKY (11/19/11) 1.000 (6-6) PERRY, Kendrick vs Youngstown State (11/23/11) MARTIN, Gerell vs Long Island (11/16/11) 1.000 (4-4) Yolonzo Moore II vs Hartford (11/12/11) Ftebounds 10 1.000 (4-4) Yolonzo Moore II vs Hartford (11/12/11) Stasts 5 Jones, Terrence vs KENTUCKY (11/19/11) Assists 5
11 Wes Cole vs Hartford (11/12/11) 3-Pt FG Pct (min 2 made) 1.000 (3-3) Teague, Marquis vs KENTUCKY (11/19/11) 1.000 (3-3) MARTIN, Gerell vs Long Island (11/16/11) Free Throws Made 7 Lamb, Doron vs KENTUCKY (11/19/11) 7 OLASEWERE, Jamal vs Long Island (11/16/11) Free Throw Att. 10 OLASEWERE, Jamal vs Long Island (11/16/11) 7 Lamb, Doron vs KENTUCKY (11/19/11) 7 Lamb, Doron vs KENTUCKY (11/19/11) 7 Lamb, Doron vs KENTUCKY (11/19/11) 8 10 OLASEWERE, Jamal vs Long Island (11/16/11) 7 Lamb, Doron vs KENTUCKY (11/19/11) 8 10 (7-7) 1000 (7-5) NORIEGA, Shaun vs SOUTH FLORIDA (11/20/11) 1000 (5-5) NORIEGA, Shaun vs SOUTH FLORIDA (11/20/11) 1000 (4-4) MARTIN, Gerell vs Long Island (11/16/11) 1000 (4-4) Yolonzo Moore II vs Hartford (11/12/11) 8 Jones, Terrence vs KENTUCKY (11/19/11) 9 Jones, Terrence vs KENTUCKY (11/19/11) 10 FITZPATRICK, Toarlyn vs SOUTH FLORIDA
3-Pt FG Pct (min 2 made) 1.000 (3-3) Teague, Marquis vs KENTUCKY (11/19/11) 1.000 (3-3) MARTIN, Gerell vs Long Island (11/16/11) Free Throws Made 7 Lamb, Doron vs KENTUCKY (11/19/11) 7 OLASEWERE, Jamal vs Long Island (11/16/11) Free Throw Att. 10 OLASEWERE, Jamal vs Long Island (11/16/11) 7 Lamb, Doron vs KENTUCKY (11/19/11) FT Pct (min 3 made) 1.000 (7-7) 1.000 (6-6) PERRY, Kendrick vs Youngstown State (11/23/11) 1.000 (6-6) PERRY, Kendrick vs Youngstown State (11/20/11) 1.000 (4-4) MARTIN, Gerell vs Long Island (11/16/11) 1.000 (4-4) Yolonzo Moore II vs Hartford (11/12/11) Rebounds 10 FITZPATRICK, Toarlyn vs SOUTH FLORIDA (11/20/11) 1 9 Jones, Terrence vs KENTUCKY (11/19/11) Assists 5 PRICE, R.J. vs RADFORD (11/14/11) Steals 3 EARGLE, Damian vs Youngstown State (11/23/11) 2 RASH, Blake vs SOUTH FLORIDA (11/20/11) 2 RUDD Jr., Victor vs SOUTH FLORIDA (11/20/11)
1.000 (3-3) MARTIN, Gerell vs Long Island (11/16/11) Free Throws Made 7 Lamb, Doron vs KENTUCKY (11/19/11) 7 OLASEWERE, Jamal vs Long Island (11/16/11) Free Throw Att. 10 OLASEWERE, Jamal vs Long Island (11/16/11) 7 Lamb, Doron vs KENTUCKY (11/19/11) T 7 Lamb, Doron vs KENTUCKY (11/19/11) T 8 1.000 (7-7) Lamb, Doron vs KENTUCKY (11/19/11) 9 1.000 (6-6) PERRY, Kendrick vs Youngstown State (11/23/11) 10 (6-6) PERRY, Kendrick vs Youngstown State (11/20/11) 1.000 10 (5-5) NORIEGA, Shaun vs SOUTH FLORIDA (11/20/11) 1.000 10 (4-4) Yolonzo Moore II vs Hartford (11/12/11) 1.000 10 FITZPATRICK, Toarlyn vs SOUTH FLORIDA (11/20/11) 9 Jones, Terrence vs KENTUCKY (11/19/11) Assists 5 Jones, Terrence vs KENTUCKY (11/19/11) 1.000 5 10 FITZPATRICK, Toarlyn vs Youngstown State (11/23/11) 2 BROOKS, DuShawn vs Youngstown State (11/23/11) 11 5 PRICE, R.J. vs RADFORD (11/14/11)
Free Throws Made 7 Lamb, Doron vs KENTUCKY (11/19/11) 7 OLASEWERE, Jamal vs Long Island (11/16/11) Free Throw Att. 10 OLASEWERE, Jamal vs Long Island (11/16/11) 7 Lamb, Doron vs KENTUCKY (11/19/11) 7 Lamb, Doron vs KENTUCKY (11/19/11) FT Pct (min 3 made) 1.000 (7-7) 1.000 (6-6) PERRY, Kendrick vs Youngstown State (11/23/11) 1.000 (5-5) NORIEGA, Shaun vs SOUTH FLORIDA (11/20/11) 1.000 (4-4) MARTIN, Gerell vs Long Island (11/16/11) 1.000 (4-4) Yolonzo Moore II vs Hartford (11/12/11) Rebounds 10 FITZPATRICK, Toarlyn vs SOUTH FLORIDA (11/20/11) 9 Jones, Terrence vs KENTUCKY (11/19/11) Assists 5 Jones, Terrence vs KENTUCKY (11/19/11) Steals 3 EARGLE, Damian vs Youngstown State (11/23/11) 2 BROOKS, DuShawn vs Youngstown State (11/23/11) 2 RUDD Jr., Victor vs SOUTH FLORIDA (11/20/11)
7 OLASEWERE, Jamal vs Long Island (11/16/11) Free Throw Att. 10 OLASEWERE, Jamal vs Long Island (11/16/11) 7 Lamb, Doron vs KENTUCKY (11/19/11) FT Pct (min 3 made) 1.000 (7-7) 1 Lamb, Doron vs KENTUCKY (11/19/11) 1 0.000 (7-7) 1 Lamb, Doron vs KENTUCKY (11/19/11) 1 1.000 (6-6) 1 0.000 (5-5) NORIEGA, Shaun vs SOUTH FLORIDA (11/20/11) 1.000 1 0.000 (4-4) MARTIN, Gerell vs Long Island (11/16/11) 1.000 1 0.000 (4-4) Yolonzo Moore II vs Hartford (11/12/11) 1.1000 Rebounds 10 FITZPATRICK, Toarlyn vs SOUTH FLORIDA (11/20/11) Assists 5 Jones, Terrence vs KENTUCKY (11/19/11) Assists 5 Jones, Terrence vs KENTUCKY (11/19/11) Steals 3 EARGLE, Damian vs Youngstown State (11/23/11) 2 BROOKS, DuShawn vs Youngstown State (11/23/11) 2 NASH, Blake vs SOUTH FLORIDA (11/20/11) 2
Free Throw Att. 10 OLASEWERE, Jamal vs Long Island (11/16/11) 7 Lamb, Doron vs KENTUCKY (11/19/11) FT Pct (min 3 made) 1.000 (7-7) Lamb, Doron vs KENTUCKY (11/19/11) 1.000 (6-6) PERRY, Kendrick vs Youngstown State (11/23/11) 1.000 (5-5) NORIEGA, Shaun vs SOUTH FLORIDA (11/20/11) 1.000 (4-4) MARTIN, Gerell vs Long Island (11/16/11) 1.000 (4-4) Yolonzo Moore II vs Hartford (11/12/11) Rebounds 10 FITZPATRICK, Toarlyn vs SOUTH FLORIDA (11/20/11) Assists 5 Jones, Terrence vs KENTUCKY (11/19/11) Assists 5 Jones, Terrence vs KENTUCKY (11/19/11) Steals 3 EARGLE, Damian vs Youngstown State (11/23/11) 2 BROOKS, DuShawn vs Youngstown State (11/23/11) 2 NASH, Blake vs SOUTH FLORIDA (11/20/11) 2 RUDD Jr., Victor vs SOUTH FLORIDA (11/20/11)
7 Lamb, Doron vs KENTUCKY (11/19/11) FT Pct (min 3 made) 1.000 (7-7) Lamb, Doron vs KENTUCKY (11/19/11) 1.000 (6-6) PERRY, Kendrick vs Youngstown State (11/23/11) 1.000 (5-5) NORIEGA, Shaun vs SOUTH FLORIDA (11/20/11) 1.000 (4-4) MARTIN, Gerell vs Long Island (11/16/11) 1.000 (4-4) Yolonzo Moore II vs Hartford (11/12/11) Rebounds 10 FITZPATRICK, Toarlyn vs SOUTH FLORIDA (11/20/11) 9 Jones, Terrence vs KENTUCKY (11/19/11) Assists 5 Jones, Terrence vs KENTUCKY (11/19/11) Steals 3 EARGLE, Damian vs Youngstown State (11/23/11) 2 BROOKS, DuShawn vs Youngstown State (11/23/11) 2 RUDD Jr., Victor vs SOUTH FLORIDA (11/20/11)
FT Pct (min 3 made) 1.000 (7-7) Lamb, Doron vs KENTUCKY (11/19/11) 1.000 (6-6) PERRY, Kendrick vs Youngstown State (11/23/11) 1.000 (5-5) NORIEGA, Shaun vs SOUTH FLORIDA (11/20/11) 1.000 (4-4) MARTIN, Gerell vs Long Island (11/16/11) 1.000 (4-4) Yolonzo Moore II vs Hartford (11/12/11) Rebounds 10 FITZPATRICK, Toarlyn vs SOUTH FLORIDA (11/20/11) 9 Jones, Terrence vs KENTUCKY (11/19/11) Assists 5 Jones, Terrence vs KENTUCKY (11/19/11) Steals 3 EARGLE, Damian vs Youngstown State (11/23/11) 2 BROOKS, DuShawn vs Youngstown State (11/23/11) 2 RUDD Jr., Victor vs SOUTH FLORIDA (11/20/11)
1.000(6-6)PERRY, Kendrick vs Youngstown State (11/23/11)1.000(5-5)NORIEGA, Shaun vs SOUTH FLORIDA (11/20/11)1.000(4-4)MARTIN, Gerell vs Long Island (11/16/11)1.000(4-4)Yolonzo Moore II vs Hartford (11/12/11)Rebounds10FITZPATRICK, Toarlyn vs SOUTH FLORIDA (11/20/11)9Jones, Terrence vs KENTUCKY (11/19/11)Assists5Jones, Terrence vs KENTUCKY (11/19/11)Steals3EARGLE, Damian vs Youngstown State (11/23/11)2BROOKS, DuShawn vs Youngstown State (11/23/11)2RUDD Jr., Victor vs SOUTH FLORIDA (11/20/11)
1.000(5-5)NORIEGA, Shaun vs SOUTH FLORIDA (11/20/11)1.000(4-4)MARTIN, Gerell vs Long Island (11/16/11)1.000(4-4)Yolonzo Moore II vs Hartford (11/12/11)Rebounds10FITZPATRICK, Toarlyn vs SOUTH FLORIDA (11/20/11)9Jones, Terrence vs KENTUCKY (11/19/11)Assists5Jones, Terrence vs KENTUCKY (11/19/11)Steals3EARGLE, Damian vs Youngstown State (11/23/11)2BROOKS, DuShawn vs Youngstown State (11/23/11)2NASH, Blake vs SOUTH FLORIDA (11/20/11)2RUDD Jr., Victor vs SOUTH FLORIDA (11/20/11)
1.000(4-4)MARTIN, Gerell vs Long Island (11/16/11)1.000(4-4)Yolonzo Moore II vs Hartford (11/12/11)Rebounds10FITZPATRICK, Toarlyn vs SOUTH FLORIDA (11/20/11)9Jones, Terrence vs KENTUCKY (11/19/11)Assists5Jones, Terrence vs KENTUCKY (11/19/11)5PRICE, R.J. vs RADFORD (11/14/11)Steals32BROOKS, DuShawn vs Youngstown State (11/23/11)2NASH, Blake vs SOUTH FLORIDA (11/20/11)2RUDD Jr., Victor vs SOUTH FLORIDA (11/20/11)
1.000(4-4)Yolonzo Moore II vs Hartford (11/12/11)Rebounds10FITZPATRICK, Toarlyn vs SOUTH FLORIDA (11/20/11)9Jones, Terrence vs KENTUCKY (11/19/11)Assists5Jones, Terrence vs KENTUCKY (11/19/11)5PRICE, R.J. vs RADFORD (11/14/11)Steals3EARGLE, Damian vs Youngstown State (11/23/11)2BROOKS, DuShawn vs Youngstown State (11/23/11)2NASH, Blake vs SOUTH FLORIDA (11/20/11)2RUDD Jr., Victor vs SOUTH FLORIDA (11/20/11)
Rebounds10FITZPATRICK, Toarlyn vs SOUTH FLORIDA (11/20/11)9Jones, Terrence vs KENTUCKY (11/19/11)Assists55Jones, Terrence vs KENTUCKY (11/19/11)5PRICE, R.J. vs RADFORD (11/14/11)Steals32BROOKS, DuShawn vs Youngstown State (11/23/11)2NASH, Blake vs SOUTH FLORIDA (11/20/11)2RUDD Jr., Victor vs SOUTH FLORIDA (11/20/11)
9Jones, Terrence vs KENTUCKY (11/19/11)Assists55Jones, Terrence vs KENTUCKY (11/19/11)5PRICE, R.J. vs RADFORD (11/14/11)Steals32BROOKS, DuShawn vs Youngstown State (11/23/11)2NASH, Blake vs SOUTH FLORIDA (11/20/11)2RUDD Jr., Victor vs SOUTH FLORIDA (11/20/11)
Assists5Jones, Terrence vs KENTUCKY (11/19/11)5PRICE, R.J. vs RADFORD (11/14/11)Steals32BROOKS, DuShawn vs Youngstown State (11/23/11)2NASH, Blake vs SOUTH FLORIDA (11/20/11)2RUDD Jr., Victor vs SOUTH FLORIDA (11/20/11)
5PRICE, R.J. vs RADFORD (11/14/11)Steals32EARGLE, Damian vs Youngstown State (11/23/11)2BROOKS, DuShawn vs Youngstown State (11/23/11)2NASH, Blake vs SOUTH FLORIDA (11/20/11)2RUDD Jr., Victor vs SOUTH FLORIDA (11/20/11)
Steals3EARGLE, Damian vs Youngstown State (11/23/11)2BROOKS, DuShawn vs Youngstown State (11/23/11)2NASH, Blake vs SOUTH FLORIDA (11/20/11)2RUDD Jr., Victor vs SOUTH FLORIDA (11/20/11)
2BROOKS, DuShawn vs Youngstown State (11/23/11)2NASH, Blake vs SOUTH FLORIDA (11/20/11)2RUDD Jr., Victor vs SOUTH FLORIDA (11/20/11)
2NASH, Blake vs SOUTH FLORIDA (11/20/11)2RUDD Jr., Victor vs SOUTH FLORIDA (11/20/11)
2 RUDD Jr., Victor vs SOUTH FLORIDA (11/20/11)
2 Kidd-Gilchrist M vs KENTUCKY (11/19/11)
2 OLASEWERE, Jamal vs Long Island (11/16/11)
2 SMITH, Chance vs RADFORD (11/14/11)
2 Corban Wroe vs Hartford (11/12/11)
Blocked Shots 4 Mark Nwakamma vs Hartford (11/12/11)
3 Davis, Anthony vs KENTUCKY (11/19/11)
Turnovers 5 Yolonzo Moore II vs Hartford (11/12/11)
5 Andres Torres vs Hartford (11/12/11)
Fouls 5 EARGLE, Damian vs Youngstown State (11/23/11)
4 BROOKS, DuShawn vs Youngstown State (11/23/11)
4 ALLEN, Blake vs Youngstown State (11/23/11)
4 ANDERSON Jr, Ron vs SOUTH FLORIDA (11/20/11)
4 ROBERTSON, Hugh vs SOUTH FLORIDA (11/20/11)
4 RUDD Jr., Victor vs SOUTH FLORIDA (11/20/11)
4 FITZPATRICK, Toarlyn vs SOUTH FLORIDA (11/20/11)
4 OLASEWERE, Jamal vs Long Island (11/16/11)
4 ONYECHI, Kenny vs Long Island (11/16/11)
4 EDWARDS, Johnathan vs RADFORD (11/14/11) 4 SMITH, Chance vs RADFORD (11/14/11)

4	Andres Torres vs Hartford (11/12/11)
4	Clayton Brothers vs Hartford (11/12/11)