MITHIS

INDIANA

January 9, 2018 | 6:30 p.m. ET Bloomington, Ind.

Simon Skjodt Assembly Hall (17,222)

SCHEDULE / RESULTS

TV Time/Result Date Opponent

NOVEMBER

10 Fri. CAMPBELL (BTN+) W, 86-75 12 Sun. FAIRLEIGH DICKINSON (BTN+)W, 81-57

LEGENDS CLASSIC UNIVERSITY PARK REGIONAL

15 Wed. MONTANA (BTN) W, 70-57

17 Fri. COLUMBIA (BTN+) W, 79-65

LEGENDS CLASSIC BARCLAYS CENTER - BROOKLYN, N.Y.

20 Mon. vs. Pittsburgh (ESPN3) W, 85-54 21 Tues. vs. #16/#19 Texas A&M (ESPN2) L, 87-98

LEGENDS CLASSIC UNIVERSITY PARK REGIONAL

24 Fri. ORAL ROBERTS (BTN+) W, 86-48

B1G/ACC CHALLENGE

29 Wed. at N.C. State (ESPNU) L, 78-85

DECEMBER

2	Sat.	at Iowa * (BTN)	W, 77-73
4	Mon.	WISCONSIN * (ESPN2)	L, 63-64
9	Sat.	GEORGE WASHINGTON (B	TN)W, 74-54
17	Sun.	at George Mason (Stadium)	W, 72-54
19	Tues.	BINGHAMTON (BTN+)	W, 80-65
22	Fri.	RIDER (BTN)	L, 70-71
30	Sat.	COPPIN STATE (BTN+)	W, 88-43

ΙΔΝΙΙΔΕΥ

JAI	NUARI		
2	Tues.	at Maryland * (BTN)	L, 69-75
5	Fri.	NORTHWESTERN * (FS1)	W, 78-63
9	Tues.	at Indiana * (BTN)	6:30 p.m.
12	Fri.	NEBRASKA * (BTN)	7 p.m.
15	Mon.	MINNESOTA * (BTN)	7 p.m.
20	Sat.	at Northwestern * (BTN)	2 p.m.
25	Thur.	at Ohio State * (BTN)	8 p.m.
27	Sat.	RUTGERS * (BTN)	4 p.m.
31	Wed.	at Michigan State * (BTN)	6:30 p.m.

FEBRUARY

3	Sat.	IOWA * (BTN)	6 or 8 p.m.
7	Wed.	MARYLAND * (BTN)	6:30 p.m.
11	Sun.	at Illinois * (BTN)	7 p.m.
15	Thur.	OHIO STATE * (BTN)	8 p.m.
18	Sun.	at Purdue * (BTN)	8 p.m.
21	Wed.	MICHIGAN * (BTN)	7 p.m.
25	Sun.	at Nebraska * (BTN)	5:15 p.m.

BIG TEN TOURNAMENT

Wed -Sun Madison Square Garden BTN/CBS Feb. 28-March 4 (New York, N.Y.)

All Times Eastern | HOME GAMES in BOLD CAPS |

* - Big Ten game

Associated Press rankings listed above.

GAMEDAY MATCHUP

INDIANA HOOSIERS

RECORD: 9-7, 2-2 Big Ten

Coach: Archie Miller (First year at Indiana) 2017-18 Leading Scorer

#13 Juwan Morgan, Fr., F - 15.7 ppg 2017-18 Leading Rebounder:

#13 Juwan Morgan, Fr., F - 7.3 ppg 2017-18 Assists Leader:

#2 Josh Newkirk, Sr., G - 3.0 apg

PENN STATE NITTANY LIONS **RECORD: 12-5, 2-2 Big Ten**

Coach: Patrick Chambers (7th year at Penn State)

Starters Returning/Lost: 5/0 2017-18 Leading Scorer: #10 Tony Carr, So., G - 18.3 ppg 2017-18 Leading Rebounder: #24 Mike Watkins, RSo. F - 9.5 rpg

2017-18 Assists Leader:

#10 Tony Carr, So., G - 4.8 apg

	PROBABLE STARTERS								
#	NAME	POS.	ELG.	PTS	REB	STAT	NOTES		
11	Lamar Stevens	F	So.	15.1	6.7	2nd ppg/rpg	30 pts vs. NU broke BJC MBB record w/14 FG		
24	Mike Watkins	F	R-So.	13.0	9.5	55 blks	14th car dbl-dbl 18pts/tied car-best 17 reb vs. NU		
10	Tony Carr	G	So.	18.3	4.6	ppg 3rd in B1G	40 career games with 10+ pts / 5.8 apg in B1G		
23	Josh Reaves	G	Jr.	10.8	4.6	B1G steals leader	Nationally ranked for steals & A:T ratio (11th-3.47)		
33	Shep Garner	G	Sr.	10.2	1.9	263 career 3s	49.1 3FG pct in month of December (26-53)		

STAT COMPARISON

PS	STAT	IU
77.8	Scoring Average	74.8
64.8	Opponent Scoring Average	72.3
46.9	Field-Goal Percentage	46.4
40.8	Opponent Field-Goal Percentage	43.8
7.2	3-Pointers Per Game	6.0
37.8	3-Point Field Goal Percentage	31.2
34.6	Opponent 3-Point Field Goal %	38.4
69.3	Free Throw Percentage	67.2
37.9	Rebounds Per Game	37.6
32.1	Opponent Rebounds Per Game	33.9
15.2	Assists Per Game	14.0
13.4	Turnovers Per Game	12.9
9.0	Steals Per Game	6.3
6.2	Blocks Per Game	5.1

SERIES RECORD

The last six meetings between Penn State and Indiana have been decided by an average of four points with the largest margin of eight occurring in the triple overtime contest at Bloomington, Ind., on February 1, 2017.

This is the only regular-season meeting between these two teams this year.

Here are the details of the series:

Overall series: Indiana leads 37-11 at Bloomington: Indiana leads 19-3 at neutral sites: Indiana leads 3-2 Big Ten games: Indiana leads leads 35-11

The list of the meetings in the last 10 seasons is on page 3 of these notes. The full list of all games in the series is on page 183 of the Penn State media guide.

NITTANY LIONS' RECORD

2017-18	Overall	Н	Α	N	OT
Overall	12-5	. 9-2	2-2	1-1	0-0
January	1-1	. 1-0	0-1	0-0	0-0
December	5-2	. 3-2	2-0	0-0	0-0
November	6-2	. 5-0	0-1	1-1	0-0

STREAK	S:
Overall	Last Win: 1-5 vs. Northwestern (78-63)
W1	Last Loss: 1-2 at Maryland (69-75)
Home	Last Win: 1-5 vs. Northwestern (78-63)
W2	Last Loss: 12-22-17 vs. Rider (70-71)
Away	Last Win: 12-17-17 at George Mason (72-54)
L1	Last Loss: 1-2 at Maryland (69-75)
Neutral	Last Win: 11-20-17 vs. Pittsburgh (85-54)
L1	Last Loss: 11-21-17 vs. #16 Texas A&M (87-98)
B1G	Last Win: 1-5 vs. Northwestern (78-63)
W1	Last Loss: 1-2 at Maryland (69-75)

DETAILS

WATCH: BTN & BTN2Go

Dave Revsine (pxp) & Stephen Bardo (analyst)

LISTEN: Steve Jones (pxp) & Dick Jerardi (analyst)

Online at GoPSUsports.com/lionvision

OPENING TIP

In the 20 meetings between Penn State and Indiana in the last 10 seasons, the Nittany Lions are 9-1 when only allowing the Hoosiers 71 points or less. Indiana is 10-0 when the Hoosiers score 72 points or more.

QUICK HITS

• The latest kenpom.com rankings (1/8) place Penn State 41st overall with a No. 16 rating for adjusted defense.





2017-18 ROSTER & TEAM INFORMATION

#	NAME	POS.	ELG.	HT.	WT.	HOMETOWN	HIGH SCHOOL / LAST SCHOOL
1	Deivis Zemgulis	F	Jr.	6-6	220	Kaunas, Lithuania	St. Mary Ryken (Md.)
3	Satchel Pierce	F	Jr.	7-0	255	Baberton, Ohio	The Kiski School (Pa.)/Virginia Tech
4	Nazeer Bostick	G	So.	6-4	203	Philadelphia, Pa.	Roman Catholic
5	Jamari Wheeler	G	Fr.	6-1	170	Live Oak, Fla.	Rock School
10	Tony Carr	G	So.	6-5	204	Philadelphia, Pa.	Roman Catholic
11	Lamar Stevens	F	So.	6-8	226	North Wales, Pa.	Roman Catholic
20	Taylor Nussbaum	G	Fr.	6-2	175	South Salem, N.Y.	Cheshire Academy (Conn.)
21	John Harrar	F	Fr.	6-9	243	Wallingford, Pa.	Strath Haven
22	Grant Hazle	F	So.	6-5	192	Kingwood, Texas	Westbury Christian School
23	Josh Reaves	G	Jr.	6-4	210	Fairfax, Va.	Oak Hill Academy (Va.)
24	Mike Watkins	F	R-So.	6-9	254	Philadelphia, Pa.	Phelps School
33	Shep Garner	G	Sr.	6-2	196	Chester, Pa.	Roman Catholic
35	Trent Buttrick	F	Fr.	6-8	234	Bloomsburg, Pa.	Community School of Naples (Fla.)
44	Julian Moore	F	Gr.	6-10	248	Philadelphia, Pa.	Germantown Academy

COACHING STAFF

Head Coach: Patrick Chambers (Philadelphia '94) Associate Head Coach: Keith Urgo (Fairfield '02) Assistant Coach: Dwayne Anderson (Villanova '09) Assistant Coach: Jim Ferry (Keene State '90)

Director of Basketball Operations: Ross Condon (Villanova '07) Director of Player Development: David Caporaletti (Philadelphia '93) Director of On-Campus Recruiting: Nicholas Colella (Penn State '13)

Athletic Trainer: Jonathan Salazer (Penn State '93) Strength Coach: Greg Miskinis (Penn State '08)

PRONUNCIATIONS

BUTTRICK BUTT-rick

HARRAR Final R is silent, HERR-ah Deivis ZEMGULIS Davis Zem-Goo-Liss

Kaunas CO-nuss

VIRGINIA (1) Josh Reaves LITHUANIA (1) Davis Zemgulis

THE 2017-18 NITTANY LIONS:

	IHE ZU	I <i>I-</i> Iŏ NIIIAN	Y LIUI	N2:	
► BY STATE/COUNTRY	▶ BY ELIGIBILITY	▶ BY HEIGHT		▶ BY MAJOR	
PENNSYLVANIA (8)	GRADUATE (1)	Satchel Pierce	7-0	Nazeer Bostick:	Undergraduate Studies
Nazeer Bostick	Julian Moore	Julian Moore	6-10	Trent Buttrick:	Undergraduate Studies
Trent Buttrick	SENIORS (1)	John Harrar	6-9	Tony Carr:	Recreation, Park,
Tony Carr	Shep Garner	Mike Watkins	6-9		& Tourism Management
Shep Garner	JUNIORS (3)	Trent Buttrick	6-8	Shep Garner:	English
John Harrar	Satchel Pierce	Lamar Stevens	6-8	John Harrar:	Undergraduate Studies
Julian Moore	Josh Reaves	Davis Zemgulis	6-6	Grant Hazle:	Biology
Lamar Stevens	Davis Zemgulis	Tony Carr	6-5	Julian Moore (gra	aduate): Information
Mike Watkins	SOPHOMORES (5)	Grant Hazle	6-5		Systems Technology
ELODIDA (4)	Nazeer Bostick	Josh Reaves	6-4	Taylor Nussbaun	n: Undergraduate Studies
FLORIDA (1)	Tony Carr	Nazeer Bostick	6-4	Satchel Pierce:	
Jamari Wheeler	Grant Hazle Lamar Stevens	Shep Garner	6-2	Josh Reaves:	Criminology
NEW YORK (1)	Mike Watkins	Taylor Nussbau	m	Lamar Stevens:	BusinessManagement
Taylor Nussbaum				Mike Watkins	Criminology
	FRESHMEN (4) Trent Buttrick		6-2	Jamari Wheeler	Undergraduate Studies
OHIO (1)	John Harrar	Jamari Wheeler	6-1	Davis Zemgulis:	Food Science
Satchel Pierce	Taylor Nussbaum				
TEXAS (1)	Jamari Wheeler				
Grant Hazle					
OTATIC TIGETO					

► THE UNIVERSITY	
Name The P	ennsylvania State University
Location	University Park, Pa. 16802
Founded 4'	1855_ 1,359 undergraduate, 47,261
Linomion	(UP overall)
Nickname	Nittany Lions
Colors	Blue & White
Conference Division	Big Ten Conference NCAA Division I
Home Court (capacity):	Bryce Jordan Center
	(15,261)
President	Dr. Eric J. Barron
Athletic Director Deputy Athletic Director	Sandy Barbour /COO Phil Esten
Sport Administrator	Lynn Holleran
Ticket Office Phone	1-800-NITTANY
► BASKETBALL HISTORY	
First Year of Basketball:	1897
No. of Seasons	121 (122nd)
All-Time Record	1,448 - 1,160
Record In BJC	220-135 (22nd Season)
NIT Years (Record) 1	Record) 9 (9-11); Last: 2011 0 (22-9); Last: 2009 Champs
CBI Years (Record)	1 (1-1); Last: 2014
> COACHING CTAFF	
► COACHING STAFF Head Coach	Patrick Chambers
Alma Mater	Philadelphia Univ. '94
Overall Record (yrs)	141-142 (8)
Record at Penn State	
Basketball Office Contact	814-865-5494 814-863-3163 (SID)
Assistant Coach Assistant Coach Director of Operations Director of Player Devel	
Director of On-Campus Athletic Trainer Strength & Conditioning	Caporaletti (Philadelphia '93) Recruiting Nicholas Colella Jon Salazer Coach Greg Miskinis
▶ 2017-18 TEAM	
Letterwinners Returning	y/Lost 9 / 4
Starters Returning/Lost	
Newcomers	5*
*includes Satchel F cor	Pierce who sat out 2016-17 to nply with NCAA transfer rules
	15-18 (H: 9-7; A: 3-7; N: 3-4)
2017 Big Ten Finish	6-12, t-12th
2017 Big Ten Tourname	nt 1-1, Second Round W, Nebraska, 76-67 (ot) L, Michigan State, 51-78
Associate Director Strat	•
1400 0 1 1	Rose Pietrzak Carter
	rose@psu.edu
	14-863-3163 / 814-441-8438
	StateMBB & @GoPSURose
Assistant Director Strate	
MBB Secondary Contac E-Mail	
Cell	jocelyn@psu.edu 814-876-2710
Strategic Communicatio	
Bryce Jordan Center Pre-	

GoPSUsports.com

Website

- Sophomore forward Lamar Stevens became the 45th Nittany Lion to register 30 points in a game with 30 vs. Northwestern (1/5). From North Wales, Pennsylvania, Stevens now has scored 20 or more points in 11 career games and has 36 games with at least 10 points.
- In going 14-19 from the field vs. the Wildcats, Stevens set the Bryce Jordan Center MBB record for field goals in a single game.
- Redshirt sophomore Mike Watkins had a doubly good week last week with back-toback double-doubles vs. Northwestern and at Maryland. Watkins was the leading scorer vs. the Terps with 17 points and pulled down career-best mark with 17 rebounds. He tied that mark with 17 rebounds against the Wildcats and added 18 points in that win.

SERIES VS. INDIANA

Overall series: Indiana leads 37-11 at Bloomington: Indiana leads 19-3 at neutral sites: Indiana leads 3-2 Big Ten games: Indiana leads leads 35-11

Meetings over last 10 seasons:

		PS	IU	
Date	Location	Pts	Pts	Result
1/2/2008	A	79	68	W
1/20/2008	Α	65	81	L
3/9/2008	Н	68	64	W-OT
1/17/2009	Α	65	55	W
2/28/2009	Н	61	58	W
3/12/2009	N	66	51	W-B10
1/21/2010	Н	61	67	L
12/27/2010	Α	69	60	W
3/10/2011	N	61	55	W-B10
1/8/2012	Н	82	88	L
1/22/2012	Α	54	73	L
3/8/2012	N	58	75	L-B10
1/7/2013	Н	51	75	L
1/23/2013	Α	49	72	L
1/11/2014	Н	76	79	L
2/12/2014	Α	66	65	W
1/13/2015	Α	73	76	L
2/6/2016	Н	68	63	W
1/18/2017	Н	75	78	L
2/1/2017	Α	102	110	L-3OT

B1G OPPONENTS

	All B1G Games	B10 Tourney	Overall
Illinois	13-28	0-3	16-28
Indiana	11-35	2-2	11-37
Iowa	15-27	1-1	16-29
Maryland	1-4		9-13
Michigan	11-33	2-1	12-34
Michigan St.	8-33	2-1	8-37
Minnesota	14-31	0-3	14-33
Nebraska	6-6	2-0	8-7
Northwestern	30-17	1-2	30-18
Ohio State	13-34	1-4	15-37
Purdue	11-34	0-2	12-35
Rutgers	3-2		40-31
Wisconsin	10-36	1-1	10-36
	146-320	12-20	201-375

- Penn State continues to rank as the Big Ten's top team in steals, now with 154 and 18 more than the league's second-place team, Illinois (136), through 17 games.
- Junior guard Josh Reaves, who averages 2.47 steals per game, good for 15th in the national rankings, has 134 career steals. The Fairfax, Va., native has been the team's steals leader in 36 games and needs two more steals to tie for the No. 10 spot on Penn State's all-time list.

Senior guard Shep Garner is also positioned to enter the Nittany Lions' all-time steals chart with 132 career steals. He has led the Nittany Lions in that category in 33 games in his career.

DOUBLE-DIGITS IN DECEMBER

Penn State has reached double-digit wins by the calendar year end for the third time under coach Patrick Chambers and only the fourth time since 1997-98.

Season	Wins By 12/31
2017-18	11
2015-16	10
2014-15	12
2008-09	12

MARGINS OF EXCELLENCE

In the Patrick Chambers era, steady progress has been made in increasing the Nittany Lions' scoring and rebounding averages. In the most recent NCAA statistical rankings, Penn State is ranked 45th for scoring margin at +12.9. Its highest ranking was 35th at +14.2 scoring margin.

On the rebounding side, the Nittany Lions are ranked 78th with a +4.8 margin.

THREES HIGHER

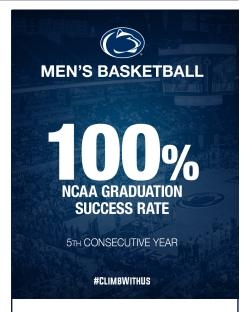
The Nittany Lions had their highest three-point field goal total in the Patrick Chambers' era with 14 against Coppin State, one shy of the program-record 15 (Hartford, 2008; Purdue 2001).

When Penn State had 12 three-pointers at Iowa (12/2/17), it was the highest total for the Nittany Lions in a Big Ten game since connecting on 14 vs. Northwestern in the BJC during the 2004-2005 season. It also matched the high mark for threes in a conference road game, previously recorded at Northwestern on February 8, 1998.

Since the 2011-12 season, Penn State has had 32 games with nine or more three-point field goals and since 2015-16 has registered 13 games with 10 or more three-point field goals.

Here's a look at the Nittany Lions' highest singlegame totals since 2011-12:

1. 14	vs. Coppin State	12/30/17
2. 13	vs. St. John's	12/18/16
3. 12	at Iowa	12/2/17
4. 11	Indiana (3ot)	2/1/17
11	Colgate	11/23/16
11	Nebraska	2/25/16
11	Youngstown State	11/23/11
8. 10	12x, last vs. Binghamton	12/19/17
20. 9	13x, last at Maryland	1/2/18




MBB LEADS BIG TEN; POSTS FIFTH-STRAIGHT YEAR WITH 100% GSR

Penn State student-athletes continue to graduate well above their peers nation-wide, delivering a record-tying academic performance, according to data announced by the National Collegiate Athletic Association (NCAA).

The NCAA's annual graduation rates study of institutions across the nation revealed Penn State student-athletes at the University Park campus earned a Graduation Success Rate (GSR) of 90 percent to tie the school's all-time record, previously set in the 2010 NCAA report. Nittany Lion students posted a 90 percent graduation rate compared to the 86 percent average for all Division I institutions for students entering from 2007-08 through the 2010-11 academic year.

The NCAA data revealed student-athletes from nine Penn State squads, including men's basketball, earned a Graduation Success Rate of 100 percent, an increase of two from last year's seven teams and up four from the 2015 total of five squads.

The men's basketball team had a perfect 100 percent GSR score for the fifth consecutive year and its graduation figure was 22 points higher than the Division I average (100 to 78 percent).



CHEWBACCA... THE NITTANY LION

When Nittany Lion basketball student-athlete Joonas Suotamo included in his profile information that his dream job would be "any part of the movie industry," he probably would have not believed he'd be playing one of the most recognizable roles of all time. When looking to cast for Chewbacca, Disney contacted the Finnish basketball team and found the perfect fit in Suotamo. The former forward is in two franchise movies, including the current No. 1 movie in the world, "Star Wars: The Last Jedi," which opened in December 2017, and "Solo: A Star Wars Story" opening May of 2018.

Check out this USA Today article to learn five things about Joonas Suotamo: <u>gopsu.info/USAToday5ThingsAboutJoonas</u>. The 2008 Penn State film studies graduate was also featured in this <u>Pittsburgh Post-Gazette</u> article <u>gopsu.info/PPG walkingcarpet</u>.

FIRST THINGS FIRST

Penn State became the first Big Ten team to record a win in the 2017-18 season with a late afternoon tipoff time vs. Campbell.

With the Big Ten season-opening win at lowa, Penn State had its first 1-0 start in conference play since the 2010-11 season.

SEVEN OPPONENTS UNDER 60

Coppin State became the seventh team in 2017-18 to be held to fewer than 60 points by the defensive-minded Nittany Lions.

On two occasions this season, Penn State kept back-to-back opponents from scoring more than 60 points as it allowed George Washington and George Mason only 54 points each. In November, the Nittany Lions held Fairleigh Dickinson and Montana to 57 points. Coppin State (43) and Oral Roberts (48) were both kept below 50 points.

Penn State is 10-1 in 2017-18 and was 11-0 in 2016-17 when keeping its opponents below 70 points. All six Big Ten wins in 2016-17 came when opponents were kept at or below 70 with two teams held under 60 points.

AND UNDER 40

The Nittany Lions were 9-1 in 2016-17 when holding opponents under 40 percent shooting from the field. The lone loss was to then-No. 14 Purdue, who shot 39.7 percent Feb. 21 in the BJC.

With a 8-0 mark so far in 2017-18 when Penn State holds an opponent under 40 percent from the field, the Nittany Lions are 63-18 under head coach Patrick Chambers.

PLAYER A	CCC	MDI	ICHI	VEV.	TC
Scoring 10+	14-15	15-16	.13F11 16-17	17-18	Car
Shep Garner	15	23	21	9	68
Tony Carr			26*	14	40
Lamar Stevens			21	14	35
Mike Watkins		6	16	12	28 22
Josh Reaves Julian Moore	1	6 3	6 1	10	
Satchel Pierce				1	5 3
Nazeer Bostick		•••••		3	3
Jamari Wheeler				1	1
Deivis Zemgulis		1			1
Rebounds 10+	14-15	15-16	16-17	17-18	Car
Mike Watkins			9	7	16
Tony Carr Lamar Stevens			2	2	2
Josh Reaves		1		1	2 2 2
Julian Moore		1			1
DOUBLE-DOUBLE	S 10	6-17	17-18	Ca	ır
Mike Watkins		8*	6	14	1
Tony Carr		2		2 2	
Lamar Stevens			2	2	
Points 20+	14-15	15-16	16-17	17-18	Car
Shep Garner		11	5 7	1	17
Tony Carr Lamar Stevens			5	5 5	12 10
Josh Reaves			2	3	2
Mike Watkins			1	1	2
Points 30+	14-15	15-16	16-17	17-18	Car
Tony Carr	14 10	10 10		2	2
Lamar Stevens				1	1
Shep Garner		1			1
LE	ED TI	EAM	IN		
SCORING	14-15	15-16	16-17	17-18	Car
Shep Garner	1	11	7	2	21
Tony Carr			8	7	15
Lamar Stevens Mike Watkins			8 4	5 2	13 6
Josh Reaves			3	∠	3
Jamari Wheeler				1	1
Nazeer Bostick				1	1
Julian Moore Satchel Pierce		1			1 1 ^{∀⊺}
-					
REBOUNDING Mike Watkins	14-15	15-16	16-17 21	17-18 8	Car 29
Lamar Stevens			<u>2 1</u>	4	11
Tony Carr				2	
Shep Garner	2	4	7 2 2 2		9 8 7
Julian Moore		5	2		
Josh Reaves Jamari Wheeler		2		2	6 2
Deivis Zemgulis		1		<i>–</i>	1
ASSISTS	14-15	15-16	16-17	17-18	Car
Shep Garner	12	22	6	1	41
Tony Carr					32
			23	9	<u>v</u> =
Josh Reaves		9	23 6	5	20
Josh Reaves Lamar Stevens		9	23 6 2	5 1	20 3 3
Josh Reaves Lamar Stevens Jamari Wheeler		9	23 6 2 	5	20 3 3 2
Josh Reaves Lamar Stevens		9	23 6 2 1	5 1	20 3 3 2 1
Josh Reaves Lamar Stevens Jamari Wheeler Julian Moore Mike Watkins	14-15	2	6 2 1	5 1 3	20 3 3 2 1
Josh Reaves Lamar Stevens Jamari Wheeler Julian Moore Mike Watkins BLOCKS Mike Watkins	14-15	2	6 2 1 1 16-17 27	5 1	20 3 3 2 1 Car 43
Josh Reaves Lamar Stevens Jamari Wheeler Julian Moore Mike Watkins BLOCKS Mike Watkins Julian Moore	14-15	2 15-16 5	6 2 1 1 16-17 27 5	5 1 3 17-18	20 3 2 1 Car 43 15
Josh Reaves Lamar Stevens Jamari Wheeler Julian Moore Mike Watkins BLOCKS Mike Watkins Julian Moore Josh Reaves		2	6 2 1 1 16-17 27 5	5 1 3 17-18 16	20 3 2 1 Car 43 15
Josh Reaves Lamar Stevens Jamari Wheeler Julian Moore Mike Watkins BLOCKS Mike Watkins Julian Moore Josh Reaves Lamar Stevens		2 15-16 5	6 2 1 1 16-17 27 5	5 1 3 17-18	20 3 3 2 1 Car 43 15 11 8
Josh Reaves Lamar Stevens Jamari Wheeler Julian Moore Mike Watkins BLOCKS Mike Watkins Julian Moore Josh Reaves		2 15-16 5	6 2 1 1 16-17 27 5 5	5 1 3 17-18 16	20 3 2 1 Car 43 15 11
Josh Reaves Lamar Stevens Jamari Wheeler Julian Moore Mike Watkins BLOCKS Mike Watkins Julian Moore Josh Reaves Lamar Stevens Tony Carr Nazeer Bostick	3	2 15-16 5 6	6 2 1 1 16-17 27 5 5 5 1 1 1	5 1 3 17-18 16	20 3 3 2 1 Car 43 15 11 8 1
Josh Reaves Lamar Stevens Jamari Wheeler Julian Moore Mike Watkins BLOCKS Mike Watkins Julian Moore Josh Reaves Lamar Stevens Tony Carr Nazeer Bostick STEALS Josh Reaves	3	2 15-16 5	6 2 1 1 16-17 27 5 5 5 1 1 1 16-17 18	5 1 3 17-18 16 3 17-18 8	20 3 3 2 1 1 Car 43 15 11 8 1 1 1 Car
Josh Reaves Lamar Stevens Jamari Wheeler Julian Moore Mike Watkins BLOCKS Mike Watkins Julian Moore Josh Reaves Lamar Stevens Tony Carr Nazeer Bostick STEALS Josh Reaves Shep Garner	3	2 15-16 5 6	6 2 1 1 16-17 27 5 5 1 1 1 16-17 18 8	5 1 3 17-18 16 3 17-18 8	20 3 2 1 Car 43 15 11 8 1 1 Car 36 33
Josh Reaves Lamar Stevens Jamari Wheeler Julian Moore Mike Watkins BLOCKS Mike Watkins Julian Moore Josh Reaves Lamar Stevens Tony Carr Nazeer Bostick STEALS Josh Reaves Shep Garner Lamar Stevens	3	2 15-16 5 6 15-16 10	6 2 1 1 16-17 27 5 5 5 1 1 1 16-17 18 8 7	5 1 3 17-18 16 3 17-18 8	20 3 2 1 Car 43 15 11 8 1 1 Car 36 33
Josh Reaves Lamar Stevens Jamari Wheeler Julian Moore Mike Watkins BLOCKS Mike Watkins Julian Moore Josh Reaves Lamar Stevens Tony Carr Nazeer Bostick STEALS Josh Reaves Shep Garner Lamar Stevens Tony Carr	3	2 15-16 5 6 15-16 10	6 2 1 16-17 27 5 5 5 1 1 16-17 18 8 7	5 1 3 17-18 16 3 17-18 8	20 3 2 1 Car 43 15 11 8 1 1 Car 36 33
Josh Reaves Lamar Stevens Jamari Wheeler Julian Moore Mike Watkins BLOCKS Mike Watkins Julian Moore Josh Reaves Lamar Stevens Tony Carr Nazeer Bostick STEALS Josh Reaves Shep Garner Lamar Stevens Tony Carr Jamari Wheeler Mike Watkins	3	2 15-16 5 6 15-16 10	6 2 1 16-17 27 5 5 5 1 1 16-17 18 8 7	5 1 3 17-18 16 3 17-18 8 2 2 2 2	20 3 2 1 Car 43 15 11 8 1 1 Car 36 33
Josh Reaves Lamar Stevens Jamari Wheeler Julian Moore Mike Watkins BLOCKS Mike Watkins Julian Moore Josh Reaves Lamar Stevens Tony Carr Nazeer Bostick STEALS Josh Reaves Shep Garner Lamar Stevens Tony Carr Jamari Wheeler Mike Watkins Nazeer Bostick	3	2 15-16 5 6 15-16 10	6 2 1 1 16-17 27 5 5 5 1 1 1 16-17 18 8 7	5 1 3 17-18 16 3 17-18 8	20 3 2 1 Car 43 15 11 8 1 1 Car 36 33
Josh Reaves Lamar Stevens Jamari Wheeler Julian Moore Mike Watkins BLOCKS Mike Watkins Julian Moore Josh Reaves Lamar Stevens Tony Carr Nazeer Bostick STEALS Josh Reaves Shep Garner Lamar Stevens Tony Carr Jamari Wheeler Mike Watkins	14-15	2 15-16 5 6 15-16 10 15	6 2 1 16-17 27 5 5 5 1 1 16-17 18 8 7	5 1 3 17-18 16 3 17-18 8 2 2 2 2	20 3 3 2 1 1 Car 43 15 11 8 1 1 1 Car

POINTS RISING

Just one of the indicators of Penn State's increase in its offensive output was the setting of the program's record for points scored in the Big Ten (1,262) and finish in the top 10 for total points (2,367) in 2016-17.

In comparing the season's figures after 17 games, including, for the first time, two early Big Ten Conference games, the current 77.8 points per game average is the highest at this point in the season a 13.8-point difference from Chambers' first season in 2011-12.

			SC0	rıng
			17-game	Final
Season	Record	FG%	Avg.	Avg.
2017-18*	12-5	47.1	77.8	
2016-17	10-7	42.2	73.9	71.7
2015-16	10-7	41.6	67.4	65.8
2014-15	12-5	43.5	70.1	66.9
2013-14	9-8	45.4	77.4	70.9
2012-13	8-9	39.3	62.1	61.6
2011-12	9-8	39.7	64.0	61.8
*includes tv	vo Big Ten g	games		

FIVE FOR FIVE

The Nittany Lion starters all scored in double figures vs. Binghamton and all five had five or more field goals (6 FG – Stevens, Carr, Reaves; 5 FG – Garner, Watkins) for the first time since a November 19, 2013, game vs. La Salle at the Bryce Jordan Center. Against the Explorers, Donovan Jack, Brandon Taylor and Ross Travis each had six field goals and Tim Frazier and D.J. Newbill had five each.

REAVES, PRINCE OF THIEVES

Junior Josh Reaves currently ranks in the NCAA top 15 individually for total steals (15th-38) and steals per game (19th-2.38). His defensive contributions have helped Penn State to a No. 10 national ranking with 154 total steals and No. 15 rank in steals per game (9.1).

He has 134 career steals to date and needs two more to enter Penn State's career top-10 list. The No. 10 spot is currently held by Jarrett Stephens (1996-2000) with 136. His 134 total ranks him 40th on the NCAA list of active career leaders. His 1.89 career per game average places him 17th on the NCAA list of active career leaders.

Reaves had 60 steals in 2016-17, a total just on the outside of Penn State's single-season chart at 11th, quite an accomplishment since Reaves missed six games to start the season.

DOUBLING UP, AGAIN

Josh Reaves (10 pts, 13 rebounds) and Lamar Stevens (10 pts, 11 reb) recorded the latest instance of two Nittany Lions with double-doubles in the same game vs. Rider (12/22). Stevens and Watkins teamed up for the feat at George Mason (12/17). Penn State now has had 33 instances of two players recording double-doubles in the same game.

The double-double statistics date back to the 1976-77 season and in that time period, only one known game with three players with double-doubles has occurred. Carvin Jefferson (16 pts, 10 reb), Steve Kuhn (14 pts, 11 reb) and Chris Ericksen (14 pts, 19 reb) all had double-doubles vs. Memphis State (12/17/1976).

CENTENNIAL GAMES

On a team dominated with youth, two Nittany Lions have eclipsed the century mark for games played. Senior Shep Garner played in his 100th game as a Nittany Lion in the season opener vs. Campbell and is now at 116. Graduate student Julian Moore reached the 100-game milestone at the end of the 2016-17 season and now has played in 119 games which is 25th on the NCAA Division I active career leaders list.



NEW FACES, THE SEQUEL

Coach Patrick Chambers and the Penn State Men's Basketball program welcomed new Nittany Lions Myles Dread and Rasir Bolton to the family on November 8 when the pair signed their National Letters of Intent to enroll at Penn State and play for the Nittany Lions. The full press release is available here: gopsu.info/MBBDreadBolton.

PENN STATE CAREER 20-PLUS POINT GAMES

Shep Garner (17)

30 at Boston College, 12/2/2015

26 vs. Columbia, 11/17/2017

26 vs. Colorado, 12/22/2015

25 vs. Albany, 11/11/2016

25 vs. Ohio State, 3/10/2016

24 vs. Rutgers, 2/4/2017

22 vs. Illinois, 3/6/2016

22 at Michigan State, 2/28/2016

22 vs. Nebraska, 2/25/2016

22 vs. Michigan (MSG), 1/30/2016

22 at George Washington, 12/8/2015

21 vs. St. John's, 12/18/2016

20 vs. Minnesota, 1/5/2016

20 vs. Cincinnati, 11/20/2016

20 vs. Ohio State, 2/28/2017

20 at Rutgers, 2/20/2016

Tony Carr (12)

33 vs. Campbell, 11/10/2017

31 vs. Texas A&M. 11/21/2017 >>

29 at N.C. State, 11/29/2017

24 vs. Indiana, 1/18/2017

23 at Indiana (3ot), 2/1/2017 **

21 vs. Coppin State, 12/30/2017

21 vs. Purdue, 2/21/2017

21 vs. Ohio State, 2/28/2017

20 vs. Fairleigh Dickinson, 11/12/2017

20 at Minnesota, 2/25/2017

20 vs. Duke, 11/19/2016

20 vs. Duquesne, 11/13/2016 **

Lamar Stevens (10)

30 vs. Northwestern, 1/5/2018

26 at Indiana (3ot), 2/1/2017 *

25 vs. Montana, 11/15/2017 25 vs. Texas A&M, 11/21/2017 >>

25 vs. Maryland, 2/7/2017

24 vs. Duquesne, 11/13/2016 **

23 at George Mason, 12/17/17

22 at lowa, 12/2/2017

21 at Illinois, 2/11/2017

20 vs. Morgan State, 12/21/2016

Josh Reaves (2)

25 at Iowa, 3/5/2017

22 vs. Northwestern, 12/27/2016

Mike Watkins (2)

22 vs. Wisconsin, 12/4/2017

20 at George Washington, 11/26/2016

** Carr and Stevens scored 20+ points in the same game in 2017-18

>>Carr and Stevens scored 20+ points in the same game in 2016-17

PENN STATE CAREER 30-PLUS POINT GAMES

Tony Carr (2)

33 vs. Campbell, 11/10/2017

31 vs. Texas A&M, 11/21/2017

Shep Garner (1)

30 at Boston College, 12/2/2015

Lamar Stevens (1)

30 vs. Northwestern, 1/5/2018

NITTANY LIONS RECORD WHEN

NITTANY LIONS RECORD V	VHEN
At home	9-2
On road	2-2
Neutral	1-1
vs. Top-25 teams	0-1
Leading at the half	12-2
Trailing at the half	0-3
Lead w/ 5:00 to play	12-2
Trail w/ 5:00 to play	0-3
In overtime(s)	
Wearing white (at home)	8-1
Wearing white (as visiting team)	0-1
Wearing gray	0-1
Wearing blue	3-2
Wearing pink and black	1-0
Game decided by 1-5 pts	1-2
Game decided by 6-10 pts	0-2
Game decided 11-15 pts	5-1
Game decided by 16+ pts	6-0
PSU scores < 60 points	
PSU scores 60-69 pts	0-2
PSU scores 70-79 pts PSU scores 80-89 pts	6-2 6-1
PSU scores 90+ pts	U- I
PSU scores 100+ pts	
Opp. scores < 60 pts	7-0
Opp. scores 60-69 pts	3-1
Opp. scores 70-79 pts	2-2
Opp. scores 80-89 pts	0-1
Opp. scores 90-99 pts	0-1
Opp. scores 100+ pts	
1 PSU player scores 10+	
2 PSU players score 10+	1-1
3 PSU players score 10+ 4 PSU players score 10+	3-3 3-0
5 PSU players score 10+	4-1
6 PSU players score 10+	1-0
PSU outrebounds opp.	10-2
Opp. outrebounds PSU	
Rebounds are equal	
PSU has more turnovers	2-4
Opp. has more turnovers	
Turnovers are equal	
FG% over 40%	11-4
FG% less than 40%	
0 500/ 400/	4-5
Opp. FG% over 40% Opp. FG% less than 40%	8-0
PSU outshoots opp. Opp. outshoots PSU	2.4
	•••••••••••••••••••••••••••••••••••••••
In November	6-2
In December	5-2 1-1
In January In February	1-1
In March	
On Sunday	2-0
On Monday	1-1
On Tuesday	1-2
On Wednesday On Thursday	1-1
On Thursday On Friday	4-1
On Saturday	



THE "CLIMB" CONQUERED

Coach Patrick Chambers led more than 20 members of the "Legion of Blue" student section, the Nittany Lion mascot, media and staff members to the top of Mount Nittany in September.

Tied into the Nittany Lions' social media hashtag #ClimbWithUs, the hike covered 1.2 miles round trip and reached an elevation of 1,900 feet. The top of Mount Nittany offers views of the Bryce Jordan Center, Beaver Stadium, the University Park campus and State College.

SWAT-KINS

With his second of four blocks against Rider, Mike Watkins moved into the No. 3 spot on Penn State's career blocked shots list. The Philadelphia, Pa., native, who contributed 90 blocked shots to Penn State's record team total of 182 in 2016-17, now has 145 for his career. Among the NCAA Division I active career leaders, he is second with 2.96 per game and his 145 total ranks 45th.

CAREER BLOCKED SHOTS

	BLK	BPG	
1.	428	3.8	Calvin Booth, 1995-99
2.	191	2.3	John Amaechi, 1993-95
3.	145	2.96 [Mike Watkins, 2017-present

BLOCK PARTY

Redshirt sophomore Mike Watkins has 55 of the Nittany Lions' 106 blocked shots on the year, a total that has Penn State ranked fifth nationally for total blocked shots and 12th for blocked shots per game (6.2).

His 2017-18 numbers place him fourth nationally with 55 total blocks and fifth with 3.44 per game.

STAYING ON TOP

Mike Watkins not only set the Penn State freshman mark for rebounds, he also claimed the top spot for career field goal percentage at 59.0 percent following his rookie campaign. After going 8-11 from the field at Maryland (1/2) and 5-6 vs. Northwestern for a combined his career percentage is now 62.4.

The minimum requirement for the NCAA active career leader list in this category is 240 made field goals.

PENN STATE CAREER FG PERCENTAGE

	PCT F	FGM ∣	FGA	
1.	62.4	214	343	Mike Watkins, 2016-present
2.	58.3	539	924	Jarrett Stephens, 1996-00
3.	54.6	301	551	Andrew Jones, 2008-11
4.	54.2	162	299	Sasa Borovnjak, 2009-13
5.	53.9	489	907	Ed Fogell, 1986-90

GARNER NOW 13TH IN SCORING

Shep Garner moved to No. 13 on Penn State's all-time scoring list after leading the Nittany Lions with 18 points vs. Rider. He currently has 1,357 career points. Garner finished his junior season with 1,183 points for 21st on the career chart.

PTS FGM 3FG FTM Talor Battle, 2008-11 2,213 722 317 452 2,138 738 662 Jesse Arnelle, 1952-55 1,986 615 308 448 Joe Crispin, 1998-01 10. 1,459 532 172 224 Tom Hovasse, 1986-89 6 288 Jarrett Stephens, 1996-00 11. 1,372 539 1,369 413 206 337 Titus Ivory, 1997-01 13. 1,357 445 263 204 S.Garner, 2014-present

FOR THREEEEEEE.....

Garner is also moving up the Nittany Lions' rankings for career three-point field goals made. Garner connected on 82 treys in 2016-17, which placed him 10th on the single-season list. With 47 this season for 263 in his career, Garner has a hold on the No. 4 spot. He also ranks fourth for Penn State in all-time attempts with 730. With his 263 career made three-pointers, Garner ranks 10th on the NCAA Division I active career leader list.

CAREER 3-POINT FIELD GOALS

	3FG	3FGA	PCT	
1.	332	829	40.0	Pete Lisicky, 1994-98
2.	317	930	34.1	Talor Battle, 2008-11
3.	308	885	34.8	Joe Crispin, 1998-2001
4.	263	730	36.0	Shep Garner, 2014-present
5.	221	579	38.2	Danny Morrissey, 2005-09

KING WHEELER

Freshman Jamari Wheeler has provided a spark for the Nittany Lions, averaging 19.3 minutes per game this season. He tied his career-best with seven rebounds vs. Coppin State and had a career-best and team season-high six steals at George Mason. Wheeler is ranked second in the Big Ten for total steals and steals per game behind teammate Josh Reaves. His 35 steals are good for a national ranking of 26th and his 2.06 steals per game for a No. 47 spot.

CARR'S FRESHMAN 26

Tony Carr scored in double figures 26 times during his freshman season -- another Penn State rookie record to his credit. In addition to his 139 assists in 2016-17, he topped Jesse Arnelle (23) for most games with 10 or more points in a freshman season.

CARR'S FRESHMAN 28

When Carr was asked during media day if he had gained 28 pounds in the offseason, the Philadelphia, Pa., native was quick to quip that he gained 28 pounds of *muscle* to his frame, now weighing in, literally, at 204 for his sophomore season.

MINUTE BY MINUTE

An injury at the end of 2016-17 sidelined sophomore guard Nazeer Bostick for the remainder of the season, just as his minutes on the floor were increasing. Bostick has been first off the bench in seven games and has two starts this

season. The Philadelphia, Pa., native had his first career start against Columbia (11-17) and played a career-high 35 minutes, producing 10 points and a career-best eight rebounds. Against Pittsburgh, he had 10 points with four assists and four steals with no turnovers. He shared the team scoring lead with Jamari Wheeler with 14 points against Oral Roberts (11-24).

Bostick has connected for a field goal in the last six straight games and has a three-pointer in three games of the last four games. He had five points and a rebound in eight minutes at Maryland.

20/20 TIMES 2

Tony Carr (31) and Lamar Stevens (25) replicated a tandem of 20-plus point efforts against 16th-ranked Texas A&M (11/21/17) when they both scored 20-plus points in a game. The tandem accomplished the feat two times, the first time against Duquesne (11/13/16) and again in the three-overtime game at Indiana (2/1/2017).

With Stevens' and Carr's 20-plus points in November 2016, it marked the first time since March 15, 1989 that two Penn State freshmen posted 20 or more points in the same game, when Freddie Barnes (24) and Monroe Brown (32) pulled off the feat against Murray State in the opening round of the NIT.

PHILLY SIX NOW SEVEN

With the addition of freshman John Harrar from Wallingford, seven Nittany Lions on the 2017-18 roster hail from the Philadelphia area. Nazeer Bostick, Tony Carr, Shep Garner and Lamar Stevens represent Roman Catholic High School. Mike Watkins is from The Phelps School and Julian Moore is from Germantown Academy.

NCAA / Big Ten Statistical Rankings top 80 // games through 1-6-2018

top ou // games tr	irougn	1-0-20	10
TEAM		NCAA Rank	Rank
Total Blocks	106	5	3
Total Steals	154	10	11
Steals Per Game Blocked Shots Per Game	9.1	15	1
Blocked Shots Per Game	6.2	12	3
Total Rebounds	645	42	7
Scoring Defense	64.8	32	6
Scoring Margin	13.1	35	4
Total Assists Turnovers Forced	258	62	6
Turnovers Forced	15.88	53	2
Turnover Margin	2.5	58	5
3-Pt. FG Pct.	37.8	/3	4
Field Goal Pct. Defense	40.8	62	b
Rebound Margin	5.3		
INDIVIDUAL		NCAA	ВТ
Total Blocks Mike Watkins	55	4	2
Blocked Shots Per Game Mike Watkins	2 44	E	2
	3.44	5	<i>L</i>
Field Goal Percentage Mike Watkins	68.3	5	2
Assist to Turnover Patie			
Josh Reaves	2 /17	10	1
Josii Reaves	0.47	IV	4
Tony Carr	Z.3.1		9
Total Steals			
Josh Reaves	38	15	1
Jamari Wheeler	35	26	2
Defensive Rebounds Per Ga	ame		
Steals Per Game			
Jean Pagyan	2 20	10	4
Josh Reaves	2.38	19	I
Jamari Wheeler	2.06	4/	2
Total Rebounds			
Mike Watkins	152	28	2
Rebounds Per Game Mike Watkins	0.5	24	2
Double Doubles Mike Watkins	6	43	4
3-pt. FG Made Shep Garner	17	13	1
Stieh Gattlet	4/	43	l
3-pt. FG Made Per Game			
3-pt. FG Made Per Game Shep Garner	2.76	78	1
and the property of the second			



BASKETBALL IN THE BAHAMAS

Penn State traveled to the Bahamas for its foreign tour trip during the summer of 2017. While the Nittany Lions went 2-0 on their trip, including a double-overtime thriller in the first contest, they also got to experience some of the activities and culture of the islands. Coach Chambers, staff members and several players conducted a clinic on a nearby island on one of the first days after arrival.

NCAA champion, Olympian and Penn State alumnus Mike Sands, who now serves as the president of the Bahamas Association of Athletic Associations, was on hand for in the Nittany Lions' first win and visited with members of the coaching staff after the game.

An afternoon of snorkeling off the coast was scheduled as a break from practices and games and the team also met a group of elaborately costumed Junkanoo musicians playing traditional rhythms with trumpets, drums and percussion instruments.

NITTANY LION RETURNS

Penn State men's basketball coach Patrick Chambers announced in December 2017 that alumnus and four-year Nittany Lion letterman, Jarrett Stephens '00, will be working with the program as a consultant.

Stephens, who played from 1996-2000, will assist student-athletes in student development areas, which include life skills development, the transition from high school to college, life after college, and community engagement.

Stephens completed his Penn State career at No. 5 on the Nittany Lions' all-time scoring list with 1,372 career points and was eighth with 703 career rebounds. He held the top spot in career field goal percentage at 58.3 for 17 years until current redshirt sophomore forward Mike Watkins claimed the No. 1 spot following the 2016-17 season.

Penn State's first-ever consensus first-team All-Big Ten selection, Stephens was an All-Big Ten Tournament and All-NIT Finals pick as well as a USWBA All-Region choice. Following his collegiate career, Stephens played professionally for nearly a decade with teams in Europe and South America.

NEW TO THE NITTANY LIONS

Four teams, Oral Roberts, Binghamton, Campbell and Montana, were first-time opponents for Penn State. The Nittany Lions went 4-0 against first-time opponents after defeating Campbell in the opener and Montana and Oral Roberts in the Legends Classic University Park Regional games. Coach Chambers faced Binghamton four times at Boston University with now has a 5-0 record against the Bearcats after Penn State's December 19 win.

RETURNING FIREPOWER

Penn State is one of 16 teams in the nation that returned 70 percent or more of its scoring, rebounding and assists from 2016-17.

Team		2016-1 rcenta Reb	-
Bradley	96.8	95.8	98.4
Colgate Cornell	93	93.5	90.1
Hawai'i	71	75	77
Idaho	84.8	74.6	81.5
lowa	73.7	82	77
Minnesota	87.1	91.8	90.9
Navy	82	73	87
No. Kentucky	77	84	84
Oakland	82	82	82
Penn State	80.8	87.8	81.8
Saint Joseph's	89	82	88
Seton Hall	90.5	89.8	72
SFA	75	84.1	70.7
USC	97.9	96.6	99.3
Wichita State	91.2	91.2	83.5

B1G WINS

Penn State won a combined 13 Big Ten games in back-to-back seasons for just the seventh time in 25 years of Big Ten play. The Nittany Lions have had at least six league wins in consecutive years just three times previously. (93-95, 94-96 and 07-09). Penn State's January 1, 2017 win over Rutgers marked its earliest Big Ten win since the 2010-2011 season prior to the December 2, 2017 win at lowa in 2017-18.

EVERY DAY OF THE WEEK

Penn State will play at least one scheduled basketball game on every day of the week during the 2017-18 season, including, for the first time, Big Ten games that span the week. The Nittany Lions had their first-ever Friday night conference home game vs. Northwestern January 5.

AND FIVE TIMES ON SUNDAY

Five Nittany Lion games are slated for Sundays, two during the nonconference portion of the schedule versus Farleigh Dickinson (11/12) in the BJC and at George Mason (12/17). The remaining three Sunday games are against league opponents, take place in February, and all are on the road (2/11 at Illinois, 2/18 at Purdue and 2/25 at Nebraska).

REGISTRATION FOR ALUMNI WEEKEND NOW OPEN

Long-time Equipment Manager Mitch Stover to Serve as Honorary Captain for Iowa Game



The Penn State men's basketball program will celebrate alumni weekend Friday-Saturday, February 2-4, 2018. Mitch Stover, who has served as the equipment manager for the Nittany Lion basketball program for 23 years, has been selected as the honorary captain for the Penn State-lowa game on February 3. All former Penn State men's basketball student-athletes and their families are invited back to campus for this fun-filled weekend.

"I have been blessed and honored to have worked with this team and in this athletics department," said Stover, who is planning on retiring at the end of this season. "It has been a privilege to have been a part of this incredible University for more than 36 years."

In addition to the game, a full slate of events is scheduled for the weekend with a Friday evening social, Saturday pre-game event in

the Bryce Jordan Center, alumni pickup game, the Lady Lions game vs. Michigan State on Feb. 4, and other activities. Tipoff for the Iowa game will be announced closer to the date of the contest, but will be either 6 p.m. or 8 p.m. Final event times will be determined once game time is set.

"Having our alumni back on campus is always a great experience," said Coach Patrick Chambers. "This year is even more special in that we all have the opportunity to honor and thank Mitch Stover for his 20-plus years of selfless service to this program."

For additional information, weekend registration information and to receive codes for the guaranteed hotel rate at the Nittany Lion Inn or The Penn Stater, please contact Wendy Miller at wem4@psu.edu or 814-865-5494.

SCORE BY THE NUMBERS

Five of the six top scorers from a year ago return for Penn State in 2017-18, accounting for 77 percent of the team's total points last season. The 2016-17 freshmen trio of Tony Carr (13.2 ppg), Lamar Stevens (12.7 ppg) and Mike Watkins (7.7 ppg) contributed nearly half of the points.

THE WINS

Penn State has had 15 or more wins in each of the last four years. The Nittany Lions had not previously reached at least 15 wins in four-consecutive seasons since joining the Big Ten Conference. The Lions also have at least eight regular-season, non-conference wins in each of Chambers' seven seasons.

THE HEARTBREAKERS

The one-point loss to Ohio State at the BJC was Penn State's seventh Big Ten game in 2016-17 that was decided in overtime or by one possession. Five of last season's conference losses were decided by five points or less: at Michigan (-3, 69-72); Indiana (-3, 75-78); Rutgers (-2, 68-70); Purdue (-4, 70-74 ot) and Ohio State (-1, 70-71).

TOPS IN TURNOVERS

Penn State led the Big Ten in forced turnovers in 2016-17. PSU opponents averaged 14.8 turnovers on the season and 14.5 in Big Ten play. Opponents had the same or more turnovers in all but four games.

ROOKIE MAJORITY

Penn State's 2016-17 season-opening lineup featured three players with freshman eligibility: Tony Carr, Lamar Stevens and Mike Watkins. It is the first time in program history three rookies have started in the season opener, and the first time at least three freshmen have started in any game since the final three games of the 2007-08 season.

The 2016-17 season opener was the third consecutive featuring at least one true freshman in the starting lineup with Josh Reaves starting last season and Shep Garner in 2014-15.

RANKED FOES TESTED IN BJC

Penn State won four-consecutive games against ranked teams in the Bryce Jordan Center: No. 21 Maryland (2/7/2017), No. 24 Minnesota (1/14/2017), No. 4 Iowa (2/17/16) and No. 22 Indiana (2/6/2016).

Seven of Chambers' eight wins over ranked teams have come in front of a home crowd at the BJC.

SHARE THE LOVE

Seven players led the team in scoring at least once in 2016-17 and six players combined for 24 outings with 20 or more points. According to research conducted by Memphis, Penn State, UMass and Memphis were the only schools with six players to tally at least 20 points in a game in 2016-17.

NEW PLACES

Penn State guard and alumnus Tim Frazier (2009-14), who spent the 2016-17 season with the NBA's New Orleans Pelicans, was acquired by the Washington Wizards on the eve of the league's 2017 draft. In his final 15 games of last season, he dished out 76 assists while only committing 10 turnovers. Nittany Lion D.J. Newbill inked a new contract for 2017-18 and will play with the NBL's New Zealand Sky City Breakers.

Other Nittany Lion alumni will compete for new teams this year as Talor Battle is now with Petrol Olimpja in Ljubljana, Slovenia and both Brandon Taylor (Jamtland, Sweden) and Donovan Jack (Bayer Giants Leverkusen) signed with new clubs in August.

THE PENN STATE COACHES SHOW PRESENTED BY PEPSI

"The Penn State Coaches Show Featuring Patrick Chambers Presented by Pepsi" began this week with the program broadcast live on 40-plus affiliates and on LionVision on GoPSUsports.com. The one-hour program at Primanti Bros. takes place every Thursday at 6:05 p.m. . Fans are welcome to attend in person or listen live on LionVision on GoPSUsports.com.

In addition to Chambers, "The Penn State Coaches Show" will include segments with various coaches from other Penn State teams and athletics administrators. Guests of "The Penn State Coaches Show Presented by Pepsi" will answer questions from fans at Primanti Bros. and online. Fans can submit questions at www.GoPSUsports.com/askthecoach.

Steve Jones, the radio play-by-play voice of the Nittany Lion basketball and football teams, is host of "The Penn State Coaches Show Presented by Pepsi" and will be joined by Roger Corey, who also hosts the Penn State Sports Network's football pre-game Tailgate Show. Jeff Tarman is the producer of the show.

"The Penn State Coaches Show Featuring Patrick Chambers Presented by Pepsi" can be heard live on stations throughout Pennsylvania as well as New York City. Games and all programs are available live and as encore broadcasts for free online on LionVision and on the GoPSUsports mobile app.

The Penn State Sports Network is syndicated by Penn State Sports Properties, a property of Learfield Sports.

Catch the encore presentations here:

Nov. 30 -- gopsu.info/MBBCoachesShow1130 Dec. 7 -- gopsu.info/MBBCoachesShow127 Dec. 14 -- gopsu.info/MBBCoachesShow1214 Dec. 21 -- gopsu.info/MBBCoachesShow1221 Jan. 4 -- gopsu.info/MBBCoachesShow14

PENN STATE SPORTS NETWORK

More than 40 radio stations in Pennsylvania and New York will carry Nittany Lion Basketball games during the 2017-18 season. Radio announcer Steve Jones, in his 36th year with Penn State, will handle the play-by-play with USBWA Hall of Famer Dick Jerardi of the Philadelphia Daily News serving as analyst. Broadcasts begin 30 minutes prior to tip-off with the "Penn State Bookstore Pregame Show." Broadcasts conclude with the PA Propane Association Postgame Show post-game show featuring coach and player interviews, game statistics and scores from around the nation.

Broadcasts are also available on SiriusXM with channels for each game announced in game notes. A station carrying a partial schedule is denoted with an asterisk (*).

City/Market	Station	Signal
Allentown/		
Bethlehem/	\4/4 ED	700 414
Easton*	WAEB	790-AM
Altoona	WVAM	1430-AM
Apollo	WAVL	910-AM
Avoca	WILK	103.1-FM
Bedford	WAYC	1600-AM
Bradford	WAGL	103.9-FM
Bradford	WAGL	99.1-FM
Clarion	WCCR	92.7-FM
Clearfield	WCPA	900-AM
Corry	WWCB	1370-AM
Coudersport	WAGL	103.9-FM
Coudersport	WAGL	99.1-FM
Erie	WPSE	1450-AM
Erie	WPSE	107.1-FM
Greensburg	WAVL	98.7-FM
Harrisburg	Sports Radio	96.5-FM
Harrisburg	Sports Radio	95.3-FM
Harrisburg	Sports Radio	1400-AM
Harrisburg	Sports Radio	93.5-FM (HD)
Hazleton	WKZN	1300-AM
Kane	WAGL	103.9-FM
Kane	WAGL	99.1-FM
Lansdale	WNPV	1440-AM
Lebanon	WLBR	1270-AM
Lewistown	WLIU	670-AM
Lewistown	WLIU	92.9-FM
New York Metro*	WVNJ	1160-AM
Oil City	WKQW	96.3-FM
Oil City	WKQW	1120-AM
Philadelphia	WNTP	990-AM
Philadelphia		
(if conflicts on WNTP)		560-AM
Pittsburgh	KQV1410-AM	
Pottsville	WPPA	1360-AM
Reading	WIOV	1240-AM
Reading	WIOV	98.5-FM
Scranton	WBZU	910-AM
Smethport	WAGL	103.9-FM
Smethport	WAGL	99.1-FM
State College	WQWK	1450-AM
Sunbury	WKOK	1070-AM
Towanda	WTTC	1550-AM
Troy	WTZN	1310-AM
Tyrone	WTRN	1340-AM
Tyrone	WTRN	100.7-FM
Wilkes-Barre	WILK	980-AM
Williamsport	WRAK	1400-AM
York / Red Lion	WGLD	1440-AM

	20 ²	17-1	8 GAME-I	BY-GAME	LEADER	RS	
OPP.	RESULT	DBL FIG	POINTS	REBOUNDS	ASSISTS	BLOCKS	STEALS
11/10 CAMPBELL	W, 86-75	2	Carr (33)	Carr (9)	Carr (7)	Stevens (2)	Reaves (3)
11/12 FAIRLEIGH DICKI	NSON W, 81-57	5	Carr (20)	Reaves (9)	Carr (7)	Watkins (3)	Reaves (4)
11/15 MONTANA	W, 70-57	3	Stevens (25)	Stevens (7)	Garner/Wheeler (3)	Watkins (4)	Stevens (2)
11/17 COLUMBIA	W, 79-65	5	Garner (26)	Watkins (14)	Wheeler (4)	Watkins (6)	Garner/Wheeler (3)
11/20 vs. Pittsburgh	W, 85-54	6	Carr (16)	Stevens (8)	Carr (5)	Watkins (3)	Bostick (4)
11/21 vs. 16/19 Texas A	&M L, 87-98	2	Carr (31)	Stevens (7)	Stevens (5)	Stevens/Watkins (2)	Carr/Reaves (4)
11/24 ORAL ROBERTS	W, 86-48	4	Bostick/Wheeler (14)	Wheeler (7)	Carr (5)	Watkins (3)	Wheeler (5)
11/29 at N.C. State	L, 78-85	3	Carr (29)	Watkins (14)	Reaves (5)	Watkins (2)	Wheeler (3)
12/2 at lowa*	W, 77-73	4	Stevens (22)	Watkins (7)	Carr (9)	Watkins (3)	Reaves/Stevens (2)
12/4 Wisconsin*	L, 63-64	3	Watkins (22)	Carr (9)	Reaves (5)	Watkins (7)	Carr/Garner (2)
12/9 George Washingt	on W, 74-54	5	Carr (19)	Watkins (12)	Carr (4)	Watkins (4)	Reaves (3)
12/17 at George Mason	W, 72-54	3	Stevens (23)	Stevens/Watkins (12)	Reaves (4)	Stevens/Watkins (2)	Wheeler (6)
12/19 BINGHAMTON	W, 80-65	5	Stevens (16)	Watkins (11)	Carr (9)	Watkins (3)	Reaves (2)
12/22 RIDER	L, 70-71	5	Garner (18)	Reaves (13)	Reaves (8)	Watkins (4)	Reaves (5)
12/30 COPPIN STATE	W, 88-43	4	Carr (21)	Wheeler (7)	Reaves (7)	Watkins (3)	Reaves (5)
1/2 at Maryland	L, 69-75	3	Watkins (17)	Watkins (17)	Carr (8)	Watkins (2)	Wheeler (3)
1/5 NORTHWESTER	N W, 78-63	3	Stevens (30)	Watkins (17)	Carr/Wheeler (5)	Watkins (4)	Wheeler (3)

		201	7-1	8 G/	AM	E-B	Y-G	ΑM	E	COMI	PAR	ISC	N	S				
Team Campbell Penn State	Result W 86-75	FG-A 25-62 24-65	Pct. .403 .369	3FG-A 6-23 5-19	Pct. .261 .263	FT-A 19-23 33-41	Pct. .826 .805	O 11 15	D 26 29	Tot 37 44 +7	PF-DQ 27 24	8	TO 18 14	B 8 4	S 5 8	1H 2H 28 47 36 50	OT F 7 8	
Fairleigh Dickinson Penn State	W 81-57	20-47 30-67	.426 .448	5-10 4-16	.500 .250	12-18 17-22	.667 .773	4 18	22 24	26 42 +16	21 18		31 23	3 5	8 18	29 28 45 36	5 8	
Montana Penn State	W 70-57	22-56 25-50	.393 .500	6-21 6-12	.286 .500	7-15 14-24	.467 .583	10 4	24 28	34 32 -2	22 15		15 15	5 9	9	29 28 24 36	5 7	7 0 +13
Columbia Penn State	W 79-65	23-59 27-65	.390 .415	8-19 7-23	.421 .304	11-12 18-22	.917 .818	8 14	25 28	33 42 +9	17 14		20 13	4 7	3 10	35 30 38 41	6 7	5 9 +14
Penn State Pittsburgh	W 85-54	34-59 18-58	.576 .310	9-22 10-29	.409 .345	8-18 8-14	.444 .571	10 10	32 22	42 32 -10	15 21		11 14	5 0	10 5	47 38 21 33		5 4 -29
Penn State #16/19 Texas A&M	L 98-87	31-61 33-54	.508 .611	5-19 6-12	.263 .500	20-28 26-29	.714 .897	9 9	14 27	23 36 +13	21 21		10 16	5 5	14 .5	40 47 42 56	8 9	7 8 +11
Oral Roberts Penn State	W 86-48	19-57 32-57	.333 .561	6-16 9-20	.375 .450	4-7 13-19	.571 .684	14 11	16 27	30 38 +8	13 13		18 10	3 7	7 14	19 29 38 48		8 6 +38
Penn State at N.C. State	L 78-85	29-67 25-57	.433 .439	5-13 10-16	.385 .625	15-23 25-37	.652 .676	20 13	23 22	43 35 -8	29 21		18 14	5 7	8 6	30 48 37 48	7 8	8 5 +7
Penn State at Iowa *	W 77-73	28-64 28-55	.438 .509	12-23 4-12	.522 .333	9-11 13-21	.818 .619	11 14	19 25	30 39 +9	22 15		14 18	7 6	8 5	39 38 34 39	7 7	
Wisconsin * Penn State	L 63-64	23-52 20-56	.442 .357	5-11 2-14	.455 .143	13-19 21-25	.684 .840	8 10	28 24	36 34 -2	23 16		10 11	4 13	8 6	31 33 25 38	6 6	-
George Washingto Penn State Penn State	n W 74-54	19-52 29-60 28-57	.365 .483 .491	2-15 7-16 6-19	.133 .438 .316	14-20 9-16 10-16	.700 .563 .625	6 15 8	19 27 28	25 42 +17 36	13 21 19	14	16 15 12	5 .4 4	7 7 11	19 35 48 26 38 34	5 7	
at George Mason Binghamton	W 72-54	20-54	.370	0-14 9-23	.000	14-17 2-5	.824	913	23 18	32 -4 31	18	6	15 15	2	 8	18 36 36 29	5	4 -18 5
Penn State Rider	W 80-65	31-54	.574	10-17 9-27	.588	8-15 10-19	.533	9	27	36 +5 40	10	17	17 12	4 2	 5	39 41		0 +15
Penn State Coppin State	L 70-71	26-62 14-46	.419	9-23 6-20	.391	9-15 9-14	.600	10	32 20	42 +2	19 18	16		12	 5	35 35 23 20	7 4	0 -1
Penn State Penn State	W 88-43	28-57 29-69	.491	14-28 9-26	.500	18-23 2-4	.783	11 12	30 26	41 +17	11 24		10		10 4	43 45 34 35	8	
at Maryland *	L 69-76	24-53	.452	4-13	.308	23-34	.676	9	29	38 +/- 0	12	13	5	1	2	30 45	7	5 +6
Northwestern * Penn State	W 78-63	23-62 30-55	.371 .545	11-28 3-13	.393 .231	6-6 15-23	1.00 .652	10 12	17 28	27 40 +13	21 11		15 16	2 8	8 9	34 29 41 37	6 7	2 8 +16

2017-18 PENN STATE & OPPONENT HIGHS & LOWS

PEN	NN STATE TI	EAM HIGHS
POINTS	88	COPPIN STATE, 12/30/17
	87	vs. Texas A&M, 11/21/17
	86	ORAL ROBERTS, 11/24/17
	86	CAMPBELL, 11/10/17
	85	vs. Pittsburgh, 11/20/17
FIELD GOALS MADE	34	vs. Pittsburgh, 11/20/17
	32	ORAL ROBERTS, 11/24/17
FIELD GOAL ATTEMPTS	69	at Maryland, 1/2/18
	67	at NC State, 11/29/17
	67	FAIRLEIGH DICKINSON, 11/12/17
FG PERCENTAGE	.576, 34-59	vs. Pittsburgh, 11/20/17
	.574, 31-54	BINGHAMTON, 12/19/17
3 PT FG MADE	14	COPPIN STATE, 12/30/17
	12	at Iowa, 12/2/17
3 PT FG ATTEMPTS	28	COPPIN STATE, 12/30/17
	26	at Maryland, 1/2/18
3 PT FG PERCENTAGE	.588, 10-17	BINGHAMTON, 12/19/17
	.522, 12-23	at Iowa, 12/2/17
FREE THROWS MADE	33	CAMPBELL, 11/10/17
	21	WISCONSIN, 12/4/17
FREE THROW ATTEMPTS	41	CAMPBELL. 11/10/17
	28	vs. Texas A&M, 11/21/17
FT PERCENTAGE	.840, (21-25)	WISCONSIN, 12/4/17
	.818, 9-11	at Iowa, 12/2/17
	.818, 18-22	COLUMBIA, 11/17/17
REBOUNDS	44	CAMPBELL, 11/10/17
	43	at NC State, 11/29/17
ASSISTS	22	COPPIN STATE, 12/30/17
7.00.010	20	at Maryland, 1/2/18
	19	at lowa, 12/2/17
STEALS	18	FAIRLEIGH DICKINSON. 11/12/17
012,00	14	ORAL ROBERTS. 11/24/17
	14	vs. Texas A&M, 11/21/17
BLOCKED SHOTS	13	WISCONSIN, 12/4/17
DECORED CHOTO	12	RIDER. 12/22/17
TURNOVERS	23	FAIRLEIGH DICKINSON, 11/12/17
1011101210	18	at NC State, 11/29/17
FOULS	29	at NC State, 11/29/17
1 0010	24	at NC State, 17/29/17 at Maryland, 1/2/18
	24	CAMPBELL. 11/10/17
	24	CAWFDLLL, 11/10/17

PENN	STATE	TEAM	LOWS

PEN	IN SIAIE	I EAW LOWS
POINTS	63	WISCONSIN, 12/4/17
	69	at Maryland, 1/2/18
	70	RIDER, 12/22/17; MONTANA, 11/15/17
	72	at George Mason, 12/17/17
	74	GEORGE WASHINGTON, 12/9/17
FIELD GOALS MADE	20	WISCONSIN, 12/4/17
	24	CAMPBELL, 11/10/17
FIELD GOAL ATTEMPTS	50	MONTANA, 11/15/17
	54	BINGHAMTON, 12/19/17
FG PERCENTAGE	.357, 20-56	WISCONSIN, 12/4/17
	.369, 24-65	CAMPBELL, 11/10/17
3 PT FIELD GOALS MADE	2	WISCONSIN, 12/4/17
	3 12	NORTHWESTERN, 1/5/18
3 PT FG ATTEMPTS		MONTANA, 11/15/17
	13	2x, last NORTHWESTERN, 1/5/18
3 PT FG PERCENTAGE	.143, 2-14	WISCONSIN, 12/4/17
	.231, 3-13	NORTHWESTERN, 1/5/18
FREE THROWS MADE	2	at Maryland, 1/2/18
	8	vs. Pittsburgh, 11/20/17
	8	BINGHAMTON, 12/19/17
FREE THROW ATTEMPTS	4	at Maryland, 1/2/18
	11	at lowa, 12/2/17
FT PERCENTAGE	.444, 8-18	vs. Pittsburgh, 11/20/17
	.500, 2-4	at Maryland, 1/2/18
REBOUNDS	23	vs. Texas A&M, 11/21/17
	30	at lowa, 12/2/17
ASSISTS	11	CAMPBELL, 11/10/17
	11	COLUMBIA, 11/17/17
STEALS	3	MONTANA, 11/15/17
	4	at Maryland, 1/2/18
BLOCKED SHOTS	3	at Maryland, 1/2/18
TUBLIO EBO	4	5x, last COPPIN STATE, 12/30/17
TURNOVERS	6	at Maryland, 1/2/18
	10	COPPIN STATE, 12/30/17
	10	vs. Texas A&M, 11/21/17
FOLU 0	10	ORAL ROBERTS, 11/24/2017
FOULS	10	BINGHAMTON, 12/19/17
	11	COPPIN STATE, 12/30/17

OPPONENT TEAM HIGHS					
POINTS	98	vs. Texas A&M, 11/21/17			
	85	at NC State, 11/29/17			
	75	at Maryland, 1/2/18			
	75	CAMPBELL, 11/10/17			
	73	at Iowa, 12/4/17			
FIELD GOALS MADE	33	vs. Texas A&M, 11/21/17			
	28	at lowa, 12/4/17			
FIELD GOAL ATTEMPTS	66	BINGHAMTON, 12/19/17			
	64	RIDER, 12/22/17			
FG PERCENTAGE	.611, 33-54	vs. Texas A&M, 11/21/17			
	.509, 28-55	at Iowa, 12/4/17			
3 PT FIELD GOALS MADE	11	NORTHWESTERN, 1/5/18			
	10	at N.C. State, 11/29/17			
O DT EO ATTEMBTO	10	vs. Pittsburgh, 11/20/17			
3 PT FG ATTEMPTS	29	vs. Pittsburgh, 11/20/17			
2 DT EC DEDOENTAGE	28	NORTHWESTERN, 1/5/18			
3 PT FG PERCENTAGE	.625, 10-16	at NC State, 11/29/17			
	.500, 6-12 .500, 5-10	vs. Texas A&M, 11/21/17 FAIRLEIGH DICKINSON, 11/12/17			
FREE THROWS MADE	.500, 5-10	vs. Texas A&M, 11/21/17			
TILL TIIKOWS WADL	25	at NC State, 11/29/17			
FREE THROW ATTEMPTS	37	at NC State, 11/29/17			
TREE THROW/TITEME TO	24	at Maryland, 1/2/18			
FT PERCENTAGE	1.000, 6-6	NORTHWESTERN, 1/5/18			
=	.917. 11-12	COLUMBIA. 11/17/17			
REBOUNDS	40	RIDER, 12/22/17			
-	39	at Iowa, 12/4/17			
ASSISTS	18	vs. Texas A&M, 11/21/17			
	16	at Iowa, 12/4/17			
STEALS	9	MONTANA, 11/15/17			
	8	4x, last NORTHWESTERN, 1/5/18			
BLOCKED SHOTS	8	CAMPBELL, 11/10/17			
	7	at NC State, 11/29/17			
TURNOVERS	31	FAIRLEIGH DICKINSON, 11/12/17			
	20	COLUMBIA, 11/17/17			
FOULS	27	CAMPBELL, 11/10/17			
	23	WISCONSIN, 12/4/17			

OI	PPONENT	TEAM LOWS
POINTS	43	COPPIN STATE, 12/30/17
	48	ORAL ROBERTS, 11/24/2017
	54	at George Mason, 12/17/17
	54	GEORGE WASHINGTON, 12/9/17
	54	vs. Pittsburgh, 11/20/17
FIELD GOALS MADE	14	COPPIN STATE, 12/30/17
	18	vs. Pittsburgh, 11/20/17
FIELD GOAL ATTEMPTS	46	COPPIN STATE, 12/30/17
	47	FAIRLEIGH DICKINSON, 11/12/17
FG PERCENTAGE	.304 (14-46)	COPPIN STATE, 12/30/17
	.310, 18-38	vs. Pittsburgh, 11/20/17
	.333, 19-57	ORAL ROBERTS, 11/24/2017
3 PT FIELD GOALS MADE	0	at George Mason, 12/17/17
	2	GEORGE WASHINGTON, 12/9/17
3 PT FG ATTEMPTS	10	FAIRLEIGH DICKINSON, 11/12/17
	11	vs. WISCONSIN, 12/4/17
3 PT FG PERCENTAGE	.000, 0-14	at George Mason, 12/17/17
	.133, 2-15	GEORGE WASHINGTON, 12/9/17
FREE THROWS MADE	2	BINGHAMTON, 12/19/17
	4	ORAL ROBERTS, 11/24/2017
FREE THROW ATTEMPTS	5	BINGHAMTON, 12/19/17
	6	NORTHWESTERN, 1/5/18
FT PERCENTAGE	.400, 2-5	BINGHAMTON, 12/19/17
	.467, 7-15	MONTANA, 11/15/17
REBOUNDS	24	COPPIN STATE, 12/30/17
	25	GEORGE WASHINGTON, 12/9/17
ASSISTS	5	GEORGE WASHINGTON, 12/9/17
	6	at George Mason, 12/17/17
STEALS	2	at Maryland, 1/2/18
	3	COLUMBIA, 11/17/17
BLOCKED SHOTS	0	vs. Pittsburgh, 11/20/17
	2	4x, last COPPIN STATE, 12/30/17
TURNOVERS	5	at Maryland, 1/2/18
	10	WISCONSIN, 12/4/17
	12	RIDER, 12/22/17
FOULS	12	at Maryland, 1/2/18
	13	GEORGE WASHINGTON, 12/9/17
	13	ORAL ROBERTS, 11/24/2017

Home games indicated by CAPS.

20)16 [.]	-17 S	TAR	TERS		
OPP.	G	G	G/F	F	F/C	Rec
Albany	Carr	Garner	Samuel	Stevens	Watkins	0-1
Duquesne	Carr	Garner	Banks	Stevens	Watkins	1-0
GRAND CANYON	Carr	Garner	Banks	Stevens	Watkins	2-0
vs. Duke	Carr	Garner	Banks	Stevens	Watkins	2-1
vs. Cincinnati	Carr	Garner	Banks	Stevens	Watkins	2-2
COLGATE	Carr	Garner	Banks	Stevens	Watkins	3-2
@ Geo. Wash.	Carr	Garner	Banks	Stevens	Watkins	4-2
GA. TECH	Carr	Garner	Banks	Stevens	Watkins	5-2
WRIGHT ST.	Carr	Garner	Banks	Stevens	Watkins	6-2
GEO. MASON	Carr	Garner	Banks	Stevens	Watkins	6-3
vs. Pitt	Carr	Garner	Reaves	Stevens	Watkins	0-1
@ St. John's	Carr	Garner	Reaves	Stevens	Watkins	1-1
MORGAN ST.	Carr	Garner	Reaves	Stevens	Watkins	2-1
N'WESTERN	Carr	Garner	Reaves	Stevens	Watkins	2-2
@ Rutgers	Carr	Reaves	Banks	Stevens	Moore	1-0
@ Michigan	Carr	Reaves	Banks	Stevens	Moore	1-1
vs. Michigan St.	Carr	Garner	Reaves	Stevens	Moore	1-0
MINNESOTA	Carr	Garner	Reaves	Stevens	Moore	2-0
INDIANA	Carr	Garner	Reaves	Stevens	Moore	2-1
@ Purdue	Carr	Garner	Reaves	Stevens	Watkins	2-3
@ Wisconsin	Carr	Garner	Reaves	Stevens	Moore	2-2
ILLINOIS	Carr	Garner	Reaves	Stevens	Moore	3-2
@ Indiana	Carr	Garner	Reaves	Stevens	Moore	3-3
RUTGERS	Carr	Garner	Reaves	Stevens	Moore	3-4
MARYLAND	Carr	Garner	Reaves	Stevens	Watkins	3-3
at Illinois	Carr	Garner	Reaves	Stevens	Watkins	4-3
at Nebraska	Carr	Garner	Reaves	Stevens	Watkins	4-4
PURDUE	Carr	Garner	Reaves	Stevens	Watkins	4-5
at Minnesota	Carr	Garner	Reaves	Stevens	Watkins	4-6
OHIO STATE	Carr	Garner	Reaves	Stevens	Watkins	4-7
at Iowa	Carr	Garner	Reaves	Stevens	Watkins	4-8
Nebraska	Carr	Reaves	Banks	Stevens	Watkins	1-0
Michigan State	Carr	Reaves	Banks	Stevens	Watkins	1-1

OPP.	G	G	G/F	F	F/C	Red
Campbell	Carr	Garner	Reaves	Stevens	Moore	1-0
Fairleigh Dickinson	Carr	Garner	Reaves	Stevens	Watkins	1-0
Montana	Carr	Garner	Reaves	Stevens	Watkins	2-0
Columbia	Bostick	Garner	Moore	Stevens	Watkins	1-0
vs. Pittsburgh	Carr	Garner	Reaves	Stevens	Watkins	3-0
Texas A&M	Carr	Garner	Reaves	Stevens	Watkins	3-1
Oral Roberts	Carr	Garner	Reaves	Stevens	Watkins	4-1
at N.C. State	Carr	Garner	Reaves	Stevens	Watkins	4-2
at Iowa	Carr	Garner	Reaves	Stevens	Watkins	5-2
Wisconsin	Carr	Garner	Reaves	Stevens	Watkins	5-3
Geo. Washington	Carr	Garner	Reaves	Stevens	Watkins	6-3
at George Mason	Bostick	Garner	Reaves	Stevens	Watkins	1-0
Binghamton	Carr	Garner	Reaves	Stevens	Watkins	7-3
Rider	Carr	Garner	Reaves	Stevens	Watkins	7-4
Coppin State	Carr	Garner	Reaves	Stevens	Watkins	8-4
at Maryland	Carr	Garner	Reaves	Stevens	Watkins	8-5
Northwestern	Carr	Garner	Reaves	Stevens	Watkins	9-5
at Indiana						
Nebraska						
Minnesota						
at Northwestern						
at Ohio State						
Rutgers						
at Michigan State						
lowa						
Maryland						
at Illinois						
Ohio State						
at Purdue						
Michigan						
at Nebraska						

2017-18 POINTS-REBOUNDS-ASSISTS

				01	03	04	05	10	11	20
Opponent	Date	Score		ZEMGULIS,D	PIERCE,SAT	BOSTICK,NA	WHEELER,JA	CARR, TONY	STEVENS,LA	NUSSBAUM,T
CAMPBELL	11/10/17	86-75	W	2-1-0	4-5-0	4-2-0	4-0-0	33-9-7	8-6-0	DNP
FAIRLEIGH DICKINSON	11/12/17	81-57	W	3-1-0	0-3-0	12-2-0	0-3-0	20-4-7	12-7-4	DNP
MONTANA	11/15/17	70-57	W	DNP	2-2-1	2-1-0	0-2-3	7-2-2	25-7-2	DNP
COLUMBIA	11/17/17	79-65	W	0-4-1	11-3-0	10-8-3	7-2-4	DNP	14-6-2	DNP
vs Pittsburgh	11/20/17	85-54	W	0-1-0	2-1-1	10-2-4	1-1-2	16-6-5	10-8-2	DNP
vs Texas A&M	11/21/17	87-98	L	DNP	4-3-0	1-0-0	4-2-0	31-1-3	25-7-5	DNP
ORAL ROBERTS	11242017	86-48	W	3-0-1	4-6-0	14-5-0	14-7-4	13-1-5	8-6-1	0-0-0
at NC State	11/29/17	78-85	L	0-0-0	2-0-0	6-3-1	1-0-2	29-7-1	13-8-1	DNP
at Iowa	12/02/17	77-73	W	DNP	0-2-0	0-1-1	0-1-4	16-6-9	22-5-0	DNP
WISCONSIN	12/4/17	63-64	L	DNP	DNP	0-0-1	0-1-1	16-9-1	4-6-3	DNP
GEORGE WASHINGTON	12/9/17	74-54	W	0-1-1	DNP	DNP	5-4-2	19-6-4	10-5-3	DNP
at George Mason	12/17/17	72-54	W	DNP	2-1-0	6-4-2	5-1-1	DNP	23-12-2	DNP
BINGHAMTON	12/19/17	80-65	W	DNP	0-1-0	2-2-0	5-3-0	15-4-9	16-8-1	DNP
RIDER	12/22/17	70-71	L	DNP	0-0-0	4-1-0	4-2-0	10-4-2	10-11-6	DNP
COPPIN STATE	12/30/17	88-43	W	5-1-0	0-4-1	7-2-1	4-7-4	21-3-4	11-5-2	0-0-0
at Maryland	01/02/18	69-75	L	DNP	DNP	5-1-0	4-4-2	16-3-8	15-2-1	DNP
NORTHWESTERN	1/5/18	78-63	W	DNP	DNP	2-1-1	4-2-5	12-4-5	30-5-2	DNP
				21	22	23	24	33	35	44
Opponent	Date	Score		HARRAR,JOH	HAZLE,GRAN	REAVES,JOS	WATKINS,MI	GARNER,SHE	BUTTRICK,T	MOORE,JULI
CAMPBELL	11/10/17	86-75	W	HARRAR,JOH 0-0-0	HAZLE,GRAN DNP	REAVES,JOS 15-8-1	WATKINS,MI DNP	GARNER,SHE 8-2-3	BUTTRICK,T DNP	MOORE,JULI 8-6-0
CAMPBELL FAIRLEIGH DICKINSON	11/10/17 11/12/17	86-75 81-57	W	0-0-0 2-2-0	DNP DNP	REAVES,JOS 15-8-1 17-9-4	WATKINS,MI DNP 15-5-1	GARNER,SHE 8-2-3 0-2-1	DNP 0-1-0	MOORE,JULI 8-6-0 0-0-0
CAMPBELL FAIRLEIGH DICKINSON MONTANA	11/10/17 11/12/17 11/15/17	86-75 81-57 70-57		0-0-0 2-2-0 DNP	HAZLE,GRAN DNP DNP DNP	REAVES, JOS 15-8-1 17-9-4 12-2-1	WATKINS,MI DNP 15-5-1 8-6-0	GARNER, SHE 8-2-3 0-2-1 12-5-3	BUTTRICK,T DNP 0-1-0 DNP	MOORE,JULI 8-6-0 0-0-0 2-3-0
CAMPBELL FAIRLEIGH DICKINSON MONTANA COLUMBIA	11/10/17 11/12/17 11/15/17 11/17/17	86-75 81-57 70-57 79-65	W W W	0-0-0 2-2-0 DNP DNP	DNP DNP DNP DNP DNP DNP	REAVES,JOS 15-8-1 17-9-4 12-2-1 DNP	DNP 15-5-1 8-6-0 11-14-0	8-2-3 0-2-1 12-5-3 26-1-1	BUTTRICK,T DNP 0-1-0 DNP DNP	8-6-0 0-0-0 2-3-0 0-3-0
CAMPBELL FAIRLEIGH DICKINSON MONTANA	11/10/17 11/12/17 11/15/17 11/17/17 11/20/17	86-75 81-57 70-57 79-65 85-54	W W	0-0-0 2-2-0 DNP DNP 4-1-0	DNP DNP DNP DNP DNP DNP DNP DNP	15-8-1 17-9-4 12-2-1 DNP 10-5-0	DNP 15-5-1 8-6-0 11-14-0 13-5-0	8-2-3 0-2-1 12-5-3 26-1-1 13-3-2	DNP 0-1-0 DNP DNP DNP 2-3-0	8-6-0 0-0-0 2-3-0 0-3-0 4-4-0
CAMPBELL FAIRLEIGH DICKINSON MONTANA COLUMBIA vs Pittsburgh vs Texas A&M	11/10/17 11/12/17 11/15/17 11/17/17 11/20/17 11/21/17	86-75 81-57 70-57 79-65 85-54 87-98	W W W	0-0-0 2-2-0 DNP DNP 4-1-0 0-0-0	DNP	REAVES, JOS 15-8-1 17-9-4 12-2-1 DNP 10-5-0 7-2-4	DNP 15-5-1 8-6-0 11-14-0 13-5-0 7-3-2	8-2-3 0-2-1 12-5-3 26-1-1 13-3-2 6-2-1	DNP 0-1-0 DNP DNP DNP DNP DNP 2-3-0 DNP	8-6-0 0-0-0 2-3-0 0-3-0 4-4-0 2-0-0
CAMPBELL FAIRLEIGH DICKINSON MONTANA COLUMBIA vs Pittsburgh	11/10/17 11/12/17 11/15/17 11/17/17 11/20/17 11/21/17 11/242017	86-75 81-57 70-57 79-65 85-54 87-98 86-48	W W W	0-0-0 2-2-0 DNP DNP 4-1-0 0-0-0 4-2-0	DNP DNP DNP DNP DNP DNP DNP DNP ONP	REAVES,JOS 15-8-1 17-9-4 12-2-1 DNP 10-5-0 7-2-4 10-2-3	DNP 15-5-1 8-6-0 11-14-0 13-5-0 7-3-2 8-6-1	8-2-3 0-2-1 12-5-3 26-1-1 13-3-2 6-2-1 6-0-0	DNP 0-1-0 DNP DNP DNP DNP 2-3-0 DNP 0-0-0	8-6-0 0-0-0 2-3-0 0-3-0 4-4-0 2-0-0 2-0-1
CAMPBELL FAIRLEIGH DICKINSON MONTANA COLUMBIA vs Pittsburgh vs Texas A&M	11/10/17 11/12/17 11/15/17 11/17/17 11/20/17 11/21/17 11/24/2017 11/29/17	86-75 81-57 70-57 79-65 85-54 87-98 86-48 78-85	W W W L	0-0-0 2-2-0 DNP DNP 4-1-0 0-0-0 4-2-0 DNP	DNP	15-8-1 17-9-4 12-2-1 DNP 10-5-0 7-2-4 10-2-3 9-5-5	DNP 15-5-1 8-6-0 11-14-0 13-5-0 7-3-2 8-6-1 8-14-1	8-2-3 0-2-1 12-5-3 26-1-1 13-3-2 6-2-1 6-0-0 10-1-1	DNP 0-1-0 DNP DNP DNP 2-3-0 DNP 0-0-0 DNP	8-6-0 0-0-0 2-3-0 0-3-0 4-4-0 2-0-0 2-0-1 0-2-0
CAMPBELL FAIRLEIGH DICKINSON MONTANA COLUMBIA vs Pittsburgh vs Texas A&M ORAL ROBERTS	11/10/17 11/12/17 11/15/17 11/17/17 11/20/17 11/21/17 11/242017 11/29/17 12/02/17	86-75 81-57 70-57 79-65 85-54 87-98 86-48 78-85 77-73	W W W L	0-0-0 2-2-0 DNP DNP 4-1-0 0-0-0 4-2-0 DNP 0-0-0	DNP	15-8-1 17-9-4 12-2-1 DNP 10-5-0 7-2-4 10-2-3 9-5-5 8-3-3	DNP 15-5-1 8-6-0 11-14-0 13-5-0 7-3-2 8-6-1 8-14-1 19-7-0	8-2-3 0-2-1 12-5-3 26-1-1 13-3-2 6-2-1 6-0-0 10-1-1 12-2-2	DNP 0-1-0 DNP DNP 2-3-0 DNP 0-0-0 DNP	8-6-0 0-0-0 2-3-0 0-3-0 4-4-0 2-0-0 2-0-1 0-2-0 0-1-0
CAMPBELL FAIRLEIGH DICKINSON MONTANA COLUMBIA vs Pittsburgh vs Texas A&M ORAL ROBERTS at NC State	11/10/17 11/12/17 11/15/17 11/17/17 11/20/17 11/21/17 11/29/17 11/29/17 12/02/17 12/4/17	86-75 81-57 70-57 79-65 85-54 87-98 86-48 78-85 77-73 63-64	W W W L W	0-0-0 2-2-0 DNP DNP 4-1-0 0-0-0 4-2-0 DNP 0-0-0 0-0-0	DNP	15-8-1 17-9-4 12-2-1 DNP 10-5-0 7-2-4 10-2-3 9-5-5 8-3-3 7-3-5	DNP 15-5-1 8-6-0 11-14-0 13-5-0 7-3-2 8-6-1 8-14-1 19-7-0 22-8-0	8-2-3 0-2-1 12-5-3 26-1-1 13-3-2 6-2-1 6-0-0 10-1-1 12-2-2 13-2-1	DNP 0-1-0 DNP DNP 2-3-0 DNP 0-0-0 DNP	8-6-0 0-0-0 2-3-0 0-3-0 4-4-0 2-0-0 2-0-1 0-2-0 0-1-0 1-2-0
CAMPBELL FAIRLEIGH DICKINSON MONTANA COLUMBIA vs Pittsburgh vs Texas A&M ORAL ROBERTS at NC State at lowa	11/10/17 11/12/17 11/15/17 11/17/17 11/20/17 11/21/17 11/242017 11/29/17 12/02/17	86-75 81-57 70-57 79-65 85-54 87-98 86-48 78-85 77-73	W W W L W	HARRAR, JOH 0-0-0 2-2-0 DNP DNP 4-1-0 0-0-0 4-2-0 DNP 0-0-0 0-0-0 0-2-0	DNP	15-8-1 17-9-4 12-2-1 DNP 10-5-0 7-2-4 10-2-3 9-5-5 8-3-3 7-3-5 11-3-3	DNP 15-5-1 8-6-0 11-14-0 13-5-0 7-3-2 8-6-1 8-14-1 19-7-0 22-8-0 15-12-1	8-2-3 0-2-1 12-5-3 26-1-1 13-3-2 6-2-1 6-0-0 10-1-1 12-2-2 13-2-1 12-1-0	DNP 0-1-0 DNP DNP 2-3-0 DNP 0-0-0 DNP DNP	8-6-0 0-0-0 2-3-0 0-3-0 4-4-0 2-0-0 2-0-1 0-2-0 0-1-0 1-2-0 2-0-0
CAMPBELL FAIRLEIGH DICKINSON MONTANA COLUMBIA vs Pittsburgh vs Texas A&M ORAL ROBERTS at NC State at lowa WISCONSIN GEORGE WASHINGTON at George Mason	11/10/17 11/12/17 11/15/17 11/17/17 11/20/17 11/21/17 11/29/17 12/02/17 12/4/17 12/9/17 12/17/17	86-75 81-57 70-57 79-65 85-54 87-98 86-48 78-85 77-73 63-64 74-54 72-54	W W W L W L	HARRAR, JOH 0-0-0 2-2-0 DNP DNP 4-1-0 0-0-0 4-2-0 DNP 0-0-0 0-0-0 0-2-0 0-0-0	DNP	15-8-1 17-9-4 12-2-1 DNP 10-5-0 7-2-4 10-2-3 9-5-5 8-3-3 7-3-5 11-3-3 13-2-4	DNP 15-5-1 8-6-0 11-14-0 13-5-0 7-3-2 8-6-1 8-14-1 19-7-0 22-8-0 15-12-1 14-12-1	8-2-3 0-2-1 12-5-3 26-1-1 13-3-2 6-2-1 6-0-0 10-1-1 12-2-2 13-2-1 12-1-0 9-3-3	DNP 0-1-0 DNP DNP 2-3-0 DNP 0-0-0 DNP DNP 0-0-0 DNP DNP DNP DNP DNP DNP	8-6-0 0-0-0 2-3-0 0-3-0 4-4-0 2-0-0 2-0-1 0-2-0 0-1-0 1-2-0 2-0-0 DNP
CAMPBELL FAIRLEIGH DICKINSON MONTANA COLUMBIA vs Pittsburgh vs Texas A&M ORAL ROBERTS at NC State at lowa WISCONSIN GEORGE WASHINGTON	11/10/17 11/12/17 11/15/17 11/17/17 11/20/17 11/21/17 11/29/17 12/02/17 12/02/17 12/9/17	86-75 81-57 70-57 79-65 85-54 87-98 86-48 78-85 77-73 63-64 74-54	W W W L W L	HARRAR, JOH 0-0-0 2-2-0 DNP DNP 4-1-0 0-0-0 4-2-0 DNP 0-0-0 0-0-0 0-2-0	DNP	15-8-1 17-9-4 12-2-1 DNP 10-5-0 7-2-4 10-2-3 9-5-5 8-3-3 7-3-5 11-3-3	DNP 15-5-1 8-6-0 11-14-0 13-5-0 7-3-2 8-6-1 8-14-1 19-7-0 22-8-0 15-12-1	8-2-3 0-2-1 12-5-3 26-1-1 13-3-2 6-2-1 6-0-0 10-1-1 12-2-2 13-2-1 12-1-0	DNP 0-1-0 DNP DNP 2-3-0 DNP 0-0-0 DNP DNP 0-0-0 DNP DNP DNP 0-5-0 0-0-0 0-0-0	8-6-0 0-0-0 2-3-0 0-3-0 4-4-0 2-0-0 2-0-1 0-2-0 0-1-0 1-2-0 2-0-0 DNP 0-2-0
CAMPBELL FAIRLEIGH DICKINSON MONTANA COLUMBIA vs Pittsburgh vs Texas A&M ORAL ROBERTS at NC State at lowa WISCONSIN GEORGE WASHINGTON at George Mason BINGHAMTON RIDER	11/10/17 11/12/17 11/15/17 11/17/17 11/20/17 11/21/17 11/24/17 11/29/17 12/02/17 12/4/17 12/17/17 12/19/17 12/19/17 12/19/17	86-75 81-57 70-57 79-65 85-54 87-98 86-48 78-85 77-73 63-64 74-54 72-54 80-65 70-71	W W W L W L W U W W	HARRAR, JOH 0-0-0 2-2-0 DNP DNP 4-1-0 0-0-0 4-2-0 DNP 0-0-0 0-0-0 0-2-0 0-0-0 DNP 0-0-0	DNP	15-8-1 17-9-4 12-2-1 DNP 10-5-0 7-2-4 10-2-3 9-5-5 8-3-3 7-3-5 11-3-3 13-2-4 15-2-4 10-13-8	DNP 15-5-1 8-6-0 11-14-0 13-5-0 7-3-2 8-6-1 8-14-1 19-7-0 22-8-0 15-12-1 14-12-1 10-9-0	8-2-3 0-2-1 12-5-3 26-1-1 13-3-2 6-2-1 6-0-0 10-1-1 12-2-2 13-2-1 12-1-0 9-3-3 15-1-2 18-2-0	DNP 0-1-0 DNP DNP 2-3-0 DNP 0-0-0 DNP	8-6-0 0-0-0 2-3-0 0-3-0 4-4-0 2-0-0 2-0-1 0-2-0 0-1-0 1-2-0 2-0-0 DNP 0-2-0 4-0-0
CAMPBELL FAIRLEIGH DICKINSON MONTANA COLUMBIA vs Pittsburgh vs Texas A&M ORAL ROBERTS at NC State at lowa WISCONSIN GEORGE WASHINGTON at George Mason BINGHAMTON	11/10/17 11/12/17 11/15/17 11/17/17 11/20/17 11/21/17 11/24/17 11/29/17 12/02/17 12/4/17 12/9/17 12/17/17	86-75 81-57 70-57 79-65 85-54 87-98 86-48 78-85 77-73 63-64 74-54 72-54 80-65	W W W L W L W W W W	HARRAR, JOH 0-0-0 2-2-0 DNP DNP 4-1-0 0-0-0 4-2-0 DNP 0-0-0 0-0-0 0-2-0 DNP	DNP	15-8-1 17-9-4 12-2-1 DNP 10-5-0 7-2-4 10-2-3 9-5-5 8-3-3 7-3-5 11-3-3 13-2-4 15-2-4	DNP 15-5-1 8-6-0 11-14-0 13-5-0 7-3-2 8-6-1 8-14-1 19-7-0 22-8-0 15-12-1 14-12-1 12-11-1	8-2-3 0-2-1 12-5-3 26-1-1 13-3-2 6-2-1 6-0-0 10-1-1 12-2-2 13-2-1 12-1-0 9-3-3 15-1-2	DNP 0-1-0 DNP DNP 2-3-0 DNP 0-0-0 DNP	8-6-0 0-0-0 2-3-0 0-3-0 4-4-0 2-0-0 2-0-1 0-2-0 0-1-0 1-2-0 2-0-0 DNP 0-2-0
CAMPBELL FAIRLEIGH DICKINSON MONTANA COLUMBIA vs Pittsburgh vs Texas A&M ORAL ROBERTS at NC State at lowa WISCONSIN GEORGE WASHINGTON at George Mason BINGHAMTON RIDER	11/10/17 11/12/17 11/15/17 11/17/17 11/20/17 11/21/17 11/24/17 11/29/17 12/02/17 12/4/17 12/17/17 12/19/17 12/19/17 12/19/17	86-75 81-57 70-57 79-65 85-54 87-98 86-48 78-85 77-73 63-64 74-54 72-54 80-65 70-71	W W W L W L W L W L	HARRAR, JOH 0-0-0 2-2-0 DNP DNP 4-1-0 0-0-0 4-2-0 DNP 0-0-0 0-0-0 0-2-0 0-0-0 DNP 0-0-0	DNP	15-8-1 17-9-4 12-2-1 DNP 10-5-0 7-2-4 10-2-3 9-5-5 8-3-3 7-3-5 11-3-3 13-2-4 15-2-4 10-13-8	DNP 15-5-1 8-6-0 11-14-0 13-5-0 7-3-2 8-6-1 8-14-1 19-7-0 22-8-0 15-12-1 14-12-1 10-9-0	8-2-3 0-2-1 12-5-3 26-1-1 13-3-2 6-2-1 6-0-0 10-1-1 12-2-2 13-2-1 12-1-0 9-3-3 15-1-2 18-2-0	DNP 0-1-0 DNP DNP 2-3-0 DNP 0-0-0 DNP	8-6-0 0-0-0 2-3-0 0-3-0 4-4-0 2-0-0 2-0-1 0-2-0 0-1-0 1-2-0 2-0-0 DNP 0-2-0 4-0-0

PENN STATE: LAST TIME IT HAPPENED

TEAM	I WON / LOSS
BEAT TOP 25 TEAM	2/7/17 vs. No. 21/22 Maryland (70-64)
BEAT TOP 25 TEAM ROAD	1/29/14 at No. 24 Ohio State (71-70(ot))
BEAT TOP 10 TEAM	2/17/16 vs. No. 4/6 lowa (79-75)
BEAT TOP 5 TEAM	2/17/16 vs. No. 4/6 lowa (79-75)
BEAT A BIG TEN TEAM BY 20+	1/24/15 vs. Rutgers (28, 79-51)
WON IN OVERTIME	3/8/17 vs. Nebraska (76-67 (ot))
LOST IN OVERTIME	2/21/17 vs. No. 14 Purdue (L, 74-70 (ot))
PLAYED DOUBLE OVERTIME	3/6/16 vs. Illinois (W, 86-79 (2ot))
PLAYED TRIPLE OVERTIME	2/1/17 at Indiana (L, 110-102 (3ot))
NEVER TRAILED	1/5/2018 vs. Northwestern (78-63)
CAME FROM 20+ DOWN TO WIN	3/15/95 (NIT) vs Miami (62-56) (-20)
CAME FROM 15+ DOWN TO WIN	12/19/15 at Drexel (63-57) (-17)
CAME FROM 10-14 DOWN TO WIN	1/14/17 vs. No. 24 Minnesota (52-50) (-14)
WON BIG TEN ROAD	12/2/17 at Iowa (77-73)
WON BIG TEN NEUTRAL	1/7/17 vs. Michigan State (The Palestra) (72-63)
WON TOP 25 BIG TEN ROAD	1/29/14 at No. 24 Ohio State (71-70(ot))
WON NON-CONFERENCE ROAD	12/17/17 at George Mason, (72-54)
WON NON-CONFERENCE NEUTRAL	
LOST BIG TEN AT HOME	12/4/17 vs. Wisconsin (63-64)
LOST NON-CONFERENCE AT BJC	12/22/17 vs. Rider (70-71)
LOST NON-CONFERENCE AT REC H	IALL

12/14/13 vs.	Princeton ((71-69 (ot)) - at Rec Hall

TEA	AM SCORING
SCORED 100+	2/1/17 at Indiana (102 (3ot))
ALLOWED 100+	2/1/17 at Indiana (110 (3ot))
BOTH TEAMS SCORED 100+	2/1/17 at Indiana (L, 110-102 (3ot))
SCORED 90+ 12/18/16 vs	s. St. John's (92); 12/21/16 vs. Morgan State (96)
ALLOWED 90+	11/21/17 vs. 16/19 Texas A&M (98)
SCORED 80+	12/30/17 vs. Coppin State (88)
CONSECUTIVE GAMES SCORING 80)+
3; 11/20/17 vs. Pittsburgh ((85) 11/21/17 vs.	16/19 Texas A&M (87), 11/24/17 vs. Oral Roberts (86)
	1/16 vs. Duquesne (82), 11/15/16 vs. Grand Canyon (85)
SCORED UNDER 50	1/25/16 at Ohio State (46)
SCORED UNDER 40	2/21/15 at Northwestern (39)
SCORED 60+ IN A HALF	12/19/09 vs. Gardner-Webb (60 2nd)
SCORED 50+ IN FIRST HALF	12/18/16 vs. St. John's (52)
SCORED 50+ IN SECOND HALF	11/10/17 vs. Campbell (50)
SCORED 45+ IN FIRST HALF	12/9/17 vs. George Washington (48)
BENCH SCORED 50+	12/7/05 vs. UMKC (50)
OPP SCORED 45 OR LESS	12/30/17 vs. Coppin State (43)
CONSECUTIVE OPP BELOW 45	2009 at Temple (45) & UMBC (42)
OPP SCORED 40 OR LESS	3/6/14 at Northwestern (32)
CONSECUTIVE OPP BELOW 40	2007 vs. Princeton (38) & Denver (39)
OPP SCORED 10 OR LESS IN HALF	12/15/07 Denver (10)
OPP SCORED 15 OR LESS IN HALF	2/7/15 Nebraska (13)
TEAN	A CHOOTING

TEA	M SHOOTING
SHOT 60%+ FG	11/25/09 vs. Sacred Heart (63.8%)
SHOT 60%+ FG IN BIG TEN	1/3/06 vs Northwestern (64.0%)
SHOT 50%+ FG IN BIG TEN	1/5/18 vs. Northwestern (30-55, 54.5%)
SHOT 70% IN HALF	1/5/18 vs. Northwestern (17-24, 70.8%)
SHOT 60% IN HALF	12/19/17 vs. Binghamton (2nd, 15-23, 65.2%)
SHOT UNDER 30%	11/20/15 at Duquesne (19-64, 29.7%)
SHOT 70%+ FROM 3PT	12/28/05 vs. St. Francis (9-12, 75.0%)
SHOT 60%+ FROM 3PT	11/28/10 vs. Furman (12-19, 63.2%)
SHOT 50%+ FROM 3PT	12/30/17 vs. Coppin State (14-28, 58.8%)
SHOT 95%+ FROM FT	3/13/11 vs Ohio State (9-9, 100%)
SHOT 90%+ FROM FT	2/11/17 at Illinois (18-20, 90%)
SHOT 85%+ FROM FT	12/21/16 vs Morgan State (21-24, 87.5%)
SHOT 40% OR LESS FT	1/25/16 at Ohio State (2-5, 40%)
SHOT 0.0% FT	1/3/12 at Wisconsin (0-1, 0.0%)

OPP SHOT 60%+ FG	12/31/14 at Wisconsin (63.8%)
OPP SHOT BELOW 30% FG	1/1/17 at Rutgers (18-63, 28.6%)
OPP SHOT 0.0% 3FG	12/17/17 at George Mason (0-14)

TEAM REBOUNDING	
50+ REBOUNDS	12/29/12 vs. Duquesne (50)
45+ REBOUNDS	3/7/16 vs. Nebraska (45)
20+ OFFENSIVE REBS	11/29/17 at N.C. State (20)
20 OR LESS REBOUNDS	2/29/12 at Purdue (17)
OPP 20 OR LESS REBOUNDS	2/11/17 at Illinois (20)

TEAM STEALS, ASSISTS, TURNOVERS, BLOCKS									
ICAM SICALS, F	1331313, TURNUYER3, DLUUN3								
15+ STEALS	11/12/17 vs. Fairleigh Dickinson (18)								
10+ STEALS	12/17/17 at George Mason (11)								
30+ ASSISTS	12/30/06 vs. VMI (36)								
20+ ASSISTS	1/2/18 at Maryland (20)								
CONSEC. GAMES/ 20+ ASSISTS 1	/2/18 at Maryland (20) & 12/30/17 vs. Coppin St. (22)								
12/18/16	vs. St. John's (23), 12/21/16 vs Morgan State (23)								
11/13/16 vs	s. Duquesne (20), 11/15/16 vs. Grand Canyon (20)								
5 OR FEWER TURNOVERS	2/25/17 at Minnesota (5)								
20 + TURNOVERS	11/12/17 vs. Fairleigh Dickinson (23)								
OPP 25+ TURNOVERS	11/12/17 Fairleigh Dickinson (31)								
10+ BLOCKS	12/22/17 vs. Rider (12)								
10 PLAYERS 10+ MINUTES	12/19/09 vs. Gardner-Webb (10)								

IND	IVIDUAL SCORING
PLAYER 40+ POINTS	Jesse Arnelle (40) vs. Temple, 1/29/1955
PLAYER 35+ POINTS	D.J. Newbill (37) vs. Purdue, 1/17/2015
PLAYER 30-34 POINTS	Lamar Stevens (30) vs. Northwestern, 1/2/18
3 PLAYERS 20+ POINTS	Claxton, Cornley, Hassell vs. VMI, 12/30/2006
2 PLAYERS 20+ POINTS	Tony Carr (31) and Lamar Stevens (25) (11/21/17)
6+ PLAYERS 10+ POINTS	11/20/17 vs. Pittsburgh (6)
5+ PLAYERS 10+ POINTS	12/19/16 vs. Binghamton (5)
2+ PLAYERS DOUBLE-DOUBLES	S 12/22/17 vs. Rider
Josh Rea	aves (10 pts/13 reb) & Mike Watkins (10 pts/11 reb)

MISC.	INDIVIDUAL
PLAYER 20+ REBOUNDS Aa	aron Johnson (20) vs. Sacred Heart, 11/27/04
PLAYER 15+ REBOUNDS	Mike Watkins (17) vs. Northwestern, 1/5/18
PLAYER 10+ ASSISTS	Tony Carr (14) at Indiana (3ot), 2/1/17
PLAYER 5+ STEALS	Josh Reaves (5) vs. Coppin State, 12/30/17
PLAYER 5+ BLOCKS	Mike Watkins (7) vs. Wisconsin, 12/4/17
PLAYER 5+ BLOCKS, Consec. Games	Mike Watkins (5) vs. Albany, 11/11/16;
	Duquesne, 11/13/16
PLAYER 6+ THREES	Shep Garner (8) at Boston College, 12/2/15
	Shep Garner (6) vs. Rider, 12/22/17
	Shep Garner (6) vs. Rutgers, 2/4/17
	Shep Garner (6) at St. John's, 12/18/16

Official Basketball Box Score -- Game Totals -- Final Statistics Campbell vs Penn State

11/10/17 4:01 p.m. at University Park, Pa. (Bryce Jordan Ctr)

Campbell 75 • 0-1

		Total	3-Ptr		. Rel	bour	ıds ˌ							
##	Player	FG-FGA	FG-FGA	FT-FTA	Off	Def	Tot	PF	TP	Α	TO	Blk	Stl	Min
25	EUDY, Andrew f	5-10	1-1	0-0	5	4	9	4	11	3	2	2	1	32
32	WHITFIELD, Shane f	2-2	0-0	3-4	0	2	2	5	7	0	3	1	0	24
03	CLEMONS, Chris g	12-29	2-10	13-15	1	6	7	2	39	4	5	0	1	37
22	GENSLER, Cory	1-6	0-3	0-0	1	5	6	2	2	0	2	1	2	39
34	BURK, Marcus g	0-6	0-4	0-0	1	2	3	5	0	1	2	0	0	18
01	OLIVER, Damontez	3-5	3-5	0-0	0	1	1	4	9	0	1	1	0	14
02	NELSON, Ja'Cor	0-0	0-0	0-0	0	0	0	3	0	0	1	1	0	6
11	WHITFIELD, Jordan	0-0	0-0	0-0	0	0	0	0	0	0	0	0	0	6
15	LADO, Mogga	2-4	0-0	3-4	2	5	7	1	7	0	2	1	1	23
21	CLUXTON, Brooks	0-0	0-0	0-0	0	1	1	0	0	0	0	1	0	1
	Team				1	0	1	1						
	Totals	25-62	6-23	19-23	11	26	37	27	75	8	18	8	5	200

FG % 1st Half: 11-31 35.5% 2nd half: 14-31 45.2% Game: 25-62 40.3% 3F6 % 1st Half: 2-10 20.0% 2nd half: 4-13 30.8% Game: 62-3 26.1% FT % 1st Half: 4-5 80.0% 2nd half: 15-18 83.3% Game: 19-23 82.6%

Total 3-Ptr

Penn State 86 • 1-0

##	Player		FG-FGA	FG-FGA	FT-FTA	Off	Def	Tot	PF	TP	Α	TO	Blk	StI	Min
11	Stevens, Lamar	f	2-7	1-2	3-4	1	5	6	5	8	0	6	2	0	28
23	Reaves, Josh	f	4-11	0-3	7-8	3	5	8	2	15	1	4	1	3	31
44	Moore, Julian	f	2-5	0-0	4-6	4	2	6	1	8	0	1	1	0	27
10	Carr, Tony	g	9-23	2-5	13-15	2	7	9	3	33	7	1	0	1	35
33		g	2-9	2-8	2-2	1	1	2	1	8	3	0	0	1	35
01	Zemgulis, Deivis		1-1	0-0	0-0	1	0	1	1	2	0	0	0	0	3
03	Pierce, Satchel		0-0	0-0	4-6	1	4	5	1	4	0	0	0	0	11
04	Bostick, Nazeer		2-6	0-0	0-0	0	2	2	4	4	0	2	0	2	14
05	Wheeler, Jamari		2-3	0-1	0-0	0	0	0	5	4	0	0	0	1	15
21	Harrar, John		0-0	0-0	0-0	0	0	0	1	0	0	0	0	0	1
	Team					2	3	5							
	Totals	1	24-65	5-19	33-41	15	29	44	24	86	11	14	4	8	200

FG % 1st Half: 11-35 31.4% 2nd half: 13-30 43.3% Game: 24-65 36.9% 3FG % 1st Half: 3-14 21.4% 2nd half: 25- 40.0% Game: 5-19 26.3% FT % 1st Half: 11-14 78.6% 2nd half: 22-27 81.5% Game 33-41 80.5%

Deadball Rebounds

Officials: Larry Scirotto, Edwin Young, Bret Wegenke Technical fouls: Campbell-TEAM. Penn State-None. Attendance:

Score by periods	1st	2nd	Total
Campbell	28	47	75
Penn State	36	50	86

Last FG - CAMPBELL 2nd-00:21, PSU 2nd-00:39. Largest lead - CAMPBELL by 2 1st-19:25, PSU by 17 2nd-12:13. CAMPBELL led for 01:37. PSU led for 33:51. Game was tied for 04:32.

Score tied - 4 times. Lead changed - 3 times.

Official Basketball Box Score -- Game Totals -- Final Statistics Fairleigh Dickinson vs Penn State 11/12/17 5:01 p.m. at University Park, Pa. (Bryce Jordan Ctr)

Fairleigh Dickinson 57 • 0-2

			lotal	3-Ptr		Rei	boun	ıds							
##	Player		FG-FGA	FG-FGA	FT-FTA	Off	Def	Tot	PF	TP	Α	TO	Blk	Stl	Min
12	BISHOP, Kaleb	f	0-3	0-0	1-2	0	6	6	5	1	0	2	1	0	17
14	WILLIAMS, Elyjah	f	3-6	0-0	1-2	1	3	4	5	7	4	3	0	1	24
34	HOLLOWAY Jr., Mike	f	6-12	1-2	6-7	2	2	4	2	19	1	3	1	2	36
01	EDGE, Darnell	g	1-6	0-2	0-0	0	1	1	3	2	2	2	0	0	27
03	JENKINS, Jahlil	g	5-11	1-2	3-5	1	3	4	0	14	4	6	0	1	34
05	MORGAN, Noah		3-4	1-1	0-0	0	4	4	3	7	0	6	0	1	19
10	McNAMARA, Pat		2-4	2-3	0-0	0	1	1	2	6	0	2	0	2	24
13	SCHROBACK, Mike		0-1	0-0	0-0	0	1	1	0	0	0	5	0	1	8
20	RHODEN, Dondre		0-0	0-0	1-2	0	0	0	1	1	0	0	0	0	6
35	MILLER, Malik		0-0	0-0	0-0	0	0	0	0	0	0	0	1	0	5
	Team					0	1	1				2			
	Totals		20-47	5-10	12-18	4	22	26	21	57	11	31	3	8	200

FG % 1st Halfr 10-22 45.5% 2nd half: 10-25 40.0% Game: 20-47 42.6% 3FG % 1st Halfr 4-7 57.1% 2nd half: 1-3 33.3% Game: 5-10 50.0% FT % 1st Halfr 5-10 50.0% 2nd half: 7-8 87.5% Game: 12-18 66.7%

Penn State 81 • 2-0

iiii State of v f o													
	Total	3-Ptr		Rel	bour	ds							
Player	FG-FG/	FG-FGA	FT-FTA	Off	Def	Tot	PF	TP	Α	TO	Blk	Stl	Min
Stevens, Lamar f	5-11	0-1	2-2	1	6	7	0	12	4	3	1	2	33
Watkins, Mike	6-9	0-0	3-5	2		5	2	15	1	3	3	2	20
Carr, Tony	5-10	1-2		0		4	0	20	7	2	0	3	30
Reaves, Josh	7-10	2-3	1-2	3	6	9	4	17	4	3	1	4	30
Garner, Shep	0-7	0-6	0-0	1	1	2	3	0	1	2	0	2	25
Zemgulis, Deivis	1-3	1-2	0-0	1	0	1	0	3	0	2	0	1	7
Pierce, Satchel	0-4	0-0	0-1	2	1	3	3	0	0	3	0	0	11
Bostick, Nazeer	5-7	0-0	2-3	1	1			12	0	2	0	1	20
Wheeler, Jamari	0-5	0-2	0-0	2	1	3	2	0	0	2	0	2	14
Harrar, John	1-1	0-0	0-0	2	0	2	2	2	0	1	0	1	7
Buttrick, Trent	0-0	0-0	0-0	0	1	1	0	0	0	0	0	0	1
Moore, Julian	0-0	0-0	0-0	0	0	0	2	0	0	0	0	0	2
Team				3	0	3							
Totals	30-67	4-16	17-22	18	24	42	18	81	17	23	5	18	200
	Player Stevens, Lamar Watkins, Mike Carr, Tony Reaves, Josh Garner, Shep Zemgulis, Deivis Pierce, Satchel Bostick, Nazeer Wheeler, Jamari Harrar, John Buttrick, Trent Moore, Julian Team	Player FG-FG/	Total 3-Ptr	Total 3-Ptr FG-FGA FG-FGA FT-FTA	Total 3-Pt Rel	Total 3-Pt Rebound Responsible Res	Total 3-Pt Rebounds	Total 3-Pt	Player FG-FGA FG-FGA FT-FTA Off Def Tot PF TP	Total 3-Pt	Name	Name	Name

FG % 1st Half: 14-29 48.3% 2nd half: 16-38 42.1% Game: 30-67 44.8% 3FG % 1st Half: 3-8 37.5% 2nd half: 1.8 12.5% Game: 41-6 25.0% FT% 1st Half: 14-17 82.4% 2nd half: 3-5 60.0% Game: 17-22 77.3% Deadball Rebounds

Officials: Terry Oglesby, Donnie Eppley, John Floyd Technical fouls: Fairleigh Dickinson-BISHOP, Kaleb. Penn State-Pierce, Satchel. Attendance: 5802

Score by periods	1st	2nd	Total
Fairleigh Dickinson	29	28	57
Penn State	45	36	81

Last FG - FDU 2nd-02:27, PSU 2nd-01:02. Largest lead - FDU by 7 1st-13:37, PSU by 28 2nd-07:18. FDU led for 07:14. PSU led for 29:58. Game was tied for 02:48.

7/O Chance Break Bench 20 3 10 14 29 14 18 17 Points FDU PSU

Score tied - 2 times. Lead changed - 5 times.

Official Basketball Box Score -- Game Totals -- Final Statistics

Montana vs Penn State 11/15/17 7:01 p.m. at University Park, Pa. (Bryce Jordan Ctr)



Montana 57 ● 2-1

			Total	3-Ptr		Rel	ooun	ds							
##	Player		FG-FGA	FG-FGA	FT-FTA	Off	Def	Tot	PF	TP	Α	TO	Blk	Stl	Min
15	AKOH, Jamar	f	3-8	1-2	4-8	3	3	6	3	11	0	1	2	2	34
20	KRSLOVIC, Fabijan	f	2-2	0-0	2-2	0	7	7	3	6	0	3	1	2	25
00	OGUINE, Michael	g	6-15	2-5	1-5	2	5	7	3	15	0	0	1	0	34
14	RORIE, Ahmaad	g	7-18	2-9	0-0	0	3	3	3	16	4	4	0	3	38
24	MOOREHEAD, Bobby	g	1-4	0-3	0-0	0	2	2	1	2	2	3	1	2	34
01	FALLS, Timmy		0-1	0-1	0-0	0	1	1	1	0	0	1	0	0	7
03	BEVENS, Niko		0-0	0-0	0-0	0	0	0	0	0	0	0	0	0	1
04	PRIDGETT, Sayeed		2-6	1-1	0-0	2	1	3	4	5	3	2	0	0	20
05	NICHOLAS, Karl		1-2	0-0	0-0	2	1	3	4	2	0	0	0	0	7
10	ESPE, Lars		0-0	0-0	0-0	0	0	0	0	0	0	0	0	0	0+
13	SPOJA, Trever		0-0	0-0	0-0	0	0	0	0	0	0	0	0	0	0+
40	BESOVIC, Admir		0-0	0-0	0-0	0	0	0	0	0	0	0	0	0	0+
	Team					1	1	2				1			
	Totals		22-56	6-21	7-15	10	24	34	22	57	9	15	5	9	200

FG % 1st Half: 12-25 48.0% 2nd half: 10-31 32.3% Game: 22-56 39.3% 3FG % 1st Half: 2-8 25.0% 2nd half: 4-13 30.8% Game: 6-21 28.6% FT% 1st Half: 3-6 50.0% 2nd half: 4-9 44.4% Game: 7-15 46.7%

Deadball Rebounds

Penn State 70 • 3-0

			Total	3-Ptr		Rel	bour	ds							
##	Player	F	G-FGA	FG-FGA	FT-FTA	Off	Def	Tot	PF	TP	Α	TO	Blk	Stl	Min
11	Stevens, Lamar	:	8-14	1-2	8-9	1	6	7	2	25	2	5	2	2	38
24	Watkins, Mike	:	3-4	0-0	2-2	0	6	6	3	8	0	1	4	0	19
10	Carr, Tony	,	3-9	1-1	0-0	1	1	2	1	7	2	2	0	0	19
23	Reaves, Josh	,	4-6	0-2	4-8	0	2	2	2	12	1	0	1	0	33
33	Garner, Shep	,	4-7	4-7	0-2	0	5	5	1	12	3	1	0	0	32
03	Pierce, Satchel		1-3	0-0	0-0	1	1	2	3	2	1	0	1	0	11
04	Bostick, Nazeer		1-4	0-0	0-1	1	0	1	2	2	0	2	0	0	22
05	Wheeler, Jamari		0-1	0-0	0-2	0	2	2	1	0	3	2	0	0	17
44	Moore, Julian		1-2	0-0	0-0	0	3	3	0	2	0	0	1	1	9
	Team					0	2	2				2			
	Totals	Τ:	25-50	6-12	14-24	4	28	32	15	70	12	15	9	3	200

FG % 1st Half: 13-29 44.8% 2nd half: 12-21 57.1% Game: 25-50 50.0% 3FG % 1st Half: 2-5 40.0% 2nd half: 4-7 57.1% Game: 6-12 50.0% FT % 1st Half: 6-8 75.0% 2nd half: 8-16 50.0% Game: 14-24 58.3%

Deadball Rebounds 7

Officials: Paul Szelc, Kelly Pfeifer, Brian Dorsey Technical fouls: Montana-None. Penn State-None. Attendance: 5854 Flagrant-1 on Montana #20 at 19:48 first.

Score by periods 1st 2nd Total

Last FG - UM 2nd-00:57, PSU 2nd-00:51. Largest lead - UM by 2 1st-15:47, PSU by 13 2nd-00:32. UM led for 02:58. PSU led for 35:12. Game was tied for 01:50.

Off 2nd Fast T/O Chance Break Bench 14 12 8 7 13 7 4 6

Score tied - 4 times. Lead changed - 6 times.

Official Basketball Box Score -- Game Totals -- Final Statistics Columbia vs Penn State 11/17/17 7:01 p.m. at University Park, Pa. (Bryce Jordan Ctr)

Columbia 65 • 1-2

		lotal	3-Ptr		Rel	bour	ıds į							
##	Player	FG-FGA	FG-FGA	FT-FTA	Off	Def	Tot	PF	TP	Α	TO	Blk	Stl	Min
03	Tape, Patrick f	3-3	0-0	2-2	4	3	7	4	8	0	4	2	1	24
11	Meisner, Lukas f	3-7	2-4	0-0	0	2	2	3	8	1	1	1	0	29
10	Adlesh, Quinton	3-9	3-7	2-2	0	6	6	3	11	3	1	0	1	37
12	Smith, Mike	7-22	0-3	4-4	0	2	2	2	18	6	6	0	1	34
22	Hickman, Nate	3-9	2-4	3-4	1	5	6	3	11	2	3	0	0	40
15	Stefanini, Gabe	1-2	1-1	0-0	0	0	0	0	3	0	3	0	0	9
31	Hanson, Myles	0-1	0-0	0-0	0	2	2	0	0	0	0	0	0	11
44	Faulds, Jaron	3-6	0-0	0-0	1	2	3	2	6	0	1	1	0	16
	Team				2	3	5				1			
	Totals	23-59	8-19	11-12	8	25	33	17	65	12	20	4	3	200

FG % 1st Half: 11-29 37.9% 2nd half: 12-30 40.0% Game: 23-59 39.0% 3F6 % 1st Half: 6-10 60.0% 2nd half: 2-9 22.2% Game: 8-19 42.1% FT% 1st Half: 7-8 87.5% 2nd half: 4-4 10.0 Game 11-12 91.7%

Deadball Rebounds

Penn State 79 • 4-0

		lotai	. 3-Ptr		. Kei	oour	ias .							
##	Player	FG-FGA	FG-FGA	FT-FTA	Off	Def	Tot	PF	TP	Α	TO	Blk	Stl	Min
11	Stevens, Lamar f	6-14	2-5	0-2	4	2	6	3	14	2	2	0	1	28
24	Watkins, Mike f	5-7	0-0	1-1	2	12	14	2	11	0	1	6	1	23
44	Moore, Julian f	0-0	0-0	0-0	1	2	3	1	0	0	3	1	0	9
04	Bostick, Nazeer	2-11	0-2	6-6	2	6	8	2	10	3	2	0	2	35
33	Garner, Shep	10-18	5-11	1-2	0	1	1	1	26	1	1	0	3	39
01	Zemgulis, Deivis	0-1	0-1	0-0	2	2	4	1	0	1	0	0	0	15
03	Pierce, Satchel	2-5	0-1	7-8	1	2	3	2	11	0	2	0	0	15
05	Wheeler, Jamari	2-9	0-3	3-3	1	1	2	2	7	4	1	0	3	36
	Team				1	0	1				1			
	Totals	27-65	7-23	18-22	14	28	42	14	79	11	13	7	10	200

FG % 1st Half: 13-36 36.1% 2nd half: 14-29 48.3% Game: 27-65 41.5% 3FG % 1st Half: 4-15 26.7% 2nd half: 3-8 37.5% Game: 7-23 30.4% FT % 1st Half: 8-11 72.7% 2nd half: 10-11 9.9% Game: 18-22 81.8%

Deadball Rebounds

Officials: Rob Riley, Rob Kueneman, Courtney Green Technical fouls: Columbia-None. Penn State-None. Attendance: 6529

Score by periods	1st	2nd	Total
Columbia	35	30	65
Penn State	38	41	79

Last FG - COL 2nd-00:57, PSU 2nd-02:23. Largest lead - COL by 5 1st-19:11, PSU by 19 2nd-08:12. COL led for 04:52. PSU led for 34:51. Game was tied for 00:17.

Score tied - 1 time. Lead changed - 3 times.

Official Basketball Box Score -- Game Totals -- Final Statistics Penn State vs Pittsburgh

11/20/17 9:30 P.M. at Barclays Center (Brooklyn, N.Y.)

Penn State 85 • 5-0

		Total	3-Ptr		Rel	ooun	nds							
##	Player	FG-FGA	FG-FGA	FT-FTA	Off	Def	Tot	PF	TP	Α	TO	Blk	Stl	Min
11	STEVENS, Lamar	4-11	0-4	2-2	1	7	8	1	10	2	1	2	0	26
24	WATKINS, Mike	6-6	0-0	1-2	0	5	5	1	13	0	1	3	1	22
10	CARR, Tony	6-9	4-4	0-0	0	6	6	1	16	5	2	0	1	26
23	REAVES, Josh	4-8	2-4	0-0	2	3	5	1	10	0	2	0	3	21
33	GARNER, Shep	5-10	3-8	0-0	0	3	3	1	13	2	1	0	0	26
01	ZEMGULIS, Deivis	0-1	0-1	0-0	1	0	1	1	0	0	0	0	0	8
03	PIERCE, Satchel	0-1	0-0	2-5	0	1	1	3	2	1	1	0	0	10
04	BOSTICK, Nazeer	4-5	0-0	2-4	1	1	2	0	10	4	0	0	4	20
05	WHEELER, Jamari	0-1	0-1	1-2	0	1	1	3	1	2	0	0	1	19
21	HARRAR, John	2-3	0-0	0-1	1	0	1	0	4	0	0	0	0	5
35	BUTTRICK, Trent	1-2	0-0	0-2	2	1	3	2	2	0	1	0	0	3
44	MOORE, Julian	2-2	0-0	0-0	2	2	4	1	4	0	2	0	0	14
	Team				0	2	2							
	Totals	34-59	9-22	8-18	10	32	42	15	85	16	11	5	10	200

FG % 1st Half: 18-34 52.9% 2nd half: 16-25 64.0% Game: 34-59 57.6% 3FG % 1st Half: 7-15 46.7% 2nd half: 2-7 28.6% Game: 9-22 40.9% FT % 1st Half: 4-6 66.7% 2nd half: 4-12 33.3% Game: 8-18 44.4%

Pittsburgh 54 • 1-3

			TOLAI	3=PU		. Kei	oui	ius .							
##	Player		FG-FGA	FG-FGA	FT-FTA	Off	Def	Tot	PF	TP	Α	TO	Blk	Stl	Min
04	LUTHER, Ryan	f	2-11	1-5	1-2	3	6	9	2	6	1	1	0	1	29
21	BROWN, Terrell	f	1-3	0-0	0-0	0	1	1	1	2	0	2	0	0	11
00	WILSON-FRAME, Jared	g	6-19	5-12	0-0	2	0	2	2	17	1	3	0	1	25
02	MILLIGAN, Jonathan	g	3-5	1-2	1-3	0	1	1	0	8	2	0	0	0	19
13	DAVIS, Khameron	g	0-0	0-0	0-1	0	3	3	1	0	1	1	0	0	21
01	STEWART, Parker		1-7	1-5	0-0	0	1	1	1	3	1	0	0	0	20
05	CARR, Marcus		3-6	1-2	2-2	0	1	1	1	9	1	4	0	1	23
15	CHUKWUKA, Kene		0-0	0-0	0-0	1	2	3	4	0	1	0	0	1	15
23	STEVENSON, Shamiel		1-5	0-1	0-0	0	0	0	0	2	3	0	0	0	13
24	GEORGE, Samson		0-0	0-0	1-2	0	1	1	3	1	0	0	0	0	6
33	BOYKINS, Monty		1-2	1-2	1-2	0	1	1	2	4	0	2	0	1	10
42	ILEGOMAH, Peace		0-0	0-0	2-2	2	2	4	4	2	0	1	0	0	8
	Team					2	3	5							
	Totals		18-58	10-29	8-14	10	22	32	21	54	11	14	0	5	200

FG % 1st Half: 8-28 28.6% 2nd half: 10-30 33.3% Game: 18-58 31.0% 3FG % 1st Half: 4-14 28.6% 2nd half: 6-15 40.0% Game: 10-29 34.5% FT % 1st Half: 1-2 50.0% 2nd half: 7-12 58.3% Game: 8-14 57.1%

Officials: Earl Walton, Sean Hull, Raymond Styons Technical fouls: Penn State-None. Pittsburgh-None. Attendance: 5904 2017 Progressive Legends Classic - Semifinal Game 2

Score by periods	1st	2nd	Total
Penn State	47	38	85
Pittsburgh	21	33	54

Points PSU UP	In Paint 40 12	Off T/O 25 3	2nd Chance 8 8	Fast Break 12 0	Bench 23 21	
---------------------	-------------------------	-----------------------	-------------------------	--------------------------	-------------------	--

Official Basketball Box Score -- Game Totals -- Final Statistics Penn State vs Texas A&M

11/21/17 6:05 p.m. at Barclays Center (Brooklyn, N.Y.)

Penn State 87 • 5-1

			Total	3-Ptr		Rel	bour	ds							
##	Player		FG-FGA	FG-FGA	FT-FTA	Off	Def	Tot	PF	TP	Α	TO	Blk	Stl	Min
11	Stevens, Lamar	f	8-16	0-3	9-11	3	4	7	3	25	5	1	2	1	36
24	Watkins, Mike	f	3-5	0-0	1-2	1	2	3	3	7	2	0	2	1	25
10	Carr, Tony	g	11-20	2-4	7-11	0	1	1	2	31	3	2	0	4	38
23	Reaves, Josh	g	2-5	1-4	2-2	1	1	2	5	7	4	0	1	4	32
33	Garner, Shep	g	2-7	2-7	0-0	0	2	2	1	6	1	2	0	1	26
03	Pierce, Satchel		2-2	0-0	0-0	1	2	3	2	4	0	2	0	1	11
04	Bostick, Nazeer		0-1	0-0	1-2	0	0	0	1	1	0	1	0	0	8
05	Wheeler, Jamari		2-3	0-1	0-0	1	1	2	3	4	0	1	0	2	16
21	Harrar, John		0-0	0-0	0-0	0	0	0	1	0	0	1	0	0	2
44	Moore, Julian		1-2	0-0	0-0	0	0	0	0	2	0	0	0	0	6
	Team					2	1	3							
	Totals		31-61	5-19	20-28	9	14	23	21	87	15	10	5	14	200

FG % 1st Half: 16-26 61.5% 2nd half: 15-35 42.9% Game: 31-61 50.8% 3FG % 1st Half: 2-9 22.2% 2nd half: 3-10 30.0% Game: 5-19 26.3% FT % 1st Half: 6-7 85.7% 2nd half: 14-21 66.7% Game: 20-28 71.4%

Texas A&M 98 ● 4-0

			lotal	3-Ptr		Rei	oour	ıds							
##	Player		FG-FGA	FG-FGA	FT-FTA	Off	Def	Tot	PF	TP	Α	TO	Blk	Stl	Min
01	HOGG, D.J.	f	2-10	1-4	2-4	2	5	7	3	7	4	1	2	1	39
10	TROCHA-MORELOS, Ton	f	3-5	1-3	4-4	1	4	5	2	11	1	3	0	1	26
34	DAVIS, Tyler	С	6-9	1-1	2-2	2	4	6	1	15	1	0	0	1	28
03	GILDER, Admon	g	4-4	2-2	4-4	0	4	4	4	14	3	4	1	0	26
13	WILSON, Duane	g	7-10	1-1	7-7	0	2	2	4	22	6	3	1	1	30
00	CHANDLER, Jay Jay		1-2	0-1	2-2	1	0	1	2	4	1	0	0	0	14
02	STARKS, T.J.		0-2	0-0	4-4	0	0	0	1	4	1	3	0	0	14
44	WILLIAMS, Robert		10-12	0-0	1-2	3	7	10	4	21	1	2	1	1	23
	Team					0	1	1							
	Totals		33-54	6-12	26-29	9	27	36	21	98	18	16	5	5	200

FG % 1st Half: 15-27 55.6% 2nd half: 18-27 66.7% Game: 33-54 61.1% 3FG % 1st Half: 4-8 50.0% 2nd half: 2-4 50.0% Game: 6-12 50.0% FT % 1st Half: 8-8 100.0 2nd half: 18-21 85.7% Game: 26-29 89.7%

Officials: Brian Dorsey, Donnie Eppley, Rob Riley
Technical fouls: Penn State-None. Texas A&M-None.
Attendance: 5081
Progressive Legends Classic Championship Game
Progressive Legends Classic MVP - Robert Williams III
Progressive Legends Classic All-Tournament Team - Jeffrey Carroll (OSU),
Lamar Stevens (PSU), Tony Carr (PSU), Duane Wilson (TA&M)

Last FG - PSU 2nd-00:08, TAMU 2nd-00:48. Largest lead - PSU by 5 1st-02:24, TAMU by 17 2nd-12:09. PSU led for 08:59. TAMU led for 27:37. Game was tied for 03:24.

Score by periods	1st	2nd	Total
Penn State	40	47	87
Texas A&M	42	56	98

Last FG - PSU 2nd-00:08, TAMU 2nd-00:48.

Off 2nd Fast T/O Chance Break Bench 23 11 14 11 19 14 17 29

Score tied - 8 times. Lead changed - 11 times.

Official Basketball Box Score -- Game Totals -- Final Statistics Oral Roberts vs Penn State 11242017 3 p.m. at University Park, Pa. (Bryce Jordan Ctr)

Oral Roberts 48 • 1-5

			Total	3-Ptr		Rel	oour	ıds							
##	Player		FG-FGA	FG-FGA	FT-FTA	Off	Def	Tot	PF	TP	Α	TO	Blk	Stl	Min
23	Nzekwesi, Emmanuel	f	5-10	1-2	0-0	2	4	6	1	11	1	3	1	1	32
25	White, Javan	f	1-6	0-1	0-1	2	2	4	3	2	2	2	0	2	27
44	Owens, Albert	С	1-7	0-0	1-2	2	3	5	0	3	0	1	0	1	18
02	Ruder, Austin	g	1-7	1-5	0-0	1	1	2	0	3	1	3	0	2	29
10	Kearns, Sam	g	3-7	2-3	0-0	1	1	2	3	8	1	8	0	1	34
03	Harris, Jontray		4-7	1-2	0-0	2	2	4	2	9	1	0	0	0	21
20	Sutton, Spencer		1-5	1-3	0-0	2	1	3	0	3	2	0	0	0	15
32	Manek, Kellen		0-0	0-0	0-0	0	0	0	0	0	0	0	0	0	2
33	Ahmedic, Emir		1-3	0-0	1-2	0	0	0	2	3	0	0	0	0	8
52	Miller, Chris		2-5	0-0	2-2	0	1	1	2	6	0	0	2	0	14
	Team					2	1	3				1			
	Totals		19-57	6-16	4-7	14	16	30	13	48	8	18	3	7	200

FG % 1st Half: 7-27 25.9% 2nd half: 12-30 40.0% Game: 19-57 33.3% 3FG % 1st Half: 2-5 40.0% 2nd half: 4-11 36.4% Game: 6-16 37.5% FT % 1st Half: 3-5 60.0% 2nd half: 1-2 50.0% Game: 4-7 57.15%

Penn State 86 • 6-1

		Total	3-Ptr		Rel	ooun	nds							
##	Player	FG-FGA	FG-FGA	FT-FTA	Off	Def	Tot	PF	TP	Α	TO	Blk	Stl	Min
11	Stevens, Lamar f	2-6	0-0	4-5	1	5	6	0	8	1	2	1	1	23
24	Watkins, Mike f	4-5	0-0	0-0	1	5	6	1	8	1	3	3	2	19
10	Carr, Tony g	4-5	3-4	2-2	0	1	1	3	13	5	1	0	0	21
23	Reaves, Josh	4-6	2-4	0-0	0	2	2	1	10	3	0	1	4	21
33	Garner, Shep		2-7	0-0	0	0	0	2	6	0	0	0	1	22
01	Zemgulis, Deivis	1-2	1-2	0-0	0	0	0	0	3	1	0	0	0	6
02	Nussbaum, Taylor	0-0	0-0	0-0	0	0	0	0	0	0	0	0	0	1
03	Pierce, Satchel	1-3	0-0	2-4	3	3	6	3	4	0	1	0	0	14
04	Bostick, Nazeer	5-9	0-1	4-6	3	2	5	0	14	0	1	0	0	23
05	Wheeler, Jamari	6-8	1-2	1-2	1	6	7	2	14	4	2	1	5	24
21	Harrar, John	2-2	0-0	0-0	1	1	2	0	4	0	0	0	0	7
22	Hazle, Grant	0-0	0-0	0-0	0	0	0	0	0	0	0	0	0	2
35	Buttrick, Trent	0-1	0-0	0-0	0	0	0	0	0	0	0	0	0	4
44	Moore, Julian	1-3	0-0	0-0	0	0	0	1	2	1	0	1	1	13
	Team				1	2	3							
	Totals	32-57	9-20	13-19	11	27	38	13	86	16	10	7	14	200

FG % 1st Half: 14-30 46.7% 2nd half: 18-27 66.7% Game: 32-57 56.1% 3FG % 1st Half: 4-13 30.8% 2nd half: 5-7 71.4% Game: 9-20 45.0% FT% 1st Half: 6-9 66.7% 2nd half: 7-10 70.0% Game: 13-19 68.4%

Deadball Rebounds

Officials: Gene Steratore, Chris Beaver, Andy O'Brien Technical fouls: Oral Roberts-None. Penn State-None. Attendance: 4463

1st	2nd	Total
19	29	48
38	48	86
	19	1st 2nd 19 29 38 48

Last FG - ORU 2nd-01:46, PSU 2nd-00:47. Largest lead - ORU None, PSU by 39 2nd-04:56. ORU led for 00:00. PSU led for 39:45. Game was tied for 00:15.

| In Off 2nd Fast | Points | Paint | T/O | Chance Break | Bench | ORU | 20 | 6 | 10 | 2 | 21 | PSU | 44 | 29 | 16 | 16 | 41 |

Score tied - 0 times. Lead changed - 0 times.

Official Basketball Box Score -- Game Totals -- Final Statistics Penn State vs NC State 11/29/17 7:15 p.m. at PNC Arena (Raleigh, N.C.)

Penn State 78 • 6-2

		Total	3-Ptr		Ret	oour	ıds ˌ							
##	Player	FG-FGA	FG-FGA	FT-FTA	Off	Def	Tot	PF	TP	Α	TO	Blk	Stl	Min
10	Carr, Tony *	12-25	2-6	3-4	3	4	7	5	29	1	4	0	1	39
11	Stevens, Lamar *	4-12	0-0	5-7	4	4	8	4	13	1	4	1	0	30
23	Reaves, Josh *	4-6	1-1	0-0	3	2	5	5	9	5	0	1	1	27
24	Watkins, Mike *	4-10	0-0	0-2	5	9	14	2	8	1	2	2	1	26
33	Garner, Shep *	4-8	2-6	0-0	0	1	1	4	10	1	1	0	1	23
01	Zemgulis, Deivis	0-0	0-0	0-0	0	0	0	0	0	0	0	0	0	1
03	Pierce, Satchel	1-2	0-0	0-0	0	0	0	2	2	0	0	0	0	10
04	Bostick, Nazeer	0-3	0-0	6-6	1	2	3	2	6	1	3	0	1	22
05	Wheeler, Jamari	0-1	0-0	1-4	0	0	0	5	1	2	1	0	3	17
44	Moore, Julian	0-0	0-0	0-0	1	1	2	0	0	0	1	1	0	5
	Team				3	0	3				2			
	Totals	29-67	5-13	15-23	20	23	43	29	78	12	18	5	8	200

FG % 1st Half: 12-37 32.4% 2nd half: 17-30 56.7% Game: 29-67 43.3% 3FG % 1st Half: 2-6 33.3% 2nd half: 3-7 42.9% Game: 5-13 38.5% FT % 1st Half: 4-7 57.1% 2nd half: 11-16 68.8% Game: 15-23 65.2%

NC State 85 • 6-2

		Total	3-Ptr		Ret	ooun	ıds							
##	Player	FG-FGA	FG-FGA	FT-FTA	Off	Def	Tot	PF	TP	Α	TO	Blk	Stl	Min
01	FREEMAN,Lennard *	3-6	0-0	4-5	3	1	4	2	10	0	0	2	2	21
02	DORN,Torin *	2-11	0-1	2-3	6	6	12	5	6	2	3	3	0	30
10	BEVERLY,Braxton *	1-11	0-1	7-8	0	1	1	3	9	3	1	0	0	31
11	JOHNSON, Markell *	0-1	0-0	4-9	0	0	0	0	4	3	4	0	3	16
12	FREEMAN, Allerik *	7-13	1-4	2-4	0	2	2	3	17	2	2	0	1	40
03	BATTS,Lavar	2-2	2-2	0-2	0	0	0	3	6	3	1	1	0	9
14	YURTSEVEN,Omer	6-7	3-3	4-4	2	9	11	3	19	0	3	1	0	30
15	HUNT,Sam	4-6	4-5	2-2	0	3	3	2	14	1	0	0	0	23
	Team				2	0	2							
	Totals	25-57	10-16	25-37	13	22	35	21	85	14	14	7	6	200

Officials: Ron Groover, Ted Valentine, James Luckie Technical fouls: Penn State-None. NC State-None. Attendance: 15270 Fouled out: PSU: #23 Reaves, J. at 0:52.3 in 2nd half #5 Wheeler, J. at 0:14.9 in 2nd half #10 Carr, T. at 0:04.7 in 2nd half NCSU: #2 Dorn, T. at 2:33 in 2nd half

Score by periods	1st	2nd	Total
Penn State	30	48	78
NC State	37	48	85

Last FG - PSU 2nd-00:24, ST 2nd-01:15. Largest lead - PSU by 11 1st-16:25, ST by 13 2nd-04:09. PSU led for 15:54. ST led for 23:54. Game was tied for 00:12.

Score tied - 1 time. Lead changed - 3 times.

Official Basketball Box Score -- Game Totals -- Final Statistics Penn State vs Iowa

12/02/17 4 p.m. at Carver-Hawkeye Arena - Iowa City, IA

Penn State 77 • 7-2, 1-0

		Total	3-Ptr		Rel	ooun	ıds							
##	Player	FG-FGA	FG-FGA	FT-FTA	Off	Def	Tot	PF	TP	Α	TO	Blk	Stl	Min
11	Stevens, Lamar f	7-15	2-4	6-6	2	3	5	3	22	0	1	2	2	28
24	Watkins, Mike f	9-13	0-0	1-3	3	4	7	4	19	0	3	3	1	36
10	Carr, Tony g	5-15	4-6	2-2	2	4	6	2	16	9	2	0	1	39
23	Reaves, Josh g	3-9	2-5	0-0	1	2	3	4	8	3	0	1	2	31
33	Garner, Shep g	4-7	4-6	0-0	0	2	2	4	12	2	4	0	1	27
03	Pierce, Satchel	0-1	0-0	0-0	1	1	2	3	0	0	1	0	0	5
04	Bostick, Nazeer	0-1	0-0	0-0	0	1	1	0	0	1	1	0	1	8
05	Wheeler, Jamari	0-3	0-2	0-0	0	1	1	0	0	4	1	0	0	20
21	Harrar, John	0-0	0-0	0-0	0	0	0	2	0	0	0	0	0	3
44	Moore, Julian	0-0	0-0	0-0	0	1	1	0	0	0	0	1	0	3
	Team				2	0	2				1			
	Totals	28-64	12-23	9-11	11	19	30	22	77	19	14	7	8	200

FG % 1st Half: 15-31 48.4% 2nd half: 13-33 39.4% Game: 28-64 43.8% 3FG % 1st Half: 7-12 58.3% 2nd half: 5-11 45.5% Game: 12-23 52.2% FT % 1st Half: 2-2 100.0 2nd half: 7-9 77.8% Game: 9-11 81.8%

Deadball Rebounds

Iowa 73 • 4-4, 0-1

10	Wa /3 • 4-4, U-1														
			Total	3-Ptr		Rel	ooun	ds							
##	Player		FG-FGA	FG-FGA	FT-FTA	Off	Def	Tot	PF	TP	Α	TO	Blk	Stl	Min
05	Cook, Tyler	f	7-13	0-0	9-13	7	5	12	1	23	4	5	0	1	34
51	Baer, Nicholas	f	2-7	0-3	0-0	3	2	5	1	4	0	2	2	0	26
55	Garza, Luka	С	2-4	0-1	2-4	0	3	3	0	6	0	0	0	1	14
03	Bohannon, Jordan	g	3-6	2-4	0-0	0	2	2	2	8	4	3	0	1	34
04	Moss, Isaiah	g	6-13	1-3	0-0	0	3	3	2	13	2	4	0	1	31
00	Wagner, Ahmad		1-2	0-0	0-0	0	1	1	2	2	0	0	0	0	10
01	Dailey, Maishe		0-0	0-0	0-0	0	0	0	0	0	0	0	0	0	4
02	Nunge, Jack		1-1	0-0	0-0	0	1	1	2	2	0	2	3	0	15
15	Kriener, Ryan		2-3	1-1	0-0	3	1	4	2	5	2	0	1	1	7
24	Ellingson, Brady		0-0	0-0	0-0	0	0	0	1	0	3	0	0	0	6
35	Pemsl, Cordell		4-6	0-0	2-4	0	5	5	2	10	1	2	0	0	19
	Team					1	2	3							
	Totals		28-55	4-12	13-21	14	25	39	15	73	16	18	6	- 5	200

FG % 1st Half: 13-29 44.8% 2nd half: 15-26 57.7% Game: 28-55 50.9% 3FG % 1st Half: 1-5 20.0% 2nd half: 3-7 42.9% Game: 4-12 33.3% FT % 1st Half: 7-11 63.6% 2nd half: 6-10 60.0% Game: i3-21 61.9%

Deadball Rebounds 2

Officials: D.J. Carstensen, Larry Scirotto, Bill Ek Technical fouls: Penn State-None. Iowa-None. Attendance: 12805

Score by periods	1st	2nd	Total
Penn State	39	38	77
Iowa	34	39	73

Last FG - PSU 2nd-00:20, IOWA 2nd-00:04. Largest lead - PSU by 10 1st-17:14, IOWA None. PSU led for 39:17. IOWA led for 00:00. Game was tied for 00:43. | In Off 2nd Fast | Points | Paint | T/O | Chance Break | Bench | PSU | 26 | 22 | 11 | 2 | 0 | 0 | 10WA | 42 | 14 | 13 | 6 | 19 |

Score tied - 1 time. Lead changed - 0 times.

Official Basketball Box Score -- Game Totals -- Final Statistics Wisconsin vs Penn State 12/4/17 7:01 p.m. at University Park, Pa. (Bryce Jordan Ctr.)

Wisconsin 64 • 4-5, 1-1

		Total	3-Ptr		Rel	boun	ıds							
##	Player	FG-FGA	FG-FGA	FT-FTA	Off	Def	Tot	PF	TP	Α	TO	Blk	Stl	Min
02	Ford, Aleem f	2-3	1-2	0-1	1	3	4	2	5	1	1	0	1	21
21	Iverson, Khalil f	7-8	0-0	2-4	0	5	5	4	16	1	2	2	2	31
22	Happ, Ethan f	3-12	0-0	3-4	5	5	10	5	9	3	2	1	1	28
00	Trice, D'Mitrik g	2-9	0-2	5-6	0	0	0	3	9	3	2	0	0	34
34	Davison, Brad g	0-4	0-2	0-0	0	2	2	5	0	2	2	0	2	28
01	Pritzl, Brevin	1-2	1-1	3-4	0	5	5	1	6	2	0	0	1	21
23	King, Kobe	3-4	2-2	0-0	2	1	3	1	8	1	0	1	0	24
35	Reuvers, Nate	5-10	1-2	0-0	0	4	4	2	11	0	0	0	1	13
	Team				0	3	3				1			
	Totals	23-52	5-11	13-19	8	28	36	23	64	13	10	4	8	200

FG % 1st Half: 11-24 45.8% 2nd half: 12-28 42.9% Game: 23-52 44.2% 3F6 % 1st Half: 1-4 25.0% 2nd half: 4-7 57.1% Game: 5-11 45.5% FT % 1st Half: 8-12 66.7% 2nd half: 5-7 71.4% Game: 13-19 68.4%

Penn State 63 • 7-3, 1-1

re	IIII State 03 • 7-3, 1-1														
			Total	3-Ptr		Rel	boun	ds							
##	Player		FG-FGA	FG-FGA	FT-FTA	Off	Def	Tot	PF	TP	Α	TO	Blk	Stl	Min
11	Stevens, Lamar	f	1-7	0-3	2-2	2	4	6	2	4	3	2	0	0	29
24	Watkins, Mike	f	9-13	0-1	4-6	2	6	8	1	22	0	2	7	1	34
10	Carr, Tony	g	5-22	0-3	6-6	2	7	9	3	16	1	2	1	2	38
23	Reaves, Josh	g	2-5	1-3	2-2	1	2	3	4	7	5	0	4	0	35
33	Garner, Shep	g	3-7	1-4	6-7	1	1	2	3	13	1	2	0	2	33
04	Bostick, Nazeer		0-0	0-0	0-0	0	0	0	1	0	1	2	0	0	7
05	Wheeler, Jamari		0-1	0-0	0-0	0	1	1	2	0	1	1	0	1	17
21	Harrar, John		0-0	0-0	0-0	0	0	0	0	0	0	0	0	0	2
44	Moore, Julian		0-1	0-0	1-2	2	0	2	0	1	0	0	1	0	5
	Team					0	3	3							
	Totals		20-56	2-14	21-25	10	24	34	16	63	12	11	13	6	200

FG % 1st Half: 9-26 34.6% 2nd half: 11-30 36.7% Game: 20-56 35.7% 3FG % 1st Half: 1-6 16.7% 2nd half: 1-8 12.5% Game: 2-14 14.3% FT% 1st Half: 6-9 66.7% 2nd half: 15-16 93.8% Game: 21-25 84.0%

Officials: Terry Oglesby, Lamont Simpson, Donnie Eppley Technical fouls: Wisconsin-None. Penn State-None. Attendance: 6730

Score by periods	1st	2nd	Total
Wisconsin	31	33	64
Penn State	25	38	63

Last FG - WIS 2nd-02:38, PSU 2nd-00:25. Largest lead - WIS by 17 2nd-09:40, PSU by 5 1st-11:51. WIS led for 28:24. PSU led for 09:23. Game was tied for 02:13.

| In Off 2nd Fast Points | Points | Points | Points | T/O | Chance Break Bench | WIS | 30 | 11 | 4 | 2 | 25 | PSU | 30 | 13 | 13 | 2 | 1 |

Official Basketball Box Score -- Game Totals -- Final Statistics George Washington vs Penn State

12/9/17 4:00 p.m. at University Park, Pa. (Bryce Jordan Ctr.)

George Washington 54 ● 5-5

			Total	3-Ptr		Ret	oun	ids į							
##	Player		FG-FGA	FG-FGA	FT-FTA	Off	Def	Tot	PF	TP	Α	TO	Blk	Stl	Min
10	STEEVES, Patrick	f	4-6	0-1	0-0	1	0	1	0	8	2	2	0	1	29
11	TORO, Arnaldo	f	2-8	0-1	5-7	0	6	6	0	9	0	0	1	1	32
01	NOLAN JR, Terry	g	0-3	0-2	1-2	1	2	3	2	1	1	2	1	0	23
03	BOLDEN, Jair	g	3-9	2-6	4-4	0	1	1	1	12	0	3	0	1	33
12	WATANABE, Yuta	g	8-15	0-2	2-3	2	4	6	2	18	0	2	1	0	31
00	MAZZULLA, Justin		0-2	0-0	2-2	1	1	2	3	2	0	1	0	1	13
04	WILLIAMS, Justin		1-2	0-0	0-0	0	3	3	1	2	0	1	0	0	12
05	MITOLA, Adam		0-1	0-1	0-0	0	0	0	0	0	1	0	0	0	4
14	JACK, Maceo		0-1	0-0	0-0	0	0	0	1	0	0	0	0	0	6
32	LANGARICA, Javier		1-3	0-2	0-2	0	2	2	0	2	0	0	1	2	4
35	ZEIGLER, Bo		0-2	0-0	0-0	0	0	0	3	0	1	2	1	1	13
	Team					1	0	1				3			
	Totals		19-52	2-15	14-20	6	19	25	13	54	5	16	5	7	200

FG % 1st Half: 5-23 21.7% 2nd half: 14-29 48.3% Game: 19-52 36.5% 3FG % 1st Half: 1-7 14.3% 2nd half: 1-8 12.5% Game: 2-15 13.3% FT % 1st Half: 8-9 88.9% 2nd half: 6-11 54.5% Game: 14-20 70.0%

Deadball Rebounds 5,1

Penn State 74 • 8-3

		Total	3-Ptr		Rel	bour	ıds							
##	Player	FG-FGA	FG-FGA	FT-FTA	Off	Def	Tot	PF	TP	Α	TO	Blk	Stl	Min
11	Stevens, Lamar f	5-10	0-0	0-2	1	4	5	2	10	3	2	0	0	31
24	Watkins, Mike f	7-11	0-0	1-1	3	9	12	2	15	1	2	4	0	31
10	Carr, Tony g	6-12	2-3	5-6	1	5	6	1	19	4	3	0	2	35
23	Reaves, Josh g	5-7	0-0	1-3	2	1	3	4	11	3	1	0	3	28
33	Garner, Shep g	4-12	4-11	0-0	0	1	1	3	12	0	4	0	1	32
01	Zemgulis, Deivis	0-1	0-1	0-0	1	0	1	1	0	1	0	0	0	9
05	Wheeler, Jamari	2-4	1-1	0-1	3	1	4	3	5	2	1	0	1	18
21	Harrar, John	0-1	0-0	0-1	1	1	2	0	0	0	0	0	0	3
35	Buttrick, Trent	0-1	0-0	0-0	1	4	5	3	0	0	2	0	0	7
44	Moore, Julian	0-1	0-0	2-2	0	0	0	2	2	0	0	0	0	6
	Team				2	1	3							
	Totals	29-60	7-16	9-16	15	27	42	21	74	14	15	4	7	200

FG % 1st Half: 20-34 58.8% 2nd half: 9-26 34.6% Game: 29-60 48.3% 3FG % 1st Half: 4-9 44.4% 2nd half: 3-7 42.9% Game: 7-16 43.8% FT % 1st Half: 4-8 50.0% 2nd half: 5-8 62.5% Game: 9-16 56.3%

Officials: Larry Scirotto, Edwin Young, Brooks Wells Technical fouls: George Washington-None. Penn State-None. Attendance: 6652

Score by periods	1st	2nd	Total
George Washington	19	35	54
Penn State	48	26	74

Last FG - GW 2nd-00:00, PSU 2nd-04:20. Largest lead - GW None, PSU by 29 1st-02:25. GW led for 00:00. PSU led for 39:38. Game was tied for 00:22.

Score tied - 0 times. Lead changed - 0 times.

Official Basketball Box Score -- Game Totals -- Final Statistics Penn State vs George Mason 12/17/17 4 p.m. at Fairfax, Va. (EagleBank Arena)

Penn State 72 • (9-3)

			Total	3-Ptr		Re	oour	ıds							
##	Player		FG-FGA	FG-FGA	FT-FTA	Off	Def	Tot	PF	TP	Α	TO	Blk	Stl	Min
11	Stevens, Lamar	f	9-18	1-3	4-6	2	10	12	3	23	2	1	2	1	34
24	Watkins, Mike	f	5-7	0-0	4-7	2	10	12	2	14	1	2	2	2	33
04	Bostick, Nazeer	, l	3-6	0-3	0-0	0	4	4	2	6	2	2	0	0	27
23	Reaves, Josh	9	5-10	2-4	1-1	1	1	2	4	13	4	0	0	1	31
33	Garner, Shep	9	3-8	3-8	0-0	1	2	3	3	9	3	2	0	0	37
03	Pierce, Satchel		1-2	0-0	0-0	1	0	1	3	2	0	3	0	1	6
05	Wheeler, Jamari		2-6	0-1	1-2	0	1	1	2	5	1	2	0	6	27
21	Harrar, John		0-0	0-0	0-0	0	0	0	0	0	0	0	0	0	1
35	Buttrick, Trent		0-0	0-0	0-0	0	0	0	0	0	0	0	0	0	4
	Team					1	0	1							
	Totals	T	28-57	6-19	10-16	8	28	36	19	72	13	12	4	11	200

FG % 1st Half: 17-30 56.7% 2nd half: 11-27 40.7% Game: 28-57 49.1% 3FG % 1st Half: 3-11 27.3% 2nd half: 3-8 37.5% Game: 6-19 31.6% FT% 1st Half: 1-3 33.3% 2nd half: 9-13 69.2% Game: 10-16 62.5%

George Mason 54 • (5-7)

			Total	. 3-Ptr		Rel	ooun	ds .							
##	Player		FG-FGA	FG-FGA	FT-FTA	Off	Def	Tot	PF	TP	Α	TO	Blk	Stl	Min
00	MAR, Goanar	f	1-6	0-4	0-0	0	1	1	3	2	1	3	0	0	20
33	CALIXTE, Greg	f	2-3	0-0	0-1	3	1	4	4	4	0	0	0	1	23
01	KIER, Justin	g	4-10	0-0	9-9	0	3	3	2	17	1	5	0	2	35
04	LIVINGSTON II, Otis	g	4-11	0-2	0-0	0	2	2	0	8	1	3	0	0	30
05	GRAYER, Jaire	g	6-15	0-4	1-2	1	8	9	2	13	1	0	1	2	33
12	WILSON, AJ		1-2	0-0	0-1	0	2	2	0	2	0	0	1	1	15
23	GREENE, Javon		1-3	0-1	0-0	1	4	5	4	2	1	2	0	0	19
32	BOYD, Ian		1-4	0-3	4-4	0	2	2	3	6	1	2	0	1	25
	Team					4	0	4							
	Totals		20-54	0-14	14-17	9	23	32	18	54	6	15	2	7	200

FG % 1st Half: 7-27 25.9% 2nd half: 13-27 48.1% Game: 20-54 37.0% 3FG % 1st Half: 0-9 0.0% 2nd half: 0-5 0.0% Game: 0-14 0.0% FT % 1st Half: 4-4 100.0 2nd half: 10-13 76.9% Game: 14-17 82.4%

Deadball Rebounds 0

Officials: Pat Driscoll, John Gaffney, Earl Walton Technical fouls: Penn State-None. George Mason-None. Attendance: 5439

Score by periods	1st	2nd	lotai
Penn State	38	34	72
George Mason	18	36	54

Last FG - PSU 2nd-01:18, MASON 2nd-00:15. Largest lead - PSU by 26 2nd-19:04, MASON by 2 1st-17:19. PSU led for 35:46. MASON led for 01:03. Game was tied for 02:45.

| In Off 2nd Fast | Points | Paint | T/O | Chance | Break | Bench | PSU | 40 | 15 | 8 | 6 | 7 | MASON | 26 | 10 | 9 | 6 | 10 |

Score tied - 2 times. Lead changed - 2 times.

Official Basketball Box Score -- Game Totals -- Final Statistics Binghamton vs Penn State 12/19/17 7 p.m. ET at University Park, Pa. (Bryce Jordan Ctr) 13

Binghamton 65 • 8-5

		lotal	3-Ptr		Rei	ooun	ds							
##	Player	FG-FGA	FG-FGA	FT-FTA	Off	Def	Tot	PF	TP	Α	TO	Blk	Stl	Min
32	Thomas Bruce f	5-10	0-0	0-1	4	5	9	4	10	0	3	1	1	25
42	Willie Rodriguez f	2-7	1-3	1-2	2	2	4	1	6	0	1	0	3	31
04	Timmy Rose	2-3	1-1	0-0	0	1	1	0	5	3	4	0	0	23
22	Everson Davis g	3-8	0-1	0-0	1	0	1	2	6	0	1	0	2	18
33	J.C. Show	5-16	3-8	0-0	1	3	4	2	13	5	2	0	0	38
00	Fard Muhammad	3-8	3-7	0-0	0	1	1	1	9	0	1	0	1	19
05	Tyler Stewart	5-9	1-1	1-2	2	3	5	2	12	0	0	1	1	16
15	Bobby Ahearn	1-2	0-1	0-0	0	2	2	3	2	1	0	0	0	14
20	Caleb Stewart	1-2	0-0	0-0	1	1	2	2	2	2	2	0	0	13
41	Dusan Perovic	0-1	0-1	0-0	0	0	0	1	0	0	0	0	0	3
	Team				2	0	2				1			
	Totals	27-66	9-23	2-5	13	18	31	18	65	11	15	2	8	200

FG % 1st Half: 15-31 48.4% 2nd half: 12-35 34.3% Game: 27-66 40.9% 3FG % 1st Half: 5-10 50.0% 2nd half: 4-13 30.8% Game: 9-23 39.1% FT% 1st Half: 1-2 50.0% 2nd half: 1-3 33.3% Game: 2-5 40.0%

Deadball Rebounds

Penn State 80 • 10-3

		lotai	3-Ptr		. Kei	ooun	as .							
##	Player	FG-FGA	FG-FGA	FT-FTA	Off	Def	Tot	PF	TP	Α	TO	Blk	Stl	Min
11	Stevens, Lamar f	6-14	0-1	4-6	2	6	8	3	16	1	3	0	1	36
24	Watkins, Mike f	5-8	0-0	2-4	2	9	11	2	12	1	1	3	1	32
10	Carr, Tony g	6-12	2-5	1-1	0	4	4	1	15	9	2	0	1	36
23	Reaves, Josh g	6-9	2-3	1-2	1	1	2	2	15	4	3	1	2	29
33	Garner, Shep g	5-7	5-7	0-0	0	1	1	1	15	2	1	0	1	34
03	Pierce, Satchel	0-0	0-0	0-2	1	0	1	0	0	0	1	0	0	2
04	Bostick, Nazeer	1-1	0-0	0-0	0	2	2	0	2	0	0	0	1	11
05	Wheeler, Jamari	2-3	1-1	0-0	2	1	3	1	5	0	4	0	0	10
35	Buttrick, Trent	0-0	0-0	0-0	0	0	0	0	0	0	2	0	0	3
44	Moore, Julian	0-0	0-0	0-0	0	2	2	0	0	0	0	0	0	7
	Team				1	1	2							
	Totals	31-54	10-17	8-15	9	27	36	10	80	17	17	4	7	200

FG % 1st Half: 16-31 51.6% 2nd half: 15-23 65.2% Game: 31-54 57.4% 3FG % 1st Half: 5-10 50.0% 2nd half: 5-7 71.4% Game: 10-17 58.8% FT% 1st Half: 2-5 40.0% 2nd half: 6-10 60.0% Game: 8-15 53.8%

Deadball Rebounds

Officials: Larry Scirotto, Chris Beaver, Brandon Cruz Technical fouls: Binghamton-None. Penn State-None. Attendance: 4009

Score by periods	1st	2nd	Total
Binghamton	36	29	65
Penn State	39	41	80

Last FG - BING 2nd-00:47, PSU 2nd-02:39. Largest lead - BING by 3 1st-10:39, PSU by 15 2nd-02:39. BING led for 00:17. PSU led for 37:11. Game was tied for 02:32. Score tied - 4 times. Lead changed - 2 times. Official Basketball Box Score -- Game Totals -- Final Statistics Rider vs Penn State 12/22/17 7:00 p.m. at University Park, Pa. (Bryce Jordan Ctr.)

Rider 71 ● 7-5

			Total	3-Ptr		Rel	ooun	ds							
##	Player		FG-FGA	FG-FGA	FT-FTA	Off	Def	Tot	PF	TP	Α	TO	Blk	Stl	Min
14	Vaughn, Dimencio	f	6-9	2-5	2-3	0	7	7	3	16	0	2	0	1	33
20	Marshall, Tyere	С	6-13	0-0	3-5	1	3	4	3	15	0	1	1	0	34
02	Allen, Jordan	g	3-15	2-10	0-0	0	6	6	1	8	0	0	0	2	23
12	Durham, Anthony	g	2-5	2-5	0-0	0	0	0	4	6	3	0	0	0	29
23	Jordan, Stevie	g	4-10	2-4	2-2	1	3	4	4	12	7	2	0	2	32
05	Randall, Tyrei		0-0	0-0	0-0	0	0	0	0	0	0	0	0	0	2
10	Washington-Ives, Kea		0-1	0-0	0-0	0	2	2	2	0	1	2	0	0	12
11	Eke, Devine		0-0	0-0	0-0	0	0	0	0	0	0	0	0	0	4
13	Scott, Frederick		5-8	1-2	3-9	3	6	9	2	14	0	3	1	0	22
15	Cisse, Karamoko		0-2	0-0	0-0	0	1	1	0	0	0	0	0	0	6
44	Wilson, Paxton		0-1	0-1	0-0	0	1	1	1	0	0	0	0	0	3
	Team					5	1	6				2			
	Totals		26-64	9-27	10-19	10	30	40	20	71	11	12	2	5	200

FG % 1st Half: 11-29 37.9% 2nd half: 15-35 42.9% Game: 26-64 40.6% 3FG % 1st Half: 5-13 38.5% 2nd half: 4-14 28.6% Game: 9-27 33.3% FT % 1st Half: 4-7 57.1% 2nd half: 6-12 50.0% Game: 10-19 52.6%

Deadball Rebounds

Penn State 70 • 10-4

		lotal	3-Ptr		. Rei	boun	ıds .							
##	Player	FG-FGA	FG-FGA	FT-FTA	Off	Def	Tot	PF	TP	Α	TO	Blk	Stl	Min
11	Stevens, Lamar f	5-15	0-1	0-2	4	7	11	4	10	6	1	1	0	30
24	Watkins, Mike f	4-5	0-0	2-2	0	9	9	4	10	0	2	4	0	24
10	Carr, Tony g	3-14	2-6	2-2	0	4	4	1	10	2	1	1	0	32
23	Reaves, Josh g	3-8	0-3	4-4	4	9	13	3	10	8	1	1	5	36
33	Garner, Shep g	6-12	6-11	0-0	1	1	2	0	18	0	3	0	0	35
03	Pierce, Satchel	0-0	0-0	0-0	0	0	0	1	0	0	2	0	0	3
04	Bostick, Nazeer	1-1	1-1	1-2	0	1	1	3	4	0	2	1	0	12
05	Wheeler, Jamari	2-3	0-1	0-2	1	1	2	2	4	0	0	0	1	14
21	Harrar, John	0-0	0-0	0-1	0	0	0	1	0	0	1	0	0	2
44	Moore, Julian	2-4	0-0	0-0	0	0	0	0	4	0	0	4	1	12
	Team				0	0	0							
	Totals	26-62	9-23	9-15	10	32	42	19	70	16	13	12	7	200

FG % 1st Half: 14-34 41.2% 2nd half: 12-28 42.9% Game: 26-62 41.9% 3FG % 1st Half: 7-12 58.3% 2nd half: 2-11 18.2% Game: 9-23 39.1% FT % 1st Half: 0-1 0.0% 2nd half: 9-14 64.3% Game: 9-15 60.0%

Officials: Rob Riley, Steve McJunkins, Edwin Young
Technical fouls: Rider-Allen, Jordan. Penn State-Bostick, Nazeer.
Attendance: 4217

 Score by periods
 1st
 2nd
 Total

 Rider
 31
 40
 71

 Penn State
 35
 35
 70

| In Off 2nd Fast | Points Paint T/O Chance Break Bench | RID 32 4 9 12 14 | PSU 30 9 13 4 12

Last FG - RID 2nd-00:00, PSU 2nd-00:22. Largest lead - RID by 3 1st-19:30, PSU by 10 2nd-14:18. RID led for 02:41. PSU led for 35:08. Game was tied for 02:11. Score tied - 3 times. Lead changed - 12 times.

d for 02:11.

Official Basketball Box Score -- Game Totals -- Final Statistics Coppin State vs Penn State 12/30/17 1:00 p.m. at University Park, Pa. (Bryce Jordan Ctr.)



Coppin State 43 ● 0-15

		rotai	3-Ptr		ĸe	Dour	ius							
##	Player	FG-FGA	FG-FGA	FT-FTA	Off	Def	Tot	PF	TP	Α	TO	Blk	Stl	Min
00	TRAORE,Adam f	2-3	0-1	1-2	1	3	4	4	5	1	2	0	1	23
05	COUNCIL,Cedric f	3-8	1-4	4-5	1	3	4	0	11	1	1	1	0	32
20	HARDWICK, Jordan f	2-3	1-1	0-0	0	0	0	5	5	0	2	1	0	8
10	DAVIS,Karonn g	1-8	0-2	3-4	0	2	2	0	5	3	5	0	1	29
22	MORGAN,Lamar g	0-5	0-3	1-3	0	6	6	0	1	2	1	0	0	24
04	THOMAS,Tre'	3-9	3-4	0-0	0	1	1	3	9	0	3	0	1	32
15	SIMPSON,Blake	2-3	0-0	0-0	0	2	2	0	4	0	1	0	0	20
21	BROWNLEE,Lucian	1-5	1-3	0-0	0	1	1	4	3	1	1	0	1	19
24	FAIR,Keandre	0-2	0-2	0-0	0	2	2	2	0	0	0	0	1	13
	Team				2	0	2				2			
	Totals	14-46	6-20	9-14	4	20	24	18	43	8	18	2	5	200

FG % 1st Half: 8-23 34.8% 2nd half: 6-23 26.1% Game: 14-46 30.4% 3FG % 1st Half: 3-9 33.3% 2nd half: 3-11 27.3% Game: 6-20 30.0% Game: 15-46 43% Game: 9-14 64.3%

Deadball Rebounds

Penn State 88 • 11-4

		iotai	J-F (I		I/C	Doui	lus							
##	Player	FG-FGA	FG-FGA	FT-FTA	Off	Def	Tot	PF	TP	Α	TO	Blk	Stl	Min
11	Stevens, Lamar f	4-11	1-4	2-2	1	4	5	1	11	2	0	0	1	19
24	Watkins, Mike f	3-6	0-0	5-5	2	4	6	1	11	2	2	3	0	21
10	Carr, Tony g	7-9	3-4	4-5	0	3	3	0	21	4	0	0	1	18
23	Reaves, Josh g	4-9	2-4	2-2	2	2	4	0	12	7	1	0	5	26
33	Garner, Shep g	3-7	3-6	0-0	0	2	2	1	9	1	0	0	0	27
01	Zemgulis, Deivis	1-2	1-2	2-2	1	0	1	1	5	0	1	0	0	11
03	Pierce, Satchel	0-1	0-0	0-0	2	2	4	0	0	1	1	0	0	8
04	Bostick, Nazeer	2-4	2-4	1-2	1	1	2	1	7	1	2	1	0	18
05	Wheeler, Jamari	1-3	1-1	1-2	0	7	7	2	4	4	0	0	3	23
20	Nussbaum, Taylor	0-0	0-0	0-0	0	0	0	0	0	0	0	0	0	1
21	Harrar, John	1-1	0-0	1-2	0	1	1	1	3	0	0	0	0	8
22	Hazle, Grant	0-0	0-0	0-0	0	0	0	0	0	0	0	0	0	1
35	Buttrick, Trent	1-3	1-3	0-0	0	1	1	2	3	0	2	0	0	9
44	Moore, Julian	1-1	0-0	0-1	1	2	3	1	2	0	0	0	0	10
	Team				1	1	2				1			
	Totals	28-57	14-28	18-23	11	30	41	11	88	22	10	4	10	200

FG % 1st Half: 15-35 42.9% 2nd half: 13-22 59.1% Game: 28-57 49.1% 3FG % 1st Half: 6-14 42.9% 2nd half: 8-14 57.1% Game: 14-28 50.0% FT % 1st Half: 7-9 77.8% 2nd half: 11-14 78.6% Game: 18-23 78.3%

Rebounds 3

Officials: Kelly Pfeifer, Brooks Wells, Brandon Cruz Technical fouls: Coppin State-THOMAS,Tre'. Penn State-Watkins, Mike; Bostick, Nazeer. Attendance: 4512

Score by periods	1st	2nd	Total
Coppin State	23	20	43
Penn State	43	45	88

Last FG - CSUM 2nd-02:00, PSU 2nd-01:40. Largest lead - CSUM None, PSU by 47 2nd-07:32. CSUM led for 00:00. PSU led for 39:57. Game was tied for 00:03. | In Off 2nd Fast | Paint T/O Chance Break Bench | CSUM 8 8 7 0 16 | PSU 20 24 11 15 24 |

Score tied - 0 times. Lead changed - 0 times. Official Basketball Box Score -- Game Totals -- Final Statistics

Penn State vs Maryland 01/02/18 7:00 pm at College Park, Md.

16

Penn State 69 • 11-5 (1-2)

		Total	3-Ptr											
##	Player	FG-FGA	FG-FGA	FT-FTA	Off	Def	Tot	PF	TP	Α	TO	Blk	Stl	Min
11	Stevens, Lamar f	7-13	1-4	0-0	0	2	2	5	15	1	0	1	0	24
24	Watkins, Mike f	8-11	0-0	1-2	3	14	17	4	17	1	2	2	1	35
10	Carr, Tony g	6-23	3-8	1-2	3	0	3	2	16	8	3	0	0	37
23	Reaves, Josh g	3-7	3-5	0-0	3	1	4	3	9	6	0	0	0	37
33	Garner, Shep g	1-5	1-5	0-0	0	2	2	4	3	1	0	0	0	24
04	Bostick, Nazeer	2-3	1-1	0-0	0	1	1	1	5	0	0	0	0	8
05	Wheeler, Jamari	2-7	0-3	0-0	2	2	4	1	4	2	0	0	3	22
21	Harrar, John	0-0	0-0	0-0	0	0	0	1	0	0	0	0	0	2
44	Moore, Julian	0-0	0-0	0-0	1	0	1	3	0	1	1	0	0	11
	Team				0	4	4							
	Totals	29-69	9-26	2-4	12	26	38	24	69	20	6	3	4	200

FG % 1st Half: 15-34 44.1% 2nd half: 14-35 40.0% Game: 29-69 42.0% 3FG % 1st Half: 3-11 27.3% 2nd half: 6-15 40.0% Game: 9-26 34.6% FT% 1st Half: 1-2 50.0% 2nd half: 1-2 50.0% Game: 2-4 50.0% Cand the control of the

Deadball Rebounds

Maryland 75 • 13-3 (2-1)

			Total	3-Ptr											
##	Player		FG-FGA	FG-FGA	FT-FTA	Off	Def	Tot	PF	TP	Α	TO	Blk	Stl	Min
04	Kevin Huerter	f	2-6	0-2	9-9	0	4	4	3	13	3	1	0	0	26
23	Bruno Fernando	f	7-12	0-0	3-5	4	7	11	1	17	0	1	0	0	32
15	Michal Cekovsky	С	5-6	0-0	0-3	1	5	6	2	10	2	0	0	0	29
01	Anthony Cowan	g	5-14	1-5	7-9	1	3	4	1	18	4	2	0	2	40
10	Darryl Morsell	g	2-10	1-3	4-8	1	3	4	2	9	2	0	0	0	34
05	Dion Wiley		1-3	1-2	0-0	0	0	0	3	3	0	0	0	0	14
11	Jared Nickens		1-1	1-1	0-0	0	4	4	0	3	1	1	1	0	20
33	Joshua Tomaic		1-1	0-0	0-0	0	0	0	0	2	1	0	0	0	5
	Team					2	3	5							
	Totals		24-53	4-13	23-34	9	29	38	12	75	13	5	1	2	200

FG % 1st Half: 12-29 41.4% 2nd half: 12-24 50.0% Game: 24-53 45.3% 3FG % 1st Half: 1-6 16.7% 2nd half: 3-7 42.9% Game: 4-13 30.8% FT % 1st Half: 5-10 50.0% 2nd half: 18-24 75.0% Game: 23-34 67.6%

Deadball Rebounds

Officials: Terry Wymer, Larry Scirotto, John Gaffney Technical fouls: Penn State-None. Maryland-None. Attendance: 14374

Score by periods	1st	2nd	Total
Penn State	34	35	69
Maryland	30	45	75

Last FG - PSU 2nd-00:23, UMD 2nd-01:57. Largest lead - PSU by 5 2nd-16:28, UMD by 6 1st-08:23. PSU led for 19:18. UMD led for 16:19. Game was tied for 04:23. Score tied - 6 times. Lead changed - 9 times.

Official Basketball Box Score -- Game Totals -- Final Statistics Northwestern vs Penn State 1/5/18 8:00 p.m. at University Park, Pa. (Bryce Jordan Ctr.) **17**

Northwestern 63 • 10-7, 1-3

			Total	3-Ptr											
##	Player		FG-FGA	FG-FGA	FT-FTA	Off	Def	Tot	PF	TP	Α	то	Blk	Stl	Min
4	Vic Law	f	3-7	1-3	1-1	1	5	6	4	8	5	1	0	3	30
44	Gavin Skelly	f	2-6	1-3	2-2	2	2	4	3	7	0	2	0	1	19
5	Dererk Pardon	:	3-6	0-0	0-0	2	2	4	5	6	1	1	1	1	32
20	Scottie Lindsey	9	3-17	3-11	0-0	0	4	4	1	9	1	4	1	1	34
30	Bryant McIntosh	9	6-14	4-6	2-2	2	1	3	3	18	4	5	0	2	34
11	Anthony Gaines	-	2-4	0-1	1-1	0	0	0	1	5	0	0	0	0	13
12	Isiah Brown		1-3	0-1	0-0	2	0	2	1	2	0	0	0	0	8
23	Jordan Ash	-	2-3	2-2	0-0	0	2	2	0	6	0	1	0	0	16
25	Barret Benson		1-1	0-0	0-0	1	1	2	2	2	0	1	0	0	12
35	Aaron Falzon	-	0-1	0-1	0-0	0	0	0	1	0	0	0	0	0	2
	Team					0	0	0							
	Totals	Т	23-62	11-28	6-6	10	17	27	21	63	11	15	2	8	200

Rebounds

Penn State 78 ● 12-5, 2-2

			Total	3-Ptr											
##	Player		FG-FGA	FG-FGA	FT-FTA	Off	Def	Tot	PF	TP	Α	TO	Blk	Stl	Min
11	Stevens, Lamar	f	14-19	1-3	1-3	2	3	5	1	30	2	4	0	1	37
24	Watkins, Mike	f	5-6	0-0	8-11	4	13	17	2	18	0	2	4	2	31
10	Carr, Tony	g	3-13	1-4	5-7	0	4	4	2	12	5	1	0	0	30
23	Reaves, Josh	g	3-5	1-1	0-1	2	4	6	3	7	1	2	2	1	24
33	Garner, Shep	g	1-4	0-2	0-0	0	2	2	2	2	1	2	1	2	31
04	Bostick, Nazeer		1-2	0-1	0-0	0	1	1	0	2	1	1	1	0	19
05	Wheeler, Jamari		2-5	0-2	0-0	1	1	2	0	4	5	3	0	3	19
44	Moore, Julian		1-1	0-0	1-1	1	0	1	1	3	0	0	0	0	9
	Team					2	0	2				1			
	Totals		30-55	3-13	15-23	12	28	40	11	78	15	16	8	9	200

FG % 1st Half: 17-24 70.8% 2nd half: 13-31 41.9% Game: 30-55 54.5% Deadball 3FG % 1st Half: 2-6 33.3% 2nd half: 1-7 14.3% Game: 3-13 23.1% Rebounds FT % 1st Half: 5-8 62.5% 2nd half: 10-15 66.7% Game: 15-23 65.2% 4,1

Officials: Donnie Eppley, Chris Beaver, Steve McJunkins Technical fouls: Northwestern-None. Penn State-None. Attendance: 4682

Score by periods	1st	2nd	Total
Northwestern	34	29	63
Penn State	41	37	78

Last FG - NU 2nd-01:34, PSU 2nd-00:12. Largest lead - NU None, PSU by 17 2nd-03:19. NU led for 00:00. PSU led for 38:59. Game was tied for 01:01.

| In Off 2nd Fast | Points Paint T/O Chance Break Bench NU 18 14 13 6 15 | PSU 48 19 14 6 9

Score tied - 1 time. Lead changed - 0 times.

TV / RADIO ROSTER



DEIVIS ZEMGULISJr. | F | 6-6 | 220

Kaunas, Lithuania



SATCHEL PIERCE

Jr. | F | 7-0 | 255

Barberton, Ohio



NAZEER BOSTICK So. | G | 6-4 | 203 Philadelphia, Pa.



JAMARI WHEELER
Fr. | G | 6-1 | 170
Live Oak, Fla.



TONY CARRSo. | G | 6-5 | 204
Philadelphia, Pa.



So. | F | 6-8 | 226 North Wales, Pa.



TAYLOR NUSSBAUMFr. | G | 6-2 | 175
South Salem, N.Y.



JOHN HARRAR Fr. | F | 6-9 | 243 Wallingford, Pa.



GRANT HAZLE So. | F | 6-5 | 192 Kingwood, Texas



JOSH REAVESJr. | G | 6-4 | 210

Fairfax, Va.



MIKE WATKINS R-So. | F | 6-9 | 254 Philadelphia, Pa.



SHEP GARNER Sr. | G | 6-2 | 196 Chester, Pa.



TRENT BUTTRICKFr. | F | 6-8 | 234
Bloomsburg, Pa.



JULIAN MOOREGr. | F | 6-10 | 248
Philadelphia, Pa.



PATRICK CHAMBERS

Head Coach

Seventh Season



KEITH URGO Associate Head Coach Seventh Season



DWAYNE ANDERSONAssistant Coach
Fifth Season



JIM FERRY Assistant Coach First Season



ROSS CONDON Dir. of Operations Seventh Season



DAVID CAPORALETTIDir. of Player Development
Seventh Season



JONATHAN SALAZER
Athletic Trainer
21st Season



GREG MISKINIS Strength Coach Second Season



DR. GREG BILLYTeam Physician
Seventh Season



NICHOLAS COLELLA
Dir. of Recruiting
Third Season



NAZEER BOSTICK



G • 6-4 • 204 SOPHOMORE PHILADELPHIA, PA (ROMAN CATHOLIC)

AS A SOPHOMORE (2017-18)

- Played 19 minutes vs. Northwestern and had his fourth block in five games. Scored two points, had a rebound and added an assist to his totals.
- Scored five points and had one rebound in eight minutes at Maryland.
- Has connected for a field goal in six straight games and has a three-pointer in three of the last four games after making his first career trey vs. Rider.
- Played 18 minutes vs. Coppin State and scored seven points with two 3-pointers. Also had a sky-high block for his second in as many games.
- Made his first career three-pointer vs. Rider. Played 12 minutes vs. Broncs and had a free throw and first block of 2017-18.
- Started at George Mason and played 27 minutes. Scored six points, had four rebounds and two
 assists.
- Missed the George Washington game.
- Gave quality minutes in defensive effort in win at Iowa and had seven minutes with one assist vs.
 Wisconsin.
- Went 6-6 from the free throw line at N.C. State and added three rebounds, an assist and steal to his stat line.
- Shared team lead in scoring with Jamari Wheeler with 14 points vs. Oral Roberts (11-24). Tied his
 career high with five field goals against Golden Eagles.
- Recorded third game with double figures in points with 10 off 4-5 shooting from the field against Pittsburgh. Dished off for career bests in assists (4) and steals (4).
- Had 10 points vs. Columbia, going 6-6 from the free throw line. Pulled down a career-best eight rebounds with a then-career-best three assists and tying his steals mark at the time (2).
- Upped his minutes on the court to 22 vs. Montana.
- Scored then-career-best 12 points in 20 minutes of action vs. Fairleigh Dickinson (11-12).
- First player off the bench and inserted into the starting lineup vs. Columbia due to injuries to guards Tony Carr and Josh Reaves.
- Had four points, two steals and two rebounds in 15 minutes of play in the opener vs. Campbell.

				Tota	al	3-Poin	ters	Free th	rows		Rebou	nds	- 1							
Opponent	Date	gs	min	fg-fga	pct	3fg-fga	pct	ft-fta	pct	off	def	tot	avg	pf	а	t/o	blk	stl	pts	avg
CAMPBELL	11/10/17		14	2-6	.333	0-0	.000	0-0	.000	0	2	2	2.0	4	0	2	0	2	4	4.0
FAIRLEIGH DICKINSON	11/12/17		20	5-7	.714	0-0	.000	2-3	.667	1	1	2	2.0	0	0	2	0	1	12	8.0
MONTANA	11/15/17		22	1-4	.250	0-0	.000	0-1	.000	1	0	1	1.7	2	0	2	0	0	2	6.0
COLUMBIA	11/17/17	*	35	2-11	.182	0-2	.000	6-6	1.000	2	6	8	3.3	2	3	2	0	2	10	7.0
vs Pittsburgh	11/20/17		20	4-5	.800	0-0	.000	2-4	.500	1	1	2	3.0	0	4	0	0	4	10	7.6
vs Texas A&M	11/21/17		8	0-1	.000	0-0	.000	1-2	.500	0	0	0	2.5	1	0	1	0	0	1	6.5
ORAL ROBERTS	1124201		23	5-9	.556	0-1	.000	4-6	.667	3	2	5	2.9	0	0	1	0	0	14	7.6
at NC State	11/29/17		22	0-3	.000	0-0	.000	6-6	1.000	1	2	3	2.9	2	1	3	0	1	6	7.4
at Iowa	12/02/17		8	0-1	.000	0-0	.000	0-0	.000	0	1	1	2.7	0	1	1	0	1	0	6.6
WISCONSIN	12/4/17		7	0-0	.000	0-0	.000	0-0	.000	0	0	0	2.4	1	1	2	0	0	0	5.9
at George Mason	12/17/17	*	27	3-6	.500	0-3	.000	0-0	.000	0	4	4	2.5	2	2	2	0	0	6	5.9
BINGHAMTON	12/19/17		11	1-1	1.000	0-0	.000	0-0	.000	0	2	2	2.5	0	0	0	0	1	2	5.6
RIDER	12/22/17		12	1-1	1.000	1-1	1.000	1-2	.500	0	1	1	2.4	3	0	2	1	0	4	5.5
COPPIN STATE	12/30/17		18	2-4	.500	2-4	.500	1-2	.500	1	1	2	2.4	1	1	2	1	0	7	5.6
at Maryland	01/02/18		8	2-3	.667	1-1	1.000	0-0	.000	0	1	1	2.3	1	0	0	0	0	5	5.5
NORTHWESTERN	1/5/18		19	1-2	.500	0-1	.000	0-0	.000	0	1	1	2.2	0	1	1	1	0	2	5.3
Totals		2	274	29-64	.453	4-13	.308	23-32	.719	10	25	35	2.2	19	14	23	3	12	85	5.3

► BOSTICK'S CAREER HIGHS Points Career 14 vs Oral

Rebounds

Assists

Blocks

Career 1, 7x, last vs. Northwestern, 1/5/18 B1G Career1, 6x, last vs. Northwestern, 1/5/18

Steals

Career4, vs. Pittsburgh, 11/17/17 B1G Career2, at Nebraska, 2/14/17

Minute

Field Goals - Made

Career 5, 2x, last vs. Oral Roberts, 11/24/17 B1G Career 2, 2x, last vs. Maryland, 1/2/18

Field Goals - Attempted


3-Point Field Goals - Made

3-Point Field Goals - Attempted

Free Throws - Made

Free Throws - Attempted

			Total		3-Point		F-Throw	/S		Rebo	unds								Scori	ng
Season	gp-gs	min/avg	fg-fga	pct	fg-fga	pct	ft-fta	pct	off	def	tot	avg	pf	fo	ast	to	blk	stl	pts	avg
2016-17	18-0	120/6.7	9-29	.310	0-9	.000	5-5	1.000	2	11	13	0.7	13	0	6	11	4	7	23	1.3
2017-18	16-2	274/17.1	29-64	.453	4-13	.308	23-32	.719	10	25	35	2.2	19	0	14	23	3	12	85	5.3
TOTAL	34-2	394/11.6	38-93	.409	4-22	.182	28-37	.757	12	36	48	1.4	32	0	20	34	7	19	108	3.2



TRENT BUTTRICK



F • 6-8 • 234 FRESHMAN BLOOMINGTON, PA (COMMUNITY SCHOOL OF NAPLES (FL))

▶ BUTTRICK'S CARFFR HIGHS

AS A FRESHMAN (2017-18)

- Has played in four of the last seven games and played career-high nine minutes vs. Coppin State.
- Made his first career three-point field goal vs. Coppin State.
- First off the bench vs. George Washington and grabbed a career-best five rebounds in a career-best seven minutes of action.
- Played four minutes vs. Oral Roberts.
- Scored two points vs. Pittsburgh with three rebounds in three minutes of play.
- Saw one minute of action vs. Fairleigh Davidson and pulled down a defensive rebound

				Tota	1	3-Poin	ters	Free th	rows											
Opponent	Date	gs	min	fg-fga	pct	3fg-fga	pct	ft-fta	pct	off	def	tot	avg	pf	а	t/o	blk	stl	pts	avg
FAIRLEIGH DICKINSON	11/12/17		1	0-0	.000	0-0	.000	0-0	.000	0	1	1	1.0	0	0	0	0	0	0	0.0
vs Pittsburgh	11/20/17		3	1-2	.500	0-0	.000	0-2	.000	2	1	3	2.0	2	0	1	0	0	2	1.0
ORAL ROBERTS	1124201		4	0-1	.000	0-0	.000	0-0	.000	0	0	0	1.3	0	0	0	0	0	0	0.7
GEORGE WASHINGTON	12/9/17		7	0-1	.000	0-0	.000	0-0	.000	1	4	5	2.3	3	0	2	0	0	0	0.5
at George Mason	12/17/17		4	0-0	.000	0-0	.000	0-0	.000	0	0	0	1.8	0	0	0	0	0	0	0.4
BINGHAMTON	12/19/17		3	0-0	.000	0-0	.000	0-0	.000	0	0	0	1.5	0	0	2	0	0	0	0.3
COPPIN STATE	12/30/17		9	1-3	.333	1-3	.333	0-0	.000	0	1	1	1.4	2	0	2	0	0	3	0.7
Totals		0	31	2-7	.286	1-3	.333	0-2	.000	3	7	10	1.4	7	0	7	0	0	5	0.7

PROLIKION 2 CAKEEK HIGHS
Points Career3, vs. Coppin State, 12/30/17 B1G Career
Rebounds Career 5, vs. Geo. Washington, 11/20/17 B1G Career
Assists Career
Blocks Career
Steals Career
Minutes Career9, vs. Coppin State, 12/30/17 B1G Career9
Field Goals - Made Career 1, 2x, last vs. Coppin State, 12/30/17 B1G Career
Field Goals - Attempted Career2, vs. Pittsburgh, 11/20/17 B1G Career
3-Point Field Goals - Made Career
3-Point Field Goals - Attempted Career3, vs. Coppin State, 12/30/17 B1G Career
Free Throws - Made Career
Free Throws - Attempted Career2, vs. Pittsburgh, 11/20/17 B1G Career

			Total		3-Point		F-Throw	S		Rebo	unds								Scori	ng
Season	gp-gs	min/avg	fg-fga	pct	fg-fga	pct	ft-fta	pct	off	def	tot	avg	pf	fo	ast	to	blk	stl	pts	avg
2017-18	7-0	31/4.4	2-7	.286	1-3	.333	0-2	.000	3	7	10	1.4	7	0	0	7	0	0	5	0.7
TOTAL	7-0	31/4.4	2-7	.286	1-3	.333	0-2	.000	3	7	10	1.4	7	0	0	7	0	0	5	0.7



TONY CARR



G • 6-5 • 204 SOPHOMORE PHILADELPHIA, PA (ROMAN CATHOLIC)

AS A SOPHOMORE (2017-18)

- "Quiet" 12 points vs. Northwestern with 10 coming in the second half for his 40th career outing with 10 or more points. Also had five assists.
- Scored 16 points and had eight assists at Maryland (1/2). Also had three offensive rebounds.
- Razor sharp vs. Coppin State going 7-9 from the field and 3-4 from beyond the arc for 21 points for 12th career outing with 20+ points. Was 5-7 at the half for 15 points (2-3 from 3FG).
- Returned to action after missing the George Mason game with 15 points and a regulation-game career-best nine assists.
- Was 6-12 against both Binghamton & George Washington and averaged 6.5 assists in those games.
- Had 19 points (6-12 FG, 2-3 3FG, 5-6 FT) vs. GW. Also had six rebounds and four assists.
- Second-half offensive production against Wisconsin was 12 points with four field goals and four free throws, finishing with 16 points with a 6-6 effort from the line.
- Had a Big Ten career best with nine rebounds against the Badgers.
- Scored 13 of his 16 points against Hawkeyes in the second half and had career-best nine assists (regulation game) and six rebounds on his final stat line.
- Recorded his 11th career game with 20-plus points with 29 at N.C. State with a career best with 12 field goals made and 25 attempted. Pulled down seven rebounds.
- Sparked Nittany Lions by scoring nine of their first 14 points to start the second half against the Wolfpack.
- Scored 21 of his 31 points against No. 16 Texas A&M in the first half, 12 in the final 3:55 of the period
- Connected on six field goals (6-9) and had four three-pointers, a career best, in Penn State's 85-54
 win over Pittsburgh. Fourteen of his points came in the first half and he collected six rebounds and
 added five assists and a steal to his final stat line
- Averaged 23.5 points over the two games at the Barclays Center as part of the Legends Classic and earned a spot on the Legends Classic All-Tournament Team with Lamar Stevens.
- Missed the Columbia game due to injury, ending a streak of consecutive games played and starts at 26
- Had seven points in limited action after leaving the Montana game early in the second half with an ankle injury.
- Scored 20 points against Fairleigh Dickinson, including going 9-9 from the free thrown line and duplicated his previous game's effort with seven assists. Also added a career-best three steals.
- "Falling" away jumper against FDU Knights to end the half was No. 3 play on ESPN's SportsCenter.
- Opened the 2017-18 season with a team-leading and career-best 33 points vs. Campbell and pulled down nine rebounds and dished out seven assists. Set a career high with 13 free throws made and 15 attempted. Had only one turnover in 35 minutes of play.

				Total		3-Poin	ters	Free th	rows		Rebour	nds								
Opponent	Date	gs	min	fg-fga	pct	3fg-fga	pct	ft-fta	pct	off	def	tot	avg	pf	а	t/o	blk	stl	pts	avg
CAMPBELL	11/10/17	*	35	9-23	.391	2-5	.400	13-15	.867	2	7	9	9.0	3	7	1	0	1	33	33.0
FAIRLEIGH DICKINSON	11/12/17	*	30	5-10	.500	1-2	.500	9-9	1.000	0	4	4	6.5	0	7	2	0	3	20	26.5
MONTANA	11/15/17	*	19	3-9	.333	1-1	1.000	0-0	.000	1	1	2	5.0	1	2	2	0	0	7	20.0
vs Pittsburgh	11/20/17	*	26	6-9	.667	4-4	1.000	0-0	.000	0	6	6	5.3	1	5	2	0	1	16	19.0
vs Texas A&M	11/21/17	*	38	11-20	.550	2-4	.500	7-11	.636	0	1	1	4.4	2	3	2	0	4	31	21.4
ORAL ROBERTS	1124201	*	21	4-5	.800	3-4	.750	2-2	1.000	0	1	1	3.8	3	5	1	0	0	13	20.0
at NC State	11/29/17	*	39	12-25	.480	2-6	.333	3-4	.750	3	4	7	4.3	5	1	4	0	1	29	21.3
at Iowa	12/02/17	*	39	5-15	.333	4-6	.667	2-2	1.000	2	4	6	4.5	2	9	2	0	1	16	20.6
WISCONSIN	12/4/17	*	38	5-22	.227	0-3	.000	6-6	1.000	2	7	9	5.0	3	1	2	1	2	16	20.1
GEORGE WASHINGTON	12/9/17	*	35	6-12	.500	2-3	.667	5-6	.833	1	5	6	5.1	1	4	3	0	2	19	20.0
BINGHAMTON	12/19/17	*	36	6-12	.500	2-5	.400	1-1	1.000	0	4	4	5.0	1	9	2	0	1	15	19.5
RIDER	12/22/17	*	32	3-14	.214	2-6	.333	2-2	1.000	0	4	4	4.9	1	2	1	1	0	10	18.8
COPPIN STATE	12/30/17	*	18	7-9	.778	3-4	.750	4-5	.800	0	3	3	4.8	0	4	0	0	1	21	18.9
at Maryland	01/02/18	*	37	6-23	.261	3-8	.375	1-2	.500	3	0	3	4.6	2	8	3	0	0	16	18.7
NORTHWESTERN	1/5/18	*	30	3-13	.231	1-4	.250	5-7	.714	0	4	4	4.6	2	5	1	0	0	12	18.3
Totals		15	473	91-221	.412	32-65	.492	60-72	.833	14	55	69	4.6	27	72	28	2	17	274	18.3

CARR'S CAREER HIGHS
Points Career
Rebounds Career
Assists Career
Blocks Career
Steals Career4, vs. Texas A&M, 11/21/17 B1G Career2, 5x, last vs. Wisconsin, 12/4/17
Minutes Career
Field Goals - Made Career
Field Goals - Attempted Career
3-Point Field Goals - Made Career
3-Point Field Goals - Attempted Career7, at Indiana (3ot), 2/1/17 regulation: 6, 5x, last at Iowa, 12/2/17 B1G Career8, at Maryland, 1/2/18
Free Throws - Made Career
Free Throws - Attempted Career

B1G Career 13, vs. Rutgers, 2/4/17

			Total		3-Point		F-Throw	/S		Rebo	ounds								Scor	ing
Season	gp-gs	min/avg	fg-fga	pct	fg-fga	pct	ft-fta	pct	off	def	tot	avg	pf	fo	ast	to	blk	stl	pts	avg
2016-17 2017-18	33-33 15-15	1084/32.8 473/31.5		.3 77 .412	33-103 32-65	.320 .492		.771 .833	22 14	136 55	158 69	4.8 4.6		1	139 72	86 28	9	22 17		13.2 18.3
TOTAL	48-48			.390	65-168	.387		.790			227	4.7		2		114	11	39		14.8



GARNER

G • 6-2 • 196 **SENIOR** CHESTER, PA (ROMAN CATHOLIC)

▶ GARNER'S CAREER HIGHS

Rebounds

Career 30, at Boston College, 12/2/15

B1G Career24, vs. Rutgers, 2/4/2017

AS A SENIOR (2017-18)

- Added two more steals to his career total, now, 132, just four shy of a top-10 spot on the Penn State career list. His career total ranks 43rd on the NCAA Division I active career list.
- All nine points vs. Coppin State came on his three three-point field goals. Also had an assist.
- Led Nittany Lions with a game-high 18 points, all on three-point field goals, vs. Rider for his second time as the top scorer in 2017-18 and 21st time in his career.
- Tops in the Big Ten with 47 three-pointers made in 2017-18, good for a No. 27 ranking nationally.
- Has 263 career three-pointers for 10th among the NCAA Division I active leaders.
- Has scored 1,357 career points for 13th on the Penn State all-time scoring list and 58th on the NCAA Division I active career list.
- One of five Nittany Lion starters to score in 10+ points vs. Binghamton with all 15 of his points coming on three-pointers.
- Had three three-pointers and three assists at George Mason while playing 37 minutes despite not feeling well.
- Dropped three of his four total triples in the first half vs. Colonials.
- Scored 12 of his 13 points vs. Wisconsin in the second half.
- Sparked the Nittany Lion comeback vs. Badgers with back-to-back jumpers and then a triple to put the Nittany Lions within three points with 1:53 left in the game.
- Connected on four three-pointers in Iowa victory for 12 points. Two three-pointers in first half helped give Nittany Lions a 14-4 lead to start the game.
- Scored 10 points off four field goals, including two three-pointers at N.C. State.
- One of six Nittany Lions to score in double figures vs. Pittsburgh. Had 13 points in Legends Classic game at Barclays Center off 5-10 shooting with three treys.

 Suffered a broken nose vs. Montana game and wore a protective mask for Columbia game. Had 16
- points in 16 minutes by halftime and added 10 more points for a game-high 26 on a career-best tying . 10 field goals made.
- Expected to wear the protective mask for about a month, has removed it depending on comfort level.
 Connected on four three-pointers against Montana for 12 points. Nailed two back to back to help give Penn State some breathing room late in the second half. Also had three assists.
- Collided with teammate Nazeer Bostick and, it would later be determined, broke his nose, but continued to play in the game against the Grizzlies.
- Played in his 100th career game in the season opener vs. Campbell.

				Total		3-Point	ers	Free th	rows		Rebou	nds								
Opponent	Date	gs	min	fg-fga	pct	3fg-fga	pct	ft-fta	pct	off	def	tot	avg	pf	а	t/o	blk	stl	pts	avg
CAMPBELL	11/10/17	*	35	2-9	.222	2-8	.250	2-2	1.000	1	1	2	2.0	1	3	0	0	1	8	8.0
FAIRLEIGH DICKINSON	11/12/17	*	25	0-7	.000	0-6	.000	0-0	.000	1	1	2	2.0	3	1	2	0	2	0	4.0
MONTANA	11/15/17	*	32	4-7	.571	4-7	.571	0-2	.000	0	5	5	3.0	1	3	1	0	0	12	6.7
COLUMBIA	11/17/17	*	39	10-18	.556	5-11	.455	1-2	.500	0	1	1	2.5	1	1	1	0	3	26	11.5
vs Pittsburgh	11/20/17	*	26	5-10	.500	3-8	.375	0-0	.000	0	3	3	2.6	1	2	1	0	0	13	11.8
vs Texas A&M	11/21/17	*	26	2-7	.286	2-7	.286	0-0	.000	0	2	2	2.5	1	1	2	0	1	6	10.8
ORAL ROBERTS	1124201	*	22	2-7	.286	2-7	.286	0-0	.000	0	0	0	2.1	2	0	0	0	1	6	10.1
at NC State	11/29/17	*	23	4-8	.500	2-6	.333	0-0	.000	0	1	1	2.0	4	1	1	0	1	10	10.1
at Iowa	12/02/17	*	27	4-7	.571	4-6	.667	0-0	.000	0	2	2	2.0	4	2	4	0	1	12	10.3
WISCONSIN	12/4/17	*	33	3-7	.429	1-4	.250	6-7	.857	1	1	2	2.0	3	1	2	0	2	13	10.6
GEORGE WASHINGTON	12/9/17	*	32	4-12	.333	4-11	.364	0-0	.000	0	1	1	1.9	3	0	4	0	1	12	10.7
at George Mason	12/17/17	*	37	3-8	.375	3-8	.375	0-0	.000	1	2	3	2.0	3	3	2	0	0	9	10.6
BINGHAMTON	12/19/17	*	34	5-7	.714	5-7	.714	0-0	.000	0	1	1	1.9	1	2	1	0	1	15	10.9
RIDER	12/22/17	*	35	6-12	.500	6-11	.545	0-0	.000	1	1	2	1.9	0	0	3	0	0	18	11.4
COPPIN STATE	12/30/17	*	27	3-7	.429	3-6	.500	0-0	.000	0	2	2	1.9	1	1	0	0	0	9	11.3
at Maryland	01/02/18	*	24	1-5	.200	1-5	.200	0-0	.000	0	2	2	1.9	4	1	0	0	0	3	10.8
NORTHWESTERN	1/5/18	*	31	1-4	.250	0-2	.000	0-0	.000	0	2	2	1.9	2	1	2	1	2	2	10.2
Totals		17	508	59-142	.415	47-120	.392	9-13	.692	5	28	33	1.9	35	23	26	1	16	174	10.2

Career
Assists Career
Blocks Career1, 12x, last at Minnesota, 2/25/17 B1G Career1, 7x, last at Minnesota, 2/25/17
Steals Career4, 3x, last at Minnesota, 2/25/17 B1G Career4, at Minnesota, 2/25/17
Minutes Career
Field Goals - Made Career 10, 2x, last vs. Columbia, 11/17/17 B1G Career
Field Goals - Attempted Career20, vs. Colorado, 12/22/15 B1G Career18, 3x, last vs. Ohio State, 2/28/17
3-Point Field Goals - Made Career
3-Point Field Goals - Attempted Career14, vs. Ohio State, 2/28/17 B1G Career14, vs. Ohio State, 2/28/17
Free Throws - Made Career8, 2x, last vs. Colorado, 12/22/15 B1G Career7, vs. Northwestern, 3/3/16
Free Throws - Attempted Career

			Total		3-Point		F-Throw	/S		Rebo	ounds								Scor	ing
Season	gp-gs	min/avg	fg-fga	pct	fg-fga	pct	ft-fta	pct	off	def	tot	avg	pf	fo	ast	to	blk	stl	pts	avg
2014-15	34-33	979/28.8	104-286	.364	59-175	.337	46-58	.793	17	75	92	2.7	69	2	77	48	2	33	313	9.2
2015-16	32-32	1127/35.2	149-390	.382	75-205	.366	101-129	.783	9	94	103	3.2	59	1	109	65	7	42	474	14.8
2016-17	33-29	1058/32.1	133-351	.379	82-230	.357	48-63	.762	13	80	93	2.8	61	1	79	61	3	41	396	12.0
2017-18	17-17	508/29.9	59-142	.415	47-120	.392	9-13	.692	5	28	33	1.9	35	0	23	26	1	16	174	10.2
TOTAL	116-111	3672/31.7	445-1169	.381	263-730	.360	204-263	.776	44	277	321	2.8	224	4	288	200	13	132	1357	11.7



JOHN HARRAR

21

F • 6-9 • 243 FRESHMAN WALLINGFORD, PA (STRATH HAVEN)

AS A FRESHMAN (2017-18)

- Made a field goal and free throw vs. Coppin State for three points.
- Has seen action in three of the last four games and in 12 games overall this season with a career-best eight minutes vs. Coppin State.
- Played seven minutes against both Fairleigh Dickinson (11-12) and Oral Roberts (11-24). Had a productive three minutes in Iowa win and was on the court for two minutes against Wisconsin.
- Pulled down two rebounds vs. George Washington.
- Went 2-2 from the field against Golden Eagles (11-24) and tied career-best two rebounds.
- Put back a teammate's missed shot against Fairleigh Dickinson for his first career points as a Nittany Lion. Finished with two offensive rebounds and a steal.
- Played one minute in the season opener vs. Campbell and had one personal foul.

				Tota	al	3-Point	ers	Free th	rows		Rebou	nds	1							
Opponent	Date	gs	min	fg-fga	pct	3fg-fga	pct	ft-fta	pct	off	def	tot	avg	pf	а	t/o	blk	stl	pts	avg
CAMPBELL	11/10/17		1	0-0	.000	0-0	.000	0-0	.000	0	0	0	0.0	1	0	0	0	0	0	0.0
FAIRLEIGH DICKINSON	11/12/17		7	1-1	1.000	0-0	.000	0-0	.000	2	0	2	1.0	2	0	1	0	1	2	1.0
vs Pittsburgh	11/20/17		5	2-3	.667	0-0	.000	0-1	.000	1	0	1	1.0	0	0	0	0	0	4	2.0
vs Texas A&M	11/21/17		2	0-0	.000	0-0	.000	0-0	.000	0	0	0	0.8	1	0	1	0	0	0	1.5
ORAL ROBERTS	1124201		7	2-2	1.000	0-0	.000	0-0	.000	1	1	2	1.0	0	0	0	0	0	4	2.0
at Iowa	12/02/17		3	0-0	.000	0-0	.000	0-0	.000	0	0	0	0.8	2	0	0	0	0	0	1.7
WISCONSIN	12/4/17		2	0-0	.000	0-0	.000	0-0	.000	0	0	0	0.7	0	0	0	0	0	0	1.4
GEORGE WASHINGTON	12/9/17		3	0-1	.000	0-0	.000	0-1	.000	1	1	2	0.9	0	0	0	0	0	0	1.3
at George Mason	12/17/17		1	0-0	.000	0-0	.000	0-0	.000	0	0	0	0.8	0	0	0	0	0	0	1.1
RIDER	12/22/17		2	0-0	.000	0-0	.000	0-1	.000	0	0	0	0.7	1	0	1	0	0	0	1.0
COPPIN STATE	12/30/17		8	1-1	1.000	0-0	.000	1-2	.500	0	1	1	0.7	1	0	0	0	0	3	1.2
at Maryland	01/02/18		2	0-0	.000	0-0	.000	0-0	.000	0	0	0	0.7	1	0	0	0	0	0	1.1
Totals		0	43	6-8	.750	0-0	.000	1-5	.200	5	3	8	0.7	9	0	3	0	1	13	1.1

► HARRAR'S CAREER HIGHS
Points Career4, 2x, last vs. Oral Roberts, 11/24/17 B1G
Rebounds Career 2, 2x, last vs. Oral Roberts, 11/24/17 B1G
Assists Career B1G
Blocks Career B1G
Steals Career1, vs. Fairleigh Dickinson, 11/12/17 B1G1, 3x, last at lowa, 2/3/16
Minutes Career8, vs. Coppin State, 12/30/17 B1G3, at lowa, 12/2/17
Field Goals - Made Career2, 2x, last vs. Oral Roberts, 11/24/17 B1G
Field Goals - Attempted Career3, vs. Pittsburgh, 11/20/17 B1G
3-Point Field Goals - Made CareerB1G
3-Point Field Goals - Attempted Career
Free Throws - Made Career
Free Throws - Attempted Career2, vs. Coppin State, 12/30/17 B1G2

			Total		3-Point		F-Throw	'S		Rebo	unds								Scori	ng
Season	gp-gs	min/avg	fg-fga	pct	fg-fga	pct	ft-fta	pct	off	def	tot	avg	pf	fo	ast	to	blk	stl	pts	avg
2017-18 TOTAL	12-0 12-0	43/3.6 43/3.6	6-8 6-8	.750 .750	0-0 0-0	.000	1-5 1-5	.200 .200		3 3	8 8	0.7 0.7		0	0	3 3	0	1 1	13 13	1.1 1.1



GRANT HAZLE

22

F • 6-5 • 192 SOPHOMORE KINGWOOD, TEXAS (WESTBURY CHRISTIAN)

AS A SOPHOMORE (2017-18)

- Entered the game vs. Coppin State.
- Played two minutes against Oral Roberts.
- As a native of the Houston area, fittingly made the final basket in the One America Appeal Hurricane Relief exhibition game vs. Lafayette.

				Tota	I	3-Point	ters	Free th	rows		Rebou	nds								
Opponent	Date	gs	min	fg-fga	pct	3fg-fga	pct	ft-fta	pct	off	def	tot	avg	pf	а	t/o	blk	stl	pts	avg
ORAL ROBERTS	1124201		2	0-0	.000	0-0	.000	0-0	.000	0	0	0	0.0	0	0	0	0	0	0	0.0
COPPIN STATE	12/30/17	•	1	0-0	.000	0-0	.000	0-0	.000	0	0	0	0.0	0	0	0	0	0	0	0.0
Totals		0	3	0-0	.000	0-0	.000	0-0	.000	0	0	0	0.0	0	0	0	0	0	0	0.0

			Total		3-Point		F-Throw	S		Rebo	unds								Scori	ng
Season	gp-gs	min/avg	fg-fga	pct	fg-fga	pct	ft-fta	pct	off	def	tot	avg	pf	fo	ast	to	blk	stl	pts	avg
2016-17	5-0	2/0.4	1-2	.500	0-0	.000	0-0	.000	0	0	0	0.0	0	0	0	0	0	0	2	0.4
2017-18	1-0	2/2.0	0-0	.000	0-0	.000	0-0	.000	0	0	0	0.0	0	0	0	0	0	0	0	0.0
TOTAL	6-0	4/0.7	1-2	.500	0-0	.000	0-0	.000	0	0	0	0.0	0	0	0	0	0	0	2	0.3



JULIAN MOORE



F • 6-10 • 248 GRADUATE STUDENT PHILADELPHIA, PA (GERMANTOWN ACADEMY)

AS A GRADUATE STUDENT (2017-18)

- First off the bench vs. Northwestern and played nine minutes. Had a dunk and one for three points and pulled down a rebound.
- Played 11 minutes at Maryland and tallied an assist on Mike Watkin's dunk. Also had a rebound.
- Grabbed three rebounds and had two points (1-1 FG) in 10 minutes in Coppin State win.
- Tied career best with four blocks and had four points and a steal in 12 first-half minutes vs. Rider.
- Came off the bench for seven quality minutes vs. Binghamton. Picked up two rebounds.
- Ranks 17th on the NCAA Division I active career list for total games played with 119.
- Contributed two points (2-2 FT) in George Washington win.
- Pulled down two rebounds, had a point and a blocked shot vs. Wisconsin.
- Played five minutes at N.C. State and had a key rebound in three minutes at Iowa.
- Played 14 minutes vs. Pittsburgh (11-20) and went 2-2 from the field for four points. Collected four rebounds vs. Panthers as well.
- Inserted back into the starting lineup vs. Columbia and had three rebounds in nine minutes of action.
- Played a combined 11 minutes between Fairleigh Dickinson and Montana. Had three rebounds vs. Grizzlies.
- Earned a start in the season opener vs. Campbell and contributed eight points, six rebounds and had a block in 27 minutes.

				Tota	al	3-Point	ters	Free th	rows		Rebou	nds								
Opponent	Date	gs	min	fg-fga	pct	3fg-fga	pct	ft-fta	pct	off	def	tot	avg	pf	а	t/o	blk	stl	pts	avg
CAMPBELL	11/10/17	*	27	2-5	.400	0-0	.000	4-6	.667	4	2	6	6.0	1	0	1	1	0	8	8.0
FAIRLEIGH DICKINSON	11/12/17		2	0-0	.000	0-0	.000	0-0	.000	0	0	0	3.0	2	0	0	0	0	0	4.0
MONTANA	11/15/17		9	1-2	.500	0-0	.000	0-0	.000	0	3	3	3.0	0	0	0	1	1	2	3.3
COLUMBIA	11/17/17	*	9	0-0	.000	0-0	.000	0-0	.000	1	2	3	3.0	1	0	3	1	0	0	2.5
vs Pittsburgh	11/20/17		14	2-2	1.000	0-0	.000	0-0	.000	2	2	4	3.2	1	0	2	0	0	4	2.8
vs Texas A&M	11/21/17		6	1-2	.500	0-0	.000	0-0	.000	0	0	0	2.7	0	0	0	0	0	2	2.7
ORAL ROBERTS	1124201		13	1-3	.333	0-0	.000	0-0	.000	0	0	0	2.3	1	1	0	1	1	2	2.6
at NC State	11/29/17		5	0-0	.000	0-0	.000	0-0	.000	1	1	2	2.3	0	0	1	1	0	0	2.3
at Iowa	12/02/17		3	0-0	.000	0-0	.000	0-0	.000	0	1	1	2.1	0	0	0	1	0	0	2.0
WISCONSIN	12/4/17		5	0-1	.000	0-0	.000	1-2	.500	2	0	2	2.1	0	0	0	1	0	1	1.9
GEORGE WASHINGTON	12/9/17		6	0-1	.000	0-0	.000	2-2	1.000	0	0	0	1.9	2	0	0	0	0	2	1.9
BINGHAMTON	12/19/17		7	0-0	.000	0-0	.000	0-0	.000	0	2	2	1.9	0	0	0	0	0	0	1.8
RIDER	12/22/17		12	2-4	.500	0-0	.000	0-0	.000	0	0	0	1.8	0	0	0	4	1	4	1.9
COPPIN STATE	12/30/17		10	1-1	1.000	0-0	.000	0-1	.000	1	2	3	1.9	1	0	0	0	0	2	1.9
at Maryland	01/02/18		11	0-0	.000	0-0	.000	0-0	.000	1	0	1	1.8	3	1	1	0	0	0	1.8
NORTHWESTERN	1/5/18		9	1-1	1.000	0-0	.000	1-1	1.000	1	0	1	1.8	1	0	0	0	0	3	1.9
Totals		2	148	11-22	.500	0-0	.000	8-12	.667	13	15	28	1.8	13	2	8	11	3	30	1.9

► MOORE'S CAREER HIGHS

Points Career 16, vs. Radford, 11/20/15 B1G Career 13, vs. Michigan State, 1/20/16
Rebounds Career
Assists Career2, 2x, last vs. Wright State, 12/3/16 B1G Career1, 8x, last at Minnesota, 2/25/17
Blocks Career4, vs. Kent State, 12/23/15 B1G Career 2, 9x, last vs. Purdue (ot), 2/21/17
Steals Career
Minutes Career
Field Goals - Made Career7, vs. Radford, 11/20/15 B1G Career4, 3x, last at Indiana (ot), 2/1/17
Field Goals - Attempted Career
3-Point Field Goals - Made Career
3-Point Field Goals - Attempted Career1, 3x, last vs. Bucknell, 11/28/15 B1G Career1, vs. Wisconsin, 2/18/15
Free Throws - Made Career6, vs. Canisius, 12/10/15 B1G Career5, 2x, last vs. Maryland, 2/7/17
Free Throws - Attempted Career

			Total		3-Poin	t	F-Throv	VS		Rebo	ounds								Scori	ng
Season	gp-gs	min/avg	fg-fga	pct	fg-fga	pct	ft-fta	pct	off	def	tot	avg	pf	fo	ast	to	blk	stl	pts	avg
2013-14	7-0	68/9.7	2-6	.333	0-0	.000	4-4	1.000	1	10	11	1.6	12	1	1	0	3	2	8	1.1
2014-15	33-1	250/7.6	21-40	.525	1-1	1.000	7-18	.389	18	36	54	1.6	34	0	1	17	12	3	50	1.5
2015-16	31-12	480/15.5	41-92	.446	0-2	.000	37-55	.673	30	72	102	3.3	53	0	7	19	17	8	119	3.8
2016-17	32-9	476/14.9	35-76	.461	0-0	.000	19-27	.704	38	57	95	3.0	63	1	11	27	24	8	89	2.8
2017-18	16-2	148/9.3	11-22	.500	0-0	.000	8-12	.667	13	15	28	1.8	13	0	2	8	11	3	30	1.9
TOTAL	119-24	1422/11.9	110-236	.466	1-3	.333	75-116	.647	100	190	290	2.4	175	2	22	71	67	24	296	2.5



TAYLOR NUSSBAUM

20

G • 6-2 • 175 FRESHMAN SOUTH SALEM, N.Y. (CHESHIRE ACADEMY (Conn.))

AS A FRESHMAN (2017-18)

- Saw action in the Oral Roberts (11/24) and Coppin State games (12/30).
- Walk-on member of the Nittany Lion basketball team who joined the squad this fall.

			Total		3-Point	ers	Free th	rows		Rebou	nds								
Opponent	Date g	s min	fg-fga	pct	3fg-fga	pct	ft-fta	pct	off	def	tot	avg	pf	а	t/o	blk	stl	pts	avg
ORAL ROBERTS	1124201	1	0-0	.000	0-0	.000	0-0	.000	0	0	0	0.0	0	0	0	0	0	0	0.0
COPPIN STATE	12/30/17	1	0-0	.000	0-0	.000	0-0	.000	0	0	0	0.0	0	0	0	0	0	0	0.0
Totals	(2	0-0	.000	0-0	.000	0-0	.000	0	0	0	0.0	0	0	0	0	0	0	0.0

			Total		3-Point		F-Throw	/S		Rebo	unds								Scori	ng
Season	gp-gs	min/avg	fg-fga	pct	fg-fga	pct	ft-fta	pct	off	def	tot	avg	pf	fo	ast	to	blk	stl	pts	avg
2017-18	2-0	2/1.0	0-0	.000	0-0	.000	0-0	.000	0	0	0	0.0	0	0	0	0	0	0	0	0.0
TOTAL	2-0	2/1.0	0-0	.000	0-0	.000	0-0	.000	0	0	0	0.0	0	0	0	0	0	0	0	0.0



SATCHEL PIERCE



F • 7-0 • 255 JUNIOR BARBERTON, OH (THE KISKI SCHOOL/ VIRGINIA TECH)

AS A JUNIOR (2017-18)

- Has played in 13 games this season, averaging 9.0 minutes per contest. Has scored in eight games.
- Had four rebounds and an assist in eight minutes of action vs. Coppin State.
- First off the bench at George Mason and had six minutes on the court. Scored two points and collected a rebound. Also had a steal.
- Had two points in 10 minutes on the court at N.C. State.
- Pulled down six rebounds in 14 minutes against Oral Roberts (11/24).
- Grabbed a key steal in game vs. No. 16 Texas A&M.
- Recorded third career double-figure scoring game with 11 points (2-5 FG) and career-best 7 made free throws vs. Columbia (11/17) in 15 minutes.
- Had a Penn State-best five rebounds vs. Campbell.
- Sat out the 2016-17 season to satisfy NCAA transfer requirements.

			Tot	al	3-Poin	ters	Free th	rows		Rebou	nds								
Opponent	Date	gs min	fg-fga	pct	3fg-fga	pct	ft-fta	pct	off	def	tot	avg	pf	а	t/o	blk	stl	pts	avg
CAMPBELL	11/10/17	11	0-0	.000	0-0	.000	4-6	.667	1	4	5	5.0	1	0	0	0	0	4	4.0
FAIRLEIGH DICKINSON	11/12/17	11	0-4	.000	0-0	.000	0-1	.000	2	1	3	4.0	3	0	3	0	0	0	2.0
MONTANA	11/15/17	11	1-3	.333	0-0	.000	0-0	.000	1	1	2	3.3	3	1	0	1	0	2	2.0
COLUMBIA	11/17/17	15	2-5	.400	0-1	.000	7-8	.875	1	2	3	3.3	2	0	2	0	0	11	4.3
vs Pittsburgh	11/20/17	10	0-1	.000	0-0	.000	2-5	.400	0	1	1	2.8	3	1	1	0	0	2	3.8
vs Texas A&M	11/21/17	11	2-2	1.000	0-0	.000	0-0	.000	1	2	3	2.8	2	0	2	0	1	4	3.8
ORAL ROBERTS	1124201	14	1-3	.333	0-0	.000	2-4	.500	3	3	6	3.3	3	0	1	0	0	4	3.9
at NC State	11/29/17	10	1-2	.500	0-0	.000	0-0	.000	0	0	0	2.9	2	0	0	0	0	2	3.6
at Iowa	12/02/17	5	0-1	.000	0-0	.000	0-0	.000	1	1	2	2.8	3	0	1	0	0	0	3.2
at George Mason	12/17/17	6	1-2	.500	0-0	.000	0-0	.000	1	0	1	2.6	3	0	3	0	1	2	3.1
BINGHAMTON	12/19/17	2	0-0	.000	0-0	.000	0-2	.000	1	0	1	2.5	0	0	1	0	0	0	2.8
RIDER	12/22/17	3	0-0	.000	0-0	.000	0-0	.000	0	0	0	2.3	1	0	2	0	0	0	2.6
COPPIN STATE	12/30/17	8	0-1	.000	0-0	.000	0-0	.000	2	2	4	2.4	0	1	1	0	0	0	2.4
Totals		0 117	8-24	.333	0-1	.000	15-26	.577	14	17	31	2.4	26	3	17	1	2	31	2.4

► PIERCE'S CAREER HIGHS

FI ILIOL O UNILLIA IIIUIIO
Points Career
Rebounds Career
Assists Career
Blocks Career 2, 7x, last vs. Alabama State, 11/14/2015 Penn State1, vs. Montana, 11/15/17 B1G
Steals Career1, 10x, last at George Mason, 12/17/17 Penn State
Minutes Career
Field Goals - Made Career5, 2x, last vs. Miami (Fla.), 3/7/2015 Penn State2, 2x, last vs. Texas A&M, 11/24/17 B1G
Field Goals - Attempted Career
3-Point Field Goals - Made Career B1G
3-Point Field Goals - Attempted Career
Free Throws - Made Career
Free Throws - Attempted Career8, vs. Columbia, 11/17/17 B1G

			TO	ΓAL	3-PO	INT			F	REBOUN	NDS									
YEAR	GP-GS	MIN/AVG	FG-FGA	PCT	FG-FGA	PCT	FT-FTA	PCT	OFF	DEF	TOT	AVG	PF	F0	Α	TO	BLK	STL	PTS	AVG
2014-15*	31-7	428/13.8	39-81	.481	0-0	.000	21-33	.636	35	39	74	2.4	84	4	14	39	23	6	99	3.2
2015-16*	20-0	124/6.2	12-19	.632	0-0	.000	8-10	.800	9	17	26	1.3	28	0	6	10	4	3	32	1.6
2017-18	13-0	117/9.0	8-24	.333	0-1	.000	15-26	.577	14	17	31	2.4	26	0	3	17	1	2	31	2.4
TOTAL	64-7	670/10.5	59-124	.476	0-1	.000	44-69	.638	58	73	131	2.0	138	4	23	66	28	11	162	2.5

*at Virginia Tech



JOSH REAVES

23

G • 6-4 • 210 JUNIOR FAIRFAX, VA (OAK HILL ACADEMY)

AS A JUNIOR (2017-18)

- Second on the team overall with 59 assists and ranks 11th nationally in assist to turnover ratio at 3.47.
- · Connected on three three-pointers for nine points and had six assists (no turnovers) with four rebounds at Maryland.
- · Scored 12 points vs. Coppin State with two of his four field goals from beyond the arc.
- · Tied his career-best in steals AGAIN with five vs. Coppin State.
- Recorded first career double-double with a career-best 13 rebounds and 10 points vs. Rider. Had a career-best eight
 assists and tied his career mark with five steals against Broncs.
- Leads the Big Ten for total steals and has the best steals per game average. Ranks 11th in total steals with 38 and is 18th in steals per game with 2.38.
- Ranks 18th among active career leaders in NCAA D-I for career steals average at 1.89 per game and 37th with 134.
- · Second among PSU starters with a field goal percentage of 52.1.
- Made five or more field goals in three-straight games (5-GW, 5-at George Mason and 6-vs. Binghamton).
- Connected on six baskets off nine attempts, including two three-pointers for 15 points vs. Binghamton. Led the team with four assists and picked up two steals.
- · Scored 13 points and had a game-high four assists in front of friends and family at George Mason contest.
- One of five Nittany Lions to score in double figures vs. George Washington with 11, scoring nine points in the first half.
 Added three assists and three steals to his stat line.
- Assist leader against Wisconsin and had seven points and four blocks against the Badgers.
- In a minute (4:05 mark in the second half) vs. Wisconsin, Reaves made two free throws, blocked two shots, grabbed an offensive rebound on the other end and dunked the ball to bring Penn State within six points.
- Contributed eight points and three assists on the offensive end at lowa and was a force on the defensive end. Had
 two critical steals vs. Hawkeyes.
- · Has five double-figure scoring games in 2017-18 and scored nine points at N.C. State with a game-high five assists.
- Returned to starting lineup vs. Pittsburgh and had 10 points, for his fourth-straight double-figure game, including two three-pointers, five rebounds and three steals.
- · Missed the Columbia game with an ankle injury.
- Had double figures in points with 12 against Montana.
- One of five Nittany Lions to score in double figures against Fairleigh Dickinson with 17. Pulled down a game-high nine rebounds and had four assists and four steals.
- Scored 15 points in the opener against Campbell with eight rebounds and three steals. Made career-best seven free throws on eight trips to the line.

				Total		3-Poin	ters	Free th	rows		Rebou	nds								
Opponent	Date	gs	min	fg-fga	pct	3fg-fga	pct	ft-fta	pct	off	def	tot	avg	pf	а	t/o	blk	stl	pts	avg
CAMPBELL	11/10/17	*	31	4-11	.364	0-3	.000	7-8	.875	3	5	8	8.0	2	1	4	1	3	15	15.0
FAIRLEIGH DICKINSON	11/12/17	*	30	7-10	.700	2-3	.667	1-2	.500	3	6	9	8.5	4	4	3	1	4	17	16.0
MONTANA	11/15/17	*	33	4-6	.667	0-2	.000	4-8	.500	0	2	2	6.3	2	1	0	1	0	12	14.7
vs Pittsburgh	11/20/17	*	21	4-8	.500	2-4	.500	0-0	.000	2	3	5	6.0	1	0	2	0	3	10	13.5
vs Texas A&M	11/21/17	*	32	2-5	.400	1-4	.250	2-2	1.000	1	1	2	5.2	5	4	0	1	4	7	12.2
ORAL ROBERTS	1124201	*	21	4-6	.667	2-4	.500	0-0	.000	0	2	2	4.7	1	3	0	1	4	10	11.8
at NC State	11/29/17	*	27	4-6	.667	1-1	1.000	0-0	.000	3	2	5	4.7	5	5	0	1	1	9	11.4
at Iowa	12/02/17	*	31	3-9	.333	2-5	.400	0-0	.000	1	2	3	4.5	4	3	0	1	2	8	11.0
WISCONSIN	12/4/17	*	35	2-5	.400	1-3	.333	2-2	1.000	1	2	3	4.3	4	5	0	4	0	7	10.6
GEORGE WASHINGTON	12/9/17	*	28	5-7	.714	0-0	.000	1-3	.333	2	1	3	4.2	4	3	1	0	3	11	10.6
at George Mason	12/17/17	*	31	5-10	.500	2-4	.500	1-1	1.000	1	1	2	4.0	4	4	0	0	1	13	10.8
BINGHAMTON	12/19/17	*	29	6-9	.667	2-3	.667	1-2	.500	1	1	2	3.8	2	4	3	1	2	15	11.2
RIDER	12/22/17	*	36	3-8	.375	0-3	.000	4-4	1.000	4	9	13	4.5	3	8	1	1	5	10	11.1
COPPIN STATE	12/30/17	*	26	4-9	.444	2-4	.500	2-2	1.000	2	2	4	4.5	0	7	1	0	5	12	11.1
at Maryland	01/02/18	*	37	3-7	.429	3-5	.600	0-0	.000	3	1	4	4.5	3	6	0	0	0	9	11.0
NORTHWESTERN	1/5/18	*	24	3-5	.600	1-1	1.000	0-1	.000	2	4	6	4.6	3	1	2	2	1	7	10.8
Totals		16	472	63-121	.521	21-49	.429	25-35	.714	29	44	73	4.6	47	59	17	15	38	172	10.8

▶ REAVES' CAREER HIGHS

Points Career
Rebounds Career13, vs. Rider, 12/22/17 B1G Career8, vs. Minnesota, 1/14/17
Assists Career
Blocks Career
Steals Career 5, 5x, last vs. Coppin State, 12/30/17 B1G Career 5, 2x, last vs. Purdue, 2/21/17
Minutes Career 37, 2x, last vs. Northwestern, 12/27/16 B1G Career37, vs. Northwestern, 12/27/16
Field Goals - Made Career
Field Goals - Attempted Career 16, vs. Northwestern, 12/27/16 B1G Career 16, vs. Northwestern, 12/27/16
3-Point Field Goals - Made Career
3-Point Field Goals - Attempted Career6, 2x, last vs. at Purdue, 1/21/17 B1G Career6, 2x, last vs. at Purdue, 1/21/17
Free Throws - Made Career7, vs. Campbell, 11/10/17 B1G Career5, 2x, last vs. Minnesota, 1/14/17
Free Throws - Attempted Career

			Total		3-Point		F-Throw	/S		Rebo	ounds								Scori	ng
Season	gp-gs	min/avg	fg-fga	pct	fg-fga	pct	ft-fta	pct	off	def	tot	avg	pf	fo	ast	to	blk	stl	pts	avg
2015-16	26-20	620/23.8	66-176	.375	3-39	.077	31-41	.756	34	62	96	3.7	68	2	50	36	23	36	166	6.4
2016-17	28-23	759/27.1	81-181	.448	19-59	.322	34-48	.708	37	75	112	4.0	84	3	59	54	21	60	215	7.7
2017-18	16-16	472/29.5	63-121	.521	21-49	.429	25-35	.714	29	44	73	4.6	47	2	59	17	15	38	172	10.8
TOTAL	70-59	1851/26.4	210-478	.439	43-147	.293	90-124	.726	100	181	281	4.0	199	7	168	107	59	134	553	7.9



LAMAR STEVENS

11

F • 6-7 • 218 SOPHOMORE PHILADELPHIA, PA (ROMAN CATHOLIC)

AS A SOPHOMORE (2017-18)

- Scored 30 points vs. Northwestern going 14-19 (1-3 3FG) from the field and broke the Bryce Jordan Center men's record for field goals in a game. Had 14 points in his first 10 minutes of action. Became the 45th Nittany Lion to record 30 or more points in a game.
- Second on team in scoring (15.1), rebounding (6.7), blocks (17) and minutes per game (30.0).
- Has tallied double figures in his last seven games, including 15 at Maryland, and has 10 or more points in all but three contests in 2017-18.
- Has the longest streak of games started among current members of Nittany Lion roster with 50 (17 in 2017-18 and 33 in 2016-17).
- Had second career double-double with 10 points and 11 rebounds vs. Rider and contributed a career-best six assists.
- Led Nittany Lions and all five starters in double figures with 16 points vs. Binghamton and pulled down eight boards.
- Recorded first career double-double with a game-high 23 points and career-best 12 rebounds at George Mason. It was the ninth time in his career and fourth time in 2017-18 that he eclipsed the 20-point mark.
- In a first-half stretch against the Patriots, scored nine points to contribute to a 21-4 Penn State run to extend the Nittany Lions' lead.
- Had six rebounds, four points and three assists vs. Wisconsin.
- Leading scorer with 22 points in lowa victory despite sitting for significant minutes with three fouls in second half.
- Perfect 2-2 from beyond the arc and had 12 points in the first half vs. Hawkeyes. Finished with 22, his eighth career game with 20 or more points.
- Went a perfect 6-6 from the line vs. Hawkeyes, including 2-2 with four seconds remaining in game.
- Scored all 13 of his points against N.C. State in the second half and collected six of his eight rebounds (one shy of his career best) in the second period.
- Tied his career best for points in a regulation game with 25 vs. No. 16 Texas A&M.
- Had team-high eight rebounds vs. Pittsburgh and had two steals vs. Panthers.
- Joined teammate Tony Carr on the Legends Classic All-Tournament Team after averaging 17.5
 points per game in the two games at the Barclays Center.
- Led Penn State in scoring and rebounding as well as steals vs. Montana.
- Had a skein of five-straight double-figure scoring games, with 25 points (8-14 FG), including 8 free throws, against Montana. Added two blocks to his stat line vs. Grizzlies.

				Total		3-Point	ers	Free th	rows		Rebou	nds								
Opponent	Date	gs	min	fg-fga	pct	3fg-fga	pct	ft-fta	pct	off	def	tot	avg	pf	а	t/o	blk	stl	pts	avg
CAMPBELL	11/10/17	*	28	2-7	.286	1-2	.500	3-4	.750	1	5	6	6.0	5	0	6	2	0	8	8.0
FAIRLEIGH DICKINSON	11/12/17	*	33	5-11	.455	0-1	.000	2-2	1.000	1	6	7	6.5	0	4	3	1	2	12	10.0
MONTANA	11/15/17	*	38	8-14	.571	1-2	.500	8-9	.889	1	6	7	6.7	2	2	5	2	2	25	15.0
COLUMBIA	11/17/17	*	28	6-14	.429	2-5	.400	0-2	.000	4	2	6	6.5	3	2	2	0	1	14	14.8
vs Pittsburgh	11/20/17	*	26	4-11	.364	0-4	.000	2-2	1.000	1	7	8	6.8	1	2	1	2	0	10	13.8
vs Texas A&M	11/21/17	*	36	8-16	.500	0-3	.000	9-11	.818	3	4	7	6.8	3	5	1	2	1	25	15.7
ORAL ROBERTS	1124201	*	23	2-6	.333	0-0	.000	4-5	.800	1	5	6	6.7	0	1	2	1	1	8	14.6
at NC State	11/29/17	*	30	4-12	.333	0-0	.000	5-7	.714	4	4	8	6.9	4	1	4	1	0	13	14.4
at Iowa	12/02/17	*	28	7-15	.467	2-4	.500	6-6	1.000	2	3	5	6.7	3	0	1	2	2	22	15.2
WISCONSIN	12/4/17	*	29	1-7	.143	0-3	.000	2-2	1.000	2	4	6	6.6	2	3	2	0	0	4	14.1
GEORGE WASHINGTON	12/9/17	*	31	5-10	.500	0-0	.000	0-2	.000	1	4	5	6.5	2	3	2	0	0	10	13.7
at George Mason	12/17/17	*	34	9-18	.500	1-3	.333	4-6	.667	2	10	12	6.9	3	2	1	2	1	23	14.5
BINGHAMTON	12/19/17	*	36	6-14	.429	0-1	.000	4-6	.667	2	6	8	7.0	3	1	3	0	1	16	14.6
RIDER	12/22/17	*	30	5-15	.333	0-1	.000	0-2	.000	4	7	11	7.3	4	6	1	1	0	10	14.3
COPPIN STATE	12/30/17	*	19	4-11	.364	1-4	.250	2-2	1.000	1	4	5	7.1	1	2	0	0	1	11	14.1
at Maryland	01/02/18	*	24	7-13	.538	1-4	.250	0-0	.000	0	2	2	6.8	5	1	0	1	0	15	14.1
NORTHWESTERN	1/5/18	*	37	14-19	.737	1-3	.333	1-3	.333	2	3	5	6.7	1	2	4	0	1	30	15.1
Totals		17	510	97-213	.455	10-40	.250	52-71	.732	32	82	114	6.7	42	37	38	17	13	256	15.1

DIO Career 30 vs. Northwestern, 1/3/10
Rebounds Career
Assists Career
Blocks Career
Steals Career3, 2x, last vs. Ohio State, 2/28/17 B1G Career .3, 2x, last vs. Ohio State, 2/28/17
Minutes Career
Field Goals - Made Career
Field Goals - Attempted Career
3-Point Field Goals - Made Career
3-Point Field Goals - Attempted Career
Free Throws - Made

Career 12, vs. Duquesne, 11/13/16 B1G Career 8, vs. Maryland, 2/7/17


Free Throws - Attempted

▶ STEVENS' CAREER HIGHS

Career 30 vs. Northwestern, 1/5/18

B1G Career 30 vs. Northwestern, 1/5/18

			Total		3-Point		F-Throw	/S		Rebo	ounds								Scorir	ng
Season	gp-gs	min/avg	fg-fga	pct	fg-fga	pct	ft-fta	pct	off	def	tot	avg	pf	fo	ast	to	blk	stl	pts	avg
2016-17 2017-18 TOTAL	33-33 17-17 50-50	918/27.8 510/30.0 1428/28.6	97-213	.429 .455 .439	10-40	.344 .250 .292	52-71	.767 .732 .756	32	129 82 211	183 114 297	5.5 6.7 5.9		3 2 5	37	38	21 17 38	27 13 40	256	15.1



WATKINS

F • 6-9 • 254 REDSHIRT SOPHOMORE PHILADELPHIA. PA (THE PHELPS SCHOOL)

AS A REDSHIRT SOPHOMORE (2017-18)

- Collected game-best and tied career-best rebounding mark with 17 and had his sixth double-double of 2017-18 and 14th of his career with 18 points in Northwestern win. It was his ninth-straight double-figure scoring game. Added four blocks and two steals to his stat line.
- Rebounding leader for the Nittany Lions at 9.5 per game (No. 28 nationally) and ranks 20th on the NCAA Division I active career list at 8.6 per game.
- Recorded double-double with a team-leading 17 points and career-best 17 rebounds at Maryland. Went 8-11 from the field and had two blocks, an assist and steal vs. Terps.
- Penn State career leader in field goal percentage at 62.4 (214-343). Season field goal percentage of 68.3 (86-126) is second in the Big Ten and is 7th nationally.
- Ranks fourth nationally with 55 total blocked shots and is No. 6 with 3.44 per game. Third on Penn State's career list for blocked shots with 145.
- Ranked second on the NCAA Division I active career list with a 2.96 per game blocked shot average and 20th in total blocked shots (145)
- Named Penn State's male student-athlete of the week (Jan. 2) for his 17-point/17-rebound performance
- Had three field goals and went 5-5 from the free throw line vs. Coppin State. Also had six rebounds, two assists and three steals in the win.
- Registered his third-straight double-double with a 12-point, 11-rebound combination vs. Binghamton.
- Teamed up with Lamar Stevens as each had double-doubles at George Mason. Watkins had 14 points
- Followed up a 19-point performance at Iowa with a career- and Big Ten-best 22 points vs. Wisconsin, duplicating his 9-13 field goal shooting vs. Badgers. Also had eight rebounds vs. Wisconsin.
- Scored his then Big Ten-best 19 points (9-13 FG) and pulled down seven rebounds in win at Iowa in a career-high 36 minutes at Iowa.
- Had 14 rebounds at N.C. State for game-high total.
- Improved his field goal percentage with a perfect 6-6 mark from the field vs. Pittsburgh.
- One of six Nittany Lions to score in double figures vs. Pittsburgh with 13.
- Recorded first double-double of 2017-18 and ninth of his career vs. Columbia with 11 points and 14 rebounds, one board shy of tying his career best.
- Went 5-5 FG in the second half against Columbia and Nittany Lions leaned on his 10 points and six blocks (4 in second half)
- Pulled down six rebounds (all defensive) and had eight points vs. Montana.
- Had 15 points off 6-9 FG shooting and with five rebounds and three blocks in outing vs. Fairleigh Dick-
- Missed the first game of the season vs. Campbell.

				Tota	al l	3-Point	ers	Free th	rows		Rebou	nds								
Opponent	Date	gs	min	fg-fga	pct	3fg-fga	pct	ft-fta	pct	off	def	tot	avg	pf	а	t/o	blk	stl	pts	avg
FAIRLEIGH DICKINSON	11/12/17	*	20	6-9	.667	0-0	.000	3-5	.600	2	3	5	5.0	2	1	3	3	2	15	15.0
MONTANA	11/15/17	*	19	3-4	.750	0-0	.000	2-2	1.000	0	6	6	5.5	3	0	1	4	0	8	11.5
COLUMBIA	11/17/17	*	23	5-7	.714	0-0	.000	1-1	1.000	2	12	14	8.3	2	0	1	6	1	11	11.3
vs Pittsburgh	11/20/17	*	22	6-6	1.000	0-0	.000	1-2	.500	0	5	5	7.5	1	0	1	3	1	13	11.8
vs Texas A&M	11/21/17	*	25	3-5	.600	0-0	.000	1-2	.500	1	2	3	6.6	3	2	0	2	1	7	10.8
ORAL ROBERTS	1124201	*	19	4-5	.800	0-0	.000	0-0	.000	1	5	6	6.5	1	1	3	3	2	8	10.3
at NC State	11/29/17	*	26	4-10	.400	0-0	.000	0-2	.000	5	9	14	7.6	2	1	2	2	1	8	10.0
at Iowa	12/02/17	*	36	9-13	.692	0-0	.000	1-3	.333	3	4	7	7.5	4	0	3	3	1	19	11.1
WISCONSIN	12/4/17	*	34	9-13	.692	0-1	.000	4-6	.667	2	6	8	7.6	1	0	2	7	1	22	12.3
GEORGE WASHINGTON	12/9/17	*	31	7-11	.636	0-0	.000	1-1	1.000	3	9	12	8.0	2	1	2	4	0	15	12.6
at George Mason	12/17/17	*	33	5-7	.714	0-0	.000	4-7	.571	2	10	12	8.4	2	1	2	2	2	14	12.7
BINGHAMTON	12/19/17	*	32	5-8	.625	0-0	.000	2-4	.500	2	9	11	8.6	2	1	1	3	1	12	12.7
RIDER	12/22/17	*	24	4-5	.800	0-0	.000	2-2	1.000	0	9	9	8.6	4	0	2	4	0	10	12.5
COPPIN STATE	12/30/17	*	21	3-6	.500	0-0	.000	5-5	1.000	2	4	6	8.4	1	2	2	3	0	11	12.4
at Maryland	01/02/18	*	35	8-11	.727	0-0	.000	1-2	.500	3	14	17	9.0	4	1	2	2	1	17	12.7
NORTHWESTERN	1/5/18	*	31	5-6	.833	0-0	.000	8-11	.727	4	13	17	9.5	2	0	2	4	2	18	13.0
Totals		16	431	86-126	.683	0-1	.000	36-55	.655	32	120	152	9.5	36	11	29	55	16	208	13.0
						_			_											

► WATKINS' CAREER HIGHS

Points

Career
Rebounds Career
Assists Career
Blocks Career .8, 2x, last vs. Nebraska (ot-B10), 3/8/17 regulation: 8 vs. Wright State, 12/3/16 B1G Career7, vs. Wisconsin, 12/4/17
Steals Career2, 7x, last at George Mason, 12/17/17 B1G Career .2, 3x, last vs. Purdue (ot), 2/21/17
Minutes Career39, vs. Nebraska (ot-B10), 3/8/17 regulation: 36, at lowa, 12/2/17 B1G Career36, at lowa, 12/2/17
Field Goals - Made Career
Field Goals - Attempted Career14, at George Washington, 11/26/16 B1G Career 13, 2x, last vs. Wisconsin, 12/4/17
3-Point Field Goals - Made Career
3-Point Field Goals - Attempted Career1, vs. Wisconsin, 12/4/2017 B1G Career1, vs. Wisconsin, 12/4/2017
Free Throws - Made Career
Free Throws - Attempted Career7, 2x last at George Mason, 12/17/17 B1G Career6, 5x, last vs. Wisconsin, 12/4/17

			Total		3-Point		F-Throw	/S		Rebo	ounds								Scor	ing
Season	gp-gs	min/avg	fg-fga	pct	fg-fga	pct	ft-fta	pct	off	def	tot	avg	pf	fo	ast	to	blk	stl	pts	avg
2016-17 2017-18 TOTAL	33-24 16-16 49-40	786/23.8 431/26.9 1217/24.8	86-126	.590 .683 .624	0-0 0-1 0-1	.000 .000	63-98 36-55 99-153	.643 .655 .647	32	185 120 305	267 152 419	8.1 9.5 8.6		0 0 0	20 11 31	43 29 72	90 55 145	25 16 41		9.7 13.0 10.8



JAMARI WHEELER



G • 6-1 • 170 FRESHMAN LIVE OAK, FL (THE ROCK SCHOOL)

AS A FRESHMAN (2017-18)

- Averages 19.3 minutes per game through 17 games.
- Has 35 steals for second on the team and in the Big Ten behind teammate Josh Reaves (38). Ranked nationally at No. 21 for total steals (35) and No. 53 for steals per game (2.06)
- Has scored at least four points in each of the last seven games. Had a game-high and career-best five assists as well as four points, three steals and two rebounds against Northwestern.
- Contributed four points, four rebounds, three steals and two assists in a Big Ten-best 22 minutes at Maryland.
- Tied his career-high total in rebounds with seven vs. Coppin State, all on the defensive side.
- Grabbed a career-best six steals at George Mason which puts him in a tie for No. 6 on Penn State's single-game steals list. Added five points to his stat line vs. Patriots.
- Played 17 minutes against Wisconsin and had a rebound, assist and steal.
- Critical defensive play in Iowa win and had four assists to only one turnover.
- Second on team with 17 steals, including team-high three at N.C. State.
- Went 8-12 (66.7%) from field combined vs. Pittsburgh, Texas A&M and Oral Roberts, dishing out six assists with eight steals and a block.
- Against 16th-ranked Texas A&M, Wheeler had two steals that lead directly to layups in the second half, the second punctuating a Penn State rally to trim the Aggie lead to five.
- Shared team scoring lead with Nazeer Bostick in Oral Roberts game with career-best 14 points.
- Against Oral Roberts, Wheeler started out quickly with six points and two steals in his first four minutes of play. He finished with a game-high and career-high 14 points and led the Nittany Lions with seven rebounds, and five steals, also career bests. The five steals are a season-high for a Nittany Lion.
- Wheeler played 19 minutes against Pittsburgh and had two assists without any turnovers, a steal and a rebound.
- Scored seven points with four assists and three steals vs. Columbia.

													1							
				Total		3-Poin	ters	Free th	rows		Rebou	nds								
Opponent	Date	gs	min	fg-fga	pct	3fg-fga	pct	ft-fta	pct	off	def	tot	avg	pf	а	t/o	blk	stl	pts	avg
CAMPBELL	11/10/17		15	2-3	.667	0-1	.000	0-0	.000	0	0	0	0.0	5	0	0	0	1	4	4.0
FAIRLEIGH DICKINSON	11/12/17		14	0-5	.000	0-2	.000	0-0	.000	2	1	3	1.5	2	0	2	0	2	0	2.0
MONTANA	11/15/17		17	0-1	.000	0-0	.000	0-2	.000	0	2	2	1.7	1	3	2	0	0	0	1.3
COLUMBIA	11/17/17		36	2-9	.222	0-3	.000	3-3	1.000	1	1	2	1.8	2	4	1	0	3	7	2.8
vs Pittsburgh	11/20/17		19	0-1	.000	0-1	.000	1-2	.500	0	1	1	1.6	3	2	0	0	1	1	2.4
vs Texas A&M	11/21/17		16	2-3	.667	0-1	.000	0-0	.000	1	1	2	1.7	3	0	1	0	2	4	2.7
ORAL ROBERTS	1124201		24	6-8	.750	1-2	.500	1-2	.500	1	6	7	2.4	2	4	2	1	5	14	4.3
at NC State	11/29/17		17	0-1	.000	0-0	.000	1-4	.250	0	0	0	2.1	5	2	1	0	3	1	3.9
at Iowa	12/02/17		20	0-3	.000	0-2	.000	0-0	.000	0	1	1	2.0	0	4	1	0	0	0	3.4
WISCONSIN	12/4/17		17	0-1	.000	0-0	.000	0-0	.000	0	1	1	1.9	2	1	1	0	1	0	3.1
GEORGE WASHINGTON	12/9/17		18	2-4	.500	1-1	1.000	0-1	.000	3	1	4	2.1	3	2	1	0	1	5	3.3
at George Mason	12/17/17		27	2-6	.333	0-1	.000	1-2	.500	0	1	1	2.0	2	1	2	0	6	5	3.4
BINGHAMTON	12/19/17		10	2-3	.667	1-1	1.000	0-0	.000	2	1	3	2.1	1	0	4	0	0	5	3.5
RIDER	12/22/17		14	2-3	.667	0-1	.000	0-2	.000	1	1	2	2.1	2	0	0	0	1	4	3.6
COPPIN STATE	12/30/17		23	1-3	.333	1-1	1.000	1-2	.500	0	7	7	2.4	2	4	0	0	3	4	3.6
at Maryland	01/02/18		22	2-7	.286	0-3	.000	0-0	.000	2	2	4	2.5	1	2	0	0	3	4	3.6
NORTHWESTERN	1/5/18		19	2-5	.400	0-2	.000	0-0	.000	1	1	2	2.5	0	5	3	0	3	4	3.6
Totals		0	328	25-66	.379	4-22	.182	8-20	.400	14	28	42	2.5	36	34	21	1	35	62	3.6

▶ WHEELER'S CAREER HIGHS

Points Career14, vs. Oral Roberts, 11/24/17 B1G4, 2x last vs. Northwestern, 1/5/18
Rebounds Career7, 2x, last vs. Coppin State, 12/30/17 B1G4, at Maryland, 1/2/2018
Assists Career 5, vs. Northwestern, 1/5/18 B1G 5, vs. Northwestern, 1/5/18
Blocks Career1, vs. Oral Roberts, 11/24/17 B1G
Steals Career
Minutes Career
Field Goals - Made Career6, vs. Oral Roberts, 11/24/17 B1G2, 2x, last vs. Northwestern, 1/5/18
Field Goals - Attempted Career
3-Point Field Goals - Made Career1, 4x, last vs. Coppin State, 12/30/17 B1G
3-Point Field Goals - Attempted Career3, 2x, last at Maryland, 1/2/18 B1G3, at Maryland, 1/2/18
Free Throws - Made Career3, vs. Columbia, 11/17/17 B1G
Free Throws - Attempted Career

		Total		3-Point		F-Throw	'S		Rebo	unds								Scorin	ng
Season gp-gs	min/avg	fg-fga	pct	fg-fga	pct	ft-fta	pct	off	def	tot	avg	pf	fo	ast	to	blk	stl	pts	avg
2017-18 17-0 TOTAL 17-0	328/19.3 328/19.3	25-66 25-66	.379 .379	4-22 4-22	.182 .182	8-20 8-20	.400 .400	14 14	28 28	42 42	2.5 2.5		2	34 34	21 21	1	35 35	62 62	3.6 3.6



DEIVIS ZEMGULIS

F • 6-6 • 220 JUNIOR KAUNAS, LITHUANIA (ST. MARY KYKEN (MD.))

AS A JUNIOR (2017-18)

- Had five points with a three-pointer and two made free throws in 11 minutes of court time vs. Coppin State. Also had a rebound vs. Eagles.
- Has played in eight games in 2017-18.
- Played nine minutes vs. George Washington and tallied an assist and a rebound.
- Saw eight minutes of action vs. Pittsburgh (11-20) and six minutes in Oral Roberts game (11-24).
- · Collected four rebounds vs. Columbia and had an assist.
- Hit a three vs. Fairleigh Dickinson and added a rebound.
- · Scored two points and had a rebound in three minutes vs. Campbell
- Played in first two games to open the season and six games in month of November.

				Tota	al	3-Poin	ters	Free th	rows		Rebou	nds								
Opponent	Date	gs	min	fg-fga	pct	3fg-fga	pct	ft-fta	pct	off	def	tot	avg	pf	а	t/o	blk	stl	pts	avg
CAMPBELL	11/10/17		3	1-1	1.000	0-0	.000	0-0	.000	1	0	1	1.0	1	0	0	0	0	2	2.0
FAIRLEIGH DICKINSON	11/12/17		7	1-3	.333	1-2	.500	0-0	.000	1	0	1	1.0	0	0	2	0	1	3	2.5
COLUMBIA	11/17/17		15	0-1	.000	0-1	.000	0-0	.000	2	2	4	2.0	1	1	0	0	0	0	1.7
vs Pittsburgh	11/20/17		8	0-1	.000	0-1	.000	0-0	.000	1	0	1	1.8	1	0	0	0	0	0	1.3
ORAL ROBERTS	1124201		6	1-2	.500	1-2	.500	0-0	.000	0	0	0	1.4	0	1	0	0	0	3	1.6
at NC State	11/29/17		1	0-0	.000	0-0	.000	0-0	.000	0	0	0	1.2	0	0	0	0	0	0	1.3
GEORGE WASHINGTON	12/9/17		9	0-1	.000	0-1	.000	0-0	.000	1	0	1	1.1	1	1	0	0	0	0	1.1
COPPIN STATE	12/30/17		11	1-2	.500	1-2	.500	2-2	1.000	1	0	1	1.1	1	0	1	0	0	5	1.6
Totals		0	60	4-11	.364	3-9	.333	2-2	1.000	7	2	9	1.1	5	3	3	0	1	13	1.6

► ZEMGULIS' CAREER HIGHS

Points Career11, vs. Kent State, 12/23/15 B1G8, at Maryland, 12/30/15
Rebounds Career
Assists Career2, last vs. Michigan, 1/30/16 B1G2, last vs. Michigan, 1/30/16
Blocks Career
Steals Career 1, 7x, last vs. Fairleigh Dickinson, 11/12/17 B1G1, 3x, last at Iowa, 2/3/16
Minutes Career27, at Purdue, 1/15/16 B1G27, at Purdue, 1/15/16
Field Goals - Made Career
Field Goals - Attempted Career
3-Point Field Goals - Made Career1, 16x, last vs. Coppin State, 12/30/17 B1G1, 7x, last at Purdue, 1/21/17
3-Point Field Goals - Attempted Career4 vs. Colgate, 11/23/16 B1G
Free Throws - Made Career
Free Throws - Attempted Career

			Total		3-Point		F-Throv	VS		Rebo	ounds								Scori	ng
Season	gp-gs	min/avg	fg-fga	pct	fg-fga	pct	ft-fta	pct	off	def	tot	avg	pf	fo	ast	to	blk	stl	pts	avg
2015-16	26-1	318/12.2	26-68	.382	10-40	.250	13-19	.684	20	24	44	1.7	20	0	8	13	0	4	75	2.9
2016-17	18-0	111/6.2	5-20	.250	3-13	.231	1-2	.500	3	9	12	0.7	21	0	1	7	1	2	14	8.0
2017-18	8-0	60/7.5	4-11	.364	3-9	.333	2-2	1.000	7	2	9	1.1	5	0	3	3	0	1	13	1.6
TOTAL	52-1	489/9.4	35-99	.354	16-62	.258	16-23	.696	30	35	65	1.3	46	0	12	23	1	7	102	2.0

2017-18 BIG TEN STATISTICS

RECORD:	OVERALL	HOME	AWAY	NEUTRAL
ALL GAMES	2-2	1-1	1-1	0-0
CONFERENCE	2-2	1-1	1-1	0-0
NON-CONFERENCE	0-0	0-0	0-0	0-0

					Total		3-Poi	nt	F-Thr	OW	ſ	Rebou	ınds									
##	Player	gp-gs	min	avg	fg-fga	fg%	3fg-fga	3fg%	ft-fta	ft%	off	def	tot	avg	pf	dq	а	to	blk	stl	pts	avg
24	Watkins, Mike	4-4	136	34.0	31-43	.721	0-1	.000	14-22	.636	12	37	49	12.3	11	0	1	9	16	5	76	19.0
11	Stevens, Lamar	4-4	118	29.5	29-54	.537	4-14	.286	9-11	.818	6	12	18	4.5	11	1	6	7	3	3	71	17.8
10	Carr, Tony	4-4	144	36.0	19-73	.260	8-21	.381	14-17	.824	7	15	22	5.5	9	0	23	8	1	3	60	15.0
23	Reaves, Josh	4-4	127	31.8	11-26	.423	7-14	.500	2-3	.667	7	9	16	4.0	14	0	15	2	7	3	31	7.8
33	Garner, Shep	4-4	115	28.8	9-23	.391	6-17	.353	6-7	.857	1	7	8	2.0	13	0	5	8	1	5	30	7.5
05	Wheeler, Jamari	4-0	78	19.5	4-16	.250	0-7	.000	0-0	.000	3	5	8	2.0	3	0	12	5	0	7	8	2.0
04	Bostick, Nazeer	4-0	42	10.5	3-6	.500	1-2	.500	0-0	.000	0	3	3	8.0	2	0	3	4	1	1	7	1.8
44	Moore, Julian	4-0	28	7.0	1-2	.500	0-0	.000	2-3	.667	4	1	5	1.3	4	0	1	1	2	0	4	1.0
21	Harrar, John	3-0	7	2.3	0-0	.000	0-0	.000	0-0	.000	0	0	0	0.0	3	0	0	0	0	0	0	0.0
03	Pierce, Satchel	1-0	5	5.0	0-1	.000	0-0	.000	0-0	.000	1	1	2	2.0	3	0	0	1	0	0	0	0.0
	Team										4	7	11					2				
	Total	4	800		107-244	.439	26-76	.342	47-63	.746	45	97	142	35.5	73	1	66	47	31	27	287	71.8
	Opponents	4	800		98-222	.441	24-64	.375	55-80	.688	41	99	140	35.0	71	-	53	48	13	23	275	68.8

TEAM STATISTICS	PSU	OPP
SCORING	287	275
Points per game	71.8	68.8
Scoring margin	+3.0	-
FIELD GOALS-ATT	107-244	98-222
Field goal pct	.439	.441
3 POINT FG-ATT	26-76	24-64
3-point FG pct	.342	.375
3-pt FG made per game	6.5	6.0
FREE THROWS-ATT	47-63	55-80
Free throw pct	.746	.688
F-Throws made per game	11.8	13.8
REBOUNDS	142	140
Rebounds per game	35.5	35.0
Rebounding margin	+0.5	-
ASSISTS	66	53
Assists per game	16.5	13.3
TURNOVERS	47	48
Turnovers per game	11.8	12.0
Turnover margin	+0.3	-
Assist/turnover ratio	1.4	1.1
STEALS	27	23
Steals per game	6.8	5.8
BLOCKS	31	13
Blocks per game	7.8	3.3
ATTENDANCE	11412	27179
Home games-Avg/Game	2-5706	2-13590
Neutral site-Avg/Game	-	0-0

Score by Periods	1st	2nd	Totals
Penn State	139	148	287
Opponents	129	146	275

	Date	Opponent		Score	Att.
*	12/02/17	at lowa	W	77-73	12805
*	12/4/17	WISCONSIN	L	63-64	6730
*	01/02/18	at Maryland	L	69-75	14374
*	1/5/18	NORTHWESTERN	W	78-63	4682

^{* -} Conference game

BIG TEN POINT DIFFERENTIAL

W 1 1 1

MARGIN 1 2 3 4 5 6 7 8 9 10 11 12 13 14 15 16 17 18 19 20 21 22 23 24 25 26 27 28 29 30+

L 1 1 1

2017-18 OVERALL STATISTICS

RECORD:	OVERALL	HOME	AWAY	NEUTRAL
ALL GAMES	12-5	9-2	2-2	1-1
CONFERENCE	2-2	1-1	1-1	0-0
NON-CONFERENCE	10-3	8-1	1-1	1-1

					Total		3-Poir	nt	F-Thro	W		Rebou	ınds									
##	Player	gp-gs	min	avg	fg-fga	fg%	3fg-fga	3fg%	ft-fta	ft%	off	def	tot	avg	pf	dq	а	to	blk	stl	pts	avg
10	Carr, Tony	15-15	473	31.5	91-221	.412	32-65	.492	60-72	.833	14	55	69	4.6	27	1	72	28	2	17	274	18.3
11	Stevens, Lamar	17-17	510	30.0	97-213	.455	10-40	.250	52-71	.732	32	82	114	6.7	42	2	37	38	17	13	256	15.1
24	Watkins, Mike	16-16	431	26.9	86-126	.683	0-1	.000	36-55	.655	32	120	152	9.5	36	0	11	29	55	16	208	13.0
23	Reaves, Josh	16-16	472	29.5	63-121	.521	21-49	.429	25-35	.714	29	44	73	4.6	47	2	59	17	15	38	172	10.8
33	Garner, Shep	17-17	508	29.9	59-142	.415	47-120	.392	9-13	.692	5	28	33	1.9	35	0	23	26	1	16	174	10.2
04	Bostick, Nazeer	16-2	274	17.1	29-64	.453	4-13	.308	23-32	.719	10	25	35	2.2	19	0	14	23	3	12	85	5.3
05	Wheeler, Jamari	17-0	328	19.3	25-66	.379	4-22	.182	8-20	.400	14	28	42	2.5	36	2	34	21	1	35	62	3.6
03	Pierce, Satchel	13-0	117	9.0	8-24	.333	0-1	.000	15-26	.577	14	17	31	2.4	26	0	3	17	1	2	31	2.4
44	Moore, Julian	16-2	148	9.3	11-22	.500	0-0	.000	8-12	.667	13	15	28	1.8	13	0	2	8	11	3	30	1.9
01	Zemgulis, Deivis	8-0	60	7.5	4-11	.364	3-9	.333	2-2	1.000	7	2	9	1.1	5	0	3	3	0	1	13	1.6
21	Harrar, John	12-0	43	3.6	6-8	.750	0-0	.000	1-5	.200	5	3	8	0.7	9	0	0	3	0	1	13	1.1
35	Buttrick, Trent	7-0	31	4.4	2-7	.286	1-3	.333	0-2	.000	3	7	10	1.4	7	0	0	7	0	0	5	0.7
20	Nussbaum, Taylor	2-0	2	1.0	0-0	.000	0-0	.000	0-0	.000	0	0	0	0.0	0	0	0	0	0	0	0	0.0
22	Hazle, Grant	2-0	3	1.5	0-0	.000	0-0	.000	0-0	.000	0	0	0	0.0	0	0	0	0	0	0	0	0.0
	Team										21	20	41					8				
	Total	17	3400		481-1025	.469	122-323	.378	239-345	.693	199	446	645	37.9	302	7	258	228	106	154	1323	77.8
	Opponents	17	3400		389-954	.408	107-309	.346	216-310	.697	162	393	555	32.6	321	-	185	270	61	103	1101	64.8

TEAM STATISTICS	PSU	OPP
SCORING	1323	1101
Points per game	77.8	64.8
Scoring margin	+13.1	-
FIELD GOALS-ATT	481-1025	389-954
Field goal pct	.469	.408
3 POINT FG-ATT	122-323	107-309
3-point FG pct	.378	.346
3-pt FG made per game	7.2	6.3
FREE THROWS-ATT	239-345	216-310
Free throw pct	.693	.697
F-Throws made per game	14.1	12.7
REBOUNDS	645	555
Rebounds per game	37.9	32.6
Rebounding margin	+5.3	-
ASSISTS	258	185
Assists per game	15.2	10.9
TURNOVERS	228	270
Turnovers per game	13.4	15.9
Turnover margin	+2.5	-
Assist/turnover ratio	1.1	0.7
STEALS	154	103
Steals per game	9.1	6.1
BLOCKS	106	61
Blocks per game	6.2	3.6
ATTENDANČE	61962	58873
Home games-Avg/Game	11-5633	4-11972
Neutral site-Avg/Game	-	2-5492

	.				
_	Date	Opponent		Score	Att.
	11/10/17	CAMPBELL	W	86-75	8512
	11/12/17	FAIRLEIGH DICKINSON	W	81-57	5802
	11/15/17	MONTANA	W	70-57	5854
	11/17/17	COLUMBIA	W	79-65	6529
	11/20/17	vs Pittsburgh	W	85-54	5904
	11/21/17	vs Texas A&M	L	87-98	5081
	11/24/17	ORAL ROBERTS	W	86-48	4463
	11/29/17	at NC State	L	78-85	15270
*	12/02/17	at lowa	W	77-73	12805
*	12/4/17	WISCONSIN	L	63-64	6730
	12/9/17	GEORGE WASHINGTON	W	74-54	6652
	12/17/17	at George Mason	W	72-54	5439
	12/19/17	BINGHAMTON	W	80-65	4009
	12/22/17	RIDER	L	70-71	4217
	12/30/17	COPPIN STATE	W	88-43	4512
*	01/02/18	at Maryland	L	69-75	14374
*	1/5/18	NORTHWESTERN	W	78-63	4682

^{* -} Conference game

Score by Periods	1st	2nd	Totals
Penn State	650	673	1323
Opponents	496	605	1101

POIN	ΓΕ	OIF	F	ΞR	E	NΤ	ΊA	L																		
W				1							1		1	1	2			1	1			1				3
MARGIN	1	2	3	4	5	6	7	8	9	10 1	1	12	13	14	15	16	17	18	19 20 2	21 22	23 2	4 25	26	27	28	2930+
L	2					1	1				1															