

# 2014-15 **@PENNSTATEMBB** NOTES

GoPSUsports.com / f /pennstatebasketball @PennStateMBB







CONTACT: Alissa Clendenen | | 814-863-3163 (o) | 814-777-5126 (c) | @GoPSUAlissaC

### **PENN STATE at ILLINOIS**

Saturday, Jan. 31, 2015 | Noon CT/1 p.m. ET | State Farm Center | Champaign, Ill.

SCHEDULE/RESULTS						
DATE		OPPONENT	TV '	TIME/RESULT		
N14	Fri.	MORGAN STATE	BTN+	W, 61-48		
N16	Sun.	FORDHAM	BTN	W, 73-54		
N20	Thu.	vs. Charlotte1	ESPNU	L, 106-97 (2ot)		
N21	Fri.	vs. Cornell <sup>1</sup>	ESPN3	W, 72-71		
N23	Sun.	Southern California <sup>1</sup>	ESPN3	W, 63-61		
N25	Tue.	AKRON <sup>2</sup>	ESPN3	W, 78-72		
N28	Fri.	at Bucknell		W, 88-80		
D3	Wed.	VIRGINIA TECH <sup>3</sup>	ESPNU	W, 61-58		
D6	Sat.	at Marshall	CBSS	W, 73-69		
D10	Wed.	DUQUESNE	BTN	W, 64-62		
D14	Sun.	GEORGE WASHINGTON	ESPN3	W, 64-51		
D20	Sat.	DREXEL (PPL Center)	ESPN3	W, 73-68		
D22	Mon.	DARTMOUTH	BTN+	W, 69-49		
D31	Wed.	at Wisconsin	BTN	L, 89-72		
J3	Sat.	at Rutgers	ESPN2	L, 50-46		
J6	Tue.	MICHIGAN	BTN	L, 73-64		
J13	Tue.	at Indiana	BTN	L, 76-73		
J17	Sat.	PURDUE	ESPNU	L, 84-77 (ot)		
J21	Wed.	at Michigan State	BTN	L, 66-60		
J24	Sat.	RUTGERS	ESPNU	W, 79-51		
J28	Wed.	MINNESOTA	BTN	W, 63-58		
J31	Sat.	at Illinois	BTN	1 p.m.		
F4	Wed.	at Maryland	BTN	8:30 p.m.		
F7	Sat.	NEBRASKA	ESPNU	4 p.m.		
F11	Wed.	at Ohio State	BTN	7 p.m.		
F14	Sat.	MARYLAND	BTN	8:30 p.m.		
F18	Wed.	WISCONSIN	BTN	7 p.m.		
F21	Sat.	at Northwestern	ESPNU	3 p.m.		
F28	Sat.	IOWA	ESPNU	6 p.m.		
M4	Wed.	OHIO STATE	BTN	6 p.m.		
M8	Sun.	at Minnesota	CBS/BT	N TBA		

#### **B1G TOURNAMENT** - Chicago, III. (United Center)

M11	Wed.	First Round
M12	Thu.	Second Round
M13	Fri.	Quarterfinals
M14	Sat.	Semifinals
M15	Sun.	Final

1 - Charleston Classic (Charleston, S.C.)

2 - Charleston Classic (University Park, Pa.)

3 - B1G/ACC Challenge (University Park, Pa.)

SINGLE PLAYS

lowa

Home Away Michigan Indiana Michigan State Purdue Nebraska Illinois

Northwestern 9.6 ppg, 2.4 apg, 2.6 rpg







Ross TRAVIS Sr. | F 4.8 ppg, 6.9 rpg

Records Watch..

2014-15 Statistics & Leaders ....

2014-15 Big Ten Stats & Starters ..



4.9 ppg, 6.7 rpg

## **GAME 21**

**PENN STATE NITTANY LIONS** 2014-15 Record:

14-7, 2-6 Big Ten

**Last Game** W, 63-58 vs. Minnesota

**Head Coach Patrick Chambers** Career Record 94-94/6th season Record @ PSU 52-66/4th season

**Top Players** 

D.J. Newbill (21.5 ppg, 4.8 rpg, 3.2 apg) Brandon Taylor (9.9 ppg, 6.0 rpg, 0.9 bpg)

**ILLINOIS** FIGHTING ILLINI 2014-15 Record:

**Last Game** L, 79-71 at Minnesota

13-8, 3-5 Big Ten

John Groce **Head Coach** Career Record 141-92/7th season Record @ School 56-36/3rd season

**Top Players** 

Malcolm Hill (14.0 ppg, 5.4 rpg) Kendrick Nunn (11.0 ppg, 3.2 rpg, 1.2 spg)

#### **GAMEDAY** TV **BTN** Eric Collins (play-by-play) Jess Settles (analysis) Radio Penn State Sports Network Steve Jones (play-by-play)

	DICK Jerardi (analysis)
Sirius / XM	117 / 195
Series	ILL leads, 27-13
Live Stats	GoPSUsports.com
Twitter	@PennStateMBB

#### **QUICK HITS**

**SETTING THE SCENE** | The Penn State men's basketball team looks for its third-consecutive Big Ten win when it takes on Illinois at 1 p.m. ET/Noon CT Saturday at the State Farm Center in Champaign, III. The game will air on BTn with Eric Collins and Jess Settles on the call.

The Nittany Lions have won their last two games by outlasting Minnesota, 63-58, Wednesday and downing Rutgers by 28 points, 79-51, last Saturday. A year ago, Penn State also started 0-6 in league play before going on a three-game winning streak.

ILLINOIS | The Illini are 13-8 overall and 3-5 in Big Ten play. They have alternated wins and losses in the last seven games, coming off a 79-71 loss to Minnesota prior to a bye week [MORE: Page 2]

THE SERIES | Penn State and Illinois have met 40 times, with all but one meeting taking place as Big Ten foes. The Nittany Lions are 5-13 playing in Champaign. [MORE: Page 2]

LAST TWO GAMES | In the last two games, the Lions had a scoring margin of +16.5 and held both teams to an average of 14.1 points below their pregame season scoring average. Seven players scored 5.0 ppg or higher, led by D.J. Newbill's 17.5 ppg. and four players produced or tied career high points. [MORE: Page 36]

**LEADER** | Senior guard D.J. Newbill, the top scorer among the Power 5 conference players and fourth in Division I, has paced Penn State throughout the season with 21.5 ppg. Coming off first double-double of the season vs. Minnesota, he has 12 outings of 20-plus points and two with more than 30. He is 10 points away from 6th-place all-time in PSU career scoring and has the record for a three-year player. [MORE: 17]

SENIOR CLASS AWARD | D.J. Newbill was named one of 30 candidates for the Senior CLASS Award, presented annually to a four-year student-athlete who excels in all four areas of classroom, community, character and competition. [seniorclassaward.com]

#### POSSIBLE STARTERS



D.J. NEWBILL Sr. | G 22.0 ppg, 4.5 rpg, 3.1 apg



Geno THORPE So 1 G 8.2 ppg, 2.2 rpg, 1.0 spg

Donovon JACK Sr. | F

27

29

#### **TABLE OF CONTENTS** Schedule, Results & Main Storylines . Devin Foster. Brandon Taylor. Geno Thorpe.. Gameday Info. Shep Garner Notes and Media Info... 3-6 Donovon Jack Roster, Breakdown & Headshots ... John Johnson Isaiah Washington .21 7-8 14

Highs & Lows. Specialty Stats/Charting PSU.. PLAYER NOTES...... 9-22 Alan Wisniewski .. **Kevin Montminy HEAD COACH PATRICK CHAMBERS.** .23 Payton Banks. Julian Moore.. 16 The Last Time ..... STATISTICS ......24-29 Jordan Dickerson ... D.J. Newbill ROX SCORES

## **GAMEDAY INFO**

### THE MATCHUP

#### **SCOUTING ILLINOIS**

- The Illini enter the weekend coming off a bye week and have a 13-8 record on the season and 3-5 mark in the Big Ten. They are 9-1 at home this season.
- Illinois' leading scorer Rayvonte Rice (17.2 ppg) has been sidelined the last six games with a hand injury. Malcolm Hill (14.0 ppg) and Kendrick Nunn (11.0) also have been producing double figures. Nunn has been the Illini's leading scorer in three of the last four games, averaging 20.3 points in that stretch.
- Illinois averaged 58.3 ppg over its first four Big Ten games, but has been putting up 70.8 ppg in the last four conference games, exceeding the 70-point mark three times.
- The Illini rank second in the nation in free throw percentage, shooting 79.6 percent as a team. They average 18.5 FT attempts per game on the season. In conference-only games, Illinois' free throw shooting is at 83.9 percent, ranked first in the Big Ten.

#### 14-15 PLAYERS VS. THE ILLINI

Nine players on the current roster have seen action vs. the Illini with D.J. Newbill leading the way 12.7 ppg in three career meetings. He had 19 points vs. Illinois last season (2/9/14), which stands as the fifth-most points in the all-time series. Brandon Taylor is the leading rebounder with 5.3 hoards per game.

PLAYER	PLAYER GP-GS PPG RPG MISC PTS HIGH								
D.J. Newbill	3-3	12.7	3.0	2.7 apg	19, vs ILL, 2/9/14				
J. Johnson	2-0	11.0	2.5	50% 3FG	18, at ILL, 1/4/14				
	2-0								
D. Jack		8.0	5.0		8 (2x), last vs ILL, 2/9/14				
B. Taylor	3-2	4.0	5.3	2 blocks	8, vs ILL, 2/9/14				
R. Travis	4-4	2.5	4.5	3 blocks	4 (2x), last at ILL, 2/21/13				
G. Thorpe	2-0	1.5	1.5		3, at ILL, 1/4/14				
J. Dickerson	2-0	1.0	1.5	2 blocks	2, at ILL, 1/4/14				
A. Wisniewsk	i 2-0	0.0	0.5						
K. Montminy	2-0	0.0	0.5						

#### **SERIES HISTORY**

- Illinois holds a 27-13 advantage in the all-time series and a 13-5 advantage in Champaign.
- Penn State's last win in the series came Jan. 19, 2012 with a 54-52 victory in the Bryce Jordan Center. The Nittany Lions have not won in Champaign since the 2008-09 campaign.
- Ten of the last 13 meetings between the teams have been decided by five or fewer points, including the last meeting between the teams, a 60-55 win for the Illini, Feb. 9, 2014 in the Bryce Jordan Center.

#### **LAST TIME VS. ILLINOIS**

**UNIVERSITY PARK, Pa. (Feb. 9, 2014)** - Penn State came up just short in a 60-55 loss to Illinois at the Bryce Jordan Center. Tim Frazier became the Nittany Lions' all-time assists leader with 602 career assists. Frazier and D.J. Newbill both produced double-digit scoring performances for the Nittany Lions, led by Newbill, who totaled 19 points to go along with three helpers.

The teams were tied at 31 coming out of the intermission and had a second half featuring eight lead changes before the Illini closed the game with an 11-3 run and took the lead for good with 5:15 to play at 53-52.

#### **THREE MORE NOTABALE GAMES**

**Jan. 11, 2011 (PSU, 57-55):** Andrew Jones grabbed Talor Battle's last second lay-up attempt in traffic and slammed it home to give Penn State a 57-55 victory over No. 16 ranked Illinois. With the win, Penn State defeated ranked teams in back-to-back games for the second time in program history and the first since 1954.

**Feb. 18, 2009 (PSU, 38-33):** In a game that may have set the game of basketball back decades, Penn State gutted out a 38-33 win over No. 18 Illinois at Assembly Hall. With 11 points, Talor Battle was the lone player for either team in double-digits.

**Feb. 4, 2006 (PSU, 66-65):** Travis Parker scored 21 points including the game-winner with 8.5 seconds to play, and Geary Claxton added 20 as Penn State defeated No. 6 Illinois 66-65 in a sold-out Assembly Hall for the biggest road upset in program history.

**March 21, 1942 (PSU, 41-34):** The only pre-Big Ten meeting between the teams was in the NCAA East Regional consolation game in New Orleans, La., the Lions'first postseason appearance. L.D. Dent had 21 points for Penn State.

NITTANY LIONS IN THE B1G	
First Season	1992-93
Regular-Season Record	117-267 (23rd Season)
Home Record	81-111
Road Record	
Openers	7-16 (Home Openers: 8-15)
Most Wins (season)	12-6 (1996); 2nd place finish
.500+ Seasons	5, last 2010-11
Last Year	6-12 (10th)
Best Start	4-0, 1995-96
Longest Win Streak	4 (2x), 1996 & 2009
Longest Home Win Streak	9 (1 season), 1996,
	12 (2 seasons) 1995 & 1996
Most Road Wins	
Longest Road Win Streak	2 (3x), last 2010
B1G Tournament Record	9-17

	AT A GLANCE						
#	PLAYER	GP-GS	PPG	RPG	MISC	SEASON NOTES	
0	Payton Banks (6-6, 220, F, R-Fr.)	18-0	2.2	1.2	36% 3FG	Career-high 9 pts vs Minnesota; All but three FGs from 3-range	
1	John Johnson (6-1, 185, G, Sr.)	16-0	7.4	1.7	43% FG	As of 1/12, suspended from team; Scored 10+ in 5 gms	
2	D.J. Newbill (6-4, 205, G, Sr.)	21-21	21.5	4.8	3.2 apg	No. 4 Div I/Top power5 in scoring; D-D vs MINN; No. 7 in PSU career pts $$	
3	Devin Foster (6-2, 205, G, Jr.)	7-0	3.3	1.7	89% FG	6 pts, 5 rbds, 2 assts /Sportscenter Top play at MSU	
5	Donovon Jack (6-9, 210, F Jr.)	21-10	4.9	3.5	0.9 bpg	12-13 FTs in last 6 gms; No. 8 PSU career blocks (75)	
10	Brandon Taylor (6-6, 225, F, Jr.)	20-20	9.9	6.0	0.7 bpg	2nd in scoring, rebounds & blocks; Last 5 gms: 9.2 ppg in first half	
13	Geno Thorpe (6-3, 180, G, So.)	21-4	8.2	2.3	87% FT	Started last 3 games; Career-high 19 pts vs. Duquesne, 10+ in 6 gms	
14	Kevin Montminy (6-3, 185, G, Sr.)	3-0	0.0	0.0		Nominee for NABC Good Works Team, 4.0 GPA last 6 semesters	
21	Isaiah Washington (6-3, 160, G, Fr.)	1-0	1.0	0.0	1-2 FTs	Scored first PSU point on FT vs. Fordham	
32	Jordan Dickerson (7-1, 245, C, Jr.)	21-9	2.2	2.9	1.3 bpg	6 points/3blocks vs MINN; Had career-high 6 blocks vs. GW	
33	Shep Garner (6-1, 185, G, Fr.)	21-21	9.3	4.8	2.4 apg	2nd on team in assists/3rd in scoring; 10+ in 11 career games	
34	Alan Wisniewski (6-10, 235, F, Sr.)	6-0	0.0	8.0		Spells big men when in foul trouble	
43	Ross Travis (6-6, 225,F, Sr.)	21-20	4.9	6.7	16 steals	7th in B1G rebounding; Had season-high14 pts @ Bucknell, Indiana	
44	Julian Moore (6-10, 235, C, R-Fr.)	20-0	1.1	1.3	5 blocks	Tied career high 4 pts in 7 mins vs. MINN; Has seen action in 20 games	

TALE	OF T	HE TAPE		
PENN	STATE	ILLINOIS		
AVG	B1G	STAT (14-15)	AVG	B1G
70.0	66.8	Points Per Game	73.5	64.5
66.6	68.4	Opponent Points Per Game	64.5	67.9
43.9	44.4	Field-Goal Percentage	42.9	38.8
40.6	45.7	Opponent Field-Goal Percentage	41.0	44.8
6.6	6.4	3-pointers Per Game	7.9	7.8
32.9	33.1	3-point Field Goal Percentage	36.7	35.2
32.6	37.0	Opponent 3-point Field Goal %	33.4	37.9
69.8	69.8	Free-Throw Percentage	79.6	83.9
36.0	30.8	Rebounds Per Game	35.3	31.4
34.7	32.5	Opponent Rebounds Per Game	34.8	34.4
10.5	11.0	Assists Per Game	13.2	11.8
12.7	11.9	Turnovers Per Game	9.9	10.0
6.4	7.1	Steals Per Game	6.1	5.9
3.8	2.6	Blocks Per Game	3.6	3.6

B1G STANDINGS (thru 1/29 games)							
	0ve	rall	Confe	Conference			
	W-L	%	W-L	%			
Wisconsin	18-2	.900	6-1	.857			
Maryland	18-4	.818	6-3	.667			
Ohio State	17-5	.773	6-3	.667			
Michigan	13-8	.619	6-3	.667			
Indiana	15-6	.714	5-3	.625			
Michigan State	14-7	.667	5-3	.625			
Purdue	13-8	.619	5-3	.625			
lowa	13-7	.650	4-3	.571			
Nebraska	12-8	.600	4-4	.500			
Illinois	13-8	.619	3-5	.375			
PENN STATE	14-7	.667	2-6	.250			
Minnesota	13-9	.591	2-7	.222			
Rutgers	10-12	.455	2-7	.222			
Northwestern	10-10	.500	1-6	.143			

ALL-IIIVIE VO.	INEDIU	
TEAM	RECORD	LAST
Illinois	13-27	ILL, 60-55 (2/9/2014)
Indiana	10-35	IU, 76-73 (1/13/2015)
lowa	13-26	IOWA, 82-70 (2/15/2014)
Maryland	8-9	MD, 62-39 (12/1/2010)
Michigan	12-31	MICH, 73-64 (1/6/2015)
Michigan State	7-34	MSU, 66-60 (1/21/15)
Minnesota	11-32	PSU, 63-58 (1/28/2015)
Nebraska	4-5	NEB, 80-67 (2/20/2014)
Northwestern	28-15	PSU, 59-32 (3/6/2014)
Ohio State	15-32	PSU, 65-63 (2/27/2014)
Purdue	12-31	PUR, 84-77 1/17/2015)
Rutgers	38-30	PSU, 79-51 (1/24/2015)
Wisconsin	10-32	WIS, 89-72 (12/31/2014)

ALL-TIME VS THE R1C

IHIS WEE	K IN THE BIG	
Tue, Jan. 27	Nebraska at Michigan, 7 p.m.	MICH, 58-44
Wed, Jan. 28	Minnesota at Penn State, 7 p.m.	PSU, 63-58
	Indiana at Purdue, 9 p.m.	PUR, 83-67
Thu, Jan. 29	#16/13 Maryland at Ohio State, 7 p.m.	OSU, 80-56
	Michigan State at Rutgers, 6 p.m.	MSU, 71-51
Sat, Jan. 31	#5/5 Wisconsin at Iowa, Noon	ESPN
	Penn State at Illinois, 1 p.m.	BTN
	Rutgers at #22/21 Indiana, 3:15 p.m.	BTN
	Nebraska at Minnesota, 6 p.m.	BTN
	Purdue at Northwestern, 6 p.m.	ESPNU
Sun, Feb. 1	Michigan at Michigan State, 1 p.m.	CBS

## **TEAM NOTABLES**

### **NATIONAL POLLS**

AP.	TOP 25 (Jan. 26)		
1	Kentucky (64)	19-0	1,624
2	Virginia (1)	19-0	1,561
3	Gonzaga	20-1	1,476
4	Duke	17-2	1,402
5	Wisconsin	18-2	1,351
6	Arizona	18-2	1,300
7	Villanova	18-2	1,187
8	Notre Dame	19-2	1,139
9	Kansas	16-3	1,120
10	Louisville	16-3	1,027
11	Utah	16-3	996
12	Wichita St	18-2	893
13	North Carolina	16-4	878
14	Va. Commonwealth	16-3	734
15	Iowa State	14-4	719
16	Maryland	18-3	715
17	West Virginia	16-3	558
18	Northern Iowa	18-2	440
19	Texas	14-5	431
20	Baylor	15-4	407
21	Georgetown	14-5	334
22	Indiana	15-5	165
23	Miami (FL)	14-5	164
24	Oklahoma	12-7	90
25	Butler	15-6	70
ΛŧЬ		c 1	do C+ E7 Arlean

**Others receiving votes:** Colorado St 57, Arkansas 54, *Ohio State* 43, SMU 43, Providence 29, Dayton 28, Georgia 28, Stanford 16, Wyoming 14, Seton Hall 10, LSU 10, San Diego St 4, Tulsa 2, Texas A&M 2, Davidson 1, Saint Mary's 1, Stephen F. Austin 1, Green Bay 1

USA	TODAY COACHES PO	)LL (Jan. 26	)
1	Kentucky (32)	19-0	800
2	Virginia	19-0	767
3	Gonzaga	20-1	728
4	Duke	17-2	682
5	Wisconsin	18-2	681
6	Arizona	18-2	634
7	Villanova	18-2	600
8	Notre Dame	19-2	556
9	Louisville	16-3	532
10	Utah	16-3	481
11	Kansas	16-3	476
12	Wichita St	18-2	449
13	Maryland	18-3	414
14	North Carolina	16-4	403
15	Va. Commonwealth	16-3	336
16	Iowa State	14-4	308
17	West Virginia	16-3	300
18	Northern Iowa	18-2	231
19	Baylor	15-4	216
20	Texas	14-5	183
21	Indiana	15-5	<i>75</i>
22	Georgetown	14-5	72
23	Miami (FL)	14-5	59
24	Colorado St	18-2	58
25	Arkansas	15-4	50
13 14 15 16 17 18 19 20 21 22 23 24	Maryland North Carolina Va. Commonwealth Iowa State West Virginia Northern Iowa Baylor Texas Indiana Georgetown Miami (FL) Colorado St	18-3 16-4 16-3 14-4 16-3 18-2 15-4 14-5 14-5 14-5 14-5 18-2	414 403 336 308 300 231 216 183 75 72 59 58

Others receiving votes: Oklahoma 48, *Ohio State* 47, Dayton 43, Stanford 42, SMU 28, Butler 21, Wyoming 17, Providence 13, Kansas St 12, Tulsa 7, San Diego St 7, LSU 6, George Washington 6, Saint Mary's 5, Georgia 4, Texas A&M 2, Davidson 1

**SHARE THE LOVE** | In Penn State's win over Minnesota Wednesday, nine players saw action and all tallied at least three points. Four players produced or tied career highs in scoring, while the defense posted a season high in steals and helped limit the Gophers to 17.5 points below their season average. [MORE: Page 36]

**40 MINUTES** | Patrick Chambers said after the Rutgers game Jan. 24 was the first time the Nittany Lions had played 40 full minutes of Penn State basketball. It resulted in 51 percent shooting, a season-high 18 assists, 10 3-pointers and the six-largest win over a Big Ten team in program history. [MORE: Page 36]

**ONE-POSSESSION GAMES** | Five games this season have been separated by one possession with Penn State winning the first four before falling to Indiana, 76-73, Jan. 13 in Bloomington. A year ago, the Lions had eight games decided by three points or fewer in the regular season. They lost each of the first five and won the last three, giving them a seven-game win streak in regular-season, one-possession games.

**FIVE-POINT GAMES** | Through 21 games, Penn State has had nine decided by five points or fewer, winning each of the first six and the last vs. Minnesota (63-58) to stand at 7-2. The Jan. 3 loss vs. Rutgers was decided by four points, 50-46, and the loss at Indiana was separated by three points, 76-73. Last season, the Lions were 4-8 in regular-season games decided by the same margin.

**CLOSE IN DEFEAT** | Five of the team's six Big Ten losses were decided by an average of fewer than six points (5.8) with two of them being separated by three and four points. The Nittany Lions lost to Rutgers, 50-46, and to Indiana, 76-73, both on the road.

**OFFENSIVE OUTPUT** | The Lions currently are producing 70.0 ppg overall and 66.8 in conference play, battling last year's totals for the highest-scoring offensive marks since the 2000-01 team put up 76.8 and 73.8 points per contest. Penn State ended 2013-14 with averages of 70.9 ppg overall and 65.3 ppg in league games .

#### **TOP 10 POINTS PER GAME - BIG TEN ERA**

Season	PPG	B1G PPG	DIFF
2000-01	76.8	73.8	-3.0
1995-96	74.8	69.9	-4.9
1999-00	73.5	73.8	+0.3
1997-98	72.9	72.1	-0.8
1994-95	71.3	68.4	-2.9

Season	PPG	B1G PPG	DIFF
1993-94	70.9	68.4	-2.5
2013-14	70.9	65.3	-5.6
2014-15	70.0	66.8	-3.2
1998-99	69.2	70.4	+1.2
2005-06	67.4	63.8	-3.6

Despite falling to Wisconsin, 89-72, New Year's Eve in Madison, the team shot 53.7 percent from the field (29-54), the highest clip vs. a B1G opponent since 2011 and the seventh-best against a conference foe in 15 years. D.J. Newbill powered PSU with 29 points to make Penn State just the second team to score 70 or more points vs. Wisconsin this season, joining Duke.

**FIELD-GOAL DEFENSE** | Penn State's opponents are scoring on 40.6 percent of their total shots and 32.6 percent of 3-point attempts, defensive marks which stand as fourth all-time since 1965 (among full-season figures). [Page 137 of Media Guide]

**BENCH MOB** | The PSU bench - which has dubbed itself the Bench Mob - is averaging 20.7 ppg this season, up from 14.7 ppg last season, and has outscored the opponent's bench in 11 games. Reserve players have combined to score more than 30 points in four games this season: Duquesne (35), Michigan (33), Marshall (32) and Dartmouth (31). [MORE: Page 28]

**WIN STREAK** | Wisconsin snapped Penn State's 10-game winning streak, which was the longest for a PSU team since the 1995-96 squad opened the year going 13-0. The longest single-season win streak in program history was 15 games (1952).

**CHAIRMEN OF THE BOARDS** | Penn State is sixth among league teams in rebounds with 36.0 per game, up from 35.2 last season. The Lions have outrebounded its opponent in 11 games, going 10-1 in those contests. The loss at Indiana (37-30 rebounds) was the first.

**NON-CONFERENCE WINS** | The 12 non-conference wins were the most for the Nittany Lions in program history, breaking the previous high of 11 set during the 2008-09 season. In the Big Ten era, Penn State was undefeated in conference play in 1995-96 (9-0) and had one-loss seasons in 2000-01 (9-1) and 1994-95 (8-1).

**COMEBACKS** | The Lions have battled back from second-half deficits of 14 (Akron), 13 (Cornell), 8 (Virginia Tech) and 6 (Southern California) in wins this season. They trailed Rutgers by 14 Jan. 3 and came to within one late in the second half, and were down 12 to Indiana before closing it to three, but were not able to complete either comeback.

**CHARLESTON CLASSIC** The two wins at the Charleston Classic stand as the first multi-win performance at a neutral-site, regular-season tournament for Penn State since the 2000 ECAC Holiday Classic.

#### **RATINGS PERCENTAGE INDEX**

SOURCE	RANK	SOS
ESPN	87	152
NCAA	90	
RealTime	89	116

SOURCE	RANK	sos
Yahoo	90	115
KenPom	95	123
as of 1/29		



#### **WELCOME, ISAAC!**

Following Penn State's win over Dartmouth Dec. 22, head coach Patrick Chambers added a top recruit who signed a letter of intent to join the Nittany Lions for life.

Isaac Bennett, a native of Hollidaysburg, Pa., was presented with a No. 1 jersey and a Certificate of Relentlessness in the postgame ceremony.

Bennett has a non-cancerous, but aggressive brain tumor and signed with Penn State through the Friends of Jaclyn program, which places children battling brain tumors with college and high school sports teams.

For more information about the program, visit: www.friendsofjaclyn.org

### **PLAYER SPOTLIGHTS**

**D.J. NEWBILL** | was named one of 30 candidates for the Senior CLASS Award, presented annually to the one four-year student-athlete with exceptional accomplishments in all four areas of classroom, community, character and competition. Newbill is one of just two players from the Big Ten among the candidate pool, joining Wisconsin's Frank Kaminsky. [MORE: http://bit.ly/NewbillSrCLASSAward]

Newbill is averaging 21.7 ppg, tops in Division I among Power 5 conferences and fourth overall, and 21.8 ppg in Big Ten games only. After posting a double-double with 12 points and Big Ten-career high 11 rebounds vs. Minnesota, he is averaging nearly 25 ppg in the last four games and has 12 outings of at least 20 points with two topping 30, most recently with a record-setting 37-point vs. Purdue Jan. 17. That effort stands as:

- BJC arena record
- PSU single-game record vs. Big Ten
- 8th-most points in a game all-time
- Most since 1965 (Dick Weiss vs. Duke, 38)

With 1,560 career points at Penn State, Newbill holds the record among players to spend just three years in the Blue and White and is No. 7 all-time overall. He is averaging 18.1 ppg over his three seasons with Penn State, a career scoring average which is second among 1,000-point scorers, behind only Jesse Arnelle (1952-55; 21.0 ppg; 2,138 points). [More: Page 17]

**BRANDON TAYLOR** | is second on the team in scoring with 9.9 points per game. Over the last four games he has played, Taylor is averaging 9.2 ppg in the first half alone and is shooting 53 percent from behind the arc in last three games. He produced the team's first double-double of the season and the first of his career with 14 points and 11 rebounds in win vs. Drexel Dec. 20. [MORE: Page 18]

**SHEP GARNER** is third on the team in both scoring (9.3 ppg) and assists (2.3 apg) as a freshman. He has scored 10+ in all but nine games this season, and has seen increased assist and rebound numers when limited in scoring. [More: Page 12]

**GENO THORPE** | has started each of the last three games and four this season, ending the Rutgers game last Saturday with career highs in assists (5) and steals (3) to go with nine points. In the last two games, he has led the team with nine assists and six steals, while averaging 9.0 ppg. Thorpe was the top scorer off the bench with 8.4 points per game as a reserve.

Thorpe has produced and then topped career highs twice this season. He leads the team and is third in the Big Ten with 87 percent free-throw shooting. He is 67-77 from the line after going 3-4 from the charity stripe vs. Minnesota. The miss was his first in Big Ten action as he has hit 18 of 19 league free throw attempts, and has converted on 27 and his last 30. [MORE: Page 19]

**DEVIN FOSTER** | finished the Minnesota game Wednesday with eight points and was perfect from the field (3-3) and free throw line (2-2). Foster saw action in just two non-conference games while getting up to speed after transferring from a junior college this semester. Over the last four games, Foster is fifth on the team in scoring with 5.3 ppg and 2.5 rebounds in 16.0 minutes. [MORE: Page 11]

**DONOVON JACK** | is 12-13 from the free-throw line in the last six games combined and is averaging 5.8 ppg during the stretch. Against Rutgers, he hit his first 3-pointer of the season on his seventh attempt of the year. Jack averages 3.2 fouls per game on the season, but has committed just 2.5 in the last six games. He played 21 minutes vs. the Wolverines and did not pick up a foul, the first time in 50 games played without a personal foul. [MORE: Page 13]

**ROSS TRAVIS** | is seventh in the Big Ten in rebounding with 6.7 per game after leading the team in 11 games this season. Travis is seventh all-time at Penn State with 744 boards and with his career average produced this season, will end up in the Top 3. [More: Page 20]

**JORDAN DICKERSON** | has blocked multiple shots in six of the last 11 games, including a career-high six in the win over George Washington Dec. 14. He leads the team with 28 and is 11th in the Big Ten with 1.3 per game. [MORE: Page 10]

#### **CAREER STARTS PLAYER** 10-11 11-12 12-13 13-14 14-15 TOT Strk **Gms Played** D.J. Newbill DNP 31 34 21 118 86 118 (86 PSU) 43 R. Travis 16 27 26 20 89 118 10 B. Taylor -- -- 18 30 20 68 86 27 72 D. Jack -- -- --37 21 21 33 S. Garner 21 21 32 J. Dickerson -- --16 69 (43 PSU) 13 G. Thorpe -- -- 3 7 53

J. Johnson

#### **CAREER DOUBLE-DOUBLES**

Penn State is 7-7 when one of the current players finishes with a double-double and 1-0 this season. Brandon Taylor secured the first one of the season and the first one of his career vs. Drexel.

#### D.J. NEWBILL (2-1)

Pts/Rbs . Game	Result
23/2 vs. Duquesne, 12/29/12	W, 84-74
18/11 vs. Wagner, 11/9/13	W, 74-62
17/10 at Purdue, 1/18/14	L, 65-64
12/11 vs Minnesota, 1/28/15	W, 63-58

#### **BRANDON TAYLOR (1-0)**

Pts/Rbs . Game	Resul
14/11 vs. Drexel, 12/20/14	. 73-68

#### **ROSS TRAVIS (3-6)**

Pts/kbs . GameKesuit
11/10 vs. Akron, 11/18/12 L, 86-60
14/10 vs. Army, 12/8/12 W, 78-70
11/10 @ Michigan, 2/17/13 L, 79-71
15/12 vs. Michigan, 2/27/13 W, 84-78
12/11 vs. Michigan, 3/14/13 L, 83-66
11/13 vs. Longwood, 11/24/13 W, 93-67
17/13 vs. Mississippi, 11/30/13 L, 79-76
15/12 vs. Princeton, 12/14/13 L, 81-79 (ot)
18/13 vs. Minnesota, 1/8/14 L, 68-65

#### **BEFORE & AFTER**

#### **LAST TIME OUT**

**UNIVERSITY PARK, Pa. (AP)** - D.J. Newbill scored 12 points, Jordan Dickerson blocked a shot with 4 seconds left and Penn State held off a late Minnesota rally to defeat the Gophers 63-58 Wednesday night.

Penn State (14-7, 2-6 Big Ten) led by 10 points at the half but the Gophers (13-9, 2-7) shot their way back into a 46-45 lead before Devin Foster gave the Lions a lead they would hold for their second straight conference victory.

Geno Thorpe and Payton Banks each scored nine for the Lions, who shot 42 percent from the field and were 16 of 21 from the free throw line.

Minnesota's Andre Hollins scored 17 points but no other teammates were in double figures and the Gophers were outrebounded by Penn State 36-28. [Recap, Notes & Box: Page 36]

#### UP NEX

The Nittany Lions continue their stretch of three of four games on the road when it heads to Big Ten newcomer Maryland for the first meeting between the teams since 2010. Penn State will tipoff from the Xfinity Center at 8:30 p.m. Wednesday on BTN with Scott Graham and Bob Wenzel on the call.

76 (37 PSU)

The Terps are ranked No. 16 in the latest AP poll and have an 18-4 overall record with a 6-3 league mark after falling to Ohio State Thursday. They are 13-1 at home this season with the lone loss coming to No. 2 Virginia in the ACC/Big Ten Challenge. Conference losses have come on the road, at Illinois, Indiana and Ohio State.

Maryland will be the third opponent Penn State has faced coming off a bye week, joining Illinois this week and Purdue.

#### **D.J. NEWBILL**

#### **21.5 POINTS PER GAME**

- 1st among NCAA Power 5 players | No. 4 in NCAA Div I
- No. 4 in DI total points (452) | No. 5 in Made FGs (155)
- 12 20+ point games | 32 Career
- 37 pts vs Purdue | 14th most in NCAA 1st B1G | 8th-most all-time at PSU, most since 1965 | BJC arena record

#### 1,560 PSU CAREER POINTS

- No. 7 all-time
- Holds 3-year player record
- 18.2 ppg No. 2 career avg all-time

#### 1,853 NCAA CAREER POINTS

• No. 9 among active DI players



<sup>\*</sup> at previous school

## **SEASON NOTES**

#### PENN STATE AND THE BIG TEN TAKE NYC

The Big Ten Conference announced a four-year men's basketball and men's hockey doubleheader series in Madison Square Garden, set to begin in 2016 with Penn State vs. Michigan Jan. 30. Big Ten men's basketball and hockey programs will play regular-season games in late January or early February in 2016 through 2019.

Additionally, the 2018 Big Ten Tournament will take place in MSG, scheduled for Feb. 28-March 4 with all 14 conference programs competing for the Big Ten's automatic berth to the NCAA Tournament. The 2018 event will be held one week earlier than previous tournaments, ending seven days before NCAA Tournament Selection Sunday.

#### **THROWBACK UNIS**

Penn State wore new throwback uniforms at Bucknell Nov. 28 and. vs. Virginia Tech Dec. 3, going 2-0. The unis are black and pink, honoring the school's original school colors established in 1887. The color pairing lasted just 2.5 years. Problems arose when the pink faded to white after several weeks of exposure to the sun. The students then opted for blue, rather than black, and white. The official announcement of the new choice was made on March 18, 1890.

#### PLAYER LEADERSHIP

The team elected four captains prior to the start of the season -- D.J. Newbill, who is in his third season as a captain, along with two-time captain Ross Travis, Brandon Taylor and Kevin Montminy. Those four, along with Alan Wisniewski, make up Patrick Chambers' Leadership Council, which the staff relies on for decision making, providing guidance and helping everyone be the best possible teammate.

#### **CHAMBERS BEGINS YEAR FOUR**

The 2014-15 season marks the fourth in University Park for head coach Patrick Chambers. The Philly native has seen his win total, both overall and in the power-packed Big Ten, climb each season as he racked up a sweep of Top 25-ranked Ohio State, a road win at Indiana and his first PSU postseason appearance last season.

#### **ROOKIES LOOK TO MAKE IMPACT**

Three new faces join the veteran core of Nittany Lions. Devin Foster, a junior college transfer, along with freshmen Shep Garner and Isaiah Washington as Penn State rookies. Garner (Chester, Pa.) and Washington (Williamsport, Pa.) bring the number of Pennsylvania natives on the roster to eight, including four from the Philadelphia area.

#### MONTMINY EARNS SCHOLARSHIP

Kevin Montminy was awarded a scholarship for the 2014-15 season, Patrick Chambers announced in early August. A three-year walk-on, Montminy has seen action in 40 career games over the last three seasons with 24 total points and 10 rebounds. With a 4.0 grade-point average in each of the last five semesters, Montminy is a Big Ten Distinguished Scholar, Academic All-Big Ten honoree and the team's Academic Award recipient.

#### **CHARLESTON CLASSIC**

The Nittany Lions are slated to take part in the 2014 Charleston Classic, Nov. 20-23 in Charleston, S.C. They will open play in the tourney by taking on Charlotte at 5 p.m. Thursday, Nov. 20 on ESPNU and then will face either South Carolina or Cornell on the second day of the three-day event. The remaining teams in the field include Akron, Drexel, Miami (Fla.), and Southern California.

#### **OFFSEASON TRAINING**

The Nittany Lions made headlines with their extensive offseason-training regimen. Strength coach Brandon Spayd designed a three-part workout challenge for team members called the Yoke Zone Challenge. Players pushed cars, crawled through sandpits and completed a number of demanding stations in an obstacle course setting. Kevin Montminy and Jordan Dickerson were the top pair among players completed the entire course each week.

Patrick Chambers and his staff also brought in The Program, a leadership development and team building program created and executed by former military personnel. Players completed two days of extensive mental and physical tasks designed to build better leaders and more cohesive teams.

#### **CHAMBERS ADDS ANOTHER FORMER PLAYER TO STAFF**

D.J. Irving, a four-year member of the men's basketball team at Boston University, joined the Penn State staff as a graduate manager for the 2014-15 season. He replaced Andrew Jones, who is an assistant coach with the Oklahoma City Thunder's D-League team. Irving is the fourth player coached by Chambers to join his staff. Assistant coach Dwayne Anderson and Ross Condon, director of operations, both played at Villanova with Chambers as an assistant and associate head coach. Irving came into the fold at Boston University and fellow PSU graduate manager Nicholas Colella played two seasons for Chambers as a Lion.

#### PENN STATE OPENS THE 119TH SEASON

Penn State is competing in its 119th season on the hardwood and its 23rd as a member of the Big Ten conference. The Lions began play in 1897 with a pair of contests vs. Bucknell, which returns to the schedule for the third year in a row. The Lions have made 13 postseason appearances in the last 26 years (4 NCAA, 8 NIT, 1 CBI) and a total of 20 (9 NCAA, 10 NIT, 1 CBI) overall.

#### PENN STATE'S 2014-15 RECORD WHEN

At home	9-2
On road	2-4
Neutral	3-1
Leading at the half	12-1
Trailing at the half	2-6
Tied at halftime	
Leading with 5:00 to play	12-1
Trailing with 5:00 to play	1-6
Tied with 5:00 to play	1-0
Shoot 50% or above from field	2-1
Shoot less than 50% from field	12-6
Opp. shoots 50% or above	0-2
Opp. shoots less than 50%	14-5
PSU outshoots opp. Opp. outshoots PSU Both teams shoot same from floor	12-0 2-6 0-1
PSU outrebounds opp.	11-1
Opp. outrebounds PSU	2-6
Rebounds are equal	1-0
PSU has more turnovers	6-1
Opp. has more turnovers	5-3
Turnovers are equal	3-3
Game decided by 1-5 pts	7-2
Game decided by 6-10 pts	2-4
Game decided by 11-15 pts	2-0
Game decided by 16+ pts	3-1
PSU scores fewer than 60 pts	0-1
PSU scores 60-69 pts	7-2
PSU scores 70-79 pts	6-3
PSU scores 80+ pts	1-1
Opponent scores fewer than 60 pts	7-1
Opponent scores 60-69 pts	4-1
Opponent scores 70-79 pts	2-2
Opponent scores 80+ pts	1-3
In overtime(s) In single overtime In double overtime	0-2 0-1 0-1
One PSU player scores 10+ Two PSU players score 10+ Three PSU players score 10+ Four PSU players score 10+ Five PSU players score 10+	1-1 3-3 6-1 4-1 0-1
Wears white Wears gray Wears blue Wears pink and black	7-2 3-0 2-5
In November In December In January In February	6-1

## **MEDIA** INFORMATION

PENN STATE IN THE B1G & NCAA (thru 1/28 games)

STAT	Total	B1G	NCAA (Top 100)
> W-L Percentage	66.7	5th	79th
> Scoring	70.0	9th	
Scoring Defense	66.5	13th	
Scoring Margin	+3.5	10th	
> Field Goal Percentage	43.9	8th	
Field Goal Pct. Defense	40.6	8th	94th
> 3-Pointers	138	9th	
3-Pointers Per Game	6.6	10th	
3-Point Percentage	32.9	10th	
3-Point Pct. Defense	32.6	8th	
> Free Throw Percentage	69.8	10th	
Free Throws (made)	310	5th	93rd
Free Throws (attempted)	444	5th	
> Total Rebounds	755	7th	73rd
Rebounds Per Game	35.9	6th	
Rebounding Margin	+1.3	9th	
> Blocks Per Game	3.8	8th	
> Assists Per Game	10.5	13th	
Assist/Turnover Ratio	0.83	12th	
> Turnovers Per Game	12.7	10th	
> Steals Per Game	6.4	4th	

					NCAA
PL	AYER	STAT	TOTAL	B1G	(Top 100)
>>	J. Dickerson	Blocks PG	1.33	10th	
		Total Blocks	28	9th	
>>	D.J. Newbill	Total Points	452	1st	4th
		Points PG	21.5	1st	4th
		Total FGs	155	1st	5th
		FG Pct	46.7	5th	
		FTs Made	111	3rd	16th
		FTs Atts	147	3rd	14th
		Total Steals	32	8th	
		Steals PG	1.52	9th	
		MinutesPG	37:20	1st	10th
>>	Brandon Taylor	DefRbsPG	4.8	7th	
		Total Rbs	128	6th	
>>	Geno Thorpe	FT Pct	87.0	3rd	36th
		FTs Made	67	10th	
>>	Ross Travis	Rbs PG	6.7	7th	
		OffRbsPG	2.1	9th	
		DefRbsPG	4.6	12th	
		Total Rbs	141	7th	

### **CHAMBERS INKS THREE FOR 2015**

"We are ecstatic about the direction of our program. The diversity of this class is something that really excites me. Our staff has worked so hard over the past three years, especially in the Philly and DC areas, to get our program to this level." - Patrick Chambers

Patrick Chambers and his staff inked the best recruiting class in the program's history with the signing of three elite high school players National Letters of Intent. The trio is rated as the No. 28 class in the nation by 247 Sports, marking the first Top 30 group to head to Penn State.

Josh Reaves (Fairfax, Va./Oak Hill Academy), Mike Watkins (Philadelphia, Pa./The Phelps School) and Deividas Zemgulas (Kaunas, Lithuania/ St. Mary Ryken (Md.)) will join the Nittany Lions for the 2015-16 season.

Reaves and Watkins are both ranked among the Top 100 players in the country by ESPN with Reaves holding the No. 81 spot and Watkins coming in at No. 89.

#### Josh REAVES | 6-4 | 185 | G | Fairfax, Va.

- · Ranked No. 71 in 2015 ESPN Top 100 recruits
- · ESPN four-star recruit
- · Earned First Team All-Met honors at Paul VI Catholic High
- Played three seasons at Paul VI, leading team to Washington Catholic Athletic Conference title as a junior
- · Transferred to Oak Hill Academy (Va.) for senior season
- · Played with AAU team "Team Takeover"

Chambers on Reaves: "Josh is a high-level player whose versatility on the floor makes him a guy who I expect to be a stat sheet stuffer for us. His athleticism and speed make him an excellent defender, which allows him to get out in transition and attack the rim — where he is at his best!"

#### Mike WATKINS | 6-8 | 225 | F | Philadelphia, Pa.

- · Ranked No. 89 in 2015 ESPN Top 100 recruits
- · ESPN four-star recruit
- Played three seasons Math, Civics & Science Charter, leading team to PIAA Class A championship game
- · Transferred to Phelps School for senior season
- · Played with AAU team "Team Philly"
- · Sixth player from the Philadelphia-area brought in by Patrick Chambers in the last 3.5 years

Chambers on Watkins: "Mike is an elite athlete who will provide us another rim protector. He excels at running the floor in transition and is a phenomenal finisher. It's great to have another Philly product in our program."

#### Deividas ZEMGULIS | 6-6 | 220 | F | Kaunas, Lithuania

- Goes by "Davis"
- Played with Lithuanian U16 team at the European Championships in August 2013 before coming to the U.S. as exchange student
- · ESPN three-star recruit
- Helped St. Mary Ryken (Leonardtown, Md.) to appearance in the Washington Catholic Athletic Conference quarterfinals in 2014
- Scored more than 13 points per game in 29 contests at St. Mary Ryken
- · Played with AAU club team "Threat 220"

Chambers on Zemgulis: "Davis brings us a bigger wing who is a premier three-point shooter with unlimited range. His competiveness and toughness are things our staff loves about him. His high basketball IQ will help us from day one."

#### **PENN STATE BASKETBALL SHOW**



The "Penn State Basketball Show," Coach Patrick Chambers' weekly call-in radio show, broadcasts live from Damon's Grill in State College beginning Thursday, Dec. 4.

Hosted by Steve Jones, the "Penn State Basketball Show" will air live from the clubhouse at Damon's (1031 E. College Ave.) Thursday nights from 6:05 to 7:00 p.m. Fans are encouraged to ask questions of the coach live and in-person or by calling 1-800-52LIONS (525-4667). Questions will also be taken via twitter at @PennStateMBB. The show can be heard on more than 40 radio stations on the Penn State Sports Network and online at GoPSUsports.com.

#### **MEDIA INFORMATION**

Penn State will hold in-person press conferences with head coach Patrick Chambers at 2:30 p.m. primarily on Mondays (with some exceptions) and teleconferences at 11 a.m. on most Fridays throughout the year.

Penn State players will be available immediately following most Monday press conferences for 15-20 minutes prior to practice and at selected times throughout the week.

Coach Chambers will also be available Monday mornings at 10:48 a.m. (ET) via the BIG TEN TELECONFERENCE, beginning Jan 5, 2015.

#### **AVAILABILITY SCHEDULE**

Press Conferences	Chambers Teleconference
2:30 p.m., BJC Green Room	11 a.m., # available upon request
Monday, Feb. 2	Friday, Jan. 30
Monday, Feb. 9	Friday, Feb. 6
Monday, Feb. 16	Friday, Feb. 13
Thursday, Feb. 26	Friday, Feb. 20
Monday, March 2	Friday, Feb. 27
Monday, March 9	Friday, March 6

#### **LOOKING AHEAD**

LUUKING AREAD			
31 - SATURDAY Nittany Lions at Illinois, 1 p.m. ET/Noon CT, State Farm Center, BTN	FEB 2 - MONDAY Chambers on B1G teleconfer- ence, 10:48 a.m. ET; Weekly availability, 2:30 p.m., BJC		
4 - WEDNESDAY Nittany Lions at Maryland, 8:30 p.m., Xfinity Center, BTN	<b>5 - THURSDAY</b> PSUMBB Radio Show @ Damon's, 6-7 p.m.		
<b>6 - FRIDAY</b> Patrick Chambers teleconference @ 11 a.m.	<b>7 - SATURDAY</b> Nittany Lions vs. Nebraska, 4 p.m., ESPNU THON Hoops Day		

## 2014-15 ROSTER / BREAKDOWN

**NUMERICAL** 

		•					
NO.	NAME	POS.	ELG.	HGT.	WGT.	HOMETOWN	HIGH SCHOOL / LAST SCHOOL
0	Payton Banks	F	RS FR	6-6	220	Orange, Calif.	Lutheran
1	John Johnson	G	SR	6-1	185	Philadelphia, Pa.	Life Center Academy (N.J.) (Pittsburgh)
2	D.J. Newbill	G	SR	6-4	210	Philadelphia, Pa.	Strawberry Mansion HS (So. Miss.)
3	Devin Foster	G	JR	6-2	205	Dayton, Ohio	Jefferson Township (Vincennes JC)
5	Donovon Jack	F	JR	6-9	210	Reading, Pa.	Berks Catholic
10	Brandon Taylor	F	JR	6-6	225	Tabernacle, N.J.	Trenton Catholic
13	Geno Thorpe	G	S0	6-3	180	Pittsburgh, Pa.	Shaler
14	Kevin Montminy	G	SR	6-3	185	Centre Hall, Pa.	Penns Valley Area
21	Isaiah Washington	G	FR	6-3	160	Williamsport, Pa.	Williamsport
32	Jordan Dickerson	C	JR	7-1	245	Brooklyn, N.Y.	IMG Academy/Abraham Lincoln (SMU)
33	Shep Garner	G	FR	6-1	185	Chester, Pa.	Roman Catholic
34	Alan Wisniewski	F	SR	6-10	235	Sterling Heights, Mich.	Bishop Foley Catholic
43	Ross Travis	F	SR	6-7	235	Chaska, Minn.	Chaska HS
44	Julian Moore	F	RS FR	6-10	235	Philadelphia, Pa.	Germantown Academy

#### **COACHING STAFF**

Head Coach: Patrick Chambers (4th at PSU, 6th overall, Philadelphia University '94) Associate Head Coaches: Keith Urgo (Fairfield, '02) & Brian Daly (Saint Joseph's '92)

Assistant Coaches: Dwayne Anderson (Villanova '07)

**Director of Basketball Operations:** Ross Condon (Villanova '07) **Director of Player Development:** Ryan Devlin (Pittsburgh '05)

Strength Coach: Brandon Spayd (Juniata College '10) Athletic Trainer: Jon Salazer (Penn State '93)

#### **PLAYERS BY MAJOR**

0	Payton BanksIntegrative Arts
32	Jordan DickersonCommunication Arts & Sciences
3	Devin Foster Health Policy & Administration
33	Shep GarnerCommunication Arts & Sciences
5	Donovon Jack Kinesiology - Fitness Studies
1	John JohnsonCommunication Arts & Sciences
14	Kevin MontminyFinance (undergraduate) & Accounting (graduate)
44	Julian MooreInformation Systems & Technology
2	D.J. NewbillCommunication Arts & Sciences
10	Brandon Taylor Broadcast Journalism
13	Geno ThorpeCommunication Arts & Sciences
43	Ross Travis Telecommunications
21	Isaiah Washington Health Policy & Administration
34	Alan WisniewskiIndustrial Engineering

#### **PLAYERS BY HEIGHT**

	TI EITO DI TIETUTI	
32	Jordan Dickerson	7-1
44	Julian Moore	6-10
34	Alan Wisniewski	6-10
5	Donovon Jack	6-9
43	Ross Travis	6-7
0	Payton Banks	6-6
10	Brandon Taylor	6-6
2	D.J. Newbill	6-4
14	Kevin Montminy	6-3
13	Geno Thorpe	6-3
21	Isaiah Washington	6-3
3	Devin Foster	6-2
33	Shep Garner	6-1
1	John Johnson	6-1

#### BY ELIGIBILITY

## SENIORS (5)

1	John JohnsonG
2	D.J. NewbillG
14	Kevin Montminy G
34	Alan Wisniewski F
43	Ross TravisF

#### JUNIORS (4)

3	Devin FosterG
5	Donovon Jack F
10	Brandon Taylor F
25	Jordan Dickerson C

#### SOPHOMORES (1)

13 Geno Thorpe ........G

#### FRESHMEN (4)

0	Payton Banks F
21	Isaiah Washington . G
33	Shep GarnerG
44	Julian Moore F

### **BY STATE**

### CALIFORNIA (1)

Payton Banks

PENNSYLVANIA (8)			
1	John Johnson		
2	D.J. Newbill		
5	Donovon Jack		
13	Geno Thorpe		
14	Kevin Montminy		
21	Isaiah Washington		
33	Shep Garner		
44	Julian Moore		

#### MICHIGAN (1)

Alan Wisniewski

#### MINNESOTA (1)

Ross Travis

#### **NEW JERSEY (1)**

**Brandon Taylor** 

#### **NEW YORK (1)**

Jordan Dickerson

#### OHIO (1)

**Devin Foster** 

#### **PRONUNCIATIONS**

#### **ALAN WISNIEWSKI**

WI7-new-SKI

#### **KEVIN MONTMINY**

MONT-minny

### **QUICK FACTS**

Patrick Chambers

#### The Pennsylvania State University Name Location University Park, Pa. 16802 Founded 1855 43,831 (38,205 undergrad) Enrollment Nickname Nittany Lions Blue & White Colors Big Ten Conference Conference Division NCAA Division I Bryce Jordan Center (15,261) Home Court (capacity): President Dr. Eric Barron

#### **BASKETBALL HISTORY**

Athletic Director

Ticket Office Phone

THE UNIVERSITY

First Year of Basketball:	1897	
No. of Seasons	119th	
All-Time Record	1,401 - 1,113	
Big Ten Record	117-267 (23rd season)	
Record In BJC	182-110(18th season)	
NCAA Tourney Years (Record)	9 (9-11); Last: 2011	
NIT Years (Record)	10 (22-9); Last: 2009 Champs	
CBI Years (Record)	1 (1-1)· Last· 2014	

#### **COACHING STAFF Head Coach**

Alma Mater	Philadelphia Univ. '94	
Overall Record (yrs)	94-94 (6th year)	
Record at Penn State	52-66 (4th year)	
Basketball Office	814-865-5494	
Contact	814-863-3163 (SID)	
Associate Head Coaches	Keith Urgo (Fairfield '02)	
	Brian Daly (Saint Joseph's '92)	
Assistant Coach	Dwayne Anderson (Villanova '09)	
Director of Basketball Ops	Ross Condon (Villanova '07)	

Director of Player Development	Ryan Devlin
Athletic Trainer	Jon Salazer
Strength & Conditioning Coach	Brandon Spayd

#### 2014-15 TEAM

Sandy Barbour

1-800-NITTANY

Letterwinners Returning/Lost	
Starters Returning/Lost	4/1
2013-14	16-18 (H: 10-8; A: 5-8; N: 1-2)
2014 Big Ten Finish	10th 6-12
2014 Big Ten Tournament	0-1, L, 63-56 vs (7) Minnesota

#### ATHLETIC COMMUNICATIONS

Assoc. Dir. Athletic Co	mm./MBB Contact:	Alissa Clendenen
E-Mail		akc16@psu.edu
Office Office		814-863-3163
Cell		814-777-5126
Twitter:	@PennStateMBB	& @GoPSUAlissaC
MBB Secondary Conta	ct	Arielle Sargent
E-Mail		ans26@psu.edu

Cell	814-321-8286
Athletic Media Relations Office	814-865-1757
Bryce Jordan Center Press Row	814-863-3294
Website	GoPSUsports.com
Address	101 D Bryce Jordan Center,
Un	iversity Park, PA 16802-7101

## TV / RADIO ROSTER



**Payton BANKS**R-Fr. | F | 6-6 | 220
Orange, Calif.



John JOHNSON Sr. | G | 6-1 | 185 Philadelphia, Pa.



**D.J. NEWBILL**Sr. | G | 6-4 | 210
Philadelphia, Pa.



**Devin FOSTER**Jr. | G | 6-2 | 205

Dayton, Ohio



**Donovon JACK**Jr. | F | 6-9 | 210
Reading, Pa.



**Brandon TAYLOR**Jr. | F | 6-6 | 225
Tabernacle, N.J.



**Geno THORPE**So. | G | 6-3 | 180
Pittsburgh, Pa.




Kevin MONTMINY
Sr. | G | 6-3 | 185
Centre Hall, Pa.



**Isaiah WASHINGTON**Fr. | G | 6-3 | 160
Williamsport, Pa.



Jordan DICKERSON Jr. | C | 7-1 | 245 Brooklyn, N.Y.



Shep GARNER
Fr. | G | 6-1 | 185
Chester, Pa.



Alan WISNIEWSKI Sr. | F | 6-10 | 235 Sterling Hgts., Mich.



**Ross TRAVIS**Sr. | F | 6-7 | 235
Chaska, Minn.



**Julian MOORE**R-Fr. | F | 6-10 | 235
Philadelphia, Pa.



Patrick CHAMBERS Head Coach Fourth Season



**Keith URGO**Associate Head Coach
Fourth Season



**Brian DALY** Associate Head Coach Fourth Season



**Dwayne ANDERSON** Assistant Coach Second Season



**Ross CONDON**Director of Operations
Fourth Season



**Ryan DEVLIN**Dir. of Player Development
Second Season



Jon SALAZER Athletic Trainer 18th Season



Brandon SPAYD Strength Coach Second Season



**Dr. Greg BILLY**Team Physician
Fourth Season



Dave CAPORALETTI
On-Campus Recruiting Coord.
Fourth Season



## PAYTON BANKS

Forward | 6-6/220 | R - Freshman | Orange, Calif. | Lutheran HS | Major: Integrative Arts

#### AS A REDSHIRT FRESHMAN (2014-15)

- Has seen action in 18 games this season, including each of the last 14
- Has tallied points in nine of the last 13 games
- All but three fields goals are from behind arc
- Hit a trio of treys vs. Minnesota (1/28/15), ending with a career-high nine points and three rebounds
- Drained a pair of 3-pointers on only two shots of the day vs. Purdue (1/17/15)
- Scored career-high 7 points in 15 minutes vs. Drexel (12/20) ... Was 2-2 from floor with one trey
- Played three minutes vs. George Washington (12/14), tallying a 3-pointer on only shot attempt on the day
- Produced first career block, two steals and a 2-2 showing from FT line in 6 minutes vs. Duquesne (12/10)
- Hit first career FG at Marshall (12/6), draining a 3-pointer at the 6:37 mark of the first half to give the Lions a 19-17 lead ... The team would not trail again
- Saw first career action in first half vs. Fordham (11/16) and has taken the court in seven games this season
- Scored first career point on a free throw vs. the Rams (11/16)

#### **AS A FRESHMAN (2013-14)**

- Redshirted the 2013-14 season to gain experience and has four seasons of eligibility remaining
- Did not see any game action

#### **PRIOR TO PENN STATE**

- Rated three-star recruit by Scout.com and 247Sports
- Was a two-time First Team All-CIF Southern Section Division 1AA and Second Team All-Orange County selection
- Averaged 17.9 points, 7.4 rebounds, 1.7 steals and 1.5 assists per game as a senior
- Recorded 466 points and made 33 3-pointers during his senior season
- Scored 20 or more points in 10 games

Full bio page 7 of media guide

2014-15

#### **CAREER HIGHS**

9, vs. Minnesota (1/28/15) 9, vs. Minnesota (1/28/15)
5, vs. Virginia Tech (12/3/14) 3 (2x), last vs. Minnesota (1/28/15)
1, vs. Duquesne (12/10/14)

Steals	
Career	2, vs. Duquesne (12/10/14)

Minutes	
Career	15 (2x), last vs. Minnesota (1/28/15)
R1G	15 vs Minnesota (1/28/15)

Field Goals - Made	
Career	3, vs. Minnesota (1/28/15)
B1G	3, vs. Minnesota (1/28/15)

Field Goals - Attempted	
Career	7, vs. Rutgers (1/24/15)
D1C	7 vs Dutmore (1/24/15)

3-Point Field Goals - M	ade
Career	3, vs. Minnesota (1/28/15)
R1G	3 vs Minnesota (1/28/15)

	,	
3-Point Field Goals - Atte	mpted	
Caraar	6 vs Minneseta (1/20/15)	

	6, vs. Minnesota (1/28/15)
B1G	6, vs. Minnesota (1/28/15)

Career	. 2 (2x), last vs. Drexel (12/20/14)
B1G	

Free Throws - Attem	pted
Career	3, vs. Drexel (12/20/14
D4.6	

Орро	nent	Min	FG	3FG	FT	0-D-R	PF	A	T0	В	S	Pts
11/14 Morgan St. Did Not Play												
11/16	Fordham	6	0-1	0-0	1-2	0-0-0	0	0	0	0	0	1
11/20	Charlotte	3	0-1	0-1	0-0	0-1-1	-	-	-	-	1	0
11/21	vs. Cornell	4	0-1	0-1	0-0	0-0-0	0	0	0	0	0	0
11/23	vs. USC	3	0-2	0-2	0-0	0-0-0	1	0	0	0	0	0
11/25	Akron		Di	d Not P	lay							
11/28	@Bucknell		Di	d Not P	lay							
12/3	Va. Tech	12	0-2	0-2	0-1	1-4-5	1	0	0	0	0	0
12/6	@Marshall	4	1-1	1-1	0-0	0-0-0	1	0	1	0	0	3
12/10	Duquesne	6	0-2	0-1	2-2	1-2-3	0	0	1	1	2	2
12/14	Geo. Wash.	2	1-1	1-1	0-0	0-2-2	2	0	0	0	0	3
12/20	Drexel	15	2-2	1-1	2-3	0-0-0	1	0	0	0	0	7
12/22	Dartmouth	9	0-1	0-1	1-2	0-0-0	1	1	0	0	0	1
12/31	@Wisconsir	ո 4	0-0	0-0	0-0	0-0-0	0	0	0	0	0	0
1/3	@Rutgers	9	1-1	0-0	0-0	0-1-1	0	0	1	0	0	2
1/6	Michigan	2	0-0	0-0	0-0	0-0-0	0	0	0	0	0	0
1/13	@Indiana	13	0-2	0-2	0-0	0-2-2	3	0	0	0	0	0
1/17	Purdue	14	2-2	2-2	0-0	1-0-1	1	1	2	0	0	6
1/21	at Mich. St.	10	0-1	0-1	0-0	0-0-0	2	0	0	0	0	0
1/24	Rutgers	12	2-7	1-3	0-0	1-2-3	0	0	1	0	0	5
1/28	Minnesota	15	3-6	3-6	0-0	0-3-3	1	0	1	0	0	9
1/31	at Illinois											
2/4	@Maryland	l										
2/7	Nebraska											
2/11	at Ohio St.											
2/14	Maryland											
2/18	Wisconsin											
2/21	@N'western	l										
2/28	lowa											
3/4	Ohio St.											
3/8	@Minnesot	a										

BANKS' CAREER STATISTICS																									
					T01	ΓAL			3-P0I	NT				REB	OUND	S									
YEAR	GP	GS	MIN	AVG	FG	FGA	PCT	FG	FGA	PCT	FT	FTA	PCT	0FF	DEF	TOTAL	AVG	PF	F0	Α	TO	BLK	STL	POINTS	AVG
2014-15	18	0	143	7.9	12	33	.364	9	25	.360	6	10	.600	4	17	21	1.2	14	0	2	7	1	3	39	2.2
BIG TEN STATISTI		GS	MIN	AVG	FG	TOTA	L N PCT	FG	3-POI FGA		FT	FTA	PCT		OUND DFF	S Total	AVG	PF	FO	Δ	TO	BLK	STI	POINTS	ΔVG



# JORDAN DICKERSON

Center | 7-1/250 | Junior | Brooklyn, N.Y. | IMG Academy (SMU) | Major: Communications

#### **AS A JUNIOR (2014-15)**

- Has seen action in all 21 games, starting nine ... 16 total starts at Penn State
- Has had multiple blocks in seven of the last 12 games and leads the team with 28 ... 1.3 blocks per game is 11th in B1G
- Tied career high in scoring with six points vs. Minnesota (1/28/15), while adding three blocks
- Came up with career-high six blocks vs. George Washington, adding to six boards and two dunks
- Pulled down career-high eight boards vs. the Hokies (12/3) ... Had a second-half dunk for lone two points
- Posted four blocks in win vs. Akron (11/25/14), one off career high, and gradded a season-high six rebounds
- Tallied two blocks in the season opener vs. Morgan State (11/14), 10th multi-block game of career

#### **AS A SOPHOMORE (2013-14)**

- Saw action in each of the last 22 games of the season, tallying a total of 33 points and 29 blocks
- Started each of the final seven games of the season ...
   Made first career start vs. Ohio State (2/27/14), ending
   night with one thunderous dunk and career-high tying
   four rebounds in 21 minutes of action
- As a starter in seven games, produced 3.1 ppg and 2.9 rpg, compared to 1.5 ppg and 2.0 rpg on the season
- Saw first PSU action against Mount St. Mary's (12/22/13), tallying two blocks in eight minutes of action
- Transferred to Penn State in June of 2013 and was cleared Dec. 20, 2013 by the NCAA to begin play immediately for the Nittany Lions
- Penn State submitted a Legislative Relief Waiver to the NCAA requesting it waive the year in residence requirement that generally applies to transfers in basketball

16

#### **CAREER HIGHS**

Points
Career
B1G 6 (2x), last vs. MInnesota (1/28/15)
Dahaunda
<b>Rebounds</b> Career
B1G
DTG4 (2X), last vs. Offic State (2/2//14)
Assists
Career
B1G2, at Wisconsin (12/31/14)
Blocks
Career6, vs. George Washington (12/14/14)
B1G 5, at Ohio State (1/29/14)
Charle
Steals Career
B1G
1 (4x), last vs. Willinesota (1/20/15)
Minutes
Career
B1G
Field Goals - Made
Career3, at Northwestern (3/6/14)
B1G3, at Northwestern (3/6/14)
Field Goals - Attempted
Career
B1G
5 To
3-Point Field Goals - Made
Career
B1G
2011511611
3-Point Field Goals - Attempted
Career
B1G
Free Throws - Made
Career
B1G
, , ,
Free Throws - Attempted
Career

#### **2014-15 GAME-BY-GAME**

Opponent	Min	FG	3FG	FT	O-D-R	PF	Α	TO	В	S	Pts
11/14 Morgan St.	15	2-3	0-0	0-1	0-2-2	3	1	2	2	0	4
11/16 Fordham	13	0-2	0-0	3-4	1-2-3	4	0	0	0	0	3
11/20 Charlotte	9	1-2	0-0	0-0	1-2-3	4	0	0	0	0	2
11/21 vs. Cornell	10	0-3	0-0	1-2	1-1-2	1	0	1	0	0	1
11/23 vs. USC	10	1-1	0-0	1-2	0-1-1	3	0	1	0	0	3
11/25 Akron	16	1-4	0-0	0-0	2-4-6	3	0	0	4	0	2
11/28 @Bucknell	7	0-0	0-0	0-0	0-2-2	3	0	2	1	0	0
12/3 Va. Tech	16*	1-1	0-0	0-2	2-6-8	2	0	2	1	0	2
12/6 @Marshall	17*	0-1	0-1	1-2	1-1-2	4	0	0	0	0	1
12/10 Duquesne	19*	2-3	0-0	1-2	0-3-3	3	0	1	2	0	5
12/14 Geo. Wash.	24*	2-2	0-0	0-0	2-4-6	2	0	0	6	0	4
12/20 Drexel	18*	2-3	0-0	0-0	3-3-6	3	0	0	2	0	4
12/22 Dartmouth	13*	1-1	0-0	0-0	0-4-4	4	0	0	0	1	2
12/31 @Wisconsi	n 16*	1-2	0-0	0-0	1-2-3	4	2	0	0	0	2
1/3 @Rutgers	20*	0-1	0-0	0-0	2-1-3	3	0	1	1	0	0
1/6 Michigan	19*	1-4	0-0	0-0	0-0-0	1	0	0	2	0	2
1/13 @Indiana	16	1-1	0-0	0-0	2-1-3	4	0	0	2	0	2
1/17 Purdue	24	0-0	0-0	0-0	0-1-1	5	0	3	2	1	0
1/21 @Mich. St.	9	0-0	0-0	2-2	0-0-0	4	0	1	0	0	2
1/24 Rutgers	2	0-1	0-0	0-0	0-0-0	1	0	0	0	0	0
1/28 Minnesota	16	2-2	0-0	2-4	1-2-3	0	0	0	3	1	6
1/31 @Illinois											
2/4 @Maryland	1										
2/7 Nebraska											
2/11 @Ohio St.											
2/14 Maryland											
2/18 Wisconsin											
2/21 @N'westerr	1										
2/28 lowa											
3/4 Ohio St.											
3/8 @Minneso	ta										

Full bio page 8-9 of media guide

TOTAL\*

DICKERSONS' CAREER STATISTICS																									
						TOTAL			3-POIN	T			R	<b>EBOUN</b>	DS										
YEAR	GP	GS	MIN	AVG	FG	FGA	PCT	FG	FGA	PCT	FT	FTA	PCT	OFF.	DEF	TOT	AVG	PF	F0	Α	TO	BLK	STL	PTS	AV
2012-13*	26	0	92	3.5	4	11	.364	0	0	.000	5	7	.714	7	16	23	0.9	13	0	3	5	9	0	13	0.5
2013-14	22	7	285	13.0	13	26	.500	0	1	.000	7	11	.636	18	25	43	2.0	51	1	0	14	29	3	33	1.5
2014-15	21	9	309	14.7	18	37	.486	0	1	.000	11	21	.524	19	42	61	2.9	61	1	1	14	28	3	47	2.2
PSU	43	16	594	13.8	31	63	.492	0	2	.000	18	32	.563	37	67	104	2.4	112	2	1	28	57	6	80	1.9

\* at SMU

4 (2x), last vs. Minnesota (1/28/15)

at SMU																									
BIG TEN S	TATIST	ICS				TOTAL	:	3-POIN	T			R	EBOUNI	DS											
YEAR	GP	GS	MIN	AVG	FG	FGA	PCT	FG	FGA	PCT	FT	FTA	PCT	OFF	DEF	<b>TOTAL</b>	AVG	PF	F0	Α	TO	BLK	STL	<b>POINTS</b>	AVG
2013-14	18	4	227	12.6	11	20	.550	0	0	.000	3	6	.500	15	18	33	1.8	45	1	0	12	23	2	25	1.4
2014-15	8	3	122	15.3	5	11	.455	0	0	.000	4	6	.667	6	7	13	1.6	22	1	0	5	10	2	14	1.8

12

.583

25

.000



# DEVIN FOSTER

Guard | 6-2/205 | Junior | Dayton, Ohio | Jefferson Twp. (Vincennes JC) Major: Health Policy & Administration

**CAREER NOTE:** Transferred to Penn State in Summer 2014 after a two-year junior college career at Vincennes University (Ind.)

#### AS A JUNIOR (2015-15)

- Has seen action in seven games this season, including each of last four
- Averaging 3.3 ppg, 1.7 rpg on the season
- Last 4 games: 5.3 ppg, 2.3 rpg, 8-9 FGs, 5-5 FTs
- Scored 8 points vs. Minnesota (1/28/15), going 3-3 from field and 2-2 from free throw line
- Had a career game at Michigan State (1/21/15), posting personal bests in nine categories, including 6 points, 5 rebounds and 2 assists ... Rebounds and assists were tied for the team lead.
- Was No. 3 on Sportscenter top plays for layup at Michigan State, while falling to the floor
- Scored first PSU career field goal vs. Purdue (1/17/15) and converted on the and-1 for three points ... Also tallied first steal
- Played nine minutes vs. Dartmouth (12/22/14), tallying first career points on a pair of FTs while also grabbing 3 rebounds
- Saw first PSU career action vs. Fordham (11/16/14)

#### AT VINCENNES (2013-14, 2012-13)

- Earned Second Team JUCO All-America honors
- Led the Trail Blazers to a 34-3 record and a third-place finish in the 2014 NJCAA Division I Tournament
- Tallied 12.2 points and 4.8 assists per game with an assist-to-turnover ratio of 3.1
- Shot 39 percent from behind the arc, ending the season with 59 3-pointers and an average of 1.6 per contest
- Helped Trailblazers to a 33-4 record and an appearance in the semifinals of the 2013 NJCAA Division I Tournament

Full bio page 10 of media quide

#### **CAREER HIGHS**

Points	
Career	
D1011111111111111	
Rebounds	
	5, at Michigan State (1/21/15)
<i>D</i> 10	
Assists	
D10	
Blocks	
D10	
Steals	
	I (2x), last at Michigan State (1/21/15)
	I (2x), last at Michigan State (1/21/15)
D10	(2x), last at Michigan State (1/21/15)
Minutes	
	22, at Michigan State (1/21/15)
D14	
Field Goals - Mad	Δ
νι <b>σ</b>	
Field Goals - Atte	mnted
D10	
3-Point Field Goa	ls - Made

#### Career.....

3-Point Field Goals - Attempted
B1G

#### Career.....

Free Throws - Ma	ıde	
		lact at Michigan State (1/21/15)

#### 

Fron Throws - Atte

Career	2 (2x), last at Michigan State (1/21/15)
B1G	

Opponent	Min	FG	3FG	FT	O-D-R	PF	Α	TO	В	S	Pts
11/14 Morgan St	•	Di	d Not P	lay							
11/16 Fordham	3	0-0	0-0	0-0	0-0-0	0	0	0	0	0	0
11/20 Charlotte		Di	d Not P	lay							
11/21 vs. Cornell		Di	d Not P	lay							
11/23 vs. USC		Di	d Not P	lay							
11/25 Akron		Di	d Not P	lay							
11/28 @Bucknell		Di	d Not P	lay							
12/3 Va. Tech		Di	d Not P	lay							
12/6 @Marshal		Di	d Not P	lay							
12/10 Duquesne		Di	d Not P	lay							
12/14 Geo. Wash	•	Di	d Not P	lay							
12/20 Drexel		Di	d Not P	lay							
12/22 Dartmout	n 9	0-0	0-0	2-2	0-3-3	0	0	2	0	0	2
12/31 @Wiscons	in 1	0-0	0-0	0-0	0-0-0	0	0	0	0	0	0
1/3 @Rutgers		Di	d Not P	lay							
1/6 Michigan		Di	d Not P	lay							
1/13 @Indiana		Di	d Not P	lay							·····
1/17 Purdue	4	1-1	0-0	1-1	0-0-0	0	0	0	0	1	3
1/21 @ Mich. St	. 22	2-2	0-0	2-2	3-2-5	0	2	0	0	1	6
1/24 Rutgers	15	2-3	0-1	0-0	1-1-2	2	1	1	0	0	4
1/28 Minnesota	23	3-3	0-0	2-2	1-1-2	1	1	2	0	0	8
1/31 @ Illinois											·····
2/4 @Marylan	d										·····
2/7 Nebraska											·····
2/11 @Ohio St.											·····
2/14 Maryland											·····
2/18 Wisconsin											·····
2/21 @N'wester	n										·····
2/28 lowa											·····
3/4 Ohio St.											
3/8 @Minneso	ta										

<b>FOSTER</b>	FOSTERS' CAREER STATISTICS																								
						TOTAL			3-POIN	Γ				RI	BOUN	DS									
YEAR	GP	GS	MIN	AVG	FG	FGA	PCT	FG	FGA	PCT	FT	FTA	PCT	0FF	DEF	TOT	AVG	PF	F0	Α	TO	BLK	STL	PTS	AVG
2014-15	7	0	77	11.0	8	9	.889	0	1	.000	7	7	1.000	5	7	12	1.7	3	0	4	5	0	2	23	3.3
BIG TEN S	ТАТІСТ	ıcs				TOTAL		3-POIN	г			D	EBOUND	nc											
YEAR	GP	GS	MIN	AVG	FG	FGA	PCT	FG	FGA	PCT	FT	FTA	PCT	OFF	DEF	TOTAL	AVG	PF	FO	Α	TO	BLK	STL	POINTS	AVG
2014-15	5	0	65	13.0	8	9	.889	0	1	.000	5	5	1.000	5	4	9	1.8	3	0	4	3	0	2	21	4.2



# SHEP GARNER

Guard | 6-1/185 | Freshman | Chester, Pa. | Roman Catholic | Major: Communications

#### **AS A FRESHMAN (2014-15)**

- Has started all 21 games, averaging 9.3 ppg, 2.6 rpg, 2.4 apg
- Shooting 74 percent (23-31) from the FT line
- Has at least one 3-pointer in all but two games this season and multiple treys in 11 games
- In Big Ten games, scoring 9.8 ppg in four road contests, compared to 6.8 ppg in the four home games
- Shot 75 percent from 3-range vs. Rutgers (1/24/15), hitting three to finish with 13 points and career-high tying 4 assists
- Tied career high and shared the team lead with 14 points at Indiana (1/13/15)
- Ended first career Big Ten game at Wisconsin (12/31/14) with 11 points
- Produced career-high four assists in back-to-back games, vs. Duquesne (12/10) and Marshall (12/6)
- Returned to double figures vs. Virginia Tech (12/3), going 4-4 from the FT line and hitting at least four FGs for the fifth time this season
- Limited to 5 points vs. Akron (11/25/14), but posted early career highs in rebounds (3), assists (3), steals (2)
- Hit four-consecutive 3-point field goals in the first half vs. USC (11/23), ending night with 13 points
- Had 10 points and two steals vs. Cornell (11/21/), none more important than the theft on the inbounds pass to set up Newbill's game-winning layup at the buzzer
- Hit all 7 FT attempts in 20T loss to Charlotte (11/20)
- Scored 14 points in the season opener vs. Morgan State (11/14), shooting 67 percent
- Became the first freshman to start in the season opener since Trey Lewis in 2011

#### PRIOR TO PENN STATE

- Was a three-time All-Catholic, all-state selection at Roman Catholic in Philadelphia
- Averaged just under 16 points per outing over his career, topping 1,000 points
- Led the Cahillites to the District 12-AAAA title and the state playoffs, finishing with a 19-7 record
- Advanced to the semifinals of the Peach Jam with Nike EYBL Finals, tallying 8.7 points, 5.5 assists and four rebounds per game

TOTAL

Full bio page 11 of media guide

#### **CAREER HIGHS**

Points	
Career	. 14 (3x), last at Indiana (1/13/15)
B1G	14, at Indiana (1/13/15)

#### Rebounds

Career	6, at Marshall (12/6/14)
DIG	

#### Assists

#### Blocks

Career...... 1 (2x), last vs. George Washington (12/14/14) B1G .....

#### Steals Career...

#### Minutes

Career	39, vs. Charlotte (11/20/14)
B1G	35, vs. Purdue (1/17/15)

#### Field Goals - Made

Career	6 (2x), last at Indiana (1/13/15)
B1G	6, at Indiana (1/13/15)

#### Field Goals - Attempted

Career	16, at Indiana (1/13/15)
B1G	16, at Indiana (1/13/15)

#### 3-Point Field Goals - Made

Career	4 (2x), last vs. USC (11/23/14)
B1G	

#### 3-Point Field Goals - Attempted

Career	10, at Indiana (1/13/15)
B1G	10, at Indiana (1/13/15)

#### Free Throws - Made

2-DUINIT

Career	7, vs. Charlotte (11/20/14)
B1G	

#### Free Throws - Attempted

Career	7, vs. Charlotte (11/20/14)
B1G	

#### **2014-15 GAME-BY-GAME**

11/14   Morgan St.   29*   6-9   2-5   0-0   0-2-2   1   2   3   0   1   14   11/16   Fordham   23*   4-8   4-8   0-0   0-1-1   2   2   2   2   0   0   12   11/20   Charlotte   39*   3-11   1-6   7-7   0-3-3   4   2   1   0   1   14   11/21   vs. Cornell   19*   4-7   2-3   0-0   0-0-0   0   0   2   0   2   10   11/23   vs. USC   32*   4-7   4-6   1-2   0-1-1   1   2   1   0   0   13   11/25   Akron   23*   2-11   1-4   0-0   2-1-3   1   3   3   0   2   5   5   11/28   @Bucknell   22*   3-4   2-3   0-0   0-1-1   2   2   1   0   0   8   12/3   Va. Tech   25*   4-10   1-6   4-4   1-1-2   1   2   3   0   1   13   12/10   Duquesne   37*   5-10   3-8   0-0   0-4-4   0   4   0   1   0   0   3   12/10   Duquesne   37*   5-10   3-8   0-0   0-4-4   0   4   0   1   0   13   12/22   Dartmouth   17*   1-3   1-3   0-0   1-2-3   2   2   1   0   0   3   12/31   @Wisconsin   26*   5-8   1-2   0-0   0-0-0   5   2   1   0   0   0   3   12/31   @Wisconsin   22*   2-3   3-0   0-2-2   4   3   1   0   2   6   6   Michigan   22*   2-3   2-3   0-0   0-2-2   4   3   1   0   2   6   6   11/3   @Indiana   30*   6-16   2-10   0-0   1-3-4   1   2   2   0   0   5   5   1/21   @Mich. St.   29*   3-7   2-5   1-4   1-3-4   4   2   1   0   2   9   1/24   Rutgers   28*   5-8   3-4   0-0   0-0-0   1   4   1   0   2   3   1/31   @Illinois   2/4   @Maryland   2/11   @Misconsin   2/21   @Misconsin   2/21   @Misconsin   2/21   @Misconsin   2/21   @Misconsin   2/21   @Misconsin   2/22   2/23   0-0   0-0-0   1   4   1   0   2   3   3   3   0   2   3   3/4   Ohio St.   3/8   @Minnesota	Opponent	Min	FG	3FG	FT	O-D-R	PF	Α	T0	В	S	Pts
11/20 Charlotte	11/14 Morgan St.	29*	6-9	2-5	0-0	0-2-2	1	2	3	0	1	14
11/21 vs. Cornell   19* 4-7   2-3   0-0   0-0-0   0   0   2   0   2   10	11/16 Fordham	23*	4-8	4-8	0-0	0-1-1	2	2	2	0	0	12
11/23 vs. USC   32* 4-7   4-6   1-2   0-1-1   1   2   1   0   0   13     11/25 Akron   23* 2-11   1-4   0-0   2-1-3   1   3   3   0   2   5     11/28 @Bucknell   22* 3-4   2-3   0-0   0-1-1   2   2   1   0   0   0   8     12/3	11/20 Charlotte	39*	3-11	1-6	7-7	0-3-3	4	2	1	0	1	14
11/25 Akron   23* 2-11   1-4   0-0   2-1-3   1   3   3   0   2   5	11/21 vs. Cornell	19*	4-7	2-3	0-0	0-0-0	0	0	2	0	2	10
11/28 @Bucknell   22* 3-4   2-3   0-0   0-1-1   2   2   1   0   0   8     12/3   Va.Tech   25* 4-10   1-6   4-4   1-1-2   1   2   3   0   1   13     12/6   @Marshall   26* 0-2   0-2   3-4   1-5-6   2   4   1   0   0   3     12/10   Duquesne   37* 5-10   3-8   0-0   0-4-4   0   4   0   1   0   13     12/14   Geo. Wash   25* 4-11   2-7   0-0   0-3-3   0   2   2   1   1   10     12/20   Drexel   28* 2-5   1-2   3-4   0-4-4   2   3   1   0   1   8     12/22   Dartmouth   17* 1-3   1-3   0-0   1-2-3   2   2   1   0   0   3     12/31   @Wisconsin   26* 5-8   1-2   0-0   0-0-0   5   2   1   0   0   11     1/3   @Rutgers   29* 3-10   1-7   1-2   1-4-5   2   1   2   0   0   5     1/6   Michigan   22* 2-3   2-3   0-0   0-2-2   4   3   1   0   2   6     1/13   @Indiana   30* 6-16   2-10   0-0   1-3-4   1   2   2   0   0   5     1/21   @Mich. St.   29* 3-7   2-5   1-4   1-3-4   4   2   1   0   2   9     1/24   Rutgers   28* 5-8   3-4   0-0   0-0-0   1   4   1   0   2   3     1/31   @Illinois   2/4   @Maryland   2/7   Nebraska   2/11   @Ohio St.   2/14   Maryland   2/18   Wisconsin   2/21   @N'western   2/28   lowa   3/4   Ohio St.	11/23 vs. USC	32*	4-7	4-6	1-2	0-1-1	1	2	1	0	0	13
12/3	11/25 Akron	23*	2-11	1-4	0-0	2-1-3	1	3	3	0	2	5
12/6	11/28 @Bucknell	22*	3-4	2-3	0-0	0-1-1	2	2	1	0	0	8
12/10   Duquesne   37*   5-10   3-8   0-0   0-4-4   0   4   0   1   0   13     12/14   Geo. Wash.   25*   4-11   2-7   0-0   0-3-3   0   2   2   2   1   1   10     12/20   Drexel   28*   2-5   1-2   3-4   0-4-4   2   3   1   0   1   8     12/22   Dartmouth   17*   1-3   1-3   0-0   1-2-3   2   2   1   0   0   3     12/31   @Wisconsin   26*   5-8   1-2   0-0   0-0-0   5   2   1   0   0   0   11     1/3   @Rutgers   29*   3-10   1-7   1-2   1-4-5   2   1   2   0   0   0   5     1/6   Michigan   22*   2-3   2-3   0-0   0-2-2   4   3   1   0   2   6     1/13   @Indiana   30*   6-16   2-10   0-0   1-3-4   1   2   2   0   0   1   14     1/17   Purdue   35*   1-9   1-6   2-2   2-2-4   2   4   2   0   0   5     1/21   @ Mich. St.   29*   3-7   2-5   1-4   1-3-4   4   2   1   0   2   9     1/24   Rutgers   28*   5-8   3-4   0-0   0-0-0   1   4   1   0   2   13     1/31   @ Illinois   2/4   @ Maryland   2/7   Nebraska   2/11   @ Ohio St.   2/14   Maryland   2/18   Wisconsin   2/21   @ N'western   2/28   lowa   3/4   Ohio St.   3-4   0-0   0-0   0   0   0   0   0   0   0	12/3 Va. Tech	25*	4-10	1-6	4-4	1-1-2	1	2	3	0	1	13
12/14   Geo. Wash.   25*   4-11   2-7   0-0   0-3-3   0   2   2   1   1   10     12/20   Drexel   28*   2-5   1-2   3-4   0-4-4   2   3   1   0   1   8     12/22   Dartmouth   17*   1-3   1-3   0-0   1-2-3   2   2   1   0   0   3     12/31   @Wisconsin   26*   5-8   1-2   0-0   0-0-0   5   2   1   0   0   0   11     1/3   @Rutgers   29*   3-10   1-7   1-2   1-4-5   2   1   2   0   0   0   5     1/6   Michigan   22*   2-3   2-3   0-0   0-2-2   4   3   1   0   2   6     1/13   @Indiana   30*   6-16   2-10   0-0   1-3-4   1   2   2   0   0   1   14     1/17   Purdue   35*   1-9   1-6   2-2   2-2-4   2   4   2   0   0   5     1/21   @Mich. St.   29*   3-7   2-5   1-4   1-3-4   4   2   1   0   2   9     1/24   Rutgers   28*   5-8   3-4   0-0   0-0-0   1   4   1   0   2   13     1/31   @Illinois   2/4   @Maryland   2/18   Wisconsin   2/21   @N'western   2/21   @N'western   2/21   @N'western   2/28   lowa   3/4   Ohio St.	12/6 @Marshall	26*	0-2	0-2	3-4	1-5-6	2	4	1	0	0	3
12/20   Drexel   28*   2-5   1-2   3-4   0-4-4   2   3   1   0   1   8     12/22   Dartmouth   17*   1-3   1-3   0-0   1-2-3   2   2   1   0   0   3     12/31   @Wisconsin   26*   5-8   1-2   0-0   0-0-0   5   2   1   0   0   0   11     1/3   @Rutgers   29*   3-10   1-7   1-2   1-4-5   2   1   2   0   0   5     1/6   Michigan   22*   2-3   2-3   0-0   0-2-2   4   3   1   0   2   6     1/13   @Indiana   30*   6-16   2-10   0-0   1-3-4   1   2   2   0   0   1   14     1/17   Purdue   35*   1-9   1-6   2-2   2-2-4   2   4   2   0   0   5     1/21   @Mich. St.   29*   3-7   2-5   1-4   1-3-4   4   2   1   0   2   9     1/24   Rutgers   28*   5-8   3-4   0-0   0-0-0   1   4   1   0   2   13     1/28   Minnesota   30*   1-4   0-2   1-2   1-1-2   2   3   3   0   2   3     1/31   @Illinois   2/4   @Maryland   2/1   @Ohio St.   2/2   3   3   0   2   3     2/11   @Ohio St.   2/21   @N'western   2/21   @N'western   2/21   @N'western   2/28   lowa   3/4   Ohio St.   3-4   0-6   0	12/10 Duquesne	37*	5-10	3-8	0-0	0-4-4	0	4	0	1	0	13
12/22 Dartmouth       17*       1-3       1-3       0-0       1-2-3       2       2       1       0       0       3         12/31 @Wisconsin       26*       5-8       1-2       0-0       0-0-0       5       2       1       0       0       11         1/3       @Rutgers       29*       3-10       1-7       1-2       1-4-5       2       1       2       0       0       5         1/6       Michigan       22*       2-3       2-3       0-0       0-2-2       4       3       1       0       2       6         1/13       @Indiana       30*       6-16       2-10       0-0       1-3-4       1       2       2       0       1       14         1/17       Purdue       35*       1-9       1-6       2-2       2-2-4       2       4       2       0       0       5         1/21       @Mich.St.       29*       3-7       2-5       1-4       1-3-4       4       2       1       0       2       9         1/24       Rutgers       28*       5-8       3-4       0-0       0-0-0       1       4       1       0	12/14 Geo. Wash.	25*	4-11	2-7	0-0	0-3-3	0	2	2	1	1	10
12/31 @Wisconsin 26* 5-8 1-2 0-0 0-0-0 5 2 1 0 0 0 11  1/3 @Rutgers 29* 3-10 1-7 1-2 1-4-5 2 1 2 0 0 5  1/6 Michigan 22* 2-3 2-3 0-0 0-2-2 4 3 1 0 0 2 6  1/13 @Indiana 30* 6-16 2-10 0-0 1-3-4 1 2 2 0 0 1 14  1/17 Purdue 35* 1-9 1-6 2-2 2-2-4 2 4 2 0 0 5  1/21 @Mich. St. 29* 3-7 2-5 1-4 1-3-4 4 2 1 0 2 9  1/24 Rutgers 28* 5-8 3-4 0-0 0-0-0 1 4 1 0 0 2 9  1/28 Minnesota 30* 1-4 0-2 1-2 1-1-2 2 3 3 0 0 2 3  1/31 @Illinois  2/4 @Maryland  2/7 Nebraska  2/11 @Ohio St.  2/18 Wisconsin  2/28 lowa  3/4 Ohio St.	12/20 Drexel	28*	2-5	1-2	3-4	0-4-4	2	3	1	0	1	8
1/3	12/22 Dartmouth	17*	1-3	1-3	0-0	1-2-3	2	2	1	0	0	3
1/6     Michigan     22*     2-3     2-3     0-0     0-2-2     4     3     1     0     2     6       1/13     @Indiana     30*     6-16     2-10     0-0     1-3-4     1     2     2     0     1     14       1/17     Purdue     35*     1-9     1-6     2-2     2-2-4     2     4     2     0     0     5       1/21     @ Mich. St.     29*     3-7     2-5     1-4     1-3-4     4     2     1     0     2     9       1/24     Rutgers     28*     5-8     3-4     0-0     0-0-0     1     4     1     0     2     13       1/28     Minnesota     30*     1-4     0-2     1-2     1-1-2     2     3     3     0     2     3       1/31     @Illinois       2/4     @Maryland       2/1     @Ohio St.       2/14     Maryland       2/21     @N'western       2/28     lowa       3/4     Ohio St.	12/31 @Wisconsir	1 26*	5-8	1-2	0-0	0-0-0	5	2	1	0	0	11
1/13	1/3 @Rutgers	29*	3-10	1-7	1-2	1-4-5	2	1	2	0	0	5
1/17   Purdue   35*   1-9   1-6   2-2   2-2-4   2   4   2   0   0   5     1/21   @ Mich. St.   29*   3-7   2-5   1-4   1-3-4   4   2   1   0   2   9     1/24   Rutgers   28*   5-8   3-4   0-0   0-0-0   1   4   1   0   2   13     1/28   Minnesota   30*   1-4   0-2   1-2   1-1-2   2   3   3   0   2   3     1/31   @ Millinois   2/4   @ Maryland   2/7   Nebraska   2/11   @ Ohio St.   2/24   Maryland   2/18   Wisconsin   2/21   @ N'western   2/28   lowa   3/4   Ohio St.   3-7   3-8	1/6 Michigan	22*	2-3	2-3	0-0	0-2-2	4	3	1	0	2	6
1/21	1/13 @Indiana	30*	6-16	2-10	0-0	1-3-4	1	2	2	0	1	14
1/24   Rutgers   28*   5-8   3-4   0-0   0-0-0   1   4   1   0   2   13     1/28   Minnesota   30*   1-4   0-2   1-2   1-1-2   2   3   3   0   2   3     1/31   @Illinois     2/4   @Maryland     2/7   Nebraska     2/11   @Ohio St.     2/14   Maryland     2/18   Wisconsin     2/21   @N'western     2/28   lowa     3/4   Ohio St.	1/17 Purdue	35*	1-9	1-6	2-2	2-2-4	2	4	2	0	0	5
1/28 Minnesota 30* 1-4 0-2 1-2 1-1-2 2 3 3 0 2 3 1/31 @Illinois 2/4 @Maryland 2/7 Nebraska 2/11 @Ohio St. 2/14 Maryland 2/18 Wisconsin 2/21 @N'western 2/28 lowa 3/4 Ohio St.	1/21 @ Mich. St.	29*	3-7	2-5	1-4	1-3-4	4	2	1	0	2	9
1/31 @Illinois 2/4 @Maryland 2/7 Nebraska 2/11 @Ohio St. 2/14 Maryland 2/18 Wisconsin 2/21 @N'western 2/28 lowa 3/4 Ohio St.	1/24 Rutgers	28*	5-8	3-4	0-0	0-0-0	1	4	1	0	2	13
2/4 @Maryland 2/7 Nebraska 2/11 @Ohio St. 2/14 Maryland 2/18 Wisconsin 2/21 @N'western 2/28 lowa 3/4 Ohio St.	1/28 Minnesota	30*	1-4	0-2	1-2	1-1-2	2	3	3	0	2	3
2/7     Nebraska       2/11     @Ohio St.       2/14     Maryland       2/18     Wisconsin       2/21     @N'western       2/28     lowa       3/4     Ohio St.	1/31 @Illinois											
2/11 @Ohio St. 2/14 Maryland 2/18 Wisconsin 2/21 @N'western 2/28 lowa 3/4 Ohio St.	2/4 @Maryland	ļ										
2/14 Maryland 2/18 Wisconsin 2/21 @N'western 2/28 lowa 3/4 Ohio St.	2/7 Nebraska											
2/18     Wisconsin       2/21     @N'western       2/28     lowa       3/4     Ohio St.	2/11 @Ohio St.											
2/21 @N'western 2/28 lowa 3/4 Ohio St.	2/14 Maryland											
2/28 lowa 3/4 Ohio St.	2/18 Wisconsin											
3/4 Ohio St.	2/21 @N'western											
	2/28 lowa											
3/8 @Minnesota	3/4 Ohio St.											
	3/8 @Minnesot	a										

#### **GARNERS' CAREER STATISTICS**

						IVIAL			J-I OIN					1/1	ווטטע.	כשו									
YEAR	GP	GS	MIN	AVG	FG	FGA	PCT	FG	FGA	PCT	FT	FTA	PCT	<b>OFF</b>	DEF	TOT	AVG	PF	F0	Α	TO	BLK	STL	PTS	AVG
2014-15	21	21	574	27.3	68	163	.417	36	102	.353	23	31	.742	11	43	54	2.6	39	1	51	34	2	18	195	9.3
DIC TEN C	ΤΑΤΙςΤ	ıcc				TOTAL		DOIN	-			D	FDAIINI												
BIG TEN S	IAHDH	IC3				TOTAL		3-POIN	I			K	EBOUND	<i>)</i> 5											

DEDALINDO



# OVON **JACK**

Forward | 6-9/210 | Junior | Reading, Pa. | Berks Catholic | Major: Kinesiology

#### **AS A JUNIOR (2014-15)**

- Entered the Top 10 in career blocks at Penn State with a single stop vs. Fordham (11/16) ... Now in eighth place with 75 for career [Block Chart: Page 24]
- Has seen action in all 21 games, making 10 starts
- Combined 12-13 from the FT line in the last six games
- Shooting 80 percent from charity stripe in Big Ten play
- Had six points, with 4-4 showing from FT line, and put up season-high four blocks vs. Minnesota (1/28/15) ... Moved into eighth all-time in PSU career blocks with performance against the Gophers
- Went 4-4 from the field vs. Michigan (1/6/15) and hit lone free throw attempt for nine points ... Also had four rebounds ... First time in 50 games played without a personal foul vs. the Wolverines
- Well-rounded performance vs. Drexel (12/20/14) with 8 points, 7 rebounds and 2 blocks
- · Produced fourth career double-digit scoring outing with 11 vs. Duquesne (12/10), shooting 3-4 from field and 5-6 from FT line
- Had a 30-second span late in the game at Marshall (12/6) with a put-back, defensive rebound and two FTs to help secure win
- Came off the bench vs. Virginia Tech and posted seven boards and four points
- Has been strong in second half of games this season
- Had a huge second half vs. USC (11/23), picking up seven of eight rebounds to go with with eight total points ... No two points were bigger than a tip-in with 2:22 to play to give Penn State a four-point lead, 58-54

Full bio page 12-14 of media guide

#### **CAREER HIGHS**

Points	
Career	II (12/7/13)
B1G12, at Michiga	
DIG12, at Michiga	11 (1/14/14)
Rebounds	
	/12/11/12\
Career12, at Duquesne	
B1G9, at Nebrask	a (2/20/14)
Assists	
Career4, at Northweste	ern (3/6/14)
B1G4, at Northweste	ern (3/6/14)
,	,
Blocks	
Career7, vs. Marsha	II (12/7/13)
B1G5 (2x), last at Purdu	
DTG (2x), last at 1 uluu	E (1/10/1 <del>1</del> /
Steals	
	- (2/12/14)
Career3 (2x), last at Indian	
B1G3 (2x), last at Indian	ia (2/12/14)
Minutes	
Career36, vs. Princeton	(12/14/13)
B1G 31, at Purdu	e (1/18/14)
Field Goals - Made	
Caroor 8 vs Marcha	II (12/7/12)

Career8	, vs. Marshall (12///13)
B1G5	, at Michigan (1/14/14)
	, ,

#### Field Goals - Attempted

Career	12, vs. Marshall (12/7/13)
B1G	10 (2x), last vs. Illinois (2/9/14)

#### 3-Point Field Goals - Made

Career	4, vs. LaSalle (11/19/13)
B1G	3, vs. Michigan State (12/31/13)

#### 3-Point Field Goals - Attempted

Careerb	(2x), last vs. Purdue (2/2/14)
B1G	6, vs. Purdue (2/2/14)

#### Free Throws - Made

Career	5, vs. Duquesne (12/10/14)
B1G 4 (2x)	, last vs. Minnesota (1/28/15)

#### Free Throws - Attempted

Career	7, at Iowa (2/15/14)
B1G 4 (2x), last vs.	. Minnesota (1/28/15)

0ppo	nent	Min	FG	3FG	FT	0-D-R	PF	A	TO	В	S	Pts
11/14	Morgan St.	17*	1-4	0-0	1-2	1-3-4	3	1	3	1	2	3
11/16	Fordham	19*	0-0	0-0	0-0	0-4-4	2	0	0	1	0	0
11/20	Charlotte	10*	2-5	0-0	0-1	2-0-2	4	0	0	1	0	4
11/21	vs. Cornell	20*	0-1	0-0	0-0	0-3-3	3	1	0	1	1	0
11/23	vs. USC	23*	4-8	0-2	0-0	3-5-8	3	0	2	2	1	8
11/25	Akron	12*	1-1	0-0	2-2	0-1-1	3	0	0	1	1	4
11/28	@Bucknell	19*	2-4	0-1	1-2	2-1-3	5	0	0	0	1	5
12/3	Va. Tech	16	2-5	0-2	0-0	1-6-7	4	0	1	0	0	4
12/6	@Marshall	17	2-6	0-0	2-2	2-2-4	3	2	0	1	1	6
12/10	Duquesne	12	3-4	0-0	5-6	2-1-3	3	1	1	0	1	11
12/14	Geo. Wash.	8	1-2	0-0	0-0	2-1-3	5	0	1	2	0	2
12/20	Drexel	18	3-5	0-0	2-2	2-5-7	5	0	1	2	0	8
12/22	Dartmouth	21	3-6	0-0	0-0	2-1-3	3	1	0	1	0	6
12/31	@Wisconsin	10	2-2	0-0	0-2	0-1-1	3	1	0	0	1	4
1/3	@Rutgers	18	1-3	0-1	0-0	1-3-4	4	0	0	0	0	2
1/6	Michigan	21	4-4	0-0	1-1	1-3-4	0	1	0	1	0	9
1/13	@Indiana	14*	3-3	0-0	4-4	3-1-4	3	2	2	0	0	10
1/17	Purdue	17*	2-3	0-0	1-2	1-1-2	5	0	3	0	1	5
1/21	at Mich. St.	12	0-1	0-0	2-2	1-1-2	2	0	1	0	0	2
1/24	Rutgers	10	1-3	1-2	0-0	2-1-3	4	0	1	1	1	3
1/28	Minnesota	18*	1-4	0-1	4-4	1-1-2	1	0	0	4	0	6
1/31	at Illinois											
2/4	@Maryland											
	Nebraska											
2/11	at Ohio St.											
2/14	Maryland											
2/18	Wisconsin											
2/21	@N'western											······································
2/28	Iowa											······································
•••••	Ohio St.											
3/8	@Minnesota	1										

	CHIC	CAD	FED	CTAT	CTICC
JA	CK'S	CAH	KEEK	SIAL	ISTICS

						IOIAL		3-POIN				K	KFROON	DS .												
YE/	AR	GP	GS	MIN	AVG	FG	FGA	PCT	FG	FGA	PCT	FT	FTA	PCT	OFF	DEF	TOT	AVG	PF	F0	Α	TO	BLK	STL	PTS	AVG
201	12-13	17	0	112	6.6	11	23	.478	1	2	.500	6	9	.667	5	12	17	1.0	17	0	0	7	3	2	29	1.7
201	13-14	34	27	672	19.8	81	180	.450	19	63	.302	30	51	.588	47	81	128	3.8	113	6	27	16	53	14	211	6.2
201	14-15	21	10	332	15.8	38	74	.514	1	9	.111	25	32	.781	29	45	74	3.5	68	4	10	16	19	12	102	4.9
TO	TAL	72	37	1116	15.5	130	277	.469	21	74	.284	61	92	.663	81	138	219	3.0	198	10	37	39	75	28	342	4.8

BIG TEN STATISTICS TOTAL 3-POINT											REBOUNDS														
YEAR	GP	GS	MIN	AVG	FG	FGA	PCT	FG	FGA	PCT	FT	FTA	PCT	OFF	DEF	TOTAL	AVG	PF	F0	Α	TO	BLK	STL	<b>POINTS</b>	AVG
2012-13	8	0	56	7.0	3	11	.273	1	2	.500	2	2	1.000	2	4	6	0.8	9	0	0	5	1	0	9	1.1
2013-14	18	14	354	19.7	43	105	.410	10	41	.244	13	24	.542	33	43	76	4.2	60	3	19	7	21	10	109	6.1
2014-15	8	3	120	15.0	14	23	.609	1	4	.250	12	15	.800	10	12	22	2.8	22	1	4	7	6	4	41	5.1
TOTAL	34	17	530	15.6	60	139	.432	12	47	.255	27	41	.659	45	59	104	3.1	91	4	23	19	28	14	159	4.7



# JOHN JOHNSON

Guard | 6-1/185 | Senior | Philadelphia, Pa. | Life Center Academy (Pittsburgh) Major: Communications

Announced Jan. 12: Johnson has been suspended from the team for because of conduct not consistent with team standards and values. He remains a part of the program, but will not participate in team activities during the suspension.

#### **AS A SENIOR (2014-15)**

- Saw action in the first 16 games this season, averaging 7.4 ppg and 1.7 rpg
- Made multiple 3-pointers for the third time this season vs.
   Michigan (1/6/15), finishing with a career-high tying four 3-pointers and 16 points
- Tied a season high with 17 points at Marshall (12/6) with a career-high tying five rebounds in just 22 minutes
- Tallied season-high 17 points vs. Cornell, with 13 of them coming in the second half ... Nailed a 3-pointer with :04 on the clock to make it a one-point game, 71-70 Cornell
- Only 3 points scored vs. Charlotte (11/20) were on the game-tying 3-pointer with 3 seconds remaining in regulation to force the first of two overtimes
- Took 11 FT attempts vs. Fordham (11/16/14), tied for the most of any player in the Big Ten to start the season

#### **AS A JUNIOR (2013-14)**

- Played in 21 contests with an average of 6.9 points per game
- Started in the final two games of the season, the first vs.
   Hampton (3/19/14) in first round of CBI action, ending night with two points
- One of the first players off the bench in first 19 games once becoming eliqible
- Led team in scoring in two games, including his first appearance as a Nittany Lion against Mount St. Mary's (12/22/13) with 20 points
- Sat out the first half of the season before becoming eligible

Full bio page 15-17 of media quide

\* at Pitt

#### **CAREER HIGHS** (\* Pitt statistics)

CAREER HIGHS ("PHI STATISTICS)
Points           Career
Rebounds
Career 5 (2x), last at Marshall (12/6/14)
B1G5, vs. Wisconsin (3/2/14)
Assists
Career
B1G 3 (2x), last vs. Michigan (1/6/15)
Blocks
Career
B1G
6. 1
Steals
Career
2, at nutyers (1/3/13)
Minutes
Career30, vs. Minnesota (3/13/14)
B1G30, vs. Minnesota (3/13/14)
Field Goals - Made
Career
B1G
Field Goals - Attempted
Career
B1G 11 (2x), last vs. Michigan (1/6/15)
3-Point Field Goals - Made
Career
B1G
3-Point Field Goals - Attempted
Career
B1G8, vs. Michigan (1/6/15)v
Free Threeve Made
Free Throws - Made Career
Career

B1G..

B1G.

Free Throws - Attempted

#### **2014-15 GAME-BY-GAME**

Opponent	Min	FG	3FG	FT	O-D-R	PF	Α	T0	В	S	Pts
11/14 Morgan St.	23	1-3	0-0	4-4	0-2-2	1	1	2	0	0	6
11/16 Fordham	25	2-8	0-2	7-11	0-2-2	0	3	1	0	2	11
11/20 Charlotte	19	1-4	1-3	0-0	0-1-1	3	4	3	0	1	3
11/21 vs. Cornell	25	6-9	1-3	4-4	0-3-3	3	1	0	0	0	17
11/23 vs. USC	15	0-1	0-0	0-0	1-1-2	1	0	2	0	1	0
11/25 Akron	22	3-5	0-0	2-4	0-2-2	0	0	0	0	0	8
11/28 @Bucknell	22	1-3	1-2	4-4	0-2-2	1	1	0	0	1	8
12/3 Va. Tech	23	2-4	0-1	1-2	0-1-1	2	1	1	0	0	5
12/6 @Marshall	22	4-7	2-3	7-12	2-3-5	0	0	2	0	1	17
12/10 Duquesne	12	1-2	0-0	0-1	0-0-0	1	0	2	0	0	2
12/14 Geo. Wash.	20	0-3	0-3	0-0	0-1-1	0	0	2	0	0	2
12/20 Drexel	14	1-3	0-2	1-2	0-0-0	3	1	2	0	0	3
12/22 Dartmouth	22	2-5	2-3	4-5	0-0-0	2	0	0	0	0	10
12/31 @Wisconsi	n 16	2-4	1-2	0-0	1-2-3	2	2	0	0	0	5
1/3 @Rutgers	23	2-5	1-3	3-4	0-1-1	0	2	1	0	2	8
1/6 Michigan	27	5-11	4-8	2-2	1-0-1	3	3	1	0	1	16
1/13 @Indiana		Di	d Not P	lay							
1/17 Purdue		Di	d Not P	lay							·····
1/21 at Mich. St.		Di	d Not P	lay							·····
1/24 Rutgers		Di	d Not P	lay							·····
1/28 Minnesota		Di	d Not P	lay							·····
1/31 at Illinois											·····
2/4 @Maryland	1										
2/7 Nebraska											
2/11 at Ohio St.											·····
2/14 Maryland											
2/18 Wisconsin											
2/21 @N'westerr	1										
2/28 lowa											
3/4 Ohio St.											
3/8 @Minnesot	ta										

#### **JOHNSON'S CAREER STATISTICS**

					TOTAL		3-POINT				R	REBOUN	DS												
YEAR	GP	GS	MIN	AVG	FG	FGA	PCT	FG	FGA	PCT	FT	FTA	PCT	OFF	DEF	TOT	AVG	PF	F0	Α	TO	BLK	STL	PTS	AVG
2011-12*	39	2	550	14.1	53	132	.402	33	86	.384	25	30	.833	4	21	25	0.6	54	2	46	35	0	12	164	4.2
2013-14	21	2	429	20.4	51	135	.378	21	66	.318	17	22	.773	4	31	35	1.7	42	1	12	26	1	6	140	6.7
2014-15	16	0	330	20.6	33	77	.429	13	35	.371	39	55	.709	6	21	27	1.7	20	0	23	17	0	11	118	7.4
PSU	37	2	759	20.5	84	212	.396	34	101	.337	56	77	.727	10	52	62	1.7	62	1	35	43	1	17	258	7.0
TOTAL*	76	4	1309	17.2	137	344	.398	67	187	.358	81	107	.757	14	73	87	1.1	116	3	81	78	1	29	422	5.6

.. 3, vs. Purdue (2/2/14)

.12, at Marshall (12/6/14)

6, vs. Purdue (2/2/14)

<b>BIG TEN S</b>	TATIST	ICS				TOTAL	3	3-POIN	T			R	EBOUNI	DS											
YEAR	GP	GS	MIN	AVG	FG	FGA	PCT	FG	FGA	PCT	FT	FTA	PCT	OFF	DEF	TOTAL	AVG	PF	FO	Α	TO	BLK	STL	<b>POINTS</b>	AVG
2013-14	17	0	341	20.1	38	108	.352	16	57	.281	15	19	.789	4	28	32	1.9	33	1	10	21	1	5	107	6.3
2014-15	3	0	66	22.0	9	20	.450	6	13	.462	5	6	.833	2	3	5	1.7	5	0	7	2	0	3	29	9.7
TOTAL	20	0	407	20.4	47	128	.367	22	70	.314	20	25	.800	6	31	37	1.9	38	1	17	23	1	8	136	6.8



## KEVIN MONTMINY

Guard | 6-3/185 | Senior | Centre Hall, Pa. | Penns Valley Major: MAAC Program -- Finance (Bachelor's) / Accounting (Master's)

**CAREER NOTE:** Earned a scholarship prior to the 2014-15 season after spending three seasons as a walk-on.

#### **AS A SENIOR (2014-15)**

- Has taken the court in three games this season, most recently vs. Rutgers (1/24/15)
- Grabbed a rebound vs. Scarlet Knights
- · Earned sixth-consecutive semester with 4.0 GPA
- Nominated for the NABC Good Works Team, a prestigious community service award
- Serves as president of the student chapter of Coaches vs. Cancer Penn State

#### **AS A JUNIOR (2013-14)**

- Big Ten Distinguished Scholar and Academic All-Big Ten selection
- Earned team's Scholastic Achievement Award
- Took the court in four Big Ten games, including three of the final five regular-season league contests

Full bio page 18-20 of media guide

#### **CAREER HIGHS**

Points         5, vs. lowa (2/14/13 B1G 5, vs. lowa (2/14/13 b1G)	
Rebounds           Career	
Blocks         1, at Purdue (1/13/13 B1G	
Steals           Career	
Minutes         12, vs. Northwestern (1/10/13 B1G           12, vs. Northwestern (1/10/13 Northwestern (1/10/13 P1)	
Field Goals - Made         2, vs. lowa (2/14/13 B1G 2, vs. lowa (2/14/13 B1G)	
Field Goals - Attempted           Career3, vs. New Hampshire (12/23/12 B16	
<b>3-Point Field Goals - Made</b> Career	
<b>3-Point Field Goals - Attempted</b> Career	
Free Throws - Made           Career	
Free Throws - Attempted           Career	:)

0ppo	nent	Min	FG	3FG	FT	0-D-R	PF	Α	T0	В	S	Pts
11/14	Morgan St.		Di	d Not P	lay							
11/16	Fordham		Di	d Not P	lay							
11/20	Charlotte		Di	d Not P	lay							
11/21	vs. Cornell		Di	d Not P	lay							
11/23	vs. USC		Di	d Not P	lay							
11/25	Akron		Di	d Not P	lay							
11/28	@Bucknell		Di	d Not P	lay							
12/3	Va. Tech		Di	d Not P	lay							
12/6	@Marshall		Di	d Not P	lay							
12/10	Duquesne		Di	d Not P	lay							
12/14	Geo. Wash.		Di	d Not P	lay							
12/20	Drexel		Di	d Not P	lay							
12/22	Dartmouth	1	0-1	0-0	0-0	0-0-0	0	0	0	0	0	0
12/31	@Wisconsin	0+	0-0	0-0	0-0	0-0-0	0	0	0	0	0	0
1/3	@Rutgers		Di	d Not P	lay							
1/6	Michigan		Di	d Not P	lay							
1/13	@Indiana		Di	d Not P	lay							
1/17	Purdue		Di	d Not P	lay							
1/21	at Mich. St.		Di	d Not P	lay							
1/24	Rutgers	1	0-1	0-0	0-2	1-0-1	0	0	0	0	0	0
1/28	Minnesota		Di	d Not P	lay							
1/31	at Illinois											
2/4	@Maryland											
2/7	Nebraska											
2/11	at Ohio St.											
2/14	Maryland											
2/18	Wisconsin											
2/21	@N'western											
2/28	Iowa											
3/4	Ohio St.											
3/8	@Minnesot	a										

MONTM	INY'S	CARE	ER ST	atisti	CS																				
					TOTAL		3-POINT				R	<b>EBOUNI</b>	DS												
YEAR	GP	GS	MIN	AVG	FG	FGA	PCT	FG	FGA	PCT	FT	FTA	PCT	OFF	DEF	TOT	AVG	PF	F0	Α	TO	BLK	STL	PTS	AVG
2011-12	9	0	10	1.1	1	2	.500	0	1	.000	0	0	.000	1	0	1	0.1	0	0	0	0	0	0	2	0.2
2012-13	23	0	71	3.1	7	15	.467	4	11	.364	2	5	.400	4	4	8	0.3	15	1	0	2	1	2	20	0.9
2013-14	8	0	14	1.8	1	1	1.000	0	0	.000	0	0	.000	1	0	1	0.1	2	0	0	0	0	0	2	0.3
2014-15	3	0	2	0.7	0	2	.000	0	0	.000	0	2	.000	1	0	1	0.3	0	0	0	0	0	0	0	0.0
TOTAL	43	0	97	2.3	9	20	.450	4	12	.333	2	7	.286	7	4	11	0.3	17	1	0	2	1	2	24	0.6
-																									

BIG TEN S	TATIST	ICS				TOTAL	3	3-POIN	T			R	EBOUNI	DS											
YEAR	GP	GS	MIN	AVG	FG	FGA	PCT	FG	FGA	PCT	FT	FTA	PCT	OFF	DEF	TOTAL	AVG	PF	F0	Α	TO	BLK	STL	<b>POINTS</b>	AVG
2011-12	5	5	1.0	0	0	1	.000	0	1	.000	0	0	.000	0	0	0	0.0	0	0	0	0	0	0	0	0.0
2012-13	15	0	57	3.8	6	10	.600	3	7	.429	1	2	.500	3	2	5	0.3	14	1	0	2	1	2	16	1.1
2013-14	4	0	6	1.5	0	0	.000	0	0	.000	0	0	.000	0	0	0	0.0	0	0	0	0	0	0	0	0.0
2014-15	2	0	1	0.5	0	1	.000	0	0	.000	0	2	.000	1	0	1	0.5	0	0	0	0	0	0	0	0.0
TOTAL	26	0	69	2.7	6	12	.500	3	8	.375	1	4	.250	4	2	6	0.2	14	1	0	2	1	2	16	0.6



# JULIAN MOORE

Forward | 6-10/235 | R-Freshman | Philadelphia, Pa. | Germantown Academy Major: Information Systems & Technology

#### AS A REDSHIRT FRESHAMN (2014-15)

- Has seen action in 20 games this season, tallying a total of 21 points, 25 rebounds and 5 blocks
- Produced four points in seven minutes vs. Minnesota (1/28/15), tying career high
- Grabbed career-high five rebounds in career-high 22 minutes of play vs. Rutgers (1/24/15)
- Produced first Big Ten block at Indiana (1/13/15)
- Saw first career Big Ten action at Wisconsin (12/31/14), tallying personal-best tying 4 points on 2-2 shooting

#### **AS A FRESHAMN (2013-14)**

- Received a medical hardship waiver for the 2013-14 season and has four seasons of eligibility remaining
- Broke nose prior to the Dec. 14, 2013, Princeton game and was unable to compete for the remainder of the season because of various complications stemming from the injury
- Has added nearly 20 pounds of muscle to his frame and has worked tirelessly in the gym and weight room throughout the summer

Full bio page 21-22 of media guide

#### **CAREER HIGHS**

**Points** 

Career	
Rebounds	
Career	
B1G5, vs. Rutgers (1/24/1	5)
Assists	21
Career	
B1G	١,
Blocks	
Career	5)
B1G 1, at Indiana (1/13/1	
Steals	
Career1 (4x), last at Indiana (1/13/1	5)
B1G 1, at Indiana (1/13/1	5)
Minutes	
Minutes Career22, vs. Rutgers (1/24/1	E)
B1G	
22, V3. Nutgets (1/24/1	ונ
Field Goals - Made	
Career 2 (3x), last vs. Minnesota (1/28/1	
Career 2 (3x), last vs. Willinesota (1/20/1	5)
B1G2 (2x), last vs. Minnesota (1/28/1	
B1G2 (2x), last vs. Minnesota (1/28/1	
B1G2 (2x), last vs. Minnesota (1/28/1 Field Goals - Attempted	5)
B1G2 (2x), last vs. Minnesota (1/28/1  Field Goals - Attempted  Career3, vs. Fordham (11/16/1	5)
B1G2 (2x), last vs. Minnesota (1/28/1 Field Goals - Attempted	5)
B1G	5)
B1G	5) 4) 5)
B1G	4) 5)
B1G	4) 5)
B1G	4) 5)
B1G	4) 5) 
B1G	5) 4) 5) 
B1G	5) 4) 5) 
B1G	5) 4) 5) 
B1G	5) 4) 5)  3) 

#### **2014-15 GAME-BY-GAME**

Opponent	Min	FG	3FG	FT	O-D-R	PF	A	T0	В	S	Pts
11/14 Morgan St.	8	0-0	0-0	0-1	1-3-4	0	0	1	0	0	0
11/16 Fordham	15	2-3	0-0	0-1	0-2-2	0	0	0	1	0	4
11/20 Charlotte	4	0-0	0-0	0-0	0-1-1	2	0	1	0	0	0
11/21 vs. Cornell	1	0-1	0-0	0-0	0-0-0	0	0	0	0	0	0
11/23 vs. USC	4	0-0	0-0	0-0	0-0-0	0	0	0	1	0	0
11/25 Akron	2	0-1	0-0	0-0	1-0-1	0	0	1	0	0	0
11/28 @Bucknell	7	1-1	0-0	0-0	0-0-0	1	0	1	0	1	2
12/3 Va. Tech	2	0-0	0-0	0-0	0-1-1	0	0	0	1	0	0
12/6 @Marshall	5	1-1	0-0	0-0	0-2-2	2	0	0	0	0	2
12/10 Duquesne	6	0-0	0-0	1-3	0-2-2	3	0	0	0	0	1
12/14 Geo. Wash.	4	0-1	0-0	0-0	0-1-1	0	0	0	1	0	0
12/20 Drexel	3	0-0	0-0	0-0	0-0-0	0	0	0	0	0	0
12/22 Dartmouth	6	0-0	0-0	0-0	0-1-1	0	0	0	0	0	0
12/31 @Wisconsi	n 8	2-2	0-0	0-0	1-1-2	1	0	0	0	0	4
1/3 @Rutgers	3	0-0	0-0	0-0	0-0-0	0	0	0	0	0	0
1/6 Michigan		Di	d Not P	lay							
1/13 @Indiana	9	0-0	0-0	0-2	1-0-1	3	0	0	1	1	0
1/17 Purdue	2	0-0	0-0	0-0	0-0-0	0	0	0	0	0	0
1/21 at Mich. St.	6	1-2	0-0	0-0	0-1-1	2	0	1	0	0	2
1/24 Rutgers	22	1-2	0-0	0-0	1-4-5	0	0	3	0	0	2
1/28 Minnesota	7	2-2	0-0	0-0	1-0-1	2	0	0	0	0	4
1/31 at Illinois											
2/4 @Maryland	1										
2/7 Nebraska											
2/11 at Ohio St.											
2/14 Maryland											
2/18 Wisconsin											
2/21 @N'westerr	1										
2/28 Iowa											
3/4 Ohio St.											
3/8 @Minnesot	a										

#### **MOORE'S CAREER STATISTICS**

					TOTAL		3-POINT				R	<b>EBOUN</b>	DS												
YEAR	GP	GS	MIN	AVG	FG	FGA	PCT	FG	FGA	PCT	FT	FTA	PCT	0FF	DEF	TOT	AVG	PF	F0	Α	TO	BLK	STL	PTS	AVG
2013-14*	7	0	68	9.7	2	6	.333	0	0	.000	4	4	1.000	1	10	11	1.6	12	1	1	0	3	2	8	1.1
2014-15	20	0	124	6.2	10	16	.625	0	0	.000	1	7	.143	6	19	25	1.3	16	0	0	8	5	2	21	1.1
TOTAL	27	0	192	7.1	12	22	.545	0	0	.000	5	11	.455	7	29	36	1.3	28	1	1	8	8	4	29	1.1

\*received medical hardship waiver

<b>BIG TEN S</b>	TATIST	ICS				TOTAL		3-POIN	Г			RI	EBOUNE	OS												
YEAR	GP	GS	MIN	AVG	FG	FGA	PCT	FG	FGA	PCT	FT	FTA	PCT	<b>OFF</b>	DEF	TOTAL	AVG	PF	F0	Α	TO	BLK	STL	<b>POINTS</b>	AVG	
2014-15	7	0	57	8 1	6	8	750	0	0	000	0	2	000	4	6	10	14	8	0	0	4	1	1	12	17	



## D.J. NEWBILL

Guard | 6-4/210 | Senior | Philadelphia, Pa. | Strawberry Mansion HS (So. Miss.) **Major: Communications** 

#### **CAREER HONORS**

2014-15: Senior CLASS Award candidate | B1G Player of the Week (Dec. 1)

2013-14: Second Team All-Big Ten (Coaches & Media) | B1G Player of the Week (Feb. 3) | Barclays Center Classic all-tourney team

2012-13: Honorable Mention All-Big Ten

2010-11 (at So. Miss): Conference USA All-Freshman Team

- Owns No. 7 spot in career scoring at Penn State (1,550 points) in just his third season in the program ... Needs 10 points to move into sixth place with DeRon Hayes (1,570; 1990-93) [MORE: Page 24]
- Averaging 18.1 ppg over three seasons at Penn State, a career averages which is second all-time among 1,000-point scorers
- Has the PSU record for most points by a three-year player
- Has the 9th-most career points (1,853; including So. Miss.) of any active Division I player

#### 2014-15 HIGHLIGHTS

- Averaging 21.5 ppg, 4.8 rpg and 3.3 apg through 21 games ... 21.5 ppg is tops among players in the Big Ten, 4th in NCAA Div I (first among Power 5 conference schools)
- Has 4th-most points (452) and 5th-most FGs (155) of any DI player
- Scored 20-plus points in 12 games this season, including seven of the last 11 games ... Two 30-plus point games
- First double-double of season, fourth career, vs. Minnesota with 12 points, 11 rebounds ... Led team in points, rebounds and assists (5)
- 37 points vs. Purdue stand as BJC record, single-game record vs. Big Ten, 8th-most points in a game all-time and most since 1965
- Moved into No. 9 in PSU career scoring with 12 points at Indiana (1/13/15) ... Had a team season-high six assists vs. the Hoosiers
- Tallied then-Big Ten career-high 29 pts in loss at Wisconsin
- Moved into Top 10 in career scoring with 17 vs. Dartmouth (12/22/14)
- Limited to 18 points vs. Virginia Tech 12/3) with 13 coming in second half ... After trailing by 8, scored go-ahead layup at 9:32 to put Lions on top for good
- Named B1G Player of the Week (12/1) after producing 28.5 ppg in wins over Akron and at Bucknell
- Finished the Charleston Classic with 83 total points (27.7 ppg), setting a tournament record for the three-game span
- Shot 50 percent from 3-point range and 47 percent from the field throughout tourney
- Had 26 points vs. Cornell (11/21), including the game-winning bucket at the buzzer, andc areer-high tying four steals
- Scored 35 points in 20T loss to Charlotte (11/20), the fourth-most points scored by a Division I player to date this season and the most among Big Ten players
- The 35 points also are the most since Joe Crispin tallied 35 vs. Iowa Jan. 6, 2001 ... Took 33 field-goal attempts in the process, the second-most attempts in program history (second only to Gene Harris' 37 vs. Holy Cross in 1962)
- Started his 100th career game vs. the 49ers ... Has started every game of his career (105)

Full bio page 23-26 of media guide

#### **CAREER HIGHS**

#### **Points** 37, vs. Purdue (1/17/15) Career. .... 37, vs. Purdue (1/17/15) Rebounds .12, vs. Duquesne (12/29/12) B1G.. .. 11, vs. Minnesota (1/28/15) Assists Career . . 7 (3x), last vs. Longwood (11/24/13) ... 7, vs. Purdue (2/5/13) Blocks

	1 (19x), last vs. Hampton (3/19/14) 1 (9x), last at Nebraska (2/20/14)
DIG	1 (9X), IdSt at Nepraska (2/20/14)

Steals	
Career	. 4 (3x), last vs. Cornell (11/21/14)
B1G	4, at Indiana (1/23/13)
B1G	4, at Indiana (1/23/13)

Minutes	
areer	.50, vs. Charlotte (11/20/14)
	43, at Ohio State (1/29/14)

Field Goals - Made	
Career	14, vs. Charlotte (11/20/14)
D1C	12 vs Durduo (1/17/15)

#### Field Goals - Attempted

Career	33, vs. Charlotte (11/20/14)
B1G23	(2x), last vs. Purdue (1/17/15)

#### 3-Point Field Goals - Made

Career	4 (2x), last vs. Cornell (11/21/14)
B1G	3 (5x), last at MInnesota (3/9/14)

#### 3-Point Field Goals - Attempted

Career	11, vs. Charlotte (11/20/14)
	7 (2x), last at Nebraska (2/20/14)

#### Free Throws - Made

Career12 (2x), last vs. Akron (	11/25/14)
B1G11 (2x), last Ohio State	(2/27/14)

#### Free Throws - Attempted

Career	16, vs. Duquesne (12/29/12)
B1G	15, vs. Michigan State (1/16/13)

#### CAREER DOUBLE-DOUBLES Game

### 23/12 vs. Duquesne, 12/29/12 vs. Wagner, 11/9/13

#### MISCELLANEOUS Career 20-Pt Games: last vs. Michigan (20; 1/6/15)

#### at Purdue, 1/18/14 12/11 vs. Minnesota, 1/28/15

Career 30-Pt Games vs. Charlotte (35; 11/20/14)

Орро	nent	Min	FG	3FG	FT	O-D-R	PF	A	TO	В	S	Pts
11/14	Morgan St.	36*	4-10	2-3	7-8	1-6-7	1	3	4	0	0	17
11/16	Fordham	32*	7-15	2-4	2-2	1-2-3	1	5	1	0	1	18
11/20	Charlotte	50*	14-33	4-11	3-5	2-6-8	4	1	2	0	2	35
11/21	vs. Cornell	39*	9-16	4-5	4-4	2-4-6	3	2	2	0	4	26
11/23	vs. USC	39*	8-17	2-4	4-4	2-2-4	4	4	2	0	1	22
11/25	Akron	39*	8-12	1-3	12-15	0-5-5	3	5	3	0	1	29
11/28	@Bucknell	36*	9-17	1-2	9-12	1-5-6	1	2	3	0	1	28
12/3	Va. Tech	37*	6-14	1-4	5-9	1-3-4	1	1	2	0	1	18
12/6	@Marshall	36*	5-11	0-3	7-9	3-4-7	4	4	4	0	3	17
12/10	Duquesne	38*	5-17	1-6	0-0	2-3-5	2	2	3	0	0	11
12/14	Geo. Wash.	39*	6-17	1-5	7-7	2-1-3	3	4	2	0	2	20
12/20	Drexel	37*	5-7	1-1	9-12	0-2-2	0	4	1	0	1	20
12/22	Dartmouth	30*	7-12	2-5	1-2	0-2-2	1	4	2	0	1	17
12/31	@Wisconsin	38*	11-18	2-3	5-8	0-2-2	2	1	3	0	2	29
1/3	@Rutgers	36*	4-17	1-6	5-9	1-4-5	1	4	1	0	3	14
1/6	Michigan	34*	7-12	1-4	5-9	2-4-6	4	1	4	0	1	20
1/13	@Indiana	37*	5-15	0-4	2-3	0-5-5	2	6	1	0	1	12
1/17	Purdue	39*	13-23	1-4	10-11	0-3-3	1	4	2	0	0	37
1/21	at Mich. St.	37*	10-22	2-6	5-8	0-2-2	3	2	5	0	1	27
1/24	Rutgers	35*	8-12	2-4	5-5	1-3-4	0	3	0	0	2	23
1/28	Minnesota	37*	4-15	0-3	4-5	2-9-11	1	5	6	1	3	12
1/31	at Illinois											
2/4	@Maryland											
2/7	Nebraska											
2/11	at Ohio St.											
2/14	Maryland											
2/18	Wisconsin											
2/21	@N'western											
2/28	Iowa											
3/4	Ohio St.											
3/8	@Minnesot	a										

NEWBIL	L'S CA	AREER STATISTICS  TOTAL  S-POINT  REBOUNDS  REBOUNDS  97  30.5 100 187 .535 6 14 .429 87 126 .690 97 102 199 6.2 89 2 52 60 3 24 293 9.2 10 11 133 36.5 175 432 .405 20 75 .267 134 196 .684 48 107 155 5.0 90 2 125 120 8 36 504 16.3 17.1 34.4 29 462 .452 46 141 .326 140 186 .753 61 106 167 4.9 96 3 58 72 11 27 604 17.8 121 784 37.3 155 332 .467 31 90 .344 111 147 .755 23 77 100 4.8 42 0 67 53 1 32 452 21.5																							
YEAR	GP	GS	MIN	AVG	FG	FGA	PCT	FG	FGA	PCT	<u>FT</u>	FTA	PCT	OFF	DEF	TOT	AVG	PF	F0	Α	<u>T0</u>	BLK	STL	PTS	AVG
2010-11*	32	32	977	30.5	100	187	.535	6	14	.429	87	126	.690	97	102	199	6.2	89	2	52	60	3	24	293	9.2
2012-13	31	31	1133	36.5	175	432	.405	20	75	.267	134	196	.684	48	107	155	5.0	90	2	125	120	8	36	504	16.3
2013-14	34	34	1171	34.4	209	462	.452	46	141	.326	140	186	.753	61	106	167	4.9	96	3	58	72	11	27	604	17.8
2014-15	21	21	784	37.3	155	332	.467	31	90	.344	111	147	.755	23	77	100	4.8	42	0	67	53	1	32	452	21.5
PSU	86	86	3088	35.9	539	1226	.440	97	306	.317	385	529	.728	132	290	422	4.9	228	5	250	245	20	95	1560	18.1
TOTAL*	118	118	4065	34.4	639	1413	.452	103	320	.322	472	655	.721	229	392	621	5.3	317	7	302	305	23	119	1853	15.7
* at So. Micc																									

BIG TEN S	TATIST	ICS				TOTAL		3-POIN	T			R	EBOUNI	)S											
YEAR	GP	GS	MIN	AVG	FG	FGA	PCT	FG	FGA	PCT	FT	FTA	PCT	OFF	DEF	TOTAL	AVG	PF	F0	Α	TO	BLK	STL	<b>POINTS</b>	AVG
2012-13	18	18	666	37.0	102	264	.386	13	45	.289	78	110	.709	25	50	75	4.2	54	1	75	73	5	24	295	16.4
2013-14	18	18	613	34.1	106	244	.434	23	75	.307	71	93	.763	28	43	71	3.9	51	1	23	36	4	12	306	17.0
2014-15	8	8	296	37.0	62	134	.463	9	34	.265	41	58	.707	6	32	38	4.8	14	0	26	22	1	14	174	21.8
TOTAL	44	44	1575	35.8	270	642	.421	45	154	.292	190	261	.728	59	125	184	4.2	119	2	124	131	10	50	775	17.6



# BRANDON TAYLOR

Forward | 6-6/225 | Junior | Tabernacle, N.J. | Trenton Catholic | Major: Broadcast Journalism

#### **AS A JUNIOR (2014-15)**

- Has started each of the first 20 games with 9.9 ppg and 6.6 rpg to credit
- Currently second on the team in scoring, rebounds and blocks
- Needs two blocks to enter the Top 10 in career blocks at Penn State
- Has scored in double-figures in seven of the last 10 games
- Has shot 53 percent from 3-range in last three games
- Went 3-3 from behind the arc vs. Purdue (1/17/15)
- Tallied 11 points, five rebounds and a career-high four assists at Indiana (1/13/15)
- Produced the team's first double-double of the season and the first of his career with 14 points, 11 rebounds vs. Drexel (12/20/14)
- Shared the team lead in scoring with 17-point showing at Marshall (12/6/14)
- Had a team-high eight boards and four blocks at Bucknell (11/28/14)
- Averaged 10.7 ppg and 5.3 rpg through three Charleston Classic games
- Had 19 points and team-high tying 9 rebounds vs. Charlotte (11/20/14)
- Shot 5-6 from the field vs. Fordham (11/16) for 11 pts

#### **CAREER DOUBLE-DOUBLES**

Pts/Rbs	Game
14/11	vs. Drexel, 12/20/14

Full bio page 27-29 of media guide

TAVIADIC CAREER CTATICTICS

#### **CAREER HIGHS**

<b>Points</b> Career25, vs. Longwood (11/24/13)
B1G
Rebounds
Career
B1G10, vs. Wisconsin (3/2/14)
Assists
Career
B1G4, at Indiana (1/13/15)
Blocks
Career
B1G 4, Minnesota (1/8/14)
Steals
Career2, at Ohio State (1/29/14)
B1G2, at Ohio State (1/29/14)
Minutes
Career40 (2x), last vs. Charlotte (11/20/14)
B1G37, at Ohio State (1/29/14)
Field Goals - Made
Career9, vs. Longwood (11/24/13)
B1G7, at Ohio State (1/29/14)
Field Goals - Attempted
Career
B1G 15, at Indiana (1/13/15)
3-Point Field Goals - Made
Career
B1G
3-Point Field Goals - Attempted
Career
570
Free Throws - Made
Career
B1G6, vs. Michigan State (12/31/13)
Free Throws - Attempted
Career 6 (2x), last vs. Purdue (2/2/14)
B1G 6 (2x), last vs. Purdue (2/2/14)

2011 15 07			•/ !!!								
Opponent	Min	FG	3FG	FT	0-D-R	PF	Α	TO	В	S	Pts
11/14 Morgan St.	31*	2-10	0-3	0-0	3-6-9	4	1	1	1	0	4
11/16 Fordham	21*	5-6	1-2	0-0	0-6-6	3	1	3	0	0	11
11/20 Charlotte	40*	6-15	4-10	3-5	1-8-9	5	0	1	1	0	19
11/21 vs. Cornell	24*	4-9	0-4	0-0	1-5-6	4	0	1	2	0	8
11/23 vs. USC	26*	2-8	1-6	0-2	0-2-2	4	2	4	1	0	5
11/25 Akron	32*	5-13	4-11	0-0	2-5-7	2	3	2	3	0	14
11/28 @Bucknell	34*	5-11	1-3	1-2	4-4-8	3	1	2	4	2	12
12/3 Va. Tech	25*	2-7	1-3	2-3	1-6-7	3	0	2	2	1	7
12/6 @Marshall	33*	7-16	3-9	0-1	0-4-4	3	1	4	0	2	17
12/10 Duquesne	17*	0-5	0-2	0-0	0-1-1	3	1	2	0	2	0
12/14 Geo. Wash.	30*	7-13	3-6	0-0	3-5-8	2	1	2	0	2	17
12/20 Drexel	30*	5-13	4-9	0-0	0-11-11	2	0	3	0	0	14
12/22 Dartmouth	29*	3-11	1-5	3-4	1-7-8	1	1	4	2	1	10
12/31 @Wisconsin	29*	1-7	0-3	0-0	2-0-2	1	0	1	0	0	2
1/3 @Rutgers	29*	3-11	2-9	2-2	0-7-7	4	0	1	0	1	10
1/6 Michigan	34*	1-10	0-3	0-0	2-3-5	2	0	1	1	0	2
1/13 @Indiana	28*	5-15	1-6	0-0	2-3-5	0	4	1	0	0	11
1/17 Purdue	29*	3-8	3-3	0-1	1-3-4	3	0	1	1	1	9
1/21 at Mich. St.	33*	3-8	3-7	1-2	0-5-5	1	1	1	0	0	10
1/24 Rutgers	26*	6-10	2-5	2-2	1-5-6	1	4	1	0	0	16
1/28 Minnesota		Dic	Not Pl	ay - Ir	njury						
1/31 at Illinois											
2/4 @Maryland											
2/7 Nebraska											
2/11 at Ohio St.											
2/14 Maryland											
2/18 Wisconsin											
2/21 @N'western											
2/28 lowa											
3/4 Ohio St.											
3/8 @Minnesot	a										

IAYLUK	2 CAR	EEK 3	SIAIIS	11(2																					
					TOTAL		3- <b>POIN</b> 1				R	EBOUNI	DS												
YEAR	GP	GS	MIN	AVG	FG	FGA	PCT	FG	FGA	PCT	FT	FTA	PCT	OFF	DEF	TOT	AVG	PF	F0	Α	TO	BLK	STL	PTS	AVG
2012-13	31	18	626	20.2	61	175	.349	32	112	.286	11	16	.688	27	75	102	3.3	84	4	8	31	13	9	165	5.3
2013-14	34	30	848	24.9	105	266	.395	46	143	.322	57	65	.877	41	126	167	4.9	98	4	19	33	36	5	313	9.2
2014-15	20	20	580	29.0	75	206	.364	34	109	.312	14	24	.583	24	96	120	6.0	51	1	21	38	17	12	198	9.9
TOTAL	85	68	2054	24.2	241	647	.372	112	364	.308	82	105	.781	92	297	389	4.6	233	9	48	102	66	26	676	8.0
																									······································

BIG TEN S	TATIST	ICS				TOTAL	:	3-POIN	T			R	EBOUNI	DS											
YEAR	GP	GS	MIN	AVG	FG	FGA	PCT	FG	FGA	PCT	FT	FTA	PCT	OFF	DEF	TOTAL	AVG	PF	F0	Α	TO	BLK	STL	<b>POINTS</b>	AVG
2012-13	18	10	353	19.6	28	101	.277	15	67	.224	1	3	.333	16	41	57	3.2	49	3	4	18	7	6	72	4.0
2013-14	18	14	434	24.1	47	128	.367	22	68	.324	29	33	.879	25	53	78	4.3	47	1	9	24	16	4	145	8.1
2014-15	7	7	208	29.7	22	69	.319	11	36	.306	5	7	.714	8	26	34	4.9	12	0	9	7	2	2	60	8.6
TOTAL	43	31	995	23.1	97	298	.326	48	171	.281	35	43	.814	49	120	169	3.9	108	4	22	49	25	12	277	6.4



## **GENO THORPE**

Guard | 6-3/180 | Sophomore | Pittsburgh, Pa. | Shaler | Major: Communications

#### 2014-15 HIGHLIGHTS

- Has seen action in all 21 games, making four starts, at Rutgers (1/3/15) and each of the last three games
- Averaging 8.2 ppg and 2.3 rpg ... Was top scorer off the bench prior to appearance in starting lineup
- Shooting 87 percent from the FT line (67-77), which stands as third in the B1G ... Has shot 100 percent from the charity stripe in 12 games this season, most recently vs. Purdue (1/17/15; 2-2) ... Has hit 27 of last 30 shots
- Shooting 95 percent from FT line in B1G play, hitting 18 of 19 attempts
- Drained multiple 3-pointers for first time in career vs.
   Minnesota; finished with nine points, four assists and career-high tying three steals
- Produced double figures for eighth time this season with 10 at Indiana (1/13/15)
- Had 11 points at Wisconsin (12/31/14), a Big Ten career high
- Tallied career-high and team-leading 19 points with 11-14 shooting from FT line and personal-best 4 rebounds in win over Duquesne (12/10/14)
- Played career-high 30 minutes at Bucknell (11/28/14), scoring in double-figures in back-to-back games for the firset time in his career
- Hit all three shot attempts vs. Akron (11/25/14), finishing with 10 points
- Scored then-career high 14 points in 20T loss to Charlotte (11/20), off strength of 9-10 FT shooting
- Missed first FT of the season vs. 49ers, dropping average to 93 percent (13-14)
- Tallied then-career-high 11 points in win over Morgan State (11/14/14), going 4-7 from the field

Full bio page 30-31 of media guide

#### **CAREER HIGHS**

 Points
 19, vs. Duquesne (12/10/14)

 B1G
 11, at Wisconsin (12/31/14)

 Rebounds
 4 (4x), last vs. Dartmouth (12/22/14)

 B1G
 4, vs. Indiana (1/11/14)

 Assists
 5, vs. Rutgers (1/24/15)

 B1G
 5, vs. Rutgers (1/24/15)

 Steals

 Steals

 Career
 3 (4x), last vs. Minnesota (1/28/15)

 B1G
 3 (4x), last vs. Minnesota (1/28/15)

Minutes

Field Goals - Made

Field Goals - Attempted

3-Point Field Goals - Made

3-Point Field Goals - Attempted

Free Throws - Made

Free Throws - Attempted

#### **2014-15 GAME-BY-GAME**

<b>Opponent</b>	Min	FG	3FG	FT	O-D-R	PF	A	T0	В	S	Pts
11/14 Morgan St.	19	4-7	1-2	2-2	2-0-2	4	0	1	0	2	11
11/16 Fordham	16	1-5	0-2	2-2	1-2-3	0	1	3	0	2	4
11/20 Charlotte	30	2-4	1-2	9-10	0-2-2	3	2	0	0	1	14
11/21 vs. Cornell	28	1-5	0-3	4-4	0-3-3	3	2	2	1	2	6
11/23 vs. USC	21	3-7	0-1	0-0	3-1-4	2	2	1	0	0	6
11/25 Akron	21	3-3	1-1	3-5	0-2-2	0	1	2	0	0	10
11/28 @Bucknell	30	3-7	1-1	5-6	2-2-4	3	0	1	0	0	12
12/3 Va. Tech	17	1-5	0-2	4-4	1-1-2	1	0	3	0	1	6
12/6 @Marshall	17	2-6	0-0	0-0	0-3-3	2	2	1	0	0	4
12/10 Duquesne	28	4-9	0-2	11-14	4-0-4	4	0	1	0	1	19
12/14 Geo. Wash.	25	3-9	0-2	2-2	1-0-1	4	1	2	0	0	8
12/20 Drexel	21	1-3	0-1	2-2	0-0-0	4	1	4	0	2	4
12/22 Dartmouth	21	3-5	1-1	5-7	1-3-4	2	1	1	0	1	12
12/31 @Wisconsin	23	3-6	1-2	4-4	0-2-2	2	0	1	0	0	11
1/3 @Rutgers	14*	1-3	0-1	0-0	0-1-1	4	1	4	0	0	2
1/6 Michigan	23	2-6	0-2	4-4	0-2-2	4	2	1	0	1	8
1/13 @Indiana	21	4-6	1-2	1-1	0-2-2	2	0	3	0	3	10
1/17 Purdue	19	1-3	1-3	2-2	0-0-0	4	0	2	0	0	5
1/21 at Mich. St.	12*	1-2	0-0	0-0	0-0-0	4	0	0	0	1	2
1/24 Rutgers	28*	2-6	1-1	4-4	1-2-3	2	5	0	0	3	9
1/28 Minnesota	28*	2-6	2-2	3-4	1-3-4	2	4	1	1	3	9
1/31 at Illinois											
2/4 @Maryland											
2/7 Nebraska											
2/11 at Ohio St.											
2/14 Maryland											
2/18 Wisconsin											
2/21 @N'western											
2/28 lowa											
3/4 Ohio St.											
3/8 @Minnesot	a										

run olo puge 30 31 ol media galae

THORPE	'S CAF	REER S	STATIS	STICS																					
						TOTAL		3	3-POIN	T				RI	EBOUN	IDS									
YEAR	GP	GS	MIN	AVG	FG	FGA	PCT	FG	FGA	PCT	FT	FTA	PCT	OFF	DEF	TOT	AVG	PF	F0	Α	TO	BLK	STL	PTS	AVG
2013-14	32	3	379	11.8	31	57	.544	3	10	.300	38	55	.691	13	39	52	1.6	42	0	17	20	0	16	103	3.2
2014-15	21	4	462	22.0	47	113	.416	11	33	.333	67	77	.870	19	29	48	2.3	59	0	25	34	2	23	172	8.2
TOTAL	53	7	841	15.9	78	170	.459	14	43	.326	105	132	.795	32	68	100	1.9	101	0	42	54	2	39	275	5.2
DIC TEN C	TATICT	ıcc				TOTAL		בוגונות כ					EDAIINI	).c											

BIG TEN S	TATIST	ICS				TOTAL	3	B-POIN	Г			R	EBOUNI	OS											
YEAR	GP	GS	MIN	AVG	FG	FGA	PCT	FG	FGA	PCT	FT	FTA	PCT	OFF	DEF	<b>TOTAL</b>	AVG	PF	F0	Α	TO	BLK	STL	<b>POINTS</b>	AVG
2013-14	16	3	188	11.8	14	25	.560	1	4	.250	18	29	.621	6	20	26	1.6	22	0	9	11	0	10	47	2.9
2014-15	8	4	168	21.0	16	38	.421	6	13	.462	18	19	.947	2	12	14	1.8	24	0	12	12	1	11	56	7.0
TOTAL	24	7	356	14.8	30	63	.476	7	17	.412	36	48	.750	8	32	40	1.7	46	0	21	23	1	21	103	4.3



# **ROSS TRAVIS**

Forward | 6-7/235 | Senior | Chaska, Minn. | Chaska | Major: Telecommunications

#### **AS A SENIOR (2014-15)**

- Ranked No. 7 among all-time career rebounders at Penn State and should finish among the Top 3 ... Has career boards 744 ... Needs one to move into tie for sixth with John Amaechi, 1993-95 [More: Page 24]
- Has started 20 of 21 games with 4.9 ppg and 6.7 rpg
- Leads the team and is seventh in the Big Ten with 6.7 rpg
- Grabbed 12 rebounds vs. Purdue (1/17/15), the teamhigh for the season and one off career high
- Tied season high with 14 points at Indiana (1/13/15) on a career-high 7 made field goals ... Also had a Big Ten season-high 8 boards vs. the Hoosiers.
- Came up with season-high 10 rebounds vs. George Washington (12/14) and Virginia Tech (12/3)
- Of the 10 boards vs. the Hokies, had six off the offensive glass
- Set a season high in scoring with 14 points at Bucknell (11/28), finishing 6-7 from field ... Shot 5-5 from field and 2-2 from 3-point range in first half
- Has had 9 rebounds in four of the last six games
- Tacked on 6 points and team-high tying 4 assists vs. Charlotte (11/20/14)
- Put in steady effort vs. Fordham (11/16) with 8 pts, 9 rbds
- Among the top rebounders in the B1G after finishing fourth last season with 7.0 per game

Full bio page 32-35 of media quide

#### **DOUBLE - DOUBLES**

Pts/Rbs	Game	Pts/Rbs Game
11/10	vs. Akron, 11/18/12	11/13vs. Longwood, 11/24/13
14/10	vs. Army, 12/8/12	17/13vs. Mississippi, 11/30/13
11/10	@ Michigan, 2/17/13	15/12vs. Princeton, 12/14/13
15/12	vs. Michigan, 2/27/13	18/13 vs. Minnesota, 1/8/14
12/11	vs. Michigan, 3/14/13	

#### **CAREER HIGHS**

Points           Career	
Rebounds           Career	
Assists           Career	
Blocks           Career	)
Steals           Career	)
Minutes           Career	
Field Goals - Made           Career	)
Field Goals - Attempted           Career	
<b>3-Point Field Goals - Made</b> Career	
<b>3-Point Field Goals - Attempted</b> Career	
Free Throws - Made         (2x), last Marshall (1277/13)           B1G         8 (2x), last at Michigan State (2/6/14)	)
Free Throws - Attempted           Career	)

<b>Opponent</b>	Min	FG	3FG	FT	0-D-R	PF	A	TO	В	S	Pts
11/14 Morgan	St. 22*	1-2	0-0	0-5	4-1-5	0	1	1	0	0	2
11/16 Fordhan	n 22*	4-5	0-0	0-1	3-6-9	3	1	4	0	2	8
11/20 Charlott	e 40*	3-7	0-1	0-0	5-4-9	5	4	3	0	2	6
11/21 vs. Corn	ell 30*	2-5	0-2	0-3	5-4-9	2	1	2	0	0	4
11/23 vs. USC	27*	3-8	0-1	0-0	1-5-6	0	0	2	1	0	6
11/25 Akron	33*	3-7	0-0	0-0	3-6-9	1	1	1	1	0	6
11/28 @Buckn	ell 23*	6-7	2-3	0-0	0-5-5	4	0	3	0	0	14
12/3 Va. Tech	27*	2-6	1-4	1-5	6-4-10	3	0	3	0	0	6
12/6 @Marsh	all 23*	1-4	0-1	1-2	1-8-9	5	0	0	0	0	3
12/10 Duquesi	ne 25*	0-1	0-0	0-0	1-5-6	1	0	0	1	0	0
12/14 Geo. Wa	sh. 23*	0-3	0-0	0-0	5-5-10	2	1	1	1	0	0
12/20 Drexel	16*	2-6	0-1	1-2	0-4-4	2	0	0	0	2	5
12/22 Dartmo	uth 21*	3-4	0-1	0-2	2-3-5	1	3	1	1	1	6
12/31 @Wisco	nsin 30*	2-5	0-0	0-0	0-5-5	3	1	3	0	2	4
1/3 @Rutge	rs 19	0-1	0-0	0-0	1-4-5	2	0	0	0	0	0
1/6 Michiga	n 18*	0-3	0-0	1-2	0-2-2	2	1	1	0	0	1
1/13 @Indian	ıa 32*	7-8	0-0	0-1	2-6-8	0	0	0	0	2	14
1/17 Purdue	39*	3-7	0-0	1-2	4-8-12	4	0	2	0	2	7
1/21 at Mich.	St. 30*	0-2	0-0	0-2	2-3-5	2	0	2	0	2	0
1/24 Rutgers	19*	2-4	0-0	0-2	0-4-4	3	1	0	0	0	4
1/28 Minneso	ota 26*	3-8	0-0	0-0	0-4-4	2	1	1	0	1	6
1/31 at Illinoi	S										
2/4 @Maryl	and										
2/7 Nebrask	a										
2/11 at Ohio	St.										
2/14 Marylan	ıd										
2/18 Wiscons	in										
2/21 @N'west	tern										
2/28 Iowa											
3/4 Ohio St.											
3/8 @Minne	sota										

TRAVIS'	CARE	ER ST	ATISTI	CS																			
					TOTAL		3-POINT				R	EBOUNI	)S										
YEAR	GP	GS	MIN	AVG	FG	FGA	PCT	FG	FGA	PCT	FT	FTA	PCT	OFF	DEF	TOT	AVG	PF	F0	Α	TO	BLK	
2011-12	32	16	574	17.9	57	127	.449	4	24	.167	24	50	.480	57	78	135	4.2	69	3	13	24	8	

YEAK	GP	GS.	MIN	AVG	FG	FGA	PCI	FG	FGA	PCI	<u> </u>	FIA	PCI	110	DEF	101	AVG	<u>Pt</u>	FU	Α	10	RLK	SIL	715	AVG
2011-1	2 32	16	574	17.9	57	127	.449	4	24	.167	24	50	.480	57	78	135	4.2	69	3	13	24	8	16	142	4.4
2012-1	3 31	27	972	31.4	78	222	.351	5	40	.125	56	84	.667	67	162	229	7.4	82	4	20	43	12	20	217	7.0
2013-1	4 34	26	999	29.4	100	228	.439	9	30	.300	75	109	.688	64	175	239	7.0	77	2	33	51	12	19	284	8.4
2014-1	5 21	20	544	25.9	47	103	.456	3	14	.214	5	29	.172	45	96	141	6.7	47	2	16	30	5	16	102	4.9
TOTAL	119	20	3080	26.2	282	680	A15	21	102	10/	160	272	522	233	511	7//	63	275	11	87	1/12	37	71	7/15	63

BIG TEN S	STATIST	ics				TOTAL	3	B-POIN	Т			R	EBOUNI	DS											
YEAR	GP	GS	MIN	AVG	FG	FGA	PCT	FG	FGA	PCT	FT	FTA	PCT	OFF	DEF	<b>TOTAL</b>	AVG	PF	F0	Α	TO	BLK	STL	<b>POINTS</b>	AVG
2011-12	18	8	322	17.9	27	60	.450	0	4	.000	16	24	.667	31	35	66	3.7	37	2	7	10	1	7	70	3.9
2012-13	18	15	561	31.2	40	122	.328	3	19	.158	31	45	.689	33	96	129	7.2	45	3	13	21	8	13	114	6.3
2013-14	18	12	505	28.1	44	106	.415	2	8	.250	31	45	.689	29	82	111	6.2	38	1	16	18	8	10	121	6.7
2014-15	8	7	212	26.5	17	38	.447	0	0	.000	2	9	.222	9	36	45	5.6	18	0	4	9	0	9	36	4.5
TOTAL	62	42	1600	25.8	128	326	.393	5	31	.161	80	123	.650	102	249	351	5.7	138	6	40	58	17	39	341	5.5



## ISAIAH WASHINGTON

Guard | 6-3/160 | Freshman | Williamsport, Minn. | Williamsport Major: Health Policy & Administration

**CAREER HIGHS** 

#### **AS A FRESHMAN**

 Saw first career action vs. Fordham (11/16), tallying first PSU point off a free throw in the second half

#### **PRIOR TO PENN STATE**

- Finished career at Williamsport ranked first all time in steals, made/attempted free throws and is in the Top 5 of games played
- Averaged 22 points per game as a senior after putting up 16.6 ppg during his junior season at Williamsport in 2012-13, guiding the Millionaires to a 23-3 record
- Earned a District 2/4-AAAA crown before advancing to the second round of the PIAA Class AAAA playoffs
- Started all four seasons for coach Allen Taylor's squad, ending his career as a two-time all-state selection
- Was a former AAU teammate of PSU redshirt-freshman Julian Moore, spending several seasons with We R 1

### **Points** Rebounds Career B1G... Assists Career B1G. **Blocks** Career. B1G.. Steals Career. B1G. Minutes Career. Field Goals - Made Career. B1G.... Field Goals - Attempted 3-Point Field Goals - Made 3-Point Field Goals - Attempted Free Throws - Made B1G.. Free Throws - Attempted

11/14 Morgan St.		Dic	l Not F	Play							
11/16 Fordham	3	0-0	0-0	1-2	0-0-0	0	0	0	0	0	1
11/20 Charlotte		Dic	l Not F	Play							
11/21 vs. Cornell		Dic	l Not F	Play							
11/23 vs. USC		Dic	l Not F	Play							
11/25 Akron		Dic	l Not F	Play							
11/28 @Bucknell		Dic	l Not F	Play							
12/3 Va. Tech		Dic	l Not F	Play							
12/6 @Marshall		Dic	l Not F	Play							
12/10 Duquesne		Dic	l Not F	Play							
12/14 Geo. Wash.		Dic	l Not F	Play							
12/20 Drexel		Dic	l Not F	Play							
12/22 Dartmouth		Dic	l Not F	Play							
12/31 @Wisconsin		Dic	l Not F	Play							
1/3 @Rutgers		Dic	l Not F	Play							
1/6 Michigan		Dic	l Not F	Play							
1/13 @Indiana		Dic	l Not F	Play							
1/17 Purdue		Dic	l Not F	Play							

Did Not Play

Did Not Play

Did Not Play

Min FG 3FG FT O-D-R PF A TO B S Pts

**2014-15 GAME-BY-GAME** 

**Opponent** 

1/21

2/7

at Mich. St.

@Maryland Nebraska

1/24 Rutgers 1/28 Minnesota

1/31 at Illinois

2/11 at Ohio St.2/14 Maryland

2/18 Wisconsin

2/21 @N'western2/28 lowa3/4 Ohio St.

Ohio St. @Minnesota

WASHIN	WASHINGTON'S CAREER STATISTICS TOTAL 3-POINT REBOUNDS																								
					TOTAL		3-POIN	I			H	FROON	DS												
YEAR	GP	GS	MIN	AVG	FG	FGA	PCT	FG	FGA	PCT	FT	FTA	PCT	<b>OFF</b>	DEF	TOT	AVG	PF	F0	Α	TO	BLK	STL	PTS	AVG
2014-15	1	0	3	3.0	0	0	.000	0	0	.000	1	2	.500	0	0	0	0.0	0	0	0	0	0	0	1	1.0
BIG TEN S	STATIST	ICS				TOTAL		3-P0IN	Γ			R	EBOUNI	DS											
YEAR	GP	GS	MIN	AVG	FG	FGA	PCT	FG	FGA	PCT	FT	FTA	PCT	OFF	DEF	TOTAL	AVG	PF	F0	Α	TO	BLK	STL	<b>POINTS</b>	AVG
2014-15																									



# ALAN WISNIEWSKI

Forward | 6-10/235 | Senior | Sterling Heights, Mich. | Bishop Foley Catholic Major: Industrial Engineering

#### AS A SENIOR (2014-15)

- Has seen action in six games this season, often spelling Donovon Jack or Jordan Dickerson when in foul trouble
- Taken court in two Big Ten games, at Wisconsin and vs. Rutgers

#### **AS A JUNIOR (2013-14)**

- Saw action in 20 game last season and 10 Big Ten contests, scoring on lone shot attempts vs. Marshall (12/7/13), Princeton (12/14/13) and Nebraska (2/20/14)
- Took the court in four of the last five regular-season games
- Knocked back two free throws vs. Indiana (1/11/14), his first B1G points of season

#### **AS A SOPHOMORE (2012-13)**

- Played in 12 games on the season, 11 in Big Ten play, and saw action in seven of the Lions' last nine games
- Saw the first significant action of his career playing 17 minutes while posting career highs of six points and eight rebounds at Nebraska (2/9), his first points and rebounds in a PSU uniform

#### AS A REDSHIRT FRESHMAN (2011-12)

WICHIEWCVIVC CAREER CTATICTICS

 Saw limited action in six games but continued to be a hard working and positive presence in practice

#### **AS A FRESHMAN (2010-11)**

 Hit the weight room and added nearly 30 pounds of muscle to his frame during a redshirt season

#### **CAREER HIGHS**

Points	
	6, at Nebraska (2/9/13)
D10	0, at Nebiaska (2/ // 13)
Rebounds	
DIU	0, at Nepiaska (2/9/13)
Assists	
	1 (2x), last at Michigan State (2/6/14)
DIG	1, at Michigan State (2/6/14)
Blocks	
	2, vs. Wagner (11/9/13)
DIG	1 (2x), last at Northwestern (3/7/13)
Minutes	
816	17, at Nebraska (2/9/13)
Field Goals - Ma	.d.
	2, at Nebraska (2/9/13)
B1G	2, at Nebraska (2/9/13)
Field Coals Att	

#### 

nt Field Goals - Attempted	
nt rieid doais - made 1	

## B1G ...... Free Throws - Made

Career	. 2 (2x), last vs. Indiana (1/11/14)
B1G	. 2 (2x), last vs. Indiana (1/11/14)

#### Free Throws - Attempted

Career..

Career	. 7, at Nebraska (2/9/13)
B1G	. 7, at Nebraska (2/9/13)

Орроі	nent l	Min	FG	3FG	FT	O-D-R	PF	A	TO	В	S	Pts
11/14	Morgan St.	0+	0-0	0-0	0-0	0-0-0	0	0	0	0	0	0
11/16	Fordham	2	0-0	0-0	0-0	0-2-2	0	0	0	0	0	0
11/20	Charlotte	6	0-0	0-0	0-0	2-0-2	0	0	0	0	0	0
11/21	vs. Cornell		Di	d Not P	lay							
11/23	vs. USC		Di	d Not P	lay							
11/25	Akron		Di	d Not P	lay							
11/28	@Bucknell		Di	d Not P	lay							
12/3	Va. Tech		Di	d Not P	lay							
12/6	@Marshall		Di	d Not P	lay							
12/10	Duquesne		Di	d Not P	lay							
12/14	Geo. Wash.		Di	d Not P	lay							
12/20	Drexel		Di	d Not P	lay							
12/22	Dartmouth	1	0-0	0-0	0-0	0-1-1	0	0	0	0	0	0
12/31	@Wisconsin	0+	0-0	0-0	0-0	0-0-0	0	0	0	0	0	0
1/3	@Rutgers		Di	d Not P	lay							
1/6	Michigan		Di	d Not P	lay							
1/13	@Indiana		Di	d Not P	lay							
1/17	Purdue		Di	d Not P	lay							
1/21	at Mich. St.		Di	d Not P	lay							
1/24	Rutgers	2	0-0	0-0	0-0	0-0-0	1	0	0	0	0	0
1/28	Minnesota		Di	d Not P	lay							
1/31	at Illinois											
2/4	@Maryland											
2/7	Nebraska											
2/11	at Ohio St.											
2/14	Maryland											
2/18	Wisconsin											
2/21	@N'western											
2/28	lowa											
3/4	Ohio St.											
3/8	@Minnesota											

MIZNIE	WISNIEWSKI'S CAREER STATISTICS																								
					TOTAL		3-POINT				R	EBOUN	DS												
YEAR	GP	GS	MIN	AVG	FG	FGA	PCT	FG	FGA	PCT	FT	FTA	PCT	0FF	DEF	TOT	AVG	PF	F0	Α	TO	BLK	STL	PTS	AVG
2011-12	6	0	4	0.7	0	0	.000	0	0	.000	0	0	.000	0	0	0	0.0	1	0	0	1	0	0	0	0.0
2012-13	12	0	41	3.4	2	3	.667	0	0	.000	3	9	.333	6	2	8	0.7	8	0	0	2	2	0	7	0.6
2013-14	20	0	88	4.4	4	7	.571	0	0	.000	4	6	.667	5	14	19	1.0	23	0	2	2	4	0	12	0.6
2014-15	6	0	11	1.8	0	0	.000	0	0	.000	0	0	.000	2	3	5	0.8	1	0	0	0	0	0	0	0.0
TOTAL	44	0	144	3.3	6	10	.600	0	0	.000	7	15	.467	13	19	32	0.7	33	0	2	5	6	0	19	0.4
2014-15	6	0 0 <b>0</b>	11	4.4 1.8 <b>3.3</b>	4 0 <b>6</b>		.000	0 0 <b>0</b>	0 0 <b>0</b>	.000	4 0 <b>7</b>	6 0 <b>15</b>	.000	5 2 <b>13</b>	14 3 <b>19</b>	19 5 <b>32</b>	1.0 0.8 <b>0.7</b>	23 1 <b>33</b>	0 0 <b>0</b>	2 0 <b>2</b>	2 0 <b>5</b>	4 0 <b>6</b>	0 0 <b>0</b>	12 0 <b>19</b>	0.0

BIG TEN S	TATIST	ICS				TOTAL	3	3-POIN	T			R	EBOUND	OS											
YEAR	GP	GS	MIN	AVG	FG	FGA	PCT	FG	FGA	PCT	FT	FTA	PCT	OFF	DEF	<b>TOTAL</b>	AVG	PF	F0	Α	TO	BLK	STL	<b>POINTS</b>	AVG
2011-12	3	0	3	1.0	0	0	.000	0	0	.000	0	0	.000	0	0	0	0.0	1	0	0	0	0	0	0	0.0
2012-13	10	0	38	3.8	2	3	.667	0	0	.000	3	9	.333	6	2	8	0.8	8	0	0	2	2	0	7	0.7
2013-14	10	0	28	2.8	1	1	1.000	0	0	.000	2	2	1.000	1	4	5	0.5	7	0	1	1	0	0	4	0.4
2014-15	2	0	2	1.0	0	0	.000	0	0	.000	0	0	.000	0	0	0	0.0	1	0	0	0	0	0	0	0.0
TOTAL	25	0	71	2.8	3	4	.750	0	0	.000	5	11	.455	7	6	13	0.5	17	0	1	3	2	0	11	0.4

## PATRICK CHAMBERS, HEAD COACH

Fourth Season | Philadelphia '94 | Career Record: 94-94 | PSU Record: 52-66 Newtown Square, Pa. | Wife: Courtney | Children: Grace, Caitlyn & Ryan



Over the last three seasons, Patrick Chambers has reinvigorated Penn State basketball. Since being named the 12th head coach in program history June 6, 2011, the Philly native quickly energized his players and staff, as well as the Penn State fan base with his passion, enthusiasm and his team's all-out style of play.

He has seen his team's win total, both overall and in the power-packed Big Ten, climb each season, racking up a sweep of Top 25-ranked Ohio State and a road win at Indiana last season. In both victory and defeat, Chambers' teams are heralded for their work ethic, perseverance and relentless attitude.

During his time with the Nittany Lions, Chambers has guided three players to a combined five All-Big Ten honors, including Tim Frazier's first-team nod in 2011. Frazier ended his career as the all-time leader in assists at Penn State — a record Chambers holds to this date at his alma mater Philadelphia — before going on to earn a spot on the Boston Celtics training camp roster.

To Penn State students, Chambers is known around campus for his infectious energy. He ordered up a pair of golf carts and began making spur-of-the-moment trips around the University Park campus distributing t-shirts. In his first few years, he visited amusement parks, pep rallies, student groups, and classes and threw out first pitches. Chambers even went as far as to go behind the counter to serve free Big Macs to students at State College's downtown McDonald's and donned a Penn State football jersey and helmet to fire up the famed "Nittanyville" student campout.

The youngest of 12 children (nine boys, three girls) from a Philadelphia Irish Catholic family so large it ate dinner in shifts, Chambers' route to Penn State was anything but usual and stands as a testament to the values of family, faith and attitude, which he holds dear. It was a path shaped by 2011 Naismith Hall of Fame inductee Herb Magee, Philadelphia high school coaching legend Dan Dougherty and highly successful Villanova coach Jay Wright. It was also shaped by a life altering attack that nearly claimed his life 10 years prior to his accepting the Nittany Lion post.

Chambers rise in coaching has been meteoric. He served as a part-time assistant at Episcopal Academy (HS), Director of Operations at Villanova, assistant coach at Villanova, associate head coach on Jay Wright's 2009 NCAA Final Four team and head coach at Boston University in a short seven years prior to leading a Big Ten program. The dizzying pace is reflective of his no holds barred approach to every day.

1 NCAA, 2 CBI

#### **COACHING HISTORY**

94-94

.500

40-65

TOTALS

6 Years

#### **BOSTON UNIVERSITY** Year Record Pct. Conf. Pct. Finish Postseason 4th/2nd in Tourn. 2009-10 21-14 .600 11-5 .688 **CBI Semifinals** 2010-11 NCAA 2nd Round 21-14 .750 2nd/Won Tourn. 42-28 .719 **TOTALS** .600 23-9

#### **PENN STATE** Finish Year Record Pct. Conf. Pct. Postseason 2011-12 12-20 .375 4-14 .222 t-11th 322 111 2012-13 10-21 2-16 12th 2013-14 16-18 .470 6-12 333 t-10th **CBI Quarterfinals** 2014-15 12-1 919 0-0 .000 **TOTALS** 52-66 .440 14-48 .226

.381

1 Tournament Title

#### **CHAMBERS VS. OPPONENTS**

Akron 1-1	Michigan State0-5
Albany 4-0	Minnesota1-5
Army 1-0	Mississippi 0-2
Binghampton4-0	Monmouth 1-0
Boston College 1-1	Morehead State 1-0
Bucknell3-2	Morgan State 1-0
Canisius1-0	Mount St. Mary's3-0
Charlotte0-1	Nebraska2-4
Connecticut0-1	Nevada1-0
Cornell3-0	New Hampshire 5-1
Dartmouth1-0	N.C. State 0-1
Dayton 0-1	Northeastern 1-1
Delaware1-0	Northwestern 2-3
Delaware State1-0	Ohio State 2-2
Duquesne3-1	Oregon State 1-0
Drexel1-0	Penn2-0
Fordham 1-0	Pittsburgh0-1
George Washington 2-1	Princeton 0-1
Georgia Tech0-1	Providence 1-0
Hampton 1-1	Purdue 2-5
Hartford 6-1	Quinnipiac 0-1
Harvard0-2	Radford1-0
Illinois 1-3	Rutgers 1-1
Indiana2-7	Saint Francis 1-0
lona0-1	St. John's 1-0
lowa1-4	Saint Joseph's1-1
Kansas 0-1	Siena0-1
Kansas State0-1	Soutern California1-0
Kentucky0-2	South Florida 1-0
Lafayette0-1	Stony Brook4-2
La Salle 1-2	UMBC3-1
LIU1-0	VCU0-1
Longwood1-0	Vermont2-3
Maine2-2	Villanova0-1
Marist 2-0	Virginia Tech 1-0
Marshall2-0	Wagner1-0
Massachusetts 0-1	Wisconsin0-6
Michigan1-6	Youngstown State 1-0
	J

#### **DYK PATRICK CHAMBERS ...**

- Has four of his former student-athletes on staff: Dwayne Anderson (asst. coach), Ross Condon (Dir. of Ops), Nick Collela and D.J. Irving (grad. managers).
- Has been on coaching staffs that have made six NCAA Tournament appearances (17 games) in his 10 seasons in collegiate coaching.
- Is the youngest of 12 children
- Has 3 of 11 siblings who graduated from Penn State.
- Spent 10 years as a highly-successful salesman and part owner of his family's printing business in Philadelphia.
- Was in collegiate coaching just five years before earning his first head coaching position at Boston University.
- Played in college for 2011 Naismith Hall of Fame inductee Herb Magee, also known as "The Shot Doctor."
- Helped lead Villanova to five straight NCAA Tournament appearances and the 2009 Final Four.
- Was instrumental in recruiting the No.
   3 ranked recruiting class in the nation according to ESPN.com to Villanova in 2000.
- Has an older brother, Tim, who was the 1984 lvy League Player of the Year in football and led Penn to three-straight lvy League titles. He is now a writer, producer and director and released the film "Mighy Macs" about the Immaculata women's 1972 NCAA championship team.
- Has an older brother, Paul, who was a three-year starter at point guard for the Penn Quakers.

## **RECORDS WATCH**

CAF	REER SCOI	RING	
	PTS	FGM	FTM
1.	2,213	722	452Talor Battle, 2008-11
2.	2,138	738	662Jesse Arnelle, 1952-55
3.	1,986	615	448 Joe Crispin, 1998-2001
4.	1,605	525	223Pete Lisicky, 1995-98
5.	1,579	644	269 Jamelle Cornley, 2006-09
6.	1,570	661	229DeRon Hayes, 1990-93
7.	*1,560	539	385 D.J. Newbill, 2013-present
8.	1,543	508	453Tim Frazier, 2010-14
9.	1,542	545	378 Geary Claxton, 2005-08
10.	1,459	532	223Tom Hovasse, 1986-89
11.	1,372	539	288 Jarrett Stephens, 1996-2000
12.	1,369	413	337Titus Ivory, 1997-2001
13.	1,342	367	447Freddie Barnes, 1989-92
14.	1,329	489	351Ed Fogell, 1986-90
15.	1,310	406	477 John Amaechi, 1993-95
16.	1,288	500	287 Calvin Booth, 1995-1999
17.	1,256	389	284 Dan Earl, 1993-1999
18.	1,244	442	262Monroe Brown, 1989-92
19.	1,184	521	142Ron Brown, 1972-74
20.	1,165	485	185 Carver Clinton, 1964-66
21.	1,139	431	277 Mark DuMars, 1959-61
22.	1,091	430	231 Bob Weiss, 1963-65
23.	1,090	419	252Jeff Persson, 1966-68
24.	1,058	377	303 Gyasi Cline-Heard, 1998-01
25.	1,057	429	199 Steve Kuhn, 1977-80

#### **CAREER SCORING AVERAGE**

	PPG	PTS	GMS	
1.	21.0	2,138	102Jesse Arnelle, 1952-5	5
2.	18.1	1,560	86 Newbill, D.J., 2013-presen	t
3.	17.8	1,139	64 Mark DuMars, 1959-6	1
4.	16.5	2,213	134Talor Battle, 2008-1	1
5.	16.4	1,165	71 Carver Clinton, 16.	4

#### **CAREER FREE THROWS - MADE**

	FTM	FTA	%	
1.	662	992	66.7	Jesse Arnelle, 1952-55
2.	*477	687	69.4	John Amaechi, 1993-95
3.	453	585	77.4	Tim Frazier, 2010-14
4.	452	634	71.3	Talor Battle, 2008-11
5.	448	506	88.5	Joe Crispin, 1998-2001
6.	447	554	80.7	Freddie Barnes, 1989-92
7.	385	529	72.1	D.J. Newbill, 2013-present
8.	378	581	65.1	Geary Claxton, 2005-08
9.	351	465	75.5	Ed Fogell, 1986-90
10.	337	403	83.6	Titus Ivory, 1997-2001

#### **CAREER FREE THROWS - ATTEMPTED**

	FTA	FTM	%
1.	992	662	66.7 Jesse Arnelle, 1952-55
2.	*687	477	69.4 John Amaechi, 1993-95
3.	634	452	71.3Talor Battle, 2008-11
4.	585	453	77.4Tim Frazier, 2010-14
5.	581	378	65.1 Geary Claxton, 2005-08
6.	554	447	80.7Freddie Barnes, 1989-92
7.	529	385	72.1 D.J. Newbill, 2013-present
8.	506	448	88.5 Joe Crispin, 1998-2001
9.	496	303	61.1 Gyasi Cline-Heard, 1998-2001
10.	465	351	75.5Ed Fogell, 1986-90

#### SINGLE-GAME POINTS

	PTS.	FGM	FTM
1.	46	17	12Gene Harris, Holy Cross, 1962
2.	44	20	4Jesse Arnelle, Bucknell, 1955
3.	41	17	7 Jesse Arnelle, Rutgers, 1955
4.	40	15	10Jesse Arnelle, Georgetown, 1952
	40	11	18Jesse Arnelle, Temple, 1955
6.	38	10	18Jesse Arnelle, Syracuse, 1955
	38	17	4Bob Weiss, Duke, 1965
8.	37	13	10 D.J. Newbill, Purdue, 2015#

# BJC Record
PSU Record vs. Big Ten
Most by Big Ten player in 2014-15

#### SINGLE-GAME FIELD GOAL ATTEMPTS

	FGA									
1.	37	Gene Harris, Holy Cross, 1962								
2.	33	D.J. Newbill, Charlotte, 2014								
3.	31	Jesse Arnelle, Bucknell, 1955								
	31	Bob Weiss, Duke, 1965								
	31	Ron Brown, Army, 1972								

#### **CAREER REBOUNDS**

47			
	RBD	RPG	
1.	1,238	12.3	Jesse Arnelle, 1952-55
2.	912	8.3	Mike Lang, 1980-83
3.	762	11.0	Gene Harris, 1960-62
4.	755	7.4	Geary Claxton, 2005-08
	755	6.2	Jamelle Cornley, 2006-09
6.	745	8.9	John Amaechi, 1993-95
7.	744	6.3	Ross Travis, 2012-present
8.	734	10.3	Carver Clinton, 1964-66
9.	728	6.4	Calvin Booth, 1995-99
10.	713	6.8	Carvin Jefferson, 1976-79

#### CAREER BLOCKS

	BLK	BPG
1.	428	3.8Calvin Booth, 1995-99
2.	191	2.3John Amaechi, 1993-95
3.	110	1.4 Jan Jagla, 2002-04
4.	107	0.8G. Cline-Heard, 1998-2001
5.	99	0.9Carvin Jefferson, 1976-79
6.	90	0.7 Ed Fogell, 1986-90
7.	80	0.6Jeff Brooks, 2008-11
8.	75	1.0 Donovon Jack, 2013-present
9.	74	0.7Geary Claxton, 2005-08
10.	68	0.7Frank Brickowki, 1978-81
	66	0.8Brandon Taylor, 2013-present

<sup>\*3-</sup>year player record

#### **SCORING**

D.J. Newbill has 1,560 points in his third and final season wearing the Blue and White and ranks No. 7 all-time in career scoring. He also holds the record for scoring among three-year players, passing John Amaechi's 1,310 points with 17 at Marshall Dec. 6.

With his junior point total (604) replicated, Newbill would enter the Top 4 at Penn State. With at least a 500-point season, Newbill would become just the second PSU player to do so in three-consecutive seasons, joining Talor Battle.

#### **REBOUNDS**

Ross Travis, who has led the Nittany Lions in rebounding each of the last two seasons and is among the top returning rebounders in the Big Ten, entered the Top 10 in career boards at Penn State. He curently has 744 and owns the No. 7 spot.

By producing the average of his last two seasons (7.2), Travis will entrench himself in the No. 3 spot all-time.

#### **BLOCKS**

Donovon Jack entered Penn State's Top 10 with one block vs. Fordham (11/16). He is now ranked No. 8 and has 75 with all but three coming after his freshman season. His 53 blocks as a sophomore are the eighth-most in a single season and the most since the 1998-99 season. Only Calvin Booth, who owns positions 1-4, and John Amaechi (spots 5-7) rank above Jack.

Brandon Taylor needs two blocks to enter the Top 10 at Penn State. He is second on the team this season with 17 (0.9 per game).

Jordan Dickerson has 28 blocks this season and is averaging 1.3 per game, which ranks 10th in the Big Ten. Last season, Dickerson produced 29 blocks in the 22 games he was eligible to compete last season, an average of 1.3 per game. That average would have placed him among the Top 10 in the Big Ten last season had he reached the minimum number of games to be ranked.

## **2014-15** STATISTICS

### **OVERALL STATS**

					Total		3-Poir	nt	F-Thro	w		Rebou	ınds									
##	Player	gp-gs	min	avg	fg-fga	fg%	3fg-fga	3fg%	ft-fta	ft%	off	def	tot	avg	pf	dq	а	to	blk	stl	pts	avg
02	Newbill, D.J.	21-21	784	37.3	155-332	.467	31-90	.344	111-147	.755	23	77	100	4.8	42	0	67	53	1	32	452	21.5
10	Taylor, Brandon	20-20	580	29.0	75-206	.364	34-109	.312	14-24	.583	24	96	120	6.0	51	1	21	38	17	12	198	9.9
33	Garner, Shep	21-21	574	27.3	68-163	.417	36-102	.353	23-31	.742	11	43	54	2.6	39	1	51	34	2	18	195	9.3
13	Thorpe, Geno	21-4	462	22.0	47-113	.416	11-33	.333	67-77	.870	19	29	48	2.3	59	0	25	34	2	23	172	8.2
01	Johnson, John	16-0	330	20.6	33-77	.429	13-35	.371	39-55	.709	6	21	27	1.7	20	0	23	17	0	11	118	7.4
43	Travis, Ross	21-20	544	25.9	47-103	.456	3-14	.214	5-29	.172	45	96	141	6.7	47	2	16	30	5	16	102	4.9
05	Jack, Donovon	21-10	332	15.8	38-74	.514	1-9	.111	25-32	.781	29	45	74	3.5	68	4	10	16	19	12	102	4.9
03	Foster, Devin	7-0	77	11.0	8-9	.889	0-1	.000	7-7	1.000	5	7	12	1.7	3	0	4	5	0	2	23	3.3
32	Dickerson, Jordan	21-9	309	14.7	18-37	.486	0-1	.000	11-21	.524	19	42	61	2.9	61	1	1	14	28	3	47	2.2
00	Banks, Payton	18-0	143	7.9	12-33	.364	9-25	.360	6-10	.600	4	17	21	1.2	14	0	2	7	1	3	39	2.2
44	Moore, Julian	20-0	124	6.2	10-16	.625	0-0	.000	1-7	.143	6	19	25	1.3	16	0	0	8	5	2	21	1.1
21	Washington, Isaiah	1-0	3	3.0	0-0	.000	0-0	.000	1-2	.500	0	0	0	0.0	0	0	0	0	0	0	1	1.0
14	Montminy, Kevin	3-0	2	0.7	0-2	.000	0-0	.000	0-2	.000	1	0	1	0.3	0	0	0	0	0	0	0	0.0
34	Wisniewski, Alan	6-0	11	1.8	0-0	.000	0-0	.000	0-0	.000	2	3	5	0.8	1	0	0	0	0	0	0	0.0
	Team										35	31	66		1			11				
	Total	21	4275		511-1165	.439	138-419	.329	310-444	.698	229	526	755	36.0	422	9	220	267	80	134	1470	70.0
	Opponents	21	4275		477-1176	.406	128-393	.326	314-464	.677	240	488	728	34.7	405	-	234	264	75	113	1396	66.5

### **TEAM STATS**

I EAIII OIAIO		
TEAM STATISTICS	PSU	OPP
SCORING	1470	1396
Points per game	70.0	66.5
Scoring margin	+3.5	-
FIELD GOALS-ATT	511-1165	477-1176
Field goal pct	.439	.406
3 POINT FG-ATT	138-419	128-393
3-point FG pct	.329	.326
3-pt FG made per game	6.6	6.1
FREE THROWS-ATT	310-444	314-464
Free throw pct	.698	.677
F-Throws made per game	14.8	15.0
REBOUNDS	755	728
Rebounds per game	36.0	34.7
Rebounding margin	+1.3	-
ASSISTS	220	234
Assists per game	10.5	11.1
TURNOVERS	267	264
Turnovers per game	12.7	12.6
Turnover margin	-0.1	-
Assist/turnover ratio	0.8	0.9
STEALS	134	113
Steals per game	6.4	5.4
BLOCKS	80	75
Blocks per game	3.8	3.6
ATTENDANCE	81393	74772
Home games-Avg/Game	11-7399	6-11020
Neutral site-Avg/Game	-	4-2163

Score by Periods	1st	2nd	OT	OT2	Totals
Penn State	688	758	17	7	1470
Opponents	636	720	24	16	1396

GAN	ME-BY-GAI	ME LEADE	ERS		
DATE	OPPONENT	RESULT	PTS. LEADER	RBS. LEADER	ASSISTS LEADER
11/14	Morgan State	W, 61-48	Newbill (17)	Taylor (9)	Newbill (3)
11/16	Fordham	W, 73-54	Newbill (18)	Travis (9)	Newbill (5)
11/20	vs Charlotte	L, 106-97 (2ot)	Newbill (35)	Travis/Taylor (9)	Travis/Johnson (4)
11/21	vs Cornell	W, 72-71	Newbill (26)	Travis (9)	NewbillThorpe (2)
11/23	vs Southern Cal.	W, 63-61	Newbill (22)	Jack (8)	Newbill (4)
11/25	Akron	W, 78-72	Newbill (29)	Travis (9)	Newbill (5)
11/28	at Bucknell	W, 88-80	Newbill (28)	Taylor (8)	Newbill/Garner (2)
12/3	Virginia Tech	W, 61-58	Newbill (18)	Travis (10)	Garner (2)
12/6	at Marshall	W, 73-69	Newbill/Johnson/Taylor (17)	Travis (9)	Newbill/Garner (4)
12/10	Duquesne	W, 64-62	Thorpe (19)	Travis (6)	Garner (4)
12/14	Geo. Washington	W, 64-51	Newbill (20)	Travis (10)	Newbill (4)
12/20	vs. Drexel	W, 73-68	Newbill (20)	Taylor (11)	Newbill (4)
12/22	Dartmouth	W, 69-49	Newbill (17)	Taylor (8)	Newbill (4)
12/31	at Wisconsin	L, 89-72	Newbill (29)	Travis (5)	Garner/Johnson (2)
1/3	at Rutgers	L, 50-46	Newbill (14)	Taylor (7)	Newbill (4)
1/6	Michigan	L, 73-64	Newbill (20)	Newbill (6)	Garner/Johnson (3)
1/13	at Indiana	L, 76-73	Garner/Travis (14)	Travis (8)	Newbill (6)
1/17	Purdue	L, 84-77 (ot)	Newbill (37)	Travis (12)	Newbill/Garner (4)
1/21	at Michigan St.	L, 66-60	Newbill (27)	Taylor/Travis/Foster (5)	Newbill/Garner/Foster (2)
1/24	Rutgers	W, 79-51	Newbill (23)	Taylor (6)	Thorpe (5)
1/28	Minnesota	W, 63-58	Newbill (12)	Newbill (11)	Newbill (5)
1/31	at Illinois				
2/4	at Maryland				
2/7	Nebraska				
2/11	at Ohio St.				
2/14	Maryland				
2/18	Wisconsin				
2/21	at N'western				
2/28	Iowa				
3/4	Ohio St.				
3/8	at MInnesota				

#### OWN/SHARE TEAM LEAD

POINTS: Newbill (19), Garner (1), Johnson (1), Taylor (1), Thorpe (1), Travis (1)

REBOUNDS: Travis (12), Taylor (8), Newbill (2), Foster (1), Jack (1)

ASSISTS: Newbill (14), Garner (8), Johnson (3), Thorpe (2), Foster (1), Travis (1)

## **2014-15** STATISTICS

## **BIG TEN STATS**

					Total		3-Poi	nt	F-Thro	w		Rebou	nds									
##	Player	gp-gs	min	avg	fg-fga	fg%	3fg-fga	3fg%	ft-fta	ft%	off	def	tot	avg	pf	dq	а	to	blk	stl	pts	avg
02	Newbill, D.J.	8-8	296	37.0	62-134	.463	9-34	.265	41-58	.707	6	32	38	4.8	14	0	26	22	1	14	174	21.8
01	Johnson, John	3-0	66	22.0	9-20	.450	6-13	.462	5-6	.833	2	3	5	1.7	5	0	7	2	0	3	29	9.7
33	Garner, Shep	8-8	229	28.6	26-65	.400	12-39	.308	5-10	.500	6	15	21	2.6	21	1	21	13	0	9	69	8.6
10	Taylor, Brandon	7-7	208	29.7	22-69	.319	11-36	.306	5-7	.714	8	26	34	4.9	12	0	9	7	2	2	60	8.6
13	Thorpe, Geno	8-4	168	21.0	16-38	.421	6-13	.462	18-19	.947	2	12	14	1.8	24	0	12	12	1	11	56	7.0
05	Jack, Donovon	8-3	120	15.0	14-23	.609	1-4	.250	12-15	.800	10	12	22	2.8	22	1	4	7	6	4	41	5.1
43	Travis, Ross	8-7	212	26.5	17-38	.447	0-0	.000	2-9	.222	9	36	45	5.6	18	0	4	9	0	9	36	4.5
03	Foster, Devin	5-0	65	13.0	8-9	.889	0-1	.000	5-5	1.000	5	4	9	1.8	3	0	4	3	0	2	21	4.2
00	Banks, Payton	8-0	79	9.9	8-19	.421	6-14	.429	0-0	.000	2	8	10	1.3	7	0	1	5	0	0	22	2.8
32	Dickerson, Jordan	8-3	122	15.3	5-11	.455	0-0	.000	4-6	.667	6	7	13	1.6	22	1	0	5	10	2	14	1.8
44	Moore, Julian	7-0	57	8.1	6-8	.750	0-0	.000	0-2	.000	4	6	10	1.4	8	0	0	4	1	1	12	1.7
34	Wisniewski, Alan	2-0	2	1.0	0-0	.000	0-0	.000	0-0	.000	0	0	0	0.0	1	0	0	0	0	0	0	0.0
14	Montminy, Kevin	2-0	1	0.5	0-1	.000	0-0	.000	0-2	.000	1	0	1	0.5	0	0	0	0	0	0	0	0.0
	Team										17	7	24		1			6				
	Total	8	1625		193-435	.444	51-154	.331	97-139	.698	78	168	246	30.8	158	3	88	95	21	57	534	66.8
	Opponents	8	1625		190-416	.457	50-135	.370	117-172	.680	77	183	260	32.5	132	-	104	106	29	39	547	68.4

### **BIG TEN TEAM STATS**

TEAM STATISTICS	PSU	OPP
SCORING	534	547
Points per game	66.8	68.4
Scoring margin	-1.6	-
FIELD GOALS-ATT	193-435	190-416
Field goal pct	.444	.457
3 POINT FG-ATT	51-154	50-135
3-point FG pct	.331	.370
3-pt FG made per game	6.4	6.3
FREE THROWS-ATT	97-139	117-172
Free throw pct	.698	.680
F-Throws made per game	12.1	14.6
REBOUNDS	246	260
Rebounds per game	30.8	32.5
Rebounding margin	-1.7	-
ASSISTS	88	104
Assists per game	11.0	13.0
TURNOVERS	95	106
Turnovers per game	11.9	13.3
Turnover margin	+1.4	-
Assist/turnover ratio	0.9	1.0
STEALS	57	39
Steals per game	7.1	4.9
BLOCKS	21	29
Blocks per game	2.6	3.6
ATTENDANCE	28672	56706
Home games-Avg/Game	4-7168	4-14176
Neutral site-Avg/Game	-	0-0

Score by Periods	1st	2nd	ОТ	Totals
Penn State	254	270	10	534
Opponents	254	276	17	547

DATE	OPPONENT	G	G	F/G	F	F/C	RECORD W/
11/14	Morgan State	Garner	Newbill	Taylor	Travis	Jack	1-0
11/16	Fordham	Garner	Newbill	Taylor	Travis	Jack	2-0
11/20	vs Charlotte	Garner	Newbill	Taylor	Travis	Jack	2-1
1/21	vs Cornell	Garner	Newbill	Taylor	Travis	Jack	3-1
11/23	vs Southern Cal	Garner	Newbill	Taylor	Travis	Jack	4-1
11/25	Akron	Garner	Newbill	Taylor	Travis	Jack	5-1
11/28	at Bucknell	Garner	Newbill	Taylor	Travis	Jack	6-1
12/3	Virginia Tech	Garner	Newbill	Taylor	Travis	Dickerson	1-0
12/6	at Marshall	Garner	Newbill	Taylor	Travis	Dickerson	2-0
12/10	Duquesne	Garner	Newbill	Taylor	Travis	Dickerson	3-0
12/14	Geo. Washington	Garner	Newbill	Taylor	Travis	Dickerson	4-0
12/20	Drexel	Garner	Newbill	Taylor	Travis	Dickerson	5-0
12/22	Dartmouth	Garner	Newbill	Taylor	Travis	Dickerson	6-0
12/31	at Wisconsin	Garner	Newbill	Taylor	Travis	Dickerson	6-1
1/3	at Rutgers	Garner	Newbill	Thorpe	Taylor	Dickerson	0-1
1/6	Michigan	Garner	Newbill	Taylor	Travis	Dickerson	6-2
1/13	at Indiana	Garner	Newbill	Taylor	Travis	Jack	6-2
1/17	Purdue	Garner	Newbill	Taylor	Travis	Jack	6-3
1/21	at Michigan St.	Garner	Newbill	Thorpe	Travis	Taylor	0-1
1/24	Rutgers	Garner	Newbill	Thorpe	Travis	Taylor	1-1
1/28	Minnesota	Garner	Newbill	Thorpe	Travis	Jack	1-0
1/31	at Illinois						
2/4	at Maryland						
2/7	Nebraska						
2/11	at Ohio St.						
2/14	Maryland						
2/18	Wisconsin						
2/21	at N'western						
2/28	lowa						
3/4	Ohio St.						
3/8	at Minnesota						

## **SEASON** HIGHS & LOWS

### PENN STATE TOTALS

HIGHS		
POINTS	97	vs Charlotte (11/20/14)
FG MADE	32	vs Charlotte (11/20/14)
FG ATTEMPTS	82	vs Charlotte (11/20/14)
FG PCT.	.556 (30-54)	at Bucknell (11/28/14)
3FG MADE	11	vs Charlotte (11/20/14)
3FG ATTEMPTS	34	vs Charlotte (11/20/14)
3FG PCT.	.533 (8-15)	at Bucknell (11/28/14)
FT MADE	22	vs Charlotte (11/20/14)
FT ATTEMPTS	32	at Marshall (12/6/14)
FT PCT.	1.00 (9-9)	GEO. WASHINGTON (12/14/14)
	.810 (17-21)	PURDUE (1/17/15)
REBOUNDS	47	VIRGINIA TECH (12/3/14)
ASSISTS	18	RUTGERS (1/24/15)
STEALS	10	MINNESOTA (1/28/15)
BLOCKS	11	GEO. WASHINGTON (12/14/14)
TURNOVERS	18	MORGAN STATE (11/14/14)
FOULS	34	vs Charlotte (11/20/14)

LOWS		
POINTS	46	at Rutgers (1/3/15)
FG MADE	15	at Rutgers (1/3/15)
FG ATTEMPTS	47	vs Drexel (12/20/14)
FG PCT.	.288 (15-52)	at Rutgers (1/3/15)
3FG MADE	4	at Indiana (1/13/15)
	4	DUQUESNE (12/10/14)
	4	VIRGINIA TECH (12/3/14)
3FG ATTEMPTS	12	at Wisconsin (12/31/14)
3FG PCT.	.167 (4-24)	at Indiana (1/13/15)
	.167 (4-24)	VIRGINIA TECH (12/3/14)
FT MADE	6	vs USC (11/23/14)
FT ATTEMPTS	9	GEO. WASHINGTON (12/14/14)
FT PCT.	.567 (17-30)	VIRGINIA TECH (12/3/14)
REBOUNDS	22	at Wisconsin (12/31/14)
ASSISTS	4	VIRGINIA TECH (12/3/14)
STEALS	3	vs USC (11/23/14)
BLOCKS	0	at Michigan State (1/21/15)
	0	at Wisconsin (12/31/14)
TURNOVERS	9	RUTGERS (1/24/15)
	9	at Indiana (1/13/15)
	9	at Wisconsin (12/31/14)
FOULS	12	MINNESOTA (1/28/15)

PLAYER HIGI	HS	
POINTS	37	Newbill, D.J. vs. Purdue (1/17/15)
FG MADE	14	Newbill, D.J. vs Charlotte (11/20/14)
FG ATTEMPTS	33	Newbill, D.J. vs Charlotte (11/20/14)
FG PCT (min 5)	.857 (7-8)	Travis, Ross at Indiana (1/13/15)
	.857 (6-7)	Travis, Ross at Bucknell (11/28/14)
3FG MADE	4, 8x , last	Johnson, John vs Michigan (1/6/15)
3FG ATTEMPTS	11	Taylor, Brandon vs Akron (11/25/14)
	11	Newbill, D.J. vs Charlotte (11/20/14)
3FG PCT (min 2)	1.000 (3-3	Taylor, Brandon (1/17/15)
	1.000 (2-2	Banks, Payton vs Purdue (1/17/15)
	.800 (4-5)	Newbill, D.J. vs Cornell (11/21/14)
FT MADE	12	Newbill, D.J. vs Akron (11/25/14)
FT ATTEMPTS	15	Newbill, D.J. vs Akron (11/25/14)
FT PCT (min 5)	1.000 (9-9	) Newbill, D.J. vs. Geo. Wash. (12/14/14)
	1.000 (7-7	d) Garner, Shep vs Charlotte (11/20/14)
	1.000 (5-5	Newbill, D.J. vs Rutgers (1/24/15)
REBOUNDS	12	Travis, Ross (1/17/15)
ASSISTS	6	Newbill, D.J. at Indiana (1/13/15)
	5	Thorpe, Geno vs Rutgers (1/24/15)
	5	Newbill, D.J. vs Akron (11/25/14)
	5	Newbill, D.J. vs Fordham (11/16/14)
STEALS	4	Newbill, D.J. vs Cornell (11/21/14)
BLOCKS	6	Dickerson, Jordan vs. Geo. Wash. (12/14/14)
TURNOVERS	5	Newbill, D.J. at Michigan State (1/21/15)
MINUTES	50	Newbill, D.J. vs Charlotte (11/20/14)

### **OPPONENT TOTALS**

HIGHS		
POINTS	106	vs Charlotte (11/20/14)
FG MADE	32	vs Charlotte (11/20/14)
FG ATTEMPTS	66	vs USC (11/23/14)
FG PCT.	.638 (30-47)	at Wisconsin (12/31/14)
3FG MADE	10	PURDUE (1/17/15)
	10	at Bucknell (11/28/14)
3FG ATTEMPTS	27	FORDHAM (11/16/14)
3FG PCT.	.625 (10-16)	at Bucknell (11/28/14)
FT MADE	33	vs Charlotte (11/20/14)
FT ATTEMPTS	46	vs Charlotte (11/20/14)
FT PCT.	.955 (21-22)	vs Cornell (11/21/14)
REBOUNDS	51	vs USC (11/23/14)
ASSISTS	18	PURDUE (1/17/15)
STEALS	8	PURDUE (1/17/15)
	8	VIRGINIA TECH (12/3/14)
	8	FORDHAM (11/16/14)
	8	MORGAN STATE (11/14/14)
BLOCKS	6	GEO. WASHINGTON (12/14/14)
	6	AKRON (11/25/14)
	6	FORDHAM (11/16/14)
TURNOVERS	17	FORDHAM (11/16/14)
FOULS	24	at Bucknell (11/28/14)
	24	vs Charlotte (11/20/14)

LOWS		
POINTS	48	MORGAN STATE (11/14/14)
FG MADE	15	at Rutgers (1/3/15)
FG ATTEMPTS	45	MICHIGAN (1/6/15)
FG PCT.	.273 (18-66)	vs USC (11/23/14)
3FG MADE	0	GEO. WASHINGTON (12/14/14)
3FG ATTEMPTS	8	GEO. WASHINGTON (12/14/14)
3FG PCT.	.000 (0-8)	GEO. WASHINGTON (12/14/14)
FT MADE	4	VIRGINIA TECH (12/3/14)
FT ATTEMPTS	8	MINNESOTA (1/28/15)
FT PCT.	.286 (4-14)	VIRGINIA TECH (12/3/14)
REBOUNDS	25	at Wisconsin (12/31/14)
ASSISTS	6	at Rutgers (1/3/15)
STEALS	1	at Rutgers (1/3/15)
BLOCKS	1	at Indiana (1/13/15)
	1	MICHIGAN (1/6/15)
	1	vs Drexel (12/20/14)
	1	DUQUESNE (12/10/14)
	1	VIRGINIA TECH (12/3/14)
	1	vs Charlotte (11/20/14)
TURNOVERS	8	VIRGINIA TECH (12/3/14)
FOULS	13	at Wisconsin (12/31/14)
	13	GEO. WASHINGTON (12/14/14)

PLAYER HIGI	HS	
POINTS	26	Ogbueze, Braxton vs Charlotte (11/20/14)
FG MADE	9	Thorne Jr., Mike vs Charlotte (11/20/14)
FG ATTEMPTS	15	Robotham, Noah vs Akron (11/25/14)
	15	Reinhardt, Katin vs USC (11/23/14)
	15	Thorne Jr., Mike vs Charlotte (11/20/14)
FG PCT (min 5)	.778 (7-9)	Hayes, Nigel at Wisconsin (12/31/14)
3FG MADE	6	Stephens, Kendall vs Purdue (1/17/15)
3FG ATTEMPTS	12	Stephens, Kendall vs Purdue (1/17/15)
	12	Lee, Damion vs Drexel (12/20/14)
3FG PCT. (min 2)	1.000 (2-2)	Dawkins, Aubrey vs Michigan (1/6/15)
	1.000 (2-2)	LeVert, Caris vs Michigan (1/6/15)
	1.000 (2-2)	Jackson, Traevon at Wisconsin (12/31/14)
	1.000 (2-2)	Manning, Tamron at Marshall (12/6/14)
FT MADE	12	Cancer, Galal vs Cornell (11/21/14)
FT ATTEMPTS	12	Cancer, Galal vs Cornell (11/21/14)
	12	Thorne Jr, Mike vs Charlotte (11/20/14)
FT PCT (min 5)	1.000 (12-1	2) Cancer, Galal vs Cornell (11/21/14)
	1.000 (11-1	1) Ogbueze, Braxton vs Charlotte (11/20/14)
	1.000 (7-7)	Walton Jr., Derrick vs Michigan (1/6/15)
	1.000 (6-6)	Robinson, Stanford at Indiana (1/13/15)
	1.000 (6-6)	Daniels, Bishop at Rutgers (1/3/15)
	1.000 (6-6)	Jackson, Traevon at Wisconsin (12/31/14)
	1.000 (5-5)	Garino, Patrico vs. Geo. Wash. (12/14/14)
	1.000 (5-5)	Hatter, Robert vs Cornell (11/21/14)
	1.000 (5-5)	Benkovic, Ivan vs Charlotte (11/20/14)
REBOUNDS	16	Thorne Jr., Mike vs Charlotte (11/20/14)
ASSISTS	7	Octeus, Jon vs Purdue (1/17/15)
STEALS	5	Pretlow, Donte vs Morgan State (11/14/14)
BLOCKS	4	Larsen, Kevin vs. Geo. Wash. (12/14/14)
TURNOVERS	7	Hammons, A.J. vs Purdue (1/17/15)

## **CHARTING** PSU

SPECIALTY STATS										
		P	DINTS OFF			1				
Opponent	T/0	2ndCh	Paint	FastB	Bench	Ties	Leads	WL	Score	Leads overcome
Morgan State	17	5	26	9	21	2	1	W	61-48	trailed by 8 1st-11:12
Fordham	17	6	28	10	24	1	2	W	73-54	trailed by 5 1st-16:22
vs Charlotte	15	15	28	8	19	3	4	L	97-106	lost 5 1st-12:32
vs Cornell	10	17	30	4	24	6	2	W	72-71	trailed by 13 1st-05:11
vs USC	14	10	28	4	9	1	5	W	63-61	trailed by 6 2nd-10:30
Akron	7	6	30	15	20	2	2	W	78-72	trailed by 14 1st-06:30
at Bucknell	15	11	30	2	21	0	0	W	88-80	did not trail
Virginia Tech	8	16	30	0	15	2	2	W	61-58	trailed by 8 2nd-11:39
at Marshall	11	12	28	6	32	2	2	W	73-69	trailed by 6 1st-16:19
Duquesne	12	11	26	4	35	2	4	W	64-62	trailed by 41st-18:49
George Washingto	on 9	8	26	6	13	1	3	W	64-51	trailed by 7 1st-14:57
Drexel	16	4	30	4	22	0	1	W	73-68	trailed by 21st-19:08
Dartmouth	17	9	24	10	31	1	1	W	69-49	trailed by 21st-15:48
at Wisconsin	10	12	34	4	24	2	4	L	72-89	lost 3 1st-08:59
at Rutgers	16	6	18	4	12	0	0	L	46-50	never led
Michigan	11	5	24	6	33	2	1	L	64-73	lost 4 1st-07:17
at Indiana	11	15	46	13	12	2	3	L	73-76	lost 4 1st-18:47
vs Purdue	19	10	28	8	14	5	5	L	77-84 (ot)	lost 9 1st - 00:40
at Michigan State	15	5	16	4	12	7	0	L	60-66	never led
Rutgers	21	14	28	15	14	2	2	W	79-51	trailed by 6 1st-17:07
Minnesota	23	15	28	8	27	2	5	W	63-58	trailed by 3 1st-14:11
Totals	294	212	586	144	434	45	49			
Average/Game	14.0	10.1	27.9	6.9	20.7	2.1	2.3			
Opponent	315	227	536	110	407	36	42			
Average/Game	15.0	10.8	25.5	5.2	19.4	1.7	2.0			

POINT DIFFERENTIAL				
MARGIN	W	L		
1	1			
2	2			
3	1	1		
4	1	1		
5	2			
6	1	1		
7	-	1		
8	1			
9		2		
13	2			
17	-	1		
19	1			
20	1			
28	1			
•				

BENO	CH S	CORING
TEAM	PSU	OPP
Morgan State	21	16
Fordham	24	12
vs Charlotte	19	34
vs Cornell	24	11
vs USC	9	15
Akron	20	19
at Bucknell	21	20
Virginia Tech	15	30
at Marshall	32	37
Duquesne	35	33
George Washington	13	6
vs Drexel	22	23
Dartmouth	31	11
at Wisconsin	24	9
at Rutgers	12	13
Michigan	33	18
at Indiana	12	15
Purdue	14	28
at Michigan State	12	22
Rutgers	14	17
Minnesota	27	18
Penn State bench leads:	9-2	
Opponent bench leads:	5-5	

## THE LAST TIME PENN STATE ...

TEAM WON/LOST	
BEAT TOP 25 TEAM	2/27/14 vs. No. 22 Ohio State (65-63)
BEAT TOP 25 TEAM ROAD	1/29/14 at No. 24 Ohio State (71-70(ot))
BEAT TOP 10 TEAM	2/1/09 at No. 9 Michigan State (72-68)
BEAT TOP 5 TEAM	2/27/13 vs. No. 4 Michigan (84-78)
BEAT A BIG TEN TEAM by 20+	1/24/15 vs. Rutgers (28, 79-51)
WON IN OVERTIME	1/29/14 at No. 24 Ohio State (71-70(ot))
LOST IN OVERTIME	1/17/15 vs Purdue (84-77 (ot))
PLAYED DOUBLE OVERTIME	11/20/14 vs. Charlotte (L, 106-97 (2ot))
CAME FROM 10+DOWN TO WIN	11/25/14 vs Akron (78-72) (-14)
WON BIG TEN ROAD	3/6/14 at Northwestern (59-32)
WON Top 25 BIG TEN ROAD	1/29/14 at No. 24 Ohio State (71-70(ot))
WON NON-CONFERENCE ROAD	12/6/14 at Marshall (73-69)
WON NON-CONFERENCE NEUTRAL	11/23/14 vs. Southern California (63-61), Charleston Classic
LOST BIG TEN AT HOME	1/17/14 vs Purdue (84-77 (ot))
LOST NON-CONFERENCE AT BJC	11/13/14 vs. Bucknell (90-80)
LOST NON-CONFERENCE AT HOME	12/14/13 vs. Princeton (71-69(ot)) - at Rec Hall
TEAM SCORING	
SCORED 100+	12/19/09 vs. Gardner-Webb (104)
ALLOWED 100+	11/20/14 vs. Charlotte (106)
SCORED 90+	11/20/14 vs. Charlotte (97)
ALLOWED 90+	11/20/14 vs. Charlotte (106)
SCORED 80+	11/28/14 at Bucknell (88)
SCORED 80+ IN BIG TEN	2/27/13 vs. No. 4 Michigan (84)
CONSECUTIVE GAMES SCORING 80+	
3, 11/24 vs. Lond	gwood (93), 11/26 vs. Monmouth (84), 11/29 vs. St. John's (89)
CCODED LINDED TO	1/2/15 (0) (46)

3, 11/24 vs. Longwood	(93), 11/26 vs. Monmouth (84), 11/29 vs. St. John's (89)
SCORED UNDER 50	1/3/15 at Rutgers (46)
SCORED UNDER 40	3/11/11 at BTT v. Wisconsin (36)
SCORED 60+ IN A HALF	12/19/09 vs. Gardner-Webb (60 2nd)
SCORED 50+ IN A HALF	12/22/13 vs Mount St. Mary's (55, 2nd half)
BENCH SCORED 50+	12/7/05 vs. UMKC (50)
OPP SCORED 45 OR LESS	3/6/14 at Northwestern (32)
CONSECUTIVE OPP BELOW 45	2009 atTemple (45) & UMBC (42)
OPP SCORED 40 OR LESS	3/6/14 at Northwestern (32)
CONSECUTIVE OPP BELOW 40	2007 vs. Princeton (38) & Denver (39)
OPP SCORED 10 OR LESS IN HALF	12/15/07 Denver (10)

### **NOTING THE BJC**

(arena records: page 155 of team guide)

#### **RECORD IN BJC:**

OPENED: Jan. 11, 1996 vs. Minnesota (W, 76-51) CAPACITY: 15,261 MOST CONTESTS IN A SEASON: 20 (2008-09) 100TH WIN: 56-55 over Hartford, Dec. 6, 2006 LONGEST WIN STREAK: 14; 1/11/96 - 12/27/97 SEASON HOME WINS RECORD: 17-3 (2008-09)

182-111 (18th Season) (62%) (292 games)

**SEASON BEST START:** 8-0, 2007-08 & 1996 **TOP SEASON WIN MARKS:** 17-3 (2008-09); 13-4 (2007-08);

13-4 (1999-2000); 13-5 (2010-11); 12-2 (1997-98);

#### **TOP SEASON WIN PERCENTAGES:**

100.0, 8-0 (1996) .862, 17-3 (2008-09) .857, 12-2 (1997-98)

#### **TOP 10 CROWDS:**

1. 15,472 vs. Purdue, 2/1/1997 2. 15,464 vs. Indiana, 1/26/1997 3. 15,455 vs. Ohio State, 3/1/1999 4. 15,435 vs. Ohio State, 2/27/1999 5. 15,420 vs. Indiana, 1/8/2000 6. 15,403 vs. No. 1 Ohio State 3/1/2011 7. 15,389 vs. Northwestern, 2/15/1997 8. 15,377 vs. Michigan State, 2/24/2001 9. 15,355 vs. Indiana, 1/31/1999

10. 15, 232 vs. Indiana, 2/3/2001

#### **TEAM SHOOTING**

11/25/09 vs. Sacred Heart (63.8%)
1/3/06 vs Northwestern (64.0%)
1/24/15 vs. Rutgers (29-57, 50.9%)
12/30/06 vs. VMI (26-37, 70.3%)
1/3/15 at Rutgers (15-52, 28.8%)
12/28/05 vs. St. Francis (9-12, 75.0%)
11/28/10 vs. Furman (12-19, 63.2%)
11/28/14 at Bucknell (8-15, 53.3%)
3/13/11 vs Ohio State (9-9, 100%)
3/13/14 vs. Minnesota (13-14, 92.9%)
1/3/12 at Wisconsin (0-1, 0.0%)
12/31/14 at Wisconsin (63.8%)
11/16/14 vs. Fordham (29.3%)
12/14/14 vs. George Washington (0-8)

#### **TEAM REBOUNDING**

50+ REBOUNDS	12/29/12 vs. Duquesne (50)
45+ REBOUNDS	12/3/14 vs. Virginia Tech (47)
20+ OFFENSIVE REBS	12/7/11 vs. Lafayette (20)
20 OR LESS REBOUNDS	2/29/12 at Purdue (17)
OPP LESS THAN 20 REBS	1/19/11 vs. Purdue (19)

#### TEAM STEALS, ASSISTS, TURNOVERS, BLOCKS

15+ STEALS	11/12/11 vs. Hartford (15)
10+ STEALS	1/28/15 vs. Minnesota (10)
30+ ASSISTS	12/30/06 vs. VMI (36)
20+ ASSISTS	12/7/13, vs. Marshall (20)
5 OR FEWER TURNOVERS	11/29/13 vs. St. John's (4), 1/23/14 vs. Nebraska (5)
20 + TURNOVERS	12/10/11 at Duquesne (23)
OPP 25+ TURNOVERS	11/12/11 vs. Hartford (26)
10+ BLOCKS	12/11/13 at Duquense (13)
10 PLAYERS 10+ MINUTES	12/19/09 vs. Gardner-Webb (10)

#### INDIVIDUAL SCORING

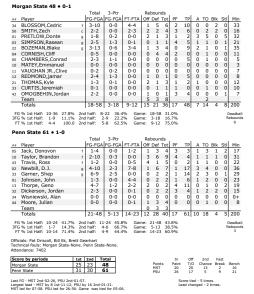
PLAYER 40+ POINTS	Jesse Arnelle (40) vs. Temple, 1/29/1955
PLAYER 35+ POINTS	D.J. Newbill (37) vs. Purdue, 1/17/2015 (BJC Record)
PLAYER 30+ POINTS	D.J. Newbill (35) vs. Charlotte, 11/20/14
3 PLAYERS 20+ POINTS	Claxton, Cornley, Hassell vs. VMI, 12/30/06
2 PLAYERS 20+ POINTS	Tim Frazier (24), D.J. Newbill (24) vs. Princeton (12/14/13)
6+ PLAYERS 10+ POINTS	1/13/15 at Indiana (6)
5+ PLAYERS 10+ POINTS	1/13/15 at Indiana (6)
	12/22/13 vs Mount St Marv's (5)

### INDIVIDUAL, MISC.

PLAYER 20+ REBOUNDS	A. Johnson (20) vs. Sacred Heart, 11/27/04
PLAYER 15+ REBOUNDS	Geary Claxton (15) atPurdue, 2/18/06
PLAYER 10+ ASSISTS	Tim Frazier (13) at Duquesne, 12/11/13
PLAYER 5+ STEALS	Jermaine Marshall (5) vs. UNH , 12/23/12
PLAYER 5+ BLOCKS	Jordan Dickerson (5) at Ohio State (1/29/14)
PLAYER 6+ THREES	Talor Battle (6) atMichigan State (2/1/09)

#### Game 1: Penn State 61, Morgan State 48

Nov. 14, 2014 @ Bryce Jordan Center, University Park, Pa.



**UNIVERSITY PARK, Pa.** - Behind a trio of double-digit scorers, Penn State men's basketball (1-0) earned a 61-48 season-opening victory against Morgan State (0-1) Friday evening at the Bryce Jordan Center. Senior D.J. Newbill (Philadelphia, Pa.) scored 17 points, while freshman Shep Garner (Chester, Pa.) added 14.

Morgan State was led by Cedric Blossom's 10 points and Blake Bozeman's 9. The Bears shot just 18 of 58 from the field and were only 3 of 18 on their 3-point attempts.

Tied at 4-4 in the opening half, Morgan State used a 12-4 run to go up by as many as eight, 16-8, with 9:41 remaining in the frame. Penn State rallied back with a 12-2 stretch to lift the Nittany Lions on top, 21-18, with six minutes left in the period. The Bears answered with a 5-2 strike to keep the frame knotted, 23-23, but PSU regrouped with an 8-2 run to go up by as many as six, 31-25, heading into the intermission.

Garner came out firing to start the second half with his first 3-pointer for a nine-point Penn State lead. Bolstering the lead to as many as 16 in the second half, the Nittany Lions did not let the advantage dip below 10 as PSU powered to a 61-48 win.

#### **POSTGAME NOTES**

- Penn State has now won its last 10 season openers. Having not lost a season-opening contest since 2004, the win also marks the fourth consecutive for head coach Patrick Chambers.
- Penn State moves to 89-30 all-time in season openers and 79-10 in yearly home openers.
- The Nittany Lions improve their advantage to 5-0 in all-time series against Morgan State.
- Penn State moves to 13-1 all-time against current squads in the Mid-Eastern Athletic Conference.
- Shep Garner made his first collegiate start for the Nittany Lions against
  Morgan State. Garner is the first true freshman to start in a season
  opener since Trey Lewis in 2011, who made his rookie debut for the
  Nittany Lions Nov. 12, 2011 vs. Hartford. Both Garner (14) and Lewis
  (17) recorded double figure scoring in their debut outings for PSU.
- D.J. Newbill hit the court for his 66th consecutive start in the Blue and White, as he's started every single contest since arriving on campus as a sophomore transfer.
- With 17 points, Newbill recorded his 10th consecutive double-digit scoring outing, having posted double figures in every game since notching 22 against lowa Feb. 15, 2014.
- With 1,125 career points, Newbill needs just 14 more points to move to No. 20 on the Penn State all-time career scoring list.
- Geno Thorpe set a career-high mark with 11 points against Morgan State breaking his previous high (9) that he set last season against Ohio State (2/27/14).

#### Game 2: Penn State 73, Fordham 54

Nov. 16, 2014 @ Bryce Jordan Center, University Park, Pa.

30 RI 43 SI	aver							ds .							
43 SI				FG-FGA						TP			Blk		
	HOOMES, Ryan	f	3-6	0-0	2-2	3	5	8	3	8	0	0	3	3	32
ns 7	ENGFELDER, Chris	f	3-6	1-2	3-6	4	4	8	2	10	2	1	0	0	31
	ARKOVIC, Nemanja	g	3-9	2-3	6-8	1	1	2	1	14	2	2	0	1	32
	ASCHALL, Eric	g	3-10	1-5	0-0	1	0	1	5	7	0	4	0	1	19
	MITH, Bryan	g	1-5	1-4	0-0	1	5	6	4	3	3	1	1	0	28
	NDERSON, Antwoine		0-0	0-0	1-2	1	1	2	0	1	0	4	0	0	5
	HOMAS, Mandell		3-12	2-7	0-1	1	4	5	3	8	1	1	0	1	27
	EVERE, Jon		0-5	0-3	0-0	0	0	0	1	0	0	3	0	2	11
	UAREZ, Manny		1-5	1-3	0-0	0	0	0	4	3	0	0	2	0	8
	ATTEE-ASTON, Dekeb		0-0	0-0	0-0	0	2	2	0	0	1	0	0	0	7
	eam	_				2	1	3			L.	1			
To	otals		17-58	8-27	12-19	14	23	37	23	54	9	17	6	8	200
	1st Half: 6-8 75.0% 2 State 73 • 2-0	zna	half: 6-	-11 54.5	ne Gan	ne: 1	.2-19 ooun		Z%						3
ss Pl	aver	-		FG-FGA	FT-FTA				DF	TP	Δ	TO	Blk	SH	Min
	ack, Donovon	f	0-0	0-0	0-0	0	4	4	2	0	0	0	1	0	19
	avlor, Brandon	f	5-6	1-2	0-0	0	6	6	3	11	1	3	0	0	21
	ravis, Ross	ŕ	4-5	0-0	0-1		6		3				0	2	22
	ewhill D 1					3		9		18	1 5	4			
	ewbill, D.J. arner, Shen	g	7-15 4-8	2-4 4-8	2-2	1 0	2	3	1 2	18	5 2	1 2	0	1	32
33 G	ewbill, D.J. arner, Shep anks. Pavton	g g	7-15	2-4	2-2	1	2		1		5	1	0	1	32
33 G	arner, Shep		7-15 4-8	2-4 4-8	2-2 0-0	1 0	2	3	1 2	18 12	5	1 2	0	1	32 23
33 G 00 B 01 J	arner, Shep anks, Payton		7-15 4-8 0-1	2-4 4-8 0-0	2-2 0-0 1-2	1 0 0	1 0	3 1 0	1 2 0	18 12 1	5 2 0	1 2 0	0	0 0	32 23 6
33 G 00 B 01 J 03 F	arner, Shep anks, Payton ohnson, John		7-15 4-8 0-1 2-8	2-4 4-8 0-0 0-2	2-2 0-0 1-2 7-11	1 0 0 0	2 1 0 2 0 2	3 1 0 2 0 3	1 2 0	18 12 1 11	5 2 0 3 0	1 2 0 1	0 0 0 0 0	1 0 0 2 0 2	32 23 6 25
33 G 00 B 01 J 03 F 01 Th	arner, Shep anks, Payton ohnson, John oster, Devin		7-15 4-8 0-1 2-8 0-0	2-4 4-8 0-0 0-2 0-0	2-2 0-0 1-2 7-11 0-0	1 0 0 0	2 1 0 2 0 2	3 1 0 2	1 2 0 0	18 12 1 11	5 2 0 3 0	1 2 0 1	0 0 0 0	1 0 0 2	32 23 6 25 3
33 G 00 Bi 01 Jc 03 Fc 13 Th 21 W	arner, Shep anks, Payton phnson, John oster, Devin horpe, Geno		7-15 4-8 0-1 2-8 0-0 1-5	2-4 4-8 0-0 0-2 0-0 0-2	2-2 0-0 1-2 7-11 0-0 2-2	1 0 0 0 0	2 1 0 2 0 2 0 2	3 1 0 2 0 3 0 3	1 2 0 0 0 3	18 12 1 11 0 4 1 3	5 2 0 3 0	1 2 0 1 0 3	0 0 0 0 0	1 0 0 2 0 2	32 23 6 25 3 16
33 G 500 B 501 J 503 F 503 F 503 Th 521 W 532 D	arner, Shep anks, Payton ohnson, John oster, Devin horpe, Geno fashington, Isaiah		7-15 4-8 0-1 2-8 0-0 1-5 0-0	2-4 4-8 0-0 0-2 0-0 0-2 0-0	2-2 0-0 1-2 7-11 0-0 2-2 1-2	1 0 0 0 0 1	2 1 0 2 0 2 0 2 0 2	3 1 0 2 0 3 0 3 2	1 2 0 0 0 3	18 12 1 11 0 4	5 2 0 3 0 1	1 2 0 1 0 3 0	0 0 0 0 0 0	1 0 0 2 0 2	32 23 6 25 3 16 3
33 G 30 B 31 J 32 D 33 F 34 W	arner, Shep anks, Payton ohnson, John oster, Devin horpe, Geno 'ashington, Isaiah ickerson, Jordan		7-15 4-8 0-1 2-8 0-0 1-5 0-0 0-2	2-4 4-8 0-0 0-2 0-0 0-2 0-0 0-0	2-2 0-0 1-2 7-11 0-0 2-2 1-2 3-4	1 0 0 0 0 1 0 1 0	2 1 0 2 0 2 0 2 0 2 2 2 2	3 1 0 2 0 3 0 3 2 2	1 2 0 0 0 3 0 4	18 12 1 11 0 4 1 3	5 2 0 3 0 1 0	1 2 0 1 0 3 0	0 0 0 0 0 0 0	1 0 0 2 0 2 0	32 23 6 25 3 16 3
33 G 300 Ba 301 J 303 F 303 F 313 Th 321 W 332 Di 334 W 44 M	arner, Shep anks, Payton obnson, John oster, Devin horpe, Geno 'ashington, Isaiah ickerson, Jordan 'isniewski, Alan		7-15 4-8 0-1 2-8 0-0 1-5 0-0 0-2 0-0	2-4 4-8 0-0 0-2 0-0 0-2 0-0 0-0 0-0	2-2 0-0 1-2 7-11 0-0 2-2 1-2 3-4 0-0	1 0 0 0 0 1 0	2 1 0 2 0 2 0 2 0 2 2 2 2 2 2 2	3 1 0 2 0 3 0 3 2	1 2 0 0 0 3 0 4 0	18 12 1 11 0 4 1 3 0 4	5 2 0 3 0 1 0 0	1 2 0 1 0 3 0 0	0 0 0 0 0 0 0 0	1 0 0 2 0 2 0 0 0	32 23 6 25 3 16 3 13 2

**UNIVERSITY PARK, Pa.** - Four Nittany Lions scored in double figures as Penn State men's basketball (2-0) powered to a 73-54 victory against Fordham (1-1) Sunday evening at the Bryce Jordan Center. Senior D.J. Newbill scored 18 points, freshman Shep Garner added 12 on four 3-pointers. junior Brandon Taylor and senior John Johnson each scored 11 as the Nittany Lions sank 25 of 53 field-goal attempts and seven of 18 3-pointers. The Lions held the Rams to 17-of-55 shooting, including just 8-of-26 3-pointers.

Nemanja Zarkovic scored 14 points for Fordham and Chris Sengfelder added 10.

The Nittany Lions won the rebounding battle (40-37) and held the Rams' Eric Paschall to just seven points. Paschall, who scored 31 against New York Institute of Technology Friday night, fouled out with 12:56 remaining. Senior Ross Travis had nine rebounds and eight points.

Tied up at 10-10 in the first half after some early back-and-forth action, senior John Johnson sparked a 6-0 run with a three-point play that lifted the Nittany Lions ahead by as many as six, 16-10. The Rams cut off the streak with a free throw, but Penn State surged ahead with eight more unanswered points capped off with a dunk by Newbill to stretch the advantage to double-digits, 24-11.

#### POSTGAME NOTES

- PSU limited Fordham to 29.3 percent shooting from the field marking the first time that the Nittany Lions have held a team to less than 30 percent from the field since Dec. 23, 2012 against New Hampshire (22.6%).
- Four Nittany Lions recorded double-figure scoring in the win including, D.J. Newbill (18), Shep Garner (12), John Johnson (11) and Brandon Taylor (11)
- Penn State's four-guard rotation of Newbill, Garner, Thorpe and Johnson combined for 62 percent of the Nittany Lions' offense scoring 45 of 73 total points.
- The Penn State victory extended the Nittany Lion winning streak to six straight when playing on Nov. 16, as PSU moved to 7-1 all-time on the day.
- Penn State improved to 3-2 in the all-time series against the Rams in the first meeting between the two teams since 1973. The Nittany Lions also move to 1-1 at home in the series against Fordham.
- The Nittany Lions move to 113-77 all-time against Atlantic 10 teams.
   Penn State has two games remaining against A-10 opponents including Duquesne (Dec. 10) and George Washington (Dec. 14).
- With 1,141 career points, Newbill moved into 20th place all-time, passing Mark DuMars (1,139; 1959-61). He now needs 24 to move into a tie for 19th place with Carver Clinton (1964-66).
- With one block, Jack broke into Penn State's all-time Top 10 in the category. With 58 blocks he's tied for 10th on the record list with Tom Hovasse (1986-89).

#### Game 3: Charlotte 106, Penn State (97)

Nov. 20, 2014 @ Charleston Classic, TD Arena (Charleston, S.C.)

			Total	3-Ptr			ooun	ds							
::	Player		FG-FGA	FG-FGA	FT-FTA	Off	Def	Tot	PF	TP	Α	TO	Blk	Stl	Mir
05	Jack, Donovon	f	2-5	0-0	0-1	2	0	2	4	4	0	0	1	0	10
10	Taylor, Brandon	f	6-15	4-10	3-5	1	8	9	5	19	0	1	1	0	40
43	Travis, Ross	f	3-7	0-1	0-0	5	4	9	5	6	4	3	0	2	40-
02	Newbill, D.J.	g	14-33	4-11	3-5	2	6	8	4	35	1	2	0	2	50
33	Garner, Shep	g	3-11	1-6	7-7	0	3	3	4	14	2	1	0	1	39
00	Banks, Payton		0-1	0-1	0-0	0	1	1	0	0	0	0	0	1	3
01	Johnson, John		1-4	1-3	0-0	1	1	2	3	3	4	3	0	1	19
13	Thorpe, Geno		2-4	1-2	9-10	0	2	2	3	14	2	0	0	1	30
32	Dickerson, Jordan		1-2	0-0	0-0	1	2	3	4	2	0	0	0	0	9
34	Wisniewski, Alan		0-0	0-0	0-0	2	0	2	0	0	0	0	0	0	6
44	Moore, Julian		0-0	0-0	0-0	0	1	1	2	0	0	1	0	0	4
	Team					3	1	4				1		- 1	
	Totals		32-82	11-34	22-28	17	29	46	34	97	13	12	2	8	250
	6 % 1st Half: 13-33 39.4%		half: 14			5-1		3.3%		ame:			39.09		eadb
	5 % 1st Half: 4-11 36.4%		half: 6			1-5		0.0%		ame:					ebour 3
F	Γ % 1st Half: 4-5 80.0%	2nd	half: 15	-18 83.2	% OT:	3-5	, 6	0.09	) G	ame:	22-	28	/8.6	No.	3
ch	arlotte 106 • 2-0														
CII	anotte 100 • 2-0		Total	3-Ptr		Dol	nun	de							
	n.				FT-FTA		Def		PF	TP		то		StI	Mir
22									5		1 1	3		Sti 0	
21	CLAYTON, Willie	f	1-6	0-0	0-1	5	1	6	3	2			0		18
12	THORNE JR., Mike	С	9-15	0-0	5-12	3	13	16		23	0	1	0	0	43
01	OGBUEZE, Braxton	9	7-11	1-3	11-11	0	2	2	2	26	3	2	0	0	37
14	WILLIAMS, Terrence	9	4-7	2-3	3-4	0	6	7	5		5	3	0	2	26
15	HENRY, Pierria	9	2-9	0-3	4-5	1				8					
02	DORN, Torin		3-7	3-5	3-4	1	3	4	1	12	1	3	0	1	33
05	WOODS, Keyshawn		4-7	2-3	1-2	0	2	2	0	11	0	1	0	1	37
11	BENKOVIC, Ivan		1-2	1-2	5-5	0	1	1	3	8	1	0	0	1	11
20	BLAKLEY, Cameron		1-1	0-0	1-2	0	2	2	0	3	0	0	1	0	16
_	Team					1	4	5			_				
	Totals		32-65	9-19	33-46	11	36	47	24	106	15	15	1	5	250
FC	% 1st Half: 15-26 57.7%	2nd	half: 11	-26 42.3	% OT:	6-1	3 4	6.29	, G	ame:	32-	65	49.29	% E	eadb
	6 % 1st Half: 6-8 75.0%		half: 3-			0-1		0.09		ame:			47.49		ebour
F	Г % 1st Half: 4-8 50.0%	2nd	half: 18	-24 75.0	9% OT:	11-1	4 7	8.6%	G	ame:	33-	46	71.79	16	6
Offic	ials: Mark Whitehead, Doug	Show	s. John G	affnev											
	nnical fouls: Penn State-None														
Atte	ndance: 2517														
Car	ere by periods	1-4	2nd OT	OT2	Total				In	Of		2nd		nst.	
		34	49 7	7	97		Point	ts	Paint	T/1	o c	hanc	e Br	eak	Bench
		40	49 7		106		PSU		28	15	5	15		В	19
una	inotte .	ŦU	72 /	110	100		CHA		30	16	5	9		2	34
	FG - PSU 0T2-00:42. CHA 0T2-0	00.10								core ti	ed -	5 tim	ns		
Last															
Larg	est lead - PSU by 5 1st-12:32, C led for 04:16. CHA led for 43:08	HA b	17 2nd-1						Ĺ	ead ch	ange	d - 8	times		

**CHARLESTON, S.C. (AP)** - Led by a career-high 35 points from senior D.J. Newbill, Penn State men's basketball (2-1) fell short in a 106-97, double overtime loss to Charlotte (2-0) on the road in the Charleston Classic Thursday evening at TD Arena. The Nittany Lions rallied back from behind by as many as 17 points in the second half to send the game into two overtimes.

Four Nittany Lions posted double digit scoring, led by Newbill's career-high mark. Newbill is the first Nittany Lion to notch 35 points since Pete Lisicky put up the tally against Penn in 1996. Junior Brandon Taylor finished second on the squad with 19 points, including 11 in the first half.

Sophomore Geno Thorpe finished third on the team with a career-high 14 points, while freshman Shep Garner rounded out the group with 12 points. Senior Ross Travis and Taylor led the team with nine rebounds apiece.

This one looked like a runaway with Charlotte up 63-46 with 11:46 left in regulation. But Penn State used a 37-20 run to the buzzer and tied the game on senior John Johnson's 3-pointer with 1.6 seconds left.

Penn State had a chance to win in the first overtime, but Newbill's drive to the basket with the game tied at 90-all was blocked by Cameron Blakley. Ogbueze got the 49ers going in the second extra session. Thorne added two foul shots and a jam and Charlotte was up 97-93.

- Penn State erased a 17-point deficit in the second half to force the game into overtime (83-83) with a clutch three-pointer from John Johnson with two seconds remaining.
- A second overtime was forced (90-90), marking the first double-overtime game for Penn State since March 7, 2009 vs. lowa (lowa, 75-67).
- With a career-high 35 points, senior D.J. Newbill notched his first career 30-point game. The 35 points stand as the most by a Penn State player since Joe Crispin tallied 35 vs. Iowa Jan. 6, 2001.
- Newbill used 33 field-goal attempts in the process, the second-most in program history behind only Gene Harris' 37 vs. Holy Cross in 1962
- Newbill has 1,178 career points, which vaults him into 19th place on the Penn State all-time list. He needs just six more points to match Ron Brown (1972-74) for 18th all-time.
- Sophomore Geno Thorpe finished third on the team with a career-high 14 points, marking the second time this season he's reach double figure scoring.
- Senior John Johnson scored his only three points of the game with a clutch 3-pointer with two seconds remaining in regulation to send the contest into overtime.

#### Game 4: Penn State 72, Cornell 71

Penn State 72 • 3-1

Nov. 21, 2014 @ Charleston Classic, TD Arena (Charleston, S.C.)

re	IIII State /2 • 3-1														
			Total	3-Ptr			oounc								
::	Player		FG-FGA	FG-FGA	FT-FTA	Off	Def 1	Tot	PF	TP	Α	TO	Blk	Stl	Min
05	Jack, Donovon	f	0-1	0-0	0-0	0	3	3	3	0	1	0	1	1	20
10	Taylor, Brandon	f	4-9	0-4	0-0	1	5	6	4	8	0	1	2	0	24
43	Travis, Ross	f	2-5	0-2	0-3	5	4	9	2	4	1	2	0	0	30
02	Newbill, D.J.	g	9-16	4-5	4-4	2	4	6	3	26	2	2	0	4	39
33	Garner, Shep	g	4-7	2-3	0-0	0	0	0	0	10	0	2	0	2	19
00	Banks, Payton		0-1	0-1	0-0	0	0	0	0	0	0	0	0	0	4
01	Johnson, John		6-9	1-3	4-4	0	3	3	3	17	1	0	0	0	25
13	Thorpe, Geno		1-5	0-3	4-4	2	1	3	1	6	2	2	1	2	28
32	Dickerson, Jordan		0-3	0-0	1-2	1	1	2	1	1	0	1	0	0	10
44	Moore, Julian		0-1	0-0	0-0	0	0	0	0	0	0	0	0	0	1
	Team					2	3	5				2			
	Totals		26-57	7-21	13-17	13	24	37	17	72	7	12	4	9	200
3FG	% 1st Half: 3-12 25.0%	2nc		-28 60.7 -9 44.4 -8 75.0	1% Gan	ne:	6-57 7-21 3-17	33	.3%						Deadball ebounds 2
	rnell 71 • 2-3	2110	iliali. O	-0 /3.0	770 Gail	iie. i	3-17	70	.570						
CU	illeli /1 0 2-5		Total	3-Ptr		Pol	nounc	i.							
	Plaver				FT-FTA		Def 1		PF	TP	Α	то	Blk	Stl	Min
00	Onuorah, David	f	0-1	0-0	0-0	011	5	5	4	0	0	0	1	0	20
	Miller, Shonn	f	7-12	1-3	0-0	1	2	3	2	15	0	3	2	2	34
32 05	Hatter, Robert		4-12	4-8	5-5	0	2	2	0	17	1	1	0	0	30
13	Cherry, Devin	q	4-12	1-6	2-3	0	7	7	1	11	6	3	0	0	36
23	Cancer, Galal	g	2-7	1-0	12-12	2	1	3	2	17	2	2	0	2	36
	Smith, Darryl	9	0-0	0-0	0-0	0	0	0	0	0	0	1	0	0	0
01	LaMore, Dave		3-6	0-0	0-0	3	1	4	2	6	0	1	1	0	15
			0-0	0-0	0-0	0	0	0	0	0	0	0	0	0	15
12	Bathurst, Wil		0-0	0-0	0-0	0	0	0	0	0	0	0	0	0	2
20	Fallas, JoJo		1-2	1-2	2-2	1	1	2	1	5	1	0	0	0	16
35	Tomic, Ned		0-1	0-0	0-0	0	0	6	2	0	0	1	0	0	7
50	Giddens, Deion		0-0	0-0	0-0	0	0	0	0	0	0	0	0	0	3
50	Team		0-0	0-0	0-0	1	1	2	U	U	U	1	U	U	3
_	Totals	_	21-52	8-21	21-22	8			14	71	10	13	4	4	200
EC		200	21-52     half: 8-	22 36.4		-	20 .		4%	, +1	10	13	7		Deadball
3FG	% 1st Half: 5-11 45.5%	2nc	half: 3-	10 30.0	0% Gan	ne:	8-21	38	1%						ebounds
FT	% 1st Half: 6-6 100.0	2nc	half: 15	-16 93.8	3% Gan	ne: 2	1-22	95	.5%						0
offic	ials: Tony Greene, John Hampt	ton	Kelly Se	ır											
	nical fouls: Penn State-None. (														
	ndance:														
Sco	re by periods 1s	t	2nd To	otal					In	O		2nd		st	
	n State 28	В		72			Points	5	Paint 30	T/		hanc		sak	Bench
Con	nell 3:	7	34 7	1			COR		14	10		17			24
		_					CUK		14	1:		9			11

Charleston, S.C. (AP) - D.J. Newbill had 26 points including the driving layup as the buzzer sounded to lift Penn State to a 72-71 victory over Cornell at the Charleston Classic on Friday night.

Last FG - PSU 2nd-00:00, COR 2nd-00:44. Largest lead - PSU by 2 1st-17:38, COR by 13 1st-05:11. PSU led for 00:07. COR led for 32:39. Game was tied for 07:10.

The Big Red (2-3) were up 71-70 with four seconds left but threw the inbounds pass into the backcourt to beat the five-second clock. Geno Thorpe picked it up and passed to Newbill on the left side. Newbill dribbled the baseline and went up for the winning shot before time ran out.

It was the first lead for Penn State (3-1) since going up 4-2 less than three minutes into the game.

John Johnson had 17 points, including a high arcing 3-pointer with 4.5 seconds left that drew the Nittany Lions to 71-70.

Galal Cancer and Robert Hatter had 17 points each for Cornell, which faces Drexel for seventh place game Sunday.

It was a dramatic change of fortune for the Nittany Lions in Charleston. They rallied from 17 points down against Charlotte on Thursday night only to fall 106-97 in double overtime.

#### **POSTGAME NOTES**

- Penn State trailed by as many as 13 before erasing an 11-point second-half deficit to earn the win with a buzzer-beating layup from D.J.
- The 13-point deficit is the largest comeback for a win since the Nittany Lions overcame a 13-point disadvantage to defeat Indiana on the road, 66-65, Feb. 12, 2014.
- · Penn State led for all of :07 in the entire contest. The game-winning bucket was its first advantage since the 17:38 mark in the first half.
- The game featured seven ties and three lead changes. Cornell led for 32:39 of the game
- Penn State moves to 6-5 all-time against the Big Red, while head coach Patrick Chambers moves to 3-0 against Cornell in his career at both Penn State and Boston University.
- · With 26 points, D.J. Newbill recorded his second-consecutive 20-plus point outing this season and 22nd of his career.
- · Newbill tallied 15 first-half points going 3-3 from 3-point range and 4-8 from the field. He finished the evening 4-5 from the 3-point line.
- John Johnson set a season-high mark with 17 points, shooting 6-9 from the field and 4-4 from the free-throw line.
- Thirteen of Johnson's 17 points came in the second half, including a 3-pointer with :04 on the clock to make it a one-point game, 71-70
- · Shep Garner put up double-figure scoring (10) for the fourth consecutive game of his career.
- · With two steals, his final steal of the evening led to Newbill's game-winning buzzer-beater.

#### Game 5: Penn State 72, Cornell 71

Nov. 23, 2014 @ Charleston Classic, TD Arena (Charleston, S.C.)

		Total	3-Ptr			ounc								
# Player	_		FG-FGA						TP		TO			
Clark, Darion	f	2-8	0-0	2-5	5	3	8	1	6	1	3	0	0	29
2 Jovanovic, Nikola	f	3-7	0-1	3-5	3	4	7	3	9	0	3	3	0	25
1 Reinhardt, Katin	9	4-15	4-10	2-2	0	3	3	2	14	4	2	0	0	35
McLaughlin, Jordan	9	4-12	2-4	2-4	3	3	6	0	12	4	3	0	3	34
Stewart, Elijah	9	2-7	1-6	0-0	0	2	2	1	5	1	0	1	1	26
2 Jacobs, Julian		1-3	0-1	0-0	2	1	3	3	2	0	1	1	0	20
4 Gavrilovic, Strahinj		2-10	0-0	9-10	6		10	4	13	1	0	0	2	21
4 Marquetti, Malik		0-4	0-0	0-1	2	0	2	0	0	0	1	0	1	10
Team					8		10						_	
Totals		18-66	7-22	18-27	29	22	51	14	61	11	13	5	7	200
FG % 1st Half: 10-34 29.4% FG % 1st Half: 3-10 30.0% FT % 1st Half: 7-10 70.0%	2nd		32 25.0 12 33.3 -17 64.7	% Gar	ne: 1 ne: 1 ne: 1	7-22	31	.8%						Deadball ebounds 5
enn State 63 • 4-1		Total	3-Ptr			ounc								
# Player		FG-FGA	FG-FGA	FT-FTA	Off	Def 1	Tot	PF	TP	Α	TO	Blk	StI	Min
5 Jack, Donovon	f	4-8	0-2	0-0	3	5	8	3	8	0	2	2	1	23
Taylor, Brandon	f	2-8	1-6	0-2	0	2	2	4	5	2	4	1	ol	26
3 Travis, Ross	f	3-8	0-1	0-0	1	5	6	0	6	0	2	1	0	27
2 Newbill, D.J.	q	8-17	2-4	4-4	2	2	4	4	22	4	2	0	1	39
3 Garner, Shep	g	4-7	4-6	1-2	0	1	1	1	13	2	1	0	0	32
Banks, Payton		0-2	0-2	0-0	0	0	0	1	0	0	0	0	0	3
Johnson, John		0-1	0-0	0-0	1	1	2	1	0	0	2	0	1	15
3 Thorpe, Geno		3-7	0-1	0-0	3	1	4	2	6	2	1	0	0	21
2 Dickerson, Jordan		1-1	0-0	1-2	0	1	1	3	3	0	1	0	0	10
4 Moore, Julian		0-0	0-0	0-0	0	0	0	0	0	0	0	1	0	4
Team					4	5	9							
Totals		25-59	7-22	6-10	14	23	37	19	63	10	15	5	3	200
FG % 1st Half: 13-26 50.0% FG % 1st Half: 5-13 38.5% FT % 1st Half: 0-0 0.0%	2nd		-33 36.4 -9 22.2 -10 60.0	% Gar	ne: 2 ne: i	7-22	31							Deadball ebounds 2
fficials: Ted Valentine, John Har echnical fouls: USC-None. Penn ttendance: 1220	State	-None.												
	1st		otal			Points		In Paint	Of T/I		2nd hance		st	Rench
	30		51 53			USC	•	20	17	7	23		1	15
enn State	21	32 C				PSU		28	14	1	10	-	1	9
											5 time			

Charleston, S.C. (AP) - If Penn State wanted to close the Charleston Classic with a victory, coach Pat Chambers knew D.J. Newbill would have to make the biggest plays.

Newbill came through with 16 of his 22 points in the second half in the Nittany Lions' 63-61 win over Southern Cal in Sunday's fifth place game. He finished the three games with 83 points to set the tournament scoring mark, surpassing the 78 scored by St. Joseph's Carl Jones in 2011.

Penn State opened 4-1 for the third time in Chambers' four sea-

After the Trojans (2-3) built a 49-43 lead with just under 10 minutes left, Newbill scored 10 of Penn State's next 13 points in their go-ahead run. His second 3-pointer put the Nittany Lions ahead to stay at 56-54.

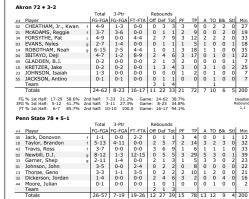
Southern Cal was still within 62-60 on Jordan McLaughlin's foul shot with 1.3 seconds left. But Shep Garner made a foul shot with 0.7 seconds left to provide the final point.

#### **POSTGAME NOTES**

- The two wins at the 2014 Charleston Classic mark the first time Penn State has won at least two games at a neutral site tournament since the 2000 ECAC Holiday Classic at Madison Square Garden. The Nittany Lions knocked off Princeton, 65-52, Dec. 26 and Hofstra, 74-71, Dec. 27 before going on to the NCAA Sweet 16 that season.
- The Nittany Lions limited the Trojans to 27.3 percent from the field marking the second time this season Penn State has held a team to less than 30 percent from the field.
- · PSU matched a season-high mark with seven team 3-pointers, marking the second-consecutive game the Nittany Lions have reached the mark.
- · The Nittany Lions did not attempt a free-throw until the 7:57 mark of the second half. USC had a 22-0 advantage in free-throw attempts to that point and finished with a 27-10 margin.
- With 83 points across all three games of the Charleston Classic, D.J. Newbill now holds the scoring record for the most points in tournament history. The previous record was held by Saint Joseph's Carl Jones (2011) with 78 points.
- Newbill averaged 27.7 points, 6.0 rebounds, 2.3 assists and 2.3 steals over the last three games, while shooting 50 percent from 3-point range, 47 percent from the field and 85 percent from the free-throw
- Shep Garner registered 12 points in the first half, shooting 4-5 from both the field and 3-point range. He concluded the night ranked second on the team in scoring with 13 points.

#### Game 6: Penn State 78, Akron 72

Nov. 25, 2014 @ Bryce Jordan Center, University Park, Pa.



Officials: Brian Dorsey, Chris Beaver, Glenn Mayborg Technical fouls: Akron-JOHNSON, Isaiah. Penn State-Thorpe, Geno

26-57

Score by periods	1st	2nd	Total		In	Off	2nd	Fast	
Akron	45	27	72	Points AKRON	Paint 22	T/O	Chance	Break	Benc
Penn State	32	46	78	PSU PSU	30	7	11 6	15	19 20
ast FG - AKRON 2nd-00:1							- 3 times		
Largest lead - AKRON by 14 AKRON led for 26:54, PSU					Les	ad char	iged - 3 ti	mes.	

7-19 19-26 12 27

200

UNIVERSITY PARK, Pa. (AP) -- Patrick Chambers made it clear to his Penn State players that their first 20 minutes of play against Akron Tuesday night were not acceptable.

His players made it clear in the second half that they heard him. D.J. Newbill scored 29 points, Penn State outscored Akron by 19 points in the second half and the Nittany Lions defeated the Zips 78-72.

Brandon Taylor was 4 of 11 from 3-point range and added 14 for the Lions, who trailed 45-32 at the half. Geno Thorpe scored 10 points. Penn State (5-1) opened the second half by holding Akron (3-2) scoreless for 6:19 and built a 47-45 lead off a 15-0 run.

Deji Ibitayo scored 17 points and Noah Robotham 16 for the Zips, but Akron's second-half shooting woes opened the door for the Nittany Lions.

The Zips, who shot 58.6 percent from the field in the first half, went 6 of 29 in the second (21.2 percent). Penn State was 14 of 22 and shot 45.6 percent overall.

The Lions also got four blocked shots from Jordan Dickerson and three more from Taylor as Penn State increased its pressure on Akron around the rim.

- Penn State trailed 45-32 at the half, but came out of the break scoring 16 unanswered points and took a 48-45 lead with 13:55 left in regula-
- The game featured three ties and three lead changes with Penn State taking the lead for good with 8:56 to play (56-54).
- · After allowing Akron to shoot 17-of-29 (58.6 percent) in the first half, the Nittany Lions held the Zips to 7-of-33 (21.2 percent) shooting in the second half.
- The Nittany Lions have battled back from deficits of 14 (Akron), 6 (Southern California) and 13 (Cornell) in its three-game winning streak.
- Penn State had a 46-27 advantage in the second half. The Lions are outscoring opponents 236-191 (+45) in the second frame through six games this season, opposed to being outscored 198-194 (-4) in the first period.
- Penn State improved to 5-2 all-time against Akron and 3-0 in games played at home.
- With a game-high 29 points, D.J. Newbill moved into 17th place on Penn State's career scoring list with 1,255 points.
- · Newbill posted his fourth-consecutive 20-plus scoring outing and 24th of his career.
- Brandon Taylor had 14 pts, third double-figure scoring game of season.
- · Four of Taylor's five field goals were from 3-point range.
- · With nine rebounds, Travis moved into 13th place on Penn State's alltime rebounding list with 650 for his career.
- · Dickerson posted a career-high tying six rebounds ... He also totaled a season-high four blocks, one off his career high.

#### Game 7: Penn State 88, Bucknell 80

Nov. 28, 2014 @ Sojka Pavilion (Lewisburg, Pa.)

Pe	nn State 88 • 6-1														
			Total	3-Ptr			ooun	ds							
22	Player		FG-FGA	FG-FGA		Off	Def			TP			Blk	Stl	Min
05	Jack, Donovon	f	2-4	0-1	1-2	2	1	3	5	5	0	0	0	1	19
10	Taylor, Brandon	f	5-11	1-3	1-2	4	4	8	3	12	1	2	3	2	34
43	Travis, Ross	f	6-7	2-3	0-0	0	5	5	4	14	0	3	0	0	23
02	Newbill, D.J.	9	9-17	1-2	9-12	1	5	6	1	28	2	3	0	1	36
33	Garner, Shep	9	3-4	2-3	0-0	0	1	1	2	8	2	1	0	0	22
01	Johnson, John		1-3	1-2	4-4	0	2	2	1	7	1	0	0	1	22
13	Thorpe, Geno		3-7	1-1	5-6	2	2	4	3	12	0	1	0	0	30
32	Dickerson, Jordan		0-0	0-0	0-0	0	2	2	3	0	0	2	1	0	7
44	Moore, Julian		1-1	0-0	0-0	0	0	0	1	2	0	1	0	1	7
	Team					0	1	1							
	Totals		30-54	8-15	20-26	9	23	32	23	88	6	13	4	6	200
3FC FT	6 % 1st Half: 15-28 53.6% 6 % 1st Half: 6-7 85.7% 7 % 1st Half: 3-4 75.0% cknell 80 • 2-5	2nd	I half: 15 I half: 2 I half: 17	-8 25.0	1% Gan		8-15 9-26	53	.6% .3% .9%						Deadba eboun 2
3FC FT	6 % 1st Half: 6-7 85.7% F % 1st Half: 3-4 75.0%	2nd	I half: 2 I half: 17 Total	-8 25.0 -22 77.3 3-Ptr	1% Gan 1% Gan	ne: 2	8-15 10-26	53 76 ds	.3% .9%						eboun
3FC FT	6 % 1st Half: 6-7 85.7% F % 1st Half: 3-4 75.0%	2nd	I half: 2 I half: 17 Total	-8 25.0 -22 77.3	1% Gan 1% Gan	ne: 2	8-15 10-26	53 76 ds	.3% .9%	ТР	A	то	Blk	R	eboun 2
Bu	6 % 1st Half: 6-7 85.7% 6 % 1st Half: 3-4 75.0% 6 cknell 80 • 2-5	2nd	I half: 2 I half: 17 Total	-8 25.0 -22 77.3 3-Ptr	1% Gan 1% Gan	ne: 2	8-15 10-26	ds Tot	.3% .9% PF	TP 5	A 3	TO 3	2	R	ebour 2
Bu	% 1st Half: 6-7 85.7% 75.0% cknell 80 • 2-5	2nd	half: 2 half: 17 Total FG-FGA	-8 25.0 -22 77.3 3-Ptr FG-FGA	9% Gan 9% Gan	ne: 2 ne: 2 Ret	8-15 0-26 ooun Def	53 76 ds Tot	.3% .9% PF					Sti	Mir 23
3F0 F1 <b>Bu</b> 50	% 1st Half: 6-7 f % 1st Half: 3-4 cknell 80 • 2-5 Player Hoffman, Dom	2nd 2nd	half: 2 half: 17 Total FG-FGA 2-6	-8 25.0 -22 77.3 3-Ptr FG-FGA 0-0	9% Gan 9% Gan FT-FTA 1-2	Ret Off 1	8-15 20-26 50un Def 4 1 2	53 76 ds Tot 5 2	.3% .9% PF 2 2 2	5 14 18	0 2	0 2	2 2 0	Sti 0 1	Min 23 26
3F0 F1 <b>Bu</b> 50 20	% 1st Half: 6-7 85.7% 75.0% cknell 80 • 2-5  Player Hoffman, Dom Foulland, Nana	f c	Total FG-FGA 2-6 5-7	-8 25.0 -22 77.3 3-Ptr FG-FGA 0-0 0-0	FT-FTA 1-2 4-8 2-2 1-1	Ret Off 1 0 0	8-15 00-26 00un Def 4 1 2	53 76 ds Tot 5 2 2	.3% .9% PF 2 2 3 4	5 14 18 14	3 0 2 2	3 0 2 2	2 2 0 0	Stl 0 1 0 2	Min 23 26 34 29
3F0 F1 <b>Bu</b> 50 20	96 1st Half: 6-7 85.7% 96 1st Half: 3-4 75.0% 96 1st Half: 3-4 75.0% 96 1st Half: 3-4 75.0% 96 1st Half: 3-4 75.0% 97 1st Half: 3-4 75.0% Player Hoffman, Dom Foulland, Nana Azzinaro, John Hass, Chris Frazier, Ryan	f c	Total FG-FGA 2-6 5-7 6-11 5-11 2-2	3-Ptr FG-FGA 0-0 0-0 4-7 3-4 1-1	FT-FTA 1-2 4-8 2-2 1-1 4-4	Ret Off 1 0 0	8-15 0-26 boun Def 4 1 2 1	53 76 ds Tot 5 2 2 1	.3% .9% PF 2 2 3 4 4	5 14 18 14 9	3 0 2 2 2	3 0 2 2 3	2 0 0	Stl 0 1 0 2 0	Min 23 26 34 29
3F0 F1 Bu 50 20 05 14	6 % 1st Half: 6-7 85.7% 75.0% cknell 80 • 2-5 Player Hoffman, Dom Foulland, Nana Azzinaro, John Hass, Chris	f c q	Total FG-FGA 2-6 5-7 6-11 5-11	-8 25.0 -22 77.3 3-Ptr FG-FGA 0-0 0-0 4-7 3-4	FT-FTA 1-2 4-8 2-2 1-1 4-4 0-0	Ret Off 1 0 0 0 0 0	8-15 0-26 0oun Def 4 1 2 1 0 2	53 76 ds Tot 5 2 2 1 0 2	PF 2 2 3 4 4 4 2	5 14 18 14 9	3 0 2 2 2 2	3 0 2 2 3 0	2 0 0 0	Stl 0 1 0 2 0 0 0	Min 23 26 34 29 17
3F0 F1 <b>Bu</b> 50 20 05 14 32	96 1st Half: 6-7 85.7% 96 1st Half: 3-4 75.0% 96 1st Half: 3-4 75.0% 96 1st Half: 3-4 75.0% 96 1st Half: 3-4 75.0% 97 1st Half: 3-4 75.0% Player Hoffman, Dom Foulland, Nana Azzinaro, John Hass, Chris Frazier, Ryan	f c q	Total FG-FGA 2-6 5-7 6-11 5-11 2-2	-8 25.0 -22 77.3 3-Ptr FG-FGA 0-0 0-0 4-7 3-4 1-1 0-0 0-0	FT-FTA 1-2 4-8 2-2 1-1 4-4 0-0 0-0	Ret Off 1 0 0 0 0 0 0	8-15 0-26 0oun Def 4 1 2 1 0 2	53 76 ds Tot 5 2 2 1 0 2	PF 2 2 3 4 4 2 2 2	5 14 18 14 9 2 0	3 0 2 2 2 1 0	3 0 2 2 3 0	2 0 0 0 0	Stl 0 1 0 2 0 0 0 0	Mir 23 26 34 29 17
## 50 20 05 14 32	1% ist Half: 6-7 85.7% och Half: 6-7 85.7% och Half: 3-4 75.0% och	f c q	Total FG-FGA 2-6 5-7 6-11 5-11 2-2 1-3 0-0 0-2	-8 25.0 -22 77.3 3-Ptr FG-FGA 0-0 0-0 4-7 3-4 1-1 0-0 0-0 0-0	FT-FTA 1-2 4-8 2-2 1-1 4-4 0-0 0-0 0-1	Ret Off 1 1 0 0 0 0	8-15 0-26 0oun Def 4 1 2 1 0 2 0	53 76 ds Tot 5 2 2 1 0 2 0	PF 2 2 3 4 4 2 2 1	5 14 18 14 9 2 0	3 0 2 2 2 2 1 0 2	3 0 2 2 3 0 0	2 0 0 0 0 0	Stl 0 1 0 2 0 0 0 1 1	Min 23 26 34 29 17 8 3
3F0 F1 Bu 50 20 05 14 32 00 02 03	"% ist Hall". 6-7 85.7% "ist Hall". 3-7 75.0%  cknell 80 • 2-5  Player  Hoffman, Dom  Foulland, Nana  Azzinaro, John  Hass, Chris  Frazier, Ryan  MacLeay, D.J.  Brown, Stephen  Kaspar, Steven  Show, J.C.	f c q	Total FG-FGA 2-6 5-7 6-11 5-11 2-2 1-3 0-0 0-2 3-5	-8 25.0 -22 77.3 3-Ptr FG-FGA 0-0 0-0 4-7 3-4 1-1 0-0 0-0 0-0 2-4	FT-FTA 1-2 4-8 2-2 1-1 4-4 0-0 0-1 2-2	Ret Off 1 1 0 0 0 0	8-15 0-26 0oun Def 4 1 2 1 0 2 0	53 76 ds Tot 5 2 2 1 0 2 0 1 1	PF 2 2 3 4 4 2 2 1 1	5 14 18 14 9 2 0 0	3 0 2 2 2 1 0 2 3	3 0 2 2 3 0 0 1 2	2 0 0 0 0 0	Sti 0 1 0 2 0 0 0 1 0 0 0 0 1 0 0	Min 23 26 34 29 17 8 3 14 24
3F0 F1 Bu 50 20 05 14 32 00 02	, % ist Half: 6-7 85.7% % ist Half: 3-7 75.0% cknell 80 • 2-5 Player Hoffman, Dom Foulland, Nana Azzinaro, John Hass, Chris Frazier, Ryam MacLeay, D.J. Brown, Stephen Show, J.C. Starkey, Cory	f c q	Total FG-FGA 2-6 5-7 6-11 5-11 2-2 1-3 0-0 0-2 3-5 1-4	-8 25.0 -22 77.3 3-Ptr FG-FGA 0-0 0-0 4-7 3-4 1-1 0-0 0-0 0-0 2-4 0-0	FT-FTA 1-2 4-8 2-2 1-1 4-4 0-0 0-1 2-2 4-4	Ret Off 1 1 0 0 0 0 1 0 2	8-15 20-26 000un Def 4 1 2 1 0 2 0 0 1 6	53 76 ds Tot 5 2 2 1 0 2 0 1 1 8	PF 2 2 3 4 4 2 2 1 1 3	5 14 18 14 9 2 0 0 10 6	3 0 2 2 2 1 0 2 3	3 0 2 2 3 0 0 1 2	2 2 0 0 0 0 0 0	Stl 0 1 0 0 0 0 0 0 0 0 0 0 0 0 0 0 0 0 0	Mir 23 26 34 29 17 8 3 14 24
## 50 20 05 14 32 00 02 03 12	, % ist Half: 6-7 85.7% of Striker in Strike	f c q	Total FG-FGA 2-6 5-7 6-11 5-11 2-2 1-3 0-0 0-2 3-5	-8 25.0 -22 77.3 3-Ptr FG-FGA 0-0 0-0 4-7 3-4 1-1 0-0 0-0 0-0 2-4	FT-FTA 1-2 4-8 2-2 1-1 4-4 0-0 0-1 2-2	Ret Off 1 1 0 0 0 0 0 1 0 2 0	8-15 00-26 00un Def 4 1 2 1 0 2 0 0 1 6	53 76 ds Tot 5 2 2 1 0 2 0 1 1 8 1	PF 2 2 3 4 4 2 2 1 1	5 14 18 14 9 2 0 0	3 0 2 2 2 1 0 2 3	3 0 2 2 3 0 0 1 2	2 0 0 0 0 0	Sti 0 1 0 2 0 0 0 1 0 0 0 0 1 0 0	Mir 23 26 34 29 17 8 3
## 50 20 05 14 32 00 02 03 12 22	, % ist Half: 6-7 85.7% % ist Half: 3-7 75.0% cknell 80 • 2-5 Player Hoffman, Dom Foulland, Nana Azzinaro, John Hass, Chris Frazier, Ryam MacLeay, D.J. Brown, Stephen Show, J.C. Starkey, Cory	f c q	Total FG-FGA 2-6 5-7 6-11 5-11 2-2 1-3 0-0 0-2 3-5 1-4 1-2	-8 25.0 -22 77.3 3-Ptr FG-FGA 0-0 0-0 4-7 3-4 1-1 0-0 0-0 0-0 2-4 0-0	FT-FTA 1-2 4-8 2-2 1-1 4-4 0-0 0-1 2-2 4-4 0-0	Ret Off 1 1 0 0 0 0 1 0 2 0 2	8-15 20-26 000un Def 4 1 2 1 0 2 0 0 1 6	53 76 ds Tot 5 2 2 1 0 2 0 1 1 8	PF 2 2 3 4 4 2 2 1 1 3 0 0	5 14 18 14 9 2 0 0 10 6	3 0 2 2 2 1 0 2 3 1	3 0 2 2 3 0 0 1 2	2 2 0 0 0 0 0 0	Stl 0 1 0 0 0 0 0 0 0 0 0 0 0 0 0 0 0 0 0	Mirr 23 26 34 25 17 8 14 24 16 6

ials: Bill McCarthy, Jeff Janosik, Bernard Clinton nical fouls: Penn State-None. Bucknell-None. idance: 4257 irgest crowd in Sojka Pavilion history

FG % 1st Half: 12-25 48.0% 2nd half: 14-28 50.0% Game: 26-53 49.1% 3FG % 1st Half: 5-8 62.5% 2nd half: 5-8 62.5% Game: 10-16 62.5% FT % 1st Half: 4-7 57.1% 2nd half: 14-17 82.4% Game: 18-24 75.0%

1st 2nd Total 39 49 88 33 47 80 Score by periods

Last FG - PSU 2nd-01:25, BUCKNELL 2nd-00:08. Largest lead - PSU by 12 1st-06:18, BUCKNELL None. PSU led for 38:57. BUCKNELL led for 00:00. Game was tied for 00:28.

Lewisburg, Pa. (AP) - D.J. Newbill had 28 points and Penn State pulled away late for an 88-80 victory over Bucknell on Friday. The Nittany Lions (6-1) never trailed but never led by more than 12.

Bucknell (2-5) tied the game once, at 66-all, with 6:19 to play. Penn State answered with a 12-4 run and held steady from there with Newbill scoring six of the Nittany Lions' last 10 points to secure the win.

Ross Travis added 14 points, and Brandon Taylor and Geno Thorpe had 12 apiece. Penn State was 8 of 15 from 3-point range and 30 of 54 from the field.

The Bison used a 16-6 run to pull even late in the second half, but Chris Hass and John Azzinaro turned the ball over on consecutive possessions to halt the momentum.

Haas cut the deficit to 83-78 on a 3-poiner with 1:07 left and the Bison would get no closer. Penn State led 39-33 at halftime, and Newbill scored 21 of his 28 in the second half. Taylor's 3-pointer with 6:18 left in the first half gave Penn State its largest lead at 31-19. The Bison answered with nine straight points.

#### **POSTGAME NOTES**

- · With the 88-80 win on the road at Bucknell, Penn State improves to 6-1on the year, marking the second consecutive year PSU has opened the year with a 6-1 mark under head coach Patrick Chambers.
- The Nittany Lions are 3-1 away from the Bryce Jordan Center and 1-0 after their first true road game. The team has won their first true away game in each of the last two seasons.
- · The win also extends the current Nittany Lion winning streak to four straight, marking the third consecutive season PSU has put together a four-game winning streak.
- The Nittany Lions went 30-54 from the field for a season-high 56 percent mark in the win. Penn State also made 20 of 26 attempts from the free throw line for a season-high 77 percent from the charity stripe.
- In the first half alone, Penn State shot 86 percent from the 3-point line, nailing six three's, while also shooting 54 percent from the field in the opening half.
- Penn State made eight 3-pointers for a season-high mark during requlation games. Eight treys also marks the fourth-consecutive game the Nittany Lions have netted at least seven 3's. Penn State finished the night 8-15 (53%) from 3-point range marking the first time PSU has shot 50 percent from three since 2/27/13 against Michigan (10-20, 50%).
- Ross Travis set a season-high in scoring with 14 points, finishing the evening 6-7 from the field. He reached the mark early in the first half with 12 points, shooting 5-5 from the field and 2-2 from three-point range heading into the intermission.
- D.J. Newbill had a game-high 28 points for his fifth-consecutive 20-plus scoring outing and 25th of his career.
- With 1,283 career points, Newbill moves up to No. 16 on the Penn State all-time scoring list, passing Dan Earl (1993-99). He needs just five more points to match Calvin Booth (1995-1999) for No. 15th all-time.

#### Game 8: Penn State 61, Virginia Tech 58

Dec. 3, 2014 @ Bryce Jordan Center (University Park, Pa.)

Vir	rginia Tech 58 • 4-3														
	=		Total	3-Ptr		Reb	oun	ds							
	Player		FG-FGA	FG-FGA	FT-FTA	Off	Def	Tot	PF	TP	Α	TO	Blk	Stl	Min
00	Shane Henry	f	2-5	0-0	0-0	1	2	3	1	4	0	0	0	1	8
13	Ahmed Hill	f	2-8	1-3	1-2	1	8	9	4	6	2	2	0	0	34
01	Malik Muller	q	0-5	0-1	0-0	0	2	2	3	0	2	0	0	1	16
10	Justin Bibbs	9	5-12	3-5	3-5	1	4			16	1	0	0	2	37
11	Devin Wilson	g	1-6	0-1	0-0	2	2	4	2	2	3	3	0	3	28
02	Joey van Zegeren		9-14	0-0	0-7	4	6	10		18	0	2	0	1	22
03	Adam Smith		2-8	0-4	0-0	0	0	0	2	4	1	0	0	0	30
21	Satchel Pierce		1-3	0-0	0-0	0	1	1	2	2	0	1	1	0	8
23	Jalen Hudson		3-4	0-0	0-0	0	0	0	0	6	2	0	0	0	15
25	Will Johnston		0-0	0-0	0-0	0	0	0	1	0	0	0	0	0	2
	Team					3	1	4							
	Totals		25-65	4-14	4-14	12	26	38	25	58	11	8	1	8	200
FC	3 % 1st Half: 13-35 37.1%	2nd	half: 12	-30 40.0	1% Gar	ne: 2	5-65	38	3.5%						Deadball
	5 % 1st Half: 1-7 14.3%			-7 42.9			4-14		3.6%					R	ebound:
F	T % 1st Half: 0-8 0.0%	2nd	f half: 4	-6 66.7	% Gar	ne: «	4-14	28	3.6%						5,2
Pe	nn State 61 • 7-1														
			Total	3-Ptr		Reb	oun	ds							
	Player		FG-FGA	FG-FGA	FT-FTA	Off	Def	Tot	PF	TP	Α	то	Blk	Stl	Min
10	Taylor, Brandon	f	2-7	1-3	2-3	1	6	7	3	7	0	2	2	1	25
43	Travis, Ross	f	2-6	1-4	1-5	6	4	10		6	0	3	0	0	27
32	Dickerson, Jordan	c	1-1	0-0	0-2	2	6	8	2	2	0	2	1	0	16
02	Newbill, D.J.	q	6-14	1-4	5-9	1	3	4	1	18	1	2	0	1	37

FG % 1st Half: 9-25 36.0% 2nd half: 11-29 37.9% Game: 20-54 37.0% 3FG % 1st Half: 3-12 25.0% 2nd half: 1-12 8.3% Game: 4-24 16.7% FT % 1st Half: 9-13 69.2% 2nd half: 8-17 47.1% Game: 17-30 56.7% cials: D.J. Carstensen, Pat Driscoll, Larry Scirotto nnical fouls: Virginia Tech-None. Penn State-None.

Score by periods	1st	2nd	Total		In
Virginia Tech	27	31	58	Points VT	Pain 40
Penn State	30	31	61	PSII	30

20-54 4-24 17-30 14

UNIVERSITY PARK, Pa. (AP) - Patrick Chambers was eager to point out that Penn State's defense played a huge role in the Nittany Lions' 61-58 ACC-Big Ten Challenge victory over Virginia Tech Wednesday night. D.J. Newbill scored 18 points and Shep Garner added 13 for Penn State (7-1), but the Lions crafted a 47-38 edge in rebounding. They were led by 10 from Ross Travis, eight from Jordan Dickerson and seven each from Brandon Taylor and Donovon Jack.

Penn State limited the Hokies (4-3) to 38.5 percent shooting from the field and 28.6 from 3-point range during the back-andforth game in which a 16-2 second-half run turned momentum in Penn State's favor. It was the fourth one-possession game Penn State has played this season.

Joey van Zegeren scored 18 points for the Hokies and Justin Bibbs added 16. But Tech hit only 4 of 14 free throws and 4 of 14 3-pointers. The Hokies (4-3) led by as many as eight points early in the second half but Penn State's Newbill scored 13 second-half points after a 1-of-5 first-half shooting performance.

#### **POSTGAME NOTES**

- The Penn State victory extends the Nittany Lions winning streak to five in a row, putting PSU out to its best start (7-1) under head coach Patrick Chambers and for the program since the 2008-09 campaign.
- · Eight different Nittany Lions contributed at least two points in the win, led by D.J. Newbill and Shep Garner, who each recorded double figure scoring.
- · Powered by a 16-2 run in the second half, Penn State came from behind by as many eight, marking the fourth time this season the Nittany Lions have come back from down by more than six to win (14 vs. Akron, 6 vs. USC and 13 vs. Cornell).
- · Penn State trailed by as many as seven in the first half (17-10, 10:38), before closing out the opening frame with nine unanswered points to enter the intermission with a three-point lead, 30-27.
- · Penn State out-rebounded Virginia Tech 47-38, posting a season-high mark on the boards and the most since Dec. 7, 2013 vs. Marshall.
- · Penn State wore its throwback uniform for the second time this season, improving to 2-0. The pink and black jerseys honor the original schools colors of the University, which were established in 1887.
- Penn State moves to 6-8 in its 14th Challenge appearance, winning its first since 2011.
- With 1,301 career points, Newbill moves into the No. 15 spot on the Penn State all-time scoring list. He needs nine more points to match John Amaechi (1,310: 1993-95) for No. 14 and for the record among players to spend just three years of action at Penn State.

#### Game 9: Penn State 73, Marshall 69

Penn State 73 • 8-1

Dec. 6, 2014 @ Henderson Center (Huntington, W. Va.)

Fig.	
31 Travis, Ross	Stl Min
22 Dickerson, Jordan	2 33
22 Newbill, D.J. 9 5-11 0-3 7-9 3 4 7 4 17 4 4 0 0 3 Garner, Shep 9 0-2 0-2 3 -4 1 5 6 2 3 4 1 0 0 1 0 0 0 0 0 1 3 3 0 1 0 0 0 0 0 0	0 23
31 Garner, Shep   0 -2   0 -2   3 -4   1 5 6   2 3 4 1 0 0 0 0 0 0 0 1 3 0 0 1 3 0 0 0 0 0 0	0 17
60 Banks, Payton         1-1         1-1         0-0         0         0         1         3         0         1         0         0         0         1         3         0         1         0         0         0         1         3         0         1         0         0         0         0         0         0         1         0	3 36
03 Johnson, John 05 Jack, Domovon 10 Thorpe, Geno 10 Thorpe, Geno 11 Thorpe, Geno 12-6 10 -0 0 -0 0 0 3 3 2 4 2 1 0 0 11 Thorpe, Geno 12-6 10 -0 0 -0 0 0 3 3 2 2 4 2 1 0 10 Totals 11 Totals 11 Totals 12 10 10 0 0 0 0 0 0 0 0 0 0 0 12 10 10 10 10 10 10 10 10 10 10 10 10 10	0 26
65 Jack, Donovon         2-6         0-0         2-2         2         2         4         3         6         2         0         1           1a         Thorpe, Geno         2-6         0-0         0         0         2         2         2         0         0         0           4m         Moore, Julian         1-1         0-0         0-0         0         2         2         2         0         0         0         0         2         2         2         0         0         0         0         2         2         2         0         0         0         0         0         2         2         2         0         0         0         0         2         2         2         0         0         0         0         0         0         2         2         2         0	0 4
13 Thorpe, Geno	1 22
1-1   0-0   0-0   0   2   2   2   2   0   0   0	1 17
Team	0 17
Totals   23-55   6-20   21-32   11   35   46   26   73   31   31   41   15   56   56   73   32   34   15   56   56   73   33   34   15   56   56   56   56   56   56   56	0 5
Fig.   State   State	
3FG % Ist Hart   5-12   41.7%   2nd half   1-9   12.5%   Game:   6-20   30.0%	7 200
24 Player   FG-FGA   FG-FGA   FF-FTA   OT   Def Tot   FG   PF   A TO   Bk	Rebour 6
os SANE, Chelikh         f         0-3         0-1         1-3         1         2         3         2         1         0         1         0         2         4-7         1         6         7         4         10         1         0         2         2         0         2         4-7         1         6         7         4         10         1         0         2         0         2         0         2         0         2         0         2         0         2         0         2         0         2         0         1         1         4         1         3         3         4         1         0         1         1         4         1         3         3         4         1         0         1         1         4         1         3         3         2         1         0         1         1         4         1         0         1         1         4         1         0         1         1         4         1         0         1         1         4         1         0         1         1         4         1         0         1         1         4         1	
25 TAYLOR, Ryan r 3-9 0-2 4-7 1 6 7 4 10 1 5 0 2 NIKOLIC, Aleksa 9 4-11 1-4 1-2 0 3 3 4 10 2 2 0 2 EDMONDS, Justin 9 1-4 1-3 3-5 1 1 2 5 6 1 1 0 1 5 0 1 5 0 0 1 0 0 1 1 0 1 0 1 0	Stl Min
21 NIKOLIĆ, Aleksa     9     4-11     1-4     1-2     0     3     3     4     10     2     2     0       22 EDMONDS, Justin     9     1-4     1-3     3-5     1     1     2     5     6     1     1     0     1     1     4     1     0     1     0     1     1     4     1     0     0     1     0     0     1     0	0 19
22 EDMONIOS, Justin 9 1-4 1-3 3-5 1 1 2 5 6 1 1 0 0 1 COP, Austin 9 2-5 1-4 0-0 0 1 1 4 5 1 0 1 0 1 3 OHNSON, Jay 9 5-11 2-7 7-10 1 1 2 4 19 0 1 1 1 SOVENIO, Devince 0-1 0-1 0-1 2-4 2 0 2 1 2 1 0 1 0 1 1 1 0 1 0 1 1 1 0 1 1 1 1	0 28
35 LOOP, Austin     9     2-5     1-4     0-0     0     1     1     4     5     1     0     1       30 JOHNSON, Jay     5-11     2-7     7-10     1     2     4     19     0     1     0     1     1     4     19     0     1       15 BOYKINS, Devince     0-1     0-1     2-4     2     0     2     1     2     1     0     0       15 KAMBOLA, JP     2-5     0-1     0-0     2     6     8     1     4     1     0     0       22 MANNING, Tamron     5-8     2-2     0-1     0     3     3     2     12     2     1     0	0 29
03 JOHNSON, Jay 5-11 2-7 7-10 1 1 2 4 19 0 1 1 1 1 5 BOYKINS, Devince 0-1 0-1 0-4 2 0 2 1 2 1 0 0 0 1 1 1 1 2 1 1 0 1 1 0 1 1 1 1	0 15
15 BOYKINS, Devince         0-1         0-1         2-4         2         0         2         1         2         1         0         0           31 KAMBOLA, JP         2-5         0-1         0-0         2         6         8         1         4         1         0         0           32 MANNING, Tamron         5-8         2-2         0-1         0         3         3         2         12         2         1         0           Team         1         3         4         0          1         3         4         0          0           0         1         3         4         0         0          0         0         3         3         2         12         2         1         0         0         3         3         2         12         2         1         0         0         3         3         2         12         2         1         0         0         3         3         2         12         2         1         0         0         3         3         2         12         1         0         0         3         3 <td>0 23</td>	0 23
31 KAMBOLA, JP 2-5 0-1 0-0 2 6 8 1 4 1 0 2 2 2 2 3 2 MANNING, Tamron 5-8 2-2 0-1 0 3 3 2 12 2 1 0 Team	0 29
32 MANNING, Tamron 5-8 2-2 0-1 0 3 3 2 12 2 1 0 Team	2 13
Team 1 3 4	0 22
	2 22
10(8)5   22-37   7-23   10-32   9 20 33   27 09   9 11 4	
FG % 1st Half: 7-26 26.9% 2nd half: 15-31 48.4% Game: 22-57 38.6% 3FG % 1st Half: 4-15 26.7% 2nd half: 3-10 30.0% Game: 7-25 28.0% FT % 1st Half: 6-14 42.9% 2nd half: 12-18 66.7% Game: 18-32 56.3%	4 200

MAR: #23 Edmonds fouled out with 38.4 seconds left in the 2nd PSU: #43 Travis fouled out with 17.7 seconds left in the 2nd.

t FG - PSU 2nd-00:49, MAR 2nd-00:05. gest lead - PSU by 13 2nd-17:17, MAR by 6 1st-16:19. I led for 27:19. MAR led for 08:45. Game was tied for 03:53.

HUNTINGTON, W. Va. (AP) - D.J. Newbill, John Johnson and Brandon Taylor each scored 17 points, leading Penn State to a 73-69 win over Marshall on Saturday night. Penn State (8-1) is off to its best start since going 9-1 in the 2000-01 season. Newbill added seven rebounds with four assists and Ross Travis grabbed nine boards.

The Nittany Lions opened the second half with a quick 6-0 run, pushing their lead to 13 after Newbill's three-point play and a split pair of free throws from Jordan Dickerson. Marshall stormed back to pull within one after Jay Johnson's free throws with 1:12 left. Donovan Jack followed with a putback and hit two free throws after Johnson's missed 3-pointer to withstand the rally.

Johnson led Marshall with 19 points. Tamron Manning scored 12 while Ryan Taylor and Aleksa Nikolic had 10 points apiece.

- The Nittany Lions improved to 8-1 on the season with the win over Marshall, securing the program's best start since the 2000-01 Sweet 16
- Penn State has now won six-consecutive games, its longest streak since the 2007-08 campaign. The six-game streak is the longest active winning stretch among all 14 Big Ten teams.
- Penn State has won two true road games in 2014-15 and is 4-1 in games played away from the Bryce Jordan Center.
- The Lions have played in four games decided by five points or fewer so far this season, winning all of them.
- The Lions are 6-0 when leading at the half and with 5:00 remaining on the clock this season.
- D.J. Newbill, Brandon Taylor and John Johnson all tallied 17 points in the win. It is the fourth time this season three players have scored in dou-
- Payton Banks hit his first FG of his Penn State career, a 3-pointer at the 6:37 mark of the first half to give the Lions a 19-17 lead. The team would not trail again.
- Marshall's last lead of the game was at 7:52 of the first half (17-16).
- The Penn State bench produced a season-high 32 points, led by Johnson's 17. All 10 players to see action for PSU tallied at least one point.
- With 17 points, D.J. Newbill now has 1,318 career points at Penn State, taking over the point-scoring record for players to spend just three years in the Blue and White, as well as the No. 14 spot all-time from John Amaechi (1,310; 1993-95). Newbill needs 11 to move into 13th-place with Ed Fogell (1,329; 1986-90).
- Newbill has led, or shared the team lead in points in all nine games this season.

#### Game 10: Penn State 64, Duquesne 62

Dec. 10, 2014 @ Bryce Jordan Center (University Park, Pa.)

Du	quesne 62 • 3-3														
			Total	3-Ptr			bour								
22	Player	_	FG-FGA	FG-FGA	FT-FTA	Off	Def	Tot	PF	TP	Α	TO	Blk	Stl	Min
05	POWELL, TySean	f	4-7	0-0	3-6	3	1	4	4	11	0	0	0	0	22
33	GILL, L.G.	f	1-4	0-2	0-0	1	2	3	5	2	0	4	0	0	30
01	COLTER, Derrick	,	2-5	1-1	0-0	0	0	0	2	5	4	1	0	0	28
22	MASON, Micah	ı١	2-9	1-7	0-0	1	4	5	2	5	0	2	0	0	28
23	JONES, Jeremiah	ı١	2-6	1-2	1-2	1	5	6	2	6	2	0	0	2	23
02	JAMES, Eric	1	1-3	0-1	1-2	0	2	2	1	3	0	1	0	2	15
03	McKOY, Dominique	1	0-1	0-0	1-2	0	1	1	2	1	1	1	0	0	10
35	STEVENS, Jordan	1	7-17	1-6	3-4	0	1	1	0	18	3	1	0	1	26
54	LEWIS, Darius	1	4-4	0-0	1-3	3	5	8	4	9	0	0	0	0	14
55	ROBINSON, Jordan	1	0-1	0-0	2-2	2	1	3	3	2	0	1	1	0	4
	Team					2	3	5							
	Totals	٦	23-57	4-19	12-21	13	25	38	25	62	10	11	1	5	200
3FG	% 1st Half: 3-9 33.3% 2r	nd		-27 48.1 10 10.0 -9 77.8	1% Gan	ne:	23-57 4-19 12-21	21	.4% .1% '.1%						ebouni 6

Pe	nn State 64 • 9-1														
			Total	3-Ptr		Ret	ooun	ds							
22	Player		FG-FGA	FG-FGA	FT-FTA	Off	Def	Tot	PF	TP	Α	TO	Blk	Stl	Min
10	Taylor, Brandon	f	0-5	0-2	0-0	0	1	1	3	0	1	2	0	2	17
43	Travis, Ross	f	0-1	0-0	0-0	1	5	6	1	0	0	0	1	0	25
32	Dickerson, Jordan	c	2-3	0-0	1-2	0	3	3	3	5	0	1	2	0	19
02	Newbill, D.J.	g	5-17	1-6	0-0	2	3	5	2	11	2	3	0	0	38
33	Garner, Shep	g	5-10	3-8	0-0	0	4	4	0	13	4	0	1	0	37
00	Banks, Payton		0-2	0-1	2-2	1	2	3	0	2	0	1	1	2	6
01	Johnson, John		1-2	0-0	0-1	0	0	0	1	2	0	2	0	0	12
05	Jack, Donovon		3-4	0-0	5-6	2	1	3	3	11	1	1	0	1	12
13	Thorpe, Geno		4-9	0-2	11-14	4	0	4	4	19	0	1	0	1	28
44	Moore, Julian		0-0	0-0	1-3	0	2	2	3	1	0	0	0	0	6
	Team					1	1	2							
	Totals		20-53	4-19	20-28	11	22	33	20	64	8	11	5	6	200
3FC	6 % 1st Half: 11-27 40.7% 6 % 1st Half: 2-9 22.2% 7 % 1st Half: 5-10 50.0%	2nd	half: 2	-26 34.6 -10 20.0 -18 83.3	0% Gan		0-53 4-19 10-28	21	.7% .1% .4%						Deadbal ebound 5,2

Officials: Terry Wymer, Rob Riley, Brian Dorsey Technical fouls: Duquesne-None. Penn State-None.

Score by periods	1st	2nd	Total
Duquesne	28	34	62
Penn State	29	35	64
Last FG - DUQ 2nd-00:55, F Largest lead - DUQ by 4 1st	-18:49, PSU I	by 10 2	

**UNIVERSITY PARK, Pa. (AP)** - Penn State has gotten off to its best start in more than a decade because it's been able to finish.

The Nittany Lions took the lead late in the first half and never trailed in the second en route to a 64-62 victory over Duquesne Wednesday night. Their seventh straight victory is the longest streak since 2007-08 and is the longest active streak among Big Ten teams.

Geno Thorpe scored a career-high 19 points, freshman Shep Garner added 13 and Penn State upped its record to 9-1, its best start since the Lions' 2000-01 Sweet 16 season.

The Dukes (3-3), who were led by 18 points from Jordan Stevens and 11 from TySean Powell, took a potential game-winning shot at the final buzzer, but Micah Mason's 3-pointer fell short.

D.J. Newbill and Donovon Jack each added 11 for Penn State, and Jack made good on four free throws in the final two minutes.

Penn State, after a 5-of-10 first-half performance at the free throw line, sank 15 of 18 in the final 20 minutes. Penn State led by 10 early in the second half but Powell and Stevens teamed up for an 8-2 Duquesne run to close to 46-42, and Duquesne got to within 52-51 when Darius Lewis made good on a three-point play.

#### POSTGAME NOTES

- Penn State matches its best start, 9-1, since the 2000-01 team also started 9-1. That team finished 21-12 and made an appearance in the NCAA Tournament Sweet Sixteen
- Penn State has now won seven straight games, its most since winning seven in a row in 2007-08 and the longest active streak among Big Ten teams.
- The Lions have had five games decided by five or fewer points and four by just one possession. They have won all of them this season and have been victorious in each of their last seven games decided by three or fewer points, dating back to last season.
- The Nittany Lions held Duquesne to just 4-of-19 from beyond the arc (21.1 percent). The Dukes came into the game shooting 45.8 percent collectively from 3-point range.
- The 35 bench points for Penn State are the most since posting 44 vs. Central Connecticut State on Nov. 22, 2010.
- The Nittany Lions, who led by just one (29-28) at the midpoint, started the second half on an 11-2 run to take a 40-30 lead at the 15:59 mark in the second half.
- Penn State improved to 27-19 all-time against Duquesne.
- Geno Thorpe scored 19 points, a career high. His previous best was 14 against Charlotte on Nov. 20, 2014.
- Shep Garner had 13 points in the game and has now scored in double figures seven times in 10 games this season.
- Garner posted four assists, tying his personal best, which he also did at Marshall (Dec. 6, 2014).

#### Game 11: Penn State 64, Geo. Wash. 51

Dec. 14, 2014 @ Bryce Jordan Center (University Park, Pa.)

			Total	3-Ptr			boun									
	Player		FG-FGA	FG-FGA	FT-FTA	Off	Def	Tot	PF	TP	Α	TO	Blk	Stl	Min	## Player
21	LARSEN, Kevin	f	7-14	0-0	1-5	7	6	13	1	15	2	2	4	0	37	15 Bah, Mohame
34	KOPRIVA, John	f	2-3	0-0	1-2	1	0	1	0	5	0	1	1	0	22	24 Williams, Rodi
11	SAVAGE, Kethan	g	1-7	0-1	5-6	1	1	2	2	7	1	2	0	0	27	11 Allen, Tavon
13	GARINO, Patricio	g	5-12	0-1	5-5	1	5	6	4	15	2	2	1	4	36	13 London, Rashi
22	McDONALD, Joe	9	1-5	0-0	1-3	0	4	4	3	3	2	3	0	0	32	14 Lee, Damion
03	JORGENSEN, Paul		0-1	0-1	0-0	0	0	0	0	0	1	0	0	0	6	01 Wilson, Freddi
04	SWAN, Anthony		0-0	0-0	0-0	0	0	0	0	0	0	0	0	0	0+	02 Mojica, Samm
05	GRIFFIN, Nick		0-3	0-3	0-0	0	0	0	0	0	0	0	0	0	12	55 Myles, Tyshav
12	WATANABE, Yuta		1-7	0-2	2-2	2	3	5	0	4	0	1	0	0	21	Team
15	BRYANT, Darian		1-1	0-0	0-0	1	0	1	2	2	0	0	0	0	6	Totals
20	McCOY, Ryan		0-0	0-0	0-0	0	0	0	1	0	0	0	0	0	1	FG % 1st Half: 10-2
45	CIMINO, Matt		0-0	0-0	0-0	0	0	0	0	0	0	0	0	0	0+	3FG % 1st Half: 3-1
	Team					2	1	3								FT % 1st Half: 5-8
	Totals		18-53	0-8	15-23	15	20	35	13	51	8	11	6	4	200	Penn State 73 •
				-5 0.0			0-8		.0%					F	lebounds	** Player
F			I half: 9-	12 75.0		ne: 1	15-23	65						P	tebounds 4,1	10 Taylor, Brando
Pe	% 1st Half: 6-11 54.5% nn State 64 • 10-1		half: 9-	12 75.0 3-Ptr	0% Gan	ne: 1	15-23 boun	65 ds	.2%	трІ	Δ	TO	RII		4,1	10 Taylor, Brando 43 Travis, Ross 32 Dickerson, Jor
Pe	% 1st Half: 6-11 54.5%  nn State 64 • 10-1  Player	2nc	Total FG-FGA	3-Ptr	)% Gan	Ret	boun Def	ds Tot	.2% PF	TP			Blk	Stl	4,1 Min	10 Taylor, Brande 43 Travis, Ross 32 Dickerson, Jor 02 Newbill, D.J.
## 10	% 1st Half: 6-11 54.5% nn State 64 ● 10-1  Player  Taylor, Brandon	2nc	Total FG-FGA 7-13	3-Ptr FG-FGA 3-6	FT-FTA	Ret Off	boun Def	ds Tot	.2% PF 2	17	1	2	0	Sti 2	4,1 Min 30	10 Taylor, Brande 43 Travis, Ross 32 Dickerson, Jor 02 Newbill, D.J. 33 Garner, Shep
Pe 10 43	% 1st Half: 6-11 54.5%  nn State 64 • 10-1  Player  Taylor, Brandon  Travis, Ross	f f	Total FG-FGA 7-13 0-3	3-Ptr FG-FGA 3-6 0-0	FT-FTA 0-0 0-0	Ret Off 3	5 5 5	ds Tot 8	PF 2 2	17 0	1	2	0	Sti 2 0	4,1 Min 30 23	10 Taylor, Brande 43 Travis, Ross 32 Dickerson, Jon 02 Newbill, D.J. 33 Garner, Shep 00 Banks, Paytor
## 10 43 32	% 1st Half: 6-11 54.5%  nn State 64 • 10-1  Player  Taylor, Brandon  Travis, Ross  Dickerson, Jordan	f f c	Total FG-FGA 7-13 0-3 2-2	3-Ptr FG-FGA 3-6 0-0 0-0	FT-FTA	Ret Off	5 5 4	ds Tot 8 10 6	.2% PF 2	17 0 4	1 0	1 0	0 1 6	Stl 2 0 0	4,1 Min 30 23 24	10 Taylor, Brande 43 Travis, Ross 32 Dickerson, Jon 02 Newbill, D.J. 33 Garner, Shep 00 Banks, Paytor 01 Johnson, Johr
## 10 43 32 02	% 1st Half: 6-11 54.5%  nn State 64 • 10-1  Player Taylor, Brandon Travis, Ross Dickerson, Jordan Newbill, D.J.	f f c g	Total FG-FGA 7-13 0-3 2-2 6-17	3-Ptr FG-FGA 3-6 0-0	FT-FTA 0-0 0-0 0-0	Ret Off 3 5	5 5 4	ds Tot 8 10 6	PF 2 2 2 2	17 0 4 20	1 1 0 4	2	0 1 6 0	Sti 2 0	4,1 Min 30 23 24 39	10 Taylor, Brandi 43 Travis, Ross 20 Dickerson, Jor 10 Newbill, D.J. 33 Garner, Shep 10 Banks, Paytor 10 Johnson, John 10 Jack, Donovor
## 10 43 32	% 1st Half: 6-11 54.5% nn State 64 • 10-1  Player Taylor, Brandon Travis, Ross Dickerson, Jordan Newbill, D.J. Garner, Shep	f f c	Total FG-FGA 7-13 0-3 2-2	3-Ptr FG-FGA 3-6 0-0 0-0 1-5	FT-FTA 0-0 0-0 0-0 7-7	Ret Off 3 5 2	5 5 4	ds Tot 8 10 6 3	PF 2 2 2 3	17 0 4 20 10	1 0 4 2	2 1 0 2	0 1 6 0	Stl 2 0 0 2 1	Min 30 23 24 39 25	10 Taylor, Brande 43 Travis, Ross 22 Dickerson, Jor 02 Newbill, D.J. 33 Garner, Shep 00 Banks, Paytor 01 Johnson, Johr 05 Jack, Donovor 13 Thorpe, Geno
## 10 43 32 02 33	% 1st Half: 6-11 54.5%  nn State 64 • 10-1  Player Taylor, Brandon Travis, Ross Dickerson, Jordan Newbill, D.J.	f f c g	Total FG-FGA 7-13 0-3 2-2 6-17 4-11	3-Ptr FG-FGA 3-6 0-0 0-0 1-5 2-7	FT-FTA 0-0 0-0 0-0 7-7 0-0	Ret Off 3 5 2 2	5 5 4 1	ds Tot 8 10 6	PF 2 2 2 3 0	17 0 4 20	1 1 0 4	2 1 0 2 2	0 1 6 0	Stl 2 0 0 2	4,1 Min 30 23 24 39	10 Taylor, Brande 43 Travis, Ross 22 Dickerson, Jor 02 Newbill, D.J. 33 Garner, Shep 08 Banks, Paytor 01 Johnson, John 05 Jack, Donovor 13 Thorpe, Geno
## 10 43 32 02 33 00	F% 1st Half: 6-11 54.5% nn State 64 • 10-1  Player Taylor, Brandon Travis, Ross Dickerson, Jordan Newbill, D.J. Garner, Shep Banks, Payton	f f c g	Total FG-FGA 7-13 0-3 2-2 6-17 4-11 1-1	3-Ptr FG-FGA 3-6 0-0 0-0 1-5 2-7 1-1	FT-FTA 0-0 0-0 0-0 7-7 0-0 0-0	Ret Off 3 5 2 2 0	5 5 4 1 3	ds Tot 8 10 6 3 3	PF 2 2 2 3 0 2	17 0 4 20 10 3	1 0 4 2	2 1 0 2 2 0	0 1 6 0 1	Stl 2 0 0 2 1 0	Min 30 23 24 39 25 2	10 Taylor, Brandi 43 Travis, Ross 32 Dickerson, Jor 02 Newbill, D.J. 33 Garner, Shep 00 Banks, Paytor 10 Johnson, John 11 Thorpe, Geno 14 Moore, Julian
## 10 43 32 02 33 00 01	1 S4.5% nn State 64 • 10-1 Player Taylor, Brandon Travis, Ross Dickerson, Jordan Newbill, D.J. Garner, Shep Banks, Payton Johnson, John	f f c g	Total FG-FGA 7-13 0-3 2-2 6-17 4-11 1-1 0-3	3-Ptr FG-FGA 3-6 0-0 0-0 1-5 2-7 1-1 0-3	FT-FTA 0-0 0-0 0-0 7-7 0-0 0-0 0-0	Ret Off 3 5 2 2 0 0	5 5 4 1 3 2	ds Tot 8 10 6 3 3 2	PF 2 2 2 3 0 2 0	17 0 4 20 10 3 0	1 0 4 2 0 2	2 1 0 2 2 0 0	0 1 6 0 1 0	Stl 2 0 0 2 1 0 2	Min 30 23 24 39 25 2	10 Taylor, Brandi Travis, Ross 20 Dickerson, Jor 21 Newbill, D.J. 23 Garner, Shep 20 Banks, Paytor 21 Johnson, John 20 Jack, Donovor 21 Thorpe, Geno 44 Moore, Julian Team Totals
## 10 43 32 02 33 00 01 05	1 % 1st Half: 6-11 54.5%  RN State 64 • 10-1  Player  Taylor, Brandon  Travis, Ross  Dickerson, Jordan  Newbill, D.J.  Garner, Shep  Banks, Payton  Johnson, John  Jack, Donovon	f f c g	Total FG-FGA 7-13 0-3 2-2 6-17 4-11 1-1 0-3 1-2	3-Ptr FG-FGA 3-6 0-0 0-0 1-5 2-7 1-1 0-3 0-0	FT-FTA  0-0  0-0  0-0  7-7  0-0  0-0  0-0  0-	Ret Off 3 5 2 2 0 0	5 5 4 1 3 2 1	ds Tot 8 10 6 3 3 2 1	PF 2 2 2 3 0 2 0 5	17 0 4 20 10 3 0 2	1 0 4 2 0 2	2 1 0 2 2 2 0 0	0 1 6 0 1 0 0 2	Sti 2 0 0 2 1 0 2 0 0	Min 30 23 24 39 25 2 20 8	10 Taylor, Brandi 43 Travis, Ross 32 Dickerson, Jor 20 Newbill, D.J. 33 Garner, Shep 60 Banks, Paytor 61 Johnson, John 63 Jack, Donovor 13 Thorpe, Geno 44 Moore, Julian Team Totals F6 % 1st Half: 13-2
## 10 43 32 02 33 00 01 05 13	1 S4.5% nn State 64 • 10-1 Player Taylor, Brandon Travis, Ross Dickerson, Jordan Newbill, D.J. Garner, Shep Banks, Payton Johnson, John Jack, Donovon Thorpe, Geno	f f c g	Total FG-FGA 7-13 0-3 2-2 6-17 4-11 1-1 0-3 1-2 3-9	3-Ptr FG-FGA 3-6 0-0 0-0 1-5 2-7 1-1 0-3 0-0 0-2	FT-FTA 0-0 0-0 0-0 7-7 0-0 0-0 0-0 0-0 0-0 0-0	Ret Off 3 5 2 2 0 0 0 2	boun Def 5 5 4 1 3 2 1 0	8 10 6 3 3 2 1 3 1	PF 2 2 2 3 0 2 0 5 4	17 0 4 20 10 3 0 2 8	1 0 4 2 0 2 0	2 1 0 2 2 0 0 1 2 0	0 1 6 0 1 0 0 2 0	Stl 2 0 0 2 1 0 2 0 0 0 0	Min 30 23 24 39 25 2 20 8 25 4	10 Taylor, Brandi Travis, Ross 20 Dickerson, Jor 21 Newbill, D.J. 23 Garner, Shep 20 Banks, Paytor 21 Johnson, John 20 Jack, Donovor 21 Thorpe, Geno 44 Moore, Julian Team Totals
FPe 10 43 32 02 33 00 01 05 13	1% lat Half: 6-11 54.5% nn State 64 • 10-1 Player Taylor, Brandon Travis, Ross Dickerson, Jordan Newbill, D.J. Garner, Shep Banks, Payton Johnson, John Jack, Donovon Thorpe, Geno Moore, Julian	f f c g	Total FG-FGA 7-13 0-3 2-2 6-17 4-11 1-1 0-3 1-2 3-9	3-Ptr FG-FGA 3-6 0-0 0-0 1-5 2-7 1-1 0-3 0-0 0-2	FT-FTA 0-0 0-0 0-0 7-7 0-0 0-0 0-0 0-0 0-0 2-2	Ret Off 3 5 2 2 0 0 0 2 1	5 5 4 1 3 2 1 0	ds Tot 8 10 6 3 3 2 1 3 1 1	PF 2 2 2 3 0 2 0 5 4 0	17 0 4 20 10 3 0 2 8	1 0 4 2 0 2 0 1	2 1 0 2 2 0 0 1 2 0	0 1 6 0 1 0 0 2 0	Stl 2 0 0 2 1 0 2 0 0 0 0	Min 30 23 24 39 25 2 20 8 25 4	10 Taylor, Brandi 3 Travis, Ross 22 Dickerson, Jor 02 Newbill, D.J. 33 Garner, Shep 00 Banks, Paytor 10 Johnson, John 05 Jack, Donovor 13 Thorpe, Geno 14 Moore, Julian Team Totals FG % 1st Half: 13-2 366 % 1st Half: 13-3

Officials: DJ Carstensen, Buddy Mayborg, Earl Walton Technical fouls: George Washington-None. Penn State-None.

**UNIVERSITY PARK, Pa. (AP)** - A solid defensive effort enabled Penn State to inch closer to its coach's season-long goal of playing a complete, 40-minute game on Sunday. DJ. Newbill scored 20 points, Brandon Taylor added 17, and Penn State defeated GW 64-51 for its eighth straight win. The Nittany Lions (10-1), who also got 10 points from Shep Garner, shot 38.7 percent (18 of 53) from the field and were 9 of 9 from the free throw line. But six blocks from Jordan Dickerson - out of 11 total blocks - and 10 rebounds from Ross Travis helped shut down a Colonials team that averaged nearly 74 points per game

George Washington (6-3), which was led by 15 points each from Kevin Larsen and Patricio Garino, consistently shot from under the basket but made good on only 18 of 53 shots for 34 percent. The Colonials failed to score on eight 3-point shots and were just 15 of 23 from the free throw line.

Penn State's start is its best since the 1995-96 team jumped to a 13-0 record and ultimately advanced to the NCAA Tournament. The Nittany Lions outrebounded GW 40-35. Its 16 offensive rebounds, many of which came late in the second half, enabled Penn State to kick the ball out to the backcourt and kill time while holding leads that ranged from 10 to 15 points down the stretch.

#### POSTGAME NOTES

- Penn State extends its winning streak to eight in a row with the win against George Washington to move to 10-1 on the year, marking the best start for the Nittany Lions since the 1995-96 season. The streak also is the longest for the Nittany Lions since the 1995-96 season (13).
- Having posted wins in its last eight non-conference games, Penn State's 10 non-conference wins are also the most for PSU since the 2008-09 season (11).
- PSU's eight-game winning stretch is the longest among all 14 Big Ten teams
- The Nittany Lions registered a season-high mark with 11 blocks in the win, marking the most for PSU since posting 13 against Duquesne in 2013
- Penn State grabbed a season-high 16 offensive rebounds, posting a 40-35 advantage against GW on the glass.
- GW did not hit a 3-point field goal in the game, going 0-8 from behind the arc. The last time Penn State held an opponent without a trey was Feb. 5, 2013 vs. Purdue.
- Penn State held the Colonials to 34 percent shooting on the game, its fourth opponent to shoot below 35 percent this season, and to a stifling 29 percent in the second half.
- Improving to 20-11 all-time against the Colonials, Penn State has won
  eight of the last 10 games in the series, having claimed a win in the first
  meeting between the two teams since 1991.
- The Nittany Lions also improve to 6-0 at home, having won its last 11 non-conference games in the Bryce Jordan Center.

#### Game 12: Penn State 73, Drexel 68

Total 3-Ptr

Dec. 20, 2014 @ PPL Center (Allentown, Pa.)

	Player			EG-EGA	FT-FTA	Off	Def	Tot	PF	TP	Α	TO	n
			FG-FGA										
15	Bah, Mohamed	f	5-8	0-0	0-0	4	4	8	1	10	0	3	
24		f	0-4	0-0	1-2	3	5	8	4	1	0	2	
11	Allen, Tavon	q	5-10	3-4	2-2	0	0	0	4	15	1	2	
13	London, Rashann	g	3-7	0-2	0-0	0	5	5	2	6	2	2	
14	Lee, Damion	g	3-15	2-12	5-6	1	4	5	4	13	2	1	
01	Wilson, Freddie		1-4	1-3	1-2	0	1	1	0	4	2	0	
02	Mojica, Sammy		5-10	2-5	2-5	1	2	3	5	14	1	0	
55	Myles, Tyshawn		2-2	0-0	1-2	1	2	3	5	5	0	0	
	Team					1	0	1					
	Totals		24-60	8-26	12-19	11	23	34	25	68	9	10	
F	6 % 1st Half: 3-12 25.0% 6 % 1st Half: 5-8 62.5% 7 mn State 73 • 11-1		half: 5- half: 7-	14 35.7 11 63.6		ne: 8 ne: 1			.8% .2%				
			Total	3-Ptr		Reb	oun	ds					
	Plaver				FT-FTA				PF	TP	Α	то	В
	Player Taylor, Brandon	f			FT-FTA	Off			2	TP 14	A 0	то 3	В
10	Player Taylor, Brandon Travis, Ross	f	FG-FGA	FG-FGA		Off	Def 11 4	Tot	2				В
10	Taylor, Brandon		FG-FGA 5-13	FG-FGA 4-9	0-0	Off 0 0 3	Def 11 4 3	Tot 11 4 6	2 2 3	14	0	3 0 0	В
10 43 32	Taylor, Brandon Travis, Ross	f c	FG-FGA 5-13 2-6	FG-FGA 4-9 0-1	0-0 1-2	Off 0	Def 11 4	Tot 11 4	2	14 5	0	3	В
10 43 32 02	Taylor, Brandon Travis, Ross Dickerson, Jordan	f c g	5-13 2-6 2-3	FG-FGA 4-9 0-1 0-0	0-0 1-2 0-0	Off 0 0 3	Def 11 4 3	Tot 11 4 6	2 2 3	14 5 4 20 8	0	3 0 0	В
10 43 32 02 33	Taylor, Brandon Travis, Ross Dickerson, Jordan Newbill, D.J.	f c	FG-FGA 5-13 2-6 2-3 5-7	FG-FGA 4-9 0-1 0-0 1-1	0-0 1-2 0-0 9-12	Off 0 0 3	Def 11 4 3 2	Tot 11 4 6 2 4	2 2 3 0 2	14 5 4 20	0 0 0 4	3 0 0 1 1	В
10 43 32 02 33	Taylor, Brandon Travis, Ross Dickerson, Jordan Newbill, D.J. Garner, Shep	f c g	FG-FGA 5-13 2-6 2-3 5-7 2-5 2-2 1-3	FG-FGA 4-9 0-1 0-0 1-1 1-2 1-1 0-2	0-0 1-2 0-0 9-12 3-4 2-3 1-2	0 0 0 3 0 0 0	Def 11 4 3 2 4 0	Tot 11 4 6 2 4 0	2 3 0 2 1 3	14 5 4 20 8 7 3	0 0 0 4 3 0	3 0 0 1 1 0 2	В
10 43 32 02 33 00 01	Taylor, Brandon Travis, Ross Dickerson, Jordan Newbill, D.J. Garner, Shep Banks, Payton	f c g	FG-FGA 5-13 2-6 2-3 5-7 2-5 2-2	FG-FGA 4-9 0-1 0-0 1-1 1-2 1-1	0-0 1-2 0-0 9-12 3-4 2-3 1-2 2-2	Off 0 0 3 0 0 0 0	Def 11 4 3 2 4 0 0	Tot 11 4 6 2 4 0 0	2 2 3 0 2 1 3 5	14 5 4 20 8 7 3 8	0 0 0 4 3 0 1	3 0 0 1 1 0 2	В
## 10 43 32 02 33 00 01 05 13	Taylor, Brandon Travis, Ross Dickerson, Jordan Newbill, D.J. Garner, Shep Banks, Payton Johnson, John Jack, Donovon Thorpe, Geno	f c g	FG-FGA 5-13 2-6 2-3 5-7 2-5 2-2 1-3 3-5 1-3	FG-FGA 4-9 0-1 0-0 1-1 1-2 1-1 0-2 0-0 0-1	0-0 1-2 0-0 9-12 3-4 2-3 1-2 2-2 2-2	Off 0 0 3 0 0 0 0 2	Def 11 4 3 2 4 0 0 5	Tot 11 4 6 2 4 0 7	2 2 3 0 2 1 3 5 4	14 5 4 20 8 7 3 8 4	0 0 0 4 3 0 1 0	3 0 0 1 1 0 2 1 4	В
10 43 32 02 33 00 01 05	Taylor, Brandon Travis, Ross Dickerson, Jordan Newbill, D.J. Garner, Shep Banks, Payton Johnson, John Jack, Donovon Thorpe, Geno Moore, Julian	f c g	FG-FGA 5-13 2-6 2-3 5-7 2-5 2-2 1-3 3-5	FG-FGA 4-9 0-1 0-0 1-1 1-2 1-1 0-2 0-0	0-0 1-2 0-0 9-12 3-4 2-3 1-2 2-2	Off 0 0 3 0 0 0 0 2 0	Def 11 4 3 2 4 0 0 5 0	Tot 11 4 6 2 4 0 0 7 0	2 2 3 0 2 1 3 5	14 5 4 20 8 7 3 8	0 0 0 4 3 0 1	3 0 0 1 1 0 2	В
10 13 32 32 33 30 01 05 13	Taylor, Brandon Travis, Ross Dickerson, Jordan Newbill, D.J. Garner, Shep Banks, Payton Johnson, John Jack, Donovon Thorpe, Geno	f c g	FG-FGA 5-13 2-6 2-3 5-7 2-5 2-2 1-3 3-5 1-3 0-0	FG-FGA 4-9 0-1 0-0 1-1 1-2 1-1 0-2 0-0 0-1 0-0	0-0 1-2 0-0 9-12 3-4 2-3 1-2 2-2 2-2 0-0	Off 0 0 3 0 0 0 0 2 0 0	Def 11 4 3 2 4 0 0 5 0	Tot 11 4 6 2 4 0 7 0 0	2 2 3 0 2 1 3 5 4	14 5 4 20 8 7 3 8 4 0	0 0 0 4 3 0 1 0	3 0 0 1 1 0 2 1 4	В
10 43 32 02 33 00 01 05	Taylor, Brandon Travis, Ross Dickerson, Jordan Newbill, D.J. Garner, Shep Banks, Payton Johnson, John Jack, Donovon Thorpe, Geno Moore, Julian	f c g	FG-FGA 5-13 2-6 2-3 5-7 2-5 2-2 1-3 3-5 1-3	FG-FGA 4-9 0-1 0-0 1-1 1-2 1-1 0-2 0-0 0-1	0-0 1-2 0-0 9-12 3-4 2-3 1-2 2-2 2-2	Off 0 0 3 0 0 0 0 2 0 0	Def 11 4 3 2 4 0 0 5 0	Tot 11 4 6 2 4 0 0 7 0	2 2 3 0 2 1 3 5 4	14 5 4 20 8 7 3 8 4	0 0 0 4 3 0 1 0	3 0 0 1 1 0 2 1 4	В

**ALLENTOWN, Pa. (AP)** - D.J. Newbill scored 20 points, Brandon Taylor had 14 and 11 rebounds and Penn State won its ninth-straight game 73-68 over Drexel on Saturday at the PPL Center.

The Nittany Lions (11-1) made 7 of 8 free throws in the final minute to hold off the Dragons (2-8), who lost their fourth straight. Tavon Allen had 15 points for Drexel with Sammy Mojica adding 14 off the bench, Damion Lee getting 13 and Mohamed Bah 10.

Penn State led 58-38 on a Newbill jumper with 7:23 left before Drexel made a final run. Allen hit the first of two straight 3-pointers at 6:58 and Freddie Wilson followed with a third to fuel a 15-0 run that cut it to 58-53 with 4:13 left.

Newbill hit two free throws, Donovon Jack had a tip-in and the Dragons never got closer until a 3 by Rashann London with 1 second left

The Dragons got within 40-35 early in the second half before a Newbill layup and four free throws pushed Penn State ahead 46-35. That was the start of a 14-1 run that gave Penn State a 55-36 lead with nine minutes left.

Penn State finished 20 of 27 from the foul line to 12 of 19 for the Dragons, who shot 40 percent from the field while the Nittany Lions were at 49 percent. The rebounding battle was even but Drexel had an 11-5 advantage in offensive boards.

#### POSTGAME NOTES

Score by periods

- The Nittany Lions improve to 11-1 on the season, continuing their best start since the 1995-96 season (13-0) and extending their winning streak to nine games.
- The 11 non-conference wins tie the program record set in the 2008-09 season (11-2).
- The nine-game win streak is the longest since the 13-0 start to the 1995-96 season and is the longest active streak among all Big Ten teams.
- Penn State is the first Big Ten team to 11 wins and stands atop the standings with a 91.7 win percentage.
- As a team, Penn State shot 48.9 percent from the field, its second-highest showing this season (55.6 vs. Bucknell).
- Drexel attempted 47 field goals, a season low by a Penn State opponent.
- The Dragons' Damion Lee entered the game averaging 20.7 points per game, but was held to 13 points (4 in first half) on 33 percent shooting (3-15)
- Penn State has had six games decided by five or fewer points this season.
   It has won all of them after going 4-8 in similar games a year ago.
- The Nittany Lions improve to 5-0 all-time vs. Drexel with a win in the first meeting between the teams since 1992. It was the first neutral-site meeting in the series.
- Brandon Taylor finished with 14 points and 11 rebounds for his first career double-double and the first for a PSU player this season. The 11 rebounds are a career high.

#### Game 13: Penn State 69, Dartmouth 49

Dec. 22, 2014 @ Bryce Jordan Center (University Park, Pa.)

Da	rtmouth 49 • 5-6													
			Total	3-Ptr		Rebo	unds							
	Player		FG-FGA	FG-FGA	FT-FTA	Off D	ef Tot	PF	TP	Α	TO	Blk	Stl	Min
03	Boehm, Connor	f	4-6	0-0	0-0	1	2 3	0	8	0	2	0	0	28
23	Golden, John	f	1-3	0-2	1-2	1	2 3	2	3	1	1	0	1	24
12	Maldunas, Gabas	С	2-7	0-0	5-6	1	3 4	1	9	0	2	2	1	23
11	Mitola, Alex	9	5-11	1-7	2-2	0	1 1	1	13	1	2	0	1	34
22	Wright, Miles	g	2-8	0-3	1-4	1	2 3	5	5	0	0	0	2	16
00	Carpenter, Tommy		1-5	0-1	0-2	1	2 3	1	2	3	0	1	0	9 5 7
01	Smith, Cameron		1-1	0-0	0-0	0	1 1	1	2	0	0	0	0	- 5
02	Ngwudo, Ike		0-1	0-0	0-0	0	2 2	2	0	0	0	0	0	
04	Johnson, Taylor		2-5	1-3	0-0	1	0 1	2	5	0	1	0	0	10
10	Gill, Malik		0-2	0-2	0-0	1	2 3 2	1	0	3	2	0	0	
15	Crescenzi, Kevin		0-3	0-2	0-0	0	2 2	3	0	0	0	0	0	18
21	Dickinson, Wesley		1-1	0-0	0-0	0	0 0		2	0	0	0	0	
24	Wolf, Alex		0-0	0-0	0-0	0	0 0	0	0	0	0	0	0	1
44	Harrison, Cole		0-1	0-0	0-0	0	1 1	1	0	0	0	0	1	7
	Team					1	2 3				1			
	Totals		19-54	2-20	9-16	8 2	22 30	21	49	8	11	3	6	200
5/	% 1st Half: 7-24 29.2%	20.	half: 12	-30 40 0	104 Can	ne: 19	E4 20	2%						Deadhal
	% 1st Half: 0-9 0.0%			-11 18.2				0.096						tebound
F	F % 1st Half: 2-4 50.0%	2ni		-12 58.3				396						4
Pe	nn State 69 • 12-1													
			Total	3-Ptr		Rebo	unds							
	Player		FG-FGA	FG-FGA	FT-FTA	Off D	ef Tot	PF	TP	Α	то	Blk	Stl	Min
								_						

Pe	iiii State 69 • 12-1														
			Total	3-Ptr			oun								
**	Player		FG-FGA	FG-FGA	FT-FTA	Off	Def	Tot	PF	TP	Α	TO	Blk	Stl	Min
10	Taylor, Brandon	f	3-11	1-5	3-4	1	7	8	1	10	1	4	2	1	29
43	Travis, Ross	f	3-4	0-1	0-2	2	3	5	1	6	3	1	1	1	21
32	Dickerson, Jordan	c	1-1	0-0	0-0	0	4	4	4	2	0	0	0	1	13
02	Newbill, D.J.	9	7-12	2-5	1-2	0	2	2	1	17	4	2	0	1	30
33	Garner, Shep	g	1-3	1-3	0-0	1	2	3	2	3	2	1	0	0	17
00	Banks, Payton		0-1	0-1	1-2	0	0	0	1	1	1	0	0	0	9
01	Johnson, John		2-5	2-3	4-5	0	0	0	0	10	2	0	0	0	22
03	Foster, Devin		0-0	0-0	2-2	0	3	3	0	2	0	2	0	0	9
05	Jack, Donovon		3-6	0-0	0-0	2	1	3	3	6	1	0	1	0	21
13	Thorpe, Geno		3-5	1-1	5-7	1	3	4	2	12	1	1	0	1	21
14	Montminy, Kevin		0-1	0-0	0-0	0	0	0	0	0	0	0	0	0	1
34	Wisniewski, Alan		0-0	0-0	0-0	0	1	1	0	0	0	0	0	0	1
44	Moore, Julian		0-0	0-0	0-0	0	1	1	0	0	0	0	0	0	6
	Team					1	3	4							
	Totals		23-49	7-19	16-24	8	30	38	15	69	15	11	4	5	200
3FG	6 % 1st Half: 15-26 57.7% 6 % 1st Half: 4-10 40.0% 7 % 1st Half: 7-7 100.0	2no	half: 3	-23 34.8 -9 33.3 -17 52.9	% Gar		3-49 7-19 6-24	36	.9% .8% .7%						Deadball ebounds 4

Officials: Lamont Simpson, Evon Burroughs, Courtney Green Technical fouls: Dartmouth-None. Penn State-None.

Score by periods	1st	2nd	Total
Dartmouth	16	33	49
Penn State	41	28	69
ast FG - DART 2nd-00:29 argest lead - DART by 2			2nd-17:05

**UNIVERSITY PARK, Pa. (AP)** - D.J. Newbill scored 17 points, Geno Thorpe added 12 and Penn State defeated Dartmouth 69-49 Monday for its 10th straight win and a school-record 12th non-conference victory.

John Johnson and Brandon Taylor each added 10 points for Penn State (12-1), which held Dartmouth to 19 of 54 from the field and 2 of 20 from 3-point range. The Nittany Lions shot 47 percent from the field and had a 38-30 edge in rebounding. Alex Mitola had 13 points and Gabas Maldunas had nine to lead Dartmouth (5-6).

Dartmouth opened the second half with more energy, out-scoring the Lions 15-11 over the initial 7 1/2 minutes. But the Big Green struggled to stay consistent and remained cold from long range as well as at the foul line. Penn State led by 25 with 10:30 remaining but Maldunas was good on four free throws and Malik Gill lobbed a pass over the basket that Wesley Dickinson slammed through to close Dartmouth's deficit to 60-42. Newbill followed with a driving layup, got the ball from Ross Travis on a team and fed Travis for an easy slam and a 64-42 advantage.

#### POSTGAME NOTES

- The win against Dartmouth marked the 12th non-conference victory of the season, a program-best mark for Penn State.
- The Nittany Lions extended their winning streak to 10 in a row with a
  victory against the Big Green. The winning streak is the longest since the
  1995-96 season when PSU opened the season 13-0. The 12-1 start also is
  the best mark since the 1995-96 campaign.
- The 10-game win streak is the longest among all 14 Big Ten teams. Penn State is the first conference team to reach 12 wins this season.
- Penn State limited Dartmouth to a season-low 16 first-half points marking the fewest amount of points allowed in the first half since Northwestern scored 15 on March 16, 2014. The 69-49 final score also marks the first time the Nittany Lions have recorded a 20-point margin of victory since defeating the Wildcats 59-32 in 2014.
- The Nittany Lion bench contributed 31 points in the win, led by double figure scoring from John Johnson (10) and Geno Thorpe (12). Having recorded more than 20 points in nine games this season, the Nittany Lion bench is averaging 22.0 ppg this season. Non-starters produced 15.1 ppg a year ago.
- Along with Johnson and Thorpe, D.J. Newbill and Brandon Taylor posted double figures with 17 and 10, respectively, marking the fifth time this season the Nittany Lions have had four record double digit scoring.
- Penn State improves to 7-0 in the Bryce Jordan Center, marking the most consecutive victories at home for the Nittany Lions since 2007-08, when PSU recorded eight in a row from Nov. 12 – Dec. 31, 2007. They have won each of their last 12 non-conference games in the BJC.
- A season-high tying 13 players saw action for the Nittany Lions with 10 of them tallying points. Thirteen players also took the court opening weekend vs. Fordham.

#### Game 14: No. 4 Wisconsin 89, Penn State 72

Dec. 31, 2014 @ Kohl Center (Madison, Wis.)

			Total	3-Ptr			oun								
22	Player		FG-FGA	FG-FGA	FT-FTA	Off	Def	Tot	PF	TP	Α	TO	Blk	Stl	Min
10	Taylor, Brandon	f	1-7	0-3	0-0	2	0	2	1	2	0	1	0	0	29
43	Travis, Ross	f	2-5	0-0	0-0	0	5	5	3	4	1	3	0	2	29
32	Dickerson, Jordan	c	1-2	0-0	0-0	1	2	3	4	2	0	0	0	0	16
02	Newbill, D.J.	g	11-18	2-3	5-8	0	2	2	2	29	1	3	0	2	38
33	Garner, Shep	g	5-8	1-2	0-0	0	0	0	5	11	2	1	0	0	26
00	Banks, Payton		0-0	0-0	0-0	0	0	0	0	0	0	0	0	0	4
01	Johnson, John		2-4	1-2	0-0	1	2	3	2	5	2	0	0	0	16
03	Foster, Devin		0-0	0-0	0-0	0	0	0	0	0	0	0	0	0	1
05	Jack, Donovon		2-2	0-0	0-2	0	1	1	3	4	1	0	0	1	10
13	Thorpe, Geno		3-6	1-2	4-4	0	2	2	2	11	0	1	0	0	23
14	Montminy, Kevin		0-0	0-0	0-0	0	0	0	0	0	0	0	0	0	0+
34	Wisniewski, Alan		0-0	0-0	0-0	0	0	0	0	0	0	0	0	0	0+
44	Moore, Julian		2-2	0-0	0-0	1	1	2	1	4	0	0	0	0	8
	Team					2	0	2							
	Totals		29-54	5-12	9-14	7	15	22	23	72	7	9	0	5	200
3FC	6 % 1st Half: 16-25 64.09 6 % 1st Half: 2-6 33.39 F % 1st Half: 2-3 66.79	6 2nd	half: 3	-29 44.8 -6 50.0	1% Gan		9-54 5-12 9-14	41	.7% .7%						ebounds

	sconsin 89 • 13-1, 1-0		Total	3-Ptr		D-1	ooun								
														- 1	
22	Player		FG-FGA	FG-FGA	FT-FTA	Off	Det	Tot	PF	TP	_ A	TO	Blk	Stl	Min
10	Hayes, Nigel	f	7-9	2-3	5-6	1	1	2	1	21	3	1	1	0	31
15	Dekker, Sam	f	7-10	1-3	2-3	2	3	5	2	17	1	0	0	0	29
44	Kaminsky, Frank	с	7-13	0-2	4-4	2	12	14	1	18	2	2	0	1	33
12	Jackson, Traevon	9	4-6	2-2	6-6	0	2	2	2	16	1	3	1	2	31
21	Gasser, Josh	9	2-3	1-2	3-4	0	0	0	4	8	0	1	0	1	31
02	Smith, Jordan		0-0	0-0	0-0	0	0	0	0	0	0	0	0	0	1
03	Showalter, Zak		0-0	0-0	1-2	0	0	0	0	1	0	0	0	0	2
04	Ferris, Matt		0-0	0-0	0-0	0	0	0	0	0	0	0	1	0	1
05	Moesch, Aaron		0-0	0-0	0-0	0	0	0	0	0	0	0	0	0	1
13	Dukan, Duje		2-4	0-1	2-3	0	0	0	0	6	2	2	0	0	17
24	Koenig, Bronson		1-1	0-0	0-0	0	0	0	2	2	0	0	0	0	15
30	Brown, Vitto		0-1	0-0	0-0	0	2	2	1	0	0	0	0	0	7
35	Dearring, Riley		0-0	0-0	0-0	0	0	0	0	0	0	0	0	0	1
	Team					0	0	0							
	Totals		30-47	6-13	23-28	5	20	25	13	89	9	9	3	4	200
3FG	% 1st Half: 3-9 33.3%	2nd	half: 3	-20 70.0 -4 75.0 -18 83.3	% Gan		80-47 6-13	46	.8% .2%						ebound 2

Officials: Gene Steratore, Lamont Simpson, Lewis Garrison Technical fouls: Penn State-None. Wisconsin-None.

Attendance: 17279									
Score by periods	1st	2nd	Total		In	Off	2nd	Fast	
Penn State	36	36	72	Points	Paint	T/O	Chance	Break	Be
Wisconsin	43	46	89	PSU WIS	34 36	10 16	12	0	-
Last FG - PSU 2nd-00:26, W Largest lead - PSU by 3 1st-		i.		WIS	Sci	re tied	l - 3 times		

MADISON, Wis. (AP) - Frank Kaminsky had 18 points and 14 rebounds, Nigel Hayes scored 21 points and No. 4 Wisconsin shot a blistering 63 percent from the field to beat Penn State 89-72 on Wednesday. The Badgers (13-1) won their sixth straight with Kaminsky leading a balanced attack. The preseason All-American had secured his sixth double-double of the season by midway through the second half with Wisconsin comfortably ahead by double digits

D.J. Newbill scored 29 points for Penn State (12-2), which had its 10-game winning streak snapped. The Big Ten's leading scorer was 5-of-11 shooting in the second half after going 6 of 7 in the first. Wisconsin's athletic frontcourt asserted control after halftime, with Kaminsky and Hayes getting to the basket at will.Forward Sam Dekker scored 17 after shooting 7 of 10 from the field.

The Nittany Lions withered on both ends of the court to start the second half, when Wisconsin went on an 8-2 run to take a 51-38 lead with 17:03 left on Traevon Jackson's 3-pointer. It was in sharp contrast to the opening 20 minutes, when Penn State stayed stepfor-step for much of the time with Wisconsin.

#### **POSTGAME NOTES**

- The Nittany Lions scored more points against Wisconsin than any other team this season. As one of two teams to score 70 points against the Badgers, only Duke has been able to put up at least 70 points.
- The Penn State bench tallied 28 points, led by 11 points from Geno Thorpe. The PSU bench is averaging 22.0 ppg this season, up from 15.1 ppg in non-conference games last season.
- Penn State shot 53.7 percent from the field (29-54) against the Badgers, marking a season-best for the Nittany Lions. PSU opened the game shooting 64 percent in the first half alone.
- Three Nittany Lions recorded double figures, led by D.J. Newbill, who put up a team-high 29 points.
- Penn State's 10-game winning streak came to an end as the Nittany Lions move to 12-2 on the year with the loss.
- Penn State moves to 2-1 in true road games this season and 7-16 in Big Ten openers.
- The Badgers also move to 32-10 in the all-time series against the Nittany Lions
- D.J. Newbill led the team in scoring with 29, including 15 first-half points, going 6-7 from the field in the opening frame ... His 29 points is his eighth 20-point scoring outing of the season.
- With 1,415 career points, he ranks 10th all-time on the Penn State alltime list. He needs 44 points to points to match Tom Hovassee (1986-89) for ninth all-time at 1.459.
- Ross Travis finished with five rebounds to take over the No. 10 spot alltime with 704 career rebounds.

#### Game 15: Rutgers 50, Penn State 46

Jan. 3, 2015 @ The RAC (Piscataway, N.J.)

Total	3-Ptr		Rel	boun	ds							
FG-FGA	FG-FGA	FT-FTA	Off	Def	Tot	PF	TP	Α	то	Blk	Stl	Min
3-11	2-9	2-2	0	7	7	4	10	0	1	0	1	29
0-1	0-0	0-0	2	1	3	3	0	0	1	1	0	20
4-17	1-6	5-9	1			1	14		1	0		36
1-3	0-1	0-0	0					1		0	0	14
3-10	1-7	1-2	1			2	8	1	2	0	0	29
1-1	0-0	0-0	0	1			2		1	0	0	9
2-5	1-3	3-4		1	1		8		1	0		23
1-3	0-1	0-0	1	3				0	0	0	1	18
0-1	0-0	0-0	1	4	5	2	0	0	0	0	0	19
0-0	0-0	0-0		0	0	0	0	0	0	0	0	3
				2	4				1			
15-52	5-27	11-17	8	28	36	20	46	8	12	1	7	200
d half: 4-	-15 26.7	% Gan	ne:	5-27	18	.5%						Deadbal ebound 3
Total	3-Ptr		Rel	houn	ds							
	FG-FGA	FT-FTA				PF	TP	Α	то	Blk	Stl	Min
1-4	0-0	2-3	2	5	7	3	4	0	1	1	0	32
5-13	0-1	2-7	5	6	11	2	12	2	3	0	0	36
			4	-	7	3	6	- 1	1	3		
1-3	0-0	4-6	4	3							0	26
3-10	2-8	4-6 2-3	1	6	7	1	10	1	3	0	0	26 37
	FG-FGA 3-11 0-1 4-17 1-3 3-10 1-1 2-5 1-3 0-1 15-52 d half: 10 d half: 3 Total FG-FGA	FG-FGA   FG-FGA   FG-FGA   FG-FGA   FG-FGA   FG-FGA   FG-FGA   FG-FGA   FG-FGA   FG-FG-FGA   FG-FGA   FG-FG-FGA   FG-FGA   FG-FG-FGA   FG-FG-FGA   FG-FG-FGA   FG-FG-FG-FG-FG-FG-FG-FG-FG-FG-FG-FG-FG-F	Fig-FigA   Fig-FigA   Fig-FigA   Fig-FigA   Fig-FigA   Fig-FigA   Fig-FigA   Fig-FigA   Fig-FigA   FigA   FigA	FigFigFigFigFigFigFigFig	Fig. 2   F	Fig-Fig A   Fig-Fig A   Fig-Fig A   Fig-Fig A   Fig-Fig A	Fig-FigA   FigA   F	FigFigFigFigFigFigFigFig			FigFigFigFigFigFigFigFig	

22 FOREMAN, D.J.		1-3	0-0	1-2	1	2	3	1	3	0	0	0 0	10
33 BATIE, Khalil		0-0	0-0	0-0	0	0	0	0	0	0	0	0 0	1
40 DOORSON, Shaquille		1-1	0-0	0-1	0	1	1	1	2	0	1	2 (	10
Team					0	2	2						
Totals		15-50	3-13	17-28	13	31	44	16	50	6	13	8 :	200
FG % 1st Half: 11-25 44.09 3FG % 1st Half: 2-7 28.69 FT % 1st Half: 6-9 66.79 Officials: Pat Driscoll, DJ Carste Technical fouls: Penn State-Nor Attendance: 7158	2n 2n nsen,	d half: : d half: 1: Gerald W	illiams	% Gan	ne:	15-50 3-13 17-28	23	1.0% 1.1% 1.7%					Deadbal Rebound 5,1
Score by periods	1st	2nd T	otal					In	Off		2nd	Fast	
Penn State	19	27	46			Point	s	Paint 18	T/C		hance	Break 4	Bench 12

Last FG - PSU 2nd-00:30, RUTGERS 2nd-01:31. Largest lead - PSU None, RUTGERS by 14 1st-01:13. PSU led for 00:00. RUTGERS led for 39:09. Game was tied for 00:51.

**PISCATAWAY, N.J. (AP)** - Despite trailing by as many as 14 in the first half and 11 at halftime, Penn State men's basketball rallied within one in the final minute of play, but could not complete the comeback in a 50-46 setback on the road at Rutgers.

Score tied - 0 times.

D.J. Newbill scored 14 for the Nittany Lions (12-3, 0-2), who have dropped two straight. It was the second-lowest scoring output this season for Newbill, who entered the game with Big Ten-leading 21.9 average.

Myles Mack had 10 points and seven rebounds for the Scarlet Knights (9-6, 1-1 Big Ten), who gained their first Big Ten victory since joining the conference this season. Rutgers led the entire game and had its biggest advantage at 30-16 near the end of the first half. Penn State got within one twice, at 45-44 and 47-46. Mack hit two foul shots to put Rutgers up 49-46 with 27.0 to play.

Newbill missed a 3-pointer and Jack was fouled on the rebound. He made 1 of 2 free throws with 9.8 seconds remaining to clinch it. The Nittany Lions return home to the Bryce Jordan Center Tuesday, Jan. 6 to host Michigan in its Big Ten home opener.

- D.J. Newbill and Brandon Taylor led the offense with double digit scoring.
   Newbill led all scorers with a game-high 14 points.
- Through 15 games, Penn State has had seven decided by five points or fewer, having won all but tonight's matchup against the Scarlet Knights.
- PSU limited the Scarlet Knights to 16 percent from the field in the second half (4-25), while also holding Rutgers to 17 percent from behind the arc (1-6)
- Despite trailing by as many as 14 in the first half and 11 at the intermission, Penn State rallied within one, 47-46, in the final minute of play, but could not complete the comeback in a 50-46 setback to the Scarlet Knights.
- In the 67th meeting between the two teams, Penn State moved to 37-30 all-time in the series against Rutgers.
- The Scarlet Knights also maintain a 21-13 edge at home in the RAC.
- D.J. Newbill overcame a slow offensive first half to finish with a gamehigh 14 points. He's recorded double-figure scoring in all 15 games this season.
- With 1,429 career points, Newbill remains 10th all-time on the PSU career scoring list, just 30 points away from matching Tom Hovassee (1986-89) for 9th.
- Newbill also finished tied for second on the squad with five rebounds.
- Geno Thorpe entered the starting lineup for the first time this season and fourth of his career
- Brandon Taylor finished second on the team with 10 points, marking his ninth double figure scoring outing of the season.
- Taylor also led the team in rebounding with seven boards.

#### Game 16: Michigan 73, Penn State 64

Jan. 6, 2015 @ Bryce Jordan Center (University Park, Pa.)

Mic	chigan 73 • 9-6, 2-1													
	- ,	Total	3-Ptr			boun								
	Player	FG-FGA	FG-FGA	FT-FTA	Off	Def	Tot	PF	TP	A	TO	Blk	Stl	Mi
32	Doyle, Ricky f	3-5	0-0	2-2	0	3	3	2	8	0	2	0	1	3
02	Albrecht, Spike	0-4	0-2	0-0	0	2	2	1	0	6	2	0	0	3
10	Walton Jr., Derrick	2-7	1-3	7-7	0	6	6	0	12	3	4	0	1	3
21	Irvin, Zak	6-9	2-4	3-5	3	6	9	2	17	2	3	0	1	3
23	LeVert, Caris	6-8	2-2	4-5	0	4	4	3	18	2	3	1	1	2
03	Chatman, Kameron	2-5	1-1	0-0	1	0	1	0	5	0	0	0	0	
12	Abdur-Rahkman, M-A	1-1	1-1	0-0	0	0	0	1	3	1	1	0	0	
24	Dawkins, Aubrey	3-4	2-2	0-0	0	2	2	2	8	0	0	0	0	1
34	Donnal, Mark	0-1	0-0	0-0	0	0	0	1	0	0	0	0	0	
44	Bielfeldt, Max	1-1	0-0	0-0	0	1	1	2	2	0	0	0	0	
	Team				2	1	3							
	Totals	24-45	9-15	16-19	6	25	31	14	73	14	15	1	4	20
3FG FT	% 1st Half: 6-7 85.7% 2r % 1st Half: 6-7 85.7% 2r	d half: 12 d half: 3 d half: 10	3-8 37.5	5% Gar	ne: I ne: ne: I	9-15	60	.0%						Dead tebou
Pe	nn State 64 • 12-4, 0-3	Total	3-Ptr		D-1	boun								
				i — — .										١
00	Player		FG-FGA						TP			Blk		
10	Taylor, Brandon f		0-3	0-0	2	3	5	2	2	0	1	1	0	3
43	Travis, Ross f	0-3	0-0	1-2	0	2	2	2	1	1	1	0	0	1
32	Dickerson, Jordan	1-4	0-0	0-0	0	0	0	1	2	0	0	2	0	1
02	Newbill, D.J.	7-12	1-4	5-9	2	4	6	4	20	1	4	0	1	3
33	Garner, Shep	2-3	2-3	0-0	0	2	2	4	6	3	1	0	2	2
00	Banks, Payton	0-0	0-0	0-0	0	0	0	0	0	0	0	0	0	
01	Johnson, John	5-11	4-8	2-2	1	0	1	3	16	3	1	0	1	
05	Jack, Donovon	4-4	0-0	1-1	1	3	4	0	9	1	0	1	0	2
13	Thorpe, Geno	2-6	0-2	4-4	0	2	2	4	8	2	1	0	1	2
	Team				3	1	4			_	1			_
	Totals	22-53	7-20	13-18	9	17	26	20	64	11	10	4	5	20
3FG	% 1st Half: 3-9 33.3% 2r		3-25 52.0 -11 36.4 -10 50.0	1% Gar	ne: I ne: ne: :	7-20	35	.5% .0% .2%						Dead tebou 2
Tech	ials: Brian Dorsey, Tim Clougher Inical fouls: Michigan-None. Penr Indance: 5342													
	re by periods 1st		otal					In		ff .	2nd		ast	
	nigan 36		73			Point		Paint 18	T/ 1		Chanc	e Br	eak 8	Bens 18
Pen	n State 29	35 (	64			PSU		24	1	1	5		6	33
argi	FG - MICH 2nd-00:40, PSU 2nd-00:: est lead - MICH by 10 2nd-14:52, PS I led for 33:39. PSU led for 03:57. G	U by 4 1st-		24.					core t			es. times	i.	

UNIVERSITY PARK, Pa. (AP) - D.J. Newbill scored 20 points and John Johnson added 16, but the Penn State men's basketball team fell to Michigan 73-64, Tuesday night at the Bryce Jordan Center.

The Wolverines' Caris LeVert scored 18 points, while Zak Irvin added 17 and Michigan converted on free throws down the stretch to hold off the Nittany Lions. Michigan also had a 31-26 rebounding edge on Penn State as Irvin pulled down nine.

It was the Big Ten home opener for Penn State, which fell to 0-3 in conference play and 12-4 overall. Michigan (9-6, 2-1 Big Ten), relied on 3-point shooting from Irvin, LeVert and Aubrey Dawkins who each had two as the Wolverines were 9 of 13 from 3-point range and 24 of 45 overall.

Each team was stale offensively to open the second half, but Penn State rallied with a 12-2 run that featured slams from Donovon Jack and Jordan Dickerson, and a Newbill 3-pointer and a nifty drive through the lane to tie the game at 53 at the 7:36 mark.

#### POSTGAME NOTES

- The Nittany Lions had an eight-game Bryce Jordan Center winning streak snapped, dating back to the CBI last season. They opened the year 7-0 on
- Penn State earned its first lead of the game following a 14-4 run during a seven-minute stretch in the first half to go up 21-17 after trailing 13-7.
- The Lions went on another lengthy run, this time 12-2 during a four minute stretch midway through the second half, tying the contest at 53 after
- With D.J. Newbill's 20 points and John Johnson's 16, the Lions have now had at least a pair of players in double-digits in each game this season.
- In the teams' 43rd all-time meeting Penn State now moves to 12-31 vs. Michigan and 1-6 under head coach Patrick Chambers.
- The Nittany Lions are now 7-12 at home vs. the Wolverines.
- D.J. Newbill finished the contest with 20 points, his ninth game with 20plus points this season and 29th on his career ... He now has scored in double-digits in all of Penn State's 16 games this season.
- · Newbill remains in 10th place in all-time career scoring at Penn State, now with 1,449 points. He needs 10 to reach the No. 8 spot with Tom Hovasse (1.459: 1986-89).
- · He also led the team in rebounding with six, the first time he has led the team on the boards this season.
- John Johnson equaled his career best for 3-pointers made with four; he previously hit four treys at Illinois, Jan. 4, 2014.
- Johnson tallied 16 points, one off his season high, and the fifth time with double-digits this season.
- · Donvovon Jack recorded his 70th career block making him the ninth Nittany Lion to swat 70 or more shots in a career.
- · Jack needs four blocks to move into No. 8 all-time at Penn State with Geary Claxton (74; 2005-08).

## **BOX** SCORES

#### Game 17: Indiana 76, Penn State 73

Jan. 13, 2015 @ Assembly Hall (Bloomington, Ind.)

#### Penn State 73 • 12-5, 0-4 B1G

			Total	3-Ptr		Ret	oun	ıds							
::	Player		FG-FGA	FG-FGA	FT-FTA	Off	Def	Tot	PF	TP	A	TO	Blk	Stl	Min
)5	Jack, Donovon	f	3-3	0-0	4-4	3	1	4	3	10	2	2	0	0	14
10	Taylor, Brandon	f	5-15	1-6	0-0	2	3	5	0	11	4	1	0	0	28
13	Travis, Ross	f	7-8	0-0	0-1	2	6	8	0	14	0	0	0	2	32
)2	Newbill, D.J.	9	5-15	0-4	2-3	0	5	5	2	12	6	1	0	1	37
33	Garner, Shep	9	6-16	2-10	0-0	1	3	4	1	14	2	2	0	1	30
00	Banks, Payton		0-2	0-2	0-0	0	2	2	3	0	0	0	0	0	13
13	Thorpe, Geno		4-6	1-2	1-1	0	2	2	2	10	0	3	0	3	21
32	Dickerson, Jordan		1-1	0-0	0-0	2	1	3	4	2	0	0	2	0	16
14	Moore, Julian		0-0	0-0	0-2	1	0	1	3	0	0	0	1	1	9
	Team					2	1	3							
	Totals		31-66	4-24	7-11	13	24	37	18	73	14	9	3	8	200
3FG	% 1st Half: 2-13 15.4% 2	nd	half: 2-	-33 48.5 11 18.2	% Gan		1-24	16	.0% .7%						eboun
3FG		nd	half: 2-		% Gan	ne: «		16							

#### Indiana 76 • 13-4, 3-1 B1G

			Total	3-Ptr		Rel	boun	ds							
	Player		FG-FGA	FG-FGA	FT-FTA	Off	Def	Tot	PF	TP	Α	TO	Blk	Stl	Min
05	Williams, Troy	f	7-12	0-0	1-1	0	4	4	2	15	2	2	0	0	32
30	Hartman, Collin	f	2-6	2-4	2-2	2	3	5	4	8	3	3	0	0	23
01	Blackmon Jr., James	g	4-12	2-6	1-2	0	6	6	1	11	1	2	0	1	29
04	Johnson, Robert	g	7-11	4-6	2-4	0	2	2	0	20	1	0	0	2	28
11	Ferrell, Kevin (Yoqi)	g	3-8	1-5	0-0	1	2	3	2	7	6	2	0	0	37
02	Zeisloft, Nick		0-0	0-0	0-0	0	0	0	1	0	0	0	0	0	9
03	Hoetzel, Max		0-0	0-0	2-4	0	1	1	0	2	0	0	0	0	7
10	Burton, Ryan		0-0	0-0	0-0	3	0	3	2	0	1	0	0	0	5
22	Robinson, Stanford		3-6	0-0	6-6	0	4	4	2	12	1	0	1	0	17
25	Holt, Emmitt		0-0	0-0	1-2	0	0	0	2	1	1	0	0	1	13
	Team					0	2	2							
	Totals		26-55	9-21	15-21	6	24	30	16	76	16	9	1	4	200
3FC	% 1st Half: 3-11 27.3%	2nd	half: 6-	-27 48.1 10 60.0 -8 62.5	9% Gan	ne: I	9-21	42	.3% .9% .4%						Deadball ebound 4

Officials: Mark Whitehead, Eric Curry, Chris Beaver Technical fouls: Penn State-None. Indiana-None. Attendance: 17472

Largest lead - PSU by 4 1st-18:47, IND by 12 2nd-07:29. PSU led for 04:48. IND led for 32:13. Game was tied for 02:22. BLOOMINGTON, Ind. (AP) - Penn State was led by Ross Travis and

Shep Garner, who each had 14, but a late charge from Indiana was enough to hold off the Nittany Lions 76-73 on Tuesday. The Hoosiers (13-4, 3-1 Big Ten) have won two straight but had

to survive a replay review on Brandon Taylor's 3-pointer that would have forced overtime. Officials determined the shot came after the

It was not quite enough to snap a four-game losing streak, but Penn State (12-5, 0-4) certainly had a chance. The Nittany Lions cut a 12-point deficit to 76-73 on Travis' basket with 53.1 seconds to go. After a defensive stop, they took possession on a jump ball with 14.6 seconds left. But D.J. Newbill's contested 3 from the left wing was off and after Taylor grabbed the rebound, raced to the arc and made the shot, the refs waved it off.

#### **POSTGAME NOTES**

- The Nittany Lions starting lineup of D.J. Newbill, Donovon Jack, Brandon Taylor, Shep Garner and Ross Travis took the court for the eighth time this season (6-2). All five starters finished in double-figure scoring.
- · Geno Thorpe posted 10 points, making him the sixth Nittany Lion with double figure scoring, marking the first time PSU has had six in double figures since 12/19/2009 vs. Gardner Webb.
- Penn State scored 18 of its 39 first-half points in the paint, finishing the game with a season-high 46 points in the paint. The mark is the highest since 3/2/14 vs. Wisconsin when the Nittany Lions tallied 50.
- The Nittany Lions have had five one-possession games this season with this standing as the first loss. They won each of their last three games decided by three points or fewer last season for a seven-game streak.
- · Eight games this season have been decided by five or fewer points with Penn State winning the first six in non-conference play and dropping the last two to Big Ten teams.
- PSU picked up eight steals against the Hoosiers, marking the fourth time this season the Nittany Lions have recorded at least eight steals.
- D.J. Newbill finished second on the team with 12 points, scoring 10 in the first half alone for his 17th consecutive double-figure scoring outing of the season.
- With 1,461 career points, Newbill moved into ninth on the Penn State career scoring list. He needs 81 more points to match Geary Claxton (2005-08) for eighth all-time.
- Ross Travis finished tied for first on the team with a season-high tying 14 points. It is the first time he has led or shared the lead in the team in scoring since Dec. 7, 2013 when he tallied 20 points vs. Marshall.
- Travis led the team with eight rebounds, including six on the defensive glass. He has led the team in rebounding in 10 of 17 games this season.

#### Game 18: Purdue 84, Penn State 77 (ot)

Jan. 17, 2015 @ Bryce Jordan Center (University Park, Pa.)

#### Purdue 84 • 11-7, 3-2

22	Player		FG-FGA	FG-FGA	FT-FTA	Off	Def	Tot	PF	TP	A	TO	Blk	Stl	Min
12	Edwards, Vince	f	4-8	1-4	2-3	0	1	1	0	11	2	2	0	1	39
44	Haas, Isaac	c	2-3	0-0	1-2	0	1	1	3	5	0	1	1	0	12
00	Octeus, Jon	q	4-7	2-4	3-6	1	3	4	2	13	7	1	0	4	41
21	Stephens, Kendall	g	7-16	6-12	2-5	2	2	4	1	22	3	1	0	0	39
35	Davis, Rapheal	g	2-5	0-1	1-2	3	2	5	5	5	1	1	0	2	33
01	Scott, Bryson		0-0	0-0	0-0	0	0	0	2	0	1	1	0	0	3
03	Thompson, P.J.		0-0	0-0	0-0	0	0	0	2	0	0	2	0	0	1
05	Smotherman, Basil		0-2	0-0	0-0	0	1	1	0	0	0	0	0	0	1
20	Hammons, A.J.		7-11	0-0	7-9	4	8	12	4	21	0	7	3	0	33
31	Mathias, Dakota		2-6	1-4	2-2	0	0	0	1	7	4	0	1	1	23
	Team					4	3	7							
	Totals		28-58	10-25	18-29	14	21	35	20	84	18	16	5	8	225
FC	% 1st Half: 11-29 37.9%	2nr	half: 14	-26 53.8	% OT:	3-	3	100		Same:	28-	58	48.3%		Deadha
3FG	% 1st Half: 1-10 10.0%	2nd	half: 9	-15 60.0	% OT:	0-0	5	0.09	6	Same:	10-	25	40.0%	R	eboun
FT	% 1st Half: 2-3 66.7%	2nd	half: 5	-12 41.7	% OT:	11-	14 7	8.69	6 (	Same:	18-	29	62.1%		8,1
_		_													
Рe	nn State 77 • 12-6, 0-														

			Total	3-Ptr		Reb	oun	ds							
22	Player		FG-FGA	FG-FGA	FT-FTA	Off	Def	Tot	PF	TP	Α	TO	Blk	Stl	Min
05	Jack, Donovon	f	2-3	0-0	1-2	1	1	2	5		0	3	0	1	17
10	Taylor, Brandon	f	3-8	3-3	0-1	1	3	4	3	9	0	1	1	1	29
43	Travis, Ross	f	3-7	0-0	1-2	4	8	12	4	7	0	2	0	2	39
02	Newbill, D.J.	g	13-23	1-4	10-11	0	3	3	1	37	4	2	0	1	42
33	Garner, Shep	g	1-9	1-6	2-2	2	2	4	2	5	4	2	0	0	35
00	Banks, Payton		2-2	2-2	0-0	1	0	1	1	6	1	2	0	0	14
03	Foster, Devin		1-1	0-0	1-1	0	0	0	0	3	0	0	0	1	4
13	Thorpe, Geno		1-3	1-3	2-2	0	0	0	4	5	0	2	0	0	19
32	Dickerson, Jordan		0-0	0-0	0-0	0	1	1	5	0	0	3	2	1	24
44	Moore, Julian		0-0	0-0	0-0	0	0	0	0	0	0	0	0	0	2
_	Team					3	1	4							
	Totals		26-56	8-18	17-21	12	19	31	25	77	9	17	3	7	225
3FG	% 1st Half: 4-8 50.0%	2nd	half: 4	-26 42.3 -7 57.1 -9 77.8	% OT:	3-10 0-3 4-5		0.09 0.09 0.09	6	Game: Game: Game:	26- 8-1 17-	8	46.49 44.49 81.09	6 R	Deadball ebounds 0

cials: Glenn Mayborg, Rob Riley, John Gaffney hnical fouls: Purdue-None. Penn State-None. endance: 8949 grant 1 Foul on PSU #13 at 12:03 1st Half

Score by periods	1st	2nd	OT	Total
Purdue	25	42	17	84
Penn State	34	33	10	77
	34	33	10	



UNIVERSITY PARK, Pa. (AP) - Despite 37 points from D.J. Newbill, Purdue slipped past Penn State for an 84-77 overtime victory Saturday afternoon at the Bryce Jordan Center.

Newbill's effort stands as the eighth-most points in a Penn State game all-time and is the most since 1965. Purdue's Kendall Stephens scored 22 points, including a game-tying 3-pointer that sent the game to overtime.

The Boilermakers (11-7, 3-2 Big Ten) trailed throughout the second half, save for one tie, but Stephens' shot from the left corner knotted the score before Purdue outscored Penn State (12-6, 0-5) 17-10 in overtime.

In overtime, Hammons drained a 6-footer and Octeus and Hammons each converted a pair of free throws to give the Boilermakers a 73-67 lead. In the interim, Penn State's Donovon Jack and Jordan Dickerson fouled out and Newbill missed a pair of short, open looks.

- D.J. Newbill led all scorers with a career-high 37 points, setting the record for single-game points by a Penn State player in the Big Ten, passing Joe Crispin's 35 against lowa Jan. 6, 2001. The 37 points stand as the eighthmost scored all-time and the most since 1965 when Bob Weiss tallied 38
- With 1,498 total points, Newbill needs 44 points to match Geary Claxton (2005-08) for eighth all-time on the Penn State career scoring list.
- · Penn State shot 60 percent from the field in the first half and 50 percent from three-point range, marking the fourth half this season PSU has shot 60 percent or better in a half.
- Devin Foster scored his first career field goal, finishing with career-high three points.
- Ross Travis finished one shy of a career-high mark with a team-high 12 rebounds, grabbing eight in the first half alone.
- · With 731 career rebounds, Travis moves into eighth place on the Penn State all-time list, passing Calvin Booth (1995-99). He needs just three more to move into seventh, matching Carver Clinton (1964-66).
- · With a team-high two blocks, Jordan Dickerson has blocked multiple shots in five of the last eight games, including a career-high six in the win over George Washington Dec. 14th.

#### Game 19: Michigan State 66, Penn State 60

Jan. 21, 2015 @ Breslin Center (East Lansing, Mich.)

			Total	3-Ptr			oun								
22	Player		FG-FGA	FG-FGA	FT-FTA	Off	Def	Tot	PF	TP	Α	TO	Blk	Stl	Min
02	Newbill, D.J.	٠	10-22	2-6	5-8	0	2	2	3	27	2	5	0	1	37
10	Taylor, Brandon	٠	3-8	3-7	1-2	0	5	5	1	10	1	1	0	0	33
13	Thorpe, Geno	٠	1-2	0-0	0-0	0	0	0	4	2	0	0	0	1	12
33	Garner, Shep		3-7	2-5	1-4	1	3	4	4	9	2	1	0	2	29
43	Travis, Ross	٠	0-2	0-0	0-2	2	3	5	2	0	0	2	0	2	30
nn	Banks, Payton		0-1	0-1	0-0	0	0	o	2	0	0	0	0	0	10
03	Foster, Devin		2-2	0-0	2-2	3	2	5	0	6	2	ō	0	1	22
05	Jack, Donovon		0-1	0-0	2-2	1	1	2	2	2	0	1	0	0	12
32	Dickerson, Jordan		0-0	0-0	2-2	0	0	0	4	2	0	1	0	0	9
44			1-2	0-0	0-0	0	1	1	2	2	0	1	0	0	6
	Team					1	1	2	1		-	1	_	-	-
_	Totals	Т	20-47	7-19	13-22	8	18		25	60	7	13	0	7	200
3FC FT	6 % 1st Half: 3-13 23.1% 2	2nd	half: 4 half: 6	-19 57.9 -6 66.7 -10 60.0	% Gan	ne: 2 ne: 7 ne: 1	7-19	36	.8%						Deadba ebouni 5
			Total	3-Ptr		Reh	noun	ds							
	Plaver		FG-FGA	FG-FGA	FT-FTA	Off	Def	Tot	PF	TP	Α	то	Blk	Sti	Min
02	Bess, Javon		0-1	0-0	0-0	0	2	2	3	0	0	3	0	0	11
20	Trice, Travis		4-10	1-4	1-4	1	5	6	1	10	2	0	0	2	32
22	Dawson, Branden		4-9	0-0	4-6	5	5	10	1	12	2	3	3	2	35
34	Schilling, Gavin		4-9	0-0	3-4	6	4	10	2	11	1	1	1	1	21
45	Valentine, Denzel		4-8	0-2	3-5	0	5	5	4	11	4	3	0	0	25
00			0-0	0-0	2-2	1	1	2	1	2	0	0	0	0	2
03	Ellis III. Alvin		0-2	0-1	0-0	0	0	0	0	0	0	1	0	0	5
05	Forbes, Bryn		3-7	3-6	0-0	0	1	1	1	9	1	2	0	0	28
10	Costello, Matt		4-8	0-0	2-2	2	0	2	4	10	3	0	1	0	19
11			0-0	0-0	1-2	0	0	õ	3	1	3	0	0	0	22
	Team					1	Ö	1	-	-1	-	-	_	-	
	Totals	П	23-54	4-13	16-25	16	23	39	20	66	16	13	5	5	200
3F0 F1 Offic	6 % 1st Half: 1-8 12.5% 2	end end y P	half: 3 half: 5 feifer		i% Gan i% Gan	ne: 2 ne: 4 ne: 1	4-13 6-25	30	.8%						Deadba ebound 6
Mat															
Mat	ndance: 14797														
Mati Atte	ndance: 14797	. 1	2nd T	stal					In	0		2nd	E-	urt.	
Mati Atte	ndance: 14797			otal 50			Point	s	In Paint	Of T/-	0 0	2nd hance	e Bn	ist nak	Bench 12

**EAST LANSING, Mich. (AP)** - Despite a game-high 27 points from D.J. Newbill, Michigan State slipped past Penn State in a 66-60 decision on the road in East Lansing Wednesday evening.

Newbill, the nation's No. 4 scorer, had 18 of his 27 points in the second half and nearly gave the Nittany Lions (12-7, 0-6) their first win since Dec. 22.

Branden Dawson had 12 points, 10 rebounds and three blocked shots to help Michigan State outlast Penn State. Gavin Schilling added 11 points and 10 rebounds for the Spartans (13-6, 4-2 Big Ten). Denzel Valentine scored 11 points and Travis Trice and Matt Costello 10 each.

The Nittany Lions battled back from an eight-point first half deficit to tie the game at 37-37 in the opening part of the second half. Despite keeping it tight, a technical foul on frustrated Penn State coach Patrick Chambers helped Michigan State pull away when the game was tied for the final time at 51. A short jumper from Valentine with 4:04 left gave the Spartans the lead for good at 53-51.

#### **POSTGAME NOTES**

- D.J. Newbill and Brandon Taylor paced the offense with double figure scoring, led by a game-high 27 points from Newbill.
- Eight different Nittany Lions contributed at least two points, with a total of 10 seeing time on the court.
- The Nittany Lions trailed by as many as eight, but tied up the game seven times in the second half alone. They were never able to take the lead.
- The last five games have been decided by an average of fewer than six points (5.8), with two being separated by three and four points (Rutgers, Indiana).
- Penn State committed just three turnovers in the opening frame while converting eight points off of eight MSU miscues in the first half.
- The Nittany Lions shot 42.6 percent from the floor for the game and 57.9 percent in the second half.
- After shooting 23 percent from behind the arc in the first half, the Nittany Lions improved to 67 percent in the second half, going 4-for-6 from 3-point range.
- Big Ten leading scorer D.J. Newbill posted his 19th consecutive double digit scoring outing, leading the team with 27 points.
- With 27 points, he has recorded 20-plus scoring 11 times this season, including in four of the last six games.
- With 1,525 career points, Newbill remains in sole possession of ninth place on the Penn State scoring list. He needs just 17 more points to match Geary Claxton (2005-08) for eighth all-time. He is one of nine players score at least 1,500 points in their Penn State career.
- Newbill has tallied 64 points in his last two games (37 vs. Purdue).
- Devin Foster came off the bench for a career-high night, seeing 22 minutes on the court.
- Foster posted a career-high six points by going 2-2 from the floor and 2-2 from the free throw line
- Foster shared the team highs in rebounds (5) and assists (2).

## **BOX** SCORES

#### Game 20: Penn State 79, Rutgers 51

Jan. 24, 2015 @ Bryce Jordan Center (University Park, Pa.)

	tgers 51 • 10-11, 2-0	5													
			Tota				oun								
22	Player			A FG-FGA	FT-FTA				PF	TP	Α		Blk		Mir
00	KONE, Malick	f	0-0	0-0	0-1	2	1	3	2	0	1	3	0	1	26
11	JACK, Kadeem	f	8-12	1-2	2-3	0	3	3	1	19	2	3	1	1	31
35	LEWIS, Greq	c	2-3	0-0	0-0	0	3	3	3	4	1	0	0	1	19
02	DANIELS, Bishop	g	1-4	1-2	0-0	0	1	1	1	3	1	2	0	0	14
04	MACK, Myles	9	3-11	0-4	2-2	1	3	4	3	8	3	2	0	ō	32
03	OKORO, Kerwin	9	1-2	0-0	0-0	0	1	1	0	2	0	2	0	0	5
05	WILLIAMS, Mike		2-5	1-3	1-2	0	5	5	0	6	1	1	1	0	2
21	ZURICH, Stephen		0-0	0-0	0-0	0	0	0	0	0	0	1	0	0	- 4
22	FOREMAN, D.J.		3-8	0-1	1-4	2	1	3	2	7	1	1	0	1	2:
23	HYDE, Jalen		1-1	0-0	0-0	0	1	1	1	2	0	0	0	0	-
33	BATIE, Khalil		0-2	0-1	0-0	0	0	0	0	0	1	1	0	1	- 6
40	DOORSON, Shaquille		0-0	0-0	0-2	2	1	3	2	0	1	0	0	0	13
	Team					1	0	1		- 1					
	Totals		21-4	8 3-13	6-14	8	20	28	15	51	12	16	2	5	200
3FG FT	6 % 1st Half: 11-21 52.4 % 6 % 1st Half: 1-5 20.0 % 7 % 1st Half: 5-10 50.0 % nn State 79 • 13-7, 1	2nc 2nc	I half: I half: I half:	10-27 37. 2-8 25. 1-4 25.	0% Gar	ne: 2 ne: i	3-13	23	.8% .1% .9%						Deadb lebour 3
	iiii State 79 • 13-7, 1	0	Total	3-Ptr		Pol	oun	de							
	Player			Alfg-FGA	I FT-FTA				PF	TP	А	TO	Blk	Stl	Mi
10	Taylor, Brandon	f	6-10		2-2	1	5	6	1	16	4	1	0	0	20
43	Travis, Ross	f	2-4	0-0	0-2	0	4	4	3	4	1	0	0	0	19
12	Newbill, D.J.		8-12		5-5	1	3	4	0	23	3	0	0	2	31
		9	2-6	1-1	4-4	1	2	3	2		5			3	28
13	Thorpe, Geno	9								9	4	0	0	2	
33	Garner, Shep	9	5-8	3-4	0-0	0	0	0	1	13		1	0		21
00	Banks, Payton		2-7	1-3	0-0	1	2	3	0	5	0	1	0	0	12
03	Foster, Devin		2-3	0-1	0-0	1	1	2	2	4	1	1	0	0	15
05	Jack, Donovon		1-3	1-2	0-0	2	1	3	4	3	0	1	1	1	10
14	Montminy, Kevin		0-1	0-0	0-2	1	0	1	0	0	0	0	0	0	
	Dickerson, Jordan		0-1	0-0	0-0	0	0	0	1	ol	0	0	0	0	1 3
32								0	1	0		0		0	
32			0-0	0-0	0-0	lο	0				0		0		
34	Wisniewski, Alan		0-0 1-2	0-0	0-0		4		0		0		0	0	
34	Wisniewski, Alan Moore, Julian					1	4	5		2		3			
34	Wisniewski, Alan			0-0							0				2.
FG 3FG FT Office	Wisniewski, Alan Moore, Julian Team	2nd 2nd s Garr	1-2 29-5 I half: I half: I half:	0-0 7 10-20 15-28 53. 3-8 37. 5-7 71. von Burrou	0-0 11-15 6% Gar 5% Gar 4% Gar	1	9-57 0-20	5 1 32 50 50	0 15 .9%	2	0	3	ō	8	200 Deadt
FG SFG FT Offic Tech	Wisniewski, Alan Moore, Julian Team Totals 5 % 1st Half: 14-29 48.3% 5% 1st Half: 7-12 58.3% 6% 1st Half: 6-8 75.0% citals: Lamont Simpson, Lew inical fouls: Rutgers-None. Findance: 8281	2nd 2nd s Garr Penn S	1-2 29-5 I half: I half: I half: I state-No	0-0 7 10-20 15-28 53. 3-8 37. 5-7 71. von Burrou	0-0 11-15 6% Gar 5% Gar 4% Gar	1 10 ne: 2 ne: 1	9-57 0-20	5 1 32 50 50	0 15 .9% .0% .3%	79	18	3 1 9	1	8	200 Deadt
FG 3FG FT Office Fech Atte	Wisniewski, Alan Moore, Julian Team Totals % 1st Half: 14-29 48.3% % 1st Half: 7-12 58.3% % 1st Half: 6-8 75.0% iais: Lamont Simpson, Lewinical fouls: Rutgers-None. Findance: 8281	2nd 2nd s Garr Penn S	1-2 29-5 I half: I half: I half: rison, E State-No	0-0 7 10-20 15-28 53. 3-8 37. 5-7 71. von Burrou	0-0 11-15 6% Gar 5% Gar 4% Gar	1 10 ne: 2 ne: 1	4 0 22 9-57 0-20 1-15	5 1 32 50 50 73	0 15 .9% .0% .3%	79 Of T/0	18	2nd Chance	0	0 8 sast	200 Deadlt tebour 2,2
FG 3FG FT Office Factor Atte	Wisniewski, Alan Moore, Julian Team Totals 5 % 1st Half: 14-29 48.3% 5% 1st Half: 7-12 58.3% 6% 1st Half: 6-8 75.0% citals: Lamont Simpson, Lew inical fouls: Rutgers-None. Findance: 8281	2nd 2nd s Garr Penn S	1-2 29-5 I half: I half: I half: I state-No	0-0 7 10-20 15-28 53. 3-8 37. 5-7 71. von Burrou	0-0 11-15 6% Gar 5% Gar 4% Gar	1 10 ne: 2 ne: 1	9-57 0-20 1-15	5 1 32 50 50 73	0 15 .9% .0% .3%	79	18	3 1 9	0	8	200 Deadb tebour 2,2 Bencii

**UNIVERSITY PARK, Pa. (AP)** - D.J. Newbill scored 23 points and Brandon Taylor 16 to lead Penn State to a 79-51 win over Rutgers on Saturday for its first Big Ten Conference victory of the season.

The Nittany Lions (13-7, 1-6 Big Ten), losers of six straight games, never trailed after taking a 16-15 lead with just over 10 minutes to play in the opening half. The 28-point spread was Penn State's largest margin of victory since December 2011 against Mount St. Mary's (29).

Shep Garner added 13 points for Penn State, including three 3-pointers. Penn State shot 10 of 20 from 3-point range and its first 12 points of the game were on 3-pointers.

Rutgers (10-11, 2-6) was led by 19 points from Kadeem Jack, the only Scarlet Knight in double figures. Rutgers shot just 10 of 27 in the second half after going 11 of 21 in the first half. The Knights were 3 of 13 from 3-point range.

Penn State forced 16 Rutgers turnovers while committing just nine of its own, and also owned a 32-28 edge in rebounding.

#### **POSTGAME NOTES**

- Penn State's 28-point margin of victory is tied for the sixth-largest win against a Big Ten team in program history and is the largest at home since defeating Northwestern by 38, 83-45, on Jan. 22, 1998.
- The win is the first 20-point Big Ten victory since the Nittany Lions defeated Northwestern 59-32 (27) March 6, 2014 on the road in Evanston.
   The win also marks the most recent 20-point margin of victory at home against a conference team since PSU topped Purdue 65-45 (20) January 5, 2012.
- PSU totaled 41 first-half points, marking a season high total for the Nittany Lions in Big Ten play this year. The first half tally also marks the first time Penn State has reached the number in Big Ten action since January 11, 2014 and the first half vs. Indiana (41-37).
- The Nittany Lions tallied a Big Ten season-high 10 3-pointers, marking the first time PSU has notched double-digit treys since February 27, 2013 against Michigan. In the opening half alone, Penn State shot 75 percent from 3-point range, sinking 6-of-8 attempts.
- Penn State hit 50 percent of its 3-point attempts on the game for the first time in Big Ten play this season. The Lions season-best performance was 53.3 percent (8-15) at Bucknell.
- Penn State shot above 50 percent from the field for the third time this
  season and the first time in the Bryce Jordan Center. The Lions finished
  50.9 percent from the field (29-57) for the highest shooting percentage
  at home vs. league teams since also hitting 50.9 percent of shots vs.
  Northwestern Feb. 25, 2012.
- Nine players tallied points for the Nittany Lions, including three in double figures. Penn State is 6-1 on the season with three players top 10 points.
- The Nittany Lions converted a season-high 21 points off of 16 Scarlet Knight turnovers.
- Penn State totaled a season-high 18 assists, while also matching a season-low mark with just nine turnovers.
- Penn State wore its alternate gray uniforms for the third time this season, improving to 3-0 in them.

#### Game 21: Penn State 63, Minnesota 58

Jan. 28, 2015 @ Bryce Jordan Center (University Park, Pa.)

			Total	3-Ptr			ound								
	Player		FG-FGA	FG-FGA	FT-FTA	Off I	Def T	Γot	PF	TP	Α	TO	Blk	Stl	Min
15	Walker, Maurice	f	4-10	0-0	1-1	1	3	4	4	9	0	5	1	0	24
24	King, Joey	f	2-6	1-3	2-2	1	0	1	4	7	1	2	0	0	19
01	Hollins, Andre	g	6-10	4-8	1-1	0	3	3	2	17	1	3	0	1	37
04	Mathieu, DeAndre	9	1-7	0-3	1-2	1	1	2	2	3	3	0	0	3	35
11	Morris, Carlos	q	2-10	0-4	0-0	0	4	4	0	4	3	4	1	2	30
02	Mason, Nate		2-8	1-3	0-0	0	1	1	2	5	1	1	0	2	18
21	Konate, Bakary		0-0	0-0	1-2	0	0	0	1	1	0	0	0	0	- 2
23	Buggs, Charles		3-5	0-1	0-0	2	3	5	1	6	1	0	1	0	21
55	Eliason, Elliott		3-3	0-0	0-0	1	4	5	2	6	3	0	1	0	14
	Team					3	0	3							
	Totals		23-59	6-22	6-8	9	19	28	18	58	13	15	4	8	200
FI	6 % 1st Half: 3-10 30.0% F % 1st Half: 2-3 66.7% nn State 63 • 14-7, 2-	2nd		-12 25.0 -5 80.0		ne: 6	5-22 6-8	27. 75.	3% 0%					R	eboui 3
			Total	3-Ptr			ound								
	Player		FG-FGA	FG-FGA	FT-FTA	Off	Def T	Tot	PF	TP	Α	TO	Blk	Stl	Mir
05	Jack, Donovon	f	1-4	0-1	4-4	1	1	2	1	6	0	0	4	0	18
43	Travis, Ross	f	3-8	0-0	0-0	0	4	4	2	6	1	1	0	1	26
02	Newbill, D.J.	q	4-15	0-3	4-5	2		11	1	12	5	6	1	3	
02	Thorpe, Geno	9	4-15 2-6	2-2	3-4	1	3	4	2	9	4	1	1	3	28
02	Thorpe, Geno Garner, Shep		2-6 1-4	2-2 0-2	3-4 1-2	1	3	4	2	9	4	1 3	1	3	28
02 13 33	Thorpe, Geno Garner, Shep Banks, Payton	9	2-6 1-4 3-6	2-2 0-2 3-6	3-4 1-2 0-0	1 1 0	3 1 3	4 2 3	2 2 1	9 3 9	4 3 0	1 3 1	0 0	2 0	28 30 15
02 13 33 00	Thorpe, Geno Garner, Shep Banks, Payton Foster, Devin	9	2-6 1-4 3-6 3-3	2-2 0-2 3-6 0-0	3-4 1-2 0-0 2-2	1 1 0	3 1 3	4 2 3 2	2 2 1 1	9 3 9 8	4 3 0 1	1 3 1 2	0 0	3 2 0 0	28 30 15 23
02 13 33 00 03 32	Thorpe, Geno Garner, Shep Banks, Payton Foster, Devin Dickerson, Jordan	9	2-6 1-4 3-6 3-3 2-2	2-2 0-2 3-6 0-0 0-0	3-4 1-2 0-0 2-2 2-4	1 0 1 1	3 1 3 1 2	4 2 3 2 3	2 2 1 1 0	9 3 9 8 6	4 3 0 1	1 3 1 2 0	1 0 0 0 3	3 2 0 0	28 30 15 23 16
02 13 33 00 03 32	Thorpe, Geno Garner, Shep Banks, Payton Foster, Devin Dickerson, Jordan Moore, Julian	9	2-6 1-4 3-6 3-3	2-2 0-2 3-6 0-0	3-4 1-2 0-0 2-2	1 0 1 1	3 1 3 1 2 0	4 2 3 2 3 1	2 2 1 1	9 3 9 8	4 3 0 1	1 3 1 2 0 0	0 0	3 2 0 0	28 30 15 23 16
02 13 33 00 03 32	Thorpe, Geno Garner, Shep Banks, Payton Foster, Devin Dickerson, Jordan Moore, Julian Team	9	2-6 1-4 3-6 3-3 2-2 2-2	2-2 0-2 3-6 0-0 0-0 0-0	3-4 1-2 0-0 2-2 2-4 0-0	1 0 1 1 1 1 3	3 1 3 1 2 0	4 2 3 2 3 1 4	2 2 1 1 0 2	9 3 9 8 6 4	4 3 0 1 0 0	1 3 1 2 0 0 2	1 0 0 0 3 0	3 2 0 0 1	21 30 1! 2:
02 13 33 00 03 32 44	Thorpe, Geno Garner, Shep Banks, Payton Foster, Devin Dickerson, Jordan Moore, Julian	9 9 2nd 2nd 2nd	2-6 1-4 3-6 3-3 2-2 2-2 21-50 Shalf: 10 Shalf: 10	2-2 0-2 3-6 0-0 0-0	3-4 1-2 0-0 2-2 2-4 0-0 16-21	1 0 1 1	3 1 3 1 2 0 1 25 1-50 5-14	4 2 3 2 3 1 4 36 42. 35.	2 2 1 0 2 12 0% 7%	9 3 9 8 6	4 3 0 1 0 0	1 3 1 2 0 0	1 0 0 0 3	3 2 0 0 1 0	28 30 15 23 16 200
02 13 33 00 03 32 44 FG 3FG FI Offic Tech	Thorpe, Geno Garner, Shep Banks, Payton Foster, Devin Dickerson, Jordan Moore, Julian Team Totals % 1st Haff: 11-27 40.7% % 1st Haff: 5-9 55.6% % 1st Haff: 6-100.0 hinical folds: Minnesota-None. ndance: 6100	g q 2nd 2nd 2nd 2nd	2-6 1-4 3-6 3-3 2-2 2-2 2-2 21-50 d half: 10 d half: 10 he, Terry 'n State-No	2-2 0-2 3-6 0-0 0-0 0-0 5-14 1-23 43.5 1-5 0.0 1-15 66.3	3-4 1-2 0-0 2-2 2-4 0-0 16-21	1 1 0 1 1 1 1 3 11 1 ne: 2 ne: 1	3 1 3 1 2 0 1 25 1-50 5-14	4 2 3 2 3 1 4 36 42. 35. 76.	2 2 1 0 2 12 0% 7%	9 3 9 8 6 4	4 3 0 1 0 0 0	1 3 1 2 0 0 2 16	1 0 0 0 0 3 0	3 2 0 0 1 1 0	200 200 200 200 200 200 200 200 200 200

**UNIVERSITY PARK, Pa. (AP)** - D.J. Newbill scored 12 points, Jordan Dickerson blocked a shot with 4 seconds left and Penn State held off a late Minnesota rally to defeat the Gophers 63-58 Wednesday night.

Penn State (14-7, 2-6 Big Ten) led by 10 points at the half but the Gophers (13-9, 2-7) shot their way back into a 46-45 lead before Devin Foster gave the Lions a lead they would hold for their second straight conference victory.

Geno Thorpe and Payton Banks each scored nine for the Lions, who shot 42 percent from the field and were 16 of 21 from the free throw line.

Minnesota's Andre Hollins scored 17 points but no other teammates were in double figures and the Gophers were outrebounded by Penn State 36-28.

Hollins' 3-pointer gave Minnesota its only lead of the half.

Elliott Eliason became active under the basket for Minnesota and his second layup made it 57-54, but Penn State's Dickerson put Penn State up 60-54 with a short bank shot and one of two foul shots one possession later.

- All nine Nittany Lions to play in the game scored at least three points, led by D.J. Newbill, who recorded a team-high 12 points.
- Penn State limited the Golden Gophers to just 58 total points. Minnesota entered the matchup averaging 77.5 ppg.
- The Nittany Lions entered the game averaging just over 10 assists per game, but produced 14 vs. the Gophers. Penn State has had an average of 16.0 assists per game over the last two contests.
- Penn State finished with a season-high 10 steals for the first time since nabbing 11 in the win at Indiana 2/12/14. Both Newbill and Geno Thorpe led the way with three apiece.
- PSU won the advantage on the glass, outrebounding the Gophers 36-28.
   Minnesota entered the night with an average of 35 rebounds per game.
   The Lions are 11-1 when outrebounding their opponent this season.
- Four players produced or tied career highs in points on the night: Payton Banks (9), Devin Foster (8), Jordan Dickerson (6) and Julian Moore (4).
- The Nittany Lions outscored the Golden Gophers 27-18 from the bench.
   The PSU bench is averaging 20.7 ppg this season, up from 14.7 last year,
   having outscored the opponent's bench in three Big Ten games this season and 11 overall.
- Penn State is 9-2 in the Bryce Jordan Center this season.
- The Nittany Lions improve to 14-7 on the year and 2-6 in Big Ten play, having won its last two conference games.
- The Nittany Lions put an end to a five-game losing streak against Minnesota, moving Penn State to 11-32 in the all-time series. Posted his first double-double of the season and fourth of his career with 12 points and a Big Ten-career high 11 rebounds. It was the senior guard's first double-double since tallying 17 points and 10 rebounds vs. Purdue last season (1/18/14).
- With 1,560 career points, Newbill remains in seventh in the Penn State record book. He needs 10 more points to match DeRon Hayes (1990-93) for sixth all-time