

# **OHIO STATE** ATHLETICS COMMUNICATIONS

Fawcett Center, 6th Floor | 2400 Olentangy River Rd. | Columbus, Ohio 43210 Hockey Contact: Leann Parker | 614-266-4309 | parker.387@osu.edu | Twitter @LeannBP\_OSU

# 2014-15 SCHEDULE

2014-15 SCHEDULE						
	RALL: 9-17-2 (4-10-0-0	B1G)				
	OBER (1-3-1)					
10	PROVIDENCE	W OT 5-4				
11	PROVIDENCE	L OT 1-2				
17	MIAMI	L 1-5				
18	at Miami	L 1-2				
31	at Canisius	T OT 3-3				
NOV	EMBER (4-5-0, 1-1-0-0					
01	at Canisius	W 4-1				
07	OMAHA	L 1-4				
08	OMAHA	L 3-4				
14	at Bowling Green	W 3-2				
15	BOWLING GREEN	L 2-3				
20	MICHIGAN STATE * (FSD+/STO D	DELAY) L 1-3				
21	MICHIGAN STATE *	W 3-0				
28	vs. Western Michigan 1	L 2-6				
29	at Notre Dame 1	W 5-1				
DEC	EMBER (0-1-0, 0-1-0-0	B1G)				
05	at Michigan (BTN) *	L 3-8				
JAN	UARY (2-4-1, 1-4-0-0 B					
02	at Mercyhurst	W 6-3				
03	at Mercyhurst	T OT 2-2				
09	at Penn State (ASN) *	W OT 5-4				
10	at Penn State(ASN) *	L 1-4				
16	MICHIGAN (FSD/STO) *	L 6-10				
23	at Michigan State (FSD/STO)*	L 1-4				
24	at Michigan State (BTN) *	L 0-2				
FEBF	RUARY (2-4-0, 2-4-0-0	B1G)				
06	at Minnesota (BTN)*	L 2-4				
07	at Minnesota (FSN+/STO)*	L 2-6				
13	WISCONSIN (BTN) *	W 2-1				
14	WISCONSIN (ASN) *	L 2-3				
20	MICHIGAN *	W 5-3				
22	at Michigan (FSD+/STO)*	L 2-5				
27	PENN STATE (BTN) *	6:30 PM				
28	PENN STATE (ASN) *	7 PM				
MAR						
06	MINNESOTA (ESPNU) *	5 PM				
07	MINNESOTA (ESPNEWS) *	6 PM				
13	at Wisconsin (ASN) *	8 PM				
14	at Wisconsin (BTN)*	7 PM				
19-21	B1G Tournament <sup>2</sup> (BTN)					

**HOME GAMES** played at Value City Arena; \*Big Ten Conference game; <sup>1</sup> Shillelagh Tournament – Notre Dame, Ind.; <sup>2</sup> Joe Louis Arena – Detroit, Mich.TV key: STO - SportsTime Ohio; FSD - FOX Sports Detroit; FSN - FOX Sports North; ASN - American Sports Network; Dates and times are subject to change; All times listed are Eastern



Facebook: /OhioStateMensHockey Twitter: @OhioState\_MHKY, #GoBucks Instagram: OhioState\_MHKY OhioStateBuckeyes.com **COLUMBUS, Ohio** -- The Ohio State men's hockey team hosts Penn State in a two-game Big Ten series this weekend. The Buckeyes (9-17-2, 4-10-0-0 B1G) and Nittany Lions (16-10-4, 8-5-1-0) will meet at 6:30 p.m. Friday and 7 p.m. Saturday in Value City Arena in Columbus. The series opens a four-game homestand to close the Buckeyes' 2014-15 home schedule.

# **FOLLOW ALONG**

• The game Friday will be televised by BTN with Fred Pletsch and Rob Andringa calling the action.

• The Saturday tilt will be carried by American Sports Network, with Joel Goldberg and Sam Smith on the call. The game will be televised by MyTV/This TV in Columbus and Dayton, MyTV in Cincinnati and RetroTV in Toledo, along with GetTV in Charleston-Huntington W.Va., and on various stations in Pennsylvania.

• Both broadcasts will be available on BTN2Go for fans who receive BTN through their television cable provider.

• The Buckeyes' radio broadcast will be on 1460 AM in Columbus and online on OhioStateBuckeyes.com through Buckeye Vision subscription packages. Herb Howenstine and former Buckeye John Mowat will provide commentary.

• Gametracker live stats for both games can be accessed through OhioStateBuckeyes.com.

• In-game updates will be on Twitter @OhioState\_MHKY.

 Audio, video and stats links for all Buckeye games this season are updated prior to each series on the Buckeye hockey gameday page: go.osu.edu/mhkygameday.

# **TEDDY BEAR TOSS FRIDAY**

• The fifth annual Teddy Bear Toss will be in Value City Arena Friday. Fans are encouraged to bring a new stuffed animal

(wrapped in a plastic bag) to throw on the ice after the first period. All stuffed animals collected will be donated to Ronald McDonald House and Nationwide Children's Hospital.

# **ALUMNI NIGHT SATURDAY**

• Ohio State men's hockey alumni will be recognized at the game Saturday.

• Members of the 2004 CCHA Tournament championship team will drop the puck pregame. The squad won three games in three days - with come from behind overtime victories over Notre Dame in the quarterfinals and Miami in the semifinals and a 4-2 win over Michigan in the final - en route to the championship. The Buckeyes were the first team in the nation to win their conference tournament after playing three games in three days in the tourney. The championship was the first for Ohio State since 1972.

# POSTGAME GOALS, YOUTH HOCKEY NIGHT AND MEET AND GREET PLANNED

• Friday, kids eighth grade and under are invited down to the ice postgame to take a shot on the VCA goal. Children can reach ice level using the stairs by section 124 following the conclusion of play. No skates needed - carpets will be laid out on the ice to shoot from.

- Saturday is youth hockey night. Kids eighth grade and under wearing a youth hockey jersey will receive a free popcorn and access to a locker room tour and meet and greet with the Buckeyes postgame.
- Select Buckeyes will be available for a meet and greet Saturday on the concourse level as well.

# TICKET TALK - FROZEN FOUR PACKS AVAILABLE FOR FRIDAY

• Frozen Four packs, which include four tickets, four hot dogs, four small drinks and two popcorns, are available

# **OHIO STATE VS**

**PENN STATE** Friday, Feb. 27 - 6:30 p.m.

Saturday, Feb. 28 - 7 p.m. Value City Arena - Columbus, Ohio

# **FOLLOW ALONG**

TV: Friday/BTN, Saturday/ASN Online/Mobile: BTN2Go Radio: 1460 AM/Buckeye Vision Audio/video/stats links: go.osu.edu/mhkygameday Twitter: @OhioState\_MHKY

### **BUCKEYE NOTES TO KNOW**

• The Buckeyes' annual Teddy Bear Toss is slated for Friday when the Buckeyes host Penn State. Fans are encouraged to bring new stuffed animals (wrapped in a plastic bag) that will be donated to Ronald McDonald House and Nationwide Childrens Hospital.

• Ohio State opens a season-long four-game homestand with the series vs. Penn State. The games wrap up the Buckeyes' 2014-15 home slate.

• The Buckeyes and Nittany Lions split a series in University Park in early January. Ohio State won the opener in overtime, 5-4, before a 4-1 PSU win.

• Senior Tanner Fritz led the Buckeyes with four points last weekend, including the 100th point of his Ohio State career. He now has a team-high 19 points, with eight goals and 11 assists, this season.

• All four classes are represented in the Top 5 scorers for the Buckeyes - seniors Tanner Fritz (1st) and Matt Johnson (t-2nd), junior Anthony Greco (t-2nd), sophomore Nick Schilkey (4th) and freshman Matthew Weis (5th).

for the game Friday for \$42 (service fees may apply). The tickets, which must be purchased in sets of four, are only available online.

Tickets for all Buckeye hockey home games can be purchased at the arena on game night, from the Ohio State Athletics Ticket Office or a Ticketmaster outlet in person, through Ticketmaster online (ticketmaster.com) or by calling 1-800-GOBUCKS. For more information, call 1-800-GOBUCKS or visit OhioStateBuckeyes.com/tickets.
For adults, single-game tickets are \$11 for non-conference games and \$15 for Big Ten games, while senior citizen/youth tickets are \$8 and \$10, respectively. A Power Play pack is available, with fans able to choose any

four regular season games for \$12 (B1G) each. (Note service fees may apply.)

• Ohio State students are admitted free to all home games with a valid BuckID.

• For Big Ten games, group tickets are available for \$8 each for groups of 10 or more. For information on group tickets, contact the Ohio State Athletic Ticket Sales office at 1-800-GOBUCKS (select option 2) or email AthleticSales@osu.edu to speak with an account executive.

### **BUCKEYE SNAPSHOT**

• The Buckeyes, 2-2 in their last four games, are 9-17-2 overall and 4-10-0 in the Big Ten. The team is coming off a weekend split with No. 15 Michigan, with each team winning at home.

• Ohio State is averaging 2.64 goals a game and allowing 3.54 goals a contest. The power play is 13-for-98 (.133) and the penalty kill is 65-for-89 (.730). The team averages 10.6 penalty minutes a night.

• Senior Tanner Fritz leads the squad with 19 points, while junior Anthony Greco has a team-best 14 goals. Freshman Christian Lampasso has a squad-high 12 assists, followed by Fritz and freshman Matthew Weis with 11 each. Senior Matt Johnson is second with 12 goals (followed by Fritz with eight) and is tied with Greco for second with 17 points each. Sophomore Nick Schilkey is fourth with 16 points, with seven goals and nine assists.

In goal, sophomores Christian Frey and Matt Tomkins have both seen significant time for the Buckeyes. Frey
has started and played in 17 games, including 10 of the last 12, posting a 3.29 goals-against average and .905
save percentage. Tomkins has played in 13 games total (starting 11) and has a 3.56 goals-against average and
.870 save percentage. Logan Davis has played limited time in two games and has a 2.75 goals-against average
and .846 save percentage.

# **BUCKEYES VS. NITTANY LIONS**

• Ohio State leads the all-time series with Penn State, 4-3, after the teams split a series in University Park Jan. 9-10. The Buckeyes won the opener, 5-4 in overtime, before the Nittany Lions won game two, 4-1.

• Last year in Columbus, the Buckeyes swept Penn State, with 5-1 and 5-2 wins, Jan. 31-Feb. 1, 2014 and split a series on PSU's home ice March 14-15, 2014 (OSU W 4-2, PSU W 4-2).

• The first matchup between the teams was Dec. 29, 2012 in the Three Rivers Classic at CONSOL Energy Center in Pittsburgh, a 5-4 Nittany Lion win.

• Tanner Fritz, Al McLean and Matt Johnson have played in all seven games between the teams. Fritz and classmate Nick Oddo, who has played in six career games vs. the Nittany Lions, lead the Buckeyes with five assists and six points vs. Penn State, while sophomore Nick Schilkey also has six points, with two goals and four assists, in his six games vs. PSU. In the first series between the teams this year, freshman Christian Lampasso had a team-best four points, scoring a goal and adding three assists. Junior Anthony Greco leads the current Buckeyes with three goals (in six games) vs. PSU.

# LOOK AT THE LIONS

• Penn State is 16-10-4 this year and has an 8-5-1-0 ledger in Big Ten play. The squad is coming off a split vs. Minnesota in University Park. The Gophers won the first night, 2-1, before the Nittany Lions won game two in overtime, 4-3. The win ended a three-game losing streak for Penn State, who had been unbeaten (6-0-2) in the eight games prior.

• The Nittany Lions average 3.33 goals a game and are allowing 2.73 an outing. The power play is 25-for-112 (.223) and the penalty kill is 86-for-106 (.811). Penn State averages 9.8 penalty minutes a game. The Nittany Lions average 40.7 shots on goal a night and allow 31.5 an outing.

• Casey Bailey leads Penn State with 20 goals and 35 points this season. Taylor Holstrom has a team-high 23 assists and is second with 29 points. Three other Nittany Lions - Eric Scheid (13g, 12a, 25p), David Goodwin (13g, 12a, 25p) and Scott Conway (8g, 14a, 22p) - have hit the 20-point mark as well.

• In goal, Matthew Skoff has played in 16 games and has a 2.73 goals-against average and .907 save percentage, along with a 7-5-2 ledger. Eamon McAdam has played in nine games, posting a 2.91 gaa and .913 save percentage, with a 4-2-1 record, and PJ Musico has a 2.23 gaa, .932 sv% and 5-3-1 ledger.

# THE LAST SERIES - BUCKEYES AND NITTANY LIONS SPLIT SERIES

• In its first Big Ten series of 2015, Ohio State won in overtime at Penn State Jan. 9, 5-4, before falling to the Nittany Lions, 4-1, Jan. 10 in University Park, Pa.

• *Game 1 (Ohio State 5, Penn State 4 OT):* Anthony Greco's goal with 46 seconds left in overtime lifted Ohio State to a 5-4 win over Penn State in Pegula Ice Arena. After a scoreless first, when Buckeye goalie Christian Frey made 18 saves, the Buckeyes led 2-0 after the second period on goals by Luke Stork and Christian Lampasso at 16:03 and 19:22, respectively. Stork scored just 59 seconds into the third and Nick Schilkey followed at 2:45 for a 4-0 Buckeye advantage. Penn State then scored four goals in a row to tie the game, with tallies at 6:57, 8:06, 14:07 and 19:38 (with the extra attacker). Shots were 57-35 in favor of Penn State and each team had just one power play.

# **OHIO STATE VS. PENN STATE**

Series Record	Ohio St	ate leads	4-3-0
In Columbus	Ohio	State lead	ds 2-0
In State College		Tied	2-2-0
Neutral Site	Penn St	ate leads	1-0-0
In Overtime	Ohio St	ate leads	1-0-0
Big Ten Regular Season	Ohio St	ate leads	4-2-0
Current Win Streak		Penn Sta	ate - 1
Most Ohio State Goals		3x, last 1/	/9/15)
Most Penn State Goals		5 (12/2	29/12)
Most Combined Goals	9 (	2x, last 1/	/9/15)
12/29/12	L	4-5	$N^1$
1/31/14	W	5-1	Н
2/1/14	W	5-2	Н
3/14/14	W	4-2	А
3/15/14	L	2-4	А
1/9/15	W OT	5-4	А
1/10/15	L	1-4	Α

<sup>1</sup>Three Rivers Classic, CONSOL Energy Center, Pittsburgh, Pa.

#### **CURRENT BUCKEYES VS. PENN STATE**

CONTRACT	000				1 111.61	1014	A 44
	GP	G	А	Р	Sh	P-PIM	+/-
Angeli	5	1	0	1	6	1-2	+3
Brevig	6	0	1	1	10	2-4	+4
Cristofoli	2	0	1	1	1	0-0	0
Dalrymple	3	0	1	1	4	1-2	0
DaSilva	5	0	1	1	8	0-0	+1
Doerring	2	0	0	0	1	1-2	0
Fritz	7	1	5	6	14	1-2	-4
Greco	6	3	0	3	13	1-2	+1
Gust	6	0	0	0	5	2-4	-1
Healey	6	0	1	1	2	4-8	0
Jardine	6	0	3	3	3	2-4	+3
Johnson	7	1	2	3	19	1-2	-2
Jones	2	0	0	0	2	1-2	0
Lampasso	2	1	3	4	5	1-2	+1
Lundey	3	0	3	3	3	0-0	+3
McLean	7	0	0	0	3	1-2	-3
Miller	2	0	0	0	2	0-0	-1
Moser	2	0	2	2	3	0-0	+1
Niddery	5	0	1	1	8	1-2	+1
Oddo	6	1	5	6	12	3-6	+4
Schilkey	6	2	4	6	17	1-2	0
Stork	2	2	0	2	11	0-0	0
Weis	2	1	1	2	8	0-0	0
	GP/		GΑ	GAA	Svs	Sv%	W-L-T
Frey	5/5		12	2.37	194	.942	4-1-0
Tomkins	1/1		4	4.23	28	.875	0-1-0

• Game 2 (Penn State 4, Ohio State 1): Penn State scored the game's final three goals en route to a 4-1 win over the Buckeyes. The Nittany Lions opened the scoring with a power play goal with 43 seconds left in the first period. In the second, Buckeye freshman Matthew Weis scored on a 5-on-3 at 4:45 to tie the game. The Nittany Lions then scored twice in 50 seconds (12:09 and 12:59) to regain the lead and carry a 3-1 advantage into the second intermission. Penn State sealed the win with an empty net goal at 18:17 of the third. Shots were 36-35 in favor of Ohio State. Each team scored one power play goal, with Ohio State 1-for-4 and Penn State 1-for-3.

# LAST TIME OUT - BUCKEYES AND WOLVERINES SPLIT HOME-AND-HOME SERIES

• Ohio State and Michigan closed their regular season series with a home-and-home series over the weekend. Each team defended its home ice, with Ohio State winning 5-3 Friday in Columbus and Michigan posting a 5-2 win Sunday in Ann Arbor.

• *Game 1 (Ohio State 5, Michigan 3):* Ohio State downed Michigan, 5-3, Friday in Value City Arena. The win was the Buckeyes' first over Michigan since sweeping a series in Ann Arbor Nov. 18-19, 2011 and ended a 10-game (0-9-1) winless streak vs. UM. Ohio State led 2-1 after the first period on two goals from senior Matt Johnson. The Wolverines tied the game 4:45 into the second but senior Tanner Fritz put Ohio State back ahead less than three minutes later. The Buckeyes carried the one-goal lead until late in the third when senior Darik Angeli scored for a two-goal advantage at 17:55. The Wolverines responded with an extra attacker goal 36 seconds later, but sophomore Nick Schilkey sealed the Buckeye win with an empty net goal at 19:25. The line of seniors Fritz and Johnson and freshman Christian Lampasso led the way offensively with three goals and five assists combined. The Buckeye defense blocked 27 shots, led by seven shot blocks from junior Craig Dalrymple, and Christian Frey made 36 saves in the Ohio State net, while Ohio State's penalty kill was 4-for-4 and allowed just one shot on goal.

• *Game 2 (Michigan 5, Ohio State 2):* Michigan won the second game of the weekend, downing Ohio State 5-2 in Ann Arbor. The Wolverines opened the scoring at 13:17 of the first period and scored twice in the second, including a power play goal, for a 3-0 lead after 40 minutes. In the third, Michigan's Justin Selman tallied at 9:05 before Buckeye senior Tanner Fritz broke the shutout with a goal at 12:25. UM's final goal came at 14:34, with Buckeye junior Tyler Lundey netting the game's final goal with 26 seconds remaining. Shots were 30-23 in favor of Ohio State in the game. Michigan was 1-for-3 with the man advantage and Ohio State was 0-for-4.

# FRITZ JOINS CENTURY CLUB

• Senior Tanner Fritz's second-period goal Friday vs. Michigan was the 100th point of his Buckeye career. He is the 57th Buckeye with 100 or more points for the Scarlet and Gray.

• He also had two assists for a three-point night vs. Michigan, his fourth three-point night as a Buckeye. He added his fourth point of the weekend with a goal against the Wolverines Sunday.

• Fritz now has 33 goals, 69 assists and 102 points as a Buckeye and leads the current Buckeyes with 134 games played.

• Fritz has a team-high 19 points this season with eight goals (matching his total from last year) and 11 assists and is looking for his third year in a row with 20 or more points.

# **B1G BANTER**

• All six Big Ten teams will be in conference series this weekend. In addition to the Buckeyes and Nittany Lions, Minnesota hosts Michigan State in a Thursday/Friday series and Wisconsin heads to Michigan Friday and Saturday.

• Each league team has played 14 games. Michigan (9-5-0) and Minnesota (8-3-3) are tied for first in the league with 27 points each. Penn State (8-5-1) and Michigan State (7-5-2-2) are tied for third with 25 points each, followed by Ohio State (4-10-0/12 points) and Wisconsin (2-10-2-2/10 points).

• To close its 20-game B1G schedule, Ohio State has two-game series at home left with Penn State and Minnesota and two games at Wisconsin.

• In Big Ten play this year, teams receive three points for a win in regulation or overtime, two points for a shootout win, one point for a shootout loss and no points for a regulation or overtime loss.

• All six teams qualify for the Big Ten Tournament, which will be held March 19-21 at Joe Louis Arena in Detroit. The tournament winner receives the league's automatic berth into the NCAA tournament.

B	BIG TEN STANDINGS													
		CON	FERE	NCE						OVEF	ALL			
		GP	W	L	Т	SW	Pts.	GF	GA	W	L	Т	GF	GA
1.	Michigan (17)	14	9	5	0	0	27	67	43	17	11	0	111	84
	Minnesota (15)	14	8	3	3	0	27	57	38	17	10	3	105	76
3.	Penn State (rv)	14	8	5	1	0	25	44	38	16	10	4	100	82
	Michigan State	14	7	5	2	2	25	29	29	13	13	2	64	63
5.	Ohio State	14	4	10	0	0	12	35	57	9	17	2	74	99
6.	Wisconsin	14	2	10	2	2	10	30	57	4	20	4	54	106

Teams receive three points for a win in regulation or overtime. Conference games tied after 65 minutes advance to a three-player shootout. If a game goes to a shootout each team gets one point and the shootout winner receives an extra point. (#) is the team's ranking in the USCHO.com Top 20 poll as of Feb. 16; (rv) is a team receiving votes in the USCHO.com poll.  Single-session tickets for the conference tournament are on sale now and can be purchased through Ticketmaster and online at OlympiaEntertainment.com.

# **SCORING STUFF**

• Ohio State ended a streak of six-consecutive games with two goals or less with its 5-3 win over Michigan Friday. The team was then held to two goals at Michigan Saturday.

• The Buckeyes are averaging 2.64 goals a game this season and have two or fewer goals in eight of the last 10 games.

• The Buckeyes scored a season-high six goals vs. Michigan Jan. 16 and at Mercyhurst Jan. 2. The team has four five-goal games as well (Oct. 10 vs. Providence, at Notre Dame Nov. 29, at Penn State Jan. 9, vs. Michigan Feb. 20).

• In all, nine Buckeyes have hit double-digit points this season and every skater who has played in more than five games has at least one point. This year, 18 Buckeyes have scored at least one goal, 22 have at least one assist and 17 have at least one goal and one helper.

# **ON THE OFFENSE**

• Senior Tanner Fritz leads the Buckeyes with 19 points this season, with eight goals and 11 assists. He had a team-best four points in the series vs. Michigan, with a three-point night in game one (1g, 2a) and goal in game two. Fritz has four multiple-point outings this season.

• Senior Matt Johnson scored twice Friday vs. the Wolverines and now has 12 goals on the year. It was his third multiple-goal game of the season and he added an assist for his third three-point outing this season and in his career. Johnson has a career-high 12 goals and 17 points this season after posting 13 goals and 23 points in his first three years for the Scarlet and Gray.

• Junior forward Tyler Lundey, who missed seven games with an injury and has now been back in the lineup for three series, has a point in three of his last four games. He had a goal at Michigan Sunday and had a goal and an assist in the series vs. Wisconsin Feb. 13-14.

• Sophomore Nick Schilkey scored his seventh goal of the season Friday vs. Michigan, sealing the win with an empty net tally. Schilkey has 16 points this season (7g, 9a).

• Freshman Christian Lampasso had two assists in the win Friday over Michigan, the third two-assist game of his Buckeye career. He has a team-best 12 assists on the year and is fifth in scoring among Big Ten freshmen with 14 points.

• Freshman forward Nicholas Jones had an assist in each game vs. Michigan and now has five assists and points this year.

• Senior Darik Angeli who has played the last six games after missing seven with an injury, scored his first goal since coming back to the lineup Friday vs. Michigan. It was the gamewinner, marking his second GWG of the season and the seventh of his career. Angeli has a 5-5-10 line on the year.

• Senior Nick Oddo has a point in seven of his last 13 games after an assist Sunday at Michigan. He has three goals and nine assists for 12 points this season.

Senior defenseman AI McLean had his second assist

of the season, and first since the season opener Oct. 10, Friday vs. Michigan. In that same game, sophomore forward David Gust picked up his first helper since Jan. 2 and now has a 2-3-5 line this year.

# **HOME AND AWAY**

• The Buckeyes are currently in the midst of a season-high four-game homestand. The team had three consecutive home games three times this year.

• After playing away from Columbus for 11 of 12 games (including eight of nine to start 2015), Ohio State is now in a stretch with seven home games in eight outings.

• The team ends the regular season with seven of its last 10 games at home.

• The Buckeyes are 4-8-0 at home and 0-1-0 in neutral site games this season, with a 5-8-2 ledger in road games.

### **IN GOAL FOR THE BUCKEYES**

• Sophomore Christian Frey has started 10 of the Buckeyes' last 12 games. On the year, Frey has started 17 contests and ranks second in the Big Ten with 28.5 saves, posting a .905 save percentage. Frey made 36 saves in the Buckeyes' win over Michigan Friday, his sixth game with 30 or more saves this season.

• Earlier this season, sophomore Matt Tomkins and Frey split starts for most series. Tomkins has 11 starts this year and has played in 13 games overall.

• Both Frey and Tomkins have had standout games, with each earning Big Ten Star of the Week honors twice. Jan. 9 at Penn State, Frey had his second career game with 50 or more saves, stopping 53 Nittany Lion shots, including 18 in the first period and six in overtime. His career high was a 60-save performance at Miami Oct. 18. Frey's high last year was 46 stops vs. Penn State Jan. 31, 2014.

• Frey was named Big Ten Second Star of the Week Dec. 2 after making 29 saves in a 5-1 win at Notre Dame. The prior week, Tomkins was named B1G Second Star of the Week after posting a league-best 1.54 goalsagainst average and a .939 save percentage in a series split with Michigan State Nov. 20-21, including his first career shutout. Frey was also honored Oct. 21 after making 60 saves in a 2-1 loss at Miami, while Tomkins was recognized Nov. 4 after going 1-0-1 at Canisius, allowing two goals in the series.

• Sophomore Logan Davis, who has seen limited action in two games, stopped his second career penalty shot vs. Michigan Jan. 16, making a save vs. Zach Hyman. It was his second penalty shot faced vs. the Wolverines, after making a stop on Evan Allen Nov. 29, 2013.

# **BLOCKING OUT**

• Ohio State has blocked 458 opponent shot attempts this season, led by Craig Dalrymple with 44, Justin DaSilva with 43 and Josh Healey and Sam Jardine with 38 each. Tanner Fritz leads the forwards with 34 shot blocks this season.

• The Buckeyes are third nationally and first the Big Ten averaging 16.36 blocks per game, ranking behind Robert Morris (18.31) and Harvard (16.41).

• Against Michigan Friday, Ohio State blocked 27 Michigan shot attempts, led by Dalrymple with a career-high seven. In all, 10 Buckeyes had at least one shot block in the win.

• DaSilva, who led the NCAA with 2.74 blocks per game a season ago, is averaging 2.26 blocks per game this season but has not played in enough Buckeye games to qualify for the national rankings. Junior Craig Dalrymple, who was injured to start the year, is averaging 2.20 blocks per game through his first 19 games (and also has not played enough games to rank nationally).

• The squad has seven games with 20 or more shot blocks: 29 at Penn State Jan. 9, 27 Oct. 18 at Miami and vs. Michigan Friday, 22 vs. both the RedHawks Oct. 17 and at Michigan Dec. 5, 21 at Michigan State Jan. 24 and 20 Oct. 10 vs. Providence.

 Junior Blake Doerring had a team season-high eight blocks at Penn State Jan. 9. Dalrymple had seven blocks Friday vs. Michigan and six vs. Bowling Green Nov. 15. DaSilva has had five shot blocks three times (Oct. 10 vs. Providence, Oct. 17 vs. Miami and Nov. 8 vs. Omaha), Drew Brevig had five shot blocks Oct. 18 at Miami and Feb.
 6 at Minnesota and Dalrymple blocked five against the Irish Nov. 29. Forward Nick Schilkey had five recorded blocked shots against Michigan Dec. 5 and Fritz blocked five in game one at Penn State Jan. 9.

### **SPECIAL TEAMS**

• Ohio State was scoreless on the power play against Michigan, going 0-for-3 Friday and 0-for-4 Sunday, extending its streak of games without a power play goal to four. The team has one PPG in its last eight games and is 13-for-98 (.133) on the year, scoring with the man advantage in 11 games.

• The penalty kill allowed one goal on seven chances vs. Michigan, stopping all four Wolverine chances Friday and going 2-for-3 on the PK Sunday. The Buckeyes are 65-for-89 (.730) on the penalty kill this year and have allowed a power play goal in eight of the last 10 games.

• Eight Buckeyes have scored with the man advantage this season, led by senior Tanner Fritz and junior Anthony Greco with three power play goals each. Fritz (3g, 4a) and freshman Matthew Weis (2g, 5a) lead the squad with seven points with the man advantage.

• Anthony Greco scored the Buckeyes' lone shorthanded goal this season Jan. 16 vs. Michigan. He is one of nine B1G players tied for third with one shorty.

• Ohio State is averaging 10.6 penalty minutes a night but has just eight games with more than 10 minutes. The team had a season-low one penalty (for two minutes) at Penn State Jan. 9 and vs. Wisconsin Feb. 14.

MULTIPLE	GOAL (	GAME	S		
	2G	3G	4G	5G	Total
Fritz	2				2
Greco		2			2
Johnson	2	1			3
Oddo	1				1
Stork	1				1
MULTIPLE	ASSIS	Г GAM	ES		
	2A	3A	4A	5A	Total
Brevig	1				1
Fritz	2				2
Greco	1				1
Healey	1				1
Jardine	1				1
Lampasso	3				3
Niddery	1	1			2
Oddo	1				1
Schilkey	2	1			3
Weis		1			1
MULTIPLE	POINT	GAME	S		
	2P	3P	4P	5P	Total
Angeli	1				1
Brevig	1				1
Fritz	2	1	1		4
Greco	1	2			3
Healey	1				1
Jardine	1			1	1
Johnson		3			3
Lampasso	2	1			3
Miller	1				1
Niddery	1	1			2
		+	-		2
Oddo	1	1			Z

### **IN CLOSE GAMES**

• The Buckeyes have had nine one-goal games this season and are 4-5 in those games.

• Ohio State has had five games go to overtime this season, posting a 2-1-2 ledger in those contests.

• The squad topped both Providence Oct. 10 and Penn State Jan. 9 in overtime by the same score, 5-4.

• The last time the Buckeyes had more than one overtime win in a season was 2010-11, when the squad was 3-1-4 in games that went to extra time.

• Junior Anthony Greco had the overtime winner against both the Friars and Nittany Lions, along with the third period gametying goal against Mercyhurst Jan. 3. He also netted the gamewinning goal with 34 seconds left in regulation in a 3-2 win at Bowling Green Nov. 14.

### **GRECO'S GOALS**

• Junior Anthony Greco leads the Buckeyes and is fourth in the Big Ten with 14 goals this year. He scored in the first game against Wisconsin.

• Greco has at least one goal in all but two series (at Michigan State, h/h vs. Michigan) since the

Thanksgiving tournament at Notre Dame.

• Greco has two hat tricks this season, scoring three times vs. Michigan Jan. 16 and in the season opener vs. Providence Oct. 10.

• Greco is one of four NCAA players this season with two hat tricks, joining Robert Morris' Cody Wydo, Ralph Cuddemi of Canisius and Daniel Ciampini of Union. Greco is the first Buckeye with two hat tricks in a season since at least 1997-98.

• Greco is tied for second in the NCAA with four unassisted tallies, behind Western Michigan's Colton Hargrove (5).

• Greco scored shorthanded against Michigan Jan. 16, his first career shorty and the Buckeyes' first SHG of the year.

• Three of Greco's goals this season are gamewinners, including two in overtime. He is one of five players with two or more OT goals this year. Of his 24 career goals, seven are gamewinners, with two in each of his first three seasons.

• Buckeye senior Matt Johnson also had a hat trick this season, scoring three times at Mercyhurst Jan. 2. Ohio State is tied for second nationally with three team hat tricks (tied with Robert Morris, Boston University and Minnesota), behind Minnesota State which has an NCAA-high four.

• Greco has 17 points this year after entering the season with 10 goals and 26 points in his first 53 games as a Buckeye.

# THE BUCKEYE ROOKIES

• Seven freshmen joined the Buckeye roster this season – Victor Björkung (Stockholm, Sweden), Nicholas Jones (Edmonton, Alberta), Christian Lampasso (Amherst, N.Y.), Janik Möser (Mannheim, Germany), Kevin Miller (Stony Plain, Alberta), Luke Stork (Pittsburgh, Pa.) and Matthew Weis (Freehold, N.J.). All seven Buckeye rookies have at last three points each this year.

• Weis is fourth among Big Ten freshmen with 15 points and fifth with 11 assists. Lampasso is fifth among B1G rookies with 12 points and fourth with 12 assists after posting two helpers in the win vs. Michigan Friday.

• Björkung and Möser could become just the second and third Buckeye letterwinners to hail from a European country, joining Finland native Mark Kreus, who earned a letter in 1989.

# SHOOTING STATS

• The Buckeyes are averaging 29.7 shots on goal a game this year and have 30 or more in each of their last four games (after recording 23 or less in three straight games).

• The team has topped the 40-shot mark three times, with 43 at Mercyhurst Jan. 3, 42 vs. Wisconsin Feb. 13 and 41 at Canisius Nov. 1. The squad has 12 games with 30-39 shots on goal this season and has been held to 23 or less in five games, including a season-low 18 at Minnesota Feb. 7.

• The Buckeyes are giving up 31.2 shots on goal per game this season. Since Miami had 62 shots Oct. 18, Ohio State held its opponents to 30 or less in 12 of 13 games. Since then, opponents have had 30 or more in seven games. Against Michigan last week, the Wolverines had 39 shots Friday but just 23 Sunday.

• Mercyhurst had a Buckeye opponent season low 18 shots Jan. 2, Omaha had 19 shots on goal Nov. 7 and Michigan State put 20 on net Nov. 20.

• Penn State put 57 shots on the Buckeye net Jan. 9 (in an overtime game, with six in the 4:14 of overtime), the second time this year the squad gave up 50 or more (62 at Miami Oct. 18). Prior to this season, the last time Ohio State allowed 50 or more shots was Oct. 12, 2002 vs. Minnesota (51).

• Junior Anthony Greco is tied for seventh nationally averaging 4.21 shots on goal a game.

# IN THE PROS

• Five Buckeyes were on NHL opening-day rosters: Ryan Kesler (Anaheim), RJ Umberger (Philadelphia), Matt Bartkowski (Boston), Nate Guenin (Colorado) and Tyson Strachan (Buffalo).

• Nine other Buckeyes began the year at NHL camps: John Albert (Winnipeg), Ryan Dzingel (Ottawa), Max McCormick (Ottawa), Curtis Gedig (Calgary), Cal Heeter (Toronto), Chris Crane (San Jose), Dave Steckel (Anaheim), Zac Dalpe (Buffalo) and Rod Pelley (New Jersey), with all but Gedig (ECHL), Crane (ECHL) and Heeter (KHL/ Croatia) currently in the AHL.

• Dalpe played for Buffalo earlier in late January to become the sixth Buckeye in the NHL this season.

• Buckeyes currently in Europe include Hunter Bishop in Austria, Corey Elkins in Finland, Sergio Somma, Hugo Boisvert, Andrew Schembri all in Germany, Brady Hjelle in Norway and Matt Waddell in Italy.

• Devon Krogh, Brandon Martell, CJ Severyn, Crane and Gedig are all currently in the ECHL. Dustin Carlson is with the Dayton Demonz in the Federal Hockey League.

# **B1G STARS**

• This year, the Buckeyes have garnered six weekly awards. Christian Frey (Oct. 21, Dec. 2) was named the league's second star twice, while Matt Tomkins was the third star Nov. 4 and second star Nov. 25 and Tanner Fritz was tabbed the second star Oct. 14. Anthony Greco was the NCAA First Star of the Week Oct. 14.

# **MÖSER SKATES FOR TEAM GERMANY AT WJC**

• Buckeye freshman defenseman Janik Möser represented Germany in the 2015 IIHF World Junior (Under-20) Championship in Toronto and Montreal. He played in all six games for Germany, which lost in the relegation series to Switzerland in Toronto.

# **BUCKEYE HAT TRICKS SINCE 1997-98**

Anthony Greco 1/16/15 vs. Michigan Matt Johnson 1/2/15 at Mercyhurst Anthony Greco 10/10/14 vs. Providence (VCA) Ryan Dzingel 1/10/14 vs. Michigan State (VCA) Alex Szczechura 2/16/13 vs. Western Michigan (VCA) Ryan Dzingel 12/29/12 vs. Penn State (Pittsburgh) Max McCormick 1/28/12 at Lake Superior State Danny Dries 11/4/11 at Alabama-Huntsville Hunter Bishop 3/6/10 vs. Notre Dame (OSU Ice Rink) Corey Elkins 3/7/09 vs. BG (OSU Ice Rink) Kyle Reed 2/27/09 at Miami Corey Elkins 11/17/06 at Bowling Green Mathieu Beaudoin 10/14/06 vs. Lake State (VCA) Tom Fritsche 1/29/05 vs. Western Michigan (VCA) Dan Knapp 11/6/04 vs. Sacred Heart (VCA) Dan Knapp 2/7/04 at Ferris State Paul Caponigri 11/8/03 at Northern Michigan Nick Ganga 10/21/2000 vs. Niagara (VCA) Eric Meloche 12/5/1999 vs. Miami (VCA) Hugo Boisvert 1/15/99 at Cornell Chris Richards 3/7/98 at Ferris State Hugo Boisvert 1/10/98 vs. Ferris State (OSU Ice Rink)

• Möser, a native of Mannheim, Germany, also skated for his country in the 2014 WJC in Sweden. He played in all seven games for Germany in that tournament, scoring a goal and adding two assists, and was named Germany's player of the game against Canada. He represented Germany in the 2012 and 2013 World Under-18 Championships as well.

• With the Buckeyes, Moser has played in 21 games and has four assists.

# ODDO, FORMER BUCKEYES EARN OHIO STATE DEGREES

• Senior forward Nick Oddo was one of 47 current and former Buckeye student-athletes to earn a degree Dec. 21 at Ohio State Fall Commencement. Oddo, from Omaha, Neb., received his degree in logistics management.

• Oddo retains his collegiate eligibility. Per NCAA rules, after graduation a student-athlete remaining at his/her institution must be enrolled full-time as either an undergraduate or graduate student in order to be eligible for competition in the following term. (The student-athlete does not need to be enrolled in a specific degree program.)

• Former Buckeyes Travis Statchuk (2011-14) and Corey Toy (2008-11) also earned their Ohio State degrees. Statchuk, who was part of the Bucks Go Pro internship program along with Oddo, majored in marketing and Toy, who has played professionally since leaving Ohio State and currently is with the Fayetteville FireAntz in the SPHL, now has a degree in sport and leisure studies.

# **JERSEY IN HHOF DISPLAY**

• Buckeye alum Paul Tilley had his Ohio State jersey on display at the Hockey Hall of Fame exhibit in Columbus during the NHL All-Star Game Fan Fair in Columbus Jan. 23-25. Tilley, a member of the All-Time Buckeye Team selected last year, was a two-time Second Team All-CCHA selection (1977, 80) and earned First Team honors in 1979. He had 212 points for the Buckeyes from 1977-80 and is currently fifth in program history in points.

#### **UNIVERSITY FACTS**

Location	Columbus, Ohio (pop. 1.7m)
Enrollment	
Founded	
Nickname	Buckeyes
Colors	Scarlet (PMS 200) and Gray (PMS 429)
Mascot	Brutus Buckeye
Fight Song	Across The Field
Affiliation	NCAA Division I
Conference	Big Ten
Interim President	Dr. Michael V. Drake (Stanford '74)
Faculty Representative	John Bruno (Pittsburgh '75)
University Information	614-292-0HI0

#### **HOCKEY HISTORY**

Arena/Capacity	
Surface	
First Year of Varsity Hockey	
All-Time Record	
All-Time Conference Record	
Conference Championships	3 (CCHA & CCHA T '72, CCHA T '04)
NCAA Tourney Bids	

#### **TEAM FACTS**

Head Coach Steve Rohlik	(Wisconsin '90)
OSU/Career and Conference Record	18-14-5/6-9-5-4
Year at OSU	Second
Associate Head CoachBrett Larson (Minnes	sota Duluth '04)
Year at OSU	Second
Assistant CoachJoe Exter	(Merrimack '03)
Year at OSU	Fourth
Dir. of Hockey OpsLayne LeBel (Mic	higan Tech '94)
Year at OSU	
Athletic TrainerJeff Deits (Norther	m Colorado '07)
Equipment Manager Tim Adams	(Ohio State '97)
SecretaryShelly Todd	(Ohio State '96)
Hockey Office Phone/Fax 614-292-	0820/688-5857
Letterwinners Returning	19 (9 F/7 D/3 G)
Letterwinners Lost	.6 (5 F/1 D/0 G)
Non-Letterwinners Returning	1 (0 F/1 D/ 0 G)
Newcomers	
2013-14 Overall Record	
2013-14 Big Ten Record/Finish	6-9-5-4/4th
2013-14 PostseasonBig Ten Tournar	nent Runner-Up

#### **ATHLETICS COMMUNICATIONS**

Assoc. AD for Communicat	ionsDan Wallenberg
Director/Hockey Contact	Leann Parker
Email	parker.387@osu.edu
Phone	614-688-0294 (w)/614-266-4309 (c)
Twitter	@LeannBP_OSU
Website	OhioStateBuckeyes.com
Facebook	Facebook.com/OhioStateMensHockey
Twitter	Twitter.com/OhioState_MHKY
Instagram	@OhioState_MHKY

<b>PRONUNCIATION GU</b>	JIDE
Darik Angeli	an-JUH-lee
Victor Björkung	byour-KUNG
Clark Cristofoli	cris-TOFF-oh-lee
Blake Doerring	
Craig Dalrymple	DOLL-rim-pull
Christian Frey	
Sam Jardine	
Christian Lampasso	
Al McLean	
Nick Oddo	0
Janik Möser ya	h-NICK MOE-zer
Steve Rohlik	
Matthew Weis	
An audio file with pronuncation	ons for the entire
2014-15 squad is available or	n OhioStateBuck-
eyes.com (go.osu.edu/mhkypro	onunciations1415)
and on each player's bio page	on the site.

#### 2014-15 ROSTER NUMERICAL

NONE	NOMERICAL								
NO.	NAME	POS	ELG.	HGT.	WGT.	S/C	AGE	HOMETOWN	PREVIOUS TEAM (LEAGUE)
1	Logan Davis	G	So.	5-11	165	L	20	Upper Arlington, Ohio	Ohio AAA Blue Jackets
4	Drew Brevig	D	So.	6-2	194	R	22	Lakeville, Minn.	Brookings Blizzard (NAHL)
5	Victor Björkung	D	Fr.	6-1	177	L	21	Stockholm, Sweden	Chicago Steel (USHL)
6	Clark Cristofoli	D	Sr.	5-10	185	L	22	Lewis Center, Ohio	Sioux Falls Stampede (USHL)
7	Al McLean	D	Sr.	6-2	190	L	23	Duluth, Minn.	Omaha Lancers (USHL)
8	Nicholas Jones	F	Fr.	5-11	177	R	18	Edmonton, Alberta	Sherwood Park Crusaders (AJHL)
9	Kevin Miller	F	Fr.	5-11	178	L	20	Stony Plain, Alberta	Fort McMurray Oil Barons (AJHL)
10	Darik Angeli	F	Sr.	6-3	198	R	23	Lakewood, Colo.	Tri-City Storm (USHL)
11	Christian Lampasso	F	Fr.	5-10	171	R	20	Amherst, N.Y.	Lincoln Stars (USHL)
14	Matthew Weis	F	Fr.	5-11	192	L	19	Freehold, N.J.	Green Bay Gamblers (USHL)
15	Nick Oddo	F	Sr.	6-0	178	R	24	Omaha, Neb.	Omaha Lancers (USHL)
16	Tanner Fritz (C)	F	Sr.	5-11	186	R	23	Grande Prairie, Alberta	Grand Prairie Storm (AJHL)
17	David Gust	F	So.	5-10	174	R	20	Orland Park, III.	Fargo Force (USHL)
18	Luke Stork	F	Fr.	6-0	186	L	19	Pittsburgh, Pa.	Youngstown Phantoms (USHL)
19	Chad Niddery	F	Sr.	5-10	168	R	23	Penticton, British Columbi	ia Powell River Kings (BCHL)
20	Janik Möser	D	Fr.	5-11	191	L	18	Mannheim, Germany	Muskegon Lumberjacks (USHL)
21	Sam Jardine (A)	D	Jr.	6-1	205	L	21	Lacombe, Alberta	Camrose Kodiaks (AJHL)
23	Tyler Lundey	F	Jr.	5-10	177	L	23	Middleton, Wis.	Dubuque Fighting Saints (USHL)
24	Craig Dalrymple	D	Jr.	6-5	210	R	23	Kippen, Ontario	Powell River Kings (BCHL)
25	Justin DaSilva	D	Sr.	6-6	215	L	24	Cambridge, Ontario	Powell River Kings (BCHL)
26	Matt Johnson (A)	F	Sr.	5-10	190	R	23	Stillwater, Minn.	Tri-City Storm (USHL)
27	Blake Doerring	D	Jr.	6-3	191	R	23	Chanhassen, Minn. Un	iv. of Vermont/Des Moines (USHL)
30	Christian Frey	G	So.	5-10	179	L	21	Arlington, Texas	Dubuque Fighting Saints (USHL)
31	Matt Tomkins	G	So.	6-3	193	L	20	Sherwood Park, Alberta	Sherwood Park Crusaders (AJHL)
37	Nick Schilkey	F	So.	5-10	173	R	20	Marysville, Mich.	Green Bay Gamblers (USHL)
44	Anthony Greco	F	Jr.	5-10	171	R	21	Queens, N.Y.	Des Moines Buccaneers (USHL)
47	Josh Healey	D	So.	6-0	196	L	20	Edmonton, Alberta	Sherwood Park Crusaders (AJHL)

# **ROSTER BY POSITION**

- Forwards (13) 10 Darik Angeli
- 16 Tanner Fritz
- 44 Anthony Greco
- 17 David Gust
- 26 Matt Johnson
- 8 Nicholas Jones
- 11 Christian Lampasso
- 23 Tyler Lundey
- 9 Kevin Miller
- 19 Chad Niddery
- 15 Nick Oddo
- 37 Nick Schilkey
- 18 Luke Stork
- 14 Matthew Weis
- Defensemen (9)
  - 5 Victor Björkung
- 4 Drew Brevig
- 6 Clark Cristofoli
- 24 Craig Dalrymple 25 Justin DaSilva
- 27 Blake Doerring
- 47 Josh Healey
- 21 Sam Jardine
- 7 Al McLean
- 20 Janik Möser
- Goalies (3)
- 1 Logan Davis
- 30 Christian Frey
- 31 Matt Tomkins

ROST	ER BY ELIGIBILITY
Senior	s (8)
10	Darik Angeli, F
6	Clark Cristofoli, D
25	Justin DaSilva, D
16	Tanner Fritz, F
26	Matt Johnson, F
7	Al McLean, D
9	Chad Niddery, F
15	Nick Oddo, F
Junior	s (5)
27	Blake Doerring, D
21	Sam Jardine, D
23	Tyler Lundey, F
24	Craig Dalrymple, D
44	Anthony Greco, F
Sopho	mores (7)
4	Drew Brevig, D
1	Logan Davis, G
30	Christian Frey, G
9	David Gust, F
47	Josh Healey, D
37	Nick Schilkey, F
31	Matt Tomkins, G
Freshn	1 /
5	Victor Björkung, D
8	Nicholas Jones, F
11	Christian Lampasso, F
9	Kevin Miller, F
20	Janik Möser, D
18	Luke Stork, F

18 14 Matthew Weis, F

# **ROSTER BY STATE/** γ **PROVINCE/COUNTRY** Alberta (6)

Tanner Fritz (Grande Prairie) Josh Healey (Edmonton) Sam Jardine (Lacombe) Nicholas Jones (Edmonton) Kevin Miller (Stony Plain) Matt Tomkins (Sherwood Park) Minnesota (4) Drew Brevig (Lakeville) Blake Doerring (Chanhassen) Matt Johnson (Stillwater) Al McLean (Duluth) Ohio (2) Clark Cristofoli (Lewis Center) Logan Davis (Upper Arlington) Ontario (2) Craig Dalrymple (Kippen) Justin DaSilva (Cambridge) British Columbia (1) Chad Niddery (Penticton) Colorado (1) Darik Angeli Germany (1) Janik Möser, Mannheim Illinois (1) David Gust (Orland Park) Michigan (1) Nick Schilkey (Marysville) New York (1) Anthony Greco (Queens) Christian Lampasso (Amherst) Nebraska (1) Nick Oddo (Omaha) New Jersey (1) Matthew Weis (Freehold) Pennsylvania (1)

Luke Stork (Pittsburgh)

#### Wisconsin (1) Tyler Lundey (Middleton) Sweden (1) Victor Björkung, Stockholm

### **ROSTER BY AGE**

as of C	)ct. 1, 2014
24	Justin DaSilva
	Nick Oddo
23	Darik Angeli
	Craig Dalrymple
	Blake Doerring
	Tanner Fritz
	Matt Johnson
	Tyler Lundey
	Al McLean
	Chad Niddery
22	Drew Brevig
	Clark Cristofoli
21	Victor Björkung
	Anthony Greco
	Sam Jardine
20	Logan Davis
	David Gust
	Josh Healey
	Christian Lampasso
	Kevin Miller
	Nick Schilkey
	Matt Tomkins
19	Luke Stork
	Matthew Weis
18	Nicholas Jones
	Janik Möser

# 2014-15 Ohio State Men's Hockey Broadcast Schedule

NOTES: All times Eastern; Schedule and broadcast information subject to change; Check men's hockey schedule page or gameday page on OhioStateBuckeyes.com prior to each game/series for the most current links and broadcast information; TV Key: STO - SportsTime Ohio, FSD - FOX Sports Detroit, FSN - FOX Sports North; Games on BTN, FS Detroit/North/STO and American Sports Network also available through BTN2Go; ESPNU and ESPNews games also available on WatchESPN; OhioStateBuckeyes.com will have GameTracker live stats for each home contest and links to live statistics for each road contest; All 1460 AM broadcasts will air on WBNS-AM 1460 and WBNS-FM-HD2 in Columbus and online on OhioStateBuckeyes.com as part of the Buckeye Vision subscription package; Games streamed through BTN2Go mobile and online and require a BTN Plus subscription

DAY	DATE	OPPONENT	TIME	TV or Video/Radio
Friday	Oct. 10	PROVIDENCE	7 p.m.	Buckeye Vision/1460 AM
Saturday	Oct. 11	PROVIDENCE	7 p.m.	Buckeye Vision/1460 AM
Friday	Oct. 17	MIAMI	7 p.m.	BTN Plus/1460 AM
Saturday	Oct. 18	at Miami	7:05 p.m.	NCHC.tv/1460 AM
Friday	Oct. 31	at Canisius	7:35 p.m.	GoGriffs.com
Saturday	Nov. 1	at Canisius	7:35 p.m.	GoGriffs.com
Friday	Nov. 7	NEBRASKA-OMAHA	7 p.m.	BTN Plus/1460 AM
Saturday	Nov. 8	NEBRASKA-OMAHA	7 p.m.	BTN Plus/1460 AM
Friday	Nov. 14	at Bowling Green	8:07 p.m.	WCHA.tv
Saturday	Nov. 15	BOWLING GREEN	7 p.m.	Buckeye Vision/1460 AM
Thursday	Nov. 20	MICHIGAN STATE	7 p.m.	FSD+, STO delay/1460 AM
Friday	Nov. 21	MICHIGAN STATE	7 p.m.	Buckeye Vision/1460 AM
0	Fournament (Notre			
Friday	Nov. 28	vs. Western Michigan	4:05 p.m.	WatchND.tv
Saturday	Nov. 29	vs. Notre Dame or Union	4:05 or 7:35 p.m.	NBCSports.com
Friday	Dec. 5	at Michigan	7 p.m.	BTN/1460 AM
Friday	Jan. 2	at Mercyhurst	7:05 p.m.	AtlanticHockey.tv
Saturday	Jan. 3	at Mercyhurst	2:35 p.m.	AtlanticHockey.tv
Friday	Jan. 9	at Penn State	7 p.m.	American Sports Network/1460 AM
Saturday	Jan. 10	at Penn State	3 p.m.	American Sports Network/1460 AM
Friday	Jan. 16	MICHIGAN	7 p.m.	FSD, STO/1460 AM
Friday	Jan. 23	at Michigan State	7:05 p.m.	FSD, STO/1460 AM
Saturday	Jan. 24	at Michigan State	7 p.m.	BTN/1460 AM
Friday	Feb. 6	at Minnesota	9 p.m.	BTN/1460 AM
Saturday	Feb. 7	at Minnesota	8 p.m.	FSN+, STO/1460 AM
Friday	Feb. 13	WISCONSIN	6:30 p.m.	BTN/1460 AM
Saturday	Feb. 14	WISCONSIN	7 p.m.	American Sports Network/1460 AM
Friday	Feb. 20	MICHIGAN	7 p.m.	BTN Plus/1460 AM
Sunday	Feb. 22	at Michigan	TBD	FSD+, STO/1460 AM
Friday	Feb. 27	PENN STATE	6:30 p.m.	BTN/1460 AM
Saturday	Feb. 28	PENN STATE	7 p.m.	American Sports Network/1460 AM
Friday	March 6	MINNESOTA	5 p.m.	ESPNU and TSN/1460 AM
Saturday	March 7	MINNESOTA	6 p.m.	ESPNEWS/1460 AM
Friday	March 13	at Wisconsin	8 p.m.	TBD/1460 AM
Saturday	March 14	at Wisconsin	7 p.m.	BTN/1460 AM
Big Ten Tourna	ament (Joe Louis	Arena, Detroit)		
Thursday	March 19	Quarterfinals		BTN/1460 AM
Friday	March 20	Semifinals		BTN/1460 AM
Saturday	March 21	Championship Game		BTN/1460 AM

### DARIK ANGELI // 10

Sr., F, 6-3, 198

Lakewood, Colo./Tri-City Storm (USHL)

- Skated in first 15 games and 21 overall, 5G, 5A, 10P
- Missed 7 games with an injury suffered 12/5 at Michigan, returned to action 2/6 at Minnesota
- GWG vs. Michigan 2/20, +1 at Michigan 2/22; 3 blocked shots in the series, with 2 in game one
- Assist vs. Wisconsin 2/14
- A 12/5 at Michigan

• G, A 11/29 at Notre Dame, marking 4th career 2-point night; +2 in the game; blocked 5 shots in tournament, with 3 vs. ND and 2 vs. Western Michigan 11/28

- 3rd period goal 11/21 vs. Michigan State
- PPG 11/8 vs. Omaha

• A 10/31 at Canisius and GWG in game two 11/1; +1 in each game

•Assist 10/18 at Miami, with 4 shots (1st assist since 12/28/13)

•+1 11/14 at Bowling Green, blocked 2 shots 11/15 vs. BG

• Played in 100th career game 10/10 vs. Providence

Angeli	Career	Stats	
	CD	C	۸

Aligen vareer stats										
	GP	G	А	Р	Shots	P-PIM	+/-	PP	SH	GW
2011-12	32	7	8	15	58	13-26	-2	2	0	3
2012-13	31	4	1	5	33	10-20	-1	0	1	1
2013-14	36	9	4	13	83	12-24	+2	2	0	1
2014-15	21	5	5	10	39	8-16	-1	1	0	2
Total	120	25	18	43	213	43-86	-2	5	1	8

### **Angeli Career Single-Game and Career Highs**

Goals	2	11/18/11 at Michigan
Assists	1	18x, last 2/14/15 vs. Wisconsin
Points	2	4x, last 11/29/14 at Notre Dame
PIM	4	5x, last 2/20/15 vs. Michigan
Shots	6	10/25/13 vs. Robert Morris
+/-	+2	5x, last 11/29/14 at Notre Dame
Point streak	4 games	2x, last 10/15/13-10/29/13 (3g,2a)

# **VICTOR BJÖRKUNG // 5**

Fr., D, 6-1, 177

Stockholm, Sweden/Chicago Steel (USHL)

• Skated in 16 games; 2G, 1A, 3P; skated at forward in series at Michigan State 1/23-24, at Minnesota 2/6-7 and vs. Wisconsin 2/13-14

• PPG 2/7 at Minnesota, +1 in game one at Minnesota 2/6

- Assist 1/16 vs. Michigan
- +1 12/5 at Michigan
- 1st career G and point 11/29 at Notre Dame; +1 in the game
- 4 shot blocks 10/18 at Miami and 7 on the year
- 1st career game was 10/11 vs. Providence, +1 in the game

#### **Björkung Career Stats**

	G٢	G	A	Р	Snots	P-PIIVI	+/-	۲۲	SН	GVV	
2014-15	16	2	1	3	18	6-12	+1	1	0	0	
Total	16	2	1	3	18	6-12	+1	1	0	0	

# Björkung Career Single-Game and Career Highs

Goals	1	ZX, Iast Z/7/15 at Minnesota
Assists	1	1/16/15 vs. Michigan
Points	1	3x, last 2/7/15 at Minnesota
Shots	2	7x, last 2/7/15 at Minnesota
PIM	4	11/8/14 vs. Omaha
+/-	+1	4x, last 2/6/15 at Minnesota
Blocks	4	10/18/14 at Miami

# DREW BREVIG // 4

So., D, 6-2, 194

Lakeville, Minn./Brookings Blizzard (NAHL) 2014 Ohio State Scholar-Athlete 2014 Big Ten All-Freshman Team

2014 Big Ten All-Tournament Team

• Played in 25 of 28 games (DNP 11/29 at Notre Dame, 2/20&22 vs. Michigan), G, 6A, 7P, 38 blocked shots; skated at forward in 5 games (Mercyhurst 1/2-3, Penn State 1/9-10, Michigan 1/16)

- 2A, +2 and 3 blocked shots 2/14 vs. Wisconsin; 3rd career 2A and 2P game, first since 2/15/14 vs. UW
- Blocked 5 shots 2/6 at Minnesota
- Assist vs. Michigan 1/16

- Assist in game 1 at Mercyhurst 1/2, with +1 mark
- +1 1/9 at Penn State
- Assist Nov. 21 vs. Michigan State
- +1 11/15 vs. Bowling Green, 3 blocked shots in game 1 11/14

BUCKEYE **BIOS** 

- +4 in series at Canisius 10/31-11/1, with +3 mark in game 2; 2 shot blocks in each game
- PPG 10/17 vs. Miami; 9 blocked shots in the series, with 4 in game 1, 5 in game 2
- Assist 10/10 vs. Providence; Blocked 5 shots in series (2) 10/10, 3 10/11)
- Played in 50th career game 1/3 at Mercyhurst

**Brevin Career Stats** 

Dicting 0	arcor	otut								
	GP	G	A F	)	Shots	P-PIM	+/-	PP	SH	GW
2013-14	34	3	14 1	7	56	10-20	+16	2	0	1
2014-15	25	1	6 7	7	42	7-14	-4	1	0	0
Total	59	4	20 2	24	98	17-34	+12	3	0	1
Brevig Ca	areer	Sing	le-Game	e a	nd Care	er High	S			
Goals			1		4x, last	10/17/14	vs. N	/liam	i	
Assists			2	:	3x, last 3	2/14/15	vs. W	iscor	nsin	
Points			2	:	3x, last 2	2/14/15	vs. W	iscor	nsin	
Shots			4	ļ	5x, last	10/31/14	at Ca	anisi	us	
PIM			4	;	2x, last	1/3/15 at	t Mer	cyhu	rst	
+/-			+4		1/31/14	vs. Penn	State	9		
Blocks			5		4x, last 2	2/6/15 at	t Minr	neso	ta	
Point stream	ak		4 game	S	10/15/1	3-10/29/	13 (10	j, 3a	)	

# CLARK CRISTOFOLI // 6

### Sr., D. 5-10, 185

Lewis Center, Ohio/Sioux Falls Stampede (USHL)

 Played in 5 games - 10/10 vs. Providence, 10/18 at Miami, 11/21 vs. Michigan State, 11/28 vs. Western Michigan, 1/16 vs. Michigan

• Blocked 3 shots vs. the Friars and RedHawks

### **Cristofoli Career Stats**

	GP	G	А	Р	Shots	P-PIM	+/-	PP	SH	I GW
2011-12	16	0	1	1	9	1-2	-8	0	0	0
2012-13	9	0	3	3	0	3-6	+4	0	0	0
2013-14	9	1	1	2	4	0-0	+2	0	0	0
2014-15	5	0	0	0	2	1-2	-6	0	0	0
Total	39	1	5	6	15	5-10	-8	0	0	0
Oristafali Osna an Cingla Osna and Osna an Iliaha										

# **Cristofoli Career Single-Game and Career Highs**

Goals	1	3/22/14 vs. Wisconsin
Assists	1	5x, last 3/22/14 vs. Wisconsin
Points	2	3/22/14 vs. Wisconsin
Shots	3	3/3/12 at Notre Dame
PIM	2	4x, last 3/1/13 vs. Miami
+/-	+2	2x, last 3/22/14 vs. Wisconsin
Blocks	4	10/26/13 at Robert Morris

#### CRAIG DALRYMPLE // 24

Jr D 6-5 210

Kippen, Ontario/Powell River Kings (BCHL) 2013 CCHA All-Rookie Team Honorable Mention

### 2014 Academic All-Big Ten

2013, 2014 Ohio State Scholar-Athlete

• Skated in last 20 games, 4A; missed first 8 games of the year and last 18 games of 2013-14 with injury

- Team-high 44 blocks; 2.20 per game, would rank among
- B1G leaders but has not played enough games to qualify
- for rankings
- 7 blocks and +1 mark in win over Michigan 2/20

• Assist 2/7 at Minnesota, 4 blocks in each game vs. the Gophers 2/6-7

- +2 1/9 at Penn State, 3 blocks in game two 1/10 vs. PSU Assist 1/3 at Mercyhurst
- Assist, +1 and 5 blocks 11/29 at Notre Dame

• Assist, +1 11/14 at Bowling Green; 8 blocks in the series, with 6 in game 2 11/15 at home

• +1 and 3 shot blocks 11/21 vs. Michigan State

# **Dalrymple Career Stats**

GP	G	А	Ρ	Shots	P-PIM	+/-	PP	SH	GW
40	3	14	17	84	3-6	+6	2	0	0
14	0	6	6	20	2-4	+11	0	0	0
20	0	4	4	34	3-6	-2	0	0	0
74	3	24	27	138	8-16	+15	2	0	0
	40 14 20	40 3 14 0 20 0	4031414062004	40314171406620044	40314178414066202004434	40         3         14         17         84         3-6           14         0         6         6         20         2-4           20         0         4         4         34         3-6	$\begin{array}{cccccccccccccccccccccccccccccccccccc$	40         3         14         17         84         3-6         +6         2           14         0         6         6         20         2-4         +11         0           20         0         4         4         34         3-6         -2         0	GP         G         A         P         Shots         P-PIM         +/-         PP         SH           40         3         14         17         84         3-6         +6         2         0           14         0         6         6         20         2-4         +11         0         0           20         0         4         4         34         3-6         -2         0         0           74         3         24         27         138         8-16         +15         2         0

### **Dalrymple Career Single-Game and Career Highs**

Goals	1	3x, last 3/2/13 at Miami
Assists	2	10/29/13 vs. Bowling Green
Points	2	2x, last 10/29/13 vs. Bowling Green
Shots	7	11/17/12 vs. Northern Michigan
PIM	2	8x, last 12/5/14 at Michigan
+/-	+3	5x, last 12/29/13 vs. Mercyhurst
Blocks	7	2/20/15 vs. Michigan

# JUSTIN DASILVA // 25

Sr., F, 6-6, 215

Cambridge, Ontario/Powell River Kings (BCHL) 2013, 2014 Academic All-Big Ten 2012, 2013, 2014 Ohio State Scholar-Athlete

2014 Big Ten Distinguished Scholar

• Played in 19 games, with 3A; Missed 3 games with an upper body injury (1/9-10 at PSU, 1/16 vs. UM)

• 43 blocked shots, with 5 10/10 vs. PC, 10/17 vs. MIA and 11/8 vs. Omaha and 4 10/11 vs. PC and 10/14 vs. Wisconsin; Averaging 2.26 blocks a game (led NCAA in 2013-14 with 2.74/game), has not played minimum percentage to rank among NCAA leaders this year, but would be among B1G leaders

- Assist, +1 1/2 at Mercyhurst
- +1 11/29 at Notre Dame
- Helper 11/7 vs. Omaha, 5 blocks in game two 11/8
  - A 10/31 at Canisius; +1 in game two 11/1
  - Blocked 9 shots in series vs. Providence 10/10-11, 5 in game 1 and 4 in game 2; +1 in first game
  - Played in 100th career game 11/1 at Canisius **DaSilva Career Stats**

	GP	G	А	Р	Shots	P-PIM	+/-	PP	SH	GW
2011-12	24	0	4	4	25	9-18	+1	0	0	0
2012-13	40	1	2	3	48	15-30	-3	0	0	0
2013-14	31	4	6	10	41	7-14	+2	0	0	0
2014-15	19	0	3	3	16	10-42	-4	0	0	0
Total	114	5	15	20	130	41-104	-4	0	0	0
DaSilva Career Single-Game and Career Highs										
Goals	1		5x, las	st 12/2	28/13 vs	s. Mercyh	nurst			
Assists	1		15x, la	ast 1/3	2/15 at	Mercyhui	rst			
Points	2		2x, las	st 12/	28/13 vs	s. Mercyh	nurst			
PIM	17		2x, las	st 11/2	29/14 at	t Notre D	ame			
Shots	5		12/28	/13 vs	s. Mercy	hurst				
+/-	+2		8x, las	st 2/1	5/14 vs.	Wiscons	in			
Blocks	6		2x, las	st 3/7,	/14 vs. I	Vinnesot	а			

### LOGAN DAVIS // 1

#### So., G, 5-11, 165

Upper Arlington, Ohio/Ohio AAA Blue Jackets

- Saw action in 2 games
- Played 24:49 vs. Michigan 1/16, with 6 saves; stopped penalty shot attempt by Zach Hyman

• Plaved 18:49 in relief at Michigan 12/5, stopping all 5 shots he faced

GAA Svs

2.75 11

11/29/13 at Michigan

2.21 110 .909

2.28 121 .903

11/15/13 vs. Canisius (20 saves)

1/16/15 vs. Michigan (Zach Hyman/save)

11/29/13 at Michigan (Evan Allen/save)

GΑ

298:40 11

43:38 2

342:18 13

Vermont (HE)/Des Moines Buccaneers (USHL)

• Played in 9 games, skated at forward 1/23-24 at Michigan

• Team season-high 8 blocks 1/9 at Penn State, 2 blocks in

• Played in both games at Mercyhurst 1/2-3; +3 in game 1,

Svpct W-L-T

.846

3-2-0

0-0-0

3-2-0

#### **Davis Career Stats**

7/4

2013-14 5/4

2014-15 2/0

Saves, Game

Jr., D, 6-3, 191

game two 1/10

Chanhassen Minn

Shutouts Penalty Shots Faced 2

Total

GP/GS MIN

**Davis Career Single-Game Highs** 

**BLAKE DOERRING // 27** 

2014 Ohio State Scholar-Athlete

State; 1G, 16 blocked shots

blocked a shot in each game

34

• Skated in first game as a Buckeye 10/18 vs. Miami, blocking 1 shot

• Scored first goal as a Buckeye 11/29 at Notre Dame, +1 in the game; skated as a forward

g Career	

	GP	G	А	Р	Shots	P-PIM	+/-	PP	SH	GW
2011-12*	29	1	3	4	n/a	8-16	n/a	0	0	0
2012-13*	4	0	0	0	n/a	1-2	n/a	0	0	0
2013-14	DNP -	Tran	sfer ye	ar						
2014-15	9	1	0	1	5	2-4	+1	0	0	0
OSU Total	9	1	0	1	5	2-4	+1	0	0	0
Total	42	2	3	5		10-20		Ω	Ω	Π

### **Doerring Ohio State Single-Game Highs**

Goals	1	11/29/14 at Notre Dame			
Points	1	11/29/14 at Notre Dame			
Shots	2	11/29/14 at Notre Dame			
PIM	2	2x, 1/16/15 vs. Michigan			
+/-	+3	1/2/15 at Mercyhurst			
Blocks	8	1/9/15 at Penn State			
*at Vermont (2-point game 11/18/11 at Boston University)					

#### CHRISTIAN FREY // 30

Fr., G. 5-10, 179

Arlington, Texas/Dubuque Fighting Saints (USHL) B1G Second Star of the Week 10/21, Dec. 2 B1G Preseason Player to Watch

2014 Mike Richter Award Watch List

2014 B1G All-Freshman Team

• Started 17 games, including 12 of last 14; 3.29 gaa, .905 sv%; 2 games with 50+ saves

• 36 saves in win vs. Michigan 2/20

- 22 saves on 23 shots in 2-1 win over Wisconsin 2/13, with 25 saves on 28 shots in game two 2/14
- 38 saves at Minnesota 2/6
- 53 saves in 5-4 OT win at Penn State 1/9, 31 saves in game 2 loss 1/10

• 24 saves in 2-2 OT tie at Mercyhurst 1/3

• 29 saves on 30 shots in win at Notre Dame 11/29 to earn B1G Second Star of the Week accolades

• 60 saves on 62 shots at Miami 10/18 to earn B1G Second Star of the Week honors; 60 saves were 6 shy of OSU record set in 1964; 14 saves in the 1st period, 23 in the 2nd & 3rd in 2-1 loss

• 27 saves vs. BG 11/15 and 26 saves 11/8 vs. Omaha

• Started 10/10 vs. Providence, stopping 26-of-30 shots in 5-4 OT win

#### **Frey Career Stats**

	GP/GS	MIN	GΑ	GAA	Svs	Svpct	W-L-T
2013-14	16/16	950:16	36	2.27	471	.929	9-4-3
2014-15	17/17	929:16	51	3.29	484	.905	5-10-1
Total	33/33	1879:32	87	2.78	955	.917	14-14-4
Frey Career Single-Game Highs							

Saves Game 60 10/18/14 at Miami

53	1/9/15 at Penn State
46	1/31/14 vs. Penn State

# TANNER FRITZ // 16

Sr E 5-11 186

Grande Prairie, Alberta/Grande Prairie Storm (AJHL) 2014-15 Captain 2015 Senior CLASS Award Candidate

B1G Second Star of the Week 3/13/14

2014 B1G Preseason Player to Watch

2013 Second Team All-CCHA

2013 CCHA Scoring Champion

2012, 2013, 2014 Ohio State Scholar-Athlete

2013, 2014 Academic All-Big Ten

• Played in all 28 games (one of 2 Buckeyes to not miss a game); 1st on team with 19 points, with 8g, 11a (3rd in goals, t-2nd in assists)

• Goal vs. Michigan 2/20 was 100th career point; now has 102, leading current Buckeyes in career games played (134) and career points

• 4-point weekend vs. Michigan 2/20 & 22; 3P, with G and 2A, 2/20 and G 2/22; +2 in game one; blocked 5 shots in the series, with 3 in game one

• A 1/16 vs. Michigan and 2/6 at Minnesota; +1 vs. the Gophers

BUCKEYE **BIOS** 

• 2P at Mercyhurst 1/2-3; Goal in game one, with assist (and +1 mark) in game two

- 2G 11/29 at Notre Dame, including GWG and a PPG
- G, A 11/8 vs. Omaha
- Helper 10/31 at Canisius

• Assist in each game vs. Miami 10/17-18, with 4 blocked shots in game 2

 B1G Second Star of the Week after 4-point game in 5-4 OT win vs. Providence 10/10; 2G, 2A vs. the Friars and tied the game twice in the 3rd period; 3rd career two-goal game and first since 2/23/13 vs. Michigan; 3rd career 4-point night and first since 11/8/13 vs. Niagara

#### Fritz Career Stats

THE OUT		113									
	GP	G	А	Р	Shots	P-PIM	+/-	PP	SH	GW	
2011-12	34	6	8	14	57	5-21	-3	0	0	0	
2012-13	40	11	26	37	96	6-12	+4	3	1	1	
2013-14	32	8	24	32	66	4-8	-1	4	0	1	
2014-15	29	9	11	19	71	2-4	-16	3	0	1	
Total	134	33	69	102	290	17-45	-16	10	1	3	
Fritz Car	eer Sir	ıgle	Game	and	Career	r Highs					
Goals		2		4	x, last 1	1/29/14	at No	tre D	Dam	е	
Assists		3			3x, last 11/8/13 vs. Niagara						
Points		4		3	3x, last 10/10/14 vs. Providence						
PIM		1	5	1	11/19/11 at Michigan						
Shots		6		2	x, last 1	/23/15 a	t Mic	higa	n St	ate	
+/-		+	4	2	/16/13 \	vs. West	ern M	lichig	gan		
Blocks		5	i	1,	/9/15 at	t Penn St	ate				
Point Stre	ak	8	games	s 1,	/11/13-:	2/2/13 (2	g, 7a	, 9p)			
Multiple I	Pt Gam	es 2	3	1	7 2P, 4 3	3P, 3 4P	-				

#### ANTHONY GRECO // 44

So., F, 5-10, 171

Queens, N.Y./Des Moines Buccaneers (USHL) NCAA Third Star of the Week 10/13

NCAA Top 5 Play of the Week 10/13 2014 Academic All-Big Ten

# 2014 Ohio State Scholar-Athlete

• Played in all 28 games (one of 2 players not to miss a game), team-high and career high 14 goals (4th in B1G), t-2nd on team with 17 points; 3 GWG to tie for 3rd in B1G, including 2 in OT (1 of 5 NCAA players with 2 or more OT GWG); 1 of 4 players in NCAA with 2 hat tricks this season; t-2nd in NCAA with 4 unassisted goals; t-7th in NCAA (3rd in B1G) with 4.21 shots per game

Goal 2/14 vs. Wisconsin

• Goal 2/6 at Minnesota, assist 2/7 vs. the Gophers, +1 in dame one

• Hat trick 1/16 vs. Michigan, including first career shorthanded goal; 2nd hat trick of the year - first Buckeye with more than 1 since at least 1997-98; VCA record 12 shots in the game

- Scored OT GWG 1/9 at Penn State
- Scored gametying goal in the 3rd period at Mercyhurst 1/3, +1 in both games vs. the Lakers
- G, +1 12/5 at Michigan

• 3 points in Shillelagh Tournament 11/28-29; PPG vs. Western Michigan, 2A vs. Notre Dame

· GWG with 40 seconds left in 3-2 win at Bowling Green 11/14, +1 in the game

• PPG 10/18 at Miami

 NCAA Third Star of the Week after recording NCAA's first hat trick of the season, and first of his career, 10/10 vs. Providence; third goal was OT GWG; 1st multiple-goal game as a Buckeve

#### **Greco Career Stats**

GP	G	А	Р	Shots	P-PIM	+/-	PP	SH	GW
20	5	6	11	37	1-2	-4	1	0	2
33	5	10	15	90	2-4	-1	1	0	2
28	14	3	17	118	3-6	-10	3	1	3
81	24	19	43	245	6-12	-15	5	1	7
	20 33 28	20 5 33 5 28 14	20563351028143	20561133510152814317	205611373351015902814317118	20         5         6         11         37         1-2           33         5         10         15         90         2-4           28         14         3         17         118         3-6	20         5         6         11         37         1-2         -4           33         5         10         15         90         2-4         -1           28         14         3         17         118         3-6         -10	20         5         6         11         37         1-2         -4         1           33         5         10         15         90         2-4         -1         1           28         14         3         17         118         3-6         -10         3	GP         G         A         P         Shots         P-PIM         +/-         PP         SH           20         5         6         11         37         1-2         -4         1         0           33         5         10         15         90         2-4         -1         1         0           28         14         3         17         118         3-6         -10         3         1           81         24         19         43         245         6-12         -15         5         1

#### **Greco Career Single-Game Highs**

Goals	3	1/16/15 vs. Michigan
		10/10/14 vs. Providence
Assists	2	3x, last 11/29/14 at Notre Dame
Points	3	2x, last 1/16/15 vs. Michigan
Shots	12	1/16/15 vs. Michigan
PIM	2	6x, last 2/13/15 vs. Wisconsin
+/-	+2	10/27/12 at Bowling Green
Point Stre	eak	3 games (4x, last 11/28/14-12/5/14; 2G, 2A, 4P)
Multiple	Pt Games	8 5 2P. 2 3P

### DAVID GUST // 17

So., F,	5-10,	174
---------	-------	-----

#### Orland Park, III./Fargo Force (USHL)

2014 Ohio State Scholar-Athlete

• Skated in 20 of 28 games (missed Shillelagh Tournament 11/28-29 and 12/5 at Michigan with injury), 2G, 3A, 5P

- Assist, +1 2/20 vs. Michigan
- Goal 1/23 at Michigan State
- Assist 1/2 at Mercyhurst
- Power play assist 11/21 vs. Michigan State
- Scored 3rd period GTG 10/31 at Canisius
- **Gust Career Stats**

	GP	G	А	Р	Shots	P-PIM	+/-	PP	SH	I GW	
2013-14	26	6	4	10	44	5-10	+3	0	1	0	
2014-15	20	2	3	5	35	4-19	-8	0	0	0	
Total	46	8	7	15	79	9-29	-5	0	1	0	
<b>Gust Car</b>	Gust Career Single-Game Highs										
Goals	1		8x, la	st 1/2	3/15 at	Michigar	n Stat	е			
Assists	1		7x la	st 2/2	0/15 vs	Michiga	n				

Assists		7A, Idəl Z/ZU/ 15 və. İvildiliyali
Points	2	2x, last 12/29/13 vs. Mercyhurst
Shots	5	12/29/13 vs. Mercyhurst
PIM	15	1/16/15 vs. Michigan
+/-	+2	10/29/13 vs. Bowling Green
Point Str	eak	4 games (11/16/13-12/29/13; 3G, 2A, 5P)

#### JOSH HEALEY // 47

So., D, 6-0, 196

Edmonton, Alberta/Sherwood Park Crusaders (AJHL) 2014 Ohio State Scholar-Athlete

 Plaved in 24 of 28 games (DNP 10/10 vs. Providence, 10/18) at Miami, 11/21 vs. Michigan State, 11/28 vs. Western Michigan), 40 blocked shots, G, 4A, 5P

• Blocked 7 shots in series with Michigan 2/20&22, with 4 in game one

• Blocked 4 shots and had +1 mark 2/14 vs. Wisconsin

• Helper and +1 mark 1/2 at Mercyhurst

• +1 and 2 blocks 11/29 vs. Western Michigan and 12/5 at Michigan

• G and +1 vs. Bowling Green 11/15

• 3A in series at Canisius 10/31-11/1, with career-high 2A in game 2; +4 in the series, posting +3 mark in game 2

Blocked 3 shots 10/17 vs. Miami, 11/7 vs. Omaha and 1/9

# at Penn State

Healey (	Healey Career Stats											
	GP	G	Α	Р	Shots	P-PIM	+/-	PP	SH	GW		
2013-14	33	1	4	5	21	9-18	-3	0	0	1		
2014-15	24	1	4	5	20	14-50	-4	0	0	0		
Total	57	2	8	10	41	23-68	-7	0	0	1		
Healey Career Single-Game and Career Highs												
Goals	1		11/1	5/14 vs	s. Bowli	ng Green						
Assists	2		11/1,	/14 at	Canisius	6						
Points	2		11/1,	/14 at	Canisius	6						
Shots	3		11/2	9/14 at	t Notre I	Dame						
PIM	15		2x, la	st 1/2	4/15 at	Michigar	n Stat	е				

	+3	11/1/14 at Canisius
cks	6	1/25/14 at Wisconsin

### SAM JARDINE // 21

+/-

Blo

Jr., D, 6-1, 205 Lacombe, Alberta/Camrose Kodiaks (AJHL) NHL: Chicago '11 (6th round, No. 169) 2014-15 Alternate Captain 2014 Academic All-Big Ten 2013, 2014 Ohio State Scholar-Athlete • Skated in 25 of 28 games (DNP 10/18 at Miami, 12/5

at Michigan, 1/3 at Mercyhurst); G, 8A, 9P to lead team's

# **BUCKEYE BIOS**

### defensemen in points; 40 blocked shots

- +2 2/20 vs. Michigan
- 2P in series at Minnesota 2/6-7; A (and +1) in game one,
- G in game two; 3 blocked shots in each game
- Blocked 4 shots in each game at Michigan State 1/23-24
  Assist. +1. 3 shot blocks 1/9 at Penn State
- ASSISI, +1, 3 SHOL DIOCKS 1/9 AL PEHIL SIA
   Halman and 11 11/21 va. Miabiman State
- Helper and +1 11/21 vs. Michigan State
- A in each game vs. Bowling Green 11/14-15; +2 in game 1
  A 11/8 vs. Omaha
- Played in both games vs. Providence, blocking 5 shots (2 10/10, 3 10/11); 2A in game 1, +1 in game 2

**Jardine Career Stats** 

	GP	G	А	Р	Shots	P-PIM	+/-	PP	SH	GW
2012-13	28	0	7	7	37	13-48	-1	0	0	0
2013-14	36	1	12	13	44	15-41	+7	0	0	0
2014-15	25	1	8	9	35	6-23	-2	0	0	0
Total	89	2	27	29	116	34-112	+4	0	0	0

# Jardine Career Single-Game and Career Highs

Goals	1	2x, last 2/7/15 at Minnesota
Assists	2	3x, last 10/10/14 vs. Providence
Points	2	4x, last 10/10/14 vs. Providence
PIM	15	4x, last 10/17/14 vs. Miami
Shots	5	10/12/12 at Minnesota Duluth
+/-	+3	12/29/13 vs. Mercyhurst
Blocks	4	3x, last 1/24/15 at Michigan State
Point Streak	3 games	11/8/14-11/15/14 (3a)

# MATT JOHNSON // 26

Sr., F, 5-10, 190

Stillwater, Minn./Tri-City Storm (USHL) 2014-15 Alternate Captain B1G First Star of the Week 1/6

# • Played in 25-of-28 games (DNP 11/29 at Notre Dame and 1/23-24 at Michigan State because of injury), second on team with 12G, t-2nd with 17P (career high for goals and points); t-9th in B1G in goals

• 3P, with 2G, 2/20 vs. Michigan, with +1 mark

 $\bullet$  2G (including PPG), 1A, 4 blocks and 10 shots 1/16 vs. Michigan

 B1G First Star of the Week after 4 goals in series at Mercyhurst 1/2-3; first career hat trick and three-point night in game one (including GWG), with +3 mark; G and 2 blocked shots in game two

#### Goal 12/5 at Michigan

- Assist 11/28 at Western Michigan, 1/9 at Penn State
  GWG in 3-0 shutout win vs. Michigan State 11/21, +1 in the game
- +1 in each game vs. Bowling Green 11/14-15
- G, +1 11/7 vs. Omaha
- G 10/31 at Canisius
- A and +1 mark vs. Providence 10/10

Played in 100th career game 10/18 at Miami

Johnson Career Stats

	GP	G	А	Р	Shots	P-PIM	+/-	PP	SH	GW	
2011-12	28	3	2	5	47	9-18	+1	0	1	0	
2012-13	35	5	4	9	45	10-31	+1	0	0	0	
2013-14	33	5	4	9	70	11-22	+4	0	0	1	
2014-15	25	12	5	17	80	4-8	-2	0	0	2	
Total	121	25	15	40	231	34-79	+4	0	1	3	

# Johnson Career Single-Game and Career Highs

Goals	3	1/2/15 at Mercyhurst
Assists	1	15y Jast 2/20/15 vs Michigan

Addiata		107, 1031 2/2	20/ 10 v3. Whomgun					
Points	3	3x, last 2/20	0/15 vs. Michigan					
Shots	10	1/16/15 vs.	Michigan					
PIM	17	11/10/12 vs	. Alaska					
+/-	+3	2x, last 1/2,	2x, last 1/2/15 at Mercyhurst					
Point Streak		6 games	11/21/14-1/10/15 (6g, 2a,8p)					

### NICHOLAS JONES // 9

Fr., F, 5-11, 177

- Edmonton, Alberta/Sherwood Park Crusaders (AJHL)
- Played in 18 games, including 14 of last 15; 5A
- Assist and +1 rating in each game vs. Michigan 2/20& 22
- Assist and +1 rating 1/23 at Michigan State
- Assist and +1 11/29 at Notre Dame
- Played first collegiate game 10/11 vs. Providence and picked up an assist and +1 rating

#### **Jones Career Stats**

	GP	G	А	Р	Shots	P-PIM	+/-	PP	SH	GW	
2014-15	18	0	5	5	10	3-6	+2	0	0	0	
Total	18	0	5	5	10	3-6	+2	0	0	0	
Jones Career Single-Game and Career Highs											
Assists	1		5x, la	st 2/2	2/15 at	Michigar	۱				
Points	1		5x, la	st 2/2	2/15 at	Michigar	۱				
Shots	2		2x, la	st 2/2	2/15 at	Michigar	۱				
PIM	2		3x, la	st 2/2	20/15 vs.	Michiga	n				
+/-	+1		5x. la	st 2/2	2/15 at	Michigar	ı				

# CHRISTIAN LAMPASSO // 11

Fr., F, 5-10, 171

Amherst, N.Y./Lincoln Stars (USHL)

- Played in 25 games (DNP 11/7 vs. Omaha, 11/29 at Notre Dame, 12/5 at Michigan), 2G, 1st on team with 12A, 3 2 assist days
- 5th among B1G rookies with 14 points
- 2A, +1 2/20 vs. Michigan
- Goal, +1 2/14 vs. Wisconsin
- First career goal, 2A, career-high 3P 1/9 at Penn State, with
- +1 mark; A in game two 1/10
- 2A (1st career multiple point game), +3 1/2 at Mercyhurst; A in game two 1/3
- Assist 11/28 vs. Western Michigan
- Helper and +1 11/21 vs. Michigan State
- A 11/14 at Bowling Green; +1 in each game vs. BG 11/14-15
- A 11/8 vs. Omaha for first career point

Blocked 2 shots in game 2 vs. Providence 10/11

### Lampasso Career Stats

	GP	G	А	Р	Shots	P-PIM	+/-	PP	SH	GW		
2014-15	25	2	12	14	34	3-6	-2	0	0	0		
Total	25	2	12	14	34	3-6	-2	0	0	0		

# Lampasso Career Single-Game and Career Highs

Goals	1	2x, last 2/14/15 vs. Wisconsin
Assists	2	3x, last 2/20/15 vs. Michigan
Points	3	1/9/15 at Penn State
Shots	4	2/14/15 vs. Wisconsin
PIM	2	3x, last 2/7/15 at Minnesota

/-	+3	1/2/15 at Mercyhurst

Multiple Pt Games 3 (2 2P, 1 3P)

### Point Streak 6 games 11/21/15-1/10/15 (1g, 8a, 9p)

# TYLER LUNDEY // 23

Jr., F, 5-10, 177

Middleton, Wis./Dubuque Fighting Saints (USHL)

- Played in first 15 games and 21 overall, 4G, 2A, 6P; missed 7 games with lower body injury, returning 2/6-7 at Minnesota
- G 2/22 vs. Michigan; +1 in each game vs. UM 2/20&22

 $\bullet$  2P in series vs. Wisconsin 2/13-14; G and +1 in opener, assist in game two

Scored extra attacker goal unassisted 11/20 vs. Michigan State

• Scored in 3rd period in 3-2 win at BG 11/14, Assist in game 2 vs. BG 11/14; +1 in each game

•+1 in game 1 vs. Providence 10/10 and 11/29 at Notre Dame Lundey Career Stats

	GP	G	А	Р	Shots	P-PIM	+/-	PP	SH	G٧		
2012-13	38	4	6	10	57	5-10	+1	0	1	1		
2013-14	35	5	7	12	62	11-22	-2	2	0	1		
2014-15	21	4	2	6	31	3-6	+1	0	0	0		
Total	94	13	15	28	150	19-38	0	2	1	2		
Lundey Career Single-Game and Career Highs												
Goals	2		12/1/	12 at I	Michiga	n State						
Assists	1		15x, la	ast 2/	14/15 vs	s. Wiscor	nsin					
Points	2		3x, las	st 2/14	4/14 vs.	Wiscons	sin					
PIM	4		10/12	/12 at	Minne	sota Dulu	uth					
Shots	6		2/8/14	4 at N	1ichigan	State						
+/-	+2	2 4x, last 2/14/14 vs. Wisconsin										

### AL MCLEAN // 7

Sr., F, 6-2, 190

Duluth, Minn./Omaha Lancers (USHL) 2012 CCHA All-Rookie Team Honorable Mention 2012, 2013, 2014 Ohio State Scholar-Athlete 2013, 2014 Academic All-Big Ten

· Played in 19 games; 22 blocked shots

- Assist, +1 2/20 vs. Michigan, with 2 blocked shots
- Blocked 5 shots in series at Michigan State 1/23-24, with 3 in game one and 2 in game two
- +2 1/3 at Mercyhurst and 1/16 vs. Michigan
- +1 11/20 vs. Michigan State, with 3 blocked shots
- A vs. Providence 10/10 and blocked 2 shots
- Marked 100th career game 11/7 vs. Omaha

### **McLean Career Stats**

	GP	G	А	Р	Shots	P-PIM	+/-	PP	SH	GW	
2010-11	31	3	8	11	33	5-10	+4	1	0	0	
2011-12	32	0	2	2	15	3-6	-6	0	0	0	
2013-14	31	0	1	1	22	6-12	-5	0	0	0	
2014-15	19	0	2	2	10	4-8	-6	0	0	0	
Total	113	3	13	16	90	18-36	-13	1	0	0	
McLean Career Single-Game and Career Highs											
Coolo	1		24 100	+ 2/2	E/12 vo	Miami					

Goals	1	3X, last Z/25/12 vs. IVIIami
Assists	2	11/11/11 vs. Northern Michigan
Points	2	11/11/11 vs. Northern Michigan
Shots	3	3x, last 11/1/13 vs. Minnesota Duluth
PIM	4	2x, last 10/13/12 at Minnesota Duluth
+/-	+2	7x, last 1/16/15 vs. Michigan
Blocks	8	3/21/14 vs. Minnesota

#### KEVIN MILLER // 9

Fr., F, 5-11, 178

Stony Plain, Alberta/Fort McMurray Oil Barons (AJHL)

- Played in 15 games; G, 2A, 3P
- Assist and +1 11/29 at Notre Dame
- G, A 11/1 at Canisius for first career points, with +2 mark Miller Career Stats

	GP	G	А	Р	Shots	P-PIM	+/-	PP	SH	GW	
2014-15	15	1	2	3	14	2-4	-2	0	0	0	
Total	15	1	2	3	14	2-4	-2	0	0	0	
Miller Career Single-Game and Career Highs											
Goals	1		11/1/	/14 at	Canisius	6					
Assists	1		11/1/	/14 at	Canisius	3					
Points	2		11/1/	/14 at	Canisius	3					
Shots	4		11/1/	/14 at	Canisius	3					
PIM	2		2x, la	st 1/2	4/15 at	Michigar	n Stat	е			
+/-	+2		11/1/	/14 at	Canisius	-					

# JANIK MÖSER // 20

Fr., F, 5-10, 171

vs. UM 2/20

**Möser Career Stats** 

2014-15 21

Assists 1

Total

Points 1

Shots

PIM

Blocks 3

+/-

GP G A

21 0 4

2

2

Sr., F. 5-10, 168

Mercyhurst

+2

CHAD NIDDERY // 19

dame 1

Amherst, N.Y./Lincoln Stars (USHL)

Notre Dame and 2/13 vs. Wisconsin

0 4

Möser Career Single-Game and Career Highs

• Played in 21 games (DNP 10/11 vs. Providence, 11/20 vs. Michigan State, missed Mercyhurst series 1/2-3 while at WJC, missed UM game 1/16 and series at Michigan State 1/23-24 with lower body injury); 4A, 17 blocked shots

 Skated for Germany in 2015 IIHF World Junior Championship, playing in all 6 games and serving as an alternate captain; played in all 7 games for Germany in 2014 WJC

• Assist 2/22 at Michigan, blocked 3 shots in game one

• A in each game at Penn State 1/9-10, with +2 mark in

• A 12/5 at Michigan for first career point, 2 blocked shots

• +1 11/7 vs. Omaha, 11/21 vs. Michigan State, 11/29 at

4 20

4x, last 2/22/15 at Michigan

4x, last 2/22/15 at Michigan

7x, last 2/22/15 at Michigan

11/15/14 vs. Bowling Green

1/9/15 at Penn State

2/20/15 vs. Michigan

Penticton, British Columbia/Powell River Kings (BCHL)

• Played in first 17 games of the season and 20 overall;

missed 7 games with upper body injury suffered 1/3 at

4 20

P Shots P-PIM +/- PP SH GW

1-2

1-2 +1 0 0 0

+1 0 0

0

2 blocked shots 10/18 at Miami and 10/31 at Canisius

- 2G, career-high 9A and 11P; point in 6 of last 9 games
- A 2/13 vs. Wisconsin in return to lineup (extending point streak to 4 games (5A)

3A in series with Mercyhurst 1/2-3; 2A and +3 mark in game one, with assist in game two; 2 blocks in each game
A 12/5 at Michigan

- Goal 11/28 vs. Western Michigan in Shillelagh Tourney
- Assist and +1 11/21 vs. Michigan State

• G, +1 11/8 vs. Omaha

• Career-high 3A and 3P 11/1 at Canisius, with +3 mark

• Blocked 2 shots in game 1 vs. Providence 10/10 and 3 vs. Miami 10/17

#### • Played in 100th career game 2/13 vs. Wisconsin

Nidder	y Career	Stats
--------	----------	-------

	GP	G	А	Р	Shots	P-PIM	+/-	PP	SH	GW
2011-12	23	1	3	4	23	1-2	-6	0	0	1
2012-13	26	0	3	3	31	5-10	-2	0	0	0
2013-14	33	4	4	8	45	9-21	+2	0	0	1
2014-15	20	2	9	11	29	2-4	+2	0	0	0
Total	102	7	19	26	128	17-37	-3	0	0	2
Niddery Career Single-Game and Career Highs										
Goals	1		7x, las	st 11/	28/14 vs	s. Weste	rn Mi	chiga	an	
Assists	3		11/1/	14 at	Canisius	5				
Points	3		11/1/	14 at	Canisius	5				
Shots	5		1/2/1	5 at N	1ercyhur	st				
PIM	5		1/10/	14 vs.	Michiga	an State				
+/-	+3	+3 2x, last 1/2/15 at Mercyhurst								
Blocks	3		3x, las	st 10/	18/14 at	t Miami				

Point Streak 4 games 12/5/14-2/13/15 (5a)

### NICK ODDO // 15

Sr., F, 6-0, 178

Omaha, Neb./Omaha Lancers (USHL)

- '12 Ohio State Scholar-Athlete
- Earned bachelor's degree in logistics management at conclusion of autumn semester

• Played in 25 of 28 games (DNP 11/15 vs. Bowling Green, 1/2 at Mercyhurst, missed 1/16 vs. Michigan because of illness), 3G, 8A, 11P

- Assist, +1 12/5 at Michigan, 2/13 vs. Wisconsin and 2/22 at Michigan
- Goal 2/6 at Minnesota
- Assist 1/23 at Michigan State
- 2 assists, +2 1/9 at Penn State
- Assist, +1 11/29 at Notre Dame, with 3 shot blocks
- +1 in each game vs. Michigan State 11/20-21
- 3P, with 2G and an A, 11/1 at Canisius, along with +3 mark
- Assist and +1 mark vs. Providence 10/11
- Played in 100th career game 11/14 at Bowling Green

Oddo Career Stats												
	GP	G	А	Ρ	Shots	P-PIM	+/-	PP	SH	GW		
2011-12	32	5	5	10	63	14-39	+5	1	0	2		
2012-13	22	2	5	7	29	12-40	+2	1	0	0		
2013-14	37	9	21	30	72	12-35	+23	0	0	3		
2014-15	25	3	9	12	35	3-17	+5	0	0	0		
Total	116	19	40	59	199	41-116	+35	2	0	5		

#### Oddo Career Single-Game and Career Highs

Goals	2	2x, last 11/1/14 at Canisius
Assists	3	12/28/13 vs. Mercyhurst
Points	3	5x, last 11/1/14 at Canisius
PIM	17	12/10/11 at Miami
Shots	6	1/21/12 vs. Ferris State
+/-	+3	3x, last 11/1/14 at Canisius
Point Streak	4 games	12/3/11-12/30/11 (3G, 2A, 5P)
Multiple Point	Games 14	9 2P, 5 3P

# NICK SCHILKEY // 37

So., F, 5-10, 173 Marysville, Mich./Green Bay Gamblers (USHL) NCAA Top 5 Play of the Week 2/17 2014-15 B1G Preseason Player to Watch 2014 B1G All-Freshman Team 2014 Ohio State Scholar-Athlete

• Played in 25 games, 7G, 9A, 16P; 4th on team in points, t-4th in goals and assists

• Skated in season opener vs. Providence 10/10, injured in the game and missed next 3 games (first games he missed

### as a Buckeye)

 $\bullet$  ENG to seal win vs. Michigan 2/20, +1 in the game with two shot blocks

BUCKEYE **BIOS** 

- GWG 2/13 vs. Wisconsin, +1 in the game; 11 shots in series, with 6 in game one
- 2A vs. Michigan 1/16
- G 1/9 at Penn State
- G, A for two points 1/2 at Mercyhurst
- G and 5 blocked shots 12/5 at Michigan
- Career-high 3A and +2 mark in win at Notre Dame 11/29
- PPG and A 11/21 vs. Michigan State, with a +1 mark and
- 3 blocked shots
- Goal 11/15 vs. Bowling Green
- 2A 11/8 vs. Omaha
- Returned to action in series at Canisius 10/31-11/1; +1 in each game

• Played in 50th career game 1/2 at Meryhurst

### Schilkey Career Stats

	GP	G	А	Р	Shots	P-PIM	+/-	PP	SH	I GW		
2013-14	37	13	13	26	95	6-12	+9	5	0	0		
2014-15	25	7	9	16	65	3-6	-8	1	0	1		
Total	62	20	22	42	160	9-18	+1	6	0	1		
Schilkey Career Single-Game and Career Highs												
Goals	1		20v	last 2/	20/15 v	Michie	ian					

uuais	1	ZUX, IdSt Z/ZU/ 15 VS. WIIGHIYaH				
Assists	3	11/29/14 at Notre Dame				
Points	3	2x, last 11/29/14 at Notre Dame				
PIM	2	9x, last 2/13/15 vs. Wisconsin				
Shots	6	6x, last 2/13/15 vs. Wisconsin				
+/-	+3	2x, last 3/14/14 at Penn State				
Multiple	Pt Games	11 (9 2P, 2 3P)				
Blocks	5	12/5/14 at Michigan				

#### LUKE STORK // 18

Fr., F, 6-0, 186s

Pittsburgh, Pa./Youngstown Phantoms (USHL)

- Played in 24 games of the season (DNP 11/1 at Canisius, 1/16 vs. Michigan, 2/14 vs. Wisconsin, 2/20 2 at Michigan), 4G, 2A, 6P
- 2G 1/9 at Penn State for first career multiple-point game;
- 11 points in series, with 6 in game one
- A 12/5 at Michigan
- +1 11/20 vs. Michigan State and 1/3 at Mercyhurst
- A 11/7 vs. Omaha, +1 in game two 11/8
- G and +1 10/31 at Canisius

# Scored first career goal vs. Providence 10/11, with +1 mark Stork Career Single-Game and Career Highs

Stork Career Single-Game and Career Highs													
	GP	G	А	Р	Shots	P-PIM	+/-	PP	SH	GW			
2014-15	24	4	2	6	33	1-2	0	0	0	0			
Total	24	4	2	6	33	1-2	0	0	0	0			
Stork Career Single-Game Highs													
Goals	2		1/9/	15 at P	enn Sta	te							
Assists	1		2x, la	ast 12/	5/14 at	Michigar	n						

Points	2	1/9/15 at Penn State
PIM	2	11/20/14 vs. Michigan State
Shots	6	1/9/15 at Penn State
+/-	+1	5x, last 1/3/15 at Mercyhurst

# MATT TOMKINS // 31

So., G, 6-3, 193

Sherwood Park, Alberta/Sherwood Park Crusaders (AJHL) *NHL: Chicago '12 (7th round, No. 199) 2014 Ohio State Scholar-Athlete B1G Third Star of the Week 11/4 B1G Second Star of the Week 11/25* • Played in 13 games, starting 10

• 15 saves in 6-3 win at Mercyhurst 1/2

• Started both games vs. Michigan State 11/20-21, first back-to-back starts of the year; 17 saves in 3-2 game one loss; stopped all 29 shots in game two for first career shutout to pick up B1G Second Star of the Week honors

• B1G Third Star of the Week 11/4 after 1-0-1 mark, .97 gaa and .958 sv% at Canisius 10/31-11/1; 26 saves in game one, with 20 in game two; allowed just 1 goal in each game; came on in relief 10/31 and played 63:07 in 3-3 0T tie

- 25 saves in 3-2 win at Bowling Green 11/14
- 30 saves in loss to Western Michigan 11/28

 $\bullet$  Started 10/11 vs. Providence and made 27 saves on 29 shots in 2-1 OT loss

• Also started vs. Miami 10/17, with 28 saves and 11/7 vs. Omaha with 15 saves

#### **Tomkins Career Stats**

	GP/GS	MIN	GA	GAA	Svs	Svpct	W-L-T				
2013-14	17/15	928:47	43	2.78	440	.911	6-7-2				
2014-15	13/11	708:11	42	3.56	280	.870	4-7-1				
Total	30/26	1636:58	85	3.12	720	.894	10-14-3				
Tomkins	Tomkins Career Single-Game Highs										
Saves, Game 39			11/2/13 vs. Minnesota Duluth								
Shutouts		1	11/21/14 vs. Michigan State (29 saves)								

### MATTHEW WEIS // 14

Fr., F, 5-11, 192

Freehold, N.J./Green Bay Gamblers (USHL)

 Played in 25 games, 4G, 11A, 15P to lead Buckeye rookies and rank 5th on squad; 2nd on team in assists; 4th in points among B1G rookies;

• Won faceoff that set up Schilkey's GWG vs. Wisconsin 2/13, +1 in the game

- Assist 2/7 at Minnesota
- G vs. Michigan 1/16
- A and +1 1/9 at Penn State, with PPG in game 2 1/10
- PPG, A for 2 points 1/2 at Mercyhurst
- A 12/5 at Michigan

Scored 1st collegiate goal 11/14 at Bowling Green, adding

- an assist for 2-point night; +1 mark
- A 11/1 at Canisius
- 3A vs. Providence 10/10 in first collegiate game
- A 10/17 vs. Miami, with 2 blocked shots
- +1 11/8 vs. Omaha
- Weis Career Single-Game and Career Highs

   GP
   G
   A
   P
   Shots
   P-PIM

   2014-15
   25
   4
   11
   15
   36
   7-25

2014-13	20	4		10	30	7-20	-/	2	U	U	
Total	25	4	11	15	36	7-25	-7	2	0	0	
Weis Ca	reer S	Singl	e-Gan	ne Hig	jhs						
Goals	1		4x, las	st 1/10	6/15 v	s. Michiga	an				
Assists	3		10/10	/14 vs	s. Prov	vidence					
Points	3		10/10	/14 vs	s. Prov	vidence					
						-					

+/- PP SH GW

PIM	15	1/24/15 at Michigan State
Shots	7	1/10/15 at Penn State
+/-	+1	3x, last 1/9/15 at Penn State

# 2014-15 COMBINED STATS



# The Automated ScoreBook Ohio State Combined Team Statistics (as of Feb 25, 2015) All games



Oct 10         #3 PROVIDENCE         Wet         5-4         2830           Oct 11         #3 PROVIDENCE         Lot         1-2         2881           Oct 13         at Canisius         Tot         3-3         2000           Nov 01         at Canisius         W         4-1         2000           Nov 07         #19 OMAHA         L         1-4         4640           Nov 08         #19 OMAHA         L         3-4         2890           Nov 14         at #19 Bowing Green         W         3-2         5333           Nov 15         #19 BOWLING GREEN         L         2-3         5075           Nov 20         MICHIGAN STATE         W         3-0         4268           Nov 21         MICHIGAN STATE         W         3-0         4268           Nov 22         wat Notre Dame         W         5-1         4789           * Dec 05         at Michigan         L         2-6         5022           Nov 29         at Notre Dame         W         5-1         4789           Jan 03         at Mercyhurst Univ.         Tot         2-2         1739           Jan 10         at Penn State         L         1-4         6333		Date	Opponent		Score	Att.
Oct 17         #11 MiAMI         L         1-5         5391           Oct 18         at #11 Miami         L         1-2         3554           Oct 31         at Canisius         Tot         3.3         2000           Nov 01         at Canisius         W         4.1         2000           Nov 07         #19 OMAHA         L         1.4         4640           Nov 08         #19 OMAHA         L         3.4         2890           Nov 14         at #19 Bowling Green         W         3.2         5353           Nov 15         #19 BOWLING GREEN         L         2.3         5075           Nov 20         MICHIGAN STATE         W         3.0         4268           Nov 21         MICHIGAN STATE         W         3.0         4268           Nov 22         at Notre Dame         W         5.1         4789           Jan 03         at Mercyhurst Univ.         Tot         2.2         1739           Jan 03         at Mercyhurst Univ.         Tot         2.2         1739           Jan 10         at Penn State         L         1.4         5880           Jan 23         at Michigan State         L         1.4         6333 </td <td></td> <td>Oct 10</td> <td>#3 PROVIDENCE</td> <td>Wot</td> <td>5-4</td> <td>2830</td>		Oct 10	#3 PROVIDENCE	Wot	5-4	2830
Oct 18         at #11 Miami         L         1-2         3554           Oct 31         at Canisius         Tot         3-3         2000           Nov 01         at Canisius         w         4.1         2000           Nov 07         #19 OMAHA         L         1.4         4640           Nov 08         #19 OMAHA         L         3.4         2890           Nov 15         #19 BOWIng Green         W         3-2         5353           Nov 20         MICHIGAN STATE         L         2.3         5075           Nov 20         MICHIGAN STATE         W         3.0         4268           Nov 28         vs Westem Michigan         L         2.6         5022           Nov 29         at Notre Dame         W         5-1         4789           * Dec 05         at Michigan         L         3.8         500           Jan 03         at Mercyhurst Univ.         Tot         2.2         1739           Jan 04         at Penn State         L         1.4         6333           Jan 16         #19 MICHIGAN         L         6-10         8156           Jan 24         at Michigan State         L         1.4         6333		Oct 11	#3 PROVIDENCE	Lot	1-2	2881
Oct 31         at Canisius         Tot         3-3         2000           Nov 01         at Canisius         w         4-1         2000           Nov 07         #19 OMAHA         L         1-4         4640           Nov 08         #19 OMAHA         L         3-4         2890           Nov 14         at #19 Bowling Green         w         3-2         5353           Nov 15         #19 BOWLING GREEN         L         2-3         5075           Nov 20         MICHIGAN STATE         L         1-3         3137           Nov 21         MICHIGAN STATE         w         3-0         4268           Nov 22         at Michigan         L         2-6         5022           Nov 29         at Micryhurst Univ.         w         6-3         2431           Jan 03         at Mercyhurst Univ.         rot         2-2         1739           Jan 09         at Penn State         L         1-4         5880           Jan 10         at Penn State         L         1-4         6333           Jan 24         at Michigan State         L         2-6         6433           Jan 23         at Michigan State         L         2-6         1		Oct 17	#11 MIAMI	L	1-5	5391
Nov 01         at Canisius         w         4-1         2000           Nov 07         #19 OMAHA         L         1-4         4640           Nov 08         #19 OMAHA         L         3-4         2890           Nov 14         at#19 Bowling Green         w         3-2         5353           Nov 15         #19 BOWLING GREEN         L         2-3         5075           Nov 20         MICHIGAN STATE         L         1-3         3137           Nov 21         MICHIGAN STATE         w         3-0         4268           Nov 28         vs Western Michigan         L         2-6         5022           Nov 29         at Notre Dame         w         5-1         4789           Dec 05         at Michigan         L         3-8         5800           Jan 02         at Mercyhurst Univ.         w 6-3         2431           Jan 03         at Mercyhurst Univ.         Tot         2-2         1739           Jan 03         at Mercyhurst Univ.         Tot         2-2         1739           Jan 10         at Penn State         L         1-4         6333           Jan 13         at Michigan State         L         0-2         6439		Oct 18	at #11 Miami	L	1-2	3554
Nov 07         #19 OMAHA         L         1.4         4640           Nov 08         #19 Bowling Green         w         3.2         5353           Nov 15         #19 BOwling GREEN         L         2.3         5075           Nov 20         MICHIGAN STATE         L         1.3         3137           Nov 21         MICHIGAN STATE         L         1.3         3137           Nov 20         MICHIGAN STATE         W         3.0         4268           Nov 28         vs Western Michigan         L         2.6         5022           Nov 29         at Michigan         L         3.8         5800           Jan 02         at Mercyhurst Univ.         Tot         2.2         1739           Jan 03         at Mercyhurst Univ.         Tot         2.2         1739           Jan 09         at Penn State         L         1.4         588           Jan 10         at Penn State         L         0.4         6333           Jan 24         at Michigan State         L         0.4         6333           Jan 24         at Michigan State         L         2.6         10143           * Feb 13         WISCONSIN         W         2.3		Oct 31	at Canisius	Tot	3-3	2000
Nov 07         #19 OMAHA         L         1-4         4640           Nov 08         #19 BOWING GREEN         L         3-4         2890           Nov 14         at #19 BOWING GREEN         L         2-3         5353           Nov 15         #19 BOWLING GREEN         L         2-3         5375           Nov 20         MICHIGAN STATE         L         1-3         3137           Nov 21         MICHIGAN STATE         L         1-3         3137           Nov 22         MICHIGAN STATE         L         1-3         3137           Nov 23         at Notre Dame         w         5-1         4789           Nov 29         at Notre Dame         w         5-1         4789           *         Dec 05         at Michigan         L         3-8         5800           Jan 03         at Mercyhurst Univ.         W         6-3         2431           Jan 03         at Mercyhurst Univ.         Tot         2-2         1739           Jan 03         at Mercyhurst Univ.         Tot         2-4         5829           Jan 16         #19 MICHIGAN         L         6-10         8156           Jan 24         at Michigan State         L		Nov 01	at Canisius	w	4-1	2000
Nov 08         #19 DMAHA         L         3-4         2890           Nov 14         at #19 Bowling Green         w         3-2         5353           Nov 15         #19 BOWLING GREEN         L         2-3         5075           Nov 20         MICHIGAN STATE         L         1-3         3137           Nov 21         MICHIGAN STATE         W         3-0         4268           Nov 22         vs Western Michigan         L         2-6         5022           Nov 29         at Notre Dame         W         5-1         4789           Dec 05         at Michigan         L         2-2         1739           Jan 09         at Penn State         Wot         5-4         5829           Jan 10         at Penn State         L         1-4         6333           Jan 23         at Michigan State         L         1-4         6333           Jan 24         at Michigan State         L         0-2         6439           - Feb 06         at Minnesota         L         2-4         9969           - Feb 13         WISCONSIN         W         2-3         5617           - Feb 20         #15 MICHIGAN         W         5-3         6					1-4	
Nov 14         at #19 Bowling Green         w         3-2         5353           Nov 15         #19 BOWLING GREEN         L         2-3         5075           Nov 20         MICHIGAN STATE         L         1-3         3137           Nov 21         MICHIGAN STATE         w         3-0         4268           Nov 28         vs Western Michigan         L         2-6         5022           Nov 29         at Notre Dame         w         5-1         4789           Dec 05         at Michigan         L         3-8         5800           Jan 02         at Mercyhurst Univ.         w 6-3         2431           Jan 03         at Mercyhurst Univ.         Tot         2-2         1739           * Jan 10         at Penn State         Wot         5-4         5898           * Jan 10         at Penn State         L         1-4         6333           * Jan 24         at Michigan State         L         0-2         6439           * Feb 06         at Minnesota         L         2-4         9969           * Feb 13         WISCONSIN         w         2-1         4885           * Feb 14         WISCONSIN         L         2-3         5					3-4	
Nov 15         #19 BOWLING GREEN         L         2-3         5075           Nov 20         MICHIGAN STATE         L         1.3         3137           Nov 21         MICHIGAN STATE         W         3-0         4268           Nov 28         vs Western Michigan         L         2-6         5022           Nov 29         at Notre Dame         W         5-1         4789           Dec 05         at Michigan         L         3-8         5800           Jan 02         at Mercyhurst Univ.         W         6-3         2431           Jan 03         at Mercyhurst Univ.         Tot         2-2         1739           Jan 03         at Mercyhurst Univ.         Tot         2-2         1739           Jan 10         at Penn State         L         1-4         588           Jan 10         at Penn State         L         0-10         8156           Jan 23         at Michigan State         L         0-2         6439           L         peb 6         at Minnesota         L         2-6         10485           Feb 13         WISCONSIN         W         2-3         5617           Feb 20         #15 MICHIGAN         W					• •	
Nov 20         MICHIGAN STATE         L         1-3         3137           Nov 21         MICHIGAN STATE         w         3-0         4268           Nov 22         w SWestern Michigan         L         2-6         5022           Nov 29         at Notre Dame         w         5-1         4789           Dec 05         at Michigan         L         3-8         5800           Jan 02         at Mercyhurst Univ.         Tot         2-2         1739           Jan 09         at Penn State         Wot         5-4         5429           Jan 10         at Penn State         L         1-4         5898           Jan 10         at Penn State         L         1-4         5333           Jan 14         #19 MICHIGAN         L         6-10         8156           Jan 23         at Michigan State         L         0-2         6433           Jan 24         at Michigan State         L         0-2         6439           Feb 06         at Minnesota         L         2-6         10143           Feb 13         WISCONSIN         W         2-1         4887           Feb 14         WISCONSIN         L         2-5         5800 <td></td> <td></td> <td></td> <td></td> <td></td> <td></td>						
Nov 21         MICHIGAN STATE         w         3.0         4268           Nov 28         vs Western Michigan         L         2.6         5022           Nov 29         at Notre Dame         w         5.1         4789           Dec 05         at Michigan         L         3.8         5800           Jan 02         at Mercyhurst Univ.         w         6.3         2431           Jan 03         at Mercyhurst Univ.         Tot         2.2         1739           * Jan 09         at Penn State         Wot         5.4         5829           * Jan 10         at Penn State         L         1.4         5938           * Jan 16         #19 MICHIGAN         L         6-10         8156           * Jan 23         at Michigan State         L         0.4         6333           * Jan 24         at Michigan State         L         0.4         6333           * Feb 07         at Minnesota         L         2.4         9969           * Feb 13         WISCONSIN         W         2.3         5617           * Feb 20         #15 MICHIGAN         w         5.3         6896           * Feb 21         WISCONSIN         L         2.5	*					
Nov 28         vs Western Michigan         L         2-6         5022           Nov 29         at Notre Dame         w         5-1         4789           * Dec 05         at Michigan         L         3-8         5800           Jan 02         at Mercyhurst Univ.         w         6-3         2431           Jan 03         at Mercyhurst Univ.         Tot         2-2         1739           * Jan 09         at Penn State         L         1-4         5898           * Jan 10         at Penn State         L         1-4         5898           * Jan 10         at Penn State         L         1-4         6333           * Jan 23         at Michigan State         L         0-2         6439           * Jan 24         at Michigan State         L         0-2         6439           * Feb 06         at Minnesota         L         2-6         10143           * Feb 13         WISCONSIN         W         2-1         4856           * Feb 14         WISCONSIN         L         2-5         5800           * Feb 20         #15 MICHIGAN         W         5-3         6896           * Feb 20         #15 MiChigan         L         2-5 <td>*</td> <td></td> <td></td> <td></td> <td></td> <td></td>	*					
Nov 29         at Notre Dame         W         5-1         4789           Dec 05         at Michigan         L         3-8         5800           Jan 02         at Mercyhurst Univ.         We         6-3         2431           Jan 03         at Mercyhurst Univ.         Tot         2-2         1739           Jan 09         at Penn State         Wet         5-4         5829           Jan 10         at Penn State         L         1-4         5898           Jan 16         #19 MICHIGAN         L         6-10         8156           Jan 23         at Michigan State         L         0-2         6433           Jan 24         at Michigan State         L         0-2         6433           Jan 24         at Michigan State         L         2-4         9969           Feb 06         at Minnesota         L         2-6         10143           Feb 13         WISCONSIN         W         2-3         5617           Feb 14         WISCONSIN         L         2-3         5800           TEAM STATISTICS         OSU         OPP           Goals-Shot attempts         74-832         99-874           Shot pct.         .089						
Dec 05         at Michigan         L         3-8         5800           Jan 02         at Mercyhurst Univ.         w         6-3         2431           Jan 03         at Mercyhurst Univ.         Tot         2-2         1739           Jan 09         at Penn State         Wot         5-4         5829           Jan 10         at Penn State         L         1-4         5898           Jan 16         #19 MICHIGAN         L         6-10         8156           Jan 23         at Michigan State         L         0-2         6439           Jan 24         at Michigan State         L         2-4         9969           Feb 06         at Minnesota         L         2-4         9969           Feb 13         WISCONSIN         W         2-1         4885           Feb 13         WISCONSIN         L         2-3         5617           Feb 20         #15 MICHIGAN         W         5-3         6896           Feb 13         WISCONSIN         L         2-5         5800           TEAM STATISTICS         OSU         OPP           Shot pct.         .089         .113         Goals-Shot attempts         74-832         99-874						
Jan 02         at Mercyhurst Univ.         W         6-3         2431           Jan 03         at Mercyhurst Univ.         Tot         2-2         1739           * Jan 09         at Penn State         Wet         5-4         5829           * Jan 10         at Penn State         L         1-4         5898           * Jan 16         #19 MICHIGAN         L         6-10         8156           * Jan 23         at Michigan State         L         0-2         6439           * Feb 06         at Minnesota         L         2-4         9969           * Feb 07         at Minnesota         L         2-4         9969           * Feb 13         WISCONSIN         W         2-1         4885           * Feb 13         WISCONSIN         L         2-3         5617           * Feb 20         #15 MICHIGAN         W         5-3         6896           * Feb 22         at #15 Michigan         L         2-5         5800           TEAM STATISTICS         OSU         OPP         Shot Stattempts         74-832         99-874           Shot pct.         .089         .113         Goals-Game         2.6         3.5           Goals-Game         <	*					
Jan 03         at Mercyhurst Univ.         Tot         2-2         1739           * Jan 09         at Penn State         Wot         5-4         5829           * Jan 10         at Penn State         L         1-4         5898           * Jan 16         #19 MICHIGAN         L         6-10         8156           * Jan 23         at Michigan State         L         1-4         6333           * Jan 24         at Michigan State         L         0-2         6439           * Feb 06         at Minnesota         L         2-4         9969           * Feb 07         at Minnesota         L         2-4         9969           * Feb 13         WISCONSIN         W         2-3         5617           * Feb 20         #15 MICHIGAN         W         5-3         6896           * Feb 22         at #15 MICHIGAN         W         5-3         6896           * Feb 22         at #15 MICHIGAN         W         5-3         6896           * Feb 22         at #15 MICHIGAN         W         5-3         6896           * Feb 22         at #15 MICHIGAN         W         5-3         6896           * Feb 23         at #15 MICHIGAN         W				-		
* Jan 09         at Penn State         wot         5-4         5829           * Jan 10         at Penn State         L         1-4         5898           * Jan 16         #19 MICHIGAN         L         6-10         8156           * Jan 23         at Michigan State         L         1-4         6333           * Jan 24         at Michigan State         L         0-2         6439           * Feb 06         at Minnesota         L         2-4         9969           * Feb 07         at Minnesota         L         2-4         9969           * Feb 13         WISCONSIN         W         2-1         4885           * Feb 20         #15 MICHIGAN         W         5-3         6896           * Feb 22         at #15 MICHIGAN         W         5-3         6896           * Feb 22         at #15 MICHIGAN         W         5-3         6896           * Feb 22         at #15 MICHIGAN         W         5-3         6896           * Feb 22         at #15 MICHIGAN         W         5-3         6806           * Feb 23         at #15 MICHIGAN         W         5-3         6806           * Feb 24         at #15 MICHIGAN         W						
* Jan 10       at Penn State       L       1-4       5898         * Jan 16       #19 MICHIGAN       L       6-10       8156         * Jan 23       at Michigan State       L       1-4       6333         * Jan 24       at Michigan State       L       0-2       6439         * Feb 06       at Minnesota       L       2-4       9969         * Feb 07       at Minnesota       L       2-6       10143         * Feb 13       WISCONSIN       W       2-1       4885         * Feb 14       WISCONSIN       L       2-3       5617         * Feb 20       #15 MICHIGAN       w       5-3       6896         * Feb 22       at #15 MICHIGAN       w       5-3       6896         * Feb 22       at #15 MICHIGAN       w       5-3       6896         * Feb 22       at #15 MICHIGAN       w       5-3       6809         * Feb 23       at #15 MICHIGAN       w       5-3       6896         * Feb 24       at #15 MICHIGAN       w       5-3       6896         * Feb 25       at #15 MICHIGAN       w       5-3       6896         * Goals-Shot attempts       74-832       99-874       Shot						
Jan 16         #19 MICHIGAN         L         6-10         8156           Jan 23         at Michigan State         L         1-4         6333           Jan 24         at Michigan State         L         0-2         6439           Feb 06         at Minnesota         L         2-4         9969           Feb 07         at Minnesota         L         2-4         9969           Feb 13         WISCONSIN         W         2-1         4885           Feb 14         WISCONSIN         L         2-3         5617           Feb 20         #15 MICHIGAN         W         5-3         6896           Feb 12         at #15 MICHIGAN         W         5-3         6896           Feb 22         at #15 MICHIGAN         W         5-3         6896           Feb 22         at #15 MICHIGAN         W         5-3         6896           SHOT STATISTICS         OSU         OPP         Shotpct.         0.089         .113           Goals-Shot attempts         74-832         99-874         Shotpct.         3.12           POWER PLAYS         Goals-Power Plays         13-98         24-89         Conversion Percent         .133         .270 <t< td=""><td></td><td></td><td></td><td></td><td>÷ .</td><td></td></t<>					÷ .	
Jan 23       at Michigan State       L       1-4       6333         * Jan 24       at Michigan State       L       0-2       6439         * Feb 06       at Minnesota       L       2-4       9969         * Feb 07       at Minnesota       L       2-4       9969         * Feb 07       at Minnesota       L       2-4       9969         * Feb 13       WISCONSIN       w       2-1       4885         * Feb 14       WISCONSIN       L       2-3       5617         * Feb 20       #15 MICHIGAN       w       5-3       6896         * Feb 22       at #15 MICHIGAN       w       5-3       5800         TEAM STATISTICS       OSU       OPP         SHOT STATISTICS       OSU       OPP         Goals-Shot attempts       74-832       99-874         Shot pct.       .089       .113         Goals/Game       2.6       3.5         Shots/Game       2.6       3.5         Shot/some       2.97       31.2         POWER PLAYS       Goals-Power Plays       13-98       24-89         Conversion Percent       .096       .242       GOAL BREAKDOWN         Power Play						
Jan 23       at Michigan State       L       1-4       0333         * Jan 24       at Michigan State       L       0-2       6439         * Feb 06       at Minnesota       L       2-4       9969         * Feb 07       at Minnesota       L       2-4       10143         * Feb 13       WISCONSIN       W       2-1       4885         * Feb 14       WISCONSIN       L       2-3       5617         * Feb 20       #15 MICHIGAN       W       5-3       6896         * Feb 22       at #15 Michigan       L       2-5       5800         TEAM STATISTICS         Goals-Shot attempts       74-832       99-874         Shot pct.       .089       .113       Goals/Game       2.6       3.5         Shots/Game       2.6       3.5       Shots/Game       2.6       3.5         Shots/Game       2.9.7       31.2       POWER PLAYS       Goals-Power Plays       13-98       24-89         Conversion Percent       .096       .242       GOAL BREAKDOWN       Power Play       13       24         Shot-handed       1       1       1       4       Penalty       0       0						
*         Feb 06         at Minnesota         L         2-4         9969           *         Feb 07         at Minnesota         L         2-6         10143           *         Feb 13         WISCONSIN         W         2-1         4885           *         Feb 14         WISCONSIN         L         2-3         5617           *         Feb 20         #15 MICHIGAN         W         5-3         6896           *         Feb 22         at #15 Michigan         L         2-5         5800           TEAM STATISTICS         OSU         OPP           Goals-Shot attempts         74-832         99-874           Shot pct.         .089         .113           Goals/Game         2.6         3.5           Shots/Game         29.7         31.2           POWER PLAYS         Goals-Power Plays         13-98         24-89           Conversion Percent         .096         .242         GOAL BREAKDOWN           Power Play         13         24         Short-handed         1         1           Empty net         1         4         4         Penaity         0         0           Unassisted         8         3 <td>Ĵ</td> <td></td> <td>5</td> <td></td> <td></td> <td></td>	Ĵ		5			
*         Feb 07         at Minnesota         L         2-6         10143           *         Feb 13         WISCONSIN         w         2-1         4885           *         Feb 14         WISCONSIN         L         2-3         5617           *         Feb 20         #15 MICHIGAN         w         5-3         6896           *         Feb 22         at #15 Michigan         L         2-5         5800           TEAM STATISTICS         OSU         OPP           Goals-Shot attempts         74-832         99-874           Shot pct.         .089         .113           Goals/Game         2.6         3.5           Shots/Game         29.7         31.2           POWER PLAYS						
Feb 07         at Minimestra         L         2-0         1014-3           *         Feb 13         WISCONSIN         u         2-1         4885           *         Feb 14         WISCONSIN         u         2-3         5617           *         Feb 14         WISCONSIN         u         2-3         5617           *         Feb 20         #15 MICHIGAN         w         5-3         6896           *         Feb 22         at #15 Michigan         u         2-5         5800           TEAM STATISTICS         OSU         OPP           Goals-Shot attempts         74-832         99-874           Shot pct.         .089         .113         Goals-Game         2.6         3.5           Shots/Game         29.7         .31.2         POWER PLAYS						
Feb 13         WISCONSIN         W         2-1         4663           *         Feb 14         WISCONSIN         L         2-3         5617           *         Feb 20         #15 MICHIGAN         W         5-3         6896           *         Feb 22         at #15 MICHIGAN         W         5-3         6896           *         Feb 22         at #15 Michigan         L         2-5         5800           TEAM STATISTICS         OSU         OPP         99-874         Shot pt.         .089         .113           Goals-Shot attempts         74-832         99-874         Shot pt.         .089         .113           Goals/Game         2.6         3.5         Shots/Game         2.6         3.5           Shots/Game         2.9.7         31.2         POWER PLAYS         Goals-Power Plays         13-98         24-89           Conversion Percent         .133         .270         Shot Attempts         136         99           Shot Attempts         136         99         Shot Attempts         132         24           GOAL BREAKDOWN         Power Play         13         24         Short-handed         1         1           Penalty         0 </td <td></td> <td></td> <td></td> <td></td> <td>- •</td> <td></td>					- •	
*         Feb 20         #15 MICHIGAN         w         5-3         6896           *         Feb 22         at #15 Michigan         L         2-5         5800           TEAM STATISTICS         OSU         OPP           Goals-Shot attempts         74-832         99-874           Shot pct.         .089         .113           Goals/Game         2.6         3.5           Shots/Game         29.7         31.2           POWER PLAYS             Goals-Power Plays         13-98         24-89           Conversion Percent         .133         .270           Shot Percent         .096         .242           GOAL BREAKDOWN             Power Play         13         24           Short-handed         1         1           Empty net         1         4           Penalty         0         0           Unassisted         8         3           Overtime         2         1           Shototut         0         0           Delayed Penalty         0         0           PENALTIES          114           Number	*					
* Feb 22         at #15 Michigan         L         2-5         5800           TEAM STATISTICS         OSU         OPP           ShOT STATISTICS	*			L		
TEAM STATISTICS         OSU         OPP           SHOT STATISTICS         .089         .113           Goals-Shot attempts         74-832         99-874           Shot pct.         .089         .113           Goals/Game         2.6         3.5           Shots/Game         2.6         3.5           Shots/Game         2.6         3.5           POWER PLAYS	*		#15 MICHIGAN	W		
SHOT STATISTICS           Goals-Shot attempts         74-832         99-874           Shot pct.         .089         .113           Goals/Game         2.6         3.5           Shots/Game         29.7         31.2           POWER PLAYS         Goals-Power Plays         13-98         24-89           Conversion Percent         .133         .270           Shot Attempts         136         99           Shot Percent         .096         .242           GOAL BREAKDOWN             Power Play         13         24           Short-handed         1         1           Empty net         1         4           Penalty         0         0           Unassisted         8         3           Overtime         2         1           Shototut         0         0           Delayed Penalty         0         0           PENALTIES         T         14           Number         105         114           Minutes         298         261           Penalties/Game         3.8         4.1           Pen minutes/Game         10.6         9.3	*	Feb 22	at #15 Michigan	L	2-5	5800
SHOT STATISTICS           Goals-Shot attempts         74-832         99-874           Shot pct.         .089         .113           Goals/Game         2.6         3.5           Shots/Game         29.7         31.2           POWER PLAYS         Goals-Power Plays         13-98         24-89           Conversion Percent         .133         .270           Shot Attempts         136         99           Shot Percent         .096         .242           GOAL BREAKDOWN             Power Play         13         24           Short-handed         1         1           Empty net         1         4           Penalty         0         0           Unassisted         8         3           Overtime         2         1           Shototut         0         0           Delayed Penalty         0         0           PENALTIES         T         14           Number         105         114           Minutes         298         261           Penalties/Game         3.8         4.1           Pen minutes/Game         10.6         9.3	т	EAM STAT	ISTICS	OSU		OPP
Goals-Shot attempts         74-832         99-874           Shot pct.         .089         .113           Goals/Game         2.6         3.5           Shots/Game         29.7         31.2           POWER PLAYS						
Shot pct.         .089         .113           Goals/Game         2.6         3.5           Shots/Game         29.7         31.2           POWER PLAYS						
Goals/Game         2.6         3.5           Shots/Game         29.7         31.2           POWER PLAYS				74-832		99-874
Shots/Game         29.7         31.2           POWER PLAYS		Shot pct	uttompto			
POWER PLAYS           Goals-Power Plays         13-98         24-89           Conversion Percent         .133         .270           Shot Attempts         136         99           Shot Percent         .096         .242           GOAL BREAKDOWN			•	.089		.113
Goals-Power Plays         13-98         24-89           Conversion Percent         .133         .270           Shot Attempts         136         99           Shot Percent         .096         .242           GOAL BREAKDOWN	(	Goals/Gam	e	.089 2.6		.113 3.5
Conversion Percent         .133         .270           Shot Attempts         136         99           Shot Percent         .096         .242           GOAL BREAKDOWN		Goals/Gam Shots/Gam	e	.089 2.6		.113 3.5
Shot Attempts         136         99           Shot Percent         .096         .242           GOAL BREAKDOWN         -         -           Power Play         13         24           Short-handed         1         1           Empty net         1         4           Penalty         0         0           Unassisted         8         3           Overtime         2         1           Shootout         0         0           Delayed Penalty         0         0           PENALTIES	P	Goals/Gam Shots/Gam OWER PL/	e e AYS	.089 2.6 29.7		.113 3.5 31.2
Shot Percent         .096         .242           GOAL BREAKDOWN         - <t< td=""><td>P</td><td>Goals/Gam Shots/Gam OWER PL/ Goals-Powe</td><td>e e AYS er Plays</td><td>.089 2.6 29.7 13-98</td><td></td><td>.113 3.5 31.2 24-89</td></t<>	P	Goals/Gam Shots/Gam OWER PL/ Goals-Powe	e e AYS er Plays	.089 2.6 29.7 13-98		.113 3.5 31.2 24-89
GOAL BREAKDOWN           Power Play         13         24           Short-handed         1         1           Empty net         1         4           Penalty         0         0           Unassisted         8         3           Overtime         2         1           Shootout         0         0           Delayed Penalty         0         0           PENALTIES         Number         105           Number         105         114           Minutes         298         261           Penalties/Game         3.8         4.1           Pen minutes/Game         10.6         9.3	P	Goals/Gam Shots/Gam OWER PLA Goals-Powe Conversion	e e AYS er Plays Percent	.089 2.6 29.7 13-98 .133		.113 3.5 31.2 24-89 .270
Power Play         13         24           Short-handed         1         1           Empty net         1         4           Penalty         0         0           Unassisted         8         3           Overtime         2         1           Shootout         0         0           Delayed Penalty         0         0           PENALTIES         114           Minutes         298         261           Penalties/Game         3.8         4.1           Pen minutes/Game         10.6         9.3	P	Goals/Gam Shots/Gam OWER PL/ Goals-Powe Conversion Shot Attem	e e AYS er Plays Percent ots	.089 2.6 29.7 13-98 .133 136		.113 3.5 31.2 24-89 .270 99
Short-handed         1         1           Empty net         1         4           Penalty         0         0           Unassisted         8         3           Overtime         2         1           Shootout         0         0           Delayed Penalty         0         0           PENALTIES         114           Minutes         298         261           Penalties/Game         3.8         4.1           Pen minutes/Game         10.6         9.3	P	Goals/Gam Shots/Gam OWER PLA Goals-Powe Conversion Shot Attem Shot Percei	e e AYS er Plays Percent ots nt	.089 2.6 29.7 13-98 .133 136		.113 3.5 31.2 24-89 .270 99
Empty net         1         4           Penalty         0         0           Unassisted         8         3           Overtime         2         1           Shootout         0         0           Delayed Penalty         0         0           PENALTIES         114           Minutes         298         261           Penalties/Game         3.8         4.1           Pen minutes/Game         10.6         9.3	P	Goals/Gam Shots/Gam OWER PL/ Goals-Powe Conversion Shot Attemp Shot Percer OAL BREA	e e AYS er Plays Percent ots nt KDOWN	.089 2.6 29.7 13-98 .133 136 .096		.113 3.5 31.2 24-89 .270 99 .242
Penalty         0         0           Unassisted         8         3           Overtime         2         1           Shootout         0         0           Delayed Penalty         0         0           PENALTIES         105         114           Minutes         298         261           Penalties/Game         3.8         4.1           Pen minutes/Game         10.6         9.3	P G	Goals/Gam Shots/Gam OWER PL/ Goals-Powe Conversion Shot Attemp Shot Perce OAL BREA Power Play	e e AYS er Plays Percent ots nt KDOWN	.089 2.6 29.7 13-98 .133 136 .096		.113 3.5 31.2 24-89 .270 99 .242 24
Unassisted         8         3           Overtime         2         1           Shootout         0         0           Delayed Penalty         0         0           PENALTIES         7         7           Number         105         114           Minutes         298         261           Penalties/Game         3.8         4.1           Pen minutes/Game         10.6         9.3	P	Goals/Gam Shots/Gam OWER PL/ Goals-Powe Conversion Shot Attemp Shot Percer OAL BREA Power Play Short-hand	e e AYS er Plays Percent ots nt KDOWN	.089 2.6 29.7 13-98 .133 136 .096 13 13		.113 3.5 31.2 24-89 .270 99 .242 24 1
Overtime         2         1           Shootout         0         0           Delayed Penalty         0         0           PENALTIES	P	Goals/Gam Shots/Gam OWER PL/ Goals-Power Conversion Shot Attemp Shot Percer OAL BREA Power Play Short-hand Empty net	e e AYS er Plays Percent ots nt KDOWN	.089 2.6 29.7 13-98 .133 136 .096 13 1 1		.113 3.5 31.2 24-89 .270 99 .242 24 1 4
Shootout         0         0           Delayed Penalty         0         0           PENALTIES         105         114           Minutes         298         261           Penalties/Game         3.8         4.1           Pen minutes/Game         10.6         9.3	P G G	Goals/Gam Shots/Gam OWER PL/ Goals-Powe Conversion Shot Attemp Shot Percer OAL BREA Power Play Short-hand Empty net Penalty	e e AYS er Plays Percent ots nt KDOWN	.089 2.6 29.7 13-98 .133 136 .096 13 1 1 1 0		.113 3.5 31.2 24-89 .270 99 .242 24 1 4 0
Delayed Penalty00PENALTIESNumber105114Minutes298261Penalties/Game3.84.1Pen minutes/Game10.69.3	P G G	Goals/Gam Shots/Gam OWER PLA Goals-Powe Conversion Shot Attemp Shot Percen OAL BREA Power Play Short-handd Empty net Penalty Unassisted	e e AYS er Plays Percent ots nt KDOWN	.089 2.6 29.7 13-98 .133 136 .096 13 1 1 1 1 0 0 8		.113 3.5 31.2 24-89 .270 99 .242 24 1 4 0 3
PENALTIES           Number         105         114           Minutes         298         261           Penalties/Game         3.8         4.1           Pen minutes/Game         10.6         9.3	P G G	Goals/Gam Shots/Gam OWER PL/ Goals-Powe Conversion Shot Attem Shot Percel OAL BREA Power Play Short-hand Empty net Penalty Unassisted Overtime	e e AYS er Plays Percent ots nt KDOWN	.089 2.6 29.7 13-98 .133 136 .096 13 1 1 1 1 0 8 8 2		.113 3.5 31.2 24-89 .270 99 .242 24 1 4 0 3 1
Number         105         114           Minutes         298         261           Penalties/Game         3.8         4.1           Pen minutes/Game         10.6         9.3	P G G	Goals/Gam Shots/Gam OWER PL/ Goals-Power Shot Attemp Shot Attemp Shot Play OAL BREA Power Play Short-hand Empty net Penalty Unassisted Overtime Shootout	e e AYS er Plays Percent ots nt KKDOWN ed	.089 2.6 29.7 13-98 .133 136 .096 13 1 1 1 1 0 8 2 0 0		.113 3.5 31.2 24-89 .270 99 .242 24 1 4 0 3 1 0
Minutes         298         261           Penalties/Game         3.8         4.1           Pen minutes/Game         10.6         9.3	P G G H H H H H	Goals/Gam Shots/Gam OWER PL/ Goals-Powe Conversion Shot Attemp Shot Percer OAL BREA Power Play Short-hand Empty net Penalty Unassisted Overtime Shootout Delayed Pe	e e AYS er Plays Percent ots nt KKDOWN ed	.089 2.6 29.7 13-98 .133 136 .096 13 1 1 1 1 0 8 2 0 0		.113 3.5 31.2 24-89 .270 99 .242 24 1 4 0 3 1 0
Penalties/Game         3.8         4.1           Pen minutes/Game         10.6         9.3	P 9 9 9 9 9 9	Goals/Gam Shots/Gam OWER PLA Goals-Powe Conversion Shot Attemp Shot Perce OAL BREA Power Play Short-hand Empty net Penalty Unassisted Overtime Shootout Delayed Pe ENALTIES	e e AYS er Plays Percent ots nt KKDOWN ed	.089 2.6 29.7 13-98 .133 136 .096 13 1 1 0 8 2 2 0 0 0		.113 3.5 31.2 24-89 .270 99 .242 24 1 4 0 3 1 0 0
Pen minutes/Game 10.6 9.3	P G G F F	Goals/Gam Shots/Gam OWER PLA Goals-Powe Conversion Shot Attemp Shot Percer OAL BREA Power Play Shot-hand Empty net Penalty Unassisted Overtime Shootout Delayed Pe ENALTIES Number	e e AYS er Plays Percent ots nt KKDOWN ed	.089 2.6 29.7 13-98 .133 136 .096 13 1 1 0 8 2 0 0 0 0 0 0		.113 3.5 31.2 24-89 .270 99 .242 24 1 4 0 3 1 0 0 0
	P 6 6 7 8 8 9 8 9 9 9 9	Goals/Gam Shots/Gam OWER PL/ Goals-Powe Conversion Shot Attemp Shot Percei OAL BREA Power Play Short-hand Empty net Penalty Unassisted Overtime Shootout Delayed Pe ENALTIES Number Minutes	e e AYS er Plays Percent ots nt IKDOWN ed	.089 2.6 29.7 13-98 .133 136 .096 13 1 1 1 0 8 2 0 0 0 0 0 105 298		.113 3.5 31.2 24-89 .270 99 .242 24 1 4 0 3 1 0 0 0 114 261
SHOOTOUTS (Made-Att) 0-0 0-0	P G G H H H H H H H H H H H H H H H H H	Goals/Gam Shots/Gam OWER PL/ Goals-Powe Conversion Shot Attem Shot Percel OAL BREA Power Play Short-hand Empty net Penalty Unassisted Overtime Shootout Delayed Pes ENALTIES Number Minutes Penalties/G	e e AYS er Plays Percent ots nt KKDOWN ed	.089 2.6 29.7 13-98 133 136 .096 13 1 1 1 0 0 8 8 2 0 0 0 0 0 0 0 8 8 2 3 8 3.8		.113 3.5 31.2 24-89 .270 99 .242 24 1 4 0 3 3 1 0 0 0 114 261 4.1
	P G G H H H H H H H H H H H H H H H H H	Goals/Gam Shots/Gam OWER PL/ Goals-Powe Conversion Shot Attemp Shot Percer OAL BREA Power Play Short-hand Empty net Penalty Unassisted Overtime Shootout Delayed Pe ENALTIES Number Minutes Penalties/G Pen minute	e e AYS er Plays Percent ots nt KDOWN ed ed	.089 2.6 29.7 13-98 133 136 .096 13 1 1 1 1 0 8 8 2 0 0 0 0 0 0 0 0 0 0 0 0 0 0 0 0		.113 3.5 31.2 24-89 .270 99 .242 24 1 4 0 3 1 0 0 3 1 0 0 114 261 4.1 9.3

Record:		)veral		Hon			Away		Veutra	
ALL GAMES		9-17-2		4-8-			5-8-2		0-1-0	
CONFERENCE	4	1-10-0		3-3-	-0		1-7-0		0-0-0	
NON-CONFERENCE		5-7-2		1-5-	-0		4-1-2		0-1-0	
## Player		g	o g	а	pts	sh	sh%	pen-min	рр	sh
16 Tanner Fritz		28	38	11	19	71	.113	2-4	3	0
44 Anthony Greco		28	3 14	3	17	118	.119	3-6	3	1
26 Matt Johnson		25	5 12	5	17	80	.150	4-8	1	0
37 Nick Schilkey		25	57	9	16	65	.108	3-6	1	0
14 Matthew Weis		25		11	15	36	.111	7-25	2	0
11 Christian Lampas	sso	25		12	14	34	.059	3-6	0	0
15 Nick Oddo		2		9	12	35	.086	3-17	0	0
19 Chad Niddery		20		9	11	29	.069	2-4	0	0
10 Darik Angeli		2		5	10	39	.128	8-16	1	Ő
21 Sam Jardine		2		8	9	35	.029	6-23	0	0
4 Drew Brevig		2		6	7	42	.023	7-14	1	0
23 Tyler Lundey		2		2	6	31	.129	3-6	0	0
18 Luke Stork		24		2	6	33	.123	1-2	0	0
		20		2				4-19	0	
17 David Gust					5	35	.057			0
47 Josh Healey		24		4	5	20	.050	14-50	0	0
8 Nicholas Jones		18		5	5	10	.000	3-6	0	0
24 Craig Dalrymple		20		4	4	34	.000	3-6	0	0
20 Janik Moser		2		4	4	20	.000	1-2	0	0
5 Victor Bjorkung		16		1	3	18	.111	6-12	1	0
9 Kevin Miller		15		2	3	14	.071	2-4	0	0
25 Justin DaSilva		19		3	3	16	.000	10-42	0	0
7 Al McLean		19		2	2	10	.000	4-8	0	0
27 Blake Doerring		ę		0	1	5	.200	2-4	0	0
6 Clark Cristofoli		Ę	50	0	0	2	.000	1-2	0	0
TM TEAM		14	10	0	0	0	.000	3-6	0	0
Total		28	3 74	120	194	832	.089	105-298	13	1
Opponents		28	3 99	178	277	874	.113	114-261	24	1
## Goalie		gp	min	ı ga	q	aavg	saves	save%	w-l-1	t
1 Logan Davis		2	43:38			2.75	11	.846	0-0-0	0
30 Christian Frey		17	929:16			3.29	484	.905	5-10-	-1
31 Matt Tomkins		13	708:11			3.56	280	.870	4-7-	
TM EMPTY NET		14	17:52			-	0	.000	0-0-0	0
Total			1698:57			3.50	775	.887	9-17-	
Opponents			1698:57			2.61	758	.911	17-9-	
oppononto		20	1000.01			2.01	100	.011		-
Attendance Summa	rv				05	U.	(	Opponent		
Total					5666			78077		
Dates/Avg Per Date				1	2/472			15/5205		
Neutral Site #/Avg					1/502			10/0200		
rioutal one in tig					1,001					
Goals by Period		1st	2nd	3rd	OT	Т	otal			
Ohio State		18		32	2		74			
Opponents		31		34	1		99			
oppononto		51	00	54	'		55			
Saves by Period		1st	2nd	3rd	ОТ	- т,	otal			
Ohio State		256		236	11		775			
Opponents		230		248	9		758			
oppononto		201	204	2-10	5		, 00			

# 2014-15 INDIVIDUAL STATS



# The Automated ScoreBook Ohio State Hockey Statistics (as of Feb 25, 2015) All games



<u>sh gw</u> 0 0

рр

Overall: 9-17-2 Conf: 4-10-0 Home: 4-8-0 Away: 5-8-2 Neut: 0-1-0

OVERALL

CONFERENCE

+/-

-5 -7

-6

-6

-4

-4

+5

-2

+1

-8

+1

-2 +2

+1

-3

-6

-1

-1

-1

-46

+45

pen-min

1-2 1-2

2-4

1-2

4-19

2-4

2-15

0-0

4-8

3-6

2-4

2-4

1-2

2-15

9-29

2-4

2-4

0-0

1-2

1-2

2-4

2-4

2-4

1-2

1-2

50-144

50-111

sh 27 62

2

pts

163 454

## Playe	r	gp	g	а	pts	sh	+/-	pen-min	рр	sh	gw	gp	, g	а
16 Tann	ier Fritz	<u>gp</u> 28	<u>g</u> 8	11	19	71	-16	2-4	3	0	1	14	- 2	4
44 Anth	ony Greco	28	14	3	17	118	-10	3-6	3	1	3	14	- 7	1
26 Matt	Johnson	25	12	5	17	80	-2	4-8	1	0	2	12	6	3
	Schilkey	25	7	9	16	65	-8	3-6	1	0	1	14		3
	new Weis	25	4	11	15	36	-7	7-25	2	Ō	0	11		4
	stian Lampasso	25	2	12	14	34	-2	3-6	0	Ō	Õ	13		6
	Oddo	25	3	9	12	35	+5	3-17	ŏ	Õ	Õ	13		6
	d Niddery	20	2	9	11	29	+2	2-4	Ő	Ő	Ő	6		3
	Angeli	21	5	5	10	39	-1	8-16	1	0	2	9		2
		25	1	8	9	35	-2	6-23	0	0	0	13		3
	Jardine				9		-2 -4	0-23 7-14		0		13		
	/ Brevig	25	1	6		42	-		1	-	0			4
	Lundey	21	4	2	6	31	+1	3-6	0	0	0	9		1
	Stork	24	4	2	6	33	0	1-2	0	0	0	11		1
	d Gust	20	2	3	5	35	-8	4-19	0	0	0	9		2
	Healey	24	1	4	5	20	-4	14-50	0	0	0	13		0
	olas Jones	18	0	5	5	10	+2	3-6	0	0	0	12	2 0	3
24 Craig	g Dalrymple	20	0	4	4	34	-2	3-6	0	0	0	14		1
20 Janik	Moser	21	0	4	4	20	+1	1-2	0	0	0	10	0	4
	r Bjorkung	16	2	1	3	18	+1	6-12	1	0	0	8	1	1
	n Miller	15	1	2	3	14	-2	2-4	0	0	0	8		0
	n DaSilva	19	Ó	3	3	16	-4	10-42	Ō	Õ	Õ	8		Õ
	cLean	19	Ő	2	2	10	-6	4-8	Ő	Ő	Ő	11		1
	e Doerring	9	1	0	1	5	+1	2-4	0	0	0	5		Ó
	Cristofoli	5	0	0	0	2	-6	1-2	0	0	0	2		0
TM TEA			0	0	0			3-6	0	0				0
		14 28				0	0			-	0 9	6		53
Total				120	194	832	-71	105-298	13	1		14		53 106
Oppo	onents	28	99 <sup>-</sup>	1/0	277	874	+67	114-261	24	1	17	14	57	100
						OV	ERALL							
## Player	r	<u>gp</u> 2		<u>nin.</u>	ga	gaavg					t	<u>gp</u> 2		min.
	n Davis			:38	2	2.75	11		0 0					43:38
30 Chris		17	929		51	3.29	484		5 10	) 1	1	10		66:06
31 Matt	Tomkins	13	708		42	3.56	280	.870	47			5		23:34
TM TEAM	N	14	17	:52	4	0.00	0	.000	0 0	) (	)	6		10:56
Total		28	1698	:57	99	3.50	775	.887	9 17	2	2	14	8	44:14
Oppo	onents	28	1698	:57	74	2.61	758	.911	17 9			14	8	44:14
Shots on (	Goal	shots	av	g/g	shot	%						Sho	ts on (	Goal
Ohio State		832	29	.71	.08								o State	
Opponent		874		.21	.11								onent	
opponent	.5	0/4	01	. 2 1								Obb	onom	.0
Power Pla	vs	goals	chan	201	рр	%						Pow	er Pla	vs
Ohio State		13	Chan	98	.13	23							State	
Opponent		24		89	.27								onent	
opponent	10	24		05	.21	U						Ohh		.0
Goals by	Period	1ct วะ	d a	rd	ОТ	Total						Goa	ls by	Porio
Ohio State		1st 2n 18 2	2 3	ard 32	2	74							State	
				52 34	2	99							onent	
Opponent	3	51 3	5	74	I	33						Obb	JUGUE	5

# CONFERENCE

gp	min.	ga	gaavg	saves	pct	w	I	t
2	43:38	2	2.75	11	.846	0	0	0
10	566:06	33	3.50	292	.898	3	7	0
5	223:34	20	5.37	94	.825	1	3	0
6	10:56	2	0.00	0	.000	0	0	0
14	844:14	57	4.05	397	.874	4	10	0
14	844:14	35	2.49	393	.918	10	4	0

Shots on Goal	sho	ts	avg/g	sho	
Ohio State	42	28	30.57	.0	82
Opponents	45	54	32.43	.1	26
Power Plays	goa	ls ch	ances	р	р%
Ohio State		4	43	.0	93
Opponents		17	43	.3	95
Goals by Period	1st	2nd	3rd	OT	Total
Ohio State	6	13	15	1	35
Opponents	16	22	19	0	57

# 2014-15 CAREER STATS

ē

Ohio State Men's Hockey 2014-15 Ohio State Individual Season/Career Statistics (as of Feb 22, 2015) All games

SEASON

CAREER

##	Player	đb	0	g	pts	sh	sh%	-/+	pen-min	dd	sh	fa	MD	at	đ	ht uɛ						h sh%	+	- pen-mir	i D	p sh		MD	at	ot	Ħ	na
16	Tanner Fritz	28	∞	=	19	71		Ι.		۳ ۲	0	2	-							L.				1		0	20	3	0	0	0	-
44	Anthony Greco	28	4	m	17	118	.119	-10	3-6	ę		2	с		2	2	4 8	80 2	24 19	9 43	3 240	0 .100	12 -12	2 6-12		5	1 2		-	7	2	4
26	Matt Johnson	25	12	5	17	80				-		2	2																2	0	-	-
37	Nick Schilkey	25	2	6	16	65				-		0	~																-	0	0	0
4	Matthew Weis	25	4	÷	15	36				2		0	0																0	0	0	0
5	Christian Lampasso	25	2	12	14	34				0		0	0																0	0	0	0
15	Nick Oddo	25	ო	6	12	35				0		-	0											~					0	0	0	-
19	Chad Niddery	20	2	6	£	29				0		0	0																0	-	0	0
10	Darik Angeli	21	2	5	10	39				-	0	0	2													5 1		7	-	0	0	2
21	Sam Jardine	25	-	∞	ი	35				0		0	0											• •	_				0	0	0	0
4	Drew Brevig	25	-	9	7	42				-		0	0																0	-	0	0
23	Tyler Lundey	21	4	2	9	31				0		0	0																0	0	0	2
18	Luke Stork	24	4	2	9	33				0		-	0																0	0	0	0
17	David Gust	20	2	ო	2	35				0		0	0																-	0	0	-
47	Josh Healey	24	~	4	ß	20				0		0	0																0	0	0	0
œ	Nicholas Jones	18	0	S	S	10				0		0	0																0	0	0	0
24	Craig Dalrymple	20	0	4	4	34				0		0	0																2	0	0	0
20	Janik Moser	21	0	4	4	20				0		0	0															0	0	0	0	0
2	Victor Bjorkung	16	2	-	ო	18				-		0	0															0	0	0	0	0
ი	Kevin Miller	15	-	2	e	14				0		0	0															0	0	0	0	0
25	Justin DaSilva	19	0	ო	ო	16				0		0	0											~				0	0	0	0	-
2	Al McLean	19	0	2	2	10				0		0	0													-	0	0	0	0	0	0
27	Blake Doerring	6	-	0	-	2				0		-	0													0	_	0	0	0	0	0
9	Clark Cristofoli	5	0	0	0	2				0		0	0					39	-				۹ م			0	0	0	0	0	0	0
	Total	28	74 120	120	194	832	.089	-71	105-298			6	6	2			<u>م</u>															
	Opponents	28	66	99 178	277	874	.113	'	114-261	24	~	19	17				e															
##	Goalie	10	ap-as	E	minutes		da das	daavo s	saves	pct	>	_	t s			sh en		SD-C	Ē	minutes	qa	daavo				3	_	sh	aa o	-		
_	Logan Davis		2-0		43:35		1			346		0						4-7	ကိ	42:18	13	2.26										
30	Christian Frey	17	17-17	5,	929:16		51 3	3.29	484 .9	.905	۰ د	10	-	0	10	0		32-32	18	1819:32	82	2.70	937	37 .920		14 13	8		0 22	0	0	
31	Matt Tomkins	1	3-11		708:11			.56		370		7						)-26	16.	1636:58	85	3.12										
	Total	2	28-0	16	1698:57		99 3	3.50	775 .8	387		17	2	-			4															

-

1 13

758

74 2.61

28-0 1698:57

Opponents

Scorer	14-15 Total	PP	SH	GW	GTG	1st Period	2nd Period	3rd Period	OT	B1G Shootout Made/Att.	Home	Away	Neutral	OSU Career
Angeli	5	1		2		1	1	3			3	2		25
Bjorkung	2	1						2				2		2
Brevig	1	1						1			1			4
Cristofoli														1
Dalrymple														3
DaSilva														5
Doerring	1					1						1		1
Fritz	8	3		1		3	2	3			4	4		33
Greco	14	3	1	3	1	4	3	5	2		7	6	1	24
Gust	2				1			2				2		8
Healey	1					1					1			2
Jardine	1					1						1		2
Johnson	12	1		2		4	5	3			6	6		25
Jones														
Lampasso	2						2				1	1		2
Lundey	4						1	3			2	2		13
McLean														3
Miller	1							1				1		1
Moser														
Niddery	2					1	1				1		1	7
Oddo	3					1		2				3		19
Schilkey	7	1		1		1	3	3			4	3		20
Stork	4						2	2			1	3		4
Weis	4	2					2	2				4		4
Totals	74	13	1	9	2	18	22	32	2		32	40	2	

# SITUATIONAL GOALS

**GOAL BREAKDOWN** 

Туре	OSU	OPP
Even Strength	60	74
5x5	57	62
4x4	1	4
Empty Net (5x6)	1	4
Delayed Penalty (5x6)		
Extra Attacker (6x5)	1	2
Power Play	13	24
5x4	12	21
5x3	1	2
4x3		1
Shorthanded	1	1
4x5	1	1
First Minute of Game		1
First Goal of Game	9	19
First Minute of Period	2	3
Last Minute of Period	5	7
Home	32	42
Away	40	49
Neutral	2	6
Totals	74	99

# **OHIO STATE RESULTS**

Date	Opponent	Result	OSU Goals	OSU/OPP SOG	OSU Goalie (Saves/GA)	OSU PP	OSU PK	OSU P/PIM	Att.	Overall (B1G)
10/10	vPC	W OT 5-4	<b>Greco</b> 3 (2 ev, pp), Fritz 2 (2 pp)	25/30	Frey (26/4)	3/7	4/4	4/8	2,830	1-0-0
10/11	vPC	L OT 1-2	Stork	27/29	Tomkins (27/2)	0/1	3/3	5/21	2,881	1-1-0
10/17	VMIA	L 1-5	Brevig (pp)	27/33	Tomkins (28/5)	1/4	2/5	7/36	5,391	1-2-0
10/28	@MIA	L 1-2	Greco (pp)	20/62	Frey (60/2)	1/3	1/1	2/4	3,554	1-3-0
10/31	@CAN	T OT 3-3	Johnson, Stork, Gust	34/29	Frey (0/2) Tomkins (26/1)	0/6	4/4	4/8	2,000	1-3-1
11/1	@CAN	W 4-1	Oddo 2, <b>Angeli</b> , Miller	41/21	Tomkins (20/1)	0/3	4/4	4/8	2,000	2-3-1
11/7	vUN0	L 1-4	Johnson	26/19	Tomkins (15/3)	0/5	2/4	4/8	4,640	2-4-1
11/8	VUNO	L 3-4	Fritz, Niddery, Angeli (pp)	30/30	Frey (26/4)	1/4	3/3	4/8	2,890	2-5-1
11/14	@BG	W 3-2	Weis, Lundey, <b>Greco</b>	24/27	Tomkins (25/2)	0/4	1/1	2/4	5,353	3-5-1
11/15	vBG	L 2-3	Healey, Schilkey	29/30	Frey (27/3)	0/3	6/7	7/14	5,075	3-6-1
11/20	vMSU	L 1-3	Lundey (ex)	35/20	Tomkins (17/3)	0/3	1/2	2/4	3,137	3-7-1 (0-1-0-0)
11/21	vMSU	W 3-0	Johnson, Scihlkey (pp), Angeli	29/28	Tomkins (29/0)	1/4	3/3	5/10	4,268	4-7-1 (1-1-0-0)
11/28	vWMU	L 2-6	Greco (pp), Niddery	22/36	Tomkins (30/5)	1/4	2/2	2/4	5,022	4-8-1
11/29	@ND	W 5-1	Doerring, Fritz 2 (ev/pp), Bjorkung, Angeli	28/30	Frey (29/1)	1/2	3/3	5/21	4,789	5-8-1
12/5	@UM	L 3-8	Johnson, Schilkey, Greco	26/26	Frey (10/4) Tomkins (3/4) Davis (5/0)	0/6	1/5	4/19	5,800	5-9-1 (1-2-0-0)
1/2	@MU	W 6-3	Fritz, Johnson 3, Schilkey, Weis (pp)	43/18	Tomkins (15/3)	1/5	2/2	2/4	2,431	6-9-1
1/3	@MU	T OT 2-2	Johnson, Greco	28/26	Frey (24/2)	0/4	2/3	3/6	1,739	6-9-2
1/9	@PSU	W OT 5-4	Stork 2, Lampasso, Schilkey, Greco	35/57	Frey (53/4)	0/1	1/1	1/2	5,829	7-9-2 (2-2-0-0)
1/10	@PSU	L 1-4	Weis	36/35	Frey (31/3)	1/4	2/3	4/8	5,898	7-10-2 (2-3-0-0)
1/16	UM	L 6-10	Greco 3 (sh/ev/ev), Johnson 2, Weis (pp)	39/37	Tomkins (23/7) Davis (6/2)	1/2	2/4	4/19	8,156	7-11-2 (2-4-0-0)
1/23	@MSU	L 1-4	Gust	34/31	Frey (27/4)	0/4	1/2	2/4	6,333	7-12-2 (2-5-0-0)
1/24	@MSU	L 0-2		22/34	Frey (32/2)	0/2	3/4	5/32	6,439	7-13-2 (2-6-0-0)
2/6	@MINN	L 2-4	Greco, Oddo	42/23	Frey (38/4)	0/2	2/4	4/8	9,969	7-14-2 (2-7-0-0)
2/7	@MINN	L 2-6	Jardine, Bjorkunng	28/18	Tomkins (22/6)	1/4	1/4	4/8	10,143	7-15-2 (2-8-0-0)
2/13	UW	W 2-1	Lundey, Schilkey	42/23	Frey (22/1)	0/3	2/2	3/6	4,885	8-15-2 (3-8-0-0)
2/14	UW	L 2-3	Greco, Lampasso	30/28	Frey (25/3)	0/2	0/1	1/2	5,617	8-16-2 (3-9-0-0)
2/20	UM	W 5-3	Johnson 2, Fritz, <b>Angeli</b> , Schilkey (en)	32/39	Frey (36/3)	0/3	4/4	5/10	6,896	9-16-2 (4-9-0-0)
	@UM	L 2-5	Fritz, Lundey	30/23	Frey (18/5)	0/4	2/3	6/12	5,800	9-17-2 (4-10-0-0)

# OHIO STATE'S RECORDS WHEN ...

	Scores a Goal	Records an Assist	Scores a Point	Has positive +/-
Angeli	4-1-0	1-3-1	4-4-1	4-1-1
Bjorkung	1-1-0	0-1-0	1-2-0	1-3-0
Brevig	0-1-0	3-2-0	3-3-0	3-2-1
Cristofoli				1-0-0
Dalrymple		2-1-1	2-1-1	5-0-0
DaSilva		1-1-1	1-1-1	4-0-0
Doerring	1-0-0		1-0-0	2-0-0
Fritz	4-2-0	2-5-2	4-6-2	1-1-1
Greco	3-6-1	1-1-0	4-8-1	3-2-1
Gust	0-1-1	3-0-0	3-1-1	1-0-0
Healey	0-1-0	2-0-1	2-1-1	3-3-1
Jardine	0-1-0	4-3-0	4-4-0	6-2-0
Johnson	3-2-2	3-2-0	5-4-1	5-2-0
Jones		2-3-0	2-2-1	2-3-0
Lampasso	1-1-0	5-3-1	5-4-1	5-3-0
Lundey	2-2-0	0-2-0	2-4-0	5-2-0
McLean		2-0-0	2-0-0	1-2-1
Miller	1-0-0	2-0-0	2-0-0	2-0-0
Moser		1-3-0	1-3-0	4-1-0
Niddery	0-2-0	4-1-1	4-3-1	3-1-0
Oddo	1-1-0	4-4-0	4-5-0	5-4-0
Schilkey	5-2-0	3-2-0	6-4-0	5-0-1
Stork	1-1-1	0-2-0	1-3-1	0-3-2
Weis	2-2-0	5-4-0	5-6-0	3-1-0

Playing at home	4-8-0
Playing on the road	5-8-2
Playing at a neutral site	0-1-0
Game goes to overtime	2-1-2
Game goes to a shootout	
OSU scores first	5-4-0
Opponent scores first	4-13-2
Leading after one period	4-2-0
Trailing after one period	3-10-2
Tied after one period	2-5-0
Leading after two periods	7-0-0
Trailing after two periods	2-14-1
Tied after two periods	0-3-1
OSU outshoots opponent	3-6-2
Opponent outshoots OSU	6-9-0
Shots are even	0-2-0
Game is decided by one goal	3-5-0
Game decided by two goals	1-3-0
Game decided by three goals	4-8-0
Game decided by 4+ goals	1-5-0
OSU has more PIM than opp.	4-7-0
Opp. has more PIM than OSU	3-9-2
Penalties are even	2-1-0
Scoring zero goals	0-1-0
Scoring one goal	0-8-0
Scoring two goals	1-5-1
Scoring three goals	2-2-1
Scoring four goals	1-0-0
Scoring five goals	4-0-0
Scoring six or more goals	1-1-0

Scoring zero PPG	5-10-1
Scoring one power-play goal	3-7-0
Scoring two power-play goals	
Scoring three or more PPG	1-0-0
Recording 11-20 shots	0-2-0
Recording 21-30 shots	4-11-1
Recording 31-40 shots	2-4-1
Recording 41-50 shots	3-0-0
Recording 51+ shots	
Allowing 11-20 shots on goal	1-2-0
Allowing 21-30 shots on goal	6-7-2
Allowing 31-40 shots on goal	1-6-0
Allowing 41-50 shots on goal	0-1-0
Allowing 51+ or more shots	1-1-0
Playing in October	1-3-1
Playing in November	4-5-0
Playing in December	0-1-0
Playing in January	2-4-1
Playing in February	2-4-0
Playing in March	
On Olympic Size Ice	0-2-0
In white sweaters	3-6-0
In scarlet sweaters	5-8-2
In alternate OSU sweaters	1-0-0
In military sweaters	0-2-0
In first game of series/weekend	6-5-1
In second game of series/ weekend	2-9-1
On Friday	7-7-1
On Saturday	2-8-1
On Thursday	0-1-0
On Sunday	0-1-0

# **GOALS SCORED**

	_	-						22	44/20	OND	E.E	E.t.	0	Delmunula	4
#	Date	Орр.	Туре	Player	Assist	Assist	Prd.	32	11/28	@ND	5x5	Fritz	Greco	Dalrymple	1
1	10/10	vPC	5x5	Greco	Fritz	McLean	1	33	11/28	@ND	5x4 pp	Fritz	Schilkey	Greco	2
2	10/10	vPC	5x5	Greco	Johnson	Jardine	2	34	11/28	@ND	5x5	Bjorkung	Schilkey	Angeli	3
3	10/10	vPC	5x4 pp	Fritz	Jardine	Weis	3	35	11/28	@ND	5x5	Angeli	Oddo	Schilkey	3
4	10/10	vPC	5x4 pp	Fritz	Weis	Brevig	3	36	12/5	@UM	5x5	Johnson	Niddery	Stork	1
5	10/10	vPC	5x4 pp	Greco	Weis	Fritz	OT	37	12/5	@UM	5x5	Schilkey	Angeli	Oddo	2
6	10/11	vPC	5x5	Stork	Jones	Oddo	3	38	12/5	@UM	5x5	Greco	Moser	Weis	3
7	10/17	vMIA	5x4 pp	Brevig	Weis	Fritz	3	39	1/2	@MU	5x5	Fritz	Brevig	Healey	1
8	10/18	@MIA	5x4 pp	Greco	Fritz	Angeli	1	40	1/2	@MU	5x5	Johnson	Lampasso	Niddery	1
9	10/31	@CAN	5x5	Johnson			2	41	1/2	@MU	5x5	Schilkey	Weis		1
10	10/31	@CAN	5x5	Stork	Anglie	DaSilva	2	42	1/2	@MU	5x5	Johnson	Lampasso	Niddery	2
11	10/31	@CAN	5x5	Gust	Fritz	Healey	3	43	1/2	@MU	5x4 pp	Weis	Gust	Schilkey	3
12	11/1	@CAN	5x5	Oddo	Niddery	Miller	1	44	1/2	@MU	5x5	Johnson	DaSilva		3
13	11/1	@CAN	5x5	Angeli	Healey	Weis	2	45	1/3	@MU	5x5	Johnson	Niddery	Lampasso	2
14	11/1	@CAN	5x5	Oddo	Niddery	Healey	3	46	1/3	@MU	5x5	Greco	Fritz	Dalrymple	3
15	11/1	@CAN	5x5	Miler	Oddo	Niddery	3	47	1/9	@PSU	5x5	Stork	Oddo	Lampasso	2
16	11/7	vUNO	5x5	Johnson	Stork	DaSilva	3	48	1/9	@PSU	5x5	Lampasso	Jardine	Oddo	2
17	11/8	vUNO	5x5	Fritz	Schilkey	Lampasso	1	49	1/9	@PSU	5x5	Stork	Lampasso	Moser	3
18	11/8	vUNO	5x5	Niddery	Jardine		1	50	1/9	@PSU	5x5	Schilkey	Johnson	Weis	3
19	11/8	vUNO	5x4	Angeli	Schilkey	Fritz	1	51	1/9	@PSU	5x5	Greco			OT
20	11/14	@BG	5x5	Weis	Jardine		3	52	1/10	@PSU	5x3 pp	Weis	Lampasso	Moser	2
21	11/14	@BG	5x5	Lundey	Dalrymple	Lampasso	3	53	1/16	vUM	4x5 sh	Greco			1
22	11/14	@BG	5x5	Greco	Weis		3	54	1/16	vUM	5x4 pp	Johnson	Schilkey	Brevig	2
23	11/15	vBG	5x5	Healey	Lundey		1	55	1/16	vUM	5x5	Weis	Johnson	Schilkey	2
24	11/15	vBG	5x5	Schilkey	Jardine		3	56	1/16	vUM	5x5	Greco	Fritz		3
25	11/20	vMSU	6x5 ex	Lundey			3	57	1/16	vUM	5x5	Greco			3
26	11/21	vMSU	5x5	Johnson	Niddery	Lampasso	2	58	1/16	vUM	5x5	Johnson	Bjorkung		3
27	11/21	vMSU	5x4 pp	Schilkey	Brevig	Gust	2	59	1/23	@MSU	5x5	Gust	Oddo	Jones	3
28	11/21	vMSU	5x5	Angeli	Schilkey	Jardine	3	60	2/6	@MINN	5x5	Greco	Fritz	Jardine	2
29	11/28	vWMU	5x4 pp	Greco			2	61	2/6	@MINN	5x5	Oddo			3
30	11/28	vWMU	5x5	Niddery	Lampasso	Johnson	2	62	2/7	@MINN	5x5	Jardine	Dalrymple		1
31	11/28	@ND	5x5	Doerring	Miller	Jones	1	63	2/7	@MINN	5x4	Bjorkung	Weis	Greco	3
			<u> </u>		1			64	2/13	UW	5x5	Lundey	Niddery	Oddo	2
								65	2/13	UW	5x5	Schilkey	Weis		2
								66	2/14	UW	5x5	Greco	Angeli	Brevig	1
															-

67

68

69

70

71

72

73

74

2/14

2/20

2/20

2/20

2/20

2/20

2/22

2/22

UW

UM

UM

UM

UM

UM

@UM

@UM

5x5

5x5

5x5

5x5

5x5

5x5

4x4

5x6 en

Lampasso

Johnson

Johnson

Fritz

Fritz

Lundey

Angeli

Schilkey

Lundey

Jones

Fritz

---

Fritz

Oddo

Jones

Johnson

2

1

1

3

3

3

Brevig

McLean

Lampasso

Lampasso

---

Gust

Moser

---

# **TEAM HIGHS/LOWS**

Most Goals, Game	6	2x, last Jan. 16 vs. Michigan
Fewest Goals, Game	0	Jan. 24 at Michigan State
Most Goals, Period	3	4x, last Jan. 16 vs. Michigan (3rd)
Most Goals, First Period	3	2x, last Jan. 2 at Mercyhurst
Most Goals, Second Period	2	6x, last Feb. 13 vs. Wisconsin
Most Goals, Third Period	3	2x, last Jan. 16 vs. Michigan
Most PPG, Game	3	Oct. 10 vs. Providence
Most PP Attempts, Game	7	Oct. 10 vs. Providence
Most SHG, Game	1	Jan. 16 vs. Michigan
Most SOG, Game	43	Jan. 2 at Mercyhurst
Most SOG, Period	17	Feb. 13 vs. Wisconsin (2nd)
Fewest SOG, Game	18	Feb. 7 at Minnesota
Fewest SOG, Period	1	Nov. 15 vs. Bowling Green (2nd)
Most Penalties, Game	7	2x, last Nov. 15 vs. Bowling Green
Most Penalty Minutes, Game	36	Oct. 17 vs. Miami
Fewest Penalties, Game	1	Jan. 9 at Penn State
Fewest PIM, Game	2	2x, last Feb. 14 vs. Wisconsin
Most Saves, Game	60	Oct. 18 at Miami
Most Saves, Period	23	2x, last Oct. 18 at Miami (3rd)
Most Goals Against, Game	10	Jan. 16 vs. Michigan
Most Goals Against, Period	5	Dec. 5 at Michigan (2nd)
Fewest Goals Against, Game	0	Nov. 21 vs. Michigan State
Most PP Attempts Against, Game	7	Nov. 15 vs. Bowling Green
Most PPG Against, Game	4	Dec. 5 at Michigan
Most SHG Against, Game	1	Nov. 1 at Canisius
Most SOG Against, Game	62	Oct. 18 at Miami
Most SOG Against, Period	25	Oct. 18 at Miami (2nd)
Fewest SOG Against, Game	18	Jan. 2 at Mercyhurst
Fewest SOG Against, Period	4	3x, last Feb. 13 vs. Wisconsin (2nd)

# **INDIVIDUAL SINGLE-GAME HIGHS**

Deinte	4	Fritz Oct 10 vo Brouidance (2.2)
Points	4	Fritz Oct. 10 vs. Providence (2-2)
	3	Greco Oct. 10 vs. Providence (3-0) Weis Oct. 10 vs. Providence (0-3) Oddo Nov.2 1 at Canisius (2-1) Niddery Nov. 1 at Canisius (0-3) Schilkey Nov. 29 at Notre Dame (0-3) Johnson Jan. 2 at Mercyhurst (3-0) Lampasso Jan. 9 at Penn State (1-2) Johnson Jan. 16 vs. Michigan (2-1) Greco Jan. 16 vs. Michigan (3-0) Fritz Feb. 20 vs. Michigan (1-2) Johnson Feb. 20 vs. Michigan (2-1)
	2	Jardine Oct. 10 vs. Providence (0-2) Miller Nov. 1 at Canisius (1-1) Healey Nov. 1 at Canisius (0-2) Fritz Nov. 8 vs. Omaha (0-2) Weis Nov. 14 at Bowling Green (1-1) Schilkey Nov. 21 vs. MSU (1-1) Angeli Nov. 29 at Notre Dame (1-1) Fritz Nov. 29 at Notre Dame (2-0) Greco Nov. 29 at Notre Dame (2-2) Lampasso Jan. 2 at Mercyhurst (0-2) Weis Jan. 2 at Mercyhurst (0-2) Weis Jan. 2 at Mercyhurst (0-2) Schilkey Jan. 2 at Mercyhurst (1-1) Niddery Jan. 2 at Mercyhurst (1-1) Oddo Jan. 9 at Penn State (0-2) Stork Jan. 9 at Penn State (2-0) Schilkey Jan. 16 vs. Michigan (0-2) Brevig Feb. 13 vs. Wisconsin (0-2) Lampasso Feb. 20 vs. Michigan (0-2)
Goals	3	Greco Oct. 10 vs. Providence Johnson Jan. 2 at Mercyhurst Greco Jan. 16 vs. Michigan
	2	Fritz Oct.10 vs. Providence Oddo Nov. 1 at Canisius Fritz Nov. 29 at Notre Dame Stork Jan. 9 at Penn State Johnson Jan. 16 vs. Michigan Johnson Feb. 20 vs. Michigan
Assists	3	Weis Oct. 10 vs. Providence Niddery Nov. 1 at Canisius Schilkey Nov. 29 at Notre Dame
	2	Fritz Oct. 11 vs. Providence Jardine Oct. 10 vs. Providence Healey Nov. 1 at Canisius Schilkey Nov. 8 vs. Omaha Greco Nov. 29 at Notre Dame Lampasso Jan. 2 at Mercyhurst Niddery Jan. 2 at Mercyhurst Lampasso Jan. 9 at Penn State Oddo Jan. 9 at Penn State Schilkey Jan. 16 vs. Michigan Brevig Feb. 13 vs. Wisconsin Fritz Feb. 20 vs. Michigan
Shots	12	Greco Jan. 16 vs. Michigan
Diaut	10	Johnson Jan. 16 vs. Michigan
Blocks	8	Doerring Jan. 9 at Penn State Dalrymple Feb. 20 vs. Michigan
+/-	+3	Brevig Nov. 1 at Canisius Oddo Nov. 1 at Canisius Niddery Nov. 1 at Canisius Healey Nov. 1 at Canisius Healey Nov. 1 at Canisius Lampasso Jan. 2 at Mercyhurst Johnson Jan. 2 at Mercyhurst Niddery Jan. 2 at Mercyhurst Doerring Jan. 2 at Mercyhurst
Saves	60	Frey Oct. 18 at Miami
Penal- ties	3	DaSilva Oct. 17 vs. Miami DaSilva Nov. 29 at Notre Dame
PIM	17	DaSilva Oct. 17 vs. Miami DaSilva Nov. 29 at Notre Dame

# GAME-BY-GAME GOALS-ASSISTS-POINTS/PLUS-MINUS

Date	Орр.	Brevig	Bjorkung	Cristofoli	McLean	Jones	Miller	Angeli	Lampasso	Weis	Oddo	Fritz	Gust
10/10	vPC	0-1-1/E	DNP	0-0-0/-1	0-1-1/E	DNP	DNP	0-0-0/-1	0-0-0/-1	0-3-3/-1	0-0-0/-1	2-2-4/-2	0-0-0/-1
10/12	vPC	0-0-0/-2	0-0-0/+1	DNP	0-0-0/-2	0-1-1/+1	DNP	0-0-0/E	0-0-0/-1	0-0-0/-1	0-1-1/+1	0-0-0/E	0-0-0/-1
10/17	vMIA	1-0-1/-2	DNP	DNP	0-0-0/E	0-0-0/-1	DNP	0-0-0/E	0-0-0/E	0-1-1/E	0-0-0/-1	0-1-1/-1	0-0-0/E
10/18	@MIA	0-0-0/E	0-0-0/E	0-0-0/-2	0-0-0/E	DNP	0-0-0/E	0-1-1/-1	0-0-0/-1	0-0-0/E	0-0-0/E	0-1-1/-2	0-0-0/E
10/31	@CAN	0-0-0/+1	DNP	DNP	0-0-0/-1	DNP	DNP	0-1-1/+1	0-0-0/E	0-0-0/E	0-0-0/E	0-1-1/-1	1-0-1/E
11/1	@CAN	0-0-0/+3	0-0-0/E	DNP	DNP	DNP	1-1-2/+2	1-0-1/+1	0-0-0/E	0-1-1/E	2-1-3/+3	0-0-0/-1	0-0-0/E
11/7	vUNO	0-0-0/E	DNP	DNP	0-0-0/-2	DNP	0-0-0/-1	0-0-0/E	DNP	0-0-0/E	0-0-0/-1	0-0-0/-1	0-0-0/-1
11/8	vUNO	0-0-0/-2	0-0-0/E	DNP	DNP	DNP	DNP	1-0-1/-3	0-1-1/E	0-0-0/+1	0-0-0/E	1-1-2/E	0-0-0/-3
11/14	@BG	0-0-0/E	DNP	DNP	DNP	0-0-0/E	DNP	0-0-0/+1	0-1-1/+1	1-1-2/+1	0-0-0/E	0-0-0/-1	DNP
11/15	vBG	0-0-0/+1	0-0-0/-1	DNP	DNP	DNP	0-0-0/E	0-0-0/E	0-0-0/+1	0-0-0/E	DNP	0-0-0/-1	0-0-0/E
11/20	vMSU	0-0-0/E	DNP	DNP	0-0-0/+1	0-0-0/E	DNP	0-0-0/E	0-0-0/-2	DNP	0-0-0/+1	0-0-0/E	0-0-0/E
11/21	vMSU	0-1-1/E	DNP	0-0-0/+1	0-0-0/E	DNP	0-0-0/E	1-0-1/+1	0-1-1/+1	DNP	0-0-0/+1	0-0-0/E	0-1-1/E
11/28	vWMU	0-0-0/-2	DNP	0-0-0/-2	0-0-0/-2	DNP	0-0-0/-1	0-0-0/-1	0-1-1/E	0-0-0/-2	0-0-0/-2	0-0-0/-2	DNP
11/29	@ND	DNP	1-0-1/+1	DNP	DNP	0-1-1/+1	0-1-1/+1	1-1-2/+2	DNP	0-0-0/E	0-1-1/+1	2-0-2/E	DNP
12/5	@UM	0-0-0/E	0-0-0/+1	DNP	0-0-0/-1	0-0-0/-1	0-0-0/E	0-1-1/E	DNP	0-1-1/-1	0-1-1/+1	0-0-0/-1	DNP
1/2	@MU	0-1-1/+1	0-0-0/-1	DNP	DNP	0-0-0/E	0-0-0/E	DNP	0-2-2/+3	1-1-2/-1	DNP	1-0-1/E	0-1-1/-2
1/3	@MU	0-0-0/E	0-0-0/E	DNP	0-0-0/+2	0-0-0/E	DNP	DNP	0-1-1/E	0-0-0/E	0-0-0/E	0-1-1/+1	0-0-0/E
1/9	@PSU	0-0-0/+1	DNP	DNP	0-0-0/-2	0-0-0/E	0-0-0/-1	DNP	1-2-3/+1	0-1-1/+1	0-2-2/+2	0-0-0/-1	0-0-0/E
1/10	@PSU	0-0-0/-2	DNP	DNP	0-0-0/-1	0-0-0/E	0-0-0/E	DNP	0-1-1/E	1-0-1/-1	0-0-0/E	0-0-0/-2	0-0-0/E
1/16	vUM	0-1-1/-1	0-1-1/E	0-00/-2	0-00/+2	0-0-0/-1	0-0-0/-1	DNP	0-0-0/-3	1-0-1/-1	DNP	0-1-1/-1	0-0-0/-1
1/23	@MSU	0-0-0/E	0-0-0/-1	DNP	0-0-0/-1	0-1-1/+1	0-0-0/E	DNP	0-0-0/-1	0-0-0/-1	0-1-1/E	0-0-0/-1	1-0-1/E
1/24	@MSU	0-0-0/E	0-0-0/E	DNP	0-0-0/E	0-0-0/E	0-0-0/-1	DNP	0-0-0/-1	0-0-0/E	0-0-0/E	0-0-0/E	0-0-0/E
2/6	@MINN	0-0-0/E	0-0-0/+1	DNP	0-0-0/E	0-0-0/E	0-0-0/E	0-0-0/E	0-0-0/+1	DNP	1-0-1/E	0-1-1/+1	DNP
2/7	@MINN	0-0-0/-2	1-0-1/E	DNP	DNP	0-0-0/E	DNP	0-0-0/-2	0-0-0/-1	0-1-1/E	0-0-0/-1	0-0-0/-1	DNP
2/13	UW	0-0-0/E	0-0-0/E	DNP	DNP	DNP	DNP	0-0-0/E	0-0-0/-1	0-1-1/+1	0-1-1/+1	0-0-0/E	DNP
2/14	UW	0-2-2/+2	0-0-0/E	DNP	DNP	0-0-0/E	DNP	0-1-1/E	1-0-1/+1	0-0-0/E	0-0-0/E	0-0-0/E	DNP
2/20	UM	DNP	DNP	DNP	0-1-1/+1	0-1-1/+1	DNP	1-0-1/E	0-2-2/+1	0-0-0/E	0-0-0/-1	1-2-3/+2	0-1-1/+1
2/22	@UM	DNP	DNP	DNP	0-0-0/E	0-1-1/+1	DNP	0-0-0/+1	0-0-0/E	0-0-0/-2	0-1-1/+1	1-0-1/-1	0-0-0/E

# GAME-BY-GAME GOALS-ASSISTS-POINTS/PLUS-MINUS

Date	Орр.	Stork	Niddery	Moser	Jardine	Lundey	Dalrymple	DaSilva	Johnson	Doerring	Schilkey	Greco	Healey
10/11	vPC	0-0-0/-1	0-0-0/E	0-0-0/E	0-2-2/-3	0-0-0/+1	DNP	0-0-0/+1	0-1-1/+1	DNP	0-0-0/E	3-0-3/-1	DNP
10/12	vPC	1-0-1/+1	0-0-0/-1	DNP	0-0-0/+1	0-0-0/-1	DNP	0-0-0/E	0-0-0/-1	DNP	DNP	0-0-0/E	0-0-0/E
10/17	vMIA	0-0-0/-1	0-0-0/E	0-0-0/E	0-0-0/E	0-0-0/E	DNP	0-0-0/E	0-0-0/E	DNP	DNP	0-0-0/-1	0-0-0/-2
10/18	@MIA	0-0-0/E	0-0-0/E	0-0-0/E	DNP	0-0-0/E	DNP	DNP	0-0-0/-1	0-0-0/-2	DNP	1-0-1/-1	DNP
10/31	@CAN	1-0-1/+1	0-0-0/E	0-0-0/E	0-0-0/-1	0-0-0/E	DNP	0-1-1-/E	1-0-1/E	DNP	0-0-0/+1	0-0-0/-1	0-1-1/+1
11/1	@CAN	DNP	0-3-3/+3	0-0-0/E	0-0-0/E	0-0-0/E	DNP	0-0-0/+1	0-0-0/E	DNP	0-0-0/+1	0-0-0/-1	0-2-2/+3
11/7	vUNO	0-1-1/E	0-0-0/-1	0-0-0/+1	0-0-0/-1	0-0-0/E	DNP	0-1-1/E	1-0-1/+1	DNP	0-0-0/E	0-0-0/E	0-0-0/E
11/8	vUNO	0-0-0/+1	1-0-1/+1	0-0-0/E	0-1-1/E	0-0-0/-2	DNP	0-0-0/-1	0-0-0/E	DNP	0-2-2/-1	0-0-0/E	0-0-0/-1
11/14	@BG	0-0-0/E	0-0-0/-1	0-0-0/-1	0-1-1/+2	1-0-1/+1	0-1-1/+1	0-0-0//-1	0-0-0/+1	DNP	0-0-0/E	1-0-1/+1	0-0-0/E
11/15	vBG	0-0-0/E	0-0-0/-1	0-0-0/-1	0-1-1/E	0-1-1/+1	0-0-0/E	DNP	0-0-0/+1	DNP	1-0-1/-1	0-0-0/E	1-01-/+1
11/20	vMSU	0-0-0/+1	0-0-0/-1	DNP	0-0-0/E	1-0-1/E	0-0-0/E	0-0-0/-2	0-0-0/-1	DNP	0-0-0/E	0-0-0/E	0-0-0/-1
11/21	vMSU	0-0-0/E	0-1-1/+1	0-0-0/+1	0-1-1/+1	0-0-0/E	0-0-0/+1	DNP	1-0-1/+1	DNP	1-1-2/+1	0-0-0/E	DNP
11/28	vWMU	0-0-0/-2	1-0-1/-1	0-0-0/-1	0-0-0/-1	0-0-0/-1	0-0-0/-2	DNP	0-1-1/-1	DNP	0-0-0/-2	1-0-1/-1	DNP
11/29	@ND	0-0-0/E	0-0-0/E	0-0-0/+1	0-0-0/+1	0-0-0/+1	0-1-1/+1	0-0-0/+1	DNP	1-0-1/+1	0-3-3/+2	0-2-2/E	0-0-0/+1
12/5	@UM	0-1-1/E	0-1-1/E	0-1-1/E	DNP	0-0-0/-1	0-0-0/-2	DNP	1-0-1/-1	DNP	1-0-1/-1	1-0-1/+1	0-0-0/+1
1/2	@MU	0-0-0/E	0-2-2/+3	DNP	0-0-0/E	DNP	0-0-0/E	0-1-1/+1	3-0-3/+3	0-0-0/+3	1-1-2/-2	0-0-0/+1	0-1-1/+1
1/3	@MU	0-0-0/+1	0-1-1/E	DNP	DNP	DNP	0-1-1/E	0-0-0/E	1-0-1/E	0-0-0/E	0-0-0/E	1-0-1/+1	0-0-0/E
1/9	@PSU	2-0-2/E	DNP	0-1-1/+2	0-1-1/+1	DNP	0-0-0/+2	DNP	0-1-1/E	0-0-0/E	10-1/-1	1-0-1/+1	0-0-0/-1
1/10	@PSU	0-0-0/E	DNP	0-1-1/-1	0-0-0/-1	DNP	0-0-0/E	DNP	0-0-0/-2	0-0-0/E	0-0-0/-2	0-0-0/-2	0-0-0/-1
1/16	vUM	DNP	DNP	DNP	0-0-0/-4	DNP	0-0-0/E	DNP	2-1-3/-1	0-0-0/-1	0-2-2/0	3-0-3/-1	0-0-0/-1
1/23	@MSU	0-0-0/E	DNP	DNP	0-0-0/E	DNP	0-0-0/-1	0-0-0/-1	DNP	0-0-0/E	0-0-0/-2	0-0-0/-1	0-0-0/-1
1/24	@MSU	0-0-0/-1	DNP	DNP	0-0-0/-1	DNP	0-0-0/-1	0-0-0/E	DNP	0-0-0/E	0-0-0/E	0-0-0/E	0-0-0/E
2/6	@MINN	0-0-0/E	DNP	0-0-0/E	0-1-1/+1	0-0-0/-1	0-0-0/E	DNP	0-0-0/-1	DNP	0-0-0/-2	1-0-1/+1	0-0-0/-1
2/7	@MINN	0-0-0/E	DNP	0-0-0/E	1-0-1/E	0-0-0/E	0-1-1/E	0-0-0/E	0-0-0/E	DNP	0-0-0/E	0-1-1/-1	0-0-0/-2
2/13	UW	0-0-0/E	0-1-1/E	0-0-0/+1	0-0-0/+1	1-0-1/+1	0-0-0/E	0-0-0/E	0-0-0/E	DNP	1-0-1/+1	0-0-0/E	0-0-0/E
2/14	UW	DNP	0-00/E	0-0-0/-1	0-0-0/E	0-1-1/E	0-0-0/-1	0-0-0/-1	0-0-0/E	DNP	0-0-0/E	1-0-1/-1	0-0-0/+1
2/20	UM	0-0-0/E	DNP	0-0-0/E	0-0-0/+2	0-0-0/+1	0-0-0/+1	0-0-0/E	2-1-3/+1	DNP	1-0-1/+1	0-0-0/-1	0-0-0/E
2/22	@UM	DNP	0-0-0/E	0-1-1/E	0-0-0/E	1-0-1/+1	0-0-0/-1	0-0-0/-2	0-0-0/-2	DNP	0-0-0/-1	0-0-0/-3	0-0-0/-2

# THE LAST TIME

Ohio State swept a home series Jan. 31/Feb. 1, 2014 vs. Penn State (5-1, 5-2) Ohio State was swept in a home series Nov. 7-8, 2014 vs. Omaha (1-4, 3-4) Ohio State swept a road series Nov. 30-Dec. 1, 2012 at Michigan State (1-0, 3-1) Ohio State was swept in a road series Feb. 6-7, 2015 at Minnesota (2-4, 2-6) Ohio State swept on a weekend Oct. 25-26, 2013 vs. Robert Morris (W 5-3 H, W 4-3 A) Ohio State was swept on a weekend Oct. 17-18, 2014 vs. Miami (1-5 vs. MIA, 1-2 at MIA) Ohio State shut out an opponent Home: Nov. 20, 2014 vs. Michigan State (Tomkins - 29 saves) Road: March 1, 2013 at Miami (Hjelle - 29 saves) Neutral: Nov. 14, 2008 vs. Robert Morris (Carlson - 32svs) Ohio State had two shutouts in a series Nov. 4-5, 2011 at Alabama-Huntsville (Hielle/21 saves, Heeter/20 saves) Ohio State was shut out Home: Jan. 13, 2012 vs. Michigan (Hunwick - 46 saves) Road: Jan. 24, 2015 at Michigan State (Hildebrand - 22 saves) Neutral: Dec. 28, 2012 vs. Miami (Williams - 29 saves) Ohio State won a shootout March 8, 2014 vs. Minnesota (1-0, 3 rounds) Ohio State lost a shootout Jan. 11, 2014 vs. Michigan State (3-2, 6 rounds) A Buckeye had a hat trick Jan. 16, 2015 vs. Michigan (Anthony Greco) An opponent had a hat trick Feb. 7, 2015 at Minnesota (Travis Boyd) A Buckeye had four points Oct. 10, 2014 vs. Providence (Tanner Fritz - 2g, 2a) An opponent had four points Feb. 22, 2015 at Michigan (Hyman/Larkin - 1g, 3a) A Buckeye had five or more points March 6, 2010 vs. Notre Dame (Hunter Bishop - 3g, 2a) An opponent had five or more points Jan. 16, 2015 vs. Michigan (Dylan Larkin - 2g, 3a) Ohio State scored 10 or more goals Dec. 12, 2008 vs. Bentlev (W 10-1) Ohio State allowed 10 or more goals Jan. 16, 2015 vs. Michigan (L 6-10) Ohio State had 40-49 shots on goal Feb., 13, 2015 vs. Wisconsin (42) Ohio State allowed 40-49 shots on goal Feb. 6, 2015 at Minnesota (42) Ohio State had 50-59 shots on goal Feb. 8, 2014 at Michigan State (50) Ohio State allowed 50-59 shots on goal Jan. 9, 2015 at Penn State (53) Ohio State allowed 60 or more shots on goal Oct. 18, 2014 at Miami (62)

Ohio State had 50 or more shots in back-to-back games Dec. 2-3, 2005 vs. Alabama-Huntsville (55, 51) Ohio State allowed fewer than 15 shots Nov. 17, 2012 vs. Northern Michigan (14) Ohio State allowed one shot in a period Nov. 16, 2012 vs. Northern Michigan (1st period) Ohio State had one shot in a period Nov. 15, 2014 vs. Bowling Green (2nd period) Ohio State won in overtime Jan. 9, 2015 at Penn State (5-4) Ohio State lost in overtime Oct. 11, 2014 vs. Providence (1-2) Ohio State scored a SHG Jan. 16, 2015 vs. Michigan (Anthony Greco) Ohio State allowed a SHG Nov. 1, 2014 at Canisius (Rigney) Ohio State scored two SHG in a game Dec. 2, 2006 at Michigan State (Domenic Maiani, Bryce Anderson) Ohio State allowed two SHG in a game March 4, 2007 vs. Northern Michigan (Tarkir, Olver) Ohio State won when trailing after one Feb. 13, 2015 vs. Wisconsin (down 0-1, W 2-1) Ohio State won when trailing after two Nov. 14, 2014 at Bowling Green (down 0-1, W 3-2) Ohio State lost when leading after one Nov. 8, 2014 vs. Omaha (up 3-2, lost 3-4) Ohio State lost when leading after two March 22, 2014 vs. Wisconsin (up 3-2, lost 4-5 OT) Ohio State scored an extra attacker goal Nov. 20, 2014 vs. Michigan State (Tyler Lundey, L 1-3) Ohio State allowed an extra attacker goal Feb. 20, 2015 vs. Michigan (Motte, W 5-3) Ohio State had a penalty shot Nov. 15, 2014 vs. Bowling Green (Tanner Fritz/failed) Ohio State faced a penalty shot Jan. 16, 2015 vs. Michigan (Zach Hyman/failed; save Logan Davis) Ohio State scored on an delayed penalty Feb. 5, 2011 vs. Michigan State (Sergio Somma) Ohio State had zero penalties Jan. 18, 2013 at Northern Michigan Ohio State scored four power play goals Feb. 1, 2013 vs. Notre Dame (4-for-9) Ohio State allowed four power play goals Dec. 5, 2014 at Michigan (4-for-5) Ohio State scored five goals in a period Feb. 1, 2013 vs. Notre Dame (2nd) Ohio State allowed five goals in a period Dec. 5, 2014 at Michigan (2nd) Ohio State beat a team ranked No. 1 in the USCHO poll March 21, 2014 vs. #1 Minnesota (3-1) Ohio State beat a Top 3 team in the USCHO poll Oct. 10, 2014 vs. #3 Providence (5-4 OT) Ohio State scored the gamewinner in the final minute of regulation Nov. 14, 2014 at Bowling Green (W 3-2, Anthony Greco GWG) Player scored twice in 10 seconds or less Jan. 16, 2015 vs. Michigan (Anthony Greco, :06 span)

#### Game 1 - Ohio State 5, #3 Providence 4 OT

Oct. 10, 2014 - Value City Arena - Columbus, Ohio

# Providence (0-1-0) vs. Ohio State (1-0-0) Date: Oct 10, 2014 • Location: Columbus, Ohio • Arena: Value City Arena Attendance: 2830 • Start time: 7:05 pm • End time: 9: 27 pm • Total time: 2:22

	Prd	Time	Team		Sco	red by	У			Assi	sts	1	Vis. or	1 ice	,	Hom	e on i	ce	G	oals b	y P	erio	d		
1.	1st	13:44	PC	EV	San	acino,	Nick	:/1	F	aris	i, Tom/1		18,10,1	16,1	1,6	6,15,	16,10	,44		am	1			от	Tot
										lank	owski, Mark/1								P	2	2	1	1	0	4
2.	1st	14:03	OSU	EV	Anti	nony G	Greco	o/1	1	ann	er Fritz/1	1	2,11,14	1,26	.27	7,16,	10,44	,4	0	รม	1	1	2		5
										AI Mo	:Lean/1								-						-
3.	1st	17:27	PC	EV	Pint	no, Bri	an/1			Лаue	rmann, Ross/1		26,14,4	1,27	.11	20,16	,10,2	1,4	4	nots b	v P	eric	ь		
									F	Rufo	Niko/1								Те	am	1	2		от	Tot
ŧ.	2nd	06:48	OSU	EV	Anti	nony G	Greco	o/2	1	<b>A</b> att	Johnson/1	1	21,19,1	12,2	9,4	44,26	,23,2	0,2	5 <u>P</u>			12	8		30
									5	Sam	Jardine/1										11		10		25
5.	2nd	18:39	PC	EV	Min	goia, T	revo	or/1	F	lore	ntino, Anth/1		16,6,11	1,9,2	!1	4,44.	16,11	.21	0	SU	11	3	10	1	25
ô.	3rd	03:15	OSU	PP	Tan	ner Fr	itz/1		5	Sam	Jardine/2	- 2	22,24,4	1,19		16,21	,14,4	4,1	5 _			-			
									1	∕latth	ew Weis/1									ower I	Jay			-Att	
7.	3rd	08:18	PC	EV	Pari	si, Toi	m/1		1	ane	v, Brandon/2	6	6,22,9,	24,1	6	7,17,	21,18	,14	. <u>P</u>	rd		PC			0-1
3.	3rd	12:10	OSU	PP	Tan	ner Fr	itz/2		1	Aatth	ew Weis/2	- 2	22,6,16	6,24		16,15	,14,4	4,2		nd		0-1 ( 0-3 (			0-1
									[	Drew	Brevig/1								2			0-3 ( 0-0 (			2-3
Э.	OT	00:28	OSU	PP	Anti	nony G	Greco	o/3	1	∕latth	ew Weis/3		16,6,12	2,21		44,14	,16,4	,10	0			0-0 (			1-1
									1	ann	er Fritz/2									otal		0-4			3-7
																							(-)		
							1	<b>FEAM</b>	SUMM	ARY									Pe	enaltie	s-N	/linu	tes	; by	Prd
#	Drow	/idence		G		Pim	Sh	+/-	BI	#	Ohio State		G		Pim	Sh	+/-	ы		rd		PC		-	OS
2		, Logan		0	0	0	0	-1	1	#	Drew Brevia	_	0	1	0	1	-1-	2	· 1:			2-4			1-2
4		ms. Mai	ł	0	0	2	0	0	0	6	Clark Cristofo	li	0	0	0	0	-1	3		nd		1-2			3-6
6		isi. Tom	ĸ	1	1	0	1	+3	2	7	Al McLean		0	1	2	0	0	2	31			4-8			0-0
9		doia. Tre	wor	1	0	0	5	+2	0	10	Darik Angeli		0	0	2	1	-1	0	0			0-0			0-0
9 10		kowski.		0	1	2	1	+1	0	11	Christian Lam			0	0	0	-1	0	- D	otal		7-1-	4		4-8
11		o. Niko	WIDIK	0	1	0	0	+2	0	14			0	3	0	2	-1	1	Th	nree st	lara				
12		nopoulo:	s Stafa	0	0	0	3	-1	0	15		,	0	0	0	2	-1	1		None	ais.				
14		Jermann		0	1	4	3	0	1	16			2	2	0	3	-2	1		None					
16		rentino. /		0	1	0	1	+3	1	17	David Gust		0	0	2	2	-1	0		None					
18		acino, N		1	0	0	1	+1	0	18	Luke Stork		0	0	0	0	-1	0							
19		Iman. Ja		0	0	0	2	-1	1	19			0	0	0	1	0	2	0	fficials					
20		e. Shane		0	Ő	0	2	0	0	20	Janik Moser		0	0	0	1	0	0	R	eferee	:Col	lin K	ron	fors	t
21		onev. Ke		Ő	ŏ	2	0	0	0	21			ő	2	ŏ	1	-3	2	R	eferee	:CJ	Bea	urli	ne	
22		ev. Brar		0	1	2	2	+1	0	23			0	0	0	1	+1	0		nesma					
24		iari. Noe		0	0	0	3	+1	1	25	Justin DaSilva		ő	0	0	2	+1	5	Li	nesma	in:M	larc	De	sRo	siers
26		ho. Briar		1	Ő	0	4	0	0	26			0	1	Ő	2	+1	0							
27		nk. Josh		0	0	0	2	0	1	37			ő	0	0	1	0	0							
29		Phee,C	onor	0	0	0	0	-1	0	44	Anthony Grec	0	3	0	2	5	-1	1							
	1 TEA		01101	ŏ	ŏ	2	ŏ	0	0	1	Logan Davis	•		np	-			- 1							
		. Nick								31	Matt Tomkins		-												
	Tota			4	6	14	30	+10	8		Totals		5	10	8	25	-10	20							
					-				-				-		-										
											GOALT	END	ERS												
##		idence			lec	Min	GA			01			Ohio S		-		De		Min	GA	1	2		3 01	
32	Gillie	es, Jon		0	TL	60:28	5	5 10	2 8	8 0	20	30	Christ	ian I	rey		V	v	60:28	4	8	11	7	7 (	)
												_													
											PENALTY	SUI	MMAR	Y											
Prd	Pla	ver		1	Гeam	Min	Offen	se		т	ime	Prd	Playe	r			Теа	m	MinOffe	nse			1	Time	
Ist		rik Angeli			DSU		Trippi				5:14 PP	2nd	David	Gus	t		OSI		2.Boar		-			16:19	
lst		ams, Marl			С	2.1	Interfe	erence			4:41 PP	3rd	Maue		nn, Ro	SS	PC		2.Slas	hing				02:14	
lst		oney, Kev			РС				om Behir		9:21 PP	3rd	TEAN		_		PC			Many F		ars O			
2nd		thony Gre	co		DSU		Charg				4:26 PP	3rd	Janko				PC			Stickir	g			10:51	PP
2nd		McLean nev. Brani			DSU PC		Elbow				0:45 PP 4:20 PP	3rd	Maue	rmar	nn, Ro	SS	PC		2.Boar	rding			1	19:15	PP
2nd							Elbow				4:20 PP														

Win-Christian Frey (1-0-0). Loss-Gillies, Jon (0-1-0).

# Game 3 - #11 Miami 5, #17 Ohio State 1

Oct. 17, 2014 - Value City Arena - Columbus, Ohio

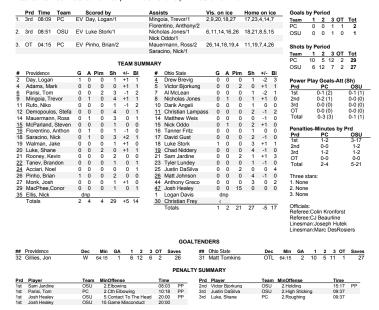
# Miami (2-1-0) vs. Ohio State (1-2-0) Date: Oct 17, 2014 • Location: Columbus, Ohio • Arena: Value City Arena Attendance: 5391 • Start time: 7:05 pm • End time: 9:20 pm • Total time: 2:15

	Prd	Time	Team		Sco	red I	by			Ass	ist	s	١.	/is. or	1 ice		Hom	e on	ice	Goa	ls by	Peric	d		
	1st	05:59	MIA	PP	Rile	y Bar	rber/2	2		Ant	non	y Louis/3		11,9,14	1,95.	.8	21,19	,20,2	26	 Tean	۰ ۱	12	3	Tot	
										Sea	n K	uralv/2								MIA		2 1	2	5	
	1st	11:45	MIA	PP	Sea	n Ku	ralv/3	3		Mat	the	w Caito/3	ş	9.10.25	5.11.	.58	26.19	.4.47		OSL		0 0	1	1	
												y Louis/4								030	·	0 0			
8	2nd	10:55	MIA	PP	Alex	Wid	lema	n/1				Greenberg/1		10.58.8	3 26		4.47.	10							
	2110	10.00	ivin (		/ 40/		-cina					Belpedio/1		.0,00,0	,20		-,,					Peric			
<b>1</b> .	3rd	00:33	OSU	DD	Dree	w Bro	evig/1					w Weis/4		9.27.8.	11		4.16.	14.44	10	Tean		12	3		
۰.	Jiu	00.55	000		Die	w Die	svig/ i					Fritz/3		,21,0,	•••		4,10,		, 10	MIA	1	3 10	10	33	
	0	05.40		51	D	David	lides	in in				arber/2								OSL	1 1	09	8	27	
5.	3rd	05:18	MIA	EV	Ben	Pau	lides	2					- 4	28,11,9	9,0		4,16,4	44,47							
		10.01		-		~						(uraly/3								Pow	or Pl	ay Go	als.	Δtt (?	Sh)
б.	3rd	18:31	MIA	ΕV	ыан	ce Co	olema	in/1		Alex	¢w	ideman/1	-	25,10,8	5,7,5	8	15,8,	18,4,	47	Prd	••••	M		(4	ÓSU
																				1st		2-2			0-1 (3
								TEAN	ISUN	IMAR	Y									2nd		1-2			0-1 (1
ŧ	Mian	ni		G	Δ.	Pim	Sh	+/-	BI	#	(	Ohio State		G	۵	Pim	Sh	+/-	в	3rd		0-1			1-2 (1
3		n Sulliva	an	0	0	2	1	0	0	4		Drew Brevia		1	0	2	4	-2	4	Tota	al	3-5			1-4 (5
5		s Joyau		0	0	4	0	0	2	7		Al McLean		0	0	0	1	0	0						. (-
6		nael Mo		0	0	4	1	0	0	8		Nicholas Jones		0	0	0	1	-1	0	Pen	alties	-Minu	Ites	by P	rd
7		tin Czar		0	0	0	0	+1	1	1		Darik Angeli	,	0	0	0	2	0	0	Prd		MI	Α	-	OSU
3		thew Ca		0	1	0	2	+2	2	1		Christian Lamo			0	2	1	0	0	1st		2-			2-4
				1	2	0	4	+1	0	1		Matthew Weis	ass	0	1	0	3	0	2	2nd		2-			3-17
3		n Kuraly			2	0	2		0			Viattnew Wels		0	0	0	0	-1	2	3rd		1-			2-15
10		Widem		1				+1		1						0		-1		Tota	al	5-1	0		7-36
11		y Barbe		1	1	0	4	+1	0	1		Fanner Fritz		0	1		3		0						
12		Gacek		0	0	0	0	0	0	1		David Gust		0	0	0	2	0	1		e sta	rs:			
14		y Murph		0	0	0	4	0	0	1		uke Stork		0	0	0	2	-1	0	1. N					
22		in Morri		0	0	0	3	0	0	1		Chad Niddery		0	0	0	2	0	3	2. N					
25		e Coler		1	0	2	6	+1	0	2		Janik Moser		0	0	0	1	0	0	3. N	one				
26		in Gree		0	1	0	0	0	0	2		Sam Jardine		0	0	15	0	0	2						
27		tt Domb		0	0	0	1	0	1	2		Fyler Lundey		0	0	0	0	0	1	Offic					
28		Paulide		1	0	0	1	+1	0	2		Justin DaSilva		0	0	17	0	0	5			odd A			
42	Con	or Lemi	rande	0	0	2	0	0	0	2	61	Matt Johnson		0	0	0	0	0	1			Scott E			
58	Loui	ie Belpe	dio	0	1	0	1	+1	0	4	4 A	Anthony Greco		0	0	0	5	-1	0			:Dan			
95	Anth	nony Lo	uis	0	2	0	3	0	0	4	7 .	Josh Healey		0	0	0	0	-2	3	Line	sman	:Jose	pn H	utek	
32	Anth	nony Jai	caruso	d	inp					1	L	ogan Davis		d	np										
35	Rya	n McKa	v							3	0 0	Christian Frey													
	Tota	als		5	9	10	33	+9	6	_	1	Fotals		1	2	36	27	-9	22						
												GOALTE		ERS											
#	Miar	ni			Dec		Min	GA	1	2	3	Saves	##	Ohio	State	е			Dec	Min	GA	1	2	3	Save
1	Jav	Williar	ns		W		0:00	1	10		7		31	Matt	Ton	nkins	3		L	60:00	5	11	9	8	2
	,																								
												PENALTY													
rd					Team		nOffe				Tim			Playe				Tea		MinOffens				ime	
st		in Sulliva			MIA		.Hold				01:		2nd	Sam.				OS		10.Game		nduct		0:04	00
st st		w Brevig			OSU OSU		.O-Ho				05:		2nd	Blake				MIA		2.Hookin				0:08	PP
		istian La is Joyau			MIA		.Holdi				10:		2nd 3rd	Justin			e	MI/ OS		2.Trippin 5.Checki		m Reb		8:40	PP
																									PP
st 2nd		tin DaSih	/9		OSU		Boar				09:5	52 PP	3rd	Justin				OS		10.Game				1:03	

### Game 2 - #3 Providence 2, Ohio State 1 OT

Oct. 11, 2014 - Value City Arena - Columbus, Ohio

Providence (1-1-0) vs. Ohio State (1-1-0) Date: Oct 11, 2014 • Location: Columbus, Ohio • Arena: Value City Arena Attendance: 2881 • Start time: 7:05 pm • End time: 9:25 pm • Total time: 2:20



Win-Gillies, Jon (1-1-0). Loss-Matt Tomkins (0-1-0). Ohio State timeout, 14:53/3rd

# Game 4 - #11 Miami 2, #17 Ohio State 1

Oct. 18, 2014 - Steve Cady Arena - Oxford, Ohio

# Ohio State (1-3-0) vs. Miami (3-1-0) Date: Oct 18, 2014 • Location: Oxford, Ohio • Arena: Steve Cady Arena Attendance: 3554 • Start time: 7:05 pm • End time: 9:25 pm • Total time: 2:20

	Prd	Time	Team		Sco	red I	v			A	ssis	ts	,	Vis. or	ı ice		Hom	e on	ice	Goal	s bv	Per	iod			
1.	1st	05:38	OSU	PP	Anth			o/4		Т	ann	er Fritz/4		44,16,	10,4	,14	25,7,	28,58		Team		1:	2 3	зт	ot	
										D	arik	Angeli/1								OSU		1 1	0 0		1	
2.	2nd	11:58	MIA	EV	Loui	e Be	lpedi	o/2		J	ustir	Greenberg/2	2	10,44,6	6,27	,16	58,26	5,14,2	2,5	MIA			2 0	)	2	
										С	ody	Murphy/1														
3.	2nd	13:38	MIA	EV	Alex	Wid	emai	n/2		A	ustir	Czamik/2		16,26,	27,1	1,6	10,7,	25,28	,58	Shot	e hu	Dor	hoi			
										B	lake	Coleman/3								Team			2 3	вт	ot	
																				OSU			5 6		20	
								TEAN	/ SU	MMA	٨RY									MIA			5 23		20 62	
#	Ohio	o State		G	AF	lina	Sh	+/-	в		#	Miami		G		Pim	Sh	+/-	ы	MIA		4 23	5 23		52	
#		w Brevio		0	0	0	0		5		# 3	Colin Sulliva		0	0	0	0		0	-						
5		or Bjork		0	0	2	2	0	4		5	Chris Jovau		0	0	0	1	+1	3	Powe Prd	er Pl		ioals	-At	t (S	n) MIA
6		rk Cristo		0	0	0	0	-2	-4		6	Michael Mod		0	0	0	1	- 1	0	1st			3 (6)			)-0 (0)
7		Acl ean	JIOII	0	0	2	0	-2	1		7	Austin Czari		0	1	2	5	+1	1	2nd			0(0)			)-0 (0)
9		in Miller		0	0	0	0	0	0		8	Matthew Ca		0	0	0	4	0	0	2nu 3rd			0(0)			)-1 (7)
10		ik Angel		0	1	0	4	-1	1		9	Sean Kuraly		0	0	0	9	0	0	Total			3 (6)			)-1 (7)
11		istian La		0	0	0	1	-1	0		10	Alex Widem		1	0	0	5	+1	0	10101			0 (0)			(. ,
14		thew W		0	0	0	0	0	1		11	Rilev Barber		0	0	0	8	0	0	Pena	Ities	-Mir	nutes	s bv	Pre	d
15		k Oddo	eis	0	0	0	2	0	1		12	Alex Gacek		0	0	2	1	0	0	Prd			SU			MIA
16		ner Frit:		0	1	0	3	-2	4		14	Cody Murph		0	1	0	6	+1	0	1st			0-0			3-17
17		id Gust	2	0	0	0	2	-2	1		22	Kevin Morris		0	0	0	2	+1	0	2nd			1-2			1-2
18		e Stork		0	0	0	0	0	1		25	Blake Colen		0	1	0	10	+1	0	3rd			1-2			0-0
19		ad Nidde		0	0	0	1	0	0		26	Justin Green		0	1	0	1	+1	0	Total		2	2-4			4-19
20		ik Mose		0	0	0	2	0	2			Scott Dornb		0	0	15	0	0	0	_						
23		er Lunde		0	0	0	- 1	0	2		28	Ben Paulide		0	0	0	0	+1	0	Three						
26		t.lohnse		0	0	0	0	-1	1			Conor Lemir		0	0	0	4	0	0	1. Ch 2. Jav						
27		ke Doen		0	0	0	0	-2	1		58	Louie Belpe		1	0	0	2	+2	1	2. Ja 3. Lo						
44		hony Gr		1	0	0	2	-2	1		95	Anthony Lou		0	0	0	2	+2	1	3. LO	ule E	seipe	9010			
1		an Davi			inp	0	4	-1			32	Anthony Jac			Inp	0	3	0		Offici	olo:					
		an Davi t Tomki			inp							Rvan McKav			inp					Refer		Scott	Bok	al		
31	Tota		ns	1	2	4	20	-10	27		35	Totals	у	2	4	19	62	+10	6	Refer					n	
	1014	ais			4	4	20	-10	21			TOLDIS		2	4	19	02	+10	0	Lines	mar	:Jos	eph	Hut	ek	
																				Lines	mar	:Dar	n Col	hen		
												GOAL	TENI	DERS												
##		o State			Dec		Min	GA	1			Saves	##	Miam					Dec	Min	GA				3	Saves
30	Chr	ristian F	rey		L	58	3:51	2	14	23	23	60	1	Jay \	Nilli	iams			W	60:00	1	-	8 5	5	6	19
	EM	PTY N	ET				1:09	0	0	0	0	0														
												PENALT	Y SUI	MMAR	Y											
Prd					Team		Offer					me	Prd							linOffense				Tim		
1st		ott Dornb			MIA			erenci				1:36 PP	2nd					MIA		2.Unsport						
1st		ott Dornbi			AIN			e Misc	ondu	ct		1:36	2nd					OS		2.Unsport		like (				-
1st	Aus	stin Czarr	nik	- 1	AIN	2	.Roug	hing			15	5:05 PP	3rd	AI Mo	Lear	n		OS	U	2.Tripping				06:4	6	PP

Win-Jay Williams (3-0-0). Loss-Christian Frey (1-1-0).

Win-Jay Williams (2-0-0). Loss-Matt Tomkins (0-2).

### Game 5 - Ohio State 3, Canisius 3 OT

Oct. 31, 2014 - HarborCenter - Buffalo, N.Y.

# Ohio State (1-3-1) vs. Canisius (4-2-1) Date: Oct 31, 2014 • Location: HARBORCENTER • Arena: Buffalo, N.Y. Attendance: 2000 • Start time: 7:35 pm • End time: 10:12 pm • Total time: 2:37

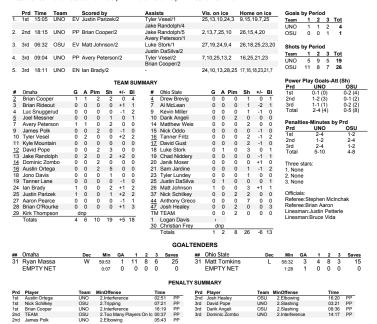
	Prd	Time	Team			ored b					ssis			lis. ol			Home			Goals	by Pe	erior	d		
Ι.	1st	00:22	CAN	EV	CO	NACH	ER, S	Shan	e/3	S	HEE	RAN, Nola	an 4	4,16,	17,2	5,7	63,9,2	24,3,9	3	Team	ॅ1	2		оτ	Tot
										C	UDD	DEMI, Ralp	h							OSU	0	2	1	0	3
2.	1st	01:49	CAN	EV	BEC	CK, Do	oug/2			S	CH	MELZER, F	Ryan 2	6,23,	25,1	1,7	10,14	,5,27,	26	CAN	2	0	1	Ó	3
										K	IELI	CH, Josh													
З.	2nd	07:36	OSU			t John				-			2	6,11,	23,2	5,20	24,3,6	63,9,9	3	Shots	hy Pr	orior	d l		
4.	2nd	13:18	OSU	EV	Luk	e Stor	k/2			D	)arik	Angeli	1	8,10,	15,7	,25	9,27,3	3,63,9	3	Team	1			от	Tot
										J	ustir	DaSilva								OSU		11		2	34
5.	3rd	13:23	CAN	EV	STA	ANDER	R, Jai	ck/1		S	HEE	RAN, Nola	an 1	6,20,	21,1	5	21,63	,9,5		CAN	11		4	2	29
										c	ON/	ACHER, SI	hane							CAN		12	4	2	29
6.	3rd	15:59	OSU	EV	Dav	rid Gu	st/1			Т	ann	er Fritz	1	7,16,	37,4	7,4	12,20	,26,27	',5	-	-	-			<b></b> .
										J	osh	Healey								Power				λπ (3	SN) CAN
																				Prd 1st		OSL			
							т	EAM	SU	MM/	ARY									2nd		0-2 (+ 0-2 (+			0-0 (0
#	011	o State		G		Pim	Sh	+/-	ві		#	Canisius		G		Pim	Sh	+/-		2nd 3rd		0-2 (: 0-2 ()			0-2 (2
#		o state w Brevio		0	0	0	4	+1	-		<del>#</del> 3	JESSEY.	D	0	0	0	<u>ən</u> 1	-1	1	OT		D-2 (1			0-2 (0
4		McLean		0	0	0	4	-1	2		4	FORTMA		0	0	0	0	-	0	Total		0-6 (			0-4 (2
		rik Angel		0	1	0	0	+1	2		5			0	0	0	0	+1	1			(	~		(-
11		ristian La		0	0	0	3	+1	2		5 8	FARRELL McCRAN		0	0	0	4	+1	2	Penalt	ies-N	linuf	tes l	bv P	rd
14		tthew W		0	0	4	3	0	1		9	SHEERA		0	2	0	4	0	1	Prd		osi	Ű		CAN
14		k Oddo	sis	0	0	4	0	0	0		10			1	2	2	1	+1	0	1st		0-0			2-4
				0	1	0	2	-1	0					ò	0	2	2	+1	0	2nd		2-4			2-4
16		ner Fritz			0	0	2	-1	1			SABATIN		0	1	0	2	+1	0	3rd		2-4			2-4
17		vid Gust		1								KIELICH,								OT		0-0			0-0
		e Stork		1	0	0	1	+1	0			FREEMA		0	0	0	1	-1	1	Total		4-8	÷		6-12
		ad Nidde		0	0	0	0	0	0		21			1	0	0	1	+1	0	_					
20		ik Mose		0	0							RUMBLE								Three			~		
21		m Jardin		0	0	0	3	-1	2		26	SCHMEL			1	0	1	0	1	1. CON 2 Dav			Sna	ine	
23		er Lunde		0	0	0	0	0	0			ROE, Log		0	0	2	3	-1	3	2. Dav 3. STA			1.		
25		tin DaSi		0	1	2	2	0	3		49			0	0	0	0	0	1	3. 5TA	NDE	R, Ja	1CK		
		tt Johnso				2						RIGNEY,				2	3		2	Official	le ·				
		k Schilke		0	0	0	4	+1	0		63	CONACH			1	0	3	0	1	Refere		rie Er	onte		
		hony Gr		0	0	0	3	-1	0		<u>93</u>			0	1	0	3	-1	1	Refere					
47		h Heale		0	1	0	0	+1	0		94	GRAZEN			0	0	2	0	0	Linesn					s
1		an Davi	3		Inp							HARRIS,		-	Inp					Linesm	an'R	ich .	lebo		-
	Tota	als		3	4	8	34	+1	15		31	TURNER	, Reilly	(											
												Totals		3	6	12	29	-1	19						
												GO	ALTEND	ERS											
		o State		D	lec	Min		. 1			от			Canisi				De			1	2			Save
30		istian Fre				1:49	2					0	33	ASM	UNC	SON	l, Keeg	ја Т	65:0	0 3	9	9	11	2	3
31		t Tomkir			т	63:07	1																		
	EM	PTY NE	г			0:04	0	0	) (	0 (	0	0													
												PENA	LTYSUN		Y										
Prd	i Pla	aver			Team	Min	Offen	5e			п	ime	Prd					Tear	n MinC	Offense			ті	me	
1st		JMBLE, C	hris		CAN		Trippir		-			1:07 PP	2nd	Matth		Neis		OSU		cross-Ch	ecking			5:58	PP
1st		E, Logan			CAN		High S					6:06 PP	3rd	BEC				CAN		nterferen	ce			3:27	PP
2nd		att Johnson			DSU		Interfe					1:39 PP	3rd	Justin				OSU		lashing				3:54	PP
2nd		GNEY, Bri JMBLE, C			CAN		Trippir Cross-					5:17 PP 1:02 PP	3rd 3rd	RUM			8	CAN		ripping Ioldina				2:04	PP
2nd																									

Ohio State-Matt Tomkins (0-2-2). Canisius-ASMUNDSON, Keegan (2-2-1).

# Game 7 - #19 Omaha 4, Ohio State 1

Nov. 7, 2014 - Value City Arena - Columbus, Ohio

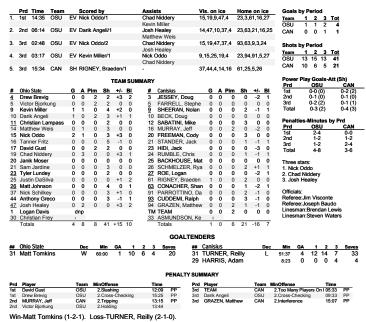
Omaha (5-2-1, 2-0-0 NCHC) vs. Ohio State (2-4-1, 0-0-0 B1G) Date: Nov 07, 2014 • Location: Columbus, Ohio • Arena: Value City Arena Attendance: 4640 • Start time: 7:08 pm • End time: 9:18 pm • Total time: 2:10



# Game 6 - Ohio State 4, Canisius 1

Nov. 1, 2014 - HarborCenter - Buffalo, N.Y.

Ohio State (2-3-1) vs. Canisius (4-3-1) Date: Nov 01, 2014 • Location: Buffalo, N.Y. • Arena: HARBORCENTER Attendance: 2000 • Start time: 7:35 pm • End time: 9:55 pm • Total time: 2:20



# Game 8 - #19 Omaha 4, Ohio State 3

Nov. 8, 2014 - Value City Arena - Columbus, Ohio

Omaha (6-1-1, 2-0-0 NCHC) vs. Ohio State (2-5-1, 0-0-0 B1G) Date: Nov 08, 2014 • Location: Columbus, Ohio • Arena: Value City Arena Attendance: 2890 • Start time: 7:05 pm • End time: 9:25 pm • Total time: 2:20

	Prd	Time	Team		Sco	red I	у			As	sist	5		lis. oi	n ice		Hom	e on	ice	Goa	ls by	/ Pe	rioc	1			
1.	1st	04:05	OSU	EV			ritz/3	5		Nic	k So	chilkey/1	4	,16,2	8,14.	19	16,37	,11.2	25,5	Team					Tot		
										Ch	ristia	an Lampasso/	1							UNC	)	2	1	1	4		
2.	1st	05:02	UNO	EV	Ave	ry Pe	terso	on/3		lar	Bra	dy/2	7	,24,2	5,9,1	2	4,10,	17,25	5,37	OSU		3	0	0	3		
										Ja	ke R	andolph/6								000		0	•		•		
3.	1st	06:02	OSU	FV	Cha	d Nic	iderv	/1		Sa	m .la	ardine/3	1	9.14.	16.9	24	19.18	14 3	20.2	0							
	1st	16.11	OSU				aeli/2					hilkev/2		6.28.			10.37			3110							
							9					Fritz/6		•,=•,	.,			,,	, .	Team					Tot		
5.	1st	17:57	UNO	EV	Δυσ		terso	n/3				Rourke/1		.4.28	12.1	8	10.20	121	23.13	, UNC		9		13	30		
		11:07	UNO			id Po		103				Peterson/2		2,24,			47,16			OSU		8 1	11 :	11	30		
<b>U</b> .	2110	11.07	0140	L.v.	Dav	uic	peri					avis/4		2,24,	,, <del>,</del> ,,	0	47,10	, ,,	, , <del>,</del>								
7	3rd	01:53	UNO	-	1	in De	arizeł					esel/3		5.4.1	0.40	20	17.10			Pow	er P	lav	Goa	ds-	Att (	Sh)	
1.	310	01:53	UNU	EV	Just	in Pa	inzer	03					4	5,4,1	0,13,	28	17,10	1,23,4	20,0	Prd			UNC			ÓSL	
										Ja	кек	andolph/7								1st		0	-2 (3	3)		1-2 (3	
																				2nd		0	-1 Č	1)		0-1 (4	
								TEA	N SUI	MMA	۲Y									3rd		0	-0 (d	э́э		0-1 (2	
#	Omal	ha		G	AI	Pim	Sh	+/-	в	;	¥ (	bio State		G	AI	Pim	Sh	+/-	BI	Tota	d i	C	)-3 (+	4)		1-4 (	
2		n Coope	ər	0	0	0	1	0	1		4 [	Drew Brevia		0	0	0	1	-2	1								
4		Snugge		Ő	0	0	2	+2	Ó			/ictor Bjorkun	a	Ő	0	4	1	õ	1	Pena	altie	s-M	inut	es	by P	rd	
5		Messn		0	ŏ	0	0	0	1			Darik Angeli	9	1	õ	0	3	-3	1	Prd						OSL	
7		v Peter		2	1	0	2	+3	1			Christian Lam			1	0	0	0	0	1st						2-4	
8		Monta		0	0	0	1	- 3	0			Jatthew Weis		0	0	0	1	+1	0	2nd						2-4	
9		es Polk		0	0	0	0	0	0			viattnew weis		0	0	0	1	+1	0	3rd						0-0	
						0			0							2	6	0		Tota	d i	- 1	5-10	J		4-8	
		r Vesel		0	1		1	+1				anner Fritz		1	1				1								
		id Pope		1	0	0	2	+3	0			David Gust		0	0	0	1	-3	0	Thre		ars:					
13		Rando		0	2	0	3	+1	1			uke Stork		0	0	0	1	+1	0	1. No							
		ninic Zo		0	0	0	2	-2	1			Chad Niddery		1	0	2	3	+1	0	2. No							
16		in Orteg		0	0	0	4	-2	0	1		lanik Moser		0	0	0	1	0	0	3. No	one						
17	Luke	Nogar	d	0	0	0	0	0	0		21 3	Sam Jardine		0	1	0	1	0	1								
18	Jone	Davis		0	1	0	2	+2	0		23 1	Fyler Lundey		0	0	0	0	-2	0	Offic							
19	Tanr	ner Lan	в	0	0	2	4	-2	0		25 .	lustin DaSilva		0	0	0	0	-1	5							nak	
24	lan E	Brady		0	1	2	1	+1	1	- 3	26 1	Matt Johnson		0	0	0	2	0	1								
25	Justi	in Pariz	ek	1	0	2	5	+2	0		37 1	Nick Schilkey		0	2	0	3	-1	1							9	
27	Aaro	n Pear	ce	0	0	2	0	0	1		44 /	Anthony Greco	2	0	0	0	4	0	0	Line	smar	n:Br	uce	Vid	a		
28	Bria	n O'Roi	irke	0	1	2	0	+1	4			losh Healey		0	0	0	1	-1	2								
31	Rva	n Massa	3	d	np	-	-					ogan Davis		-	dnb	-			-								
	Tota			4	7	10	30	+10	11			Matt Tomkins			mp												
							00					Totals		3	5	8	30	-10	14								
														-	-	Ŭ	00										
												GOALT	END	ERS													
	Oma				Dec		Min	GA	1	2	3			Ohio					Dec	Min	GA		1	2	3	Sav	
29	Kirk	Thom	pson		W	6	00:0	3	5	11	11	27	30	Chris					L	58:21	4				12		
														EMP	YTY	NET				1:39	0	,	0	0	0		
												PENALTY			v												
<b>n</b> /											<b>T</b> 1.													-			
Prd 1st	Play	<b>/er</b> or Biorku	00		Ceam DSU		Offe Slast				07:		2nd	Playe	er I Nidd	00/		OS		2.Slashin							
1st		n O'Rou			INO				rom B	ehind			2nd	Aaro				UN				nterf	oron			PP	
1st		ner Fritz			DSU		Knee				13:		2nd		r Bior			OS		2.Slashin			anali			PP	
		in Parize	k		JNO		Boar				15:		3rd		er Lar			UN		2.Holding			Stephen McIncha Brian Aaron I:Justin Petterle I:Bruce Vida				
1st																											

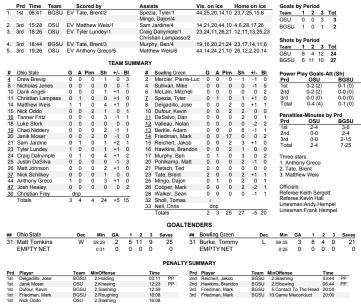
Win-Ryan Massa (5-0-1). Loss-Matt Tomkins (1-3-1)

Win-Kirk Thompson (1-1-0). Loss-Christian Frey (1-2-0). Omaha timeout at 15:07/3rd Ohio State timeout at 18:07/3rd

### Game 9 - Ohio State 3, Bowling Green 2

Nov. 14, 2014 - BGSU Ice Arena - Bowling Green, Ohio

Ohio State (3-5-1) vs. Bowling Green (7-3-1) Date: Nov 14, 2014 • Location: Bowling Green, Ohio • Arena: BGSU Ice Arena Attendance: 5353 • Start time: 8:07 pm • End time: 10:25 pm • Total time: 2:18



Win-Matt Tomkins (2-3-1). Loss-Burke, Tommy (3-2-1).

# Game 11 - Michigan State 3, Ohio State 1

Nov. 20, 2014 - Value City Arena - Columbus, Ohio

Michigan State (4-6-0) vs. Ohio State (3-7-1) Date: Nov 20, 2014 • Location: Columbus, Ohio • Arena: Value City Arena

	Prd	Time	Team		Scor	ed b	v			Α	ssis	sts	,	Vis. or	ice		Home	e on	ice	Goal	s by	Per	iod		
	1st	12:03	MSU	EV	Haag	, Vil	liam/.	2		M	lacE	achern, Mack/5	5 3	26,18,1	5,11,	28	11,19	,21,2	26,25	Team	<u> </u>	1 :	23	Tot	
												Carson/1								MSU		1 .	1 1	3	
2.	2nd	06:47	MSU	PP	Berry	r, Ma	itt/6					n, Travis/4		27,4,20	),21,2	2	11,26	,4,21		OSU		) C	0 1	1	
												ntino, Michael/4													
8.	3rd	03:43	MSU	EV	Dam	ell, E	Brent/	1		B	erry	, Matt/4	- 3	25,20,2	27,18,	11	25,23	,26,1	1,47	Shot	s bv	Per	boi		
										F	erra	ntino, Michael/3								Team				Tot	
ŀ.	3rd	17:27	OSU	ΕX	Tyler	Lun	dey/2	2		-				15,5,26	6,7,28		23,18,2	26,21,	7,15	MSU			8 4	20	
																				OSU			3 16	35	
							1	FEAN	SU	MMA	RY									000		5 1.	5 10	55	
ŧ	Mich	igan Sta	te	G	ΑP	im	Sh	+/-	в		#	Ohio State		G	AP	im	Sh	+/-	в	Pow	or Pl	av G	oals	Δtt (	Sh)
ŧ.	Wal	sh, Trav	/is	0	1	2	0	0	1		4	Drew Brevig		0	0	0	1	0	0	Prd			SU	(	ÖSL
5	Boy	d, Ron		0	0	0	0	-1	0		7	Al McLean		0	0	0	0	+1	3	1st		0-1	0 (0)		0-0 (0
7	Drae	eger, Jo	hn	0	0	0	1	-1	1		8	Nicholas Jone	s	0	0	0	0	0	0	2nd		1-1	1 (2)		0-0 (0
3		bs. Jos		0	0	2	1	0	5		10	Darik Angeli		0	0	0	4	0	0	3rd		0-	1 (0)		0-3 (1
Э.	Woo	d, Con	nor	0	0	0	1	0	1		11	Christian Lam	pass	s 0	0	0	1	-2	1	Tota	1	1-	2 (2)		0-3 (7
11	Holla	and, Rh	ett	0	0	0	0	+2	2		15	Nick Oddo		0	0	0	2	+1	0						
12	Kelle	er, Ryai	1	0	0	0	0	0	1		16	Tanner Fritz		0	0	0	1	0	0		alties		nutes	by F	
5			n, Mack	0	1	0	1	0	0		17	David Gust		0	0	0	1	0	0	Prd			SU		OSL
8	Gatt	. Carso	n	0	1	0	1	+2	0		18	Luke Stork		0	0	2	1	+1	2	1st			)-0 )-0		0-0
19	DeB	louw. N	latt	0	0	0	1	0	0		19	Chad Niddery		0	0	0	0	-1	0	2nd 3rd			3-0 3-6		1-2 1-2
20	Ferr	antino.	Michael	0	2	2	3	+1	1		21	Sam Jardine		0	0	0	1	0	2	Tota			5-0 3-6		2-4
21	Cox	Joe		0	0	0	2	0	1		23	Tyler Lundey		1	0	0	5	0	1	TOLA			-0		2-4
22	Ster	iglein, J	т	0	0	0	0	0	0		24	Craig Dalrymp	le	0	0	0	3	0	1	Thre	e stai	re ·			
		maian.		0	0	0	0	0	2		25	Justin DaSilva		0	0	0	2	-2	1	1 No		а.			
25	Darr	nell, Bre	nt	1	0	0	1	+1	1		26	Matt Johnson		0	0	0	4	-1	1	2 No					
26	Haa	g, Villia	m	1	0	0	2	0	0		37	Nick Schilkey		0	0	0	3	0	0	3. No	one				
27	Berr	y, Matt		1	1	0	6	+1	0		44	Anthony Greck	)	0	0	0	6	0	0						
28	Ebbi	ing, The	omas	0	0	0	0	0	1		47	Josh Healey		0	0	2	0	-1	1	Offic					
15	Minr	ney, Ed		d	np						1	Logan Davis		d	np								eaurli	ne	
	Tota	ls		3	6	6	20	+5	17		30	Christian Frey									ree:B				
												Totals		1	0	4	35	-4	13				ce Vi		-1-
																				Lines	sman	:zac	hary	RODE	rts
												GOALT	ENI	DERS											
#	Mich	iigan St	ate		Dec		Min	GA	1	2	3	Saves	##	Ohio	State				Dec	Min	GA		1 2	3	Sav
			I. Jake		W		:00	1		13				Matt		cin	0		1	56:54	3		7 7	3	
	1 mg	Coranic	, oanc			00	.00		0	10	10	04	51	EMP					-	3:06	0		o o		
														LIVIE		- 1				3.00	0		. 0	0	
												PENALTY	SUI	MMAR	Y										
rd	Play	ver		1	Team	Min	Offer	se			т	me	Prd	Playe	r			Tea	am M	linOffens	e		1	ime	
nd	Jos	h Healey			DSU		Hooki					1:51 PP	3rd	Luke	Stork			OS		2.Boardin				3:47	PP
3rd	Inc	obs. Josl			ISU	2	Slash					1:03 PP	3rd	Ferra				MS		2.Tripping				8:04	PP

Win-Hildebrand, Jake (4-6-0). Loss-Matt Tomkins (2-4-1). Ohio State timeout at 17:07/3rd

# Game 10 - Bowling Green 3, Ohio State 2

Nov. 15, 2014 - Value City Arena - Columbus, Ohio

Bowling Green (8-3-1, 5-1-0 WCHA) vs. Ohio State (3-6-1, 0-0-0 B1G) Date: Nov 15, 2014 • Location: Columbus, Ohio • Arena: Value City Arena Attendance: 5075 • Start time: 7:05 pm • End time: 9:28 pm • Total time: 2:23

	Prd	Time	Team		Sc	ored	by			As	sis	ts	,	vis. on	ı ice		Home	e on	ice	Goal	s bv	y Pe	erio	d		
1.	1st	10:59	BGSU	EV				/1				ert, Jakob/3	-	1,15,28	3,13.	23	24,16			- Team			2		Tot	
2.	1st	15:28	OSU				alev/1					Lundev/1		13.25.5			47.26			BGS		1	1	1	3	
3.		17:32	BGSU									lvo. Dan/4		5,28,12			16.24			OSU		÷.	0	1	2	
										M	erci	er. Pierre-Luc/8								000		÷.	0		-	
4	3rd	16:33	OSU	EV	Nic	k Sch	ilkey/	1				lardine/5		10,14,1	12.5	11	21.24	16.3	37 44							
5		17:20	BGSU						4			an. Mike/4		16.7.11			44.16			31101						
Ο.	010	11.20	0000		110	in an io	, brui	iuonii.		00		an, million (			·, <b>_</b> _0,			,07,2		Team		1			Tot	
								TEAN	I SU	мма	RY									BGS OSU		8 14	10 1		30 29	
#	Bow	ling Gree	en	G	Α	Pim	Sh	+/-	ы		#	Ohio State		G	A	Pim	Sh	+/-	ы	000					23	
2	Mer	cier, Pie	erre-Luc	0	1	2	5	0	0		4	Drew Brevig		0	0	2	2	+1	1	Pow	er P	lav	Go	als-	Att (	Sh)
4	Sull	ivan, Mi	ke	1	1	0	2	+2	1		5	Victor Bjorkung	q	0	0	0	0	-1	0	Prd	••••		BGS		(	osu
5	Hafi	ner. Rus	stv	0	0	0	0	-2	1		9	Kevin Miller		0	0	2	2	0	0	1st		(	0-2 (	1)		0-1(1)
6	McI	ain Mit	chell	0	0	0	1	0	1		10	Darik Angeli		0	0	0	3	0	2	2nd			1-4 (			0-1 (0)
7		zia. Tyle		0	0	0	1	0	0		11	Christian Lam	hass		0	0	0	+1	0	3rd		(	D-1 (	4)		0-1(1)
10		our. Key			Ő	Ő	1	-1	0			Matthew Weis		0	0	0	0	0	1	Tota			1-7			0-3 (2)
11		Salvo, D			1	2	3	-1	1			Tanner Fritz		0	0	0	2	-1	1							,
12			vier         0           cevin         0           Dan         0           Dan         0           Adam         0           dam         0           n, Mark         0           Brandon         1           Ben         0           p, Matt         0           ajon         0           Wark         0           Bean         1		0	0	1	-1	0		17	David Gust		0	0	0	1	0	0	Pena	Itie	s-N	linu	tes	by P	rd
13			sty         0           cchell         0           er         0           vin         0           an         0           alan         0           vin         0           on         0           arth         1           as         dt           3         3           een         een		0	ŏ	2	0	1			Luke Stork		0	0	0	1	ŏ	ŏ	Prd		1	BGS	SU		OSU
14					0	4	2	-1	4			Chad Niddery		0	0	2	0	-1	1	1st			3-6			2-4
15			vitike         1           vitiko-ell         0           vitiko-ell         0           vevin         0           oevin         0           obian         0           stamm         0           jakab         0           grandon         1           vevin         0           jakabb         0           grandon         1           opin         0           jakab         0           grandon         1           opin         0           jakab         3           jakab         3		1	- 4	2	+1	4			Janik Moser		0	0	2	2	-1	0	2nd			1-2			4-8
			Rusty         0           Mitchell         0           Tyler         0           Tyler         0           Tyler         0           Nation         0           Nation         0           Nolan         0           Adam         0           Adam         0           Adam         0           Stradoon         1           Ben         0           no, Mark         0           Onion         0           Sean         1           Ormas         d           Green		0	0	3	+1	0		20	Sam Jardine		0	1	0	2	-1	2	3rd			0-0			1-2
16			Mitchell         0           Tyler         0           Kavin         0           Nolan         0           Nolan         0           Adam         0           I, Jakob         0           I, Jakob         0           Ben         0           Jene         0           Jene         0           Jakob         0           Mark         0           Jene         0           Jakob         0           Mark         0           Sean         1           omas         d           Green         0													2		+1		Tota	1		4-8	3		7-14
17			evin 0 Dan 0 Iolan 0 Iam 0 Jakob 0 Jakob 0 Jakob 0 Jakob 0 Jakob 0 Iarandon 1 en 0 Jakob 0 Jak		0	0	0	0	0			Tyler Lundey		0	1		4		0							
20			tehell 0 lefer 0 yan 0 Jan 0 am 0 akob 0 akob 0 akob 0 akob 0 Matt 0 t 0 mark 0 ako 0 akob 0		0	0	2	0	0			Craig Dalrymp	le	0	0	0	2	0	6	Three	e sta	ars:				
23		e, Brent	usity 0 (itchell 0 yfer 0 Dan 0 Dan 0 Dan 0 Jakob 0		0	0	0	+1	0			Matt Johnson		0	0	0	1	+1	0	1. No						
25		go, Dajo	Dan         0           Nolan         0           dam         0           n, Mark         0           Jakob         0           Brandon         1           Ben         0           ornt         0           ajon         0           Vark         0           Vark         0           Sean         1           mas         di           3         3		0	0	1	-1	1		37	Nick Schilkey		1	0	2	2	-1	0	2. No						
26		oper, Ma	Jakob 0 Brandon 1 Ben 0 p, Matt 0 nt 0 Jon 0 Wark 0 Sean 1 mas dr 3			0	0	0	0			Anthony Greco	2	0	0	2	3	0	0	3. No	ne					
28	Wal	ker, Sea	an	1	0	0	3	+2	2		47	Josh Healey		1	0	2	1	+1	1							
32	Sho	II, Toma	as		dnp						1	Logan Davis		d	np					Offici						
	Tota	als		0 0 1 0 dnp		8	30	0	12		31	Matt Tomkins								Refe						
				dnp								Totals		2	2	14	29	0	15	Refe						
																				Lines						
																				Lines	smai	n:C	hrist	toph	ier Li	bett
												GOALT	ENC	DERS												
##	Bow	ling Gre	een		De		Min	GA	1	2	3	Saves	##	Ohio S	State				Dec	Min	GA		1	2	3	Saves
33		I. Chris		-	W		0:00	2	13		13	27	30	Chris			v		1	58:41	3		7	9		27
00	INCI	1, 01113			••	0	0.00	2	10		10	21	50	FMP			<i>y</i>		-	1:19	0		0	0	0	20
																				1.19		,	U	0	0	0
												PENALTY	sui	MAR	Y											
Prd					Tean		nOffer					me		Playe						MinOffense					ime	
1st		edman, M	lark		BGSI		.Interf		э			:09 PP	2nd	Josh I				OS		2.Roughir					6:19	PP
1st		vin Miller			osu		.Tripp					1:06 PP	2nd					OS		2.Clipping					6:21	PP
1st		edman, M			BGSI		.Tripp					:32	2nd	Drew				OS		2.Boardin					7:05	PP
1st		ad Nidder			OSU		.Slash					:52 PP	2nd				LUC	BG		2.Interfere					8:57	PP
1st		Salvo, Da			BGSI		2.Slash					:31 PP	3rd	Antho	ny G	reco		OS	U	2.Chargin	g			1	0:01	PP
2nd	Tyle	er Lundey	y		osu	2	.Hook	"ig			02	:27 PP														

# Game 12 - Ohio State 3, Michigan State O

Win-Nell, Chris (3-0-0). Loss-Christian Frey (1-3-0). Ohio State timeout 19:10/3rd

Nov. 20, 2014 - Value City Arena - Columbus, Ohio

Michigan State (4-7-0, 1-1-0-0 B1G) vs. Ohio State (4-7-1, 1-1-0-0 B1G) Date: Nov 21, 2014 • Location: Columbus, Ohio • Arena: Value City Arena Attendance: 4268 • Start time: 7:05 pm • End time: 9:24 pm • Total time: 2:19

	Prd Tin	10	Team		Sco	red b	οy			As	ssis	ts	•	lis. on	ice	- 1	Hom	e on	ice	Goal	s by F	'erio	d		
	2nd 02:	16	OSU	EV	Mat	t Joh	nson	3		Cł	nad I	Niddery/4		14,22,1	8,11	,9 3	26,11	1,19,6	,24	Team	- 1	2	3	Tot	
										Cł	nristi	ian Lampasso.	/3							MSU	0	0	0	0	
2.	2nd 07:	54	OSU	PP	Nick	CSch	ilkey	2		Dr	ew B	Brevig/2	2	21,28,1	1,4		37,21	1,4,16	.17	OSU	ō		1	3	
										Da	avid	Gust/1													
3.	3rd 03:	14	OSU	EV	Dar	ik An	geli/3			Ni	ck S	Schilkey/3	4	1,8,18,	20,27	7	10,21	1,37,1	5,20	Chat	s bv F	Dorlo	4		
										Sa	ım J	lardine/6								Team	s by r 1			Tot	
																				MSU					
								TEAN	I SUI	има	RY									OSU	11		11 8	29 28	
#	Michigan	State		G	A	Dim	Sh	+/-	в		#	Ohio State		G	AF	lim	Sh	+/-	BI	050	14	0	0	28	
4	Walsh.			0	0	4	1	-1	0			Drew Brevia		0	1	2	2	0	0				-1-		
+ 5	Boyd, R		5	0	0	0	0	0	1			Clark Cristofo	12	0	0	2	1	+1	1		er Pla			Att (S	
			-		0	0	1	0	0			Al McLean	11		0	2	2	+1	1	Prd		MS			OSU
7 8	Draeger Jacobs.			0	0	2	2	-1	3			Kevin Miller		0	0	0	0	0	0	1st 2nd		0-0 (			0-1 (0)
						2		-1	0											2nd 3rd		0-1 (			1-2 (2)
9	Wood, C			0	0		5					Darik Angeli		1	0	0	3	+1	1	Tota					0-1 (4)
11	Holland,		ett	0	0	0	1	-1	0			Christian Lam	pass		1	0	0	+1	0	Tota		0-3 (	(4)		1-4 (6)
12	Keller, F			0	0	0	0	0	0			Nick Oddo		0	0	0	4	+1	0	Dons	Ities-	Minu	toe	by D	rd
14	Pavelek			0	0	0	1	-1	0			Tanner Fritz		0	0	0	1	0	1	Prd	1003-	MS		by ri	osu
15	MacEac			0	0	0	2	0	0			David Gust		0	1	0	0	0	0	1st		1-2			0-0
18	Gatt, Ca			0	0	0	0	-2	2			Luke Stork		0	0	0	2	0	2	2nd		2-4			1-2
19	DeBlouv			0	0	0	2	0	1			Chad Niddery		0	1	0	0	+1	1	3rd		2-4			4-8
20	Ferranti		lichael	0	0	2	1	-1	0			Janik Moser		0	0	0	2	+1	0	Tota		5-1			5-10
21				0	0	0	1	0	1			Sam Jardine		0	1	2	0	+1	1				-		
22	Stenglei			0	0	0	3	-1	0			Tyler Lundey		0	0	0	2	0	1	Three	e stars	5:			
25	Darnell,	Brer	nt	0	0	0	0	0	0			Craig Dalrymp	ole	0	0	2	1	+1	3	1. No	ne				
26	Haag, V	illian	ı	0	0	2	2	0	0		26	Matt Johnson		1	0	2	3	+1	1	2. No	ne				
27	Berry, N	latt		0	0	0	4	-1	1		37	Nick Schilkey		1	1	0	4	+1	3	3. No	ne				
28	Ebbing,	Tho	nas	0	0	0	3	0	1		44	Anthony Grec	0	0	0	0	1	0	0						
45	Minney,	Ed		d	np						1	Logan Davis		d	np					Offici					
	Totals			0	0	10	29	-10	10		30	Christian Frey	, I	(							ee:C			ie .	
												Totals		3	6	10	28	+10	16		ee:Br				
																					man:				
																				Lines	man:	Lacha	ary F	<ober< td=""><td>ts</td></ober<>	ts
												GOALT	END	DERS											
#	Michigar	ı Sta	te		Dec		Min	GA	1	2	3	Saves	##	Ohio S	State				Dec	Min	GA	1	2	3	Save
	Hildebr				1		8-22	3	14	4	7	25		Matt		kins			W	60:00	0	11		11	2
	EMPTY				-		1:38	ő	0	0	ò	0	•••	matt						00.00					-
		INC					1.30	0	0	0	0	0													
												PENALTY	sur	MAR	Y										
Prd	Player				'eam	Mir	nOffer	ise			Tir		Prd	Playe	r					inOffense				ime	
st	Walsh, 1				//SU		.Tripp		_	_		:47 PP	3rd	Craig				OS		2.Holding				2:45	PP
2nd			li		DSU			erence				:01 PP	3rd	Sam J				OS		2.Roughir				4:48	
					/ISU	2	Cross	s-Chec	king		05	:58 PP	3rd	Haaq.		m		MS	U '	2.Roughir	in Atw			4:48	
2nd 2nd					ASU		Holdi					:55 PP	3rd	Walsh				MS		2. Tripping				8:11	PP

Win-Matt Tomkins (3-4-1). Loss-Hildebrand, Jake (4-7-0). Ohio State timeout 18:45/3rd

# Game 13 - Western Michigan 6, Ohio State 2

Shillelagh Tournament

Nov. 28, 2014 - Compton Family Ice Arena - Notre Dame, Ind.

Ohio State (4-8-1) vs. Western Michigan (4-8-1) Date: Nov 28, 2014 + Location: Notre Dame, Indian • Arena: Compton Family Arena Attendance: 5022 • Start time: 4:05 pm · End time: 6:14 • Total time: 2:11

	Prd	Time	Team		Sco	red b	у			Ass	sist	s		/is. or	n ice	,	Hom	e on	ice	Goal	s by	Peric	bd		
1.	1st	03:22	WMU	EV	J.T.	Osb	orn/1			Aida	an I	Muir/3		18,9,14	4,6,2	24	27,12	,25,1	3,15	Team	- i-	12	3	Tot	
										Will	em	Nong-Lambe	rt/2							OSU	-	0 2	0	2	į
2.	1st	16:59	WMU	EV	Free	derik	Tiffel:	s/3		Jos	h P	Pitt/2	1	23,16,4	44,7	.4	19,29	,10,1	3,15	WMI	1	2 1	3	6	
										Will	Ke	essel/4											-	-	
3.	2nd	02:35	OSU	PP	Anth	nony	Grec	o/6		-				44,19,1	15,1	4,24	8,16,	9,7		Shot	s bv	Porio	h.		
4.	2nd	03:29	WMU	EV	Mich	hael I	Rebry	//3		Colt	ton	Hargrove/5		11,26,	15,6	,24	26,17	,14,2	20,15	Team		1 2		Tot	
										Jus	tin	Kovacs/7								OSU				22	
5.	2nd	10:59	OSU	EV	Cha	d Nic	dery	/2		Chr	isti	an Lampas/4		19,11,2	26,2	0,21	26,17	,8,10	0,20				_		
										Mat	tt Jo	ohnson/2								WMU	יר נ	0 14	12	36	
6.	3rd	06:04	WMU	EV	Ken	ney I	Morris	son/5				Kovacs/8		19,26,	14,2	0,21	7,17,	14,26	6,24						
												Hargrove/5									er Pla	ay Go	als-	-Att (	Sh) WMU
7.	3rd	07:09	WMU				Tiffel					Fleming/3		37,10,			19,10			1st		0-2			0-2 (2
8.	3rd	14:23	WMU	EN	Free	derik	Tiffel	s/5				Pitt/3		19,37,15	5,18,2	20,21	19,10	,29,2	20,9	2nd		1-1			0-2 (2
										Will	Ke	essel/6								3rd		0-1			0-0 (0)
																				Tota			(6)		0-2 (2
								TEAN	A SUI	MMAR	Y												(-)		(-)
#	Ohio	State		G	A	Pim	Sh	+/-	в	#		Western Michia	an	G	Α	Pim	Sh	+/-	в		Ities			by P	
4	Drev	v Brevio	1	0	0	0	2	-2	0	7		Kenney Morris	son	1	0	0	3	+1	2	Prd		05			WMU
6	Clar	k Cristo	foli	0	0	0	0	-2	1	8		Sheldon Dries		0	0	0	4	-1	0	1st		2-			2-4
7	AI M	lcLean		0	0	0	0	-2	0	9		Chris Dienes		0	0	0	3	+1	2	2nd 3rd		0-			1-2 1-2
9	Kevi	n Miller		0	0	0	0	-1	0	1	0	Josh Pitt		0	2	0	1	+2	2	Tota		2-			4-8
10	Dari	k Angel		0	0	2	2	-1	2			Aidan Muir		0	1	0	1	+1	0	TOLA		2-	4		4-0
11		stian La		0	1	0	1	0	0			Neal Goff		0	0	2	1	+3	2	Thre	e stai	e.			
14		hew We	eis	0	0	0	0	-2	0			Colton Hargro		0	2	2	3	+2	0		ederi		els		
15		Oddo		0	0	0	2	-2	0			Scott Moldenh			0	0	1	+4	0		olton				
16		ner Fritz		0	0	0	2	-2	1			Nolan LaPorte		0	0	0	4	0	2	3. Ju	stin H	lovac	s		
18		Stork		0	0	0	0	-2	1			Justin Kovacs		0	2	0	3	+1	0						
19 20		d Nidde		1	0	0	4	-1 -1	0			Frederik Tiffel		3	0	2	6	+3	0	Offic					
		k Mosei			0			-1				Taylor Flemin	g		1	0			2		ree:C				
21		Jardin		0	0	0	0	-1	1			Mike McKee	la	0	0	2	1	0 +1	0		ree:K				
23 24		r Lunde o Dalrvi		0	0	2	0	-1	1			Paul Stoykew Willem Nong-			1	2	0	+1	0		sman				
24		Johnso		0	1	0	3	-1	0			Michael Rebry		1	0	0	2	+1	1	Lines			0		
37		Schilke		0	0	0	0	-2	1			J.T. Osborn	/	1	0	0	2	+1	0						
		iony Gr		1		0	5	-1	0			Will Kessel		0	2	0	0	+3	0						
1		an Davis			Inp				0	1		Frank Slubow	ski		inp				0						
		stian Fr			p					-		Totals	Und I		11	8	36	+25	13						
	Tota	ls	-	2	2	4	22	-26	9																
												GOALT	END	DERS											
##	Ohic	State			Dec		Min	GA	1	2	3	Saves	##	West	ern I	Aichi	nan		Dec	Min	GA	1	2	: 3	Save
31		t Tomk	ins		1		):29	5	8	13	9	30	55	Luka					W	60.00	2	11			20
5.		PTY N			-		):31	1	0		0	0	55	-0.00		c			••	00.00	-			-	20
			- '						0	5	5	5													
												PENALTY	sur	MMAR	Y										
Prd	Pla	ver			Гeam	Mir	nOffer	nse			Tin			Plave				Tea	am M	MinOffens	e		т	lime	
1st	Fre	derik Tiff		١	NMU	2	Hook	ing			05:	:56 PP	1st	Darik	Ang			OS	U	2.Cth Elb	owing		1	17:13	PP
1st		ig Dalryn			OSU	2	.Tripp	ing			10:		2nd	Colto	n Ha		9	WN		2.Slashin	g -			1:04	PP
1st		I Stoyker	auch		NMU	2	Boar	dina			13:	43 PP	3rd	Neal	Coff			WN	41.1	2.Hooking				08:31	PP

Win-Lukas Hafner (3-5-1). Loss-Matt Tomkins (3-7-1).

# Game 15 - Michigan 8, Ohio State 3

Dec. 5, 2014 - Yost Ice Arena - Ann Arbor, Mich.

Ohio State (5-9-1, 1-2-0-0 B1G) vs. Michigan (8-6-1, 2-1-0-0 B1G) Date: Dec 05, 2014 • Location: Ann Arbor, Michigan • Arena: Yost Ice Arena Attendance: 5800 • Start time: 7:03 pm • End time: 9:15 pm • Total time: 2:12

		Time	Team			red b				Ass				Vis. or			Home	on e	ice	Goal	s by I	Perio	d		
	1st	10:04	OSU	EV	Mat	t Johr	nson/	4				Niddery/5 Stork/2	-	26,19,	18,4,	7	6,5,11	1,19,	23	Team			3 1		
	1st	12:49	UM	EV	700	h Llur	nan/7	,				Larkin/3		4,7,18,	10.2	0	11,19		22	OSU	1		1	3	
	ISL	12:49	UM	EV	Zac	n Hyr	nanvi					an Serville/2		+, / , 10,	19,2	0	11,19	,0,5,	23	UM	2	2 5	1	8	
	1st	19:48	UM	FV	Zac	h We	rensk	d/3				al Nieves/7	1	3,14,16	5 20	24	13,7,5	5 12 :	25						
			-							JTC	Cor	mpher/8		.,,.	.,,		,.	.,,				Perio			
	2nd	04:17	UM	EV	Trav	is Lv	nch/4	1				Aotte/6		14.16.2	24.26	6.37	20,14	.6.5.	7	Team			3 1		
												an Serville/3								OSU			12	26	
	2nd	06:39	UM	PP	And	rew C	Copp	6		Mich	nae	el Downing/4		4,20,23	3,26		9,5,14	1,7,2	5	UM	ę	9 11	6	26	
										Tyle	er N	Aotte/7													
	2nd	07:45	OSU	EV	Nick	Sch	ilkey/	3				Angeli/4	:	37,10,	15,4,	5	11,13	,19,2	4,25		er Pla	iy Go		tt (S	
												lddo/4								Prd 1st		OS		_	UM
	2nd	11:44	UM	PP	And	rew (	Copp	7				huart/6		4,19,20	6,47		9,25,1	14,5,	7	2nd		0-1 (			0-0 ( 4-5 (
												Aotte/8								3rd		0-2			4-0 ( 0-0 (
	2nd	14:39	UM	PP	Alex	Kile	/8					Larkin/12	4	1,7,19,	26		23,19	,13,1	1,12	Tota		0-6 (			4-5 (
												Verenski/9								1010		00(			(
	2nd	16:14	UM	PP	Alex	Kile	/9					lyman/11	- 7	7,10,20	0,37		23,19	,13,1	1,12	Pena	Ities-	Minu	tes b	y Pr	ď
												Larkin/13								Prd		OS			UM
υ.	3rd	01:11	UM	EV	Fon	y Cal	deror	ne/2				Aotte/9	- 4	4,7,10,	23,3	1	17,14	,6,9,	24	1st	-	0-0		_	1-2
												an Serville/4								2nd		4-1			2-4
1.	3rd	05:04	OSU	EV	Anth	nony	Grec	o/7				Moser/1		14,20,	14,16	5,47	4,9,14	1,17,	21	3rd		0-0			3-6
										Mat	ine	w Weis/8								Tota		4-1	9		6-12
										MAR'										Thre	e star	e .			
								IEAN	1 501	IMAR	T											o. Copp			
		State		G		Pim	Sh	+/-	BI	#		Michigan		G		Pim			BI		ex Kil				
		v Brevig		0	0	0	1	0	1	4		Cutler Martin		0	0	0	1	-1	1		ler M				
		or Bjorki	ung	0	0	0	2	+1	1	5		Michael Downi		0	1	4	2	+2	2	. ,					
		cLean		0	0	0	0	-1	2	6		Brennan Servi	lle	0	3	2		+2	0	Offic					
		olas Jo		0	0	0	0	-1	1	7		JT Compher		0	1	2		+2	2			olin K			
		n Miller		0	0	0	1	0	0	9		Andrew Copp		2	0	0	4	0	1			om St			
		k Angeli		0	1	0	0	0	1	10		Justin Selman		0	0	0	1	0	0			Brett Justir			rs
4		hew We	eis	0	1	0	0	-1 +1	1	1		Zach Hyman		1	1	0	3	-1	1	Lines	man:	Justir	Pette	ene	
5		Oddo			1		2	+1				Cristoval Nieve					3								
6		ner Fritz		0	0	0	3		2			Zach Werensk	1	1	1	0		0	2						
8		e Stork d Nidde		0	1	0	0	0	0	1		Tyler Motte Tony Calderon	~	0	4	0	1	+1	0						
20		k Moser		0	1	0	0	0	2	1		Dvlan Larkin	e	0	3	2		-1	0						
23		r Lunde		0	0	0	2	-1	1	2		Travis Lynch		1	0	0	1	+1	0						
24		g Dalryr		0	0	2	2	-2	1	2		Nolan De Jong		0	0	0	0	-1	4						
26		Johnso		1	0	0	2	-1	0	2		Alex Kile		2	0	0	3	0	0						
7		Schilke		1	0	0	4	-1	5			Kevin Lohan		0	0	0	1	0	3						
4		iony Gre		1	0	0	5	+1	0	2		Max Shuart		0	1	0		0	0						
7		Healey		0	0	2	1	+1	2	3		Dexter Dancs		0	0	2		0	0						
	1 TEA			ŏ	ŏ	õ	ò	0	õ			TEAM		ŏ	ŏ	õ		ŏ	ŏ						
	Tota	ls		3	6	19	26	-5	22	2	9	Luke Dwyer		1											
										_		Totals		8	16	12	26	+5	18						
												GOALT	END	DERS											
ŧ	Ohio	State			Dec		Min	GA	1	2	3	Saves	##	Michi	aan				Dec	Min	GA	1	2	3	Sav
0		istian F	rev		L		5:39	4	7		0	10	35	Zach		relv	oort		W	40:00	2	4	8	0	oui
1		t Tomk			-		1:32	4	ó		0	3	1	Stev						20.00	1	0	0		
1		an Dav					3:49	0	ŏ		5	5		0.00		0.11				20.00		0	5	• •	
	LUY	an Dav	13			10	2.48	0	0		9	5													
												PENALTY	sui	MMAR	Y										
d	Pla	ver			Feam	Min	nOffer	ise			Tin	ne	Pre	Playe	er.			Tes	m N	linOffens			Tin	10	
t		hael Dow	ning		JM		.Slash					:34 PP		Nick				OS		5.Head-B			14:		PP
nd		Compher		L	JM	2	.Slash	ing			02:	:04 PP		Nick	Oddo			OS	Ú 1	0.Game I		duct	14:	20	
nd		h Healey			DSU		.Cth E		ng			49 PP	3rd	Micha			ng	UM		2.Ei			05:		PP
		ig Dalrvn	onlo	0	DSU	2	.Holdi	na			10:	17 PP	3rd	Dylar	Lark			UM		2.Slashin			11:	21	PP
nd		nnan Ser			JM				e Stick			04 PP	3rd	Dexte				UM		2.Chargin			18:		PP

# Game 14 - Ohio State 5, Notre Dame 1

Shillelagh Tournament

Nov. 29, 2014 - Compton Family Ice Arena - Notre Dame, Ind.

Ohio State (5-8-1) vs. Notre Dame (6-8-2) Date: Nov 29, 2014 • Location: Notre Dame, Indiana • Arena: Compton Family Arena Attendance: 4789 • Statt time: 7:35 pm • End time: 9:54 pm • Total time: 2:19

		Time	Team			ored b				Ass				is. or			Home			Goal	s by	Peri	iod			
	1st	07:05	OSU	EV	Blak	ke Do	errin	g/1				ller/2	2	7,9,8,	21,25	_	17,12	,9,23	,5	 Team		1 3	2 3	зто	ot	
										Nich	olas	Jones/2								OSU		2 .	1 2	2	5	
	1st	12:24	OSU	EV	Tan	iner F	ritz/4			Anth	nony	Greco/1	1	6,44,1	14,24,	20	12,16	,18,2	4,6	ND			o d		1	
										Crai	g Da	lrymple/2														
ι.	1st	19:04	ND	EV	Stev	ven F	ogar	ty/4		Tho	mas	DiPauli/10	1	4,16,4	14,21,	47	26,14	.15.2	4,6	Shot	e hv	Dor	hoi			
										Pete	er Sc	hneider/4								Team			2 3	. т.		
	2nd	05:56	OSU	PP	Tan	iner F	ritz/5			Nick	Sch	nilkey/4	1	6,37,4	14,14,	24	14,13	.24.6		OSU	1		6 12			
										Anth	nony	Greco/2														
ί.	3rd	01:28	OSU	EV	Vict	or Bjo	orkun	ig/1		Nick	Sch	nilkey/5	5	.37,10	),23,4	7	12,16	.18.5	.3	ND	1	0 5	9 11	1 3	0	
								-		Dari	k An	aeli/3														
ι.	3rd	10:49	OSU	EV	Dari	ik An	geli/4			Nick	Odd	do/3	1	0,15,3	37,21,	47	12,16	.18.5	.4	Powe	er Pl			3-Att		
							-			Nick	Sch	nilkey/6								Prd			SU			ND
												.,								1st 2nd			0(0)			-1 (0
								TEAN	ISUN	MAR	Y									2nd 3rd			1 (1) 1 (1)			-0 (0 -2 (3
*		a					~		BI	#		tre Dame								Tota			2(2)			-2 (3 -3 (3
		State		G		Pim	Sh	+/-						G	AP		Sh	+/-		TOLA		15	2 (2)		0-	-3 (3
5		or Bjork		1	0	0	2	+1	0	3		rdan Gross		0	0	0	1	-1	1	Pena	Itios	Mir	nutos	s hv	Prd	
8		iolas Jo	nes	0	1	2	1	+1	0	4		athan Billitier		0	0	0	0	-1	1	Prd			SU	. Jy		ND
		in Miller		0	1	0	1	+1	0			obbie Russo		0		2	2	-3	0	1st			1-2			0-0
0		k Angel								6		ndy Ryan			0					2nd			D-0			1-2
4		thew We	eis	0	0	2	1	0	2	9		awson Cook		0	0	0	0	-1	0	3rd		4	-19			2-4
5		Oddo		0	1	0	2	+1	3			am Herr		0	0	0	2	-4	1	Tota	1	5	-21			3-6
6		ner Fritz		2	0	0	3	0	1	13		nce Hinostro		0	0	0	2	0	0							
18		e Stork		0	0	0	1	0	1	14		nomas DiPau		0	1	0	5	+1	1	Three						
19		d Nidde		0	0	0	2	0	0	1		eter Schneide		0	1	2	4	+1	0	1. Ta						
20		k Moser		0	0	0	1	+1	0	10		onnor Hurley		0	0	0	2	-3	1	2. Ch						
21		n Jardine		0	0	0	0	+1	0			i Thomas		0	0	0	0	-1	2	3. Nie	ck So	chilke	әу			
23		r Lunde		0	0	0	2	+1	0	18		ike Evans		0	0	0	2	-3	0							
24		g Dalryr		0	1	0	2	+1	5	2		istin Wade		0	0	2	0	0	0	Offici						
25		in DaSil		0	0	17	0	+1	0	2		ario Lucia		0	0	0	3	0	0	Refe Refe						x
27		e Doerr		1	0	0	2	+1	2			ic Johnson		0	0	0	0	-1	0	Lines						
37		Schilke		0	3	0	1	+2	0	2		ike Ripley		0	0	0	1	0	0	Lines						
		nony Gre		0	2	0	3	0	0	2		even Fogarty		1	0	0	4	+1	1	Linea	man		anny	LOW	13	
17		h Healey		0	0	0	3	+1	2	2		ustin Wuthric	h	0	0	0	1	0	0							
1		an Davis			Inp					3		had Katunar			np											
31		t Tomkir	IS	(						3		ck Stasack		1		_										
	Tota	ils		5	10	21	28	+15	19		Т	otals		1	2	6	30	-15	12							
												GOALTE	END	ERS												
#	Ohic	State			Dec		Min	GA	1	2	3	Saves	##	Notre	Dame				Dec	Min	GA		1 :	2 :	3	Sav
80	Chr	istian F	rey		W	60	0:00	1	9	9 1	1	29	40	Cal F	Peters	son			L	60:00	5	1	8 5	5 10	υ	2
			.,																							
												PENALTY														
	Pla				Team		nOffer				Time		Prd	Playe						AinOffense				Time		
		tin DaSilv			OSU		.Hook				16:00		3rd 3rd		ew We			OS ND	U	2.Interfere 2.Hitting A				12:00		
st																										
Prd Ist 2nd Brd	Just	tin Wade tin DaSilv			ND DSU			erence a Fron			05:21		3rd 3rd	Peter Andy	Schne	ider		ND		2.Hitting A 2.Slashing		Whist		14:05		PP

Win-Christian Frey (2-3-0). Loss-Cal Peterson (3-5-1).

# Game 16 - Ohio State 6, Mercyhurst 3

Jan. 2, 2015 - Erie Insurance Arena - Erie, Pa.

#### Ohio State (6-9-1, 1-2-0 B1G) vs. Mercyhurst Univ. (8-6-2, 6-3-2 AHA) Date: Jan 02, 2015 • Location: Erie, Pa. • Arena: Erie Insurance Arena Attendance: 2431 • Start time: 7:05 p.m • End time: 9:26 p.m • Total time: 2:21

	Prd	Time	Team		Sco	red I	v			Ass	ists	5	<u>۱</u>	/is. on	ice		Home	e on i	се	Goal	s bv	Perio	bd		
Ι.	1st	06:55	OSU	EV	Tanr							revig		,16,47		27	15,11			_ Team		1 2		Tot	
										Jos	h He	ealey								OSU		3 1		6	
2.	1st	13:34	OSU	EV	Matt	Joh	nson	/5		Chr	istia	in Lampas	2	6,11,1	9,27	,47	12,27	,25,1	4,3	MER		02		3	
												liddery													
3.	1st	17:28	OSU		Nick					Mat	the	w Weis	3	7,14,1	7,27	,47	27,3,3	23,14	,4	Shot	s hv	Porio	hd		
<b>1</b> .	2nd	02:47	OSU	EV	Matt	Joh	nson	6				in Lampas	2	6,11,1	9,27	,47	9,21,	8,26,2	23	Team		1 2		Tot	
												liddery								0811		4 15		43	
5.	2nd	11:34	MER	EV	DUT	'RA,	Kyle/	7		JUS			1	6,47,2	7,17	,37	23,15	,18,2	6,25	MER		6 7		18	
				-	-							, Ryan			_							• •			
5.	2nd	12:31	MER	EV	BAH	NTG	SE, D	aniel/	6			Jack	1	4,47,1	7,5,	37	27,3,3	23,25	,27	Powe	r Di	av C/	ale.	A ++ /S	(h)
			0.011	-								, Kyle								Prd		05			MER
Ϊ.	3rd	07:32	OSU	PP	Matt	new	vveis	12		Dav			1	4,27,3	7,17	,5	23,12	,4,18		1st		0-0			0-0 (0)
3.	3rd	13:50	MER	EV	DRC		Dhil	inno/				hilkey , Kane		7,14,4	7 27	27	25.0	10 07	22	2nd		0-2			0-2 (1)
<b>)</b> .	JIU	13.00	WER	EV	DRC		, רווו	ippe/				GE. Daniel		7,14,4	1,21	,37	20,0,	10,27	,23	3rd		1-3	(6)		0-0 (0)
9	3rd	16:36	OSU	EV	Matt	lob		7				GE, Daniel DaSilva		6,11,2	E 27	10	27.22	26.4	2	Total		1-5	6 (9)		0-2 (1)
,	JIU	10.30	030	EV	widtt	JUII	15011	1		JUS		Jaoliva	4	.0,11,2	5,27	,19	21,23	,20,4	,3					_	
								TFAN		MAR	v									Pena Prd	Ities	-Mini OS		by Pr	MER
											-									1st		1.			0-0
#		State		G	AF		Sh	+/-		#		Nercyhurst Univ	V.	G		Pim	Sh	+/-		2nd		1.			2-4
4		w Brevig		0	1	0	1	+1	0	3		RILEY, Jack		0	1	0	0	-2	0	3rd		0-			3-6
5		or Bjork		0	0	0	2	-1	0	4		SHIPLO, Tyle	r	0	0	0	0	-2	2	Total		2.			5-10
B		iolas Jo		0	0	0	2	0	0	7		NNS, Tyler		0	0	0	0	-1	2						
9		in Miller			2		2	0 +3	0			ELLIOT, Kane			1	0	1	-1	0	Three					
		stian La		0		0	2		0	9		SHIELDS, Ale		0	0	0	0	-1		1. Ma					
14 16		thew We ner Fritz		1	1	0	1	-1	1	1		RISCHMON.			0	0	2	-1	0	2. Nic					
10		id Gust	<u> </u>	0	1	0	3	-2	0			ASTRODIC/		0	0	0	2	-2	0	3. DU	ITRA	, Kylı	e		
18		e Stork		0	0	0	1	-2	0			IUST, Kyle	мом,	0	1	0	3	-2	0	Offici					
19		d Nidde	n v	0	2	0	5	+3	2			PIACENTINI.	Datri	0	0	2	1	+2	0	Refer		hrie I	loguit		
21		n Jardin		0	0	0	1	0	0	1		ZAY. Matthew		0	0	6	2	-1	0	Refer					
24		g Dalry		0	0	0	4	0	0			REHORIAK,			0	0	0	0	1	Lines					
25		in DaSil		0	1	0	1	+1	2	2		SETTINGER.			0	2	0	-2	1	Lines					
26		t Johnso		3	0	2	4	+3	0	2		BODO, Chris	orui	0	0	0	2	0	0						
		e Doerr		0	0	0	1	+3	1			UTRA, Kyle		1	1	0	1	0	1						
37		Schilke		1	1	0	3	-2	0	2		ROUIN. Phil	linne	1	0	0	2	+2	1						
14		nony Gr		0	ò	Ő	7	+1	õ	2		ISIAK, Ryan		Ó	1	Ő	1	-1	0						
47		h Healer		0	1	0	2	+1	1	2		BAHNTGE, D		1	1	0	1	0	1						
	1 TEA			0	0	2	0	0	0	1		VILDUNG, Br		) di	np										
1	Loga	an Davi:	s	- 1						2	9 E	BACON, Sper	ncer	1	<u>.</u>										
30	Chri	stian Fr	ey	0	inp						I	lotals		3	6	10	18	-10	10						
	Tota	ils		6	10	4	43	+10	8																
												GOALT	END	DERS											
#	Ohio	State			Dec		Min	GA	1	2	3	Saves	##	Mercy	hurs	st Un	iv.		Dec	Min	GA	1	2	3	Saves
31		t Tomk	ins		W		9:45	3	6		4	15		SAR.					L	60:00	6	11			37
		PTY N					):15	ő	ő		o.	0				,		·	-		2				5.
	<b>C</b> .70								5	č	-	°													
												PENALTY	SUN	MAR	Y										
rd	I Pla	vor			Team	Mir	nOffe				Tim		Prd	Plave				Tes	m 1	linOffense			ті	me	
Ist		t Johnso	n		OSU		.Boar				19:2		3rd	ZAY.		new		ME		2.Slashing				:48	PP
2nd	ZAY	r, Matthe		1	MER	2	Hook	ing			07:0		3rd	ZAY, I				ME	R	2.Slashing			10	:50	PP
nd	I TEA	AM			OSU	2	.Too I	Many F	Players	s On Ic	09:1		3rd	PIACE	INTI	NI, Pi	atrick	ME	R	2.Tripping			18	:03	PP

2.10 ZAT, matter milet 2.1054 Mary Players On Ic 09:12 PP 2nd GETTINGER, Grant MER 2.Holding 13:17 PP Win-Matt Tomkins (4-5-1). Loss-SARJEANT, Jimmy (6-4-0).

Win-Zach Nagelvoort (6-5-0). Loss-Christian Frey (2-4-0).

# Game 17 - Ohio State 2, Mercyhurst 2 OT

Jan. 3, 2015 - Erie Insurance Arena - Erie, Pa.

	Prd	Time	Team		Sco	red b	,			Assis	sts		١	/is. or	ı ice	,	Home	on i	ce o	Goa	als b	y Per	iod			
	1st	19:41	MER	PP	RIL	EY, Ja	ck/5			SHIP	LO, T	yler	1	1,19,2	25.2	4	3,4,26	6,12,1	1	Tea	m	1	2 :	з от	Tot	
										MISIA	AK, R	yan								OS	J	0	1 .	1 0	2	
	2nd	01:16	MER	EV	CH/	ARBO	NNE/	AU,J	onatha				1	1,26,2	27,1	9,47	4,15,2	26,19,	11	ME	R	1	1 (	0 0	2	
										JUST																
	2nd	10:50	OSU	EV	Mat	t John	son/8	3		Chad			2	6,19,	11,2	7,7	6,12,2	28,9,1	8	Sho	ots b	y Per	boi			
												ampasso								Tea		1		а от	Tot	
	3rd	11:32	OSU	EV	Ant	hony G	Freco	/8		Tanne			4	4,16,	18,4	7,7	20,3,2	27,26,	14	OS		2 1		9 4		
										Craig	Dalry	mple								ME		6 1		3 4 7 2		
									ISUM											ME	ĸ	0 1		/ 2	26	
		o																				Play G		s-Att		
_		State		G			Sh	+/-		#		yhurst Univ	ν.	G		Pim	Sh	+/-		Pro			SU		ME	
		v Brevig		0	0	4	1	0	1	3		Y, Jack		1	0	0	3	-1	1	1st			1 (1)		1-2	
		or Bjork	ung		0		0	0	0			PLO, Tyle	r	0	2	2		+1		2nc			1 (3)		0-0	
		cLean olas Jo		0	0	0	1	+2	1	6		K, Kyle		0	0	0	2	-1 0	0	3rd OT			2 (0)		0-1	
					1	0	1	0	0	9		OT, Kane		0	0	0	1	-1	0	Tot			0 (0) 4 (4		0-0	
		stian La		0								ELDS, Ale		0						100	aı	0-	4 (4	)	1-3	(2
		hew W	eis	0	0	0	0	0	0			RBONNE			0	2	4	+1	0	Por	altic	s-Mir	nuto	s hv	Prd	
		Oddo		0	0	0	1	0+1	1			SCHMON,			0	0	0	-1	1	Pro			SU	,	ME	ĒR
		ner Frita d Gust		0	0	0	2	+1	2			TRODIC	ASA,	0	0	2	0	+1	2	1st			2-4			-2
		e Stork		0	0	0	0	+1	0			T, Kyle CENTINI.	Detei	0	0	0	0	-1	3	2nc	i	(	0-0		2-	-4
9		d Nidde	<b>n</b> /	0	1	0	0	+1	2			. Matthew		0	0	0	1	+1	2	3rd			1-2		1-	-2
4		g Dalry		0	1	0	2	0	1			HORIAK.			0	0	3	-1	1	OT			0-0		0-	
5		in DaSi		0	0	0	2	0	1	21		TINGER.			0	2	0	0	4	Tot	al		3-6		4-	-8
		Johnso		1	0	0	5	0	2			RA, Kyle	Orai	0	0	0	2	0	0	-						
7		e Doer		0	õ	ŏ	õ	ŏ	1			UIN, Phil	inne	ŏ	0	ŏ	0	0	0		ee st					
		Schilke		0	0	0	3	0	1			AK. Rvan		Ő	1	0	3	0	2			.O, Ty ny Gr				
		ony Gr		1	ő	ő	3	+1	1			NTGE. D		ő	ò	ő	3	-1	0			UNG,		odon		
		Heale		0	0	2	1	0	0			D, Zach		0	0	0	1	-1	0	5. 4	VILD	0140,	Dia	nuon		
		an Davi		-	Inp	-			-		I TEA			0	0	0	0	0	1	Offi	cials:					
1		Tomki								29		ON, Sper	ncer	(						Ref	eree	Chris	Lea	vitt		
	Tota	ls		2	4	6	28	+5	15	35	SAR	JEANT, J	limm	d	np							Ryan			/	
											Tota	ls		2	4	8	26	-5	19			n:Ric n:Jay			art	
																				Line	201110	iii.Jay	3011	0610	511	
												GOALT														
ŧ	Ohio				)ec	Min	GA		12	3 OT				Mercyl				De			GA	1		3 01		
)	Chris	stian Fr	ey		т	65:00	2	1	5 10	72		24	1	WILD	UNC	6, Bra	andon	Т	6	5:00	2	2 1	2	8 4	ł	2
											F	ENALTY	SUN	MAR	Y											
d	Play				Team		Offen				ime			Playe						inOffen				Time		_
t			IEAU, Jon				Cross		cking		4:21	PP	2nd	SHIP				MEF		2.Holdin				18:16		
t		w Brevig			USC		Holdin				4:44	PP	3rd	Drew				OSL		2.Holdin				00:23		
st		h Healey			OSU MER		Charg nterfe				8:23 3:49	PP	3rd	MAS	I KOI	DICAS	SA,Anth	10MEF		2.Trippir	1g			08:42	: PP	

Ohio State-Christian Frey (2-4-1). Mercyhurst Univ.-WILDUNG, Brandon (1-1-2).

# Game 18 - Ohio State 5, Penn State 4 OT

Jan. 9, 2015 - Pegula Ice Arena - University Park, Pa.

Ohio State (7-9-2, 2-2-0-0 B1G) vs. Penn State (9-7-2, 3-2-0-0 B1G) Date: Jan 09, 2015 • Location: University Park, Pa. • Arena: Pegula Ice Arena Attendance: 5829 • Start time: 7:07 pm • End time: 9:35 pm • Total time: 2:28

		Time	Team			red b				Assis			. on			Home			_ G	ioals I	эу Р	erio	۶d			
1.	2nd	16:03	OSU	EV	Luke	e Sto	rk/3				Oddo/5	15,	18,1	1,27,2	14	1,20,1	7,14	,21		eam	1			3 01	r 1	Γot
											tian Lampasso/8								C	SU	0	2	2	2 1	1	5
2.	2nd	19:22	OSU	EV	Chri	stian	Lam	passo	o/1	Sam	Jardine/7	- 11,	15,2	7,21,1	8 9	9,25,4	1,11,3		P	SU	0	0	4	1 (	)	4
										Nick	Oddo/6															
3.	3rd	00:59	OSU	EV	Luke	e Sto	rk/4			Chris	tian Lampas/9	18,	15,1	1,20,2	4 2	20,25,	,28,9	,4	s	hots I	ov P	eric	bd			
											Moser/2									eam	1			3 01		Γot
ŧ.	3rd	02:45	OSU	EV	Nick	: Sch	ilkey/	5		Matt .	Johnson/3	37,	26,1	4,27,2	1 1	17,21,	,2,20	,14		SU		16				35
										Matth	ew Weis/9									SU		13				57
5.	3rd	06:57	PSU	EV	Bail	ey, C	asey/	12		Koud	ys, Patrick/3	21,	15,2	7,18,1	1 2	25,3,9	9,2,28		P	50	10	13	20	, ,	<b>,</b>	5/
										Good	win, David/9											~		• •		
З.	3rd	08:06	PSU	EV	Bail	ey, C	asey/	13		Holst	rom, Taylor/15	26,	37,9	,27,21	2	25,28	,18,2	2,24		ower	Play			-At		
										Robir	nson, James/3									Prd		OS				PSI
7.	3rd	14:07	PSU	EV	Goo	dwin	, Dav	id/7		Juha,	Luke/8	16.	18,1	1,7,37	Ś	9,4,20	),25,2	!1		st		0-0				0-0 (
										Autio	Erik/6									and		0-1				D-1 (
з.	3rd	19:38	PSU	EX	Bail	ev. C	asev	14		Good	win. David/10	18.	16.2	7,47,7	2	25.9.28	. 19.4.	20		DT TC		0-0				D-0 (  D-0 (
										Sche	id. Eric/2									otal		0-0				)-0 ( )-1 (
э.	OT	04:14	OSU	EV	Anth	nonv	Greco	o/9		-		44.	16.4	.20.24	- 2	2.20.1	0.19	.18	- '	otai		0-1	(2)			5-11
						. ,													Р	enalti	es-N	dinu	uter	s by	Pn	d
							1	TEAN	N SUN	MARY										Prd		os				PSI
#	Ohla	State		G		Pim	Sh	+/-	в	#	Penn State		G	A Pir		Sh	+/-	-	1	st		0-0	0			0-0
÷				0	0		2	+/-	<u>–</u>	2						3	-1	1		2nd		1-3				1-2
ŧ.,		v Brevig Icl.ean	3	0	0	0	2	-2	0		Varley, Connor		0		0	2	-1	2		Srd		0-0				0-0
/ 8							1	-2		3	Koudys, Patrick									DT		0-0				0-0
		olas Jo	nes	0	0	2		-1	0	4	Juha, Luke		0		0	3	-1	2	Т	otal		1-3	2			1-2
9		n Miller		0	0	0	1		0	9	Goodwin, David		1		0	8	+1	1	_							
		stian La		1	2	0	2	+1	0	10	Conway, Scott		0		0	3	-1	1		hree s						
		hew We	BIS	0	1	0	1	+1	1	11	Glen, David		0		0	4	-1	0		. Baile			У			
		Oddo		0	2	0	2	+2	2	<u>13</u>	Brooks, Kenny		0		0	3	0	0		. Luke						
16		ner Fritz	2	0	0	0	3	-1	5	14	Olczyk, Tommy		0		0	2	-2	0	3	. Good	IWIN	, Da	NIG			
17		id Gust		0	0	0	2	0	2	15	Loik, Curtis		0		0	8	0	0	0	officials						
		Stork		2	0	0	6	0	0	17	Saar, Zach		0		0	3	-2	0		teferee		Res	aurl	line		
20		k Mosei		0	1	0	2	+2	2	18		S	0		0	3	0	0		eferee						
21		Jardin		0	1	0	1	+1	3	19	Scheid, Eric		0		0	0	0	0		inesm					te	
		g Dalryı		0	0	0	0	+2	1		Autio, Erik		0		0	0	-2	1		inesm					10	
		Johnso		0	1	0	2	0	0	21	DeRosa, Ricky		0		0	0	-1	0	-		u	ay i		9		
27		e Doerr		0	0	0	1	0	8	22	Thompson, Davi	id	0		0	0	+1	0								
		Schilke		1	0	0	6	-1	1	24	Jensen, Nate		0		0	1	+1	1								
		iony Gr		1	0	0	3	+1	1	25	Bailey, Casey		3		0	11	+2	0								
47		Heale		0	0	0	0	-1	3	28	Holstrom, Taylor	r	0		0	3	+2	0								
1		an Davi:		d	np						I TEAM		0	0	2	0	0	0								
31		Tomkir	าร	1						34	McAdam, Eamor	n	(													
	Tota	ls		5	8	2	35	+5	29		Totals		4	8	2	57	-4	9								
											GOALTEN	NDE	ĸS													
#	Ohio	State		D	ec	Mir	G/		1 2	3 OT	Saves ##	# Pe	nn St	tate			De	c	Min	GA	1	2	, ·	3 0	π	Sav
		stian Fre	eγ		N	64:14			8 13		53 3			Matthe	w				40:59	3	8				0	
											1	M	usico	, PJ			OT	Ľ	22:19	2	0	0	, ·	7	1	
														Y NET					0:56	0	ō				ò	
																				-	-	-				
											PENALTY S	UMN	IAR	(												
				_						_							-									
	Pla	ver nolas Jor			eam		Offen Hooki						elayer EAM				Tea PSL		MinOff	ense Manv	Dia			Tim		PP
2nd												nd T							2.100						D D	22

Penn State timeout - 19:20 in the 3rd

# Game 19 - Penn State 4, Ohio State 1

Jan. 10, 2015 - Pegula Ice Arena - University Park, Pa.

Ohio State (7-10-2, 2-3-0-0 B1G) vs. Penn State (10-7-2, 4-2-0-0 B1G)
Date: Jan 10, 2015 • Location: University Park, Pa. • Arena: Pegula Ice Arena
Attendance: 5898 • Start time: 3:07 pm • End time: 5:24 pm • Total time: 2:17

	Prd	Time	Team			red I				As	sist	ts		/is. on			Hom	e on	ce	Goal	s by	Per	riod	1		
١.	1st	19:17	PSU	PP	Loik	, Cur	rtis/5			Sc	heid	d, Eric/3	1	4,18,2	7,21		15,19	9,10,2	0,24	1 Team		1	2	3	Tot	
												ay, Scott/5								OSU		0	1	0	1	
	2nd	04:45	OSU	PP	Matt	hew	Weis	/3		Ch	nristi	ian Lampas/10	1	14,11,2	0,18	3,24	4,28,	3		PSU		1	2	1	4	
												Moser/3								. 50			-			
ι.	2nd	12:09	PSU	EV	Goo	dwin	. Dav	id/8		Ho	olstro	om, Taylor/16	4	7.7.44	.16.	4	9.28.	4.25.3	3	Shot		Des				
		12:59	PSU				Eric/8					ay, Scott/6		4.37.2				.20.2		Shot						
		18:17	PSU				Eric/9			-		-,,		6,16,44				,22,2		1 Team					Tot	
						, -										,	,	.,,_	-,	050			6		36	
								TEAN	SUI	MMA	RY									PSU	1	4 1	3	8	35	
ŧ	Ohio	State		G	A F	Pim	Sh	+/-	ы	1		Penn State		G	A	Pim	Sh	+/-	ы	Powe	r Pl	lav (	Goa	ıls-A	Att (	Sh)
ŀ	Drev	w Brevia	1	0	0	0	2	-2	0	- 1	2	Varley, Connor		0	0	0	0	0	1	Prd			osu			<b>PSU</b>
	AI M	lcLean		0	0	0	1	-1	0		3	Koudys, Patrick	<	0	0	0	1	+1	0	1st		0-	1(1	1)		1-1(1
3	Nich	nolas Jo	nes	0	0	0	1	0	0			Juha, Luke		0	0	0	1	+1	1	2nd		1-	·2 (3	3í		0-0 0
3	Kevi	in Miller		0	0	0	1	0	1		9	Goodwin, David	đ	1	0	0	3	+1	0	3rd		0-	1 (2	2)		0-2 (1)
11	Chri	stian La	mpass	ō	1	2	3	0	0			Conway, Scott		0	2	2	1	+2	0	Total		1.	-4 (1	6)		1-3 (2
14		thew W		1	0	0	7	-1	0			Brooks, Kenny		0	0	0	3	0	0							
15		Oddo		ò	0	ŏ	Ó	0	0			Olczyk, Tommy	,	0	õ	ŏ	2	+1	0	Pena	Ities				oy P	
16		ner Fritz	,	0	0	0	1	-2	0			Loik. Curtis		1	0	0	2	0	1	Prd			DSU		-	PSU
7		id Gust	-	0	0	0	1	-2	0			Saar, Zach		0	0	0	4	0	0	1st			1-2			1-2
		e Stork		0	0	0	5	0	0			Robinson, Jam	~~	0	0	0	2	0	1	2nd			1-2			3-6
								-1	2				es		1				0	3rd			2-4			1-2
20		k Mose		0	1	0	1					Scheid, Eric		2		0	2	+2		Total			4-8			5-10
21		n Jardin		0	0	0	1	-1	0			Autio, Erik		0	0	0	2	+2	1							
24		g Dalry		0	0	0	0	0	3			DeRosa, Ricky		0	0	0	2	0	0	Three						
26		t Johnso		0	0	0	4	-2	0			Thompson, Day	vid	0	0	0	4	+2	1	1. Mc	Ada	ım, E	Ean	non		
27		e Doerr		0	0	2	0	0	2		24	Jensen, Nate		0	0	4	2	0	1	2. Sc	neid	, Éri	C			
37	Nick	Schilke	ey 🛛	0	0	0	4	-2	0		25	Bailey, Casey		0	0	0	3	+1	0	3. Go	odw	/in, D	Javi	íd		
		nony Gr		0	0	0	3	-2	0		27	Gardiner, Max		0	0	4	1	0	0							
17	Josh	h Heale	/	0	0	2	1	-1	1		28	Holstrom, Tayle	or	0	1	0	0	+1	1	Offici						
τN	1 TEA	M		0	0	2	0	0	0		1	Musico, PJ		dr	np					Refer					ıe	
1	Loga	an Davi:	s	1							31	Skoff, Matthew		1	1					Refer						
31		Tomki		d	Inp							Totals	-	4	4	10	35	+14	8	Lines					erts	
	Tota			1	2	8	36	-15	9							. 5			2	Lines	mar	n:Ra	уK	ing		
												GOALTE	мг	FRS												
#	Ohic	State			Dec		Min	GA	1	2	3		**	Penn S	tati				Dec	Min	GA		1	2	3	Save
		istian F	rov		l		9:39	3	13	11	7			McAd			mon		W	60:00	1			15		34 35
JU					L								40	NICAO	an	, ⊏a	101		٧V	60:00	1		0	10	12	3
	EMI	PTYN	=1				0:21	1	0	0	0	0														
												PENALTYS	SUN	MAR	r											
rd		yer			Гeam		nOffer				Tir		Prd							MinOffense					me	
st	Cor	way, Sci			PSU		.Tripp						2nd	Jense				PSI		2.Unsport						
st		h Healey			DSU			lbowir					3rd	Gardin				PSI		2.Goalten		nterfe	ren			PP
nd		diner, Ma			PSU			s-Cheo			02		3rd	Blake	Doe	rring		OS		2.Slashing					:23	PP
nd		sen, Nati			PSU			s-Cheo					3rd	TEAM				OS	J	2.Too Mar	ıy Pla	ayers	3 On	114	:29	PP
2nd	Chr	istian La	npasso	- (	DSU	2	Unsp.	ortsma	anlike	Condi	u 12	:49														

Win-McAdam, Eamon (4-2-0). Loss-Christian Frey (3-5-1). Ohio State Timeout 18:04 in 2nd

# Game 20 - #19 Michigan 10, Ohio State 6

Jan. 16, 2015 - Value City Arena - Columbus, Ohio

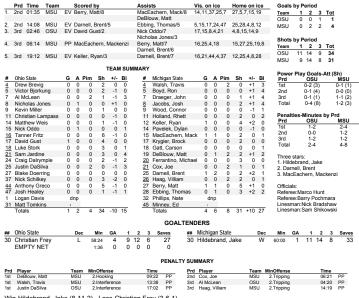
#### Michigan (13-7-0, 5-1-0 B1G) vs. Ohio State (7-11-2, 2-4-0 B1G) Date: Jan 16, 2015 • Location: Columbus, Ohio • Arena: Value City Arena Attendance: 8156 • Start time: 7:06 pm • End time: 9:27 pm • Total time: 2:21

_		Time	Team			red t				Assis		Vis. or			Hom				by Per			
1.	1st	01:38	UM			h Hyı						11,23,2			47,6,			Team			Tot	
2.	1st	05:36	UM	EV	Zac	h Hy	man/	13		Alex I		11,23,2	21,8,	19	26,27	,37,1	4,21			33	10	
~			0.011	011			~	14.0		Dylan	Larkin/16							OSU	1 3	23	6	
3.		14:30	OSU			hony				-		5,9,7,1			44,27							
4.	1st	15:22	UM	PP	Dyla	an La	rkin/7					19,11,1	13,12	,23	16,7,2	26,24		Shots	by Per	iod		
5	1st	15:43	UM	00	Tak						Werenski/11	14.9.5.	7.05					Team	1 3	23	Tot	
э.	ist	15:43	UM	PP	i yie	er Mo	lle/o					14,9,5,	1,25		44,24	F, I I, /		UM	21 1	17	39	
6	0	00.14	UM	-				40			el Downing/9 el Downing/9	0054			44.04	07.4	40	OSU	11 1	1 15	37	
0.	Zna	00:14	UM	EV	And	rew (	-opp/	10			Calderone/4	9,6,5,1	4,17		44,21	,27,4	, 10					
7.	2nd	01.42	OSU	DD	Mot	t.loh		0				7,10,24	1.24		26,37		16	Power	Play G	ioals	Att (S	h)
1.	2110	01.42	030	FF	wat	LJUII	15011/	9			Brevig/4	7,10,24	+,21		20,37	,44,4	, 10	Prd		JM		ósu
8	2nd	02:36	UM	EV	luot	tin Se	Imon	12				10,24,1	12.22	20	44.16		24	1st		3 (7)		0-0 (0)
0.	2110	02.30	UW	EV	JUSI	un se	man	12			Werenski/12	10,24,	13,22	,39	44,10	9,4,0,	21	2nd		1 (1)		-2 (2)
9	2nd	03.02	OSU	EV	Mat	thew	Waie	14				11.8.23	2 10 1	21	26,14	473	77	3rd		0 (0)		0-0 (0)
<i>a</i> .	2110	05.05	000	2.4	wat	1101	wwo.a				Schilkev/9	11,0,2	,13,		20,14	r, <del>-</del> 1 , c	<i>,,,</i>	Total	2-	4 (8)	1	-2 (2)
10	2nd	12:08	UM	EV	Tyle	er Mo	tte/7					14.21.1	12 10	24	37.14	1 21 1	1 24	Denek	ties-Mir		h D	
10.	2110	12.00	0.111		1 910						val Nieves/12				07,14		.,	Penan		IUtes		OSU
11	3rd	02:25	UM	FV	Dex	ter D	ancs	2				39.10.2	261	3	26.47	' 11 e	9	1st		)-0		2-15
								-		Brenn	an Serville/6					,,.	.,	2nd		-4		1-2
12	3rd	08:26	OSU	FV	Anth	nonv	Greo	0/11				23.11.1	19.13	24	44 16	5 24	4	3rd		0-0		1-2
13	3rd	08:32	OSU	FV	Anth	nonv	Greo	0/12		-		25,7,6.	12.8		44.5.	7 16	4	Total	2	-4		4-19
		14:17	OSU			t Joh				Victor		39.22.			26.5.							
15.	3rd	14:37	UM	EV	Alex	Kile	/10			Zach	Hyman/16	23,11,	19.24	.21	16.24	.5.44	.4	Three				
										Dylan	Larkin/17	., ,	.,	,			,	1. Non				
16.	3rd	18:56	UM	EN	Dyla	an La	rkin/8			Tyler	Motte/14	19,24,1	11,5,2	21	5,14,1	1,26,2	4,44	2. Non 3. Non				
																		3. NOR	e			
										IMARY								Officia				
#	Mich			G		Pim	Sh	+/-	BI	#	Ohio State	G	AF		Sh	+/-			e:Stephe:Colin			IK
5		hael Dov		0	2	0	0	0	0	4	Drew Brevig	0	1	0	3	-1	1		nan:Dar			
6		nnan Se		0	1	0	0	0	2	5	Victor Bjorkung	0	1	0	1	0	0		nan:Bre			re .
7		Comphe		0	0	0	2	-2	1	6	Clark Cristofoli	0	0	0	1	-2	0	LINGON	an.ore		51 (0316	13
8		n Piazza		0	0	0	0	+1	0	7	Al McLean	0	0	0	0	+2	1					
9		rew Cop		1	1	0	2	0	2	8	Nicholas Jones	0	0	0	0	-1	1					
10		tin Selm		1	2	0	4	+2	0	9	Kevin Miller	0	0	0	1	-1	0					
11		h Hyma toval Ni		2	2	0	0	+2	0		Christian Lampas Matthew Weis	s 0 1	0	0	3	-3 -1	0					
12		toval Ni h Werer		0	2	0	2	0	3	14	Tanner Fritz	0	1	0	2	-1	0					
		r Motte	ISKI	2	1	0	2	+1	4	17	David Gust	0	0	15	0	-1	0					
					1	0	1	+1	1	21	Sam Jardine	0	0	0	1	-4	1					
		v Coldo											0	0	0	-4						
17	Ton	y Calder		0				+2	4													
17 19	Ton Dyla	an Larki	n	2	3	2	5	+2	1		Craig Dalrymple	0					1					
17 19 21	Ton Dyla Nola	an Larkir an De Jo	n ong	2 0	3	2	5 0	+4	2	26	Matt Johnson	2	1	0	10	-1	4					
17 19 21 22	Ton Dyla Nola And	an Larkin an De Jo Irew Sin	n ong	2 0 0	3 0 0	2 0 0	5 0 0	+4 +1	2	26 27	Matt Johnson Blake Doerring	2	1 0	0	10 0	-1 -1	4					
17 19 21 22 23	Ton Dyla Nola And Alex	an Larkin an De Jo Irew Sin Kile	n ong elli	2 0 0	3 0 0	2 0 0	5 0 0 5	+4 +1 +1	2 0 0	26 <u>27</u> 37	Matt Johnson Blake Doerring Nick Schilkey	2 0 0	1 0 2	0 2 0	10 0 2	-1 -1 0	4 1 0					
17 19 21 22 23 24	Ton Dyla Nola And Aleo Kev	an Larkii an De Jo Irew Sin Kile in Lohai	n ong elli n	2 0 0 1	3 0 0 1	2 0 0 0	5 0 0 5 1	+4 +1 +1 +3	2 0 0	26 <u>27</u> 37 44	Matt Johnson Blake Doerring Nick Schilkey Anthony Greco	2 0 0 3	1 0 2 0	0 2 0 0 0	10 0 2 12	-1 -1 0 -1	4 1 0 1					
17 19 21 22 23 24 25	Ton Dyla Nola And Alex Kev Max	an Larkii an De Jo rew Sin Kile in Lohai Shuart	n ong elli n	2 0 1 0 0	3 0 0 1 1 0	2 0 0 0 0	5 0 0 5 1 4	+4 +1 +1 +3 -2	2 0 0 1	26 <u>27</u> 37 <u>44</u> 47	Matt Johnson Blake Doerring Nick Schilkey Anthony Greco Josh Healey	2 0 0	1 0 2	0 2 0	10 0 2	-1 -1 0	4 1 0					
17 19 21 22 23 24 25 39	Ton Dyla Nola And Alex Kev Max	an Larkin an De Jo Irew Sin Kile in Lohan Shuart ter Dan	n ong elli n	2 0 0 1	3 0 0 1	2 0 0 0	5 0 0 5 1	+4 +1 +1 +3	2 0 0	26 <u>27</u> 37 <u>44</u> 47	Matt Johnson Blake Doerring Nick Schilkey Anthony Greco	2 0 0 3	1 0 2 0	0 2 0 0 0	10 0 2 12	-1 -1 0 -1	4 1 0 1					

### Game 21 - Michigan State 4, Ohio State 1

Jan. 23, 2015 - Munn Ice Arena - East Lansing, Mich.

Ohio State (7-12-2, 2-5) vs. Michigan State (8-11-2, 2-3-2-2) Date: Jan 23, 2015 • Location: East Lansing, Mich. • Arena: Munn Ice Arena Attendance: 6333 • Start time: 7:06 pm • End time: 9:16 pm • Total time: 2:10



Win-Hildebrand, Jake (8-11-2). Loss-Christian Frey (3-6-1).

# Game 23 - Minnesota 4, Ohio State 2

Feb. 6, 2015 - Mariucci Arena - Minneapolis, Minn.

Ohio State (7-14-2, 2-7-0-0 B1G) vs. Minnesota (13-9-3, 4-2-3-0 B1G) Date: Feb 06, 2015 • Location: Minneapolis, Minn. • Arena: Mariucci Arena Attendance: 9969 • Start time: 8:12 pm • End time: 10:28 pm • Total time: 2:16

_		Time	Team		Sco						ssis			Vis. or			Hom				ls by					
1.	1st	06:00	MINN	PP	Brist	edt,	Leon	/4				, Justin/15		7,20,31	7,44		18,25	,10,1	1,17					Tot		
		15.00		-			47 4					nall, Ben/8								OSU			1 1			
2.	1st	15:33	MINN	EV	Kloo	s, Ji	JStin/	9				s, Ryan/6		4,23,26	5,37,	,47	25,6,	19,2,	13	MIN	ч :	2	2 0	4		
3	0	05.00	0011	EV.	A	_	· · · · ·	- 14.0				ri, Vinni/2				-		45.0	<u>_</u>							
З.	2nd	05:09	OSU	EV	Anth	iony	Grec	0/13				er Fritz/9 Jardine/8		44,16,2	21,5,	, /	2,6,9	15,2	Б	Shot	s by	Per	iod			
4	2nd	08:19	MINN	DD	Boye	t Te	ovio/*	10				, Mike/23		18.4.4			22,5,	12 7	24	Team				Tot		
ч.	Znu	00.19	WIININ		БОУ	J, 11	avisi	10				narata, Taylor/		10,4,4	,		22,0,	13,7,	24	OSU		61				
5.	2nd	11:10	MINN	EV	Letti	ari \	/inni/	5				son. Christ/3		7,15,18	2 37	47	19,26	13.6	28	MIN	N 1	72	0 5	42		
J.	2110	11.10	IN IT WILL	LV	Loui	on, 1		5				narata, Taylor/		, 15, 10	5,57,		13,20	, 10,0	,20							
6	3rd	18.10	OSU	EV	Nick	Odd	10/3			-		narata, rayion		15,4,1	1 18	47	5,9,1	5.26	28	Pow	er Pl	ay G	Soals	-Att (	Sh)	
٥.	0.0	10.10	000		141010	000	10/0							10,1,1	.,,		0,0,1	0,20,		Prd			SU		MINN	
								TEAN	I SUI	MMA	RY									1st 2nd			1 (1) 1 (2)		1-1 (3) 1-3 (3)	
#	Ohio	State		G	AF	Pim	Sh	+/-	BI		#	Minnesota		G	Α	Pim	Sh	+/-	BI	3rd			0 (0)		0-0 (0)	
4	Drev	w Brevig	3	0	0	0	0	0	5		2	Skjei, Brady		0	0	0	0	0	0	Tota	d i	0-	2 (3)		2-4 (6)	)
5		or Bjork	ung	0	0	0	1	+1	0		5	Reilly, Mike		0	1	0	3	0	2	-						
7		lcLean		0	0	2	0	0	0		6	Collins, Ryan		0	1	2	1	0	1	Pena	alties		nutes ISU	by F	MINN	
8		nolas Jo		0	0	0	0	0	1		7	Rau, Kyle		0	0	0	3	0	0	1st			1-2		1-2	-
9	Kevi	in Miller		0	0	0	0	0	0		9	Reilly, Ryan		0	0	0	1	-2	0	2nd			3-6		1-2	
10		k Angel		0	0	2	4	0	0		10	Marshall, Ben	1	0	1	0	3	0	2	3rd			0-0		0-0	
11		istian La	ampass	0	0	0	3	+1	0		11	Warning, San		0	0	2	3	0	3	Tota	d i		1-8		2-4	
15		Oddo		1	0	0	4	0	0		13	Cammarata, "			2	0	2	+2	1	1010			•••		2.4	
16	Tanı	ner Fritz	z	0	1	0	0	+1	1		15	Michaelson, A	٩J	0	0	0	1	-2	0	Thre	e sta	rs:				
18		e Stork		0	0	0	2	0	0		17			0	0	0	3	0	1	1. KI	00S, .	Just	in			
20		k Mose		0	0	0	0	0	0		18	Bristedt, Leon	1	1	0	0	4	0	0	2. Le	ttieri,	. Vin	ni			
21		n Jardin		0	1	0	2	+1	3		19			1	1	0	4	+2	0	3. Ca	amma	arata	a, Tay	/lor		
23		r Lunde		0	0	0	2	-1	0		20	Brodzinski, M	ichae		0	0	1	0	1							
24		g Dalryi		0	0	0	0	0	4		22	Boyd, Travis		1	0	0	3	0	0	Offic						
26		Johnso		0	0	0	0	-1	1		24	Fasching, Hu	dson	0	0	0	4	0	1				Aaro			
37		Schilke		0	0	2	0	-2	2		25	Kloos, Justin		1	1	0	1	+1	0				Thul			
44		nony Gr		1	0	0	4	+1	1		26	Isackson, Chi			1	0	2	-1	0				f Sch		orrison	
<u>47</u>		n Heale		0	0	2	1	-1	0		28	Bischoff, Jake	Э	0	0	0	3	0	1				N Sta		JIISOII	
1		an Davi		d	Inp						31	Coyne, Ryan		d	np								N Sta			
31		t Tomkii	ns	- 1							34	Lehr, Nick		1										N Sta	ff	
	Tota	ls		2	2	8	23	0	18			Totals		4	8	4	42	0	13					MN S		
												GOALT	EN	DERS												
##		State	_		Dec		Min	GA	1	2	3		##	Minne					Dec	Min	GA		1 2		Save	
30		istian F			L		8:36	4	15	18	5		32	Wilco					W	59:55	2		6 9		2	
	EMI	PTYN	ET				1:24	0	0	0	0	0		EMP	TYI	NET				0:05	0		0 0	0 0	(	0
												PENALTY	sur	MMAR	Y											
Prd					Team		nOffer					me		Playe						inOffens				Time		
1st		ik Angeli			OSU		Tripp					4:50 PP 1:31 PP	2nd					OS		2.Holding				08:09	PP	
1st 2nd		lins, Ryaı h Healev			MINN DSU			Stickir	ng			1:31 PP 2:34 PP	2nd 2nd	Nick 3 Warn				OS		2.Contact		ne H		09:05	PP PP	
2110	JUS	п пеанеу		(	530	2	.Char	9119			U.	1.54 PP	2110	wan	nıy, s	odiii		miP	414	2.Chargir	'9			17.50	PP	

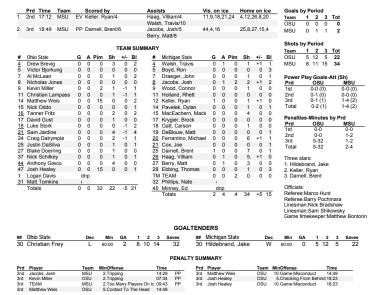
Win-Wilcox, Adam (13-8-3). Loss-Christian Frey (3-8-1). Ohio State timeout at 18:45 (3rd period)

Minnesota timeout at 18:45 (3rd period)

# Game 22 - Michigan State 2, Ohio State O

Jan. 24, 2015 - Munn Ice Arena - East Lansing, Mich.

#### Ohio State (7-13-2, 2-6) vs. Michigan State (9-11-2, 3-3-2-2) Date: Jan 24, 2015 • Location: East Lansing, Mich. • Arena: Munn Ice Arena Attendance: 6439 • Start time: 7:10 pm • End time: 9:20 • Total time: 2:10



Win-Hildebrand, Jake (9-11-2). Loss-Christian Frey (3-7-1).

# Game 24 - Minnesota 6, Ohio State 2

Feb. 7, 2015 - Mariucci Arena - Minneapolis, Minn.

#### Ohio State (7-15-2, 2-8-0-0 B1G) vs. Minnesota (14-9-3, 5-2-3-0 B1G) Date: Feb 07, 2015 • Location: Minneapolis, Minn. • Arena: Mariucci Arena Attendance: 10143 • Start time: 7:05 pm • End time: 9:19 pm • Total time: 2:14

	Prd Time Team		Scor					Assi			/is. on			Hom			Goa	ls by	Per	iod			
	1st 06:31 MINN	EV	Boyo	d, Tri	avis/1	11			ning, Sam/8	1	0,4,47	,44,1	6	22,11	,17,5	,28	Team		1 :	23	То	t	
									roz, Seth/7								OSU		1 (	0 1		2	
	1st 07:01 MINN	EV	Fasc	hing	, Huo	dson/8	3		edt, Leon/5	1	1,10,2	1,15	,24	24,18	1,7,2,6	3	MIN	N	2 :	22	. (	6	
									Kyle/17														
	1st 09:41 OSU		Sam						g Dalrymple/4		21,24,1						Shot	ts by	Per	iod			
	2nd 00:09 MINN	EV	Boyo	i, Tri	avis/1	12			ning, Sam/9	4	4,16,1	0,4,4	7	22,11	,17,5	,28	Team	ı Ť	1 :	23	То	t	
		-							roz, Seth/8								OSU		5	58	1	8	
	2nd 14:16 MINN	PP	Boyo	1, I fi	avis/1	13			/, Mike/24		26,11,2	4,21		22,5,	13,24	,/	MIN	N	8 1	28	2	8	
		-			10				marata, Taylor			= 00		=									
	3rd 04:00 MINN	PP	Rau,	Kyl	e/9				marata, Taylo/	18 1	4,26,2	5,20		7,13,	22,24	,5	Pow	er Pl	lav G	ioals	-Att	(Sh)	
	3rd 12:42 OSU	DD	Vioto	vr Di	advuo	0			l, Travis/12 new Weis/10	6	1 4 4 4	27 -	c	10.20	17.0	2	Prd			SU		MIN	N
	310 12:42 050	PP	Victo	л вј	JIKUN	ig/2			onv Greco/3	5	5,14,44	,37,	0	10,20	,17,2	2	1st			1 (0)		0-1	
	3rd 15:01 MINN	DD	Brod	zine	ri Mi	ichaol	14		ning, Sam/10		6.25.1	1 20		20.11	17.2	25	2nd			2 (2)		1-1	
	510 15.01 1011414		Diou	21113	KI, IVI	Chaci			roz. Seth/9	-	.0,20,1	1,20		20,11	, 17,2	,20	3rd			1 (1)		2-2	
								Ano	102, 060173								Tota	l I	1-	4 (3)		3-4	(5
						TEAN	I SUI	MARY	,								Done	ltion		nutes	hul	Ded	
														~			Prd	annes		SU	by	MIN	NN
	Ohio State	G	AP		Sh	+/-		#2	Minnesota		G	AF		Sh	+/-		1st			1-2		1-	
	Drew Brevig	0	0	2	1	-2	0		Skjei, Brady		0	0	2	0	+1	1	2nd		1	1-2		2-	4
	Victor Bjorkung	1	0	2	2	0	0	5	Reilly, Mike		0	1	0	0	+1	0	3rd			2-4		1-	
0	Nicholas Jones Darik Angeli	0	0	2	1	-2	0	6 7	Collins, Ryar Rau, Kyle	1	1	1	0	5	+1	1	Tota	ıl	4	1-8		4-	8
1	Christian Lampass	0	0	2	1	-2	1	10			0	0	0	0	0	1	_						
4	Matthew Weis	0	1	0	1	- 1	0	11			0	3	0	4	+2	1	Thre						
	Nick Oddo	0	0	0	0	-1	0	13				2	0	1	12	0	1. Bo						
	Tanner Fritz	0	0	0	1	-1	1		Michaelson.		0	0	2	0	0	0	2. Ar 3. W						
	Luke Stork	0	0	0	1	0	1		Ambroz. Set		0	3	0	3	+1	0	5. 11	anni	ig, o	am			
0	Janik Moser	0	0	0	2	0	1	18			0	1	2	3	0	0	Offic	ials <sup>.</sup>					
1	Sam Jardine	1	0	0	2	0	3	19			0	0	0	1	0	0	Refe	ree:E	Brian	Aaro	n		
	Tyler Lundey	0	0	0	0	0	0	20				0	0	1	0	2	Refe	ree:E	Brian	Thul			
4	Craig Dalrymple	0	1	0	1	ŏ	4	22		nonac	3	1	0	3	+2	0	Lines	smar	n:Jeff	Sch	ultz		
5	Justin DaSilva	0	0	Ő	1	Ő	0	24		idson	1	0	0	3	+1	0						orrisc	νn
6	Matt Johnson	0	0	0	1	0	1	25			0	0	0	1	0	0				N Sta			
7	Nick Schilkey	0	0	0	0	0	1	26	Isackson, Ch	ristiar	1 0	0	0	1	0	0				N Sta			
	Anthony Greco	0	1	0	1	-1	1	28	Bischoff, Jak	e	0	0	0	1	+1	2				er:Mi eper:			
7	Josh Healey	0	0	0	1	-2	2	29	Hoglund, Ro	bin	0	0	2	1	0	0	Gam	ie un	ievei	shqi i	NUM S	Juall	
	Logan Davis	d	Inp					31			dr	np											
0	Christian Frey	- 1					_	34	Lehr, Nick							_							
	Totals	2	3	8	18	-10	16		Totals		6	12	8	28	+10	8							
									GOAL	IEND	ERS												
¥	Ohio State		Dec		Min	GA	1	2 3	3 Saves	##	Minne	sota				Dec	Min	GA		1 2	2 3	Sa Sa	av
1	Matt Tomkins		L	6	0:00	6	6	10 €		32	Wilco	x. A	dar	n		W	60:00	2		4 5	5 7		
			-			-	-											-					
									PENALT	YSUN	MARY	<i>,</i>											
rd	Player		leam		Offer				'ime		Playe						linOffens				Time		_
st st	Hoglund, Robin Christian Lampasso		MINN DSU		Interf Hook	ference ing	9		4:55 PP	2nd 3rd	Drew I Victor				OSI		2.Roughi 2 Interfer				14:05 03:35		
			MINN			ang Terenca			4:55 PP 13:54 PP	3rd	Brister				MIN		2.Interfer				12:13		
nd	Michaelson, AJ																						

Win-Wilcox, Adam (14-8-3). Loss-Matt Tomkins (4-7-1).

# Game 25 - Ohio State 2, Wisconsin 1

Feb. 13, 2015 - Value City Arena - Columbus, Ohio

1. 1st 15.56 UW       EV Corbin McGurer2       Aidan Cavallin/2       3.28,11,10.23       11,19,28,25,24       Tott         2. 2nd 05.58 OSU EV Tyler Lundey/3       Chaol Niddery/9       5,116,26,21       23,19,15,24,21       UW       IUW       1       0       1         3. 2nd 18.04 OSU EV Tyler Lundey/3       Chaol Niddery/9       5,116,26,21       23,19,15,24,21       Stotb by Period         #       Wisconsin       G A PIm Sh +f- BI       #       Øho State       G A PIm Sh +f- BI       Folds Visconsin       G A PIm Sh +f- BI       #       Øho State       G A PIm Sh +f- BI       Folds Visconsin       G A PIm Sh +f-BI       Folds Visconsin<		Prd Time	Team		Sco	red t	bv			A	ssis	ts	١.	/is. or	1 ice	,	Home	e on	ice	Goal	s bv I	Perio	d		
2.       2.nd       05.58       OSU       EV       Typer Lundey/3       Chash Niddery/9       5.11.6.26.21       23.19.15.24.21       OSU       0       2       0       10       10       10       10       10       10       10       10       10       10       10       10       11       10       10       10       11       10       10       10       11       10 <th10< th=""> <th11< th=""> <th10< th=""></th10<></th11<></th10<>		1st 15:56	UW	EV	Corb	oin M	lcGui	re/2					3	,28,1	1,10	,23	11,19	,26,2	5,24					Tot	
Nick Oddolg <sup>2</sup> Shots by Period           TEAM SUMMARY         TEAM SUMMARY         TEAM SUMMARY         Shots by Period         Shots by Period           # Wisconsin         G A Pim         Shots by Period         Shots by Period         Shots by Period           4         Jackbinkey (5         OSU 1         1         0         1         4         9         23           6         Tom Davison         0 <td< td=""><td></td><td></td><td></td><td></td><td></td><td></td><td></td><td></td><td></td><td></td><td></td><td></td><td></td><td></td><td></td><td></td><td></td><td></td><td></td><td></td><td></td><td></td><td></td><td></td><td></td></td<>																									
3. 2nd 18:04       OSU       EV Nick Schlikey/6       Matthew Weis/11       11.20.26.21.24       37.14.20.25.26       Term is the term is	2.	2nd 05:58	OSU	EV	Tyle	r Lur	ndey/:	3					5	6,11,6,	26,2	21	23,19	,15,2	4,21	OSU	0	2	0	2	
TEAM SUMMARY         Team 1 v2 0           #         Misconsin         G         A         Pin         Sh         + /- Bi         #         Misconsin         G         A         Pin         Sh         + /- Bi         #         Obio State         G         A         Pin         Sh         + /- Bi         #         Obio State         G         A         Pin         Sh         + /- Bi         #         Ost of the Pin         Sh         + /- Bi         Mission Sh         Pin         Sh         + /- Bi         Sh         + /- Bi         Sh         N = /- Sh         Sh		2nd 19:04	0811	EV	Niek	Cob	ilkovi	e						1 20 1	26.2	1.24	27.14	20.2	= 26						
TEAM SUMMARY         UW 10 4 9 23           # Wisconsin         G         A PIm         Sh + H-BI         CR         OSU         DSU	<b>b</b> .	210 18:04	050	EV	INICK	Sch	liikey/	0		IVI	aun	ew weis/11		1,20,	20,2	1,24	37,14	,20,2	5,20	Shot					
#         Wisconsin         G         A Pin         Sh         +- BI         #         Ohto State         G         A Pin         Sh         +- BI         #         Ohto State         G         A Pin         Sh         +- BI         GSU         Sh         +- BI         GSU         Sh         +- BI         #         Ohto State         G         A Pin         Sh         +- BI         GSU         Sh         +- BI         H         Deve field Sh         Note Obstate         OSU         Sh         +- BI         H         Deve field Sh         Note Obstate         OSU         Sh         +- BI         H         Deve field Sh         Note Obstate         OSU         Sh         +- BI         H         Deve field Sh         Note Obstate         OSU         Sh         +- BI         H         Deve field Sh         Note Obstate         OSU         Sh         +- BI         How Pin         Deve field Sh									1 5110	4144	PV														
3 Corbin McGuire       1       0       0       1       1       0       0       1       1       0																									
4         Jack Dougherty         0         1         1         1         0         0         0         1 <th1< th=""> <th1< th="">         1         <t< td=""><td></td><td></td><td></td><td></td><td></td><td></td><td></td><td></td><td></td><td></td><td></td><td></td><td></td><td></td><td></td><td></td><td></td><td></td><td></td><td>OSU</td><td>15</td><td>17</td><td>10</td><td>42</td><td></td></t<></th1<></th1<>																				OSU	15	17	10	42	
5         Chase Drake         0         0         0         1         0         0         1         0         1         0         1         0         1         0         1         0         0         0         0         0         1         0         1         0         1         0         1         0         1         0         1         0         1         0         1         0         1         0         1         0         1         0         1         0         1         0         1 <th1< th=""> <th1< th=""> <th1< th=""> <th1< <="" td=""><td></td><td></td><td></td><td></td><td></td><td></td><td></td><td></td><td></td><td></td><td></td><td></td><td></td><td></td><td></td><td></td><td></td><td></td><td></td><td></td><td></td><td></td><td></td><td></td><td></td></th1<></th1<></th1<></th1<>																									
3 Tim Davison         0         0         1 <th1< th="">         1         <th1< th=""> <th< td=""><td></td><td></td><td></td><td></td><td></td><td></td><td></td><td></td><td></td><td></td><td></td><td></td><td>g</td><td></td><td></td><td></td><td></td><td></td><td></td><td></td><td>er Pla</td><td></td><td></td><td>Att (</td><td></td></th<></th1<></th1<>													g								er Pla			Att (	
i Matt Pape         0         0         0         0         0         1         1         1         1         0         2         0         0         0         0         0         0         0         1         0         1         1         0         1         0         0         1         0         0         1         0         0         1         0         1         0         1         0         1         0         1         0         1         0         1 <th< td=""><td></td><td></td><td></td><td></td><td></td><td></td><td></td><td></td><td></td><td></td><td></td><td></td><td></td><td></td><td></td><td></td><td></td><td></td><td></td><td></td><td></td><td></td><td></td><td></td><td>OSU</td></th<>																									OSU
Imagen Zulinick         0         0         0         0         0         0         0         1         0         1         0         1         0         1         0         1         0         1         0         1         0         1         1         1         0         1         0         1 <th1< th="">         1         <th1< th=""></th1<></th1<>			1																						
0 Jake Linhart 0 0 0 0 0 +1 1 1 16 Luke Stork 0 0 2 5 0 0 7 17 17 10 0 -3 (2) 0 -2 1 18 Luke Stork 0 0 0 0 0 0 0 0 0 0 1 18 Luke Stork 0 0 0 0 0 0 0 0 0 0 0 0 0 0 0 0 0 0 0			al al i																						
1 Adam Rockwood       0 <th0< th=""> <th1< th=""> <th1< th="">       &lt;</th1<></th1<></th0<>																									0.2 (4
12       Grant Besse       0 <t< td=""><td></td><td></td><td></td><td></td><td></td><td></td><td></td><td></td><td></td><td></td><td></td><td></td><td></td><td></td><td></td><td></td><td></td><td></td><td></td><td>Total</td><td></td><td>0-0</td><td>(2)</td><td></td><td>0-2 (4</td></t<>																				Total		0-0	(2)		0-2 (4
Spann Wagner G Joseph Labar         O I Mark Magner Joseph Labar         O I Joseph Labar																				Pena	Ities-	Minu	tes	by P	rd
ğ         Jósepci LáBate         0         0         0         2         Sam. Jardine         0         0         2         2         1         1         1         1         1         1         1         1         1         1         1         1         1         1         1         1         1         1         2         1         1         1         1         1         1         2         1         1         1         1         1         1         2         1         1         1         1         1         1         1         1         2         2         1         2         1         1         1         1         1         1         1         1         1         1         1         2         1         2         1 <td></td> <td>.,.</td> <td>osu</td>																								.,.	osu
0         2         0         0         2         0         0         2         1         0         0         3         1         0         0         3         1         0         0         3         1         0         0         3         1         0         0         3         1         0         0         0         1         2         0         0         1         2         0         0         1         2         0         0         0         1         0         0         1         0																				1st		1-2	2		0-0
0 Eddie Witchow 0 0 2 1 -1 2 24 Craig Dairymple 0 0 0 4 0 1 Total -2 4 34 1 Jason Ford 0 0 0 -2 4 22 J usin Dašika 0 0 0 1 Total -2 4 34 3 Aldan Cavallini 0 1 0 0 +1 0 26 Matt Johnson 0 0 0 4 0 1 Total -2 4 34 4 Jedd Soleway 0 0 0 2 -1 0 25 Justin Dašika 0 0 0 4 0 2 4 Jedd Soleway 0 0 0 2 -4 0 37 6 Brad Navin 0 0 0 2 -4 0 44 Anthony Greco 0 0 2 6 0 0 2 1 1 None 8 Kevin Schulze 0 1 0 0 +1 0 47 Josh Healey 0 0 0 2 5 0 1 3 None 1 Logan Davis dnp 1 Matt Totals 2 3 6 42 +5 6 8 Wisconsin Dec Min GA 1 2 3 Saves # Ohio State Dec Min GA 1 2 3 Saves Herrer Ethan Thul Referee Eth																				2nd		0-0	)		1-2
Ti Jason Ford       0       0       0       -2       0       25       Justin Dašilva       0       0       1       0       0       0       1       0       0       0       1       0       0       0       1       0       0       0       1       0       0       0       1       0       0       0       1       0       0       1       0       0       1       0       0       1       0       0       1       0       0       1       0       0       1       0       0       4       0       0       0       0       0       0       0       1       0       0       0       0       0       0       0       1       1       0       0       0       1       0       0       0       1       1       0       0       0       1       1       0       0       0       1 <th1< th=""> <th1< td=""><td></td><td></td><td></td><td></td><td></td><td></td><td></td><td></td><td></td><td></td><td></td><td></td><td>1.</td><td></td><td></td><td></td><td></td><td></td><td></td><td></td><td></td><td></td><td></td><td></td><td>2-4</td></th1<></th1<>													1.												2-4
3 Aldan Cavallini 0 1 0 0 +1 0 2 Matt Johnson 0 0 0 4 0 2 Three stars: 4 Jedd Soleway 0 0 0 2 -1 0 37. Nick Schlievy 1 0 0 6 +1 1 1 None + 1 None + 1 1 None + 1 None + 1 1 None + 1 1 None + 1 None + 1 1 None + 1			IOW																	Total		2-4	1		3-6
4 Jedd Soleway         0         0         2         -1         0         3         Nick Schlikey         1         0         0         6         1         1         Nones           6 Brad Navio         0         0         2         -2         0         1         0         0         0         2         6         0         2         None           8 Kevin Schulze         0         1         0         0         1         1         0         0         0         0         2         0         1         3.None           1         1         0         0         1         1         0         0         0         0         0         2         0         1         3.None           2         1         2         3         1         1         0         0         0         0         0         0         2         0         1         3.None           2         1			ll a l																						
is       Brad Navin       0       0       0       2       2       0       0       0       2       0       0       0       3       None         is       Brad Navin       0       0       0       2       0																						s:			
is Kevinze         0         1         0         0         1         0         0         1         0         0         1         0         0         1         0         0         1         0         0         1         0         0         1         0         0         1         0         0         1         0         0         1         0         0         1         0         1 <th1< th="">         1         <th1< th=""> <th1< <="" td=""><td></td><td></td><td>ay</td><td></td><td></td><td></td><td></td><td></td><td></td><td></td><td></td><td></td><td></td><td></td><td></td><td></td><td></td><td></td><td></td><td></td><td></td><td></td><td></td><td></td><td></td></th1<></th1<></th1<>			ay																						
i0         Landon Peterson         dnp         1         Logan Davis         dnp         Officials:           Totals         1         2         3         6         1         2         3         Matt Tomkins         -         Officials:         Referee Brian Thul Ref													0												
Totals         1         2         4         23         5         11         31         Matt Tomkins         •         Officials:         Referee Earlan Thul Referee Early Pochmara Linesman.Nick Huff           #         Wisconsin         Dec         Min         GA         1         2         3         6         42         +5         8           #         Wisconsin         Dec         Min         GA         1         2         3         Saves         ##         Ohio State         Dec         Min         GA         1         2         3         Saves         ##         Ohio State         Dec         Min         GA         1         2         3         Saves         ##         Ohio State         Dec         Min         GA         1         2         3         Saves         ##         Ohio State         Dec         Min         GA         1         2         3         Saves         ##         Ohio State         Dec         Min         GA         1         2         3         Saves         ##         Ohio O         0         0         0         Over Dec         No         Dec         Min         GA         1         2         3         Saves <td< td=""><td></td><td></td><td></td><td>-</td><td></td><td>0</td><td>0</td><td>71</td><td>0</td><td></td><td></td><td></td><td></td><td></td><td></td><td>0</td><td>4</td><td>0</td><td></td><td>3. INO</td><td>ne</td><td></td><td></td><td></td><td></td></td<>				-		0	0	71	0							0	4	0		3. INO	ne				
Mission         Dec         Min         GA         1         2         3         6         42         +5         8           Wisconsin         Dec         Min         GA         1         2         3         6         42         +5         8           Wisconsin         Dec         Min         GA         1         2         3         6         42         +5         8           Wisconsin         Dec         Min         GA         1         2         3         Beves         #0         Ohio State         Dec         Min         GA         1         2         3         Saves         #0         Ohio State         Dec         Min         GA         1         2         3         Saves         #0         Ohio State         Dec         Min         GA         1         2         3         Saves         #0         Ohio State         Dec         Min         GA         1         2         3         Saves         #0         Ohio Christian Frey         60         1         9         9         9         Dec         Min         GA         1         2         3         Saves         #0         Tonero Hiot         MinOffense	U		erson				00	-						d	np					Offici	ale				
Minoffense         Time         Pri Alger         Team         Minoffense         Time         Pri Alger         Osuring         Offska         Poist         Osuring         Offska         Pri Alger         Team         Minoffense         Time         Time         Pri Alger         Team         Minoffense         Time         Osuring         Offska         Pri alger         Osuring         Offska         Pri alger         Osuring         Offska         Pri alger         Osuring         Offska         Pri alger         Osuring         Osuring<		TOLAIS			4	4	23	-0			31					-	40					ian T	hul		
GOALTENDERS         Linesman.Rick Huff           # Wisconsin         Dec         Min         GA         1         2         3         Saves         ##         Othol State         Dec         Min         GA         1         2         3         Saves         ##         Othol State         Dec         Min         GA         1         2         3         Saves           3         Joel Rumpel         58:49         2         15         10         40         30         Christian Frey         e.co.o         1         9         4         9												TULAIS		2	3	0	42	+5	0					mara	
# Wisconsin         Dec         Min         GA         1         2         3         Saves         ##         Ohio State         Dec         Min         GA         1         2         3         Saves         ##         Ohio State         Dec         Min         GA         1         2         3         Saves         ##         Ohio State         Dec         Min         GA         1         2         3         Saves           31         Joel Rumpel         56:49         2         15         15         10         40         30         Christian Frey         60:00         1         9         4         9           EMPTY NET         1:11         0 <td< td=""><td></td><td></td><td></td><td></td><td></td><td></td><td></td><td></td><td></td><td></td><td></td><td></td><td></td><td></td><td></td><td></td><td></td><td></td><td></td><td>Lines</td><td>man:</td><td>Brett</td><td>Des</td><td>Rosi</td><td>ers</td></td<>																				Lines	man:	Brett	Des	Rosi	ers
# Wisconsin         Dec         Min         GA         1         2         3 Saves         ## Ohio State         Dec         Min         GA         1         2         3 Saves           3 Joel Rumpel         58:49         2         15         15         10         40         30         Christian Frey         60:00         1         9         4         9           EMPTY NET         1:11         0																				Lines	man:	Nick I	Huff		
# Wisconsin         Dec         Min         GA         1         2         3 Saves         ## Ohio State         Dec         Min         GA         1         2         3 Saves           3 Joel Rumpel         58:49         2         15         15         10         40         30         Christian Frey         60:00         1         9         4         9           EMPTY NET         1:11         0																									
I3 Joel Rumpel         58:49         2         15         15         10         40         30         Christian Frey         60:00         1         9         4         9           EMPTY NET         1:11         0         <												GOALI													
EMPTY NET         1:11         0         0         0         0         0           PENALTY SUMMARY           rd Player         Team MinOffense         Time           Pd Player         Team MinOffense         Time         Prd Player         Team MinOffense         Time           st         Edda Wittchow         UW         2 Holding         0653         PP         3rd         Tanner Fritz         OSU         2 Boarding         0704         PP           di SamJardine         OSU         2 Holding         15:03         PP         3rd         Cameron Hughes         UW         2 Hooking         09:44         PP					Dec														Dec						Save
PENALTY SUMMARY           rd Player         Team MinOffense         Time         Prd Player         Team MinOffense         Time           rd         Player         Team         MinOffense         Time         Prd         Player         Team         MinOffense         Time           st         Edde Witchow         UW         2 Holding         0653         PP         3rd         Tanner Fritz         OSU         2 Hooking         0704         PP           dd         SamJardine         OSU         2 Holding         1653         PP         3rd         Cameron Hughes         UW         2 Hooking         0744         PP	13					58	8:49	2	15	15	10		30	Chris	stiar	n Fre	ey 🛛			60:00	1	9	4	9	2
rd Player <u>Team MinOffense Time</u> <u>Prd Player Team MinOffense Time</u> st Edde Witthow UW 2-Holding 0653 PP 3rd Tanner Fritz OSU 2-Boarding 070-40 PP nd Sam-Jardine OSU 2-Holding 15:03 PP 3rd Cameron Hughes UW 2-Hooking 09:44 PP		EMPTY NE	Т				1:11	0	0	0	0	0													
rd Player <u>Team MinOffense Time</u> <u>Prd Player Team MinOffense Time</u> st Edde Witthow UW 2-Holding 0653 PP 3rd Tanner Fritz OSU 2-Boarding 070-40 PP nd Sam-Jardine OSU 2-Holding 15:03 PP 3rd Cameron Hughes UW 2-Hooking 09:44 PP																									
st Eddle Wittchow UW 2.Holding 06:53 PP 3rd Tanner Fritz OSU 2.Boarding 07:04 PP nd Sam Jardine OSU 2.Holding 15:03 PP 3rd Cameron Hughes UW 2.Hooking 09:44 PP												PENALTY	SUN	MAR	Y										
nd Sam Jardine OSU 2.Holding 15:03 PP 3rd Cameron Hughes UW 2.Hooking 09:44 PP													Prd	Playe	er					linOffense					
			ow																						
ird Anthony Greco OSU 2.Goaltender Interference 03:05 PP													3rd	Came	eron I	Hugh	es	UW		2.Hooking			09	i:44	PP

# Game 26 - Wisconsin 3, Ohio State 2

Feb. 14, 2015 - Value City Arena - Columbus, Ohio

Wisconsin (3-19-4, 1-9-2-2 B1G) vs. Ohio State (8-16-2, 3-9-0-0 B1G) Date: Feb 14, 2015 • Location: Columbus, Ohio • Arena: Value City Arena Attendance: 5617 • Start time: 7:07 pm • End time: 9:18 pm • Total time: 2:11

		Time	Team	<b>E</b> 14	Sco			- 14 4			ssis			Vis. or			Hom					Perio			
1.	1st	01:06	OSU	EV	Antr	iony	Grec	0/14				Angeli/5		16,11,2	24,2	8,10	14,10	,4,4/	,16	Tean				Tot	
~	4 - 4	11:58	UW	51/	0		sse/	10				Brevig/5		12.20.4			44.00	45.0		UW	1		1	3	
2.	1st	11:58	UW	EV	Gran	nt Be	sse/	10				an Zulinick/9 eron Hughes/8		12,20,4	1,19	,9	14,20	,15,2	5,23	OSL	1	1	0	2	
3.	2nd	08:03	OSU	EV	Chri	etian	Lam	passi	12			Lundey/2		28,10,2	21.2	6 13	11 23	4.16	21						
э.	Znu	08.03	030	EV	Chin	suar	Lain	passi	<i>1</i> /2			Brevig/6		20,10,4	<u> 1,2</u>	0,13	11,23	,4,10	, <b>2</b> 1		s by				
4	2nd	12:09	UW	PP	lose	onh I	aBat	e/6				Rockwood/7		16,11,1	12.4	28	20,25	26.1	0	Tean		2		Tot	
	2.110	12.00	0		0000	pire	ubu	0.0				Besse/10		,		,20	20,20	,20,		UW		10		28	
5.	3rd	15:41	UW	EV	Ada	m Re	ockw	ood/3		J	osec	h LaBate/9		11,24,1	16.2	1.4	10.21	.16.2	4.44	OSL	6	13	11	30	
												Soleway/2										-			
																				Pow	er Pla	y Go UM		Att (	Sh) OSU
								TEAN	I SU	MMA	RY									1st		0-0 (			0-0 (0
#	Wisc	onsin		G	AF	Pim	Sh	+/-	BI		#	Ohio State		G	Δ	Pim	Sh	+/-	в	2nd		1-1 (			0-1 (1
3		oin McG	iuire	0	0	0	0	0	0		4	Drew Brevia		0	2	0	2	+2	3	3rd		0-0 0			0-1 (0
4	Jack	Dough	ertv	0	0	0	3	+2	0		5	Victor Biorkun	a	0	0	0	1	0	0	Tota	l –	1-1 i	2)		0-2 (1
5	Cha	se Drak	e	0	0	0	0	0	2		8	Nicholas Jone	s	0	0	0	0	0	0						
6	Tim	Davisor	n	0	0	2	1	0	0		10	Darik Angeli		0	1	0	0	0	0		alties-			by P	
8		Paape		0	0	0	1	0	0		11	Christian Lam			0	0	4	+1	0	Prd 1st		0-0			0-0
9		gan Zuli		0	1	0	2	+1	0			Matthew Weis		0	0	2	0	0	2	2nd		2-4			1-2
10		e Linhar		0	0	0	0	-2	2			Nick Oddo		0	0	0	2	0	0	3rd		0-0			0-0
		m Rock		1	1	0	3	0	1		16	Tanner Fritz		0	0	0	1	0	2	Tota	l.	2-4			1-2
12		nt Bess		1	1	0	2	+1	0		19	Chad Niddery		0	0	0	1	0	0						
		n Wagn		0	0	0	1	-1	0		20	Janik Moser		0	0	0	0	-1	1	Thre	e star	S:			
16		eph LaB		1	1	0	3	0	0		<u>21</u>	Sam Jardine		0	0	0	0	0	1	1. No					
<u>19</u>		neron H		0	1	0	0	+1	0			Tyler Lundey		0	1	0	0	0	0	2. N					
20		ie Wittc	how	0	0	0	2	+1	4					0	0	0	3	-1	0	3. N	one				
21		on Ford		0	0	0	2	0	1		25	Justin DaSilva	1	0	0	0	2	-1	4	Offic	le le c				
		in Cava		0	0	0	3	0	0		26	Matt Johnson		0	0	0	4	0	0		ree:B	ion T	hul		
24		Solew	ay	0	1	0	1	0	0		37	Nick Schilkey		0	0	0	5	-1	0		ree:B			mara	
		l Navin in Schul		0	0	2	2	-1	1		44	Anthony Grec	0	1	0	0	2	-1	0		sman:				
						0	2	-2	1		47	Josh Healey				0	2	+1	4		sman:				0.0
30	Tota	don Pet	erson	3	inp 6	4	28	0	12		1	Logan Davis Matt Tomkins		d	np										
	TOLd	115		3	0	4	20	0	12		31	Totals		2	4	2	30	0	17						
												rotaio		-		-	00	Ŭ							
												GOALT	ENI	DERS											
##		consin			Dec		Min	GA	1				##	Ohio					Dec	Min	GA	1	2		Save
33	Joe	l Rump	el		W	6	0:00	2	5	12	11	28	30	Chris			:y		L	58:34	3	6		10	2
														EMP	TΥ	NET				1:26	0	0	0	0	
												PENALTY	\$111		~										
Prd	Pla				Team		nOffer					me	Prd					Tea		inOffens	_		-	ime	
2nd		d Navin			JW		.Hold					1:08 PP	2nd			on		UW		2.Holding				B:28	PP
2nd		thew We	ie		OSU		.Holdi				10	):44 PP				-									

# Game 27 - Ohio State 5, No. 15 Michigan 3

Feb. 20, 2015 - Value City Arena - Columbus, Ohio



Hockey Game Box Score (Final) #15 Michigan vs Ohio State (Feb 20, 2015 at Columbus, Ohio)



Michigan (16-11-0, 8-5-0-0 B1G) vs. Ohio State (9-16-2, 4-9-0-0 B1G) Date: Feb 20, 2015 • Location: Columbus, Ohio • Arena: Value City Arena Attendance: 6896 • Start time: 7:05 pm • End time: 9:20 pm • Total time: 2:15

		Time	Team		Score					Assi			Vis. or				e on i		Goa	ls by	Perio	d		
1.	1st	03:52	UM	EV	Dylan	Larkir	1/11				n Selman/8		19,13,1	0,11,	24 2	26,11	,15,2	0,25	Team		12	3 '	Tot	
											Hyman/22								UM		1 1	1	3	
	1st	07:35	OSU	EV	Matt J	ohnso	n/11				olas Jones/4	2	23,11,1	2,19,	4 2	26,7,	8,23,2	21	OSU	1 2	2 1	2	5	
											cLean/2													
8.	1st	18:16	OSU	EV	Matt J	ohnso	n/12				ner Fritz/10		19,4,22	2,10,1	12	26,11	,16,2	5,20	Shot	ts bv	Perio	d		
											stian Lampass								Team		1 2		Tot	
	2nd	04:45	UM	EV	Zach I	lyma	n/17				er Martin/7		11,4,10	),3,19	4	44,10	1,15,2	1,7	UM	10		16	39	
											e Racine/1								OSU				32	
ō.	2nd	07:11	OSU	EV	Tanne	r Fritz	7			Matt	Johnson/5	4	4,23,14	1,7,22	1	16,26	,11,2	1,7	000		1 12	3	52	
										Chris	stian Lampass	o/12									~			
ŝ.	3rd	17:55	OSU	EV	Darik.	Angel	/5			-			11,5,23	8,13,1	91	10,24	,15,4	4,47	Pow	er Pla	ay Goa UN		.π (S	in) OSU
·. ·	3rd	18:31	UM	ΕX	Tyler I	Motte/	8			Dyla	n Larkin/24	1	14,5,19,	13,11,7	2	26,44	,16,2	4,47	1st		0-1 (		-	0-1 (0
											ompher/10								2nd		0-1(			0-1 (0
١.	3rd	19:25	OSU	EN	Nick S	chilke	y/7			Tanr	ner Fritz/11	1	14,5,7,1	1,13,10	3	37,16	,17,2	1,24	3rd		0-2 (			0-1 (0
										Davi	d Gust/3								Tota	a l	0-4 (			0-3 (3
																			1010		0.41	.,		0,00
							TE	AM	SUN	MARY	ſ								Pena	alties	-Minu	tes b	v Pr	rd
¥	Michi	laon		G	A Pi	n S	h .	H-	ві	#	Ohio State		G	ΑP		Sh	+/-	ы	Prd		UN			osu
•		igan e Racin	~	0	1		0	0	0	#	Al McLean		0	1	0	<u>5n</u>	+/-	2	1st		1-2			1-2
3		Chiase		0	0			0 F1	0	8			0	1	2	0	+1	2	2nd		2-4			2-4
s L				0							Nicholas Jor	les	1						3rd		1-2			2-4
		er Marti			1			-2	2	10				0	4	1	0	2	Tota	ıl	4-8			5-10
5		ael Dov		0	0			-1	0	11				2	0	0	+1	0						
3		inan Se		0	0		1	0	1	14		is	0	0	2	2	0	1		e star	'S:			
1		omphe		0	1			-1	1		Nick Oddo		0	0	0	1	-1	2	1. No					
0		in Selm		0	1		1	0	0	<u>16</u>			1	2	0	1	+2	3	2. No					
1		n Hyma		1	1			-1	0	17			0	1	0	4	+1	0	3. No	one				
12		oval Ni		0	0			-1	1	18			0	0	0	0	0	0						
		n Werer	iski	0	0		1	0	1	20			0	0	0	2	0	3	Offic		~			
14		r Motte		1	0			-1	1	21			0	0	0	3	+2	0			om St rian Ti			
15		n Allen		0	0		0	0	0	23			0	0	2	1	+1	0			Josep		tok	
17		/ Calder		0	0		2	0	0	24			0	0	0	0	+1	7			Christ			att
19		n Larkir		1	1	0 1		0	1	25			0	0	0	1	0	0	LING	Siliciti	.011131	opine		Jou
22		rew Sine	elli	0	0			-2	1	26			2	1	0	8	+1	1						
	Alex			0	0			-3	0	37			1	0	0	3	+1	2						
		n Lohar	1	0	0			+1	0	44		co	0	0	0	4	-1	0						
25	Max	Shuart		0	0	0	0	0	0	47	Josh Healey		0	0	0	0	0	4						
39		er Dane		0	0	0	2	0	0		/ TEAM		0	0	0	0	0	0						
35		n Nagel	/oort	- 1						1	Logan Davis													
	Tota	ls		3	6	8 3	9 -	10	9	31	Matt Tomkin	s		np										
											Totals		5	8	10	32	+10	27						
											GOAL	TENE	DERS											
#	Mich	igan			Dec	Mir	G	A	1	2	3 Saves	##	Ohio :	State				Dec	Min	GA	1	2	3	Save
1		/e Rac	ne		1	58:41		4		11 3					rev	/		W	60:00	3		12		3
		PTYNE			-	1:19		1	õ	0 0			01110		,				00.00		Ŭ			Ŭ
						1:18		· .	U	0 1	0													
											DEN/C -													
				_							PENALT						-							
rd					ream DSU	MinOf					Time 05:00 PP		Playe	r Weren	- lui		Tea UM		linOffens			Tin 17:		PP
st st		ik Angeli toval Nie	100		JM		pping pss-C		kina		07:35 PP	2nd 3rd		weren las Jor			OSI		2. Tripping 2. Tripping			04:		PP
		k Angeli	veo		JM DSU		ughir		niig		07:39	3rd		ew We			OSI		2. Interfer			04.		PP
																								PP
and 2nd		nael Dow	nina	1	JM	2.Sla	shind	1			07:39	3rd	Micha	el Dov	mina		UM		2.Slashin	a		10:		

#### Win-Christian Frey (5-9-1). Loss-Steve Racine (6-3-0). Timeout Michigan 18:05/3rd

# **GAME 27 LINECHART**



# Game 28 - No. 15 Michigan 5, Ohio State 2

Feb. 20, 2015 - Value City Arena - Columbus, Ohio



Hockey Game Box Score (Final) Ohio State vs #15 Michigan (Feb 22, 2015 at Ann Arbor, Michigan)



Ohio State (9-17-2, 4-10-0-0 B1G) vs. Michigan (17-11-0, 9-5-0-0 B1G) Date: Feb 22, 2015 • Location: Ann Arbor, Michigan • Arena: Yost Ice Arena Attendance: 5800 • Start time: 5:06 pm • End time: 7:25 pm • Total time: 2:19

	Prd Time	Team		Sco						ssist			Vis. or			Hom		ice	Goals	s by	Peric	d		
1.	1st 13:17	MICH	EV	Zach	h Hy	man/*	18				Larkin/24 Martin/8		14,24,4	4,4	7	11,19	9,4,3		Team		1 2		Tot	
	2nd 05:15	MICH	PP	Dyla	n I a	ırkin/1	2				varun/8 al Nieves/16		7,14,2	47		19,12	23 1	1.13	OSU MICH		00	2		
	2110 05.15	WIGH		Dyia			2				ile/10		7,14,2	.,47		13,12	.,20,1	1,15	MICH	1	1 2	2	5	
3	2nd 08:40	MICH	FV	Zach	n We	rensk	ci/6				Larkin/25		14,24,2	5.3	7 47	13 19	111	2 23						
	50.40										lyman/23		,		,	,	.,,.	_,	311013		Perio			
L .	3rd 09:05	MICH	EV	Just	in Se	elman	/7				Larkin/26		16,20,2	25.2	6.44	10.19	0.11.3	.6	Team		1 2		Tot	
											lyman/24								OSU		8 10			
5.	3rd 12:25	OSU	EV	Tan	ner F	ritz/8			Ni	ick C	ddo/9		16,15,2	20.1	0.24	10.12	2.13.1	7.24	MICH	1	99	5	23	
									Ja	nik I	Moser/4													
6.	3rd 14:34	MICH	EV	Zach	n We	rensł	ci/7		Ju	ustin	Selman/9		16,20,2	25.2	6,44	13,10	),11,1	2,22		er Pl	ay Go		-Att (\$	
									Za	ach I	lyman/25								Prd		OS			MICH
7.	3rd 19:34	OSU	EV	Tyle	r Lur	ndey/-	4		Ni	ichol	as Jones/5		23,8,20	),25		12,13	3,14,2	4	1st 2nd		0-1			0-0 (0
																			2nd 3rd		0-1 0-2			1-3 (3
							TEAN	I SUN	MA	RY									Total		0-2			1-3 (3
#	Ohio State		G	AF	Dim	Sh	+/-	в		#	Michigan		G	۸	Pim	Sh	+/-	в	TOtal		0-4	(0)		1-5 (5
	Al McLean		0	0	0	0		0			Mike Chiasson		0	0	0	1	+2	0	Pena	Ities	-Minu	ites	by P	rd
	Nicholas Jo	nes	0	1	0	2	+1	0			Cutler Martin		0	1	2	0	+1	3	Prd		OS	U	.,.	MICH
	Darik Angel		0	0	0	3	+1	1			Michael Downi	na	0	0	15	1	0	0	1st		1-	2		2-4
	Christian La		0	0	0	3	0	2			Brennan Servil		0	0	0	1	+1	3	2nd		3-			3-17
	Matthew We		ŏ	ŏ	ŏ	1	-2	0			JT Compher	10	Ő	0	2	2	0	1	3rd		2-			3-6
	Nick Oddo	513	0	1	0	1	+1	0			Andrew Copp		0	0	0	1	0	2	Total		6-1	2		8-27
	Tanner Fritz		1	0	0	2	-1	2			Justin Selman		1	1	0	1	+1	2						
	David Gust		0	0	0	0	0	0			Zach Hyman		1	3	0	4	+4	1	Three					
	Chad Nidde		0	0	0	0	0	1			Cristoval Nieve		0	1	2	1	-+4	1	1. Dy					
	Janik Moser		0	1	0	2	0	1			Zach Werenski		2	0	2	3	0	2			/erens	ski		
	Sam Jardine		0	0	2	2	0	1			Tvler Motte		0	0	2	0	-1	2	3. Za	ch H	yman			
			1	0	2	2	+1	1				-	0	0	2	2	-1	1						
	Tyler Lunde Craig Dalryr		0	0	2	2	+1	0			Tony Calderon Dylan Larkin	e	1	3	2	2	+3	0	Officia		om S			
	Justin DaSil		0	0	2	1	-2	3			Andrew Sinelli		0	0	0	0	+1	0			om S Brian T		s	
			0	0	2	3	-2	0					0	1	0	1		0			Jose		lutok	
	Matt Johnso Nick Schilke		0	0	2	1	-2	0			Alex Kile Kevin Lohan		0	0	0	1	+1	1			:Bruc			
			0	0	0	5	-1	1			Max Shuart		0	0	0	1	-2	0	Linea	incin	.Diuci	5 41	ua	
	Anthony Gre		0	0	4	2	-2	3			Dexter Dancs		0	0	2	0	0	1						
	Josh Healey TEAM	/	0	0	4	2	-2	0			Luke Dwver			nn	2	U	U	1						
	Matt Tomkir		U	U	U	U	U	U			Zach Nagelvoo	-	d	np										
31	Totals	15	2	3	12	30	-10	16		30	Zach Nagelvoc Totals	m	5	10	27	23	+10	18						
	Totals		2	3	12	30	- 10	10			TOLAIS		5	10	21	23	+10	10						
											GOALTE	ENI	DERS											
##	Ohio State			Dec		Min	GA	1	2	3		##	Michi					Dec	Min	GA	1	2	2 3	Sav
30	Christian F	rey		L	60	0:00	5	8	7	3	18	1	Steve	e R	acine	•		W	59:31	2	8	10	10	
													EMP	TΥ	NET				0:29	0	0	C	0 (	
											PENALTY	SU	MMAR	Y										
٩rd	Player			Геат		nOffer				Tir		Prd							MinOffense				lime	
st	Tyler Lundey			DSU		Roug						2nd					OS		2.Tripping				12:50	PP
st	Zach Weren			MICH		Roug				11		2nd					MIC		2.Holding				19:45	PP
st	Cristoval Nie Matt Johnso			MICH DSU		.Slash		dela m		15		3rd	Josh				OS		2.Roughin				)3:12 )3:12	
nd nd	Justin DaSil			JSU JSU		Holdi	s-Chei	aung		04		3rd			ancs derone		MIC		2.Roughin 2.Slashing				10:25	PP
nd	Michael Dow			MICH				The H	lead	09		3rd	Josh				OS		2.Slashing 2.Roughin				19:28	P.P.
	Michael Dow			MICH				onduc		09		3rd	JT Co				MIC		2.Roughin				19:28	
2nd																								

# **GAME 28 LINECHART**

Ohio State (9-16-	2, 4-9-0-0 Big Ten) vs. No. 15 Michigan (16 . 22, 2015 • 5 p.m. ET • Yost Ice Arena • An	6-11-0, 8-5-0-0 B1G) በዚህ ጋቢ በ
ANTHONY GRECO 5-10, 171, Jr. NH: Free Agent 2014-15: 27 gp. 14-3-17, 3/6 Career: 80 gp. 24-19-43, 6/12	15 NICK ODDO 6-0, 178, Sr. Omaha, Neb. NH: Free Agent 2014-15:24 (p. 38–11.3/17 Career: 115 (p. 18-39–58, 41/131	100 DARIK ANGELI 5-3, 198, Sr. Lakewood, Colo. NHL: Free Agent 2014-15:20 gp. 5-5-10. 8/16 Career: 119 gp. 25-18-43, 43/86
<b>11</b> CHRISTIAN LAMPASSO 5-10, 171, Fr. NHL: Free Agent 14-15 & Career: 23 gp, 2-12–14, 3/6	<b>16 TANNER FRITZ</b> (c) 5-11, 186, Sc. Grande Prairie, Alberta NHL: Free Agent 2014-15: 27 gp, 7-11–18, 2/4 Carree: 133 gp, 32-68–101, 17/45	266 MATT JOHNSON (A) 5-10, 190, Sc. Stillwater, Minn. NHL: Free Agent 2014-15: 25 gp, 12-5-17, 3/6 Career: 120 gp, 25-15-40, 33/77
17 DAVID GUST 5-10, 174, So. Orland Park, III. NHL: Free Agent 2014-15: 19 gp. 2-35, 4/19 Career. 45 gp. 8-7-15, 9/29	<b>14</b> MATTHEW WEIS 5-11, 192, Fr. Frechold, M.J. NHL: Draft Eligible (195) 2014-15 & Career: 24 gp, 4-1115, 7/25	37 NICK SCHILKEY 5-10, 173, So. Marywille, Mich. NHL: Free Agent 2014-15: 24 gp, 7-9-16, 3/6 Career: 61 gp, 20-22-42, 9/18
23 TYLER LUNDEY 5-10, 177, Jr. Mill. Free Agent 2014-15: 20 gp. 32-5. 2/4 Career: 93 gp. 12-15-27, 18/36	19 CHAD NIDDERY 5-10, 188, Sr. Pentictor, British Columbia NHL: Free Agent 2014-15-18 gp. 2-9-11. 2/4 Career: 101 gp. 7-19-26, 17/37	NICHOLAS JONES 5-11, 177, Fr. Edmonton, Alberta NHL: Draft Eligible ('96) 2014-15 & Career: 17 gp, 0-4-4, 3/6
255 JUSTIN DASILVA 6-6, 215, 5r. NHL: Frie Agent 2014-15: 18 gp. 0-3-3, 9/40 Career: 113 gp. 515-20, 40/102	200 JANIK MÖSER 5-11, 191, fr. Menheim, Germany NHI: Draft Eligible (95) 2014-15 & Career: 20 gp. 0-33, 1/2	<b>300</b> CHRISTIAN FREY 5-10. 179. So. Artington, Texas NHL: Free Agent 2014-15: 16g/16gs, 5-9-1, 3.18, 910 Career: 32gs/32gs, 14-13-4, 2.70, 920
47 JOSH HEALEY 6-0, 196, Su. Edmonto, Alberta NHL: Free Agent 2014-15: 23 gp. 1-4-5, 12/46 Career: 55 gp. 2-8-10, 21/54	<b>24</b> CRAIG DALRYMPLE 6-5, 210, Jr. Kopen, Ortario Nit: Free Agent 2014-15: 19 gp. 044, 3/6 Career: 73 gp. 324-27, 8/16	<b>31</b> MATT TOMKINS 6-3, 193, So. Shervood Park, Alberta NHL: Chicago '12 (7th round) 2014-15: 13gp/11g, 4-7-1, 339, 870 Career: 33gp/25gp, 10-14-3, 312, 694
21 SAM JARDINE (A) 6-1.205, Jr. Lacombe, Alberta NHI: Chicago 111 (Bhr round) 2014-15: 24 gp. 1-8-9, 5/21 Career: 88 gp. 2-27-29, 33/110	7 AL MCLEAN 62, 190, Sr. Dukuth, Minn. NHL: Free Agent 2014-15: 18 gp. 0-22, 4/8 Career: 112 gp. 3-13-16, 18/06	
ONIO STATE COACHES AND STAFF Head Cach	2014-16 RESULTS AND LEADERS           Ownell         ————————————————————————————————————	PRONUNCATION GUIDE           Deit Ageil