PENN STAT 2015-16

PENN STATE LADY LIONS

10 Big Ten Championships | 25 NCAA Tournament Appearances | 62 All-America Selections | 26 20-Win Seasons

WBB Contact: Greg Campbell

814-865-1759 gxc35@psu.edu

GSID Greg



HOST PURDUE

January 30, 2016 | 2 p.m. University Park, Pa. Bryce Jordan Center (15,271)

SCHEDULE / RESULTS

(8-12, 3-6 B1G)

Date	Opponent	TV Ti	me/Result
N13	HOLY CROSS	W,	86-82 (OT)
N15	FORDHAM	BTN+	W, 75-59
N18	at #5/4 Tennessee	SEC Network	L, 66-74
N22	CENTRAL CONN. STATE		W, 73-47
N27	at Cal-State Northridge 1	BigWest.tv	L, 73-81
N28	vs. BYU 1		L, 51-63
D3	VIRGINIA TECH 2	BTN	L, 59-64
D6	at #23/24 USF	CBSSN	L, 79-101
D8	YOUNGSTOWN STATE	BTN+	W, 68-51
D12	at St. Bonaventure		L, 60-70
D20	SACRED HEART	BTN+	W, 83-46
D31	#14/15 NORTHWESTERN *	BTN+	W, 79-72
J3	at Minnesota *	BTN+	L, 85-98
J7	#22/23 MICHIGAN STATE *	BTN+	L, 55-71
J10	at Wisconsin *	BTN	L, 62-82
J13	NEBRASKA *	BTN+	L, 78-83
J17	MICHIGAN *	BTN+	L, 87-91
J20	at lowa *	BTN+	W, 82-69
J23	at Illinois *	BTN+	W, 65-56
J27	#5/5 MARYLAND *	BTN+	L, 53-89
J30	PURDUE *	BTN+	2 p.m.
F2	at Nebraska *	BTN	8 p.m.
F7	RUTGERS *	BTN+	2 p.m.
F11	at Michigan State *	BTN	6:30 p.m.
F14	OHIO STATE *	BTN	2 p.m.
F17	at Northwestern *	BTN+	8 p.m.
F20	at Michigan *	BTN	Noon
F24	IOWA *	BTN+	7 p.m.
F27	at Indiana *	BTN	4 p.m.
	OURNAMENT (Indianapolis,		
M2	First Round	BTN	
M3	Second Round	BTN	
M4	Quarterfinals	BTN	

M3	Second Round	BTN	
M4	Quarterfinals	BTN	
M5	Semifinals	BTN	
M6	Championship	ESPN	7 p.m.

All Times Eastern | * - Big Ten game

Rankings listed USA Today/AP

1 - Radisson Chatsworth Thanksgiving Classic (Northridge, Calif.) 2 - B1G/ACC Challenge (University Park, Pa.)

FOLLOW ALONG

	Radio: Penn State Sports Network
S	Jerry Fisher & Meredith Monroe
	1390AM & GoPSUsports.com

TV: None



Live Stats & Live Audio @ GoPSUsports.com Live Video @ BTN2go.com

ON THE INSIDE

Page 2	Quick Facts/Roster
	Media Information
Page 3	Team Tidbits
Page 4	Lady Lions When
	Opponent Breakdown
Page 5	B1G Standings
	Series Information

PURDUE BOILERMAKERS

GAME DAY MATCHUP

E

15-5, 6-3 B1G H: 10-2 A: 3-2 N: 2-1e

Head Coach:

Career Record (Yr.):

Leading Scorer:

Leading Rebounder:

Sharon Versyn 326-177 (16)

Record at Purdue (Yr.): vs. Penn State: Last Game:

209-113 (10) L, 56-68 at Michigan State (1/27)

April Wilson, Sr. - 15.6 ppg Bridget Perry, Jr. - 5.9 rpg

Record at Penn State (Yr.): vs. Purdue: Last Game: Leading Scorer: Leading Rebounder:

8-12, 3-6 B1G

Head Coach:

H: 6-5 A: 2-6 N: 0-1

Career Record (Yr.):

Coquese Washington 156-117 (9) Same 5-9

L, 53-89 vs. No. 5/5 Maryland (1/27)

Teniya Page, Fr. - 15.8 ppg Peyton Whitted, Jr. - 8.1 rpg



10-5

PENN STATE PREPARES FOR SATURDAY SHOWDOWN WITH PURDUE

SERIES NOTES

// Penn State and Purdue will meet for the 37th time in program history. More on Page 5.

// The Lady Lions are 19-27 all-time against the Boilermakes, winning two straight games in the series.

// Penn State owns a slim 10-9 edge in the series when games are played in University Park.

NEWS & NOTES

- // Freshman Teniya Page scored 10 points vs. No. 5/5 Maryland on Wednesday for her fifth straigh game in double figures. More on Page 6, 8 & 29.
- // Junior Kaliyah Mitchell connected on both free throw attempts vs. Maryland to move her free throw percentage to .852 for the season. That total ranks No. 7 in the Big Ten and No. 42 in the NCAA. More on Page 7, 8 & 33.
- // Penn State has connected on 97 three-pointers this season, a total that already eclipses its total of 74 from the entire 2014-15 campaign. More on Page 6.
- // As a team, Penn State enters today's game averaging just 14.6 turnovers per game, a total that would rank No. 5 in the history books. More on Page 6.

// The last two wins for Penn State have come on

the road vs. Purdue, with the last Lady Lion win at

// The first meeting came on Dec. 21, 1998 when

Purdue grabbed a 85-61 decision at Rec Hall.

home coming on Feb. 4, 2013.

P

Ρ

J

- // Junior Peyton Whitted notched her eighth 10plus rebound game of the year against No. 5/5 Maryland with 10 bards in just 18 minutes on the courth. More on Page 7, 8 & 41.
- // The Lady Lions will head to Nebraska for a Tuesday, Feb. 2 meeting. The game will be played at 8 p.m. and air live on the Big Ten Network and via the Penn State Sports Network.

Page 6-10 Game Notes Milestone Watch 6 In The NCAA Rankings 7By The Numbers 7 Getting The Start 8 Quarter BreakdownBreaking The IceLast Five Games

9 B1G Bites 9 Records Watch 10 Program Notes 10 Specialty Statistics 10 Game Flow Page 11 The Last Time... Page 12-13 Coquese Washington Page 14-18 2014-15 Statistics

14 Season/Big Ten Stats	
15 Results/Team Stats	
16-17 Team Game-by-Game	
18 Highs & Lows	
Page 19-44 Player Bios	
Page 45	





🈏 ଉPennStateWBB | ଉCoqueseWashing | #AllForOne



WOMEN'S BASKETBALL

QUICK FACTS

THE UNIVERSITY

LADY LION BASKETBALL

Head Coach: Coquese Washington Alma Mater: Notre Dame '92 Overall Record: .156-117 (ninth) Record at Penn State: Same Twitter:	
* - Two separate stints; 2007-10 & 2014-Pres. Assistant Coach:	

Twitter/Instagram: @pennstatewbb Facebook: facebook.com/pennstateladylions

STRATEGIC COMMUNICATIONS

WBB Contact:	
Phone:	
E-mail:	gxc35@psu.edu
Address:	101-D Bryce Jordan Center
	University Park, Pa. 16802
Press Row Phone:	
Website:	www.GoPSUsports.com
Twitter:	

TEAM INFORMATION

2014-15 Record:
Home:
Away: 1-10
Neutral:
Big Ten Record (finish):
Home:
Away:
Letterwinners Returning/Lost:
Starters Returning/Lost:
Big Ten Tournament: First Round
Postseason: None

THE HISTORY

First Year of Women's Basketball:	ō
All-Time Record:]
All-Time Big Ten Record:]
NCAA Tournament Appearances/Last:	í
NCAA Tournament Record:	ō
NCAA Regional Appearances/Last:	í
NCAA Final Four Appearances/Last: One/2000)
Big Ten Regular Season Championships:Eight	t
Big Ten Tournament Championships:)

2015-16 ROSTERS

N	UMERICAL				
No.	Name	Pos.	Cl./Elg.	Ht.	Hometown/High School (Previous School)
1	Candice Agee ***	С	Sr./Sr.	6-6	Victorville, Calif./Silverado
2	Amari Carter	G	Fr./Fr.	5-8	Washington D.C./St. John's College H.S.
3	Brianna Banks	G	Sr./Sr.	5-9	Newnan, Ga./Fayette County (Connecticut)
5	Sierra Moore *	G	Sr./Jr.	5-11	Hanover, Pa./Delone Catholic (Duke)
10	Keke Sevillian **	G	Jr./Jr.	5-7	Goodrich, Mich./Goodrich
11	Teniya Page	G	Fr./Fr.	5-7	Chicago, Ill./Marian Catholic
12	Lindsey Spann *	G	Jr./So.	5-6	Laurel, Md./Good Counsel
15	Kaliyah Mitchell **	F	Jr./Jr.	6-2	Stone Mountain, Ga./Stephenson
22	Leaĥ Knizner	G	Fr./Fr.	5-9	Hempfield, Pa./Hempfield Area
23	Jaylen Williams	F	Fr./Fr.	6-3	Easton, Mass./Archbishop Williams
24	Ashanti Thomas	С	Fr./Fr.	6-4	Lexington, Ky./Lafayette
25	Peyton Whitted **	F	Jr./Jr.	6-3	Suwanee, Ga./North Gwinnett
34	Sarah McMurtry	G	Fr./Fr.	5-6	Pittsburgh, Pa./Upper St. Clair
Α	LPHABETICAL				
No.	Name	Pos.	Cl./Elg.	Ht.	Hometown/High School (Previous School)
1	Candice Agee ***	С	Sr./Sr.	6-6	Victorville, Calif./Silverado
3	Brianna Banks	G	Sr./Sr.	5-9	Newnan, Ga./Fayette County (Connecticut)
2	Amari Carter	G	Fr./Fr.	5-8	Washington D.C./St. John's College H.S.
22	Leah Knizner	G	Fr./Fr.	5-9	Hempfield, Pa./Hempfield Area
37	Sarah McMurtry	G	Er /Er	5-6	Pittsburgh, Pa /Uppor St. Clair

22	Leah Knizner	G	Fr./Fr.	5-9	Hempfield, Pa./Hempfield Area
34	Sarah McMurtry	G	Fr./Fr.	5-6	Pittsburgh, Pa./Upper St. Clair
15	Kaliyah Mitchell **	F	Jr./Jr.	6-2	Stone Mountain, Ga./Stephenson
5	Sierra Moore *	G	Sr./Jr.	5-11	Hanover, Pa./Delone Catholic (Duke)
11	Teniya Page	G	Fr./Fr.	5-7	Chicago, Ill./Marian Catholic
10	Keke Sevillian **	G	Jr./Jr.	5-7	Goodrich, Mich./Goodrich
12	Lindsey Spann *	G	Jr./So.	5-6	Laurel, Md./Good Counsel
24	Ashanti Thomas	С	Fr./Fr.	6-4	Lexington, Ky./Lafayette
25	Peyton Whitted **	F	Jr./Jr.	6-3	Suwanee, Ga./North Gwinnett
23	Jaylen Williams	F	Fr./Fr.	6-3	Easton, Mass./Archbishop Williams

Head Coach: Coquese Washington (Notre Dame '92)

Assistant Coaches: Itoro Coleman, Kia Damon, Jocelyn Wyatt

PRONUNCIATION GUIDE		BY MAJOR	
Candice Agee	A-gee	Candice Agee	Telecommunications
Brianna Banks		Brianna Banks	Journalism & Broadcasting
Amari Carter	Uh-marr-E	Amari Carter	Criminology & Sociology
Leah Knizner	kiz-nurr	Leah Knizner	Architectural Engineering
Sarah McMurtry		Sarah McMurtry	Undecided
Kaliyah Mitchell	kuh-LEE-uh	Kaliyah Mitchell	Elementary Education
Sierra Moore	Cee-air-uh	Sierra Moore	Journalism & Broadcasting
Teniya Page	tuh-nye-uh	Teniya Page	Economics
Keke Sevillian	Key-key Civilian	Keke Sevillian	Journalism & Broadcasting
Lindsey Spann		Lindsey Spann	Advertising & Public Relations
Ashanti Thomas	Uh-shawn-tee	Ashanti Thomas	Human Development & Family Studies
Peyton Whitted	Whit-id	Peyton Whitted	Journalism & Broadcasting
Jaylen Williams	JAY-linn	Jaylen Williams	Undecided

MEDIA INFORMATION

Coach Washington's Availability

All interview requests for head coach Coquese Washington should be directed to Greg Campbell in the Strategic Communications office.

Coach Washington will hold weekly press conferences during the season. A schedule is available by calling the Strategic Communications office.

Coach Washington will not be available on game day prior to tip-off. Post game press conferences will be held after each game, home and away.

Player Interviews

All player interviews must be arranged through Greg Campbell in the Strategic Communications office at least two days in advance. Players will be available on a weekly basis throughout the season, in conjunction with head coach Coquese Washington's weekly press conference. Interviews will not be granted on game day prior to tip-off.

Player phone numbers will not be released. Following games, requested Penn State players will be brought to the post-game media interview room. The Penn State locker room is closed.

Credentials

Single game and season press credentials are issued to accredited members of the working media only. Requests for credentials should be directed to Greg Campbell, the women's basketball contact. Please submit requests for game credentials at least one week in advance of each game. Press credentials can be picked up at Media Will Call, which is located at the Media/Team entrance, on the south side of the Bryce Jordan Center, near Parking Lot 8.

Penn State is a member of the Big Ten Conference and all press box and game day policies will conform to Big Ten quidelines

Photographers

A photo pass must be issued to gain access courtside in the Bryce Jordan Center. Please contact Greg Campbell (gxc35@ psu.edu), one week in advance for photo passes.

Courtside photographers must follow NCAA guidelines, which prohibit entry to the bench areas and the stands. Photographers must remain seated at all times.

Radio Networks

The Penn State Sports Network originates from the first row of Booth C23 in the press area. Visiting radio stations are located on the first row of Booth C22 in the press area. Visiting radio is provided one phone line and one ISDN line.

Press Row Seating

To access the press seating area, turn left out of the media room, walk down the hallway and take the elevator to the Concourse level. Please allow several minutes when taking the elevator to the press room or the media room. When leaving the elevator, turn right. The press area is at Portal 23. Electrical outlets are available throughout press row and in the radio booths. Final statistics and a running play-by-play will be available in the media room following the game.

Game Notes

Game notes will be provided at least one day in advance of each game. Penn State, Big Ten and opposing team game notes will be available in the media room two hours prior to each game. If you would like to receive game notes via email, please contact Greg Campbell in the Penn State Strategic Communications office at 814-865-1759.

2



TEAM TIDBITS

	DRILZ					
	CANDIC	E AGE	E -	SR. (C 6-	5
1		Gms	PPG	RPG	APG	BPG
	2015-16: Career:	20 107	6.8 5.5	4.6 3.6	0.7 0.5	1.2 1.0
	Career Hi		21	13	4	5
	AMARI	CARTE	R -	FR.	G 5-	8
2		Gms	PPG	RPG	APG	SPG
2	2015-16: Career:	1 1	3.0 3.0	1.0 1.0	-	-
	Career Hi		3	1.0	-	-
	BRIANN		iks -	SR.	G !	5-9
2		Gms	PPG	RPG	APG	SPG
3	2015-16:	17 107	13.6 5.9	2.9 1.7	2.3 1.4	1.4 1.1
-	Career: Career Hi		26	7	6	4
	SIERRA	MOOR	E -	JR. L	G 5-	11
5		Gms		RPG	APG	SPG
J	2015-16:	-	-	-	-	-
	Career: Career Hi	55 qh:	7.7 21	3.2 14	2.3 8	0.8 2
	KEKE S	-	AN -	JR.	G 5	i-7
10		Gms	PPG	RPG	APG	SPG
IU	2015-16:	10	2.4	1.3	0.9	2.0
	Career: Career Hi	63 ah·	2.3 10	1.1 5	0.8 5	0.9 4
	TENIYA	,	- FF		5-7	-
11		Gms	PPG	RPG	APG	SPG
	2015-16:	20	15.8	4.4	3.5	1.5
	Career: Career Hi	20 ah·	15.8 31	4.4 8	3.5 7	1.5 4
	LINDSE			S0.		-6
10		Gms	PPG	RPG	APG	SPG
	2015-16:	20	12.7	2.6	2.6	1.4
	Career: Career Hi	49 gh:	13.0 30	2.6 7	2.8 8	1.2 4
	KALIYA	-	CHELL	- JF	R. F	6-2
16		Gms	PPG	RPG	APG	SPG
15	2015-16:	20	9.8	5.3	1.1	1.0
	Career: Career Hi	82 gh:	7.2 20	5.5 15	1.1 4	1.0 5
	LEAH K	NIZNE	R -	FR. (G 5-	9
22		Gms	PPG	RPG	APG	SPG
	2015-16:	12 12	0.5	0.3	-	-
	Career: Career Hi		0.5 3	0.3 2	-	-
	JAYLEN	WILL	IAMS	- FR.	F	6-3
22		Gms	PPG	RPG	SPG	BPG
23	2015-16: Career:	18 18	1.3 1.3	2.2 2.2	0.1 0.1	0.3 0.3
	Career Hi		4	6	1	2
_	ASHAN	гі тно	MAS	- FR.		6-4
2/	0045 44	Gms	PPG	RPG	APG	BPG
4	2015-16: Career:	20 20	1.7 1.7	2.8 2.8	0.2 0.2	0.5 0.5
	Career Hi		7	7	2	2
	PEYTON	и whit	TED	- JR.	F	6-3
25	0015	Gms	PPG	RPG	APG	SPG
23	2015-16: Career:	20 81	8.9 5.2	8.1 4.6	1.4 0.7	1.3 0.7
	Career Hi		22	16	7	4
	SARAH	мсми	RTRY	- FR	. G	5-6
2/		Gms	PPG	RPG	APG	SPG
34	2015-16: Career:	4 4	0.8 0.8	-	-	-
	Career Hi		3	-	-	-

NOTES:

// Pulled down a career-high 13 rebounds to tie for game-high [Whitted] vs. Northwestern (12/31).
// Became just the 10th Lady Lion to reach 100 career blocks on vs. Cal State Northridge (11/27).
// Her 112 rejections rank No. 9 all-time and are eight shy of Tori Waldner (120) for No. 8. More on Page 7 & 19.
// Scored 12 points to move past the 500-career point mark vs. CSUN (11/27), adding three blocks.

NOTES:

- // Will miss the 2015-16 season due to an injury (knee) she sustained in the season opener vs. Holy Cross. She scored three points in five minutes before the injury. More on Page 10.
- // Ranked as a top-35 recruit by all five recruiting services and top-20 by Prospect Nation and Blue Star after averaging 17.5 points, 4.5 rebounds, 4.0 assists as a junior before missing her senior season due to injury.

NOTES:

- // Scored 10-plus points in 12 of 14 games since returning from injury vs. Virginia Tech (12/3), including 12 straight games from Dec. 6 - Jan. 23.
- // Tallied 19 points, five rebounds and five assists vs. Michigan (1/17) to move past the 600-career point mark.
- // Scored a career-high 26 points at St. Bonaventure on a career-best 10 field goals. Also has games of 22 points vs. Fordham and 20 points vs. Holy Cross this season. More on Page 7 & 23.

NOTES:

- // Will miss the 2015-16 season due to injury (knee) after earning honorable mention All-Big Ten honors last season, her first at Penn State. More on Page 10.
- // Averaged 12.1 points, 5.1 rebounds and 3.8 assists per game last season, her first on the court for Penn State after spending the 2013-14 season on the sidelines due to NCAA Transfer Rules.

NOTES:

- // Played in 10 games, but will miss the remainder of the 2015-16 season due to injury (knee) she sustained in late December. More on Page 10.
- // Was a catalyst on defense, logging 20 steals, including at least one in each game this season and 11 straight games dating back to 2014-15.

NOTES:

- // Notched her fourth 20-point effort with 27 points adding five rebounds and two assists at Illinois (1/23).
 // Became just the fifth freshman in PSU history and first since 2007 to notch a 30-point game, scoring 31 vs. Michigan (1/17). More on Page 6, 8 & 29.
- // Is just the 14th PSU freshman to reach the 300-point mark, entering today with 316 career tallies.
- // Scored at least 10 points with four assists in her first seven career games and has 10 such games in 2015-16.
 NOTES:
- // Became the 15th Lady Lion to score 30 points in a game with a 30-point effort at Minnesota (1/3) that included seven three pointers. More on Page 6, 7 & 31.
- // Has four 20-plus point efforts this season and nine for her career including 21 pts at Wisconsin (1/10).
- // Moved past the 600 career point mark with her first basket at lowa and has 638 career points entering today.

NOTES:

- // Ranks No. 7 in the Big Ten and No. 42 in the NCAA in free throw percentage (85.2%), going 52-of-61, including 19 straight at one point. More on Page 8.
- // After being held scoreless in the season opener, she reached double figures eight of her next 10 games, including 18 points at No. 23/24 USF (12/6) and 16 vs. Youngstown State (12/8).
- // Has six career double-doubles, including two this season. More on Page 33.

NOTES:

- // Made her first career appearance vs. Central Connecticut State (11/22), connecting on a three-pointer.
 // Joined the team as a walk-on in October.
- // Father, Matt, played football at Penn State from 1985-87 and was a part of the 1986 National Championship team that defeated Miami (Fla.), 14-10, in the Fiesta Bowl to cap a perfect 12-0 season.

NOTES:

- // Has at least three rebounds in five of her last six Big Ten games, including a career-best six boards at Wisconsin (1/10), five of those offensive rebounds.
- // Scored a career-best four points against No. 14/15 Northwestern (12/31).
- // Grabbed her first career rebound and made her first career field goal against Central Connecticut State (11/22).

NOTES:

- // Has appeared in all 20 games this season with five starts.
- // Had three points, five rebounds and a career-high two assists in a start vs. Nebraska (1/13).
- // Totaled seven points, grabbed six rebounds and blocked one shot in the season opener vs. Holy Cross (11/13).
 // Has two career multi-block games in her career; at No. 5/4 Tennessee & vs. Michigan State (1/7).

NOTES:

- // Secured a double-double of 14 points & 10 rebounds with her final rebound of the night at Iowa (1/20).// Notched her only four career double-doubles this season and has equaled her career total for 10-plus point
- efforts entering the season, notching six games with 10-plus boards. More on Page 8 & 41. // Set career-highs for points (22, Holy Cross), rebounds (16, at Tenn.), assists (7, vs. Fordham) and steals (4,
- Twice) this season. More on Page 8 & 42.

NOTES:

J

- // Scored her first career points with a three-pointer in the fourth quarter vs. Maryland (1/27).
- // Joined the team as a walk-on in October.
 - // Father, Severn , played baseball at Penn State from 1982-85.
- // Her entire immediate family father, mother and two brothers all graduated from Penn State.

GoPSUsports.com

3

LADY LIONS WHEN

LADY LIUNS WHEN	
Playing at home	6-5
Playing on the road	2-6
Playing at a neutral site	0-1
vs. Top 10 teams	0-2
vs. Top 25 teams	0-4
Games decided by 3 points or less	0-0
Games decided by 4-10 points	3-6
Games decided by 11-19 points	3-3
Games decided by 20 points or more	2-3
Leading at the half	7-0
Tied at the half	0-0
Trailing at the half	1-12
Leading with 5:00 remaining	7-0
Trailing with 5:00 remaining	1-11
Tied with 5:00 remaining	0-1
In overtime	1-0
PSU scores less than 49 points	0-0
PSU scores 50-59 points	
PSU scores 60-69 points	
PSU scores 70-79 points	
PSU scores 80 points or more	3-2
Opponent scores less than 49 points	
Opponent scores 50-59 points	3-0
Opponent scores 60-69 points Opponent scores 70-79 points	<u>1-2</u> 1-3
Opponent scores more than 80 points	1-3
PSU shoots 45% or better PSU shoots less than 45%	<u>1-3</u> 7-9
Opponent shoots better than 45%	1-7
Opponent shoots less than 45%	7-5
PSU shoots better than opponent	7-1
PSU shoots better than opponent Opponent shoots better than PSU or tied	<u>7-1</u> <u>1-11</u>
Opponent shoots better than PSU or tied	1-11
Opponent shoots better than PSU or tied PSU out-rebounds opponent Opponent out-rebounds PSU or tied	<u>1-11</u> <u>7-2</u> 1-10
Opponent shoots better than PSU or tied PSU out-rebounds opponent Opponent out-rebounds PSU or tied PSU commits 14 or less turnovers	<u>1-11</u> <u>7-2</u> 1-10
Opponent shoots better than PSU or tied PSU out-rebounds opponent Opponent out-rebounds PSU or tied PSU commits 14 or less turnovers PSU commits 15 or more turnovers	1-11 7-2 1-10 4-7 4-5
Opponent shoots better than PSU or tied PSU out-rebounds opponent Opponent out-rebounds PSU or tied PSU commits 14 or less turnovers PSU commits 15 or more turnovers PSU makes at least five 3-pointers	1-11 7-2 1-10 4-7 4-5 3-7
Opponent shoots better than PSU or tied PSU out-rebounds opponent Opponent out-rebounds PSU or tied PSU commits 14 or less turnovers PSU commits 15 or more turnovers PSU makes at least five 3-pointers PSU makes four 3-pointers or less	1-11 7-2 1-10 4-7 4-5 3-7 5-5
Opponent shoots better than PSU or tied PSU out-rebounds opponent Opponent out-rebounds PSU or tied PSU commits 14 or less turnovers PSU commits 15 or more turnovers PSU makes at least five 3-pointers PSU makes four 3-pointers or less Recording 7 or more steals	1-11 7-2 1-10 4-7 4-5 3-7 5-5 6-9
Opponent shoots better than PSU or tied PSU out-rebounds opponent Opponent out-rebounds PSU or tied PSU commits 14 or less turnovers PSU commits 15 or more turnovers PSU makes at least five 3-pointers PSU makes four 3-pointers or less Recording 7 or more steals Recording 6 or less steals	1-11 7-2 1-10 4-7 4-5 3-7 5-5 6-9 2-3
Opponent shoots better than PSU or tied PSU out-rebounds opponent Opponent out-rebounds PSU or tied PSU commits 14 or less turnovers PSU commits 15 or more turnovers PSU makes at least five 3-pointers PSU makes four 3-pointers or less Recording 7 or more steals Recording 6 or less steals Wearing white uniforms	1-11 7-2 1-10 4-7 4-5 3-7 5-5 6-9 2-3 6-5
Opponent shoots better than PSU or tied PSU out-rebounds opponent Opponent out-rebounds PSU or tied PSU commits 14 or less turnovers PSU commits 15 or more turnovers PSU makes at least five 3-pointers PSU makes four 3-pointers or less Recording 7 or more steals Recording 6 or less steals Wearing white uniforms Wearing blue uniforms	1-11 7-2 1-10 4-7 4-5 3-7 5-5 6-9 2-3 6-5 2-6
Opponent shoots better than PSU or tied PSU out-rebounds opponent Opponent out-rebounds PSU or tied PSU commits 14 or less turnovers PSU commits 15 or more turnovers PSU makes at least five 3-pointers PSU makes four 3-pointers or less Recording 7 or more steals Recording 6 or less steals Wearing white uniforms Wearing pink uniforms	1-11 7-2 1-10 4-7 4-5 3-7 5-5 6-9 2-3 6-5 2-6 0-1
Opponent shoots better than PSU or tied PSU out-rebounds opponent Opponent out-rebounds PSU or tied PSU commits 14 or less turnovers PSU commits 15 or more turnovers PSU makes at least five 3-pointers PSU makes four 3-pointers or less Recording 7 or more steals Recording 6 or less steals Wearing blue uniforms Wearing pink uniforms Penn State wins the tip	1-11 7-2 1-10 4-7 4-5 3-7 5-5 6-9 2-3 6-9 2-3 6-5 2-6 0-1 3-4
Opponent shoots better than PSU or tied PSU out-rebounds opponent Opponent out-rebounds PSU or tied PSU commits 14 or less turnovers PSU commits 15 or more turnovers PSU makes at least five 3-pointers PSU makes four 3-pointers or less Recording 7 or more steals Recording 6 or less steals Wearing blue uniforms Wearing pink uniforms Penn State wins the tip	$ \begin{array}{r} 1-11\\ 7-2\\ 1-10\\ 4-7\\ 4-5\\ 3-7\\ 5-5\\ 6-9\\ 2-3\\ 6-5\\ 2-6\\ 0-1\\ 3-4\\ 5-8\\ \end{array} $
Opponent shoots better than PSU or tied PSU out-rebounds opponent Opponent out-rebounds PSU or tied PSU commits 14 or less turnovers PSU commits 15 or more turnovers PSU makes at least five 3-pointers PSU makes four 3-pointers or less Recording 7 or more steals Recording 6 or less steals Wearing blue uniforms Wearing pink uniforms Penn State wins the tip Penn State scores first	$ \begin{array}{r} 1-11\\ 7-2\\ 1-10\\ 4-7\\ 4-5\\ 3-7\\ 5-5\\ 6-9\\ 2-3\\ 6-5\\ 2-6\\ 0-1\\ 3-4\\ 5-8\\ 4-6\\ \end{array} $
Opponent shoots better than PSU or tied PSU out-rebounds opponent Opponent out-rebounds PSU or tied PSU commits 14 or less turnovers PSU commits 15 or more turnovers PSU makes at least five 3-pointers PSU makes four 3-pointers or less Recording 7 or more steals Recording 6 or less steals Wearing blue uniforms Wearing pink uniforms Penn State wins the tip Penn State scores first Opponent scores first	$ \begin{array}{r} 1-11\\ 7-2\\ 1-10\\ 4-7\\ 4-5\\ 3-7\\ 5-5\\ 6-9\\ 2-3\\ 6-5\\ 2-6\\ 0-1\\ 3-4\\ 5-8\\ 4-6\\ 4-6\\ 4-6\\ \end{array} $
Opponent shoots better than PSU or tied PSU out-rebounds opponent Opponent out-rebounds PSU or tied PSU commits 14 or less turnovers PSU commits 15 or more turnovers PSU makes at least five 3-pointers PSU makes four 3-pointers or less Recording 7 or more steals Recording 6 or less steals Wearing blue uniforms Wearing pink uniforms Penn State loses the tip Penn State scores first Opponent scores first Playing during the day (before 5 p.m.)	$\begin{array}{r} 1-11 \\ 7-2 \\ 1-10 \\ 4-7 \\ 4-5 \\ 3-7 \\ 5-5 \\ 6-9 \\ 2-3 \\ 6-5 \\ 2-6 \\ 0-1 \\ 3-4 \\ 5-8 \\ 4-6 \\ 4-6 \\ 4-6 \\ 4-6 \\ 4-6 \end{array}$
Opponent shoots better than PSU or tied PSU out-rebounds opponent Opponent out-rebounds PSU or tied PSU commits 14 or less turnovers PSU commits 15 or more turnovers PSU makes at least five 3-pointers PSU makes four 3-pointers or less Recording 7 or more steals Recording 6 or less steals Wearing blue uniforms Wearing pink uniforms Penn State loses the tip Penn State scores first Opponent scores first Playing during the day (before 5 p.m.) Playing at night	$\begin{array}{c} 1-11 \\ 7-2 \\ 1-10 \\ 4-7 \\ 4-5 \\ 3-7 \\ 5-5 \\ 6-9 \\ 2-3 \\ 6-5 \\ 2-6 \\ 0-1 \\ 3-4 \\ 5-8 \\ 4-6 \\ 4-6 \\ 4-6 \\ 4-6 \\ 4-6 \\ 4-6 \end{array}$
Opponent shoots better than PSU or tied PSU out-rebounds opponent Opponent out-rebounds PSU or tied PSU commits 14 or less turnovers PSU commits 15 or more turnovers PSU makes at least five 3-pointers PSU makes four 3-pointers or less Recording 7 or more steals Recording 6 or less steals Wearing blue uniforms Wearing pink uniforms Penn State loses the tip Penn State scores first Opponent scores first Playing during the day (before 5 p.m.) Playing at night On Monday	$\begin{array}{c} 1-11 \\ 7-2 \\ 1-10 \\ 4-7 \\ 4-5 \\ 3-7 \\ 5-5 \\ 6-9 \\ 2-3 \\ 6-5 \\ 2-6 \\ 0-1 \\ 3-4 \\ 5-8 \\ 4-6 \\ 4-6 \\ 4-6 \\ 4-6 \\ 4-6 \\ 4-6 \\ 0-0 \\ 0-0 \end{array}$
Opponent shoots better than PSU or tied PSU out-rebounds opponent Opponent out-rebounds PSU or tied PSU commits 14 or less turnovers PSU commits 15 or more turnovers PSU makes at least five 3-pointers PSU makes four 3-pointers or less Recording 7 or more steals Recording 6 or less steals Wearing blue uniforms Wearing pink uniforms Penn State loses the tip Penn State scores first Opponent scores first Playing during the day (before 5 p.m.) Playing at night On Monday On Tuesday	$\begin{array}{c} 1-11\\ 7-2\\ 1-10\\ 4-7\\ 4-5\\ 3-7\\ 5-5\\ 6-9\\ 2-3\\ 6-5\\ 2-6\\ 0-1\\ 3-4\\ 5-8\\ 4-6\\ 4-6\\ 4-6\\ 4-6\\ 4-6\\ 4-6\\ 0-0\\ 1-0\\ \end{array}$
Opponent shoots better than PSU or tied PSU out-rebounds opponent Opponent out-rebounds PSU or tied PSU commits 14 or less turnovers PSU commits 15 or more turnovers PSU makes at least five 3-pointers PSU makes four 3-pointers or less Recording 7 or more steals Recording 6 or less steals Wearing white uniforms Wearing pink uniforms Penn State loses the tip Penn State loses the tip Penn State scores first Opponent scores first Playing during the day (before 5 p.m.) Playing at night On Monday On Tuesday On Hursday	1-11 7-2 1-10 4-7 4-5 5-5 5-5 6-9 2-3 6-5 2-6 0-1 3-4 5-8 4-6 4-6 4-6 4-6 4-6 4-6 1-0 1-3
Opponent shoots better than PSU or tied PSU out-rebounds opponent Opponent out-rebounds PSU or tied PSU commits 14 or less turnovers PSU commits 15 or more turnovers PSU makes at least five 3-pointers PSU makes four 3-pointers or less Recording 7 or more steals Recording 6 or less steals Wearing white uniforms Wearing plue uniforms Wearing plue uniforms Penn State kins the tip Penn State loses the tip Penn State scores first Opponent scores first Playing during the day (before 5 p.m.) Playing at night On Monday On Tuesday On Hursday On Friday	$\begin{array}{c} 1-11\\ 7-2\\ 1-10\\ 4-7\\ 4-5\\ 5-5\\ 5-5\\ 6-9\\ 2-3\\ 6-5\\ 2-6\\ 0-1\\ 3-4\\ 5-8\\ 4-6\\ 4-6\\ 4-6\\ 4-6\\ 4-6\\ 4-6\\ 0-0\\ 1-0\\ 1-3\\ 1-2\\ 1-1\\ 1-1\end{array}$
Opponent shoots better than PSU or tied PSU out-rebounds opponent Opponent out-rebounds PSU or tied PSU commits 14 or less turnovers PSU commits 15 or more turnovers PSU makes at least five 3-pointers PSU makes four 3-pointers or less Recording 7 or more steals Recording 6 or less steals Wearing white uniforms Wearing plue uniforms Penn State loses the tip Penn State loses first Opponent scores first Playing at night On Monday On Tuesday On Triday On Saturday	$\begin{array}{c} 1-11\\ 7-2\\ 1-10\\ 4-7\\ 4-5\\ 5-5\\ 5-5\\ 6-9\\ 2-3\\ 6-5\\ 2-6\\ 0-1\\ 3-4\\ 5-8\\ 4-6\\ 4-6\\ 4-6\\ 4-6\\ 4-6\\ 4-6\\ 1-0\\ 1-0\\ 1-3\\ 1-2\\ 1-1\\ 1-2\\ 1-2\\ \end{array}$
Opponent shoots better than PSU or tied PSU out-rebounds opponent Opponent out-rebounds PSU or tied PSU commits 14 or less turnovers PSU commits 15 or more turnovers PSU makes at least five 3-pointers PSU makes four 3-pointers or less Recording 7 or more steals Recording 6 or less steals Wearing white uniforms Wearing plue uniforms Wearing plue uniforms Penn State wins the tip Penn State loses the tip Penn State scores first Opponent scores first Playing during the day (before 5 p.m.) Playing at night On Monday On Tuesday On Friday On Saturday On Saturday	$\begin{array}{c} 1-11\\ 7-2\\ 1-10\\ 4-7\\ 4-5\\ 5-5\\ 5-5\\ 6-9\\ 2-3\\ 6-5\\ 2-6\\ 0-1\\ 3-4\\ 5-8\\ 4-6\\ 4-6\\ 4-6\\ 4-6\\ 4-6\\ 4-6\\ 0-0\\ 1-0\\ 1-3\\ 1-2\\ 1-1\\ 1-1\end{array}$
Opponent shoots better than PSU or tied PSU out-rebounds opponent Opponent out-rebounds PSU or tied PSU commits 14 or less turnovers PSU commits 15 or more turnovers PSU makes at least five 3-pointers PSU makes four 3-pointers or less Recording 7 or more steals Recording 6 or less steals Wearing blue uniforms Wearing pink uniforms Penn State wins the tip Penn State scores first Opponent scores first Playing at night On Monday On Tuesday On Triday On Saturday On Sunday In November	$\begin{array}{c} 1-11\\ 7-2\\ 1-10\\ 4-7\\ 4-5\\ 5-5\\ 6-9\\ 2-3\\ 6-5\\ 2-6\\ 0-1\\ 3-6\\ 4-6\\ 4-6\\ 4-6\\ 4-6\\ 4-6\\ 4-6\\ 4-6\\ 1-0\\ 1-0\\ 1-3\\ 1-2\\ 1-2\\ 1-2\\ 3-4\\ 3-3\end{array}$
Opponent shoots better than PSU or tied PSU out-rebounds opponent Opponent out-rebounds PSU or tied PSU commits 14 or less turnovers PSU commits 15 or more turnovers PSU makes at least five 3-pointers PSU makes at least five 3-pointers PSU makes four 3-pointers or less Recording 7 or more steals Recording 6 or less steals Wearing white uniforms Wearing plue uniforms Penn State wins the tip Penn State kores first Opponent scores first Playing during the day (before 5 p.m.) Playing at night On Tuesday On Thursday On Saturday On Sunday In November In December	$\begin{array}{c} 1-11\\ 7-2\\ 1-10\\ 4-7\\ 4-5\\ 3-7\\ 5-5\\ 6-9\\ 2-3\\ 6-5\\ 2-6\\ 0-1\\ 3-4\\ 5-8\\ 4-6\\ 4-6\\ 4-6\\ 4-6\\ 4-6\\ 4-6\\ 4-6\\ 1-0\\ 1-0\\ 1-3\\ 1-2\\ 1-1\\ 1-2\\ 3-4\\ 3-3\\ 3-3\\ 3-3\\ 3-3\end{array}$
Opponent shoots better than PSU or tied PSU out-rebounds opponent Opponent out-rebounds PSU or tied PSU commits 14 or less turnovers PSU commits 15 or more turnovers PSU makes at least five 3-pointers PSU makes four 3-pointers or less Recording 7 or more steals Recording 6 or less steals Wearing white uniforms Wearing plue uniforms Penn State wins the tip Penn State scores first Opponent scores first Playing during the day (before 5 p.m.) Playing at night On Tuesday On Thursday On Sunday In November In December In January	$\begin{array}{c} 1-11\\ 7-2\\ 1-10\\ 4-7\\ 4-5\\ 3-7\\ 5-5\\ 6-9\\ 2-3\\ 6-5\\ 2-6\\ 0-1\\ 3-4\\ 5-8\\ 4-6\\ 4-6\\ 4-6\\ 4-6\\ 4-6\\ 4-6\\ 4-6\\ 4-6$
Opponent shoots better than PSU or tied PSU out-rebounds opponent Opponent out-rebounds PSU or tied PSU commits 14 or less turnovers PSU commits 15 or more turnovers PSU makes at least five 3-pointers PSU makes at least five 3-pointers PSU makes four 3-pointers or less Recording 7 or more steals Recording 6 or less steals Wearing white uniforms Wearing plue uniforms Penn State wins the tip Penn State kores first Opponent scores first Playing during the day (before 5 p.m.) Playing at night On Tuesday On Thursday On Saturday On Sunday In November In December	$\begin{array}{c} 1-11\\ 7-2\\ 1-10\\ 4-7\\ 4-5\\ 3-7\\ 5-5\\ 6-9\\ 2-3\\ 6-5\\ 2-6\\ 0-1\\ 3-4\\ 5-8\\ 4-6\\ 4-6\\ 4-6\\ 4-6\\ 4-6\\ 4-6\\ 4-6\\ 1-0\\ 1-0\\ 1-3\\ 1-2\\ 1-1\\ 1-2\\ 3-4\\ 3-3\\ 3-3\\ 3-3\\ 3-3\end{array}$

TEAM COMPARISON

Penn State	- ·	Purdu
Teniya Page (15.8)	Scoring	April Wilson (15.
Peyton Whitted (8.1)	Rebounding	Bridget Perry (5.9
Teniya Page (3.5)	Assists	April Wilson (6.2
Keke Sevillian (2.0)	Steals	April Wilson (2.
Candice Agee (1.3)	Blocks	Dominique McBryde (1.
70.9	Scoring Offense	68.
72.4	Scoring Defense	59.
-1.5	Scoring Margin	+9.
.413	Field Goal %	.43
.416	Field Goal % Defense	.39
.318	3-points FG %	.33
.340	3-point FG % Defense	.29
.708	Free Throw %	.76
37.8	Rebounds Per Game	37
-2.0	Rebound Margin	+3
12.1	Assists Per Game	16
14.6	Turnovers Per Game	13
+2.0	Turnover Margin	+3.
8.3	Steals Per Game	8.
3.7	Blocks Per Game	5.

SCOUTING PURDUE

- // Purdue leads the Big Ten in blocked shots per game (5.0) and ranks second in steals per game (8.9). The Boilermakers have also committed the third fewest turnovers in the conference (271).
- // Purdue is 5-0 this season when at least four players score in double-figures, including four Big Ten victories
- // The Boilermakers average just 13.5 turnovers per game, and are on pace to better the single-season team record of 14.7 per game set in 2001-02.
- // April Wilson ranks among the national top-20 in assists per game (16th, 6.2), assist to turnover ration (8th, 2.88).
- // Wilson leads the team in scoring (15.6 ppg), assists and steals (2.1). She is shooting .442 from the field - including a team-best 119 made field goals - and ranks second on the team with 31 made three point field goals.
- // Ashley Morrissette is among the conference leaders in three-point field goals made per game, knocking down 1.8 shots per game from distance. She is shooting .356 from distance.
- // Dominique McBride ranks No. 13 in the Big Ten with 1.1 blocked shots per game. She also ranks third on the team in rebounding at 4.0 boards per dame.

LAST TIME OUT

Maryland 89, at Penn State 53

Jan. 27, 2016 // University Park, Pa.

- //Lindsey Spann led the Lady Lions in scoring with 14 points, marking the sixth time this season she paced the team in the scoring column.
- // Spann notched double-digit scoring for the 13th time this season and 33rd time in her career.
- // Teniya Page posted her fifth consecutive double-digit scoring effort and 17th of the season with 10 points.
- // Page led Penn State with four assists, marking the 10th time this season she had at least 10 points and four assists.
- // Page did not commit a turnover in 36 minutes of action, marking her fourth game this season with zero turnovers.
- // For the 14th time this season, Page committed two or fewer turnovers from the point guard position.
- // Peyton Whitted led Penn State with 10 rebounds, her eighth game this season with at least 10 boards.
- // Sarah McMurtry netted her first career points as a Lady Lions, putting up a three pointer in the fourth quarter.
- ${\it H}$ The Lady Lions led the Terrapins in fast break points, 12-4. It is the 17th time this season Penn State held the advantage on the break.

J

icial Basketball Box Score -- Game Totals -- Final Statistics Maryland vs Penn State 01/27/16 7 p.m. at University Park, Pa.

Maryland 89 • 18-2, 7-1 B1G

			Total	3-Ptr			boun								
22	Player		FG-FGA	FG-FGA	FT-FTA	Off	Def	Tot	PF	TP	Α	то	Blk	Stl	Min
05	Malina Howard	*	1-2	0-0	0-0	0	6	6	1	2	0	1	0	0	17
12	Kristen Confroy	+	2-6	1-4	0-0	1	2	3	1	5	3	2	0	1	27
15	Chloe Pavlech	*	0-0	0-0	0-0	0	0	0	0	0	2	0	0	0	19
32	S. Walker-Kimbrough	+	8-11	5-7	4-4	0	5	5	2	25	5	3	1	0	30
42	Brionna Jones		7-14	0-0	3-4	8	4	12	2	17	0	2	1	1	19
00	Aia Ellison		1-1	0-0	0-0	0	0	0	1	2	0	0	0	0	2
01	Kiah Gillespie		3-7	0-2	3-4	3	2	5	3	9	1	0	0	1	12
02	Kiara Leslie		4-7	0-0	1-2	3	2	5	3	9	2	2	0	0	12
03	Brene Moseley		3-8	0-0	2-2	0	0	0	1	8	7	0	0	1	21
22	Tierney Pfirman		3-5	0-1	0-0	1	2	3	0	6	1	1	1	3	20
33	A'Lexus Harrison		0-1	0-0	0-0	1	1	2	0	0	0	0	0	1	3
34	Brianna Fraser		2-7	0-0	2-3	0	4	4	2	6	0	1	1	0	18
	Team					0	5	5							
	Totals		34-69	6-14	15-19	17	33	50	16	89	21	12	4	8	200
1.00	- FG %: 8-13 61.5% 2nd:	6-14	42.9%	3rd: 10-20	0 50.0%	410	10-2		5.5%	Game	2: 34	60	49.3%		Deadball
	3FG %: 2-3 66.7% FT %: 3-4 75.0%	1-3	33.3%	3-5	60.0%	401	0-3		0.0%	Gama	6-	14 .	42.9%	R	ebounds
	F1 %: 3-4 /5.0%	5-6	83.3%	6-6	100.0%		1-3	3	3.5%		15	19	/8.9%		3
Pe	nn State 53 • 8-12, 3	3-6 E	1G												
			Total	3-Ptr			boun								
22	Player		FG-FGA	FG-FGA	FT-FTA	Off	Def	Tot	PF	TP	Α	то	Blk	Stl	Min
03	Banks, Brianna	+	2-16	0-3	4-5	0	1	1	4	8	2	2	0	1	35
11	Page, Teniya	+	4-9	0-1	2-2	0	2	2	0	10	4	0	0	0	36
12	Spann, Lindsey	*	6-18	2-7	0-0	0	2	2	1	14	2	4	0	0	33
15	Mitchell, Kaliyah	+	3-6	0-1	2-2	1	1	2	3	8	0	4	0	2	31
25	Whitted, Peyton	*	1-3	0-1	0-0	4	6	10	5	2	0	2	0	1	18
01	Agee, Candice		4-7	0-0	0-0	1	0	1	2	8	0	2	0	0	21
22	Knizner, Leah		0-0	0-0	0-0	0	0	0	1	0	0	1	0	0	6
23	Williams, Jaylen		0-0	0-0	0-0	1	1	2	1	0	0	0	0	0	8
24	Thomas, Ashanti		0-2	0-0	0-0	1	4	5	2	0	0	2	0	0	11
34	McMurtry, Sarah		1-1	1-1	0-0	0	0	0	0	3	0	0	0	0	1
	Team					1	2	3		_					
	Totals		21-62	3-14	8-9	9	19	28	19	53	8	17	0	4	200
1st	- FG %: 5-17 29.4% 2nd:	5-16	31.3%	3rd: 6-17	35.3%	4th	5-12	4	1.7%	Game	: 21	62	33.9%		Deadball
	3FG %: 0-3 0.0% FT %: 2-2 100.0%	1-5	20.0%	1-4	25.0% 100.0%		1-2		0.0%		3-		21.4% 88.9%	R	ebounds 0
									2.0 10			· ·			U
	ials: Michael McConnell, An inical fouls: Marvland-None.				regory										
	ndance: 3052	enn	5.5.6-140	1 Photo											
	re by periods	1st	2nd 3rd		Total		Point		In Paint	0 T/		2nd hand		sst eak	Bench
	yland	21	18 29		89		UMD	.5	42	2	1	.nanc 15	÷	4	40
Pen	n State	12	12 15	14	53		PSU		28	8		4	1	2	11
Last	FG - UMD 4th-00:27, PSU 4th-	00-12							c,	ore ti	ed -	1 tim-			
Large	est lead - UMD by 39 4th-03:42	PSU								ad ch					
UMD	led for 39:24 PSU led for 00:0	0 Gar	ne was tie	d for 00.30	1										

INSIDE THE SERIES

SERIES BRE	AKDOWN			
Series:	Purdue leads, 27-19	2/12/99	Н	Purdue, 74-76 (OT)
At Penn State: At Purdue: Neutral Site:	Penn State leads, 10-9 Purdue leads, 14-7 Purdue leads, 4-2	1/6/00 2/13/00 3/5/00 2/22/01	A H N H	Penn State, 55-50 Penn State, 78-67 Purdue, 63-71 Penn State, 75-65
First Meeting: Last Meeting: Last Penn State Wi Last Purdue Win: Last 10 Meetings:	Dec. 21, 1988 - Purdue, 85-61 Feb. 8, 2015 - Penn State, 54-50 in: Feb. 8, 2015 - 54-50 Jan. 12, 2014 - 84-74 Tied, 5-5	2/21/02 1/16/03 2/13/03 1/2/04 2/29/04	A H A H	Purdue, 58-64 Purdue, 66-73 Penn State, 80-68 Penn State, 47-42 Penn State, 69-60
Streak:	Penn State - W2	3/8/04 1/20/05	N H	Purdue, 58-59 Penn State, 77-54
ALL-TIME M	EETINGS	2/6/05 1/19/06	A A	Purdue, 44-50 Purdue, 56-70
Date H/A		2/5/06 - 12/31/06	H A	Purdue, 61-72 Purdue, 44-70
12/21/88 H 12/3/89 A 11/25/91 A 11/25/91 A 2/12/93 H 1/17/93 A 2/12/93 H 1/16/94 H 2/11/95 H 1/21/95 H 2/5/95 A 1/18/96 A 2/4/96 N 1/19/97 A 1/18/98 H 3/2/98 N 1/5/99 A	A Purdue, 71-80 A Purdue, 55-58 A Penn State, 73-59 H Penn State, 88-69 A Penn State, 62-56 A Penn State, 62-56 A Penn State, 78-64 Penn State, 78-64 Purdue, 54-57 A Penn State, 78-64 Purdue, 43-57 Penn State, 666 (0T) Penn State, 76-60 Penn State, 71-69 A Penn State, 71-69 A Purdue, 49-54 A Purdue, 71-88 A Purdue, 49-59	1/17/08 1/15/09 2/19/09 1/28/10 2/14/10 1/20/11 2/24/11 3/4/11 2/16/12 3/3/12 2/4/13 1/12/14 1/30/14 2/8/15	НАННААНХАХННАА	Purdue, 70-79 Purdue, 48-59 Purdue, 76-80 (OT) Purdue, 76-80 (OT) Purdue, 59-63 Purdue, 69-79 Purdue, 49-51 Penn State, 73-61 Penn State, 74-63 Purdue, 66-68 Penn State, 69-61 Purdue, 74-84 Penn State, 75-72 Penn State, 54-50

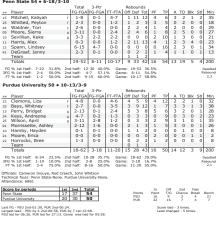
2015-16 PENN STATE

LAST MEETING

Feb. 8, 2015 | West Lafayette, Ind.

- // Lindsey Spann recorded her 20th double digit scoring performance with a game-high 16 points, leading the team in scoring for the 17th time.
- // With her performance, Spann moved into the Top 10 of Penn State's freshman season scoring list, passing Kahadeejah Herbert for 10th place.
- // Keke Sevillian scored a career-high 10 points at Purdue, connecting on all three of her field goals - including two three pointers - and made both of her free throw attempts on her birthday.
- // Kaliyah Mitchell posted her seventh double-digit rebounding game of the season with 12 boards.
- // Mitchell added six points, three assists, two steals and one blocked shot against the Boilermakers.

Penn State 54 • 6-18/3-10



BEST OF THE BEST

February 29, 2014 | University Park, Pa.

// Penn State used a 16-0 run to open the second half, erasing a 14-point halftime deficit, coming back to defeat Purdue, 69-60, in front of a record Bryce Jordan Center Lady Lion crowd of 15,407 to clinch back-to-back Big Ten Championships. Tanisha Wright finished the game with 16 points, five assists and two steals, and Kelly Mazzante led all scorers with 24 points.

March 3, 2012 | Indianapolis, Ind.

// Nikki Greene scored five points in 11 seconds to tie the game at 66-66, but Brittany Rayburn connected on a layup with 1.6 seconds left to lift No. 4 seed Purdue to a 68-66 win over the top-seeded Lady Lions in the Big Ten Tournament semifinals.

March 4, 1996 | Indianapolis, Ind.

// Tina Nicholson broke the Big Ten single-season assists record with seven helpers to pace the Lady Lions past the Boilermakers to win their second-straight Big Ten Tournament title. Nicholson finished the season with 283 assists, which still ranks second in league history.

THINKING B1G

WOMEN'S BASKETBALL

2015-16 STAI

	Team	Big Ten		Overall	
1.	Ohio State	8-1	.889	16-4	.800
2.	Maryland	7-1	.875	18-2	.900
3.	Michigan State	6-2	.750	15-4	.789
4.	Nebraska	6-3	.667	15-5	.750
	Purdue	6-3	.667	15-5	.750
	Minnesota	6-3	.667	14-6	.700
7.	Indiana	5-4	.556	13-8	.619
8.	lowa	4-5	.444	14-7	.667
9.	Rutgers	3-6	.333	12-9	.571
	Michigan	3-6	.333	11-9	.550
	Penn State	3-6	.333	8-12	.400
12.	Northwestern	2-7	.222	13-8	.619
	Wisconsin	2-7	.222	6-13	.316
14.	Illinois	1-8	.111	8-12	.400

THE WEEK IN THE B1G

Monday, Jan. 25	
Michigan State at Maryland	PPD
Tuesday, Jan. 26	
Minnesota 82, Illinois 77	
Wednesday, Jan. 27	
Indiana 64, Rutgers 48 Michigan State 68, Purdue 56 Maryland 89, Penn State 53 Nebraska 75, Wisconsin 62	
Thursday, Jan. 28	
Ohio State 76, Northwestern 73 Iowa 85, Michigan 69	
Saturday, Jan. 30	
Indiana at Maryland	2 p.m.
Purdue at Penn State	2 p.m.
Nebraska at Rutgers	2 p.m.
Wednesday, Jan. 27	
Minnesota at Michigan (BTN)	12:30 p.m.
Iowa at Northwestern	3 p.m.
Michigan State at Wisconsin	4 p.m.

B1G MEDIA

Big Ten Weekly Release/Statistics

The Big Ten Conference women's basketball release, with standings and statistics, is available at www. bigten.org.

Big Ten Player of the Week

The Big Ten Conference will announce Players of the Week every Monday during the regular season.

Big Ten Tournament

The 2015 Big Ten Women's Basketball Tournament is scheduled for March 2-6 at Bankers Life Fieldhouse in Indianapolis, Ind. For media credential information, contact the Big Ten Conference office at (847) 696-1010 ext 146

MILESTONE WATCH..

700 points	
Brianna Banks (career)	641
Lindsey Spann	638
600 points	
Candice Agee	593
Kaliyah Mitchell	590
500 points	
Sierra Moore (career)	425
Peyton Whitted	423
400 point	
Sierra Moore (PSU)	362
Teniya Page	316
300 points	
Brianna Banks (PSU)	230
200 points	
Keke Sevillian	144
500 rebounds	
Kaliyah Mitchell	455
400 rebounds	
Candice Agee	391
Peyton Whitted	373
200 rebounds	
Brianna Banks (career)	181
Sierra Moore (career)	176
Sierra Moore (PSU)	152
Lindsey Spann	125
100 rebounds	
Teniya Page	89
Keke Sevillian	66
200 assists	
Brianna Banks (career)	154
150 assists	
Lindsey Spann	141
Sierra Moore (career)	128
Sierra Moore (PSU)	116
100 assists	
Kaliyah Mitchell	92
150 blocks	
Candice Agee	112
150 steals	
Brianna Banks (career)	110
100 steals	
Kaliyah Mitchell	85
Lindsey Spann	59
Keke Sevillian Peyton Whitted	<u>57</u> 54
50 steals Sierra Moore (career)	47
Candice Agee	47
Sierra Moore (PSU)	36
, , , , , , , , , , , , , , , , ,	

Bucking The Trends

- II Penn State kicked a couple of trends last week, earning its first wins of the season away from home, while accomplishing a couple of other firsts in 2015-16.
- // The win at Iowa on Jan. 20 was the first road win of the season for the Lady Lions, who also won the first game of 2016, snapping a five game losing streak.
- // The win at Iowa was the first time Penn State led wireto-wire in a Big Ten game since beating Minnesota, 83-53], on Jan. 26, 2014.
- // Penn State won its first game this season when being out rebounded in the game. The Lady Lions entered the game 0-9 when losing the battle of the boards this season.
- // The Lady Lions had been 0-11 when tied or trailing on the scoreboard with 5:00 to play before rallying for the win at Illinois. PSU trailed by two points, 51-49, when the clock his 5:00 in left in the game.
- II Trailing by 11 with 5:11 to play in the third quarter, Penn State rallied for the win at Illinois. It was the first double-digit deficit overcome for Penn State since rallying from the same margin (11) vs. Wichitan State on March 23, 2014.

Triples Falling in 2016

- II Penn State has connected on 97 three-pointers this season, a total that already eclipses its total of 74 from the entire 2014-15 campaign.
- // The Lady Lions made the 75th three pointer this season in game No. 16 vs. Nebraska on Jan. 13.
- **// Lindsey Spann** has 41 triples this season more than her total (37) from last season as a freshman.
- // As a team, Penn State is shooting .318 from long distance, compared to .254 last season.
- II Penn State has three players with 15-plus threepointers made after having just one player eclipse that mark in 2014-15.

Final 15 Furry at Illinois

- // Penn State trailed by 11 points, 35-24, with 5:11 to play in the third quarter at Illinois on Jan. 23, 2016.
- // The Lady Lions connected on 12-of-16 shots (75.0%) from the field over the final 15 minutes of the game after shooting just 8-of 35 (22.8%) from the field over the first 25 minutes.
- // Penn State made 10-of-13 shots from the field in the fourth quarter. The team had just 10 made field goals in the first three quarters combined.
- // Six of Penn State's seven assists came during the final 15 minutes of the game.
- // Teniya Page scored 13 points in the fourth quarter alone, with Lindsey Spann adding six fourth quarter tallies.
- II It was a Spann three-pointer with 4:51 left in the third quarter that started the rally, the first three-pointer made of the game for Penn State.
- // Over the last 15 minutes, Penn State outscored Illinois, 41-21, to earn the come-from-behind victory.

IN THE RANKINGS

	NCAA	B1G	Total		Player	NCAA	B1G	Total
Scoring Offense	62	9	71.9	Assist Turnover Ratio	Teniya Page	103	14	1.73
Scoring Defense	310	12	71.6	Assists Per Game	Teniya Page	195	13	3.6
Scoring Margin	184	13	0.3	Blocks Per Game	Candice Agee	176	9	1.25
FG %	95	12	41.7	FG Attempts	Teniya Page	135	17	262
FG % Defense	259	11	41.1	FG Made	Teniya Page	138	19	112
3pt FG Per Game	217	12	4.9	FG %	Teniya Page	188	21	42.7
3pt FG Percentage	121	10	32.3	Final Points	Teniya Page	120	18	316
3pt FG % Defense	293	11	33.7	FT Attempts	Teniya Page	93	7	94
FT %	123	10	70.3	FT Made	Teniya Page	86	8	70
FT Attempts	48	3	381	FT %	Kaliyah Mitchell	42	7	85.2
FT Made	49	5	268		Teniya Page	210	15	74.5
Rebounds Per Game	174	8	38.3	Minutes Played	Teniya Page	32	7	728:00
Rebound Margin	206	9	-1.0	Minutes Per Game	Teniya Page	30	3	36.40
Assist Turnover Ratio	142	14	0.85	Points Per Game	Teniya Page	142	19	15.8
Assists Per Game	220	14	12.3	Rebounds	Peyton Whitted	105	8	162
Steals Per Game	126	5	8.5	Rebounds Per Game	Peyton Whitted	134	8	8.1
Turnover Margin	81	5	2.32	3pt FG Attempted	Lindsey Spann	91	11	125
Turnovers Per Game	59	6	14.5	3pt FG Made	Lindsey Spann	135	13	41
Blocks Per Game	119	10	3.9	3pt FG Per Game	Lindsey Spann	168	13	2.05
Fouls Per Game	324	14	21.3	3pt FG %	Lindsey Spann	155	13	32.8

Teniya's 30-Point Effort

WOMEN'S BASKETBALL

- // Freshman Teniya Page poured in a career-high 31 points on Jan. 17 against Michigan in the 10th Annual Pink Zone at Penn State game.
- // The 31-point effort marks the first of her career and makes her just the fifth freshman in school history to eclipse the 30-point mark as a rookie.
- // Page joins Jen Bednarek (1976-77), Tyra Grant (2006-07), Kelly Mazzante (2000-01) and Susan Robinson (1988-89) in the exclusive list.
- II It is just the second time a Big Ten freshman eclipsed the 30-point mark this season, with Nebraska's Jessica Shepard doing so twice this season.
- // Page joined Lindsey Spann in the 30-point club this season, making Penn State one of three Big Ten teams with two players that have reached the 30-point mark in a game this season. (Minnesota & Nebraska) Records Watch on Page 9.

WHAT THEY'RE SAYING ...

I wanted [Teniya] to be a Spartan bad. She is a talented player. I love how she plays...she can elevate, has a great pull-up and can hit the three. She does a really good job of running that team for a freshman and that is not an easy thing to do. -Suzy Merchant, Michigan State head coach



Balanced in the Scoring Column

- // Penn State has seen at least three players reach double figures in 15 of 20 games this season.
- // Four Lady Lions have eclipsed the 10-point mark in 10 games - including three games with five players scoring 10-plus points.
- // At USF, Penn State placed all five starters in double figures, as Brianna Banks, Kaliyah Mitchell, Teniya Page, Lindsey Spann & Peyton Whitted all topped the 10-point mark.
- // It was the first time since Jan. 25, 2015 that five different Lady Lions scored 10 or more points in the same game.
- // The same five players tallied 10-plus points vs. Nebraska (1/13) and at Iowa (1/20).
- // Perspective: In 2014-15, Penn State had four players reach double-figures in the same game on seven occasions, including two games with five players in double-digits.

Limiting Turnovers

- // Penn State has limited its turnovers this season, averaging just 14.6 per contest.
- // Only four Penn State teams have ever averaged less than 15.0 turnovers per game. The 2003-04 (13.1), 2004-05 (13.8), 2002-03 (13.9) and 2011-12 (14.4) squads all averaged fewer than 15.0 TO per game.
- // Penn State has five games with 10 or fewer turnovers this season, their most game since the 2003-04 team accomplished that nine times.

J

WOMEN'S BASKETBALL

Banks Depositing 20's

- // Senior Brianna Banks is making the most of her only season on the court for the Blue and White, posting 14 double-digit scoring games in 17 tries.
- // Banks reached the 10-point mark in 12 straight games from Dec. 6 - Jan. 23, before she had just eight points vs. No. 5/5 Maryland.
- // She made her Penn State debut on Nov. 13 vs. Holy Cross and promptly tied her then-career-high with 20 points, following that with a 22-point showing against . Fordham,
- // On Dec. 12 at St. Bonaventure, Banks netted a careerbest 26 points on a personal-best 10 field goals.
- // The Big Ten opener featured a 25-point, seven rebound, three steal effort for the Newnan, Ga. native
- // Banks has reached double figures in 14 of the 16 games she has completed, missing most of four games due to injury.
- // Her four 20-point games are tied for the most on the team this season (Page & Spann). She entered the season with just one 20-point game on her resume.

Lighting Up the Scoreboard

- // The Lady Lions reached 75 points in five of the first seven conference games, the first time that happened since 2002-03.
- // The 2002-03 squad scored 75 points or more in five of the first seven conference games that season. Only five other Penn State teams have accomplished that in their time in the Big Ten (1992-present).
- // For just the second time in program history, Penn State has had two different players score 30-plus points in a single game in the same season.

// Lindsey Spann netted 30 points at Minnesota (1/3/16) and Teniya Page scored 31 points vs. Michigan (1/17/16).

// In 1999-2000, Maren Walseth netted 35 points vs. Michigan (1/27/2000) and Lisa Shepard had 31 points vs. St. Joseph's (11/27/1999).

Whitted Wiping the Glass

- // Peyton Whitted enters today ranked No. 8 in the Big Ten with 8.1 rebounds per game.
- // She hauled in 10-plus boards in each of her first four games, making her the first player since Nikki Greene (2013) to post four straight games with at least 10 rebounds
- // In just 28 minutes vs. Maryland, Whitted hauled in 10 rebounds for her eighth such game this season.
- // Whitted entered 2015-16 with just one double-digit rebound game, but has eight such games this season.
- // The Suwanee, Ga. native has led the team in rebounding on 12 occasions this season. She only did that twice total during her first two seasons on campus.
- // Her 16-rebound effort at No. 4/5 Tennessee came against her father's alma mater. Whitted's dad, Kevin, played basketball at UT from 1993-95, leading the team in field goal percentage twice.

WHAT THEY'RE SAYING ...



Peyton is not your typical post player; in terms of she has extended [shooting] range, which makes her a tough match up for most post players. She also has a great motor and really pursues the basketball when rebounding." -Carolyn Peck, ESPN color analyst

Freebies For Mitchell

- // Junior Kaliyah Mitchell was the team's top free throw shooter last season and has continued that trend again in 2015-16.
- // Mitchell currently ranks No. 7 in the Big Ten and No. 42 nationally with a .852 free throw clip. She has connected on 52-of-61 freebies.
- // Mitchell made 19 free throws in a row from the third quarter vs. Central Connecticut State to the third quarter against Youngstown State, including a 6-of-6 effort vs. BYU on Nov. 28.
- // For her career, Mitchell is a .757 shooter from the charity stripe, making 184-of-243 free throws. That percentage currently sits No. 20 on the all-time list at Penn State

BY THE NUMBERS

Double Figure Scoring	15-16	Career
Teniya Page	17	17
Brianna Banks	14	27
Lindsey Spann	13	33
Kaliyah Mitchell	10	23
Peyton Whitted	8	14
Candice Agee	6	24
Sierra Moore	INJ	24
Keke Sevillian	INJ	1
20-point Performances		
Brianna Banks	4	5
Teniya Page	4	4
Lindsey Spann	4	9
Peyton Whitted	1	1
Kaliyah Mitchell		2
30-point Performances		
Teniya Page	1	1
Lindsey Spann	1	1
10-plus Rebounds		
Peyton Whitted	8	9
Kaliyah Mitchell	3	12
Candice Agee	1	4
Sierra Moore	INJ	3
10-plus Assists		
Double-Doubles		
Peyton Whitted	4	4

Double-Doubles		
Peyton Whitted	4	4
Kaliyah Mitchell	2	6
Candice Agee		3
Sierra Moore	INJ	3

GETTING THE START

			G	G	С	F	F
N13	HOLY CROSS	[1]	Page	Banks	Thomas	Mitchell	Whitted
N15	FORDHAM	[2]	Page	Banks	Thomas	Mitchell	Whitted
N18	at Tennessee	[1]	Page	Banks	Agee	Mitchell	Whitted
N22	CENTRAL CONN. STATE	(1)	Page	Spann	Agee	Mitchell	Whitted
N27	at Cal-State Northridge	[2]	Page	Spann	Agee	Mitchell	Whitted
N28	vs. BYU	(1)	Page	Sevillian	Agee	Mitchell	Whitted
D3	VIRGINIA TECH	[2]	Page	Banks	Agee	Mitchell	Whitted
D6	at USF	(1) *	Page	Banks	Spann *	Mitchell	Whitted
D8	YOUNGSTOWN STATE	[2] *	Page	Banks	Spann *	Mitchell	Whitted
D12	at St. Bonaventure	(3) *	Page	Banks	Spann *	Mitchell	Whitted
D20	SACRED HEART	(4) *	Page	Banks	Spann *	Mitchell	Whitted
D31	NORTHWESTERN	(5) *	Page	Banks	Spann *	Mitchell	Whitted
J3	at Minnesota	(6) *	Page	Banks	Spann *	Mitchell	Whitted
J7	MICHIGAN STATE	(1) *	Page	Banks	Thomas	Mitchell	Spann *
J10	at Wisconsin	(7) *	Page	Banks	Spann *	Mitchell	Whitted
J13	NEBRASKA	(1) *	Page	Banks	Thomas	Spann *	Whitted
J17	MICHIGAN	(2) *	Page	Banks	Thomas	Spann *	Whitted
J20	at Iowa	(8) *	Page	Banks	Spann *	Mitchell	Whitted
J23	at Illinois	(9) *`	Page	Banks	Spann *	Mitchell	Whitted
J26	MARYLAND	(10) *	Page	Banks	Spann *	Mitchell	Whitted
J30	PURDUE		-				
F2	at Nebraska						
F 7	DUTOEDC						

- F7 RUTGERS
- F11 at Michigan State
- F14 OHIO STATE
- F17 at Northwestern
- F20 at Michigan
- F24 IOWA
- F27 at Indiana
- * Started with three guards

THE QUARTER SYSTEM

<u>Most First Q</u>	uarter Poi	nts
Penn State	25	at Iowa (1/20)
<u>Opponent</u>	29	Nebraska (1/13)
Fewest Firs	t Quarter P	oints
Penn State	10 (3x)	at St. Bonaventure (12/12)
<u>Opponent</u>	8	Fordham (11/15)
Most Second	d Quarter F	oints
Penn State		vs. Nebraska (1/13)
<u>Opponent</u>	27	USF (12/6)
Fewest Seco	ond Quarte	
Penn State	9	vs. Virginia Tech (12/3)
<u>Opponent</u>	8	Virginia Tech (12/3)
Most First H	lalf Points	
Penn State	45	at Iowa (1/20)
<u>Opponent</u>	53	USF (12/6)
Fewest Firs	t Half Point	ts
Penn State		vs. Virginia Tech (12/3)
<u>Opponent</u>	20	Fordham (11/15)
Most Third (Juarter Poi	nts
Most Third (Penn State		i nts at USF (12/6)
Most Third (Penn State Opponent	27	
Penn State	27 29 (2x)	at USF (12/6) Maryland (1/27)
<u>Penn State</u> Opponent	27 29 (2x) d Quarter I	at USF (12/6) Maryland (1/27) Points
Penn State Opponent Fewest Thir	27 29 (2x) d Quarter I	at USF (12/6) Maryland (1/27) Points
Penn State Opponent Fewest Thir Penn State	27 29 (2x) d Quarter I 14 (2x) 6	at USF [12/6] Maryland [1/27] Points at St. Bonaventure [12/12] Central Conn. State [11/22]
Penn State Opponent Fewest Thir Penn State Opponent	27 29 [2x] d Quarter I 14 [2x] 6 d Quarter P	at USF [12/6] Maryland (1/27] Points at St. Bonaventure [12/12] Central Conn. State (11/22) oints vs. Michigan (1/17)
Penn State Opponent Fewest Thir Penn State Opponent Most Fourth	27 29 [2x] d Quarter I 14 [2x] 6 Quarter P 39	at USF (12/6) Maryland (1/27) Points at St. Bonaventure (12/12) Central Conn. State (11/22) oints
Penn State Opponent Fewest Thir Penn State Opponent Most Fourth Penn State	27 29 (2x) d Quarter I 14 (2x) 6 d Quarter P 39 34	at USF (12/6) Maryland (1/27) Points at St. Bonaventure (12/12) Central Conn. State (11/22) oints vs. Michigan (1/17) Michigan (1/17)
Penn State Opponent Penn State Opponent Most Fourth Penn State Opponent	27 29 [2x] d Quarter I 14 [2x] 6 Quarter P 39 34 rth Quarter 11	at USF [12/6] Maryland (1/27] Points at St. Bonaventure [12/12] Central Conn. State (11/22) oints vs. Michigan (1/17) Michigan (1/17) Points vs. Holy Cross (11/13)
Penn State Opponent Fewest Thir Penn State Opponent Most Fourth Penn State Opponent Fewest Four	27 29 [2x] d Quarter I 14 [2x] 6 Quarter P 39 34 rth Quarter 11	at USF (12/6) Maryland (1/27) Points at St. Bonaventure (12/12) Central Conn. State (11/22) oints vs. Michigan (1/17) Michigan (1/17) Points
Penn State Opponent Fewest Thir Penn State Opponent Most Fourth Penn State Opponent Fewest Four Penn State	27 29 (2x) d Quarter I 14 (2x) 6 Quarter P 39 34 rth Quarter 11 8	at USF (12/6) Maryland (1/27) Points at St. Bonaventure (12/12) Central Conn. State (11/22) oints vs. Michigan (1/17) Michigan (1/17) Points vs. Holy Cross (11/13) Sacred Heart (12/20) ts
Penn State Opponent Fewest Thir Penn State Opponent Most Fourth Penn State Opponent Fewest Four Penn State Opponent	27 29 (2x) d Quarter I 14 (2x) 6 a Quarter P 39 34 rth Quarter 11 8 d Half Poin 54	at USF [12/6] Maryland (1/27] Points at St. Bonaventure [12/12] Central Conn. State (11/22) oints vs. Michigan (1/17) Michigan (1/17) Points vs. Holy Cross (11/13) Sacred Heart (12/20) ts vs. Michigan (1/17)
Penn State Opponent Fewest Thir Penn State Opponent Most Fourth Penn State Opponent Fewest Four Penn State Opponent Most Second	27 29 (2x) d Quarter I 14 (2x) 6 d Quarter P 39 34 rth Quarter 11 8 d Half Poin 54	at USF (12/6) Maryland (1/27) Points at St. Bonaventure (12/12) Central Conn. State (11/22) oints vs. Michigan (1/17) Michigan (1/17) Points vs. Holy Cross (11/13) Sacred Heart (12/20) ts
Penn State Opponent Fewest Thir Penn State Opponent Most Fourth Penn State Opponent Penn State Opponent Most Second Penn State	27 29 (2x) d Quarter I 14 (2x) 6 Quarter P 39 34 rth Quarter 11 8 d Half Poin 54 54	at USF (12/6) Maryland (1/27) Points at St. Bonaventure (12/12) Central Conn. State (11/22) oints vs. Michigan (1/17) Michigan (1/13) Sacred Heart (12/20) ts vs. Michigan (1/17) Michigan (1/17)
Penn State Opponent Fewest Thir Penn State Opponent Most Fourth Penn State Opponent Fewest Four Penn State Opponent Most Second Penn State Opponent	27 29 (2x) d Quarter I 14 (2x) 6 0 Quarter P 39 34 rth Quarter 11 8 d Half Poin 54 54 54 54	at USF (12/6) Maryland (1/27) Points at St. Bonaventure (12/12) Central Conn. State (11/22) oints vs. Michigan (1/17) Michigan (1/13) Sacred Heart (12/20) ts vs. Michigan (1/17) Michigan (1/17)

BREAKING THE ICE

Tin Offe Controlled	
Tip Offs Controlled Penn State	7
Opponent	12
	12
First Points of the Game	10
Penn State	9
<u>Opponent</u>	7
Penn State's First Points	
<u>Brianna Banks</u>	4
Teniya Page	4
Lindsey Spann	<u>4</u> <u>3</u> <u>2</u> 2
Kaliyah Mitchell	3
Candice Agee	2
Peyton Whitted	2
First Points Score Were	
Layup	7 8 2 2
Jumper	8
Three-pointer	2
Free Throw	2
First Off the Bench *	
Candice Agee	7
Keke Sevillian	5
Ashanti Thomas	5
Lindsey Spann	3
Jaylen Williams	7 5 3 2 1
Leah Knizner	1
Kaliyah Mitchell	1

* - Includes multiple subs.

GoPSUsports.com

THE LAST FIVE GAMES

- // Penn State is 2-3 in its last five games, winning two straight games on the road during that span.
- // The Lady Lions are allowing 77.6 points per game, while scoring 73.0 points per contests.
- // As a team, Penn State is averaging 13.2 turnovers per game, while forcing 15.2 opponent missteps per contest.
- // Four players are averaging in double figures; Teniya Page (20.2), Brianna Banks (14.0), Lindsey Spann (13.2) and Kaliyah Mitchell (10.2).
- // Peyton Whitted (7.4) is leading the team in rebounding and has a team-high 12 steals.
- // Spann has handed out 18 assists to just 11 turnovers in her last five games, while also connecting on 14 three-pointers.

Agee Sending It Back

- // Senior Candice Agee blocked one shot at Illinois to move her career total to 112 rejections.
- **//** She trails Tori Waldner (120, 2012-15) for the No. 8 spot on the career charts.
- Her three blocks at Cal State Northridge helped her become just the 10th Lady Lion to record 100 career rejections.
- // Agee has 31 career games with two-plus blocks.
- // The Victorville, Calif., native enjoyed a 13-game streak with at least on blocked shot in 2014-15. She rejected shots in each game from Jan. 6 - Feb. 26, 2015.
- # Agee recorded a career-high five blocks in a win over Rider on Dec. 14, 2014.
- # Agee is looking to become just the 10th player in Penn State history to register 1.0 blocks per game for a career. She is currently at 1.05 bpg.

White Hot Start for Whitted

- // Peyton Whitted enjoyed a quick start to her junior season, setting career-highs for points (22), rebounds (16), assists (7), field goals made (8) and free throws made (6) in her first three games.
- II She posted three double-doubles over her first four games this season. Her 22-point, 11-rebound effort in the season opener marked her first career doubledouble.
- // She hauled in 10-plus boards in each of her first four games, making her the first player since Nikki Greene (2013) to post four straight games with at least 10 rebounds.
- // Whitted's first three career double-doubles have come against Holy Cross (22p, 11r), at Tennessee (17p, 16r) and vs. Central Connecticut State (15p, 15r).
- Her 17-point, 16-rebound effort at No. 4/5 Tennessee came against her father's alma mater. Whitted's dad, Kevin, played basketball at UT from 1993-95, leading the team in field goal percentage twice.
- // Whitted was named to the Big Ten Weekly Honor Roll after averaging 16.0 points and 15.5 rebounds for the week of Nov. 16-22.

Spann Heating Up

J

Y

- // After leading the team in scoring last season as a redshirt-freshman, Lindsey Spann reached double digits just twice in her first six games.
- // After her two-point performance vs. BYU, Spann reached the 10-point mark in five straight games, including a pair of 20-point efforts.
- // Spann has scored 10-plus points in 13 of her last 15 games, including a pair of 20-point efforts and a 30-point game.
- // Her first 20-point effort of the season came vs. Virginia Tech on Dec. 3, pouring in 20 points before adding 23 points vs. Sacred Heart on Dec. 20.
- # Spann made seven three-pointers at Minnesota, which ranks tied for No. 22 nationally in a single game this season.
- // She has connected on at least two three-pointers in each of her last six games.

@PennStateWBB | @CoqueseWashing | #AllForOne

On the Right Page

- II True freshman Teniya Page has been impressive as the Lady Lion point guard to begin her career, reaching double figures in the scoring column in each of her first eight career games.
- // Against Michigan on Jan. 17, Page netted 31 points to become just the fifth freshman in program history to eclipse the 30-point mark in a game.
- // The Chicago, Ill., native poured in a then-careerhigh 26 points to go along with personal best marks of eight rebounds and four steals against Cal State Northridge on Nov. 27.
- Her second 20-point effort came in the B1G opener vs. Northwestern with a then-career-best 27 tallies in a victory over the No. 14/15 Wildcats.
- // Page opened her career with seven straight 10-plus point, four-plus assist efforts and has 10 such efforts this season, including a 10-point, four-assist night vs. No. 5/5 Maryland (1/27).
- Her eight straight games of 10-plus points to open her career is a feat not accomplished by Penn State's top two career scoring leaders, Kelly Mazzante and Maggie Lucas.
- // She scored 15 points with seven assists vs. Holy Cross, handed out six helpers with 11 points vs. Fordham to open her career.
- // Page is one of just four freshmen nationally averaging better than 35 minutes per game. Her 36:40 average ranks No. 3 in the B1G and No. 30 in the NCAA.

Lineup Shuffle

- // Head coach Coquese Washington has used seven different starting lineups this season.
- // The most used lineup is Brianna Banks, Kaliyah Mitchell Teniya Page, Lindsey Spann and Peyton Whitted, which has been used 10 times.
- // Page has started all 20 games as a true freshman, while Whitted has started 19 contests.
- II Brianna Banks, who has started 17 games, was sidelined with an injury for three contests this season.
- // Perspective: Washington used only seven different lineups total during the 2011-12, 2012-13 and 2013-14 seasons combined.

Mitchell's Double Digit Streak

- // After not reaching the scoring column in the season opener vs. Holy Cross, junior Kaliyah Mitchell secured double figures in each of the next five games.
- // She has 10 double-figure scoring games this season after notching 12 tallies at Iowa (1/20) and ranks fourth on the team with 9.8 points per game.
- // Mitchell led the team in scoring at USF with 18 points, just two points shy of her career-best effort.
- // Mitchell posted her first double-double of the season on Tuesday, Dec. 8 against Youngstown State with 16 points and a game-high 12 boards.
- // The junior added 15 points and 11 rebounds on Dec. 20 vs. Sacred Heart for her second double-double of the year.

B1G BITES

B1G Highlights

- // Penn State is in its 24th season as a member of the Big Ten Conference.
- // The Lady Lions own an all-time mark of 250-139 in conference play
- // All-time, Penn State is 147-49 at home in Big Ten conference games, while owning a 103-90 mark in road games
- // Penn State's eight regular season championships since 1992-93 are the most won by any Big Ten team. Ohio State (7) and Purdue (6) are next on the list.
- // The Lady Lions also own a pair of Big Ten Tournament titles, winning in 1995 & 1996.
- // Their 25 NCAA Tournament appearances are the most in the Big Ten. Iowa, Purdue and Rutgers each have 24 NCAA Tournament appearances entering 2015-16.

B1G Honors

- // Penn State has earned a pair of weekly honors from the Big Ten Conference this season.
- // Junior Peyton Whitted was named to the Big Ten Weekly Honor Roll for her performance on Nov. 23, 2015 after averaging a double-double in two games.
- // Whitted posted 17 points, 16 rebounds at No. 4 Tennessee, before notching her third double-double of the season with a 15-point, 15-rebound outing vs. Central Connecticut State.
- // Freshman Teniya Page earned her first career weekly honor when she was tabbed as the Big Ten Freshman of the Week on Jan. 4, 2016.
- The rookie posted a pair of double-digit scoring efforts, including a career-high 27 points in the Lady Lions' conference opening victory over No. 14/15 Northwestern. She added a 16-point effort at Minnesota

B1G Bragging Rights

- // Penn State owns an overall mark of 331-195 against the current members of the Big Ten, including an overall winning record against 11 of the 13 teams in the conference.
- Since joining the conference in 1992-93, the Lady Lions are 276-158 vs. its conference brethren. That mark includes a 250-139 mark in conference play, a 25-19 mark in the Big Ten Tournament and one win vs. Indiana in the 1998 WNIT Semifinals.
- // Since 1992-93, Penn State owns a winning mark vs. nine of the 13 Big Ten teams.

Team	Overall	B1G Era
Illinois	31-15	28-14
Indiana	32-10	31-10
lowa	27-19	24-17
Maryland	14-11	0-3
Michigan	31-11	30-11
Michigan State	27-16	26-16
Minnesota	27-15	26-15
Nebraska	5-4	3-4
Northwestern	35-7	34-6
Ohio State	36-24	27-22
Purdue	19-27	19-24
Rutgers	18-22	0-2
Wisconsin	29-14	28-14
Totals	331-194	276-157*

* - Includes 25-19 mark in Big Ten Tournament & 1-0 mark in WNIT.

B1G Opening Win

- // Penn State improved to 14-10 all-time in Big Ten openers with its 79-72 win over No. 14/15 Northwestern on December 31.
- // The Lady Lions also moved their record to 9-3 in Big Ten openers played at home.
- // The win over a ranked team give Penn State a 7-3 mark against such teams in the opening game of the conference season
- The win also snapped a two-game losing streak in // home conference openers.

PINK ZONE AT PENN STATE

2016 Pink Zone at Penn State

- // The 10th Annual Pink Zone at Penn State was held on Sunday, January 17 in the Bryce Jordan Center with the Lady Lions falling, 78-91, to the Wolverines.
- // The 2016 contest was the highest scoring affair in the 10 years of the event, with the two teams combining for 178 points.
- // A final total raised will be released this summer, however, early fundraising efforts have topped \$160,000 through the Pink Zone game.
- // 640 cancer survivors attended the game vs. Michigan, with 4,203 years of survivorship gathering on the court during the halftime celebration.
- // For more information on the Pink Zone at Penn State, visit the official Pink Zone website at www. pennsylvaniapinkzone.org.

An Event Like No Other

- // Penn State was the first team in the NCAA to don pink uniforms, debuting the threads on Feb. 4, 2007 against Wisconsin at the Bryce Jordan Center.
- // The Lady Lion program has been honored as the Play 4 Kay Division I initiative winner twice in program history, winning the award in 2013 and 2014.

WHAT THEY'RE SAYING ...



[Pink Zone] is the best game of the season. Even if we make it to a championship game, this one is still the best because of what it means and who we get to play for...Today is a special day for survivors. [The survivors] come out every year and cheer for us, win or lose, and it means a lot. -Brianna Banks, Penn State Senior

More Than Just a Game

- // The Lady Lions own a 6-4 record in Pink Zone at Penn State games, including a five-game winning streak from 2010-2014.
- // Pink Zone at Penn State has raised over \$1.5 million in funds through its first 10 games, including a record \$310,000 in 2014
- // The event began in 2007 with \$20,490 raised and 31 cancer survivors in attendance and has grown into an event that annually raises over \$200,000 (five straight years) and welcomes over 600 cancer survivors.
- // In 2016. Penn State has currently raised \$161.000 (final total announced later this year) and 640 cancer survivors joined the Lady Lions in the BJC.
- // This year, Pink Zone's six beneficiaries include; Mount Nittany Medical Center, Penn State Hershey Cancer Institute, Kay Yow Cancer Fund, PA Breast Center Coalition, JC Blair Memorial Hospital and Geisinger-Lewistown Hospital

// Pink Zone games include

0

5	
vs. Michigan	L, 87-91
vs. Wisconsin	L, 56-62
vs. Wisconsin	W, 78-68
vs. Michigan	W, 68-57
vs. Minnesota	W, 74-57
vs. Northwestern	W, 66-56
vs. Illinois	W, 70-66
vs. Iowa	L, 57-63
vs. Iowa	L, 65-73
vs. Wisconsin	W, 70-61
	vs. Wisconsin vs. Wisconsin vs. Michigan vs. Minnesota vs. Northwestern vs. Illinois vs. Iowa vs. Iowa

RECORDS WATCH

Season Free Throw Percentage (min. 30 att.)

1.	.964	(80-83)	Adrienne Squire, 2005-06
2.	.949	(185-195)	Maggie Lucas, 2013-14
3.	.907	(98-108)	Susan Robinson, 1991-92
4.	.900	(126-140)	Maggie Lucas, 2012-13
5.	.886	(156-176)	Maggie Lucas, 2011-12
	.886	(117-132)	Susan Robinson, 1990-91
7.	.885	(161-182)	Susan Robinson, 1989-90
8.	.877	(71-81)	Jess Strom, 2002-03
9.	.872	(129-148)	Jess Strom, 2004-05
10.	.870	(80-92)	Maggie Lucas, 2010-11
	.852	(52-61)	Kaliyah Mitchell, 2015-16

Freshman Season Points (Games) Maggie Lucas (35), 2010-11 552 Kelly Mazzante (29), 2000-01 529 2 503 Susan Robinson (28), 1988-89 3. 452 Tyra Grant (31), 2006-07 4 5. 415 Suzie McConnell (33), 1984-85 Corinne Gulas (34), 1979-80 411 6 Lindsey Spann (29), 2014-15 7. 384 Alex Bentley (31), 2009-10 365 8. Tanisha Wright (35), 2001-02 355 9. Lisa Shepherd (34), 1997-98 10 349 Kahadeejah Herbert (30), 1981-82 11. 340 Vanessa Paynter (29), 1983-84 12. 324 Teniya Page, 2015-16 13. 316 Freshman Season Assists (Games) 321 Suzie McConnell (33), 1984-85 Jess Strom (35), 2001-02 2. 235 Corinne Gulas (34), 1979-80 235 Brianne O'Rourke (29), 2005-06 4 149 5. 125 Alex Bentley (31), 2009-10 Helen Darling (27), 1996-97 119 6. 7. 107 Dana Eikenberg (28), 1988-89 105 Chris Gulas (34), 1979-80 8 100 Tina Nicholson (28), 1992-93 9 10. 97 Tanisha Wright (35), 2001-02 71 Teniya Page, 2015-16

Career Blocks (Games)

7

8

10.

3

2

2

1

1.	268	Kim Calhoun (120), 1993-96
2.	215	Nikki Greene (131), 2010-13
3.	192	Mary Donovan (110), 1977-81
4.	189	Rashana Barnes (127), 1999-02
5.	185	Andrea Garner (126), 1997-00
6.	172	Amanda Brown (92), 2004-07
7.	140	Tina Henry (111), 1990-93
8.	120	Tori Waldner (123), 2012-15
9.	112	Candice Agee (87), 2013-present
10.	102	Talia East (111), 2011-14

Career Three-Point Field Goals Made (Games)

1.	365	Maggie Lucas (132), 2011-14
2.	357	Kelly Mazzante (133), 2001-04
3.	230	Lisa Shepherd (128), 1998-01
4.	191	Jess Strom (133), 2002-05
5.	179	Tyra Grant (122), 2007-10
14.	97	Dana Eikenberg (122), 1989-92
15.	87	Alex Bentley (131), 2010-13
	80	Linders Carry (//) 004E and the
	78	Lindsey Spann (46), 2015-present
 Career	78 30 Point Games	Lindsey Spann (46), 2015-present
 <u>Career</u> 1.		Kelly Mazzante (2001-04)
	30 Point Games	
1.	30 Point Games 27	Kelly Mazzante (2001-04)
1. 2.	30 Point Games 27 7	Kelly Mazzante (2001-04) Maggie Lucas (2011-14)
1. 2. 3.	30 Point Games 27 7 6	Kelly Mazzante (2001-04) Maggie Lucas (2011-14) Kahadeejah Herbert (1982-85)

Angle Fottion (1770-77)
Jen Bednarek (1977-80)
Tanisha Wright (2002-05)
Susan R0binson (1989-92)
Suzie McConnell (1895-88)
Teniya Page (2016-Pres.)
Lindsey Spann (2015-Pres.)
Kam Gissendanner (2005-08)
Lisa Shepherd (1988-01)
Maren Walseth (1998-01(
Kathy Phillips (1989-092)
Vicki Link (1984-87)

SPECIALTY STATS

		• • •			
	In	Off	2nd	Fast	
<u>Opp.</u>	Paint	T0	Chance	Break	Bench
Holy Cross	42/30	24/15	21/17	10/	22/13
Fordham	38/26	17/6	7/7	16/2	18/12
at Tenn.	34/48	7/14	7/15	15/8	20/38
C. Conn. St.	34/14	17/15	14/11	8/7	12/24
at CSUN	32/26	25/25	11/14	8/4	2/15
vs. BYU	28/24	8/11	11/14	4/8	4/9
Va. Tech	24/22	19/15	5/9	10/4	22/10
at USF	32/34	19/20	3/12	10/8	9/45
YSU	36/30	16/14	12/6	10/8	15/10
at SBU	24/34	16/16	12/8	6/4	5/11
SHU	36/20	24/4	18/2	14/4	9/11
NW	36/36	20/17	12/22	12/13	10/13
at Minn.	30/34	17/10	22/17	6/0	9/38
MSU	24/28	11/12	13/17	9/2	17/15
at Wisc.	28/28	13/24	13/25	8/9	17/16
Nebraska	38/28	20/10	16/7	8/2	19/4
Michigan	36/34	20/11	13/16	14/6	14/19
at lowa	28/24	10/17	12/13	10/3	10/15
at Illinois	18/18	20/6	2/12	6/0	2/16
Maryland	28-42	8/21	4/15	12/4	11/40

Statistics listed Penn State/Opponent

GAME FLOW				
Opp.	Ties	Lead Changes	Largest Lead	Largest Deficit
Holy Cross	4	1	16 (3rd)	10 (1st)
Fordham	1	1	16 (3rd)	6 (1st)
at Tenn.	9	12	2 (1st)	9 (2nd)
C. Conn. St.	4	3	29 (4th)	5 (1st)
at CSUN	3	1	17 (2nd)	2 (1st)
vs. BYU	-	1	2 (1st)	14 (2nd)
Va. Tech	2	-		16 (2nd)
at USF	3	1	4 (1st)	23 (4th)
YSU	2	1	19 (4th)	7 (1st)
at SBU	-	3	2 (1st)	19 (3rd)
SHU	-	-	37 (4th)	
NW	6	6	13 (3rd)	7 (1st)
at Minn.	-	-		13 (1st)
MSU	1	-		20 (4th)
at Wisc.	4	2	2 (2nd)	25 (3rd)
Nebraska	1	1	4 (1st)	20 (2nd)
Michigan	3	3	2 (1st)	17 (3rd)
at Iowa	1	-	22 (4th)	
at Illinois	7	6	12 (4th)	11 (3rd)
Maryland	1	-		39 (4th)

PROGRAM NOTES

Among NCAA Victory Leaders

- // Penn State is one of only 16 teams in NCAA Division I to accumulate 890 or more victories in program history, with an overall record of 895-428 (.676).
- // The Lady Lions are one of just three Big Ten teams to amass 890 or more victories. Ohio State (960), Maryland (901) and Penn State (895) are the three B1G schools to reach the mark.
- II Of the top 20 schools on the all-time victories list, the Big Ten owns the most; four. Conference USA is second with three teams, while the SEC and Big XII each have two teams.

	School		Wins
1.	Tennessee	SEC	1,289
2.	Louisiana Tech	CUSA	1,069
3.	James Madison	CAA	1,030
4.	Old Dominion	CUSA	1,006
5.	Texas	BIG XII	1,000
6.	Stanford	PAC 12	991
7.	Stephen F. Austin	Southland	977
8.	Connecticut	American	962
9.	Ohio State	Big Ten	960
10.	North Carolina	ACC	919
11.	Western Kentucky	CUSA	919
12.	Green Bay	Horizon	916
13.	Georgia	SEC	914
14.	Maryland	Big Ten	901
15.	Tennessee Tech	Ohio Valley	898
16.	Penn State	Big Ten	895
17.	Montana	Big Sky	888
18.	Kansas State	Big XII	886
19.	Rutgers	Big Ten	885
	Long Beach State	Big West	885

Gamed played through 1/28/16

#WePlayOn

Penn State ended the WNBA season with four players on active rosters, including one All-Star and one WNBA Finals participant.

- // Alex Bentley and Nikki Greene each suited up for Connecticut, Maggie Lucas played in Indiana and Tanisha Wright spent the season in New York.
- II Bentley ranked among the top-15 in the WNBA in steals (1.9) and scoring average (14.7), sitting third and 11th, respectively.
- II Bentley was selected to the WNBA East All-Star roster and scored a team-best 23 points off the bench and handed out five assists.
- // Lucas saw action in 30 games with a career-best 5.7 points per game average. She helped the Fever to an Eastern Conference championship and push the Minnesota Lynx to five games in the WNBA Finals.
- // Wright ended her 11th season in the league with 7.4 points, 3.1 assists and 1.0 steals per game.
- // Her assist total ranked ninth in the WNBA in 2015 and she moved into No. 14 in league history with 1,127 helpers in 364 career games.
- // Greene played in 12 games as a late-season signing for the Sun, averaging 1.2 points and 2.0 rebounds.

Four McDonald's All-Americans

- // The Lady Lions tout four McDonald's High School All-Americans in the program; Candice Agee, Brianna Banks, De'Janae Boykin and Sierra Moore.
- H Boykin was a part of the 2015 game, Agee and Moore were participants in the 2012 game and Banks played in the 2011 contest.
- II Prior to Coquese Washington taking the reins, the Lady Lions only had one McDonald's High School All-American in program history.
- // Both Siyeh Frazier and Jaida Travascio-Green were nominated for McDonald's All-American consideration in 2015-16.

Boykin Joins Lady Lions

- II Head coach Coquese Washington announced the addition of freshman transfer De'Janae Boykin to the Penn State women's basketball roster on Friday, January 22.
- // Boykin joins the program after transferring from the University of Connecticut, where she did not appear in any games during her first semester of college.
- II A three-time gold medalist in international competition, Boykin also earned McDonald's All-American honors following her final prep season.
- // She was the 2014 Gatorade Player of the Year in the state of Maryland after averaging 21.1 points, 15.8 rebounds and 7.3 assists per game during her junior season at C. H. Flowers High School.
- // Her senior season included just six games averaging 21.5 points per game – before she was sidelined due to injury, however, her efforts still earned her McDonald's All-America honors and was the No. 23 ranked player in the country according to ESPN/ HoopGurlz.
- II Boykin's career also included extensive USA Basketball experience, including three gold medals in international competition. Boykin won gold at the 3-on-3 competition at the 2014 Youth Olympic Games in Nanjing, China. She started all seven games for Team USA at the 2014 FIBA U-17 World Championships and started all five games at the 2013 FIBA Americas U-16 Championships, winning gold medals at both competitions.

Washington Reaches 150

- // Head coach Coquese Washington won her 150th career game on Sunday, Nov. 15 vs. Fordham, 75-59.
- // Washington has started each of her nine seasons at the helm of the Lady Lions with a victory.
- In eight of the nine seasons, Penn State has began the year with at least two victories.
- // Washington is unblemished in home openers, as well, winning all nine of her initial games in front of the home crowd.

Adding Two for 2016-17

- // Head coach Coquese Washington and her coaching staff added a pair of top-25 guards during the early signing period in Siyeh Frazier and Jaida Travascio-Green.
- // The 5-foot-11 Frazier averaged 18.5 points and nine rebounds per game as a junior at Renaissance High School in Detroit, Mich.
- II She added nearly seven assists and six steals per game to earn AP All-State honors and Detroit Free Press Dream Team.
- // An all-conference performer since her freshman year of high school, Travascio-Green garnered all-state honors after averaging 17 points, six rebounds, nearly four assists and two steals per game as a junior.
- // A state qualifier and school-record holder in the high jump, Travascio-Green earned 2015 honorable mention all-state from the Chicago Tribune.

Injury Bug Strikes

- // Junior guard Sierra Moore, junior guard Keke Sevillian and freshman guard Amari Carter will all miss the 2015-16 season due to injuries (knee).
- // Moore averaged 12.1 points, 5.1 rebounds and 3.8 assists, and added 15 blocked shots and 35 steals in 30 games last season.
- // Carter also missed her senior year of high school due to a knee injury.
- // Sevillian played in 10 games this season before suffering the injury in practice in late December.
- // Senior guard Brianna Banks missed most of a fourgame stretch due to a lower leg injury from Nov. 18 - Nov. 28. She came out of the Tennessee game with the injury, missed all of the next two contests and played sparingly in the BYU game.

Largest Lead/Deficit listed as "Value (Quarter)"

WOMEN'S BASKETBALL

BLOCKED SHOTS

THE LAST TIME.

THE LAST TIME	
SCORING Player scored 20 points:	Teniya Page (27); at Illinois, 1/23/16
Player scored 25 points:	Teniya Page (27); at Illinois, 1/23/16
Player scored 30 points: Player scored 35 points:	Teniya Page (31); vs. Michigan, 1/17/16 Maggie Lucas (39); vs. Georgetown, 12/9/12
Player scored 40 points:	Kelly Mazzante (49); vs. Minnesota, 12/28/01
	ge (27) & Brianna Banks (25); vs. Northwestern, 12/31/15
Three players w/ 20 pts.: Two players w/ 25 points: Teniya Pa	Spann (22), Moore (21), Mitchell (20); vs. Wagner, 12/7/14 ge (27) & Brianna Banks (25); vs. Northwestern, 12/31/15
Player scored 25 points/3 consecutive ga	mes: Maggie Lucas
32, at Indiana, 2/13,	/14; 25 vs. Wisconsin, 2/16/14; 26, vs. Northwestern, 2/20/14
ive in double figures:	at Iowa, 1/20/16 Brianna Banks (16), Lindsey Spann (16), Teniya Page (14)
	Peyton Whitted (14), Kaliyah Mitchell (12)
Six in double figures:	at Oakland, 11/18/10
Maggie Lucas (1	Alex Bentley (15), Ariel Edwards(16), Zhaque Gray (16) 3), Mia Nickson (10), Gizelle Studevent (10), Julia Trogele(10)
seven in double figures:	at Oakland, 11/18/10
M (1	Alex Bentley (15), Ariel Edwards (16), Zhaque Gray (16), 3), Mia Nickson (10), Gizelle Studevent (10), Julia Trogele(10)
PSU scored 50 points in a half:	54 (2nd); vs. Michigan, 1/17/16
PSU scored 55 points in a half:	55 (1st) & 62 (2nd); vs. St. Francis (Pa.), 11/8/13
SU scored 60 points in a half:	62 (2nd); vs. St. Francis (Pa.), 11/8/13
SU scored 50 points in both halves: SU scored 55 points in both halves:	55 (1st) & 62 (2nd); vs. St. Francis (Pa.), 11/8/13 55 (1st) & 62 (2nd); vs. St. Francis (Pa.), 11/8/13
SU scored fewer than 20 points in a half	
SU scored fewer than 15 points in a half	f: 14 (1st); at Maryland, 2/23/14
SU scored 100 points:	117; vs. St. Francis (Pa.), 11/8/13
PSU scored 100 points in Big Ten game: PSU scored 100 points in a home game:	101; vs. Illinois, 2/15/01 117; vs. St. Francis (Pa.), 11/8/13
SU scored fewer than 50 points in a gam	ne: 34; at Maryland, 2/23/14
PSU scored fewer than 50 points in a Big	
PSU scored fewer than 40 points in a gam	
OPP scored 50 points in a half: OPP scored 100 points:	50 (2nd); vs. Maryland, 1/27/16 101, at USF, 12/6/15
OPP scored fewer than 50 points in a gam	ne: 46; vs. Sacred Heart, 12/20/15
)PP scored fewer than 50 points in a Big)PP scored fewer than 40 points in a gam	
OPP scored fewer than 40 points in a gam OPP scored fewer than 30 points in a gam	
OPP scored fewer than 20 points in a gam	
IELD GOAL SHOOTING	
Player made every shot from the field (m PSU shot 55% or better in a game:	iin. 7): Amanda Brown (8-8); vs. Michigan State, 1/25/07 .611; vs. Illinois, 2/20/13
PSU shot 55% or better in consecutive ga	
	.585; vs. Ohio State, 3/3/96
PSU shot 60% in a game: PSU shot below 30% in a game:	.611; vs. Illinois, 2/20/13 .278; at Syracuse, 12/4/14
PSU shot below 25% in a game:	.224; vs. Michigan State, 3/9/13
PSU shot below 35% in a game and won:	.333; vs. Michigan State, 1/19/14
PSU shot below 30% in a game and won: PSU shot 70% in a half:	.299; vs. Northwestern, 1/3/13 .714 (2nd); vs. Virginia Tech, 12/6/11
PSU shot 65% in a half:	.680 (2nd); vs. virginia rech, 12/0/11
PSU shot 60% in a half:	.609 (2nd); at Illinois, 1/23/16
PSU shot 55% in a half: PSU shot 55% in both halves:	.609 (2nd); at Illinois, 1/23/16 .586 (1st) & .640 (2nd); vs. Illinois, 2/20/13
PSU shot below 25% in a half:	.214 (1st); at Illinois, 1/23/16
SU shot below 20% in a half:	.200 (1st); vs. Michigan State, 3/9/13
THREE-POINT SHOOTING	in. 4): Jenny DeGraaf (4-4); vs. Albany, 11/16/14
Player made every shot from the field (m Player made 5 three-pointers in a game:	
Player made 6 three-pointers in a game:	Lindsey Spann (7); at Minnesota, 1/3/16
Player made 7 three-pointers in a game: Player made 8 three-pointers in a game:	
Player made 4 three-pointers in a half:	Lindsey Spann (4, 2nd); vs. Michigan, 1/17/16
Player made 5 three-pointers in a half:	Maggie Lucas (6, 2nd); vs. Michigan State, 3/9/13
Player made 6 three-pointers in a half:	Maggie Lucas (6, 2nd); vs. Michigan State, 3/9/13
Player attempted 10 three-pointers in a g	
PSU made 10 three-pointers:	11, at Minnesota, 1/3/16
PSU attempted 20 three-pointers: PSU did not make a three-pointer:	20, at Illinois, 1/23/16 at Maryland (0-5), 2/23/15
SU shot 60% 3FG (min. 5 att.):	.667 (6-9); vs. Illinois, 2/20/13
REE THROW SHOOTING	
Player made every shot from FT line (min	
PSU shot 90% (min. 10 att.): PSU shot below 50% (min. 10 att.):	.917 (11-12); at Minnesota, 1/28/15 .333 (4-12); at Maryland, 2/23/15
PSU made 30 free throws:	37; vs. St. Francis (Pa.), 11/8/13
PSU made fewer than five FTs:	1; at Wisconsin, 1/10/16
PSU attempted 40 free throws:	40; vs. USF, 12/21/14
PSU attempted fewer than five FTs:	4; at Wisconsin, 1/10/16
REBOUNDS	wton Whitted (15), vg. Control Connections Class. 11/00/15
Player had 15 rebounds: Pe Player had 20 rebounds:	yton Whitted (15); vs. Central Connecticut State, 11/22/15 Nikki Greene (20); at Cal State Northridge, 11/24/12
wo players w/ 10-plus rebounds:	See Below
Three players w/ 10-plus rebounds:	vs. Northwestern, 12/31/15
	Candice Agee (13), Peyton Whitted (13), Kaliyah Mitchell (11)
PSU had 60 rebounds: PSU had 50 rebounds:	62; vs. Northwestern, 12/31/15 62; vs. Northwestern, 12/31/15
PSU had 20 or fewer rebounds:	20; vs. Michigan State, 1/19/03
PSU had 25 offensive rebounds:	29; vs. Ohio State, 2/20/12
SU had 20 offensive rebounds:	20; at Wisconsin, 1/10/16
OPP had 20 or fewer rebounds:	20; at Indiana, 2/13/11
GoDS! consta com	
GoPSUsports.com	@PennStateWB

2015-16 PENN STATE.

BLOCKED SHOTS	
Teniya Page (27); at Illinois, 1/23/16 Player blocked 5 shots:	Candice Agee (5); vs. Rider, 12/14/14
Teniya Page (27); at Illinois, 1/23/16 Player blocked 6 shots: Teniya Page (31); vs. Michigan, 1/17/16 PSU blocked 10 chots.	Talia East (7); vs. Purdue, 1/12/14
Maggie Lucas (39); vs. Georgetown, 12/9/12 PSU blocked 0 shots:	14; vs. Purdue, 1/12/14 vs. Maryland, 1/27/16
Kelly Mazzante (49); vs. Minnesota, 12/28/01 k Brianna Banks (25); vs. Northwestern, 12/31/15 ASSISTS	
22), Moore (21), Mitchell (20); vs. Wagner, 12/7/14 Player had 10 assists:	Dara Taylor (10); vs. Minnesota, 1/26/14
Brianna Banks (25); vs. Northwestern, 12/31/15 Player had 15 assists:	Alex Bentley (15); vs. North Carolina, 11/30/11
Maggie Lucas Wisconsin, 2/16/14; 26, vs. Northwestern, 2/20/14 Blayer had 10 assists/consecutive games:	Helen Darling
	s. Auburn, 12/11/99 (11), vs. Clemson, 12/19/99 (10)
na Banks (16). Lindsev Spann (16). Teniva Page (14)	32; vs. St. Francis (Pa.), 12/2/99
Peyton Whitted (14), Kaliyah Mitchell (12) et Optional 11/10/10 PSU had fewer than 10 assists: PSU had fewer than 5 assists:	8; vs. Maryland, 1/27/16 4; at St. Bonaventure, 12/12/15
ex Bentley (15), Ariel Edwards(16), Zhaque Gray (16) STEALS	
ickson (10), Gizelle Studevent (10), Julia Trogele(10) Player had 7 steals:	Dara Taylor (7); vs. Alcorn State, 12/22/13
at Oakland, 11/18/10 Player had 8 steals: x Bentley (15), Ariel Edwards (16), Zhaque Gray (16),	Alex Bentley (8); vs. NJIT, 12/23/12
ickson (10), Gizelle Studevent (10), Julia Trogele(10) PSU had 20 steals:	21; vs. Bucknell, 12/28/10
54 (2nd); vs. Michigan, 1/17/16	
55 (1st) & 62 (2nd); vs. St. Francis (Pa.), 11/8/13 (2) (2nd); vs. St. Francis (Pa.), 11/8/13 (2) (2nd); vs. St. Francis (Pa.), 11/8/13 PSU committed 25 or more: PSU committed 25 or more:	38; vs. Rutgers, 1/10/15 27; at Illinois, 1/9/14
62 (2nd); vs. St. Francis (Pa.), 11/8/13 55 (1st) & 62 (2nd); vs. St. Francis (Pa.), 11/8/13 PSU committed 10 or fewer:	9; at Illinois, 1/23/16
55 (1st) & 62 (2nd); vs. St. Francis (Pa.), 11/8/13 PSU committed 10 or fewer in consecutive games:	9; vs. Minnesota, 1/22/04; 9; at Ohio State, 1/25/04
14 (1st); at Maryland, 2/23/14 14 (1st); at Maryland, 2/23/14 OPP committed 25 or more:	26; vs. Oregon State, 11/30/13
117; vs. St. Francis (Pa.), 11/8/13	
101 vs Illinois 2/15/01 Points & rebounds:	Peyton Whitted (14 p, 10 r); at Iowa, 1/20/16
117; vs. St. Francis (Pa.), 11/8/13 Points & rebounds/consecutive games:	Peyton Whitted), vs. Central Connecticut State, 11/22/15(15 p, 15 r)
Area 34: at Maryland, 2/23/14 34: at Maryland, 2/23/14 Points & rebounds/3 consecutive games:	Amanda Brown
34. at Maryland 2/23/14 at Northwestern, 2/11/07 (19 p, 17 r), vs. Minnes	ota, 2/15/07 (14 p, 10 r), at Iowa, 2/18/07 (14 p, 11 r)
50 (2nd); vs. Maryland, 1/27/16 Points & rebounds/4 consecutive games:	Angie Potthoff vs. Northwestern, 1/31/97; at Illinois, 2/2/97;
	/9/97; vs. Iowa, 2/16/97; vs. Michigan State, 2/21/97
46; vs. Sacred Heart, 12/20/15 Points & rebounds/5 consecutive games: 42; vs. Ohio State, 1/16/14	Angie Potthoff vs. Northwestern, 1/31/97; at Illinois, 2/2/97;
40; vs. Wisconsin, 1/17/13 vs. Michigan, 2/7/97; vs. Indiana, 2/	/9/97; vs. Iowa, 2/16/97; vs. Michigan State, 2/21/97
28; vs. Virginia Tech, 12/6/11 16; at Fairleigh Dickinson, 3/6/71 Points & assists:	Dara Taylor (15 p, 10 a); vs. Minnesota, 1/26/14
Points & assists/consecutive games:	Helen Darling
Amanda Brown (8-8): vs. Michigan State, 1/25/07	2/8/99 (12 p, 12 a), vs. Auburn, 12/11/99 (10 p, 11 a)
.611; vs. Illinois, 2/20/13 Two players had double-doubles:	vs. Northwestern, 1/25/15 Kaliyah Mitchell (10 p, 15 r), Alex Harris (11 p, 10 r)
585 vs. No fill wester 3/2/96 Three players had double-doubles:	vs. Ohio State, 2/20/12
.611; vs. Illinois, 2/20/13 Nikki Greene (25 p, 15 r)), Mia Nickson (18 p, 15 r), Maggie Lucas (12 p, 10 r)
	eyton Whitted (17 p, 16 r); at Tennessee, 11/18/15 yton Whitted (22 p, 11 r); vs. Holy Cross, 11/13/15
333 vs. Michigan State 1/19/1/	yton whitted (22 p, 111), vs. hoty cross, 11/13/13
.299; vs. Northwestern, 1/3/13 MARGIN OF VICTORY PSU won by 20-30 points:	vs. Central Connecticut State (26), 11/22/15
.714 (2nd); vs. Virginia Tech, 12/6/11 PSU won by 20-30 points in a Big Ten game:	at Ohio State (20), 2/9/14
.680 (2nd); at Georgetown, 12/8/13 .609 (2nd); at Illinois, 1/23/16 Vs. Wisconsin (44), 1/17/13; vs. No	ebraska (22), 1/13/13; at Michigan St. (21), 1/6/13
.609 (2nd); at Illinois, 1/23/16 PSU won by 31-40 points:	vs. Rider (34), 12/14/14
.586 (1st) & .640 (2nd); vs. Illinois, 2/20/13 PSU won by 41-50 points:	vs. Bucknell (43), 11/20/13
.214 (1st); at Illinois, 1/23/16 PSU won by 51+ points: .200 (1st); vs. Michigan State, 3/9/13 PSU won by 51+ points:	vs. Fairleigh Dickinson (57), 12/2/12
PSU lost by 20-30 points: PSU lost by 20-30 points: PSU lost by 20-30 points in a Big Ten game:	vs. Maryland (36), 1/27/16 vs. Maryland (36), 1/27/16
Jenny DeGraaf (4-4); vs. Albany, 11/16/14 PSU lost by 31+ points:	vs. Maryland (36), 1/27/16
Lindsey Spann (5); vs. Michigan, 1/17/16 Lindsey Spann (7); at Minnesota, 1/3/16 MISCELLANEOUS	
Lindsey Spann (7) at Minnesota 1/3/16 Led PSU in points/rebounds/assists:	Teniya Page (26 pts., 8 rebs., 6 assts.), 11/27/15
Maggie Lucas (8); at Nebraska, 3/3/13 Hit game-winning shot w/ less than 10 seconds:	Julia Trogele; at Illinois, 1/27/11 Layup w/ :09.1 remaining
Lindsey Spann (4, 2nd); vs. Michigan, 1/17/16 Player played every minute:	Teniya Page (40); vs. Northwestern, 12/31/15
Maggie Lucas (6, 2nd); vs. Michigan State, 3/9/13 Maggie Lucas (6, 2nd); vs. Michigan State, 3/9/13 Committed 10 or fewer fouls:	/ Spann (41), Sierra Moore (41); vs. USF, 12/21/14
Lindsey Spann (12); at Wisconsin, 1/10/16 Committed 30 or more fouls:	vs. Fordham (8), 11/15/15 at USF (30), 12/6/15
11, at Minnesota, 1/3/16 PSU rallied from a 10-pt. deficit to win:	at Illinois, 1/23/16
20, at Illinois, 1/23/16 PSU rallied from a 15-pt. deficit to win:	Down 11 at 5:11 in 3rd quarter won 65-56 at Cal State Northridge, 11/24/12
at Maryland (U-5), 2/23/15	Down 17 at 5:52 in 1st half won 85-73
.007 (0-9); vs. Itunois, 2/20/13 PSU had a 5-game winning streak: PSU had a 10-game winning streak:	1/16/14-2/2/14 (Six Games) 12/9/12 - 1/27/13 (11 Games)
Teniya Page (10-10); vs. Michigan, 1/17/16 PSU had a 5-game losing streak:	1/3/16-1/17/16 (Five Games)
917 (11-12): at Minnesota 1/28/15 PSU went undefeated at home:	14-0; 2012-13 season
.333 (4-12); at Maryland, 2/23/15 PSU sold out the BJC:	Purdue, 2/29/04
37; vs. St. Francis (Pa.), 11/8/13 1: at Wisconsin, 1/10/14 PSU played an OT game:	vs. Holy Cross (W, 86-82), 11/13/15
PSU won an OT game:	vs. Holy Cross (W, 86-82), 11/13/15
40; vs. USF, 12/21/14 PSU lost an OT game: 4; at Wisconsin, 1/10/16 PSU played two or more OT games in a season:	vs. USF (L, 90-87), 12/21/14
4; at WISCONSIN, 1/10/16 PSU played two or more OT games in a season: PSU won two or more OT games in a season:	2014-15 season (0-2) 2010-11 season (2-1)
itted (15); vs. Central Connecticut State, 11/22/15 RANKINGS	2010-11 36300 (2*1)
tki Greene (20); at Cal State Northridge, 11/24/12 Played the No. 1 team in the AP poll:	vs. Connecticut (L, 71-52), 11/17/13
See Below	vs. Connecticut (L, 71-52), 11/17/13
vs. Northwestern, 12/31/15 Defeated the No. 1 team in the AP poll: Agee (13), Peyton Whitted (13), Kaliyah Mitchell (11) Defeated Top 10 opponent:	at Virginia (73-71), 1/3/91 vs. #8/11 Ohio State (84-66), 2/20/12
62: vs. Northwestern 12/31/15 Defeated Top 10 opponent on the road:	at #7 Purdue (47-42), 1/2/04
	vs. #8/11 Ohio State (84-66), 2/20/12 at #2/3 Texas 11/1//0/ at #6/6 Duke 11/19/0/
D2, vs. Northwestern, 12/31/13 Played consecutive Top 10 teams	at #2/3 Texas 11/14/04, at #6/6 Duke 11/19/04
20; vs. Michigan State, 1/19/03 Played consecutive Top 10 teams: Defeated Top 25 opponent:	vs. No. 14/15 Northwestern, 12/31/15
20; vs. Michiwestern, 12/31/13 20; vs. Michigan State, 1/19/03 29; vs. Ohio State, 2/20/12 29; vs. Ohio State, 2/20/12 Defeated Top 25 opponent: Defeated Top 25 opponent on the road:	at #16/19 Purdue (75-72), 1/30/14
20; vs. Michigan State, 1/19/03 29; vs. Ohio State, 2/20/12 20; at Wisconsin, 1/10/16 20; vs. Wisconsin, 1/10/16	
20; vs. Michigan State, 1/19/03 29; vs. Ohio State, 2/20/12 29; vs. Ohio State, 2/20/12 20; vs. Ohio State, 2/20/12	at #16/19 Purdue (75-72), 1/30/14

COQUESEWASHINGTON Head Coach • Ninth Season

Notre Dame '92 • Flint, Mich.

WOMEN'S BASKETBALL

Coquese Washington enters her ninth season at the helm of the Penn State women's basketball program. She was introduced as the fifth head coach in the history of the program on April 23, 2007 and is the first female African-American head coach in Penn State history.

The recruiting trail was once again fruitful for the Lady Lions, as Washington and her staff inked its fourth top-25 class and third top-15 class since arriving In Happy Valley. The class featured a pair of five-star guards and two highly recruited post players, earning the No. 15 ranking from ESPN.com/HoopGurlz. The crop of newcomers also got a boost from Connecticut transfer Brianna Banks, who sat out 2014-15 due to NCAA transfer rules.

The 2014-15 season saw the emergence of a pair of first-year players for Penn State, guards Lindsey Spann and honorable-mention All-Big Ten guard Sierra Moore. Spann, who missed 2013-14 due to injury, stepped right into a starting role and responded with double-figure scoring games in each of her first eight career contests, a feat not accomplished by Penn State's top two career scoring leaders, Kelly Mazzante and Maggie Lucas. She ended the season ranked No. 7 on the Penn State freshmen scoring list, with her 37 made three-pointers ranking No. 6 all-time on the freshmen charts. Moore enjoyed success in her first season in the blue and white, starting all 30 games and averaging a team-best 34 minutes per game. Moore ranked among the team leaders in nearly every category, averaging 12.1 points, 5.1 rebounds, 3.8 assists, 1.2 steals and 0.5 blocks per game.

Washington led the 2013-14 Lady Lion squad to a feat that no other Penn State team has accomplished, winning three consecutive conference regular-season titles with a 13-3 record in Big Ten action. Led by the play of a strong senior class, the Lady Lions advanced to the NCAA Sweet Sixteen for the second time in three years. The graduating class of Maggie Lucas, Ariel Edwards, Dara Taylor and Talia East produced 101 wins, which is the second-highest total by a Lady Lion class. The Lady Lions finished the season 13th in the Associated Press poll and 14th in the USA Today Sports Coaches' Poll.

Along the way to collecting her second Big Ten Player of the Year award, Lucas finished second in school history and fourth in Big Ten history in scoring (2,510) and broke the Penn State and Big Ten records for career threepointers made (365) and career free throw percentage (.907). She was selected in the second round of the 2014 WNBA Draft by the Phoenix Mercury. Edwards became the 36th member of the 1,000-point club en route to collecting All-Big Ten first team accolades. She finished seventh in the Big Ten in scoring (15.7) and was 11th in free throw percentage (.814). Edwards signed a free agent contract with the WNBA's Tulsa Shock. Taylor also had a stellar senior campaign and collected the Big Ten Defensive Player of the Year award after leading the conference in steals. East also earned postseason honors as she was named All-Big Ten honorable mention. In addition, Washington was honored with her third consecutive Big Ten Coach of the Year honor.

The Lady Lions continued their run in the national spotlight in 2012-13 as they collected their secondstraight Big Ten regular-season title and seventh overall with a 26-6 overall record and 14-2 mark in conference play. In each of Washington's first six years, Penn State improved its Big Ten win total. The Lady Lions posted their third consecutive 25-win season, joining the 1993-94, 1994-95 and 1995-96 squads as the only teams in program history to accomplish the feat. Penn State also advanced to the second round of the NCAA Tournament with a win over Cal Poly. The Lady Lions were consistently ranked in the Top 10 for most of the season and finished eighth in the Associated Press Top 25 and 12th in the USA Today Sports Coaches' Poll.

With another stellar campaign, the accolades

continued to roll in for the Lady Lions. Washington was selected as the Big Ten Coach of the Year by the media for the second-straight season and became just the fifth mentor in Big Ten history to win back-to-back Coach of the Year accolades. She was also the WBCA Region 6 Coach of the Year and a finalist for WBCA National Coach of the Year for the second-straight season.

The awards also piled up for Penn State's dynamic backcourt of Lucas and Alex Bentley. Lucas was selected as the Big Ten Player of the Year, was a Wade Trophy Finalist and was an All-America choice by four outlets, including the WBCA (honorable mention), Associated Press (second team), USBWA (first team) and Full Court (second team). She is just the third Lady Lion in program history to win Big Ten Player of the Year honors, joining Helen Darling and Kelly Mazzante. Bentley earned her third-straight first team All-Big Ten award and honorable mention All-America bids from the WBCA and Associated Press. She was also selected as the 2013 recipient of the Frances Pomerov Naismith Award, which is presented to the nation's outstanding female collegian 5-8 and under. Bentley was the third Lady Lion to win the honor, joining Darling and Suzie McConnell. Nikki Greene also capped a stellar career for the Lady Lions with third team All-Big Ten accolades. She also became the first player in school history to accumulate 1,000 points, 900 rebounds and 200 blocks.

Both Bentley and Greene heard their names called on WNBA Draft night. Bentley was selected with the 13th overall pick by the Atlanta Dream to become the highest draft pick for the Lady Lions since Tanisha Wright (12th) in 2005. Greene was the 26th overall selection by the Phoenix Mercury to give Penn State two draft picks for the first time since 2004 (Mazzante, Jess Brungo).

With five graduating seniors in 2012-13, Penn State was stout on the recruiting trail, bringing in a sevenmember class that was ranked 14th by ESPN/HoopGurlz. The Lady Lions also added transfer Moore from Duke to complete the eight-player class. The addition of Moore gave the Lady Lions four McDonald's All-Americans on the roster heading into the 2013-14 campaign, with Taylor (2009), Lucas (2010) and Candice Agee (2012).

Washington returned the Lady Lions to Big Ten prominence in her fifth season as she guided Penn State to the Big Ten regular-season title with a 13-3 record in conference play. Additionally, the Lady Lions advanced to the NCAA Tournament Sweet Sixteen with wins over UTEP and LSU en route to a 26-7 overall record. The Lady Lions posted back-to-back 20-win seasons for the first time since 2002-03 and 2003-04. It was also the first Big Ten crown and Sweet Sixteen berth for the Lady Lions since 2003-04. The Lady Lions were ranked throughout the season and finished ninth in the ESPN/USA Today Coaches' Poll and 11th in the Associated Press Top 25.

For her efforts in rebuilding the Penn State program, Washington was honored as the Big Ten Coach of the Year and the WBCA Region 6 Coach of the Year, The accolades were not just limited to Washington; all five Lady Lion starters earned All-Big Ten recognition, including first team bids for Bentley and Lucas. Both Bentley and Lucas also garnered honorable mention All-America honors from the WBCA and Associated Press, respectively. Bentley became the 33rd player in school history to reach the 1,000-point plateau and just the 15th junior to reach the milestone. Lucas also joined the 1,000-point club in 2011-12, becoming just the third sophomore in program history to accomplish the feat.

On the recruiting trail, the Lady Lions' 2012 class earned a Top-20 class from Dan Olson's Collegiate Girls Basketball Report. The class included transfer Taylor, who sat out the 2011-12 season due to NCAA transfer rules, and McDonald's High School All-American Agee from

Э

WASHINGTON'S RESUME

COACHING RESUME

2007-pres. - Head Coach, Penn State University
2015-pres. - President, WBCA Executive Committee
2013-15 - VP/President-Elect, WBCA Executive Committee
2013 - Assistant Coach, USA Basketball World University Games
2012-15 - Kay Yow Cancer Fund Board of Directors
2011-15 - NCAA Women's Basketball Issues Committee
2010-13 - Treasurer, WBCA Executive Committee
2008-pres. - WBCA Board of Directors
2009-12 - USA Basketball Women's Junior National Committee
2005-07 - Associate Head Coach, University of Notre Dame
1999-05 - Assistant Coach, University of Notre Dame

PLAYING EXPERIENCE

- 2002-03 WNBA's Indiana Fever
- 2000-02 WNBA's Houston Comets
- 1998-99 WNBA's New York Liberty
- 1997-98 ABL's Portland Power
- 1989-93 University of Notre Dame

EDUCATION

Notre Dame '92, B.A. History Notre Dame Law School '97, Juris Doctorate

AWARDS

- » 2012, 2013, 2014 Big Ten Coach of the Year
- » 2012. 2013 WBCA Region 6 Coach of the Year
- » 2012, 2013 WBCA National Coach of the Year Finalist
- » 2011, 2013 BCA Female Coach of the Year
- » 2009 Greater Flint Hall of Fame Inductee
- » 2008 WBCA "Rising Star" Award Winner

NOTABLE

- » Helped guide Notre Dame to the 2001 NCAA Championship. » Notre Dame had four Sweet Sixteen appearances and eight
- NCAA Tournament berths during Washington's tenure. » Point guard for the 2000 WNBA Champion Houston Comets.
- » Founding President, WNBA Players Association, 1999-01.
- Actively negotiated collective bargaining agreements for
- the WNBPA, establishing two deals.
- » Two-time team captain as a player at Notre Dame.

FAMILY

Husband: Raynell Brown Children: Quenton (10), Rhaiyna (6)

WASHINGTON'S YEAR-BY-YEAR

Postseason	Finish	B1G	Overall	Year
	10th	4-14	13-18	2007-08
	T7th	6-12	11-18	2008-09
WNIT First Round	T6th	8-10	17-14	2009-10
NCAA Second Round	2nd	11-5	25-10	2010-11
NCAA Sweet Sixteen	1st	13-3	26-7	2011-12
NCAA Second Round	1st	14-2	26-6	2012-13
NCAA Sweet Sixteen	T1st	13-3	24-8	2013-14
	T13th	3-15	6-24	2014-15
		3-6	8-12	2015-16
4 - NCAA: 1 - WNIT		75-69	156-117	Total

WASHINGTON VERSUS..

Albany	
Alcorn State	
Arizona Army	
Boston College	
Bucknell	
Buffalo	
BYU Cal Poly	
Cal State Northridge	.1-1
Central Connecticut State	
Charlotte	
Connecticut Coppin State	1-0
Dayton	.2-1
Delaware	
DePaul Detroit	
Drexel	
Duke	1-0
Fairleigh Dickinson	
Florida Fordham	
Florida State	
Georgetown	
Georgia Tech	0-1
Green Bay Hartford	
Hofstra	
Holy Cross	
Howard	
Illinois State	
Indiana	8-5
lowa	
Iowa State Lafayette	
Liberty	
LSU.	1-1
Maine	.1-0
Maryland Maryland Eastern Shore	1-0
Miami (Fla.)	0-1
Michigan	
Michigan State	
Middle Tennessee	.1-0 '-10
Middle Tennessee Minnesota	.1-0 '-10 .1-0
Middle Tennessee	.1-0 '-10 .1-0 .1-0
Middle Tennessee Minnesota	.1-0 /-10 .1-0 .1-0 .3-4
Middle Tennessee Minnesota	.1-0 /-10 .1-0 .1-0 .3-4 .1-0 .2-0
Middle Tennessee	.1-0 '-10 .1-0 .1-0 .3-4 .1-0 .2-0 .1-0
Middle Tennessee Minnesota	.1-0 .1-0 .1-0 .3-4 .1-0 .2-0 .1-0 .0-1
Middle Tennessee	.1-0 .1-0 .1-0 .3-4 .1-0 .2-0 .1-0 .0-1 1-1 .2-0
Middle Tennessee	.1-0 .1-0 .1-0 .3-4 .1-0 .2-0 .1-0 .0-1 1-1 .2-0 .6-9
Middle Tennessee	.1-0 .1-0 .1-0 .3-4 .1-0 .2-0 .1-0 .0-1 1-1 .2-0 .6-9 .0-1
Middle Tennessee	1-0 -10 1-0 3-4 1-0 2-0 1-0 0-1 1-1 2-0 6-9 0-1 1-0 2-1
Middle Tennessee	11-0 7-10 11-0 3-4 11-0 2-0 11-0 0-1 1-1 2-0 6-9 0-1 1-0 2-1 11-0
Middle Tennessee	11-0 1-0 1-0 3-4 1-0 2-0 1-0 2-0 1-0 0-1 1-1 2-0 6-9 0-1 1-0 2-1 1-0 5-9
Middle Tennessee	1-0 '-10 1-0 3-4 1-0 2-0 1-0 2-0 1-0 0-1 1-1 2-0 6-9 0-1 1-0 2-1 1-0 5-9 2-0 0-2
Middle Tennessee	1-0 '-10 1-0 3-4 1-0 2-0 1-0 0-1 1-1 2-0 6-9 0-1 1-0 5-9 2-0 0-2 1-0
Middle Tennessee	1-0 '-10 1-0 3-4 1-0 2-0 1-0 0-1 1-1 2-0 6-9 0-1 1-0 2-1 1-0 5-9 2-0 0-2 1-0 0-2 1-0 0-2 1-0 0-2 1-0 0-2 1-0 0-1 1-0 1-0 1-0 1-0 1-0 1-0
Middle Tennessee	1-0 -10 1-0 3-4 1-0 2-0 1-0 -2-0 1-1 1-1 -2-0 -1-1 -0-1 1-0 -2-1 1-0 -2-1 1-0 -2-0 0-1 1-0 -0-1 -0-2 -0 -0-2 -0-2 -0-2 -0-2 -0-2 -0-2 -0-2 -0-2 -0-2 -0-2 -0-2 -0-2 -0-2 -0-2 -0-2 -0-2 -0-1 -0-2 -0-1 -0-2 -0-1 -0-2 -0-2 -0-2 -0-2 -0-2 -0-2 -0-2 -0-2 -0-2 -0-2 -0-2 -0-2 -0-2 -0-2 -0-2 -0-2 -0-2 -0-1 -0-2 -0-2 -0-2 -0-2 -0-1 -0-2 -0-2 -0-2 -0-2 -0-1 -0-2 -0-2 -0-2 -0-1 -0-2 -0-2 -0-2 -0-1 -0-2 -0-2 -0-1 -0-2 -0-2 -0-1 -0-2 -0-1 -0-2 -0-2 -0-1 -0-1 -0-2 -0-1 -0-2 -0-1 -0-1 -0-2 -0-1 -0-1 -0-2 -0-1
Middle Tennessee	1-0 7-10 1-0 3-4 1-0 2-0 1-0 0-1 1-1 2-0 6-9 0-1 1-0 2-1 1-0 5-9 2-0 0-2 1-0 0-2 1-0 0-1 1-0 0-1 1-0
Middle Tennessee	1-0 1-0 1-0 1-0 3-4 1-0 2-0 1-0 0-1 1-1 2-0 6-9 0-1 1-0 2-1 1-0 5-9 2-0 0-2 1-0 0-1 1-0 0-1 1-0 0-1 1-0 2-0 0-1 1-0 0-1 1-0 0-1 1-0 0-1 1-0 0-1 1-0 0-1 1-0 0-1 1-0 0-1 1-0 0-1 1-0 0-1 1-0 0-1 1-0 0-1 1-0 0-1 1-0 0-1 1-0 0-1 1-0 0-2 1-0 0-1 0-2 1-0 0-2 1-0 0-2 1-0 0-2 1-0 0-2 1-0 0-2 1-0 0-2 1-0 0-2 1-0
Middle Tennessee	1-0 1-0 1-0 1-0 2-0 1-0 2-0 1-0 0-1 1-1 1-1 2-0 0-1 1-1 1-0 2-0 0-1 1-0 2-0 0-1 1-0 2-0 0-1 1-1 1-0 2-0 0-1 1-1 1-0 2-0 0-1 1-0 2-0 0-1 1-0 2-0 1-0 0-1 1-0 2-0 1-0 0-1 1-0 2-0 1-0 0-1 1-0 2-0 1-0 0-2 1-0 0-2 1-0 0-1 1-0 0-2 1-0 0-1 1-0 0-2 1-0 0-1 1-0 0-2 1-0 0-1 1-0 0-1 1-0 0-1 1-0 0-2 1-0 1-0 0-2 1-0 1-0 1-0 1-0 0-1 1-0 0-1 1-0 0-1 1-0 0-1 1-0 1-0 0-1 1-0 1-0 1-0 1-0 1-0 1-0 1-0 1-0 1-0 1-1 1-0 1-1
Middle Tennessee	1-0 -10 1-0 1-0 2-0 0-1 1-1 2-0 0-1 1-0 2-1 1-0 2-1 1-0 2-1 1-0 2-1 1-0 0-2 1-0 0-2 1-0 0-2 1-0 0-2 1-0 0-2 1-0 0-1 1-0 1-0 1-0 1-0 1-1 1-0 1-0
Middle Tennessee	1-0 1-0 1-0 3-4 1-0 2-0 0-1 1-1 2-0 6-9 0-1 1-1 2-0 6-9 0-1 1-0 2-1 1-0 2-1 1-0 2-1 1-0 0-1 1-0 2-1 1-0 0-1 0-1 0-1 0-1 0-2 1-0 0-1 1-0 0-2 1-0 0-2 1-0
Middle Tennessee	1-0 2-10 1-0 3-4 1-0 2-0 1-1 1-0 2-0 0-1 1-1 1-1 2-0 6-9 0-1 1-0 2-1 1-0 2-0 1-0 2-0 1-0 2-0 1-1 1-0 2-0 1-1 1-0 2-0 1-1 1-0 2-0 1-0 2-0 1-0 2-0 1-0 2-0 1-0 2-0 1-0 2-0 1-0 2-0 1-0 2-0 1-0 2-0 1-0 2-0 1-0 2-0 1-0 0-1 1-0 2-0 1-0 0-1 1-0 0-1 0-1 0-1 0-1 0-1 1-0 0-1 1-0 0-1 0-1 0-1 0-1 0-1 1-0 0-1 1-0 0-1 1-0 0-1
Middle Tennessee	1-0 1-0 1-0 3-4 1-0 2-0 1-0 0-1 1-1 2-0 0-1 1-1 2-0 0-1 1-0 2-1 1-0 2-1 1-0 0-1 1-0 2-1 1-0 0-1 1-0 2-1 1-0 0-1 1-0 2-1 1-0 0-1 1-0 2-1 1-0 0-1 1-0 2-1 1-0 0-1 1-0 2-1 1-0 0-1 1-0 2-1 1-0 0-1 1-0 2-1 1-0 0-1 1-0 0-1 1-0 0-1 0-2 1-0 1-0 2-1 1-0 1-0 2-1 1-0 1-0 2-1 1-0 1-0 2-1 1-0 1-0 2-1 1-0 1-0 2-1 1-0 1-0 1-0 2-1 1-0 1-0 2-1 1-0 1-0 1-0 2-1 1-0
Middle Tennessee	1-0 1-0 1-0 1-0 2-0 1-0 2-0 1-0 2-0 0-1 1-1 1-1 2-0 0-1 1-0 2-0 0-1 1-0 2-0 2-0 0-1 1-0 2-0 0-1 1-0 2-0 0-1 1-0 2-0 0-1 1-0 2-0 0-1 1-0 2-0 0-1 1-0 2-0 0-1 1-0 2-0 0-1 1-0 2-0 0-1 1-0 2-0 0-1 1-0 2-0 0-1 1-0 2-0 0-1 1-0 2-0 0-1 1-0 2-0 0-1 1-0 0-2 1-0 0-1 1-0 0-1 1-0 0-1 1-0 0-1 1-0 0-1 1-0 0-1 1-0 0-1 1-0 0-1 1-0 0-1 1-0 0-1 1-0 1-0 0-1 1-0
Middle Tennessee	1-0 2-10 1-0 1-0 2-0 1-0 2-0 1-0 0-1 1-1 1-1 2-0 0-1 1-0 2-1 1-0 2-1 1-0 2-0 1-0 2-0 1-0 2-1 1-0 2-0 1-0 2-1 1-0 2-0 1-0 2-1 1-0 2-0 1-0 2-0 1-0 2-1 1-0 2-0 1-0 2-0 1-0 2-0 1-0 2-0 1-0 0-1 1-0 2-0 1-0 0-2 1-0 0-2 1-0 0-2 1-0 0-1 1-0 1-0 0-1 1-0 0-1 1-0 0-1 1-0 0-2 1-0
Middle Tennessee	1-0 -100 1-00 1-00 2-00 1-00 2-10 1-10 2-00 1-10 2-00 1-10 2-00 2-11 1-00 1-00
Middle Tennessee	1-0 -100 1-00 1-00 2-00 1-10 2-00 0-11 1-10 2-00 0-11 1-10 2-00 0-11 1-10 5-90 0-22 1-00 0-12 1-00-12 1
Middle Tennessee	1-0 -100 1-00 3-44 1-00 2-00 1-00 2-10 1-10 2-00 2-11 1-00 2-11 1-00 2-11 1-00 2-10 1-00 2-20 1-00 1-00 1-00 1-00 2-20 1-00 1-00 1-00 1-00 1-00 1-00 2-20 1-00 1-00 1-00 1-00 2-20 1-00 1-00 1-00 2-20 1-00 1-00 1-00 2-20 1-00 1-00 2-20 1-00 1-00 2-100 2-100 2-100 2-100 2-100 2-100 2-100 2-100 2-100 2-100 2-100 2-100 2-100 2-100 2-100 2-1000 2-1000 2-1000 2-10000 2-1000000000000000000000000000000000000
Middle Tennessee	1-0 1-0 1-0 1-0 3-44 1-0 2-0 1-0 1-0 2-1 1-1 2-0 0-1 1-1 2-0 0-1 1-0 2-1 1-0 0-1 1-0 2-1 1-0 0-1 1-0 2-1 1-0 0-1 1-0 2-1 1-0 0-1 1-0 2-1 1-0 0-1 1-0 2-1 1-0 0-1 1-0 2-1 1-0 0-1 1-0 2-1 1-0 0-1 1-0 2-1 1-0 0-1 1-0 0-1 1-0 0-1 1-0 0-1 1-0 0-2 1-0 0-2 1-0 1-0 0-2 1-1 0-2 1-1 0-2 1-1 0-2 1-1 0-2 1-1 0-2 1-1 1-0 2-1 1-1 0-2 2-1 1-0 2-1 1-0 2-1 1-0 2-1 1-0 2-1 1-0 2-1 1-0 2-1 1-0 2-1 1-1 0-2 2-1 1-1 0-2 2-1 1-1 0-2 2-1 1-1 0-2 2-1 1-1 0-2 2-1 1-1 0-2 2-1 1-1 0-2 2-1 1-1 0-2 2-1 1-1 0-2 2-1 1-0 2-1 1-0 2-1 1-0 2-1 1-0 2-1 1-0 2-1 1-0 2-1 1-0 2-1 1-0 2-1 1-0 2-1 1-0 2-1 1-0 2-1 1-0 1-0 2-1 2-0 1-0
Middle Tennessee	1-0 -10 1-0 1-0 1-0 3-4 1-0 2-0 0-1 1-1 1-1 1-2-0 2-0 0-1 1-2-0 2-0 0-1 1-2-0 2-0 0-1 1-0 2-0 0-1 1-0 2-0 0-1 1-0 2-0 0-1 1-0 2-0 0-1 1-0 0-2 1-0 0-2 1-0 0-2 1-0 0-2 1-0 0-2 1-0 0-2 1-0 0-2 1-0 0-2 1-0 0-2 1-0 0-2 1-0 0-2 1-0 0-2 1-0 0-2 1-0 0-2 1-0 0-2 1-0 1-0 0-2 1-0 1-0 1-0 2-11 1-0 1-0 2-11 1-0

California. Additionally, Agee earned a gold medal with the USA Basketball U18 National Team Trials at the 2012 FIBA Americas Championship in August.

The Lady Lions returned to the national stage in Washington's fourth year with a second-place finish in the Big Ten regular season standings, a runnerup finish in the Big Ten Tournament and a berth in the NCAA Tournament. Penn State tallied its 23rd 20-win season with a 25-10 overall record and an 11-5 mark in conference play. The Lady Lions worked their way back to the "Big Dance" for the first time since 2004-05 and advanced to the second round for the first time in seven years with a win over Dayton in the first round in front of a raucous Bryce Jordan Center crowd.

Penn State was a dominating force from the perimeter as the Lady Lions tied the school record with 228 threepointers and led NCAA Division I from deep with a .415 three-point field goal percentage. Pacing the Lady Lions from downtown was Lucas, who broke the Big Ten three-pointers record with 112 triples to go along with a .426 shooting percentage. For her efforts, Lucas was selected as the Big Ten Freshman of the Year and Big Ten Sixth Player of the Year while breaking the Penn State freshman season scoring record (552 pts.). Additionally with Washington's guidance, Bentley became the 11th different player in school history to take home first team All-Big Ten accolades after finishing second in the conference in assists. After outstanding seasons, both Lucas and Bentley were invited to the USA Basketball World University Games Trials.

Washington was also instrumental in the development of Greene, who earned a spot on the Big Ten All-Defensive team and All-Big Ten honorable mention accolades after recording 75 blocks on the year. Julia Trogele also claimed All-Big Ten honorable mention honors to close out her career.

Washington's third season saw the Lady Lions return to the postseason for the first time since 2004-05 with a WNIT berth. The Lions earned their most overall wins [17] and conference wins [8] since the 2004-05 campaign en route to a sixth-place finish in the Big Ten. Penn State picked up a pair of wins over ranked opponents in #15/15 Pittsburgh and #20/23 Michigan State.

Washington led Tyra Grant to back-to-back first team All-Big Ten honors and Associated Press Honorable Mention All-America accolades in her senior season. Grant capped off her career by being selected by the Phoenix Mercury in the second round of the WNBA Draft. The four-time all-conference pick left Penn State third in school history in scoring with 2,044 points. Washington also guided Bentley to third team All-Big Ten honors, as well as a unanimous selection to the Big Ten All-Freshman team.

That year, Washington and the Lady Lions garnered one of the top recruiting classes in the country, finishing 22nd on the ESPN/HoopGurlz recruiting chart. The class included just the second McDonald's High School All-American in Penn State history in Lucas, WBCA High School All-American Ariel Edwards and All-State selection Talia East.

In Washington's second season, the Lady Lions moved up three positions in the Big Ten standings, finishing in a tie for seventh place. Under Washington's guidance in 2008-09, Grant became the 10th different player in school history to earn first team All-Big Ten honors. Grant was also a semifinalist for the Naismith Player of the Year award. Additionally, Brianne O'Rourke closed out her career with All-Big Ten honorable mention accolades and left Penn State as one of just six players in school history with 1,000 points and 500 assists.

Washington's second recruiting class was rated in the Top 20 by many publications, peaking at No. 10 by "Blue Star Basketball." The four-player class featured a pair of All-Americans in Greene and Bentley, as well as All-State performers Gizelle Studevent and Marisa Wolfe.

In May 2009, Washington's protégés Grant and Greene were invited to the USA Basketball Trials for the World University Games and U19 World Championships, respectively.

The Coquese Washington era started in style as the Lady Lions won their first three games of the season, including a win over #20/21 Pittsburgh, to claim the WBCA Classic title. Just three weeks later, Washington guided the Lady Lions to their first ever win over perennial contender and 10th-ranked Duke in the inaugural Big Ten/ ACC Challenge, a game that was televised on ESPN2. The

7

Lady Lions also appeared on CBS, earning a road win over Michigan State to kickoff the New Year. Washington was also instrumental in helping Kam Gissendanner sign a free agent contract with the WNBA's Los Angeles Sparks.

WOMEN'S BASKETBALL

Washington came to Happy Valley after eight seasons as an associate head coach and assistant coach under Muffet McGraw at Notre Dame, her alma mater. During Washington's eight years on the bench, Notre Dame amassed a 188-69 record with eight NCAA Tournament appearances, including four Sweet Sixteen runs and a National Championship in 2001.

One of the top recruiters in the country, Washington was instrumental in helping the Irish to secure eight consecutive Top 25 recruiting classes, according to "Blue Star Index," a feat only accomplished by two other programs in the country (Connecticut and Tennessee).

During her tenure at Notre Dame, Washington coached five All-Americans and had seven players that were drafted into the WNBA. Washington, in her role as the guards coach, was directly responsible for developing three All-Americans and two Frances Naismith Pomeroy Award winners for the nation's top player 5-8 or under, including Niele Ivey and Megan Duffy. Washington also directed Alicia Ratay, who is the NCAA's career three-point field goal percentage leader.

Washington was a four-year starting point guard for Notre Dame under McGraw and was the team captain on Notre Dame's first-ever NCAA Tournament team. She was a two-time All-Midwestern Collegiate Conference (MCC) selection and led Notre Dame to three MCC Tournament titles. Washington led the team in steals in each of her four seasons and was tops on the squad in assists three times. Washington is first on UND's all-time steals per game list (2.7), third in career steals (307), sixth in assists (554).

The epitome of a student-athlete, Washington graduated from Notre Dame in 1992, a full year ahead of schedule, with a bachelor's degree in history. She went on to attain "Double Domer" status in 1997 after earning her Juris Doctorate from the Notre Dame Law School.

Washington juggled finishing her law degree with the start of her professional basketball career. She returned to the hardwood as a professional in 1997-98, playing for the ABL's Portland Power before spending a two-year stint with the WNBA's New York Liberty (1998-99). Washington moved to Houston for the 2000 season, where she played an instrumental role in leading the Comets to the WNBA title. She had a solid season in 2001 with the Comets and Hall of Fame coach Van Chancellor, finishing ninth in the WNBA in assists and fourth in steals as Houston earned its fifth consecutive playoff berth. Washington started the 2002 campaign with Houston before being traded to the Indiana Fever at the midway point of the season. Washington guided the Fever to their first-ever playoff berth and became the first player in WNBA history to lead three different teams to the postseason. She finished her professional career in 2003 as a member of the Fever.

Utilizing her law degree, Washington was a central figure in helping create the WNBA Players Association (WNBPA), serving as the founding president of the WNBPA from 1999 until 2001. She also served as the Executive Vice President of the WNBPA from 2001 until her retirement in 2003. Washington led negotiations for the association's first collective bargaining agreement as the association's president, and as the executive vice president collective bargaining agreement, which brought about the first free agency system in women's professional sports.

In addition to assisting with the efforts of the Pink Zone at Penn State to raise money and awareness for breast cancer, Washington created Coquese's Drive for the Women's Resource Center. Coquese's Drive for the Women's Resource Center has raised more than \$135,000 for the Centre County Women's Resource Center to aid in the fight against domestic violence in its history.

Washington is currently serving as the President of the WBCA Board of Directors 29-member panel, after stints as the Vice President/President-Elect of the Executive

A standout at Central High School in Flint, Mich., Washington was inducted into the Greater Flint Area Sports Hall of Fame in December 2009.

A native of Flint, Mich., Washington and her husband, Raynell Brown, have a son, Quenton (10), and a daughter, Rhaiyna (6). They reside in Port Matilda, Pa.

SEASON STATISTICS

RECORD:	OVERALL	HOME	AWAY	NEUTRAL
OVERALL	8-12	6-5	2-6	0-1
BIG TEN	3-6	1-4	2-2	
NON-CONFERENCE	5-6	5-1	0-4	0-1

##	Player	GP-GS	MPG	FG-A	Pct	3FG-A	Pct	FT-A	Pct	Rebounds 0-D-T	Avq	PF-F0	А	то	Blk	Stl	Pts	Avq
# #										-			A		DIK			
11	Page, Teniya	20-20	36.4	112-262	.427	22-55	.400	70-94	.745	28-61-89	4.5	44-0	71	41	4	31	316	15.8
03	Banks, Brianna	18-17	28.4	93-247	.377	16-59	.271	42-55	.764	8-45-53	2.9	51-3	42	44	12	26	244	13.6
12	Spann, Lindsey	20-15	30.9	86-248	.347	41-125	.328	41-47	.872	9-42-51	2.6	39-1	53	38	1	27	254	12.7
15	Mitchell, Kaliyah	20-18	28.6	67-155	.432	10-32	.313	52-61	.852	30-76-106	5.3	67-5	21	40	7	20	196	9.8
25	Whitted, Peyton	20-19	29.6	76-157	.484	1-13	.077	26-38	.684	57-105-162	8.1	63-3	27	41	8	26	179	9.0
01	Agee, Candice	20-5	17.5	54-109	.495	0-0	.000	28-47	.596	30-62-92	4.6	53-2	14	36	25	12	136	6.8
02	Carter, Amari	1-0	5.0	1-2	.500	1-2	.500	0-0	.000	1-0-1	1.0	0-0	0	0	0	0	3	3.0
10	Sevillian, Keke	10-1	21.2	10-31	.323	3-16	.188	1-4	.250	5-8-13	1.3	24-0	9	11	1	20	24	2.4
24	Thomas, Ashanti	20-5	12.0	13-34	.382	0-0	.000	8-28	.286	21-35-56	2.8	45-3	5	24	10	2	34	1.7
23	Williams, Jaylen	18-0	8.4	8-15	.533	0-0	.000	8-16	.500	19-20-39	2.2	31-1	0	11	6	2	24	1.3
34	McMurtry, Sarah	4-0	1.5	1-1	1.000	1-1	1.000	0-0	.000	0-0-0	0.0	0-0	0	1	0	0	3	0.8
22	Knizner, Leah	13-0	3.2	2-4	.500	2-2	1.000	0-0	.000	1-3-4	0.3	6-0	0	3	0	0	6	0.5
ТМ	TEAM									48-42-90	4.5			2				
PEN	N STATE	20		523-1265	.413	97-305	.318	276-390	.708	257-499-756	37.8	423-18	242	292	74	166	1419	70.9
0PP	ONENTS	20		505-1214	.416	137-403	.340	302-407	.742	260-537-797	39.8	391-12	313	331	56	133	1449	72.4

SCORE BY QUARTER:	1st	2nd	3rd	4th	ОТ	Total
Penn State	292	339	388	386	14	1419
Opponents	373	320	358	388	10	1449

DEADBALL REBOUNDS:	OFF	DEF	TOTAL	
Penn State	56	2	58	
Opponents	53	6	59	

B1G STATISTICS

										Rebounds								
##	Player	GP-GS	MPG	FG-A	Pct	3FG-A	Pct	FT-A	Pct	0-D-T	Avg	PF-F0	Α	TO	Blk	Stl	Pts	Avg
11	Page, Teniya	9-9	37.0	55-127	.433	15-33	.455	41-50	.820	12-21-33	3.7	19-0	23	19	3	12	166	18.4
03	Banks, Brianna	9-9	32.7	49-153	.320	7-36	.194	29-39	.744	5-22-27	3.0	30-2	23	22	9	12	134	14.9
12	Spann, Lindsey	9-9	32.3	44-126	.349	24-66	.364	8-9	.889	4-20-24	2.7	17-0	24	16	0	8	120	13.3
15	Mitchell, Kaliyah	9-7	27.6	26-63	.413	4-10	.400	19-25	.760	16-35-51	5.7	31-1	9	13	2	9	75	8.3
25	Whitted, Peyton	9-8	28.6	27-50	.540	0-2	.000	10-12	.833	22-42-64	7.1	31-2	6	13	3	14	64	7.1
01	Agee, Candice	9-0	16.3	26-47	.553	0-0	.000	4-11	.364	18-28-46	5.1	21-0	7	15	5	4	56	6.2
34	McMurtry, Sarah	1-0	1.0	1-1	1.000	1-1	1.000	0-0	.000	0-0-0	0.0	0-0	0	0	0	0	3	3.0
23	Williams, Jaylen	9-0	10.1	6-13	.462	0-0	.000	3-8	.375	17-15-32	3.6	19-1	0	9	5	1	15	1.7
24	Thomas, Ashanti	9-3	11.7	5-11	.455	0-0	.000	3-11	.273	11-19-30	3.3	20-1	2	8	5	0	13	1.4
22	Knizner, Leah	9-0	3.6	0-1	.000	0-0	.000	0-0	.000	1-3-4	0.4	4-0	0	2	0	0	0	0.0
	TEAM									22-20-42	4.7			0				
PEN	IN STATE	9		239-592	.404	51-148	.345	117-165	.709	128-225-353	39.2	192-7	94	117	32	60	646	71.8
OPP	ONENTS	9		248-581	.427	69-197	.350	146-194	.753	133-245-378	42.0	162-7	158	125	24	53	711	79.0

SCORE BY QUARTER:	1st	2nd	3rd	4th	ОТ	Total
Penn State	137	150	164	195		646
Opponents	182	156	189	184		711
DEADBALL REBOUNDS:	0FF	DEF	то	TAL		
Penn State	23	0		23		
Opponents	23	5		28		

<u> 2015-16 PENN STATE</u>

DATE	OPPONENT	W/L	SCORE	ATTEND	LEADING SCORER	TOP REBOUNDER	ASSISTS LEADERS
11/13/15	HOLY CROSS	Wot	86-82	2,941	(22) Whitted, Peyton	(11) Whitted, Peyton	(7) Page, Teniya
11/15/15	FORDHAM	W	75-59	3,024	(22) Banks, Brianna	(11) Whitted, Peyton	(7) Whitted, Peyton
11/18/15	at No. 4/5 Tennessee	L	66-74	8,858	(17) Whitted, Peyton	(16) Whitted, Peyton	(5) Page & Spann
11/22/15	CENTRAL CONNECTICUT STATE	W	73-47	2,856	(15) Whitted, Peyton	(15) Whitted, Peyton	(4) Page, Teniya
11/27/15	at Cal State Northridge ¹	L	73-81	586	(26) Page, Teniya	(8) Page, Teniya	(6) Page, Teniya
11/28/15	vs BYU 1	L	51-63	498	(15) Whitted, Peyton	(8) Page & Whitted	(4) Page, Teniya
12/03/15	VIRGINIA TECH ²	L	59-64	2,897	(20) Spann, Lindsey	(7) Page, Teniya	(4) Page, Teniya
12/06/15	at No. 23/24 USF	L	79-101	1,908	(18) Mitchell, Kaliyah	(7) Whitted, Peyton	(6) Banks, Brianna
12/08/15	YOUNGSTOWN STATE	W	68-51	2,627	(16) Mitchell, Kaliyah	(12) Mitchell, Kaliyah	(4) Banks & Page
12/12/15	at St. Bonaventure	L	60-70	884	(26) Banks, Brianna	(6) Page, Teniya	(2) Spann, Lindsey
12/20/15	SACRED HEART	W	83-46	3,081	(23) Spann, Lindsey	(12) Whitten, Peyton	(7) Page, Teniya
12/31/15	No. 14/15 NORTHWESTERN *	W	79-72	2,956	(27) Page, Teniya	(13) Agee & Whitted	(2) Banks, Brianna
01/03/16	at Minnesota *	L	85-98	3,792	(30) Spann, Lindsey	(7) Three Players Tied	(4) Mitchell, Kaliyah
01/07/16	No. 22/23 MICHIGAN STATE *	L	51-77	2,885	(16) Page, Teniya	(7) Thomas, Ashanti	(3) Mitchell, Kaliyah
01/10/15	at Wisconsin *	L	62-82	3,470	(21) Spann, Lindsey	(9) Agee, Candice	(3) Page & Spann
01/13/16	NEBRASKA *	L	83-78	2,745	(19) Page, Teniya	(9) Whitted, Peyton	(5) Spann, Lindsey
01/17/16	MICHIGAN *	L	87-91	9,124	(31) Page, Teniya	(5) Banks, Brianna	(5) Banks, Brianna
01/20/16	at Iowa *	W	82-69	3,873	(16) Banks & Page	(10) Whitted, Peyton	(8) Spann, Lindsey
01/23/16	at Illinois *	W	65-56	3,776	(27) Page, Teniya	(8) Mitchell, Kaliyah	(3) Spann, Lindsey
01/27/16	MARYLAND *	L	53-89	3,052	(14) Spann, Lindsey	(10) Whitted, Peyton	(4) Page, Teniya
01/30/16	PURDUE *						
02/02/16	at Nebraska*						
02/07/16	RUTGERS *						
02/11/16	at Michigan State *						
02/14/16	OHIO STATE *						
02/17/16	at Northwestern *						
02/20/16	at Michigan *						
02/24/16	IOWA *						
02/27/16	at Indiana *						

ALL CAPS indicates home game * - Big Ten Conference game 1 - Radisson Chatsworth Thanksgiving Classic (Northridge, Calif.) 2 - B1G/ACC Challenge (University Park, Pa.) 3 - Big Ten Tournament (Bankers Life Fieldhouse; Indianapolis)

TEAM STATISTICS

	PSU	OPP
SCORING	1419	1449
Points per game	70.9	72.4
Scoring margin	-1.5	-
FIELD GOALS-ATT	523-1265	505-1214
Field goal pct	.413	.416
3 POINT FG-ATT	97-305	137-403
3-point FG pct	.318	.340
3-pt FG made per game	4.9	6.9
FREE THROWS-ATT	276-390	302-407
Free throw pct	.708	.742
F-Throws made per game	13.8	15.1
REBOUNDS	756	797
Rebounds per game	37.8	39.8
Rebounding margin	-2.0	-
ASSISTS	242	313
Assists per game	12.1	15.7
TURNOVERS	292	331
Turnovers per game	14.6	16.6
Turnover margin	+2.0	-
Assist/turnover ratio	0.8	0.9

STEALS	166	133
Steals per game	8.3	6.7
BLOCKS	74	56
Blocks per game	3.7	2.8
WINNING STREAK	-	-
Home win streak	-	
ATTENDANCE	38188	27645
Home games-Avg/Game	11-3472	8-3393
Neutral site-Avg/Game	-	1-498

GoPSUsports.com

2015-16 PENN STATE.

PENN STATE GAME BY GAME

								Rebounds								
Opponent (Date)	W/L	FG-A	Pct	3FG-A	Pct	FT-A	Pct	0-D-T	Avg	PF	Α	TO	Blk	Stl	Pts	Avg
HOLY CROSS (11/13)	W, 86-82 (OT)	31-71	.437	4-21	.190	20-36	.556	19-26-45	45.0	20	18	20	4	13	86	86.0
FORDHAM (11/15)	W, 75-59	29-69	.420	4-14	.286	13-21	.619	14-27-41	43.0	18	19	8	4	10	75	80.5
at Tennessee (11/18)	L, 66-74	27-62	.435	5-18	.278	7-13	.538	7-28-35	40.3	24	13	17	4	11	66	75.7
CENTRAL CONN. STATE (11/22	e) W, 73-47	26-49	.531	5-10	.500	16-22	.727	11-29-40	40.2	15	12	24	5	10	73	75.0
at Cal State Northridge (11/27)	L, 73-81	27-57	.474	4-12	.333	15-20	.750	14-20-34	39.0	22	13	22	6	11	73	74.6
vs. BYU (11/28)	L, 51-63	17-53	.321	2-11	.182	15-22	.682	12-20-32	37.8	32	10	14	2	7	51	70.7
VIRGINIA TECH (12/3)	L, 59-64	21-56	.375	4-14	.286	13-17	.765	9-23-32	37.0	20	12	22	3	9	59	69.0
at USF (12/6)	L, 79-101	28-60	.467	6-16	.375	17-19	.895	7-16-23	35.2	30	13	16	3	7	79	70.2
YOUNGSTOWN STATE (12/8)	W, 68-51	28-68	.412	4-15	.267	8-13	.615	13-29-42	36.0	15	17	11	2	7	68	70.0
at St. Bonaventure (12/12)	L, 60-70	20-60	.333	4-14	.286	16-20	.800	10-26-36	36.0	17	4	13	2	9	60	69.0
SACRED HEART (12/20)	W, 83-46	30-68	.441	4-12	.333	19-22	.864	13-30-43	36.6	18	17	8	7	12	83	70.3
NORTHWESTERN (12/31)	W, 79-72	28-70	.400	4-14	.286	19-31	.613	20-42-62	38.8	21	7	16	1	6	79	71.0
at Minnesota (1/3)	L, 85-98	30-76	.395	11-25	.440	14-19	.737	18-21-39	38.8	29	15	10	4	4	85	72.1
MICHIGAN STATE (1/7)	L, 55-71	20-61	.328	3-8	.375	12-22	.545	12-23-35	38.5	17	9	11	6	9	55	70.9
at Wisconsin (1/10)	L, 62-82	27-68	.397	7-21	.333	1-4	.250	20-20-40	38.6	14	11	14	2	4	62	70.3
NEBRASKA (1/13)	L, 78-83	32-79	.405	5-15	.333	9-11	.818	17-21-38	38.6	17	12	10	1	8	78	70.8
MICHIGAN (1/17)	L, 87-91	33-68	.485	7-16	.438	14-18	.778	11-16-27	37.9	29	10	13	8	13	87	71.7
at Iowa (1/20)	W, 82-69	28-57	.491	5-15	.333	21-24	.875	14-34-48	38.4	26	15	17	5	8	82	72.3
at Illinois (1/23)	W, 65-56	20-51	.392	6-20	.300	19-27	.704	7-29-36	38.3	20	7	9	5	4	65	71.9
MARYLAND (1/27)	L, 53-89	21-62	.339	3-14	.214	8-9	.889	9-19-28	37.8	19	8	17	0	4	53	70.9
PENN STATE	1419	523-1265	.413	97-305	.318	276-390	.708	257-499-756	37.8	423	242	292	74	166	1419	70.9
OPPONENTS	1449	505-1214	.416	137-403	.340	302-407	.742	260-537-797	39.8	391	313	331	56	133	1449	72.4



OPPONENT GAME-BY-GAME

								Rebounds								
Opponent (Date)	W/L	FG-A	Pct	3FG-A	Pct	FT-A	Pct	0-D-T	Avg	PF	Α	Т0	Blk	Stl	Pts	Avg
HOLY CROSS (11/13)	W, 86-82 (OT)	29-63	.460	10-25	.400	14-22	.636	10-29-39	39.0	27	17	23	4	7	82	82.0
FORDHAM (11/15)	W, 75-59	21-58	.362	5-19	.263	12-15	.800	11-29-40	39.5	22	13	17	4	4	59	70.5
at Tennessee (11/18)	L, 66-74	25-60	.417	1-12	.083	23-29	.793	12-32-44	41.0	18	16	17	3	12	74	71.7
CENTRAL CONN. STATE (11/22) W, 73-47	17-60	.283	7-22	.318	6-12	.500	12-15-27	37.5	19	12	18	1	15	47	65.5
at Cal State Northridge (11/27)	L, 73-81	27-54	.500	12-16	.750	15-22	.682	13-19-32	36.4	22	15	21	4	15	81	68.6
vs. BYU (11/28)	L, 51-63	18-52	.346	3-12	.250	24-34	.706	19-27-46	38.0	26	13	16	1	5	63	67.7
VIRGINIA TECH (12/3)	L, 59-64	22-57	.386	8-21	.381	12-16	.750	12-29-41	38.4	19	11	23	3	6	64	67.1
at USF (12/6)	L, 79-101	33-60	.550	8-18	.444	27-32	.844	16-25-41	38.8	22	21	17	3	4	101	71.4
YOUNGSTOWN STATE (12/8)	W, 68-51	22-58	.379	4-23	.174	3-4	.750	5-28-33	38.1	18	11	16	1	3	51	69.1
at St. Bonaventure (12/12)	L, 60-70	25-58	.431	7-19	.368	13-15	.867	9-32-41	38.4	20	15	16	7	7	70	69.2
SACRED HEART (12/20)	W, 83-46	18-53	.340	3-19	.158	7-12	.583	8-27-35	38.1	16	11	22	1	2	46	67.1
NORTHWESTERN (12/31)	W, 79-72	26-78	.333	10-33	.303	10-16	.625	14-29-43	38.5	22	18	11	3	6	72	67.5
at Minnesota (1/3)	L, 85-98	33-67	.493	11-27	.407	21-28	.750	16-31-47	39.2	20	18	14	2	5	98	69.8
MICHIGAN STATE (1/7)	L, 55-71	26-64	.406	5-18	.278	14-20	.700	16-34-50	39.9	18	15	15	0	7	71	69.9
at Wisconsin (1/10)	L, 62-82	32-65	.492	12-18	.667	6-10	.600	16-22-38	39.8	11	22	9	3	6	82	70.7
NEBRASKA (1/13)	L, 78-83	28-55	.509	8-23	.348	19-21	.905	7-31-38	39.7	14	19	17	2	5	83	71.5
MICHIGAN (1/17)	L, 87-91	28-53	.528	8-16	.500	27-33	.818	11-26-37	39.5	20	18	23	6	5	91	72.6
at Iowa (1/20)	W, 82-69	24-68	.353	4-25	.160	17-26	.654	18-16-34	39.2	20	18	12	3	9	69	72.4
at Illinois (1/23)	W, 65-56	17-62	.274	5-23	.217	17-21	.810	18-23-41	39.3	21	9	12	1	2	56	71.6
MARYLAND (1/27)	L, 53-89	34-69	.493	6-14	.429	15-19	.789	17-33-50	39.8	16	21	12	4	8	89	72.4
OPPONENTS	1449	505-1214	.416	137-403	.340	302-407	.742	260-537-797	39.8	391	313	331	56	133	1449	72.4
PENN STATE	1419	523-1265	.413	97-305	.318	276-390	.708	257-499-756	37.8	423	242	292	74	166	1419	70.9



HIGHS AND LOWS

PENN STATE HIGHS

POINTS	87	MICHIGAN (1/17/16)
FG MADE	33	MICHIGAN (1/17/16)
FG ATTEMPTS	79	NEBRASKA (1/13/16)
FG PERCENTAGE	.531 (26-49)	CENTRAL CONN. STATE (11/22/15)
3 PT FG MADE	11	at Minnesota (1/3/16)
3 PT FG ATTEMPTS	25	at Minnesota (1/3/16)
3 PT FG PERCENTAGE	.500 (5-10)	CENTRAL CONN. STATE (11/22/15)
FT MADE	21	at Iowa (1/20/16)
FT ATTEMPTS	36	HOLY CROSS (11/13/15)
FT PERCENTAGE	.895 (17-19)	at USF (12/06/15)
REBOUNDS	62	NORTHWESTERN (12/31/15)
ASSISTS	19	FORDHAM (11/15/15)
STEALS	13 (2x)	Last: MICHIGAN (1/17/16)
BLOCKED SHOTS	8	MICHIGAN (1/17/16)
TURNOVERS	24	CENTRAL CONN. STATE (11/22/15)
FOULS	32	vs BYU (11/28/15)

PENN STATE LO	IWS	
POINTS	51	vs BYU (11/28/15)
FG MADE	17	vs BYU (11/28/15)
FG ATTEMPTS	49	CENTRAL CONNECTICUT STATE (11/22/15)
FG PERCENTAGE	.321 (17-53)	vs BYU (11/28/15)
3 PT FG MADE	2	vs BYU (11/28/15)
3 PT FG ATTEMPTS	8	MICHIGAN STATE (1/7/16)
3 PT FG PERCENTAGE	.182 (2-11)	vs BYU (11/28/15)
FT MADE	1	at Wisconsin (1/10/16)
FT ATTEMPTS	4	at Wisconsin (1/10/16)
FT PERCENTAGE	.250 (1-4)	at Wisconsin (1/10/16)
REBOUNDS	23	at USF (12/6/15)
ASSISTS	4	at St. Bonaventure (12/12/15)
STEALS	4 (4x)	Last: MARYLAND (1/27/16)
BLOCKED SHOTS	0	MARYLAND (1/27/16)
TURNOVERS	8 (2x)	Last: SACRED HEART (12/20/15)
FOULS	14	at Wisconsin (1/10/16)

PENN STATE HIGH	HS (INDIVII	DUAL)
Points	31	Page, Teniya vs Michigan (1/17)
FG Made	10 (3x)	Last: Page, Teniya vs Michigan (1/17)
FG Attempts	21 (3x)	Banks, Brianna vs Michigan (1/17)
FG Pct (min 5 made)	.889 (8-9)	Agee, Candice at Wisconsin (1/10)
3-Point FG Made	7	Spann, Lindsey at Minnesota (1/3)
3-Point FG Attempts	12	Spann, Lindsey at Wisconsin (1/10)
3-Pt FG Pct (min 3 made)	.636 (7-11)	Spann, Lindsey at Minnesota (1/3)
FT Made	11	Banks, Brianna vs Northwestern (12/31)
FT Attempts	12	Banks, Brianna vs Northwestern (12/31)
FT Pct (min 6 made)	1.000 (5x)	Last: Page, Teniya (9-9) at Illinois (1/23)
Rebounds	16	Whitted, Peyton at Tennessee (11/18)
Assists	8	Spann, Lindsey at Iowa (1/20)
Steals	4 (5x)	Last: Whitted & Page vs Michigan (1/17)
Blocked Shots	4	Agee, Candice vs Sacred Heart (12/20)
Turnovers	8 Mi	tchell, Kaliyah at Cal State Northridge (11/27)
Fouls	5 (18x)	Last: Whitted, Peyton vs Maryland (1/27)
Minutes	40	Page, Teniya vs Northwestern (12/31)

OPPONENT		
----------	--	--

POINTS	101	at USF (12/6/15)
FG MADE	34	Last: MARYLAND (1/27/16)
FG ATTEMPTS	78	NORTHWESTERN (12/31/15)
FG PERCENTAGE	.550 (33-60)	at USF (12/6/15)
3 PT FG MADE	12 (2x)	at Wisconsin (1/10/16)
3 PT FG ATTEMPTS	33	NORTHWESTERN (12/31/15)
3 PT FG PERCENTAGE	.750 (12-16)	at Cal State Northridge (11/27/15)
FT MADE	27 (2x)	Last: MICHIGAN (1/17/16)
FT ATTEMPTS	34	vs BYU (11/28/15)
FT PERCENTAGE	.905 (19-21)	NEBRASKA (1/13/16)
REBOUNDS	50 (2x)	Last: MARYLAND (1/27/16)
ASSISTS	22	at Wisconsin (1/10/16)
STEALS	15 (2x)	Last: at Cal State Northridge (11/27/15)
BLOCKED SHOTS	7	at St. Bonaventure (12/12/15)
TURNOVERS	23 (3x)	Last: MICHIGAN (1/17/16)
FOULS	27	HOLY CROSS (11/13/15)

OPPONENT LOV	/S	
POINTS	46	SACRED HEART (12/20/15)
FG MADE	17 (2x)	Last: at Illinois (1/23/16)
FG ATTEMPTS	53	MICHIGAN (1/17/16)
FG PERCENTAGE	.274 (17-62)	at Illinois (1/23/16)
3 PT FG MADE	1	at Tennessee (11/18/15)
3 PT FG ATTEMPTS	12 (2x)	Last: vs BYU (11/28/15)
3 PT FG PERCENTAGE	.083 (1-12)	at Tennessee (11/18/15)
FT MADE	3	YOUNGSTOWN STATE (12/8/15)
FT ATTEMPTS	4	YOUNGSTOWN STATE (12/8/15)
FT PERCENTAGE	.500 (6-12)	CENTRAL CONNECTICUT STATE (11/22/15)
REBOUNDS	27	CENTRAL CONNECTICUT STATE (11/22/15)
ASSISTS	9	at Illinois (1/23/16)
STEALS	2 (2x)	Last: at Illinois (1/23/16)
BLOCKED SHOTS	0	MICHIGAN STATE (1/7/16)
TURNOVERS	9	at Wisconsin (1/10/16)
FOULS	11	at Wisconsin (1/10/16)

OPPONENT HIGH:	s (INDIVID	UAL)
Points	36	Raquel Scott vs Holy Cross (11/13)
Field Goals Made	12 (2x)	Romeo, Natalie vs Nebraska (1/13)
		Raquel Scott vs Holy Cross (11/13)
Field Goal Att.	24	Raquel Scott vs Holy Cross (11/13)
FG Pct (min 5 made)	1.000 (8-8)	Graves, Bashaara at Tennessee (11/18)
3-Point FG Made	8	Romeo, Natalie vs Nebraska (1/13)
3-Point FG Att.	16	Romeo, Natalie vs Nebraska (1/13)
3-Pt FG Pct (min 3 made)	1.000 (4-4)	Ramos, Claudia at Cal State Northridge (11/27)
Free Throws Made	10	Sheleth Stringfield at USF(12/03)
Free Throw Att.	14	Raquel Scott vs Holy Cross (11/13)
FT Pct (min 6 made)	1.000 (6x)	Last: Clark, Kyndal vs Nebraska (1/13)
Rebounds	18	White, Chatrice at Illinois (1/23)
Assists	10	Deary, Ashley vs Northwestern (12/31)
Steals	4 (3x)	Last: Deary, Ashley vs Northwestern (12/31)
Blocked Shots	4	Thome, Hallie vs Michigan (1/17)
Turnovers	8	Raquel Scott vs Holy Cross (11/13)
Fouls	5 (12x)	Last: Hartwell, Sarah at Illinois (1/23)



CANDICEAGEE

2015-16 PENN STATE.

6-6 // Center // Sr./Sr. // Victorville, Calif. // Silverado Major: Telecommunications // Pronunciation: Candice A-Gee

Career Honors

2012 McDonald's High School All-American 2013 USA Basketball U19 National Team (*Gold Medal*) 2012 USA Basketball U18 National Team (*Gold Medal*)

Career Notes

Appeared in 107 career games with 31 career starts...Ranks No. 9 in program history with 112 career blocks...Ranks 10th in Penn State history with 1.0 blocks per game...Tied for 11th in PSU single season history with 53 blocks during the 2014-15 season...Her 1.8 blocks per game average in 2014-15 ranks tied for No. 10 in a single season in Lady Lion history with Rashana Barnes (2000-01)... Blocked at least one shot in 12 straight appearances From Jan. 6 at Wisconsin until going without a rejection on March 1 vs. the Badgers.

2015-16 Season,

Season: Appeared in 20 games with five starts. Holy Cross (11/13): Scored five points and pulled in eight rebounds...Blocked three shots...Added one assist and one steal. Fordham (11/15): Chipped in 12 points on 5-of-7 shooting ... Pulled in seven rebounds ... Blocked three shots ... Added two steals and one assist. at Tennessee (11/18): Had three points with four rebounds...Blocked one shot. Central Connecticut State (11/22): Tallied 13 points, going 5-of-7 from the free throw line...Blocked three shots...Had two steals. at Cal State Northridge (11/27): Scored 12 points on 5-of-9 shooting in a start...Swatted three shots and grabbed five rebounds. vs. BYU (11/28): Connected on 3-of-4 field goals and 3-of-4 free throws to score nine points in a start. Virginia Tech (12/3): Had four points with three defensive rebounds in the start ...Blocked one shot. at USF (12/6): Netted five points, including going 3-for-4 from the free throw line...Blocked two shots. Youngstown State (12/8): Went 4-for-5 from the floor with two free throws to tally 10 points...Pulled down four rebounds, including two offensive boards... Dished out three assists. at St. Bonaventure (12/12): Made one free throw and tallied five rebounds...Notched one steal. Sacred Heart (12/20): Went 2-for-4 from the floor...Knocked down two free throws...Pulled down six rebounds...Tallied four blocks, one assists and one steal. Northwestern (12/31): Was one-of-three players to post 10-or-more rebounds, tallying 13 boards...Had six points...Dished out two assists. at Minnesota (1/3): Played 18 minutes with three points and seven rebounds...Had one assist. Michigan State (1/7): Scored 10 points in 19 minutes of action...Grabbed five rebounds...Blocked two shots, while adding two steals and one assist to her stat line.

AGEE'S CAREER STATISTICS

at Wisconsin (1/10): Went 8-for-9 from the field to score 16 points...Tallied nine rebounds, one block and one steal...Also dished out two assists in 22 minutes of action. Nebraska (1/13): Scored two points and pulled down two rebounds. Michigan (1/17): Connected on two field goals for four points... Pulled down three rebounds...Also added one block, assist and steal to her stat line. at lowa (1/20): Scored six point and pulled down two rebounds in 10 minutes of action. at Illinois (1/23): Made one free throw and pulled down four rebounds...Also added one block. Maryland (1/27): Went 4-for-7 from the field to score eight points...Added one rebound.

WOMEN'S BASKETBALL

AGEES	LAK	EK	SIAII	51165																						
						TOTAL		3	8-P0I	NT				RI	EBOUN	IDS										
YEAR	GP	GS	MIN	MPG	FG	Α	PCT	FG	Α	PCT	FT	Α	PCT	OFF	DEF	TOTAL	AVG	PF	FO	Α	TO	В	S	PTS	AVG	
2012-13	26	0	204	7.8	20	54	.370	0	0	.000	11	20	.550	17	31	48	1.8	33	0	2	13	13	4	51	2.0	
2013-14	32	3	330	10.3	34	84	.405	0	0	.000	31	61	.508	31	43	74	2.3	54	1	8	28	21	4	99	3.1	
2014-15	29	23	673	23.2	128	257	.498	0	0	.000	51	98	.520	65	111	176	6.1	77	2	33	62	53	27	307	10.6	
2015-16	20	5	350	17.5	54	109	.495	0	0	.000	28	47	.596	30	62	92	4.6	53	2	14	36	25	12	136	6.8	
TOTAL	107	31	1557	14.6	236	504	.468	0	0	.000	121	226	.535	143	247	390	3.6	217	5	57	139	112	47	593	5.5	
AGEE'S I	BIG 1	EN	STATI	STICS																						
						TOTAL		3	3-P01	NT				RI	EBOUN	IDS										
YEAR	GP	GS	MIN	MPG	FG	Α	PCT	FG	Α	PCT	FT	Α	PCT	OFF	DEF	TOTAL	AVG	PF	F0	Α	Т0	В	S	PTS	AVG	
2012-13	12	0	71	5.9	7	17	.412	0	0	.000	5	10	.500	5	8	13	1.1	17	0	0	6	5	0	19	1.6	

						101746	-																		
YEAR	GP	GS	MIN	MPG	FG	Α	PCT	FG	Α	PCT	FT	Α	PCT	0FF	DEF	TOTAL	AVG	PF	F0	Α	то	в	S	PTS	AVG
2012-13	12	0	71	5.9	7	17	.412	0	0	.000	5	10	.500	5	8	13	1.1	17	0	0	6	5	0	19	1.6
2013-14	16	0	134	8.4	9	24	.375	0	0	.000	14	31	.452	7	19	26	1.6	20	1	3	13	9	2	32	2.0
2014-15	17	15	410	24.1	70	153	.458	0	0	.000	30	58	.517	36	66	102	6.0	49	2	22	41	29	17	170	10.0
2015-16	9	0	147	16.3	26	47	.553	0	0	.000	4	11	.364	18	28	46	5.1	21	0	7	15	5	4	56	6.2
TOTAL	54	15	762	14.1	112	241	.465	0	0	.000	53	110	.482	66	121	187	3.5	107	3	32	75	48	23	277	5.1

19

Opponent	GS	Min	FG	3FG	FT	0-D-T	PF	Α	то	в	S	Pts
HOLY CROSS (11/13)		22	1-5	-	3-4	2-6-8	4	1	2	3	1	5
FORDHAM (11/15)		18	5-7	-	2-6	2-5-7	-	1	-	3	2	12
at Tennessee (11/18)	*	24	1-4	-	1-2	1-3-4	5	1	2	1	1	3
CENTRAL CONN. STATE (11/22)	*	25	4-6	-	5-7	0-2-2	2	-	4	3	2	13
at Cal-State Northridge (11/27)	*	26	5-9	-	2-2	2-3-5	4	-	3	3	-	12
vs. BYU (11/28)	*	12	3-4	-	3-4	1-1-2	5	-	4	-	-	9
VIRGINIA TECH (12/3)	*	14	2-6	-	-	0-3-3	-	-	1	1	-	4
at USF (12/6)		9	1-6	-	3-4	-	4	-	-	2	-	5
YOUNGSTOWN STATE (12/8)		21	4-6	-	2-4	2-2-4	2	3	1	-	-	10
at St. Bonaventure (12/12)		17	0-5	-	1-2	0-5-5	3	-	3	-	1	1
SACRED HEART (12/20)		15	2-4	-	2-2	2-4-6	3	1	1	4	1	6
NORTHWESTERN (12/31)		23	3-8	-	-	5-8-13	3	2	3	-	-	6
at Minnesota (1/3)		18	1-4	-	1-3	1-6-7	3	1	2	-	-	3
MICHIGAN STATE (1/7)		19	4-7	-	2-4	3-2-5	1	1	-	2	2	10
at Wisconsin (1/10)		22	8-9	-	0-2	4-5-9	3	2	4	1	1	16
NEBRASKA (1/13)		9	1-1	-	-	1-1-2	2	-	1	-	-	2
MICHIGAN (1/17)		16	2-4	-	-	1-2-3	3	1	1	1	1	4
at Iowa (1/20)		10	3-4	-	-	0-2-2	3	-	2	-	-	6
at Illinois (1/23)		8	0-3	-	1-2	2-2-4	-	-	-	1	-	1
MARYLAND (1/27)		21	4-7	-	-	1-0-1	2	-	2	-	-	8
PURDUE (1/30)												
at Nebraska (2/2)												
RUTGERS (2/7)												
at Michigan State (2/11)												
OHIO STATE (2/14)												
at Northwestern (2/17)												
at Michigan (2/20)												
IOWA (2/24)												
at Indiana (2/27)						-						

AGEE'S NUMBERS


S	Points	16 // at Wisconsin, 1/10/16
HIGHS	Rebounds	13 // Northwestern, 12/31/15
Ī	Assists	3 // Youngstown State, 12/8/15
NO	Steals	2 (3x) // Michigan State, 1/7/16
SEASON	Blocks	4 // Sacred Heart, 12/20/15
	Field Goals	8 // at Wisconsin, 1/10/16
15-16	3-Pointers	//
15	Free Throws	5 // Central Conn. State, 11/22/15
20	Minutes	26 // at Cal St. Northridge, 11/27/15

	Points	21 (2x) // USF, 12/21/15
	Rebounds	13 // Northwestern, 12/31/15
	Assists	4 // Indiana, 1/22/15
S	Steals	4 // Indiana, 1/22/15
HIGHS	Blocks	5 // Rider, 12/14/14
Ē	Field Goals	9 (2x) // Rider, 12/14/14
ER	3-Pointers	//
CAREER	Free Throws	6 // Northwestern, 1/25/15
CA	Minutes	33 // USF, 12/21/15

	Points	16 // at Wisconsin, 1/10/16
	Rebounds	13 // Northwestern, 12/31/15
	Assists	4 // Indiana, 1/22/15
	Steals	4 // Indiana, 1/22/15
	Blocks	4 (2x) // at Maryland, 2/23/15
HS	Field Goals	8 // at Wisconsin, 1/10/16
HIGHS	3-Pointers	//
B1G F	Free Throws	6 // Northwestern, 1/25/15
B 1	Minutes	32 (2x) // Indiana, 1/22/15

_		
	2015-16	Career
Double-Double		3
Scored 10+	6	24
Scored 20+		3
Had 10+ Rebounds	1	4
Had 5+ Assists		
Had 3+ Steals		2
Had 2+ Blocks	7	31
Made 3+ 3-Pointers		
LED PSU IN	(INCLU	IDES TIES)
Scoring		4
Rebounds	3	13
Assists	1	2
Steals		6
Blocks	9	38





Career Honors

2014 Sporting News Preseason High School All-America Honorable Mention

2015-16 Season,

Season: Appeared in one game...Was injured at the end of the first quarter against Holy Cross (11/13)...Will miss the remainder of the season after having surgery (knee). **Holy Cross (11/13):** Scored three points...Had one rebound.

CARTER	'S C/	AREE	ER ST/	TISTI	CS																				
						TOTA	L	3	-POI	NT				R	EBOUN	NDS									
YEAR	GP	GS	MIN	MPG	FG	Α	PCT	FG	Α	PCT	FT	Α	PCT	OFF	DEF	TOTAL	AVG	PF	F0	Α	то	В	S	PTS	AVG
2015-16	1	0	5	5.0	1	2	.500	1	2	.500	0	0	.000	1	0	1	1.0	0	0	0	0	0	0	3	3.0
TOTAL	1	0	5	5.0	1	2	.500	1	2	.500	0	0	.000	1	0	1	1.0	0	0	0	0	0	0	3	3.0

Opponent	GS	Min	FG	3FG	FT	0-D-T	PF	Α	то	В	S	Pts
HOLY CROSS (11/13)		5	1-2	1-2	-	1-0-1	-	-	-	-	-	3
FORDHAM (11/15)					[DNP - Inju	у					
at Tennessee (11/18)					[DNP - Inju	у					
CENTRAL CONN. STATE (11/22)					[DNP - Inju	у					
at Cal-State Northridge (11/27)					[DNP - Inju	у					
vs. BYU (11/28)					[DNP - Inju	у					
VIRGINIA TECH (12/3)					[DNP - Inju	у					
at USF (12/6)					[DNP - Inju	у					
YOUNGSTOWN STATE (12/8)					[DNP - Inju	у					
at St. Bonaventure (12/12)					[DNP - Inju	у					
SACRED HEART (12/20)					[DNP - Inju	у					
NORTHWESTERN (12/31)					[DNP - Inju	у					
at Minnesota (1/3)					[DNP - Inju	у					
MICHIGAN STATE (1/7)					[DNP - Inju	у					
at Wisconsin (1/10)					[DNP - Inju	у					
NEBRASKA (1/13)					[DNP - Inju	у					
MICHIGAN (1/17)					[DNP - Inju	у					
at Iowa (1/20)					[DNP - Inju	у					
at Illinois (1/23)					[DNP - Inju	у					
MARYLAND (1/27)					[DNP - Inju	у					
PURDUE (1/30)												
at Nebraska (2/2)												
RUTGERS (2/7)												
at Michigan State (2/11)												
OHIO STATE (2/14)												
at Northwestern (2/17)												
at Michigan (2/20)												
IOWA (2/24)												
at Indiana (2/27)												



S	Points	3 // Holy Cross, 11/13/15
HIGHS	Rebounds	1 // Holy Cross, 11/13/15
Ī	Assists	//
NO	Steals	//
SEASON	Blocks	//
	Field Goals	1 // Holy Cross, 11/13/15
-16	3-Pointers	1 // Holy Cross, 11/13/15
2015-16	Free Throws	//
20	Minutes	5 // Holy Cross, 11/13/15
	Points	3 // Holy Cross 11/13/15

	FUIIILS	3 // HOLY CLOSS, 11/13/13
	Rebounds	1 // Holy Cross, 11/13/15
	Assists	//
S	Steals	//
HIGHS	Blocks	//
Ī	Field Goals	1 // Holy Cross, 11/13/15
ER	3-Pointers	1 // Holy Cross, 11/13/15
CAREER	Free Throws	//
CA	Minutes	5 // Holy Cross, 11/13/15

	Points	//
	Rebounds	//
	Assists	//
	Steals	//
	Blocks	//
HS	Field Goals	//
HIGHS	3-Pointers	//
G	Free Throws	//
B1	Minutes	//

		2015-16	Career
	Double-Double		
	Scored 10+		
	Scored 20+		
	Had 10+ Rebounds		
	Had 5+ Assists		
RS	Had 3+ Steals		
186	Made 3+ 3-Pointers		
NUMBER	LED PSU IN	(INCLU	IDES TIES)
N	Scoring		
PRODUCTION	Rebounds		
DOC	Assists		
SOL	Steals		
P	Blocks		





RIANNA**banks**

5-9 // Guard // 5th/Sr. // Newnan, Ga. // Fayette County // Connecticut

Major: Journalism & Broadcasting // Pronunciation: Bree-on-uh Banks

Career Honors

2013 and 2014 National Champion (Connecticut) 2011 McDonald's High School All-American

Career Notes

Played three seasons at Connecticut, winning National Championships in 2013 and 2014.

WHAT THEIR SAYING ...

Brianna Banks brings a little bit of swagger to the floor; a confidence that you don't really see that often. She adds a different type of in-tensity to this team because of her experience at Connecticut. That [attitude she brings] should payoff for this young Penn State team as they enter Big Ten play and go down the stretch of the season." - Carolvn Peck. ESPN color analyst

2015-16 PENN STATE.

2015-16 Season.

Season: Appeared in 18 games with 17 starts. Holy Cross (11/13): Scored a then-career-high 20 points...Had three rebounds, two assists and three steals. Fordham (11/15): Scored 22 points, including three made threepointers...Added three rebounds, two assists and two steals. at Tennessee (11/18): Had one rebounds in two minutes before leaving the game with an injury. vs. BYU (11/28): Had one steal and one rebound in three minutes of action. Virginia Tech (12/3): Made her first start since injury...Connected on one three-pointer in 23 minutes of action...Grabbed two rebounds and had one steal, while dishing out three assists. at USF (12/6): Was one-offive players to reach double-digit scoring with 10 points...Pulled down six rebounds...Dished out a team-high six helpers. Youngstown State (12/8): Tied a team-high six field goals, scoring 12 points...Tied a team-high four helpers...Grabbed four rebounds and added two steals and one block. at St. Bonaventure (12/12): Scored a team-high 26 points with 10 field goal, two three-pointers and four free throws...Pulled down three rebounds...Also had two steals, one assist and one block. Sacred Heart (12/20): Notched 17 points with six field goals, one three pointer and four free throws... Grabbed three rebounds...Tied a team-best three steals...Tallied one assist and one block. Northwestern (12/31): Went 7-for-19 from the floor...Made a career-high 11 free throws on 12 attempts...Pulled down seven rebounds and dished out two assists...Surpassed the 100-career steals mark with three swipes...Scored 25 points. at Minnesota (1/3): Notched five field goals and two three-pointers for 13 points...Had a team-high three blocks... Also had one steal and three assists. Michigan State (1/7): Notched 14 points with one three-pointer...Pulled down three rebounds...Added three

BANKS' CAREER STATISTICS

TOTAL 3-POINT REBOUNDS YEAR GP GS MIN MPG FG PCT FG Δ PCT FT PCT OFF DEF TOTAL AVG PF FO то в S PTS AVG Δ Δ Δ 2011-12* 32 0 393 12.3 91 .505 3 24 .125 19 27 .704 5 27 0 32 31 3 25 114 46 30 35 1.1 3.6 2012-13* 21 0 359 171 56 117 .479 18 52 346 23 33 697 30 36 1.7 22 Ο 35 22 25 153 7.3 4 6 2013-14* 37 8 527 14.2 49 103 .476 13 44 .295 19 29 .655 20 37 57 1.5 42 45 27 34 130 3.5 1 6 **DNP - NCAA TRANSFER RULE** 2014-15 26 17 512 28 4 93 2/7 377 59 271 42 29 51 3 42 12 2015-16 18 16 55 .764 8 45 53 44 244 13.6 .271 55 .764 45 2.9 51 3 PSU 18 17 512 28.4 93 247 .377 16 59 42 8 53 42 44 12 26 244 13.6 TOTAL* 108 25 1790 238 192 .286 .715 39 142 1.7 142 16.6 540 .440 55 103 144 181 4 154 124 25 110 641 5.9

* - Includes three seasons at Connecticut

BANKS' BIG TEN STATISTICS

			•																						
						TOTAL		3	8-P01	NT	REBOUNDS														
YEAR	GP	GS	MIN	MPG	FG	Α	PCT	FG	Α	PCT	FT	Α	PCT	OFF	DEF	TOTAL	AVG	PF	F0	Α	т0	в	S	PTS	AVG
2015-16	9	9	294	32.7	49	153	.320	7	36	.194	29	39	.744	5	22	27	3.0	30	2	23	22	9	12	134	14.9
TOTAL	9	9	294	32.7	49	153	.320	7	36	.194	29	39	.744	5	22	27	3.0	30	2	23	22	9	12	134	14.9

J

steals and two assists. at Wisconsin (1/10): Recorded her eighth-straight game in double figures with 12 points...Drained two three-pointers...Had two assists and one rebound. Nebraska (1/13): Was one-of-five players to reach double-digit scoring for the second time this season...Notched 15 points with seven field goals ... Grabbed four rebouds and dished out four assists...Also added two steals and one block. Michigan (1/17): Scored 19 points with eight field goals and three free throws...Had five rebounds...Tied a team-best five assists and two blocks while notching one steal. at lowa (1/20): Tied a team-high 16 points, going 5-for-11 from the floor...Knocked down five free throws...Pulled down three rebounds...Also dished out three assists and added one block and one steal. at Illinois (1/23): Notched 12 points with four free throws...Swatted a team-best two blocks...Also had three rebounds. Maryland (1/27): Scored eight points and added two assists and one steal.

WOMEN'S BASKETBALL

23

Opponent	GS	Min	FG	3FG	FT	0-D-T	PF	Α	то	В	S	Pts
HOLY CROSS (11/13)	*	32	8-15	1-4	3-3	2-1-3	5	2	3	-	3	20
FORDHAM (11/15)	*	30	9-17	3-5	1-2	0-3-3	4	2	2	-	2	22
at Tennessee (11/18)	*	2	-	-	-	0-1-1	-	-	-	-	-	-
CENTRAL CONN. STATE (11/22)					D	NP - Inju	у					
at Cal-State Northridge (11/27)					D	NP - Inju	у					
vs. BYU (11/28)		3	-	-	-	0-1-1	1	-	-	-	1	-
VIRGINIA TECH (12/3)	*	23	1-4	1-2	-	0-2-2	2	3	6	-	1	3
at USF (12/6)	*	27	4-12	1-5	1-1	0-6-6	3	6	2	-	-	10
YOUNGSTOWN STATE (12/8)	*	35	6-14	0-2	-	1-3-4	4	4	4	1	2	12
at St. Bonaventure (12/12)	*	34	10-17	2-3	4-5	0-3-3	2	1	4	1	2	26
SACRED HEART (12/20)	*	32	6-15	1-2	4-5	0-3-3	1	1	1	1	3	17
NORTHWESTERN (12/31)	*	35	7-19	0-3	11-12	2-5-7	1	2	3	-	3	25
at Minnesota (1/3)	*	37	5-17	2-8	1-2	-	3	3	2	3	1	13
MICHIGAN STATE (1/7)	*	38	6-19	1-3	1-3	2-1-3	3	2	2	-	3	14
at Wisconsin (1/10)	*	31	5-16	2-5	-	0-1-1	2	2	3	-	-	12
NEBRASKA (1/13)	*	36	7-21	1-4	-	0-4-4	3	4	1	1	2	15
MICHIGAN (1/17)	*	31	8-21	0-3	3-5	1-4-5	5	5	2	2	1	19
at Iowa (1/20)	*	24	5-11	1-4	5-6	0-3-3	4	3	3	1	1	16
at Illinois (1/23)	*	27	4-13	0-3	4-6	0-3-3	5	-	4	2	-	12
MARYLAND (1/27)	*	35	2-16	0-3	4-5	0-1-1	4	2	2	-	1	8
PURDUE (1/30)												
at Nebraska (2/2)												
RUTGERS (2/7)												
at Michigan State (2/11)												
OHIO STATE (2/14)												
at Northwestern (2/17)												
at Michigan (2/20)												
IOWA (2/24)												
at Indiana (2/27)												

BANKS' NUMBERS

S	Points	26 // at St. Bonaventure, 12/12/15					
HIGHS	Rebounds	7 // Northwestern, 12/31/15					
	Assists	6 // at USF, 12/6/15					
SEASON	Steals	3 (4x) // Michigan State, 1/7/16					
AS	Blocks	3 // at Minnesota, 1/3/16					
	Field Goals	10 // at St. Bonaventure, 12/12/15					
-16	3-Pointers	3 // Fordham, 11/15/15					
2015-16	Free Throws	11 // Northwestern, 12/31/15					
20	Minutes	38 // Michigan State, 1/7/16					

	Points	26 // at St. Bonaventure, 12/12/15						
	Rebounds	7 (2x) // Northwestern, 12/31/15						
	Assists	6 (2x) // at USF 12/6/15						
5	Steals	4 // Colgate, 11/28/12						
HIGHS	Blocks	3 // at Minnesota, 1/3/16						
Ī	Field Goals	10 // at St. Bonaventure, 12/12/15						
ER	3-Pointers	4 // Colgate, 11/28/15						
CAREER	Free Throws	11 // Northwestern, 12/31/15						
CA	Minutes	38 // Michigan State, 1/7/16						

	Points	25 // Northwestern, 12/31/15
	Rebounds	7 // Northwestern, 12/31/15
	Assists	5 // Michigan, 1/17/16
	Steals	3 (2x) // Michigan State, 1/7/16
	Blocks	3 // at Minnesota, 1/3/16
HIGHS	Field Goals	7 // Northwestern, 12/31/15
HIG	3-Pointers	2 (2x) // at Wisconsin, 1/10/16
G	Free Throws	11 // Northwestern, 12/31/15
B 1	Minutes	38 // Michigan State, 1/7/16

		2015-16	Career *
	Double-Double		
	Scored 10+	13	26
	Scored 20+	4	5
	Had 10+ Rebounds		
	Had 5+ Assists	2	5
ERS	Had 3+ Steals	4	13
1BE	Made 3+ 3-Pointers	1	5
PRODUCTION NUMB	LED PSU IN	(INCL)	UDES TIES)
N	Scoring	2	2
Ĭ	Rebounds	1	1
DUC	Assists	4	4
SOL	Steals	3	3
Р	Blocks	6	6

* - Career totals include three seasons at UConn





SIERRA MOORE

2015-16 PENN STATE.

5-11 // Guard // Sr./Jr. // Hanover, Pa. // Delone Catholic // Duke Major: Journalism & Broadcasting // Pronunciation: Cee-air-uh Moore

WOMEN'S BASKETBALL

Career Honors

Academic All-Big Ten *(2015)* 2015 Honorable Mention All-Big Ten *(Media)* 2014 Georgia State Thanksgiving Tournament All-Tournament team 2012 McDonald's High School All-American

Career Notes

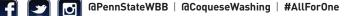
Has appeared in 55 games with 30 starts in her career...All 30 starts have come as a Lady Lion...Earned Georgia State Thanksgiving Tournament All-Tournament team in 2014-15...Played her freshman season at Duke University in 2012-13, before transferring to Penn State and sitting out the 2013-14 season due to NCAA Transfer Rules... Was among a school-record seven Lady Lions to earn Academic All-Big Ten in 2014-15.

2015-16 Season,

Season: Will miss the remainder of the season after having surgery (knee).

MOORE'S	5 CA	REE	R STA	гізтіс	S																				
						TOTAL	-	:	3-P0I	NT				R	EBOUN	IDS									
YEAR	GP	GS	MIN	MPG	FG	Α	PCT	FG	Α	PCT	FT	Α	PCT	0FF	DEF	TOTAL	AVG	PF	F0	Α	то	в	S	PTS	AVG
2012-13*	25	0	194	7.8	26	58	.448	0	0	.000	11	22	.500	11	13	24	1.0	21	0	12	6	2	11	63	2.5
2013-14										D	NP -	NCAA	TRANS	SFER	RULE										
2014-15	30	30	1023	34.1	143	357	.401	3	11	.273	73	124	.589	63	89	152	5.1	62	3	116	109	15	36	362	12.1
PSU	30	30	1023	34.1	143	357	.401	3	11	.273	73	124	.589	63	89	152	5.1	62	3	116	109	15	36	362	12.1
TOTAL*	55	30	1217	22.1	169	415	.407	3	11	.273	84	146	.575	74	102	176	3.2	83	3	128	115	17	47	425	7.7
* - Include	s one	e seas	son at D	uke																					
MOORE'S	5 BIO	G TE	N STA	ristic										_											

						TOTAL		3	-POI	NT				RI	EBOUND	IS									
YEAR	GP	GS	MIN	MPG	FG	Α	PCT	FG	Α	PCT	FT	Α	PCT	0FF	DEF TO	OTAL	AVG	PF	F0	Α	то	в	S	PTS	AVG
2014-15	18	18	603	33.5	85	221	.385	0	6	.000	35	66	.530	44	52	96	5.3	34	1	64	70	8	24	205	11.4
TOTAL	18	18	603	33.5	85	221	.385	0	6	.000	35	66	.530	44	52	96	5.3	34	1	64	70	8	24	205	11.4



Opponent	GS	Min	FG	3FG	FT	0-D-T	PF	Α	то	В	S	Pts
HOLY CROSS (11/13)					[DNP - Injui	у					
FORDHAM (11/15)					[DNP - Injui	у					
at Tennessee (11/18)					[DNP - Injui	у					
CENTRAL CONN. STATE (11/22)					[DNP - Injui	у					
at Cal-State Northridge (11/27)					[DNP - Injui	у					
vs. BYU (11/28)					[DNP - Injui	у					
VIRGINIA TECH (12/3)					[DNP - Injui	у					
at USF (12/6)					[DNP - Injui	у					
YOUNGSTOWN STATE (12/8)					[DNP - Injui	у					
at St. Bonaventure (12/12)					[DNP - Injui	у					
SACRED HEART (12/20)					[DNP - Injui	у					
NORTHWESTERN (12/31)					[DNP - Injui	у					
at Minnesota (1/3)					[DNP - Injui	у					
MICHIGAN STATE (1/7)					[DNP - Injui	у					
at Wisconsin (1/10)					[DNP - Injui	у					
NEBRASKA (1/13)					[DNP - Injui	у					
MICHIGAN (1/17)					[DNP - Injui	у					
at Iowa (1/20)					[DNP - Injui	у					
at Illinois (1/23)					[DNP - Injui	у					
MARYLAND (1/27)					[DNP - Injui	у					
PURDUE (1/30)					[DNP - Injui	у					
at Nebraska (2/2)												
RUTGERS (2/7)												
at Michigan State (2/11)												
OHIO STATE (2/14)												
at Northwestern (2/17)												
at Michigan (2/20)												
IOWA (2/24)												
at Indiana (2/27)												

MOORE'S NUMBERS

S	Points	//
HIGHS	Rebounds	//
Ī	Assists	//
NO	Steals	//
SEASON	Blocks	//
	Field Goals	//
2015-16	3-Pointers	//
15	Free Throws	//
20	Minutes	//

Points	21 // Wagner, 12/7/14
Rebounds	14 // Wisconsin, 3/1/15
Assists	8 // Minnesota, 2/15/15
Steals	2 (2x) // Michigan State, 2/11/15
Blocks	2 (3x) // at Michigan, 1/1/15
Field Goals	8 (2x) // Ohio State, 2/26/15
3-Pointers	1 (3x) // USF, 12/21/14
Free Throws	11 // Wagner, 12/7/14
Minutes	41 // USF, 12/21/14
	Rebounds Assists Steals Blocks Field Goals 3-Pointers Free Throws

	Points	18 (2x) // Ohio State, 2/26/15
	Rebounds	14 // Wisconsin, 3/1/15
	Assists	8 // Minnesota, 2/15/15
	Steals	4 (2x) // Michigan State, 2/11/15
	Blocks	2 // at Michigan, 1/1/15
HS	Field Goals	8 (2x) // Ohio State, 2/26/15
HIGHS	3-Pointers	//
G	Free Throws	5 // Indiana, 1/22/15
B1	Minutes	40 (2x) // at Rutgers, 2/1/15

	2015-16	Career
Double-Double		3
Scored 10+		24
Scored 20+		3
Had 10+ Rebounds		3
Had 5+ Assists		10
Had 3+ Steals		5
Made 3+ 3-Pointers		1
LED PSU IN	(INCLU	IDES TIES)
Scoring		9
Rebounds		3
Had 3+ Steals Made 3+ 3-Pointers <i>LED PSU IN</i> Scoring Rebounds Assists Steals Blocks		17
Steals		9
Blocks		3



Y

F



5-7 // Guard // Jr./Jr. // Goodrich, Mich. // Goodrich

2015-16 PENN STATE.

Major: Journalism & Broadcasting // Pronunciation: Key-key Civilian

WOMEN'S BASKETBALL

2015-16 Season,

Season: Appeared in 10 games with one start. Holy Cross [11/13]: Scored seven points..added one rebound and two steals. Fordham [11/15]: Registered three steals, one block and one assist. at Tennessee [11/18]: Scored two points with two rebounds...Added two steals. Central Connecticut State [11/22]: Netted five points...Added two assists, one rebound and one steal. at Cal State Northridge [11/27]: Had three steals and one point. vs. BYU [11/28]: Handed out three assists with two steals in her first start of the season...Scored two points. Virginia Tech [12/3]: Had one assists and one steal in 13 minutes of action. at USF [12/6]: Notched one three-pointer...Swiped two steals. Youngstown State [12/8]: Netted one basket and had one free throw for three points...Grabbed five rebounds... Swiped a team-best three steals and added one assist. at St. Bonaventure [12/12]: Had one basket and an assist.

SEVILLI	^ N'S	CVE		STATIS	TICS																				
JEVILLI	-11 3	UAI		JIAIIJ		TOTAL	_	:	3-P01	ΝТ				R	EBOUN	IDS									
YEAR	GP	GS	MIN	MPG	FG	A	PCT	FG	A	РСТ	FT	Α	PCT	OFF	DEF	TOTAL	AVG	PF	FO	Α	то	в	s	PTS	AVG
2013-14	22	0	120	5.5	8	28	.286	4	13	.308	11	13	.846	1	11	12	0.5	19	0	5	15	0	8	31	1.4
2014-15	30	19	588	19.6	33	91	.363	11	37	.297	12	26	.462	14	27	41	1.4	56	0	37	33	5	29	89	3.0
2015-16	10	1	212	21.2	10	31	.323	3	16	.188	1	4	.250	5	8	13	1.3	24	0	9	11	1	20	24	2.4
TOTAL	62	20	920	14.8	51	150	.340	18	66	.273	24	43	.558	20	46	66	1.1	99	0	51	59	6	57	144	2.3
SEVILLIA	AN'S	BIG	TEN S	STATIS	TICS																				
						TOTAL	-	:	B-POI	NT				R	EBOUN	IDS									
YEAR	GP	GS	MIN	MPG	FG	Α	PCT	FG	Α	PCT	FT	Α	PCT	OFF	DEF	TOTAL	AVG	PF	F0	Α	то	в	S	PTS	AVG
2013-14	10	0	30	3.0	1	7	.143	1	4	.250	1	3	.333	1	2	3	0.3	1	0	1	2	0	1	4	0.4
2014-15	18	17	393	21.8	23	51	.451	7	21	.333	8	13	.615	7	18	25	1.4	33	0	15	21	3	15	61	3.4
TOTAL	28	17	423	15.1	24	58	.414	8	25	.320	9	16	.563	8	20	28	1.0	34	0	16	23	3	16	65	2.3



2015-16 GAME-BY-GAME

Opponent G	S	Min	FG	3FG	FT	0-D-T	PF	Α	то	В	S	Pts
HOLY CROSS (11/13)		15	3-6	1-3	-	1-0-1	1	-	-	-	2	7
FORDHAM (11/15)		10	0-1	0-1	-	1-1-2	2	1	-	1	3	-
at Tennessee (11/18)		23	1-3	0-1	-	1-1-2	3	-	2	-	2	2
CENTRAL CONN. STATE (11/22)		23	2-6	1-4	-	1-0-1	2	2	3	-	1	5
at Cal-State Northridge (11/27)		27	0-1	0-1	-	0-1-1	4	-	2	-	3	-
vs. BYU (11/28)	*	29	1-5	0-2	-	1-0-1	4	3	-	-	2	2
VIRGINIA TECH (12/3)		13	-	-	0-2	-	2	1	1	-	1	-
at USF (12/6)		27	1-1	1-1	-	-	2	-	1	-	2	3
YOUNGSTOWN STATE (12/8)		24	1-5	0-2	1-2	0-5-5	2	1	1	-	3	3
at St. Bonaventure (12/12)		21	1-3	-	-	-	2	1	1	-	1	2
SACRED HEART (12/20)					E	NP - Injur	у					
NORTHWESTERN (12/31)					C	NP - Injur	у					
at Minnesota (1/3)					E	NP - Injur	у					
MICHIGAN STATE (1/7)		DNP - Injury										
at Wisconsin (1/10)					E	NP - Injur	у					
NEBRASKA (1/13)						NP - Injur	у					
MICHIGAN (1/17)					E	NP - Injur	у					
at Iowa (1/20)					E	NP - Injur	у					
at Illinois (1/23)					E	NP - Injur	у					
MARYLAND (1/27)					E	NP - Injur	у					
PURDUE (1/30)												
at Nebraska (2/2)												
RUTGERS (2/7)												
at Michigan State (2/11)												
OHIO STATE (2/14)												
at Northwestern (2/17)												
at Michigan (2/20)												
IOWA (2/24)												
at Indiana (2/27)												

	NIC	NUMBERS	

ຸ	Points	7 // Holy Cross, 11/13/15
HIGHS	Rebounds	5 // Youngstown State, 12/8/15
I	Assists	3 // vs. BYU, 11/28/15
Z	Steals	3 (3x) // Youngstown State, 12/8/15
SEASUN	Blocks	1 // Fordham, 11/15/15
	Field Goals	3 // Holy Cross, 11/13/15
- 10	3-Pointers	1 (3x) // at USF, 12/6/15
91-G10Z	Free Throws	1 // Youngstown State, 12/8/15
Z	Minutes	29 // vs. BYU, 11/28/15

	Points	10 // at Purdue, 2/8/15
	Rebounds	4 (3x) // at Iowa, 12/28/14
	Assists	5 // Towson, 11/14/14
S	Steals	4 // St. Francis (Pa.), 11/8/13
HIGHS	Blocks	1 (6x) // Fordham, 11/15/15
Ē	Field Goals	3 (7x) // Holy Cross, 11/13/15
ER	3-Pointers	2 (3x) // at Purdue, 2/8/15
CAREER	Free Throws	4 // St. Francis (Pa.), 11/8/13
CA	Minutes	36 (2x) // Illinois, 1/4/15

	Points	10 // at Purdue, 2/8/15
	Rebounds	4 // at Iowa, 12/28/14
	Assists	4 (3x) // Ohio State, 2/26/15
	Steals	3 // at Wisconsin, 1/6/15
	Blocks	1 (3x) // at Maryland, 2/23/15
HS	Field Goals	3 (5x) // Michigan State, 2/11/15
G HIGHS	3-Pointers	2 (2x) // at Purdue, 2/8/15
B1G H	Free Throws	3 (3x) // at Purdue, 2/8/15
	Minutes	36 (2x) // Illinois, 1/4/15

		2015-16	Career
	Double-Double		
	Scored 10+		1
	Scored 20+		
	Had 10+ Rebounds		
	Had 5+ Assists		1
	Had 3+ Steals	3	7
	Made 3+ 3-Pointers		
	LED PSU IN	(INCLU	IDES TIES)
	Scoring		
	Rebounds		
-	Assists		1
	Steals	3	11
	Blocks		





TENIYA **PAGE**

2015-16 PENN STATE

5-7 // Guard // Fr./Fr. // Chicago, Ill. // Marian Catholic

Major: Economics // Pronunciation: tuh-nye-uh Page

Career Honors

Big Ten Freshman of the Week (Jan. 4, 2016) 2015 Jordan Brand Classic Participant

WHAT THEY'RE SAYING ...



"I am not sure if I have ever recruited a player harder [than I did Teniya]. she is a really good player. She was clutch down the stretch, went nine-for-nine from the foul line...and her pull up jumper is hard to stop. She played 39 minutes and only had one turnover, she is pretty special at the point guard position for Penn State." - Matt Bollant, Illinois head coach

2015-16 Season,

Season: Started 20 games...Has at least 10 points in all but three games of her career...Became just the fifth freshman to eclipse the 30-point mark in a game, scoring a career-high 31 points against Michigan. Holy Cross (11/13): Scored 15 points...Handed out seven assists...Added two rebounds and one steal. Fordham (11/15): Tallied 11 points and six assists...Added three rebounds...Did not commit a turnover. at Tennessee (11/18): Scored 15 points with five assists...Chipped in three steals and four rebounds. Central Connecticut State (11/22): Netted 14 points with four assists... Also grabbed four rebounds and had two steals. at Cal State Northridge (11/27): Scored a career-high 26 points on 9-of-13 shooting from the field and 7-of-10 from free throw line...Grabbed eight rebounds, handed out six assists and collected four steals...Led the team points, rebounds, assists and steals. vs. BYU (11/28): Netted 10 points with four assists and two steals...Added her first career block...Pulled down eight rebounds. Virginia Tech (12/3): Reached double-digit scoring for the seventh-straight game with 16, including four free throws...Grabbed a team-high seven boards and dished out a team-best four assists...Also led the team with three steals. at USF (12/6): Went 5-for-13 from the floor with 15 points ... Drained four free throws...Had five defensive rebounds and dished out one assist, while tallying one steal. Youngstown State (12/8/15): Tallied six points and five rebounds...Tied a team-high four assists and added one steal. at St. Bonaventure (12/12): Scored seven points, going 5-for-6 from the charity stripe...Pulled down six rebounds, including two offensive boards...Had one steal. Sacred Heart (12/20): Tied a team-high seven field goals and made one three-pointer for 15 points...Nabbed four rebounds... Dished out a team-high seven assists to tie a career-high...Added one steal. Northwestern (12/31): Scored a team-best 27 points, going 9-for-20 from the field and 4-for-8 from three-point land...Made five free throws...Grabbed two rebounds...Dished out one assist and had one steal. at Minnesota

PAGE'S CAREER STATISTICS

(1/3): Went 6-for-15 from the floor and 2-for-4 from three-point land... Had three assists and pulled down two rebounds...Also added a block and a team-best two steals. Michigan State (1/7): Led the team with 16 points, including going 5-for-8 from the charity stripe...Grabbed five rebounds... Swiped the ball three times and dished out two assists...Notched one block. at Wisconsin (1/10): Dropped two three-pointers on three attempts for six points...Tied a team-best three assists...Also had four rebounds, including three offensive boards. Nebraska (1/13): Scored a team-best 19 points with two three-pointers...Grabbed four rebounds, including three offensive boards...Added one assist. Michigan (1/17): Led Penn State with 31 points, becoming just the fifth freshmen in Lady Lion history to eclipse 30 points... Went 10-for-10 from the charity stripe...Had two rebounds...Also dished out three assists and tied a team-best four steals. at Iowa (1/20): Notched 14 points with five coming from the charity stripe...Grabbed seven rebounds, including two offensive boards...Had four assists, one block and one steal. at Illinois (1/23) Scored 20-or-more points for the fourth time this season with a team-best 27 points...Also had two assists and went 9-for-9 from the free throw line. Maryland (1/27): Notched 10 points, going 4-for-9 from the field and 2-for-2 from the charity stripe...Dished out a team-best four assists...Added two rebounds.

WOMEN'S BASKETBALL

PAGE 5	PAGE'S CAREER STATISTICS																								
						TOTAL		3	B-POII	NT				R	BOUN	IDS									
YEAR	GP	GS	MIN	MPG	FG	Α	PCT	FG	Α	PCT	FT	Α	PCT	0FF	DEF	TOTAL	AVG	PF	F0	Α	то	в	S	PTS	AVG
2015-16	20	20	728	36.4	112	262	.427	22	55	.400	70	94	.745	28	61	89	4.5	44	0	71	41	4	31	316	15.8
TOTAL	20	20	728	36.4	112	262	.427	22	55	.400	70	94	.745	28	61	89	4.5	44	0	71	41	4	31	316	15.8
PAGE'S I	BIG 1	EN	STATI	STICS																					
PAGE'S I	BIG 1	EN	STATI	STICS		TOTAL		3	3-P01	лт				RI	BOUN	IDS									
PAGE'S I	BIG 1 _{GP}		STATI: MIN	STICS MPG	FG	TOTAL A	РСТ	FG	B-POII A	NT PCT	FT	А	РСТ	RI OFF			AVG	PF	FO	А	то	в	S	PTS	AVG
					FG 55						FT 41	A 50	PCT .820				AVG 3.7	PF 19	F0 0	A 23	TO 19	B 3	s 12	PTS 166	AVG 18.4




Opponent	GS	Min	FG	3FG	FT	0-D-T	PF	Α	то	В	S	Pts
HOLY CROSS (11/13)	*	38	6-11	1-3	2-8	0-2-2	2	7	4	-	1	15
FORDHAM (11/15)	*	38	5-11	1-1	-	2-1-3	1	6	-	-	-	11
at Tennessee (11/18)	*	38	6-16	1-3	2-2	0-4-4	1	5	4	-	3	15
CENTRAL CONN. STATE (11/22)	*	31	6-9	-	2-2	1-3-4	2	4	4	-	2	14
at Cal-State Northridge (11/27)	*	32	9-13	1-1	7-10	2-6-8	4	6	1	-	4	26
vs. BYU (11/28)	*	38	3-15	1-3	3-7	3-5-8	4	4	2	1	2	10
VIRGINIA TECH (12/3)	*	37	6-16	0-4	4-5	3-4-7	4	4	2	-	3	16
at USF (12/6)	*	33	5-13	1-2	4-4	0-5-5	2	1	2	-	1	15
YOUNGSTOWN STATE (12/8)	*	37	3-13	0-2	0-0	1-4-5	-	4	-	-	1	6
at St. Bonaventure (12/12)	*	34	1-7	0-2	5-6	2-4-6	3	-	1	-	1	7
SACRED HEART (12/20)	*	39	7-11	1-1	-	2-2-4	2	7	2	-	1	15
NORTHWESTERN (12/31)	*	40	9-20	4-8	5-10	0-2-2	2	1	2	-	1	27
at Minnesota (1/3)	*	36	6-15	2-4	2-2	2-0-2	4	3	2	1	2	16
MICHIGAN STATE (1/7)	*	38	5-13	1-2	5-8	2-3-5	1	2	5	1	3	16
at Wisconsin (1/10)	*	35	2-10	2-3	-	3-1-4	2	3	4	-	-	6
NEBRASKA (1/13)	*	34	7-18	2-3	3-3	3-1-4	2	1	-	-	-	19
MICHIGAN (1/17)	*	37	10-17	1-2	10-10	0-2-2	4	3	3	-	4	31
at Iowa (1/20)	*	38	4-10	1-3	5-6	2-5-7	2	4	2	1	1	14
at Illinois (1/23)	*	39	8-15	2-7	9-9	0-5-5	2	2	1	-	1	27
MARYLAND (1/27)	*	36	4-9	0-1	2-2	0-2-2	-	4	-	-	-	10
PURDUE (1/30)												
at Nebraska (2/2)												
RUTGERS (2/7)												
at Michigan State (2/11)												
OHIO STATE (2/14)												
at Northwestern (2/17)												
at Michigan (2/20)												
IOWA (2/24)												
at Indiana (2/27)												

PAGE'S NUMBERS

S	Points	31 // Michigan, 1/17/16
HIGHS	Rebounds	8 (2x) // vs. BYU, 11/28/15
	Assists	7 (2x) // Sacred Heart, 12/20/15
NO	Steals	4 (2x) // Michigan, 1/17/16
SEASON	Blocks	1 (4x) // at Iowa, 1/20/16
	Field Goals	10 // Michigan, 1/17/16
-16	3-Pointers	4 // Northwestern, 12/31/15
2015-16	Free Throws	10 // Michigan, 1/17/16
20	Minutes	40 // Northwestern, 12/31/15

	Points	31 // Michigan, 1/17/16
	Rebounds	8 (2x) // vs. BYU, 11/28/15
	Assists	7 (2x) // Sacred Heart, 12/20/15
S	Steals	4 (2x) // Michigan, 1/17/16
HIGHS	Blocks	1 (4x) // at Iowa, 1/20/16
Ē	Field Goals	10 // Michigan, 1/17/16
ER	3-Pointers	4 // Northwestern, 12/31/15
CAREER	Free Throws	10 // Michigan, 1/17/16
CA	Minutes	40 // Northwestern, 12/31/15

	Points	31 // Michigan, 1/17/16					
	Rebounds	7 // at Iowa, 1/20/16					
	Assists	4 // at Iowa, 1/20/16					
	Steals	4 // Michigan, 1/17/16					
	Blocks	1 (3x) // at Iowa, 1/20/16					
HS	Field Goals	10 // Michigan, 1/17/16					
HIGHS	3-Pointers	4 // Northwestern, 12/31/15					
G	Free Throws	10 // Michigan, 1/17/16					
B 1	Minutes	40 // Northwestern, 12/31/15					







-Y SPANN

2015-16 PENN STATE.

5-6 // Guard // Jr./So. // Laurel, Md. // Good Counsel

Major: Advertising & Public Relations // Pronunciation: Lindsey Spann

Career Honors

Academic All-Big Ten (2015) Big Ten Freshman of the Week (Dec. 30, 2014)

Career Notes

Just the fifth freshman since 1980-81 to lead the team in scoring average, joining Maggie Lucas (2010-11), Tyra Grant (2006-07), Kelly Mazzante (2000-01) and Susan Robinson (1988-89)...Ranks No. 7 all-time on the Penn State freshman scoring list with 384 points in 2014-15...Finished 2014-15 ranked No. 6 on the Penn State freshman three pointers made list (37)... Reached double-figure in scoring in each of her first eight career games, a feat not accomplished by Penn State's top two career scoring leaders, Kelly Mazzante and Maggie Lucas...Earned Big Ten Freshman of the Week once during her rookie season; Dec. 30, 2014...Was among a school-record seven Lady Lions to earn Academic All-Big Ten in 2014-15.

2015-16 Season,

Season: Appeared in 20 games with 15 starts. Holy Cross (11/13): Scored five points...Added four rebounds, four assists and four steals. Fordham (11/15): Scored four points with five rebounds...Chipped in two assists and two steals. at Tennessee (11/18): Connected on three triples on her way to 14 points...Had five assists, three rebounds, two steals and one block. Central Connecticut State (11/22): Had seven points ... Added two assists and two steals. at Cal State Northridge (11/27): Netted 12 points on 5-of-12 shooting, including two three-pointers...Added two assists and one steal. Virginia Tech (12/3): Scored a team-high 20 points, going six-for-six from the charity stripe...Knocked down two three-pointers...Had one rebound, two assists and one steal. at USF (12/6): Posted 17 points, going 5-for-10 from the field...Dropped three three-pointers...Went 4-for-4 from the charity stripe...Dished out three assists and had one steal. Youngstown State (12/8): Notched three three-pointers on her way to 13 points...Handed out two helpers and grabbed one rebound. at St. Bonaventure (12/12): Made five field goals and five free throws, while dropping two treys for 17 points... Had four rebounds...Added two assists and a team-high three steals.

Sacred Heart (12/20): Scored a team-best and a season-high 23 points with seven field goals and eight free throws...Tallied five rebounds...Had five assits and tied a team-high three steals. Northwestern (12/31): Scored two points and one rebound...Had one assist. at Minnesota (1/3): Notched a team-best 30 points, making her the first player since Maggie Lucas to post a 30-point game, Feb. 13, 2014...Went 7-for-11 from beyond the arc...Pulled down three rebounds...Had two assists.

Michigan State (1/7): Made one free throw and pulled down two rebounds in 21 minutes of action. at Wisconsin (1/10): Made nine field goals and drained three three-pointers for a team-high 21 points...Grabbed five rebounds, including three offensive boards...Tied a team-high three assists and notched a team-best three steals. Nebraska (1/13): Had two three-pointers and two jump shots for 10 points...Was one-of-five players to reach doubledigit scoring for the second time this season...Pulled down one rebound... Had a team-high five assists...Nabbed one steal. Michigan (1/17): Dropped five three-pointers on nine attemps for 17 points...Also pulled down two rebounds and had one steal. at Iowa (1/20): Tied a team-high 16 points ... Dished out a team-best eight helpers...Also had six rebounds and two steals...Went a perfect 4-for-4 from the charity stripe. at Illinois (1/23): Knocked down three three-pointers for nine points...Had a team-high three helpers and notched one steal...Grabbed two defensive rebounds. Maryland (1/27): Scored a team-high 14 points with two three-pointers...Added two assists and two rebounds.

WOMEN'S BASKETBALL

| 6 CA | REE | R STAT | ISTIC | S | | |
 |
 | | | | | | | |
 |
 |
 | | | |
 | | |
|-------|--|--|---|--|--|---
--
--|--|--
---|---|---|--|---|--
--

---	--	---

 | 3-POII
 | NT | | | | RI | EBOUI | NDS |
 |
 |
 | | | |
 | | |
| GP | GS | MIN | MPG | FG | Α | PCT | FG
 | Α
 | PCT | FT | Α | РСТ | OFF | DEF | TOTAL | AVG
 | PF
 | F0
 | Α | то | в | S
 | PTS | AVG |
| 29 | 17 | 876 | 30.2 | 144 | 380 | .379 | 37
 | 117
 | .316 | 59 | 83 | .711 | 8 | 66 | 74 | 2.6
 | 65
 | 2
 | 88 | 106 | 0 | 32
 | 384 | 13.2 |
| 20 | 15 | 617 | 30.9 | 86 | 248 | .347 | 41
 | 125
 | .328 | 41 | 47 | .872 | 9 | 42 | 51 | 2.6
 | 39
 | 1
 | 53 | 38 | 1 | 27
 | 254 | 12.7 |
| 49 | 32 | 1493 | 30.5 | 230 | 628 | .366 | 78
 | 242
 | .322 | 100 | 130 | .769 | 17 | 108 | 125 | 2.6
 | 104
 | 3
 | 141 | 144 | 1 | 59
 | 638 | 13.0 |
| | | | | | | |
 |
 | | | | | | | |
 |
 |
 | | | | | | | |
 | | |
| 6 BIG | TE | N STAT | ISTIC | S | | |
 |
 | | | | | | | |
 |
 |
 | | | | | | | |
 | | |
| | | | | | TOTAL | - |
 | 3-P01
 | NT | | | | RI | EBOUI | NDS |
 |
 |
 | | | |
 | | |
| GP | GS | MIN | MPG | FG | Α | PCT | FG
 | Α
 | PCT | FT | Α | PCT | OFF | DEF | TOTAL | AVG
 | PF
 | F0
 | Α | то | в | S
 | PTS | AVG |
| 17 | 6 | 483 | 28.4 | 77 | 217 | .355 | 27
 | 73
 | .370 | 28 | 38 | .737 | 4 | 37 | 41 | 2.4
 | 31
 | 0
 | 45 | 66 | 0 | 15
 | 209 | 12.3 |
| 9 | 9 | 291 | 32.3 | 44 | 126 | .349 | 24
 | 66
 | .364 | 8 | 9 | .889 | 4 | 20 | 24 | 2.7
 | 17
 | 0
 | 24 | 16 | 0 | 8
 | 120 | 13.3 |
| 26 | 15 | 774 | 29.8 | 101 | 2/2 | 252 | E 4
 | 100
 | 2/7 | 36 | 17 | B / / | • | | | 05
 | 10
 | •
 | 10 | 00 | • | ~~
 | 000 | 12.7 |
| | GP
29
20
49
6 BIG
6P
17
9 | GP GS 29 17 20 15 49 32 5 BIG TEI GP GS 17 6 9 9 | GP GS MIN 29 17 876 20 15 617 49 32 1493 6 BIG TEN STAT 6 BIG 483 9 9 9 291 291 | GP GS MIN MPG 29 17 876 30.2 20 15 617 30.9 49 32 1493 30.5 BIG TEN STATISTIC 6P GS MIN MPG 17 6 483 28.4 9 9 291 32.3 | GP GS MIN MPG FG 29 17 876 30.2 144 20 15 617 30.9 86 49 32 1493 30.5 230 BIG TEN STATISTICS 5 5 6 483 28.4 77 9 9 291 32.3 44 | GP GS MIN MPG FG A 29 17 876 30.2 144 380 20 15 617 30.9 86 248 49 32 1493 30.5 230 628 6 BIG TEN STATISTICS TOTAL 6 GS MIN MPG FG A 17 6 483 28.4 77 217 9 9 291 32.3 44 126 | GP GS MIN MPG FG A PCT 29 17 876 30.2 144 380 .379 20 15 617 30.9 86 248 .347 49 32 1493 30.5 230 628 .366 FIGE TEXESTICES TOTAL TOTAL OPTAL TOTAL 10 6 483 28.4 77 217 .355 .344 <td< td=""><td>GP GS MIN MPG FG A PCT FG 29 17 876 30.2 144 380 .379 37 20 15 617 30.9 86 248 .347 41 49 32 1493 30.5 230 628 .366 78 BIG TEN STATISTICS TOTAL TOTAL 6P GS MIN MPG FG A PCT FG 17 6 483 28.4 77 217 .355 27 9 9 291 32.3 44 126 .349 24</td><td>GP GS MIN MPG FG A PCT FG A 29 17 876 30.2 144 380 .379 37 117 20 15 617 30.9 86 248 .347 41 125 49 32 1493 30.5 230 628 .366 78 242 5 BIG TEN STATISTICS TOTAL 3-Poilt 3-Poilt 6P GS MIN MPG FG A PCT FG A 17 6 483 28.4 77 217 .355 27 73 9 9 291 32.3 44 126 .349 24 66</td><td>GP GS MIN MPG FG A PCT FG A PCT 29 17 876 30.2 144 380 .379 37 117 .316 20 15 617 30.9 86 248 .347 41 125 .328 49 32 1493 30.5 230 628 .366 78 242 .322 5 BIG FEN STATISTICS TOTAL 3-POINT SPOINT 6P 6S MIN MPG FG A PCT 3-POINT 17 6 483 28.4 77 217 .355 27 73 .370 9 9 291 32.3 44 126 .349 24 66 .364</td><td>GP GS MIN MPG FG A PCT FT S70 37 117 .316 59 20 15 617 30.9 86 248 .347 41 125 .328 41 49 32 1493 30.5 230 628 .366 78 242 .322 100 TOTAL STATISTICS TOTAL 3-POINT GF A PCT FG A PCT 17 .3</td><td>GP GS MIN MPG FG A PCT FT A 29 17 876 30.2 144 380 .379 37 117 .316 59 83 20 15 617 30.9 86 248 .347 41 125 .328 41 47 49 32 1493 30.5 230 628 .366 78 242 .322 100 130 6 BIG FEN STATISTICS TOTAL 3-POINT TOTAL 3-POINT 6 GS MIN MPG FG A PCT FG A PCT FT A 17 6 483 28.4 77</td></td<> <td>GP GS MIN MPG FG A PCT FG A PCT FG A PCT STA <</td> <td>GP GS MIN MPG FG A PCT FG A PCT FG A PCT OFF 29 17 876 30.2 144 380 .379 37 117 .316 59 83 .711 8 20 15 617 30.9 86 248 .347 41 125 .328 41 47 .872 9 49 32 1493 30.5 230 628 .366 78 242 .322 100 130 .769 17 FIG FE TEN STATISTICS TOTAL 3-POINT RI GP GS MIN MPG FG A PCT .366 78 242 .322 100 130 .769 17 SIGTEN STATISTICS TOTAL 3-POINT RI GP GS MIN MPG FG A PCT FG A PCT FT A PCT</td> <td>GP GS MIN MPG FG A PCT FG A PCT FG A PCT FT A PCT OFF DEF 29 17 876 30.2 144 380 .379 37 117 .316 59 83 .711 8 66 20 15 617 30.9 86 248 .347 41 125 .328 41 47 .872 9 42 49 32 1493 30.5 230 628 .366 78 242 .322 100 130 .769 17 108 6 BIG FEN STATISTICS TOTAL 3-POINT REBOUI REBOUI 6P GS MIN MPG FG A PCT FG A PCT FG FG A PCT FG B PCT FG FG A PCT FG</td> <td>GP GS MIN MPG FG A PCT FG A PCT FT A PCT OFF DEF TOTAL 29 17 876 30.2 144 380 .379 37 117 .316 59 83 .711 8 66 74 20 15 617 30.9 86 248 .347 41 125 .328 41 47 .872 9 42 51 49 32 1493 30.5 230 628 .366 78 242 .322 100 130 .769 17 108 125 5 BIG FUNSTRICS TOTAL 3-FOINT SPOINT REBOUNDS REBOUNDS 6 6S MIN MPG FG A PCT FG A PCT ND 130 .769 17 108 125 7 6 483 28.4<td>GP GS MIN MPG
 FG A PCT FG A PCT FT A PCT OFF DEF OTAL AVG 29 17 876 30.2 144 380 .379 37 117 .316 59 83 .711 8 66 74 2.6 20 15 617 30.9 86 248 .347 41 125 .328 41 47 .872 9 42 51 2.6 49 32 1493 30.5 230 628 .366 78 242 .322 100 130 .769 17 108 125 2.6 6 BIG FUN STATIS STOTAL 3-66 78 242 .322 100 130 .769 17 108 125 2.6 6 BIG FUN STATIS STOTAL S-POINT F A PCT<td>GP GS MIN MPG FG A PCT FG A PCT FT A PCT OFF DEF TOTAL AVG PF 29 17 876 30.2 144 380 .379 37 117 .316 59 83 .711 8 66 74 2.6 65 20 15 617 30.9 86 248 .347 41 125 .328 41 47 .872 9 42 51 2.6 39 49 32 1493 30.5 230 628 .366 78 242 .322 100 130 .769 17 108 125 2.6 104 TOTAL 38.0 .778 242 .322 100 130 .769 17 108 125 2.6 104 TOTAL 3-POINT T A PCT OFF DEF TOTAL <t< td=""><td>GP GS MIN MPG FG A PCT OFF DEF TOTAL AVG PF FO 20 15 617 30.9 86 248 .347 41 125 .328 41 47 .872 9 42 51 2.6 65 2 20 15 617 30.9 86 248 .347 41 125 .328 41 47 .872 9 42 .51 2.6 39 1 49 32 1493 30.5 230 628 .366 78 242 .322 100 130 .769 17 108 125 .6 104 3 6 GS MIN<</td><td>REBOUNDS GP GS MIN MPG FG A PCT FG A PCT FT A PCT OFF DEF TOTAL AVG PF FO A 29 17 876 30.2 144 380 .379 37 117 .316 59 83 .711 8 66 74 2.6 65 2 88 20 15 617 30.9 86 248 .347 41 125 .328 41 47 .872 9 42 51 2.6 39 1 53 49 32 1493 30.5 230 628 .366 78 242 .322 100 130 .769 17 108 125 2.6 104 3 141 STATISTICS TOTAL STATISTICS TOTAL SHON FG A PCT FT A 17 6 4</td><td>REBOUNDS GP GS MIN MPG FG A PCT FG A PCT FT A PCT OFF DEF TOTAL AVG PF FO A TO 29 177 876 30.2 144 380 .379 37 117 .316 59 83 .711 8 66 74 2.6 65 2 88 106 20 15 617 30.9 86 248 .347 41 125 .328 41 47 .872 9 42 51 2.6 39 1 53 38 49 32 1493 30.5 230 628 .366 78 242 .322 100 130 .769 17 108 125 2.6 104 3 141 144 40 32 1493 30.5 230 628 .366 78 242 .322 100 130 .769 17 108 125 2.6 <t< td=""><td>TOTAL 3-POINT REBOUNDS GP GS MIN MPG FG A PCT FG A PCT FT A PCT OFF DEF TOTAL AVG PF FO A TO B 29 17 876 30.2 144 380 .379 37 117 .316 59 83 .711 8 66 74 2.6 65 2 88 106 0 20 15 617 30.9 86 248 .347 41 125 .328 41 47 .872 9 42 51 2.6 65 2 88 106 0 49 32 1493 30.5 230 628 .366 78 242 .322 100 130 .769 17 108 125 2.6 10 3 141 144 1 144 144 1 1 1 1 1 1 1 1 1 1 <t< td=""><td>GP GS MIN MPG FG A PCT FG A PCT FT A PCT OFF DEF TOTAL AVG PF FO A TO B S 29 17 876 30.2 144 380 .379 37 117 .316 59 83 .711 8 66 74 2.6 65 2 88 106 0 32 20 15 617 30.9 86 248 .347 41 125 .328 41 47 .872 9 42 51 2.6 39 1 53 38 1 27 49 32 1493 30.5 230 628 .366 78 242 .322 100 130 .769 17 108 125 .6 104 3 141 144 1 59 BIG FIT S S S S S S S S S S S S <t< td=""><td>REBOUNDS GP GS MIN MPG FG A PCT FG A PCT FT A PCT OFF DEF TOTAL AVG PF FO A TO B S PTS 29 17 876 30.2 144 380 .379 37 117 .316 59 83 .711 8 66 74 2.6 65 2 88 106 0 32 384 20 15 617 30.9 86 248 .347 41 125 .328 41 47 .872 9 42 51 2.6 10 3 141 14 1 59 83 .769 17 108 125 2.6 104 3 141 14 1 59 63 BIG FULL STAL SPOINT FULL SPOINT FULL REBOUNDS FULL R R S PTS 6 GS MIN MPG FG</td></t<></td></t<></td></t<></td></t<></td></td></td> | GP GS MIN MPG FG A PCT FG 29 17 876 30.2 144 380 .379 37 20 15 617 30.9 86 248 .347 41 49 32 1493 30.5 230 628 .366 78 BIG TEN STATISTICS TOTAL TOTAL 6P GS MIN MPG FG A PCT FG 17 6 483 28.4 77 217 .355 27 9 9 291 32.3 44 126 .349 24 | GP GS MIN MPG FG A PCT FG A 29 17 876 30.2 144 380 .379 37 117 20 15 617 30.9 86 248 .347 41 125 49 32 1493 30.5 230 628 .366 78 242 5 BIG TEN STATISTICS TOTAL 3-Poilt 3-Poilt 6P GS MIN MPG FG A PCT FG A 17 6 483 28.4 77 217 .355 27 73 9 9 291 32.3 44 126 .349 24 66 | GP GS MIN MPG FG A PCT FG A PCT 29 17 876 30.2 144 380 .379 37 117 .316 20 15 617 30.9 86 248 .347 41 125 .328 49 32 1493 30.5 230 628 .366 78 242 .322 5 BIG FEN STATISTICS
 TOTAL 3-POINT SPOINT 6P 6S MIN MPG FG A PCT 3-POINT 17 6 483 28.4 77 217 .355 27 73 .370 9 9 291 32.3 44 126 .349 24 66 .364 | GP GS MIN MPG FG A PCT FT S70 37 117 .316 59 20 15 617 30.9 86 248 .347 41 125 .328 41 49 32 1493 30.5 230 628 .366 78 242 .322 100 TOTAL STATISTICS TOTAL 3-POINT GF A PCT FG A PCT 17 .3 | GP GS MIN MPG FG A PCT FT A 29 17 876 30.2 144 380 .379 37 117 .316 59 83 20 15 617 30.9 86 248 .347 41 125 .328 41 47 49 32 1493 30.5 230 628 .366 78 242 .322 100 130 6 BIG FEN STATISTICS TOTAL 3-POINT TOTAL 3-POINT 6 GS MIN MPG FG A PCT FG A PCT FT A 17 6 483 28.4 77 | GP GS MIN MPG FG A PCT FG A PCT FG A PCT STA < | GP GS MIN MPG FG A PCT FG A PCT FG A PCT OFF 29 17 876 30.2 144 380 .379 37 117 .316 59 83 .711 8 20 15 617 30.9 86 248 .347 41 125 .328 41 47 .872 9 49 32 1493 30.5 230 628 .366 78 242 .322 100 130 .769 17 FIG FE TEN STATISTICS TOTAL 3-POINT RI GP GS MIN MPG FG A PCT .366 78 242 .322 100 130 .769 17 SIGTEN STATISTICS TOTAL 3-POINT RI GP GS MIN MPG FG A PCT FG A PCT FT A PCT | GP GS MIN MPG FG A PCT FG A PCT FG A PCT FT A PCT OFF DEF 29 17 876 30.2 144 380 .379 37 117 .316 59 83 .711 8 66 20 15 617 30.9 86 248 .347 41 125 .328 41 47 .872 9 42 49 32 1493 30.5 230 628 .366 78 242 .322 100 130 .769 17 108 6 BIG FEN STATISTICS TOTAL 3-POINT REBOUI REBOUI 6P GS MIN MPG FG A PCT FG A PCT FG FG A PCT FG B PCT FG FG A PCT FG | GP GS MIN MPG FG A PCT FG A PCT FT A PCT OFF DEF TOTAL 29 17 876 30.2 144 380 .379 37 117 .316 59 83 .711 8 66 74 20 15 617 30.9 86 248 .347 41 125 .328 41 47 .872 9 42 51 49 32 1493 30.5 230 628 .366 78 242 .322 100 130 .769 17 108 125 5 BIG FUNSTRICS TOTAL 3-FOINT SPOINT REBOUNDS REBOUNDS 6 6S MIN MPG FG A PCT FG A PCT ND 130 .769 17 108 125 7 6 483 28.4 <td>GP GS MIN MPG FG A PCT FG A PCT FT A PCT OFF DEF OTAL AVG 29 17 876 30.2 144 380 .379 37 117 .316 59 83 .711 8 66 74 2.6 20 15 617 30.9 86 248 .347 41 125 .328 41 47 .872 9 42 51 2.6 49 32 1493 30.5 230 628 .366 78 242 .322 100 130 .769 17 108 125 2.6 6 BIG FUN STATIS STOTAL 3-66 78 242 .322 100 130 .769 17 108 125 2.6 6 BIG FUN STATIS STOTAL S-POINT F A PCT<td>GP GS MIN MPG FG A PCT FG A PCT FT A PCT OFF DEF TOTAL AVG PF 29 17 876 30.2 144 380 .379 37 117 .316 59 83 .711 8 66 74 2.6 65 20 15 617 30.9 86 248 .347 41 125 .328 41 47 .872 9 42 51 2.6 39 49 32 1493 30.5 230 628 .366 78 242 .322 100 130 .769 17 108 125 2.6 104 TOTAL 38.0 .778 242 .322 100 130 .769 17 108 125 2.6 104 TOTAL 3-POINT T A PCT OFF DEF TOTAL <t< td=""><td>GP GS MIN MPG FG A PCT OFF DEF TOTAL AVG PF FO 20 15 617 30.9 86 248 .347 41 125 .328 41 47 .872 9 42 51 2.6 65 2 20 15 617 30.9 86 248 .347 41 125 .328 41 47 .872 9 42 .51 2.6 39 1 49 32 1493 30.5 230 628 .366 78 242 .322 100 130 .769 17 108 125 .6 104 3 6 GS MIN<</td><td>REBOUNDS GP GS MIN MPG FG A PCT FG A PCT FT A PCT OFF DEF TOTAL AVG PF FO A 29 17 876 30.2 144 380 .379 37 117 .316 59 83 .711 8 66 74 2.6 65 2 88 20 15 617 30.9 86 248 .347 41 125 .328 41 47 .872 9 42 51 2.6 39 1 53 49 32 1493 30.5 230 628 .366 78 242 .322 100 130 .769 17 108 125 2.6 104 3 141 STATISTICS TOTAL STATISTICS TOTAL SHON FG A PCT FT A 17 6 4</td><td>REBOUNDS GP GS MIN MPG FG A PCT FG A PCT FT A PCT OFF DEF TOTAL AVG PF FO A TO 29 177 876 30.2 144 380 .379 37 117 .316 59 83 .711 8 66 74 2.6 65 2 88 106 20 15 617 30.9 86 248 .347 41 125 .328 41 47 .872 9 42 51 2.6 39 1 53 38 49 32 1493 30.5 230 628 .366 78
 242 .322 100 130 .769 17 108 125 2.6 104 3 141 144 40 32 1493 30.5 230 628 .366 78 242 .322 100 130 .769 17 108 125 2.6 <t< td=""><td>TOTAL 3-POINT REBOUNDS GP GS MIN MPG FG A PCT FG A PCT FT A PCT OFF DEF TOTAL AVG PF FO A TO B 29 17 876 30.2 144 380 .379 37 117 .316 59 83 .711 8 66 74 2.6 65 2 88 106 0 20 15 617 30.9 86 248 .347 41 125 .328 41 47 .872 9 42 51 2.6 65 2 88 106 0 49 32 1493 30.5 230 628 .366 78 242 .322 100 130 .769 17 108 125 2.6 10 3 141 144 1 144 144 1 1 1 1 1 1 1 1 1 1 <t< td=""><td>GP GS MIN MPG FG A PCT FG A PCT FT A PCT OFF DEF TOTAL AVG PF FO A TO B S 29 17 876 30.2 144 380 .379 37 117 .316 59 83 .711 8 66 74 2.6 65 2 88 106 0 32 20 15 617 30.9 86 248 .347 41 125 .328 41 47 .872 9 42 51 2.6 39 1 53 38 1 27 49 32 1493 30.5 230 628 .366 78 242 .322 100 130 .769 17 108 125 .6 104 3 141 144 1 59 BIG FIT S S S S S S S S S S S S <t< td=""><td>REBOUNDS GP GS MIN MPG FG A PCT FG A PCT FT A PCT OFF DEF TOTAL AVG PF FO A TO B S PTS 29 17 876 30.2 144 380 .379 37 117 .316 59 83 .711 8 66 74 2.6 65 2 88 106 0 32 384 20 15 617 30.9 86 248 .347 41 125 .328 41 47 .872 9 42 51 2.6 10 3 141 14 1 59 83 .769 17 108 125 2.6 104 3 141 14 1 59 63 BIG FULL STAL SPOINT FULL SPOINT FULL REBOUNDS FULL R R S PTS 6 GS MIN MPG FG</td></t<></td></t<></td></t<></td></t<></td></td> | GP GS MIN MPG FG A PCT FG A PCT FT A PCT OFF DEF OTAL AVG 29 17 876 30.2 144 380 .379 37 117 .316 59 83 .711 8 66 74 2.6 20 15 617 30.9 86 248 .347 41 125 .328 41 47 .872 9 42 51 2.6 49 32 1493 30.5 230 628 .366 78 242 .322 100 130 .769 17 108 125 2.6 6 BIG FUN STATIS STOTAL 3-66 78 242 .322 100 130 .769 17 108 125 2.6 6 BIG FUN STATIS STOTAL S-POINT F A PCT <td>GP GS MIN MPG FG A PCT FG A PCT FT A PCT OFF DEF TOTAL AVG PF 29 17 876 30.2 144 380 .379 37 117 .316 59 83 .711 8 66 74 2.6 65 20 15 617 30.9 86 248 .347 41 125 .328 41 47 .872 9 42 51 2.6 39 49 32 1493 30.5 230 628 .366 78 242 .322 100 130 .769 17 108 125 2.6 104 TOTAL 38.0 .778 242 .322 100 130 .769 17 108 125 2.6 104 TOTAL 3-POINT T A PCT OFF DEF TOTAL <t< td=""><td>GP GS MIN MPG FG A PCT OFF DEF TOTAL AVG PF FO 20 15 617 30.9 86 248 .347 41 125 .328 41 47 .872 9 42 51 2.6 65 2 20 15 617 30.9 86 248 .347 41 125 .328 41 47 .872 9 42 .51 2.6 39 1 49 32 1493 30.5 230 628 .366 78 242 .322 100 130 .769 17 108 125 .6 104 3 6 GS MIN<</td><td>REBOUNDS GP GS MIN MPG FG A PCT FG A PCT FT A PCT OFF DEF TOTAL AVG PF FO A 29 17 876 30.2 144 380 .379 37 117 .316 59 83 .711 8 66 74 2.6 65 2 88 20 15 617 30.9 86 248 .347 41 125 .328 41 47 .872 9 42 51 2.6 39 1 53 49 32 1493 30.5 230 628 .366 78 242 .322 100 130 .769 17 108 125 2.6 104 3 141 STATISTICS TOTAL STATISTICS TOTAL SHON FG A PCT FT A 17 6 4</td><td>REBOUNDS GP GS MIN MPG FG A PCT FG A PCT FT A PCT OFF DEF TOTAL AVG PF FO A TO 29 177 876 30.2 144 380 .379 37 117 .316 59 83 .711 8 66 74 2.6 65 2 88 106 20 15 617 30.9 86 248 .347 41 125 .328 41 47 .872 9 42 51 2.6 39 1 53 38 49 32 1493 30.5 230 628 .366 78 242 .322 100 130 .769 17 108 125 2.6 104 3 141 144 40 32 1493 30.5 230 628 .366 78 242 .322 100 130 .769 17 108 125 2.6 <t< td=""><td>TOTAL 3-POINT REBOUNDS GP GS MIN MPG FG A PCT FG A PCT FT A PCT OFF DEF TOTAL AVG PF FO A TO B 29 17 876 30.2 144 380 .379 37 117 .316 59 83 .711 8 66 74 2.6 65 2 88 106 0 20 15 617 30.9 86 248 .347 41 125 .328 41 47 .872 9 42 51 2.6 65 2 88 106 0 49 32 1493 30.5 230 628 .366 78 242 .322 100 130 .769 17 108 125 2.6 10 3 141 144 1 144 144 1 1 1 1 1 1 1 1 1 1 <t< td=""><td>GP GS MIN MPG FG A PCT FG A PCT FT A PCT OFF DEF TOTAL AVG PF FO A TO B S 29 17 876 30.2 144 380 .379 37 117 .316 59 83 .711 8 66 74 2.6 65 2 88 106 0 32 20 15 617 30.9 86 248 .347 41 125 .328 41 47 .872 9 42 51 2.6 39 1 53 38 1 27 49 32 1493 30.5 230 628 .366 78
242 .322 100 130 .769 17 108 125 .6 104 3 141 144 1 59 BIG FIT S S S S S S S S S S S S <t< td=""><td>REBOUNDS GP GS MIN MPG FG A PCT FG A PCT FT A PCT OFF DEF TOTAL AVG PF FO A TO B S PTS 29 17 876 30.2 144 380 .379 37 117 .316 59 83 .711 8 66 74 2.6 65 2 88 106 0 32 384 20 15 617 30.9 86 248 .347 41 125 .328 41 47 .872 9 42 51 2.6 10 3 141 14 1 59 83 .769 17 108 125 2.6 104 3 141 14 1 59 63 BIG FULL STAL SPOINT FULL SPOINT FULL REBOUNDS FULL R R S PTS 6 GS MIN MPG FG</td></t<></td></t<></td></t<></td></t<></td> | GP GS MIN MPG FG A PCT FG A PCT FT A PCT OFF DEF TOTAL AVG PF 29 17 876 30.2 144 380 .379 37 117 .316 59 83 .711 8 66 74 2.6 65 20 15 617 30.9 86 248 .347 41 125 .328 41 47 .872 9 42 51 2.6 39 49 32 1493 30.5 230 628 .366 78 242 .322 100 130 .769 17 108 125 2.6 104 TOTAL 38.0 .778 242 .322 100 130 .769 17 108 125 2.6 104 TOTAL 3-POINT T A PCT OFF DEF TOTAL <t< td=""><td>GP GS MIN MPG FG A PCT OFF DEF TOTAL AVG PF FO 20 15 617 30.9 86 248 .347 41 125 .328 41 47 .872 9 42 51 2.6 65 2 20 15 617 30.9 86 248 .347 41 125 .328 41 47 .872 9 42 .51 2.6 39 1 49 32 1493 30.5 230 628 .366 78 242 .322 100 130 .769 17 108 125 .6 104 3 6 GS MIN<</td><td>REBOUNDS GP GS MIN MPG FG A PCT FG A PCT FT A PCT OFF DEF TOTAL AVG PF FO A 29 17 876 30.2 144 380 .379 37 117 .316 59 83 .711 8 66 74 2.6 65 2 88 20 15 617 30.9 86 248 .347 41 125 .328 41 47 .872 9 42 51 2.6 39 1 53 49 32 1493 30.5 230 628 .366 78 242 .322 100 130 .769 17 108 125 2.6 104 3 141 STATISTICS TOTAL STATISTICS TOTAL SHON FG A PCT FT A 17 6 4</td><td>REBOUNDS GP GS MIN MPG FG A PCT FG A PCT FT A PCT OFF DEF TOTAL AVG PF FO A TO 29 177 876 30.2 144 380 .379 37 117 .316 59 83 .711 8 66 74 2.6 65 2 88 106 20 15 617 30.9 86 248 .347 41 125 .328 41 47 .872 9 42 51 2.6 39 1 53 38 49 32 1493 30.5 230 628 .366 78 242 .322 100 130 .769 17 108 125 2.6 104 3 141 144 40 32 1493 30.5 230 628 .366 78 242 .322 100 130 .769 17 108 125 2.6 <t< td=""><td>TOTAL 3-POINT REBOUNDS GP GS MIN MPG FG A PCT FG A PCT FT A PCT OFF DEF TOTAL AVG PF FO A TO B 29 17 876 30.2 144 380 .379 37 117 .316 59 83 .711 8 66 74 2.6 65 2 88 106 0 20 15 617 30.9 86 248 .347 41 125 .328 41 47 .872 9 42 51 2.6 65 2 88 106 0 49 32 1493 30.5 230 628 .366 78 242 .322 100 130 .769 17 108 125 2.6 10 3 141 144 1 144 144 1 1 1 1 1 1 1 1 1 1 <t< td=""><td>GP GS MIN MPG FG A PCT FG A PCT FT A PCT OFF DEF TOTAL AVG PF FO A TO B S 29 17 876 30.2 144 380 .379 37 117 .316 59 83 .711 8 66 74 2.6 65 2 88 106 0 32 20 15 617 30.9 86 248 .347 41 125 .328 41 47 .872 9 42 51 2.6 39 1 53 38 1 27 49 32 1493 30.5 230 628 .366 78 242 .322 100 130 .769 17 108 125 .6 104 3 141 144 1 59 BIG FIT S S S S S S S S S S S S <t< td=""><td>REBOUNDS GP GS MIN MPG FG A PCT FG A PCT FT A PCT OFF DEF TOTAL AVG PF FO A TO B S PTS 29 17 876 30.2 144 380 .379 37 117 .316 59 83 .711 8 66 74 2.6 65 2 88 106 0 32 384 20 15 617 30.9 86 248 .347 41 125 .328 41 47 .872 9 42 51 2.6 10 3 141 14 1 59 83 .769 17 108 125 2.6 104 3 141 14 1 59 63 BIG FULL STAL SPOINT FULL SPOINT FULL REBOUNDS FULL R R S PTS 6 GS MIN MPG FG</td></t<></td></t<></td></t<></td></t<> | GP GS MIN MPG FG A PCT OFF DEF TOTAL AVG PF FO 20 15 617 30.9 86 248 .347 41 125 .328 41 47 .872 9 42 51 2.6 65 2 20 15 617 30.9 86 248 .347 41 125 .328 41 47 .872 9 42 .51 2.6 39 1 49 32 1493 30.5 230 628 .366 78 242 .322 100 130 .769 17 108 125 .6 104 3 6 GS MIN< | REBOUNDS GP GS MIN MPG FG A PCT FG A PCT FT A PCT OFF DEF TOTAL AVG PF FO A 29 17 876 30.2 144 380 .379 37 117 .316 59 83 .711 8 66 74 2.6 65 2 88 20 15 617 30.9 86 248 .347 41 125 .328 41 47 .872 9 42 51 2.6 39 1 53 49 32 1493 30.5 230 628 .366 78 242 .322 100 130 .769 17 108 125 2.6 104 3 141 STATISTICS TOTAL STATISTICS TOTAL SHON FG A PCT FT A 17 6 4 | REBOUNDS GP GS MIN MPG FG A PCT FG A PCT FT A PCT OFF DEF TOTAL AVG PF FO A TO 29
177 876 30.2 144 380 .379 37 117 .316 59 83 .711 8 66 74 2.6 65 2 88 106 20 15 617 30.9 86 248 .347 41 125 .328 41 47 .872 9 42 51 2.6 39 1 53 38 49 32 1493 30.5 230 628 .366 78 242 .322 100 130 .769 17 108 125 2.6 104 3 141 144 40 32 1493 30.5 230 628 .366 78 242 .322 100 130 .769 17 108 125 2.6 <t< td=""><td>TOTAL 3-POINT REBOUNDS GP GS MIN MPG FG A PCT FG A PCT FT A PCT OFF DEF TOTAL AVG PF FO A TO B 29 17 876 30.2 144 380 .379 37 117 .316 59 83 .711 8 66 74 2.6 65 2 88 106 0 20 15 617 30.9 86 248 .347 41 125 .328 41 47 .872 9 42 51 2.6 65 2 88 106 0 49 32 1493 30.5 230 628 .366 78 242 .322 100 130 .769 17 108 125 2.6 10 3 141 144 1 144 144 1 1 1 1 1 1 1 1 1 1 <t< td=""><td>GP GS MIN MPG FG A PCT FG A PCT FT A PCT OFF DEF TOTAL AVG PF FO A TO B S 29 17 876 30.2 144 380 .379 37 117 .316 59 83 .711 8 66 74 2.6 65 2 88 106 0 32 20 15 617 30.9 86 248 .347 41 125 .328 41 47 .872 9 42 51 2.6 39 1 53 38 1 27 49 32 1493 30.5 230 628 .366 78 242 .322 100 130 .769 17 108 125 .6 104 3 141 144 1 59 BIG FIT S S S S S S S S S S S S <t< td=""><td>REBOUNDS GP GS MIN MPG FG A PCT FG A PCT FT A PCT OFF DEF TOTAL AVG PF FO A TO B S PTS 29 17 876 30.2 144 380 .379 37 117 .316 59 83 .711 8 66 74 2.6 65 2 88 106 0 32 384 20 15 617 30.9 86 248 .347 41 125 .328 41 47 .872 9 42 51 2.6 10 3 141 14 1 59 83 .769 17 108 125 2.6 104 3 141 14 1 59 63 BIG FULL STAL SPOINT FULL SPOINT FULL REBOUNDS FULL R R S PTS 6 GS MIN MPG FG</td></t<></td></t<></td></t<> | TOTAL 3-POINT REBOUNDS GP GS MIN MPG FG A PCT FG A PCT FT A PCT OFF DEF TOTAL AVG PF FO A TO B 29 17 876 30.2 144 380 .379 37 117 .316 59 83 .711 8 66 74 2.6 65 2 88 106 0 20 15 617 30.9 86 248 .347 41 125 .328 41 47 .872 9 42 51 2.6 65 2 88 106 0 49 32 1493 30.5 230 628 .366 78 242 .322 100 130 .769 17 108 125 2.6 10 3 141 144 1 144 144 1 1 1 1 1 1 1 1 1 1 <t< td=""><td>GP GS MIN MPG FG A PCT FG A PCT FT A PCT OFF DEF TOTAL AVG PF FO A TO B S 29 17 876 30.2 144 380 .379 37 117 .316 59 83 .711 8 66 74 2.6 65 2 88 106 0 32 20 15 617 30.9 86 248 .347 41 125 .328 41 47 .872 9 42 51 2.6 39 1 53 38 1 27 49 32 1493 30.5 230 628 .366 78 242 .322 100 130 .769 17 108 125 .6 104 3 141 144 1 59 BIG FIT S S S S S S S S S S S S <t< td=""><td>REBOUNDS GP GS MIN MPG FG A PCT FG A PCT FT A PCT OFF DEF TOTAL AVG PF FO A TO B S PTS 29 17 876 30.2 144 380 .379 37 117 .316 59 83 .711 8 66 74 2.6 65 2 88 106 0 32 384 20 15 617 30.9 86 248 .347 41 125 .328 41 47 .872 9 42 51 2.6 10 3 141 14 1 59 83 .769 17 108 125 2.6 104 3 141 14 1 59 63 BIG FULL STAL SPOINT FULL SPOINT FULL REBOUNDS FULL R R S PTS 6 GS MIN MPG FG</td></t<></td></t<> | GP GS MIN MPG FG A PCT FG A PCT FT A PCT OFF DEF TOTAL AVG PF FO A TO B S 29 17 876 30.2 144 380 .379 37 117 .316 59 83 .711 8 66 74 2.6 65 2 88 106 0 32 20 15 617 30.9 86 248 .347 41 125 .328 41 47 .872 9 42 51 2.6 39 1 53 38 1 27 49 32 1493 30.5 230 628 .366 78 242 .322 100 130 .769 17 108 125 .6 104 3 141 144 1 59 BIG FIT S S S S S S S S S S S S <t< td=""><td>REBOUNDS GP GS MIN MPG FG A PCT FG A PCT FT A PCT OFF DEF TOTAL AVG PF FO A TO B S PTS 29 17 876 30.2 144 380 .379 37 117 .316 59 83 .711 8 66 74 2.6 65 2 88 106 0 32 384 20 15 617 30.9 86 248 .347 41 125 .328 41 47 .872 9 42 51 2.6 10 3 141 14 1 59 83 .769 17 108 125 2.6 104 3 141 14 1 59 63 BIG FULL STAL SPOINT FULL SPOINT FULL REBOUNDS FULL R R S PTS 6 GS MIN MPG FG</td></t<> | REBOUNDS GP GS MIN MPG FG A PCT FG A PCT FT A PCT OFF DEF TOTAL AVG PF FO A TO B S PTS 29 17 876 30.2 144 380 .379 37 117 .316 59 83 .711 8 66 74 2.6 65 2 88 106 0 32 384 20 15 617 30.9 86 248 .347 41 125 .328 41 47 .872 9 42 51 2.6 10 3 141 14 1 59 83 .769 17 108 125 2.6 104 3 141 14 1 59 63 BIG FULL STAL SPOINT FULL SPOINT FULL REBOUNDS FULL R R S PTS 6 GS MIN MPG FG |



Opponent	GS	Min	FG	3FG	FT	0-D-T	PF	Α	то	в	s	Pts
HOLY CROSS (11/13)		27	1-9	0-6	3-4	0-4-4	-	4	1	-	4	5
FORDHAM (11/15)		20	2-10	0-3	-	2-3-5	1	2	3	-	2	4
at Tennessee (11/18)		33	5-12	3-7	1-2	0-3-3	2	5	2	1	2	14
CENTRAL CONN. STATE (11/22)	*	26	1-6	1-2	4-4	0-1-1	-	2	1	-	2	7
at Cal-State Northridge (11/27)	*	30	5-12	2-7	-	0-1-1	2	2	5	-	1	12
vs. BYU (11/28)		31	1-6	0-3	-	0-1-1	3	-	1	-	-	2
VIRGINIA TECH (12/3)		32	6-12	2-5	6-6	0-1-1	4	2	3	-	1	20
at USF (12/6)	*	29	5-10	3-7	4-4	0-1-1	5	3	1	-	1	17
YOUNGSTOWN STATE (12/8)	*	28	4-12	3-7	2-4	0-1-1	-	2	2	-	-	13
at St. Bonaventure (12/12)	*	36	5-13	2-6	5-6	1-3-4	2	2	1	-	3	17
SACRED HEART (12/20)	*	34	7-20	1-6	8-8	2-3-5	3	5	2	-	3	23
NORTHWESTERN (12/31)	*	31	1-7	0-3	-	0-1-1	4	1	2	-	-	2
at Minnesota (1/3)	*	34	10-18	7-11	3-3	0-3-3	4	2	3	-	-	30
MICHIGAN STATE (1/7)	*	21	0-8	0-2	1-2	0-2-2	-	-	-	-	-	1
at Wisconsin (1/10)	*	38	9-24	3-12	-	3-2-5	2	3	-	-	3	21
NEBRASKA (1/13)	*	25	4-12	2-6	-	0-1-1	2	5	2	-	1	10
MICHIGAN (1/17)	*	37	6-13	5-9	-	1-1-2	2	-	2	-	1	17
at Iowa (1/20)	*	36	5-14	2-7	4-4	0-6-6	1	8	3	-	2	16
at Illinois (1/23)	*	36	3-12	3-9	-	0-2-2	1	3	-	-	1	9
MARYLAND (1/27)	*	33	6-18	2-7	-	0-2-2	1	2	4	-	-	14
PURDUE (1/30)												
at Nebraska (2/2)												
RUTGERS (2/7)												
at Michigan State (2/11)												
OHIO STATE (2/14)												
at Northwestern (2/17)												
at Michigan (2/20)												
IOWA (2/24)												
at Indiana (2/27)												

SPANN'S NUMBERS

S	Points	30 // at Minnesota, 1/3/16
HIGHS	Rebounds	5 (3x) // at Wisconsin, 1/10/16
Ī	Assists	8 // at lowa, 1/20/16
NO	Steals	4 // Holy Cross, 11/13/15
SEASON	Blocks	1 // at Tennessee, 11/18/15
	Field Goals	10 // at Minnesota, 1/3/16
-16	3-Pointers	7 // at Minnesota, 1/3/16
2015-16	Free Throws	8 // Sacred Heart, 12/20/15
20	Minutes	38 // at Wisconsin, 1/10/16

	Points	30 // at Minnesota, 1/3/16
	Rebounds	7 // Michigan State, 2/11/15
	Assists	8 // at Iowa, 1/20/16
G	Steals	4 // Holy Cross, 11/13/15
HIGHS	Blocks	1 // at Tennessee, 11/18/15
Ē	Field Goals	11 (2x) // USF, 12/21/14
ER	3-Pointers	7 // at Minnesota, 1/3/16
CAREER	Free Throws	8 // Sacred Heart, 12/20/15
CA	Minutes	41 // USF, 12/21/14

	Points	30 // at Minnesota, 1/3/16
	Rebounds	7 // Michigan State, 2/11/15
	Assists	8 // at Iowa, 1/20/16
	Steals	3 // at Wisconsin, 1/10/16
	Blocks	//
HS	Field Goals	10 // at Minnesota, 1/3/16
HIGHS	3-Pointers	7 // at Minnesota, 1/3/16
B1G F	Free Throws	6 // at Iowa, 12/28/14
B 1	Minutes	39 (2x) // Illinois, 1/4/15

	2015-16	Career
Double-Double		
Scored 10+	12	32
Scored 20+	4	10
Had 10+ Rebounds		
Had 5+ Assists	3	9
Had 3+ Steals	4	6
Made 3+ 3-Pointers	6	9
Had 3+ Steals Made 3+ 3-Pointers <i>LED PSU IN</i> Scoring Rebounds Assists Steals Blocks	(INCLU	JDES TIES)
Scoring	6	23
Rebounds		1
Assists	5	15
Steals	4	10
Blocks		





6-2 // Forward // Jr./Jr. // Stone Mountain, Ga. // Stephenson Major: Elementary Education // Pronunciation: kuh-LEE-uh Mitchell

Career Honors

Academic All-Big Ten (2015)

Career Notes

Appeared in all 82 career games with 43 starts...Owns six career doubledoubles...Posted back-to-back doubles-doubles in 2014-15; vs. Indiana (1/22; 20 p, 11 r) and vs. Northwestern (1/25; 10 p, 15 r), to become the first Lady Lion to accomplish the feat since Nikki Greene did so on Jan. 27 & 30, 2011...Was among a school-record seven Lady Lions to earn Academic All-Big Ten in 2014-15.

2015-16 PENN STATE.

2015-16 Season

Season: Played in 20 games with 18 starts. Fordham (11/15): Scored 15 points with three rebounds. at Tennessee (11/18): Logged 11 points. Central Connecticut State (11/22): Tallied 12 points with eight rebounds... Added two assists and three steals. at Cal State Northridge (11/27): Scored 13 points to go along with six rebounds...Added two assists and one blocked shot. vs. BYU (11/28): Scored 11 points, incluing a 6-of-6 effort from the free throw line...Added two assists and blocked shot. Virginia Tech (12/3): Netted five points and grabbed six rebounds...Also had one three-pointer and an assist. at USF (12/6): Shot 70.0 percent from the floor, going 7-for-10...Also made four free throws for a team-high 18 points...Dished out two assists...Had one block and added three steals. Youngstown State (12/8): Posted her first double-double of the season with 16 points and 12 rebounds...Went 3-for-4 from the charity stripe...Added one assist and one steal. at St. Bonventure (12/12): Contributed five points with one free throw...Blocked one shot and grabbed five rebounds. Sacred Heart (12/20): Made five baskets from the field...Went 5-for-5 from the charity stripe... Tallied 15 points and 11 rebounds for her sixth career double-double...Also had one block and three steals. Northwestern (12/31): Was one-of-three Lady Lions to pull down 10-or-more rebounds with 11 boards...Scored eight points with one block and one steal. at Minnesota (1/3): Logged 29 minutes of play with seven points...Dished out a team-high four assists and tied a team-best seven rebounds. Michigan State (1/7): Dished out a teambest three helpers, while adding one steal...Scored five points, including one three-pointer...Grabbed five boards. at Wisconsin (1/10): Played 21 minutes with four points and one assist ... Pulled down three rebounds. Nebraska (1/13): Was one-of-five players to reach double-figure scoring for the second time this season with 14 points...Notched four rebounds... Went 4-for-4 from the charity stripe. Michigan (1/17): Scored eight points, including one three-pointer and one free throw...Had four rebounds...Also tallied two steals and one block.

MITCHELL'S CAREER STATISTICS

						TOTAL		;	3-POII	T				R	EBOUN	NDS									
YEAR	GP	GS	MIN	MPG	FG	Α	PCT	FG	Α	РСТ	FT	Α	PCT	OFF	DEF	TOTAL	AVG	PF	F0	Α	то	в	S	PTS	AVG
2013-14	32	0	546	17.1	41	114	.360	1	14	.071	61	83	.735	40	100	140	4.4	64	2	28	26	5	20	144	4.5
2014-15	30	25	897	29.9	84	250	.336	11	56	.196	71	99	.717	58	151	209	7.0	102	6	43	70	18	45	250	8.3
2015-16	20	18	571	28.6	67	155	.432	10	32	.313	52	61	.852	30	76	106	5.3	67	5	21	40	7	20	196	9.8
TOTAL	82	43	2014	24.6	192	519	.370	22	102	.216	184	243	.757	128	327	455	5.5	233	13	92	136	30	85	590	7.2

MITCHELL'S BIG TEN STATISTICS

						TOTAL	-	3	-POII	ΝТ				RI	EBOUN	DS									
YEAR	GP	GS	MIN	MPG	FG	Α	PCT	FG	Α	PCT	FT	Α	PCT	OFF	DEF	TOTAL	AVG	PF	F0	Α	TO	В	S	PTS	AVG
2013-14	16	0	264	16.5	17	54	.315	0	6	.000	30	43	.698	16	58	74	4.6	32	0	19	11	4	8	64	4.0
2014-15	18	13	542	30.1	49	145	.338	7	34	.206	36	49	.735	30	90	120	6.7	58	2	35	42	12	20	141	7.8
2015-16	9	7	248	27.6	26	63	.413	4	10	.400	19	25	.760	16	35	51	5.7	31	1	9	13	2	9	75	8.3
TOTAL	43	20	1054	24.5	92	262	.351	11	50	.220	85	117	.726	62	183	245	5.7	121	3	63	66	18	37	280	6.5

at Iowa (1/20): Scored 12 points and grabbed seven rebounds...Posted a team-best three steals in 29 minutes of action. **at Illinois (1/23):** Led the Lady Lions with eight rebounds...Added nine points and one steal...Went 4-for-6 from the charity stripe. **Maryland (1/27):** Went 2-for-2 from the free throw line and scored eight points...Had two boards and a team-high two steals.

WOMEN'S BASKETBALL



Opponent	GS	Min	FG	3FG	FT	0-D-T	PF	Α	то	в	s	Pts
HOLY CROSS (11/13)	*	22	0-3	0-2	-	0-2-2	5	1	4	-	1	-
FORDHAM (11/15)	*	33	5-11	0-3	5-6	0-3-3	3	-	1	-	-	15
at Tennessee (11/18)	*	21	4-8	1-4	2-2	0-1-1	5	1	1	-	-	11
CENTRAL CONN. STATE (11/22)	*	33	4-10	1-2	3-4	1-7-8	1	2	2	-	3	12
at Cal-State Northridge (11/27)	*	29	4-10	1-2	4-4	2-4-6	4	2	8	1	-	13
vs. BYU (11/28)	*	29	2-8	1-1	6-6	0-1-1	5	2	2	1	-	11
VIRGINIA TECH (12/3)	*	30	2-8	1-2	-	1-5-6	1	1	2	-	-	5
at USF (12/6)	*	30	7-10	0-1	4-4	-	5	2	3	1	3	18
YOUNGSTOWN STATE (12/8)	*	27	6-10	1-2	3-4	6-6-12	4	1	2	-	1	16
at St. Bonaventure (12/12)	*	35	2-6	0-2	1-1	2-3-5	1	-	1	1	-	5
SACRED HEART (12/20)	*	34	5-8	0-1	5-5	2-9-11	2	-	1	1	3	15
NORTHWESTERN (12/31)	*	25	3-6	-	2-4	1-10-11	4	-	1	1	1	8
at Minnesota (1/3)	*	29	2-10	0-1	3-4	5-2-7	4	4	-	-	-	7
MICHIGAN STATE (1/7)	*	33	2-7	1-1	-	1-4-5	4	3	2	-	1	5
at Wisconsin (1/10)	*	21	2-6	0-1	-	1-2-3	3	1	1	-	-	4
NEBRASKA (1/13)		28	5-11	0-2	4-4	2-2-4	1	-	1	-	-	14
MICHIGAN (1/17)		22	3-5	1-2	1-1	2-2-4	5	-	1	1	2	8
at Iowa (1/20)	*	29	4-9	1-1	3-4	2-5-7	3	-	2	-	3	12
at Illinois (1/23)	*	30	2-3	1-1	4-6	1-7-8	4	1	1	-	-	9
MARYLAND (1/27)	*	31	3-6	0-1	2-2	1-1-2	3	-	4	-	2	8
PURDUE (1/30)												
at Nebraska (2/2)												
RUTGERS (2/7)												
at Michigan State (2/11)												
OHIO STATE (2/14)												
at Northwestern (2/17)												
at Michigan (2/20)												
IOWA (2/24)												
at Indiana (2/27)												

MITCHELL'S NUMBERS

S	Points	18 // at USF, 12/6/15
HIGHS	Rebounds	12 // Youngstown State, 12/8/15
Ī	Assists	4 // at Minnesota, 1/3/16
NO	Steals	3 (4x) // at lowa, 1/20/16
SEASON	Blocks	1 (5x) // Sacred Heart, 12/20/15
	Field Goals	7 // at USF, 12/6/15
15-16	3-Pointers	1 (6x) // Youngstown State, 12/8/15
15	Free Throws	6 // vs. BYU, 11/28/15
20	Minutes	35 // at St. Bonaventure, 12/12/15

	Points	20 (2x) // Indiana, 1/22/15
	Rebounds	15 // Northwestern, 1/25/15
	Assists	4 (4x) // at Minnesota, 1/3/16
S	Steals	5 // vs. Liberty, 11/28/14
HIGHS	Blocks	2 (4x) // at Rutgers, 2/1/15
Ē	Field Goals	8 // Wagner, 12/7/14
ER	3-Pointers	2 // Indiana, 1/22/15
CAREER	Free Throws	7 // Northwestern, 2/20/14
CA	Minutes	39 // at Ohio State, 1/18/15

	Points	20 // Indiana, 1/22/15						
	Rebounds	15 // Northwestern, 1/25/15						
	Assists	4 (4x) // at Minnesota, 1/3/16						
	Steals	4 // at Nebraska, 1/15/15						
	Blocks	2 (4x) // at Rutgers, 2/1/15						
HS	Field Goals	7 // Indiana, 1/22/15						
G HIGHS	3-Pointers	2 // Indiana, 1/22/15						
	Free Throws	7 // Northwestern, 2/20/14						
B 1	Minutes	39 // at Ohio State, 1/18/15						

		2015-16	Career
	Double-Double	2	6
	Scored 10+	9	22
	Scored 20+		2
	Had 10+ Rebounds	2	11
	Had 5+ Assists		
RS	Had 3+ Steals	4	13
1BE	Had 2+ Blocks		5
NUMBERS	Made 3+ 3-Pointers		
NN	LED PSU IN	(INCLU	JDES TIES)
Ĕ	Scoring	2	4
DO DO	Rebounds	3	13
PRODUCTION	Assists	2	7
P	Steals	5	21
	Blocks	3	11





5-9 // Guard // Fr./Fr. // Greensburg, Pa. // Hempfield Area

2015-16 PENN STATE

Major: Architectural Engineering // Pronunciation: Leah kizz-nur

WOMEN'S BASKETBALL

Career Notes

Joined the program as a walk-on in October, 2015... Father, Matt, played football at Penn State from 1985-87 and was a part of the 1986 National Championship team that defeated Miami (Fla.), 14-10, in the Fiesta Bowl to cap a perfect 12-0 season.

2015-16 Season,

Season: Appeared in 13 games. Central Connecticut State (11/22): Made her first career appearance...Connected on a three-pointer for her first career points. vs. BYU (11/28): Played one minute. Youngstown State (12/8): Played one minute. Sacred Heart (12/20): Drained one three pointer in five minutes of action. Northwestern (12/31): Had one rebound in two minutes of action. at Minnesota (1/3): Logged one minute of action. Michigan State (1/7): Saw three minutes on the hardwood. at Wisconsin (1/10): Saw two minutes of action. Nebraska (1/13): Played two minutes. Michigan (1/17): Same three minutes on the hardwood. at Iowa (1/20): Saw six minutes of action and pulled down one rebound. at Illinois (1/23): Played eight minutes with two defensive rebounds. Maryland (1/27): Saw six minutes of action.

KNIZNE	?'S (ARE	ER ST	ATIST	ICS																					
						ΤΟΤΑΙ	-	3	8-P01	NT				R	EBOUN	DS										
YEAR	GP	GS	MIN	MPG	FG	Α	PCT	FG	Α	PCT	FT	Α	PCT	0FF	DEF	TOTAL	AVG	PF	FO	Α	то	в	S	PTS	AVG	
2015-16	13	0	41	3.2	2	4	.500	2	2	1.000	0	0	.000	1	3	4	0.3	5	0	0	3	0	0	6	0.5	
TOTAL	13	0	41	3.2	2	4	.500	2	2	1.000	0	0	.000	1	3	4	0.3	5	0	0	3	0	0	6	0.5	
KNIZNE	TOTAL 13 0 41 3.2 2 4 .500 2 2 1.000 0 0 .000 1 3 4 0.3 5 0 0 3 0 0 6 0.5 KNIZNER'S BIG TEN STATISTICS																									
						TOTAL	-	3	8-P01	NT				R	EBOUN	DS										
YEAR	GP	GS	MIN	MPG	FG	Α	PCT	FG	Α	PCT	FT	Α	PCT	OFF	DEF	TOTAL	AVG	PF	F0	Α	то	в	S	PTS	AVG	
2015-16	9	0	32	3.6	0	1	.000	0	0	.000	0	0	.000	1	3	4	0.5	3	0	0	2	0	0	0	0.0	
TOTAL	9	0	32	3.6	0	1	.000	0	0	.000	0	0	.000	1	3	4	0.5	3	0	0	2	0	0	0	0.0	



Opponent	GS	Min	FG	3FG	FT	0-D-T	PF	Α	то	в	S	Pts
HOLY CROSS (11/13)						DNP						
FORDHAM (11/15)						DNP						
at Tennessee (11/18)						DNP						
CENTRAL CONN. STATE (11/22)		3	1-2	1-1	-	-	-	-	-	-	-	3
at Cal-State Northridge (11/27)						DNP						
vs. BYU (11/28)		1	-	-	-	-	2	-	-	-	-	-
VIRGINIA TECH (12/3)						DNP						
at USF (12/6)						DNP						
YOUNGSTOWN STATE (12/8)		1	-	-	-	-	-	-	-	-	-	-
at St. Bonaventure (12/12)						DNP						
SACRED HEART (12/20)		5	1-1	1-1	-	-	-	-	-	-	-	3
NORTHWESTERN (12/31)		2	0-1	-	-	0-1-1	-	-	1	-	-	2
at Minnesota (1/3)		1	-	-	-	-	1	-	-	-	-	-
MICHIGAN STATE (1/7)		3	-	-	-	-	-	-	-	-	-	-
at Wisconsin (1/10)		2	-	-	-	-	-	-	-	-	-	-
NEBRASKA (1/13)		2	-	-	-	-	-	-	-	-	-	-
MICHIGAN (1/17)		3	-	-	-	-	-	-	-	-	-	-
at Iowa (1/20)		6	-	-	-	1-0-1	1	-	-	-	-	-
at Illinois (1/23)		8	-	-	-	0-2-2	1	-	-	-	-	-
MARYLAND (1/27)		6	-	-	-	-	1	-	1	-	-	-
PURDUE (1/30)												
at Nebraska (2/2)												
RUTGERS (2/7)												
at Michigan State (2/11)												
OHIO STATE (2/14)												
at Northwestern (2/17)												
at Michigan (2/20)												
IOWA (2/24)												
at Indiana (2/27)												

KNIZNER'S NUMBERS

S	Points	3 (2x) // Sacred Heart, 12/20/15
HIGHS	Rebounds	2 // at Illinois, 1/23/16
I	Assists	//
NO	Steals	//
SEASON	Blocks	//
	Field Goals	1 (2x) // Sacred Heart, 12/20/15
2015-16	3-Pointers	1 (2x) // Sacred Heart, 12/20/15
15	Free Throws	//
20	Minutes	8 // at Illinois, 1/23/16

	Points	3 (2x) // Sacred Heart, 12/20/15
	Rebounds	2 // at Illinois, 1/23/16
	Assists	//
S	Steals	//
HIGHS	Blocks	//
Ī	Field Goals	1 (2x) // Sacred Heart, 12/20/15
ER	3-Pointers	1 (2x) // Sacred Heart, 12/20/15
CAREE	Free Throws	//
CA	Minutes	8 // at Illinois, 1/23/16

	Points	//
	Rebounds	2 // at Illinois, 1/23/16
	Assists	//
	Steals	//
	Blocks	//
HS	Field Goals	//
HIGHS	3-Pointers	//
B1G H	Free Throws	//
B 1	Minutes	8 // at Illinois, 1/23/16

		2015-16	Career
	Double-Double		
	Scored 10+		
	Scored 20+		
	Had 10+ Rebounds		
	Had 5+ Assists		
27.7	Had 3+ Steals		
	Made 3+ 3-Pointers		
	LED PSU IN	(INCLU	IDES TIES)
S	Scoring		
Ę	Rebounds		
20	Assists		
	Steals		
	Blocks		



(f) 🛃



Career Honors

McDonald's High School All-America Nominee

2015-16 Season,

Season: Appeared in 18 games. Holy Cross (11/13): Scored two points going 2-for-2 from the free throw stripe. Forham (11/15): Scored two points going 2-for-2 from the free throw stripe. Central Connecticut State (11/22): Scored two points and secured her first career rebound and blocked shot. vs. BYU (11/28): Grabbed four rebounds and had one steal. Virginia Tech (12/3): Saw five minutes of action. at USF (12/6): Made one free throw in four minutes of action. at St. Bonaventure (12/12): Notched two points in six minutes of action...Had two rebounds. Northwestern (12/31): Notched four points...Pulled down three rebounds. at Minnesota (1/3): Played two minutes with two rebounds. Michigan State (1/7): Saw five minutes of action...Grabbed two rebounds. at Wisconsin (1/10): Grabbed six rebounds, including five offensive boards in 14 minutes of action...Made one free throw...Also tallied one block. Nebraska (1/13): Played 17 minutes with three points...Pulled down five rebounds...Tallied one steal. Michigan (1/17): Tied a team-best two blocks...Also had three rebounds and two points in 12 minutes of action. at Iowa (1/20): Scored four points and posted six rebounds...Also had a team-best two blocks. at Illinois (1/23): Saw 14 minutes of action with one free throw...Added three rebounds. Maryland (1/27): Grabbed two rebounds in eight minutes of work.

WILLIAM	1S' C	ARE	ER ST	ATIST	CS																				
						TOTAL	-	3	8-P0I	NT				RI	EBOUI	NDS									
YEAR	GP	GS	MIN	MPG	FG	Α	PCT	FG	Α	PCT	FT	Α	PCT	OFF	DEF	TOTAL	AVG	PF	F0	Α	то	в	S	PTS	AVG
2015-16	18	0	152	8.4	8	15	.533	0	0	.000	8	16	.500	19	20	39	2.2	31	1	0	11	6	2	24	1.3
TOTAL	18	0	152	8.4	8	15	.533	0	0	.000	8	16	.500	19	20	39	2.2	31	1	0	11	6	2	24	1.3
WILLIAM	1S' B	BIG T	EN ST	ATISTI	CS																				
						TOTAL	-	3	8-P01	NT				R	EBOUI	NDS									
YEAR	GP	GS	MIN	MPG	FG	Α	PCT	FG	Α	PCT	FT	Α	PCT	OFF	DEF	TOTAL	AVG	PF	FO	Α	Т0	в	S	PTS	AVG
2015-16	9	0	91	10.1	6	13	.462	0	0	.000	3	8	.375	17	15	32	3.6	19	1	0	9	5	1	15	1.7
TOTAL	9	0	91	10.1	6	13	.462	0	0	.000	3	8	.375	17	15	32	3.6	19	1	0	9	5	1	15	1.7



Opponent	GS	Min	FG	3FG	FT	0-D-T	PF	Α	то	в	s	Pts
HOLY CROSS (11/13)		6	-	-	2-2	-	1	-	-	-	-	-
FORDHAM (11/15)		7	-	-	2-2	-	1	-	-	-	-	2
at Tennessee (11/18)		8	-	-	-	-	1	-	-	-	-	-
CENTRAL CONN. STATE (11/22)		10	1-1	-	0-2	1-0-1	3	-	1	1	-	2
at Cal-State Northridge (11/27)		4	-	-	-	-	-	-	-	-	-	-
vs. BYU (11/28)		11	-	-	-	0-4-4	2	-	-	-	1	-
VIRGINIA TECH (12/3)		5	-	-	-	-	2	-	1	-	-	-
at USF (12/6)		4	-	-	1-2	-	-	-	-	-	-	1
YOUNGSTOWN STATE (12/8)						DNP						
at St. Bonaventure (12/12)		6	1-1	-	-	1-1-2	2	-	-	-	-	2
SACRED HEART (12/20)						DNP						
NORTHWESTERN (12/31)		6	2-3	-	-	2-1-3	3	-	2	-	-	4
at Minnesota (1/3)		2	-	-	-	1-1-2	1	-	-	-	-	-
MICHIGAN STATE (1/7)		5	-	-	-	0-2-2	1	-	2	-	-	-
at Wisconsin (1/10)		14	0-1	-	1-2	5-1-6	-	-	1	1	-	1
NEBRASKA (1/13)		17	1-3	-	1-2	3-2-5	3	-	1	-	1	3
MICHIGAN (1/17)		12	1-2	-	0-2	1-2-3	1	-	-	2	-	2
at Iowa (1/20)		13	2-3	-	-	2-4-6	5	-	1	2	-	4
at Illinois (1/23)		14	0-1	-	1-2	2-1-3	4	-	2	-	-	1
MARYLAND (1/26)		8	-	-	-	1-1-2	1	-	-	-	-	-
PURDUE (1/30)												
at Nebraska (2/2)												
RUTGERS (2/7)												
at Michigan State (2/11)												
OHIO STATE (2/14)												
at Northwestern (2/17)												
at Michigan (2/20)												
IOWA (2/24)												
at Indiana (2/27)												

WILLIAMS' NUMBERS

S	Points	4 (2x) // at Iowa, 1/20/16
HIGH	Rebounds	6 (2x) // at lowa, 1/20/16
	Assists	//
NO	Steals	1 (2x) // Nebraska, 1/13/16
SEASON	Blocks	2 (2x) // at Iowa, 1/20/16
	Field Goals	2 (2x) // at lowa, 1/20/16
15-16	3-Pointers	//
15	Free Throws	2 (2x) // Central Conn. State, 11/22/15
20	Minutes	17 // Nebraska, 1/13/16

Points	4 (2x) // at Iowa, 1/20/16
Rebounds	6 (2x) // at Iowa, 1/20/16
Assists	//
Steals	1 (2x) // Nebraska, 1/13/16
Blocks	2 (2x) // at Iowa, 1/20/16
Field Goals	2 (2x) // at Iowa, 1/20/16
3-Pointers	//
Free Throws	2 (2x) // Central Conn. State, 11/22/15
Minutes	17 // Nebraska, 1/13/16
	Rebounds Assists Steals Blocks Field Goals 3-Pointers Free Throws

	Points	4 (2x) // at Iowa, 1/20/16
	Rebounds	6 (2x) // at Iowa, 1/20/16
	Assists	//
	Steals	1 // Nebraska, 1/13/16
	Blocks	2 (2x) // at Iowa, 1/20/16
HS	Field Goals	2 (2x) // at Iowa, 1/20/16
G HIGHS	3-Pointers	//
9	Free Throws	//
B1	Minutes	17 // Nebraska, 1/13/16

	2015-16	Career
Double-Double		
Scored 10+		
Scored 20+		
Had 10+ Rebounds		
Had 5+ Assists		
Had 3+ Steals		
Made 3+ 3-Pointers		
LED PSU IN	(INCLU	IDES TIES)
Scoring		
Rebounds		
Assists		
Had 3+ Steals Made 3+ 3-Pointers <i>LED PSU IN</i> Scoring Rebounds Assists Steals Blacks		
Blocks	3	3





2015-16 Season,

Season: Appeared in 20 games with five starts. Holy Cross (11/13): Scored seven points and grabbed six rebounds in her first career start...Also posted her first career block. at Tennessee (11/18): Scored four points with two rebounds...Blocked two shots and had one steal. Central Connecticut State (11/22): Had two points with four rebounds. at Cal State Northridge (11/27): Scored two points with three rebounds. vs. BYU (11/28): Had two points with four rebounds...Added her first career assist. Virginia Tech (12/3): Knocked down two free throws and pulled down two rebounds...Added one block and a steal. at USF (12/6): Saw six minutes of action. Youngstown State (12/8): Saw nine minutes of action, scoring one basket and grabbing two rebounds... Blocked one shot. at St. Bonaventure (12/12): Saw three minutes of action with two rebounds. Sacred Heart (12/20): Had one rebound and two assists in 11 minutes of action. Northwestern (12/31): Had four rebounds in seven minutes of action. at Minnesota (1/3): Went a perfect 3-for-3 from the field for six points...Pulled down four rebounds in 12 minutes of action. Michigan State (1/7): Led the team with seven rebounds...Went 2-for-4 from the free throw line...Added two blocks. at Wisconsin (1/10): Played 11 minutes with two rebounds. Nebraska (1/13): Saw 15 minutes of action, including the start...Scored three points...Dished out two assists. Michigan (1/17): Played 12 minutes with two points, two rebounds and one block. at lowa (1/20): Secured one block in eight minutes of work. at Illinois (1/23): Played 10 minutes with one rebound and one block. Maryland (1/27): Grabbed five rebounds in 11 minutes on the hardwood.

THOMAS	' CA	REE		TISTIC	S																				
						ΤΟΤΑΙ	-	3	B-POI	NT				R	EBOUN	NDS									
YEAR	GP	GS	MIN	MPG	FG	Α	PCT	FG	Α	PCT	FT	Α	PCT	OFF	DEF	TOTAL	AVG	PF	F0	Α	TO	В	S	PTS	AVG
2015-16	20	5	239	12.0	13	34	.382	0	0	.000	8	28	.286	21	35	56	2.8	45	3	5	24	10	2	34	1.7
TOTAL	20	5	239	12.0	13	34	.382	0	0	.000	8	28	.286	21	35	56	2.8	45	3	5	24	10	2	34	1.7
THOMAS	BIG) TE	N STA	TISTIC	s																				
						ΤΟΤΑΙ	_	3	8-P0I	NT				R	EBOUN	NDS									
YEAR	GP	GS	MIN	MPG	FG	Α	PCT	FG	Α	PCT	FT	Α	PCT	OFF	DEF	TOTAL	AVG	PF	FO	Α	то	В	S	PTS	AVG
2015-16	9	3	105	11.7	5	11	.455	0	0	.000	3	11	.273	11	19	30	3.3	20	1	2	8	5	0	13	1.4
TOTAL	9	3	105	11.7	5	11	.455	0	0	.000	3	11	.273	11	19	30	3.3	20	1	2	8	5	0	13	1.4



Opponent	GS	Min	FG	3FG	FT	0-D-T	PF	Α	то	в	s	Pts
HOLY CROSS (11/13)	*	20	3-5	-	1-7	3-3-6	-	-	3	1	-	7
FORDHAM (11/15)	*	7	0-2	-	-	-	3	-	1	-	-	-
at Tennessee (11/18)		12	2-3	-	0-2	0-2-2	4	-	-	2	1	4
CENTRAL CONN. STATE (11/22)		13	1-2	-	-	1-3-4	3	-	3	-	-	2
at Cal-State Northridge (11/27)		16	1-2	-	-	1-2-3	1	-	1	-	-	2
vs. BYU (11/28)		18	0-3	-	2-4	1-3-4	3	1	3	-	-	2
VIRGINIA TECH (12/3)		19	0-3	-	2-2	1-1-2	-	-	2	1	1	2
at USF (12/6)		6	-	-	-	-	5	-	3	-	-	-
YOUNGSTOWN STATE (12/8)		9	1-2	-	-	2-0-2	1	-	-	1	-	2
at St. Bonaventure (12/12)		3	-	-	-	0-2-2	-	-	-	-	-	-
SACRED HEART (12/20)		11	0-1	-	0-2	1-0-1	5	2	-	-	-	-
NORTHWESTERN (12/31)		7	0-1	-	0-2	3-1-4	-	-	-	-	-	-
at Minnesota (1/3)		12	3-3	-	0-1	2-2-4	4	-	-	-	-	6
MICHIGAN STATE (1/7)	*	18	0-1	-	2-4	2-5-7	3	-	-	2	-	2
at Wisconsin (1/10)		11	-	-	-	0-2-2	-	-	1	-	-	-
NEBRASKA (1/13)	*	16	1-1	-	1-2	1-4-5	-	2	-	-	-	3
MICHIGAN (1/17)	*	12	1-3	-	-	2-0-2	5	-	2	1	-	2
at Iowa (1/20)		8	-	-	-	-	4	-	3	1	-	-
at Illinois (1/23)		10	-	-	0-2	0-1-1	2	-	-	1	-	-
MARYLAND (1/27)		11	0-2	-	-	1-4-5	2	-	2	-	-	-
PURDUE (1/30)												
at Nebraska (2/2)												
RUTGERS (2/7)												
at Michigan State (2/11)												
OHIO STATE (2/14)												
at Northwestern (2/17)												
at Michigan (2/20)												
IOWA (2/24)												
at Indiana (2/27)												

THOMAS' NUMBERS

S	Points	7 // Holy Cross, 11/13/15
HIGHS	Rebounds	7 // Michigan State, 1/7/16
	Assists	2 (2x) // Nebraska, 1/13/16
NO	Steals	1 (2x) // Virginia Tech, 12/3/15
SEASON	Blocks	2 (2x) // Michigan State, 1/7/16
	Field Goals	3 (2x) // at Minnesota, 1/3/16
15-16	3-Pointers	//
15	Free Throws	2 (3x) // Michigan State, 1/7/16
20	Minutes	20 // Holy Cross, 11/13/15

	Points	7 // Holy Cross, 11/13/15
	Rebounds	7 // Michigan State, 1/7/16
	Assists	2 (2x(// Nebraska, 1/13/16
G	Steals	1 (2x) // Virginia Tech, 12/3/15
HIGHS	Blocks	2 (2x) // Michigan State, 1/7/16
Ī	Field Goals	3 (2x) // at Minnesota, 1/3/16
ER	3-Pointers	//
CAREER	Free Throws	2 (3x) // Michigan State, 1/7/16
CA	Minutes	20 // Holy Cross, 11/13/15

	Points	6 // at Minnesota, 1/3/16
	Rebounds	7 // Michigan State, 1/7/16
	Assists	2 // Nebraska, 1/13/16
	Steals	//
	Blocks	2 // Michigan State, 1/7/16
HS	Field Goals	3 // at Minnesota, 1/3/16
HIGHS	3-Pointers	//
B1G F	Free Throws	2 // Michigan State, 1/7/16
B1	Minutes	18 // Michigan State, 1/7/16

	2015-16	Career
Double-Double		
Scored 10+		
Scored 20+		
Had 10+ Rebounds		
Had 5+ Assists		
Had 3+ Steals		
Made 3+ 3-Pointers		
LED PSU IN	(INCLL	IDES TIES)
Scoring		
Rebounds	1	1
Assists		
Had 3+ Steals Made 3+ 3-Pointers <i>LED PSU IN</i> Scoring Rebounds Assists Steals Blocks		
Blocks	4	4





WHITTED

2015-16 PENN STATE.

6-3 // Forward // Jr./Jr. // Suwanee, Ga. // North Gwinnett Major: Journalism & Broadcasting // Pronunciation: Peyton Whit-id

Career Honors

Big Ten Weekly Honor Roll (Nov. 23) Academic All-Big Ten (2015)

Career Notes

Has four career double-doubles, all coming in 2015-16; vs. Holy Cross (22p, 11r), at Tennessee (17p, 16r), vs. Central Connecticut State (15p, 15r) and at Iowa (14p, 10r)...Posted 10-plus rebounds in four straight games, the first Lady Lion to do so since Nikki Greene (2013).

2015-16 Season,

Season: Played in 20 games with 18 starts...Has four career doubledoubles, all coming in 2015-16; vs. Holy Cross (22p, 11r), at Tennessee (17p, 16r), vs. Central Connecticut State (15p, 15r) and at Iowa (14p, 10r)...Was named to the Big Ten Honor Roll on Nov. 23. Holy Cross (11/13): Posted her first career double-double with 11 rebounds and a career-high 22 points. Fordham (11/15): Netted nine points with 11 rebounds and seven assists. at Tennessee (11/18): Notched a double-double with 17 points and careerbest 16 rebounds. Central Connecticut State (11/22): Posted a doubledouble with a game-high 15 points and 15 rebounds...Added two assists and one blocked shot. at Cal State Northridge (11/27): Netted eight points with four rebounds...Added three assists, two blocked shots and three steals. vs. BYU (11/28): Poured in 15 points on 7-of-12 shooting...Added eight rebounds and one steal. Virginia Tech (12/3): Went 4-for-7 from the field with nine points ... Pulled down five rebounds ... Added two steals, one block and one assist. at USF (12/6): Notched 10 points...Grabbed a teambest seven boards, including four offensive rebounds...Handed out one assist. Youngstown State (12/8): Went 3-for-6 from the floor ... Notched six rebounds and tallied two assists. at St. Bonaventure (12/12): Grabbed three rebounds...Added one steal. Sacred Heart (12/20): Scored four points and brought down a team-high 12 rebounds...Tallied one assist, one block and one steal. Northwestern (12/31): Was one-of-three players to tally 10-ormore rebounds, tying a team-high 13 boards...Had three field goals and one free throw...Dished out one assist and had a steal. at Minnesota (1/3): Notched three field goals and went 4-for-4 from the charity stripe for 10 points...Tied a team-high seven rebounds...Had two assists and one steal. Michigan State (1/7): Went 3-for-6 from the field and made one free throw for seven points...Grabbed three rebounds...Had one assist and one block. at Wisconsin (1/10): Scored two points and pulled down four rebounds. Nebraska (1/13): Was one-of-five players to notch double-figure scoring with 12 points...Grabbed a team-best nine rebounds...Also had a team-best

four steals.

WHITTED'S CAREER STATISTICS

Michigan (1/17): Had four points and three rebounds...Also dished out one assist and blocked one shot...Led the Lady Lions with four steals. at lowa (1/20): Went 5-for-6 from the field and 4-for-4 from the charity stripe for 14 points...Grabbed 10 rebounds...Also added one steal. at Illinois (1/23): Notched six points...Pulled down five boards...Had a team-high two steals... Added one assist and one block. Maryland (1/27): Pulled down a team-high 10 rebounds, four of which were offensive...Added two points and one steal.

WOMEN'S BASKETBALL

						TOTAL		;	3-P0I	NT				RI	EBOUN	NDS									
YEAR	GP	GS	MIN	MPG	FG	Α	PCT	FG	Α	PCT	FT	Α	PCT	OFF	DEF	TOTAL	AVG	PF	F0	Α	Т0	в	S	PTS	AVG
2013-14	31	0	344	11.1	37	80	.463	1	17	.059	16	23	.696	35	53	88	2.8	58	0	8	26	5	12	91	2.9
2014-15	30	8	562	18.7	65	168	.387	2	19	.105	21	34	.618	44	78	122	4.1	85	2	21	55	8	16	153	5.1
2015-16	20	19	592	29.6	76	157	.484	1	13	.077	26	38	.684	57	105	162	8.1	63	3	27	41	8	26	179	9.0
TOTAL	81	27	1498	18.5	178	405	.440	4	49	.082	63	95	.663	136	236	372	4.6	206	5	56	122	21	54	423	5.2
WHITTE	D'S E	BIG 1	EN ST	ATIST	ICS																				
						TOTAL		;	3-POI	NT				R	EBOUN	NDS									
YEAR	GP	GS	MIN	MPG	FG	Α	PCT	FG	Α	PCT	FT	Α	PCT	OFF	DEF	TOTAL	AVG	PF	F0	Α	Т0	в	S	PTS	AVG
2013-14	16	0	183	11.4	24	46	.522	0	4	.000	9	11	.818	21	32	53	3.3	34	0	3	16	0	4	57	3.6
2014-15	18	3	339	18.8	41	107	.383	0	9	.000	13	19	.684	28	44	72	4.0	47	1	11	28	6	8	95	5.3
2015-16	9	8	257	28.6	27	50	.540	0	2	.000	10	10	.833	22	42	64	7.1	31	2	6	13	3	14	64	7.1
ΤΟΤΛΙ	1.3	11	779	18 1	92	203	653	Ο	15	000	32	1.2	762	71	118	189	1. 1.	112	2	20	57	9	26	216	50

Opponent	GS	Min	FG	3FG	FT	0-D-T	PF	Α	то	В	S	Pts
HOLY CROSS (11/13)	*	38	8-15	0-1	6-8	4-7-11	2	3	3	-	1	22
FORDHAM (11/15)	*	37	3-10	0-1	3-5	4-7-11	3	7	1	-	1	9
at Tennessee (11/18)	*	39	8-16	0-3	1-3	4-12-16	3	1	4	-	2	17
CENTRAL CONN. STATE (11/22)	*	34	6-7	1-1	2-3	5-10-15	2	2	6	1	-	15
at Cal-State Northridge (11/27)	*	36	3-10	0-1	2-4	2-2-4	3	3	2	2	3	8
vs. BYU (11/28)	*	29	7-12	0-2	1-1	5-3-8	4	-	2	-	1	15
VIRGINIA TECH (12/3)	*	27	4-7	0-1	1-2	1-4-5	5	1	4	1	2	9
at USF (12/6)	*	35	5-8	-	-	4-3-7	4	1	4	-	-	10
YOUNGSTOWN STATE (12/8)	*	17	3-6	-	-	1-5-6	2	2	-	-	-	6
at St. Bonaventure (12/12)	*	15	0-8	-	-	1-2-3	2	-	2	-	1	2
SACRED HEART (12/20)	*	28	2-8	0-1	-	4-8-12	2	1	-	1	1	4
NORTHWESTERN (12/31)	*	31	3-5	-	1-3	4-9-13	4	1	2	-	1	7
at Minnesota (1/3)	*	32	3-9	0-1	4-4	4-3-7	5	2	1	-	1	10
MICHIGAN STATE (1/7)		25	3-6	-	1-1	0-3-3	4	1	-	1	-	7
at Wisconsin (1/10)	*	26	1-2	-	-	0-4-4	2	-	-	-	-	4
NEBRASKA (1/13)	*	33	6-12	-	-	7-2-9	3	-	4	-	4	12
MICHIGAN (1/17)	*	28	2-3	-	-	0-3-3	4	1	2	1	4	4
at Iowa (1/20)	*	36	5-6	-	4-4	3-7-10	3	-	1	-	1	14
at Illinois (1/23)	*	28	3-4	-	-	0-5-5	1	1	1	1	2	6
MARYLAND (1/27)	*	31	1-3	0-1	-	4-6-10	5	-	2	-	1	2
PURDUE (1/30)												
at Nebraska (2/2)												
RUTGERS (2/7)												
at Michigan State (2/11)												
OHIO STATE (2/14)												
at Northwestern (2/17)												
at Michigan (2/20)												
IOWA (2/24)												
at Indiana (2/27)												

WHITTED'S NUMBERS

S	Points	22 // Holy Cross, 11/13/15
HIGHS	Rebounds	16 // at Tennessee, 11/18/15
	Assists	7 // Fordham, 11/15/15
NO	Steals	4 (2x) // Michigan, 1/17/16
SEASON	Blocks	2 // at Cal St. Northridge, 11/27/15
	Field Goals	8 (2x) // at Tennessee, 11/18/15
-16	3-Pointers	1 // Central Conn. State, 11/22/15
2015-16	Free Throws	6 // Holy Cross, 11/13/15
20	Minutes	39 // at Tennessee, 11/18/15

	Points	22 // Holy Cross, 11/13/15
	Rebounds	16 // at Tennessee, 11/18/15
	Assists	7 // Fordham, 11/15/15
S	Steals	4 (2x) // Michigan, 1/17/16
HIGHS	Blocks	3 // at South Dakota State, 12/11/13
Ī	Field Goals	8 (2x) // at Tennessee, 11/18/15
ER	3-Pointers	1 (3x) // Central Conn. State, 11/22/15
CAREER	Free Throws	6 // Holy Cross, 11/13/15
CA	Minutes	39 // at Tennessee, 11/18/15

	Points	16 // at Minnesota, 1/28/15
	Rebounds	13 // Northwestern, 12/31/15
	Assists	2 (4x) // at Minnesota, 1/3/16
	Steals	4 (2x) // Michigan, 1/17/16
	Blocks	2 // Indiana, 1/22/15
HS	Field Goals	7 // at Minnesota, 1/28/15
HIG	3-Pointers	//
B1G HIGHS	Free Throws	5 // at Illinois, 1/9/14
	Minutes	36 // at Iowa, 1/20/16

		2015-16	Career
	Double-Double	3	3
	Scored 10+	8	14
	Scored 20+	1	1
	Had 10+ Rebounds	7	8
	Had 5+ Assists	1	1
2	Had 3+ Steals	3	4
	Made 3+ 3-Pointers		
	LED PSU IN	(INCL	UDES TIES)
ŝ	Scoring	4	6
	Rebounds	12	14
>	Assists	1	3
	Steals	3	6
	Blocks	1	3





SARAH McMURTRY

WOMEN'S BASKETBALL

5-6 // Guard // Fr./Fr. // Pittsburgh, Pa. // Upper St. Clair

Major: Undecided // Pronunciation: Sarah McMurtry

2015-16 PENN STATE.

Career Notes

Joined the program as a walk-on in October, 2015... Father, Severn, played baseball at Penn State from 1982-85

2015-16 Season,

Season: Appeared in three games. Central Connecticut State (11/22): Made her first career appearance...Played two minutes. Youngstown State (12/8): Saw one minute of action. Sacred Heart (12/20): Played two minutes. Maryland (1/27): Scored her first collegiate points with a threepointer in the fourth quarter.

McMUR	rry's	5 CA	REER	STATI	STICS	5																			
						тота	L	3	3-P0	INT				R	EBOUN	DS									
YEAR	GP	GS	MIN	MPG	FG	Α	PCT	FG	Α	PCT	FT	Α	PCT	OFF	DEF 1	TOTAL	AVG	PF	FO	Α	TO	в	s	PTS	AVG
2015-16	4	0	6	1.5	1	1	1.000	1	1	1.000	0	0	.000	0	0	0	0.0	0	0	0	1	0	0	3	0.8
TOTAL	4	0	6	1.5	1	1	1.000	1	1	1.000	0	0	.000	0	0	0	0.0	0	0	0	1	0	0	3	0.8
McMUR	rry's	S BIO	TEN	STATIS	STICS	5																			
						тота	L	3	3-P0	INT				R	EBOUN	DS									
YEAR	GP	GS	MIN	MPG	FG	Α	PCT	FG	Α	PCT	FT	Α	PCT	OFF	DEF 1	TOTAL	AVG	PF	F0	Α	то	в	S	PTS	AVG
2015-16	1	0	1	1.0	1	1	1.000	1	1	1.000	0	0	.000	0	0	0	0.0	0	0	0	0	0	0	3	3.0
TOTAL	1	0	1	1.0	1	1	1.000	1	1	1.000	0	0	.000	0	0	0	0.0	0	0	0	0	0	0	3	3.0



Opponent	GS	Min	FG	3FG	FT	0-D-T	PF	Α	то	В	S	Pts
HOLY CROSS (11/13)						DNP						
FORDHAM (11/15)						DNP						
at Tennessee (11/18)						DNP						
CENTRAL CONN. STATE (11/22)		2	-	-	-	-	-	-	-	-	-	-
at Cal-State Northridge (11/27)						DNP						
vs. BYU (11/28)						DNP						
VIRGINIA TECH (12/3)						DNP						
at USF (12/6)						DNP						
YOUNGSTOWN STATE (12/8)		1	-	-	-	-	-	-	-	-	-	-
at St. Bonaventure (12/12)						DNP						
SACRED HEART (12/20)		2	-	-	-	-	-	-	-	-	-	-
NORTHWESTERN (12/31)						DNP						
at Minnesota (1/3)						DNP						
MICHIGAN STATE (1/7)						DNP						
at Wisconsin (1/10)						DNP						
NEBRASKA (1/13)						DNP						
MICHIGAN (1/17)						DNP						
at Iowa (1/20)						DNP						
at Illinois (1/23)						DNP						
MARYLAND (1/27)		1	1-1	1-1	-	-	-	-	-	-	-	3
PURDUE (1/30)												
at Nebraska (2/2)												
RUTGERS (2/7)												
at Michigan State (2/11)												
OHIO STATE (2/14)												
at Northwestern (2/17)												
at Michigan (2/20)												
IOWA (2/24)												
at Indiana (2/27)												

McMURTRY' NUMBERS

S	Points	3 // Maryland, 1/27/16
HIGHS	Rebounds	//
Ī	Assists	//
NO	Steals	//
SEASON	Blocks	//
	Field Goals	1 // Maryland, 1/27/16
2015-16	3-Pointers	1 // Maryland, 1/27/16
15	Free Throws	//
20	Minutes	2 (2x) // Sacred Heart, 12/20/15

	Points	3 // Maryland, 1/27/16
	Rebounds	//
	Assists	//
S	Steals	//
HIGHS	Blocks	//
Ī	Field Goals	1 // Maryland, 1/27/16
ER	3-Pointers	1 // Maryland, 1/27/16
CAREER	Free Throws	//
CA	Minutes	2 (2x) // Sacred Heart, 12/20/15

	Points	3 // Maryland, 1/27/16
	Rebounds	//
	Assists	//
	Steals	//
	Blocks	//
HS	Field Goals	1 // Maryland, 1/27/16
HIGHS	3-Pointers	1 // Maryland, 1/27/16
G	Free Throws	//
B	Minutes	1 // Maryland, 1/27/16

		2015-16	Career
	Double-Double		
	Scored 10+		
	Scored 20+		
	Had 10+ Rebounds		
	Had 5+ Assists		
RS	Had 3+ Steals		
1BE	Made 3+ 3-Pointers		
NUMBER	LED PSU IN	(INCLU	IDES TIES)
N	Scoring		
Ĕ	Rebounds		
DOC	Assists		
PRODUCTION	Steals		
Р	Blocks		





Coquese

Washington

Head Coach

9th Year



Coleman

Assistant Coach

5th Year



Kia Damon Assistant Coach 9th Year



Jocelyn Wyatt Assistant Coach 2nd Year



Ethan Gelfand Natalie Meckstroth Director of Ops 5th Year 4th Year





Brad Pantall Performance Enhancement 10th Year



CANDICE AGEE C | Sr./Sr. | 6-6 Victorville, Calif.



AMARI CARTER G | Fr./Fr. | 5-8

Washington, D.C.



3 BRIANNA BANKS G | 5th/Sr. | 5-9 Newnan, Ga.



5 SIERRA MOORE G | Sr./Jr. | 5-11

Hanover, Pa.



KEKE SEVILLIAN G | Jr./Jr. | 5-7 Goodrich, Mich.



TENIYA PAGE G | Fr./Fr. | 5-7 Chicago, Ill.







F | Jr./Jr. | 6-2



LEAH KNIZNER G | Fr./Fr. | 5-9 Greensburg, Pa.



JAYLEN WILLIAMS F | Fr./Fr. | 6-3 Easton, Mass.



ASHANTI THOMAS C | Fr./Fr. | 6-4 Lexington, Ky.







34 SARAH MCMURTRY G | Fr./Fr. | 5-6 Pittsburgh, Pa.