

BASKETBA

#PSUMBB GAME 24




PENN STATE vs. No. 20/21 INDIANA

SATURDAY, FEB. 6 » 8 PM » BTN BRYCE JORDAN CENTER » UNIVERSITY PARK, PA.

THE MATCHUP





	1.016
All-Time Series	10-35
Home	5-14
Δωαν	3_18

Neutral... Last Meeting.

Chambers vs. Opponent ..

INDIANA HOOSIERS

IUHoosiers.com

2015-16 Record: Last Game Head Coach Career Record Record @ Indiana	W, 80-67 at Michigan (2/2) Tom Crean 329-211 / 17th Season
Points Leader	Troy Williams (6.3 rpg) Yogi Ferrell (5.8 apg)

STORYLINES

- Penn State (11-12, 2-10 B1G) faces No. 20/21 Indiana (19-4, 9-1 B1G) at 8 p.m. Saturday in the Bryce Jordan Center. This is the second-consecutive meeting for the Lions vs. a team at the top of the Big Ten.
- This is Alumni Weekend for the PSU program with at least 35 former players expected to return for the game and surrounding events. John Amaechi will serve as the honorary captain vs. the Hoosiers.
- After opening with seven of 10 away from University Park, this is Penn State's fourth Big Ten home game. No other league team has had fewer than five in the first 10 games. The Nittany Lions have traveled roughly 6,112 miles across Big Ten country over the last five weeks.
- Three Nittany Lions are scoring in double-figures: Brandon Taylor (16.3 ppg), Shep Garner (13.7) and Payton Banks (10.3) with Taylor controlling the boards (6.3) and Garner also leading in assists (3.1).
- Brandon Taylor produced his second-consecutive and fifth double-double of the season at lowa with 15 points and a Big Ten career-high 10 rebounds. He is one of 11 league players with at least four d-ds.

IN THESE NOTES

..... IU, 76-73; 1/13/2015 (Bloomington, Ind.)

Roster & Info	2
Gameday Info	3
Current Notes	4-5
Season Notes	6-7
Season / Big Ten Stats	8-9
Stats/Charts	10-13
Player Bios	14-33
Patrick Chambers	34
Recaps/Box Scores	35-42
Radio/TV Roster	43

LAST GAME STARTERS



#33 SHEP **GARNER**

So. | G | 6-1 | 185 | **GP/GS: 22/22** 13.7 ppg 3.0 rpg 3.1 apg 34.7 mpg •

- Leads squad in assists (3.1) and steals (1.2); Second in scoring Scored 22 pts vs. Michigan, fifth 20-plus point game of season
- Averaging 5.1 ppg in first half compared to 8.6 ppg in second
- Hit 8 3-pointers vs. BC (12/2), second-most in a PSU game all-time



#3 DEVIN FOSTER

#0 PAYTON BANKS

Sr. | G | 6-2 | 205 | **GP/GS: 22/2**

So. | F | 6-6 | 220 | **GP/GS: 22/22**

3.9 ppg 2.8 rpg 1.0 apg

- Made first career start against Ohio State (1/25), finishing with 6 points and 4 rebounds in 32 minutes
- Last 5 gms: fourth on the team in scoring with 6.0 ppg and 2.2 apg
- 20.1 mpg Described by Chambers as an "elite finisher"
- Biggest increase in scoring from year ago (+8.6 ppg); 1.7 in 2014-15 Third on team in scoring w/ 10.3 ppg
 - Had career-high 24 vs. Minnesota

Has 1,143 career points (No. 21 all-time)

10.3 ppg 4.9 rpg 1.3 apg 28.4 mpg • Double figures in all but eight games this season



16.3 ppg 6.2 rpg 1.6 apg 31.9 mpg

- Has led team in scoring 14 times this season, including each of last six
 - games; Had fifth double-double of season at lowa (15 pts/11 rbds)

#44 JULIAN MOORE

- So. | F | 6-10 | 235 | **GP/GS: 22/8** 4.7 ppg 3.8 rpg 48 FG% 17.2 mpg
- Has started 10 games this season, including each of last five

Leads team in scoring (16.3 ppg); and rebounds (6.2 rpg)

- Averaging 4.7 ppg on the season and 5.5 ppg as a starter this season
- Last 5 Games: second on the team in rebounds (4.8)
- Scored Big Ten career high with 13 vs. MSU (1/20)

2015-16 » SCHEDULE & RESULTS

>>	OVERALL RECORD	11-12
RECORDS	BIG TEN	2-8
2	NON-CONFERENCE	9-4
2	HOME	7-3
쮼	AWAY	3-8
	NEUTRAL	1-2

DAT	E	OPPONENT	TV	TIME		
N14	Sat.	VMI	BTN Plus	W, 62-50		
N17	Tue.	DePAUL 1	ESPNU	W, 68-62		
N20	Fri.	at Duquesne		L, 78-52		
N24	Tue.	RADFORD	BTN	L, 86-74		
N28	Sat.	BUCKNELL	BTN Plus	W, 62-58		
D2	Wed.	at Boston College ²	ESPNU	W, 67-58		
D5	Sat.	EASTERN MICHIGAN	BTN	W, 81-70		
D8	Tue.	at No. rv/rv Geo.Washingtor	n CSN	L, 76-66		
D10	Thu.	CANISIUS ²	BTN Plus	W, 81-67		
D12	Sat.	LOUISIANA - MONROE 3	BTN	W, 54-50		
D19	Sat.	at Drexel ⁴		W, 63-57		
D22	Tue.	vs. No. rv/rv Colorado 5		L, 71-70		
D23	Wed.	vs. Kent State 5	FoxSports1	W, 75-69		
D30	Wed.	at No. 4/4 Maryland	ESPN2	L, 70-64		
J2	Sat.	at Michigan	BTN	L, 79-56		
J5	Tue.	MINNESOTA	BTN	W, 86-77		
J10	Sun.	No. 5/5 MICHIGAN STATE	BTN	L, 92-65		
J13	Wed.	at No. 24/24 Purdue	BTN	L, 60-39		
J16	Sat.	at Northwestern	ESPNU	W, 71-62		
J21	Thu.	WISCONSIN	BTN	L, 66-60		
J25	Mon.	at Ohio State	BTN	L, 66-46		
J30	Sat.	vs. MICHIGAN ⁶	BTN	L, 79-72		
F3	Wed.	at No. 5/7 Iowa	ESPNU	L, 73-49		
F6	Sat.	No. 22/21 INDIANA	BTN	8 p.m.		
F13	Sat.	at Nebraska	ESPNU	6 p.m.		
F17	Wed.	IOWA	BTN	6:30 p.m.		
F20	Sat.	at Rutgers	ESPNU	1 p.m.		
F25	Thu.	NEBRASKA	ESPNU	7 p.m.		
F28	Sun.	at Michigan State	BTN	Noon		
M3	Thu.	NORTHWESTERN	ESPNU	9 p.m.		
M6	Sun.	ILLINOIS	BTN	Noon		
M9-1	3	Indianapolis, Ind. (Bankers	Life Fieldhou	se)		
1 - Gavitt Tipoff Games 2 - BIG/ACC Challenge 3 - Return to Rec/Las Vegas Classic 4 - The Palestra (Philadelphia) 5 - Las Vegas Classic (Orleans Arena) 6 - Hoops & Hockey Doubleheader Madison Square Garden; New York						

HOW TO FOLLOW

BIN BTN

Josh Lewin (pxp) Shon Morris (analysis) BIN co



ONLINE/MOBILE GoPSUNow 😂 (Free audio stream) SiriusXm



132/195 **CONTACT:** Alissa Clendenen | AlissaC@psu.edu | 814-777-5126

ROSTER & INFO

	NUMERICAL ROSTER								
No.	Name	Pos.	Elg.	Ht.	Wt.	Hometown	High School (Last School)		
0	Payton Banks	F	So.	6-6	220	Orange, Calif.	Lutheran		
1	Deividas "Davis" Zemgulis	F	Fr.	6-6	220	Kaunas, Lithuania	St. Mary Ryken (Md.)		
3	Devin Foster	G	Sr.	6-2	205	Dayton, Ohio	Jefferson Township (Vincennes JC)		
5	Donovon Jack	F	Sr.	6-9	210	Reading, Pa.	Berks Catholic		
10	Brandon Taylor	F	Sr.	6-6	225	Tabernacle, N.J.	Trenton Catholic		
11	Sam Halle	G	Jr.	6-0	185	Springfield, Va.	West Springfield		
13	Terrence Samuel#	G	Jr.	6-4	205	Brooklyn, N.Y.	Victory Collegiate (UConn)		
21	Isaiah Washington	G	R-Fr.	6-3	160	Williamsport, Pa.	Williamsport		
23	Josh Reaves	G	Fr.	6-4	190	Fairfax, Va.	Oak Hill Academy (Va.)		
24	Mike Watkins	F	Fr.	6-8	225	Philadelphia, Pa.	Phelps School		
32	Jordan Dickerson	C	Sr.	7-1	245	Brooklyn, N.Y.	IMG Academy/Abraham Lincoln (SMU)		
33	Shep Garner	G	So.	6-1	185	Chester, Pa.	Roman Catholic		
35	Alex Zhao	F	Fr.	6-6	220	Shenyang, China	Bishop O'Dowd (Calif.)		
44	Julian Moore	F	So.	6-10	235	Philadelphia, Pa.	Germantown Academy		

will sit out the 2015-16 season to satisfy NCAA transfer rules and have two years of eligibility remaining

COACHING STA

OOAOIIII OIAI I	
Head Coach	Patrick Chambers (Philadelphia '94)
Associate Head Coach	Keith Urgo (Fairfield '02)
Assistant Coach	Dwayne Anderson (Villanova '09)
Assistant Coach	Ross Condon (Villanova '07)
Director of Basketball Ops	David Caporaletti (Philadelphia '9)
Director of Player Development	Ryan Devlin (Pittsburgh '05)
Athletic Trainer	Jon Salazer (Penn State '93)
Strength & Conditioning Coach	Brandon Spayd (Juniata '10)
Director of Basketball Ops Director of Player Development Athletic Trainer	

PRONUNCIATION GUIDE

Sam HALLE	hal-lee
Davis ZEMGULIS	zim-gool-iss
Alex ZHAO	ZOW

PL	AYERS BY MAJOR	Pl	AYERS BY HEIGHT	PLAYERS BY STATE			
0	Payton BanksIntegrative Arts	32	Jordan Dickerson7-1	CAI	LIFORNIA (1)	ОН	IO (1)
32	Jordan DickersonCommunications	44	Julian Moore6-10	0	Payton Banks	3	Devin Foster
3	Devin Foster Health Policy & Admin.	5	Donovon Jack6-9		,		
33	Shep Garner Undecided	24	Mike Watkins6-8	PE	NNSYLVANIA (5)	VII	RGINIA (2)
11	Sam HalleKinesiology	0	Payton Banks6-6	5	Donovon Jack	11	Sam Halle
5	Donovon JackKinesiology - Fitness Studies	1	Deividas Zemgulis6-6	21	Isaiah Washington	23	Josh Reaves
44	3,	10	Brandon Taylor6-6	24	Mike Watkins	1 17	HUANIA (1)
23	Josh ReavesCriminology	35	•	33 44		1	Deividas Zemgulis
13	Terrence SamuelSociology	23	Josh Reaves6-4	44	Juliali Moore		,
10	Brandon TaylorBroadcast Journalism	13	Terrence Samuel6-4	NE	W JERSEY (1)		INA (1)
21	Isaiah Washington Health Policy & Admin.	21	Isaiah Washington6-3	10	Brandon Taylor	35	Alex Zhao
24	Mike WatkinsUndecided	3	Devin Foster6-2	ME	W VODY (2)		
1	Deividas Zemgulis. Hospitality Management	33	Shep Garner6-1		W YORK (2)		
35	Alex Zhao Undecided	11	Sam Halle6-0	13 25	Terrence Samuel Jordan Dickerson		

MEDIA INFORMATION

CHAMBERS AVAILABILITY

All interview requests for head coach Patrick Chambers should be directed to Alissa Clendenen in the Strategic Communications office. Coach Chambers will hold weekly press conferences and teleconferences during the season. A schedule will be emailed out every Monday. Coach Chambers will not be available on game day prior to tip-off. Post game press conferences will be held after each game, home and away.

PLAYER INTERVIEWS

All player interviews must be arranged through Alissa Clendenen in the Strategic Communications office at least two days in advance. Players will generally be available on a weekly basis throughout the season, in conjunction with head coach Patrick Chambers' weekly press conference. Interviews will not be granted on game day prior to tip-off. Player phone numbers will not be released. Following games, requested Penn State players will be brought to the postgame media interview room. The Penn State locker room is closed.

Single game and season press credentials are issued to accredited members of the working media only. Requests for credentials should be directed to Alissa Clendenen. Please submit requests for game credentials at least one week in advance of each game. Press credentials can be picked up at Media Will Call, which is located at the Media/Team entrance, on the south side of the Bryce Jordan Center, near Parking Lot 8. Penn State is a member of the Big Ten Conference and all press box and game day policies will conform to Big Ten guidelines.

A photo pass must be issued to gain access courtside in the Bryce Jordan Center. Please contact Alissa Clendenen one week in advance for photo passes. Courtside photographers must follow NCAA guidelines, which prohibit entry to the bench areas and the stands. Photographers must remain seated at all times.

RADIO NETWORKS

The Penn State Sports Network originates from the first row of Booth C23 in the press area. Visiting radio stations are located on the first row of Booth C22 in the press area. Visiting radio is provided one phone line and one ISDN line.

PRESS ROW SEATING

To access the press seating area, turn left out of the media room, walk down the hallway and take the elevator to the Concourse level. Please allow several minutes when taking the elevator to the press room or the media room. When leaving the elevator, turn right. The press area is at Portal 23.

WEEKLY RADIO SHOW

"The Penn State Coaches Show — Featuring Pat Chambers and Presented by Pepsi" with Steve Jones and Roger Corey, airs live from Lettermans Sports Grill in State College Thursday nights from 6:05-7:00 pm beginning Dec. 3, 2015 and ending in early March. The live show features head coach Patrick Chambers and Nittany Lion players answering questions from the audience at LettermanS or via GoPSUsports.com. "The Penn State Coaches Show" and game broadcasts can also be heard viaGoPSUsports.com/allaccess.

OUICK FACTS

THE UNIVERSITY	
Name	The Pennsylvania State University
Location	University Park, Pa. 1680.
Founded	185
Enrollment	46,068 (40,541 undergrad
Nickname	Nittany Lion
Colors	Blue & White
Conference	Big Ten Conference
Division	NCAA Division
Home Court (capacity):	Bryce Jordan Center (15,261
President	Dr. Eric Barroi
Athletic Director	Sandy Barbou
Deputy Athletic Director/COO	Phil Ester
Ticket Office Phone	1-800-NITTAN'

BASKETBALL HISTORY

First Year of Basketball:	1897
All-Time Record	1,415 - 1,132 (120th Season)
Big Ten Record	130-297 (24th Season)
Record In BJC	198-126 (20th Season)
NCAA Tourney Years (Record)	9 (9-11); Last: 2011
NIT Years (Record)	10 (22-9); Last: 2009 Champs
CBI Years (Record)	1 (1-1); Last: 2014

COACHING STAFF

Head Coach	Patrick Chambers
Alma Mater	Philadelphia Univ. '94
Overall Record (yrs)	109-115 (7th year)
Record at Penn State	68-87 (5th year)
Basketball Office	814-865-5494
Associate Head Coach	Keith Urgo (Fairfield '02)
Assistant Coach	Dwayne Anderson (Villanova '09)
Assistant Coach	Ross Condon (Villanova '07)
Director of Operations	David Caporaletti (Philadelphia '93)
Director of Player Development .	Ryan Devlin
Director of On-Campus Recruiting	gNicholas Colella
Athletic Trainer	Jon Salazer
Strength & Conditioning Coach	Brandon Spayd

2015-16 TEAM	
Letterwinners Returning/Lost	7 / 0
Starters Returning/Lost	3 / 2
	18-16 (H: 10-6; A: 3-8; N: 5-2
2015 Big Ten Finish	4-14, 13tl
2015 Big Ten Tournament	Quarterfinals, 2-1, L 64-54 vs Purdu

STRATEGIC COMMUNICATIONS

Contact: Alissa Clendenen
AlissaC@psu.edu
814-863-3163 / 814-777-5126
@PennStateMBB & @GoPSUAlissaC
Arielle Sargent
ans26@psu.edu
814-321-8286
ons Office814-865-1757
814-863-3294
GoPSUsports.com
nter, University Park, PA 16802-7101

WEEKLY MEDIA SCHEDULE

Saturday, Feb. 6	Nittany Lions vs. Indiana - 8 p.m. (BJC / BTN)
	ALUMNI WEEKEND
Thursday, Feb. 11	Penn State Radio Show - 6-7 p.m. (Lettermans)
Friday, Feb. 12	Weekly Teleconference - 11 a.m.
Saturday, Feb. 13	Nittany Lions at Nebraska - 6 p.m. ET (ESPNU)
Monday, Feb. 15	Media Availability - 2:30 p.m. (BJC Media Room)
Wednesday, Feb. 17	Nittany Lions vs. Iowa - 6:30 p.m. (BJC / BTN)

GAMEDAY INFO

TALE OF THE TAPE						
PSU	STAT	IU				
65.3	Points Per Game	85.0				
69.1	Opponent Points Per Game	68.5				
40.7	Field-Goal Percentage	51.6				
42.4	Opponent Field-Goal Percentage	43.4				
5.7	3-Pointers Per Game	10.0				
28.8	3-Point Field Goal Percentage	42.7				
36.7	Opponent 3-point Field Goal %	33.2				

PSU	STAT	IU_
69.0	Free-Throw Percentage	71.4
34.9	Rebounds Per Game	38.5
35.9	Opponent Rebounds Per Game	30.0
9.6	Assists Per Game	16.7
11.2	Turnovers Per Game	14.5
5.0	Steals Per Game	7.3
4.4	Blocks Per Game	4.3

LAST 10	MEET	NGS W/	INDIAN	A (3-7)
12/27/2010	Α	69	60	W
3/10/2011	N	61	55	W-B10
1/8/2012	Н	82	88	L
1/22/2012	Α	54	73	L
3/18/2012	N	58	75	L-B10
1/7/2012	Н	51	74	L
1/23/2013	Α	49	72	L
1/11/2014	Н	76	79	L
2/12/2014	Α	66	65	W
1/13/2015	Α	73	76	L

SCOUTING INDIANA

The 20th ranked Hoosiers enter Saturday with a 19-4 overall record and are atop the Big Ten standings with lowa, holding a 9-1 league mark. Their lone conference loss came on the road in overtime to Wisconsin Jan. 26 to end a 12-game win streak, but it has been followed by back-to-back wins. Indiana's last win, an 80-67 decision over Michigan in Ann Arbor, was punctuated by a 28-0 mid-game scoring run.

Yogi Ferrell leads the Hoosiers with 17.4 points and 5.8 assists per game. He is one of four players averaging in double-figures for an Indiana team that is seventh in the nation in scoring (85.0), second in field-goal percentage (51.7%) and fifth in 3-point field goal percentage (43.2%). Seven players who average double-figure minutes are scoring at or above a 45 percent clip.

SERIES HISTORY

- » Indiana leads the all-time series 35-10 and 14-5 in University Park.
- » Seven of Penn State's 10 wins have come in the last 15 meetings.
- » Each of the last three meetings have been decided by three or fewer points.
- » The last matchup in the Bryce Jordan Center was Jan. 11, 2014, with the Hoosiers earning a comeback victory after trailing by as many as 15 points. D.J. Newbill finished with 24 points for Penn State.

CURRENT ROSTER VS. INDIANA

Six current players have taken on the Hoosiers, led by Shep Garner's 14-point performance last season in Bloomington. Both Brandon Taylor and Donovon Jack have played Indiana five times in their careers.

Player	GP-GS	PPG	RPG	SERIES HIGH
S. Garner	1-1	14.0	4.0	14, at IU (1/13/15)
B. Taylor	5-4	5.8	2.8	11, at IU (1/13/15)
J. Dickerson	3-0	0.7	1.0	2, at IU (1/13/15)
D. Jack	5-3	6.4	2.8	10, 2x, last at IU (1/13/15)
J. Moore	1-0	0.0	1.0	
P. Banks	1-0	0.0	2.0	
-				

LAST TIME VS. THE HOOSIERS

BLOOMINGTON, Ind. (Jna. 13, 2015) - Penn State was led by Ross Travis and Shep Garner, who each had 14, but a late charge from Indiana was enough to hold off the Nittany Lions 76-73 on Tuesday. The Hoosiers have won two straight but had to survive a replay review on Brandon Taylor's 3-pointer that would have forced overtime. Officials determined the shot came after the buzzer. The Nittany Lions cut a 12-point deficit to 76-73 on Travis' basket with 53.1 seconds to go.

NOTABLE GAMES IN THE SERIES

March 10, 2011 (PSU, 61-55): Penn State used 15 points and seven rebounds from Jeff Brooks to hold off Indiana in the first round of the Big Ten tournament, earning the Lions' sixth win in the previous seven games vs. IU and the last win in the series. No. 6 seed Penn State went on to advance to the title game.

March 12, 2009 (PSU, 66-51): Jamelle Cormley put up 22 points as Penn State downed the Hoosiers in the first round of the Big Ten tournament. The 2008-09 Lions went on to win the NIT Championship.

Jan. 27, 1996 (IU, 85-70): Pete Lisicky tallied seven 3-pointers in the loss at Assembly Hall. The seven treys are tied for the most by a PSU player in Big Ten action.

The Nittany Lions have a week off before returning to action on the road again, taking on Nebraska at 6 p.m. ET Saturday, Feb. 13 on ES-PNU. The Huskers are 12-11 on the season and 4-6 in Big Ten play with matchups vs. Rutgers (2/6) and at Wisconsin (2/10) before hosting Penn State. Nebraska will make the trip to University Park just 12 days later for a Thursday, Feb. 25 matchup in the BJC.

ALUMNI WEEKEND: EXPECTED ALUMS

HONORARY CAPTAIN JOHN AMAECHI

Penn State Letterwinner 1993-95

- » All-Time Leader in Double-Doubles (20)
- » Two-Time Academic All-America » 1995 Academic All-America of the Year
- » Three-Time All-Big Ten Honoree
- » Two-Time John Lawther Team MVP Honoree
- » New York Times best-selling author, performance coach, psychologist and Director of Amaechi Performance Systems

Dan Adler Brian Allen Nate Althouse Bruce Blake William Botts Joseph Boyle Jonathan Branam Rahsaan Carlton Sr. Ed Chubb **Geary Claxton** Nicholas Colella **Edward Doherty**

Michael Fogley Gene Harris **Brandon Hassell** Adam Highberger Earl Hoffman Carl Huemmrich David Jackson Curtis Johnson Ken Lee Dan McKenna Mike Morse Tom Newhart

Joe Piorkowski Chris Roupas Lee Schisler Glenn Sekunda Herm Sledzik Brian Smith Tyler Smith Jamaal Tate John Titzel **Ross Travis** Donovan Williams

W. Cliff Yerkes

PENN STATE VS. BIG TEN

Illinois	13-28	ILL, 60-58 (1/31/15)
Indiana	10-35	IU, 76-73 (1/13/2015)
lowa	14-28	IOWA, 73-49 (2/3/16)
Maryland	8-11	MD, 70-64 (12/30/15)
Michigan	12-33	MICH, 79-72 (1/30/16)
Michigan State	7-35	MSU, 92-65 (1/10/16)
Minnesota	13-32	PSU, 86-77 (1/5/2016)
Nebraska	6-5	PSU, 68-65 (3/11/2015)
Northwestern	29-16	PSU, 71-62 (1/16/16)
Ohio State	15-35	OSU, 66-46 (1/25/16)
Purdue	12-33	PUR, 64-59 (3/13/2015)
Rutgers	38-30	PSU, 79-51 (1/24/2015)
Wisconsin	10-34	WIS, 66-60 (1/21/16)

						AT A GLANCE
#	PLAYER	GP-GS	PPG	RPG	MISC	SEASON NOTES
0	Payton Banks (6-6, 220, F, R-Fr.)	23-23	10.3	4.9	28.4 mpg	3rd on team in scoring / 2nd rebounds; Career-high 24 pts vs Minnesota (1/5)
1	Deividas Zemgulis (6-6, 220, F, Fr.)	20-1	3.7	1.9	14.5 mpg	1st career start vs. Purdue (1/13); Career-high 11 pts vs Kent State (12/23)
3	Devin Foster (6-2, 205, G, Sr.)	23-3	3.9	2.8	20.1 mpg	Started last 3 games; Last 5 games: 6.0 ppg/3.4 rpg
5	Donovon Jack (6-9, 210, F, Sr.)	23-3	4.1	2.6	2.9 mpg	Last 5 Games: 4.8 ppg, 3.6 rpg; No. 7 PSU career blocks (91)
10	Brandon Taylor (6-6, 225, F, Jr.)	23-23	16.3	6.2	1.6 apg	Has led team in scoring 14 times, each of last 6 games, 5 double-doubles \Rightarrow
11	Sam Halle (6-0, 185, G, Jr.)					Added to PSU roster as walk-on
13	Terrence Samuel (6-4, 205, G, Jr.)				l	JConn transfer; Will sit out 2015-16 and have two years of eligibility remaining
21	Isaiah Washington (6-3, 160, G, R-Fr.) 18-0	1.8	0.9	8.8 mpg	Career-high 9 pts/2 treys at Michigan
23	Josh Reaves (6-4, 190, G, Fr.)	17-14	6.4	3.9	1.2 spg	Will miss multiple games w/ mono; 2nd on team in steals (1.2 spg), blocks (1.0 bpg)
24	Mike Watkins (6-8, 245, F, Fr.)					Was not cleared by the NCAA to compete this season
32	Jordan Dickerson (7-1, 245, C, Sr.)	23-15	3.0	3.2	1.7 bpg	No. 3 PSU career blocks (120); Career-high 9 pts vs. Boston College (12/2)
33	Shep Garner (6-1, 185, G, So.)	23-23	13.7	3.0	3.1 apg	Double-figures in 14 games; 5 gms with 20+; Has led team in scoring 6x
35	Alex Zhao (6-6, 220, F, Fr.)					Joined team as walk-on in fall; cleared for competition beginning 12/19
44	Julian Moore (6-10, 235, C, So.)	23-10	4.7	3.8	17.2 mpg	B1G Career high vs. MSU (13); Career-high 16 points vs. Radford (11/24)



- Produced fifth double-double of the season at Iowa Wednesday, tallying 15 pts and Big Ten career-high 11 rbds
- Second-consecutive double-double
- Taylor is one of 11 league players to tally at least five double-doubles on the season
- Has led the team in scoring 14 times this season, including each of the last six games (17.2 ppg last 6 games)

THIS & THAT

LAST TIME OUT » Jarrod Uthoff scored 14 points and Adam Woodbury had a career-high 15 rebounds to help No. 5 lowa roll past Penn State 73-49 on Wednesday night in Iowa City. Peter Jok scored 12 points and Anthony Clemmons had 12 points, six rebounds and four assists for the Hawkeyes (18-4, 9-1 Big Ten), who won their 15th straight home game. Brandon Taylor had 15 points and 11 rebounds for Penn State (11-12, 2-8). [BOX/NOTES: Page 42]

FREQUENT FLYERS » Since the start of the Big Ten season, Penn State has traveled roughly 6,112 miles with seven of its first 10 games away from home. After a single home game vs. Indiana, the Nittany Lions will add 2,142 round-trip miles to Nebraska to that total.

BJ-SEE YOU SOON » The Nittany Lions have played just three games in the Bryce Jordan Center within a span of 62 days. By playing two games in Rec Hall, closing the non-conference slate with three road games and opening the Big Ten with seven of 10 at road/neutral sites, time in Penn State's home arena has been limited. The Lions are 5-3 in the BJC this season.

WITHOUT REAVES » Penn State has been playing without freshman standout Josh Reaves for the last six games (1-5) as he recovers from mono. There is no specific timetable for this return. Reaves saw action in the first 17 games of the season, starting 14 and averaging 6.4 ppg. He is second on the team in both steals (22) and blocks (17).

SOS » According to ESPN RPI figures, Penn State's conference strength of schedule is 20th in the Division I and third in the league, trailing only lowa and Rutgers. The Nittany Lions have played four Top 25 ranked opponents to date with four more games vs. currently ranked teams set in the balance of the schedule. Converesly, Indiana's league SOS is last in the Big Ten and 144th in the country.

ROAD WARRIORS » The Nittany Lions played their 13th game of the year away from University Park Wednesday at lowa, wrapping up a stretch of seven of their first 10 league games away from home, including back-to-back road or neutral games four times in that stretch. No other Big Ten team has played fewer than five home games within the first 10 games of their Big Ten schedules.

1,000-POINT SCORER » Brandon Taylor became the 32nd Penn State player all-time to pass the 1,000-point mark when he scored 18 against Michigan Jan. 2. He has 1,143 career points and is ranked No. 21 on the Penn State all-time scoring chart. [Page 28]

TAYLOR TRANSFORMATION » Brandon Taylor has nearly twice as many 2-point buckets (106) this season than all of last year (55) and has converted on more than twice as many free throws (75) than were even attempted (30) last season. He is shooting 72 percent from charity stripe, as opposed to 63 percent as a junior.

DOUBLE-DOUBLES » Brandon Taylor tallied a double-double in each of the last two games and now has five on the season (six career). Against lowa Wednesday, he posted 15 points and a Big Ten career-high 11 rebounds. This followed a league career-high 24 points to go with 10 rebounds against Michigan in MSG. He previously tallied double-doubles vs. Maryland (15 points/10 rebounds), Eastern Michigan (27/12 -- both career highs) and Bucknell (19/11).

BANK ON IT » Payton Banks is third on the team in scoring with 10.3 ppg, showing the biggest increase in scoring among members of the team last year (+8.6 ppg). He has produced double-figure scoring in all but eight games this season after tallying career-high point (24), field goal (8), free throw (6) and steal (3) totals against Minnesota (1/5).

FOSTER-ING PROGRESS » Devin Foster has produced 7.0 points and 1.9 assists per game over the last seven games, with a career-high 12 points against Michigan State (1/10). He also reached double-figures vs. Wisconsin, finishing night with 10 points. He is the team's fourth-leading scorer over the span.

LESS THAN 70 » The Nittany Lions are 9-2 when holding their opponents below 70 points this season. The two losses came in the last two weeks, vs. Wisconsin and Ohio State, who both tallied 66 points.

SINGLE-DIGIT SEPARATION » Penn State is 8-4 this season in games separated by nine or fewer points. The first two losses came within a span of three games, vs. Colorado (-1) and at Maryland (-6), followed setbacks to Wisconsin (-6) and Michigan (-7). Last season, the Nittany Lions had 24 of 34 games decided by single-digits with the team going 13-11 in those contests (8-1 in non-conference play).

UNDER 40 PERCENT » Eight of Penn State's 11 wins this season have come when holding opponents below 40 percent shooting. Foes are shooting at at a 38 percent clip in PSU victories with the Nittany Lions hitting 43 percent of shots in the same games. Penn State holds a 44-17 record under head coach Patrick Chambers when limiting opponents to a sub-40 percent field-goal percentage, and an 8-2 mark this season, after the losses to Colorado and Maryland.

	CAREER STARTS							
PLAYER 12-13 13-14 14-15 15-16 TOT Strk Gms								
10	Brandon Taylor	18	30	25	23	96	23	119
33	Shep Garner			33	23	56	26	56
5	Donovon Jack		27	12	3	42	-	107
32	Jordan Dickerson	0*	7	19	15	41	-	105 (79 PSU)
0	Payton Banks				23	23	23	52
23	Josh Reaves				14	14	-	17
44	Julian Moore		0	1	10	11	5	63
1	Davis Zemgulis				1	1	-	19
3	Devin Foster			0	3	3	3	42
3 * at	3 Devin Foster 0 3 3 3 42 * at previous school							

UAN	EEK DL	JUN3	
	BLK	BPG	
1.	428	3.8	Calvin Booth, 1995-99
2.	191	2.3	John Amaechi, 1993-95
3.	120	1.6	Jordan Dickerson, 2014-
4.	110	1.4	Jan Jagla, 2002-04
5.	107	0.8	G. Cline-Heard, 1998-2001
6.	99	0.9	Carvin Jefferson, 1976-79
7.	91	0.9	Donovon Jack, 2013-
8.	90	0.7	Ed Fogell, 1986-90
9.	87	0.7	Brandon Taylor, 2013-
10.	80	0.6	Jeff Brooks, 2008-11

CAREER BLOCKS



JORDAN DICKERSON

 Has blocked multiple shots in three games this season, against DePaul (11/17), Bucknell (11/28) and Canisius (12/10). He has 38 this season and 120 in 2.5 seasons.

BIG TEN STANDINGS (THRU 1/27 GAMES)

STANDINGS	CONF.	PCT.	PF	PA	OVERALL	PCT.	PF	PA	HOME	AWAY	NEUTRAL	LAST 10	STREAK
Indiana	9-1	.900	79.7	66.5	19-4	.826	85.0	68.5	13-0	4-2	2-2	9-1	W2
lowa	9-1	.900	78.7	67.0	18-4	.818	80.8	67.5	12-0	4-2	2-2	9-1	W2
Maryland	9-2	.818	72.5	64.1	20-3	.870	76.5	64.2	12-0	4-3	4-0	8-2	W3
Purdue	7-3	.700	76.5	67.8	19-4	.826	79.0	62.6	13-1	4-2	2-1	7-3	W2
Michigan	7-3	.700	73.7	70.6	17-6	.739	76.9	65.0	11-2	3-3	3-1	7-3	L1
Michigan State	6-4	.600	76.2	66.0	19-4	.826	79.0	62.4	10-2	4-2	5-0	6-4	W3
Ohio State	6-4	.600	69.6	69.5	14-9	.609	70.7	65.8	11-4	2-4	1-1	6-4	L1
Wisconsin	5-4	.556	67.2	64.4	13-9	.591	69.2	64.8	9-5	3-3	1-1	6-4	W4
Nebraska	4-6	.400	73.8	73.0	12-11	.522	73.7	68.8	8-6	3-4	1-1	4-6	L3
Northwestern	3-7	.300	63.4	70.9	15-8	.652	72.7	66.8	10-4	4-3	1-1	3-7	L5
Illinois	3-7	.300	71.9	78.6	11-12	.478	74.5	76.2	4-5	2-4	5-3	3-7	W1
PENN STATE	2-8	.200	62.6	73.8	11-12	.478	65.3	69.1	7-3	3-7	1-2	2-8	L4
Minnesota	0-10	.000	64.7	75.6	6-16	.273	69.5	73.9	5-9	0-5	1-2	0-10	L11
Rutgers	0-10	.000	66.9	90.1	6-17	.261	68.6	79.7	6-8	0-7	0-2	0-10	L10

THIS & THAT

HOOPS & HOCKEY » The matchup last Saturday vs. Michigan

was part of the inaugural Big Ten Super Saturday Hoops & Hockey Doubleheader in Madison Square Garden with the men's hockey

LIONS IN THE BIG TEN/NCAA

thru 2/3 games			
STAT	Total	B1G (Top 10)	NCAA (Top 100)
Field Goal Pct. Defense	42.4	7	
Offensive Rebounds	10.6	9	
Rebounding Defense	35.9	10	
_			
Total Blocks	102	6	58
Blocks Per Game	4.4	6	74
T D C	44.2	_	27
Turnovers Per Game	11.2	7	37
Turnover Margin	+0.4	8	
Fewest Turnoveres	257	7	83
		B1G	NCAA
STAT	Total	(Top 15)	(Top 100
Jordan Dickerson	Iotui	(100 15)	(100 100
Blocks Per Game	1.7	t-5	90
Total Blocks	36	5	65
Shep Garner			
Points Per Game	13.7	15	
Total Points	314	14	
3-Pointers Made	2.1	t-9	
Steals Per Game	1.2	t-12	
Minutes Played	34.7	6	85
Josh Reaves			
Steals Per Game	1.2	t-12	
Brandon Taylor			
Points Per Game	16.3	7	
Total Points	374	5	
Rebounds Per Game	6.2	t-10	
Field Goals Made	135	t-3	67

LAST FIVE GAMES (1-4)						
PLAYER	GP-GS	PPG	RPG	ASSTS	BLKS	STLS
B. Taylor	5-5	16.4	6.8	8	6	2
S. Garner	5-5	10.4	4.6	19	2	5
P. Banks	5-5	8.6	4.2	8	1	4
D. Foster	5-3	6.0	3.4	11	0	2
J. Moore	5-5	4.8	4.8	0	6	2
D. Jack	5-0	4.8	3.6	0	2	0
D. Zemgulis	5-0	4.2	1.8	4	0	1
J. Dickerson	5-2	3.2	1.8	2	4	2
I. Washington	5-0	1.2	1.6	2	1	1

4.5

t-15

programs from both schools facing off later in the evening. This was the first of four annual events at "The World's Most Famous Arena," which also will host the 2018 Big Ten Men's Basketball Tournament Feb. 28-March 4 of that year. Big Ten men's basketball and hockey programs will play regular-season games at Madison Square Garden in late January or early February in 2016 through 2019.

LINEUPS » Penn State has used six different starting lineup combinations this season and over 70 in-game combinations. The lineup of Shep Garner, Josh Reaves, Payton Banks, Brandon Taylor and Jordan Dickerson started in nine games this season. [Page 11]

BOSTON THREE PARTY » Shep Garner's performance at Boston College Dec. 2 produced eight 3-pointers, the second-most in a single game for a Nittany Lion in program history, trailing just Pete Lisicky's nine tallied vs. Penn in 1996. The effort tied the Conte Forum record, set previously by two players.

COMEBACK » Penn State battled back from a 17-point deficit against Drexel Dec. 19 in Philadelphia, its largest comeback for a win in at least 15 years. Since the 2000-01 season, the Nittany Lions have come back from at least 14 points down to win 10 times, three under head coach Patrick Chambers.

CENTURY MARK» Brandon Taylor played in his 100th career game against Bucknell Nov. 28 and has now seen action in 118. He has started 95 games, the most of any current Nittany Lion, and is averaging 9.2 points per game over his four-year career. Donovon Jack saw action in his 100th career game against Michigan Jan. 2 (107). He has 42 career starts over his four-yer career with a scoring average of 4.3 ppg.

CLOSE CALLS » Penn State's four-point win over Louisiana-Monroe Dec. 12 was the eighth-consecutive win in non-conference play decided by five points or fewer, dating back to last season. The Nittany Lions had six non-conference games separated by 1-5 points in 2014-15, winning each of them, and are 2-0 so far this season, also winning vs. Bucknell (62-58). The loss to Colorado ended that streak.

B1G OPENERS » Penn State is 7-17 in conference lidlifters with the last opener win coming Dec. 27, 2010 at Indiana, 69-60. This was the sixth time in the last seven years the Nittany Lions have opened the conference slate on the road and the second-consecutive season they have done so vs. the No. 4 team in the country.

EARLY-SEASON TOURNEYS » Penn State is 76-89 in early-season tournaments after going 3-1 in the Las Vegas Classic to finish in third. The Lions have participated in at least one each season since 1981 and have captured 10 tourney championships, 12 second-place and 27 third-place finishes.

IN THE CHALLENGE » With the win over Boston College Dec. 2, Penn State moves to 6-3 in its last nine Big Ten/ACC Challenge games and has won four of its last five Big Ten/ACC Challenge road games. The Lions hold a 7-8 record in 15 Challenge appearances.

COMEBACKS (SINCE 2000-01)

Def. Rebounds Per Game

-	OPPONENT	DEFICIT	TIME	FINAL
17	at Drexel, 12/19/15	15-32	5:53 (1st)	63-57
16	at Illinois, 2/4/06	20-36	3:58 (1st)	66-65
15	vs. Michigan, 2/27/13	51-64	10:39 (2nd)	84-78
15	vs. Seton Hall, 12/8/07	35-50	1:34 (1st)	89-86
15	vs. UMKC, 12/7/05	0-15	12:26 (1st)	75-71
15	vs. Northeastern, 12/4/02	6-21	8:58 (1st)	79-67

-	OPPONENT	DEFICIT	TIME	FINAL
14	vs. Akron, 11/25/14	18-32	6:30 (1st)	78-72
14	vs. Iowa, 1/24/09	33-47	12:35 (2nd)	63-59
14	vs. Buffalo, 1/4/03	24-38	1:52 (1st)	68-60
14	vs. Northwestern, 1/13/0	1 33-47	16:31 (2nd)	73-66

BOLD under head coach Patrick Chambers

SCORING DOUBLE-DIGITS	15-16	CAREER
Brandon Taylor	21	57
Shep Garner	14	29
Payton Banks	14	14
Donovon Jack	2	8
Julian Moore	3	4
Josh Reaves	3	3
Devin Foster	2	2
Davis Zemgulis	1	1

REBOUNDING DOUBLE-DIGITS	15-16	CAREER
Brandon Taylor	5	7
Julian Moore	1	1
Donovon Jack	-	1

CAREER

DOUBLE-DOUBLES

Brandon Taylor	5	6
20-POINT GAMES	15-16	CAREER
Brandon Taylor	5	6
Shep Garner	5	5
Payton Banks	2	2

30-POINT GAMES	15-16	CAREER
Shep Garner	1	1

15-16	CAREER
13	17
6	7
2	2
-	1
1	1
	15-16 13 6 2 -

LED TEAM IN REBOUNDING	15-16	CAREER
Brandon Taylor	11	28
Donovon Jack	2	7
Payton Banks	6	6
Julian Moore	4	4
Josh Reaves	2	2
Devin Foster	-	1
Davis Zemgulis	1	1

LED TEAM IN ASSISTS	15-16	CAREER
Shep Garner	15	27
Josh Reaves	7	7
Brandon Taylor	6	6
Devin Foster	4	4
Payton Banks	4	4
Donovon Jack	-	4
Julian Moore	2	2
Jordan Dickerson	1	1

LED TEAM IN BLOCKS	15-16	CAREER
Jordan Dickerson	12	43
Donovon Jack	2	26
Brandon Taylor	3	27
Julian Moore	5	10
Josh Reaves	5	5
Isaiah Washington	1	1

LED TEAM IN STEALS	15-16	CAREER
Shep Garner	10	18
Brandon Taylor	2	12
Josh Reaves	6	6
Donovon Jack	-	6
Jordan Dickerson	1	6
Devin Foster	3	4
Julian Moore	2	2
Payton Banks	2	2

SEASON NOTES

CHAMBERS TAKES ON YEAR FIVE

The 2015-16 season marks the fifth year at the helm of the Nittany Lions for head coach Patrick Chambers. The Philly native is coming off his best season in University Park after posting a win total (18) that had been topped just twice in the last decade and four times since 2000. Chambers has seen his overall win total climb each of the last three years and has continued to make waves in Big Ten play.

SUITS AND SNEAKERS

Head coach Patrick Chambers will don suits and sneakers for every game during the 2015-16, in honor of the 20th season of Coaches vs. Cancer - Penn State. The school's chapter of CVC is consistently ranks among the Top 10 CVC organizations in the nation. It was started in 1995 under then head coach Bruce Parkhill and raises funds to support the American Cancer Society as well as the Bob Perks Fund (BPF), a local initiative that provides direct support for community members and families fighting cancer. Coaches vs. Cancer - Penn State has raised nearly \$2.5 million to date through a series of year-round events. To get involved please visit CVCPENNSTATE.ORG or call 814-234-1023.

FACILITY UPGRADES

The Penn State basketball program recently moved into new training table and video room facilities in the Bryce Jordan Center. The \$1.2 million project was propelled by a generous gift from Peter and Ann Tombros and allows the Nittany Lions to utilize state of the art technologies. The concourse of the BJC also got a makeover in the offseason, and features Nittany and Lady Lion basketball graphics surrounding the circumference, as well at the main entrances.

SENIOR LEADERSHIP

A pair of four-year players — Brandon Taylor and Donovon Jack—were selected team captains for the season by a player vote. Combined with Jordan Dickerson, who has played a year and a half in Happy Valley, and Devin Foster, who joined the Lions last year, the group makes up the 2015-16 senior class. Taylor and Jack have been a part of 44 wins in their first three years, the most since the 2011-12 class entered its final year with 57 victories.

ROOKIE RECOGNITION

The freshman class of Josh Reaves, Mike Watkins and Deividas Zemgulis make up the most heralded group to sign at Penn State to date. The trio was rated as the No. 28 class in the nation by 247 Sports, marking the first Top 30 group to join the Nittany Lions. Both four-star players, Reaves and Watkins were each ranked among the Top 100 players in the country by ESPN with Reaves holding the No. 81 spot and Watkins coming in at No. 89 at the time of their signing. Zemgulis was a three-star recruit and a Top 12 prospect from Maryland.

LIONS GAIN UCONN TRANSFER

Terrence Samuel joined the Nittany Lions in July after playing two years at the University of Connecticut. He will have two seasons of eligibility remaining after sitting out the 2015-16 campaign to satisfy NCAA transfer rules. A member of the Huskies' 2014 NCAA Championship team, Samuel saw action in 65 career games with eight starts as a sophomore. He averaged 3.6 points and 2.5 rebounds per game in his second season in Storrs with career averages of 3.0 ppg and 1.7 rpg.

BLOCK PARTY

The Nittany Lions have a total of three players in the Penn State Top 10 in the blocks category. Donovon Jack and Jordan Dickerson entered the season tied at No. 8 with 82 career blocks, while Brandon Taylor was 10th with 74. Jack and Dickerson also share the No. 8 position in single-season blocks with 53 after putting up the total in 2013-14 and 2014-15, respectively. It was the first time Penn State had a player produce more than 50 blocks in back-to-back seasons since 1998 and 1999 when Calvin Booth did so.

RETURN TO REC... TIMES TWO

Penn State's non-conference schedule is highlighted by two games to be played in historic Rec Hall. The Nittany Lions will take on Canisius and Louisiana-Monroe Dec. 10 and 12, respectively, as part of the second Return to Rec. Penn State last played in Rec Hall during the 2013-14 season in a Return to Rec event that marked the first men's basketball game played there since the Nittany Lions defeated Wisconsin, 79-50, in the building on Jan. 7, 1996. From 1926-96, the Lions compiled a stellar 514-183 (73.7%) record in Rec Hall, including a 45-game win streak from 1951-55.

PSU TAKES NYC

The Nittany Lion basketball and men's hockey programs will take over Madison Square Garden Jan. 30 in the first Big Ten Super Saturday - Hoops and Hockey doubleheader. The teams will both take on Michigan with tip slated for noon and puck drop scheduled for 7 p.m., both on Big Ten Network. This is the first of four annual events at "The World's Most Famous Arena," which also will host the 2018 Big Ten Men's Basketball Tournament Feb. 28-March 4 of that year. Big Ten men's basketball and hockey programs will play regular-season games at Madison Square Garden in late January or early February in 2016 through 2019.

LAS VEGAS CLASSIC

Penn State took part in the Continental Tire Las Vegas Classic Dec. 22-23 at the Orleans Arena in Las Vegas, falling to Colorado by one, 71-70, before defeating Kent State, 75-69, in the consolation game. Each team played four games in the Classic — the first two at on-campus sites and the final two rounds at the Orleans Arena. Penn State's two games are vs. Canisus and Louisiana-Monroe in the Return to Rec series. The Lions finished the tourney 3-1.

STAFF CHANGES

Head coach Patrick Chambers announced a series of staff changes in the offseason, beginning with the move by Ross Condon from director of operations to assistant coach in wake of the departure of Brian Daly. David Caporaletti, who previously spent four seasons as the director of on-campus recruiting, filled Condon's former post. Nicholas Colella then moved into the recruiting role and graduate managers Evann Baker and Kevin Hacke were added to the mix.

NCAA ANNIVERSARIES

The 2015-16 marks significant anniversaries for each of the last four NCAA tournament appearances by the Nittany Lions.

2011	NCAA First Round	5 Years
2001	Sweet Sixteen	15 Years
1996	NCAA First Round	20 Years
1991	NCAA Second Round	25 Years

TWENTY SEASONS IN THE BJC

The 2015-16 campaign will be the 20th season in the Bryce Jordan Center. Since opening its doors to basketball Jan. 7, 1996, with a 79-50 win over Wisconsin, the BJC has hosted 316 Nittany Lion games with the team holding a winning percentage of 61.1 in those contests. Penn State has won at least 10 home games in four of the last five seasons.

120TH SEASON PENN STATE BASKETBALL

The Nittany Lions embark on the 120th season of basketball at Penn State and their 25th as a member of the Big Ten in 2015-16. The Lions began play in 1897 with a pair of contests vs. Bucknell, who they will face for the fourth-consecutive season and the 102nd time overall. Penn State has made 13 postseason appearances in the last 27 years (4 NCAA, 8 NIT, 1 CBI) and a total of 20 (9 NCAA, 10 NIT, 1 CBI) overall.

SEASON OPENERS

Penn State has won its last 11 season openers dating to 2005, including all five under Patrick Chambers. The Lions are 89-30 overall in season openers and 79-10 in home season openers.

CLASS OF 2015 UPDATE



KEVIN MONTMINYGraduate student in Penn State's Smeal

College of Business finishing master's in accounting as part of joint program with bachelor's in finance.




D.J. NEWBILL

Playing professionally in France. Spent time with ASVEL Basket located outside Lyon, France. The team competes in the French Pro A league.



ROSS TRAVIS

Member of the Kansas City Chiefs (yes, NFL) practice squad. Signed a 3-year reserve/future deal following the 2015-16 season.



ALAN WISNIEWSKI

Manufacturing engineer for Ford Motor Company as a part of the Ford College Graduate program. Currently working as a Virtual Assembly Engineer.

SIGNING DAY



Penn State men's basketball coach Patrick Chambers inked the highest-rated recruiting class in program history, signing four standout players to NCAA Letters of Intent to play for the Nittany Lions on Nov. 11.

Nazeer Bostick, Tony Carr and Lamar Stevens, all products of Philadelphia's Roman Catholic and AAU Team Final, along with Oak Hill/DC Premier export Joe Hampton will join the Penn State squad for the 2016-17 season. The group is touted as the sixth-ranked class in the country according to ESPN at the start of the day, which also ranked three of the individuals among their Top 100 players.

"Today marks the culmination of three years of hard work and dedication by this coaching staff to building relationships with these players and their families," Chambers said. "We are excited to watch these four guys come together and are impressed with their dedication to directing the course of Penn State basketball.

"All four believe in the vision we have for this program — in building it piece by piece and achieving success while earning degrees, developing men and serving our community. I want to welcome Nazeer, Tony, Joe and Lamar to the Penn State family."

The signing of the class was celebrated with an event the night of Nov. 11 with season ticket holders and invited guests. All four members of the 2016-17 class participated via Skype.

WATCH VIDEO OF EVENT:

https://voutu.be/YTV2WczWmPs



Nazeer BOSTICK | 6-4 | 170 | F | Philadelphia, Pa. (Roman Catholic)

- · ESPN three-star recruit
- ESPN No. 7-rated player from Pennsylvania
- Led Roman Catholic to a PIAA AAAA State Championship with a 31-2 record his junior season
- Third team selection to 2015 PIAA Class AAAA all-state team
- One of three 2016 recruits from Roman Catholic (Lamar Stevens, Tony Carr)
- · Played with AAU team "Team Final"

Chambers on Bostick: "Nazeer's nickname is "Horse" for a reason — he takes pride in doing the heavy lifting and the dirty work. He is the heart and soul of this Roman Catholic team, driven by being a fierce competitor with a tremendous amount of passion for the game."

Tony CARR | 6-3 | 170 | G | Philadelphia, Pa. (Roman Catholic)

- Ranked No. 50 in 2016 ESPN Top 100 recruits
- ESPN four-star recruit
- ESPN top-rated player from Pennsylvania
- Led Roman Catholic to a PIAA AAAA State Championship with a 31-2 record his junior season
- First-team selection to the 2015 PIAA Class AAAA all-state team
- Named 2015 PIAA Class AAAA player of the year
- One of three 2016 recruits from Roman Catholic (Lamar Stevens, Nazeer Bostick)
- Played with AAU team "Team Final" in which he led in assists and finished second in scoring behind Lamar Stevens

Chambers on Carr: "Tony is the leader of his team — like a quarterback who is steady and poised while working to make everyone around him better. He can undoubtedly score, but his focus is on being a pass-first point guard and to create winning plays."

Joe HAMPTON | 6-7 | 275 | F | Mouth of Wilson, Va. (Oak Hill (Va.))

- Ranked No. 98 in 2016 ESPN Top 100 recruits
- ESPN four-star recruit
- ESPN fourth-rated player from Virginia
- Played two seasons at DeMatha Catholic
- Transferred to Oak Hill Academy (Va.) before junior season
- Led Oak Hill Academy alongside current Penn State freshman Josh Reaves to a record-setting 47-1 mark the 2014-15 season
- Played with AAU team "DC Premier"

Chambers on Hampton: "Joe is a skilled big man, who can shoot 3's and also get inside. With a high basketball IQ, he simply has a knack for scoring and stretching the floor while playing hard at all times."

Lamar STEVENS | 6-6 | 215 | F | Philadelphia, Pa. (Roman Catholic)

- Ranked No. 100 in 2016 ESPN Top 100 recruits
- ESPN four-star recruit
- ESPN No. 3-rated player from Pennsylvania
- Played at Haverford during his sophomore and junior seasons
- Earned third and then second team honors on the 2013 and 2014 PIAA Class AAAA all-state team respectively
- Transferred to Roman Catholic for his senior season
- One of three 2016 recruits from Roman Catholic (Tony Carr, Nazeer Bostick)
- Played with AAU team "Team Final" in which he led in scoring, rebounding, and blocked shots

Chambers on Stevens: "Lamar is going to thrive in the Big Ten with his talent and physical abilities. He creates a mismatch no matter who is guarding him and has the skillset to do a little bit of everything."

OVERALL STATISTICS

RECORD:	OVERALL	HOME	AWAY	NEUTRAL
ALL GAMES	11-12	7-3	3-7	1-2
CONFERENCE	2-8	1-2	1-5	0-1
NON-CONFERENCE	9-4	6-1	2-2	1-1

					Total		3-Poir	nt	F-Thro	w		Rebou	ınds									
##	Player	gp-gs	min	avg	fg-fga	fg%	3fg-fga	3fg%	ft-fta	ft%	off	def	tot	avg	pf	dq	а	to	blk	stl	pts	avg
10	Taylor, Brandon	23-23	734	31.9	135-309	.437	29-90	.322	75-104	.721	39	103	142	6.2	65	1	37	56	13	15	374	16.3
33	Garner, Shep	23-23	797	34.7	98-266	.368	48-138	.348	70-90	.778	6	64	70	3.0	49	1	70	45	5	28	314	13.7
00	Banks, Payton	23-23	654	28.4	86-218	.394	23-85	.271	43-57	.754	30	83	113	4.9	47	1	29	34	2	18	238	10.3
23	Reaves, Josh	17-14	416	24.5	44-122	.361	3-33	.091	17-23	.739	23	44	67	3.9	39	0	31	28	17	22	108	6.4
44	Moore, Julian	23-10	395	17.2	38-80	.475	0-2	.000	31-43	.721	27	61	88	3.8	42	0	5	17	16	7	107	4.7
05	Jack, Donovon	23-3	296	12.9	34-70	.486	7-21	.333	20-38	.526	16	44	60	2.6	59	2	4	20	9	2	95	4.1
03	Foster, Devin	23-3	463	20.1	29-67	.433	6-14	.429	25-44	.568	17	47	64	2.8	47	0	23	19	0	9	89	3.9
01	Zemgulis, Davis	20-1	290	14.5	25-61	.410	10-37	.270	13-19	.684	16	22	38	1.9	19	0	8	10	0	4	73	3.7
32	Dickerson, Jordan	23-15	396	17.2	25-46	.543	0-0	.000	20-35	.571	30	43	73	3.2	68	3	9	14	38	7	70	3.0
21	Washington, Isaiah	18-0	159	8.8	9-45	.200	4-31	.129	11-18	.611	5	11	16	0.9	23	0	4	6	2	3	33	1.8
	Team										35	37	72					8				
	Total	23	4600		523-1284	.407	130-451	.288	325-471	.690	244	559	803	34.9	458	8	220	257	102	115	1501	65.3
	Opponents	23	4600		532-1254	.424	165-450	.367	361-519	.696	234	592	826	35.9	434	11	282	266	73	123	1590	69.1

TEAM STATS								
TEAM STATISTICS	PSU	OPP						
SCORING	1501	1590						
Points per game	65.3	69.1						
Scoring margin	-3.9	-						
FIELD GOALS-ATT	523-1284	532-1254						
Field goal pct	.407	.424						
3 POINT FG-ATT	130-451	165-450						
3-point FG pct	.288	.367						
3-pt FG made per game	5.7	7.2						
FREE THROWS-ATT	325-471	361-519						
Free throw pct	.690	.696						
F-Throws made per game	14.1	15.7						
REBOUNDS	803	826						
Rebounds per game	34.9	35.9						
Rebounding margin	-1.0	-						
ASSISTS	220	282						
Assists per game	9.6	12.3						
TURNOVERS	257	266						
Turnovers per game	11.2	11.6						
Turnover margin	+0.4	-						
Assist/turnover ratio	0.9	1.1						
STEALS	115	123						
Steals per game	5.0	5.3						
BLOCKS	102	73						
Blocks per game	4.4	3.2						
ATTENDANCE	64282	100197						
Home games-Avg/Game	10-6428	10-8809						
Neutral site-Avg/Game	-	3-4036						

Score by Periods	1st	2nd	Totals
Penn State	674	827	1501
Opponents	743	847	1590

		15-16 RESI	JLTS		
	Date	Opponent		Score	Att.
	11/14/15	VMI	W	62-50	5959
	11/17/15	DEPAUL	W	68-62	5023
	11/20/15	at Duquesne	L	52-78	3520
	11/24/15	RADFORD	L	74-86	4675
	11/28/15	BUCKNELL	W	62-58	5097
	12/02/15	at Boston College	W	67-58	2165
	12/05/15	EASTERN MICHIGAN	W	81-70	10303
	12/08/15	at GW	L	66-76	3262
	12/10/15	CANISIUS	W	81-67	4509
	12/12/15	ULM	W	54-50	4824
	12/19/15	at Drexel	W	63-57	3033
	12/22/15	vs COLORADO	L	70-71	0
	12/23/15	vs KENT STATE	W	75-69	0
*	12/30/15	at Maryland	L	64-70	17950
*	01/02/16	at Michigan	L	56-79	12707
*	01/05/16	MINNESOTA	W	86-77	5892
*	01/10/16	MICHIGAN STATE	L	65-92	10855
*	01/13/16	at Purdue	L	57-74	13802
*	01/16/16	at Northwestern	W	71-62	7512
*	01/21/16	WISCONSIN	L	60-66	7145
*]	01/25/16	at Ohio State	L	46-66	11542
*	01/30/16	vs Michigan	L	72-79	12108
*	02/03/16	at lowa	L	49-73	12596

^{* =} Conference game

BIG TEN STATISTICS

RECORD:	OVERALL	HOME	AWAY	NEUTRAL
ALL GAMES	2-8	1-2	1-5	0-1
CONFERENCE	2-8	1-2	1-5	0-1
NON-CONFERENCE	0-0	0-0	0-0	0-0

					Total		3-Poi	nt	F-Thro	w		Rebou	ınds									
##	Player	gp-gs	min	avg	fg-fga	fg%	3fg-fga	3fg%	ft-fta	ft%	off	def	tot	avg	pf	dq	а	to	blk	stl	pts	avg
10	Taylor, Brandon	10-10	343	34.3	65-145	.448	9-36	.250	25-30	.833	17	45	62	6.2	30	1	17	23	8	4	164	16.4
33	Garner, Shep	10-10	345	34.5	38-114	.333	17-63	.270	30-38	.789	3	32	35	3.5	25	1	35	23	3	8	123	12.3
00	Banks, Payton	10-10	267	26.7	30-86	.349	10-35	.286	16-20	.800	13	31	44	4.4	17	1	12	14	1	8	86	8.6
03	Foster, Devin	10-3	227	22.7	17-39	.436	4-10	.400	15-24	.625	5	24	29	2.9	25	0	13	9	0	3	53	5.3
05	Jack, Donovon	10-0	127	12.7	17-32	.531	4-13	.308	8-13	.615	7	20	27	2.7	26	2	0	9	5	0	46	4.6
23	Reaves, Josh	4-4	80	20.0	7-19	.368	0-5	.000	4-6	.667	5	9	14	3.5	10	0	7	11	3	4	18	4.5
01	Zemgulis, Davis	10-1	197	19.7	14-40	.350	6-24	.250	9-14	.643	9	13	22	2.2	12	0	8	4	0	3	43	4.3
44	Moore, Julian	10-5	183	18.3	12-27	.444	0-0	.000	15-19	.789	6	30	36	3.6	19	0	0	11	7	4	39	3.9
32	Dickerson, Jordan	10-7	153	15.3	13-22	.591	0-0	.000	8-16	.500	8	11	19	1.9	26	2	2	4	10	5	34	3.4
21	Washington, Isaiah	8-0	78	9.8	5-22	.227	3-15	.200	7-11	.636	2	6	8	1.0	10	0	3	1	1	2	20	2.5
	Team										18	13	31					6				
	Total	10	2000		218-546	.399	53-201	.264	137-191	.717	93	234	327	32.7	200	7	97	115	38	41	626	62.6
	Opponents	10	2000		255-559	.456	75-199	.377	153-225	.680	106	263	369	36.9	183	5	131	106	32	58	738	73.8

TEAM STATS								
TEAM STATISTICS	PSU	OPP						
SCORING	626	738						
Points per game	62.6	73.8						
Scoring margin	-11.2	-						
FIELD GOALS-ATT	218-546	255-559						
Field goal pct	.399	.456						
3 POINT FG-ATT	53-201	75-199						
3-point FG pct	.264	.377						
3-pt FG made per game	5.3	7.5						
FREE THROWS-ATT	137-191	153-225						
Free throw pct	.717	.680						
F-Throws made per game	13.7	15.3						
REBOUNDS	327	369						
Rebounds per game	32.7	36.9						
Rebounding margin	-4.2	-						
ASSISTS	97	131						
Assists per game	9.7	13.1						
TURNOVERS	115	106						
Turnovers per game	11.5	10.6						
Turnover margin	-0.9	-						
Assist/turnover ratio	0.8	1.2						
STEALS	41	58						
Steals per game	4.1	5.8						
BLOCKS	38	32						
Blocks per game	3.8	3.2						
ATTENDANCE	23892	88217						
Home games-Avg/Game	3-7964	6-12685						
Neutral site-Avg/Game	-	1-12108						

Score by Periods	1st	2nd	Totals
Penn State	269	357	626
Opponents	352	386	738

	15-16 RESULTS					
_	Date	Opponent		Score	Att.	
*	12/30/15	at Maryland	L	64-70	17950	
*	01/02/16	at Michigan	L	56-79	12707	
*	01/05/16	MINNESOTA	W	86-77	5892	
*	01/10/16	MICHIGAN STATE	L	65-92	10855	
*	01/13/16	at Purdue	L	57-74	13802	
*	01/16/16	at Northwestern	W	71-62	7512	
*	01/21/16	WISCONSIN	L	60-66	7145	
*]	01/25/16	at Ohio State	L	46-66	11542	
*	01/30/16	vs Michigan	L	72-79	12108	
*	02/03/16	at lowa	L	49-73	12596	

^{* =} Conference game

THE LAST TIME

TEAM WON/LOSS				
BEAT TOP 25 TEAM	2/27/14 vs. No. 22 Ohio State (65-63)			
BEAT TOP 25 TEAM ROAD	1/29/14 at No. 24 Ohio State (71-70(ot))			
BEAT TOP 10 TEAM	2/1/09 at No. 9 Michigan State (72-68)			
BEAT TOP 5 TEAM	2/27/13 vs. No. 4 Michigan (84-78)			
BEAT A BIG TEN TEAM BY 20+	1/24/15 vs. Rutgers (28, 79-51)			
WON IN OVERTIME	1/29/14 at No. 24 Ohio State (71-70(ot))			
LOST IN OVERTIME	2/28/15 vs. lowa (81-77 (ot))			
PLAYED DOUBLE OVERTIME	11/20/14 vs. Charlotte (L, 106-97 (2ot))			
CAME FROM 20+ DOWN TO WIN	3/15/95 (NIT) vs Miami (62-56) (-20)			
CAME FROM 15+ DOWN TO WIN	12/19/15 at Drexel (63-57) (-17)			
CAME FROM 10-14 DOWN TO WIN	11/25/14 vs Akron (78-72) (-14)			
WON BIG TEN ROAD	1/16/16 at Northwestern (71-62)			
WON TOP 25 BIG TEN ROAD	1/29/14 at No. 24 Ohio State (71-70(ot))			
WON NON-CONFERENCE ROAD	12/19/15 at Drexel (63-57)			
WON NON-CONFERENCE NEUTRAL	12/23/15 vs. Kent State (75-69)			
LOST BIG TEN AT HOME	1/21/16 vs. Wisconsin (66-60)			
LOST NON-CONFERENCE AT BJC	11/24/15 vs. Radford (86-74)			
LOST NON-CONFERENCE AT REC HALL	12/14/13 vs. Princeton (71-69(ot)) - at Rec Hall			

TEAM SCORING					
SCORED 100+	12/19/09 vs. Gardner-Webb (104)				
ALLOWED 100+	11/20/14 vs. Charlotte (106)				
SCORED 90+	11/20/14 vs. Charlotte (97)				
ALLOWED 90+	1/10/16 vs. Michigan State (92)				
SCORED 80+	12/10/15 vs. Canisius (81)				
SCORED 80+ IN BIG TEN	2/27/13 vs. No. 4 Michigan (84)				
CONSECUTIVE GAMES SCORING 80+					
3, 11/24/13 vs. Longwood (93), 11/26/13 vs. Monmouth (84), 11/29/13 vs. St. John's (89)					
SCORED UNDER 50	1/25/16 at Ohio State (46)				
SCORED UNDER 40	2/21/15 at Northwestern (39)				
SCORED 60+ IN A HALF	12/19/09 vs. Gardner-Webb (60 2nd)				
SCORED 50+ IN A HALF	12/22/13 vs Mount St. Mary's (55, 2nd half)				
BENCH SCORED 50+	12/7/05 vs. UMKC (50)				
OPP SCORED 45 OR LESS	2/7/15 vs. Nebraska (43)				
CONSECUTIVE OPP BELOW 45	2009 at Temple (45) & UMBC (42)				
OPP SCORED 40 OR LESS	3/6/14 at Northwestern (32)				
CONSECUTIVE OPP BELOW 40	2007 vs. Princeton (38) & Denver (39)				
OPP SCORED 10 OR LESS IN HALF	12/15/07 Denver (10)				
OPP SCORED 15 OR LESS IN HALF	2/7/15 Nebraska (13)				

TEAM SHOOTING				
SHOT 60%+ FG	11/25/09 vs. Sacred Heart (63.8%)			
SHOT 60%+ FG IN BIG TEN	1/3/06 vs Northwestern (64.0%)			
SHOT 50%+ FG IN BIG TEN	1/24/15 vs. Rutgers (29-57, 50.9%)			
SHOT 70% IN HALF	12/30/06 vs. VMI (26-37, 70.3%)			
SHOT 60% IN HALF	1/5/2016 vs. Minnesota (16-26, 61.5%)			
SHOT UNDER 30%	11/20/15 at Duquesne (19-64, 29.7%)			
SHOT 70%+ FROM 3PT	12/28/05 vs. St. Francis (9-12, 75.0%)			
SHOT 60%+ FROM 3PT	11/28/10 vs. Furman (12-19, 63.2%)			
SHOT 50%+ FROM 3PT	11/28/14 at Bucknell (8-15, 53.3%)			
SHOT 95%+ FROM FT	3/13/11 vs Ohio State (9-9, 100%)			
SHOT 85%+ FROM FT	12/10/15 vs Canisius (22-26, 84.6%)			
SHOT 40% OR LESS FT	1/25/16 at Ohio State (2-5, 40%)			
SHOT 0.0% FT	1/3/12 at Wisconsin (0-1, 0.0%)			
OPP SHOT 60%+ FG	12/31/14 at Wisconsin (63.8%)			
OPP SHOT BELOW 30% FG	11/28/15 vs. Bucknell (17-57; 29.8%)			
OPP SHOT 0.0% 3FG	12/14/14 vs. George Washington (0-8)			

TEAM REBOUNDING				
50+ REBOUNDS	12/29/12 vs. Duquesne (50)			
45+ REBOUNDS	12/5/15 vs. Eastern Michigan (49)			
20+ OFFENSIVE REBS	12/7/11 vs. Lafayette (20)			
20 OR LESS REBOUNDS	2/29/12 at Purdue (17)			
OPP LESS THAN 20 REBS	1/19/11 vs. Purdue (19)			

TEAM STEALS, ASSISTS, TURNOVERS, BLOCKS				
15+ STEALS	11/12/11 vs. Hartford (15)			
10+ STEALS	1/28/15 vs. Minnesota (10)			
30+ ASSISTS	12/30/06 vs. VMI (36)			
20+ ASSISTS	12/7/13 vs. Marshall (20)			
15+ ASSISTS	1/5/2016 vs. Minnesota (15)			
5 OR FEWER TURNOVERS	11/24/15 vs. Radford (5)			
20 + TURNOVERS	12/10/15 vs Canisius (21)			
OPP 25+ TURNOVERS	11/12/11 vs. Hartford (26)			
10+ BLOCKS	12/12/15 vs. Louisiana-Monroe (12)			
10 PLAYERS 10+ MINUTES	12/19/09 vs. Gardner-Webb (10)			

	INDIVIDUAL SCORING	
PLAYER 40+ POINTS	Jesse Arnelle (40) vs. Temple, 1/29/1955	
PLAYER 35+ POINTS	D.J. Newbill (37) vs. Purdue, 1/17/2015 (BJC Record)	
PLAYER 30-34 POINTS	Shep Garner (31) at Boston College, 12/2/2015	
3 PLAYERS 20+ POINTS	Claxton, Cornley, Hassell vs. VMI, 12/30/06	
2 PLAYERS 20+ POINTS	Brandon Taylor (24) & Shep Garner (22) vs. Michigan (1/30/16)	
6+ PLAYERS 10+ POINTS	1/13/15 at Indiana (6)	
5+ PLAYERS 10+ POINTS	11/24/15 vs Radford (5)	

MISC. INDIVIDUAL				
A. Johnson (20) vs. Sacred Heart, 11/27/04				
Geary Claxton (15) at Purdue, 2/18/06				
Tim Frazier (13) at Duquesne, 12/11/13				
Jermaine Marshall (5) vs. UNH , 12/23/12				
Jordan Dickerson (7) vs Louisiana-Monroe (12/12/15)				
Shep Garner (8) at Boston College (12/2/2015)				

PSU CHARTS

At home at Rec Hall

PENN STATE'S RECORD WHEN

7-3

2-0

	OPP.	G	G/F	F	F	F/C	RECORD
11/11	VMI	Garner	Reaves	Banks	Taylor	Dickerson	1-0
11/17	DePaul	Garner	Reaves	Banks	Taylor	Dickerson	2-0
11/20	@Duquesne	Garner	Reaves	Banks	Taylor	Dickerson	2-1
11/24	Radford	Garner	Reaves	Banks	Taylor	Moore	0-1
11/28	Bucknell	Garner	Reaves	Banks	Taylor	Moore	1-1
12/2	@Boston College	Garner	Reaves	Banks	Taylor	Moore	2-1
12/5	E. Michigan	Garner	Reaves	Banks	Taylor	Moore	3-1
12/8	Geo. Washington	Garner	Reaves	Banks	Taylor	Moore	3-2
12/10	Canisius	Garner	Banks	Taylor	Jack	Dickerson	1-0
12/12	LaMonroe	Garner	Banks	Taylor	Jack	Dickerson	2-0
12/18	@Drexel	Garner	Banks	Taylor	Jack	Dickerson	3-0
12/22	vs Colorado	Garner	Reaves	Banks	Taylor	Dickerson	2-2
12/23	vs Kent State	Garner	Reaves	Banks	Taylor	Dickerson	3-2
12/30	@Maryland	Garner	Reaves	Banks	Taylor	Dickerson	3-3
1/2	@Michigan	Garner	Reaves	Banks	Taylor	Dickerson	3-4
1/5	Minnesota	Garner	Reaves	Banks	Taylor	Dickerson	4-4
1/10	Michigan State	Garner	Reaves	Banks	Taylor	Dickerson	4-5
1/13	@Purdue	Garner	Zemgulis	Banks	Taylor	Dickerson	0-1
1/16	@Northwestern	Garner	Banks	Taylor	Moore	Dickerson	1-0
1/21	Wisconsin	Garner	Banks	Taylor	Moore	Dickerson	1-1
1/25	@Ohio State	Garner	Foster	Banks	Taylor	Moore	0-1
1/30	vs Michigan	Garner	Foster	Banks	Taylor	Moore	0-2
2/3	@lowa	Garner	Foster	Banks	Taylor	Moore	0-3
2/6	Indiana						
2/13	@Nebraska						
2/17	lowa						
2/20	@Rutgers						
2/25	Nebraska						
2/28	@Michigan State						
3/3	Northwestern						
3/6	Illinois						

	OPP.	RESULT	POINTS	REBOUNDS	ASSISTS	BLOCKS
11/11	VMI	W, 62-50	Garner: 15	Three w/6	Four w/ 1	Reaves: 3
11/17	DePaul	W, 68-60	Taylor: 22	Moore: 8	Garner: 5	Dickerson: 4
11/20	@Duquesne	L, 78-52	Taylor: 14	Banks: 6	Taylor: 2	Reaves: 2
11/24	Radford	L, 86-74	Moore: 16	Banks: 8	Garner: 8	Moore/Reaves: 1
11/28	Bucknell	W, 62-58	Taylor: 19	Taylor: 11	Four w/ 2	Dickerson: 4
12/2	@Boston College	W, 67-58	Garner: 30	Jack: 8	Garner: 3	Jack: 2
12/5	E. Michigan	W, 81-70	Taylor: 27	Taylor: 12	Garner: 6	
12/8	Geo. Washington	L, 76-66	Garner: 22	Garner/Taylor: 6	Three w/ 3	Dickerson: 3
12/10	Canisius	W, 81-67	Taylor: 18	Reaves: 10	Reaves: 7	Dickerson: 4
12/12	LaMonroe	W, 54-50	Taylor: 16	Taylor: 7	Tayor: 3	Dickerson: 7
12/18	@Drexel	W, 63-57	Banks: 20	Reaves: 7	There w/ 2	Dickerson/Taylor: 2
12/22	vs Colorado	L, 71-70	Garner: 26	Banks: 6	Three w/ 2	Dickerson: 2
12/23	vs Kent State	W, 75-69	Taylor: 29	Banks: 8	Three w/ 2	Moore: 4
12/30	@Maryland	L, 70-64	Garner: 17	Taylor: 10	Taylor/Reaves: 2	Dickerson/Jack: 2
1/2	@Michigan	L, 79-56	Taylor: 18	Taylor: 6	Garner: 4	Dickerson/Reaves: 2
1/5	Minnesota	W, 86-77	Banks: 24	Taylor: 6	Garner: 6	Reaves/Jack: 1
1/10	Michigan State	L, 92-65	Garner: 19	Taylor: 5	Reaves: 3	Dickerson: 2
1/13	@Purdue	L, 74-57	Taylor: 21	Zemgulis/Moore: 5	Garner: 5	
1/16	@Northwestern	W, 71-62	Taylor: 19	Jack: 9	Foster: 5	Taylor: 2
1/21	Wisconsin	L, 66-60	Taylor: 13	Moore: 10	Garner: 4	Moore: 2
1/25	@Ohio State	L, 66-46	Taylor: 11	Banks: 6	Garner: 6	Three w/ 1
1/30	vs Michigan	L, 79-72	Taylor: 24	Taylor: 10	Garner: 4	Moore: 2
2/3	@lowa	L, 73-49	Taylor: 15	Taylor: 11	Three w/ 2	Dickerson/Moore: 2
2/6	Indiana				•••••	
2/13	@Nebraska					
2/17	lowa					
2/20	@Rutgers				•••••	
2/25	Nebraska					
2/28	@Michigan State					
3/3	Northwestern				•••••	
3/6	Illinois					

at rec naii	2-0
On road	3-7
Neutral	1-2
vs. Top 25 teams	0-4
Leading at the half	8-1
Trailing at the half	3-10
Tied at halftime	0-1
Loading with 5,00 to play	0.1
Leading with 5:00 to play Trailing with 5:00 to play	9-1 2-11
Tied with 5:00 to play	
Ch t. 400/ h f f	7.0
Shoot 40% or above from field	7-8
Shoot less than 40% from field	4-5
Opp. shoots 40% or above	3-10
Opp. shoots less than 40%	8-2
PSU outshoots opp.	7-2
Opp. outshoots PSU	3-10
Both teams shoot same from floor	
PSU outrebounds opp.	8-2
Opp. outrebounds PSU	2-10
Rebounds are equal	1-0
PSU has more turnovers	5-5
Opp. has more turnovers	6-7
Turnovers are equal	
Cama dacidad by 1 E ntc	2.1
Game decided by 1-5 pts	2-1 6-4
Game decided by 6-10 pts	
Game decided by 11-15 pts	2-1
Game decided by 16+ pts	1-6
PSU scores fewer than 60 pts	1-5
PSU scores 60-69 pts	5-4
PSU scores 70-79 pts	2-3
PSU scores 80+ pts	3-0
Opponent scores fewer than 60 pts	5-0
Opponent scores 60-69 pts	4-2
Opponent scores 70-79 pts	2-8
Opponent scores 80+ pts	0-2
In quartima(c)	
In overtime(s)	
In single overtime In double overtime	
One DCII planer 10	2.2
One PSU player scores 10+	2-3
Two PSU players score 10+	1-1
Three PSU players score 10+	6-5
Four PSU players score 10+ Five PSU players score 10+	2-2 0-1
Waare white	()
Wears white Wears gray	6-4
Wears blue	4-8
Wears pink and black	1-0
In November	3-2
In December	6-3
In January	2-6
In Fahruary	n_1

POINT DIFFERENTIAL				
MARGIN	W	L		
1	0	1		
4	2	0		
6	3	2		
7	0	1		
9	3	0		
10	0	1		
11	1	0		
12	1	1		
17	1	1		
20	0	1		
23	0	1		
24	0	1		
26	0	1		
27	0	1		

	BENCH P	OINTS	
	TEAM	PSU	OPP
11/11	VMI	16	12
11/17	DePaul	8	22
11/20	@Duquesne	8	16
11/24	Radford	13	33
11/28	Bucknell	15	13
12/2	@Boston College	20	8
12/5	E. Michigan	12	16
12/8	Geo. Washington	14	20
12/10	Canisius	32	14
12/12	LaMonroe	10	2
12/18	@Drexel	19	5
12/22	vs Colorado	9	13
12/23	vs Kent State	24	29
12/30	@Maryland	16	39
1/2	@Michigan	22	18
1/5	Minnesota	7	8
1/10	Michigan State	30	38
1/13	@Purdue	19	25
1/16	@Northwestern	26	19
1/21	Wisconsin	17	13
1/25	@Ohio State	15	9
1/30	vs Michigan	8	12
2/3	@lowa	14	28
2/6	Indiana		
2/13	@Nebraska		
2/17	lowa		
2/20	@Rutgers		
2/25	Nebraska		
2/28	@Michigan State		
3/3	Northwestern		
3/6	Illinois		
PSU Be	nch Advantage: 7-	3	

0-1

In February

In March

OVERALL HIGHS/LOWS

PENN STATE TOTALS

HIGHS		
POINTS	86	MINNESOTA (1/5/16)
FGs MADE	29	vs Kent State (12/23/15)
FG ATTEMPTS	69	at lowa (2/3/16)
FG%	56.0 (28-50)	CANISIUS (12/10/15)
3FG MADE	10	at Boston College (12/2/15)
	10	DEPAUL (11/17/15)
3 PT FG ATTS	29	vs Michigan (1/30/16)
3 PT FG%	47.6 (10-21)	DEPAUL (11/17/15)
PTs in PAINT	50	CANISIUS (12/10/15)
FTs MADE	28	EASTERN MICHIGAN (12/5/15)
FT ATTEMPTS	38	EASTERN MICHIGAN (12/5/15)
FT%	87.5 (14-16)	at Michigan (1/2/16)
REBOUNDS	49	EASTERN MICHIGAN (12/5/15)
ASSISTS	16	CANISIUS (12/10/15)
STEALS	8	MINNESOTA (1/5/16)
BLOCKED SHOTS	9	BUCKNELL (11/28/15)
TURNOVERS	21	CANISIUS (12/10/15)
FOULS	29	WISCONSIN (1/21/16)

LOWS		
POINTS	46	at Ohio State (1/25/16)
FGs MADE	17	WISCONSIN (1/21/16)
FG ATTEMPTS	44	WISCONSIN (1/21/16)
	44	at Northwestern (1/16/16)
FG%	29.7 (19-64)	at Duquesne (11/20/15)
3FG MADE	1	at lowa (2/3/16)
3 PT FG ATTS	18	BUCKNELL (11/28/15)
3 PT FG %	5.0 (1-20)	at lowa (2/3/16)
PTs in PAINT	12	WISCONSIN (1/21/16)
FTs MADE	2	at Ohio State (1/25/16)
FT ATTEMPTS	5	at Ohio State (1/25/16)
FT%	40.0 (2-5)	at Ohio State (1/25/16)
REBOUNDS	25	at Purdue (1/13/16)
ASSISTS	4	VMI (11/14/15)
STEALS	2	at Northwestern (1/16/16)
	2	at Maryland (12/30/15)
BLOCKED SHOTS	0	at Purdue (1/13/16)
	0	EASTERN MICHIGAN (12/5/15)
TURNOVERS	5	RADFORD (11/24/15)
FOULS	10	at Michigan (1/2/16)

Points	30	Shep Garner at Boston College (12/2/15)
FGs Made	12	Brandon Taylor vs Kent State (12/23/15)
Field Goal Att.	21	Brandon Taylor vs Kent State (12/23/15)
FG Pct (min 5)	1.000 (5-5)	Josh Reaves vs Colorado (12/22/15)
	70.0 (7-10)	Brandon Taylor vs DePaul (11/17/15)
3FG Made	8	Shep Garner at Boston College (12/2/15)
3FG Att.	12	Shep Garner vs Michgian (1/30/16)
	12	Shep Garner at Boston College (12/2/15)
3FG % (min 3)	66.7 (8-12)	Shep Garner at Boston College (12/2/15)
	66.7 (4-6)	Shep Garner vs VMI (11/14/15)
FTs Made	12	Brandon Taylor vs. Canisius (12/10/15)
FT Attempts	15	Brandon Taylor vs. Canisius (12/10/15)
FT Pct (min 5)	1.00 (8-8)	Shep Garner vs. E. Michigan (12/5/15)
	1.00 (6-6)	Shep Garner vs Wisconsin (1/21/16)
	1.00 (6-6)	Brandon Taylor at Michigan (1/2/16)
	1.00 (6-6)	Julian Moore vs. Canisius (12/10/15)
	1.00 (5-5)	Payton Banks at Drexel (12/19/15)
	1.00 (5-5)	Brandon Taylor vs. E. Michigan (12/5/15)
Rebounds	12	Brandon Taylor vs. E. Michigan (12/5/15)
Assists	8	Shep Garner vs Radford (11/24/15)
Steals	4	Josh Reaves vs. Canisius (12/10/15)
	4	Shep Garner at Duquesne (11/20//15)
Blocked Shots	7	Jordan Dickerson vs ULM (12/12/15)
Turnovers	7	Shep Garner at Purdue (1/13/16)
Fouls	5, 8x, last	Shep Garner vs Wisconsin (1/21/16)
		Payton Banks vs Wisconsin (1/21/16)
Minutes	40	Shep Garner at Boston College (12/2/15)

OPPONENT TOTALS

HIGHS		
POINTS	92	MICHIGAN STATE (1/10/16)
FGs MADE	35	MICHIGAN STATE (1/10/16)
FG ATTEMPTS	70	MICHIGAN STATE (1/10/16)
FG%	59.2 (29-49)	at Michigan (1/2/16)
3FGs MADE	17	at Duquesne (11/20/15)
3 PT FG ATTS	34	at Duquesne (11/20/15)
3 PT FG %	56.0 (14-25)	at Michigan (1/2/16)
FTs MADE	28	vs Colorado (12/22/15)
FT ATTEMPTS	39	vs Colorado (12/22/15)
FT%	83.3 (20-24)	DEPAUL (11/17/15)
REBOUNDS	47	ULM (12/12/15)
ASSISTS	20	at Duquesne (11/20/15)
STEALS	12	CANISIUS (12/10/15)
BLOCKED SHOTS	9	at Duquesne (11/20/15)
TURNOVERS	18	ULM (12/12/15)
	18	at Duquesne (11/20/15)
FOULS	27	at Northwestern (1/16/16)

LOWS		
POINTS	50	ULM (12/12/15)
	50	VMI (11/14/15)
FGs MADE	16	at Drexel (12/19/15)
FG ATTEMPTS	47	at Boston College (12/2/15)
FG%	29.8 (17-57)	BUCKNELL (11/28/15)
3 FGs MADE	2	ULM (12/12/15)
	2	DEPAUL (11/17/15)
3 PT FG ATTS	8	vs Kent State (12/23/15)
3 PT FG %	11.5 (3-26)	at Northwestern (1/16/16)
FTs MADE	7	at Northwestern (1/16/16)
	7	at Michigan (1/2/16)
	7	at Duquesne (11/20/15)
	7	VMI (11/14/15)
FT ATTEMPTS	10	ULM (12/12/15)
FT%	46.7 (7-15)	at Northwestern (1/16/16)
REBOUNDS	26	MINNESOTA (1/5/16)
ASSISTS	4	DEPAUL (11/17/15)
STEALS	3, 7x, last	at Ohio State (1/25/16)
BLOCKED SHOTS	0	vs Kent State (12/23/15)
	0	BUCKNELL (11/28/15)
	0	VMI (11/14/15)
TURNOVERS	4	at Northwestern (1/16/16)
FOULS	12	at Ohio State (1/25/16)
	12	at Michigan (1/2/16)

PLAYER HIG	iHS	
Points	39	Diamond Stone at Maryland (12/30/15)
FGs Made	10	Diamond Stone at Maryland (12/30/15)
	10	Derrick Colter at Duquesne (11/20/15)
FG Att.	20	at Northwestern (1/16/16)
FG % (min 5)	1.000 (6-6)	Jae'Sean Tate at Ohio State (1/25/16)
	1.000 (5-5)	Aubrey Dawkins at Michigan (1/2/16)
3FG Made	6	Bryn Forbes vs Michigan State (1/10/16)
	6	Derrick Colter at Duquesne (11/20/15)
3FG Att.	10	Micah Mason at Duquesne (11/20/15)
	10	QJ Peterson vs VMI (11/14/15)
3FG % (min 2)	1.000 (4-4)	Vince Edwards at Purdue (1/13/16)
	1.000 (3-3)	Aubrey Dawkins at Michigan (1/2/16)
FTs Made	19	Diamond Stone at Maryland (12/30/15)
FT Att.	25	Diamond Stone at Maryland (12/30/15)
FT % (min 5)	1.000 (8-8)	Billy Garrett vs DePaul (11/17/15)
	1.000 (6-6)	Joey King (1/5/16)
	1.000 (6-6)	Chris Hass vs Bucknell (11/28/15)
	1.000 (5-5)	Terrell Allen at Drexel (12/19/15)
Rebounds	15	Adam Woodburg at Iowa (2/3/16)
Assists	10 E	Bryant McIntosh at Northwestern (1/16/16)
Steals	4	Matt Costello vs Michigan State (1/10/16)
Blocked Shots	4	Keita Bates-Diop at Ohio State (1/25/16)
	4	Josh Scott vs. Colorado (12/22/15)
Turnovers	6	Derrick Walton Jr. at Michigan (1/2/16)
Fouls	5 (11x), last	

BIG TEN HIGHS/LOWS

PENN STATE TOTALS

IIICIIC		
HIGHS	0.0	MININECOTA (4 /5 /4 C)
POINTS	86	MINNESOTA (1/5/16)
FGs MADE	28	MINNESOTA (1/5/16)
FG ATTEMPTS	69	at Iowa (2/3/16)
FG%	50.9 (28-55)	MINNESOTA (1/5/16)
3FG MADE	9	vs Michigan (1/30/16)
3 PT FG ATTS	29	vs Michigan (1/30/16)
3 PT FG%	33.3 (7-21)	MINNESOTA (1/5/16)
PTs in PAINT	34	MINNESOTA (1/5/16)
FTs MADE	23	MINNESOTA (1/5/16)
FT ATTEMPTS	31	MINNESOTA (1/5/16)
FT%	87.5 (14-16)	at Michigan (1/2/16)
REBOUNDS	42	at Northwestern (1/16/16)
ASSISTS	15	MINNESOTA (1/5/16)
STEALS	8	MINNESOTA (1/5/16)
BLOCKED SHOTS	6	at Iowa (2/3/16)
TURNOVERS	13	WISCONSIN (1/21/16)
	13	MICHIGAN STATE (1/10/16)
FOULS	29	WISCONSIN (1/21/16)

LOWS		
POINTS	46	at Ohio State (1/25/16)
FGs MADE	17	WISCONSIN (1/21/16)
FG ATTEMPTS	44	WISCONSIN (1/21/16)
	44	at Northwestern (1/16/16)
FG%	33.3 (20-60)	at Ohio State (1/25/16)
3FG MADE	1	at lowa (2/3/16)
3 PT FG ATTS	18	at Michigan (1/2/16)
3 PT FG %	5.0% (1-20)	at lowa (2/3/16)
PTs in PAINT	12	WISCONSIN (1/21/16)
FTs MADE	2	at Ohio State (1/25/16)
FT ATTEMPTS	5	at Ohio State (1/25/16)
FT%	40.0 (2-5)	at Ohio State (1/25/16)
REBOUNDS	25	at Purdue (1/13/16)
ASSISTS	5	MICHIGAN STATE (1/10/16)
STEALS	2	at Northwestern (1/16/16)
	2	at Maryland (12/30/15)
BLOCKED SHOTS	0	at Purdue (1/13/16)
TURNOVERS	10	at lowa (2/3/16)
	10	MINNESOTA (1/5/16)
FOULS	10	at Michigan (1/2/16)

PLAYER HIG	HS	
Points	24	Brandon Taylor vs. Michigan (1/30/16)
	24	Payton Banks vs. Minnesota (1/5/16)
FGs Made	11	Brandon Taylor vs. Michigan (1/30/16)
Field Goal Att.	20	Brandon Taylor at Iowa (2/3/16)
FG Pct (min 5)	72.7 (8-11)	Payton Banks vs. Minnesota (1/5/16)
3FG Made	5	Shep Garner vs. Michigan (1/30/16)
3FG Att.	12	Shep Garner vs. Michigan (1/30/16)
3FG % (min 3)	75.0 (3-4)	Payton Banks vs Wisconsin (1/21/16)
FTs Made	6	Devin Foster vs Michigan State (1/10/16)
	6	Payton Banks vs. Minnesota (1/5/16)
	6	Shep Garner vs. Minnesota (1/5/16)
	6	Brandon Taylor at Michigan (1/2/16)
FT Attempts	8	Devin Foster vs Michigan State (1/10/16)
	8	Shep Garner vs. Minnesota (1/5/16)
FT Pct (min 5)	1.00 (6-6)	Shep Garner vs Wisconsin (1/21/16)
	1.00 (6-6)	Brandon Taylor at Michigan (1/2/16)
Rebounds	11	Brandon Taylor at Iowa (2/3/16)
Assists	6	Shep Garner at Ohio State (1/25/16)
	6	Shep Garner vs. Minnesota (1/5/16)
Steals	3	Payton Banks at Iowa (2/3/16)
	3	Payton Banks vs. Minnesota (1/5/16)
Blocked Shots	2, 10x, last	Jordan Dickerson at Iowa (2/3/16)
		Julian Moore at Iowa (2/3/16)
Turnovers	7	Shep Garner at Purdue (1/13/16)
Fouls	5, 7x, last	Shep Garner vs Wisconsin (1/21/16)
		Payton Banks vs Wisconsin (1/21/16)
Minutes	38, 4x, last	Shep Garner at Iowa (2/3/16)

OPPONENT TOTALS

HIGHS		
POINTS	92	MICHIGAN STATE (1/10/16)
FGs MADE	35	MICHIGAN STATE (1/10/16)
FG ATTEMPTS	70	MICHIGAN STATE (1/10/16)
FG%	59.2	at Michigan (1/2/16)
3FGs MADE	14	at Michigan (1/2/16)
3 PT FG ATTS	25	at Michigan (1/2/16)
3 PT FG %	56.0 (14-25)	at Michigan (1/2/16)
FTs MADE	27	at Maryland (12/30/15)
FT ATTEMPTS	38	at Maryland (12/30/15)
FT%	80.0 (12-15)	MICHIGAN STATE (1/10/16)
REBOUNDS	45	at Iowa (2/3/16)
ASSISTS	18	at Michigan (1/2/16)
STEALS	7	MICHIGAN STATE (1/10/16)
BLOCKED SHOTS	8	at Ohio State (1/25/16)
TURNOVERS	17	MINNESOTA (1/5/16)
FOULS	27	at Northwestern (1/16/16)

LOWS		
POINTS	62	at Northwestern (1/16/16)
FGs MADE	19	at Maryland (12/30/15)
FG ATTEMPTS	48	WISCONSIN (1/21/16)
	48	MINNESOTA (1/5/16)
FG%	33.3 (19-57)	at Maryland (12/30/15)
3FG MADE	3	at Northwestern (1/16/16)
3 PT FG ATTS	20	MINNESOTA (1/5/16)
3 PT FG %	11.5 (3-26)	at Northwestern (1/16/16)
PTs in PAINT	26	at Maryland (12/30/15)
FTs MADE	7	at Northwestern (1/16/16)
	7	at Michigan (1/2/16)
FT ATTEMPTS	11	at Michigan (1/2/16)
FT%	46.7 (7-15)	at Northwestern (1/16/16)
REBOUNDS	26	MINNESOTA (1/5/16)
ASSISTS	9	WISCONSIN (1/21/16)
STEALS	3	at Ohio State (1/25/16)
BLOCKED SHOTS	1	at Northwestern (1/16/16)
	1	MICHIGAN STATE (1/10/16)
	1	MINNESOTA (1/5/16)
TURNOVERS	4	at Northwestern (1/16/16)
FOULS	12	at Ohio State (1/25/16)
	12	at Michigan (1/2/16)

PLAYER HIG	HS	
Points	39	Diamond Stone at Maryland (12/30/15)
FGs Made	10	Diamond Stone at Maryland (12/30/15)
FG Att.	20	Tre Demps at Northwestern (1/16/16)
FG % (min 5)	1.000 (6-6)	Jae'Sean Tate at Ohio State (1/25/16)
	1.000 (5-5)	Aubrey Dawkins at Michigan (1/2/16)
3FG Made	6	Bryn Forbes vs Michigan State (1/10/16)
3FG Att.	8	Bryn Forbes vs Michigan State (1/10/16)
	8	Duncan Robinson at Michigan (1/2/16
3FG % (min 3)	1.000 (4-4)	Vince Edwards at Purdue (1/13/16)
	1.000 (3-3)	Aubrey Dawkins at Michigan (1/2/16
FTs Made	19	Diamond Stone at Maryland (12/30/15)
FT Att.	25	Diamond Stone at Maryland (12/30/15)
FT % (min 5)	1.000 (6-6)	Derrick Walton Jr. vs. Michigan (1/30/16)
	1.000 (6-6)	Joey King vs. Minnesota (1/5/16)
Rebounds	15	Adam Woodbury at Iowa (2/3/16)
Assists	10	Bryant McIntosh at Northwestern (1/16/16)
Steals	4	Matt Costello vs Michigan State (1/10/16)
Blocked Shots	4	Jarrod Uthoff at Iowa (2/3/16)
	4	Keita Bates-Diop at Ohio State (1/25/16)
Turnovers	6	Derrick Walton Jr. at Michigan (1/2/16)
Fouls	5, 5x, last	Ahmad Wagner at Iowa (2/3/16)



#0 PASTON BANKS

Sophomore | Forward | 6-6 / 220 Orange, Calif. | Lutheran HS | Major: Integrative Arts

- » Has started all 23 games of the 2015-16 season
- » Has seen action in 52 career games over last two seasons after redshirting his freshman campaign in 2013-14
- » Third on the team in scoring with 10.3 ppg ... Has shown biggest increase in scoring among members of the team last year (+8.6 ppg)
- » Has produced double-figure scoring in all but eight games this season
- » Produced career-high point (24), field goal (8), free throw (6) and steal (3) totals against Minnesota (1/5)
- » Had then-Big Ten career highs at Maryland (12/30) in points (12) and rebounds (8)
- » Limited to eight points vs. Kent State (12/23), after averaging 13.7 ppg in the previous six games
- » Scored a career-high 20 points against Drexel (12/19), with 16 of them coming in the second half

EARNED THE ROLE » Payton Banks earned his role in the starting lineup in the final week of the preseason after not starting in either of the team's two secret scrimmages. He made the most of his first career start, producing a then-career high 12 points and a then-high six rebounds in the season opener vs. VMI (11/14).

EMU SECOND HALF » Banks scored 13 of 17 points in the second half against Eastern Michigan (12/5). He shot 50 percent from the field and converting on a career-high 5-7 free throws.

REBOUND EFFORT » Banks has led the team in rebounding in three games this season and is second on the team with 5.1 per game. He grabbed a career-high eight vs. Radford (11/24) and again vs. Kent State (12/23) and Maryland (12/30).

BANKS' CAREER STATS

			Total		3-Point		F-Throw	rs		Rebo	unds								Scori	ng
Season	gp-gs	min/avg	fg-fga	pct	fg-fga	pct	ft-fta	pct	off	def	tot	avg	pf	fo	ast	to	blk	stl	pts	avg
2014-15	29-0	252/8.7	15-53	.283	11-39	.282	8-16	.500	6	32	38	1.3	24	0	2	12	2	7	49	1.7
2015-16	23-22	654/28.4	86-218	.394	23-85	.271	43-57	.754	30	83	113	4.9	47	1	29	34	2	18	238	10.3
TOTAL	52-22	906/17.4	101-271	.373	34-124	.274	51-73	.699	36	115	151	2.9	71	1	31	46	4	25	287	5.5

			Total		3-Point	- [F-Throw	s		Rebo	unds								Scorii	ng
Season	gp-gs	min/avg	fg-fga	pct	fg-fga	pct	ft-fta	pct	off	def	tot	avg	pf	fo	ast	to	blk	stl	pts	avg
2014-15	17-0	185/10.9	11-39	.282	8-28	.286	2-6	.333	4	23	27	1.6	17	0	1	10	1	4	32	1.9
2015-16	9-9	239/26.6	29-79	.367	10-31	.323	16-19	.842	12	26	38	4.2	16	1	10	12	1	5	84	9.3
TOTAL	26-9	424/16.3	40-118	.339	18-59	.305	18-25	.720	16	49	65	2.5	33	1	11	22	2	9	116	4.5

SEASON & CAREER HIGHS

POINTS	
2015-16 24, vs. Minnesota (1/5/16)	
Career	
B1G Career	
REBOUNDS	
2015-16	
Career	
B1G Career 8, at Maryland (12/30/15)	
ASSISTS	
2015-16 3, 3x, last vs. Wisconsin (1/21/16)	
Career	
B1G Career 3, vs. Wisconsin (1/21/16)	
BLOCKS	
2015-16 1, at George Washington (12/8/15)	
Career 1, 2x, last at Northwestern (2/21/15)	
B1G Career 1, at Northwestern (2/21/15)	
CTT.116	
STEALS	
2015-16 3, 3x, last at lowa (2/3/16)	
Career	
B1G Career 3, 2x, at lowa (2/3/16)	
MINUTES	
2015-16 35, vs. Colorado (12/22/15)	
Career 35, vs. Colorado (12/22/15)	
B1G Career 35, at Maryland (12/30/15)	
FIFT COALC MADE	
FIELD GOALS - MADE	
2015-16	
2015-16	
2015-16	
2015-16	
2015-16	
2015-16	
2015-16. 8, vs. Minnesota (1/5/16) Career. 8, vs. Minnesota (1/5/16) B1G Career. 8, vs. Minnesota (1/5/16) FIELD GOALS - ATTEMPTED 2015-16. 16, at Drexel (12/19/15) Career. 16, at Drexel (12/19/15)	
2015-16	
2015-16. 8, vs. Minnesota (1/5/16) Career. 8, vs. Minnesota (1/5/16) B1G Career. 8, vs. Minnesota (1/5/16) FIELD GOALS - ATTEMPTED 2015-16. 16, at Drexel (12/19/15) Career. 16, at Drexel (12/19/15) B1G Career. 11, 2x, last vs. Minnesota (1/5/16)	
2015-16. 8, vs. Minnesota (1/5/16) Career. 8, vs. Minnesota (1/5/16) B1G Career. 8, vs. Minnesota (1/5/16) FIELD GOALS - ATTEMPTED 2015-16. 16, at Drexel (12/19/15) Career. 16, at Drexel (12/19/15) B1G Career. 11, 2x, last vs. Minnesota (1/5/16) 3-POINT FIELD GOALS - MADE	
2015-16. 8, vs. Minnesota (1/5/16) Career. 8, vs. Minnesota (1/5/16) B1G Career. 8, vs. Minnesota (1/5/16) FIELD GOALS - ATTEMPTED 2015-16. 16, at Drexel (12/19/15) Career. 16, at Drexel (12/19/15) B1G Career. 11, 2x, last vs. Minnesota (1/5/16) 3-POINT FIELD GOALS - MADE 2015-16. 3, 2x, last vs. Michigan (1/30/16)	
2015-16. 8, vs. Minnesota (1/5/16) Career. 8, vs. Minnesota (1/5/16) B1G Career. 8, vs. Minnesota (1/5/16) FIELD GOALS - ATTEMPTED 2015-16. 16, at Drexel (12/19/15) Career. 16, at Drexel (12/19/15) B1G Career. 11, 2x, last vs. Minnesota (1/5/16) 3-POINT FIELD GOALS - MADE 2015-16. 3, 2x, last vs. Michigan (1/30/16) Career. 3, 3x, last last vs. Michigan (1/30/16)	
2015-16. 8, vs. Minnesota (1/5/16) Career. 8, vs. Minnesota (1/5/16) B1G Career. 8, vs. Minnesota (1/5/16) FIELD GOALS - ATTEMPTED 2015-16. 16, at Drexel (12/19/15) Career. 16, at Drexel (12/19/15) B1G Career. 11, 2x, last vs. Minnesota (1/5/16) 3-POINT FIELD GOALS - MADE 2015-16. 3, 2x, last vs. Michigan (1/30/16)	
2015-16. 8, vs. Minnesota (1/5/16) Career 8, vs. Minnesota (1/5/16) B1G Career 8, vs. Minnesota (1/5/16) FIELD GOALS - ATTEMPTED 2015-16. 16, at Drexel (12/19/15) Career 16, at Drexel (12/19/15) B1G Career 11, 2x, last vs. Minnesota (1/5/16) 3-POINT FIELD GOALS - MADE 2015-16. 3, 2x, last vs. Michigan (1/30/16) Career 3, 3x, last last vs. Michigan (1/30/16) B1G Career 3, 3x, last last vs. Michigan (1/30/16)	
2015-16. 8, vs. Minnesota (1/5/16) Career. 8, vs. Minnesota (1/5/16) B1G Career. 8, vs. Minnesota (1/5/16) FIELD GOALS - ATTEMPTED 2015-16. 16, at Drexel (12/19/15) B1G Career. 16, at Drexel (12/19/15) B1G Career. 11, 2x, last vs. Minnesota (1/5/16) 3-POINT FIELD GOALS - MADE 2015-16. 3, 2x, last vs. Michigan (1/30/16) Career. 3, 3x, last last vs. Michigan (1/30/16) B1G Career. 3, 3x, last last vs. Michigan (1/30/16) 3-POINT FIELD GOALS - ATTEMPTED	
2015-16. 8, vs. Minnesota (1/5/16) Career. 8, vs. Minnesota (1/5/16) B1G Career. 8, vs. Minnesota (1/5/16) FIELD GOALS - ATTEMPTED 2015-16. 16, at Drexel (12/19/15) Career. 16, at Drexel (12/19/15) B1G Career. 11, 2x, last vs. Minnesota (1/5/16) 3-POINT FIELD GOALS - MADE 2015-16. 3, 2x, last vs. Michigan (1/30/16) Career. 3, 3x, last last vs. Michigan (1/30/16) B1G Career. 3, 3x, last last vs. Michigan (1/30/16) 3-POINT FIELD GOALS - ATTEMPTED 2015-16. 7, vs. Michigan (1/30/16)	
2015-16. 8, vs. Minnesota (1/5/16) Career. 8, vs. Minnesota (1/5/16) B1G Career. 8, vs. Minnesota (1/5/16) FIELD GOALS - ATTEMPTED 2015-16. 16, at Drexel (12/19/15) Career. 16, at Drexel (12/19/15) B1G Career. 11, 2x, last vs. Minnesota (1/5/16) 3-POINT FIELD GOALS - MADE 2015-16. 3, 2x, last vs. Michigan (1/30/16) Career. 3, 3x, last last vs. Michigan (1/30/16) B1G Career. 3, 3x, last last vs. Michigan (1/30/16) 3-POINT FIELD GOALS - ATTEMPTED 2015-16. 7, vs. Michigan (1/30/16) Career. 7, vs. Michigan (1/30/16)	
2015-16. 8, vs. Minnesota (1/5/16) Career. 8, vs. Minnesota (1/5/16) B1G Career. 8, vs. Minnesota (1/5/16) FIELD GOALS - ATTEMPTED 2015-16. 16, at Drexel (12/19/15) Career. 16, at Drexel (12/19/15) B1G Career. 11, 2x, last vs. Minnesota (1/5/16) 3-POINT FIELD GOALS - MADE 2015-16. 3, 2x, last vs. Michigan (1/30/16) Career. 3, 3x, last last vs. Michigan (1/30/16) B1G Career. 3, 3x, last last vs. Michigan (1/30/16) 3-POINT FIELD GOALS - ATTEMPTED 2015-16. 7, vs. Michigan (1/30/16)	
2015-16. 8, vs. Minnesota (1/5/16) Career. 8, vs. Minnesota (1/5/16) B1G Career. 8, vs. Minnesota (1/5/16) FIELD GOALS - ATTEMPTED 2015-16. 16, at Drexel (12/19/15) B1G Career. 16, at Drexel (12/19/15) B1G Career. 11, 2x, last vs. Minnesota (1/5/16) 3-POINT FIELD GOALS - MADE 2015-16. 3, 2x, last vs. Michigan (1/30/16) Career. 3, 3x, last last vs. Michigan (1/30/16) B1G Career. 7, vs. Michigan (1/30/16) Career. 7, vs. Michigan (1/30/16) B1G Career. 7, vs. Michigan (1/30/16) B1G Career. 7, vs. Michigan (1/30/16)	
2015-16. 8, vs. Minnesota (1/5/16) Career. 8, vs. Minnesota (1/5/16) B1G Career. 8, vs. Minnesota (1/5/16) FIELD GOALS - ATTEMPTED 16, at Drexel (12/19/15) Career. 16, at Drexel (12/19/15) B1G Career. 11, 2x, last vs. Minnesota (1/5/16) 3-POINT FIELD GOALS - MADE 2015-16. 2015-16. 3, 2x, last vs. Michigan (1/30/16) Career. 3, 3x, last last vs. Michigan (1/30/16) B1G Career. 3, 3x, last last vs. Michigan (1/30/16) 3-POINT FIELD GOALS - ATTEMPTED 2015-16. 7, vs. Michigan (1/30/16) Career. 7, vs. Michigan (1/30/16) B1G Career. 7, vs. Michigan (1/30/16) FREE THROWS - MADE	
2015-16. 8, vs. Minnesota (1/5/16) Career. 8, vs. Minnesota (1/5/16) B1G Career. 8, vs. Minnesota (1/5/16) FIELD GOALS - ATTEMPTED 2015-16. 16, at Drexel (12/19/15) Career. 16, at Drexel (12/19/15) B1G Career. 11, 2x, last vs. Minnesota (1/5/16) 3-POINT FIELD GOALS - MADE 2015-16. 3, 2x, last vs. Michigan (1/30/16) Career. 3, 3x, last last vs. Michigan (1/30/16) B1G Career. 7, vs. Michigan (1/30/16) Career. 7, vs. Michigan (1/30/16) B1G Career. 6, vs. Minnesota (1/5/16)	
2015-16. 8, vs. Minnesota (1/5/16) Career. 8, vs. Minnesota (1/5/16) B1G Career. 8, vs. Minnesota (1/5/16) FIELD GOALS - ATTEMPTED 2015-16. 16, at Drexel (12/19/15) B1G Career. 16, at Drexel (12/19/15) B1G Career. 11, 2x, last vs. Minnesota (1/5/16) 3-POINT FIELD GOALS - MADE 2015-16. 3, 2x, last vs. Michigan (1/30/16) Career. 3, 3x, last last vs. Michigan (1/30/16) B1G Career. 7, vs. Michigan (1/30/16) Career. 7, vs. Michigan (1/30/16) B1G Career. 7, vs. Michigan (1/30/16) B1G Career. 7, vs. Michigan (1/30/16) B1G Career. 6, vs. Minnesota (1/5/16) Career. 6, vs. Minnesota (1/5/16) Career. 6, vs. Minnesota (1/5/16)	
2015-16. 8, vs. Minnesota (1/5/16) Career. 8, vs. Minnesota (1/5/16) B1G Career. 8, vs. Minnesota (1/5/16) FIELD GOALS - ATTEMPTED 2015-16. 16, at Drexel (12/19/15) Career. 16, at Drexel (12/19/15) B1G Career. 11, 2x, last vs. Minnesota (1/5/16) 3-POINT FIELD GOALS - MADE 2015-16. 3, 2x, last vs. Michigan (1/30/16) Career. 3, 3x, last last vs. Michigan (1/30/16) B1G Career. 7, vs. Michigan (1/30/16) Career. 7, vs. Michigan (1/30/16) B1G Career. 6, vs. Minnesota (1/5/16)	
2015-16. 8, vs. Minnesota (1/5/16) Career. 8, vs. Minnesota (1/5/16) B1G Career. 8, vs. Minnesota (1/5/16) FIELD GOALS - ATTEMPTED 2015-16. 16, at Drexel (12/19/15) B1G Career. 11, 2x, last vs. Minnesota (1/5/16) 3-POINT FIELD GOALS - MADE 2015-16. 3, 2x, last vs. Michigan (1/30/16) Career. 3, 3x, last last vs. Michigan (1/30/16) B1G Career. 7, vs. Michigan (1/30/16) 3-POINT FIELD GOALS - ATTEMPTED 2015-16. 7, vs. Michigan (1/30/16) Career. 7, vs. Michigan (1/30/16) B1G Career. 7, vs. Michigan (1/30/16) FREE THROWS - MADE 6, vs. Minnesota (1/5/16) 2015-16. 6, vs. Minnesota (1/5/16) B1G Career. 6, vs. Minnesota (1/5/16)	
2015-16. 8, vs. Minnesota (1/5/16) Career. 8, vs. Minnesota (1/5/16) B1G Career. 8, vs. Minnesota (1/5/16) FIELD GOALS - ATTEMPTED 2015-16. 16, at Drexel (12/19/15) B1G Career. 11, 2x, last vs. Minnesota (1/5/16) 3-POINT FIELD GOALS - MADE 2015-16. 3, 2x, last vs. Michigan (1/30/16) Career. 3, 3x, last last vs. Michigan (1/30/16) B1G Career. 7, vs. Michigan (1/30/16) 3-POINT FIELD GOALS - ATTEMPTED 2015-16. 7, vs. Michigan (1/30/16) Career. 7, vs. Michigan (1/30/16) B1G Career. 7, vs. Michigan (1/30/16) FREE THROWS - MADE 6, vs. Minnesota (1/5/16) Career. 6, vs. Minnesota (1/5/16) B1G Career. 6, vs. Minnesota (1/5/16) FREE THROWS - ATTEMPTED	
2015-16. 8, vs. Minnesota (1/5/16) Career. 8, vs. Minnesota (1/5/16) B1G Career. 8, vs. Minnesota (1/5/16) FIELD GOALS - ATTEMPTED 2015-16. 16, at Drexel (12/19/15) B1G Career. 11, 2x, last vs. Minnesota (1/5/16) 3-POINT FIELD GOALS - MADE 2015-16. 3, 2x, last vs. Michigan (1/30/16) Career. 3, 3x, last last vs. Michigan (1/30/16) B1G Career. 7, vs. Michigan (1/30/16) 3-POINT FIELD GOALS - ATTEMPTED 2015-16. 7, vs. Michigan (1/30/16) Gareer. 7, vs. Michigan (1/30/16) B1G Career. 7, vs. Michigan (1/30/16) FREE THROWS - MADE 2015-16. 6, vs. Minnesota (1/5/16) Gareer. 6, vs. Minnesota (1/5/16) B1G Career. 6, vs. Minnesota (1/5/16) FREE THROWS - ATTEMPTED 2015-16. 7, 2x, last vs. Minnesota (1/5/16) FREE THROWS - ATTEMPTED 2015-16. 7, 2x, last vs. Minnesota (1/5/16)	
2015-16. 8, vs. Minnesota (1/5/16) Career. 8, vs. Minnesota (1/5/16) B1G Career. 8, vs. Minnesota (1/5/16) FIELD GOALS - ATTEMPTED 2015-16. 16, at Drexel (12/19/15) B1G Career. 11, 2x, last vs. Minnesota (1/5/16) 3-POINT FIELD GOALS - MADE 2015-16. 3, 2x, last vs. Michigan (1/30/16) Career. 3, 3x, last last vs. Michigan (1/30/16) B1G Career. 7, vs. Michigan (1/30/16) 3-POINT FIELD GOALS - ATTEMPTED 2015-16. 7, vs. Michigan (1/30/16) Career. 7, vs. Michigan (1/30/16) B1G Career. 7, vs. Michigan (1/30/16) FREE THROWS - MADE 6, vs. Minnesota (1/5/16) Career. 6, vs. Minnesota (1/5/16) B1G Career. 6, vs. Minnesota (1/5/16) FREE THROWS - ATTEMPTED	

PAYTON BANKS 15-16 GAME-BY-GAME

				Total		3-Point	ers	Free th	rows		Rebou	nds	- 1							
Opponent	Date	gs	min	fg-fga	pct	3fg-fga	pct	ft-fta	pct	off	def	tot	avg	pf	а	t/o	blk	stl	pts	avg
VMI	11/14/15	×	30	4-10	.400	1-6	.167	3-4	.750	1	5	6	6.0	0	1	2	0	0	12	12.0
DEPAUL	11/17/15	×	33	4-9	.444	2-4	.500	0-0	.000	0	2	2	4.0	3	1	2	0	1	10	11.0
at Duquesne	11/20/15	×	30	4-10	.400	1-4	.250	3-5	.600	3	3	6	4.7	1	1	2	0	1	12	11.3
RADFORD	11/24/15	×	27	4-10	.400	1-4	.250	1-2	.500	2	6	8	5.5	3	1	1	0	0	10	11.0
BUCKNELL	11/28/15	×	29	3-8	.375	1-2	.500	2-2	1.000	1	1	2	4.8	2	1	1	0	1	9	10.6
at Boston College	12/02/15	×	22	3-8	.375	1-3	.333	2-2	1.000	3	2	5	4.8	3	1	2	0	1	9	10.3
EASTERN MICHIGAN	12/05/15	×	33	5-10	.500	2-4	.500	5-7	.714	1	3	4	4.7	3	1	2	0	0	17	11.3
at GW	12/08/15	×	32	4-13	.308	1-7	.143	1-3	.333	0	5	5	4.8	3	3	2	1	2	10	11.1
CANISIUS	12/10/15	×	29	5-7	.714	1-3	.333	0-0	.000	1	6	7	5.0	3	3	3	0	0	11	11.1
ULM	12/12/15	×	30	4-12	.333	0-4	.000	2-3	.667	0	4	4	4.9	0	2	0	0	1	10	11.0
at Drexel	12/19/15	×	34	7-16	.438	1-4	.250	5-5	1.000	2	4	6	5.0	2	0	0	0	0	20	11.8
vs COLORADO	12/22/15	×	35	6-14	.429	0-3	.000	2-3	.667	1	5	6	5.1	3	2	1	0	3	14	12.0
vs KENT STATE	12/23/15	×	23	3-5	.600	1-2	.500	1-1	1.000	2	6	8	5.3	4	0	2	0	0	8	11.7
at Maryland	12/30/15	×	35	4-11	.364	0-3	.000	4-4	1.000	2	6	8	5.5	0	1	1	0	0	12	11.7
at Michigan	01/02/16	×	21	0-5	.000	0-1	.000	0-0	.000	1	2	3	5.3	0	0	0	0	1	0	10.9
MINNESOTA	01/05/16	×	32	8-11	.727	2-4	.500	6-7	.857	2	3	5	5.3	2	2	1	0	3	24	11.8
MICHIGAN STATE	01/10/16	×	24	2-9	.222	0-4	.000	1-2	.500	2	2	4	5.2	1	0	1	0	0	5	11.4
at Purdue	01/13/16	×	22	1-8	.125	0-1	.000	0-0	.000	0	3	3	5.1	0	1	1	0	0	2	10.8
at Northwestern	01/16/16	×	17	2-5	.400	1-2	.500	5-6	.833	1	2	3	5.0	2	1	4	0	0	10	10.8
WISCONSIN	01/21/16	*	30	4-10	.400	3-4	.750	0-0	.000	2	4	6	5.1	5	3	3	1	0	11	10.8
at Ohio State	01/25/16	×	24	4-10	.400	1-5	.200	0-0	.000	2	4	6	5.1	2	0	0	0	1	9	10.7
vs Michigan	01/30/16	×	34	4-10	.400	3-7	.429	0-0	.000	0	0	0	4.9	4	2	1	0	0	11	10.7
at lowa	02/03/16	×	28	1-7	.143	0-4	.000	0-1	.000	1	5	6	4.9	1	2	2	0	3	2	10.3
Totals		23	654	86-218	.394	23-85	.271	43-57	.754	30	83	113	4.9	47	29	34	2	18	238	10.3



- » Has started 15 games this season and seen action in all 23
- » Has played in 79 career games at Penn State since transferring from SMU, starting 41 of them
- » Currently sits in the No. 3 spot on the PSU all-time career blocks chart with 120 ... Would need 71 blocks to reach the No. 2 spot
- » Tallied 7 points against Ohio State (1/25), tying a personal-best with 2 made field goals
- » Scored a Big Ten-career high 8 points vs. Minnesota (1/5), going 3-4 from field

BLOCK PARTY » Jordan Dickerson tallied seven against Louisiana-Monroe (12/12), the 11th time in his career he has produced three or more blocks in a single game. He averaged 6.0 blocks per game in the two Rec Hall games. His career average of 1.6 per game ranks third all-time, while the overall figure (118) also is third.

OFF THE BENCH » Dickerson tied and topped his career-high scoring total in the three games after moving into a reserve role. He tallied eight in the win over Bucknell (11/28) before producing a personal-best nine in the victory at Boston College (12/2).

CAREER BLOCKS

	BLK	BPG	
1.	428	3.8	Calvin Booth, 1995-99
2.	191	2.3	John Amaechi, 1993-95
3.	120	1.6	Jordan Dickerson, 2014-
4.	110	1.4	Jan Jagla, 2002-04
5.	107	0.8	G. Cline-Heard, 1998-2001

DICKERSON'S CAREER STATS

			Total		3-Point	:	F-Throw	s		Rebo	unds								Scori	ng
Season	gp-gs	min/avg	fg-fga	pct	fg-fga	pct	ft-fta	pct	off	def	tot	avg	pf	fo	ast	to	blk	stl	pts	avg
2013-14	22-7	285/13.0	13-26	.500	0-1	.000	7-11	.636	18	25	43	2.0	51	1	0	14	29	3	33	1.5
2014-15	34-19	582/17.1	33-68	.485	0-1	.000	24-40	.600	42	71	113	3.3	105	3	9	23	53	10	90	2.6
2015-16	23-15	396/17.2	25-46	.543	0-0	.000	20-35	.571	30	43	73	3.2	68	3	9	14	38	7	70	3.0
TOTAL	79-41	1263/16.0	71-140	.507	0-2	.000	51-86	.593	90	139	229	2.9	224	7	18	51	120	20	193	2.4

			Total		3-Point		F-Throw	s		Rebo	unds								Scori	ng
Season	gp-gs	min/avg	fg-fga	pct	fg-fga	pct	ft-fta	pct	off	def	tot	avg	pf	fo	ast	to	blk	stl	pts	avg
2013-14	18-4	227/12.6	11-20	.550	0-0	.000	3-6	.500	15	18	33	1.8	45	1	0	12	23	2	25	1.4
2014-15	18-10	338/18.8	18-34	.529	0-0	.000	12-18	.667	25	33	58	3.2	55	2	6	12	31	8	48	2.7
2015-16	9-7	138/15.3	12-19	.632	0-0	.000	7-14	.500	6	8	14	1.6	23	2	1	4	8	5	31	3.4
TOTAL	45-21	703/15.6	41-73	.562	0-0	.000	22-38	.579	46	59	105	2.3	123	5	7	28	62	15	104	2.3

SEASON & CAREER HIGHS

POINTS	
	8, vs. Minnesota (1/5/16)
REBOUNDS	
	6, 2x, last vs. Kent State (12/23/15)
	8, vs. Virginia Tech (12/3/14)
B1G Career	6, 3x, vs. Nebraska (2/7/15)
ASSISTS	
	2, vs. Eastern Michigan (12/5/15)
	2, vs. Eastern Michigan (12/5/15)
	1, 7x, last at Northwestern (1/16/16)
	, ,
BLOCKS	
	7, vs. Louisiana-Monroe (12/12/15)
	7, vs. Louisiana-Monroe (12/12/15)
B1G Career	5, at Ohio State (1/29/14)
STEALS	
STEALS 2015-16	
	3, vs. lowa (2/28/15)
	3, vs. lowa (2/28/15)
	,
MINUTES	
	37, vs. Radford (11/24/15)
B1G Career	28, vs. lowa (2/28/15)
EIEI D GOALS - A	IADE
FIELD GOALS - N	
2015-16	3, 4x, last at Ohio State (1/25/16)
2015-16 Career	
2015-16 Career B1G Career	3, 4x, last at Ohio State (1/25/16) 3, 5x, last at Ohio State (1/25/16) 3, 3x, last at Ohio State (1/25/16)
2015-16 Career B1G Career	
2015-16	
2015-16	
2015-16	
2015-16	
2015-16	
2015-16	
2015-16	
2015-16	
2015-16	
2015-16	
2015-16	
2015-16	
2015-16	
2015-16	
2015-16	
2015-16	
2015-16	
2015-16	
2015-16	
2015-16	

JORDAN DICKERSON 15-16 GAME-BY-GAME

				Tota	al	3-Point	ers	Free th	rows		Rebou	nds								
Opponent	Date	gs	min	fg-fga	pct	3fg-fga	pct	ft-fta	pct	off	def	tot	avg	pf	а	t/o	blk	stl	pts	avg
VMI	11/14/15	*	18	0-0	.000	0-0	.000	0-0	.000	2	3	5	5.0	3	1	1	1	0	0	0.0
DEPAUL	11/17/15	*	23	0-2	.000	0-0	.000	2-2	1.000	1	4	5	5.0	3	1	0	4	1	2	1.0
at Duquesne	11/20/15	*	16	1-2	.500	0-0	.000	0-0	.000	1	4	5	5.0	3	0	1	0	0	2	1.3
RADFORD	11/24/15		10	0-1	.000	0-0	.000	0-0	.000	1	0	1	4.0	2	0	1	0	0	0	1.0
BUCKNELL	11/28/15		20	2-2	1.000	0-0	.000	4-6	.667	1	2	3	3.8	4	0	2	3	0	8	2.4
at Boston College	12/02/15		30	3-6	.500	0-0	.000	3-5	.600	3	3	6	4.2	1	1	1	1	1	9	3.5
EASTERN MICHIGAN	12/05/15		11	0-0	.000	0-0	.000	0-0	.000	2	0	2	3.9	5	2	0	0	0	0	3.0
at GW	12/08/15		14	0-0	.000	0-0	.000	0-0	.000	1	2	3	3.8	3	0	0	3	0	0	2.6
CANISIUS	12/10/15	*	26	3-3	1.000	0-0	.000	1-2	.500	2	4	6	4.0	4	1	2	5	0	7	3.1
ULM	12/12/15	×	26	2-3	.667	0-0	.000	2-2	1.000	4	1	5	4.1	2	0	0	7	0	6	3.4
at Drexel	12/19/15	*	12	0-1	.000	0-0	.000	0-0	.000	1	2	3	4.0	4	0	0	2	0	0	3.1
vs COLORADO	12/22/15	*	25	1-2	.500	0-0	.000	0-0	.000	1	3	4	4.0	4	0	0	2	0	2	3.0
vs KENT STATE	12/23/15	*	12	0-2	.000	0-0	.000	0-2	.000	2	4	6	4.2	4	1	2	0	0	0	2.8
at Maryland	12/30/15	*	11	1-2	.500	0-0	.000	0-0	.000	1	0	1	3.9	5	0	0	2	0	2	2.7
at Michigan	01/02/16	*	16	2-4	.500	0-0	.000	0-0	.000	1	2	3	3.9	1	0	0	2	1	4	2.8
MINNESOTA	01/05/16	*	26	3-4	.750	0-0	.000	2-4	.500	1	1	2	3.8	1	0	0	0	1	8	3.1
MICHIGAN STATE	01/10/16	*	7	0-1	.000	0-0	.000	0-0	.000	1	1	2	3.6	4	0	1	2	0	0	2.9
at Purdue	01/13/16	*	16	1-1	1.000	0-0	.000	2-4	.500	0	2	2	3.6	2	0	1	0	1	4	3.0
at Northwestern	01/16/16	*	24	2-2	1.000	0-0	.000	1-2	.500	2	0	2	3.5	5	1	1	1	0	5	3.1
WISCONSIN	01/21/16	*	9	0-0	.000	0-0	.000	1-2	.500	0	1	1	3.4	4	0	0	0	0	1	3.0
at Ohio State	01/25/16		20	3-4	.750	0-0	.000	1-2	.500	0	1	1	3.2	0	0	0	1	1	7	3.2
vs Michigan	01/30/16		9	0-1	.000	0-0	.000	0-0	.000	0	0	0	3.1	1	0	1	0	1	0	3.0
at lowa	02/03/16		15	1-3	.333	0-0	.000	1-2	.500	2	3	5	3.2	3	1	0	2	0	3	3.0
Totals		15	396	25-46	.543	0-0	.000	20-35	.571	30	43	73	3.2	68	9	14	38	7	70	3.0



#3 DEVIN FOSTER

Senior | Guard | 6-2/205 | Dayton, Ohio | Jefferson Twp. Vincennes JC (Ind.) | Major: Health Policy & Administration

- » Made first career start against Ohio State (1/25), finishing with 6 points and 4 rebounds
- » Has taken the court in all 23 games this season, starting each of the last three, and averaging 20.1 minutes and 3.9 points per game
- » Averaging 6.0 ppg in 25.4 minutes per game of action over the last five contests, sitting in fourth place on the team in scoring over the span
- » Had nine points and a career-high five assists at Northwestern (1/16)
- » Shot 75 percent from field (3-4) for second-consecutive game, at Purdue (1/13)
- » Had a career day vs. Michigan State (1/10), finishing with 12 points on 75 percent shooting from the field (3-4) and free-throw line (6-8)
- » Scored in each of the last five non-conference games, averaging 3.2 ppg in the stretch
- » Grabbed a career-high six rebounds in the win at Drexel (12/19)
- » Devin Foster produced a then career-high 10 points against Radford (11/24), with a 2-2 showing from behind the arc.
- » Has seen action 30 career games since coming to Penn State from Vincennes Junior College in Indiana prior to last season

FOSTER'S CAREER STATS

			Total		3-Point		F-Throw	s		Rebo	unds								Scori	ng
Season	gp-gs	min/avg	fg-fga	pct	fg-fga	pct	ft-fta	pct	off	def	tot	avg	pf	fo	ast	to	blk	stl	pts	avg
2014-15	19-0	243/12.8	19-33	.576	2-5	.400	12-19	.632	14	24	38	2.0	21	0	11	15	1	6	52	2.7
2015-16	23-2	463/20.1	29-67	.433	6-14	.429	25-44	.568	17	47	64	2.8	47	0	23	19	0	9	89	3.9
TOTAL	42-2	706/16.8	48-100	.480	8-19	.421	37-63	.587	31	71	102	2.4	68	0	34	34	1	15	141	3.4

			Total		3-Point	:	F-Throw	s		Rebo	unds								Scori	ng
Season	gp-gs	min/avg	fg-fga	pct	fg-fga	pct	ft-fta	pct	off	def	tot	avg	pf	fo	ast	to	blk	stl	pts	avg
2014-15	14-0	190/13.6	17-28	.607	1-4	.250	8-11	.727	13	13	26	1.9	14	0	9	13	1	5	43	3.1
2015-16	9-2	205/22.8	16-33	.485	4-8	.500	15-24	.625	5	22	27	3.0	21	0	11	9	0	3	51	5.7
TOTAL	23-2	395/17.2	33-61	.541	5-12	.417	23-35	.657	18	35	53	2.3	35	0	20	22	1	8	94	4.1

SEASON & CAREER HIGHS

POINTS	
	12, vs. Michigan State (1/10/16)
	12, vs. Michigan State (1/10/16)
B1G Career	12, vs. Michigan State (1/10/16)
REBOUNDS	
BIG Career	5, 2x, last at Michigan (1/2/16)
ASSISTS	
2015-16	5, at Northwestern (1/16/16)
	5, at Northwestern (1/16/16)
B1G Career	5, at Northwestern (1/16/16)
DIACKC	
BLOCKS 2015-16	
	1, vs. lowa (2/28/15)
	1, vs. Iowa (2/28/15)
	1, 15. 10 114 (2, 20, 13)
STEALS	
	2, vs. Bucknell (11/28/15)
	2, vs. Bucknell (11/28/15)
B1G Career 1,	7x, last at Northwestern (1/16/16)
MINUTES	
	30, vs. Michigan State (1/10/16)
	30, vs. Michigan State (1/10/16)
	30, vs. Michigan State (1/10/16)
	_
FIELD GOALS - MAD	
2015-16	4, vs. Radford (11/24/15)
2015-16 Career	4, vs. Radford (11/24/15) 4, vs. Radford (11/24/15)
2015-16 Career	4, vs. Radford (11/24/15)
2015-16 Career	4, vs. Radford (11/24/15) 4, vs. Radford (11/24/15) 3, 7x, at Ohio State (1/25/16)
2015-16	
2015-16	
2015-16	
2015-16	
2015-16	
2015-16	
2015-16	
2015-16	
2015-16	
2015-16	
2015-16	
2015-16	
2015-16	
2015-16	
2015-16	
2015-16	
2015-16	
2015-16	
2015-16	
2015-16	

DEVIN FOSTER 15-16 GAME-BY-GAME

				Tota	ı	3-Poin	iters	Free th	rows		Reboui	nds								
Opponent	Date	gs	min	fg-fga	pct	3fg-fga	pct	ft-fta	pct	off	def	tot	avg	pf	а	t/o	blk	stl	pts	avg
VMI	11/14/15		21	1-2	.500	0-0	.000	2-4	.500	0	3	3	3.0	1	0	0	0	0	4	4.0
DEPAUL	11/17/15		13	0-1	.000	0-0	.000	0-0	.000	0	1	1	2.0	1	0	0	0	0	0	2.0
at Duquesne	11/20/15		10	0-3	.000	0-1	.000	0-0	.000	1	0	1	1.7	0	0	1	0	0	0	1.3
RADFORD	11/24/15		18	4-5	.800	2-2	1.000	0-2	.000	0	1	1	1.5	2	0	0	0	1	10	3.5
BUCKNELL	11/28/15		27	2-4	.500	0-0	.000	0-0	.000	1	3	4	2.0	1	2	1	0	2	4	3.6
at Boston College	12/02/15		25	0-0	.000	0-0	.000	2-2	1.000	0	5	5	2.5	1	2	2	0	0	2	3.3
EASTERN MICHIGAN	12/05/15		18	0-3	.000	0-0	.000	0-0	.000	3	1	4	2.7	4	0	2	0	0	0	2.9
at GW	12/08/15		6	0-0	.000	0-0	.000	0-0	.000	0	1	1	2.5	3	0	2	0	0	0	2.5
CANISIUS	12/10/15		21	2-5	.400	0-1	.000	1-1	1.000	0	2	2	2.4	2	2	0	0	0	5	2.8
ULM	12/12/15		20	0-0	.000	0-0	.000	1-4	.250	2	2	4	2.6	1	0	0	0	1	1	2.6
at Drexel	12/19/15		21	1-2	.500	0-0	.000	2-4	.500	4	2	6	2.9	0	0	1	0	1	4	2.7
vs COLORADO	12/22/15		21	0-1	.000	0-0	.000	2-2	1.000	1	2	3	2.9	3	2	0	0	0	2	2.7
vs KENT STATE	12/23/15		15	2-2	1.000	0-0	.000	0-1	.000	0	0	0	2.7	3	2	1	0	1	4	2.8
at Maryland	12/30/15		17	0-3	.000	0-0	.000	0-0	.000	0	2	2	2.6	2	0	2	0	1	0	2.6
at Michigan	01/02/16		20	1-3	.333	0-1	.000	2-2	1.000	1	4	5	2.8	2	0	4	0	0	4	2.7
MINNESOTA	01/05/16		8	0-1	.000	0-0	.000	0-1	.000	0	0	0	2.6	2	0	0	0	0	0	2.5
MICHIGAN STATE	01/10/16		30	3-4	.750	0-0	.000	6-8	.750	0	3	3	2.6	2	2	0	0	0	12	3.1
at Purdue	01/13/16		25	3-4	.750	1-1	1.000	0-0	.000	0	2	2	2.6	1	0	0	0	0	7	3.3
at Northwestern	01/16/16		25	2-5	.400	1-2	.500	4-6	.667	1	5	6	2.8	3	5	2	0	1	9	3.6
WISCONSIN	01/21/16		28	3-5	.600	2-3	.667	2-5	.400	1	2	3	2.8	4	1	0	0	0	10	3.9
at Ohio State	01/25/16	*	32	3-6	.500	0-1	.000	0-1	.000	1	3	4	2.9	1	1	0	0	0	6	4.0
vs Michigan	01/30/16	×	20	1-2	.500	0-0	.000	1-1	1.000	1	1	2	2.8	4	2	1	0	1	3	4.0
at Iowa	02/03/16	*	22	1-6	.167	0-2	.000	0-0	.000	0	2	2	2.8	4	2	0	0	0	2	3.9
Totals		3	463	29-67	.433	6-14	.429	25-44	.568	17	47	64	2.8	47	23	19	0	9	89	3.9



- » Has started all but one career game as a Nittany Lion (senior day last season)
- » Second on team in points (13.7) and leads in steals (1.2) per game and assists (3.1)
- » Producing 3.7 assists per game in league contests
- » Has scored in double-digits 15 times this season and led the team in scoring in six games
- » Had Big Ten career-high 22 points against Michigan in MSG (1/30), hitting 5 3-pointers, while also grabbing career-high tying 6 rebounds ... Fifth 20-plus point outing of the season
- » Scored 20 points vs. Minnesota (1/5), including 16 in the second half, marking fourth 20-plus point game this season
- » Had six assists vs. Gophers, marking a Big Ten-high and a career-high for assists with zero turnovers

BOSTON THREE PARTY » Shep Garner's performance at Boston College Dec. 2 produced eight 3-pointers, the second-most in a single game for a Nittany Lion in program history, trailing just Pete Lisicky's nine tallied vs. Penn in 1996. The effort tied the Conte Forum record, set previously by two players.

BIG WEEK » Garner averaged 23.3 points per game in wins over Boston College (12/2) and Eastern Michigan (12/5) with a 30-point performance vs. BC and 16 against EMU. He has tallied the game high twice so far this season, in the opener vs. VMI (11/14) and at Boston College (12/2).

GARNER'S CAREER STATS

			Total		3-Point		F-Throw	s		Rebo	unds								Scori	ng
Season	gp-gs	min/avg	fg-fga	pct	fg-fga	pct	ft-fta	pct	off	def	tot	avg	pf	fo	ast	to	blk	stl	pts	avg
2014-15	34-33	979/28.8	104-286	.364	59-175	.337	46-58	.793	17	75	92	2.7	69	2	77	48	2	33	313	9.2
2015-16	23-22	797/34.7	98-266	.368	48-138	.348	70-90	.778	6	64	70	3.0	49	1	70	45	5	28	314	13.7
TOTAL	57-55	1776/31.2	202-552	.366	107-313	.342	116-148	.784	23	139	162	2.8	118	3	147	93	7	61	627	11.0

			Total		3-Point		F-Throw	s		Rebo	unds								Scori	ng
Season	gp-gs	min/avg	fg-fga	pct	fg-fga	pct	ft-fta	pct	off	def	tot	avg	pf	fo	ast	to	blk	stl	pts	avg
2014-15	18-17	540/30.0	54-165	.327	28-97	.289	21-29	.724	11	44	55	3.1	45	2	43	25	0	19	157	8.7
2015-16	9-9	307/34.1	34-102	.333	17-58	.293	30-38	.789	3	27	30	3.3	22	1	33	20	2	6	115	12.8
TOTAL	27-26	847/31.4	88-267	.330	45-155	.290	51-67	.761	14	71	85	3.1	67	3	76	45	2	25	272	10.1

SEASON & CAREER HIGHS

POINTS	
	_
REBOUNDS	
B1G Career	
ASSISTS	
	8, vs. Radford (11/24/15)
	8, vs. Radford (11/24/15)
	6, 2x, last at Ohio State (1/25/16)
BLOCKS	
	1, 3x, last vs. Michigan State (1/10/16)
	1, 6x, last vs. Michigan State (1/10/16)
bid career	
STEALS	
	4, at Duquesne (11/20/15)
	4, at Duquesne (11/20/15)
B1G Career	2, 10x, last at lowa (2/3/16)
MINUTES	40 . 0 6
Did career	30, 2x, last at lowa (2/3/10)
FIELD GOALS - N	MADE
2015-16	
	10, at Boston College (12/2/15)
B1G Career	
EIEI D GOALS - /	TTEMPTEN
FIELD GOALS - A	20, vs. Colorado (12/22/15)
	20, vs. Colorado (12/22/15)
	•
3-POINT FIELD	GOALS - MADE
	8, at Boston College (12/2/15)
BIG Career	5, vs. Michigan (1/30/16)
3-POINT FIFI D	GOALS - ATTEMPTED
	12, 2x, last vs. Michigan (1/30/16)
	12, 2x, last vs. Michigan (1/30/16)
	12, vs. Michigan (1/30/16)
FREE THROWS	
	8, 2x, last vs. Colorado (12/22/15)
Did caleel	
FREE THROWS -	ATTEMPTED
	9, vs. Colorado (12/22/15)
	9, vs. Colorado (12/22/15)
B1G Career	8, vs. Minnesota (1/5/16)

SHEP GARNER 15-16 GAME-BY-GAME

				Total		3-Point	ers	Free th	rows		Reboui	nds								
Opponent	Date	gs	min	fg-fga	pct	3fg-fga	pct	ft-fta	pct	off	def	tot	avg	pf	а	t/o	blk	stl	pts	avg
VMI	11/14/15	×	31	5-11	.455	4-6	.667	1-1	1.000	1	2	3	3.0	0	0	2	0	2	15	15.0
DEPAUL	11/17/15	×	37	5-14	.357	3-6	.500	3-6	.500	0	2	2	2.5	1	5	1	0	2	16	15.5
at Duquesne	11/20/15	×	37	4-15	.267	2-7	.286	2-5	.400	0	4	4	3.0	1	1	2	0	4	12	14.3
RADFORD	11/24/15	×	38	4-10	.400	1-5	.200	2-4	.500	0	3	3	3.0	1	8	2	0	2	11	13.5
BUCKNELL	11/28/15	×	31	4-7	.571	1-3	.333	0-0	.000	0	1	1	2.6	4	0	1	1	1	9	12.6
at Boston College	12/02/15	×	40	10-16	.625	8-12	.667	2-2	1.000	1	3	4	2.8	2	3	2	0	2	30	15.5
EASTERN MICHIGAN	12/05/15	*	39	3-11	.273	2-6	.333	8-8	1.000	0	6	6	3.3	2	6	1	0	2	16	15.6
at GW	12/08/15	×	38	7-13	.538	3-6	.500	5-7	.714	0	6	6	3.6	1	3	0	0	0	22	16.4
CANISIUS	12/10/15	*	32	4-9	.444	1-4	.250	2-2	1.000	0	0	0	3.2	2	2	2	1	1	11	15.8
ULM	12/12/15	×	27	3-7	.429	0-3	.000	2-2	1.000	0	0	0	2.9	2	1	2	0	2	8	15.0
at Drexel	12/19/15	*	35	3-11	.273	2-5	.400	3-4	.750	0	3	3	2.9	2	2	3	0	2	11	14.6
vs COLORADO	12/22/15	×	37	7-20	.350	4-9	.444	8-9	.889	0	2	2	2.8	3	2	2	0	0	26	15.6
vs KENT STATE	12/23/15	*	30	1-8	.125	0-3	.000	2-2	1.000	1	0	1	2.7	3	2	2	0	0	4	14.7
at Maryland	12/30/15	×	35	5-13	.385	3-9	.333	4-4	1.000	0	1	1	2.6	2	1	1	0	0	17	14.9
at Michigan	01/02/16	×	35	2-10	.200	1-6	.167	1-2	.500	1	2	3	2.6	1	4	1	0	0	6	14.3
MINNESOTA	01/05/16	×	36	5-14	.357	4-10	.400	6-8	.750	0	4	4	2.7	2	6	0	0	1	20	14.6
MICHIGAN STATE	01/10/16	*	27	7-14	.500	1-3	.333	4-5	.800	1	2	3	2.7	1	0	3	1	2	19	14.9
at Purdue	01/13/16	×	38	3-9	.333	1-5	.200	2-2	1.000	0	1	1	2.6	2	5	7	0	0	9	14.6
at Northwestern	01/16/16	*	36	2-8	.250	1-5	.200	4-6	.667	0	6	6	2.8	2	3	2	1	0	9	14.3
WISCONSIN	01/21/16	×	33	2-7	.286	0-0	.000	6-6	1.000	1	1	2	2.8	5	4	3	0	2	10	14.1
at Ohio State	01/25/16	*	30	1-9	.111	1-8	.125	0-0	.000	0	4	4	2.8	3	6	3	0	0	3	13.5
vs Michigan	01/30/16	×	37	7-18	.389	5-12	.417	3-5	.600	0	6	6	3.0	4	4	0	0	1	22	13.9
at Iowa	02/03/16	×	38	4-12	.333	0-5	.000	0-0	.000	0	5	5	3.0	3	2	3	1	2	8	13.7
Totals		23	797	98-266	.368	48-138	.348	70-90	.778	6	64	70	3.0	49	70	45	5	28	314	13.7



- » Has started three games this season and seen action in all 23
- » Has seen action in 108 career games with 43 total starts
- » Averaging 4.1 ppg and 2.6 rpg in senior season
- » Was one rebound away from first career double-double, finishing the Northwestern win with a season and Big Ten career high 14 points and 9 rebounds; has established season/B1G career high in each of the last two games
- » Played just 14 minutes at Purdue (1/13) because of foul trouble, but tallied 12 points on 71 percent (5-7) shooting
- » Knocked down a pair of 3-pointers vs. the Boilermakers (1/13) for first game with multiple treys since 3/4/15 vs. Ohio State (2)
- » Averaged 8.0 points and 5.0 rebounds per game in the three games leading up to the Rec Hall game against Canisius (12/10)
- » Ranks No. 8 on Penn State's all-time career blocks chart with 89

CENTURY MARK » Jack played in his 100th career game against Michigan (1/2), the second-most on the team behind fellow senior Brandon Taylor. He has 43 career starts over his four-yer career with a scoring average of 4.2 ppg.

	BLK	BPG	
1.	428	3.8	Calvin Booth, 1995-99
2.	191	2.3	John Amaechi, 1993-95
3.	120	1.4	Jordan Dickerson, 2014-
4.	110	1.4	Jan Jagla, 2002-04
5.	107	0.8	G. Cline-Heard, 1998-2001
6.	99	0.9	Carvin Jefferson, 1976-79
7.	91	0.9	Donovon Jack, 2013-

Ed Fogell, 1986-90

Jeff Brooks, 2008-11

Brandon Taylor, 2013-

CAREER BLOCKS

87

80

0.8

0.6

9.

10.

JACK'S CAREER STATS

			Total		3-Point	:	F-Throw	s		Rebo	unds								Scori	ng
Season	gp-gs	min/avg	fg-fga	pct	fg-fga	pct	ft-fta	pct	off	def	tot	avg	pf	fo	ast	to	blk	stl	pts	avg
2012-13	17-0	112/6.6	11-23	.478	1-2	.500	6-9	.667	5	12	17	1.0	17	0	0	7	3	2	29	1.7
2013-14	34-27	672/19.8	81-180	.450	19-63	.302	30-51	.588	47	81	128	3.8	113	6	27	16	53	14	211	6.2
2014-15	34-12	444/13.1	43-95	.453	3-18	.167	30-40	.750	36	57	93	2.7	97	4	10	22	26	15	119	3.5
2015-16	23-3	296/12.9	34-70	.486	7-21	.333	20-38	.526	16	44	60	2.6	59	2	4	20	9	2	95	4.1
TOTAL	108-42	1524/14.1	169-368	.459	30-104	.288	86-138	.623	104	194	298	2.8	286	12	41	65	91	33	454	4.2

			Total		3-Point		F-Throv	vs		Rebo	ounds								Scori	ng
Season	gp-gs	min/avg	fg-fga	pct	fg-fga	pct	ft-fta	pct	off	def	tot	avg	pf	fo	ast	to	blk	stl	pts	avg
2012-13	8-0	56/7.0	3-11	.273	1-2	.500	2-2	1.000	2	4	6	0.8	9	0	0	5	1	0	9	1.1
2013-14	18-14	354/19.7	43-105	.410	10-41	.244	13-24	.542	33	43	76	4.2	60	3	19	7	21	10	109	6.1
2014-15	18-5	211/11.7	17-35	.486	2-7	.286	16-21	.762	16	20	36	2.0	43	1	4	13	10	7	52	2.9
2015-16	9-0	120/13.3	15-29	.517	4-13	.308	8-13	.615	6	20	26	2.9	25	2	0	7	5	0	42	4.7
TOTAL	53-19	741/14.0	78-180	.433	17-63	.270	39-60	.650	57	87	144	2.7	137	6	23	32	37	17	212	4.0

SEASON & CAREER HIGHS

POINTS	
	14, at Northwestern (1/16/16)
	18, 2x, last vs. Marshall (12/7/13)
	14, at Northwestern (1/16/16)
	11, 4011010111110500111 (17 107 107
REBOUNDS	
	9, at Northwestern (1/16/16)
	x, last at Northwestern (1/16/16)
Did career	x, last at Northwestern (17 10/ 10)
ASSISTS	
	, last at Boston College (12/2/15)
	4, at Northwestern (3/6/14)
	4, at Northwestern (3/6/14)
Did career	
BLOCKS	
	2, at Boston College (12/2/15)
	7, vs. Marshall (12/7/13)
	5, 2x, last at Purdue (1/18/14)
D re career	
STEALS	
	l, 2x, last vs. Colorado (12/22/15)
	3, 2x, last at Indiana (2/12/14)
	3, 2x, last at Indiana (2/12/14)
MINUTES	
2015-16	23, at Boston College
	36, vs Princeton (12/14/13)
B1G Career	
FIELD GOALS - MADE	
FIELD GOALS - MADE	
FIELD GOALS - MADE 2015-16	5, at Purdue (1/13/16)
FIELD GOALS - MADE 2015-16	
FIELD GOALS - MADE 2015-16	
FIELD GOALS - MADE 2015-16	

DONOVON JACK 15-16 GAME-BY-GAME

				Tota	al	3-Poin	ters	Free th	rows		Rebou	nds	- 1							
Opponent	Date	gs	min	fg-fga	pct	3fg-fga	pct	ft-fta	pct	off	def	tot	avg	pf	а	t/o	blk	stl	pts	avg
VMI	11/14/15		18	2-2	1.000	0-0	.000	0-0	.000	0	1	1	1.0	3	0	1	0	0	4	4.0
DEPAUL	11/17/15		12	1-3	.333	1-2	.500	1-2	.500	0	2	2	1.5	4	0	0	1	0	4	4.0
at Duquesne	11/20/15		14	1-3	.333	0-0	.000	2-3	.667	0	4	4	2.3	3	1	0	0	0	4	4.0
RADFORD	11/24/15		14	0-3	.000	0-2	.000	1-2	.500	0	2	2	2.3	3	1	0	0	0	1	3.3
BUCKNELL	11/28/15		7	0-0	.000	0-0	.000	0-0	.000	1	2	3	2.4	1	0	2	0	0	0	2.6
at Boston College	12/02/15		23	3-7	.429	1-2	.500	2-6	.333	1	7	8	3.3	4	1	1	2	0	9	3.7
EASTERN MICHIGAN	12/05/15		19	2-7	.286	0-0	.000	4-7	.571	2	1	3	3.3	2	1	1	0	1	8	4.3
at GW	12/08/15		15	3-5	.600	1-1	1.000	0-1	.000	3	1	4	3.4	2	0	2	0	0	7	4.6
CANISIUS	12/10/15	*	5	1-2	.500	0-1	.000	0-0	.000	0	0	0	3.0	3	0	1	0	0	2	4.3
ULM	12/12/15	*	9	1-2	.500	0-0	.000	2-4	.500	0	1	1	2.8	1	0	1	0	0	4	4.3
at Drexel	12/19/15	*	11	1-2	.500	0-0	.000	0-0	.000	1	0	1	2.6	0	0	0	1	0	2	4.1
vs COLORADO	12/22/15		18	1-1	1.000	0-0	.000	0-0	.000	1	3	4	2.8	3	0	1	0	1	2	3.9
vs KENT STATE	12/23/15		4	1-1	1.000	0-0	.000	0-0	.000	0	0	0	2.5	4	0	1	0	0	2	3.8
at Maryland	12/30/15		22	3-5	.600	0-0	.000	2-4	.500	0	1	1	2.4	5	0	1	2	0	8	4.1
at Michigan	01/02/16		9	1-1	1.000	0-0	.000	0-0	.000	0	0	0	2.3	0	0	0	0	0	2	3.9
MINNESOTA	01/05/16		5	0-2	.000	0-1	.000	0-0	.000	0	2	2	2.3	2	0	1	1	0	0	3.7
MICHIGAN STATE	01/10/16		12	0-0	.000	0-0	.000	0-0	.000	0	2	2	2.2	4	0	0	0	0	0	3.5
at Purdue	01/13/16		14	5-7	.714	2-4	.500	0-0	.000	1	3	4	2.3	5	0	0	0	0	12	3.9
at Northwestern	01/16/16		19	4-6	.667	1-3	.333	5-7	.714	1	8	9	2.7	1	0	0	1	0	14	4.5
WISCONSIN	01/21/16		14	1-4	.250	0-2	.000	1-2	.500	2	1	3	2.7	3	0	3	0	0	3	4.4
at Ohio State	01/25/16		15	1-3	.333	1-3	.333	0-0	.000	0	2	2	2.7	3	0	1	0	0	3	4.3
vs Michigan	01/30/16		10	0-1	.000	0-0	.000	0-0	.000	2	1	3	2.7	2	0	1	1	0	0	4.1
at lowa	02/03/16		7	2-3	.667	0-0	.000	0-0	.000	1	0	1	2.6	1	0	2	0	0	4	4.1
Totals		3	296	34-70	.486	7-21	.333	20-38	.526	16	44	60	2.6	59	4	20	9	2	95	4.1



- » Has started 10 games this season, including each of the last five, and seen action in all 23
- » Has started each of the last five games, tallying 4.8 ppg and 4.8 rpg
- » Averaging 4.7 points per game on the season
- » Has seen action in 63 career games with 11 total starts
- » Tallied 8 points at lowa (2/3) and produced back-to-back games with mulitple blocks (2) for first time ... Has had two blocks in three of the last four games
- » Grabbed career-high 10 rebounds vs. Wisconsin (1/21) to go with with 8 points
- » Posted a Big Ten career-high 13 points vs. Michigan State (1/10), going 4-for-5 from the field and 5-for-7 from free-throw line

ALMOST PERFECT » Had an almost perfect shooting night going 4 of 5 from the field and 6 of 6 from the stripe against Canisius (12/10) ... Production from the foul line resulted in career highs in both attempts and makes ... 14 points were second on the team.

FIRST START » Julian Moore made the most of his first start of this season against Radford (11/24), tallying a game and career-high 16 points on 7-11 shooting.

MOORE'S CAREER STATS

		- 1	Total		3-Poin	t	F-Throw	/s		Rebo	unds								Scorin	ng
Season	gp-gs	min/avg	fg-fga	pct	fg-fga	pct	ft-fta	pct	off	def	tot	avg	pf	fo	ast	to	blk	stl	pts	avg
2013-14	7-0	68/9.7	2-6	.333	0-0	.000	4-4	1.000	1	10	11	1.6	12	1	1	0	3	2	8	1.1
2014-15	33-1	250/7.6	21-40	.525	1-1	1.000	7-18	.389	18	36	54	1.6	34	0	1	17	12	3	50	1.5
2015-16	23-9	395/17.2	38-80	.475	0-2	.000	31-43	.721	27	61	88	3.8	42	0	5	17	16	7	107	4.7
TOTAL	63-10	713/11.3	61-126	.484	1-3	.333	42-65	.646	46	107	153	2.4	88	1	7	34	31	12	165	2.6

			Total		3-Poin	t	F-Throw	s		Rebo	unds								Scori	ng
Season	gp-gs	min/avg	fg-fga	pct	fg-fga	pct	ft-fta	pct	off	def	tot	avg	pf	fo	ast	to	blk	stl	pts	avg
2014-15	17-1	157/9.2	15-29	.517	1-1	1.000	5-12	.417	14	21	35	2.1	22	0	0	12	6	2	36	2.1
2015-16	9-4	160/17.8	9-21	.429	0-0	.000	13-17	.765	4	30	34	3.8	15	0	0	10	5	4	31	3.4
TOTAL	26-5	317/12.2	24-50	.480	1-1	1.000	18-29	.621	18	51	69	2.7	37	0	0	22	11	6	67	2.6

SEASON & CAREER HIGHS

POINTS	
	16, vs. Radford (11/24/15)
	16, vs. Radford (11/24/15)
BIG Career	13, vs. Michigan State (1/20/16)
REBOUNDS	
ASSISTS	
2015-16	2, vs. Bucknell (11/28/15)
Career	2, vs. Bucknell (11/28/15)
B1G Career	
BLOCKS	
	4, vs. Kent State (12/23/15)
	4, vs. Kent State (12/23/15)
B1G Career	2, 5x, last at lowa (2/3/16)
CTEALC	
STEALS	1. Dv. loot vo. D. J. J. (44./20./45)
	1, 2x, last vs. Bucknell (11/28/15)
	1, 7x, last vs. Bucknell (11/28/15)
B1G Career	
MINUTES	
Did Career	34, vs. wiscolisiii (1/21/10)
FIELD GOALS - MAD	E
	7, vs. Radford (11/24/15)
	7, vs. Radford (11/24/15)
	4, 2x, last Michigan State (1/20/16)
FIELD GOALS - ATTE	MPTED
2015-16	11, vs. Radford (11/24/15)
Career	11, vs. Radford (11/24/15)
B1G Career	7, at Illinois (1/31/15)
3-POINT FIELD GOA	
2015-16	
C	1 \\\\\\\\\\\\\\\\\\\\\\\\\\\\\\\\\
B1G Career	1, vs. Wisconsin (2/18/15)
B1G Career3-POINT FIELD GOA	1, vs. Wisconsin (2/18/15) LS - ATTEMPTED
3-POINT FIELD GOA 2015-16	1, vs. Wisconsin (2/18/15) LS - ATTEMPTED1, vs. Radford (11/24/15)
3-POINT FIELD GOA 2015-16	LS - ATTEMPTED
3-POINT FIELD GOA 2015-16	1, vs. Wisconsin (2/18/15) LS - ATTEMPTED1, vs. Radford (11/24/15)
3-POINT FIELD GOA 2015-16	
3-POINT FIELD GOA 2015-16	

JULIAN MOORE 15-16 GAME-BY-GAME

				Tota	1	3-Point	ers	Free th	rows		Rebou	nds								
Opponent	Date	gs	min	fg-fga	pct	3fg-fga	pct	ft-fta	pct	off	def	tot	avg	pf	а	t/o	blk	stl	pts	avg
VMI	11/14/15		14	2-3	.667	0-0	.000	0-1	.000	3	3	6	6.0	2	1	1	0	0	4	4.0
DEPAUL	11/17/15		19	1-4	.250	0-0	.000	2-2	1.000	4	4	8	7.0	1	1	0	0	0	4	4.0
at Duquesne	11/20/15		13	1-5	.200	0-0	.000	0-0	.000	3	1	4	6.0	2	0	1	0	0	2	3.3
RADFORD	11/24/15	*	25	7-11	.636	0-1	.000	2-3	.667	2	1	3	5.3	3	0	0	1	1	16	6.5
BUCKNELL	11/28/15	*	20	3-6	.500	0-1	.000	0-2	.000	2	5	7	5.6	0	2	0	1	1	6	6.4
at Boston College	12/02/15	*	9	0-2	.000	0-0	.000	0-0	.000	1	2	3	5.2	1	1	0	0	0	0	5.3
EASTERN MICHIGAN	12/05/15	*	13	1-3	.333	0-0	.000	4-5	.800	2	6	8	5.6	4	0	2	0	0	6	5.4
at GW	12/08/15	×	17	1-1	1.000	0-0	.000	1-2	.500	1	1	2	5.1	2	0	0	0	0	3	5.1
CANISIUS	12/10/15		20	4-5	.800	0-0	.000	6-6	1.000	0	3	3	4.9	0	0	1	1	0	14	6.1
ULM	12/12/15		8	0-1	.000	0-0	.000	0-0	.000	1	0	1	4.5	1	0	0	1	1	0	5.5
at Drexel	12/19/15		17	2-3	.667	0-0	.000	0-0	.000	1	2	3	4.4	2	0	1	1	0	4	5.4
vs COLORADO	12/22/15		10	1-3	.333	0-0	.000	0-0	.000	0	0	0	4.0	2	0	0	0	0	2	5.1
vs KENT STATE	12/23/15		27	3-6	.500	0-0	.000	1-3	.333	1	3	4	4.0	3	0	0	4	0	7	5.2
at Maryland	12/30/15		9	0-0	.000	0-0	.000	0-0	.000	0	0	0	3.7	3	0	1	0	0	0	4.9
at Michigan	01/02/16		14	0-1	.000	0-0	.000	2-2	1.000	1	1	2	3.6	0	0	1	0	0	2	4.7
MINNESOTA	01/05/16		5	0-0	.000	0-0	.000	0-0	.000	1	0	1	3.4	0	0	2	0	0	0	4.4
MICHIGAN STATE	01/10/16		23	4-5	.800	0-0	.000	5-7	.714	1	3	4	3.5	1	0	1	1	0	13	4.9
at Purdue	01/13/16		14	0-2	.000	0-0	.000	0-0	.000	0	5	5	3.6	3	0	1	0	2	0	4.6
at Northwestern	01/16/16	*	22	1-3	.333	0-0	.000	0-0	.000	0	5	5	3.6	2	0	1	0	1	2	4.5
WISCONSIN	01/21/16	*	34	2-4	.500	0-0	.000	4-4	1.000	0	10	10	4.0	2	0	1	2	1	8	4.7
at Ohio State	01/25/16	*	15	1-2	.500	0-0	.000	0-0	.000	0	3	3	3.9	1	0	2	0	0	2	4.5
vs Michigan	01/30/16	*	24	1-4	.250	0-0	.000	2-4	.500	1	3	4	3.9	3	0	0	2	0	4	4.5
at lowa	02/03/16	*	23	3-6	.500	0-0	.000	2-2	1.000	2	0	2	3.8	4	0	1	2	0	8	4.7
Totals		10	395	38-80	.475	0-2	.000	31-43	.721	27	61	88	3.8	42	5	17	16	7	107	4.7



- » Announced 1/15: Will miss multiple games after being diagnosed with mono; First game out was Purdue (1/13)
- » Has started 14 games of his freshman season and seen action in 17
- » Shines when turning his defense (second on team in steals and blocks) into fast-break offense
- » Averaging 6.4 ppg on the season
- » Had Big Ten-high 9 points and 4 rebounds with 2 steals in win over Minnesota (1/5)
- » Averaged 9.2 points, 5.8 rebounds and 2.6 assists over the last five games of the non-conference schedule
- » Tied career-high scoring effort (10) in each of the last two non-conference games, vs. Colorado (12/22) and Kent State (12/23) in the Las Vegas Classic
- » Produced career highs in rebounds (10), assists (7) and steals (4) against Canisius (12/10), narrowly missing first career double-double with eight points
- » Knocked down first career 3-pointer in win over Eastern Michigan (12/5)

OPENING ACTION » Reaves opened scoring for Penn State in each of his first two career games with a steal and dunk. He is second on the team in steals with 11 after tallying seven in the last five games.

BLOCK PARTY » Reaves second on the team in blocks with 17 and has tallied multiple blocks in six games this season. He has a season-high three in both the opener against VMI (11/14) and vs. Louisiana-Monroe (12/12).

REAVES' CAREER STATS

			Total		3-Point		F-Throw	rs		Rebo	unds								Scori	ng
Season	gp-gs	min/avg	fg-fga	pct	fg-fga	pct	ft-fta	pct	off	def	tot	avg	pf	fo	ast	to	blk	stl	pts	avg
2015-16	17-14	416/24.5	44-122	.361	3-33	.091	17-23	.739	23	44	67	3.9	39	0	31	28	17	22	108	6.4
TOTAL	17-14	416/24.5	44-122	.361	3-33	.091	17-23	.739	23	44	67	3.9	39	0	31	28	17	22	108	6.4

			Total		3-Point		F-Throw	rs		Rebo	unds								Scorii	ng
Season	gp-gs	min/avg	fg-fga	pct	fg-fga	pct	ft-fta	pct	off	def	tot	avg	pf	fo	ast	to	blk	stl	pts	avg
2015-16	4-4	80/20.0	7-19	.368	0-5	.000	4-6	.667	5	9	14	3.5	10	0	7	11	3	4	18	4.5
TOTAL	4-4	80/20.0	7-19	.368	0-5	.000	4-6	.667	5	9	14	3.5	10	0	7	11	3	4	18	4.5

SEASON/CAREER HIGHS

POINTS 2015-16
REBOUNDS ### 2015-16
REBOUNDS 2015-16
2015-16
2015-16
Stists ### St
ASSISTS 2015-16
2015-16
2015-16
B1G
BLOCKS 2015-16
2015-16
STEALS 2015-16
STEALS 2015-16
STEALS 2015-16 4, vs. Canisius (12/10/15) B1G 2, 2x, last vs. Minnesota (1/6/16) MINUTES 2015-16 37, vs. Radford (11/24/15) B1G 27, vs. Minnesota (1/6/16) FIELD GOALS - MADE 2015-16 4, 6x, last vs. Minnesota (1/6/16) FIELD GOALS - ATTEMPTED 2015-16 13, vs. Louisiana-Monroe (12/12/15) B1G 8, vs. Minnesota (1/6/16) 3-POINT FIELD GOALS - MADE 2015-16 1, 3x, last at Drexel (12/19/15) B1G 3-POINT FIELD GOALS - ATTEMPTED 2015-16 4, 2x, last vs. Louisiana-Monroe (12/12/15) B1G 2, 2x, last vs. Minnesota (1/6/16)
2015-16
MINUTES 2015-16
MINUTES 2015-16
2015-16
2015-16
B1G
FIELD GOALS - MADE 2015-16
2015-16
2015-16
2015-16
B1G
3-POINT FIELD GOALS - MADE 2015-16
2015-16
3-POINT FIELD GOALS - ATTEMPTED 2015-164 , 2x, last vs. Louisiana-Monroe (12/12/15) B1G 2, 2x, last vs. Minnesota (1/6/16)
3-POINT FIELD GOALS - ATTEMPTED 2015-16
2015-16 4, 2x, last vs. Louisiana-Monroe (12/12/15) B1G 2, 2x, last vs. Minnesota (1/6/16)
2015-16 4, 2x, last vs. Louisiana-Monroe (12/12/15) B1G 2, 2x, last vs. Minnesota (1/6/16)
B1G 2, 2x, last vs. Minnesota (1/6/16)
EDEL TUDOMS MADE
FREE TUROWC MARE
FREE THROWS - MADE
2015-16
B1G 2, at Maryland (12/30/15)
EDECTION ATTEMPTS
FREE THROWS - ATTEMPTED
2015-16

JOSH REAVES 15-16 GAME-BY-GAME

				Tota	ıl	3-Point	ters	Free th	rows		Rebou	nds								
Opponent	Date	gs	min	fg-fga	pct	3fg-fga	pct	ft-fta	pct	off	def	tot	avg	pf	а	t/o	blk	stl	pts	avg
VMI	11/14/15	*	26	3-6	.500	0-1	.000	0-0	.000	2	3	5	5.0	2	0	0	3	2	6	6.0
DEPAUL	11/17/15	*	34	4-10	.400	0-1	.000	2-2	1.000	1	2	3	4.0	1	2	1	0	2	10	8.0
at Duquesne	11/20/15	*	24	2-9	.222	0-1	.000	0-0	.000	2	1	3	3.7	4	1	2	2	0	4	6.7
RADFORD	11/24/15	*	37	4-10	.400	0-4	.000	1-2	.500	0	1	1	3.0	2	2	1	1	0	9	7.3
BUCKNELL	11/28/15	*	21	0-6	.000	0-3	.000	4-5	.800	1	4	5	3.4	4	2	1	2	0	4	6.6
at Boston College	12/02/15	*	18	2-5	.400	0-3	.000	2-2	1.000	0	2	2	3.2	3	1	0	1	1	6	6.5
EASTERN MICHIGAN	12/05/15	*	13	1-6	.167	1-2	.500	0-0	.000	1	1	2	3.0	1	0	0	0	1	3	6.0
at GW	12/08/15	*	17	1-6	.167	0-3	.000	0-0	.000	2	1	3	3.0	2	3	0	0	1	2	5.5
CANISIUS	12/10/15		33	4-7	.571	0-0	.000	0-0	.000	4	6	10	3.8	1	7	5	0	4	8	5.8
ULM	12/12/15		29	4-13	.308	1-4	.250	0-2	.000	0	5	5	3.9	1	1	1	3	0	9	6.1
at Drexel	12/19/15		27	4-11	.364	1-3	.333	0-0	.000	1	6	7	4.2	4	2	1	0	3	9	6.4
vs COLORADO	12/22/15	*	22	5-5	1.000	0-0	.000	0-0	.000	0	1	1	3.9	4	1	1	0	1	10	6.7
vs KENT STATE	12/23/15	*	35	3-9	.333	0-3	.000	4-4	1.000	4	2	6	4.1	0	2	4	2	3	10	6.9
at Maryland	12/30/15	*	15	0-2	.000	0-1	.000	2-2	1.000	0	1	1	3.9	3	2	2	0	0	2	6.6
at Michigan	01/02/16	*	23	3-7	.429	0-2	.000	0-0	.000	2	3	5	3.9	3	1	2	2	2	6	6.5
MINNESOTA	01/05/16	*	27	4-8	.500	0-2	.000	1-2	.500	1	3	4	3.9	3	1	2	1	2	9	6.7
MICHIGAN STATE	01/10/16	*	15	0-2	.000	0-0	.000	1-2	.500	2	2	4	3.9	1	3	5	0	0	1	6.4
at Purdue	01/13/16		dnp	-	-	-	-	-	-	-	-	-	-	-	-	-	-	-	-	-
at Northwestern	01/16/16		dnp	-	-	-	-	-	-	-	-	-	-	-	-	-	-	-	-	-
WISCONSIN	01/21/16		dnp	-	-	-	-	-	-	-	-	-	-	-	-	-	-	-	-	-
at Ohio State	01/25/16		dnp	-	-	-	-	-	-	-	-	-	-	-	-	-	-	-	-	-
vs Michigan	01/30/16		dnp	-	-	-	-	-	-	-	-	-	-	-	-	-	-	-	-	-
at Iowa	02/03/16		dnp	-	-	-		-	-	-	-	-	-	-	-	-	-	-	-	-
Totals		14	416	44-122	.361	3-33	.091	17-23	.739	23	44	67	3.9	39	31	28	17	22	108	6.4



- » Has started all 23 games and 96 in his four-year career, playing in 120 total games
- » Leads team with 16.3 ppg on the season, which is seventh in the Big Ten
- » Averaging 16.6 ppg over the eight games of Big Ten play, which is 8th among league players
- » Has led the team in scoring 14 times this season, most recently with 15 points at lowa ... Team is 7-7 in games with Taylor as leading scorer (started 6-1)
- » Owns No. 9 spot in Penn State all-time career blocks with 87
- » Earned second-consecutive double-double and fifth this season with 15 points and Big Ten career-high 11 rebounds in loss at lowa (2/3) .. Moved into No. 21 all-time in Penn State career scoring
- » Produced Big Ten career-high 24 points in loss to Michigan in MSG (1/30) and grabbed 10 rebounds for fourth double-double of the season and fifth of career ... All 22 points from the field vs. the Wolverines were scored inside the arc.
- » Tallied 21 points against Purdue (1/13), knocking down 10 field goals on 67 percent shooting from field
- » With 18 points vs. Michigan (1/2), became Penn State's 32nd 1,000-point scorer ... Now has 1,104 over his four-year career and is ranked No. 22 all-time
- » Has shot over 50 percent from the field in eight games this season, including five Big Ten contests
- » Second on team in assists (1.6 apg) with a career-high 5 vs. Minnesota (1/5/16)

DOUBLE-DOUBLES » Brandon Taylor is the lone player on the team to produce a double-double this season and has done so in five games this season. He is one of 11 Big Ten players to have at least four double-doubles on the season.

TAYLOR TRANSFORMATION » Brandon Taylor has nearly double the 2-point buckets (106) this season than all of last year (55) and has converted on more than twice as many free throws (75) than were even attempted (30) last season. He is shooting 72 percent from charity stripe, as opposed to 63 percent as a junior.

DOUL	BLE-DOU	IBLES
PTS	RBS	GAME
2014-	15 (1)	
14	11	vs. Drexel, 12/20/14
2015-	16 (2)	
	16 (2)	vs. Bucknell, 11/28/15
2015- 19 27	. ,	vs. Bucknell, 11/28/15 vs. Eastern Michigan, 12/5/15
19	11	

at Iowa, 2/3/16

GA	KEEK	RFOCK2	
	BLK	BPG	
1.	428	3.8	Calvin Booth, 1995-99
2.	191	2.3	John Amaechi, 1993-95
3.	120	1.5	Jordan Dickerson, 2014-
4.	110	1.4	Jan Jagla, 2002-04
5.	107	0.8	G. Cline-Heard, 1998-2001
6.	99	0.9	Carvin Jefferson, 1976-79
7.	91	0.9	Donovon Jack, 2013-
8.	90	0.7	Ed Fogell, 1986-90
9.	87	0.8	Brandon Taylor, 2013-
10.	80	0.6	Jeff Brooks, 2008-11

CAREER BLOCKS

CARI	EER	SCOI	RING	
	PTS	FGM	FTM	
1. 2	,213	722	452	Talor Battle, 2008-11
2. 2	,138	738	662	Jesse Arnelle, 1952-55
3. 1	,986	615	448	Joe Crispin, 1998-2001
4. 1	,812	627	431	D.J. Newbill, 2013-15
5. 1	,605	525	223	Pete Lisicky, 1995-98
6. 1	,579	644	269	Jamelle Cornley, 2006-2009
7. 1	,570	661	229	DeRon Hayes, 1990-93
8. 1	,543	508	453	Tim Frazier, 2010-14
9. 1	,542	545	378	Geary Claxton, 2005-2008
	,459	532	223	Tom Hovasse, 1986-89
	,372	539	288	Jarrett Stephens, 1996-2000
	,369	413	337	Titus Ivory, 1997-2001
	,342	367	447	Freddie Barnes, 1989-92
	,329	489	351	Ed Fogell, 1986-90
***************************************	,310	406	477	John Amaechi, 1993-95
	,288	500	287	Calvin Booth, 1995-1999
	,256	389	284	Dan Earl, 1993-1999
***************************************	,244	442	262	Monroe Brown, 1989-92
	,184	521	142	Ron Brown, 1972-74
	,165	485	185	Carver Clinton, 1964-66
	143	410	162	Brandon Taylor, 2013-pres.
	,139	431	277	Mark DuMars, 1959-61
***************************************	,091	430	231	Bob Weiss, 1963-65
	,090	419	252	Jeff Persson, 1966-68
	,058	377	303	Gyasi Cline-Heard, 1998-01
	,057	429	199	Steve Kuhn, 1977-80
	,025	357	309	James Barnes, 1987-91
	,020	345	230	Tony Ward, 1985-88
	,019	429	161	Mike Edelman, 1979-82
	,018	420	178	Gene Harris, 1960-62
	,014	381	252	Mike Lang, 1980-83
32. 1	,008	431	146	Jeff Miller, 1975-78

TAYLOR'S CAREER STATS

			Total		3-Point		F-Throw	s		Rebo	unds								Scori	ng
Season	gp-gs	min/avg	fg-fga	pct	fg-fga	pct	ft-fta	pct	off	def	tot	avg	pf	fo	ast	to	blk	stl	pts	avg
2012-13	31-18	626/20.2	61-175	.349	32-112	.286	11-16	.688	27	75	102	3.3	84	4	8	31	13	9	165	5.3
2013-14	34-30	848/24.9	105-266	.395	46-143	.322	57-65	.877	41	126	167	4.9	98	4	19	33	36	5	313	9.2
2014-15	32-25	860/26.9	109-294	.371	54-161	.335	19-30	.633	28	142	170	5.3	65	1	29	55	25	17	291	9.1
2015-16	23-22	734/31.9	135-309	.437	29-90	.322	75-104	.721	39	103	142	6.2	65	1	37	56	13	15	374	16.3
TOTAL	120-95	3068/25.6	410-1044	.393	161-506	.318	162-215	.753	135	446	581	4.8	312	10	93	175	87	46	1143	9.5

			Total		3-Point	:	F-Throw	rs		Rebo	ounds								Scori	ng
Season	gp-gs	min/avg	fg-fga	pct	fg-fga	pct	ft-fta	pct	off	def	tot	avg	pf	fo	ast	to	blk	stl	pts	avg
2012-13	18-10	353/19.6	28-101	.277	15-67	.224	1-3	.333	16	41	57	3.2	49	3	4	18	7	6	72	4.0
2013-14	18-14	434/24.1	47-128	.367	22-68	.324	29-33	.879	25	53	78	4.3	47	1	9	24	16	4	145	8.1
2014-15	16-12	412/25.8	48-137	.350	28-81	.346	8-11	.727	11	56	67	4.2	24	0	16	21	5	6	132	8.3
2015-16	9-9	316/35.1	58-125	.464	9-34	.265	24-28	.857	11	40	51	5.7	26	1	17	21	7	4	149	16.6
TOTAL	61-45	1515/24.8	181-491	.369	74-250	.296	62-75	.827	63	190	253	4.1	146	5	46	84	35	20	498	8.2

SEASON & CAREER HIGHS

DOINTS	
POINTS 2015-16	29, vs. Kent State (12/23/15)
Did career	21, vs. Michigan (1/30/10/
REBOUNDS	
	12, vs. Eastern Michigan (12/5/15)
	12, vs. Eastern Michigan (12/5/15)
	11, at lowa (2/3/16)
	, ,
ASSISTS	
2015-16	5, vs. Minnesota (1/5/16)
Career	5, vs. Minnesota (1/5/16)
B1G Career	5, vs. Minnesota (1/5/16)
BLOCKS	
2015-16	.1, 2x, last at Boston College (12/2/15)
Career	5, vs. Nebraska (3/11/15)
B1G Career	4, vs. Minnesota (1/8/14)
STEALS	
	2, 3x, last vs. Kent State (12/23/15)
B1G Career	2, 3x, last at Ohio State (1/25/16)
MINUTES	
MINUTES	20.2.1.4.1.1.1.1.(22.(22.(45.)
	38, 2x, last at Maryland (12/30/15)
	.40, 2x, last Charlotte (2ot) (11/20/14)
BIG Career	38, 2x last at Northwestern (1/16/16)
FIELD GOALS - M	ADF
	12, vs. Kent State (12/23/15)
	12, vs. Kent State (12/23/15)
Career	
Career	12, vs. Kent State (12/23/15)
Career	12, vs. Kent State (12/23/15) 11, vs. Michigan (1/30/16)
Career	

BRANDON TAYLOR 15-16 GAME-BY-GAME

				Total		3-Point	ers	Free th	rows		Rebou	nds								
Opponent	Date	gs	min	fg-fga	pct	3fg-fga	pct	ft-fta	pct	off	def	tot	avg	pf	а	t/o	blk	stl	pts	avg
VMI	11/14/15	×	30	4-14	.286	0-2	.000	5-8	.625	3	3	6	6.0	1	1	1	1	2	13	13.0
DEPAUL	11/17/15	*	26	7-10	.700	4-7	.571	4-6	.667	0	2	2	4.0	3	2	6	0	1	22	17.5
at Duquesne	11/20/15	*	30	6-12	.500	2-4	.500	0-2	.000	1	3	4	4.0	2	2	3	0	1	14	16.3
RADFORD	11/24/15	*	25	5-9	.556	2-3	.667	3-4	.750	3	4	7	4.8	4	1	0	0	0	15	16.0
BUCKNELL	11/28/15	*	33	6-15	.400	2-6	.333	5-7	.714	2	9	11	6.0	2	2	1	0	0	19	16.6
at Boston College	12/02/15	*	18	1-5	.200	0-2	.000	0-0	.000	0	3	3	5.5	4	2	1	1	0	2	14.2
EASTERN MICHIGAN	12/05/15	*	37	9-19	.474	4-8	.500	5-5	1.000	3	9	12	6.4	1	3	3	0	0	27	16.0
at GW	12/08/15	*	34	6-13	.462	1-3	.333	2-3	.667	1	5	6	6.4	4	0	3	0	2	15	15.9
CANISIUS	12/10/15	*	28	3-10	.300	0-2	.000	12-15	.800	2	4	6	6.3	4	1	6	0	0	18	16.1
ULM	12/12/15	*	36	4-14	.286	2-6	.333	6-8	.750	3	4	7	6.4	2	3	3	1	1	16	16.1
at Drexel	12/19/15	*	38	4-12	.333	0-2	.000	3-4	.750	0	6	6	6.4	2	2	2	2	1	11	15.6
vs COLORADO	12/22/15	*	19	3-10	.300	2-4	.500	1-2	.500	2	2	4	6.2	4	0	2	0	1	9	15.1
vs KENT STATE	12/23/15	*	37	12-21	.571	1-5	.200	4-10	.400	2	4	6	6.2	2	1	2	0	2	29	16.2
at Maryland	12/30/15	*	38	7-12	.583	1-4	.250	0-0	.000	1	9	10	6.4	4	2	3	0	1	15	16.1
at Michigan	01/02/16	*	33	6-16	.375	0-2	.000	6-6	1.000	1	5	6	6.4	3	2	2	1	0	18	16.2
MINNESOTA	01/05/16	*	36	7-13	.538	0-2	.000	4-5	.800	2	4	6	6.4	5	5	2	0	1	18	16.3
MICHIGAN STATE	01/10/16	*	36	3-12	.250	1-4	.250	3-4	.750	0	5	5	6.3	1	0	2	1	0	10	15.9
at Purdue	01/13/16	*	32	10-15	.667	1-3	.333	0-1	.000	0	1	1	6.0	4	0	1	0	0	21	16.2
at Northwestern	01/16/16	*	38	5-13	.385	4-7	.571	5-6	.833	1	6	7	6.1	2	3	2	2	0	19	16.4
WISCONSIN	01/21/16	*	34	4-9	.444	1-3	.333	4-4	1.000	1	3	4	6.0	4	1	3	1	0	13	16.2
at Ohio State	01/25/16	*	32	5-16	.313	1-5	.200	0-0	.000	0	2	2	5.8	2	1	4	1	2	11	16.0
vs Michigan	01/30/16	*	37	11-19	.579	0-4	.000	2-2	1.000	5	5	10	6.0	1	3	2	1	0	24	16.3
at lowa	02/03/16	*	27	7-20	.350	0-2	.000	1-2	.500	6	5	11	6.2	4	0	2	1	0	15	16.3
Totals		23	734	135-309	.437	29-90	.322	75-104	.721	39	103	142	6.2	65	37	56	13	15	374	16.3



- » Has seen action in 18 games this season, incuding eight Big Ten contests
- » Averaging 1.8 points per appearance on season and 2.7 ppg in Big Ten play
- » Went 3-3 from charity stripe vs. Michigan in MSG (1/30), ending game with 5 points
- » Saw 13 minutes of action at Ohio State (1/25), a Big Ten career high in minutes
- » Played 10 minutes at Michigan (1/2), finishing with career-high 9 points off a 2-3 showing from behind the arc and a 3-4 performance from the free-throw line
- » First game with multiple 3-pointers against the Wolverines
- » Scored first career field goals in the season opener against VMI (11/14)
- » Hit first career 3-pointer in win over Bucknell (11/28)
- » Played in one game last season before redshirting the year

WASHINGTON'S CAREER STATS

			Total		3-Point	:	F-Throw	s		Rebo	unds								Scori	ng
Season	gp-gs	min/avg	fg-fga	pct	fg-fga	pct	ft-fta	pct	off	def	tot	avg	pf	fo	ast	to	blk	stl	pts	avg
2014-15	1-0	3/3.0	0-0	.000	0-0	.000	1-2	.500	0	0	0	0.0	0	0	0	0	0	0	1	1.0
2015-16	18-0	159/8.8	9-45	.200	4-31	.129	11-18	.611	5	11	16	0.9	23	0	4	6	2	3	33	1.8
TOTAL	19-0	162/8.5	9-45	.200	4-31	.129	12-20	.600	5	11	16	0.8	23	0	4	6	2	3	34	1.8

			Total		3-Point		F-Throw	s		Rebo	unds								Scori	ng
Season	gp-gs	min/avg	fg-fga	pct	fg-fga	pct	ft-fta	pct	off	def	tot	avg	pf	fo	ast	to	blk	stl	pts	avg
2015-16	7-0	64/9.1	5-16	.313	3-11	.273	6-7	.857	0	6	6	0.9	8	0	2	1	1	1	19	2.7
TOTAL	7-0	64/9.1	5-16	.313	3-11	.273	6-7	.857	0	6	6	0.9	8	0	2	1	1	1	19	2.7

SEASON & CAREER HIGHS

DOINTC	
POINTS	0 at Michigan (1/2/16)
BIG Career	
DEDOUNDS	
REBOUNDS	2. 2 last Mishiman (1/20/16)
BIG Career	
ASSISTS	
	1, 4x, last at lowa (2/3/16)
	1, 4x, 1ast at Iowa (2/3/16)
DIG Career	
BLOCKS	
	1, at Duquesne (11/20/15)
	1, at Duquesne (11/20/15)
Did Caleel	
STEALS	
	1, 3x, last at lowa (2/3/16)
	1, 3x, last at lowa (2/3/16)
	1, 2x, last at lowa (2/3/16)
Did Caleel	1, 2x, last at lowa (2/3/10)
MINUTES	
	19, at Duquesne (11/20/15)
	19, at Duquesne (11/20/15)
Did Career	15, V3. WICHIGAN (1/50/10)
FIELD GOALS -	MADE
FIELD GOALS -	
2015-16	2, 3x, last vs. Michigan State (1/10/16)
2015-16 Career	
2015-16 Career	2, 3x, last vs. Michigan State (1/10/16) 2, 3x, lat vs. Michigan State (1/10/16)
2015-16 Career B1G Career	2, 3x, last vs. Michigan State (1/10/16) 2, 3x, lat vs. Michigan State (1/10/16) 2, 2x, last vs. Michigan State (1/10/16)
2015-16 Career B1G Career	2, 3x, last vs. Michigan State (1/10/16) 2, 3x, lat vs. Michigan State (1/10/16) 2, 2x, last vs. Michigan State (1/10/16)
2015-16	2, 3x, last vs. Michigan State (1/10/16) 2, 3x, lat vs. Michigan State (1/10/16) 2, 2x, last vs. Michigan State (1/10/16)
2015-16	2, 3x, last vs. Michigan State (1/10/16) 2, 3x, lat vs. Michigan State (1/10/16) 2, 2x, last vs. Michigan State (1/10/16) ATTEMPTED
2015-16	2, 3x, last vs. Michigan State (1/10/16)2, 3x, lat vs. Michigan State (1/10/16)2, 2x, last vs. Michigan State (1/10/16) ATTEMPTED
2015-16	2, 3x, last vs. Michigan State (1/10/16)2, 3x, lat vs. Michigan State (1/10/16)2, 2x, last vs. Michigan State (1/10/16) ATTEMPTED
2015-16	2, 3x, last vs. Michigan State (1/10/16)2, 3x, lat vs. Michigan State (1/10/16)2, 2x, last vs. Michigan State (1/10/16) ATTEMPTED
2015-16	2, 3x, last vs. Michigan State (1/10/16)2, 3x, lat vs. Michigan State (1/10/16)2, 2x, last vs. Michigan State (1/10/16) ATTEMPTED
2015-16	
2015-16	
2015-16	2, 3x, last vs. Michigan State (1/10/16)2, 3x, lat vs. Michigan State (1/10/16)2, 2x, last vs. Michigan State (1/10/16) ATTEMPTED
2015-16	
2015-16	
2015-16	
2015-16	
2015-16	
2015-16	
2015-16	
2015-16	
2015-16	
2015-16	
2015-16	
2015-16	

ISAIAH WASHINGTON 15-16 GAME-BY-GAME

			То	tal	3-Poir	nters	Free th	rows		Rebou	nds								
Opponent	Date g	gs mi	n fg-fga	pct	3fg-fga	pct	ft-fta	pct	off	def	tot	avg	pf	а	t/o	blk	stl	pts	avg
VMI	11/14/15	9	2-4	.500	0-2	.000	0-0	.000	1	1	2	2.0	1	0	1	0	0	4	4.0
DEPAUL	11/17/15	3	0-1	.000	0-1	.000	0-0	.000	0	1	1	1.5	1	0	0	0	0	0	2.0
at Duquesne	11/20/15	19	0-5	.000	0-4	.000	0-0	.000	2	1	3	2.0	2	0	2	1	0	0	1.3
RADFORD	11/24/15	6	0-1	.000	0-1	.000	2-2	1.000	0	1	1	1.8	1	0	0	0	1	2	1.5
BUCKNELL	11/28/15	12	1-5	.200	1-3	.333	0-0	.000	0	0	0	1.4	1	0	0	0	0	3	1.8
at Boston College	12/02/15	8	0-1	.000	0-0	.000	0-0	.000	0	0	0	1.2	3	0	0	0	0	0	1.5
EASTERN MICHIGAN	12/05/15	6	0-1	.000	0-1	.000	2-5	.400	0	0	0	1.0	2	0	2	0	0	2	1.6
at GW	12/08/15	11	1-4	.250	0-3	.000	0-0	.000	0	1	1	1.0	2	0	0	0	0	2	1.6
CANISIUS	12/10/15	dn	р -	-	-	-	-	-	-	-	-	-	-	-	-	-	-	-	-
ULM	12/12/15	5	0-1	.000	0-1	.000	0-0	.000	0	0	0	0.9	0	1	0	0	0	0	1.4
at Drexel	12/19/15	dn	р -	-	-	-	-	-	-	-	-	-	-	-	-	-	-	-	-
vs COLORADO	12/22/15	2	0-0	.000	0-0	.000	0-0	.000	0	0	0	0.8	0	0	0	0	0	0	1.3
vs KENT STATE	12/23/15	dn	р -	-	-	-	-	-	-	-	-	-	-	-	-	-	-	-	-
at Maryland	12/30/15	dn	р -	-	-	-	-	-	-	-	-	-	-	-	-	-	-	-	-
at Michigan	01/02/16	10	2-3	.667	2-3	.667	3-4	.750	0	0	0	0.7	0	0	0	0	0	9	2.0
MINNESOTA	01/05/16	dn	р -	-	-	-	-	-	-	-	-	-	-	-	-	-	-	-	-
MICHIGAN STATE	01/10/16	6	2-2	1.000	1-1	1.000	0-0	.000	0	0	0	0.7	1	0	0	0	0	5	2.3
at Purdue	01/13/16	12	0-4	.000	0-2	.000	0-0	.000	0	0	0	0.6	1	1	0	0	1	0	2.1
at Northwestern	01/16/16	6	0-0	.000	0-0	.000	0-0	.000	0	0	0	0.6	0	0	0	0	0	0	1.9
WISCONSIN	01/21/16	2	0-0	.000	0-0	.000	0-0	.000	0	0	0	0.5	0	0	0	0	0	0	1.8
at Ohio State	01/25/16	13	0-3	.000	0-2	.000	0-0	.000	0	3	3	0.7	3	1	0	1	0	0	1.7
vs Michigan	01/30/16	15	1-4	.250	0-3	.000	3-3	1.000	0	3	3	0.8	3	0	1	0	0	5	1.9
at lowa	02/03/16	14	0-6	.000	0-4	.000	1-4	.250	2	0	2	0.9	2	1	0	0	1	1	1.8
Totals		0 15	9 9-45	.200	4-31	.129	11-18	.611	5	11	16	0.9	23	4	6	2	3	33	1.8



#1 DAVIS ZEMGULIS

Freshman | Forward | 6-6/220 Kaunas, Lithuania | St. Mary Ryken (Md.) | Major: Criminology

- » Made first career start at Purdue (1/13); Has seen action in 21 games this season, missing two with a knee injury (Radford and Bucknell)
- » Has tallied a single 3-pointer in six Big Ten games and in 10 overall
- » Averaging 3.7 ppg on the season and 4.1 ppg in Big Ten play
- » All eight assists on the season have come in league action Earned first multi-assist game with a pair vs. Michigan in MSG (1/30)
- » Tallied team's lone 3-pointer at lowa (2/3) and ended night with 6 points
- » In first career start at Purdue (1/13), played career-high 27 minutes and grabbed a high in rebounds with five
- » Played 25 minutes vs. Minnesota (1/10), ending night with 7 points, including 4 from the free-throw line after a 4-4 showing
- » Produced career-high 11 points in win over Kent State in Las Vegas Classic (12/23), finishing second on the team in scoring
- » Knocked down first career 3-pointer at George Washington (12/8) and ended night with multiple FGs (2) for first time
- » Scored first career field goal in win over Eastern Michigan (12/5)
- » Scored first career points on a pair of FTs at Duguesne (11/20)

ZEMGULIS' CAREER STATS

			Total		3-Point		F-Throw	s		Rebo	unds								Scori	ng
Season	gp-gs	min/avg	fg-fga	pct	fg-fga	pct	ft-fta	pct	off	def	tot	avg	pf	fo	ast	to	blk	stl	pts	avg
2015-16	20-1	290/14.5	25-61	.410	10-37	.270	13-19	.684	16	22	38	1.9	19	0	8	10	0	4	73	3.7
TOTAL	20-1	290/14.5	25-61	.410	10-37	.270	13-19	.684	16	22	38	1.9	19	0	8	10	0	4	73	3.7

			Total		3-Point		F-Throw	s		Rebo	unds								Scori	ng
Season	gp-gs	min/avg	fg-fga	pct	fg-fga	pct	ft-fta	pct	off	def	tot	avg	pf	fo	ast	to	blk	stl	pts	avg
2015-16	9-1	171/19.0	12-34	.353	5-21	.238	8-13	.615	9	12	21	2.3	11	0	8	4	0	2	37	4.1
TOTAL	9-1	171/19.0	12-34	.353	5-21	.238	8-13	.615	9	12	21	2.3	11	0	8	4	0	2	37	4.1

SEASON/CAREER HIGHS

POINTS
2015-16
B1G 6, 2x, last at lowa (2/3/16)
REBOUNDS
2015-16
B1G
3, act arace (1, 13, 10)
ASSISTS
2015-16 2, last vs. Michigan (1/30/16)
B1G 2, last vs. Michigan (1/30/16)
BLOCKS
2015-16
B1G
STEALS
2015-16
B1G
MANUTEC
MINUTES
2015-16
B1G
FIELD GOALS - MADE
2015-16 4, vs. Kent State (12/23/15)
B1G 3, at Maryland (12/30/15)
, , , , , , , , , , , , , , , , , , , ,
FIELD GOALS - ATTEMPTED
2015-16
B1G
7, at 5110 State (1/25/10)
3-POINT FIELD GOALS - MADE
2015-16
B1G
1, 0x, last at 10wa (2/3/10)
3-POINT FIELD GOALS - ATTEMPTED
2015-16 3, 7x, last at lowa (2/3/16)
B1G 3, 5x, last at lowa (2/3/16)
FREE TUROWS MARK
FREE THROWS - MADE
2015-16
B1G 4, vs. Minnesota (1/5/16)
FREE THROWS - ATTEMPTED
2015-16 4, 2x, last vs. Wisconsin (1/21/16)
B1G 4, 2x, last vs. Wisconsin (1/21/16)
7, 2x, last vs. Wisconsin (1/21/10)

DAVIS ZEMGULIS 15-16 GAME-BY-GAME

				Tota	al	3-Poin	ters	Free th	rows		Rebou	nds								
Opponent	Date	gs	min	fg-fga	pct	3fg-fga	pct	ft-fta	pct	off	def	tot	avg	pf	а	t/o	blk	stl	pts	avg
VMI	11/14/15		3	0-2	.000	0-2	.000	0-0	.000	0	0	0	0.0	3	0	0	0	0	0	0.0
DEPAUL	11/17/15		dnp	-	-	-	-	-	-	-	-	-	-	-	-	-	-	-	-	-
at Duquesne	11/20/15		7	0-0	.000	0-0	.000	2-2	1.000	0	0	0	0.0	0	0	0	0	0	2	1.0
RADFORD	11/24/15		dnp	-	-	-	-		-	-	-	-	-	-	-	-	-	-	-	-
BUCKNELL	11/28/15		dnp	-	-	-	-	-	-	-	-	-	-	-	-	-	-	-	-	-
at Boston College	12/02/15		7	0-1	.000	0-0	.000	0-0	.000	0	2	2	0.7	0	0	0	0	0	0	0.7
EASTERN MICHIGAN	12/05/15		11	1-1	1.000	0-0	.000	0-1	.000	2	2	4	1.5	1	0	2	0	0	2	1.0
at GW	12/08/15		16	2-4	.500	1-3	.333	0-0	.000	1	3	4	2.0	0	0	2	0	0	5	1.8
CANISIUS	12/10/15		6	2-2	1.000	1-1	1.000	0-0	.000	1	0	1	1.8	1	0	1	0	0	5	2.3
ULM	12/12/15		10	0-2	.000	0-2	.000	0-0	.000	1	0	1	1.7	1	0	1	0	0	0	2.0
at Drexel	12/19/15		5	1-1	1.000	0-0	.000	0-0	.000	0	0	0	1.5	0	0	0	0	0	2	2.0
vs COLORADO	12/22/15		11	1-3	.333	1-3	.333	0-0	.000	0	0	0	1.3	1	0	0	0	1	3	2.1
vs KENT STATE	12/23/15		17	4-5	.800	1-2	.500	2-2	1.000	2	2	4	1.6	0	0	0	0	0	11	3.0
at Maryland	12/30/15		18	3-5	.600	1-2	.500	1-2	.500	2	1	3	1.7	2	1	0	0	0	8	3.5
at Michigan	01/02/16		19	2-4	.500	1-3	.333	0-0	.000	0	0	0	1.6	0	1	1	0	0	5	3.6
MINNESOTA	01/05/16		25	1-2	.500	1-2	.500	4-4	1.000	1	0	1	1.5	1	1	1	0	0	7	3.8
MICHIGAN STATE	01/10/16		20	0-2	.000	0-2	.000	0-0	.000	0	4	4	1.7	1	0	0	0	1	0	3.6
at Purdue	01/13/16	*	27	1-4	.250	0-3	.000	0-1	.000	2	3	5	1.9	3	1	0	0	1	2	3.5
at Northwestern	01/16/16		13	1-2	.500	1-2	.500	0-0	.000	0	0	0	1.8	1	1	0	0	0	3	3.4
WISCONSIN	01/21/16		16	1-5	.200	0-3	.000	2-4	.500	1	2	3	1.9	2	0	0	0	0	4	3.5
at Ohio State	01/25/16		19	2-7	.286	0-1	.000	1-2	.500	2	2	4	2.0	0	1	1	0	0	5	3.6
vs Michigan	01/30/16		14	1-3	.333	1-3	.333	0-0	.000	1	0	1	1.9	1	2	1	0	0	3	3.5
at Iowa	02/03/16		26	2-6	.333	1-3	.333	1-1	1.000	0	1	1	1.9	1	0	0	0	1	6	3.7
Totals		1	290	25-61	.410	10-37	.270	13-19	.684	16	22	38	1.9	19	8	10	0	4	73	3.7



PATRICK CHAMBERS

Fifth Season | Philadelphia '94 | Career Record: 109-115 | PSU Record: 67-87

Newtown Square, Pa. | Wife: Courtney | Children: Grace, Caitlyn, Ryan and Patrick

Over the last three seasons, Patrick Chambers has reinvigorated Penn State basketball. Since being named the 12th head coach in program history June 6, 2011, the Philly native quickly energized his players and staff, as well as the Penn State fan base with his passion, enthusiasm and his team's all-out style of play.

He has seen his team's win total, both overall and in the power-packed Big Ten, climb each season, racking up a sweep of Top 25-ranked Ohio State and a road win at Indiana last season. In both victory and defeat, Chambers' teams are heralded for their work ethic, perseverance and relentless attitude.

During his time with the Nittany Lions, Chambers has guided three players to a combined five All-Big Ten honors, including Tim Frazier's first-team nod in 2011. Frazier ended his career as the all-time leader in assists at Penn State — a record Chambers holds to this date at his alma mater Philadelphia — before going on to earn a spot on the Boston Celtics training camp roster.

To Penn State students, Chambers is known around campus for his infectious energy. He ordered up a pair of golf carts and began making spur-of-the-moment trips around the University Park campus distributing t-shirts. In his first few years, he visited amusement parks, pep rallies, student groups, and classes and threw out first pitches. Chambers even went as far as to go behind the counter to serve free Big Macs to students at State College's downtown McDonald's and donned a Penn State football jersey and helmet to fire up the famed "Nittanyville" student campout.

The youngest of 12 children (nine boys, three girls) from a Philadelphia Irish Catholic family so large it ate dinner in shifts, Chambers' route to Penn State was anything but usual and stands as a testament to the values of family, faith and attitude, which he holds dear. It was a path shaped by 2011 Naismith Hall of Fame inductee Herb Magee, Philadelphia high school coaching legend Dan Dougherty and highly successful Villanova coach Jay Wright. It also was shaped by a life altering attack that nearly claimed his life 10 years prior to his accepting the Nittany Lion post.

Chambers rise in coaching has been meteoric. He served as a part-time assistant at Episcopal Academy (HS), Director of Operations at Villanova, assistant coach at Villanova, associate head coach on Jay Wright's 2009 NCAA Final Four team and head coach at Boston University in a short seven years prior to leading a Big Ten program. The dizzying pace is reflective of his no holds barred approach to every day.

		CO	ACHING	HISTO	RY	
BOSTON	UNIVERSITY	1				
Year	Record	Pct.	Conf.	Pct.	Season Finish	Postseason
2009-10	21-14	60.0	11-5	68.8	4th	CBI Semifinals
2010-11	21-14	60.0	12-4	75.0	2nd	NCAA 2nd Round
TOTALS	42-28	60.0	23-9	71.9		
7	0 Games		32 Games			-
PENN ST/	ATE					
Year	Record	Pct.	Conf.	Pct.	Finish	Postseason
2011-12	12-20	37.5	4-14	22.2	t-11th	
2012-13	10-21	32.2	2-16	11.1	12th	
2013-14	16-18	47.0	6-12	33.3	t-10th	CBI Quarterfinals
2014-15	18-16	52.9	4-14	22.2	13th	
2015-16	4-2	66.7			•••••	
TOTALS	67-87	43.5	18-64	22.0		
15	4 Games		82 Games			
TOTALS						
7th Year	109-115	48.7	41-73	36.0	1 title	1 NCAA, 2 CBI
22	4 Games	1	14 Games			

RECO	RDS VS. OPPONE	NTS
Akron1-1	lowa2-6	Northwestern3-4
Albany4-0	Kansas0-1	Ohio State2-5
Army1-0	Kansas State0-1	Oregon State1-0
Binghampton4-0	Kent State1-0	Penn2-0
Boston College2-1	Kentucky0-2	Pittsburgh0-1
Bucknell4-2	Lafayette0-1	Princeton0-1
Canisius2-0	La Salle1-2	Providence1-0
Charlotte0-1	LIU1-0	Purdue2-6
Colorado0-1	LaMonroe1-0	Quinnipiac0-1
Connecticut0-1	Longwood1-0	Radford1-1
Cornell3-0	Maine2-2	Rutgers1-1
Dartmouth1-0	Marist2-0	Saint Francis1-0
Dayton0-1	Marshall2-0	St. John's1-0
Delaware1-0	Maryland0-3	Saint Joseph's1-1
Delaware State 1-0	Massachusetts0-1	Siena0-1
DePaul1-0	Michigan1-8	USC1-0
Drexel2-0	Michigan State0-6	South Florida1-0
Duquesne3-2	Minnesota3-5	Stony Brook4-2
Eastern Michigan 1-0	Mississippi0-2	UMBC3-1
Fordham1-0	Monmouth1-0	VCU0-1
Geo. Washington2-2	Morehead State 1-0	Vermont2-3
Georgia Tech0-1	Morgan State1-0	Villanova0-1
Hampton1-1	Mount St. Mary's3-0	VMI1-0
Hartford6-1	Nebraska4-4	Virginia Tech1-0
Harvard0-2	Nevada1-0	Wagner1-0
Illinois1-4	New Hampshire5-1	Wisconsin0-8
Indiana2-7	N.C. State0-1	Youngstown State1-0
lona0-1	Northeastern1-1	

DYK PATRICK CHAMBERS ...

- Has three of his former student-athletes on staff: Dwayne Anderson (asst. coach), Ross Condon (asst. coach) and Nicholas Colella (dir. of on-campus recruiting).
- Has been on coaching staffs that have made six NCAA Tournament appearances (17 games) in his 10 seasons in colleqiate coaching.
- Is the youngest of 12 children
- Has 3 of 11 siblings who graduated from Penn State.
- Spent 10 years as a highly-successful salesman and part owner of his family's printing business in Philadelphia.
- Was in collegiate coaching just five years before earning his first head coaching position at Boston University.
- Played in college for 2011 Naismith
 Hall of Fame inductee Herb Magee, also
 known as "The Shot Doctor."
- Helped lead Villanova to five straight NCAA Tournament appearances and the 2009 Final Four.
- Was instrumental in recruiting the No.
 3 ranked recruiting class in the nation according to ESPN.com to Villanova in 2009
- Has an older brother, Tim, who was the 1984 lvy League Player of the Year in football and led Penn to three-straight lvy League titles. He is now a writer, producer and director and released the film "Mighy Macs" about the Immaculata women's 1972 NCAA championship
- Has an older brother, Paul, who was a three-year starter at point guard for the Penn Quakers.

Game 1: Penn State 62, VMI 50Nov. 14, 2015 @ Bryce Jordan Center (University Park, Pa.)

VM	II 50 • 0-1														
			Total	3-Ptr		Reb	oun	ds							
	Player		FG-FGA	FG-FGA	FT-FTA	Off I	Def	Tot	PF	TP	Α	то	Blk	StI	Min
15	Trey Chapman	f	4-7	1-2	0-1	0	4	4	3	9	0	4	0	1	26
32	Phillip Anglade	f	4-6	0-0	0-3	4	2	6	3	8	0	1	0	0	37
22	QJ Peterson	g	3-18	2-10	0-0	1	4	5	1	8	4	3	0	0	30
23	Tim Marshall	g	0-2	0-2	0-0	1	2	3	4	0	1	0	0	1	17
35	Julian Eleby	9	4-7	3-4	2-2	0	3	3	3	13	2	1	0	1	34
00	Austin Vereen		0-0	0-0	1-2	0	0	0	0	1	0	1	0	0	11
03	Adrian Rich		2-7	0-2	2-2	0	4	4	2	6	0	2	0	0	28
05	Fred Iruafemi		0-0	0-0	2-2	0	0	0	1	2	0	0	0	0	3
21	Armani Branch		0-1	0-1	0-0	0	1	1	2	0	0	0	0	0	3
40	Jordan Weethee		1-1	1-1	0-0	1	3	4	2	3	0	2	0	0	11
	Team					3	0	3							
	Totals		18-49	7-22	7-12	10	23	33	21	50	7	14	0	3	200
3F0		2nd	half: 3	-19 47.4 i-8 37.5 i-8 62.5	% Gan	ne: 7	8-49 7-22 7-12	31	.7% .8% .3%						
3FC FT	5 % 1st Half: 4-14 28.6%	2nd	half: 3 half: 5	i-8 37.5 i-8 62.5	% Gan	ne: 7	7-22	31 58	.8%						Deadba ebourn 1
Pe	G % 1st Half: 4-14 28.6% F % 1st Half: 2-4 50.0% nn State 62 • 1-0	2nd	half: 3 half: 5	-8 37.5 -8 62.5 3-Ptr	% Gan % Gan	ne:	7-22 7-12 oun	31 58	.8% .3%					R	eboun 1
Pe	5 % 1st Half: 4-14 28.6% F % 1st Half: 2-4 50.0% nn State 62 • 1-0	2nd 2nd	half: 3 half: 5 Total FG-FGA	-8 37.5 -8 62.5 3-Ptr FG-FGA	% Gan % Gan	Reb	7-22 7-12 oun Def	31 58 ds Tot	.8% .3%	TP	A		Blk	Sti	ebour 1
3F0 F1 Pe	5 % 1st Half: 4-14 28.6% 7 % 1st Half: 2-4 50.0% nn State 62 • 1-0 Player Banks, Payton	2nd 2nd	Total FG-FGA	-8 37.5 -8 62.5 3-Ptr FG-FGA 1-6	% Gan % Gan	Reb	7-22 7-12 oun Def	31 58 ds Tot	.8% .3%	12	1	2	0	Sti 0	Mir 30
3F0 F1 Pe ## 00 10	5 % 1st Half: 4-14 28.6% 7 % 1st Half: 2-4 50.0% nn State 62 • 1-0 Player Banks, Payton Taylor, Brandon	2nd 2nd f	Total FG-FGA 4-10 4-14	3-Ptr FG-FGA 1-6 0-2	% Gan % Gan FT-FTA 3-4 5-8	Reb	7-22 7-12 oun Def	31 58 ds Tot 6	.8% .3% PF 0	12 13	1	2	0	Sti 0 2	Mir 30
3F0 F1 Pe ## 00 10 32	5 % 1st Half: 4-14 28.6 % 1st Half: 2-4 50.0 % nn State 62 • 1-0 Player Banks, Payton Taylor, Brandon Dickerson, Jordan	f f c	Total FG-FGA 4-10 4-14 0-0	3-Ptr FG-FGA 1-6 0-2 0-0	% Gan % Gan FT-FTA 3-4 5-8 0-0	Reb Off I	7-22 7-12 oun Def 5 3	31 58 ds Tot 6 6	.8% .3% PF 0 1	12 13 0	1 1 1	1 1	0 1 1	Sti 0 2	Mir 30 30
## 00 10 32 23	3% 1st Half: 4-14 28.6% F% 1st Half: 2-4 50.0% nn State 62 • 1-0 Player Banks, Payton Taylor, Brandon Dickerson, Jordan Reaves, Josh	f f c	Total FG-FGA 4-10 4-14 0-0 3-6	3-Ptr FG-FGA 1-6 0-2 0-0 0-1	% Gan % Gan FT-FTA 3-4 5-8 0-0 0-0	Reb Off I 3 2	7-22 7-12 oun Def 5 3 3	31 58 ds Tot 6 6 5	.8% .3% PF 0 1 3 2	12 13 0 6	1 1 1 0	2 1 1 0	0 1 1 3	Stl 0 2 0 2	Mir 30 30 18 26
3F0 F1 Pe ## 00 10 32	3 % 1st Half: 4-14 28.6% 7 % 1st Half: 2-4 50.0% nn State 62 • 1-0 Player Banks, Payton Taylor, Brandon Dickerson, Jordan Reaves, Josh Garner, Shep	f f c	Total FG-FGA 4-10 4-14 0-0 3-6 5-11	3-Ptr FG-FGA 1-6 0-2 0-0 0-1 4-6	% Gan % Gan % Gan 3-4 5-8 0-0 0-0 1-1	Reb Off I 3 2 2	7-22 7-12 oun Def 5 3 3 3	31 58 ds Tot 6 6 5 5	.8% .3% PF 0 1 3 2	12 13 0 6 15	1 1 0 0	2 1 1 0 2	0 1 1 3 0	Stl 0 2 0 2 2 2	Mir 30 30 18 26 31
3F0 F1 Pe ## 00 10 32 23 33 01	5% 1st Haif: 4-14 28.6% % 1st Haif: 2-4 50.0% nn State 62 • 1-0 Player Banks, Payton Taylor, Brandon Dickerson, Jordan Reaves, Josh Garner, Shep Zemgulis, Davis	f f c	Total FG-FGA 4-10 4-14 0-0 3-6 5-11 0-2	3-Ptr FG-FGA 1-6 0-2 0-0 0-1 4-6 0-2	% Gan % Gan % Gan 3-4 5-8 0-0 0-0 1-1 0-0	Reb Off I 3 2 2 1	7-22 7-12 oun Def 5 3 3 2	31 58 ds Tot 6 6 5 5 3	PF 0 1 3 2 0 3	12 13 0 6 15	1 1 0 0 0	2 1 1 0 2	0 1 1 3 0	Stl 0 2 0 2 2 0 0	Min 30 30 18 26 31
## 00 10 32 23 33	5% 1st Haif: 4-14 28.6% % 1st Haif: 2-4 50.0% nn State 62 • 1-0 Player Banks, Payton Taylor, Brandon Dickerson, Jordan Reaves, Josh Garner, Shep Zemgulis, Davis Foster, Devin	f f c	Total FG-FGA 4-10 4-14 0-0 3-6 5-11 0-2 1-2	3-Ptr FG-FGA 1-6 0-2 0-0 0-1 4-6 0-2 0-0	% Gan FT-FTA 3-4 5-8 0-0 0-0 1-1 0-0 2-4	Reb Off I 1 3 2 2 1 0	7-22 7-12 soun Def 5 3 3 2 0 3	31 58 ds Tot 6 6 5 5 3 0	PF 0 1 3 2 0 3 1	12 13 0 6 15 0	1 1 0 0 0	1 1 0 2 0 0	0 1 1 3 0 0	Stl 0 2 0 2 2 0 0 0	Min 30 30 18 26 31 31
3F0 F1 Pe ## 00 10 32 23 33 01	5% 1st Half: 4-14 28.6% Fo 1st Half: 2-4 50.0% nn State 62 • 1-0 Player Banks, Payton Taylor, Brandon Dickerson, Jordan Reaves, Jose Garner, Shep Zemgulis, Davis Foster, Devin Jack, Donovon	f f c	Total FG-FGA 4-10 4-14 0-0 3-6 5-11 0-2 1-2 2-2	3-Ptr FG-FGA 1-6 0-2 0-0 0-1 4-6 0-2 0-0 0-0 0-0 0-0	% Gan FT-FTA 3-4 5-8 0-0 0-0 1-1 0-0 2-4 0-0	Reb Off I 3 2 2 1 0 0	7-22 7-12 oun Def 5 3 3 2 0 3	31 58 ds Tot 6 6 5 5 3 0 3	PF 0 1 3 2 0 3 1 3	12 13 0 6 15 0 4	1 1 0 0 0 0	1 1 0 2 0 0	0 1 1 3 0 0 0	Stl 0 2 0 0 0 0 0	Min 30 30 18 26 31 31 21
3F0 F1 Pe 00 10 32 23 33 01 03	5% 1st Half: 4-14 28.6% 7% 1st Half: 2-4 50.0% nn State 62 • 1-0 Player Banks, Payton Taylor, Brandon Dickerson, Jordan Reaves, Josh Garner, Shep Zemgulis, Davis Foster, Devin Jack, Donovon Washington, Isaiah	f f c	Total FG-FGA 4-10 4-14 0-0 3-6 5-11 0-2 1-2 2-2	3-Ptr FG-FGA 1-6 0-2 0-0 0-1 4-6 0-2 0-0 0-1 0-2	% Gan FT-FTA 3-4 5-8 0-0 1-1 0-0 2-4 0-0 0-0	Reb Off I 3 2 2 1 0 0	7-22 7-12 0oun 0ef 5 3 3 3 2 0 3 1	31 58 ds Tot 6 6 6 5 5 3 0 3 1 2	PF 0 1 3 2 0 3 1 3 1	12 13 0 6 15 0 4 4	1 1 0 0 0 0 0	2 1 1 0 2 0 0 1 1	0 1 1 3 0 0 0	Stl 0 2 0 0 0 0 0 0	Mir 30 30 18 26 31 21
## 00 10 32 23 33 01 03 05	5% ist Haff: 4-14 28.5% % Ist Haff: 2-4 50.0% nn State 62 ◆ 1-0 Player Banks, Payton Taylor, Brandon Dickerson, Jordan Reaves, Josh Garner, Shep Zemgulis, Davis Foster, Devin Jack, Donovon Washington, Isalah Moore, Julian	f f c	Total FG-FGA 4-10 4-14 0-0 3-6 5-11 0-2 1-2 2-2	3-Ptr FG-FGA 1-6 0-2 0-0 0-1 4-6 0-2 0-0 0-0 0-0 0-0	% Gan FT-FTA 3-4 5-8 0-0 0-0 1-1 0-0 2-4 0-0	Reb Off I 1 3 2 2 1 0 0 0 1 3	7-22 7-12 0um Def 5 3 3 2 0 3 1 1 3	31 58 ds Tot 6 6 5 5 3 0 3	PF 0 1 3 2 0 3 1 3	12 13 0 6 15 0 4	1 1 0 0 0 0	1 1 0 2 0 0	0 1 1 3 0 0 0	Stl 0 2 0 0 0 0 0	Min 30 30 18 26 31 31
3F0 F1 Pe ## 00 10 32 23 33 01 03 05 21	5% 1st Half: 4-14 28.6% 7% 1st Half: 2-4 50.0% nn State 62 • 1-0 Player Banks, Payton Taylor, Brandon Dickerson, Jordan Reaves, Josh Garner, Shep Zemgulis, Davis Foster, Devin Jack, Donovon Washington, Isaiah	f f c	Total FG-FGA 4-10 4-14 0-0 3-6 5-11 0-2 1-2 2-2	3-Ptr FG-FGA 1-6 0-2 0-0 0-1 4-6 0-2 0-0 0-0 0-2 0-0 0-0 0-2	% Gan FT-FTA 3-4 5-8 0-0 1-1 0-0 2-4 0-0 0-0	Reb Off I 1 3 2 2 1 0 0 0 1 3 0	7-22 7-12 0oun 0ef 5 3 3 3 2 0 3 1	31 58 ds Tot 6 6 6 5 5 3 0 3 1 2	PF 0 1 3 2 0 3 1 3 1 2 2	12 13 0 6 15 0 4 4	1 1 0 0 0 0 0	2 1 1 0 2 0 0 1 1	0 1 1 3 0 0 0	Stl 0 2 2 0 0 0 0 0 0	Mir 30 30 18 26 31 21

Officials: Ted Valentine, Brian Dorsey, Earl Waltor Technical fouls: VMI-None. Penn State-None.

FG % 1st Half: 11-26 42.3% 2nd half: 12-28 42.9% Game: 23-54 42.6% 3FG % 1st Half: 1-7 14.3% 2nd half: 4-12 33.3% Game: 5-19 26.3% FT % 1st Half: 6-9 66.7% 2nd half: 5-9 55.6% Game: 11-18 61.1%

Score by periods	1st	2nd	Total
VMI	24	26	50
Penn State	29	33	62

UNIVERSITY PARK, Pa. (AP) - Shep Garner scored 10 of his 15 points in the second half and Penn State beat VMI 62-50 on Saturday in the season opener for both teams.

Garner hit back-to-back 3-pointers, including a 4-point play, to extend Penn State's lead to 51-31 midway through the second half. Garner finished with four of Penn State's five 3-pointers.

Penn State led 29-24 at halftime and opened the second half on a 15-4 run to build a 44-28 lead. Brandon Taylor added 13 points for Penn State and Payton Banks had 12. Julian Eleby led VMI with 13 points and Trey Chapman added nine. The Keydets were held to 18-of-49 shooting (37 percent) and turned it over 14 times.

POSTGAME NOTES

- Penn State has now won its last 11 season openers, including each of last five under head coach Patrick Chambers.
- Penn State moves to 90-30 all-time in season openers and 80-10 in home season openers.
- After giving up 24 points in the first half, Penn State allowed only 4 points in the first 10 minutes of the second. VMI shot
- Penn State had three players in double-figures, marketing the seventh-consecutive game (dating back to last season) that at least two players scored 10 points or more.
- The Nittany Lions improve their advantage to 4-1 in the all-time series against VMI including 4-0 at home.
- Penn State moves to 9-1 all-time against current squads in the Southern Conference.
- Josh Reaves made his first collegiate start for the Nittany Lions against VMI. This is the second-straight season opener featuring a true freshman in the starting lineup with Shep Garner starting last season ... In his first college game, Reaves filled the stat sheet with six points, five rebounds, two steals and three blocks.
- Shep Garner made his second consecutive season opening start for the Nittany Lions against VMI ... Garner was the lone bright spot from behind the arc going 4-6, leading the team with 15 points. It is the second time in his career he led the team in scoring (at Indiana, 1/13/15).
- Payton Bank notched his first collegiate start and had a personal record day, including a team of high plus/minus of plus 17 ... Banks notched 12 points setting a career high. His previous high was 7 points against Drexel (12/20/14). He also set a career high in rebounds with 6.

Game 2: Penn State 68, DePaul 62 Nov. 17, 2015 @ Bryce Jordan Center (University Park, Pa.) Gavitt Tipoff Games | ESPN Tip-off Marathon

Total 3-Pt Rebounds String Stri	Stl Min 0 21 0 28 0 37 0 24 2 21 0 13 2 28
Fair Fig.	0 21 0 28 0 37 0 24 2 21 0 13
xxxxxxxxxxxxxxxxxxxxxxxxxxxxxxxxxxxx	0 21 0 28 0 37 0 24 2 21 0 13
xxxxxxxxxxxxxxxxxxxxxxxxxxxxxxxxxxxx	0 21 0 28 0 37 0 24 2 21 0 13
ox Henry, Myke r 7-9 0-1 3-6 4 5 9 4 17 0 3 0 0 2 Henrillon, Tommy c 2-7 0-2 3 -3 0 9 9 2 7 0 4 0 0 0 0 0 0 0 0 0 0 0 0 0 0 0 0 0	0 28 0 37 0 24 2 21 0 13
xxxxxxxxxxxxxxxxxxxxxxxxxxxxxxxxxxxx	0 37 0 24 2 21 0 13
os Garrett,Billy 9 3-10 0-0 8-8 1 3 4 3 14 2 2 1 2 2 Gazi,Erten 9 0-1 0-1 0-0 1 0 1 3 0 0 1 0 0 1 0 0 0 1 0 0 1 1 0 0 1 1 0 0 1 1 0 0 1 1 0 0 0 1 1 0 0 1 1 0 0 1 1 0 0 1 1 0 0 1 1 0 1 1 0 1 1 0 0 1 0 1 0 1 0 1 0 1 0 1 0 1 0 1 0 1 0 1 0 1 0 1 0 1 0 1 0 1 0 1 0 1 0 1 0 1 0 1 0 1 0 1 0 1 0 1 0 1 0 1 0 1 0 1 0 1 0 1 0 1 0 1 0 1 0 1 0 1 0 1 0 1 0 1 0 1 0 1 0 1 0 1 0 1 0 1 0 1 0 1 0 1 0 1 0 1 0 1 0 1 0 1 0 1 0 1 0 1 0 1 0 1 0 1 0 1 0 1 0 1 0 1 0 1 0 1 0 1 0 1 0 1 0 1 0 1 0 1 0 1 0 1 0 1 0 1 0 1 0 1 0 1 0 1 0 1 0 1 0 1 0 1 0 1 0 1 0 1 0 1 0 1 0 1 0 1 0 1 0 1 0 1 0 1 0 1 0 1 0 1 0 1 0 1 0 1 0 1 0 1 0 1 0 1 0 1 0 1 0 1 0 1 0 1 0 1 0 1 0 1 0 1 0 1 0 1 0 1 0 1 0 1 0 1 0 1 0 1 0 1 0 1 0 1 0 1 0 1 0 1 0 1 0 1 0 1 0 1 0 1 0 1 0 1 0 1 0 1 0 1 0 1 0 1 0 1 0 1 0 1 0 1 0 1 0 1 0 1 0 1 0 1 0 1 0 1 0 1 0 1 0 1 0 1 0 1 0 1 0 1 0 1 0 1 0 1 0 1 0 1 0 1 0 1 0 1 0 1 0 1 0 1 0 1 0 1 0 1 0 1 0 1 0 1 0 1 0 1 0 1 0 1 0 1 0 1 0 1 0 1 0 1 0 1 0 1 0 1 0 1 0 1 0 1 0 1 0 1 0 1 0 1 0 1 0 1 0 1 0 1 0 1 0 1 0 1 0 1 0 1 0 1 0 1 0 1 0 1 0 1 0 1 0 1 0 1 0 1 0 1 0 1 0 1 0 1 0 1 0 1 0 1 0 1 0 1 0 1 0 1 0 1 0 1 0 1 0 1 0 1 0 1 0 1 0 1 0 1 0 1 0 1 0 1 0 1 0 1 0 1 0 1 0 1 0 1 0 1 0 1 0 1 0 1 0 1 0 1 0 1 0 1 0 1 0 1 0 1 0 1 0 1 0 1 0 1 0 1 0 1 0 1 0 1 0 1 0 1 0 1 0 1 0 1 0 1 0 1 0 1 0 1 0 1 0 1 0 1 0 1 0 1 0 1 0 1 0 1 0 1 0 1 0 1 0 1 0 1 0 1 0 1 0 1 0 1 0 1 0 1 0 1 0 1 0 1 0 1 0 1 0 1 0 1 0 1 0 1 0 1 0 1 0 1 0 1 0 1 0 1 0 1 0 1 0 1 0 1 0 1 0 1 0 1 0 1 0 1 0 1 0 1 0 1 0 1 0 1 0 1 0 1 0 1 0 1 0 1 0 1 0 1 0 1 0 1 0 1 0 1 0 1 0 1 0 1 0 1 0 1 0 1 0 1 0 1 0 1 0 1 0 1 0 1 0 1 0 1 0 1 0 1 0 1 0 1 0 1 0 1 0 1 0 1 0 1 0 1 0 1 0 1 0 1 0 1 0 1 0 1 0 1 0 1 0 1 0 1 0 1 0 1 0 1 0 1 0 1 0 1 0 1 0 1 0 1 0 1 0 1 0 1 0 1 0 1 0 1 0 1 0 1 0 1 0 1 0 1 0 1 0 1 0 1 0 1 0 1 0 1 0 1 0 1 0 1 0 1 0 1 0 1 0 1 0 1 0 1 0 1 0 1 0 1 0 1 0 1 0 1 0 1 0 1 0 1 0 1 0 1 0 1 0 1 0 1 0 1 0 1 0 1 0 1 0 1 0 1 0 1 0 1 0 1 0 1 0 1 0 1 0 1 0 1 0 1 0 1 0 1 0 1 0 1 0 1 0 1 0 1 0 1 0 1 0 1 0 1 0 1 0 1 0 1 0 1 0 1 0 1 0 1 0 1 0 1 0 1 0 1 0 1 0 1 0 1 0 1 0 1 0 1 0 1 0 1 0 1 0 1 0 1 0 1 0 1 0 1 0 1 0 1 0 1	0 24 2 21 0 13
23 Gazi,Erten 9 0-1 0-1 0-0 1 0 1 3 0 0 1 0 0 1 0 0 0 0 0 0 0 0 0	2 21 0 13
o: Wood,Darrick	0 13
11 Cain,Éli 6-14 1-3 0-0 0 3 3 2 13 2 2 0 15 Simpson,Aaron 2-4 1-1 2-3 0 1 1 3 7 0 0 1	
15 Simpson, Aaron 2-4 1-1 2-3 0 1 1 3 7 0 0 1	
	0 23
	0 5
Team 2 1 3	
Totals 20-53 2-11 20-24 11 28 39 19 62 4 13 3	4 200
FG % 1st Half: 7-26 26.9% 2nd half: 13-27 48.1% Game: 20-53 37.7% FG % 1st Half: 1-7 14.3% 2nd half: 14-25.0% Game: 2-11 18.2% FT % 1st Half: 10-11 30.9% 2nd half: 10-13 76.9% Game: 20-24 83.3% Penn State 68 e 2-0	Deadball Rebounds 3
Total 3-Ptr Rebounds	
## Player FG-FGA FG-FGA FT-FTA Off Def Tot PF TP A TO BIK	Stl Min
oo Banks, Payton f 4-9 2-4 0-0 0 2 2 3 10 1 2 0	1 33
to Taylor, Brandon f 7-10 4-7 4-6 0 2 2 3 22 2 6 0	1 26
32 Dickerson, Jordan c 0-2 0-0 2-2 1 4 5 3 2 1 0 4	1 23
23 Reaves, Josh g 4-10 0-1 2-2 1 2 3 1 10 2 1 0	2 34
33 Garner, Shep 9 5-14 3-6 3-6 0 2 2 1 16 5 1 0	2 37
3 Foster, Devin 0-1 0-0 0-0 0 1 1 1 0 0 0 0	0 13
os Jack, Donovon 1-3 1-2 1-2 0 2 2 4 4 0 0 1	0 12
	0 3
21 Washington Isajah 0-1 0-1 0-0 0 1 1 1 1 0 0 0 0	
	0 19

UNIVERSITY PARK, Pa. (AP) - Helped out by double figure scoring from four Nittany Lions, Penn State men's basketball (2-0) took down DePaul (1-1) 68-62 Tuesday evening at the Bryce Jordan Center. After picking up two fouls early, Brandon Taylor scored 19 of his 22 points in the second half and Penn State led DePaul whistle to whistle in the Gavitt Tipoff Series.

Shep Garner added 7 of his 16 points in the final two minutes to keep the Blue Demons at bay. Penn State jumped out to an early lead when Josh Reaves and Garner turned back-to-back steals into easy layups. The Nittany Lion guards combined to score the next eight points, giving Penn State it's largest lead of the half 11-2.

POSTGAME NOTES

Last FG - DPU 2nd-00:04, PSU 2nd-00:44, Largest lead - DPU None, PSU by 10 2nd-18:31. DPU led for 00:00. PSU led for 37:53. Game was tied for 01:53.

- Penn State never trailed on the way to a 68-62 victory against DePaul Tuesday evening at the Bryce Jordan Center. It was the first time since Nov. 28, 2014, that the Nittany Lions did not relinguish a lead.
- Four Nittany Lions fueled the offense with double-digit scoring, led by a 22-point performance from senior Brandon Taylor.
 Sophomore Shep Garner finished with 16 points, while junior Payton Banks and freshman Josh Reaves totaled 10 points each.
- With the win against DePaul, Penn State has won each of its last 12 regular-season non-conference games. The win also stretches the Penn State Bryce Jordan Center home winning streak to 13 in a row against non-league foes.
- Penn State shot a season-high 48 percent (10-21) from 3-point range in the win against DePaul, helped out by multiple treys from three different Nittany Lions. Taylor knocked down a teamhigh four triples, while Garner added three and Banks had two.
- Penn State limited the Blue Demons to a season-low 38 percent shooting from the field (20-53), after holding DePaul to 27 percent (7-26) in the first half. PSU also limited the Blue Demons to just 18 percent shooting from three-point range (2-11).
- Head coach Patrick Chambers earned his 100th career win as a collegiate head coach in the victory against DePaul. Chambers has led the Nittany Lions to a 2-0 start for the third time in his PSU career and each of the last two seasons.
- The Nittany Lions earned their first program victory against DePaul, to move to 1-6 in the all-time series against the Blue Demons ...PSU also moves to 36-41 all-time against current teams in the Big East conference, having played its first Big East conference opponent since 2013.

Game 3: Duquesne 78, Penn State 52 Nov. 20, 2015 @ CONSOL Energy Center (Pittsburgh, Pa.)

ге	nn State 52 • (2-1)			3-Ptr			onin								
			Total												
22	Player			FG-FGA			Def		PF	TP			Blk	Stl	Min
00	Banks, Payton	f	4-10	1-4	3-5	3	3	6	1	12	1	2	0	1	30
10	Taylor, Brandon	f	6-12	2-4	0-2	1	3	4	2	14	2	3	0	1	30
32	Dickerson, Jordan	c	1-2	0-0	0-0	1	4	5	3	2	0	1	0	0	16
23	Reaves, Josh	g	2-9	0-1	0-0	2	1	3	4	4	1	2	2	0	24
33	Garner, Shep	a	4-15	2-7	2-5	0	4	4	1	12	1	2	0	4	37
01	Zemgulis, Davis		0-0	0-0	2-2	0	0	0	0	2	0	0	0	0	7
03	Foster, Devin		0-3	0-1	0-0	1	0	1	0	0	0	1	0	0	10
05	Jack, Donovon		1-3	0-0	2-3	0	4	4	3	4	1	0	0	0	14
21	Washington, Isaiah		0-5	0-4	0-0	2	- 1	3	2	0	0	2	- 1	0	19
44	Moore, Julian		1-5	0-0	0-0	3	1	4	2	2	0	1	0	0	13
	Team		1 3			2	1	3	-	~		-	-		
	Totals		19-64	5-21	9-17	15	22	37	18	52	6	14	3	6	200
FT	% 1st Half: 3-13 23.1% % 1st Half: 3-6 50.0% quesne 78 • (3-0)		i half: 6	-8 25.0 -11 54.5		ne:		52	.8% .9%						ebour 3
			Total	3-Ptr			ooun								
12	Player		FG-FGA	FG-FGA		Off	Def	Tot	PF	TP	Α		Blk	Stl	Min
23	JONES, Jeremiah	f	3-5	3-5	2-4	0	4	4	3	11	2	2	0	1	33
33	GILL, L.G.	f	3-9	2-7	1-1	1	5	6	4	9	1	3	1	0	28
00	LEWIS, Darius	c	1-1	0-0	0-0	0	5	5	5	2	1	3	3	0	21
01	COLTER, Derrick	g	10-18	6-9	0-0	1	2	3	1	26	4	1	1	0	36
22	MASON, Micah	9	5-14	4-10	0-0	0	4	4	1	14	7	3	0	1	35
n2	JAMES, Eric		1-1	0-0	3-4	1	0	1	0	5	2	1	1	0	13
04	CASTRO, Rene		1-2	1-2	0-0	0	1	1	0	3	0	1	0	0	2
20	SANDERS, Nakye		1-1	0-0	0-2	1	9	10	2	2	3	2	3	0	17
30	STEEL, Josh		1-2	1-1	0-0	0	0	0	3	3	0	1	0	1	9
55	ROBINSON, Jordan		1-1	0-0	1-2	0	1	1	1	3	0	1	0	0	6
	Team					3	4	7		-				-	
	Totals		27-54	17-34	7-13	7	35	42	20	78	20	18	9	3	200
3FG FT	6 % 1st Half: 13-31 41.9% 6 % 1st Half: 7-17 41.2% 7 % 1st Half: 4-7 57.1%	2nd	half: 3	-17 58.8 -6 50.0	% Gan	ne: I ne: I	7-34	50	.0% .0% .8%	- 1					Deadb ebour 4
Tech Atte	cials: Brian Dorsey, D.J. Cam mical fouls: Penn State-Non ndance: 3520 t Up: Duquesne vs Pepperdin n State vs. Radford 11/24	e. Du	quesne-No	one.	wcase)										
Sco	re by periods	1st	2nd To	otal					In	0		2nd	Fa	est	
	n State	26	26	52			Poin	ts	Paint	T/		hanc			Bench
	uesne	37		78			PSU		22 16	1		11		.2	8 16
							LUY		.0	-	•	-			10
	FG - PSU 2nd-00:50, DUQ 2nd- est lead - PSU by 2 1st-08:50, I			9-36						ore t					

PITTSBURGH (AP) - Penn State (2-1) fell short to hot-shooting Duquesne (3-0) on the road at the CONSOL Energy Center Friday evening. Senior Brandon Taylor led Penn State with 14 points. Sophomores Payton Banks and Shep Garner added 12 points apiece. The trio of double figure scorers marks the third straight game the Nittany Lions have ahaed at least three with 10 or more points. Penn State led by one with 3:14 remaining in the first half by hitting back-to-back 3-pointers. The Dukes answered with a 12-0 run to close the half and did not relinquish the lead. The Dukes finished 50 percent from behind the arc, where they took 34 of their 54 shots, while the Nittany Lions made 29.7 percent of their field goals.

- Penn State fell short to hot-shooting Duquesne in a 78-52 decision at the CONSOL Energy Center, moving the Nittany Lions to 2-1 on the year.
- Three Nittany Lions recorded double digit scoring, led by a teamhigh 14 points from Brandon Taylor. Sophomores Payton Banks and Shep Garner added 12 points apiece. The trio of double figure scorers marks the third straight game PSU has had at least three Nittany Lions with 10 or more points.
- Eight of 10 Nittany Lions who saw action against the Dukes put up at least two points.
- Penn State posted its second-highest rebounding total of the season, grabbing 37 rebounds, helped out by at least four boards from six of 10 Nittany Lions to see the court. Banks led the team for the second time this season with six rebounds.
- Penn State totaled a 6-3 advantage in steals against the Dukes, led by a career-high four steals from Garner. Taylor and Banks chipped in one each.
- The Nittany Lions posted a 22-16 advantage against Duquesne in points scored in the paint.
- Penn State moves to 27-20 in the all-time series against Duquesne and 4-2 in the most recent six outings against the Dukes, surrendering its first loss since 2011.
- The Nittany Lions also slide to 115-78 against Atlantic 10 teams.
 PSU is set to meet A10 team, George Washington on the road next month, Tuesday, Dec. 8.

Game 4: Radford 74, Penn State 68 Nov. 24, 2015 @ Bryce Jordan Center (University Park, Pa.)

			Total	3-Ptr		Pol	our	de							
	Player	1		FG-FGA	CT.CTA				PF	TP	Α	TO	Blk	cul	Min
nn	BROWN, Kion f		1-6	0-0	0-0	011	1	1	2	2	1	0	0	0	9
			4-4	0-0	2-3	2	9	11	3	10	3	1	3	0	25
55	HOLCOMB, Brandon c		8-11	5-7	2-3	0	4	4	2	23	1	3	0	0	33
	JONES, Cameron 9		7-10	2-2	2-3	0	3	3	2	18	9	2	0	2	33
05	DAVIS, Rashun g COUSIN, Justin g		0-2	0-2	0-0	0	0	0	2	18	0	2	0	0	10
14		Ч	0-2	0-2	0-0	0	2	2	1	0	2	0	0	0	6
01	OWENS, Taj TANNER, Caleb	1	1-2	1-2	0-0	0	0	0	0	3	0	0	0	0	2
10		ı	5-9	4-6	0-0	1	1	2	0	14	2	0	0	0	26
11	ANDERSON, YaYa	1	0-0	0-0	1-2	0	2	2	1	14	0	0	1	0	10
23	CHRISTY, Sterling	ı	4-6		5-7	2	0	2	2	13	0	2	0	1	22
24	POLITE JR, Ed LUTETE, Christian	1	0-3	0-0	0-0	0	1	1	0	0	0	0	0	0	9
		ı					2	3	2		0			0	15
15	BOLSTAD, Darius Team	ı	1-1	0-0	0-0	1 2	2	4	2	2	U	1	0	0	15
_	Totals	+	21-55	12-22	12-10	8	27	35	17	86	19	11	4	3	200
			half: 18			ne: 3			.4%						Deadba
			half: 5 half: 8-	-7 71.4 -11 72.7		ne: 1								R	ebouni 2
	% 1st Half: 4-8 50.0% 2n	ıu	Hall. O	11 /2./	70 Gail	ie. i	2-1:	03	.270						-
Pe	nn State 74 • 2-2														
			Total	3-Ptr		Rel	OUL	ds							
	Player	ı			FT-FTA				PF	TP	А	TO	Blk	SH	Min
_	Player Banks, Payton f		FG-FGA	3-Ptr FG-FGA 1-4		Off	Def	Tot		TP			Blk 0	StI 0	
00	Banks, Payton f	T		FG-FGA	FT-FTA 1-2 3-4	Off 2			PF 3 4	TP 10	A 1	TO 1			Min 27 25
10	Banks, Payton f Taylor, Brandon f		FG-FGA 4-10 5-9	FG-FGA 1-4	1-2	Off	Def 6 4	Tot 8 7	3	10 15	1	1	0	0	27 25
00 10 44	Banks, Payton f Taylor, Brandon f Moore, Julian c		FG-FGA 4-10	FG-FGA 1-4 2-3	1-2 3-4	Off 2 3	Def 6	Tot 8	3	10	1	1	0	0	27
00 10 44 23	Banks, Payton f Taylor, Brandon f Moore, Julian c Reaves, Josh g		FG-FGA 4-10 5-9 7-11	FG-FGA 1-4 2-3 0-1 0-4	1-2 3-4 2-3	Off 2 3 2	Def 6 4 1	Tot 8 7 3	3 4 3 2	10 15 16 9	1 1 0	1 0 0	0 0 1	0 0 1	27 25 25
00 10 44 23	Banks, Payton f Taylor, Brandon f Moore, Julian c Reaves, Josh g Garner, Shep g		FG-FGA 4-10 5-9 7-11 4-10	FG-FGA 1-4 2-3 0-1	1-2 3-4 2-3 1-2	Off 2 3 2 0	Def 6 4 1	Tot 8 7 3 1 3	3 4 3	10 15 16	1 1 0 2	1 0 0	0 0 1	0 0 1	27 25 25 37
00 10 44 23 33	Banks, Payton f Taylor, Brandon f Moore, Julian c Reaves, Josh g Garner, Shep g Foster, Devin		FG-FGA 4-10 5-9 7-11 4-10 4-10 4-5	FG-FGA 1-4 2-3 0-1 0-4 1-5	1-2 3-4 2-3 1-2 2-4	Off 2 3 2 0	Def 6 4 1 1 3	Tot 8 7 3 1 3	3 4 3 2	10 15 16 9 11	1 0 2 8	1 0 0 1 2	0 0 1 1	0 0 1 0 2	27 25 25 37 38
00 10 44 23 33 03	Banks, Payton f Taylor, Brandon Moore, Julian Reaves, Josh Garner, Shep Foster, Devin Jack, Donovon		FG-FGA 4-10 5-9 7-11 4-10 4-10	FG-FGA 1-4 2-3 0-1 0-4 1-5 2-2	1-2 3-4 2-3 1-2 2-4 0-2	Off 2 3 2 0 0	Def 6 4 1 1 3	Tot 8 7 3 1 3	3 4 3 2 1	10 15 16 9 11 10	1 0 2 8 0	1 0 0 1 2	0 0 1 1 0 0	0 0 1 0 2	27 25 25 37 38 18
00 10 44 23 33 03 05	Banks, Payton f Taylor, Brandon Moore, Julian Reaves, Josh Garner, Shep Foster, Devin Jack, Donovon Washington, Isaiah		FG-FGA 4-10 5-9 7-11 4-10 4-10 4-5 0-3	FG-FGA 1-4 2-3 0-1 0-4 1-5 2-2 0-2	1-2 3-4 2-3 1-2 2-4 0-2 1-2	Off 2 3 2 0 0 0 0 0	Def 6 4 1 1 3 1 2	Tot 8 7 3 1 3 1 2	3 4 3 2 1 2 3	10 15 16 9 11	1 0 2 8 0	1 0 0 1 2 0	0 0 1 1 0 0	0 0 1 0 2 1 0	27 25 25 37 38 18 14
00 10 14 23 33 33 35 21	Banks, Payton f Taylor, Brandon f Moore, Julian c Reaves, Josh g Garner, Shep g Foster, Devin Jack, Donovon Washington, Isaiah Dickerson, Jordan		FG-FGA 4-10 5-9 7-11 4-10 4-10 4-5 0-3 0-1	FG-FGA 1-4 2-3 0-1 0-4 1-5 2-2 0-2 0-1	1-2 3-4 2-3 1-2 2-4 0-2 1-2 2-2	Off 2 3 2 0 0 0 0	Def 6 4 1 1 3 1 2	Tot 8 7 3 1 3 1 2	3 4 3 2 1 2 3 1	10 15 16 9 11 10 1	1 0 2 8 0 1	1 0 0 1 2 0 0	0 0 1 1 0 0 0	0 0 1 0 2 1 0	27 25 25 37 38 18 14 6
00 10 14 23 33 33 35 21	Banks, Payton f Taylor, Brandon Moore, Julian Reaves, Josh Garner, Shep Foster, Devin Jack, Donovon Washington, Isaiah		FG-FGA 4-10 5-9 7-11 4-10 4-10 4-5 0-3 0-1	FG-FGA 1-4 2-3 0-1 0-4 1-5 2-2 0-2 0-1	1-2 3-4 2-3 1-2 2-4 0-2 1-2 2-2	Off 2 3 2 0 0 0 0 0	Def 6 4 1 1 3 1 2 1 0	Tot 8 7 3 1 3 1 2	3 4 3 2 1 2 3 1	10 15 16 9 11 10 1	1 0 2 8 0 1	1 0 0 1 2 0 0	0 0 1 1 0 0 0	0 0 1 0 2 1 0	27 25 25 37 38 18 14
00 10 44 23 33 03 05	Banks, Payton f Taylor, Brandon f Moore, Julian c Reaves, Josh g Garner, Shep g Foster, Devin Jack, Donovon Washington, Isaiah Dickerson, Jordan		FG-FGA 4-10 5-9 7-11 4-10 4-10 4-5 0-3 0-1	FG-FGA 1-4 2-3 0-1 0-4 1-5 2-2 0-2 0-1	1-2 3-4 2-3 1-2 2-4 0-2 1-2 2-2	Off 2 3 2 0 0 0 0 0	Def 6 4 1 1 3 1 2 1 0	Tot 8 7 3 1 3 1 2	3 4 3 2 1 2 3 1	10 15 16 9 11 10 1	1 0 2 8 0 1 0	1 0 0 1 2 0 0	0 0 1 1 0 0 0	0 0 1 0 2 1 0 1	27 25 25 37 38 18 14 6
000 100 444 223 333 303 005 221 332	Banks, Payton faylor, Brandon faylor, Brandon faylore, Julian can Reaves, Josh Garner, Shep groster, Devin Jack, Donovon Washington, Isaiah Dickerson, Jordan Team Totals	i	FG-FGA 4-10 5-9 7-11 4-10 4-10 4-5 0-3 0-1 0-1 28-60 half: 16	FG-FGA 1-4 2-3 0-1 0-4 1-5 2-2 0-2 0-1 0-0 6-22	1-2 3-4 2-3 1-2 2-4 0-2 1-2 2-2 0-0 12-21 % Gan	Off 2 3 2 0 0 0 0 0 1 0 8	Def 6 4 1 1 3 1 2 1 0 2 21 8-60	Tot 8 7 3 1 3 1 2 1 1 2 2 29	3 4 3 2 1 2 3 1 2 2	10 15 16 9 11 10 1 2	1 0 2 8 0 1 0	1 0 0 1 2 0 0 0	0 0 1 1 0 0 0 0	0 0 1 0 2 1 0 1 0	27 25 25 37 38 18 14 6 10
000 100 444 233 333 005 221 332 FG	Banks, Payton r Taylor, Brandon r Moore, Julian Reaves, Josh Garner, Shep 9 Foster, Devin Jack, Donovon Washington, Isaiah Dickerson, Jordan Team Jordan Team 8 % 1st Half: 12-26 46.2% 2n % 1st Half: 4-12 33.3% 2n % 1st Half: 4-12 33.3% 2n %	id id	FG-FGA 4-10 5-9 7-11 4-10 4-10 4-5 0-3 0-1 28-60 half: 16 half: 2	FG-FGA 1-4 2-3 0-1 0-4 1-5 2-2 0-2 0-1 0-0 6-22 -34 47.1 10 20.0	1-2 3-4 2-3 1-2 2-4 0-2 1-2 2-2 0-0 12-21 % Gan	Off 2 3 2 0 0 0 0 0 1 0 8	Def 6 4 1 1 3 1 2 1 0 2 21 8-60 5-22	Tot 8 7 3 1 3 1 2 1 1 2 2 2 9 4 6 2 7	3 4 3 2 1 2 3 1 2 2 2 1 2 3 1 2	10 15 16 9 11 10 1 2	1 0 2 8 0 1 0	1 0 0 1 2 0 0 0	0 0 1 1 0 0 0 0	0 0 1 0 2 1 0 1 0	27 25 25 37 38 18 14 6 10 200
000 110 444 223 333 003 005 221 332	Banks, Payton r Taylor, Brandon r Moore, Julian Reaves, Josh Garner, Shep 9 Foster, Devin Jack, Donovon Washington, Isaiah Dickerson, Jordan Team Jordan Team 8 % 1st Half: 12-26 46.2% 2n % 1st Half: 4-12 33.3% 2n % 1st Half: 4-12 33.3% 2n %	id id	FG-FGA 4-10 5-9 7-11 4-10 4-10 4-5 0-3 0-1 28-60 half: 16 half: 2	FG-FGA 1-4 2-3 0-1 0-4 1-5 2-2 0-2 0-1 0-0 6-22	1-2 3-4 2-3 1-2 2-4 0-2 1-2 2-2 0-0 12-21 % Gan	Off 2 3 2 0 0 0 0 0 1 0 8	Def 6 4 1 1 3 1 2 1 0 2 21 8-60 5-22	Tot 8 7 3 1 3 1 2 1 1 2 2 2 9 4 6 2 7	3 4 3 2 1 2 3 1 2 2 2 1 2 3 1 2	10 15 16 9 11 10 1 2	1 0 2 8 0 1 0	1 0 0 1 2 0 0 0	0 0 1 1 0 0 0 0	0 0 1 0 2 1 0 1 0	27 25 25 37 38 18 14 6 10
000 110 444 23 333 03 05 21 32 FG 3FG FT	Banks, Payton r Taylor, Brandon r Moore, Julian c Reaves, Josh 9 Garner, Shep 9 Foster, Devin Jack, Donovon Washington, Isaiah Dickerson, Jordan Totals Washington, Saiah Washington, Saiah Wash	i did	FG-FGA 4-10 5-9 7-11 4-10 4-10 4-5 0-3 0-1 0-1 28-60 half: 16 half: 2- half: 6-	FG-FGA 1-4 2-3 0-1 0-4 1-5 2-2 0-2 0-1 0-0 6-22 -34 47.1 10 20.0 12 50.0	1-2 3-4 2-3 1-2 2-4 0-2 1-2 2-2 0-0 12-21 % Gan	Off 2 3 2 0 0 0 0 0 1 0 8	Def 6 4 1 1 3 1 2 1 0 2 21 8-60 5-22	Tot 8 7 3 1 3 1 2 1 1 2 2 2 9 4 6 2 7	3 4 3 2 1 2 3 1 2 2 2 1 2 3 1 2	10 15 16 9 11 10 1 2	1 0 2 8 0 1 0	1 0 0 1 2 0 0 0	0 0 1 1 0 0 0 0	0 0 1 0 2 1 0 1 0	27 25 25 37 38 18 14 6 10 200
3FG FT Offic	Banks, Payton r Taylor, Brandon r Moore, Julian Reaves, Josh Garner, Shep 9 Foster, Devin Jack, Donovon Washington, Isaiah Dickerson, Jordan Team Jordan Team 8 % 1st Half: 12-26 46.2% 2n % 1st Half: 4-12 33.3% 2n % 1st Half: 4-12 33.3% 2n %	id id id ey	FG-FGA 4-10 5-9 7-11 4-10 4-10 4-5 0-3 0-1 0-1 28-60 half: 16 half: 2- half: 6-	FG-FGA 1-4 2-3 0-1 0-4 1-5 2-2 0-2 0-1 0-0 6-22 -34 47.1 10 20.0 12 50.0 eneman	1-2 3-4 2-3 1-2 2-4 0-2 1-2 2-2 0-0 12-21 % Gan	Off 2 3 2 0 0 0 0 0 1 0 8	Def 6 4 1 1 3 1 2 1 0 2 21 8-60 5-22	Tot 8 7 3 1 3 1 2 1 1 2 2 2 9 4 6 2 7	3 4 3 2 1 2 3 1 2 2 2 1 2 3 1 2	10 15 16 9 11 10 1 2	1 0 2 8 0 1 0	1 0 0 1 2 0 0 0	0 0 1 1 0 0 0 0	0 0 1 0 2 1 0 1 0	27 25 25 37 38 18 14 6 10 200
000 110 444 23 333 303 005 21 322 FG FT Office	Banks, Payton r Taylor, Brandon r Moore, Julian c Reaves, Josh 9 Garner, Shep 9 Foster, Devin Jack, Donovon Washington, Isaiah Dickerson, Jordan Team Totals 4.12 33.3% 20. 11. 12. 12. 12. 13.3% 20. 12. 13. 13. 12. 12. 13. 13. 13. 13. 13. 13. 13. 13. 13. 13	id id id ey	FG-FGA 4-10 5-9 7-11 4-10 4-10 4-5 0-3 0-1 0-1 28-60 half: 16 half: 2- half: 6-	FG-FGA 1-4 2-3 0-1 0-4 1-5 2-2 0-2 0-1 0-0 6-22 -34 47.1 10 20.0 12 50.0 eneman	1-2 3-4 2-3 1-2 2-4 0-2 1-2 2-2 0-0 12-21 % Gan	Off 2 3 2 0 0 0 0 0 1 0 8	Def 6 4 1 1 3 1 2 1 0 2 21 8-60 5-22	Tot 8 7 3 1 3 1 2 1 1 2 2 2 9 4 6 2 7	3 4 3 2 1 2 3 1 2 2 2 1 2 3 1 2	10 15 16 9 11 10 1 2	1 0 2 8 0 1 0	1 0 0 1 2 0 0 0	0 0 1 1 0 0 0 0	0 0 1 0 2 1 0 1 0	27 25 25 37 38 18 14 6 10 200
000 100 444 233 330 030 05 213 32 FG 3FG FT Office	Banks, Payton Taylor, Brandon of Taylor, Brandon of Taylor, Brandon of Moore, Julian Reaves, Josh of Garner, Shep Foester, Devino Washington, Isalah Dickerson, Jordan Team Totals will still st	id id id ey	FG-FGA 4-10 5-9 7-11 4-10 4-10 4-5 0-3 0-1 28-60 half: 16 half: 2- half: 2- half: 6- to,, Rob Kutate-None	FG-FGA 1-4 2-3 0-1 0-4 1-5 2-2 0-2 0-1 0-0 6-22 -34 47.1 10 20.0 12 50.0 eneman	1-2 3-4 2-3 1-2 2-4 0-2 1-2 2-2 0-0 12-21 % Gan	Off 2 3 2 0 0 0 0 0 1 0 8	Def 6 4 1 1 3 1 2 1 0 2 21 8-60 5-22	Tot 8 7 3 1 3 1 2 1 1 2 2 2 9 4 6 2 7	3 4 3 2 1 2 3 1 2 2 2 2 2 2 3 1 2 2 2 1 2 2 1 2 2 1 2 1	10 15 16 9 11 10 1 2 0	1 0 2 8 0 1 0 0	1 0 0 1 2 0 0 0 0 1	0 0 1 1 0 0 0 0 0 0 0 2	0 0 1 0 2 1 0 1 0	27 25 25 37 38 18 14 6 10 200
000 100 444 233 330 030 05 221 322 FG 3FG FT Office Facely	Banks, Payton raylor, Brandon raylor, Shep Foster, Devin Jack, Donovon Washington, Isaiah Dickerson, Jordan Team Totals will be resulted to the raylor of the raylor	id id id ey	FG-FGA 4-10 5-9 7-11 4-10 4-10 4-5 0-3 0-1 0-1 28-60 half: 16 half: 2- half: 6- y, Rob Ku tate-None	FG-FGA 1-4 2-3 0-1 0-4 1-5 2-2 0-2 0-1 0-0 6-22 -34 47.1 10 20.0 12 50.0 eneman	1-2 3-4 2-3 1-2 2-4 0-2 1-2 2-2 0-0 12-21 % Gan	Off 2 3 2 0 0 0 0 0 1 0 8	Def 6 4 1 1 3 1 2 1 0 2 21 8-60 5-22	Tot 8 7 3 1 1 3 1 2 2 1 1 1 2 2 2 9 4 6 2 7 5 7	3 4 3 2 1 2 3 1 2 2 2 1 2 3 1 2	10 15 16 9 11 10 1 2 0	1 1 0 2 8 0 1 0 0	1 0 0 1 2 0 0 0 0 1	0 0 1 1 0 0 0 0 0 0 0 2	0 0 1 0 2 1 0 1 0 8	27 25 25 37 38 18 14 6 10 200

UNIVERSITY PARK, Pa. (AP) - Despite double figure scoring from five Nittany Lions, Penn State (2-2) fell short in an 86-54 decision to Radford (4-2) Tuesday evening at the Bryce Jordan Center. There were four ties and 17 lead changes in the game. Jones and Anderson scored eight points apiece during a 22-9 run the Highlanders used to take control with 8:03 to play. Penn State chipped away and made it a two-possession game with 3:36 left but Davis hit his second 3-pointer with 3:17 remaining to put it out of reach. Julian Moore led a group of five Nittany Lion double digit scorers with a career-high 16 points. Brandon Taylor finished with 15 points, including a 2-for-3 mark from three point range. Shep Garner tallied 11 points to go along with a career-high eight assists.

POSTGAME NOTES

- Five Nittany Lions turned in double figure scoring performances, marking the first time Penn State has had five reach double figures in a non-conference outing since Dec. 22, 2013 against Mount St. Mary's. Penn State had at least five in double figures most recently in a Big Ten conference game at Indiana January 13, 2015 (6).
- The group of double digit scorers marks the ninth-consecutive game (dating back to last season) that at least two Nittany Lions have scored 10 or more points.
- Junior Julian Moore led the team with a career-high 16 points, while senior Brandon Taylor finished with 15 points, including a 2-for-3 mark from three-point range. Sophomore Shep Garner tallied 11 points, while senior Devin Foster and junior Payton Banks posted 10 points each.
- Sophomore Shep Garner dished out a career-high eight assists, marking the most for a Nittany Lion since Tim Frazier passed out eight against Minnesota at home January 8, 2014.
- Junior Payton Banks recorded a team-high eight rebounds, marking the third game he's led the Nittany Lions in the category. Senior Brandon Taylor finished second on the team with a season-high seven boards.
- Penn State scored a season-high 42 points in the paint, the most since producing 46 against Indiana last season on Jauary 13, 2015.
- The Nittany Lions committed a season-low five turnovers, marking the first time the Nittany Lions have had five or fewer turnovers in a regular season game since playing Nebraska at home January 23, 2014.
- Penn State logged a season-high 47 percent shooting from the field, finishing 28-for-60 on the night.

Game 5: Penn State 62, Bucknell 58 Nov. 28, 2015 @ Bryce Jordan Center (University Park, Pa.)

Bu	cknell 58 • 3-3														
			Total	3-Ptr			oun								
	Player		FG-FGA	FG-FGA	FT-FTA	Off	Def	Tot	PF	TP	Α	TO	Blk	Stl	Min
23	Thomas, Zach	f	4-9	1-3	5-6	1	3	4	3	14	0	2	0	1	25
20	Foulland, Nana	с	2-9	0-0	4-7	1	8	9	2	8	0	0	0	0	27
02	Brown, Stephen	g	1-6	0-2	0-0	1	3	4	1	2	5	2	0	0	28
14	Hass, Chris	9	5-17	2-8	6-6	1	3	4	3	18	0	1	0	2	32
32	Frazier, Ryan	g	1-3	1-2	0-0	0	1	1	0	3	0	1	0	1	31
00	MacLeay, D.J.		2-4	1-1	1-1	2	3	5	1	6	1	2	0	0	13
01	Mackenzie, Kimbal		0-3	0-1	0-0	0	2	2	2	0	1	0	0	0	11
05	Azzinaro, John		0-2	0-1	0-0	0	0	0	2	0	0	1	0	0	8
15	Jones, Nate		0-1	0-1	0-0	0	0	0	0	0	0	0	0	0	10
50	Hoffman, Dom		2-3	1-1	2-2	1	3	4	1	7	1	0	0	1	15
	Team					5	0	5				2			
	Totals		17-57	6-20	18-22	12	26	38	15	58	8	11	0	5	200
FC	% 1st Half: 10-28 35.7%	2nd	half: 7	-29 24.1	% Gan	ne: 1	7-57	29	.8%						eadb
	% 1st Half: 3-6 50.0%			14 21.4			6-20		.0%					R	ebour
F	% 1st Half: 6-8 75.0%	2nd	half: 12	-14 85.7	% Gan	ne: 1	8-22	81	8%						3
_															

			Total	3-Ptr		Reb	oun	ds .							
	Player		FG-FGA	FG-FGA	FT-FTA	Off	Def	Tot	PF	TP	Α	TO	Blk	Stl	Min
0	Banks, Payton	f	3-8	1-2	2-2	1	1	2	2	9	1	1	0	1	29
)	Taylor, Brandon	f	6-15	2-6	5-7	2	9	11	2	19	2	1	0	0	33
1	Moore, Julian	c	3-6	0-1	0-2	2	5	7	0	6	2	0	1	1	20
3	Reaves, Josh	9	0-6	0-3	4-5	1	4	5	4	4	2	1	2	0	21
	Garner, Shep	g	4-7	1-3	0-0	0	1	1	4	9	0	1	1	1	31
ı	Foster, Devin		2-4	0-0	0-0	1	3	4	1	4	2	1	0	2	27
,	Jack, Donovon		0-0	0-0	0-0	1	2	3	1	0	0	2	0	0	7
	Washington, Isaiah		1-5	1-3	0-0	0	0	0	1	3	0	0	0	0	12
2	Dickerson, Jordan		2-2	0-0	4-6	1	2	3	4	8	0	2	3	0	20
	Team					1	1	2							
	Totals		21-53	5-18	15-22	10	28	38	19	62	9	9	7	5	200
FG	6 % 1st Half: 11-23 47.8% 6 % 1st Half: 4-8 50.0%	2nd	half: 1	-30 33.3 -10 10.0	% Gan	ne:	1-53 5-18	27	.6% '.8%						eboun

Officials: Pat Driscoll, Bill Ek, Steve McJunkins Technical fouls: Bucknell-None. Penn State-None

UNIVERSITY PARK, Pa. (AP) - Brandon Taylor scored 19 points, Payton Banks added nine and Penn State overcame an 8-point deficit over the final 5:30 to beat Bucknell 62-58 on Saturday. Banks was quiet in the second half but drilled a 3-pointer with 23 seconds to play. It broke a 58-58 tie and secured the win for Penn State (3-2). Chris Haas led Bucknell (3-3) with 18 points. Nine of them came over a 1:24 span that gave Bucknell its 8-point lead, the largest for either team, with 5:37 to play. But Haas missed what would've been the tying 3-pointer with 2.9 seconds left. Taylor came down with the rebound, drew a foul and made a free throw to seal it.

POSTGAME NOTES

- Penn State closed the game on a 13-1 run to overcome an eightpoint deficit at 5:30 and defeat Bucknell 62-58.
- Payton Banks knocked a 3-pointer with 23 seconds to play to break a 58-58 tie. Brandon Taylor hit 1-of-2 free throws with :03 on clock to make it a two-possession game and secure the win.
- Penn State finished with nine turnovers, the third time this season it has made single-digit miscues.
- Bucknell shot 29.8 percent for the game, a season-low by a PSU opponent this season. The last opponent held below 30 percent shooting was lowa in the Big Ten tournament last season (26.3%, 3/12/15).
- The Bison came in to the game averaging 86.2 points per game and shooting 49.8 percent from field/37.9 percent from behind the arc. They were limited to 58 points, 29.8 percent shooting and 30.0 percent from 3-point range. The last time Bucknell was held under 60 points was Feb. 11, 2015 in a 52-51 win over Navy.
- This was the 103rd meeting between Penn State and Bucknell, dating back to 1897. Bucknell is one of four opponents Penn State has faced over 100 times, trailing only Pittsburgh (147), West Virginia (119) and Syracuse (105).
- The Nittany Lions hold a 78-25 advantage in the all-time series with the Bison, including wins in 14 of the last 15 meetings.
- Brandon Taylor finished with 19 points and 11 rebounds for his second career double-double and a tie for his career high in boards. His previous double-double was vs. Drexel last season (12/20/14) with 14 points and 11 rebounds.
- Jordan Dickerson had a career-high eight points vs. Bucknell, topping his previous high of 6 set four times.

With three blocks, Dickerson now has 90 for his career and holds on to a tie for No. 6 all-time at Penn State with Ed Fogell for the No. 6 spot (90, 1986-90).

Game 6: Penn State 67, Boston College 58 Dec. 2, 2015 @ Conte Forum (Chestnut Hill, Mass.)

Total 3-Ptr Rebounds FG-FGA FG-FGA FT-FTA Off Def Tot PF TP A TO Blk Stl Min

00	Banks, Payton	f	3-8	1-3	2-2	3	2	5	3	9	1	2	0	1	2
10	Taylor, Brandon	f	1-5	0-2	0-0	0	3	3	4	2	2	1	1	0	1
44	Moore, Julian	f	0-2	0-0	0-0	1	2	3	1	0	1	0	0	0	
23	Reaves, Josh	g	2-5	0-3	2-2	0	2	2	3	6	1	0	1	1	1
33	Garner, Shep	g	10-16	8-12	2-2	1	3	4	2	30	3	2	0	2	41
01	Zemgulis, Davis		0-1	0-0	0-0	0	2	2	0	0	0	0	0	0	
03	Foster, Devin		0-0	0-0	2-2	0	5	5	1	2	2	2	0	0	1 2
05	Jack, Donovon		3-7	1-2	2-6	1	7	8	4	9	1	1	2	0	2
21	Washington, Isaiah		0-1	0-0	0-0	0	0	0	3	0	0	0	0	0	
32	Dickerson, Jordan		3-6	0-0	3-5	3	3	6	1	9	1	1	1	1	3
	Team					0	2	2				1			
	Totals		22-51	10-22	13-19	9	31	40	22	67	12	10	5	5	20
				-23 56.5		ne: 2									Dead
			half: 4- half: 8-	-10 40.0 -12 66.7		ne: 1 ne: 1								F	tebo
Bo	ston College 58 • 3-4		Total	3-Ptr			oun								
Bo:	Player		FG-FGA	FG-FGA	FT-FTA	Off		Tot		тр	A		Blk	Stl	
		f	FG-FGA 1-2	FG-FGA 0-0	FT-FTA 2-4	Off 1	Def 4	Tot 5	3	4	1	TO 0	Blk 0	0	7
	Player Garland Owens A.J. Turner	f	FG-FGA 1-2 3-9	FG-FGA 0-0 3-7	2-4 6-8	Off 1 0	Def 4 5	Tot 5	3	4 15	1 2	0	0	0	14 13
## 05	Player Garland Owens A.J. Turner Dennis Clifford	f f c	FG-FGA 1-2 3-9 6-10	FG-FGA 0-0 3-7 0-0	2-4 6-8 5-7	Off 1 0 1	Def 4 5 5	Tot 5 5	3 1 4	4 15 17	1 2 0	0 0 1	0 1 1	0 1 0	14 1114
05 11 24	Player Garland Owens A.J. Turner Dennis Clifford Jerome Robinson	f	1-2 3-9 6-10 3-9	0-0 3-7 0-0 1-4	2-4 6-8 5-7 0-0	Off 1 0 1	Def 4 5 5	Tot 5 5	3 1 4	4 15 17 7	1 2 0 6	0 0 1 2	0 1 1 0	0 1 0	14 11 14 11
## 05 11 24	Player Garland Owens A.J. Turner Dennis Clifford Jerome Robinson Eli Carter	f c	1-2 3-9 6-10 3-9 2-8	FG-FGA 0-0 3-7 0-0 1-4 1-4	2-4 6-8 5-7 0-0 2-4	Off 1 0 1 0	Def 4 5 5 2 2	Tot 5 6 2 2	3 1 4 0	4 15 17 7 7	1 2 0 6 3	0 0 1 2 2	0 1 1 0 0	0 1 0 0 2	THE PARTY BY
05 11 24 01 03 04	Player Garland Owens A.J. Turner Dennis Clifford Jerome Robinson Eli Carter Idy Diallo	f c g	FG-FGA 1-2 3-9 6-10 3-9 2-8 0-3	FG-FGA 0-0 3-7 0-0 1-4 1-4 0-0	2-4 6-8 5-7 0-0 2-4 0-0	Off 1 0 1 0 0	Def 4 5 5 2 2 3	Tot 5 5 6 2 2	3 1 4 0 1	4 15 17 7 7	1 2 0 6 3	0 1 2 2	0 1 1 0 0	0 1 0 0 2	1
## 05 11 24 01 03	Player Garland Owens A.J. Turner Dennis Clifford Jerome Robinson Eli Carter Idy Diallo Ervins Meznieks	f c g	FG-FGA 1-2 3-9 6-10 3-9 2-8 0-3 1-2	FG-FGA 0-0 3-7 0-0 1-4 1-4 0-0 1-2	2-4 6-8 5-7 0-0 2-4 0-0 0-1	Off 1 0 1 0 0 1	Def 4 5 5 2 2 3	Tot 5 5 6 2 2 4 1	3 1 4 0 1 1 5	4 15 17 7 7 0 3	1 2 0 6 3 1	0 0 1 2 2 0 0	0 1 1 0 0 1	0 1 0 0 2 0	THE PARTY BY
05 11 24 01 03 04 10	Player Garland Owens A.J. Turner Dennis Clifford Jerome Robinson Eli Carter Idy Diallo Ervins Meznieks Matt Millon	f c g	FG-FGA 1-2 3-9 6-10 3-9 2-8 0-3 1-2 0-0	FG-FGA 0-0 3-7 0-0 1-4 1-4 0-0 1-2 0-0	2-4 6-8 5-7 0-0 2-4 0-0 0-1 0-0	Off 1 0 1 0 0 1 0 0	Def 4 5 5 2 2 3 1	Tot 5 5 6 2 2 4 1 0	3 1 4 0 1 1 5	4 15 17 7 7 0 3	1 2 0 6 3 1 1	0 0 1 2 2 0 0	0 1 1 0 0 1 0	0 1 0 0 2 0 0	1
05 11 24 01 03 04 10	Player Garland Owens A.J. Turner Dennis Clifford Jerome Robinson Eli Carter Idy Diallo Ervins Meznieks Matt Milon S. Barnes-Thompkins	f c g	FG-FGA 1-2 3-9 6-10 3-9 2-8 0-3 1-2	FG-FGA 0-0 3-7 0-0 1-4 1-4 0-0 1-2	2-4 6-8 5-7 0-0 2-4 0-0 0-1	Off 1 0 1 0 0 1 0 0 0	Def 4 5 5 2 2 3 1 0 2	Tot 5 5 6 2 2 4 1 0 2	3 1 4 0 1 1 5	4 15 17 7 7 0 3	1 2 0 6 3 1	0 0 1 2 2 0 0 0	0 1 1 0 0 1	0 1 0 0 2 0	1
05 11 24 01 03 04 10	Player Garland Owens A.J. Turner Dennis Clifford Jerome Robinson Eli Carter Idy Diallo Ervins Meznieks Matt Milon S. Barnes-Thompkins Team	f c g	FG-FGA 1-2 3-9 6-10 3-9 2-8 0-3 1-2 0-0 2-4	FG-FGA 0-0 3-7 0-0 1-4 1-4 0-0 1-2 0-0 0-1	2-4 6-8 5-7 0-0 2-4 0-0 0-1 0-0 1-1	Off 1 0 1 0 0 1 0 0 0 0	Def 4 5 5 2 2 3 1 0 2	Tot 5 6 2 2 4 1 0 2	3 1 4 0 1 1 5 1 4	4 15 17 7 7 0 3 0 5	1 2 0 6 3 1 1 0 0	0 0 1 2 2 0 0 0 0	0 1 1 0 0 1 0 0	0 1 0 0 2 0 0 0	1 1
05 11 24 01 03 04 10	Player Garland Owens A.J. Turner Dennis Clifford Jerome Robinson Eli Carter Idy Diallo Ervins Meznieks Matt Milon S. Barnes-Thompkins	f c g	FG-FGA 1-2 3-9 6-10 3-9 2-8 0-3 1-2 0-0	FG-FGA 0-0 3-7 0-0 1-4 1-4 0-0 1-2 0-0	2-4 6-8 5-7 0-0 2-4 0-0 0-1 0-0	Off 1 0 1 0 0 1 0 0 0	Def 4 5 5 2 2 3 1 0 2	Tot 5 5 6 2 2 4 1 0 2	3 1 4 0 1 1 5	4 15 17 7 7 0 3 0 5	1 2 0 6 3 1 1	0 0 1 2 2 0 0 0	0 1 1 0 0 1 0	0 1 0 0 2 0 0	1 1
05 11 24 01 03 04 10 22 55	Player Garland Owens A.J. Turner Dennis Clifford Jerome Robinson Eli Carter Idy Diallo Ervins Meznieks Matt Milon S. Barnes-Thompkins Team Totals % 1st Half: 9-22 40.9%	f c g g	FG-FGA 1-2 3-9 6-10 3-9 2-8 0-3 1-2 0-0 2-4	FG-FGA 0-0 3-7 0-0 1-4 1-4 0-0 1-2 0-0 0-1 6-18	2-4 6-8 5-7 0-0 2-4 0-0 0-1 0-0 1-1 16-25	Off 1 0 1 0 0 1 0 0 0 0 3	Def 4 5 5 2 2 3 1 0 2 0 24 8-47	Tot 5 5 6 2 2 4 1 0 2 0 27 38	3 1 4 0 1 1 5 1 4	4 15 17 7 7 0 3 0 5	1 2 0 6 3 1 1 0 0	0 0 1 2 2 0 0 0 0	0 1 1 0 0 1 0 0	0 1 0 0 2 0 0 0 0 0	2 2 3 1 1 1 2 0
05 11 24 01 03 04 10 22 55	Player Garland Owens A.J. Turner Garland Owens A.J. Turner Garland Owens A.J. Turner Jerome Robinson Eli Carter Idy Diallo Tervins Meznieks Matt Milion Team Totals % Ist Haff: 9-22 40.9% % Ist Haff: 9-95.56%	f c g g g	FG-FGA 1-2 3-9 6-10 3-9 2-8 0-3 1-2 0-0 2-4	FG-FGA 0-0 3-7 0-0 1-4 1-4 0-0 1-2 0-0 0-1 6-18	2-4 6-8 5-7 0-0 2-4 0-0 0-1 0-0 1-1 16-25	Off 1 0 1 0 0 1 0 0 0 0 1 0 0 0 3	Def 4 5 5 2 2 3 1 0 2 0 24 8-47 6-18	Tot 5 5 6 2 2 4 1 1 0 2 2 0 27 38 33	3 1 4 0 1 1 5 1 4 20	4 15 17 7 7 0 3 0 5	1 2 0 6 3 1 1 0 0	0 0 1 2 2 0 0 0 0	0 1 1 0 0 1 0 0	0 1 0 0 2 0 0 0 0 0	1 1

| Score by periods | 1st | 2st | Total | Total | Point | Point

CHESTNUT HILL, Mass. (AP) - Shep Garner hit 8-of-12 on 3-point shots and finished with a career-high 30 points, carrying Penn State to 67-58 victory over Penn State Wednesday in the ACC/Big Ten Challenge. Garner fell one 3-point basket away from the school record, set by Pete Lisicky in 1996. Jordan Dickerson, Payton Banks and Donovan Jack each scored nine points for the Nittany Lions (4-2). Dennis Clifford led the Eagles (3-4) with 17 points. AJ. Turner scored 15. BC now has lost four straight. The Nittany Lions trailed 38-31 before Garner hit three straight from beyond the arc in a 64-second span during a 15-2 run that pushed Penn State ahead by six. The Eagles closed it to 48-47 on Jerome Robinson's driving basket, but Penn State took charge by scoring the next seven points.

POSTGAME NOTES

Bench 13 15

- Behind a career-high shooting performance from sophomore Shep Garner,
 Penn State pushed past Boston College, 67-58, on the road at Conte Forum in the Big Ten/ACC Challenge.
- Garner powered the offense with a career-high 30 points, finishing 10-for-16
 from the field and 8-for-12 from 3-point range. He's the first Nittany Lion
 to record a 30-point outing since D.J. Newbill totaled 31 points in the regular-season finale at Minnesota last season.
- -With eight triples, Garner produced the second-most 3-pointers in Penn State history, trailing only Pete Lisicky's record-setting nine 3-pointers against Penn in 1996. Garner's effort also tied a Conte Forum record, which was originally set by Jose Powell (New Hampshire) in 1991 and matched again by Tyrese Rice (BC) March 1, 2008.
- •Penn State shot 32 percent from the field in the first half, before improving to 57 percent in second half to finish with a 43 percent clip (22-51).
- •The Nittany Lions tied a season-high mark with 10 3-pointers, finishing 46 percent from behind the arc (10-22). Penn State opened the game shooting 50 percent from the 3-point line in the first half, helped out by five triples from Garner in the first 10 minutes of the game.
- •The Nittany Lion bench outscored the Boston College bench with a season-high 20 points. Penn State's bench has contributed double digit scoring in each of the last three games, averaging 13.3 points per game on the year.
- -The Penn State defense limited BC's leading scorer, Eli Carter (18.0) to just seven points, including a 3-for-9 mark from the field and 1-for-4 showing from 3-point range.
- -Penn State out-rebounded Boston College 40-27, a season high for the Lions, helped out by at least five boards from four Nittany Lions. Donovon Jack led the team with eight rebounds, while Jordan Dickerson had six. Payton Banks and Devin Foster added five each.
- Penn State moves to 6-3 in its last nine Big Ten/ACC Challenge games and has won four of its last five Big Ten/ACC Challenge road games.
- -Penn State's last two Big Ten/ACC Challenge outings have both been decided by fewer than 10 points, with PSU edging VT 61-58 at home last year.

Game 7: Penn State 81, E. Michigan 70 Dec. 5, 2015 @ Bryce Jordan Center (University Park, Pa.)

	stern Michigan 70 • 5	_	Total	3-Ptr		Reb	ooun	ids							
	Player		FG-FGA	FG-FGA	FT-FTA	Off	Def	Tot	PF	TP	Α	TO	Blk	StI	Min
04	NAZIONE, Brandon	f	2-4	0-0	3-4	0	6	6	4	7	0	2	0	2	24
02	THOMPSON, James	с	4-5	0-0	10-14	5	9	14	4	18	1	3	2	2	39
01	BOND, Tim	9	3-6	0-1	0-0	0	0	0	5	6	5	2	0	0	30
10	MANGUM, Willie	9	7-14	1-4	0-0	0	1	1	5	15	1	1	0	2	29
32	TONEY, Ty	9	2-10	0-2	4-9	0	5	5	3	8	1	3	0	2	32
00	LEE, Raven		3-8	1-3	1-2	1	2	3	3	8	0	2	1	2	17
05	PRICE, Jodan		2-7	2-7	2-2	0	0	0	2	8	0	0	0	1	27
15	NOBLES, Jordan		0-0	0-0	0-0	0	0	0	0	0	0	0	0	0	2
	Team					0	3	3							
	Totals		23-54	4-17	20-31	6	26	32	26	70	8	13	3	11	200
3FG	% 1st Half: 9-28 32.1% % 1st Half: 1-8 12.5% % 1st Half: 5-13 38.5%	2nd	half: 14 half: 3 half: 15	-9 33.3	% Gan	ne: 2 ne: 4 ne: 2	4-17	23	.6% .5% .5%						Deadba ebound 5,1
Penn State 81 ● 5-2															
			Total	3-Ptr		Reb	oour	ıds							

			Total	3-Ptr		Rel	oour	ıds							
	Player		FG-FGA	FG-FGA	FT-FTA	Off	Def	Tot	PF	TP	Α	то	Blk	Stl	Min
00	Banks, Payton	f	5-10	2-4	5-7	1	3	4	3	17	1	2	0	0	33
10	Taylor, Brandon	f	9-19	4-8	5-5	3	9	12	1	27	3	3	0	0	37
44	Moore, Julian	f	1-3	0-0	4-5	2	6	8	4	6	0	2	0	0	13
23	Reaves, Josh	g	1-6	1-2	0-0	1	1	2	1	3	0	0	0	1	13
33	Garner, Shep	9	3-11	2-6	8-8	0	6	6	2	16	6	1	0	2	39
01	Zemgulis, Davis		1-1	0-0	0-1	2	2	4	1	2	0	2	0	0	11
03	Foster, Devin		0-3	0-0	0-0	3	1	4	4	0	0	2	0	0	18
05	Jack, Donovon		2-7	0-0	4-7	2	1	3	2	8	1	1	0	1	19
21	Washington, Isaiah		0-1	0-1	2-5	0	0	0	2	2	0	2	0	0	6
32	Dickerson, Jordan		0-0	0-0	0-0	2	0	2	5	0	2	0	0	0	11
	Team					3	1	4				1			
	Totals		22-61	9-21	28-38	19	30	49	25	81	13	16	0	4	200
				-28 39.3 -11 45.5			2-61 9-21		.1% .9%						Deadb

Officials: Lewis Garrison, Todd Williams, Brandon Williams Technical fouls: Eastern Michigan-THOMPSON, James. Penn State-None.

Attendance: 10303					
Score by periods	1st	2nd	Total	1	In
Eastern Michigan	24	46	70	Points	Paint 34
Penn State	34	47	81	EMU PSU	24

Last FG - EMU 2nd-01:03, PSU 2nd-03:14. Largest lead - EMU by 4 1st-07:24, PSU by 23 2nd-11:47. FMII led for 04:51, PSU led for 32:15. Game was tied for 02:54.

UNIVERSITY PARK, Pa. (AP) - Brandon Taylor scored 14 of his 27 points in the second half and Penn State beat Eastern Michigan 81-70 on Saturday. Taylor found his shot midway through the first half when he made his first of four 3-pointers to tie it 19-19. He drilled his second moments later to spark a 15-5 run the Nittany Lions (5-2) used to take a 34-24 halftime lead. Penn State led the entire second half and built a 23-point lead with 11:47 to play. Payton Banks added 17 points and Shep Garner finished with 16 for the Nittany Lions who won their third straight. James Thompson led Eastern Michigan with 18 points. Willie Mangum added 15 for the Eagles (5-3) who had a three-game winning streak snapped.

POSTGAME NOTES

- Led by three double figure scorers, Penn State downed Eastern Michigan,81-70, in front of a season-high crowd of 10,303 fans at the Bryce Jordan Center. Penn State improves to 5-2 on the year, having won each of its last three games.
- Brandon Taylor led the way with his third career and second double-double in the last three games. He finished with a career-high 27 points for his second 20-point performance of the season, while also leading the team with a career-high 12 rebounds.
- Payton Banks tallied a career-high 17 points, while Shep Garner added 16 to mark the fifth time the Nittany Lions have had at least three post double figures in scoring this season.
- Penn State shot 43 percent from 3-point range, helped out by triples from four Nittany Lions. Penn State has totaled at least nine triples in each of the last two games.
- Penn State grabbed a season-high 49 rebounds, out-rebounding Eastern Michigan 49-32, including a 19-6 advantage on the offensive glass. The board total is the most since grabbing 50 on Dec. 29, 2012, vs. Duquesne.
- Ten of 11 Nittany Lions to see the court tallied at least two rebounds, with Julian Moore finishing second on the team with eight.
- The Nittany Lions out-scored the Eagles in the paint, putting up a 34-24 advantage.
- The Penn State bench totaled double digit points for the fourth consecutive outing, out-scoring the EMU bench, 16-12. On the year, the Nittany Lion bench is averaging 13.7 points per game.
- The Nittany Lions shot a season-high 74 percent (28-38) from the free throw line, helped out by perfect performance at the charity stripe from both Taylor (5-5) and Garner (8-8).
- Penn State's season-high attendance of 10,303 marks the largest Nittany Lion crowd for a non-conference matchup since PSU drew 11,237 to the Bryce Jordan Center against Virginia Tech Dec. 12, 2009.

Game 8: Geo. Wash. 76, Penn State 66 Dec. 8, 2015 @ Smith Center (Washington)

Player Total 3-Per Rebunds R	Sti Mir 2 32 2 34 0 17 1 17 0 38 0 16 0 6 0 15 0 14
Description r 4-13 1-7 1-3 0.5 5 3 10 3 2 1 10 10 10 10 10 10	2 32 2 34 0 17 1 17 0 38 0 16 0 0 15 0 11 0 14
10 Taylor, Brandon	2 34 0 17 1 17 0 38 0 16 0 6 0 15 0 14 5 200
44 Moore, Julian r 1-1 0-0 1-2 1 1 2 2 3 0 0 0 2 1 3 2 2 3 0 0 2 1 3 0 0 0 2 1 3 0 0 0 0 0 0 0 0 0 0 0 0 0 0 0 0 0 0 0 0 0 0 0 0 0 0 0 0 0 0 0 0 0 0 0 0 0 0 0 0 0 0 0 0 0 0 0 0 0 0 0 0 0 0 0 0 0 0 0 0 0 0 0 0 0 0 0 0 0 0 0 0 0 0 0 0	0 17 1 17 0 38 0 16 0 6 0 15 0 11 0 14
222 Reaves, Josh 9 1-6 0-3 0-0 2 1 3 2 2 3 0 0 3 Garner, Shep 9 7-13 3-6 5-7 0 6 6 1 22 3 0 0 3 6 3 6 3 2 2 3 0 0 3 6 3 6 3 2 3 0 0 3 6 3 6 3 3 3 3 6 3 3	1 17 0 38 0 16 0 6 0 15 0 11 0 14
33 Garner, Shep 0 7-13 3-6 5-7 0 6 6 1 22 3 0 0 0	0 38 0 16 0 6 0 15 0 11 0 14
01 Zemgulis, Davis 2-4 1 - 3 0 - 0 1 - 3 4 0 - 5 0 2 0 0 0 - 0 0 - 0 0 - 0 0 - 0 0 - 0 0 - 0 0 - 0 0 - 0 0 - 0 0 - 0 0 - 0 0 - 0 0 - 0 0 - 0 0 - 0 0 - 0 0 - 0 0 - 0 0 - 0 0 - 0 0 - 0 0 - 0 0 - 0 0 - 0 0 - 0 0 - 0 0 - 0 0 - 0 0 - 0 0 - 0 0 - 0 0 - 0 0 - 0 0 - 0 0 - 0 0 - 0 0 - 0 0 - 0 0 - 0 0 - 0 0 - 0 0 - 0 0 - 0 0 - 0 0 - 0 0 - 0 0 - 0 0 - 0 0 - 0 0 - 0 0 - 0 0 - 0 0 - 0 0 - 0 0 - 0 0 - 0 0 - 0 0 - 0 0 - 0 0 - 0 0 - 0 0 - 0 0 - 0 0 - 0 0 - 0 0 - 0 0 - 0 0 - 0 0 - 0 0 - 0 0 - 0 0 - 0 0 - 0 0 - 0 0 - 0 0 - 0 0 - 0 0 - 0 0 - 0 0 - 0	0 16 0 6 0 15 0 11 0 14
03 Foster, Devin 0-0 0-0 0-0 0 1 1 3 0 2 0 03 Jack, Donovon 3-5 1-1 1 1 1 2 7 0 2 0 21 Washington, Isalah 1-4 0-3 0-0 0 1 1 2 2 0 0 0 20 Dickerson, Jordan 0-0 0-0 0 1 1 2 2 0 0 0 0 3 3 0 0 0 0 1 1 2 2 0 0 0 0 0 0 0 0 0 0 0 0 0 0 0 0 0 0 0 0 0 0 0 0 0 0 0 0 0 0 0 0 0 0 0 0 0 0 0 0 <td>0 6 0 15 0 11 0 14</td>	0 6 0 15 0 11 0 14
05 Jack, Donovon 3-5 1-1 0-1 3 1 4 2 0 0 0 1 1 2 0 0 0 0 1 1 2 0 0 0 0 0 0 0 0 0 0 0 0 0 0 0 0 0 0 0 0 0 0 0 0 0 0 0 0 0 0 0 0 0 0 0 0 0 0 0 0 0 0 0 0 0 0 0 0 0 0 0 0 0 0 0 0 0 0 0 0 0 0 0 0 0 0 0 0 0 0 0 0 0 0 0 0 0 0 0 0 0 0 0 0	0 15 0 11 0 14
21 Washington, Isalah 1-4 0-3 0-0 0 1 1 2 2 0 0 0 22 Dickerson, Jordan 0-0 0-0 0-0 1 2 3 3 0 0 0 0 3 Totals 25-59 7-26 9-16 11 26 37 12 60 9 1 4 5 % 14-18 14-23 3 3 0 0 0 3 0 0 0 0 0 0 0 0 0 0 0 0 0 0 0 0 0 0 0 0 0 0 0 0 0 0 0 0 0 0 0 0 0 0 0 0 0 0 0 0 0 0 0 0 0 0 0 0 0 0 0 0 0 0 0 0 0 0 0 0 0 0 0 0 0 0 0 0 0 0 0 0 0 0 0 0 0 0 0 0<	0 11 0 14
32 Dickerson, Jordan 0-0 0-0 0-0 1 2 3 3 0 0 0 0 3	5 200
Team	5 200
Totals 25-59 7-26 9-16 11 26 37 22 66 9 11 4 F6 % ist Half: 5-12 41.7% Zofa hil: 241 31.3% Game: 7-25 529 42.4% Game: 7-87 Game: 7-87 62.9% FT % ist Half: 6-10 60.0% Znd half: 3-6 50.0% Game: 9-16 56.3%	
FG % 1st Half: 11-26 42.3% 2nd half: 14-33 42.4% Game: 25-59 42.4% 3FG % 1st Half: 5-12 41.7% 2nd half: 2-14 14.3% Game: 7-26 26.9% FT % 1st Half: 6-10 60.0% 2nd half: 3-6 50.0% Game: 9-16 56.3%	
3FG % 1st Half: 5-12 41.7% 2nd half: 2-14 14.3% Game: 7-26 26.9% FT % 1st Half: 6-10 60.0% 2nd half: 3-6 50.0% Game: 9-16 56.3%	
	Rebour 1
Total 3-Ptr Rebounds ## Player FG-FGA FG-FGA FT-FTA Off Def Tot PF TP A TO Bik	and an
12 WATANABE, Yuta	0 33
21 LARSEN, Kevin f 2-7 0-0 2-2 2 5 7 2 6 5 4 0	1 36
34 CAVANAUGH, Tyler f 5-12 1-2 7-9 2 8 10 2 18 2 2 0	0 34
13 GARINO, Patricio g 1-5 0-2 0-0 2 0 2 3 2 2 1 1	2 24
22 McDONALD, Joe g 4-7 0-1 8-9 0 6 6 2 16 3 0 0	0 31
01 MITOLA, Alex 1-3 1-3 1-2 0 1 1 1 4 0 0 0	2 7
03 JORGENSEN, Paul 4-5 2-3 1-2 0 1 1 2 11 1 1 0	0 17
04 SWAN, Anthony 0-0 0-0 0-0 0 0 0 2 0 0 0 0	0 6
14 ROLAND, Jordan 0-0 0-0 0-0 0 0 1 0 0 0 0	0 3
	0 2
	5 200
1-2 1-2 2-2 0 0 0 1 5 0 1 0 0 0 0 0 0 0 0 0 0 0 0 0	0 0 5

WASHINGTON (AP) - Shep Garner led Penn State (5-3) with 22 points as the Nittany Lions fell to George Washington 76-66 Tuesday night. Penn State could get no closer than 71-62 in the second half on 3-pointer by Brandon Taylor with 4:09 remaining. The Colonials (8-1) led by 18 after two Joe McDonald free throws made it 56-38 early in the second half. After trading lead changes over the first six minutes, George Washington took the lead for good at 13-12 on Alex Mitola's 3-pointer with 13:24 left. George Washington hit on 7 of 14 first-half 3-pointers in taking a 40-33 advantage into halftime.

POSTGAME NOTES

- After trailing by as many as 18, Penn State trimmed the deficit to single digits but could not complete the comeback, falling to George Washington 76-66 on the road at the Smith Center.
- Three Nittany Lions finished with double figure scoring, marking the sixth time this season Penn State has had at least three in double digits.
- Shep Garner led the group of double digit performers with his second 20-point game of the season, recording a game-high 22 points. Brandon Taylor tallied 15 points, while Payton Banks added 10
- Five Nittany Lions knocked down at least one 3-pointer against George Washington, led by three from Garner. Penn State sunk five triples in the first half alone, marking the fifth straight game Penn State has put up at least four treys in the first half.
- The Nittany Lions held GW leading scorer Patricio Garino to just two points, including a 1-for-5 showing from the field and an 0-for-2 mark from 3-point range.
- All 10 Nittany Lions to see the court grabbed at least one rebound as Penn State out-rebounded George Washington 37-34. Taylor and Garner led the way with six boards each, while Banks chipped in five.
- GW is 31-3 on its home court over the last three seasons and 5-0 this season, including a win over then-No. 6 Virginia.
- Penn State moves to 20-12 in the all-time series against George Washington, having lost to the Colonels for the first time since 1991.
- The Nittany Lions also move to 115-79 all-time against teams in the current Atlantic 10 Conference.
- Shep Garner logged his second 20-point performance of the season, finishing with 22 points, including a 3-for-6 mark from 3-point range and a 5-for-7 showing from the free throw line.
- Davis Zemgulis had a career-high outing, totaling five points in 16 minutes on the court. He highlighted night with first career triple.

Game 9: Penn State 81, Canisius 67 Dec. 10, 2015 @ Rec Hall (University Park, Pa.)

Canisius 67 • 3-5

			Total	3-Ptr			oun								
••	Player		FG-FGA	FG-FGA	FT-FTA		Def '		PF	TP	Α	TO	Blk	Stl	Min
22	Valenti, Phil	f	8-17	3-6	5-6	2	1	3	4	24	1	4	0	0	27
14	Bleeker, Kevin	с	0-2	0-1	2-2	0	0	0	4	2	0	0	1	3	17
01	McMillan, Malcolm	9	3-11	2-7	3-6	1	2	3	4	11	6	2	0	1	34
	Robertson, Kassius	9	4-9	1-6	0-1	3	1	4	2	9	0	1	0	1	34
23	Reynolds, Jamal	9	3-5	0-0	1-2	4	2	6	3	7	1	3	0	3	26
02	Crumpton, Jermaine		3-12	1-5	3-4	0	4	4	3	10	3	1	0	1	29
04	Douse, Keifer		0-1	0-0	0-0	1	0	1	0	0	1	0	0	0	2
11	Atkinson, Chris		0-3	0-2	0-0	0	0	0	1	0	0	0	0	1	11
13	Gurley, Isaiah		1-3	1-2	0-0	1	1	2	1	3	0	1	1	0	11
25	Weir, Adam		0-2	0-2	1-2	0	0	0	1	1	0	0	0	2	9
	Team					6	0	6				1			
	Totals		22-65	8-31	15-23	18	11	29	23	67	12	13	2	12	200
EG	% 1st Half: 8-30 26.7%	200	half: 14	-35 40.0	% Gan	ne: 2	2-65	33	8%						Deadh:
	% 1st Half: 3-15 20.0%			16 31.3		ne: 2			.8%						eboun
FT	% 1st Half: 6-10 60.0%	2nd	half: 9-	13 69.2	% Gan	ne: 1	5-23	65	.2%						6
			Total	3-Ptr			oun								٠
22	Player			FG-FGA					PF	TP	_A		Blk		Min
	Banks, Payton	f	5-7	1-3	0-0	1	6	7	3	11	3	3	0	0	29
	Jack, Donovon	f	1-2	0-1	0-0	0	0	0	3	2	0	1	0	0	5
	Taylor, Brandon	f	3-10	0-2	12-15	2	4	6	4	18	1	6	0	0	28
	Dickerson, Jordan	С	3-3	0-0	1-2	2	4	6	4	7	1	2	5	0	26
	Garner, Shep	9	4-9	1-4	2-2	0	0	0	2	11	2	2	1	1	32
	Zemgulis, Davis		2-2	1-1	0-0	1	0	1	1	5	0	1	0	0	6
	Foster, Devin		2-5	0-1	1-1	0	6	2	2	5	2	0	0	0	21
	Reaves, Josh		4-7	0-0	0-0	4		10	1	8	7	5	0	4	33
44	Moore, Julian		4-5	0-0	6-6	0	3	5	0	14	0	1	1	0	20
	Team Totals		28-50	2.12	22.26	13	2	40	20	04		21	7	5	200
	otais		28-50	3-12	22-26	13	27	40	20	81	16	21	/	5	200
EG	% 1st Half: 16-25 64.0%			-25 48.0		ne: 2									Deadb
	% 1st Half: 2-6 33.3%	2nd	half: 1	-6 16.7			3-12	25	.0%					R	eboun 2
3FG															
3FG	% 1st Half: 6-7 85.7%	2nd	half: 16	-19 84.2		ne: 2			.6%						2
3FG FT	% 1st Half: 6-7 85.7%			-19 84.2					.6%						-
3FG FT Offic Fech	% 1st Half: 6-7 85.7% ials: Larry Scirotto, Brian Dor nical fouls: Canisius-None. Pe	rsey,	Steve Mo	-19 84.2 Junkins					.6%						2
3FG FT Offic Tech Atter	% 1st Half: 6-7 85.7% ials: Larry Scirotto, Brian Dor nical fouls: Canisius-None. Pendance: 4509	rsey,	Steve Mo	-19 84.2 Junkins					.6%						2
3FG FT Offic Fech Atter Retu	% 1st Half: 6-7 85.7% ials: Larry Scirotto, Brian Dor nical fouls: Canisius-None. Pendance: 4509 rn to Rec	rsey, enn :	Steve Mo	-19 84.2 Junkins					.6%						2
3FG FT Offic Fech Atter Retu	% 1st Half: 6-7 85.7% ials: Larry Scirotto, Brian Dor nical fouls: Canisius-None. Pendance: 4509	rsey, enn :	Steve Mo	-19 84.2 Junkins					.6%						2
3FG FT Offic Tech Atter Retu Cont	% 1st Half: 6-7 85.7% ials: Larry Scirotto, Brian Dor nical fouls: Canisius-None. Pendance: 4509 rn to Rec inental Tire Las Vegas Classic	rsey, enn :	Steve Mo State-Non	-19 84.2 Junkins		ne: 2	2-26	84	In	Of		2nd		ast	
3FG FT Office Fech Atter Retu Cont	% 1st Half: 6-7 85.7% ials: Larry Scirotto, Brian Dor nical fouls: Canisius-None. Pe ndance: 4509 rn to Rec inental Tire Las Vegas Classic re by periods 1 sisus 2	rsey, enn :	Steve Mo State-Non	-19 84.2 Junkins e.		ne: 2		84		Of T/0	0 0	2nd Dhanc	e Bri		Bench

UNIVERSITY PARK, Pa. (AP) - Brandon Taylor scored 10 of his 18 points in the second half and Penn State beat Canisius 81-67 on Thursday night. Taylor went 6 for 6 from the free-throw line in the final minute to pad Penn State's lead in a game the Nittany Lions never trailed. Julian Moore scored 14 points and Payton Banks and Shep Garner each added 11 points for Penn State (6-3) to help secure the Nittany Lions' first win at Rec Hall since 1996. Phil Valenti led Canisius (3-5) with 24 points, scoring 18 in the second half. The Golden Griffins pulled within nine twice in the final 10 minutes but couldn't get any closer.

- Penn State returned to Rec Hall for the first time since 2013 for its game vs. Canisius. This victory marks the first for the Blue and White in Rec Hall, since beating Wisconsin 79-50 on January 7th, 1996. The Nittany Lions are now 515-184 when playing in the venue.
- With 6:26 left in the first half and leading 17-16, Penn State finished the half on a 23-9 run. The Nittany Lions shot 64 percent from the field in the first half highlighted by 28 points scored in the paint.
- The Nittany Lions spread the ball as around and for the first time this season, all nine Lions who saw minutes during the game scored.
 Eight of the nine also scored at least 5 points.
- Shooting 56 percent from the field, the Nittany Lions enjoyed their best shooting performance of the season. Attributing to their shooting success, Penn State also scored a season-high 50 points in the paint.
- Penn State set a season-high in free throw shooting, going 22-26 from the line for 85%. This was the first time Penn State shot 85% from the line since shooting 13-14 for 92.9% in a game against Minnesota (3/13/14).
- Defensively, Penn State held a Canisius squad who coming into the game was averaging 87.3 points per game ranking 11th in the country to a season-low 67 points. Additionally, Malcolm McMillian entered the game 20th in the country in scoring average with 21.3 points per game and was held to only 11 points on 3 of 11 shooting.
- Canisius ended the night with eight 3-pointers, two shy of its season average of 10.4 per game on 31 attempts resulting in a season low 25.8 percent.
- Four Nittany Lions finished with double-figure scoring, marking the third time this season Penn State has had at least four in double digits. Taylor led the way with 18, followed by Moore with 14, and Banks and Garner each added 11 as well.
- Penn State outrebounded Canisius 40-29, marking the fifth game this season the Nittany Lions have outrebounded their opponents.

Game 10: Penn State 54, La.-Monroe 50 Dec. 12, 2015 @ Rec Hall (University Park, Pa.)

						•									
UL	M 50 • 4-4														
			Total	3-Ptr		Reh	nound	5							
	Player		FG-FGA	IFG-FGA	FT-FTA	Off	Def T	otl	PF	TP	Α	то	Blk	Stil	Min
01	Munnings, Travis	f	8-14	1-1	5-6	4	6 1	.0	4	22	3	2	0	2	38
02	Harvey, DeMondre	f	1-4	0-0	0-0	3	5	8	5	2	1	3	0	1	26
05	Samuel, Jamaal	f	4-11	0-5	3-4	1	6	7	2	11	2	5	3	0	35
11	Coppola, Nick	g	2-12	0-5	0-0	1	3	4	2	4	4	3	0	0	37
32	Roberson, Justin	9	4-11	1-1	0-0	0	4	4	1	9	1	0	0	0	34
03	Washington, Marcus		0-1	0-0	0-0	0	0	0	2	0	0	0	0	0	8
04	Foster, Mack		0-0	0-0	0-0	0	0	0	1	0	0	0	0	0	0+
14	Cooper, Prince		1-4	0-0	0-0	0	2	2	2	2	0	2	0	0	20
22	Richard, Lance		0-1	0-1	0-0	0	0	0	1	0	0	0	0	0	1
24	Taylor, Roderick		0-0	0-0	0-0	0	0	0	0	0	0	0	0	0	0+
25	Martin, Wade		0-1	0-0	0-0	1	0	1	0	0	0	0	0	0	1
	Team					8		1				3		_	
	Totals		20-59	2-13	8-10	18	29 4	17	20	50	11	18	3	3	200
	% 1st Half: 10-26 38.59		half: 10			ne: 2		33.							eadba
	% 1st Half: 1-5 20.09			-8 12.5 -6 83.3		ne: I		15.						R	ebound 3
	% 1st Hair: 3-4 /5.09	o Znc	nair: 3	-0 83.2	3% Gar	ne: a	8-10	au.	U%6						-
Pe	nn State 54 • 7-3														
			Total	3-Ptr		Reb	oound:	5							
	Player		FG-FGA	FG-FGA	FT-FTA	Off	Def T	ntl	PF	TP	Α	то	Blk	Stil	Min
nn	Banks, Payton	f	4-12	0-4	2-3	0	4	4	0	10	2	0	0	1	30
05	Jack, Donovon	f	1-2	0-0	2-4	0	1	1	1	4	0	1	0	Ô	9
10	Taylor, Brandon	f	4-14	2-6	6-8	3	4	7	2	16	3	3	1	1	36
32	Dickerson, Jordan	c	2-3	0-0	2-2	4	1	5	2	6	0	0	7	0	26
33	Garner, Shep	g	3-7	0-3	2-2	0	0	0	2	8	1	2	0	2	27
01	Zemgulis, Davis		0-2	0-2	0-0	1	0	1	1	0	0	1	0	0	10
03	Foster, Devin		0-0	0-0	1-4	2	2	4	1	1	0	0	0	1	20
21	Washington, Isaiah		0-1	0-1	0-0	0	0	0	0	0	1	0	0	0	5
23	Reaves, Josh		4-13	1-4	0-2	0	5	5	1	9	1	1	3	0	29
44	Moore, Julian		0-1	0-0	0-0	1	0	1	1	0	0	0	1	1	8
	Team					0	3	3		_	_	_	_	_	
	Totals		18-55	3-20	15-25	11	20 3	31	11	54	8	8	12	6	200
FG	% 1st Half: 8-31 25.89	6 2nd	half: 10	-24 41.7	7% Gar	ne: 1	8-55	32.	7%						Deadba
	% 1st Half: 3-14 21.49			-6 0.0		ne: :		15.						R	ebound 7
FT	% 1st Half: 6-10 60.09	b 2nd	half: 9	-15 60.0	0% Gar	ne: 1	5-25	60.	0%						/
Offic	ials: Bill Ek. Gene Steratore	Cou	rtnev Gre	en											
	nical fouls: ULM-None. Pen	n Stat	e-None.												
	ndance: 4824														
	inental Tire Las Vegas Clas: Im to Rec	SIC													
	re by periods	1st		otal					In	0		2nd	Fa		_
ULM		24		50			Points ULM		Paint 20	T/		hance 18	e Bro		Bench 2
Pen	n State	25	29	54			PSU		30	1		8	- 3		10
	FG - ULM 2nd-00:24, PSU 2nd- est lead - ULM by 6 2nd-16:13.			-17						core ti					
	led for 26:17. PSU led for 10:0								-		ge				

UNIVERSITY PARK, Pa. (AP) - Brandon Taylor scored 16 points and Penn State beat Louisiana-Monroe 54-50 on Saturday. Taylor sparked Penn State's comeback when he made a second-chance layup with 11:10 to play. It started a 22-13 run the Nittany Lions (7-3) used to take the lead for good after their 25-24 halftime advantage disappeared quickly. Travis Munnings led Louisiana-Monroe (4-4) with 22 points and 10 rebounds. Jamaal Samuel added 11 for the Warhawks, who took a six-point lead with 16:13 to play despite missing top scorer Majok Deng, who sat out with a lower leg injury. Taylor made two free throws and Donovon Jack added another in the final minute to seal the win. Jordan Dickerson had seven blocks for Penn State, who outscored the Warhawks 30-20 in the paint and 16-4 in points off of turnovers.

POSTGAME NOTES

- Led by double figure scoring from Brandon Taylor and Payton Banks, Penn State pushed past Louisiana-Monroe, 54-50, to close out its two-game Return to Rec series. With the victory, Penn State improves to 516-184 all-time when playing at Rec Hall and 2-1 since moving to the Bryce Jordan Center in 1996.
- Taylor posted 16 points, while also leading the team in rebounds (7) and assists (3). Payton Banks tallied 10 points, while also adding four rebounds and two assists.
- Penn State held Louisiana-Monroe well below its season scoring average, as the Warhawks totaled 50 points, having entered the game averaging 70.7 on the year.
- The Nittany Lions also limited the Warhawk offense to 34 percent shooting from the field and 15 percent from 3-point range. Six of Penn State's seven wins this season have come when holding opponents below 40 percent shooting.
- Penn State is 42-15 under head coach Patrick Chambers when limiting its opponent to below 40% from the field and 6-0 this season.
- Penn State out-blocked Louisiana-Monroe 12-3, powered by a career-high seven blocks from Jordan Dickerson. Four Nittany Lions helped PSU to the season-high total with at least one block. Josh Reaves matched a career-high mark with three blocks while Brandon Taylor and Julian Moore had one block apiece.
- PSU's 12 blocks are the most for the Nittany Lions since Penn State had 16 in last year's Big Ten Tournament victory over Nebraska March 11, 2015
- The Nittany Lions out-scored Louisiana-Monroe in the paint, 30-20, marking the second consecutive game Penn State has scored at least 30 points in the paint.

Game 11: Penn State 63, Drexel 57 Dec. 19, 2015 @ The Palestra (Philadelphia)

			Total	3-Ptr			oun								
00	Player			FG-FGA						TP		TO			
00	Banks, Payton	f	7-16	1-4	5-5	2	4	6	2	20	0	0	0	0	34
05	Jack, Donovon	f	1-2	0-0	0-0	1	0	1	0	2	0	0	1	0	11
10	Taylor, Brandon	f	4-12	0-2	3-4	0	6	6	2	11	2	2	2	1	38
32	Dickerson, Jordan	c	0-1	0-0	0-0	1	2	3	4	0	0	0	2	0	12
33	Garner, Shep	g	3-11	2-5	3-4	0	3		2	11	2	3	0	2	35
01	Zemgulis, Davis		1-1	0-0	0-0	0	0	0	0	2	0	0	0	0	5
03	Foster, Devin		1-2	0-0	2-4	4	2	6	0	4	0	1	0	1	21
23	Reaves, Josh		4-11	1-3	0-0	1	6	7	4	9	2	1	0	3	27
44	Moore, Julian		2-3	0-0	0-0	1	2	3	2	4	0	1	1	0	17
						3	2	5							
-	Team									_					-
FG 3FG	Totals 5 % 1st Half: 11-31 35.5% 6 % 1st Half: 2-8 25.0%	2nd	half: 2	4-14 -28 42.9 -6 33.3 -13 76.9	% Gan	13 ne: 2 ne: 1	27 3-59 4-14	40 39 28	1.0%	63	6	8	6		
FG 3FG	Totals 5 % 1st Half: 11-31 35.5% 6 % 1st Half: 2-8 25.0%	2nd	I half: 12 I half: 2 I half: 10	:-28 42.9 :-6 33.3 :-13 76.9	1% Gan 1% Gan	13 ne: 2 ne: 1	27 !3-59 4-14 .3-17	39 28 76	1.0%	63	6	8	6		Deadbal tebound
FG 3FG FT	Totals 5 % 1st Half: 11-31 35.5% 5 % 1st Half: 2-8 25.0% F % 1st Half: 3-4 75.0% exel 57 • 1-8	2nd	half: 12 half: 2 half: 10	2-28 42.9 2-6 33.3 1-13 76.9	1% Gan 1% Gan 1% Gan	13 ne: 2 ne: 1 ne: 1	27 13-59 4-14 3-17	40 39 28 76 ds	1.6% i.5%				-	F	Deadbal tebound 4,1
FG 3FG FT Dr	Totals 5 % 1st Haif: 11-31 35.5% 5 % 1st Haif: 2-8 25.0% Γ% 1st Haif: 3-4 75.0% exel 57 • 1-8	2nd	half: 12 half: 2 half: 10 Total FG-FGA	-28 42.9 -6 33.3 -13 76.9 3-Ptr FG-FGA	9% Gan 1% Gan 1% Gan	13 ne: 2 ne: 1 Ret Off	27 23-59 4-14 3-17 ooun Def	40 39 28 76 ds Tot	0.0% 1.6% i.5%	TP	A	то	Blk	StI	Deadbal tebound 4,1
FG 3FG FT Dr	Totals 9% 1st Half: 11-31 35.5% 9% 1st Half: 2-8 25.0% F% 1st Half: 3-4 75.0% exel 57 • 1-8 Player Bah, Mohamed	2nd	half: 12 half: 2 half: 10 Total FG-FGA	28 42.9 6 33.3 1-13 76.9 3-Ptr FG-FGA 0-0	9% Gan 9% Gan 9% Gan FT-FTA 4-6	13 ne: 2 ne: 1 Ret Off	27 23-59 4-14 3-17 50un Def	40 39 28 76 ds Tot	0.0% 1.6% 1.5%	TP 6	A 1	TO 1	Blk 2	Sti 0	Deadbal tebound 4,1 Min 31
FG 3FG FT Dr o	Totals 9% Ist Half: 11-31 35.5% 9% Ist Half: 2-8 25.0% F % Ist Half: 3-4 75.0% exel 57 • 1-8 Player Bah, Mohamed Abif, Kazembe	2nd 2nd f	Total FG-FGA 1-4 2-12	3-Ptr FG-FGA 0-0 0-2	9% Gan 1% Gan 1% Gan 175 FT-FTA 4-6 2-3	ne: 2 ne: 1 Ret Off 1	27 3-59 4-14 3-17 ooun Def 4 3	40 39 28 76 ds Tot 5	0.0% 1.6% 1.5%	TP 6 6	A 1 2	TO 1 1	Blk 2 0	Sti 0	Deadbal tebound 4,1 Min 31 31
FG 3FG FT Dro	Totals % 1st Half: 11-31 35.5% % 1st Half: 2-8 25.0% f % 1st Half: 3-4 75.0% exel 57 ◆ 1-8 Player Bah, Mohamed Abif, Kazembe Allen, Tavon	f f	Total FG-FGA 1-4 2-12 4-15	-28 42.9 -6 33.3 -13 76.9 3-Ptr FG-FGA 0-0 0-2 3-9	9% Gan 9% Gan 9% Gan 4-6 2-3 5-6	13 ne: 2 ne: 1 Ret Off 1 2	27 3-59 4-14 3-17 50un Def 4 3 4	40 39 28 76 ds Tot 5	0.0% 1.6% 1.5%	TP 6 6 16	A 1 2 2	TO 1 1 0	Blk 2 0 1	Sti 0	Min 31 31 34
FG 3FG FT Dr 0	Totals % 1st Half: 11-31 35.5% % 1st Half: 2-8 25.0% % 1st Half: 3-4 75.0% exel 57 ◆ 1-8 Player Bah, Mohamed Abif, Kazembe Allen, Tavon Allen, Terrell	f f g	Total FG-FGA 1-4 2-12 4-15 6-15	-28 42.9 -6 33.3 -13 76.9 3-Ptr FG-FGA 0-0 0-2 3-9 1-4	9% Gan 9% Gan 9% Gan 4-6 2-3 5-6 5-5	13 ne: 2 ne: 1 Ret Off 1 2 1 0	27 3-59 4-14 3-17 50un Def 4 3 4 3	40 39 28 76 ds Tot 5 5	PF 3 5 4 2	TP 6 6 16 18	A 1 2 2 1	TO 1 1 0 2	Blk 2 0 1 0	Stl 0 1 1 1 1	Min 31 34 37
## Dr ## 15 32 11 12	Totals 5 % 1st Half: 11-31 35.5% 5 % 1st Half: 2-8 25.0% 6 % 1st Half: 3-4 75.0% exel 57 • 1-8 Player Bah, Mohamed Abif, Kazembe Allen, Tavon Allen, Terrell London, Rashann	f f	Total FG-FGA 1-4 2-12 4-15 6-15 2-4	3-Ptr FG-FGA 0-0 0-2 3-9 1-4 2-3	6% Gan 6% Gan 6% Gan 7%	13 ne: 2 ne: 1 Ret Off 1 2 1 0 0	27 4-14 3-17 50un Def 4 3 4 3	40 39 28 76 ds Tot 5 5	PF 3 5 4 2 0	TP 6 6 16 18 6	A 1 2 2 1 2	TO 1 1 0 2 5	Blk 2 0 1 0	Stl 0 1 1 1 1 1 1	Min 31 31 34 37
## Dro ## 15 32 11 12 13 02	Totals 5 % 1st Hulf: 11-31 35.5%, 5% 1st Hulf: 1-32 25.0%, 5% 1st Hulf: 2-8 25.0%, 5% 1st Hulf: 3-4 75.0% exel 57 • 1-8 Player Bah, Mohamed Ablif, Kazembe Allen, Tavon Allen, Tarvell London, Rashann Mojica, Sammy	f f g	Total FG-FGA 1-4 2-12 4-15 6-15 2-4 1-3	3-Ptr FG-FGA 0-0 0-2 3-9 1-4 2-3 1-1	FT-FTA 4-6 2-3 5-6 5-5 0-0	13 ne: 2 ne: 1 Ret Off 1 2 1 0 0 2	27 23-59 4-14 3-17 00un Def 4 3 4 3 2 3	40 39 28 76 ds Tot 5 5 5 3 2 5	PF 3 5 4 2 0 1	TP 6 6 16 18 6 3	A 1 2 2 1 2 2 2	TO 1 1 0 2 5 0	Blk 2 0 1 0 0 1	Stl 0 1 1 1 1 1 0	Min 31 31 34 37 30 23
## Dr ## 15 32 11 12	Totals 5 % 1st Half: 11-31 35.5% 5 % 1st Half: 2-8 25.0% 6 % 1st Half: 3-4 75.0% exel 57 • 1-8 Player Bah, Mohamed Abif, Kazembe Allen, Tavon Allen, Terrell London, Rashann	f f g	Total FG-FGA 1-4 2-12 4-15 6-15 2-4	3-Ptr FG-FGA 0-0 0-2 3-9 1-4 2-3	6% Gan 6% Gan 6% Gan 7%	13 ne: 2 ne: 1 Ret Off 1 2 1 0 0	27 4-14 3-17 50un Def 4 3 4 3	40 39 28 76 ds Tot 5 5	PF 3 5 4 2 0	TP 6 6 16 18 6	A 1 2 2 1 2	TO 1 1 0 2 5	Blk 2 0 1 0	Stl 0 1 1 1 1 1 1	Min 31 31 34 37

S	core by periods	1st	2nd	Total		In	Off	2nd	Fast	
Pé	enn State	27	36	63	Points	Paint 32	T/O	Chance 21	Break	Bench
D	rexel	34	23	57	PSU DREXE	14	13	6	2	19
La	st FG - PSU 2nd-00:51, DREXEL: rgest lead - PSU by 7 2nd-00:21, U led for 05:02. DREXEL led for 3	DREX	EL by :		ı.			- 0 times ged - 1 ti		

PHILADELPHIA (AP) - Payton Banks scored 20 points and keyed a second-half rally as Penn State overcame a 17-point deficit to beat Drexel 63-57 Saturday night at the Palestra. Brandon Taylor and Shep Garner added 11 points apiece for the Nittany Lions (8-3), who have won three straight and six of their last seven. Terrell Allen scored 18 points and Tavon Allen had 16 for Drexel (1-8), which shot just 23.1 percent from the field in the second half. Penn State took its first lead of the game with five minutes remaining on Taylor's spinning drive. Moments later, Garner hit a transition layup and Banks followed with a 3-point play with 4:06 left to cap a 15-3 run and put the Nittany Lions ahead 53-47. Banks scored the next six points for his team, including an acrobatic drive with 50 seconds left, to help the Nittany Lions close it out.

POSTGAME NOTES

- Penn State rallied from down by as many as 17 points to top Drexel 63-57 on the road at the Palestra Saturday evening. The comefrom-behind victory marks the largest comeback for the Nittany Lions in at least 15 years.
- Payton Banks, Brandon Taylor and Shep Garner all reached double figures in scoring, powered by a career-high 20 points from Banks.
 Taylor and Garner finished tied for second with 11 points each.
- After trailing by as many as 17 in the first half, Penn State cut the
 deficit back to seven, 34-27, at halftime, holding the Dragons
 without a field goal for the final 5:53 of the frame while going
 on a 12-0 run. The Nittany Lions took their first lead of the game,
 following a layup from Taylor with 5:07 remaining in the second
 half and did not relinquish the advantage.
- The Nittany Lions held Drexel to its second-lowest scoring clip of the season, as the Dragons finished 30.2 percent from the field.
 Drexel shot just 23.1 percent (6-26) in the second half.
- Seven of Penn State's eight wins this season have come when holding opponents below 40% shooting. The Nittany Lions improve to 43-15 under head coach Patrick Chambers when keeping opponents to a sub-40% FG percentage and a 7-0 this year.
- Penn State was helped out by 19 points from the bench, marking the ninth outing of the season the Nittany Lion bench has contributed at least 12 points. The Drexel bench produced five points, making Penn State 6-0 on the year with the higher-scoring reserves.
- The Nittany Lions out-scored Drexel 32-14 in total points in the paint. They now average 29.8 paint points per game.
- PSU also led 40-32 on the boards, led by seven rebounds from Josh Reaves. Penn State moved to 5-1 on the year when out-rebounding its opponent. In the last five games, the Nittany Lions are averaging 39.4 rebounds per game.

Game 12: Colorado 71, Penn State 70 Dec. 22, 2015 @ Orleans Arena (Las Vegas)

0-3 2-3 2-4 1-2 0-0 0-0 0-0 0-0 4-9 8-9 1-3 0-0

PENN STATE 70 • 8-4

03 Foster, Devin		0-1	0-0	2-2	1	- 2	- 3	- 3	- 2	- 2	U	U	U	21
os Jack, Donovon		1-1	0-0	0-0	1	3	4		2	0	1	0	1	18
21 Washington, Isaiah		0-0	0-0	0-0	0	0	0	0	0	0	0	0	0	2
44 Moore, Julian		1-3	0-0	0-0	0	0	0	2	2	0	0	0	0	10
Team					0	3	3							
Totals		25-59	7-19	13-16	6	21	27	27	70	7	7	2	7	200
FG % 1st Half: 10-28 35.7%	2nc	half: 15	-31 48.4	% Gan	ne: 2	5-59	42	.4%						Deadball
3FG % 1st Half: 2-8 25.0%	2nc	half: 5	11 45.5	% Gan	ne:	7-19	36	.8%					F	ebounds
FT % 1st Half: 3-4 75.0%	2nc	half: 10	-12 83.3	% Gan	ne: 1	3-16	81	.3%						2
COLORADO 71 • 11-1														
		Total	3-Ptr			oun								
## Player			FG-FGA			Def		PF	TP	Α	TO		Stl	
01 Gordon, Wesley	f	2-5	0-0	6-8	2	4	6	1	10	2	2	3	1	31
40 Scott, Josh	f	5-11	0-0	8-12	3	5	8	1	18	1	1	4	0	34
10 Fletcher, Tre'Shaun	g	1-5	1-2	2-2	2	2	4	1	5	1	0	0	1	25
15 Collier, Dominique	a	4-8	2-3	2-4	0	5	5	3	12	3	2	0	1	34
44 Fortune, Josh	a	3-6	3-4	4-4	0	1	1	3	13	3	3	0	0	27
oo Akvazili, Thomas		0-2	0-1	1-2	0	1	1	2	1	1	2	0	0	6
03 Talton, Xavier		0-5	0-2	0-0	0	2	2	2	0	0	0	0	0	13
14 Miller, Tory		0-0	0-0	3-4	2	2	4	0	3	0	1	0	0	12
24 King, George		3-6	1-4	2-3	1	3	4	0	9	1	0	0	0	18
Team					1	4	5							
Totals		18-48	7-16	28-39	11	29	40	13	71	12	11	7	3	200
FG % 1st Half: 6-22 27.3%			-26 46.2		ne: 1									Deadball
3FG % 1st Half: 1-7 14.3%			-9 66.7		ne:			.8%					F	lebounds
FT % 1st Half: 12-16 75.0%	2nc	half: 16	-23 69.6	% Gan	ne: 2	8-39	71	.8%						9
Officials: ANDREW MAIRA, WILLIA	M D	III I TAM B	DIC AND	FRSON										
Technical fouls: PENN STATE-Tayl														
Attendance:														
Score by periods	lst	2nd To	otal					In	0		2nd	Fa		
PENN STATE 2	25	45 7	70			Point	s	Paint	T/		hance			Bench
COLOBADO	25	46	71			PSU		30	6		3	€	٥	9

LAS VEGAS (AP) - Josh Scott scored 18, grabbed eight rebounds and had four blocks to lead Colorado past Penn State 71-70 in the Las Vegas Classic Tuesday night as the Buffaloes nearly blew a 10 point-lead with four minutes remaining. Shep Garner led Penn State (8-4) with 26 points, while Payton Banks added 14 and six rebounds. Colorado built its largest lead at 64-53 with 4 minutes left. But the Nittany Lions trimmed the lead to 68-65 with 26 seconds left and 71-70 with one second left on a Garner three, but could not foul before the final buzzer

POSTGAME NOTES

Last FG - PSU 2nd-00:02, COLO 2nd-04:00. Largest lead - PSU by 7 1st-12:59, COLO by 11 2nd-04:00.

- Three Nittany Lions finished with double figure scoring, marking the seventh time this season Penn State has had at least three in double digits.
- Shep Garner led the Nittany Lions with 26 points, while Payton Banks added 14 points. Josh Reaves rounded out the group with 10 points, finishing 5-for-5 from the field.
- PSU spread the scoring around, as nine of 10 Nittany Lions to see the court scored at least two points.
- Penn State limited Colorado to 38 percent shooting from the field, down from the Buffs' 47.5 percent season shooting clip heading into the matchup. Seven of Penn State's eight wins this season have come when holding opponents to less than 40 percent shooting. The Nittany Lions are 43-16 under head coach Patrick Chambers when keeping opponents to a sub-40 percent fieldgoal percentage and 7-1 this year.
- The foul count 27-13 Penn State with Colorado going 28-39 from the free-throw line
- The Nittany Lions also held the Buffs to 71 total points, which is well below Colorado's 85.7 points per game average heading into the night.
- As a team, Penn State shot 42 percent from the field, while also
 posting a 37 percent shooting clip from 3-point range. Brandon
 Taylor and Garner led the way with at least two treys apiece, while
 Davis Zemqulis tallied one.
- Penn State out-scored Colorado 30-16 in the paint. The Nittany Lions are averaging 33.6 points in the paint in the last five games
- The Nittany Lions move to 5-1 on the year in games separated by nine or fewer points, having previously rallied to defeat Drexel by six points, 63-57 last week. PSU is also 2-1 this season in non-conference outings decided by five or fewer points.

Game 13: Penn State 75, Kent State 69 Dec. 23, 2015 @ Orleans Arena (Las Vegas)

		Total	3-Ptr			ooun								
00	Player		FG-FGA	FT-FTA	Off				TP			Blk		
00	Banks, Payton f	3-5	1-2	1-1	2	6	8	4	8	0	2	0	0	23
10	Taylor, Brandon f	12-21	1-5	4-10	2	4	6	2	29	1	2	0	2	37
32	Dickerson, Jordan c	0-2	0-0	0-2	2	4	6	4	0	1	2	0	0	12
23	Reaves, Josh g	3-9	0-3	4-4	4	2	6	0	10	2	4	2	3	35
33	Garner, Shep g	1-8	0-3	2-2	1	0	1	3	4	2	2	0	0	30
01	Zemgulis, Davis	4-5	1-2	2-2	2	2	4	0	11	0	0	0	0	17
03	Foster, Devin	2-2	0-0	0-1	0	0	0	3	4	2	1	0	1	15
05	Jack, Donovon	1-1	0-0	0-0	0	0	0	4	2	0	1	0	0	4
44	Moore, Julian	3-6	0-0	1-3	1	3	4	3	7	0	0	4	0	27
	Team				2	3	5							
	Totals	29-59	3-15	14-25	16	24	40	23	75	8	14	6	6	200
ĸE	NT STATE 69 • 7-4	Total	3-Ptr			oun	ds							
	Player			FT-FTA					TP			Blk		
-	HALL, Jimmy f	6-15	1-1	2-3	2	6	8	4	15	0	4	0	0	29
35 21	HALL, Jimmy f SPICER, Khaliq c	6-15 4-7	1-1 0-0	2-3 1-3	2	6	8	4 2	15 9	0	4	0	0	29 26
35 21 05	HALL, Jimmy f SPICER, Khaliq c THOMAS, Kellon q	6-15 4-7 4-7	1-1 0-0 1-1	2-3 1-3 3-4	2 3 0	6 3 1	8 6 1	4 2 2	15 9 12	0 0 4	4 1 1	0	0 0 2	29 26 32
35 21 05 15	HALL, Jimmy f SPICER, Khaliq c THOMAS, Kellon q CANCER, Galal g	6-15 4-7 4-7 0-0	1-1 0-0 1-1 0-0	2-3 1-3 3-4 0-0	2 3 0 0	6 3 1	8 6 1	4 2 2 4	15 9 12 0	0 0 4 2	4 1 1	0 0 0	0 0 2 0	29 26 32 15
35 21 05 15 23	HALL, Jimmy f SPICER, Khaliq c THOMAS, Kellon q CANCER, Galal g WALKER, Jaylin q	6-15 4-7 4-7 0-0 2-6	1-1 0-0 1-1 0-0 0-2	2-3 1-3 3-4 0-0 0-0	2 3 0 0	6 3 1 1	8 6 1 1	4 2 2 4 4	15 9 12 0 4	0 0 4 2	4 1 1 1	0 0 0	0 2 0	29 26 32 15 24
35 21 05 15 23	HALL, Jimmy f SPICER, Khaliq c THOMAS, Kellon q CANCER, Galal g WALKER, Jaylin q AVERY, Jalen	6-15 4-7 4-7 0-0 2-6 0-2	1-1 0-0 1-1 0-0 0-2 0-1	2-3 1-3 3-4 0-0 0-0 0-0	2 3 0 0 1	6 3 1 1 1 2	8 6 1 2 2	4 2 2 4 4 1	15 9 12 0 4 0	0 0 4 2 0	4 1 1 1 1	0 0 0 0	0 0 2 0 1 1	29 26 32 15 24 7
35 21 05 15 23 00	HALL, Jimmy f SPICER, Khaliq c THOMAS, Kellon q CANCER, Galal g WALKER, Jaylin q AVERY, Jalen POLLARD, Xavier	6-15 4-7 4-7 0-0 2-6 0-2 4-6	1-1 0-0 1-1 0-0 0-2 0-1 0-1	2-3 1-3 3-4 0-0 0-0 0-0 3-6	2 3 0 0 1 0	6 3 1 1 2 2	8 6 1 2 2 2	4 2 2 4 4 1	15 9 12 0 4 0	0 0 4 2 0 1	4 1 1 1 1 1 0	0 0 0 0 0	0 0 2 0 1 1	29 26 32 15 24 7
35 21 05 15 23 00 01 03	HALL, Jimmy f SPICER, Khaliq c THOMAS, Kellon q CANCER, Galal g WALKER, Jaylin q AVERY, Jalen POLLARD, Xavier JONES, Marvin	6-15 4-7 4-7 0-0 2-6 0-2 4-6 1-2	1-1 0-0 1-1 0-0 0-2 0-1 0-1 0-0	2-3 1-3 3-4 0-0 0-0 0-0 3-6 0-0	2 3 0 0 1 0 0	6 3 1 1 1 2 2	8 6 1 2 2 2	4 2 2 4 4 1 1	15 9 12 0 4 0 11 2	0 0 4 2 0 1 3	4 1 1 1 1 1 0 0	0 0 0 0 0 0	0 0 2 0 1 1 0 0	29 26 32 15 24 7 31 4
35 21 05 15 23 00 01 03 04	HALL, Jimmy r SPICER, Khaliq c THOMAS, Kellon q CANCER, Galal g WALKER, Jaylin q AVERY, Jalen POLLARD, Xavier JONES, Marvin ORTIZ, Chris	6-15 4-7 4-7 0-0 2-6 0-2 4-6 1-2 2-5	1-1 0-0 1-1 0-0 0-2 0-1 0-1 0-0 1-2	2-3 1-3 3-4 0-0 0-0 0-0 3-6 0-0 6-7	2 3 0 0 1 0 0 0	6 3 1 1 1 2 2 1 4	8 6 1 2 2 2 1 4	4 2 2 4 4 1 1 0 3	15 9 12 0 4 0 11 2	0 0 4 2 0 1 3 0	4 1 1 1 1 1 0 0	0 0 0 0 0 0	0 0 2 0 1 1 0 0 2	29 26 32 15 24 7 31 4 20
35 21 05 15 23 00 01 03 04 30	HALL, Jimmy r SPICER, Khaliq c THOMAS, Kellon q CANCER, Galal 9 WALKER, Jaylin q AVERY, Jalen POLLARD, Xavier JONES, Marvin ORTIZ, Chris EDWIN, Deon	6-15 4-7 4-7 0-0 2-6 0-2 4-6 1-2 2-5 1-1	1-1 0-0 1-1 0-0 0-2 0-1 0-1 0-0 1-2 0-0	2-3 1-3 3-4 0-0 0-0 0-0 3-6 0-0 6-7 3-3	2 3 0 0 1 0 0 0 0	6 3 1 1 2 2 1 4 0	8 6 1 2 2 2 1 4 0	4 2 2 4 4 1 1 0 3	15 9 12 0 4 0 11 2 11 5	0 0 4 2 0 1 3 0 1	4 1 1 1 1 1 0 0 1 1	0 0 0 0 0 0 0	0 0 2 0 1 1 0 0 2	29 26 32 15 24 7 31 4 20 9
35 21 05 15 23 00 01 03 04 30	HALL, Jimmy r SPICER, Khalig c THOMAS, Kellon c CANCER, Galal g WALKER, Jaylin a AVERY, Jalen POLLARD, Xavier JONES, Marvin ORTIZ, Chris EDWIN, Deon DAVIS, Rassean	6-15 4-7 4-7 0-0 2-6 0-2 4-6 1-2 2-5	1-1 0-0 1-1 0-0 0-2 0-1 0-1 0-0 1-2	2-3 1-3 3-4 0-0 0-0 0-0 3-6 0-0 6-7	2 3 0 0 1 0 0 0 0 0	6 3 1 1 1 2 2 1 4 0	8 6 1 2 2 2 1 4 0	4 2 2 4 4 1 1 0 3	15 9 12 0 4 0 11 2	0 0 4 2 0 1 3 0	4 1 1 1 1 1 0 0	0 0 0 0 0 0	0 0 2 0 1 1 0 0	29 26 32 15 24 7 31 4 20
35 21 05 15 23 00 01 03 04 30 32	HALL, Jimmy r SPICER, Khaliq c THOMAS, Kellon q CANCER, Galal 9 WALKER, Jaylin q AVERY, Jalen POLLARD, Xavier JONES, Marvin ORTIZ, Chris EDWIN, Deon	6-15 4-7 4-7 0-0 2-6 0-2 4-6 1-2 2-5 1-1	1-1 0-0 1-1 0-0 0-2 0-1 0-1 0-0 1-2 0-0	2-3 1-3 3-4 0-0 0-0 0-0 3-6 0-0 6-7 3-3	2 3 0 0 1 0 0 0 0	6 3 1 1 1 2 2 1 4 0 0	8 6 1 2 2 2 1 4 0	4 2 2 4 4 1 1 0 3 0	15 9 12 0 4 0 11 2 11 5	0 0 4 2 0 1 3 0 1 0	4 1 1 1 1 1 0 0 1 1	0 0 0 0 0 0 0	0 0 2 0 1 1 0 0 2 0	29 26 32 15 24 7 31 4 20 9

LAS VEGAS (AP) - Senior forward Brandon Taylor scored a career-high 29 points and grabbed six rebounds to lead Penn State over Kent State 75-69 in the Las Vegas Classic consolation game Wednesday night. Taylor, who also had two steals, was 12 of 21 from the field as the Nittany Lions split their two Las Vegas games the past two nights in their first trip out West in 14 years. Davis Zemgulis added 11 points and Josh Reaves had 10 for the Nittany Lions (9-4). Trailing by five at halftime, the Golden Flashes rallied to tie it twice, then took the lead on a 3-pointer by Chris Ortiz, who scored nine points in a 9-2 run, for a 57-51 Kent State advantage. Penn State scored the next six, and took the lead 61-59 and stayed ahead for good on Reaves' emphatic putback dunk with 4:26 left.

POSTGAME NOTES

- Behind career-high performances from Brandon Taylor and Davis Zemgulis, Penn State rallied past Kent State, 75-69 in the final game of the Las Vegas Classic Wednesday at Orleans Arena. The Lions have now won four of their last five games.
- Three Nittany Lions reached double figure scoring for the eighth time this season, led by a career-high 29 points from Taylor.
 Zemgulis followed with a career-best 11 points while Josh Reaves added 10.
- As a team, Penn State logged a season-high 49% shooting performance, finishing 29-for-59 from the field. The Nittany Lions move to 5-4 on year when shooting 40% or better from field.
- Penn State rallied from behind by as many as 10 in the first half, closing out the first half on a 14-6 run, sparked by a triple from Zemgulis, to take over a five-point lead,42-37, heading into the intermission.
- The Nittany Lions shot 57% (17-30) from the field in the opening frame, led by 19 points from Taylor. Penn State owns a 7-0 mark on the year when leading an opponent at the half.
- Out-rebounding the Flashes 40-29, Penn State is averaging 37.7 rebounds per game in the last seven games. The Nittany Lions are 6-1 on the year when grabbing more boards than its opponent.
- Penn State was helped out by at least four rebounds from seven of 10 Nittany Lions to see the court. Payton Banks led the way with eight boards.
- The Nittany Lion bench tallied 24 points, marking the 10th time this season the Penn State bench has contributed double figure points. The PSU bench has totaled 20 or more points three times this season.

Game 14: Maryland 70, Penn State 64 Dec. 30, 2015 @ Xfinity Center (College Park, Md.)

		Total	3-Ptr		Pat	oun	de							
## Player				FT-FTA				PF	TP	Α	то	RIL	Stil	Min
00 Banks, Payton	f	4-11	0-3	4-4	2	6	8	0	12	1	1	0	0	35
10 Taylor, Brandon	f	7-12	1-4	0-0	1		10	4	15	2	3	0	1	38
32 Dickerson, Jordan		1-2	0-0	0-0	1	ó	1	5	2	ñ	ő	2	ô	11
23 Reaves, Josh	g	0-2	0-1	2-2	0	1	1	3	2	2	2	0	0	15
33 Garner, Shep	g	5-13	3-9	4-4	0	î	1	2	17	1	ĩ	0	ő	35
01 Zemgulis, Davis	,	3-5	1-2	1-2	2	1	3	2	8	1	0	0	0	18
03 Foster, Devin		0-3	0-0	0-0	0	2	2	2	0	0	2	0	1	17
os Jack, Donovon		3-5	0-0	2-4	0	1	1	5	8	0	1	2	0	22
44 Moore, Julian		0-0	0-0	0-0	ō	0	0	3	ő	0	1	0	ől	9
Team					3	1	4							
Totals		23-53	5-19	13-16	9	22	31	26	64	7	11	4	2	200
FG % 1st Half: 13-26 50.0% 3FG % 1st Half: 2-8 25.0% FT % 1st Half: 3-4 75.0%	2n	half: 10 half: 3 half: 10	11 27.3	3% Gar	ne: 2 ne: ! ne: 1	5-19	26	.4% .3% .3%						ebounds 2,1
Maryland Terrapins 70	• 12													
		Total	3-Ptr	l		oun			1				1	
## Player				FT-FTA				PF	TP		TO			Min
14 Robert Carter	f	4-10	2-2	1-3	2	7	9	4	11	2	1	0	1	28
10 Jake Layman	f	2-6	1-5	3-4	1	3	4	0	8	0	1	1	1	34
s Damonte Dodd	С	0-1	0-0	1-2	1	2	3	1	1	0	1	0	0	13
no Rasheed Sulaimon	9	0-5	0-2	1-2	2	2	4	2	1	2	0	0	0	35
na Melo Trimble	q	3-15	2-7	2-2	1	0	1	3	10	6	2	0	2	32
1 Jaylen Brantley		0-0	0-0	0-0	0	0	0	0	0	0	0	0	0	4
11 Jared Nickens		0-5	0-5	0-0	0	2	2	3	0	0	1	1	0	20
15 Michal Cekovsky		0-0	0-0	0-0	0	0	0	1	0	0	0	0	0	2
21 Varun Ram		0-0	0-0	0-0	0	0	0	0	0	0	0	0	0	0+
33 Diamond Stone		10-15	0-0	19-25	8		12	3	39	0	3	2	1	32
Team Totals		19-57	5-21	27-38	19	22	6 41	17	70	10	9	4	5	200
Totals		19-57	3-21	12/-30	19	22	41	1/	701	10	9	4	21	200
FG % 1st Half: 6-24 25.0%		half: 13			ne: 1			.3%						eadball
3FG % 1st Half: 2-8 25.0% FT % 1st Half: 9-14 64.3%		1 half: 3- 1 half: 18			ne: ! ne: 2			.8%					R	ebounds 7
ri 70 15t Hall. 9-14 04.3%	2no	man: 18	-24 /5.0	on Gar	ne. Z	/-36	/1	.176						
Officials: DJ Carstensen, Larry S Fechnical fouls: Penn State-Non Attendance: 17950				one.										
Score by periods	1st		otal					In	Off		2nd	Fa		
Penn State	31		54			Point PSU	s	Paint 32	T/0	0 0	hance 11	Bre 2		Bench 16
Maryland Terrapins	23	47 7	70			UMD		26	8		21	2		39
Last FG - PSU 2nd-00:57, UMD 2nd- Largest lead - PSU by 13 2nd-06:34	, UMD	by 6 1st-1	3:27.	,				Si	one tie		5 time:	s.		

COLLEGE PARK, Md. (AP) - Diamond Stone scored 39 points, the most-ever by a Maryland freshman, and had 12 rebounds, leading the fourth-ranked Terrapins to a 70-64 victory over Penn State in their Big Ten opener. Robert Carter had another dominant performance and finished with 11 points for Maryland (12-1). Melo Trimble, the Big Ten Preseason Player of the Year, shook off a slow start and had 10 points for the Terrapins, who extended their winning streak to six games. Shep Garner scored 12 of his 17 points in the first half for Penn State (9-5). Brandon Taylor added 15 points and 10 rebounds, while Payton Banks finished with 12 points for the Nittany Lions, who have lost two of their past three games.

POSTGAME NOTES

- Penn State has opened the Big Ten schedule on the road in six of the last seven years and each of the last two vs. the Top 4 team in the country. The Lions are 7-17 in conference lidlifters.
- Three Nittany Lions reached double-figure scoring for the ninth time this season, led by 17 points from Shep Garner. Brandon Taylor finished second on the team with 15 points, adding 10 rebounds for his third double-double of the season. Payton Banks rounded out the group with 12 points, finishing second on the team with eight boards.
- Maryland had a 38-16 advantage in free-throw attempts.
- Penn State built its lead to as high as nine in the opening frame, using a 24-12 stretch to come back from a deficit as large as six to finish the first half on top, 31-23. Penn State is now 7-1 on the year when leading an opponent at the half, taking its first loss vs. the Terps Wednesday.
- The Nittany Lions held the Terps without a field goal for 9:16 during the streak, limiting Maryland to a season-low 25 percent (6-24) shooting from the field in the first half.
- Penn State shot 50 percent from the field (13-26) in the first half, led by 12 points from Garner, who also hit a pair of first-half triples.
- As a team, Penn State finished with a 43 percent (23-53) shooting clip on the night, moving the Nittany Lions to 5-5 on the year when shooting 40 percent or better from the field. PSU has shot at least 43 percent from the field in the last two games.
- Penn State out-scored Maryland 32-26 in the paint, marking the seventh-consecutive game the Nittany Lions have scored at least 30 points in the paint. On the year, Penn State is averaging 30.7 points per game in the paint.
- Eight of nine Nittany Lions to see the court grabbed at least one board, led by Taylor's 10 rebounds. Penn State is averaging 36.9 rebounds per game in the last eight games.

Game 15: Michigan 79, Penn State 56 Jan. 2, 2016 @ Crisler Center (Ann Arbor, Mich.)

			Total	3-Ptr			ooun								
**	Player	F		FG-FGA	FT-FTA	Off	Def			TP	Α	TO	Blk		
00	Banks, Payton	f	0-5	0-1	0-0	1	2	3	0	0	0	0	0	1	2
10	Taylor, Brandon	f	6-16	0-2	6-6	1	5	6	3	18	2	2	1	0	3
32	Dickerson, Jordan	c	2-4	0-0	0-0	1	2	3	1	4	0	0	2	1	1
23	Reaves, Josh	q	3-7	0-2	0-0	2	3	5	3	6	1	2	2	2	2
33	Garner, Shep	g	2-10	1-6	1-2	1	2	3	1	6	4	1	0	0	3
01	Zemgulis, Davis	1	2-4	1-3	0-0	0	0	0	0	5	1	1	0	0	1
03	Foster, Devin		1-3	0-1	2-2	1	4	5	2	4	0	4	0	0	2
05	Jack, Donovon		1-1	0-0	0-0	0	0	0	0	2	0	0	0	0	
21	Washington, Isaiah	П	2-3	2-3	3-4	0	0	0	0	9	0	0	0	0	1
44	Moore, Julian		0-1	0-0	2-2	1	1	2	0	2	0	1	0	0	1
	Team					1	0	1							
	Totals	Т	19-54	4-18	14-16	9	19	28	10	56	8	11	5	4	20
F			half: 8-	10 20.0		ne: 1	4-18 14-16	87	.2% '.5%					•	(ebou
			Total	3-Ptr			ooun								
00	Player	F			FT-FTA		Def			TP		TO			
34	Donnal, Mark	f	7-10	0-1	2-4	2	6	8	2	16	1	1	1	0	2
10	Walton Jr., Derrick	9	2-6	2-4	0-0	0	5	5	2	6	3	6	0	2	3
12	Abdur-Rahkman, M-A	9	5-7	2-3	2-3	0	2	2	1	14	0	0	0	1	
21	Irvin, Zak	9	5-11	4-6	2-2	0	3	3	1	16	7	3	0	1	3
	Irvin, Zak Robinson, Duncan		5-11 3-8	4-6 3-8	2-2 0-0	0	3	3	1	16 9	7	3	0	1 0	3
21 22 03	Irvin, Zak Robinson, Duncan Chatman, Kameron	9	5-11 3-8 0-0	4-6 3-8 0-0	2-2 0-0 0-0	0	2 0	2	1 1 0	16 9 0	7 6 0	3 0 1	0	0 0	3
21 22	Irvin, Zak Robinson, Duncan Chatman, Kameron Wilson, D.J.	9	5-11 3-8 0-0 0-0	4-6 3-8 0-0 0-0	2-2 0-0 0-0 1-2	0 0	3 2 0 0	3 2 0 0	1 1 0 0	16 9 0	7 6 0	3 0 1 0	0 1 0 0	0 0	3
21 22 03 05 11	Irvin, Zak Robinson, Duncan Chatman, Kameron Wilson, D.J. Dakich, Andrew	9	5-11 3-8 0-0 0-0 0-0	4-6 3-8 0-0 0-0	2-2 0-0 0-0 1-2 0-0	0 0 0	3 2 0 0 2	3 2 0 0 2	1 1 0 0	16 9 0 1	7 6 0 0	3 0 1 0	0 1 0 0	1 0 0 0	3 3
21 22 03 05 11	Irvin, Zak Robinson, Duncan Chatman, Kameron Wilson, D.J. Dakich, Andrew Wagner, Moritz	9	5-11 3-8 0-0 0-0 0-0 2-2	4-6 3-8 0-0 0-0 0-0	2-2 0-0 0-0 1-2 0-0 0-0	0 0 0	3 2 0 0 2 1	3 2 0 0 2 1	1 0 0 0	16 9 0 1 0 4	7 6 0 0 1	3 0 1 0 1 0	0 1 0 0 0	1 0 0 0 1	3 3
21 22 03 05 11 13 24	Irvin, Zak Robinson, Duncan Chatman, Kameron Wilson, D.J. Dakich, Andrew Wagner, Moritz Dawkins, Aubrey	9	5-11 3-8 0-0 0-0 0-0 2-2 5-5	4-6 3-8 0-0 0-0 0-0 0-0 3-3	2-2 0-0 0-0 1-2 0-0 0-0	0 0 0 0 0 0	3 2 0 0 2 1 2	3 2 0 0 2 1 2	1 0 0 0 1 3	16 9 0 1 0 4 13	7 6 0 0 1 0 0	3 0 1 0 1 0 0	0 1 0 0 0 0 0 0	1 0 0 0 1 0	3 3
21 22 03 05 11	Irvin, Zak Robinson, Duncan Chatman, Kameron Wilson, D. J. Dakich, Andrew Wagner, Moritz Dawkins, Aubrey Doyle, Ricky	9	5-11 3-8 0-0 0-0 0-0 2-2	4-6 3-8 0-0 0-0 0-0	2-2 0-0 0-0 1-2 0-0 0-0	0 0 0 0 0 0 0	3 2 0 0 2 1 2	3 2 0 0 2 1 2	1 0 0 0	16 9 0 1 0 4	7 6 0 0 1	3 0 1 0 1 0 0 0	0 1 0 0 0	1 0 0 0 1	3 3
21 22 03 05 11 13 24	Irvin, Zak Robinson, Duncan Chatman, Kameron Wilson, D.J. Dakich, Andrew Wagner, Moritz Dawkins, Aubrey Doyle, Ricky Team	9	5-11 3-8 0-0 0-0 0-0 2-2 5-5 0-0	4-6 3-8 0-0 0-0 0-0 0-0 3-3 0-0	2-2 0-0 0-0 1-2 0-0 0-0 0-0	0 0 0 0 0 0 0 1	3 2 0 0 2 1 2 1 3	3 2 0 0 2 1 2 1 4	1 1 0 0 0 1 3 1	16 9 0 1 0 4 13 0	7 6 0 0 1 0 0	3 0 1 0 1 0 0 0	0 1 0 0 0 0 0	1 0 0 0 1 0 0	1
21 22 03 05 11 13 24 32	Irvin, Zak Robinson, Duncan Chatman, Kameron Wilson, D.J. Dakich, Andrew Wagner, Moritz Dawkins, Aubrey Doyle, Ricky Team Totals	g g	5-11 3-8 0-0 0-0 0-0 2-2 5-5 0-0 29-49 half: 10 half: 4-	4-6 3-8 0-0 0-0 0-0 3-3 0-0 14-25	2-2 0-0 0-0 1-2 0-0 0-0 0-0 0-0 7-11	0 0 0 0 0 0 0 0 1 3	3 2 0 0 2 1 2 1 3 27	3 2 0 0 2 1 2 1 4 30	1 1 0 0 0 1 3 1	16 9 0 1 0 4 13	7 6 0 0 1 0 0	3 0 1 0 1 0 0 0	0 1 0 0 0 0 0 0	1 0 0 0 1 0 0 0	3 3 3 1 1 20 Deadle tebour 2.1
21 22 03 05 11 13 24 32 FC 3FC F Offiir Teck Atte	Irvin, Zak Robinson, Duncan Chatman, Kameron Wilson, D.J. Dakich, Andrew Wagner, Mortz Dawkins, Aubrey Dawkins, Aubrey Team Totals (%) 121 Hone (%) 121 Hone (%) 121 Hone (%) 121 Hone (%) 121 Hone (%) 121 Hone (%) 121 Hone (%) 121 Hone (%) 121 Hone (%) 121 Hone (%) 121 Hone (%) 121 Hone (%) 121 Hone (%) 121 Hone (%) 121 Hone (%) 121 Hone (%) 121 Hone (%) 121 Hone (%) 121 Hone (%) 121 Hone (%) 121 Hone (%) 121 Hone (%) 121 Hone (%) 121 Hone (%)	g g g g end l	5-11 3-8 0-0 0-0 0-0 2-2 5-5 0-0 29-49 half: 10 half: 4- half: 6- by, Stev- igan-Nor	4-6 3-8 0-0 0-0 0-0 0-0 3-3 0-0 14-25 -20 50.0 10 40.0 10 60.0 e McJunkine.	2-2 0-0 0-0 1-2 0-0 0-0 0-0 7-11 7-11 9% Gan	0 0 0 0 0 0 0 0 1 3	3 2 0 0 2 1 2 1 3 27	3 2 0 0 2 1 2 1 4 30	1 1 0 0 0 1 3 1	16 9 0 1 0 4 13 0	7 6 0 0 1 0 0 0 0	3 0 1 0 0 1 0 0 0 0 1 1 3 1 3 1 3 1 3	0 1 0 0 0 0 0	1 0 0 0 1 0 0 0	3 3 3 1 1 1 1 20 Deadli tebou
21 22 03 05 11 13 24 32 FC FC Officed Atte Gan	Irvin, Zak Robinson, Duncan Chatman, Kameron Wilson, D.J. Wilson, M.J. Wilson, W.J.	g g g g g g g g g g g g g g g g g g g	5-11 3-8 0-0 0-0 0-0 2-2 5-5 0-0 29-49 half: 10 half: 4- half: 6- by, Stew- igan-Nor	4-6 3-8 0-0 0-0 0-0 0-0 3-3 0-0 14-25 -20 50.0 10 60.0 e McJunki	2-2 0-0 0-0 1-2 0-0 0-0 0-0 7-11 7-11 9% Gan	0 0 0 0 0 0 0 0 1 3	3 2 0 0 2 1 2 1 3 27 29-49 14-25 7-11	3 2 0 0 2 1 2 1 4 30 56 63	1 1 0 0 0 0 1 3 1 1 12 2% .0% .6%	16 9 0 1 1 0 4 13 0	7 6 0 0 1 0 0 0 1 1 8	3 0 1 0 0 1 0 0 0 0 1 1 3 1 3	0 1 0 0 0 0 0 0 0	1 0 0 0 0 1 0 0 0 0	200 Deadtitebour 2,1
21 22 03 05 11 13 24 32 FO FO Gan	Irvin, Zak Robinson, Duncan Chatman, Kameron Wilson, D.J. Dakich, Andrew Wagner, Mortz Dawkins, Aubrey Dawkins, Aubrey Team Totals (%) 121 Hone (%) 121 Hone (%) 121 Hone (%) 121 Hone (%) 121 Hone (%) 121 Hone (%) 121 Hone (%) 121 Hone (%) 121 Hone (%) 121 Hone (%) 121 Hone (%) 121 Hone (%) 121 Hone (%) 121 Hone (%) 121 Hone (%) 121 Hone (%) 121 Hone (%) 121 Hone (%) 121 Hone (%) 121 Hone (%) 121 Hone (%) 121 Hone (%) 121 Hone (%) 121 Hone (%)	g g g g end l	5-11 3-8 0-0 0-0 0-0 2-2 5-5 0-0 29-49 half: 10 half: 4 half: 6- by, Stevigan-Nor	4-6 3-8 0-0 0-0 0-0 0-0 3-3 0-0 14-25 -20 50.0 10 40.0 10 60.0 e McJunkine.	2-2 0-0 0-0 1-2 0-0 0-0 0-0 7-11 7-11 9% Gan	0 0 0 0 0 0 0 0 1 3	3 2 0 0 2 1 2 1 3 27	3 2 0 0 2 1 2 1 4 30 56 63	1 1 0 0 0 1 3 1 1 12 2.2% 6.0%	16 9 0 1 0 4 13 0	7 6 0 0 1 0 0 0 0	3 0 1 0 0 1 0 0 0 0 1 1 3 1 3 1 3 1 3	0 1 0 0 0 0 0 0 0 0	1 0 0 0 0 1 0 0 0	3 3 3 1 1 1 20 Deadle

ANN ARBOR, Mich. (AP) - Penn State fell to Michigan, 79-56, in its second consecutive Big Ten road game Saturday afternoon at the Crisler Center. Brandon Taylor led the Nittany Lions (9-6, 0-2) with 18 points. With 18 points, Taylor became the 32nd 1,000-point scorer in Penn State program history. Nine of 10 Nittany Lions to see the court scored at least two points, with seven of 10 contributing at least four points. Isaiah Washington finished second on the team with a career-high nine points while Josh Reaves and Shep Garner added six apiece.

- Penn State fell to Michigan 79-56 in its second consecutive Big Ten road game Saturday afternoon at the Crisler Center. The Nittany Lions have opened conference play on the road in six of the last seven years and for the second season in a row with back-to-back road games.
- Brandon Taylor led the team with 18 points, while also becoming the 32nd 1,000-point scorer in Penn State program history. Taylor made all six free-throw attempts and ended the the first half with 12 points.
- Nine of 10 Nittany Lions to see the court scored at least two points, with seven of 10 contributing at least four points. Isaiah Washington finished second on the team with a career-high nine points while Josh Reaves and Shep Garner added six apiece.
- Penn State finished 14-of-16 from the free throw line (88 percent), helped by perfect stat lines from Taylor (6-6), Devin Foster (2-2) and Julian Moore (2-2).
- Penn State was an even 30-30 in points scored in the paint against
 Michigan. The Nittany Lions have scored at least 30 points in the
 paint in each of the last eight games. On the year, Penn State is
 averaging 30.6 points per game in the paint.
- The Nittany Lion bench tallied 22 points, marking the 12th time this season the Penn State bench has contributed double figure points. The PSU bench has totaled 20 or more points four times this season.
- After completing a five-game road swing, Penn State will return home to open the Big Ten home schedule with back-to-back games in the BJC, beginning Tuesday, Jan. 5 against Minnesota.
- The Nittany Lions move to 21-32 all-time against Michigan and 2-19 against the Wolverines on the road in PSU's first trip to Ann Arbor since Jan. 14, 2014.

Game 16: Penn State 86, Minnesota 77 Jan. 8, 2016 @ Bryce Jordan Center (University Park, Pa.)

	nnesota 77 • 6-9, 0-3														
			Total	3-Ptr			ooun								
00	Player			FG-FGA	FT-FTA	Off				TP	Α		Blk	StI	
03	Murphy, Jordan	f	2-3	2-2	3-4	1	6	7	5	9	0	2	0	0	21
24	King, Joey	f	6-13	4-7	6-6	0	3	3	3	22	1	3	0	0	38
21	Konate, Bakary	c	2-2	0-0	0-0	2	0	2	4	4	1	0	1	1	20
02	Mason, Nate	g	7-13	1-4	4-4	0	3	3	4	19	3	3	0	2	34
11	Morris, Carlos	g	6-10	2-4	1-2	1	2	3	3	15	1	2	0	0	29
01	McBrayer, Dupree		1-4	1-1	1-2	0	0	0	1	4	2	2	0	2	18
04	Dorsey, Kevin		0-1	0-0	1-2	0	1	1	1	1	2	2	0	0	11
23	Buggs, Charles		1-1	1-1	0-1	0	3	3	1	3	1	0	0	0	12
32	Gilbert, Ahmad		0-1	0-1	0-0	0	1	1	1	0	0	0	0	0	13
41	Diedhiou, Gaston		0-0	0-0	0-0	0	0	0	1	0	0	1	0	0	4
	Team					1	2	3				2			
	Totals		25-48	11-20	16-21	5	21	26	24	77	11	17	1	5	200
FI		2nd	i half: 4 i half: 11	-8 50.0 -15 73.3		ne: 1								К	4
Pе	nn State 86 • 10-6, 1-2		Total	3-Ptr			noun								
				FG-FGA										- 1	
**	Player									TP	Α	TO	Blk		
00	Banks, Payton	f	8-11	2-4	6-7	2	3	5	2	24	2	1	0	3	32
00 10	Taylor, Brandon	f	7-13	0-2	4-5	2	4	6	5	18	5	2	0	1	36
00 10 32	Taylor, Brandon Dickerson, Jordan	f c	7-13 3-4	0-2 0-0	4-5 2-4	2	4	6	5	18	5	2	0	1	36 26
00 10 32 23	Taylor, Brandon Dickerson, Jordan Reaves, Josh	f c g	7-13 3-4 4-8	0-2 0-0 0-2	4-5 2-4 1-2	1 1	1 3	6 2 4	5 1 3	18 8 9	5 0 1	0 2	0 0	1 1 2	36 26 27
00 10 32 23 33	Taylor, Brandon Dickerson, Jordan Reaves, Josh Garner, Shep	f c	7-13 3-4 4-8 5-14	0-2 0-0 0-2 4-10	4-5 2-4 1-2 6-8	2 1 1 0	4 1 3 4	6 2 4 4	5 1 3 2	18 8 9 20	5 0 1 6	2 0 2 0	0 0 1 0	1 1 2 1	36 26 27 36
00 10 32 23 33 01	Taylor, Brandon Dickerson, Jordan Reaves, Josh Garner, Shep Zemgulis, Davis	f c g	7-13 3-4 4-8 5-14 1-2	0-2 0-0 0-2 4-10 1-2	4-5 2-4 1-2 6-8 4-4	2 1 1 0	4 1 3 4 0	6 2 4 4 1	5 1 3 2	18 8 9 20 7	5 0 1 6	2 0 2 0	0 0 1 0	1 1 2 1 0	36 26 27 36 25
00 10 32 23 33 01 03	Taylor, Brandon Dickerson, Jordan Reaves, Josh Garner, Shep Zemgulis, Davis Foster, Devin	f c g	7-13 3-4 4-8 5-14 1-2 0-1	0-2 0-0 0-2 4-10 1-2 0-0	4-5 2-4 1-2 6-8 4-4 0-1	1 1 0 1 0	4 1 3 4 0	6 2 4 4 1 0	5 1 3 2 1	18 8 9 20 7 0	5 0 1 6 1	2 0 2 0 1	0 0 1 0 0	1 2 1 0 0	36 26 27 36 25 8
00 10 32 23 33 01 03 05	Taylor, Brandon Dickerson, Jordan Reaves, Josh Garner, Shep Zemgulis, Davis Foster, Devin Jack, Donovon	f c g	7-13 3-4 4-8 5-14 1-2 0-1 0-2	0-2 0-0 0-2 4-10 1-2 0-0 0-1	4-5 2-4 1-2 6-8 4-4 0-1 0-0	1 1 0 1 0	4 1 3 4 0 0 2	6 2 4 4 1 0 2	5 1 3 2 1 2	18 8 9 20 7 0	5 0 1 6 1 0	2 0 2 0 1 0	0 0 1 0 0 0	1 1 2 1 0 0	36 26 27 36 25 8 5
00 10 32 23 33 01 03	Taylor, Brandon Dickerson, Jordan Reaves, Josh Garner, Shep Zemgulis, Davis Foster, Devin Jack, Donovon Moore, Julian	f c g	7-13 3-4 4-8 5-14 1-2 0-1	0-2 0-0 0-2 4-10 1-2 0-0	4-5 2-4 1-2 6-8 4-4 0-1	2 1 1 0 1 0 0	4 1 3 4 0 0 2 0	6 2 4 4 1 0 2	5 1 3 2 1	18 8 9 20 7 0	5 0 1 6 1	2 0 2 0 1 0 1 2	0 0 1 0 0	1 2 1 0 0	36 26 27 36 25 8
00 10 32 23 33 01 03 05	Taylor, Brandon Dickerson, Jordan Reaves, Josh Garner, Shep Zemgulis, Davis Foster, Devin Jack, Donovon Moore, Julian Team	f c g	7-13 3-4 4-8 5-14 1-2 0-1 0-2 0-0	0-2 0-0 0-2 4-10 1-2 0-0 0-1 0-0	4-5 2-4 1-2 6-8 4-4 0-1 0-0 0-0	2 1 0 1 0 0 1 2	4 1 3 4 0 0 2 0 1	6 2 4 4 1 0 2 1 3	5 1 3 2 1 2 2 0	18 8 9 20 7 0 0	5 0 1 6 1 0 0	2 0 2 0 1 0 1 2	0 0 1 0 0 0	1 1 2 1 0 0 0	36 26 27 36 25 8 5
00 10 32 23 33 01 03 05 44	Taylor, Brandon Dickerson, Jordan Reaves, Josh Garner, Shep Zemgulis, Davis Foster, Devin Jack, Donovon Moore, Julian Team Totals %s 1st Half: 12-29 41.4%; %s 1st Half: 3-11 27.3%;	f c g g g 2nc	7-13 3-4 4-8 5-14 1-2 0-1 0-2	0-2 0-0 0-2 4-10 1-2 0-0 0-1 0-0 7-21	4-5 2-4 1-2 6-8 4-4 0-1 0-0 0-0 23-31	2 1 1 0 1 0 0	4 1 3 4 0 0 2 0 1 18	6 2 4 4 1 0 2 1 3 28	5 1 3 2 1 2 2 0	18 8 9 20 7 0	5 0 1 6 1 0 0	2 0 2 0 1 0 1 2	0 0 1 0 0 0 1	1 1 2 1 0 0 0 0	36 26 27 36 25 8 5 5
00 10 32 23 33 01 03 05 44 FG 3FG FI Offici	Taylor, Brandon Dickerson, Jordan Reaves, Josh Garner, Shep Zemgulis, Davis Garner, Shep Zemgulis, Davis Jevin Jack, Donovon Moore, Julian Team Totals 4, 14 144 144 144 144 144 144 144 144 1	f c g g g 2nd	7-13 3-4 4-8 5-14 1-2 0-1 0-2 0-0 28-55 3 half: 16 4 half: 18 Tom Eaden State-No	0-2 0-0 0-2 4-10 1-2 0-0 0-1 0-0 7-21 -26 61.5 10 40.6 -24 75.6	4-5 2-4 1-2 6-8 4-4 0-1 0-0 0-0 23-31	2 1 0 1 0 0 1 2 10	4 1 3 4 0 0 2 0 1 18	6 2 4 4 1 0 2 1 3 28	5 1 3 2 1 2 2 0	18 8 9 20 7 0 0 0	5 0 1 6 1 0 0 0	2 0 2 0 1 0 1 2	0 0 1 0 0 0 1	1 1 2 1 0 0 0 0	36 26 27 36 25 8 5 5
00 10 32 23 33 01 03 05 44 FI Offici Atte	Taylor, Brandon Dickerson, Jordan Reaves, Josh Garmer, Shep Zemgulis, Davis Foster, Devin Moore, Julian Team Totals W 1at Half: 3-11 22.3% W 1at Half: 3-11 27.3% Lake: Pat Priscall, Donnie Epige Lake: Set Signal Tadances Signal Totals W 1at Half: 3-15 27.14% Lake: Pat Priscall, Donnie Epige Lake: Set Signal Team Totals Signal Totals W 1at Half: 3-15 27.14% Lake: Pat Priscall, Donnie Epige Lake: Set Signal Team Totals Totals Totals	f c g g g g g g g g g g g g g g g g g g	7-13 3-4 4-8 5-14 1-2 0-1 0-2 0-0 28-55 3 half: 16 4 half: 45 4 half: 18 Tom Eaden State-No	0-2 0-0 0-2 4-10 1-2 0-0 0-1 0-0 7-21 -26 61.5 10 40.6 -24 75.6 some.	4-5 2-4 1-2 6-8 4-4 0-1 0-0 0-0 23-31	2 1 0 1 0 0 1 2 10	4 1 3 4 0 0 2 0 1 18 18 -55 7-21 13-31	6 2 4 4 1 0 2 1 3 28 50 33 74	5 1 3 2 1 2 2 0 18 .9% .3% .2%	18 8 9 20 7 0 0 0 0	5 0 1 6 1 0 0 0	2 0 2 0 1 0 1 2 1 1 10	0 0 1 0 0 0 0 1 0	1 1 2 1 0 0 0 0 0 0 8	36 26 27 36 25 8 5 5 5
00 10 32 23 33 01 03 05 44 FI Offici Atte	Taylor, Brandon Dickerson, Jordan Reaves, Josh Garner, Shep Zemgulis, Davis Garner, Shep Zemgulis, Davis Jevin Jack, Donovon Moore, Julian Team Totals 4, 14 144 144 144 144 144 144 144 144 1	f c g g g 2nd	7-13 3-4 4-8 5-14 1-2 0-1 0-2 0-0 28-55 d half: 16 d half: 4-1 d half: 18 Tom Eaden state-No	0-2 0-0 0-2 4-10 1-2 0-0 0-1 0-0 7-21 -26 61.5 10 40.6 -24 75.6	4-5 2-4 1-2 6-8 4-4 0-1 0-0 0-0 23-31	2 1 0 1 0 0 1 2 10	4 1 3 4 0 0 2 0 1 18	6 2 4 4 1 0 2 1 3 28 50 33 74	5 1 3 2 1 2 2 0 18 .9% .3%	18 8 9 20 7 0 0 0 0	5 0 1 6 1 0 0 0 0	2 0 2 0 1 0 1 2 1 2 1	0 0 1 0 0 0 0 1 0	1 1 2 1 0 0 0 0 0 0 8	36 26 27 36 25 8 5 5

UNIVERSITY PARK, Pa. (AP) - Payton Banks scored 24 points and Penn State beat Minnesota 86-77. The Nittany Lions (10-6, 1-2 Big Ten) used a 23-6 run to earn their earliest Big Ten win since 2012 and spoiled a hot-shooting night for the Golden Gophers (6-9, 0-3 Big Ten), who made 11 3-pointers and led for most of the game. Shep Garner finished with 20 points and Brandon Taylor added 18 for Penn State. Garner drained a go-ahead 3-pointer to spark Penn State's late run after the Nittany Lions trailed for 28:10. Banks added five points during the run and was 3 of 3 from the free-throw line to close. The Gophers built a 36-32 halftime lead and made 7 of 12 3-pointers in the first half. Mason scored 11 points in the first while Banks added 13 to keep Penn State within reach.

POSTGAME NOTES

Last FG - MINN 2nd-00:50, PSU 2nd-01:48. Largest lead - MINN by 8 2nd-16:34, PSU by 9 2nd-00:31. MINN left Fr. 29:10, PSU left for 07:54. Game was field for 02:56.

- Trailing by as many as eight in the second half, 71-63, Penn State rallied and closed out the game on a 23-6 run, holding Minnesota scoreless for 5:10 during the stretch to secure the win.
- Penn State's 86 points in the win against the Golden Gophers mark the highest single game total for the Nittany Lions in a Big Ten conference game since scoring 87 vs. Ohio State March 3, 2001.
- The Nittany Lion victory marks Penn State's earliest conference win since the 2011-12 season when it defeated Purdue in its third Big Ten game of the season, 65-45, in the BJC January 5, 2012.
- · Payton Banks and Shep Garner led a group of three double-digit scorers, posting 24 and 20 points, respectively. It was the first time two Nittany Lion players had 20-plus points since Tim Frazier and D.J. Newbill each tallied 24 against Princeton Dec. 14, 2013.
- As a team, Penn State shot 51 percent from the field (28-55), marking the first time the Nittany Lions have shot above 50 percent in a conference game since shooting 50.9 percent against Rutgers January 24, 2015.
- The Nittany Lions shot 61.5 percent in the second half, its highest second-half field goal percentage in a Big Ten game since converting on 66.7 percent of its shots (18-27) vs. Ohio State March 1, 2011.
- Penn State outscored the Golden Gophers 34-14 in the paint. The Nittany Lions have scored at least 30 points in the paint in each of the last nine games. On the year, Penn State is averaging 30.7 points per game in the paint.
- The Nittany Lions also recorded a season-high eight steals, led by three from Banks and two from Josh Reaves. Penn State has recorded at least five steals in all three Big Ten conference outings.
- Penn State also celebrated its 20th anniversary in the Bryce Jordan Center this evening. The Nittany Lions captured a 76-61 win against Minnesota in the first Nittany Lion basketball game in the BJC January 11, 1996.

Game 17: Michigan St. 92, Penn State 65 Jan. 10, 2016 @ Bryce Jordan Center (University Park, Pa.)

		Total	3-Ptr			ounc						
			FG-FGA							TO		
	f	4-9	0-0	0-0	3	6	9	2 8	1	0	0	4 17
34 Schilling, Gavin	f	5-8	0-0	3-3	2	5		2 13	0	1	0	0 19
5 Forbes, Bryn	q	7-10	6-8	0-0	0	2		1 20	3	0	0	0 26
1 Nairn Jr., Lourawls	9	0-3	0-0	0-0	0	1		2 0	5	1	0	0 25
14 Harris, Eron	q	5-10	1-2	2-2 0-0	2	3		3 13	0	1	0	0 21
00 Ahrens, Kyle 02 Bess, Javon		1-1 2-3	1-1 0-0	0-0	1	0		0 3	0	0	0	0 5
12 Bess, Javon 13 Ellis III. Alvin		0-1	0-0	0-2	0	0	0	0 0	1	0	0	0 6
15 Clark Jr., Marvin		2-3	1-2	4-5	0	0		5 9	0	0	0	0 11
20 McQuaid, Matt		2-4	0-1	0-0	0	0		4 4	0	0	1	0 9
23 Davis, Devonta		3-7	0-0	0-0	0	4		3 6	0	1	Ô	1 16
25 Goins, Kenny		0-0	0-0	0-0	0	0		1 0	0	0	0	0 3
30 Van Dyk, Matt		0-0	0-0	2-2	0	0		0 2	0	0	0	0 2
41 Wollenman, Colby		0-0	0-0	0-0	0	1		2 0	2	0	0	0 8
45 Valentine, Denzel		4-11	1-6	1-1	1	3	4	0 10	4	2	0	2 23
Team					3	1	4					
Totals		35-70	10-20	12-15	12	28	40 2	5 92	17	6	1	7 200
FG % 1st Half: 16-39 41.0%	2nd	half: 19	-31 61.3	1% Gar	ne: 3	5-70	50.09	Vis.				Deadball
3FG % 1st Half: 7-13 53.8%			-7 42.9		ne: 1							Rebounds
FT % 1st Half: 1-3 33.3%	2nd	half: 11	-12 91.7	% Gar	ne: 1	2-15	80.09	16				1
61-1- 65 - 40 7/4												
enn State 65 • 10-7 (1-	-3 E											
		Total	3-Ptr			ound						
# Player			FG-FGA				Γot P		A	TO	Blk	Stl Min
0 Banks, Payton	f	2-9	0-4	1-2	2	2		1 5	0	1	0	0 24
10 Taylor, Brandon	f	3-12	1-4	3-4	0	5		1 10	0	2	1	0 36
2 Dickerson, Jordan	c	0-1	0-0	0-0	1	1		4 0	0	1	2	0 7
Reaves, Josh	9	0-2	0-0	1-2	2	2		1 1	3	5	0	0 15
33 Garner, Shep	9	7-14	1-3	4-5	1	2		1 19	0	3	1	2 27
1 Zemgulis, Davis		0-2	0-2	0-0	0	4		1 0	0	0	0	1 20
3 Foster, Devin		3-4	0-0	6-8	0	3		2 12	2	0	0	0 30
5 Jack, Donovon		0-0	0-0	0-0	0	2		4 0	0	0	0	0 12
21 Washington, Isaiah 44 Moore, Julian		4-5	0-0	0-0 5-7	1	3		1 5	0	1	1	0 6
14 Moore, Julian Team		4-5	0-0	5-7	0	3	4	1 13	0	1	1	0 23
Totals	_	21-51	3-14	20-28	7		32 1	7 65	5	13	5	3 200
										13	3	
FG % 1st Half: 7-22 31.8%		half: 14			ne: 2							Deadball
			-4 50.0 -9 88.9		ne: 3		21.49					Rebounds 3
FG % 1st Half: 1-10 10.0%	∠nc	f half: 8	-9 88.9	rno Gar	ne: 2	u-28	71.49	76				3
		, Lewis Ga	arrison									
3FG % 1st Half: 1-10 10.0% FT % 1st Half: 12-19 63.2%	zelc											
IFG % 1st Half: 1-10 10.0% FT % 1st Half: 12-19 63.2% fficials: Lamont Simpson, Paul S echnical fouls: Michigan State-N		Penn Sta										
BFG % 1st Half: 1-10 10.0% FT % 1st Half: 12-19 63.2% Ifficials: Lamont Simpson, Paul S echnical fouls: Michigan State-N		Penn Sta										
3FG % 1st Half: 1-10 10.0% FT % 1st Half: 12-19 63.2% Officials: Lamont Simpson, Paul S Fechnical fouls: Michigan State-N Attendance: 10855	one.											
3FG % 1st Half: 1-10 10.0% FT % 1st Half: 12-19 63.2% Officials: Lamont Simpson, Paul S Technical fouls: Michigan State-N Attendance: 10855	one.	2nd Te	otal			Dointe		In O		2nd	Fas	
3FG % 1st Half: 1-10 10.0% FT % 1st Half: 12-19 63.2% Officials: Lamont Simpson, Paul S rechnical fouls: Michigan State-N kttendance: 10855 Score by periods	one.	2nd To	92			Points MSU	: Pa	In O	о с	2nd hance	Bre 9	ak Bench 38
3FG % 1st Half: 1-10 10.0% FT % 1st Half: 12-19 63.2% Officials: Lamont Simpson, Paul S rechnical fouls: Michigan State-N kttendance: 10855 Score by periods	one.	2nd To					: Pa	aint T/	о с 4	hance	Bre	ak Bench 38
3RG % 1st Half: 1-10 10.0% FT % 1st Half: 12-19 63.2% Officials: Lamont Simpson, Paul S echnical fouls: Michigan State-N ttendance: 10855 Score by periods Michigan State Penn State	1st 40 27	2nd To 52 9 38 0	92			MSU	: Pa	int T/ 12 2 30 1	0 C 4 2	hance 14 6	Bre 9 2	ak Bench 38
3FG % 1st Half: 1-10 10.0% FT % 1st Half: 12-19 63.2% Officials: Lamont Simpson, Paul S echnical fouls: Michigan State-N ittendance: 10855 Score by periods	one. 1st 40 27 0:48.	2nd To 52 9 38 0	92			MSU	: Pa	int T/	0 C 4 2 led - 0	hance 14 6 time	Bre 9	ak Bench 38

UNIVERSITY PARK, Pa. (AP) - Bryn Forbes scored 20 points, and No. 5 Michigan State welcomed back Denzel Valentine with a 92-65 defeat of Penn State on Sunday. Forbes made six of the Spartans' 10 3-pointers and scored all his points in the first half in a game in which they never trailed. Eron Harris and Gavin Schilling each scored 13 points, and Valentine returned from his knee injury to add 10. Michigan State (16-1, 3-1 Big Ten) led by as many as 31 points midway through the second half. Shep Garner scored 19 points for Penn State (10-7, 1-3). Julian Moore added 13 and Devin Foster had 12.

POSTGAME NOTES

- Despite double figure scoring from four Nittany Lions, Penn State dropped a 92-65 decision to No. 5 Michigan State at home in the Bryce Jordan Center Sunday afternoon.
- · For the first time in conference play and the third time this season, four Nittany Lions produced double digit scoring. Shep Garner led the way with 19 points while Julian Moore and Devin Foster added 13 and 12, respectively. Brandon Taylor rounded out the group with 10 points.
- · At least three Nittany Lions have reached double figures in scoring 11 times this season, including three of the last four Big Ten outings.
- Penn State matched a Big Ten season-high mark with five blocks against the Spartans. Jordan Dickerson led the way with two, while Taylor, Garner and Moore added one each. In four conference games, only lowa (11) and Penn State (5) have blocked more than two Michigan State shots.
- · Penn State logged 30 points in the paint, marking the 10th consecutive game the Nittany Lions have scored at least 30 points in the paint. On the year, Penn State is averaging 30.6 points per game in the paint.
- · Nine of 10 Nittany Lions to see the court tallied at least two rebounds, led by five from Taylor, Payton Banks, Moore, Josh Reaves and Davis Zemgulis all finished with four boards apiece.
- PSU limited Michigan State leading scorer Denzel Valentine (18.5) to 10 points, holding him scoreless in the first half of the game.
- Penn State paid tribute to a special cause during this afternoon's Coaches vs. Cancer game. Members of both the Penn State and Michigan State coaching staff wore sneakers with their suits as Penn State celebrated its 20th season supporting the cause.
- · The Nittany Lions hit the road for five of their next six Big Ten games. First up, Penn State travels to No. 20/18 Purdue to take on the Boilermakers Wednesday, Jan. 13 at 8:30 p.m. ET in West Lafayette.

Game 18: Purdue 74, Penn State 57 Jan. 13, 2016 @ Mackey Arena (West Lafayette, Ind.)

Min	## Player		FG-FGA	FG-FGA	FT-FTA	Off	Def To	t PF	Т
17	00 Banks, Payton	f	1-8	0-1	0-0	0	3	3 0	
19	01 Zemqulis, Davis	f	1-4	0-3	0-1	2	3	5 3	
26	10 Taylor, Brandon	f	10-15	1-3	0-1	0		1 4	
25	32 Dickerson, Jordan	c	1-1	0-0	2-4	0	2	2 2	
21	33 Garner, Shep	a	3-9	1-5	2-2	0	1	1 2	
5	03 Foster, Devin		3-4	1-1	0-0	0	2	2 1	
6	os Jack, Donovon		5-7	2-4	0-0	1	3	4 5	1
11	21 Washington, Isaiah		0-4	0-2	0-0	0	0	0 1	
9	44 Moore, Julian		0-2	0-0	0-0	0	5	5 3	
16	Team					2	0	2	
3	Totals	-	24-54	5-19	4-8	5	20 2	5 21	5
2									
8	FG % 1st Half: 11-26 42.3% 3FG % 1st Half: 2-8 25.0%			-28 46.4 -11 27.3			5-19	44.4% 26.3%	
23	FT % 1st Half: 1-2 50.0%			-6 50.0				50.0%	
		2.110	riidii. J	0 30.0	no Guin			30.070	
200	Purdue 74 • 15-3, 3-2								
eadball			Total	3-Ptr		Reb	bounds		
bounds	## Player		FG-FGA	FG-FGA	FT-FTA	Off	Def To	nt PF	т
1	12 Edwards, Vince	f	6-8	4-4	3-4	4		5 1	1
	50 Swanigan, Caleb	f	5-12	1-3	2-2	1		9 3	1
	20 Hammons, A.J.	·	6-11	0-0	1-6	2		7 2	
	01 Hill, Johnny	0	1-6	0-0	0-0	3		4 2	_
Min	35 Davis, Rapheal	g	1-5	0-3	0-0	0		3 0	
24	03 Thompson, P.J.	9	0-2	0-2	2-2	0		1 3	
36	14 Cline, Ryan		1-5	1-5	0-0	0		1 0	
7	21 Stephens, Kendall		0-1	0-1	0-0	0		0 1	
27	31 Mathias, Dakota		2-3	2-3	0-0	0		5 1	
20	44 Haas, Isaac		5-6	0-0	4-5	0		2 2	- 1
30	Team		30			4		5	-
12	Totals	-	27-59	8-21	12-19			2 15	7
6									,
23	FG % 1st Half: 12-29 41.4% 3FG % 1st Half: 4-12 33.3%		half: 15	-30 50.0 -9 44.4			27-59		
	FT % 1st Half: 4-12 33.3% FT % 1st Half: 10-15 66.7%			-9 44.4 -4 50.0		ne: 8	8-21 12-19	38.1%	
200	F1 % 15C Hall. 10-13 00.7%	2110	i iidii. Z	-4 30.0	170 Gali	ie. I	.2-19	33.270	
eadball	Officials: Ted Valentine, DJ Carst								
bounds	Technical fouls: Penn State-None	. Pur	due-None						
3	Attendance: 13802								
	Score by periods	1st	2nd Te	otal				In	
		25		57			Points	Pain	nt
		38		74			PSU PURDU	24 E 26	
							FURDU	: 26	
Sench	Last FG - PSU 2nd-01:32, PURDUE 2r								Score
sencn 38	Largest lead - PSU by 3 1st-19:08, Pl								Lead
30	PSU led for 00:40. PURDUE led for 35	3.41.	Garrie Was	ueu for U:	5.34.				

WEST LAFAYETTE, Ind. (AP) - Vince Edwards scored 19 points, Isaac Haas had 14 and Caleb Swanigan added 13 as No. 24 Purdue defeated Penn State 74-57. Penn State was led by Brandon Taylor, who finished with 21 points despite playing most of the second half in foul trouble. Donovon Jack scored 12 in the Nittany Lions' second straight loss. The Boilermakers finished the first half on a 10-3 run to build a 38-25 lead, then opened the second half on an 8-3 spurt to make it 46-28 with 17:09 to play, sealing the outcome.

- Despite a game-high 21 points from Brandon Taylor, Penn State men's basketball fell short in a 74-57 decision on the road at Mackey Arena Wednesday evening.
- · Along with Taylor, Donovon Jack also recorded double digits, finishing second on the team with a season-high 12 points.
- · As a team, Penn State shot 44 percent from the field (24-54), helped out by at least two points from seven of nine Nittany Lions to see the court. The Nittany Lions have shot at least 40 percent from the field in all but one Big Ten game this season.
- Eight of nine Nittany Lions to see the court grabbed at least one rebound against Purdue. Davis Zemgulis and Julian Moore led the way with five rebounds apiece while Jack added four.
- Penn State moves to 0-3 on the year against teams ranked in the Top 25 at the time of meeting. Including tonight's matchup against the Boilermakers, Penn State has eight games slated against teams either ranked or receiving votes in the Top 25.
- The Nittany Lions remain on the road for their second game this week, traveling to Northwestern to take on the Wildcats in Evanston, Saturday, Jan. 16 at 8:30 p.m. on ESPNU.
- Penn State has at least two consecutive road/neutral league contests four times in the 18-game conference slate with a stretch of seven out of the first 10 on the road.
- Brandon Taylor logged his fourth 20-point game outing of the year and 16th double figure scoring performance of the season, tallying a game-high 21 points.
- Taylor went 10-for-15 from the field, posting 12 points in the second half, shooting 6-for-8 from the field in the final period.
- With 1,061 career points, Taylor moves to 24th all-time on Penn State's career scoring list. Nearly three weeks ago, he reached the 1,000 career points mark to become the Nittany Lions' 32nd 1,000-point scorer.
- Donovon Jack recorded his first double figure scoring performance of the season, finishing second on the team with 12 points.

Game 19: Penn State 71, Northwestern 62 Jan. 16, 2016 @ Welsh-Ryan Arena (Evanston, III.)

		Total	3-Ptr			ounds							
22	Player		FG-FGA					TP			Blk		
0	Banks, Payton f		1-2	5-6	1	2 3	2	10	1	4	0	0	17
10	Taylor, Brandon f		4-7	5-6	1	6 7	2	19	3	2	2	0	38
44	Moore, Julian f	1-3	0-0	0-0	0	5 5	2	2	0	1	0	1	22
32	Dickerson, Jordan		0-0	1-2	2	0 2	5	5	1	1	1	0	24
33	Garner, Shep		1-5	4-6	0	6 6	2	9	3	2	1	0	36
1	Zemgulis, Davis	1-2	1-2	0-0	0	0 0	1	3	1	0	0	0	13
21	Washington, Isaiah	0-0	0-0	0-0	0	0 0	0	0	0	0	0	0	6
3	Foster, Devin	2-5	1-2	4-6	1	5 6	3	9	5	2	0	1	25
5	Jack, Donovon	4-6	1-3	5-7	1	8 9	1	14	0	0	1	0	19
	Team				1	3 4				1			
	Totals	19-44	9-21	24-33	7 :	35 42	18	71	14	13	5	2	200
No	rthwestern 62 • 15-4, 3												
		Total	3.Dtr		Pahr	nunde							
	Player	Total FG-FGA	3-Ptr FG-FGA	FT-FTA		ounds lef Tot	PF	TP	А	то	Blk	Stil	Min
ss 24	Player	FG-FGA	FG-FGA		Off D	ef Tot		TP 2			Blk		
34	Lumpkin, Sanjay f	FG-FGA		0-0 0-2	Off D	ef Tot	PF 5	2	0	1	0	2	Min 22 24
34 35	Lumpkin, Sanjay f Falzon, Aaron f	FG-FGA 1-2 2-11	FG-FGA 0-0	0-0	Off D	5 6 2 4	5 4	2			0		22
34	Lumpkin, Sanjay f Falzon, Aaron f van Zegeren, Joey	1-2 2-11 1-1	FG-FGA 0-0 1-9	0-0 0-2	Off D	5 6 2 4 0 1	5 4 3	2	0	1 0	0 0 1	2	22 24
34 35 1	Lumpkin, Sanjay f Falzon, Aaron f van Zegeren, Joey Demps, Tre	1-2 2-11 1-1 9-20	FG-FGA 0-0 1-9 0-0	0-0 0-2 0-0	0ff D 1 2 1	9ef Tot 5 6 2 4 0 1 2 2	5 4 3 1	2 5 2 22	0 1 0	0 0	0	2 1 0	22 24 13
34 35 1 14	Lumpkin, Sanjay f Falzon, Aaron f van Zegeren, Joey	1-2 2-11 1-1 9-20	0-0 1-9 0-0 2-8	0-0 0-2 0-0 2-3	0ff E	9ef Tot 5 6 2 4 0 1 2 2	5 4 3	2 5 2	0 1 0 3	1 0 0	0 0 1 0	2 1 0 0	22 24 13 40-
34 35 1 14 30	Lumpkin, Sanjay Falzon, Aaron van Zeqeren, Joey Demps, Tre McIntosh, Bryant	1-2 2-11 1-1 9-20 6-15	0-0 1-9 0-0 2-8 0-3	0-0 0-2 0-0 2-3 0-0	0 Off D	5 6 2 4 0 1 2 2 2 4 2 3 2 3	5 4 3 1 2	2 5 2 22 12	0 1 0 3 10	1 0 0 0	0 0 1 0	2 1 0 0	22 24 13 40- 38
34 35 1 14 30 20	Lumpkin, Sanjay fralzon, Aaron franzegeren, Joey Demps, Tre McIntosh, Bryant Lindsey, Scottie	1-2 2-11 1-1 9-20 6-15 1-5	0-0 1-9 0-0 2-8 0-3 0-3	0-0 0-2 0-0 2-3 0-0 0-0	0 1 2 1 0 2 1 1	5 6 2 4 0 1 2 2 2 4 2 3	5 4 3 1 2 5	2 5 2 22 12	0 1 0 3 10 0	1 0 0 0 1	0 0 1 0 0	2 1 0 0 0	22 24 13 40- 38 17
34 35 1 14 30 20	Lumpkin, Sanjay Falzon, Aaron or van Zeqeren, Joey Demps, Tre McIntosh, Bryant Lindsey, Scottie Olah, Alex	1-2 2-11 1-1 9-20 6-15 1-5 1-4	FG-FGA 0-0 1-9 0-0 2-8 0-3 0-3	0-0 0-2 0-0 2-3 0-0 0-0 3-4	0 1 2 1 0 2 1 0 0 0 0 0 0 0 0 0 0 0 0 0	0 of Tot 5 6 2 4 0 1 2 2 2 4 2 3 2 2 0 0 1 1	5 4 3 1 2 5 1 2	2 5 2 22 12 2 5	0 1 0 3 10 0	1 0 0 0 1 0	0 0 1 0 0 0	2 1 0 0 0 0	22 24 13 40- 38 17 7
34 35 1 14 30 20 22 23	Lumpkin, Sanjay Falzon, Aaron van Zeqeren, Joey Demps, Tre McIntosh, Bryant Lindsey, Scottie Olah, Alex Ash, Jordan	FG-FGA 1-2 2-11 1-1 9-20 6-15 1-5 1-4 0-0	FG-FGA 0-0 1-9 0-0 2-8 0-3 0-3 0-0 0-0	0-0 0-2 0-0 2-3 0-0 0-0 3-4 0-0	Off D 1 2 1 0 2 1 0 2 1 0	5 6 2 4 0 1 2 2 2 4 2 3 2 2 0 0	5 4 3 1 2 5 1 2	2 5 2 22 12 2 5 0	0 1 0 3 10 0 0	1 0 0 0 1 0 0	0 0 1 0 0 0 0	2 1 0 0 0 0 0	22 24 13 40- 38 17 7
34 35 1 14 30 20 22 23 32	Lumpkin, Sanjay Falzon, Aaron van Zeqeren, Joey Demps, Tre McIntosh, Bryant Lindsey, Scottie Olah, Alex Ash, Jordan Taphorn, Nathan	FG-FGA 1-2 2-11 1-1 9-20 6-15 1-5 1-4 0-0 0-2	FG-FGA 0-0 1-9 0-0 2-8 0-3 0-3 0-0 0-0 0-0	0-0 0-2 0-0 2-3 0-0 0-0 3-4 0-0 0-1	Off D 1 2 1 0 2 1 0 0 0 0	0 ef Tot 5 6 2 4 0 1 2 2 2 4 2 3 2 2 0 0 1 1 0 0 4 5	5 4 3 1 2 5 1 2	2 5 2 22 12 2 5 0	0 1 0 3 10 0 0 0	1 0 0 0 1 0 0 0	0 0 1 0 0 0 0	2 1 0 0 0 0 0 0	22 24 13 40- 38 17 7 2
34 35 1 14 30 20 22 23 32 44	Lumpkin, Sanjay Falzon, Aaron yan Zegeren, Joey Demps, Tre McIntosh, Bryant Lindsey, Scottie Olah, Alex Ash, Jordan Taphorn, Nathan Skelly, Gavin	FG-FGA 1-2 2-11 1-1 9-20 6-15 1-5 1-4 0-0 0-2 0-1	FG-FGA 0-0 1-9 0-0 2-8 0-3 0-3 0-0 0-0 0-2 0-1	0-0 0-2 0-0 2-3 0-0 0-0 3-4 0-0 0-1 0-0	Off D 1 2 1 0 2 1 0 0 0 0 0	5 6 2 4 0 1 2 2 2 4 2 3 2 2 2 0 0 1 1 0 0 0	5 4 3 1 2 5 1 2 0 3	2 5 2 22 12 2 5 0 0	0 1 0 3 10 0 0 0	1 0 0 0 1 0 0 0	0 0 1 0 0 0 0 0	2 1 0 0 0 0 0 0 0	22 24 13 40- 38 17 7 2 14 3
34 35 1 14 30 20 22 23 32 44	Lumpkin, Saniay Falzon, Aaron van Zeqeren, Joev Demps, Tre McIntosh, Bryant Lindsey, Scottie Olah, Alex Ash, Jordan Taphorn, Nathan Skelly, Gavin Pardon, Dererk	FG-FGA 1-2 2-11 1-1 9-20 6-15 1-5 1-4 0-0 0-2 0-1	FG-FGA 0-0 1-9 0-0 2-8 0-3 0-3 0-0 0-0 0-2 0-1	0-0 0-2 0-0 2-3 0-0 0-0 3-4 0-0 0-1 0-0	Off D 1 2 1 0 2 1 0 0 0 1 4	0 ef Tot 5 6 2 4 0 1 2 2 2 4 2 3 2 2 0 0 1 1 0 0 4 5	5 4 3 1 2 5 1 2 0 3 1	2 5 2 22 12 2 5 0 0	0 1 0 3 10 0 0 0 0	1 0 0 0 1 0 0 0 1 0	0 0 1 0 0 0 0 0	2 1 0 0 0 0 0 0 0 0	22 24 13 40- 38 17 7 2 14 3
34 35 1 14 30 20 22 23 32 44 5	Lumpkin, Saniay fe Falzon, Aaron van Zeqeren, Joey comps, Tre McIntosh, Bryant clindsey, Scottle Olah, Alex Ash, Jordan Ash, Jordan Pardon, Dererk Team Pardon, Dererk Team Se, Ist Half: 9-32 28.1% 27 % 1st Half: 0-12 0.0% 27 % 1st Half: 0-12 0.0% 27	FG-FGA 1-2 2-11 1-1 9-20 6-15 1-5 1-4 0-0 0-2 0-1 5-6 26-67 d half: 17 d half: 3	FG-FGA 0-0 1-9 0-0 2-8 0-3 0-3 0-0 0-0 0-2 0-1 0-0	0-0 0-2 0-0 2-3 0-0 0-0 3-4 0-0 0-1 0-0 2-5 7-15	Off C 1 2 1 0 2 1 0 0 0 0 0 1 4 12:	Def Tot 5 6 2 4 0 1 2 2 2 4 2 3 2 2 0 0 1 1 0 0 4 5 2 6 22 34 3 2 2 0 0 1 1 0 0 1 1 0 0 1 1 0 0 1 1 0 0 1 1 0 0 1 1 0 0 1 0 1	5 4 3 1 2 5 1 2 0 3 1	2 5 2 22 12 2 5 0 0 0	0 1 0 3 10 0 0 0 0	1 0 0 0 1 0 0 0 1 0 0	0 0 1 0 0 0 0 0 0	2 1 0 0 0 0 0 0 0 0 2	22 24 13 40- 38 17 7 2 14 3 20

EVANSTON, III. (AP) - Brandon Taylor scored 19 points and Donovon Jack had 14 as Penn State beat Northwestern 71-62 on Saturday night. Payton Banks added 10 for the Nittany Lions, who shot 9-for-21 from 3-point range. Tre Demps had 22 points and Bryant McIntosh and Dererk Pardon added 12 apiece for Northwestern. Jack completed a 3-point play with 15:23 left for a 38-27 Penn State lead. Garner and Taylor each nailed a 3 to extend the lead to 48-31. Demps then hit Northwestern's first 3-pointer with 10:21 remaining to snap the Wildcats' 0-for-17 skid from beyond the arc. But Jordan Dickerson answered on the other end with a dunk to keep Penn State ahead 50-34. Jack hit a jumper to give the Nittany Lions their largest lead at 18.

POSTGAME NOTES

Last FG - PSU 2nd-08:06, NU 2nd-00:12. Largest lead - PSU by 18 2nd-08:06, NU by 3 1st-14:54. PSU led for 37:18. NU led for 01:44. Game was tied for 00:4

- Three Nittany Lions led the offense with double figure scoring for the 12th time this season, led by 19 points from Brandon Taylor.
 Donovon Jack finished second on the team with a Big Ten career-high 14 points, while Payton Banks added 10.
- The senior class Taylor, Jack, Devin Foster and Jordan Dickerson combined for 66 percent of the team's scoring.
- Penn State highlighted the night with its best 3-point shooting of the Big Ten slate, finishing 43 percent (9-21), with triples from six of 10 Nittany Lions to see the court.
- PSU held Northwestern to just 62 points on the night, which is nearly 15 points below their season average of 76.8 points per game heading into the matchup. Penn State is 7-0 on the year when holding its opponent to less than 70 points in a game.
- The Wildcats also entered the game shooting 47.3 percent from the field and 37 percent from behind the arc, with an average of 9.1 triples per game. Penn State held Northwestern to 39 percent (26-for-67) from the field and just 11.5 percent from 3-point range (3-for-26). NU missed each of its first 17 attempts from beyond arc.
- Penn State owned a 42-34 rebounding advantage against Northwestern, helped out by at least five rebounds from five different Nittany Lions. Penn State is 8-1 on the year when out-rebounding its opponent.
- Penn State improves to 29-16 in the all-time series against Northwestern and 13-10 all-time when playing in Evanston.
- The Nittany Lions have defeated Northwestern on the road in three of the last four trips to Evanston.
- Each of the last four meetings in the series and six of the last eight have taken place in Evanston. Northwestern will makes first trip to University Park since 2013 on March 2.

Game 20: Wisconsin 66, Penn State 60 Jan. 21, 2016 @ Bryce Jordan Center (University Park, Pa.)

w	isconsin 66 • 11-9,	3-4													
			Total	3-Ptr		Rel	ooun	ds							
	Plaver		FG-FGA	FG-FGA	FT-FTA	Off	Def	Tot	PF	TP	Α	то	Blk	StI	Min
10	Hayes, Nigel	f	5-14	1-2	4-7	0	3	3	3	15	5	- 1	1	2	36
22	Happ, Ethan	f	5-11	0-0	10-15	3	8	11	3	20	1	2	0	2	32
30	Brown, Vitto	ŕ	1-6	0-1	4-4	1	0	1	3	6	Ô	õ	0	1	13
03	Showalter, Zak	9	1-1	0-0	2-3	0	4	4	2	4	2	2	1	1	27
24	Koenia, Bronson	9	2-6	2-4	2-5	0	2	2	1	8	ñ	ĩ	ô	ô	35
02	Smith, Jordan	,	0-0	0-0	0-0	0	0	0	0	0	0	0	0	0	1
05	Moesch, Aaron		0-0	0-0	0-0	0	0	0	2	ŏ	0	0	0	ő	3
11	Hill, Jordan		0-1	0-1	0-0	1	1	2	3	0	0	0	0	0	14
15	Thomas, Charlie		2-2	0-0	0-1	Ô	Ô	ñ	ő	4	0	1	0	1	9
21			0-0	0-0	0-0	1	1	2	2	0	0	2	0	0	4
25	Illikainen, Alex		4-7	1-2	0-0	4	3	7	2	9	1	ĩ	0	ő	26
-	Team					3	1	4	_	- 1	-	1	-	-	
_	Totals		20-48	4-10	22-35	13	23	36	21	66	9	11	2	7	200
Pe	nn State 60 • 11-9,	2-5	Total	3Dtr		Pol	noun	de							
	nn State 60 • 11-9,	2-5	Total FG-FGA	3-Ptr FG-FGA	FT-FTA		ooun Def		PF	TP	А	то	Blk	StI	Min
		2-5			FT-FTA				PF 5	TP	A 3	TO 3	Blk 1	Stl 0	Min 30
##	Player		FG-FGA	FG-FGA		Off	Def	Tot							
## 00 10	Player Banks, Payton	f	FG-FGA 4-10	FG-FGA 3-4	0-0	Off 2	Def 4 3	Tot 6	5	11	3	3	1	0	30
00 10 44	Player Banks, Payton Taylor, Brandon	f	FG-FGA 4-10 4-9	FG-FGA 3-4 1-3	0-0 4-4	Off 2 1	Def 4 3	Tot 6 4	5 4 2 4	11 13	3	3	1	0	30 34
00 10 44 32	Player Banks, Payton Taylor, Brandon Moore, Julian	f f f	FG-FGA 4-10 4-9 2-4	7-4 1-3 0-0	0-0 4-4 4-4	Off 2 1 0 0	Def 4 3 10 1	Tot 6 4 10 1 2	5 4 2 4 5	11 13 8	3 1 0 0 4	3 1 0 3	1 1 2 0	0 0 1 0 2	30 34 34
00 10 44 32 33	Player Banks, Payton Taylor, Brandon Moore, Julian Dickerson, Jordan Garner, Shep Zemgulis, Davis	f f f	FG-FGA 4-10 4-9 2-4 0-0	3-4 1-3 0-0 0-0	0-0 4-4 4-4 1-2	Off 2 1 0 0 1 1	Def 4 3 10 1 1 2	Tot 6 4 10 1 2 3	5 4 2 4 5	11 13 8 1 10 4	3 1 0 0	3 3 1 0	1 1 2 0	0 0 1	30 34 34 9
## 00 10 44 32 33 01 03	Player Banks, Payton Taylor, Brandon Moore, Julian Dickerson, Jordan Garner, Shep Zemgulis, Davis Foster, Devin	f f f	FG-FGA 4-10 4-9 2-4 0-0 2-7 1-5 3-5	FG-FGA 3-4 1-3 0-0 0-0 0-0 0-3 2-3	0-0 4-4 4-4 1-2 6-6 2-4 2-5	Off 2 1 0 0 1 1	Def 4 3 10 1 1 2 2	Tot 6 4 10 1 2 3	5 4 2 4 5 2	11 13 8 1 10 4 10	3 1 0 0 4 0 1	3 1 0 3 0 0	1 1 2 0 0 0	0 0 1 0 2 0	30 34 34 9 33 16 28
00 10 44 32 33 01	Player Banks, Payton Taylor, Brandon Moore, Julian Dickerson, Jordan Garner, Shep Zemgulis, Davis Foster, Devin Jack, Donovon	f f f	FG-FGA 4-10 4-9 2-4 0-0 2-7 1-5	FG-FGA 3-4 1-3 0-0 0-0 0-0 0-3	0-0 4-4 4-4 1-2 6-6 2-4	Off 2 1 0 0 1 1 1 2	Def 4 3 10 1 1 2 2	Tot 6 4 10 1 2 3 3	5 4 2 4 5 2 4 3	11 13 8 1 10 4	3 1 0 0 4 0 1	3 1 0 3 0 0 3	1 2 0 0	0 0 1 0 2	30 34 34 9 33 16
## 00 10 44 32 33 01 03 05	Player Banks, Payton Taylor, Brandon Moore, Julian Dickerson, Jordan Garner, Shep Zemgulis, Davis Foster, Devin	f f f	FG-FGA 4-10 4-9 2-4 0-0 2-7 1-5 3-5	FG-FGA 3-4 1-3 0-0 0-0 0-0 0-3 2-3	0-0 4-4 4-4 1-2 6-6 2-4 2-5	Off 2 1 0 0 1 1	Def 4 3 10 1 1 2 2	Tot 6 4 10 1 2 3	5 4 2 4 5 2	11 13 8 1 10 4 10	3 1 0 0 4 0 1	3 1 0 3 0 0	1 1 2 0 0 0	0 0 1 0 2 0	30 34 34 9 33 16 28
00 10 44 32 33 01 03 05 21	Player Banks, Payton Taylor, Brandon Moore, Julian Dickerson, Jordan Garner, Shep Zemgulis, Davis Foster, Devin Jack, Donovon Washington, Isaiah Team	f f f c	FG-FGA 4-10 4-9 2-4 0-0 2-7 1-5 3-5 1-4 0-0	FG-FGA 3-4 1-3 0-0 0-0 0-0 0-3 2-3 0-2 0-0	0-0 4-4 4-4 1-2 6-6 2-4 2-5 1-2 0-0	Off 2 1 0 0 1 1 1 2 0 1	Def 4 3 10 1 1 2 2 1 0 1 25	Tot 6 4 10 1 2 3 3 3 0 2	5 4 2 4 5 2 4 3 0	11 13 8 1 10 4 10 3	3 1 0 0 4 0 1	3 1 0 3 0 0 3	1 1 2 0 0 0 0	0 0 1 0 2 0 0 0	30 34 34 9 33 16 28 14 2
00 10 44 32 33 01 03 05 21 FG 3FG F	Player Banks, Payton Taylor, Brandon Moore, Julian Dickerson, Jordan Garner, Shep Zemgulis, Davis Foster, Devin Jack, Donovon Washington, Isaiah Team	f f f c q q	FG-FGA 4-10 4-9 2-4 0-0 2-7 1-5 3-5 1-4 0-0 17-44 1 half: 12 1 half: 5 1 half: 13 Steve Mc	FG-FGA 3-4 1-3 0-0 0-0 0-0 0-3 2-3 0-2 0-0 6-15 -28 42.5 12 41.7 -16 81.3 Junkins	0-0 4-4 4-4 1-2 6-6 2-4 2-5 1-2 0-0 20-27	Off 2 1 0 0 1 1 2 0	Def 4 3 10 1 1 2 2 1 0 1 25 7-44 6-15	Tot 6 4 10 1 2 3 3 3 0 2 34	5 4 2 4 5 2 4 3 0	11 13 8 1 10 4 10 3 0	3 1 0 0 4 0 1 0	3 1 0 3 0 0 3 0	1 1 2 0 0 0 0 0	0 0 1 0 2 0 0 0 0	30 34 34 9 33 16 28 14 2
00 10 44 32 33 01 03 05 21 FG 3FG F	Player Banks, Payton Taylor, Brandon Moore, Julian Dickerson, Jordan Garner, Shep Zerngulis, Davis Jack, Donovon Washington, Isaiah Team Totals 3% 1st Half: 5-16 31.3 % 1st Half: 1-3 33.3 f% 1st Half: 7-11 63.6 disis: Gene Steratore, Tom	f f f c q q 9% 2nn 9% 2nn Eades, ne. Pen	FG-FGA 4-10 4-9 2-4 0-0 2-7 1-5 3-5 1-4 0-0 17-44 balf: 12 balf: 13 Steve Mon	FG-FGA 3-4 1-3 0-0 0-0 0-0 0-3 2-3 0-2 0-0 6-15 -28 42.9 12 41.7 -16 81.3 Junkins	0-0 4-4 4-4 1-2 6-6 2-4 2-5 1-2 0-0 20-27	Off 2 1 0 0 1 1 1 2 0 1 9	Def 4 3 10 1 1 2 2 1 0 1 25 7-44 6-15	Tot 6 4 10 1 2 3 3 3 0 2 34	5 4 2 4 5 2 4 3 0	11 13 8 1 10 4 10 3 0	3 1 0 0 4 0 1 0 0	3 3 1 0 3 0 0 3 0 0 3 0	1 1 2 0 0 0 0 0 0 0 0 4	0 0 1 0 2 0 0 0 0	30 34 34 9 33 16 28 14 2
98 00 10 44 32 33 01 03 05 21 FC 3FC FC Offi Tec Attre	Player Banks, Payton Taylor, Brandon Moore, Julian Moore, Julian Garner, Shep Zemgulis, Davis Foster, Devin Jack, Donovon Washington, Isaiah Team Totals 5% 1st Half: 5-16 31.3 5% 1st Half: 7-11 63.6 cials: Gene Steratore, Tom	f f f c q q	FG-FGA 4-10 4-9 2-4 0-0 2-7 1-5 3-5 1-4 0-0 17-44 I half: 12 I half: 13 Steve Mc 1 State-No	FG-FGA 3-4 1-3 0-0 0-0 0-0 0-3 2-3 0-2 0-0 6-15 -28 42.5 12 41.7 -16 81.3 Junkins	0-0 4-4 4-4 1-2 6-6 2-4 2-5 1-2 0-0 20-27	Off 2 1 0 0 1 1 1 2 0 1 9	Def 4 3 10 1 1 2 2 1 0 1 25 7-44 6-15	Tot 6 4 10 1 2 3 3 3 0 2 34 4 74	5 4 2 4 5 2 4 3 0	11 13 8 1 10 4 10 3 0	3 1 0 0 4 0 1 0 0 0	3 1 0 3 0 0 3 0	1 1 2 0 0 0 0 0 0 0 0 4	0 0 1 0 2 0 0 0 0 0	30 34 34 9 33 16 28 14 2

UNIVERSITY PARK, Pa. (AP) - Ethan Happ had 20 points and 11 rebounds and Wisconsin held off Penn State for a 66-60 win. Nigel Hayes added 15 points for the Badgers who won their second straight Big Ten game. Brandon Taylor scored 13 for Penn State. Wisconsin (11-9, 3-4 Big Ten) led by as many as 17 in the middle of the second half but Taylor came alive late. Although Penn State's leading scorer attempted just one first-half shot, he scored nine of Penn State's final 11 points including his lone 3-pointer with 6:20 to play. It sparked a 12-3 run to pull Penn State within five with 3:16 left. Devin Foster drilled a 3-pointer to cut Wisconsin's lead to 63-60 with 30 seconds left. Happ secured the win with three free throws.

Score tied - 0 times.

POSTGAME NOTES

Last FG - WIS 2nd-01:38, PSU 2nd-00:30. Largest lead - WIS by 17 2nd-14:02, PSU by 3 1st-18:26. WIS led for 36:25, PSU led for 02:08. Game was tied for 00:37.

- Penn State battled back from a deficit as large as 17 to shrink the gap to three with :30 to play, but the late rally fell short in a 66-60 loss to Wisconsin Thursday evening at the Bryce Jordan Center.
- Four Nittany Lions reached double digits in scoring for the fourth time this season, led by 13 points from Brandon Taylor. Payton Banks finished second on the team with 11 points, while Devin Foster and Shep Garner added 10 points each. At least three Nittany Lions have produced 10 or more points in 13 games this season.
- Three Nittany Lions were perfect from the free throw line as Penn State shot 74 percent (20-27) from the charity stripe against the Badgers. Garner finished 6-for-6, while Taylor and Moore were both 4-for-4.
- Eight of nine Nittany Lions to see the court grabbed at least one rebound, led by a career-high 10 boards from Julian Moore. Banks finished second on the team with six, while Taylor added four.
- Penn State shot 40 percent (6-15) from 3-point range for the second consecutive outing, helped out by multiple treys from Banks and Foster. Banks and Foster both matched career-high marks knocking down three and two triples, respectively. Five of the Lions' six 3-pointers came in the final 6:20 of the game.
- Penn State returns to the road next week, traveling to Ohio State to square off against the Buckeyes Monday, Jan. 25 at 7 p.m. on Big Ten Network.
- Ten of the last 11 meetings against Wisconsin have been decided by 10 or fewer points.
- Penn State moves to 10-34 in the all-time series against the Badgers and 8-17 when playing at home in the Bryce Jordan Center.

Game 21: Ohio State 66, Penn State 46 Jan. 25, 2016 @ Value City Arena (Columbus, Ohio)

	nn State 46 • 11-9, 2-6		Total	3-Ptr		Reb	ooun	ds							
	Player		FG-FGA	FG-FGA	FT-FTA	Off	Def	Tot	PF	TP	Α	то	Blk	Stl	Mir
00	Banks, Payton	f	4-10	1-5	0-0	2	4	6	2	9	0	0	0	1	24
10	Taylor, Brandon	f	5-16	1-5	0-0	0	2	2	2	11	1	4	1	2	33
44	Moore, Julian	f	1-2	0-0	0-0	0	3	3	1	2	0	2	0	0	1
03	Foster, Devin	q	3-6	0-1	0-1	1	3	4		6	1	0	0	0	3
33	Garner, Shep	q	1-9	1-8	0-0	0	4	4	3	3	6	3	0	0	3
01	Zemgulis, Davis	۱	2-7	0-1	1-2	2	2	4	0	5	1	1	0	0	1
05	Jack, Donovon	П	1-3	1-3	0-0	0	2	2	3	3	0	1	0	0	1
21	Washington, Isaiah		0-3	0-2	0-0	0	3	3	3	0	1	0	1	0	1
32	Dickerson, Jordan	П	3-4	0-0	1-2	0	1	1	0	7	0	0	1	1	2
	Team					2	0	2							
	Totals	П	20-60	4-25	2-5	7	24	31	15	46	10	11	3	4	20
	% 1st Half: 2-5 40.0% 2 io State 66 • 13-8, 5-3		1G	-0 0.0	9% Gan		2-5		.0%						1
	io State 66 • 13-8, 5-3		1G Total	3-Ptr		Ret	ooun	ds		тр	A	TO	Blk	Sti	
Oh	io State 66 • 13-8, 5-3		1G Total	3-Ptr	FT-FTA	Ret	ooun	ds		TP 15	A 3	TO 1	Blk 1	Stl 2	м
Oh	io State 66 • 13-8, 5-3 Player Tate, Jae'Sean	В	1 G Total FG-FGA	3-Ptr FG-FGA	FT-FTA	Ret Off	Def 4	ds Tot	PF			1	1	2	M 2
0h	io State 66 • 13-8, 5-3 Player Tate, Jae'Sean Loving, Marc	B	Total FG-FGA 6-6	3-Ptr FG-FGA 0-0	FT-FTA 3-4	Ret	oun Def	ds Tot	PF 2	15	3		1		M 2
0h ## 01 02 33	io State 66 • 13-8, 5-3 Player Tate, Jae'Sean Loving, Marc Bates-Diop, Keita	B f f f	Total FG-FGA 6-6 4-11	3-Ptr FG-FGA 0-0 2-5	FT-FTA 3-4 1-1	Ret Off 0 0	Def 4 3	ds Tot 4 3	PF 2 0	15 11 22	3	1 5	1 0 4	2	M 2 2 3
01 02 33 04	io State 66 • 13-8, 5-3 Player Tate, Jae'Sean Loving, Marc Bates-Diop, Keita Giddens, Daniel	B f f	Total FG-FGA 6-6 4-11 8-14	3-Ptr FG-FGA 0-0 2-5 4-7	FT-FTA 3-4 1-1 2-2	Ret Off 0	Def 4 3 7 7	ds Tot 4 3 8 9	PF 2 0 1	15 11 22 5 4	3 0 1	1 5 0	1 0 4	0 0	M 2 2 3 3 2
## 01 02 33 04 12	io State 66 • 13-8, 5-3 Player Tate, Jae'Sean Loving, Marc Bates-Diop, Keita Giddens, Daniel	f f f	Total FG-FGA 6-6 4-11 8-14 2-2	3-Ptr FG-FGA 0-0 2-5 4-7 0-0	FT-FTA 3-4 1-1 2-2 1-3	Ret Off 0 0 1	Def 4 3 7	ds Tot 4 3 8 9 2	PF 2 0 1 4	15 11 22 5 4	3 0 1	1 5 0	1 0 4 1	2 0 0	M 2 2 3 2 2 2
01 02 33 04 12	io State 66 • 13-8, 5-3 Player Tate, Jae'Sean Loving, Marc Bates-Diop, Keita Giddens, Daniel Harris, A.J.	f f f	Total FG-FGA 6-6 4-11 8-14 2-2 2-7	3-Ptr FG-FGA 0-0 2-5 4-7 0-0 0-2	FT-FTA 3-4 1-1 2-2 1-3 0-0	Ret Off 0 0 1 2	Def 4 3 7 7 2 2	ds Tot 4 3 8 9 2 4	PF 2 0 1 4 1 1 0	15 11 22 5 4 2 0	3 0 1 0 4	1 5 0 1 1 2 0	1 0 4 1 0 0	0 0 0 0	M 2 2 3 2 2 2
0h 01 02 33 04 12 00 10	io State 66 • 13-8, 5-3 Player Tate, Jae'Sean Loving, Marc Bates-Diop, Keita Giddens, Daniel Harris, A.J. Mitchell, Mickey	f f f	Total FG-FGA 6-6 4-11 8-14 2-2 2-7 0-1	3-Ptr FG-FGA 0-0 2-5 4-7 0-0 0-2 0-0	FT-FTA 3-4 1-1 2-2 1-3 0-0 2-2	Ret Off 0 0 1 2 0 2	Def 4 3 7 7 2	ds Tot 4 3 8 9 2	PF 2 0 1 4 1 1 1	15 11 22 5 4	3 0 1 0 4	1 5 0 1 1	1 0 4 1 0 0	2 0 0 0 0 1	M 2 3 2 2 1
01 02 33 04 12 00 10	io State 66 • 13-8, 5-3 Player Tate, Jae'Sean Loving, Marc Bates-Diop, Keita Giddens, Daniel Harris, A.J. Mitchell, Mickey Bell, David	f f f	Total FG-FGA 6-6 4-11 8-14 2-2 2-7 0-1 0-0	3-Ptr FG-FGA 0-0 2-5 4-7 0-0 0-2 0-0 0-0	FT-FTA 3-4 1-1 2-2 1-3 0-0 2-2 0-0	Ret 00 0 1 2 0 2	Def 4 3 7 7 2 2 1 1	ds Tot 4 3 8 9 2 4 1	PF 2 0 1 4 1 1 0 0 0 0	15 11 22 5 4 2 0 6	3 0 1 0 4 1 0	1 5 0 1 1 2 0	1 0 4 1 0 0 0	2 0 0 0 0 1	M 2 2 3 2 2 1
Oh	io State 66 • 13-8, 5-3 Player Tate, Jae'Sean Loving, Marc Bates-Diop, Keita Giddens, Daniel Harris, A.J. Mitchell, Mickey Bell, David Lyle, JaQuan	f f f	Total FG-FGA 6-6 4-11 8-14 2-2 2-7 0-1 0-0 2-2	3-Ptr FG-FGA 0-0 2-5 4-7 0-0 0-2 0-0 0-0 2-2	FT-FTA 3-4 1-1 2-2 1-3 0-0 2-2 0-0 0-0	Ret Off 0 0 1 2 0 2 0	Def 4 3 7 7 2 2 1	ds Tot 4 3 8 9 2 4 1	PF 2 0 1 4 1 1 0 0 0	15 11 22 5 4 2 0 6	3 0 1 0 4 1 0	1 5 0 1 1 2 0 2 0	1 0 4 1 0 0 0	2 0 0 0 0 1 0	
01 02 33 04 12 00 10 13 14	io State 66 • 13-8, 5-3 Player Tate, Jae'Sean Loving, Marc Bates-Diop, Keita Giddens, Daniel Harris, A.J. Mitchell, Mickey Bell, David Lyle, JaQuan Lane, Joey	f f f	Total FG-FGA 6-6 4-11 8-14 2-2 2-7 0-1 0-0 2-2 0-1	3-Ptr FG-FGA 0-0 2-5 4-7 0-0 0-2 0-0 0-0 2-2 0-1	FT-FTA 3-4 1-1 2-2 1-3 0-0 2-2 0-0 0-0 0-0	Ret Off 0 0 1 2 0 2 0 0	Def 4 3 7 7 2 2 1 1	ds Tot 4 3 8 9 2 4 1	PF 2 0 1 4 1 1 0 0 0 0	15 11 22 5 4 2 0 6	3 0 1 0 4 1 0	1 5 0 1 1 2 0 2	1 0 4 1 0 0 0	2 0 0 0 0 1 0 0	M 2 2 3 3 2 2 1 1 1
01 02 33 04 12 00 10 13 14 15	io State 66 • 13-8, 5-3 Player Tate, Jae'Sean Loving, Marc Bates-Diop, Kelta Giddens, Daniel Harris, A.J. Mitchell, Mickey Bell, David Lyle, JaQuan Lane, Joey Williams, Kam	f f f	Total FG-FGA 6-6 4-11 8-14 2-2 2-7 0-1 0-0 2-2 0-1 0-6	3-Ptr FG-FGA 0-0 2-5 4-7 0-0 0-2 0-0 0-0 2-2 0-1 0-2	FT-FTA 3-4 1-1 2-2 1-3 0-0 2-2 0-0 0-0 0-0	Ret Off 0 0 1 2 0 2 0 0 0 0	Def 4 3 7 7 2 2 1 1 0 2 4 2	ds Tot 4 3 8 9 2 4 1 1 0 2	PF 2 0 1 4 1 1 0 0 0 3	15 11 22 5 4 2 0 6 0	3 0 1 0 4 1 0 1 0 2	1 5 0 1 1 2 0 2 0	1 0 4 1 0 0 0 0	2 0 0 0 0 1 0 0	M 2 2 3 3 2 2 1 1
0h ## 01 02 33 04 12 00 10 13 14 15	io State 66 • 13-8, 5-3 Player Tate, Jae'Sean Loving, Marc Bates-Diop, Keita Giddens, Daniel Harris, A.J. Mitchell, Mickey Bell, David Lyle, JaQuan Lane, Joey Williams, Kam Thompson, Trevor	f f f	Total FG-FGA 6-6 4-11 8-14 2-2 2-7 0-1 0-0 2-2 0-1 0-6	3-Ptr FG-FGA 0-0 2-5 4-7 0-0 0-2 0-0 0-0 2-2 0-1 0-2	FT-FTA 3-4 1-1 2-2 1-3 0-0 2-2 0-0 0-0 0-0	Ret Off 0 0 1 2 0 2 0 0 0 0	Def 4 3 7 7 2 2 1 1 0 2 4	ds Tot 4 3 8 9 2 4 1 1 0 2 4	PF 2 0 1 4 1 1 0 0 0 3	15 11 22 5 4 2 0 6 0 1	3 0 1 0 4 1 0 1 0 2	1 5 0 1 1 2 0 2 0	1 0 4 1 0 0 0 0	2 0 0 0 0 1 0 0	M 2 2 2 2 2 2 2 2 2 2 2 2 2 2 2 2 2 2 2
0h 01 02 33 04 12 00 10 13 14 15 32	io State 66 • 1.3-8, 5-3 Player Tate, Jae'Sean Loving, Marc Bates-Diop, Keta Gottee, S., niel Gottee, S., niel Gottee, S., niel Gottee, S., niel Mitchell, Mickey Bell, David Lyle, Ja@Uan Lane, Joey Williams, Kam Thompson, Trevor Team	f f c g	Total FG-FGA 6-6 4-11 8-14 2-2 2-7 0-1 0-0 2-2 0-1 0-6 0-2	3-Ptr FG-FGA 0-0 2-5 4-7 0-0 0-2 0-0 0-0 2-2 0-1 0-2 0-0	FT-FTA 3-4 1-1 2-2 1-3 0-0 2-2 0-0 0-0 0-0 1-2 0-0	Ret Off 0 0 1 2 0 2 0 0 0 0	Def 4 3 7 7 2 2 1 1 0 2 4 2 3 5	ds Tot 4 3 8 9 2 4 1 1 0 2 4 3 4 1	PF 2 0 1 1 4 1 1 0 0 0 0 3 0 0 12	15 11 22 5 4 2 0 6 0 1	3 0 1 0 4 1 0 1 0 2	1 5 0 1 1 2 0 2 0 1 2	1 0 4 1 0 0 0 0 0	2 0 0 0 0 1 0 0 0 0	N

Score by periods	1st	2nd	Total		In	Off	2nd	Fast	
Penn State	26	20	46	Points PSU	Paint 32	T/O	Chance	Break 10	Ber 1
Ohio State	33	33	66	OSU	22	15	6	8	-

COLUMBUS, Ohio (AP) - Keita Bates-Diop scored 22 points and Ohio State defeated Penn State 66-46 on Monday night. The Buckeyes (13-8,5-3) led for all but 36 seconds of game action. Bouncing back from a scoreless game at Purdue four days earlier, Bates-Diop found his shooting stroke early against the Nittany Lions. He scored 13 points in the first half, including a 3-pointer less than three minutes in that put Ohio State on top for good. Bates-Diop finished the night 8 of 14 from the field, including 4 of 7 from long range. Jae'Sean Tate scored 15 points for Ohio State, while Marc Loving added 11. Brandon Taylor led Penn State (11-10, 2-6) with 11 points.

- Brandon Taylor led the team with 11 points, while Payton Banks finished second on the team with nine points.
- All nine Nittany Lions to see the court recorded at least one rebound, led by six from Banks. Devin Foster, Shep Garner and Davis Zemgulis grabbed four boards apiece.
- Penn State out-scored Ohio State in the paint, putting up 32 points to the Buckeyes' 22 points. The Nittany Lions have posted at least 30 points in the paint in four Big Ten conference games this season.
- The Nittany Lion bench out-scored the Buckeye bench 15-9, marking the 17th time this season and fifth consecutive game the Penn State bench has contributed double figure scoring.
- Penn State trailed by as many as 15 in the first half before closing out the opening frame on a 12-4 run to narrow the gap to seven, 33-26, at the intermission.
- Penn State heads to New York City this weekend, taking part in the first portion of the first Big Ten Super Saturday Hoops and Hockey doubleheader against Michigan at Madison Square Garden Saturday Jan. 30. Tip time is set for noon.
- Penn State slides to 15-34 in the all-time series against the Buckeyes and 4-19 when playing on the road in Columbus.
- Penn State also moves to 2-3 in the last five outings against OSU, having swept the series against Ohio State in 2013-14.
- Brandon Taylor led the team for the 12th time this season with his 19th double figure scoring outing of the season.
- Taylor also tallied one block, marking his third straight game with at least one block.
- With 1,104 career points, Taylor currently ranks 22nd on Penn State's career scoring list. He needs just 35 more points to match Mark DuMars (1959-61) for 21st all-time.

Game 22: Michigan 79, Penn State 72 Jan. 30, 2016 @ Madison Square Garden (New York)

MI	CHIGAN 79														
			Total	3-Ptr			ooun	ds							
	Player		FG-FGA	FG-FGA	FT-FTA	Off	Def	Tot	PF	TP	Α	TO	Blk	Stil	Min
21	Irvin, Zak	f	7-12	2-4	4-7	0	2	2	1	20	1	1	0	0	34
22	Robinson, Duncan	f	2-6	1-5	4-4	1	1	2	3	9	2	0	0	1	27
34	Donnal, Mark		2-4	0-0	6-8	4	2	6	3	10	1	1	1	ō	25
10	Walton Jr., Derrick	a	3-9	1-4	6-6	1	9	10	2	13	7	0	0	3	39
12	Abdur-Rahkman, M-A	9	7-13	0-2	1-2	2	3	5	2	15	1	2	0	1	35
05	Wilson, D.J.		0-2	0-1	0-0	0	0	0	0	0	0	1	0	0	4
11	Dakich, Andrew		0-0	0-0	0-0	0	0	0	0	0	0	1	0	0	1
24	Dawkins, Aubrev		2-5	2-4	1-2	1	1	2	2	7	1	1	0	2	19
32	Doyle, Ricky		2-4	0-0	1-2	1	2	3	1	5	0	0	1	0	16
	Team					1	3	4							
	Totals		25-55	6-20	23-31	11	23	34	14	79	13	7	2	7	200
	T % 1st Half: 7-11 63.6% NN STATE 72	2nd	1 half: 16		1% Gan	ne: 2	3-31	74	.2%						4
			Total	3-Ptr		Reb	ooun	ds							
	Player		FG-FGA	FG-FGA	FT-FTA	Off	Def	T-4	PF	TP	Α	TO	Blk	StI	Min
00	Banks, Payton	f	4-10	3-7	0-0	0	0	0	4	11	2	1	0	0	34
	Banks, Payton Taylor, Brandon	f	4-10 11-19						4		2		0		
10				3-7	0-0	0 5 1	0 5 3	0 10 4	4 1 3	11 24 4	2 3 0	1 2 0	0 1 2	0	34
10 44	Taylor, Brandon Moore, Julian Foster, Devin	f	11-19	3-7 0-4	0-0 2-2	0 5	0 5 3 1	0 10 4 2	4 1 3 4	11 24 4 3	2 3 0 2	1 2	0 1 2 0	0	34 37
10 44 03	Taylor, Brandon Moore, Julian Foster, Devin Garner, Shep	f	11-19 1-4 1-2 7-18	3-7 0-4 0-0 0-0 5-12	0-0 2-2 2-4 1-1 3-5	0 5 1 1 0	0 5 3 1 6	0 10 4 2 6	4 1 3 4 4	11 24 4 3 22	2 3 0 2 4	1 2 0 1	0 1 2 0	0 0 0 1	34 37 24 20 37
10 44 03 33	Taylor, Brandon Moore, Julian Foster, Devin	f f	11-19 1-4 1-2	3-7 0-4 0-0 0-0	0-0 2-2 2-4 1-1 3-5 0-0	0 5 1 1 0	0 5 3 1 6 0	0 10 4 2 6	4 1 3 4 4 1	11 24 4 3 22 3	2 3 0 2	1 2 0 1 0	0 1 2 0	0 0 0	34 37 24 20
10 44 03 33 01	Taylor, Brandon Moore, Julian Foster, Devin Garner, Shep Zemgulis, Davis Jack, Donovon	f f	11-19 1-4 1-2 7-18 1-3 0-1	3-7 0-4 0-0 0-0 5-12 1-3 0-0	0-0 2-2 2-4 1-1 3-5 0-0 0-0	0 5 1 1 0 1	0 5 3 1 6 0	0 10 4 2 6 1	4 1 3 4 4 1 2	11 24 4 3 22 3	2 3 0 2 4 2	1 2 0 1 0 1	0 1 2 0 0 0	0 0 0 1 1 0	34 37 24 20 37 14
10 44 03 33 01 05	Taylor, Brandon Moore, Julian Foster, Devin Garner, Shep Zemgulis, Davis Jack, Donovon Washington, Isaiah	f f	11-19 1-4 1-2 7-18 1-3 0-1 1-4	3-7 0-4 0-0 0-0 5-12 1-3 0-0 0-3	0-0 2-2 2-4 1-1 3-5 0-0 0-0 3-3	0 5 1 1 0 1 2	0 5 3 1 6 0 1 3	0 10 4 2 6 1 3	4 1 3 4 4 1 2 3	11 24 4 3 22 3 0 5	2 3 0 2 4 2 0 0	1 2 0 1 0 1 1 1	0 1 2 0 0 0 1	0 0 0 1 1 0 0	34 37 24 20 37 14 10
10 44 03 33 01 05 21	Taylor, Brandon Moore, Julian Foster, Devin Garner, Shep Zemgulis, Davis Jack, Donovon Washington, Isaiah Dickerson, Jordan	f f	11-19 1-4 1-2 7-18 1-3 0-1	3-7 0-4 0-0 0-0 5-12 1-3 0-0	0-0 2-2 2-4 1-1 3-5 0-0 0-0	0 5 1 1 0 1 2 0	0 5 3 1 6 0 1 3	0 10 4 2 6 1 3 0	4 1 3 4 4 1 2	11 24 4 3 22 3	2 3 0 2 4 2	1 2 0 1 0 1 1 1 1	0 1 2 0 0 0	0 0 0 1 1 0	34 37 24 20 37 14
10 44 03 33 01 05 21	Taylor, Brandon Moore, Julian Foster, Devin Garner, Shep Zemgulis, Davis Jack, Donovon Washington, Isaiah Dickerson, Jordan Team	f f	11-19 1-4 1-2 7-18 1-3 0-1 1-4 0-1	3-7 0-4 0-0 0-0 5-12 1-3 0-0 0-3 0-0	0-0 2-2 2-4 1-1 3-5 0-0 0-0 3-3 0-0	0 5 1 1 0 1 2 0 0 3	0 5 3 1 6 0 1 3 0 4	0 10 4 2 6 1 3 0 7	4 1 3 4 4 1 2 3	11 24 4 3 22 3 0 5	2 3 0 2 4 2 0 0	1 2 0 1 0 1 1 1 1 1 3	0 1 2 0 0 0 1 0	0 0 0 1 1 0 0 0	34 37 24 20 37 14 10 15
10 44 03 33 01 05 21	Taylor, Brandon Moore, Julian Foster, Devin Garner, Shep Zemgulis, Davis Jack, Donovon Washington, Isaiah Dickerson, Jordan	f f	11-19 1-4 1-2 7-18 1-3 0-1 1-4	3-7 0-4 0-0 0-0 5-12 1-3 0-0 0-3 0-0	0-0 2-2 2-4 1-1 3-5 0-0 0-0 3-3	0 5 1 1 0 1 2 0	0 5 3 1 6 0 1 3	0 10 4 2 6 1 3 0	4 1 3 4 4 1 2 3	11 24 4 3 22 3 0 5	2 3 0 2 4 2 0 0	1 2 0 1 0 1 1 1 1	0 1 2 0 0 0 1	0 0 0 1 1 0 0	34 37 24 20 37 14 10 15
3F0 F	Taylor, Brandon Moore, Julian Foster, Devin Garner, Shep Zemgulis, Davis Jack, Donovon Washington, Isalah Dickerson, Jordan Team Totals % 1st Half: 8-25 32.0% % 1st Half: 7-8 87.5% % 1st Half: 7-8 87.5%	f f f g g q 2nd	11-19 1-4 1-2 7-18 1-3 0-1 1-4 0-1 26-62 d half: 18 d half: 6- d half: 4 ey, Donnie	3-7 0-4 0-0 0-0 5-12 1-3 0-0 0-3 0-0 9-29 -37 48.6 17 35.3 -7 57.1	0-0 2-2 2-4 1-1 3-5 0-0 0-0 3-3 0-0	0 5 1 1 0 1 2 0 0 3	0 5 3 1 6 0 1 3 0 4 23	0 10 4 2 6 1 3 3 0 7 36	4 1 3 4 4 1 2 3 1	11 24 4 3 22 3 0 5	2 3 0 2 4 2 0 0	1 2 0 1 0 1 1 1 1 1 3	0 1 2 0 0 0 1 0	0 0 0 1 1 0 0 0 1	34 37 24 20 37 14 10 15
10 44 03 33 01 05 21 32 FC 3FC F	Taylor, Brandon Moore, Julian Foster, Devin Garner, Shep Garner, Shep Zemgulis, Davis Jack, Donovon Washington, Isalah Dickerson, Jordan Team Totals 4, 1447: 8-25.0% % 1st Haff: 8-25.32.0% % 1st Haff: 7-8.87.5% inicial fouis: MICHIGAN-None.ndiner: 12108	f f g g q 2no 2no 2no 2no 2no PEN	11-19 1-4 1-2 7-18 1-3 0-1 1-4 0-1 26-62 1 half: 18 1 half: 18 1 half: 4 cy, Donnie	3-7 0-4 0-0 0-0 5-12 1-3 0-0 0-3 0-0 9-29 -37 48.6 17 35.3 -7 57.1 Eppley	0-0 2-2 2-4 1-1 3-5 0-0 0-0 3-3 0-0	0 5 1 1 0 1 2 0 0 3 13	0 5 3 1 6 0 1 3 0 4 23	0 10 4 2 6 1 3 3 0 7 36	4 1 3 4 4 1 2 3 1 2 3 1 .0%	11 24 4 3 22 3 0 5 0	2 3 0 2 4 2 0 0 0	1 2 0 1 0 1 1 1 1 1 3 11	0 1 2 0 0 0 0 1 0 0	0 0 0 1 1 0 0 0 1 3	34 37 24 20 37 14 10 15 9 200
10 44 03 33 01 05 21 32 FO FF Office Atte	Taylor, Brandon Moore, Julian Foster, Devin Garner, Shey Garner, Shey Zemgulis, Davis Jack, Donovo Saiah Mickerson, Jordan Totals (1984), 1984, 1984, 1984, 1984, 1984, 1984, 1984, 1984, 1984, 1984, 1984, 1984, 1984, 1984, 1984, 1984, 1984, 1984, 1984, 1984, 1984, 1984, 1984, 1984, 1984, 1984, 1984, 1984, 1984, 1984, 1984, 1984, 1984, 1984, 1984, 1984, 1984, 1984, 1984, 1984, 1984, 1984, 1984, 1984, 1984, 1984, 1984, 1984, 1984, 1984, 1984, 1984, 1984, 1984, 1984, 1984, 1984, 1984, 1984, 1984, 1984, 1984, 1984, 1984, 1984, 1984, 1984, 1984, 1984, 1984, 1984, 1984, 1984, 1984, 1984, 1984, 1984, 1984, 1984, 1984, 1984, 1984, 1984, 1984, 1984, 1984, 1984, 1984, 1984, 1984, 1984, 1984, 1984, 1984, 1984, 1984, 1984, 1984, 1984, 1984, 1984, 1984, 1984, 1984, 1984, 1984, 1984, 1984, 1984, 1984, 1984, 1984, 1984, 1984, 1984, 1984, 1984, 1984, 1984, 1984, 1984, 1984, 1984, 1984, 1984, 1984, 1984, 1984, 1984, 1984, 1984, 1984, 1984, 1984, 1984, 1984, 1984, 1984, 1984, 1984, 1984, 1984, 1984, 1984, 1984, 1984, 1984, 1984, 1984, 1984, 1984, 1984, 1984, 1984, 1984, 1984, 1984, 1984, 1984, 1984, 1984, 1984, 1984, 1984, 1984, 1984, 1984, 1984, 1984, 1984, 1984, 1984, 1984, 1984, 1984, 1984, 1984, 1984, 1984, 1984, 1984, 1984, 1984, 1984, 1984, 1984, 1984, 1984, 1984, 1984, 1984, 1984, 1984, 1984, 1984, 1984, 1984, 1984, 1984, 1984, 1984, 1984, 1984, 1984, 1984, 1984, 1984, 1984, 1984, 1984, 1984, 1984, 1984, 1984, 1984, 1984, 1984, 1984, 1984, 1984, 1984, 1984, 1984, 1984, 1984, 1984, 1984, 1984, 1984, 1984, 1984, 1984, 1984, 1984, 1984, 1984, 1984, 1984, 1984, 1984, 1984, 1984, 1984, 1984, 1984, 1984, 1984, 1984, 1984, 1984, 1984, 1984, 1984, 1984, 1984, 1984, 1984, 1984, 1984, 1984, 1984, 1984, 1984, 1984, 1984, 1984, 1984, 1984, 1984, 1984, 1984, 1984, 1984, 1984, 1984, 1984, 1984, 1984, 1984, 1984, 1984, 1984, 1984, 1984, 1984, 1984, 1984, 1984, 1984, 1984, 1984, 1984, 1984, 1984, 1984, 1984, 1984, 1984, 1984, 1984, 1984, 1984, 1984, 1984, 1984, 1984, 1984, 1984, 1984, 1984, 1984, 1984, 1984, 1984, 1984, 1984, 1984, 1984,	f f g g q 2no 2no 2no 2no Enffne	11-19 1-4 1-2 7-18 1-3 0-1 1-4 0-1 26-62 3 half: 18 4 half: 4 yy, Donnie IN STATE-	3-7 0-4 0-0 0-0 5-12 1-3 0-0 0-3 0-0 9-29 -37 48.6 17 35.3 -7 57.1 Eppley None.	0-0 2-2 2-4 1-1 3-5 0-0 0-0 3-3 0-0	0 5 1 1 0 1 2 0 0 3 13	0 5 3 1 6 0 1 3 0 4 23	0 10 4 2 6 1 3 3 0 7 36 41 31 73	4 1 3 4 4 1 2 3 1	11 24 4 3 22 3 0 5	2 3 0 2 4 2 0 0 0	1 2 0 1 0 1 1 1 1 1 3	0 1 2 0 0 0 0 1 0 0 0	0 0 0 1 1 0 0 0 1 3	34 37 24 20 37 14 10 15 9 200
10 44 03 33 01 05 21 32 FO FO Offici Atte	Taylor, Brandon Moore, Julian Foster, Devin Garner, Shep Zemgulis, Davis Jack, Donovon Washington, Isalah Dickerson, Jordan Team Totals % 1st Haff: 8-25 32.0% % 1st Haff: 8-12 25.0% % 1st Haff: 8-3 87.5% inical fouls: MICHIGAN-None. ndance: 12108	f f g g q 2no 2no 2no 2no 2no PEN	11-19 1-4 1-2 7-18 1-3 0-1 1-4 0-1 26-62 I half: 18 I half: 6- I half: 4 y, Donnie IN STATE-	3-7 0-4 0-0 0-0 5-12 1-3 0-0 0-3 0-0 9-29 -37 48.6 17 35.3 -7 57.1 Eppley	0-0 2-2 2-4 1-1 3-5 0-0 0-0 3-3 0-0	0 5 1 1 0 1 2 0 0 3 13	0 5 3 1 6 0 1 3 0 4 23 26-62 9-29 1-15	0 10 4 2 6 1 3 3 0 7 36 41 31 73	4 1 3 4 4 1 1 2 3 1 1 23 .0%	11 24 4 3 22 3 0 5 0	2 3 0 2 4 2 0 0 0	1 2 0 1 0 1 1 1 1 1 1 3 11	0 1 2 0 0 0 0 1 0 0 0 4	0 0 0 1 1 0 0 0 1 3	34 37 24 20 37 14 10 15 9 200 Deadba

NEW YORK (AP) - Zak Irvin scored 20 points and Muhammad-Ali Abdur-Rahkman added 15 as Michigan swept the season series from Penn State with a 79-72 victory at Madison Square Garden on Saturday. The game was part of the inaugural Big Ten Super Saturday Hoops & Hockey Doubleheader in the World's Most Famous Arena. Derrick Walton Jr. had 13 points, 10 rebounds and seven assists for the Wolverines (17-5, 7-2 Big Ten), who won for the fifth time in six games. The Wolverines led throughout the game and looked to be putting it away until Penn State managed one last drive to keep it close.Brandon Taylor had 24 points and 10 rebounds for the Nittany Lions (11-11, 2-7), who have lost five of six.

POSTGAME NOTES

Last FG - MICH 2nd-02:35, PSU 2nd-00:12. Largest lead - MICH by 17 2nd-09:46, PSU None. MICH Lad for 38:74 PSU led for 00:00. Game was tied for 01:36.

- Penn State men's basketball's late rally fell short as Michigan defeated the Nittany Lions,79-72, in the first game of the 2016 Super Saturday College Hoops and Hockey doubleheader at Madison Square Garden.
- Shep Garner and Brandon Taylor led the team with a pair of 20-point performances, while Payton Banks added 11 points. The trio of double figure scorers marks the 14th game this season that at least three Nittany Lions have reached double digits in scoring.
- Taylor also dominated on the boards, grabbing a team-high 10 rebounds for his fourth double-double of the year and second in a Big Ten conference game.
- Penn State trailed by as many as 17 in the second half before using a 29-18 stretch featuring three triples from Shep Garner to trim the gap to six, 78-72, with 12 seconds remaining.
- The Nittany Lions and the Wolverines scored an even 34 points in the paint apiece. Penn State has produced at least 30 points in the pain in four Big Ten conference games this season, including each of the last two outings.
- Penn State limited Michigan's Duncan Robinson to just two triples and a 2-6 mark from 3-point range. Robinson entered the afternoon ranked third nationally, shooting 51% from behind the arc.
- The Nittany Lions move to 8-4 on the year in games separated by nine or fewer points, as this afternoon's outing marks Penn State's third Big Ten game decided by less than nine points.
- The matchup against Michigan marked Penn State's 12th game of the year away from University Park. After the lowa trip next week, the Nittany Lions will have played seven of their 10 league games away from home, including back-to-back road or neutral games four times in that stretch.
- Making its 17th appearance in the current Madison Square Garden, Penn State moved to 10-7 all-time in games played in the historic building.

Game 23: Iowa 73, Penn State 49 Feb. 3, 2016 @ Carver-Hawkeye Arena (Iowa City, Iowa)

e	nn State 49 • 11-12,	2-8													
			Total	3-Ptr	ı		ooun			1					
;	Player				FT-FTA		Def			TP		TO			Min
	Banks, Payton	f	1-7	0-4	0-1	1	5	6	1	2	2	2	0	3	28
)	Taylor, Brandon	f	7-20	0-2	1-2	6	5	11	4	15	0	2	1	0	27
ı	Moore, Julian	f	3-6	0-0	2-2	2	0	2	4	8	0	1	2	0	23
3	Foster, Devin	9	1-6	0-2	0-0	0	2	2	4	2	2	0	0	0	22
3	Garner, Shep	g	4-12	0-5	0-0	0	5	5	3	8	2	3	1	2	38
	Zemgulis, Davis		2-6	1-3	1-1	0	1	1	1	6	0	0	0	1	26
,	Jack, Donovon		2-3	0-0	0-0	1	0	1	1	4	0	2	0	0	7
	Washington, Isaiah		0-6	0-4	1-4	2	0	2	2	1	1	0	0	1	14
	Dickerson, Jordan		1-3	0-0	1-2	2	3	5	3	3	1	0	2	0	15
	Team					3	2	5							
	Totals		21-69	1-20	6-12	17	23	40	23	49	8	10	6	7	200
	% 1st Half: 11-37 29.7%	. 20	half: 10	-32 31.3	396 Gar	ne: 3	1-60	30	.4%						Deadhal
	% 1st Half: 1-8 12.5%			-12 0.0		ne:			.0%						ebound
	% 1st Half: 3-3 100.0			-9 33.		ne:			.0%						3
٥١	va 73 • 18-4, 9-1														
			Total	3-Ptr			ooun								
_	Player		FG-FGA	FG-FGA	FT-FTA	Off	Def		PF	TP	Α	TO	Blk		
	Uthoff, Jarrod	f	5-12	1-3	3-4	0	3	3	1	14	0	0	4	0	24
	Woodbury, Adam	c	1-2	0-0	3-6	2	13	15	2	5	0	2	2	0	22
	Clemmons, Anthony	g	4-8	0-3	4-4	1	5	6	2	12	4	1	0	1	24
	Gesell, Mike	g	0-5	0-1	2-2	0	2	2	0	2	2	1	0	2	25
	Jok, Peter	g	5-9	2-4	0-0	1	1	2	1	12	3	2	0	0	27
	Wagner, Ahmad		2-2	0-0	4-5	1	4	5	5	8	0	1	1	0	18
	Fleming, Andrew		0-1	0-0	0-0	0	0	0	0	0	1	1	0	0	4
	Soukup, Michael		0-0	0-0	0-0	0	0	0	0	0	0	0	0	0	1
	Williams, Christian		2-2	0-0	0-0	1	0	1	0	4	0	0	0	0	4
	Soukup, Steven		0-0	0-0	0-0	0	1	1	0	0	0	0	0	0	1
	Ukah, Okev		0-0	0-0	0-0	0	0	0	0	0	0	0	0	0	2
	Ellingson, Brady		0-1	0-1	0-0	0	1	1	3	0	1	0	0	0	9
	Uhl. Dom		3-8	1-2	1-4	3	3	6	2	8	0	1	0	1	20
	Baer, Nicholas		3-4	2-3	0-1	0	1	1	0	8	1	2	0	1	19
	Team					2	0	2							
_	Totals		25-54	6-17	17-26	11	34	45	16	73	12	11	7	5	200
FG	% 1st Half: 15-28 53.6% % 1st Half: 4-11 36.4% % 1st Half: 11-16 68.8%	2no	half: 6	-6 33 -10 60.0	3% Gar	ne: I	6-17	35	.3% .3% .4%						Deadbal ebound 4
te	ials: Gene Steratore, Bo Bo inical fouls: Penn State-Non indance: 12596 ed Out - Iowa: Wagner (02:	e. Iov 25)	va-None.												
		1st		otal			Point	_	In Paint	Of T/		2nd hano		ast	Bench
со	re by periods														
со	n State	26 45		19 73			PSU		36	5		13		0	14

IOWA CITY, IOWA (AP) - Jarrod Uthoff scored 14 points and Adam Woodbury had a career-high 15 rebounds to help No. 5 lowa roll past Penn State 73-49 on Wednesday night. Peter Jok scored 12 points and Anthony Clemmons had 12 points, six rebounds and four assists for the Hawkeyes (18-4, 9-1 Big Ten), who won their 15th straight home game. Iowa shot 46 percent from the field and held Penn State to 30 percent shooting. Brandon Taylor had 15 points and 11 rebounds for Penn State (11-12, 2-8). Taylor shot 6 of 18 from the field. The Hawkeyes have won by double figures in eight of their nine conference wins.

- Penn State men's basketball fell to No. 5/7 lowa 73-49 Wednesday evening on the road at Carver-Hawkeye Arena.
- Brandon Taylor led the team with a double-double, tallying a game-high 15 points to go along with 11 rebounds for his second consecutive and fifth double-double of the season.
- The Nittany Lions posted a Big Ten season-high six blocks, led by multi-block outings from Jordan Dickerson and Julian Moore. Brandon Taylor and Shep Garner chipped in one block apiece.
- Penn State out-scored lowa 36-32 in the paint. Penn State has totaled at least 30 points in the pain in five Big Ten games this season, including each of the last three straight.
- All nine Nittany Lions to see the court contributed at least one point as Penn State made 21 baskets to lowa's 25. Five of the nine Nittany Lions scored six or more points with Garner and Moore finishing with eight apiece.
- The Nittany Lions slide to 0-4 on the year against teams ranked in the Top 25 at the time of meeting this season. Penn State is within a four-game stretch with matchups against three ranked opponents, with a total of nine games scheduled this season against teams ranked in the Top 25 or receiving votes in the current polls.
- Penn State will play its first game in the Bryce Jordan Center since Jan.21 when it hosts No. 22/21 Indiana at 8 p.m. Saturday. The game is the highlight of the Nittany Lions' Alumni Weekend. Nearly 40 alums are expected to return to University Park, headlined by honorary captain, John Amaechi.
- Penn State moves to 14-28 in the all-time series against the Hawkeyes; lowa had won eight of the last 11 meetings.
- Brandon Taylor led the team for the 14th time this year, recording his 11th straight double figure scoring performance with a gamehigh 15 points. He also grabbed a team-high 11 rebounds to secure his second straight and fifth double-double of the season.

HEADSHOT ROSTER



So. | F | 6-6 | 220 Orange, Calif.



Fr. | F | 6-6 | 220 Kaunas, Lithuania



Sr. | G | 6-2 | 205 Dayton, Ohio



Sr. | F | 6-9 | 210 Reading, Pa.



Sr. | F | 6-6 | 225 Tabernacle, N.J.



Jr. | G | 6-0 | 185 Springfield, Va.




Jr. | G | 6-4 | 205 Brooklyn, N.Y.



R-Fr. | G | 6-3 | 160 Williamsport, Pa.



Fr. | G | 6-4 | 190 Fairfax, Va.



Fr. | F | 6-8 | 245 Philadelphia, Pa.



Sr. | C | 7-1 | 245 Brooklyn, N.Y.



So. | G | 6-1 | 185 Chester, Pa.



So. | F | 6-10 | 235 Philadelphia, Pa.





Assoc. Head Coach | Fifth Season



Assistant Coach | Third Season





RYAN DEVLIN Dir. of Player Development | Third Season







