## NORTHWESTERN WILDCATS (15-3, 3-2) VS. PENN STATE NITTANY LIONS (10-8, 1-4)

GAME 19 · January 16, 2016 · Welsh-Ryan Arena · Evanston, Ill. · 7:30 P.M.

## BROADCAST INFORMATION



720 WGN, Sirius 135, XM 195 (Dave Eanet and Joey Meyer)



(Clay Matvick and Sean Harrington)



@NU SportsLIVE @NUMensBball

## **2015-16 SCHEDULE & RESULTS**

Overall: 15-3 | Home: 10-2 | Away: 4-0 | Neutral: 1-1

DATE	OPPONENTTIME/RESULT
Nov. 13	UMass Lowell W, 79-57
Nov. 18	Fairfield W, 79-72
Nov. 20	Columbia W, 83-80 (OT)
Nov. 23	vs. #9/8 North Carolina 🗸L, 80-69
Nov. 24	vs. Missouri 🗸
Nov. 28	New Orleans W, 90-63
Dec. 1	at Virginia TechW, 81-79 (OT)
Dec. 5	SIU Edwardsville W, 81-56
Dec. 13	Chicago StateW, 77-35
Dec. 15	Mississippi Valley State W, 78-48
Dec. 19	at DePaulW, 78-70 (OT)
Dec. 21	Sacred HeartW, 103-67
Dec. 27	Loyola (Md.) W, 74-59
Dec. 30	at Nebraska *W, 81-72
Jan. 2	#4/4 Maryland *L, 72-59
Jan. 6	Ohio State *L, 65-56
Jan. 9	at Minnesota *
Jan. 12	Wisconsin * W, 70-65
Jan. 16	Penn State *7:30 p.m.
Jan. 19	at Maryland *7 p.m.
Jan. 23	at Indiana *11 a.m.
Jan. 28	Michigan State *8 p.m.
Jan. 31	at Iowa *2 p.m.
Feb. 4	Minnesota *8 p.m.
Feb. 9	at Ohio State *7 p.m.
Feb. 13	Illinois *7 p.m.
Feb. 16	at Purdue *6 p.m.
Feb. 24	at Michigan *6 p.m.
Feb. 27	Rutgers *1 p.m.
March 3	at Penn State *8 p.m.
March 6	Nebraska *1 p.m.
March 9-13	Big Ten TournamentTBD

All times Central

- ✓ CBE Hall of Fame Classic; Kansas City, Mo.
- \* Big Ten game

Home games in bold



@NUMensBball @coach collins @NU\_Sports



facebook.com/northwesternmbb



numensbball nu\_sports

## THE OPENING TIP...

- The Wildcats bring in a 15-3 record into Saturday's contest, the program's best mark through 18 games since the 1945-46 season when they also started 15-3.
- Northwestern's 3-2 Big Ten record is its best through its first five league games since the 1967-68 campaign when the 'Cats started 4-1.
- NU is coming off a 70-65 home win over Wisconsin on Tuesday. Bryant McIntosh posted 28 points, 5 assists and 4 rebounds and the Wildcats used a late 16-6 run to turn a two-point deficit into an eight-point lead.
- Over its last 11 games, Northwestern has out-rebounded 10 of its opponents and was even with the one other (Ohio State). In Big Ten play, the Wildcats rank first in the league with an average of 12.4 offensive rebounds per game and second with a +8.6 rebound margin.
- Northwestern ranks sixth in the nation with a 1.68 assist-to-turnover, paced by **Tre Demps** who ranks 24th individually at 3.24. Bryant McIntosh ranks eighth with an average of 7.1 assists per game.

#### NORTHWESTERN PREVIOUS GAME STARTERS



**BRYANT McINTOSH** So. • G • 6-3 Greensburg, Ind.



TRE DEMPS R-Sr. • G • 6-3 Concord, Calif.





**AARON FALZON** Fr. • F • 6-8 Newton, Mass.



**SANJAY LUMPKIN** R-Jr. • F • 6-6 Wayzata, Minn.



**JOEY VAN ZEGEREN** Gr. • C • 6-10 Hoogeveen, **Netherlands** 

#### Northwestern vs. Penn State **Series Information**



	Season Statistics	
76.8	Points Per Game	66.8
	Opponent Points Per Game	
+12.7	Scoring Margin	2.3
38.5	Rebounds Per Game	34.4
+4.9	Rebounding Margin	-0.9
.473	Field Goal Percentage	418
.392	Opponent Field Goal Percentage	421
.370	3-Pt FG Percentage	
.320	Opponent 3-Pt FG Percentage	385
.687	Free Throw Percentage	
	Assists Per Game	
4.7	Blocks Per Game	4.4
	Steals Per Game	
+0.2	Turnover Margin	+1.1

#### **Head Coaches**

Chris Collins	Patrick Chambers
Duke, '96	Philadelphia, '94
Third Year at NU	Fifth Year at PSU
44-39 career (15-26 B1G)	66-83 at PSU, 108-111 career

• In the lone meeting between the teams a year ago, Northwestern allowed its fewest points in a Big Ten game in 10 years and Vic Law posted 17 points and 11 rebounds as the Wildcats rolled to a 60-39 win over Penn State Feb. 21, 2015 in Evanston.

#### **SCOUTING PENN STATE**

The Nittany Lions fell to 10-8 overall and 1-4 in Big Ten play following a 74-57 loss at Purdue on Wednesday. Brandon Taylor paced Penn State with 21 points and leads the team with averages of 16.2 points and 6.0 rebounds per game. Shep Garner contributes 14.6 points per contest. Patrick Chambers is in his fifth season as the head coach at Penn State.

#### **LAST TIME OUT**

**Bryant McIntosh** scored 28 points with 5 assists and 4 rebounds as Northwestern earned a 70-65 home win over Wisconsin on Tuesday. The Wildcats trailed 47-45 with nine minutes to go when they went on a 16-6 run over the next six minutes to take a 61-53 lead. McIntosh scored nine points during the decisive run. Northwestern finished the game with a 30-18 advantage in points in the paint and a 34-25 rebounding edge.

#### **WINNING WAYS**

Northwestern put together a pair of impressive winning streaks this season. The team's 10-game winning streak from Nov. 24 through Dec. 30 was just the second double-figure winning streak in school history. NU won a school-record 12 in a row from Dec. 8, 1930 through Feb. 14, 1931. Also, dating back to last season, the Wildcats posted a school-record 13-game home winning streak. NU won its last four home games of the 2014-15 campaign before winning its first nine games at Welsh-Ryan Arena this season. The previous record was 12 in a row from 1933 through 1934.

#### A DISH TO PASS

THWESTERN

Northwestern ranks sixth in the nation with a 1.68 assist-to-turnover ratio. The Wildcats have dished out 316 assists while committing only 188 turnovers through their first 18 games. NU's average of 17.6 assists per game ranks 19th nationally. Individually, **Tre Demps** ranks 24th in the nation with a 3.26 assist-to-turnover ratio. **Bryant McIntosh** is averaging 7.1 assists per game to rank eighth in the nation. He

has handed out at least eight assists in a game 10 times this season.

#### **MCINTOSH'S HOT START**

Bryant McIntosh has enjoyed a tremendous start to his sophomore season. He and Illinois' Malcolm Hill are the only Big Ten players with multiple 30-point games this season. On Nov. 20, McIntosh tallied 32 points on 11-of-17 shooting (5-of-6 from 3-point range) while dishing out 6 assists in an overtime win over Columbia. McIntosh then established a new career high with 33 points on 11-of-15 shooting to go along with 8 assists in a victory over Loyola (Md.) on Dec. 27. The 33 points are the most in a game by a Northwestern player since Drew Crawford scored 34 at 23rd-ranked Creighton on Dec. 22, 2011.

McIntosh set a career best in assists by posting 11 against Minnesota on Jan. 9. He also posted 10 assists vs. Sacred Heart on Dec. 21 making him the first NU player in school history with multiple 10+ assist games in the same season.

#### McIntosh's Big Ten Ranks

Assists—1st (7.1 apg)
Free Throw Percentage—4th (.841)
Scoring—8th (16.1 ppg)
Steals—14th (1.2 spg)

#### **AS LONG AS IT TAKES**

With the Dec. 19 game at DePaul, Northwestern has played six overtime games over the last two seasons. The Wildcats are 3-0 this season in contests that have needed an extra session. On Nov. 20, NU defeated Columbia 83-80 in OT at Welsh-Ryan Arena and topped Virginia Tech 81-79 Dec.

1 in Blacksburg. Northwestern has won its last five overtime games overall.

#### **LOCKING DOWN ON 'D'**

The 35 points allowed by Northwestern against Chicago State on Dec. 13 matched a low for NU during **Chris Collins'** three seasons as head coach and equaled a low for an NU opponent in the last 17 seasons going back to a 68-30 win over Oakland on Nov. 21, 1998. Northwestern has held its opponents to a .392 field goal percentage this season, the 31st best mark in the nation.

#### 20-20-20-20-20 VISION

Northwestern has one of its most balanced offensive attacks in recent history this season. Six different players (**Tre Demps, Aaron Falzon, Scottie Lindsey, Bryant McIntosh, Alex Olah, Dererk Pardon**) have scored 20 or more points in a game. Northern Colorado is the only Division I team with more 20-point scorers (7) than the Wildcats this season.

#### **ROAD WARRIORS**

Northwestern improved to 4-0 through its first four true road games when it posted a 77-52 victory at Minnesota Jan. 9. It is just the second time in school history that NU has won its first four road games, joining the 1930-31 team which did it en route to perfect 7-0 road record. The 25-point margin of victory was NU's largest in a Big Ten road game since a 77-20 win at Chicago Jan. 14, 1944 and its largest margin in a Big Ten game overall since a 78-47 home win over Ohio State on Jan. 25, 1997.

#### A LONG (AND SUCCESSFUL) DECEMBER

Northwestern finished the month of December with a perfect 8-0 record. The 'Cats last went undefeated in the month during the 2007-08 season when they won all four of their games. The only other time NU went 8-0 in December was 1968.

#### **BOOSTS OFF THE BENCH**

Northwestern has had a pair of players post huge performaces off the bench this season. Sophomore **Scottie Lindsey** had the most productive game of his career against New Orleans Nov. 28. Coming off the bench, Lindsey's 26 points topped his previous career best of 12 points that he posted on two occasions as a freshman. His 6-for-7 effort from 3-point range marked the fourth-best performance in school history (min. 5 attempts). The six 3-pointers were the most by a Northwestern player in a game since Alex Marcotullio hit six triples vs. Penn State March 7, 2013. **Dererk Pardon** bested Lindsey by scoring 28 points in a non-starting role in just his second career game at Nebraska on Dec. 30, hitting 11 of 14 field goal attempts.

#### Most Points by a Northwestern Non-Starter (Since 1983-84)

32—Jeff Grose vs. Rutgers (12/5/88)

29—Walker Lambiotte vs. UW-Green Bay (11/28/89)

28—Dererk Pardon at Nebraska (12/30/15)

26—Scottie Lindsey vs. New Orleans (11/28/15)

25—Cedric Neloms vs. Ohio State (2/10/93)

#### **NOTEWORTHY VICTORY**

Northwestern's win over Sacred Heart on Dec. 21 was noteworthy on many levels:

- The 30 assists were the most by the team in a game since it had 30 vs. Mississippi Valley State on Dec. 2, 2011. The total ranks as a tie for the second-best single-game effort in school history.
- The Wildcats' 103 points were their most in a game since a 103-94 double-overtime win over Dartmouth on Dec. 29, 1990 and ranks as a tie for the 10th-best single-game output in school history.
- The team's .610 field goal percentage was its best since shooting 64.6 percent in a win over Georgia Tech on Nov. 30, 2010.

## **OLAH TABBED BIG TEN PLAYER OF THE WEEK**

Senior center **Alex Olah** was honored as the Big Ten Co-Player of the Week on Nov. 16 for his performance in the Wildcats' 79-57 win over UMass Lowell on Nov. 13. Olah posted 21 points and 12 rebounds, marking his ninth career double-double and his third career game with 20+ points and 10+ rebounds. Olah shot 7-of-11 from the field and 7-of-8 from the free throw line. He also had two blocked shots.

#### **FALZON'S DAZZLING DEBUT**

**Aaron Falzon** had a freshman debut like no other in Northwestern history in the Wildcats' win over UMass Lowell Nov. 13. The 20 points scored by Falzon in the contest are the most ever by an NU freshman in his collegiate debut. The previous record was 18 points by Michael Jenkins vs. Illinois Wesleyan on Nov. 30, 1979. Falzon went 8-of-11 from the field in the contest, including going a perfect 6-for-6 with 15 points in the second half. He went 4-for-6 from 3-point range in the win.

#### **POSTSEASON HONOREES RETURN**

A trio of Northwestern players picked up postseason honors from the Big Ten Conference. Redshirt junior guard **Tre Demps** was a consensus honorable mention All-Big Ten selection, earning the recognition from both the league's coaches and media. Junior center **Alex Olah** was named an honorable mention pick of the media. Additionally, guard **Bryant McIntosh** earned a selection to the five-member Big Ten All-Freshman Team. McIntosh is the fifth Northwestern player to receive the honor over the last 10 years.

#### **TRIO NAMED TEAM CAPTAINS**

Redshirt senior **Tre Demps**, senior **Alex Olah** and redshirt junior **Sanjay Lumpkin** are serving as team tri-captains for the 2015-16 season. Demps, a native of Concord, California, has appeared in 117 career games, including making 58 starts. A native of Timisoara, Romania, Olah has started 105 of the 108 contests that he has appeared in during his time at Northwestern. Lumpkin, a native of Wayzata, Minnesota, has seen action in 86 career contests while making 75 starts with the Wildcats.

#### **WILDCATS TAKE EXHIBITION TOUR OF SPAIN**

From August 22 through September 1, the Wildcats participated in a foreign tour of Spain. Along the way, the team visited Madrid, Valencia, Alicante and Barcelona. Northwestern posted a 4-1 record in its five games against professional teams.

#### **BLOCK PARTY**

Alex Olah already is the top shot blocker in Northwestern history. He currently has 169 career blocks, a mark that ranks second to only Purdue's A.J. Hammons among all current Big Ten players. Olah matched a career high when he blocked six shots in a win over New Orleans on Nov. 28. His 59 blocked shots last season are the most by a Wildcat since blocks became tracked as a statistic in the 1978-79 season. The total bested the 58 blocks he notched during the 2013-14 campaign. As a team, Northwestern swatted 11 shots in a Dec. 5 win over SIU Edwardsville. It was the third-best single-game total in school history and only one shy of the school record.

#### LAW TO MISS 2015-16 SEASON DUE TO SHOULDER INJURY

Sophomore forward **Vic Law** underwent surgery in November on a torn labrum in his left shoulder and will miss the 2015-16 season. Law appeared in all 32 games, including making 19 starts, as a freshman during the 2014-15 season. He averaged 7.0 points and 4.8 rebounds per game while ranking fifth in the Big Ten in conference play with a .442 3-point field goal percentage.

#### **NEXT TIME OUT...**

Northwestern returns to action at 7 p.m. Central time Tuesday when it travels to Maryland.

#### NORTHWESTERN SIGNS THREE TO NATIONAL LETTERS OF INTENT

Head coach Chris Collins signed three individuals to National Letters of Intent on Nov. 11. The trio will join the Wildcats for the 2016-17 season. Bios on the three signees follow.

Barret Benson 6-10 • 240 Center Willowbrook, Ill./Hinsdale South

High School: Illinois Basketball Coaches Association (IBCA) 3A/4A third-team all-state selection as a junior ... Averaged 18.8 points, 10.4 rebounds and 3.0 blocks per game junior year ... Two-time all-area selection ... West Suburban Gold all-conference selection as a sophomore and junior ... Posted 36 points and 17 rebounds vs. Proviso East and 36 points and 14 rebounds vs. Addison Trail junior year ... Scored 31 of his team's 40 points in a win over Downers Grove South ... All-tournament team selection at Wheaton Warrenville South ... NBPA Top 100 Camp participant ... UA All-American Camp participant ... Helped team to tournament titles at Hinsdale Central Thanksgiving Tournament and DeKalb Christmas Tournament sophomore year ... Team captain ... Competed at AAU level for Illinois Wolves ... Coached in high school by Brett Moore and Tanner Mitchell ... Class president .. Dean's List ... National Honor Society.

**Personal:** Son of Joan Kacmar and Cliff Benson ... Father was a tight end in football collegiately at Purdue and in the NFL for four seasons ... Chose Northwestern over Illinois, Indiana, Purdue and Vanderbilt.

Isiah Brown 6-3 • 180 Guard Lynnwood, Wash./Lakeside School

High School: Class 3A Associated Press firstteam all-state selection as a junior ... Two-time first-team All-Metro 3A ... Seattle Times all-area pick ... Averaged 28.3 points in 2014-15, setting the school single-season scoring record with 867 points and scoring at least 30 points 13 times ... Led the Lions to a 3A fourth-place state finish ... Set 3A state tournament record with 27 field goals and tied another with 78 points over a three-day span, earning a selection to the all-tournament team ... Team MVP ... Two-time Metro League scoring champion ... Scored 53 points in a game vs. O'Dea as a sophomore ... Scored 38 second-half points to lead Lakeside back from a 20-point second-half deficit for the win ... Helped Lakeside to a state runner-up finish as a freshman ... Metro League Freshman of the Year and Seattle Times all-freshman team pick ... Played AAU ball in 2015 adidas Gauntlet for Northwest Panthers ... Coached in high school by Shea Robinson and Tavio Hobson.

Personal: Son of Yolanda and Gerald Brown ... Father played collegiate basketball at University of Alaska Anchorage and played professionally overseas ... Father coached Trajan Langdon and Mario Chalmers in Alaska ... Attends same high school as Microsoft founders Bill Gates and Paul Allen ... Chose Northwestern over Washington, Utah State, UC Irvine and Saint Mary's.


Rapolas Ivanauskas 6-9 • 220 Forward Barrington, Ill./Brewster Acad. (N.H.)

High School: Ranked No. 64 recruit in the nation in class of 2016 by Rivals.com and No. 89 by Scout.com ... Illinois Basketball Coaches Association (IBCA) 3A/4A second-team all-state selection as a junior at Barrington High School ... Averaged 18 points and 8.3 rebounds per game junior year ... All-area selection ... Special mention all-state pick of Chicago Tribune ... Mid-Suburban West Conference player of the year ... Illinois Mr. Basketball nominee ... Named captain of Daily Herald's all-area team ... Named to all-tournament teams at Mundelein Thanksgiving Tournament and Jacobs Holiday Tournament ... Led the Broncos to the team's first Mid-Suburban League title since 1977, posting 24 points and 16 rebounds in the title game ... Posted 37 points and 14 rebounds in an overtime win over Zion Benton ... Coached at Barrington by Bryan Tucker ... Played AAU ball for Full Package ... Honor roll student ... Transferred to Brewster Academy (N.H.) prior to senior year.

**Personal:** Son of Tomas and Gintare Ivanauskas ... Father played basketball collegiately at UMass Lowell and professionally in Europe ... Chose Northwestern over UCLA, Virginia, Wisconsin, Purdue and Michigan.







## **NUMERICAL ROSTER**

No.	Name	Pos	Ht.	Wt.	Yr.	Hometown/High School/Last School
1	Joey van Zegeren	C	6-10	235	Gr.	Hoogeveen, Netherlands/
						Canarias Basketball Academy/Virginia Tech
4	Vic Law	F	6-7	200	So.	South Holland, Ill./St. Rita
5	Dererk Pardon	С	6-8	230	Fr.	Cleveland, Ohio/Villa Angela-St. Joseph
10	Charlie Hall	F	6-5	200	Fr.	Los Angeles, Calif./Crossroads
14	Tre Demps	G	6-3	202	R-Sr.	Concord, Calif./Ronald Reagan (San Antonio)
20	Scottie Lindsey	G/F	6-5	205	So.	Hillside, Ill./Fenwick
22	Alex Olah	С	7-0	275	Sr.	Timisoara, Romania/
						Traders Point Christian Acad. (Zionsville, Ind.)
23	Jordan Ash	G	6-3	190	Fr.	Bolingbrook, Ill./St. Joseph
30	Bryant McIntosh	G	6-3	185	So.	Greensburg, Ind./Greensburg
32	Nathan Taphorn	F	6-7	215	Jr.	Pekin, Ill./Pekin
34	Sanjay Lumpkin	G/F	6-6	220	R-Jr.	Wayzata, Minn./Benilde-St. Margaret's
35	Aaron Falzon	F	6-8	213	Fr.	Newton, Mass./Northfield Mount Hermon
44	Gavin Skelly	F	6-8	225	So.	Westlake, Ohio/Westlake

#### **ALPHABETICAL ROSTER**

No.	Name	Pos	Ht.	Wt.	Yr.	Hometown/High School/Last School
23	Ash, Jordan	G	6-3	190	Fr.	Bolingbrook, Ill./St. Joseph
14	Demps, Tre	G	6-3	202	R-Sr.	Concord, Calif./Ronald Reagan (San Antonio)
35	Falzon, Aaron	F	6-8	213	Fr.	Newton, Mass./Northfield Mount Hermon
10	Hall, Charlie	F	6-5	200	Fr.	Los Angeles, Calif./Crossroads
4	Law, Vic	F	6-7	200	So.	South Holland, Ill./St. Rita
20	Lindsey, Scottie	G/F	6-5	205	So.	Hillside, Ill./Fenwick
34	Lumpkin, Sanjay	G/F	6-6	220	R-Jr.	Wayzata, Minn./Benilde-St. Margaret's
30	McIntosh, Bryant	G	6-3	185	So.	Greensburg, Ind./Greensburg
22	Olah, Alex	С	7-0	275	Sr.	Timisoara, Romania/
						Traders Point Christian Acad. (Zionsville, Ind.)
5	Pardon, Dererk	С	6-8	230	Fr.	Cleveland, Ohio/Villa Angela-St. Joseph
44	Skelly, Gavin	F	6-8	225	So.	Westlake, Ohio/Westlake
32	Taphorn, Nathan	F	6-7	215	Jr.	Pekin, Ill./Pekin
1	van Zegeren, Joey	С	6-10	235	Gr.	Hoogeveen, Netherlands/
						Canarias Basketball Academy/Virginia Tech

Head Coach: Chris Collins Assistant Coach: Brian James Assistant Coach: Pat Baldwin Assistant Coach: Armon Gates

Director of Player Development: Ryan Humphrey

**Director of Operations:** Chris Lauten

## PRONUNCIATION GUIDE

Aaron Falzon (35)	fal-ZONE
Sanjay Lumpkin (34)	
Dererk Pardon (5)	DARE-ick

## BY ELIGIBILITY

#### SENIORS (3)

Tre Demps Alex Olah Joey van Zegeren

#### JUNIORS (2)

Sanjay Lumpkin Nathan Taphorn

#### **SOPHOMORES (4)**

Vic Law Scottie Lindsey Bryant McIntosh Gavin Skelly

#### FRESHMEN (4)

Jordan Ash Charlie Hall Aaron Falzon Dererk Pardon

## BY STATE/COUNTRY

#### CALIFORNIA (2)

Tre Demps Charlie Hall

## **ILLINOIS (4)**

Jordan Ash Vic Law Scottie Lindsey Nathan Taphorn

#### INDIANA (1) Bryant McIntosh

MASSACHUSETTS (1)

Aaron Falzon

MINNESOTA (1) Sanjay Lumpkin

#### **NETHERLANDS (1)**

Joey van Zegeren

## OHIO (2)

Dererk Pardon Gavin Skelly

## ROMANIA (1)

Alex Olah

#### **NUCK FACTS**

#### **NORTHWESTERN UNIVERSITY**

Location:	Evanston, Ill.
Founded:	1851
Enrollment:	8,688
President:	Morton O. Schapiro
Home Facility:	. Welsh-Ryan Arena (8,117)
Nickname:	Wildcats
Colors:	Purple and White
Conference:	Big Ten
Director of Athletics:	Jim Phillips
Senior Woman Administrate	or: Janna Blais
Faculty Athletics Rep.:	Robert Gundlach

#### **MEN'S BASKETBALL FACTS**

Head Coach:	Chris Collins
Alma Mater, Year:	Duke, '96
Record at NU (Years):	44-39 (3rd yr.)
Overall Record (Years):	44-39 (3rd yr.)
Assistant Coach:	Brian James
Alma Mater, Year:	Illinois State, '77
Assistant Coach:	Pat Baldwin
Alma Mater, Year:	
Assistant Coach:	Armon Gates
Alma Mater, Year:	Kent State, '06
Dir. of Player Development	
Director of Operations:	Chris Lauten
Asst. Dir. of Operations:	Tad Glibert
Basketball Athletic Trainer:	Jen Tymkew
Sports Performance:	
Program Assistant	Jenifer Marr
2014-15 Overall Record:	15-17
Conference Record (Finish):	
Starters Returning/Lost:	5/0

#### ATHLETIC COMMUNICATIONS

Letterwinners Returning/Lost: .....

Assoc. Dir./MBB Contact	Nick Brilowski
Office Phone	(847) 467-3831
Cell Phone	(847) 239-4127
E-mailbrilowski@	northwestern.edu
Fax	(847) 491-8818
Official Web Site	NUSports.com
Asst. AD for Athletic Comm	Paul Kennedy
Dir. of Digital and Social Comm	Doug Meffley
Assistant Director	Kyle Kelley
Assistant Director	Mallory Majcher
Director of Broadcast Ops	Rob Coons
Asst. Dir. of Broadcast Ops	Dallas Abel
Asst. Dir. of Broadcast Ops	Cameron Good
Asst. Dir. of Broadcast Ops	Ben Rohde
Program Assistant	Jocelyn Serranilla

BIG TEN STANDINGS						
OVERALL BIG TEN						
Indiana	14-3	.824	4-0	1.000		
Iowa	13-3	.813	4-0	1.000		
Maryland	15-2	.882	4-1	.800		
Ohio State	12-6	.667	4-1	.800		
Michigan	13-4	.765	3-1	.750		
Michigan State	16-2	.889	3-2	.600		
Northwestern	15-3	.833	3-2	.600		
Purdue	15-3	.833	3-2	.600		
Nebraska	10-8	.556	2-3	.400		
Illinois	9-8	.529	1-3	.250		
Penn State	10-8	.556	1-4	.200		
Wisconsin	9-9	.500	1-4	.200		
Minnesota	6-11	.353	0-5	.000		
Rutgers	6-12	.333	0-5	.000		

### **HEAD COACH CHRIS COLLINS**

#### 44-39 CAREER RECORD (THIRD SEASON)

Chris Collins was named the 24th head men's basketball coach at Northwestern University on March 27, 2013.

Collins' second season with the Wildcats saw the young team continue to improve throughout the season. Despite a stretch of heartbreaking losses, Northwestern showed the resilience to bounce back late in the year to post four straight Big Ten victories and five of six.

Despite being without the services of leading returning scorer JerShon Cobb for a good portion of the season, the 'Cats came together during their late-season surge. Three of the team's top six scorers were true freshmen, including point guard Bryant McIntosh who set the school freshman record with 150 assists to go along with an average of 11.4 points per game en route to being named to the five-member Big Ten All-Freshman Team. Juniors Tre Demps and Alex Olah both earned honorable mention All-Big Ten recognition.



In his first season at the helm, Collins led the Wildcats to an impressive string of road victories. Collins won his debut as a head coach, notching a 72-55 victory over Eastern Illinois Nov. 9. He traversed the 'Cats through a grinding Big Ten schedule, including earning his first conference triumph at home against 23rd-ranked Illinois Jan. 12.

Northwestern's string of road success began Jan. 18 at Indiana before the Wildcats earned a 65-56 win at 14th-ranked Wisconsin. The winning ways continued three days later when the 'Cats notched a one-point win at Minnesota, marking NU's first three-game road winning streak since 1960.

The Wildcats finished the season strong as they defeated Purdue on the road to wrap up the regular season before upsetting sixth-seeded Iowa in the opening round of the Big Ten tourney.

The Wildcats held four of their Big Ten opponents below 30 percent shooting in a game. NU allowed a mere 63.3 points per game in conference play to rank second in the league. Meanwhile, the team's .419 opponents field goal percentage ranked third in the Big Ten.

Collins came to Evanston after serving on the coaching staff at Duke since July 22, 2000. He was promoted to Associate Head Coach in the summer of 2008. During Collins' 13 seasons on the Blue Devils' staff, Duke posted an overall record of 385-77 while recording eight ACC tournament championships, four ACC regular season titles, eight in-season tournament titles and national championships in 2001 and 2010.

Collins worked primarily with backcourt players during his time at Duke and tutored All-Americans Jason Williams, Mike Dunleavy, Chris Duhon, J.J. Redick, Gerald Henderson, DeMarcus Nelson, Jon Scheyer, Nolan Smith and Austin Rivers, in addition to NBA draft picks Daniel Ewing, Kyrie Irving and Kyle Singler.

Before returning to his alma mater, Collins served as an assistant coach at Seton Hall for two years with Tommy Amaker. In 1999-2000, Collins was part of a staff that guided the Pirates to a 22-10 record and the Sweet 16 of the NCAA tournament. Prior to Seton Hall, Collins spent the 1997-98 season as an assistant with the WNBA's Detroit Shock.

As a player, Collins played professional basketball in Finland during the 1996-97 season, leading the league in scoring.

Collins also served as a court coach and scout for Mike Krzyzewski, assisting the USA Basketball Senior National Team staff with on-court duties as well as game preparation from 2006-12, including during the program's gold-medal performances at the 2008 Beijing Olympics, 2010 FIBA World Championships and 2012 London Olympics. During the summer of 2014, he served as the coach of the USA Select Team which consisted of a group of up-and-coming NBA players who practiced against the USA National Team in preparation for the National Team's participation in the FIBA World Cup.

Collins is the son of former NBA All-Star and coach, Doug Collins, who is currently an NBA television analyst for ESPN. A native of nearby Northbrook, Ill., Collins is a 1996 graduate of Duke with a bachelor's degree in sociology.

Collins and his wife, Kim, have two children: Ryan and Kate.



#### NATIONAL RANKINGS (JAN. 11)

/	SSOCIATED PRES	, CO	ACHES POLL				
1.	Kansas (63)	14-1	1,621	1.	Kansas (32)	14	
2.	Oklahoma (1)	13-1	1,551	2.	Oklahoma	13	
3.	Maryland	15-1	1,472	3.	Maryland	15	
4.	Michigan State (1)	16-1	1,446	4.	Michigan State	16	
5.	North Carolina	15-2	1,371	5.	North Carolina	15	
6.	Villanova	14-2	1,246	6.	Duke	14	
7.	Xavier	14-1	1,200	7.	Villanova	14	
8.	Miami (Fla.)	13-1	1,139	8.	Xavier	14	
9.	Duke	14-2	1,100	9.	Miami (Fla.)	13	
10.	SMU	15-0	1,040	10.	West Virginia	14	
11.	West Virginia	14-1	867	11.	Virginia	12	
12.	Providence	14-2	862	12.	Providence	14	
13.	Virginia	12-3	818	13.	Kentucky	12	
14.	Kentucky	12-3	698	14.	Texas A&M	13	
15.	Texas A&M	13-2	668	15.	South Carolina	15	
16.	lowa	12-3	656	16.	Arizona	13	
17.	Iowa State	12-3	555	17.	Pittsburgh	14	
18.	Arizona	13-3	537	18.	Iowa State	12	
19.	South Carolina	15-0	527	19.	Iowa	12	
20.	Pittsburgh	14-1	334	20.	Louisville	13	
21.	Louisville	13-3	330	21.	Gonzaga	13	
22.	Baylor	12-3	325	22.	Baylor	12	
23.	Butler	12-4	302	23.	Butler	12	
24.	Purdue	14-3	145	24.	Purdue	14	
25.	Gonzaga	13-3	101	25.	Indiana	14	
Otha	ra Doseiving Vetes USC 70	Indiana	EO LICLA	046	and Desciving Veters Con	nostic	

Others Receiving Votes: USC 79, Indiana 59, UCLA 21, Utah 10, Texas Tech 10, Saint Mary's 8, Wichita St 7, Valparaiso 6, Oregon 6, Hawaii 4, St Bonaventure 1, Oregon State 1. Akron 1. Dayton 1.

. CO	ACHES POLL		
1.	Kansas (32)	14-1	800
2.	• •	13-1	743
3.	Maryland	15-1	742
4.		16-1	694
5.	North Carolina	15-2	673
6.	Duke	14-2	596
7.	Villanova	14-2	557
8.	Xavier	14-1	555
9.	Miami (Fla.)	13-1	551
10.	West Virginia	14-1	477
11.	Virginia	12-3	426
12.	Providence	14-2	400
13.	Kentucky	12-3	393
14.	Texas A&M	13-2	383
15.	South Carolina	15-0	361
16.	Arizona	13-3	337
17.	Pittsburgh	14-1	263
18.	Iowa State	12-3	253
19.	lowa	12-3	226
20.	Louisville	13-3	205
21.	Gonzaga	13-3	173
22.	Baylor	12-3	156
23.	Butler	12-4	147
24.	Purdue	14-3	122
25.	Indiana	14-3	38

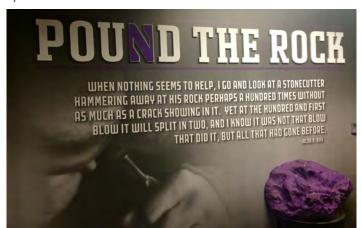
Others Receiving Votes: Connecticut 34, Oregon 18, USC 16, UCLA 12, George Washington 11, California 9, Houston 5, Dayton 5, Valparaiso 5, Texas Tech 3, Washington 3, Arkansas-Little Rock 2, Cincinnati 2, Saint Mary's 1, Utah 1, Hawaii 1, Boise State 1.

#### "POUND THE ROCK" IS WILDCATS' MANTRA

Since head coach Chris Collins arrived in April 2013, the Wildcats have adopted the mantra of "Pound The Rock." The Wildcats have a rock in their locker room, and above it is a quote from Jacob A. Riis. The quote reads:

"When nothing seems to help, I go look at a stonecutter hammering away at his rock perhaps a hundred times without as much as a crack showing in it. Yet at the hundred and first blow it will split in two, and I know it was not that blow that did it, but all that had gone before."

The mantra is one that also has been adopted by the NBA's San Antonio Spurs.



## COACH/PLAYER AVAILABILITY

Interviews with Northwestern players and coaches are available to the media upon request throughout the season. To arrange an interview, please contact the athletic communications office. Please place your request at least 24 hours in advance. Interview availability is 30 minutes prior to the start of practice. All pre-practice interviews with players should be concluded well before the start of practice. As a Northwestern policy, players are not permitted to participate in live radio or television call-in shows. Player home telephone numbers will not be made available to media members, and they have been instructed not to conduct interviews when contacted without prior approval from the athletic communications office.

## **WILDCATS ONLINE**

The official website of Northwestern Athletics is NUsports.com. Updated daily, the site includes NU's basketball releases and features many other basketball related information. Live in-game Twitter updates will be provided at @NU SportsLIVE. The official Twitter account of the Northwestern men's basketball team is @ NUMensBball, while the official Northwestern Athletics account is @NU\_Sports. Head coach Chris Collins' Twitter handle is @ coach collins. The official Facebook page of the Northwestern men's basketball team can be found at facebook.com/northwesternmbb. Northwestern's Athletics' official page is facebook.com/ NorthwesternAthletics. The official Instagram account of the men's basketball program is numensbball while the official main Northwestern Athletics Instagram is nu sports. Northwestern Athletics is also on YouTube at youtube.com/user/NUAthletics.

## **GAME CREDENTIALS**

For any media wishing to obtain a credential for any home game, please apply at www.sportssystems.com/northwestern/ basketball. Credentials may be picked up at the athletic communications office in Anderson Hall on game day. They can also be picked up at Will Call which is located at the east ticket office in the main lobby of Welsh-Ryan Arena. Doors open 90 minutes prior to game time.

## POSTGAME PROCEDURE

Following a cooling off period after the conclusion of the game, Coach Collins, Northwestern players and the visiting coach will be available for a postgame news conference. Requests for Wildcats player interviews should be made to Northwestern SID Nick Brilowski prior to the end of the game. Requests for visiting players should be made to the visiting SID.

### NORTHWESTERN ATHLETIC COMMUNICATIONS

Contact: Nick Brilowski, Associate Director of Athletic Communications

Phone: Office - (847) 467-3831 | Cell: (847) 239-4127

Email: brilowski@northwestern.edu

## **Northwestern Athletic Communications Mailing Address**

1501 Central St. Evanston, IL 60208

## 2015-16 NORTHWESTERN SCHEDULE

DATE	OPPONENT	TIME/RESULT	RECORD/TV	NU High Scorer	NU High Rebounder	NU High Assists	Attend.
Nov. 5	Quincy (exhib.)	W, 80-64	_	15, Falzon	10, van Zegeren	6, Demps	_
Nov. 13	UMass-Lowell	W, 79-57	1-0, 0-0	21, Olah	12, Lumpkin/Olah	8, McIntosh	6,011
Nov. 18	Fairfield	W, 79-72	2-0, 0-0	20, McIntosh	7, Lumpkin	5, McIntosh	5,574
Nov. 20	Columbia	W, 83-80 (OT)	3-0, 0-0	32, McIntosh	7, Olah	6, Demps/McIntosh	6,117
Nov. 23	vs. #9/8 North Carolina 🗸	L, 80-69	3-1, 0-0	21, Demps	5, Lumpkin	9, McIntosh	13,598
Nov. 24	vs. Missouri ✓	W, 67-62	4-1, 0-0	13, Demps/McIntosh	6, Falzon/Olah	7, Lindsey	13,189
Nov. 28	New Orleans	W, 90-63	5-1, 0-0	26, Lindsey	8, Olah	7, McIntosh	6,015
Dec. 1	at Virginia Tech	W, 81-79 (OT)	6-1, 0-0	19, McIntosh	7, Lumpkin	4, Demps/McIntosh	4,879
Dec. 5	SIU Edwardsville	W, 81-56	7-1, 0-0	21, Olah	9, Lumpkin	8, McIntosh	6,318
Dec. 13	Chicago State	W, 77-52	8-1, 0-0	23, Demps	9, Demps	6, McIntosh	6,621
Dec. 15	Mississippi Valley State	W, 78-48	9-1, 0-0	21, Olah	11, Olah	8, McIntosh	5,704
Dec. 19	at DePaul	W, 78-70 (OT)	10-1, 0-0	18, Demps	7, three players	8, McIntosh	6,351
Dec. 21	Sacred Heart	W, 103-67	11-1, 0-0	21, Olah	6, Taphorn	10, McIntosh	6,574
Dec. 27	Loyola (Md.)	W, 74-59	12-1, 0-0	33, McIntosh	8, Lumpkin	8, McIntosh	6,401
Dec. 30	at Nebraska *	W, 81-72	13-1, 1-0	28, Pardon	12, Pardon	8, McIntosh	14,924
Jan. 2	#4/4 Maryland *	L, 72-59	13-2, 1-1	17, McIntosh	6, Pardon	9, McIntosh	8,117
Jan. 6	Ohio State *	L, 65-56	13-3, 1-2	15, McIntosh	14, Pardon	6, McIntosh	7,439
Jan. 9	at Minnesota *	W, 77-52	14-3, 2-2	20, Falzon	10, Lumpkin	11, McIntosh	10,436
Jan. 12	Wisconsin *	W, 70-65	15-3, 3-2	28, McIntosh	5, Falzon/Lumpkin	5, McIntosh	7,264
Jan. 16	Penn State *	7:30 p.m.	ESPNU				
Jan. 19	at Maryland *	7 p.m.	BTN				
Jan. 23	at Indiana *	11 a.m.	ESPN/2/U				
Jan. 28	Michigan State *	8 p.m.	ESPN				
Jan. 31	at Iowa *	2 p.m.	BTN				
Feb. 4	Minnesota *	8 p.m.	BTN				
Feb. 9	at Ohio State *	7 p.m.	BTN				
Feb. 13	Illinois *	7 p.m.	BTN				
Feb. 16	at Purdue *	6 p.m.	BTN				
Feb. 24	at Michigan *	6 p.m.	BTN				
Feb. 27	Rutgers *	1 p.m.	ESPNU				
March 3	at Penn State *	8 p.m.	ESPNU				
March 6	Nebraska *	1 p.m.	BTN				
March 9-1	3 Big Ten Tournament	TBD	TBD				

All times Central

 $\checkmark$  CBE Hall of Fame Classic; Kansas City, Mo.

Home games in **bold** 

<sup>\*</sup> Big Ten game



## 2015-16 Northwestern Basketball Northwestern Combined Team Statistics (as of Jan 12, 2016) All games



RECORD:	OVERALL	HOME	AWAY	NEUTRAL
ALL GAMES	15-3	10-2	4-0	1-1
CONFERENCE	3-2	1-2	2-0	0-0
NON-CONFERENCE	12-1	9-0	2-0	1-1

					Total		3-Poir	nt	F-Thro	w		Rebou	nds									
##	Player	gp-gs	min	avg	fg-fga	fg%	3fg-fga	3fg%	ft-fta	ft%	off	def	tot	avg	pf	dq	а	to	blk	stl	pts	avg
30	McIntosh, Bryant	18-18	629	34.9	103-219	.470	30-73	.411	53-63	.841	7	52	59	3.3	32	1	128	49	2	21	289	16.1
14	Demps, Tre	18-18	658	36.6	96-254	.378	31-105	.295	29-43	.674	7	55	62	3.4	15	0	62	19	0	10	252	14.0
22	Olah, Alex	12-12	322	26.8	58-97	.598	3-10	.300	34-47	.723	22	56	78	6.5	30	1	14	16	24	1	153	12.8
5	Pardon, Dererk	6-0	134	22.3	24-35	.686	0-0	.000	14-27	.519	19	21	40	6.7	17	1	4	5	6	2	62	10.3
35	Falzon, Aaron	18-15	432	24.0	54-128	.422	40-104	.385	23-32	.719	19	46	65	3.6	36	0	15	7	7	5	171	9.5
20	Lindsey, Scottie	18-3	333	18.5	43-93	.462	24-57	.421	12-17	.706	7	38	45	2.5	39	1	29	20	4	12	122	6.8
32	Taphorn, Nathan	17-0	198	11.6	30-62	.484	21-49	.429	8-12	.667	8	30	38	2.2	31	1	14	11	8	2	89	5.2
1	van Zegeren, Joey	14-6	211	15.1	26-41	.634	0-0	.000	20-41	.488	23	31	54	3.9	41	1	4	18	18	5	72	5.1
34	Lumpkin, Sanjay	18-18	450	25.0	30-61	.492	10-27	.370	20-28	.714	29	83	112	6.2	50	1	25	18	5	10	90	5.0
44	Skelly, Gavin	16-0	197	12.3	19-31	.613	0-3	.000	17-24	.708	20	33	53	3.3	25	0	8	14	10	4	55	3.4
23	Ash, Jordan	17-0	102	6.0	9-19	.474	4-12	.333	5-8	.625	2	8	10	0.6	8	0	13	4	0	1	27	1.6
10	Hall, Charlie	6-0	9	1.5	0-0	.000	0-0	.000	0-0	.000	0	0	0	0.0	0	0	0	0	0	0	0	0.0
	Team										32	45	77					7				
	Total	18	3675		492-1040	.473	163-440	.370	235-342	.687	195	498	693	38.5	324	7	316	188	84	73	1382	76.8
	Opponents	18	3675		408-1042	.392	117-366	.320	221-324	.682	190	414	604	33.6	334	6	267	192	47	92	1154	64.1

TEAM STATISTICS	NU	OPP
SCORING	1382	1154
Points per game	76.8	64.1
Scoring margin	+12.7	-
FIELD GOALS-ATT	492-1040	408-1042
Field goal pct	.473	.392
3 POINT FG-ATT	163-440	117-366
3-point FG pct	.370	.320
3-pt FG made per game	9.1	6.5
FREE THROWS-ATT	235-342	221-324
Free throw pct	.687	.682
F-Throws made per game	13.1	12.3
REBOUNDS	693	604
Rebounds per game	38.5	33.6
Rebounding margin	+4.9	-
ASSISTS	316	267
Assists per game	17.6	14.8
TURNOVERS	188	192
Turnovers per game	10.4	10.7
Turnover margin	+0.2	-
Assist/turnover ratio	1.7	1.4
STEALS	73	92
Steals per game	4.1	5.1
BLOCKS	84	47
Blocks per game	4.7	2.6
ATTENDANCE	78155	63377
Home games-Avg/Game	12-6513	4-9148
Neutral site-Avg/Game	-	2-13394

Score by Periods	1st	2nd	ОТ	Totals
Northwestern	608	740	34	1382
Opponents	543	590	21	1154

	Date	Opponent		Score	Att.
	11/13/15	UMASS LOWELL	W	79-57	6011
	11/18/15	FAIRFIELD	W	79-72	5574
	11/20/15	COLUMBIA	Wot	83-80	6117
	11/23/15	vs North Carolina	L	69-80	13598
	11/24/15	vs Missouri	W	67-62	13189
	11/28/15	NEW ORLEANS	W	90-63	6015
	12/01/15	at Virginia Tech	Wot	81-79	4879
	12/05/15	SIU EDWARDSVILLE	W	81-56	6318
	12/13/15	CHICAGO STATE	W	77-35	6621
	12/15/15	MISSISSIPPI VALLEY S	W	78-48	5704
	12/19/15	at DePaul	Wot	78-70	6351
	12/21/15	SACRED HEART	W	103-67	6574
	12/27/15	LOYOLA (MD.)	W	74-59	6401
*	12/30/15	at Nebraska	W	81-72	14924
*	01/02/16	MARYLAND	L	59-72	8117
*	01/06/16	OHIO STATE	L	56-65	7439
*	01/09/16	at Minnesota	W	77-52	10436
*	01/12/16	WISCONSIN	W	70-65	7264

<sup>\* -</sup> Conference game



## 2015-16 Northwestern Basketball Northwestern Combined Team Statistics (as of Jan 12, 2016) Conference games



RECORD:	OVERALL	HOME	AWAY	NEUTRAL
ALL GAMES	3-2	1-2	2-0	0-0
CONFERENCE	3-2	1-2	2-0	0-0
NON-CONFERENCE	0-0	0-0	0-0	0-0

					Total		3-Poi	nt	F-Thr	ow		Rebou	ınds									
##	Player	gp-gs	min	avg	fg-fga	fg%	3fg-fga	3fg%	ft-fta	ft%	off	def	tot	avg	pf	dq	а	to	blk	stl	pts	avg
30	McIntosh, Bryant	5-5	184	36.8	29-73	.397	5-20	.250	15-19	.789	4	13	17	3.4	9	0	39	16	0	5	78	15.6
35	Falzon, Aaron	5-5	140	28.0	17-37	.459	12-28	.429	11-14	.786	7	17	24	4.8	6	0	2	3	2	2	57	11.4
05	Pardon, Dererk	5-0	111	22.2	21-32	.656	0-0	.000	14-25	.560	17	19	36	7.2	15	1	4	4	5	2	56	11.2
14	Demps, Tre	5-5	185	37.0	21-70	.300	6-28	.214	6-10	.600	1	14	15	3.0	4	0	8	5	0	3	54	10.8
01	van Zegeren, Joey	5-5	85	17.0	12-18	.667	0-0	.000	9-15	.600	6	11	17	3.4	15	1	1	6	4	2	33	6.6
20	Lindsey, Scottie	5-0	86	17.2	9-18	.500	5-12	.417	2-2	1.000	1	11	12	2.4	8	0	5	6	0	4	25	5.0
34	Lumpkin, Sanjay	5-5	121	24.2	4-15	.267	2-9	.222	4-6	.667	10	22	32	6.4	10	0	3	7	2	3	14	2.8
32	Taphorn, Nathan	5-0	38	7.6	4-7	.571	3-5	.600	2-4	.500	1	4	5	1.0	3	0	1	1	1	1	13	2.6
44	Skelly, Gavin	5-0	34	6.8	4-8	.500	0-2	.000	1-2	.500	5	4	9	1.8	5	0	1	1	1	1	9	1.8
23	Ash, Jordan	5-0	15	3.0	1-2	.500	0-1	.000	2-2	1.000	0	2	2	0.4	2	0	0	0	0	0	4	0.8
10	Hall, Charlie	1-0	1	1.0	0-0	.000	0-0	.000	0-0	.000	0	0	0	0.0	0	0	0	0	0	0	0	0.0
	Team										10	12	22					4				
	Total	5	1000		122-280	.436	33-105	.314	66-99	.667	62	129	191	38.2	77	2	64	53	15	23	343	68.6
	Opponents	5	1000		121-271	.446	39-114	.342	45-69	.652	35	113	148	29.6	84	2	88	52	21	31	326	65.2

TEAM STATISTICS	NU	OPP
SCORING	343	326
Points per game	68.6	65.2
Scoring margin	+3.4	-
FIELD GOALS-ATT	122-280	121-271
Field goal pct	.436	.446
3 POINT FG-ATT	33-105	39-114
3-point FG pct	.314	.342
3-pt FG made per game	6.6	7.8
FREE THROWS-ATT	66-99	45-69
Free throw pct	.667	.652
F-Throws made per game	13.2	9.0
REBOUNDS	191	148
Rebounds per game	38.2	29.6
Rebounding margin	+8.6	-
ASSISTS	64	88
Assists per game	12.8	17.6
TURNOVERS	53	52
Turnovers per game	10.6	10.4
Turnover margin	-0.2	-
Assist/turnover ratio	1.2	1.7
STEALS	23	31
Steals per game	4.6	6.2
BLOCKS	15	21
Blocks per game	3.0	4.2
ATTENDANCE	22820	25360
Home games-Avg/Game	3-7607	2-12680
Neutral site-Avg/Game	-	0-0

Score by Periods	1st	2nd	Totals
Northwestern	140	203	343
Opponents	154	172	326

	Date	Opponent		Score	Att.
*	12/30/15	at Nebraska	W	81-72	14924
*	01/02/16	MARYLAND	L	59-72	8117
*	01/06/16	OHIO STATE	L	56-65	7439
*	01/09/16	at Minnesota	W	77-52	10436
*	01/12/16	WISCONSIN	W	70-65	7264

<sup>\* -</sup> Conference game

## 2015-16 GAME-BY-GAME STATISTICS

Team	NU Starters	FG-A	Pct.	3FG-A	Pct.	FT-A	Pct.	Reb.	A	TO	В	S	PF		2nd OT F
Northwestern	McIntosh, Demps,	29-64	.453	9-29	.310	12-22	.545	45	18	6	5	3	19	32	47 - 79
UMass Lowell	Lumpkin, Falzon, Olah	18-56	.321	8-21	.381	13-20	.650	37	10	12	2	4	22	34	23 - 57
Northwestern	McIntosh, Demps,	27-61	.443	7-26	.269	18-23	.783	33	17	7	2	5	22	39	40 - 79
Fairfield	Lumpkin, Falzon, Olah	24-59	.407	7-25	.280	17-21	.810	41	16	14	3	4	22	29	43 - 72
Northwestern	McIntosh, Demps,	31-59	.525	13-26	.500	8-14	.571	36	19	14	5	3	22	28	46 9 83
Columbia	Lumpkin, Falzon, Olah	26-55	.473	10-24	.417	18-28	.643	31	20	11	0	6	19	35	39 6 80
Northwestern	McIntosh, Demps,	22-52	.423	9-20	.450	16-19	.842	25	14	12	3	7	13	36	33 - 69
vs. North Carolina	Lumpkin, Falzon, Olah	28-62	.452	7-24	.292	17-19	.895	39	21	9	1	5	18	43	37 - 80
Northwestern	McIntosh, Demps,	21-45	.467	10-23	.435	15-23	.652	33	15	14	1	6	20	38	29 - 67
vs. Missouri	Lumpkin, Falzon, Olah	23-60	.383	5-18	.278	11-17	.647	33	15	9	1	7	23	24	38 - 62
Northwestern	McIntosh, Demps,	32-58	.552	12-26	.462	14-15	.933	40	22	16	10	6	22	48	42 - 90
New Orleans	Lumpkin, Falzon, Olah	18-48	.375	4-9	.444	23-33	.697	24	13	15	3	6	17	25	38 - 63
Northwestern	McIntosh, Demps,	32-67	.478	10-26	.385	7-11	.636	36	15	12	5	5	21	45	28 8 81
at Virginia Tech	Lumpkin, Lindsey, Olah	27-66	.409	7-17	.412	18-23	.783	42	10	12	2	4	15	36	37 6 79
Northwestern	McIntosh, Demps,	30-58	.517	9-22	.409	12-23	.522	45	24	10	11	2	20	35	46 - 81
SIU Edwardsville	Lumpkin, Lindsey, Olah	20-58	.345	5-12	.417	11-16	.688	31	14	7	5	2	24	26	30 - 56
Northwestern	McIntosh, Demps,	29-56	.518	15-36	.417	4-9	.444	41	24	8	8	3	11	31	46 - 77
Chicago State	Lumpkin, Lindsey, Olah	15-60	.250	1-19	.053	4-7	.571	35	6	13	1	4	11	15	20 - 35
Northwestern	McIntosh, Demps,	26-60	.433	7-28	.250	19-27	.704	53	21	11	10	4	19	37	41 - 78
Miss. Valley State	Lumpkin, Falzon, Olah	20-69	.290	2-13	.154	6-15	.400	42	11	10	4	8	22	27	21 - 48
Northwestern	McIntosh, Demps,	27-69	.391	6-27	.222	18-21	.857	46	16	5	2	1	24	29	32 17 78
at DePaul	Lumpkin, Falzon, Olah	23-66	.348	7-23	.304	17-25	.680	45	13	8	2	1	20	30	31 9 70
Northwestern	McIntosh, Demps,	36-59	.610	15-29	.517	16-19	.842	36	30	10	1	3	23	48	55 - 103
Sacred Heart	Lumpkin, Falzon, Olah	22-55	.400	10-24	.417	13-21	.619	26	14	13	0	3	18	32	35 - 67
Northwestern	McIntosh, Demps,	28-52	.538	8-17	.471	10-17	.588	33	17	10	6	2	9	22	52 - 74
Loyola (Md.)	Lumpkin, Falzon, van Zeg.	23-57	.404	5-23	.217	8-10	.800	30	16	7	2	7	19	33	26 - 59
Northwestern	McIntosh, Demps,	29-58	.500	10-23	.435	13-17	.765	40	14	7	1	3	11	35	46 - 81
at Nebraska	Lumpkin, Falzon, van Zeg.	27-60	.450	11-26	.423	7-8	.875	25	18	6	3	3	16	38	34 - 72
Northwestern	McIntosh, Demps,	22-59	.373	2-20	.100	13-22	.591	40	11	12	2	7	16	20	39 - 59
Maryland	Lumpkin, Falzon, van Zeg.	27-58	.466	11-31	.355	7-12	.583	37	21	11	9	9	20	40	32 - 72
Northwestern	McIntosh, Demps,	21-67	.313	6-25	.240	8-15	.533	44	11	10	7	2	20	27	29 - 56
Ohio State	Lumpkin, Falzon, van Zeg.	25-56	.446	5-18	.278	10-22	.455	44	18	12	6	7	14	26	39 - 65
Northwestern	McIntosh, Demps,	28-50	.560	11-25	.440	10-11	.909	33	18	13	3	6	13	32	45 - 77
at Minnesota	Lumpkin, Falzon, van Zeg.	18-46	.391	5-18	.278	11-14	786	17	12	11	2	4	13	26	26 - 52
Northwestern	McIntosh, Demps,	22-46	.478	4-12	.333	22-34	.647	34	10	11	2	5	17	26	44 - 70
Wisconsin	Lumpkin, Falzon, van Zeg.	24-51	.471	7-21	.333	10-13	.769	25	19	12	1	8	21	24	41 - 65
	. , ,														

30+ POINT GAMES		
Bryant McIntosh	SEASON 2	CAREER 2
20+ POINT SCORING		CAREER
	SEASON	CAREER
Tre Demps	3	10
Alex Olah	4	9
Bryant McIntosh	4	6
Aaron Falzon	2	2
Scottie Lindsey	1	1
Dererk Pardon	1	1
10+ REBOUND GAME	S	
	SEASON	CAREER
Alex Olah	2	13
Sanjay Lumpkin	2	7
Dererk Pardon	2	2
Vic Law	0	1
10+ ASSIST GAMES		
10 · ASSIST GAMES	SEASON	CAREER
Bryant McIntosh	2	2
DOUBLE DOUBLES		
DOUBLE-DOUBLES	CDACOS	CARRES
41 01 1	SEASON	CAREER
Alex Olah	2	10
Sanjay Lumpkin	0	3
Dererk Pardon	1	1
Vic Law	0	1

## SEASON HIGHS AND LOWS

## **NORTHWESTERN HIGHS**

POINTS	103	Sacred Heart (12/21/15)
FIELD GOALS MADE	36	Sacred Heart (12/21/15)
FIELD GOAL ATTEMPTS	69	DePaul (12/19/15)
FIELD GOAL PERCENTAGE	.610 (36-59)	Sacred Heart (12/21/15)
3 PT FIELD GOALS MADE	15	Sacred Heart (12/21/15)
	15	Chicago State (12/13/15)
3 PT FG ATTEMPTS	36	Chicago State (12/13/15)
3 PT FG PERCENTAGE	.517 (15-29)	Sacred Heart (12/21/15)
FREE THROWS MADE	22	Wisconsin (1/12/16)
FREE THROW ATTEMPTS	34	Wisconsin (1/12/16)
FREE THROW PERCENTAGE	.933 (14-15)	New Orleans (11/28/15)
REBOUNDS	53	Miss. Valley State (12/15/15)
ASSISTS	24	Chicago State (12/13/15)
	24	SIU Edwardsville (12/5/15)
STEALS	7	Maryland (1/2/16)
	7	North Carolina (11/23/15)
BLOCKED SHOTS	11	SIU Edwardsville (12/5/15)
TURNOVERS	16	New Orleans (11/28/15)
FOULS	24	DePaul (12/19/15)
	24	New Orleans (11/28/15)

## **OPPONENT HIGHS**

POINTS	80	Columbia (11/20/15)
	80	North Carolina (11/23/15)
FIELD GOALS MADE	28	North Carolina (11/23/15)
FIELD GOAL ATTEMPTS	69	Miss. Valley State (12/15/15)
FIELD GOAL PERCENTAGE	.473 (26-55)	Columbia (11/20/15)
3 PT FIELD GOALS MADE	11	Maryland (1/2/16)
	11	Nebraska (12/30/15)
3 PT FG ATTEMPTS	31	Maryland (1/2/16)
3 PT FG PERCENTAGE	.444 (4-9)	New Orleans (11/28/15)
FREE THROWS MADE	23	New Orleans (11/28/15)
FREE THROW ATTEMPTS	33	New Orleans (11/28/15)
FREE THROW PERCENTAGE	.895 (17-19)	North Carolina (11/23/15)
REBOUNDS	45	DePaul (12/19/15)
ASSISTS	21	Maryland (1/2/16)
	21	North Carolina (11/23/15)
STEALS	9	Maryland (1/2/16)
BLOCKED SHOTS	9	Maryland (1/2/16)
TURNOVERS	15	New Orleans (11/28/15)
FOULS	24	SIU Edwardsville (12/5/15)

## **NORTHWESTERN LOWS**

POINTS	56	Ohio State (1/6/16)
FIELD GOALS MADE	21	Ohio State (1/6/16)
	21	Missouri (11/24/15)
FIELD GOAL ATTEMPTS	45	Missouri (11/24/15)
FIELD GOAL PERCENTAGE	.313 (21-67)	Ohio State (1/6/16)
3 PT FIELD GOALS MADE	2	Maryland (1/2/16)
3 PT FG ATTEMPTS	12	Wisconsin (1/12/16)
3 PT FG PERCENTAGE	.100 (2-20)	Maryland (1/2/16)
FREE THROWS MADE	4	Chicago State (12/13/15)
FREE THROW ATTEMPTS	9	Chicago State (12/13/15)
FREE THROW PERCENTAGE	.444 (4-9)	Chicago State (12/13/15)
REBOUNDS	25	North Carolina (11/23/15)
ASSISTS	10	Wisconsin (1/12/16)
STEALS	1	DePaul (12/19/15)
BLOCKED SHOTS	1	three times
TURNOVERS	5	DePaul (12/19/15)
FOULS	9	Loyola (Md.) (12/27/15)

## **OPPONENT LOWS**

01101111100		
POINTS	35	Chicago State (12/13/15)
FIELD GOALS MADE	15	Chicago State (12/13/15)
FIELD GOAL ATTEMPTS	46	Minnesota (1/9/16)
FIELD GOAL PERCENTAGE	.250 (15-60)	Chicago State (12/13/15)
3 PT FIELD GOALS MADE	1	Chicago State (12/13/15)
3 PT FG ATTEMPTS	9	New Orleans (11/28/15)
3 PT FG PERCENTAGE	.053 (1-19)	Chicago State (12/13/15)
FREE THROWS MADE	4	Chicago State (12/13/15)
FREE THROW ATTEMPTS	7	Chicago State (12/13/15)
FREE THROW PERCENTAGE	.400 (6-15)	Miss. Valley State (12/15/15)
REBOUNDS	17	Minnesota (1/9/16)
ASSISTS	6	Chicago State (12/13/15)
STEALS	1	DePaul (12/19/15)
BLOCKED SHOTS	0	Sacred Heart (12/21/15)
	0	Columbia (11/20/15)
TURNOVERS	6	Nebraska (12/30/15)
FOULS	11	Chicago State (12/13/15)

## **NORTHWESTERN PLAYER HIGHS**

MONTH WEST EIGH	4 1 11/11	Livingiis
POINTS	33	Bryant McIntosh - Loyola (12/27/15)
FIELD GOALS MADE	11	three times
FIELD GOAL ATTEMPTS	21	Tre Demps - Virginia Tech (12/1/15)
3 PT FG MADE	6	Aaron Falzon - Minnesota (1/9/16)
	6	Scottie Lindsey - New Orleans (11/28/15)
3 PT FG ATTEMPTS	10	Tre Demps - Chicago State (12/13/15)
	10	Aaron Falzon - SIU Edwardsville (12/5/15)
FREE THROWS MADE	8	Bryant McIntosh - Loyola (12/27/15)
	8	Bryant McIntosh - N. Carolina (11/23/15)
FREE THROW ATT.	9	Bryant McIntosh - Loyola (12/27/15)
	9	Bryant McIntosh - N. Carolina (11/23/15)
REBOUNDS	14	Dererk Pardon - Ohio State (1/6/16)
ASSISTS	11	Bryant McIntosh - Minnesota (1/9/16)
STEALS	4	Bryant McIntosh - Fairfield (11/18/15)
BLOCKED SHOTS	6	Alex Olah - New Orleans (11/28/15)

## **OPPONENT PLAYER HIGHS**

POINTS	26	Cane Broome - Sacred Heart (12/21/15)
FIELD GOALS MADE	9	Cane Broome - Sacred Heart (12/21/15)
FIELD GOAL ATTEMPTS	20	Cane Broome - Sacred Heart (12/21/15)
3 PT FG MADE	5	four times
3 PT FG ATTEMPTS	12	Melo Trimble - Maryland (1/2/16)
FREE THROWS MADE	8	Myke Henry - DePaul (12/19/15)
FREE THROW ATT.	10	Myke Henry - DePaul (12/19/15)
REBOUNDS	13	Chris Clarke - Virginia Tech (12/1/15)
	13	Justin Jackson - North Carolina (11/23/15)
ASSISTS	8	Melo Trimble - Maryland (1/2/16)
	8	Theo Pinson - North Carolina (11/23/15)
STEALS	4	Maodo Lo - Columbia (11/20/15)
	4	Terrence Phillips - Missouri (11/24/15)
BLOCKED SHOTS	3	three times

## Game 1 NU 79, UMass Lowell 57 Nov. 13, 2015 • Evanston, Ill.

Alex Olah poured in 21 points and 12 rebounds, Aaron Falzon scored 20 points and Northwestern limited UMass Lowell to 32 percent shooting on the way to a 79-57 victory at Welsh-Ryan Arena. Sanjay Lumpkin matched a career high with 12 rebounds and Bryant McIntosh dished out a game-high eight assists. The Wildcats overcame a slow start, shooting 59 percent in the second half, including 8-of-16 from beyond the arc. After missing their first seven shots of the game, the River Hawks hit six straight field goal attempts and took a 25-16 lead as the 'Cats missed their first 11 3-point attempts. But NU battled back and when McIntosh hit a jumper as the half expired, the 'Cats headed into the break down 34-32. Just before the 18-minute mark, Tre Demps nailed his first 3-pointer of the game, giving the 'Cats a 38-35 lead. They extended their lead to 45-39 behind five quick points from McIntosh and a 3-pointer from Nathan Taphorn. Northwestern's 3-point barrage continued with Falzon's second of the game, then McIntosh and Taphorn knocked down threes on back-to-back plays to stretch Northwestern's lead to 61-50, its first double-digit advantage of the game. Falzon stayed red-hot, hitting a pair of threes, grabbing an offensive rebound for an easy putback layup and assisting on an Olah layup - all within a span of just over three minutes. Northwestern ended on a 24-7 run, scoring from all over the court. The 'Cats finished with a 38-14 advantage on points in the paint but scored more than half its second-half points—24 of 47—on 3-pointers. NU did a good job taking care of the basketball, committing only six turnovers while handing out 18 assists. Falzon's point total was the most ever by a Northwestern freshman in his collegiate debut.

## Game 2 NU 79, Fairfield 72 Nov. 18, 2015 • Evanston, Ill.

Bryant McIntosh scored a game-high 20 points, including 14 in the second half, and four Wildcats scored in double figures as Northwestern held off a second-half push by visiting Fairfield to secure a 79-72 victory at Welsh-Ryan Arena. The Wildcats jumped out to an early 13-6 lead behind three 3-pointers in as many attempts by freshman Aaron Falzon. The hot start gave Falzon seven consecutive makes from beyond the arch spanning two games. A 3-pointer by McIntosh pushed Northwestern's advantage to 27-14, but Fairfield went on an 8-0 run to cut their deficit to five. The 'Cats eventually took a 39-29 halftime lead as it forced 10 turnovers by the Stags that they converted into 16 points. The Wildcats stretched their lead to as much as 16 when Scottie Lindsey's 3-pointer pushed the score to 57-41 with 13 minutes remaining, but a 17-4 Fairfield run closed the gap to three. The Stags were within three points on four separate occasions, including trailing 68-65 with under three minutes remaining. However, McIntosh hit a jumper in the lane and then converted a three-point play with under a minute left to seal the win for NU. Tre Demps contributed 14 points and Falzon pitched in with 13 for the Wildcats to help them improve to 2-0. In addition to his 20-point performance, McIntosh contributed 5 rebounds, 5 assists and a career-best 4 steals. Northwestern committed only 7 turnovers in the contest while forcing Fairfield into 14 miscues that the 'Cats turned into 23 points.

## Game 3 **NU 83, Columbia 80 (OT)** Nov. 20, 2015 • Evanston, Ill.

Sophomore guard Bryant McIntosh scored a career-high 32 points while handing out 6 assists to help lead Northwestern to an 83-80 comeback win in overtime over Columbia at Welsh-Ryan Arena. Tre Demps added 22 points and 6 assists to the Wildcats' charge. The visiting Lions were red-hot from 3-point range to start the game, hitting seven of their first 11 shots from behind the arch. Columbia surged out to a 17-5 lead and the advantage was still 12, 25-13, just beyond the midway point of the opening half. Down 11, Northwestern finally got things going offensively, talling 11 straight points to tie the game but Columbia ended the half on a 9-2 run to take a 35-28 lead at halftime. The Lions seemed to have an answer every time that the 'Cats appeared primed to make a charge. Things didn't look good for NU trailing by eight, 71-63, following a layup by Maodo Lo with 3:39 remaining. However, the hosts weren't wiling to go away. A basket by McIntosh followed by a 3-pointer Aaron Falzon got Northwestern within three with three minutes still remaining. Columbia went back up by six, but a jumper by Tre Demps and a dunk by Gavin Skelly preceded McIntosh's game-tying baseline jumper with 40 seconds remaining to force overtime. In the extra session, a free throw by Falzon with 3:36 to go gave Northwestern its first lead of the game. NU's advantage was 77-76 before Demps nailed a triple to stretch the lead to four with a minute left. Columbia had one last chance after taking a timeout with 2.8 seconds remaining, but Alex Rosenberg wasn't able to get off a potential game-tying 3-point attempt at the buzzer.

## UMass Lowell 57 • 0-1 ## Player 10 THOMAS, Jahad 12 GANTZ, Josh 1 HAYES II, Keith 22 HARRIS, Matt 4-13 3-7 0-5 2-7 1-6 3-5 0-0 0-0 0-1 3-5 JONES, Ryan WHITE, Isaac SHEA, Jordan MLACHNIK, DJ MLACHNIK, DJ PRIMERANO, Logan LIVINGSTON, Tyler CORNELIUS, Mark SMITH, Dontavious 20 10 13 18-56 8-21 13-20 FG % 1st Half: 11-24 45.8% 3FG % 1st Half: 5-13 38.5% FT % 1st Half: 7-9 77.8% 2nd half: 7-32 21.9% Game: 18-56 32.1% 2nd half: 3-8 37.5% Game: 8-21 38.1% 2nd half: 6-11 54.5% Game: 13-20 65.0% ### Player 34 Lumpkin, Sanjay 35 Falzon, Aaron 20 Olah, Alex 4 Demps, Tre 30 McIntosh, Bryant 1 van Zegeren, Joey 1 Hall, Chate 20 Lindsey, Scottie 21 Sahs, Jordan 23 Taphorn, Nathan 44 Skelly, Gavin Team Min 24 22 30 36 36 10 4-6 0-1 1-5 2-6 0-0 0-0 0-4 0-0 2-6 0-0 0-0 7-8 3-4 0-0 1-5 0-0 1-4 0-0 0-0 21 2 14 4 FG % 1st Half: 12-35 34.3% 2nd half: 17-29 58.6% Game: 29-64 45.3% 9-29 31.0% FT % 1st Half: 1-13 7.7% 2nd half: 8-16 50.0% Game: 9-29 31.0% FT % 1st Half: 7-16 43.8% 2nd half: 5-6 83.3% Game: 12-22 54.5%

Last FG - UML 2nd-01:20, NU 2nd-02:25. Largest lead - UML by 9 1st-05:00, NU by 27 2r UML led for 09:46. NU led for 25:52. Game was

			Total	3-Ptr		Rel	oour	ds							
	Player		FG-FGA	FG-FGA	FT-FTA	Off	Def	Tot	PF	TP	Α	то	Blk	Stl	Min
13	Kasibabu, Jonathan	f	3-5	1-2	5-6	4	1	5	4	12	1	2	1	0	20
14	Gilbert, Marcus	f	7-14	2-4	2-2	1	10	11	3	18	1	5	1	1	37
5	King Jr., Scott	f	1-4	1-3	0-0	0	0	0	1	3	1	2	0	0	12
1	Segura, Jerome	q	3-8	0-2	0-1	0	4	4	3	6	5	3	0	0	30
3	Nelson, Tyler	9	3-12	0-7	5-5	0	0	0	1	11	5	1	0	1	35
33	Cobb, Curtis		5-9	3-5	0-1	2	5	7	3	13	3	1	0	1	33
34	Milin, Matija		1-4	0-2	3-4	1	3	4	5	5	0	0	0	0	14
35	Johnson, Coleman		1-3	0-0	2-2	3	1	4	2	4	0	0	1	1	17
40	Degnan, Kevin		0-0	0-0	0-0	0	0	0	0	0	0	0	0	0	2
	Team					4	2	6							
	Totals		24-59	7-25	17-21	15	26	41	22	72	16	14	3	4	200

	3 % 1st Half: 5-13 38.5% T % 1st Half: 0-2 0.0%		half: 2- half: 17	-12 16.7 -19 89.5		ne: 1	7-25 7-21		.0%					R	ebounds 1
	orthwestern 79 • 2-0														
			Total	3-Ptr		Ret	oun	ds							
22	Player		FG-FGA	FG-FGA	FT-FTA	Off	Def '	Tot	PF	TP	Α	TO	Blk	Stl	Min
34	Lumpkin, Sanjay	f	2-2	0-0	1-1	4	3	7	3	5	4	0	0	1	30
35	Falzon, Aaron	f	5-10	3-7	0-0	1	2	3	1	13	1	0	0	0	27
22	Olah, Alex	с	4-6	0-0	3-4	1	4	5	4	11	1	4	1	0	27
14	Demps, Tre	9	4-16	0-7	6-8	0	2	2	2	14	3	1	0	0	39
30	McIntosh, Bryant	g	8-13	2-4	2-2	0	5	5	4	20	5	1	0	4	31
1	van Zegeren, Joey		2-3	0-0	2-3	2	0	2	4	6	0	0	1	0	12
20	Lindsey, Scottie		2-7	2-4	2-2	0	3	3	1	8	2	0	0	0	18
23	Ash, Jordan		0-1	0-1	0-0	0	0	0	0	0	0	0	0	0	3
32	Taphorn, Nathan		0-3	0-3	2-3	0	1	1	3	2	1	1	0	0	13
	Team					2	3	5							
	Totals		27-61	7-26	18-23	10	23	33	22	79	17	7	2	5	200
3F0	3 % 1st Half: 13-30 43.3% 3 % 1st Half: 5-15 33.3%	2nd	half: 2	-31 45.2 -11 18.2	2% Gan		7-26	26	.3% .9%						Deadball ebounds
F	T % 1st Half: 8-10 80.0%	2nc	1 half: 10	I-13 76.9	1% Gan	ne: 1	8-23	78	.3%						3

Officials: Ted Valentine, Bill Ek, Eric Curry
Technical fouls: Fairfield-None. Northwestern-TEAM

Score by periods	1st	2nd	Total		In	Off	2nd	Fast	
Fairfield	29	43	72	Points	Paint 24	T/O	Chance	Break	Be
Northwestern	39	40	79	FFD NU	32	23	9	4	1

Columbia 80 • 1-2

		Total	3-Ptr		Rel	boun	nds							
z	Player	FG-FGA	FG-FGA	FT-FTA	Off	Def	Tot	PF	TP	A	TO	Blk	Stl	Min
3	Rosenberg, Alex f	6-13	2-5	3-7	3	2	5	0	17	4	1	0	1	41
3	Petrasek, Luke f	4-11	1-3	6-9	3	5	8	2	15	4	0	0	0	39
2	Lo, Maodo g	4-9	1-3	0-0	0	1	1	4	9	3	1	0	4	26
	Cohen, Isaac g	2-4	0-2	0-0	1	2	3	1	4	1	3	0	0	30
	Mullins, Grant g	6-10	4-7	6-6	0	4	4	5	22	6	2	0	0	38
	Castlin, Kyle	3-6	2-3	3-6	2	5	7	2	11	2	1	0	1	33
	Coby, Jeff	0-0	0-0	0-0	0	1	1	2	0	0	0	0	0	6
0	Adlesh, Quinton	0-0	0-0	0-0	0	0	0	0	0	0	0	0	0	1
2	McComber, Chris	0-1	0-1	0-0	0	0	0	3	0	0	0	0	0	3
	Davis, CJ	1-1	0-0	0-0	0	0	0	0	2	0	0	0	0	5
2	Voss, Conor	0-0	0-0	0-0	0	0	0	0	0	0	1	0	0	3
	Team				1	1	2				2			
	Totals	26-55	10-24	18-28	10	21	31	19	80	20	11	0	6	225

FG % 1st Half: 13-27 48.1% 2nd half: 13-26 50.0% OT: 0-2 0.0% Game: 26-55 47.3% Deadball 3FG % lst Half: 7-17 41.2% 2nd half: 3-6 50.0% OT: 0-1 0.0% Game: 10-24 41.7% Rebounds FT % lst Half: 2-4 50.0% 2nd half: 10-16 62.5% OT: 6-8 75.0% Game: 18-28 64.3% 5

140	illiwestern 65 • 5-0														
			Total	3-Ptr		Rel	boun	ıds							
22	Player		FG-FGA	FG-FGA	FT-FTA	Off	Def	Tot	PF	TP	Α	TO	Blk	Stl	Min
34	Lumpkin, Sanjay	f	1-3	1-3	0-0	0	2	2	5	3	2	0	1	1	24
35	Falzon, Aaron	f	1-7	1-5	2-5	1	2	3	4	5	0	1	0	0	32
22	Olah, Alex	с	4-6	0-0	0-1	4	3	7	5	8	2	1	1	0	35
14	Demps, Tre	g	9-19	4-8	0-1	0	3	3	0	22	6	2	0	0	45
30	McIntosh, Bryant	g	11-17	5-6	5-6	0	3	3	1	32	6	5	0	0	43
1	van Zegeren, Joey		1-1	0-0	0-0	4	2	6	3	2	1	4	0	1	10
20	Lindsey, Scottie		0-1	0-1	0-0	0	0	0	1	0	0	1	1	0	7
23	Ash, Jordan		0-0	0-0	0-0	0	0	0	0	0	0	0	0	0	0+
32	Taphorn, Nathan		2-3	2-3	0-0	0	4	4	2	6	2	0	0	0	14
44	Skelly, Gavin		2-2	0-0	1-1	2	3	5	1	5	0	0	2	1	15
	Team					1	2	3							
	Totals		31-59	13-26	8-14	12	24	36	22	83	19	14	5	3	225

st Half: 11-24 45.8% 2nd half: 18-29 62.1% OT: 2-6 33.3% Game: 31-59 52.5% st Half: 6-13 46.2% 2nd half: 6-10 60.0% OT: 1-3 33.3% Game: 13-26 50.0% St Half: 0-2 0.0% 2nd half: 4-6 66.7% OT: 4-6 66.7% Game: 8.14 67.0%

Score by periods	1st	2nd	ОТ	Total
Columbia	35	39	6	80
Northwestern	28	46	9	83

Last FG - COL 2nd-02:37, NU OT-00:24. Largest lead - COL by 12 1st-13:29, NU by 4 OT-00:59. COL law for 37:15. NII led for 03:08. Game was tied for 04:30

## Game 4 #9/8 North Carolina 80, NU 69 Nov. 23, 2015 • Kansas City, Mo.

Northwestern gave No. 9/8 North Carolina all it could handle in the first half, but the Wildcats eventually succumbed to the Tar Heels, 80-69, at the CBE Hall of Fame Classic at Sprint Center. Tre Demps led NU with 21 points, while Bryant McIntosh dished out a career-high nine assists. The Wildcats got off to a good start offensively as they hit four of their first five field goal attempts and trailed only by a point, 9-8, three minutes into the contest. A 9-0 run by the Tar Heels extended their lead to 10, but three consecutive 3-pointers by Scottie Lindsey, Aaron Falzon and Demps got NU within one, 18-17. The Wildcats eventually tied the game at the 7:08 mark when Alex Olah hit a hook in the lane and was fouled. His free throw knotted the score at 27-27. Lindsey, who scored 9 first-half points off the bench, gave Northwestern its first lead of the game when he followed by drilling his second triple of the half. When Lindsey later converted a three-point play, the Wildcats increased their advantage to 35-29 with four minutes left in the half. However, the Tar Heels ended the stanza on a 14-1 run to take a 43-36 lead at the break. After being limited to 3 points in the first half, Demps caught fire early in the second stanza to keep the Wildcats in the game. He scored 10 points in the first 2:35 of the half as Northwestern closed to within 48-46. UNC would gain some cushion with a 12-2 run that extended its lead to 60-48 with 13 minutes remaining. The Tar Heels' lead eventually grew to 20 before the Wildcats attempted to mount a comeback. McIntosh's three-point play with 6:24 to go got NU within 71-58. A 3-pointer by Demps made it 75-64 with 3:39 remaining, but the 'Cats were unable to get closer than nine the rest of the way.

## Game 5 NU 67, Missouri 62 Nov. 24, 2015 • Kansas City, Mo.

Northwestern put together a stellar first half and then held on late to defeat Missouri 67-62 at the CBE Hall of Fame Classic at Sprint Center. Bryant McIntosh and Tre Demps led the Wildcats with 13 points apiece, while Scottie Lindsey dished out a career-high 7 assists. McIntosh came out on fire as he scored each of Northwestern's first 11 points, including drilling each of his first three 3-point attempts in helping the Wildcats jump out to an 18-7 lead eight minutes into the contest. NU didn't let up, though. Jordan Ash, Aaron Falzon and Sanjay Lumpkin each knocked down triples of their own as the lead grew to 31-11 thanks to a 22-4 run. The Wildcats would eventually take a 38-24 halftime lead. Missouri continued to cut into the lead early in the second half as it scored the first five points of the period to trim the Northwestern lead to nine, 38-29. The 'Cats continued to shoot the ball well from 3-point range as triples by Lumpkin and Lindsey made it 44-31. The Tigers continued to battle back, however, closing to within six points on two free throws by Jakeenan Grant with 9:56 remaining. The lead was still six with just over eight minutes left when Demps completed a three-point play to extend the lead to nine. Missouri continued to chip away, getting within 60-55 on a three-point play by Terrence Phillips with 5:32 left. NU was up four when Lumpkin and Olah each hit one of two from the charity stripe before Olah hit a pair to put the 'Cats up 65-57 with 2:07 remaining. But again, Missouri charged back and had a chance to make it a two-point game with 33.6 seconds remaining. Kevin Puryear could only make one of two from the free throw line and Northwestern sealed the game from the line at the other end.

## Game 6 NU 90, New Orleans 63 Nov. 28, 2015 • Evanston, Ill.

Scottie Lindsey scored a career-high 26 points to help lead Northwestern to a 90-63 win over New Orleans at Welsh-Ryan Arena. Lindsey shot 75 percent from the field (9 of 12), including making 6-of-7 shots from 3-point range. Four Wildcats scored in double figures, as Lindsey was joined by Tre Demps (16), Bryant McIntosh (13) and Gavin Skelly (10). Chicago's Big Ten Team shot 55.2 percent from the field, 46.2 percent from 3-point range and made 14 of 15 from the free throw line in the team's best offensive performance of the season to date. McIntosh dished out seven assists, while Demps added five. Skelly and center Alex Olah each grabbed eight rebounds, and Olah matched a career high by blocking six shots. Northwestern led for all but 32 seconds of the game. The Wildcats came out firing on all cylinders in the first half, scoring 48 points while shooting over 58 percent from the floor. Northwestern shot 58 percent from beyond the arch as well, with four different players knocking down triples in the half. Demps scored the first 10 Northwestern points of the game on 4-of-4 shooting and poured in 14 total first-half points. Northwestern grabbed a double-digit lead less than eight minutes into the game and continued to extend it, building up a 23-point advantage at halftime. The 'Cats used a 13-0 run midway through the half to grab control. New Orleans led only once, a 2-0 lead in the first minute of the game. The Wildcats continued to build on their lead, stretching it out to 33 late in the second half, the largest lead of the game before finishing it off to improve to 4-0 at Welsh-Ryan Arena this season. Northwestern dominated on the glass, out-rebounding New Orleans by a 40-24 margin.

## 

No	orthwestern 67 • 4-1														
			Total	3-Ptr			ooun	ds							
22	Player		FG-FGA	FG-FGA	FT-FTA	Off	Def	Tot	PF	TP	Α	TO	Blk	Stl	Min
34	Lumpkin, Sanjay	f	2-4	2-3	3-6	0	2	2	4	9	0	2	0	0	26
35	Falzon, Aaron	f	1-6	1-6	0-0	1	5	6	1	3	2	0	0	1	21
22	Olah, Alex	с	2-7	1-2	3-5	2	4	6	3	8	0	1	0	1	25
14	Demps, Tre	q	5-9	1-2	2-3	0	4	4	1	13	2	3	0	1	37
30	McIntosh, Bryant	9	5-8	3-4	0-0	0	3	3	5	13	2	3	0	2	28
01	van Zegeren, Joey		3-3	0-0	2-4	1	4	5	2	8	0	3	1	0	15
20	Lindsey, Scottie		1-6	1-5	0-0	0	1	1	1	3	7	1	0	0	25
23	Ash, Jordan		1-1	1-1	0-0	0	1	1	0	3	0	0	0	0	6
44	Skelly, Gavin		1-1	0-0	5-5	0	3	3	3	7	2	1	0	1	17
	Team					1	1	2							
	Totals		21-45	10-23	15-23	5	28	33	20	67	15	14	1	6	200
3F	G % 1st Half: 13-25 52.0% G % 1st Half: 7-15 46.7% T % 1st Half: 5-7 71.4%	2nc	half: 3	-20 40.0 -8 37.5 -16 62.5	5% Gan	ne: 2 ne: 1 ne: 1	0-23	43	.7% 1.5% i.2%						Deadball tebounds 3,1

			Total	3-Ptr		Rel	ooun	ds							
==	Player		FG-FGA	FG-FGA	FT-FTA	Off	Def	Tot	PF	TP	Α	TO	Blk	Stl	Min
24	PURYEAR, Kevin	f	6-11	0-2	2-4	1	3	4	1	14	1	2	0	0	29
44	ROSBURG, Ryan	f	4-9	0-0	0-3	3	6	9	3	8	0	1	0	0	28
01	PHILLIPS, Terrence	g	6-11	3-6	1-1	0	6	6	5	16	4	4	1	4	31
12	WRIGHT, Namon	q	2-6	0-2	4-4	1	1	2	0	8	3	1	0	0	31
15	CLARK, Wes	9	1-11	1-3	2-2	1	3	4	3	5	4	1	0	3	31
04	ISABELL, Tramaine		1-4	0-1	0-0	0	1	1	1	2	0	0	0	0	8
05	ALLEN, D'Angelo		1-1	0-0	0-0	0	0	0	0	2	1	0	0	0	5
10	WALTON, K.J.		0-1	0-0	0-0	0	0	0	2	0	1	0	0	0	5
23	GANT, Jakeenan		1-1	0-0	2-3	1	0	1	3	4	0	0	0	0	5
25	WOODS, Russell		0-0	0-0	0-0	0	1	1	3	0	0	0	0	0	12
33	VANLEER, Cullen		1-5	1-4	0-0	1	1	2	2	3	1	0	0	0	15
	Team					2	1	3							
	Totals		23-60	5-18	11-17	10	23	33	23	62	15	9	1	7	200
3FG	% 1st Half: 1-7 14.3%	2nc	half: 4-	-36 38.9 -11 36.4 -9 66.7	% Gan		3-60 5-18	27	.3% .8% .7%						Deadball ebounds 4.1

Officials: John Higgins, Tom Eades, Kipp Kissinger

Attendance: CBE Hall of Fame Classic Consolation Game

			Total	3-Ptr		Ret	ooun	ıds							
	Player		FG-FGA	FG-FGA	FT-FTA	Off	Def	Tot	PF	TP	Α	TO	Blk	StI	Min
11	Zeno, Michael	f	2-5	0-0	2-2	0	1	1	2	6	0	4	0	0	16
4	Hill, Kevin	f	2-6	0-0	2-4	0	2	2	3	6	1	1	0	0	23
1	Broyles, Tevin	q	2-5	0-1	0-1	0	0	0	2	4	3	2	1	1	22
3	Frye, Nate	g	4-6	1-1	5-7	1	1	2	1	14	3	1	0	2	30
5	Gill, Christavious	q	0-7	0-2	3-4	1	1	2	1	3	3	2	1	2	29
0	Cohen, Danny		0-0	0-0	2-2	0	0	0	0	2	0	0	0	0	5
14	Thomas, Erik		2-7	0-0	4-5	2	2	4	1	8	0	1	0	1	18
15	Reed, Cameron		4-5	3-4	2-2	0	2	2	1	13	1	1	0	0	21
2	Edwards, Coleman		0-2	0-1	0-0	0	1	1	0	0	2	1	0	0	10
25	Thibodeaux, Travin		0-1	0-0	1-2	0	0	0	4	1	0	1	1	0	10
33	Mbodj, Lamine		2-4	0-0	1-2	0	2	2	1	5	0	0	0	0	12
45	Avery, Travis		0-0	0-0	1-2	0	0	0	1	1	0	0	0	0	4
	Team					4	4	8				1			
	Totals		18-48	4-9	23-33	8	16	24	17	63	13	15	3	6	200
3FG	% 1st Half: 1-3 33.3%	2nd	half: 3	25 36.0 -6 50.0 -22 77.3	1% Gan		8-48 4-9 3-33	44	.5% .4%						Deadbal ebound 3

No	rtnwestern 90 • 5-1														
			Total	3-Ptr		Rel	boun	ıds							
22	Player		FG-FGA	FG-FGA	FT-FTA	Off	Def	Tot	PF	TP	Α	TO	Blk	StI	Min
34	Lumpkin, Sanjay	f	1-2	0-0	0-0	0	3	3	3	2	1	2	0	0	15
35	Falzon, Aaron	f	2-3	1-2	2-2	2	0	2	4	7	1	0	0	0	13
22	Olah, Alex	с	1-4	0-1	2-2	3	5	8	1	4	1	4	6	0	21
14	Demps, Tre	g	7-14	2-6	0-0	0	1	1	1	16	5	1	0	3	28
30	McIntosh, Bryant	g	5-9	1-3	2-2	0	3	3	0	13	7	1	1	1	27
1	van Zegeren, Joey		0-2	0-0	4-4	2	1	3	3	4	1	1	1	0	19
10	Hall, Charlie		0-0	0-0	0-0	0	0	0	0	0	0	0	0	0	1
20	Lindsey, Scottie		9-12	6-7	2-2	0	5	5	4	26	1	1	1	1	27
23	Ash, Jordan		1-2	0-1	0-0	0	1	1	3	2	4	1	0	0	17
32	Taphorn, Nathan		2-5	2-5	0-0	0	2	2	3	6	1	1	0	0	14
44	Skelly, Gavin		4-5	0-1	2-3	2	6	8	2	10	0	3	1	1	18
	Team					2	2	4				1			
	Totals		32-58	12-26	14-15	11	29	40	24	90	22	16	10	6	200

In Off 2nd Fast
Points Paint T/O Chance Break Benci

t FG - UNO 2nd-00:03, NU 2nd-00:19. gest lead - UNO by 2 1st-19:48, NU by 33 2nd-06:13. Died for 00:32. NU led for 39:16. Game was tied for 00:12. Paint T/O Chance Break Benct 16 16 5 2 30 32 20 12 11 48 Score tied - 0 times.

## Game 7 NU 81, Virginia Tech 79 (OT) Dec. 1, 2015 • Blacksburg, Va.

Bryant McIntosh scored 19 points, including hitting a game-winning layup in overtime, and four Wildcats scored in double figures as Northwestern came away with a hard-fought 81-79 victory at Virginia Tech in the Big Ten/ACC Challenge. Tre Demps added 17 points while Sanjay Lumpkin and Nathan Taphorn contributed a season-highs of 12 and 11 points, respectively. Demps had the hot hand early for the Wildcats, scoring the team's first nine points. NU surged out to an early nine-point lead, but the Hokies hung around and closed to within four on numerous occasions. Two free throws by Gavin Skelly gave Northwestern its largest lead of the half, 40-30, with 3:23 to go in the opening stanza. As time expired on the first half, Alex Olah banked in a 3-pointer from the top of the arch, sending the 'Cats into halftime with a 45-36 lead. The Hokies rallied back and tied the score at 58 with 8:45 left on a tip-in by Satchel Pierce, but Taphorn immediately responded with his third 3-pointer to put Northwestern back on top. A triple by McIntosh with 3:19 left put the Wildcats up by six, but Virginia Tech rallied back to tie the game. Demps had a chance to win the game at the end of regulation, but his runner in the lane was off the mark and the teams went into overtime tied 73-73. The Hokies opened overtime with a four-point run, but Lumpkin and McIntosh hit 3-pointers on back-to-back possessions to regain the lead. Then, with the score tied at 79, McIntosh drove in finished a contested layup with 27.4 seconds remaining, which proved to be the game-winner. Virginia Tech had one last chance, but following a scramble, Chris Clarke's rushed baseline jumper was off the mark.

## Game 8 NU 81, SIU Edwardsville 56 Dec. 5, 2015 • Evanston, Ill.

Alex Olah scored 21 points and grabbed eight rebounds, Aaron Falzon added 17 points and Northwestern outrebounded SIU Edwardsville 45-31 on the way to an 81-56 win at Welsh-Ryan Arena. The 'Cats nearly doubled up SIUE on points in the paint with a 40-22 advantage. NU finished with 11 blocked shots in the contest—one shy of the team single-game record—with Joey van Zegeren leading the way with five. Though the 'Cats missed their first six 3-point attempts, they led 18-13 with eight minutes left in the half. Eleven of those points came from Olah, who also added two first-half blocks. Falzon capped an 8-2 run with Northwestern's first triple of the game, extending the advantage to 29-15 with 4:25 remaining in the first half. However, the Cougars crept back within seven before eventually trailing 35-26 at the intermission. Consecutive 3-pointers by Falzon to open the second half helped the Wildcats extend their lead to a comfortable margin. SIUE hung around and was within 12 with 12:30 to go, but triples by Nathan Taphorn and Tre Demps ignited an 18-6 surge by the Wildcats over a seven and a half minute span that extended the advantage to 24 and put the game out of reach. Northwestern converted on 18 of its 27 second-half field goals (66.7 percent) to help it pull away. The Wildcats assisted on 24 of their 30 field goals in the contest paced by eight from Bryant McIntosh, while Demps matched a career high with seven assists. Sanjay Lumpkin led Northwestern's dominating edge on the boards by pulling down a game-high nine rebounds.

## Game 9 NU 77, Chicago State 35 Dec. 13, 2015 • Evanston, Ill.

Tre Demps matched a career high with 23 points and established new bests with nine rebounds and five 3-pointers as Northwestern rolled to a 77-35 victory over Chicago State at Welsh-Ryan Arena. The Wildcats held the Cougars to 25 percent shooting from the field, including 1-of-19 from 3-point range. Meanwhile, Northwestern knocked down a season-high 15 triples in the contest. Playing their first game in eight days, the Wildcats got off to a slow start and held a slim 16-13 lead with eight minutes left in the first half. However, NU kicked things into gear and finished the half on a 15-2 run to lead 31-15 at the break. Demps finished the opening 20 minutes of play with 13 points and six rebounds. The intermission didn't do anything to slow the Wildcats down as they opened the second half by scoring 25 of the first 31 points, making it a 40-8 run spanning both halves. Northwestern would knock down 10 triples and shoot 60 percent following halftime as it pulled away for the easy win. Nathan Taphorn connected on a trio of 3-pointers in matching a season high with 11 points. The Wildcats assisted on 24 of their 30 made field goals with Bryant McIntosh leading the way with six helpers. Chicago State entered the game 10th in the nation forcing 18.2 turnovers per game, but NU coughed the ball up only eight times in the contest. The Cougars' 35 points matched a low for a Northwestern opponent under head coach Chris Collins and equaled the low for an NU foe in 17 years. The Wildcats posted a 15-2 edge in fastbreak points.

#### Northwestern 81 • 6-1

		lotal	3-Ptr		Re	boun	ds							
22	Player	FG-FGA	FG-FGA	FT-FTA	Off	Def	Tot	PF	TP	Α	TO	Blk	Stl	Mi
34	Sanjay Lumpkin f	5-7	1-2	1-3	2	5	7	3	12	3	0	0	1	3
22	Alex Olah c	2-6	1-1	0-1	1	2	3	1	5	1	0	3	0	3
14	Tre Demps g	8-21	1-9	0-0	1	5	6	1	17	4	1	0	0	4
20	Scottie Lindsey g	1-3	1-2	0-0	0	0	0	3	3	0	3	0	1	1
30	Bryant McIntosh g	8-15	2-3	1-2	1	4	5	2	19	4	4	0	3	4
01	Joey van Zegeren	2-3	0-0	0-0	1	1	2	4	4	0	2	1	0	1
23	Jordan Ash	0-1	0-1	0-0	0	0	0	0	0	1	0	0	0	
32	Nathan Taphorn	4-7	3-5	0-0	1	2	3	2	11	1	0	1	0	2
35	Aaron Falzon	1-3	1-3	3-3	0	5	5	2	6	0	1	0	0	1
44	Gavin Skelly	1-1	0-0	2-2	1	0	1	3	4	1	1	0	0	1
	Team				0	4	4							
	Totals	32-67	10-26	7-11	8	28	36	21	81	15	12	5	5	22

FG % 1st Half: 1-7-30 56.7% 2nd half: 12-29 41.4% OT: 3-8 37.5% Game: 32-67 47.8% Deadba 3FG % 1st Half: 6-14 42.9% 2nd half: 2-9 22.2% OT: 2-3 66.7% Game: 10-26 38.5% Rebount FT % 1st Half: 5-7 71.4% 2nd half: 2-4 50.0% OT: 0-0 0.0% Game: 71 63.6% 2

#### /irginia Tech 79 • 4

	Player	FG-FGA	FG-FGA	FT-FTA	Off	Def	Tot	PF	TP	A	TO	Blk	Stl	Mir
00	Shane Henry f	0-0	0-0	0-0	0	2	2	0	0	0	0	0	0	4
15	Chris Clarke f	4-14	0-0	3-5	7	6	13	1	11	0	2	0	1	25
32	Zach LeDay f	0-4	0-1	2-2	0	1	1	2	2	0	1	1	0	17
05	Justin Robinson g	0-4	0-1	0-0	0	1	1	1	0	2	1	0	0	8
10	Justin Bibbs g	7-11	3-5	0-0	1	1	2	1	17	1	1	0	0	41
04	Seth Allen	7-15	4-8	7-8	0	4	4	1	25	2	3	0	2	35
11	Devin Wilson	1-3	0-1	2-2	0	1	1	4	4	5	1	0	1	31
21	Satchel Pierce	2-2	0-0	2-2	2	5	7	1	6	0	0	0	0	19
22	Johnny Hamilton	0-0	0-0	0-0	0	0	0	0	0	0	0	0	0	2
23	Jalen Hudson	3-6	0-1	2-4	2	4	6	2	8	0	1	0	0	25
24	Kerry Blackshear Jr.	3-7	0-0	0-0	1	2	3	2	6	0	2	1	0	18
	Team				1	1	2							
	Totals	27-66	7-17	18-23	14	28	42	15	79	10	12	2	4	225

FG % Ist Half: 12-33 36.4% 2nd half: 12-25 48.0% OT: 3-8 37.5% Game: 27-66 40.9% Deadble 15FG % Ist Half: 4-9 44.4% 2nd half: 3-6 50.0% OT: 0-2 0.0% Game: 7-17 41.2% Rebound FT % Ist Half: 8-10 80.0% 2nd half: 10-13 76.9% OT: 0-0 0.0% Game: 18-23 78.3% 2.1

Officials: Tim Nestor, Roger Ayers, Tim Clougherty Technical fouls: Northwestern-None. Virginia Tech-Non-

by periods	1st	2nd	ОТ	Total		In	Off	2nd	Fast	
thwestern	45	28	8	81	Points	Paint	T/O	Chance		-
ginia Tech	36	37	6	79	NU VT	38 28	14	16	8	

Last FG - NU OT-00:27, VT OT-02:23. Largest lead - NU by 10 1st-03:23, VT by 4 OT-03:47. NU led for 38:39. VT led for 02:27. Game was tied for 03:54.

#### SIU Edwardsville 56 • 1-7

			Total	3-Ptr		Re	bour	ıds							
22	Player		FG-FGA	FG-FGA	FT-FTA	Off	Def	Tot	PF	TP	Α	TO	Blk	Stl	Min
45	SIMMONS, Keenan	f	3-5	0-0	2-4	4	3	7	4	8	0	0	1	0	29
12	MAKANJUOLA, Yemi	С	1-4	0-0	0-0	0	2	2	5	2	1	2	0	1	9
1	ESLIK, Burak	g	3-10	2-5	5-6	1	2	3	1	13	3	0	0	0	35
10	ANDERSON, Carlos	g	3-8	1-2	0-0	1	2	3	3	7	2	1	0	1	27
4	CARR, C.J.	g	3-8	0-2	0-0	0	3	3	2	6	6	1	0	0	25
2	THORNTON, Devin		3-4	2-3	0-2	1	1	2	1	8	2	0	1	0	16
23	WHEELER, Connor		1-3	0-0	0-0	0	4	4	2	2	0	1	0	0	18
24	HENRY, Jalen		1-6	0-0	0-0	1	0	1	2	2	0	1	3	0	12
5	FIORENTINOS, Grant		2-10	0-0	4-4	0	4	4	4	8	0	0	0	0	29
	Team					1	1	2				1			
	Totals		20-58	5-12	11-16	9	22	31	24	56	14	7	5	2	200

FG % 1st Half: 9-25 36.0% 2nd half: 11-33 33.3% Game: 20-58 34.5% 3FG % 1st Half: 3-5 60.0% 2nd half: 2-7 28.6% Game: 5-12 41.7% FT % 1st Half: 5-10 5.0% 2nd half: 6-6 100.0 Game: 11-16 8.8%

#### Northwestern 81 • 7-1

			Total	3-Ptr		Re	boun	ds							
22	Player		FG-FGA	FG-FGA	FT-FTA	Off	Def	Tot	PF	TP	Α	TO	Blk	Stl	Min
20	Lindsey, Scottie	f	2-5	0-2	0-1	0	0	0	1	4	2	1	0	1	14
34	Lumpkin, Sanjay	f	2-2	0-0	0-0	2	7	9	4	4	1	2	0	0	23
22	Olah, Alex	с	9-15	0-1	3-6	3	5	8	2	21	1	0	2	0	23
14	Demps, Tre	g	3-8	1-3	0-0	0	1	1	3	7	7	3	0	0	29
30	McIntosh, Bryant	g	3-6	0-2	5-7	0	3	3	1	11	8	1	1	0	33
1	van Zegeren, Joey		2-4	0-0	2-7	2	6	8	4	6	0	0	5	0	16
23	Ash, Jordan		0-0	0-0	0-0	1	0	1	1	0	2	0	0	0	9
32	Taphorn, Nathan		3-5	3-4	0-0	0	1	1	2	9	0	1	0	0	11
35	Falzon, Aaron		5-10	5-10	2-2	1	2	3	2	17	2	1	2	1	24
44	Skelly, Gavin		1-3	0-0	0-0	1	3	4	0	2	1	0	1	0	18
	Team					4	3	7				1			
	Totals		30-58	9-22	12-23	14	31	45	20	81	24	10	11	2	200

FG % 1st Half: 12-31 38.7% 2nd half: 18-27 66.7% Game: 30-58 51.7% 5186 % 1st Half: 2-10 20.0% 2nd half: 7-12 58.3% Game: 9-22 40.9% FT % 1st Half: 9-15 60.0% 2nd half: 3-8 37.5% Game: 12-23 52.2%

Officials: Lamont Simpson, Bobby Daw, Donnie Olson 'echnical fouls: SIU Edwardsville-None. Northwestern-None. kttendance: 6318

Score by periods			Total
SIU Edwardsville	26	30	56
Northwestern	35	46	81

.ast FG - SIUE 2nd-00:11, NU 2nd-01:25. .argest lead - SIUE by 1 1st-19:26, NU by 27 2nd-01:25.



Score tied - 0 times. Lead changed - 2 times.

#### icago State 35 • 3-8

2	# Player	FG-FGA	FG-FGA	FT-FTA	Off	Def	Tot	PF	TP	A	TO	Blk	Stl	Min
0	Adekoya, Jawad f	4-13	1-5	0-0	2	1	3	1	9	0	2	0	1	23
1	5 Palmer, Trayvon f	1-6	0-2	0-0	2	5	7	1	2	0	5	0	0	28
3	3 Madrid-Andrews, J. f	0-2	0-1	0-0	1	0	1	1	0	0	0	0	0	12
2	<ol> <li>Batson, Joshua</li> </ol>	0-4	0-1	0-0	1	2	3	0	0	3	1	0	1	30
3	Cole, Elliott	1-7	0-3	1-2	1	1	2	2	3	0	0	0	1	16
1	Woods, Kieran	2-7	0-2	0-0	0	1	1	0	4	0	3	0	0	16
1		0-5	0-1	0-0	0	2	2	1	0	0	1	0	0	15
1	4 Dixon, Delundre	0-3	0-1	0-0	0	1	1	1	0	0	0	1	0	10
3	2 Byrd, Montana	1-3	0-2	0-0	0	1	1	0	2	0	0	0	0	13
3		5-7	0-0	2-4	5	3	8	4	12	1	1	0	1	28
5	Eaves, Anthony	1-3	0-1	1-1	0	0	0	0	3	2	0	0	0	9
Ш	Team				4	2	6							
_	Totals	15-60	1-10	1-7	16	10	35	11	35	- 6	13	- 1	- 4	200

FG % 1st Half: 7-30 23.3% 2nd half: 8-30 26.7% Game: 15-60 25.0% FG % 1st Half: 1-11 9.1% 2nd half: 0-8 0.0% Game: 1-19 5.3% FT % 1st Half: 0-0 0.0% 2nd half: 4-7 57.1% Game: 4-7 57.1%

#### orthwestern 77 • 8-1

22	Player	FG-FGA	FG-FGA	FT-FTA	Off	Def	Tot	PF	TP	Α	то	Blk	Stl	Min
20	Lindsey, Scottie f	1-4	0-3	0-0	0	1	1	2	2	2	1	0	0	17
34	Lumpkin, Sanjay f	2-2	2-2	2-2	0	6	6	1	8	3	0	0	2	21
22	Olah, Alex c	4-6	0-2	1-2	0	2	2	1	9	2	0	3	0	25
14	Demps, Tre g	9-18	5-10	0-0	2	7	9	0	23	3	0	0	0	34
30	McIntosh, Bryant g	3-5	2-4	0-0	1	2	3	1	8	6	2	0	1	28
10	Hall, Charlie	0-0	0-0	0-0	0	0	0	0	0	0	0	0	0	2
23	Ash, Jordan	3-7	2-4	0-0	0	1	1	1	8	1	1	0	0	12
32	Taphorn, Nathan	4-7	3-6	0-0	0	5	5	0	11	3	2	2	0	20
35	Falzon, Aaron	2-6	1-5	1-3	2	0	2	4	6	3	0	2	0	24
44	Skelly, Gavin	1-1	0-0	0-2	2	4	6	1	2	1	1	1	0	17
	Team				3	3	6				1			
	Totals	29-56	15-36	4-9	10	31	41	11	77	24	8	8	3	200

FG % Ist Half: 5-18 27.3% 2nd half: 18-30 60.0% Game: 29-56 51.8% FT % Ist Half: 5-18 27.8% 2nd half: 10-18 55.6% Game: 15-36 41.7% FT % Ist Half: 4-7 57.1% 2nd half: 0-2 0.0% Game: 4-9 44.4%

DMCIais: Paul Szeic, Tom Eades, Steve Honacki Technical fouls: Chicago State-None. Northwestern-Non Attendance: 6621

Score by periods	1st	2nd	Total
Chicago State	15	20	35
Northwestern	31	46	77

Last FG - CSUM 2nd-00:39, NU 2nd-02:12. Largest lead - CSUM by 5 1st-16:23, NU by 44 2nd-02:12. CSUM led for 03:33. NU led for 33:59, Game was tied for 02:28



## Game 10 NU 78, Mississippi Valley State 48 Dec. 15, 2015 • Evanston, Ill.

Alex Olah scored a game-high 21 points and grabbed 11 rebounds for his 10th career double-double, and Northwestern picked up its ninth win of the season, beating Mississippi Valley State, 78-48, at Welsh-Ryan Arena. The Wildcats' 9-1 start matches the best 10-game stretch to open a season since 2011-12. Northwestern went to Olah early and often as the senior center scored 11 of the Wildcats' first 15 points. He shot 8-11 over the course of the game, including making all six of his first-half shots. Olah was joined in double figures by Bryant McIntosh (14), Tre Demps (13) and Aaron Falzon (12). McIntosh handed out eight assists to go along with four rebounds and two steals. Falzon hit four of Northwestern's seven three-pointers. Northwestern really asserted itself in the second half, outscoring Mississippi Valley State, 41-21 and proving especially dominant in the paint using a 36-22 advantage to build a comfortable lead in the second half. Chicago's Big Ten Team led by 10 at halftime despite shooting 48 percent and holding the Delta Devils to just 28 percent from the field. Mississippi Valley State put up 39 shots compared to only 25 from Northwestern in the first 20 minutes. Defense remained crucial for the Wildcats, as they held the Delta Devils to just 29 percent shooting for the game. Northwestern has held five of its first 10 opponents to under 30 percent from the field. A 28-5 run midway through the second half allowed the Wildcats to extend the lead to a game-high 30 and pull away from the Delta Devils for good. Northwestern pulled down 53 rebounds in the contest, their highest single-game total in 17 years. After turning the ball over nine times in the first half, the Wildcats coughed it up only two times following the intermission while assisting on 21 of their 26 field goals in the contest.

## Game 11 NU 78, DePaul 70 (OT) Dec. 19, 2015 • Rosemont, Ill.

Aaron Falzon hit a pair of clutch 3-pointers in overtime as Northwestern improved to 3-0 in OT games this season with a 78-70 win over DePaul at Allstate Arena. Falzon was 0-of-6 from the field and 3-point range in the contest, but his triple with 3:33 remaining in the extra session gave NU the lead for good. His connected a second time from behind the arch with 38 seconds left to push the lead from five to eight and seal the victory. The 'Cats came into the game averaging 10.1 3-pointers per game but had hit on only four of their 25 attempts prior to Falzon's clutch baskets. Tre Demps led Northwestern with 18 points, 7 rebounds and 4 assists. Sanjay Lumpkin contributed 14 points and 7 rebounds apiece. Lumpkin scored the Wildcats' first seven points of the game but no one else on the team was able to get things going in the first half. DePaul led by as many as five in the opening stanza before taking a 30-29 lead at the break. The Blue Demons' advantage eventually grew to seven, 43-36, just over four minutes in to the second half. Demos led the NU comeback, scoring 13 points in the second period after posting only two in the first. The 'Cats were down six until Demps hit a big 3-pointer with 4:21 to cut the deficit in half. Northwestern still trailed by three with a minute and a half left before McIntosh scored on a layup and Lumpkin hit one of two from the free throw line with 47.4 seconds left to tie the game. The 'Cats had a chance to win it at the end of regulation, but jumpers by Scottie Lindsey and Demps were off the mark. However, Falzon's timely baskets in overtime helped Northwestern improve to 10-1.

## Game 12 NU 103, Sacred Heart 67 Dec. 21, 2015 • Evanston, Ill.

Alex Olah scored a team-high 21 points and surpassed 1,000 for his career as Northwestern rolled to a 103-67 victory over Sacred Heart at Welsh-Ryan Arena. Tre Demps contributed 17 points while Bryant McIntosh posted a career-high 10 assists. The Wildcats' point total was their highest in a game in 25 years while their .610 field goal percentage was a season high. Meanwhile, the team's 15 3-point field goals matched a season high. Northwestern held a slim 18-15 lead eight minutes into the contest when it finally got things going on the offensive end. A 13-2 run over an eight-minute span extended the advantage to 34-17 with just under five minutes to go in the opening stanza. The Wildcats would eventually take a 48-32 halftime lead following McIntosh's buzzer-beating 3-pointer. Sacred Heart managed to hang around, trailing by 14-55-41-three minutes into the second half. However, Northwestern's offense exploded as it went on a 23-5 run over a seven-minute span to extend the lead to 32. The 'Cats eventually surpassed 100 points for the second time in head coach Chris Collins' three seasons when Jordan Ash hit a 3-pointer with 2:23 remaining. Northwestern assisted on 30 of its 36 field goals in the contest and posted a 40-4 advantage in bench points. Five different NU players scored in double figures while two others finished with nine. Northwestern connected on 21 of its 32 field goal attempts in the second half (65.6 percent) as it scored 55 points following the intermission.

#### Mississippi Valley S 48 ● 0-12

		Total	3-Ptr		Rel	ooun	ıds							
22	Player	FG-FGA	FG-FGA	FT-FTA	Off	Def	Tot	PF	TP	Α	TO	Blk	StI	Min
22	Michael Matlock f		0-0	1-2	1	4	5	3	3	1	0	0	0	18
23	Latrell Love f	1-5	0-0	1-3	1	0	1	2	3	0	0	1	0	19
3	Damian Young f		0-1	0-1	1	4	5	1	2	3	1	1	3	14
1	Marcus Romain g		0-1	2-6	2	6	8	1	14	2	1	1	0	34
24	Isaac Williams	4-13	1-6	2-3	2	2	4	2	11	0	1	0	0	28
0	Vacha Vaughn	0-4	0-0	0-0	4	1	5	2	0	2	0	0	0	14
10	Ta'Jay Henry	1-3	0-0	0-0	1	2	3	4	2	0	0	0	1	14
11	Kylan Phillips	4-8	0-2	0-0	0	1	1	2	8	3	1	0	2	22
13	Jabari Alex	0-1	0-0	0-0	0	0	0	3	0	0	1	0	1	7
15	Dwain Whitfield	0-0	0-0	0-0	0	0	0	0	0	0	0	0	0	6
2	Ronald Strother, Jr.	0-1	0-1	0-0	0	2	2	0	0	0	0	1	0	6
20	Dusan Langura	1-2	0-1	0-0	0	0	0	1	2	0	1	0	0	5
31	Amir Savon	0-0	0-0	0-0	0	1	1	0	0	0	0	0	0	3
5	Rashaan Surles	1-1	1-1	0-0	0	1	1	1	3	0	3	0	1	10
	Team				5	1	6				1			
	Totals	20-69	2-13	6-15	17	25	42	22	48	11	10	4	8	200

## FG % 1st Half: 11-39 28.2% 2nd half: 9-30 30.0% Game: 20-69 29.0% 3FG % 1st Half: 1-7 14.3% 2nd half: 1-6 16.7% Game: 2-13 15.4% FT % 1st Half: 4-9 44.4% 2nd half: 2-6 33.3% Game: 6-15 40.0%

#### rthwestern 78 • 9-

		Total	3-Ptr		Rel	ooun	ıds							
**	Player	FG-FGA	FG-FGA	FT-FTA	Off	Def	Tot	PF	TP	Α	TO	Blk	Stl	Min
34	Lumpkin, Sanjay f	2-4	0-2	2-2	4	4	8	4	6	2	2	2	1	23
35	Falzon, Aaron f	4-9	4-9	0-0	0	6	6	3	12	1	0	0	0	24
22	Olah, Alex c	8-11	0-1	5-7	2	9	11	3	21	2	2	3	0	26
14	Demps, Tre g	4-13	1-5	4-5	0	4	4	1	13	2	0	0	0	34
30	McIntosh, Bryant g	5-12	1-5	3-3	0	4	4	2	14	8	3	0	2	32
20	Lindsey, Scottie	0-4	0-2	3-4	2	5	7	3	3	1	2	0	0	18
23	Ash, Jordan	0-0	0-0	0-2	0	0	0	0	0	2	1	0	0	11
32	Taphorn, Nathan	2-5	1-4	1-2	2	3	5	1	6	3	0	3	1	18
44	Skelly, Gavin	1-2	0-0	1-2	1	2	3	2	3	0	1	2	0	14
	Team				3	2	5							
	Totals	26-60	7-28	19-27	14	39	53	19	78	21	11	10	4	200

FG % 1st Half: 12-25 48.0% 2nd half: 14-35 40.0% Game: 26-60 3FG % 1st Half: 2-12 16.7% 2nd half: 5-16 31.3% Game: 7-28

Officials: Gene Steratore, Lewis Garrison, Rob Kueneman

Score by periods			Total
Mississippi Valley S	27	21	48
Northwestern	37	41	78

Last FG - MVSUMBB 2nd-01:47, NU 2nd-02:36. Largest lead - MVSUMBB None, NU by 30 2nd-02:36. MVSUMBB led for 00:00. NU led for 37:18. Game was tied for 02:35

Points MVSUMB NU	In Paint 22 36	Off T/O 11 9	2nd Chance 5 14	Fast Break 12 10	Bench 15 12
			- 2 times ged - 0 tir		

#### 37.16. Gaine was tied for 02.33.

#### orthwestern 78 • 10-1

			Total	3-Ptr		Rel	ooun	ds							
==	Player	- 1	FG-FGA	FG-FGA	FT-FTA	Off	Def	Tot	PF	TP	Α	то	Blk	Stl	Min
35	Falzon, Aaron	f	2-8	2-8	0-0	0	5	5	1	6	0	1	0	0	21
22	Olah, Alex	c	5-10	0-0	4-4	1	6	7	4	14	2	1	2	0	33
14		9	7-20	1-6	3-4	2	5	7	0	18	4	0	0	1	43
30		9	4-14	1-6	4-4	1	4	5	2	13	8	0	0	0	45
34	Lumpkin, Sanjay	9	5-7	1-1	3-4	4	3	7	4	14	1	1	0	0	35
10	Hall, Charlie		0-0	0-0	0-0	0	0	0	0	0	0	0	0	0	0+
20	Lindsey, Scottie		2-6	1-4	0-0	0	4	4	5	5	1	0	0	0	17
23	Ash, Jordan		0-0	0-0	0-0	0	0	0	0	0	0	0	0	0	0+
32	Taphorn, Nathan		1-3	0-2	1-1	1	1	2	4	3	0	1	0	0	14
44	Skelly, Gavin		1-1	0-0	3-4	2	2	4	4	5	0	1	0	0	17
	Team					2	3	5							
	Totals	П	27-69	6-27	18-21	13	33	46	2/1	72	16	5	2	- 1	225

FG % 1st Half: 11-32 34.4% 2nd half: 11-30 36.7% OT: 5-7 71.4% Game: 27-69 39.1% Deadba 3FG % 1st Half: 2-13 15.4% 2nd half: 2-11 18.2% OT: 2-3 66.7% Game: 6-27 22.2% Rebount

#### DePaul 70 • 5

		IULai	5-PU		Re	uoui	lus							
22	Player	FG-FGA	FG-FGA	FT-FTA	Off	Def	Tot	PF	TP	A	TO	Blk	Stl	Min
04	Henry, Myke f	7-16	2-4	8-10	2	6	8	2	24	2	1	0	1	36
30	Ryckbosch,Peter f	0-0	0-0	0-0	1	1	2	1	0	0	1	0	0	7
05	Garrett,Billy g	2-10	0-5	3-3	0	4	4	4	7	2	1	0	0	23
11	Cain,Eli g	1-2	1-1	0-0	0	1	1	3	3	0	1	0	0	8
15	Simpson, Aaron g	5-13	3-6	0-3	3	5	8	2	13	1	0	0	0	41
01	Wood, Darrick	4-12	1-4	0-1	1	3	4	1	9	3	1	0	0	22
02	Hamilton, Tommy	3-8	0-1	4-6	3	4	7	1	10	0	0	1	0	35
03	Stimage,Rashaun	1-3	0-0	0-0	3	3	6	2	2	0	0	1	0	15
23	Gazi,Erten	0-2	0-2	2-2	2	3	5	4	2	5	2	0	0	38
	Team				0	0	0				1			
	Totals	23-66	7-23	17-25	15	30	45	20	70	13	8	2	1	225

FG % 1st Half: 10-28 35.7% 2nd half: 10-29 34.5% OT: 3-9 33.3% Game: 23-66 34.8% Deadball 376G % 1st Half: 6-11 54.5% 2nd half: 0-6 0.0% OT: 1-6 16.7% Game: 7-23 30.4% Reball fFT % 1st Half: 4-10 40.0% 2nd half: 11-13 84.6% OT: 2-2 100.0 Game: 17-25 68.0% 3

icials: John Gaffney, Bo Boroski, Earl Walton chnical fouls: Northwestern-None. DePaul-None

Score by periods	1st	2nd	ОТ	Total
Northwestern	29	32	17	78
DePaul	30	31	9	70

Last FG - NU OT-00:38, DPU OT-00:04.

Largest lead - NU by 9 OT-00:14, DPU by 7 2nd-15:47.

NU led for 10:37, DPU led for 30:31, Game, was field for 03:52.

Points NU DPU	Paint 32 20	T/O 8 7	Chance 13	Break 8 2	Bench 13 23	
510				-	2.5	

#### Score tied - 8 times. Lead changed - 9 times.

#### Sacred Heart 67 • 1-9

			TOLAI	J=PU		. Rei	Jour	lus							
22	Player		FG-FGA	FG-FGA	FT-FTA	Off	Def	Tot	PF	TP	Α	TO	Blk	Stl	Min
0	ALLEN, Jordan	f	2-5	0-0	1-2	2	0	2	2	5	0	1	0	1	11
34	FALZON, Tevin	f	3-8	1-2	2-2	1	4	5	1	9	4	1	0	0	35
1	BROOME, Cane	9	9-20	5-11	3-7	1	2	3	3	26	2	6	0	1	37
11	McKNIGHT, Quincy	q	5-9	1-1	4-4	1	4	5	2	15	3	1	0	0	28
22	HOEHN, Sean	9	2-6	2-4	2-2	1	0	1	0	8	4	1	0	1	25
14	ROBINSON, Chris		0-4	0-3	0-0	0	1	1	1	0	0	1	0	0	13
15	UKAEGBU, Jermaine		0-0	0-0	0-2	1	0	1	2	0	1	0	0	0	6
3	WALTON, Cole		0-0	0-0	1-2	1	0	1	2	1	0	0	0	0	11
33	NOWICKI, Filip		0-0	0-0	0-0	1	1	2	3	0	0	1	0	0	6
44	BUOVAC, Matej		1-3	1-3	0-0	0	2	2	2	3	0	1	0	0	28
	Team					1	2	3							
	Totals	П	22-55	10-24	13-21	10	16	26	18	67	14	13	0	3	200

FG % 1st Half: 11-28 39.3% 2nd half: 11-27 40.7% Game: 22-55 40.07
3FG % 1st Half: 5-10 50.0% 2nd half: 5-14 35.7% Game: 10-24 41.75
FT % 1st Half: 5-10 50.0% 2nd half: 8-11 72.7% Game: 13-21 61.90

#### Rebounds 5

#### iorthwestern 103 • 11-1

22	Player	FG-FGA	FG-FGA	FT-FTA	Off	Def	Tot	PF	TP	Α	TO	Blk	Stl	Min
34	Lumpkin, Sanjay f	2-3	1-1	2-2	1	3	4	2	7	2	0	0	0	17
35	Falzon, Aaron f	3-7	2-6	1-1	0	1	1	2	9	2	0	0	0	28
22	Olah, Alex c	8-10	0-0	5-6	2	3	5	4	21	0	1	0	0	20
14	Demps, Tre g	6-12	4-8	1-2	1	2	3	0	17	5	0	0	0	29
30	McIntosh, Bryant g	3-4	3-3	0-0	0	1	1	1	9	10	3	0	1	27
10	Hall, Charlie	0-0	0-0	0-0	0	0	0	0	0	0	0	0	0	4
20	Lindsey, Scottie	4-7	3-5	0-0	0	4	4	4	11	6	0	0	2	24
23	Ash, Jordan	3-4	1-2	3-4	1	2	3	1	10	2	1	0	0	17
32	Taphorn, Nathan	4-7	1-4	2-2	1	5	6	5	11	1	2	0	0	13
44	Skelly, Gavin	3-5	0-0	2-2	2	3	5	4	8	2	3	1	0	21
	Team				2	2	4							
	Totals	36-59	15-29	16-19	10	26	36	23	103	30	10	1	3	200

FG % 1st Half: 15-27 55.6% 2nd half: 21-32 65.6% Game: 36-59 61.0% 3FG % 1st Half: 5-12 41.7% 2nd half: 10-17 58.8% Game: 15-29 51.7% FT % 1st Half: 13-18 86.7% 2nd half: 3.4 75.0% Game: 16-19 84.2%

: Bo Boroski, Earl Watson, Edwin Young

## Score by periods 1st 2nd Total Sacred Heart 32 35 67

- SHU 2nd-01:39, NU 2nd-00:06. ead - SHU by 2 1st-18:29, NU by 39 2nd-02:23. for 00:20. NU led for 38:11. Game was tied for 01:29. | In Off 2nd Fast | Points | Paint T/O Chance | Break Bench | SHU 16 6 9 7 4 | NU 38 21 14 14 40 |

Score tied - 2 times. Lead changed - 2 times.

## Game 13 NU 74, Loyola (Md.) 59 Dec. 27, 2015 • Evanston, Ill.

Northwestern shook off a slow start to wrap up the nonconference portion of its season with a victory as it defeated Loyola (Md.) 74-59 at Welsh-Ryan Arena. Playing without the services of senior center Alex Olah, the Wildcats got off to a slow start. The Greyhounds scored the first nine points of the game and were ahead 20-6 with under seven minutes remaining in the opening half. Bryant McIntosh kept Northwestern in the game as he scored 12 first-half points, but the Wildcats trailed 33-22 at the intermission as the team connected on only seven of its 20 field goal attempts over the opening 20 minutes of play. The deficit was 12 with 17 minutes remaining when the Wildcats finally were able to get things going. A second consecutive basket by freshman Dererk Pardon—who was appearing in his first collegiate game—got an 18-4 run started. Pardon's third basket of the half cut the deficit to three before fellow freshman Aaron Falzon tied the game, 42-42, with a 3-pointer with 13:08 remaining. Northwestern's advantage was one, 49-48, with under 10 minutes left when back-to-back triples by Scottie Lindsey and McIntosh gave the hosts some breathing room. The duo followd with consecutive layups to extend the cushion to 11, 59-48, with seven minutes to go and Northwestern never led by less than nine the rest of the way. McIntosh finished with a career-high 33 points to go along with 8 assists to pace the Wildcats. Lindsey contributed 14 points off the bench and NU shot 65.6 percent (21-32) from the field in the second half en route to tallying 52 points following the break. After missing their first six 3-point attempts in the contest, the 'Cats connected on eight of final 11 tries from behind the arch.

#### Loyola (Md.) 59 • 1-10

22	Player	FG-FGA	FG-FGA	FT-FTA	Off	Def	Tot	PF	TP	A	TO	Blk	Stl	Mir
13	Rassman, Franz f	5-10	1-4	0-0	1	5	6	4	11	0	1	0	1	2.
21	Jones, Jarred f	4-6	0-0	0-0	2	3	5	2	8	2	3	1	0	24
35	Barnard, Chancellor f	1-5	0-1	2-2	2	1	3	2	4	0	0	1	1	2:
2	Walker, Andre g	5-12	2-6	3-4	0	5	5	2	15	7	1	0	1	35
23	Hubbard, Tyler g	3-11	2-8	0-0	0	2	2	1	8	2	0	0	1	21
1	Gorski, Nick	1-1	0-0	0-0	0	0	0	1	2	0	0	0	1	
11	Tuohy Jr., Sean	0-0	0-0	0-0	0	0	0	0	0	0	0	0	0	
22	Gregory, Cam	2-3	0-0	3-4	1	0	1	1	7	3	1	0	0	19
25	Fives, James	0-3	0-2	0-0	0	2	2	3	0	0	0	0	0	12
4	Provo, Nevell	1-1	0-0	0-0	0	0	0	0	2	2	0	0	2	- (
5	Laster, Eric	1-5	0-2	0-0	1	0	1	3	2	0	0	0	0	2
	Team				2	3	5				1			
	Totale	23-57	5-23	8-10	9	21	3	10	50	16	7	2	7	201

FG % 1st Half: 13-28 46.4% 2nd half: 10-29 34.5% Game: 23-57 40.4% 3FG % 1st Half: 4-13 30.8% 2nd half: 1-10 10.0% Game: 5-23 21.7% FT % 1st Half: 3-4 75.0% 2nd half: 5-6 83.3% Game: 8-10 80.0% Deadball Rebounds

#### lorthwestern 74 • 12-1

		lotal	3-Ptr		Rel	oour	ıds							
==	Player	FG-FGA	FG-FGA	FT-FTA	Off	Def	Tot	PF	TP	Α	TO	Blk	Stl	Min
34	Lumpkin, Sanjay f	1-5	0-1	0-0	0	8	8	1	2	0	0	0	0	31
35	Falzon, Aaron f	2-6	2-6	0-0	0	0	0	1	6	0	0	1	0	16
1	van Zegeren, Joey c	3-5	0-0	0-3	3	2	5	1	6	1	1	3	0	17
14	Demps, Tre g	3-9	0-1	1-2	0	3	3	0	7	7	1	0	1	37
30	McIntosh, Bryant g	11-15	3-5	8-9	0	3	3	3	33	8	4	0	1	39
20	Lindsey, Scottie	5-6	3-3	1-1	2	2	4	1	14	1	1	0	0	22
32	Taphorn, Nathan	0-2	0-1	0-0	0	1	1	0	0	0	1	0	0	3
44	Skelly, Gavin	0-1	0-0	0-0	0	1	1	0	0	0	1	1	0	12
5	Pardon, Dererk	3-3	0-0	0-2	2	2	4	2	6	0	1	1	0	23
	Team				0	4	4							
	Totals	28-52	8-17	10-17	7	26	33	9	74	17	10	6	2	200

FG % 1st Half: 7-20 35.0% 2nd half: 21-32 65.6% Game: 28-52 53.8% 3FG % 1st Half: 1-7 14.3% 2nd half: 7-10 70.0% Game: 8-17 47.1% FT % 1st Half: 7-12 58.3% 2nd half: 3-5 60.0% Game: 8-17 47.1%

icals: Bill Ek, Brian Dorsey, Lewis Garrison

.ast FG - LOYOLA 2nd-01:10, NU 2nd-00:41.
argest lead - LOYOLA by 14 1st-09:12, NU by 15 2nd-03:13.
OYOLA led for 25:20, NU led for 11:13, Game, was tied for 03:27.

nts Paint T/O Chance Break Bench OLA 18 12 6 6 13 38 12 11 10 20

#### Score tied - 2 times.

## Game 14 NU 81, Nebraska 72 Dec. 30, 2015 • Lincoln, Neb.

Northwestern earned its second double-digit winning streak in school history as it rallied back in the second half for an 81-72 victory at Nebraska in the Big Ten opener for both teams. The Wildcats trailed by as many as 12 points in the second half but surged back for the victory behind a 28-point, 12-rebound performance from freshman Dererk Pardon who was appearing in just his second collegiate game. The Wildcats trailed by as many as six in the first half before freshman Aaron Falzon led the visitors back as he hit three consecutive 3-pointers, the last of which put NU in front 26-22 with just under eight minutes left in the first half. Northwestern lead 35-30 with 2:46 to go following a triple by Tre Demps, but Nebraska scored the final eight points of the stanza to take a three-point lead at the break. The Cornhuskers knocked down seven 3-pointers over the opening 20 minutes of play, surpassing their season average for a game. Nebraska's lead grew to 12 points, 51-39, 2:17 into the second half before the Wildcats rallied back. NU chipped away and eventually tied the game, 60-60, on a Scottie Lindsey 3-pointer with 7:09 to go. Nebraska was up by three when Bryant McIntosh connected on a jumper and then Pardon followed with a putback slam that put Northwestern in front for good with 4:03 left. The lead was three when Pardon connected on a pair of free throws with 1:33 remaining. The Huskers hit one of two from the charity stripe on the other end before Pardon scored with a minute left to extend the lead to six and help seal the win. Pardon totaled 23 points and 11 rebounds after halftime and connected on 11 of 14 field goals in the contest in posting his first career double-double.

#### Northwestern 81 • 13-1, 1-0

		Total	3-Ptr											
22	Player	FG-FGA	FG-FGA	FT-FTA	Off	Def	Tot	PF	TP	Α	TO	Blk	Stl	Min
34	Lumpkin, Sanjay	0-1	0-1	0-0	2	5	7	3	0	0	2	0	0	32
35	Falzon, Aaron	4-6	4-6	0-0	1	3	4	0	12	0	1	0	0	24
01	van Zegeren, Joey	1-3	0-0	0-0	1	2	3	1	2	0	1	0	1	11
14	Demps, Tre	6-16	3-7	2-4	0	4	4	0	17	4	0	0	1	36
30	McIntosh, Bryant	4-14	0-5	3-3	2	0	2	0	11	8	1	0	0	37
05	Pardon, Dererk	11-14	0-0	6-8	7	5	12	4	28	0	0	1	1	29
20	Lindsey, Scottie	3-4	3-4	0-0	0	3	3	1	9	1	1	0	0	23
23	Ash, Jordan	0-0	0-0	0-0	0	0	0	0	0	0	0	0	0	0+
32	Taphorn, Nathan	0-0	0-0	2-2	0	0	0	0	2	0	0	0	0	0+
44	Skelly, Gavin	0-0	0-0	0-0	0	1	1	2	0	1	0	0	0	8
	Team				1	3	4				1			
	Totals	29-58	10-23	13-17	14	26	40	11	81	14	7	1	3	200

FG % 1st Half: 13-29 44.8% 2nd half: 16-29 55.2% Game: 29-58 50.0% 3FG % 1st Half: 5-13 38.5% 2nd half: 5-10 50.0% Game: 10-23 43.5% FT% 1st Half: 4-6 66.7% 2nd half: 9-11 81.8% Game: 13-17 76.5%

Deadball Rebounds

#### Nebraska 72 • 8-6, 0-1

			Total	3-Ptr		Rel	ooun	ıds							
z	Player		FG-FGA	FG-FGA	FT-FTA	Off	Def	Tot	PF	TP	Α	то	Blk	Stl	Min
2	Jacobson, Michael	f	3-4	0-0	1-1	3	1	4	5	7	0	0	1	1	18
1	Shields, Shavon	f	4-12	0-3	1-1	2	2	4	2	9	2	3	0	0	37
3	White III, Andrew	g	8-14	5-8	1-1	0	5	5	1	22	2	0	1	0	33
5	Watson Jr., Glynn	g	1-5	0-1	0-0	0	1	1	3	2	4	0	0	0	15
2	Parker, Benny	g	6-12	5-10	0-0	0	5	5	2	17	7	1	0	2	34
0	Webster, Tai		3-7	1-2	4-5	2	1	3	0	11	1	0	0	0	30
0	McVeigh, Jack		0-2	0-2	0-0	0	2	2	0	0	2	0	0	0	13
3	Fuller, Nick		0-1	0-0	0-0	1	0	1	2	0	0	1	0	0	7
0	Morrow Jr., Ed		2-3	0-0	0-0	0	0	0	1	4	0	0	1	0	13
	Team					0	0	0				1			
_	Totals		27-60	11-26	7-8	8	17	25	16	72	18	6	3	3	200

Officials: Gene Steratore, Lamont Simpson, Chris Beave Technical fouls: Northwestern-None, Nebraska-None,

Attendance: 14924 Actual Attendance: 12,657

 Score by periods
 1st
 2nd
 Total

 Northwestern
 35
 46
 81

 Nebraska
 38
 34
 72

oints Paint T/O Chance Break Ber IU 32 10 19 0 3 IEB 22 14 15 2 1

## Game 15 #4/4 Maryland 72, NU 59 Jan. 2, 2016 • Evanston, Ill.

Bryant McIntosh posted 17 points, 9 assists, 5 rebounds and 3 steals, but Northwestern couldn't overcome a cold shooting performance from 3-point range in dropping their Big Ten home opener to fourth-ranked Maryland 72-59 at Welsh-Ryan Arena. The Wildcats came into the game averaging 10.0 3-point field goals per contest, but connected on only two of their 20 attempts against the Terrapins. Uncharacteristic turnovers early in the contest allowed Maryland to jump out to an early advantage. Northwestern was within 17-11 just beyond the midway point of the opening half when the visitors went on a run to open up a big lead. A 21-5 surge by the Terrapins expanded their advantage to 22 points before eventually taking a 40-20 halftime lead. The Wildcats shot only 32 percent from the field over the opening 20 minutes of play and committed eight turnovers to only one for Maryland. Northwestern was much more effective following the intermission and appeared primed to make a charge on multiple occasions. The Wildcats got to within 14 on three occasions with plenty of time remaining, but each time a 3-pointer by the Terrapins helped quell the Northwestern surge and silence the large contingent in attendance. All-America candidate Melo Trimble posted 24 points, 8 assists and 8 rebounds to pace Maryland while Rasheed Sulaimon contributed 16 points, 6 assists and 6 rebounds. Northwestern managed to post a convincing 38-24 edge in points in the paint paced by centers Joey van Zegeren and Dererk Pardon who posted 8 points apiece.

## Maryland 72 • 13-1, 2-0 B1G

		TOLAI	_ >"PU		Re	Doui	lus							
22	Player	FG-FGA	FG-FGA	FT-FTA	Off	Def	Tot	PF	TP	Α	TO	Blk	Stl	Min
10	Jake Layman f	4-8	1-4	0-1	2	6	8	3	9	2	6	2	2	32
35	Damonte Dodd f	0-0	0-0	0-0	1	1	2	4	0	0	1	0	0	10
4	Robert Carter f	3-12	0-3	2-6	2	3	5	3	8	3	0	3	3	29
0	Rasheed Sulaimon g	6-9	4-6	0-0	0	6	6	1	16	6	1	1	1	34
2	Melo Trimble g	8-16	5-12	3-3	0	8	8	3	24	8	0	1	2	38
1	Jaylen Brantley	1-1	0-0	0-0	0	0	0	1	2	0	1	0	0	6
11	Jared Nickens	1-8	1-6	0-0	0	2	2	1	3	2	0	0	0	22
13	Ivan Bender	0-0	0-0	0-0	0	0	0	0	0	0	0	0	0	1
15	Michal Cekovsky	0-0	0-0	0-0	0	0	0	3	0	0	0	0	1	5
21	Varun Ram	0-0	0-0	0-0	0	0	0	0	0	0	0	0	0	1
33	Diamond Stone	4-4	0-0	2-2	1	2	3	1	10	0	2	2	0	22
	Team				0	3	3							
	Totals	27-58	11-31	7-12	6	31	37	20	72	21	11	9	9	200

3FG % 1st Half: 5-16 31.3% 2nd half: 6-15 40.0% Game: 11-31 35.5' FT % 1st Half: 1-3 33.3% 2nd half: 6-9 66.7% Game: 7-12 58.3' Deadball Rebounds 3

#### Northwestern 59 • 13-2, 1-1 B1G

		TOLAI	3°PU		. Re	Doui	ius							
22	Player	FG-FGA	FG-FGA	FT-FTA	Off	Def	Tot	PF	TP	A	TO	Blk	Stl	Min
34	Lumpkin, Sanjay f	1-6	0-3	0-0	1	2	3	1	2	0	1	0	1	18
35	Falzon, Aaron f	1-4	0-2	6-8	3	2	5	3	8	1	0	0	1	29
1	van Zegeren, Joey c	3-3	0-0	2-7	2	1	3	2	8	0	2	1	0	16
14	Demps, Tre g	4-16	1-6	0-0	0	1	1	0	9	0	3	0	0	37
30	McIntosh, Bryant g	7-16	0-3	3-4	0	5	5	3	17	9	3	0	3	39
20	Lindsey, Scottie	2-5	1-3	2-2	1	3	4	3	7	0	1	0	1	20
23	Ash, Jordan	0-1	0-1	0-0	0	0	0	0	0	0	0	0	0	2
32	Taphorn, Nathan	0-2	0-1	0-0	0	3	3	1	0	0	0	0	0	11
44	Skelly, Gavin	0-1	0-1	0-0	0	2	2	0	0	0	1	0	0	- 5
5	Pardon, Dererk	4-5	0-0	0-1	1	5	6	3	8	1	0	1	1	23
	Team				5	3	8				1			
	Totals	22-59	2-20	13-22	13	27	40	16	59	11	12	2	7	200
	O 1-11-16 0 3F 33 00/ 3-		24 41 2	o c		33 F		20/						

FG % Ist Half: 8-25 \$2.0% 2nd half: 14-34 41.2% Game: 22-59 37.3% 3FG % Ist Half: 1-8 12.5% 2nd half: 1-12 8.3% Game: 22-20 10.0% FT % Ist Half: 3-7 42.9% 2nd half: 10-15 66.7% Game: 13-22 59.1% Officials: Terry Wymer, Glenn Mayborg, Rob Riley

Attendance: 8117

| Score by periods | 1st | 2nd | Total | Maryland | 40 | 32 | 72 | Northwestern | 20 | 39 | 59 | | Start FG - UMD 2nd-03:36, NU 2nd-00:38. Largest lead - UMD by 22 | 1st-01:05, NU by 1 | 1st-18:32. UMD nef for 36 | 79 | NI | left for 1144 | General was telefor ft 1147 | Start FG - UMD 2nd-03:36 | NI | 1st FG | NI | 1st FG

| In Off 2nd Fast | Points | Paint T/O Chance Break | Benc | UMD | 24 | 11 | 3 | 14 | 15 | NU | 38 | 10 | 10 | 16 | 15 |

Score tied - 1 time. Lead changed - 3 time

## Game 16 Ohio State 65, NU 56 Jan. 6, 2016 • Evanston, Ill.

Bryant McIntosh scored 15 points and Dererk Pardon pulled down 14 rebounds but Northwestern succumbed to a late Ohio State run in falling 65-56 at Welsh-Ryan Arena. The Wildcats trailed 51-50 following a 3-pointer by Aaron Falzon with 6:03 remaining, but the Buckeyes responded with a 14-3 run over the next four minutes to pull away. Four days after a cold shooting performance from 3-point range against Maryland (2 for 20), NU continued to struggle from behind the arch against Ohio State. Northwestern missed its first 11 3-point attempts during the first half vs. OSU. Despite the struggles, the 'Cats were in front 10-6 following a layup by Tre Demps six and a half minutes into the contest. With the game tied 17-17 with six minutes to go in the half, Ohio State rattled off nine straight points to go up 26-17 with four minutes remaining. A pair of buckets by Gavin Skelly helped spark a Northwestern comeback. A triple by Demps finally got the lid off for NU before Nathan Taphorn drilled a 3-pointer out of the corner in the closing seconds of the first half as the Wildcats closed the stanza on a 10-0 run to take a 27-26 lead at the break. The second period started well for Northwestern when Joey van Zegeren converted a three-point play to push the lead to four. The teams would battle back and forth throughout the majority of the stanza. Ohio State was up by three when McIntosh drilled a 3-pointer from the top of the key to tie the game for the 11th time, 44-44, with 9:10 left. The Buckeyes went up by five following Kam Williams' fifth triple of the game with 7:25 remaining, but NU got it to one on Falzon's trey with 6:03 left, but the Buckeyes made the key plays down the stretch to earn the victory.

## Game 17 NU 77, Minnesota 52 Jan. 9, 2016 • Minneapolis, Minn.

Freshman Aaron Falzon matched a career high by scoring 20 points, including hitting six 3-pointers, as Northwestern rolled to a 77-52 road win over Minnesota at Williams Arena. Bryant McIntosh dished out a career-best 11 assists and the 25-point margin of victory was the Wildcats highest in a Big Ten road game since a 77-20 win at Chicago on Jan. 14, 1944. Trailing 9-5 early on, the 'Cats got things going behind Falzon as he hit a trio of triple during a 15-2 run that put the visitors in front 20-11. The Northwestern lead grew to as many as 11, 29-18, before Minnesota got back within striking distance at 32-26 at halftime. After Joey van Zegeren closed the Wildcats' first-half scoring with a pair of dunks, he started the second stanza with two more before a jumper by Falzon forced the Golden Gophers to burn an early timeout. Falzon hit his fifth triple of the game to stretch the lead to 15 before Nate Mason hit a pair of 3-pointers to get Minnesota back within nine. However, Falzon answered by draining his sixth trey and Northwestern led by double figures the rest of the way. Minnesota was still in contention trailing by 13, but a 14-5 Northwestern run increased the advantage to 60-38 with just over eight minutes remaining and the 'Cats cruised the rest of the way. NU shot 65.2 percent (15-23) from the field in the second half as it out-scored Minnesota 45-26. The victory margin was Northwestern best in a Big Ten game since a 78-47 win over Ohio State on Jan. 25, 1997. The win improved the Wildcats to 4-0 in true road games for the first time since the 1930-31 campaign.

## Game 18 NU 70, Wisconsin 65 Jan. 12, 2016 • Evanston, Ill.

Bryant McIntosh posted 28 points, 5 assists and 4 rebounds and Northwestern used a late run to earn a 70-65 win over Wisconsin at Welsh-Ryan Arena. The Wildcats got off to a great start, surging out to an early 12-3 lead with McIntosh having a role in each of the team's first dozen points, scoring 8 with two assists. NU eventually cooled off and Wisconsin heated up as the visitors took an 18-16 lead with just under seven minutes remaining in the opening stanza. The Wildcats would eventually take a 26-24 advantage into halftime. The score was tied 30-30 when McIntosh hit a 3-pointer and Sanjay Lumpkin followed with two free throws to put the 'Cats up by five. The teams battled back and forth with Wisconsin taking a 47-45 lead with just under nine minutes left following a triple by Zak Showalter. However, Northwestern embarked on a decisive 16-6 run over the next six minutes. One free throw by Dererk Pardon and two more from Lumpkin gave the Wildcats the lead before McIntosh found Joey van Zegeren for an alley-oop dunk. A layup by McIntosh pushed the advantage to five before Bronson Koenig hit a three to cut the lead to two. McIntosh answered right back with a trey of his own, though, before Aaron Falzon hit two free throws to make it a seven-point game, 57-50, with 4:45 left. Wisconsin got back within four with four minutes to go, but consecutive buckets by McIntosh helped seal the win. Northwestern shot a whopping 32 free throws in the second half and McIntosh scored 20 points following the break en route to the team's second straight victory.

			Total	3-Ptr		Rel	ooun	ds							
==	Player		FG-FGA	FG-FGA	FT-FTA	Off	Def	Tot	PF	TP	Α	то	Blk	Stl	l N
1	Tate, Jae'Sean	f	4-8	0-0	1-6	1	3	4	1	9	1	2	0	0	П
2	Loving, Marc	f	4-10	0-4	2-5	2	5	7	1	10	2	3	0	1	
33	Bates-Diop, Keita	f	0-3	0-2	0-0	0	2	2	2	0	0	1	0	0	
32	Thompson, Trevor	с	5-9	0-0	2-3	3	7	10	4	12	1	0	1	1	
13	Lyle, JaQuan	9	1-7	0-3	5-6	1	4	5	1	7	7	6	1	2	
00	Mitchell, Mickey		1-2	0-0	0-0	0	2	2	3	2	3	0	0	0	
12	Harris, A.J.		1-1	0-0	0-0	0	1	1	0	2	3	0	0	1	
14	Lane, Joey		0-0	0-0	0-0	0	0	0	0	0	0	0	0	0	
15	Williams, Kam		8-13	5-9	0-0	1	1	2	0	21	1	0	1	2	
4	Giddens, Daniel		1-3	0-0	0-2	1	2	3	1	2	0	0	3	0	
	Team					2	6	8	1						
	Totals		25-56	5-18	10-22	11	33	44	14	65	18	12	6	7	7

FG % 1st Half: 11-27 40.7% 2nd half: 14-29 48.3% Game: 25-56 44.6% 3FG % 1st Half: 2-10 20.0% 2nd half: 3-8 37.5% Game: 5-18 27.8% FT % 1st Half: 2-6 33.3% 2nd half: 8-16 50.0% Game: 10-22 45.5%

Deadball Rebounds

#### Northwestern 56 • 13-3, 1-2 B1G

		lotai	3-Ptr		. ĸe	DOUL	ias .							
22	Player	FG-FGA	FG-FGA	FT-FTA	Off	Def	Tot	PF	TP	A	TO	Blk	Stl	Min
34	Lumpkin, Sanjay f	0-2	0-2	0-0	2	5	7	4	0	1	2	2	0	21
35	Falzon, Aaron f	3-11	1-7	1-2	1	6	7	3	8	0	0	1	0	30
1	van Zegeren, Joey c	2-4	0-0	3-3	1	2	3	4	7	0	1	0	0	14
14	Demps, Tre g	3-17	1-8	0-0	1	0	1	4	7	0	0	0	0	35
30	McIntosh, Bryant g	5-15	2-4	3-4	0	2	2	2	15	6	5	0	1	39
20	Lindsey, Scottie	0-2	0-2	0-0	0	4	4	2	0	3	1	0	1	15
23	Ash, Jordan	0-0	0-0	0-0	0	0	0	0	0	0	0	0	0	1
32	Taphorn, Nathan	2-2	2-2	0-2	1	1	2	0	6	1	0	1	0	12
44	Skelly, Gavin	2-3	0-0	0-0	2	0	2	1	4	0	0	1	0	8
5	Pardon, Dererk	4-11	0-0	1-4	7	7	14	0	9	0	0	2	0	25
	Team				1	1	2				1			
	Totals	21-67	6-25	8-15	16	28	44	20	56	11	10	7	2	200

FR % 1st Half: 2-13 15.4% 2nd half: 4-12 23.3% Game: 6-25 24. FT % 1st Half: 5-9 55.6% 2nd half: 3-6 50.0% Game: 8-15 53.

In Off 2nd East

Northwestern 27 29 30

Last FG - OSU 2nd-03:00. NU 2nd-00:40.

st FG - OSU 2nd-03:00, NU 2nd-00:40. rgest lead - OSU by 12 2nd-02:01, NU by 4 1st-13:30. 38 11 7 13 27 30 11 17 16 19 Score tied - 11 times

Score tied - 11 times. Lead changed - 6 times.

#### rthwestern 77 • 14-3, 2-2

		IULai	>=PU		Rei	Jour	lus							
22	Player	FG-FGA	FG-FGA	FT-FTA	Off	Def	Tot	PF	TP	Α	TO	Blk	StI	Min
35	Falzon, Aaron f	7-10	6-9	0-0	0	3	3	0	20	1	2	1	1	29
01	van Zegeren, Joey c	4-5	0-0	3-3	2	2	4	3	11	1	2	1	1	21
14	Demps, Tre g	5-11	1-5	2-2	0	5	5	0	13	1	0	0	1	38
30	McIntosh, Bryant g	3-9	1-5	0-0	1	3	4	2	7	11	2	0	0	32
34	Lumpkin, Sanjay g	1-4	1-2	0-0	3	7	10	0	3	2	1	0	1	23
05	Pardon, Dererk	1-1	0-0	3-4	0	0	0	3	5	1	3	1	0	18
10	Hall, Charlie	0-0	0-0	0-0	0	0	0	0	0	0	0	0	0	1
20	Lindsey, Scottie	4-6	1-3	0-0	0	0	0	1	9	1	2	0	2	16
23	Ash, Jordan	1-1	0-0	2-2	0	2	2	2	4	0	0	0	0	8
32	Taphorn, Nathan	2-2	1-1	0-0	0	0	0	2	5	0	0	0	0	12
44	Skelly, Gavin	0-1	0-0	0-0	0	1	1	0	0	0	0	0	0	2
	Team				2	2	4				1			
	Totals	28-50	11-25	10-11	8	25	33	13	77	18	13	3	6	200
_					٠.									

FG % 1st Half: 13-27 48.1% 2nd half: 15-23 65.2% Game: 28-50 56.0' 3FG % 1st Half: 5-14 35.7% 2nd half: 6-11 54.5% Game: 11-25 44.0'

i.0% Deadball I.0% Rebounds

#### Minnesota 52 • 6-10, 0-

		TOLAI	3°PU		Rei	Journ	ius .							
22	Player	FG-FGA	FG-FGA	FT-FTA	Off	Def	Tot	PF	TP	Α	TO	Blk	Stl	Min
03	Murphy, Jordan f	1-5	0-2	2-2	0	3	3	3	4	0	4	1	2	22
24	King, Joey f	1-3	1-2	0-0	0	2	2	1	3	0	0	0	1	34
21	Konate, Bakary	5-8	0-0	2-2	2	1	3	4	12	1	1	1	0	34
02	Mason, Nate g	4-12	3-7	2-2	0	1	1	2	13	6	1	0	0	37
11	Morris, Carlos g	3-8	1-4	0-0	0	1	1	1	7	1	2	0	1	24
01	McBrayer, Dupree	2-4	0-0	4-6	0	4	4	1	8	2	3	0	0	21
04	Dorsey, Kevin	2-5	0-2	0-0	0	2	2	1	4	2	0	0	0	15
32	Gilbert, Ahmad	0-1	0-1	1-2	0	0	0	0	1	0	0	0	0	13
	Team				1	0	1							
	Totals	18-46	5-18	11-14	3	14	17	13	52	12	11	2	4	200

3FG % 1st Half: 3-10 30.0% 2nd half: 2-8 25.0% Game FT % 1st Half: 3-4 75.0% 2nd half: 8-10 80.0% Game

ils: Lamont Simpson, Steve McJunkins, John Gaffney ical fouls: Northwestern-None. Minnesota-None. Jance: 10436

 Score by periods
 1st 2nd
 Total

 Northwestern
 32 45
 77

 Minnesota
 26 26
 52

pints Paint T/O Chance Break Bench
U 26 10 2 10 23
INN 24 16 4 0 13

Score tied - 1 time.

## Wisconsin 65 • 9-9, 1-4 B1G

		l	l	l	l		1			Ι.				
22	Player	FG-FGA	FG-FGA	FI-FIA	Off	Det	lot	PF	TP	A	TO	Blk	Sti	Min
10	Hayes, Nigel f	5-10	1-3	6-7	2	4	6	4	17	6	2	0	1	38
22	Happ, Ethan f	4-6	0-0	4-6	1	5	6	4	12	0	2	0	3	27
30	Brown, Vitto f	2-5	0-0	0-0	0	1	1	1	4	0	0	0	0	14
24	Koenig, Bronson g	3-9	3-8	0-0	0	1	1	5	9	0	3	0	1	36
3	Showalter, Zak g	3-7	2-5	0-0	0	3	3	3	8	7	1	1	0	35
11	Hill, Jordan	1-6	1-4	0-0	0	1	1	1	3	3	1	0	0	21
21	Iverson, Khalil	3-4	0-0	0-0	2	0	2	1	6	2	0	0	2	8
25	Illikainen, Alex	3-4	0-1	0-0	1	0	1	2	6	1	1	0	1	21
	Team				1	3	4				2			
	Totals	24-51	7-21	10-13	7	18	25	21	65	19	12	- 1	8	200

FG % 1st Half: 11-23 47.8% 2nd half: 13-28 46.4% Game: 24-51 47.1% 3FG % 1st Half: 2-8 25.0% 2nd half: 5-13 38.5% Game: 7-21 33.3% Rebounds 0

#### Northwestern 70 • 15-3, 3-2 B1G

			rotai	3-Ptr		Kei	DOUR	as							
22	Player		FG-FGA	FG-FGA	FT-FTA	Off	Def	Tot	PF	TP	Α	TO	Blk	Stl	Min
34	Lumpkin, Sanjay	-	2-2	1-1	4-6	2	3	5	2	9	0	1	0	1	27
35	Falzon, Aaron	ı	2-6	1-4	4-4	2	3	5	0	9	0	0	0	0	28
1	van Zegeren, Joey	:	2-3	0-0	1-2	0	4	4	5	5	0	0	2	0	23
14	Demps, Tre	,	3-10	0-2	2-4	0	4	4	0	8	3	2	0	1	39
30	McIntosh, Bryant	,	10-19	2-3	6-8	1	3	4	2	28	5	5	0	1	37
20	Lindsey, Scottie		0-1	0-0	0-0	0	1	1	1	0	0	1	0	0	12
23	Ash, Jordan		0-0	0-0	0-0	0	0	0	0	0	0	0	0	0	4
32	Taphorn, Nathan		0-1	0-1	0-0	0	0	0	0	0	0	1	0	1	3
44	Skelly, Gavin		2-3	0-1	1-2	3	0	3	2	5	0	0	0	1	11
5	Pardon, Dererk		1-1	0-0	4-8	2	2	4	5	6	2	1	0	0	16
	Team					1	3	4							
	Totals	1	22-46	4-12	22-34	11	23	34	17	70	10	11	2	5	200

FT % 1st Half: 2-2 100.0 2nd half: 20-32 62.5%

Technical fouls: Wisconsin-None. Northwestern-Non Attendance: 7264

Score by periods	1st	2nd	Total
Wisconsin	24	41	65
Northwestern	26	44	70

s - WIS 2nd-00:01, NU 2nd-02:59. t lead - WIS by 2 1st-06:52, NU by 9 1st-16:02. d for 02:13. NU led for 35:55. Game was tied for 01:52. | In Off 2nd Fast | Points | Paint | T/O | Chance Break | Bend | WIS | 18 | 7 | 4 | 0 | 15 | NU | 30 | 11 | 11 | 2 | 11 |

Score tied - 4 times. Lead changed - 8 times.

## MISCELLANEOUS STATISTICS

INDIVIDUAL CAREER HIGHS	BRYANT McINTOSH	ACTIVE TEAM LEADERS
INDIVIDUAL CARLER HIGHS	Points33 vs. Loyola (Md.) (12/27/15)	ACTIVE TEAM LEADERS
JORDAN ASH	Rebounds6 vs. Indiana (2/25/15)	POINTS
Points	FG 11 (2x) last vs. Loyola (Md.) (12/27/15)	Tre Demps1,261
Rebounds	3-pt FG5 vs. Columbia (11/20/15)	Alex Olah
FG3 (2x) last vs. Sacred Heart (12/21/15)	FT8 (2x) last vs. Loyola (Md.) (12/27/15)	Bryant McIntosh627
3-pt FG	Assists11 at Minnesota (1/9/16)	Joey van Zegeren495
FT3 vs. Sacred Heart (12/21/15)	Steals 4 vs. Fairfield (11/18/15)	Sanjay Lumpkin349
Assists 4 vs. New Orleans (11/28/15)	Minutes45 at DePaul (12/19/15)	
Steals 1 vs. UNC (11/23/15)		REBOUNDS
Minutes 17 (2x) last vs. Sacred Heart (12/21/15)	ALEX OLAH	Alex Olah596
	Points25 vs. Michigan (3/3/15)	Sanjay Lumpkin385
TRE DEMPS	Rebounds13 vs. Iowa (2/15/15)	Joey van Zegeren370
Points23 (4x) last vs. Chicago St. (12/13/15)	FG12 vs. Michigan (3/3/15)	Tre Demps297
Rebounds9 vs. Chicago St. (12/13/15)	3-pt FG3 at Nebraska (3/1/14)	Vic Law153
FG9 (2x) last vs. Chicago St. (12/13/15)	FT	
3-pt FG5 vs. Chicago St. (12/13/15)	Assists7 (2x) last vs. N. Kentucky (12/27/14)	ASSISTS
FT	Steals	Bryant McIntosh273
Assists 7 (4x) last vs. Loyola (Md.) (12/27/15)	Minutes44 vs. Michigan (3/3/15)	Tre Demps247
Steals3 vs. New Orleans (11/28/15)	DERERK PARDON	Alex Olah150
Minutes46 vs. Michigan (3/3/15)	Points28 at Nebraska (12/30/15)	Sanjay Lumpkin
A A DOW TAX TON	Rebounds	Vic Law
AARON FALZON	FG11 at Nebraska (12/30/15)	VIC Law 41
Points20 (2x) last at Minnesota (1/9/16)	3-pt FGnone	BLOCKED SHOTS
Rebounds7 vs. Ohio State (1/6/16)	FT6 at Nebraska (12/30/15)	Alex Olah169
FG8 vs. UMass Lowell (11/13/15)	Assists	Joey van Zegeren
3-pt FG6 at Minnesota (1/9/16)	Steals	Sanjay Lumpkin
FT6 vs. Maryland (1/2/16)	Minutes29 at Nebraska (12/30/15)	Gavin Skelly
Assists	Militates27 at Nebraska (12/30/13)	Scottie Lindsey
Minutes	GAVIN SKELLY	2500000 21114000 1111411111111111111111111
Minutes	Points	STEALS
CHARLIE HALL	Rebounds8 vs. New Orleans (11/28/15)	Sanjay Lumpkin 67
Pointsnone	FG4 vs. New Orleans (11/28/15)	Alex Olah48
Reboundsnone	3-pt FGnone	Tre Demps
FGnone	FT5 vs. Missouri (11/24/15)	Joey van Zegeren 30
3-pt FGnone	Assists 3 vs. MVSU (12/14/14)	Bryant McIntosh28
FTnone	Steals 3 vs. MVSU (12/14/14)	
Assistsnone	Minutes21 vs. Sacred Heart (12/21/15)	3-POINT FIELD GOALS
Stealsnone		Tre Demps170
Minutes4 vs. Sacred Heart (12/21/15)	NATHAN TAPHORN	Bryant McIntosh68
14111aces	Points16 vs. MVSU (12/14/14)	Nathan Taphorn56
VIC LAW	Rebounds6 vs. Sacred Heart (12/21/15)	Scottie Lindsey47
Points17 vs. Penn State (2/21/15)	FG7 vs. MVSU (12/14/14)	Sanjay Lumpkin35
Rebounds11 vs. Penn State (2/21/15)	3-pt FG 3 (5x) last vs. SIUE (12/5/15)	
FG7 vs. Penn State (2/21/15)	FT 2 (5x) last vs. Sacred Heart (12/21/15)	GAMES PLAYED
3-pt FG3 (3x) last vs. Indiana (2/25/15)	Assists 3 vs. MVSU (12/15/15)	Tre Demps117
FT 8 vs. Elon (11/22/14)	Steals 2 at Stanford (11/14/13)	Alex Olah
Assists4 (2x) last vs. Elon (11/22/14)	Minutes27 vs. Missouri (11/28/13)	Joey van Zegeren
Steals3 vs. Michigan State (2/10/15)		Sanjay Lumpkin
Minutes38 vs. Michigan (3/3/15)	JOEY VAN ZEGEREN	Nathan Taphorn66
	Points21 at Georgia Tech (3/8/14)	GAMES STARTED
SCOTTIE LINDSEY	Rebounds10 (3x) last at Penn State (12/3/14)	Alex Olah105
Points	FG9 (2x) last at Penn State (12/3/14)	Sanjay Lumpkin
Rebounds7 vs. MVSU (12/15/15)	3-pt FGnone	Tre Demps
FG9 vs. New Orleans (11/28/15)	FT4 (3x) last vs. New Orleans (11/28/15)	Bryant McIntosh47
3-pt FG6 vs. New Orleans (11/28/15)	Assists3 vs. Virginia (2/18/14)	Joey van Zegeren
FT2 (4x) last vs. New Orleans (11/28/15)	Steals2 (3x) last vs. Presbyterian (12/27/14)	Joey van Zegeren
Assists7 vs. Missouri (11/24/15)	Minutes35 at Miami (Fla.) (12/8/13)	
Steals 2 (5x) last vs. Sacred Heart (12/21/15)		
Minutes38 vs. Iowa (2/15/15)		
CANNAVIANA		
SANJAY LUMPKIN		
Points		
Rebounds		
FG		
3-pt FG		
FT4 (4x) last vs. Wisconsin (1/12/16) Assists 5 vs. MVSII (12/14/14)		



# JOEY VAN ZEGEREN

6-10 · 235 · Gr. · Center Hoogeveen, Netherlands Canarias Basketball Academy/ Virginia Tech

#### **2015-16 SEASON NOTES**

- ullet Appeared in first game as a Wildcat vs. UMass Lowell (11/13), posting 4 rebounds with a blocked shot and a steal
- $\bullet$  Grabbed 6 rebounds in 10 minutes of action in a win over Columbia (11/20)
- Connected on all three field goals en route to 8 points with 5 rebounds in a victory over Missouri (11/24)
- In his return to Virginia Tech (12/1), contributed a pair of dunks late in regulation to help lead the Wildcats to victory
- $\bullet$  Blocked a season-high 5 shots to go along with 6 points and 8 rebounds in a win over SIUE (12/5)
- Missed four straight games from 12/13-21 due to a right foot injury
- Returned from injury to make first start as a Wildcat in a win over Loyola (Md.) (12/27), posting 6 points, 5 rebounds and 3 blocks
- $\bullet$  Posted 8 points, including hitting a three field goal attempts, vs. No. 4 Maryland (1/2)
- Tallied a season-high 11 points, including nine consecutive for the team spanning both halves, in a victory at Minnesota (1/9)



## 5 DERERK PARDON

6-8 · 230 · Fr. · Center Cleveland, Ohio Villa Angela-St. Joseph

#### **2015-16 SEASON NOTES**

- Ranks fourth in the Big Ten in league play with a .656 field goal percentage and sixth with an average of 7.2 rebounds per game
- Made collegiate debut in a comeback victory over Loyola (Md.) (12/27), connecting on all three field goal attempts in scoring 6 points with 4 rebounds and a blocked shot
- $\bullet$  In just his second collegiate game, posted a double-double with 28 points and 12 rebounds (23 and 11 in the second half) in a stellar performance to key a comeback from a 12-point deficit in a victory over Nebraska (12/30) in the Big Ten opener
- Connected on four of five field goal attempts in posting 8 points with 6 rebounds vs. No. 4 Maryland (1/2)
- Recorded 9 points and a career-high 14 rebounds (7 offensive) with a pair of blocked shots vs. Ohio State (1/6)
- The 14 rebounds vs. Ohio State were the most by a Northwestern player in a game since Jared Swopshire had 16 at Nebraska Jan. 26, 2013

### **VAN ZEGEREN'S GAME-BY-GAME STATISTICS**

Opponent	GS	FG	3FG	FT	Reb	Pts	Α	TO	В	S	Min
UMass Lowell		0-1	0-0	1-5	4	1	0	0	1	1	10
Fairfield		2-3	0-0	2-3	2	6	0	0	1	0	12
Columbia		1-1	0-0	0-0	6	2	1	4	0	1	10
vs. North Carolina		1-1	0-0	0-0	2	2	0	1	1	1	13
vs. Missouri		3-3	0-0	2-4	5	8	0	3	1	0	15
New Orleans		0-2	0-0	4-4	3	4	1	1	1	0	19
at Virginia Tech		2-3	0-0	0-0	2	4	0	2	1	0	14
SIU Edwardsville		2-4	0-0	2-7	8	6	0	0	5	0	16
Chicago State					DNP						
Miss. Valley State					DNP						
at DePaul					DNP						
Sacred Heart					DNP						
Loyola (Md.)	*	3-5	0-0	0-3	5	6	1	1	3	0	17
at Nebraska	*	1-3	0-0	0-0	3	2	0	1	0	1	11
Maryland	*	3-3	0-0	2-7	3	8	0	2	1	0	16
Ohio State	*	2-4	0-0	3-3	3	7	0	1	0	0	14
at Minnesota	*	4-5	0-0	3-3	4	11	1	2	1	1	21
Wisconsin	*	2-3	0-0	1-2	4	5	0	0	2	0	23

#### **PARDON'S GAME-BY-GAME STATISTICS**

Opponent	GS	FG	3FG	FT	Reb	Pts	Α	TO	В	S	Min
UMass Lowell					DNP						
Fairfield					DNP						
Columbia					DNP						
vs. North Carolina					DNP						
vs. Missouri					DNP						
New Orleans					DNP						
at Virginia Tech					DNP						
SIU Edwardsville					DNP						
Chicago State					DNP						
Miss. Valley State					DNP						
at DePaul					DNP						
Sacred Heart					DNP						
Loyola (Md.)		3-3	0-0	0-2	4	6	0	1	1	0	23
at Nebraska		11-14	0-0	6-8	12	28	0	0	1	1	29
Maryland		4-5	0-0	0-1	6	8	1	0	1	1	23
Ohio State		4-11	0-0	1-4	14	9	0	0	2	0	25
at Minnesota		1-1	0-0	3-4	0	5	1	2	0	2	18
Wisconsin		1-1	0-0	4-8	4	6	2	1	0	0	16



## 10 CHARLIE HALL

6-5 · 200 · Fr. · Forward Los Angeles, Calif. Crossroads School

#### 2015-16 SEASON NOTES

 Made collegiate debut in a season-opening victory over UMass Lowell (11/13)



# 14 TRE DEMPS

6-3 · 202 · R-Sr. · Guard Concord, Calif. Ronald Reagan (San Antonio)

#### **2015-16 SEASON NOTES**

- Got married during the summer of 2015 to his wife, Heather
- Ranks 17th in school history with 1,269 career points and eighth with 170 3-point field goals
- $\bullet$  Assist-to-turnover ratio of 3.26 (62 assists, 19 turnovers) ranks 24th in the nation
- $\bullet$  Handed out 25 assists with only one turnover over a six-game stretch from Dec. 13-30
- $\bullet$  Was one of the top 20 players in the nation to take part in the Nike Basketball Academy camp in California last August
- Tallied 10 points with 3 assists in a season-opening win over UMass Lowell (11/13)
- Scored a season-high 22 points with four 3-pointers and 6 assists in an overtime victory over Columbia (11/20)
- Accounted for the team's first 10 points of the game en route to posting 16 points with 5 assists and 3 steals in a win over New Orleans (11/28)
- $\bullet$  Posted the team's first nine points of the game en route to scoring 17 in a victory at Virginia Tech (12/1)
- Matched a career high with 7 assists in a win over SIUE (12/5)
- Equaled a career high with 23 points while posting new bests of 9 rebounds and five 3-pointers in a victory over Chicago State (12/13)
- Recorded 18 points, 7 rebounds and 4 assists to earn the Waldo Fisher/ Frank McGrath Award as the MVP of the Northwestern/DePaul game (12/19)
- Tallied 17 points with 5 assists in a win over Sacred Heart (12/21)

#### HALL'S GAME-BY-GAME STATISTICS

GS	FG	3FG	FT	Reb	Pts	Α	TO	В	S	Min
	0-0	0-0	0-0	0	0	0	0	0	0	1
				DNP						
				DNP						
				DNP						
				DNP						
	0-0	0-0	0-0	0	0	0	0	0	0	1
				DNP						
				DNP						
	0-0	0-0	0-0	0	0	0	0	0	0	2
				DNP						
	0-0	0-0	0-0	0	0	0	0	0	0	0+
	0-0	0-0	0-0	0	0	0	0	0	0	4
				DNP						
				DNP						
				DNP						
				DNP						
	0-0	0-0	0-0	0	0	0	0	0	0	1
				DNP						
	GS	0-0 0-0 0-0 0-0	0-0 0-0  0-0 0-0  0-0 0-0  0-0 0-0  0-0 0-0	0-0 0-0 0-0  0-0 0-0 0-0  0-0 0-0 0-0  0-0 0-0	0-0 0-0 0-0 0 DNP DNP DNP DNP O-0 0-0 0-0 0 DNP	0-0 0-0 0-0 0 0 0    DNP	0-0 0-0 0-0 0 0 0 0	0-0 0-0 0-0 0 0 0 0 0 0 0	0-0 0-0 0-0 0 0 0 0 0 0 0 0 0 0 0 0 0 0	0-0 0-0 0-0 0 0 0 0 0 0 0 0 0 0 0 0 0 0

#### **DEMPS' GAME-BY-GAME STATISTICS**

Opponent	GS	FG	3FG	FΤ	Reb	Pts	Α	TO	В	S	Min
UMass Lowell	*	3-9	1-5	3-4	1	10	3	0	0	0	36
Fairfield	*	4-16	0-7	6-8	2	14	3	1	0	0	39
Columbia	*	9-19	4-8	0-1	3	22	6	2	0	0	45
vs. North Carolina	*	7-16	4-7	3-4	3	21	3	2	0	1	37
vs. Missouri	*	5-9	1-2	2-3	4	13	2	3	0	1	37
New Orleans	*	7-14	2-6	0-0	1	16	5	1	0	3	28
at Virginia Tech	*	8-21	1-9	0-0	6	17	4	1	0	0	45
SIU Edwardsville	*	3-8	1-3	0-0	1	7	7	3	0	0	29
Chicago State	*	9-18	5-10	0-0	9	23	3	0	0	0	34
Miss. Valley State	*	4-13	1-5	4-5	4	13	2	0	0	0	34
at DePaul	*	7-20	1-6	3-4	7	18	4	0	0	1	43
Sacred Heart	*	6-12	4-8	1-2	3	17	5	0	0	0	29
Loyola (Md.)	*	3-9	0-1	1-2	3	7	7	1	0	1	37
at Nebraska	*	6-16	3-7	2-4	4	17	4	0	0	1	36
Maryland	*	4-16	1-6	0-0	1	9	0	3	0	0	37
Ohio State	*	3-17	1-8	0-0	1	7	0	0	0	0	35
at Minnesota	*	5-11	1-5	2-2	5	13	1	0	0	1	38
Wisconsin	*	3-10	0-2	2-4	4	8	3	2	0	1	39



## **50** SCOTTIE LINDSEY

6-5 · 205 · So. · Guard/Forward Hillside. Ill. Fenwick

#### 2015-16 SEASON NOTES

- Scored 7 points, including throwing down a pair of dunks, with 3 rebounds and 2 steals in a season-opening victory vs. UMass Lowell (11/13)
- Hit two 3-pointers and scored 8 points in a win over Fairfield (11/18)
- Posted a season-high 11 points against No. 9/8 North Carolina (11/23)
- Dished out career-best 7 assists in a victory over Missouri (11/24)
- Came off the bench to tally a career-high 26 points on 9-of-12 shooting, including 6-of-7 from 3-point range, in a victory over New Orleans (11/28)
- Pulled down a career-high 7 rebounds off the bench in a win over Mississippi Valley State (12/15)
- Scored 11 points with 6 assists, 4 rebounds and 2 steals in a victory over Sacred Heart (12/21)
- Connected on 5 of 6 field goal attempts, including all three from 3-point range, in scoring 14 points with 4 rebounds in a win over Loyola (Md.)
- Knocked down three 3-pointers, including one that tied the game to help erase a 12-point second-half deficit, in a win at Nebraska (12/30)



## **55 ALEX OLAH**

7-0 • 275 • Sr. • Center Timisoara. Romania Traders Point Christian (Ind.)

#### 2015-16 SEASON NOTES

- Northwestern's all-time leader with 169 blocked shots
- Named Big Ten Co-Player of the Week Nov. 16 for his efforts in a Nov. 13 win over UMass Lowell in which he posted 21 points, 12 rebounds and 2 blocked
- Matched a career high with 6 blocked shots in a victory over New Orleans (11/28)
- Tied a season high with 21 points to go along with 8 rebounds in a win over SIUE (12/5)
- Recorded a double-double in a victory over Mississippi Valley State (12/15). hitting his first seven field goal attempts in posting 21 points with 11 rebounds and 3 blocked shots
- Scored 14 points with 7 rebounds in an overtime victory at DePaul (12/19)
- Became 33rd player in school history to reach 1,000 career points, scoring at team-high 21 including hitting 8 of 10 field goal attempts in a win over Sacred Heart (12/21)
- · Has missed last six games due to a left foot injury

#### LINDSEY'S GAME-BY-GAME STATISTICS

Opponent	GS	FG	3FG	FT	Reb	Pts	Α	TO	В	S	Min
UMass Lowell		3-9	0-4	1-4	3	7	1	1	1	2	21
Fairfield		2-7	2-4	2-2	3	8	2	0	0	0	18
Columbia		0-1	0-1	0-0	0	0	0	1	1	0	7
vs. North Carolina		4-5	2-3	1-1	1	11	0	2	1	1	25
vs. Missouri		1-6	1-5	0-0	1	3	7	1	0	0	25
New Orleans		9-12	6-7	2-2	5	26	1	1	1	1	27
at Virginia Tech	*	1-3	1-2	0-0	0	3	0	3	0	1	12
SIU Edwardsville	*	2-5	0-2	0-1	0	4	2	1	0	1	14
Chicago State	*	1-4	0-3	0-0	1	2	2	1	0	0	17
Miss. Valley State		0-4	0-2	3-4	7	3	1	2	0	0	18
at DePaul		2-6	1-4	0-0	4	5	1	0	0	0	17
Sacred Heart		4-7	3-5	0-0	4	11	6	0	0	2	24
Loyola (Md.)		5-6	3-3	1-1	4	14	1	1	0	0	22
at Nebraska		3-4	3-4	0-0	3	9	1	1	0	0	23
Maryland		2-5	1-3	2-2	4	7	0	1	0	1	20
Ohio State		0-2	0-2	0-0	4	0	3	1	0	1	15
at Minnesota		4-6	1-3	0-0	0	9	1	2	0	2	16
Wisconsin		0-1	0-0	0-0	1	0	0	1	0	0	12

#### **OLAH'S GAME-BY-GAME STATISTICS**

Opponent	GS	FG	3FG	FT	Reb	Pts	Α	TO	В	S	Min
UMass Lowell	*	7-11	0-1	7-8	12	21	1	1	2	0	30
Fairfield	*	4-6	0-0	3-4	5	11	1	4	1	0	27
Columbia	*	4-6	0-0	0-1	7	8	2	1	1	0	35
vs. North Carolina	*	4-5	1-1	1-1	4	10	1	1	1	0	27
vs. Missouri	*	2-7	1-2	3-5	6	8	0	1	0	1	25
New Orleans	*	1-4	0-0	2-2	8	4	1	4	6	0	21
at Virginia Tech	*	2-6	1-1	0-1	3	5	1	0	3	0	30
SIU Edwardsville	*	9-15	0-1	3-6	8	21	1	0	2	0	23
Chicago State	*	4-6	0-2	1-2	2	9	2	0	3	0	25
Miss. Valley State	*	8-11	0-1	5-7	11	21	2	2	3	0	26
at DePaul	*	5-10	0-0	4-4	7	14	2	1	2	0	33
Sacred Heart	*	8-10	0-0	5-6	5	21	0	1	0	0	20
Loyola (Md.)					DNP						
at Nebraska					DNP						
Maryland					DNP						
Ohio State					DNP						
at Minnesota					DNP						
Wisconsin					DNP						



JORDAN ASH

6-3 · 190 · Fr. · Guard Bolingbrook, Ill. St. Joseph

#### 2015-16 SEASON NOTES

- Made collegiate debut in a season-opening victory over UMass Lowell (11/13)
- Recorded a rebound, an assist and a steal against No. 9/8 North Carolina (11/23)
- Knocked down his first collegiate field goal—a 3-pointer—in a victory over Missouri (11/24)
- Handed out 4 assists in a season-high 17 minutes of action in a victory over New Orleans (11/28)
- Scored 8 points, including hitting a pair of 3-pointers, in a win over Chicago State (12/13)
- Posted a season-high 10 points with 3 rebounds and a pair of assists in a victory over Sacred Heart (12/21)

#### **ASH'S GAME-BY-GAME STATISTICS**

Opponent	GS	FG	3FG	FT	Reb	Pts	Α	TO	В	S	Min
UMass Lowell		0-0	0-0	0-0	0	0	0	0	0	0	2
Fairfield		0-1	0-1	0-0	0	0	0	0	0	0	3
Columbia		0-0	0-0	0-0	0	0	0	0	0	0	0+
vs. North Carolina		0-1	0-1	0-0	1	0	1	0	0	1	7
vs. Missouri		1-1	1-1	0-0	1	3	0	0	0	0	6
New Orleans		1-2	0-1	0-0	1	2	4	1	0	0	17
at Virginia Tech		0-1	0-1	0-0	0	0	1	0	0	0	3
SIU Edwardsville		0-0	0-0	0-0	1	0	2	0	0	0	9
Chicago State		3-7	2-4	0-0	1	8	1	1	0	0	12
Miss. Valley State		0-0	0-0	0-2	0	0	2	1	0	0	11
at DePaul		0-0	0-0	0-0	0	0	0	0	0	0	0+
Sacred Heart		3-4	1-2	3-4	3	10	2	1	0	0	17
Loyola (Md.)					DNP						
at Nebraska		0-0	0-0	0-0	0	0	0	0	0	0	0+
Maryland		0-1	0-1	0-0	0	0	0	0	0	0	2
Ohio State		0-0	0-0	0-0	0	0	0	0	0	0	1
at Minnesota		1-1	0-0	2-2	2	4	0	0	0	0	8
Wisconsin		0-0	0-0	0-0	0	0	0	0	0	0	4



# **30**BRYANT McINTOSH

6-3 · 185 · So. · Guard Greensburg, Ind. Greensburg

#### 2015-16 SEASON NOTES

- Ranks first in the Big Ten in assists (7.1 pg), fourth in free throw percentage (.841), eighth in scoring (16.1 ppg) and 14th in steals (1.2 pg)
- Average of 7.1 assists per game ranks eighth nationally
- Has handed out 8 or more assists in a game 10 times this season, including six in a row from Dec. 15-Jan. 2
- First player in NU history with multiple 10+ assist games in the same season
- Team leader with 21 steals after recording 8 all of last season
- Was one of four college players to participate in Stephen Curry's SC 30 Select Camp in California in August
- Scored 12 points and dished out 8 assists in a season-opening victory over UMass Lowell (11/13)
- $\bullet$  Put together a solid all-around game in a win over Fairfield (11/18), posting 20 points, 5 assists, 5 rebounds and a season-high 4 steals
- Scored 32 points with five 3-pointers and 6 assists on his 21st birthday in an overtime win over Columbia (11/20)
- Handed out 9 assists to go along with 14 points against No. 9/8 North Carolina (11/23)
- Tallied the team's first 11 points of the game, including hitting three straight 3-point attempts, in a win over Missouri (11/24)
- Posted 13 points and dished out 6 of his 7 assists in the first half in a win over New Orleans (11/28)
- Scored a team-high 19 points, including hitting the game-winning layup with 27.4 seconds remaining in overtime, in a victory at Virginia Tech (12/1)
- Recorded 13 points and 8 assists in an overtime victory at DePaul (12/19)
- Dished out 10 assists in a win over Sacred Heart (12/21)
- Tallied a career-high 33 points—hitting 11 of 15 field goal attempts—with 8 assists in a comeback win over Loyola (Md.) (12/27)
- $\bullet$  Posted team highs of 17 points, 9 assists and 3 steals to go along with 5 rebounds vs. No. 4 Maryland (1/2)
- Handed out a career-high 11 assists in a win at Minnesota (1/9)
- $\bullet$  Scored 28 points with 5 assists and 4 rebounds in a victory over Wisconsin (1/12)

#### MCINTOSH'S GAME-BY-GAME STATISTICS

Opponent	GS	FG	3FG	FT	Reb	Pts	Α	TO	В	S	Min	
UMass Lowell	*	5-13	2-6	0-0	2	12	8	2	0	0	36	
Fairfield	*	8-13	2-4	2-2	5	20	5	1	0	4	31	
Columbia	*	11-17	5-6	5-6	3	32	6	5	0	0	43	
vs. North Carolina	*	3-15	0-2	8-9	2	14	9	4	0	1	36	
vs. Missouri	*	5-8	3-4	0-0	3	13	2	3	0	2	28	
New Orleans	*	5-9	1-3	2-2	3	13	7	1	1	1	27	
at Virginia Tech	*	8-15	2-3	1-2	5	19	4	4	0	3	40	
SIU Edwardsville	*	3-6	0-2	5-7	3	11	8	1	1	0	33	
Chicago State	*	3-5	2-4	0-0	3	8	6	2	0	1	28	
Miss. Valley State	*	5-12	1-5	3-3	4	14	8	3	0	2	32	
at DePaul	*	4-14	1-6	4-4	5	13	8	0	0	0	45	
Sacred Heart	*	3-4	3-3	0-0	1	9	10	3	0	1	27	
Loyola (Md.)	*	11-15	3-5	8-9	3	33	8	4	0	1	39	
at Nebraska	*	4-14	0-5	3-3	2	11	8	1	0	0	37	
Maryland	*	7-16	0-3	3-4	5	17	9	3	0	3	39	
Ohio State	*	5-15	2-4	3-4	2	15	6	5	0	1	39	
at Minnesota	*	3-9	1-5	0-0	4	7	11	2	0	0	32	
Wisconsin	*	10-19	2-3	6-8	4	28	5	5	0	1	37	



32 NATHAN **TAPHORN** 

6-7 · 215 · Jr. · Forward Pekin, Ill. Pekin

#### 2015-16 SEASON NOTES

- Came off the bench score 8 points including knocking down a pair of 3-pointers in season-opening win over UMass Lowell (11/13)
- Hit a pair of 3-pointers and grabbed 4 rebounds with a pair of assists in an overtime win over Columbia (11/20)
- Knocked down two triples in a win over New Orleans (11/28)
- Tallied a season-high 11 points, hitting three 3-pointers, in a victory at Virginia Tech (12/1)
- Connected on three 3-point field goals in scoring 9 points in a win over SIUE (12/5)
- Matched a season high with 11 points—including hitting a trio of 3-pointers—while posting 5 rebounds with 3 assists and a pair of blocked shots in a victory over Chicago State (12/13)
- Posted a career-best 3 blocked shots while matching another with 5 rebounds to go along with 6 points in a win over Mississippi Valley State (12/15)
- Grabbed a career-high 6 rebounds to go along with 11 points in a victory over Sacred Heart (12/21)



34
SANJAY LUMPKIN

6-6 · 220 · R-Jr. · Guard/Forward Wayzata, Minn. Benilde-St. Margaret's

#### 2015-16 SEASON NOTES

- Ranks 13th in the Big Ten with an average of 6.2 rebounds per game
- Matched a career high with 12 rebounds in a season-opening victory over UMass Lowell (11/13)
- $\bullet$  Posted a solid all-around game in a win over Fairfield (11/18), recording 5 points, 7 rebounds, 4 assists and a steal
- Scored 9 points in a victory over Missouri (11/24)
- Tallied 12 points—including hitting a clutch 3-pointer in overtime—to go along with 7 rebounds and 3 assists in a win at Virginia Tech (12/1)
- Pulled down a team-high 9 rebounds in a victory over SIUE (12/5)
- Enjoyed a solid game in an overtime win at DePaul (12/19), posting a season-high 14 points with 7 rebounds
- Grabbed a game-high 8 rebounds in a comeback victory over Loyola (Md.) (12/27)
- Posted a game-high 10 rebounds in a return to his home state, a victory at Minnesota (1/9)
- $\bullet$  Scored 9 points with a team-high 5 rebounds in a victory over Wisconsin (1/12)

#### **TAPHORN'S GAME-BY-GAME STATISTICS**

Opponent	GS	FG	3FG	FT	Reb	Pts	Α	TO	В	S	Min
UMass Lowell		3-7	2-6	0-0	3	8	1	1	1	0	14
Fairfield		0-3	0-3	2-3	1	2	1	1	0	0	13
Columbia		2-3	2-3	0-0	4	6	2	0	0	0	14
vs. North Carolina		1-1	1-1	0-0	0	3	0	0	0	0	5
vs. Missouri					DNP						
New Orleans		2-5	2-5	0-0	2	6	1	1	0	0	14
at Virginia Tech		4-7	3-5	0-0	3	11	1	0	1	0	21
SIU Edwardsville		3-5	3-4	0-0	1	9	0	1	0	0	11
Chicago State		4-7	3-6	0-0	5	11	3	2	2	0	20
Miss. Valley State		2-5	1-4	1-2	5	6	3	0	3	1	18
at DePaul		1-3	0-2	1-1	2	3	0	1	0	0	14
Sacred Heart		4-7	1-4	2-2	6	11	1	2	0	0	13
Loyola (Md.)		0-2	0-1	0-0	1	0	0	1	0	0	3
at Nebraska		0-0	0-0	2-2	0	0	0	0	0	0	0+
Maryland		0-2	0-1	0-0	3	0	0	0	0	0	11
Ohio State		2-2	2-2	0-2	2	6	1	0	1	0	12
at Minnesota		2-2	1-1	0-0	0	5	0	0	0	0	12
Wisconsin		0-1	0-1	0-0	0	0	0	1	0	1	3

#### **LUMPKIN'S GAME-BY-GAME STATISTICS**

Opponent	GS	FG	3FG	FT	Reb	Pts	Α	TO	В	S	Min
UMass Lowell	*	0-2	0-1	0-0	12	0	3	0	0	0	24
Fairfield	*	2-2	0-0	1-1	7	5	4	0	0	1	30
Columbia	*	1-3	1-3	0-0	2	3	2	0	1	1	24
vs. North Carolina	*	1-3	0-2	2-2	5	4	0	2	0	1	25
vs. Missouri	*	2-4	2-3	3-6	2	9	0	2	0	0	26
New Orleans	*	1-2	0-0	0-0	3	2	1	2	0	0	15
at Virginia Tech	*	5-7	1-2	1-3	7	12	3	0	0	1	35
SIU Edwardsville	*	2-2	0-0	0-0	9	4	1	2	0	0	23
Chicago State	*	2-2	2-2	2-2	6	8	3	0	0	2	21
Miss. Valley State	*	2-4	0-2	2-2	8	6	2	2	2	1	23
at DePaul	*	5-7	1-1	3-4	7	14	1	1	0	0	35
Sacred Heart	*	2-3	1-1	2-2	4	7	2	0	0	0	17
Loyola (Md.)	*	1-5	0-1	0-0	8	2	0	0	0	0	31
at Nebraska	*	0-1	0-1	0-0	7	0	0	2	0	0	32
Maryland	*	1-6	0-3	0-0	3	2	0	1	0	1	18
Ohio State	*	0-2	0-2	0-0	7	0	1	2	2	0	21
at Minnesota	*	1-4	1-2	0-0	10	3	2	1	0	1	23
Wisconsin	*	2-2	1-1	4-6	5	9	0	1	0	1	27



35
AARON FALZON

6-8 · 213 · Fr. · Forward Newton, Mass. Northfield Mount Hermon

#### **2015-16 SEASON NOTES**

- Team leader with 40 3-point field goals
- Set a Northwestern record for a freshman in his collegiate debut by scoring 20 points (8-11 FG, 4-6 3-pt FG) in a win over UMass Lowell (11/13), including going 6-for-6 from the field and scoring 15 points in the second half
- Knocked down three 3-pointers in as many attempts over the first four minutes of the game—giving him seven makes in a row spanning two games—en route to 13 points in a victory over Fairfield (11/18)
- Recorded a season-high 6 rebounds in a victory over Missouri (11/24)
- Hit five of his first six 3-point field goal attempts on his way to scoring 17 points off the bench in a win over SIUE (12/5)
- Returned to the starting lineup to hit four 3-pointers in scoring 12 points while matching a season high with 6 rebounds in a win over Mississippi Valley State (12/15)
- $\bullet$  Knocked down a pair of clutch 3-pointers in overtime to help give the Wildcats a win at DePaul (12/19)
- Hit four 3-pointers, including three consecutive in the first half, en route to 12 points in a victory at Nebraska (12/30)
- Matched a season-high with 20 points, including setting a personal best and equalling a team season high with six 3-pointers, in a win at Minnesota (1/9)



# **44**GAVIN **SKELLY**

6-8 · 225 · So. · Forward Westlake, Ohio Westlake

#### **2015-16 SEASON NOTES**

- Contributed 4 rebounds off the bench in 4 minutes of action in a seasonopening win over UMass Lowell (11/13)
- $\bullet$  Provided a huge boost off the bench in the second half and overtime of a comeback win over Columbia (11/20), posting 5 points, 5 rebounds, 2 blocked shots and a steal
- Scored 7 points, including connecting on all five free throw attempts, in a victory over Missouri (11/24)
- Posted career bests of 10 points and 8 rebounds with a block and a steal in a win over New Orleans (11/28)
- Pulled down 6 rebounds in a victory over Chicago State (12/13)
- Recorded 8 points and 5 rebounds in a win over Sacred Heart (12/21)
- $\bullet$  Contributed 5 points and 3 offensive rebounds in a victory over Wisconsin (1/12)

#### **FALZON'S GAME-BY-GAME STATISTICS**

EC

250

Opponent	GS	FG	3FG	FT	Keb	Pts	A	10	В	5	Min	
UMass Lowell	*	8-11	4-6	0-0	3	20	1	0	0	0	22	
Fairfield	*	5-10	3-7	0-0	3	13	1	0	0	0	27	
Columbia	*	1-7	1-5	2-5	3	5	0	1	0	0	32	
vs. North Carolina	*	1-5	1-3	1-2	2	4	0	0	0	1	25	
vs. Missouri	*	1-6	1-6	0-0	6	3	2	0	0	1	21	
New Orleans	*	2-3	1-2	2-2	2	7	1	0	0	0	13	
at Virginia Tech		1-3	1-3	3-3	5	6	0	1	0	0	15	
SIU Edwardsville		5-10	5-10	2-2	3	17	2	1	2	1	24	
Chicago State		2-6	1-5	1-3	2	6	3	0	2	0	24	
Miss. Valley State	*	4-9	4-9	0-0	6	12	1	0	0	0	24	
at DePaul	*	2-8	2-8	0-0	5	6	0	1	0	0	21	
Sacred Heart	*	3-7	2-6	1-1	1	9	2	0	0	0	28	
Loyola (Md.)	*	2-6	2-6	0-0	0	6	0	0	1	0	16	
at Nebraska	*	4-6	4-6	0-0	4	12	0	1	0	0	24	
Maryland	*	1-4	0-2	6-8	5	8	1	0	0	1	29	
Ohio State	*	3-11	1-7	1-2	7	8	0	0	1	0	30	
at Minnesota	*	7-10	6-9	0-0	3	20	1	2	1	1	29	
Wisconsin	*	2-6	1-4	4-4	5	9	0	0	0	0	28	

### **SKELLY'S GAME-BY-GAME STATISTICS**

l	Opponent	GS	FG	3FG	FT	Reb	Pts	Α	TO	В	S	Min
l	UMass Lowell		0-1	0-0	0-1	4	0	0	1	0	0	4
l	Fairfield					DNP						
l	Columbia		2-2	0-0	1-1	5	5	0	0	2	1	15
l	vs. North Carolina					DNP						
l	vs. Missouri		1-1	0-0	5-5	3	7	2	1	0	1	17
l	New Orleans		4-5	0-1	2-3	8	10	0	3	1	1	18
l	at Virginia Tech		1-1	0-0	2-2	1	4	1	1	0	0	10
l	SIU Edwardsville		1-3	0-0	0-0	4	2	1	0	1	0	18
l	Chicago State		1-1	0-0	0-2	6	2	1	1	1	0	17
l	Miss. Valley State		1-2	0-0	1-2	3	3	0	1	2	0	14
l	at DePaul		1-1	0-0	3-4	4	5	0	1	0	0	17
l	Sacred Heart		3-5	0-0	2-2	5	8	2	3	1	0	21
l	Loyola (Md.)		0-1	0-0	0-0	1	0	0	1	1	0	12
l	at Nebraska		0-0	0-0	0-0	1	0	1	0	0	0	8
l	Maryland		0-1	0-1	0-0	2	0	0	1	0	0	5
l	Ohio State		2-3	0-0	0-0	2	4	0	0	1	0	8
l	at Minnesota		0-1	0-0	0-0	1	0	0	0	0	0	2
l	Wisconsin		2-3	0-1	1-2	3	5	0	0	0	1	11



## Northwestern Men's Basketball Individual Career History



							Ash, Jo	rdan											
		1	Total		3-Point	1	F-Throw:	s		Rebo	unds	1						1	Scoring
Season	gp-gs	min/avg	fg-fga	pct	fg-fga	pct	ft-fta	pct	off	def	tot	avg	pf	fo	ast	to	blk	stl	pts avg
2015-16	17-0	102/6.0	9-19	.474	4-12	.333	5-8	.625	2	8	10	0.6	8	0	13	4	0	1	27 1.6
TOTAL	17-0	102/6.0	9-19	.474	4-12	.333	5-8	.625	2	8	10	0.6	8	0	13	4	0	1	27 1.6
							Demps,	Tre											
		1	Total		3-Point	1	F-Throw:	s		Rebo	unds	- 1						1	Scoring
Season	gp-gs	min/avg	fg-fga	pct	fg-fga	pct	ft-fta	pct	off	def	tot	avg	pf	fo	ast	to	blk	stl	pts avg
2011-12	4-1	57/14.3	3-17	.176	2-8	.250	1-5	.200	0	5	5	1.3	0	0	5	2	0	1	9 2.3
2012-13 2013-14	31-9 33-6	600/19.4 982/29.8	88-232 125-326	.379 .383	34-100 48-140	.340	33-45 66-97	.733 .680	19 17	35 66	54 83	1.7 2.5	27 45	0	26 73	24 37	1 2	11	243 7.8 364 11.0
2014-15	32-25	1043/32.6	149-354	.421	55-154	.357	48-73	.658	13	84	97	3.0	49	0	84	47	1	9	401 12.5
2015-16	18-18	658/36.6	96-254	.378	31-105	.295	29-43	.674	7	55	62	3.4	15	0	62	19	0	10	252 14.0
TOTAL	118-59	3340/28.3	461-1183	.390	170-507	.335	177-263	.673	56	245	301	2.6	136	0	250	129	4	37	1269 10.8
							Falzon, <i>F</i>	aron											
			Total		3-Point		F-Throw:	s		Rebo	unds								Scoring
Season	gp-gs	min/avg	fg-fga	pct	fg-fga	pct	ft-fta	pct	off	def	tot	avg	pf	fo	ast	to	blk	stl	pts avg
2015-16 TOTAL	18-15 18-15	432/24.0 432/24.0	54-128 54-128	.422 .422	40-104 40-104	.385	23-32 23-32	.719 .719	19 19	46 46	65 65	3.6 3.6	36 36	0	15 15	7 7	7 7	5 5	171 9.5 171 9.5
TOTAL	10-13	432/24.0	54-120	.422	40-104	.303	23-32	.7 19	17	40	05	3.0	30	U	13	,	,	ગ	1/1 7.5
							Hall, Ch	arlie											
		1	Total		3-Point		F-Throws	s		Rebo	unds								Scoring
Season	gp-gs	min/avg	fg-fga	pct	fg-fga	pct	ft-fta	pct	off	def	tot	avg	pf	fo	ast	to	blk	stl	pts avg
2015-16 TOTAL	6-0 6-0	9/1.5 9/1.5	0-0 0-0	.000	0-0 0-0	.000	0-0 0-0	.000	0	0	0	0.0	0	0	0	0	0	0	0 0.0 0 0.0
TOTAL	0 0	7/1.5	0 0	.000		.0001						0.0	U	U	U	U	U	Ч	0 0.0
							Law, \	/ic											
		1	Total		3-Point	1	F-Throw:	s		Rebo	unds								Scoring
Season	gp-gs	min/avg	fg-fga	pct	fg-fga	pct	ft-fta	pct	off	def	tot	avg	pf	fo	ast	to	blk	stl	pts avg
2014-15	32-19	780/24.4	74-191	.387	27-76	.355	49-64	.766	31	122	153	4.8	76	0	41	48	15 15	21	224 7.0
TOTAL	32-19	780/24.4	74-191	.387	27-76	.355	49-64	.766	31	122	153	4.8	76	0	41	48	15	21	224 7.0
							Lindsey, S	Scottie											
		- 1	Total		3-Point		F-Throw:	s		Rebo	unds								Scoring
Season	gp-gs	min/avg	fg-fga	pct	fg-fga	pct	ft-fta	pct	off	def	tot	avg	pf	fo	ast	to	blk	stl	pts avg
2014-15	31-10	467/15.1	51-126	.405	23-65	.354	11-17	.647	13	57	70	2.3	60	0	17	20	15	10	136 4.4
2015-16 TOTAL	18-3 49-13	333/18.5 800/16.3	43-93 94-219	.462 .429	24-57 47-122	.421	12-17 23-34	.706 .676	7 20	38 95	45 115	2.5	39 99	1 1	29 46	20 40	4 19	12 22	122 6.8 258 5.3
TOTAL	47-13	000/10.5	74-217	.427	47-122	.505]	23-34	.070	20	73	113	2.3	77	'	40	40	17	22	230 3.3
							_umpkin, :	Sanjay											
		-	Total		3-Point		F-Throw:	s		Rebo	unds								Scoring
Season	gp-gs	min/avg	fg-fga	pct	fg-fga	pct	ft-fta	pct	off	def	tot	avg	pf	fo	ast	to	blk	stl	pts avg
2012-13	4-0	26/6.5	1-5	.200	0-1	.000		1.000	1	3	4 150	1.0	2 110	0	2	2	1	0	4 1.0
2013-14 2014-15	33-32 32-26	965/29.2 720/22.5	43-117 50-95	.368 .526	13-49 13-35	.265	26-43 26-38	.605 .684	48 33	110 87	158 120	4.8 3.8	118 91	9 2	41 26	55 27	12 9	37 21	125 3.8 139 4.3
2015-16	18-18	450/25.0	30-61	.492	10-27	.370	20-28	.714	29	83	112	6.2	50	1	25	18	5	10	90 5.0
TOTAL	87-76	2161/24.8	124-278	.446	36-112	.321	74-111	.667	111	283	394	4.5	261	12	94	102	27	68	358 4.1



## Northwestern Men's Basketball Individual Career History



							McIntosh,	Bryar	nt										
		1	Total		3-Point	1	F-Throw	s		Rebo	ounds	1						- 1	Scoring
Season	gp-gs	min/avg	fg-fga	pct	fg-fga	pct	ft-fta	pct	off	def	tot	avg	pf	fo	ast	to	blk	stl	pts avg
2014-15	32-30	1066/33.3	134-318	.421	40-110	.364	58-68	.853	10	69	79	2.5	34	0	150	79	6	8	366 11.4
2015-16	18-18	629/34.9	103-219	.470	30-73	.411	53-63	.841	7	52	59	3.3	32	1	128	49	2	21	289 16.1
TOTAL	50-48	1695/33.9	237-537	.441	70-183	.383	111-131	.847	17	121	138	2.8	66	1	278	128	8	29	655 13.1
							Olah, A	lex											
		1	Total	1	3-Point	1	F-Throw	,		Reho	ounds	I						1	Scoring
Season	gp-gs	min/avg	fg-fga	pct	fg-fga	pct	ft-fta	pct	off	def	tot	avg	pf	fo	ast	to	blk	stl	pts avg
2012-13	31-29	687/22.2	76-183	.415	3-14	.214	35-60	.583	33	93	126	4.1	49	0	61	45	28	14	190 6.1
2013-14	33-32	974/29.5	112-220	.509	10-33	.303	66-97	.680	48	124	172	5.2	100	4	26	50	58	14	300 9.1
2014-15	32-32	941/29.4	135-278	.486	9-38	.237	95-127	.748	62	158	220	6.9	83	2	49	55	59	19	374 11.7
2015-16 TOTAL	12-12 108-105	322/26.8 2924/27.1	58-97 381-778	.598 .490	3-10 25-95	.300	34-47 230-331	.723 .695	22 165	56 431	78 596	6.5 5.5	30 262	1 7	14 150	16 166	24 169	1 48	153 12.8 1017 9.4
TOTAL	1 100-103	2924/27.1	301-770	.490	25-95	.203	230-331	.093	100	431	390	5.5	202	,	150	100	109	40	1017 7.4
							Pardon, E	Dererk											
		1	Total		3-Point		F-Throw	s		Rebo	ounds	1						1	Scoring
Season	gp-gs	min/avg	fg-fga	pct	fg-fga	pct	ft-fta	pct	off	def	tot	avg	pf	fo	ast	to	blk	stl	pts avg
2015-16	6-0	134/22.3	24-35	.686	0-0	.000	14-27	.519	19	21	40	6.7	17	1	4	5	6	2	62 10.3
TOTAL	6-0	134/22.3	24-35	.686	0-0	.000	14-27	.519	19	21	40	6.7	17	1	4	5	6	2	62 10.3
							Skelly, C	avin											
		1	T-4-1	1	2.0-1-4	1	F. Th	_ [		D.L.		ı						1	C t
Saason	an-as	min/avg	Total	nct	3-Point	nct	F-Throw		off		ounds	ava	nf	fo	act	to	hlk	ctl	Scoring ots ava
<u>Season</u> 2014-15	gp-gs   29-0	min/avg 210/7.2	fg-fga	pct	fg-fga	pct	ft-fta	pct	off 23	def	tot	avg	<b>pf</b> 36	fo 0	<u>ast</u> 14	to 9	<u>blk</u> 16	stl	pts avg
Season 2014-15 2015-16	gp-gs 29-0 16-0	210/7.2 197/12.3		pct .485 .613		pct .000		pct .529 .708	off 23 20			1.9 3.3	<b>pf</b> 36 25	fo 0 0	ast 14 8	9 14	16 10	stl 9 4	
2014-15	29-0	210/7.2	fg-fga 16-33	.485	fg-fga 0-0	.000	ft-fta 9-17	pct .529	23	def 31	<u>tot</u> 54	1.9	36	0	14	9	16	9	pts avg 41 1.4
2014-15 2015-16	29-0 16-0	210/7.2 197/12.3	fg-fga 16-33 19-31	.485 .613	fg-fga 0-0 0-3	.000	ft-fta 9-17 17-24	.529 .708 .634	23 20 43	def 31 33	54 53	1.9 3.3	36 25	0 0	14 8	9 14	16 10	9	pts avg 41 1.4 55 3.4
2014-15 2015-16	29-0 16-0	210/7.2 197/12.3	fg-fga 16-33 19-31 35-64	.485 .613	fg-fga 0-0 0-3 0-3	.000	ft-fta 9-17 17-24 26-41 Taphorn, I	pct .529 .708 .634	23 20 43	def 31 33 64	54 53 107	1.9 3.3	36 25	0 0	14 8	9 14	16 10	9	pts avg 41 1.4 55 3.4 96 2.1
2014-15 2015-16 TOTAL	29-0 16-0 45-0	210/7.2 197/12.3 407/9.0	fg-fga 16-33 19-31 35-64	.485 .613 .547	fg-fga 0-0 0-3 0-3	.000	ft-fta 9-17 17-24 26-41 Taphorn, I	pct .529 .708 .634 Natha	23 20 43	31 33 64 Rebo	54 53 107	1.9 3.3 2.4	36 25 61	0 0 0	14 8 22	9 14 23	16 10 26	9 4 13	pts avg 41 1.4 55 3.4 96 2.1  Scoring
2014-15 2015-16 TOTAL	29-0 16-0 45-0	210/7.2 197/12.3 407/9.0 min/avg	fg-fga 16-33 19-31 35-64 Total fg-fga	.485 .613 .547	fg-fga 0-0 0-3 0-3 3-Point fg-fga	.000 .000 .000	ft-fta 9-17 17-24 26-41 Taphorn, I F-Throw ft-fta	pct .529 .708 .634 Natha	23 20 43 n	def 31 33 64 Rebo	tot 54 53 107  ounds tot	1.9 3.3 2.4	36 25 61	0 0 0	14 8 22 ast	9 14 23 to	16 10 26 blk	9  4  13  stl	pts avg 41 1.4 55 3.4 96 2.1  Scoring pts avg
2014-15 2015-16 TOTAL	29-0 16-0 45-0	210/7.2 197/12.3 407/9.0	fg-fga 16-33 19-31 35-64	.485 .613 .547	fg-fga 0-0 0-3 0-3	.000	ft-fta 9-17 17-24 26-41 Taphorn, I	pct .529 .708 .634 Natha	23 20 43	31 33 64 Rebo	54 53 107	1.9 3.3 2.4	36 25 61	0 0 0	14 8 22	9 14 23	16 10 26	9 4 13	pts avg 41 1.4 55 3.4 96 2.1  Scoring
2014-15 2015-16 TOTAL Season 2013-14 2014-15 2015-16	gp-gs 26-1 24-0 17-0	210/7.2 197/12.3 407/9.0 min/avg 268/10.3 264/11.0 198/11.6	fg-fga 16-33 19-31 35-64  Total fg-fga 21-67 37-70 30-62	.485 .613 .547 pct .313 .529 .484	fg-fga 0-0 0-3 0-3 3-Point fg-fga 15-54 20-40 21-49	.000 .000 .000 .000 pct .278 .500 .429	ft-fta 9-17 17-24 26-41 Taphorn, I F-Throw ft-fta 8-14 4-6 8-12	pct .529 .708 .634 Natha s pct .571 .667 .667	23 20 43 n off 5 9 8	Rebo def 21 17 30	54 53 107 	1.9 3.3 2.4 avg 1.0 1.1 2.2	36 25 61 <b>pf</b> 23 25 31	0 0 0 0	14 8 22 ast 8 12 14	9 14 23 to 22 12 11	16 10 26 <b>blk</b> 1 1 8	9 4 13 stl 6 5 2	pts avg 41 1.4 55 3.4 96 2.1  Scori  pts avg 65 2.5 98 4.1 89 5.2
2014-15 2015-16 TOTAL Season 2013-14 2014-15	gp-gs 29-0 45-0 gp-gs 26-1 24-0	210/7.2 197/12.3 407/9.0 min/avg 268/10.3 264/11.0	fg-fga 16-33 19-31 35-64 Total fg-fga 21-67 37-70	.485 .613 .547 pct .313 .529	fg-fga 0-0 0-3 0-3 3-Point fg-fga 15-54 20-40	.000 .000 .000 .000 pct	ft-fta 9-17 17-24 26-41 Taphorn, I F-Throw ft-fta 8-14 4-6	pct .529 .708 .634 Natha s pct .571 .667	23 20 43 <b>n</b> off 5 9	def 31 33 64 Rebo def 21 17	tot 54 53 107  bunds tot 26 26	1.9 3.3 2.4 avg 1.0 1.1	36 25 61 <b>pf</b> 23 25	0 0 0 0	14 8 22 ast 8 12	9 14 23 to 22 12	16 10 26 blk 1 1	9  4  13  stl  6  5	pts avg 41 1.4 55 3.4 96 2.1  Scoring pts avg 65 2.5 98 4.1
2014-15 2015-16 TOTAL Season 2013-14 2014-15 2015-16	gp-gs 26-1 24-0 17-0	210/7.2 197/12.3 407/9.0 min/avg 268/10.3 264/11.0 198/11.6	fg-fga 16-33 19-31 35-64  Total fg-fga 21-67 37-70 30-62	.485 .613 .547 pct .313 .529 .484	fg-fga 0-0 0-3 0-3 3-Point fg-fga 15-54 20-40 21-49	.000 .000 .000 .000 pct .278 .500 .429 .392	ft-fta 9-17 17-24 26-41 Taphorn, I F-Throw ft-fta 8-14 4-6 8-12	pct .529 .708 .634 Natha s pct .571 .667 .667	23 20 43 n off 5 9 8 22	Rebo def 21 17 30	54 53 107 	1.9 3.3 2.4 avg 1.0 1.1 2.2	36 25 61 <b>pf</b> 23 25 31	0 0 0 0	14 8 22 ast 8 12 14	9 14 23 to 22 12 11	16 10 26 <b>blk</b> 1 1 8	9 4 13 stl 6 5 2	pts avg 41 1.4 55 3.4 96 2.1  Scori  pts avg 65 2.5 98 4.1 89 5.2
2014-15 2015-16 TOTAL Season 2013-14 2014-15 2015-16	gp-gs 26-1 24-0 17-0	210/7.2 197/12.3 407/9.0 min/avg 268/10.3 264/11.0 198/11.6	fg-fga 16-33 19-31 35-64  Total fg-fga 21-67 37-70 30-62 88-199	.485 .613 .547 pct .313 .529 .484	fg-fga 0-0 0-3 0-3 3-Point fg-fga 15-54 20-40 21-49 56-143	.000 .000 .000 .000 pct .278 .500 .429 .392	ft-fta 9-17 17-24 26-41 Taphorn, I F-Throw ft-fta 8-14 4-6 8-12 20-32	pct .529 .708 .634 Natha s pct .571 .667 .667 .625	23 20 43 n off 5 9 8 22	def 31 33 64 Rebo def 21 17 30 68	tot 54 53 107  bunds tot 26 26 38 90	1.9 3.3 2.4 avg 1.0 1.1 2.2	36 25 61 <b>pf</b> 23 25 31	0 0 0 0	14 8 22 ast 8 12 14	9 14 23 to 22 12 11	16 10 26 <b>blk</b> 1 1 8	9 4 13 stl 6 5 2	pts avg 41 1.4 55 3.4 96 2.1  Scoring pts avg 65 2.5 98 4.1 89 5.2 252 3.8
2014-15 2015-16 TOTAL Season 2013-14 2014-15 2015-16 TOTAL	gp-gs 26-1 24-0 17-0 67-1	210/7.2 197/12.3 407/9.0 min/avg 268/10.3 264/11.0 198/11.6 730/10.9	fg-fga 16-33 19-31 35-64  Total fg-fga 21-67 37-70 30-62 88-199  Total	.485 .613 .547 .547 .313 .529 .484 .442	fg-fga 0-0 0-3 0-3 3-Point fg-fga 15-54 20-40 21-49 56-143	.000 .000 .000 .000 .000 .000 .278 .500 .429 .392	ft-fta 9-17 17-24 26-41 Taphorn, I F-Throw ft-fta 8-14 4-6 8-12 20-32 ran Zegere	pct .529 .708 .634 Natha s pct .571 .667 .625	23 20 43 n off 5 9 8 22	Rebc def 21 17 30 68	tot 54 53 107  bunds tot 26 26 38 90  bunds	1.9 3.3 2.4 avg 1.0 1.1 2.2 1.3	36 25 61 <b>pf</b> 23 25 31 79	0 0 0 0	14 8 22 ast 8 12 14 34	9 14 23 to 22 12 11 45	16 10 26 blk 1 1 8 10	9 4 13 stl 6 5 2 13	pts avg 41 1.4 55 3.4 96 2.1  Scori  pts avg 65 2.5 98 4.1 89 5.2 252 3.8  Scori  Scori
2014-15 2015-16 TOTAL Season 2013-14 2014-15 2015-16	gp-gs 26-1 24-0 17-0	210/7.2 197/12.3 407/9.0 min/avg 268/10.3 264/11.0 198/11.6 730/10.9	fg-fga 16-33 19-31 35-64  Total fg-fga 21-67 37-70 30-62 88-199  Total fg-fga	.485 .613 .547 .547 .313 .529 .484 .442	fg-fga 0-0 0-3 0-3 3-Point fg-fga 15-54 20-40 21-49 56-143	.000 .000 .000 .000 pct .278 .500 .429 .392	ft-fta 9-17 17-24 26-41 Taphorn, I F-Throw ft-fta 8-14 4-6 8-12 20-32 van Zegere F-Throw ft-fta	pct .529 .708 .634 Natha s pct .571 .667 .625 en, Joe	23 20 43 n off 5 9 8 22	def 31 33 64 Rebo def 21 17 30 68	tot 54 53 107  bunds tot 26 26 38 90	1.9 3.3 2.4 avg 1.0 1.1 2.2 1.3	36 25 61 <b>pf</b> 23 25 31 79	0 0 0 0	14 8 22 ast 8 12 14	9 14 23 to 22 12 11 45	16 10 26 <b>blk</b> 1 1 8	9 4 13 stl 6 5 2	pts     avg       41     1.4       55     3.4       96     2.1       Scoring       pts     avg       41     89       52     3.8       Scoring     svg
2014-15 2015-16 TOTAL Season 2013-14 2014-15 2015-16 TOTAL Season 2011-12* 2012-13*	gp-gs 26-1 24-0 17-0 67-1	210/7.2 197/12.3 407/9.0 min/avg 268/10.3 264/11.0 198/11.6 730/10.9	fg-fga 16-33 19-31 35-64  Total fg-fga 21-67 37-70 30-62 88-199  Total fg-fga 0-0 41-79	pct .313 .529 .484 .442 .442	fg-fga 0-0 0-3 0-3 3-Point fg-fga 15-54 20-40 21-49 56-143 3-Point fg-fga	.000 .000 .000 .000 .000 .000 .278 .500 .429 .392	ft-fta 9-17 17-24 26-41 Taphorn, I F-Throw ft-fta 8-14 4-6 8-12 20-32 van Zegere F-Throw ft-fta 0-0 22-51	pct .529 .708 .634 Natha s pct .571 .667 .625 en, Joe s pct	23 20 43 n off 5 9 8 22 off 0 44	Rebo def 21 17 30 68 Rebo def 0 55	tot 54 53 107  bunds tot 26 26 38 90  bunds tot bunds tot	1.9 3.3 2.4 avg 1.0 1.1 2.2 1.3	36 25 61 <b>pf</b> 23 25 31 79 <b>pf</b> 2 84	0 0 0 0 0 1 1	14 8 22 ast 8 12 14 34 ast 0 3	9 14 23 to 22 12 11 45	16 10 26 blk 1 1 8 10 blk	9 4 13 sttl 6 5 2 13 sttl 0 8	pts       avg         41       1.4         55       3.4         96       2.1         Scoring         pts       avg         89       5.2         252       3.8         Scoring         pts       avg         0       0.0         104       3.3
2014-15 2015-16 TOTAL Season 2013-14 2014-15 2015-16 TOTAL Season 2011-12* 2012-13* 2013-14*	gp-gs 26-1 24-0 17-0 67-1 gp-gs 3-0 32-4 31-24	210/7.2 197/12.3 407/9.0 min/avg 268/10.3 264/11.0 198/11.6 730/10.9 min/avg 10/3.3 459/14.3 682/22.0	fg-fga 16-33 19-31 35-64  Total fg-fga 21-67 37-70 30-62 88-199  Total fg-fga 0-0 41-79 84-168	pct .313 .529 .484 .442 .442	fg-fga 0-0 0-3 0-3 3-Point fg-fga 15-54 20-40 21-49 56-143 3-Point fg-fga 0-0 0-0 0-1	.000 .000 .000 .000 .000 .278 .500 .429 .392 .000 .000	ft-fta 9-17 17-24 26-41  Taphorn, I  F-Throw ft-fta 8-14 4-6 8-12 20-32  F-Throw ft-fta 0-0 22-51 31-86	pct .529 .708 .634 Natha s pct .571 .667 .625 en, Joe s pct .000 .431 .360	23 20 43 n off 5 9 8 22 off 0 44 69	Rebo def 21 17 30 68 Rebo def 0 55 86	tot 54 53 107  bunds tot 26 26 38 90  bunds tot 0 99 155	1.9 3.3 2.4 avg 1.0 1.1 2.2 1.3 avg 0.0 3.1 5.0	36 25 61 <b>pf</b> 23 25 31 79 <b>pf</b> 2 84 92	60 0 0 1 1 1 6	ast 8 12 14 34 ast 0 3 10	9 14 23 to 22 12 11 45 to 0 35 44	16 10 26 blk 1 1 8 10 blk 1 21 53	9 4 13 stll 6 5 2 13 stll 0 8 12	pts     avg       41     1.4       55     3.4       96     2.1       Scoring       pts     avg       65     2.5       98     4.1       89     5.2       252     3.8       Scoring       pts     avg       0     0.0       104     3.3       199     6.4
2014-15 2015-16 TOTAL Season 2013-14 2014-15 2015-16 TOTAL Season 2011-12* 2012-13* 2013-14* 2014-15*	gp-gs 26-1 24-0 17-0 67-1 gp-gs 3-0 32-4 31-24 13-3	210/7.2 197/12.3 407/9.0 min/avg 268/10.3 264/11.0 198/11.6 730/10.9 min/avg 10/3.3 459/14.3 682/22.0 265/20.4	fg-fga 16-33 19-31 35-64  Total fg-fga 21-67 37-70 30-62 88-199  Total fg-fga 0-0 41-79 84-168 57-95	pct .313 .529 .484 .442 .442 .500 .500 .600	15-54 20-40 21-49 56-143 3-Point 19-fga 0-0 0-1 0-1	.000 .000 .000 .000 .000 .278 .500 .429 .392 .000 .000 .000	ft-fta 9-17 17-24 26-41  Taphorn, I  F-Throw ft-fta 8-14 4-6 8-12 20-32  Tan Zegere  F-Throw ft-fta 0-0 22-51 31-86 13-41	pct .529 .708 .634 Natha s pct .571 .667 .625 en, Joe s pct .000 .431 .360 .317	23 20 43 n off 5 9 8 22 off 0 44 69 30	Rebo def 21 17 30 68 Rebo def 0 55 86 39	tot 54 53 107  bunds tot 26 26 38 90  bunds tot 0 99 155 69	1.9 3.3 2.4 avg 1.0 1.1 2.2 1.3 avg 0.0 3.1 5.0 5.3	36 25 61 <b>pf</b> 23 25 31 79 <b>pf</b> 2 84 92 33	60 0 1 1 6 2	ast 8 12 14 34 ast 0 3 10 3	9 14 23 to 22 12 11 45 to 0 35 44 15	16 10 26 blk 1 1 8 10 blk 1 21 53 18	9 4 13 stll 6 5 2 13 stll 0 8 12 5	pts       avg         41       1.4         55       3.4         96       2.1         Scoring         pts       avg         65       2.5         98       4.1         89       5.2         252       3.8         Scoring         pts       avg         0       0.0         104       3.3         199       6.4         127       9.8
2014-15 2015-16 TOTAL Season 2013-14 2014-15 2015-16 TOTAL Season 2011-12* 2012-13* 2013-14*	gp-gs 26-1 24-0 17-0 67-1 gp-gs 3-0 32-4 31-24	210/7.2 197/12.3 407/9.0 min/avg 268/10.3 264/11.0 198/11.6 730/10.9 min/avg 10/3.3 459/14.3 682/22.0	fg-fga 16-33 19-31 35-64  Total fg-fga 21-67 37-70 30-62 88-199  Total fg-fga 0-0 41-79 84-168	pct .313 .529 .484 .442 .442	fg-fga 0-0 0-3 0-3 3-Point fg-fga 15-54 20-40 21-49 56-143 3-Point fg-fga 0-0 0-0 0-1	.000 .000 .000 .000 .000 .278 .500 .429 .392 .000 .000	ft-fta 9-17 17-24 26-41  Taphorn, I  F-Throw ft-fta 8-14 4-6 8-12 20-32  F-Throw ft-fta 0-0 22-51 31-86	pct .529 .708 .634 Natha s pct .571 .667 .625 en, Joe s pct .000 .431 .360	23 20 43 n off 5 9 8 22 off 0 44 69	Rebo def 21 17 30 68 Rebo def 0 55 86	tot 54 53 107  bunds tot 26 26 38 90  bunds tot 0 99 155	1.9 3.3 2.4 avg 1.0 1.1 2.2 1.3 avg 0.0 3.1 5.0	36 25 61 <b>pf</b> 23 25 31 79 <b>pf</b> 2 84 92	60 0 0 1 1 1 6	ast 8 12 14 34 ast 0 3 10	9 14 23 to 22 12 11 45 to 0 35 44	16 10 26 blk 1 1 8 10 blk 1 21 53	9 4 13 stll 6 5 2 13 stll 0 8 12	pts     avg       41     1.4       55     3.4       96     2.1       Scoring       pts     avg       65     2.5       98     4.1       89     5.2       252     3.8       Scoring       pts     avg       0     0.0       104     3.3       199     6.4

<sup>\*</sup> Statistics from prior team/school



JOEY VAN ZEGREN
Gr. · C · 6-10
Hoogeveen, Netherlands
Virginia Tech



**TRE DEMPS**R-Sr. · G · 6-3
San Antonio, Texas
Ronald Reagan



BRYANT MCINTOSH

So. · G · 6-3

Greensburg, Ind.

Greensburg



**VIC LAW**So. • F • 6-7
South Holland, Ill.
St. Rita



SCOTTIE LINDSEY
So. · G/F · 6-5
Hillside, Ill.
Fenwick



NATHAN TAPHORN Jr. • F • 6-7 Pekin, Ill. Pekin



GAVIN SKELLY So. · F · 6-8 Westlake, Ohio Westlake



**DERERK PARDON**Fr. · C · 6-8
Cleveland, Ohio
Villa Angela-St. Joseph



ALEX OLAH
Sr. · C · 7-0
Timisoara, Romania
Traders Point Academy



**SANJAY LUMPKIN**R-Jr. • F • 6-6
Wayzata, Minn.
Benilde-St. Margaret's



CHRIS COLLINS


Head Coach
Second Season
Duke, '96



**CHARLIE HALL**Fr. • F • 6-5
Los Angeles, Calif.
Crossroads School



JORDAN ASH Fr. • G • 6-3 Bolingbrook, Ill. St. Joseph



AARON FALZON
Fr. • F • 6-8
Newton, Mass.
Northfield Mount Hermon