

6 NCAA CHAMPIONSHIPS • 16 CONFERENCE CHAMPIONSHIPS • 40 ALL-AMERICANS • 25 OLYMPIANS • 84 NHL BADGERS

#### **GAMES 7-8**

#### **#7 WISCONSIN BADGERS**

VS

#### **#12 PENN STATE NITTANY LIONS**

4 2 0 0 0 0 0 DIC TEN



Head Coach: Tony Granato Record at Wisconsin: 52-54-10 (4th Season) Overall Record: 52-54-10 (4th Season)



**Head Coach:** Guy Gadowsky **Record at PSU:** 129-111-19 (8th Season) **Overall:** 302-309-56 (20th Season)

THURSDAY, OCT. 31 • 6 P.M. (CT) • UNIVERSITY PARK, PA. • PEGULA ICE ARENA (5,704) • BTN

FRIDAY, NOV. 1 • 5 P.M. (CT) • UNIVERSITY PARK, PA. • PEGULA ICE ARENA (5,704) • BTN

#### BADGERS OPEN BIG TEN PLAY AT PENN STATE

- No. 7 Wisconsin (4-2-0, 0-0-0-0 Big Ten) begins Big Ten play with a visit to No. 12 Penn State (4-1-0 0-0-0-0 Big Ten) for a rare Thursday-Friday series. Thursday's Halloween faceoff begins at 6 p.m. CT, while Friday's game is a 5 p.m. start. Both games air live on BTN and the Badger radio network.
- Penn State ended the Badgers' 2018–19 season with a two-games-to-one series victory in the first round of the Big Ten tournament at Pegula Ice Arena at Penn State.
- The Badgers and Nittany Lions match-up ushers in the seventh year of Big Ten hockey with the first league contest for any Conference school.
- The games against Penn State will be give the Badgers their sixth and seventh against a ranked foe in eight games so far this season.



Sophomore forward Roman Ahcan scored the first goal, then had the primary assist on UW's other three goals, including the winner with 6.1 seconds left.

#### **KEY NOTES TO CONSIDER**

- This weekend's series against Penn State matches up the second and fourth highest-scoring offenses in the country. The Badgers' average of 4.50 goals per game shares second, despite UW's blanking last Friday at the hands of Clarkson. Penn State ranks fourth in the nation at 4.40 goals per game.
- Notre Dame leads the nation at 5.25 goals per game.
- Wisconsin's 27 goals through six games is tied for the highest in the country with Providence.
- The Badgers' penalty kill is perfect in five of six games so far this season. The kill went 5-for-5 last weekend against Clarkson and sits at 90.9 percent (20-for-22) this season.
- The penalty kill also leads the nation with three shorthanded tallies.
- UW's penalty kill has scored one more goal than it has allowed through six games.
- The Badgers are 1-5-0 in their previous six Big Ten openers.
- UW getting shutout last Friday by Clarkson marked the first time in 30 games for UW, dating back to a Nov. 16, 2018 loss at Ohio State.

- The shutout snapped season-opening, four-game point streaks for junior defenseman Wyatt Kalynuk and junior forward Linus Weissbach. Kalynuk recorded an assist last Saturday to start a new streak.
- Freshman forward Cole Caufield recorded a goal and an assist last Saturday against Clarkson, his fourth multi-point game in six contests this season. The previous three multi-point games were multi-goal games.
- Sophomore forward Roman Ahcan posted his first career four-point game last Saturday against Clarkson, scoring the game-opening goal then recording primary assists on UW's other three scores, including the winner with 6.1 seconds left in regulation. Ahcan shares the UW lead with nine points in six games. His seven assists share the team lead and are just two shy of his freshman-season total.
- Ahcan's four-point game was the first for the Badgers since then-freshman K'Andre Miller had a goal and three assists against Penn State on Dec. 1, 2018 in an 8-5 Wisconsin victory.

#### #3 MINNESOTA DULUTH OCT. 18 W. 6-2 #3 MINNESOTA DULUTH W. 3-1 OCT. 25 #13 CLARKSON L. 4-0 #13 CLARKSON W. 4-3 OCT. 26 Oct. 31 at Penn State 6 p.m. Nov. 1 at Penn State 5 p.m. Nov. 8 at Omaha 7 p.m. Nov. 9 at Omaha 7 p.m. NOV. 15 NOTRE DAME 7 p.m. NOTRE DAME NOV 16 7 n m Nov. 22 at Minnesota 7 p.m. Nov. 23 at Minnesota 7 p.m. MICHIGAN NOV. 30 7 p.m. DEC. 1 MICHIGAN 4 p.m Dec. 6 at Michigan State TBA at Michigan State TBA Dec. 7 JAN. 1 at US Under-18 Team (EX) 3 p.m. JAN. 10 OHIO STATE 8 p.m. **JAN 11** OHIO STATE 7 p.m. MICHIGAN STATE JAN. 17 8 p.m. JAN. 18 MICHIGAN STATE 7 p.m. Jan. 24 at Notre Dame 6 p.m. Jan. 25 at Notre Dame 5 p.m. JAN. 31 **MINNESOTA** 7 p.m. MINNESOTA FEB. 1 8 p.m. Feb. 7 at Michigan 5 p.m. Feb. 8 at Michigan 6:30 p.m. FEB. 14 **PENN STATE** TBA **PENN STATE** 7 p.m. FEB. 21 ARIZONA STATE 7 p.m. ARIZONA STATE FFB 22 7 n m

**2019–20 SCOREBOARD**Oct. 11 at #6/10 Boston College

at Merrimack

Oct. 12

L, 5-3

W, 11-4

March 6-8 Big Ten Tournament (Best-of-3)!

5 p.m.

7 p.m.

March 14 Big Ten Tournament (Semifinals)!

March 21 or 22 Big Ten Tournament (Championship)!

at Ohio State

at Ohio State

March 27-29 NCAA Regionals

Feb. 28

Feb. 29

April 9 & 11 NCAA Frozen Four

Home games listed in CAPS. All times are Central.

# **BY THE NUMBERS**

7

After this weekend, the Badgers will have played seven of their last 15 games at Penn State. UW played five of its last seven games last year at PSU, including three playoff games.

3

Wisconsin boasts the top three scoring freshman among Big Ten schools with Cole Caufield (Nine points), Alex Turcotte (eight points) and Owen Lindmark (seven point) pacing the league. Next closest freshman has four points.

1

Freshman forward Cole Caufield leads the nation with seven goals in six games, while his 1.17 goalsper-game scoring average ranks second in the country. He shares UW's team lead with nine points in six games.



## **WISCONSIN HISTORY**

**Six-Time NCAA Champions** 

1973, 1977, 1981, 1983, 1990, 2006

Three-Time WCHA Regular-Season Champions (MacNaughton Cup)

1977, 1990, 2000

12-Time WCHA Playoff Champions (Broadmoor Trophy)

1970, 1972, 1973, 1977, 1978, 1982, 1983, 1988, 1990, 1995, 1998, 2013

**Inaugural Big Ten Tournament Champions** 2014

Five-Time Big Ten Champions (unofficial) (Competed 1969–81)

1972, 1973, 1974, 1977, 1978

84 Badgers in the NHL

25 Badger Olympians

40 Badger All-Americans

#### **QUICK FACTS**

Location: Madison, WI 53711

**Population:** 252,551

Founded: 1848

Enrollment: 43,198
Nickname: Badgers

Colors: Cardinal and White

National Affiliation: NCAA Division I

Conference: Big Ten

Chancellor: Rebecca Blank
Director of Athletics: Barry Alvarez

Website: UWBadgers.com

**TEAM INFORMATION** 

National Affiliation: NCAA Division I

Conference: Big Ten

Lettermen Returning: 16 Lettermen Lost: 12

Newcomers: 9

Captains: Wyatt Kalynuk

Assistant Captain: Sean Dhooghe, Tarek Baker

#### **Top Returners**

Sean Dhooge, Jr., F, 15 g, 11 a, 8 ppg

Wyatt Kalynuk, Jr., D, 9 g, 16 a

Linus Weissbach, Jr., F, 8 g, 17 a, 2 ppg

Daniel Lebedeff, So., G, 11-12-2, .893 save %, 1 SO

#### **HOCKEY STAFF**

**Head Coach:** Tony Granato (Wisconsin, '17)

Record at Wisconsin: 48-52-10 (4th season)

**Division I Record:** Same

Assoc. Head Coach: Mark Osiecki (Wisconsin, '94)

Assoc. Head Coach: Mark Strobel (Wisconsin, '96)

Volunteer Coach: Brad Winchester (Wisconsin, '03)

**Equipment Manager:** Nate LaPoint **Office Phone:** 608-265-4346

Email: nsl@athletics.wisc.edu

**Director of Hockey Operations:** Shane Connelly

Asst. Hockey Operations/Video: Emily Engel

Strength Coach: Jim Snider

Athletic Trainer: Andy Hrodey
Administrative Assistant: Jayne Lindauer

#### KOHL CENTER INFORMATION

Ice Sheet: Bob Johnson Rink

**Capacity:** 15,359

**Rink Size:** 200' x 97' **Opened:** 1998

**Largest Crowd:** 15,359 (3X, last vs. Minn, 2/10/18)

 $\textbf{Record at Kohl Center:}\ 210\text{-}142\text{-}45$ 

## **PLUS OR MINUS**

- Sophomore forward Roman Ahcan is a lofty plus-11 through the first six games of the season. That is tied for the national lead with Notre Dame sophomore defenseman Nate Clurman.
- Ahcan has been on the ice for eight even strength goals for and three short-handed goals for through six games.
- He's been on the ice for just one goal against, a power-play tally by Minnesota Duluth in the home opener.

#### **LEADING THE WAY**

- It's a small sample size, but Wisconsin and its players lead the nation and the Big Ten in various statistical categories.
- Freshman forward Cole Caufield is the nation's leading goal scorer with seven goals in six contests.
- Freshman forward Alex Turcotte leads the nation with 0.75 power-play goals per game. He has three in four contests.
- Freshman forward Owen Lindmark shares the national lead with two short-handed markers. He also shares second with two-game winning tallies.
- Junior defenseman Wyatt Kalynuk shares the national lead among blue liners with six assists.
- Caufield shares the national lead among freshman with nine points and a 1.50 points-per-game scoring average. Turcotte is averaging 2.0 points per game, but doesn't meet the 75 percent of games played minimum to be listed on the national stats
- Among Big Ten schools, a Badger leads or shares the lead in goals (Caufield 7), power-play points (Turcotte 6), power-play goals (Turcotte 3), short-handed points (Lindmark/Ahcan 2), short-handed goals (Lindmark 2), game-winning goals (Lindmark 2), defenseman scoring (Kalynuk 6) and freshman scoring (Caufield 9, Turcotte 8, Lindmark 7).
- UW also leads the Big Ten with 27 goals and a +8 on special teams.

#### **RELENTLESS SCHEDULE**

- Wisconsin boasts one of the nation's toughest schedules, opening with seven of its first eight contests against preseason ranked foes, including the season opener at No. 10 Boston College and the home opener against two-time defending NCAA champion and No. 3 Minnesota Duluth on Oct. 18-19 at the Kohl Center.
- In addition to BC and UMD, UW skates against preseason No. 10 Clarkson and No. 9 Penn State in the first eight games.
- The Badgers have 19 of their 34 regular-season games scheduled against teams ranked in the top 20 of the USCHO.com preseason poll. Ten addition games are against teams receiving votes in the poll.

#### **OLD AND YOUNG**

- Wisconsin boasts one of Wisconsin returns 77.0 percent of its goals (87 of 113), 79.1 percent of its assists (151 of 191) and 78.3 percent of its points (238 of 304) from last year's team.
- Five of the Badgers top six, and 12 of UW's top 14 scorers are back for 2019–20.
- According to College Hockey, Inc, Wisconsin is the second youngest team in college hockey.

Average age as of Oct. 1, 2019:

Minnesota – 20 years, 240 days Wisconsin – 20 years, 256 days Boston University – 20 years, 278 days Boston College – 20 years, 294 days Quinnipiac – 20 years, 357 days

■ Freshman forward Dylan Holloway is the second-youngest player in college hockey, having turned 18 on Sept. 23.

#### **PRESEASON IN VANCOUVER**

- Wisconsin took an international trip in late summer to Vancouver and took on the University of British Columbia in a pair of exhibition contests. Wisconsin won its games, 3-0 and 7-5, on Aug. 30 and Sept. 1, respectively.
- Freshman forward Cole Caufield tallied four goals in the two games, including a hat trick in the second contest
- Freshman forward Dylan Holloway scored goals in both contests.

#### **BAND OF BROTHERS**

- Wisconsin boasts three sets of brothers on its 2019–20 roster, including juniors Jason and Sean Dhooghe. The other two sets of brothers including sophomore Brock and freshman Cole Caufield, as well as freshmen siblings Shay and Ryder Donovan.
- Wisconsin's coaching staff also have sibling connections to college hockey. Head coach Tony Granato and his brother Don both played for the Badgers, associate head coach Mark Strobel played at UW with his brother Mike and finally associate head coach Mark Osiecki played for the Badgers, while his brother, Matt, skated for Notre Dame.

#### **US NTDP BADGERS**

- Seven current Badgers came to Wisconsin from the U.S. National Team Development Program, including three of UW's newcomers.
- Juniors Sean Dhooghe and Tyler Inamoto, as well as sophomores K'Andre Miller and Ty Emberson and freshmen Alex Turcotte, Cole Caufield and Owen Lindmark all arrived at UW from the USNTDP in Plymouth, Michigan.

#### **ONCE A BADGER...**

- Every member of Wisconsin's coaching staff, as well as its director of hockey operations, are graduates of the University of Wisconsin. That includes head coach Tony Granato, associate head coaches Mark Osiecki and Mark Strobel, volunteer assistant coach Brad Winchester, and operations director Shane Connelly. No other program in the nation boasts having alumni as its head coach and associate/assistant coaches.
- Osiecki won the 1990 NCAA title as a Badger defenseman and was an assistant coach for the team's 2006 NCAA title. He assisted the team during its run to the 2010 NCAA title game, as well.
- Connelly was a goaltender on the 2006 NCAA championship team.

#### **RECORD WHEN** 2018-19 2019-20 Home games 9-7-1 3-1-0 Road games 5-11-3 1-1-0 Neutral site 0-0-1 0-0-0 Non-conference 4-6-0 4-2-0 Ranked opponents 5-11-4 3-2-0 NCAA Playoffs 0-0-0 0-0-0 4-0-0 Scoring first 8-6-5 Opponent scores first 2-9-0 0 - 2 - 0Ahead after one period 5-3-3 1-0-0 Trailing after one period 1-10-0 0-2-0 3-0-0 Tied after one period 4-2-2 Ahead after two periods 5-2-2 4-0-0 Trailing after two periods 1-10-0 0 - 2 - 0Tied after two periods 4-3-3 0-0-0 7-6-1 3-1-0 Scoring on the pp Scoreless on the pp 3-9-4 1-1-0 Allowing a ppg 5-12-2 1-0-0 Opponent scoreless on pp 3-2-0 5-3-3 10 or fewer penalties 10-14-5 4-2-0 0-0-0 More than 10 penalties 0 - 1 - 0Badgers-more penalties 2-9-2 2-1-0 Opponent-more penalties 7-3-1 2-1-0 Penalties are even 1-3-2 0-0-0 In one-goal games 2-4-0 1-0-0 In two-goal games 3-3-0 1-1-0 In overtime games 0-3-5 0-0-0 3-0-0 6-2-0 Scoring ≥ 4 goals Scoring < 3 goals 4-13-5 1-2-0 2-11-0 2-1-0 Allowing > 4 goals Allowing $\leq 3$ goals 8-4-5 3-0-0 3-1-0 Scoring ≥ 3 goals 9-4-1 Scoring ≤ 2 goals 1-11-4 0-1-0 Allowing > 3 goals 4-14-1 2-2-0 2-0-0 Allowing < 2 goals 6-1-4 Having 10-19 shots on goal 0-1-0 0-0-0 Having 20-29 shots on goal 1-8-1 2-1-0 Having 30-39 shots on goal 6-5-2 1-1-0 Having 40-49 shots on goal 3-1-1 1-0-0 Having 50+ shots on goal 0-0-1 0-0-0 0-0-0 Allowing 0-9 shots 0-0-0 Allowing 10-19 shots 1-0-0 0-0-0 Allowing 20-29 shots 5-8-1 1-2-0 Allowing 30-39 shots 4-6-3 3-0-0 Allowing 40-49 shots 0-0-0 0-1-1 Allowing 50+ shots 0-0-0 0-0-0 Shootouts (conference games) 2-1 0-0 3v3 overtime 0-1-4 0-0-0 Outshooting opponent 6-8-3 3-1-0 Badgers outshot 2-7-2 1-1-0 2-0-0 0-0-0 Shots are even 3-9-2 1-1-0 First game of a series Second game of a series 6-5-3 2-0-0 3-7-0 Games following a win 2-1-0 Games following a loss 5-6-3 2-0-0 Games following a tie 1-2-2 0-0-0 0-0-0 0-0-0 Thursday games 3-10-2 1-2-0 Friday games 3-0-0 Saturday games 7-5-2 Sunday games 0-0-1 0-0-0 2-7-4 NHL rinks (200' x 85') 1-1-0 Larger rinks 8-8-1 3-1-0 Smaller rinks 0-0-0 0-0-0 4-2-0 October 4-2-0 1-5-3 November December 3-0-0 1-3-1 January February 1-4-1 March 1-2-0 April 0 - 0 - 0

# THE MATCHUP: PENN STATE

#### **HISTORY: PENN STATE**

- Overall: Wisconsin trails, 12-17-3
- In Madison: Wisconsin leads, 6-6-2

Overtime	0-0-3
Largest win7-1	l, 12/6/13
Largest loss2-8	3, 2/22/19
Last Five	2-3-0
Last 10	4-3-3
Longest win streak	5 games
12/6/13	- 3/21/14
Avg. goals for	3.09
Avg. goals against	3.66

Avg. godis	agaii ist	.0.00
Date	Site	Result
F-24-13	Madison	W, 5-0
F-25-13	Madison	
D-6-13	Madison	W, 7-1
D-7-13	Madison	
M-7-14	University Park	W, 4-2
M-8-14	University Park	
M-21-14	Saint Paul	
D-5-14	Madison	L, 2-5
D-6-14	Madison	L, 2-4
F-6-15	University Park	L, 2-5
F-7-15	University Park	L, 1-4
J-15-16	University Park	L, 3-4
J-16-16	University Park	L, 1-4
M-4-16	Madison	L, 1-2
M-5-16	Madison	W, 4-3
M-17-16	St. Paul	L, 2-5
F-10-17	Madison	L, 3-6
F-11-17	Madison	
M-3-17	University Park	W, 7-4
M-4-17	University Park	
M-18-17	Detroit	L, 1-2
J-5-18	University Park	L, 1-5
J-6-18	University Park	
J-26-18	Madison	W, 4-2
J-27-18	Madison	T, 4-4
N-30-18	Madison	Т, 3-3
D-1-18	Madison	W, 8-5
F-22-19	University Park	
F-23-19	University Park	
M-8-19	University Park	
M-9-19	University Park	
M-10-19	University Park	
32 game	s	99 - 116

## **SERIES HISTORY: PENN STATE**

- Wisconsin trails 12-17-3 in the all-time series
- The Badgers played Penn State in the first round in the Big ten tournament last season and won the opening game of the series, but then lost the remaining two games
- Although Wisconsin played Penn State seven times last season, only two of them were at the Kohl Center
- Wisconsin is 4-4-3 in the last two seasons versus Penn State. The Badgers took the regular-season series last year, 2-1-1.
- In 25 of 32 games in the all-time series between Wisconsin and Penn State, at least one team has scored four goals in the game.
- In four of the seven meetings last season, one team scored at least six goals in the game.

#### PATH TO THE NHL

Wisconsin had 13 players make opening night NHL rosters.

#### **BADGERS IN THE NHL (13)**

Player	at UW	Pos.	NHL Team
Derek Stepan (A)	2008-10	F	Arizona
Jake McCabe	2011-14	D	Buffalo
Jake Gardiner	2008-11	D	Carolina
Joe Pavelski	2004-06	F	Dallas
Ryan Suter (A)	2003-04	D	Minnesota
Luke Kunin	2015-17	F	Minnesota
Craig Smith	2009-11	F	Nashville
Kyle Turris	2007-08	F	Nashville
Brendan Smith	2007-10	D	NY Rangers
Brian Elliott	2003-07	G	Philadelphia
Justin Schultz	2009-12	D	Pittsburgh
Ryan McDonagh	2007-10	D	Tampa Bay

There were 22 total Badgers in NHL camps to start the 2019-20 preseason. Listed below are those who have yet to play an NHL game this season.

Cameron Hughes	Boston
Trent Frederic	Boston
Brendan Woods	Boston
Peter Tischke	Colorado
Michael Mersch	Dallas
Matthew Ford	Detroit
Jack Dougherty	Nashville
Ben Street	New Jersey
Joseph LaBate	Ottawa

- Wisconsin has produced 14 Stanley Cup champion skaters, more than any other NCAA school in the country.
- 84 Badgers have skated in the NHL all-time, including some of the greats of the game.
   Chris Chelios Curtis Joseph Mike Richter Scott Mellanby Gary Suter Brian Rafalski
   Dany Heatley Jim Carey
- Bob Johnson won both an NCAA title (1973, '77, '81) and Stanley Cup (1991) championship as head coach.
- Wisconsin has had five first-round NHL draft picks in the last four years. There were 10 firstrounders at Wisconsin in the previous 36 years.

#### **CURRENT NHL DRAFT PICKS**

PLAYER	TEAM	YEAR	RD	PICK
Alex Turcotte	Los Angeles Kings	2019	1st	5th
Cole Caufield	Montreal Canadiens	2019	1st	15th
K'Andre Miller	New York Rangers	2018	1st	22nd
Ty Emberson	Arizona Coyotes	2018	3rd	73rd
Max Zimmer	Carolina Hurricanes	2016	4th	104th
Ryder Donovan	Vegas Golden Knights	2019	4th	110th
Jack Gorniak	Montreal Canadiens	2018	4th	123rd
Tyler Inamoto	Florida Panthers	2017	5th	133rd
Owen Lindmark	Florida Panthers	2019	5th	137th
Linus Weissbach	Buffalo Sabres	2017	7th	192nd
Wyatt Kalynuk	Philadelphia Flyers	2017	7th	196th
Josh Ess	Chicago Blackhwaks	2017	7th	215th

#### **BADGERS AND THE NHL**

- The Badgers' 12 NHL draft picks are the most since the 2004–05 team had 12. That squad included nine eventual NHL skaters including Joe Pavelski (Dallas) and Brian Elliott (Philadelphia), among others.
- Wisconsin will boast three first-round NHL draft picks on its roster for the first time since the 2009–10 season when defensemen Ryan McDonagh (12th), Jake Gardiner (17th) and Brendan Smith (27th) each suited up for the Badgers. This season, the Badgers boast forwards Alex Turcotte (fifth), Cole Caufield (15th) and defenseman K'Andre Miller (22nd) from the first round. A fourth, rookie forward Dylan Holloway, is projected as a first-round pick for the 2020 draft.
- For the second consecutive season, Wisconsin boasts five NHL draft picks on defense.
- Wisconsin is one of three schools in the country to boast at least five NHL draft picks on defense (Minnesota 6, Boston University 5). The Badgers five drafted defensemen include sophomores K'Andre Miller (New York Rangers) and Ty Emberson (Arizona), as well as juniors Wyatt Kalynuk (Philadelphia), Josh Ess (Chicago) and Tyler Inamoto (Florida).
- The five Badgers' defenseman drafted on the roster are the most for UW since the 2009-10 team had five drafted defensemen on the roster (Justin Schultz, Brendan Smith, Ryan McDonagh, Jake Gardiner, Cody Goloubef). That year, the Badgers had a sixth rear guard, John Ramage, who was drafted following the season.

# **600 GAMES, 300 POINTS FOR CRAIG SMITH**

- Nashville Predators forward Craig Smith (UW: 2009–11) played in his 600th career NHL game on Oct. 19, all with the Predators. Smith, a Madison native, has 144 goals and 300 points in 601 regular-season games played (as of Oct. 23).
- He became the fourth player to skate in 600 games with the franchise.
- Smith tallied his 300th career point on Oct. 3 against Minnesota in the Predators' season opener.

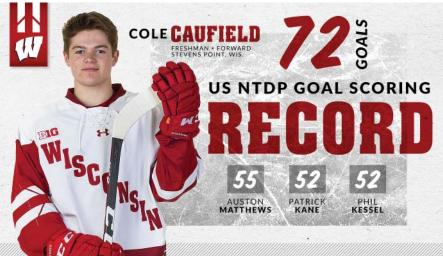
# MORE MILESTONES TO WATCH

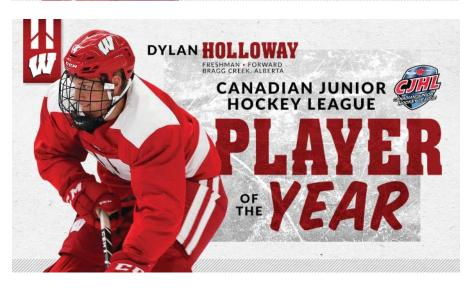
- Dallas Stars forward Joe Pavelski began the season need 37 more games to reach 1,000 career NHL games played.
- Pavelski also began the season 45 goals away from 400 for his career
- Philadelphia Flyers goaltender Brian Elliott began the season two shutouts away from 40 for his NHL career. He also needs 59 games to reach 500 career NHL games played.
- Minnesota Wild defenseman Ryan Suter began the season 27 games away from 1,100 career NHL contests.
- Suter began the season 69 games away from becoming the four member of the Wild to skate in 600 games with the franchise.
- Former Badger goaltender Curtis Joseph currently ranks fifth on the all-time NHL wins list for goaltenders with 454, but is in danger of being passed by New York Rangers' goaltender Henrik Lundqvist, who began the season five wins away. Vegan Golden Knights goaltender Marc-Andre Fleury also began within striking distance at 15 victories behind Joseph.

# **NHL STARS**

■ Philadelphia goaltender Brian Elliott was named the NHL Third Star of the Week on Oct. 28 for his three-win week for the Flyers. He posted a 2.02 goals-against average and .933 save percentage in those games.







#### **FRESHMAN CLASS**

- Wisconsin's freshman class of forwards Alex Turcotte, Cole Caufield, Dylan Holloway, Ryder Donovan, Owen Lindmark, and defensemen Shay Donovan and Mike Vorlicky were chosen by Collegehockeynews.com as the top recruiting class in the nation. In addition, junior Harvard transfer Ty Pelton-Byce joins to give the Badgers eight newcomers.
- Four of the incoming class were drafted in the 2019 NHL Draft including Alex Turcotte, who went fifth overall to the Los Angeles Kings, Cole Caufield, who went 15th overall to the Montreal Canadiens, Ryder Donovan, who went in the fourth round at No. 110 to the Vegas Golden Knights and Owen Lindmark, who was chosen in the fifth round at No. 137 to the Florida Panthers. A fifth possible pick, Holloway is a projected first-round draft pick for the 2020 NHL Draft.

## **ALEX TURCOTTE**

- Turcotte is the third Wisconsin Badger drafted among the top five in the NHL draft, joining Dany Heatley (2nd overall in 2000) and Kyle Turris (3rd overall in 2007).
- Turcotte ranked sixth on the 2018–19 U.S. Under-18 Team in scoring with 62 points on 27 goals and 35 points in 37 games despite missing 27 contests
- Turcotte posted six goals and 12 points in eight games against college opponents in 2018-19 with the U.S. Under-18 Team.

#### **COLE CAUFIELD**

- Caufield, a 2019 first-round pick of the Montreal Canadiens, scored a hat trick and totaled four goals in Wisconsin's exhibition games against the University of British Columbia during UW's summer trip to Canada.
- The all-time leading career (126) and single-season (72) goal-scoring leader with the U.S. National Team Development Program, Caufield beat former record-holders Auston Matthews (55) and Phil Kessel (104) by 17 and 22 goals, respectively. He also ranks third all-time in USNTDP scoring annals with 180 career points, while his 100 points last year rank sixth in single-single season history behind Matthews, two Jack Hughes seasons, Clayton Keller and Patrick Kane
- During his time with the USNTDP, Caufield tied Alexander Ovechkin's tournament goal-scoring mark by tallying 14 goals at the 2019 International Ice Hockey Federation Under-18 World Championship in a tournament MVP performance.
- Before his USNTDP tenure, Caufield scored 50 goals and 79 points in 22 games as a sophomore and 25 goals and 58 points in 23 games as a freshman playing for Stevens Point Area High School.
- In 15 games against colleges last year as a high schooler, Caufield scored 15 goals and 19 points.
- Cole Caufield became the second player in UW's modern era (since 1963) to begin a season with three consecutive multigoal games. Only John Newberry, who opened the 1981–82 season with four multi-goal games, accomplished the feat before Caufield.
- Caufield was the fifth Badger to record consecutive multigoal games to open a season, and the first freshman.

Bert DeHate (1969-70) Mark Johnson (1978-79) John Newberry (1981-82) Dennis Snedden (1990-91)

# **DYLAN HOLLOWAY**

- Projected as a possible first-round draft pick for the 2020 NHL Entry Draft in Montreal, Holloway was named the Canadian Junior Hockey League Player of the Year for his 2018–19 season with the AJHL's Okotoks Oilers.
- Holloway led the Oilers in scoring, led the AJHL in points per game and posted 41 goals and 88 points in 53 games during the regular season for Okotoks en route to being named AJHL MVP. He added 13 points in 11 playoff games.
- He won bronze with Canada at the 2019 International Ice Hockey Federation U18 World Championship, won bronze at the 2018 World Junior A Challenge and helped Team Canada win gold at the 2018 Hlinka Gretzky Cup.

5

# THE LAST TIME...

#### **Hat Tricks**

UW hat trick: 3/8/19 - Sean Dhooghe at Penn State
UW natural hat trick: 2/19/00 - Dany Heatley at Alaska Anchorage
UW defenseman hat trick: 11/27/10 - J. Schultz vs. Michigan State
Opp. hat trick: 11/2/18 - Rhett Gardner at North Dakota
UW player scored 4 goals: 1/8/05 - Ryan MacMurchy at St. Cloud State
UW player scored 5 goals: 1/27/78 - Mark Johnson vs. Michigan Tech

#### Shutouts

UW shut out an Opp.: 12/8/18 - UW 3, Michigan State 0 UW shut out an Opp. at home: 12/8/18 - UW 3, Michigan State 0 UW shut out an Opp. on road: 12/12/15 - UW 3, Michigan State 0 UW was shut out: 10/25/19 - UW 0, Clarkson 4 UW was shut out at home: 10/25/19 - UW 0. Clarkson 4

#### Overtimes

Overtime game: 3/2/19 - UW 4, Michigan 3 UW won overtime game: 3/2/19 - UW 4, Michigan 3 UW won overtime home game: 3/2/19 - UW 4, Michigan 3 UW won overtime road game: 2/4/17 - UW 4, Michigan State 3 Opp. won overtime game: 3/10/19 - Penn State 4, UW 3 Overtime tie: 2/2/19 - UW 2, at Michigan State 2

#### Sweeps

UW swept 2-game series: 10/18-19/19, Minnesota Duluth UW swept 2-game home series: 10/18-19/19, Minnesota Duluth UW swept 2-game road series: 2/3-4/17, at Michigan State Opp. swept 2-game series: 2/8-9/19, vs. Ohio State Opp. swept 2-game UW home series: 2/8-9/19, vs. Ohio State Opp. swept 2-game UW road series: 11/16-17/18, at Ohio State

#### Comebacks

UW trailed by 2 goals and won: 12/1/18 vs. Penn State (trailed 5-3 in 2nd period, won 8-5)
UW trailed by 3 goals and won: 2/6/04 vs. North Dakota (trailed 3-0 in 2nd period, won 4-3 in OT)
UW trailed by 2 goals and tied: 1/27/18 - UW 4, Penn State 4 (trailed 3-1 in 3rd period, tied 4-4)
UW trailed by 3 goals and tied: 10/10/15 vs. Northern Michigan (trailed 3-0 in 3rd period, tied 3-3 in OT)
UW led by 2 goals and lost: 11/9/18, vs. Minnesota

(Led 2-0 in 2nd period, lost 3-2)
UW led by 3 goals and lost: 12/4/15 at Michigan
(Led 3-0 in 2nd period, lost 6-4)

UW led by 2 goals and tied: 11/24/18 - UW 2, at Michigan 2 (Led 2-0 in 2nd period, tied 2-2)

#### Goals

UW scored 3 goals in a period: 10/26/19 vs. Clarkson (2nd) UW scored 4 goals in a period: 12/1/18 vs. Penn State (3rd) UW scored 5 goals in a period: 12/9/16 at Michigan (2nd) UW scored 6 goals in a period: 10/12/19 at Merrimack (2nd)

#### **Power-Play Goals**

UW scored 3 PPG: 10/12/19 vs. Merrimack (3-for-6) UW scored 4 PPG: 10/8/16 vs. Northern Michigan (4-for-8) UW scored 5 PPG: 11/8/08 vs. Michigan Tech (5-for-7) UW allowed 3 PPG: 1/27/19 vs. Minnesota (3-for-5) UW allowed 4 PPG: 3/2/18 at Michigan (4-for-5) UW allowed 5 PPG: 10/26/18 vs. Michigan Tech (5-for-8)

#### **Short-Handed Goals**

UW scored SHG: 10/18/19, Minnesota Duluth (Lindmark) UW allowed SHG: 2/9/19, Ohio State (Jobst)

#### **Individual Scoring Games**

Four-point game: Roman Ahcan (1-3-4) vs. Clarkson (10/26/19) Five-point game: Mark Zengerle (1-4=5) vs. Mercyhurst (11/25/11) Six-point game: Steve Reinprecht (1-5=6) vs. UNO (12/27/99)

#### Shots

6

UW 50+ shots: 3/2/18 at Michigan (53) UW 60+ shots: 2/26/10 at Michigan Tech (63)

#### Goaltenders

UW goaltender assist: 2/16/19 - Jack Berry at Notre Dame UW goaltender made 50 saves: 1/16/16 - Matt Jurusik at Penn State

#### Penalty Shots

UW attempted penalty shot: 1/19/18 - Trent Frederic scored on Cale Morris vs. Notre Dame (1st period)

UW scored on penalty shot: 1/19/18 - Trent Frederic scored on Cale Morris vs. Notre Dame (1st period)

Opp. attempted penalty shot:

Home: 1/27/18 - Brandon Biro vs. Penn State scored on Jack Berry (2nd period)

Away: 12/2/17 - Jack Ramsey vs. Minnesota failed on Jack Berry (1st period)

# LAST BADGERS' GOALS

Player	Date	Opponent	GP Since
Ahcan	10/26/19	Clarkson	Last
Baker	10/18/19	Minnesota Duluth	n 3
B. Caufield	3/10/19	at Penn State	5
C. Caufield	10/26/19	Clarkson	Last
J. Dhooghe	11/4/17	North Dakota	38
S. Dhooghe	10/19/19	Minnesota Duluth	1 2
R. Donovan			5
S. Donovan			
Emberson	3/2/19	Michigan	9
Ess	3/10/19	at Penn State	6
Gorniak	2/23/19	at Penn State	11
Holloway	10/12/19	at Merrimack	4
Inamoto	10/12/19	at Merrimack	4
Kalynuk	3/2/19	Michigan	9
Lindmark	10/26/19	Clarkson	Last
Mersch	1/27/19	at Minnesota	17
Messner	10/12/19	at Merrimack	4
Miller	10/26/19	Clarkson	Last
Pelton-Byce	10/19/19	Minnesota Duluth	1 2
Peltonen			14
Turcotte	10/19/19	Minnesota Duluth	n Last
Vorlicky			5
Weissbach	10/18/19	Minnesota Duluth	n 3
Zimmer	3/10/19	at Penn State	1

## **MULTI-GOAL GAMES**

		Career	17-18	18-19	19-20
1.	Sean Dhooghe	4	0	4	0
2.	Cole Caufield	3			3
	Linus Weissbach	2	2	0	0
3.	K'Andre Miller	1		0	1
	Alex Turcotte	1			1
	Brock Caufield	1		1	0
	Josh Ess	1	0	1	0
	Wyatt Kalynuk	1	0	1	0
	Max Zimmer	1	0	1	0

# **MULTI-POINT GAMES**

	Career	17-18	18-19	19-20
1. Linus Weissbach	16	6	7	3
2. Wyatt Kalynuk	14	9	4	1
3. Sean Dhooghe	12	4	6	2
4. Tarek Baker	9	3	6	0
5. K'Andre Miller	6		5	1
6. Max Zimmer	4	1	2	0
Cole Caufiled	4			4
8. Jack Gorniak	3		3	0
Owen Lindmark	3			3
Roman Ahcan	3		1	2
11. Alex Turcotte	2			2
Brock Caufield	2		2	0
Dominick Mersch	2		2	0
Ty Emberson	2		2	0
15. Ty Pelton-Byce	1			1
Jason Dhooghe	1		1	0
Tyler Inamoto	1	0	1	0

# 2019-20 POLL HISTORY

DATE	USA TODAY	USCHO	PWR
Preseason	RV	16	
10/7	15	16	
10/14	RV	17	
10/21	6	6	
10/28	8	7	

# 2019-20 BIG TEN PRESEASON COACHES POLL

1. Penn State; 2. Notre Dame; 3. Wisconsin; 4. Ohio State; 5. Minnesota; 6. Michigan; 7. Michigan State

#### 2019-20 PRESEASON ALL-BIG TEN

Player, Pos.	School
Tanner Laczynski, F	Ohio State
Evan Barratt, F	Penn State
Alex Limoges, F	Penn State
Wyatt Kalynuk, D	Wisconsin
K'ANDRE MILLER, D	WISCONSIN
CALE MORRIS, G	NOTRE DAME

FIRST TEAM	
Player, Pos.	School
Will Lockwood, F	Michigan
Mitchell Lewandowski, F	Michigan State
Sammy Walker, F	Minnesota
Dennis Cesana, D	Michigan State
Cole Hults, D	Penn State
Tommy Nappier, G	Ohio State

#### HONORABLE MENTION

Player, Pos.	School
Patrick Khodorenko, F	Michigan State
Cal Burke, F	Notre Dame
Cole Caufield, F	Wisconsin
Cam York, D	Michigan
Jerad Rosburg, D	Michigan State
Kris Myllari, D	Penn State
Hayden Lavigne, G	Michigan
Unanimous selections in ALL CAPS	

# 2019-20 HONORS

BIG TEN STARS OF THE WEEK							
Cole Caufield, F	10/15 (2nd)						
Daniel Lebedeff, G	10/22 (1st)						

# COLLEGEHOCKEYNEWS TEAM OF THE WEEK Wisconsin 10/22

# 2019-20 BIG TEN STANDINGS

	Con	feren	ice							
Team	Pts	GP	Record	3/SW	PCT.	GF-GA	GP	Record	PCT.	GF-GA
Michigan	0	0	0-0-0	0/0		0- 0	6	3-2-1	.583	15- 11
Michigan State	0	0	0-0-0	0/0		0- 0	4	2-2-0	.500	11- 9
Minnesota	0	0	0-0-0	0/0		0- 0	6	3-3-0	.500	15- 17
Notre Dame	0	0	0-0-0	0/0		0- 0	4	4-0-0	1.00	21- 10
Ohio State	0	0	0-0-0	0/0		0- 0	6	4- 1- 1	.750	19- 10
Penn State	0	0	0-0-0	0/0		0- 0	5	4- 1- 0	.800	22- 11
Wisconsin	0	0	0-0-0	0/0		0- 0	6	4-2-0	.667	27- 20
	Michigan State Minnesota Notre Dame Ohio State Penn State	TeamPtsMichigan0Michigan State0Minnesota0Notre Dame0Ohio State0Penn State0	TeamPtsGPMichigan00Michigan State00Minnesota00Notre Dame00Ohio State00Penn State00	Michigan       0       0       0-0-0         Michigan State       0       0       0-0-0         Minnesota       0       0       0-0-0         Notre Dame       0       0       0-0-0         Ohio State       0       0       0-0-0         Penn State       0       0       0-0-0	Team         Pts         GP         Record         3/SW           Michigan         0         0         0-0-0         0/0           Michigan State         0         0         0-0-0         0/0           Minnesota         0         0         0-0-0         0/0           Notre Dame         0         0         0-0-0         0/0           Ohio State         0         0         0-0-0         0/0           Penn State         0         0         0-0-0         0/0	Team         Pts         GP         Record         3/SW         PCT.           Michigan         0         0         0-0-0         0/0            Michigan State         0         0         0-0-0         0/0            Minnesota         0         0         0-0-0         0/0            Notre Dame         0         0         0-0-0         0/0            Ohio State         0         0         0-0-0         0/0            Penn State         0         0         0-0-0         0/0	Team         Pts         GP         Record         3/SW         PCT.         GF-GA           Michigan         0         0         0-0-0         0/0          0-0         0           Michigan State         0         0         0-0-0         0/0          0-0         0           Minnesota         0         0         0-0-0         0/0          0-0         0           Notre Dame         0         0         0-0-0         0/0          0-0         0           Ohio State         0         0         0-0-0         0/0          0-0         0           Penn State         0         0         0-0-0         0/0          0-0         0	Team         Pts         GP         Record         3/SW         PCT.         GF-GA GP           Michigan         0         0         0-0-0         0/0          0-0         6           Michigan State         0         0         0-0-0         0/0          0-0         4           Minnesota         0         0         0-0-0         0/0          0-0         6           Notre Dame         0         0         0-0-0         0/0          0-0         4           Ohio State         0         0         0-0-0         0/0          0-0         6           Penn State         0         0         0-0-0         0/0          0-0         6	Team         Pts         GP         Record         3/SW         PCT.         GF-GA GP         Record           Michigan         0         0         0-0-0         0/0          0-0         6         3-2-1           Michigan State         0         0         0-0-0         0/0          0-0         4         2-2-0           Minnesota         0         0         0-0-0         0/0          0-0         6         3-3-0           Notre Dame         0         0         0-0-0         0/0          0-0         4         4-0-0           Ohio State         0         0         0-0-0         0/0          0-0         6         4-1-1           Penn State         0         0         0-0-0         0/0          0-0         5         4-1-0	Team         Pts         GP         Record         3/SW         PCT.         GF-G→ →         Record         PCT.           Michigan         0         0         0-0-0         0/0          0-0         3-2-1         .583           Michigan State         0         0         0-0-0         0/0          0-0         4         2-2-0         .500           Minnesota         0         0         0-0-0         0/0          0-0         6         3-3-0         .500           Notre Dame         0         0         0-0-0         0/0          0-0         4         4-0-0         1.00           Ohio State         0         0         0-0-0         0/0          0-0         4         4-1-1         .750           Penn State         0         0         0-0-0         0/0          0-0         5         4-1-0         .800

# **USCHO.COM POLL - OCT. 28**

Rk.	School (First-place votes)
1	Denver (46)
2	Minnesota State (4)
3	Massachusetts
4	Cornell
5	Notre Dame
6	Minnesota Duluth
7	Wisconsin
8	Providence
9	Quinnipiac
10	Northeastern
11	Clarkson
12	Penn State
13	Ohio State
14	North Dakota
15	Boston College
16	St. Cloud
17	UMess Lowell
18	Bowling Green
19	Harvard
20	Northern Michigan

Receiving votes: Western Michigan, Omaha, Michigan, RIT, Boston University, Minnesota, Brown, Bemidji State, Alaska, Maine, Colorado College, Dartmouth

# **WISCONSIN HOCKEY HOUR**

The "Wisconsin Hockey Hour" with Tony Granato runs nearly weekly throughout the men's hockey season. The show airs at 7 p.m., on WIBA-AM 1310 in the Madison area and on the Badger Sports Network.


Tuesday, Oct. 8
Tuesday, Oct. 15
Tuesday, Oct. 22
Tuesday, Oct. 29
Tuesday, Nov. 12
Tuesday, Nov. 19
Tuesday, Dec. 3
Tuesday, Jan. 7
Wednesday, Jan. 15
Wednesday, Jan. 22
Wednesday, Jan. 29
Tuesday, Feb. 4
Tuesday, Feb. 11
Tuesday, Feb. 25
Tuesday, March 3

Tuesday, March 10

# USA TODAY/U.S. HOCKEY MAGAZINE POLL - OCT. 28

1 - 17 1	JALINALI GEL GGILEG
Rk.	School (First-place votes)
1	Denver (34)
2	Minnesota State
3	Massachusetts
4	Notre Dame
5	Cornell
6	Minnesota Duluth
7	Providence
8	Wisconsin
9	Quinnipiac
10	Northeasten
11	Clarkson
12	Penn State
13	Ohio State
14	North Dakota
15	Boston College

Receiving votes: St. Cloud State, Northern Michigan, Harvard, UMass Lowell, Bowling Green, Boston University, Brown, Nebraska Omaha, Michigan



# THE GRANATO FILE

■ Career Record (Fourth Season): 52-54-10

Record at Wisconsin:	52-54-10 (Fourth Season)
Big Ten Record:	29-31-8 (Fourth Season)
Birthdate:	Nov. 17, 1965
Hometown:	Downers Grove, IIII.
Alma Mater:	Wisconsin, 2017
Playing Experience:	Wisconsin, 1983-87
• Family:	Wife Linda,
sons Michael, Nicholas ar	nd Dominic, daughter Gabriella.

# **GRANATO'S RESUME**

Years	Position
2016-present	Head Coach, University of Wisconsin
2018	Head Coach, U.S. Olympic Team
2014-16	Assistant Coach, Detroit (NHL)
2014	Assistant Coach, U.S. Olympic Team
2009-14	Assistant Coach, Pittsburgh (NHL)
2002-09	Head Coach, Colorado (NHL)]
2002	Assistant Coach, Colorado (NHL)
1996-2001	Player, San Jose Sharks (NHL)
1990-96	Player, Los Angeles Kings (NHL)
1988-90	Player, New York Rangers (NHL)
1988	Player, U.S. Olympic Team
1987-88	Player, Colorado Rangers (NHL)
1983-87	Player, University of Wisconsin (WCHA)
1983-87	Player, University of Wisconsin (WCHA)

# **HEAD COACH TONY GRANATO**

■ 2017 BIG TEN COACH OF THE YEAR

isconsin hockey, under the direction of Tony Granato.

- Wisconsin's fifth head coach since 1966, upon his hiring in 2016
- Led the Badgers to a 20-15-1 record in his first season
- Named the 2017 Big Ten Coach of the Year and a finalist for national coach of the year
- 2017 team reached the Big Ten Tournament championship game and finished second overall in the conference
- Six Wisconsin players received All-Big Ten honors in 2017, including Big Ten Freshman of the Year Trent Frederic and sophomore captain Luke Kunin named second-team All-American
- 2018 U.S. Olympic Team Head Coach, finished seventh in the 2018 Olympic Winter Games in PyeongChang, South Korea
- 13 NHL seasons as either a head coach or assistant coach
- 13-year NHL playing career.
- 72-33-17 during his first head coaching stint with the Colorado Avalanche, including winning Northwest Division title in 2002-03
- Owns a 102-78-17 coaching record with the Avalanche when including his 2008-09 season at the helm of Colorado
- Five seasons as assistant coach with Pittsburgh Penguins (2009-14) where he collected at least 101 points in each of his seasons and won a league-best 36 games during the 48-game campaign in 2012-13. The run included three division titles.
- Teams Granato served as head or assistant coach posted winning records in 12 of his 13 seasons in the NHL.
- Served as an assistant coach for the 2014 U.S. Olympic Team, coaching former Badgers Ryan McDonagh, Joe Pavelski, Derek Stepan and Ryan Suter, among other of the world's star skaters. The team finished fourth.
- Four-time 30-goal scorer in the NHL
- Picked in the sixth round, 120th overall by the New York Rangers in the 1982 draft
- Put up 36 goals as a rookie, which still stands as New York's record for rookie goal scoring
- His 63-point effort that season got him a spot on the 1988–89 NHL All-Rookie Team
- Skated for the New York Rangers, Los Angeles Kings and San Jose Sharks during his 13-year playing career
- Helped the Kings reach the 1993 Stanley Cup Final, playing alongside Wayne Gretzky. He tallied six goals and 17 points in 24 playoff games during the run. That same year, he recorded a career-high with 82 points (37 goals, 45 assists), one season after posting a career-high 39 goals.
- Returned to the ice after the following season after a serious injury and a trade to San Jose and played in the 1997 NHL All-Star Game
- Won Bill Masterton Memorial Trophy in 1997 for his dedication to hockey

- Member of Team USA at the 1988 Olympic Winter Games, and tied for second on the team with eight points, including seven assists for the seventh-place Americans. The seven assists are tied for third all-time for Team USA at one single Olympics. His three assists in a game on Feb. 13, 1988 against Austria are tied for second on the all-time list, one off the team single-game record
- Seven appearances at a major international event for Team USA.
- Played for the Americans at the 1983 and 1984 International Ice Hockey Federation World Junior Championships, skated at the 1985, '86 and '87 IIHF World Championships, and for Team USA at the 1991 Canada Cup.
- Two-time All-American for the Badgers
- Finalist for the 1987 Hobey Baker Memorial Award after his 73-point senior season
- Badgers' captain during 1986-87
- Named the WCHA Student-Athlete of the Year and the team's Spike Carlson MVP award winner
- Member of the UW Athletics Hall of Fame
- Finished his Badger career as the school's fourth-leading scorer with 220 points, ranking third with 100 career goals.
- Brother and former UW associate head coach, Don, skated for the Badgers (1987–91)
- Second brother, Rob, also skated for UW (1992–94), as did cousin Kevin (1997–2001)
- Sister, Cammi, is in the Hockey Hall of Fame as one of the greatest women's hockey players in history. She was recruited to play soccer at Wisconsin before Badger women's hockey began, but instead went on to star with the Providence women's hockey program in the early 1990s. She dropped the ceremonial first puck before the inaugural game of Wisconsin women's hockey in 1999 at the Kohl Center.
- Tony and his wife, Linda, reside in Madison. They are the parents of four grown children, including Michael, Nicholas, Dominic and Gabriella.
- Completed his degree during his first year as UW head coach, graduating in 2017 with a bachelor's degree in human development and family studies.

# **GRANATO'S NHL COACHING CAREER**

Year	Team	Position	Record	Post-Seasone	
2002-03	Colorado Avalanche	Head Coach	32-11-4-4	Northwest Division Champions	
2003-04	Colorado Avalanche	Head Coach	40-22-13-7	Western Conference Semifinals	
2004-05	Colorado Avalanche	Assistant Coach	NHL	Lockout - No Season	
2005-06	Colorado Avalanche	Assistant Coach	43-30-0-9	Western Conference Semifinals	
2006-07	Colorado Avalanche	Assistant Coach	44-31-0-7	Did not qualify	
2007-08	Colorado Avalanche	Assistant Coach	44-31-0-7	Western Conference Semifinals	
2008-09	Colorado Avalanche	Head Coach	32-45-0-5	Did not qualify	
2009-10	Pittsburgh Penguins	Assistant Coach	47-28-0-7	Eastern Conference Semifinals	
2010-11	Pittsburgh Penguins	Assistant Coach	49-25-0-8	Eastern Conference Quarterfinals	
2011-12	Pittsburgh Penguins	Assistant Coach	51-25-0-6	Eastern Conference Quarterfinals	
2012-13	Pittsburgh Penguins	Assistant Coach	36-12-0-0	Eastern Conference Finals	
2013-14	Pittsburgh Penguins	Assistant Coach	51-24-0-7	Eastern Conference Semifinals	
2014-15	Detroit Red Wings	Assistant Coach	43-25-0-14	Eastern Conference Quarterfinals	
2015-16	Detroit Red Wings	Assistant Coach	41-30-0-11	Eastern Conference Quarterfinals	
Head coach	ing total (3 seasons)		104-78-17-16		
NHL coachi	ng totals (13 years Head	d and Assistant)	553-339-17-	209	

# **KOHL CENTER ATTENDANCE**


# **KOHL CENTER ATTENDANCE**

- Wisconsin fans have filled the Kohl Center 45 times for sell outs.
- Below is listed all Wisconsin crowds over 14,000.

Figure	Date	Opponent	Result
15,359^	2/9/19	Ohio State	L, 4-1
15,359^	2/10/18	Minnesota	L, 1-7
15,359^	2/22/14	Michigan State	W, 2-0
15,359^	2/7/14	Minnesota	W, 2-0 W, 2-1
15,325^	2/18/12	Denver	W 5-2
15,325^	3/4/11	Colorado College	W, 3-1
15,325^	2/19/11	Minnesota	T, 3-3*
15,325^ 15,325^	1/22/11 11/13/10	Minnesota State North Dakota	W, 2-1 L, 2-4
15,237^	2/20/10	St. Cloud State	W, 7-4
15,237^	1/23/10	Denver	W, 4-3
15,237^	3/7/09	North Dakota	W, 4-1
15,237^	2/21/09	Denver	L, 0-5
15,237^	1/31/09	Minnesota Duluth	L, 0-1
15,237^	1/17/09 10/25/08	Colorado College Minnesota	L, 3-4 L, 2-5
15,237^ 15,237^	2/16/08	Minnesota State	L, 2-3 W, 4-2
15,237^	2/2/08	Minnesota Duluth	L, 1-2*
15,237^	1/26/08	Minnesota	T, 2-2*
15,237^	1/5/08	Colorado College	L, 1-3
15,237^	11/10/07	North Dakota	L, 1-3
15,237^	2/17/07	St. Cloud State	T, 2-2*
15,237^ 15,237^	2/10/07 1/27/07	Alaska Anchorage Minnesota State	W, 3-1 W, 4-1
15,237	1/13/07	Minnesota	I 0-1
15,237^	1/12/07	Minnesota	W, 2-1
15,237^	10/14/06	North Dakota	W, 2-1 W, 1-0
15,237^	3/4/06	St. Cloud State	W, 3-1 W, 1-0
15,237^	3/3/06	St. Cloud State	W, 1-0
15,237^ 15,237^	1/28/06 1/27/06	Minnesota Minnesota	L, 1-3 L, 4-5
15,237	1/21/06	Denver	L, 4-3 L, 2-4
15,237^	1/20/06	Denver	L, 0-1
15,237^	11/12/05	Colorado College	W, 3-0
15,237^	2/19/05	Colorado College	L, 1-2
15,237^	2/18/05	Colorado College	W, 5-1
15,237^	2/5/05	Minnesota	L, 3-5
15,237^ 15,237^	2/4/05 1/15/05	Minnesota Alaska Anchorage	W, 3-1 W, 3-2
15,237	3/6/04	Minnesota Duluth	L, 1-4
15,237^	2/21/04	St. Cloud State	W, 3-0
15,237^	2/7/04	North Dakota	W, 5-2
15,237^	1/20/01	Minnesota	L, 2-8
15,237^	3/4/00 1/15/00	Colorado College North Dakota	W, 2-1 W, 6-5*
15,237^ 15,177	1/13/00	Minnesota State	L, 1-3
15,083	11/11/06	Denver	I 3-//*
15,004	2/1/08	Minnesota Duluth	W, 3-1
14,868	1/21/17	Minnesota	W, 5-3
14,848	12/10/07	St. Cloud State	W, 3-1 W, 5-3 W, 4-3 W, 5-3
14,844 14,833	2/11/00 2/15/08	St. Cloud State Minnesota State	W, 5-3 L, 0-3
14,815	10/28/06	Boston College	L, 0-3 L, 1-4
14,784	12/30/06	Providence	W, 5-0
14,711	1/12/02	Minnesota	L, 2-6
14,689	3/3/00	Colorado College	L, 4-5
14,670	12/10/05	Michigan Tech	W, 7-0
14,632	1/25/08 12/29/08	Minnesota	W, 3-1 W, 5-3
14,602 14,395	11/9/07	Bowling Green North Dakota	W, 4-0
14,360	11/13/04	North Dakota	W, 5-2
14,339	10/13/06	North Dakota	L, 2-3*
14,328	2/16/07	St. Cloud State	W, 3-1
14,242	1/17/04	Notre Dame	T, 2-2*
14,242 14,236	1/14/00 3/8/03	North Dakota North Dakota	W, 3-2* L, 0-5
14,236 14,127	3/8/03 1/26/02	St. Cloud State	L, 0-5 W, 4-1
14,080	2/27/99	North Dakota	W, 4-2
14,059	1/31/98	Minnesota	L, 2-3

^ -- Sell out \* -- Overtimes **Bold** indicates this season

(Kohl Center capacity increased to 15,325 for 2010-11 season and to 15,359 for 2012-13 season.)



# **KOHL CENTER**

- The Kohl Center, which opened in 1998, is the second largest on-campus rink in the nation (15,359). The only oncampus facility with a larger capacity is Value City Arena (17,500) in Columbus, Ohio
- Wisconsin has won at least 11 games in a season at the Kohl Center on 10 occasions.
- The Kohl Center played host to NCAA regional action for the first time in 2008 when the NCAA Midwest Regional took place on March 29-30. The building had previously played host to the 1998 NCAA Women's Volleyball Championships, a 2002 NCAA Men's Basketball Regional and a 2007 NCAA

Women's Ice Hockey Quarterfinal contest.

- The Kohl Center cost \$76.4 million to construct and is named after U.S. Senator Herb Kohl, a 1956 UW graduate who donated \$25 million towards the project.
- The Kohl Center ice sheet is 200 feet long by 97 feet wide.
- Some of the names of players from opposing teams who have played in the building include Patrick Kane, Jonathan Toews, David Backes, Duncan Keith, Ryan Miller, Carl Hagelin, T.J. Oshie, Paul Stastny, Matt Carle, Kyle Okposo, Jack Eichel and Auston Matthews, among others.

# WISCONSIN AT THE KOHL CENTER

Year	GP	Record
1998-99	22	8-11-3
1999-00	20	16-3-1
2000-01	18	9-8-1
2001-02	20	12-7-1
2002-03	20	7-11-2
2003-04	23	11-6-6
2004-05	20	14-5-1
2005-06	20	13-6-1
2006-07	20	9-9-2
2007-08	18	10-6-2
2008-09	22	12-8-2
2009-10	20	14-3-3
2010-11	22	14-6-2
2011-12	20	12-7-1
2012-13	19	9-7-3
2013-14	20	17-2-1
2014-15	18	3-11-4
2015-16	18	5-8-5
2016-17	18	8-9-1
2017-18	19	7-9-3
2018-19	17	9-7-1
2019-20	4	3-1-0
Totals	418	222-150-46

# ROSTER

# **ALPHABETICAL**

No.	Name	NHL	S/C	Pos.	Ht.	Wt.	Yr.	Age	Hometown (High School/Last School)
13	Roman Ahcan*		L	F	5-9	170	So.	20	Savage, Minn. (Cedar Rapids, USHL)
16	Tarek Baker**		L	F	5-10	190	Jr.	22	Verona, Wis. (Sioux City, USHL)
1	Jack Berry***		L	G	6-1	177	Sr.	23	Holly, Mich. (New Jersey, NAHL)
35	Johan Blomquist***		L	G	5-11	184	Sr.	24	Stockholm, Sweden (Connecticut, USPHL)
29	Brock Caufield*		R	F	5-9	175	So.	20	Stevens Point, Wis. (Green Bay, USHL)
8	Cole Caufield	MTL	R	F	5-7	165	Fr.	18	Stevens Point, Wis. (USA Hockey NTDP)
23	Jason Dhooghe**		L	F	5-7	165	Jr.	22	Aurora, III. (Green Bay, USHL)
24	Sean Dhooghe**		R	F	5-3	155	Jr.	20	Aurora, III. (USA Hockey NTDP)
27	Ryder Donovan	VGK	R	F	6-3	203	Fr.	18	Duluth, Minn. (Duluth East H.S.)
28	Shay Donovan		R	D	6-3	190	Fr.	21	Duluth, Minn. (Wilkes-Barre/Scranton, NAHL)
21	Ty Emberson*	ARZ	R	D	6-1	198	So.	19	Eau Claire, Wis. (USA Hockey NTDP)
20	Josh Ess**	CHI	L	D	5-11	187	Jr.	20	Lakeville, Minn. (Lakeville South H.S.)
11	Jack Gorniak*	MTL	L	F	5-11	187	So.	20	West Salem, Wis. (West Salem/Bangor H.S.)
4	Dylan Holloway		L	F	6-1	203	Fr.	18	Bragg Creek, Alberta (Okotoks Oilers, AJHL)
5	Tyler Inamoto**	FLA	L	D	6-2	198	Jr.	20	Barrington, III. (USA Hockey NTDP)
2	Wyatt Kalynuk**	PHI	L	D	6-1	189	Jr.	22	Virden, Manitoba (Bloomington, USHL)
32	Daniel Lebedeff*		L	G	6-1	200	So.	20	Helsinki, Finland (Janesville, NAHL)
18	Owen Lindmark	FLA	R	F	6-0	190	Fr.	18	Naperville, III. (USA Hockey NTDP)
25	Dominick Mersch*		L	F	6-0	193	So.	20	Park Ridge, III. (Lincoln, USHL)
12	Mick Messner*		L	F	5-11	193	So.	20	Madison, Wis. (Madison, USHL)
19	K'Andre Miller*	NYR	L	D	6-5	211	So.	19	Minnetonka, Minn. (USA Hockey NTDP)
17	Ty Pelton-Byce		L	F	6-2	195	Jr.	23	Madison, Wis. (Harvard)
14	Jesper Peltonen*		L	D	5-11	179	So.	21	Helsinki, Finland (Omaha, USHL)
15	Alex Turcotte	LAK	L	F	5-11	185	Fr.	18	Island Lake, III. (USA Hockey NTDP)
7	Mike Vorlicky		R	D	6-1	190	Fr.	19	Edina. Minn. (Edina High School)
9	Linus Weissbach**	BUF	L	F	5-9	167	Jr.	21	Gothenburg, Sweden (Tri-City, USHL)
22	Max Zimmer***	CAR	L	F	6-0	187	Sr.	22	Medina, Minn. (Chicago, USHL)
*	-letters earned   ^ -age	as of 10	/1/19						

# **Numerical**

No.	Name	NHL	S/C	Pos.	Ht.	Wt.	Yr.	Age	Hometown (High School/Last School)
1	Jack Berry***, G		L	G	6-1	177	Sr.	23	Holly, Mich. (New Jersey, NAHL)
2	Wyatt Kalynuk**, D	PHI	L	D	6-1	189	Jr.	22	Virden, Manitoba (Bloomington, USHL)
4	Dylan Holloway, F		L	F	6-1	203	Fr.	18	Bragg Creek, Alberta (Okotoks Oilers, AJHL)
5	Tyler Inamoto**, D	FLA	L	D	6-2	198	Jr.	20	Barrington, III. (USA Hockey NTDP)
7	Mike Vorlicky, D		R	D	6-1	190	Fr.	19	Edina. Minn. (Edina High School)
8	Cole Caufield, F	MTL	R	F	5-7	165	Fr.	18	Stevens Point, Wis. (USA Hockey NTDP)
9	Linus Weissbach**, F	BUF	L	F	5-9	167	Jr.	21	Gothenburg, Sweden (Tri-City, USHL)
11	Jack Gorniak*, F	MTL	L	F	5-11	187	So.	20	West Salem, Wis. (West Salem/Bangor H.S.)
12	Mick Messner*, F		L	F	5-11	193	So.	20	Madison, Wis. (Madison, USHL)
13	Roman Ahcan*, F		L	F	5-9	170	So.	20	Savage, Minn. (Cedar Rapids, USHL)
14	Jesper Peltonen*, D		L	D	5-11	179	So.	21	Helsinki, Finland (Omaha, USHL)
15	Alex Turcotte, F	LAK	L	F	5-11	185	Fr.	18	Island Lake, III. (USA Hockey NTDP)
16	Tarek Baker**, F		L	F	5-10	190	Jr.	22	Verona, Wis. (Sioux City, USHL)
17	Ty Pelton-Byce, F		L	F	6-2	195	Jr.	23	Madison, Wis. (Harvard)
18	Owen Lindmark, F	FLA	R	F	6-0	190	Fr.	18	Naperville, III. (USA Hockey NTDP)
19	K'Andre Miller*, D	NYR	L	D	6-5	211	So.	19	Minnetonka, Minn. (USA Hockey NTDP)
20	Josh Ess**, D	CHI	L	D	5-11	187	Jr.	20	Lakeville, Minn. (Lakeville South H.S.)
21	Ty Emberson*, D	ARZ	R	D	6-1	198	So.	19	Eau Claire, Wis. (USA Hockey NTDP)
22	Max Zimmer***, F	CAR	L	F	6-0	187	Sr.	22	Medina, Minn. (Chicago, USHL)
23	Jason Dhooghe**, F		L	F	5-7	165	Jr.	22	Aurora, III. (Green Bay, USHL)
24	Sean Dhooghe**, F		R	F	5-3	155	Jr.	20	Aurora, III. (USA Hockey NTDP)
25	Dominick Mersch*, F		L	F	6-0	193	So.	20	Park Ridge, III. (Lincoln, USHL)
27	Ryder Donovan, F	VGK	R	F	6-3	203	Fr.	18	Duluth, Minn. (Duluth East H.S.)
28	Shay Donovan, D		R	D	6-3	190	Fr.	21	Duluth, Minn. (Wilkes-Barre/Scranton, NAHL)
29	Brock Caufield*, F		R	F	5-9	175	So.	20	Stevens Point, Wis. (Green Bay, USHL)
32	Daniel Lebedeff*, G		L	G	6-1	200	So.	20	Helsinki, Finland (Janesville, NAHL)
35	Johan Blomquist***, G		L	G	5-11	184	Sr.	24	Stockholm, Sweden (Connecticut, USPHL)
*	-letters earned   ^ -age	as of 10	/1/19						

#### **STAFF**

Head Coach Associate Head Coach	
Associate Head Coach	Mark Strobel
Volunteer Assistant Coach	
Strength Coach	Jim Snider
Director of Hockey Operations	
Asst. Dir. of Hockey Operations/Video Coordinator	
Equipment Manager	Nate LaPoint
Athletic Trainer	Andy Hrodey
Program Assistant	Jayne Lindauer
Athletic Communications	Paul Capobianco
Marketing	Allison Minisce
Tickets	Andy Zywicki
Event Management	Lindsay Lubeck

# **PRONUNCIATION GUIDE**

Ahcan	Uh-SHAHN
Johan	JOH-hahn
Blomquist	Bluhm-qwihst
Dhooghe	DOO-gee
Kalynuk	KAL-ih-nuhk
Jesper	JEHS-puhr
Peltonen	
Weissbach	WIGHS-bahk

## **NHL CONNECTIONS**

Dylan Holloway - Father, Bruce, played a pair of games for the Vancouver Canucks during the 1984-85 season.

Wyatt Kalynuk - Second cousin, Marty Murray, played eight NHL seasons with Calgary, Philadelphia, Carolina and Los Angeles between 1995 and 2007.

**Dominick Mersch** - Brother of former Badger Michael Mersch, who has played for the Los Angeles Kings and is now in the Dallas Stars organization.

**Ty Pelton-Byce** - Father, John Byce, played parts of three seasons with the Boston Bruins. Also won the 1990 NCAA title and played in the 1990 Stanley Cup Final in the same season.

Jesper Peltonen - Father, Ville, played nearly 400 NHL games over eight seasons with San Jose, Nashville and Florida.

Alex Turcotte - Father, Alfie, played over 100 NHL games for Montreal, Winnipeg and Washington.

## FAMILY CONNECTIONS

Roman Ahcan - His dad, Tim, played hockey at Gustavus Adolphus. His brother Jack currenlty skates for St. Cloud State

**Brock and Cole Caufield** - Their dad, Paul, played hockey for UW-Stevens Point and is in its hall of fame as a three-time NCAA champ and the school's all-time leading scorer

**Ty Emberson** - His grandfather, Denny Zacho, played hockey and baseball for Minnesota.

Wyatt Kalynuk - Father played hockey at Brandon University

**Dominck Mersch** - His brother, Michael, played for UW from 2010–14, and was a second-team All-American his senior year. His late father, Michael, played college hockey at Illinois-Chicago.

**Mick Messner** - His grandfather, Gary, was 1954 team captain and first-team All-Big Ten guard for Wisconsin football. Aunt, Sarah, captained UW swim team during her 1988–92 career.

**Ty Pelton-Byce** - His dad, John Byce, had a hat trick to help Wisconsin win the 1990 NCAA Championship against Colgate, and finished his career with 77 goals and 165 points in 169 career games for UW. Hiis mom, Alicia Pelton, was a triple jumper at Wisconsin and went on to play professional basketball in Sweden. **Jesper Peltonen** - His father, Ville, is a four-time Olympian with a silver medal and three bronze medals, and owns 13 international medals playing for Finland. His sister, Emmi, competed for Finland at the 2018 Olympics in figure skating. His grandfather, Esa Peltonen, skated in four Olympics between 1968 and 1980 and is a member of the Finnish Hockey Hall of Fame.

WISCO	ONSIN TV SCHEDULE					
DATE	OPPONENT	TIME (CT)	TV	RADIO	STREAMING RADIO (free)	STREAMING VIDEO
0 11	at Boston College	6 p.m.	NESN+	1310 WIBA	Badgersportsnetwork.com	Collegesportslive.com
O 12	at Merrimack	6 p.m.		1070 WTSO	Badgersportsnetwork.com	Collegesportslive.com
O 18	MINNESOTA DULUTH	7 P.M.	FSW	1310 WIBA	Badgersportsnetwork.com	BTNPlus.com
O 19	MINNESOTA DULUTH	7 P.M.	FSW	1310 WIBA	Badgersportsnetwork.com	BTNPlus.com
O 25	CLARKSON	7 P.M.	FSW	1310 WIBA	Badgersportsnetwork.com	BTNPlus.com
O 26	CLARKSON	7 P.M.		1310 WIBA	Badgersportsnetwork.com	BTNPlus.com
O 31	at Penn State	6 p.m.	BTN	1310 WIBA	Badgersportsnetwork.com	FOXSportsGo
N 1	at Penn State	5 p.m.	BTN	1310 WIBA	Badgersportsnetwork.com	FOXSportsGo
N 8	at Omaha	7 p.m.			Badgersportsnetwork.com	
N 9	at Omaha	7 p.m.			Badgersportsnetwork.com	
N 15	NOTRE DAME	7 P.M.	FSW		Badgersportsnetwork.com	
N 16	NOTRE DAME	7 P.M.			Badgersportsnetwork.com	
N 22	at Minnesota	7 p.m.	FSW		Badgersportsnetwork.com	
N 23	at Minnesota	7 p.m.	FSW+		Badgersportsnetwork.com	
N 30	MICHIGAN	7 P.M.	FSW+		Badgersportsnetwork.com	
D 1	MICHIGAN	4 P.M.	BTN		Badgersportsnetwork.com	
D 6	at Michigan State	TBD			Badgersportsnetwork.com	
D 7	at Michigan State	TBD			Badgersportsnetwork.com	
J 1	at US Under-18 Team	3 p.m.			Badgersportsnetwork.com	
J 10	OHIO STATE	8 P.M.	ESPNU		Badgersportsnetwork.com	
J 11	OHIO STATE	7 P.M.	FSW+		Badgersportsnetwork.com	
J 17	MICHIGAN STATE	8 P.M.	ESPNU		Badgersportsnetwork.com	
J 18	MICHIGAN STATE	7 P.M.	FSW+		Badgersportsnetwork.com	
J 24	at Notre Dame	6 p.m.	NBCC+		Badgersportsnetwork.com	
J 25	at Notre Dame	5 p.m.	NBCC+		Badgersportsnetwork.com	
J 31	MINNESOTA	7 P.M.	FSW+		Badgersportsnetwork.com	
F 1	MINNESOTA	8 P.M.	FSW		Badgersportsnetwork.com	
F 7	at Michigan	5 p.m.	BTN		Badgersportsnetwork.com	
F 8	at Michigan	6:30 p.m.			Badgersportsnetwork.com	
F 14	PENN STATE	7 P.M.			Badgersportsnetwork.com	
F 15	PENN STATE	7 P.M.	FSW		Badgersportsnetwork.com	
F 21	ARIZONA STATE	7 P.M.			Badgersportsnetwork.com	
F 22	ARIZONA STATE	7 P.M.			Badgersportsnetwork.com	
F 28	at Ohio State	5 p.m.	BTN		Badgersportsnetwork.com	
F 29	at Ohio State	7 p.m.	BTN		Badgersportsnetwork.com	
M 6-8	Big Ten First Round (Campu				Badgersportsnetwork.com	
M 14	Big Ten Semifinals (Campus				Badgersportsnetwork.com	
	Big Ten Championship (Cam				Badgersportsnetwork.com	
	NCAA Regionals	TBA			Badgersportsnetwork.com	
A 9-11	NCAA Frozen Four	TBA			Badgersportsnetwork.com	
	(Detroit)					

FSW - Fox Sports Wisconsin; FSW+ - Fox Sports Wisconsin Plus; BTN - Big Ten Network; NBCC+ - NBC Sports Chicago Plus

# Wisconsin Hockey Wisconsin Combined Team Statistics (as of Oct 29, 2019) All games

Date	Opponent		Score	Att.
Oct 11	at #6 Boston College	L	3-5	6172
Oct 12	at Merrimack	W	11-5	2106
Oct 18	#3 MINNESOTA DULUTH	W	6-2	10410
Oct 19	#3 MINNESOTA DULUTH	W	3-1	13296
Oct 25	#13 CLARKSON	L	0-4	7811
Oct 26	#13 CLARKSON	W	4-3	9672
TEAM STAT		UW		OPP
SHOT STAT	TISTICS			
Goals-Shot	attempts	27-189		20-168
Shot pct.		.143		.119
Goals/Gam	e	4.5		3.3
Shots/Gam	e	31.5		28.0
POWER PLA	AYS			
Goals-Pow	er Plays	7-28		2-22
Conversion	Percent	.250		.091
Shot Attem	pts	42		32
Shot Perce	nt	.167		.062
SHORT-HAN	NDED			
Goals-Shot	attempts	3-11		0-10
Shot Perce	nt	.273		.000
GOAL BREA	AKDOWN			
Power Play		7		2
Short-hand	ed	3		0
Empty net		1		0
Penalty		0		0
Unassisted		1		2
Overtime		0		0
Shootout		0		0
Delayed Pe	enalty	0		1
PENALTIES	,			
Number		27		33
Minutes		65		99
Penalties/G	Same	4.5		5.5
Pen minute	s/Game	10.8		16.5
<b>FACEOFFS</b>		168-164		164-168
Faceoff W-		.506		.494
	S (Made-Att)	0-0		0-0

Red	cord:	Overall		Hom	e		Away		Neutra	1
ALI	GAMES	4-2-0		3-1-	0		1-1-0		0-0-0	
CO	NFERENCE	0-0-0		0-0-	0		0-0-0		0-0-0	
NO	N-CONFERENCE	4-2-0		3-1-	0		1-1-0		0-0-0	
##	Player	gp	g	a	pts	sh	sh%	pen-mir		sh
8	Cole Caufield	6	7	2	9	27	.259	1-2	2	0
13	Roman Ahcan	6	2	7	9	19	.105	1-2	0	0
15	Alex Turcotte	4	3	5	8	5	.600	2-4	3	0
9	Linus Weissbach	6	1	7	8	12	.083	0-0	1	0
18	Owen Lindmark	6	4	3	7	7	.571	0-0	0	2
2	Wyatt Kalynuk	6	0	6	6	19	.000	1-2	0	0
24	Sean Dhooghe	6	1	4	5	16	.062	3-6	0	0
17	Ty Pelton-Byce	6	2	2	4	6	.333	0-0	0	0
19	K'Andre Miller	6	3	0	3	12	.250	2-4	1	1
16	Tarek Baker	6	1	2	3	11	.091	3-6	0	0
4	Dylan Holloway	6	1	2	3	15	.067	4-8	0	0
20	Josh Ess	6	0	2	2	2	.000	0-0	0	0
5	Tyler Inamoto	6	1	0	1	4	.250	1-2	0	0
12	Mick Messner	6	1	0	1	12	.083	1-2	0	0
21	Ty Emberson	6	0	1	1	4	.000	4-19	0	0
14	Jesper Peltonen	1	0	1	1	1	.000	0-0	0	0
29	Brock Caufield	5	0	0	0	2	.000	0-0	0	0
23	Jason Dhooghe	1	0	0	0	0	.000	0-0	0	0
27	Ryder Donovan	4	0	0	0	2	.000	2-4	0	0
11	Jack Gorniak	6	0	0	0	8	.000	0-0	0	0
25	Dominick Mersch	3	0	0	0	1	.000	0-0	0	0
7	Mike Vorlicky	5	0	0	0	2	.000	1-2	0	0
22	Max Zimmer	1	0	0	0	2	.000	0-0	0	0
TM	Team	5	0	0	0	0	.000	1-2	0	<u>0</u>
	Total	6	27	44	71	189	.143	27-65	7	
	Opponents	6	20	30	50	168	.119	33-99	2	0
##	Coalie	an	min	aa	a.	ava	cavoc	cavo%	w_L+	

##	Goalie	gp	min	ga	gaavg	saves	save%	w-I-t
32	Daniel Lebedeff	6	342:27	18	3.15	146	.890	4-2-0
1	Jack Berry	1	15:31	2	7.73	2	.500	0-0-0
TM	EMPTY NET	5	2:02	0	-	0	.000	0-0-0
	Total	6	360:00	20	3.33	148	.881	4-2-0
	Opponents	6	360:00	27	4.50	162	.857	2-4-0

Attendance Summary				UW	Opponent
Total				41189	8278
Dates/Avg Per Date			4/	2/4139	
Neutral Site #/Avg				0/0	
•					
Goals by Period	1st	2nd	3rd	Total	
Wisconsin	5	14	8	27	
Opponents	6	7	7	20	
Shots by Period	1st	2nd	3rd	Total	
Wisconsin	60	66	63	189	
Opponents	47	72	49	168	
Saves by Period	1st	2nd	3rd	Total	
Wisconsin	41	65	42	148	
Opponents	55	52	55	162	
• •					

# Wisconsin Hockey Wisconsin Team Game-by-Game Comparison (as of Oct 29, 2019) All games

			Shots			Penalties			Power Plays		
Date	Opponent	Score	Goals	Assists	Shots	Pen-Min		Pen-Min	G-Ch		G-Ch
Oct 11	at Boston College	3-5	3/5	5/6	26 / 28	6-23	1	4-8	2-4	1	0-5
Oct 12	at Merrimack	11-5	11/5	16/7	26 / 22	5-10	1	8-27	3-6	1	0-3
Oct 18	MINNESOTA DULUTH	6-2	6/2	11 / 4	37 / 28	5-10	1	6-34	1-4	1	2-4
Oct 19	MINNESOTA DULUTH	3-1	3/1	5/2	21 / 32	6-12	1	5-10	1-4	1	0-5
Oct 25	CLARKSON	0-4	0/4	0/5	38 / 24	2-4	1	7-14	0-7	1	0-2
Oct 26	CLARKSON	4-3	4/3	7/6	41 / 34	3-6	1	3-6	0-3	1	0-3
Totals		27-20	27 / 20	44 / 30	189 / 168	27-65	1	33-99	7-28	1	2-22

Note: Game totals are displayed in the format TEAM/OPPONENT for each category

# Wisconsin Hockey Wisconsin Overall Individual Statistics (as of Oct 29, 2019) All games

Overall: 4-2-0 Conf: 0-0-0 Home: 3-1-0 Away: 1-1-0 Neut: 0-0-0

					Shots				Р	enaltie	es.					G	oals					
##	Player	gp	g	a	pts	sh	sh%	+-	pen-min	min	maj	oth	pp	sh	fg	gw	gt	ot	ht	pn	ua	blk
8	Cole Caufield	6	7	2	9	27	.259	+1	1-2	1	0	0	2	0	1	0	0	0	0	0	0	1
13	Roman Ahcan	6	2	7	9	19	.105	+11	1-2	1	0	0	0	0	1	0	0	0	0	0	0	4
15	Alex Turcotte	4	3	5	8	5	.600	-2	2-4	2	0	0	3	0	1	0	0	0	0	0	0	0
9	Linus Weissbach	6	1	7	8	12	.083	-2	0-0	0	0	0	1	0	0	0	0	0	0	0	0	1
18	Owen Lindmark	6	4	3	7	7	.571	+6	0-0	0	0	0	0	2	0	2	0	0	0	0	0	3
2	Wyatt Kalynuk	6	0	6	6	19	.000	+5	1-2	1	0	0	0	0	0	0	0	0	0	0	0	8
24	Sean Dhooghe	6	1	4	5	16	.062	0	3-6	3	0	0	0	0	0	0	0	0	0	0	0	1
17	Ty Pelton-Byce	6	2	2	4	6	.333	+1	0-0	0	0	0	0	0	0	1	0	0	0	0	0	2
19	K'Andre Miller	6	3	0	3	12	.250	-4	2-4	2	0	0	1	1	1	0	0	0	0	0	0	13
16	Tarek Baker	6	1	2	3	11	.091	-1	3-6	3	0	0	0	0	0	0	0	0	0	0	0	1
4	Dylan Holloway	6	1	2	3	15	.067	-1	4-8	4	0	0	0	0	0	0	0	0	0	0	0	1
20	Josh Ess	6	0	2	2	2	.000	+3	0-0	0	0	0	0	0	0	0	0	0	0	0	0	4
5	Tyler Inamoto	6	1	0	1	4	.250	-2	1-2	1	0	0	0	0	0	0	0	0	0	0	0	8
12	Mick Messner	6	1	0	1	12	.083	-2	1-2	1	0	0	0	0	0	1	0	0	0	0	1	2
21	Ty Emberson	6	0	1	1	4	.000	+1	4-19	2	1	1	0	0	0	0	0	0	0	0	0	12
14	Jesper Peltonen	1	0	1	1	1	.000	+1	0-0	0	0	0	0	0	0	0	0	0	0	0	0	0
29	Brock Caufield	5	0	0	0	2	.000	-1	0-0	0	0	0	0	0	0	0	0	0	0	0	0	0
23	Jason Dhooghe	1	0	0	0	0	.000	0	0-0	0	0	0	0	0	0	0	0	0	0	0	0	0
27	Ryder Donovan	4	0	0	0	2	.000	-2	2-4	2	0	0	0	0	0	0	0	0	0	0	0	2
11	Jack Gorniak	6	0	0	0	8	.000	-6	0-0	0	0	0	0	0	0	0	0	0	0	0	0	2
25	Dominick Mersch	3	0	0	0	1	.000	-1	0-0	0	0	0	0	0	0	0	0	0	0	0	0	0
7	Mike Vorlicky	5	0	0	0	2	.000	+1	1-2	1	0	0	0	0	0	0	0	0	0	0	0	3
22	Max Zimmer	1	0	0	0	2	.000	0	0-0	0	0	0	0	0	0	0	0	0	0	0	0	1
TM	Team	5	0	0	0	0	.000	0	1-2	1	0	0	0	0	0	0	0	0	0	0	0	0
	Total	6	27	44	71	189	.143	+6	27-65	25	1	1	7	3	4	4	0	0	0	0	1	69
	Opponents	6	20	30	50	168	.119	-	33-99	27	3	3	2	0	2	2	0	0	0	0	2	57

			Goal a		Saves Record					Goals allowed						
##	Goalie	gp-gs	minutes	ga	avg	saves	pct	W	- 1	t	sho	pp	sh	en	pen	sog
32	Daniel Lebedeff	6-6	342:27	18	3.15	146	.890	4	2	0	0	2	0	0	0	0
1	Jack Berry	1-0	15:31	2	7.73	2	.500	0	0	0	0	0	0	0	0	0
TM	EMPTY NET	5-0	2:02	0	-	0	.000	0	0	0	0	0	0	0	0	0
	Total	6-0	360:00	20	3.33	148	.881	4	2	0	0	2	0	0	0	0
	Opponents	6-0	360:00	27	4.50	162	.857	2	4	0	1	7	3	1	0	0

# Wisconsin Hockey Wisconsin Overall Individual Statistics (as of Oct 29, 2019) All games

##	Faceoffs	GP	W	L	Po	ct.	
25	Dominick Mersch	3	2	0	1.00	00	
22	Max Zimmer	1	1	0	1.00	00	
24	Sean Dhooghe	6	6	4	.60	00	
12	Mick Messner	6	28	20	.58	33	
29	Brock Caufield	5	4	3	.5	71	
16	Tarek Baker	6	17	17	.50	00	
4	Dylan Holloway	6	26	26	.50	00	
9	Linus Weissbach	6	3	3	.50	00	
18	Owen Lindmark	6	22	23	.48	39	
17	Ty Pelton-Byce	6	21	22	.48	38	
15	Alex Turcotte	4	33	35	.48	35	
13	Roman Ahcan	6	5	6	.4!	55	
11	Jack Gorniak	6	0	2	.00	00	
27	Ryder Donovan	4	0	1	.00	00	
19	K'Andre Miller	6	0	2	.00	00	
##	Power Play Scoring	GP	G	Α	Pts	Shots	Pct.
15	Alex Turcotte	4	3	3	6	4	.750
9	Linus Weissbach	6	1	4	5	4	.250
2	Wyatt Kalynuk	6	0	5	5	9	.000
8	Cole Caufield	6	2	1	3	8	.250
19	K'Andre Miller	6	1	0	1	8	.125
16	Tarek Baker	6	0	0	0	2	.000
4	Dylan Holloway	6	0	0	0	1	.000
13	Roman Ahcan	6	0	0	0	1	.000
21	Ty Emberson	6	0	0	0	1	.000
24	Sean Dhooghe	6	0	0	0	4	.000
##	Short Handed Scoring	GP	G	Α	Pts	Shots	Pct.
18	Owen Lindmark	6	2	0	2	3	.667
13	Roman Ahcan	6	0	2	2	2	.000
19	K'Andre Miller	6	1	0	1	1	1.000
20	Josh Ess	6	0	1	1	0	.000
12	Mick Messner	6	0	0	0	5	.000

# Wisconsin Hockey Wisconsin Game-by-Game Goals-Assists-Points (as of Oct 29, 2019) All games

			1	2	4	5	7	8	9	11	12	13	14
Opponent	Date	Score	BERRY, JACK	KALYNUK,WY	HOLLOWAY,D	INAMOTO,TY	VORLICKY,MI	CAUFIELD,CO	WEISSBACH,	GORNIAK,JA	MESSNER,MI	AHCAN,ROM	PELTONEN,J
at BC	Oct 11	3-5 L	DNP	0 - 1 - 1	0 - 0 - 0	0 - 0 - 0	0 - 0 - 0	2 - 0 - 2	0 - 2 - 2	0 - 0 - 0	0 - 0 - 0	0 - 0 - 0	DNP
at MER	Oct 12	11-5 W	0 - 0 - 0	0 - 2 - 2	1 - 0 - 1	1 - 0 - 1	0 - 0 - 0	2 - 1 - 3	0 - 2 - 2	0 - 0 - 0	1 - 0 - 1	1 - 2 - 3	DNP
UMD	Oct 18	6-2 W	DNP	0 - 1 - 1	0 - 1 - 1	0 - 0 - 0	DNP	2 - 0 - 2	1 - 2 - 3	0 - 0 - 0	0 - 0 - 0	0 - 1 - 1	0 - 1 - 1
UMD	Oct 19	3-1 W	DNP	0 - 1 - 1	0 - 1 - 1	0 - 0 - 0	0 - 0 - 0	0 - 0 - 0	0 - 1 - 1	0 - 0 - 0	0 - 0 - 0	0 - 1 - 1	DNP
CLARKSON	Oct 25	0-4 L	DNP	0 - 0 - 0	0 - 0 - 0	0 - 0 - 0	0 - 0 - 0	0 - 0 - 0	0 - 0 - 0	0 - 0 - 0	0 - 0 - 0	0 - 0 - 0	DNP
CLARKSON	Oct 26	4-3 W	DNP	0 - 1 - 1	0 - 0 - 0	0 - 0 - 0	0 - 0 - 0	1 - 1 - 2	0 - 0 - 0	0 - 0 - 0	0 - 0 - 0	1 - 3 - 4	DNP

			15	16	17	18	19	20	21	22	23	24	25
Opponent	Date	Score	TURCOTTE,A	BAKER,TARE	PELTON-BYC	LINDMARK,O	MILLER, K'AN	ESS,JOSH	EMBERSON,T	ZIMMER,MAX	DHOOGHE,JA	DHOOGHE,SE	MERSCH,DO
at BC	Oct 11	3-5 L	0 - 1 - 1	0 - 0 - 0	0 - 0 - 0	1 - 0 - 1	0 - 0 - 0	0 - 1 - 1	0 - 0 - 0	DNP	DNP	0 - 0 - 0	0 - 0 - 0
at MER	Oct 12	11-5 W	2 - 1 - 3	0 - 1 - 1	1 - 1 - 2	0 - 2 - 2	2 - 0 - 2	0 - 1 - 1	0 - 1 - 1	DNP	DNP	0 - 2 - 2	DNP
UMD	Oct 18	6-2 W	0 - 3 - 3	1 - 0 - 1	0 - 1 - 1	2 - 0 - 2	0 - 0 - 0	0 - 0 - 0	0 - 0 - 0	DNP	DNP	0 - 1 - 1	DNP
UMD	Oct 19	3-1 W	1 - 0 - 1	0 - 0 - 0	1 - 0 - 1	0 - 0 - 0	0 - 0 - 0	0 - 0 - 0	0 - 0 - 0	DNP	DNP	1 - 1 - 2	0 - 0 - 0
CLARKSON	Oct 25	0-4 L	DNP	0 - 0 - 0	0 - 0 - 0	0 - 0 - 0	0 - 0 - 0	0 - 0 - 0	0 - 0 - 0	DNP	DNP	0 - 0 - 0	0 - 0 - 0
CLARKSON	Oct 26	4-3 W	DNP	0 - 1 - 1	0 - 0 - 0	1 - 1 - 2	1 - 0 - 1	0 - 0 - 0	0 - 0 - 0	0 - 0 - 0	0 - 0 - 0	0 - 0 - 0	DNP

			27	29	32
Opponent	Date	Score	DONOVAN,RY	CAUFIELD,BR	LEBEDEFF,D
at BC	Oct 11	3-5 L	. DNP	0 - 0 - 0	0 - 0 - 0
at MER	Oct 12	11-5 V	V 0 - 0 - 0	0 - 0 - 0	0 - 0 - 0
UMD	Oct 18	6-2 V	V 0 - 0 - 0	0 - 0 - 0	0 - 0 - 0
UMD	Oct 19	3-1 V	V 0 - 0 - 0	DNP	0 - 0 - 0
CLARKSON	Oct 25	0-4 L	0 - 0 - 0	0 - 0 - 0	0 - 0 - 0
CLARKSON	Oct 26	4-3 V	V DNP	0 - 0 - 0	0 - 0 - 0

# Wisconsin Hockey Wisconsin Individual Season/Career Statistics (as of Oct 24, 2019) All games

SEASON CAREER

##	Player	gp	g	a	pts	sh	sh%	+/-	pen-min	pp	sh	fg	gw	gt	ot	ht	ua	gp	g	a	pts	sh	sh%	+/-	pen-min	рр	sh	fg	gw	gt	ot	ht	ua
15	Alex Turcotte	4	3	5	8	5	.600	-2	2-4	3	0	1	0	0	0	0	0	4	3	5	8	5	.600	-2	2-4	3	0	1	0	0	0	0	0
9	Linus Weissbach	4	1	7	8	5	.200	+1	0-0	1	0	0	0	0	0	0	0	65	19	40	59	143	.133	+1	14-36	7	0	3	2	0	1	0	0
8	Cole Caufield	4	6	1	7	17	.353	+1	1-2	2	0	1	0	0	0	0	0	4	6	1	7	17	.353	+1	1-2	2	0	1	0	0	0	0	0
18	Owen Lindmark	4	3	2	5	5	.600	+6	0-0	0	2	0	1	0	0	0	0	4	3	2	5	5	.600	+6	0-0	0	2	0	1	0	0	0	0
13	Roman Ahcan	4	1	4	5	12	.083	+7	1-2	0	0	0	0	0	0	0	0	41	7	13	20	96	.073	+8	18-60	0	1	0	2	0	0	0	1
24	Sean Dhooghe	4	1	4	5	6	.167	+1	3-6	0	0	0	0	0	0	0	0	78	22	25	47	167	.132	-12	26-55	11	0	6	3	0	1	1	0
2	Wyatt Kalynuk	4	0	5	5	9	.000	+5	0-0	0	0	0	0	0	0	0	0	78	12	43	55	221	.054	-5	26-60	3	0	1	2	0	0	0	2
17	Ty Pelton-Byce	4	2	2	4	5	.400	+3	0-0	0	0	0	1	0	0	0	0	4	2	2	4	5	.400	+3	0-0	0	0	0	1	0	0	0	0
4	Dylan Holloway	4	1	2	3	6	.167	0	2-4	0	0	0	0	0	0	0	0	4	1	2	3	6	.167	0	2-4	0	0	0	0	0	0	0	0
19	K'Andre Miller	4	2	0	2	7	.286	-1	1-2	1	1	1	0	0	0	0	0	30	7	17	24	65	.108	+6	10-20	3	1	2	2	0	0	0	0
16	Tarek Baker	4	1	1	2	6	.167	-2	3-6	0	0	0	0	0	0	0	0	78	18	25	43	168	.107	-2	33-77	0	1	1	2	0	0	0	2
20	Josh Ess	4	0	2	2	2	.000	+3	0-0	0	0	0	0	0	0	0	0	74	7	12	19	85	.082	+15	12-24	0	0	2	2	0	0	0	0
5	Tyler Inamoto	4	1	0	1	4	.250	0	1-2	0	0	0	0	0	0	0	0	75	3	9	12	55	.055	-12	45-120	0	0	0	0	0	0	0	0
12	Mick Messner	4	1	0	1	10	.100	0	0-0	0	0	0	1	0	0	0	1	41	8	5	13	56	.143	-1	6-12	0	0	2	1	0	0	0	1
21	Ty Emberson	4	0	1	1	0	.000	+2	4-19	0	0	0	0	0	0	0	0	41	4	9	13	56	.071	+8	9-29	1	0	1	0	0	0	0	0
14	Jesper Peltonen	1	0	1	1	1	.000	+1	0-0	0	0	0	0	0	0	0	0	14	0	1	1	4	.000	-5	0-0	0	0	0	0	0	0	0	0
29	Brock Caufield	3	0	0	0	1	.000	-1	0-0	0	0	0	0	0	0	0	0	40	7	5	12	59	.119	+1	2-4	0	0	2	1	0	0	0	0
27	Ryder Donovan	3	0	0	0	2	.000	0	2-4	0	0	0	0	0	0	0	0	3	0	0	0	2	.000	0	2-4	0	0	0	0	0	0	0	0
11	Jack Gorniak	4	0	0	0	5	.000	-3	0-0	0	0	0	0	0	0	0	0	41	4	11	15	68	.059	-11	8-16	0	0	1	0	0	0	0	1
25	Dominick Mersch	2	0	0	0	1	.000	0	0-0	0	0	0	0	0	0	0	0	37	4	7	11	56	.071	-1	18-47	0	0	3	0	0	0	0	0
7	Mike Vorlicky	3	0	0	0	1	.000	0	1-2	0	0	0	0	0	0	0	0	3	0	0	0	1	.000	0	1-2	0	0	0	0	0	0	0	0
	Total	4	23	37	60	110	.209	+21	22-55	7	3	3	3	0	0	0	1																
	Opponents	4	13	19	32	110	.118	-	23-79	2	0	1	1	0	0	0	1																
##	Goalie	gp	-gs	m	inutes	ga	a gaavo	j sa	ves p	ct	w	1	t	sho	pp	sh	en	gp-g	JS	minu	tes	ga	gaavg	saves	pct	W	1	t	sho	pp	sh	en	
32	Daniel Lebedeff	4	-4	2	22:48	11	2.96	5	95 .89	96	3	1	0	0	2	0	0	32-3	30	1749	:40	98	3.36	819	.893	14	13	2	1	26	0	0	
1	Jack Berry	1	-0		15:31	2	7.73	}	2 .50	00	0	0	0	0	0	0	0	54-4	14	2735	:53	135	2.96	1150	.895	19	21	5	4	34	7	0	
	Total	4	-0	2	40:00	13	3.25	5	97 .88	32	3	1	0	0	2	0	0																
	Opponents	4	-0	2	40:00	23	5.75	5	87 .79	)1	1	3	0	0	7	3	1																