2015-16 PENN STATE

**GSID** Greg

10 Big Ten Championships | 25 NCAA Tournament Appearances | 62 All-America Selections | 26 20-Win Seasons

814-865-1759

AT NO. 15/17 MICHIGAN STATE February 11, 2016 | 6:30 p.m. | BTN East Lansing, Mich. Breslin Center (14,759)

WBB Contact: Greg Campbell

# **SCHEDULE /** RESULTS

(8-15, 3-9 B1G)

Date	Opponent	тν	Time/Result
N13	HOLY CROSS		W, 86-82 (OT)
N15	FORDHAM	BTN+	W, 75-59
N18	at #5/4 Tennessee	SEC Netv	vork L, 66-74
N22	CENTRAL CONN. STATE		W, 73-47
N27	at Cal-State Northridge 1	BigWest.	tv L, 73-81
N28	vs. BYU 1		L, 51-63
D3	VIRGINIA TECH 2	BTN	L, 59-64
D6	at #23/24 USF	CBSSN	L, 79-101
D8	YOUNGSTOWN STATE	BTN+	W, 68-51
D12	at St. Bonaventure		L, 60-70
D20	SACRED HEART	BTN+	W, 83-46
D31	#14/15 NORTHWESTERN *	BTN+	W, 79-72
J3	at Minnesota *	BTN+	L, 85-98
J7	#22/23 MICHIGAN STATE *	BTN+	L, 55-71
J10	at Wisconsin *	BTN	L, 62-82
J13	NEBRASKA *	BTN+	L, 78-83
J17	MICHIGAN *	BTN+	L, 87-91
J20	at lowa *	BTN+	W, 82-69
J23	at Illinois *	BTN+	W, 65-56
J27	#5/5 MARYLAND *	BTN+	L, 53-89
730	PURDUE *	BTN+	L, 78-88 (20T)
F2	at Nebraska *	BTN	L, 69-87
F7	RUTGERS *	BTN+	L, 62-74
F11	at #15/17 Michigan State *	BTN	6:30 p.m.
F14	OHIO STATE *	BTN	2 p.m.
F17	at Northwestern *	BTN+	8 p.m.
F20	at Michigan *	BTN	Noon
F24	IOWA *	BTN+	7 p.m.
F27	at Indiana *	BTN	4 p.m.
	OURNAMENT (Indianapolis,		
M2	First Round	BTN	
M3	Second Round	BTN	

М3	Second Round	BTN	
M4	Quarterfinals	BTN	
M5	Semifinals	BTN	
M6	Championship	ESPN	7 p.m.

All Times Eastern | \* - Big Ten game

Rankings listed USA Today/AP

1 - Radisson Chatsworth Thanksgiving Classic (Northridge, Calif.) 2 - B1G/ACC Challenge (University Park, Pa.)

# FOLLOW ALONG

Radio: Penn State Sports Network Jerry Fisher & Meredith Monroe 1390AM & GoPSUsports.com



TV: Big Ten Network Lisa Byington & Stephanie White Comcast Ch. 855; DirecTV Ch. 610 & DISH Ch. 410

Online

Live Stats & Live Audio @ GoPSUsports.com Live Video @ BTN2go.com

# **GAME DAY** MATCHUP

**MICHIGAN STATE SPARTANS** 18-5, 9-3 B1G H: 11-1 A: 6-3 N: 1-1

# Head Coach: Career Record (Yr.):

Leading Scorer:

Leading Rebounder:

Record at Michigan State (Yr.): vs. Penn State: Last Game:

Suzy Merchant 398-212 (21) 197-92 (9) 10-5 W, 74-69 at Iowa (2/7)

Aerial Powers, R-Jr. - 20.9 ppg Aerial Powers, R-Jr. - 8.4 rpg

gxc35@psu.edu

PENN STATE LADY LIONS 8-15, 3-9 B1G H: 6-7 A: 2-7 N: 0-1

vs. Michigan State:

Head Coach:

Last Game:

Leading Scorer:

Leading Rebounder:



156-120 (9) Same 5-10

L, 62-74 vs. Rutgers (2/7)

Teniya Page, Fr. - 15.6 ppg Peyton Whitted, Jr. - 8.1 rpg



# **ROAD TRIP TO EAST LANSING UP NEXT FOR PENN STATE**

# **SERIES** NOTES

// Penn State and Michigan State will meet for the 44th time in program history. More on Page 5.

// The Lady Lions are 27-16 all-time against the Spartans, but Michigan State has won seven of the last 10 meetings.

// All but one meeting between the two schools has come as members of the Big Ten Conference.

# **NEWS & NOTES**

- // Freshman Teniya Page handed out four assists and scored a team-high 18 points vs. Rutgers, while playing every minute for the third straight game. More on Page 3, 6, 9 & 30.
- // Junior Kaliyah Mitchell connected on 4-of-5 free throw attempts at Nebraska to move her free throw percentage to .852 for the season. That total ranks No. 5 in the Big Ten and No. 41 in the NCAA. More on Page 3, 8, 9 & 34.

// Senior Brianna Banks netted her fifth 20-point game of the season vs. Purdue with 22 tallies. She leads the team with five 20-point efforts and ranks second on the team with a 13.8 points per game average. More on Page 3, 6, 7 & 24.

// The first meeting came on Dec. 20, 1991 at Penn State, with the Lady Lions earning an 82-55 victory.

// Michigan State won the first meeting this season, claiming a 71-55 decision at the Bryce Jordan Center. Teniya Page led Penn State with 16 points. Aerial Powers and Tori Jankoska both posted double-doubles for the Spartans.

- // As a team, Penn State enters today's game averaging just 14.6 turnovers per game, a total that would rank No. 5 in the Penn State history books. More on Page 7.
- // Penn State turned the ball over just six times at Nebraska on Feb. 2. The six turnovers are tied for the fewest in a game since at least 1990-91. More on Page 7.
- // The Lady Lions return home to host Ohio State on Sunday, Feb. 14 at 2 p.m. The game will televised live on the Big Ten Network and air live via the Penn State Sports Network.

# **ON THE INSIDE**

Page 2 Quick Fac	
Media In	formation
Page 3	am Tidbits
Page 4 Lady Lior	ns When
Opponent B	reakdown
Page 5	Standings
Series In	formation

6 ..... Milestone Watch ..... NCAA Rankings .....By The Numbers 7 ..... Getting The Start 8 ..... Quarter Breakdown .....Breaking The Ice . . . . . . . . . . . . Last Five Games

Page 6-11 ..... Game Notes

9 ..... Records Watch 10 ..... B1G Bites 10 ..... Specialty Statistics 10 . . . . . . . . . . . . . . . Game Flow 10 . . . Pink Zone: More Than a Game 11 ..... Program Notes 11 . . . . . In the Polls Page 12 . . . . . . . . . . The Last Time...

Page 13-14 Coquese Wash	
Page 15-19	atistics
15 Season/Big Te	
16 Results/Tear	n Stats
17-18 Team Game-by	-Game
19 Highs &	& Lows
Page 20-45	er Bios
Page 46	Roster



J



WOMEN'S BASKETBALL

# **QUICK FACTS**

# THE UNIVERSITY

Location:
Founded:
Enrollment:
Colors: Blue & White
Nickname: Lady Lions
Conference:
President: Eric Barron
Director of Athletics:Sandy Barbour
Senior Woman Administrator:Charmelle Green
Senior Associate AD: Lynn Holleran
Facility (cap.):Bryce Jordan Center (15,261)
All-Time Record at BJC:

# LADY LION BASKETBALL

Head Coach: Alma Mater: Overall Record: Record at Penn State: Twitter: Basketball Office Phone: Basketball Office Fax: Best Time To Reach Coach: Assistant Coach: Yrs at Penn State: Alma Mater:	Notre Dame '92 156-120 (ninth) 
* - Two separate stints, Assistant Coach: Yrs at Penn State: Alma Mater: Assistant Coach: Yrs at Penn State: Alma Mater:	Kia Damon Ninth Millersville '97 Jocelyn Wyatt Second

Twitter/Instagram: ..... @pennstatewbb Facebook: ..... facebook.com/pennstateladylions

# STRATEGIC COMMUNICATIONS

WBB Contact:	
Phone:	(814) 865-1759
E-mail:	gxc35@psu.edu
Address:	101-D Bryce Jordan Center
	University Park, Pa. 16802
Press Row Phone:	
Website:	www.GoPSUsports.com
Twitter:	

# TEAM INFORMATION

<b>2014-15 Record:</b>
Home:
Away:
Neutral: 0-3
Big Ten Record (finish):
Home:
Away:
Letterwinners Returning/Lost:
Starters Returning/Lost:
Big Ten Tournament: First Round
Postseason: None

# THE HISTORY

First Year of Women's Basketball:	ō
All-Time Record:	)
All-Time Big Ten Record:	]
NCAA Tournament Appearances/Last:	í
NCAA Tournament Record:	ō
NCAA Regional Appearances/Last:	í
NCAA Final Four Appearances/Last: One/2000	)
Big Ten Regular Season Championships:Eight	t
Big Ten Tournament Championships:	)

# 2015-16 ROSTERS

N	NUMERICAL						
No.	Name	Pos.	Cl./Elg.	Ht.	Hometown/High School (Previous School)		
1	Candice Agee ***	С	Sr./Sr.	6-6	Victorville, Calif./Silverado		
2	Amari Carter	G	Fr./Fr.	5-8	Washington D.C./St. John's College H.S.		
3	Brianna Banks	G	Sr./Sr.	5-9	Newnan, Ga./Fayette County (Connecticut)		
5	Sierra Moore *	G	Sr./Jr.	5-11	Hanover, Pa./Delone Catholic (Duke)		
10	Keke Sevillian **	G	Jr./Jr.	5-7	Goodrich, Mich./Goodrich		
11	Teniya Page	G	Fr./Fr.	5-7	Chicago, Ill./Marian Catholic		
12	Lindsey Spann *	G	Jr./So.	5-6	Laurel, Md./Good Counsel		
15	Kaliyah Mitchell **	F	Jr./Jr.	6-2	Stone Mountain, Ga./Stephenson		
22	Leah Knizner	G	Fr./Fr.	5-9	Hempfield, Pa./Hempfield Area		
23	Jaylen Williams	F	Fr./Fr.	6-3	Easton, Mass./Archbishop Williams		
24	Ashanti Thomas	С	Fr./Fr.	6-4	Lexington, Ky./Lafayette		
25	Peyton Whitted **	F	Jr./Jr.	6-3	Suwanee, Ga./North Gwinnett		
34	Sarah McMurtry	G	Fr./Fr.	5-6	Pittsburgh, Pa./Upper St. Clair		
AL	PHABETICAL						
No.	Name	Pos.	Cl./Elg.	Ht.	Hometown/High School (Previous School)		
1	Candice Agee ***	С	Sr./Sr.	6-6	Victorville, Calif./Silverado		
3	Brianna Banks	G	Sr./Sr.	5-9	Newnan, Ga./Fayette County (Connecticut)		
2	Amari Carter	G	Fr./Fr.	5-8	Washington D.C./St. John's College H.S.		

3	Brianna Banks	G	Sr./Sr.	5-9	Newnan, Ga./Fayette County (Connecticut)
2	Amari Carter	G	Fr./Fr.	5-8	Washington D.C./St. John's College H.S.
22	Leah Knizner	G	Fr./Fr.	5-9	Hempfield, Pa./Hempfield Area
34	Sarah McMurtry	G	Fr./Fr.	5-6	Pittsburgh, Pa./Upper St. Clair
15	Kaliyah Mitchell **	F	Jr./Jr.	6-2	Stone Mountain, Ga./Stephenson
5	Sierra Moore *	G	Sr./Jr.	5-11	Hanover, Pa./Delone Catholic (Duke)
11	Teniya Page	G	Fr./Fr.	5-7	Chicago, Ill./Marian Catholic
10	Keke Sevillian **	G	Jr./Jr.	5-7	Goodrich, Mich./Goodrich
12	Lindsey Spann *	G	Jr./So.	5-6	Laurel, Md./Good Counsel
24	Ashanti Thomas	С	Fr./Fr.	6-4	Lexington, Ky./Lafayette
25	Peyton Whitted **	F	Jr./Jr.	6-3	Suwanee, Ga./North Gwinnett
23	Jaylen Williams	F	Fr./Fr.	6-3	Easton, Mass./Archbishop Williams

# Head Coach: Coquese Washington (Notre Dame '92)

Assistant Coaches: Itoro Coleman, Kia Damon, Jocelyn Wyatt

<b>PRONUNCIATION</b> GUIDE		<b>BY</b> MAJOR	
Candice Agee	A-gee	Candice Agee	Telecommunications
Brianna Banks		Brianna Banks	Journalism & Broadcasting
Amari Carter	Uh-marr-E	Amari Carter	Criminology & Sociology
Leah Knizner	kiz-nurr	Leah Knizner	Architectural Engineering
Sarah McMurtry		Sarah McMurtry	Undecided
Kaliyah Mitchell	kuh-LEE-uh	Kaliyah Mitchell	Elementary Education
Sierra Moore	Cee-air-uh	Sierra Moore	Journalism & Broadcasting
Teniya Page	tuh-nye-uh	Teniya Page	Economics
Keke Sevillian	Key-key Civilian	Keke Sevillian	Journalism & Broadcasting
Lindsey Spann		Lindsey Spann	Advertising & Public Relations
Ashanti Thomas	Uh-shawn-tee	Ashanti Thomas	Human Development & Family Studies
Peyton Whitted	Whit-id	Peyton Whitted	Journalism & Broadcasting
Jaylen Williams	JAY-linn	Jaylen Williams	Undecided

# **MEDIA** INFORMATION

#### Coach Washington's Availability

All interview requests for head coach Coquese Washington should be directed to Greg Campbell in the Strategic Communications office.

Coach Washington will hold weekly press conferences during the season. A schedule is available by calling the Strategic Communications office.

Coach Washington will not be available on game day prior to tip-off. Post game press conferences will be held after each game, home and away.

#### Player Interviews

All player interviews must be arranged through Greg Campbell in the Strategic Communications office at least two days in advance. Players will be available on a weekly basis throughout the season, in conjunction with head coach Coquese Washington's weekly press conference. Interviews will not be granted on game day prior to tip-off.

Player phone numbers will not be released. Following games, requested Penn State players will be brought to the post-game media interview room. The Penn State locker room is closed.

## **Credentials**

Single game and season press credentials are issued to accredited members of the working media only. Requests for credentials should be directed to Greg Campbell, the women's basketball contact. Please submit requests for game credentials at least one week in advance of each game. Press credentials can be picked up at Media Will Call, which is located at the Media/Team entrance, on the south side of the Bryce Jordan Center, near Parking Lot 8.

Penn State is a member of the Big Ten Conference and all press box and game day policies will conform to Big Ten quidelines

### Photographers

A photo pass must be issued to gain access courtside in the Bryce Jordan Center. Please contact Greg Campbell (gxc35@ psu.edu), one week in advance for photo passes.

Courtside photographers must follow NCAA guidelines, which prohibit entry to the bench areas and the stands. Photographers must remain seated at all times.

## Radio Networks

The Penn State Sports Network originates from the first row of Booth C23 in the press area. Visiting radio stations are located on the first row of Booth C22 in the press area. Visiting radio is provided one phone line and one ISDN line.

# Press Row Seating

To access the press seating area, turn left out of the media room, walk down the hallway and take the elevator to the Concourse level. Please allow several minutes when taking the elevator to the press room or the media room. When leaving the elevator, turn right. The press area is at Portal 23. Electrical outlets are available throughout press row and in the radio booths. Final statistics and a running play-by-play will be available in the media room following the game.

#### Game Notes

Game notes will be provided at least one day in advance of each game. Penn State, Big Ten and opposing team game notes will be available in the media room two hours prior to each game. If you would like to receive game notes via email, please contact Greg Campbell in the Penn State Strategic Communications office at 814-865-1759.

2



# **TEAM** TIDBITS

	DRILZ					
	CANDIC	EAGE	E - 3	SR.   (	C   6-	6
1		Gms	PPG	RPG	APG	BPG
	2015-16: Career:	23 110	6.2 5.5	4.2 3.6	0.6 0.5	1.1 1.0
	Career Hi		21	13	4	5
	AMARI	CARTE	R -	FR.	G   5-	8
2		Gms	PPG	RPG	APG	SPG
2	2015-16: Career:	1 1	3.0 3.0	1.0 1.0	-	-
	Career Hi		3	1	-	-
	BRIANN		iks -	SR.	G   !	5-9
3	2015 1/	Gms	<b>PPG</b>	RPG	APG	SPG
J	2015-16: Career:	20 110	13.8 6.2	3.1 1.7	2.2 1.4	1.4 1.0
	Career Hi	gh:	26	7	6	4
_	SIERRA	MOOR	₹E -	JR.	G   5-	11
5	0015 1/	Gms		RPG	APG	SPG
J	2015-16: Career:	- 55	- 7.7	- 3.2	- 2.3	- 0.8
	Career Hi		21	14	8	2
	KEKE S	EVILL	AN -	JR.	G   5	5-7
10		Gms	PPG	RPG	APG	SPG
IU	2015-16: Career:	10 63	2.4 2.3	1.3 1.1	0.9 0.8	2.0 0.9
	Career Hi		10	5	5	4
	TENIYA	PAGE	- FF	R.   G	5-7	
11		Gms	PPG	RPG	APG	SPG
	2015-16: Career:	23 23	15.6 15.6	4.0 4.0	3.7 3.7	1.5 1.5
	Career Hi		31	4.0 8	7	4
	LINDSE	Y SPA	NN -	S0.	G   5	-6
12		Gms	PPG	RPG	APG	SPG
12	2015-16: Career:	23 52	12.9 13.1	2.9 2.7	2.6 2.8	1.4 1.2
	Career Hi		30	9	8	4
	KALIYA	н міто	CHELL	JF	₹.   F	6-2
15		Gms	PPG	RPG	APG	SPG
IJ	2015-16: Career:	23 85	9.8 7.3	5.3 5.4	0.9 1.1	1.1 1.1
	Career Hig		20	15	4	5
	LEAH K	NIZNE	R -	FR.   (	G   5-	9
22		Gms	PPG	RPG	APG	SPG
	2015-16: Career:	14 14	0.4 0.4	0.3 0.3	-	-
	Career Hi		3	2	-	-
	JAYLEN	WILL	IAMS	- FR.	F	6-3
22		Gms	PPG	RPG	SPG	BPG
23	2015-16: Career:	21 21	1.1 1.1	2.0 2.0	0.1 0.1	0.3 0.3
	Career Hi		4	6	1	2
	ASHAN	гі тно	MAS	- FR.	C	6-4
2/	0045 44	Gms	PPG	RPG	APG	BPG
<b>4</b>	2015-16: Career:	23 23	1.9 1.9	2.9 2.9	0.2 0.2	0.5 0.5
	Career Hi		7	7	2	2
	PEYTON	і whit	TED	- JR.	F	6-3
25		Gms	PPG	RPG	APG	SPG
23	2015-16: Career:	23 84	9.2 5.4	8.1 4.7	1.3 0.7	1.3 0.7
	Career Hi		22	4.7 16	7	4
	SARAH	мсми	RTRY	- FR	.   G	5-6
2/		Gms	PPG	RPG	APG	SPG
54	2015-16:	5	0.6	-	-	-
	Career: Career Hi	5 qh:	0.6 3	-	-	-
		-				

# NOTES:

// Pulled down a career-high 13 rebounds to tie for game-high [Whitted] vs. Northwestern (12/31).
// Became just the 10th Lady Lion to reach 100 career blocks on vs. Cal State Northridge (11/27).
// Her 112 rejections rank No. 9 all-time and are eight shy of Tori Waldner (120) for No. 8. More on Page 7 & 19.
// Scored five points to reach the 600-career point mark vs. Rutgers (2/7).

#### NOTES:

- // Will miss the 2015-16 season due to an injury (knee) she sustained in the season opener vs. Holy Cross. She scored three points in five minutes before the injury. More on Page 10.
- // Ranked as a top-35 recruit by all five recruiting services and top-20 by Prospect Nation and Blue Star after averaging 17.5 points, 4.5 rebounds, 4.0 assists as a junior before missing her senior season due to injury.

#### NOTES:

- // Scored 10-plus points in 15 of 17 games since returning from injury vs. Virginia Tech (12/3), including 12 straight games from Dec. 6 - Jan. 23.
- // Posted her fifth 20-point game with 22 tallies vs. Purdue (1/30), adding a career-high-tying seven rebounds.
- // Scored a career-high 26 points at St. Bonaventure on a career-best 10 field goals. Also has games of 22 points vs. Fordham and 20 points vs. Holy Cross this season. More on Page 7 & 23.

## NOTES:

- // Will miss the 2015-16 season due to injury (knee) after earning honorable mention All-Big Ten honors last season, her first at Penn State. More on Page 10.
- // Averaged 12.1 points, 5.1 rebounds and 3.8 assists per game last season, her first on the court for Penn State after spending the 2013-14 season on the sidelines due to NCAA Transfer Rules.

## NOTES:

- // Played in 10 games, but will miss the remainder of the 2015-16 season due to injury (knee) she sustained in late December. More on Page 10.
- // Was a catalyst on defense, logging 20 steals, including at least one in each game this season and 11 straight games dating back to 2014-15.

### NOTES:

- // Scored at least 10 points with four assists in her first seven career games and has 12 such games in 2015-16.
  // Became just the fifth freshman in PSU history first since 2007 and 16th player in Penn State history to notch a 30-point game, scoring 31 vs. Michigan (1/17). More on Page 6, 8 & 29.
- // Ranks 9th on the PSU freshman scoring list 359 career tallies, just six shy of Alex Bentley (365, 2009-10) for the No. 8 spot. More on Page 9.

# NOTES:

- // Became the 15th Lady Lion to score 30 points in a game with a 30-point effort at Minnesota (1/3) that included seven three pointers. More on Page 6, 7 & 31.
- // Has four 20-plus point efforts this season and nine for her career including 21 pts at Wisconsin (1/10).
- // Moved past the 600 career point mark with her first basket at lowa and has 680 career points entering today.

# NOTES:

- // Ranks No. 5 in the Big Ten and No. 41 in the NCAA in free throw percentage (85.2%), going 58-of-68, including 19 straight at one point earlier this season. More on Page 8.
- // After being held scoreless in the season opener, she reached double figures eight of her next 10 games, including 18 points at No. 23/24 USF (12/6) and 16 vs. Youngstown State (12/8).
- // Has six career double-doubles, including three this season. More on Page 33.

# NOTES:

- // Made her first career appearance vs. Central Connecticut State (11/22), connecting on a three-pointer.
  // Joined the team as a walk-on in October.
- // Father, Matt, played football at Penn State from 1985-87 and was a part of the 1986 National Championship team that defeated Miami (Fla.), 14-10, in the Fiesta Bowl to cap a perfect 12-0 season.

## NOTES:

- // Has at least three rebounds in five of her last eight Big Ten games, including a career-best six boards at Wisconsin (1/10), five of those offensive rebounds.
- // Scored a career-best four points against No. 14/15 Northwestern (12/31).
- // Grabbed her first career rebound and made her first career field goal against Central Connecticut State (11/22).

# NOTES:

- // Has appeared in all 23 games this season with five starts.
- // Had six points, five rebounds and one steal at Nebraska (2/2).
- // Totaled seven points, grabbed six rebounds and blocked one shot in the season opener vs. Holy Cross (11/13).
  // Has two career multi-block games in her career; at No. 5/4 Tennessee & vs. Michigan State (1/7).

# NOTES:

- // Secured a double-double of 12 points & 12 rebounds at Nebraska (2/2), marking the fifth double-double of her career - all coming in 2015-16. More on Page 8 & 41.
- // Has 10 game with at least 10 point and nine games with 10-plus rebounds in 2015-16.
- // Set career-highs for points (22, Holy Cross), rebounds (16, at Tenn.), assists (7, vs. Fordham) and steals (4, Twice) this season. More on Page 8 & 42.

# NOTES:

J

- // Scored her first career points with a three-pointer in the fourth quarter vs. No. 5/5 Maryland (1/27).
  // Joined the team as a walk-on in October.
  - // Father, Severn , played baseball at Penn State from 1982-85.
- // Her entire immediate family father, mother and two brothers all graduated from Penn State.

GoPSUsports.com

3

WOMEN'S BASKETBALL

# LADY LIONS WHEN..

EADT FIONS WHEN	
Playing at home	6-7
Playing on the road	2-7
Playing at a neutral site	0-1
vs. Top 10 teams	0-2
vs. Top 25 teams	0-4
Games decided by 3 points or less Games decided by 4-10 points	<u>0-0</u> 3-7
Games decided by 4-10 points Games decided by 11-19 points	3-7
Games decided by 11-17 points Games decided by 20 points or more	2-3
Leading at the half	7-1
Tied at the half	0-0
Trailing at the half	1-14
Leading with 5:00 remaining	7-1
Trailing with 5:00 remaining	1-13
Tied with 5:00 remaining	0-1
In overtime	1-0
PSU scores less than 49 points	0-0
PSU scores 50-59 points	0-4
PSU scores 60-69 points	2-5
PSU scores 70-79 points	3-4
PSU scores 80 points or more	3-2
Opponent scores less than 49 points	2-0
Opponent scores 50-59 points	3-0
Opponent scores 60-69 points	1-2
Opponent scores 70-79 points	1-4
Opponent scores more than 80 points	1-9
PSU shoots 45% or better	1-3
PSU shoots less than 45%	7-12
Opponent shoots better than 45%	1-10
Opponent shoots less than 45%	7-5
PSU shoots better than opponent	7-1
	/ - 1
Opponent shoots better than PSU or tied	1-14
Opponent shoots better than PSU or tied	1-14
Opponent shoots better than PSU or tied PSU out-rebounds opponent	1-14 7-3
Opponent shoots better than PSU or tied PSU out-rebounds opponent Opponent out-rebounds PSU or tied	1-14 7-3 1-12
Opponent shoots better than PSU or tied PSU out-rebounds opponent Opponent out-rebounds PSU or tied PSU commits 14 or less turnovers	1-14 7-3 1-12 4-9
Opponent shoots better than PSU or tied PSU out-rebounds opponent Opponent out-rebounds PSU or tied PSU commits 14 or less turnovers PSU commits 15 or more turnovers	1-14 7-3 1-12 4-9 4-6
Opponent shoots better than PSU or tied PSU out-rebounds opponent Opponent out-rebounds PSU or tied PSU commits 14 or less turnovers PSU commits 15 or more turnovers PSU makes at least five 3-pointers	1-14 7-3 1-12 4-9 4-6 3-8
Opponent shoots better than PSU or tied PSU out-rebounds opponent Opponent out-rebounds PSU or tied PSU commits 14 or less turnovers PSU commits 15 or more turnovers	1-14 7-3 1-12 4-9 4-6
Opponent shoots better than PSU or tied PSU out-rebounds opponent Opponent out-rebounds PSU or tied PSU commits 14 or less turnovers PSU commits 15 or more turnovers PSU makes at least five 3-pointers	1-14 7-3 1-12 4-9 4-6 3-8
Opponent shoots better than PSU or tied         PSU out-rebounds opponent         Opponent out-rebounds PSU or tied         PSU commits 14 or less turnovers         PSU commits 15 or more turnovers         PSU makes at least five 3-pointers         PSU makes four 3-pointers or less	1-14 7-3 1-12 4-9 4-6 3-8 5-7
Opponent shoots better than PSU or tied         PSU out-rebounds opponent         Opponent out-rebounds PSU or tied         PSU commits 14 or less turnovers         PSU commits 15 or more turnovers         PSU makes at least five 3-pointers         PSU makes four 3-pointers or less         Recording 7 or more steals         Recording 6 or less steals	1-14 7-3 1-12 4-9 4-6 3-8 5-7 6-11 2-4
Opponent shoots better than PSU or tied         PSU out-rebounds opponent         Opponent out-rebounds PSU or tied         PSU commits 14 or less turnovers         PSU commits 15 or more turnovers         PSU makes at least five 3-pointers         PSU makes four 3-pointers or less         Recording 7 or more steals         Recording 6 or less steals         Wearing white uniforms	1-14 7-3 1-12 4-9 4-6 3-8 5-7 6-11 2-4 6-7
Opponent shoots better than PSU or tied         PSU out-rebounds opponent         Opponent out-rebounds PSU or tied         PSU commits 14 or less turnovers         PSU commits 15 or more turnovers         PSU makes at least five 3-pointers         PSU makes four 3-pointers or less         Recording 7 or more steals         Recording 6 or less steals         Wearing white uniforms         Wearing blue uniforms	1-14 7-3 1-12 4-9 4-6 3-8 5-7 6-11 2-4
Opponent shoots better than PSU or tied         PSU out-rebounds opponent         Opponent out-rebounds PSU or tied         PSU commits 14 or less turnovers         PSU commits 15 or more turnovers         PSU makes at least five 3-pointers         PSU makes four 3-pointers or less         Recording 7 or more steals         Recording 6 or less steals         Wearing white uniforms         Wearing pink uniforms	1-14 7-3 1-12 4-9 4-6 3-8 5-7 6-11 2-4 6-7 2-7 0-1
Opponent shoots better than PSU or tied         PSU out-rebounds opponent         Opponent out-rebounds PSU or tied         PSU commits 14 or less turnovers         PSU commits 15 or more turnovers         PSU makes at least five 3-pointers         PSU makes four 3-pointers or less         Recording 7 or more steals         Recording 6 or less steals         Wearing white uniforms         Wearing pink uniforms         Penn State wins the tip	1-14 7-3 1-12 4-9 4-6 3-8 5-7 6-11 2-4 6-7 2-7 0-1 3-6
Opponent shoots better than PSU or tied         PSU out-rebounds opponent         Opponent out-rebounds PSU or tied         PSU commits 14 or less turnovers         PSU commits 15 or more turnovers         PSU makes at least five 3-pointers         PSU makes four 3-pointers or less         Recording 7 or more steals         Recording 6 or less steals         Wearing blue uniforms         Wearing pink uniforms         Penn State wins the tip         Penn State loses the tip	1-14 7-3 1-12 4-9 4-6 3-8 5-7 6-11 2-4 6-7 2-7 0-1 3-6 5-9
Opponent shoots better than PSU or tied           PSU out-rebounds opponent           Opponent out-rebounds PSU or tied           PSU commits 14 or less turnovers           PSU commits 15 or more turnovers           PSU commits 15 or more turnovers           PSU makes at least five 3-pointers           PSU makes four 3-pointers or less           Recording 7 or more steals           Recording 6 or less steals           Wearing white uniforms           Wearing pink uniforms           Penn State loses the tip           Penn State scores first	$ \begin{array}{r} 1-14\\ 7-3\\ 1-12\\ 4-9\\ 4-6\\ 3-8\\ 5-7\\ 6-11\\ 2-4\\ 6-7\\ 2-7\\ 0-1\\ 3-6\\ 5-9\\ 4-8\\ \end{array} $
Opponent shoots better than PSU or tied         PSU out-rebounds opponent         Opponent out-rebounds PSU or tied         PSU commits 14 or less turnovers         PSU commits 15 or more turnovers         PSU makes at least five 3-pointers         PSU makes four 3-pointers or less         Recording 7 or more steals         Recording 6 or less steals         Wearing blue uniforms         Wearing pink uniforms         Penn State wins the tip         Penn State scores first         Opponent scores first	$ \begin{array}{r} 1-14\\ 7-3\\ 1-12\\ 4-9\\ 4-6\\ 3-8\\ 5-7\\ 6-11\\ 2-4\\ 6-7\\ 2-7\\ 0-1\\ 3-6\\ 5-9\\ 4-8\\ 4-7\\ \end{array} $
Opponent shoots better than PSU or tied         PSU out-rebounds opponent         Opponent out-rebounds PSU or tied         PSU commits 14 or less turnovers         PSU commits 15 or more turnovers         PSU makes at least five 3-pointers         PSU makes four 3-pointers or less         Recording 7 or more steals         Recording 6 or less steals         Wearing blue uniforms         Wearing pink uniforms         Penn State loses the tip         Penn State scores first         Opponent scores first         Playing during the day (before 5 p.m.)	$ \begin{array}{r} 1-14\\ 7-3\\ 1-12\\ 4-9\\ 4-6\\ 3-8\\ 5-7\\ 6-11\\ 2-4\\ 6-7\\ 2-7\\ 0-1\\ 3-6\\ 5-9\\ 4-8\\ 4-7\\ 4-8\\ 4-8\\ 4-8\\ 4-8\\ 4-8\\ 4-8\\ 4-8\\ 4-8$
Opponent shoots better than PSU or tied           PSU out-rebounds opponent           Opponent out-rebounds PSU or tied           PSU commits 14 or less turnovers           PSU commits 15 or more turnovers           PSU makes at least five 3-pointers           PSU makes four 3-pointers or less           Recording 7 or more steals           Recording 6 or less steals           Wearing blue uniforms           Wearing pink uniforms           Penn State loses the tip           Penn State scores first           Opponent scores first           Playing during the day (before 5 p.m.)           Playing at night	$\begin{array}{r} 1-14\\ 7-3\\ 1-12\\ 4-9\\ 4-6\\ 3-8\\ 5-7\\ 6-11\\ 2-4\\ 6-7\\ 2-7\\ 0-1\\ 3-6\\ 5-9\\ 4-8\\ 4-8\\ 4-7\\ 4-8\\ 4-7\end{array}$
Opponent shoots better than PSU or tied           PSU out-rebounds opponent           Opponent out-rebounds PSU or tied           PSU commits 14 or less turnovers           PSU commits 15 or more turnovers           PSU makes at least five 3-pointers           PSU makes four 3-pointers or less           Recording 7 or more steals           Recording 6 or less steals           Wearing blue uniforms           Wearing pink uniforms           Penn State vins the tip           Penn State scores first           Opponent scores first           Playing during the day (before 5 p.m.)           Playing at night           On Monday	$\begin{array}{r} 1-14\\ 7-3\\ 1-12\\ 4-9\\ 4-6\\ 3-8\\ 5-7\\ 6-11\\ 2-4\\ 6-7\\ 2-7\\ 0-1\\ 3-6\\ 5-9\\ 4-8\\ 4-7\\ 4-8\\ 4-7\\ 4-8\\ 4-7\\ 0-0\\ \end{array}$
Opponent shoots better than PSU or tied           PSU out-rebounds opponent           Opponent out-rebounds PSU or tied           PSU commits 14 or less turnovers           PSU commits 15 or more turnovers           PSU makes at least five 3-pointers           PSU makes four 3-pointers or less           Recording 7 or more steals           Recording 6 or less steals           Wearing blue uniforms           Wearing pink uniforms           Penn State vins the tip           Penn State scores first           Opponent scores first           Playing during the day (before 5 p.m.)           Playing at night           On Monday           On Tuesday	$\begin{array}{r} 1-14\\ 7-3\\ 1-12\\ 4-9\\ 4-6\\ 3-8\\ 5-7\\ 6-11\\ 2-4\\ 6-7\\ 2-7\\ 0-1\\ 3-6\\ 5-9\\ 4-8\\ 4-7\\ 4-8\\ 4-7\\ 4-8\\ 4-7\\ 0-0\\ 1-1\\ \end{array}$
Opponent shoots better than PSU or tied           PSU out-rebounds opponent           Opponent out-rebounds PSU or tied           PSU commits 14 or less turnovers           PSU commits 15 or more turnovers           PSU makes at least five 3-pointers           PSU makes four 3-pointers or less           Recording 7 or more steals           Recording 6 or less steals           Wearing blue uniforms           Wearing pink uniforms           Penn State loses the tip           Penn State scores first           Opponent scores first           Playing during the day (before 5 p.m.)           Playing at night           On Monday           On Wednesday	1-14           7-3           1-12           4-9           4-6           3-8           5-7           6-11           2-4           6-7           0-1           3-6           5-9           4-8           4-7           4-8           4-7           1-1           1-3
Opponent shoots better than PSU or tied           PSU out-rebounds opponent           Opponent out-rebounds PSU or tied           PSU commits 14 or less turnovers           PSU commits 15 or more turnovers           PSU makes at least five 3-pointers           PSU makes four 3-pointers or less           Recording 7 or more steals           Recording 6 or less steals           Wearing blue uniforms           Wearing pink uniforms           Penn State wins the tip           Penn State scores first           Opponent scores first           Playing during the day (before 5 p.m.)           Playing at night           On Monday           On Tuesday           On Thursday	$\begin{array}{c} 1-14\\ 7-3\\ 1-12\\ 4-9\\ 4-6\\ 3-8\\ 5-7\\ 6-11\\ 2-4\\ 6-7\\ 2-7\\ 0-1\\ 3-6\\ 9\\ 5-9\\ 4-8\\ 4-7\\ 4-8\\ 4-7\\ 4-8\\ 4-7\\ 1-1\\ 1-3\\ 1-2\\ 1-2\end{array}$
Opponent shoots better than PSU or tied           PSU out-rebounds opponent           Opponent out-rebounds PSU or tied           PSU commits 14 or less turnovers           PSU commits 15 or more turnovers           PSU makes at least five 3-pointers           PSU makes four 3-pointers or less           Recording 7 or more steals           Recording 6 or less steals           Wearing blue uniforms           Wearing pink uniforms           Penn State vins the tip           Penn State loses the tip           Penn State scores first           Opponent scores first           Playing during the day (before 5 p.m.)           Playing at night           On Monday           On Tuesday           On Thursday           On Friday	1-14           7-3           1-12           4-9           4-6           3-8           5-7           6-11           2-4           6-7           2-7           0-1           3-6           5-7           0-1           3-6           4-8           4-7           4-7           4-7           1-1           1-3           1-2           1-1
Opponent shoots better than PSU or tied           PSU out-rebounds opponent           Opponent out-rebounds PSU or tied           PSU commits 14 or less turnovers           PSU commits 15 or more turnovers           PSU makes at least five 3-pointers           PSU makes four 3-pointers or less           Recording 7 or more steals           Recording 6 or less steals           Wearing blue uniforms           Wearing pink uniforms           Penn State wins the tip           Penn State scores first           Opponent scores first           Playing during the day (before 5 p.m.)           Playing at night           On Monday           On Tuesday           On Friday           On Saturday	$\begin{array}{c} 1-14\\ 7-3\\ 1-12\\ 4-9\\ 4-6\\ 3-8\\ 5-7\\ 6-11\\ 2-4\\ 6-7\\ 2-7\\ 0-1\\ 3-6\\ 5-9\\ 5-9\\ 4-8\\ 4-7\\ 4-7\\ 4-8\\ 4-7\\ 4-7\\ 0-0\\ 1-1\\ 1-3\\ 1-2\\ 1-1\\ 1-3\end{array}$
Opponent shoots better than PSU or tied           PSU out-rebounds opponent           Opponent out-rebounds PSU or tied           PSU commits 14 or less turnovers           PSU commits 15 or more turnovers           PSU makes at least five 3-pointers           PSU makes four 3-pointers or less           Recording 7 or more steals           Recording 6 or less steals           Wearing blue uniforms           Wearing pink uniforms           Penn State wins the tip           Penn State scores first           Opponent scores first           Opponent scores first           Opponent scores first           On Monday           On Tuesday           On Friday           On Saturday           On Sunday	1-14           7-3           1-12           4-9           4-6           3-8           5-7           6-11           2-4           6-7           2-7           0-1           3-6           4-7           4-7           4-7           1-1           1-3           1-2           1-1           1-3           1-2           1-1           1-3           3-5
Opponent shoots better than PSU or tied           PSU out-rebounds opponent           Opponent out-rebounds PSU or tied           PSU commits 14 or less turnovers           PSU commits 15 or more turnovers           PSU makes at least five 3-pointers           PSU makes four 3-pointers or less           Recording 7 or more steals           Recording 6 or less steals           Wearing blue uniforms           Wearing pink uniforms           Penn State wins the tip           Penn State scores first           Opponent scores first           Playing during the day (before 5 p.m.)           Playing at night           On Monday           On Tuesday           On Friday           On Saturday           On Sunday	$\begin{array}{c} 1-14\\ 7-3\\ 1-12\\ 4-9\\ 4-6\\ 3-8\\ 5-7\\ 5-7\\ 6-11\\ 2-4\\ 6-7\\ 2-7\\ 0-1\\ 3-6\\ 9\\ 5-9\\ 4-8\\ 4-7\\ 4-7\\ 4-7\\ 4-7\\ 4-7\\ 4-7\\ 1-1\\ 1-3\\ 1-2\\ 1-1\\ 1-3\\ 3-5\\ 3-3\\ 3-3\end{array}$
Opponent shoots better than PSU or tied           PSU out-rebounds opponent           Opponent out-rebounds PSU or tied           PSU commits 14 or less turnovers           PSU commits 15 or more turnovers           PSU makes at least five 3-pointers           PSU makes four 3-pointers or less           Recording 7 or more steals           Recording 6 or less steals           Wearing white uniforms           Wearing pink uniforms           Penn State wins the tip           Penn State scores first           Opponent scores first           Playing during the day (before 5 p.m.)           Playing at night           On Monday           On Thursday           On Thursday           On Saturday           In November           In December	$\begin{array}{c} 1-14\\ 7-3\\ 1-12\\ 4-9\\ 4-6\\ 3-8\\ 5-7\\ 6-11\\ 2-4\\ 6-7\\ 2-7\\ 0-1\\ 3-6\\ 5-9\\ 4-8\\ 4-7\\ 4-8\\ 4-7\\ 4-8\\ 4-7\\ 0-0\\ 1-1\\ 1-3\\ 1-2\\ 1-1\\ 1-3\\ 3-5\\ 3-3\\ 3-3\\ 3-3\\ 3-3\\ 3-3\end{array}$
Opponent shoots better than PSU or tied           PSU out-rebounds opponent           Opponent out-rebounds PSU or tied           PSU commits 14 or less turnovers           PSU commits 15 or more turnovers           PSU makes at least five 3-pointers           PSU makes four 3-pointers or less           Recording 7 or more steals           Recording 6 or less steals           Wearing blue uniforms           Wearing pink uniforms           Penn State loses the tip           Penn State loses the tip           Penn State scores first           Playing during the day (before 5 p.m.)           Playing at night           On Monday           On Thursday           On Friday           On Sunday           In November           In December	$\begin{array}{c} 1-14\\ 7-3\\ 1-12\\ 4-9\\ 4-6\\ 3-8\\ 5-7\\ 6-11\\ 2-4\\ 6-7\\ 2-7\\ 0-1\\ 3-6\\ 5-9\\ 4-8\\ 4-7\\ 0-1\\ 3-6\\ 5-9\\ 4-8\\ 4-7\\ 0-0\\ 1-1\\ 1-3\\ 1-2\\ 1-2\\ 1-1\\ 1-3\\ 3-5\\ 3-3\\ 3-3\\ 2-7\\ \end{array}$
Opponent shoots better than PSU or tied           PSU out-rebounds opponent           Opponent out-rebounds PSU or tied           PSU commits 14 or less turnovers           PSU commits 15 or more turnovers           PSU makes at least five 3-pointers           PSU makes four 3-pointers or less           Recording 7 or more steals           Recording 6 or less steals           Wearing white uniforms           Wearing pink uniforms           Penn State wins the tip           Penn State scores first           Opponent scores first           Playing during the day (before 5 p.m.)           Playing at night           On Monday           On Thursday           On Thursday           On Saturday           In November           In December	$\begin{array}{c} 1-14\\ 7-3\\ 1-12\\ 4-9\\ 4-6\\ 3-8\\ 5-7\\ 6-11\\ 2-4\\ 6-7\\ 2-7\\ 0-1\\ 3-6\\ 5-9\\ 4-8\\ 4-7\\ 0-1\\ 3-6\\ 5-9\\ 4-8\\ 4-7\\ 0-0\\ 1-1\\ 1-3\\ 1-2\\ 1-2\\ 1-1\\ 1-3\\ 3-5\\ 3-3\\ 3-3\\ 2-7\\ \end{array}$

# **TEAM** COMPARISON

Penn State		Michigan Stat
Teniya Page (15.6)	Scoring	Aerial Powers (20.9
Peyton Whitted (8.1)	Rebounding	Aerial Powers (8.4
Teniya Page (3.7)	Assists	Morgan Green (3.7
Keke Sevillian (2.0)	Steals	Branndais Agee (1.8
Candice Agee (1.0)	Blocks	Jasmine Hines (0.7
70.8	Scoring Offense	76.
73.8	Scoring Defense	61.
-3.0	Scoring Margin	+15.
.408	Field Goal %	.44
.427	Field Goal % Defense	.37
.327	3-points FG %	.31
.347	3-point FG % Defense	.27
.722	Free Throw %	.77
37.4	Rebounds Per Game	43.
-2.6	Rebound Margin	+12.
12.0	Assists Per Game	15.
14.6	Turnovers Per Game	17.
+1.7	Turnover Margin	-0.
8.4	Steals Per Game	8.
3.6	Blocks Per Game	4.

# **SCOUTING MICHIGAN STATE**

- // Michigan State enters the midweek contest ranked No. 17 in the AP poll and No. 15 in the USA Today Coaches Poll.
- // The Spartans are coming off of four games in eight days, coming out of that with a 3-1 record. They beat Wisconsin and lowa on the road and topped Michigan at home. The only setback was at No. 5 Maryland on Feb. 5.
- // Michigan State's recipe for victory is solid, as the team leads the Big Ten and ranks No. 7 nationally in free throw percentage (.773), while limiting the opposition to a Big Ten low from behind the three point arch (.278).
- # Aerial Powers leads the Spartans in both scoring and rebounding. Her 20.9 points per game rank No. 4 in the Big Ten and No. 18 in the NCAA. She is averaging 8.4 rebounds per game, which ranks No. 6 in the conference.
- // The offense runs through guards Tori Jankoska and Morgan Green, who are each averaging over 3.5 assists per game. Green leads the team at 3.8 assists per contest, while Jankoska is averaging 3.65 helpers per contest.
- // Three MSU players are averaging in double figures entering the contest, with Jankoska (14.8 ppg) and Branndais Agee (12.3 ppg) joining Powers. Jasmine Hines adds 9.8 points per game.

# LAST TIME OUT

## Rutgers 74, at Penn State 62

# Feb. 7, 2016 // University Park, Pa.

- // Candice Agee recorded the 600th point of her Lady Lion career late in the second quarter. Her five points gave her exactly 600 career points.
- // Teniya Page jumped two spots to No. 9 on the Penn State freshman scoring list, dropping 18 points to move her season total to 359 points.
- Page passed Lisa Shepard (349, 1997-98) and Tanisha Wright (355, 200-01) on the afternoon.
- Page led the Lady Lions in scoring for the sixth time this season.
- Page added a team-high four assists, to mark the 12th time this season she has had 10-plus points to go along with at least four assists.
- Page played all 40 minutes vs. Rutgers, the third straight game she has played every minute.
- **// Lindsey Spann** finished the game with 13 points, her 16th double-digit scoring game of the season and 36th of her career.
- // She led the Lady Lions in rebounding with a career-best and game-high nine boards. It is just the second time in her career she has led the team in rebounding.
- // Brianna Banks tallied 12 points for the Lady Lions for her 17th double-digit scoring effort of the season.

J

#### Official Basketball Box Score -- Game Totals -- Final Statistics Rutgers vs Penn State 02/07/16 2 p.m. at University Park, Pa.

Rutgers 74 • 14-10, 5-7 B1G

			Total	3-Ptr		Ret	ound	ls							
==	Player		FG-FGA	FG-FGA	FT-FTA	Off	Def 1	Tot	PF	TP	А	то	Blk	Stl	Min
01	Hollivay, Rachel		6-11	0-0	1-2	2	5	7	3	13	1	2	4	0	33
02	Copper, Kahleah	+	8-12	0-0	4-5	1	5	6	4	20	0	5	1	2	26
03	Scaife, Tyler	+	6-12	1-3	2-4	0	2	2	3	15	1	2	1	1	31
04	Canty, Briyona	+	5-8	1-2	0-0	2	6	8	3	11	9	2	0	3	40
05	Parker, Shrita	+	1-3	0-1	0-0	0	2	2	1	2	1	1	0	0	17
10	Ferrugario, Alana		0-0	0-0	0-0	0	0	0	1	0	0	0	1	0	0+
11	Jeune, Aliyah		0-1	0-0	0-0	0	0	0	0	0	0	0	0	0	4
12	Sanders, Khadaizha		3-7	3-4	2-2	0	2	2	4	11	4	1	0	0	30
21	Jeune, Ashli		0-0	0-0	0-0	0	0	0	0	0	0	0	0	0	1
32	Keeling, Desiree		0-1	0-0	0-0	0	0	0	0	0	0	0	0	0	4
33	Alfano, Alex		0-0	0-0	0-0	1	0	1	0	0	0	1	0	0	1
40	Harris, Victoria		1-1	0-0	0-0	0	2	2	3	2	0	0	0	0	11
43	Butts, Ariel		0-1	0-0	0-0	0	0	0	1	0	0	0	0	0	2
	Team					1	1	2				1		_	
	Totals		30-57	5-10	9-13	7	25	32	23	74	16	15	7	6	200
		7-13	53.8%	3rd: 9-13		4th:	6-14		2.9%	Game	: 30		52.6%	E	Deadball
	3FG %: 1-3 33.3% FT %: 2-3 66.7%	3-4	75.0%	1-2	50.0%		0-1 7-10		0.0%		5- 9-		50.0% 69.2%	R	ebound
				0.0	0.0 10		7-10								5
Pe	nn State 62 • 8-15, 3	-9 B	1G												
			Total	3-Ptr			ound								
55	Player		FG-FGA	FG-FGA	FT-FTA	Off	Def 1	Γot	PF	TP	Α	TO	Blk	StI	Min
03	Banks, Brianna	+	2-7	0-0	8-8	0	4	4	4	12	0	2	0	2	20
11	Page, Teniya	+	6-16	2-3	4-7	1	1	2	3	18	4	4	0	0	40
12	Spann, Lindsey	+	6-19	1-7	0-0	4	5	9	2	13	3	2	0	3	35
15	Mitchell, Kaliyah	*	1-5	1-2	0-0	0	2	2	2	3	1	0	0	1	35
25	Whitted, Peyton	*	4-7	0-0	1-2	2	4	6	2	9	1	1	1	2	35
01	Agee, Candice		2-3	0-0	1-2	0	1	1	1	5	0	2	0	1	11
23	Williams, Jaylen		0-0	0-0	0-0	0	1	1	1	0	0	0	0	1	9
24	Thomas, Ashanti		0-1	0-0	2-2	1	1	2	2	2	0	2	1	0	15
	Team					6	0	6				1			
	Totals		21-58	4-12	16-21	14	19	33	17	62	9	14	2	10	200
		6-10	60.0%	3rd: 5-16		4th:			3.9%	Game	: 21		36.2%	E	Deadball
	3FG %: 0-1 0.0% FT %: 5-6 83.3%	1-3	33.3% 100.0%	2-4	50.0% 83.3%		1-4	25	5.0%		4-	12	33.3%	R	ebound
											10				3
	cials: Mark Zentz, Brian Garl Inical fouls: Rutgers-None, F				ab										
	ndance: 3677	coll 2	June-Mille	nen, Kaliy	un.										
	re by periods		2nd 3rd		Total		Points		In Paint	0		2nd	Fa Bre		Bench
	gers	19	17 19		74		RU	•	36	1	ĩ	nanc 9	1	2	13
Pen	n State	11	15 17	19	62		PSU		16	1	2	14	1	3	7
art	FG - RU 4th-01:10. PSU 4th-00	1.22							c.	core ti	ed e l	0 tim			
Large	est lead - RU by 20 4th-03:02,	PSU N								ad ch					
RU le	ed for 38:27. PSU led for 00:00	. Gam	e was tied	for 01:33.											

# **INSIDE** THE SERIES

SERIES	BREAKD	NMC	
Series:		Penn State leads, 27-16	1/20/02
At Penn State At Michigan S Neutral Site:	-	Penn State leads, 15-6 Penn State leads, 10-8 Tied, 2-2	2/14/02 1/19/03 2/9/03 1/4/04
First Meeting Last Meeting: Last Penn Sta Last Michigar	Jan. 7, 2 I <b>te Win:</b>	20, 1991 - Penn State, 82-55 2016 - Michigan State 71-55 Jan. 19, 2014, 66-54 Jan. 7, 2016, 71-55	2/26/04 3/7/04 1/23/05 3/7/05
Last 10 Meeti Streak:	ngs:	Michigan State leads, 7-3 Michigan State - W2	1/5/06 1/25/07 2/1/07
ALL-TIM	IE MEETII	NGS	1/5/08 2/17/08
Date 12/20/91 2/21/93 2/20/94 12/30/94 2/24/95 12/30/95 2/23/96 12/30/96 2/21/97 12/30/97 2/20/98 1/11/99 2/27/99	H/A/N H A H A A H A H A H N N	Score Penn State, 82-55 Penn State, 87-54 Penn State, 98-71 Penn State, 79-70 Penn State, 73-64 Penn State, 76-59 Penn State, 76-57 Michigan State, 75-99 Penn State, 69-65 Penn State, 76-60 Penn State, 70-74	2/17/08 12/21/08 1/18/09 1/17/10 2/4/10 2/10/11 1/7/12 1/29/12 1/6/13 2/10/13 3/9/13 1/19/14 2/11/15 1/7/16
1/23/00 1/28/01 2/8/01	A H A	Michigan State, 63-71 Penn State, 97-49 Penn State, 64-58	

Michigan State, 62-66 Penn State, 62-59 (OT) Penn State, 75-70 Penn State, 64-60 Penn State, 64-62 Penn State, 63-51 Penn State, 58-54 Penn State, 73-56 Michigan State, 76-83 Michigan State, 53-75 Penn State, 69-58 Michigan State, 49-76 Penn State, 69-57 Michigan State, 50-66 Michigan State, 60-67 Michigan State, 59-70 Penn State, 68-60 Michigan State, 44-65 Michigan State, 49-60 Michigan State, 65-75 Michigan State, 77-83 Penn State, 76-55 Penn State, 71-56 Michigan State, 46-54 Penn State, 66-54 Michigan State, 67-74 Michigan State, 71-55

# THINKING B1G

WOMEN'S BASKETBALL

# 2015-16 STANDINGS

	Team	Big Ten		Overall	
1.	Ohio State	11-1	.917	19-4	.826
2.	Maryland	10-2	.833	21-3	.875
3.	Michigan State	9-3	.750	18-5	.783
4.	Minnesota	8-4	.667	16-7	.696
5.	Nebraska	7-5	.583	16-7	.696
	Purdue	7-5	.583	16-7	.696
	Indiana	7-5	.583	15-9	.625
8.	lowa	5-7	.417	15-9	.625
	Rutgers	5-7	.417	14-10	.583
	Michigan	5-7	.417	13-10	.565
11.	Northwestern	3-9	.250	14-10	.583
	Penn State	3-9	.250	8-15	.348
	Wisconsin	3-9	.250	7-15	.318
14.	Illinois	1-11	.083	8-15	.348

# THE WEEK IN THE B1G

#### Wednesday, Feb. 10 Northwestern at Rutgers 7 p.m. Indiana at Illinois 8 p.m. Thursday, Feb. 11 6:30 p.m. Penn State at Michigan State (BTN) Purdue at Maryland 7 p.m. Wisconsin at Michigan 7 p.m. Nebraska at Minnesota 8 p.m. Ohio State at Iowa (BTN) 8:30 p.m. Saturday, Feb. 13 Rutgers at Illinois (BTN) 6 p.m. Sunday, Feb. 14 Wisconsin at Indiana 2 p.m. Ohio State at Penn State (BTN) 2 p.m. Michigan at Purdue 2 p.m. Michigan State at Nebraska (BTN) 4 p.m. 4 p.m. Maryland at Northwestern (ESPN2)

# Jan. 7, 2016 | University Park, Pa. // With her final bucket of the first half vs. Michigan

LAST MEETING

- State, freshman **Teniya Page** scored her 200th career point. She ended the night with 209 tallies in 13 games.
- Page scored 16 points reaching double-digits for the 12th time.
- #Senior Brianna Banks reached double-digits in the scoring column for the seventh straight game with 14 points.
- // Freshman Ashanti Thomas grabbed a career-high 7 rebounds vs. the Spartans.
- // Thomas added a career-high-tying two blocked shots.

23	Powers, Aerial	f	6-18	1-4	8-10	3	7	10	2	21	2	2	0	0	36
04	Hines, Jasmine	с	3-8	0-0	1-2	2	3	5	4	7	0	1	0	3	28
01	Jankoska, Tori	9	8-14	3-7	2-2	3	7	10	1	21	2	4	0	2	36
10	Agee, Branndais	9	2-7	1-3	2-4	2	5	- 7	1	7	3	4	0	1	32
13	Green, Morgan	9	0-5	0-1	0-0	1	3	- 4	2	0	7	1	0	0	21
02	Miller, Cara		0-2	0-2	0-0	0	2	2	0	0	0	0	0	0	10
33	Allen, Jenna		4-4	0-0	0-0	1	2	3	4	8	1	1	0	0	15
45	Taylor, Akyah		1-2	0-0	0-0	2	3	5	2	2	0	0	0	1	14
55	Johnson, Kennedy		2-4	0-1	1-2	0	1	1	2	5	0	1	0	0	8
_	Team					2	1	3				1		_	
	Totals		26-64	5-18	14-20	16	34	50	18	71	15	15	0	7	200
FG % 1st Half:         12-34         35.3%         2nd half:         14-30         46.7%         Game:         26-64         40.6%         Deadball           3FG % 1st Half:         12-11         18.2%         2nd half:         3-7         42.9%         Game:         5-18         27.8%         Rebounds           FF % 1st Half:         1-11         18.2%         2nd half:         3-7         95.6%         Game:         14-20         70.0%         5           Penn State 55 • 6-8, 1-2 B1G															
			Total	3-Ptr		Ret	oun	ds							
	Player		FG-FGA	FG-FGA	FT-FTA	Off	Def	Tot	PF	TP	A	то	Blk	Sti	Min
15	Mitchell, Kaliyah	f	2-7	1-1	0-0	1	4	5	4	5	3	2	0	1	33
24	Thomas, Ashanti	с	0-1	0-0	2-4	2	5	7	3	2	0	0	2	0	18
03	Banks, Brianna	9	6-19	1-3	1-3	2	1	3	3	14	2	2	0	3	38
11	Page, Teniya	9	5-13	1-2	5-8	2	3	5	1	16	2	5	1	3	38
12	Spann, Lindsey	9	0-8	0-2	1-2	0	2	2	0	1	0	0	0	0	21
01	Agee, Candice		4-7	0-0	2-4	3	2	5	1	10	1	0	2	2	19
22	Knizner, Leah		0-0	0-0	0-0	0	0	0	0	0	0	0	0	0	3
23	Williams, Jaylen		0-0	0-0	0-0	0	2	2	1	0	0	2	0	0	5
25	Whitted, Peyton		3-6	0-0	1-1	0	3	3	4	7	1	0	1	0	25
_	Team					2	1	3						_	
	Totals		20-61	3-8	12-22	12	23	35	17	55	9	11	6	9	200
FG % 1xt Half:         8-28         28.6%         2nd half:         12-33         36.4%         Game:         20-61         32.8%         Deadball           3FG % 1xt Half:         1-3         33.3%         2nd half:         2-5         40.0%         Game:         36         37.5%         Rebounds           FT % 1xt Half:         1-13         53.3%         2nd half:         6-17         54.5%         5           Officials:         Bot Trammell, Bob Enterline, Enka Herrinnan-Camarota         5         0         5															
Teci Atte	nical fouls: Michigan State ndance: 2885	-None.	Penn Sta	te-None.											
	re by periods	1st			Total		Poin		In Paint	0		2nd hanc		ist	Bench
	higan State	18	17 23		71		MSU		28	i	2	17		2	15
Per	n State	10	13 20	12	55		PSU		24	1	1	13	- 1	9	17
Larg	FG - MSU 4th-03:18, PSU 4th est lead - MSU by 20 4th-03:1 led for 39:03. PSU led for 00:	8, PSU		d for 00:5	7.					core t aad ch					

FG-FGA FG-FGA FT-FTA Off Def Tot PF TP A TO Blk Stl Min

# BEST OF THE BEST

## March 7, 2004 | Indianapolis

Penn State's Reicina Russell made the biggest block of her season when she swatted Michigan State's game-tying attempt with :06 left to secure the 58-54 win in the 2004 Big Ten Tournament semifinals. The Lady Lions advanced to the Championship game. After pulling ahead by as many as eight points in the second half, Penn State cooled off in the last five minutes of the game, allowing the Spartans rally. Kelly Mazzante led all scorers with 19 points while point guard Jess Strom had 15 points.

2015-16 PENN STATE.

Δ

Н

Н

А

Н

Δ

Ν

H

A

А

A H

Н

A

А

Н

Н

А

Δ

Н

Ν

А

Н

Н

Michigan State 71 • 11-3, 2-1 B1G

\*\* Player

# February 14, 2002 | University Park, Pa.

Penn State never trailed in the extra period as it scored the first four points in overtime on two field goals by Rashana Barnes en route to a 62-59 win over Michigan State. The Lady Lions led 53-51 with 24 seconds left in regulation but Michigan State forced overtime when Julie Pagel hit a layup with 1.6 seconds left. Jess Brungo iced the victory for the Lady Lions when she drilled a clutch three-pointer with 10 seconds. Barnes posted her teambest sixth double-double with 16 points and 14 rebounds to lead PSU.

# January 20, 2002 | East Lansing, Mich.

In a game that featured 16 lead changes, Michigan State took the final lead on the way to a 66-62 victory. A three-pointer by Kristin Haynie gave MSU a 61-58 lead, before four consecutive PSU free throws made it 62-61 in the closing minute. Kelli Roehrig hit a layup with 58 seconds left to give the Spartans a one-point lead (63-62). MSU's defense shut down Penn State the final 58 seconds and Haynie hit three-of-four free throws to to seal the win.

**B1G** MEDIA SERVICE

# Big Ten Weekly Release/Statistics

The Big Ten Conference women's basketball release, with standings and statistics, is available at www. bigten.org.

# Big Ten Player of the Week

The Big Ten Conference will announce Players of the Week every Monday during the regular season.

# Big Ten Tournament

The 2015 Big Ten Women's Basketball Tournament is scheduled for March 2-6 at Bankers Life Fieldhouse in Indianapolis, Ind. For media credential information, contact the Big Ten Conference office at (847) 696-1010 ext. 146.

GoPSUsports.com



# WOMEN'S BASKETBALL

# MILESTONE WATCH ..

MILESIONE WATCH	
700 points	
Brianna Banks (career)	687
Lindsey Spann	680
Kaliyah Mitchell	619
Candice Agee	600
500 points	
Peyton Whitted	455
Sierra Moore (career)	425
400 point	
Sierra Moore (PSU)	362
Teniya Page	359
300 points	
Brianna Banks (PSU)	276
200 points	
Keke Sevillian	144
500 rebounds	
Kaliyah Mitchell	471
•	471
<u>400 rebounds</u> Peyton Whitted	397
Candice Agee	397
	570
200 rebounds	102
Brianna Banks (career) Sierra Moore (career)	<u> </u>
Sierra Moore (PSU)	178
Lindsey Spann	132
<u>100 rebounds</u> Teniya Page	92
Keke Sevillian	66
	00
<u>200 assists</u> Brianna Banks (career)	159
	107
150 assists	
Lindsey Spann	149
<u>Sierra Moore (career)</u> Sierra Moore (PSU)	<u>128</u> 116
	110
100 assists	
Kaliyah Mitchell	93
150 blocks	
Candice Agee	112
150 steals	
<u>Brianna Banks (career)</u>	115
100 steals	
Kaliyah Mitchell	90
Lindsey Spann	64
Peyton Whitted	58
Keke Sevillian	57
50 steals	
Candice Agee	49
Sierra Moore (career)	47
<u>Sierra Moore (PSU)</u>	36

# Banks Depositing 20's

- // Senior Brianna Banks is making the most of her only season on the court for the Blue and White, posting 17 double-digit scoring games in 20 tries.
- // Banks reached the 10-point mark in 12 straight games from Dec. 6 - Jan. 23, before she had just eight points vs. No. 5/5 Maryland.
- **//** She poured in 22 points and added a career-hightying seven rebounds in a double-overtime loss to Purdue on Jan. 30.
- II The Big Ten opener featured a 25-point, seven rebound, three steal effort for the Newnan, Ga. native.
- // On Dec. 12 at St. Bonaventure, Banks netted a careerbest 26 points on a personal-best 10 field goals.
- // She made her Penn State debut on Nov. 13 vs. Holy Cross and promptly tied her then-career-high with 20 points, following that with a 22-point showing against Fordham.
- II Banks has reached double figures in 17 of the 19 games she has completed, missing most of four games due to injury.
- // Her five 20-point games are the most on the team this season. She entered the season with just one 20-point game on her resume.

#### **Bucking The Trends**

- II Penn State kicked a couple of trends during Big Ten play, including earning its first wins of the season away from home.
- // The win at Iowa on Jan. 20 was the first road win of the season for the Lady Lions, who also won the first game of 2016, snapping a five game losing streak.
- // The win at lowa was the first time Penn State led wireto-wire in a Big Ten game since beating Minnesota, 83-53], on Jan. 26, 2014.
- // Penn State won its first game in 2015-16 when being out rebounded in a game. The Lady Lions entered the game 0-9 when losing the battle of the boards.
- // The Lady Lions had been 0-11 when tied or trailing on the scoreboard with 5:00 to play before rallying for the win at Illinois on Jan. 23. PSU trailed by two points, 51-49, when the clock hit 5:00 in left in the game.
- // Trailing by 11 with 5:11 to play in the third quarter, Penn State rallied for the win at Illinois. It was the first double-digit deficit overcome for Penn State since rallying from the same margin (11) vs. Wichita State on March 23, 2014.
- II Ironically, the last time Penn State trailed by 10-plus points before coming back to win a Big Ten contest was Jan. 9, 2014 at Illinois (down by 12 at 12:46 in 1st half). They eventually claimed an 82-76 decision.

@PennStateWBB | @CoqueseWashing | #AllForOne

# Page Among Top PSU Rookie

- // Through 23 games, true freshman Teniya Page has moved herself into some rare company among rookies in Penn State history.
- # Page's 31 points vs. Michigan make her just the fifth freshman in school history to ever post a 30-point game.
- // The rookie currently ranks No. 9 on Penn State's freshman scoring list with 359 points. She is on pace to become just the seventh Lady Lion to score 400 points as a freshman.
- Her 87 assists are just 10 away from cracking the all-time freshman list at Penn State. She is just 10 helpers shy of tying Tanisha Wright (97, 2001-02) for the No. 10 spot.
- // Entering tonight, Page's .419 three-point shooting percentage would rank No. 4 on the freshman list and No. 3 on the career charts (min. 50 attempts).

## WHAT THEY'RE SAYING ...

I wanted [Teniya] to be a Spartan bad. She is a talented player. I love how she plays...she can elevate, has a great pull-up and can hit the three. She does a really good job of running that team for a freshman and that is not an easy thing to do. -Suzy Merchant, Michigan State head coach

# On the Right Page

- // True freshman Teniya Page has been impressive as the Lady Lion point guard to begin her career, reaching double figures in the scoring column in each of her first eight career games.
- // Against Michigan on Jan. 17, Page netted 31 points to become just the fifth freshman in program history to eclipse the 30-point mark in a game.
- II The Chicago, Ill., native poured in a then-careerhigh 26 points to go along with personal best marks of eight rebounds and four steals against Cal State Northridge on Nov. 27.
- // Her second 20-point effort came in the B1G opener vs. Northwestern with a then-career-best 27 tallies in a victory over the No. 14/15 Wildcats.
- II Page opened her career with seven straight 10-plus point, four-plus assist efforts and has 12 such efforts this season, including an 18-point, four-assist outing vs. Rutgers (2/7).
- Her eight straight games of 10-plus points to open her career is a feat not accomplished by Penn State's top two career scoring leaders, Kelly Mazzante and Maggie Lucas.
- // She scored 15 points with seven assists vs. Holy Cross, handed out six helpers with 11 points vs. Fordham to open her career.
- // Page is one of just two freshmen nationally averaging better than 37 minutes per game. Her 37:30 average ranks No. 2 in the B1G and No. 15 in the NCAA.

# IN THE RANKINGS

J

	NCAA	B1G	Total		Player	NCAA	B1G	Total
Scoring Offense	69	9	70.8	Assist Turnover Ratio	Teniya Page	129	14	1.58
Scoring Defense	325	13	73.8	Assists	Teniya Page	132	9	87
Scoring Margin	230	13	-3.0	Assists Per Game	Teniya Page	149	10	3.8
FG %	127	13	40.8	Blocks Per Game	Candice Agee	246	12	1.09
FG % Defense	303	13	42.7	FG Attempts	Teniya Page	130	16	305
3pt FG Made Per Game	226	12	4.8	FG %	Teniya Page	207	24	41.3
3pt FG %	101	10	32.7	Points	Teniya Page	125	20	359
3pt FG % Defense	314	11	34.7	FT Attempts	Teniya Page	99	9	109
FT %	79	9	72.2	FT Made	Teniya Page	90	8	81
FT Attempts	51	4	453	FT %	Kaliyah Mitchell	41	5	.853
FT Made	42	5	327		Brianna Banks	116	8	.795
Rebounds Per Game	202	7	37.3		Teniya Page	209	17	.743
Rebound Margin	244	11	-2.6	Minutes Played	Teniya Page	18	7	858:00
Assist Turnover Ratio	151	14	0.82	Minutes Per Game	Teniya Page	15	2	37.30
Assists Per Game	239	14	12.0	Points Per Game	Teniya Page	139	19	15.6
Steals Per Game	122	4	8.4	Rebounds	Peyton Whitted	110	7	186
Turnovers Per Game	70	7	14.6	Rebounds Per Game	Peyton Whitted	136	8	8.1
Turnover Margin	108	5	1.65	3pt FG Attempted	Lindsey Spann	109	10	141
Blocks Per Game	141	11	3.6	3pt FG Made	Lindsey Spann	146	13	46
Fouls Per Game	323	13	21.0	3pt FG Made Per Gam	e Lindsey Spann	165	12	2.00
I				3pt FG %	Lindsev Spann	156	10	32.6

# WOMEN'S BASKETBALI

### **Balanced in the Scoring Column**

- $/\!\!/$  Penn State has seen at least three players reach double figures in 18 of 23 games this season
- // Four Lady Lions have eclipsed the 10-point mark in 12 games - including four games with five players scoring 10-plus points.
- // At USF, Penn State placed all five starters in double figures, as Brianna Banks, Kaliyah Mitchell, Teniya Page, Lindsey Spann & Peyton Whitted all topped the 10-point mark.
- // It was the first time since Jan. 25, 2015 that five different Lady Lions scored 10 or more points in the same game.
- The same five players tallied 10-plus points vs. Nebraska (1/13), at Iowa (1/20) and vs. Purdue (1/30).  $\parallel$
- // Perspective: In 2014-15, Penn State had four players reach double-figures in the same game on seven occasions, including two games with five players in double-digits.

# Limiting Turnovers

- // Penn State has limited its turnovers this season, averaging just 14.6 per contest.
- // Only four Penn State teams have ever averaged less than 15.0 turnovers per game; 2003-04 (13.1), 2004-05 (13.8), 2002-03 (13.9) and 2011-12 (14.4)
- // Penn State has six games with 10 or fewer turnovers this season, their most game since the 2003-04 team accomplished that nine times.
- Penn State's six turnovers at Nebraska are tied for  $\parallel$ the lowest single game total since at least1990-91. The other six

ther six-turnover	games include;
at Nebraska	2/2/2016
vs. Liberty	3/20/2005
vs. Kansas State	11/29/03
at Michigan State	
at Northwestern	2/12/1995

- // Under head coach Coquese Washington, the Lady Lions now have three seasons with five games of 10 or fewer turnovers. This year's team joins the 2007-08 and 2011-12 squads.
- // Perspective: The 2014-15 squad did not have any games with 10-or-fewer turnovers. Their lowest turnover output came at Minnesota on Jan. 28, 2014 with 11

# **GETTING** THE START

- Triples Falling in 2016
  - // Penn State has connected on 111 three-pointers this season, a total that eclipses its total of 74 from the entire 2014-15 campaign.
  - ${\it H}$  The Lady Lions made the 75th three pointer of the season in game No. 16 vs. Nebraska on Jan. 13.
  - // Lindsey Spann has 46 triples this season more than her total (37) from last season as a freshman.
  - // As a team, Penn State is shooting .327 from long distance, compared to .254 last season.
  - // Penn State has three players with 15-plus threepointers made after having just one player eclipse that mark in 2014-15.

# Lighting Up the Scoreboard

- // The Lady Lions reached 75 points in five of the first seven conference games, the first time that happened since 2002-03.
- // The 2002-03 squad scored 75 points or more in five of the first seven conference games that season. Only five other Penn State teams have accomplished that in their time in the Big Ten (1992-present).
- // For just the second time in program history, Penn State has had two different players score 30-plus points in a single game in the same season.

// Lindsey Spann netted 30 points at Minnesota (1/3/16) and Teniya Page scored 31 points vs. Michigan (1/17/16).

// In 1999-2000, Maren Walseth netted 35 points vs. Michigan (1/27/2000) and Lisa Shepard had 31 points vs. St. Joseph's (11/27/1999).

# Lineup Shuffle

- // Head coach Coquese Washington has used seven different starting lineups this season.
- // The most used lineup is Brianna Banks, Kaliyah Mitchell Teniya Page, Lindsey Spann and Peyton Whitted, which has been used 13 times, including six straight games entering tonight.
- // Page has started all 23 games as a true freshman, while Whitted has started 22 contests.
- // Perspective: Washington used only seven different lineups total during the 2011-12, 2012-13 and 2013-14 seasons combined.

# BY THE NUMBER

Double Figure Scoring	15-16	Career
Teniya Page	19	19
Brianna Banks	17	30
Lindsey Spann	16	36
Kaliyah Mitchell	12	25
Peyton Whitted	10	16
Candice Agee	6	24
Sierra Moore	INJ	24
Keke Sevillian	INJ	1
20-point Performances		
Brianna Banks	5	6
Teniya Page	4	4
Lindsey Spann	4	9
Peyton Whitted	1	1
Kaliyah Mitchell		2
2		
30-point Performances		
Teniya Page	1	1
Lindsey Spann	1	1
10-plus Rebounds		
Peyton Whitted	9	10
Kaliyah Mitchell	4	13
Candice Agee	1	4
Sierra Moore	INJ	3
<u>10-plus Assists</u>		
Daubla Daublas		
Double-Doubles Peyton Whitted	5	5
i cytoli wilitteu	J	J

Double-Doubles		
Peyton Whitted	5	5
Kaliyah Mitchell	3	7
Candice Agee		3
Sierra Moore	INJ	3

			G	G	С	F	F
N13	HOLY CROSS	(1)	Page	Banks	Thomas	Mitchell	Whitted
N15	FORDHAM	(2)	Page	Banks	Thomas	Mitchell	Whitted
N18	at Tennessee	(1)	Page	Banks	Agee	Mitchell	Whitted
N22	CENTRAL CONN. STATE	(1)	Page	Spann	Agee	Mitchell	Whitted
N27	at Cal-State Northridge	(2)	Page	Spann	Agee	Mitchell	Whitted
N28	vs. BYU	(1)	Page	Sevillian	Agee	Mitchell	Whitted
D3	VIRGINIA TECH	(2)	Page	Banks	Agee	Mitchell	Whitted
D6	at USF	(1) *	Page	Banks	Spann *	Mitchell	Whitted
D8	YOUNGSTOWN STATE	(2) *	Page	Banks	Spann *	Mitchell	Whitted
D12	at St. Bonaventure	(3) *	Page	Banks	Spann *	Mitchell	Whitted
D20	SACRED HEART	(4) *	Page	Banks	Spann *	Mitchell	Whitted
D31	NORTHWESTERN	(5) *	Page	Banks	Spann *	Mitchell	Whitted
J3	at Minnesota	(6) *	Page	Banks	Spann *	Mitchell	Whitted
J7	MICHIGAN STATE	(1) *	Page	Banks	Thomas	Mitchell	Spann *
J10	at Wisconsin	(7) *	Page	Banks	Spann *	Mitchell	Whitted
J13	NEBRASKA	(1) *	Page	Banks	Thomas	Spann *	Whitted
J17	MICHIGAN	(2) *	Page	Banks	Thomas	Spann *	Whitted
J20	at Iowa	(8) *	Page	Banks	Spann *	Mitchell	Whitted
J23	at Illinois	(9) *	Page	Banks	Spann *	Mitchell	Whitted
J26	MARYLAND	(10) *	Page	Banks	Spann *	Mitchell	Whitted
J30	PURDUE	(11) *	Page	Banks	Spann *	Mitchell	Whitted
F2	at Nebraska	(12) *	Page	Banks	Spann *	Mitchell	Whitted
F7	RUTGERS	(13) *	Page	Banks	Spann *	Mitchell	Whitted
F11	at Michigan State		5				
F14	OHIO STATE						
F17	at Northwestern						
F20	at Michigan						
F24	IOWA						

**\*** 

at Indiana \* - Started with three guards

F27

7

# THE QUARTER SYSTEM

Most First Q	uarter Poi	nts
Penn State	25	at Iowa (1/20)
<u>Opponent</u>	29	Nebraska (1/13)
Fewest First	Quarter P	oints
Penn State	10 (3x)	at St. Bonaventure (12/12)
<u>Opponent</u>	8	Fordham (11/15)
Most Second	l Quarter P	oints
Penn State	26	vs. Purdue (1/30)
<u>Opponent</u>	27	USF (12/6)
Fewest Seco	nd Quarte	r Points
Penn State	9	vs. Virginia Tech (12/3)
<u>Opponent</u>	8	Virginia Tech (12/3)
<u>Most First H</u>	alf Points	
Penn State		at Iowa (1/20)
<u>Opponent</u>	53	USF (12/6)
Fewest First	Half Point	
Penn State		vs. Virginia Tech (12/3)
<u>Opponent</u>	20	Fordham (11/15)
Most Third C	Juarter Poi	inte
Penn State		at USF (12/6)
Opponent		Maryland (1/27)
		Deinte
Fewest I hird	a Quarter i	Points
Fewest Thire Penn State		vs. Purdue (1/30)
Penn State Opponent	11 6	vs. Purdue (1/30) Central Conn. State (11/22)
Penn State	11 6 Quarter P	vs. Purdue (1/30) Central Conn. State (11/22)
Penn State Opponent Most Fourth	11 6 <b>Quarter P</b> 39	vs. Purdue (1/30) Central Conn. State (11/22) oints
Penn State Opponent Most Fourth Penn State	11 6 <b>Quarter P</b> 39 34	vs. Purdue (1/30) Central Conn. State (11/22) oints vs. Michigan (1/17) Michigan (1/17)
Penn State Opponent Most Fourth Penn State Opponent	11 6 <b>Quarter P</b> 39 34 <b>:th Quarter</b> 11	vs. Purdue (1/30) Central Conn. State (11/22) oints vs. Michigan (1/17) Michigan (1/17) Points vs. Holy Cross (11/13)
Penn State Opponent Most Fourth Penn State Opponent Fewest Four	11 6 <b>Quarter P</b> 39 34 <b>:th Quarter</b>	vs. Purdue (1/30) Central Conn. State (11/22) oints vs. Michigan (1/17) Michigan (1/17) Points
Penn State Opponent Most Fourth Penn State Opponent Fewest Four Penn State Opponent Most Second	11 6 <b>Quarter P</b> 39 34 <b>th Quarter</b> 11 8 <b>t Half Point</b>	vs. Purdue (1/30) Central Conn. State (11/22) oints vs. Michigan (1/17) Michigan (1/17) Points vs. Holy Cross (11/13) Sacred Heart (12/20) ts
Penn State Opponent Most Fourth Penn State Opponent Fewest Four Penn State Opponent Most Second Penn State	11 6 <b>Quarter P</b> 39 34 <b>th Quarter</b> 11 8 <b>thalf Point</b> 54	vs. Purdue (1/30) Central Conn. State (11/22) oints vs. Michigan (1/17) Michigan (1/17) Points vs. Holy Cross (11/13) Sacred Heart (12/20) ts vs. Michigan (1/17)
Penn State Opponent Most Fourth Penn State Opponent Fewest Four Penn State Opponent Most Second	11 6 <b>Quarter P</b> 39 34 <b>th Quarter</b> 11 8 <b>t Half Point</b>	vs. Purdue (1/30) Central Conn. State (11/22) oints vs. Michigan (1/17) Michigan (1/17) Points vs. Holy Cross (11/13) Sacred Heart (12/20) ts
Penn State Opponent Most Fourth Penn State Opponent Fewest Four Penn State Opponent Most Second Penn State Opponent Fewest Second	11 6 <b>Quarter P</b> 39 34 <b>:th Quarter</b> 11 8 <b>i Half Point</b> 54 54 54 54	vs. Purdue (1/30) Central Conn. State (11/22) oints vs. Michigan (1/17) Michigan (1/17) Points vs. Holy Cross (11/13) Sacred Heart (12/20) ts vs. Michigan (1/17) Michigan (1/17)
Penn State Opponent Most Fourth Penn State Opponent Fewest Four Penn State Opponent Most Second Penn State Opponent	11 6 <b>Quarter P</b> 39 34 <b>:th Quarter</b> 11 8 <b>:th Quarter</b> 11 8 <b>:th Quarter</b> 54 54 54 54 54 54 23	vs. Purdue (1/30) Central Conn. State (11/22) oints vs. Michigan (1/17) Michigan (1/17) Points vs. Holy Cross (11/13) Sacred Heart (12/20) ts vs. Michigan (1/17) Michigan (1/17)

# BREAKING THE ICE

Tip Offs Controlled	
Penn State	9
<u>Opponent</u>	13
First Points of the Game	
Penn State	12
Opponent	10
Penn State's First Points	
Brianna Banks	5
Lindsey Spann	
Kaliyah Mitchell	4
Teniya Page	4
Candice Agee	2
Peyton Whitted	2
First Points Score Were	
Layup	8
Jumper	10
Three-pointer	2
Free Throw	2
First Off the Bench *	
Ashanti Thomas	8
Candice Agee	
Keke Sevillian	5
Lindsey Spann	3
Jaylen Williams	2
Leah Knizner	
Kaliyah Mitchell	1
* - Includes multiple subs.	

# THE LAST FIVE GAMES

- II Penn State is 1-4 in its last five games, with one of those losses a double overtime setback to Purdue at home, 88-78.
- // The Lady Lions are allowing 78.8 points per game, while scoring 65.4 points per contests.
- // Penn State opponents are handing out 18.8 assists per game to Penn State's 9.8 in the last five contests, while also owning the advantage on the boards, 42.8-33.6.

## Whitted Wiping the Glass

- **// Peyton Whitted** entered Friday ranked No. 8 in the Big Ten with 8.1 rebounds per game.
- // She hauled in 10-plus boards in each of her first four games, making her the first player since Nikki Greene (2013) to post four straight games with at least 10 rebounds.
- // Whitted pulled down 12 boards at Nebraska [2/2] to go along with 12 points for her fifth double-double of teh season..
- // In just 28 minutes vs. No. 5/5 Maryland, Whitted hauled in 10 rebounds.
- // Whitted entered 2015-16 with just one double-digit rebound game, but has nine such games this season.
- // The Suwanee, Ga. native has led the team in rebounding on 13 occasions after doing that only twice total during her first two seasons on campus.
- // Her 16-rebound effort at No. 4/5 Tennessee came against her father's alma mater. Whitted's dad, Kevin, played basketball at UT from 1993-95, leading the team in field goal percentage twice.

## WHAT THEY'RE SAYING...



Peyton is not your typical post player; in terms of she has extended [shooting] range, which makes her a tough match up for most post players. She also has a great motor and really pursues the basketball when rebounding." -Carolyn Peck, ESPN color analyst

## White Hot Start for Whitted

- // Peyton Whitted enjoyed a quick start to her junior season, setting career-highs for points (22), rebounds (16), assists (7), field goals made (8) and free throws made (6) in her first three games.
- II She posted three double-doubles over her first four games this season. Her 22-point, 11-rebound effort in the season opener marked her first career doubledouble.
- // She hauled in 10-plus boards in each of her first four games, making her the first player since Nikki Greene (2013) to post four straight games with at least 10 rebounds.
- // All five of Whitted's career double-doubles have come this season; Holy Cross (22p, 11r), at Tennessee (17p, 16r), Central Connecticut State (15p, 15r), at Iowa (14p, 10r) and at Nebraska (12p, 12r).
- // Her 17-point, 16-rebound effort at No. 4/5 Tennessee came against her father's alma mater. Whitted's dad, Kevin, played basketball at UT from 1993-95, leading the team in field goal percentage twice.
- // Whitted was named to the Big Ten Weekly Honor Roll after averaging 16.0 points and 15.5 rebounds for the week of Nov. 16-22.

- // Three players are averaging in double figures; Teniya Page (16.0), Brianna Banks (13.2), and Lindsey Spann (13.0).
- // Peyton Whitted (7.8) is leading the team on the boards, while adding 8.0 points per game.
- II Page has handed out 22 assists and is averaging 41 minutes played per game in her last five contests. She has played every minute of the last three games, including 50 minutes in a double-overtime contest vs. Purdue.

## Freebies For Mitchell

- **//** Junior Kaliyah Mitchell was the team's top free throw shooter last season and has continued that trend again in 2015-16.
- // Mitchell currently ranks No. 5 in the Big Ten and No. 41 nationally with a .852 free throw clip. She has connected on 58-of-68 freebies.
- // Mitchell made 19 free throws in a row from the third quarter vs. Central Connecticut State to the third quarter against Youngstown State, including a 6-of-6 effort vs. BYU on Nov. 28.
- II For her career, Mitchell is a .760 shooter from the charity stripe, making 190-of-250 free throws. That percentage currently sits No. 19 on the all-time list at Penn State.

# Free Basketball

- II Penn State has played two overtime games this season; vs. Holy Cross (11/13) and against Purdue (1/13), the 12th time in school history there have been multiple overtime games in one season.
- // Penn State opened the season with an 86-82 overtime victory vs. Holy Cross before dropping an 88-78 decision to Purdue in double overtime.
- II The Lady Lions are 1-1 in overtime this season and are 21-19 all-time when playing bonus basketball.
- // Under head coach Coquese Washington, Penn State is 7-6 in overtime.
- II The season opening overtime contest marked just the third time PSU opened a season with extra time.
- // The Lady Lions are 2-1 all-time in season opening overtime games. The also won at Dayton, Nov. 12, 2010, but lost, 93-84, to Connecticut on Nov. 25, 1989 in a game played at Iowa.
- // The overtime victory marked the first overtime victory for PSU since the Nov. 18, 2010 at Oakland (96-89). Penn State had lost three straight overtime contests.
- // The double overtime game was the first for Penn State since a Nov. 12, 2010 victory at Dayton (112-107). Overall, Penn State is 3-2 in multi-overtime games.
- II The double overtime contest marked the second longest game in PSU's Big Ten history, behind only a three overtime affair with Iowa on Feb. 1, 2009.

#### Fifteen Minutes of Fury

- II Penn State trailed by 11 points, 35-24, with 5:11 to play in the third quarter at Illinois on Jan. 23, 2016.
- // The Lady Lions connected on 12-of-16 shots (75.0%) from the field over the final 15 minutes of the game after shooting just 8-of 35 (22.8%) from the field over the first 25 minutes.
- // Penn State made 10-of-13 shots from the field in the fourth quarter. The team had just 10 made field goals in the first three quarters combined.
- // Six of Penn State's seven assists came during the final 15 minutes of the game.
- // Teniya Page scored 13 points in the fourth quarter alone, with Lindsey Spann adding six fourth quarter tallies.
- II It was a Spann three-pointer with 4:51 left in the third quarter that started the rally, the first three-pointer made of the game for Penn State.
- // Over the last 15 minutes, Penn State outscored Illinois, 41-21, to earn the come-from-behind victory.

# 2015-16 PENN STATE WOMEN'S BASKETBALL

## Agee Sending It Back

- // Senior Candice Agee blocked one shot at Illinois to move her career total to 112 rejections.
- // She trails Tori Waldner (120, 2012-15) for the No. 8 spot on the career charts.
- // Her three blocks at Cal State Northridge helped her become just the 10th Lady Lion to record 100 career rejections.
- // Agee has 31 career games with two-plus blocks.
- // The Victorville, Calif., native enjoyed a 13-game streak with at least on blocked shot in 2014-15. She rejected shots in each game from Jan. 6 - Feb. 26, 2015.
- // Agee recorded a career-high five blocks in a win over Rider on Dec. 14, 2014.
- # Agee is looking to become just the 10th player in Penn State history to register 1.0 blocks per game for a career. She is currently at 1.02 bpg.

## Spann Finds Her Stride

- // After leading the team in scoring last season as a redshirt-freshman, Lindsey Spann reached double digits just twice in her first six games.
- // After her two-point performance vs. BYU, Spann reached the 10-point mark in five straight games, including a pair of 20-point efforts.
- // Spann has scored 10-plus points in 16 of her last 18 games, including a pair of 20-point efforts and a 30-point game.
- // Her first 20-point effort of the season came vs. Virginia Tech on Dec. 3, pouring in 20 points before adding 23 points vs. Sacred Heart on Dec. 20.
- // Spann made seven three-pointers at Minnesota, are the most in a single game this season for Penn State.
- // She connected on at least two three-pointers in six straight games from Jan. 10 - Jan. 27, before going 0-for-3 against Purdue (1/30).

# Mitchell's Double Digit Streak

- // After not reaching the scoring column in the season opener vs. Holy Cross, junior Kaliyah Mitchell secured double figures in each of the next five games.
- // She has 12 double-figure scoring games this season after notching a team-high 16 tallies at Nebraska (2/2) and ranks fourth on the team with 9.8 points per game.
- // Mitchell led the team in scoring at USF with 18 points, just two points shy of her career-best effort.
- // Mitchell posted her first double-double of the season on Tuesday, Dec. 8 against Youngstown State with 16 points and a game-high 12 boards.
- // The junior added 15 points and 11 rebounds on Dec. 20 vs. Sacred Heart for her second double-double of the year.
- // Her 10-point, 11-rebound effort against Purdue was her third double-double of the season and the eighth of her career.

## Thirty For The Freshman

- // Freshman Teniya Page poured in a career-high 31 points on Jan. 17 against Michigan in the 10th Annual Pink Zone at Penn State game.
- // The 31-point effort marks the first of her career and makes her just the fifth freshman in school history to eclipse the 30-point mark as a rookie.
- // Page joins Jen Bednarek (1976-77), Tyra Grant (2006-07), Kelly Mazzante (2000-01) and Susan Robinson (1988-89) in the exclusive list.
- II It is just the second time a Big Ten freshman eclipsed the 30-point mark this season, with Nebraska's Jessica Shepard doing so twice this season.
- // Page joined Lindsey Spann in the 30-point club this season, making Penn State one of three Big Ten teams with two players that have reached the 30-point mark in a game this season. (Minnesota & Nebraska) Records Watch on Page 9.

# RECORDS WATCH

RE	CORDS	WATCH	
Seaso	on Free Thr	ow Percenta	ge (min. 30 att.)
1.	.964	(80-83)	Adrienne Squire, 2005-06
2.	.949	(185-195)	Maggie Lucas, 2013-14
3. 4.	.907 .900	(98-108) (126-140)	Susan Robinson, 1991-92
4. 5.	.886	(120-140)	Maggie Lucas, 2012-13 Maggie Lucas, 2011-12
0.	.886	(117-132)	Susan Robinson, 1990-91
7.	.885	(161-182)	Susan Robinson, 1989-90
8.	.877	(71-81)	Jess Strom, 2002-03
9. 10.	.872 .870	(129-148) (80-92)	Jess Strom, 2004-05
	.870	(58-68)	Maggie Lucas, 2010-11 Kaliyah Mitchell, 2015-16
		on Points (Ga	
1. 2.	552 529		Maggie Lucas (35), 2010-11 Kelly Mazzante (29), 2000-01
3.	503		Susan Robinson (28), 1988-89
4.	452		Tyra Grant (31), 2006-07
5.	415		Suzie McConnell (33), 1984-85
6.	411		Corinne Gulas (34), 1979-80
7. 8.	384 365		Lindsey Spann (29), 2014-15 Alex Bentley (31), 2009-10
9.	359		Teniya Page, 2015-16
10.	355		Tanisha Wright (35), 2001-02
Fresh	man Seaso	on Assists (Ga	
1.	321		Suzie McConnell (33), 1984-85
2.	235 235		Jess Strom (35), 2001-02 Corinne Gulas (34), 1979-80
4.	149		Brianne O'Rourke (29), 2005-06
5.	125		Alex Bentley (31), 2009-10
6.	119		Helen Darling (27), 1996-97
7.	107		Dana Eikenberg (28), 1988-89
8. 9.	105 100		Chris Gulas (34), 1979-80 Tina Nicholson (28), 1992-93
10.	97		Tanisha Wright (35), 2001-02
	87		Teniya Page, 2015-16
	er Blocks (0	Games)	1/: 0 II (100) 1000 0/
1. 2.	268 215		Kim Calhoun (120), 1993-96 Nikki Greene (131), 2010-13
3.	192		Mary Donovan (110), 1977-81
4.	189		Rashana Barnes (127), 1999-02
5.	185		Andrea Garner (126), 1997-00
6.	172		Amanda Brown (92), 2004-07
7. 8.	140 120		Tina Henry (111), 1990-93 Tori Waldner (123), 2012-15
9.	1120	Ca	indice Agee (87), 2013-present
10.	102		Talia East (111), 2011-14
Caroo	r Throo D	int Field Co	als Made (Games)
1.	365	JIIIL FIELU GOA	Maggie Lucas (132), 2011-14
2.	357		Kelly Mazzante (133), 2001-04
3.	230		Lisa Shepherd (128), 1998-01
4. 5.	191 179		Jess Strom (133), 2002-05 Tyra Grant (122), 2007-10
14.	97		Dana Eikenberg (122), 1989-92
15. 	87 <b>83</b>	Lin	Alex Bentley (131), 2010-13 dsey Spann (46), 2015-present
1	er 30 Point		, opa
1.	27		Kelly Mazzante (2001-04)
2.	7		Maggie Lucas (2011-14)
3.	6		Kahadeejah Herbert (1982-85)
4.	4		Tyra Grant (2007-10)
1	4		Angie Potthoff (1993-97) Jen Bednarek (1977-80)
7.	4		Tanisha Wright (2002-05)
8.	2		Susan R0binson (1989-92)
	2		Suzie McConnell (1895-88)
10.	1		Teniya Page (2016-Pres.)
1	<b>1</b> 1		Lindsey Spann (2015-Pres.) Kam Gissendanner (2005-08)
1	1		Lisa Shepherd (1988-01)
1	1		Maren Walseth (1998-01(
1	1		Kathy Phillips (1989-092)
1	1		Vicki Link (1984-87)

# **SPECIALTY STATS**

Opp	In Paint	Off TO	2nd Chance	Fast Break	Bench
Opp. Holy Cross	42/30	24/15	21/17	10/	22/13
Fordham	38/26	17/6	7/7	16/2	18/12
at Tenn.	34/48	7/14	7/15	15/8	20/38
C. Conn. St.	34/14	17/15	14/11	8/7	12/24
at CSUN	32/26	25/25	11/14	8/4	2/15
vs. BYU	28/24	8/11	11/14	4/8	4/9
Va. Tech	24/22	19/15	5/9	10/4	22/10
at USF	32/34	19/20	3/12	10/8	9/45
YSU	36/30	16/14	12/6	10/8	15/10
at SBU	24/34	16/16	12/8	6/4	5/11
SHU	36/20	24/4	18/2	14/4	9/11
NW	36/36	20/17	12/22	12/13	10/13
at Minn.	30/34	17/10	22/17	6/0	9/38
MSU	24/28	11/12	13/17	9/2	17/15
at Wisc.	28/28	13/24	13/25	8/9	17/16
Nebraska	38/28	20/10	16/7	8/2	19/4
Michigan	36/34	20/11	13/16	14/6	14/19
at Iowa	28/24	10/17	12/13	10/3	10/15
at Illinois	18/18	20/6	2/12	6/0	2/16
Maryland	28/42	8/21	4/15	12/4	11/40
Purdue	36/36	18/23	4/17	14/8	4/1
at Neb.	22/46	10/11	4/15	4/4	6/28
Rutgers	16/36	12/11	14/9	8/12	7/13

Statistics listed Penn State/Opponent

GAME FL	.0W			
Opp.	Ties	Lead Changes	Largest Lead	Largest Deficit
Holy Cross	4	1	16 (3rd)	10 (1st)
Fordham	1	1	16 (3rd)	6 (1st)
at Tenn.	9	12	2 (1st)	9 (2nd)
C. Conn. St.	4	3	29 (4th)	5 (1st)
at CSUN	3	1	17 (2nd)	2 (1st)
vs. BYU	-	1	2 (1st)	14 (2nd)
Va. Tech	2	-		16 (2nd)
at USF	3	1	4 (1st)	23 (4th)
YSU	2	1	19 (4th)	7 (1st)
at SBU	-	3	2 (1st)	19 (3rd)
SHU	-	-	37 (4th)	
NW	6	6	13 (3rd)	7 (1st)
at Minn.	-	-		13 (1st)
MSU	1	-		20 (4th)
at Wisc.	4	2	2 (2nd)	25 (3rd)
Nebraska	1	1	4 (1st)	20 (2nd)
Michigan	3	3	2 (1st)	17 (3rd)
at Iowa	1	-	22 (4th)	
at Illinois	7	6	12 (4th)	11 (3rd)
Maryland	1	-		39 (4th)
Purdue	7	7	17 (2nd)	11 (20T)
at Neb.	3	7	3 (1st)	27 (3rd)
Rutgers	-	-		20 (4th)

# **B1G** BITES

## **B1G Highlights**

2015-16 PENN STATE.

- Penn State is in its 24th season as a member of the Big Ten Conference.
- // The Lady Lions own an all-time mark of 250-142 in conference play.
- // All-time, Penn State is 147-51 at home in Big Ten conference games, while owning a 103-91 mark in road games.
- // Penn State's eight regular season championships since 1992-93 are the most won by any Big Ten team. Ohio State (7) and Purdue (6) are next on the list.
- // The Lady Lions also own a pair of Big Ten Tournament titles, winning in 1995 & 1996.
- // Their 25 NCAA Tournament appearances are the most in the Big Ten. Iowa, Purdue and Rutgers each have 24 NCAA Tournament appearances entering 2015-16.

#### B1G Honors

- // Penn State has earned a pair of weekly honors from the Big Ten Conference this season
- Junior Peyton Whitted was named to the Big Ten Weekly Honor Roll for her performance on Nov. 23, 2015 after averaging a double-double in two games.
- // Whitted posted 17 points, 16 rebounds at No. 4 Tennessee, before notching her third double-double of the season with a 15-point, 15-rebound outing vs. Central Connecticut State.
- // Freshman Teniya Page earned her first career weekly honor when she was tabbed as the Big Ten Freshman of the Week on Jan. 4, 2016.
- // The rookie posted a pair of double-digit scoring efforts, including a career-high 27 points in the Lady Lions' conference opening victory over No. 14/15 Northwestern. She added a 16-point effort at Minnesota.

## **B1G Bragging Rights**

- // Penn State owns an overall mark of 331-198 against the current members of the Big Ten, including an overall winning record against 10 of the 13 teams in the conference.
- // Since joining the conference in 1992-93, the Lady Lions are 276-161 vs. its conference brethren. That mark includes a 250-142 mark in conference play, a 25-19 mark in the Big Ten Tournament and one win vs. Indiana in the 1998 WNIT Semifinals.
- // Since 1992-93, Penn State owns a winning mark vs. nine of the 13 Big Ten teams.

Team	Overall	B1G Era
Illinois	31-15	28-14
Indiana	32-10	31-10
lowa	27-19	24-17
Maryland	14-11	0-3
Michigan	31-11	30-11
Michigan State	27-16	26-16
Minnesota	27-15	26-15
Nebraska	5-5	3-5
Northwestern	35-7	34-6
Ohio State	36-24	27-22
Purdue	19-28	19-25
Rutgers	18-23	0-3
Wisconsin	29-14	28-14
Totals	331-198	276-161*

- Includes 25-19 mark in Big Ten Tournament & 1-0 mark in WNIT.

## **B1G Opening Win**

- // Penn State improved to 14-10 all-time in Big Ten openers with its 79-72 win over No. 14/15 Northwestern on December 31.
- // The Lady Lions also moved their record to 9-3 in Big Ten openers played at home.
- // The win over a ranked team give Penn State a 7-3 mark against such teams in the opening game of the conference season.
- // The win also snapped a two-game losing streak in home conference openers.

# PINK ZONE AT PENN STATE

## 2016 Pink Zone at Penn State

- // The 10th Annual Pink Zone at Penn State was held on Sunday, January 17 in the Bryce Jordan Center with the Lady Lions falling, 78-91, to the Wolverines.
- // The 2016 contest was the highest scoring affair in the 10 years of the event, with the two teams combining for 178 points.
- // A final total raised will be released this summer, however, early fundraising efforts have topped \$160,000 through the Pink Zone game.
- // 640 cancer survivors attended the game vs. Michigan, with 4,203 years of survivorship gathering on the court during the halftime celebration.
- // For more information on the Pink Zone at Penn State, visit the official Pink Zone website at www. pennsylvaniapinkzone.org.

## An Event Like No Other

J

- // Penn State was the first team in the NCAA to don pink uniforms, debuting the threads on Feb. 4, 2007 against Wisconsin at the Bryce Jordan Center.
- // The Lady Lion program has been honored as the Play 4 Kay Division I initiative winner twice in program history, winning the award in 2013 and 2014.

# WHAT THEY'RE SAYING ...

[Pink Zone] is the best game of the season. Even if we make it to a championship game, this one is still the best because of what it means and who we get to play for...Today is a special day for survivors. [The survivors] come out every year and cheer for us, win or lose, and it means a lot. -Brianna Banks, Penn State Senior

# More Than Just a Game

- // The Lady Lions own a 6-4 record in Pink Zone at Penn State games, including a five-game winning streak from 2010-2014.
- // Pink Zone at Penn State has raised over \$1.5 million in funds through its first 10 games, including a record \$310,000 in 2014.
- // The event began in 2007 with \$20,490 raised and 31 cancer survivors in attendance and has grown into an event that annually raises over \$200,000 (five straight years) and welcomes over 600 cancer survivors.
- // In 2016, Penn State has currently raised \$161,000 (final total announced later this year) and 640 cancer survivors joined the Lady Lions in the BJC
- // This year, Pink Zone's six beneficiaries include; Mount Nittany Medical Center, Penn State Hershey Cancer Institute, Kay Yow Cancer Fund, PA Breast Center Coalition, JC Blair Memorial Hospital and Geisinger-Lewistown Hospital

## // Pink Zone games include:

1/17/16	vs. Michigan	L, 87-91
3/1/15	vs. Wisconsin	L, 56-62
2/16/14	vs. Wisconsin	W, 78-68
2/24/13	vs. Michigan	W, 68-57
2/26/12	vs. Minnesota	W, 74-57
2/27/11	vs. Northwestern	W, 66-56
1/24/10	vs. Illinois	W, 70-66
2/15/09	vs. Iowa	L, 57-63
2/10/08	vs. Iowa	L, 65-73
2/4/07	vs. Wisconsin	W, 70-61

Largest Lead/Deficit listed as "Value (Quarter)"

# **PROGRAM** NOTES

# Among NCAA Victory Leaders

- // Penn State is one of only 16 teams in NCAA Division I to accumulate 890 or more victories in program history, with an overall record of 895-431 (.675).
- // The Lady Lions are one of just three Big Ten teams to amass 890 or more victories. Ohio State (963), Maryland (904) and Penn State (895) are the three B1G schools to reach the mark.
- // Of the top 20 schools on the all-time victories list, the Big Ten owns the most; four. Conference USA is second with three teams, while the ACC, SEC and Big XII each have two teams.

	School		Wins
1.	Tennessee	SEC	1,291
2.	Louisiana Tech	CUSA	1,071
3.	James Madison	CAA	1,034
4.	Old Dominion	CUSA	1,008
5.	Texas	BIG XII	1,002
6.	Stanford	PAC 12	995
7.	Stephen F. Austin	Southland	980
8.	Connecticut	American	966
9.	Ohio State	Big Ten	963
10.	North Carolina	ACC	920
	Western Kentucky	CUSA	920
12.	Green Bay	Horizon	918
13.	Georgia	SEC	917
14.	Maryland	Big Ten	904
15.	Tennessee Tech	Ohio Valley	898
16.	Penn State	Big Ten	895
17.	Montana	Big Sky	890
18.	Rutgers	Big Ten	887
	Long Beach State	Big West	887
20.	Kansas State	Big XII	886
	Notre Dame	ACC	886

## Gamed played through 2/9/16

#### #WePlayOn

Penn State ended the WNBA season with four players on active rosters, including one All-Star and one WNBA Finals participant.

- // Alex Bentley and Nikki Greene each suited up for Connecticut, Maggie Lucas played in Indiana and Tanisha Wright spent the season in New York.
- // Bentley ranked among the top-15 in the WNBA in steals (1.9) and scoring average (14.7), sitting third and 11th, respectively
- // Bentley was selected to the WNBA East All-Star roster and scored a team-best 23 points off the bench and handed out five assists.
- // Lucas saw action in 30 games with a career-best 5.7 points per game average. She helped the Fever to an Eastern Conference championship and push the Minnesota Lynx to five games in the WNBA Finals.
- // Wright ended her 11th season in the league with 7.4 points, 3.1 assists and 1.0 steals per game
- // Her assist total ranked ninth in the WNBA in 2015 and she moved into No. 14 in league history with 1,127 helpers in 364 career games.
- // Greene played in 12 games as a late-season signing for the Sun, averaging 1.2 points and 2.0 rebounds.

#### Four McDonald's All-Americans

- // The Lady Lions tout four McDonald's High School All-Americans in the program; Candice Agee, Brianna Banks, De'Janae Boykin and Sierra Moore
- // Boykin was a part of the 2015 game, Agee and Moore were participants in the 2012 game and Banks played in the 2011 contest.
- $/\!/$  Prior to Coquese Washington taking the reins, the Lady Lions only had one McDonald's High School All-American in program history.
- // Both Siyeh Frazier and Jaida Travascio-Green were nominated for McDonald's All-American consideration in 2015-16.

#### Bovkin Joins Lady Lions

2015-16 PENN STATE

- ${\it I\!I}$  Head coach Coquese Washington announced the addition of freshman transfer De'Janae Boykin to the Penn State women's basketball roster on Friday, January 22.
- // Boykin joins the program after transferring from the University of Connecticut, where she did not appear in any games during her first semester of college.
- // A three-time gold medalist in international competition, Boykin also earned McDonald's All-American honors following her final prep season.
- // She was the 2014 Gatorade Player of the Year in the state of Maryland after averaging 21.1 points, 15.8 rebounds and 7.3 assists per game during her junior season at C. H. Flowers High School.
- // Her senior season included just six games averaging 21.5 points per game - before she was sidelined due to injury, however, her efforts still earned her McDonald's All-America honors and was the No. 23 ranked player in the country according to ESPN/HoopGurlz.
- // Boykin's career also included extensive USA Basketball experience, including three gold medals in international competition. Boykin won gold at the 3-on-3 competition at the 2014 Youth Olympic Games in Nanjing, China. She started all seven games for Team USA at the 2014 FIBA U-17 World Championships and started all five games at the 2013 FIBA Americas U-16 Championships, winning gold medals at both competitions.

## Washington Reaches 150

- // Head coach Coquese Washington won her 150th career game on Sunday, Nov. 15 vs. Fordham, 75-59.
- // Washington has started each of her nine seasons at the helm of the Lady Lions with a victory
- // In eight of the nine seasons, Penn State has began the year with at least two victories.
- // Washington is unblemished in home openers, as well, winning all nine of her initial games in front of the home crowd.

#### Adding Two for 2016-17

- // Head coach Coquese Washington and her coaching staff added a pair of top-25 guards during the early signing period in Siyeh Frazier and Jaida Travascio-Green
- // The 5-foot-11 Frazier averaged 18.5 points and nine rebounds per game as a junior at Renaissance High School in Detroit, Mich.
- // She added nearly seven assists and six steals per game to earn AP All-State honors and Detroit Free Press Dream Team.
- // An all-conference performer since her freshman year of high school, Travascio-Green garnered all-state honors after averaging 17 points, six rebounds, nearly four assists and two steals per game as a junior.
- // A state qualifier and school-record holder in the high jump, Travascio-Green earned 2015 honorable mention all-state from the Chicago Tribune

# Injury Bug Strikes

J

- // Junior guard Sierra Moore, junior guard Keke Sevillian and freshman guard Amari Carter will all miss the 2015-16 season due to injuries (knee)
- // Moore averaged 12.1 points, 5.1 rebounds and 3.8 assists, and added 15 blocked shots and 35 steals in 30 games last season.
- // Carter also missed her senior year of high school due to a knee injury
- // Sevillian played in 10 games this season before suffering the injury in practice in late December.
- // Senior guard Brianna Banks missed most of a fourgame stretch due to a lower leg injury from Nov. 18 Nov. 28. She came out of the Tennessee game with the injury, missed all of the next two contests and played sparingly in the BYU game.

## IN THE POLL

WOMEN'S BASKETBALL

AP Top-2	25		As of Feb. 8
1.	Connecticut (32)	22-0	800
2.	South Carolina	22-0	765
3.	Notre Dame	23-1	739
4.	Baylor	23-1	699
5.	Maryland	21-2	660
6.	Texas	21-1	653
7.	Ohio State	18-4	599
8.	Oregon State	20-3	580
9.	Arizona State	20-4	518
10.	Florida State	19-4	515
11.	Mississippi State	21-4	485
12.	Louisville	18-6	418
13.	Stanford	19-5	389
14.	UCLA	17-6	366
15.	Texas A&M	16-7	354
16.	Florida	19-4	305
17.	Michigan State	18-5	286
18.	Kentucky	16-6	231
19.	Miami (Fla.)	20-4	219
20.	Oklahoma State	18-4	202
21.	Oklahoma	16-6	132
22.	USF	16-6	115
23.	DePaul	19-7	84
24.	West Virginia	18-6	80
25.	Tennessee	14-9	49

Receiving Votes: Missouri 35, Syracuse 23, Colorado State 23, BYU 20, Washington 12, Duquesne 12, Georgia 9, UTEP 6, Albany 5, Minnesota 3, George Washington 3, Purdue 3, Green Bay 1, Oregon 1, Arkansas State 1.

USA Toda	y Coaches Poll		As of Feb. 8
1.	Connecticut (32)	23-0	800
2.	South Carolina	22-1	750
3.	Notre Dame	23-1	746
4.	Baylor	23-1	707
5.	Texas	21-1	660
6.	Ohio State	19-4	644
7.	Maryland	21-3	601
8.	Oregon State	20-3	589
9.	Florida State	19-4	534
10.	Arizona State	20-4	500
11.	Mississippi State	21-4	457
12.	Louisville	18-6	410
13.	Texas A&M	16-7	398
14.	Stanford	19-5	373
15.	Michigan State	18-5	340
16.	UCLA	17-6	296
17.	Miami (Fla.)	20-4	265
18.	Kentucky	16-6	262
19.	Florida	19-4	237
20.	USF	16-6	163
21.	Oklahoma	16-6	135
22.	Syracuse	18-6	121
23.	DePaul	19-7	113
T24.	Duquesne	21-2	51
T24.	Oklahoma State	18-4	51

Receiving Votes: BYU 44, Missouri 31, Tennessee 31, St John's 16, West Virginia 14, Seton Hall 13, George Washington 10, Duke 8, Green Bay 8, Albany 5, Florida Gulf Coast 4, Western Kentucky 4, Auburn 4, UTEP 2, NC State 2, Colorado State 1.

#### Penn State opponents in Bold

WOMEN'S BASKETBALL

# THE LAST TIME...

Player scored 20 points:	Brianna Banks (22); vs. Purdue, 1/30/16
layer scored 25 points:	Teniya Page (27); at Illinois, 1/23/16
Player scored 30 points: Player scored 35 points:	Teniya Page (31); vs. Michigan, 1/17/16 Maggie Lucas (39); vs. Georgetown, 12/9/12
layer scored 40 points:	Kelly Mazzante (49); vs. Minnesota, 12/28/01
wo players w/ 20 points: Ten	iya Page (27) & Brianna Banks (25); vs. Northwestern, 12/31/15
hree players w/ 20 pts.:	Spann (22), Moore (21), Mitchell (20); vs. Wagner, 12/7/14
wo players w/ 25 points: Ten layer scored 25 points/3 consecut	iya Page (27) & Brianna Banks (25); vs. Northwestern, 12/31/15 tive games: Maggie Lucas
	maggie Lucas a, 2/13/14; 25 vs. Wisconsin, 2/16/14; 26, vs. Northwestern, 2/20/14
ive in double figures:	vs. Purdue, 1/30/16 Brianna Banks (22), Teniya Page (16), Lindsey Spann (15)
	Peyton Whitted (11), Kaliyah Mitchell (10)
ix in double figures:	at Oakland, 11/18/10
Maggielu	Alex Bentley (15), Ariel Edwards(16), Zhaque Gray (16) Icas (13), Mia Nickson (10), Gizelle Studevent (10), Julia Trogele(10)
even in double figures:	at Oakland, 11/18/10
-	Alex Bentley (15), Ariel Edwards (16), Zhaque Gray (16),
Maggie Lu	ıcas (13), Mia Nickson (10), Gizelle Studevent (10), Julia Trogele(10)
SU scored 50 points in a half:	54 (2nd); vs. Michigan, 1/17/16
SU scored 55 points in a half: SU scored 60 points in a half:	55 (1st) & 62 (2nd); vs. St. Francis (Pa.), 11/8/13 62 (2nd); vs. St. Francis (Pa.), 11/8/13
SU scored 50 points in both halves	
SU scored 55 points in both halves	
SU scored fewer than 20 points in	a half: 14 (1st); at Maryland, 2/23/14
SU scored fewer than 15 points in	a half: 14 (1st); at Maryland, 2/23/14
SU scored 100 points:	117; vs. St. Francis (Pa.), 11/8/13
SU scored 100 points in Big Ten ga SU scored 100 points in a home ga	
SU scored fewer than 50 points in	
SU scored fewer than 50 points in	a Big Ten game: 34; at Maryland, 2/23/14
SU scored fewer than 40 points in	
PP scored 50 points in a half:	50 (2nd); vs. Maryland, 1/27/16
PP scored 100 points: PP scored fower than 50 points in	101, at USF, 12/6/15
PP scored fewer than 50 points in PP scored fewer than 50 points in	
PP scored fewer than 40 points in	
PP scored fewer than 30 points in	a game: 28; vs. Virginia Tech, 12/6/11
PP scored fewer than 20 points in	a game: 16; at Fairleigh Dickinson, 3/6/71
IELD GOAL SHOOTING	ald (min 7) America Denue (0, 0) up Michigan Chata 1/05/07
SU shot 55% or better in a game:	eld (min. 7): Amanda Brown (8-8); vs. Michigan State, 1/25/07 .611; vs. Illinois, 2/20/13
SU shot 55% or better in consecut	
	.585; vs. Ohio State, 3/3/96
SU shot 60% in a game:	.611; vs. Illinois, 2/20/13
SU shot below 30% in a game: SU shot below 25% in a game:	278; at Syracuse, 12/4/14. 224; vs. Michigan State, 3/9/13.
SU shot below 35% in a game and	
SU shot below 30% in a game and	won: .299; vs. Northwestern, 1/3/13
SU shot 70% in a half:	.714 (2nd); vs. Virginia Tech, 12/6/11
SU shot 65% in a half: SU shot 60% in a half:	.680 (2nd); at Georgetown, 12/8/13. 609 (2nd); at Illinois, 1/23/16.
SU shot 55% in a half:	.609 (2nd); at Illinois, 1/23/16
SU shot 55% in both halves:	.586 (1st) & .640 (2nd); vs. Illinois, 2/20/13
PSU shot below 25% in a half:	.214 (1st); at Illinois, 1/23/16
SU shot below 20% in a half:	.200 (1st); vs. Michigan State, 3/9/13
HREE-POINT SHOOTING layer made every shot from the fi	eld (min. 4): Jenny DeGraaf (4-4); vs. Albany, 11/16/14
layer made 5 three-pointers in a g	
layer made 6 three-pointers in a g	
layer made 7 three-pointers in a g layer made 8 three-pointers in a g	
saver made o un cc-builler 3 II d l	maygie Lucas (0); at Nebi aska, 3/3/13
	half Lindoor Coope (/ Opd) - Mi-Line 4/47/4/
layer made 4 three-pointers in a l	
layer made 4 three-pointers in a l layer made 5 three-pointers in a l	half: Maggie Lucas (6, 2nd); vs. Michigan State, 3/9/13
layer made 4 three-pointers in a l layer made 5 three-pointers in a l layer made 6 three-pointers in a l	half: Maggie Lucas (6, 2nd); vs. Michigan Štate, 3/9/13 half: Maggie Lucas (6, 2nd); vs. Michigan State, 3/9/13
layer made 4 three-pointers in a l layer made 5 three-pointers in a l layer made 6 three-pointers in a l layer attempted 10 three-pointer	half:         Maggie Lucas (6, 2nd); vs. Michigan State, 3/9/13           half:         Maggie Lucas (6, 2nd); vs. Michigan State, 3/9/13           s in a game:         Lindsey Spann (12); at Wisconsin, 1/10/16
layer made 4 three-pointers in a l layer made 5 three-pointers in a l layer made 6 three-pointers in a l layer attempted 10 three-pointer: SU made 10 three-pointers: SU attempted 20 three-pointers:	half: Maggie Lucas (6, 2nd); vs. Michigan State, 3/9/13 half: Maggie Lucas (6, 2nd); vs. Michigan State, 3/9/13 s in a game: Lindsey Spann (12); at Wisconsin, 1/10/16 11, at Minnesota, 1/3/16 20, at Illinois, 1/23/16
layer made 4 three-pointers in a l layer made 5 three-pointers in a l layer made 6 three-pointers in a l layer attempted 10 three-pointers: SU made 10 three-pointers: SU attempted 20 three-pointers: SU did not make a three-pointers:	half: Maggie Lucas (6, 2nd); vs. Michigan State, 3/9/13 half: Maggie Lucas (6, 2nd); vs. Michigan State, 3/9/13 s in a game: Lindsey Spann (12); at Wisconsin, 1/10/16 11, at Minnesota, 1/3/16 20, at Illinois, 1/23/16 at Maryland (0-5), 2/23/15
layer made 4 three-pointers in a l layer made 5 three-pointers in a l layer made 6 three-pointers in a l layer attempted 10 three-pointers: SU made 10 three-pointers: SU attempted 20 three-pointers: SU did not make a three-pointer: SU shot 60% 3FG (min. 5 att.):	half: Maggie Lucas (6, 2nd); vs. Michigan State, 3/9/13 half: Maggie Lucas (6, 2nd); vs. Michigan State, 3/9/13 s in a game: Lindsey Spann (12); at Wisconsin, 1/10/16 11, at Minnesota, 1/3/16 20, at Illinois, 1/23/16 at Maryland (0-5), 2/23/15
layer made 4 three-pointers in a l layer made 5 three-pointers in a l layer made 6 three-pointers in a l layer attempted 10 three-pointers: SU made 10 three-pointers: SU attempted 20 three-pointers: SU did not make a three-pointer: SU shot 60% 3FG (min. 5 att.): REE THROW SHOOTING	half: Maggie Lucas (6, 2nd); vs. Michigan State, 3/9/13 half: Maggie Lucas (6, 2nd); vs. Michigan State, 3/9/13 s in a game: Lindsey Spann (12); at Wisconsin, 1/10/16 11, at Winnesota, 1/3/16 20, at Illinois, 1/23/16 at Maryland (0-5), 2/23/15 .667 (6-9); vs. Illinois, 2/20/13
layer made 4 three-pointers in a l layer made 5 three-pointers in a l layer made 6 three-pointers in a l layer attempted 10 three-pointers: SU made 10 three-pointers: SU attempted 20 three-pointers: SU did not make a three-pointer: SU shot 60% 3FG (min. 5 att.): REE THROW SHOOTING layer made every shot from FT lin	half:         Maggie Lucas (6, 2nd); vs. Michigan State, 3/9/13           half:         Maggie Lucas (6, 2nd); vs. Michigan State, 3/9/13           s in a game:         Lindsey Spann (12); at Wisconsin, 1/10/16           11, at Minnesota, 1/3/16         11, at Minnesota, 1/3/16           20, at Illinois, 1/23/16         20, at Illinois, 1/23/16           667 (6-9); vs. Illinois, 2/20/13         .667 (6-9); vs. Michigan, 1/17/16
layer made 4 three-pointers in a l layer made 5 three-pointers in a l layer made 6 three-pointers in a l layer attempted 10 three-pointers: SU made 10 three-pointers: SU attempted 20 three-pointers SU attempted 20 three-pointers SU atto 60% 3FG (min. 5 att.): <u>REE THROW SHOOTING</u> layer made every shot from FT lin SU shot 90% (min. 10 att.):	half:         Maggie Lucas (6, 2nd); vs. Michigan State, 3/9/13           half:         Maggie Lucas (6, 2nd); vs. Michigan State, 3/9/13           s in a game:         Lindsey Spann (12); at Wisconsin, 1/10/16           11, at Minnesota, 1/3/16         20, at Illinois, 1/23/16           20, at Illinois, 1/23/16         .667 (6-9); vs. Illinois, 2/20/13           11, et Minnesota, 1/10/16         .697 (10-10); vs. Michigan, 1/17/16           20, at Illinois, 1/23/16         .697 (10-19); vs. Illinois, 2/20/13
layer made 4 three-pointers in a l layer made 5 three-pointers in a l layer made 6 three-pointers in a l layer attempted 10 three-pointers: SU made 10 three-pointers: SU attempted 20 three-pointers: SU did not make a three-pointer: SU shot 60% 3FG (min. 5 att.): <u>REE THROW SHOOTING</u> layer made every shot from FT lin SU shot 90% (min. 10 att.): SU shot below 50% (min. 10 att.):	half:         Maggie Lucas (6, 2nd); vs. Michigan State, 3/9/13           half:         Maggie Lucas (6, 2nd); vs. Michigan State, 3/9/13           s in a game:         Lindsey Spann (12); at Wisconsin, 1/10/16           11, at Minnesota, 1/3/16         20, at Illinois, 1/23/16           20, at Illinois, 1/23/16         .667 (6-9); vs. Illinois, 2/20/13           he (min. 10):         Teniya Page (10-10); vs. Michigan, 1/17/16           .947 (18-19); vs. Purdue, 1/30/16         .333 (4-12); at Maryland, 2/23/15
layer made 4 three-pointers in a l layer made 5 three-pointers in a l layer made 6 three-pointers SU made 10 three-pointers: SU made 10 three-pointers: SU attempted 20 three-pointers: SU did not make a three-pointer: SU shot 60% 3FG (min. 5 att.): <u>REE THROW SHOOTING</u> layer made every shot from FT lin SU shot 90% (min. 10 att.): SU shot 90% (min. 10 att.): SU shot below 50% (min. 10 att.):	half: Maggie Lucas (6, 2nd); vs. Michigan State, 3/9/13 Maggie Lucas (6, 2nd); vs. Michigan State, 3/9/13 s in a game: Lindsey Spann (12); at Wisconsin, 1/10/16 11, at Winnesota, 1/3/16 20, at Illinois, 1/23/16 at Maryland (0-5), 2/23/15 .667 (6-9); vs. Illinois, 2/20/13 Teniya Page (10-10); vs. Michigan, 1/17/16 .947 (18-19); vs. Purdue, 1/30/16 .333 (4-12); at Maryland, 2/23/15 37; vs. St. Francis (Pa.), 11/8/13
layer made 4 three-pointers in a l layer made 5 three-pointers in a l layer made 6 three-pointers in a l layer attempted 10 three-pointers SU made 10 three-pointers: SU attempted 20 three-pointers: SU did not make a three-pointer: SU shot 60% 3FG (min. 5 att.): <u>REE THROW SHOOTING</u> layer made every shot from FT lin SU shot 90% (min. 10 att.): SU shot 90% (min. 10 att.): SU made 30 free throws: SU made fewer than five FTs:	half: Maggie Lucas (6, 2nd); vs. Michigan State, 3/9/13 Maggie Lucas (6, 2nd); vs. Michigan State, 3/9/13 s in a game: Lindsey Spann (12); at Wisconsin, 1/10/16 11, at Winnesota, 1/3/16 20, at Illinois, 1/23/16 at Maryland (0-5), 2/23/15 .667 (6-9); vs. Illinois, 2/20/13 Teniya Page (10-10); vs. Michigan, 1/17/16 .333 (4-12); at Maryland, 2/23/15 37; vs. St. Francis (Pa.), 11/8/13 1; at Wisconsin, 1/10/16
layer made 4 three-pointers in a l layer made 5 three-pointers in a l layer made 6 three-pointers in a l layer attempted 10 three-pointers: SU made 10 three-pointers: SU attempted 20 three-pointers: SU did not make a three-pointer: SU shot 60% 3FG (min. 5 att.): <u>REE THROW SHOOTING</u> layer made every shot from FT lin SU shot 90% (min. 10 att.): SU shot below 50% (min. 10 att.): SU made 30 free throws: SU made fewer than five FTs: SU attempted 40 free throws:	half: Maggie Lucas (6, 2nd); vs. Michigan State, 3/9/13 half: Maggie Lucas (6, 2nd); vs. Michigan State, 3/9/13 s in a game: Lindsey Spann (12); at Wisconsin, 1/10/16 11, at Minnesota, 1/3/16 20, at Illinois, 1/23/16 at Maryland (0-5), 2/23/15 .667 (6-9); vs. Illinois, 2/20/13 he (min. 10): Teniya Page (10-10); vs. Michigan, 1/17/16 .947 (18-19); vs. Purdue, 1/30/16 .333 (4-12); at Maryland, 2/23/15 37; vs. St. Francis (Pa.), 1/18/13 1; at Wisconsin, 1/10/16 40; vs. USF, 12/21/14
layer made 4 three-pointers in a 1 layer made 5 three-pointers in a 1 layer made 6 three-pointers in a 1 layer attempted 10 three-pointers: SU made 10 three-pointers: SU attempted 20 three-pointers: SU did not make a three-pointers: SU shot 60% 3FG (min. 5 att.): <u>REE THROW SHOOTING</u> layer made every shot from FT lin SU shot 90% (min. 10 att.): SU shot below 50% (min. 10 att.): SU made 30 free throws: SU made fewer than five FTs: SU attempted 40 free throws: SU attempted fewer than five FTs	half: Maggie Lucas (6, 2nd); vs. Michigan State, 3/9/13 half: Maggie Lucas (6, 2nd); vs. Michigan State, 3/9/13 s in a game: Lindsey Spann (12); at Wisconsin, 1/10/16 11, at Minnesota, 1/3/16 20, at Illinois, 1/23/16 at Maryland (0-5), 2/23/15 .667 (6-9); vs. Illinois, 2/20/13 he (min. 10): Teniya Page (10-10); vs. Michigan, 1/17/16 .947 (18-19); vs. Purdue, 1/30/16 .333 (4-12); at Maryland, 2/23/15 37; vs. St. Francis (Pa.), 1/18/13 1; at Wisconsin, 1/10/16 40; vs. USF, 12/21/14
layer made 4 three-pointers in a 1 layer made 5 three-pointers in a 1 layer made 6 three-pointers in a 1 layer attempted 10 three-pointers: SU made 10 three-pointers: SU attempted 20 three-pointers: SU attempted 20 three-pointers: SU attempted 20 three-pointers: SU shot 60% 3F6 (min. 5 att.): <u>REE THROW SHOOTING</u> layer made every shot from FT lin SU shot 90% (min. 10 att.): SU shot below 50% (min. 10 att.): SU made 20 free throws: SU made fewer than five FTs: SU attempted 40 free throws: SU attempted 40 free throws: <u>EBOUNDS</u> Layer had 15 rebounds:	half: Maggie Lucas (6, 2nd); vs. Michigan State, 3/9/13 Maggie Lucas (6, 2nd); vs. Michigan State, 3/9/13 s in a game: Lindsey Spann (12); at Wisconsin, 1/10/16 11, at Minnesota, 1/3/16 20, at Illinois, 1/23/16 at Maryland (0-5), 2/23/15 .667 (6-9); vs. Illinois, 2/20/13 me (min. 10): Teniya Page (10-10); vs. Michigan, 1/17/16 .947 (18-19); vs. Purdue, 1/30/16 .333 (4-12); at Maryland, 2/23/15 37; vs. St. Francis (Pa.), 11/8/13 1; at Wisconsin, 1/10/16 40; vs. USF, 12/21/14 ; Peyton Whitted (15); vs. Central Connecticut State, 11/22/15
Alayer made 4 three-pointers in a 1 Player made 5 three-pointers in a 1 Player made 6 three-pointers in a 1 Player attempted 10 three-pointers: PSU made 10 three-pointers: PSU attempted 20 three-pointers: PSU attempted 20 three-pointers: PSU attempted 20 three-pointers: PSU attempted 20 three-pointers: PSU shot 60% 3F60 (min. 5 att.): PSU shot 60% (min. 10 att.): PSU shot 90% (min. 10 att.): PSU shot 90% (min. 10 att.): PSU made fewer than five FTs: PSU made fewer than five FTs: PSU attempted 40 free throws: PSU pSU P	half: Maggie Lucas (6, 2nd); vs. Michigan State, 3/9/13 Maggie Lucas (6, 2nd); vs. Michigan State, 3/9/13 s in a game: Lindsey Spann (12); at Wisconsin, 1/10/16 11, at Minnesota, 1/3/16 20, at Illinois, 1/23/16 at Maryland (0-5), 2/23/15 .667 (6-9); vs. Illinois, 2/20/13 ne (min. 10): Teniya Page (10-10); vs. Michigan, 1/17/16 .947 (18-19); vs. Purdue, 1/30/16 .333 (4-12); at Maryland, 2/23/15 37; vs. St. Francis (Pa.), 11/8/13 1; at Wisconsin, 1/10/16 40; vs. USF, 12/21/14 ; Peyton Whitted (15); vs. Central Connecticut State, 11/22/15 Nikki Greene (20); at Cal State Northridge, 11/24/12
layer made 4 three-pointers in a 1 layer made 5 three-pointers in a 1 layer made 6 three-pointers in a 1 layer attempted 10 three-pointers: SU attempted 20 three-pointers: SU did not make a three-pointers: SU shot 60% 3FG (min. 5 att.): <u>REE THROW SHOOTING</u> layer made every shot from FT lin SU shot 90% (min. 10 att.): SU shot below 50% (min. 10 att.): SU made fewer than five FTs: SU attempted 40 free throws: SU attempted 40 free throws: SU attempted fewer than five FTS <u>EBOUNDS</u> layer had 15 rebounds: wo players w/ 10-plus rebounds:	half: Maggie Lucas (6, 2nd); vs. Michigan State, 3/9/13 Maggie Lucas (6, 2nd); vs. Michigan State, 3/9/13 s in a game: Lindsey Spann (12); at Wisconsin, 1/10/16 11, at Minnesota, 1/3/16 20, at Illinois, 1/23/16 at Maryland (0-5), 2/23/15 .667 (6-9); vs. Illinois, 2/20/13 ne (min. 10): Teniya Page (10-10); vs. Michigan, 1/17/16 .947 (18-19); vs. Purdue, 1/30/16 .333 (4-12); at Maryland, 2/23/15 37; vs. St. Francis (Pa.), 11/8/13 1; at Wisconsin, 1/10/16 40; vs. USF, 12/21/14 4; at Wisconsin, 1/10/16 Peyton Whitted (15); vs. Central Connecticut State, 11/22/15 Nikki Greene (20); at Cal State Northridge, 11/24/12 See Below
layer made 4 three-pointers in a 1 layer made 5 three-pointers in a 1 layer made 6 three-pointers in a 1 layer attempted 10 three-pointers: SU attempted 20 three-pointers: SU did not make a three-pointers: SU shot 60% 3FG (min. 5 att.): <u>REE THROW SHOOTING</u> layer made every shot from FT lin SU shot 90% (min. 10 att.): SU shot below 50% (min. 10 att.): SU made fewer than five FTs: SU attempted 40 free throws: SU attempted 40 free throws: SU attempted fewer than five FTS <u>EBOUNDS</u> layer had 15 rebounds: wo players w/ 10-plus rebounds:	half: Maggie Lucas (6, 2nd); vs. Michigan State, 3/9/13 half: Maggie Lucas (6, 2nd); vs. Michigan State, 3/9/13 s in a game: Lindsey Spann (12); at Wisconsin, 1/10/16 11, at Minnesota, 1/3/16 20, at Illinois, 1/23/16 at Maryland (0-5), 2/23/15 .667 (6-9); vs. Illinois, 2/20/13 he (min. 10): Teniya Page (10-10); vs. Michigan, 1/17/16 .947 (18-19); vs. Purdue, 1/30/16 .333 (4-12); at Maryland, 2/23/15 37; vs. St. Francis (Pa.), 11/8/13 1; at Wisconsin, 1/10/16 40; vs. USF, 12/21/14 4; at Wisconsin, 1/10/16 Peyton Whitted (15); vs. Central Connecticut State, 11/22/15 Nikki Greene (20); at Cal State Northridge, 11/22/15 s: vs. Northwestern, 12/31/15
layer made 4 three-pointers in a l layer made 5 three-pointers in a l layer made 6 three-pointers in a l layer attempted 10 three-pointers: SU made 10 three-pointers: SU attempted 20 three-pointers: SU attempted 20 three-pointers: SU atto 60% 3FG (min. 5 att.): <u>REE THROW SHOOTING</u> layer made every shot from FT lin SU shot 90% (min. 10 att.): SU shot below 50% (min. 10 att.): SU shot below 50% (min. 10 att.): SU made 30 free throws: SU attempted 40 free throws: SU attempted fewer than five FTs <u>EBOUNDS</u> layer had 15 rebounds: layer had 20 rebounds: wo players w/ 10-plus rebounds:	half: Maggie Lucas (6, 2nd); vs. Michigan State, 3/9/13 half: Maggie Lucas (6, 2nd); vs. Michigan State, 3/9/13 s in a game: Lindsey Spann (12); at Wisconsin, 1/10/16 11, at Minnesota, 1/3/16 20, at Illinois, 1/23/16 at Maryland (0-5), 2/23/15 .667 (6-9); vs. Illinois, 2/20/13 he (min. 10): Teniya Page (10-10); vs. Michigan, 1/17/16 .947 (18-19); vs. Purdue, 1/30/16 .333 (4-12); at Maryland, 2/23/15 37; vs. St. Francis (Pa.), 11/8/13 1; at Wisconsin, 1/10/16 40; vs. USF, 12/21/14 4; at Wisconsin, 1/10/16 Peyton Whitted (15); vs. Central Connecticut State, 11/22/15 Nikki Greene (20); at Cal State Northridge, 11/22/15 See Below
layer made 4 three-pointers in a 1 layer made 5 three-pointers in a 1 layer made 6 three-pointers in a 1 layer attempted 10 three-pointers: SU made 10 three-pointers: SU attempted 20 three-pointers: SU attempted 20 three-pointers: SU attempted 20 three-pointers: SU atto 60% 3F6 (min. 5 att.): <u>REE THROW SHOOTING</u> layer made every shot from FT lin SU shot 90% (min. 10 att.): SU shot below 50% (min. 10 att.): SU made fewer than five FTs: SU attempted 40 free throws: SU attempted 40 free throws: SU attempted 40 free throws: layer had 15 rebounds: layer had 15 rebounds: wo players w/ 10-plus rebounds: hree players w/ 10-plus rebounds:	half: Maggie Lucas (6, 2nd); vs. Michigan State, 3/9/13 Maggie Lucas (6, 2nd); vs. Michigan State, 3/9/13 S in a game: Lindsey Spann (12); at Wisconsin, 1/10/16 11, at Minnesota, 1/3/16 20, at Illinois, 1/23/16 at Maryland (0-5), 2/23/15 .667 (6-9); vs. Illinois, 2/20/13 ne (min. 10): Teniya Page (10-10); vs. Michigan, 1/17/16 .947 (18-19); vs. Purdue, 1/30/16 .333 (4-12); at Maryland, 2/23/15 37; vs. St. Francis (Pa.), 11/8/13 1; at Wisconsin, 1/10/16 40; vs. USF, 12/21/14 4; at Wisconsin, 1/10/16 Peyton Whitted (15); vs. Central Connecticut State, 11/22/15 Nikki Greene (20); at Cal State Northridge, 11/24/12 See Below
layer made 4 three-pointers in a 1 layer made 5 three-pointers in a 1 layer made 6 three-pointers in a 1 layer attempted 10 three-pointers: SU made 10 three-pointers: SU attempted 20 three-pointers: SU did not make a three-pointer: SU shot 60% 3FG (min. 5 att.): <u>REE THROW SHOOTING</u> layer made every shot from FT lin SU shot 90% (min. 10 att.): SU shot below 50% (min. 10 att.): SU shot below 50% (min. 10 att.): SU shot below 50% (min. 10 att.): SU made fewer than five FTs: SU attempted 40 free throws: SU attempted 40 free throws: SU attempted fewer than five FTS <u>EBOUNDS</u> layer had 15 rebounds: layer sw/ 10-plus rebounds: hree players w/ 10-plus rebounds: SU had 60 rebounds:	half: Maggie Lucas (6, 2nd]; vs. Michigan State, 3/9/13 Maggie Lucas (6, 2nd]; vs. Michigan State, 3/9/13 S in a game: Lindsey Spann (12]; at Wisconsin, 1/10/16 11, at Minnesota, 1/3/16 20, at Illinois, 1/23/16 at Maryland (0-5], 2/23/15 .667 (6-9]; vs. Illinois, 2/20/13 me (min. 10): Teniya Page (10-10); vs. Michigan, 1/17/16 .947 (18-19); vs. Purdue, 1/30/16 .333 (4-12); at Maryland, 2/23/15 37; vs. St. Francis (Pa.), 11/8/13 1; at Wisconsin, 1/10/16 40; vs. USF, 12/21/14 4; at Wisconsin, 1/10/16 Peyton Whitted (15]; vs. Central Connecticut State, 11/22/15 Nikki Greene (20); at Cal State Northridge, 11/24/12 See Below
Player made 4 three-pointers in a 1 Player made 5 three-pointers in a 1 Player made 6 three-pointers in a 1 Player attempted 10 three-pointers: 'SU attempted 20 three-pointers: 'SU attempted 20 three-pointers: 'SU shot 60% 3FG (min. 5 att.): 'REE THROW SHOOTING 'Rayer made every shot from FT lin 'SU shot below 50% (min. 10 att.): 'SU shot below 50% (min. 10 att.): 'SU shot below 50% (min. 10 att.): 'SU ande fewer than five FTs: 'SU attempted 40 free throws: 'SU attempted fewer than five FTs: 'SU attempted fewer than five FTS (EBOUNDS 'Rayer had 15 rebounds: 'No players w/ 10-plus rebounds: 'SU had 60 rebounds: 'SU had 50 rebounds: 'SU had 50 rebounds:	half: Maggie Lucas (6, 2nd); vs. Michigan State, 3/9/13 Maggie Lucas (6, 2nd); vs. Michigan State, 3/9/13 s in a game: Lindsey Spann (12); at Wisconsin, 1/10/16 11, at Minnesota, 1/3/16 20, at Illinois, 1/23/16 at Maryland (0-5), 2/23/15 .667 (6-9); vs. Illinois, 2/20/13 me (min. 10): Teniya Page (10-10); vs. Michigan, 1/17/16 .947 (18-19); vs. Purdue, 1/30/16 .333 (4-12); at Maryland, 2/23/15 37; vs. St. Francis (Pa.), 11/8/13 1; at Wisconsin, 1/10/16 40; vs. USF, 12/21/14 4; at Wisconsin, 1/10/16 Peyton Whitted (15); vs. Central Connecticut State, 11/22/15 Nikki Greene (20); at Cal State Northridge, 11/24/12 See Below
Alayer made 4 three-pointers in a 1 Alayer made 5 three-pointers in a 1 Alayer made 5 three-pointers in a 1 Alayer attempted 10 three-pointers: SU made 10 three-pointers: SU attempted 20 three-pointers: SU stot 60% 3FG (min. 5 att.): REE THROW SHOOTING Layer made every shot from FT Lin SU shot 90% (min. 10 att.): SU shot below 50% (min. 10 att.): SU attempted 40 free throws: SU attempted fewer than five FTS: Hayer had 15 rebounds: wo players w/ 10-plus rebounds: hree players w/ 10-plus rebounds: SU had 60 rebounds:	half: Maggie Lucas (6, 2nd]; vs. Michigan State, 3/9/13 Maggie Lucas (6, 2nd]; vs. Michigan State, 3/9/13 S in a game: Lindsey Spann (12]; at Wisconsin, 1/10/16 11, at Minnesota, 1/3/16 20, at Illinois, 1/23/16 at Maryland (0-5], 2/23/15 .667 (6-9]; vs. Illinois, 2/20/13 me (min. 10): Teniya Page (10-10); vs. Michigan, 1/17/16 .947 (18-19); vs. Purdue, 1/30/16 .333 (4-12); at Maryland, 2/23/15 37; vs. St. Francis (Pa.), 11/8/13 1; at Wisconsin, 1/10/16 40; vs. USF, 12/21/14 4; at Wisconsin, 1/10/16 Peyton Whitted (15]; vs. Central Connecticut State, 11/22/15 Nikki Greene (20); at Cal State Northridge, 11/24/12 See Below

2015-16 PENN STATE

	BLOCKED SHOTS	0 1: + (=) =
Brianna Banks (22); vs. Purdue, 1/30/16 Teniya Page (27); at Illinois, 1/23/16	Player blocked 5 shots: Player blocked 6 shots:	Candice Agee (5); vs. Rider, 12/14/14 Talia East (7); vs. Purdue, 1/12/14
Teniya Page (31); vs. Michigan, 1/17/16 Maggie Lucas (39); vs. Georgetown, 12/9/12	PSU blocked 10 shots:	14; vs. Purdue, 1/12/14
Kelly Mazzante (49); vs. Minnesota, 12/28/01	PSU blocked 0 shots:	vs. Maryland, 1/27/10
& Brianna Banks (25); vs. Northwestern, 12/31/15 22), Moore (21), Mitchell (20); vs. Wagner, 12/7/14	ASSISTS Player had 10 assists:	Dara Taylor (10); vs. Minnesota, 1/26/14
& Brianna Banks (25); vs. Northwestern, 12/31/15	Player had 15 assists:	Alex Bentley (15); vs. North Carolina, 11/30/1
Maggie Lucas 5. Wisconsin, 2/16/14; 26, vs. Northwestern, 2/20/14	Player had 10 assists/consecutive games:	Helen Darling s. Auburn, 12/11/99 (11), vs. Clemson, 12/19/99 (10)
vs. Purdue, 1/30/16	PSU had 30 assists:	32; vs. St. Francis (Pa.), 12/2/9
na Banks (22), Teniya Page (16), Lindsey Spann (15)	PSU had fewer than 10 assists:	9; vs. Rutgers, 2/7/10
Peyton Whitted (11), Kaliyah Mitchell (10) at Oakland, 11/18/10	PSU had fewer than 5 assists:	4; at St. Bonaventure, 12/12/1
ex Bentley (15), Ariel Edwards(16), Zhaque Gray (16) lickson (10), Gizelle Studevent (10), Julia Trogele(10)	STEALS	
at Oakland, 11/18/10	Player had 7 steals: Player had 8 steals:	Dara Taylor (7); vs. Alcorn State, 12/22/13 Alex Bentley (8); vs. NJIT, 12/23/13
x Bentley (15), Ariel Edwards (16), Zhaque Gray (16), lickson (10), Gizelle Studevent (10), Julia Trogele(10)	PSU had 20 steals:	21; vs. Bucknell, 12/28/10
54 (2nd); vs. Michigan, 1/17/16	TURNOVERS	
55 (1st) & 62 (2nd); vs. St. Francis (Pa.), 11/8/13	PSU committed 20 or more: PSU committed 30 or more:	24; vs. Purdue, 1/30/16 38; vs. Rutgers, 1/10/15
62 (2nd); vs. St. Francis (Pa.), 11/8/13 55 (1st) & 62 (2nd); vs. St. Francis (Pa.), 11/8/13	PSU committed 20 or more and won:	27; at Illinois, 1/9/14
55 (1st) & 62 (2nd); vs. St. Francis (Pa.), 11/8/13	PSU committed 10 or fewer:	6; at Nebraska, 2/2/10
14 (1st); at Maryland, 2/23/14 14 (1st); at Maryland, 2/23/14	PSU committed 10 or fewer in consecutive games: OPP committed 25 or more:	9; vs. Minnesota, 1/22/04; 9; at Unio State, 1/25/04 26; vs. Oregon State, 11/30/13
117; vs. St. Francis (Pa.), 11/8/13		20; vs. 01eg011 State, 11/30/13
101; vs. Illinois, 2/15/01 117; vs. St. Francis (Pa.), 11/8/13	DOUBLE-DOUBLES Points & rebounds:	Peyton Whitted (12 p, 12 r); at Nebraska, 2/2/10
34; at Maryland, 2/23/14	Points & rebounds/consecutive games:	Peyton Whitter
ne: 34; at Maryland, 2/23/14 34; at Maryland, 2/23/14	Points & rebounds/3 consecutive games:	), vs. Central Connecticut State, 11/22/15(15 p, 15 r Amanda Brown
50 (2nd); vs. Maryland, 1/27/16	at Northwestern, 2/11/07 (19 p, 17 r), vs. Minnes Points & rebounds/4 consecutive games:	sota, 2/15/07 (14 p, 10 r), at Iowa, 2/18/07 (14 p, 11 r Angie Potthof
101, at USF, 12/6/15		vs. Northwestern, 1/31/97; at Illinois, 2/2/97
46; vs. Sacred Heart, 12/20/15 42; vs. Ohio State, 1/16/14	vs. Michigan, 2/7/97; vs. Indiana, 2 Points & rebounds/5 consecutive games:	2/9/97; vs. Iowa, 2/16/97; vs. Michigan State, 2/21/93 Angie Potthof
40; vs. Wisconsin, 1/17/13	-	vs. Northwestern, 1/31/97; at Illinois, 2/2/97
28; vs. Virginia Tech, 12/6/11 16; at Fairleigh Dickinson, 3/6/71	-	2/9/97; vs. Iowa, 2/16/97; vs. Michigan State, 2/21/9
	Points & assists: Points & assists/consecutive games:	Dara Taylor (15 p, 10 a); vs. Minnesota, 1/26/14 Helen Darling
Amanda Brown (8-8); vs. Michigan State, 1/25/07 .611; vs. Illinois, 2/20/13		12/8/99 (12 p, 12 a), vs. Auburn, 12/11/99 (10 p, 11 a
.682; vs. Northwestern, 3/2/96	Two players had double-doubles:	vs. Northwestern, 1/25/15 Kaliyah Mitchell (10 p, 15 r), Alex Harris (11 p, 10 r
.585; vs. Ohio State, 3/3/96 .611; vs. Illinois, 2/20/13	Three players had double-doubles:	vs. Ohio State, 2/20/12
.278; at Syracuse, 12/4/14		), Mia Nickson (18 p, 15 r), Maggie Lucas (12 p, 10 r
.224; vs. Michigan State, 3/9/13 .333; vs. Michigan State, 1/19/14		eyton Whitted (17 p, 16 r); at Tennessee, 11/18/15 yton Whitted (22 p, 11 r); vs. Holy Cross, 11/13/15
.299; vs. Northwestern, 1/3/13	MARGIN OF VICTORY	yton whited (22 p, 111), vs. noty 01035, 11/10/10
.714 (2nd); vs. Virginia Tech, 12/6/11	PSU won by 20-30 points:	vs. Central Connecticut State (26), 11/22/1
.680 (2nd); at Georgetown, 12/8/13. .609 (2nd); at Illinois, 1/23/16	PSU won by 20-30 points in a Big Ten game: PSU won consecutive Big Ten games by 20+ pts.:	at Ohio State (20), 2/9/14
.609 (2nd); at Illinois, 1/23/16 .586 (1st) & .640 (2nd); vs. Illinois, 2/20/13	vs. Wisconsin (44), 1/17/13; vs. N	ebraska (22), 1/13/13; at Michigan St. (21), 1/6/13
.214 (1st); at Illinois, 1/23/16	PSU won by 31-40 points: PSU won by 41-50 points:	vs. Rider (34), 12/14/14 vs. Bucknell (43), 11/20/13
.200 (1st); vs. Michigan State, 3/9/13	PSU won by 51+ points:	vs. Fairleigh Dickinson (57), 12/2/12
Jenny DeGraaf (4-4); vs. Albany, 11/16/14	PSU lost by 20-30 points: PSU lost by 20-30 points in a Big Ten game:	vs. Maryland (36), 1/27/10 vs. Maryland (36), 1/27/10
Lindsey Spann (5); vs. Michigan, 1/17/16	PSU lost by 31+ points:	vs. Maryland (36), 1/27/10
Lindsey Spann (7); at Minnesota, 1/3/16 Lindsey Spann (7); at Minnesota, 1/3/16	MISCELLANEOUS	
Maggie Lucas (8); at Nebraska, 3/3/13	Led PSU in points/rebounds/assists: Hit game-winning shot w/ less than 10 seconds:	Teniya Page (26 pts., 8 rebs.,6 assts.), 11/27/1 Julia Trogele; at Illinois, 1/27/1
Lindsey Spann (4, 2nd); vs. Michigan, 1/17/16 Maggie Lucas (6, 2nd); vs. Michigan State, 3/9/13		Layup w/ :09.1 remaining
Maggie Lucas (6, 2nd); vs. Michigan State, 3/9/13 Maggie Lucas (6, 2nd); vs. Michigan State, 3/9/13	Player played every minute: Player played more than 40 min.: T. Page (50), I	Teniya Page (40); vs. Rutgers, 2/7/16 Spann (45), K. Mitchell (45); vs. Purdue, 1/30/16.
Lindsey Spann (12); at Wisconsin, 1/10/16	Committed 10 or fewer fouls: Committed 30 or more fouls:	vs. Fordham (8), 11/15/15
11, at Minnesota, 1/3/16	PSU rallied from a 10-pt. deficit to win:	at USF (30), 12/6/15 at Illinois, 1/23/16
20, at Illinois, 1/23/16 at Maryland (0-5), 2/23/15	PSU rallied from a 15-pt. deficit to win:	Down 11 at 5:11 in 3rd quarter won 65-56 at Cal State Northridge, 11/24/12
.667 (6-9); vs. Illinois, 2/20/13	-	Down 17 at 5:52 in 1st half won 85-73
Teniya Page (10-10); vs. Michigan, 1/17/16	PSU had a 5-game winning streak: PSU had a 10-game winning streak:	1/16/14-2/2/14 (Six Games 12/9/12 - 1/27/13 (11 Games
.947 (18-19); vs. Purdue, 1/30/16	PSU had a 5-game losing streak:	1/3/16-1/17/16 (Five Games
.333 (4-12); at Maryland, 2/23/15	PSU went undefeated at home: PSU sold out the BJC:	14-0; 2012-13 seasor Purdue, 2/29/04
37; vs. St. Francis (Pa.), 11/8/13	OVERTIME	1 41446, 2/2//04
1; at Wisconsin, 1/10/16 40; vs. USF, 12/21/14	PSU played an OT game:	vs. Purdue (L, 78-88, 20T), 1/30/10
40; vs. USF, 12/21/14 4; at Wisconsin, 1/10/16	PSU won an OT game: PSU lost an OT game:	vs. Holy Cross (W, 86-82), 11/13/15 vs. Purdue (L, 78-88, 20T), 1/30/16
	PSU played two or more OT games in a season:	2015-16 season (0-2
itted (15); vs. Central Connecticut State, 11/22/15 (ki Greene (20); at Cal State Northridge, 11/24/12	PSU won two or more OT games in a season:	2010-11 season (2-1
See Below	RANKINGS Played the No. 1 team in the AP poll:	vs. Connecticut (L, 71-52), 11/17/13
vs. Northwestern, 12/31/15	Played the No. 1 team in the Coaches poll:	vs. Connecticut (L, 71-52), 11/17/13
Agee (13), Peyton Whitted (13), Kaliyah Mitchell (11)	Defeated the No. 1 team in the AP poll: Defeated Top 10 opponent:	at Virginia (73-71), 1/3/9 vs. #8/11 Ohio State (84-66), 2/20/12
62; vs. Northwestern, 12/31/15 62; vs. Northwestern, 12/31/15	Defeated Top 10 opponent on the road:	at #7 Purdue (47-42), 1/2/04
20; vs. Michigan State, 1/19/03	Defeated Top 10 opponent by double digits: Played consecutive Top 10 teams:	vs. #8/11 Ohio State (84-66), 2/20/12 at #2/3 Texas 11/14/04, at #6/6 Duke 11/19/04
29; vs. Ohio State, 2/20/12 20; at Wisconsin, 1/10/16	Defeated Top 25 opponent: Defeated Top 25 opponent on the road:	vs. No. 14/15 Northwestern, 12/31/1 at #16/19 Purdue (75-72), 1/30/14
	Dereated TOD 23 ODDONENT ON THE FORD	

COQUESEWASHINGTON Head Coach • Ninth Season

Notre Dame '92 • Flint, Mich.

WOMEN'S BASKETBALL

Coquese Washington enters her ninth season at the helm of the Penn State women's basketball program. She was introduced as the fifth head coach in the history of the program on April 23, 2007 and is the first female African-American head coach in Penn State history.

The recruiting trail was once again fruitful for the Lady Lions, as Washington and her staff inked its fourth top-25 class and third top-15 class since arriving In Happy Valley. The class featured a pair of five-star guards and two highly recruited post players, earning the No. 15 ranking from ESPN.com/HoopGurlz. The crop of newcomers also got a boost from Connecticut transfer Brianna Banks, who sat out 2014-15 due to NCAA transfer rules.

The 2014-15 season saw the emergence of a pair of first-year players for Penn State, guards Lindsey Spann and honorable-mention All-Big Ten guard Sierra Moore. Spann, who missed 2013-14 due to injury, stepped right into a starting role and responded with double-figure scoring games in each of her first eight career contests, a feat not accomplished by Penn State's top two career scoring leaders, Kelly Mazzante and Maggie Lucas. She ended the season ranked No. 7 on the Penn State freshmen scoring list, with her 37 made three-pointers ranking No. 6 all-time on the freshmen charts. Moore enjoyed success in her first season in the blue and white, starting all 30 games and averaging a team-best 34 minutes per game. Moore ranked among the team leaders in nearly every category, averaging 12.1 points, 5.1 rebounds, 3.8 assists, 1.2 steals and 0.5 blocks per game.

Washington led the 2013-14 Lady Lion squad to a feat that no other Penn State team has accomplished, winning three consecutive conference regular-season titles with a 13-3 record in Big Ten action. Led by the play of a strong senior class, the Lady Lions advanced to the NCAA Sweet Sixteen for the second time in three years. The graduating class of Maggie Lucas, Ariel Edwards, Dara Taylor and Talia East produced 101 wins, which is the second-highest total by a Lady Lion class. The Lady Lions finished the season 13th in the Associated Press poll and 14th in the USA Today Sports Coaches' Poll.

Along the way to collecting her second Big Ten Player of the Year award, Lucas finished second in school history and fourth in Big Ten history in scoring (2,510) and broke the Penn State and Big Ten records for career threepointers made (365) and career free throw percentage (.907). She was selected in the second round of the 2014 WNBA Draft by the Phoenix Mercury. Edwards became the 36th member of the 1,000-point club en route to collecting All-Big Ten first team accolades. She finished seventh in the Big Ten in scoring (15.7) and was 11th in free throw percentage (.814). Edwards signed a free agent contract with the WNBA's Tulsa Shock. Taylor also had a stellar senior campaign and collected the Big Ten Defensive Player of the Year award after leading the conference in steals. East also earned postseason honors as she was named All-Big Ten honorable mention. In addition, Washington was honored with her third consecutive Big Ten Coach of the Year honor.

The Lady Lions continued their run in the national spotlight in 2012-13 as they collected their secondstraight Big Ten regular-season title and seventh overall with a 26-6 overall record and 14-2 mark in conference play. In each of Washington's first six years, Penn State improved its Big Ten win total. The Lady Lions posted their third consecutive 25-win season, joining the 1993-94, 1994-95 and 1995-96 squads as the only teams in program history to accomplish the feat. Penn State also advanced to the second round of the NCAA Tournament with a win over Cal Poly. The Lady Lions were consistently ranked in the Top 10 for most of the season and finished eighth in the Associated Press Top 25 and 12th in the USA Today Sports Coaches' Poll.

With another stellar campaign, the accolades

continued to roll in for the Lady Lions. Washington was selected as the Big Ten Coach of the Year by the media for the second-straight season and became just the fifth mentor in Big Ten history to win back-to-back Coach of the Year accolades. She was also the WBCA Region 6 Coach of the Year and a finalist for WBCA National Coach of the Year for the second-straight season.

The awards also piled up for Penn State's dynamic backcourt of Lucas and Alex Bentley. Lucas was selected as the Big Ten Player of the Year, was a Wade Trophy Finalist and was an All-America choice by four outlets, including the WBCA (honorable mention), Associated Press (second team), USBWA (first team) and Full Court (second team). She is just the third Lady Lion in program history to win Big Ten Player of the Year honors, joining Helen Darling and Kelly Mazzante. Bentley earned her third-straight first team All-Big Ten award and honorable mention All-America bids from the WBCA and Associated Press. She was also selected as the 2013 recipient of the Frances Pomerov Naismith Award, which is presented to the nation's outstanding female collegian 5-8 and under. Bentley was the third Lady Lion to win the honor, joining Darling and Suzie McConnell. Nikki Greene also capped a stellar career for the Lady Lions with third team All-Big Ten accolades. She also became the first player in school history to accumulate 1,000 points, 900 rebounds and 200 blocks.

Both Bentley and Greene heard their names called on WNBA Draft night. Bentley was selected with the 13th overall pick by the Atlanta Dream to become the highest draft pick for the Lady Lions since Tanisha Wright (12th) in 2005. Greene was the 26th overall selection by the Phoenix Mercury to give Penn State two draft picks for the first time since 2004 (Mazzante, Jess Brungo).

With five graduating seniors in 2012-13, Penn State was stout on the recruiting trail, bringing in a sevenmember class that was ranked 14th by ESPN/HoopGurlz. The Lady Lions also added transfer Moore from Duke to complete the eight-player class. The addition of Moore gave the Lady Lions four McDonald's All-Americans on the roster heading into the 2013-14 campaign, with Taylor (2009), Lucas (2010) and Candice Agee (2012).

Washington returned the Lady Lions to Big Ten prominence in her fifth season as she guided Penn State to the Big Ten regular-season title with a 13-3 record in conference play. Additionally, the Lady Lions advanced to the NCAA Tournament Sweet Sixteen with wins over UTEP and LSU en route to a 26-7 overall record. The Lady Lions posted back-to-back 20-win seasons for the first time since 2002-03 and 2003-04. It was also the first Big Ten crown and Sweet Sixteen berth for the Lady Lions since 2003-04. The Lady Lions were ranked throughout the season and finished ninth in the ESPN/USA Today Coaches' Poll and 11th in the Associated Press Top 25.

For her efforts in rebuilding the Penn State program, Washington was honored as the Big Ten Coach of the Year and the WBCA Region 6 Coach of the Year, The accolades were not just limited to Washington; all five Lady Lion starters earned All-Big Ten recognition, including first team bids for Bentley and Lucas. Both Bentley and Lucas also garnered honorable mention All-America honors from the WBCA and Associated Press, respectively. Bentley became the 33rd player in school history to reach the 1,000-point plateau and just the 15th junior to reach the milestone. Lucas also joined the 1,000-point club in 2011-12, becoming just the third sophomore in program history to accomplish the feat.

On the recruiting trail, the Lady Lions' 2012 class earned a Top-20 class from Dan Olson's Collegiate Girls Basketball Report. The class included transfer Taylor, who sat out the 2011-12 season due to NCAA transfer rules, and McDonald's High School All-American Agee from

G.

@PennStateWBB | @CoqueseWashing | #AllForOne

# WASHINGTON'S RESUME

## COACHING RESUME

2007-pres. - Head Coach, Penn State University
2015-pres. - President, WBCA Executive Committee
2013-15 - VP/President-Elect, WBCA Executive Committee
2013 - Assistant Coach, USA Basketball World University Games
2012-15 - Kay Yow Cancer Fund Board of Directors
2011-15 - NCAA Women's Basketball Issues Committee
2010-13 - Treasurer, WBCA Executive Committee
2008-pres. - WBCA Board of Directors
2009-12 - USA Basketball Women's Junior National Committee
2005-07 - Associate Head Coach, University of Notre Dame
1999-05 - Assistant Coach, University of Notre Dame

## PLAYING EXPERIENCE

- 2002-03 WNBA's Indiana Fever
- 2000-02 WNBA's Houston Comets
- 1998-99 WNBA's New York Liberty
- 1997-98 ABL's Portland Power
- 1989-93 University of Notre Dame

# EDUCATION

Notre Dame '92, B.A. History Notre Dame Law School '97, Juris Doctorate

## AWARDS

- » 2012, 2013, 2014 Big Ten Coach of the Year
- » 2012, 2013 WBCA Region 6 Coach of the Year
- » 2012, 2013 WBCA National Coach of the Year Finalist
- » 2011, 2013 BCA Female Coach of the Year
- » 2009 Greater Flint Hall of Fame Inductee
- » 2008 WBCA "Rising Star" Award Winner

#### NOTABLE

- » Helped guide Notre Dame to the 2001 NCAA Championship. » Notre Dame had four Sweet Sixteen appearances and eight
- NCAA Tournament berths during Washington's tenure. » Point guard for the 2000 WNBA Champion Houston Comets.
- » Founding President, WNBA Players Association, 1999-01.
- Actively negotiated collective bargaining agreements for
- the WNBPA, establishing two deals.
- » Two-time team captain as a player at Notre Dame.

## FAMILY

Husband: Raynell Brown Children: Quenton (10), Rhaiyna (6)

# WASHINGTON'S YEAR-BY-YEAR

Postseason	Finish	B1G	Overall	Year
	10th	4-14	13-18	2007-08
	T7th	6-12	11-18	2008-09
WNIT First Round	T6th	8-10	17-14	2009-10
NCAA Second Round	2nd	11-5	25-10	2010-11
NCAA Sweet Sixteen	1st	13-3	26-7	2011-12
NCAA Second Round	1st	14-2	26-6	2012-13
NCAA Sweet Sixteen	T1st	13-3	24-8	2013-14
	T13th	3-15	6-24	2014-15
		3-9	8-15	2015-16
4 - NCAA: 1 - WNIT		75-73	156-120	Total

13

# WASHINGTON VERSUS..

Alcorn State	.0-1
Arizona Army	
Boston College	
Bucknell	
Buffalo	
BYU	
Cal Poly Cal State Northridge	1_1
Central Connecticut State	
Charlotte	
Connecticut	.0-4
Coppin State Dayton	.1-0
Delaware	
DePaul	
Detroit	
Drexel	
Duke Fairleigh Dickinson	
Florida	
Fordham	.2-0
Florida State	
Georgetown	
Georgia Tech Green Bay	.U-1
Hartford	
Hofstra	
Holy Cross	
Howard	
Illinois State	
Indiana	
lowa	.8-7
lowa State	
Lafayette	
Liberty LSU	
Maine	.1-0
Maryland	.0-3
Maryland Eastern Shore	
Miami (Fla.) Michigan	.U-1
Michigan State	
Middle Tennessee	
	.1-0
Minnesota	7-10
Minnesota Mississippi	7-10 .1-0
Minnesota Mississippi Monmouth	7-10 1-0 1-0
Minnesota	7-10 1-0 1-0 3-5
Minnesota Mississippi Monmouth Nebraska Nevada NJIT	7-10 .1-0 .3-5 .1-0 .2-0
Minnesota	7-10 1-0 3-5 1-0 2-0 1-0
Minnesota	7-10 1-0 3-5 1-0 2-0 1-0 1-0 0-1
Minnesota	7-10 1-0 3-5 1-0 2-0 1-0 0-1 11-1
Minnesota	7-10 1-0 3-5 1-0 2-0 1-0 0-1 11-1 2-0
Minnesota	7-10 1-0 3-5 1-0 2-0 1-0 0-1 11-1 2-0 6-9
Minnesota	7-10 1-0 3-5 1-0 2-0 1-0 0-1 11-1 2-0 6-9 0-1 1-0
Minnesota	7-10 1-0 3-5 1-0 2-0 1-0 0-1 11-1 2-0 6-9 0-1 1-0 2-1
Minnesota Mississippi Monmouth. Nebraska Nevada NJIT North Carolina Notre Dame Northwestern. Oakland Ohio State Old Dominion Oregon State. Pittsburgh Prairie View A&M	7-10 1-0 3-5 1-0 2-0 1-0 0-1 11-1 2-0 6-9 0-1 1-0 2-1 1-0
Minnesota	7-10 .1-0 .3-5 .1-0 .2-0 .1-0 .0-1 11-1 .2-0 .6-9 .0-1 .1-0 .2-1 .1-0 5-10
Minnesota	7-10 .1-0 .3-5 .1-0 .2-0 .1-0 .0-1 11-1 .2-0 .6-9 .0-1 .1-0 .2-1 .1-0 .2-1 .1-0 .2-1 .1-0 .2-1 .0-3
Minnesota	7-10 .1-0 .1-0 .3-5 .1-0 .2-0 .0-1 11-1 .2-0 .0-1 .1-0 .2-1 .1-0 .2-1 .1-0 .2-1 .2-0 .2-0 .0-3 .1-0
Minnesota	7-10 .1-0 .1-0 .3-5 .1-0 .2-0 .0-1 11-1 .1-0 .2-1 .1-0 .2-1 .1-0 .2-1 .2-0 .0-3 .1-0 .0-3 .1-0
Minnesota	7-10 .1-0 .1-0 .3-5 .1-0 .2-0 .0-1 11-1 .2-0 .0-1 .1-0 .2-1 .1-0 .2-1 .1-0 .2-1 .1-0 .2-0 .0-3 .1-0 .0-1 .0-1
Minnesota	7-10 .1-0 .1-0 .3-5 .1-0 .2-0 .0-1 11-1 .2-0 .0-1 .1-0 .2-1 .1-0 .2-1 .1-0 .2-1 .1-0 .2-0 .0-3 .1-0 .0-1 .0-1 .0-2
Minnesota	7-10 .1-0 .3-5 .1-0 .2-0 .1-0 .0-1 11-1 .2-0 .0-1 .1-0 .2-1 .1-0 .2-1 .1-0 .2-1 .1-0 .2-1 .1-0 .0-3 .1-0 .0-1 .0-1 .0-1 .0-1 .0-1 .0-1 .0-1
Minnesota	7-10 .1-0 .3-5 .1-0 .2-0 .0-1 .1-0 .0-1 11-1 .2-0 .0-1 .1-0 .2-1 .1-0 .2-1 .1-0 .2-1 .0-3 .1-0 .0-1 .0-1 .0-1 .0-1 .0-1 .0-1 .0-1
Minnesota	7-10 .1-0 .3-5 .1-0 .2-0 .0-1 .1-0 .0-1 11-1 .1-0 .2-0 .0-1 .1-0 .2-1 .1-0 .2-1 .1-0 .0-3 .1-0 .0-1 .0-1 .0-2 .1-0 .0-2 .1-0 .0-2 .1-0 .0-2 .1-0 .0-1 .0-2 .1-0 .0-2 .1-0 .0-1 .0-1 .0-1 .0-1 .0-1 .0-1 .0-1
Minnesota	7-10 .1-0 .3-5 .1-0 .2-0 .2-0 .0-1 11-1 .2-0 .0-1 .1-0 .2-1 .1-0 .2-1 .0-1 .0-1 .0-1 .0-2 .1-0 .4-1 .1-0 .1-1 .0-2 .1-0 .4-1 .1-1 .0-1
Minnesota Mississippi Monmouth Nebraska Nevada NJIT North Carolina North Carolina Notre Dame Northwestern Oakland Ohio State Old Dominion Oregon State Pittsburgh Prairie View A&M Purdue Rider Rutgers Sacred Heart Stared Heart St. Francis (Pa.) South Carolina South Dakota St. Stanford Stanfo	7-10 .1-0 .3-5 .2-0 .2-0 .0-1 11-1 .2-0 .0-1 .1-0 .2-1 .1-0 .2-0 .0-1 .1-0 .2-0 .0-1 .1-0 .0-1 .0-1 .0-1 .0-1 .0-1 .0
Minnesota Mississippi Monmouth Nebraska Nevada Nutre Carolina North Carolina Notre Dame Northwestern Oakland Ohio State Old Dominion Old Dominion Oregon State Pittsburgh Prairie View A&M Prairie View A&M Purdue Rider Rutgers Sacred Heart Samford Seton Hall St. Bonaventure St. Francis (Pa.) South Carolina South Dakota St. Stanford	7-10 .1-0 .3-5 .1-0 .2-0 .1-0 .2-0 .0-1 11-1 .1-0 .2-1 .1-0 .2-1 .1-0 .0-3 .1-0 .0-3 .1-0 .0-1 .0-1 .1-0 .0-2 .1-0 .0-2 .1-0 .0-2 .1-0 .0-2 .2.0 .0-1 .1-0 .0-2 .2.0 .0-1 .1-0 .0-2 .2.0 .0-1 .1-0 .0-1 .2-0 .0-1 .1-0 .2-0 .0-1 .1-0 .2-0 .0-1 .1-0 .2-0 .0-1 .1-0 .2-0 .0-1 .1-0 .2-0 .0-1 .1-0 .2-0 .0-1 .1-0 .2-0 .0-1 .1-0 .2-0 .0-1 .1-0 .2-0 .0-1 .1-0 .2-0 .0-1 .1-0 .2-0 .0-1 .1-0 .2-0 .0-1 .1-0 .2-0 .0-1 .1-0 .2-0 .0-1 .1-0 .2-0 .0-1 .1-0 .0-1 .1-0 .0-1 .1-0 .0-1 .1-0 .0-2 .1-0 .0-1 .1-0 .0-1 .1-0 .0-1 .1-0 .0-1 .1-0 .0-1 .1-0 .0-1 .1-0 .0-1 .1-0 .0-1 .1-0 .0-1 .1-0 .0-1 .1-0 .0-1 .1-0 .0-1 .1-0 .0-1 .1-0 .0-1 .1-0 .0-1 .1-0 .0-1 .1-0 .0-1 .1-0 .0-1 .1-0 .0-2 .1-0 .0-1 .1-0 .0-2 .1-0 .0-2 .1-0 .0-2 .1-0 .0-2 .1-0 .0-2 .1-0 .0-2 .1-0 .0-2 .1-0 .0-2 .1-0 .0-2 .1-0 .0-2 .2-1 .1-0 .0-2 .2-1 .1-0 .0-2 .2-1 .1-0 .0-2 .2-1 .0-2 .2-1 .0-2 .0-1 .0-2 .0-1 .0-2 .0-1 .0-2 .0-2 .0-2 .0-2 .0-2 .0-2 .0-2 .0-2
Minnesota	7-10 .1-0 .3-5 .2-0 .1-0 .2-0 .0-1 11-1 .2-0 .0-1 11-1 .1-0 .2-1 .1-0 .0-3 .1-0 .0-3 .1-0 .0-1 .1-0 .0-1 .1-1 .0-1 .1-1 .1-0 .0-1 .1-1 .1
Minnesota Mississippi Monmouth Nebraska Nevada NJIT North Carolina North Carolina Notre Dame Northwestern Oakland Ohio State Old Dominion Oregon State Pittsburgh Prairie View A&M Purdue Rider. Rufgers Sacred Heart Sacred Heart St. Francis (Pa.) South Carolina South Dakota St. Stanford Stony Brook Syracuse Texas A&M Towson UTEP	7-10 .1-0 .1-0 .3-5 .1-0 .2-0 .1-0 .2-1 11-1 .1-0 .2-1 .1-0 .2-1 .1-0 .2-0 .0-3 .1-0 .0-1 .1-0 .2-1 .1-0 .0-1 .0-1 .1-0 .0-1 .1-0 .0-1 .1-0 .0-1 .1-0 .0-1 .1-0 .0-1 .1-0 .0-1 .1-0 .0-1 .1-0 .0-1 .1-0 .2-0 .1-0 .2-0 .1-0 .2-0 .1-0 .2-0 .1-1 .2-0 .2-0 .1-0 .2-0 .2-0 .1-0 .2-0 .2-0 .1-0 .2-0 .0-1 .1-0 .2-0 .1-0 .2-0 .1-0 .2-0 .1-0 .2-0 .1-0 .2-1 .1-0 .0-1 .2-0 .0-1 .1-0 .0-1 .2-0 .1-0 .0-1 .1-0 .1-0
Minnesota	7-10 .1-0 .3-5 .3-5 .1-0 .2-0 .0-1 11-1 .2-0 .2-1 .2-0 .0-3 .1-0 .2-0 .0-3 .1-0 .2-1 .1-0 .2-0 .0-3 .1-0 .2-1 .1-1 .1-1 .1-1 .1-1 .1-1 .1-1 .1-1
Minnesota Mississippi Monmouth Nebraska Nevada NJIT North Carolina North Carolina Notre Dame Northwestern Oakland Ohio State Old Dominion Oregon State Pittsburgh Prairie View A&M Purdue Rider Rutgers Sacred Heart Samford Seton Hall St. Bonaventure St. Francis (Pa.) South Carolina South Dakota St. Stanford St	7-10 .1-0 .3-5 .1-0 .2-0 .0-1 .1-0 .2-0 .0-1 .1-0 .2-0 .0-1 .1-0 .2-1 .1-0 .0-1 .1-0 .0-1 .1-1 .1-0 .0-1 .1-1 .0-2 .1-0 .0-1 .1-1 .0-2 .1-0 .1-1 .0-2
Minnesota Mississippi Monmouth	7-100 .1-00 .3-55 .1-00 .2-00 .1-00 .0-11 11-11 .2-00 .0-11 .1-00 .2-11 .1-00 .2-11 .1-00 .2-0 .3 .1-00 .0-13 .1-00 .0-13 .1-00 .0-12 .1-00 .0-22 .1-00 .1-10 .0-22 .1-00 .1-10 .2-21 .1-10 .2-21 .1-10 .2-21 .1-10 .2-21 .1-10 .2-21 .1-10 .2-21 .1-10 .2-21 .1-20 .2-21 .2-2-21 .2-2-
Minnesota Mississippi Monmouth Nebraska Nevada NJIT North Carolina North Carolina Notre Dame Northwestern Oakland Ohio State Old Dominion Oregon State Pittsburgh Prairie View A&M Purdue Rider Rutgers Sacred Heart Stared Heart St. Francis (Pa.) South Carolina South Dakota St Stanford Stony Brook Syracuse Tennessee Texas A&M Towson UTEP Texas Tech USF Utah Wagner	7-10 .1-0 .3-5 .1-0 .2-0 .1-0 .2-0 .0-1 .1-0 .2-1 .1-0 .2-1 .1-0 .2-1 .1-0 .2-1 .1-0 .2-1 .1-0 .0-3 .1-0 .0-1 .0-1 .1-0 .0-1 .1-0 .0-2 .1-0 .0-2 .1-1 .0-2 .1-1 .0-2 .1-1 .2-1 .1-1 .2-1 .2-1 .2-1 .2-1 .2
Minnesota	7-100 .1-00 .3-55 .1-00 .2-00 .0-11 11-11 .2-00 .0-11 .1-00 .2-11 .1-00 .2-11 .1-00 .0-3 .1-00 .0-3 .1-00 .0-2 .1-00 .2-11 .1-00 .2-11 .1-00 .2-11 .1-00 .2-11 .1-00 .2-11 .1-00 .2-11 .1-00 .2-11 .1-00 .2-11 .1-00 .2-11 .1-00 .2-11 .1-00 .2-11 .1-00 .2-11 .1-00 .2-11 .1-00 .2-11 .1-00 .2-11 .1-00 .1-100 .2-1100 .1-100 .1-100 .1-100 .2-1100 .1-100 .1-100 .2-100 .1-100 .1-100 .2-100 .1-100 .2-100 .1-100 .2-100 .1-100 .2-100 .1-100 .2-100 .1-100 .2-100 .1-100 .2-100 .1-100 .2-100 .2-100 .1-100 .2-100 .1-100 .2-100 .2-100 .1-100 .2-1000 .2-1000 .2-1000 .2-1000 .2-1000 .2-10000 .2-10000 .2-10000 .2-100000 .2-1000000 .2-1000000000000000000000000000000000000
Minnesota Mississippi Monmouth Nebraska Nevada NJIT North Carolina North Carolina Notre Dame Northwestern Oakland Ohio State Old Dominion Oregon State Pittsburgh Prairie View A&M Purdue Rider Rutgers Sacred Heart Stared Heart St. Francis (Pa.) South Carolina South Dakota St Stanford Stony Brook Syracuse Tennessee Texas A&M Towson UTEP Texas Tech USF Utah Wagner	7-100 .1-00 .3-55 .1-00 .2-00 .0-11 11-11 .2-00 .0-11 .1-00 .2-11 .1-00 .2-11 .0-21 .1-01 .0-21 .1-01.
Minnesota	7-10 .1-0 .3-5 .1-0 .2-0 .1-0 .2-0 .1-0 .2-1 .1-0 .2-1 .1-0 .2-1 .1-0 .2-1 .1-0 .2-0 .0-3 .1-0 .0-3 .1-0 .0-3 .1-0 .0-1 .0-1 .1-0 .0-1 .1-1 .0-2 .0-1 .1-0 .0-2 .1-0 .0-2 .1-0 .0-2 .1-0 .0-2 .1-1 .0-2 .1-0 .0-2 .1-0 .0-2 .0-1 .1-1 .0-2 .0-1 .1-0 .0-2 .0-2 .1-0 .0-2 .0-2 .0-1 .1-1 .0-2 .0-1 .1-0 .0-2 .0-1 .1-0 .0-2 .0-1 .1-0 .0-2 .0-1 .1-1 .0-2 .1-1 .0-2 .1-1 .0-2 .1-1 .0-2 .1-1 .0-2 .0-1 .1-1 .0-2 .1-1 .0-2 .0-1 .1-1 .0-2 .1-1 .0-2 .0-2 .1-1 .0-2 .0-2 .0-2 .1-1 .0-2 .0-2 .1-1 .0-2 .0-2 .1-1 .0-2 .0-2 .1-1 .0-2 .0-2 .1-1 .0-2 .0-2 .0-2 .1-1 .0-2 .0-2 .0-2 .0-2 .0-1 .0-2 .0-2 .0-2 .0-2 .0-2 .0-2 .0-2 .0-2

California. Additionally, Agee earned a gold medal with the USA Basketball U18 National Team Trials at the 2012 FIBA Americas Championship in August.

The Lady Lions returned to the national stage in Washington's fourth year with a second-place finish in the Big Ten regular season standings, a runnerup finish in the Big Ten Tournament and a berth in the NCAA Tournament. Penn State tallied its 23rd 20-win season with a 25-10 overall record and an 11-5 mark in conference play. The Lady Lions worked their way back to the "Big Dance" for the first time since 2004-05 and advanced to the second round for the first time in seven years with a win over Dayton in the first round in front of a raucous Bryce Jordan Center crowd.

Penn State was a dominating force from the perimeter as the Lady Lions tied the school record with 228 threepointers and led NCAA Division I from deep with a .415 three-point field goal percentage. Pacing the Lady Lions from downtown was Lucas, who broke the Big Ten three-pointers record with 112 triples to go along with a .426 shooting percentage. For her efforts, Lucas was selected as the Big Ten Freshman of the Year and Big Ten Sixth Player of the Year while breaking the Penn State freshman season scoring record (552 pts.). Additionally with Washington's guidance, Bentley became the 11th different player in school history to take home first team All-Big Ten accolades after finishing second in the conference in assists. After outstanding seasons, both Lucas and Bentley were invited to the USA Basketball World University Games Trials.

Washington was also instrumental in the development of Greene, who earned a spot on the Big Ten All-Defensive team and All-Big Ten honorable mention accolades after recording 75 blocks on the year. Julia Trogele also claimed All-Big Ten honorable mention honors to close out her career.

Washington's third season saw the Lady Lions return to the postseason for the first time since 2004-05 with a WNIT berth. The Lions earned their most overall wins [17] and conference wins [8] since the 2004-05 campaign en route to a sixth-place finish in the Big Ten. Penn State picked up a pair of wins over ranked opponents in #15/15 Pittsburgh and #20/23 Michigan State.

Washington led Tyra Grant to back-to-back first team All-Big Ten honors and Associated Press Honorable Mention All-America accolades in her senior season. Grant capped off her career by being selected by the Phoenix Mercury in the second round of the WNBA Draft. The four-time all-conference pick left Penn State third in school history in scoring with 2,044 points. Washington also guided Bentley to third team All-Big Ten honors, as well as a unanimous selection to the Big Ten All-Freshman team.

That year, Washington and the Lady Lions garnered one of the top recruiting classes in the country, finishing 22nd on the ESPN/HoopGurlz recruiting chart. The class included just the second McDonald's High School All-American in Penn State history in Lucas, WBCA High School All-American Ariel Edwards and All-State selection Talia East.

In Washington's second season, the Lady Lions moved up three positions in the Big Ten standings, finishing in a tie for seventh place. Under Washington's guidance in 2008-09, Grant became the 10th different player in school history to earn first team All-Big Ten honors. Grant was also a semifinalist for the Naismith Player of the Year award. Additionally, Brianne O'Rourke closed out her career with All-Big Ten honorable mention accolades and left Penn State as one of just six players in school history with 1,000 points and 500 assists.

Washington's second recruiting class was rated in the Top 20 by many publications, peaking at No. 10 by "Blue Star Basketball." The four-player class featured a pair of All-Americans in Greene and Bentley, as well as All-State performers Gizelle Studevent and Marisa Wolfe.

In May 2009, Washington's protégés Grant and Greene were invited to the USA Basketball Trials for the World University Games and U19 World Championships, respectively.

The Coquese Washington era started in style as the Lady Lions won their first three games of the season, including a win over #20/21 Pittsburgh, to claim the WBCA Classic title. Just three weeks later, Washington guided the Lady Lions to their first ever win over perennial contender and 10th-ranked Duke in the inaugural Big Ten/ ACC Challenge, a game that was televised on ESPN2. The Lady Lions also appeared on CBS, earning a road win over Michigan State to kickoff the New Year. Washington was also instrumental in helping Kam Gissendanner sign a free agent contract with the WNBA's Los Angeles Sparks.

WOMEN'S BASKETBALL

Washington came to Happy Valley after eight seasons as an associate head coach and assistant coach under Muffet McGraw at Notre Dame, her alma mater. During Washington's eight years on the bench, Notre Dame amassed a 188-69 record with eight NCAA Tournament appearances, including four Sweet Sixteen runs and a National Championship in 2001.

One of the top recruiters in the country, Washington was instrumental in helping the Irish to secure eight consecutive Top 25 recruiting classes, according to "Blue Star Index," a feat only accomplished by two other programs in the country (Connecticut and Tennessee).

During her tenure at Notre Dame, Washington coached five All-Americans and had seven players that were drafted into the WNBA. Washington, in her role as the guards coach, was directly responsible for developing three All-Americans and two Frances Naismith Pomeroy Award winners for the nation's top player 5-8 or under, including Niele Ivey and Megan Duffy. Washington also directed Alicia Ratay, who is the NCAA's career threepoint field goal percentage leader.

Washington was a four-year starting point guard for Notre Dame under McGraw and was the team captain on Notre Dame's first-ever NCAA Tournament team. She was a two-time All-Midwestern Collegiate Conference (MCC) selection and led Notre Dame to three MCC Tournament titles. Washington led the team in steals in each of her four seasons and was tops on the squad in assists three times. Washington is first on UND's all-time steals per game list (2.7), third in career steals (307), sixth in assists (554).

The epitome of a student-athlete, Washington graduated from Notre Dame in 1992, a full year ahead of schedule, with a bachelor's degree in history. She went on to attain "Double Domer" status in 1997 after earning her Juris Doctorate from the Notre Dame Law School.

Washington juggled finishing her law degree with the start of her professional basketball career. She returned to the hardwood as a professional in 1997-98, playing for the ABL's Portland Power before spending a two-year stint with the WNBA's New York Liberty (1998-99). Washington moved to Houston for the 2000 season, where she played an instrumental role in leading the Comets to the WNBA title. She had a solid season in 2001 with the Comets and Hall of Fame coach Van Chancellor, finishing ninth in the WNBA in assists and fourth in steals as Houston earned its fifth consecutive playoff berth. Washington started the 2002 campaign with Houston before being traded to the Indiana Fever at the midway point of the season. Washington guided the Fever to their first-ever playoff berth and became the first player in WNBA history to lead three different teams to the postseason. She finished her professional career in 2003 as a member of the Fever.

Utilizing her law degree, Washington was a central figure in helping create the WNBA Players Association (WNBPA), serving as the founding president of the WNBPA from 1999 until 2001. She also served as the Executive Vice President of the WNBPA from 2001 until her retirement in 2003. Washington led negotiations for the association's first collective bargaining agreement as the association's president, and as the executive vice president collective bargaining agreement, which brought about the first free agency system in women's professional sports.

In addition to assisting with the efforts of the Pink Zone at Penn State to raise money and awareness for breast cancer, Washington created Coquese's Drive for the Women's Resource Center. Coquese's Drive for the Women's Resource Center has raised more than \$135,000 for the Centre County Women's Resource Center to aid in the fight against domestic violence in its history.

Washington is currently serving as the President of the WBCA Board of Directors 29-member panel, after stints as the Vice President/President-Elect of the Executive

A standout at Central High School in Flint, Mich., Washington was inducted into the Greater Flint Area Sports Hall of Fame in December 2009.

A native of Flint, Mich., Washington and her husband, Raynell Brown, have a son, Quenton (10), and a daughter, Rhaiyna (6). They reside in Port Matilda, Pa.

# SEASON STATISTICS

RECORD:	OVERALL	HOME	AWAY	NEUTRAL
OVERALL	8-14	6-6	2-7	0-1
BIG TEN	3-8	1-5	2-3	
NON-CONFERENCE	5-6	5-1	0-4	0-1

									<b>-</b> .	Rebounds							-	
##	Player	GP-GS	MPG	FG-A	Pct	3FG-A	Pct	FT-A	Pct	0-D-T	Avg	PF-F0	Α	TO	Blk	Stl	Pts	Avg
11	Page, Teniya	23-23	37.3	126-305	.413	26-62	.419	81-109	.743	29-63-92	4.0	53-0	87	55	4	34	359	15.6
03	Banks, Brianna	21-20	28.6	107-283	.378	18-65	.277	58-73	.795	9-56-65	3.1	60-3	47	51	13	31	290	13.8
12	Spann, Lindsey	23-18	31.7	102-290	.352	46-141	.326	46-52	.885	14-53-67	2.9	49-1	61	42	1	32	296	12.9
15	Mitchell, Kaliyah	23-21	30.0	77-180	.428	13-37	.351	58-68	.853	34-88-122	5.3	76-5	22	43	8	26	225	9.8
25	Whitted, Peyton	23-22	30.3	89-188	.473	1-13	.077	32-46	.696	63-123-186	8.1	74-4	30	45	11	30	211	9.2
01	Agee, Candice	23-5	16.4	56-118	.475	0-0	.000	31-51	.608	33-64-97	4.2	60-3	14	40	25	14	143	6.2
02	Carter, Amari	1-0	5.0	1-2	.500	1-2	.500	0-0	.000	1-0-1	1.0	0-0	0	0	0	0	3	3.0
10	Sevillian, Keke	10-1	21.2	10-31	.323	3-16	.188	1-4	.250	5-8-13	1.3	24-0	9	11	1	20	24	2.4
24	Thomas, Ashanti	23-5	12.3	16-40	.400	0-0	.000	12-34	.353	24-43-67	2.9	48-3	6	28	12	3	44	1.9
23	Williams, Jaylen	21-0	8.1	8-18	.444	0-0	.000	8-16	.500	20-22-42	2.0	33-1	0	11	8	4	24	1.1
34	McMurtry, Sarah	5-0	1.4	1 - 1	1.000	1-1	1.000	0-0	.000	0-0-0	0.0	0-0	0	1	0	0	3	0.6
22	Knizner, Leah	15-0	2.9	2-4	.500	2-2	1.000	0-0	.000	1-4-5	0.3	6-0	0	3	0	0	6	0.4
	TEAM									57-46-103	4.5			6				
PEN	N STATE	23		595-1460	.408	111-339	.327	327-453	.722	290-570-860	37.4	483-20	276	336	83	194	1628	70.8
OPP	ONENTS	23		598-1402	.427	154-444	.347	348-469	.742	290-630-920	40.0	450-14	377	374	75	155	1698	73.8

SCORE BY QUARTER:	1st	2nd	3rd	4th	ОТ	20T	Total
Penn State	336	390	432	443	22	5	1628
Opponents	422	370	426	447	18	15	1698
	055		- то	таі			

OFF	DEF	TOTAL	
64	2	66	
63	7	70	
		// 2	64 2 66

# **B1G** STATISTICS

										Rebounds								
##	Player	GP-GS	MPG	FG-A	Pct	3FG-A	Pct	FT-A	Pct	0-D-T	Avg	PF-F0	Α	<b>TO</b>	Blk	Stl	Pts	Avg
11	Page, Teniya	12-12	38.6	69-170	.406	19-40	.475	52-65	.800	13-23-36	3.0	28-0	39	33	3	15	209	17.4
03	Banks, Brianna	12-12	31.9	63-189	.333	9-42	.214	45-57	.789	6-33-39	3.3	39-2	28	29	10	17	180	15.0
12	Spann, Lindsey	12-12	33.6	60-168	.357	29-82	.354	13-14	.929	9-31-40	3.3	27-0	32	20	0	13	162	13.5
15	Mitchell, Kaliyah	12-10	30.5	36-88	.409	7-15	.467	25-32	.781	20-47-67	5.6	40-1	10	16	3	15	104	8.7
25	Whitted, Peyton	12-11	30.3	40-81	.494	0-2	.000	16-20	.800	28-60-88	7.3	42-3	9	17	6	18	96	8.0
01	Agee, Candice	12-0	14.6	28-56	.500	0-0	.000	7-15	.467	21-30-51	4.3	28-1	7	19	5	6	63	5.3
24	Thomas, Ashanti	12-3	12.5	8-17	.471	0-0	.000	7-17	.412	14-27-41	3.4	23-1	3	12	7	1	23	1.9
34	McMurtry, Sarah	2-0	1.0	1-1	1.000	1-1	1.000	0-0	.000	0-0-0	0.0	0-0	0	0	0	0	3	1.5
23	Williams, Jaylen	12-0	9.2	6-16	.375	0-0	.000	3-8	.375	18-17-35	2.9	21-1	0	9	7	3	15	1.3
22	Knizner, Leah	11-0	3.1	0-1	.000	0-0	.000	0-0	.000	1-4-5	0.5	4-0	0	2	0	0	0	0.0
_	TEAM									31-24-55	4.6			4				
PEN	IN STATE	12		311-787	.395	65-182	.357	168-228	.737	161-296-457	38.1	252-9	128	161	41	88	855	71.2
OPF	ONENTS	12		341-769	.443	86-238	.361	192-256	.750	163-338-501	41.8	221-9	222	168	43	75	960	80.0

SCORE BY QUARTER:	1st	2nd	3rd	4th	OT	20T	Total	
Penn State	181	201	208	252	8	5	855	
Opponents	231	206	257	243	8	15	960	
DEADBALL REBOUNDS:	OFF	DEF	то	TAL				
Penn State	31	0		31				
Opponents	33	6	3	39				

# 2015-16 PENN STATE

	LTS & LEADERS						
DATE	OPPONENT	W/L	SCORE	ATTEND	LEADING SCORER	TOP REBOUNDER	ASSISTS LEADERS
11/13/15	HOLY CROSS	Wot	86-82	2,941	(22) Whitted, Peyton	(11) Whitted, Peyton	(7) Page, Teniya
11/15/15	FORDHAM	W	75-59	3,024	(22) Banks, Brianna	(11) Whitted, Peyton	(7) Whitted, Peyton
11/18/15	at No. 4/5 Tennessee	L	66-74	8,858	(17) Whitted, Peyton	(16) Whitted, Peyton	(5) Page & Spann
11/22/15	CENTRAL CONNECTICUT STATE	W	73-47	2,856	(15) Whitted, Peyton	(15) Whitted, Peyton	(4) Page, Teniya
11/27/15	at Cal State Northridge <sup>1</sup>	L	73-81	586	(26) Page, Teniya	(8) Page, Teniya	(6) Page, Teniya
11/28/15	vs BYU 1	L	51-63	498	(15) Whitted, Peyton	(8) Page & Whitted	(4) Page, Teniya
12/03/15	VIRGINIA TECH <sup>2</sup>	L	59-64	2,897	(20) Spann, Lindsey	(7) Page, Teniya	(4) Page, Teniya
12/06/15	at No. 23/24 USF	L	79-101	1,908	(18) Mitchell, Kaliyah	(7) Whitted, Peyton	(6) Banks, Brianna
12/08/15	YOUNGSTOWN STATE	W	68-51	2,627	(16) Mitchell, Kaliyah	(12) Mitchell, Kaliyah	(4) Banks & Page
12/12/15	at St. Bonaventure	L	60-70	884	(26) Banks, Brianna	(6) Page, Teniya	(2) Spann, Lindsey
12/20/15	SACRED HEART	W	83-46	3,081	(23) Spann, Lindsey	(12) Whitten, Peyton	(7) Page, Teniya
12/31/15	No. 14/15 NORTHWESTERN *	W	79-72	2,956	(27) Page, Teniya	(13) Agee & Whitted	(2) Banks, Brianna
01/03/16	at Minnesota *	L	85-98	3,792	(30) Spann, Lindsey	(7) Three Players Tied	(4) Mitchell, Kaliya
01/07/16	No. 22/23 MICHIGAN STATE *	L	51-77	2,885	(16) Page, Teniya	(7) Thomas, Ashanti	(3) Mitchell, Kaliya
01/10/15	at Wisconsin *	L	62-82	3,470	(21) Spann, Lindsey	(9) Agee, Candice	(3) Page & Spann
01/13/16	NEBRASKA *	L	83-78	2,745	(19) Page, Teniya	(9) Whitted, Peyton	(5) Spann, Lindsey
01/17/16	MICHIGAN *	L	87-91	9,124	(31) Page, Teniya	(5) Banks, Brianna	(5) Banks, Brianna
01/20/16	at Iowa *	W	82-69	3,873	(16) Banks & Page	(10) Whitted, Peyton	(8) Spann, Lindsey
01/23/16	at Illinois *	W	65-56	3,776	(27) Page, Teniya	(8) Mitchell, Kaliyah	(3) Spann, Lindsey
01/27/16	No. 5/5 MARYLAND *	L	53-89	3,052	(14) Spann, Lindsey	(10) Whitted, Peyton	(4) Page, Teniya
01/30/16	PURDUE *	L 2ot	78-88	3,769	(22) Banks, Brianna	(11) Mitchell, Kaliyah	(5) Page, Teniya
02/02/16	at Nebraska*	L	69-87	4,486	(16) Mitchell, Kaliyah	(12) Whitted, Peyton	(7) Page, Teniya
02/07/16	RUTGERS *	L	62-74	3,677	(18) Page, Teniya	(9) Spann, Lindsey	(4) Page, Teniya
02/11/16	at Michigan State *						
02/14/16	OHIO STATE *						
)2/17/16	at Northwestern *						
02/20/16	at Michigan *						
)2/24/16	IOWA *						
)2/27/16	at Indiana *						

ALL CAPS indicates home game \* - Big Ten Conference game 1 - Radisson Chatsworth Thanksgiving Classic (Northridge, Calif.) 2 - B1G/ACC Challenge (University Park, Pa.) 3 - Big Ten Tournament (Bankers Life Fieldhouse; Indianapolis)

# TEAM STATISTICS

TEAM STATISTICS	PSU	OPP
SCORING	1628	1698
Points per game	70.8	73.8
Scoring margin	-3.0	-
FIELD GOALS-ATT	595-1460	598-1402
Field goal pct	.408	.427
3 POINT FG-ATT	111-339	154-444
3-point FG pct	.327	.347
3-pt FG made per game	4.8	6.7
FREE THROWS-ATT	327-453	348-469
Free throw pct	.722	.742
F-Throws made per game	14.2	15.1
REBOUNDS	860	920
Rebounds per game	37.4	40.0
Rebounding margin	-2.6	-
ASSISTS	276	377
Assists per game	12.0	16.4
TURNOVERS	336	374
Turnovers per game	14.6	16.3
Turnover margin	+1.7	-
Assist/turnover ratio	0.8	1.0

STEALS	194	155
Steals per game	8.4	6.7
BLOCKS	83	75
Blocks per game	3.6	3.3
WINNING STREAK	0	-
Home win streak	0	-
ATTENDANCE	45634	32131
Home games-Avg/Game	13-3510	9-3515
Neutral site-Avg/Game	-	1-498

# 2015-16 PENN STATE.

# PENN STATE GAME BY GAME

								Rebounds								
Opponent (Date)	W/L	FG-A	Pct	3FG-A	Pct	FT-A	Pct	0-D-T	Avg	PF	Α	TO	Blk	Stl	Pts	Avg
	W, 86-82 (OT)	31-71	.437	4-21	.190	20-36	.556	19-26-45	45.0	20	18	20	4	13	86	86.0
FORDHAM (11/15)	W, 75-59	29-69	.420	4-14	.286	13-21	.619	14-27-41	43.0	18	19	8	4	10	75	80.5
at Tennessee (11/18)	L, 66-74	27-62	.435	5-18	.278	7-13	.538	7-28-35	40.3	24	13	17	4	11	66	75.7
CENTRAL CONN. STATE (11/22	) W, 73-47	26-49	.531	5-10	.500	16-22	.727	11-29-40	40.2	15	12	24	5	10	73	75.0
at Cal State Northridge (11/27)	L, 73-81	27-57	.474	4-12	.333	15-20	.750	14-20-34	39.0	22	13	22	6	11	73	74.6
vs. BYU (11/28)	L, 51-63	17-53	.321	2-11	.182	15-22	.682	12-20-32	37.8	32	10	14	2	7	51	70.7
VIRGINIA TECH (12/3)	L, 59-64	21-56	.375	4-14	.286	13-17	.765	9-23-32	37.0	20	12	22	3	9	59	69.0
at USF (12/6)	L, 79-101	28-60	.467	6-16	.375	17-19	.895	7-16-23	35.2	30	13	16	3	7	79	70.2
YOUNGSTOWN STATE (12/8)	W, 68-51	28-68	.412	4-15	.267	8-13	.615	13-29-42	36.0	15	17	11	2	7	68	70.0
at St. Bonaventure (12/12)	L, 60-70	20-60	.333	4-14	.286	16-20	.800	10-26-36	36.0	17	4	13	2	9	60	69.0
SACRED HEART (12/20)	W, 83-46	30-68	.441	4-12	.333	19-22	.864	13-30-43	36.6	18	17	8	7	12	83	70.3
NORTHWESTERN (12/31)	W, 79-72	28-70	.400	4-14	.286	19-31	.613	20-42-62	38.8	21	7	16	1	6	79	71.0
at Minnesota (1/3)	L, 85-98	30-76	.395	11-25	.440	14-19	.737	18-21-39	38.8	29	15	10	4	4	85	72.1
MICHIGAN STATE (1/7)	L, 55-71	20-61	.328	3-8	.375	12-22	.545	12-23-35	38.5	17	9	11	6	9	55	70.9
at Wisconsin (1/10)	L, 62-82	27-68	.397	7-21	.333	1-4	.250	20-20-40	38.6	14	11	14	2	4	62	70.3
NEBRASKA (1/13)	L, 78-83	32-79	.405	5-15	.333	9-11	.818	17-21-38	38.6	17	12	10	1	8	78	70.8
MICHIGAN (1/17)	L, 87-91	33-68	.485	7-16	.438	14-18	.778	11-16-27	37.9	29	10	13	8	13	87	71.7
at Iowa (1/20)	W, 82-69	28-57	.491	5-15	.333	21-24	.875	14-34-48	38.4	26	15	17	5	8	82	72.3
at Illinois (1/23)	W, 65-56	20-51	.392	6-20	.300	19-27	.704	7-29-36	38.3	20	7	9	5	4	65	71.9
MARYLAND (1/27)	L, 53-89	21-62	.339	3-14	.214	8-9	.889	9-19-28	37.8	19	8	17	0	4	53	70.9
PURDUE (1/30)	L, 78-88 (20T)	28-75	.373	4-10	.400	18-19	.947	14-27-41	38.0	25	10	24	3	12	78	71.3
at Nebraska (2/2)	L, 69-87	23-62	.371	6-12	.500	17-23	.739	5-25-30	37.6	18	15	6	4	6	69	71.2
RUTGERS (2/7)	L, 62-74	21-58	.362	4-12	.333	16-21	.762	14-19-33	37.4	17	9	14	2	10	62	70.8
PENN STATE	1628	595-1460	.408	111-339	.327	327-453	.722	290-570-860	37.4	483	276	336	83	194	1628	
OPPONENTS	1698	598-1402	.427	154-444	.347	348-469	.742	290-630-920	40.0	450	377	374	75	155	1698	73.8



# **OPPONENT** GAME-BY-GAME

								Rebounds								
Opponent (Date)	W/L	FG-A	Pct	3FG-A	Pct	FT-A	Pct	0-D-T	Avg	PF	Α	т0	Blk	Stl	Pts	Avg
HOLY CROSS (11/13)	W, 86-82 (OT)	29-63	.460	10-25	.400	14-22	.636	10-29-39	39.0	27	17	23	4	7	82	82.0
FORDHAM (11/15)	W, 75-59	21-58	.362	5-19	.263	12-15	.800	11-29-40	39.5	22	13	17	4	4	59	70.5
at Tennessee (11/18)	L, 66-74	25-60	.417	1-12	.083	23-29	.793	12-32-44	41.0	18	16	17	3	12	74	71.7
CENTRAL CONN. STATE (11/2)	2) W, 73-47	17-60	.283	7-22	.318	6-12	.500	12-15-27	37.5	19	12	18	1	15	47	65.5
at Cal State Northridge (11/27	) L, 73-81	27-54	.500	12-16	.750	15-22	.682	13-19-32	36.4	22	15	21	4	15	81	68.6
vs. BYU (11/28)	L, 51-63	18-52	.346	3-12	.250	24-34	.706	19-27-46	38.0	26	13	16	1	5	63	67.7
VIRGINIA TECH (12/3)	L, 59-64	22-57	.386	8-21	.381	12-16	.750	12-29-41	38.4	19	11	23	3	6	64	67.1
at USF (12/6)	L, 79-101	33-60	.550	8-18	.444	27-32	.844	16-25-41	38.8	22	21	17	3	4	101	71.4
YOUNGSTOWN STATE (12/8)	W, 68-51	22-58	.379	4-23	.174	3-4	.750	5-28-33	38.1	18	11	16	1	3	51	69.1
at St. Bonaventure (12/12)	L, 60-70	25-58	.431	7-19	.368	13-15	.867	9-32-41	38.4	20	15	16	7	7	70	69.2
SACRED HEART (12/20)	W, 83-46	18-53	.340	3-19	.158	7-12	.583	8-27-35	38.1	16	11	22	1	2	46	67.1
NORTHWESTERN (12/31)	W, 79-72	26-78	.333	10-33	.303	10-16	.625	14-29-43	38.5	22	18	11	3	6	72	67.5
at Minnesota (1/3)	L, 85-98	33-67	.493	11-27	.407	21-28	.750	16-31-47	39.2	20	18	14	2	5	98	69.8
MICHIGAN STATE (1/7)	L, 55-71	26-64	.406	5-18	.278	14-20	.700	16-34-50	39.9	18	15	15	0	7	71	69.9
at Wisconsin (1/10)	L, 62-82	32-65	.492	12-18	.667	6-10	.600	16-22-38	39.8	11	22	9	3	6	82	70.7
NEBRASKA (1/13)	L, 78-83	28-55	.509	8-23	.348	19-21	.905	7-31-38	39.7	14	19	17	2	5	83	71.5
MICHIGAN (1/17)	L, 87-91	28-53	.528	8-16	.500	27-33	.818	11-26-37	39.5	20	18	23	6	5	91	72.6
at Iowa (1/20)	W, 82-69	24-68	.353	4-25	.160	17-26	.654	18-16-34	39.2	20	18	12	3	9	69	72.4
at Illinois (1/23)	W, 65-56	17-62	.274	5-23	.217	17-21	.810	18-23-41	39.3	21	9	12	1	2	56	71.6
MARYLAND (1/27)	L, 53-89	34-69	.493	6-14	.429	15-19	.789	17-33-50	39.8	16	21	12	4	8	89	72.4
PURDUE (1/30)	L, 78-88 (20T)	30-65	.462	5-14	.357	23-33	.697	13-31-44	40.0	16	22	20	10	13	88	73.2
at Nebraska (2/2)	L, 69-87	33-66	.500	7-17	.412	14-16	.875	10-37-47	40.4	20	26	8	2	3	87	73.8
RUTGERS (2/7)	L, 62-74	30-57	.526	5-10	.500	9-13	.692	7-25-32	40.0	23	16	15	7	6	74	73.8
OPPONENTS	1698	598-1402	.427	154-444	.347	348-469	.742	290-630-920	40.0	450	377	374	75	155	1698	73.8
PENN STATE	1628	595-1460	.408	111-339	.327	327-453	.722	290-570-860	37.4	483	276	336	83	194	1628	70.8



# HIGHS AND LOWS

# PENN STATE HIGHS

POINTS	87	MICHIGAN (1/17/16)
FG MADE	33	MICHIGAN (1/17/16)
FG ATTEMPTS	79	NEBRASKA (1/13/16)
FG PERCENTAGE	.531 (26-49)	CENTRAL CONN. STATE (11/22/15)
3 PT FG MADE	11	at Minnesota (1/3/16)
3 PT FG ATTEMPTS	25	at Minnesota (1/3/16)
3 PT FG PERCENTAGE	.500 (6-12)	Last: at Nebraska (2/2/16)
FT MADE	21	at Iowa (1/20/16)
FT ATTEMPTS	36	HOLY CROSS (11/13/15)
FT PERCENTAGE	.895 (17-19)	at USF (12/06/15)
REBOUNDS	62	NORTHWESTERN (12/31/15)
ASSISTS	19	FORDHAM (11/15/15)
STEALS	13 (2x)	Last: MICHIGAN (1/17/16)
BLOCKED SHOTS	8	MICHIGAN (1/17/16)
TURNOVERS	24	CENTRAL CONN. STATE (11/22/15)
FOULS	32	vs BYU (11/28/15)

2015-16 PENN STATE.

PENN STATE LO	IWS	
POINTS	51	vs BYU (11/28/15)
FG MADE	17	vs BYU (11/28/15)
FG ATTEMPTS	49	CENTRAL CONNECTICUT STATE (11/22/15)
FG PERCENTAGE	.321 (17-53)	vs BYU (11/28/15)
3 PT FG MADE	2	vs BYU (11/28/15)
3 PT FG ATTEMPTS	8	MICHIGAN STATE (1/7/16)
3 PT FG PERCENTAGE	.182 (2-11)	vs BYU (11/28/15)
FT MADE	1	at Wisconsin (1/10/16)
FT ATTEMPTS	4	at Wisconsin (1/10/16)
FT PERCENTAGE	.250 (1-4)	at Wisconsin (1/10/16)
REBOUNDS	23	at USF (12/6/15)
ASSISTS	4	at St. Bonaventure (12/12/15)
STEALS	4 (4x)	Last: MARYLAND (1/27/16)
BLOCKED SHOTS	0	MARYLAND (1/27/16)
TURNOVERS	6	at Nebraska (2/2/16)
FOULS	14	at Wisconsin (1/10/16)

IS (INDIVIE	DUAL)
31	Page, Teniya vs Michigan (1/17)
10 (3x)	Last: Page, Teniya vs Michigan (1/17)
21 (3x)	Banks, Brianna vs Michigan (1/17)
.889 (8-9)	Agee, Candice at Wisconsin (1/10)
7	Spann, Lindsey at Minnesota (1/3)
12	Spann, Lindsey at Wisconsin (1/10)
.667 (4-6)	Spann, Lindsey at Nebraska (2/2)
11	Banks, Brianna vs Northwestern (12/31)
12	Banks, Brianna vs Northwestern (12/31)
1.000 (6x)	Last: Banks, Brianna (8-8) vs Rutgers (2/7)
16	Whitted, Peyton at Tennessee (11/18)
8	Spann, Lindsey at Iowa (1/20)
4 (6x)	Last: Mitchell, Kaliyah vs Purdue (1/30)
4	Agee, Candice vs Sacred Heart (12/20)
9	Page, Teniya vs Purdue (1/30)
5 (20x)	Last: Agee & Whitted vs Purdue (1/30)
50	Page, Teniya vs Purdue (1/30)
	31 10 (3x) 21 (3x) .889 (8-9) 7 12 .667 (4-6) 11 12 1.000 (6x) 16 8 4 (6x) 4 9 5 (20x)

# **OPPONENT** HIGHS

POINTS	101	at USF (12/6/15)
FG MADE	34	Last: MARYLAND (1/27/16)
FG ATTEMPTS	78	NORTHWESTERN (12/31/15)
FG PERCENTAGE	.550 (33-60)	at USF (12/6/15)
3 PT FG MADE	12 (2x)	at Wisconsin (1/10/16)
3 PT FG ATTEMPTS	33	NORTHWESTERN (12/31/15)
3 PT FG PERCENTAGE	.750 (12-16)	at Cal State Northridge (11/27/15)
FT MADE	27 (2x)	Last: MICHIGAN (1/17/16)
FT ATTEMPTS	34	vs BYU (11/28/15)
FT PERCENTAGE	.905 (19-21)	NEBRASKA (1/13/16)
REBOUNDS	50 (2x)	Last: MARYLAND (1/27/16)
ASSISTS	26	at Nebraska (2/2/16)
STEALS	15 (2x)	Last: at Cal State Northridge (11/27/15)
BLOCKED SHOTS	10	vs Purdue (1/30/16)
TURNOVERS	23 (3x)	Last: MICHIGAN (1/17/16)
FOULS	27	HOLY CROSS (11/13/15)

<b>OPPONENT</b> LOV	/S	
POINTS	46	SACRED HEART (12/20/15)
FG MADE	17 (2x)	Last: at Illinois (1/23/16)
FG ATTEMPTS	53	MICHIGAN (1/17/16)
FG PERCENTAGE	.274 (17-62)	at Illinois (1/23/16)
3 PT FG MADE	1	at Tennessee (11/18/15)
3 PT FG ATTEMPTS	10	vs Rutgers (2/7/16)
3 PT FG PERCENTAGE	.083 (1-12)	at Tennessee (11/18/15)
FT MADE	3	YOUNGSTOWN STATE (12/8/15)
FT ATTEMPTS	4	YOUNGSTOWN STATE (12/8/15)
FT PERCENTAGE	.500 (6-12)	CENTRAL CONNECTICUT STATE (11/22/15)
REBOUNDS	27	CENTRAL CONNECTICUT STATE (11/22/15)
ASSISTS	9	at Illinois (1/23/16)
STEALS	2 (2x)	Last: at Illinois (1/23/16)
BLOCKED SHOTS	0	MICHIGAN STATE (1/7/16)
TURNOVERS	8	at Nebraska (2/2/16)
FOULS	11	at Wisconsin (1/10/16)

<b>OPPONENT</b> HIGHS	s (INDIVID	UALJ
Points	36	Raquel Scott vs Holy Cross (11/13)
Field Goals Made	12 (2x)	Romeo, Natalie vs Nebraska (1/13)
		Raquel Scott vs Holy Cross (11/13)
Field Goal Att.	24	Raquel Scott vs Holy Cross (11/13)
FG Pct (min 5 made)	1.000 (8-8)	Graves, Bashaara at Tennessee (11/18)
3-Point FG Made	8	Romeo, Natalie vs Nebraska (1/13)
3-Point FG Att.	16	Romeo, Natalie vs Nebraska (1/13)
3-Pt FG Pct (min 3 made)	1.000 (4-4)	Ramos, Claudia at Cal State Northridge (11/27)
Free Throws Made	11	Wilson, April vs Purdue (1/30)
Free Throw Att.	14	Raquel Scott vs Holy Cross (11/13)
FT Pct (min 6 made)	1.000 (6x)	Last: Clark, Kyndal vs Nebraska (1/13)
Rebounds	18	White, Chatrice at Illinois (1/23)
Assists	14	Theriot, Rachel at Nebraska (2/2)
Steals	4 (4x)	Last: Wilson, April vs Purdue (1/30)
Blocked Shots	7	Kiesler, Nora vs Purdue (1/30)
Turnovers	8	Raquel Scott vs Holy Cross (11/13)
Fouls	5 (14x)	Last: McBride & Thonton vs Purdue (1/30)
Minutes	50	Wilson, April vs Purdue (1/30)



DICFAGEE

2015-16 PENN STATE.

6-6 // Center // Sr./Sr. // Victorville, Calif. // Silverado Major: Telecommunications // Pronunciation: Candice A-Gee

# **Career Honors**

2012 McDonald's High School All-American 2013 USA Basketball U19 National Team (Gold Medal) 2012 USA Basketball U18 National Team (Gold Medal)

# **Career Notes**

Appeared in 110 career games with 31 career starts...Ranks No. 9 in program history with 112 career blocks...Ranks 10th in Penn State history with 1.0 blocks per game ... Tied for 11th in PSU single season history with 53 blocks during the 2014-15 season...Her 1.8 blocks per game average in 2014-15 ranks tied for No. 10 in a single season in Lady Lion history with Rashana Barnes (2000-01)... Blocked at least one shot in 12 straight appearances From Jan. 6 at Wisconsin until going without a rejection on March 1 vs. the Badgers.

# 2015-16 Season,

Season: Appeared in 23 games with five starts. Holy Cross (11/13): Scored five points and pulled in eight rebounds...Blocked three shots...Added one assist and one steal. Fordham (11/15): Chipped in 12 points on 5-of-7 shooting...Pulled in seven rebounds...Blocked three shots...Added two steals and one assist. at Tennessee (11/18): Had three points with four rebounds...Blocked one shot. Central Connecticut State (11/22): Tallied 13 points, going 5-of-7 from the free throw line...Blocked three shots...Had two steals. at Cal State Northridge (11/27): Scored 12 points on 5-of-9 shooting in a start...Swatted three shots and grabbed five rebounds. vs. BYU (11/28): Connected on 3-of-4 field goals and 3-of-4 free throws to score nine points in a start. Virginia Tech (12/3): Had four points with three defensive rebounds in the start ...Blocked one shot. at USF (12/6): Netted five points, including going 3-for-4 from the free throw line...Blocked two shots. Youngstown State (12/8): Went 4-for-5 from the floor with two free throws to tally 10 points...Pulled down four rebounds, including two offensive boards... Dished out three assists. at St. Bonaventure (12/12): Made one free throw and tallied five rebounds...Notched one steal. Sacred Heart (12/20): Went 2-for-4 from the floor...Knocked down two free throws...Pulled down six rebounds...Tallied four blocks, one assists and one steal. Northwestern (12/31): Was one-of-three players to post 10-or-more rebounds, tallying 13 boards...Had six points...Dished out two assists. at Minnesota (1/3): Played 18 minutes with three points and seven rebounds...Had one assist. Michigan State (1/7): Scored 10 points in 19 minutes of action...Grabbed five rebounds...Blocked two shots, while adding two steals and one assist to her stat line.

# A OFFIC OA DEED CTATICTIOC

at Wisconsin (1/10): Went 8-for-9 from the field to score 16 points...Tallied nine rebounds, one block and one steal...Also dished out two assists in 22 minutes of action. Nebraska (1/13): Scored two points and pulled down two rebounds. Michigan (1/17): Connected on two field goals for four points ... Pulled down three rebounds...Also added one block, assist and steal to her stat line. at lowa (1/20): Scored six point and pulled down two rebounds in 10 minutes of action. at Illinois (1/23): Made one free throw and pulled down four rebounds...Also added one block. Maryland (1/27): Went 4-for-7 from the field to score eight points...Added one rebound. Purdue (1/30/): Went 2-for-2 from the free throw line and had two rebounds in 13 minutes of work. at Nebraska (2/2): Pulled down two rebounds and had one steal in four minutes. Rutgers (2/7): Scored her 600th career point, notching five points...Brought down one rebound....Added one steal.

WOMEN'S BASKETBALL

AGEE'S	CARE	ER	STATIS	STICS																					
						TOTAL		3	-POI	NT				R	EBOUN	IDS									
YEAR	GP	GS	MIN	MPG	FG	Α	PCT	FG	Α	PCT	FT	Α	PCT	OFF	DEF	TOTAL	AVG	PF	F0	Α	то	В	S	PTS	AVG
2012-13	26	0	204	7.8	20	54	.370	0	0	.000	11	20	.550	17	31	48	1.8	33	0	2	13	13	4	51	2.0
2013-14	32	3	330	10.3	34	84	.405	0	0	.000	31	61	.508	31	43	74	2.3	54	1	8	28	21	4	99	3.1
2014-15	29	23	673	23.2	128	257	.498	0	0	.000	51	98	.520	65	111	176	6.1	77	2	33	62	53	27	307	10.6
2015-16	23	5	378	16.4	56	118	.475	0	0	.000	31	51	.608	33	64	97	4.2	60	3	14	40	25	14	143	6.2
TOTAL	110	31	1585	14.4	238	513	.464	0	0	.000	124	230	.539	146	249	395	3.6	224	6	57	143	112	49	600	5.5
AGEE'S	BIG T	EN	STATIS	STICS																					
						TOTAL		3	-POI	NT				R	EBOUN	IDS									
YEAR	GP	GS	MIN	MPG	FG	Α	PCT	FG	Α	PCT	FT	Α	PCT	OFF	DEF	TOTAL	AVG	PF	F0	Α	т0	В	S	PTS	AVG
2012-13	12	0	71	5.9	7	17	.412	0	0	.000	5	10	.500	5	8	13	1.1	17	0	0	6	5	0	19	1.6
2013-14	16	0	134	8.4	9	24	.375	0	0	.000	14	31	.452	7	19	26	1.6	20	1	3	13	9	2	32	2.0
2014-15	17	15	410	24.1	70	153	.458	0	0	.000	30	58	.517	36	66	102	6.0	49	2	22	41	29	17	170	10.0

12 0

57 15 175

790

14.6

13.9

28 56

114 250 500

.456

0 Ο

0 0 .000

.000

7

56

2015-16

TOTAL

15

114

.467

.491

21 30

69 123 51 4.3 28

192 3.4 114

6

63

284

5.3

5.0

7 19

1

4 32 79 48 25

# 2015-16 GAME-BY-GAME

Opponent	GS	Min	FG	3FG	FT	0-D-T	PF	Α	то	В	S	Pts
HOLY CROSS (11/13)		22	1-5	-	3-4	2-6-8	4	1	2	3	1	5
FORDHAM (11/15)		18	5-7	-	2-6	2-5-7	-	1	-	3	2	12
at Tennessee (11/18)	*	24	1-4	-	1-2	1-3-4	5	1	2	1	1	3
CENTRAL CONN. STATE (11/22)	*	25	4-6	-	5-7	0-2-2	2	-	4	3	2	13
at Cal-State Northridge (11/27)	*	26	5-9	-	2-2	2-3-5	4	-	3	3	-	12
vs. BYU (11/28)	*	12	3-4	-	3-4	1-1-2	5	-	4	-	-	9
VIRGINIA TECH (12/3)	*	14	2-6	-	-	0-3-3	-	-	1	1	-	4
at USF (12/6)		9	1-6	-	3-4	-	4	-	-	2	-	5
YOUNGSTOWN STATE (12/8)		21	4-6	-	2-4	2-2-4	2	3	1	-	-	10
at St. Bonaventure (12/12)		17	0-5	-	1-2	0-5-5	3	-	3	-	1	1
SACRED HEART (12/20)		15	2-4	-	2-2	2-4-6	3	1	1	4	1	6
NORTHWESTERN (12/31)		23	3-8	-	-	5-8-13	3	2	3	-	-	6
at Minnesota (1/3)		18	1-4	-	1-3	1-6-7	3	1	2	-	-	3
MICHIGAN STATE (1/7)		19	4-7	-	2-4	3-2-5	1	1	-	2	2	10
at Wisconsin (1/10)		22	8-9	-	0-2	4-5-9	3	2	4	1	1	16
NEBRASKA (1/13)		9	1-1	-	-	1-1-2	2	-	1	-	-	2
MICHIGAN (1/17)		16	2-4	-	-	1-2-3	3	1	1	1	1	4
at Iowa (1/20)		10	3-4	-	-	0-2-2	3	-	2	-	-	6
at Illinois (1/23)		8	0-3	-	1-2	2-2-4	-	-	-	1	-	1
MARYLAND (1/27)		21	4-7	-	-	1-0-1	2	-	2	-	-	8
PURDUE (1/30)		13	0-3	-	2-2	1-1-2	5	-	1	-	-	2
at Nebraska (2/2)		4	0-3	-	-	2-0-2	1	-	1	-	1	-
RUTGERS (2/7)		11	2-3	-	1-2	0-1-1	1	-	3	-	1	5
at Michigan State (2/11)												
OHIO STATE (2/14)												
at Northwestern (2/17)												
at Michigan (2/20)												
IOWA (2/24)												
at Indiana (2/27)												

AGEE'S NUMBERS


S	Points	16 // at Wisconsin, 1/10/16
HIGHS	Rebounds	13 // Northwestern, 12/31/15
Ī	Assists	3 // Youngstown State, 12/8/15
NO	Steals	2 (3x) // Michigan State, 1/7/16
SEASON	Blocks	4 // Sacred Heart, 12/20/15
	Field Goals	8 // at Wisconsin, 1/10/16
2015-16	3-Pointers	//
15	Free Throws	5 // Central Conn. State, 11/22/15
20	Minutes	26 // at Cal St. Northridge, 11/27/15

	Points	21 (2x) // USF, 12/21/15
	Rebounds	13 // Northwestern, 12/31/15
	Assists	4 // Indiana, 1/22/15
G	Steals	4 // Indiana, 1/22/15
HIGHS	Blocks	5 // Rider, 12/14/14
Ī	Field Goals	9 (2x) // Rider, 12/14/14
ER	3-Pointers	//
CAREI	Free Throws	6 // Northwestern, 1/25/15
CA	Minutes	33 // USF, 12/21/15

	Points	16 // at Wisconsin, 1/10/16
	Rebounds	13 // Northwestern, 12/31/15
	Assists	4 // Indiana, 1/22/15
	Steals	4 // Indiana, 1/22/15
	Blocks	4 (2x)  // at Maryland, 2/23/15
HS	Field Goals	8 // at Wisconsin, 1/10/16
HIGHS	3-Pointers	//
9	Free Throws	6 // Northwestern, 1/25/15
B1G	Minutes	32 (2x)  // Indiana, 1/22/15

_		
	2015-16	Career
Double-Double		3
Scored 10+	6	24
Scored 20+		3
Had 10+ Rebounds	1	4
Had 5+ Assists		
Had 3+ Steals		2
Had 2+ Blocks	7	31
Made 3+ 3-Pointers		
LED PSU IN	(INCLU	JDES TIES)
Scoring		4
Rebounds	3	13
Assists	1	2
Steals		6
Blocks	9	38





# **Career Honors**

2014 Sporting News Preseason High School All-America Honorable Mention

# 2015-16 Season,

**Season:** Appeared in one game...Was injured at the end of the first quarter against Holy Cross (11/13)...Will miss the remainder of the season after having surgery (knee). **Holy Cross (11/13):** Scored three points...Had one rebound.

CARTER'S CAREER STATISTICS																									
						TOTA	L	3	-POI	NT				R	EBOUN	IDS									
YEAR	GP	GS	MIN	MPG	FG	Α	PCT	FG	Α	PCT	FT	Α	PCT	OFF	DEF	TOTAL	AVG	PF	F0	Α	то	В	S	PTS	AVG
2015-16	1	0	5	5.0	1	2	.500	1	2	.500	0	0	.000	1	0	1	1.0	0	0	0	0	0	0	3	3.0
TOTAL	1	0	5	5.0	1	2	.500	1	2	.500	0	0	.000	1	0	1	1.0	0	0	0	0	0	0	3	3.0



# 2015-16 GAME-BY-GAME

Opponent	GS	Min	FG	3FG	FT	0-D-T	PF	Α	то	В	S	Pts
HOLY CROSS (11/13)		5	1-2	1-2	-	1-0-1	-	-	-	-	-	3
FORDHAM (11/15)					[	DNP - Injui	у				-	
at Tennessee (11/18)					[	DNP - Injui	у				-	
CENTRAL CONN. STATE (11/22)					[	DNP - Injui	у				-	
at Cal-State Northridge (11/27)					[	DNP - Injui	у					
vs. BYU (11/28)					[	DNP - Injui	у					
VIRGINIA TECH (12/3)					[	DNP - Injui	у					
at USF (12/6)					[	DNP - Injui	у					
YOUNGSTOWN STATE (12/8)					[	DNP - Injui	у					
at St. Bonaventure (12/12)					[	DNP - Injui	у					
SACRED HEART (12/20)					[	DNP - Injui	у					
NORTHWESTERN (12/31)					[	DNP - Injui	у					
at Minnesota (1/3)					[	DNP - Injui	у					
MICHIGAN STATE (1/7)					[	DNP - Injui	у					
at Wisconsin (1/10)					[	DNP - Injui	у					
NEBRASKA (1/13)					[	DNP - Injui	у					
MICHIGAN (1/17)					[	DNP - Injui	у					
at Iowa (1/20)					[	DNP - Injui	у					
at Illinois (1/23)					[	DNP - Injui	у					
MARYLAND (1/27)					[	DNP - Injui	у					
PURDUE (1/30)					[	DNP - Injui	у					
at Nebraska (2/2)					[	DNP - Injui	у					
RUTGERS (2/7)					[	DNP - Injui	у					
at Michigan State (2/11)												
OHIO STATE (2/14)												
at Northwestern (2/17)												
at Michigan (2/20)												
IOWA (2/24)												
at Indiana (2/27)												

# **CARTER'S** NUMBERS

S	Points	3 // Holy Cross, 11/13/15
HIGHS	Rebounds	1 // Holy Cross, 11/13/15
Ē	Assists	//
NO	Steals	//
SEASON	Blocks	//
	Field Goals	1 // Holy Cross, 11/13/15
-16	3-Pointers	1 // Holy Cross, 11/13/15
2015-16	Free Throws	//
20	Minutes	5 // Holy Cross, 11/13/15
	Points	3 // Holy Cross 11/13/15

	Points	3 // Holy Cross, 11/13/15
	Rebounds	1 // Holy Cross, 11/13/15
	Assists	//
ر در	Steals	//
HIGHS	Blocks	//
H	Field Goals	1 // Holy Cross, 11/13/15
ЦЦ	3-Pointers	1 // Holy Cross, 11/13/15
CAREER	Free Throws	//
	Minutes	5 // Holy Cross, 11/13/15

	Points	//
	Rebounds	//
	Assists	//
	Steals	//
	Blocks	//
HS	Field Goals	//
HIGHS	3-Pointers	//
		//
<b>B1G</b>	Minutes	//

		2015-16	Career
	Double-Double		
	Scored 10+		
	Scored 20+		
	Had 10+ Rebounds		
	Had 5+ Assists		
RS	Had 3+ Steals		
<b>1</b> BE	Made 3+ 3-Pointers		
NUMBERS	LED PSU IN	(INCLU	IDES TIES)
	Scoring		
Ĕ	Rebounds		
DO	Assists		
PRODUCTION	Steals		
P	Blocks		





# RIANNA**banks**

2015-16 PENN STATE.

5-9 // Guard // 5th/Sr. // Newnan, Ga. // Fayette County // Connecticut

Major: Journalism & Broadcasting // Pronunciation: Bree-on-uh Banks

# Career Honors

2013 and 2014 National Champion (Connecticut) 2011 McDonald's High School All-American

# **Career Notes**

Played three seasons at Connecticut, winning National Championships in 2013 and 2014.

# WHAT THEY'RE SAYING ....

"Brianna Banks brings a little bit of swagger to the floor; a confidence that you don't really see that often. She adds a different type of in-tensity to this team because of her experience at Connecticut. That [attitude she brings] should payoff for this young Penn State team as they enter Big Ten play and go down the stretch of the season." - Carolyn Peck, ESPN color analyst

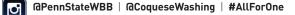
# 2015-16 Season.

Season: Appeared in 21 games with 20 starts. Holy Cross (11/13): Scored a then-career-high 20 points...Had three rebounds, two assists and three steals. Fordham (11/15): Scored 22 points, including three made three-pointers...Added three rebounds, two assists and two steals. at Ten**nessee (11/18):** Had one rebounds in two minutes before leaving the game with an injury. vs. BYU (11/28): Had one steal and one rebound in three minutes of action. Virginia Tech (12/3): Made her first start since injury...Connected on one three-pointer in 23 minutes of action...Grabbed two rebounds and had one steal, while dishing out three assists. at USF (12/6): Was oneof-five players to reach double-digit scoring with 10 points...Pulled down six rebounds...Dished out a team-high six helpers. Youngstown State (12/8): Tied a team-high six field goals, scoring 12 points...Tied a team-high four helpers...Grabbed four rebounds and added two steals and one block. at St. Bonaventure (12/12): Scored a team-high 26 points with 10 field goal, two three-pointers and four free throws...Pulled down three rebounds...Also had two steals, one assist and one block. Sacred Heart (12/20): Notched 17 points with six field goals, one three pointer and four free throws... Grabbed three rebounds...Tied a team-best three steals...Tallied one assist and one block. Northwestern (12/31): Went 7-for-19 from the floor... Made a career-high 11 free throws on 12 attempts...Pulled down seven rebounds and dished out two assists...Surpassed the 100-career steals mark with three swipes...Scored 25 points. at Minnesota (1/3): Notched five field goals and two three-pointers for 13 points...Had a team-high three blocks... Also had one steal and three assists. Michigan State (1/7): Notched 14 points with one three-pointer...Pulled down three rebounds...Added three

steals and two assists. at Wisconsin (1/10): Recorded her eighth-straight game in double figures with 12 points...Drained two three-pointers...Had two assists and one rebound. Nebraska (1/13): Was one-of-five players to reach double-digit scoring for the second time this season...Notched 15 points with seven field goals ... Grabbed four rebouds and dished out four assists...Also added two steals and one block. Michigan (1/17): Scored 19 points with eight field goals and three free throws...Had five rebounds...Tied a team-best five assists and two blocks while notching one steal. at lowa (1/20): Tied a team-high 16 points, going 5-for-11 from the floor...Knocked down five free throws...Pulled down three rebounds...Also dished out three assists and added one block and one steal. at Illinois (1/23): Notched 12 points with four free throws...Swatted a team-best two blocks...Also had three rebounds. Maryland (1/27): Scored eight points and added two assists and one steal. Purdue (1/30): Notched a team-high 22 points for her fifth 20-point performance of the season...Grabbed seven rebounds... Dished out two assists and had two steals. at Nebraska (2/2): Scored 12 points, including four free throws...Had three helpers, one steal and one block..Added one rebound. Rutgers (2/7): Notched 12 points and grabbed four rebounds...Added two steals...Went 8-for-8 from the charity stripe.

WOMEN'S BASKETBALL

BANKS'	CAR	EER	STATI	STICS																					
						TOTAL		;	3-P01	NT				R	EBOUN	IDS									
YEAR	GP	GS	MIN	MPG	FG	Α	PCT	FG	Α	PCT	FT	Α	PCT	OFF	DEF	TOTAL	AVG	PF	F0	Α	Т0	В	S	PTS	AVG
2011-12*	32	0	393	12.3	46	91	.505	3	24	.125	19	27	.704	5	30	35	1.1	27	0	32	31	3	25	114	3.6
2012-13*	21	0	359	17.1	56	117	.479	18	52	.346	23	33	.697	6	30	36	1.7	22	0	35	22	4	25	153	7.3
2013-14*	37	8	527	14.2	49	103	.476	13	44	.295	19	29	.655	20	37	57	1.5	42	1	45	27	6	34	130	3.5
2014-15										D	NP -	NCAA	TRANS	SFER	RULE										
2015-16	21	20	601	28.6	107	283	.378	18	65	.277	58	73	.795	9	56	65	3.1	60	3	47	51	13	31	290	13.8
PSU	21	20	601	28.6	107	283	.378	18	65	.277	58	73	.795	9	56	65	3.1	60	3	47	51	13	31	290	13.8
TOTAL*	111	28	1879	16.9	252	576	.438	57	198	.288	119	162	.735	40	153	193	1.7	151	4	159	131	26	115	687	6.2
* - Include	s thre	ee se	asons a	t Conne	ecticut																				
BANKS'	BIG .	TEN	STATI	STICS																					
						TOTAL		:	3-P01	NT				R	EBOUN	IDS									
YEAR	GP	GS	MIN	MPG	FG	Α	PCT	FG	Α	PCT	FT	Α	PCT	OFF	DEF	TOTAL	AVG	PF	F0	Α	TO	В	S	PTS	AVG
2015-16	12	12	383	31.9	63	189	.333	9	42	.214	45	57	.789	6	33	39	3.3	39	2	28	29	10	17	180	15.0
TOTAL	12	12	383	31.9	63	189	.333	9	42	.214	45	57	.789	6	33	39	3.3	39	2	28	29	10	17	180	15.0



# 2015-16 GAME-BY-GAME

Opponent	GS	Min	FG	3FG	FT	0-D-T	PF	Α	то	В	S	Pts
HOLY CROSS (11/13)	*	32	8-15	1-4	3-3	2-1-3	5	2	3	-	3	20
FORDHAM (11/15)	*	30	9-17	3-5	1-2	0-3-3	4	2	2	-	2	22
at Tennessee (11/18)	*	2	-	-	-	0-1-1	-	-	-	-	-	-
CENTRAL CONN. STATE (11/22)					D	NP - Injur	y					
at Cal-State Northridge (11/27)					D	NP - Injur	y					
vs. BYU (11/28)		3	-	-	-	0-1-1	1	-	-	-	1	-
VIRGINIA TECH (12/3)	*	23	1-4	1-2	-	0-2-2	2	3	6	-	1	3
at USF (12/6)	*	27	4-12	1-5	1-1	0-6-6	3	6	2	-	-	10
YOUNGSTOWN STATE (12/8)	*	35	6-14	0-2	-	1-3-4	4	4	4	1	2	12
at St. Bonaventure (12/12)	*	34	10-17	2-3	4-5	0-3-3	2	1	4	1	2	26
SACRED HEART (12/20)	*	32	6-15	1-2	4-5	0-3-3	1	1	1	1	3	17
NORTHWESTERN (12/31)	*	35	7-19	0-3	11-12	2-5-7	1	2	3	-	3	25
at Minnesota (1/3)	*	37	5-17	2-8	1-2	-	3	3	2	3	1	13
MICHIGAN STATE (1/7)	*	38	6-19	1-3	1-3	2-1-3	3	2	2	-	3	14
at Wisconsin (1/10)	*	31	5-16	2-5	-	0-1-1	2	2	3	-	-	12
NEBRASKA (1/13)	*	36	7-21	1-4	-	0-4-4	3	4	1	1	2	15
MICHIGAN (1/17)	*	31	8-21	0-3	3-5	1-4-5	5	5	2	2	1	19
at Iowa (1/20)	*	24	5-11	1-4	5-6	0-3-3	4	3	3	1	1	16
at Illinois (1/23)	*	27	4-13	0-3	4-6	0-3-3	5	-	4	2	-	12
MARYLAND (1/27)	*	35	2-16	0-3	4-5	0-1-1	4	2	2	-	1	8
PURDUE (1/30)	*	40	8-17	2-5	4-5	1-6-7	4	2	5	-	2	22
at Nebraska (2/2)	*	29	4-12	0-1	4-5	0-1-1	1	3	-	1	1	12
RUTGERS (2/7)	*	20	2-7	-	8-8	0-4-4	4	-	2	-	2	12
at Michigan State (2/11)												
OHIO STATE (2/14)												
at Northwestern (2/17)												
at Michigan (2/20)												
IOWA (2/24)												
at Indiana (2/27)												

RANKS'	NUMBERS
DANNS	NOMDENS

S	Points	26 // at St. Bonaventure, 12/12/15
HIGHS	Rebounds	7 // Northwestern, 12/31/15
I	Assists	6 // at USF, 12/6/15
N O	Steals	3 (4x) // Michigan State, 1/7/16
SEASON	Blocks	3 // at Minnesota, 1/3/16
	Field Goals	10 // at St. Bonaventure, 12/12/15
-16	3-Pointers	3 // Fordham, 11/15/15
2015-16	Free Throws	11 // Northwestern, 12/31/15
20	Minutes	40 // Purdue, 1/30/16

	Points	26 // at St. Bonaventure, 12/12/15
	Rebounds	7 (2x) // Northwestern, 12/31/15
	Assists	6 (2x) // at USF 12/6/15
S	Steals	4 // Colgate, 11/28/12
HIGHS	Blocks	3 // at Minnesota, 1/3/16
Ī	Field Goals	10 // at St. Bonaventure, 12/12/15
ER	3-Pointers	4 // Colgate, 11/28/15
CAREE	Free Throws	11 // Northwestern, 12/31/15
CA	Minutes	40 // Purdue, 1/30/16

	Points	25 // Northwestern, 12/31/15
	Rebounds	7 // Northwestern, 12/31/15
	Assists	5 // Michigan, 1/17/16
	Steals	3 (2x) // Michigan State, 1/7/16
	Blocks	3 // at Minnesota, 1/3/16
HS	Field Goals	8 // Purdue, 1/30/16
HIGHS	3-Pointers	2 (2x) // at Wisconsin, 1/10/16
B1G F	Free Throws	11 // Northwestern, 12/31/15
<b>B</b> 1	Minutes	40 // Purdue, 1/30/16

	2015-16	Career *
Double-Double		
Scored 10+	16	29
Scored 20+	5	6
Had 10+ Rebounds		
Had 5+ Assists	2	5
Had 3+ Steals	4	13
Made 3+ 3-Pointers	1	5
LED PSU IN	(INCL)	UDES TIES)
Scoring	3	3
Rebounds	1	1
Assists	4	4
Steals	3	3
Blocks	6	6
	Scored 10+ Scored 20+ Had 10+ Rebounds Had 5+ Assists Had 3+ Steals Made 3+ 3-Pointers <i>LED PSU IN</i> Scoring Rebounds Assists Steals	Double-DoubleScored 10+16Scored 20+5Had 10+ ReboundsHad 5+ Assists2Had 3+ Steals4Made 3+ 3-Pointers1LED PSU INIINCLUScoring3Rebounds1Assists4Steals3

\* - Career totals include three seasons at UConn





# SIERRA MOORE

2015-16 PENN STATE.

5-11 // Guard // Sr./Jr. // Hanover, Pa. // Delone Catholic // Duke Major: Journalism & Broadcasting // Pronunciation: Cee-air-uh Moore

WOMEN'S BASKETBALL

# **Career Honors**

Academic All-Big Ten (2015) 2015 Honorable Mention All-Big Ten (Media) 2014 Georgia State Thanksgiving Tournament All-Tournament team 2012 McDonald's High School All-American

# **Career Notes**

Has appeared in 55 games with 30 starts in her career...All 30 starts have come as a Lady Lion...Earned Georgia State Thanksgiving Tournament All-Tournament team in 2014-15...Played her freshman season at Duke University in 2012-13, before transferring to Penn State and sitting out the 2013-14 season due to NCAA Transfer Rules... Was among a school-record seven Lady Lions to earn Academic All-Big Ten in 2014-15.

# 2015-16 Season,

Season: Will miss the remainder of the season after having surgery (knee).

MOORE'S	5 CA	REE		TISTIC	s																				
						TOTAL	-	3	8-P01	NT				R	EBOUN	NDS									
YEAR	GP	GS	MIN	MPG	FG	Α	PCT	FG	Α	PCT	FT	Α	PCT	0FF	DEF	TOTAL	AVG	PF	F0	Α	то	В	S	PTS	AVG
2012-13*	25	0	194	7.8	26	58	.448	0	0	.000	11	22	.500	11	13	24	1.0	21	0	12	6	2	11	63	2.5
2013-14										Ľ	NP -	NCAA	TRANS	SFER	RULE										
2014-15	30	30	1023	34.1	143	357	.401	3	11	.273	73	124	.589	63	89	152	5.1	62	3	116	109	15	36	362	12.1
PSU	30	30	1023	34.1	143	357	.401	3	11	.273	73	124	.589	63	89	152	5.1	62	3	116	109	15	36	362	12.1
TOTAL*	55	30	1217	22.1	169	415	.407	3	11	.273	84	146	.575	74	102	176	3.2	83	3	128	115	17	47	425	7.7
* - Include	s one	seas	son at D	luke																					
MOORE'S	S BIO	) TE	N STA	гізтіс	-																				
						TOTAL			8-P0I	NT				R	EBOUN	NDS									
<b>YEAR</b> 2014-15	<b>GP</b> 18	<b>GS</b> 18	<b>MIN</b> 603	<b>MPG</b> 33.5	<b>FG</b> 85	<b>A</b> 221	<b>РСТ</b> .385	<b>FG</b> 0	<b>A</b> 6	<b>PCT</b> .000	<b>FT</b> 35	<b>A</b> 66	<b>РСТ</b> .530	<b>0FF</b> 44	<b>DEF</b> 52	<b>TOTAL</b> 96	<b>AVG</b> 5.3	<b>PF</b> 34	<b>F0</b> 1	<b>A</b> 64	<b>то</b> 70	<b>B</b> 8	<b>s</b> 24	<b>PTS</b> 205	<b>AVG</b> 11.4

35

18 18

603

33.5

85

221 .385

0 6 .000

TOTAL

66

.530

44 52

96 5.3 34

1

64 70

205 11.4

8 24

# 2015-16 GAME-BY-GAME

Opponent	GS	Min	FG	3FG	FT	0-D-T	PF	Α	то	в	s	Pts
HOLY CROSS (11/13)						DNP - Inju	у					
FORDHAM (11/15)					[	DNP - Inju	гy					
at Tennessee (11/18)					[	DNP - Inju	гy					
CENTRAL CONN. STATE (11/22)					[	DNP - Inju	гy					
at Cal-State Northridge (11/27)						DNP - Inju	гy					
vs. BYU (11/28)						DNP - Inju	гy					
VIRGINIA TECH (12/3)						DNP - Inju	гy					
at USF (12/6)						DNP - Inju	у					
YOUNGSTOWN STATE (12/8)						DNP - Inju	у					
at St. Bonaventure (12/12)						DNP - Inju	гy					
SACRED HEART (12/20)						DNP - Inju	гy					
NORTHWESTERN (12/31)						DNP - Inju	гy					
at Minnesota (1/3)						DNP - Inju	гy					
MICHIGAN STATE (1/7)						DNP - Inju	у					
at Wisconsin (1/10)					E	DNP - Inju	у					
NEBRASKA (1/13)					E	DNP - Inju	у					
MICHIGAN (1/17)					E	DNP - Inju	у					
at Iowa (1/20)						DNP - Inju	гy					
at Illinois (1/23)						DNP - Inju	гy					
MARYLAND (1/27)						DNP - Inju	гy					
PURDUE (1/30)						DNP - Inju	гy					
at Nebraska (2/2)						DNP - Inju	гy					
RUTGERS (2/7)						DNP - Inju	гy					
at Michigan State (2/11)						DNP - Inju	гy					
OHIO STATE (2/14)												
at Northwestern (2/17)												
at Michigan (2/20)												
IOWA (2/24)												
at Indiana (2/27)												

MOORE'S	NUMBERS
---------	---------

ຸ	Points	//
HIGHS	Rebounds	//
I	Assists	//
Z	Steals	//
SEASUN	Blocks	//
	Field Goals	//
9L-GL0Z	3-Pointers	//
Ω Ξ	Free Throws	//
Z	Minutes	//

Points	21 // Wagner, 12/7/14
Rebounds	14 // Wisconsin, 3/1/15
Assists	8 // Minnesota, 2/15/15
Steals	2 (2x) // Michigan State, 2/11/15
Blocks	2 (3x) // at Michigan, 1/1/15
Field Goals	8 (2x) // Ohio State, 2/26/15
3-Pointers	1 (3x) // USF, 12/21/14
Free Throws	11 // Wagner, 12/7/14
Minutes	41 // USF, 12/21/14
	Rebounds Assists Steals Blocks Field Goals 3-Pointers Free Throws

	Points	18 (2x) // Ohio State, 2/26/15
	Rebounds	14 // Wisconsin, 3/1/15
	Assists	8 // Minnesota, 2/15/15
	Steals	4 (2x) // Michigan State, 2/11/15
	Blocks	2 // at Michigan, 1/1/15
HS	Field Goals	8 (2x) // Ohio State, 2/26/15
HIGHS	3-Pointers	//
G	Free Throws	5 // Indiana, 1/22/15
<b>B1</b>	Minutes	40 (2x) // at Rutgers, 2/1/15

	2015-16	Career
Double-Double		3
Scored 10+		24
Scored 20+		3
Had 10+ Rebounds		3
Had 5+ Assists		10
Had 3+ Steals		5
Made 3+ 3-Pointers		1
LED PSU IN	(INCLU	IDES TIES)
Scoring		9
Rebounds		3
Assists		17
Steals		9
Blocks		3





KEKE SEVILLIAN 5-7 // Guard // Jr./Jr. // Goodrich, Mich. // Goodrich

2015-16 PENN STATE.

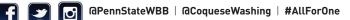
Major: Journalism & Broadcasting // Pronunciation: Key-key Civilian

WOMEN'S BASKETBALL

# 2015-16 Season,

Season: Appeared in 10 games with one start. Holy Cross (11/13): Scored seven points..added one rebound and two steals. Fordham (11/15): Registered three steals, one block and one assist. at Tennessee (11/18): Scored two points with two rebounds...Added two steals. Central Connecticut State (11/22): Netted five points...Added two assists, one rebound and one steal. at Cal State Northridge (11/27): Had three steals and one point. vs. BYU (11/28): Handed out three assists with two steals in her first start of the season...Scored two points. Virginia Tech (12/3): Had one assists and one steal in 13 minutes of action. at USF (12/6): Notched one three-pointer... Swiped two steals. Youngstown State (12/8): Netted one basket and had one free throw for three points...Grabbed five rebounds...Swiped a teambest three steals and added one assist. at St. Bonaventure (12/12): Had one basket and an assist.

SEVILLI	AN'S	CAF	REER	STATIS	TICS																				
						TOTAL	-	:	B-POI	NT				R	EBOUI	NDS									
YEAR	GP	GS	MIN	MPG	FG	Α	PCT	FG	Α	PCT	FT	Α	PCT	OFF	DEF	TOTAL	AVG	PF	F0	Α	то	в	S	PTS	AVG
2013-14	22	0	120	5.5	8	28	.286	4	13	.308	11	13	.846	1	11	12	0.5	19	0	5	15	0	8	31	1.4
2014-15	30	19	588	19.6	33	91	.363	11	37	.297	12	26	.462	14	27	41	1.4	56	0	37	33	5	29	89	3.0
2015-16	10	1	212	21.2	10	31	.323	3	16	.188	1	4	.250	5	8	13	1.3	24	0	9	11	1	20	24	2.4
TOTAL	62	20	920	14.8	51	150	.340	18	66	.273	24	43	.558	20	46	66	1.1	99	0	51	59	6	57	144	2.3
SEVILLI	AN'S	BIG	TEN S	STATIS	TICS																				
						TOTAL	-	:	B-POI	ΝТ				R	EBOUI	NDS									
YEAR	GP	GS	MIN	MPG	FG	Α	PCT	FG	Α	PCT	FT	Α	PCT	OFF	DEF	TOTAL	AVG	PF	F0	Α	то	В	S	PTS	AVG
2013-14	10	0	30	3.0	1	7	.143	1	4	.250	1	3	.333	1	2	3	0.3	1	0	1	2	0	1	4	0.4
2014-15	18	17	393	21.8	23	51	.451	7	21	.333	8	13	.615	7	18	25	1.4	33	0	15	21	3	15	61	3.4
TOTAL	28	17	423	15.1	24	58	.414	8	25	.320	9	16	.563	8	20	28	1.0	34	0	16	23	3	16	65	2.3



# 2015-16 GAME-BY-GAME

Opponent	GS	Min	FG	3FG	FT	0-D-T	PF	Α	то	В	S	Pts
HOLY CROSS (11/13)		15	3-6	1-3	-	1-0-1	1	-	-	-	2	7
FORDHAM (11/15)		10	0-1	0-1	-	1-1-2	2	1	-	1	3	-
at Tennessee (11/18)		23	1-3	0-1	-	1-1-2	3	-	2	-	2	2
CENTRAL CONN. STATE (11/22)		23	2-6	1-4	-	1-0-1	2	2	3	-	1	5
at Cal-State Northridge (11/27)		27	0-1	0-1	-	0-1-1	4	-	2	-	3	-
vs. BYU (11/28)	*	29	1-5	0-2	-	1-0-1	4	3	-	-	2	2
VIRGINIA TECH (12/3)		13	-	-	0-2	-	2	1	1	-	1	-
at USF (12/6)		27	1-1	1-1	-	-	2	-	1	-	2	3
YOUNGSTOWN STATE (12/8)		24	1-5	0-2	1-2	0-5-5	2	1	1	-	3	3
at St. Bonaventure (12/12)		21	1-3	-	-	-	2	1	1	-	1	2
SACRED HEART (12/20)					D	)NP - Inju	ry					
NORTHWESTERN (12/31)					D	)NP - Inju	ry					
at Minnesota (1/3)					D	)NP - Inju	ry					
MICHIGAN STATE (1/7)					D	)NP - Inju	ry					
at Wisconsin (1/10)					D	)NP - Inju	ry					
NEBRASKA (1/13)					E	)NP - Injui	ry					
MICHIGAN (1/17)					E	)NP - Injui	ry					
at Iowa (1/20)					E	)NP - Injui	ry					
at Illinois (1/23)					E	)NP - Injui	ry					
MARYLAND (1/27)					C	)NP - Injui	ry					
PURDUE (1/30)					E	)NP - Injui	ry					
at Nebraska (2/2)					E	)NP - Injui	ry					
RUTGERS (2/7)					E	)NP - Injui	ry					
at Michigan State (2/11)												
OHIO STATE (2/14)												
at Northwestern (2/17)												
at Michigan (2/20)												
IOWA (2/24)												
at Indiana (2/27)												

# SEVILLIAN'S NUMBERS

S	Points	7 // Holy Cross, 11/13/15
HIGHS	Rebounds	5 // Youngstown State, 12/8/15
Ī	Assists	3 // vs. BYU, 11/28/15
NO	Steals	3 (3x) // Youngstown State, 12/8/15
SEASON	Blocks	1 // Fordham, 11/15/15
	Field Goals	3 // Holy Cross, 11/13/15
-16	3-Pointers	1 (3x) // at USF, 12/6/15
2015-16	Free Throws	1 // Youngstown State, 12/8/15
20	Minutes	29 // vs. BYU, 11/28/15

	Points	10 // at Purdue, 2/8/15
	Rebounds	4 (3x) // at Iowa, 12/28/14
	Assists	5 // Towson, 11/14/14
G	Steals	4 // St. Francis (Pa.), 11/8/13
HIGHS	Blocks	1 (6x) // Fordham, 11/15/15
Ŧ	Field Goals	3 (7x) // Holy Cross, 11/13/15
ER	3-Pointers	2 (3x) // at Purdue, 2/8/15
CAREER	Free Throws	4 // St. Francis (Pa.), 11/8/13
CA	Minutes	36 (2x) // Illinois, 1/4/15

	Points	10 // at Purdue, 2/8/15
	Rebounds	4 // at Iowa, 12/28/14
	Assists	4 (3x) // Ohio State, 2/26/15
	Steals	3 // at Wisconsin, 1/6/15
	Blocks	1 (3x) // at Maryland, 2/23/15
HS	Field Goals	3 (5x) // Michigan State, 2/11/15
HIGHS	3-Pointers	2 (2x) // at Purdue, 2/8/15
G	Free Throws	3 (3x) // at Purdue, 2/8/15
<b>B</b> 10	Minutes	36 (2x) // Illinois, 1/4/15

	2015-16	Career
Double-Double		
Scored 10+		1
Scored 20+		
Had 10+ Rebounds		
Had 5+ Assists		1
Had 3+ Steals	3	7
Made 3+ 3-Pointers		
LED PSU IN	(INCLU	IDES TIES)
Scoring		
Rebounds		
Assists		1
Steals	3	11
Blocks		





JIYA **PAGE** 

2015-16 PENN STATE

5-7 // Guard // Fr./Fr. // Chicago, Ill. // Marian Catholic

Major: Economics // Pronunciation: tuh-nye-uh Page

# Career Honors

Big Ten Freshman of the Week (Jan. 4, 2016) 2015 Jordan Brand Classic Participant

# WHAT THEY'RE SAYING ....



am not sure if I have ever recruited a player harder [than I did Teniya]. she is a really good player. She was clutch down the stretch, went nine-for-nine from the foul line...and her pull up jumper is hard to stop. She played 39 minutes and only had one turnover, she is pretty special at the point guard position for Penn State." - Matt Bollant, Illinois head coach

# 2015-16 Season

Season: Started 23 games...Has at least 10 points in all but four games of her career...Became just the fifth freshman to eclipse the 30-point mark in a game, scoring a career-high 31 points against Michigan. Holy Cross (11/13): Scored 15 points...Handed out seven assists...Added two rebounds and one steal. Fordham (11/15): Tallied 11 points and six assists...Added three rebounds...Did not commit a turnover. at Tennessee (11/18): Scored 15 points with five assists...Chipped in three steals and four rebounds. Central Connecticut State (11/22): Netted 14 points with four assists... Also grabbed four rebounds and had two steals. at Cal State Northridge (11/27): Scored a career-high 26 points on 9-of-13 shooting from the field and 7-of-10 from free throw line...Grabbed eight rebounds, handed out six assists and collected four steals...Led the team points, rebounds, assists and steals. vs. BYU (11/28): Netted 10 points with four assists and two steals...Added her first career block...Pulled down eight rebounds. Virginia Tech (12/3): Reached double-digit scoring for the seventh-straight game with 16, including four free throws...Grabbed a team-high seven boards and dished out a team-best four assists...Also led the team with three steals. at USF (12/6): Went 5-for-13 from the floor with 15 points ... Drained four free throws...Had five defensive rebounds and dished out one assist, while tallying one steal. Youngstown State (12/8/15): Tallied six points and five rebounds...Tied a team-high four assists and added one steal. at St. Bonaventure (12/12): Scored seven points, going 5-for-6 from the charity stripe...Pulled down six rebounds, including two offensive boards...Had one steal. Sacred Heart (12/20): Tied a team-high seven field goals and made one three-pointer for 15 points...Nabbed four rebounds... Dished out a team-high seven assists to tie a career-high...Added one steal. Northwestern (12/31): Scored a team-best 27 points, going 9-for-20 from the field and 4-for-8 from three-point land...Made five free throws...Grabbed two rebounds...Dished out one assist and had one steal. at Minnesota

(1/3): Went 6-for-15 from the floor and 2-for-4 from three-point land... Had three assists and pulled down two rebounds...Also added a block and a team-best two steals. Michigan State (1/7): Led the team with 16 points, including going 5-for-8 from the charity stripe...Grabbed five rebounds... Swiped the ball three times and dished out two assists...Notched one block. at Wisconsin (1/10): Dropped two three-pointers on three attempts for six points...Tied a team-best three assists...Also had four rebounds, including three offensive boards. Nebraska (1/13): Scored a team-best 19 points with two three-pointers...Grabbed four rebounds, including three offensive boards...Added one assist. Michigan (1/17): Led Penn State with 31 points, becoming just the fifth freshmen in Lady Lion history to eclipse 30 points... Went 10-for-10 from the charity stripe...Had two rebounds...Also dished out three assists and tied a team-best four steals. at Iowa (1/20): Notched 14 points with five coming from the charity stripe...Grabbed seven rebounds, including two offensive boards...Had four assists, one block and one steal. at Illinois (1/23) Scored 20-or-more points for the fourth time this season with a team-best 27 points...Also had two assists and went 9-for-9 from the free throw line. Maryland (1/27): Notched 10 points, going 4-for-9 from the field and 2-for-2 from the charity stripe...Dished out a team-best four assists...Added two rebounds. Purdue (1/30): Made six field goals and went 2-for-2 from the line to score 16 poiints for Penn State...Dished out a teambest five helpers...Added one rebound and one steal. at Nebraska (2/2): Had a team-high seven assists...Scored nine points, five of which came from the charity stripe...Had a team-best two steals. Rutgers (2/7): Notched a team-best 18 points and four assists...Had two rebounds.

WOMEN'S BASKETBALL

PAGE'S (	CARE	EER	STATE	STICS																						
						TOTAL		3	B-POII	T				RI	BOUN	NDS										
YEAR	GP	GS	MIN	MPG	FG	Α	PCT	FG	Α	PCT	FT	Α	РСТ	OFF	DEF	TOTAL	AVG	PF	F0	Α	то	В	S	PTS	AVG	
2015-16	23	23	858	37.3	126	305	.413	26	62	.419	81	109	.743	29	63	92	4.0	53	0	87	55	4	34	359	15.6	
TOTAL	23	23	858	37.3	126	305	.413	26	62	.419	81	109	.743	29	63	92	4.0	53	0	87	55	4	34	359	15.6	
PAGE'S I	BIG 1	<b>FEN</b>	STATI	STICS																						
PAGE'S I	BIG 1	<b>FEN</b>	STATI	STICS		TOTAL		3	8-P011	Т				RI	EBOUN	NDS										
PAGE'S I	BIG 1 <sub>GP</sub>		STATI: MIN	STICS MPG	FG	TOTAL A	РСТ	3 FG	8-POII A	NT PCT	FT	А	РСТ	RI OFF			AVG	PF	FO	А	то	в	s	PTS	AVG	
					<b>FG</b> 69						<b>FT</b> 52	<b>A</b> 65	<b>PCT</b> .800				<b>AVG</b> 3.0	<b>PF</b> 28	<b>F0</b> 0	<b>A</b> 39	<b>TO</b> 33	<b>B</b> 3	<b>s</b> 15	<b>PTS</b> 209	<b>AVG</b> 17.4	



# 2015-16 GAME-BY-GAME


Opponent	GS	Min	FG	3FG	FT	0-D-T	PF	Α	то	в	S	Pts
HOLY CROSS (11/13)	*	38	6-11	1-3	2-8	0-2-2	2	7	4	-	1	15
FORDHAM (11/15)	*	38	5-11	1-1	-	2-1-3	1	6	-	-	-	11
at Tennessee (11/18)	*	38	6-16	1-3	2-2	0-4-4	1	5	4	-	3	15
CENTRAL CONN. STATE (11/22)	*	31	6-9	-	2-2	1-3-4	2	4	4	-	2	14
at Cal-State Northridge (11/27)	*	32	9-13	1-1	7-10	2-6-8	4	6	1	-	4	26
vs. BYU (11/28)	*	38	3-15	1-3	3-7	3-5-8	4	4	2	1	2	10
VIRGINIA TECH (12/3)	*	37	6-16	0-4	4-5	3-4-7	4	4	2	-	3	16
at USF (12/6)	*	33	5-13	1-2	4-4	0-5-5	2	1	2	-	1	15
YOUNGSTOWN STATE (12/8)	*	37	3-13	0-2	0-0	1-4-5	-	4	-	-	1	6
at St. Bonaventure (12/12)	*	34	1-7	0-2	5-6	2-4-6	3	-	1	-	1	7
SACRED HEART (12/20)	*	39	7-11	1-1	-	2-2-4	2	7	2	-	1	15
NORTHWESTERN (12/31)	*	40	9-20	4-8	5-10	0-2-2	2	1	2	-	1	27
at Minnesota (1/3)	*	36	6-15	2-4	2-2	2-0-2	4	3	2	1	2	16
MICHIGAN STATE (1/7)	*	38	5-13	1-2	5-8	2-3-5	1	2	5	1	3	16
at Wisconsin (1/10)	*	35	2-10	2-3	-	3-1-4	2	3	4	-	-	6
NEBRASKA (1/13)	*	34	7-18	2-3	3-3	3-1-4	2	1	-	-	-	19
MICHIGAN (1/17)	*	37	10-17	1-2	10-10	0-2-2	4	3	3	-	4	31
at Iowa (1/20)	*	38	4-10	1-3	5-6	2-5-7	2	4	2	1	1	14
at Illinois (1/23)	*	39	8-15	2-7	9-9	0-5-5	2	2	1	-	1	27
MARYLAND (1/27)	*	36	4-9	0-1	2-2	0-2-2	-	4	-	-	-	10
PURDUE (1/30)	*	50	6-19	2-2	2-2	0-1-1	4	5	9	-	1	16
at Nebraska (2/2)	*	40	2-8	0-2	5-6	-	2	7	1	-	2	9
RUTGERS (2/7)	*	40	6-16	2-3	4-7	1-1-2	3	4	4	-	-	18
at Michigan State (2/11)												
OHIO STATE (2/14)												
at Northwestern (2/17)												
at Michigan (2/20)												
IOWA (2/24)												
at Indiana (2/27)												



S	Points	31 // Michigan, 1/17/16
HIGHS	Rebounds	8 (2x) // vs. BYU, 11/28/15
	Assists	7 (3x) // at Nebraska, 2/2/16
NO	Steals	4 (2x) // Michigan, 1/17/16
SEASON	Blocks	1 (4x) // at Iowa, 1/20/16
	Field Goals	10 // Michigan, 1/17/16
-16	3-Pointers	4 // Northwestern, 12/31/15
2015-16	Free Throws	10 // Michigan, 1/17/16
20	Minutes	50 // Purdue, 1/30/16

	Points	31 // Michigan, 1/17/16
	Rebounds	8 (2x) // vs. BYU, 11/28/15
	Assists	7 (3x) // at Nebraska, 2/2/16
G	Steals	4 (2x) // Michigan, 1/17/16
HIGHS	Blocks	1 (4x) // at Iowa, 1/20/16
Ē	Field Goals	10 // Michigan, 1/17/16
ER	3-Pointers	4 // Northwestern, 12/31/15
CAREER	Free Throws	10 // Michigan, 1/17/16
CA	Minutes	50 // Purdue, 1/30/16

	Points	31 // Michigan, 1/17/16
	Rebounds	7 // at Iowa, 1/20/16
	Assists	7 // at Nebraska, 2/2/16
	Steals	4 // Michigan, 1/17/16
	Blocks	1 (3x) // at Iowa, 1/20/16
HS	Field Goals	10 // Michigan, 1/17/16
HIGHS	3-Pointers	4 // Northwestern, 12/31/15
G	Free Throws	10 // Michigan, 1/17/16
B	Minutes	50 // Purdue, 1/30/16







# -Y SPANN

2015-16 PENN STATE.

5-6 // Guard // Jr./So. // Laurel, Md. // Good Counsel

Major: Advertising & Public Relations // Pronunciation: Lindsey Spann

# **Career Honors**

Academic All-Big Ten (2015) Big Ten Freshman of the Week (Dec. 30, 2014)

# **Career Notes**

Just the fifth freshman since 1980-81 to lead the team in scoring average, joining Maggie Lucas (2010-11), Tyra Grant (2006-07), Kelly Mazzante (2000-01) and Susan Robinson (1988-89)...Ranks No. 7 all-time on the Penn State freshman scoring list with 384 points in 2014-15...Finished 2014-15 ranked No. 6 on the Penn State freshman three pointers made list (37)... Reached double-figure in scoring in each of her first eight career games, a feat not accomplished by Penn State's top two career scoring leaders, Kelly Mazzante and Maggie Lucas...Earned Big Ten Freshman of the Week once during her rookie season; Dec. 30, 2014...Was among a school-record seven Lady Lions to earn Academic All-Big Ten in 2014-15.

# 2015-16 Season,

Season: Appeared in 23 games with 18 starts. Holy Cross (11/13): Scored five points...Added four rebounds, four assists and four steals. Fordham (11/15): Scored four points with five rebounds...Chipped in two assists and two steals. at Tennessee (11/18): Connected on three triples on her way to 14 points...Had five assists, three rebounds, two steals and one block. Central Connecticut State (11/22): Had seven points ... Added two assists and two steals. at Cal State Northridge (11/27): Netted 12 points on 5-of-12 shooting, including two three-pointers...Added two assists and one steal. Virginia Tech (12/3): Scored a team-high 20 points, going six-for-six from the charity stripe...Knocked down two three-pointers...Had one rebound, two assists and one steal. at USF (12/6): Posted 17 points, going 5-for-10 from the field...Dropped three three-pointers...Went 4-for-4 from the charity stripe...Dished out three assists and had one steal. Youngstown State (12/8): Notched three three-pointers on her way to 13 points...Handed out two helpers and grabbed one rebound. at St. Bonaventure (12/12): Made five field goals and five free throws, while dropping two treys for 17 points... Had four rebounds...Added two assists and a team-high three steals.

Sacred Heart (12/20): Scored a team-best and a season-high 23 points with seven field goals and eight free throws...Tallied five rebounds...Had five assits and tied a team-high three steals. Northwestern (12/31): Scored two points and one rebound...Had one assist. at Minnesota (1/3): Notched a team-best 30 points, making her the first player since Maggie Lucas to post a 30-point game, Feb. 13, 2014...Went 7-for-11 from beyond the arc...Pulled down three rebounds...Had two assists.

# 

Michigan State (1/7): Made one free throw and pulled down two rebounds in 21 minutes of action. at Wisconsin (1/10): Made nine field goals and drained three three-pointers for a team-high 21 points...Grabbed five rebounds, including three offensive boards...Tied a team-high three assists and notched a team-best three steals. Nebraska (1/13): Had two three-pointers and two jump shots for 10 points...Was one-of-five players to reach double-digit scoring for the second time this season ... Pulled down one rebound ... Had a team-high five assists...Nabbed one steal. Michigan (1/17): Dropped five three-pointers on nine attemps for 17 points...Also pulled down two rebounds and had one steal. at Iowa (1/20): Tied a team-high 16 points ... Dished out a team-best eight helpers...Also had six rebounds and two steals...Went a perfect 4-for-4 from the charity stripe. at Illinois (1/23): Knocked down three three-pointers for nine points...Had a team-high three helpers and notched one steal...Grabbed two defensive rebounds. Maryland (1/27): Scored a team-high 14 points with two three-pointers...Added two assists and two rebounds. Purdue (1/30): Was one of five players to notch double-digit scoring with 15 points...Went 5-for-5 from the charity stripe... Had four rebounds, two asssits and two steals. at Nebraska (2/2): Went .500 from the field, going 5-for-10...Drained four three-pointers on six attempts...Pulled down three rebounds...Added three assists. Rutgers (2/7): Brought down a team-best nine rebounds...Scored 13 points and added three assists...Also had a team-high three steals.

WOMEN'S BASKETBALL

SPANN'S																									
						TOTAL	-		3-POII	NT				R	EBOUN	NDS									
YEAR	GP	GS	MIN	MPG	FG	Α	PCT	FG	Α	PCT	FT	Α	PCT	0FF	DEF	TOTAL	AVG	PF	FO	Α	T0	в	S	PTS	AVG
2014-15	29	17	876	30.2	144	380	.379	37	117	.316	59	83	.711	8	66	74	2.6	65	2	88	106	0	32	384	13.2
2015-16	23	18	729	31.7	102	290	.352	46	141	.326	46	52	.885	14	53	6	2.9	49	1	61	42	1	32	296	12.9
TOTAL	52	35	1605	30.9	246	670	.367	83	258	.322	105	135	.778	22	119	141	2.7	114		149	148	1	64	680	13.1
SPANN'S	5 BIG	; TEI		ISTIC	S																				
SPANN'S	5 BIG	TEI	N STAT	ISTIC		TOTAL		;	3-P011	NT				RI	EBOUN	NDS									
SPANN'S YEAR	GP GP	GS	N STAT	ISTIC: MPG		TOTAL A	РСТ	FG	3-POII A	NT PCT	FT	А	РСТ	RI OFF			AVG	PF	F0	А	то	в	s	PTS	AVG
											<b>FT</b> 28	<b>A</b> 38	<b>PCT</b> .737				<b>AVG</b> 2.4	<b>PF</b> 31	<b>F0</b> 0	<b>A</b> 45	<b>TO</b> 66	<b>B</b> 0	<b>s</b> 15	<b>PTS</b> 209	<b>AVG</b> 12.3
YEAR		GS	MIN	MPG		Α	PCT	FG	Α	PCT				OFF	DEF	TOTAL	0 /		<b>F0</b> 0 0			<b>B</b> 0 0			

# 2015-16 GAME-BY-GAME

Opponent	GS	Min	FG	3FG	FT	0-D-T	PF	Α	то	В	S	Pts
HOLY CROSS (11/13)		27	1-9	0-6	3-4	0-4-4	-	4	1	-	4	5
FORDHAM (11/15)		20	2-10	0-3	-	2-3-5	1	2	3	-	2	4
at Tennessee (11/18)		33	5-12	3-7	1-2	0-3-3	2	5	2	1	2	14
CENTRAL CONN. STATE (11/22)	*	26	1-6	1-2	4-4	0-1-1	-	2	1	-	2	7
at Cal-State Northridge (11/27)	*	30	5-12	2-7	-	0-1-1	2	2	5	-	1	12
vs. BYU (11/28)		31	1-6	0-3	-	0-1-1	3	-	1	-	-	2
VIRGINIA TECH (12/3)		32	6-12	2-5	6-6	0-1-1	4	2	3	-	1	20
at USF (12/6)	*	29	5-10	3-7	4-4	0-1-1	5	3	1	-	1	17
YOUNGSTOWN STATE (12/8)	*	28	4-12	3-7	2-4	0-1-1	-	2	2	-	-	13
at St. Bonaventure (12/12)	*	36	5-13	2-6	5-6	1-3-4	2	2	1	-	3	17
SACRED HEART (12/20)	*	34	7-20	1-6	8-8	2-3-5	3	5	2	-	3	23
NORTHWESTERN (12/31)	*	31	1-7	0-3	-	0-1-1	4	1	2	-	-	2
at Minnesota (1/3)	*	34	10-18	7-11	3-3	0-3-3	4	2	3	-	-	30
MICHIGAN STATE (1/7)	*	21	0-8	0-2	1-2	0-2-2	-	-	-	-	-	1
at Wisconsin (1/10)	*	38	9-24	3-12	-	3-2-5	2	3	-	-	3	21
NEBRASKA (1/13)	*	25	4-12	2-6	-	0-1-1	2	5	2	-	1	10
MICHIGAN (1/17)	*	37	6-13	5-9	-	1-1-2	2	-	2	-	1	17
at Iowa (1/20)	*	36	5-14	2-7	4-4	0-6-6	1	8	3	-	2	16
at Illinois (1/23)	*	36	3-12	3-9	-	0-2-2	1	3	-	-	1	9
MARYLAND (1/27)	*	33	6-18	2-7	-	0-2-2	1	2	4	-	-	14
PURDUE (1/30)	*	45	5-13	0-3	5-5	1-3-4	4	2	1	-	2	15
at Nebraska (2/2)	*	32	5-10	4-6	-	0-3-3	4	3	1	-	-	14
RUTGERS (2/7)	*	35	6-19	1-7	-	4-5-9	2	3	2	-	3	13
at Michigan State (2/11)												
OHIO STATE (2/14)												
at Northwestern (2/17)												
at Michigan (2/20)												
IOWA (2/24)												
at Indiana (2/27)												



S	Points	30 // at Minnesota, 1/3/16
HIGHS	Rebounds	9 // Rutgers, 2/7/16
	Assists	8 // at Iowa, 1/20/16
NO	Steals	4 // Holy Cross, 11/13/15
SEASON	Blocks	1 // at Tennessee, 11/18/15
	Field Goals	10 // at Minnesota, 1/3/16
15-16	3-Pointers	7 // at Minnesota, 1/3/16
15	Free Throws	8 // Sacred Heart, 12/20/15
20	Minutes	45 // Purdue, 1/30/16

	Points	30 // at Minnesota, 1/3/16						
	Rebounds	9 // Rutgers, 2/7/16						
	Assists	8 // at Iowa, 1/20/16						
G	Steals	4 // Holy Cross, 11/13/15						
HIGHS	Blocks	1 // at Tennessee, 11/18/15						
Ī	Field Goals	11 (2x) // USF, 12/21/14						
ER	3-Pointers	7 // at Minnesota, 1/3/16						
CAREER	Free Throws	8 // Sacred Heart, 12/20/15						
CAI	Minutes	45 // Purdue, 1/30/16						

	Points	30 // at Minnesota, 1/3/16
	Rebounds	9 // Rutgers, 2/7/16
	Assists	8 // at Iowa, 1/20/16
	Steals	3 // at Wisconsin, 1/10/16
	Blocks	//
HS	Field Goals	10 // at Minnesota, 1/3/16
HIGHS	3-Pointers	7 // at Minnesota, 1/3/16
B1G F	Free Throws	6 // at Iowa, 12/28/14
<b>B</b> 1	Minutes	45 // Purdue, 1/30/16

_		
	2015-16	Career
Double-Double		
Scored 10+	15	35
Scored 20+	4	10
Had 10+ Rebounds		
Had 5+ Assists	3	9
Had 3+ Steals	5	7
Made 3+ 3-Pointers	6	9
LED PSU IN	(INCLU	IDES TIES)
Scoring	6	23
Rebounds	1	2
Assists	5	15
Steals	5	11
Blocks		





6-2 // Forward // Jr./Jr. // Stone Mountain, Ga. // Stephenson

Major: Elementary Education // Pronunciation: kuh-LEE-uh Mitchell

Career Honors

Academic All-Big Ten (2015)

# **Career Notes**

Appeared in all 85 career games with 46 starts...Owns six career doubledoubles...Posted back-to-back doubles-doubles in 2014-15; vs. Indiana (1/22; 20 p, 11 r) and vs. Northwestern (1/25; 10 p, 15 r), to become the first Lady Lion to accomplish the feat since Nikki Greene did so on Jan. 27 & 30, 2011...Was among a school-record seven Lady Lions to earn Academic All-Big Ten in 2014-15.

2015-16 PENN STATE.

# 2015-16 Season

Season: Played in 23 games with 21 starts. Fordham (11/15): Scored 15 points with three rebounds. at Tennessee (11/18): Logged 11 points. Central Connecticut State (11/22): Tallied 12 points with eight rebounds... Added two assists and three steals. at Cal State Northridge (11/27): Scored 13 points to go along with six rebounds...Added two assists and one blocked shot. vs. BYU (11/28): Scored 11 points, incluing a 6-of-6 effort from the free throw line...Added two assists and blocked shot. Virginia Tech (12/3): Netted five points and grabbed six rebounds...Also had one three-pointer and an assist. at USF (12/6): Shot 70.0 percent from the floor, going 7-for-10...Also made four free throws for a team-high 18 points...Dished out two assists...Had one block and added three steals. Youngstown State (12/8): Posted her first double-double of the season with 16 points and 12 rebounds...Went 3-for-4 from the charity stripe...Added one assist and one steal. at St. Bonventure (12/12): Contributed five points with one free throw...Blocked one shot and grabbed five rebounds. Sacred Heart (12/20): Made five baskets from the field...Went 5-for-5 from the charity stripe... Tallied 15 points and 11 rebounds for her sixth career double-double...Also had one block and three steals. Northwestern (12/31): Was one-of-three Lady Lions to pull down 10-or-more rebounds with 11 boards...Scored eight points with one block and one steal. at Minnesota (1/3): Logged 29 minutes of play with seven points...Dished out a team-high four assists and tied a team-best seven rebounds. Michigan State (1/7): Dished out a teambest three helpers, while adding one steal...Scored five points, including one three-pointer...Grabbed five boards. at Wisconsin (1/10): Played 21 minutes with four points and one assist ... Pulled down three rebounds. Nebraska (1/13): Was one-of-five players to reach double-figure scoring for the second time this season with 14 points...Notched four rebounds... Went 4-for-4 from the charity stripe. Michigan (1/17): Scored eight points, including one three-pointer and one free throw...Had four rebounds...Also tallied two steals and one block.

# MITCHELL'S CAREER STATISTICS

at Iowa (1/20): Scored 12 points and grabbed seven rebounds...Posted a team-best three steals in 29 minutes of action. at Illinois (1/23): Led the Lady Lions with eight rebounds...Added nine points and one steal...Went 4-for-6 from the charity stripe. Maryland (1/27): Went 2-for-2 from the free throw line and scored eight points...Had two boards and a team-high two steals. Purdue (1/30): Notched her seventh career double-double with 10 points and a team-high 11 rebounds...Also led the team with four steals... Added one block. at Nebraska (2/2): Scored a team-high 16 points with two three-pointers and four free throws...Grabbed three rebounds...Had one steal. Rutgers (2/7): Scored three points...Also had two rebounds, one steal and one helper.

WOMEN'S BASKETBALL

MILICHEI		VAIN		IAI15																					
						TOTAL		:	3-P01	T				R	EBOUN	DS									
YEAR	GP	GS	MIN	MPG	FG	Α	PCT	FG	Α	PCT	FT	Α	PCT	0FF	DEF	TOTAL	AVG	PF	FO	Α	т0	в	S	PTS	AVG
2013-14	32	0	546	17.1	41	114	.360	1	14	.071	61	83	.735	40	100	140	4.4	64	2	28	26	5	20	144	4.5
2014-15	30	25	897	29.9	84	250	.336	11	56	.196	71	99	.717	58	151	209	7.0	102	6	43	70	18	45	250	8.3
2015-16	23	21	689	30.0	77	180	.428	13	37	.351	58	68	.853	34	88	122	5.3	76	5	22	43	8	26	225	9.8
TOTAL	85	46	2132	25.1	202	544	.371	25	107	.234	190	250	.760	132	339	471	5.5	242	13	93	139	31	91	619	7.3
MITCHE	LĽS	BIG	TEN S	TATIS	TICS																				
MITCHEI	LĽ'S	BIG	TEN S	TATIS		TOTAL		:	3-P011	ΝТ				RI	EBOUN	DS									
MITCHEI YEAR	L <b>ĽS</b> GP		TEN S	TATIS MPG		TOTAL A	РСТ	; FG	3-P011 A	NT PCT	FT	A	РСТ	RI OFF		IDS TOTAL	AVG	PF	F0	А	то	в	s	PTS	AVG
											<b>FT</b> 30	<b>A</b> 43	<b>PCT</b> .698				<b>AVG</b> 4.6	<b>PF</b> 32	<b>F0</b> 0	<b>A</b> 19	<b>TO</b> 11	<b>B</b> 4	<b>S</b> 8	<b>PTS</b> 64	<b>AVG</b> 4.0
YEAR	GP		MIN	MPG		Α	PCT	FG	A	PCT				OFF	DEF	TOTAL	, ,		<b>F0</b> 0 2		<b>TO</b> 11 42	<b>B</b> 4 12	-		
<b>YEAR</b> 2013-14	<b>GP</b> 16		<b>MIN</b> 264	<b>MPG</b> 16.5	<b>FG</b> 17	<b>A</b> 54	<b>PCT</b> .315	FG	<b>A</b> 6	<b>PCT</b> .000	30	43	.698	<b>OFF</b> 16	<b>DEF</b> 58	<b>TOTAL</b> 74	4.6	32	<b>F0</b> 0 2 1	19	11	<b>B</b> 4 12 3	8	64	4.0

# 2015-16 GAME-BY-GAME

Opponent	GS	Min	FG	3FG	FT	0-D-T	PF	Α	то	В	S	Pts
HOLY CROSS (11/13)	*	22	0-3	0-2	-	0-2-2	5	1	4	-	1	-
FORDHAM (11/15)	*	33	5-11	0-3	5-6	0-3-3	3	-	1	-	-	15
at Tennessee (11/18)	*	21	4-8	1-4	2-2	0-1-1	5	1	1	-	-	11
CENTRAL CONN. STATE (11/22)	*	33	4-10	1-2	3-4	1-7-8	1	2	2	-	3	12
at Cal-State Northridge (11/27)	*	29	4-10	1-2	4-4	2-4-6	4	2	8	1	-	13
vs. BYU (11/28)	*	29	2-8	1-1	6-6	0-1-1	5	2	2	1	-	11
VIRGINIA TECH (12/3)	*	30	2-8	1-2	-	1-5-6	1	1	2	-	-	5
at USF (12/6)	*	30	7-10	0-1	4-4	-	5	2	3	1	3	18
YOUNGSTOWN STATE (12/8)	*	27	6-10	1-2	3-4	6-6-12	4	1	2	-	1	16
at St. Bonaventure (12/12)	*	35	2-6	0-2	1-1	2-3-5	1	-	1	1	-	5
SACRED HEART (12/20)	*	34	5-8	0-1	5-5	2-9-11	2	-	1	1	3	15
NORTHWESTERN (12/31)	*	25	3-6	-	2-4	1-10-11	4	-	1	1	1	8
at Minnesota (1/3)	*	29	2-10	0-1	3-4	5-2-7	4	4	-	-	-	7
MICHIGAN STATE (1/7)	*	33	2-7	1-1	-	1-4-5	4	3	2	-	1	5
at Wisconsin (1/10)	*	21	2-6	0-1	-	1-2-3	3	1	1	-	-	4
NEBRASKA (1/13)		28	5-11	0-2	4-4	2-2-4	1	-	1	-	-	14
MICHIGAN (1/17)		22	3-5	1-2	1-1	2-2-4	5	-	1	1	2	8
at Iowa (1/20)	*	29	4-9	1-1	3-4	2-5-7	3	-	2	-	3	12
at Illinois (1/23)	*	30	2-3	1-1	4-6	1-7-8	4	1	1	-	-	9
MARYLAND (1/27)	*	31	3-6	0-1	2-2	1-1-2	3	-	4	-	2	8
PURDUE (1/30)	*	45	4-10	-	2-2	4-7-11	3	-	2	1	4	10
at Nebraska (2/2)	*	38	5-10	2-3	4-5	0-3-3	4	-	1	-	1	16
RUTGERS (2/7)	*	35	1-5	1-2	-	0-2-2	2	1	-	-	1	3
at Michigan State (2/11)												
OHIO STATE (2/14)												
at Northwestern (2/17)												
at Michigan (2/20)												
IOWA (2/24)												
at Indiana (2/27)												



S	Points	18 // at USF, 12/6/15						
HIGHS	Rebounds	12 // Youngstown State, 12/8/15						
Ī	Assists	4 // at Minnesota, 1/3/16						
NO	Steals	4 // Purdue, 1/30/16						
SEASON	Blocks	1 (5x) // Sacred Heart, 12/20/15						
	Field Goals	7 // at USF, 12/6/15						
-16	3-Pointers	2 // at Nebraska, 2/2/1						
2015-16	Free Throws	6 // vs. BYU, 11/28/15						
20	Minutes	45 // Purdue, 1/30/16						

	Points	20 (2x) // Indiana, 1/22/15							
	Rebounds	15 // Northwestern, 1/25/15							
	Assists	4 (4x) // at Minnesota, 1/3/16							
S	Steals	5 // vs. Liberty, 11/28/14							
HIGHS	Blocks	2 (4x)  // at Rutgers, 2/1/15							
Ī	Field Goals	8 // Wagner, 12/7/14							
ER	3-Pointers	2 (2x) // at Nebraska, 2/2/16							
CAREI	Free Throws	7 // Northwestern, 2/20/14							
CA	Minutes	45 // Purdue, 1/30/16							

	Points	20 // Indiana, 1/22/15
	Rebounds	15 // Northwestern, 1/25/15
	Assists	4 (4x) // at Minnesota, 1/3/16
	Steals	4 (2x) // Purdue, 1/30/16
	Blocks	2 (4x) // at Rutgers, 2/1/15
HS	Field Goals	7 // Indiana, 1/22/15
<b>G HIGHS</b>	3-Pointers	2 (2x) // at Nebraska, 2/2/16
9	Free Throws	7 // Northwestern, 2/20/14
B	Minutes	45 // Purdue, 1/30/16

		2015-16	Career
	Double-Double	3	7
	Scored 10+	11	24
	Scored 20+		2
	Had 10+ Rebounds	3	12
	Had 5+ Assists		
ERS	Had 3+ Steals	5	14
186	Had 2+ Blocks		5
	Made 3+ 3-Pointers		
<b>PRODUCTION NUMBERS</b>	LED PSU IN	(INCLU	JDES TIES)
Ĕ	Scoring	3	5
DOC	Rebounds	4	14
SOL	Assists	2	7
2	Steals	6	22
	Blocks	4	12



5-9 // Guard // Fr./Fr. // Greensburg, Pa. // Hempfield Area

2015-16 PENN STATE

Major: Architectural Engineering // Pronunciation: Leah kizz-nur

WOMEN'S BASKETBALL

# **Career Notes**

Joined the program as a walk-on in October, 2015... Father, Matt, played football at Penn State from 1985-87 and was a part of the 1986 National Championship team that defeated Miami (Fla.), 14-10, in the Fiesta Bowl to cap a perfect 12-0 season.

# 2015-16 Season,

Season: Appeared in 15 games. Central Connecticut State (11/22): Made her first career appearance...Connected on a three-pointer for her first career points. vs. BYU (11/28): Played one minute. Youngstown State (12/8): Played one minute. Sacred Heart (12/20): Drained one three pointer in five minutes of action. Northwestern (12/31): Had one rebound in two minutes of action. at Minnesota (1/3): Logged one minute of action. Michigan State (1/7): Saw three minutes on the hardwood. at Wisconsin (1/10): Saw two minutes of action. Nebraska (1/13): Played two minutes. Michigan (1/17): Same three minutes on the hardwood. at Iowa (1/20): Saw six minutes with two defensive rebounds. Maryland (1/27): Saw six minutes of action. Purdue (1/30): Had one rebound in one minute. at Nebraska (2/2): Played one minute.

KNIZNEI	r's c	ARE	ER ST	ATIST	ICS																				
						ΤΟΤΑΙ	L	3	8-P0	INT				R	EBOUND	)S									
YEAR	GP	GS	MIN	MPG	FG	Α	PCT	FG	Α	PCT	FT	Α	PCT	0FF	DEF T	OTAL	AVG	PF	F0	Α	Т0	в	S	PTS	AVG
2015-16	15	0	43	2.9	2	4	.500	2	2	1.000	0	0	.000	1	4	5	0.3	5	0	0	3	0	0	6	0.4
TOTAL	15	0	43	2.9	2	4	.500	2	2	1.000	0	0	.000	1	4	5	0.3	5	0	0	3	0	0	6	0.4
KNIZNEI	KNIZNER'S BIG TEN STATISTICS																								
						ΤΟΤΑΙ	<u> </u>	3	8-P0	INT				R	EBOUND	)S									
YEAR	GP	GS	MIN	MPG	FG	Α	PCT	FG	Α	PCT	FT	Α	PCT	0FF	DEF T	OTAL	AVG	PF	F0	Α	Т0	в	S	PTS	AVG
2015-16	11	0	34	3.1	0	1	.000	0	0	.000	0	0	.000	1	4	5	0.5	3	0	0	2	0	0	0	0.0
TOTAL	11	0	34	3.1	0	1	.000	0	0	.000	0	0	.000	1	4	5	0.5	3	0	0	2	0	0	0	0.0



0...0

# 2015-16 GAME-BY-GAME

Opponent	GS	Min	FG	3FG	FT	0-D-T	PF	Α	т0	в	S	Pts
HOLY CROSS (11/13)						DNP						
FORDHAM (11/15)						DNP						
at Tennessee (11/18)						DNP						
CENTRAL CONN. STATE (11/22)		3	1-2	1-1	-	-	-	-	-	-	-	3
at Cal-State Northridge (11/27)						DNP						
vs. BYU (11/28)		1	-	-	-	-	2	-	-	-	-	-
VIRGINIA TECH (12/3)						DNP						
at USF (12/6)						DNP						
YOUNGSTOWN STATE (12/8)		1	-	-	-	-	-	-	-	-	-	-
at St. Bonaventure (12/12)						DNP						
SACRED HEART (12/20)		5	1-1	1-1	-	-	-	-	-	-	-	3
NORTHWESTERN (12/31)		2	0-1	-	-	0-1-1	-	-	1	-	-	2
at Minnesota (1/3)		1	-	-	-	-	1	-	-	-	-	-
MICHIGAN STATE (1/7)		3	-	-	-	-	-	-	-	-	-	-
at Wisconsin (1/10)		2	-	-	-	-	-	-	-	-	-	-
NEBRASKA (1/13)		2	-	-	-	-	-	-	-	-	-	-
MICHIGAN (1/17)		3	-	-	-	-	-	-	-	-	-	-
at Iowa (1/20)		6	-	-	-	1-0-1	1	-	-	-	-	-
at Illinois (1/23)		8	-	-	-	0-2-2	1	-	-	-	-	-
MARYLAND (1/27)		6	-	-	-	-	1	-	1	-	-	-
PURDUE (1/30)		1	-	-	-	0-1-1	-	-	-	-	-	-
at Nebraska (2/2)		1	-	-	-	-	-	-	-	-	-	-
RUTGERS (2/7)						DNP						
at Michigan State (2/11)												
OHIO STATE (2/14)												
at Northwestern (2/17)												
at Michigan (2/20)												
IOWA (2/24)												
at Indiana (2/27)												

# KNIZNER'S NUMBERS

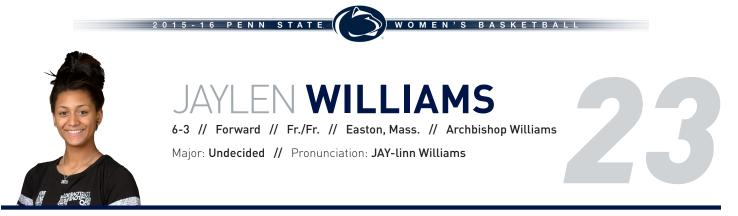
S	Points	3 (2x) // Sacred Heart, 12/20/15
HIGHS	Rebounds	2 // at Illinois, 1/23/16
I	Assists	//
NO	Steals	//
SEASON	Blocks	//
	Field Goals	1 (2x) // Sacred Heart, 12/20/15
- 16	3-Pointers	1 (2x) // Sacred Heart, 12/20/15
2015-16	Free Throws	//
20	Minutes	8 // at Illinois, 1/23/16

	Points	3 (2x) // Sacred Heart, 12/20/15
	Rebounds	2 // at Illinois, 1/23/16
	Assists	//
5	Steals	//
HIGHS	Blocks	//
Ī	Field Goals	1 (2x) // Sacred Heart, 12/20/15
ER	3-Pointers	1 (2x) // Sacred Heart, 12/20/15
CAREE	Free Throws	//
	Minutes	8 // at Illinois, 1/23/16

	Points	//
	Rebounds	2 // at Illinois, 1/23/16
	Assists	//
	Steals	//
	Blocks	//
HS	Field Goals	//
HIGHS	3-Pointers	//
B1G F	Free Throws	//
<b>B</b> 1	Minutes	8 // at Illinois, 1/23/16

		2015-16	Career
	Double-Double		
	Scored 10+		
	Scored 20+		
	Had 10+ Rebounds		
	Had 5+ Assists		
ERS	Had 3+ Steals		
<b>1BE</b>	Made 3+ 3-Pointers		
NUMB	LED PSU IN	(INCLU	IDES TIES)
N	Scoring		
Ĕ	Rebounds		
DO	Assists		
PRODUCTION	Steals		
Б	Blocks		





# **Career Honors**

McDonald's High School All-America Nominee

# 2015-16 Season,

Season: Appeared in 21 games. Holy Cross (11/13): Scored two points going 2-for-2 from the free throw stripe. Forham (11/15): Scored two points going 2-for-2 from the free throw stripe. Central Connecticut State (11/22): Scored two points and secured her first career rebound and blocked shot. vs. BYU (11/28): Grabbed four rebounds and had one steal. Virginia Tech (12/3): Saw five minutes of action. at USF (12/6): Made one free throw in four minutes of action. at St. Bonaventure (12/12): Notched two points in six minutes of action...Had two rebounds. Northwestern (12/31): Notched four points...Pulled down three rebounds. at Minnesota (1/3): Played two minutes with two rebounds. Michigan State (1/7): Saw five minutes of action ... Grabbed two rebounds. at Wisconsin (1/10): Grabbed six rebounds, including five offensive boards in 14 minutes of action...Made one free throw...Also tallied one block. Nebraska (1/13): Played 17 minutes with three points... Pulled down five rebounds...Tallied one steal. Michigan (1/17): Tied a teambest two blocks...Also had three rebounds and two points in 12 minutes of action. at Iowa (1/20): Scored four points and posted six rebounds...Also had a team-best two blocks. at Illinois (1/23): Saw 14 minutes of action with one free throw...Added three rebounds. Maryland (1/27): Grabbed two rebounds in eight minutes of work. Purdue (1/30): Had one rebound and one steal in one minute of action. at Nebraska (2/2): Blocked a team-best two shots...Had one rebound in nine minutes on the court. Rutgers (2/7): Had one rebound and one steal in nine minutes of play.

WILLIAN	<b>אכי ה</b>			тліст	ICC																				
WILLIAI	15 0	AN		AIIJI	105																				
						TOTAL	-	3	B-POI	NT				R	EBOUI	NDS									
YEAR	GP	GS	MIN	MPG	FG	Α	PCT	FG	Α	PCT	FT	Α	PCT	OFF	DEF	TOTAL	AVG	PF	F0	Α	TO	В	S	PTS	AVG
2015-16	21	0	171	8.1	8	18	.444	0	0	000	8	16	.500	20	22	42	2.0	33	1	0	11	8	4	24	1.1
TOTAL	21	0	171	8.1	8	18	.444	0	0	000	8	16	.500	20	22	42	2.0	33	1	0	11	8	4	24	1.1
WILLIAN	MS' E	BIG 1	TEN ST	ATIST	ICS																				
						TOTAL	-	3	B-POI	NT				R	EBOUI	NDS									
YEAR	GP	GS	MIN	MPG	FG	Α	PCT	FG	Α	PCT	FT	Α	PCT	OFF	DEF	TOTAL	AVG	PF	F0	Α	T0	в	S	PTS	AVG
2015-16	12	0	110	9.2	6	16	.375	0	0	.000	3	7	.375	18	17	35	2.9	21	1	0	9	7	3	15	1.3
TOTAL	12	0	110	9.2	6	16	.375	0	0	.000	3	8	.375	18	17	35	2.9	21	1	0	9	7	3	15	1.3



# 2015-16 GAME-BY-GAME

Opponent	GS	Min	FG	3FG	FT	0-D-T	PF	Α	то	в	s	Pts
HOLY CROSS (11/13)		6	-	-	2-2	-	1	-	-	-	-	-
FORDHAM (11/15)		7	-	-	2-2	-	1	-	-	-	-	2
at Tennessee (11/18)		8	-	-	-	-	1	-	-	-	-	-
CENTRAL CONN. STATE (11/22)		10	1-1	-	0-2	1-0-1	3	-	1	1	-	2
at Cal-State Northridge (11/27)		4	-	-	-	-	-	-	-	-	-	-
vs. BYU (11/28)		11	-	-	-	0-4-4	2	-	-	-	1	-
VIRGINIA TECH (12/3)		5	-	-	-	-	2	-	1	-	-	-
at USF (12/6)		4	-	-	1-2	-	-	-	-	-	-	1
YOUNGSTOWN STATE (12/8)						DNP						
at St. Bonaventure (12/12)		6	1-1	-	-	1-1-2	2	-	-	-	-	2
SACRED HEART (12/20)						DNP						
NORTHWESTERN (12/31)		6	2-3	-	-	2-1-3	3	-	2	-	-	4
at Minnesota (1/3)		2	-	-	-	1-1-2	1	-	-	-	-	-
MICHIGAN STATE (1/7)		5	-	-	-	0-2-2	1	-	2	-	-	-
at Wisconsin (1/10)		14	0-1	-	1-2	5-1-6	-	-	1	1	-	1
NEBRASKA (1/13)		17	1-3	-	1-2	3-2-5	3	-	1	-	1	3
MICHIGAN (1/17)		12	1-2	-	0-2	1-2-3	1	-	-	2	-	2
at Iowa (1/20)		13	2-3	-	-	2-4-6	5	-	1	2	-	4
at Illinois (1/23)		14	0-1	-	1-2	2-1-3	4	-	2	-	-	1
MARYLAND (1/26)		8	-	-	-	1-1-2	1	-	-	-	-	-
PURDUE (1/30)		1	0-1	-	-	1-0-1	-	-	-	-	1	-
at Nebraska (2/2)		9	0-2	-	-	0-1-1	1	-	-	2	-	-
RUTGERS (2/7)		9	-	-	-	0-1-1	1	-	-	-	1	-
at Michigan State (2/11)												
OHIO STATE (2/14)												
at Northwestern (2/17)												
at Michigan (2/20)												
IOWA (2/24)												
at Indiana (2/27)												

# WILLIAMS' NUMBERS

S	Points	4 (2x) // at Iowa, 1/20/16
HIGHS	Rebounds	6 (2x) // at Iowa, 1/20/16
Ē	Assists	//
NO	Steals	1 (3x) // Purdue, 1/30/16
SEASON	Blocks	2 (3x) // at Nebraska, 2/2/16
	Field Goals	2 (2x) // at Iowa, 1/20/16
-16	3-Pointers	//
- b	Free Throws	2 (2x) // Central Conn. State, 11/22/15
20	Minutes	17 // Nebraska, 1/13/16

	Points	4 (2x) // at Iowa, 1/20/16
	Rebounds	6 (2x) // at Iowa, 1/20/16
	Assists	//
G	Steals	1 (3x) // Purdue, 1/30/16
HIGHS	Blocks	2 (3x) // at Nebraska, 2/2/16
	Field Goals	2 (2x) // at Iowa, 1/20/16
ER	3-Pointers	//
CARE	Free Throws	2 (2x) // Central Conn. State, 11/22/15
CA	Minutes	17 // Nebraska, 1/13/16

	Points	4 (2x) // at Iowa, 1/20/16
	Rebounds	6 (2x) // at Iowa, 1/20/16
	Assists	//
	Steals	1 (2x) // Purdue, 1/30/16
	Blocks	2 (3x)  // at Nebraska, 2/2/16
HS	Field Goals	2 (2x) // at Iowa, 1/20/16
HIGHS	3-Pointers	//
GF	Free Throws	//
<b>B1</b>	Minutes	17 // Nebraska, 1/13/16

	2015-16	Career
Double-Double		
Scored 10+		
Scored 20+		
Had 10+ Rebounds		
Had 5+ Assists		
Had 3+ Steals		
Made 3+ 3-Pointers		
LED PSU IN	(INCLU	IDES TIES)
Scoring		
Rebounds		
Assists		
Had 3+ Steals Made 3+ 3-Pointers <i>LED PSU IN</i> Scoring Rebounds Assists Steals Blocks		
Blocks	4	4





ASHANTI THOMAS

2015-16 PENN STATE

6-4 // Center // Fr./Fr. // Lexington, Ky. // Lafayette

Major: Human Development & Family Studies // Pronunciation: Uh-shanw-tee Thomas

WOMEN'S BASKETBALL

# 2015-16 Season,

Season: Appeared in 23 games with five starts. Holy Cross (11/13): Scored seven points and grabbed six rebounds in her first career start...Also posted her first career block. at Tennessee (11/18): Scored four points with two rebounds...Blocked two shots and had one steal. Central Connecticut State (11/22): Had two points with four rebounds. at Cal State Northridge (11/27): Scored two points with three rebounds. vs. BYU (11/28): Had two points with four rebounds...Added her first career assist. Virginia Tech (12/3): Knocked down two free throws and pulled down two rebounds...Added one block and a steal. at USF (12/6): Saw six minutes of action. Youngstown State (12/8): Saw nine minutes of action, scoring one basket and grabbing two rebounds... Blocked one shot. at St. Bonaventure (12/12): Saw three minutes of action with two rebounds. Sacred Heart (12/20): Had one rebound and two assists in 11 minutes of action. Northwestern (12/31): Had four rebounds in seven minutes of action. at Minnesota (1/3): Went a perfect 3-for-3 from the field for six points...Pulled down four rebounds in 12 minutes of action. Michigan State (1/7): Led the team with seven rebounds...Went 2-for-4 from the free throw line...Added two blocks. at Wisconsin (1/10): Played 11 minutes with two rebounds. Nebraska (1/13): Saw 15 minutes of action, including the start...Scored three points...Dished out two assists. Michigan (1/17): Played 12 minutes with two points, two rebounds and one block. at lowa (1/20): Secured one block in eight minutes of work. at Illinois (1/23): Played 10 minutes with one rebound and one block. Maryland (1/27): Grabbed five rebounds in 11 minutes on the hardwood. Purdue (1/30): Scored two points and grabbed four boards...Tallied one block. at Nebraska (2/2): Brought down five rebounds...Scored six points, including two free throws...Tallied one steal. Rutgers (2/7): Went 2-for-2 from the charity stripe ... Had two rebounds..Added a team-best one block.

THOMAS	' CA	REE	R STA	TISTIC	s																				
						ΤΟΤΑΙ	L	3	8-P0I	NT				RI	EBOUN	DS									
YEAR	GP	GS	MIN	MPG	FG	Α	PCT	FG	Α	PCT	FT	Α	PCT	OFF	DEF	TOTAL	AVG	PF	F0	Α	TO	В	S	PTS	AVG
2015-16	23	5	284	12.3	16	40	.4000	0	0	.000	12	34	.353	24	43	67	2.9	48	3	6	28	12	3	44	1.9
TOTAL	23	5	284	12.3	16	40	.4000	0	0	.000	12	34	.353	24	43	67	2.9	48	3	6	28	12	3	44	1.9
THOMAS	THOMAS' BIG TEN STATISTICS																								
						TOTAI	L	3	8-P0I	NT				RI	EBOUN	DS									
YEAR	GP	GS	MIN	MPG	FG	Α	PCT	FG	Α	PCT	FT	Α	PCT	OFF	DEF	TOTAL	AVG	PF	F0	Α	TO	В	S	PTS	AVG
2015-16	12	3	150	12.5	8	17	.471	0	0	.000	7	17	.412	14	27	41	3.4	23	1	3	12	7	1	23	1.9
TOTAL	12	3	150	12.5	8	17	.471	0	0	.000	7	17	.412	14	27	41	3.4	23	1	3	12	7	1	23	1.9



# 2015-16 GAME-BY-GAME

Opponent	GS	Min	FG	3FG	FT	0-D-T	PF	Α	то	в	S	Pts
HOLY CROSS (11/13)	*	20	3-5	-	1-7	3-3-6	-	-	3	1	-	7
FORDHAM (11/15)	*	7	0-2	-	-	-	3	-	1	-	-	-
at Tennessee (11/18)		12	2-3	-	0-2	0-2-2	4	-	-	2	1	4
CENTRAL CONN. STATE (11/22)		13	1-2	-	-	1-3-4	3	-	3	-	-	2
at Cal-State Northridge (11/27)		16	1-2	-	-	1-2-3	1	-	1	-	-	2
vs. BYU (11/28)		18	0-3	-	2-4	1-3-4	3	1	3	-	-	2
VIRGINIA TECH (12/3)		19	0-3	-	2-2	1-1-2	-	-	2	1	1	2
at USF (12/6)		6	-	-	-	-	5	-	3	-	-	-
YOUNGSTOWN STATE (12/8)		9	1-2	-	-	2-0-2	1	-	-	1	-	2
at St. Bonaventure (12/12)		3	-	-	-	0-2-2	-	-	-	-	-	-
SACRED HEART (12/20)		11	0-1	-	0-2	1-0-1	5	2	-	-	-	-
NORTHWESTERN (12/31)		7	0-1	-	0-2	3-1-4	-	-	-	-	-	-
at Minnesota (1/3)		12	3-3	-	0-1	2-2-4	4	-	-	-	-	6
MICHIGAN STATE (1/7)	*	18	0-1	-	2-4	2-5-7	3	-	-	2	-	2
at Wisconsin (1/10)		11	-	-	-	0-2-2	-	-	1	-	-	-
NEBRASKA (1/13)	*	16	1-1	-	1-2	1-4-5	-	2	-	-	-	3
MICHIGAN (1/17)	*	12	1-3	-	-	2-0-2	5	-	2	1	-	2
at Iowa (1/20)		8	-	-	-	-	4	-	3	1	-	-
at Illinois (1/23)		10	-	-	0-2	0-1-1	2	-	-	1	-	-
MARYLAND (1/27)		11	0-2	-	-	1-4-5	2	-	2	-	-	-
PURDUE (1/30)		19	1-1	-	-	1-3-4	-	1	2	1	-	2
at Nebraska (2/2)		11	2-4	-	2-4	1-4-5	1	-	-	-	1	6
RUTGERS (2/7)		15	0-1	-	2-2	1-1-2	2	-	2	1	-	2
at Michigan State (2/11)												
OHIO STATE (2/14)												
at Northwestern (2/17)												
at Michigan (2/20)												
IOWA (2/24)												
at Indiana (2/27)												

THOMAS' NUMBERS

S	Points	7 // Holy Cross, 11/13/15
HIGHS	Rebounds	7 // Michigan State, 1/7/16
Ī	Assists	2 (2x) // Nebraska, 1/13/16
NO	Steals	1 (3x) // at Nebraska, 2/2/16
SEASON	Blocks	2 (2x) // Michigan State, 1/7/16
	Field Goals	3 (2x) // at Minnesota, 1/3/16
-16	3-Pointers	//
2015-16	Free Throws	2 (3x) // Michigan State, 1/7/16
20	Minutes	20 // Holy Cross, 11/13/15

	Points	7 // Holy Cross, 11/13/15
	Rebounds	7 // Michigan State, 1/7/16
	Assists	2 (2x( // Nebraska, 1/13/16
G	Steals	1 (3x) // at Nebraska, 2/2/16
HIGHS	Blocks	2 (2x) // Michigan State, 1/7/16
Ē	Field Goals	3 (2x) // at Minnesota, 1/3/16
ER	3-Pointers	//
CAREER	Free Throws	2 (3x) // Michigan State, 1/7/16
CA	Minutes	20 // Holy Cross, 11/13/15

	Points	6 (2x) // at Nebraska, 2/2/16
	Rebounds	7 // Michigan State, 1/7/16
	Assists	2 // Nebraska, 1/13/16
	Steals	1 // at Nebraska, 2/2/16
	Blocks	2 // Michigan State, 1/7/16
HS	Field Goals	3 // at Minnesota, 1/3/16
HIGHS	3-Pointers	//
B1G F	Free Throws	2 // Michigan State, 1/7/16
<b>B</b> 1	Minutes	19 // Purdue, 1/30/16

		2015-16	Career
	Double-Double		
	Scored 10+		
	Scored 20+		
	Had 10+ Rebounds		
	Had 5+ Assists		
	Had 3+ Steals		
	Made 3+ 3-Pointers		
	LED PSU IN	(INCLU	IDES TIES)
Ę	Scoring		
	Rebounds	1	1
2	Assists		
2	Steals		
	Blocks	6	6





WHITTED

2015-16 PENN STATE.

6-3 // Forward // Jr./Jr. // Suwanee, Ga. // North Gwinnett Major: Journalism & Broadcasting // Pronunciation: Peyton Whit-id

# Career Honors

Big Ten Weekly Honor Roll (Nov. 23) Academic All-Big Ten (2015)

# **Career Notes**

Has five career double-doubles, all coming in 2015-16; vs. Holy Cross (22p, 11r), at Tennessee (17p, 16r), vs. Central Connecticut State (15p, 15r), at Iowa (14p, 10r) and at Nebraska (12p, 12r)...Posted 10-plus rebounds in four straight games, the first Lady Lion to do so since Nikki Greene (2013).

# 2015-16 Season,

Season: Played in 23 games with 22 starts...Has five career double-doubles, all coming in 2015-16; vs. Holy Cross (22p, 11r), at Tennessee (17p, 16r), vs. Central Connecticut State (15p, 15r), at Iowa (14p, 10r) and at Nebraska (12p, 12r)...Was named to the Big Ten Honor Roll on Nov. 23. Holy Cross (11/13): Posted her first career double-double with 11 rebounds and a career-high 22 points. Fordham (11/15): Netted nine points with 11 rebounds and seven assists. at Tennessee (11/18): Notched a double-double with 17 points and career-best 16 rebounds. Central Connecticut State (11/22): Posted a double-double with a game-high 15 points and 15 rebounds...Added two assists and one blocked shot. at Cal State Northridge (11/27): Netted eight points with four rebounds...Added three assists, two blocked shots and three steals. vs. BYU (11/28): Poured in 15 points on 7-of-12 shooting...Added eight rebounds and one steal. Virginia Tech (12/3): Went 4-for-7 from the field with nine points ... Pulled down five rebounds ... Added two steals, one block and one assist. at USF (12/6): Notched 10 points...Grabbed a teambest seven boards, including four offensive rebounds...Handed out one assist. Youngstown State (12/8): Went 3-for-6 from the floor ... Notched six rebounds and tallied two assists. at St. Bonaventure (12/12): Grabbed three rebounds...Added one steal. Sacred Heart (12/20): Scored four points and brought down a team-high 12 rebounds...Tallied one assist, one block and one steal. Northwestern (12/31): Was one-of-three players to tally 10-ormore rebounds, tying a team-high 13 boards...Had three field goals and one free throw...Dished out one assist and had a steal. at Minnesota (1/3): Notched three field goals and went 4-for-4 from the charity stripe for 10 points...Tied a team-high seven rebounds...Had two assists and one steal. Michigan State (1/7): Went 3-for-6 from the field and made one free throw for seven points...Grabbed three rebounds...Had one assist and one block. at Wisconsin (1/10): Scored two points and pulled down four rebounds. Nebraska (1/13): Was one-of-five players to notch double-figure scoring with 12 points...Grabbed a team-best nine rebounds...Also had a team-best four steals.

Michigan (1/17): Had four points and three rebounds...Also dished out one assist and blocked one shot...Led the Lady Lions with four steals. at lowa (1/20): Went 5-for-6 from the field and 4-for-4 from the charity stripe for 14 points...Grabbed 10 rebounds...Also added one steal. at Illinois (1/23): Notched six points...Pulled down five boards...Had a team-high two steals... Added one assist and one block. Maryland (1/27): Pulled down a team-high 10 rebounds, four of which were offensive...Added two points and one steal. Purdue (1/30): Was one of five players to notch double-digit scoring with 11 points...Also had six rebounds and two steals. at Nebraska (2/2): Notched her fifth double-double of the season with a team-high 12 rebounds and 12 points...Tallied two assists and one block. Rutgers (2/7): Scored nine points, while adding six rebounds...Also had one assist, one block and two steals.

WOMEN'S BASKETBALL

WHITTE	D'S (	CARI	EER ST	TATIST	ICS																				
						TOTAL		3	B-POI	NT				R	BOUN	DS									
YEAR	GP	GS	MIN	MPG	FG	Α	PCT	FG	Α	PCT	FT	Α	PCT	OFF	DEF	TOTAL	AVG	PF	FO	Α	то	в	S	PTS	AVG
2013-14	31	0	344	11.1	37	80	.463	1	17	.059	16	23	.696	35	53	88	2.8	58	0	8	26	5	12	91	2.9
2014-15	30	8	562	18.7	65	168	.387	2	19	.105	21	34	.618	44	78	122	4.1	85	2	21	55	8	16	153	5.1
2015-16	23	22	698	30.3	89	188	.473	1	13	.077	32	46	.696	63	123	186	8.1	74	4	30	45	11	30	211	9.2
TOTAL	84	30	1604	19.1	191	436	.438	4	49	.082	69	103	.670	142	254	396	4.7	217	6	59	126	24	58	455	5.4
WHITTE	D'S F			тлыст	ICS																				
WHITTE	D'S E	BIG 1	TEN ST	ATIST		τοται		1	8-P01	ΝТ				RI	BOUN	DS									
<b>WHITTE</b> YEAR	D'S E GP	BIG 1 GS	TEN ST			TOTAL A	РСТ	FG	B-POI	NT PCT	FT	А	РСТ	RI OFF	BOUN	IDS TOTAL	AVG	PF	FO	А	то	в	s	PTS	AVG
								-			<b>FT</b> 9	<b>A</b> 11	<b>PCT</b> .818				<b>AVG</b> 3.3	<b>PF</b> 34	<b>F0</b> 0	<b>A</b> 3	<b>TO</b> 16	<b>B</b> 0	<b>S</b> 4	<b>PTS</b> 57	<b>AVG</b> 3.6
YEAR	GP		MIN	MPG	FG	Α	PCT	FG		PCT		<b>A</b> 11 19		0FF	DEF	TOTAL				<b>A</b> 3 11	4.4	<b>B</b> 0 6	<b>S</b> 4 8		
<b>YEAR</b> 2013-14	<b>GP</b> 16		<b>MIN</b> 183	<b>MPG</b> 11.4	<b>FG</b> 24	<b>A</b> 46	<b>PCT</b> .522	FG		<b>PCT</b>	9	11	.818	<b>OFF</b> 21	<b>DEF</b> 32	<b>TOTAL</b> 53	3.3	34		<b>A</b> 3 11 9	16	Ō	4	57	3.6

# 2015-16 GAME-BY-GAME

Opponent	GS	Min	FG	3FG	FT	0-D-T	PF	Α	то	в	s	Pts
HOLY CROSS (11/13)	*	38	8-15	0-1	6-8	4-7-11	2	3	3	-	1	22
FORDHAM (11/15)	*	37	3-10	0-1	3-5	4-7-11	3	7	1	-	1	9
at Tennessee (11/18)	*	39	8-16	0-3	1-3	4-12-16	3	1	4	-	2	17
CENTRAL CONN. STATE (11/22)	*	34	6-7	1-1	2-3	5-10-15	2	2	6	1	-	15
at Cal-State Northridge (11/27)	*	36	3-10	0-1	2-4	2-2-4	3	3	2	2	3	8
vs. BYU (11/28)	*	29	7-12	0-2	1-1	5-3-8	4	-	2	-	1	15
VIRGINIA TECH (12/3)	*	27	4-7	0-1	1-2	1-4-5	5	1	4	1	2	9
at USF (12/6)	*	35	5-8	-	-	4-3-7	4	1	4	-	-	10
YOUNGSTOWN STATE (12/8)	*	17	3-6	-	-	1-5-6	2	2	-	-	-	6
at St. Bonaventure (12/12)	*	15	0-8	-	-	1-2-3	2	-	2	-	1	2
SACRED HEART (12/20)	*	28	2-8	0-1	-	4-8-12	2	1	-	1	1	4
NORTHWESTERN (12/31)	*	31	3-5	-	1-3	4-9-13	4	1	2	-	1	7
at Minnesota (1/3)	*	32	3-9	0-1	4-4	4-3-7	5	2	1	-	1	10
MICHIGAN STATE (1/7)		25	3-6	-	1-1	0-3-3	4	1	-	1	-	7
at Wisconsin (1/10)	*	26	1-2	-	-	0-4-4	2	-	-	-	-	4
NEBRASKA (1/13)	*	33	6-12	-	-	7-2-9	3	-	4	-	4	12
MICHIGAN (1/17)	*	28	2-3	-	-	0-3-3	4	1	2	1	4	4
at Iowa (1/20)	*	36	5-6	-	4-4	3-7-10	3	-	1	-	1	14
at Illinois (1/23)	*	28	3-4	-	-	0-5-5	1	1	1	1	2	6
MARYLAND (1/27)	*	31	1-3	0-1	-	4-6-10	5	-	2	-	1	2
PURDUE (1/30)	*	36	4-11	-	3-3	2-4-6	5	-	1	1	2	11
at Nebraska (2/2)	*	35	5-13	-	2-3	2-10-12	4	2	2	1	-	12
RUTGERS (2/7)	*	35	4-7	-	1-2	2-4-6	2	1	1	1	2	9
at Michigan State (2/11)												
OHIO STATE (2/14)												
at Northwestern (2/17)												
at Michigan (2/20)												
IOWA (2/24)												
at Indiana (2/27)												



S	Points	22 // Holy Cross, 11/13/15
HIGHS	Rebounds	16 // at Tennessee, 11/18/15
Ī	Assists	7 // Fordham, 11/15/15
SEASON	Steals	4 (2x) // Michigan, 1/17/16
AS	Blocks	2 // at Cal St. Northridge, 11/27/15
	Field Goals	8 (2x) // at Tennessee, 11/18/15
-16	3-Pointers	1 // Central Conn. State, 11/22/15
2015-16	Free Throws	6 // Holy Cross, 11/13/15
20	Minutes	39 // at Tennessee, 11/18/15

	Points	22 // Holy Cross, 11/13/15
	Rebounds	16 // at Tennessee, 11/18/15
	Assists	7 // Fordham, 11/15/15
5	Steals	4 (2x) // Michigan, 1/17/16
HIGHS	Blocks	3 // at South Dakota State, 12/11/13
Ī	Field Goals	8 (2x) // at Tennessee, 11/18/15
ER	3-Pointers	1 (3x) // Central Conn. State, 11/22/15
CARE	Free Throws	6 // Holy Cross, 11/13/15
CA	Minutes	39 // at Tennessee, 11/18/15

	Points	16 // at Minnesota, 1/28/15
	Rebounds	13 // Northwestern, 12/31/15
	Assists	2 (4x) // at Minnesota, 1/3/16
	Steals	4 (2x) // Michigan, 1/17/16
	Blocks	2 // Indiana, 1/22/15
HS	Field Goals	7 // at Minnesota, 1/28/15
HIGHS	3-Pointers	//
9	Free Throws	5 // at Illinois, 1/9/14
<b>B1</b>	Minutes	36 (2x) // Purdue, 1/30/16

		2015-16	Career
	Double-Double	3	3
	Scored 10+	9	15
	Scored 20+	1	1
	Had 10+ Rebounds	8	9
	Had 5+ Assists	1	1
	Had 3+ Steals	3	4
	Made 3+ 3-Pointers		
	LED PSU IN	(INCL	UDES TIES)
5	Scoring	4	6
Ę	Rebounds	13	15
5	Assists	1	3
5	Steals	3	6
	Blocks	3	5





SARAH McMURTRY

WOMEN'S BASKETBALL

5-6 // Guard // Fr./Fr. // Pittsburgh, Pa. // Upper St. Clair

Major: Undecided // Pronunciation: Sarah McMurtry

2015-16 PENN STATE

# **Career Notes**

Joined the program as a walk-on in October, 2015... Father, Severn, played baseball at Penn State from 1982-85

# 2015-16 Season,

Season: Appeared in five games. Central Connecticut State (11/22): Made her first career appearance...Played two minutes. Youngstown State (12/8): Saw one minute of action. Sacred Heart (12/20): Played two minutes. Maryland (1/27): Scored her first collegiate points with a three-pointer in the fourth quarter. at Nebraska (2/2): Saw one minute on the court.

McMUR1	rry's	5 CA	REER	STATI	STICS	5																			
						тота	L	3	3-P0	INT				R	EBOUN	DS									
YEAR	GP	GS	MIN	MPG	FG	Α	PCT	FG	Α	PCT	FT	Α	PCT	OFF	DEF 1	TOTAL	AVG	PF	F0	Α	то	в	S	PTS	AVG
2015-16	5	0	7	1.4	1	1	1.000	1	1	1.000	0	0	.000	0	0	0	0.0	0	0	0	1	0	0	3	0.6
TOTAL	5	0	7	1.4	1	1	1.000	1	1	1.000	0	0	.000	0	0	0	0.0	0	0	0	1	0	0	3	0.6
McMUR1	<b>FRY'</b> S	S BIG	<b>TEN</b>	STATIS	STICS	5																			
						тота	L	3	3-P0	INT				R	EBOUN	DS									
YEAR	GP	GS	MIN	MPG	FG	Α	PCT	FG	Α	PCT	FT	Α	PCT	0FF	DEF 1	TOTAL	AVG	PF	F0	Α	TO	в	s	PTS	AVG
2015-16	2	0	2	1.0	1	1	1.000	1	1	1.000	0	0	.000	0	0	0	0.0	0	0	0	0	0	0	3	1.5
TOTAL	2	0	2	1.0	1	1	1.000	1	1	1.000	0	0	.000	0	0	0	0.0	0	0	0	0	0	0	3	1.5



# **2015-16** GAME-BY-GAME


Opponent	GS	Min	FG	3FG	FT	0-D-T	PF	Α	то	В	S	Pts
HOLY CROSS (11/13)						DNP						
FORDHAM (11/15)						DNP						
at Tennessee (11/18)						DNP						
CENTRAL CONN. STATE (11/22)		2	-	-	-	-	-	-	-	-	-	-
at Cal-State Northridge (11/27)						DNP						
vs. BYU (11/28)						DNP						
VIRGINIA TECH (12/3)						DNP						
at USF (12/6)						DNP						
YOUNGSTOWN STATE (12/8)		1	-	-	-	-	-	-	-	-	-	-
at St. Bonaventure (12/12)						DNP						
SACRED HEART (12/20)		2	-	-	-	-	-	-	-	-	-	-
NORTHWESTERN (12/31)						DNP						
at Minnesota (1/3)						DNP						
MICHIGAN STATE (1/7)						DNP						
at Wisconsin (1/10)						DNP						
NEBRASKA (1/13)						DNP						
MICHIGAN (1/17)						DNP						
at Iowa (1/20)						DNP						
at Illinois (1/23)						DNP						
MARYLAND (1/27)		1	1-1	1-1	-	-	-	-	-	-	-	3
PURDUE (1/30)						DNP						
at Nebraska (2/2)		1	-	-	-	-	-	-	-	-	-	-
RUTGERS (2/7)						DNP						
at Michigan State (2/11)												
OHIO STATE (2/14)												
at Northwestern (2/17)												
at Michigan (2/20)												
IOWA (2/24)												
at Indiana (2/27)												

McMURTRY	NUMBERS
----------	---------

HIGHS	Points	3 // Maryland, 1/27/16
	Rebounds	//
	Assists	//
NO	Steals	//
2015-16 SEASON	Blocks	//
	Field Goals	1 // Maryland, 1/27/16
	3-Pointers	1 // Maryland, 1/27/16
	Free Throws	//
	Minutes	2 (2x) // Sacred Heart, 12/20/15

CAREER HIGHS	Points	3 // Maryland, 1/27/16
	Rebounds	//
	Assists	//
	Steals	//
	Blocks	//
	Field Goals	1 // Maryland, 1/27/16
	3-Pointers	1 // Maryland, 1/27/16
	Free Throws	//
	Minutes	2 (2x) // Sacred Heart, 12/20/15

B1G HIGHS	Points	3 // Maryland, 1/27/16
	Rebounds	//
	Assists	//
	Steals	//
	Blocks	//
	Field Goals	1 // Maryland, 1/27/16
	3-Pointers	1 // Maryland, 1/27/16
	Free Throws	//
	Minutes	1 (2x) // at Nebraska, 2/2/16







Coquese

Washington

Head Coach

9th Year



Coleman

Assistant Coach

5th Year



**Kia Damon** Assistant Coach 9th Year



**Jocelyn Wyatt** Assistant Coach 2nd Year



Ethan Gelfand Natalie Meckstroth Director of Ops 5th Year 4th Year





Brad Pantall Performance Enhancement 10th Year



CANDICE AGEE C | Sr./Sr. | 6-6 Victorville, Calif.



AMARI CARTER G | Fr./Fr. | 5-8

Washington, D.C.



3 BRIANNA BANKS G | 5th/Sr. | 5-9 Newnan, Ga.



5 SIERRA MOORE G | Sr./Jr. | 5-11

Hanover, Pa.



KEKE SEVILLIAN G | Jr./Jr. | 5-7 Goodrich, Mich.



TENIYA PAGE G | Fr./Fr. | 5-7 Chicago, Ill.







F | Jr./Jr. | 6-2



LEAH KNIZNER G | Fr./Fr. | 5-9 Greensburg, Pa.



JAYLEN WILLIAMS F | Fr./Fr. | 6-3 Easton, Mass.



ASHANTI THOMAS C | Fr./Fr. | 6-4 Lexington, Ky.



25 PEYTON WHITTED F | Jr./Jr. | 6-3 Suwanee, Ga.



**34** SARAH MCMURTRY G | Fr./Fr. | 5-6 Pittsburgh, Pa.