

INDIANA HOOSIERS

No. 19/18 Indiana (5-3, 3-1 B1G) at Penn State (3-4, 0-3 B1G)

Game 9

Thursday, January 7, 2021 • Bryce Jordan Center • University Park, Pa. • 6 p.m. ET TV: BTN+ • Radio: WHCC 105.1 FM (Greg Murray) • Live Stats: GoPSUSports.com

2020-21 SCHEDULE

<u>Date</u>	<u>Opponent</u>	Time/Res	ult TV
11/25	EASTERN KENTUCKY	W, 100-51	
12/3	SAMFORD	W, 71-26	
12/6	at No. 11/12 Kentucky	L, 68-72	
12/12	BUTLER	CANCELE	D
12/17	TENNESSEE	L, 58-66	
12/20	NEBRASKA*	W, 81-45	
12/23	at Minnesota*	W, 75-54	
12/31	ILLINOIS*	W, 79-56	
1/4	at No. 14/14 Maryland*	L, 80-84	
1/7	at Penn State*	6 P.M.	BTN+
1/10	WISCONSIN*	4 P.M.	BTN+
1/14	at Purdue*	TBD	TBD
1/18	RUTGERS*	TBD	TBD
1/21	at Michigan State*	TBD	TBD
1/24	at Northwestern*	12 P.M.	ESPN2
1/31	MICHIGAN STATE*	TBD	TBD
2/4	OHIO STATE*	TBD	TBD
2/7	at Iowa*	TBD	TBD
2/10	PENN STATE*	TBD	TBD
2/14	at Illinois*	TBD	TBD
2/18	MICHIGAN*	TBD	TBD
2/21	IOWA*	TBD	TBD
2/24	at Wisconsin*	TBD	TBD
2/27	at Ohio State*	TBD	TBD
3/5 or 3/6	PURDUE	TBD	TBD

Big Ten Tournament (Bankers Life Fieldhouse - Indianapolis, Ind.)

3/9-3/13 TBD TBD TBD

All homes games in **BOLD CAPS**

* Big Ten Conference game

BTN - Big Ten Network televised game

All Times Eastern

THE OPENING TIP

No. 19 Indiana continues its road swing on Thursday evening when it travels to University Park to face Penn State. Game time is set for 6 p.m. ET on Big Ten Network Plus.

PROJECTED STARTERS (subject to change)

Indiana Hoosiers

Head Coach: Teri Moren

Career Record: 331-207 (18th Season)

Indiana Record: 132-77 (7th Season)

NO.	PLAYER	HT. F	205	. YR.
10	Aleksa Gulbe	6-3	F	Jr.
13	Jaelynn Penn	5-11	G	Sr.
14	Ali Patberg	5-11	G	Sr.
34	Grace Berger	6-0	G	Jr.
54	Mackanzia Halmas	6-2	Е	90

Penn State Lady Lions

Head Coach: Carolyn Kieger Career Record: 109-91 (7th Season) Penn State Record: 10-27 (2nd Season)

NO	. PLAYER	HT.	POS	. YR.
0	Nyam Thornton	5-7	G	Fr.
15	Maddie Burke	6-0	G	Fr.
20	Makenna Marisa	5-11	G	So.
25	Kelly Jekot	6-0	G	Gr.
33	Johnasia Cash	6-2	F	Sr.

2020-21 ROSTER

#	Name	Ht.	Pos.	Yr.	Hometown/High School/Previous College
2	Keyanna Warthen	5-10	G	Sr.	Ft. Lauderdale, Fla./Ft. Lauderdale
3	Grace Waggoner	6-0	G	So.	Vincennes, Ind./Vincennes Rivet
4	Nicole Cardaño-Hillary	5-6	G	R-Jr.	Madrid, Spain/Vista Ridge/George Mason
10	Aleksa Gulbe	6-3	F	Jr.	Riga, Latvia/TTT Riga
11	Chanel Wilson	5-6	G	R-So.	Powder Springs, Ga./McEachern
12	Paige Price	6-2	F	Fr.	Dromana, Victoria, Australia/Boxhill Senior Secondary
13	Jaelynn Penn	5-10	G	Sr.	Louisville, Ky./Butler HS
14	Ali Patberg	5-11	G	Sr.	Columbus, Ind./Columbus North/Notre Dame
22	Chloe Moore-McNeil	5-11	G	Fr.	Sharon, Tenn./Greenfield
23	Kiandra Browne	6-2	F	Fr.	Montreal, Quebec, Canada/St-Laurent
25	Arielle Wisne	6-5	С	R-Fr.	Thornton, Colo./Horizon
33	Danielle Patterson	6-2	G/F	R-Jr.	Brooklyn, N.Y./The Mary Louis Academy
34	Grace Berger	6-0	G	Jr.	Louisville, Ky./Sacred Heart
51	Hannah Noveroske	6-5	С	So.	Michigan City, Ind./Michigan City
54	Mackenzie Holmes	6-3	F	So.	Gorham, Maine/Gorham

Head Coach: Teri Moren

Associate Head Coach: Rhet Wierzba **Associate Head Coach:** Glenn Box

Assistant Coach: Ashley Williams

Director of Operations: Liz Honegger

Director of Player Development: Briana Schomaeker

Athletic Trainer: Robert Black

Team and Recruitment Analyst: McIntyre Webb **Graduate Managers:** Sadie Edwards, Will Sims

Pronunciation Guide

Keyanna: Key-aun-ah Cardaño: Car-DAWN-yoh Aleksa Gulbe: Alexa Ghoul-bay Arielle Wisne: Air-e-l Wiss-nee Noveroske: Noh-ver-ross-key

Moren: MORE-in Wierzba: Weerz-buh

2020-21 RADIO/TV ROSTER



Keyanna Warthen Sr. • G • 5-10 Ft. Lauderdale, Fla./ Ft. Lauderdale



3 · Grace Waggoner So. • G • 6-0 Vincennes, Ind./ Vincennes Rivet



4 · Nicole Cardaño-Hillary R-Jr. • G • 5-6 Madrid, Spain/George Mason



10 · Aleksa Gulbe Jr. • F • 6-3 Riga, Latvia/TTT Riga



11 · Chanel Wilson R-So. • G • 5-6 Powder Springs, Ga./ McEachern



12 · Paige Price Fr. • F • 6-2 Dromana, Victoria, Australia/ **Boxhill Senior Secondary**



13 · Jaelynn Penn Sr. • G • 5-11 Louisville, Ky./ Butler HS



14 · Ali Patberg Sr. • G • 5-11 Columbus, Ind./ Notre Dame



22 • Chloe Moore-McNeil Fr. • G • 5-11 Sharon, Tenn./Greenfield



23 · Kiandra Browne Fr. • F • 6-2 Montreal, Quebec, Canada/ St-Laurent



25 · Arielle Wisne R-Fr. • C • 6-5 Thornton, Colo./ Horizon



33 • Danielle Patterson R-Jr. • G/F • 6-2 Brooklyn, N.Y./Notre Dame



34. Grace Berger Jr. • G • 6-0 Louisville, Ky./ Sacred Heart



51 · Hannah Noveroske 54 · Mackenzie Holmes So. • C • 6-5 Michigan City, Ind./ Michigan City



So. • F • 6-3 Gorham, Maine/ Gorham



Teri Moren Head Coach • Seventh Season



Rhet Wierzba Associate Head Coach • Seventh Season



Glenn Box Associate Head Coach • Fifth Season



Ashley Williams Assistant Coach • First Season

VERSUS THE OPPONENT

2020-21 STATS (ALL GAMES)
PSUIU
78.7Points Per Game 76.5
74.1Points Allowed Per Game 56.8
+4.6+19.8
446 Field Goal Percentage442
421 Opponent FG Percentage 349
3403-Pt. Field Goal Percentage267
256 Opp. 3-Pt. FG Percentage 287
659 Free Throw Percentage710
40.9 Rebounds Per Game 43.0
+1.6 Rebounding Margin +5.4
l3.6 Assists Per Game15.8
l6.4Turnovers Per Game 11.3
7.6Steals Per Game 7.9
3.1 Blocks Per Game5.4

ABOUT THE LADY LIONS

Penn State is still looking to notch its first conference win of the season, most recently falling to Maryland at home. The Lady Lions are led by Kelly Jekot's 16.4 points per game and 7.1 rebounds per contest. Makenna Marisa adds 14.3 points, 5.1 assists and 5.7 rebounds per game. Maddie Burke leads behind the 3-point line with 13 makes and Johnasia Cash is also averages double figures with 10.9 points per game. They are averaging 78.7 points per game and shooting 44.6 percent fromt he floor.

SERIES HISTORY

Penn State leads 33-15

LAST MEETING

1/23/20 - W, 76-60 (University Park, PA)

BOUNCE BACK

The Hoosiers are looking to regroup after its first Big Ten loss on Monday night at No. 14 Maryland. Facing as much as a 16-point deficit early in the fourth quarter, a late IU surge wasn't enough in the end.

BIG NIGHT FOR BERGER

Junior guard Grace Berger scored a new careerhigh 26 points against Maryland on Monday night. She also notched a career-high 13 made field goals and bested her previous record of 25 points at Minnesota last season. It was her sixth 20-point scoring game of her career.

THE SERIES

Indiana has reversed course as of late in the alltime series with the Lady Lions. IU has won six of its last seven games between the two schools dating back to the 2014-15 season.

LOCK IT DOWN DEFENSE

A staple of a Teri Moren team is defense and the Hoosiers are living up to that expectation this season. They are currently second in the Big Ten and 30th in the nation in scoring defense, allowing just 56.8 points per game through eight games.

TAKING CARE

The Hoosiers have taken great care of the ball this season and are one of the nation's leaders in turnovers per game. They are averaging just 11.2 turnovers each outing, which ranks 10th in the nation and hold a +5.88 turnover margin which ranks 22nd nationally. IU holds a team goal of less than 12 turnovers per game.

NOT IN HER HOUSE

Sophomore forward Mackenzie Holmes is one of the nation's leaders in blocked shots. Her 23 total blocks are 4th in the country and her 3.1 blocks per game ranks 9th overall. For her career, Holmes has tallied 52 swats in 40 career games played.

MACK LEADING THE WAY

Holmes has put up consistent numbers for the Hoosiers in her first seven games of the season. The Gorham, Maine native is leading IU with 16.5 points per game and averaging 3.1 blocks

per contest (25 total) while pulling down 6.6 rebounds per game. Holmes also got off to an incredible start in the Hoosiers' season opener, going a perfect 13-for-13 from the floor in the victory over EKU. It set a new school record for single game field goal percentage and ties the Big Ten record set by lowa's Megan Gustafason set in 2018. Holmes finished the night with a new career-high 26 points and eight rebounds along with another new career-high seven blocks.

WELCOME PAIGE

The Hoosiers added a new face in the last week, as November signee Paige Price has joined the program from Australia. A 6-2 guard, Price averaged 13.0 points, 7.6 rebounds, 4.8 assists and shot 51 percent as part of Team Australia in the 2019 Oceania Championships. Price is listed as the No.1 ranked player in Australia by Aussie Basketball USA Pathways, No. 3 international player and four-star recruit by Premier Basketball Report and the No.55 overall recruit by All Star Girls Report.

PAIR OF 1,000 POINT SCORERS

The IU roster features a pair of 1,000 point scorers in senior guards Jaelynn Penn (1,278 - 17th) and Ali Patberg (1,069 - 25th). They are the first duo since Amanda Cahill and Tyra Buss were on the same roster in the 2017-18 season to reach their 1,000 career point milestone.

GRABBED THE BOARDS

The Hoosiers cleaned up on the boards against the Cornhuskers on Dec. 20, grabbing a season-high and Teri Moren era team high of 61 rebounds. The Hoosiers grabbed 23 offensive boards in the win and marked the third-most or bounds in a single game. It was the most in a single game since 1985 and just the fourth time IU has grabbed 60 or more rebounds in school history. It also marked a team-high in rebounds by a Big Ten school this year as well.

SEEING DOUBLE (DOUBLES)

A pair of double-doubles highlighted IU's Big Ten opening win over Nebraska as junior forward Aleksa Gulbe (18 points, 12 rebounds) and freshman forward Kiandra Browne (12 points, 10 rebounds) each posted their first career double-doubles. It marked the first time

QUICK FACTS

School	
Location	
Enrollment	
Founded	
Nickname	Hoosiers
Colors	Cream and Crimson
Conference	Big Ten
Arena (Capacity) Simon S	Skjodt Assembly Hall
(17,222)	
Assembly Hall Press Row	812-855-2754
University PresidentI	
Athletics Director	
COACHING STAFF	
Head Coach	Teri Moren
Alma Mater, Year	
Record at Indiana (Years)	
Career Record (Years)	
Associate Head Coaches	
Assistant Coach	
Director of Operations	
Director of Player Development	
Team & Recruitment Analyst	McIntyre Webb
Basketball Office Phone	(812) 855-3013
TEAM INFORMATION	
Starters Returning/Lost	4/1
Letterwinners Returning/Lo	st9/2
2019-20 IN REVIEW	
SOTA-SO IIA KENIEM	
	24-8
Overall Record	
Overall Record Big Ten Record (Regular Seasor	n Finish) 13-5 (4th)
Overall Record	n Finish) 13-5 (4th)
Overall Record Big Ten Record (Regular Seasor	n Finish) 13-5 (4th)
Overall RecordBig Ten Record (Regular Seasor Postseason Finish	n Finish) 13-5 (4th) N/A
Overall Record	n Finish) 13-5 (4th)N/A
Overall Record	n Finish) 13-5 (4th)
Overall Record	II
Overall RecordBig Ten Record (Regular Seasor Postseason Finish	II
Overall Record	II

CAREER BY THE NUMBERS

CAREER BOURLE FIGURE COORING CAMEC
CAREER DOUBLE-FIGURE SCORING GAMES Jaelynn Penn
Ali Patberg51
Grace Berger31
Mackenzie Holmes
Aleksa Gulbe
Nicole Cardaño-Hillary
Danielle Patterson
Chanel Wilson1
Keyanna Warthen1
CAREER 20-PLUS POINT SCORING GAMES
Ali Patherg16
Jaelynn Penn10
Grace Berger
Mackenzie Holmes
CAREER DOUBLE-DOUBLES
Ali Patberg3
Mackenzie Holmes
Jaelynn Penn
Kiandra Browne
Aleksa Gulbe
CAREER TRIPLE-DOUBLES Grace Berger
Grace Berger
CAREER DOUBLE-FIGURE REBOUNDING GAMES
Jaelynn Penn
Grace Berger
Mackenzie Holmes
Aleksa Gulbe
Ali Patberg1
Ali Patberg1
Ali Patberg
Ali Patberg 1 CAREER FIVE-PLUS ASSIST GAMES Ali Patberg 27 Grace Berger 14 Jaelynn Penn 6 Keyanna Warthen 1 Chanel Wilson 1 CAREER THREE-PLUS STEALS GAMES
Ali Patberg 1 CAREER FIVE-PLUS ASSIST GAMES Ali Patberg 27 Grace Berger 14 Jaelynn Penn 6 Keyanna Warthen 1 Chanel Wilson 1 CAREER THREE-PLUS STEALS GAMES Ali Patberg 12
Ali Patberg 1 CAREER FIVE-PLUS ASSIST GAMES Ali Patberg 27 Grace Berger 14 Jaelynn Penn 6 Keyanna Warthen 1 Chanel Wilson 1 CAREER THREE-PLUS STEALS GAMES Ali Patberg 12 Jaelynn Penn 8
Ali Patberg 1 CAREER FIVE-PLUS ASSIST GAMES Ali Patberg 27 Grace Berger 14 Jaelynn Penn 6 Keyanna Warthen 1 Chanel Wilson 1 CAREER THREE-PLUS STEALS GAMES Ali Patberg 12 Jaelynn Penn 8 Grace Berger 7
Ali Patberg 1 CAREER FIVE-PLUS ASSIST GAMES Ali Patberg 27 Grace Berger 14 Jaelynn Penn 6 Keyanna Warthen 1 Chanel Wilson 1 CAREER THREE-PLUS STEALS GAMES Ali Patberg 12 Jaelynn Penn 8 Grace Berger 7 Keyanna Warthen 3 Aleksa Gulbe 2
Ali Patberg 1 CAREER FIVE-PLUS ASSIST GAMES Ali Patberg 27 Grace Berger 14 Jaelynn Penn 6 Keyanna Warthen 1 Chanel Wilson 1 CAREER THREE-PLUS STEALS GAMES Ali Patberg 12 Jaelynn Penn 8 Grace Berger 7 Keyanna Warthen 3
Ali Patberg 1 CAREER FIVE-PLUS ASSIST GAMES Ali Patberg 27 Grace Berger 14 Jaelynn Penn 6 Keyanna Warthen 1 Chanel Wilson 1 CAREER THREE-PLUS STEALS GAMES Ali Patberg 12 Jaelynn Penn 8 Grace Berger 7 Keyanna Warthen 3 Aleksa Gulbe 2 Chanel Wilson 1
Ali Patberg 1 CAREER FIVE-PLUS ASSIST GAMES Ali Patberg 27 Grace Berger 14 Jaelynn Penn 6 Keyanna Warthen 1 Chanel Wilson 1 CAREER THREE-PLUS STEALS GAMES Ali Patberg 12 Jaelynn Penn 8 Grace Berger 7 Keyanna Warthen 3 Aleksa Gulbe 2 Chanel Wilson 1
Ali Patberg 1 CAREER FIVE-PLUS ASSIST GAMES Ali Patberg 27 Grace Berger 14 Jaelynn Penn 6 Keyanna Warthen 1 Chanel Wilson 1 CAREER THREE-PLUS STEALS GAMES Ali Patberg 12 Jaelynn Penn 8 Grace Berger 7 Keyanna Warthen 3 Aleksa Gulbe 2 Chanel Wilson 1 CAREER 3-PLUS 3-POINT FG MADE GAMES Jaelynn Penn 20 Ali Patberg 11
Ali Patberg

an IU duo has recorded double-doubles in the same game since Tyra Buss and Amanda Cahill did it against Illinois on Feb. 25, 2017.

NIKKI'S IN

Redshirt junior guard Nicole Cardaño-Hillary made her IU debut on Thursday night against the Lady Vols. The George Mason transfer was to sit out the 2020-21 season due to NCAA transfer rules but a blanket waiver issued on Dec. 16 for all transfers in the 2020-21 season granted her immediate eligibility.

TRIP DOUB

Junior guard Grace Berger recorded the program's first ever triple-double in the season opener against EKU. Her 17 points, 10 rebounds and 10 assists notched the historic mark - including just the second-ever triple-double in Simon Skjodt Assembly Hall history (Juwan Morgan, 2018). It's also the 18th recorded triple-double in a season opener in NCAA history.

THE FAVORITES

Indiana will start the season off with a target on its back as the preseason projected winner of the Big Ten in a vote by the league's coaches and media. In records kept by the conference since 1998-99, Indiana has never been selected to win the league.

AWARDED EARLY

Three different Hoosiers have earned preseason honors from national player of the year awards. Patberg is on the Nancy Lieberman Award watch list, an award she was a top 10 finalist for a season ago. She also earned a spot on the 2021 Jersey Mikes Naismith Trophy top 50, 2021 Wade Trophy watch list and 2021 Wooden Award preseason top 30. Berger is on the 2021 Cheryl Miller Award watch list for the nation's top small forward. Redshirt junior Nicole Cardaño-Hillary earned one of 20 spots on the Ann Meyers Drysdale Award watch list for the nation's best shooting guards.

LOOKING AT LAST YEAR

It was another historic year for the IU women's basketball team before the ongoing coronavirus pandemic nixed the NCAA Tournament. After winning a school record 24 games overall and another program record 13 Big Ten games, the Hoosiers advanced to the Big Ten Tournament semifinals for the first time since 2006 before the season came to an abrupt end. Indiana recorded its fifth-straight 20 win season in 2019-20, which is the longest

streak in program history. It marked the 10th season of 20 or more wins for the Hoosiers (1978-79, 1997-98, 2000-01, 2008-09, 2013-14, 2015-20).

THE SENIOR CLASS

Three Hoosiers will comprise IU's senior class this season including four-year players Jaelynn Penn and Keyanna Warthen while Ali Patberg joins the group in her sixth year of eligibility. As a four-year class Penn and Warthen have been a part of 73 total wins in three seasons including a WNIT Championship and 2019 NCAA Tournament second round appearance. Currently, the winningest senior class belongs to alum Kym Royster (2015-19) who won 88 games over the span of her four-year career.

THIS SEASON WILL BE DIFFERENT

Consistent with IU Athletics' ongoing efforts to protect the health and safety of students, coaches, staff, spectators and the local community, all men's and women's basketball games scheduled at Simon Skjodt Assembly Hall - will be played without fans indefinitely. IU Athletics' decision is in response to the ongoing COVID-19 pandemic and is consistent with what has transpired on all Big Ten campuses during the 2020 football season.

IU Athletics will continue to work with local and state health officials, the Big Ten, and campus leadership to determine if and when fans will be permitted to attend men's and women's basketball games at Simon Skjodt Assembly Hall during the 2020-21 season.

THREE SIGN WITH IU

In the early signing period in November, the Hoosiers inked three to letters of intent for the 2021-22 season. Guards Keyarah Berry (Rockmart, Ga.), Kaitlin Peterson (Eufaula, Ala.) and Paige Price (Dromana, Victoria, Australia) each made their signing official on November 11.

IUWBB Team Schedule/Media Availability - Jan. 3 - Jan. 9 (subject to change)						
Monday Jan. 4	Tuesday Jan. 5	Wednesday Jan. 6	Thursday Jan. 7	Friday Jan. 8	Saturday Jan. 9	
at Maryland 7 p.m. ET ESPN2	TBD	TBD	at Penn State 6 p.m. ET BTN+	TBD	TBD	
	Monday Jan. 4 at Maryland 7 p.m. ET	Monday Jan. 4 Tuesday Jan. 5 at Maryland 7 p.m. ET	Monday Jan. 4 Tuesday Jan. 5 Wednesday Jan. 6 at Maryland 7 p.m. ET TBD TBD	Monday Jan. 4 Tuesday Jan. 6 Thursday Jan. 7 at Maryland 7 p.m. ET TBD TBD at Penn State 6 p.m. ET	Monday Jan. 4 Tuesday Jan. 6 Thursday Jan. 8 at Maryland 7 p.m. ET TBD TBD TBD TBD TBD TBD TBD T	

TOP 25 POLLS

ASSOCIATED PRESS WEEK 7 POLL JANUARY 4, 2021								
Rank	School	Record	Points	Prev.				
1	Stanford (27)	9-0	745	1				
2	Louisville	7-0	695	2				
3	NC State (2)	10-0	680	3				
2 3 3 5 6	UConn (1)	6-0	680	2 3 4 5 7 6				
5	South Carolina	6-1	647	5				
6	Baylor	8-1	590	7				
7	Arizona	8-1	535	6				
8	Texas A&M	10-0	534	9				
9	UCLA	6-2	505	11				
10	Kentucky	9-1	497	13				
11	Oregon	8-1	453	8				
12	Maryland	6-1	392	14				
13	Arkansas	10-2	372	16				
14	Mississippi State	6-2	365	12				
15	Michigan	7-0	349	16				
16	Ohio State	4-0	256	17				
17	Texas	8-1	251	19				
18	South Florida	7-1	204	21				
19	Indiana	5-2	193	20				
20	DePaul	5-3	173	22				
21	Gonzaga	8-2	113	23				
22	Northwestern	4-2	108	15				
23	Michigan State	8-0	106	25				
24	Syracuse	5-1	98	22				
25	Missouri State	4-2	66	24				

Others receiving votes: North Carolina 32, South Dakota State 27, Georgia 25, Iowa 18, Tennessee 10, Rice 9, Alabama 8, Arizona State 7, Washington State 3, Oregon State 2, Iowa State 2

USA TODAY/WBCA COACHES WEEK 7 POLL JANUARY 5, 2021

	JANUAR	Y 5, 202	1	
Rank	School	Record	Points	Prev.
1	Stanford (31)	9-0	799	1
2	Louisville (1)	7-0	756	2
3	NC State	10-0	733	2 3 4 5 6 7 11
4 5	South Carolina	7-1	694	4
5	UConn	6-0	687	5
6	Baylor	8-1	630	6
7	Texas A&M	10-0	575	7
8	Kentucky	9-1	553	
9	UCLA	6-2	509	12 8 7
10	Arizona	8-1	506	8
11	Oregon	8-1	484	7
12	Maryland	7-1	435	14
13	Arkansas	10-2	420	10
14	Michigan	7-0	365	17
15	Mississippi State	6-2	357	13
16	Ohio State	5-0	339	17
17	Texas	8-1	261	19
18	Indiana	5-3	191	18
19	South Florida	7-1	188	22
20	Syracuse	5-1	186	-
21	Gonzaga	9-2	145	21
22	DePaul	6-3	136	23
23	Northwestern	4-2	95	16
24	Michigan State	8-0	77	26
25	Missouri State	4-2	67	24

Others receiving votes: South Dakota State 55, Georgia 43, Iowa 37, Florida State 31, Arizona State 13, Florida Gulf Coast 9, Tennessee 6, UCF 5, North Carolina 5, IUPUI 4, Clemson 3, Dayton 1

Dropped from rankings: South Dakota State 25

2020-21 opponents in **bold**

STREAKS

TEAM Current Streak Lost 1 Current Home Streak Won 2 Current Road Streak Lost 1 Current Conference Streak Lost 1
INDIVIDUAL Consecutive Games With a Point 46
SEASON Wins

DOUBLE-DOUBLES

Conference Wins........... 3 (12/20/20-1/4/21)

Kiandra Browne

12 points, 10 rebounds vs. Nebraska (12/20/20)

Aleksa Gulbe

18 points, 12 rebounds vs. Nebraska (12/20/20)

Mackenzie Holmes

16 points, 11 rebounds at Kentucky (12/6/20) 18 points, 11 rebounds at Maryland (1/4/21)

Jaelynn Penn

14 points, 10 rebounds vs. Tennessee (12/17/20)

TRIPLE-DOUBLES

Grace Berger

17 points, 10 rebounds, 10 assists vs. Eastern Kentucky (11/25/20)

THE HOOSIERS WHEN...

Home	
Away Neutral	
Playing in overtime	
Leading at half	
Trailing at half	
Tied at half	
IU outrebounds an opponent	
IU gets outrebounded	
Ties in rebounds	
IU shoots 50 percent or better	
IU shoots less than 50 percent	
Opponent shoots 50 percent or better Opponent shoots less than 50 percent	
IU shoots 70 percent or better from FT line	
IU shoots less than 70 percent from FT line	
Opponent shoots 70 percent or better from FT line	
Opponent shoots less than 70 percent from FT line	
IU makes more free throws than opponent	5-2
IU makes less free throws than opponent	0-2
IU is equal in free throws as opponent	0-0
IU hits 5 or less 3-pointers	
IU hits 6-9 3-pointers	
IU hits 10+ 3-pointers	
IU scores 59 points or fewerIU scores between 60-69 points	
IU scores between 70-79 points	
IU scores between 80-89 points	5 C
IU scores 90+ points	
Holding opponent to 59 points or fewer	
Holding opponent to between 60-69 points	0-1
Opponent scores 70 or more points	
IU wins offensive glass	
IU loses offensive glass	
Ties offensive glass	
IU wins defensive glassIU loses defensive glass	
Ties defensive glass	
IU has 12 or fewer turnovers	
IU has more than 12 turnovers	
Leading with five minutes left in regulation	
Trailing with five minutes left in regulation	0-2
Tied with five minutes left in regulation	
Three IU players score in double figures	
Four IU players score in double figures	
Five IU players score in double figures	
Six IU players score in double figures Margin is 5 points or fewer	
Margin is 6-10 points	
Margin is 11-20 points	
Margin is 21 or more points	
Playing on Monday	
Playing on Tuesday	
Playing on Wednesday	2-0
Playing on Thursday	
Playing on Friday	
Playing on Saturday	
Playing on Sunday	
Playing in November Playing in December	
Playing in December	
Playing in February	
Playing in March	
Night Games	
Day Games	

2020-21 OVERALL STATISTICS

Game Records

Record	Overall	Home	Away	Neutral
ALL GAMES	5-3	4-1	1-2	0-0
CONFERENCE	3-1	2-0	1-1	0-0
NON-CONFERENCE	2-2	2-1	0-1	0-0

Score by Periods

Team	1st	2nd	3rd	4th	ОТ	тот
Indiana	139	152	162	159	0	612
Opponents	98	93	117	146	0	454

Team Box Score

	D.				Tota	ı	3-Po	int	F-Thi	ow		Rebo	unds									
NO.	Player	GP-GS	MIN	AVG	FG-FGA	FG%	3FG-FGA	3FG%	FT-FTA	FT%	OFF	DEF	TOT	AVG	PF	DQ	Α	то	BLK	STL	PTS	AVG
54	HOLMES, Mackenzie	8-8	210:09	26.3	58-105	.552	0-5	.000	16-21	.762	24	29	53	6.6	12	0	1	8	25	7	132	16.5
34	BERGER, Grace	8-8	237:25	29.7	48-108	.444	6-19	.316	18-26	.692	9	39	48	6.0	19	2	43	16	3	8	120	15.0
14	PATBERG, Ali	8-8	235:26	29.4	33-81	.407	7-26	.269	16-21	.762	2	24	26	3.3	14	0	25	11	0	8	89	11.1
10	GULBE, Aleksa	8-8	231:09	28.9	27-59	.458	7-18	.389	14-19	.737	22	42	64	8.0	14	0	9	8	7	13	75	9.4
13	PENN, Jaelynn	8-8	216:21	27.0	31-79	.392	9-38	.237	3-6	.500	6	37	43	5.4	13	0	17	10	0	13	74	9.3
4	CARDANO-HILLARY, Nicole	5-0	73:25	14.7	12-32	.375	5-16	.313	2-2	1.000	2	7	9	1.8	6	0	6	3	0	4	31	6.2
23	BROWNE, Kiandra	6-0	62:46	10.5	6-9	.667	0-1	.000	7-7	1.000	7	9	16	2.7	10	0	2	4	1	1	19	3.2
33	PATTERSON, Danielle	8-0	92:24	11.6	8-21	.381	3-7	.429	3-5	.600	4	15	19	2.4	9	0	2	7	0	1	22	2.8
22	MOORE-MCNEIL, Chloe	8-0	81:18	10.2	6-22	.273	1-14	.071	4-9	.444	1	10	11	1.4	8	0	8	4	0	2	17	2.1
51	NOVEROSKE, Hannah	1-0	10:04	10.1	1-3	.333	0-0	.000	0-0	.000	1	2	3	3.0	0	0	0	1	2	0	2	2.0
11	WILSON, Chanel	4-0	21:37	5.4	2-5	.400	1-3	.333	2-2	1.000	0	2	2	0.5	0	0	1	3	1	1	7	1.8
2	WARTHEN, Keyanna	7-0	70:18	10.0	4-8	.500	1-1	1.000	1-2	.500	1	4	5	0.7	4	0	9	7	1	4	10	1.4
3	WAGGONER, Grace	8-0	34:38	4.3	4-9	.444	0-2	.000	2-4	.500	6	9	15	1.9	5	0	3	0	2	1	10	1.3
25	WISNE, Arielle	5-0	23:01	4.6	2-6	.333	0-0	.000	0-0	.000	4	1	5	1.0	6	0	0	2	1	0	4	0.8
Tea	am										12	13	25					6				
Tot	tal	8	1600		242-547	.442	40-150	.267	88-124	.710	101	243	344	43.0	120	2	126	90	43	63	612	76.5
Ор	ponents	8	1600		170-487	.349	41-143	.287	73-102	.716	83	218	301	37.6	149	5	74	137	18	44	454	56.8

Team Statistics

	IND	OP
Scoring	612	454
Points per game	76.5	56.8
Scoring margin	+19.8	-
Field goals-att	242-547	170-487
Field goal pct	.442	.349
3 point fg-att	40-150	41-143
3-point FG pct	.267	.287
3-pt FG made per game	5.0	5.1
Free throws-att	88-124	73-102
Free throw pct	.710	.716
F-Throws made per game	11.0	9.1
Rebounds	344	301
Rebounds per game	43.0	37.6
Rebounding margin	+5.4	
Assists	126	74
Assists per game	15.8	9.3
Turnovers	90	137
Turnovers per game	11.3	17.3
Turnover margin	+5.9	
Assist/turnover ratio	1.4	0.5
Steals	63	44
Steals per game	7.9	5.5
Blocks	43	18
Blocks per game	5.4	2.3
Winning streak	0	
Home win streak	2	
Attendance	150	1200
Home games-Avg/Game	5-30	3-400
Neutral site-Avg/Game	-	0-0

Team Results

Opponent		Score	Att.
Eastern Ky.	W	100-51	150
Samford	W	71-26	0
at Kentucky	L	68-72	1200
Tennessee	L	58-66	0
Nebraska	W	81-45	0
at Minnesota	W	75-54	0
Illinois	W	79-56	0
at Maryland	L	80-84	0
	Eastern Ky. Samford at Kentucky Tennessee Nebraska at Minnesota Illinois	Eastern Ky. W Samford W at Kentucky L Tennessee L Nebraska W at Minnesota W Illinois W	Eastern Ky. W 100-51 Samford W 71-26 at Kentucky L 68-72 Tennessee L 58-66 Nebraska W 81-45 at Minnesota W 75-54 Illinois W 79-56

2020-21 BIG TEN STATISTICS

Game Records

Guine Mecorus				
Record	Overall	Home	Away	Neutral
ALL GAMES	3-1	2-0	1-1	0-0
CONFERENCE	3-1	2-0	1-1	0-0
NON-CONFERENCE	0-0	0-0	0-0	0-0

Score by Periods

Team	1st	2nd	3rd	4th	ОТ	тот
Indiana	60	85	72	98	0	315
Opponents	57	48	56	78	0	239

Team Box Score

	III BOX SCORE				Tota	ı	3-Poi	nt	F-Th	row		Reho	ounds									
No.	Player	GP-GS	MIN	AVG	FG-FGA		3FG-FGA				OFF		TOT		PF	DQ	Α	то	BLK	STL	PTS	AVG
54	HOLMES, Mackenzie	4-4	104:53	26.2	31-60	.517	0-3	.000	9-11	.818	16	11	27	6.8	5	0	1	4	11	2	71	17.8
34	BERGER, Grace	4-4	111:05	27.8	26-54	.481	3-7	.429	5-7	.714	4	15	19	4.8	9	1	21	4	2	6	60	15.0
10	GULBE, Aleksa	4-4	108:13	27.1	13-30	.433	5-10	.500	10-11	.909	12	21	33	8.3	4	0	7	4	3	8	41	10.3
13	PENN, Jaelynn	4-4	101:06	25.3	15-37	.405	4-15	.267	1-2	.500	2	14	16	4.0	7	0	6	8	0	7	35	8.8
14	PATBERG, Ali	4-4	109:58	27.5	12-32	.375	3-9	.333	8-9	.889	2	16	18	4.5	7	0	17	6	0	2	35	8.8
4	CARDANO-HILLARY, Nicole	4-0	67:14	16.8	12-29	.414	5-14	.357	2-2	1.000	2	7	9	2.3	6	0	6	3	0	3	31	7.8
23	BROWNE, Kiandra	4-0	51:35	12.9	5-8	.625	0-1	.000	6-6	1.000	6	8	14	3.5	9	0	2	3	1	1	16	4.0
22	MOORE-MCNEIL, Chloe	4-0	29:52	7.5	3-9	.333	1-5	.200	1-2	.500	1	3	4	1.0	4	0	3	2	0	0	8	2.0
3	WAGGONER, Grace	4-0	15:19	3.8	2-3	.667	0-0	.000	2-4	.500	3	2	5	1.3	3	0	1	0	2	0	6	1.5
11	WILSON, Chanel	3-0	12:15	4.1	1-2	.500	0-0	.000	2-2	1.000	0	1	1	0.3	0	0	1	1	1	1	4	1.3
2	WARTHEN, Keyanna	4-0	41:37	10.4	2-5	.400	0-0	.000	1-2	.500	1	3	4	1.0	3	0	3	4	0	4	5	1.3
33	PATTERSON, Danielle	4-0	38:06	9.5	1-9	.111	0-2	.000	1-2	.500	2	5	7	1.8	5	0	2	4	0	0	3	0.8
25	WISNE, Arielle	3-0	08:48	2.9	0-1	.000	0-0	.000	0-0	.000	0	1	1	0.3	4	0	0	1	0	0	0	0.0
Tea	am										7	6	13					3				
Tot	tal	4	800		123-279	.441	21-66	.318	48-60	.800	58	113	171	42.8	66	1	70	47	20	34	315	78.8
Op	ponents	4	800		89-235	.379	17-68	.250	44-59	.746	38	104	142	35.5	72	2	40	71	10	19	239	59.8

Team Statistics

	IND	OP
Scoring	315	239
Points per game	78.8	59.8
Scoring margin	+19.0	
Field goals-att	123-279	89-235
Field goal pct	.441	.379
3 point fg-att	21-66	17-68
3-point FG pct	.318	.250
3-pt FG made per game	5.3	4.3
Free throws-att	48-60	44-59
Free throw pct	.800	.74
F-Throws made per game	12.0	11.0
Rebounds	171	142
Rebounds per game	42.8	35.
Rebounding margin	+7.3	
Assists	70	40
Assists per game	17.5	10.
Turnovers	47	7
Turnovers per game	11.8	17.
Turnover margin	+6.0	
Assist/turnover ratio	1.5	0.
Steals	34	19
Steals per game	8.5	4.
Blocks	20	10
Blocks per game	5.0	2.
Winning streak	0	
Home win streak	2	
Attendance	0	
Home games-Avg/Game	2-0	2-
Neutral site-Avg/Game		0-

Team Results

Date	Opponent		Score	Att.
12/20/2020	Nebraska	W	81-45	0
12/23/2020	at Minnesota	W	75-54	0
12/31/2020	Illinois	W	79-56	0
01/04/2021	at Maryland	L	80-84	0

BIG TEN STANDINGS (AS OF 1-5-21)

TEAM	B1G	PCT.	OVERALL	PCT.
Michigan St.	3-0	1.000	8-0	1.000
Maryland	3-0	1.000	7-1	.875
Michigan	2-0	1.000	7-0	1.000
Ohio St.	1-0	1.000	5-0	1.000
Iowa	3-1	.750	7-1	.875
Indiana	3-1	.750	5-3	.625
Nebraska	3-2	.600	5-3	.625
Northwester	n 2-2	.500	4-2	.667
Purdue	2-2	.500	5-3	.625
Rutgers	1-3	.259	5-3	.625
Minnesota	1-3	.250	2-4	.333
Penn State	0-3	.000	3-4	.429
Illinois	0-3	.000	2-4	.333
Wisconsin	0-4	.000	3-4	.429

BIG TEN STATS (AS OF 1-5-21)

TEAM Scoring Defense Scoring Margin Field Goal % Defense 3PT FG % Defense Rebounding Offense Offensive Rebounds Defensive Rebounds Rebounding Margin Turnover Margin Assist/Turnover Ratio Blocked Shots		56.8, 2nd +19.8, 4th .349, 2nd .287, 5th 43.0, 5th 12.6, 7th 30.4, 4th +5.4, 4th 5.8, 5th +1.4, 4th 5.3, 4th
INDIVIDUAL Rebounding Field Goal % Assists Assist/Turnover Ratio Blocked Shots	Aleksa Gulbe Mackenzie Holmes Grace Berger Ali Patberg Mackenzie Holmes	8.0, 6th 55.2, 6th 5.4, 6th 2.3, 11th 3.1, 1st

NCAA STATS (AS OF 1-5-21)

Assist/Turnover Ratio	1.4, 12th
Blocked Shots	43, 22nd
Blocked Shots Per Game	5.4, 30th
FG % Defense	34.9, 35th
Scoring Defense	56.8, 30th
Scoring Margin	19.8, 26th
Turnovers Per Game	11.2, 10th
INDIVIDUAL	
Assist/Turnover Ratio Grace Berger	2.69, 46th
Blocked Shots Mackenzie Holmes	25, 4th
Blocked Shots Per GameMackenzie Holmes	3.1, 9th
Field Goals Made Mackenzie Holmes	58, 42nd
Triple Doubles Grace Berger	1, T-1st

2020-21 HOME GAME STATISTICS ONLY

Reco	ord	0	verall	Но	me A	way	Neutra	Tear	n		\neg	1s	t	2nd		3r	d	4	th	ОТ		TOT
ALL	GAMES		4-1	-	4-1	0-0	0-0	India			_	94	-	96		10	-		92	0		389
	IFERENCE		2-0			0-0	0-0		onents			47		55		6	_		32	0		244
NON	I-CONFERENCE		2-1		2-1	0-0	0-0	Opp	onents			47		22		0	1		DT	U		244
Tea	m Box Score																					
No	Player				Tota	ı	3-Po	int	F-Th	row		Rebo	ounds	5								
NO.	riayei	GP-GS	MIN	AVG	FG-FGA	FG%	3FG-FGA	3FG%	FT-FTA	FT%	OFF	DEF	TOT	AVG	PF	DQ	Α	то	BLK	STL	PTS	AVG
54	HOLMES, Mackenzie	5-5	115:42	23.1	33-64	.516	0-5	.000	13-17	.765	11	14	25	5.0	11	0	0	5	19	6	79	15.8
14	PATBERG, Ali	5-5	136:29	27.3	25-51	.490	6-18	.333	10-14	.714	1	18	19	3.8	4	0	13	5	0	7	66	13.2
34	BERGER, Grace	5-5	137:29	27.5	22-51	.431	5-16	.313	11-17	.647	3	29	32	6.4	7	0	28	11	1	5	60	12.0
10	GULBE, Aleksa	5-5	130:07	26.0	19-34	.559	5-13	.385	4-6	.667	11	27	38	7.6	9	0	5	6	3	9	47	9.4
13	PENN, Jaelynn	5-5	126:19	25.3	15-43	.349	2-21	.095	2-4	.500	3	25	28	5.6	5	0	12	7	0	9	34	6.8
4	CARDANO-HILLARY, Nicole	3-0	40:40	13.6	7-23	.304	4-12	.333	1-1	1.000	2	3	5	1.7	3	0	3	1	0	4	19	6.3
23	BROWNE, Kiandra	4-0	44:12	11.1	5-8	.625	0-1	.000	7-7	1.000	7	8	15	3.8	8	0	2	3	0	1	17	4.3
33	PATTERSON, Danielle	5-0	71:53	14.4	7-19	.368	3-7	.429	3-4	.750	4	13	17	3.4	5	0	1	4	0	1	20	4.0
22	MOORE-MCNEIL, Chloe	5-0	57:50	11.6	6-18	.333	1-11	.091	3-7	.429	1	9	10	2.0	5	0	4	3	0	1	16	3.2
2	WARTHEN, Keyanna	4-0	57:39	14.4	4-7	.571	1-1	1.000	1-2	.500	1	2	3	0.8	3	0	9	7	1	2	10	2.5
3	WAGGONER, Grace	5-0	29:12	5.8	4-9	.444	0-2	.000	2-4	.500	6	8	14	2.8	4	0	3	0	0	1	10	2.0
51	NOVEROSKE, Hannah	1-0	10:04	10.1	1-3	.333	0-0	.000	0-0	.000	1	2	3	3.0	0	0	0	1	2	0	2	2.0
11	WILSON, Chanel	3-0	20:30	6.8	1-4	.250	1-3	.333	2-2	1.000	0	1	1	0.3	0	0	1	3	1	1	5	1.7
25	WISNE, Arielle	4-0	21:54	5.5	2-6	.333	0-0	.000	0-0	.000	4	1	5	1.3	6	0	0	2	1	0	4	1.0
Tea	im										6	10	16					3				
Tot	tal	5	1000		151-340	.444	28-110	.255	59-85	.694	61	170	231	46.2	70	0	81	61	28	47	389	77.8
Opi	ponents	5	1000		96-316	.304	22-91	.242	30-49	.612	55	137	192	38.4	99	5	36	93	10	31	244	48.8

2020-21 AWAY GAME STATISTICS ONLY

Game Records					Score by Periods						
Record	Overall	Home	Away	Neutral	Team	1st	2nd	3rd	4th	ОТ	TOT
ALL GAMES	1-2	0-0	1-2	0-0	In all a man	45	56	55	67	0	223
CONFERENCE	1-1	0-0	1-1	0-0	Indiana	45				-	
NON-CONFERENCE	0-1	0-0	0-1	0-0	Opponents	51	38	56	65	0	210
Team Box Score											

N.	Player				Tot	al	3-Poi	nt	F-Th	row		Reb	ound	S								
NO.	Player	GP-GS	MIN	AVG	FG-FGA	FG%	3FG-FGA	3FG%	FT-FTA	FT%	OFF	DEF	TOT	AVG	PF	DQ	Α	то	BLK	STL	PTS	AVG
34	BERGER, Grace	3-3	99:56	33.3	26-57	.456	1-3	.333	7-9	.778	6	10	16	5.3	12	2	15	5	2	3	60	20.0
54	HOLMES, Mackenzie	3-3	94:27	31.5	25-41	.610	0-0	.000	3-4	.750	13	15	28	9.3	1	0	1	3	6	1	53	17.7
13	PENN, Jaelynn	3-3	90:02	30.0	16-36	.444	7-17	.412	1-2	.500	3	12	15	5.0	8	0	5	3	0	4	40	13.3
10	GULBE, Aleksa	3-3	101:02	33.7	8-25	.320	2-5	.400	10-13	.769	11	15	26	8.7	5	0	4	2	4	4	28	9.3
14	PATBERG, Ali	3-3	98:57	33.0	8-30	.267	1-8	.125	6-7	.857	1	6	7	2.3	10	0	12	6	0	1	23	7.7
4	CARDANO-HILLARY, Nicole	2-0	32:45	16.4	5-9	.556	1-4	.250	1-1	1.000	0	4	4	2.0	3	0	3	2	0	0	12	6.0
11	WILSON, Chanel	1-0	01:07	1.1	1-1	1.000	0-0	.000	0-0	.000	0	1	1	1.0	0	0	0	0	0	0	2	2.0
23	BROWNE, Kiandra	2-0	18:34	9.3	1-1	1.000	0-0	.000	0-0	.000	0	1	1	0.5	2	0	0	1	1	0	2	1.0
33	PATTERSON, Danielle	3-0	20:32	6.8	1-2	.500	0-0	.000	0-1	.000	0	2	2	0.7	4	0	1	3	0	0	2	0.7
22	MOORE-MCNEIL, Chloe	3-0	23:28	7.8	0-4	.000	0-3	.000	1-2	.500	0	1	1	0.3	3	0	4	1	0	1	1	0.3
25	WISNE, Arielle	1-0	01:07	1.1	0-0	.000	0-0	.000	0-0	.000	0	0	0	0.0	0	0	0	0	0	0	0	0.0
3	WAGGONER, Grace	3-0	05:26	1.8	0-0	.000	0-0	.000	0-0	.000	0	1	1	0.3	1	0	0	0	2	0	0	0.0
2	WARTHEN, Keyanna	3-0	12:39	4.2	0-1	.000	0-0	.000	0-0	.000	0	2	2	0.7	1	0	0	0	0	2	0	0.0
Tea	m										6	3	9					3				
Tot	al	3	600		91-207	.440	12-40	.300	29-39	.744	40	73	113	37.7	50	2	45	29	15	16	223	74.3
Opj	ponents	3	600		74-171	.433	19-52	.365	43-53	.811	28	81	109	36.3	50	0	38	44	8	13	210	70.0

STARTING LINEUPS

11-25-20	vs. Easte	ern Kent	tucky	
Patberg	0		Gulbe	Holmes
12-3-20	vs. Samf	ford		
Patberg	Berger	Penn	Gulbe	Holmes
12-6-20	at #11/1	2 Kentu	cky	
Patberg	Berger	Penn	Gulbe	Holmes
12-17-20	vs. Tenno	essee		
Patberg	Berger	Penn	Gulbe	Holmes
12-20-20	vs. Nebr	aska		
Patberg	Berger	Penn	Gulbe	Holmes
12-23-20	at Minne	esota		
Patberg	Berger	Penn	Gulbe	Holmes
12-31-20	vs. Illino	is		
Patberg	Berger	Penn	Gulbe	Holmes
1-4-21	at #14/1	L4 Mary	land	
Patberg			Gulbe	Holmes

TEAM

2020-21 GAME-BY-GAME

				Tota	l	3-Point	ers	Free th	rows		Rebo	unds								
Opponent	Date	Score		FG-FGA	PCT	3FG-FGA	PCT	FT-FTA	PCT	OFF	DEF	TOT	AVG	PF	Α	то	BLK	STL	PTS	AVG
Eastern Ky.	11/25/2020	100-51	W	41-75	.547	9-26	.346	9-14	.643	12	44	56	56.0	8	28	8	11	4	100	100.0
Samford	12/03/2020	71-26	W	28-56	.500	5-20	.250	10-18	.556	11	30	41	48.5	13	14	15	5	14	71	85.5
at Kentucky	12/06/2020	68-72	L	28-68	.412	3-11	.273	9-15	.600	14	24	38	45.0	17	10	9	2	3	68	79.7
Tennessee	12/17/2020	58-66	L	22-69	.319	2-27	.074	12-17	.706	6	32	38	43.3	16	4	11	5	8	58	74.3
Nebraska	12/20/2020	81-45	W	31-80	.388	6-18	.333	13-16	.813	23	38	61	46.8	15	16	11	4	8	81	75.6
at Minnesota	12/23/2020	75-54	W	28-61	.459	5-12	.417	14-15	.933	10	27	37	45.2	15	22	13	9	8	75	75.5
Illinois	12/31/2020	79-56	W	29-60	.483	6-19	.316	15-20	.750	9	26	35	43.7	18	19	16	3	13	79	76.0
at Maryland	01/04/2021	80-84	L	35-78	.449	4-17	.235	6-9	.667	16	22	38	43.0	18	13	7	4	5	80	76.5
Total		612		242-547	.442	40-150	.267	88-124	.710	101	243	344	43.0	120	126	90	43	63	612	76.5
Opponents		454		170-487	.349	41-143	.287	73-102	.716	83	218	301	37.6	149	74	137	18	44	454	56.8

2020-21 COMPARISON STATS

Opponent	1st 2n	d Sc	ore M	lar	Total FG	FG Pct	3-Pointers	3FG Pct	Free Throw	FT Pct	Rebo	unds	Assist	T/Over	Block	Steal	Fouls
EASTERN KY.	53/22 47/	29 100	-51 +	49 4	41-75/20-80	.547/.250	9-26/9-30	.346/.300	9-14/2-6	.643/.333	56/40	+16	28/8	8/12	11/1	4/4	8/20
SAMFORD	33/7 38/	19 71	-26 +	45 2	28-56/11-53	.500/.208	5-20/2-14	.250/.143	10-18/2-6	.556/.333	41/31	+10	14/5	15/26	5/0	14/10	13/21
Kentucky	36/23 32/	49 68	-72 (4) 2	28-68/23-52	.412/.442	3-11/8-16	.273/.500	9-15/18-22	.600/.818	38/37	+1	10/12	9/13	2/5	3/5	17/18
TENNESSEE	24/34 34/	32 58	-66 (8) 2	22-69/27-67	.319/.403	2-27/5-15	.074/.333	12-17/7-9	.706/.778	38/51	(13)	4/9	11/15	5/2	8/6	16/18
NEBRASKA	38/19 43/	26 81	-45 +	36 3	31-80/16-59	.388/.271	6-18/4-20	.333/.200	13-16/9-14	.813/.643	61/35	+26	16/7	11/15	4/7	8/4	15/20
Minnesota	36/25 39/	29 75	-54 +	21 2	28-61/19-59	.459/.322	5-12/3-18	.417/.167	14-15/13-16	.933/.813	37/36	+1	22/8	13/18	9/1	8/5	15/17
ILLINOIS	42/20 37/	36 79	-56 +	23 2	29-60/22-57	.483/.386	6-19/2-12	.316/.167	15-20/10-14	.750/.714	35/35	-	19/7	16/25	3/0	13/7	18/20

Note: Game totals are displayed in the format TEAM/OPPONENT for each category

2020-21 PRA

			:									22		
Opponent	Date	Score		2	3	4	10	11	13	14	22	23	25	33
				-	WAGGONER,G			-		-		-		
EKU	11/25/2020	100-51	W	5-1-4	0-9-2	DNP	4-7-1	3-1-0	6-3-6	18-2-3	1-3-2	DNP	4-3-0	14-4-0
SU	12/03/2020	71-26	W	0-0-2	4-1-0	DNP	11-9-1	DNP	8-8-2	12-2-3	7-4-0	0-0-0	0-1-0	3-6-0
at UK	12/06/2020	68-72	L	0-0-0	0-0-0	DNP	9-9-0	DNP	11-6-2	8-1-2	1-0-3	DNP	DNP	2-2-0
UT	12/17/2020	58-66	L	DNP	0-0-0	0-0-0	10-6-0	DNP	14-10-1	16-3-0	0-0-0	3-2-0	DNP	0-0-0
Nebr	12/20/2020	81-45	W	2-2-2	0-1-1	5-1-1	18-12-1	2-0-1	2-4-1	9-8-3	7-3-0	12-10-2	0-0-0	2-3-0
at MINN	12/23/2020	75-54	W	0-1-0	0-0-0	3-1-3	11-8-2	2-1-0	19-5-3	6-3-6	0-1-1	2-0-0	0-0-0	0-0-1
Illini	12/31/2020	79-56	W	3-0-1	6-3-0	14-4-2	4-4-2	0-0-0	4-3-2	11-4-4	1-0-2	2-3-0	0-1-0	1-4-1
at MD	01/04/2021	80-84	L	0-1-0	0-1-0	9-3-0	8-9-2	DNP	10-4-0	9-3-4	0-0-0	0-1-0	DNP	0-0-0
		_		34	51	54								
Opponent	Date	Score		BERGER,GRA	NOVEROSKE, I	IOLMES,MAC								
EKU	11/25/2020	100-51	W	17-10-10	2-3-0	26-8-0								
SU	12/03/2020	71-26	W	13-6-6	DNP	13-3-0								
at UK	12/06/2020	68-72	L	21-7-3	DNP	16-11-0								
UT	12/17/2020	58-66	L	9-6-3	DNP	6-4-0								
Nebr	12/20/2020	81-45	W	6-7-4	DNP	16-5-0								
at MINN	12/23/2020	75-54	W	13-6-5	DNP	19-6-1								
Illini	12/31/2020	79-56	W	15-3-5	DNP	18-5-0								
at MD	01/04/2021	80-84	L	26-3-7	DNP	18-11-0								

2020-21 GAME LEADERS

Opponent	Date	Score	Points	Rebounds	Assists	Steals	Blocked shots
EASTERN KY.	11/25/2	100-5	26-Mackenzie Hol	10-Grace Berger	10-Grace Berger	2-Mackenzie Hol	7-Mackenzie Hol
SAMFORD	12/03/2	71-26	13-Mackenzie Hol	9-Aleksa Gulbe	6-Grace Berger	5-Ali Patberg	2-Mackenzie Hol
			Grace Berger				Aleksa Gulbe
at Kentucky	12/06/2	68-72	21-Grace Berger	11-Mackenzie Hol	3-Grace Berger	2-Aleksa Gulbe	1-Aleksa Gulbe
					Chloe Moore-Mo		Mackenzie Hol
TENNESSEE	12/17/2	58-66	16-Ali Patberg	10-Jaelynn Penn	3-Grace Berger	5-Jaelynn Penn	4-Mackenzie Hol
NEBRASKA	12/20/2	81-45	18-Aleksa Gulbe	12-Aleksa Gulbe	4-Grace Berger	2-Grace Berger	3-Mackenzie Hol
						Aleksa Gulbe	
at Minnesota	12/23/2	75-54	19-Jaelynn Penn	8-Aleksa Gulbe	6-Ali Patberg	4-Jaelynn Penn	3-Mackenzie Hol
			Mackenzie Hol				
ILLINOIS	12/31/2	79-56	18-Mackenzie Hol	5-Mackenzie Hol	5-Grace Berger	4-Aleksa Gulbe	3-Mackenzie Hol

ACTIVE PLAYERS CAREER VS. PENN STATE

#2 • KEYANNA WARTHEN

				Total		3-Point	ers	Free th	rows	F	Rebou	nds								
Opponent	Date	gs	min	fg-fga	pct	3fg-fga	pct	ft-fta	pct	off	def	tot	avg	pf	а	t/o	blk	stl	pts	avg
at Penn State	1-3-18		16	2-4	.50	0-1	.00	0-0	.00	0	2	2	2.0	1	0	1	0	1	4	4.0
at Penn St.	01/23/		14	1-2	.50	0-1	.00	0-0	.00	0	0	0	1.0	2	0	0	0	1	2	3.0
Totals	•	0	30	3-6	.50	0-2	.00	0-0	.00	0	2	2	1.0	3	0	1	0	2	6	3.0

Games played: 2 Minutes/game: 15.0 Points/game: 3.0 FG Pct: 50.0 3FG Pct: 0.0 Rebounds/game: 1.0 Turnovers/game: 0.5 Steals/game: 1.0

#10 • ALEKSA GULBE

				Tota	ı	3-Point	ers	Free th	rows	ı	Rebou	ınds								
Opponent	Date	gs	min	fg-fga	pct	3fg-fga	pct	ft-fta	pct	off	def	tot	avg	pf	а	t/o	blk	stl	pts	avg
PENN STATE	12/31/		22	2-6	.33	0-0	.00	4-4	1.00	1	3	4	4.0	3	1	1	1	1	8	8.0
at Penn St.	01/23/	*	23	4-6	.66	0-0	.00	1-2	.50	0	5	5	4.5	3	2	2	3	0	9	8.5
Totals		1	45	6-12	.50	0-0	.00	5-6	.83	1	8	9	4.5	6	3	3	4	1	17	8.5

Games played: 2 Minutes/game: 22.5 Points/game: 8.5 FG Pct: 50.0 FT Pct: 83.3 Rebounds/game: 4.5 Assists/game: 1.5 Turnovers/game: 1.5 Assist/turnover ratio: 1.0 Steals/game: 0.5 Blocks/game: 2.0

#13 • JAELYNN PENN

				Tota	ı	3-Point	ers	Free th	rows	ı	Rebou	ınds								
Opponent	Date	gs	min	fg-fga	pct	3fg-fga	pct	ft-fta	pct	off	def	tot	avg	pf	а	t/o	blk	stl	pts	avg
at Penn State	1-3-18	*	37	1-6	.16	0-1	.00	2-2	1.00	1	3	4	4.0	4	6	6	0	2	4	4.0
PENN STATE	12/31/	*	26	4-11	.36	1-4	.25	1-1	1.00	0	4	4	4.0	4	0	2	0	2	10	7.0
at Penn St.	01/23/	*	29	4-11	.36	2-6	.33	1-2	.50	2	5	7	5.0	3	2	3	0	2	11	8.3
Totals		3	92	9-28	.32	3-11	.27	4-5	.80	3	12	15	5.0	11	8	11	0	6	25	8.3

Games played: 3 Minutes/game: 30.7 Points/game: 8.3 FG Pct: 32.1 3FG Pct: 27.3 FT Pct: 80.0 Rebounds/game: 5.0 Assists/game: 2.7 Turnovers/game: 3.7 Assist/turnover ratio: 0.7 Steals/game: 2.0

ACTIVE PLAYERS CAREER VS. PENN STATE

#14 • ALI PATBERG

				Tota	I	3-Point	ers	Free th	rows	I	Rebou	ınds							
Opponent	Date	gs	min	fg-fga	pct	3fg-fga	pct	ft-fta	pct	off	def	tot	avg	pf	а	t/o	blk	stl	pts avg
PENN STATE	12/31/	*	39	9-18	.50	2-5	.40	6-9	.66	1	7	8	8.0	3	4	4	0	2	26 26.0
at Penn St.	01/23/	*	38	5-10	.50	0-1	.00	8-10	.80	0	5	5	6.5	3	9	2	0	1	18 22.0
Totals		2	77	14-28	.50	2-6	.33	14-19	.73	1	12	13	6.5	6	13	6	0	3	44 22.0

Games played: 2 Minutes/game: 38.5 Points/game: 22.0 FG Pct: 50.0 3FG Pct: 33.3 FT Pct: 73.7 Rebounds/game: 6.5 Assists/game: 6.5 Turnovers/game: 3.0 Assist/turnover ratio: 2.2 Steals/game: 1.5

					#	34 • (GRA	CE BE	ERGE	R										
				Tota	ı	3-Poin	ters	Free th	rows	ı	Rebou	ınds								
Opponent	Date	gs	min	fg-fga	pct	3fg-fga	pct	ft-fta	pct	off	def	tot	avg	pf	а	t/o	blk	stl	pts	avg
PENN STATE	12/31/		21	2-6	.33	0-0	.00	0-0	.00	0	5	5	5.0	1	1	2	0	1	4	4.0
at Penn St.	01/23/	*	39	4-10	.40	1-1	1.00	0-2	.00	0	4	4	4.5	3	3	4	0	4	9	6.5
Totals		1	60	6-16	.37	1-1	1.00	0-2	.00	0	9	9	4.5	4	4	6	0	5	13	6.5

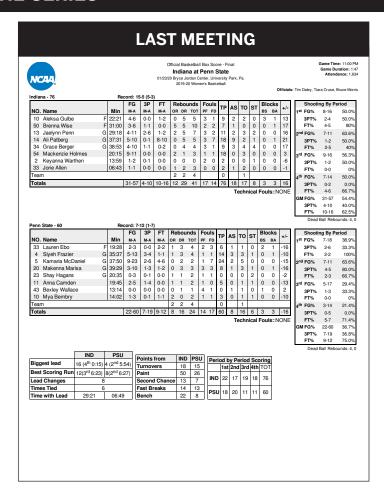
Games played: 2 Minutes/game: 30.0 Points/game: 6.5 FG Pct: 37.5 3FG Pct: 100.0 FT Pct: 0.0 Rebounds/game: 4.5 Assists/game: 2.0 Turnovers/game: 3.0 Assist/turnover ratio: 0.7 Steals/game: 2.5

					#	‡54 • N	МАС	KEN	ZIE F	lOL	ME	S								
				Total		3-Point	ers	Free th	rows	ı	Rebou	ınds								
Opponent	Date	gs	min	fg-fga	pct	3fg-fga	pct	ft-fta	pct	off	def	tot	avg	pf	а	t/o	blk	stl	pts av	٧g
at Penn St.	01/23/		20	9-11	.81	0-0	.00	0-0	.00	2	1	3	3.0	1	0	3	0	0	18 18	.0
Totals		0	20	9-11	.81	0-0	.00	0-0	.00	2	1	3	3.0	1	0	3	0	0	18 18	.0

Games played: 1 Minutes/game: 20.0 Points/game: 18.0 FG Pct: 81.8 Rebounds/game: 3.0 Turnovers/game: 3.0

THE SERIES

L	AST 10 GAM	ES
Location	Result	<u>Date</u>
А	L, 52-65	1/22/14
Н	L, 63-71	2/13/14
A	L, 75-79	1/22/15
N	W, 68-63	3/4/15
Н	W, 76-55	2/27/16
А	W, 89-70	12/28/16
Н	W, 72-66	1/23/17
А	L, 74-77	1/3/18
Н	W, 83-75	12/28/18
А	W, 76-60	1/23/20





PERSONAL
DATE OF BIRTH: April 14, 1969
HOMETOWN: Seymour, Ind.
HIGH SCHOOL: Seymour High School
COLLEGE: Purdue (1992)

COACHING EXPERIENCE BUTLER UNIVERSITY 1992-98: Assistant Coach

NORTHWESTERN UNIVERSITY 1998-00: Assistant Coach

UNIVERSITY OF INDIANAPOLIS

2000-07: Head Coach

GEORGIA TECH 2007-10: Associate Head Coach

INDIANA STATE UNIVERSITY

2010-14: Head Coach

INDIANA UNIVERSITY

2014-Present: Head Coach

YEAR-BY-YEAR HEAD COACHING RECORD

YEAR	SCHOOL	OVERALL	CONF.
2000-01	Indianapolis	14-13	10-10
2001-02			11-9
2002-03*^	Indianapolis	29-3	18-2
NCAA Tournai	ment • GLVC R	egular Season	Champions •
GLVC Tournam	ent Champions		
2003-04	Indianapolis		14-6
NCAA Tournan	nent • GLVC Touri	nament Runne	r-up
2004-05	Indianapolis	22-10	12-8
NCAA Tournan	nent• GLVC Tourr		-up
2005-06	Indianapolis	11-16	6-13
2006-07	Indianapolis	16-11	9-10
2010-11	Indiana State	16-16	8-10
2011-12	Indiana State	15-16	9-9
2012-13	Indiana State	18-13	10-8
WNIT			
2013-14	Indiana State	20-12	14-4
WNIT • MVC R	egular Season Ch	nampions	
2014-15	Indiana	15-16	4-14
2015-16*	Indiana	21-12	12-6
NCAA Tournan	nent		
2016-17	Indiana	23-11	10-6
WNIT			
2017-18	Indiana	23-14	9-7
WNIT Champio			
2018-19	Indiana	21-13	8-10
NCAA Tournan			
2019-20	Indiana	24-8	13-5
2020-21	Indiana	5-3	<u>3-1</u>
TOTALS		331-207	179-138
* = Conference	e COY ^ = WBCA	Regional CO	

TERI MOREN

SEVENTH YEAR AT INDIANA • 18TH YEAR OVERALL AS COLLEGE HEAD

Teri Moren enters her seventh season with Indiana Women's Basketball in the 2020-21 season.

The Indiana native has taken the program to new levels in her six seasons at the helm, coming off the program's fourth-straight 20-win season in 2019-20, when it set a new program mark for wins with a 24-8 overall record. In this historic season, IU was ranked in both national polls for much of the season including all 20 weeks of the Associated Press top 25 where it topped out at a program-record ranking of No. 12. They made history in the 2019 Paradise Jam where the Hoosiers upset then No. 5/6 South Carolina in the program's first top five non-conference victory in school history. In Big Ten play, Indiana finished fourth for the third time under Moren and went 13-5, setting a new school mark for wins in a conference season.

Moren, a Seymour, Indiana native, has coached 17 All-Big Ten honorees including 2019-20 first team honorees Ali Patberg and Grace Berger – the first time since 1986 that the program featured a pair of first team selections and just third time overall. In addition, junior guard Jaelynn Penn earned her third-straight All-Big Ten accolades on the honorable mention team and freshman forward Mackenzie Holmes was a Big Ten All-Freshman honoree.

Placing a priority on academics through her mantra "Graduate. Win. Serve" the Hoosiers have received 28 Academic All-Big Ten selections. In 2017-18, Armanda Cahill became the program's second back-to-back CoSIDA Academic All-American with a 3.92 GPA in Elementary education. In all, IU has had seven CoSIDA Academic All-District honors

It was another historic year for the Hoosiers in 2018-19, as Moren guided her team to its fourth-straight postseason appearance with an at-large bid in to the NCAA Tournament. IU won its firstround game over Texas and made its second appearance in four seasons in the Big Dance. They won 23 games, its fourth-straight 20-win season where three players earned All-Big Ten honors in Ali Patberg, Jaelynn Penn and Brenna Wise. The Hoosiers got off to a hot start, opening up the 2018-19 season 10-0 overall and had five Top 50 RPI wins and two AP Top 15 victories for the first time since 2001-02. In the classroom, seven players earned All-Big Ten honors, the most in a single season in program history while Patberg and Wise were honored as CoSIDA Academic All-District honorees.

The Hoosiers made history in 2017-18, claiming the WNIT Championship and guiding the program to a 23-14 overall record. IU won 15 of its final 17 games en route to hanging a banner inside Simon Skjodt Assembly Hall. Tyra Buss repeated for the third-straight time as a All-Big Ten First Team selection and second-straight WBCA All-American honorable mention while Amanda Cahill was a All-Big Ten Second Team honoree and CoSIDA Academic All-American for the second-consecutive season. The program's 23 wins marked the eighth time in program history the Hoosiers have reached 20 wins or more, including in three-straight seasons for the first time ever

A record number of fans came out in Moren's fourth year in 2017-18, with four of the top 10 attended games in school history coming during the historic WNIT run. The Hoosiers averaged over 4,000 fans per game and set a new program attendance record during the WNIT Championship game where 13,007 fans saw IU defeat Virginia Tech, 65-57.

In 2016-17, Moren guided IU to 23 wins and an appearance in the WNIT Quarterfinals. The program also featured its first All-American in 31 years, as Tyra Buss was named a WBCA All-American Honorable Mention. For the first time since 2008-09, Indiana featured three players on All-Big Ten teams highlighted by a repeat All-Big Ten First Team selection Tyra Buss. Junior forward Amanda Cahill (second team) and senior guard Alexis Gassion (honorable mention) were also honored, as Gassion was selected to the league's All-Defensive team, also the first selection since 2008-09. In addition, Cahill earned CoSIDA Academic All-American honors, the first for the program since 1989 and the fifth player ever in school history.

In her second season 2015-16, Moren was named the Big Ten Coach of the Year after leading Indiana to a 21-12 overall record and the program's to its first NCAA Tournament berth in 14 years. Moren led the Hoosiers to the most regular season wins (20) in program history while also tying for overall wins (21) in a single season. Indiana had the school's second-most Big Ten victories (12) ever on her way to being named Big Ten Coach of the Year. She became just the second IU coach to earn the award (Maryalyce Jeremiah, 1983) while leading the The Hoosiers won their first NCAA Tournament game since 1983 with a 62-58 triumph over eighth-seeded Georgia in the first round at Notre Dame as the No. 9 seed in the Lexington Region.

IU's 12 Big Ten victories were the school's most since 1982-83. Moren's 2015-16 Hoosiers finished fourth in the Big Ten, the school's highest conference finish in 18 years, and earned a No. 4 seed in the Big Ten Tournament, tying for the program's highest seed ever in conference tournament play. That season, Buss was named First Team All-Big Ten, becoming the first IU player to earn first team honors since 2006. Cahill earned Second Team All-Big Ten accolades. Buss and Cahill become the first IU duo to earn all-conference recognition in the same season since 2010.

During her first year in Bloomington in 2014-15, Moren led the Hoosiers to the program's best scoring average (71.9 ppg) since 1995-96, the best team free throw percentage (74.3 percent) since 2003-04 and the most steals (284) since 2010-11. IU nailed 236 3-point field goals, the second best total in school history, and also cracked the top five in program history in free throw percentage (4th), points scored (5th, 2,229), points per game (5th) and 3-point field goal percentage (5th, 33.1 percent)

Indiana University Vice President and Director of Athletics Fred Glass announced the hiring of Seymour, Ind., native as head coach of the IU women's basketball program on August 9, 2014. Prior to Indiana, Moren won a Missouri Valley Conference championship during her four seasons with Indiana State. She led the Sycamores to two WNIT appearances and had six players named All-MVC. ISU finished with a 20-12 record in 2013-14, the program's first 20-win season in eight years and just the fifth 20-win campaign in school history. With a 14-4 record in conference games, Moren's Sycamores won a share of the regular season MVC title and earned the No.1 overall seed in the MVC Tournament.

Prior to ISU, Moren was associate head coach at Georgia Tech. In each of her three years there, the Yellow Jackets made an NCAA Tournament appearance and won 22 or more games each season.

Moren began her head coaching career at the University of Indianapolis (2000-07). The 2003 WBCA Region 4 Coach of the Year in NCAA Division II, her teams went to three consecutive NCAA Division II Tournaments and earned Great Lakes Valley Conference regular season and tournament titles in 2003.

Moren began her coaching career in 1992-93 at Butler (1992-1998), leading the Bulldogs to three 20-win seasons. Moren then spent two years as an assistant at Northwestern (1998-200).

A 1992 graduate of Purdue University, Moren earned her bachelor's degree in therapeutic recreation. She was a four-year basketball letterwinner and two-year starter for the Boilermakers under Women's Basketball Hall of Fame Coach Lin Dunn. She was part of three NCAA Tournament teams and Purdue's first Big Ten championship.

Moren graduated from Seymour High School in 1987 and was named an Indiana All Star. She led the Owls to four sectional titles, two regional championships, a semi-state win and a 1987 state finals appearance. She was inducted into the Indiana Basketball Hall of Fame on April 26, 2014 and will be part of the inaugural class of the Seymour Athletics Hall of Fame in December 2017.

TERI MOREN ERA TEAM RECORDS

ALL GAMES			BIG TEN GAMES	
	High	Low	<u>High</u>	Low
Points	115, vs. Gardner-Webb, 11-15-14	46, vs. Michigan State, 12-28-17	93, vs. Minnesota, 2-8-16	46, vs. Michigan State, 12-28-17
Points (1Q)	37, at Wisconsin, 1-13-19	4, vs. Auburn, 12-3-17	37, at Wisconsin, 1-13-19	8, at Nebraska, 2-19-17
Points (2Q)	28, vs. Minnesota, 2-18-16	5, vs. Maryland, 1-27-19	28, vs. Minnesota, 2-18-16	5, vs. Maryland, 1-27-19
Points (3Q)	34, at Austin Peay, 11-28-15	6, 2x, last vs. Purdue (B1G Tourn), 3-3-17	⁷ 25, 2x, last at lowa, 2-21-16	6, vs. Purdue (B1G Tourn), 3-3-17
Points (4Q)	33, at Northwestern, 1-24-16	5, at Indiana State, 12-8-15	33, at Northwestern, 1-24-16	9, at Illinois, 12-28-19
Points (1H)	67, vs. Gardner Webb, 11-15-14	17, 2x, last vs. Michigan St., 12-28-17	44, 3x, last vs. PSU, 2-27-16	17, 2x, last vs. Michigan St., 12-28-17
Points (2H)	56, at Austin Peay, 11-28-15	20, at Indiana State, 12-8-16	56, vs. Iowa, 2-4-16	24, at Rutgers, 3-1-15
Margin	+64, vs. Nicholls St, 11-10-19	+2, 5x, last at Illinois, 12-28-18	+28, vs. Northwestern, 2/11/17	+2, 2x, last at Illinois (85-83), 12-28-18
FG	46, vs. Gardner Webb, 11-15-14	15, vs. Rutgers, 12-28-14	35, at Penn State, 12-28-16	15, vs. Rutgers, 12-28-14
FGA	88, vs. Michigan St., 3-1-18	41, at Butler, 12-11-19	78, at Illinois, 12-28-18	42, vs. Rutgers, 1-27-18
FG%	.640 at North Texas, 12-6-16	.281, vs. Ohio State, 1-8-15	.617, vs. Michigan State, 12-28-19	.281, vs. Ohio State, 1-8-15
3FG	16, vs. Gardner-Webb, 11-15-14	1, 4x, last vs. Maryland, 1-20-20	13, 2x, last at lowa, 2-24-18	1, 4x, last at Maryland, 1-20-20
3FGA	36, vs. Ohio State, 1-8-15	6, vs. Missouri St. 12-9-18	36, vs. Ohio State 1-8-15	7, 2x, last vs. Michigan State, 12-28-19
3FG%	.700, vs. Yale, 12-28-15	.077 (1-13) at Ohio St., 1-10-19	.611, at Michigan State, 1-20-18	.077, at Ohio State, 1-10-19
FT	32, vs. Michigan, 1-3-16	0, at Minnesota, 1-18-15	32, vs. Michigan, 1-3-16	0, at Minnesota, 1-18-15
FTA	42, 2x, last vs. Minnesota, 2-18-16	2, at Minnesota, 1-18-15	42, 2x, last vs. Minnesota, 2-18-16	2, at Minnesota, 1-18-15
FT%	1.000, 4x, last vs. Texas, 3-22-19	.000, at Minnesota, 1-18-15	1.000, 2x, last at lowa, 2-14-16	.000, at Minnesota, 1-18-15
REB	61, vs. Nebraska 12-20-20	18, 2x, last at Michigan, 1-10-18	61, vs. Nebraska 12-20-20	18, 2x, last at Michigan, 1-10-18
REB Margin	+30, at North Texas, 12-6-16	-23, at Michigan, 2-18-15	+15, at Purdue, 1-4-15	-23, at Michigan, 2-18-15
Assists	33, vs. Nicholls State, 11-10-19	4, vs. Ohio State, 1-10-19	24, at Northwestern, 1-24-16	4, at Ohio State, 1-10-19
Turnovers	28, at North Texas, 12-6-16	5, vs. Penn State, 2-27-16	23, 2x, last at Minnesota, 2-20-18	5, vs. Penn State, 2-27-16
Blocks	9, 2x, last vs. Purdue, 3-22-18	0, 10x, last at Rutgers, 2-18-19	9, vs. Michigan 1-3-16	0, 10x, last vs. Rutgers, 2-18-19
Steals	18, 3x, last vs. UMass Lowell, 11-23-16	0, vs. Baylor, 11-29-19	17, vs. Milwaukee, 3-18-18	1, 3x, last at Ohio State, 1-7-16
Fouls	28, vs. Minnesota, 2-18-16	8, 2x, last vs. Samford, 12-11-15	28, vs. Minnesota, 2-18-16	9, last at Wisconsin, 1-29-17

TERI MOREN RECORDS VS. DI OPPONENTS

Arkansas St.	1-0	Kentucky	0-1	Samford	2-0
Auburn	0-2	Louisville	0-1	Southern	1-0
Austin Peay	1-0	Loyola (Chicago)	2-1	SIU Edwardsville	1-0
Ball State	1-0	Loyola Marymount	1-0	Southern Illinois	8-0
Baylor	0-1	LSU	0-1	South Alabama	1-0
Belmont	1-1	Marquette	0-1	South Carolina	1-0
Boston College	1-0	Marshall	2-0	South Daktoa	1-0
Bradley	7-1	Maryland	0-11	Stetson	0-1
Butler	4-2	Miami (Fla.)	1-1	Stony Brook	1-0
Chattanooga	2-2	Michigan	4-6	TCU	1-0
Chicago State	2-0	Michigan State	5-3	Tennessee	0-1
Creighton	1-3	Milwaukee	3-0	Tennessee State	1-0
DePaul	0-1	Minnesota	7-3	Texas	1-0
Detroit	1-0	Missouri	0-1	Tulane	0-1
Drake	3-3	Missouri State	5-3	UAB	1-0
East Tenn. St	1-1	Morehead State	1-0	UCLA	1-1
Eastern Ky.	1-0	Mount St. Mary's	1-0	UC Davis	1-0
Eastern Illinois	3-1	Nebraska	7-2	UMass Lowell	1-0
Evansville	5-2	Nicholls State	1-0	USC Upstate	1-0
FIU	0-1	N. Kentucky	2-0	UT Martin	4-1
Florida	3-0	NC State	0-1	Vanderbilt	1-0
Furman	1-0	North Florida	2-0	Valparaiso	2-0
Gardner-Webb	1-0	North Texas	2-0	Villanova	0-1
Georgia	1-0	Northern Illinois	2-1	Virginia	0-1
Georgia Tech	1-0	Northern Iowa	4-5	Virginia Tech	1-0
Grambling State	0-1	Northwestern	4-5	Wake Forest	1-0
Illinois	9-0	Notre Dame	0-2	Washington State	0-0
Illinois (Chicago)	2-0	Oakland	3-0	W. Kentucky	1-0
Illinois State	4-2	Ohio	0-1	W. Michigan	1-0
Incarnate Word	1-0	Ohio State	0-7	West Virginia	0-1
Indiana	0-2	Oregon	0-1	Wichita State	3-4
Indiana State	1-1	Penn State	6-2	Wisconsin	5-1
Iowa	3-5	Presbyterian	1-0	Yale	2-0
IPFW	2-0	Purdue	8-4	Youngstown St.	1-1
IUPUI	2-2	Rutgers	5-5	Bold denotes 20-21 op	ponents
Jackson State	1-0	Saint Louis	2-0		
Kansas State	0-1	Saint Mary's	0-1		
1					

TERI MOREN RECORDS VS. CONFERENCE OPPONENTS



2020-21 Game Highs

Career Highs

#2 • KEYANNA WARTHEN

Sr. • G • 5-10

Ft. Lauderdale. Fla. • Ft. Lauderdale HS

NOTES ON WARTHEN

- · One of three seniors on IU's roster
- Has played in 93 career games in her three seasons
- Part of a four-year senior class (with Jaelynn Penn) that coming in to this season has won 69 games and been to two postseasons, including a 2018 WNIT Championship and 2019 NCAA Tournament second round
- Played in 28 games as a junior in 2019-20
- Major: Youth Development
- Birthdate: June 9

2020-21 GAME-BY-GAME

				Tot	al	3-Point	ers	Free th	rows		Rebo	und	5							
Opponent	Date	GS	MIN	FG-FGA	PCT	3FG-3FGA	PCT	FT-FTA	PCT	OFF	DEF	TOT	AVG	PF	Α	T/O	BLK	STL	PTS	AVG
Eastern Ky.	11/25/2020		13:27	2-3	.667	1-1	1.000	0-0	.000	0	1	1	1.0	0	4	2	1	0	5	5.0
Samford	12/03/2020		13:41	0-0	.000	0-0	.000	0-0	.000	0	0	0	0.5	1	2	1	0	0	0	2.5
at Kentucky	12/06/2020		01:33	0-0	.000	0-0	.000	0-0	.000	0	0	0	0.3	0	0	0	0	0	0	1.7
Nebraska	12/20/2020		16:29	1-3	.333	0-0	.000	0-0	.000	1	1	2	0.8	1	2	1	0	0	2	1.8
at Minnesota	12/23/2020		07:59	0-0	.000	0-0	.000	0-0	.000	0	1	1	0.8	0	0	0	0	1	0	1.4
Illinois	12/31/2020		14:02	1-1	1.000	0-0	.000	1-2	.500	0	0	0	0.7	1	1	3	0	2	3	1.7
at Maryland	01/04/2021		03:07	0-1	.000	0-0	.000	0-0	.000	0	1	1	0.7	1	0	0	0	1	0	1.4
Totals		0	70:18	4-8	.500	1-1	1.000	1-2	.500	1	4	5	0.7	4	9	7	1	4	10	1.4

Player Averages

Games Played	Minutes/ game	Points/ game	FG Pct	3FG Pct	FT Pct	Rebounds/ game	Assists/ game	Turnovers/ game	Assist/Turnover ratio	Steals/ game	Blocks/ game
7	10.0	1.4	50.0	100.0	50.0	0.7	1.3	1.0	1.3	0.6	0.1

				Field G	oals	3-Po	int	F-Thr	ows		Rebo	und	5						Scor	ring
SEASON	TEAM	GP-GS	MIN/AVG	FG-FGA	FG%	3FG-FGA	3FG%	FT-FTA	FT%	OFF	DEF	тот	AVG	PF-FO	AST	то	BLK	STL	PTS	AVG
2017-18	IND	36-1	400/11.1	35-92	.380	9-26	.346	10-24	.417	12	39	51	1.4	31-0	22	39	3	13	89	2.5
2018-19	IND	26-0	178/6.8	13-36	.361	2-10	.200	9-16	.563	5	17	22	0.8	14-0	7	18	3	10	37	1.4
2019-20	IND	28-0	211/7.5	15-37	.405	4-17	.235	6-10	.600	2	14	16	0.6	21-0	14	19	3	6	40	1.4
2020-21	IND	7-0	70/10.0	4-8	.500	1-1	1.000	1-2	.500	1	4	5	0.7	4-0	9	7	1	4	10	1.4
TOT	AL	97-1	859/8.9	67-173	.387	16-54	.296	26-52	.500	20	74	94	1.0	70-0	52	83	10	33	176	1.8



2020-21 Game Highs

Points	6, vs. Illinois (12/31/20)
Rebounds	9, vs. Eastern Ky. (11/25/20)
Assists	2, vs. Eastern Ky. (11/25/20)
Steals	1, vs. Samford (12/3/20)
Blocks	2, at Minnesota (12/23/20)
FG Made2,	2x, last vs. Illinois (12/31/20)
3FG Made	N/A
FT Made	2, vs. Illinois (12/31/20)
Minutes	11, vs. Eastern Ky. (11/25/20)

Career Highs

#3 • GRACE WAGGONER

So. • G • 6-0 Vincennes, Ind • Vincennes Rivet

NOTES ON WAGGONER

- Scored a career-high 6 points in 4 minutes of work against Illinois
- Set a new career-high with 9 rebounds against EKU
- Played in 15 games as a freshman in 2019-20
- Vincennes Rivet's all-time leading scorer with 1,834 points
- Three-time All-State and All-Conference selection
- As a senior, averaged 21.8 points, 7.4 rebounds, 2.9 assists, 2.4 steals and 2.4 blocks
- Broke the schools' records for most points scored in a season (633)
- Major: Finance
- Birthday: Sept. 2

2020-21 GAME-BY-GAME

				Tot	al	3-Point	Free tl	irows	ı	Rebo	und	5								
Opponent	Date	GS	MIN	FG-FGA	PCT	3FG-3FGA	PCT	FT-FTA	PCT	OFF	DEF	тот	AVG	PF	Α	T/O	BLK	STL	PTS	AVG
Eastern Ky.	11/25/2020		11:14	0-4	.000	0-2	.000	0-0	.000	2	7	9	9.0	1	2	0	0	0	0	0.0
Samford	12/03/2020		05:56	2-2	1.000	0-0	.000	0-0	.000	1	0	1	5.0	1	0	0	0	1	4	2.0
at Kentucky	12/06/2020		00:05	0-0	.000	0-0	.000	0-0	.000	0	0	0	3.3	0	0	0	0	0	0	1.3
Tennessee	12/17/2020		02:04	0-0	.000	0-0	.000	0-0	.000	0	0	0	2.5	0	0	0	0	0	0	1.0
Nebraska	12/20/2020		05:47	0-0	.000	0-0	.000	0-2	.000	1	0	1	2.2	1	1	0	0	0	0	0.8
at Minnesota	12/23/2020		01:07	0-0	.000	0-0	.000	0-0	.000	0	0	0	1.8	0	0	0	2	0	0	0.7
Illinois	12/31/2020		04:11	2-3	.667	0-0	.000	2-2	1.000	2	1	3	2.0	1	0	0	0	0	6	1.4
at Maryland	01/04/2021		04:14	0-0	.000	0-0	.000	0-0	.000	0	1	1	1.9	1	0	0	0	0	0	1.3
Totals		0	34:38	4-9	.444	0-2	.000	2-4	.500	6	9	15	1.9	5	3	0	2	1	10	1.3

Player Averages

Games Played	Minutes/ game	Points/ game	FG Pct	3FG Pct	FT Pct	Rebounds/ game	Assists/ game	Turnovers/ game	Assist/Turnover ratio	Steals/ game	Blocks/ game
8	4.3	1.3	44.4	0.0	50.0	1.9	0.4	0.0	3.0	0.1	0.3

					oals	3-Poi	nt	F-Thr	ows		Rebo	unds	5						Scorin	ıg
SEASON	TEAM	GP-GS	MIN/AVG	FG-FGA	FG%	3FG-FGA	3FG%	FT-FTA	FT%	OFF	DEF	TOT	AVG	PF-FO	AST	то	BLK	STL	PTS A	∕ G
2019-20	IND	15-0	82/5.5	3-9	.333	1-5	.200	2-5	.400	3	6	9	0.6	11-0	6	6	2	4	9 0	.6
2020-21	IND	8-0	35/4.3	4-9	.444	0-2	.000	2-4	.500	6	9	15	1.9	5-0	3	0	2	1	10 1	3
ТОТА	AL.	23-0	117/5.1	7-18	.389	1-7	.143	4-9	.444	9	15	24	1.0	16-0	9	6	4	5	19 0	.8



2020-21 Game Highs

Points	14, vs. Illinois (12/31/20)
Rebounds	4, vs. Illinois (12/31/20)
Assists	3, at Minnesota (12/23/20)
Steals	2, vs. Illinois (12/31/20)
Blocks	N/A
FG Made	5, vs. Illinois (12/31/20)
3FG Made	3, vs. Illinois (12/31/20)
FT Made 1, 2	2x, last vs. Illinois (12/31/20)
Minutes	19, at Maryland (1/4/21)

Career Highs

^{* -} at George Mason

2017-18

2018-19

2019-20

2020-21

TOTAL FOR IND

TOTAL

SEASON TEAM GP-GS

GMU

GMU

GMU

IND

34-34

30-30

30-30

5-0

5-0

#4 • NICOLE CARDAÑO-HILLARY

R-Jr. • G • 5-6

Madrid, Spain • Vista Ridge/George Mason

NOTES ON CARDAÑO-HILLARY

- 2021 Ann Meyers Drysdale Award watch list
- Granted eligibility on December 16 after the NCAA's blanket waiver to allow all transfers to play in the 2020-21 season
- Scored her first IU points in the win over Nebraska
- \bullet A transfer from George Mason where she was the Atlantic 10 Player of the Year (2018-19), Atlantic 10 Rookie of the Year (2017-18) and a two-time Atlantic 10 All-Conference selection
- Is Mason's all-time leading scorer with 1,766 career points
- · Major: sports media
- Birthday: Feb. 27

2020-21 GAME-BY-GAME

				Tota	al	3-Point	ers	Free tl	irows		Rebo	unds	5							
Opponent	Date	GS	MIN	FG-FGA	PCT	3FG-3FGA	PCT	FT-FTA	PCT	OFF	DEF	тот	AVG	PF	A ·	T/O	BLK	STL	PTS	AVG
Tennessee	12/17/2020		06:11	0-3	.000	0-2	.000	0-0	.000	0	0	0	0.0	0	0	0	0	1	0	0.0
Nebraska	12/20/2020		15:38	2-9	.222	1-3	.333	0-0	.000	1	0	1	0.5	2	1	0	0	1	5	2.5
at Minnesota	12/23/2020		12:57	1-3	.333	0-1	.000	1-1	1.000	0	1	1	0.7	0	3	0	0	0	3	2.7
Illinois	12/31/2020		18:51	5-11	.455	3-7	.429	1-1	1.000	1	3	4	1.5	1	2	1	0	2	14	5.5
at Maryland	01/04/2021		19:48	4-6	.667	1-3	.333	0-0	.000	0	3	3	1.8	3	0	2	0	0	9	6.2
Totals		0	73:25	12-32	.375	5-16	.313	2-2	1.000	2	7	9	1.8	6	6	3	0	4	31	6.2

Player Averages

Field Goals

FG-FGA

200-576

210-569

190-534

12-32

12-32

.375

5-16

164-567

.313

2-2

.289 409-540

1.000

.757

MIN/AVG

1111/32.7

1073/35.8

1029/34.3

73/14.7

73/14.7

99-94 3287/33.2 612-1711 .358

Games Played	Minutes/ game	Points/ game	FG Pct	3FG Pct	FT Pct	Rebounds/ game	Assists/ game	Turnovers/ game	Assist/Turnover ratio	Steals/ game	Blocks/ game
5	14.7	6.2	37.5	31.3	100.0	1.8	1.2	0.6	2.0	0.8	0.0

CAREER STATISTICS 3-Point F-Throws Rebounds Scoring FG% 3FG-FGA 3FG% FT-FTA FT% OFF DEF TOT AVG PF-FO AST TO BLK STL PTS AVG 137-183 .749 .347 68-223 .305 87 113 3.3 93-2 102 129 84 17.8 605 .369 43-155 .277 150-200 .750 27 105 132 66-1 95 1 65 613 20.4 .356 48-173 120-155 .774 39 115 154 84-1 2 18.3 .277 5.1 95 117 67 548 .375 5-16 .313 2-2 1.000 2 9 6-0 3 0 31 6.2

94 314 408

1.8

4.1

6-0

31 6.2

7 220 1797 18.2

6

249-4 298 382

0



2020-21 Game Highs

Career Highs

#10 • ALEKSA GULBE

Jr. • F • 6-3 Riga, Latvia • TTT Riga

NOTES ON GULBE

- Team's leading rebounder with 8.0 boards per game
- Recorded her first career double-double with a team-high 18 points and 12 rebounds in the Big Ten opener win over Nebraska
- Went home to Latvia admist the first outbreak of the COVID-19 pandemic in March and returned to the US in late September
- Competed for Latvia in summer 2019 at the FIBA U20 Women's European Championships
- Third IU player from Latvia Kristiana Stauere (2011-12) and Linda Rubene (2011-13)
- · Major: Public Financial Management
- Birthdate: February 5

2020-21 GAME-BY-GAME

				Tota	al	3-Pointers Free t		hrows	ı	Rebo	unds	5								
Opponent	Date	GS	MIN	FG-FGA	PCT	3FG-3FGA	PCT	FT-FTA	PCT	OFF	DEF	тот	AVG	PF	Α	T/O	BLK	STL	PTS	AVG
Eastern Ky.	11/25/2020	*	22:49	2-6	.333	0-2	.000	0-0	.000	2	5	7	7.0	3	1	0	0	0	4	4.0
Samford	12/03/2020	*	27:06	4-5	.800	1-1	1.000	2-3	.667	3	6	9	8.0	2	1	0	2	3	11	7.5
at Kentucky	12/06/2020	*	36:34	4-9	.444	0-0	.000	1-3	.333	4	5	9	8.3	2	0	1	1	2	9	8.0
Tennessee	12/17/2020	*	36:27	4-9	.444	1-5	.200	1-2	.500	1	5	6	7.8	3	0	3	1	0	10	8.5
Nebraska	12/20/2020	*	20:51	7-10	.700	3-4	.750	1-1	1.000	4	8	12	8.6	0	1	1	0	2	18	10.4
at Minnesota	12/23/2020	*	30:24	1-4	.250	0-0	.000	9-10	.900	1	7	8	8.5	0	2	1	2	2	11	10.5
Illinois	12/31/2020	*	22:55	2-4	.500	0-1	.000	0-0	.000	1	3	4	7.9	1	2	2	0	4	4	9.6
at Maryland	01/04/2021	*	34:03	3-12	.250	2-5	.400	0-0	.000	6	3	9	8.0	3	2	0	1	0	8	9.4
Totals		8	231:09	27-59	.458	7-18	.389	14-19	.737	22	42	64	8.0	14	9	8	7	13	75	9.4

Player Averages

,,											
Games Played	Minutes/ game	Points/ game	FG Pct	3FG Pct	FT Pct	Rebounds/ game	Assists/ game	Turnovers/ game	Assist/Turnover ratio	Steals/ game	Blocks/ game
8	28.9	9.4	45.8	38.9	73.7	8.0	1.1	1.0	1.1	1.6	0.9

					oals	3-Poi	nt	F-Thro	WS		Rebo	unds							Scor	ring
SEASON	TEAM	GP-GS	MIN/AVG	FG-FGA	FG%	3FG-FGA	3FG%	FT-FTA	FT%	OFF	DEF	TOT	AVG	PF-FO	AST	то	BLK	STL	PTS	AVG
2018-19	IND	32-0	545/17.0	55-146	.377	12-33	.364	41-48	.854	48	66	114	3.6	90-0	11	33	23	8	163	5.1
2019-20	IND	31-30	728/23.5	90-203	.443	9-38	.237	89-122	.730	50	121	171	5.5	89-2	18	50	37	22	278	9.0
2020-21	IND	8-8	231/28.9	27-59	.458	7-18	.389	14-19	.737	22	42	64	8.0	14-0	9	8	7	13	75	9.4
ТОТ	AL	71-38	1504/21.2	172-408	.422	28-89	.315	144-189	.762	120	229	349	4.9	193-2	38	91	67	43	516	7.3



2020-21 Game Highs

Points
Rebounds1, 2x, last at Minnesota
(12/23/20)
Assists1, vs. Nebraska (12/20/20)
Steals1, vs. Nebraska (12/20/20)
Blocks N/A
FG Made1, 2x, last at Minnesota (12/23/20
3FG Made 1, vs. Eastern Ky. (11/25/20)
FT Made 2, vs. Nebraska (12/20/20)
Minutes9, vs. Eastern Ky. (11/25/20)

Career Highs

10 vs Nichalla C+ (11/10/10)

Dointo

POINTS10, VS. INICHOIIS St. (11/10/19)	
Rebounds3, 3x, last vs. Miami (12/4/19)	
Assists	
Steals 3, vs. Nicholls St. (11/10/19)	
Blocks2, at Florida (11/22/19)	
FG Made 4, vs. Nicholls St. (11/10/19)	
3FG Made 2, 4x, last vs. Washington St.	
(11/30/19)	
FT Made 3, vs. Washington St. (11/30/19)	
Minutes 28, at Miami (12/4/19)	

#11 • CHANEL WILSON

R-So. • G • 5-6 Powder Springs, Ga. • McEachern

NOTES ON WILSON

- Played in 29 games and made 2 starts in her redshirt freshman season
- Received a medical redshirt in 2018-19 as she rehabed a torn ACL suffered in high school
- •Tore the ACL in her right knee twice in high school, once as a junior and once as a senior
- Led McEachern High School to three-straight GHSA AAAAA state championships
- As a junior, averaged 12.9 points, 5.0 assists, 3.3 rebounds and 2.1 steals per game
- Named a two-time First Team All-Region and two-time Atlanta Journal Constitution All-Metro second team selection
- Major: comprehensive design
- Birthdate: March 1

2020-21 GAME-BY-GAME

				Tot	al	3-Pointe	ers	Free t	hrows		Rebo	und	5							
Opponent	Date	GS	MIN	FG-FGA	PCT	3FG-3FGA	PCT	FT-FTA	PCT	OFF	DEF	тот	AVG	PF	Α	T/O	BLK	STL	PTS	AVG
Eastern Ky.	11/25/2020		09:22	1-3	.333	1-3	.333	0-0	.000	0	1	1	1.0	0	0	2	0	0	3	3.0
Nebraska	12/20/2020		05:17	0-1	.000	0-0	.000	2-2	1.000	0	0	0	0.5	0	1	0	1	1	2	2.5
at Minnesota	12/23/2020		01:07	1-1	1.000	0-0	.000	0-0	.000	0	1	1	0.7	0	0	0	0	0	2	2.3
Illinois	12/31/2020		05:51	0-0	.000	0-0	.000	0-0	.000	0	0	0	0.5	0	0	1	0	0	0	1.8
Totals		0	21:37	2-5	.400	1-3	.333	2-2	1.000	0	2	2	0.5	0	1	3	1	1	7	1.8

Player Averages

,											
Games Played	Minutes/ game	Points/ game	FG Pct	3FG Pct	FT Pct	Rebounds/ game	Assists/ game	Turnovers/ game	Assist/Turnover ratio	Steals/ game	Blocks/ game
4	5.4	1.8	40.0	33.3	100.0	0.5	0.3	0.8	0.3	0.3	0.3

				Field G	ioals	3-Poi	nt	F-Thr	ows		Rebo	unds	5						Scor	ing
SEASON	TEAM	GP-GS	MIN/AVG	FG-FGA	FG%	3FG-FGA	3FG%	FT-FTA	FT%	OFF	DEF	тот	AVG	PF-FO	AST	то	BLK	STL	PTS /	AVG
2019-20	IND	29-2	291/10.0	25-84	.298	13-50	.260	9-14	.643	5	14	19	0.7	27-0	26	25	3	7	72	2.5
2020-21	IND	4-0	22/5.4	2-5	.400	1-3	.333	2-2	1.000	0	2	2	0.5	0-0	1	3	1	1	7	1.8
TOTA	AL	33-2	313/9.5	27-89	.303	14-53	.264	11-16	.688	5	16	21	0.6	27-0	27	28	4	8	79	2.4



2020-21 Game Highs

Points
Rebounds
Assists
Steals
Blocks
FG Made
3FG Made
FT Made
Minutes

Career Highs

Points	 	 	
Rebounds	 	 	
Assists			
Steals	 	 	
Blocks	 	 	
FG Made	 	 	
3FG Made			
FT Made			
Minutes			

#12 • PAIGE PRICE

Fr. • F • 6-2

Dromana, Victoria, Australia • Boxhill Senior Secondary College

NOTES ON PRICE

- Signed with the Hoosiers in November 2020 and joined the program in late December 2020
- •Averaged 13.0 points, 7.6 rebounds, 4.8 assists and shot 51 percent as part of Team Australia in the 2019 Oceania Championships
- •Listed as the No. 1 ranked player in Australia by Aussie Basketball USA Pathways, No. 3 international player and four-star recruit by Premier Basketball Report and the No. 55 overall recruit by All Star Girls Report
- Major: pre-law/psychology
- Birthdate: April 30

2020-21 GAME-BY-GAME



2020-21 Game Highs

Career Highs

Points	28, vs. Michigan (1/24/19)
Rebounds	11, vs. WKU (11/17/17)
Assists6, 2x, I	last vs. Eastern Ky. (11/25/20)
Steals	5, vs. Tennessee (12/17/20)
Blocks	3, vs. Purdue (2/3/20)
FG Made	11, at Wake Forest (11/28/18)
3FG Made	6, vs. Michigan (1/24/19)
FT Made	
Minutes 5	59. vs. Michigan State (3/1/18)

#13 • JAELYNN PENN

Sr. • G • 5-10 Louisville, Ky. • Butler HS

NOTES ON PENN

- Named to Big Ten Player of the Week honor roll after a season-high 19 points at Minnesota
- Hit a season-high 4 3-pointers against the Gophers to go along with four steals and 3 assists
- Has started in all 111 career games has never missed a game in her college career
- Set a new career-high with 6 assists in the season opener against EKU
- 2019-20 All-Big Ten Honorable Mention (media)
- Reached 1,000 career points as a junior and is the 27th player in school history to reach the milestone. Her 1,288 career points ranks 17th all-time.
- Underwent surgery in the offseason for plantar fasciitis
- Major: Psychology
- · Birthday: Oct. 19

2020-21 GAME-BY-GAME

				Tota	al	3-Pointe	ers	Free th	irows	- 1	Rebo	unds	5							
Opponent	Date	GS	MIN	FG-FGA	PCT	3FG-3FGA	PCT	FT-FTA	PCT	OFF	DEF	тот	AVG	PF	Α	T/O	BLK	STL	PTS	AVG
Eastern Ky.	11/25/2020	*	20:29	2-6	.333	2-5	.400	0-0	.000	0	3	3	3.0	0	6	1	0	0	6	6.0
Samford	12/03/2020	*	25:45	4-11	.364	0-5	.000	0-0	.000	2	6	8	5.5	0	2	0	0	1	8	7.0
at Kentucky	12/06/2020	*	30:38	4-9	.444	3-6	.500	0-0	.000	1	5	6	5.7	4	2	0	0	0	11	8.3
Tennessee	12/17/2020	*	38:24	6-16	.375	0-7	.000	2-4	.500	1	9	10	6.8	2	1	1	0	5	14	9.8
Nebraska	12/20/2020	*	15:10	1-4	.250	0-1	.000	0-0	.000	0	4	4	6.2	2	1	3	0	1	2	8.2
at Minnesota	12/23/2020	*	33:13	7-13	.538	4-8	.500	1-1	1.000	0	5	5	6.0	3	3	2	0	4	19	10.0
Illinois	12/31/2020	*	26:31	2-6	.333	0-3	.000	0-0	.000	0	3	3	5.6	1	2	2	0	2	4	9.1
at Maryland	01/04/2021	*	26:12	5-14	.357	0-3	.000	0-1	.000	2	2	4	5.4	1	0	1	0	0	10	9.3
Totals		8	216:21	31-79	.392	9-38	.237	3-6	.500	6	37	43	5.4	13	17	10	0	13	74	9.3

Player Averages

Games Played	Minutes/ game	Points/ game	FG Pct	3FG Pct	FT Pct	Rebounds/ game	Assists/ game	Turnovers/ game	Assist/Turnover ratio	Steals/ game	Blocks/ game
8	27.0	9.3	39.2	23.7	50.0	5.4	2.1	1.3	1.7	1.6	0.0

				Field Go	als	3-Poi	nt	F-Thro	WS		Rebo	unds	;						Scor	ing
SEASON	TEAM	GP-GS	MIN/AVG	FG-FGA	FG%	3FG-FGA	3FG%	FT-FTA	FT%	OFF	DEF	TOT	AVG	PF-FO	AST	то	BLK	STL	PTS	AVG
2017-18	IND	37-37	1279/34.6	141-336	.420	47-131	.359	71-86	.826	22	161	183	4.9	100-2	77	111	12	38	400	10.8
2018-19	IND	34-34	1028/30.2	178-441	.404	57-169	.337	61-82	.744	9	115	124	3.6	82-1	45	91	9	32	474	13.9
2019-20	IND	32-32	994/31.1	126-320	.394	39-138	.283	49-60	.817	9	134	143	4.5	64-1	59	71	4	30	340	10.6
2020-21	IND	8-8	216/27.0	31-79	.392	9-38	.237	3-6	.500	6	37	43	5.4	13-0	17	10	0	13	74	9.3
TOTA	AL	111-111	3517/31.7	476-1176	.405	152-476	.319	184-234	.786	46	447	493	4.4	259-4	198	283	25	113	1288	11.6



2020-21 Game Highs

Career Highs

#14 • ALI PATBERG

Sr. • G • 5-11

Columbus, Ind. • Columbus North/Notre Dame

NOTES ON PATBERG

- 2020-21 Preseason All-Big Ten
- 2021 Nancy Lieberman Award watch list
- 2021 Jersey Mikes Naismith Trophy Top 50 watch list
- 2021 Wade Trophy watch list
- 2021 Wooden Award watch list
- 2019-20 All-Big Ten First Team
- 2020 Nancy Lieberman Award Top 10 Finalist
- Became the 28th member of the IU 1,000 point club against EKU and ranks 25th in IU history (1.078)
- Major: Graduated in May 2020 with a bachelor's degree in finance from the Kelley School of Business; pursuing a master's degree in recreational administraton
- Birthdate: Sept. 11

2020-21 GAME-BY-GAME

				Tota	al	3-Point	ers	Free t	hrows		Rebo	und	5							
Opponent	Date	GS	MIN	FG-FGA	PCT	3FG-3FGA	PCT	FT-FTA	PCT	OFF	DEF	тот	AVG	PF	Α	T/O	BLK	STL	PTS	AVG
Eastern Ky.	11/25/2020	*	24:16	7-11	.636	1-3	.333	3-4	.750	0	2	2	2.0	0	3	0	0	0	18	18.0
Samford	12/03/2020	*	28:53	5-8	.625	2-4	.500	0-1	.000	0	2	2	2.0	0	3	4	0	5	12	15.0
at Kentucky	12/06/2020	*	33:10	3-15	.200	0-2	.000	2-2	1.000	0	1	1	1.7	4	2	1	0	0	8	12.7
Tennessee	12/17/2020	*	39:09	6-15	.400	1-8	.125	3-5	.600	0	3	3	2.0	3	0	0	0	1	16	13.5
Nebraska	12/20/2020	*	21:39	4-11	.364	1-2	.500	0-0	.000	0	8	8	3.2	0	3	0	0	0	9	12.6
at Minnesota	12/23/2020	*	30:06	3-8	.375	0-1	.000	0-0	.000	1	2	3	3.2	4	6	2	0	0	6	11.5
Illinois	12/31/2020	*	22:32	3-6	.500	1-1	1.000	4-4	1.000	1	3	4	3.3	1	4	1	0	1	11	11.4
at Maryland	01/04/2021	*	35:40	2-7	.286	1-5	.200	4-5	.800	0	3	3	3.3	2	4	3	0	1	9	11.1
Totals		8	235:26	33-81	.407	7-26	.269	16-21	.762	2	24	26	3.3	14	25	11	0	8	89	11.1

Player Averages

Games Played	Minutes/ game	Points/ game	FG Pct	3FG Pct	FT Pct	Rebounds/ game	Assists/ game	Turnovers/ game	Assist/Turnover ratio	Steals/ game	Blocks/ game
8	29.4	11.1	40.7	26.9	76.2	3.3	3.1	1.4	2.3	1.0	0.0

				Field G	oals	3-Po	int	F-Thro	ws		Rebo	unds							Sco	ring
SEASON	TEAM	GP-GS	MIN/AVG	FG-FGA	FG%	3FG-FGA	3FG%	FT-FTA	FT%	OFF	DEF	TOT	AVG	PF-FO	AST	то	BLK	STL	PTS	AVG
2016-17	ND	22-0	169/7.7	6-11	.545	0-1	.000	6-8	.750	4	20	24	1.1	17-0	11	8	0	3	18	0.8
2018-19	IND	31-31	1102/35.5	169-386	.438	41-104	.394	111-138	.804	22	132	154	5.0	72-0	149	99	10	37	490	15.8
2019-20	IND	32-32	1143/35.7	179-365	.490	34-88	.386	107-136	.787	27	120	147	4.6	59-0	168	75	17	39	499	15.6
2020-21	IND	8-8	235/29.4	33-81	.407	7-26	.269	16-21	.762	2	24	26	3.3	14-0	25	11	0	8	89	11.1
TOTAL FO	OR IND	71-71	2480/34.9	381-832	.458	82-218	.376	234-295	.793	51	276	327	4.6	145-0	342	185	27	84	1078	15.2
TOT	AL	93-71	2649/28.5	387-843	.459	82-219	.374	240-303	.792	55	296	351	3.8	162-0	353	193	27	87	1096	11.8



2020-21 Game Highs

Career Highs

#22 • CHLOE MOORE-MCNEIL

Fr. • G • 5-11 Sharon, Tenn. • Greenfield

NOTES ON MOORE-MCNEIL

- Has seen action in all 8 games for IU and had a season-high 7 points on two occasions
- A two-time Tennessee Class A Miss Basketball out of Greenfield High School
- Helped her team to a 34-0 record as a senior and averaged 20.8 points, 5.2 rebounds and 4.0 assists per game while shooting 40 from 3-point range
- Scored 2,598 points in her high school career and finished with more than 500 rebounds, 500 assists and 400 steals
- A three-time Class A semifinalist including a Class A State Championship trophy in 2018 and a three-time 13A All-District selections where she also helped her team to three district championships.
- Major: exercise science
- Birthday: June 5


2020-21 GAME-BY-GAME

				Tota	al	3-Pointe	ers	Free th	rows		Rebo	und	5							
Opponent	Date	GS	MIN	FG-FGA	PCT	3FG-3FGA	PCT	FT-FTA	PCT	OFF	DEF	тот	AVG	PF	Α	T/O	BLK	STL	PTS	AVG
Eastern Ky.	11/25/2020		15:17	0-4	.000	0-3	.000	1-2	.500	0	3	3	3.0	1	2	1	0	1	1	1.0
Samford	12/03/2020		14:17	3-6	.500	0-3	.000	1-3	.333	0	4	4	3.5	1	0	0	0	0	7	4.0
at Kentucky	12/06/2020		18:50	0-2	.000	0-2	.000	1-2	.500	0	0	0	2.3	1	3	1	0	1	1	3.0
Tennessee	12/17/2020		03:02	0-1	.000	0-1	.000	0-0	.000	0	0	0	1.8	1	0	0	0	0	0	2.3
Nebraska	12/20/2020		16:46	3-6	.500	1-3	.333	0-0	.000	1	2	3	2.0	1	0	1	0	0	7	3.2
at Minnesota	12/23/2020		04:34	0-2	.000	0-1	.000	0-0	.000	0	1	1	1.8	2	1	0	0	0	0	2.7
Illinois	12/31/2020		08:28	0-1	.000	0-1	.000	1-2	.500	0	0	0	1.6	1	2	1	0	0	1	2.4
at Maryland	01/04/2021		00:05	0-0	.000	0-0	.000	0-0	.000	0	0	0	1.4	0	0	0	0	0	0	2.1
Totals		0	81:18	6-22	.273	1-14	.071	4-9	.444	1	10	11	1.4	8	8	4	0	2	17	2.1

Player Averages

Games Played	Minutes/ game	Points/ game	FG Pct	3FG Pct	FT Pct	Rebounds/ game	Assists/ game	Turnovers/ game	Assist/Turnover ratio	Steals/ game	Blocks/ game
8	10.2	2.1	27.3	7.1	44.4	1.4	1.0	0.5	2.0	0.3	0.0

				Field G	ioals	3-Po	int	F-Thr	ows	F	Rebo	unds	5						Sco	ring
SEASON	TEAM	GP-GS	MIN/AVG	FG-FGA	FG%	3FG-FGA	3FG%	FT-FTA	FT%	OFF	DEF	тот	AVG	PF-FO	AST	то	BLK	STL	PTS	AVG
2020-21	IND	8-0	81/10.2	6-22	.273	1-14	.071	4-9	.444	1	10	11	1.4	8-0	8	4	0	2	17	2.1
TOTA	AL	8-0	81/10.2	6-22	.273	1-14	.071	4-9	.444	1	10	11	1.4	8-0	8	4	0	2	17	2.1



2020-21 Game Highs

Points	.12, vs. Nebraska (12/20/20)
Rebounds	.10, vs. Nebraska (12/20/20)
Assists	2, vs. Nebraska (12/20/20)
	1, vs. Nebraska (12/20/20)
	1, at Minnesota (12/23/20)
	3, vs. Nebraska (12/20/20)
3FG Made	N/A
FT Made	6, vs. Nebraska (12/20/20)
Minutes	. 17, vs. Nebraska (12/20/20)

Career Highs

Points	12, vs. Nebraska (12/20/20)
Rebounds	10, vs. Nebraska (12/20/20)
	2, vs. Nebraska (12/20/20)
	1, vs. Nebraska (12/20/20)
	1, at Minnesota (12/23/20)
FG Made	3, vs. Nebraska (12/20/20)
3FG Made	N/A
	6, vs. Nebraska (12/20/20)
Minutes	17, vs. Nebraska (12/20/20)

#23 · KIANDRA BROWNE

Fr. • G • 5-6

Montreal, Quebec, Canada •St-Laurent

NOTES ON BROWNE

- Recorded her first career double-double against Nebraska with 12 points and 10 rebounds
- A member of Canada's U18 National Team where she participated in the 2018 FIBA U18 Championships in Mexico City where the team won the silver medal
- Spent the 2019-20 season at Winston-Salem Christian in Winston-Salem, North Carolina where she was a McDonalds All-American nominee and the team's leading scorer
- A member of the gold medal winning team at the 2017 Canada Summer Games where she averaged 23.0 minutes per game, 9.6 points per game and 5.2 rebounds per game Rated as the No. 75 player by ESPN and No. 13 at her position and the No. 2 player in Canada by Crown Scout Girls
- Major: criminal justice
- Birthday: Feb. 6

2020-21 GAME-BY-GAME

				Tot	al	3-Point	ers	Free t	hrows	I	Rebo	und	5							
Opponent	Date	GS	MIN	FG-FGA	PCT	3FG-3FGA	PCT	FT-FTA	PCT	OFF	DEF	тот	AVG	PF	Α	T/O	BLK	STL	PTS	AVG
Samford	12/03/2020		03:04	0-0	.000	0-0	.000	0-0	.000	0	0	0	0.0	1	0	0	0	0	0	0.0
Tennessee	12/17/2020		08:07	1-1	1.000	0-0	.000	1-1	1.000	1	1	2	1.0	0	0	1	0	0	3	1.5
Nebraska	12/20/2020		17:41	3-6	.500	0-1	.000	6-6	1.000	6	4	10	4.0	3	2	2	0	1	12	5.0
at Minnesota	12/23/2020		09:58	1-1	1.000	0-0	.000	0-0	.000	0	0	0	3.0	2	0	1	1	0	2	4.3
Illinois	12/31/2020		15:20	1-1	1.000	0-0	.000	0-0	.000	0	3	3	3.0	4	0	0	0	0	2	3.8
at Maryland	01/04/2021		08:36	0-0	.000	0-0	.000	0-0	.000	0	1	1	2.7	0	0	0	0	0	0	3.2
Totals		0	62:46	6-9	.667	0-1	.000	7-7	1.000	7	9	16	2.7	10	2	4	1	1	19	3.2

Player Averages

I	Games Played	Minutes/ game	Points/ game	FG Pct	3FG Pct	FT Pct	Rebounds/ game	Assists/ game	Turnovers/ game	Assist/Turnover ratio	Steals/ game	Blocks/ game
	6	10.5	3.2	66.7	0.0	100.0	2.7	0.3	0.7	0.5	0.2	0.2

	•		·	Field G	oals	3-Poi	int	F-Th	ows	ı	Rebo	unds	5					Sco	ring
SEASON	TEAM	GP-GS	MIN/AVG	FG-FGA	FG%	3FG-FGA	3FG%	FT-FTA	FT%	OFF	DEF	TOT	AVG	PF-FO	AST TO) BLK	STL	PTS	AVG
2020-21	IND	6-0	63/10.5	6-9	.667	0-1	.000	7-7	1.000	7	9	16	2.7	10-0	2 4	1	1	19	3.2
TOT	AL	6-0	63/10.5	6-9	.667	0-1	.000	7-7	1.000	7	9	16	2.7	10-0	2 4	1	1	19	3.2



2020-21 Game Highs

Points 4,	, vs. Eastern Ky. (11/25/	20)
Rebounds3	, vs. Eastern Ky. (11/25/	20)
Assists		N/A
Steals	1	N/A
Blocks1	, vs. Eastern Ky. (11/25/	20)
FG Made 2,	, vs. Eastern Ky. (11/25/	20)
3FG Made		N/A
FT Made		N/A
Minutes	8, vs. Samford (12/3/	20)

Career Highs

Points 4, vs. Eastern Ky. (11/25/20)
Rebounds3, vs. Eastern Ky. (11/25/20)
Assists N/A
StealsN/A
Blocks
FG Made 2, vs. Eastern Ky. (11/25/20)
3FG MadeN/A
FT MadeN/A
Minutes 8. vs. Samford (12/3/20)

#25 • ARIELLE WISNE

R-Fr. • C • 6-5 Thornton, Colo. • Horizon

NOTES ON WISNE

- Scored her first career baskets against Eastern Kentucky in the season opener where she scored 4 points and went 2-for-4 from the field and grabbed three rebounds
- Redshirted her true freshman season to develop her game
- · Major: media
- Birthday: May 12

2020-21 GAME-BY-GAME

				Tota	al	3-Pointe	ers	Free th	rows		Rebo	und	5							
Opponent	Date	GS	MIN	FG-FGA	PCT	3FG-3FGA	PCT	FT-FTA	PCT	OFF	DEF	тот	AVG	PF	Α	T/O I	BLK	STL	PTS	AVG
Eastern Ky.	11/25/2020		06:07	2-4	.500	0-0	.000	0-0	.000	3	0	3	3.0	2	0	1	1	0	4	4.0
Samford	12/03/2020		08:06	0-1	.000	0-0	.000	0-0	.000	1	0	1	2.0	0	0	0	0	0	0	2.0
Nebraska	12/20/2020		05:17	0-1	.000	0-0	.000	0-0	.000	0	0	0	1.3	2	0	0	0	0	0	1.3
at Minnesota	12/23/2020		01:07	0-0	.000	0-0	.000	0-0	.000	0	0	0	1.0	0	0	0	0	0	0	1.0
Illinois	12/31/2020		02:24	0-0	.000	0-0	.000	0-0	.000	0	1	1	1.0	2	0	1	0	0	0	0.8
Totals		0	23:01	2-6	.333	0-0	.000	0-0	.000	4	1	5	1.0	6	0	2	1	0	4	0.8

Player Averages

Games Played	Minutes/ game	Points/ game	FG Pct	3FG Pct	FT Pct	Rebounds/ game	Assists/ game	Turnovers/ game	Assist/Turnover ratio	Steals/ game	Blocks/ game
5	4.6	0.8	33.3	0.0	0.0	1.0	0.0	0.4	0.0	0.0	0.2

CAREER STATISTICS Field Goals F-Throws 3-Point Scoring Rebounds SEASON TEAM GP-GS MIN/AVG FG-FGA FG% 3FG-FGA 3FG% FT-FTA FT% OFF DEF TOT AVG PF-FO AST TO BLK STL PTS AVG 4 0.8 2020-21 IND 5-0 23/4.6 2-6 .333 0-0 .000 0-0 .000 1 5 1.0 6-0 0 2 1 TOTAL 5-0 0-0 .000 0-0 .000 1 4 0.8 23/4.6 2-6 .333 5 1.0 6-0 0 2 1



2020-21 Game Highs

Career Highs

^{* -} at Notre Dame

#33 · DANIELLE PATTERSON

R-Jr. • F • 6-1

Brookyln, N.Y. • Mary Louis Academy/Notre Dame

NOTES ON PATTERSON

- Scored 14 points in her IU debut against Eastern Kentucky
- Redshirtted the 2019-20 season due to NCAA transfer rules after playing her first two seasons at Notre Dame
- Played in 66 games in two seasons for the Fighting Irish
- Ranked the No. 5 small forward in the country out of high school by ESPNW/Hoopgurlz
- 2017 McDonald's All-American
- Major: Sports media
- Birthday: August 18

2020-21 GAME-BY-GAME

		_						_			-	-								
				Tot	al	3-Pointe	ers	Free ti	nrows		Rebo	unds	5							
Opponent	Date	GS	MIN	FG-FGA	PCT	3FG-3FGA	PCT	FT-FTA	PCT	OFF	DEF	тот	AVG	PF	Α	T/O	BLK	STL	PTS	AVG
Eastern Ky.	11/25/2020		19:49	5-8	.625	2-3	.667	2-2	1.000	2	2	4	4.0	0	0	0	0	0	14	14.0
Samford	12/03/2020		23:13	1-3	.333	1-2	.500	0-0	.000	0	6	6	5.0	2	0	2	0	1	3	8.5
at Kentucky	12/06/2020		09:12	1-1	1.000	0-0	.000	0-1	.000	0	2	2	4.0	1	0	1	0	0	2	6.3
Tennessee	12/17/2020		02:04	0-0	.000	0-0	.000	0-0	.000	0	0	0	3.0	1	0	0	0	0	0	4.8
Nebraska	12/20/2020		13:52	1-6	.167	0-1	.000	0-0	.000	1	2	3	3.0	2	0	0	0	0	2	4.2
at Minnesota	12/23/2020		09:36	0-0	.000	0-0	.000	0-0	.000	0	0	0	2.5	2	1	2	0	0	0	3.5
Illinois	12/31/2020		12:54	0-2	.000	0-1	.000	1-2	.500	1	3	4	2.7	0	1	2	0	0	1	3.1
at Maryland	01/04/2021		01:44	0-1	.000	0-0	.000	0-0	.000	0	0	0	2.4	1	0	0	0	0	0	2.8
Totals		0	92:24	8-21	.381	3-7	.429	3-5	.600	4	15	19	2.4	9	2	7	0	1	22	2.8

Player Averages

-	,											
	Games Played	Minutes/ game	Points/ game	FG Pct	3FG Pct	FT Pct	Rebounds/ game	Assists/ game	Turnovers/ game	Assist/Turnover ratio	Steals/ game	Blocks/ game
	8	11.6	2.8	38.1	42.9	60.0	2.4	0.3	0.9	0.3	0.1	0.0

CAREER STATISTICS																				
				Field G	oals	3-Poi	nt	F-Thr	ows		Rebo	unds	;						Sco	ring
SEASON	TEAM	GP-GS	MIN/AVG	FG-FGA	FG%	3FG-FGA	3FG%	FT-FTA	FT%	OFF	DEF	TOT	AVG	PF-FO	AST	то	BLK	STL	PTS	AVG
2017-18	ND	33-0	411/12.5	38-78	.487	0-0	.000	19-38	.500	27	37	64	1.9	15-0	8	21	8	8	95	2.9
2018-19	ND	33-1	348/10.5	41-86	.477	0-0	.000	13-18	.722	23	27	50	1.5	15-0	7	25	9	5	95	2.9
2020-21	IND	8-0	92/11.6	8-21	.381	3-7	.429	3-5	.600	4	15	19	2.4	9-0	2	7	0	1	22	2.8
TOTAL FO	OR IND	8-0	92/11.6	8-21	.381	3-7	.429	3-5	.600	4	15	19	2.4	9-0	2	7	0	1	22	2.8
TOTA	AL .	74-1	852/11.5	87-185	.470	3-7	.429	35-61	.574	54	79	133	1.8	39-0	17	53	17	14	212	2.9



2020-21 Game Highs

GAME AND CAREER HIGHS

Career Highs

#34 • GRACE BERGER

Jr. • G • 6-0 Louisville, Ky. • Sacred Heart

NOTES ON BERGER

- 2020-21 preseason All-Big Ten
- 2021 Cheryl Miller Award watch list
- Recorded the program's first ever triple-double in the season opener against EKU 17 points, 10 rebounds and 10 assists and first in the Big Ten since 2018
- Marks the 18th time in NCAA history a player has recorded a triple-double in a season opener
- Set a new career-high 26 points against No. 14 Maryland
- Team's second leading scorer with 15.0 points per game
- 2019-20 All-Big Ten First Team (coaches) + Second Team (media)
- Major: sports marketing & management
- Birthdate: June 3

2020-21 GAME-BY-GAME

				Tota	ıl	3-Point	ers	Free th	irows	1	Rebo	und	5							
Opponent	Date	GS	MIN	FG-FGA	PCT	3FG-3FGA	PCT	FT-FTA	PCT	OFF	DEF	тот	AVG	PF	Α	T/O	BLK	STL	PTS	AVG
Eastern Ky.	11/25/2020	*	25:55	6-10	.600	2-4	.500	3-5	.600	0	10	10	10.0	0	10	0	0	1	17	17.0
Samford	12/03/2020	*	31:28	4-9	.444	1-4	.250	4-7	.571	1	5	6	8.0	1	6	4	1	1	13	15.0
at Kentucky	12/06/2020	*	35:50	8-20	.400	0-1	.000	5-6	.833	4	3	7	7.7	5	3	3	0	0	21	17.0
Tennessee	12/17/2020	*	33:07	4-15	.267	0-3	.000	1-1	1.000	0	6	6	7.3	4	3	5	0	0	9	15.0
Nebraska	12/20/2020	*	23:14	2-6	.333	0-1	.000	2-2	1.000	2	5	7	7.2	0	4	2	0	2	6	13.2
at Minnesota	12/23/2020	*	28:57	5-16	.313	1-1	1.000	2-2	1.000	2	4	6	7.0	2	5	2	1	1	13	13.2
Illinois	12/31/2020	*	23:45	6-11	.545	2-4	.500	1-2	.500	0	3	3	6.4	2	5	0	0	1	15	13.4
at Maryland	01/04/2021	*	35:09	13-21	.619	0-1	.000	0-1	.000	0	3	3	6.0	5	7	0	1	2	26	15.0
Totals		8	237:25	48-108	.444	6-19	.316	18-26	.692	9	39	48	6.0	19	43	16	3	8	120	15.0

Player Averages

Games Played	Minutes/ game	Points/ game	FG Pct	3FG Pct	FT Pct	Rebounds/ game	Assists/ game	Turnovers/ game	Assist/Turnover ratio	Steals/ game	Blocks/ game
8	29.7	15.0	44.4	31.6	69.2	6.0	5.4	2.0	2.7	1.0	0.4

CAREER STATISTICS **Field Goals** 3-Point F-Throws Scoring Rebounds SEASON TEAM GP-GS MIN/AVG FG-FGA FG% 3FG-FGA 3FG% FT-FTA FT% OFF DEF TOT AVG PF-FO AST TO BLK STL PTS AVG 2018-19 IND 34-4 691/20.3 79-187 .422 5-23 .217 25-48 .521 5 89 2.8 50-0 53 53 3 24 188 5.5 94 2019-20 IND 30-30 1032/34.4 154-338 .456 15-50 .300 70-91 .769 12 144 156 58-1 104 76 43 393 13.1 5.2 5 2020-21 IND 8-8 237/29.7 48-108 .444 6-19 .316 18-26 .692 9 39 48 19-2 43 16 3 8 120 15.0 **TOTAL** 72-42 1960/27.2 281-633 .444 26-92 .283 113-165 .685 26 272 298 127-3 200 145 11 75 701 9.7



2020-21 Game Highs

Career Highs

#51 • HANNAH NOVEROSKE

So. • C • 6-5 Michigan City, Ind • Michigan City

NOTES ON NOVEROSKE

- Has been sidelined with ankle injuries
- Played in 15 games as a freshman in 2019-20
- Shot 57.1 percent from the floor
- 2019 Indiana All-Star who averaged 21.9 points and 12.2 rebounds as a senior at Michigan City
- Michigan City's all-time leading scorer with 1,790 points
- Two time Times of Northwest Indiana Athlete of the Year for Porter/LaPorte Counties
- Four time All-Conference Selection and 2018-19 IBCA Supreme 15 All-State honoree
- Major: Exercise Science
- Birthday: July 13

2020-21 GAME-BY-GAME

		Total					ers	Free th	rows		Rebo	und	5							
Opponent	Date	GS	MIN	FG-FGA	PCT	3FG-3FGA	PCT	FT-FTA	PCT	OFF	DEF	тот	AVG	PF /	A T/0) BLK	STL	PTS	AVG	
Eastern Ky.	11/25/2020		10:04	1-3	.333	0-0	.000	0-0	.000	1	2	3	3.0	0	0 1	L 2	0	2	2.0	
Totals		0	10:04	1-3	.333	0-0	.000	0-0	.000	1	2	3	3.0	0	0 1	L 2	0	2	2.0	

Player Averages

Games Played	Minutes/ game	Points/ game	FG Pct	3FG Pct	FT Pct	Rebounds/ game	Assists/ game	Turnovers/ game	Assist/Turnover ratio	Steals/ game	Blocks/ game
1	10.1	2.0	33.3	0.0	0.0	3.0	0.0	1.0	0.0	0.0	2.0

				Field G	ioals	3-Poi	nt	F-Thr	ows	F	Rebo	unds	;						Sco	ring
SEASON	I TEAM	GP-GS	MIN/AVG	FG-FGA	FG%	3FG-FGA	3FG%	FT-FTA	FT%	OFF	DEF	тот	AVG	PF-FO	AST	то	BLK	STL	PTS	AVG
2019-20	IND	15-0	56/3.7	8-14	.571	0-0	.000	1-7	.143	4	15	19	1.3	8-1	2	3	4	1	17	1.1
2020-21	IND	1-0	10/10.1	1-3	.333	0-0	.000	0-0	.000	1	2	3	3.0	0-0	0	1	2	0	2	2.0
ТОТ	AL	16-0	66/4.1	9-17	.529	0-0	.000	1-7	.143	5	17	22	1.4	8-1	2	4	6	1	19	1.2



2020-21 Game Highs

Career Highs

Points 26	6, vs. Eastern Ky. (11/25/20)
Rebounds 11, 2	2x, last at Maryland (1/4/21)
Assists	2, at Minnesota (2/22/20)
Steals	3, at Miami (12/4/19)
Blocks	7, vs. Eastern Ky. (11/25/20)
	3, vs. Eastern Ky. (11/25/20)
3FG Made	N/Á
FT Made	11, vs. Wisconsin (1/30/20)
Minutes	.34. vs. Kentucky (12/6/20)

#54 • MACKENZIE HOLMES

So. • F • 6-3 Gorham, Maine • Gorham

NOTES ON HOLMES

- Team's leading scorer with 16.5 points per game
- Set a school record in the season opener against EKU by going 13-for-13 from the field in 21 minutes of action and set a new career-high 26 points. Her field goal percentage against EKU ties a Big Ten record set by lowa's Megan Gustafson in 2018 who also went 13-for-13 from the floor
- Also set a new career-high 7 blocks against EKU, leads the Big Ten with 3.1 blocks per game, has a team-high 25 blocks and ranks as one of the top players in the nation in total blocks and blocks per game
- Notched her third career double-double at Maryland with 18 points, 11 rebounds
- 2019-20 All-Big Ten Freshman Team
- Birthday: November 1
- Major: human development & family studies

2020-21 GAME-BY-GAME

				Tot	al	3-Pointe	ers	Free th	nrows	-	Rebo	unds	5							
Opponent	Date	GS	MIN	FG-FGA	PCT	3FG-3FGA	PCT	FT-FTA	PCT	OFF	DEF	тот	AVG	PF	Α	T/O	BLK	STL	PTS	AVG
Eastern Ky.	11/25/2020	*	21:11	13-13	1.000	0-0	.000	0-1	.000	2	6	8	8.0	1	0	0	7	2	26	26.0
Samford	12/03/2020	*	18:31	5-11	.455	0-1	.000	3-4	.750	2	1	3	5.5	4	0	2	2	2	13	19.5
at Kentucky	12/06/2020	*	34:09	8-12	.667	0-0	.000	0-1	.000	3	8	11	7.3	0	0	1	1	0	16	18.3
Tennessee	12/17/2020	*	31:25	1-9	.111	0-1	.000	4-4	1.000	1	3	4	6.5	2	0	1	4	1	6	15.3
Nebraska	12/20/2020	*	22:19	7-17	.412	0-2	.000	2-3	.667	3	2	5	6.2	1	0	0	3	0	16	15.4
at Minnesota	12/23/2020	*	28:55	9-13	.692	0-0	.000	1-1	1.000	3	3	6	6.2	0	1	2	3	0	19	16.0
Illinois	12/31/2020	*	22:16	7-14	.500	0-1	.000	4-5	.800	3	2	5	6.0	3	0	2	3	1	18	16.3
at Maryland	01/04/2021	*	31:23	8-16	.500	0-0	.000	2-2	1.000	7	4	11	6.6	1	0	0	2	1	18	16.5
Totals		8	210:09	58-105	.552	0-5	.000	16-21	.762	24	29	53	6.6	12	1	8	25	7	132	16.5

Player Averages

	,											
	Games Played	Minutes/ game	Points/ game	FG Pct	3FG Pct	FT Pct	Rebounds/ game	Assists/ game	Turnovers/ game	Assist/Turnover ratio	Steals/ game	Blocks/ game
ľ	8	26.3	16.5	55.2	0.0	76.2	6.6	0.1	1.0	0.1	0.9	3.1

				Field G	oals	3-Poi	nt	F-Thro	ows		Rebo	unds							Sco	ring
SEASON	TEAM	GP-GS	MIN/AVG	FG-FGA	FG%	3FG-FGA	3FG%	FT-FTA	FT%	OFF	DEF	TOT	AVG	PF-FO	AST	то	BLK	STL	PTS	AVG
2019-20	IND	32-2	609/19.0	144-227	.634	0-0	.000	56-86	.651	64	102	166	5.2	75-1	10	41	27	23	344	10.8
2020-21	IND	8-8	210/26.3	58-105	.552	0-5	.000	16-21	.762	24	29	53	6.6	12-0	1	8	25	7	132	16.5
TOTA	AL .	40-10	819/20.5	202-332	.608	0-5	.000	72-107	.673	88	131	219	5.5	87-1	11	49	52	30	476	11.9

BOX SCORES

Official Basketball Box Score - Final **Eastern Ky. at Indiana** 11/25/20 Simon Skjodt Assembly Hall, Bioomington 2020-21 Women's Basketball

Laste	rn Ky 51	Re	cord: 0	-1														
5	Name	Min	FG M-A	3P M-A	FT M-A			inds TOT		uls		AS	то	ST	Blo	cks BA	+/-	Shooti 1st FG%
ZO.	Name	IVIIII	M-A	m-A	M-A	UK.	UK	101	PT	רט					8	ВА		
1	Corriana Evans F	26:05	2-11	0-0	0-1	4	5	9	4	2	4	1	2	0	0	3	-17	3PT%
15	Bria Bass G	19:09	0-7	0-3	1-2	3	2	5	4	4	1	0	1	0	0	0	-25	FT%
25	Clara Rosini G	23:51	0-5	0-1	0-0	1	4	5	3	0	0	1	4	1	0	3	-29	2nd FG%
30	Alice Recanati G	33:02	5-14	1-2	0-0	2	1	3	2	0	11	1	2	1	1	1	-48	3PT%
55	Kendall Wingler G	32:19	2-9	2-6	0-0	1	3	4	1	0	6	3	1	0	0	0	-31	FT%
21	Anysa Jordan	01:59	1-3	1-1	0-0	0	0	0	0	0	3	0	0	0	0	1	-2	3 rd FG%
5	Amerah Steele	24:55	5-10	3-7	0-0	0	2	2	0	0	13	0	1	1	0	0	-35	3PT%
12	Kynnedy Azubike	24:46	4-14	2-5	0-0	0	4	4	1	1	10	0	0	0	0	1	-35	FT%
23	Dafne Gianesini	02:41	0-2	0-1	0-0	0	0	0	0	0	0	0	1	0	0	2	-10	4th FG%
20	Emma Hacker	11:13	1-5	0-4	1-3	0	1	1	5	1	3	2	0	1	0	0	-13	3PT%
Tear	n		•	•	•	6	1	7			0		0		•			FT%
Tota			20-80	9-30	2-6	17	23	40	20	8	51	8	12	4	1	11	-49	GM FG% 3PT%
			•			•			•		•		Tech	nica	I Fo	uls: N	ONE	

																	Officia	als: To	m Hallead	, Brad Mao	cey, Trey Mile
ste	rm Ky 51	Re	cord: 0-	4																	
			FG	3P	FT	Re	bou	ınds	Fo	uls	TP	••	то	~ T	Blo	cks	+/-		Shootin	ng By Pe	eriod
10.	. Name	Min	M-A	M-A	M-A	OR	DR	TOT	PF	FD	IP	AS	10	51	BS	BA	+/-	1 st	FG%	3-24	12.5%
1	Corriana Evans F	26:05	2-11	0-0	0-1	4	5	9	4	2	4	1	2	0	0	3	-17		3PT%	2-10	20.0%
15	Bria Bass G	19:09	0-7	0-3	1-2	3	2	5	4	4	1	0	1	0	0	0	-25		FT%	0-0	0%
25	Clara Rosini G	23:51	0-5	0-1	0-0	1	4	5	3	0	0	1	4	1	0	3	-29	2 ^{nc}	FG%	6-17	35.3%
30	Alice Recanati G	33:02	5-14	1-2	0-0	2	1	3	2	0	11	1	2	1	1	1	-48		3PT%	1-4	25.0%
55	Kendall Wingler G	32:19	2-9	2-6	0-0	1	3	4	1	0	6	3	1	0	0	0	-31		FT%	1-4	25%
21	Anysa Jordan	01:59	1-3	1-1	0-0	0	0	0	0	0	3	0	0	0	0	1	-2	3 rd	FG%	5-21	23.8%
5	Amerah Steele	24:55	5-10	3-7	0-0	0	2	2	0	0	13	0	1	1	0	0	-35		3PT%	2-6	33.3%
12	Kynnedy Azubike	24:46	4-14	2-5	0-0	0	4	4	1	1	10	0	0	0	0	1	-35		FT%	0-0	0%
23	Dafne Gianesini	02:41	0-2	0-1	0-0	0	0	0	0	0	0	0	1	0	0	2	-10	4 th	FG%	6-18	33.3%
20	Emma Hacker	11:13	1-5	0-4	1-3	0	1	1	5	1	3	2	0	1	0	0	-13		3PT%	4-10	40.0%
ear	m					6	1	7			0		0		•				FT%	1-2	50%
ota	als		20-80	9.30	2.6	17	23	40	20	8	51	8	12	4	1	11	-49	GM	IFG%	20-80	25.0%
-			20 00	0 00	20			-10	20	_	0.				l For		IONE		3PT%	9-30	30.0%
													6611	ıııca		aio. I'	OIVE	_	FT%	2-6	33.3%
di a	na - 100	D.	cord: 1-	•															Dead I	3all Rebo	ounds: 3, 0
uia	11a - 100	RE	FG 1		FT	В	oho	unds	E	udo		_			DI.	ocks			Shootie	na Bv Pe	oriod

ndia	na - 100		Re	cord: 1	-0															
				FG	3P	FT	Re	bou	nds	Fo	uls	ТР	46	то	ет	Blo	cks	+/-	Shooti	ng By Pe
NO.	Name		Min	M-A	M-A	M-A	OR	DR	TOT	PF	FD	IF	~	10	31	BS	BA	+/-	1st FG%	13-20
10	Aleksa Gulbe	F	22:49	2-6	0-2	0-0	2	5	7	3	2	4	1	0	0	0	0	35	3PT%	4-7
54	Mackenzie Holmes	F	21:11	13-13	0-0	0-1	2	6	8	1	2	26	0	0	2	7	0	38	FT%	4-6
13	Jaelynn Penn	G	20:29	2-6	2-5	0-0	0	3	3	0	3	6	6	1	0	0	0	30	2 nd FG%	7-17
14	Ali Patberg	G	24:16	7-11	1-3	3-4	0	2	2	0	3	18	3	0	0	0	0	36	3PT%	1-6
34	Grace Berger	G	25:55	6-10	2-4	3-5	0	10	10	0	5	17	10	0	1	0	1	47	FT%	4-5
2	Keyanna Warthen		13:27	2-3	1-1	0-0	0	1	1	0	0	5	4	2	0	1	0	28	3rd FG%	15-19
33	Danielle Patterson		19:49	5-8	2-3	2-2	2	2	4	0	1	14	0	0	0	0	0	24	3PT%	1-3
22	Chloe Moore-McNeil		15:17	0-4	0-3	1-2	0	3	3	1	1	1	2	1	1	0	0	8	FT%	1-3
51	Hannah Noveroske		10:04	1-3	0-0	0-0	1	2	3	0	1	2	0	1	0	2	0	3	4th FG%	6-19
3	Grace Waggoner		11:14	0-4	0-2	0-0	2	7	9	1	1	0	2	0	0	0	0	0	3PT%	3-10
25	Arielle Wisne		06:07	2-4	0-0	0-0	3	0	3	2	0	4	0	1	0	1	0	-2	FT%	0-0
11	Chanel Wilson		09:22	1-3	1-3	0-0	0	1	1	0	1	3	0	2	0	0	0	-2	GM FG%	41-75
Tear	n						0	2	2			0		0					3PT%	9-26
Tota	als			41-75	9-26	9-14	12	44	56	8	20	100	28	8	4	11	1	49	FT%	9-14 Ball Rebox
. 500					- 20					_	_0	.50					las Ni	ONE	Dead	Ball Kebou
														OULI	ııvaı	· Ju	10. IV			

	EKU	IND	Points fro
Biggest lead	0 (1 st 10:00)	57 (4 th 2:06)	Turnove
Best Scoring Run	8 (4 th 0:02)	15 (3 rd 2:37)	Paint
Lead Changes		0	Second (
Times Tied	-	0	Fast Bre
Time with Lead	00:00	39:47	Bench

Points from	EKU	IND	Perio	od b	y Pe	riod	Sco	oring
Turnovers	7	16		1st	2nd	3rd	4th	TOT
Paint	12	60	EKU					٠,
Second Chance	5	16	EKU	8	14	12	17	51
Fast Breaks	9	19	IND	24	40	20	45	400
Bench	29	29	IND	34	19	32	15	100

NC44

Official Basketball Box Score - Final Samford at Indiana 12/03/20 Simon Skjodt Assembly Hall, Bloomin 2020-21 Women's Basketball

Game Time: 6:00 PM Game Duration: 1:43

amf	ord - 26		Red	ord: 0-3																	
				FG	3P	FT	Re	bou	nds	Fo	uls	TD	40	то	СТ	Blo	cks	+/-	Shootii	ng By Pe	riod
NO.	Name		Min	M-A	M-A	M-A	OR	DR	TOT	PF	FD	11-	AS	10	31	BS	BA	+/-	1st FG%	2-16	12.59
14	Annie Ramil	F	14:19	0-2	0-1	0-0	1	4	5	4	4	0	0	3	0	0	0	-16	3PT%	0-3	0.09
45	Natalie Armstrong	С	21:00	2-8	0-3	0-0	0	2	2	2	1	4	0	5	2	0	0	-20	FT%	0-0	09
3	Shauntai Battle	G	34:05	5-10	1-3	1-3	0	0	0	1	2	12	1	4	2	0	0	-36	2 nd FG%	1-13	7.79
4	Audra Leipold	G	13:05	0-8	0-0	1-2	1	2	3	0	1	1	0	1	0	0	2	-4	3PT%	0-4	0.09
22	Raven Omar	G	26:07	0-4	0-1	0-0	1	1	2	2	0	0	2	3	0	0	1	-33	FT%	1-2	509
21	Katie Allen		20:05	0-7	0-2	0-0	0	3	3	1	0	0	0	1	1	0	0	-37	3rd FG%	4-15	26.79
33	Makaila Woolard		23:37	0-3	0-1	0-0	2	3	5	4	0	0	2	4	4	0	1	-27	3PT%	1-4	25.09
12	Mallory Hampton		19:50	0-3	0-2	0-0	2	1	3	2	1	0	0	1	0	0	0	-16	FT%	1-2	509
32	Kierten Nelson		17:01	4-7	1-1	0-1	1	1	2	4	2	9	0	2	1	0	1	-20	4th FG%	4-9	44.49
23	Kathleen Wheeler		04:03	0-1	0-0	0-0	0	1	1	0	1	0	0	0	0	0	0	-7	3PT%	1-3	33.39
15	Jaden Langford		06:48	0-0	0-0	0-0	0	0	0	1	1	0	0	0	0	0	0	-9	FT%	0-2	09
Гear	n					•	3	2	5			0		2					GM FG%	11-53	20.89
Γota	ls			11-53	2-14	2-6	11	20	31	21	13	26	5	26	10	0	5	-45	3PT%	2-14	14.39
												_	т	achi	nical	Fou	le ·· N	ONE	FT%	2-6	33.39

				FG	3P	FT	Re	bou	nds	Fo	uls					Blo	cks		Shooti	ng By Pe	eriod
NO.	Name		Min	M-A	M-A	M-A			тот	PF		TP	AS	то	ST	BS	BA	+/-	1 st FG%	6-19	31.69
10	Aleksa Gulbe	F	27:06	4-5	1-1	2-3	3	6	9	2	3	11	1	0	3	2	0	29	3PT%	1-9	11.19
54	Mackenzie Holmes	F	18:31	5-11	0-1	3-4	2	1	3	4	2	13	0	2	2	2	0	16	FT%	2-5	409
13	Jaelynn Penn	G	25:45	4-11	0-5	0-0	2	6	8	0	0	8	2	0	1	0	0	33	2 nd FG%	6-11	54.59
14	Ali Patberg	G	28:53	5-8	2-4	0-1	0	2	2	0	5	12	3	4	5	0	0	34	3PT%	2-4	50.09
34	Grace Berger	G	31:28	4-9	1-4	4-7	1	5	6	1	5	13	6	4	1	1	0	40	FT%	4-6	66.79
33	Danielle Patterson		23:13	1-3	1-2	0-0	0	6	6	2	0	3	0	1	1	0	0	29	3rd FG%	7-13	53.89
2	Keyanna Warthen		13:41	0-0	0-0	0-0	0	0	0	1	0	0	2	1	0	0	0	10	3PT%	0-3	0.09
22	Chloe Moore-McNeil		14:17	3-6	0-3	1-3	0	4	4	1	4	7	0	0	0	0	0	11	FT%	4-7	57.19
25	Arielle Wisne		08:06	0-1	0-0	0-0	1	0	1	0	1	0	0	0	0	0	0	10	4th FG%	9-13	69.29
3	Grace Waggoner		05:56	2-2	0-0	0-0	1	0	1	1	0	4	0	1	1	0	0	7	3PT%	2-4	50.09
23	Kiandra Browne		03:04	0-0	0-0	0-0	0	0	0	1	1	0	0	0	0	0	0	6	FT%	0-0	09
Tear	m						1	0	1			0		2					GM FG%	28-56	50.09
Tota	ls			28-56	5-20	10-18	11	30	41	13	21	71	14	15	14	5	0	45	3PT%	5-20	25.0
							_			_			Ta	ohn	iool I	Eaul	ou NI	ONE	FT%	10-18	55.69

	SAM	IND	Points from	SAM	IND	-		_		_	
Biggest lead	2 (1st 9:55)	45 (4 th 0:33)	Turnovers	8 8	27	Perio					
Best Scoring Run	. ,	, ,	Paint				1st	2nd	3rd	4th	TOT
	3(2" 8:22)	18(2*** 1:18)		18	38	SAM	4	3	10	9	26
Lead Changes		1	Second Chance		13			-	٠		_
Times Tied		1	Fast Breaks	2	9	IND	15	18	1Ω	20	71
Time with Lead	01:47	37:21	Bench	9	14	1140	13	10	10	20	· ' '



Official Basketball Box Score - Final Indiana at Kentucky 12/06/20 Memorial Coliseum, Lexington 2020-21 Women's Basketball

41.7% 25.0% 100% 25.0% 50.0% 50.0% 60.0% 60.0% 66.7% 85.7% 44.2% 50.0% 81.8%

				JI.		116	DUC	iiius		uio	TD	AS	TO	CT	Dic	CRO	+/-	31100	ung by r	eriou
NO.	Name	Min	M-A	M-A	M-A	OR	DR	TOT	PF	FD	115	AS	10	31	BS	BA	+/-	1st FG%	8-18	44.4%
10	Aleksa Gulbe F	36:34	4-9	0-0	1-3	4	5	9	2	2	9	0	1	2	1	2	-7	3PT%	2-2	100.0%
54	Mackenzie Holmes F	34:09	8-12	0-0	0-1	3	8	11	0	3	16	0	1	0	1	0	-11	FT%	3-4	75%
13	Jaelynn Penn G	30:38	4-9	3-6	0-0	1	5	6	4	1	11	2	0	0	0	0	-5	2 nd FG%	7-17	41.2%
14	Ali Patberg G	33:10	3-15	0-2	2-2	0	1	1	4	3	8	2	1	0	0	1	-3	3PT%	1-4	25.0%
34	Grace Berger G	35:50	8-20	0-1	5-6	4	3	7	5	5	21	3	3	0	0	2	-10	FT%	0-1	0%
22	Chloe Moore-McNeil	18:49	0-2	0-2	1-2	0	0	0	1	2	1	3	1	1	0	0	4	3rd FG%	8-14	57.1%
33	Danielle Patterson	09:12	1-1	0-0	0-1	0	2	2	1	2	2	0	1	0	0	0	9	3PT%	0-3	0.0%
2	Keyanna Warthen	01:33	0-0	0-0	0-0	0	0	0	0	0	0	0	0	0	0	0	2	FT%	2-6	33.3%
3	Grace Waggoner	00:05	0-0	0-0	0-0	0	0	0	0	0	0	0	0	0	0	0	1	4th FG%	5-19	26.3%
Tear	n					2	0	2			0		1					3PT%	0-2	0.0%
Tota	ils		28-68	3-11	9-15	14	24	38	17	18	68	10	9	3	2	5	-4	FT%	4-4	100%
												Т	echr	nical	Fou	ls::N	ONE	GM FG%	28-68	41.2%
																		3PT%	3-11	27.3%
																		FT%	9-15	60.0%

		_																Dead	Ball Rebou
	icky - 72		FG	3P	FT	Re	bou	nds	Fo	uls	TP	ΔS	то	ST	Blo	cks	+/-		ng By Per
NO.	Name	Min	M-A	M-A	M-A	OR	DR	TOT	PF	FD				٠.	BS	BA	•	1st FG%	5-12
3	KeKe McKinney	35:08	0-2	0-0	2-2	3	2	5	2	2	2	3	0	0	2	0	7	3PT%	1-4
44	Dre'Una Edwards F	23:40	5-8	2-2	2-2	0	10	10	4	1	14	0	3	1	0	1	12	FT%	1-1
5	Blair Green G	31:56	0-7	0-4	2-2	0	2	2	0	1	2	0	0	0	2	0	0	2 nd FG%	4-16
10	Rhyne Howard G	29:42	7-14	3-6	5-6	0	4	4	4	4	22	2	5	1	0	0	4	3PT%	2-4
15	Chasity Patterson C	32:59	5-12	1-1	2-4	2	5	7	0	5	13	6	2	2	0	0	11	FT%	1-2
00	Olivia Owens	06:06	2-2	0-0	0-0	0	1	1	4	0	4	0	2	0	0	0	-4	3rd FG%	7-10
1	Robyn Benton	22:34	3-5	1-2	5-6	1	0	1	3	4	12	1	0	0	1	0	6	3PT%	3-5
12	Treasure Hunt	04:49	0-0	0-0	0-0	0	1	1	0	0	0	0	0	0	0	0	-11	FT%	4-5
14	Tatyana Wyatt	13:06	1-2	1-1	0-0	0	2	2	1	0	3	0	0	1	0	1	-5	4th FG%	7-14
Tear	n					2	2	4			0		1					3PT%	2-3
Tota	ls		23-52	8-16	18-22	8	29	37	18	17	72	12	13	5	5	2	4	FT%	12-14
												T	echn	ical	Fou	ls::N	ONE	GM FG%	23-52
																		3PT%	8-16
																		FT%	18-22
																		Dead	Ball Rebou

	IU	UK	Points from	IU	UK	. —					
Biggest lead	14 (2 nd 6:44)	E (4th 0:27)		IU	_	Per					
				11	13		1st	2nd	3rd	4th	TO
Best Scoring Run	14(2 nd 9:28)	11(4 th 2:51)	Paint	42	22			15			68
Lead Changes	8	1	Second Chance	18	2	IU	21	15	18	14	68
Times Tied	5	i	Fast Breaks	8	5	UK	10	44	21	20	72
There exists I and	01.50	00:40	D b	_	40	UN	12	1.1	21	20	12

NC44

Official Basketball Box Score - Final **Tennessee at Indiana** 12/17/20 Simon Skjod Assembly Hall, Bloomington 2020-21 Women's Basketball

Tenn	essee - 66		Red	ord: 4-1																		
				FG	3P	FT	Re	bou	nds	Fo	uls	TD	AS	τ0	ОТ.	Blo	cks	,		Shootin	ng By Pe	eriod
NO.	Name		Min	M-A	M-A	M-A	OR	DR	TOT	PF	FD	IP	AS	10	51	BS	BA	+/-	1 st	FG%	8-19	42.1%
00	Rennia Davis	F	37:50	9-16	1-2	0-0	2	13	15	1	2	19	2	3	2	1	1	5		3PT%	1-2	50.0%
12	Rae Burrell	F	35:47	7-17	2-5	2-2	0	2	2	0	6	18	1	3	0	0	1	14		FT%	0-0	0%
33	Marta Suarez	F	33:45	2-8	0-3	1-2	0	7	7	2	3	5	0	2	0	0	1	9	2 nd	FG%	8-18	44.4%
20	Tamari Key	C	17:36	1-3	0-0	0-0	1	2	3	5	1	2	0	1	0	0	1	16		3PT%	1-4	25.0%
25	Jordan Horston	G	34:39	5-12	1-3	2-3	1	5	6	2	3	13	6	3	3	1	0	8		FT%	0-1	0%
11	Kasiyahna Kushkituah		15:55	1-6	0-0	0-0	1	7	8	5	0	2	0	1	0	0	1	-4	3 rd	FG%	5-15	33.3%
4	Jordan Walker		15:43	2-4	1-2	0-0	1	1	2	2	0	5	0	2	1	0	0	-5	Ш	3PT%	3-7	42.9%
31	Emily Saunders		08:45	0-1	0-0	2-2	1	2	3	1	1	2	0	0	0	0	0	-3		FT%	5-6	83.3%
Tear	n						2	3	5			0		0					4th	FG%	6-15	40.0%
Tota	ls			27-67	5-15	7-9	9	42	51	18	16	66	9	15	6	2	5	8	11.	3PT%	0-2	0.0%
					•								Т	echi	nical	Fou	ls::N	ONE		FT%	2-2	100%
																			GM	FG%	27-67	40.3%
																				зрт%	5-15	33.3%
																				FT%	7-9	77.8%
																			_	Dead	Ball Rebo	ounds: 1, 0

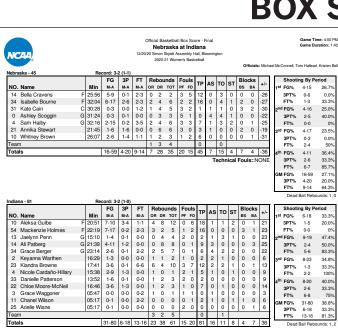
				FG	3P	FT	Re	bou	ınds	Fo	uls					Blo	cks	
NO.	Name		Min	M-A	M-A	M-A	OR	DR	TOT	PF	FD	TP	AS	то	SI	BS	BA	+/-
10	Aleksa Gulbe	F	36:27	4-9	1-5	1-2	1	5	6	3	2	10	0	3	0	1	0	-8
54	Mackenzie Holmes	F	31:25	1-9	0-1	4-4	1	3	4	2	5	6	0	1	1	4	0	-10
13	Jaelynn Penn	G	38:24	6-16	0-7	2-4	1	9	10	2	3	14	1	1	5	0	1	-6
14	Ali Patberg	G	39:09	6-15	1-8	3-5	0	3	3	3	3	16	0	0	1	0	1	-6
34	Grace Berger	G	33:08	4-15	0-3	1-1	0	6	6	4	1	9	3	5	0	0	0	-1
23	Kiandra Browne		08:07	1-1	0-0	1-1	1	1	2	0	3	3	0	1	0	0	0	4
4	Nicole Cardaño-Hillary		06:11	0-3	0-2	0-0	0	0	0	0	0	0	0	0	1	0	0	-3
33	Danielle Patterson		02:04	0-0	0-0	0-0	0	0	0	1	1	0	0	0	0	0	0	-2
22	Chloe Moore-McNeil		03:02	0-1	0-1	0-0	0	0	0	1	0	0	0	0	0	0	0	-6
3	Grace Waggoner		02:03	0-0	0-0	0-0	0	0	0	0	0	0	0	0	0	0	0	-2
Tear	n						2	5	7			0		0				
Tota	ls			22-69	2-27	12-17	6	32	38	16	18	58	4	11	8	5	2	-8

	UTK	IND									
F			Points from	UTK	IND	Peri	nd h	v Pe	riod	Sco	orina
Biggest lead	16 (3 rd 7:50)	2 (1 st 8:54)	Turnovers	7	13						TOT
Best Scoring Run	6(1st 7:06)	8(4 th 9:08)	Paint	34	22	-	-		-	-	
Lead Changes	1		Second Chance	8	9	UTK	17	17	18	14	66
Times Tied	1		Fast Breaks	10	20	IND	^	15	00	12	58
Time with Lead	37:37	00:28	Bench	9	3	IND	9	15	22	12	58

st FG%
3PT%
FT%
and FG%
3PT%
FT%
rd FG%
3PT%
ft FG%
3PT%
st FG%
3PT%
FF%
iM FG%
3PT%
FT% 4-18 0-7 1-1 6-15 1-8 2-3 8-18 1-6 5-7 4-18 0-6 4-6 22-69 2-27 12-17

22.2 0.0%

BOX SCORES



31-80 6-18 13-16 23 38 61 15 20 81 16 11 8 4 7

Technical Fouls::N

Totals

 NEB
 IND

 Biggest lead
 0 (1st 10:00) 36 (4th 0:13)

Best Scoring Run 5(4th 6:15) 15(2nd 3:24)
 Lead Changes
 0

 Times Tied
 2

 Time with Lead
 00:00

Indiana - 75 NO. Name 10 Aleksa Gulbe 54 Mackenzie He 13 Jaelynn Penn 14 Ali Patberg 34 Grace Beroer		Re								nes											
NO. Name 10 Aleksa Gulbe 54 Mackenzie Ho 13 Jaelynn Penn 14 Ali Patberg		Re				12/23	/20 Wil 020-21	Wom	Arena en's E	a, Minn Basket	neapo foall	olis					Officia	ıls: Ti	m Daley, 1	Tiara Crus	e, Jeff C
10 Aleksa Gulbe54 Mackenzie Ho13 Jaelynn Penn14 Ali Patberg			cord: 4	-2 (2-0)																	
10 Aleksa Gulbe54 Mackenzie Ho13 Jaelynn Penn14 Ali Patberg			FG	3P	FT		bour			uls	TP	AS	то	ST		cks	+/-			ng By P	eriod
54 Mackenzie Ho 13 Jaelynn Penn 14 Ali Patberg		Min	M-A	M-A	M-A	-	DR	_	_	FD	•••	-			BS	BA		1 st	FG%	6-17	35.
13 Jaelynn Penn 14 Ali Patberg		F 30:25	1-4	0-0	9-10	1	7	8	0	7	11	2	1	2	2	1	22		3PT% FT%	1-6	16.
14 Ali Patberg		F 28:55 G 33:13	9-13	0-0 4-8	1-1	3	3	6	0		19 19	1	2	0	3	0	22		FI%		
		G 30:06	3-8	0-1	0-0	1	2	3	4	0	6	6	2	0	0	0	22	2"	3PT%	8-14 2-3	57. 66.
		G 28:57	5-16	1-1	2-2	2	4	6	2		13	5	2	1	1	0	20		3P1% FT%	3-3	10
23 Kiandra Brown		09:58	1-1	0-0	0-0	0	0	0	2	0	2	0	1	0	1	0	-3	ord	FG%	7-15	46.
2 Kevanna War		07:59	0-0	0-0	0-0	0	1	1	0	0	0	0	0	1	0	0	-5	3	3PT%	1-1	100.
4 Nicole Cardar		12:57	1-3	0-1	1-1	0	1	1	0	3	3	3	0	0	0	0	6		FT%	4-5	8
33 Danielle Patte		09:35	0-0	0-0	0-0	0	0	0	2	0	0	1	2	0	0	0	-1	ath	FG%	7-15	46.
22 Chloe Moore-	McNeil	04:34	0-2	0-1	0-0	0	1	1	2	1	0	1	0	0	0	0	-3	4	3PT%	1-2	50.
3 Grace Waggo	ner	01:07	0-0	0-0	0-0	0	0	0	0	0	0	0	0	0	2	0	0		FT%	5-5	10
11 Chanel Wilson	า	01:07	1-1	0-0	0-0	0	1	1	0	0	2	0	0	0	0	0	0	GM	IFG%	28-61	45.
25 Arielle Wisne		01:07	0-0	0-0	0-0	0	0	0	0	0	0	0	0	0	0	0	2	1	3PT%	5-12	41.
Team						3	2	5			0		1						FT%	14-15	93.
Totals			28-61	5-12	14-15	10	27	37	15	17	75	22	13	8	9	1	21		Dead	Ball Reb	ounds:
												Te	chn	ical	Foul	s::N	ONE				
Minnesota - 54		Re	cord: 1	-4 (0-3) 3P	FT	Re	bour	ahr	Fo	ule					Blo	rke			Shooti	ng By P	eriod
NO. Name		Min	M-A	M-A	M-A		DR '		PF		TP	AS	то	ST	BS	BA	+/-	1st	FG%	6-15	40.
12 Laura Bagwel	l Katalinich	F 26:44	4-9	0-0	2-2	2	4	6	1	4	10	1	2	0	1	0	-14	ľ	3PT%	1-5	20.
30 Kadiatou Siss	oko	F 32:57	3-9	0-2	0-0	3	3	6	1	0	6	0	3	1	0	3	-15		FT%	3-4	7
25 Klarke Sconie	ers	C 14:45	0-1	0-0	2-2	0	2	2	4	1	2	1	0	0	0	0	-11	2 nd	FG%	3-15	20.
4 Jasmine Pow	ell (G 36:38									12	3	4	1	0		-20				
 Jasmine Pow- 		u 00.00	4-14	0-4	4-6	0	4	4	4	4	12	3	*		U	1	-20		3PT%	1-4	25.
14 Sara Scalia		G 26:40	3-12	1-5	2-2	1	3	4	0	2	9	2	3	1	0	4	-13		3PT% FT%	1-4 2-2	
14 Sara Scalia 15 Kayla Mersho	in	G 26:40 24:18	3-12 0-6	1-5 0-3	2-2 3-4	1	3	4	0 4	2	9	0	3	1	0	1	-13 -5	3 rd	FT% FG%	2-2 6-14	10
14 Sara Scalia15 Kayla Mersho34 Gadiva Hubba	in	G 26:40 24:18 13:53	3-12 0-6 3-4	1-5 0-3 0-1	2-2 3-4 0-0	1 1 0	2	4 3 2	0 4 2	2 1	9 3 6	0	2 2	1 0 2	0	4 1 0	-13 -5 -11	3 rd	FT% FG% 3PT%	2-2 6-14 1-5	10 42. 20.
14 Sara Scalia15 Kayla Mersho34 Gadiva Hubba1 Alexia Smith	in	G 26:40 24:18	3-12 0-6	1-5 0-3	2-2 3-4	1 1 0 1	3 2 2 0	4 3 2 1	0 4	2	9 3 6 6	0	3 2 2 0	1	0	1	-13 -5		FT% FG% 3PT% FT%	2-2 6-14	10 42. 20.
14 Sara Scalia 15 Kayla Mersho 34 Gadiva Hubba 1 Alexia Smith Team	in	G 26:40 24:18 13:53	3-12 0-6 3-4 2-4	1-5 0-3 0-1 2-3	2-2 3-4 0-0 0-0	1 1 0 1 5	3 2 2 0 3	4 3 2 1 8	0 4 2 1	2 2 1 1	9 3 6 6	2 0 0 1	3 2 2 0	1 0 2 0	0 0 0	4 1 0 0	-13 -5 -11 -16		FT% FG% 3PT% FT% FG%	2-2 6-14 1-5 2-2 4-15	10 42. 20. 10 26.
14 Sara Scalia 15 Kayla Mersho 34 Gadiva Hubba 1 Alexia Smith Team	in	G 26:40 24:18 13:53	3-12 0-6 3-4 2-4	1-5 0-3 0-1	2-2 3-4 0-0 0-0	1 1 0 1	3 2 2 0 3	4 3 2 1	0 4 2	2 2 1 1	9 3 6 6	2 0 0 1	3 2 2 0 2	1 0 2 0	0 0 0 0	4 1 0 0	-13 -5 -11 -16		FT% FG% 3PT% FT% FG% 3PT%	2-2 6-14 1-5 2-2 4-15 0-4	10 42. 20. 10 26. 0.
14 Sara Scalia 15 Kayla Mersho 34 Gadiva Hubba 1 Alexia Smith Team	in	G 26:40 24:18 13:53	3-12 0-6 3-4 2-4	1-5 0-3 0-1 2-3	2-2 3-4 0-0 0-0	1 1 0 1 5	3 2 2 0 3	4 3 2 1 8	0 4 2 1	2 2 1 1	9 3 6 6	2 0 0 1	3 2 2 0 2	1 0 2 0	0 0 0 0	4 1 0 0	-13 -5 -11 -16	4 th	FT% FG% 3PT% FT% FG% 3PT% FT%	2-2 6-14 1-5 2-2 4-15 0-4 6-8	10 42. 20. 10 26. 0. 7
14 Sara Scalia 15 Kayla Mersho 34 Gadiva Hubba 1 Alexia Smith Team	in	G 26:40 24:18 13:53	3-12 0-6 3-4 2-4	1-5 0-3 0-1 2-3	2-2 3-4 0-0 0-0	1 1 0 1 5	3 2 2 0 3	4 3 2 1 8	0 4 2 1	2 2 1 1	9 3 6 6	2 0 0 1	3 2 2 0 2	1 0 2 0	0 0 0 0	4 1 0 0	-13 -5 -11 -16	4 th	FT% FG% 3PT% FG% 3PT% FT% FT% FT%	2-2 6-14 1-5 2-2 4-15 0-4 6-8 19-59	10 42. 20. 10 26. 0. 7
14 Sara Scalia 15 Kayla Mersho 34 Gadiva Hubba 1 Alexia Smith Team	in	G 26:40 24:18 13:53	3-12 0-6 3-4 2-4	1-5 0-3 0-1 2-3	2-2 3-4 0-0 0-0	1 1 0 1 5	3 2 2 0 3	4 3 2 1 8	0 4 2 1	2 2 1 1	9 3 6 6	2 0 0 1	3 2 2 0 2	1 0 2 0	0 0 0 0	4 1 0 0	-13 -5 -11 -16	4 th	FT% FG% 3PT% FG% 3PT% FT% IFG% 3PT%	2-2 6-14 1-5 2-2 4-15 0-4 6-8 19-59 3-18	10 42. 20. 10 26. 0. 7 32. 16.
14 Sara Scalia 15 Kayla Mersho 34 Gadiva Hubba 1 Alexia Smith Team	in I	G 26:40 24:18 13:53 24:05	3-12 0-6 3-4 2-4	1-5 0-3 0-1 2-3	2-2 3-4 0-0 0-0	1 1 0 1 5	3 2 2 0 3	4 3 2 1 8	0 4 2 1	2 2 1 1	9 3 6 6	2 0 0 1	3 2 2 0 2	1 0 2 0	0 0 0 0	4 1 0 0	-13 -5 -11 -16	4 th	FT% FG% 3PT% FT% FG% 3PT% FT% 1 FG% 3PT% FT%	2-2 6-14 1-5 2-2 4-15 0-4 6-8 19-59	10 42. 20. 10 26. 0. 7 32. 16. 81.
14 Sara Scalia 15 Kayla Mersho 34 Gadiva Hubba 1 Alexia Smith Team Totals	in IU	G 26:40 24:18 13:53 24:05	3-12 0-6 3-4 2-4	1-5 0-3 0-1 2-3	2-2 3-4 0-0 0-0	1 1 0 1 5	3 2 2 0 3 23	4 3 2 1 8	0 4 2 1	2 1 1 1 15	9 3 6 6 0 54	2 0 0 1	3 2 2 0 2 18	1 0 2 0	0 0 0 0	4 1 0 0 9	-13 -5 -11 -16	4 th	FT% FG% 3PT% FT% FG% 3PT% FT% 1 FG% 3PT% FT%	2-2 6-14 1-5 2-2 4-15 0-4 6-8 19-59 3-18 13-16	10 42. 20. 10 26. 0. 7 32. 16. 81.
14 Sara Scalia 15 Kayla Mersho 34 Gadiva Hubba 1 Alexia Smith Team	in I	G 26:40 24:18 13:53 24:05	3-12 0-6 3-4 2-4 19-59	1-5 0-3 0-1 2-3	2-2 3-4 0-0 0-0 13-16	1 1 0 1 5 13	3 2 2 0 3 23	4 3 2 1 8 36	0 4 2 1	2 1 1 1 15	9 3 6 6 0 54	2 0 0 1 8 Te	3 2 2 0 2 18 echn	1 0 2 0 5 ical	0 0 0 0 1 Foul	4 1 0 0 9	-13 -5 -11 -16	4 th	FT% FG% 3PT% FT% FG% 3PT% FT% 1 FG% 3PT% FT%	2-2 6-14 1-5 2-2 4-15 0-4 6-8 19-59 3-18 13-16	10 42.1 20.1 10 26.1 7 32.1 16.1
14 Sara Scalia 15 Kayla Mersho 34 Gadiva Hubba 1 Alexia Smith Team Totals	in IU	G 26:40 24:18 13:53 24:05	3-12 0-6 3-4 2-4 19-59	1-5 0-3 0-1 2-3 3-18	2-2 3-4 0-0 0-0 13-16	1 1 0 1 5 13	3 2 2 0 3 23	4 3 2 1 8 36	0 4 2 1	2 2 1 1 15	9 3 6 6 0 54	2 0 0 1 8 Te	3 2 2 0 2 18 echn	1 0 2 0 5 ical	0 0 0 0 1 Foul	4 1 0 0 9 9 s::No	-13 -5 -11 -16	4 th	FT% FG% 3PT% FT% FG% 3PT% FT% 1 FG% 3PT% FT%	2-2 6-14 1-5 2-2 4-15 0-4 6-8 19-59 3-18 13-16	10 42.1 20.1 10 26.1 7 32.1 16.1
14 Sara Scalia 15 Kayla Mersho 34 Gadiva Hubba 1 Alexia Smith Team Totals Biggest lead Best Scoring Run	iu 26 (4 th 5:29)	MINN 2 (1st 4: 6(4th 3:	3-12 0-6 3-4 2-4 19-59	1-5 0-3 0-1 2-3 3-18	2-2 3-4 0-0 0-0 13-16	1 1 0 1 5 13	3 2 2 0 3 23	4 3 2 1 8 36	0 4 2 1	2 1 1 1 15	9 3 6 6 0 54	2 0 0 1 8 Te	3 2 2 0 2 18 echn	1 0 2 0 5 ical	0 0 0 0 1 Foul	4 1 0 0 9 9 s::No	-13 -5 -11 -16	4 th	FT% FG% 3PT% FT% FG% 3PT% FT% 1 FG% 3PT% FT%	2-2 6-14 1-5 2-2 4-15 0-4 6-8 19-59 3-18 13-16	25.10 42.1 20.1 10 26. 0.1 7. 32.1 16. 81.3
14 Sara Scalia 15 Kayla Mersho 14 Gadiva Hubba 1 Alexia Smith Team Totals	IU 26 (4 th 5:29) 8(3 rd 2:44)	G 26:40 24:18 13:53 24:05 MINP 2 (1st 4: 6(4th 3:	3-12 0-6 3-4 2-4 19-59 T 01) T P S	1-5 0-3 0-1 2-3 3-18	2-2 3-4 0-0 0-0 13-16	1 1 0 1 5 13	3 2 2 2 0 3 23	4 3 2 1 8 36 36	0 4 2 1	2 2 1 1 15	9 3 6 6 0 54	2 0 0 1 8 Te	3 2 2 0 2 18 echn	1 0 2 0 5 ical	0 0 0 0 1 Foul	4 1 0 0 9 9 Is::No	-13 -5 -11 -16	4 th	FT% FG% 3PT% FT% FG% 3PT% FT% 1 FG% 3PT% FT%	2-2 6-14 1-5 2-2 4-15 0-4 6-8 19-59 3-18 13-16	10 42.1 20.1 10 26.1 7 32.1 16.1

NC	aa					12/31/2	20 Sir	Illino Illino mon Sk 020-21	ois a	t In	diar	na al, Blo		ion		Officia	ale: .le	ese Di	ckerson, Jamie	Game Ti Game Du	uration:
Ilinois	s - 56		R	cord: 2	-3 (0-2)											J	.		cinci sun, utarino	Di GGGI IGN,	INGEN DA
				FG	3P	FT	Re	bou	nds	Fo	uls	TP	AS	то	ST	Blo	cks	+/-	Shooti	ing By Pe	eriod
	Name		Min	M-A	M-A	M-A		DR		PF	FD	•••			•	BS	BA		1 st FG%	4-12	33.
	Lyric Robins	F			0-2	1-1	2	0	2	1	4	7	0	2	0	0	1	-19	3PT%	0-4	0.
	Kennedi Myles				0-1	3-5	2	7	9	3	4	15	0	7	1	0	0	-15	FT%	1-2	5
	Eva Rubin	C			0-0	0-0	1	1	2	2	2	8	0	1	0	0	1	-18	2 nd FG%	4-18	22.
	Jeanae Terry	G			0-1	2-4	3	8	11	1	2	2	3	5	0	0	0	-16	3PT%	2-6	33.
	Jada Peebles	G			1-5	0-0	0	1	1	2	1	11	0	4	2	0	0	-19	FT%	1-2	5
	J-Naya Ephrai		13:55		0-0	2-2	0	0	0	5	3	4	1	4	0	0	0	-15	3rd FG%	4-11	36.
	Nancy Panagi		06:48		0-0	0-0	0	1	1	1	0	0	0	0	0	0	0	-10	3PT%	0-2	0.
	Solape Amusa	an	23:48		1-3	2-2	2	4	6	4	1	7	3	2	3	0	1	-7	FT%	3-4	7
	Erika Porter		06:07	1-1	0-0	0-0	0	2	2	0	0	2	0	0	0	0	0	0	4th FG%	10-16	62.
	Tara O'Malley		05:41	0-0	0-0	0-0	0	0	0	1	1	0	0	0	1	0	0	4	3PT%	0-0	0.
Team							1	0	1			0		0					FT%	5-6	83.
				22-57	2-12	10-14	11	24	35		18	56	7	25	7	0	3	-23		22-57	38.
Totals	s						• •	24	33	20	10						•	2	GM FG%	22-57	
	S							24	55	20	10		Te	chn	ical	Foul	_	ONE	3PT%	2-12	
	s							24	55	20	10		Te	chn	ical	Foul	_		3PT% FT%	2-12 10-14	71.
Totals	-				. 0. (0. 0)			24	55	20	10		Te	chn	ical	Foul	_		3PT% FT%	2-12	71.
Totals	-		B	ecord: 5		ET											ls::N		3PT% FT% Dead	2-12 10-14 Ball Rebo	71. ounds:
Totals	a - 79			FG	3P	FT	Re	ebou	nds	Fo	uls	TP	AS	TO	ical	Blo	ls::N		3PT% FT% Dead	2-12 10-14 Ball Rebo	71. ounds: eriod
ndiana	a - 79 Name		Min	FG M-A	3P M-A	M-A	Re	ebou	nds TOT	Fo	uls FD		AS	то	ST	Blo	ls::N	one	3PT% FT% Dead Shooti 1st FG%	2-12 10-14 Ball Rebo ing By Po 8-18	71. ounds: eriod 44.
ndiana	a - 79 Name Aleksa Gulbe	olmes F	Min 22:55	FG M-A 2-4	3P		Re on	ebou DR 3	nds TOT	Fo PF	uls FD	4	AS 2	TO		Blo BS	ls::N	+/- 16	3PT% FT% Dead	2-12 10-14 Ball Rebo	71. ounds: eriod 44. 40.
ndiana	a - 79 Name Aleksa Gulbe Mackenzie Ho	olmes F	Min 22:55 22:16	FG M-A 2-4	3P M-A 0-1	M-A 0-0	Re or 1	ebou	nds TOT	Fo	uls FD		AS 2 0	TO 2 2	ST 4 1	Blo	ls::N	+/- 16 17	3PT% FT% Dead Shooti 1st FG% 3PT% FT%	2-12 10-14 Ball Rebo ing By Pe 8-18 4-10 3-4	71. ounds: eriod 44. 40. 7
NO. I	a - 79 Name Aleksa Gulbe Mackenzie Ho Jaelynn Penn	olmes F	Min 22:55 22:16 26:31	FG M-A 2-4 7-14 2-6	3P M-A 0-1 0-1 0-3	M-A 0-0 4-5	Re OR 1 3 0	DR 3 2 3	nds TOT 4 5	Fc PF 1 3	FD 1 3 2	4 18 4	AS 2 0 2	TO 2 2 2	ST 4 1 2	BIC BS 0 3	ocks BA 0	+/- 16 17 18	3PT% FT% Dead Shooti 1st FG% 3PT% FT% 2nd FG%	2-12 10-14 Ball Rebo ing By Pe 8-18 4-10	71. ounds: eriod 44. 40. 7
NO. I 10 / 54 / 13 .	a - 79 Name Aleksa Gulbe Mackenzie Ho Jaelynn Penn Ali Patberg	olmes F	Min 22:55 22:16 26:31 22:32	FG M-A 2-4 7-14 2-6 3-6	3P M-A 0-1 0-1 0-3 1-1	M-A 0-0 4-5 0-0	Re OR 1 3 0 1	DR 3 2 3 3	nds TOT 4 5	F0 PF 1 3 1	uls FD 1	4 18 4 11	2 0 2 4	2 2 2 2	ST 4 1	Blo BS 0 3 0	ocks BA 0 0	+/- 16 17 18 26	3PT% FT% Dead Shooti 1st FG% 3PT% FT% 2nd FG% 3PT%	2-12 10-14 Ball Rebo ing By Pe 8-18 4-10 3-4 7-17 1-5	71. ounds: eriod 44. 40. 7 41. 20.
NO. I 10 / 54 ! 13 . 14 / 34 (a - 79 Name Aleksa Gulbe Mackenzie Ho Jaelynn Penn	olmes F	Min 22:55 22:16 26:31 22:32	FG M-A 2-4 7-14 2-6 3-6 6-11	3P M-A 0-1 0-1 0-3	M-A 0-0 4-5 0-0 4-4	Re OR 1 3 0	DR 3 2 3	nds тот 4 5 3 4	Fc PF 1 3	FD 1 3 2 3	4 18 4	AS 2 0 2	TO 2 2 2	ST 4 1 2 1	BIC BS 0 3	ocks BA 0 0 0	+/- 16 17 18	3PT% FT% Dead Shooti 1st FG% 3PT% FT% 2nd FG% 3PT% FT%	2-12 10-14 Ball Rebo ling By Pe 8-18 4-10 3-4 7-17 1-5 4-5	71. ounds: eriod 44. 40. 7 41. 20. 8
NO. I 10 / 54 / 13 . 14 / 34 (23 /	a - 79 Name Aleksa Gulbe Mackenzie Hc Jaelynn Penn Ali Patberg Grace Berger	olmes F G G	Min 22:55 22:16 26:31 22:32 23:45	FG M-A 2-4 7-14 2-6 3-6 6-11 1-1	3P M-A 0-1 0-1 0-3 1-1 2-4	M-A 0-0 4-5 0-0 4-4 1-2	Re OR 1 3 0 1 0	DR 3 2 3 3 3 3	nds TOT 4 5 3 4 3	FC PF 1 3 1 1 2	1 3 2 3 2	4 18 4 11 15	2 0 2 4 5	2 2 2 1 0	ST 4 1 2 1 1	BIO BS 0 3 0 0	DCKS BA 0 0 0 0	+/- 16 17 18 26 20	3PT% FT% Dead Shooti 1st FG% 3PT% FT% 2nd FG% 3PT% FT% 3rd FG%	2-12 10-14 Ball Rebo ing By Pe 8-18 4-10 3-4 7-17 1-5 4-5 6-14	71. ounds: eriod 44. 40. 7 41. 20. 8
NO. I 10 / 54 / 13 . 14 / 34 (23 / 2 /	a - 79 Name Aleksa Gulbe Mackenzie Ho Jaelynn Penn Ali Patberg Grace Berger Kiandra Browr	olmes F G G G	Min 22:55 22:16 26:31 22:32 23:45 15:20	FG M-A 2-4 7-14 2-6 3-6 6-11 1-1	3P M-A 0-1 0-1 0-3 1-1 2-4 0-0	M-A 0-0 4-5 0-0 4-4 1-2 0-0	Re OR 1 3 0 1 0 0	DR 3 2 3 3 3 3 3	nds TOT 4 5 3 4 3 3	FC PF 1 3 1 1 2 4	1 3 2 3 2 0	4 18 4 11 15 2	2 0 2 4 5	TO 2 2 2 1 0	ST 4 1 2 1 1 0	BIO BS 0 3 0 0	0 0 0 0 0	+/- 16 17 18 26 20 9	3PT% FT% Dead Shooti 1st FG% 3PT% FT% 2nd FG% 3PT% FT% 3rd FG% 3PT%	2-12 10-14 Ball Rebo ing By Pe 8-18 4-10 3-4 7-17 1-5 4-5 6-14 0-2	71. ounds: eriod 44. 40. 7 41. 20. 8 42. 0.
NO. I 10 / 54 / 13 - 14 / 34 (23 / 2 / 4 /	a - 79 Name Aleksa Gulbe Mackenzie Hc Jaelynn Penn Ali Patberg Grace Berger Kiandra Brown Keyanna Wart	olmes F G G G ne hen o-Hillary	Min 22:55 22:16 26:31 22:32 23:45 15:20 14:02	FG M-A 2-4 7-14 2-6 3-6 6-11 1-1	3P M-A 0-1 0-1 0-3 1-1 2-4 0-0 0-0	M-A 0-0 4-5 0-0 4-4 1-2 0-0 1-2	Re OR 1 3 0 1 0 0 0 0	3 2 3 3 3 3	nds TOT 4 5 3 4 3 0	F0 PF 1 3 1 1 2 4 1	1 3 2 3 2 0 3	4 18 4 11 15 2 3	2 0 2 4 5 0	TO 2 2 2 1 0 0 3	ST 4 1 2 1 1 0 2	BIO BS 0 3 0 0 0	0 0 0 0 0 0	+/- 16 17 18 26 20 9	3PT% FT% Dead Shooti 1st FG% 3PT% FT% 2nd FG% 3PT% FT% 3rd FG% 3PT% FT%	2-12 10-14 Ball Rebo ing By Pe 8-18 4-10 3-4 7-17 1-5 4-5 6-14 0-2 4-6	71. ounds: eriod 44. 40. 7 41. 20. 8 42. 0. 66.
NO. I 10 / 54 / 13 (23 / 4 / 33 [a - 79 Name Aleksa Gulbe Mackenzie Hc Jaelynn Penn Ali Patberg Grace Berger Kiandra Browr Keyanna Wart	olmes F G G G ne hen o-Hillary	Min 22:55 22:16 26:31 22:32 23:45 15:20 14:02 18:51	FG M-A 2-4 7-14 2-6 3-6 6-11 1-1 1-1 5-11 0-2	3P M-A 0-1 0-3 1-1 2-4 0-0 0-0 3-7	M-A 0-0 4-5 0-0 4-4 1-2 0-0 1-2 1-1	Re OR 1 3 0 1 0 0 0 1 1	DR 3 2 3 3 3 3 0 3 3	nds TOT 4 5 3 4 3 3 0 4	F0 PF 1 3 1 1 2 4 1 1	1 3 2 3 2 0 3 2	4 18 4 11 15 2 3 14	2 0 2 4 5 0 1 2	TO 2 2 2 1 0 0 3 1	ST 4 1 2 1 1 0 2 2 2	Blo BS 0 3 0 0 0 0 0	0 0 0 0 0 0 0 0 0 0 0 0 0 0 0 0 0 0 0	+/- 16 17 18 26 20 9 1 15	3PT% FT% Dead Shooti 1st FG% 3PT% FT% 2nd FG% 3PT% FT% 3rd FG% 3PT% FT% 4th FG%	2-12 10-14 Ball Rebo ing By Pi 8-18 4-10 3-4 7-17 1-5 4-5 6-14 0-2 4-6 8-11	71. ounds: eriod 44. 40. 7 41. 20. 8 42. 0. 66. 72.
NO. I 10 / 54 ! 13 . 14 / 34 (23 4 ! 33 [22 (a - 79 Name Aleksa Gulbe Mackenzie Hc Jaelynn Penn Ali Patberg Grace Berger Kiandra Brown Keyanna Wart Nicole Cardan Danielle Patter	olmes F G G C De he hen o-Hillary rson McNeil	Min 22:55 22:16 26:31 22:32 23:45 15:20 14:02 18:51 12:54	FG M-A 2-4 7-14 2-6 3-6 6-11 1-1 1-1 5-11 0-2	3P M-A 0-1 0-3 1-1 2-4 0-0 0-0 3-7 0-1	M-A 0-0 4-5 0-0 4-4 1-2 0-0 1-2 1-1	Record 1 3 0 1 0 0 0 1 1 1	3 2 3 3 3 3 0 3 3 3 3	nds TOT 4 5 3 4 3 3 0 4 4	F0 PF 1 3 1 1 2 4 1 1 0	1 3 2 3 2 0 3 2 1	4 18 4 11 15 2 3 14 1	2 0 2 4 5 0 1 2	TO 2 2 2 1 0 0 3 1 2	ST 4 1 2 1 1 0 2 2 0	BIO BS 0 3 0 0 0 0 0	0 0 0 0 0 0 0 0 0 0 0 0 0 0 0 0 0 0 0	+/- 16 17 18 26 20 9 1 15 9	3PT% FT% Dead Shooti 1st FG% 3PT% FT% 2nd FG% 3PT% FT% 3rd FG% 3PT% 4th F6% 3PT%	2-12 10-14 Ball Rebo 8-18 4-10 3-4 7-17 1-5 4-5 6-14 0-2 4-6 8-11 1-2	71. ounds: eriod 44. 40. 7 41. 20. 8 42. 0. 66. 72.
NO. I 10 / 13 \ 14 / 34 (23 14 / 33 14 / 33 15 / 22 (11 (11) 11)	a - 79 Name Aleksa Gulbe Mackenzie Ho Jaelynn Penn Ali Patberg Grace Berger Klandra Browr Keyanna Wart Nicole Cardan Danielle Pattet Chloe Moore-H	olmes F G G G G G G G G G G G G G G G G G G G	Min 22:55 22:16 26:31 22:32 23:45 15:20 14:02 18:51 12:54 08:28	FG M-A 2-4 7-14 2-6 3-6 6-11 1-1 1-1 5-11 0-2 0-1	3P M-A 0-1 0-3 1-1 2-4 0-0 0-0 3-7 0-1 0-1	M-A 0·0 4-5 0·0 4-4 1-2 0·0 1-2 1-1 1-2	Rec OR 1 3 0 1 0 0 0 1 1 1 0 0	3 2 3 3 3 0 3 3 0 0 3 0 0	nds TOT 4 5 3 4 3 3 0 4 4 0	F0 PF 1 3 1 1 2 4 1 1 0 1	1 3 2 3 2 0 3 2 1 1	4 18 4 11 15 2 3 14 1	AS 2 0 2 4 5 0 1 2 1 2	TO 2 2 2 1 0 0 3 1 2 1	ST 4 1 2 1 1 0 2 2 0 0 0	Blo BS 0 3 0 0 0 0 0 0	0 0 0 0 0 0 0 0 0 0 0 0 0 0 0 0 0 0 0	+/- 16 17 18 26 20 9 1 15 9 -3	3PT% FT% Dead Shooti 1st FG% 3PT% FT% 2nd FG% 3PT% 5rd FG% 3PT% FT% 4th FG% 3PT% FT%	2-12 10-14 Ball Rebo 8-18 4-10 3-4 7-17 1-5 4-5 6-14 0-2 4-6 8-11 1-2 4-5	71. ounds: eriod 44. 40. 7 41. 20. 8 42. 0. 66. 72. 50. 8
NO. I 10 / 13 / 14 / 13 / 14 / 13 / 14 / 13 / 14 / 13 / 14 / 13 / 14 / 13 / 14 / 14	a - 79 Name Aleksa Gulbe Mackenzie Ho Jaelynn Penn Ali Patberg Grace Berger Kiandra Browr Keyanna Wart Nicole Cardan Danielle Pattee Chloe Moore-It	olmes F G G G G G G G G G G G G G G G G G G G	Min 22:55 22:16 26:31 22:32 23:45 15:20 14:02 18:51 12:54 08:28 05:51	FG M-A 2-4 7-14 2-6 3-6 6-11 1-1 1-1 5-11 0-2 0-1 0-0	3P M-A 0-1 0-1 0-3 1-1 2-4 0-0 0-0 3-7 0-1 0-1 0-0	M-A 0-0 4-5 0-0 4-4 1-2 0-0 1-2 1-1 1-2 1-2 0-0	Re OR 1 3 0 1 0 0 0 1 1 0 0 0 0	DR 3 2 3 3 3 0 0 3 3 0 0 0	nds TOT 4 5 3 4 3 3 0 4 4 0 0	FC PF 1 3 1 1 2 4 1 1 0 1 0	1 3 2 3 2 0 3 2 1 1 0	4 18 4 11 15 2 3 14 1 1 0	2 0 2 4 5 0 1 2 1 2 0	TO 2 2 2 1 0 0 3 1 2 1 1	ST 4 1 2 1 1 0 2 2 0 0 0 0	Blo BS 0 3 0 0 0 0 0 0 0	0 0 0 0 0 0 0 0 0 0 0 0 0 0 0 0 0 0 0	+/- 16 17 18 26 20 9 1 15 9 -3 -8	3PT% FT% Dead Shooti 1st FG% 3PT% 2nd FG% 3PT% FT% 3rd FG% 3PT% FT% 4th FG% 3PT% FT% GM FG%	2-12 10-14 Ball Rebo ing By Pi 8-18 4-10 3-4 7-17 1-5 4-5 6-14 0-2 4-6 8-11 1-2 4-5 29-60	71. ounds: eriod 44. 40. 7 41. 20. 8 42. 0. 66. 72. 50. 8 48.
NO. I 10 / 13 / 14 / 13 / 14 / 13 / 14 / 13 / 14 / 13 / 14 / 13 / 14 / 13 / 14 / 14	a - 79 Name Aleksa Gulbe Mackenzie Hd Jaelynn Penn Ali Patberg Grace Berger Kliandra Brown Koyanna Wart Nicole Cardan Danielle Patter Chloe Moore-t Chanel Wilson Grace Waggo Arielle Wilson	olmes F G G G G G G G G G G G G G G G G G G G	Min 22:55 22:16 22:32 23:45 15:20 14:02 18:51 12:54 08:28 05:51 04:11	FG M-A 2-4 7-14 2-6 3-6 6-11 1-1 1-1 5-11 0-2 0-1 0-0 2-3	3P M-A 0-1 0-3 1-1 2-4 0-0 0-0 3-7 0-1 0-1 0-0 0-0	M-A 0-0 4-5 0-0 4-4 1-2 0-0 1-2 1-1 1-2 1-2 0-0 2-2	Record 1 3 0 1 0 0 0 1 1 1 0 0 2	DR 3 2 3 3 3 3 0 0 1	nds TOT 4 5 3 4 3 3 0 4 4 0 0 3	F0 PF 1 3 1 1 2 4 1 1 0 1 0	1 3 2 3 2 0 3 2 1 1 0 2	4 18 4 11 15 2 3 14 1 1 0 6	2 0 2 4 5 0 1 2 1 2 0 0	TO 2 2 2 1 0 0 3 1 2 1 1 0 0	ST 4 1 2 1 1 0 2 2 0 0 0 0 0 0	Bio BS 0 3 0 0 0 0 0 0 0 0 0 0 0 0 0 0 0 0 0	0 0 0 0 0 0 0 0 0 0 0 0 0 0 0 0 0 0 0	+/- 16 17 18 26 20 9 1 15 9 -3 -8 -2	3PT% FT% Dead Shooti 1st FG% 3PT% FT% 2nd FG% 3PT% FT% 3rd FG% 3PT% 4th FG% 3PT% FT% GM FG% 3PT%	2-12 10-14 Ball Rebo ing By Po 8-18 4-10 3-4 7-17 1-5 4-5 6-14 0-2 4-6 8-11 1-2 4-5 29-60 6-19	71. 71. 71. 71. 71. 71. 71. 71. 71. 71.
NO. I 10 / 54 ! 13	Name Aleksa Guibe	olmes F G G G G G G G G G G G G G G G G G G G	Min 22:55 22:16 22:32 23:45 15:20 14:02 18:51 12:54 08:28 05:51 04:11	FG M-A 2-4 7-14 2-6 3-6 6-11 1-1 1-1 5-11 0-2 0-1 0-0 2-3 0-0	3P M-A 0-1 0-3 1-1 2-4 0-0 0-0 3-7 0-1 0-0 0-0 0-0	M-A 0-0 4-5 0-0 4-4 1-2 0-0 1-2 1-1 1-2 1-2 0-0 2-2 0-0	Record 1 3 0 1 0 0 0 1 1 0 0 0 2 0 0 0	Bebou DR 3 2 3 3 3 3 3 3 0 0 1 1	nds TOT 4 5 3 4 3 3 0 4 4 4 0 0 3 1 1	F0 PF 1 3 1 1 2 4 1 1 0 1 0 1 2	1 3 2 3 2 0 3 2 1 1 0 2 0	4 18 4 11 15 2 3 14 1 1 0 6 0	2 0 2 4 5 0 1 2 1 2 0 0	TO 2 2 2 1 0 0 3 1 2 1 1 0 0 1 0 0	ST 4 1 2 1 1 0 2 2 0 0 0 0 0 0 0	Bio BS 0 3 0 0 0 0 0 0 0 0 0	0 0 0 0 0 0 0 0 0 0 0 0 0 0 0 0 0 0 0	+/- 16 17 18 26 20 9 1 15 9 -3 -8 -2 -3	3PT% FT% Dead Shotol 1st FG% 3PT% FT% 3PT% FT% 3PT% FT% 4th FG% 3PT% FT% GM FG% 3PT% FT%	2-12 10-14 Ball Rebo ing By Pe 8-18 4-10 3-4 7-17 1-5 4-5 6-14 0-2 4-6 8-11 1-2 4-5 29-60 6-19 15-20	71.4 40.4 77.4 41.2 20.0 81.4 42.1 50.0 81.4 43.1 75.0 75.0
NO. I 10 / 54 ! 13	Name Aleksa Guibe	olmes F G G G G G G G G G G G G G G G G G G G	Min 22:55 22:16 22:32 23:45 15:20 14:02 18:51 12:54 08:28 05:51 04:11	FG M-A 2-4 7-14 2-6 3-6 6-11 1-1 1-1 5-11 0-2 0-1 0-0 2-3	3P M-A 0-1 0-3 1-1 2-4 0-0 0-0 3-7 0-1 0-0 0-0 0-0	M-A 0-0 4-5 0-0 4-4 1-2 0-0 1-2 1-1 1-2 1-2 0-0 2-2 0-0	Record 1 3 0 1 0 0 0 1 1 1 0 0 2 0	DR 3 2 3 3 3 3 0 0 1 1 1	nds TOT 4 5 3 4 3 3 0 4 4 0 0 3 1	F0 PF 1 3 1 1 2 4 1 1 0 1 0 1 2	1 3 2 3 2 0 3 2 1 1 0 2	4 18 4 11 15 2 3 14 1 1 0 6 0	AS 2 0 2 4 5 0 1 2 1 2 0 0 0 0 19	TO 2 2 2 1 0 0 3 1 2 1 1 0 0 1 0 1 1 0 1 1 0 1 1 0 1 1 0 1 1 0 1 1 0 1 1 0 1 1 0 1 1 0 1 1 0 1 1 0 1 1 0 1 1 0 1 1 0 1 1 0 1 1 1 0 1	ST 4 1 2 1 1 0 2 2 0 0 0 0 0 0 0 0 0 0 0 0 0	Blo BS 0 3 0 0 0 0 0 0 0 0 0 0	0 0 0 0 0 0 0 0 0 0 0 0 0 0 0 0 0 0 0	+/- 16 17 18 26 20 9 1 15 9 -3 -8 -2 -3	3PT% FT% Dead Shotol 1st FG% 3PT% FT% 3PT% FT% 3PT% FT% 4th FG% 3PT% FT% GM FG% 3PT% FT%	2-12 10-14 Ball Rebo ing By Po 8-18 4-10 3-4 7-17 1-5 4-5 6-14 0-2 4-6 8-11 1-2 4-5 29-60 6-19	71. 71. 71. 71. 71. 71. 71. 71. 720. 8. 42. 0. 66. 72. 50. 8. 48. 31. 75.
NO. I 10 / 13 / 14 / 13 / 14 / 13 / 14 / 13 / 14 / 13 / 14 / 14	Name Aleksa Guibe	olmes F G G G G G hen hen o-Hillary rson McNeil	Min 22:55 22:16 26:31 22:32 23:45 15:20 14:02 18:51 12:54 08:28 05:51 04:11	FG M-A 2-4 7-14 2-6 3-6 6-11 1-1 5-11 0-2 0-1 0-0 2-3 0-0	3P M-A 0-1 0-3 1-1 2-4 0-0 0-0 3-7 0-1 0-0 0-0 0-0	M-A 0-0 4-5 0-0 4-4 1-2 0-0 1-2 1-1 1-2 1-2 0-0 2-2 0-0	Record 1 3 0 1 0 0 0 1 1 0 0 0 2 0 0 0	Bebou DR 3 2 3 3 3 3 3 3 0 0 1 1	nds TOT 4 5 3 4 3 3 0 4 4 4 0 0 3 1 1	F0 PF 1 3 1 1 2 4 1 1 0 1 0 1 2	1 3 2 3 2 0 3 2 1 1 0 2 0	4 18 4 11 15 2 3 14 1 1 0 6 0	AS 2 0 2 4 5 0 1 2 1 2 0 0 0 0 19	TO 2 2 2 1 0 0 3 1 2 1 1 0 0 1 0 1 1 0 1 1 0 1 1 0 1 1 0 1 1 0 1 1 0 1 1 0 1 1 0 1 1 0 1 1 0 1 1 0 1 1 0 1 1 0 1 1 0 1 1 0 1 1 1 0 1	ST 4 1 2 1 1 0 2 2 0 0 0 0 0 0 0 0 0 0 0 0 0	Blo BS 0 3 0 0 0 0 0 0 0 0 0 0	0 0 0 0 0 0 0 0 0 0 0 0 0 0 0 0 0 0 0	+/- 16 17 18 26 20 9 1 15 9 -3 -8 -2 -3	3PT% FT% Dead Shotol 1st FG% 3PT% FT% 3PT% FT% 3PT% FT% 4th FG% 3PT% FT% GM FG% 3PT% FT%	2-12 10-14 Ball Rebo ing By Pe 8-18 4-10 3-4 7-17 1-5 4-5 6-14 0-2 4-6 8-11 1-2 4-5 29-60 6-19 15-20	71.4 44.4 40.1 77.2 41.1 88.4 42.1 66.5 72.5 88.4 43.1 75.1
NO. I 10 / / 13	a - 79 Name Aleksa Gulbe Mackenzie Hd Jaelynn Penn Ali Patberg Grace Berger Klandra Brown Keyanna Wart Nicole Cardan Danielle Patter Chine Moore-I Chanel Wilson Grace Waggo Arielle Wisne	olmes F G G G G G G G G H H H H H H H H H H H	Min 22:55 22:16 26:31 4:22:32 14:02:18:51 12:54 08:28 05:51 04:11 02:24	FG M-A 2-4 7-14 2-6 3-6 6-11 1-1 1-1 5-11 0-2 0-1 0-0 2-3 0-0	3P M-A 0-1 0-3 1-1 2-4 0-0 0-0 3-7 0-1 0-0 0-0 0-0	M-A 0-0 4-5 0-0 4-4 1-2 0-0 1-2 1-1 1-2 0-0 2-2 0-0	Record 1 3 0 1 0 0 0 1 1 0 0 0 2 0 0 0	Bebou DR 3 2 3 3 3 3 3 3 0 0 1 1	nds TOT 4 5 3 4 3 3 0 4 4 4 0 0 3 1 1	F0 PF 1 3 1 1 2 4 1 1 0 1 1 2 18	1 3 2 3 2 0 3 2 1 1 0 2 0	4 18 4 11 15 2 3 14 1 1 0 6 0	AS 2 0 2 4 5 0 1 2 1 2 0 0 0 0 19	2 2 2 1 0 0 3 1 2 1 1 0 1 0 1 0	ST 4 1 2 1 1 0 2 2 0 0 0 0 0 0 0 0 13 ical	Blo 88 0 3 0 0 0 0 0 0 0 0 0 0 0 5 6 7 8 9 9 9 9 9 9 9 9 9 9 9 9 9	0 0 0 0 0 0 0 0 0 0 0 0 0 0 0 0 0 0 0	+/- 16 17 18 26 20 9 1 15 9 -3 -8 -2 -3	3PT% FT% Dead Shotol 1st FG% 3PT% FT% 3PT% FT% 3PT% FT% 4th FG% 3PT% FT% GM FG% 3PT% FT%	2-12 10-14 Ball Rebo ing By Pe 8-18 4-10 3-4 7-17 1-5 4-5 6-14 0-2 4-6 8-11 1-2 4-5 29-60 6-19 15-20	71.4 44.4 40.1 77.2 41.1 88.4 42.1 66.5 72.5 88.4 43.1 75.1
NO. I 10 / 54 ! 13 . 14 / 4 23 ! 22 ! 4 ! 13 32 ! 22 ! 4 ! 13 32 ! 22 ! 4 ! 17 Team Totals	a - 79 Name Aleksa Gulbe Mackenzie Hd. Jaelynn Penn Ali Patberg Grace Berger Kiandra Brown Keyanna Wart Nicole Cardan Danielle Patte Chine Moore- Chanel Wilson Grace Waggo Artelle Wisne s	ILL 0 (1 st 10:00)	Min 22:55 22:16 22:32 23:45 15:20 25:51 12:54 08:28 05:51 04:11 02:24	FG M-A 2-4 7-14 2-6 6-11 1-1 1-1 5-11 0-2 0-1 0-0 2-3 0-0 29-60	3P M-A 0-1 0-3 1-1 2-4 0-0 0-0 3-7 0-1 0-0 0-0 0-0 0-0 0-0	M-A 0-0 4-5 0-0 4-4 1-2 0-0 1-2 1-1 1-2 0-0 2-2 0-0 15-20	Record 1 3 0 1 0 0 0 1 1 0 0 0 2 0 0 0	3 2 3 3 3 0 0 1 1 1 26	nds TOT 4 5 3 4 3 0 4 4 0 0 3 1 1 35	For PF 1 3 1 1 2 4 1 1 0 1 1 2 1 18	1 3 2 3 2 0 3 2 1 1 0 2 0	4 18 4 11 15 2 3 14 1 1 0 6 0 79	AS 2 0 2 4 5 5 0 1 2 2 0 0 0 0 Te	TO 2 2 2 1 0 0 3 1 2 1 1 0 0 1 6 cchn	ST 4 1 2 1 1 0 2 2 0 0 0 0 0 0 0 13 ical	Blo 88 0 3 0 0 0 0 0 0 0 0 0 0 0 5 6 7 8 9 9 9 9 9 9 9 9 9 9 9 9 9	0 cks BA 0 0 0 0 0 0 0 0 0 0 0 0 0 0 0 0 0 0 0	+/- 16 17 18 26 20 9 1 15 9 -3 -8 -2 -3	3PT% FT% Dead Shotol 1st FG% 3PT% FT% 3PT% FT% 3PT% FT% 4th FG% 3PT% FT% GM FG% 3PT% FT%	2-12 10-14 Ball Rebo ing By Pe 8-18 4-10 3-4 7-17 1-5 4-5 6-14 0-2 4-6 8-11 1-2 4-5 29-60 6-19 15-20	44.4.40.1 77.41.1.20.1 88.42.1 0.1.66 72 50.1 88.43.1.75.1
NO. I 10 / 54 ! 13 . 14 / 4 23 ! 22 ! 4 ! 13 32 ! 22 ! 4 ! 13 32 ! 22 ! 4 ! 17 Team Totals	a - 79 Name Aleksa Gulbe Mackenzie Hd Jaelynn Penn Ali Patberg Grace Berger Klandra Brown Keyanna Wart Nicole Cardan Danielle Patter Chine Moore-I Chanel Wilson Grace Waggo Arielle Wisne	olmes F G G G G G G G G H H H H H H H H H H H	Min 22:55 22:16 26:31 4:22:32 14:02:18:51 12:54 08:28 05:51 04:11 02:24	FG M-A 2-4 7-14 2-6 6-11 1-1 1-1 5-11 0-2 0-1 0-0 2-3 0-0 29-60	3P M-A 0-1 0-1 0-3 1-1 2-4 0-0 0-0 3-7 0-1 0-1 0-0 0-0 0-0 0-0	M-A 0-0 4-5 0-0 4-4 1-2 0-0 1-2 1-1 1-2 0-0 2-2 0-0 15-20	Record 1 3 0 1 0 0 0 1 1 0 0 0 2 0 0 0	DR 3 2 3 3 3 3 0 0 1 1 1 26	nds TOT 4 5 3 4 3 0 4 4 0 0 3 1 1 35	For PF 1 3 1 1 2 4 1 1 0 1 1 2 1 18	Per Per	4 18 4 11 15 2 3 14 1 1 0 6 0 79	2 0 2 4 5 0 1 2 0 0 0 0 Te	TO 2 2 2 1 0 0 3 1 2 1 1 0 0 16 chn	ST 4 1 2 1 1 0 2 2 0 0 0 0 0 0 0 13 ical i Sci	BIO BS 0 3 0 0 0 0 0 0 0 0 0 0 0 0 0 0 0 0 0	0 cks BA 0 0 0 0 0 0 0 0 0 0 0 0 0 0 0 0 0 0 0	+/- 16 17 18 26 20 9 1 15 9 -3 -8 -2 -3	3PT% FT% Dead Shotol 1st FG% 3PT% FT% 3PT% FT% 3PT% FT% 4th FG% 3PT% FT% GM FG% 3PT% FT%	2-12 10-14 Ball Rebo ing By Pe 8-18 4-10 3-4 7-17 1-5 4-5 6-14 0-2 4-6 8-11 1-2 4-5 29-60 6-19 15-20	71.4 44.4 40.1 77.2 41.1 88.4 42.1 66.5 72.5 88.4 43.1 75.1
NO. I 10 / 54 ! 13 . 14 / 32 ! 14 ! 13 . 22 ! 14 ! 13 . 22 ! 14 ! 15 . 25 / 7 Team Totals	a - 79 Name Aleksa Gulbe Mackenzie Hd. Jaelynn Penn Ali Patberg Grace Berger Kiandra Brown Keyanna Wart Nicole Cardan Danielle Patte Chine Moore- Chanel Wilson Grace Waggo Artelle Wisne s	ILL 0 (1 st 10:00)	Min 22:55 22:16 22:36 22:36 22:36 22:36 22:38 22	FG M-A 2-4 7-14 2-6 6-11 1-1 1-1 5-11 0-2 0-1 0-0 2-3 0-0 29-60 0 1-17 1-17 1-17 1-17 1-17 1-17 1-17 1	3P M-A 0-1 0-1 0-3 1-1 2-4 0-0 0-0 0-0 0-0 0-0 0-0 0-0 0-0 0-0 0	M-A 0-0 4-5 0-0 4-4 1-2 0-0 1-2 1-1 1-2 0-0 2-2 0-0 15-20	Record 1 3 0 1 0 0 0 1 1 1 0 0 2 0 0 9	3 2 3 3 3 0 0 1 1 1 26 ILL	nds TOT 4 5 3 4 3 3 0 4 4 4 0 0 3 1 1 35 INIE 23	F0 PF 1 3 1 1 2 4 1 1 0 1 0 1 2 1 1 1 2 1 1 1 1 1 1 1 1 1	1 3 2 3 2 0 3 2 1 1 0 2 0	4 18 4 11 15 2 3 14 1 1 0 6 0 79	AS 2 0 2 4 5 0 1 2 1 2 0 0 0 0 Te	TO 2 2 2 1 0 0 3 1 2 1 1 0 0 1 6 cchn	ST 4 1 2 1 1 0 2 2 0 0 0 0 0 0 0 13 ical	810 88 0 3 0 0 0 0 0 0 0 0 0 0 0 0 0 0 0 0	0 cks BA 0 0 0 0 0 0 0 0 0 0 0 0 0 0 0 0 0 0 0	+/- 16 17 18 26 20 9 1 15 9 -3 -8 -2 -3	3PT% FT% Dead Shotol 1st FG% 3PT% FT% 3PT% FT% 3PT% FT% 4th FG% 3PT% FT% GM FG% 3PT% FT%	2-12 10-14 Ball Rebo ing By Pe 8-18 4-10 3-4 7-17 1-5 4-5 6-14 0-2 4-6 8-11 1-2 4-5 29-60 6-19 15-20	71.4 44.4 40.1 77.2 41.1 88.4 42.1 66.5 72.5 88.4 43.1 75.1
Totals NO.	a - 79 Name Aleksa Gulbe Mackenzie Hc Jaelynn Penn Ali Patberg Grace Berger Kandra Brown Keyanna Wart Nicole Cardan Danielle Pattec Chanel Wilson Grace Waggo Ardelle Wisne s s sst lead Scoring Run	ILL 0 (1st 10:00): 5(4th 1:30)	Min 22:55 22:16 22:36 22:36 22:36 22:36 22:38 22	FG M-A 2-4 7-14 2-6 3-6 3-6 6-11 1-1 1-1 1-1 0-2 0-1 1-0-0 2-3 0-0 29-60 0 1-17)	3P M-A 0-1 0-1 0-3 1-1 2-4 0-0 0-0 0-0 0-0 0-0 0-0 0-0 0-0 0-0 0	M-A 0-0 4-5 0-0 4-5 0-0 1-2 1-1 1-2 1-2 0-0 1-2 1-2 1-2 0-0 15-20 15-20	Record 1 3 0 1 0 0 0 1 1 1 0 0 2 0 0 9	3 2 3 3 3 0 0 1 1 1 26 ILL 12 28	nds TOT 4 5 3 4 3 0 0 3 1 1 35	F0 PF 1 3 1 1 1 2 4 1 1 0 1 0 1 2 1 1 8	Per Per	4 18 4 11 15 2 3 14 1 1 0 6 0 0 79	2 0 2 4 5 0 1 2 0 0 0 0 Te	TO 2 2 2 1 0 0 3 1 2 1 1 0 0 16 chn	ST 4 1 2 1 1 0 2 2 0 0 0 0 0 0 0 13 ical i Sci	BIO BS 0 3 0 0 0 0 0 0 0 0 0 0 0 0 0 0 0 0 0	0 0 0 0 0 0 0 0 0 0 0 0 0 0 0 0 0 0 0	+/- 16 17 18 26 20 9 1 15 9 -3 -8 -2 -3	3PT% FT% Dead Shotol 1st FG% 3PT% FT% 3PT% FT% 3PT% FT% 4th FG% 3PT% FT% GM FG% 3PT% FT%	2-12 10-14 Ball Rebo ing By Pe 8-18 4-10 3-4 7-17 1-5 4-5 6-14 0-2 4-6 8-11 1-2 4-5 29-60 6-19 15-20	71.4 44.4 40.1 77.2 41.1 88.4 42.1 66.5 72.5 88.4 43.1 75.1

ndiana - 80							2020-21	rvoinei	II S Des	KULLAII				Offi	cials: 1	Mark Ze	ntz, N	ykesha Th	opson, Ka	rleena Tob
		Re	FG	3 (3-1) 3P	FT	Pol	oound	. E	ouls	_				Ble	ocks			Shootii	ng By P	arind
NO. Name		Min	M-A	M-A	M-A	OR				TP	AS	то	ST	BS	BA	+/-	1st	FG%	4-17	23.5%
10 Aleksa Gulbe		F 34:03	3-12	2-5	0-0	6	3 9	3	1	8	2	0	0	1	0	-1	ľ	3PT%	0-5	0.0%
54 Mackenzie H	olmes	F 31:24	8-16	0-0	2-2	7	4 1	1	2	18	0	0	1	2	1	2		FT%	1-1	100%
13 Jaelynn Penr		26:11		0-3	0-1	2	2 4			10	0	1	0	0	0	-17	2 nd	FG%	9-20	45.0%
14 Ali Patberg		35:41		1-5	4-5	0	3 3			9	4	3	1	0	0	-1		3PT%	2-3	66.7%
34 Grace Berger		35:08		0-1	0-1	0	3 3			26	7	0	2	1	1	2		FT%	0-0	0%
4 Nicole Carda		19:48		1-3	0-0	0	3 3	3		9	0	2	0	0	0	2	3 rd	FG%	9-17	52.9%
23 Kiandra Brow		08:35		0-0	0-0	0	1 1	0		0	0	0	0	0	0	-4		3PT%	0-3	0.0%
33 Danielle Patte		01:44		0-0	0-0	0	0 0			0	0	0	0	0	0	2		FT%	0-2	0%
3 Grace Wagge		04:14		0-0	0-0	0	1 1	1		0	0	0	0	0	0	-8	4 th	FG%	13-24	54.2%
 Keyanna War Chloe Moore 		03:07		0-0	0-0	0	1 1	1 0		0	0	0	1	0	0	4		3PT%	2-6	33.3%
22 Chloe Moore- Feam	MCMell	00:05	0-0	0-0	0-0	1	0 0		U	0	U	1	U	U	0	-1		FT%	5-6	83.3%
			35-78	4.47	0.0	_		_		80	40	7	-		^	-	GM	IFG%	35-78	44.9%
Totals			35-78	4-17	6-9	16	22 38	18	3 15	80	13	_	5	4	2	-4		3PT%	4-17	23.5%
											-	Tech	nical	Fou	ıls::N	ONE	_	FT%	6-9 Ball Reb	66.7%
laryland - 84		Re	cord: 7-1	(3-0)														Dead	Ball Hebi	ounds: 1,
,		T	FG	3P	FT	R	eboun	ds	Foul	Т				. BI	ocks			Shootii	ng By P	eriod
NO. Name		Min	M-A	M-A	M-A	OF	DR 1	тот	PF F	, "	AS	TC	ST	BS	BA	+/-	1 st	FG%	10-15	66.7%
2 Mimi Collins		F 35:08	2-5	0-1	5-5	0	9	9	2 3	9	2	1	0	0	0	1		3PT%	3-6	50.0%
		F 38:07	6-14	3-9	0-0	3	3	6	1 1				1	0	1	4		FT%	0-0	0%
55 Chloe Bibby																				
1 Diamond Mille	er C	25:01	8-12	2-3	2-4	1	5		3 4			3	0	1	0	-2	2 nd	FG%	6-12	50.0%
1 Diamond Mille 11 Katie Benzan	er (25:01 22:27	3-6	2-3	4-4	0	1	1	3 3	12	2 1	0	1	0	1	6	2 nd	3PT%	2-3	66.7%
1 Diamond Mille 11 Katie Benzan 15 Ashley Owus	er (u (25:01 22:27 3 33:30	3-6 9-17	2-3 1-2	4-4 1-2	0	1 5	1	3 3	12	1 5	0	1	0	1 2	6	-	3PT% FT%		66.7%
1 Diamond Mille 11 Katie Benzan 15 Ashley Owus 3 Channise Lev	er C u C vis	25:01 22:27 33:30 20:22	3-6 9-17 2-3	2-3 1-2 0-0	4-4 1-2 0-0	0	1 5 0	1 5 0	3 3 4 0 2	120	2 1 5 5	0 3 1	1 1 0	0 0	1 2 0	6 9 -2	-	3PT%	2-3	66.7%
1 Diamond Mille 11 Katie Benzan 15 Ashley Owus 3 Channise Lev 13 Faith Masonia	er ((u (vis	25:01 22:27 33:30 20:22 24:42	3-6 9-17 2-3 2-3	2-3 1-2 0-0 0-0	4-4 1-2 0-0 0-0	0 0 0 1	1 5 0 2	1 5 0 3	3 3 3 4 0 2 3 1	12 20 4 4	2 1 5 5 1	0 3 1 2	1 1 0 0	0 0 0 1	1 2 0 0	6 9 -2 6	-	3PT% FT% FG% 3PT%	2-3 4-4 9-16 2-5	66.7% 100% 56.3% 40.0%
1 Diamond Mille 11 Katle Benzan 15 Ashley Owus 3 Channise Lev 13 Faith Masonie 14 Taisiya Kozlo	er ((u (vis	25:01 22:27 33:30 20:22	3-6 9-17 2-3	2-3 1-2 0-0	4-4 1-2 0-0	0 0 1 0	1 5 0 2 0	1 5 0 3	3 3 4 0 2	12 20 4 4 0	2 1 5 5 1 0	0 3 1 2 0	1 1 0	0 0	1 2 0	6 9 -2	3 rd	3PT% FT% FG% 3PT% FT%	2-3 4-4 9-16 2-5 0-0	66.7% 100% 56.3% 40.0%
1 Diamond Milli 11 Katie Benzan 15 Ashley Owus 3 Channise Lev 13 Faith Masonii 14 Taisiya Kozlo	er ((u (vis	25:01 22:27 33:30 20:22 24:42	3-6 9-17 2-3 2-3 0-0	2-3 1-2 0-0 0-0 0-0	4-4 1-2 0-0 0-0 0-0	0 0 0 1 0	1 5 0 2 0	1 5 0 3 0	3 3 3 4 0 2 3 1 0 0	12 20 1 4 4 4 0 0	2 1 5 5 1 0	0 3 1 2 0	1 1 0 0 0	0 0 0 1	1 2 0 0	6 9 -2 6 -2	3 rd	3PT% FT% FG% 3PT% FT%	2-3 4-4 9-16 2-5 0-0 7-17	66.7% 100% 56.3% 40.0% 0% 41.2%
1 Diamond Milli 11 Katie Benzan 15 Ashley Owus 3 Channise Lev 13 Faith Masonii 14 Taisiya Kozlo	er ((u (vis	25:01 22:27 33:30 20:22 24:42	3-6 9-17 2-3 2-3 0-0	2-3 1-2 0-0 0-0	4-4 1-2 0-0 0-0	0 0 0 1 0	1 5 0 2 0	1 5 0 3 0	3 3 3 4 0 2 3 1	12 20 1 4 4 4 0 0	2 1 5 5 1 0	0 3 1 2 0 0	1 1 0 0 0	0 0 1 0	1 2 0 0 0	6 9 -2 6 -2	3 rd	3PT% FT% FG% 3PT% FT% FG% 3PT%	2-3 4-4 9-16 2-5 0-0 7-17 1-4	66.7% 100% 56.3% 40.0% 0% 41.2% 25.0%
1 Diamond Mille 11 Katle Benzan 15 Ashley Owus 3 Channise Lev 13 Faith Masonie 14 Taisiya Kozlo	er ((u (vis	25:01 22:27 33:30 20:22 24:42	3-6 9-17 2-3 2-3 0-0	2-3 1-2 0-0 0-0 0-0	4-4 1-2 0-0 0-0 0-0	0 0 0 1 0	1 5 0 2 0	1 5 0 3 0	3 3 3 4 0 2 3 1 0 0	12 20 1 4 4 4 0 0	2 1 5 5 1 0	0 3 1 2 0 0	1 1 0 0 0	0 0 1 0	1 2 0 0	6 9 -2 6 -2	3 rd	3PT% FT% FG% 3PT% FT% FG% 3PT% FT%	2-3 4-4 9-16 2-5 0-0 7-17 1-4 8-11	66.7% 100% 56.3% 40.0% 0% 41.2% 25.0% 72.7%
1 Diamond Milli 11 Katie Benzan 15 Ashley Owus 3 Channise Lev 13 Faith Masonii 14 Taisiya Kozlo	er ((u (vis	25:01 22:27 33:30 20:22 24:42	3-6 9-17 2-3 2-3 0-0	2-3 1-2 0-0 0-0 0-0	4-4 1-2 0-0 0-0 0-0	0 0 0 1 0	1 5 0 2 0	1 5 0 3 0	3 3 3 4 0 2 3 1 0 0	12 20 1 4 4 4 0 0	2 1 5 5 1 0	0 3 1 2 0 0	1 1 0 0 0	0 0 1 0	1 2 0 0 0	6 9 -2 6 -2	3 rd	3PT% FT% FG% 3PT% FT% FG% 3PT% FT%	2-3 4-4 9-16 2-5 0-0 7-17 1-4 8-11 32-60	66.79 1009 56.39 40.09 09 41.29 25.09 72.79 53.39
1 Diamond Milli 11 Katie Benzan 15 Ashley Owus 3 Channise Lev 13 Faith Masonii 14 Taisiya Kozlo	er ((u (vis	25:01 22:27 33:30 20:22 24:42	3-6 9-17 2-3 2-3 0-0	2-3 1-2 0-0 0-0 0-0	4-4 1-2 0-0 0-0 0-0	0 0 0 1 0	1 5 0 2 0	1 5 0 3 0	3 3 3 4 0 2 3 1 0 0	12 20 1 4 4 4 0 0	2 1 5 5 1 0	0 3 1 2 0 0	1 1 0 0 0	0 0 1 0	1 2 0 0 0	6 9 -2 6 -2	3 rd	3PT% FT% FG% 3PT% FT% FG% 3PT% FT% IFG% 3PT%	2-3 4-4 9-16 2-5 0-0 7-17 1-4 8-11 32-60 8-18	66.79 1009 56.39 40.09 09 41.29 25.09 72.79 53.39 44.49
1 Diamond Milli 11 Katie Benzan 15 Ashley Owus 3 Channise Lev 13 Faith Masonii 14 Taisiya Kozlo	er ((u (vis	25:01 22:27 33:30 20:22 24:42	3-6 9-17 2-3 2-3 0-0	2-3 1-2 0-0 0-0 0-0	4-4 1-2 0-0 0-0 0-0	0 0 0 1 0	1 5 0 2 0	1 5 0 3 0	3 3 3 4 0 2 3 1 0 0	12 20 1 4 4 4 0 0	2 1 5 5 1 0	0 3 1 2 0 0	1 1 0 0 0	0 0 1 0	1 2 0 0 0	6 9 -2 6 -2	3 rd	3PT% FT% FG% 3PT% FT% FG% 3PT% FT% 1FG% 3PT% FT%	2-3 4-4 9-16 2-5 0-0 7-17 1-4 8-11 32-60 8-18 12-15	66.79 1009 56.39 40.09 09 41.29 25.09 72.79 53.39 44.49 80.09
1 Diamond Milli 11 Katie Benzan 15 Ashley Owus 3 Channise Lev 13 Faith Masonii 14 Taisiya Kozlo	er ((u (vis	25:01 22:27 33:30 20:22 24:42	3-6 9-17 2-3 2-3 0-0	2-3 1-2 0-0 0-0 0-0 8-18	4-4 1-2 0-0 0-0 0-0	0 0 0 1 0 2 5 7	1 5 0 2 0 4 29	1 5 0 3 0 6 36	3 3 4 0 2 3 1 0 0	12 20 4 4 0 0 8 8	2 1 5 5 1 0 4 18	0 3 1 2 0 0 8 13	1 1 0 0 0 0	0 0 0 1 0	1 2 0 0 0 4	6 9 -2 6 -2	3 rd	3PT% FT% FG% 3PT% FT% FG% 3PT% FT% 1FG% 3PT% FT%	2-3 4-4 9-16 2-5 0-0 7-17 1-4 8-11 32-60 8-18 12-15	66.79 1009 56.39 40.09 09 41.29 25.09 72.79 53.39 44.49 80.09
Diamond Milli Katie Benzan Sahiey Owus Channise Lev Taith Masonit Taisiya Kozlo Totals	er () u () vis us va	25:01 6 22:27 6 33:30 20:22 24:42 00:43	3-6 9-17 2-3 2-3 0-0 32-60	2-3 1-2 0-0 0-0 0-0 8-18	4-4 1-2 0-0 0-0 0-0	0 0 0 1 0 2 5 7	1 5 0 2 0 4 29	1 5 0 3 0 6 6	3 3 4 0 2 3 1 0 0	1 12 20 4 4 4 4 4 9 0 0 0 0 0 0 0 0 0 0 0 0 0	2 1 5 5 1 0 0 1 1 1 1 1 1 1 1 1 1 1 1 1 1	0 3 1 2 0 0 3 13	1 1 0 0 0 0 0 sod S	0 0 0 1 0 2 Fou	1 2 0 0 0 4 uls::N	6 9 -2 6 -2	3 rd	3PT% FT% FG% 3PT% FT% FG% 3PT% FT% 1FG% 3PT% FT%	2-3 4-4 9-16 2-5 0-0 7-17 1-4 8-11 32-60 8-18 12-15	66.7% 100% 56.3% 40.0% 0% 41.2% 25.0% 72.7% 53.3% 44.4% 80.0%
Diamond Mill Katle Benzau Sakle Ozu Channise Lev Channise Lev Taisiya Kozlo Totals Biggest lead	er () u () vis us va IND 0 (1 st 10:00)	25:01 3 22:27 3 33:30 20:22 24:42 00:43	3-6 9-17 2-3 2-3 0-0 32-60	2-3 1-2 0-0 0-0 0-0 8-18	4-4 1-2 0-0 0-0 0-0	0 0 0 1 0 2 5 7	1 5 0 2 0 4 29	1 5 0 3 0 6 6 336	3 3 4 0 2 3 1 0 0	1 12 20 4 4 4 4 4 9 0 0 0 0 0 0 0 0 0 0 0 0 0	2 1 5 5 1 0 4 18	0 3 1 2 0 0 3 13	1 1 0 0 0 0 0 sod S	0 0 0 1 0 2 Fou	1 2 0 0 0 4 uls::N	6 9 -2 6 -2	3 rd	3PT% FT% FG% 3PT% FT% FG% 3PT% FT% 1FG% 3PT% FT%	2-3 4-4 9-16 2-5 0-0 7-17 1-4 8-11 32-60 8-18 12-15	66.7% 100% 56.3% 40.0% 0% 41.2% 25.0% 72.7% 53.3% 44.4% 80.0%
Diamond Milli Katle Benzan Sahley Owus Channise Lev Tals Hand Maconia Talsiya Kozlo Totals Biggest lead Best Scoring Run	IND 0 (1st 10:00) 10(3rd 6:07)	25:01 3 22:27 3 33:30 20:22 24:42 00:43 UME 16 (4 th 9	3-6 9-17 2-3 2-3 0-0 32-60 32-60	2-3 1-2 0-0 0-0 0-0 8-18	4-4 1-2 0-0 0-0 0-0 12-1 from	00 00 00 11 00 22 55 77	1 5 0 2 0 4 29	1 5 0 3 0 6 6 336 UME	3 3 3 4 0 2 3 1 1 0 (C	1 12 20 20 4 4 4 4 4 4 4 1 0 0 0 0 0 0 0 0 0 0 0	2 1 1 5 5 1 0 0 1 1 1 1 1 1 1 1 1 1 1 1 1	0 3 1 1 2 0 0 0 3 1 3 Technol 3	1 1 0 0 0 0 0 1 3 mical	0 0 0 1 0 1 0	1 2 0 0 0 4 uls::N	6 9 -2 6 -2	3 rd	3PT% FT% FG% 3PT% FT% FG% 3PT% FT% 1FG% 3PT% FT%	2-3 4-4 9-16 2-5 0-0 7-17 1-4 8-11 32-60 8-18 12-15	50.0% 66.7% 100% 56.3% 40.0% 0% 41.2% 25.0% 72.7% 53.3% 44.4% 80.0% bunds: 2,
Diamond Milli Katale Benzan Satie Oenzan Satie Oenzan Satie Oenzan Satie Oenzan Satie Oenzan Totals Satie Oenzan Totals Biggest lead Best Scoring Run Lead Changes	u () vis us va () IND () (1st 10:00) (10(3rd 6:07) ()	UME 16 (4 th 9 10(1 st 8	3-6 9-17 2-3 2-3 0-0 32-60 32-60 P 7:22) T1	2-3 1-2 0-0 0-0 0-0 8-18	4-4 1-2 0-0 0-0 0-0 12-1 from yers	0 0 0 1 0 2 5 7	1 5 0 2 0 4 29 IND 15 46 6	1 5 0 3 0 6 36 9 32 8	3 3 3 4 0 2 3 1 1 0 (C	1 12 20 20 4 4 4 4 4 4 1 0 0 0 0 0 8 8 84	2 1 1 5 5 1 0 0 1 1 1 1 1 1 1 1 1 1 1 1 1	0 3 3 1 2 0 0 0 8 1 3 Technol 3	1 1 0 0 0 0 0 0 1 3 mical	0 0 0 1 0 1 0	1 2 0 0 0 0 4 4 uls::N	6 9 -2 6 -2	3 rd	3PT% FT% FG% 3PT% FT% FG% 3PT% FT% 1FG% 3PT% FT%	2-3 4-4 9-16 2-5 0-0 7-17 1-4 8-11 32-60 8-18 12-15	66.7% 100% 56.3% 40.0% 0% 41.2% 25.0% 72.7% 53.3% 44.4% 80.0%
Diamond Milli Katle Benzan Sahley Owus Channise Lev Tals Hand Maconia Talsiya Kozlo Totals Biggest lead Best Scoring Run	IND 0 (1st 10:00) 10(3rd 6:07)	UME 16 (4 th 9 10(1 st 8	3-6 9-17 2-3 2-3 0-0 32-60 32-60 P:22) T:14) S	2-3 1-2 0-0 0-0 0-0 8-18	4-4 1-2 0-0 0-0 0-0 12-1 from /ers	0 0 0 1 0 2 5 7	1 5 0 2 0 4 29	1 5 0 3 0 6 6 336 UME	3 3 4 0 2 3 1 0 0 (15 1 1 5 1 1	1220 2021 4 4 4 4 4 4 4 1 0 0 0 0 0 0 0 0 0 0 0 0	2 1 1 5 5 1 0 0 1 1 1 1 1 1 1 1 1 1 1 1 1	0 3 3 1 2 0 0 0 0 3 1 3 Technol 3 Period 3	1 1 0 0 0 0 0 0 0 0 0 0 0 0 0 0 0 0 0 0	0 0 0 1 0 1 0 0 1 For corinth To 13 8	1 2 0 0 0 0 4 4 uls::N	6 9 -2 6 -2	3 rd	3PT% FT% FG% 3PT% FT% FG% 3PT% FT% 1FG% 3PT% FT%	2-3 4-4 9-16 2-5 0-0 7-17 1-4 8-11 32-60 8-18 12-15	66.7% 100% 56.3% 40.0% 0% 41.2% 25.0% 72.7% 53.3% 44.4% 80.0%