

### OHIO STATE ATHLETICS COMMUNICATIONS

Fawcett Center, 6th Floor | 2400 Olentangy River Rd. | Columbus, Ohio 43210

### 2017-18 No. 8 Ohio State Results/Schedule (22-5, 13-1) Opp. (TV).....W/L Score (AP) Date November (5-3) Wooster (Exh.) (BTN+)....W........... 88-63 5-Sun. 10-Fri. Robert Morris (BTN+) .....W ........... 95-64 12-Sun. 16-Thurs. Texas Southern (BTN).....W.......... 82-64 1-Northeastern (BTN+)...W.......... 80-55 19-Sun. 2-Gonzaga (ESPN2)............59-86(17) 23-Thurs. 24-Fri. 26-Sun. 29-Wed. 3-Clemson (ESPN2) .................. 65-79 December (6-1, 2-0) at Wisconsin (FOX)......W......83-58 2-Sat. 4-Mon. William & Mary (BTN+).W......97-62 9-Sat. 16-Sat. Appalachian St. (BTN)....W.......... 80-67 19-Tues. 4-vs. North Carolina (CBS)...L.......72-86(5) 23-Sat. 30-Sat. Miami (Ohio) (ESPNU)....W........... 72-59 January (8-1, 8-1) 4-Thurs. at lowa (ESPNU)......W......92-81 7-Sun. Michigan State (CBS).....W......80-64(1) 11-Thurs. Maryland (ESPN2)................................... 91-69 14-Sun. at Rutgers (BTN).......W.......68-46 5-at Northwestern (BTN) .... W......71(20)-65 17-Wed. 6-vs. Minnesota (BTN)......W......67(22)-49 20-Sat 22-Mon. Nebraska (BTN)......W.....64(13)-59 25-Thurs. 30-Tues. Indiana (ESPN2).....W.....71(17)-56 February (3-0, 3-0) 4-Sun. Illinois (FS1)......W.....75(17)-67 7-Wed. at Purdue (BTN)......W...64(14)-63(3) 10-Sat. Iowa (BTN)......W.....82(14)-64 15-Thurs. at Penn State (BTN) .....8:07 p.m. 18-Sun. at No. 22 Michigan (CBS) ......1 p.m. 20-Tues. Rutgers (BTN)......7 p.m. 23-Fri at Indiana (FS1)......8 p.m.

### Feb./March

28/4-Wed.-Sun 7-at Big Ten Tournament

Home games in **Bold //** 1-PK80, Columbus, Ohio // 2-PK80, Portland, Oregon // 3-Big Ten/ACC Challenge, Columbus, Ohio // 4-CBSSports Classic, New Orleans // 5-at Allstate Arena, Rosemont, Illinois // 6-at Madison Square Garden New York // 7-at Madison Square Garden, New York.

### **FOLLOW THE BUCKEYES**



@OhioStateHoops @OhioStateAthletics @Chris Holtmann @Ryan Peton @CoachTLJohnson @CoachSchrage

@Scooniep12 @MNetti @Truth Q @OSHADAthComm @BrettRybak



### Feb. 15, 2018

Opponent:	Penn State Nittany Lions (18-9, 8-6)
Site:	Bryce Jordan Center (15,261)
Game Time:	8:07 p.m.
Television:	BTN
Talent	Brandon Gaudin (Play-By-Play)
	Stephen Bardo (Expert Analysis)
	None (Sideline)
Radio:0Sl	J-IMG Sports Network (63 stations)
Local Radio:	WBNS-FM 97.1, AM-1460
Satellite Radio:	Sirius 135/XM 195
Radio Talent:	Paul Keels (Play-By-Play)
	Ron Stokes (Expert Analysis)

### Starting Five, Plus One

- · The family of junior Keita Bates-Diop is working to give back after Kai, Keita's younger brother, suffered cardiac arrest and was revived by athletic trainers last year at a high school practice. The family is working to raise funds for organizations to purchase automated external defibrillators (AED), a device used by University High School (Bloomington, Ill.) athletic trainers Maddie Biehl and Emily Martz, to revive Kai last February. Read more at http://www.go.osu.edu/KBDFamily.
- Keita Bates-Diop was selected to the John R. Wooden Midseason Watch List Feb. 5. He is one of 20 players who remain in the running. Bates-Diop was one of 14 players nationally selected to the **U.S.** Basketball Writers Association Oscar Robertson Trophy Midseason Watch List Jan. 22. The award is given to the USBWA's college basketball player of the year. The Naismith Memorial Basketball Hall of Fame announced Feb. 7 Bates-Diop is one of 10 candidates for the 2018 Julius Erving Small Forward of the Year Award.
- Chris Holtmann is the first Big Ten coach to record a 9-0 record in conference play during his first season since Sam Barry went 11-0 to start the 1923 campaign at Iowa 95 years ago. Holtmann is the third coach in conference history to start his career in league play at 9-0 or better. He also is the first Ohio State coach to win 20 or more (22) regular-season games in his first season in Columbus. Holtmann has won 20 or more games in each of his last five years as a head coach (Final year at Gardner-Webb, three at Butler and this season in Columbus).

### Coaches to Start Career 5-0 in Big Ten

Walter Meanwell, Wisconsin, 12-0 in 1912 Sam Barry, Iowa, 11-0 in 1923

### Chris Holtmann, Ohio State, 9-0 in 2018

Tom Davis, Iowa, 6-0 in 1987 Bucky O'Connor, Iowa, 5-0 in 1952

### **Buckeyes Among Leaders in Home Wins**

Ohio State is No. 1 nationally for the most home wins with a 149-24 (.861) record since the 2009-10 season. Maryland is the next-best Big Ten team at No. 15 with 133 wins. Going back to the 2008-09 season to the present, the Buckeyes own the most home victories with 164 wins over 191 games (164-27). The Buckeyes also have played the fifth-most ranked teams in the country since 2005. Ohio State has played 131 opponents ranked among the Associated Press Top 25 during that span. That total trails only West Virginia (144), Michigan State (140), North Carolina (134) and Texas (134).

### Home Wins From 2009-10 to 2017-18 (as of 2/11/18) Rk. Team Gms Ws Ls **W** % **Ohio State** 173 149 24 .861 Kentucky 147 948 155 Source: Stats, Inc.

- O.B. "Ozzie" Cowles, Minnesota, 5-0 in 1949
- Both Jae'Sean Tate and Keita Bates-Diop, along with fifth-year transfer Andrew Dakich, are college graduates. Tate (sport industry) and Bates-Diop (economics) earned Ohio State degrees after three and a half years when they went through graduation ceremonies Dec. 17 in Columbus. Dakich (history) is a graduate of Michigan playing his final year of eligibility at Ohio State as a graduate transfer. Both Dakich and Tate are working on graduate degrees in coaching. Bates-Diop is now working on a minor in psychology. As a team, the Buckeyes posted a team GPA of 3.1 last semester with 10 student-athletes earning a 3.0 and five earning a 3.5 GPA.
- By the Numbers: Keita Bates-Diop reached 1,100 points for his career with a 35-point effort vs. Illinois Feb. 4 (1,138)...he is the 55th player in Ohio State history to reach 1,000 points for his career... he reached 500 (567) career rebounds with eight at Northwestern Jan. 17... after scoring 17 points to reach 1,000 for his career against Minnesota, Bates-Diop is the 28th player in Ohio State history to record 1,000 points and 500 rebounds...he reached 500 points this season (538) with 35 vs. Illinois... Thirty three former Buckeyes have scored 500 or more points in a season at least once for a total of 50 campaigns with a player scoring 500 or more in a season...Bates-Diop is 41st on the all-time Ohio State scoring list.

39. Frank Howard	1 1/17
40 Jamaal Brown	1,14/
10. Odilidai Di Ovvii	1,139
41. Keita Bates-Diop	1,138
42. Richard Schnittker	1,129

C.J. Jackson reached 500 points for his career with

five at No. 3 Purdue Feb. 7 (517)...Jackson played his 50th career game for the Buckeyes vs. Maryland Jan. 11...Jackson has 20 games this season with 10 or more points, including 19 in the last 24 games...he has 56 assists and 25 turnovers in the last 13 games. Jae'Sean Tate scored 16 points vs. Indiana to reach 1,400 career points (1,436)...he is averaging 12.7 points a game this season and 11.8 ppg. for his career...Tate ranks No. 23 all-time in career scoring (1,436). Bill Hosket is 22nd with 1,458 career points.

21.	David Lighty	1,458
22.	Bill Hosket	1,441
23.	Jae'Sean Tate	1,436
	Paul Ebert	1,436
25.	Larry Bolden	1,408

In addition to his abilities on offense, Tate joined the 700 club in career rebounding at Ohio State with six boards vs. Indiana...he has 716 over 122 contests for an average of 5.9 a game...he became the 14th Buckeye all-time to reach 700 career boards... the game against the Hoosiers Jan. 30 was his 100th career start in an Ohio State uniform. Ohio State played in its 300th game this decade (2010-18) vs. The Citadel and is 232-82 after the win the last time out vs. Iowa. The Buckeyes have put together the winningest decade in Ohio State history.

• Tate is one of just eight players in the NCAA this season to make every field goal attempt in a game in which they took double-digit shots after connecting on all 10 field goal attempts vs. Northeastern...Tate is third nationally in field goal percentage (.550) among players 6-4 or shorter...Bates-Diop is fifth nationally among players 6-7 or shorter with 43 blocked shots...among players with at least 40 blocks, Bates-Diop has the second-highest PAR (points+assists+rebounds) nationally at 30.5...that 30.7 PAR is the third-highest among all Buckeyes since 1996-97, behind Evan Turner in 2009-10 (35.5) Michael Redd in 1997-98 (31.4) and ahead of D'Angelo Russell in 2014-15 (29.9) and Jared Sullinger in 2010-11 (28.5).

### **Bates-Diop Earns Fourth B1G POW**

Keita Bates-Diop was named the Big Ten Conference Player of the Week for the fourth time Feb. 5 after wins over Indiana and Illinois. The Bloomington, Illinois, native averaged 24 points and 13 rebounds vs. the Hoosiers and Illini. He scored a career-high 35 points vs. Illinois Feb. 4 to go with 13 boards. He scored 13 points, grabbed 13 rebounds, handed out five assists and blocked

four shots vs. Indiana Jan. 30. The last Buckeye to earn four B1G honors in the same season was Jared Sullinger in 2011. Evan Turner claimed the award seven times in 2010. Sullinger was the national and Big Ten freshman of the year in 2011 and Turner was the National and Big Ten Player of the Year in 2010. Bates-Diop was selected B1G POW Jan. 15 after earning the honor the week before as well on Jan. 8. The 6-7 forward also earned the honor Dec. 11, 2017. Bates-Diop averaged 23 points and 8.5 rebounds in a home win over Maryland and a road victory at Rutgers. He averaged 29.5 points and 10 rebounds in wins at Iowa and at home vs. No. 1 Michigan State. He poured in a then career-high 32 points vs. the Spartans after a 27-point effort at Iowa. His earlier award also followed a pair of Ohio State victories. In the 97-62 win over William & Mary Dec. 9, Bates-Diop scored 27 points after an 18-point, nine-rebound effort against Michigan Dec. 4. For that week, Bates-Diop connected on 62 percent of his shots from the field (16-26), 50 percent from 3-point range (4-8) and 90 percent at the foul line (9-10). Against William & Mary, the Buckeyes made 10-consecuitve field goal attempts early in the second half, Bates-Diop made five of those buckets, all from inside the arc, to help Ohio State to a commanding lead.

### **KBD POW Awards/Honors**

Naismith Memorial Basketball Hall of Fame Julius Erving Small Forward of the Year (Final 10, 2/7/18)

John R. Wooden Award Midseason Watch List (2/5/18)

USBWA National POW (1/9/18) USBWA Oscar Robertson Trophy

Midseason Watch List (1/22/18) Naismith Trophy National POW (1/8/18) NBC Sports National POW (1/8/18)

Big Ten POW (12/11/17)

Big Ten POW (1/8/18)

Big Ten POW (1/15/18)

Big Ten POW (2/5/18)

### Sharing the Rock

The Buckeyes currently have seven players with 25 or more assists on the year. C.J. Jackson leads the team with 114 helpers with Jae'Sean Tate next at 79. The last time an Ohio State team finished with seven players with 25 or more assists was the 2011-12 Final Four squad that finished the year 31-8 overall (13-5 in the Big Ten.).

### No. 8 Ohio State (22-5, 13-1) All-Time vs. 2017-18 Opponents

7.11 Timo vo. 2017 To oppoint	
Opponent	
Robert Morris	
Radford	
Texas Southern	1-0
Northeastern	1-1
Gonzaga	1-1
Stanford	1-3
Butler	31-11
Clemson	0-2
Wisconsin	88-70
Michigan	97-76
William & Mary	1-0
Appalachian State	1-0
The Citadel	1-0
North Carolina	2-12
Miami (Ohio)	7-2
lowa	75-77
Michigan State	57-68
Maryland	6-6
Rutgers	5-2
Northwestern	118-46
Minnesota	86-57
Nebraska	15-4
Penn State	34-15
Indiana	78-105
Illinois	72-102
Purdue	84-86

### **Double-Digit Conference Wins**

Chris Holtmann has won 10 or more regular-season conference games in each of the last five years as a head coach. He won 11 games in the Big South Conference in his final year at Gardner-Webb in 2013. At Butler, Holtmann teams won 12, 10 and 12 league games in the Big East from 2015-17. Ohio State is 13-1 in Big Ten play this season, the first in Columbus for Holtmann.

### **Five Seasons with 20 Wins**

Holtmann teams also have won 20 or more games in each of his last five full years as a head coach. Ohio State is 22-5 overall heading into the game at Penn State Thursday. Gardner-Webb won 21 games in 2013 with Holtmann at the helm. Butler reached 23, 22 and 25 wins over the last three seasons before Holtmann took over at Ohio State. Of Ohio State's 14 head coaches in the history of men's basketball, only Gary Williams and Thad Matta won 20 games in their first season in Columbus. Williams was 20-13 in 1987 and took the Buckeyes to the NCAATournament, where the team defeated Kentucky for its 20th win of the season

### 2017-18 Ohio State Numerical Roster No. Name Pos. Ht. Wt. CI. Micah Potter\* C 6-9 240 So Career-high 17 pts vs. Texas Southern 11/16/17 ... 1st double-double (12/12/16) vs. Marshall ... 13 pts. on 5-5 shooting, 2-2 at the FT line at NW 1/17/18 N Jae'Sean Tate\*\*\* 6-4 230 Sr. Starts in last 103 appearances ... reached 700 career rebs. with 6 vs. Indiana ... OSU, VCA record 10-10 from field, career-high 24 pts vs. Northeastern Musa Jallow G 6-5 200 Fr. Came off the bench to score 10 pts on 3-4 shooting from 3-point range in win at No. 3 Purdue ... 13 points in 1st career start vs. Texas Southern 11/16/17 2 C.J. Jackson\* G 6-1 175 .lr Career- high 23 pts with 3 asts, 6 rebs vs. Stanford at PK80... 9 helpers in win vs. Texas Southern Nov. 16 ... 12 pts., 8 assts, 5-7 at FT line at NW Jan. 17 Played undergraduate career at Michigan ... career-high 11 pts. vs. Maryland ... 13-26 from 3-point range this season, 2-3 at NW Jan. 17 13 Andrew Dakich 6-2 190 Gr. 14 Joev Lane\*\* 180 .lr Recruited walk-on now on scholarship who averaged 12 pts as a SR for Deerfield HS near Chicago ... 2-2 from 3-point range vs. Jackson State (12/23/16) G 6-1 Kam Williams\*\*\* 6-2 185 R-Sr. 1st start vs. Akron in 2016 NIT ... needs 28 points to reach 1,000 as a Buckeye ... game-high 23 pts at Navy to open 2016-17 season G 24 Andre Wesson\* 220 So. 6-6 Appearances in 56 games, 35 with 11 or more mins, 9 with 20 or more ... 1st career start vs. Illinois ... 13 pts in 36 mins in win at No. 3 Purdue Feb. 7 25 Kyle Young F 6-8 205 Fr. Two dunks in first career appearance as a Buckeye in win over Robert Morris ... scored back-to-back buckets in 68-46 win at Rutgers Keita Bates-Diop\*\*\* 33 6-7 235 R-Jr. 17th double-double with 18 pts/11 rebs at No. 3 Purdue (2/7/18) ... avgs. team-high 20.2 pts/9.0 rebs ... career-high 35 pts in win over Illinois Feb. 4 6-9 270 Fr Double-double with 10 pts/10 rebs vs. Illinois Feb. 4 ... younger brother of Andre ... Ohio Mr. Basketball in 2017 ... career-high 19 pts at Wisconsin 34 Kaleb Wesson 40 Danny Hummer 175 Jr. Transfer from Air Force ... will sit out 2017-18 to satisify NCAA transfer rules ... played high school basketball at nearby Upper Arlington HS 6-0 Began athletic career at WVU ... transferred to OSU to continue academic pursuits ... walk-on with the Buckeyes ... attended Bishop Watterson HS locally 43 Matt Lehmann G 6-4 205 .lr G 6-4 175 A recuited walk-on by Holtmann at Butler but made the switch to Ohio State when Holtmann/staff took over in Columbus Connor Fulton Italics indicates possible starters // \* Indicates letters earned

OSU Games Played, Car	roor Starts
NoPlayer	Career GP-GS/at OSU
1-Jae'Sean Tate	122 102
33-Keita Bates-Diop	
15-Kam Williams	
3-C.J. Jackson	
0-Micah Potter	
2-Musa Jallow	
34-Kaleb Wesson	
24-Andre Wesson	
14-Joey Lane	
13-Andrew Dakich	
25-Kyle Young	
43-Matt Lehmann	
45-Connor Fulton	5-0
OSU's Record When	
	'17-18 Holtmann
	@OSU
Playing ranked teams	2-2 2-2
Leading at the half	19-2 19-2
Trailing at the half	2-3 2-3
Tied at the half	1-0 1-0
Holtmann Career Reco	rd22-5
Leading with 5:00 left	19-119-1
Trailing with 5:00 left	2-42-4
Tied with 5:00 left	2-42-4 1-01-0
Holtmann Carrage Dr.	1-U1-U rd22-5
In overtime	0-0 0-0
Outrebounding opponent	17-2 17-2
Opp. outrebounds OSU	5-2 5-2
Teams tie in rebounds	0-1 0-1
l .	rd22-5
Shooting 50 pct. or better	11-1 11-1
Shooting less than 50 pct.	11-4 11-4
Holtmann Career Reco	rd22-5
Opp. shoots 50 pct. or better	1-3 1-3 21-2 21-2
Opp. shoots less than 50 pct.	21-2 21-2
Holtmann Career Reco	rd22-5
OSU shoots better than opp.	21-1 21-1
OSU shoots better than opp. Opp. shoots better than OSU	1-4 1-4
OSH/Onn_tie in FG nct	N-N N-N
Holtmann Career Reco	rd22-5
OSU makes 10 3s	3-0 3-0
Opp. makes 10 3s	4-4 4-4
OSU scores 70 or more	18-2 18-2
OSU scores less than 70	4-34-3
	rd22-5
Opp. scores 70 or more	3-4
Opp. scores less than 70	19-1 19-1
OSU has 15 or fewer TOs	<b>rd22-5</b> 22-422-4
OSU has more TOs than opp.	7-47-4
Teams tie in TOs	2-0 2-0
OSU consecutive games, made	
	h 2, 2014 at Indiana (0-11)
Opp. consecutive games, mad	
Last with 0 made: Lama	r, Dec. 20, 2011 (0-12)
Ohio State in Overtime	Games
Home	21-21 (.500)
Away	
Neutral	
Totals	
	1: :==/
Ohio State One-Point G	ames
Home	
Away	
Neutral	
Totals	/ 1-00 (.342)
I	

before losing to Georgetown. Matta was 20-12 in 2005 but the Buckeyes were ineligible for postseason competition that year. The Buckeyes won their 20th game in the Big Ten Tournament over Penn State before ending the season with a loss to Wisconsin. Holtmann is the first Ohio State coach in history to win 20 regular-season games in his first year in Columbus. The 21 wins this year is an Ohio State record for most wins by a first-year coach.

### Less Stress in League Wins

Ohio State has won eight regular-season Big Ten conference games this season by 10 or more points. Prior to the Buckeyes downing Wisconsin in Madison to open the 2018 Big Ten regular season (83-58), Ohio State had gone a span of 40 regular-season league games with eight wins by 10 or more points starting with a 24-point win vs. Nebraska Feb. 26, 2015 through the end of the 2017 regular season vs. Indiana March 4, 2017 (L 96-92) in Columbus. The Buckeyes owned eight double-digit conference wins during the 2015 league season when the Buckeyes were 11-7 in conference play. In the 16-2 2011 Big Ten season, Ohio State won nine league games by 10 or more points and six games by five or fewer.

### Hot Starts to Big Ten Campaign

Ohio State last started 9-0 in the Big Ten during the 2011 conference season with 11-consecutive wins to start the league season. Chris Holtmann is the first Ohio State coach to start the conference season 9-0 in his first year in Columbus.

\* The last time Ohio State won nine-consecutive conference games was at the end of the 2010 season (4) and the start of the 2011 campaign (11). Seven of those games were on the road and four were against ranked teams (at No. 11 Michigan State, at No. 23 Illinois, vs. No. 12 Purdue and at No. 18 Minnesota).

10 1111111	cootuj.	
2010		
2/21/10	at MSU (11)	74-67
2/24/10	@PSU	75-67
2/27/10	Michigan	66-55
3/2/10	Illinois	73-57
2011		
1/31/10	@Indiana	85-67
1/4/11	@lowa	73-68
1/9/11	Minnesota	67-64
1/12/11	@Michigan	68-64
1/15/11	Penn State	69-66
1/19/11	lowa	70-48
1/22/11	@Illinois	73-68(23)
1/25/11	Purdue	87-64(12)
1/29/11	@Northwestern	58-57
2/3/11	Michigan	62-53
2/6/11	@Minnesota	82-69(18)

\* The last time Ohio State won nine-consecutive games in league play during the same season was during 2011 league play from Dec. 31, 2010 to Feb. 6, 2011, an 11-game win streak. Seven of those were road games and three were against ranked teams: at No. 23 Illinois, No. 12 Purdue and at No. 18 Minnesota.

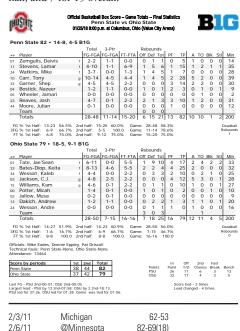
1 10. 10 11	minicoota.	
2011		
1/31/10	@Indiana	85-67
1/4/11	@lowa	73-68
1/9/11	Minnesota	67-64
1/12/11	@Michigan	68-64
1/15/11	Penn State	69-66
1/19/11	lowa	70-48
1/22/11	@Illinois	73-68(23)
1/25/11	Purdue	87-64(12)
1/29/11	@Northwestern	58-57

### Last Time vs. Penn State

### Game 23

### Penn State 82, No. 13 Ohio State 79 Jan. 25, 2018, Columbus

**COLUMBUS** -- Tony Carr hit a 3-pointer at the buzzer to give Penn State an 82-79 upset victory over No. 13 Ohio State 82-79, handing the Buckeyes their first Big Ten loss. Carr had 28 points and was 4 for 5 from 3-point range for the Nittany Lions, who were a 11 for 14 from beyond the arc in beating a Top 25 team for the first time this season. Keita Bates-Diop led Ohio State with 25 points but was in foul trouble for much of the second half. He had three 3-pointers in the last 2:07 to pull the Buckeyes back in it. He tied it with a 3-pointer with 5 seconds left, but Carr was able to connect with the desperation shot from deep as time ran out. The Buckeyes had won the first nine conference games. But they allowed Penn State to jump out to an early lead on four straight 3-pointers and had trouble turning momentum back their way until the final minutes. Struggling from the 3-point line in recent games, the Buckeyes didn't hit one until Bates-Diop connected at the 5:31 mark in the first half. They were 1 for 6 from beyond the arc in the half, and 7 for 15 overall.



Ohio State's Best League Starts						
Yr.	B1G Start	B1G Finish	Postseason			
1961	14-0	14-0/1st	NCAA			
1962	12-0	13-1/1st	NCAA			
1960	12-0	13-1/1st	NCAA			
2011	11-0	16-2/1st	NCAA			
2018	9-0					
1979	8-0	12-6/4th	NIT			
1933	8-0	10-2/1st(t)	None			
1991	7-0	15-3/1st(t)	NCAA			
1957	6-0	9-5/3rd(t)	None			
* 01 .	C 1	C	D. T. C			

\* Ohio State has won four or more Big Ten Conference regular-season road games 31 times in history. When doing so, Ohio State has won or tied for the regular-season conference title 19 times and finished first or second 23 times. When it comes to NCAA Tournament play, Ohio State has played in 22 NCAA Tournaments and nine Final Fours when winning at least four times on road in league play. Ohio State when Winning 4 or more B1G Road Games

Yr.	B1G Road Ws	B1G Finish	Postseason
1925	5	11-1/1st	None
1933	4	10-2/1stT	None

	luick Facts
	Columbus, Ohio (pop. 2.0m
	1870
	olumbus), 64,868 (All campuses
	Buckeyes t (PMS 200) and Gray (PMS 429
	Brutus Buckeye
	Dr. Michael Drake (Stanford
	Eugene Smith (Notre Dame, '77
	on (University of the South, '82
Conference	Big Ter
BASKETBALL HISTORY	1000
	1898 *(119 seasons)
NCAA Appearances 27 (193)	9-44-45-46-50-60-61-62-68-71-80
	1-92-06-07-09-10-11-12-13-14-15
	49-26
	1 (1960
	4 (1939-61-62-07
,	39-44-45-46-60-61-62-68-07-12 14
NCAA Elite Eights (1939-44-45-46-	14 50-60-61-62-68-71-92-07-12-13
NCAA Sweet 16s	50-00-01-02-00-71-32-07-12-13 14
	71-80-83-91-92-07-10-11-12-13
NIT Appearances9	(1979-84-86-88-89-93-03-08-16
	19-8
	2 (1986, 2008
	1 (1988 on Rcd. 791-701 (106 seasons)*
	<b>). season)</b> 20 (1925-33-39-44
	3-64-68-71-91-92-06-07-10-11-12
	13
(1925-39-44-	46-50-60-61-62-71-92-06-07-11
	Appearances/Titles8/4
	7-09-10-11-12-13/2007-10-11-13
•	26-13
	Value City Arena 19,049/18,809-students present
Year Opened/1st Game1998-	
	99/Oakland (11/13/98), W 89-6
VCA Home Record	99/Oakland (11/13/98), W 89-6 250-46 (20 years)*
VCA Home Record2016-17 INFORMATION	99/Oakland (11/13/98), W 89-6 250-46 (20 years)*
VCA Home Record 2016-17 INFORMATION Overall Record	99/Oakland (11/13/98), W 89-6 250-46 (20 years)* 17-15
VCA Home Record 2016-17 INFORMATION Overall Record Big Ten Record/Place	99/Oakland (11/13/98), W 89-6 250-46 (20 years)* 17-15 7-11/11t
VCA Home Record  2016-17 INFORMATION  Overall Record  Big Ten Record/Place  Letterwinners Returning/Lo	99/Oakland (11/13/98), W 89-6 250-46 (20 years)* 17-15 7-11/11tt st9/2
VCA Home Record  2016-17 INFORMATION  Overall Record  Big Ten Record/Place  Letterwinners Returning/Lo	99/Oakland (11/13/98), W 89-6
VCA Home Record	99/Oakland (11/13/98), W 89-6250-46 (20 years)*7-11/11tt st 9/2
VCA Home Record	99/Oakland (11/13/98), W 89-6250-46 (20 years)*7-11/11ti st 9/2
VCA Home Record	99/Oakland (11/13/98), W 89-6
VCA Home Record	99/Oakland (11/13/98), W 89-6
VCA Home Record  2016-17 INFORMATION  Overall Record  Big Ten Record/Place  Letterwinners Returning/Lost  TEAM FACTS  Head Coach  Record at Ohio State (Yrs.)  Big Ten Regular-Season Record Record (Procomerce)	99/Oakland (11/13/98), W 89-6
VCA Home Record	99/Oakland (11/13/98), W 89-6
VCA Home Record	99/Oakland (11/13/98), W 89-6
VCA Home Record	99/Oakland (11/13/98), W 89-6
VCA Home Record  2016-17 INFORMATION Overall Record Big Ten Record/Place Letterwinners Returning/Lost Starters Returning/Lost TEAM FACTS Head Coach Record at Ohio State (Yrs.) Career Record (Yrs.) Big Ten Regular-Season Rec Assistant Coaches Mik Tel Dir. of Basketball Operation	99/Oakland (11/13/98), W 89-6
VCA Home Record	99/Oakland (11/13/98), W 89-6
VCA Home Record	99/Oakland (11/13/98), W 89-6
VCA Home Record	99/Oakland (11/13/98), W 89-6
VCA Home Record	99/Oakland (11/13/98), W 89-6
VCA Home Record	99/Oakland (11/13/98), W 89-6
VCA Home Record  2016-17 INFORMATION  Overall Record  Big Ten Record/Place Letterwinners Returning/Lost  Starters Returning/Lost  TEAM FACTS  Head Coach Record at Ohio State (Yrs.)  Gareer Record (Yrs.)  Big Ten Regular-Season Record at Ohio State (Yrs.)  Dir. of Basketball Operation  Dir. of Player Development Assistant to the Head Coach  Video Coordinator  Akhletic Trainer  Head OSU Athletics Physica  Team Physician	99/Oakland (11/13/98), W 89-6
VCA Home Record  2016-17 INFORMATION  Overall Record  Big Ten Record/Place Letterwinners Returning/Lost  Starters Returning/Lost  TEAM FACTS  Head Coach Record at Ohio State (Yrs.)  Big Ten Regular-Season Record at Ohio State (Yrs.)  Big Ten Regular-Season Record in Record at Ohio State (Yrs.)  Dir. of Basketball Operation  Dir. of Player Development Assistant to the Head Coach Video Coordinator  Akhletic Trainer  Head OSU Athletics Physica  Team Physician  Strength/Conditioning	99/Oakland (11/13/98), W 89-6
VCA Home Record  2016-17 INFORMATION  Overall Record Big Ten Record/Place Letterwinners Returning/Lost Starters Returning/Lost  TEAM FACTS Head Coach Record at Ohio State (Yrs.) Big Ten Regular-Season Ret Assistant Coaches  Dir. of Basketball Operation  Dir. of Player Development Assistant to the Head Coach Video Coordinator  Athletic Trainer  Head OSU Athletics Physica Team Physician  Strength/Conditioning Equipment Manager	99/Oakland (11/13/98), W 89-6250-46 (20 years)*
VCA Home Record	99/Oakland (11/13/98), W 89-6250-46 (20 years)*
VCA Home Record  2016-17 INFORMATION Overall Record Big Ten Record/Place Letterwinners Returning/Lost Starters Returning/Lost TEAM FACTS Head Coach Record at Ohio State (Yrs.) Big Ten Regular-Season Rec Assistant Coaches Mike Tel Dir. of Player Development Assistant to the Head Coach Video Coordinator Athletic Trainer Head OSU Athletics Physica Team Physician Strength/Conditioning Equipment Manager OHIO STATE ATHLETICS COI Associate Athletics Directo	99/Oakland (11/13/98), W 89-6
VCA Home Record  2016-17 INFORMATION Overall Record Big Ten Record/Place Letterwinners Returning/Lost Starters Returning/Lost TEAM FACTS Head Coach Record at Ohio State (Yrs.) Big Ten Regular-Season Rec Assistant Coaches  Dir. of Basketball Operation Dir. of Player Development Assistant to the Head Coach Video Coordinator Akhletic Trainer Head OSU Athletics Physica Team Physician Strength/Conditioning Equipment Manager  OHIO STATE ATHLETICS COI Associate Athletics Directo (MBK contact):	99/Oakland (11/13/98), W 89-6
VCA Home Record  2016-17 INFORMATION Overall Record Big Ten Record/Place Letterwinners Returning/Lost Starters Returning/Lost TEAM FACTS Head Coach Record at Ohio State (Yrs.) Big Ten Regular-Season Rer Assistant Coaches  Mik Ter Dir. of Basketball Operation Dir. of Player Development Assistant to the Head Coach Video Coordinator Athletic Trainer Head OSU Athletics Physica Team Physician Strength/Conditioning Equipment Manager  OHIO STATE ATHLETICS COI Associate Athletics Directo (MBK contact): E-mail:	99/Oakland (11/13/98), W 89-6
VCA Home Record	99/Oakland (11/13/98), W 89-6
VCA Home Record	99/Oakland (11/13/98), W 89-6250-46 (20 years)*
VCA Home Record  2016-17 INFORMATION Overall Record Big Ten Record/Place Letterwinners Returning/Lost Starters Returning/Lost Head Coach Record at Ohio State (Yrs.) Big Ten Regular-Season Rec Assistant Coaches Miki Te Dir. of Basketball Operation Dir. of Player Development Assistant to the Head Coach Video Coordinator Athletic Trainer Head OSU Athletics Physica Team Physician Strength/Conditioning Equipment Manager  OHIO STATE ATHLETICS COI Associate Athletics Directo (MBK contact): E-mail: Office / Cell: Twitter: Secondary Contact/E-mail	99/Oakland (11/13/98), W 89-6

	2017-18 ASSOCIATED PRESS POLL			2017-18 ESPN/ <i>USA TODAY</i> POLL			
1	(2/	12/18)			(2/	12/18)	
Rk	Team (No. 1 votes)	Rcd	Points	Rk	Team (No. 1 votes)	Rcd	Points
1	Virginia (30)	23-2	1,557	1	Michigan State (17)	24-3	763
2	Michigan State (21)	24-3	1,527	2	Villanova (8)		742
3	Villanova (9)	23-2	1,518	3	Virginia (5)	23-2	736
4	Xavier (5)	23-3	1,465	4	Xavier (1)		719
5	Cincinnati	23-2	1,359	5	Cincinnati (1)	23-2	675
6	Purdue	23-4	1,269	6	Texas Tech	21-4	604
7	Texas Tech	21-4	1,258	7	Purdue	23-4	601
8	Ohio State	22-5	1,094	8	Gonzaga	23-4	542
9	Gonzaga	23-4	1,063	9	Ohio State	22-5	517
10	Auburn	22-3	1,025	10	Duke	20-5	486
11	Clemson	20-4	945	11	Auburn	22-3	447
12	Duke	20-5	942	12	Clemson	20-4	424
13	Kansas	19-6	816	13	Kansas	19-6	393
14	North Carolina	19-7	763	14	Rhode Island	20-3	342
15	Saint Mary's	24-3	683	15	Saint Mary's	24-3	341
16	Rhode Island	20-3	666	16	North Carolina	19-7	314
17	Arizona	20-6	594	17	Tennessee	18-6	290
18	Tennessee	18-6	580	18	Wichita State	19-5	250
19	Wichita State	19-5	495	19	Arizona	20-6	237
20	West Virginia	18-7	339	20	West Virginia	18-7	184
21	Texas A&M	17-8	241	21	Michigan	20-7	174
22	Michigan	20-7	239	22	Arizona State	19-6	88
23	Oklahoma	16-8	152	23	Oklahoma		87
24	Nevada	21-5	87	24	Nevada	21-5	76
25	Arizona State		83	25	Creighton		62
Others receiving votes: New Mexico State 66, Florida 48, Creighton 44, Butler 43, Virginia Tech 29, Middle Tennessee 26, Alabama 22, Houston 16, Nebraska 15, Missouri 14, Miami 10, Kentucky 8, TCU 8, East Tennessee State 5, Oklahoma State 4, St. Bonaventure 3, Louisville 2, Florida State 1, Vermont 1.							

1939	4	9-2/1st	NCAA Title Game
1944	5	10-2/1st	NCAA Final Four
1945	4	10-2/2nd	NCAA Final Four
1946	4	10-2/1st	NCAA Final Four
1950	5	12-1/1st	NCAA Regional
1960	6	13-1/1st	NCAA Champions
1961	7	14-0/1st	NCAA Title Game
1962	6	13-1/1st	NCAA Title Game
1963	4	13-1/1st	None
1964	5	11-3/1stT	None
1970	4	8-6/3rdT	None
1971	7	13-1/1st	NCAA Regional
1979	5	12-6/4th	NIT Semifinals
1980	4	12-6/2nd	NCAA Regional
1982	5	12-6/2ndT	NCAA 1st Rnd.
1983	4	11-7/2ndT	NCAA Regional
1985	4	11-7/3rdT	NCAA 2nd Rnd.
1987	4	9-9/6th	None
1991	6	15-3/1stT	NCAA Regional
1992	7	15-3/1st	NCAA Regional
2006	5	12-4/1st	NCAA 2nd Rnd.
2007	7	15-1/1st	NCAA Title Game
2010	6	14-4/1st	NCAA Regional
2011	7	16-2/1st	NCAA Regional
2012	6	13-5/1stT	NCAA Final Four
2013	5	13-5/2ndT	NCAA Regional
2014	4	10-8/5th	NCAA 1st Rnd.
2016	4	11-7/7th	NIT
2018	5		

2017-18 Opponents in Italia

### The Next Four

Ohio State travels for road contests against Penn State Feb. 15 and Michigan Feb. 18 before a home tilt vs. Rutgers Feb. 20 and the regular season finale at Indiana Feb. 23.

### Rookie Recognized, Again

Freshman Kaleb Wesson was named the Big Ten Freshman of the Week by the Big Ten Conference Jan. 22 after earning the honor first Dec. 4. Wesson averaged 11.5 points and 7.0 rebounds in wins at Northwestern and vs. Minnesota in New York last week.

### **Ohio State Leaders**

Junior Keita Bates-Diop has paced the Buckeyes over the first 26 games of the season with 20.2 points a game with a total of 234 rebounds (9.0 rpg.). He is one of three regulars shooting better than 50 percent from the field (195-383/.509). He also leads the Buckeyes with 43 blocks. Senior Jae'Sean Tate connects on 55 percent of his shots (132-241) for an average of 12.7 ppg. He is second with 74 assists. In 22 starts over 25 games, freshman center Kaleb Wesson has scored on 93 of 164 field goal attempts (.567). As a team, Ohio State has scored at least 80 points in 11 games this season (3 in 2016-17) and has made 50 percent or better in 11 games (11 in 2016-17).

### **Ohio State vs. Penn State Series**

Ohio State leads the all-time series with Penn State 34-15. The Buckeyes are 17-5 in Columbus and 13-8 in State College. The teams have met six times on neutral courts with the Buckeyes winning four. Ranked Ohio State teams are 18-5 against the Nittany Lions. Seniors Jae'Sean Tate and Kam Williams along with junior Keita Bates-Diop have the most experience among the current Buckeyes with five games played against the Lions by Tate and Bates-Diop and six by Williams. Tate averages 13.2 points and 6.2 boards in the series. He has made 28-41 field goals (.683) in 28.8 minutes per game vs. Penn State. Williams contributes 5.3 points and 1.2 boards. Bates-Diop averages 13.6 points and 4.6 rebounds. The Buckeyes are 7-3 in the last 10 meeting with the Nittany Lions, which includes a 3-1 record in State College. Ohio State is 9-1 in the last 10 games at the Bryce Jordon Center.

### **Scouting the Nittany Lions**

Penn State enters the Ohio State game with an 18-9 record to go with an 8-6 Big Ten record. Sophomore

cluding 56 Big Ten games (41-15) and 56 games at VCA (49-7).

2017-18 BENCH POINTS		
	OSU	OPP
Robert Morris	38	18
Radford	11	46
Texas Southern	10	4
Northeastern		
Gonzaga		
Stanford		
Butler		
Clemson		
Wisconsin		
Michigan		
William & Mary		
Appalachian State		
The Citadel		
North Carolina	6	32
Miami (Ohio)	4	15
lowa		
Michigan State		
Maryland	22	21
Rutgers		
Northwestern	22	10
Minnesota	8	3
Nebraska		
Penn State		
Indiana		
Illinois	8	10
Purdue	18	0
lowa	22	28
Penn State		
Michigan		
Rutgers		
Indiana		
Totals	388	456

guard Tony Carr leads five Nittany Lions in double figures offensively with an average of 19.2 points per game. Sophomore forward Lamar Stevens contributes 15.5 points ahead of sophomore forward Mike Watkins with 12.9 points and a team-leading 9.5 rebounds. Senior guard Shep Garner adds 10.2 points just behind junior guard Josh Reaves with 10.8 ppg.

### Ohio State vs. The Big Ten

The Buckeyes own an overall record of 815-714 against current league members. Chris Holtmann is new to the Big Ten but no stranger to Big Ten competition. He faced six league opponents during his six years as a head coach prior to taking over for the Buckeyes this year. He entered his first year of Big Ten competition with a 4-5 record vs. conference foes. He is 17-6 vs. conference opponents in seven years as a head coach.

### OHIO STATE/HOLTMANN VS. THE BIG TEN

	0ve	erall	Holtman	n (career)		
Illinois	72	102	1	1(1)		
Indiana	78	105	2	2(2)		
lowa	75	77	2	1(3)		
Maryland	6	6	1	0		
Michigan	97	76	1	1(4)		
Michigan State	57	68	1	0		
Minnesota	86	57	1	0		
Nebraska	15	4	1	0		
Northwestern	118	46	3	0(5)		
Penn State	34	15	0	1		
Purdue	84	86	2	0(6)		
Rutgers	5	2	1	0		
Wisconsin	88	70	1	0		
Totals	815	714	17	6		

- (1) 0-1 at Gardner Webb-L (A) 63-62, 11/25/12
- (2) 1-2/0-1 at GW-L(A) 73-49, 11/21/11:
  - 1-1 at Butler- L (N) 82-73, 12/2014; W (N) 83-78, 12/17/16
- (3) 0-1 at GW-L (A) 65-56, 11/17/12
- (4) 0-1 at GW-L (A) 80-58, 11/21/10
- (5) 2-0 at Butler-W (H) 65-56 12/6/14; W (H) 70-68 11/16/16
- (6) 1-0 at Butler- W (N) 74-68 12/19/15

### **Holtmann Era in Columbus**

June 9, 2017 marked the first day of the Chris Holtmann era at Ohio State. After six seasons as a head coach, including the last three at Butler, Holtmann became the 14th head coach in Ohio State men's basketball history. In his young career to date, Holtmann already has earned coach of the year honors in both the Big South Conference (2013), where he spent three seasons coaching Gardner-Webb (2001-13), and in the Big East (2017) in the final of three seasons with the Bulldogs. His first game in Columbus, a win over Robert Morris, was the 200th of his head coaching career (136-90).

### **Buckeyes In Midst of Best Decade in History**

With 232 wins in the last nine seasons (2010-18), Ohio State already has more victories this decade than in any other in the program's history. Ohio State won 189 games from 1980-1989 and 188 contests from 1960-69. The winning percentage of .739 (232-82/314) in the last nine years is the best previous winning percentage in a decade in Ohio State history.

### **Noting the Iowa Game**

- The game marked the 152nd meeting between Ohio State and Iowa.
- The game was an official sellout (18,809). The last sellout at Value City Arena was four years ago, March 9, 2014 against Michigan State. The Buckeyes won 69-67. Ohio State is 61-17 in sellouts at VCA and 53-14 when facing Big Ten Conference forces.
- The Buckeyes have won 14 of their last 19 games against Iowa.
- The Buckeyes hold a 48-27 record against the Hawkeyes in Columbus.
- Ohio State has won nine of the last 11 games vs. Iowa held in Columbus.
- The Buckeyes lead the all-time series against the Hawkeyes 77-75.
- The Buckeyes are now 2-0 against the Hawkeyes this year. The other matchup was a 92-81 victory Jan. 4 in Iowa City.
- Ohio State has now won 15 games by at least 10 points on the year.
- Ohio State's starters outscored Iowa's starters 60-36 in the contest.
- The Buckeyes are now 19-2 on the season when leading at the half.
- Ohio State is 17-2 when outrebounding the opponent. They outrebounded Iowa 33-29.
- Ohio State is 11-1 when shooting greater than 50 percent from the field.
- The Buckeyes are 21-1 when shooting better from the field than their opponent.
- The Buckeyes had five players score in double figures.
- Ohio state is 18-2 this season when scoring 70 or more points.

Ruc	keye Career l	Double-	Doul	nles
	s-Diop (17 Career, 16		Doui	1103
Date	Opponent	Pt./Reb.	W/L	Score
2015-16 (5-0	• •	i t./iicu.	**/L	30016
11/15/15	Mt. St. Mary's	10/10	W	76-54
12/16/15	Northern Illinois	14/10	W	67-54
12/27/15	S. Carolina St.	24/10	W	73-57
1/28/16	at Illinois	15/12	W	68-63-ot
2/13/16	at Rutgers	24/14	W	79-69
2016-17 (1-0	v	27/17	**	75 05
11/11/16	at Navy	14/14	W	78-68
2017-18 (10-	,	1 1/ 1 1	• • •	70 00
11/10/17	Robert Morris	19/11	W	95-64
11/12/17	Radford	22/10	W	82-72
11/16/17	Texas Southern	17/12	W	82-64
11/24/17	vs. Stanford	18/11	W	79-71
11/26/17	vs. Butler	16/11	Ĺ	66-67-ot
12/2/17	at Wisconsin	17/11	W	83-58
1/4/18	at Iowa	27/13	W	92-81
1/21/18	vs. Minnesota*	17/12	W	67-49
1/30/18	Indiana	13/13	W	71-56
2/4/18	Illinois	35/13	W	75-67
2/7/18	at Purdue	18/11	W	64-63
	quare Garden, New York			
	<b></b>			
Jae'Sean T	ate (13 Career, 9-4 r	ecord)		
Date	Opponent	Pt./Reb.	W/L	Score
2015-16 (3-2		Pt./Reb.	W/L	Score
		<b>Pt./Reb.</b> 10/12	W/L	<b>Score</b> 74-82
2015-16 (3-2	2)			
<b>2015-16 (3-2</b> 11/24/15	2) Louisiana Tech	10/12	L	74-82
<b>2015-16 (3-2</b> 11/24/15 12/16/15	Louisiana Tech Northern Illinois	10/12 17/10	L W	74-82 67-54
<b>2015-16 (3-2</b> 11/24/15 12/16/15 1/21/16	Louisiana Tech Northern Illinois at Purdue	10/12 17/10 17/10	L W L	74-82 67-54 75-64
<b>2015-16 (3-2</b> 11/24/15 12/16/15 1/21/16 2/13/16	Louisiana Tech Northern Illinois at Purdue at Rutgers at Nebraska	10/12 17/10 17/10 22/13	L W L	74-82 67-54 75-64 79-69
2015-16 (3-2 11/24/15 12/16/15 1/21/16 2/13/16 2/20/16	Louisiana Tech Northern Illinois at Purdue at Rutgers at Nebraska	10/12 17/10 17/10 22/13	L W L	74-82 67-54 75-64 79-69
2015-16 (3-2 11/24/15 12/16/15 1/21/16 2/13/16 2/20/16 2016-17 (4-1	Louisiana Tech Northern Illinois at Purdue at Rutgers at Nebraska	10/12 17/10 17/10 22/13 15/12	L W L W	74-82 67-54 75-64 79-69 65-62-ot
2015-16 (3-2 11/24/15 12/16/15 1/21/16 2/13/16 2/20/16 2016-17 (4-1 11/14/16	Louisiana Tech Northern Illinois at Purdue at Rutgers at Nebraska  N.C. Central	10/12 17/10 17/10 22/13 15/12 21/10	L W L W	74-82 67-54 75-64 79-69 65-62-ot
2015-16 (3-2 11/24/15 12/16/15 1/21/16 2/13/16 2/20/16 2016-17 (4-1 11/14/16 11/21/16	Louisiana Tech Northern Illinois at Purdue at Rutgers at Nebraska  N.C. Central W. Carolina	10/12 17/10 17/10 22/13 15/12 21/10 14/11	L W L W W	74-82 67-54 75-64 79-69 65-62-ot 69-63 66-38
2015-16 (3-2 11/24/15 12/16/15 1/21/16 2/13/16 2/20/16 2016-17 (4-1 11/14/16 11/21/16 12/3/16	Louisiana Tech Northern Illinois at Purdue at Rutgers at Nebraska  I) N.C. Central W. Carolina Fairleigh Dickinson	10/12 17/10 17/10 22/13 15/12 21/10 14/11 12/12	L W L W W	74-82 67-54 75-64 79-69 65-62-ot 69-63 66-38 70-62
2015-16 (3-2 11/24/15 12/16/15 1/21/16 2/13/16 2/20/16 2016-17 (4-1 11/14/16 11/21/16 12/3/16 2/18/17	Louisiana Tech Northern Illinois at Purdue at Rutgers at Nebraska  N.C. Central W. Carolina Fairleigh Dickinson Nebraska Wisconsin	10/12 17/10 17/10 22/13 15/12 21/10 14/11 12/12 14/10	L W L W W	74-82 67-54 75-64 79-69 65-62-ot 69-63 66-38 70-62 57-58
2015-16 (3-2 11/24/15 12/16/15 1/21/16 2/13/16 2/20/16 2016-17 (4-1 11/14/16 11/21/16 12/3/16 2/18/17 2/23/17	Louisiana Tech Northern Illinois at Purdue at Rutgers at Nebraska  N.C. Central W. Carolina Fairleigh Dickinson Nebraska Wisconsin	10/12 17/10 17/10 22/13 15/12 21/10 14/11 12/12 14/10	L W L W W	74-82 67-54 75-64 79-69 65-62-ot 69-63 66-38 70-62 57-58
2015-16 (3-2 11/24/15 12/16/15 1/21/16 2/13/16 2/20/16 2016-17 (4-1 11/14/16 11/21/16 12/3/16 2/18/17 2/23/17 2017-18 (2-1	Louisiana Tech Northern Illinois at Purdue at Rutgers at Nebraska I) N.C. Central W. Carolina Fairleigh Dickinson Nebraska Wisconsin	10/12 17/10 17/10 22/13 15/12 21/10 14/11 12/12 14/10 15/12	L W L W W	74-82 67-54 75-64 79-69 65-62-ot 69-63 66-38 70-62 57-58 83-73
2015-16 (3-2 11/24/15 12/16/15 1/21/16 2/13/16 2/20/16 2016-17 (4-1 11/14/16 11/21/16 2/18/17 2/23/17 2017-18 (2-1 11/12/17	Louisiana Tech Northern Illinois at Purdue at Rutgers at Nebraska  N.C. Central W. Carolina Fairleigh Dickinson Nebraska Wisconsin  Radford	10/12 17/10 17/10 22/13 15/12 21/10 14/11 12/12 14/10 15/12	L W L W W W	74-82 67-54 75-64 79-69 65-62-ot 69-63 66-38 70-62 57-58 83-73
2015-16 (3-2 11/24/15 12/16/15 1/21/16 2/13/16 2/20/16 2016-17 (4-1 11/14/16 11/21/16 12/3/16 2/18/17 2/23/17 2017-18 (2-1 11/12/17 11/24/17	Louisiana Tech Northern Illinois at Purdue at Rutgers at Nebraska  N.C. Central W. Carolina Fairleigh Dickinson Nebraska Wisconsin Radford vs. Stanford	10/12 17/10 17/10 22/13 15/12 21/10 14/11 12/12 14/10 15/12 13/10 14/10 17/10	L W L W W W W W W	74-82 67-54 75-64 79-69 65-62-ot 69-63 66-38 70-62 57-58 83-73 82-72 79-71
2015-16 (3-2 11/24/15 12/16/15 1/21/16 2/13/16 2/20/16 2016-17 (4-1 11/14/16 11/21/16 12/3/16 2/18/17 2/23/17 2017-18 (2-1 11/12/17 11/24/17	Louisiana Tech Northern Illinois at Purdue at Rutgers at Nebraska  N.C. Central W. Carolina Fairleigh Dickinson Nebraska Wisconsin  Radford vs. Stanford Penn State	10/12 17/10 17/10 22/13 15/12 21/10 14/11 12/12 14/10 15/12 13/10 14/10 17/10	L W L W W W W W W	74-82 67-54 75-64 79-69 65-62-ot 69-63 66-38 70-62 57-58 83-73 82-72 79-71
2015-16 (3-2 11/24/15 12/16/15 1/21/16 2/13/16 2/20/16 2016-17 (4-1 11/14/16 11/21/16 12/3/16 2/18/17 2/23/17 2017-18 (2-1 11/12/17 11/25/18 Micah Pott	Louisiana Tech Northern Illinois at Purdue at Rutgers at Nebraska  I) N.C. Central W. Carolina Fairleigh Dickinson Nebraska Wisconsin I) Radford vs. Stanford Penn State  er (1 Career, 1-0 rece	10/12 17/10 17/10 22/13 15/12 21/10 14/11 12/12 14/10 15/12 13/10 14/10 17/10	L W L W W W W L W	74-82 67-54 75-64 79-69 65-62-ot 69-63 66-38 70-62 57-58 83-73 82-72 79-71 82-79
2015-16 (3-2 11/24/15 12/16/15 1/21/16 2/13/16 2/20/16 2016-17 (4-1 11/14/16 11/21/16 12/3/16 2/18/17 2/23/17 2017-18 (2-1 11/12/17 11/25/18 Micah Pott Date	Louisiana Tech Northern Illinois at Purdue at Rutgers at Nebraska  I) N.C. Central W. Carolina Fairleigh Dickinson Nebraska Wisconsin I) Radford vs. Stanford Penn State  er (1 Career, 1-0 rec Opponent	10/12 17/10 17/10 22/13 15/12 21/10 14/11 12/12 14/10 15/12 13/10 14/10 17/10 Pt/Reb.	L W L W W W W L W W W L W W W L W W W L L W W W L L W W W L L W W W L L W W W L L W W W L L W W M L W M M L W M M M M	74-82 67-54 75-64 79-69 65-62-ot 69-63 66-38 70-62 57-58 83-73 82-72 79-71 82-79
2015-16 (3-2 11/24/15 12/16/15 1/21/16 2/13/16 2/20/16 2016-17 (4-1 11/14/16 11/21/16 12/3/16 2/18/17 2/23/17 2017-18 (2-1 11/12/17 11/24/17 1/25/18 Micah Pott Date 11/25/16	Louisiana Tech Northern Illinois at Purdue at Rutgers at Nebraska  I) N.C. Central W. Carolina Fairleigh Dickinson Nebraska Wisconsin I) Radford vs. Stanford Penn State  er (1 Career, 1-0 rec Opponent	10/12 17/10 17/10 22/13 15/12 21/10 14/11 12/12 14/10 15/12 13/10 14/10 17/10 ord) Pt./Reb.	L W L W W W W L W W W L W W W L W W W L L W W W L L W W W L L W W W L L W W W L L W W W L L W W M L W M M L W M M M M	74-82 67-54 75-64 79-69 65-62-ot 69-63 66-38 70-62 57-58 83-73 82-72 79-71 82-79
2015-16 (3-2 11/24/15 12/16/15 1/21/16 2/13/16 2/20/16 2016-17 (4-1 11/14/16 11/21/16 12/3/16 2/18/17 2/23/17 2017-18 (2-1 11/12/17 11/24/17 11/25/18 Micah Pott Date 11/25/16 Kaleb Wess	Louisiana Tech Northern Illinois at Purdue at Rutgers at Nebraska II) N.C. Central W. Carolina Fairleigh Dickinson Nebraska Wisconsin II) Radford vs. Stanford Penn State er (1 Career, 1-0 reco	10/12 17/10 17/10 22/13 15/12 21/10 14/11 12/12 14/10 15/12 13/10 14/10 17/10 ord) Pt./Reb.	L W L W W W W L W W W L W W W L W W W L L W W W L L W W W L L W W W L L W W W L L W W W L L W W M L W M M L W M M M M	74-82 67-54 75-64 79-69 65-62-ot 69-63 66-38 70-62 57-58 83-73 82-72 79-71 82-79
2015-16 (3-2 11/24/15 12/16/15 1/21/16 2/13/16 2/20/16 2016-17 (4-1 11/14/16 11/21/16 12/3/16 2/18/17 2/23/17 2017-18 (2-1 11/12/17 11/24/17 1/25/18 Micah Pott Date 11/25/16	Louisiana Tech Northern Illinois at Purdue at Rutgers at Nebraska  N.C. Central W. Carolina Fairleigh Dickinson Nebraska Wisconsin  Radford vs. Stanford Penn State  er (1 Career, 1-0 rec Opponent Marshall  son (1 Career, 1-0 rec	10/12 17/10 17/10 22/13 15/12 21/10 14/11 12/12 14/10 15/12 13/10 14/10 17/10 Pt/Reb. 12/12	L W L W W W W L W W W L W W W L W W W L W W W L W W W L W W W W L W	74-82 67-54 75-64 79-69 65-62-ot 69-63 66-38 70-62 57-58 83-73 82-72 79-71 82-79

### WINS FOLLOW BUCKEYE DOUBLE-DOUBLES

Ohio State has had a player record a double-double (10+ points, rebounds, assists, steals or blocks) in 905 games. The Buckeyes are 632-273 in those contests (.698). Keita Bates-Diop (18/11)is the last to record a double-double (at Purdue, 2/7/18) for the Buckeyes.

Ohio State Team Double-Double Records				
Games wit	h W	L	OSU W%	Total
1 or more	632	273	.698	905
2 or more	145	51	.740	196

- The Buckeyes are 22-4 on the season when turning the ball over 15 or fewer times.
- The game marked the third time Chris Holtmann has faced Iowa in his career. Holtmann holds a 2-1 record in these contests.
- Holtmann has the most wins in Ohio State history (22) in his first season as coach of the Buckeyes. Thad Matta won 20 (20-12) games in 2005 and Gary Williams won 20 (20-13) in his first season in Columbus in 1987.
  - Keita Bates-Diop recorded 14 points, eight

# **Holtmann's First Class Rates Among Top 20 Nationally**

Chris Holtmann, Ohio State first-year head coach, announced the signing of four recruits for the 2018-19 season Nov. 8, 2017.

Justin Ahrens, a 6-foot-5-inch forward from Versailles, Ohio, Jaedon LeDee, a 6-foot-9-inch forward from Houston, Texas, Luther Muhammad, a 6-foot-3-inch guard from Jersey City, N.J., and Duane Washington, a 6-foot-3-inch guard from Chatsworth, Calif., signed their National Letter of Intent to join the Buckeyes as part of Holtmann's first full recruiting class in Columbus.

"We are very excited about the addition of Justin, Jae, Luther and Duane," Holtmann said. "Our staff did an outstanding job working tirelessly and diligently to add these four young men who we feel can make an early impact in our program and who exemplify what we want to be as a Buckeye. They all provide versatility and they complement each other very well. While we understand that there will be an adjustment for all four to the college game and that will require some patience, we are extremely excited about what they can grow into as Buckeyes. We officially welcome Justin, Jaedon, Luther and Duane to The Ohio State University!"

### **Justin Ahrens** 6-5, 180, Forward Versailles, Ohio Versailles High School

- 2017 Ohio Division III Co-Player of the Year
- Helped Versailles to a league title and a 25-2 record
- Averaged 23.4 points, 8.9 rebounds and 3.5
- 2016 third team All-Ohio after averaging 22.7 points per contest as a sophomore
- Played for C2K Elite last summer, averaging 13.4 points and 3.9 rebounds in 13 games
- No. 197 overall player, No. 45 small forward and No. 7 player in Ohio by 247Sports

Coach Chris Holtmann: "Justin is a versatile and skilled wing guard who has a terrific

- rebounds, four assists and a steal for the Buckeyes. · Bates-Diop made three 3-pointers, putting
- Bates-Diop's eight defensive rebounds put him at over 200 on the season.
- Bates-Diop's 14 points bring his career total to 1,138 and move him past Richard Schnittker to claim the 41st spot on the list of all-time Ohio State leading scorers. Bates-Diop now trails No. 40 Jamaal Brown (1,139) by one point.

feel for the game. He can really shoot the ball and is a deceptive athlete. We are very excited about him! As soon as we were able to spend some time getting to know Justin he became a major priority because of the impact we felt he could have in our program. We watched nearly all of his July games and I love his approach as a player and teammate. Being from just down the road in Ohio, Justin understands and has a great appreciation for this place. We think Justin's versatility, shooting, IQ and feel will be really important for our program moving forward. Justin has been very well coached and he has a terrific support system with his family. We're so excited to add them to our Buckeye family."

### Jaedon LeDee 6-9, 230, Forward **Houston, Texas** The Kinkaid School

- Averaged 15.2 points and 8.0 rebounds per game for Texas Pro in the Adidas Gauntlet Se-
- Averaged 20.0 points and 10.0 rebounds as a junior at The Kinkaid School
- No. 94 overall player, No. 18 small forward and No. 5 player in Texas by 247Sports

Coach Chris Holtmann: "Jae got the ball rolling with this 2018 class after taking an official visit here and committing shortly thereafter. Obviously, we knew we were going to have a need for a forward and Jae is a young man we identified as soon as we were hired in June. We are really excited about him! He is a very good rebounder, has a great nose for the ball, is physically ready and has versatility. He can score with his back to the basket as well as step out on the perimeter, which is a requirement in today's game for guys his size. As with most bigger guys, we believe his best days are ahead of him as his game continue to grow and he adjust to the college pace. Jae comes from an outstanding family and has been coached well. We're very excited to add them to the Buckeye family."

### **Luther Muhammad** 6-3, 185, Guard Jersey City, N.J. **Hudson Catholic High School**

- Averaged 15.8 points, 3.2 boards 3.1 assists and 2.1 steals per game as a junior
- Shot 50.6 percent from the field and 85 per-

cent from the free throw line

- No. 71 overall player, No. 14 shooting guard and No. 5 player in New Jersey by 247Sports

Coach Chris Holtmann: "Luther is a young man who we have known for over a year and a half. From the first days on the job here for us, he was a major recruiting priority. He brings versatility, toughness, high-level competitiveness and an elite defensive mindset. Luther can make shots, make plays with the ball in his hands for others and defend all three perimeter positions. He plays with an edge and his competiveness is contagious. He also is an outstanding teammate. We expect Luther to have an immediate impact and continue to improve as he adjusts to the pace of this level as a freshman. Luther comes from a terrific program and has been coached very well. We are excited to add Luther and his terrific family to the Buckeye family."

### **Duane Washington** 6-3, 190, Guard Chatsworth, Calif. Sierra Canyon High School

- Played first three years of high school basketball at Grand Rapids Christian in Michigan
- Averaged 13.1 points and 4.5 assists per con-
- Nephew of five-time NBA champion Derek
- No. 257 overall player, No. 46 points guard and No. 29 player in California by 247Sports

Coach Chris Holtmann: "Duane is an outstanding shooter with excellent versatility because of his scoring ability, playmaking and size. He has really good feel for the game and brings a confidence and charisma as a player and teammate. He grew up in Big Ten country and understands the demands of playing at this level. Duane is young for his class and we are very excited about his immediate impact on our program. We obviously have had a significant need to add guard play and Duane was someone we identified as a major priority as soon as we saw him. He had an outstanding July! He comes from a terrific program. We are excited to add Duane and his outstanding family to our Buckeye family."

- · Jae'Sean Tate scored 11 points, while adding four rebounds, four assists and a steal.
- Tate now has 1,436 career points, tying him with Paul Ebert for 23rd on Ohio State's all-time scoring list.
- Tate's four rebounds move him closer to Jared Sullinger on the career rebound leaders list. His 716 career rebounds are one away from passing No. 11 Sullinger with 717.
- C.J. Jackson had scored 14 points in the game

while hitting three 3-pointers.

- Jackson's three 3-pointers give him 50 3-pointers on the season.
- Jackson played 26 minutes for the game, putting him at over 800 for the season.
- Kaleb Wesson led all scorers in the contest with 18 points, one away from his career high. He also added seven rebounds including five offensive
- Wesson shot 8-11 from the free throw line set-

him at 50 on the season.

Ohio State at Value City Arena					
vs. Non-Conf. vs. Big Ten Tot					
*-1998-99	0-0	1-0	1-0		
*-1999-2000	6-0	2-1	8-1		
*-2000-01	0-0	0-0	0-0		
*-2001-02	0-0	0-0	0-0		
2002-03	7-1	4-4	11-5		
2003-04	5-2	3-5	8-7		
2004-05	8-0	6-2	14-2		
2005-06	9-0	7-1	16-1		
2006-07	9-0	8-0	17-0		
2007-08	8-1	7-2	15-3		
2008-09	7-1	7-2	14-3		
2009-10	9-0	8-1	17-1		
2010-11	10-0	9-0	19-0		
2011-12	10-0	7-2	17-2		
2012-13	8-1	8-1	16-2		
2013-14	11-0	6-3	17-3		
2014-15	10-0	7-2	17-2		
2015-16	8-4	7-2	15-6		
2016-17	9-1	4-5	13-6		
2017-18	8-1	7-1	15-2		
Totals	142-12	108-34	250-46		
	(.922)	(.761)	(.845)		

\*-Records reflect NCAA vacated games from 1998-99 through 2001-02

OSU vs. the Big Ten	OSU at VCA	Overall
Illinois	11-2	72-102
Indiana	9-4	78-105
lowa	9-5	75-77
Maryland%	3-2	6-6
Michigan	13-2	97-76
Michigan State	7-6	57-68
*Minnesota		
*Nebraska	5-1	15-4
Northwestern	12-1	118-46
Penn State	11-2	34-15
*Purdue	10-2	84-86
Rutgers	2-0	5-2
*Wisconsin		
Totals	109-34	815-714
* Does not play at VCA i	in 2017-18	
%Maryland played at V0	CA once as an ACC	member

ting career highs for free throw attempts and made free throws.

### Ohio Mr. Basketball at Ohio State

Freshman Kaleb Wesson, a 6-9 rookie from nearby Westerville, Ohio, was named Mr. Basketball in the state of Ohio following his senior year at Westerville South High School in 2017. Wesson earned the 12th Ohio Mr. Basketball award among nine players to sign with the Buckeyes out of high school and the 13th among those to play for Ohio State. Tony Stockman earned the honor in 2000 but elected to start his career at Clemson. He later transferred to Ohio State and played in Columbus in 2004 and 2005.

Year	Mr. Basketball				
2017	Kaleb Wesson				
2013	Marc Loving				
2009, 2010	Jared Sullinger				
2008	William Buford				
2007	Jon Diebler				
2004	Jamar Butler				
2000	Tony Stockman (Clemson/Ohio State)				
1995	Damon Stringer				
1991, 1992	Greg Simpson				
1988, 1989	Jimmy Jackson				

### **Ohio State Faces Several in AP Top 25**

The Buckeyes will face six opponents in 2017-18 ranked among the nation's Top 25 in the current *Associated Press* Poll. The Buckeyes opened the PK80

event in Portland, Oregon, vs. No. 9 Gonzaga, the runner-up in the 2017 NCAA Tournament, Nov. 23 (L 86-59). No. 14 North Carolina, the 2017 National Champion, defeated the Buckeyes 86-72 Dec. 3 in New Orleans. Clemson, No. 11 in the poll this week, downed the Buckeyes 79-65 Nov. 29 in the Big Ten/ACC Challenge in Columbus. In Big Ten play, the Buckeyes topped current No. 22 Michigan at home Dec. 4 71-62 and then No. 1/current No. 2 Michigan State (H) 80-64 Jan. 7. The Buckeyes defeated No. 6 Purdue (A) 64-63 Feb. 7 in West Lafayette.

### **Veterans Lead Host of Newcomers**

Seniors Kam Williams, now in his fifth year, and Jae'Sean Tate are the most experienced Buckeyes on the 2017-18 roster with 126 and 122 games played, respectively. Keita Bates-Diop, who sat out the majority of the 2016-17 season with a stress fracture, is next at 102 games played. This season, Ohio State has seven players new to the program.

### **Bates-Diop Returns**

After sitting out all but nine games in 2016-17 with a stress fracture in his left leg, Keita Bates-Diop is back healthy and expected to make significant contributions to the Buckeyes this season. Bates-Diop has two seasons of eligibility remaining after receiving a medical redshirt after last season. Bates-Diop averages 11.2 points and 5.6 rebounds a game in 102 career appearances. His ability to block shots (118 career rejections) and convert at the foul line (189-241/.784) also adds balance to the Ohio State offensive and defensive efforts this year.

### Ohio Well Represented on 2017-18 Roster

The Top 2 Ohio high school basketball players during the 2016-17 season are part of The Buckeyes' 2017-18 roster in Chris Holtmann's first year in Columbus. The state's top player, forward Kaleb Wesson of nearby Westerville, Ohio, signed with the Buckeyes in November of 2016. The No. 2 player in the state from a year ago, forward Kyle Young, took a different route to becoming a Buckeye. Young, a Massillon, Ohio, native, committed to Butler while Holtmann was coaching in Indianapolis last year. Once Holtmann and his three assistants from Butler agreed to take over the Ohio State program, Young decided to return to his home state and play for the Buckeyes. In all, seven players on Ohio State's current roster hail from the state of Ohio.

### **Buckeyes Add One of Indiana's Best**

Chris Holtmann and his staff wasted no time working to build Ohio State's roster for the 2017-18 season upon taking the job in Columbus in early June. Seven players returned from the 2016-17 roster with one freshman (Kaleb Wesson) set to join the 2017-18 Buckeyes when Holtmann settled in as Ohio State's 14th head coach in men's basketball. Soon after, another highly-touted regional prospect elected to join Ohio State's 2017-18 roster. Musa Jallow, a 6-5 Bloomington, Indiana, native completed requirements to graduate from Bloomington North High School early and reclassify from the class of 2018-19 to 2017-18 and become a Buckeye. One of

### **Ohio State in Big Ten Play**

1st in scoring defense – 63.2 ppg
1st in scoring margin – +12.4 ppg
1st in field goal percentage – .503
1st in rebounding defense – 29.4
1st in rebounding margin – +6.7
2nd in field goal percentage defense – .402
t-2nd in rebound offense – 36.1
2nd in defensive rebounding percentage – .768

Leader in scoring in B1G games —
Keita Bates-Diop (20.9 ppg)
Leader in 3-point percentage in B1G games —
Kam Williams (52.2)

top players in the state of Indiana, Jallow gives the Buckeyes a quality scorer, rebounder and defender.

### **Bench Gets Deeper**

In addition to adding a pair of scholarship studentathletes in the freshman class, the Buckeyes also grew the roster with a graduate transfer and three additional walk-ons for a roster of 14 heading into the 2017-18 season. Andrew Dakich took an unconventional route to Columbus through Ann Arbor, Michigan, where he played for the Wolverines before electing to transfer to Ohio State after completing his degree (history) at Michigan with a year of eligibility remaining. He is studying sports coaching at Ohio State in a master's program. Connor Fulton, a freshman guard from Salt Lake City had planned to join Butler as a preferred walk-on before Chris Holtmann and his staff took over at Ohio State. Fulton elected to alter his path to Columbus in the same capacity once Holtmann became a Buckeye. A pair of local products also elected to don the Scarlet and Gray after starting their careers elsewhere. Juniors Matt Lehmann, who prepped locally at Bishop Watterson, and Danny Hummer, from nearby Upper Arlington, completed the Ohio State roster for this season. Lehmann played briefly for West Virginia before transferring to Ohio State to continue his academic pursuits. Hummer played for Air Force before electing to return to Columbus and join the Buckeyes.

### Schedule to Test Buckeyes in 2017-18

Chris Holtmann inherited one of the more difficult schedules in recent memory at Ohio State. The season tipped off officially Nov. 10 vs. Robert Morris (W, 95-64) to begin the Chris Holtmann era in Columbus.

- \* The Buckeyes took part in the annual Big Ten/ACC Challenge Nov. 29. Ohio State fell to Clemson in Columbus 79-65.
- \* In honor of Nike's Phil Knight's 80th birthday, Ohio State traveled to Portland, Oregon, for three games the week of Thanksgiving after a home game vs. Northeastern Nov. 19 for the PK80 Invitational Nov. 23-26. Ohio State opened the event in Portland vs. then-No. 17 Gonzaga Nov. 23.
- \* Now in its fourth year, Ohio State played in the CBSSports Classic. The event took place in New Orleans this season Dec. 23. The Buckeyes take on defending national champion North Carolina (L, 86-72) while Kentucky faced UCLA. The Buckeyes

battled both teams that squared off for the 2017 NCAA title this season (Gonzaga and UNC).

- \* Two Big Ten Conference were played in early December this year as the conference showcases its annual postseason tournament a week earlier than normal at Madison Square Garden in New York (Feb. 28-March 4). Ohio State travelled to Wisconsin Dec. 2 (W, 83-58) and defeated Michigan Dec. 4 (71-62) in Columbus.
- \* Two of Ohio State's nine league road games were played in non-traditional venues this season. Ohio State faced Northwestern Jan. 17 at Allstate Arena in Rosemont, Illinois, while renovations take place at the Wildcats' Welsh-Ryan Arena. The Buckeyes and Minnesota played at Madison Square Garden in New York Jan. 20 as part of the 2018 Big Ten Super Saturday double-header with the hockey programs from Minnesota and Michigan State. Ohio State defeated both Northwestern and Minnesota.
- \* The Buckeyes will have 18 home games in 2017-18 plus an exhibition contest vs. the College of Wooster Nov. 5.
- \* Eight Big Ten Conference opponents take on the Buckeyes once this year. Ohio State plays host to Illinois, Maryland, Michigan State and Nebraska and travel only to Minnesota (neutral site), Northwestern (Allstate Arena, Rosemont, Illinois), Purdue and Wisconsin. The Buckeyes play Indiana, Iowa, Michigan, Penn State and Rutgers both home and away.
- \* Ohio State will play 17 regular-season games against 14 teams that advanced to postseason play in 2017. Eleven games are scheduled vs. 2017 NCAA Tournament teams (Wisconsin, Gonzaga, Northwestern, Maryland, Minnesota, Texas Southern, North Carolina, Michigan (2), Purdue and Michigan State) while six contests pit the Buckeyes vs. 2017 NIT squads (Illinois, Clemson, Indiana (2) and Iowa (2).
- \* Every Ohio State game will be available on BTN, ESPN, FOX or CBS platforms. At least one home game (Michigan State) and a neutral site game (North Carolina) are scheduled for CBS.

### Williams On Pace for 1,000 Career Points

Jae'Sean Tate became the 54th player to accomplish the feat of scoring 1,000 career points at Ohio State with 20 points at Maryland Feb. 11. He has 1,436 points (11.8 ppg.) in 122 career appearances. Keita Bates-Diop, the 55th Buckeye all-time to score 1,000 career points (1,138/11.2 ppg.), did so with 17 points vs. Minnesota Jan. 20 at Madison Square Garden. Fifth-year senior Kam Williams (972 career points) is close to reaching 1,000 points. Williams scored 300 points as a junior and 290 during his sophomore season.

### 106 Years in the Big Ten

Ohio State celebrates 106 years as a member of the Big Ten Conference in men's basketball in 2018. The Buckeyes finished in the No. 6 spot in the 1913 conference standings, the first season of league play. Over 105 seasons, Ohio State has earned 20 Big Ten regular-season titles with 27 NCAA tournament appearances, one national championship (1960) and 10 trips to the Final Four. Ten former coaches and players are members of the Naismith Memorial

# 2017-18 Buckeyes in the Ohio State Record Books

### **Ohio State's All-Time Leading Scorers**

1.	Dennis Hopson		
2.	Herb Williams		
3.	William Buford	1	,990
	Jerry Lucas	1	,990
5.	Kelvin Ransey	1	,934
6.	Michael Redd	1	.879
7.	Jim Jackson		
8.	Jay Burson		
9.	Deshaun Thomas		
10.	Dave Sorenson		
11.	Perry Carter		
12.	Robin Freeman		
13.	Allan Hornyak	1	,572
14.	Terence Dials	1	,566
15.	Jon Diebler	1	,536
16.	Gary Bradds	1	,530
17.	Tony Campbell	1	.529
18.	Evan Turner		
19.	Troy Taylor		
20.	Jerry Francis		
20.			
	David Lighty		
22.	Bill Hosket		
23.	Jae'Sean Tate		
	Paul Ebert		
25.	Larry Bolden	1	,408
26.	Brian Brown	1	,384
27.	Brent Darby	1	,368
28.	Marc Loving	. 1	.338
29.	Jim Cleamons		
30.	Aaron Craft		
31	Jamar Butler		
32.			
	Clark Kellogg		
33.	Jared Sullinger		
34.	Ronnie Stokes		
35.	Larry Siegfried		
36.	John Havlicek	1	,223
37.	Luke Witte	1	,211
38.	Lawrence Funderburke	1	,179
39.	Frank Howard	1	,147
40.	Jamaal Brown		
41.	Keita Bates-Diop		
42.	Richard Schnittker		
43.	Brad Sellers		
43.			
	Curtis Wilson		
45.	Ron Sepic		
46.	Mel Nowell		
47.	Scoonie Penn		
48.	Carter Scott	1	,073
49.	Jamie Skelton	1	,055
	Ken Johnson	1	,055
51.	Bill Andreas		
52.	Jason Singleton		
53.	Lenzelle Smith Jr.		
54.	Chris Jent		
55.	Sam Thompson		
JJ.			
	Kam Williams	•••	.9/2

### **Game Steals**

916

8	Troy Taylor vs. St. Joseph's
7	Jae'Sean Tate vs. Mercer12-22-19
7	Shannon Scott vs. NC A&T 12-17-14
7	Aaron Craft vs. American11-20-13
7	Aaron Craft vs. Iowa1-19-1
7	Kelvin Ransey vs. Minnesota 2-23-78

# Game Field Goal Percentage (Min. 8 FGs made)

1.00 Jae'Sean Tate vs. N'eastern (11/19/17, 10-10)
 1.00 Brian Brown, vs. Florida State (11/23/00, 9-9)
 1.00 John Havlicek, at Michigan (2/4/61, 9-9)
 1.00 Greg Oden, vs. Cleveland St. (12/29/06, 8-8)
 1.00 J.J. Sullinger, vs. Penn St. (1/5/06, 8-8)

Jerry Lucas, vs. Wisconsin (2/27/60, 8-8)
 .933 Jerry Lucas, vs. Minnesota (2/10/62, 14-15)

. . .923 Greg Oden, vs. lowa (1/20/07, 12-13) .923 Carter Scott, at Minn. (1/22/81, 12-13)

.916 Craig Taylor, at MSU (1/6/75, 11-12)

Herb Williams, vs. MSU (2/7/81, 11-12)

# Career Field Goal Percentage (Min. 400 made)

Min.	400 made)		
l	.624	Jerry Lucas, 1960-62	776-1,243
2.	.567	Bill Andreas, 1973-75	439-774
3.	.563	Dave Sorenson, 1968-70	636-1,130
4.	.558	Terence Dials, 2002/04-06	604-1,082
ō.	.556	Perry Carter, 1988-91	645-1,160
		12C T-4- 204E	E00 4 0EE
<b>5</b> .	.550	Jae'Sean Tate, 2015-present	580-1,055
5 <b>.</b> 7.	. <b>550</b> .542	Jim Cleamons, 1969-71	
			505-931
7.	.542	Jim Cleamons, 1969-71	505-931 416-771
7.	.542 .540	Jim Cleamons, 1969-71 Ken Johnson, 1998-01	505-931 416-771 425-787

### **Career 3-point Field Goals Made**

374	Jon Diebler	2008-11
242	Jamar Butler	2005-08
215	William Buford	2009-12
176	Marc Loving	2014-17
161	Kam Williams	2015-present
153	Brent Darby	2000-03
153	Scoonie Penn	1999-00
147	Sean Connolly	2001-03
147	Neshaun Coleman	1996-99
144	Jamie Skelton	1991-94
	242 215 176 <b>161</b> 153 153 147 147	242         Jamar Butler           215         William Buford           176         Marc Loving           161         Kam Williams           153         Brent Darby           153         Scoonie Penn           147         Sean Connolly           147         Neshaun Coleman

### **Career 3-Point Field Goal Percentage**

1.	.446	Doug Etzler, 1992-95	107-240
2.	.416	Jon Diebler, 2008-11	374-900
3.	.412	Je'Kel Foster, 2005-06	139-337
4.	.403	Kam Williams, 2015-Present	161-400
5.	.399	Sean Connolly, 2001-03	147-368
6.	.398	Ivan Harris, 2004-07	129-324
7.	.388	Jamaal Brown, 1989-92	109-281
8.	.385	William Buford, 2009-12	215-558
9.	.382	Chris Jent, 1989-92	112-293
10.	.378	Brian Brown, 1999-02	107-283

### **Career 3-Point Field Goals Attempted**

1.	900	Jon Diebler	2008-11
2.	650	Jamar Butler	2005-08
3.	558	William Buford	2009-12
4.	477	Marc Loving	2014-17
5.	437	Scoonie Penn	
6.	436	Neshaun Coleman	1996-99
7.	423	Brent Darby	2000-03
8.	422	Jamie Skelton	1991-94
9.	418	Deshaun Thomas	2011-13
10.	404	Tony Stockman	2004-05
	400	Kam Williams	2015-Present

### **Game 3-Point Field Goals Made**

1.	18 (34)	at LSU (L, 113-101, 2ot)	1/15/05
2.	17 (29)	Maryland (W, 91-69)	1/11/18
	17 (35)	Chattanooga (W, 84-67)	11/27/04
4.	16 (26)	vs. George Mason (W, 98-66)	3/20/11
	16 (29)	vs. Eastern Michigan (W, 111-60)	12/5/09
6.	15 (24)	at Michigan (W, 94-85)	2/9/06
	15 (25)	at Clemson (L, 80-73)	12/1/04
8.	14 (20)	North Florida (W, 99-64)	11/29/13
	14 (15)	vs. Wisconsin (W, 93-65)	3/6/11
	14 (33)	vs. Alcorn State (W, 100-60)	11/09/09
	14 (32)	Norfolk State (W, 92-59)	12/12/05

### **Career Rebound Leaders**

1.	1,411	Jerry Lucas	1960-62
2.	1,111	Herb Williams	1978-81
3.	989	Perry Carter	1988-91
4.	910	Bill Hosket Jr	1966-68
5.	876	Terence Dials	2002/04-06
ŝ.	872	Clark Kellogg	1980-82
7.	819	Luke Witte	1971-73
3.	761	Dave Sorenson	1968-70
3	739	Ken Johnson	1998-01
10.	720	John Havlicek	1960-62
11.	717	Jared Sullinger	2011-12
12.	716	Jae'Sean Tate	(2015-Present)
13.	712	Dennis Hopson	1984-87
14.	706	Gary Bradds	1962-64

Basketball Hall of Fame while 51 student-athletes have been drafted by National Basketball Association teams, including 24 in the first round.

### Tate in Exclusive Club, Bates-Diop Joins

Ohio State senior Jae'Sean Tate entered both the 1,000 career-point and 500 career-rebound club last season with 458 points and 205 boards. He currently owns 1,436 points and 716 rebounds. Keita Bates-Diop became the 28th Buckeye in history with both 1,000 points and 500 rebounds with a 17-point effort vs. Minnesota Jan. 20. In 102 career games, Bates-Diop has 1,138 points and 567 boards.

### OSU Career 1,000 pts., 500 Rebounds

1.	Dennis Hopson (84-87)	2,096	712
2.	Herb Williams (78-81)	2,011	1,111
3.	Jerry Lucas (60-62)	1,990	1,411
4.	Michael Redd (98-00)	1,879	593
5.	William Buford (2009-12)	1,846	605
6.	Jim Jackson (90-92)	1,785	552
7	Deshaun Thomas (2011-13)	1,630	560
8.	Dave Sorenson (68-70)	1,622	761
9.	Perry Carter (88-91)	1,613	989
10.	Terence Dials (02-06)	1,566	876
11.	Gary Bradds (62-64)	1,530	706
12.	Tony Campbell (81-84)	1,529	628
13.	Evan Turner (2008-10)	1,517	683
14.	Jerry Francis (86-89)	1,486	576
15.	David Lighty (2007-11)	1,458	577
16.	Bill Hosket (66-68)	1,441	910
17.	Jae'Sean Tate (2015-Present)	1,436	716
18.	Marc Loving (2014-2017)	1,338	511
19.	Jim Cleamons (69-71)	1,335	522
20.	Clark Kellogg (80-82)	1,285	872
21.	John Havlicek (60-62)	1,223	720
22.	Lawrence Funderburke (92-94)	1,179	529
23.	Frank Howard (56-58)	1,147	635
24.	Keita Bates-Diop (2015-prese	ent) . 1,138	567
25.	Brad Sellers (85-86)	1,122	680
26.	Ron Sepic (65-67)	1,107	543
27.	Jared Sullinger (2011-12)	1,081	717
28.	Ken Johnson (98-01)	1,055	739

### Off the Bench

- Keita Bates-Diop had season-ending surgery Jan. 25, 2017 on his left leg to repair a stress fracture he had been battling since missing about two months of 2016 summer workouts with the injury. Bates-Diop played in nine games last season around illness, a right ankle sprain sustained in the Providence game (Nov. 17, 2016) and lingering pain from the left-leg stress fracture. He averaged 9.7 points and 5.2 rebounds last season. Ohio State applied for a medical redshirt season on Bates-Diop's behalf following the 2016-17 campaign. it was granted and he has two seasons of eligibility remaining (2017-18 and 2018-19).
- The Buckeyes were 7-7 in 2016-17 in games decided by five or fewer points. Wins were against Michigan (70-66), Providence (72-67), Connecticut (64-60), UNC Asheville (79-77), Michigan State (72-67), at Nebraska (67-66) and at Penn State (71-70). Losses were to Indiana (96-92), Virginia (63-61) on the road, Florida Atlantic (79-77), at Illinois (75-70), Purdue (76-75), Northwestern (74-72) and Nebraska (58-57).
- Jae'Sean Tate was the only Power 5 Conference player 6-4 or shorter who averaged more than six rebounds per game in 2016-17. Overall, Tate tied for 18th nationally among players 6-4 or shorter with 6.4 rebounds per game...he also was ninth

nationally among players 6-4 or shorter with 1.9 offensive rebounds per game.

### Holtmann vs. the Ranked

In seven seasons as a head coach, three at Gardner Webb (2011-13), three at Butler (2015-17) and one at Ohio State, Chris Holtmann is 15-17 overall against opponents ranked among the *Associated Press* Top 25. He was 0-2 at GW and 13-13 at Butler. His teams were 6-9 vs. Top 10 foes at Butler and 3-4 vs. Top 5 opponents. He is 2-2 at Ohio State after a win over No. 3 Purdue Jan. 7 in West Lafayette (64-63).

### Holtmann's 5 wins vs. Top 5 Opponents

Date	Opponent	AP Rank	Score
11/26/14	1-North Carolina	No. 5	74-66
1/4/17	Villanova	No. 1	66-58
2/22/17	at Villanova	No. 2	74-66
1/9/18	Michigan State	No. 1	80-64
2/7/18	at Purdue	No. 3	64-63
1-Imperial Are	ena, Atlantis Resort, Nas	sau, Bahamas	

### Ohio State vs. The Ranked

The Buckeyes have an all-time record of 165-261 (2-2 in 2017-18) vs. ranked opponents in the *Associated Press* Top 25. That includes a mark of 70-132 vs. Top 10 foes. As a ranked team, Ohio State is 498-144 all-time. In games when both teams enter with a Top 25 ranking, Ohio State is 76-74. When ranked among the Top 10 nationally, Ohio State is 336-75.

	All-Time (2017-18)
Ohio State in Top 25	498-144 (5-1)
Ohio State in Top 10	336-75 (0-0)
Ohio State vs. Top 25	
Ohio State vs. Top 10	70-132 (2-1)
Ohio State as No. 1 (AP)	72-6 (0-0)
Ohio State as No. 1 (ESPN)	24-4 (0-0)
Both Teams Ranked in Top 25	76-74 (1-0)
Ohio State as AP No. 13 Ranked Team.	21-5 (1-1)
Ohio State as AP No. 14 Ranked Team.	16-6 (2-0)
Ohio State as AP No. 17 Ranked Team.	16-2 (2-0)
Ohio State as AP No. 22 Ranked Team.	3-5 (1-0)
Ohio State vs. AP No. 1 All-Time	9-11 (1-0)
Ohio State vs. AP No. 3 All-Time	7-13 (1-0)
Ohio State vs. AP No. 5 All-Time	8-16 (0-1)
Ohio State vs. AP No. 17 All-Time	11-9 (0-1)

• The Buckeyes are 39-69 vs. Top 5 opponents all-time. The Buckeyes knocked off No. 1 Michigan State 80-64 in Columbus and No. 3 Purdue 64-63 in West Lafayette this year. Ohio State's last nonconference game vs. a Top 5 opponent was in New Orleans vs. No. 5 North Carolina in the CBSSports Classic (L, 86-72, 12/23/17). Ohio State's last win vs. a nonconference Top 5 opponent was 74-67 in the CBS event over No. 4 Kentucky in Brooklyn, New York, Dec. 19, 2015. Ohio State was unranked vs. Michigan State, the Tar Heels and Wildcats. Against the nation's No. 1 team, Ohio State is 9-11 all-time, including a 6-5 record in Columbus. At Value City Arena, Ohio State is 28-23 vs. ranked opponents, 24-19 vs. ranked Big Ten foes, 6-3 vs. Top 5 teams and 3-2 against No. 1 ranked competition.

### Buckeyes Battle the Best of 2017

Ohio State has played both teams that competed for the 2017 NCAA title last year. The Buckeyes fell to No. 17 Gonzaga (86-59) in Portland, Oregon, in the PK80 Invitational Nov. 23. The Bulldogs fell to North Carolina in the 2017 National Championship game. The Buckeyes faced the Tar Heels Dec. 23 in New Orleans in the 2017 CBSSports Classic. No. 5 North Carolina won that game 86-72.

The last time Ohio State played both teams that participated in the national title game from the previous season was in 1993-94 when the Buckeyes traveled to No. 2 North Carolina and fell to the Tar Heels 81-68 Dec. 18, 1993 and faced Michigan twice, home and away. Ohio State fell in overtime at No. 10 Michigan 86-75 Jan. 13, 1994 and at home to No. 11 Michigan 72-70 Feb. 13, 1994. North Carolina defeated Michigan for the 1993 National Championship.

The last time Ohio State played a pair of Final Four participants from the previous season was in 2015-16 when Ohio State played Kentucky, Wisconsin and Michigan State, all three were Final Four participants in 2015. Ohio State defeated No. 4 Kentucky 74-67 in the CBSSports Classic (12/19/15). The Buckeyes were 0-3 vs. No. 2 Michigan State and 0-1 vs. Wisconsin, the national runner-up in 2015, during the 2016 Big Ten season.

### **CBS Sports Classic-Year 4**

CBS Sports has brought together four of the nation's most prestigious college basketball teams the last three years and will do so again over the next three. Kentucky, North Carolina, Ohio State and UCLA, will again meet for a college basketball showcase, the CBSSPORTS CLASSIC in 2017, 2018 and 2019. These four schools have combined to win 26 national championships and are among the winningest college basketball programs of all-time. The event debuted at the United Center in Chicago Dec. 20, 2014. North Carolina faced Ohio State and UCLA took on Kentucky. The CBS SPORTS CLASSIC moved to Barclays Center in Brooklyn, New York, Dec. 19, 2015, where the Buckeyes knocked off No. 4 Kentucky 74-67. The teams travelled to Las Vegas in 2016 where the Buckeyes faced UCLA. Ohio State played North Carolina Dec. 23 in New Orleans. The event will be held in Chicago in 2018. The Buckeyes are 1-3 in the event to date with a win over Kentucky and losses to North Carolina (2) and UCLA.

# **#33 KEITA BATES-DIOP**

Forward • 6-7 • 235 • Redshirt Junior Normal, III. (University High) • Economics



### 2017-18 (Redshirt Junior Season)

- John R. Wooden Award Late-Season Top 20 List
- Julius Erving Small Forward of the Year Candidate
- USBWA Oscar Robertson Trophy Midseason Watch List
- Big Ten Player of the Week (12/11, 1/8, 1/15, 2/5)
- Naismith Trophy, USBWA and NBCSports.com National Player of the Week (1/8)
- Leading Buckeyes in points per game (19.9), rebounds per game (9.0), blocked shots (43) and minutes per game (32.3).
- 11th nationally with 199 made field goals, 22nd with 538 total points scored and 15th with 7.5 defensive rebounds per contest.
- Leads the Big Ten in scoring, ranks third in rebounding, sixth in blocked shots and tied fo 10th in minutes played.
- Scored a career-high 32 points in an 80-64 upset of No. 1 Michigan State Jan. 7 in Columbus before topping that with 35 points in a 75-67 win over Illinois Feb. 4.
- First Ohio State player to score 25 or more points in three-consecutive games since Michael Redd did so vs. Penn State at St. John Arena (32, 2/28/98), vs. Indiana (25, 3/5/98) at the Big Ten Tournament in Chicago and vs. Oakland (29, 11/13/98). Bates-Diop scored 27 at Iowa Jan. 4, 32 vs. No. 1 Michigan State Jan. 7 and 26 vs. Maryland Jan. 11. Redd scored 86 points over the three games while Bates-Diop totaled 85 points.
- · Received his degree in economics Dec. 17.

# WOODEN, JULIUS ERVING, OSCAR ROBERTSON

### **AWARDS CANDIDATE**

# What They're Saying about KBD...

### John Beilein, Michigan head coach

"They probably would have been an NCAA Tournament team last year if he wasn't hurt. He's a really special player. He's probably going to be a first team all-league performer."

### Jay Bilas, ESPN analyst

"Keita Bates-Diop is ridiculously talented and perhaps the most underrated star in college basketball. He is long, athletic, fluid and very skilled. With a great shooting stroke, Bates-Diop can score from range and he is really versatile."

### Chris Collins, Northwestern head coach

"Keita (Bates-Diop) is such unique player with his physical stature and skillset. He is such a great mid-range player. He is having a fantastic year; he is a great player."

### Rob Dauster, NBCSports.com

"He doesn't get the headlines that some other stars in the Big Ten do, but Ohio State junior forward Keita Bates-Diop is quietly having a season that could end up earning him Big Ten Player of the Year honors come March."

### Greg Gard, Wisconsin head coach

"He is a handful. Positionally he's a hard matchup. A team can't play big because you have to chase him around the perimeter."

### Tom Izzo, Michigan State head coach

"I think he's finally healthy. I liked him as a freshman and I think he's improved his game. What I like about his game is that his mid-range game is the best part of it. Not very many guys are like that."

### Brad Underwood, Illinois head coach

"I think Keita showed why he's MVP of the league. We knew that coming in. He was a very, very difficult matchup for us."

SEAS	NO8	I S1	TATI:	STIC	S																				
								3-I	Point		F	-Throv	v		Rebo	ounds									
Year	GP	GS	Min	Avg	FG	FGA	Pct	FG	FGA	Pct	FT	FTA	Pct	Off	Def	Tot	Avg	PF	F0	Ast	T0	Blk	Stl	Pts	Avg
2017-18	27	27	871	32.3	199	392	.508	50	136	.368	90	110	.818	39	203	242	9.0	49	0	44	46	43	26	538	19.9
CAREER	102	63	2448	24.0	421	870	.484	107	301	.355	189	241	.784	112	455	567	5.6	147	0	109	118	115	63	1138	11.2
BIG 1	ΓΕΝ	ST	ATIS	STIC	S																				
BIG T	ΓEN	ST	ATIS	TIC	S			3-1	Point		F	-Throv	v		Rebo	ounds									
BIG 1	GP	ST	ATIS Min	Avg	S FG	FGA	Pct	3-I FG	Point FGA	Pct	F FT	-Throv FTA	v Pct	Off	Rebo Def	ounds Tot	Avg	PF	F0	Ast	то	Blk	Stl	Pts	Avg
						<b>FGA</b> 209	<b>Pct</b> .512			<b>Pct</b> .373			_	<b>Off</b> 19		_	<b>Avg</b> 9.4	<b>PF</b> 23	<b>FO</b>	<b>Ast</b> 28	<b>T0</b>	<b>Blk</b> 21	<b>Stl</b> 11	<b>Pts</b> 292	<b>Avg</b> 20.9

### **HEAD COACH CHRIS HOLTMANN**

Chris Holtmann took over the Ohio State men's basketball head coaching position June 12, 2017 after a successful three-year stint as head coach at Butler (2015-2017). He was an assistant at Butler during the 2013-14 season after a three-year run as head coach at Cardara Wohle (2011).



Gardner-Webb (2011-13).

Holtmann was named conference coach of the year at both his previous stops earning the honor in 2013 in the Big South and then in 2017 in the Big East following a 25-9 campaing with the Bulldogs.

The 14th head coach in Ohio State history, Holtmann is a 1994 graduate of Taylor University, where he majored in Psychology. He also has a master's degree in Athletics Administration from Ball State (2000).

As a player at Taylor, he earned NAIA All-America status in 1994 under the direction of Paul Patterson.

Prior to becoming a head coach, Holtmann was an assistant for John Groce (Ohio U.) and Brandon Miller (Butler). Both Groce and Miller were former Ohio State assistant coaches.

HOLTMANN'S CAREER RECORD BY YEAR							
AS AN ASSISTANT							
Year	School	Record	Conference	Postseason			
1998-99	Geneva	11-20					
1999-2000	Taylor	19-14	6-8				
2000-01	Taylor	17-16	7-7				
2001-02	Taylor	25-7	11-3				
2002-03	Taylor	25-9	10-4	NAIA First Round			
2003-04	Gardner-Webb	9-20	6-14				
2004-05	Gardner-Webb	18-12	13-7				
2005-06	Gardner-Webb	9-20	6-14				
2006-07	Gardner-Webb	9-21	7-11				
2007-08	Gardner-Webb	16-16	9-7				
2008-09	Ohio University	15-17	7-9				
2009-10	Ohio University	22-15	7-9				
2013-14	Butler	14-17	4-14				
AS A HEAD COACH							
Year	School	Record	Conf/Place	Postseason			
2010-11	Gardner-Webb	11-21	6-12/9th				
2011-12	Gardner-Webb	12-20	6-12/9th				
2012-13	Gardner-Webb	21-13	11-5/2nd (South)	CIT First Round			
3-Year Gardner-Webb	Record	44-54	23-29				
2014-15	Butler	23-11	12-6/3rd	NCAA Third Round			
2015-16	Butler	22-11	10-8/4th	NCAA Third Round			
2016-17	Butler	25-9	12-6/2nd	NCAA Sweet 16			
3-Year Butler Record	- Datioi	70-31	34-20				
- Tour Battor Rosolu							
2017-18	Ohio State	22-5	13-1				
First Year at Ohio State		22-5	13-1				
7-Year Collegiate Recor	d	136-90 (.602)		3 NCAA/1 CIT			

### **HOLTMANN VS. ALL OPPONENTS**

Florida State.....0

OpponentW	L	Georgetown4	3	Minnesota1	0	Temple1 0	
Alice Lloyd College1	0	Gonzaga0	1	Missouri State1	0	Tennessee 1 1	
Appalachian State1	0	High Point2	4	Nebraska1	0	Tennessee Martin 1 0	
Arizona1	0	Howard1	0	Norfolk State1	0	Tennessee Tech 1 1	
Arizona State0	1	Illinois1	1	North Carolina1	3	Texas 1 0	
Austin Peay1	0	Indiana2	2	North Carolina Asheville2	4	Texas Southern 1 0	
Belmont1	0	Indiana State2	1	Northern Colorado1	0	Texas Tech 1 0	
Bucknell1	0	lowa2	1	Northeastern 1	0	Utah1 0	
Butler0	2	IUPUI1	0	Northwestern3	0	Vanderbilt1 0	
Campbell2	2	Kennesaw State1	0	Notre Dame0	1	Vermont1 0	
Central Arkansas1	0	Lees-McRae1	0	Oklahoma 0	2	Villanova2 4	
Charleston2	0	Liberty1	4	Penn State0	1	Virginia 0 1	
Charleston Southern4	2	Lipscomb1	1	Presbyterian2	3	Virginia Intermount	
Chattanooga2	0	Longwood1	0	Providence2	5	Virginia-Wise Highland 1 0	
Cincinnati2	0	Louisville0	1	Purdue2	0	VMI3 3	
Citadel3	0	Loyola Maryland1	0	Radford4	2	Wake Forest 0 1	
Clemson0	2	Maine1	0	Robert Morris1	0	Western Carolina 1 0	
Coastal Carolina3	4	Marquette5	1	Rutgers1	0	William and Mary 1	
Covenant1	0	Maryland1	0	Savannah State0	1	Winthrop 3 4	
Creighton3	3	Mary Washington1	0	Seton Hall5	1	Wisconsin 1 0	
Delaware State1	0	Mercer1	0	South Carolina State1	1	Wofford 0 1	
DePaul7	0	Miami, Florida0	1	Southern III. Edwardsville 1	0	Xavier3 5	
East Carolina0	2	Miami, Ohio1	0	Southern Utah1	0	Totals (.602) 136 90	
Eastern Kentucky0	1	Michigan1	1	Spalding 1	0		
Elon0	1	Michigan State1	0	St. John's5	1		

Stanford......1

Middle Tennessee.....1

# **OHIO STATE VS. PENN STATE**

L 0 0 3 5 5 2 1 0 16	Pct. 1.000 1.000 0.400 0.808 0.688 0.000 0.000 0.000	90+ 80+ 70+ 60+ 50+ 40+	<b>W</b> 3 5 26 37	<b>L</b> 0 3 8	1.000 0.625 0.765 0.740
0 0 3 5 5 2 1 0 16	1.000 1.000 0.400 0.808 0.688 0.000 0.000 0.000 0.698	80+ 70+ 60+ 50+	3 5 26 37 37	0 3 8 13 15	1.000 0.625 0.765 0.740
0 3 5 5 2 1 0 16	1.000 0.400 0.808 0.688 0.000 0.000 0.000 0.698	80+ 70+ 60+ 50+	5 26 37 37	3 8 13 15	0.625 0.765 0.740
3 5 5 2 1 0 16	0.400 0.808 0.688 0.000 0.000 0.000 0.698	80+ 70+ 60+ 50+	5 26 37 37	3 8 13 15	0.625 0.765 0.740
5 5 2 1 0 16	0.808 0.688 0.000 0.000 0.000 0.698	70+ 60+ 50+	26 37 37	8 13 15	0.765 0.740
5 2 1 0 16	0.688 0.000 0.000 0.000 0.698	60+ 50+	37 37	13 15	0.740
2 1 0 16	0.000 0.000 0.000 0.698	50+	37	15	
- 1 0 16 <b>ES SC</b>	0.000 0.000 0.698				() /12
0 16 <b>ES S</b> (	0.000 0.698	40+	3/	lb	
16 <b>ES S</b> (	0.698				0.698
ES SC					
	CODUM				
	CORING	ANALYS	IS		
	osu	PSU			OSU Rc
	3,839			10	37-16
	73.8	67.9	6.		
	2,736	2,313	42		
	73.9	62.5	11.		
	1,103	1,216	-11 -		
	15.0 1.871	81.1 1.616	-7. 25		19-6
	78.0	1,616 67.3	25 10		19-0
	76.0 1,429	67.3 1,146	28		
	75.2	60.3	14		
	442	470	-2		
	88.4	94.0	-5		
	1,559	1,515		4	14-8
	70.9	68.9	2.		
		907			
		64.8	8.	.2	
	537	608	-7	71	
	67.1	76.0	-(	9	
	409.0	398.0			4-2
	68.2	66.3			
í		260.0			
	71.3	65.0			
		138.0			
	62.0	69.0			
rom fo	ur (3-1) vac	cated games	from 19	999-20	002
		1,022 73.0 537 67.1 409.0 68.2 285.0 71.3 124.0 62.0	1,022 907 73.0 64.8 537 608 67.1 76.0 409.0 398.0 68.2 66.3 285.0 260.0 71.3 65.0 124.0 138.0 62.0 69.0	1,022 907 11 73.0 64.8 8. 537 608 -7 67.1 76.0 -1 409.0 398.0 1 68.2 66.3 1 285.0 260.0 2 71.3 65.0 6 124.0 138.0 -1 62.0 69.0 -7	1,022     907     115       73.0     64.8     8.2       537     608     -71       67.1     76.0     -9       409.0     398.0     11       68.2     66.3     1       285.0     260.0     25       71.3     65.0     6       124.0     138.0     -14

Thurs., Feb. 15, 2018
Bryce Jordan Center (15,261)
University Park, Pennsylvania
8 p.m., BTN

### **GENERAL INFORMATION**

### **BASKETBALL INFORMATION**

Head Coach	Patrick Chambers
Alma Mater	Philadelphia University, 1994
Record at Penn State (Yrs.)	87-109 (6 yrs.)
Career Record (Yrs.)	129-137 (8 yrs.)
Lettermen Ret./Lost	9/4
Starters Ret./Lost	5/0

### **SPORTS INFORMATION**

Basketball SID	Rose Carter
Office Phone	814-865-3163
SID E-mail	rpc14@psu.edu
Press Row Phone	814-863-3294
Website	gopsusports.com
Credentials	http://gopsu.info/MBB1617apply

### **OSU VS. RANKED PENN STATE TEAMS**

Date	W/L	Site	OSU(#)-PSU(#)
1/3/96	L	Penn State	69-72(25)
3/9/96	L	@Penn State	70-86(16)

### RANKED OSU TEAMS VS. PENN STATE

Date	W/L	Site	OSU(#)-PSU(#)
12/23/61	W	Penn State	92(1)-49
1/2/92	W	Penn State	73(7)-63
2/27/99	L	@Penn State	85(10)-98
2/12/00	W	Penn State	88(5)-75
3/1/00	W	@Penn State	79(6)-73
3/10/00	L	vs. Penn State	66(4)-73
1/5/06	W	Penn State	104(18)-69
1/21/06	W	@Penn State	75(19)-65
3/10/06	W	vs. Penn State	63(7)-56
2/14/07	W	@Penn State	64(2)-62
2/21/07	W	Penn State	68(2)-60
2/3/10	W	Penn State	75(13)-62
2/24/10	W	@Penn State	75(9)-67
1/15/11	W	Penn State	69(2)-66
3/1/11	W	@Penn State	82(1)-61
3/13/11	W	vs. Penn State	71(1)-60
1/25/12	W	Penn State	79(4)-58
1/26/13	W	@Penn State	65(14)-51
1/29/14	L	Penn State-ot	70(24)-71
2/27/14	L	@Penn State	63(22)-65
2/11/15	W	Penn State	75(23)-55
3/4/15	W	@Penn State	77(23)-67
1/25/18	L	Penn State	79(13)-82
(#) indica	tes AP	ranking	

(#) indicates AP ranking

201	2017-18 Ohio State Roster vs. Penn State																
No.	Player	Gms	.Mins.	Avg.	FG	FGA	FG%	3FG	FGA	3FG%	FT	FTA	FT%	Pts.	Avg.	Rebs.	Avg
0	Micah Potter	2	26	13.0	2	9	0.222	0	4	0.000	3	4	0.750	7	3.5	3	1.5
1	Jae'Sean Tate	5	144	28.8	28	41	0.683	1	2	0.500	9	16	0.563	66	13.2	31	6.2
2	Musa Jallow	1	9	9.0	0	2	0.000	0	1	0.000	0	0	0.000	0	0.0	0	0.0
3	C.J. Jackson	2	46	23.0	5	11	0.455	2	6	0.333	2	2	1.000	14	7.0	2	1.0
13	Andrew Dakich	3	34	11.3	1	2	0.500	1	1	1.000	0	0	0.000	3	1.0	4	1.3
14	Joey Lane	1	1	1.0	0	1	0.000	0	1	0.000	0	0	0.000	0	0.0	0	0.0
15	Kam Williams	6	124	20.7	13	34	0.382	3	15	0.200	3	4	0.750	32	5.3	7	1.2
24	Andre Wesson	2	37	18.5	2	3	0.667	2	3	0.667	1	2	0.500	7	3.5	3	1.5
33	Keita Bates-Diop	5	120	24.0	23	43	0.535	9	16	0.563	13	14	0.929	68	13.6	23	4.6
34	Kaleb Wesson	1	25	25.0	4	4	1.000	0	0	0.000	2	2	1.000	10	10.0	3	3.0

# **OHIO STATE VS. PENN STATE**

SERIES HISTORY WITH PENN STATE

Date	W/L	osu	PSU	Site
12/30/50	L	58	67	N
12/23/61	W	92	49	Н
12/8/73	W	72	65	<u>H</u>
12/7/75	L	68	74	Α
1/2/92	W	73	63	<u>H</u>
1/5/93	W	71	68	Α
2/5/93	W	62	59	Н
1/19/94	W	79	57	<u>H</u>
2/19/94	W	60	57	Α
1/14/95	L	64	78	<u>H</u>
3/1/95	L	68	75	<u>A</u>
1/3/96	L	69	72	<u>H</u>
3/9/96	L	70	86	<u>A</u>
1/8/97	W	70	62	<u>H</u>
3/1/97	L	55	56	Α
2/16/98	L	81	90	<u>A</u>
2/28/98	L	85	89	<u>H</u>
<u>*11/20/98</u>	8 W	70	62	<u>H</u>
2/27/99	L	85	98 (ot)	Α
2/12/00	W	88	75	<u>H</u>
3/1/00	W	79	73	<u>A</u>
3/10/00	L	66	71	N
*1/10/01	L	75	78	<u>H</u>
*3/3/01	W	93	87	<u>A</u>
*1/16/02	W	76	57	Н
2/12/03	W	76	67	<u>A</u>
1/10/04	L	47	64	Α
3/3/04	W	71	64	<u>H</u>

1/26/05	W	68	62	Н
2/12/05	W	66	56	Α
3/10/05	W	72	69	N
1/5/06	W	104	69	Н
1/21/06	W	75	65	Α
3/10/06	W	63	56	N
2/14/07	W	64	62	Α
2/21/07	W	68	60	Н
1/29/08	W	68	56	Α
2/24/09	W	73	59	Н
2/3/10	W	75	62	Н
2/24/10	W	75	67	Α
1/15/11	W	69	66	Н
3/1/11	W	82	61	Α
3/13/11	W	71	60	N
1/25/12	W	78	54	Н
1/26/13	W	65	51	Α
1/29/14	L	70	71 (ot)	Н
2/27/14	L	63	65	Α
2/8/15	W	75	55	Н
3/4/15	W	77	67	Α
1/21/16	W	66	46	<u>H</u>
3/10/16	W	79	75	N
2/28/17	W	71	70	Α
1/25/18	L	79	82	Н
NOTE: Com	:- 8	14 - 1:		~ A A





Penn	Penn State Series Records  Ohio State Team vs. Penn State OSU W/L Score Penn State Team vs. Ohio State OSU W/L Score														
Ohio Sta	ate Team vs. F	Penn State	OSU W/L	Score	Penn St	ate Team vs.	Ohio State	OSU W/I	L Score						
FG	43 (68)	Penn State (1/5/06)	W	104-69	FG	31 (61)	@Penn State (2/27/99)		98-85						
FGA	83 (21)	Penn State (12/30/50)		67-58	FGA	72 (25)	Penn State (12/30/50)		67-58						
FG %	63.2 (43-68)	Penn State (1/5/06)	W	104-69	FG %	55.8 (24-43)	Penn State (1/3/96)		72-69						
3 FG	13 (24)	@Penn State (3/1/11)	W	82-61	3 FG	11 (14)*	Penn State (1/25/18)		82-79						
3 FGA	31 (11)	Penn State (3/10/05)	W	72-69	3 FGA	32 (9)	@ Penn State (1/29/08)	W	68-56						
3 FG %	60.0 (6-10)	Penn State (1/19/94)	W	79-57	3 FG %	78.6 (11/14)	Penn State (1/25/18)		82-79						
FT	26 (39)	vs. Penn State (3/10/16)	W	79-75	FT	28 (36)	Penn State (2/28/98)		89-85						
FTA	39 (26)	vs. Penn State (3/10/16)	W	79-75	FTA	36 (28)	Penn State (2/28/98)		89-85						
FT %	1.00 (16-16)	Penn State (1/25/18)		82-79	FT %	92.3 (12-13)	Penn State (1/15/11)	W	69-66						
OR	21	Penn State (3/10/00)		71-66	OR	20	@ Penn State (1/5/93)	W	71-68						
DR	35	Penn State (1/25/12)	W	78-54	DR	34	Penn State (1/14/95)		78-64						
Rebs.	66	Penn State (12/23/61)	W	92-49	Rebs.	44	Penn State (1/14/95)		78-64						
PF	26	@ Penn State (2/27/99)		98-85	PF	28	Penn State (2/21/07)	W	68-60						
Pts.	104	Penn State (1/5/06)	W	104-69	Pts.	98	@ Penn State (2/27/99)		98-85 -ot						
Assists	28	Penn State (1/5/06)	W	104-69	Assists	22	@ Penn State (2/16/98)		90-81						
Blocks		Penn State (2/12/00)	W	88-75	Blocks		@ Penn State (1/26/13)	W	65-51						
Steals		Penn State (3/3/04)	W	71-64	Steals	10	@ Penn State (1/10/04)		64-47						
		vs. Penn State					l vs. Ohio State								
FG	13 (22)	Doug Etzler (3/1/95)		75-68	FG	10 (14)*	Tony Carr (1/25/19)		82-79						
FGA	23 (11)	Michael Redd (2/28/98)		89-85	FGA	25 (9)	Joe Crispin (3/3/01)	W	93-87						
3 FG	10 (12)	Jon Diebler (3/1/11)	W	82-61	3 FG	7 (14)	Joe Crispin (2/27/99)		98-85						
3 FGA	14 (2)	Scoonie Penn (3/10/00)		71-66	3 FGA	14 (5)	Shep Garner (2/28/17)	W	71-70						
FT	13 (15)	Marc Loving (3/10/16)	W	79-75	FT	11 (16)	Marlon Smith (1/10/04)		64-47						
FTA	16 (8)*	D'Angelo Russell (3/4/15	) W	77-67	FTA	16 (11)	Marlon Smith (1/10/04)		64-47						
OR	8	Jermaine Tate (1/3/96)		72-69	OR	7	Geary Claxton (1/26/05)	W	68-62						
DR	14	Shun Jenkins (2/12/03)	W	76-67	DR	10	John Amaechi (2/19/94)	W	60-57						
Rebs.	17	Shun Jenkins (2/12/03)	W	76-67	Rebs.	14	John Amaechi (2/19/94)	W	60-57						
Pts.	32	Michael Redd (2/28/98)		89-85	Pts.	29	Joe Crispin (3/3/01)	W	93-87						
Assists	8	Evan Turner (2/24/09)	W	73-59	Assists		Ben Luber (3/10/06)	W	63-56						
Blocks	8	Ken Johnson (2/12/00)	W	88-75	Blocks		Calvin Booth (2/16/98)		90-81						
Steals	6	Carlos Davis (2/16/98)	L	90-81	Steals	4	Geary Claxton (1/21/06)	W	75-64						

### The Last Time Ohio State...

### SCORING

### Team

100 Points Scored in OT vs. Big Ten

120 Points Scored 50 or Fewer Points Scored

vs. Big Ten

### Half

50 Points Scored at Halftime vs. Big Ten 60 Points Scored at Halftime 50 Points Scored in Either Half

vs. Big Ten 60 Points Scored in Either Half 10 or Fewer Pts Scored before Half 15 or Fewer Pts Scored before Half

20 or Fewer Pts Scored during a Half

vs. Big Ten **Individual** 

40 Points by a Player vs. Big Ten 30 Points by a Player

vs. Big Ten Double-Double in 1st Half Triple-Double (Pts./Rebs./Asts.) Double-Double (Pts./Reb.) vs. Big Ten

Double-Double (Pts./Asts.) vs. Big Ten

Double-Double off the bench 2+ Double-Doubles off bench-Season

Two Players with 20+ Points

Two Freshmen with 20+ Points

Back to Back Gms Two Players with 20 Pts J. Sullinger (30), D. Thomas (22) vs. Purdue (3/9/12),

Three Players with 20 Points Two Players with 25 Points

25 points in 1st half 25 points in either half 25+ pts in back to back games

25+ pts in 3 consecutive games

Player scored 20+ off the Bench 5-Consecutive 20 pt. Games Scored 15+ consecutive pts in a game

### **Double Figures**

Five Players in Double Figures

vs. Big Ten

Six Players in Double Figures

Seven Players in Double Figures

Zero Players in Double Figures Five Starters in Double Figures

Zero Starters in Double Figures

### FIELD GOALS

40 Field Goals 30 Field Goals in Overtime 20 or Fewer Field Goals

15 or Fewer Field Goals Starters Made 1st 15 Field Goals Att.

Team made 10-Consecutive FGs

### Individual

Made 10+ consecutive 2 pt FGs

Made 15+ consecutive 2 pt. FGs

10 Field Goals Made

### Field Goal Attempts

40 or Fewer Attempts 70 Attempts 80 Attempts 111, vs. Marshall (11/25/16) 101, vs. LSU (2-0T) (1/15/10)

102, vs. Northwestern (1/10/91) 121, vs. George Mason (1/8/95) 48, vs. Wisconsin (3/8/15)

48, vs. Wisconsin (3/8/15)

60, vs. Marshall (11/25/16) 53, vs. Northwestern (2/1/90)

60, vs. Marshall (11/25/16)

50 (2), Citadel (11/19/17) 52 (2), Indiana (3/4/17)

60 (1), vs. Marshall (11/25/16) 9, vs. Michigan State (2/7/96)

9, vs. Michigan State (2/7/96) 18 (1) at Indiana (1/10/16)

18 (1) at Indiana (1/10/16)

40, Jared Sullinger, vs. IUPUI (12/19/10) 42, Clark Kellogg, vs. Northwestern (1/15/81)

35, Keita Bates-Diop vs. Illinois (2/4/18) 35, Keita Bates-Diop vs. Illinois (2/4/18)

Jae'Sean Tate (13p/10r) vs. Wisconsin (2/23/17) JaQuan Lyle vs Rutgers (16p/12r/11a on 1/13/16)

Keita Bates-Diop (18p/11r) at Purdue (2/7/18) Keita Bates-Diop (18p/11r) at Purdue (2/7/18) Kaleb Wesson (10p/10r) vs. Illinois (2/4/18) JaQuan Lyle (10p/11a) vs. Jackson St. (11/23/16)

JaQuan Lyle (16p/12r/11a) vs. Rutgers (1/13/16) Trebor Thompson (17p/17r) vs. Connecticut (12/10/16) Trevor Thompson (10p/13r), vs. FDU (12/3/16);

(17p/17r) vs. Connecticut (12/10/16) Marc Loving (24), Jae'Sean Tate (20)

at Maryland (2/11/17) D'Angelo Russell (23), Jae'Sean Tate (20)

at Rutgers (2/8/15)

J. Sullinger (24), D. Thomas (22) vs. Michigan (3/10/12) E. Turner/W. Buford/J. Diebler, vs. Indiana (1/31/09)

E. Turner/W. Butord/J. Diebler, vs. Indiana (1/31/0 D. Lighty (26) and J. Sullinger (26), vs. Florida (11/16/10)

D. Russell (25) at Minnesota (1/6/15) D. Russell (25-1st) at Minnesota (1/6/15)

Keita Bates-Diop (27) at lowa 1/4/18, (32) vs. MSU 1/7/18, (26) vs. Maryland 1/11/18

Keita Bates-Diop (27) at lowa 1/4/18, (32) vs. MSU 1/7/18, (26) vs. Maryland 1/11/18

27, JaQuan Lyle at Wisconsin (2/4/16) Deshaun Thomas (1/2-13/2013)

16 (half 2), JaQuan Lyle at Illinois (1/1/17)

lowa (2/10/18); Tate (11), Bates-Diop (14), Jackson (14), K. Wesson (18), Potter (10) lowa (2/10/18); Tate (11), Bates-Diop (14), Jackson (14), K. Wesson (18), Potter (10)

vs. Marshall (11/25/16); Tate (20), Loving (20), Potter (12), Thompson (15), Williams (17), Lyle (12)

Bethune-Cookman (11/25/89) Jackson, Lee, Carter, Brown, Baker, Jent, Skelton

vs. Illinois (1/24/96)

vs. Penn State (1/25/18); Tate (17), Bates-Diop (25), Jackson (12), K. Wesson (10), Williams (10) at Wisconsin (2/4/16)

40 (67), vs. Robert Morris (11/10/17) 32 (57) vs. Maryland (1/11/18)

30 (58), at Michigan (2/5/13-0T) 19 (55), vs. Gonzaga (11/23/17)

19 (55), vs. Gonzaga (11/23 18 (45), Rutgers (3/8/17)

18 (45), Rutgers (3/8/17) 14, vs. Michigan State (2/11/12)

vs. N. Florida (11/29/13): Scott (3-3), A. Williams (4-4), Smith Jr. (2-2), Craft (3-3), Ross (3-3) vs. William&Mary (12/9/17); (6 2s/4 3s) 19:18-12:24 (2nd)

12, K. Wesson vs Nebraska (1, 1/22/18), vs. PSU (4, 1/25/18) and Indiana (7, 1/30/18)

17, Deshaun Thomas vs. SC Upstate (6, 12/14/11) and South Carolina (11, 12/17/11)

12 (21), Keita Bates-Diop vs. No. 1 Michigan St. (1/7/18)

37 (21), vs. Northwestern (1/29/11) 74 (37), vs. Citadel (11/19/17) 82 (45), vs. Marshall (11/25/16) **Field Goal Percentage** 

70+ Percent Shooting 60+ Percent Shooting

Back to Back Games 60+ Pct. Shooting

Five-Consecuive gms 50+ FG Pct.

50+ Percent Shooting 30 Percent Shooting or Less 70+ Percent Shooting (half).

vs. Big Ten Individual

Perfect from the field (min. 10 made)

THREE-POINTERS

10 Three-Pointers 15 Three-Pointers Zero Three-Pointers

Eight Players with a Made 3-pointer

Three-Point Attempts

35 or More Attempts 30 or More Attempts 25 or More Attempts

### 10 or Fewer Attempts FREE THROWS

### Team

25 Made Free Throws vs. Big Ten 30 Made Free Throws

Five or Fewer Made Free Throws

vs. Big Ten

15 Consecutive Made Free Throws Final 15 points scored from FT line Perfect from FT line (min 15 made)

Attempts

10 or Fewer Free Throws Attempted

30 Free Throws Attempted 40 Free Throws Attempted 50 Free Throws Attempted

Individual

10 Made Free Throws

### REBOUNDS Team

50 Rebounds

60 Rebounds

50 vs. Big Ten

Individual

10+ Rebounds 15 Rebounds

20 Rebounds

25 Rebounds

Three Players with 10 Rebounds 12+ Rebounds before halftime

### ASSISTS

### Team

30 or More Assists 25 or More Assists vs. Big Ten

Five or Fewer Assists

Individual

10 Assists

15 Assists

Consecutive games with 10 or more

3 consecutive games with 10 or more

Most assists in back to back games

Most assists in 3 consecutive games

### TURNOVERS

### Team

Five or Fewer Turnovers vs. Big Ten

### STEALS Team

10 or More vs. Big Ten

10+ in consecutive games 10+ in 3 consecutive games

15 or More 0 steals **Individual** 5 Steals

3 Players 3 or more

.714 (35-49), vs. Presbyterian (12/15/07) .648 (35-54), William&Mary (12/9/17)

.653 (32-49), vs. Marquette (11/18/14) .617 (37-60), UMass-Lowell (11/14/14)

(11/29-12/14/13 vs. UNF (.692), vs. Maryland (.521), vs. CCSU (.527), vs. Bryant (.525), vs. NDSU (.529)

.527 (29-55) vs. lowa (2/10/18)

.264 (14-53), vs. Michigan State (2/11/12) .783 (18-23/1st) at Wisconsin (12/2/17) .783 (18-23/1st) at Wisconsin (12/2/17)

10 (10), Jae'Sean Tate vs. Northeastern (11/19/17)

17/29, vs. Maryland (1/11/18)

17/29, vs. Maryland (1/11/18) 0/11, at Indiana (3/2/14)

8, vs. Maryland (1/11/18) 35 (13), vs. Citadel (11/19/17)

35 (13), vs. Citadel (11/19/17) 29 (17), vs. Maryland (1/11/18) 9 (5), at Wisconsin (2/1/14)

26 (33) vs. Illinois (2/4/18) 26 (39) vs. Illinois (2/4/18)

38 (51), vs. Ohio (11/12/13) 5 (13), at Michigan State (2/14/15)

5 (13), at Michigan State (2/14/15) 16 (16-16) vs. Penn State (1/25/18) vs. Stanford (11/24/17) W 79-71

16-16 vs. Penn State (1/25/18)

10 (7), at Rutgers (1/14/18) 33 (26) vs. Illinois (2/4/18)

42 (31), vs. Syracuse (3/24/12) 51 (38) vs. Ohio (11/12/13)

13 (15), Keita Bates Diop vs. Illinois (2/4/18)

51, vs. Robert Morris (11/10/17)

61, vs. Marshall (11/25/16) 51, at Illinois (1/28/16)

11, Keita Bates-Diop (18p/11r) at Purdue (2/7/18)

15, T. Thompson (11p/15r) vs. Northwestern (1/22/17) 22, Herb Williams vs. Marshall (11/28/77)

22, Herb Williams Vs. N

30, Jerry Lucas (3/9/62) Carter, Jent, Robinson, vs. Tenn. State (12/17/90) 12, Trevor Thompson vs. Youngstown St. (12/20/16)

20 ve \/MI (11/22/11)

30, vs. VMI (11/23/11) 25, vs. Maryland (1/11/18)

25, vs. Maryland (1/11/18) 4, Michigan State (2/23/16)

10, JaQuan Lyle vs. Youngstown St. (12/20/16) 16, Shannon Scott vs. Sacred Heart (11/23/14) Shannon Scott: 14 vs. Marquette (11/18/14);

16 vs. Sacred Heart (11/23/14) Shannon Scott: 11 vs UMass-Lowell (11/14/14); 14 vs. Marquette (11/18/14); 16 vs. Sacred Heart (11/23/14)

Marquette (11/18/14); 16 vs. Sacred Heart (11/23/14) 30, Shannon Scott: 14 vs. Marquette (11/18/14); 16 vs. Sacred Heart (11/23/14)

Heart (11/23/14) 41, Shannon Scott: 11 vs UMass-Lowell (11/14/14); 14 vs. Marquette (11/18/14); 16 vs. Sacred Heart (11/23/14)

5 vs. Northwestern (2/9/16) 5 vs. Northwestern (2/9/16)

10, vs. Minnesota (1/20/18) 10, at Wisconsin (12/2/17)

10, at Wisconsin (12/2/17) 10 vs. Illinois (1/3/15); 10 at Minnesota (1/6/15)

10 vs High Point (12/10/14); 10 vs. Morehead St. (12/13/14); 18 vs. NC A&T (12/17/14) 18, vs. NC A&T (12/17/14) vs. Michigan (2/16/16)

7, Jae'Sean Tate vs. Mercer (12/22/15) Scott (3), Craft (3), Ravenel (3) vs. Minnesota (2/20/13) BLOCKS **Road Opener** 10+ Blocks Team 10, at Wisconsin (1/12/17) Ohio State Win 78-68, at Navy (11/11/16) vs. Bia Ten 10, at Wisconsin (1/12/17) Ohio State Loss 55-75, at Connecticut (12/12/15) 0 Blocked Shots vs. Illinois (2/4/18) **Neutral Opener** vs. Illinois (2/4/18) Ohio State Win vs. Bia Ten 6 players with at least 1 block at Nebraska (2/20/16) Ohio State Loss 86-59, vs. No. 17 Gonzaga (11/23/17) 7 players with at least 1 block vs. North Carolina (12/20/14) Veterans Coliseum, Portland, Oregon 3 players with at least 3 blocks Thompson (3), Bell (3), Bates-Diop (3) vs. Youngstown St. (12/20/16) The Last Time an Opponent... Individual SCORING 5, Keita Bates-Diop vs. at Rutgers (1/14/18) 5 Blocks Team 10 Blocks 11. Ken Johnson, vs. Iowa (2/9/00) Scored 100 Points 100, at Maryland (1/16/15) **PLAYER USAGE** 113, LSU (2-OT) (1/15/10) in OT Six Players Used vs. Michigan State (2/21/10) Scored 120 Points 122, Indiana (2/2/59) Seven Players Used vs. Akron (3/15/16) Scored 50 or Fewer Points 40, Youngstown St. (12/20/16) Playing 40 Minutes (non-OT) Marc Loving at Connecticut (12/12/15) Big Ten Opponent 46, vs. Penn State (1/26/16) Aaron Craft at Michigan State (1/7/14) Playing 45 Minutes (OT) Half **FOULS** 50 Points Scored at Halftime 54, Indiana (3/4/17) Three Players Fouled Out Tate, Thompson, Potter, at Maryland (2/11/17) 60 Points Scored at Halftime 61, Illinois (2/17/88) vs. Big Ten Tate, Thompson, Potter, at Maryland (2/11/17) 54 (1), Indiana (3/4/17) 50 Points Scored in Fither Half MARGIN OF VICTORY By a Big Ten Opponent 54 (1), Indiana (3/4/17) 40-Point Victory 111-70 (+41) vs. Marshall (11/25/16) 60 Points Scored in Either Half 63 (2), Penn State (2/16/98) vs. Bia Ten 102-62 (+40), vs. Northwestern (1/10/91) 15 or Fewer Pts Scored before Half 15, at Rutgers (1/14/18) 30-Point Victory 97-62 (+35) vs. William&Mary (12/9/17) By a Big Ten Opponent 15, at Rutgers (1/14/18) vs. Big Ten 84-53 (+31) vs. Nebraska (1/4/14) 20 or Fewer Points Scored during a Half 18 (2), Minnesota (1/20/18) vs. Northwestern (87-54), Nebraska (71-40), 3 30-point Big Ten wins, season 18 (2), Minnesota (1/20/18) By a Big Ten Opponent at Nebraska (79-45) in 2012 Individual 50-Point Victory 97-43 (+54) vs. High Point (12/10/14) 40+ Points by a Player 43, Brandon Paul, Illinois (1/10/12) 60-Point Victory 100-40, vs. UT Martin (12/27/10) 30+ Points by a Player 34, James Palmer, Jr., Nebraksa (1/22/18) 70-Point Victory 116-44, vs. Chicago State (11/30/91) Double-Double (Pts./Reb.) Deshawn Mreeman (10p/10r), vs. Rutgers (2/8/17) 80-Point Victory 88-2, vs. Ohio (2/6/1903) Two Players with 20 Points Johathan Williams (21), Josh Perkins (20), Halftime/Deficits Gonzaga (11/23/17) 20+ Point Lead at Halftime 44-23 (+21), vs. Citadel (11/19/17) Three Players with 20 Points Victor Oladipo (26), Cody Zeller (24), vs. Big Ten 49-26 (+23), at Wisconsin (12/2/17) Christian Watford(20), Indiana (2/10/13) 30+ Deficit at Halftime 48-18 (-30) at Indiana (1/10/16) Two Players with 25 Points Jarrett Stephens (25) and Joe Crispin (25), 20+ Deficit at Halftime 48-18 (-30) at Indiana (1/10/16) Penn State (2/12/00) 30-Point Lead at Halftime 47-17 (+30), vs. Northeastern (11/19/17) Player scored 20+ Points off the Bench 23, Zach Morley, Wisconsin (3/11/05) 10-Point Halftime Deficit Overcome -13, Michigan (12/4/17), down 43-30, W 71-62 **Double Figures** 10-Point Deficit Overcome (any point) -20 Michigan (12/4/17), down 43-23 1:31-1st W 71-62 Five Players in Double Figures Northwestern (1/17/18); Law (14), Skelly (11), Lindsey (13), 20-Point Halftime Deficit Overcome -20, vs. Penn State (3/3/01) McIntosh (10), Gaines (10). 20-Point Deficit Overcome -20, Michigan (12/4/17), down 43-23 1:31-1st W 71-62 By Big Ten Opponent Northwestern (1/17/18); Law (14), Skelly (11), Lindsey (13), -15, vs. Illinois (2/4/18), 30-15 (1st), W 75-67 15-19 Point Deficit Overcome McIntosh (10), Gaines (10). **VS. RANKED OPPONENTS** Six Players in Double Figures Iowa (2/14/98); Davis (13), Galloway (13), Bowen (15), **Ohio State Played a Ranked Opponent** Oliver (12), McCausland (16), Luehrsmann (10) 64-63, at No. 3 Purdue (2/7/18) Ohio State Win Zero Players in Double Figures Louisiana-Monroe (12/27/13) Ohio State Loss 86-72, vs. No. 5 North Carolina (12/23/17) FIELD GOALS Ohio State Played an AP No. 1-Ranked Team 30 Field Goals 31 (53) Gonzaga (11/23/17) Ohio State Win 80-64, vs. No. 1 Michigan State (1/7/18) By Big Ten Opponent 34 (58) Indiana (3/4/17) Ohio State Loss 81-68, vs. No. 1 Indiana (2/10/13) 31 (75), Illinois (2-OT) (3/13/10) Ohio State Played an AP Top 5 Team in OT 20 or Fewer Field Goals 20 (47), Purdue (2/8/18) Ohio State Win 64-63, at No. 3 Purdue (2/7/18) By Big Ten Opponent 20 (47), Purdue (2/8/18) Ohio State Loss 86-72, vs. No. 5 North Carolina (12/23/17) 15 or Fewer Field Goals 14 (51), W. Carolina (11/21/16) vs. Big Ten 81-54, vs. No. 2 Michigan State (3/11/16) By Big Ten Opponent 15 (53), at Illinois (2/15/14) Ohio State Played an AP Top 10 Team 5, Sacred Heart (11/23/14) 1-5 2-pt FGs made in a half 64-63, at No. 3 Purdue (2/7/18) Ohio State Win 1, UTPA-1st (12/3/11) Ohio State Loss 86-72, vs. No. 5 North Carolina (12/23/17) Field Goal Attempts **Ohio State was Ranked** 40 (18), Delaware State (12/19/09) 40 or Fewer Attempts AP No. 1 No. 1 vs. Kentucky (3/25/11) 70+ Attempts 71 (23), Citadel (11/19/17) AP Top 10 No. 3, vs. Iowa (1/12/14) By Big Ten Opponent 73 (36), Wisconsin (1/12/17) OVERTIME 91 (36), George Mason (12/9/95) 80 Attempts Overtime Game 90 Attempts 91 (36), George Mason (12/9/95) Ohio State Home Win 72-63, Akron (3/16/16) Field Goal Percentage Ohio State Home Loss 79-77, Florida Atlantic (12/6/16) 70 Percent Shooting .733 (33-45), Michigan State (2/7/04) Ohio State Neutral Win 75-72, vs. Virginia Commonwealth (3/19/15) 60 Percent Shooting .667 (34-51), at Michigan State (3/5/16) Ohio State Neutral Loss 67-66, vs. Butler (11/26/17) .667 (34-51), at Michigan State (3/5/16) by Big Ten Opponent Ohio State Away Win 65-62, at Nebraska (2/20/16) 50 Percent Shooting .583 (28-48), Penn State (1/25/18) Ohio State Away Loss 72-68, at Michigan State (1/7/14) by Big Ten Opponent .583 (28-48), Penn State (1/25/18) **Double Overtime Game** .288 (17-59), at Rutgers (1/14/18) Under 30 Pct. Shooting Ohio State Win 97-95, vs. Indiana (2/17/91) .288 (17-59), at Rutgers (1/14/18) by Big Ten Opponent Ohio State Loss 74-72, vs. Siena (3/20/09) Consecutive Opps. Under 30 Pct. Shooting .275 (14-51) W. Carolina (11/21/16); **Triple Overtime Game** .295 (18-61) Jackson State (11/23/16) 93-92, vs. Purdue (3/5/81) Ohio State Win Under 20 Pct. Shooting .185 (10-54) vs. La.-Monroe (12/27/13) Ohio State Loss 97-96, vs. Rutgers (12/30/78) Under 20 Pct. Shooting/Half .172 (5-29/2nd) Michigan (12/4/17) OSU W 71-62 **One-Point Games** THREE-POINTERS Ohio State Home Win 49-48, Wisconsin (2/25/07) 10 Three-Pointers 11 (14). Penn State (1/25/18) Ohio State Home Loss 58-57. Nebraska (2/18/17) By Big Ten Opponent 11 (14) Penn State (1/25/18) 69-68, vs. Michigan (3/22/07) Ohio State Neutral Win 17 Three-Pointers 17 (35), UMBC (12/29/07) at Big Ten Tournament, Indianapolis By Big Ten Opponent 16 (26), Purdue (2/7/98) Ohio State Neutral Loss 67-66 vs. Butler (11/26/17) Zero Three-Pointers 0/12, Lamar (12/20/11) PK80, Portland, Oregon By Big Ten Opponent 0/10, Michigan (3/3/92) Ohio State Away Win 71-70, at Penn State (2/28/17) More 3s than 2s 13/10, Citadel (11/19/17) Ohio State Away Loss 55-56, at Penn State (3/1/97) 10/9 at No. 5 Louisville (12/2/14); Back to Back teams with more 3s than 2s OPENERS 11/7 vs. Colgate (12/6/14)

Equal 3s and 2s

**Home Openers** 

Ohio State Win

Ohio State Loss

95-64, vs. Robert Morris (11/10/17)

59-57, vs. Notre Dame (11/16/99)

13 each, North Carolina (12/23/17)

Back to Back to Back with 10+ 3-Pointers 13 (43) The Citadel (12/19/17); Halftime/Deficits 13 (25) North Carolina (12/23/17) 30-Point Lead at Halftime 48-18, Indiana (1/10/16) **Three-Point Attempts** 20-Point Lead at Halftime 48-18, Indiana (1/10/16) 40 or More Attempts 43 (13) Citadel (11/19/17) By Big Ten Opponent 48-18, Indiana (1/10/16) 12 (36-24) at Virginia (11/30/16) W 63-61 30 or More Attempts 33 (9) Miami. Ohio (12/30/17) Comback Win down 10+ at half By Big Ten Opponent 31 (11) Penn State (2/18/17) 15 (54-39), 2nd 3:51, Butler (11/26/17) W 67-66-ot Comeback Win After Trailing by 10+ 25 or More Attempts 28 (9) Illinois (2/4/18) Trailed OSU by 10+ (any point) 18 (82-64), Final, Iowa (2/10/18) OSU W By Big Ten Opponent 28 (9) Illinois (2/4/18) Tailed OSU by 15+ (any point) 18 (82-64), Final, Iowa (2/10/18) OSU W 10 or Fewer Attempts 9, Jackson State (11/18/11) By Big Ten Opponent 5, Michigan State (2/15/11) MISCELLANEOUS-Ohio State 44. vs. Citadel (11/19/17) 30+ Ohio State Bench Points **FREE THROWS** by Opponent 32. Indiana (1/30/18) 40+ Bench Points 44, vs. Citadel (11/19/17) Team 50+ Bench Points 25 Free Throws Made 25 (31), Purdue (1/21/16) 51 vs. High Point (12/10/14) By Big Ten Opponent 25 (31), Purdue (1/21/16) 60+ Points in the Paint 66 vs. Robert Morris (11/10/17) 32 (38), Wisconsin (2/14/04) 50+ Points in the Paint 66 vs. Robert Morris (11/10/17) 30 Free Throws 5 (10), Northwestern (1/17/18) 10+ Players Score 5 or Fewer Made Free Throws 10 at Iowa (1/4/18) By Big Ten Opponent 5 (10), Northwestern (1/17/18) 10+ Offensive Rebounds-Ind. 11 (18 total rebs.), Jared Sullinger at NW (2/29/12) Perfect from Foul Line (at least 10 made) 15/15, Towson (11/15/04) 10 Steals and 10 Blocks 13/10 vs. Bryant (12/11/13) 0 Free Throws 0 (0) Wisconsin (1/29/13) 10 Assists and 10 Blocks 17/11 vs. North Carolina (12/20/14) 13/13 vs. Michigan (2/6/07) Attemnts vs. Big Ten 5 or Fewer Free Throws Attempted 5(2), Penn State (1/26/16) 10 Assists and 10 Steals 13/11 vs. Appalachian State (12/16/17) By Big Ten Opponent 5(2), Penn State (1/26/16) vs. Bia Ten 19/10 at Wisconsin (12/2/17) 10 or Fewer Free Throws Attempted 10 (5), Northwestern (1/17/18) 10 Asts., 10 Steals, 10 Blocks 16/13/10 vs. Bryant (12/11/13) 20 Assists and 10 Blocks By Big Ten Opponent 10 (5), Northwestern (1/17/18) 22/11 vs. St. Francis, Pa. (11/28/09) 30 Free Throws Attempted 30 (21), Stanford (11/24/17) 20 Assists and 10 Steals 22/12 vs. St. Francis, Pa. (11/28/09) By Big Ten Opponent 31 (18) Illinois (1/28/16) vs Rig Ten 23/10 at Minnesota (1/6/15) 20 Asts., 10 Steals, 10 Blocks 46. Wisconsin (2/6/02) 22/12/11 vs. St. Francis, Pa. (11/28/09) 40 Free Throws Attempted By Big Ten Opponent 46, Wisconsin (2/6/02) 35+ Lead in a game 35 (97-62) Final, William&Mary (12/9/17) 0 free throws attempted Wisconsin (1/29/13) vs. Big Ten 35 (63-28) 15:31 (2) at Wisconsin (12/2/17) Individual 40+ Lead in game 40 (94-54) 3:09 (2) vs. William&Mary (12/9/17) Perfect From Foul Line (min. 10 FTA) 10-10, Theo Pinson, North Carolina (12/23/17) 25+ Rebound Margin 28. (51-23) vs. Robert Morris (11/10/17) 20 (22), Glenn Robinson, Purdue (2/23/94) 25+Point Differential 1st to 2nd half +28, vs. Minnesota (2/22/14) 18 pts 1st, 46 pts 2nd 20 Free Throws 15 Free Throws 16 (18), D. Harris (2/14/04) 10 Players with 10+ mins in a game 10, vs. Citadel (11/19/17) **REBOUNDS** 10 Players with 2+ Rebs in a game 10 vs. Citadel (11/19/17) OSU more FT pts than 2-pt basket pts. 38 FTs (38-51), 13 2-pters (26 pts) 50 Rebounds 53, vs. North Carolina (12/20/14) vs. Ohio (11/12/13) 14. Presbyterian (12/15/07) OSU player more assists than opponent JaQuan Lyle (11) vs. Jackson State (9) (11/23/16) 15 or Fewer Individual OSU player with assists equal to opponent C.J. Jackson (6) vs. Appalachian State (12/16/17) 10+ Rebounds 10, Derek Pardon, Northwestern (1/17/18) OSU player made 1st career FGA Kaleb Wesson (2) vs. Robert Morris (11/10/17): 15+ Rebounds 15, Leron Black, Illinois (1/1/17) Kyle Young (2) vs. Robert Morris (11/10/17) ASSISTS JaQuan Lyle (3 ptr) vs. Mt. St. Mary's (11/15/15); OSU player 1st made career FGA (3 ptr) Austin Grandstaff (3 ptr) vs. Mt. St. Marv's (11/15/15) Team Five or Fewer Assists 5, W. Carolina (11/21/16) OSU player outscores opp. in a half D. Thomas (18 pts) vs. Nebraska (17) (1/2/13) (1st) Individual OSU player ties opp in total rebounds Jared Sulligner (18 rebs.), NW 18 rebs. at NW 10 Assists 10, Austin Williams, NC A&T (12/17/14) (2/29/12)By Big Ten Opponent OSU 0 bench points at Maryland (2/11/17) 10, Lewis Jackson vs. Purdue (3/8/12) 15 Assists 15, Tony Miller, Marquette (12/12/93) OSU More TOs than FGs vs. Michigan State (2/11/12), 15 TOs, 14 FGs **TURNOVERS** OSU More 3FGs than 2FGs vs. Maryland (1/11/18) 17 3FGs, 15 2FGs (W, 91-69) OSU Win when trailing at 5:00 (2nd half) vs. Purdue (2/7/18), -5 (58-53), W 64-63 Team Five or Fewer Turnovers 5, at Rutgers (1/14/18) OSU Loss when leading at 5:00 (2nd half) vs. Butler (11/26/17), +15 (54-39), L 67-66-OT By Big Ten Opponent 5, at Rutgers (1/14/18) OSU started each half with a 12-0 run vs. La.-Monroe (12/27/13), 1st 12-0, 2nd 15-0 25 Turnovers 25. Mercer (12/22/15) 2 OSU players outscore opponent vs. La.-Monroe (12/27/13), 32 (Smith Jr.-17, Ross-15), By Big Ten Opponent 27, Nebraska (1/21/12) ULM 31 (OSU W 71-31) 30 Turnovers 33, Denver (12/7/00) Back-to-Back Road wins vs. AP Top 25 at No. 14 Wisconsin (W, 59-58, 2/1/14), Individual at No. 17 Iowa (W, 76-69, 2/4/14) 10 Turnovers 10, Corey Hemphill, Tennessee Tech (11/24/98) Back-to-Back Home wins vs. AP Top 25 vs. No. 23 Indiana (W, 82-70, 1/25/15), **STEALS** vs. No. 16 Maryland (W, 80-56), 1/30/15) Player with 15+ pts, 6 asts, 6 stls Aaron Craft at Iowa (2/4/14): 17 pts, 6 asts, 6 stls Team 10 or More 12. UCI A (12/17/16) vs. Illinois (19-0 run to end 1st. 1-0 start 2nd. 2/4/18) OSU went on 20-0 run By Big Ten Opponent 11. Minnesota (1/6/15) Held Opponent Scoreless for 10+ Mins 11:31 vs. Illinois (2/4/18), last 10:11 (1st), 1st 1:20 (2nd) Individual OSU with 0 Fast Break Points vs. Gonzaga (11/23/17) 5 Steals by a Player 5, Aaron Holiday, UCLA (12/17/16) OSU with 0 pts. off opp. Turnovers vs. Providence (11/17/16) BLOCKS OSU Bench outscores Starters 46/22 at Wisconsin (2/4/16) 10+ Team OSU Player was B1G POW Keita Bates-Diop (1/15/18) 12. Minnesota (1/8/17) By Big Ten Opponent 12, Minnesota (1/8/17) OSU Player was B1G FOW Kaleh Wesson (1/22/18) OSU Player was both B1G POW and FOW D'Angelo Russell (1/26/15) Zero Blocked Shots Illinois (2/4/18) By Big Ten Opponent Illinois (2/4/18) 3 Consecutive Games 0 Blocks Mercer, SCSU, Minnesota (2015-16) MISCELLANEOUS-Opponent 4 Consecutive Games 0 Blocks Mercer, SCSU, Minnesota, Illinois (2015-16) 0 Pts off Turnovers vs. La.-Monroe (12/27/13) Big Ten Back-to-Back Big Ten games 0 blocks Minnesota (12/30/15) Illinois (1/3/16) vs. Michigan State (3/16/13) More TOs than FGs Individual Youngstown St. (12/20/16), 15 TOs, 13 FGs 5 Blocks 7, A.J. Hammons, at Purdue (2/4/15) Big Ten Minnesota (2/20/13), 24 TOs, 14 FGs **PLAYER USAGE** 2X more TOs than FGs Nebraska (1/21/12) 27 TOs, 13 FGs Six Players Used Villanova (2/18/04) Both Teams 0 bench points

Ohio State at Illinois (1/10/12) Both Teams 0 blocks Ohio State vs. Illinois (2/4/18) O Fast Break Pts at Wisconsin (12/2/17) Both Teams O Fast Break Pts Ohio State vs. Rutgers (3/8/17) 0 Bench Points Purdue (2/7/18) More Bench Points than Starters Radford (11/12/17, 46 bench/36 starters) Wyoming (11/25/13, 34 1st half pts, 16 in 2nd half) 2nd half with 1/2 of 1st half points No player with more than 2 FGs La.-Monroe (12/27/13) 12, La.-Monroe (12/27/13) 10 Players with 10+ mins in a game

12, Shannon Scott (OSU); 10, Austin Williams,

NC A&T (12/17/14)

Both an OSU an OPP player with 10+ assists

2017-18 Ohio State Men's Basketball-16

Northwestern (1/29/11)

100-65 (+35), at Maryland (1/16/15)

112-71 (+41), BYU (12/22/65)

111-64 (+47), Illinois (2/10/56)

Nike Sibande, Jake Wright, Miami, Ohio (12/30/17)

D. Jack, B. Taylor, S. Garner-vs. Penn State (3/10/16)

Ndour, J. Smith, R. Johnson, Setty, Hall-Ohio (11/12/13)

Ndour, J. Smith, R. Johnson, Setty, Hall-Ohio (11/12/13)

Seven Players Used

**FOULS** 

Playing 40 Minutes (non-OT)

Three Players Fouled Out

Four Players Fouled Out

Five Players Fouled Out

MARGIN OF VICTORY

30-Point Victory

40-Point Victory

By Big Ten Opponent



### 2017-18 Ohio State Basketball Buckeyes Combined Team Statistics (as of Feb 11, 2018) All games



RECORD:	OVERALL	HOME	AWAY	NEUTRAL
ALL GAMES	22-5	15-2	5-0	2-3
CONFERENCE	13-1	7-1	5-0	1-0
NON-CONFERENCE	9-4	8-1	0-0	1-3

					Total		3-Poir	nt	F-Thro	W		Rebou	ınds									
##	Player	gp-gs	min	avg	fg-fga	fg%	3fg-fga	3fg%	ft-fta	ft%	off	def	tot	avg	pf	dq	а	to	blk	stl	pts	avg
33	Bates-Diop, Keita	27-27	871	32.3	199-392	.508	50-136	.368	90-110	.818	39	203	242	9.0	49	0	44	46	43	26	538	19.9
01	Tate, Jae'Sean	27-27	803	29.7	137-249	.550	7-28	.250	61-101	.604	30	127	157	5.8	83	4	78	59	15	30	342	12.7
03	Jackson, C.J.	27-25	820	30.4	110-263	.418	50-129	.388	68-83	.819	14	92	106	3.9	60	1	115	64	6	28	338	12.5
34	Wesson, Kaleb	26-23	552	21.2	98-172	.570	4-13	.308	89-118	.754	63	75	138	5.3	76	4	26	26	17	14	289	11.1
15	Williams, Kam	24-16	536	22.3	71-146	.486	31-67	.463	20-25	.800	3	44	47	2.0	19	0	13	15	1	12	193	8.0
00	Potter, Micah	23-4	247	10.7	39-76	.513	4-15	.267	18-23	.783	25	35	60	2.6	32	1	10	9	9	3	100	4.3
13	Dakich, Andrew	27-0	486	18.0	32-59	.542	14-29	.483	12-16	.750	9	40	49	1.8	28	0	58	26	1	22	90	3.3
02	Jallow, Musa	27-10	427	15.8	29-72	.403	11-40	.275	4-8	.500	14	29	43	1.6	41	0	26	26	4	16	73	2.7
24	Wesson, Andre	27-3	460	17.0	24-68	.353	13-45	.289	10-15	.667	15	32	47	1.7	56	1	29	32	3	7	71	2.6
25	Young, Kyle	22-0	181	8.2	16-34	.471	1-9	.111	5-10	.500	14	19	33	1.5	14	0	4	9	2	5	38	1.7
14	Lane, Joey	9-0	24	2.7	2-10	.200	1-6	.167	3-4	.750	0	3	3	0.3	3	0	2	2	0	1	8	0.9
45	Fulton, Connor	4-0	9	2.3	0-2	.000	0-2	.000	1-2	.500	0	1	1	0.3	0	0	0	1	0	0	1	0.3
43	Lehmann, Matt	4-0	9	2.3	0-3	.000	0-3	.000	0-0	.000	0	1	1	0.3	1	0	0	1	0	0	0	0.0
	Team										29	36	65		1			5				
	Total	27	5425		757-1546	.490	186-522	.356	381-515	.740	255	737	992	36.7	463	11	405	321	101	164	2081	77.1
	Opponents	27	5425		632-1540	.410	216-635	.340	302-423	.714	234	600	834	30.9	487	16	316	343	66	132	1782	66.0

TEAM STATISTICS	OSU	OPP	_	Date	Opponent		Score	Att.
SCORING	2081	1782		11/10/17	ROBERT MORRIS	W	95-64	11128
Points per game	77.1	66.0		11/12/17	RADFORD	W	82-72	10425
Scoring margin	+11.1	-		11/16/17	TEXAS SOUTHERN	W	82-64	9984
FIELD GOALS-ATT	757-1546	632-1540		11/19/17	NORTHEASTERN	W	80-55	10779
Field goal pct	.490	.410		11/23/17	vs Gonzaga	L	59-86	7878
3 POINT FG-ATT	186-522	216-635		11/24/17	vs Stanford	W	79-71	14274
3-point FG pct	.356	.340		11/26/17	vs Butler	Lot	66-67	5910
3-pt FG made per game	6.9	8.0		11/29/17	CLEMSON	L	65-79	17189
FREE THROWS-ATT	381-515	302-423	*	12/2/17	at Wisconsin	W	83-58	17287
Free throw pct	.740	.714	*	12/4/17	MICHIGAN	W	71-62	12546
F-Throws made per game	14.1	11.2		12/9/17	WILLIAM & MARY	W	97-62	11158
REBOUNDS	992	834		12/16/17	APPALACHIAN STATE	W	80-67	12616
Rebounds per game	36.7	30.9		12/19/17	THE CITADEL	W	94-65	10752
Rebounding margin	+5.9	-		12/23/17	vs North Carolina	L	72-86	8119
ASSISTS	405	316		12/30/17	MIAMI (OHIO)	W	72-59	15131
Assists per game	15.0	11.7	*	01/04/18	at Iowa	W	92-81	10933
TURNOVERS	321	343	*	01/07/18	MICHIGAN STATE	W	80-64	17599
Turnovers per game	11.9	12.7	*	01/11/18	MARYLAND	W	91-69	12014
Turnover margin	+0.8	-	*	1/14/18	at Rutgers	W	68-46	7476
Assist/turnover ratio	1.3	0.9	*	01/17/18	at Northwestern	W	71-65	6018
STEALS	164	132	*	1/20/18	vs MINNESOTA	W	67-49	4136
Steals per game	6.1	4.9	*	01/22/18	NEBRASKA	W	64-59	10918
BLOCKS	101	66	*	01/25/18	PENN STATE	L	79-82	13464
Blocks per game	3.7	2.4	*	01/30/18	INDIANA	W	71-56	14041
ATTENDANCE	227296	96835	*	02/04/18	ILLINOIS	W	75-67	18743
Home games-Avg/Game	17-13370	5-11304	*	02/07/18	at Purdue	W	64-63	14804
Neutral site-Avg/Game	-	5-8063	*	02/10/18	IOWA	W	82-64	18809

Score by Periods	1st	2nd	OT	Totals
Buckeyes	1010	1064	7	2081
Opponents	793	981	8	1782

<sup>\* -</sup> Conference game



### 2017-18 Ohio State Basketball Buckeyes Combined Team Statistics (as of Feb 11, 2018) Conference games



RECORD:	OVERALL	HOME	AWAY	NEUTRAL
ALL GAMES	13-1	7-1	5-0	1-0
CONFERENCE	13-1	7-1	5-0	1-0
NON-CONFERENCE	0-0	0-0	0-0	0-0

					Total		3-Poir	nt	F-Thro	w		Rebou	ınds									
##	Player	gp-gs	min	avg	fg-fga	fg%	3fg-fga	3fg%	ft-fta	ft%	off	def	tot	avg	pf	dq	a	to	blk	stl	pts	avg
33	Bates-Diop, Keita	14-14	464	33.1	107-209	.512	25-67	.373	53-63	.841	19	113	132	9.4	23	0	28	19	21	11	292	20.9
01	Tate, Jae'Sean	14-14	425	30.4	69-128	.539	5-16	.313	41-62	.661	17	59	76	5.4	41	1	38	26	11	20	184	13.1
03	Jackson, C.J.	14-12	426	30.4	52-132	.394	23-67	.343	34-42	.810	8	46	54	3.9	31	0	56	25	2	12	161	11.5
34	Wesson, Kaleb	14-14	285	20.4	54-91	.593	2-6	.333	40-52	.769	35	42	77	5.5	39	1	16	15	10	6	150	10.7
15	Williams, Kam	11-11	257	23.4	36-61	.590	12-23	.522	6-8	.750	0	29	29	2.6	11	0	6	6	1	5	90	8.2
00	Potter, Micah	13-0	125	9.6	22-43	.512	4-10	.400	8-10	.800	10	16	26	2.0	24	0	2	3	3	0	56	4.3
13	Dakich, Andrew	14-0	286	20.4	17-36	.472	8-20	.400	1-4	.250	5	18	23	1.6	19	0	31	10	0	16	43	3.1
24	Wesson, Andre	14-3	280	20.0	13-33	.394	9-26	.346	3-5	.600	4	17	21	1.5	36	1	19	16	2	5	38	2.7
25	Young, Kyle	11-0	84	7.6	8-15	.533	0-3	.000	4-6	.667	4	9	13	1.2	9	0	3	4	0	4	20	1.8
02	Jallow, Musa	14-2	157	11.2	7-17	.412	3-11	.273	2-4	.500	3	16	19	1.4	11	0	12	11	2	5	19	1.4
14	Lane, Joey	3-0	7	2.3	2-4	.500	1-2	.500	0-0	.000	0	0	0	0.0	1	0	1	2	0	0	5	1.7
43	Lehmann, Matt	1-0	2	2.0	0-0	.000	0-0	.000	0-0	.000	0	1	1	1.0	1	0	0	1	0	0	0	0.0
45	Fulton, Connor	1-0	2	2.0	0-0	.000	0-0	.000	0-0	.000	0	0	0	0.0	0	0	0	0	0	0	0	0.0
	Team										13	21	34					4				
	Total	14	2800		387-769	.503	92-251	.367	192-256	.750	118	387	505	36.1	246	3	212	142	52	84	1058	75.6
	Opponents	14	2800		313-779	.402	105-308	.341	154-224	.688	117	294	411	29.4	223	6	162	144	35	58	885	63.2

TEAM STATISTICS	OSU	OPP
SCORING	1058	885
Points per game	75.6	63.2
Scoring margin	+12.4	-
FIELD ĞOALŠ-ATT	387-769	313-779
Field goal pct	.503	.402
3 POINT FG-ATT	92-251	105-308
3-point FG pct	.367	.341
3-pt FG made per game	6.6	7.5
FREE THROWS-ATT	192-256	154-224
Free throw pct	.750	.688
F-Throws made per game	13.7	11.0
REBOUNDS	505	411
Rebounds per game	36.1	29.4
Rebounding margin	+6.7	-
ASSISTS	212	162
Assists per game	15.1	11.6
TURNOVERS	142	144
Turnovers per game	10.1	10.3
Turnover margin	+0.1	-
Assist/turnover ratio	1.5	1.1
STEALS	84	58
Steals per game	6.0	4.1
BLOCKS	52	35
Blocks per game	3.7	2.5
ATTENDANCE	118134	60654
Home games-Avg/Game	8-14767	5-11304
Neutral site-Avg/Game	-	1-4136

Score by Periods	1st	2nd	lotals
Buckeyes	513	545	1058
Opponents	409	476	885

	Date	Opponent		Score	Att.
*	12/2/17	at Wisconsin	W	83-58	17287
*	12/4/17	MICHIGAN	W	71-62	12546
*	01/04/18	at Iowa	W	92-81	10933
*	01/07/18	MICHIGAN STATE	W	80-64	17599
*	01/11/18	MARYLAND	W	91-69	12014
*	1/14/18	at Rutgers	W	68-46	7476
*	01/17/18	at Northwestern	W	71-65	6018
*	1/20/18	vs MINNESOTA	W	67-49	4136
*	01/22/18	NEBRASKA	W	64-59	10918
*	01/25/18	PENN STATE	L	79-82	13464
*	01/30/18	INDIANA	W	71-56	14041
*	02/04/18	ILLINOIS	W	75-67	18743
*	02/07/18	at Purdue	W	64-63	14804
*	02/10/18	IOWA	W	82-64	18809

<sup>\* -</sup> Conference game

# **2017-18 Comparison Statistics**



# 2017-18 Ohio State Basketball Buckeyes Team Game-by-Game Comparison (as of Feb 11, 2018) All games

Opponent	1st	2nd	Score	Mar	Total FG	FG Pct	3-Pointers	3FG Pct	Free Throws	FT Pct	Rebounds	spur	Assist	T/Over	Block	Steal	Fouls
ROBERT MORRIS	46/26	49/38	95-64	+31	40-67/23-65	.597/.354	5-18/10-25	.278/.400	10-16/8-10	.625/.800	51/55	+29	16/12	19/18	8/2	8/7	13/22
RADFORD	44/34	38/38	82-72	+10	29-67/24-59	.433/.407	8-27/11-22	.296/.500	16-22/13-17	.727/.765	45/33	+12	10/9	15/15	4/3	9/9	19/26
TEXAS SOUTHERN	42/29	40/35	82-64	+18	30-65/22-53	.462/.415	9-28/6-22	.321/.273	13-16/14-15	.813/.933	39/30	6+	19/12	10/16	4/3	2/2	17/17
NORTHEASTERN	47/17	33/38	80-55	+25	28-56/20-56	.500/.357	3-15/7-26	.200/.269	21-27/8-10	.778/.800	38/29	6+	13/12	9/16	5/1	8/3	13/22
Gonzaga	31/44	28/42	29-86	(27)	19-55/31-53	.345/.585	6-20/12-25	.300/.480	15-22/12-18	.682/.667	31/35	(4)	14/14	15/13	2/2	4/6	18/21
Stanford	32/32	47/39	79-71	8+	25-61/22-61	.410/.361	9-21/6-21	.429/.286	20-25/21-30	.800/.700	43/38	42	13/11	14/13	3/4	3/6	25/25
Butler	24/21	35/38	<i>19-99</i>	$\Xi$	24-52/25-69	.462/.362	5-15/6-31	.333/.194	13-18/11-20	.722/.550	41/37	+4	13/8	24/14	2/2	4/11	21/26
CLEMSON	37/30	28/49	62-29	(14)	24-55/29-52	.436/.558	9-21/10-19	.429/.526	8-16/11-13	.500/.846	30/30		15/16	14/11	4/6	3/5	13/14
Wisconsin	49/26	34/32	83-28	+25	31-47/19-49	.660/.388	7-13/10-27	.538/.370	14-19/10-12	.737/.833	32/18	+14	19/10	13/13	3/1	10/5	16/18
MICHIGAN	30/43	41/19	71-62	6+	22-45/22-59	.489/.373	5-14/8-28	.357/.286	22-29/10-14	.759/.714	35/32	+3	12/13	10/8	4/0	4/5	18/20
WILLIAM & MARY	48/32	49/30	97-62	+35	35-54/27-52	.648/.519	11-21/5-16	.524/.313	16-23/3-6	.696/.500	31/19	+12	19/13	11/18	3/1	7/3	12/20
APPALACHIAN STATE	40/27	40/40	29-08	+13	30-57/25-53	.526/.472	3-14/3-19	.214/.158	17-23/14-20	.739/.700	30/34	(4)	13/6	11/18	3/0	11/4	20/22
THE CITADEL	44/23	50/42	94-65	+29	37-74/23-71	.500/.324	13-35/13-43	.371/.302	8-9/6-2	.778/.750	47/39	<b>&amp;</b>	27/13	12/16	4/1	1/6	12/12
North Carolina	27/41	45/45	72-86	(14)	26-59/26-57	.441/.456	5-16/13-25	.313/.520	15-19/21-25	.789/.840	25/39	(14)	11/17	14/17	2/2	9/6	23/17
MIAMI (OHIO)	35/28	37/31	72-59	+13	23-55/22-60	.418/.367	8-20/9-33	.400/.273	18-23/6-7	.783/.857	36/38	(2)	10/11	11/14	5/1	4/5	11/20
Iowa	46/32	46/49	92-81	+1	35-66/29-68	.530/.426	7-20/7-17	.350/.412	15-23/16-23	.652/.696	38/40	(2)	16/17	9/11	2/2	1/9	22/20
MICHIGAN STATE	41/29	39/35	80-64	+16	31-59/23-59	.525/.390	7-15/7-25	.467/.280	11-17/11-13	.647/.846	33/38	(2)	15/13	6/12	4/1	6/3	18/17
MARYLAND	44/32	47/37	69-16	+22	32-57/22-60	.561/.367	17-29/8-22	.586/.364	10-12/17-26	.833/.654	33/32	(2)	25/12	2/6	6/4	3/7	18/12
Rutgers	28/15	40/31	68-46	+22	27-58/17-59	.466/.288	7-21/6-18	.333/.333	7-10/6-11	.700/.545	46/30	+16	14/6	11/5	6/4	4/4	18/10
Northwestern	33/25	38/40	71-65	9+	26-55/26-58	.473/.448	6-17/8-27	.353/.296	13-17/5-10	.765/.500	38/25	+13	17/19	12/10	3/6	7/5	13/14
MINNESOTA	38/31	29/18	67-49	+18	27-66/18-47	.409/.383	4-20/3-14	.200/.214	9-10/10-20	.900/.500	41/34	+7	11/8	8/15	5/2	10/3	18/11
NEBRASKA	24/22	40/37	64-59	+2	23-52/21-54	.442/.389	2-14/8-29	.143/.276	16-23/9-11	.696/.818	36/31	+2	14/6	01/9	2/3	4/3	15/20
PENN STATE	37/38	42/44	79-82	(3)	28-50/28-48	.560/.583	7-15/11-14	.467/.786	16-16/15-20	1000/.750	25/21	+4	12/10	11/10	4/1	5/2	16/13
INDIANA	38/23	33/33	71-56	+15	29-52/20-55	.558/.364	5-17/6-19	.294/.316	8-10/10-18	.800/.556	39/26	+13	13/11	14/8	0/9	2/2	19/13
ILLINOIS	34/30	41/37	75-67	8+	23-50/23-57	.460/.404	3-16/9-28	.188/.321	26-33/12-17	.788/.706	45/22	+23	11/11	15/11	0/0	2/8	18/23
Purdue	29/31	35/32	64-63	+	24-57/20-47	.421/.426	6-18/8-20	.333/.400	10-16/15-19	.625/.789	31/30	+	15/14	8/12	1/4	7/5	20/14
IOWA	42/32	40/32	82-64	+18	29-55/25-59	.527/.424	9-22/6-20	.409/.300	15-21/8-10	.714/.800	33/29	+4	18/12	10/12	3/4	8/2	17/18

Note: Game totals are displayed in the format TEAM/OPPONENT for each category



# 2017-18 Highs and Lows



2017-18 Ohio State Basketball Buckeyes Player High/Low Analysis (as of Feb 11, 2018) All games





2017-18 Ohio State Basketball Buckeyes Opponent High/Low Analysis (as of Feb 11, 2018) All games



### Buckeyes - INDIVIDUAL GAME HIGHS

Points	35		Bates-Diop, Keita vs Illinois (02/04/18)
	32		Bates-Diop, Keita vs Michigan State (01/07/18)
Field Goals Made	12		Bates-Diop, Keita vs Michigan State (01/07/18)
Field Goal Att.	21		Bates-Diop, Keita vs MINNESOTA (1/20/18)
	21		Bates-Diop, Keita vs Michigan State (01/07/18)
FG Pct (min 5 made)	1.000	(10-10)	Tate, Jae'Sean vs Northeastern (11/19/17)
	1.000	(7-7)	Wesson, Kaleb vs Indiana (01/30/18)
	1.000	(5-5)	Potter, Micah at Northwestern (01/17/18)
3-Point FG Made	6		Bates-Diop, Keita vs Maryland (01/11/18)
3-Point FG Att.	9		Bates-Diop, Keita vs Clemson (11/29/17)
	9		Jackson, C.J. vs Texas Southern (11/16/17)
3-Pt FG Pct (min 4 made)	.800	(4-5)	Jackson, C.J. vs William & Mary (12/9/17)
Free Throws Made	13		Bates-Diop, Keita vs Illinois (02/04/18)
Free Throw Att.	15		Bates-Diop, Keita vs Illinois (02/04/18)
FT Pct (min 8 made)	1.000	(8-8)	Jackson, C.J. vs Butler (11/26/17)
Rebounds	13		Bates-Diop, Keita vs Illinois (02/04/18)
	13		Bates-Diop, Keita vs Indiana (01/30/18)
	13		Bates-Diop, Keita at Iowa (01/04/18)
Assists	9		Jackson, C.J. vs Texas Southern (11/16/17)
Steals	4		Tate, Jae'Sean at Purdue (02/07/18)
	4		Bates-Diop, Keita vs Appalachian State (12/16/17)
	4		Tate, Jae'Sean at Wisconsin (12/2/17)
	4		Jallow, Musa vs Texas Southern (11/16/17)
Blocked Shots	5		Bates-Diop, Keita at Rutgers (1/14/18)



### OPPONENT INDIVIDUAL GAME HIGHS

Points	34		Palmer Jr., James vs Nebraska (01/22/18)
	28		Edwards, Carsen at Purdue (02/07/18)
	28		Carr, Tony vs Penn State (01/25/18)
Field Goals Made	11		Palmer Jr., James vs Nebraska (01/22/18)
Field Goal Att.	22		MARTIN, Kelan vs Butler (11/26/17)
FG Pct (min 5 made)	.800	(8-10)	WILLIAMS, Johnathan vs Gonzaga (11/23/17)
3-Point FG Made	6		PERKINS, Josh vs Gonzaga (11/23/17)
3-Point FG Att.	12		MARTIN, Kelan vs Butler (11/26/17)
3-Pt FG Pct (min 4 made)	1.000	(4-4)	JONES, Carlik vs Radford (11/12/17)
Free Throws Made	10		Theo Pinson vs North Carolina (12/23/17)
Free Throw Att.	10		Theo Pinson vs North Carolina (12/23/17)
	10		Davis, Daejon vs Stanford (11/24/17)
FT Pct (min 8 made)	1.000	(10-10)	Theo Pinson vs North Carolina (12/23/17)
Rebounds	11		TILLIE, Killian vs Gonzaga (11/23/17)
Assists	10		Bohannon, Jordan at Iowa (01/04/18)
Steals	4		RINGO, Darrian vs Miami (Ohio) (12/30/17)
	4		MARTIN, Kelan vs Butler (11/26/17)
Blocked Shots	4		Dererk Pardon at Northwestern (01/17/18)



2017-18 Ohio State Basketball Buckeyes Team High/Low Analysis (as of Feb 11, 2018) All games





2017-18 Ohio State Basketball Buckeyes High/Low Analysis (as of Feb 11, 2018)
All games



### Buckeyes - TEAM GAME HIGHS

POINTS	97		WILLIAM & MARY (12/9/17)
	95		ROBERT MORRIS (11/10/17)
FIELD GOALS MADE	40		ROBERT MORRIS (11/10/17)
FIELD GOAL ATTEMPTS	74		THE CITADEL (12/19/17)
FIELD GOAL PERCENTAGE	.660	(31-47)	at Wisconsin (12/2/17)
3 PT FIELD GOALS MADE	17		MARYLAND (01/11/18)
3 PT FG ATTEMPTS	35		THE CITADEL (12/19/17)
3 PT FG PERCENTAGE	.586	(17-29)	MARYLAND (01/11/18)
FREE THROWS MADE	26		ILLINOIS (02/04/18)
FREE THROW ATTEMPTS	33		ILLINOIS (02/04/18)
FREE THROW PERCENTAGE	1.000	(16-16)	PENN STATE (01/25/18)
REBOUNDS	51		ROBERT MORRIS (11/10/17)
ASSISTS	27		THE CITADEL (12/19/17)
STEALS	11		APPALACHIAN STATE (12/16/17)
BLOCKED SHOTS	8		ROBERT MORRIS (11/10/17)



POINTS	86		vs North Carolina (12/23/17)
	86		vs Gonzaga (11/23/17)
FIELD GOALS MADE	31		vs Gonzaga (11/23/17)
FIELD GOAL ATTEMPTS	71		THE CITADEL (12/19/17)
FIELD GOAL PERCENTAGE	.585	(31-53)	vs Gonzaga (11/23/17)
3 PT FIELD GOALS MADE	13		vs North Carolina (12/23/17)
	13		THE CITADEL (12/19/17)
3 PT FG ATTEMPTS	43		THE CITADEL (12/19/17)
3 PT FG PERCENTAGE	.786	(11-14)	PENN STATE (01/25/18)
FREE THROWS MADE	21		vs North Carolina (12/23/17)
	21		vs Stanford (11/24/17)
FREE THROW ATTEMPTS	30		vs Stanford (11/24/17)
FREE THROW PERCENTAGE	.933	(14-15)	TEXAS SOUTHERN (11/16/17)
REBOUNDS	40		at Iowa (01/04/18)
ASSISTS	19		at Northwestern (01/17/18)
STEALS	11		vs Butler (11/26/17)
BLOCKED SHOTS	6		at Northwestern (01/17/18)
	6		CLEMSON (11/29/17)
BEGGRED SHOTS			



2017-18 Ohio State Basketball Buckeyes High/Low Analysis (as of Feb 11, 2018) All games





2017-18 Ohio State Basketball Buckeyes High/Low Analysis (as of Feb 11, 2018) All games



### Buckeyes - GAME LOWS

POINTS	59		vs Gonzaga (11/23/17)
	64		NEBRASKA (01/22/18)
	64		at Purdue (02/07/18)
FIELD GOALS MADE	19		vs Gonzaga (11/23/17)
FIELD GOAL ATTEMPTS	45		MICHIGAN (12/4/17)
FIELD GOAL PERCENTAGE	.345	(19-55)	vs Gonzaga (11/23/17)
3 PT FIELD GOALS MADE	2		NEBRASKA (01/22/18)
3 PT FG ATTEMPTS	13		at Wisconsin (12/2/17)
3 PT FG PERCENTAGE	.143	(2-14)	NEBRASKA (01/22/18)
FREE THROWS MADE	7		THE CITADEL (12/19/17)
	7		at Rutgers (1/14/18)
FREE THROW ATTEMPTS	9		THE CITADEL (12/19/17)
FREE THROW PERCENTAGE	.500	(8-16)	CLEMSON (11/29/17)
REBOUNDS	25		vs North Carolina (12/23/17)
	25		PENN STATE (01/25/18)
ASSISTS	10		RADFORD (11/12/17)
	10		MIAMI (OHIO) (12/30/17)
STEALS	3		vs Stanford (11/24/17)
	3		CLEMSON (11/29/17)
	3		MARYLAND (01/11/18)
BLOCKED SHOTS	0		ILLINOIS (02/04/18)

### Opponent - GAME LOWS

		Оррс	Ment - GAME LOWS	
POINTS	46		at Rutgers (1/14/18)	
	49		vs MINNESOTA (1/20/18)	
FIELD GOALS MADE	17		at Rutgers (1/14/18)	
FIELD GOAL ATTEMPTS	47		vs MINNESOTA (1/20/18)	
	47		at Purdue (02/07/18)	
FIELD GOAL PERCENTAGE	.288	(17-59)	at Rutgers (1/14/18)	
3 PT FIELD GOALS MADE	3		APPALACHIAN STATE (12/16/17)	
	3		vs MINNESOTA (1/20/18)	
3 PT FG ATTEMPTS	14		vs MINNESOTA (1/20/18)	
	14		PENN STATE (01/25/18)	
3 PT FG PERCENTAGE	.158	(3-19)	APPALACHIAN STATE (12/16/17)	
FREE THROWS MADE	3		WILLIAM & MARY (12/9/17)	
FREE THROW ATTEMPTS	6		WILLIAM & MARY (12/9/17)	
FREE THROW PERCENTAGE	.500	(3-6)	WILLIAM & MARY (12/9/17)	
	.500	(5-10)	at Northwestern (01/17/18)	
	.500	(10-20)		
REBOUNDS	18		at Wisconsin (12/2/17)	
ASSISTS	6		APPALACHIAN STATE (12/16/17)	
	6		at Rutgers (1/14/18)	
	6		NEBRASKA (01/22/18)	
STEALS	1		at Iowa (01/04/18)	
BLOCKED SHOTS	0		MICHIGAN (12/4/17)	
	Ω		APPALACHIAN STATE (12/16/17)	

# **Charting the 2017-18 Buckeyes**

Halftime Leads:	OSU	21	OSU Record	19-2
	Орр.	5	OSU Record	2-3
	Ties	1	OSU Record	1-0
Rebound Advantage:	OSU	20	OSU Record	18-2
	Орр.	6	OSU Record	4-2
	Ties	1	OSU Record	0-1
Bench Scoring Advantage	OSU	11	OSU Record	10-1
	Орр.	15	OSU Record	11-4
	Ties	1	OSU Record	1-0
Bench Scoring Totals	OSU	388		
	Орр.	456		·
	OSU Margin	-68		

Starting Combinations (G, G, C, F, F) and Records	All Games	Big Ten
Jackson, Williams, Potter, Tate, Bates-Diop	2-0	
Jackson, Jallow, Potter, Tate, Bates-Diop	2-0	
Jackson, Jallow, K. Wesson, Tate, Bates Diop	2-4	
Tate, Williams, K. Wesson, Jallow, Bates-Diop	2-0	2-0
Jackson, Williams, K. Wesson, Tate, Bates-Diop	11-1	8-1
Jackson, Tate, K. Wesson, Bates-Diop, A. Wesson	3-0	3-0

Ohio State in the 2017-18 Polls										
Date	Associated Press	ESPN/ USA Today								
Preseason										
Nov. 13										
Nov. 20										
Nov. 27										
Dec. 4										
Dec. 11										
Dec. 18										
Dec. 26										
Jan. 1										
Jan. 9	RV (29)	RV (9)								
Jan. 15	No. 22	No. 22								
Jan. 22	No. 13	No. 13								
Jan. 29	No. 17	No. 18								
Feb. 5	No. 14	No. 16								
Feb. 12	No. 8	No. 9								

Point Differ	entia	I																	
Margin	1	3	5	6	8	9	10	11	13	14	15	18	21	22	25	27	29	31	35
Wins	1	0	1	1	2	1	1	1	2	1	1	3	1	1	2	0	1	1	1
Losses	1	1	0	0	0	0	0	0	0	2	0	0	0	0	0	1	0	0	0

Scoring	Tate	Williams	Bates-Diop	Potter	Jackson	Jallow	A. Wesson	K. Wesson	Dakich	Young	Totals
Double-Figure Games	20	9	26	3	20	3	1	17	2		99
20-29-Point Games	1		9								10
30-Point Games			2								2
Game-High Honors	3	1	13	1	1			2			21
Team-High Honors	5	1	17	2	3			2			30
Rebounding	Tate	Williams	Bates-Diop	Potter	Jackson	Jallow	A. Wesson	K. Wesson	Dakich	Young	Totals
Double-Figure Games	3		12					1			16
Game-High Honors	2		17	1				3		1	24
Team-High Honors	4		23	1				4		1	33
Assists	Tate	Williams	Bates-Diop	Potter	Jackson	Jallow	A. Wesson	K. Wesson	Dakich	Young	Totals
Game-High Honors	7		2		15						24
Team-High Honors	8		2		18			1	2		31
Double-Doubles (Pts/Rebs)	3		11								14
Triple-Doubles (Pts/Reb/Ast)											

### **2017-18 Box Scores**

# Game 1 Ohio State 95, Robert Morris 64 Nov. 10, 2017, Columbus

COLUMBUS. -- Keita Bates-Diop had 19 points and 11 rebounds to help Ohio State beat Robert Morris 95-64 Friday in the season opener for both teams. Kam Williams scored 16 points. Kaleb Wesson added 13 and seven rebounds and Musa Jallow scored 11 points. including three dunks. Williams hit a 3-pointer during a 14-2 run that gave Ohio State an 18-8 with 12:16 remaining in the first half and the Buckeyes led by at least eight points the rest of the way. The Colonials struggled to hit shots and deal with Ohio State's size. The Buckeyes shot 60 percent from the field, outscored the Colonials 66-18 in the paint and outrebounded them 51-23. Robert Morris shot just 35 percent from the field. Matty McConnell and freshman Koby Thomas scored 22 points apiece and combined to hit 7 of 13 from 3-point range for Robert Morris. The game marked the first win for Chris Holtmann as head coach of the Buckeves. It also served as the 200th game coached in seven seasons as a head coach, which includes three seasons each at Gardner-Webb and Butler.

### Notes:

- Ohio State and Robert Morris have met four times with the Buckeyes winning all four matchups.
- Buckeyes are 13-0 against teams representing the Northeast Conference
- . Ohio State is 100-17 all-time in home openers.
- The Buckeyes' 95 points were the highest since Nov. 25th, 2016 against Marshall.
- Ohio State now has 623 wins when one or more players record a double-double.
- Chris Holtmann recorded his 115th win as a head coach for his career. The win was the first of his Ohio State career. The contest also maked the 200th as a head coach.
- Holtmann is the 11th head coach in Ohio State history to win his first game.
- Keita Bates-Diop led the Buckeyes scoring efforts against Robert Morris with 19 points along with 11 rebounds. He has recorded a double double in both the last two season openers for the Buckeyes. He also reached double digits in both scoring and rebounding (14/14) vs. Navy last year in Annapolis before missing most of the season with a stress fracture in his left leg.
- Bates-Diop recorded his first double-double of the season and his seventh of his career.
- Bates-Diop finished with a career-high seven offensive rebounds.
- Kam Williams recorded 16 points to make him the second leading scorer for the Buckeyes.
- Kaleb Wesson, a freshman, started his Buckeye career with 13 points and seven rebounds off the bench.
- Wesson was 5-7 from the field and 3-5 on free throw attempts.

### Game 2 Ohio State 82, Radford 72 Nov. 12, 2017, Columbus

COLUMBUS. -- Keita Bates-Diop had his second strong performance on his path to injury recovery with 22 points and 10 rebounds when Ohio State defeated Radford 82-72. C.J. Jackson added 19 points and Jae'Sean Tate had 13 points and 10 rebounds for the Buckeyes (2-0), who led 44-34 at the half. OSU was up by 26 in the Buckeyes (2-10), who led 44-34 at the half. OSU was up by 26 in the Buckeyes (2-10), who led 44-34 at the half. DSU was up by 26 in the Buckeyes (2-10), who led 44-34 at the half. Set led 44-34 at the half but the Highlanders presented problems with their press although they failed to take advantage in the first half. Radford in its opener Friday vs. Georgia Southwestern trailed by two at half-time but started the second half on a 21-5 run that led to a 72-63 win. The Highlanders had the role reversed against the Buckeyes by being outscored 17-1 in the first 6 1/2 minutes after the break. Jackson's point total set a career high for the junior college transfer, now in his second season with the Buckeyes.

### Notes:

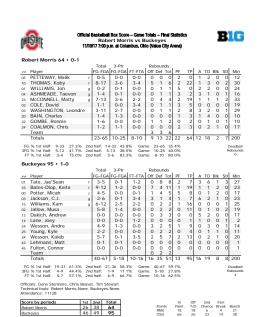
- This game marks the third time Ohio State and Radford have met. The Buckeyes have won all three matchups.
- The Buckeyes are 15-0 against teams representing the Big South Conference.
- The Buckeyes are now 8-0 when Keita Bates-Diop has a double-double.
- Chris Holtmann is now 2-0 as the head coach of the Buckeyes.
   Holtmann-coached teams are now 4-2 record against Radford.
- Jae'Sean Tate moves to No. 43 in all-time scoring at Ohio State with 13 points today for a total of 1,114 points. He passes Ron Sepic (1,107) and now trails Curtis Wilson (1,120).
- Tate earned his first double-double of the season with 13 points and 10 rebounds. This is the 11th of his career.
- Keita Bates-Diop led the Buckeye scoring effort and recorded a double-double with 22 points and 10 rebounds. This is his second double-double of the season and eighth of his career.
- Bates-Diop went perfect from the free throw line (3-3).
- C.J. Jackson was the second leading scorer for the Buckeyes, scoring a career-high 19 points.
- Jackson tied his career high of six defensive rebounds for the third time (last at Michigan, 2/4/17).
- Both Bates-Diop (22/10) and Tate (13/10) recorded double doubles in the game, the last time two Buckeyes did so was vs. Fairleigh Dickinson (12/3/16) when Trevor Thompson (13/10) and Tate (12/12) recorded the feat in a 70-62 victory.
- Ohio State is 624-271 all-time when at least one player records a double-double and 143-51 in games when two Buckeyes reach double figures

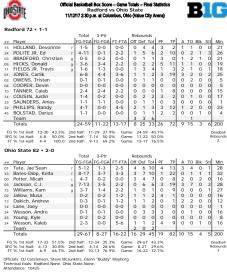
# Game 3 Ohio State 82, Texas Southern 64 Nov. 16, 2017, Columbus

COLUMBUS. -- Keita Bates-Diop, Jae'Sean Tate and Micah Potter scored 17 points apiece to help Ohio State hold off Texas Southern for an 82-64 win. Bates-Diop added 12 rebounds. Musa Jallow had 13 points and four steals in his first career start and C.J. Jackson scored eight with nine assists for Ohio State (3-0). The Buckeyes held a 39-30 rebounding edge. Jallow punctuated a 16-2 run with his third 3-pointer to give the Buckeyes a 75-59 lead with 3:55 remaining in the game. Ohio State led by 18 points with 17:12 to go, but Texas Southern used a 24-8 run to pull within four points with 6:58 left. Donte Clark scored eight points during the stretch. He finished with 17 points, hitting 8-of-9 free throws. Both teams struggled to find consistent offense early. But Ohio State began to pull ahead when Jallow's dunk sparked a 16-2 run which made it 33-17 lead with 3:57 remaining in the half. The Tigers made just 1 of 8 field-goal attempts during the stretch. The Buckeyes entered the half leading 42-29.

### Notes:

- The game marked the first meeting between Ohio State and Texas Southern.
- The Buckeyes now hold a 7-0 record against teams representing the Southwestern Athletic Conference.
- The Buckeyes are 3-0 on the season when leading at the half.
- Ohio State has outrebounded its opponent in all three games this season.
- The Buckeyes are now 9-0 in games in which Keita Bates-Diop records a double-double.
- · Ohio State made a season-high nine 3-pointers in the contest.
- Vince O'Brien, athletic trainer for the Ohio State men's basketball team, worked his final game after 24 years at Ohio State, the last 17 with the men's basketball program. O'Brien, a member of the Ohio Athletic Trainers Hall of Fame, left the athletics department for the OSU Crane Sports Medicine Center.
- Chris Holtmann starts his tenure at Ohio State off with a 3-0 record.
- Keita Bates-Diop led the Buckeyes in rebounding and tied for the team lead in scoring netting 17 points and pulling down 12 heards
- Recorded his third double-double of the season, bringing his career total to nine.
- C.J. Jackson's nine assists tied a career high previously set Nov. 11, 2016 against Navy.
- Musa Jallow set career marks in minutes played with 29, points with 13, and steals with four in the contest. It was his first career start
- Micah Potter scored a career-high 17 points in the game, topping his previous career high of 13, set vs. N.C. Central (11/14/16).



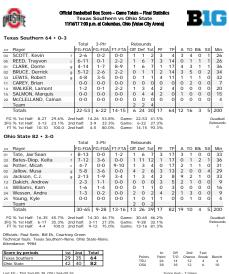


34 38 **72** 44 38 **82** 

Last FG - RAD 2nd-00:04, OSU 2nd-03:10.

Off 2nd Fast T/O Chance Break Bench 16 7 11 46 24 17 4 11

Paint 22 34



Last FG - RMU 2nd-01:12, OSU 2nd-00:37. Largest lead - RMU by 4 1st-17:41, OSU by 31 2nd-02:01. RMII led for 01:11. OSU led for 37:41. Game was tied for 01:08

### Game 4 Ohio State 80. Northeastern 55 Nov. 19, 2017, Columbus

COLUMBUS -- Jae'Sean Tate made all 10 of his shots from the floor and had a career-high 24 points to lead Ohio State to a 80-55 win against Northeastern. Tate also was 4 for 6 from the freethrow line. Keita Bates-Diop added 19 points for the Buckeyes, who lead 53-19 with 17:55 to play. Donnell Gresham had 16 points for Northeastern. Bates-Diop and Tate each had 15 points in the first half, making a combined 12 of 14 field goals, when OSU led 47-17. The game is part of the Phil Knight (PK80) Invitational celebrating the 80th birthday of Nike founder Phil Knight. Northeastern opened event-play with a 73-59 loss at Stanford on Friday. This was the Buckeyes first game in the event before traveling to Portland, Oregon for the remaining three games, which will be in a tournament format. Tate's effort from the field was an Ohio State record for single game field goal percentage. It also set a Value City Arena record for single game efficiency.

### Notes:

CHOSTITE

Northeastern 55 • 2-2

Player
Boursiquot, Maxime
Green, Anthony
Brace, Bolden
Pusica, Vasa
Begley, Devon
Cook, Derrick
Coccus, Shawn
Strong, Jason
Franklin, Myles
Gresham, Donnell
Murphy, Tomas
Toam

Team Totals

Buckeyes 80 • 4-0

Player
Tate, Jae'Sean
Bates-Diop, Kelta
Potter, Micah
Jallow, Musa
Jackson, C.J.
Jakich, Andrew

- The game marked the second meeting between Ohio State and Northeastern.
- The series is now tied 1-1.
- The Buckeyes held their opponent to under 20 points in the first half for the first time since Dec. 20, 2016 when they held Youngstown
- Ohio State is now 138-11 at Value City Arena when facing nonconference opponents and 239-44 in all games at VCA since 1998-99.
- The Buckeyes had a 30-point halftime lead for the first time since Nov. 23, 2012 against UMKC (53-18).
- Ohio State leads the NCAA with 138 home wins since start of 2009-10 season.
- Nine different players scored points for the Buckeyes in the contest
- Ohio State has outrebounded its opponent in all four games this season Four Buckeyes scored in double-figures: Jae'Sean Tate (24),
- Keita Bates-Diop (19), Kaleb Wesson (12), and C.J. Jackson (10). Chris Holtmann has started his tenure at Ohio State with a 4-0
- Jae'Sean Tate scored a career-high 24 points in the contest,
- shooting a perfect 10-10 from the floor. Tate's 10-for-10 performance sets a Buckeye record for highest
- field goal percentage in a game with a minimum of 10 attempts. The effort also was a Value City Arena record for efficiency.
- Keita Bates-Diop scored 19 points to go along with seven rebounds, two blocks and two steals for the game.
- Kaleb Wesson scored a career-high 12 points off the bench for the Buckeyes.

0-1 0-0 1-6 1-3 0-2 0-0 0-4 0-0 0-0 1-1 4-8 0-1 0-0 0-0 0-1 3-3 0-0 0-0 1-2 0-0 0-0 0-0 4-4 0-0

20-56 7-26 8-10

0-0 2-5 0-0 0-2 0-3 0-0 0-0 1-3 0-2 0-0 0-0

28-56 3-15 21-27 8 30

4-7 1-7 2-6 1-3 0-3 4-8 0-0 1-2 2-2 4-11 1-5

FG % 1st Half: 6-28 21.4% 2nd half: 14-28 50.0% Game: 20-56 35.7% 3FG % 1st Half: 3-13 23.1% 2nd half: 4-13 30.8% Game: 7-26 26.9% FT % 1st Half: 2-2 10.0.0 2nd half: 6-8 75.0% Game: 8-10 80.0%

1-2 1-3 3-9 2-2 0-1 1-5 0-4 1-1 3-7

FG % 1st Half: 17-27 63.0% 2nd half: 11-29 37.9% Game: 28-56 50.0% 3FG 1st Half: 1-6 16.7% 2nd half: 2-9 22.2% Game: 3-15 20.0% FT % 1st Half: 12-14 85.7% 2nd half: 9-13 69.2% Game: 21-27 77.8%

17 38 55 47 33 80

ials: Terry Oglesby, Donnie Eppley, Edwin Young nical fouls: Northeastern-None. Buckeyes-None. ndance: 10779

Last FG - NU 2nd-00:38, OSU 2nd-01:19. Largest load - NU None, OSU by 34 2nd-17:55. NU led for 00:00. OSU led for 39:01. Game was tied for no 50

In Off 2nd Fast Paint T/O Chance Break Benct 26 11 6 9 34 48 22 5 12 23

BIG

3 200

8 200

### Game 5 No. 17 Gonzaga 86, Ohio State 59 Nov. 23, 2017, Portland

PORTLAND, Oregon -- Johnathan Williams had 21 points and No. 17 Gonzaga was boosted by an enthusiastic crowd during an 86-59 victory over Ohio State in the Phil Knight Invitational. Josh Perkins added 20 points for the Bulldogs, who improved to 4-0 after playing in last season's NCAA Tournament championship game, C.J. Jackson and Jae'Sean Tate each scored 12 points for Ohio State. The Buckeyes took an early 14-10 lead in this one on Jackson's 3 pointer, but Gonzaga responded with an 11-2 run to go up 21-16, capped by Perkins' 3. Ohio State climbed back into it, pulling briefly in front 22-21 on Kam Williams' 3-pointer. It didn't last long and the Zags pushed their lead to 33-27 on Williams' dunk, Perkins' 3-pointer at the end of the first half put the Gonzaga fans on their feet and the Bulldogs went into halftime with a 44-31 lead. It was the second meeting between the teams. Ohio State defeated Gonzaga 73-67 in the second round of the 2012 NCAA Tournament.

### Notes:

- The game marked the second meeting between Ohio State and Gonzaga. The Buckeyes are 7-6 all-time vs. members of the West Coast Conference.
- The series is now tied 1-1.
- Kaleh Wesson made his first career start and responded with 10 points and four rebounds. He replaced sophomore Micah Potter. who did not play because of a left high-ankle sprain suffered in the second half of the Northeastern game.
- Senior Jae'Sean Tate tallied 12 points to increase his career point total to 1,167. He is currently No. 38 on the all-time Ohio State scoring list behind No. 37 Lawrence Funderburke (1,179).
- Junior Keita-Bates Diop grabbed 10 rebounds, marking the fourth time in five games he has reached double-digits in rebounding on the year. He averages a double-double on the year with 16.8 points and 10.0 rebounds a game.

### BIG **IHOSTHT**E Ohio State vs Gonzaga 11/23/17 9 p.m. at Veterans Memorial Collseum. Portland. OR Ohio State 59 • 4-1 ee Player OI Tate, Jae'Sean 31 Bates-Diop, Kelta 44 Wesson, Kaleta 25 Jalckson, C.J. 26 Jakcson, C.J. 27 Jakcson, C.J. 28 Dakich, Andrew 29 Wesson, Andrew 29 Young, Kyle Team Min 28 31 25 27 28 14 1 2 0 1 2 2 2 2 0 1 2 0 3 3 0 2 1 0 0 0 0 2 1 0 0 0 0 7 10 8 12 2 0 6 1 3-3 6-10 0-0 0-0 2-2 0-0 0-0 1-2 1-2 0-1 0-0 2-6 2-5 0-1 0-0 2-5 0-2 200 FG % 1st Half: 9-23 39.1% 2nd half: 10-32 31.3% Game: 19-55 34.5% 3FG % 1st Half: 5-10 50.0% 2nd half: 1-10 10.0% Game: 6-20 30.0% FT % 1st Half: 8-12 66.7% 2nd half: 7-10 70.0% Game: 15-22 68.2% Gonzaga 86 • 4-0 Player WILLIAMS, Johnathan WILLIAMS, Johnathan WILLIE, Killian MELSON, Silas PERKINS, Josh BEACH, Josh WADE, Jessob WADE, Jessob HACHIMURA, Rui JONEY, ELJSCH, Zach Team 8-10 4-6 3-8 2-6 6-9 0-0 0-0 1-1 2-3 3-3 2-7 0-0 2-4 1-2 1-5 6-9 0-0 0-0 0-0 1-1 1-1 0-3 21 10 8 5 20 0 0 0 6 5 7 31-53 12-25 12-18 6 200 FG % 1st Half: 17-31 54.8% 2nd half: 14-22 63.6% Game: 31-53 58.5% 3FG % 1st Half: 7-16 43.8% 2nd half: 5-9 55.6% Game: 12-25 48.0% FT % 1st Half: 3-5 60.0% 2nd half: 9-13 69.2% Game: 12-18 6.7% Officials: Randy McCall, Bo Boroski, Mark Schnur Technical fouls: Ohlo State-None. Gonzaga-None. Attendance: 7878 Kaleb Wesson (OSU) fouls out with 5:46 in the 2nd half Zach Norvell (Gonzaga) fouls out with 51.8 in the 2nd hall 1st 2nd Total 31 28 59 44 42 86 In Off 2nd Fast Paint T/O Chance Break Bench 22 4 14 0 10 36 17 14 9 22

Score tied - 4 times. Lead changed - 11 times

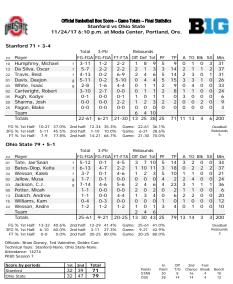
Last FG - OSU 2nd-03:10, GON 2nd-00:37. Largest lead - OSU by 4 1st-15:39, GON by 27 2nd-00:37. OSU led for 04:29. GON led for 34:05. Game was tied for 01:26

### Game 6 Ohio State 79, Stanford 71 Nov. 24, 2017, Portland

PORTLAND, Oregon -- C.J. Jackson had 23 points while Keita Bates-Diop added 18 points and 11 rebounds, and Ohio State beat Stanford 79-71 in the Phil Knight Invitational. Daejon Davis had 15 points and Reid Travis had 14 points before both fouled out for Stanford (3-4), which led by as many as 10 points in the first half but trailed by as many as 10 in the second. Stanford closed within 63-57 on Travis' layup with 3:54 left, but it was as close as the Cardinal could get until Oscar Da Silva's jumper made it 70-65 with 46 seconds to go. Ultimately they couldn't catch the Buckeyes. The Cardinal led by as much as 31-21 late in the first half, but Ohio State closed the gap with an 11-1 run and the two teams went into halftime tied at 32. Stanford didn't make a shot from the field for the last 4:11. Bates-Diop led all scorers with 10 points for the Buckeyes at the break. Stanford scored just six points in the first six minutes of the second half to trail 48-38. Bates-Diop's layup gave the Buckeyes their biggest lead of the game to that point.

### Notes:

- The game marked the fourth meeting between Ohio State and Stanford. The Buckeyes are 39-38 all-time vs. members of the Pac-12
- Ohio State won its first game vs. the Cardinal in the series (1-3).
- Kaleh Wesson made his second career start and responded with 10 points and three rebounds. He had 10 points and four boards vs. Gonzaga in his first career start. He replaced sophomore Micah Potter, who did not play vs. Gonzaga because of a left high-ankle sprain suffered in the second half of the Northeastern game. Potter returned to action vs. Stanford (2pts/2 rebs/6 mins). off the bench.
- Senior Jae'Sean Tate tallied 14 points to increase his career point total to 1,181. He is currently No. 37 on the all-time Ohio State scoring list behind ahead of No. 38 Lawrence Funderburke (1,179) and behind No. 36 Luke Witte (1,211).
- Tate reached 600 career rebounds with 10 vs. the Cardinal. He now has 603 over 101 career appearances (6.0 rpg.).
- Junior Keita-Bates Diop grabbed 11 rebounds, marking the fifth time in six games he has reached double-digits in rebounding on the year. He averages a double-double on the year with 17.0 points and 10.2 rebounds a game.
- With 18 points, Bates-Diop eclipsed the 700-career point mark for his career. He is averaging 17 points a game for the Buckeyes this season and averages 8.7 points a game for his career.
- Bates-Diop and Tate each recorded double-doubles in the win. Bates-Diop (18/11) has 10 career games with 10 or more points and rebounds and four this season. Ohio State is 10-0 when he records a double-double. Tate has12 career double-double games. OSU is 9-3 on this contests.
- Ohio State has had a player record a double-double (10+ points, rebounds, assists, steals or blocks) in 897 games. The Buckeyes are 626-271 in those contests (.698). Keita Bates-Diop (18/11) and Jae'Sean Tate are the last to record a double-double (Stanford, 11/24/17) for the Buckeyes.
- · Junior C.J. Jackson recorded a career-high with 23 points in the win vs. Stanford. He connected on 7 of 14 shots from the field and 4-of-6 from 3-point range. He also added six rebound, three assists and a steal in 36 minutes vs. the Cardinal.



### Game 7 **Butler 67, Ohio State 66 OT** Nov. 26, 2017, Portland

PORTLAND, Oregon -- Kelan Martin hit a layup with 3.8 seconds left and Butler edged Ohio State 67-66 in overtime on the final day of the Phil Knight Invitational tournament. Martin finished with 24 points for Butler (5-2) in the win over former coach Chris Holtmann's new team. Kamar Baldwin added 14. C.J. Jackson's free throws gave the Buckeyes a 66-65 lead with just under a minute to go in the extra period. The Bulldogs controlled the clock before Martin's layup and Jackson's heave missed the mark at the buzzer. Butler came back from a 16-point second half deficit to close within 59-54 on Martin's 3-pointer with 1:31 left in regulation. Nate Fowler added a pair of free throws for the Bulldogs to get even closer. Kamar Baldwin's 3-pointer with 16 seconds left tied it at 59. After a timeout, Jackson's layup didn't fall for Ohio State and Baldwin missed a 3 on the other end to send the game into overtime. Jackson had 19 points and seven rebounds to lead Ohio State.

### Notes:

- Ohio State is 31-11 vs. Butler all time and 65-30 vs. teams currently in the Big East Conference
- Ohio State is 45-55 all-time in overtime games and 7-12 in neutral site games that go the extra session.
- In games decided by one point, Ohio State is 70-60 all-time and 15-9 on neutral courts
- Keita Bates-Diop recorded his 11th career double-double and his fifth of the season with 16 points and 11 rebounds. Ohio State is 10-1 when he records a double-double.
- · Jae'Sean Tate tied his career high with six assists while adding nine points and seven rehounds
- Tate upped his career points total to 1,190 with nine vs. Butler. He is currently ranked No. 37 all-time in Ohio State history behind Luke Witte (1,211).
- The last time Ohio State fell in overtime at a neutral site was vs. Memphis in Miami, Fla., 81-76 Nov. 27, 2015.
- The last time Ohio State lost a one-point game on a neutral court was to Dayton (60-59) March, 20, 2014 in the second round of the NCAA Tournament in Buffalo, N.Y.

### Game 8 Clemson 79, Ohio State 65 Nov. 29, 2017, Columbus

COLUMBUS -- Ohio State fell to Clemson, 79-65, in a Big Ten/ACC Challenge matchup at Value City Arena. Marcquise Reed led the Tigers with 22 points to go along with seven rebounds while Shelton Mitchell added 19 points and six assists. Keita Bates-Diop paced the Buckeyes with 21 points and seven rebounds and Kaleb Wesson tacked on 15 points and five boards. Bates-Diop scored 13 points and Ohio State connected on eight 3-pointers to take a 37-30 lead into the half. The Buckeyes then pushed the lead to 11 at the 17:40 mark of the second half after back-to-back layups by C.J. Jackson. After a Musa Jallow layup countered a 17-8 Tiger run to give Ohio State a 53-49 lead with 12:06 remaining, Clemson answered with a 16-3 spurt over the next 4:04 to take the lead for good at 64-56. The Buckeyes were able to trim the deficit to 64-61 on a Wesson bucket with 6:34 left to play but the Tigers closed the game on a 15-4 run to come away with the win.

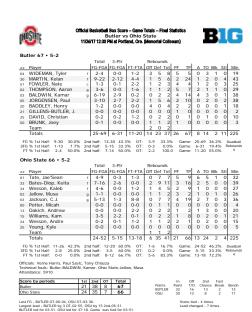
### Notes:

- Ohio State is now 6-10 in the Big Ten/ACC Challenge and 4-4 at Value City Arena.
- This is the second meeting between Ohio State and Clemson. The Tigers hold a 2-0 record over the Buckeyes.
- The Buckeyes are 67-48 all-time against the ACC
- With nine made 3-pointers, the Buckeyes tied their season high
- Ohio State's .429 (9-21) shooting percentage from long range matched a season-high for 3-point percentage
- Keita Bates-Diop led the Buckeyes with 21 points and seven rehounds
- Bates-Diop dished a season high of three assists.
- With seven rebounds, Bates-Diop has passed the 400 mark for his career. He now has 404 rebounds as a Buckeye.
- Kaleb Wesson netted a season-high 15 points.
- Wesson recorded his first career steal and 3-pointer.
- Kyle Young scored a career-high five points and scored his first 3-pointer for the Buckeyes.

### Game 9 Ohio State 83, Wisconsin Dec. 2, 2017, Madison

MADISON, Wis. -- Keita Bates-Diop had 17 points and 11 rebounds, Kaleb Wesson scored 19 points and hot-shooting Ohio State opened Big Ten play with an 83-58 victory over Wisconsin. Jae'Sean Tate added 16 points on 7-of-8 shooting for Ohio State, which hit 66 percent from the field and led comfortably for most of the afternoon. The Buckeyes were up 49-26 at halftime, then opened the second half with a 10-2 run that guieted the typically rowdy Kohl Center crowd. Ohio State hoped for a similar outcome, and got it, against Wisconsin later in Indianapolis, where the schools' football teams were faced off in the Big Ten title game. Ohio State won 27-21. Freshman Brad Davison had 16 points to lead young Wisconsin. The Badgers have four new starters this season around big man Ethan Happ (seven points, six rebounds). Their problems could be epitomized during a stretch late in the first half in which the Buckeyes double-teamed Happ to force a turnover. Musa Jallow sprinted down the other end for an easy layup and 20-point lead with 1:15 left. Defensively, the Badgers gave up open looks from the 3-point arc and got overpowered in the lane when the game was still competitive. They were outrebounded 32-18 and outscored in the paint 36-12.

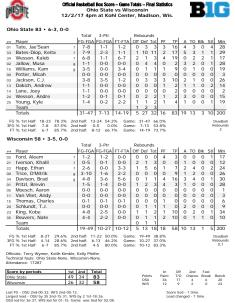
- The game marked the 188th meeting between Ohio State and Wisconsin.
- The Buckeyes lead the series 88-70 in the series all-time.
- Ohio State has now won two-consecutive meetings with the Badgers.
- Ohio State's win at the Kohl Center was the largest margin of victory (+25) for an opponent in the facility.
- The Buckeyes are 6-0 this season when scoring 70-plus points.
- Ohio State shot a season-high 53.8 pct. from 3-point range going 7-13 on the day.
- The Buckeyes shot a season-high 66 pct. from the field in the contest.
- The win marked Holtmann's fifth victory over a Big Ten opponent for his career, and his first at the helm of the Buckeyes.
- Kaleb Wesson led the Buckeyes in scoring with a career-high 19 points while adding three rebounds.
- Keita Bates-Diop compiled 17 points, 11 rebounds and five assist on the evening.
- His five assist ties a career high.
- Bates-Diop recorded his sixth double-double of the season and his 12th of his career.
- The Buckeyes are 11-1 in games in which Bates-Diop records a double-double.
- Jae'Sean Tate scored 16 points to go along with three rebounds and four assists.
- His 16 points moved him up to 36th in all-time scoring at Ohio State passing Luke White. He is now 11 points away from passing John Havlicek (1,223) for the 35th spot.





Last FG - CU 2nd-00:47, OSU 2nd-03:54. Largest lead - CU by 14 2nd-00:38, OSU by 13 1st-11:43. CU led for 11:56. OSU led for 26:43. Game was tied for 01:15

	2	0	2				1		- 1	
8-16	10	20	30	13	65	15	14	4	3	200
% Gan % Gan % Gan	ne:	24-55 9-21 8-16	42	1.6% 1.9% 1.0%						Readball Rebounds 2
		Poin CU OSU		In Paint 32 24	0 T/ 2	3	2nd Chance 2 14	Fast Break 16 4		Bench 7 8
							2 times ed - 2 ti			



# Game 10 Ohio State 71, Michigan 62 Dec. 4, 2017, Columbus

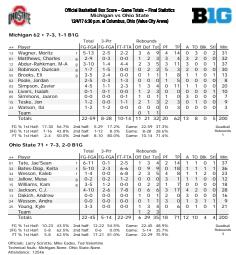
COLUMBUS -- Keita Bates-Diop scored 18 and C.J. Jackson added 17 as Ohio State rallied in the second half to beat Michigan 71-62. The Buckeyes trailed by as many as 20 points in the first half and didn't lead until 7 1/2 minutes had ticked off in the second, when Bates-Diop hit a pair of foul shots to make it 47-46. Ohio State turned on the defense in the second half while sprinting out on a blistering 19-3 run, following a 7-0 burst to end the first half. A Kam William jumper with 3:32 left in the game tied it at 60, and Ohio State hit Tree throws and pulled away, thanks in part to some poor Michigan shooting. Moritz Wagner led the way for Michigan with 14 points, and Zavier Simpson and Muhammad-Ali Abdur-Rahkman each added 11. The Wolverines led 43-30 at the half with six different players hitting a 3-pointer, and Wagner hitting 2 of 3 attempts. Michigan led by as many as 20 in the half, but the 7-0 run - capped by a monster dunk by JaeSean Tate - pulled it closer.

### Notes:

- The game marked the 173rd meeting between Ohio State and Michigan.
- The Buckeyes lead the series 97-76 in the series all-time including a 56-27 record in games played in Columbus.
- Ohio State has won three straight games and four of the last five meetings in the series.
- · Ohio State is 13-2 vs. Michigan in Value City Arena all-time.
- Ohio State is 5-1 at home this year, 1-0 in Big Ten play.
- Against Big Ten competition at Value City Arena all-time, Ohio State is 102-33.
- · Against all-opponents at VCA, Ohio State is 240-45.
- Ohio State completed its first 20+ point comeback victory since defeating the Tennessee Volunteers in the 2007 NCAA Tournament. OSU trailed 49-29 in the first half vs. the Vols and came back to win 85-84. The Buckeyes trailed Michigan 43-23 in the first half Monday and won 71-62
- The Buckeyes picked up their first win of the season when trailing at the half as well as their first win of the season when trailing with five minutes to play.
- The Buckeyes ended the game on a 14-2 run while holding Michigan to two points in the last 4:54 of play.
- The Buckeyes are 7-0 this season when scoring 70-plus points.
- Ohio State held Michigan to just 19 second-half points, the first time holding a Big Ten opponent to 20 or fewer points in a half since holding Penn State to 20 Jan. 26, 2016.
- Ohio State is now 71-33 in Big Ten home openers.
- The last time Ohio State overcame a 10+ point deficit at the half was against Purdue (-12/35-23) March 1, 2015. OSU won that game 65-61. The Buckeyes trailed Michigan 43-30.
- Ohio State made 12 of 16 shots inside the arch in the second half (.750) and 17-21 foul shots (.810)
- The game marked the second time Chris Holtmann has squared off against the Wolverines.

Holtmann holds a 1-1 record against Michigan for his career and 1-0 at the helm of the Buckeyes.

- Keita Bates-Diop racked up 18 points, nine rebounds, an assist, a block, and a steal on the day.
- Bates-Diop has led the Buckeyes in scoring in five of their 10 contests on the year.



Off 2nd Fast T/O Chance Break Bench 15 16 4 22 5 4 6 23

In Paint 28 30

Score by periods Michigan Ohio State 1st 2nd Total 43 19 62 30 41 71

Last FG - MICH 2nd-00:16, OSU 2nd-03:38. Largest lead - MICH by 20 1st-01:31, OSU by 9 2nd-00:05. MICH led for 28:20. OSU led for 08:05. Game. was tied for 03:35.

### Game 11 Ohio State 97, William & Mary 62 Dec. 9, 2017, Columbus

COLUMBUS -- Keita Bates-Diop scored a career-high 27 points to lead Ohio State to a 97-62 victory against William & Mary. The Buckeyes shot 65 percent from the field and made 11-of-21 3-point shots while dishing out a season-high 19 assists. Ohio State made 10 consecutive shots early in the second half and went on a 16-0 run to lead by 40 with four minutes remaining. David Cohn and Nathan Knight led the way for the Tribe with 15 and 13 points, respectively. Freshman Kaleb Wesson scored 17 points and grabbed seven rebounds, and C.J. Jackson added 16 with six assists for the Buckeyes. William & Mary's Knight entered the game averaging 20.3 points and 8.6 rebounds per game. With the Tribe trailing 28-22, Knight caught a pass off a pick-and-roll and attacked the basket, but Ohio State forward Musa Jallow drew a charge. The next possession, Knight fouled Bates-Diop and went to the bench for the final 7:49 of the half with three fouls. From that moment on, Ohio State outscored William & Mary 20-10. Andre Wesson's 3 with 12:05 showing on the first-half clock gave the Buckeyes a 22-20 lead and began a 27-4 run through the next 11 minutes

### Notes:

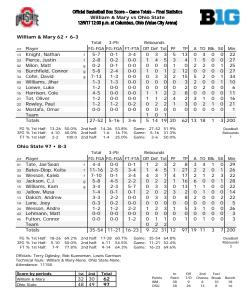
- The game marked the first meeting between Ohio State and William & Mary.
- The Buckeyes are 11-2 all-time against members of the Colonial Athletic Association.
- Ohio State shot 64.8 pct. from the field. The Buckeyes are 4-0 this season when shooting over 50 pct..
- The Buckeyes made a season-high 11 3-pointers in the contest.
- Ohio State scored a season-high 97 points, its highest total since scoring 111 against Marshall Nov. 25, 2016.
- The Buckeyes are 8-0 this season when scoring 70+ points.
- Ohio State matched a season high with 19 assists.
- The Buckeyes committed a season-low 12 fouls.
- The game marked the second time Chris Holtmann has squared off against the Tribe.
- Holtmann is 1-1 against William & Mary for his career and 1-0 at the helm of the Buckeyes.
- Jae'Sean Tate scored eight points on a perfect 4-4 from the field while adding three rebounds, three assists, and a block in the contest.
- His eight points moved him past Larry Siegfried to take possession of the 34th soot on the Buckeyes all-time scoring list.
- Keita Bates-Diop poured in a career-high 27 points while grabbing four boards and dishing out two assists.
- Bates-Diop has led the Buckeyes in scoring in six of their 11 contests on the year.
- The Buckeyes are 5-1 in games in which Bates-Diop leads the team in scoring this season.
- Kaleb Wesson scored 17 points adding seven rebounds, two assists, two blocks and three steals in the contest.
- Wesson tied career-high marks in blocks, assists and rebounds while setting a career high for steals.
- Andrew Dakich scored a career-high eight points on a perfect 3-3 from the field and 2-2 from behind the arc. He also added three rebounds and two assists.

### Game 12 Ohio State 80, Appalachian State 67 Dec. 16, 2017, Columbus

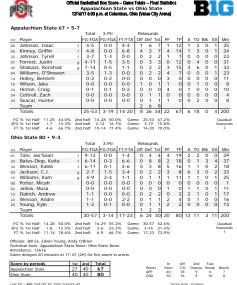
COLUMBUS -- Jae'Sean Tate scored 19 points for Ohio State in a 80-67 win against Appalachian State at Value City Arena. Keita Bates-Diop added 18 points and Kaleb Wesson 16 for the Buckeyes, who matched their season-high four-game winning streak that opened the season, Ronshad Shahazz scored 15 points and Delaware, Ohio, native Griffin Kinney had 14 for the Mountaineers in their third straight defeat. A fire alarm delayed the game for 20 minutes with Ohio State leading 48-33. The failure of an exhaust fan in a concessions stand set off the fire alarm, triggering an announcement to evacuate the building. The all-clear was given after nine minutes. Later, after Appalachian State pulled to within nine, the Buckeyes went on a 9-0 run for a 67-47 lead before the Mountaineers made a late push. The Buckeyes led 40-27 at the half. The Buckeyes shot better than 50 percent (30-57) for the second consecutive game and for the third time in the last four outings. Ohio State went to the foul line 23 times (17 makes), marking the third-consecutive game and seventh time this year the Buckeyes have gone to the stripe 20 or more times.

### Notes

- This game marked the first meeting between Ohio State and Appalachian State. The Buckeyes are 1-0 over the Mountaineers and have an 8-3 record over teams representing the Sun Belt Conference.
- The game was delayed at 17:47 (2H) for 20 minutes because of a fire alarm in the arena.
- Ohio State is now 2-0 when C.J. Jackson, Kam Williams, Kaleb Wesson, Jae'Sean Tate and Keita Bates-Diop start for the Buckeyes.
- Ohio State is 7-2 when leading at the half.
- Jae'Sean Tate and Keita Bates-Diop graduated Dec. 17. Tate is graduating with a degree in Sport Industry and Bates-Diop with a degree in Economics.
- The game marked the first time Chris Holtmann has coached against Appalachian State.
- Jae Sean Tate led the scoring effort with 19 points for the Buckeyes
- Tate now has 1,254 career points. He is now ranked 33rd among all-time leading scorers at Ohio State, passing Ronnie Stokes (1,240).
- Keita Bates-Diop netted 18 points and tied a team-high eight rebounds.
- Bates-Diop recorded a career-high four steals and a season-high three blocks.
- Bates-Diop went a perfect 6-6 from the free throw line.
- Kaleb Wesson recorded eight rebounds, a career-high for him and a tied for the team-high (Bates-Diop) in the game.
- Wesson is now third on the team in rebounds with 54.
- C.J. Jackson led the team with six assists. He had eight points, two rebounds, and two steals.



Last FG - WM 2nd-00:15, OSU 2nd-00:23. Largest lead - WM by 3 1st-14:14, OSU by 40 2nd-04:49. WM led for 03:39. OSU led for 34:49. Game. was tied for 01:32



# Game 13 Ohio State 94, The Citadel 65 Dec. 19, 2017. Columbus

COLUMBUS -- Kam Williams and Keita Bates-Diop each scored 17 points as Ohio State won its fifth-consecutive game with a 94-65 win over The Citadel. C.J. Jackson added 13 points and Andrew Dakich 10 for the Buckeyes. Kaiden Rice had 14 points, and Alex Reed and Zane Najdawi added 11 apiece for the Bulldogs. Ohio State led 44-23 at the half and built the margin to 39 at 88-49 with five minutes left. The Bulldogs were 12th in the nation in scoring at 89.3 points per game but much of that is predicated on getting points from their press and hitting shots. They had neither working when OSU took a 21-point halftime lead. The Bulldogs usually start two freshmen and two sophomores and have had as many as four frosh players on the court at the same time, so there continues to be growing pains. Six of the 12 players are freshmen. The Citadel is one of seven Division I schools without a senior on the roster. After making 3 of 14 3-pointers in the previous game against Appalachian State, the Buckeyes made improvements by hitting 13 of 35 vs. the Bulldogs.

### Notes:

- The game marked the first meeting between Ohio State and the Citadel.
- The Buckeyes are 18-1 all-time against members of the Southern Conference.
- The Citadel attempted 43 3-pointers in the contest. This was the third-most 3-pointers 0hio State has allowed since 1996, and the most allowed since Nov. 25, 2007 when VMI attempted 49.
- · Ohio State recorded a season-high 27 assists on the night.
- . The Buckeyes attempted a season-high 74 shots on the night.
- This marks the first time the Buckeyes have recorded 25+ assists since Dec. 22, 2014 against Miami (OH).
- Ohio State shot 50 pct. from the field. It is 6-0 on the season when shooting 50% or better.
- Ohio State held the Citadel to 32.4 pct. from the field. This is a season-low for opponent field goal percentage for the season.
- The Buckeyes are 9-1 when holding opponent to less than 50 pct, shooting on the season.
- The Buckeyes are 10-0 this season when scoring 70+ points.
- The game marked the third time a Chris Holtmann team has squared off against The Citadel.
- Holtmann is 3-0 record against The Citadel for his career and 1-0 at the helm of the Buckeyes.
- Keita Bates-Diop tied for the team lead with 17 points while grabbing four boards and dishing out two assists.
- Bates-Diop has led the Buckeyes in scoring in seven games this season.
- The Buckeyes are 6-1 in games in which Bates-Diop leads the team in scoring this season.
- Andrew Dakich scored a career-high 10 points and tied a career high in assists with five and rebounds with four. He also recorded a block.
- Dakich's set career highs in field goals attempted (four), 3-point field goals attempted (three) while tying career highs in field goals (three) and made 3-pointers (two).
- Kam Williams scored a season-high 17 points to tie for the team lead vs. The Citadel

# ## Clade | So Score - Gene Totels - Rind Statistics The Citadel vs Ohio State 17997 700 pa. a Columbus, One (Nake City Fees) The Citadel 65 - 5-7 The Citadel vs Ohio State 17997 700 pa. a Columbus, One (Nake City Fees) The Citadel 65 - 5-7 Total 3 - Pir | Feeburgs | Fee

### Game 14 No. 5 North Carolina 86, Ohio State 72

### Dec. 23, 2017, New Orleans

**NEW ORLEANS** -- Joel Berry II and Theo Pinson each scored 19 points as No. 5 North Carolina topped Ohio State, 86-72. Pinson scored six points on flawless free throw shooting inside the final 1:06 of the game as the Tar Heels kept the Buckeyes at bay in the CBSS-ports Classic. Cameron Johnson - a graduate transfer from Pittsburgh whose recent debut was delayed by injuries - scored 13 points in just his second game for North Carolina, which had 13 3-pointers Keita Bates-Diop had 26 points - one point shy of his career high - for Ohio State. He shot 10 of 17 for the game and scored 19 points in the second half, including eight consecutive for Ohio State during a late 13-4 run that briefly pulled the Buckeyes within 78-69 with 1:10 to play. C.J. Jackson scored the first 11 points for Ohio State before finishing with 19 for the game, while Kaleb Wesson added 12 points.

### Notes:

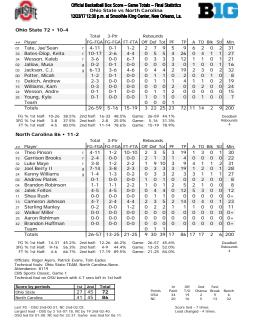
- This is the fourth time that the Buckeyes have played in the CBS Sports Classic, which debuted Dec. 20, 2014.
- Ohio State is now 2-12 against North Carolina all-time and 1-3 in the CBS Sports Classic.
- Ohio State now holds an 8-16 record all-time vs. teams ranked
  No. 5 in the Associated Press Poll
- The Buckeyes are now 67-49 all-time vs. teams currently representing the Atlantic Coast Conference.
- Chris Holtmann is now 1-3 vs. North Carolina and 13-17 overall against opponents ranked among the Associated Press Top 25.
- Keita Bates-Diop led the Buckeyes with 26 points. Bates-Diop has now scored in double-figures in nine consecutive games and in 13 of 14 games this season.
- Bates-Diop went a perfect 4-4 from the line.
- Jae'Sean Tate grabbed nine boards in the contest and tied his career-high assists total with six.
- Tate added nine points to the Buckeye scoring effort.
- C.J. Jackson netted 19 points with four rebounds, two assists, and two steals.
- This was his second consecutive game scoring in double-figures. His longest double-figure scoring streak is four games.
- Kaleb Wesson scored 12 points and went 6-7 from the line.
- Andrew Dakich tied his career-high with two steals. He dished out two assists and scored four points.

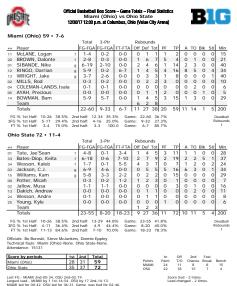
### Game 15 Ohio State 72, Miami, Ohio 59 Dec. 30, 2017, Columbus

**COLUMBUS** -- Keita Bates-Diop scored 19 points as Ohio State pulled away in the second half to beat in-state rival Miami 72-59. C.J. Jackson added 16 points and Kam Williams had 15 for the Buckeyes, who wrapped up their nonconference schedule. The Redhawks got within three points of the Buckeyes with six minutes left in the game after a Dalonte Brown layup. But Jackson and Williams responded with back-to-back 3-pointers on the way to a 15-2 run as the Buckeyes opened the gap. The Buckeyes have won six of the last seven, with the only loss to No. 5 North Carolina a week ago. Darian Ringo led the Redhawks with 16 points, and Bam Bowman came off the bench to score 15. The Buckeyes held on to 35-28 lead at the intermission, with Musa Jallow hitting a 3-pointer with 43 seconds left in the half to open up the margin. Both teams shot 38 percent in the half, with Ohio State hitting just 1 of their first 9 attempts from the floor.

### Notes:

- The victory for Ohio State improves its record to 234-76 versus teams from Ohio.
- Ohio State has won seven of the last eight meetings with the RedHawks including the last four.
- The Buckeyes held their largest lead of 17 points in the second half.
- The Scarlet and Grav is now 11-4 on the year.
- Four Buckeyes scored in double figures.
- Chris Holtmann has a 6-5 career record versus teams from Ohio.
- Jae'Sean Tate scored 11 points and added five rebounds.
- Tate is tied with Jared Sullinger for the No. 32 spot in all-time scoring at Ohio State with 1,282 points.
- Tate has scored in double figures nine times this season
- Keita Bates-Diop scored a game-high 19 points for the Buckeyes while leading the team with nine rebounds.
- Bates-Diop has scored in double figures 14 times this year.
- Bates-Diop tallied a career high five blocks.
- The last Buckeye with five blocks in a game was Trevor Thompson vs. Fairleigh Dickinson (12/3/16).
- C.J. Jackson totaled 16 points, five rebounds and a team-high six assists.
- Jackson went 4-for-6 from behind the arc.
- Jackson has 11 games on the year with at least 10 points.
- Kam Williams scored 15 points on the night, connecting on all three 3-pointers.
- Williams has 5 games on the year with at least 10 points.





### Game 16 Ohio State 92, Iowa 81 Jan. 4, 2018, Iowa City

IOWA CITY -- Keita Bates-Diop scored 27 points with 13 rebounds, Jae'Sean Tate had 18 points and Ohio State cruised past lowa 92-81, its seventh win in its last eight games. Kam Williams scored 13 points for the surging Buckeyes, who also notched their sixth road win in their last eight tries at lowa. Ohio State jumped all over the Hawkeyes at the outset, grabbing a 17-point lead late in the first half. lowa went on a 12-0 run to climb within five early in the second half, but the Buckeyes' lead was back up to 15 after a 10-0 run. C.J. Jackson had 12 for Ohio State. Tyler Cook scored 21 points with nine boards and Jordan Bohannon had 15 points with 10 assists to lead lowa, which has dropped two straight. Chris Holtmann, head coach of the Buckeyes, became the first Ohio State head coach to win his first three games in Big Ten Conference play. The Buckeyes started conference play with a road win at Wisconsin and a home victory over Michigan in early December of 2017.

### Notes:

- The game marked the 151st meeting between Ohio State and lowa.
- The Buckeyes are 74-77 all-time against the Hawkeyes all-time.
   Ohio State has won six of the last eight games played in lowa
- City.

   The Buckeyes are 10-2 this season when leading at the half.
- Ohio State is 11-1 on the year when leading with five minutes remaining.
- Ohio State is 7-0 on the season when shooting 50 pct. or better on the season.
- The Buckeyes are 12-1 when scoring 70+ points this season.
- Ohio State recorded its fourth 90+ point total of the season.
- Ohio State is 8-2 this season when Keita Bates-Diop is the team's leading scorer.
- The Buckeyes tied a season-low with nine turnovers in the contest.
- The Buckeyes are 11-2 when holding opponent to less than 50 pct. shooting on the season.
- The game marked the second time Chris Holtmann has squared off against the Hawkeyes in his career.
- Holtmann holds a 1-1 record against lowa for his career and 1-0 at the helm of the Buckeyes.
- Holtmann is the first coach in Ohio State history to win the first three games of the Big Ten Conference season.
- Keita Bates-Diop recorded his seventh double-double of the season and the 13th of his career while tying a career-high with 27 points and grabbing a season-high 13 rebounds.
- The Buckeyes are 6-1 this season when Bates-Diop records a double-double and 12-1 for his career.
- Bates-Diop surpassed 900 career points in the contest and sits at total of 908 for his career. Bates-Diop is on pace to become the 55th Buckeye to record 1,000 career points.
- Keita Bates-Diop recorded a double-double with 27 points and 13 rebounds. The effort marked the 900th game in Ohio State history in which a Buckeye recorded a double-double. Ohio State is 628-272.

# Unical Baskanael Blan Joons – Geme Floats Ohio State vs 1 owa 01.bU18 6 pm. at Carver Hawkeye Areas Ohio State 92 • 12-4, 3-0 Total 3-Ptr Reb



Benci 12

00	Potter, Micah	3-7	0-1	0-0	3	2	- 5	4	6	0	0	0	0	15
02	Jallow, Musa	1-2	0-1	0-0	0	0	0	0	2	3	0	0	1	8
13	Dakich, Andrew	1-2	0-0	0-1	1	1	2	2	2	6	0	0	1	26
24	Wesson, Andre	0-1	0-1	1-2	0	0	0	3	1	- 1	- 1	- 1	0	12
25	Young, Kyle	0-1	0-0	1-2	1	1	2	1	1	0	0	0	0	4
	Team				0	1	1							
	Totals	35-66	7-20	15-23	10	28	38	22	92	16	9	5	6	200
3FG FT	% 1st Half: 5-13 38.5% 2n % 1st Half: 5-6 83.3% 2n	d half: 17 d half: 2 d half: 10	2-7 28.6	5% Gar	ne: 3 ne: ne: 1	7-20	35	.0% .0% .2%						Deadball ebounds 4
lov	wa 81 • 9-8, 0-4	Total	3-Ptr		D.1	ooun								
	Player		IFG-FGA	ET-ETA				DE	TP	Α.	то	BIL	StI	Min
05	Cook, Tyler r	7-15	0-0	7-8	6	3	9	3	21	0	1	1	0	27
51	Baer, Nicholas r	4-7	2-4	0-0	1	1	2	5	10	1	- 1	- 1	1	24
55	Garza, Luka r	4-7	1-3	6-8	2	4	6	2	15	0	0	- 1	o.	26
03	Bohannon, Jordan g	6-13	1-5	2-2	0	1	1	4	15	10	1	0	0	30
04	Moss. Isaiah	3-10	1-2	0-2	2	2	4	2	7	3	2	1	0	21
00	Wagner, Ahmad	0-0	0-0	0-1	2	1	3	2	0	1	0	0	0	9
01	Dailey, Maishe	4-10	1-2	0-0	0	3	3	0	9	1	0	0	0	23
02	Nunge, Jack	1-3	1-1	0-0	1	1	2	1	3	0	2	0	0	8

 ow Wagner Ahmad
 0-0
 0-0
 0-1
 2 1
 3
 2
 0 1
 0
 0
 23

 0 Dalley, Mishishe
 4-10
 1-2
 0-0
 0
 3
 3
 9
 1
 0
 0
 2

 20 Nunge, Jack
 1-3
 1-1
 0-0
 1
 1
 2
 1
 3
 0
 0
 0
 0
 0
 0
 0
 0
 0
 0
 0
 0
 0
 0
 0
 0
 0
 0
 0
 0
 0
 0
 0
 0
 0
 0
 0
 0
 0
 0
 0
 0
 0
 0
 0
 0
 0
 0
 0
 0
 0
 0
 0
 0
 0
 0
 0
 0
 0
 0
 0
 0
 0
 0
 0
 0
 0
 0
 0
 0
 0
 0
 0
 0
 0
 0
 0
 0
 0
 <t

Officials: Terry Wymer, Larry Scirotto, Brooks Wells Technical fouls: Ohio State-None. Iowa-None.

Attendance: 10933 Fouled Out - Ohio State: Wesson (00:43); Iowa: Baer (00:09

e by periods	1st	2nd	Total
	46	46	92
e	22	40	81

### Last FG - OSU 2nd-00:51, IOWA 2nd-00:20. Sc Largest lead - OSU by 17 1st-01:20, IOWA by 3 1st-17:58. Lo OSU lad for 35:08. IOWA led for 01:50. Game was tied for 03:02.

### Game 17 Ohio State 80, No. 1 Michigan State 64 Jan. 7, 2018, Columbus

COLUMBUS -- Keita Bates-Diop scored a career-high 32 points, and the Buckeyes stunned No. 1 Michigan State 80-64, bringing the fans at Value City Arena streaming onto the court to celebrate. Ohio State put together an electrifying 12-0 run to finish the first half and then kept its foot on the gas. The Spartans lost for the first time in their last 15 games, dating back to a seven-point loss to then-No. 1 Duke on Nov. 14. The Buckeyes thumped a Michigan State team that was leading the nation in most offensive categories but shot poorly and committed a dozen turnovers. The Spartans, who came in leading the nation with a 53.3 field-goal percentage, shot just 39 percent. Joshua Langford and Miles Bridges each scored 17 points. Bates-Diop hit 12 of 21 attempts from the floor, including 2 of 4 from the 3-point line. He had tied his career high with 27 points against lowa three days ago. C.J. Jackson added 14 points for Ohio State. Kam Williams opened up the second half with a slam, and the Buckeyes never trailed again. Michigan State pulled to within 14 points with 6:25 left but couldn't get closer.

### Notes

- The game marked the 125th meeting between Ohio State and Michigan State.
- The Buckeyes are 57-68 all-time against the Spartans, and 37-23 at home
- Ohio State is 3-3 against Michigan State when the Spartans are ranked in the Top 5.
- Ohio State's last win vs. a Top 5 opponent was a 74-67 victory Dec. 19, 2015 against Kentucky.
- The Buckeyes are 9-11 all-time against No. 1 ranked teams.
- Ohio State's last win against a No. 1 ranked team was 49-48 win over Wisconsin Feb. 25, 2007 in Columbus.
- The win was the 245th home win at Value City Arena against just 45 defeats over the 20 years the Buckeyes have played in the venue. Ohio State is 103-33 vs. Big Ten opponents at VCA.
- Ohio State held Michigan State to a season-low 33.3 percent shooting in the first half.
- . The Buckeyes are 11-2 this season when leading at the half.
- Ohio State is 12-1 on the year when leading with five minutes remaining in the game.
- Ohio State is 8-0 on the season when shooting 50 percent or better from the field.
- $\bullet\ \ \,$  The Buckeyes are 13-1 when scoring 70 or more points this season.
- Ohio State is 9-2 this season when Keita Bates-Diop is the team's leading scorer
- The Buckeyes committed a season-low six turnovers in the contest.
- The Buckeyes are 12-2 when holding opponent to less than 50 percent shooting on the season.
- Ohio State is 10-2 on the season when leading at the half.
- The game marked the first time Chris Holtmann has faced Michigan State in his career.
- The victory was Holtmann's fourth victory over a Top 5 team and his second victory over a No. 1 ranked team.
- Holtmann's last victory vs. a No. 1 ranked team was a 66-58 victory over No. 1 Villanova Jan. 4, 2017.



			Total	3-Ptr		Re	bour	ıds .							
	Player		FG-FGA	FG-FGA	FT-FTA	Off	Def	Tot	PF	TP	Α	TO	Blk	Stl	Min
01	Tate, Jae'Sean	f	4-7	0-2	5-9	0	3	3	1	13	3	1	1	2	33
33	Bates-Diop, Keita	f	12-21	2-4	6-7	1	6	7	2	32	0	- 1	1	3	35
03	Jackson, C.J.	9	6-11	2-3	0-0	1	5	6	2	14	3	0	0	0	29
15	Williams, Kam	9	4-6	2-2	0-0	0	4	4	2	10	0	0	0	0	28
34	Wesson, Kaleb	q	4-9	0-0	0-1	1	3	4	3	8	5	- 1	- 1	0	27
00	Potter, Micah		0-0	0-0	0-0	0	0	0	4	0	0	1	1	0	4
02	Jallow, Musa		0-0	0-0	0-0	0	2	2	1	0	0	0	0	0	10
13	Dakich, Andrew		1-1	1-1	0-0	0	1	1	1	3	3	1	0	0	13
24	Wesson, Andre		0-2	0-2	0-0	1	2	3	1	0	1	0	0	0	9
25	Young, Kyle		0-2	0-1	0-0	0	0	0	1	0	0	1	0	- 1	12
	Team					2	- 1	3							
	Totals		31-59	7-15	11-17	6	27	33	18	80	15	6	4	6	200
	% 1st Half: 17-37 45.9%			-22 63.6			31-59		.5%						Deadbal
3FG	% 1st Half: 5-9 55.6%	2nc	half: 2	-6 33.3 -15 60.0			7-15 11-17	46	.7%						rebound

Officials: Terry Oglesby, DJ Carstensen, Terry Wymer Technical fouls: Michigan State-TEAM. Ohio State-None.

Score by periods	1st	2nd	Total
Aichigan State	29	35	64
Ohio State	41	39	80

| In Off 2nd Fast | Points | Paint T/O Chance Break Bench MSU 24 4 10 9 4 | OSU 30 10 8 5 3 | Score Biod. 5 times

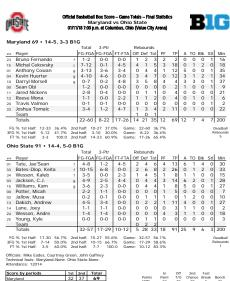
### Game 18 Ohio State 91, Maryland 69 Jan. 11, 2018, Columbus

COLUMBUS -- Ohio State connected on 17 3-pointers, the most vs. a Big Ten opponent in school history, in a 91-69 win over Maryland at Value City Arena. Keita-Bates Diop led all scorers with 26 points, his third-consecutive game with 25 or more, to lead four Buckeyes in double figures. Andrew Dakich recorded a career high with 11 points, all in the first half. He also made 3 of 4 from long range to help the Buckeyes to a 44-32 halftime lead. Chris Holtmann, head coach of the Buckeyes, has guided the Buckeyes to a 5-0 record in conference play, the most wins in league play to open a career since Tom Davis started 6-0 in the Big Ten in 1987. Against the Terrapins, Ohio State's 17 threes are the most in a regulation play and tied the Ohio State Value City Arena record for made 3s. Jae'Sean Tate recorded a career high four blocks to go iwth 13 points and six rebounds. Kam Williams, a Maryland native, knocked down a pair of 3s and handed out five assists, a career high. Maryland was led by Michal Cekovsky's 18 points

### Notes:

- The game marked the 12th meeting between Ohio State and Maryland.
- The Buckeyes are 6-6 all-time against the Terrapins, and 4-2 at home.
- The last Ohio State victory over Maryland was Jan. 29, 2015 in Columbus when the Buckeyes topped the Terrapins 80-56.
- The Buckeyes made a season-high 17 3-pointers in the game. Their 17 3-pointers were the second-most in Ohio State history, the most against a Big Ten opponent, the most ever at home and the most in a regulation game in Ohio State history (tie).
- Ohio State made 16 or more 3-pointers in a game for the first time since Nov. 19, 2011 when it made 16 against George Mason.
- Ohio State shot a season-high 58.6 pct. (17-29) from 3-point range in the contest.
- The Buckeyes recorded their fifth 90+ point game of the season.
   Ohio State scored 90+ points in two of the last three games
- against Big Ten opponents.

   The Buckeyes are 12-2 this season when leading at the half.
- Ohio State is 13-1 on the year when leading with five minutes remaining.
- Ohio State is 9-0 on the season when shooting 50 percent or better from the field.
- The Buckeyes are 14-1 when scoring 70 or more points this season.
- Ohio State is 10-2 this season when Keita Bates-Diop is the team's leading scorer.
- The Buckeyes 25 assists in the contest ties a season high, and is the most in a Big Ten game since Jan. 5, 2006 in a 104-69 win against Penn State.
- Ohio State held the Terrapins to 36.7 pct. shooting from the field in the contest.
- The Buckeyes are 13-2 when holding their opponents to under 50 percent from the field this season.
- Ohio State shot a season-high 83.3 pct. (10-12) free throw percentage on the night.



### Game 19 Ohio State 68, Rutgers 46 Jan. 14, 2018, Piscataway

Piscataway, N.J. -- Keita Bates-Diop scored 20 points, grabbed nine rebounds and Ohio State beat Rutgers 68-46 to remain undefeated in Big Ten play this season and tied atop the conference standings. Ohio State built up a 30-point lead after Kam Williams converted on a 4-point play with 13:47 remaining to make it 48-18. Kaleb Wesson had 10 points and nine rebounds and Williams finished with 11 points for Ohio State. Rutgers led 9-8 after Eugene Omoruyi made a layup at the 10:46 mark. Ohio State closed the half on a 19-6 run to take the 28-15 lead into half. Rutgers was led by guards Geo Baker (14 points) and Corey Sanders (13 points). However, Rutgers was without its third guard and sixth-man, Mike William. The senior captain was sidelined after injuring his ankle in practice on Saturday. He sat the game out with his right foot wrapped and was using crutches.

### Notes

- The game marked the 6th meeting between the Buckeyes and the Scarlet Nights. Ohio State now leads the overall series 5-2.
- Ohio State is 3-0 in New Brunswick.
- Ohio State held Rutgers to 15 first half points. The last time
   Ohio State held an opponent to 15 or fewer points at the break was against Youngstown State (14) Dec. 20, 2016.
- The last time Ohio State held a Big Ten opponent to 15 or fewer points at the half was against Wisconsin (11) Feb. 1, 1997.
- The Buckeyes allowed a season-low points with Rutgers' 46.
   The game also marks a season-low for made field goals allowed (17) and opponent field goal percentage (28.8 pct.).
- Chris Holtmann faced Rutgers for the first time in his career.
- Holtmann is now 6-0 against Big Ten opponents this season.
- Holtmann is the first Big Ten coach to start his career 6-0 in league play since Tom Davis did so in 1987 at lowa.
- Keita Bates-Diop scored a team-high 20 points. He also recorded five blocks, one steal, and dished out one assist.
- Bates-Diop tied his career-high blocks with five. He now holds the most blocks for an Ohio State player against Rutgers.
- Kaleb Wesson grabbed a career-high nine total rebounds and six defensive rebounds in the contest.
- Wesson scored 10 points with three assists.
- C.J. Jackson led the team with six assists. He grabbed seven rebounds, two steals, and scored nine points.

### (HOSTITE BIG Ohio State 68 • 15-4, 6-0 Player Tate, Jae'Sean Bates-Diop, Keita Wesson, Kaleb Jackson, C. J. Williams, Kam Potter, Micah Jallow, Musa Dakich, Andrew Wesson, Andre 0-0 2-7 0-1 1-5 2-3 1-1 0-1 0-1 1-2 0-0 3-6 8-19 4-8 3-9 4-5 1-3 0-1 1-3 1-2 2-2 0-0 2-3 2-4 2-2 1-1 0-0 0-0 0-0 0-0 Young, Kyle 27-58 7-21 7-10 11 4 200 FG % 1st Half: 11-29 37.9% 3FG % 1st Half: 4-12 33.3% FT % 1st Half: 2-4 50.0% 2nd half: 16-29 55.2% Game: 27-58 46.6% 2nd half: 3-9 33.3% Game: 7-21 33.3% 2nd half: 5-6 83.3% Game: 7-10 70.0% A TO Bik StI Min 0 0 0 0 0 8 0 1 0 0 18 0 1 0 0 13 3 1 0 0 32 0 1 1 0 01 1 1 0 17 1 0 1 1 18 0 0 0 0 5 2 1 1 2 25 0 0 0 0 15 Player Doucoure, Mamadou Freeman, Deshawn Baker, Geo Sanders, Corey Thiam, Issa Sa, Candido Doorson, Shaquille Dadilka, Jake Omoruni, Eruene 0-0 0-0 0-0 0-0 0-1 0-2 0-0 5-6 1-2 17-59 6-18 6-11 4 200 FG % 1st Half: 6-31 19.4% 2nd half: 11-28 39.3% Game: 17-59 28.3% 3FG % 1st Half: 1-10 10.0% 2nd half: 5-8 62.5% Game: 6-18 33.3% FT % 1st Half: 2-2 10.0.0 2nd half: 4-9 44.4% Game: 6-11 54.5% Officials: Larry Scirotto, Ted Valentine, Kelly Pfeifer Technical fouls: Ohio State-None. Rutgers-None. Score by periods Ohio State Off 2nd Fast T/O Chance Break Bench 7 17 9 12 17 5 5 12 In Paint 32 14

### Game 20 No. 22 Ohio State 71, Northwestern 65 Jan. 17, 2018, Rosemont

ROSEMONT, III. -- Chris Holtmann, head coach of the Buckeyes. became the first coach in 95 years to go 7-0 in his first season coaching in the Big Ten Conference after No. 22 Ohio State defeated Northwestern 71-65 Wednesday at the Allstate Arena in Rosemont, III. Micah Potter came off the bench to score 13 points on 5 of 5 shooting from the field. C.J. Jackson scored 12 points and handed out eight assists to go with three steals for the Buckeyes. He knocked down 3 of 4 free throws in the final 26 seconds of the game to ice the win for Ohio State, which tied its 2017 Big Ten total of seven wins in as many tries in 2018. The Buckeyes' 16 overall wins is one shy of the 17 victories posted by Ohio State a season ago. Ohio State led 33-25 after the first 20 minutes and fought off Northwestern's second half comeback to secure the win. Keita Bates-Diop, who entered the game leading the Big Ten in scoring, tallied 10 points to go with eight rebounds for Ohio State. He is just four points shy of scoring his 1,000th career point for the Buckeyes. He reached 500 career rebounds in the win over the Wildcats.

### Notes

- The game marked the 164th meeting between Ohio State and Northwestern.
- The Buckeyes lead the series 118-46 all-time against the Wildcats, and 49-31 in away games.
- Ohio State has won 13 of the last 14 meetings between the two with the only loss being 74-72 home loss Jan. 22, 2017.
- Ohio State has won the last 18 meetings when it entered the game ranked in the Top 25 vs. the Wildcats.
- The Buckeyes have won four-consecutive Big Ten road games in a single season for the first time since the 2011 season when they won six consecutive games.
- Ohio State outrebounded Northwestern 38-25 in the contest. Ohio State is 11-1 when outrebounding their opponent this season.
- The Buckeyes are 16-1 this season when shooting a higher field goal percentage than their opponent.
- The game marked the third time Chris Holtmann has faced Northwestern in his career and his first time at the helm of the Buckeves.
- Holtmann holds a 2-0 record against Northwestern as the head coach of Butler and 3-0 overall.
- Holtmann is now 7-0 against Big Ten opponents to start his Ohio State tenure.
- Holtmann is the first Big Ten coach in the last 95 years to win his first seven league games.
- Keita Bates-Diop scored 10 points, adding eight rebounds, three assists, a block, and a steal in the contest.
- Bates-Diop's career point total now sits at 996. He is now only four points away from becoming the 55th player in Ohio State history to score 1,000 career points.
- With eight rebounds against the Wildcats, Bates-Diop now has 500 for his career.
- Tate's 12 points moved his career total to 1,344 and propelled him past Jim Cleamons (1,335) and Marc Loving (1,338) to claim the 27th spot on the Ohio State all-time scoring list.
- Micah Potter scored a team-high 13 points on a perfect 5-5 from the field. He also snatched three boards and recorded an assist in the contest.



33 38 **71** 25 40 **65** 

Last FG - OSU 2nd-02:38, NU 2nd-00:43. Largest lead - OSU by 15 2nd-13:00, NU by 6 1st-17:48. OSU led for 28:54, NU led for 10:26. Game was tied for 00:40

Score by periods

# 

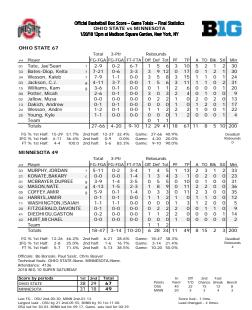
### Game 21 No. 22 Ohio State 67, Minnesota 49 Jan. 20, 2018, New York

NEW YORK -- Keita Bates-Diop had 17 points and 12 rebounds for his eighth double-double of the season, leading No. 22 Ohio State over Minnesota 67-49 at Madison Square Garden for its seventh consecutive win. Ohio State's first-year coach Chris Holtmann is the third Big Ten coach to win his first eight conference games. Sam Barry won 11 straight for Iowa in 1923 and Walter Meanwell holds the record with 12 for Wisconsin in 1912. The Buckeyes used a 24-2 burst to overcome a 10-point deficit midway through the first half. They stayed in control, and went on to match last season's win total - with 10 regular season game remaining. Minnesota was held to just six field goals (28.6 percent) in the second half with 10 turnovers. Kaleb Wesson added 15 points and eight rebounds for Ohio State. Bates-Diop reached 1,000 career points, with his fourth point against Minnesota, to become the 55th Buckeye to do so. Jae'Sean Tate had 10 points, six rebounds and five assists and trails Brent Darby (1,368) by 14 points for the 26th spot on the school's scoring list.

### Notes:

- $\bullet\,$  The game marked the 143rd meeting between Ohio State and Minnesota.
- The Buckeyes lead the series 86-57 all-time against the Gophers, and 3-0 in neutral games.
- Ohio State has won five of the last six meetings between the
  two with its last loss being a 79 69 loss at Minnesota, lange 2017.
- two, with its last loss being a 78-68 loss at Minnesota Jan. 8, 2017.

  Ohio State (No. 22) has won the last 10 of the last 11 meetings when it entered the game ranked in the Top 25.
- . The Buckeyes are 15-2 this season when leading at the half.
- Ohio State is 16-1 on the year when leading with five minutes remaining.
- The Buckeyes are 14-2 when holding their opponents to under 50 pct, from the field this season.
- Ohio State outscored Minnesota in the paint 40-20 in the contest.
- The Buckeyes are 17-1 this season when shooting a higher field goal percentage than their opponent.
- Ohio State scored 22 points off 15 Minnesota turnovers.
- The Buckeyes shot a season high 90 pct. (9/10) from the free throw line.
- Ohio State has held its opponent to less than 50 points in two of the last three contests, the other being Rutgers (46)
- The game marked the first time Chris Holtmann has faced Minnesota in his career.
- Holtmann is now 8-0 against Big Ten opponents to start his Ohio State tenure.
- Holtmann's 8-0 start is the best record to start off a Big Ten tenure since Sam Barry went 11-0 in 1923 at lowa.
- Keita Bates-Diop scored a game-high 17 points while also grabbing 12 rebounds in the contest.
- Bates-Diop's 17 points move his career total to 1,013, and makes him the 55th player in Ohio State history to score 1,000 career points (1,013).
- Bates-Diop also recorded his eighth double-double of the season and the 14th of his career.
- The Buckeyes are 13-1 in games which Bates-Diop records a double-double.



Last FG - OSU 2nd-00:18, RUTGERS 2nd-02:20. Largest lead - OSU by 30 2nd-13:47, RUTGERS by 1 1st-10:46. OSU led for 38:48, BUTGERS log for 00:27. Game, was field for 00:45.

### Game 22

### No. 13 Ohio State 64, Nebraska 59 Jan. 22, 2018, Columbus

COLUMBUS -- Keita Bates-Diop scored 14 of his 20 points in the second half and No. 13 Ohio State beat Nebraska 64-59. The back-and-forth game had seven lead changes in the second half. A pair of foul shots by Nebraska's James Palmer Jr. cut Ohio State's lead to four with 2:19 remaining, but the Cornhuskers couldn't pull any closer. Jae'Sean Tate put the Buckeyes up by six with a layup with 1:02 left, and a pair of foul shots by Kaleb Wesson stretched it to eight. Palmer hit a 3-pointer with 12 seconds left, but Nebraska ran out of time. Palmer had a career-high 34 points. Nebraska. Ohio State surpassed its win total for all of last season. Farlier in the day. it moved from No. 22 to No. 13 in the AP Top 25, its highest position since 2014.

### Notes:

- Ohio State now leads the all-time series with Nehraska 15-4 and is 8-1 in Columbus.
- Ranked Ohio State teams are 9-1 against the Huskers. The last time Ohio State was ranked coming into the Nebraska game was March 14, 2014 and the No. 24 Buckeyes took a 71-67 win in Indianapolis
- Ohio State is now 16-2 this season when leading at the half
- The Buckeyes are 18-1 this season when shooting a higher field goal percentage than their opponent.
- The last time Ohio State gave up 30+ points by an individual was when Jamal Murray (Kentucky) scored 33 points on Dec. 19, 2015. Nebraska's James Palmer Jr. scored 34. The point total was the most by an opponent in Value City Arena history, eclipsing Ray Barbosa's 32 points scored for UMBC Dec. 2, 2007.
- The Buckeyes tied the season low with six turnovers, none in the second half
- The game marked the first time Chris Holtmann has coached against Nebraska.
- Holtmann is now 9-0 in the Big Ten. Holtmann's start is the best record to start of a Big Ten career since Sam Barry went 11-0 in 1923
- Keita Bates-Diop led the scoring effort for the Buckeyes with 20 points. He added six rebounds, two assists and two blocks.
- Bates-Diop has 17 consecutive games in double digits, the longest active streak in the Big Ten. Eight of those 17 games are 20+
- Bates-Diop moves to 50th on the list of all-time scoring, passing Lenzelle Smith, Jason Singleton, and Bill Andreas.
- With 17 points tonight, Jae'Sean Tate passes Brent Darby to take 26th on the list of all-time scoring. Next on the list is Brian Brown with 1.384.
- Tate grabbed seven rebounds with two assists and one steal.
- C.J. Jackson dished a team-high four assists. He added four rebounds and 12 points, going 3-3 from the line.
- Jackson now has 17 games this season with 10 or more points, 16 of which are from the last 19 games.
- Jackson has made at least one 3-pointer in each of the last 18 games
- Kaleb Wesson tied a season high with six made free throws
- Wesson had 12 points, seven rebounds and two assists

### Game 23

### Penn State 82, No. 13 Ohio State 79 Jan. 25, 2018, Columbus

COLUMBUS -- Tony Carr hit a 3-pointer at the buzzer to give Penn State an 82-79 upset victory over No. 13 Ohio State 82-79, handing the Buckeyes their first Big Ten loss. Carr had 28 points and was 4 for 5 from 3-point range for the Nittany Lions, who were a 11 for 14 from beyond the arc in beating a Top 25 team for the first time this season. Keita Bates-Diop led Ohio State with 25 points but was in foul trouble for much of the second half. He had three 3-pointers in the last 2:07 to pull the Buckeyes back in it. He tied it with a 3-pointer with 5 seconds left, but Carr was able to connect with the desperation shot from deep as time ran out. The Buckeyes had won the first nine conference games. But they allowed Penn State to jump out to an early lead on four straight 3-pointers and had trouble turning momentum back their way until the final minutes. Struggling from the 3-point line in recent games, the Buckeyes didn't hit one until Bates-Diop connected at the 5:31 mark in the first half. They were 1 for 6 from beyond the arc in the half, and 7 for 15 overall.

### Notes:

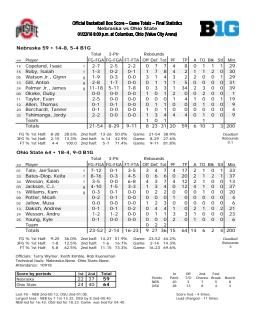
- The game marked the 49th meeting between Ohio State and Penn State
- The Buckeyes lead the series 34-15 all-time against the Nittany Lions, and 17-5 in home games.
- Ohio State had won the five previous meetings between the two squads, with its last loss being a 65-63 contest at Penn State Feb. 27, 2014.
- Ohio State is 18-5 against Penn State when it enters the game ranked in the Top 25.
- Ohio State allowed a season-high 78.6 percent (11-14) from 3-point range.
- · Penn State's 78.6 percent from three was the second highest percentage allowed by Ohio State all-time trailing only Illinois' 87.5 percent (7/8) posted Jan. 27, 1990.
- The Nittany Lions' 58.3 percent (28-48) from the field was the highest shooting percentage by a Big Ten opponent this season.
- Ohio State shot a perfect 16-16 from the free throw line in the
- The 16-for-16 mark ties an Ohio State record for most free throws in a contest without a miss. The other contest was against Michigan Jan 15 2003
- The Buckeyes are 9-1 this season when shooting 50 percent or higher from the field.
- The game marked the first time Chris Holtmann has faced Penn State in his career.
- Holtmann's conference win streak ends at nine games giving him the third longest conference win streak to start a career in Big Ten history
- Keita Bates-Diop scored a team-high 25 points while also grabbing four rebounds and two assists in the contest.
- Bates-Diop's three 3-pointers made in the contest give him 101 made 3-pointers for his career.
- Bates-Diop's 25 points move his career total to 1,058 and moves him up to the 47th spot on Ohio State's all-time scoring list.
- The game was Bates-Diop's 10th game this season scoring 20plus points.

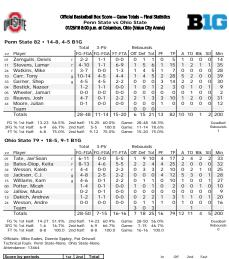
### Game 24 No. 17 Ohio State 71, Indiana 56 Jan. 30, 2018, Columbus

COLUMBUS -- Jae'Sean Tate scored 16 points and No. 17 Ohio State took control early in cruising to a 71-56 win over Indiana. Kaleb Wesson added 14 points and Keita Bates-Diop had 13 points and 13 rebounds as the Buckeyes bounced back from a buzzer-beater loss to Penn State last week. Devonte Green scored 20 for the Hoosiers. who have lost three in a row and four of five. Indiana, playing its fourth game in eight days, shot just 36.4 percent from the floor after hitting better than 50 percent of its shots the past three games. The Hoosiers struggled on defense, too. They had trouble stopping Wesson when he went to the basket in the lane. Ohio State scored 40 points in the paint. Zach McRoberts hit two quick jump shots, one of them a 3-pointer, in the first 1:14 to put the Hoosiers up by one, but Ohio State reeled off 10 consecutive points and didn't relinquish the lead again. The Buckeyes led 38-23 at halftime on 5-for-5 shooting by Wesson. Indiana couldn't get any closer than 12 the rest of the way.

### Notes:

- The game marked the 183rd meeting between Ohio State and Indiana.
- The Buckeyes trail the series 105-78 all-time against the Hoosiers, but lead 53-36 in games played in Columbus.
- Ohio State is 21-15 against Indiana when it enters the game ranked in the Top 25.
- Ohio State held Indiana to 36.4 percent shooting from the field. This marked the eighth time Ohio State held a Big Ten opponent to less than 40 percent shooting on the season.
- Ohio State (10-1) has won at least 10 games in Big Ten Conference play 12 of the last 13 years. Ohio State has gone on to compete in the NCAA Tournament in nine of those seasons and have participated in postseason play 13 times (twice in the NIT).
- The game marked the fourth time Chris Holtmann has faced Indiana in his career. Holtmann has a 2-2 record in these contests.
- Holtmann has won at least 10 conference games in each of the last five seasons (1 at Gardner Webb in the Big South, 3 at Butler in the Big East, and this season in the Big Ten at Ohio State). Ohio State is 10-1 in the Big Ten this season.
- Keita Bates-Diop scored 13 points and grabbed 13 rebounds, while adding four blocks, and tying a career high with five assists.
- Bates-Dion recorded his ninth double-double of the season and the 15th of his career. The Buckeyes are 14-1 in games in which Bates-Diop records a double-double.
- Bates-Diop's 13 points bring his career total to 1,071. He now trails Carter Scott (1,073) by two points to move into the 47th spot on the Buckeyes all-time scoring list.
- Jae'Sean Tate scored a team-high 16 points, while adding six rehounds and two assists
- Tate's six rebounds give him 702 for his career, and make him the 14th player to surpass the 700 rebound mark in Ohio State his-
- Tate's 16 points give him 1 404 for his career, where he now trails Larry Bolden (1,408) for the 24th spot on the Buckeyes all-time scoring list.
- C.J. Jackson scored 10 points, adding two assists and a rebound while going 2-5 from behind the arc.





In Off 2nd Fast Paint T/O Chance Break Bench 26 11 6 3 13 32 17 4 3 5 Score tied - 3 times. Lead changed - 4 times Last FG - PSU 2nd-00:01, OSU 2nd-00:05. Largest lead - PSU by 13 2nd-07:58, OSU by 2 2nd-18:13. PSU led for 37:26. OSU led for 01:28. Game, was field for 01:06.

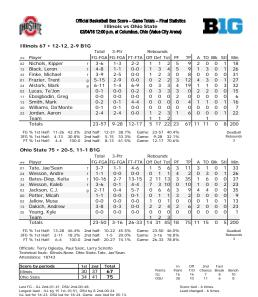


### Game 25 No. 17 Ohio State 75, Illinois 67 Feb. 4, 2018, Columbus

COLUMBUS -- Keita Bates-Diop scored a career-high 35 points and had 13 rebounds and No. 17 Ohio State held off Illinois 75-67. The Buckeyes, playing without suspended guard Kam Williams, overcame an Illinois lead to tie the score at the 5-minute mark. But they wouldn't get the game in hand until Kaleb Wesson grabbed an offensive rebound and put it back up with 48 seconds left. That gave the Buckeyes a 72-67 lead, and any momentum Illinois had was gone for good. Jae'Sean Tate scored 11 points for the Buckeyes, who have won three straight and 10 of their last 11. Bates-Diop had 17 of his points in the first half - 11 straight in one stretch - when Ohio State had to dig its way out of a 15-point hole. He finished with his 10th double-double of the season. Buckeyes coach Chris Holtmann, in his first year at Ohio State after a successful run at Butler, now has won 20 or more games in each of his last five full years as a head coach. Mark Alstork paced Illinois with 19 points, and Trent Frazier chipped in 12.

### Notes:

- The game marked the 174th meeting between Ohio State and Illinois.
- The Buckeyes trail the series 102-72 all-time against the Fighting Illini, but lead 45-41 in games played in Columbus.
- Ohio State is 27-11 against Illinois when it enters the game ranked in the Top 25.
- Ohio State held Illinois scoreless in the last 10 minutes of the first half, forcing eight turnovers and holding the Illini to 0-9 shooting from the field. Ohio State held the Illini scoreless for the last 10:11 of the first and for 1:20 to start the second half (total of 11:31)
- The Buckeyes set season highs for free throw makes with 26, and free throw attempts with 33.
- The Buckeyes are 17-2 on the year when scoring 70-plus points. The Buckeyes outrebounded the Fighting Illini 45-22 for a plus-
- 23 rebound margin. Ohio State is 15-2 in games in which it outrebounds its oppo-
- nent The Buckeyes are 20-1 on the season when shooting a higher
- percentage from the field than their opponent. Ohio State is 145-41 in games in which two or more players
- record a double-double in a game. The game marked the second time Chris Holtmann has faced
- Illinois in his career. Holtmann holds a 1-1 record in these contests. Holtmann is the first Ohio State coach to win 20 regular season
- games in his first season in Columubs. Holtmann has won at least 20 games in each of the last five
- seasons as a head coach (last at Gardner Webb, 3 at Butler, first at Ohio State).
- Keita Bates-Diop led all scorers in the game posting a careerhigh 35 points while adding 13 rebounds and an assist. Bates-Diop's 35 points aretied for the 46th most scored by a
- Buckeve in a single game. Bates-Diop's 35 points also propelled him over the 500-point
- mark for the season, making him the 33rd Buckeye to do so.
- Bates-Diop recorded his 10th double-double of the season and the 16th of his career. The Buckeyes are 15-1 in games in which Bates-Diop records a double-double.



### Game 26 No. 14 Ohio State 64, No. 3 Purdue 63 Feb. 7, 2018, West Lafayette

WEST LAFAYETTE -- Keita Bates-Diop scored 18 points, including the decisive putback with 2.8 seconds left, to give No. 14 Ohio State a 64-63 upset at No. 3 Purdue, ending the nation's longest winning streak at 19 games. The Buckeyes grabbed a share of the conference lead as Ohio State won for the 11th time in 12 games. Carsen Edwards finished with a career-high 28 points to lead the Boilermaker who lost for the first time since Nov 23 Isaac Haas had 18 points but missed an 8-foot jumper at the buzzer to win it. Purdue's school record 14-game winning streak in conference play and 21-game winning streak at home also ended. Purdue led 58-51 with 5:29 to go, but Ohio State closed the game on 13-5 run, retaking a 62-60 lead on Andre Wesson's banked 3-pointer with 1:13

### possession, they grabbed two offensive rebounds - the second being Bates-Diop's putback to win it.

Notes:

The game marked the 170th meeting between Ohio State and Purdue.

to go. Twenty-four seconds later, Vincent Edwards answered with a

three-point play that gave Purdue the lead. But on the Buckeyes' final

- . The Buckeyes trail the series 86-84 all-time against the Boilermakers.
- Ohio State is 7-3 against Purdue when both teams enter the game ranked in the Top 25.
- Ohio Sate won its second game of the year against an opponent ranked in the Top 5, the other being an 80-64 victory over No. 1 Michigan State Jan. 7, 2018 in Columbus.
- The Buckeyes last road win against a Top 5 opponent was a 67-58 victory over Indiana March 5, 2013 in Bloomington. No. 14 Ohio State defeated No. 2 Indiana in that game.
- Ohio State is 71-60 all time in games decided by one points and 23-24 in one-point road games. The last road win decided by one point was at Penn State a year ago (71-70) Feb. 28, 2017. Jae'Sean Tate scored a layup late to provide the winning margin. The Ohio State vs. Purdue game last year in Columbus (1/5/17) was a onepoint game as well, 76-75, in favor of the Boilers.
- Ohio State is 39-69 all-time against Top 5 teams. Ohio State defeated No. 1 Michigan State earlier this year in Columbus and fell to No. 5 North Carolina in the CBSSports Classic Dec. 23, 2017 in New Orleans
- Ohio State held Purdue to 20 made field goals in the game. The last time the Boilermakers were held to 20 or fewer made shots at home against a Big Ten opponent was against Illinois (3/17/2015). Purdue won that game 63-58. Louisville held Purdue to 19 made shots (19-57) Nov. 28, 2017. Purdue won that one 66-57.
- The game marked the second time Chris Holtmann has faced Purdue in his career. Holtmann holds a 2-0 record in these contests.
- Holtmann has won five games in his career against opponents ranked in the Top 5.
- Keita Bates-Diop led the Buckeyes in scoring with 18 points while adding 11 rebounds, and three assists. Entering the game Wednesday, Bates-Diop was scoreless in his career vs. Purdue.
- Bates-Diop recorded his 11th double-double of the season and the 17th of his career. The Buckeyes are 16-1 in games in which Bates-Diop records a double-double.

### Official Basketball Box Score – Game Totals – Final Statistic Ohio State vs Purdue 02/07/18 8:30 PM ET at West Lafayette, Ind. / Mackey Arena BIG DHOSTITE Ohio State 64 • 21-5, 12-1 Player Tate, Jae'Sean Wesson, Andre Bates-Diop, Kelta Wesson, Kaleb Jackson, C.J. Potter, Micah Jallow, Musa Dakich, Andrew Young, Kyle Team TP 10 13 18 0 5 5 10 2 24-57 200 FG % 1st Half: 11-26 42.3% 3FG % 1st Half: 3-9 33.3% FT % 1st Half: 4-6 66.7% 2nd half: 13-31 41.9% Game: 24-57 42.1% 2nd half: 3-9 33.3% Game: 6-18 33.3% 2nd half: 6-10 60.0% Game: 10-16 62.5% Purdue 63 • 23-3. 12-1 Player Edwards, Vincent Haas, Isaac Edwards, Carsen Thompson, P.J. Mathias, Dakota Cline, Ryan Eastern, Nojel Elfert, Grady Haarms, Matt TP 11 18 28 0 6 0 0 0 38 28 36 34 33 11 6 2 2-3 0-0 4-7 0-5 2-5 0-0 0-0 0-0 3-3 4-7 8-9 0-0 0-0 0-0 0-0 0-0 20-47 8-20 15-19 200 FG % 1st Half: 10-23 43.5% 2nd half: 10-24 41.7% Game: 20-47 42.6% 3FG % 1st Half: 2-6 33.3% 2nd half: 6-14 42.9% Game: 8-20 40.0% FT % 1st Half: 9-12 75.0% 2nd half: 6-7 85.7% Game: 15-17 78.9%

Officials: Terry Wymer, Bill Ek, Kelly Pfeifer Technical fouls: Ohio State-None. Purdue-None Attendance: 14804



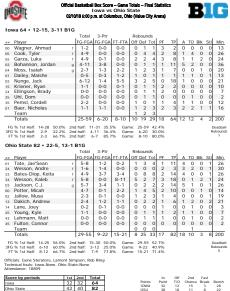


### Game 27 No. 14 Ohio State 82, lowa 64 Feb. 10, 2018, Columbus

COLUMBUS -- Keita Bates-Diop had 14 points and eight rebounds. and No. 14 Ohio State heat lowa 82-64 for sole possession of first place in the Big Ten. Kaleb Wesson added 18 points and C.J Jackson scored 14 for the Buckeyes, who were 9 for 20 from 3-point range. Leading scorer Tyler Cook had just eight points for the Hawkeyes. Following a 7-0 lowa run that put the Hawkeyes up 18-15, Ohio State rattled off an 8-0 run of its own with a second-chance lavun and two layups in transition after forcing turnovers on three straight possessions. Ohio State made eight of its final 10 shots to end the half, which included four 3s to take a 42-32 lead into the break. The hot shooting spilled into the early moments of the second half. Tate drove the baseline to find Jackson in the opposite corner for a 3, then drilled a rare 3 of his own to highlight a 14-0 run and extend the lead to 18 with 15:49 left as the sellout crowd of 18,809 fans roared for one of college basketball's most surprising teams this season. Ohio State's largest lead was 29.

### Notes:

- The game marked the 152nd meeting between Ohio State and lowa
- The game was an official sellout (18,809). The last sellout at Value City Arena was four years ago, March 9, 2014 against Michigan State. The Buckeyes won 69-67. Ohio State is 61-17 in sellouts at VCA and 53-14 when facing Big Ten Conference foes.
- The Buckeyes have won 14 of their last 19 games against lowa.
- The Buckeyes hold a 48-27 record against the Hawkeyes in Columbus
- Ohio State has won nine of the last 11 games vs. lowa held in Columbus.
- The Buckeyes lead the all-time series against the Hawkeyes
- The Buckeyes are now 2-0 against the Hawkeyes this year. The other matchup was a 92-81 victory Jan. 4 in Iowa City.
- Ohio State has now won 15 games by at least 10 points on the year
- Ohio State's starters outscored lowa's starters 60-36 in the contest.
- The game marked the third time Chris Holtmann has faced lowar in his career. Holtmann holds a 2-1 record in these contests.
- Holtmann has the most wins in Ohio State history (22) in his first season as coach of the Buckeyes. Thad Matta won 20 (20-12) games in 2005 and Gary Williams won 20 (20-13) in his first season in Columbus in 1987.
- Keita Bates-Diop recorded 14 points, eight rebounds, four assists and a steal for the Buckeyes.
- Bates-Diop made three 3-pointers, putting him at 50 on the season.
- Bates-Diop's eight defensive rebounds put him at over 200 on the season.
- Bates-Diop's 14 points bring his career total to 1,138 and move him past Richard Schnittker to claim the 41st spot on the list of alltime Ohio State leading scorers. Bates-Diop now trails No. 40 Jamaal Brown (1,139) by one point.



1st 2nd Total 32 32 64 42 40 82 Last FG - IOWA 2nd-00:09, OSU 2nd-02:11. Largest lead - IOWA by 3 1st-09:59, OSU by 29 2nd-06:36. IOWA led for 03:17, OSU led for 35:47, Game, was lied for 00:56.



### **BY CLASS**

### Graduate (1)

Andrew Dakich

### Seniors (2)

Jae'Sean Tate Kam Williams

### Juniors (5)

Keita Bates-Diop Danny Hummer C.J. Jackson Joey Lane Matt Lehmann

### Sophomores (2)

Micah Potter Andre Wesson

### Freshmen (4)

Connor Fulton Musa Jallow Kaleb Wesson Kyle Young

### BY STATE/ COUNTRY

### Ohio (7)

Danny Hummer Matt Lehmann Micah Potter Jae'Sean Tate Andre Wesson Kaleb Wesson Kyle Young

### Illinois (2)

Keita Bates-Diop Joey Lane

### Indiana (2)

Andrew Dakich Musa Jallow

### Maryland (1)

Kam Williams

### North Carolina (1)

C.J. Jackson

### Utah (1)

**Connor Fulton** 

### **NUMERICAL ROSTER**

	VIE: 1107 1E 11001						
No.	Name	Pos.	Ht.	Wt.	CI.	Hometown	H.S./Last School
0	Micah Potter*		6-9	240	So.	Mentor, Ohio	Montverde Academy
1	Jae'Sean Tate***	F	6-4	230	Sr.	Pickerington, Ohio	Pickerington Central
2	Musa Jallow	G	6-5	200	Fr.	Bloomington, Ind.	North
3	C.J. Jackson*	G	6-1	175	Jr.	Charlotte, N.C.	Eastern Florida State
13	Andrew Dakich	G	6-2	190	Gr.	Zionsville, Ind.	Univ. of Michigan
14	Joey Lane**	G	6-1	180	Jr.	Deerfield, III.	Deerfield
15	Kam Williams***	G	6-2	185	R-Sr.	Baltimore, Md.	Mount St. Joseph
24	Andre Wesson*	F	6-6	220	So.	Westerville, Ohio	South
25	Kyle Young	F	6-8	205	Fr.	Massillon, Ohio	Jackson
33	Keita Bates-Diop***	F	6-7	235	R-Jr.	Normal, III.	University High
34	Kaleb Wesson	F	6-9	270	Fr.	Westerville, Ohio	South
40	Danny Hummer	G	6-0	175	Jr.	Upper Arlington, Ohio	Air Force Academy
43	Matt Lehmann	G	6-4	205	Jr.	Columbus, Õhio	Bishop Watterson
45	Connor Fulton	G	6-4	175	Fr.	Salt Lake City, Utah	Alta

### **ALPHABETICAL ROSTER**

No.	Name	Pos.	Ht.	Wt.	CI.	Hometown	H.S./Last School
33	Keita Bates-Diop***	. F	6-7	235	R-Jr.	Normal, III.	University High
13	Andrew Dakich	. G	6-2	190	Gr.	Zionsville, Ind.	Univ. of Michigan
45	Connor Fulton		6-4	175	Fr.	Salt Lake City, Utah	Alta
40	Danny Hummer	. G	6-0	175	Jr.	Upper Arlington, Ohio	Air Force Academy
3	C.J. Jackson*	. G	6-1	175	Jr.	Charlotte, N.C.	Eastern Florida State
2	Musa Jallow		6-5	200	Fr.	Bloomington, Ind.	North
14	Joey Lane**	. G	6-1	180	Jr.	Deerfield, III.	Deerfield
43	Matt Lehmann		6-4	205	Jr.	Columbus, Ohio	Bishop Watterson
0	Micah Potter*		6-9	240	So.	Mentor, Ohio	Montverde Academy
1	Jae'Sean Tate***		6-4	230	Sr.	Pickerington, Ohio	Pickerington Central
24	Andre Wesson*	. F	6-6	220	So.	Westerville, Ohio	South
34	Kaleb Wesson		6-9	270	Fr.	Westerville, Ohio	South
15	Kam Williams***	. G	6-2	185	R-Sr.	Baltimore, Md.	Mount St. Joseph
25	Kyle Young	. F	6-8	205	Fr.	Massillon, Ohio	Jackson

<sup>\*</sup>Letters earned

**COACHES AND STAFF** Chris Holtmann, Head Coach Ryan Pedon, Assistant Coach Mike Schrage, Assistant Coach Terry Johnson, Assistant Coach Scoonie Penn, Director of Player Development David Egelhoff, Director of Basketball Operations Mike Netti, Special Assistant to the Head Coach Jeff Deits, Athletic Trainer Quadrian Banks, Strength and Conditioning Coach Kyle Davis, Video Coordinator Greg Oden, Student Assistant Coach

### **PRONUNCIATION GUIDE**

### **Players**

i luyoto	
Keita Bates-Diop	KAY-tah Bates DEE-opp
Andrew Dakich	DOCK-itch
Matt Lehmann	LEE-man
Jae'Sean Tate	JAY-shawn

### Coaches

Quadrian Banks	KWAY-dree-un
Mike Schrage	SHRAW-gee

### **MAJORS**

Keita Bates-Diop	Economics
Andrew Dakich	Sports Coaching
Connor Fulton	Exploration
Danny Hummer	Economics
C.J. Jackson	Sport Industry
Musa Jallow	Exploration
Joey Lane	Business
Matt Lehmann	Sport Industry
Micah Potter	Sport Industry
Jae'Sean Tate	
Andre Wesson	Exploration
Kaleb Wesson	Exploration
Kam Williams	Sociology
Kyle Young	Exploration

### **PLAYERS BY HEIGHT**

6-9
6-9
6-8
6-7
6-6
6-5
6-4
6-4
6-4
6-2
6-2
6-1
6-1
6-0



# **RADIO-TV ROSTER**



**Chris Holtmann** Head Coach Taylor, 1994 (First Year, 2017-Present)



**Ryan Pedon**Assistant Coach
Wooster, 2000
(First Year, 2017-Present)



**Mike Schrage** Assistant Coach Indiana, 1998 (First Year, 2017-Present)



**Terry Johnson**Assistant Coach
IPFW, 1998
(First Year, 2017-Present)



Scoonie Penn Dir. of Player Development Ohio State, 2001 (First Year, 2017-Present)



David Egelhoff
Dir. of Basketball Operations
Ohio State, 2001
(16th Year, 2003-present)



O Micah Potter C, 6-9, 240, So. Mentor, Ohio Montverde Academy



**1 Jae'Sean Tate** F, 6-4, 230, Sr. Pickerington, Ohio Pickerington Central



**2 Musa Jallow** G, 6-5, 200, Fr. Bloomington, Ind. North



**3 C.J Jackson** G, 6-1, 175, Jr. Charlotte, N.C. Eastern Florida State CC



**13 Andrew Dakich** G, 6-2, 190, Gr. Zionsville, Ind. University of Michigan



**14 Joey Lane** G, 6-1, 180, Jr. Deerfield, III. Deerfield



**15 Kam Williams** G, 6-2, 185, R-Sr. Baltimore, Md. Mount St. Joseph



**24 Andre Wesson** F, 6-6, 220, So. Westerville, Ohio South



**25 Kyle Young** F, 6-8, 205, Fr. Massillon, Ohio Jackson



**33** Keita Bates-Diop F, 6-7, 235, R-Jr. Normal, III. University High



**34 Kaleb Wesson** F, 6-9, 270, Fr. Westerville, Ohio South



**40 Danny Hummer** G, 6-0, 175, Jr. Upper Arlington, Ohio Air Force Academy



**43 Matt Lehmann** G, 6-4, 205, Jr. Columbus, Ohio Bishop Watterson



**45 Connor Fulton** G, 6-4, 175, Fr. Salt Lake City, Utah Alta



**Quadrian Banks** Strength & Conditioning Texas, 2003 First Year



Mike Netti Special Asst. to HC Syracuse, 2002 First Year



**Jeff Deits**Team Athletic Trainer
Northern Colorado, 2007
First Year



**Dr. Grant Jones**Team Orthopedist
Denison, 1988
21st Year



**Kyle Davis**Video Coordinator
Ohio State, 2013
Second Year



### **#13 ANDREW DAKICH**

Guard • 6-2 • 190 • Graduate

Zionsville, Ind. (University of Michigan) • Sports Coaching

### AS A GRADUATE SENIOR (2017-18)

- Tallied five assists and three boards in 17 minutes off the bench against Robert Morris (11/10)
- Scored five points vs. Texas Southern (11/16)
- Went for four points, three rebounds and three assists vs. Northeastern (11/19)
- Tallied six points and four rebounds vs. Stanford (11/24)
- Went for a career-high eight points with three rebounds, two assists and two steals vs. William & Mary (12/9)
- Went for a career-high 10 points tallying five assists and four rebounds vs. The Citadel (12/19)
- Scored two points, pulled down two boards and handed out a career-best six assists at lowa (1/4)
- Went for three points and three assists against Michigan State (1/7)
- Tallied 11 points and four assists vs. Maryland (1/11)
- Scored six points at Northwestern (1/17)
- Went for six points, four boards and two assists against Illinois (2/4)
- Tallied two points, three assists and two rebounds at Purdue (2/7)
- Scored six points against Iowa (2/10)



Opponent	Min	FG	3FG	FT O-D-R	PF	Α	TO	В	S	Pts
Robert Morris	17	0-0	0-0	0-0 0-3-3	0	5	2	0	0	0
Radford	12	0-3	0-1	1-2 1-1-2	0	2	2	0	0	1
Texas Southern	9	2-3	1-1	0-0 0-0-0	3	2	1	0	0	5
Northeastern	13	2-2	0-0	0-01-2-3	0	3	0	0	0	4
vs. Gonzaga	14	0-2	0-1	2-21-0-1	1	2	1	0	0	2
vs. Stanford	20	1-1	0-0	4-4 1-3-4	0	2	2	0	0	6
vs. Butler	20	0-0	0-0	2-2 0-2-2	1	1	3	0	0	2
Clemson	10	1-1	1-1	0-0-0-0	2	0	1	0	1	3
at Wisconsin	14	1-1	0-0	0-0-0-0	1	1	1	0	2	2
Michigan	16	0-0	0-0	0-01-0-1	2	3	0	0	0	0
William & Mary	22	3-3	2-2	0-0 0-3-3	0	2	0	0	2	8
Appalachian St.	17	1-1	0-0	0-0 0-2-2	0	2	1	0	1	2
The Citadel	16	3-4	2-3	2-2 0-4-4	1	5	0	1	0	10
vs. UNC	19	2-3	0-0	0-0 0-1-1	1	1	1	0	2	4
Miami, Ohio	11	0-0	0-0	0-0 0-1-1	0	0	2	0	0	0
at Iowa	26	1-2	0-0	0-1 1-1-2	2	6	0	0	1	2
Michigan State	13	1-1	1-1	0-0 0-1-1	1	3	1	0	0	3
Maryland	27	4-5	3-4	0-0 0-2-2	1	4	0	0	1	11
at Rutgers	24	1-3	0-1	0-0 0-2-2	2	2	0	0	1	2
at Northwester	123	2-3	2-3	0-0 0-1-1	1	1	0	0	2	6
vs. Minnesota	17	0-1	0-1	0-0-0-0	1	1	2	0	1	0
Nebraska	21	0-1	0-1	0-2 0-4-4	1	2	1	0	2	0
Penn State	20	1-2	1-1	0-0 0-2-2	1	1	1	0	1	3
Indiana	21	0-2	0-2	0-0-0-0	1	1	1	0	2	1
Illinois	23	3-8	0-3	0-0 2-2-4	2	2	0	0	0	6
at Purdue	20	1-3	0-1	0-0 1-1-2	2	3	1	0	1	2
lowa	21	2-4	1-2	1-1 0-2-2	1	1	2	0	2	6

<b>CAREER HIG</b>	HS
Points	11, vs. Maryland (1/11/18)
	4 (3x), last vs. Illinois (2/4/18)
Assists	6, at Iowa (1/4/18)
Blocks	1, vs. The Citadel (12/19/17)
Steals	
Minutes	27, vs. Maryland (1/11/18)
FGs	4, vs. Maryland (1/11/18)
FGA	8, vs. Illinois (2/4/18)
3FGs	3, vs. Maryland (1/11/18)
3FGA	4, vs. Maryland (1/11/18)
FTs	4, vs. Stanford (11/24/17)
FTA	4, vs. Stanford (11/24/17)
Off. Reb	2, vs. Illinois (2/4/18)
Def. Reb	4 (2x), last vs. Nebraska (1/22/18)
<b>SEASON HIG</b>	
	11, vs. Maryland (1/11/18)
	4 (3x), last vs. Illinois (2/4/18)
Assists	6, at Iowa (1/4/18)
Blocks	1, vs. The Citadel (12/19/17)
Steals	2 (7x), last vs. lowa (2/10/18)
Minutes	27, vs. Maryland (1/11/18)
	4, vs. Maryland (1/11/18)
FGA	8, vs. Illinois (2/4/18)
	3, vs. Maryland (1/11/18)
3FGA	4, vs. Maryland (1/11/18)



BIG TEN CAREER STATISTICS \*AT MICHIGAN

CAR	ER	ST	ATIS	STIC	s	*AT N	1ICHIG/	ΔN																	
								3-I	Point		F	-Throv	v		Rebo	unds									
Year	GP	GS	Min	Avg	FG	FGA	Pct	FG	FGA	Pct	FT	FTA	Pct	Off	Def	Tot	Avg	PF	F0	Ast	T0	Blk	Stl	Pts	Avg
2013-14*	12	0	24	2.0	1	4	.250	1	1	1.000	0	0	.000	1	3	4	0.3	3	0	5	2	0	0	3	0.3
2014-15*	13	0	69	5.3	1	7	.143	1	3	.333	0	0	.000	0	4	4	0.3	11	0	2	3	0	1	3	0.2
2015-16*	24	0	110	4.6	5	12	.417	1	6	.167	3	3	1.000	3	13	16	0.7	11	0	14	8	0	6	14	0.6
2017-18	27	0	486	18.0	32	59	.542	14	29	.483	12	16	.750	9	40	49	1.8	28	0	58	26	1	22	90	3.3
All	76	0	689	9.1	39	82	.476	17	39	.436	15	19	.789	13	60	73	1.0	53	0	79	39	1	29	110	1.4

								3-	Point		ı	-Thro	N		Rebo	ounds									
Year	GP	GS	Min	Avg	FG	FGA	Pct	FG	FGA	Pct	FT	FTA	Pct	Off	Def	Tot	Avg	PF	F0	Ast	T0	Blk	Stl	Pts	Avg
2013-14*	4	0	8	2.0	0	0	.000	0	0	.000	0	0	.000	1	0	1	0.3	1	0	1	1	0	0	0	0.0
2014-15*	12	0	68	5.7	1	7	.143	1	3	.333	0	0	.000	0	4	4	0.3	11	0	2	3	0	1	3	0.3
2015-16*	10	0	57	3.8	2	6	.333	0	3	.000	3	3	1.000	1	8	9	0.6	6	0	7	4	0	6	7	0.4
2017-18	14	0	286	20.4	17	36	.472	8	20	.400	1	4	.250	5	18	23	1.6	19	0	31	10	0	16	43	3.1
TOTAL	40	0	398	10.5	20	49	.408	9	26	.346	4	7	.571	7	30	37	0.9	37	0	41	18	0	23	53	1.3



### **#1 JAE'SEAN TATE**

Forward • 6-4 • 230 • Senior

Pickerington, Ohio (Pickerington Central) • Sport Industry

### **AS A SENIOR (2017-18)**

- Went for seven points, seven rebounds, three assists and three steals vs. Robert Morris (11/10)
- Tallied double-double with 13 points and 10 rebounds against Radford (11/12)
- Went for 17 points, seven rebounds and three assists against Texas Southern (11/16)
- Scored a career-high 24 points, tallying an Ohio State record for highest field goal percentage after going 10-for-10 from the field, against Northeastern (11/19)
- Tallied 12 points and four boards vs. Gonzaga (11/23)
- Went for double-double with 14 points and 10 rebounds against Stanford (11/24)
- Tallied nine points, seven boards and tied career-high six assists vs. Butler (11/26)
- Went for seven points, five assists and four rebounds against Clemson (11/29)
- Tallied 16 points, four assists and four steals at Wisconsin (12/2)
- Scored 14 points and pulled down four rebounds against Michigan (12/2)
- Went for a game-high 19 points to go along with three rebounds against Appalachian State (12/16)
- Tallied nine points, nine rebounds and six assists against North Carolina (12/23)
- · Went for 11 points and five boards vs. Miami (12/30)
- Tallied 18 points and seven rebounds at Iowa (1/4)
- Scored 13 points against Michigan State (1/7)
- Went for 13 points, six rebounds, six assists and four blocks against Maryland (1/11)
- Tallied 12 points and five boards at Northwestern (1/17)
- Went for 10 points, six rebounds and five assists against Minnesota (1/20)
- Totaled 17 points and seven rebounds vs. Nebraska (1/22)
- Went for 17 points, 10 rebounds and three assists against Penn State (1/25)
- Tallied 16 points and six rebounds vs. Indiana (1/30)
- Went for 11 points and six boards vs. Illinois (2/4)
- Totaled 10 points, five assists, four rebounds and four steals at Purdue (2/7)
- Went for 11 points, four boards and four assists against lowa (2/10)

### 2017-18 GAME-BY-GAME STATS

Opponent	Min	FG	3FG	FT	O-D-R	PF	Α	то	В	S	Pts
Robert Morris	27	3-5	0-1	1-3	0-7-7	2	3	6	1	3	7
Radford	28	5-12	1-3	2-5	4-6-10	4	3	4	0	1	13
Texas Southern	33	8-13	0-0	1-2	1-6-7	3	3	1	0	0	17
Northeastern	26	10-10	0-0	4-6	0-5-5	2	1	1	0	2	24
vs. Gonzaga	28	5-11	0-0	2-3	1-3-4	4	1	2	0	1	12
vs. Stanford	34	5-12	0-1	4-5	3-7-10	5	3	2	0	0	14
vs. Butler	32	4-9	0-3	1-3	0-7-7	5	6	5	1	0	9
Clemson	35	3-10	1-2	0-2	0-4-4	2	5	2	0	0	7
at Wisconsin	28	7-8	1-1	1-2	0-3-3	3	4	3	0	4	16
Michigan	37	6-11	0-1	2-5	1-3-4	2	1	1	0	1	14
William & Mary	29	4-4	0-0	0-1	1-2-3	2	3	4	1	0	8
Appalachian St.	29	9-12	0-0	1-4	0-4-4	4	2	2	0	0	19
The Citadel	18	4-4	0-0	0-0	0-5-5	1	3	1	1	1	8
vs. UNC	31	4-11	0-1	1-2	2-7-9	5	6	2	0	2	9
Miami, Ohio	28	4-8	0-1	3-4	1-4-5	3	1	1	0	0	11
at Iowa	34	6-12	1-2	5-7	0-7-7	1	0	4	1	1	18
Michigan State	33	4-7	0-2	5-9	0-3-3	1	3	1	1	2	13
Maryland	29	4-8	1-2	4-5	2-4-6	4	6	1	4	0	13
at Rutgers	15	3-6	0-0	0-0	3-2-5	5	0	4	1	0	6
at Northwesterr	129	5-9	0-0	2-2	0-5-5	2	1	1	1	1	12
vs. Minnesota	30	2-9	0-2	6-7	1-5-6	3	5	2	1	2	10
Nebraska	33	7-12	0-1	3-5	3-4-7	4	2	1	0	1	17
Penn State	33	6-11	0-0	5-5	1-9-10	4	3	4	2	2	17
Indiana	30	7-10	0-1	2-3	4-2-6	4	2	1	0	0	16
Illinois	33	3-7	1-1	4-6	1-5-6	3	3	1	0	1	11
at Purdue	34	4-10	0-1	2-4	0-4-4	4	5	2	0	4	10
lowa	26	5-8	1-2	0-2	1-3-4	1	4	0	0	1	11



<b>CAREER HI</b>	GHS
Points	24, vs. Northeastern (11/19/17)
Rebounds	
Assists	
Blocks	4, vs. Maryland (1/11/18)
Steals	7, vs. Mercer (12/22/15)
Minutes	
FGs	10 (2x), last vs. Northeastern (11/19/17)
FGA	
3FGs	
3FGA	
FTs	
FTA	
Off. Reb	
Def Reh	10 vs NIU (12/16/15)

### **SEASON HIGHS**

SEASOITTIIO	110
Points	
Rebounds	10 (3x), last vs. Penn State (1/25/18)
Assists	6 (3x), last vs. Maryland (1/11/18)
Blocks	4, vs. Maryland (1/11/18)
Steals	4 (2x), last at Purdue (2/7/18)
Minutes	37, vs. Michigan (12/4/17)
FGs	10, vs. Northeastern (11/19/17)
FGA	13, vs. Texas Southern (11/16/17)
3FGs	
3FGA	
FTs	6, vs. Minnesota (1/20/18)
FTA	
Off. Reb	4 (2x), last vs. Indiana (1/30/18)

### DOUBLE-DOUBLES

Date	Opponent	Pt./Reb.	W/LScore
11/24/15	vs. LT	10/12	L82-74
12/16/15	vs. NIU	17/10	W67-54
1/21/16	at Purdue	17/10	L75-64
2/13/16	at Rutgers	22/13	W79-69
2/20/16	at Nebraska	15/12	W65-52 (OT)
11/14/16	vs. NCCU	21/10	W 69-63
11/21/16	vs. WCU	14/11	W 66-38
12/3/16	vs. FDU	12/12	W70-62
2/18/17	vs. Neb.	14/10	L58-57
2/23/17	vs. Wis.	15/12	W83-73
11/12/17	vs. Radford	13/10	W82-72
11/24/17	vs. Stanford	14/10	W79-71
1/25/18	vs. PSU	17/10	L82-79

### **HONORS AND AWARDS**

- 2015 Big Ten All-Freshman Team
- 2016 Honorable Mention All-Big Ten (media, coaches)
- 2017 Honorable Mention All-Big Ten (media, coaches)

										100				- N. N.	-										
CAR	EER	ST	ATIS	STIC	S																				
								3-I	Point		F	-Throv	v		Rebo	unds									
Year	GP	GS	Min	Avg	FG	FGA	Pct	FG	FGA	Pct	FT	FTA	Pct	Off	Def	Tot	Avg	PF	F0	Ast	T0	Blk	Stl	Pts	Avg
2014-15	35	16	771	22.0	126	214	.589	3	19	.158	53	102	.520	66	109	175	5.0	88	3	12	42	21	31	308	8.8
2015-16	28	28	813	29.0	135	259	.521	14	40	.350	44	85	.518	55	124	179	6.4	85	3	42	45	9	35	328	11.7
2016-17	32	32	1021	31.9	182	333	.547	8	36	.222	86	150	.573	62	143	205	6.4	101	3	64	72	15	34	458	14.3
<u>2017-18</u>	27	27	803	29.7	137	249	.550	7	28	.250	61	101	.604	30	127	157	5.8	83	4	79	59	15	30	342	12.7
TOTAL	122	103	3408	27.9	580	1055	.550	32	123	.260	244	438	.557	213	503	716	5.9	357	13	197	218	60	130	1436	11.8
BIG 1	ΓEN	CA	REE	R S	TAT	ISTI	cs																		
								3-1	Point			-Throv	,		Rohe	ounds									
													v												
Year	GP	GS	Min	Avg	FG	FGA	Pct	FG	FGA	Pct	FT	FTA	v Pct	Off	Def	Tot	Avg	PF	F0	Ast	TO	Blk	Stl	Pts	Avg
<b>Year</b> 2014-15	<b>GP</b> 18	<b>GS</b> 12	<b>Min</b> 436	<b>Avg</b> 24.2	<b>FG</b> 77	<b>FGA</b> 125	<b>Pct</b> .616			<b>Pct</b> .143	_		_	<b>Off</b> 37			<b>Avg</b> 5.0	<b>PF</b> 44	<b>FO</b>	<b>Ast</b>	<b>T0</b>	Blk 9	<b>Stl</b> 13	<b>Pts</b> 192	<b>Avg</b> 10.7
								FG	FGA		FT	FTA	Pct		Def	Tot			<b>FO</b> 1 3						
2014-15	18	12	436	24.2	77	125	.616	<b>FG</b> 2	<b>FGA</b> 14	.143	<b>FT</b> 36	<b>FTA</b> 65	<b>Pct</b> .554	37	Def 53	<b>Tot</b> 90	5.0	44	1	6	17		13	192	10.7
2014-15 2015-16	18 15	12 15	436 447	24.2 29.8	77 76	125 144	.616 .528	<b>FG</b> 2 5	<b>FGA</b> 14 15	.143	<b>FT</b> 36 22	<b>FTA</b> 65 41	.554 .537	37 31	<b>Def</b> 53 57	<b>Tot</b> 90 88	5.0 5.9	44 48	1	6 24	17	9	13 15	192 179	10.7 11.9
2014-15 2015-16 2016-17	18 15 18	12 15 18	436 447 570	24.2 29.8 31.7	77 76 103	125 144 195	.616 .528 .528	<b>FG</b> 2 5 6	<b>FGA</b> 14 15 24	.143 .333 .250	<b>FT</b> 36 22 42	<b>FTA</b> 65 41 75	.554 .537 .560	37 31 30	<b>Def</b> 53 57 81	<b>Tot</b> 90 88 111	5.0 5.9 6.2	44 48 62	1	6 24 39	17 21 44	9	13 15 22	192 179 254	10.7 11.9 14.1
2014-15 2015-16 2016-17 2017-18	18 15 18 14 <b>65</b>	12 15 18 14 <b>59</b>	436 447 570 425 <b>1878</b>	24.2 29.8 31.7 30.4 <b>28.9</b>	77 76 103 69 <b>325</b>	125 144 195 128 <b>592</b>	.616 .528 .528 .539 . <b>549</b>	FG 2 5 6 5 18	FGA 14 15 24 16 69	.143 .333 .250 .313	36 22 42 41	65 41 75 62	.554 .537 .560 .661	37 31 30 17	<b>Def</b> 53 57 81 59	90 88 111 76	5.0 5.9 6.2 5.4	44 48 62 41	1	6 24 39 39	17 21 44 26	9 3 10 11	13 15 22 20	192 179 254 184	10.7 11.9 14.1 13.1
2014-15 2015-16 2016-17 2017-18 <b>TOTAL</b>	18 15 18 14 <b>65</b>	12 15 18 14 <b>59</b>	436 447 570 425 <b>1878</b>	24.2 29.8 31.7 30.4 <b>28.9</b>	77 76 103 69 <b>325</b>	125 144 195 128 <b>592</b>	.616 .528 .528 .539 . <b>549</b>	FG 2 5 6 5 18	FGA 14 15 24 16 69	.143 .333 .250 .313	FT 36 22 42 41 141	FTA 65 41 75 62 <b>243</b>	Pct .554 .537 .560 .661	37 31 30 17	Def 53 57 81 59 250	Tot 90 88 111 76 365	5.0 5.9 6.2 5.4	44 48 62 41	1	6 24 39 39	17 21 44 26	9 3 10 11	13 15 22 20	192 179 254 184	10.7 11.9 14.1 13.1
2014-15 2015-16 2016-17 2017-18 <b>TOTAL</b>	18 15 18 14 <b>65</b>	12 15 18 14 <b>59</b>	436 447 570 425 <b>1878</b>	24.2 29.8 31.7 30.4 <b>28.9</b>	77 76 103 69 <b>325</b>	125 144 195 128 <b>592</b>	.616 .528 .528 .539 . <b>549</b>	FG 2 5 6 5 18	FGA 14 15 24 16 69	.143 .333 .250 .313	FT 36 22 42 41 141	65 41 75 62	Pct .554 .537 .560 .661	37 31 30 17	<b>Def</b> 53 57 81 59	Tot 90 88 111 76 365	5.0 5.9 6.2 5.4 <b>5.6</b>	44 48 62 41	1	6 24 39 39	17 21 44 26	9 3 10 11	13 15 22 20	192 179 254 184	10.7 11.9 14.1 13.1 <b>12.4</b>
2014-15 2015-16 2016-17 2017-18 TOTAL POST	18 15 18 14 <b>65</b>	12 15 18 14 <b>59</b>	436 447 570 425 <b>1878</b>	24.2 29.8 31.7 30.4 <b>28.9</b>	77 76 103 69 <b>325</b> EER	125 144 195 128 <b>592</b> STA	.616 .528 .528 .539 . <b>549</b>	FG 2 5 6 5 18 TIC: 3-P	FGA 14 15 24 16 69 Soint	.143 .333 .250 .313 <b>.261</b>	FT 36 22 42 41 141	FTA 65 41 75 62 243	Pct .554 .537 .560 .661 .580	37 31 30 17 <b>115</b>	Def 53 57 81 59 250 Rebo	7ot 90 88 111 76 365 unds	5.0 5.9 6.2 5.4	44 48 62 41 <b>195</b>	1 3 2 1 7	6 24 39 39 108	17 21 44 26 <b>108</b>	9 3 10 11 <b>33</b>	13 15 22 20 <b>70</b>	192 179 254 184 <b>809</b>	10.7 11.9 14.1 13.1 12.4
2014-15 2015-16 2016-17 2017-18 TOTAL POST	18 15 18 14 <b>65</b>	12 15 18 14 <b>59</b> <b>AS</b> (	436 447 570 425 <b>1878</b> <b>ON C</b>	24.2 29.8 31.7 30.4 <b>28.9</b> <b>AVg</b>	77 76 103 69 <b>325</b> EER	125 144 195 128 <b>592</b> STA	.616 .528 .528 .539 .549	FG 2 5 6 5 18 TIC: 3-P FG	FGA 14 15 24 16 69 S oint FGA	.143 .333 .250 .313 .261	FT 36 22 42 41 141 FFT	FTA 65 41 75 62 243 -Throv	Pct .554 .537 .560 .661 .580 v Pct	37 31 30 17 115	Def 53 57 81 59 250 Rebo Def	70t 90 88 111 76 365 unds Tot	5.0 5.9 6.2 5.4 <b>5.6</b>	44 48 62 41 <b>195</b> <b>PF</b>	1 3 2 1 7	6 24 39 39 108	17 21 44 26 108	9 3 10 11 <b>33</b> Blk	13 15 22 20 <b>70</b> Stl	192 179 254 184 <b>809</b> Pts	10.7 11.9 14.1 13.1 <b>12.4</b>

.458



### **#15 KAM WILLIAMS**

Guard • 6-2 • 185 • Senior

Baltimore, Md. (Mount St. Joseph) • Sociology

### **AS A SENIOR (2017-18)**

- Scored 16 points vs. Robert Morris (11/10)
- Went for nine points vs. Radford (11/12)
- Scored eight points against Butler (11/26)
- Went for nine points at Wisconsin (12/2)
- Scored seven points against Michigan (12/4)
- Went for 13 points and three boards vs. William & Mary (12/9)
- Scored 11 points against Appalachian State (12/16)
- Went for 17 points against The Citadel (12/19)
- Scored 15 points against Miami (12/30)
- Poured in 13 points at Iowa (1/4)
- Tallied 10 points and four boards vs. Michigan State (1/7)
- Went for eight points, five assists and four rebounds against Maryland (1/11)
- Scored 11 points at Rutgers (1/14)
- Went for seven points and four boards at Northwestern (1/17)
- Scored 10 points against Penn State (1/25)
- Scored nine points and tied career-best six rebounds against Indiana (1/30)



Opponent	Min	FG	3FG	FT	O-D-R	PF	A	TO	В	S	Pts
Robert Morris	25	6-12	2-5	2-2	0-2-2	1	0	0	0	1	16
Radford	27	3-7	1-4	2-2	1-0-1	0	0	0	0	1	9
Texas Southern	16	1-6	1-4	0-0	0-1-1	0	0	0	0	0	3
Northeastern	21	1-5	1-3	2-2	1-2-3	0	1	2	0	2	5
vs. Gonzaga	20	2-7	2-5	0-0	0-0-0	1	2	1	0	0	6
vs. Stanford	12	0-4	0-3	0-0	0-0-0	1	1	0	0	0	0
vs. Butler	21	3-5	2-2	0-1	0-2-2	1	0	2	0	1	8
Clemson	17	0-2	0-1	0-0	0-1-1	0	0	0	0	0	0
at Wisconsin	19	3-5	0-0	3-4	0-1-1	1	0	1	0	0	9
Michigan	18	3-5	1-2	0-0	0-2-2	1	0	0	0	0	7
William & Mary	22	3-4	2-3	5-7	0-3-3	0	1	1	0	0	13
Appalachian St.	25	4-9	2-4	1-1	0-1-1	1	1	1	0	1	11
The Citadel	20	7-13	3-7	0-0	1-1-12	1	1	0	0	1	17
vs. UNC	24	0-3	0-0	0-0	0-0-0	2	0	2	0	0	0
Miami, Ohio	29	5-8	3-3	2-2	0-2-2	0	0	0	0	0	15
at Iowa	26	5-8	3-6	0-1	0-3-3	1	0	1	1	1	13
Michigan State	28	4-6	2-2	0-0	0-4-4	2	0	0	0	0	10
Maryland	27	3-6	2-3	0-0	0-4-4	1	5	0	0	1	8
at Rutgers	22	4-5	2-3	1-1	0-1-1	2	0	1	0	0	11
at Northwesterr	126	3-5	1-1	0-0	0-4-4	1	0	1	0	0	7
vs. Minnesota	20	3-6	0-1	0-0	0-1-1	2	0	0	0	1	6
Nebraska	20	0-3	0-1	0-0	0-2-2	0	0	1	0	0	0
Penn State	27	4-6	0-1	2-2	0-1-1	0	1	0	0	1	10
Indiana	24	4-6	1-3	0-0	0-6-6	0	0	1	0	1	9
Illinois	DNP										
at Purdue	DNP										
lowa	DNP										

<b>CAREER HIGHS</b>	
Points	23 (3x), last vs. Rutgers (2/8/17)
Rebounds	6 (2x), last vs. Indiana (1/30/18)
Assists	5, vs. Maryland (1/11/18)
Blocks	
Steals	4 (3x), last vs. FDU (12/3/16)
Minutes	45, vs. Akron (3/15/16)
FGs	
FGA	16, vs. Akron (3/15/16)
3FGs	5 (4x), last vs. Marshall (11/25/16)
3FGA	10, vs. Akron (3/15/16)
FTs	5, vs. William & Mary (12/9/17)
FTA	7, vs. William & Mary (12/9/17)
Off. Reb	3, vs. Grambling (11/17/15)
Def. Reb	6, vs. Indiana (1/30/18)
<b>SEASON HIGHS</b>	
Points	17, vs. The Citadel (11/19/17)
Rebounds	6, vs. Indiana (1/30/18)
Assists	5, vs. Maryland (1/11/18)





CARI	EER	ST	ATIS	STIC	S																				
								3-I	Point		- 1	F-Throv	v		Rebo	ounds									
Year	GP	GS	Min	Avg	FG	FGA	Pct	FG	FGA	Pct	FT	FTA	Pct	Off	Def	Tot	Avg	PF	F0	Ast	T0	Blk	Stl	Pts	Avg
2014-15	35	0	500	14.3	70	155	.452	28	81	.346	21	23	.913	6	28	34	1.0	22	0	18	6	2	17	189	5.4
<u>2015-16</u>	35	2	766	21.9	108	244	.443	52	119	.437	22	26	.846	14	49	63	1.8	38	0	28	17	5	24	290	8.3
2016-17	32	29	981	30.7	108	276	.391	50	133	.376	34	37	.919	9	58	67	2.1	48	1	31	34	4	24	300	9.4
2017-18	24	16	536	22.3	71	146	.486	31	67	.463	20	25	.800	3	44	47	2.0	19	0	13	15	1	12	193	8.0
TOTAL	126	47	2783	22.1	357	821	.435	161	400	.403	97	111	.874	32	179	211	1.7	127	1	90	72	12	77	972	7.7
BIG 1	ΓEN	CA	AREE	RS	TAT	ISTI	cs																		
								3-I	Point			F-Throv	v		Rebo	ounds									

								3-	Point		ı	I hrov	N		Kebo	ounds									
Year	GP	GS	Min	Avg	FG	FGA	Pct	FG	FGA	Pct	FT	FTA	Pct	Off	Def	Tot	Avg	PF	F0	Ast	T0	Blk	Stl	Pts	Avg
2014-15	18	0	236	13.1	20	58	.345	8	32	.250	4	4	1.000	3	13	16	0.9	15	0	6	1	2	10	52	2.9
2015-16	18	0	422	23.4	63	139	.453	34	66	.515	12	15	.800	7	22	29	1.6	15	0	12	9	3	16	172	9.6
2016-17	18	18	574	31.9	57	160	.356	22	68	.324	17	19	.895	4	39	43	2.4	26	1	25	18	1	7	153	8.5
2017-18	11	11	257	23.4	36	61	.590	12	23	.522	6	8	.750	0	29	29	2.6	11	0	6	6	1	5	90	8.2
TOTAL	65	29	1489	22.9	176	418	.421	76	189	.402	39	46	.848	14	103	117	1.8	67	1	49	34	7	38	467	7.2

Р	O	ST	SEA	SON	CA	REER	STATI	ISTICS

								3-F	oint '		F	-Throv	V		Rebo	unds									
Year	GP	GS	Min	Avg	FG	FGA	Pct	FG	FGA	Pct	FT	FTA	Pct	Off	Def	Tot	Avg	PF	F0	Ast	T0	Blk	Stl	Pts	Avg
BIG TEN	5	1	75	15.0	7	20	.350	2	9	.222	5	5	1.000	0	3	3	0.6	7	0	4	3	0	3	21	4.2
NIT	2	2	82	41.0	9	28	.321	3	15	.200	6	6	1.000	2	9	11	5.5	3	0	3	0	0	1	27	13.5
NCAA	2	0	12	6.0	0	2	.000	0	1	.000	0	0	.000	0	1	1	0.5	0	0	0	0	0	0	0	0.0
Total	9	3	169	18.8	16	50	.320	5	25	.200	11	11	1.000	2	13	15	1.7	10	0	7	3	0	4	48	5.3



### #33 KEITA BATES-DIOP

Forward • 6-7 • 235 • Redshirt Junior Normal, III. (University High) • Economics

- AS A REDSHIRT JUNIOR (2017-18)

  USBWA Oscar Robertson Trophy Midseason Watch List
  Julius Erving Award Candidate
  Big Ten Player of the Week (12/11, 1/8, 1/15, 2/5)
  Naismith Trophy, USBWA and NBCSports.com National Player of the Week (1/8)
  Tallied a team-best 19 points and 11 boards against Robert Morris (1/10)
- Morris (11/10)
- Went for second-consecutive double-double with 22 points and 10 rebounds against Radford (11/12)
  Recorded third double-double in as many games with 17
- points and a game-high 12 rebounds against Texas South-
- Went for 19 points and seven rebounds against Northeast-
- ern (11/19) Scored seven points and grabbed 10 rebounds against
- Gonzaga (11/23) Recorded a double-double with 18 points and 11 rebounds vs. Stanford (11/24)
- Tallied double-double with 16 points and 11 rebounds against Butler (11/26)
  Went for a team-high 21 points and seven boards against
- Clemson (11/29)
  Posted a double-double with 17 points and 11 boards to go
- along with five assists at Wisconsin (12/2)
  Went for a game-high 18 points and nine rebounds against Michigan (12/4)
- Wilchigan (12/4)
  Scored a career-high 27 points while pulling down five rebounds against William & Mary (12/9)
  Went for 18 points, eight boards, four steals and three blocks against Appalachian State (12/16)
- Tallied 17 points, four rebounds and four assists against The Citadel (12/19)
  Scored 26 points against North Carolina (12/23)
- Went for 19 points, nine rebounds and a career-high five block against Miami (12/30)
- Notched a game-high 27 points and 13 boards at lowa (1/4) Went for 32 points to go along with seven boards and three steals vs. Michigan State (1/7) Tallied 26 points and eight boards against Maryland (1/11) Went for 30 points and eight boards against Maryland (1/11)
- Went for 20 points, nine rebounds and five blocks at Rutgers (1/14)
- Tallied 10 points and eight boards at Northwestern (1/17) Notched eighth double-double of the year with 17 points and 12 boards vs. Minnesota (1/20)

- Went for 20 points and six boards vs. Nebraska (1/22) Scored 25 points against Penn State (1/25) Totaled 13 points, 13 rebounds, five assists and four blocks against Indiana (1/30) Went for a career-high 35 points to go along with 13 boards against Illinois (2/4)
- Tallied double-double with 18 points and 11 boards at
- Purdue (2/7) Went for 14 points, eight rebounds and four assists against lowa (2/10)

### 2017-18 GAME-BY-GAME STATS

Radford         32         8-17         3-7         3-3         3-7-10         1         0         1         1         1           Texas Southern         36         7-12         3-6         0-0         1-11-12         1         0         1         2         1           Northeastern         27         6-12         2-5         5-7         0-7-7         2         1         0         2         2         2         vs. Gonzaga         31         2-7         0-1         3-3         0-10-10-3         1         2         2         0         vs. Stanford         37         6-13         4-7         2-2         1-10-11         3         0         2         2         2         2         vs. Butler         39         7-16         2-6         0-0         2-9-11         3         2         5         0         0         0           Clemson         37         7-18         3-9         4-8         2-5-7         3         3         3         1         0         at Wisconsin         29         7-9         2-3         1-1         1-10-11         2         5         3         1         1         1         Milhing         1         1	19 22 17
Texas Southern 36         7-12         3-6         0-0         1-11-12         1         0         1         2         1           Northeastern         27         6-12         2-5         5-7         0-7-7         2         1         0         2         2           vs. Gonzaga         31         2-7         0-1         3-3         0-10-10-3         1         2         2         0           vs. Stanford         37         6-13         4-7         2-2         1-10-11         3         0         2         2         2           vs. Butler         39         7-16         2-6         0-0         2-9-11         3         2         5         0         0           Clemson         37         7-18         3-9         4-8         2-5-7         3         3         3         1         0           at Wisconsin         29         7-9         2-3         1-1         1-10-11         2         5         3         1         1           Michigan         36         5-10         2-3         6-6         0-9-9         0         1         1         1         1           William & Mary         26	
Northeastern         27         6-12         2-5         5-7         0-7-7         2         1         0         2         2           vs. Gonzaga         31         2-7         0-1         3-3         0-10-10-3         1         2         2         0           vs. Stanford         37         6-13         4-7         2-2         1-10-11         3         0         2         2         2           vs. Butler         39         7-16         2-6         0-0         2-9-11         3         2         5         0         0           Clemson         37         7-18         3-9         4-8         2-5-7         3         3         3         1         0           at Wisconsin         29         7-9         2-3         1-1         1-10-11         2         5         3         1         1           Michigan         36         5-10         2-3         6-6         0-9-9         0         1         1         1         1           William & Mary         26         11-16         2-5         3-4         1-4-5         1         2         2         0         1           Appalachian St. 37	17
vs. Gonzaga         31         2-7         0-1         3-3         0-10-10 3         1         2         2         0           vs. Stanford         37         6-13         4-7         2-2         1-10-11         3         0         2         2         2           vs. Butler         39         7-16         2-6         0-0         2-9-11         3         2         5         0         0           Clemson         37         7-18         3-9         4-8         2-5-7         3         3         3         1         0           at Wisconsin         29         7-9         2-3         1-1         1-10-11         2         5         3         1         1           Michigan         36         5-10         2-3         6-6         0-9-9         0         1         1         1         1           William & Mary         26         11-16         2-5         3-4         1-4-5         1         2         2         0         1           Appalachian St. 37         6-14         0-3         6-6         0-8-8         2         0         1         3         4	
vs. Stanford         37         6-13         4-7         2-2         1-10-11         3         0         2         2         2           vs. Butler         39         7-16         2-6         0-0         2-9-11         3         2         5         0         0           Clemson         37         7-18         3-9         4-8         2-5-7         3         3         3         1         0           at Wisconsin         29         7-9         2-3         1-1         1-10-11         2         5         3         1         1           Michigan         36         5-10         2-3         6-6         0-9-9         0         1         1         1         1           William & Mary         26         11-16         2-5         3-4         1-4-5         1         2         2         0         1           Appalachian St. 37         6-14         0-3         6-6         0-8-8         2         0         1         3         4	19
vs. Butler         39         7-16         2-6         0-0         2-9-11         3         2         5         0         0           Clemson         37         7-18         3-9         4-8         2-5-7         3         3         3         1         0           at Wisconsin         29         7-9         2-3         1-1         1-10-11         2         5         3         1         1           Michigan         36         5-10         2-3         6-6         0-9-9         0         1         1         1         1           William & Mary         26         11-16         2-5         3-4         1-4-5         1         2         2         0         1           Appalachian St.         37         6-14         0-3         6-6         0-8-8         2         0         1         3         4	7
Clemson         37         7-18         3-9         4-8         2-5-7         3         3         3         1         0           at Wisconsin         29         7-9         2-3         1-1         1-10-11         2         5         3         1         1           Michigan         36         5-10         2-3         6-6         0-9-9         0         1         1         1         1           William & Mary         26         11-16         2-5         3-4         1-4-5         1         2         2         0         1           Appalachian St.         37         6-14         0-3         6-6         0-8-8         2         0         1         3         4	18
at Wisconsin         29         7-9         2-3         1-1         1-10-11         2         5         3         1         1           Michigan         36         5-10         2-3         6-6         0-9-9         0         1         1         1         1           William & Mary         26         11-16         2-5         3-4         14-5         1         2         2         0         1           Appalachian St. 37         6-14         0-3         6-6         0-8-8         2         0         1         3         4	16
Michigan         36         5-10         2-3         6-6         0-9-9         0         1         1         1           William & Mary         26         11-16         2-5         3-4         1-4-5         1         2         2         0         1           Appalachian St. 37         6-14         0-3         6-6         0-8-8         2         0         1         3         4	21
William & Mary 26 11-16 2-5 3-4 1-4-5 1 2 2 0 1 Appalachian St. 37 6-14 0-3 6-6 0-8-8 2 0 1 3 4	17
Appalachian St. 37 6-14 0-3 6-6 0-8-8 2 0 1 3 4	18
Apparation of the color of the	27
	18
The Citadel 18 7-11 3-6 0-0 1-3-4 0 4 3 1 2	17
vs. UNC 27 10-17 2-6 4-4 0-5-5 4 0 4 1 1	26
Miami, Ohio 37 6-18 0-6 7-10 2-7-9 2 2 2 5 1	19
at Iowa 34 10-17 2-6 5-6 1-12-13 2 1 0 2 1	27
Michigan State 35 12-21 2-4 6-7 1-6-7 2 0 1 1 3	32
Maryland 33 10-15 6-8 0-0 2-6-8 2 0 1 2 0	26
at Rutgers 33 8-19 2-7 2-3 0-9-9 2 1 0 5 1	20
at Northwestern31 4-12 0-3 2-4 3-5-8 1 3 2 1 1	10
vs. Minnesota 30 7-21 0-6 3-3 3-9-12 0 0 1 2 1	17
Nebraska 37 8-16 0-3 4-5 0-6-6 0 2 1 2 1	20
Penn State 32 8-13 4-6 5-5 2-2-4 4 2 0 0 0	25
Indiana 32 5-13 0-3 3-4 2-11-13 1 5 3 4 0	13
Illinois 37 10-16 2-7 13-152-11-13 3 1 6 0 0	35
at Purdue 39 9-18 0-1 0-0 2-9-11 2 3 0 0 0	40
lowa 26 4-9 3-7 3-4 0-8-8 2 4 0 0 1	18

CAREE HICH	•
CAREER HIGH	
	35, vs. Illinois (2/4/18)
	14 (2x), last at Navy (11/11/16)
Assists	5 (3x), last vs. Indiana (1/30/18)
Blocks	5 (2x), last at Rutgers (1/14/18)
Steals	4, vs. Appalachian State (12/16/17)
Minutes	39 (3x), last at Purdue (2/7/18)
FGs	12, vs. Michigan State (1/7/18)
	21 (2x), vs. Miinnesota (1/20/18)
	6, vs. Maryland (1/11/18)
	9 (2x), last vs. Clemson (11/29/17)
	13, vs. Illinois (2/4/18)
FTA	15, vs. Illinois (2/4/18)
Def. Reb	13. at Navy (11/11/16)
	, 201121) (1111111)

### **SEASON HIGHS**

SEASOIT IIIO	
Points	35, vs. Illinois (2/4/18)
Rebounds	
Assists	5 (2x), last vs. Indiana (1/30/18)
Blocks	
Steals	4, vs. Appalachian State (12/16/17)
Minutes	
FGs	12, vs. Michigan State (1/7/18)
FGA	21 (2x), last vs. Miinnesota (1/20/18)
	6, vs. Maryland (1/11/18)
3FGA	9, vs. Clemson (11/29/17)
FTs	13, vs. Illinois (2/4/18)
	15, vs. Illinois (2/4/18)
	7, vs. Robert Morris (11/10/17)
	12, at Iowa (1/4/18)
DCI. INCD	12, at lowa (1/-1/10)

### **DOUBLE-DOUBLES**

Date	Opponent	Pt./Reb.	W/LScore
11/15/15	vs. MSM	10/10	W76-54
12/16/15	vs. NIU	14/10	W67-54
12/27/15	vs. SCSU	24/10	W73-57
1/28/16	at Illinois	15/12	W68-63 (OT)
2/13/16	at Rutgers	24/14	W79-69
11/11/16	at Navy	14/14	W78-68
11/10/17	vs. RMU	19/11	W 95-64
11/12/17	vs. Radford	22/10	W82-72
11/16/17	vs. TSU	17/12	W82-64
11/24/17	vs. Stanford	18/11	W79-71
11/26/17	vs. Butler	16/11	L 67-66 (OT)
12/2/17	at Wisconsin	17/11	W 83-58
1/4/18	at Iowa	27/13	W 92-81
1/20/18	vs. MINN	17/12	W67-49
1/30/18	vs. Indiana	13/13	W71-56
2/4/18	vs. Illinois	35/13	W75-67
2/7/18	at Purdue	18/11	W64-63

HONORS AND AWARDS

• 2016 Honorable Mention All-Big Ten (media, coach-

CARI	EER	ST	ATIS	STIC	S																				
								3-F	oint		F	-Throv	N		Rebo	unds									
Year	GP	GS	Min	Avg	FG	FGA	Pct	FG	FGA	Pct	FT	FTA	Pct	Off	Def	Tot	Avg	PF	F0	Ast	TO	Blk	Stl	Pts	Avg
2014-15	33	0	327	9.9	44	93	.473	18	39	.462	19	28	.679	13	55	68	2.1	24	0	17	13	19	11	125	3.8
2015-16	33	33	1040	31.5	141	311	.453	36	111	.324	70	89	.787	48	162	210	6.4	61	0	36	45	41	24	388	11.8
2016-17	9	3	210	23.3	37	74	.500	3	15	.200	10	14	.714	12	35	47	5.2	13	0	12	14	12	2	87	9.7
2017-18	27	27	871	32.3	199	392	.508	50	136	.368	90	110	.818	39	203	242	9.0	49	0	44	46	43	26	538	19.9
TOTAL	102	63	2448	24.0	421	870	.484	107	301	.355	189	241	.784	112	455	567	5.6	147	0	109	118	115	63	1138	11.2
BIG 1	EN	CA	REE	R S	TAT	ISTI	cs																		
								3-F	Point		F	-Throv	N		Rebo	ounds									
Year	GP	GS	Min	Avg	FG	FGA	Pct	FG	FGA	Pct	FT	FTA	Pct	Off	Def	Tot	Avg	PF	F0	Ast	T0	Blk	Stl	Pts	Avg

								3-	Point		F	Throv	V		Rebo	ounds									
Year	GP	GS	Min	Avg	FG	FGA	Pct	FG	FGA	Pct	FT	FTA	Pct	Off	Def	Tot	Avg	PF	F0	Ast	T0	Blk	Stl	Pts	Avg
2014-15	16	0	119	7.4	17	38	.447	7	15	.467	7	9	.778	5	25	30	1.9	15	0	6	7	11	6	48	3.0
2015-16	18	18	554	30.8	77	170	.453	15	51	.294	32	41	.780	27	89	116	6.4	35	0	14	24	25	12	201	11.2
2016-17	1	0	25	25.0	2	5	.400	0	0	.000	2	2	1.000	3	5	8	8.0	2	0	1	3	1	0	6	6.0
2017-18	14	14	464	33.1	107	209	.512	25	67	.373	53	63	.841	19	113	132	9.4	23	0	28	19	21	11	292	20.9
TOTAL	49	32	1162	23.7	203	422	.481	47	133	.353	94	115	.817	54	232	286	5.8	75	0	49	53	58	29	547	11.2

	$\frown$	$\mathbf{c}$	_	$\boldsymbol{\sim}$		Λ.	$\mathbf{c}$	$\boldsymbol{\frown}$		$\frown$	•	_		_	_	_	•		_	п	~	-	$\boldsymbol{\frown}$	
-	u	_		_		41	_				ш	к	Е	_	-	-	1	<b>y</b> ^	<b>TIP</b>	ı	•			_
	$\overline{}$	_	_	·	_	-	_	_	ш.			-	_	_	-	_	44	_	ч.		-		_	_

								3-P	oint		F	-Throv	v		Rebo	unds									
Year	GP	GS	Min	Avg	FG	FGA	Pct	FG	FGA	Pct	FT	FTA	Pct	Off	Def	Tot	Avg	PF	F0	Ast	T0	Blk	Stl	Pts	Avg
BIG TEN	4	2	81	20.2	7	19	.369	1	4	.250	5	7	.714	1	11	12	3.0	4	0	4	2	3	1	20	5.0
NCAA	2	0	18	9.0	2	2	1.000	2	2	1.000	0	0	.000	0	1	1	0.5	0	0	1	0	0	1	6	3.0
Total	6	2	99	16.5	9	21	.424	3	6	.500	5	7	.714	1	12	13	2.1	4	0	5	2	3	2	26	4.3



### #3 C.J. JACKSON

Guard • 6-1 • 175 • Junior

Charlotte, N.C. (Eastern Florida State CC) • Sport Industry

### **AS A JUNIOR (2017-18)**

- Went for seven points and a game-high six assists vs. Robert Morris (11/10)
- Scored a career-best 19 points to go along with six rebounds and three assists vs. Radford (11/12)
- Tallied eight points and tied career-high nine assists vs. Texas Southern (11/16)
- Scored 10 points vs. Northeastern (11/19)
- Scored 12 points vs. Gonzaga (11/23)
- Went for a career-high 23 points to go along with six boards and three assists vs. Stanford (11/24)
- Scored a team-high 19 points to go along with seven boards and three steals vs. Butler (11/26)
- Scored 10 points off the bench at Wisconsin (12/2)
- Went for 17 points, six rebounds and four assists against Michigan (12/4)
- Tallied 16 points and six assists vs. William & Mary (12/9)
- Went for eight points and six assists against Appalachian State (12/16)
- Tallied 13 points and seven assists vs. The Citadel (12/19)
- Scored 19 points against North Carolina (12/23)
- Went for 16 points, six assists and five rebounds against Miami (12/30)
- Tallied 12 points and four assists at Iowa (1/4)
- Went for 14 points and six boards vs. Michigan State (1/7)
- Totaled 14 points, six assists and four rebounds against Maryland (1/11)
- Went for nine points, seven rebounds and six assists at Rutgers (1/14)
- Totaled 12 points, eight assists, five rebounds and three steals at Northwestern (1/17)
- Went for 11 points and six rebounds vs. Minnesota (1/20)
- Tallied 12 points, four rebounds and four assists against Nebraska (1/22)
- Went for 12 points and four assists vs. Penn State (1/25)
- Scored 10 points against Indiana (1/30)
- Went for nine points, six rebounds and four assists against Illinois (2/4)
- Tallied 14 points and five assists vs. Iowa (2/10)

### 2017-18 GAME-BY-GAME STATS

Robert Morris         23         2-6         0-1         3-4         2-1-3         1         6         2         1         0         7           Radford         28         7-13         3-5         2-2         0-6-6         3         3         7         0         2         19           Texas Southerr         33         2-13         1-9         3-4         1-3-4         2         9         2         1         0         8           Northeastern         27         3-9         0-3         4-4         0-3-3         1         3         1         0         0         10           vs. Gonzaga         28         5-12         2-5         0-0 0-3-3         0         3         3         0         1         12           vs. Stanford         36         7-14         4-6         5-6 2-4-6         4         3         1         1         1         23           vs. Butler         36         5-13         1-3         8-8 0-7-7         4         2         7         0         3         19           Clemson         34         3-4         1-1         0-1 0-4-4         2         3         5         1
Texas Southern         33         2-13         1-9         3-4         1-3-4         2         9         2         1         0         8           Northeastern         27         3-9         0-3         4-4         0-3-3         1         3         1         0         0         10           vs. Gonzaga         28         5-12         2-5         0-0 0-3-3         0         3         3         0         1         12           vs. Stanford         36         7-14         4-6         5-6 2-4-6         4         3         1         1         1         23           vs. Butler         36         5-13         1-3         8-8 0-7-7         4         2         7         0         3         19           Clemson         34         3-4         1-1         0-1 0-4-4         2         3         5         1         2         7           at Wisconsin         26         3-8         3-5         1-2 0-3-3         3         2         1         0         0         10           Michigan         28         4-10         2-6         7-8 0-6-6         3         4         2         0         0         1
Northeastern         27         3-9         0-3         4-4         0-3-3         1         3         1         0         0         10           vs. Gonzaga         28         5-12         2-5         0-0 0-3-3         0         3         3         0         1         12           vs. Stanford         36         7-14         4-6         5-6 2-4-6         4         3         1         1         1         23           vs. Butler         36         5-13         1-3         8-8 0-7-7         4         2         7         0         3         19           Clemson         34         3-4         1-1         0-1 0-4-4         2         3         5         1         2         7           at Wisconsin         26         3-8         3-5         1-2 0-3-3         3         2         1         0         0         10           Michigan         28         4-10         2-6 7-8 0-6-6         3         4         2         0         0         17           William & Mary         28         5-8         4-5 2-2 0-2-2         1         6         0         0         1         16           Appalachian St.
vs. Gonzaga         28         5-12         2-5         0-0 0-3-3         0         3         3         0         1         12           vs. Stanford         36         7-14         4-6         5-6 2-4-6         4         3         1         1         1         23           vs. Butler         36         5-13         1-3         8-8 0-7-7         4         2         7         0         3         19           Clemson         34         3-4         1-1         0-1 0-4-4         2         3         5         1         2         7           at Wisconsin         26         3-8         3-5         1-2 0-3-3         3         2         1         0         0         10           Michigan         28         4-10         2-6         7-8 0-6-6         3         4         2         0         0         17           William & Mary         28         5-8         4-5         2-2 0-2-2         1         6         0         0         1         16           Appalachian St.         33         2-7         1-5         3-4 0-2-2         3         6         3         0         2         8           The
vs. Stanford         36         7-14         4-6         5-6 2-4-6         4         3         1         1         1         23           vs. Butler         36         5-13         1-3         8-8 0-7-7         4         2         7         0         3         19           Clemson         34         3-4         1-1         0-1 0-4-4         2         3         5         1         2         7           at Wisconsin         26         3-8         3-5         1-2 0-3-3         3         2         1         0         0         10           Michigan         28         4-10         2-6         7-8 0-6-6         3         4         2         0         0         17           William & Mary         28         5-8         4-5         2-2 0-2-2         1         6         0         0         1         16           Appalachian St.         33         2-7         1-5         3-4 0-2-2         3         6         3         0         2         8           The Citadel         22         5-10         3-7         0-0 0-2-2         1         7         2         0         1         13           vs.
vs. Butler         36         5-13         1-3         8-8 0-7-7         4         2         7         0         3         19           Clemson         34         3-4         1-1         0-1 0-4-4         2         3         5         1         2         7           at Wisconsin         26         3-8         3-5         1-2 0-3-3         3         2         1         0         0         10           Michigan         28         4-10         2-6         7-8 0-6-6         3         4         2         0         0         17           William & Mary         28         5-8         4-5         2-2 0-2-2         1         6         0         0         1         16           Appalachian St.         33         2-7         1-5         3-4 0-2-2         3         6         3         0         2         8           The Citadel         22         5-10         3-7         0-0 0-2-2         1         7         2         0         1         13           vs. UNC         32         6-13         3-6         4-6 0-4-4         2         2         3         0         2         19
Clemson         34         3-4         1-1         0-1         0-4-4         2         3         5         1         2         7           at Wisconsin         26         3-8         3-5         1-2         0-3-3         3         2         1         0         0         10           Michigan         28         4-10         2-6         7-8         0-6-6         3         4         2         0         0         17           William & Mary         28         5-8         4-5         2-2         0-2-2         1         6         0         0         1         16           Appalachian St.         33         2-7         1-5         3-4         0-2-2         3         6         3         0         2         8           The Citadel         22         5-10         3-7         0-0-0-2-2         1         7         2         0         1         13           vs. UNC         32         6-13         3-6         4-6         0-4         2         2         3         0         2         19
at Wisconsin         26         3-8         3-5         1-2         0-3-3         3         2         1         0         0         10           Michigan         28         4-10         2-6         7-8         0-6-6         3         4         2         0         0         17           William & Mary         28         5-8         4-5         2-2         0-2-2         1         6         0         0         1         16           Appalachian St.         33         2-7         1-5         3-4         0-2-2         3         6         3         0         2         8           The Citadel         22         5-10         3-7         0-0-0-2-2         1         7         2         0         1         13           vs. UNC         32         6-13         3-6         4-6-0-4-4         2         2         3         0         2         19
Michigan         28         4-10         2-6         7-8         0-6-6         3         4         2         0         0         17           William & Mary         28         5-8         4-5         2-2         0-2-2         1         6         0         0         1         16           Appalachian St.         33         2-7         1-5         3-4         0-2-2         3         6         3         0         2         8           The Citadel         22         5-10         3-7         0-0 0-2-2         1         7         2         0         1         13           vs. UNC         32         6-13         3-6         4-6 0-4-4         2         2         3         0         2         19
William & Mary       28       5-8       4-5       2-2 0-2-2       1       6       0       0       1       16         Appalachian St.       33       2-7       1-5       3-4 0-2-2       3       6       3       0       2       8         The Citadel       22       5-10       3-7       0-0 0-2-2       1       7       2       0       1       13         vs. UNC       32       6-13       3-6       4-6 0-4-4       2       2       3       0       2       19
Appalachian St. 33       2-7       1-5       3-4 0-2-2       3       6       3       0       2       8         The Citadel       22       5-10       3-7       0-0 0-2-2       1       7       2       0       1       13         vs. UNC       32       6-13       3-6       4-6 0-4-4       2       2       3       0       2       19
The Citadel 22 5-10 3-7 0-0 0-2-2 1 7 2 0 1 13 vs. UNC 32 6-13 3-6 4-6 0-4-4 2 2 3 0 2 19
vs. UNC 32 6-13 3-6 4-6 0-4-4 2 2 3 0 2 19
•
Miami, Ohio 34 6-9 4-6 0-0 0-5-5 5 6 3 0 1 16
at lowa 22 5-10 1-3 1-2 2-0-2 3 4 3 0 1 12
Michigan State 29 6-11 2-3 0-01-5-6 2 3 0 0 0 14
Maryland 28 4-9 2-5 4-4 0-4-4 3 6 2 0 1 14
at Rutgers 32 3-9 1-5 2-21-6-7 0 6 1 0 2 9
at Northwestern36 3-10 1-6 5-7 1-4-5 2 8 2 0 3 12
vs. Minnesota 31 4-11 3-7 0-01-5-6 3 1 1 0 2 11
Nebraska 37 4-10 1-5 3-3 1-3-4 0 4 1 0 0 12
Penn State 28 4-8 2-5 2-2 0-0-0 4 4 3 0 1 12
Indiana 35 3-9 2-5 2-2 0-1-1 2 2 2 1 0 10
Illinois 35 2-11 0-4 5-7 0-6-6 3 4 4 0 0 9
at Purdue 33 -9 0-4 1-2 1-1-2 1 2 2 1 1 5
lowa 26 5-7 3-4 1-1 0-2-2 2 5 1 0 1 14

CAREER HIG	HS
Points	23, vs. Stanford (11/24/17)
Assists	9 (2x), last vs. Texas Southern (11/16/17)
Blocks	
Steals	4, vs. Wisconsin (2/23/17)
Minutes	37 (2x), last vs. Nebraska (1/22/18)
	14, vs. Stanford (11/24/17)
	5, vs. Indiana (3/4/17)
3FGA	
FTA	
Def. Reb	7, vs. Butler (11/26/17)
SEASON HI	
	23, vs. Stanford (11/24/17)
	9, vs. Texas Southern (11/16/17)
	1 (6x), last at Purdue (2/7/18)
	3 (2x), last at Northwestern (1/17/18)
	37, vs. Nebraska (1/22/18)
FGs	

Def. Reb.....

.....14, vs. Stanford (11/24/17)

....8 (2x), last vs. Michigan (12/4/17)

... 8, vs. Butler (11/26/17)

..7, vs. Butler (11/26/17)



																		E1						100	
CARI	EER	ST	ATIS	STIC	S																				
								3-	Point		F	-Throv	v		Rebo	ounds									
Year	GP	GS	Min	Avg	FG	FGA	Pct	FG	FGA	Pct	FT	FTA	Pct	Off	Def	Tot	Avg	PF	F0	Ast	T0	Blk	Stl	Pts	Avg
2016-17	32	9	611	19.1	58	147	.395	26	81	.321	37	55	.673	13	66	79	2.5	52	0	92	42	0	27	179	5.6
2017-18	27	25	820	30.4	110	263	.418	50	129	.388	68	83	.819	14	92	106	3.9	60	1	114	64	6	28	338	12.5
TOTAL	59	34	1431	24.3	168	410	.410	76	210	.362	105	138	.761	27	158	185	3.1	112	1	206	106	6	55	517	8.8
BIG T	ΓEN	CA	REE	R S	TAT	ISTI	cs																		
								3-	Point		F	-Throv	v		Rebo	ounds									
Year	GP	GS	Min	Avq	FG	FGA	Pct	FG	FGA	Pct	FT	FTA	Pct	Off	Def	Tot	Avq	PF	F0	Ast	T0	Blk	Stl	Pts	Avg
2016-17	18	8	389	21.6	39	95	.411	18	51	.353	24	34	.706	10	44	54	3.0	38	0	38	22	0	14	120	6.7
2017-18	14	12	426	30.4	52	132	.394	23	67	.343	34	42	.810	8	46	54	3.9	31	0	55	25	2	12	161	11.5
TOTAL	32	20	815	25.5	91	227	.401	41	118	.347	58	76	.763	18	90	108	3.4	69	0	93	47	2	26	281	8.8
POST	ГSE	AS	ON (	CAR	EEF	STA	ATIS	TIC	s																
								3-	Point		F	-Throv	v		Rebo	ounds									
Year	GP	GS	Min	Avg	FG	FGA	Pct	FG	FGA	Pct	FT	FTA	Pct	Off	Def	Tot	Avg	PF	F0	Ast	T0	Blk	Stl	Pts	Avg
BIG TEN	1	1	32	32.0	4	9	.444	3	6	.500	1	2	.500	1	1	2	2.0	0	0	6	3	0	1	12	12.0
TOTAL	1	1	32	32.0	4	9	.444	3	6	.500	1	2	.500	1	1	2	2.0	0	0	6	3	0	1	12	12.0



# **#14 JOEY LANE**

Guard • 6-1 • 180 • Junior Deerfield, III. (Deerfield) • Business

### **AS A JUNIOR (2017-18)**

- Tallied a point and an assist off the bench against Robert Morris (11/10)
- Scored two points at Wisconsin (12/2)
- Went for two points and three boards vs. The Citadel (12/19)
- Scored three points against Maryland (1/11)

### **2017-18 GAME-BY-GAME STATS**

Opponent	Min	FG	3FG	FT	O-D-R	PF	A	то	В	S	Pts
Robert Morris	2	0-0	0-0	1-2	0-0-0	0	1	0	0	1	1
Radford	1	0-0	0-0	0-0	0-0-0	0	0	0	0	0	0
Texas Southern	DNP										
Northeastern	2	0-1	0-0	0-0	0-0-0	0	0	0	0	0	0
vs. Gonzaga	2	0-0	0-0	0-0	0-0-0	0	0	0	0	0	0
vs. Stanford	DNP										
vs. Butler	DNP										
Clemson	DNP										
at Wisconsin	2	1-1	0-0	0-0	0-0-0	0	0	0	0	0	2
Michigan	DNP										
William & Mary	5	0-3	0-2	0-0	0-0-0	0	0	0	0	0	0
Appalachian St.	DNP										
The Citadel	5	0-2	0-2	2-2	0-3-3	2	0	0	0	0	2
vs. UNC	DNP										
Miami, Ohio	DNP										
at Iowa	DNP										
Michigan State	DNP										
Maryland	2	1-1	1-1	0-0	0-0-0	0	1	1	0	0	3
at Rutgers	DNP										
at Northwester	nDNP										
vs. Minnesota	DNP										
Nebraska	DNP										
Penn State	DNP										
Indiana	DNP										
Illinois	DNP										
at Purdue	DNP										
Iowa	3	0-2	0-1	0-0	0-0-0	1	0	1	0	0	0

CAREER H	
	6, vs. Jackson St. (11/23/16)
Rebounds	
Assists	1 (2x), last vs. Maryland (1/11/18)
Blocks	
Steals	1 (2x), last vs. Robert Morris (11/10/17)
	5 (2x), last vs. The Citadel (12/19/17)
FGs	2, vs. Jackson St. (11/23/16)
3FGs	2, vs. Jackson St. (11/23/16)
3FGA	2 (4x), last vs. The Citadel (12/19/17)
	2, vs. The Citadel (12/19/17)
	2 (4x), last vs. The Citadel (12/19/17)
	·····
Def. Reb	
<b>SEASON H</b>	IGHS
Points	3, vs. Maryland (1/11/18)
Rebounds	
Assists	1 (2x), last vs. Maryland (1/11/18)
Blocks	
Steals	1, vs. Robert Morris (11/10/17)
Minutes	5 (2x), last vs. The Citadel (12/19/17)
FGs	1 (2x), last vs. Maryland (1/11/18)
FGA	
	2 (2x), last vs. The Citadel (12/19/17)
FTs	2, vs. The Citadel (12/19/17)
FTA	2 (2x), last vs. The Citadel (12/19/17)
Off Reh	-



CAR	EER	ST	ATIS	STIC	S																				
								3-I	Point		F	-Throv	N		Rebo	ounds									
Year	GP	GS	Min	Avg	FG	FGA	Pct	FG	FGA	Pct	FT	FTA	Pct	Off	Def	Tot	Avg	PF	F0	Ast	T0	Blk	Stl	Pts	Avg
2015-16	7	0	11	1.6	1	7	.143	1	7	.143	1	2	.500	0	0	0	0.0	2	0	0	0	0	0	4	0.6
2016-17	4	0	12	3.0	2	5	.400	2	4	.500	1	2	.500	0	2	2	0.5	0	0	0	2	0	1	7	1.8
2017-18	9	0	24	2.7	2	10	.200	1	6	.167	3	4	.750	0	3	3	0.3	3	0	2	2	0	1	8	0.9
TOTAL	20	0	47	2.4	5	22	.227	4	17	.235	5	8	.625	0	5	5	0.3	5	0	2	4	0	2	19	1.0
BIG 1	ΈN	CA	REE	R S	TAT	ISTI	cs																		

								3-	Point		F	-Throv	N		Rebo	ounds									
Year	GP	GS	Min	Avg	FG	FGA	Pct	FG	FGA	Pct	FT	FTA	Pct	Off	Def	Tot	Avg	PF	F0	Ast	T0	Blk	Stl	Pts	Avg
2015-16	3	0	3	1.0	0	2	.000	0	2	.000	0	0	.000	0	0	0	0.0	1	0	0	0	0	0	0	0.0
2017-18	3	0	7	2.3	2	4	.500	1	2	.500	0	0	.000	0	0	0	0.0	1	0	1	2	0	0	5	1.7
TOTAL	6	0	10	1.7	2	6	.333	1	4	.250	0	0	.000	0	0	0	0.0	2	0	1	2	0	0	5	0.8



### **#43 MATT LEHMANN**

Guard • 6-4 • 205 • Junior Columbus, Ohio (Bishop Watterson) • Exploration

### **AS A JUNIOR (2017-18)**

Saw first action off the bench vs. Robert Morris (11/10)

### **2017-18 GAME-BY-GAME STATS**

Opponent	Min	FG	3FG	FT	O-D-R	PF	Α	TO	В	S	Pts
Robert Morris	1	0-1	0-1	0-0	0-0-0	0	0	0	0	0	0
Radford	DNP										
Texas Southern	DNP										
Northeastern	DNP										
vs. Gonzaga	DNP										
vs. Stanford	DNP										
vs. Butler	DNP										
Clemson	DNP										
at Wisconsin	DNP										
Michigan	DNP										
William & Mary	3	0-0	0-0	0-0	0-0-0	0	0	0	0	0	0
Appalachian St.	DNP										
The Citadel	3	0-2	0-2	0-0	0-0-0	0	0	0	0	0	0
vs. UNC	DNP										
Miami, Ohio	DNP										
at Iowa	DNP										
Michigan State	DNP										
Maryland	DNP										
at Rutgers	DNP										
at Northwesterr	DNP										
vs. Minnesota	DNP										
Nebraska	DNP										
Penn State	DNP										
Indiana	DNP										
Illinois	DNP										
at Purdue	DNP										
lowa	2	0-0	0-0	0-0	0-1-1	1	0	1	0	0	0

SEASON/CAR	REER HIGHS
Points	
Rebounds	1, vs. lowa (2/10/18)
Assists	
Blocks	
Steals	
Minutes	3 (2x), last vs. The Citadel (12/19/17)
FGs	
FGA	
3FGs	
3FGA	
FTs	
FTA	
Off. Reb	
	1, vs. lowa (2/10/18)



2.0 0

2.0

.000 0 000.

.000 0

0

0

2017-18

TOTAL

CARI	EER	ST	ATIS	STIC	s																				
								3-	Point		1	F-Throv	v		Rebo	ounds									
Year	GP	GS	Min	Avg	FG	FGA	Pct	FG	FGA	Pct	FT	FTA	Pct	Off	Def	Tot	Avg	PF	F0	Ast	T0	Blk	Stl	Pts	Avg
2017-18	4	0	9	2.3	0	3	.000	0	3	.000	0	0	.000	0	1	1	0.3	1	0	0	1	0	0	0	0.0
TOTAL	4	0	9	2.3	0	3	.000	0	3	.000	0	0	.000	0	1	1	0.3	1	0	0	1	0	0	0	0.0
BIG 1	ΈN	CA	REE	RS	TAT	ISTI	cs																		
								3-	Point		1	F-Throv	v		Rebo	ounds									
<u>Year</u>	GP	GS	Min	Avg	FG	FGA	Pct	FG	FGA	Pct	FT	FTA	Pct	Off	Def	Tot	Avg	PF	F0	Ast	T0	Blk	Stl	Pts	Avg

0

0

.000 0

.000

1.0

1.0

0

0

0 0

0

0.0

0.0

.000 0

.000 0



# **#0 MICAH POTTER**

Center • 6-9 • 240 • Sophomore Mentor, Ohio (Montverde Academy) • Sport Industry

### **AS A SOPHOMORE (2017-18)**

- Tallied eight points, four boards and two blocks against Robert Morris (11/10)
- Went for eight points and seven rebounds vs. Radford (11/12)
- Scored career-high 17 points to go along with four rebounds in a career-high 31 minutes against Texas Southern (11/16)
- Went for four points and eight boards vs. The Citadel (12/19)
- Tallied six points and five rebounds at lowa (1/4)
- Scored five points against Maryland (1/11)
- Scored a team-high 13 points at Northwestern (1/17)
- Went for six points and seven boards vs. Indiana (1/30)
- Scored five points at Purdue (2/7)
- Went for 10 points and five boards vs. Iowa (2/10)



11.3 47

15.0

15.0

15

15

100

4

.470 13 41

250

.250

.317 23

.250

.250 0

TOTAL 31 1

**BIG TEN** 

TOTAL

### **2017-18 GAME-BY-GAME STATS**

Opponent	Min	FG	3FG	FT	O-D-R	PF	Α	то	В	s	Pts
Robert Morris	17	4-5	0-0	0-1	1-3-4	5	0	1	2	0	8
Radford	16	4-7	0-2	0-0	3-4-7	0	2	0	2	0	8
Texas Southern	31	4-7	0-0	9-10	1-3-4	0	2	1	1	0	17
Northeastern	13	1-2	0-0	0-0	1-2-3	1	1	1	0	0	2
vs. Gonzaga	DNP										
vs. Stanford	6	1-1	0-0	0-0	2-0-2	0	1	1	0	0	2
vs. Butler	4	0-0	0-0	0-0	0-1-1	0	0	0	0	0	0
Clemson	DNP										
at Wisconsin	3	0-0	0-0	0-0	0-0-0	0	0	0	0	0	0
Michigan	DNP										
William & Mary	DNP										
Appalachian St.	1	0-0	0-0	0-0	0-0-0	0	0	0	0	0	0
The Citadel	19	2-6	0-0	0-0	6-2-8	2	2	2	0	3	4
vs. UNC	8	1-2	0-1	0-0	0-1-1	0	0	0	1	0	2
Miami, Ohio	7	0-3	0-2	1-2	1-2-3	0	0	0	0	0	1
at Iowa	15	3-7	0-1	0-0	3-2-5	4	0	0	0	0	6
Michigan State	4	0-0	0-0	0-0	0-0-0	4	0	1	1	0	0
Maryland	7	2-2	1-1	0-0	0-0-0	1	0	0	0	0	5
at Rutgers	8	1-3	1-1	0-0	0-0-0	1	0	0	0	0	3
at Northwesterr	116	5-5	1-1	2-2	1-2-3	3	1	1	0	0	13
vs. Minnesota	9	2-6	0-1	0-0	3-0-3	2	0	1	0	0	4
Nebraska	4	0-2	0-1	0-0	0-0-0	1	0	0	0	0	0
Penn State	10	1-4	0-1	0-0	1-0-1	0	0	0	1	0	2
Indiana	16	2-3	1-1	1-1	1-6-7	1	1	0	0	0	6
Illinois	9	1-1	0-0	0-1	0-1-1	3	0	0	0	0	2
at Purdue	10	1-3	0-1	3-4	0-1-1	2	0	0	0	0	5
lowa	14	4-7	0-1	2-2	1-4-5	2	0	0	1	0	10

<b>~</b> A I	_		110	110
JAI	αп	ER I	1IG	<b>H</b> 5

Points	
Rebounds	12, vs. Marshall (11/25/16)
Assists	2 (4x), last vs. The Citadel (12/19/17)
Blocks	2 (4x), last vs. Radford (11/12/17)
Steals	3 (2x), last vs. The Citadel (12/19/17)
Minutes	31, vs. Texas Southern (11/16/17)
FGs	. 5 (3x), last at Northwestern (1/17/18)
FGA	10, vs. Marshall (11/25/16)
3FGs	3, vs. N.C. Central (11/14/16)
3FGA	4 (3x), last vs. Rutgers (3/8/17)
FTs	
FTA	10, vs. Texas Southern (11/16/17)
Off. Reb	
Def. Reb	6 (2x), last vs. Indiana (1/30/18)

### **SEASON HIGHS**

Points	17, vs. Texas Southern (11/16/17)
Rebounds	
Assists	2 (3x), last vs. The Citadel (12/19/17)
Blocks	
Steals	
Minutes	31, vs. Texas Southern (11/16/17)
FGs	5, at Northwestern (1/17/18)
FGA	7 (4x), last vs Iowa (2/10/18)
3FGs	
3FGA	.2 (2x), last vs. Miami, Ohio (12/30/17)
FTs	
FTA	10, vs. Texas Southern (11/16/17)
Off. Reb.	
Def. Reb	6, vs. Indiana (1/30/18)

### **DOUBLE-DOUBLES**

Date	Opponent	Pt./Reb.	W/LScore
11/25/16	vs. Marshall	12/12	W111-70

12 11 2

0

3.0

3.0

2.3 67

2.0

2.0

0 0

0 0

CAR	EER	ST	ATIS	STIC	S																				
								3-	Point		F	-Throv	v		Rebo	unds									
Year	GP	GS	Min	Avg	FG	FGA	Pct	FG	FGA	Pct	FT	FTA	Pct	Off	Def	Tot	Avg	PF	F0	Ast	T0	Blk	Stl	Pts	Avg
2016-17	30	12	422	14.1	43	99	.434	17	51	.333	21	35	.600	35	57	92	3.1	68	1	8	20	11	8	124	4.1
2017-18	23	4	247	10.7	39	76	.513	4	15	.267	18	23	.783	25	35	60	2.6	32	1	10	9	9	3	100	4.3
TOTAL	53	16	669	12.6	82	175	.469	21	66	.318	39	58	.672	60	92	152	2.9	100	2	18	29	20	11	224	4.2

BIG 1	ΓEN	CA	AREE	R S	TAT	ISTI	cs																		
								3-	Point		ı	F-Throv	N		Reb	ounds									
Year	GP	GS	Min	Avg	FG	FGA	Pct	FG	FGA	Pct	FT	FTA	Pct	Off	Def	Tot	Avg	PF	F0	Ast	T0	Blk	Stl	Pts	Avg
2016-17	18	1	225	12.5	25	57	.439	9	31	.290	15	20	.750	18	27	45	2.5	43	1	5	9	8	2	74	4.1
2017-18	13	n	125	9.6	22	//3	512	1	10	/INN	ρ	10	ຂກກ	10	16	26	2 N	2/	n	2	3	3	n	56	13

POS	TSE	AS	ON (	CAR	EER	R STA	ATIS	TIC	s																
								3-1	Point			F-Thro	w		Rebo	ounds									
Year	GP	GS	Min	Avg	FG	FGA	Pct	FG	FGA	Pct	FT	FTA	Pct	Off	Def	Tot	Avq	PF	F0	Ast	T0	Blk	Stl	Pts	Avq

0

0

30

.767 28

.000



### **#24 ANDRE WESSON**

Forward • 6-6 • 220 • Sophomore Westerville, Ohio (South) • Exploration

### **AS A SOPHOMORE (2017-18)**

- Tied career-high nine points to go along with four boards vs. Robert Morris (11/10)
- Went for five points, three rebounds and three assists in a career-high 26 minutes against William & Mary (12/9)
- Went for seven points and three rebounds against The Citadel (12/19)
- Made first-career start vs. Illinois (2/4)
- Scored a career-high 13 points in a career-high 36 minutes at Purdue (2/7)



TOTAL

10

10.0 0

### 2017-18 GAME-BY-GAME STATS

Opponent	Min	FG	3FG	FT	O-D-R	PF	Α	то	В	S	Pts
Robert Morris	14	4-9	1-3	0-0	2-2-4	1	0	3	0	1	9
Radford	16	0-1	0-1	0-0	0-3-3	3	0	1	0	0	0
Texas Southern	9	1-3	0-2	0-0	2-0-2	4	1	3	0	0	2
Northeastern	15	0-4	0-2	0-0	1-1-2	1	1	2	1	0	0
vs. Gonzaga	13	0-3	0-2	1-2	0-1-1	1	2	2	0	1	1
vs. Stanford	10	1-2	1-2	1-2	1-0-1	3	0	1	0	0	4
vs. Butler	15	0-2	0-1	1-2	1-1-2	2	0	2	0	0	1
Clemson	5	0-1	0-0	0-0	1-0-1	0	1	0	0	0	0
at Wisconsin	15	1-2	0-1	0-1	0-2-2	1	3	0	0	0	2
Michigan	9	0-0	0-0	0-0	0-1-1	3	1	3	1	1	0
William & Mary	26	1-2	1-2	2-2	1-2-3	1	3	1	0	0	5
Appalchian St.	16	1-1	0-0	2-2	0-1-1	2	0	1	0	0	4
The Citadel	18	3-5	1-3	0-0	1-2-3	0	2	0	0	0	7
vs. UNC	15	0-1	0-1	0-0	0-1-1	2	0	0	0	0	0
Miami, Ohio	8	0-1	0-0	0-0	0-1-1	0	0	0	0	0	0
at Iowa	12	0-1	0-1	1-2	0-0-0	3	1	1	1	0	1
Michigan State	9	0-2	0-2	0-0	1-2-3	1	1	0	0	0	0
Maryland	18	1-4	1-4	0-0	0-0-0	4	1	1	0	0	3
at Rutgers	28	1-2	1-2	0-0	1-2-3	4	1	2	0	0	3
at Northwesterr	118	1-3	1-2	0-0	1-2-3	1	3	1	0	0	3
vs. Minnesota	22	1-2	0-1	0-0	1-1-2	2	1	0	0	1	2
Nebraska	23	1-2	1-2	0-0	0-1-1	3	1	0	0	0	3
Penn State	16	0-0	0-0	0-0	0-1-1	1	1	0	0	0	0
Indiana	18	1-2	1-2	0-0	0-1-1	5	1	2	0	1	3
Illinois	26	1-1	0-0	0-0	0-1-1	4	0	3	0	1	2
at Purdue	36	4-6	3-5	2-2	0-3-3	2	1	1	0	0	13
lowa	30	1-6	1-4	0-0	0-0-0	2	3	2	0	1	3

CAREER HIGH	S
	13, at Purdue (2/7/18)
	6, vs. Western Carolina (11/21/16)
Assists	
Blocks	2 (2x), last at Penn State (2/28/17)
	2, at Wisconsin (1/12/17)
Minutes	36, at Purdue (2/7/18)
	4 (2x), last at Purdue (2/7/18)
FGA	9, vs. Robert Morris (11/10/17)
3FGs	3, at Purdue (2/7/18)
3FGA	5 (2x), last at Purdue (2/7/18)
FTs	6, vs. Minnesota (1/25/17)
FTA	7, vs. Minnesota (1/25/17)
Off. Reb	4, at Michigan (2/4/17)
Def. Reb	3 (4x), last at Purdue (2/7/18)
<b>SEASON HIGH</b>	<b>S</b>
Points	13, at Purdue (2/7/18)
Rebounds	
Assists	
Blocks	1 (3x), last at Iowa (1/4/18)
Steals	
Minutes	36, at Purdue (2/7/18)
FGs	4 (2x), last at Purdue (2/7/18)
FGA	9, vs. Robert Morris (11/10/17)
3FGs	3, at Purdue (2/7/18)
3FGA	5, at Purdue (2/7/18)
FTs	2 (3x), last at Purdue (2/7/18)
Off. Reb2	(2x), last vs. Texas Southern (11/16/17)

..........3 (2x), last at Purdue (2/7/18)

0.0

0

Def. Reb.....

CARI	EER	ST	ATIS	STIC	S																				
								3-I	Point		-	-Throv	v		Rebo	ounds									
Year	GP	GS	Min	Avg	FG	FGA	Pct	FG	FGA	Pct	FT	FTA	Pct	Off	Def	Tot	Avg	PF	F0	Ast	T0	Blk	Stl	Pts	Avg
2016-17	29	0	336	11.6	19	52	.365	13	37	.351	15	28	.536	15	21	36	1.2	33	0	9	18	5	6	66	2.3
2017-18	27	3	460	17.0	24	68	.353	13	45	.289	10	15	.667	15	32	47	1.7	56	1	29	32	3	7	71	2.6
TOTAL	56	3	796	14.2	43	120	.358	26	82	.317	25	43	.581	30	53	83	1.5	89	1	38	50	8	13	137	2.4
BIG 1	ΓEΝ	C4	REF	R S	ΤΔΤ	ISTI	CS																		
				0				3-1	Point			-Throv	v		Rebo	ounds									
Year	GP	GS	Min	Avg	FG	FGA	Pct	FG	FGA	Pct	FT	FTA	Pct	Off	Def	Tot	Avg	PF	F0	Ast	T0	Blk	Stl	Pts	Avg
2016-17	17	0	222	13.1	11	30	.367	10	23	.435	13	18	.722	7	11	18	1.1	28	0	5	7	5	5	45	2.6
2017-18	14	3	280	20.0	13	33	.394	9	26	.346	3	5	.600	4	17	21	1.5	36	1	19	16	2	5	38	2.7
TOTAL	31	3	502	16.2	24	63	.381	19	49	.388	16	23	.696	11	28	39	1.3	64	1	24	23	7	10	83	2.7
POST	ΓSE.	AS	ON (	CAR	EER	R STA	ATIS	TIC	s																
								3-I	Point		- 1	-Throv	V		Rebo	ounds									
Year	GP	GS	Min	Avg	FG	FGA	Pct	3-I FG	Point FGA	Pct	FT	-Throv FTA	v Pct	Off	Rebo Def	ounds Tot	Avg	PF	FO	Ast	TO	Blk	Stl	Pts	Avg

.000

0

1.0

.000 0



# **#45 CONNOR FULTON**

Guard • 6-4 • 175 • Freshman Salt Lake City, Utah (Ulta) • Exploration

### **AS A FRESHMAN (2017-18)**

- Saw first game action off the bench vs. Robert Morris (11/10)
- Scored first career point vs. William & Mary (12/9)

### 2017-18 GAME-BY-GAME STATS

Opponent	Min	FG	3FG	FT	O-D-R	PF	Α	TO	В	S	Pts
Robert Morris	1	0-0	0-0	0-0	0-0-0	0	0	0	0	0	0
Radford	DNP										
Texas Southern	DNP										
Northeastern	DNP										
vs. Gonzaga	DNP										
vs. Stanford	DNP										
vs. Butler	DNP										
Clemson	DNP										
at Wisconsin	DNP										
Michigan	DNP										
William & Mary	3	0-0	0-0	1-2	0-1-1	0	0	1	0	0	1
Appalachian St.	DNP										
The Citadel	3	0-2	0-2	0-0	0-0-0	0	0	0	0	0	0
vs. UNC	DNP										
Miami, Ohio	DNP										
at Iowa	DNP										
Michigan State	DNP										
Maryland	DNP										
at Rutgers	DNP										
at Northwesterr	DNP										
vs. Minnesota	DNP										
Nebraska	DNP										
Penn State	DNP										
Indiana	DNP										
Illinois	DNP										
at Purdue	DNP										
lowa	2	0-0	0-0	0-0	0-0-0	0	0	0	0	0	0

SEASON/CA	REER HIGHS
Points	1, vs. William & Mary (12/9/17)
Rebounds	1, vs. William & Mary (12/9/17)
Assists	
Blocks	
Steals	
Minutes	3 (2x), last vs. The Citadel (12/19/17)
FGs	
FGA	2, vs. The Citadel (12/19/17)
3FGs	
3FGA	2, vs. The Citadel (12/19/17)
	1, vs. William & Mary (12/9/17)
FTA	2, vs. William & Mary (12/9/17)
Off. Reb	
Def. Reb	1, vs. William & Mary (12/9/17)



TOTAL 1

CAR	EER	ST	ATIS	STIC	S																				
								3-I	oint		ı	-Throv	v		Rebo	unds									
Year	GP	GS	Min	Avg	FG	FGA	Pct	FG	FGA	Pct	FT	FTA	Pct	Off	Def	Tot	Avg	PF	F0	Ast	TO	Blk	Stl	Pts	Avg
2017-18	4	0	9	2.3	0	2	.000	0	2	.000	1	2	.500	0	1	1	0.3	0	0	0	1	0	0	1	0.3
TOTAL	4	0	9	2.3	0	2	.000	0	2	.000	1	2	.500	0	1	1	0.3	0	0	0	1	0	0	1	0.3
BIG 1	ΈN	CA	REE	RS	TAT	ISTI	cs																		
								3-I	Point		1	-Throv	v		Rebo	unds									
Year	GP	GS	Min	Avg	FG	FGA	Pct	FG	FGA	Pct	FT	FTA	Pct	Off	Def	Tot	Avg	PF	F0	Ast	TO	Blk	Stl	Pts	Avg
2017-18	1	n	2	2.0	n	n	000	0	n	000	0	n	000	n	n	0	0.0	0	0	0	0	0	0	n	0.0

.000

0.0

0.0

.000



# **#2 MUSA JALLOW**

Guard • 6-5 • 2005 • Freshman Bloomington, Ind. (North) • Exploration

### **AS A FRESHMAN (2017-18)**

- Scored 11 points against Robert Morris (11/10)
   Went for 13 points, six rebounds and four steals against Texas Southern (11/16)
- Scored eight points vs. Gonzaga (11/23)
  Tallied seven points and four boards vs. Clemson (11/29)
- Scored 10 points at Purdue (2/7)

### **2017-18 GAME-BY-GAME STATS**

Opponent	Min	FG	3FG	FT	O-D-R	PF	Α	то	В	S	Pts
Robert Morris	19	5-8	1-4	0-0	1-2-3	0	0	1	0	2	11
Radford	16	0-2	0-2	1-2	1-1-2	4	0	0	0	0	1
Texas Southern	29	5-8	3-6	0-0	4-2-6	3	2	0	0	4	13
Northeastern	24	1-3	0-2	0-0	0-4-4	3	1	2	0	2	2
vs. Gonzaga	27	3-8	2-6	0-0	1-0-1	3	1	2	0	0	8
vs. Stanford	24	1-7	0-1	0-0	0-0-0	4	2	4	0	0	2
vs. Butler	26	1-1	0-0	0-0	1-1-2	3	1	0	1	0	2
Clemson	23	3-6	1-2	0-0	2-2-4	2	2	1	1	0	7
at Wisconsin	28	1-1	0-0	0-0	0-4-4	0	3	2	0	1	2
Michigan	12	0-2	0-2	1-2	0-0-0	3	1	1	0	0	1
William & Mary	14	1-4	0-1	0-1	2-0-2	3	0	1	0	0	2
Appalachian St.	11	0-0	0-0	0-0	0-0-0	1	1	1	0	1	0
The Citadel	25	1-5	0-2	1-1	0-1-1	1	3	2	0	1	3
vs. UNC	16	0-2	0-1	0-0	0-0-0	3	1	0	0	1	0
Miami, Ohio	16	1-1	1-1	0-0	0-0-0	0	0	1	0	0	3
at Iowa	8	1-2	0-1	0-0	0-0-0	0	3	0	0	1	2
Michigan State	10	0-0	0-0	0-0	0-2-2	1	0	0	0	0	0
Maryland	10	0-2	0-1	0-0	0-1-1	1	1	2	0	0	0
at Rutgers	10	0-1	0-1	0-0	0-1-1	0	1	1	0	0	0
at Northwesterr	13	0-0	0-0	0-0	0-1-1	1	0	2	0	0	0
vs. Minnesota	13	0-0	0-0	0-0	0-2-2	1	2	0	2	0	0
Nebraska	6	0-0	0-0	0-0	1-2-3	0	0	0	0	0	0
Penn State	9	0-2	0-1	0-0	0-0-0	0	0	0	0	0	0
Indiana	3	0-0	0-0	0-0	0-0-0	2	0	2	0	0	0
Illinois	13	0-0	0-0	0-0	1-0-1	0	0	1	0	1	0
at Purdue	13	3-4	3-4	1-2	0-1-1	1	1	0	0	1	10
lowa	19	2-3	0-1	0-0	1-2-3	1	0	0	0	1	4

SEASON/C	AREER HIGHS
Points	13, vs. Texas Southern (11/16/17)
Rebounds	6, vs. Texas Southern (11/16/17)
Assists	
Blocks	2, vs. Minnesota (1/20/18)
Steals	4, vs. Texas Southern (11/16/17)
Minutes	
FGs	5 (2x), last vs. Texas Southern (11/16/17)
FGA	
3FGs	3 (2x), last at Purdue (2/7/18)
3FGA	
FTs	
FTA	2 (3x), last at Purdue (2/7/18)
Off. Reb	4, vs. Texas Southern (11/16/17)
Def. Reb	4 (2x), last at Wisconsin (12/2/17)



11.2 7

.412 3

TOTAL

CAR	EER	ST	ATIS	STIC	s																				
								3-1	Point		ı	F-Throv	v		Rebo	unds									
Year	GP	GS	Min	Avg	FG	FGA	Pct	FG	FGA	Pct	FT	FTA	Pct	Off	Def	Tot	Avg	PF	F0	Ast	T0	Blk	Stl	Pts	Avg
2017-18	27	10	427	15.8	29	72	.403	11	40	.275	4	8	.500	14	29	43	1.6	41	0	26	26	4	16	73	2.7
TOTAL	27	10	427	15.8	29	72	.403	11	40	.275	4	8	.500	14	29	43	1.6	41	0	26	26	4	16	73	2.7
BIG 1	ΓΕΝ	CA	REE	R S	TAT	ISTI	cs																		
								3-I	Point		ı	F-Throv	v		Rebo	unds									
Year	GP	GS	Min	Avg	FG	FGA	Pct	FG	FGA	Pct	FT	FTA	Pct	Off	Def	Tot	Avg	PF	F0	Ast	TO	Blk	Stl	Pts	Avg
2017-18	1/1	2	157	11 2	7	17	/112	3	11	273	2	1	500	3	16	19	1 /	11	n	12	11	2	5	19	1 /

1.4 11

12



### **#34 KALEB WESSON**

Forward • 6-9 • 270 • Freshman Westerville, Ohio (South) • Exploration

### **AS A FRESHMAN (2017-18)**

- · Big Ten Freshman of the Week (12/4, 1/22)
- Tallied 13 points and seven boards vs. Robert Morris (11/10)
- Scored nine points vs. Radford (11/12)
- Went for 12 points and five boards vs. Northeastern (11/19)
- Scored 10 points and grabbed four rebounds vs. Gonzaga in first career start (11/23)
- Scored 10 points vs. Stanford (11/24)
- Went for nine points and five boards vs. Butler (11/26)
- Tallied 15 points and five rebounds vs. Clemson (11/29)
- Scored a game-high 19 points at Wisconsin (12/2)
- · Went for eight points and five boards vs. Michigan (12/4)
- Tallied 17 points, seven rebounds and three steals against William & Mary (12/9)
- Went for 16 points and eight boards against Appalachian State (12/16)
- · Tallied nine points and five boards vs. The Citadel (12/19)
- Scored 12 points against North Carolina (12/23)
- · Went for seven points and seven boards vs. Miami (12/30)
- Scored 10 points at lowa (1/4)

TOTAL

14 285

20.4 54

91

.593 2

- Tallied eight points, four rebounds and a career-high five assists against Michigan State (1/7)
- Went for eight points and five rebounds vs. Maryland (1/11)

  This is a second of the control of the contro
- Totaled 10 points, a career-high nine rebounds and three assists at Rutgers (1/14)
- Went for 15 points and eight rebounds vs. Minnesota (1/20)
- Scored 12 points and grabbed seven rebounds against Nebraska (1/22)
- Scored 10 points against Penn State (1/25)
- Went for 14 points, connecting on all seven shots from the field, and five boards vs. Indiana (1/30)
- Recorded first-career double-double with 10 points and 10 rebounds against Illinois (2/4)
- Went for 18 points and seven rebounds vs. Iowa (2/10)

### 2017-18 GAME-BY-GAME STATS

Opponent	Min	FG	3FG	FT	O-D-R	PF	Α	TO	В	S	Pts
Robert Morris	20	5-7	0-1	3-5	2-5-7	2	0	2	1	0	13
Radford	16	2-3	0-0	5-6	1-1-2	4	0	0	1	0	9
Texas Southern	DNP										
Northeastern	23	3-7	0-0	6-8	3-2-5	3	0	0	1	0	12
vs. Gonzaga	25	2-3	0-0	6-10	3-1-4	5	2	2	0	0	10
vs. Stanford	21	3-7	0-1	4-6	1-2-3	5	1	1	0	0	10
vs. Butler	27	4-6	0-0	1-2	1-4-5	2	1	0	0	0	9
Clemson	29	5-9	1-1	4-5	2-3-5	2	1	1	1	0	15
at Wisconsin	17	6-8	1-1	6-7	2-1-3	4	0	2	2	1	19
Michigan	23	1-4	0-0	6-8	2-3-5	4	1	1	2	0	8
William & Mary	22	7-10	0-1	3-4	4-3-7	4	2	1	2	3	17
Appalachian St.	18	6-11	0-1	4-6	5-3-8	5	1	1	0	2	16
The Citadel	21	3-5	1-1	2-2	2-3-5	2	0	0	1	0	9
vs. UNC	21	3-6	0-0	6-7	0-3-3	3	1	1	0	1	12
Miami, Ohio	24	1-7	0-1	5-5	4-3-7	0	1	2	0	2	7
at Iowa	19	4-6	0-0	2-2	2-1-3	5	1	0	0	0	10
Michigan State	27	4-9	0-0	0-1	1-3-4	3	5	1	1	0	8
Maryland	15	3-5	0-0	2-3	1-4-5	1	1	1	0	0	8
at Rutgers	24	4-8	0-1	2-4	3-6-9	2	3	1	0	0	10
at Northwesterr	118	3-8	0-1	2-2	2-4-6	1	0	1	1	0	8
vs. Minnesota	24	7-9	1-1	0-0	3-5-8	3	1	1	0	1	15
Nebraska	13	3-5	0-0	6-8	4-3-7	4	2	1	0	0	12
Penn State	25	4-4	0-0	2-2	0-3-3	2	0	2	1	0	10
Indiana	21	7-7	0-0	0-0	2-3-5	3	1	2	1	1	14
Illinois	23	3-6	0-1	4-4	7-3-10	0	1	0	0	2	10
at Purdue	12	0-4	0-1	0-0	1-1-2	4	0	1	0	0	0
Iowa	24	5-8	0-0	8-11	5-2-7	3	0	1	2	1	18

SEASO	N/CAREE	R HIGHS		
Points		19,	at Wisconsin (	12/2/17)
			.10, vs. Illinois	
Assists		5, vs. I	Michigan State	(1/7/18)
Blocks		2 (4x),	last vs. lowa (2	2/10/18)
Steals		3, vs. W	'illiam & Mary (	12/9/17)
Minutes.		29,	vs. Clemson (1	1/29/17)
FGs		7 (3x), la:	st vs. Indiana (*	1/30/18)
FGA	11	, vs. Appal	achian State (1	2/16/17)
3FGs	1	(4x), last v	s. Minnesota (*	1/20/18)
3FGA	1	l (several),	last vs. Illinois	(2/4/18)
			8, vs. lowa (2	
FTA			11, vs. Iowa (2	2/10/18)
Off. Reb.			7, vs. Illinois	(2/4/18)
Def. Reb	5	(2x), last v	s. Minnesota (*	1/20/18)
DOUB	LE-DOUBL	ES		
Date	Opponent	Pt./Reb.	W/L	.Score
2/4/18	vs. Illinois	10/10	W	75-67



CARI	EER	ST	ATIS	STIC	S																				
								3-I	Point			F-Throv	v		Rebo	ounds									
Year	GP	GS	Min	Avg	FG	FGA	Pct	FG	FGA	Pct	FT	FTA	Pct	Off	Def	Tot	Avg	PF	F0	Ast	T0	Blk	Stl	Pts	Avg
2017-18	26	23	552	21.2	98	172	.570	4	13	.308	89	118	.754	63	75	138	5.3	76	4	26	26	17	14	289	11.1
TOTAL	26	23	552	21.2	98	172	.570	4	13	.308	89	118	.754	63	75	138	5.3	76	4	26	26	17	14	289	11.1
BIG 1	ΓEN	CA	REE	RS	TAT	ISTI	cs																		
								3-I	Point		ı	-Throv	v		Rebo	unds									
Year	GP	GS	Min	Avg	FG	FGA	Pct	FG	FGA	Pct	FT	FTA	Pct	Off	Def	Tot	Avg	PF	F0	Ast	TO	Blk	Stl	Pts	Avg
2017-18	14	14	285	20.4	54	91	.593	2	6	.333	40	52	.769	35	42	77	5.5	39	1	16	15	10	6	150	10.7

52

.769 35

77

5.5 39

.333 40



# **#25 KYLE YOUNG**

Forward • 6-8 • 205 • Freshman Massillon, Ohio (Jackson) • Exploration

### AS A FRESHMAN (2017-18)

- Went for four points and three boards against Robert Morris
   Opponent
- Pulled down three offensive boards in 12 minutes off the bench vs. Gonzaga (11/23)

  Scored five points vs. Clemson (11/29)
- Went for six points and four rebounds vs. Michigan (12/4)
- Tallied four points and eight boards vs. The Citadel (12/19)
  Went for four points and three boards at Rutgers (1/14)

### **2017-18 GAME-BY-GAME STATS**

Opponent	Min	FG	3FG	FT	O-D-R	PF	Α	TO	В	S	Pts
Robert Morris	11	2-2	0-0	0-0	1-2-3	0	0	1	1	0	4
Radford	8	0-2	0-2	0-0	0-0-0	0	0	0	0	0	0
Texas Southern	4	0-0	0-0	0-0	1-0-1	1	0	1	0	0	0
Northeastern	9	1-1	0-0	0-0	0-2-2	0	1	0	1	0	2
vs. Gonzaga	12	0-2	0-0	1-2	3-0-3	0	0	0	0	1	1
vs. Stanford	DNP										
vs. Butler	5	0-0	0-0	0-0	0-0-0	0	0	0	0	0	0
Clemson	10	2-4	1-3	0-0	1-1-2	0	0	0	0	0	5
at Wisconsin	19	1-4	0-2	2-2	1-1-2	1	1	0	0	1	4
Michigan	21	3-3	0-0	0-0	1-3-4	0	0	1	0	1	6
William & Mary	DNP										
Appalachian St.	13	1-2	0-1	0-0	0-1-1	2	0	0	0	0	2
The Citadel	12	2-5	0-0	0-2	4-4-8	1	0	2	0	0	4
vs. UNC	7	0-1	0-0	0-0	1-0-1	0	0	1	0	0	0
Miami, Ohio	6	0-0	0-0	0-0	0-0-0	1	0	0	0	0	0
at Iowa	4	0-1	0-0	1-2	1-1-2	1	0	0	0	0	1
Michigan State	12	0-2	0-1	0-0	0-0-0	1	0	1	0	1	0
Maryland	3	0-0	0-0	0-0	0-1-1	0	0	0	0	0	0
at Rutgers	4	2-2	0-0	0-0	1-2-3	0	0	1	0	0	4
at Northwester	nDNP										
vs. Minnesota	4	1-1	0-0	0-0	0-0-0	1	0	0	0	1	2
Nebraska	6	0-1	0-0	0-0	0-0-0	2	1	0	0	0	0
Penn State	DNP										
Indiana	DNP										
Illinois	1	0-0	0-0	0-0	0-0-0	0	0	0	0	0	0
at Purdue	3	0-0	0-0	1-2	0-0-0	2	0	0	0	0	1
lowa	7	1-1	0-0	0-0	0-1-1	1	1	1	0	0	2

SEASON/CA	REER HIGHS
Points	
Rebounds	
Assists	
Blocks	1 (2x), last vs. Northeastern (11/19/17)
Steals	1 (5x), last vs. Minnesota (1/20/18)
	21, vs. Michigan (12/4/17)
FGs	3, vs. Michigan (12/4/17)
FGA	
	1, vs. Clemson (11/29/17)
3FGA	3, vs. Clemson (11/29/17)
FTs	2, at Wisconsin (12/2/17)
FTA	
Off. Reb	
Def. Reb	4, vs. The Citadel (12/19/17)



CARI	EER	ST	ATIS	STIC	S																				
								3-I	Point		F	-Throv	v		Rebo	ounds									
Year	GP	GS	Min	Avg	FG	FGA	Pct	FG	FGA	Pct	FT	FTA	Pct	Off	Def	Tot	Avg	PF	F0	Ast	T0	Blk	Stl	Pts	Avg
2017-18	22	0	181	8.2	16	34	.471	1	9	.111	5	10	.500	14	19	33	1.5	14	0	4	9	2	5	38	1.7
TOTAL	22	0	181	8.2	16	34	.471	1	9	.111	5	10	.500	14	19	33	1.5	14	0	4	9	2	5	38	1.7
BIG 1	EN	CA	REE	RS	TAT	ISTI	cs																		
								2 1	Daint			Throu	.,		Doho	unde									

								3-I	Point		F-Throw				Rebounds										
Year	GP	GS	Min	Avg	FG	FGA	Pct	FG	FGA	Pct	FT	FTA	Pct	Off	Def	Tot	Avg	PF	F0	Ast	T0	Blk	Stl	Pts	Avg
2017-18	11	0	84	7.6	8	15	.533	0	3	.000	4	6	.667	4	9	13	1.2	9	0	3	4	0	4	20	1.8
TOTAL	11	0	84	7.6	8	15	.533	0	3	.000	4	6	.667	4	9	13	1.2	9	0	3	4	0	4	20	1.8