

2014-15 **@PENNSTATEMBB** NOTES

GoPSUsports.com / f /pennstatebasketball @PennStateMBB







CONTACT: Alissa Clendenen | 814-863-3163 (o) | 814-777-5126 (c) | @GoPSUAlissaC

VIRGINIA TECH at PENN STATE

Wednesday, Dec. 3, 2014 | 7:15 p.m. | Bryce Jordan Center | University Park, Pa.

SCH	EDUL	E/RESULTS		
DATE	DAY	OPPONENT	TIME/RESULT	TV
N14	Fri.	MORGAN STATE	W, 61-48	BTN+
N16	Sun.	FORDHAM	W, 73-54	BTN
N20	Thu.	vs. Charlotte ¹	L, 106-97 (2ot) ESPNU
N21	Fri.	vs. Cornell ¹	W, 72-71	ESPN3
N23	Sun.	Southern California ¹	W, 63-61	ESPN3
N25	Tue.	AKRON ²	W, 78-72	ESPN3
N28	Fri.	at Bucknell	W, 88-80	
D3	Wed.	VIRGINIA TECH ³	7:15 p.m.	ESPNU
D6	Sat.	at Marshall	6 p.m.	CBSS
D10	Wed.	DUQUESNE	9 p.m.	BTN
D14	Sun.	GEORGE WASHINGTO	N Noon	ESPN3
D20	Sat.	DREXEL (PPL Center)	2 p.m.	ESPN3
D22	Mon.	DARTMOUTH	4 p.m.	BTN+
D31	Wed.	at Wisconsin	TBA	BTN
J3	Sat.	at Rutgers	6/8:30 p.m.	ESPN2
J6	Tue.	MICHIGAN	7 p.m.	BTN
J13	Tue.	at Indiana	7 p.m.	BTN
J17	Sat.	PURDUE	1 p.m.	ESPNU
J21	Wed.	at Michigan State	7 p.m.	BTN
J24	Sat.	RUTGERS	Noon	ESPNU
J28	Wed.	MINNESOTA	7 p.m.	BTN
J31	Sat.	at Illinois	1 p.m.	BTN
F4	Wed.	at Maryland	8:30 p.m.	BTN
F7	Sat.	NEBRASKA	4 p.m.	ESPNU
F11	Wed.	at Ohio State	7 p.m.	BTN
F14	Sat.	MARYLAND	8:30 p.m.	BTN
F18	Wed.	WISCONSIN	7 p.m.	BTN
F21	Sat.	at Northwestern	3 p.m.	ESPNU
F28	Sat.	IOWA	6 p.m.	ESPNU
M4	Wed.	OHIO STATE	6 p.m.	BTN
M8	Sun.	at Minnesota	TBA	CBS/BTN

B1G TOURNAMENT - Chicago, Ill. (United Center) Wed First Round Thu. Second Round M12 Fri. Quarterfinals Semifinals Sat. M15 Sun. Final 1 - Charleston Classic (Charleston, S.C.) 2 - Charleston Classic (University Park, Pa.)

GAME 8

PENN STATE NITTANY LIONS 2014-15 Record:



6-1, 0-0 Big Ten

W, 88-80 at Bucknell

Head Coach Patrick Chambers 86-88/sixth season Career Record Record @ PSU 44-60/fourth season

Top Players

Last Game

D.J. Newbill (25.0 ppg, 5.4 rpg) Brandon Taylor (10.4 ppg, 6.7 rpg, 1.6 pg)

VIRGINIA TECH





4-2, 0-0 ACC

Last Game W, 83-63 vs. Morgan St.

Buzz Williams Head Coach Career Record 143-71/seventh season Record @ School 4-2/first season

Top Players

Adam Smith (14.3 ppg, 2.5 rpg) Joey van Zegeren (10.8 ppg, 6.5 rpg)

GAMEDAY

INFO

TV Clay Matvick (play-by-play) Tim Welsh (analysis) Radio Penn State Sports Network Steve Jones (play-by-play) Dick Jerardi (analysis) Series VT, 6-1 Live Stats GoPSUsports.com Twitter @PennStateMBB

>> Penn State hosts Virginia Tech at 7:15 p.m. Wednesday in an ACC-Big Ten Challenge matchup in the Bryce Jordan Center. The teams have met seven times, with the last meeting taking place in 2010 and the Lions' last win coming in the 2007 Challenge. [MORE: Page 2]

>> The Nittany Lions (6-1) have won each of their last four games, most recently at Bucknell last Friday, 88-80. [RECAP: Page 29] The 6-1 start ties the best stretch to open the season under Patrick Chambers (6-1 last season).

>> Penn State is 5-8 in 13 Challenge appearances and have faced the Hokies once, defeating them 66-61 in 2007. [MORE: Page 2]

>> Penn State will wear its throwback uniforms Wednesday for the second time. The unis feature the schools original school colors (pink and black). [MORE: page 2]

>> The Lions are outscoring opponents 285-238 (+47) in the second frame through seven games this season. They have battled back from second-half deficits of 14 (Akron), 6 (Southern California) and 13 (Cornell) in recent wins.

>> Penn State opened the 2014-15 season with seven games within the first 14 days of the season, the most games within the first two calendar weeks of the season in program history. The Bucknell game Friday was the last of the stretch.

>> **D.J. Newbill** is averaging 25.0 on the season, tops in the Big Ten and third in the country among Division I players. Through Wednesday games this week, he had 175 total points and 59 made field goals, the most of any DI player in both categories.

>> Newbill earned Big Ten Player of the Week honors Monday after producing 28.5 ppg and 5.6 rpg in the Lions' wins over Akron and at Bucknell. [MORE: Page 16]

>> The PSU coaching staff recently signed its best recruiting class in program history with the No. 28 class according to 247. Josh Reaves and Mike Watkins are each ESPN Top 100 recruits with Deividas Zemgulis joining them as an ESPN 3-Star recruit. [MORE: Page 4]

10	33	G	Shep Garner (6-1, 185, Fr.)	10.9 ppg	1.6 rpg	1.9 apg
38 25	2	G	D.J. Newbill (6-4, 205, Sr.)	25.0 ppg	5.6 rpg	3.1 apg
SIE	10	F	Brandon Taylor (6-2, 225, Jr.)	10.4 ppg	6.7 rpg	11 blocks
OS	43	F	Ross Travis (6-6, 225,Sr.)	6.6 ppg	7.4 rpg	4 steals
P S	5	F	Donovon Jack (6-9, 210, Jr.)	3.4 ppg	3.6 rpg	1.0 bpg
	0	F	Payton Banks (6-6, 220, R-Fr.)	0.3 ppg	0.3 rpg	1 steal
뿔돐	0	F G	Payton Banks (6-6, 220, R-Fr.) John Johnson (6-1, 185, Sr.)	0.3 ppg 7.4 ppg	0.3 rpg 2.1 rpg	1 steal 21-27 FTs
F THE ENCH	0 1 13		, , , , , ,	113		
OFF THE BENCH	1	G	John Johnson (6-1, 185, Sr.)	7.4 ppg	2.1 rpg	21-27 FTs

First frosh to start opener since '11 (Trey Lewis), 10+ pts 1st 5 gms B1G POW, 3rd in NCAA Div I in scoring, 20+ last 5 gms Leading team in blocks w/3 in last two games Had season-high14 pts @ Bucknell, 6th in B1G rebounding No. 10 all-time in PSU career blocks (63)

Has seen action in 4 of last 6 games 13 of 17 points vs. Cornell were in second half Career-high 14 pts vs. Charlotte, 87% from FT line Had season-high 4 blocks and 6 rebounds vs. Akron Saw action in 7 gms as true frosh; received medical waiver

TABLE OF CONTENTS

3 - B1G/ACC Challenge (University Park, Pa.)

Schedule, Results & Main Storylines1	Jordan Dickerson9	D.J. Newbill16	STATISTICS23-25
Quick Facts & Gameday Focus2	Devin Foster10	Brandon Taylor17	2013-14 Statistics23
Notes and Media Info3-5	Shep Garner11	Geno Thorpe18	Records Watch24
Roster & Breakdown6	Donovon Jack12	Ross Travis19	Highs & Lows25
Radio / TV Headshots7	John Johnson13	Isaiah Washington20	The Last Time26
PLAYER NOTES8-21	Kevin Montminy14	Alan Wisniewski21	BOX SCORES27-29
Payton Banks8	Julian Moore15	HEAD COACH PATRICK CHAMBERS22	

GAMEDAY INFO

THE MATCHUP

SCOUTING VIRGINIA TECH

The Hokies enter the ACC-B1G Challenge matchup with wins in each of their last two games for a 4-2 record after defeating Morgan State 83-63 Sunday evening. Adam Smith had a game-high 22 points vs. the Bears, with 18 coming off 3-pointers. Smith leads Virginia Tech with 14.3 ppg, while Justin Bibbs is second with 12.2 and Joey van Zegeren is third at 10.8 ppg and a team-leading 6.5 boards per game. Virginia Tech is coached by Buzz Williams, who is in his first season at VT after six years at Marquette.

SERIES HISTORY

Virginia Tech leads the all-time series 6-1 with the lone PSU win coming in the 2007 ACC-B1G Challenge. The teams exchanged home-and-home meetings during the 2009 and 2010 seasons. In the 2009 matchup in the Bryce Jordan Center, Talor Battled netted 32 points, but the Lions were edged 66-64. Virginia Tech's Erick Green made the front end of his two free throws to give the Hokies a

66-64 lead. After missing the second one, Battle grabbed the defensive board and drove the ball down the floor. His attempted lay-up fell short off the rim as time expired.

LAST TIME VS. THE HOKIES

Blacksburg, Va. (Dec. 12, 2010) - Virginia Tech hit 54 percent from the floor and got 18 points on 5-of-7 from three from senior guard Malcolm Delaney to post a 79-69 victory over Penn State. Talor Battle had 26 points, while David Jackson added 12 points and eight rebounds for the Lions.

Trailing by 11 at the half, Penn State used an 8-0 run to start the second period to get within three, 44-41. The Hokies responded however with a 10-0 run of their own sparked by a pair of threes from Green and Delaney to take a 54-41 lead with 10:53 to play. The Hokies led comfortably the rest of the way with Penn State getting no closer than eight with 8:23 to play.

TALE OF THE TAPE STAT (14-15) VA. TECH Points Per Game Opponent Points Per Game Field-Goal Percentage 37.7 Opponent Field-Goal Percentage 3-pointers Per Game 3-point Field Goal Percentage Opponent 3-point Field Goal % Free-Throw Percentage Rebounds Per Game Opponent Rebounds Per Game Assists Per Game Turnovers Per Game Steals Per Game Blocks Per Game

ALL-TIME VS. 2014-15 OPPONENTS

NON-CONFERENCE	RECORD	LAST
Morgan State	5-0	W, 61-48 (11/14/2014)
Fordham	3-2	W, 73-54 (11/16/2014)
Charlotte	0-3	L, 76-67 (12/17/1983)
Cornell	5-5	W, 74-67 (12/21/2011)
Southern California	2-0	W, 70-61 (3/20/1954)
Akron	5-2	L, 85-60 (11/18/2012)
Bucknell	77-25	L, 90-80 (11/13/2013)
Virginia Tech	1-6	L, 79-69 (12/12/2010)
Marshall	5-0	W, 90-77 (12/7/2013)
Duquesne	25-19	W, 68-59 (12/11/2013)
George Washington	19-11	L, 71-57 (12/27/1991)
Drexel	4-0	W, 73-64 (12/21/1992)
Dartmouth	3-1	W, 72-67 (12/15/1973)

BIG TEN	RECORD	LAST
Illinois	13-27	ILL, 60-55 (2/9/2014)
Indiana	10-34	PSU, 66-65 (2/12/14)
lowa	13-26	IOWA, 82-70 (2/15/2014)
Michigan	12-30	MICH, 80-67 (1/14/2014)
Michigan State	7-33	MSU, 82-67 (2/6/2014)
Minnesota	10-32	MINN, 63-56 (3/13/14)
Nebraska	4-5	NEB, 80-67 (2/20/2014)
Northwestern	28-15	PSU, 59-32 (3/6/2014)
Ohio State	15-32	PSU, 65-63 (2/27/2014)
Purdue	12-30	PSU, 79-68 (2/2/2014)
Wisconsin	10-31	WIS, 71-66 (3/2/2014)

CAREER STARTS

PL/	AYER	10-11	11-12	12-13	13-14	14-15	TOT	Strk	Gms
2	D.J. Newbill	32*	DNP	31	34	7	104	72	104 (72 PSU)
43	R. Travis		16	27	26	7	76	7	104
10	B. Taylor			18	30	7	55	13	72
5	D. Jack				27	7	34	7	58
32	J. Dickerson			*	7		7		55 (29 PSU)
1	J. Johnson		2		2	-	4		67 (28 PSU)
13	G. Thorpe				3	-	3		39
33	S. Garner					7	7	7	7

^{*} at previous school

ΓHE CHALLENGE

. ESPN2

>> ACC/B1G CHALLENGE Monday, Dec. 1 Nebraska at Florida State, 7 p.m.....

Rutgers at Clemson, 7 p.m	ESPNU
Tuesday, Dec. 2	
Pittsburgh at Indiana, 7 p.m	ESPN2
Minnesota at Wake Forest, 7 p.m	ESPNU
Syracuse at #17/16 Michigan, 7:30 p.m	ESPN
#24/25 Illinois at #15/15 Miami (Fla.), 9 p.m	ESPN2
North Carolina State at Purdue, 9 p.m.	ESPNU
#14/13 Ohio State at #5/5 Louisville, 9:30 p.m	ESPN

Wednesday, Dec. 3

#19/18 Michigan State at Notre Dame, 7:15 p.m	ESPN2
Virginia Tech at Penn State, 7:15 p.m	ESPNU
lowa at #12/12 North Carolina, 7:30 p.m	ESPN
#7/6 Virginia at #21/22 Maryland, 9:15 p.m	ESPN2
Georgia Tech at Northwestern, 9:15 p.m.	
Duke at #2/4 Wisconsin, 9:30 p.m	ESPN

» #PSUMBB IN THE CHALLENGE

,,	OOMIDD III THE OWNEED		
2013	at PittsburghL, 78-69	2005	ClemsonL, 96-88
2012	Boston CollegeL, 73-61	2004	Did not participate
2011	at Boston CollegeW, 62-54	2003	Did not participate
2010	MarylandL, 62-39	2002	at ClemsonL, 79-70
2009	at VirginiaW, 69-67	2001	ClemsonL, 79-66
2008	at Georgia TechW, 85-83	2000	at N.C. StateL, 84-76
2007	Virginia TechW, 66-61	1999	ClemsonW, 85-75
2006	at Georgia TechL, 77-73		

IN THE CHALLENGE

Penn State has won four of its last seven ACC/Big Ten Challenge games and holds a 5-8 record in 13 Challenge appearances. The Challenge was a tie (6-6) in each of the last two seasons with the title remaining with the Big Ten after it had won for the previous three years in a row. In 2011, the conference posted a dominating 8-4 tally, the Big Ten's largest winning margin and a mark equaling the most number of wins for a conference in the series. The ACC also won eight games in 2006 and 2007 and won the initial 10 Challenges. Eight of the previous 13 Challenges have been decided by one game. The ACC has won 10 of the 14 Challenges.

Last season, Tim Frazier led Penn State with 27 points but the Nittany Lions fell to Pitt 78-69 in the Big Ten/ACC Challenge Dec. 3 at the Petersen Events Center. D.J. Newbill chipped in 18 but Penn State couldn't keep up when Pitt turned up the pressure down the stretch. The Nittany Lions took a 59-58 lead on a layup by Donovon Jack with 5:15 left but Pitt responded with an 11-3 burst to take control.

In 2010, Penn State became the first Big Ten program to win Challenge games in three-consecutive seasons. Penn State has previously won games vs. Virginia Tech (2007), at Georgia Tech (2008) and at Virginia (2009) in its last five Challenge games. The Lions fell to Boston College (73-61) in their last home Challenge appearance in 2010.



THROWBACK UNIFORMS

Penn State will be wearing its new throwback uniform for the second-consecutive game when it takes on Virginia Tech Saturday. The unis are black and pink, honoring the school's original school colors established in 1887. The color pairing lasted just 2.5 years. Problems arose when the pink faded to white after several weeks of exposure to the sun. The students then opted for blue, rather than black, and white. The official announcement of the new choice was made on March 18, 1890.

SEASON NOTES

SQUAD BREAKDOWN						
RETURNING STARTERS (2013-14 S	tatistics)			RE	DSH	IRT FRESHMEN
2 G D.J. Newbill (6-4, 210, Sr.)	17.8 ppg	4.9 rpg	33% 3FG	0	F	Payton Banks (6-6, 220, R-Fr.)
5 F D. Jack (6-9, 210, Jr.)	6.2 ppg	3.7 rpg	1.5 bpg			redshirted season to gain experience
10 F B. Taylor (6-6, 225, Jr.)	9.2 ppg	4.9 rpg	1.1 bpg	44	F	Julian Moore (6-10, 235, R-Fr.)
43 F R. Travis (6-7, 235, Sr.)	8.5 ppg	7.1 rpg	5.2 drb			received medical hardship waiver
RETURNING NON-STARTERS				NEWCOMERS		
RETURNING NON-STARTERS				NE	WCC	MERS
RETURNING NON-STARTERS 1 G J. Johnson (6-1, 185, Sr.)	6.7 ppg	1.7 rpg	17-22 FTs	<u>NE</u> 3		Devin Foster (6-2, 205, Jr.)
	6.7 ppg 3.2 ppg	1.7 rpg 1.6 rpg	17-22 FTs 16 steals			***************************************
1 G J. Johnson (6-1, 185, Sr.)					G	Devin Foster (6-2, 205, Jr.)
1 G J. Johnson (6-1, 185, Sr.) 13 G G. Thorpe (6-3, 180, So.)	3.2 ppg	1.6 rpg	16 steals	3	G	Devin Foster (6-2, 205, Jr.) 2nd Team JUCO All-Amer. at Vincennes
1 G J. Johnson (6-1, 185, Sr.) 13 G G. Thorpe (6-3, 180, So.) 14 G K. Montminy (6-3, 185, Sr.)	3.2 ppg 0.3 ppg	1.6 rpg 0.1 rpg	16 steals 14 apps	3	G	Devin Foster (6-2, 205, Jr.) 2nd Team JUCO All-Amer. at Vincennes Isaiah Washington (6-3, 160, Fr.)

PLAYER LEADERSHIP

The team elected four captains prior to the start of the season — D.J. Newbill, who is in his third season as a captain, along with two-time captain Ross Travis, Brandon Taylor and Kevin Montminy. Those four, along with Alan Wisniewski, make up Patrick Chambers' Leadership Council, which the staff relies on for decision making, providing guidance and helping everyone be the best possible teammate.

CHAMBERS BEGINS YEAR FOUR

The 2014-15 season marks the fourth in University Park for head coach Patrick Chambers. The Philly native has seen his win total, both overall and in the power-packed Big Ten, climb each season as he racked up a sweep of Top 25-ranked Ohio State, a road win at Indiana and his first PSU postseason appearance last season.

ROOKIES LOOK TO MAKE IMPACT

Three new faces join the veteran core of Nittany Lions. Devin Foster, a junior college transfer, along with freshmen Shep Garner and Isaiah Washington as Penn State rookies. Garner (Chester, Pa.) and Washington (Williamsport, Pa.) bring the number of Pennsylvania natives on the roster to eight, including four from the Philadelphia area.

MONTMINY EARNS SCHOLARSHIP

Kevin Montminy was awarded a scholarship for the 2014-15 season, Patrick Chambers announced in early August. A three-year walk-on, Montminy has seen action in 40 career games over the last three seasons with 24 total points and 10 rebounds. With a 4.0 grade-point average in each of the last five semesters, Montminy is a Big Ten Distinguished Scholar, Academic All-Big Ten honoree and the team's Academic Award recipient.

CHARLESTON CLASSIC

The Nittany Lions are slated to take part in the 2014 Charleston Classic, Nov. 20-23 in Charleston, S.C. They will open play in the tourney by taking on Charlotte at 5 p.m. Thursday, Nov. 20 on ESPNU and then will face either South Carolina or Cornell on the second day of the three-day event. The remaining teams in the field include Akron, Drexel, Miami (Fla.), and Southern California.

OFFSEASON TRAINING

The Nittany Lions made headlines with their extensive offseason-training regimen. Strength coach Brandon Spayd designed a three-part workout challenge for team members called the Yoke Zone Challenge. Players pushed cars, crawled through sandpits and completed a number of demanding stations in an obstacle course setting. Kevin Montminy and Jordan Dickerson were the top pair among players completed the entire course each week.

Patrick Chambers and his staff also brought in The Program, a leadership development and team building program created and executed by former military personnel. Players completed two days of extensive mental and physical tasks designed to build better leaders and more cohesive teams.

CHAMBERS ADDS ANOTHER FORMER PLAYER TO STAFF

D.J. Irving, a four-year member of the men's basketball team at Boston University, joined the Penn State staff as a graduate manager for the 2014-15 season. He replaced Andrew Jones, who is an assistant coach with the Oklahoma City Thunder's D-League team. Irving is the fourth player coached by Chambers to join his staff. Assistant coach Dwayne Anderson and Ross Condon, director of operations, both played at Villanova with Chambers as an assistant and associate head coach. Irving came into the fold at Boston University and fellow PSU graduate manager Nicholas Colella played two seasons for Chambers as a Lion.

PENN STATE OPENS THE 119TH SEASON

Penn State is competing in its 119th season on the hardwood and its 23rd as a member of the Big Ten conference. The Lions began play in 1897 with a pair of contests vs. Bucknell, which returns to the schedule for the third year in a row. The Lions have made 13 postseason appearances in the last 26 years (4 NCAA, 8 NIT, 1 CBI) and a total of 20 (9 NCAA, 10 NIT, 1 CBI) overall.

PENN STATE'S 2014-15 RECORD WHEN

At home: On road:	3-0 1-0
Neutral:	2-1
Leading at the half: Trailing at the half: Tied at halftime:	4-0 2-1
Leading with 5:00 to play:	4-0
Trailing with 5:00 to play: Tied with 5:00 to play:	1-1 1-0
Shoot 50% or above from field:	1-0
Shoot less than 50% from field: Opp. shoots 50% or above:	5-1
Opp. shoots less than 50%:	6-1
PSU outshoots opp.: Opp. outshoots PSU:	6-0 0-1
Both teams shoot same from floor:	
PSU outrebounds opp.:	5-0
Opp. outrebounds PSU: Rebounds are equal:	1-1
	2.0
PSU has more turnovers: Opp. has more turnovers:	3-0 3-1
Turnovers are equal:	
Game decided by 1-5 pts: Game decided by 6-10 pts:	2-0 2-1
Game decided by 11-15 pts:	1-0
Game decided by 16+ pts:	1-0
PSU scores fewer than 60 pts:	
PSU scores 60-69 pts: PSU scores 70-79 pts:	2-0 3-0
PSU scores 80+ pts:	1-1
Opponent scores fewer than 60 pts:	2-0
Opponent scores 60-69 pts:	1-0
Opponent scores 70-79 pts:	2-0
Opponent scores 80+ pts:	1-1
PSU in overtime:	0-1
One PSU player scores 10+:	
Two PSU players score 10+:	1-0
Three PSU players score 10+: Four PSU players score 10+:	3-U 2-1
Five PSU players score 10+:	
Wears white:	3-0
Wears gray:	1-0
Wears blue: Wears pink and black:	1-1 1-0
In November: In December:	6- I
In January:	
In February:	
In March:	

MEDIA INFORMATION

PENN STATE IN THE B1G & NCAA (thru 11/30 games)

		D4.6	NCAA
STAT	Total	B1G	(Top 100)
>> W-L Percentage	.857	5th	32nd
>> Scoring	76.0	6th	57th
Scoring Defense	70.3	13th	
Scoring Margin	+5.7	12th	
>> Total Points	532	3rd	25th
>> Field Goal Percentage	45.1	10th	
Field Goal Pct. Defense	37.7	9th	57th
>> 3-Pointers	52	5th	30th
3-Pointers Per Game	7.4	8th	76th
3-Point Percentage	36.6	9th	97th
3-Point Pct. Defense	36.3	12th	
>> Free Throw Percentage	71.0	9th	
Free Throws (made)	110	6th	49th
Free Throws (attempted)	155	4th	61st
>> Total Rebounds	271	2nd	25th
Rebounding Margin	+1.9	12th	
>> Blocks	4.3	9th	100th
>> Assists Per Game	10.3	14th	
Assist/Turnover Ratio	0.75	14th	
>> Turnovers	13.7	11th	
>> Steals	6.0	10th	

			•		NCAA
PLAYER		STAT	TOTAL	B1G	(Top 100)
>>	Shep Garner	Total 3FGs	16	6th	72nd
		3FG PG	2.3	9th	
>>	D.J. Newbill	Total Points	175	1st	1st
		Points PG	25.0	1st	3rd
		Total FGs	59	1st	1st
		FG Pct	49.2	8th	
		Total 3FGs	16	6th	72nd
		3FG PG	2.3	9th	
		FTs Made	41	2nd	7th
		FTs Atts	50	1st	11th
		MinutesPG	38:42	1st	3rd
>>	Brandon Taylor	Rbs PG	6.7	11th	
		DefRbsPG	5.1	10th	
		Total Rbs	47	7th	
>>	Ross Travis	Rbs PG	7.4	6th	
		OffRbsPG	3.0	1st	89th
		Total Rbs	54	2nd	69th

CHAMBERS INKS THREE FOR 2015

"We are ecstatic about the direction of our program. The diversity of this class is something that really excites me. Our staff has worked so hard over the past three years, especially in the Philly and DC areas, to get our program to this level." - Patrick Chambers

Patrick Chambers and his staff inked the best recruiting class in the program's history with the signing of three elite high school players National Letters of Intent. The trio is rated as the No. 28 class in the nation by 247 Sports, marking the first Top 30 group to head to Penn State.

Josh Reaves (Fairfax, Va./Oak Hill Academy), Mike Watkins (Philadelphia, Pa./The Phelps School) and Deividas Zemgulas (Kaunas, Lithuania/ St. Mary Ryken (Md.)) will join the Nittany Lions for the 2015-16 season.

Reaves and Watkins are both ranked among the Top 100 players in the country by ESPN with Reaves holding the No. 81 spot and Watkins coming in at No. 89.

Josh REAVES | 6-4 | 185 | G | Fairfax, Va.

- · Ranked No. 71 in 2015 ESPN Top 100 recruits
- · ESPN four-star recruit
- · Earned First Team All-Met honors at Paul VI Catholic High
- Played three seasons at Paul VI, leading team to Washington Catholic Athletic Conference title as a junior
- · Transferred to Oak Hill Academy (Va.) for senior season
- · Played with AAU team "Team Takeover"

Chambers on Reaves: "Josh is a high-level player whose versatility on the floor makes him a guy who I expect to be a stat sheet stuffer for us. His athleticism and speed make him an excellent defender, which allows him to get out in transition and attack the rim — where he is at his best!"

Mike WATKINS | 6-8 | 225 | F | Philadelphia, Pa.

- · Ranked No. 89 in 2015 ESPN Top 100 recruits
- ESPN four-star recruit
- Played three seasons Math, Civics & Science Charter, leading team to PIAA Class A championship game
- · Transferred to Phelps School for senior season
- · Played with AAU team "Team Philly"
- Sixth player from the Philadelphia-area brought in by Patrick Chambers in the last 3.5 years

Chambers on Watkins: "Mike is an elite athlete who will provide us another rim protector. He excels at running the floor in transition and is a phenomenal finisher. It's great to have another Philly product in our program."

Deividas ZEMGULIS | 6-6 | 220 | F | Kaunas, Lithuania

- · Goes by "Davis"
- Played with Lithuanian U16 team at the European Championships in August 2013 before coming to the U.S. as exchange student
- · ESPN three-star recruit
- Helped St. Mary Ryken (Leonardtown, Md.) to appearance in the Washington Catholic Athletic Conference quarterfinals in 2014
- Scored more than 13 points per game in 29 contests at St. Mary Ryken
- · Played with AAU club team "Threat 220"

Chambers on Zemgulis: "Davis brings us a bigger wing who is a premier three-point shooter with unlimited range. His competiveness and toughness are things our staff loves about him. His high basketball IQ will help us from day one."

PENN STATE BASKETBALL SHOW

The "Penn State Basketball Show," Coach Patrick Chambers' weekly call-in radio show, broadcasts live from Damon's Grill in State College beginning Thursday, Dec. 4.

Hosted by Steve Jones, the "Penn State Basketball Show" will air live from the clubhouse at Damon's (1031 E. College Ave.) Thursday nights from 6:05 to 7:00 p.m. Fans are encouraged to ask questions of the coach live and in-person or by calling 1-800-52LIONS (525-4667). Questions will also be taken via twitter at @PennStateMBB. The show can be heard on more than 40 radio stations on the Penn State Sports Network and online at GoPSUsports.com.

MEDIA INFORMATION

Penn State will hold in-person press conferences with head coach Patrick Chambers at 2:30 p.m. primarily on Mondays (with some exceptions) and teleconferences at 11 a.m. on most Fridays throughout the year.

Penn State players will be available immediately following most Monday press conferences for 15-20 minutes prior to practice and at selected times throughout the week.

Coach Chambers will also be available Monday mornings at 10:40 a.m. (ET) via the BIG TEN TELECONFERENCE, beginning Jan 5, 2015.

AVAILABILITY SCHEDULE

Press Conferences	Chambers Teleconference
2:30 p.m., BJC Green Room	11 a.m., # available upon request
Monday, Dec. 8	Friday, Dec. 5
Thursday, Dec. 18	Friday, Dec. 12
Monday, Dec. 29	Friday, Dec. 19
Monday, Jan. 5	Friday, Jan. 2
Monday, Jan. 12	Friday, Jan. 16
Monday, Jan. 19	Friday, Jan. 23
Monday, Jan. 26	Friday, Jan. 30
Monday, Feb. 2	Friday, Feb. 6
Monday, Feb. 9	Friday, Feb. 13
Monday, Feb. 16	Friday, Feb. 20
Thursday, Feb. 26	Friday, Feb. 27
Monday, March 2	Friday, March 6
Monday, March 9	
Monday, Maich 9	

LOOKING AHEAD

3 - WEDNESDAY Nittany Lions vs. Va. Tech, 7:15 p.m., BJC, ESPNU	4 - THURSDAY Penn State Basketball Show, radio show, 6-7 p.m., Damon's
5 - FRIDAY Patrick Chambers teleconference, 11 a.m. <i>Team departs for Marshall</i>	6 - SATURDAY Nittany Lions at Marshall, 6 p.m., CBS Sports
8 - MONDAY Media Availability, 2:30 p.m., BJC Green Room	10 - WEDNESDAY Nittany Lions vs. Duquesne, 9 p.m., BJC, BTN

2014-15 ROSTER / BREAKDOWN

NUMERICAL

NO.	NAME	POS.	ELG.	HGT.	WGT.	HOMETOWN	HIGH SCHOOL / LAST SCHOOL
0	Payton Banks	F	RS FR	6-6	220	Orange, Calif.	Lutheran
1	John Johnson	G	SR	6-1	185	Philadelphia, Pa.	Life Center Academy (N.J.) (Pittsburgh)
2	D.J. Newbill	G	SR	6-4	210	Philadelphia, Pa.	Strawberry Mansion HS (So. Miss.)
3	Devin Foster	G	JR	6-2	205	Dayton, Ohio	Jefferson Township (Vincennes JC)
5	Donovon Jack	F	JR	6-9	210	Reading, Pa.	Berks Catholic
10	Brandon Taylor	F	JR	6-6	225	Tabernacle, N.J.	Trenton Catholic
13	Geno Thorpe	G	SO	6-3	180	Pittsburgh, Pa.	Shaler
14	Kevin Montminy	G	SR	6-3	185	Centre Hall, Pa.	Penns Valley Area
21	Isaiah Washington	G	FR	6-3	160	Williamsport, Pa.	Williamsport
32	Jordan Dickerson	C	JR	7-1	245	Brooklyn, N.Y.	IMG Academy/Abraham Lincoln (SMU)
33	Shep Garner	G	FR	6-1	185	Chester, Pa.	Roman Catholic
34	Alan Wisniewski	F	SR	6-10	235	Sterling Heights, Mich.	Bishop Foley Catholic
43	Ross Travis	F	SR	6-7	235	Chaska, Minn.	Chaska HS
44	Julian Moore	F	RS FR	6-10	235	Philadelphia, Pa.	Germantown Academy

COACHING STAFF

Head Coach: Patrick Chambers (4th at PSU, 6th overall, Philadelphia University '94) **Associate Head Coaches:** Keith Urgo (Fairfield, '02) & Brian Daly (Saint Joseph's '92)

Assistant Coaches: Dwayne Anderson (Villanova '07)

Director of Basketball Operations: Ross Condon (Villanova '07)
Director of Player Development: Ryan Devlin (Pittsburgh '05)

Strength Coach: Brandon Spayd (Juniata College '10) **Athletic Trainer:** Jon Salazer (Penn State '93)

PLAYERS BY MAJOR

0	Payton BanksIntegrative Arts
32	Jordan DickersonCommunication Arts & Sciences
3	Devin Foster Health Policy & Administration
33	Shep GarnerCommunication Arts & Sciences
5	Donovon Jack Kinesiology - Fitness Studies
1	John JohnsonCommunication Arts & Sciences
14	Kevin MontminyFinance (undergraduate) & Accounting (graduate)
44	Julian MooreInformation Systems & Technology
2	D.J. NewbillCommunication Arts & Sciences
10	Brandon Taylor Broadcast Journalism
13	Geno ThorpeCommunication Arts & Sciences
43	Ross Travis Telecommunications
21	Isaiah Washington Health Policy & Administration
34	Alan WisniewskiIndustrial Engineering

PLAYERS BY HEIGHT

32	Jordan Dickerson	
44	Julian Moore	6-10
34	Alan Wisniewski	6-10
5	Donovon Jack	6-9
43	Ross Travis	6-7
0	Payton Banks	6-6
10	Brandon Taylor	6-6
2	D.J. Newbill	6-4
14	Kevin Montminy	6-3
13	Geno Thorpe	6-3
21	Isaiah Washington	6-3
3	Devin Foster	
33	Shep Garner	6-1
1	John Johnson	

BY ELIGIBILITY

14 Kevin Montminy G34 Alan Wisniewski F43 Ross Travis F

JUNIORS (4)

3	Devin FosterG
5	Donovon Jack F
10	Brandon Taylor F
25	Jordan Dickerson C

SOPHOMORES (1)

13 Geno ThorpeG

FRESHMEN (4)

0	Payton Banks F
21	Isaiah Washington . G
33	Shep GarnerG
44	Julian Moore F

BY STATE

CALIFORNIA (1)

Pavton Banks

DENINOVI VANUA (O

PENNSYLVANIA (8)		
1	John Johnson	
2	D.J. Newbill	
5	Donovon Jack	
13	Geno Thorpe	
14	Kevin Montminy	
21	Isaiah Washington	
33	Shep Garner	
44	Julian Moore	

MICHIGAN (1)

34 Alan Wisniewski

MINNESOTA (1)

43 Ross Travis

NEW JERSEY (1)

10 Brandon Taylor

NEW YORK (1)

25 Jordan Dickerson

OHIO (1)

3 Devin Foster

PRONUNCIATIONS

ALAN WISNIEWSKI

WIZ-new-SKI

KEVIN MONTMINY

MONT-minny

OUICK FACTS

THE UNIVERSITY Name The Pennsylvania State University Location University Park, Pa. 16802 Founded 1855 43,831 (38,205 undergrad) Enrollment Nickname Nittany Lions Blue & White Colors Big Ten Conference Conference Division NCAA Division I **Home Court** (capacity): Bryce Jordan Center (15,261) Dr. Eric Barron President **Athletic Director** Sandy Barbour Ticket Office Phone 1-800-NITTANY

BASKETBALL HISTORY First Year of Basketball: 1897 No. of Seasons 119th All-Time Record 1,393 - 1,106 Record In BJC 176-109 (18th Season) NCAA Tourney Years (Record) 9 (9-11); Last: 2011 NIT Years (Record) 10 (22-9); Last: 2009 Champs CBI Years (Record) 1 (1-1); Last: 2014 Big Ten Record 125-276 (22 Seasons)

nead Coach	Patrick Chambers	
Alma Mater	Philadelphia Univ. '94	
Overall Record (yrs)	86-88 (6th year)	
Record at Penn State	44-60 (4th year)	
Raskethall Office	814-865-5494	

Datrick Chambors

Basketball Office814-865-5494Contact814-865-1757 (SID)Associate Head CoachesKeith Urgo (Fairfield '02)

Brian Daly (Saint Joseph's '92)

Assistant Coach
Dwayne Anderson (Villanova '09)

Director of Basketball Ops
Ross Condon (Villanova '07)

Director of Player DevelopmentRyan DevlinAthletic TrainerJon SalazerStrength & Conditioning CoachBrandon Spayd

2014-15 TEAM

COACHING STAFF

Letterwinners Returning/Lost	
Starters Returning/Lost	4/1
2013-14	16-18 (H: 10-8; A: 5-8; N: 1-2)
2014 Big Ten Finish	10th 6-12
2014 Big Ten Tournament	0-1, L, 63-56 vs (7) Minnesota

ATHLETIC COMMUNICATIONS

./MBB Contact: Alissa Clendenen
akc16@psu.edu
814-863-3163
814-777-5126
@PennStateMBB & @GoPSUAlissaC
Arielle Sargent


E-Mail	ans26@psu.edu
Cell	814-321-8286
Athletic Media Relations Office	814-865-1757

Bryce Jordan Center Press Ro	W 814-863-3294
Website	GoPSUsports.com
Address	101 D Bryce Jordan Center,
	University Park, PA 16802-7101

TV / RADIO ROSTER



Payton BANKSR-Fr. | F | 6-6 | 220
Orange, Calif.



John JOHNSONSr. | G | 6-1 | 185
Philadelphia, Pa.



D.J. NEWBILLSr. | G | 6-4 | 210
Philadelphia, Pa.



Devin FOSTERJr. | G | 6-2 | 205

Dayton, Ohio



Donovon JACKJr. | F | 6-9 | 210
Reading, Pa.



Brandon TAYLORJr. | F | 6-6 | 225
Tabernacle, N.J.



Geno THORPESo. | G | 6-3 | 180
Pittsburgh, Pa.



Kevin MONTMINY
Sr. | G | 6-3 | 185
Centre Hall, Pa.



Isaiah WASHINGTON Fr. | G | 6-3 | 160 Williamsport, Pa.



Jordan DICKERSON Jr. | C | 7-1 | 245 Brooklyn, N.Y.



Shep GARNER Fr. | G | 6-1 | 185 Chester, Pa.



Alan WISNIEWSKISr. | F | 6-10 | 235
Sterling Hgts., Mich.



Ross TRAVISSr. | F | 6-7 | 235
Chaska, Minn.



Julian MOORER-Fr. | F | 6-10 | 235
Philadelphia, Pa.



Patrick CHAMBERS Head Coach Fourth Season



Keith URGOAssociate Head Coach
Fourth Season



Brian DALY Associate Head Coach Fourth Season



Dwayne ANDERSON Assistant Coach Second Season



Ross CONDONDirector of Operations
Fourth Season



Ryan DEVLINDir. of Player Development
Second Season



Jon SALAZER Athletic Trainer 18th Season



Brandon SPAYD Strength Coach Second Season



Dr. Greg BILLYTeam Physician
Fourth Season



Dave CAPORALETTIOn-Campus Recruiting Coord.
Fourth Season



PAYTON BANKS

Forward | 6-6/220 | R - Freshman | Orange, Calif. | Lutheran HS | Major: Integrative Arts

AS A REDSHIRT FRESHMAN (2014-15)

- Saw first career action in first half vs. Fordham (11/16)
- Scored first career point on a free throw vs. the Rams

AS A FRESHMAN (2013-14)

- Redshirted the 2013-14 season to gain experience and has four seasons of eligibility remaining
- · Did not see any game action

PRIOR TO PENN STATE

- Rated three-star recruit by Scout.com and 247Sports
- Was a two-time First Team All-CIF Southern Section Division 1AA and Second Team All-Orange County selection
- Averaged 17.9 points, 7.4 rebounds, 1.7 steals and 1.5 assists per game as a senior
- Recorded 466 points and made 33 3-pointers during his senior season
- Scored 20 or more points in 10 games

Full bio page 7 of media guide

CAREER HIGHS

B1G

Steals	
Career	4)
R1G	

Minutes

Career	. 6, vs. Fordham (11/16/14)	
B1G		

Field Goals - Made

curcum
D1C
B1G

Field Goals - Attempted					
Career	. 2,	VS.	USC	(11/2)	3/14

3-Point Field Goals - Made

 Ld	re	e	ŀ		
R1	G				

3-Point Field Goals - Attempted

Career	2,	VS.	USC	(11	/23/	14,	I
D1C							

Free Throws - Made

Lareer	I, vs. Fordnam (11/16/14)
016		

Free Throws - Attempted

Lareer	1, vs.	Fordham	(11/16/	14)
B1G				

2014-15 GAME-BY-GAME

Opponent	Min	FG	3FG	FT	O-D-R	PF	Α	T0	В	S	Pts
11/14 Morgan St.		Di	d Not P	lay							
11/16 Fordham	6	0-1	0-0	1-2	0-0-0	0	0	0	0	0	1
11/20 Charlotte	3	0-1	0-1	0-0	0-1-1	-	-	-	-	1	0
11/21 vs. Cornell	4	0-1	0-1	0-0	0-0-0	0	0	0	0	0	0
11/23 vs. USC	3	0-2	0-2	0-0	0-0-0	1	0	0	0	0	0
11/25 Akron		Di	d Not P	lay							
11/28 @Bucknell		Di	d Not P	lay							
12/3 Va. Tech											
12/6 @Marshall											
12/10 Duquesne											
12/14 Geo. Wash.											
12/20 Drexel											
12/22 Dartmouth											
12/31 @Wisconsi	n										
1/3 @Rutgers											
1/6 Michigan											
1/13 @Indiana											
1/17 Purdue											
1/21 at Mich. St.											
1/24 Rutgers											
1/28 Minnesota											
1/31 at Illinois											
2/4 @Maryland	1										
2/7 Nebraska											
2/11 at Ohio St.											
2/14 Maryland											
2/18 Wisconsin											
2/21 @N'westerr	1										
2/28 lowa											
3/4 Ohio St.											
3/8 @Minneso	ta										

|--|

					TO	ΓAL			3-P0I	NT				RE	BOUNI)S									
YEAR	GP	GS	MIN	AVG	FG	FGA	PCT	FG	FGA	PCT	FT	FTA	PCT	0FI	DEF	TOTAL	AVG	PF	F0	Α	TO	BLK	STL	POINTS	AVG
2014-15	4	0	16	4.0	0	5	.000	0	4	.000	1	2	.500	0	1	1	0.3	1	0	0	0	0	1	1	0.3

BIG TEN STA	TISTICS	TOTAL	3-POINT		REBOUNDS
VEAD	CD CC MIN AVG	EG EGA DCT	EG EGA DCT	ET ETA DCT	OFF DEF TOTAL AVG. D

YEAR	GP	GS	MIN	AVG	FG	FGA	PCT	FG	FGA	PCT	FT	FTA	PCT	0	F DE	TOTAL	AVG	PF	F0	Α	TO	BLK	STL	POINTS	AVG
2014-15	-	-	-	-	-	-	-	-	-	-	-	-	-	-	-	-	-	-	-	-	-	-	-	-	-



JORDAN DICKERSON

Center | 7-1/250 | Junior | Brooklyn, N.Y. | IMG Academy (SMU) | Major: Communications

AS A JUNIOR (2014-15)

- Has seen action in each of first seven games this season
- Posted four blocks in win vs. Akron (11/25/14), one off career high, and gradded a season-high six rebounds
- Tallied two blocks in the season opener vs. Morgan State (11/14), 10th multi-block game of career

AS A SOPHOMORE (2013-14)

- Saw action in each of the last 22 games of the season, tallying a total of 33 points and 29 blocks
- Started each of the final seven games of the season ...
 Made first career start vs. Ohio State (2/27/14), ending
 night with one thunderous dunk and career-high tying
 four rebounds in 21 minutes of action
- As a starter in seven games, produced 3.1 ppg and 2.9 rpg, compared to 1.5 ppg and 2.0 rpg on the season
- Saw first PSU action against Mount St. Mary's (12/22/13), tallying two blocks in eight minutes of action
- Transferred to Penn State in June of 2013 and was cleared Dec. 20, 2013 by the NCAA to begin play immediately for the Nittany Lions
- Penn State submitted a Legislative Relief Waiver to the NCAA requesting it waive the year in residence requirement that generally applies to transfers in basketball

AS A FRESHMAN AT SMU (2012-13)

 Played in 26 games for the Mustangs and posted a total of 13 points, 23 rebounds and nine blocks in 92 minutes (3.5 mpg)

Full bio page 8-9 of media guide

CAREER HIGHS

Points

* at SMU

Career
Rebounds 6, vs. Hampton (3/19/14) B1G 4 (2x), last vs. Ohio State (2/27/14)
Assists Career
Blocks Career
Steals Career
Minutes 21, at Ohio State (1/29/14) B1G 21, at Ohio State (1/29/14)
Field Goals - Made Career
Field Goals - Attempted Career
3-Point Field Goals - Made Career
3-Point Field Goals - Attempted Career
Free Throws - Made Career
Free Throws - Attempted

2014-15 GAME-BY-GAME

Opponent	Min	FG	3FG	FT	0-D-R	PF	A	T0	В	S	Pts
11/14 Morgan St.	15	2-3	0-0	0-1	0-2-2	3	1	2	2	0	4
11/16 Fordham	13	0-2	0-0	3-4	1-2-3	4	0	0	0	0	3
11/20 Charlotte	9	1-2	0-0	0-0	1-2-3	4	0	0	0	0	2
11/21 vs. Cornell	10	0-3	0-0	1-2	1-1-2	1	0	1	0	0	1
11/23 vs. USC	10	1-1	0-0	1-2	0-1-1	3	0	1	0	0	3
11/25 Akron	16	1-4	0-0	0-0	2-4-6	3	0	0	4	0	2
11/28 @Bucknell	7	0-0	0-0	0-0	0-2-2	3	0	2	1	0	0
12/3 Va. Tech											
12/6 @Marshall											
12/10 Duquesne											
12/14 Geo. Wash.											
12/20 Drexel											
12/22 Dartmouth											
12/31 @Wisconsir	1										
1/3 @Rutgers											
1/6 Michigan											
1/13 @Indiana											
1/17 Purdue											
1/21 at Mich. St.											
1/24 Rutgers											
1/28 Minnesota											
1/31 at Illinois											
2/4 @Maryland											
2/7 Nebraska											
2/11 at Ohio St.											
2/14 Maryland											
2/18 Wisconsin											
2/21 @N'western											
2/28 lowa											
3/4 Ohio St.											

DICKERS	ONS	CAKE	EK 51/	11511	CS																				
						TOTAL			3-POIN	Γ			R	EBOUN	DS										
YEAR	GP	GS	MIN	AVG	FG	FGA	PCT	FG	FGA	PCT	FT	FTA	PCT	OFF	DEF	TOT	AVG	PF	F0	Α	TO	BLK	STL	PTS	AVG
2012-13*	26	0	92	3.5	4	11	.364	0	0	.000	5	7	.714	7	16	23	0.9	13	0	3	5	9	0	13	0.5
2013-14	22	7	285	13.0	13	26	.500	0	1	.000	7	11	.636	18	25	43	2.0	51	1	0	14	29	3	33	1.5
2014-15	7	0	80	11.4	5	15	.333	0	0	.000	5	9	.556	5	14	19	2.7	21	0	1	6	7	0	15	2.1
PCII	29	7	365	12 6	12	41	439	Λ	1	000	12	20	600	23	30	62	2 1	72	1	1	20	36	3	48	17

4, vs. lowa (2/15/14)

TOTAL* * at SMU

BIG TEN S	TATIST	ICS				TOTAL	:	3-POIN	T			R	EBOUNI	OS											
YEAR	GP	GS	MIN	AVG	FG	FGA	PCT	FG	FGA	PCT	FT	FTA	PCT	OFF	DEF	TOTAL	AVG	PF	F0	Α	TO	BLK	STL	POINTS	AVG
2013-14	18	4	227	12.6	11	20	.550	0	0	.000	3	6	.500	15	18	33	1.8	45	1	0	12	23	2	25	1.4



DEVIN FOSTER

Poi Care B16

Rel

Care B1G

Blo

B16

Ste Care B1G

Mir

Care B1G

Fiel Care B1G

Fiel Care B10

Care B1G

3-P

B16

Fre

Fre Care B1G

Guard | 6-2/205 | Junior | Dayton, Ohio | Jefferson Twp. (Vincennes JC) Major: Health Policy & Administration

CAREER NOTE: Transferred to Penn State in Summer 2014 after a two-year junior college career at Vincennes University (Ind.)

AS A JUNIOR (2015-15)

• Saw first PSU career action vs. Fordham (11/16)

AS A SOPHOMORE AT VINCENNES (2013-14)

- Earned Second Team JUCO All-America honors
- Led the Trail Blazers to a 34-3 record and a third-place finish in the 2014 NJCAA Division I Tournament
- Tallied 12.2 points and 4.8 assists per game with an assist-to-turnover ratio of 3.1
- Shot 39 percent from behind the arc, ending the season with 59 3-pointers and an average of 1.6 per contest
- Produced 20 or more points in eight games last season, including a career-high 28 on 10-of-14 shooting vs. Richard J. Daley College (1/3/14)
- Came up with at least five assists in 22 games with a career-best 11 (with one turnover) against Lindsey Wilson (11/19/13)

AS A FRESHMAN AT VINCENNES (2012-13)

 Helped Trailblazers to a 33-4 record and an appearance in the semifinals of the 2014 NJCAA Division I Tournament

Full bio page 10 of media quide

CAREER HIGHS 2014-15 GAME-BY-GAME

III. III. III. III. III. III. III. III	ZVIT-IJ GAME-DI-GAME
ints	Opponent Min FG 3FG FT O-D-R PF A TO B S Pts
G	11/14 Morgan St. Did Not Play
	11/16 Fordham 3 0-0 0-0 0-0 0-0 0 0 0 0 0
bounds reer	11/20 Charlotte Did Not Play
G	11/21 vs. Cornell Did Not Play
sists	11/23 vs. USC Did Not Play
reerG	11/25 Akron Did Not Play
J	11/28 @Bucknell Did Not Play
ocks reer	12/3 Va. Tech
G	12/6 @Marshall
eals	12/10 Duguesne
reer	12/14 Geo. Wash.
G	12/20 Dravel
nutes	12/22 Drewei
eer	12/31 @Wisconsin
·ld Goals - Made	
reer	1/3 @Rutgers
G	1/6 Michigan
eld Goals - Attempted	1/13 @Indiana
eer G	1/17 Purdue
	1/21 at Mich. St.
Point Field Goals - Made reer	1/24 Rutgers
G	1/28 Minnesota
Point Field Goals - Attempted	1/31 at Illinois
eer	2/4 @Maryland
G	2/7 Nebraska
ee Throws - Made	2/11 at Ohio St.
G	2/14 Maryland
	2/18 Wisconsin
ee Throws - Attempted eereer	2/21 @N'western
G	2/28 lowa
	3/4 Ohio St.
	3/T 01103t.

3/8 @Minnesota

FOSTER	s' CAR	EER S	TATIS	TICS																					
TOTAL 3-POINT														RI	BOUN	DS									
YEAR	GP	GS	MIN	AVG	FG	FGA	PCT	FG	FGA	PCT	FT	FTA	PCT	OFF	DEF	TOT	AVG	PF	F0	Α	TO	BLK	STL	PTS	AVG
2014-15	1	0	3	3.0	0	0	0.0	0	0	0.0	0	0	0.0	0	0	0	0.0	0	0	0	0	0	0	0	0.0
BIG TEN S	TATIST GP	ICS GS	MIN	AVG	FG	TOTAL FGA	PCT	3-POINT FG	Γ FGA	PCT	FT	R FTA	EBOUNI PCT	OS OFF	DEF	TOTAL	AVG	PF	FO	A	TO	BLK	STL	POINTS	AVG



[→] GARNER

Guard | 6-1/185 | Freshman | Chester, Pa. | Roman Catholic | Major: Communications

AS A FRESHMAN (2014-15)

- · Has started each of the first seven games, averaging 10.9 ppg and 1.9 apg
- · First PSU freshman in at least 10 years to start the season with five-consecutive games of 10-plus points
- Limited to 5 points vs. Akron (11/25/14), but posted early career highs in rebounds (3), assists (3), steals (2)
- · Hit four-consecutive 3-point field goals in the first half vs. USC (11/23), ending night with 13 points
- Had 10 points and two steals vs. Cornell (11/21/), none more important than the theft on the inbounds pass to set up Newbill's game-winning layup at the buzzer
- Hit all 7 FT attempts in 20T loss to Charlotte (11/20)
- Scored 14 points in the season opener vs. Morgan State (11/14), shooting 67 percent
- · Became the first freshman to start in the season opener since Trey Lewis in 2011

PRIOR TO PENN STATE

- · Was a three-time All-Catholic, all-state selection at Roman Catholic in Philadelphia
- Averaged just under 16 points per outing over his career, topping 1,000 points
- · Led the Cahillites to the District 12-AAAA title and the state playoffs, finishing with a 19-7 record
- Ran the point for both his high school team and Team Final during AAU play
- Advanced to the semifinals of the Peach Jam with Nike EYBL Finals, tallying 8.7 points, 5.5 assists and four rebounds per game

Full bio page 11 of media quide

CAREER HIGHS

Points

. 14 (2x), last vs. Charlotte (11/20/14) Career.. Rebounds ..3 (2x), last vs. Akron (11/25/14) B1G Assists 3. vs. Akron (11/25/14) Career Blocks B1G.. Steals Career.. . 2, vs. Akron (11/25/14) Minutes Career . 39, vs. Charlotte (11/20/14) Field Goals - Made . 6, vs. Morgan State (11/14/14) Field Goals - Attempted 3-Point Field Goals - Made4 (2x), last vs. USC (11/23/14) Career..... B1G... 3-Point Field Goals - Attempted B1G.. Free Throws - Made .7, vs. Charlotte (11/20/14) Career..... Free Throws - Attempted .7, vs. Charlotte (11/20/14) Career.....

2014-15 GAME-BY-GAME

Opponent	Min	FG	3FG	FT	O-D-R	PF	A	TO	В	S	Pts
11/14 Morgan St.	29*	6-9	2-5	0-0	0-2-2	1	2	3	0	1	14
11/16 Fordham	23*	4-8	4-8	0-0	0-1-1	2	2	2	0	0	12
11/20 Charlotte	39*	3-11	1-6	7-7	0-3-3	4	2	1	0	1	14
11/21 vs. Cornell	19*	4-7	2-3	0-0	0-0-0	0	0	2	0	2	10
11/23 vs. USC	32*	4-7	4-6	1-2	0-1-1	1	2	1	0	0	13
11/25 Akron	23*	2-11	1-4	0-0	2-1-3	1	3	3	0	2	5
11/28 @Bucknell	22*	3-4	2-3	0-0	0-1-1	2	2	1	0	0	8
12/3 Va. Tech											
12/6 @Marshall											
12/10 Duquesne											
12/14 Geo. Wash.											
12/20 Drexel											
12/22 Dartmouth											
12/31 @Wisconsir	1										
1/3 @Rutgers											
1/6 Michigan											
1/13 @Indiana											
1/17 Purdue											
1/21 at Mich. St.											
1/24 Rutgers											
1/28 Minnesota											
1/31 at Illinois											
2/4 @Maryland											
2/7 Nebraska											
2/11 at Ohio St.											
2/14 Maryland											
2/18 Wisconsin											
2/21 @N'western											
2/28 lowa											
3/4 Ohio St.											
3/8 @Minnesot	a										

c	Λ	DI	IEI	DC'	CA	D	EER	CI	ΛΤ	CT	ורכ
u	н	יוח	N E	C	LH.	ın	CEN	. JI	AII	IJ	L)

					TOTAL		3-POINT				R	REBOUN	DS												
YEAR	GP	GS	MIN	AVG	FG	FGA	PCT	FG	FGA	PCT	FT	FTA	PCT	OFF	DEF	TOT	AVG	PF	F0	Α	TO	BLK	STL	PTS	AVG
2014-15	7	7	187	26.7	26	57	.456	16	35	.457	8	9	.889	2	9	11	1.6	11	0	13	13	0	6	76	10.9

BIG TEN STATISTICS TOTAL 3-POINT **REBOUNDS**

YEAR AVG FTA PCT OFF DEF TOTAL AVG PF FO A TO BLK STL POINTS AVG PCT FGA FG 2014-15



DONOVON JACK

Forward | 6-9/210 | Junior | Reading, Pa. | Berks Catholic | Major: Kinesiology

AS A JUNIOR (2014-15)

- Entered the Top 10 in career blocks at Penn State with a single stop vs. Fordham (11/16) ... Now has 63 for his career [Block Chart: Page 23]
- Has started each of the first seven games
- Has been strong in second half of games this season
- Had a huge second half vs. USC (11/23), picking up seven of eight rebounds to go with with eight total points ... No two points were bigger than a tip-in with 2:22 to play to give Penn State a four-point lead, 58-54

AS A SOPHOMORE (2013-14)

- Started the first 27 games before coming off the bench on the final six
- Put up at least five blocks in four games this season
- Led the team (49) and was seventh in the B1G with 1.5 bpg
- Posted a combined 13 blocks, 19 rebounds and 27 points in the Marshall (12/7/13) and Duquesne (12/11/13) games ... Career highs were posted in eight categories between the two contests
- Entered the PSU record book with a seven-block performance vs. Marshall (12/7/13), the most for a Nittany Lion since 1999 and the first entry into the Top 10 single-game performances (t-10th) by a player other than Calvin Booth

Full bio page 12-14 of media quide

CAREER HIGHS

Points	
Career 18	3 (2x), last vs. Marshall (12/7/13)
B1G	12, at Michigan (1/14/14)
Rebounds	
	12, at Duquesne (12/11/13)
B1G	9, at Nebraska (2/20/14)
Assists	
	4, at Northwestern (3/6/14)
B1G	4, at Northwestern (3/6/14)
Blocks	
Career	7, vs. Marshall (12/7/13)
B1G	5 (2x), last at Purdue (1/18/14)
Steals	
Career	. 3 (2x), last at Indiana (2/12/14)
B1G	.3 (2x), last at Indiana (2/12/14)
Minutes	
	36, vs. Princeton (12/14/13)
B1G	31, at Purdue (1/18/14)
Field Goals - Made	
Career	8, vs. Marshall (12/7/13)
Career	8, vs. Marshall (12/7/13) 5, at Michigan (1/14/14)
Career B1G	5, at Michigan (1/14/14)
Career	
Field Goals - Attempte Career	
Career	

2014-15 GAME-BY-GAME

Opponent	Min	FG	3FG	FT	O-D-R	PF	Α	TO	В	S	Pts
11/14 Morgan St.	17*	1-4	0-0	1-2	1-3-4	3	1	3	1	2	3
11/16 Fordham	19*	0-0	0-0	0-0	0-4-4	2	0	0	1	0	0
11/20 Charlotte	10*	2-5	0-0	0-1	2-0-2	4	0	0	1	0	4
11/21 vs. Cornell	20*	0-1	0-0	0-0	0-3-3	3	1	0	1	1	0
11/23 vs. USC	23*	4-8	0-2	0-0	3-5-8	3	0	2	2	1	8
11/25 Akron	12*	1-1	0-0	2-2	0-1-1	3	0	0	1	1	4
11/28 @Bucknell	19*	2-4	0-1	1-2	2-1-3	5	0	0	0	1	5
12/3 Va. Tech											
12/6 @Marshall											
12/10 Duquesne											
12/14 Geo. Wash.											
12/20 Drexel											
12/22 Dartmouth	1										
12/31 @Wisconsi	n										
1/3 @Rutgers											
1/6 Michigan											
1/13 @Indiana											
1/17 Purdue											
1/21 at Mich. St											
1/24 Rutgers											
1/28 Minnesota											
1/31 at Illinois											
2/4 @Maryland	1										
2/7 Nebraska											
2/11 at Ohio St.											
2/14 Maryland											
2/18 Wisconsin											
2/21 @N'western	1										
2/28 lowa											
3/4 Ohio St.											
3/8 @Minneso	ta										······

JACK'S CAREER STATISTICS																									
					TOTAL		3-POINT	•			R	EBOUN	DS												
YEAR	GP	GS	MIN	AVG	FG	FGA	PCT	FG	FGA	PCT	FT	FTA	PCT	OFF	DEF	TOT	AVG	PF	F0	Α	TO	BLK	STL	PTS	AVC
2012-13	17	0	112	6.6	11	23	.478	1	2	.500	6	9	.667	5	12	17	1.0	17	0	0	7	3	2	29	1.7
2013-14	34	27	672	19.8	81	180	.450	19	63	.302	30	51	.588	47	81	128	3.8	113	6	27	16	53	14	211	6.2
2014-15	7	7	120	17.1	10	23	.435	0	3	.000	4	7	.571	8	17	25	3.6	23	1	2	5	7	6	24	3.4
TOTAL	58	34	904	15.6	102	226	.451	20	68	.294	40	67	.597	60	110	170	2.9	153	7	29	28	63	22	264	4.6

BIG TEN STATISTICS TOTAL							3	3-POIN	T			R	REBOUND	os											
YEAR	GP	GS	MIN	AVG	FG	FGA	PCT	FG	FGA	PCT	FT	FTA	PCT	OFF	DEF	TOTAL	AVG	PF	F0	Α	TO	BLK	STL	POINTS	AVG
2012-13	8	0	56	7.0	3	11	.273	1	2	.500	2	2	1.000	2	4	6	0.8	9	0	0	5	1	0	9	1.1
2013-14	18	14	354	19.7	43	105	.410	10	41	.244	13	24	.542	33	43	76	4.2	60	3	19	7	21	10	109	6.1
TOTAL	26	14	410	15.8	46	116	.397	11	43	.256	15	26	.577	35	47	82	3.2	69	3	19	12	22	10	118	4.5



JOHN JOHNSON

Guard | 6-1/185 | Senior | Philadelphia, Pa. | Life Center Academy (Pittsburgh) Major: Communications

AS A SENIOR (2014-15)

- Has seen action in the first seven games this season, averaging 7.4 ppg and 2.1 rpg
- Tallied season-high 17 points vs. Cornell, with 13 of them coming in the second half ... Nailed a 3-pointer with :04 on the clock to make it a one-point game, 71-70 Cornell
- Only 3 points scored vs. Charlotte (11/20) were on the game-tying 3-pointer with 3 seconds remaining in regulation to force the first of two overtimes
- Took 11 FT attempts vs. Fordham (11/16/14), tied for the most of any player in the Big Ten to start the season

AS A JUNIOR (2013-14)

- Played in 21 contests with an average of 6.9 points per game
- Started in the final two games of the season, the first vs.

 Hampton (3/19/14) in first round of CBI action, ending night with two points
- One of the first players off the bench in first 19 games once becoming eligible
- Led team in scoring in two games, including his first appearance as a Nittany Lion against Mount St. Mary's (12/22/13) with 20 points
- · Sat out the first half of the season before becoming eligible

Full bio page 15-17 of media quide

CAREER HIGHS (* Pitt statistics)

· · · · · · · · · · · · · · · · · · ·	
Points Career20, vs. Mount St. Mary's (12/22/13 B1G	
Rebounds	•
Career	
Assists Career	*
Blocks Career	
Steals Career	
Minutes Career	
Field Goals - Made Career	
Field Goals - Attempted Career	
3-Point Field Goals - Made	1)

Career	. 4, at Illinois (1/4/14)
B1G	. 4, at Illinois (1/4/14)

3-Point Field Goals - Attempted

Career	6 (2x), last vs. Nebraska (1/23/	14)
B1G	6 (2x), last vs. Nebraska (1/23/	14)

Free Throws - Made

1100 11110113	muuc	
Career	7,	vs. Fordham (11/16/14)
B1G		3. vs. Purdue (2/2/14)

Free Throws - Attempted

TICC TIHOWS	Attempted
Career	11, vs. Fordham (11/16/14)
B1G	6, vs. Purdue (2/2/14)

2014-15 GAME-BY-GAME

Opponent	Min	FG	3FG	FT	O-D-R	PF	A	T0	В	S	Pts
11/14 Morgan St.	23	1-3	0-0	4-4	0-2-2	1	1	2	0	0	6
11/16 Fordham	25	2-8	0-2	7-11	0-2-2	0	3	1	0	2	11
11/20 Charlotte	19	1-4	1-3	0-0	0-1-1	3	4	3	0	1	3
11/21 vs. Cornell	25	6-9	1-3	4-4	0-3-3	3	1	0	0	0	17
11/23 vs. USC	15	0-1	0-0	0-0	1-1-2	1	0	2	0	1	0
11/25 Akron	22	3-5	0-0	2-4	0-2-2	0	0	0	0	0	8
11/28 @Bucknell	22	1-3	1-2	4-4	0-2-2	1	1	0	0	1	8
12/3 Va. Tech											
12/6 @Marshall											
12/10 Duquesne											
12/14 Geo. Wash.											
12/20 Drexel											
12/22 Dartmouth	l										
12/31 @Wisconsi	n										
1/3 @Rutgers											
1/6 Michigan											
1/13 @Indiana											
1/17 Purdue											
1/21 at Mich. St.											
1/24 Rutgers											
1/28 Minnesota											
1/31 at Illinois											
2/4 @Maryland	1										
2/7 Nebraska											
2/11 at Ohio St.											
2/14 Maryland											
2/18 Wisconsin											
2/21 @N'westerr	1										
2/28 lowa											
3/4 Ohio St.											
3/8 @Minnesot	ta										

IUHNIC	NI'C	CAREER	CTATI	CTICS
JUHINO	C NU	CHDEEN	JIAIL	SHLS

					TOTAL		3-POINT				R	EBOUN	DS												
YEAR	GP	GS	MIN	AVG	FG	FGA	PCT	FG	FGA	PCT	FT	FTA	PCT	OFF	DEF	TOT	AVG	PF	F0	Α	TO	BLK	STL	PTS	AVG
2011-12*	39	2	550	14.1	53	132	.402	33	86	.384	25	30	.833	4	21	25	0.6	54	2	46	35	0	12	164	4.2
2013-14	21	2	429	20.4	51	135	.378	21	66	.318	17	22	.773	4	31	35	1.7	42	1	12	26	1	6	140	6.7
2014-15	7	0	151	21.6	14	33	.424	3	10	.300	21	27	.778	2	13	15	2.1	9	0	10	8	0	5	52	7.4
PSU	28	2	580	20.7	65	168	.387	24	76	.316	38	49	.776	6	44	50	1.8	51	1	22	34	1	11	192	6.9
TOTAL*	67	4	1130	16.9	118	300	.393	57	162	.352	63	79	.797	10	65	75	1.1	105	3	68	69	1	23	356	5.3

* at Pitt

BIG TEN S	TATIST	ICS				TOTAL		3-POIN	T			R	EBOUNI	os											
YEAR	GP	GS	MIN	AVG	FG	FGA	PCT	FG	FGA	PCT	FT	FTA	PCT	OFF	DEF	TOTAL	AVG	PF	F0	Α	TO	BLK	STL	POINTS	AVG
2013-14	17	0	341	20.1	38	108	.352	16	57	.281	15	19	.789	4	28	32	1.9	33	1	10	21	1	5	107	6.3



KEVIN MONTMINY

Guard | 6-3/185 | Senior | Centre Hall, Pa. | Penns Valley Major: MAAC Program -- Finance (Bachelor's) / Accounting (Master's)

CAREER NOTE: Earned a scholarship prior to the 2014-15 season after spending three seasons as a walk-on.

AS A JUNIOR (2013-14)

- Big Ten Distinguished Scholar and Academic All-Big Ten selection
- Earned team's Scholastic Achievement Award
- Took the court in four Big Ten games, including three of the final five regular-season league contests

AS A SOPHOMORE (2012-13)

- Big Ten Distinguished Scholar and Academic All-Big Ten selection
- · Earned team's Scholastic Achievement Award
- Saw action in 23 games on the year, including first half minutes in 12 Big Ten games
- Scored in seven games, five in the Big Ten, and made a three in four games

AS A FRESHMAN (2011-12)

- Earned the team's Scholastic Achievement Award after earning Dean's List honors in his first semester on campus
- Saw action in nine games on the year and scored a field goal in the closing minutes vs. No. 2 Kentucky (11/19) for his first career points

Full bio page 18-20 of media guide

CAREER HIGHS

Points	
Career	5, vs. lowa (2/14/13)
	5, vs. lowa (2/14/13)
D1G	
Rebounds	
	.2 (2x), last vs. Northwestern (1/10/13)
В І б	
DIl	
Blocks	4 . 5 . 1 (4/43/43)
	1, at Purdue (1/13/13)
B1G	
Steals	
Career	1 (2x), last at Northwestern (3/7/13)
B1G	1 (2x), last at Northwestern (3/7/13)
	(=-,,, -==- = (=, -, -=,
Minutes	
	12, vs. Northwestern (1/10/13)
DIG	
Field Goals - Ma	.da
B1G	2, vs. lowa (2/14/13)
Field Goals - Att	
	3, vs. New Hampshire (12/23/12)
B1G	2 (2x), last vs. lowa (2/14/13)
3-Point Field Go	oals - Made
Career	1 (4x), last at lowa (2/14/13)
	1 (3x), last at lowa (2/14/13)
D10	
3-Point Field Go	oals - Attempted
	2 (2x), last at lowa (1/31/13)
ВІВ	2, at lowa (1/31/13)
Free Throws - M	lade

2014-15 GAME-BY-GAME

Opponent	Min	FG	3FG	FT	0-D-R	PF	Α	T0	В	S	Pts
11/14 Morgan St.		Dic	l Not P	lay							
11/16 Fordham		Dic	l Not P	lay							
11/20 Charlotte		Dic	l Not P	lay							
11/21 vs. Cornell		Dic	l Not P	lay							
11/23 vs. USC		Dic	l Not P	lay							
11/25 Akron		Dic	l Not P	lay							
11/28 @Bucknell		Dic	l Not P	lay							
12/3 Va. Tech											
12/6 @Marshall											
12/10 Duquesne											
12/14 Geo. Wash.											
12/20 Drexel											
12/22 Dartmouth	1										
12/31 @Wisconsi	n										
1/3 @Rutgers											
1/6 Michigan											
1/13 @Indiana											
1/17 Purdue											
1/21 at Mich. St	•										
1/24 Rutgers											
1/28 Minnesota											
1/31 at Illinois											
2/4 @Maryland	d										
2/7 Nebraska											
2/11 at Ohio St.											
2/14 Maryland											
2/18 Wisconsin											
2/21 @N'westeri	n										
2/28 lowa											
3/4 Ohio St.											
3/8 @Minneso	ta										

MONTMINY'S CAREER STATISTICS

					TOTAL		3-POINT	Ī			R	REBOUN	DS												
YEAR	GP	GS	MIN	AVG	FG	FGA	PCT	FG	FGA	PCT	FT	FTA	PCT	OFF	DEF	TOT	AVG	PF	F0	Α	TO	BLK	STL	PTS	AVG
2011-12	9	0	10	1.1	1	2	.500	0	1	.000	0	0	.000	1	0	1	0.1	0	0	0	0	0	0	2	0.2
2012-13	23	0	71	3.1	7	15	.467	4	11	.364	2	5	.400	4	4	8	0.3	15	1	0	2	1	2	20	0.9
2013-14	8	0	14	1.8	1	1	1.000	0	0	.000	0	0	.000	1	0	1	0.1	2	0	0	0	0	0	2	0.3
TOTAL	40	0	95	2.4	9	18	.500	4	12	.333	2	5	.400	6	4	10	0.3	17	1	0	2	1	2	24	0.6

BIG TEN S	TATIST	ICS				TOTAL	:	3-POIN	Г			R	EBOUNI	os											
YEAR	GP	GS	MIN	AVG	FG	FGA	PCT	FG	FGA	PCT	FT	FTA	PCT	OFF	DEF	TOTAL	AVG	PF	F0	Α	TO	BLK	STL	POINTS	AVG
2011-12	5	5	1.0	0	0	1	.000	0	1	.000	0	0	.000	0	0	0	0.0	0	0	0	0	0	0	0	0.0
2012-13	15	0	57	3.8	6	10	.600	3	7	.429	1	2	.500	3	2	5	0.3	14	1	0	2	1	2	16	1.1
2013-14	4	0	6	1.5	0	0	.000	0	0	.000	0	0	.000	0	0	0	0.0	0	0	0	0	0	0	0	0.0
TOTAL	24	0	68	2.8	6	11	.545	3	8	.375	1	2	.500	3	2	5	0.2	14	1	0	2	1	2	16	0.7



IAN MOORE

Forward | 6-10/235 | R-Freshman | Philadelphia, Pa. | Germantown Academy Major: Information Systems & Technology

AS A REDSHIRT FRESHAMN (2014-15)

• Has come off the bench in each of the first seven games of the season, tallying a total of 6 points, 7 rebounds and 2 blocks

AS A FRESHAMN (2013-14)

- · Received a medical hardship waiver for the 2013-14 season and has four seasons of eligibility remaining
- Broke nose prior to the Dec. 14, 2013, Princeton game and was unable to compete for the remainder of the season because of various complications stemming from the injury
- · Has added nearly 20 pounds of muscle to his frame and has worked tirelessly in the gym and weight room throughout the summer

Full bio page 21-22 of media guide

2014-15

CAREER HIGHS

Points Career
Rebounds Career
Assists Career
Blocks Career
Steals Career
Minutes Career
Field Goals - Made Career
Field Goals - Attempted Career3, vs. Fordham (11/16/14) B1G
3-Point Field Goals - Made Career
3-Point Field Goals - Attempted Career
Free Throws - Made Career

2014-15 GAME-BY-GAME

2014 13 di	TIVIL	וט	UAII								
Opponent	Min	FG	3FG	FT	0-D-R	PF	A	T0	В	S	Pts
11/14 Morgan St	. 8	0-0	0-0	0-1	1-3-4	0	0	1	0	0	0
11/16 Fordham	15	2-3	0-0	0-1	0-2-2	0	0	0	1	0	4
11/20 Charlotte	4	0-0	0-0	0-0	0-1-1	2	0	1	0	0	0
11/21 vs. Cornell	1	0-1	0-0	0-0	0-0-0	0	0	0	0	0	0
11/23 vs. USC	4	0-0	0-0	0-0	0-0-0	0	0	0	1	0	0
11/25 Akron	2	0-1	0-0	0-0	1-0-1	0	0	1	0	0	0
11/28 @Bucknell	7	1-1	0-0	0-0	0-0-0	1	0	1	0	1	2
12/3 Va. Tech											
12/6 @Marshall											
12/10 Duquesne											
12/14 Geo. Wash											
12/20 Drexel											
12/22 Dartmouth	1										
12/31 @Wisconsi	n										
1/3 @Rutgers											
1/6 Michigan											
1/13 @Indiana											
1/17 Purdue											
1/21 at Mich. St	•										
1/24 Rutgers											
1/28 Minnesota											
1/31 at Illinois											
2/4 @Marylan	d										
2/7 Nebraska											
2/11 at Ohio St.											
2/14 Maryland											
2/18 Wisconsin											
2/21 @N'wester	n										
2/28 Iowa											
3/4 Ohio St.											
3/8 @Minneso	ta										

MOORE'	S CAR	EER S	TATIS	TICS																					
					TOTAL		3-POIN	Г			R	EBOUNI	DS												
YEAR	GP	GS	MIN	AVG	FG	FGA	PCT	FG	FGA	PCT	FT	FTA	PCT	OFF	DEF	TOT	AVG	PF	F0	Α	TO	BLK	STL	PTS	AVG
2013-14	7	0	68	9.7	2	6	.333	0	0	.000	4	4	1.000	1	10	11	1.6	12	1	1	0	3	2	8	1.1
2014-15	7	0	41	5.9	3	6	.500	0	0	.000	0	2	.000	2	6	8	1.1	3	0	0	4	2	1	6	0.9
TOTAL	14	0	109	7.8	5	12	.417	0	0	.000	4	6	.667	3	16	19	1.4	15	1	1	4	5	3	14	1.0
BIG TEN S		ICS				TOTAL		3-P0IN				R		E		В		0		U		N		D	S
YEAR	GP	GS	MIN	AVG	FG	FGA	PCT	FG	FGA	PCT	FT	FTA	PCT	OFF	DEF	TOTAL	AVG	PF	F0	Α	TO	BLK	STL	POINTS	AVG



.J. **NEWBILL**

Guard | 6-4/210 | Senior | Philadelphia, Pa. | Strawberry Mansion HS (So. Miss.) **Major: Communications**

CAREER NOTES

- Owns No. 16 spot in career scoring at Penn State (1,283 points) in just his third season in the program [MORE: Page 23]
- Has the 10th-most career points (1,576; including So. Miss.) of any active Division I player
- Scored more than 500 points in each season with the Nittany Lions (504 in 2012-13, 604 in 2013-14) ... Became the fourth Penn State player to reach 500-plus points in multiple campaigns, joining Talor Battle (three seasons) Jesse Arnelle (two) and Joe Crispin (two)

2014-15 HIGHLIGHTS

- Averaging 25.0 ppg and 5.6 rpg through seven games ... 25.0 ppg is tops among players in the Big Ten and third in NCAA Div I
- Has most total points (175) and made FGs (59) of any DI player
- Has scored 20-plus points in each of the last five games
- Named B1G Player of the Week (12/1) after producing 28.5 ppg in wins over Akron and at Bucknell
- Finished the Charleston Classic with 83 total points (27.7 ppg), setting a tournament record for the three-game span
- Shot 50 percent from 3-point range and 47 percent from the field throughout tourney
- Netted 22 points vs. USC (11/23)
- Had 26 points vs. Cornell (11/21), including the game-winning bucket at the buzzer, andc areer-high tying four steals
- Scored 35 points in 20T loss to Charlotte (11/20), the fourthmost points scored by a Division I player so far this season and the most among Big Ten players
- The 35 points also are the most since Joe Crispin tallied 35 vs. lowa Jan. 6, 2001 ... Took 33 field-goal attempts in the process, the second-most attempts in program history (second only to Gene Harris' 37 vs. Holy Cross in 1962)
- Started his 100th career game vs. the 49ers ... Has started every game of his career (102)
- Led the team in scoring in each of the first five games

Full bio page 23-26 of media quide

CAREER DOUBLE-DOUBLES vs. Duquesne, 12/29/12 23/2 18/11 vs. Wagner, 11/9/13 17/10 at Purdue, 1/18/14

MISCELLANEOUS Career 20-Pt Games: last vat Bucknell (11/28/14)

Career 30-Pt Games

vs. Charlotte (35; 11/20/14)

CAREER HONORS

2014-15

- B1G Player of the Week (Dec. 1) 2013-14
- Second Team All-Big Ten (Coaches & Media)
- B1G Player of the Week (Feb. 3)
- Barclays Center Classic all-tourney

- Honorable Mention All-Big Ten

CAREER HIGHS

Points	
Career	35, vs. Charlotte (11/20/14)
	27, vs. Michigan State (1/16/13)

Rebounds

Career 12, V	'S. Duquesne (12/29/12)
B1G	10, at Purdue (1/18/14)

Assists Career ... B1G

Blocks ... 1 (17x), last vs. Hampton (3/19/14)

. 7 (3x), last vs. Longwood (11/24/13)

... 4 (3x), last vs. Cornell (11/21/14)

......4, at Indiana (1/23/13)

..... 7, vs. Purdue (2/5/13)

Career...

B1G..... 1 (9x), last at Nebraska (2/20/14)

Career... B1G...

Minutes Career.....50, vs. Charlotte (11/20/14) 43, at Ohio State (1/29/14)

Field Goals - Made

Career..... 14, vs. Charlotte (11/20/14)11, vs. Iowa (2/14/13)

Field Goals - Attempted

...........23, vs. Wisconsin (3/2/14)

3-Point Field Goals - Made

Career......4 (2x), last vs. Cornell (11/21/14) ... 3 (5x), last at MInnesota (3/9/14)

3-Point Field Goals - Attempted

Free Throws - Made

Career......12 (2x), last vs. Akron (11/25/14)11 (2x), last Ohio State (2/27/14)

Free Throws - Attempted

2014-15 GAME-BY-GAME

Opponent	Min	FG	3FG	FT	O-D-R	PF	A	T0	В	S	Pts
11/14 Morgan St.	36*	4-10	2-3	7-8	1-6-7	1	3	4	0	0	17
11/16 Fordham	32*	7-15	2-4	2-2	1-2-3	1	5	1	0	1	18
11/20 Charlotte	50*	14-33	4-11	3-5	2-6-8	4	1	2	0	2	35
11/21 vs. Cornell	39*	9-16	4-5	4-4	2-4-6	3	2	2	0	4	26
11/23 vs. USC	39*	8-17	2-4	4-4	2-2-4	4	4	2	0	1	22
11/25 Akron	39*	8-12	1-3	12-15	0-5-5	3	5	3	0	1	29
11/28 @Bucknell	36*	9-17	1-2	9-12	1-5-6	1	2	3	0	1	28
12/3 Va. Tech											
12/6 @Marshall											
12/10 Duquesne											
12/14 Geo. Wash.											
12/20 Drexel											
12/22 Dartmouth											
12/31 @Wisconsi	n										
1/3 @Rutgers											
1/6 Michigan											
1/13 @Indiana											
1/17 Purdue											
1/21 at Mich. St											
1/24 Rutgers											
1/28 Minnesota											
1/31 at Illinois											
2/4 @Maryland	ł										
2/7 Nebraska											
2/11 at Ohio St.											
2/14 Maryland											
2/18 Wisconsin											
2/21 @N'westerr	1										
2/28 lowa											
3/4 Ohio St.											
3/8 @Minneso	a										

NEWBILL'S CAREER STATISTICS

						TOTAL			3-POIN	Γ				RE	BOUN	DS									
YEAR	GP	GS	MIN	AVG	FG	FGA	PCT	FG	FGA	PCT	FT	FTA	PCT	OFF	DEF	TOT	AVG	PF	F0	Α	TO	BLK	STL	PTS	AVG
2010-11*	32	32	977	30.5	100	187	.535	6	14	.429	87	126	.690	97	102	199	6.2	89	2	52	60	3	24	293	9.2
2012-13	31	31	1133	36.5	175	432	.405	20	75	.267	134	196	.684	48	107	155	5.0	90	2	125	120	8	36	504	16.3
2013-14	34	34	1171	34.4	209	462	.452	46	141	.326	140	186	.753	61	106	167	4.9	96	3	58	72	11	27	604	17.8
2014-15	7	7	271	38.7	59	120	.492	16	32	.500	41	50	.820	9	30	39	5.6	17	0	22	17	0	10	175	25.0
PSU	72	72	2575	35.8	443	1014	.437	82	248	.331	315	432	.729	118	243	361	5.0	203	5	205	209	19	73	1283	17.8
TOTAL*	104	104	3552	34.2	543	1201	.452	88	262	.336	402	558	.720	215	345	560	5.4	292	7	257	269	22	97	1576	15.2

* at So. Miss.

BIG TEN STATISTICS TOTAL 3-POINT									T			R	EBOUNI)S											
YEAR	GP	GS	MIN	AVG	FG	FGA	PCT	FG	FGA	PCT	FT	FTA	PCT	OFF	DEF	TOTAL	AVG	PF	F0	Α	TO	BLK	STL	POINTS	AVG
2012-13	18	18	666	37.0	102	264	.386	13	45	.289	78	110	.709	25	50	75	4.2	54	1	75	73	5	24	295	16.4
2013-14	18	18	613	34.1	106	244	.434	23	75	.307	71	93	.763	28	43	71	3.9	51	1	23	36	4	12	306	17.0
TOTAL	36	36	1279	35.5	208	508	.409	36	120	.300	149	203	.734	53	93	146	4.1	105	2	98	109	9	36	601	16.7



BRANDON TAYLOR

Forward | 6-6/225 | Junior | Tabernacle, N.J. | Trenton Catholic | Major: Broadcast Journalism

AS A JUNIOR (2014-15)

- Has started each of the first seven games with 10.4 ppg and 6.7 rpg to credit
- Has double-figures in each of the last two games, adding a team-high eight boards and four blocks at Bucknell (11/28/14)
- Averaged 10.7 ppg and 5.3 rpg through three Charleston Classic games
- Had 19 points and team-high tying 9 rebounds vs. Charlotte (11/20/14)
- Shot 5-6 from the field vs. Fordham (11/16) for 11 pts

AS A SOPHOMORE (2013-14)

- Played in all 34 games, making 30 starts and averaging 9.2 points and 4.9 rebounds per game
- Tied for the team lead in 3-pointers with 46, hitting 32 percent (46-143) of chances
- Shot 88 percent from the FT line (57-65) to lead the team
- In the six Big Ten wins, was third on team in scoring with 11.5 ppg, while shooting 46 percent from 3-point range
- Had multiple blocks in 10 games this season ... Second on team in blocks with 36

Full bio page 27-29 of media guide

CAREER HIGHS

Points	
Career25, vs. Longwood	d (11/24/13)
B1G 19, at Ohio Sta	
510111111111111111111111111111111111111	(1,22,11)
Rebounds	
Career	sin (2/2/14)
B1G10, vs. Wiscor	isin (3/2/14)
Assists	
Career3,vs. Akroi	n (11/25/14)
B1G 2 (2x), last vs. Ohio Sta	te (2/27/14)
Blocks	
Career4 (3x), last at Buckne	II (11/28/14)
B1G	
DTG 4, WIIIIIES	ota (1/0/14)
Steals	
51000	. (4 (20 (4 4)
Career2, at Ohio Sta	
B1G2, at Ohio Sta	te (1/29/14)
Minutes	
Career40 (2x), last vs. Charlotte	e (11/20/14)
B1G	
7, 44 0110 344	(=>,,
Field Goals - Made	
Career9, vs. Longwood	d (11/2//13)
B1G7, at Ohio Sta	ite (1/29/14)

B1G.....

D1U	4, at ruluue (1/15/15)
3-Point Field Goals - Made	

3-Point Field Goals - Mad

Career5, vs. Lone	gwood (11/24/13)
B1G4, at 0h	io State (1/29/14)

3-Point Field Goals - Attempted

Career	11, vs. Akron (11/25/14)
B1G	8, vs. Ohio State (1/26/13)

Free Throws - Made

Career6,	vs. Michigan State (12/31/13)
B1G6,	vs. Michigan State (12/31/13)

Free Throws - Attempted

Career	6 (2x), last vs. Purdue (2/2/14)
B1G	6 (2x), last vs. Purdue (2/2/14)

2014-15 GAME-BY-GAME

Opponent	Min	FG	3FG	FT	0-D-R	PF	Α	T0	В	S	Pts
11/14 Morgan St.	31*	2-10	0-3	0-0	3-6-9	4	1	1	1	0	4
11/16 Fordham	21*	5-6	1-2	0-0	0-6-6	3	1	3	0	0	11
11/20 Charlotte	40*	6-15	4-10	3-5	1-8-9	5	0	1	1	0	19
11/21 vs. Cornell	24*	4-9	0-4	0-0	1-5-6	4	0	1	2	0	8
11/23 vs. USC	26*	2-8	1-6	0-2	0-2-2	4	2	4	1	0	5
11/25 Akron	32*	5-13	4-11	0-0	2-5-7	2	3	2	3	0	14
11/28 @Bucknell	34*	5-11	1-3	1-2	4-4-8	3	1	2	4	2	12
12/3 Va. Tech											
12/6 @Marshall											
12/10 Duquesne											
12/14 Geo. Wash.											
12/20 Drexel											
12/22 Dartmouth	l										
12/31 @Wisconsi	n										
1/3 @Rutgers											
1/6 Michigan											
1/13 @Indiana											
1/17 Purdue											
1/21 at Mich. St											
1/24 Rutgers											
1/28 Minnesota											
1/31 at Illinois											
2/4 @Maryland	1										
2/7 Nebraska											
2/11 at Ohio St.											
2/14 Maryland											
2/18 Wisconsin											
2/21 @N'westerr	1										
2/28 lowa											
3/4 Ohio St.											
3/8 @Minneso	ta										

TAYLOR'S CAREER STATISTICS TOTAL 3-POINT REBOUNDS VEAL OF THE TOTAL AND THE TOTAL AN																									
YEAR	GP	GS	MIN	AVG	FG	FGA	PCT	FG	FGA	PCT	FT	FTA	PCT	0FF	DEF	TOT	AVG	PF	F0	Α	TO	BLK	STL	PTS	AVG
2012-13	31	18	626	20.2	61	175	.349	32	112	.286	11	16	.688	27	75	102	3.3	84	4	8	31	13	9	165	5.3
2013-14	34	30	848	24.9	105	266	.395	46	143	.322	57	65	.877	41	126	167	4.9	98	4	19	33	36	5	313	9.2
2014-15	7	7	208	29.7	29	72	.403	11	39	.282	4	9	.444	11	36	47	6.7	25	1	8	14	11	2	73	10.4
TOTAL	72	55	1682	23.4	195	513	.380	89	294	.303	72	90	.800	79	237	316	4.4	207	9	35	78	60	16	551	7.7

RIG LEN 2	. 3-POINI REBOUNDS																								
YEAR	GP	GS	MIN	AVG	FG	FGA	PCT	FG	FGA	PCT	FT	FTA	PCT	OFF	DEF	TOTAL	AVG	PF	F0	Α	TO	BLK	STL	POINTS	AVG
2012-13	18	10	353	19.6	28	101	.277	15	67	.224	1	3	.333	16	41	57	3.2	49	3	4	18	7	6	72	4.0
2013-14	18	14	434	24.1	47	128	.367	22	68	.324	29	33	.879	25	53	78	4.3	47	1	9	24	16	4	145	8.1
TOTAL	36	24	787	21.9	75	229	.328	37	135	.274	30	36	.833	41	94	135	3.8	96	4	13	42	23	10	217	6.0



) THORPE

Guard | 6-3/180 | Sophomore | Pittsburgh, Pa. | Shaler | Major: Communications

2014-15 HIGHLIGHTS

- Has seen action in all seven games, averaging 9.0 ppg, 2.9 rpg and 1.0 spg
- Played career-high 30 minutes at Bucknell (11/28/14), scoring in double-figures in back-to-back games for the firset time in his career
- Hit all three shot attempts vs. Akron (11/25/14), finishing with 10 points
- Scored career-high 14 points in 20T loss to Charlotte (11/20), off strength of 9-10 FT shooting
- Missed first FT of the season vs. 49ers, dropping average to 93 percent (13-14)
- Tallied then-career-high 11 points in win over Morgan State (11/14/14), going 4-7 from the field

AS A FRESHMAN (2013-14)

- Played in 32 games on the season, making three starts
- Averaged 3.2 points and 1.6 rebounds per game
- · Was third on the team in steals with 16, including 10 in conference play
- Started in three games with a combined 15 points and seven rebounds
- Tallied career-high 10 points and five rebounds in CBI first-round game vs. Hampton (3/19/14), going 6-6 from the free-throw line, including a 4-4 effort in the final 30 seconds of play
- · Hit each of final 11 free-throw attempts of the season

Full bio page 30-31 of media quide

CAREER HIGHS

Points 14, vs. Charlotte (11/20/14)9, vs. Ohio State (2/27/14)

Rebounds

. 4 (2x), last vs. Indiana (1/11/14) Career.... B1G4, vs. Indiana (1/11/14)

Assists

. 4, at Minnesota (3/9/14) . 4, at Minnesota (3/9/14) Career . B1G

3, at Minnesota (3/9/14) 3, at Minnesota (3/9/14)

Minutes

30, at Bucknell (11/28/14)

Field Goals - Made

...4, vs. Morgan State (11/14/14) Career.....

.....7, vs. Minnesota (1/8/14)

3-Point Field Goals - Made

Career......1 (7x), last at Bucknell (11/28/14) .. 1, vs. Indiana (1/11/14)

3-Point Field Goals - Attempted

.... 2, vs. Minnesota (1/8/14)

Free Throws - Made

.... 9, vs. Charlotte (11/20/14) ... 4, vs. Minnesota (1/8/14)

Free Throws - Attempted

.. 6, vs. Minnesota (1/8/14)

2014-15 GAME-BY-GAME

11/14 Morgan St. 19 4-7 1-2 2-2 2-0-2 4 0 0 1 0 2 11 11/16 Fordham 16 1-5 0-2 2-2 1-2-3 0 1 3 0 0 2 4 11/20 Charlotte 30 2-4 1-2 9-10 0-2-2 3 2 0 0 1 3 0 2 4 11/21 vs. Cornell 28 1-5 0-3 4-4 0-3-3 3 2 0 1 0 0 1 2 6 11/23 vs. USC 21 3-7 0-1 0-0 3-1-4 2 2 2 1 0 0 0 6 11/25 Akron 21 3-3 1-1 3-5 0-2-2 0 1 2 0 0 0 10 11/28 @Bucknell 30 3-7 1-1 5-6 2-2-4 3 0 1 0 0 0 12 12/3 Va. Tech 12/16 @Marshall 12/10 Duquesne 12/14 Geo. Wash. 12/20 Drexel 12/21 Dartmouth 12/31 @Wisconsin 1/13 @Rutgers 1/6 Michigan 1/17 Purdue 1/121 at Mich. St. 1/124 Rutgers 1/131 at Illinois 2/4 @Maryland 2/7 Nebraska 2/11 at Ohio St. 2/14 Maryland 2/18 Wisconsin 2/21 @N'western 2/28 Iowa 3/4 Ohio St. 3/8 @Minnesota	Opponent	Min	FG	3FG	FT	O-D-R	PF	Α	TO	В	S	Pts
11/20 Charlotte	11/14 Morgan St.	19	4-7	1-2	2-2	2-0-2	4	0	1	0	2	11
11/21 vs. Cornell 28	11/16 Fordham	16	1-5	0-2	2-2	1-2-3	0	1	3	0	2	4
11/23 vs. USC	11/20 Charlotte	30	2-4	1-2	9-10	0-2-2	3	2	0	0	1	14
11/25 Akron	11/21 vs. Cornell	28	1-5	0-3	4-4	0-3-3	3	2	2	1	2	6
11/28 @Bucknell 30 3-7 1-1 5-6 2-2-4 3 0 1 0 0 12 12/3 Va.Tech 12/6 @Marshall 12/10 Duquesne 12/14 Geo. Wash. 12/20 Drexel 12/22 Dartmouth 12/31 @Wisconsin 1/3 @Rutgers 1/6 Michigan 1/17 Purdue 1/21 at Mich. St. 1/24 Rutgers 1/28 Minnesota 1/31 at Illinois 2/4 @Maryland 2/7 Nebraska 2/11 at Ohio St. 2/18 Wisconsin 2/18 Wisconsin 2/21 @N'western 2/28 lowa 3/4 Ohio St.	11/23 vs. USC	21	3-7	0-1	0-0	3-1-4	2	2	1	0	0	6
12/3 Va. Tech 12/6 @Marshall 12/10 Duquesne 12/14 Geo. Wash. 12/20 Drexel 12/22 Dartmouth 12/31 @Wisconsin 1/3 @Rutgers 1/6 Michigan 1/13 @Indiana 1/17 Purdue 1/21 at Mich. St. 1/24 Rutgers 1/28 Minnesota 1/31 at Illinois 2/4 @Maryland 2/7 Nebraska 2/11 at Ohio St. 2/14 Maryland 2/18 Wisconsin 2/21 @N'western 2/28 lowa 3/4 Ohio St.	11/25 Akron	21	3-3	1-1	3-5	0-2-2	0	1	2	0	0	10
12/16 @Marshall 12/10 Duquesne 12/14 Geo. Wash. 12/20 Drexel 12/22 Dartmouth 12/31 @Wisconsin 1/3 @Rutgers 1/6 Michigan 1/13 @Indiana 1/17 Purdue 1/21 at Mich. St. 1/24 Rutgers 1/28 Minnesota 1/31 at Illinois 2/4 @Maryland 2/7 Nebraska 2/11 at Ohio St. 2/14 Maryland 2/18 Wisconsin 2/21 @N'western 2/28 lowa 3/4 Ohio St.	11/28 @Bucknell	30	3-7	1-1	5-6	2-2-4	3	0	1	0	0	12
12/10 Duquesne 12/14 Geo. Wash. 12/20 Drexel 12/22 Dartmouth 12/31 @Wisconsin 1/3 @Rutgers 1/6 Michigan 1/13 @Indiana 1/17 Purdue 1/21 at Mich. St. 1/24 Rutgers 1/28 Minnesota 1/31 at Illinois 2/4 @Maryland 2/7 Nebraska 2/11 at Ohio St. 2/14 Maryland 2/18 Wisconsin 2/21 @N'western 2/28 lowa 3/4 Ohio St.	12/3 Va. Tech											
12/14 Geo. Wash. 12/20 Drexel 12/22 Dartmouth 12/31 @Wisconsin 1/3 @Rutgers 1/6 Michigan 1/17 Purdue 1/21 at Mich. St. 1/24 Rutgers 1/28 Minnesota 1/31 at Illinois 2/4 @Maryland 2/7 Nebraska 2/11 at Ohio St. 2/14 Maryland 2/18 Wisconsin 2/21 @N'western 2/28 lowa 3/4 Ohio St.	12/6 @Marshall											
12/20 Drexel 12/22 Dartmouth 12/31 @Wisconsin 1/3 @Rutgers 1/6 Michigan 1/13 @Indiana 1/17 Purdue 1/21 at Mich. St. 1/24 Rutgers 1/28 Minnesota 1/31 at Illinois 2/4 @Maryland 2/7 Nebraska 2/11 at Ohio St. 2/14 Maryland 2/18 Wisconsin 2/21 @N'western 2/28 Iowa 3/4 Ohio St.	12/10 Duquesne											
12/22 Dartmouth 12/31 @Wisconsin 1/3 @Rutgers 1/6 Michigan 1/17 Purdue 1/21 at Mich. St. 1/24 Rutgers 1/28 Minnesota 1/31 at Illinois 2/4 @Maryland 2/7 Nebraska 2/11 at Ohio St. 2/14 Maryland 2/18 Wisconsin 2/21 @N'western 2/28 lowa 3/4 Ohio St.	12/14 Geo. Wash.											
12/31 @Wisconsin 1/3 @Rutgers 1/6 Michigan 1/13 @Indiana 1/17 Purdue 1/21 at Mich. St. 1/24 Rutgers 1/28 Minnesota 1/31 at Illinois 2/4 @Maryland 2/7 Nebraska 2/11 at Ohio St. 2/14 Maryland 2/18 Wisconsin 2/21 @N'western 2/28 lowa 3/4 Ohio St.	12/20 Drexel											
1/3 @Rutgers 1/6 Michigan 1/13 @Indiana 1/17 Purdue 1/21 at Mich. St. 1/24 Rutgers 1/28 Minnesota 1/31 at Illinois 2/4 @Maryland 2/7 Nebraska 2/11 at Ohio St. 2/14 Maryland 2/18 Wisconsin 2/21 @N'western 2/28 lowa 3/4 Ohio St.	12/22 Dartmouth	l										
1/6 Michigan 1/13 @Indiana 1/17 Purdue 1/21 at Mich. St. 1/24 Rutgers 1/28 Minnesota 1/31 at Illinois 2/4 @Maryland 2/7 Nebraska 2/11 at Ohio St. 2/14 Maryland 2/18 Wisconsin 2/21 @N'western 2/28 lowa 3/4 Ohio St.	12/31 @Wisconsi	n										
1/13 @Indiana 1/17 Purdue 1/21 at Mich. St. 1/24 Rutgers 1/28 Minnesota 1/31 at Illinois 2/4 @Maryland 2/7 Nebraska 2/11 at Ohio St. 2/14 Maryland 2/18 Wisconsin 2/21 @N'western 2/28 lowa 3/4 Ohio St.	1/3 @Rutgers											
1/17 Purdue 1/21 at Mich. St. 1/24 Rutgers 1/28 Minnesota 1/31 at Illinois 2/4 @Maryland 2/7 Nebraska 2/11 at Ohio St. 2/14 Maryland 2/18 Wisconsin 2/21 @N'western 2/28 lowa 3/4 Ohio St.	1/6 Michigan											
1/21 at Mich. St. 1/24 Rutgers 1/28 Minnesota 1/31 at Illinois 2/4 @Maryland 2/7 Nebraska 2/11 at Ohio St. 2/14 Maryland 2/18 Wisconsin 2/21 @N'western 2/28 lowa 3/4 Ohio St.	1/13 @Indiana											
1/24 Rutgers 1/28 Minnesota 1/31 at Illinois 2/4 @Maryland 2/7 Nebraska 2/11 at Ohio St. 2/14 Maryland 2/18 Wisconsin 2/21 @N'western 2/28 lowa 3/4 Ohio St.	1/17 Purdue											
1/28 Minnesota 1/31 at Illinois 2/4 @Maryland 2/7 Nebraska 2/11 at Ohio St. 2/14 Maryland 2/18 Wisconsin 2/21 @N'western 2/28 lowa 3/4 Ohio St.	1/21 at Mich. St.											
1/31 at Illinois 2/4 @Maryland 2/7 Nebraska 2/11 at Ohio St. 2/14 Maryland 2/18 Wisconsin 2/21 @N'western 2/28 lowa 3/4 Ohio St.	1/24 Rutgers											
2/4 @Maryland 2/7 Nebraska 2/11 at Ohio St. 2/14 Maryland 2/18 Wisconsin 2/21 @N'western 2/28 lowa 3/4 Ohio St.	1/28 Minnesota											
2/7 Nebraska 2/11 at Ohio St. 2/14 Maryland 2/18 Wisconsin 2/21 @N'western 2/28 lowa 3/4 Ohio St.	1/31 at Illinois											
2/11 at Ohio St. 2/14 Maryland 2/18 Wisconsin 2/21 @N'western 2/28 lowa 3/4 Ohio St.	2/4 @Maryland	1										
2/14 Maryland 2/18 Wisconsin 2/21 @N'western 2/28 lowa 3/4 Ohio St.	2/7 Nebraska											
2/18 Wisconsin 2/21 @N'western 2/28 Iowa 3/4 Ohio St.	2/11 at Ohio St.											
2/21 @N'western 2/28 lowa 3/4 Ohio St.	2/14 Maryland											
2/28 lowa 3/4 Ohio St.	2/18 Wisconsin											
3/4 Ohio St.	2/21 @N'westerr	1										
	2/28 Iowa											
3/8 @Minnesota	3/4 Ohio St.											
	3/8 @Minnesot	ta										

THORPE	THORPE'S CAREER STATISTICS																								
						TOTAL			3-POIN	Г				RE	BOUN	DS									
YEAR	GP	GS	MIN	AVG	FG	FGA	PCT	FG	FGA	PCT	FT	FTA	PCT	0FF	DEF	TOT	AVG	PF	F0	Α	TO	BLK	STL	PTS	AVG
2013-14	32	3	379	11.8	31	57	.544	3	10	.300	38	55	.691	13	39	52	1.6	42	0	17	20	0	16	103	3.2
2014-15	7	0	165	23.6	17	38	.447	4	12	.333	25	29	.862	10	10	20	2.9	18	0	8	10	1	7	63	9.0
TOTAL	39	3	544	13.9	48	95	.505	7	22	.318	63	84	.750	23	49	72	1.8	60	0	25	30	1	23	166	4.3

BIG TEN S	TATISTI	ICS				TOTAL	3	B-POIN	Г			R	EBOUNE)S											
YEAR	GP	GS	MIN	AVG	FG	FGA	PCT	FG	FGA	PCT	FT	FTA	PCT	OFF	DEF	TOTAL	AVG	PF	F0	Α	TO	BLK	STL	POINTS	AVG
2013-14	16	3	188	11.8	14	25	.560	1	4	.250	18	29	.621	6	20	26	1.6	22	0	9	11	0	10	47	2.9



ROSS TRAVIS

Forward | 6-7/235 | Senior | Chaska, Minn. | Chaska | Major: Telecommunications

AS A SENIOR (2014-15)

- Entered the Top 15 of all-time career rebounders at Penn State and now ranks 13th with 655 [More: Page 23]
- Has started each of first seven games with 6.6 ppg and 7.4 rpg
- Leads the team and is sixth in the Big Ten with 7.4 rpg
- Set a season high in scoring with 14 points at Bucknell (11/28), finishing 6-7 from field ... Shot 5-5 from field and 2-2 from 3-point range in first half
- Has had 9 rebounds in four of the last six games
- Tacked on 6 points and team-high tying 4 assists vs. Charlotte (11/20/14)
- Put in steady effort vs. Fordham (11/16) with 8 pts, 9 rbds
- Among the top rebounders in the B1G after finishing fourth last season with 7.0 per game

AS A JUNIOR (2013-14)

- Played in all 34 games, making 26 starts and averaging 8.4 points with a team-high 7.0 rebounds per game
- Led the team in rebounding 18 times on the year ... Finished fourth in B1G in rebounds per game (7.0) after being the leading returning rebounder in the conference from year ago
- Produced four double-doubles on the season and now has nine for his career

Full bio page 32-35 of media guide

Pts/Rbs	Game	Resul
11/10	vs. Akron, 11/18/12	L, 86-60
14/10	vs. Army, 12/8/12	W, 78-70
11/10	@ Michigan, 2/17/13	L, 79-7
15/12	vs. Michigan, 2/27/13	W, 84-78
12/11	vs. Michigan, 3/14/13	L, 83-60
11/13	vs. Longwood, 11/24/13	W, 93-67
17/13	vs. Mississippi, 11/30/13	L, 79-70
15/12	vs. Princeton, 12/14/13	L, 81-79 (ot
18/13	vs. Minnesota, 1/8/14	L, 68-65

CAREER HIGHS

Points	7/42\
Career	
10, vs. wiiiicsota (170	5, 17,
Rebounds	
Career	
B1G 13 (2x), last vs. Minnesota (1/8	8/14)
Assists	
Career	
B1G4, vs. Michigan (2/2)	7/13)
Blocks	
Career3, vs. Indiana (3/8	
B1G3, vs. Indiana (3/8	8/12)
Steals	
Career4, vs. Michigan (2/2)	
B1G4, vs. Michigan (2/2)	7/13)
Minutes	
Career 40 (3x), last vs. Charlotte (11/20	
B1G37 (2x), last vs. Indiana (1/1	1/14)
Field Goals - Made	
Career6 (7x), last at Bucknell (11/28	
Career	8/14)
Career	8/14) 7/13)
Career	8/14) 7/13)
Career	8/14) 7/13)
Career	7/13) 7/13) 7/13)
Career	7/13) 7/13) 7/13)
Career	7/13) 7/13) 7/13) /14)) 1/14)
Career	7/13) 7/13) 7/13) /14)) 1/14)
Career	7/13) 7/13) 7/13) /14)) 1/14)
Career	7/13) 7/13) 7/13) 1/14)) 1/14) 7/13)
Career	8/14) 7/13) 7/13) /14)) 1/14) 7/13) 7/13)
Career	8/14) 7/13) 7/13) /14)) 1/14) 7/13) 7/13)
Career	7/13) 7/13) 7/13) 1/14) 1/14) 1/13) 7/13) 7/13)
Career	7/13) 7/13) 7/13) 1/14) 1/14) 1/13) 7/13) 7/13)

2014-15 GAME-BY-GAME

Opponent	Min	FG	3FG	FT	O-D-R	PF	Α	T0	В	S	Pts
11/14 Morgan St.	22*	1-2	0-0	0-5	4-1-5	0	1	1	0	0	2
11/16 Fordham	22*	4-5	0-0	0-1	3-6-9	3	1	4	0	2	8
11/20 Charlotte	40*	3-7	0-1	0-0	5-4-9	5	4	3	0	2	6
11/21 vs. Cornell	30*	2-5	0-2	0-3	5-4-9	2	1	2	0	0	4
11/23 vs. USC	27*	3-8	0-1	0-0	1-5-6	0	0	2	1	0	6
11/25 Akron	33*	3-7	0-0	0-0	3-6-9	1	1	1	1	0	6
11/28 @Bucknell	23*	6-7	2-3	0-0	0-5-5	4	0	3	0	0	14
12/3 Va. Tech											
12/6 @Marshall											
12/10 Duquesne											
12/14 Geo. Wash.											
12/20 Drexel											
12/22 Dartmouth	l										
12/31 @Wisconsi	n										
1/3 @Rutgers											
1/6 Michigan											
1/13 @Indiana											
1/17 Purdue											
1/21 at Mich. St											
1/24 Rutgers											
1/28 Minnesota											
1/31 at Illinois											
2/4 @Maryland	1										
2/7 Nebraska											
2/11 at Ohio St.											
2/14 Maryland											
2/18 Wisconsin											
2/21 @N'westerr	1										
2/28 lowa											
3/4 Ohio St.											
3/8 @Minneso											

TRAVIS' CAREER STATISTICS

					IUIAL		3-PUINI				K	FROOM	D2												
YEAR	GP	GS	MIN	AVG	FG	FGA	PCT	FG	FGA	PCT	FT	FTA	PCT	OFF	DEF	TOT	AVG	PF	F0	Α	TO	BLK	STL	PTS	AVG
2011-12	32	16	574	17.9	57	127	.449	4	24	.167	24	50	.480	57	78	135	4.2	69	3	13	24	8	16	142	4.4
2012-13	31	27	972	31.4	78	222	.351	5	40	.125	56	84	.667	67	162	229	7.4	82	4	20	43	12	20	217	7.0
2013-14	34	26	999	29.4	100	228	.439	9	30	.300	75	109	.688	64	175	239	7.0	77	2	33	51	12	19	284	8.4
2014-15	7	7	197	28.1	22	41	.537	2	7	.286	0	9	.000	21	31	52	7.4	15	1	8	16	2	4	46	6.6
TOTAL	104	76	2742	26.4	257	618	.416	20	101	.198	155	252	.615	209	446	655	6.3	243	10	74	134	34	59	689	6.6

BIG TEN S	TATIST	ICS				TOTAL		3-POIN	T			R	EBOUNI	DS											
YEAR	GP	GS	MIN	AVG	FG	FGA	PCT	FG	FGA	PCT	FT	FTA	PCT	OFF	DEF	TOTAL	AVG	PF	F0	Α	TO	BLK	STL	POINTS	AVG
2011-12	18	8	322	17.9	27	60	.450	0	4	.000	16	24	.667	31	35	66	3.7	37	2	7	10	1	7	70	3.9
2012-13	18	15	561	31.2	40	122	.328	3	19	.158	31	45	.689	33	96	129	7.2	45	3	13	21	8	13	114	6.3
2013-14	18	12	505	28.1	44	106	.415	2	8	.250	31	45	.689	29	82	111	6.2	38	1	16	18	8	10	121	6.7
TOTAL	54	35	1388	25.7	111	288	.385	5	31	.161	78	114	.684	93	213	306	5.7	120	6	36	49	17	30	305	6.6



ISAIAH WASHINGTON

Guard | 6-3/160 | Freshman | Williamsport, Minn. | Williamsport Major: Health Policy & Administration

CAREER HIGHS

AS A FRESHMAN

 Saw first career action vs. Fordham (11/16), tallying first PSU point off a free throw in the second half

PRIOR TO PENN STATE

- Finished career at Williamsport ranked first all time in steals, made/attempted free throws and is in the Top 5 of games played
- Averaged 22 points per game as a senior after putting up 16.6 ppg during his junior season at Williamsport in 2012-13, guiding the Millionaires to a 23-3 record
- Earned a District 2/4-AAAA crown before advancing to the second round of the PIAA Class AAAA playoffs
- Started all four seasons for coach Allen Taylor's squad, ending his career as a two-time all-state selection
- Was a former AAU teammate of PSU redshirt-freshman
 Julian Moore, spending several seasons with We R 1

Points Rebounds Career B1G... Assists Career B1G. **Blocks** Career. B1G.. Steals Career. B1G. Minutes Career. Field Goals - Made Career. B1G.... Field Goals - Attempted 3-Point Field Goals - Made 3-Point Field Goals - Attempted Free Throws - Made B1G.. Free Throws - Attempted

11/14 Morgan St.		Dio	d Not F	Play							
11/16 Fordham	3	0-0	0-0	1-2	0-0-0	0	0	0	0	0	1
11/20 Charlotte		Dio	d Not F	Play							
11/21 vs. Cornell		Dio	d Not F	Play							
11/23 vs. USC		Dio	d Not F	Play							
11/25 Akron		Dio	d Not F	Play							
11/28 @Bucknell		Dio	d Not F	Play							
12/3 Va. Tech											
12/6 @Marshall											
12/10 Duquesne											
12/14 Geo. Wash.											······
12/20 Drexel											······
12/22 Dartmouth											······
12/31 @Wisconsin											
1/3 @Rutgers											
1/6 Michigan											
1/13 @Indiana											
1/17 Purdue											
1/21 at Mich. St.											
1/24 Rutgers											
1/28 Minnesota											
1/31 at Illinois											

Min FG 3FG FT O-D-R PF A TO B S Pts

2014-15 GAME-BY-GAME

Opponent

@Maryland Nebraska

2/11 at Ohio St.2/14 Maryland

2/18 Wisconsin

2/21 @N'western2/28 lowa3/4 Ohio St.

Ohio St. @Minnesota

2/7

WASHIN	IGTON	ľS CA	REER	STATI	STICS																				
					TOTAL		3-POIN	T			R	EBOUN	DS												
YEAR	GP	GS	MIN	AVG	FG	FGA	PCT	FG	FGA	PCT	FT	FTA	PCT	OFF	DEF	TOT	AVG	PF	F0	Α	TO	BLK	STL	PTS	AVG
2014-15	1	0	3	3.0	0	0	.000	0	0	.000	1	2	.500	0	0	0	0.0	0	0	0	0	0	0	1	1.0
BIG TEN S	TATIST	ICS				TOTAL	_	3- POIN 1	Г			R	EBOUNI	DS											
YEAR	GP	GS	MIN	AVG	FG	FGA	PCT	FG	FGA	PCT	FT	FTA	PCT	OFF	DEF	TOTAL	AVG	PF	F0	Α	TO	BLK	STL	POINTS	AVG
2014-15																									



ALAN WISNIEWSKI

Forward | 6-10/235 | Senior | Sterling Heights, Mich. | Bishop Foley Catholic Major: Industrial Engineering

AS A SENIOR (2014-15)

 Has seen action in three games this season, often spelling Donovon Jack or Jordan Dickerson when in foul trouble

AS A JUNIOR (2013-14)

- Saw action in 20 game this season and 10 Big Ten contests, scoring on lone shot attempts vs. Marshall (12/7/13), Princeton (12/14/13) and Nebraska (2/20/14)
- Took the court in four of the last five regular-season games
- Knocked back two free throws vs. Indiana (1/11/14), his first B1G points of season

AS A SOPHOMORE (2012-13)

- Played in 12 games on the season, 11 in Big Ten play, and saw action in seven of the Lions' last nine games
- Saw the first significant action of his career playing 17 minutes while posting career highs of six points and eight rebounds at Nebraska (2/9), his first points and rebounds in a PSU uniform

AS A REDSHIRT FRESHMAN (2011-12)

• Saw limited action in six games but continued to be a hard working and positive presence in practice

AS A FRESHMAN (2010-11)

 Hit the weight room and added nearly 30 pounds of muscle to his frame during a redshirt season

CAREER HIGHS

Assists Career B1G	1 (2x), last at Michigan State (2/6/14) 1 (2x), last at Michigan State (2/6/14)
Blocks Career B1G	2, vs. Wagner (11/9/13) 1 (2x), last at Northwestern (3/7/13)
Field Goals - Ma Career B1G	de 2, at Nebraska (2/9/13) 2, at Nebraska (2/9/13)
	empted 3 (2x), last vs. Monmouth (11/26/13)3, at Nebraska (2/9/13)
	als - Made
	als - Attempted
	ade 2 (2x), last vs. Indiana (1/11/14) 2 (2x), last vs. Indiana (1/11/14)
	rtempted

2014-15 GAME-BY-GAME

11/14 Morgan St. 0+ 0-0 0-0 0-0 0-0-0 0 0 0 0 0 0 0 0 0	Opponent	Min	FG	3FG	FT	O-D-R	PF	A	T0	В	S	Pts
11/20 Charlotte	11/14 Morgan St.	0+	0-0	0-0	0-0	0-0-0	0	0	0	0	0	0
11/21 vs. Cornell Did Not Play 11/25 vs. USC Did Not Play 11/25 Akron Did Not Play 11/28 @Bucknell Did Not Play 12/3 Va. Tech 12/6 @Marshall 12/10 Duquesne 12/14 Geo. Wash. 12/20 Drexel 12/22 Dartmouth 12/31 @Wisconsin 1/3 @Rutgers 1/6 Michigan 1/17 Purdue 1/21 at Mich. St. 1/24 Rutgers 1/28 Minnesota 1/31 at Illinois 2/4 @Maryland 2/7 Nebraska 2/11 at Ohio St. 2/14 Maryland 2/18 Wisconsin 2/21 @N'western 2/28 lowa 3/4 Ohio St.	11/16 Fordham	2	0-0	0-0	0-0	0-2-2	0	0	0	0	0	0
11/23 vs. USC	11/20 Charlotte	6	0-0	0-0	0-0	2-0-2	0	0	0	0	0	0
11/25 Akron Did Not Play	11/21 vs. Cornell		Di	d Not P	lay							
11/28 @Bucknell Did Not Play 12/3 Va. Tech 12/6 @Marshall 12/10 Duquesne 12/14 Geo. Wash. 12/20 Drexel 12/22 Dartmouth 12/31 @Wisconsin 1/3 @Rutgers 1/6 Michigan 1/13 @Indiana 1/17 Purdue 1/21 at Mich. St. 1/24 Rutgers 1/28 Minnesota 1/31 at Illinois 2/4 @Maryland 2/7 Nebraska 2/11 at Ohio St. 2/14 Maryland 2/18 Wisconsin 2/21 @N'western 2/28 lowa 3/4 Ohio St.	11/23 vs. USC		Di	d Not P	lay							
12/3 Va.Tech 12/6 @Marshall 12/10 Duquesne 12/14 Geo. Wash. 12/20 Drexel 12/22 Dartmouth 12/31 @Wisconsin 1/3 @Rutgers 1/6 Michigan 1/13 @Indiana 1/17 Purdue 1/21 at Mich. St. 1/24 Rutgers 1/28 Minnesota 1/31 at Illinois 2/4 @Maryland 2/7 Nebraska 2/11 at Ohio St. 2/14 Maryland 2/18 Wisconsin 2/21 @N'western 2/28 lowa 3/4 Ohio St.	11/25 Akron		Di	d Not P	lay							
12/6 @Marshall 12/10 Duquesne 12/14 Geo. Wash. 12/20 Drexel 12/22 Dartmouth 12/31 @Wisconsin 1/3 @Rutgers 1/6 Michigan 1/13 @Indiana 1/17 Purdue 1/21 at Mich. St. 1/24 Rutgers 1/28 Minnesota 1/31 at Illinois 2/4 @Maryland 2/7 Nebraska 2/11 at Ohio St. 2/14 Maryland 2/18 Wisconsin 2/21 @N'western 2/28 lowa 3/4 Ohio St.	11/28 @Bucknell		Di	d Not P	lay							
12/10 Duquesne 12/14 Geo. Wash. 12/20 Drexel 12/22 Dartmouth 12/31 @Wisconsin 1/3 @Rutgers 1/6 Michigan 1/13 @Indiana 1/17 Purdue 1/21 at Mich. St. 1/24 Rutgers 1/28 Minnesota 1/31 at Illinois 2/4 @Maryland 2/7 Nebraska 2/11 at Ohio St. 2/14 Maryland 2/18 Wisconsin 2/21 @N'western 2/28 lowa 3/4 Ohio St.	12/3 Va. Tech											
12/14 Geo. Wash. 12/20 Drexel 12/22 Dartmouth 12/31 @Wisconsin 1/3 @Rutgers 1/6 Michigan 1/13 @Indiana 1/17 Purdue 1/21 at Mich. St. 1/24 Rutgers 1/28 Minnesota 1/31 at Illinois 2/4 @Maryland 2/7 Nebraska 2/11 at Ohio St. 2/14 Maryland 2/18 Wisconsin 2/21 @N'western 2/28 lowa 3/4 Ohio St.	12/6 @Marshall											
12/20 Drexel	12/10 Duquesne											
12/22 Dartmouth 12/31 @Wisconsin 1/3 @Rutgers 1/6 Michigan 1/17 Purdue 1/21 at Mich. St. 1/24 Rutgers 1/28 Minnesota 1/31 at Illinois 2/4 @Maryland 2/7 Nebraska 2/11 at Ohio St. 2/14 Maryland 2/18 Wisconsin 2/21 @N'western 2/28 lowa 3/4 Ohio St.	12/14 Geo. Wash.											
12/31 @Wisconsin 1/3 @Rutgers 1/6 Michigan 1/13 @Indiana 1/17 Purdue 1/21 at Mich. St. 1/24 Rutgers 1/28 Minnesota 1/31 at Illinois 2/4 @Maryland 2/7 Nebraska 2/11 at Ohio St. 2/14 Maryland 2/18 Wisconsin 2/21 @N'western 2/28 lowa 3/4 Ohio St.	12/20 Drexel											
1/3 @Rutgers 1/6 Michigan 1/13 @Indiana 1/17 Purdue 1/21 at Mich. St. 1/24 Rutgers 1/28 Minnesota 1/31 at Illinois 2/4 @Maryland 2/7 Nebraska 2/11 at Ohio St. 2/14 Maryland 2/18 Wisconsin 2/21 @N'western 2/28 lowa 3/4 Ohio St.	12/22 Dartmouth	l										
1/6 Michigan 1/13 @Indiana 1/17 Purdue 1/21 at Mich. St. 1/24 Rutgers 1/28 Minnesota 1/31 at Illinois 2/4 @Maryland 2/7 Nebraska 2/11 at Ohio St. 2/14 Maryland 2/18 Wisconsin 2/21 @N'western 2/28 lowa 3/4 Ohio St.	12/31 @Wisconsi	n										
1/13 @Indiana 1/17 Purdue 1/21 at Mich. St. 1/24 Rutgers 1/28 Minnesota 1/31 at Illinois 2/4 @Maryland 2/7 Nebraska 2/11 at Ohio St. 2/14 Maryland 2/18 Wisconsin 2/21 @N'western 2/28 lowa 3/4 Ohio St.	1/3 @Rutgers											
1/17 Purdue 1/21 at Mich. St. 1/24 Rutgers 1/28 Minnesota 1/31 at Illinois 2/4 @Maryland 2/7 Nebraska 2/11 at Ohio St. 2/14 Maryland 2/18 Wisconsin 2/21 @N'western 2/28 lowa 3/4 Ohio St.	1/6 Michigan											
1/21 at Mich. St. 1/24 Rutgers 1/28 Minnesota 1/31 at Illinois 2/4 @Maryland 2/7 Nebraska 2/11 at Ohio St. 2/14 Maryland 2/18 Wisconsin 2/21 @N'western 2/28 lowa 3/4 Ohio St.	1/13 @Indiana											
1/24 Rutgers 1/28 Minnesota 1/31 at Illinois 2/4 @Maryland 2/7 Nebraska 2/11 at Ohio St. 2/14 Maryland 2/18 Wisconsin 2/21 @N'western 2/28 lowa 3/4 Ohio St.	1/17 Purdue											
1/28 Minnesota 1/31 at Illinois 2/4 @Maryland 2/7 Nebraska 2/11 at Ohio St. 2/14 Maryland 2/18 Wisconsin 2/21 @N'western 2/28 lowa 3/4 Ohio St.	1/21 at Mich. St											
1/31 at Illinois 2/4 @Maryland 2/7 Nebraska 2/11 at Ohio St. 2/14 Maryland 2/18 Wisconsin 2/21 @N'western 2/28 lowa 3/4 Ohio St.	1/24 Rutgers											
2/4 @Maryland 2/7 Nebraska 2/11 at Ohio St. 2/14 Maryland 2/18 Wisconsin 2/21 @N'western 2/28 lowa 3/4 Ohio St.	1/28 Minnesota											
2/7 Nebraska 2/11 at Ohio St. 2/14 Maryland 2/18 Wisconsin 2/21 @N'western 2/28 lowa 3/4 Ohio St.	1/31 at Illinois											
2/11 at Ohio St. 2/14 Maryland 2/18 Wisconsin 2/21 @N'western 2/28 lowa 3/4 Ohio St.	2/4 @Maryland	1										
2/14 Maryland 2/18 Wisconsin 2/21 @N'western 2/28 lowa 3/4 Ohio St.	2/7 Nebraska											
2/18 Wisconsin 2/21 @N'western 2/28 Iowa 3/4 Ohio St.	2/11 at Ohio St.											
2/21 @N'western 2/28 lowa 3/4 Ohio St.	2/14 Maryland											
2/28 lowa 3/4 Ohio St.	2/18 Wisconsin											
3/4 Ohio St.	2/21 @N'westerr	1										
	2/28 lowa											
3/8 @Minnesota	3/4 Ohio St.											
	3/8 @Minneso	ta										

WISNIE	WSKI'	S CAR	EEK S	IAIIS	IICS																				
					TOTAL		3-POINT				R	EBOUNI	DS												
YEAR	GP	GS	MIN	AVG	FG	FGA	PCT	FG	FGA	PCT	FT	FTA	PCT	OFF	DEF	TOT	AVG	PF	F0	Α	TO	BLK	STL	PTS	AVG
2011-12	6	0	4	0.7	0	0	.000	0	0	.000	0	0	.000	0	0	0	0.0	1	0	0	1	0	0	0	0.0
2012-13	12	0	41	3.4	2	3	.667	0	0	.000	3	9	.333	6	2	8	0.7	8	0	0	2	2	0	7	0.6
2013-14	20	0	88	4.4	4	7	.571	0	0	.000	4	6	.667	5	14	19	1.0	23	0	2	2	4	0	12	0.6
2014-15	3	0	8	2.7	0	0	.000	0	0	.000	0	0	.000	2	2	4	1.3	0	0	0	0	0	0	0	0.0
TOTAL	41	0	141	3.4	6	10	.600	0	0	.000	7	15	.467	/13	18	31	0.8	32	0	2	5	6	0	19	0.5
•																									······

BIG TEN S	TATIST	ICS				TOTAL	:	3-POIN	Т			R	EBOUNI	DS											
YEAR	GP	GS	MIN	AVG	FG	FGA	PCT	FG	FGA	PCT	FT	FTA	PCT	OFF	DEF	TOTAL	AVG	PF	F0	Α	TO	BLK	STL	POINTS	AVG
2011-12	3	0	3	1.0	0	0	.000	0	0	.000	0	0	.000	0	0	0	0.0	1	0	0	0	0	0	0	0.0
2012-13	10	0	38	3.8	2	3	.667	0	0	.000	3	9	.333	6	2	8	0.8	8	0	0	2	2	0	7	0.7
2013-14	2	0	2	1.0	0	0	.000	0	0	.000	0	0	.000	0	2	2	1.0	0	0	0	0	0	0	0	0.0
TOTAL	40	0	135	3.4	6	10	.600	0	0	.000	7	15	.467	11	18	29	0.7	32	0	2	5	6	0	19	0.5

PATRICK CHAMBERS, HEAD COACH

Fourth Season | Philadelphia '94 | Career Record: 86-88 | PSU Record: 44-60 Newtown Square, Pa. | Wife: Courtney | Children: Grace, Caitlyn & Ryan



Over the last three seasons, Patrick Chambers has reinvigorated Penn State basketball. Since being named the 12th head coach in program history June 6, 2011, the Philly native quickly energized his players and staff, as well as the Penn State fan base with his passion, enthusiasm and his team's all-out style of play.

He has seen his team's win total, both overall and in the power-packed Big Ten, climb each season, racking up a sweep of Top 25-ranked Ohio State and a road win at Indiana last season. In both victory and defeat, Chambers' teams are heralded for their work ethic, perseverance and relentless attitude.

During his time with the Nittany Lions, Chambers has guided three players to a combined five All-Big Ten honors, including Tim Frazier's first-team nod in 2011. Frazier ended his career as the all-time leader in assists at Penn State — a record Chambers holds to this date at his alma mater Philadelphia — before going on to earn a spot on the Boston Celtics training camp roster.

To Penn State students, Chambers is known around campus for his infectious energy. He ordered up a pair of golf carts and began making spur-of-the-moment trips around the University Park campus distributing t-shirts. In his first few years, he visited amusement parks, pep rallies, student groups, and classes and threw out first pitches. Chambers even went as far as to go behind the counter to serve free Big Macs to students at State College's downtown McDonald's and donned a Penn State football jersey and helmet to fire up the famed "Nittanyville" student campout.

The youngest of 12 children (nine boys, three girls) from a Philadelphia Irish Catholic family so large it ate dinner in shifts, Chambers' route to Penn State was anything but usual and stands as a testament to the values of family, faith and attitude, which he holds dear. It was a path shaped by 2011 Naismith Hall of Fame inductee Herb Magee, Philadelphia high school coaching legend Dan Dougherty and highly successful Villanova coach Jay Wright. It was also shaped by a life altering attack that nearly claimed his life 10 years prior to his accepting the Nittany Lion post.

Chambers rise in coaching has been meteoric. He served as a part-time assistant at Episcopal Academy (HS), Director of Operations at Villanova, assistant coach at Villanova, associate head coach on Jay Wright's 2009 NCAA Final Four team and head coach at Boston University in a short seven years prior to leading a Big Ten program. The dizzying pace is reflective of his no holds barred approach to every day.

COACHING HISTORY

BOSTON UN	IIVERSITY					
Year	Record	Pct.	Conf.	Pct.	Finish	Postseason
2009-10	21-14	.600	11-5	.688	4th/2nd in Tourn.	CBI Semifinals
2010-11	21-14	.600	12-4	.750	2nd/Won Tourn.	NCAA 2nd Round
TOTALS	42-28	.600	23-9	.719		
PENN STATI	E					
Year	Record	Pct.	Conf.	Pct.	Finish	Postseason
2011-12	12-20	.375	4-14	.222	t-11th	
2012-13	10-21	.322	2-16	.111	12th	
2013-14	16-18	.470	6-12	.333	t-10th	CBI Quarterfinals
2014-15	5-1	.833	0-0	.000		
TOTALS	44-60	.423	12-42	.222		
TOTALS						
6 Years	86-88	.494	38-59	.391	1 Tournament Title	1 NCAA, 2 CBI

CHAMBERS VS. OPPONENTS

Akron 1-1	Minnesota	0-5
Albany 4-0	Mississippi	0-2
Army1-0	Monmouth	1-0
Binghampton4-0	Morehead State	
Boston College1-1	Morgan State	
Bucknell3-2	Mount St. Mary's	3-0
Canisius1-0	Nebraska	2-4
Charlotte0-1	Nevada	
Connecticut0-1	New Hampshire	
Cornell3-0	N.C. State	
Dayton 0-1	Northeastern	
Delaware1-0	Northwestern	
Delaware State 1-0	Ohio State	2-2
Duquesne2-1	Oregon State	
Fordham 1-0	Penn	2-0
George Washington 1-1	Pittsburgh	0-1
Georgia Tech 0-1	Princeton	0-1
Hampton 1-1	Providence	
Hartford 6-1	Purdue	2-4
Harvard0-2	Quinnipiac	
Illinois1-3	Radford	
Indiana 2-6	Saint Francis	1-0
lona0-1	St. John's	1-0
lowa1-4	Saint Joseph's	1-1
Kansas 0-1	Siena	
Kansas State0-1	Soutern California	1-0
Kentucky0-2	South Florida	1-0
Lafayette0-1	Stony Brook	4-2
La Salle 1-2	UMBC	3-1
LIU 1-0	VCU	0-1
Longwood1-0	Vermont	
Maine2-2	Villanova	0-1
Marist 2-0	Wagner	
Marshall1-0	Wisconsin	
Massachusetts 0-1	Youngstown State	
Michigan 1-5	3	
Michigan State0-4		
-		

DYK PATRICK CHAMBERS ...

- Has four of his former student-athletes on staff: Dwayne Anderson (asst. coach), Ross Condon (Dir. of Ops), Nick Collela and D.J. Irving (grad. managers).
- Has been on coaching staffs that have made six NCAA Tournament appearances (17 games) in his 10 seasons in collegiate coaching.
- Is the youngest of 12 children
- Has 3 of 11 siblings who graduated from Penn State.
- Spent 10 years as a highly-successful salesman and part owner of his family's printing business in Philadelphia.
- Was in collegiate coaching just five years before earning his first head coaching position at Boston University.
- Played in college for 2011 Naismith
 Hall of Fame inductee Herb Magee, also
 known as "The Shot Doctor."
- Helped lead Villanova to five straight NCAA Tournament appearances and the 2009 Final Four.
- Was instrumental in recruiting the No.
 3 ranked recruiting class in the nation according to ESPN.com to Villanova in 2009.
- Has an older brother, Tim, who was the 1984 lvy League Player of the Year in football and led Penn to three-straight lvy League titles. He is now a writer, producer and director and released the film "Mighy Macs" about the Immaculata women's 1972 NCAA championship team.
- Has an older brother, Paul, who was a three-year starter at point guard for the Penn Quakers.

RECORDS WATCH

SCORING

D.J. Newbill has 1,283 points in his third season wearing the Blue and White and ranks No. 16 all-time in career scoring.

With his junior point total (604) replicated, Newbill would enter the Top 4 at Penn State. The highest point total of a player after three seasons is 1,310, which ranks 14th all-time and was set by John Amaechi in 1993-95.

With at least a 500-point season, Newbill would become just the second PSU player to do so in three-consecutive seasons, joining Talor Battle.

REBOUNDS

Ross Travis, who has led the Nittany Lions in rebounding each of the last two seasons and is among the top returning rebounders in the Big Ten, entered the Top 15 in career boards at Penn State. He curently has 655.

By producing the average of his last two seasons (7.2), Travis would entrench himself in the No. 3 spot all-time.

BLOCKS

Donovon Jack entered Penn State's Top 10 with one block vs. Fordham (11/16). He has 63 with all but three coming after his freshman season. His 53 blocks as a sophomore are the eighth-most in a single season and the most since the 1998-99 season. Only Calvin Booth, who owns positions 1-4, and John Amaechi (spots 5-7) rank above Jack.

Jordan Dickerson produced 31 blocks in the 24 games he was eligible to compete last season, an average of 1.3 per game. That average would have placed him among the Top 10 in the Big Ten last season had he reached the minimum number of games to be ranked.

CAREER SCORING			
	PTS.	FGM	FTM
1.	2,213	722	452 Talor Battle, 2008-11
2.	2,138	738	662Jesse Arnelle, 1952-55
3.	1,986	615	448 Joe Crispin, 1998-2001
4.	1,605	525	223 Pete Lisicky, 1995-98
5.	1,579	644	269Jamelle Cornley, 2006-09
6.	1,570	661	229DeRon Hayes, 1990-93
7.	1,543	508	453 Tim Frazier, 2010-14
8.	1,542	545	378 Geary Claxton, 2005-08
9.	1,459	532	223Tom Hovasse, 1986-89
10.	1,372	539	288Jarrett Stephens, 1996-2000
11.	1,369	413	337Titus Ivory, 1997-2001
12.	1,342	367	447Freddie Barnes, 1989-92
13.	1,329	489	351 Ed Fogell, 1986-90
14.	1,310	406	477John Amaechi, 1993-95
15.	1,288	500	287 Calvin Booth, 1995-1999
16.	1,283	443	315 D.J. Newbill, 2013-present
17.	1,256	389	284 Dan Earl, 1993-1999
18.	1,244	442	262Monroe Brown, 1989-92
19.	1,184	521	142Ron Brown, 1972-74
20.	1,165	485	185Carver Clinton, 1964-66
21.	1,139	431	277 Mark DuMars, 1959-61
22.	1,091	430	231 Bob Weiss, 1963-65
23.	1,090	419	252Jeff Persson, 1966-68
24.	1,058	377	303 Gyasi Cline-Heard, 1998-01

SINGLE-GAME FIELD GOAL ATTEMPTS

DING	ILE-GAIME FI	ELD GOAL ATTEMPTS
	FGA	
1.	37	Gene Harris, Holy Cross, 1962
2.	33	D.J. Newbill, Charlotte, 2014
3.	31	Jesse Arnelle, Bucknell, 1955
	31	Bob Weiss, Duke, 1965
	31	Ron Brown, Army, 1972

199...... Steve Kuhn, 1977-80

CAREER REBOUNDS

25. 1,057 429

	RBD	RPG	
1.	1,238	12.3 Jesse Arnelle, 1952-55	,
2.	912	8.3 Mike Lang, 1980-83	,
3.	762	11.0Gene Harris, 1960-62	
4.	755	7.4 Geary Claxton, 2005-08	5
	755	6.2Jamelle Cornley, 2006-09)
6.	745	8.9John Amaechi, 1993-95	,
7.	734	10.3Carver Clinton, 1964-66)
8.	728	6.4 Calvin Booth, 1995-99)
9.	713	6.8 Carvin Jefferson, 1976-79)
10.	703	5.9Jarrett Stephens, 1996-2000)
11.	692	9.9Randy Meister, 1973-75	
12.	681	5.1 Andrew Jones, 2008-11	
13.	655	6.2Ross Travis, 2012-present	C
14.	642	5.3 G. Cline-Heard, 1998-2001	
15.	625	4.7Talor Battle, 2008-11	

CAREER BLOCKS

CAIL	LLIV DEO	CIND	
	BLK	BPG	
1.	428	3.8	Calvin Booth, 1995-99
2.	191	2.3	John Amaechi, 1993-95
3.	110	1.4	Jan Jagla, 2002-04
4.	107	0.8	G. Cline-Heard, 1998-2001
5.	99	0.9	Carvin Jefferson, 1976-79
6.	90	0.7	Ed Fogell, 1986-90
7.	80	0.6	Jeff Brooks, 2008-11
8.	74	0.7	Geary Claxton, 2005-08
9.	68	0.7	Frank Brickowki, 1978-81
10.	63	1.1	Donovon Jack, 2013-present

<< 3-year player record

2014-15 STATISTICS

OVERALL STATS

						TOTAL		3-POINT					REB(DUNDS	3								
##	PLAYER	GP	GS	MIN	AVG	FG-FGA	%	3FG-FGA	%	FT-FTA	PCT	0FF	DEF	TOT	AVG	PF	F0	Α	TO	BLK	STL	PTS	AVG
02	Newbill, D.J.	7	7	271	38.7	59-120	.492	16-32	.500	41-50	.820	9	30	39	5.6	17	0	22	17	0	10	175	25.0
33	Garner, Shep	7	7	187	26.7	26-57	.456	16-35	.457	8-9	.889	2	9	11	1.6	11	0	13	13	0	6	76	10.9
10	Taylor, Brandon	7	7	208	29.7	29-72	.403	11-39	.282	4-9	.444	11	36	47	6.7	25	1	8	14	11	2	73	10.4
13	Thorpe, Geno	7	0	165	23.6	17-38	.447	4-12	.333	25-29	.862	10	10	20	2.9	18	0	8	10	1	7	63	9.0
01	Johnson, John	7	0	151	21.6	14-33	.424	3-10	.300	21-27	.778	2	13	15	2.1	9	0	10	8	0	5	52	7.4
43	Travis, Ross	7	7	197	28.1	22-41	.537	2-7	.286	0-9	.000	21	31	52	7.4	15	1	8	16	2	4	46	6.6
05	Jack, Donovon	7	7	120	17.1	10-23	.435	0-3	.000	4-7	.571	8	17	25	3.6	23	1	2	5	7	6	24	3.4
32	Dickerson, Jordan	7	0	80	11.4	5-15	.333	0-0	.000	5-9	.556	5	14	19	2.7	21	0	1	6	7	0	15	2.1
21	Washington, Isaiah	1	0	3	3.0	0-0	.000	0-0	.000	1-2	.500	0	0	0	0.0	0	0	0	0	0	0	1	1.0
44	Moore, Julian	7	0	41	5.9	3-6	.500	0-0	.000	0-2	.000	2	6	8	1.1	3	0	0	4	2	1	6	0.9
00	Banks, Payton	4	0	16	4.0	0-5	.000	0-4	.000	1-2	.500	0	1	1	0.3	1	0	0	0	0	1	1	0.3
03	Foster, Devin	1	0	3	3.0	0-0	.000	0-0	.000	0-0	.000	0	0	0	0.0	0	0	0	0	0	0	0	0.0
34	Wisniewski, Alan	3	0	8	2.7	0-0	.000	0-0	.000	0-0	.000	2	2	4	1.3	0	0	0	0	0	0	0	0.0
TM	TEAM											14	16	30	4.3	0			3			0	
	Total	7				185-410	.451	52-142	.366	110-155	.710	86	185	271	38.7	143	3	72	96	30	42	532	76.0
	Opponents	7				156-414	.377	53-146	.363	127-167	.760	95	163	258	36.9	137	-	75	96	30	41	492	70.3

TFAM STATS

T	EAM	STA	<u>rs</u>		
SCORING Points per game Scoring margin	532 76.0 +5.7	PSU 492 70.3		OPP	
FIELD GOALS-ATT Field goal pct	185-410 .451	156-414 .377			
3 POINT FG-ATT 3-point FG pct 3-pt FG made per	52-142 .366 game	53-146 .363 7.4	7.6		
FREE THROWS-ATT Free throw pct F-Throws made pe	.710	127-167 .760 15.7	18.1		
REBOUNDS Rebounds per gan Rebounding marg		258 38.7 +1.9	36.9 -		
ASSISTS Assists per game	72 10.3	75 10.7			
TURNOVERS Turnovers per gam Turnover margin Assist/turnover ra	+0.0	96 13.7 - 0.8	13.7		
STEALS Steals per game	42 6.0	41 5.9			
BLOCKS Blocks per game	30 4.3	30 4.3			
ATTENDANCE Home games-Avg Neutral site-Avg/O		7994 3-7571 -	1-4257 3-1246		
SCORE BY PERIODS: Penn State Opponents	1st 233 231	2nd 285 238	OT 7 7	0T2 7 16	Total 532 492

GAME-BY-GAME STATS

LEADERS

DATE	OPPONENT	RESULT	PTS. LEADER	RBS. LEADER	ASSISTS LEADER
11/14	Morgan State	W, 61-48	Newbill (17)	Taylor (9)	Newbill (3)
11/16	Fordham	W, 73-54	Newbill (18)	Travis (9)	Newbill (5)
11/20	vs Charlotte	L, 106-97 (2ot)	Newbill (35)	Travis/Taylor (9)	Travis/Johnson (4)
11/21	vs Cornell	W, 72-71	Newbill (26)	Travis (9)	NewbillThorpe (2)
11/23	vs Southern Cal.	W, 63-61	Newbill (22)	Jack (8)	Newbill (4)
11/25	Akron	W, 78-72	Newbill (29)	Travis (9)	Newbill (5)
11/28	at Bucknell	W, 88-80	Newbill (28)	Taylor (8)	Newbill/Garner (2)

POINTS	REBOUNDS	ASSISTS
Newbill (7)	Travis (4)	Newbill (5)
	Taylor (3)	Garner (1)
	Jack (1)	Johnson (1)
		Thorpe (1)
		Travis (1)

STARTERS

DATE	OPPONENT	G	G	F/G	F	F/C	RECORD W/
11/14	Morgan State	Garner	Newbill	Taylor	Travis	Jack	1-0
11/16	Fordham	Garner	Newbill	Taylor	Travis	Jack	2-0
11/20	vs Charlotte	Garner	Newbill	Taylor	Travis	Jack	2-1
11/21	vs Cornell	Garner	Newbill	Taylor	Travis	Jack	3-1
11/23	vs Southern Cal	Garner	Newbill	Taylor	Travis	Jack	4-1
11/25	Akron	Garner	Newbill	Taylor	Travis	Jack	5-1
11/28	at Bucknell	Garner	Newbill	Taylor	Travis	Jack	6-1

HIGHS & LOWS

HIGHS		
POINTS	97	vs Charlotte (11/20/14)
FG MADE	32	vs Charlotte (11/20/14)
FG ATTEMPTS	82	vs Charlotte (11/20/14)
FG PCT.	.556 (30-54)	at Bucknell (11/28/14)
3FG MADE	11	vs Charlotte (11/20/14)
3FG ATTEMPTS	34	vs Charlotte (11/20/14)
3FG PCT.	.533 (8-15)	at Bucknell (11/28/14)
FT MADE	22	vs Charlotte (11/20/14)
FT ATTEMPTS	28	vs Charlotte (11/20/14)
FT PCT.	.786 (22-28)	vs Charlotte (11/20/14)
REBOUNDS	46	vs Charlotte (11/20/14)
ASSISTS	13	AKRON (11/25/14)
	13	vs Charlotte (11/20/14)
	13	FORDHAM (11/16/14)
STEALS	9	vs Cornell (11/21/14)
BLOCKS	9	AKRON (11/25/14)
TURNOVERS	18	MORGAN STATE (11/14/14)
FOULS	34	vs Charlotte (11/20/14)

LOWS		
POINTS	61	MORGAN STATE (11/14/14)
FG MADE	21	MORGAN STATE (11/14/14)
FG ATTEMPTS	48	MORGAN STATE (11/14/14)
FG PCT.	.390 (32-82)	vs Charlotte (11/20/14)
3FG MADE	5	MORGAN STATE (11/14/14)
3FG ATTEMPTS	13	MORGAN STATE (11/14/14)
3FG PCT.	.318 (7-22)	vs USC (11/23/14)
FT MADE	6	vs USC (11/23/14)
FT ATTEMPTS	10	vs USC (11/23/14)
FT PCT.	.600 (6-10)	vs USC (11/23/14)
REBOUNDS	32	at Bucknell (11/28/14)
ASSISTS	6	at Bucknell (11/28/14)
STEALS	3	vs USC (11/23/14)
BLOCKS	2	FORDHAM (11/16/14)
	2	vs Charlotte (11/20/14)
TURNOVERS	12	AKRON (11/25/14)
	12	vs Charlotte (11/20/14)
	12	vs Cornell (11/21/14)
FOULS	17	MORGAN STATE (11/14/14)
	17	vs Cornell (11/21/14)

PLAYER HIGI	HS	
POINTS	35	Newbill, D.J. vs Charlotte (11/20/14)
FG MADE	14	Newbill, D.J. vs Charlotte (11/20/14)
FG ATTEMPTS	33	Newbill, D.J. vs Charlotte (11/20/14)
FG PCT (min 5)	.857 (6-7)	Travis, Ross at Bucknell (11/28/14)
3FG MADE	4, 6x , last	Taylor, Brandon vs Akron (11/25/14)
3FG ATTEMPTS	11	Taylor, Brandon vs Akron (11/25/14)
	11	Newbill, D.J. vs Charlotte (11/20/14)
3FG PCT (min 2)	.800 (4-5)	Newbill, D.J. vs Cornell (11/21/14)
FT MADE	12	Newbill, D.J. vs Akron (11/25/14)
FT ATTEMPTS	15	Newbill, D.J. vs Akron (11/25/14)
FT PCT (min 5)	1.000 (7-7)	Garner, Shep vs Charlotte (11/20/14)
REBOUNDS	9, 6x, last	Travis, Ross vs Akron (11/25/14)
ASSISTS	5	Newbill, D.J. vs Akron (11/25/14)
	5	Newbill, D.J. vs Fordham (11/16/14)
STEALS	4	Newbill, D.J. vs Cornell (11/21/14)
BLOCKS	2	Jack, Donovon vs USC (11/23/14)
	2	Taylor, Brandon vs Cornell (11/21/1
	2 Dickers	son, Jordan vs Morgan State (11/14/14)
TURNOVERS	4	Taylor, Brandon vs USC (11/23/14)
	4	Travis, Ross vs Fordham (11/16/14)
	4 N	lewbill, D.J. vs Morgan State (11/14/14)
MINUTES	50	Newbill, D.J. vs Charlotte (11/20/14)

HIGHS		
POINTS	106	vs Charlotte (11/20/14)
FG MADE	32	vs Charlotte (11/20/14)
FG ATTEMPTS	66	vs USC (11/23/14)
FG PCT.	.492 (32-65)	vs Charlotte (11/20/14)
3FG MADE	10	at Bucknell (11/28/14)
3FG ATTEMPTS	27	FORDHAM (11/16/14)
3FG PCT.	.625 (10-16)	at Bucknell (11/28/14)
FT MADE	33	vs Charlotte (11/20/14)
FT ATTEMPTS	46	vs Charlotte (11/20/14)
FT PCT.	.955 (21-22)	vs Cornell (11/21/14)
REBOUNDS	51	vs USC (11/23/14)
ASSISTS	16	at Bucknell (11/28/14)
STEALS	8	FORDHAM (11/16/14)
	8	MORGAN STATE (11/14/14)
BLOCKS	6	AKRON (11/25/14)
	6	FORDHAM (11/16/14)
TURNOVERS	17	FORDHAM (11/16/14)
FOULS	24	at Bucknell (11/28/14)
	24	vs Charlotte (11/20/14)

LOWS		
POINTS	48	MORGAN STATE (11/14/14)
FG MADE	17	FORDHAM (11/16/14)
FG ATTEMPTS	52	vs Cornell (11/21/14)
FG PCT.	.273 (18-66)	vs USC (11/23/14)
3FG MADE	3	MORGAN STATE (11/14/14)
3FG ATTEMPTS	16	at Bucknell (11/28/14)
3FG PCT.	.167 (3-18)	MORGAN STATE (11/14/14)
FT MADE	9	MORGAN STATE (11/14/14)
FT ATTEMPTS	12	MORGAN STATE (11/14/14)
FT PCT.	.632 (12-19)	FORDHAM (11/16/14)
REBOUNDS	26	at Bucknell (11/28/14)
ASSISTS	7	AKRON (11/25/14)
	7	MORGAN STATE (11/14/14)
STEALS	4	at Bucknell (11/28/14)
	4	vs Cornell (11/21/14)
BLOCKS	1	vs Charlotte (11/20/14)
TURNOVERS	10	AKRON (11/25/14)
FOULS	14	vs Cornell (11/21/14)
	14	vs USC (11/23/14)

PLAYER HIGI	4S	
POINTS	26	Ogbueze, Braxton vs Charlotte (11/20/14)
FG MADE	9	Thorne Jr., Mike vs Charlotte (11/20/14)
FG ATTEMPTS	15	Robotham, Noah vs Akron (11/25/14)
	15	Reinhardt, Katin vs USC (11/23/14)
	15	Thorne Jr., Mike vs Charlotte (11/20/14)
FG PCT (min 5)	.714 (5-7)	Foulland, Nana at Bucknell (11/28/14)
3FG MADE	4	Azzinaro, John at Bucknell (11/28/14)
	4	Reinhardt, Katin vs USC (11/23/14)
	4	Hatter, Robert vs Cornell (11/21/14)
3FG ATTEMPTS	10	Reinhardt, Katin vs USC (11/23/14)
3FG PCT. (min 2)	.750 (3-4)	Hass, Chris at Bucknell (11/28/14)
FT MADE	12	Cancer, Galal vs Cornell (11/21/14)
FT ATTEMPTS	12	Cancer, Galal vs Cornell (11/21/14)
	12	Thorne Jr, Mike vs Charlotte (11/20/14)
FT PCT (min 5)	1.000 (12-12	cancer, Galal vs Cornell (11/21/14)
	1.000 (11-11) Ogbueze, Braxton vs Charlotte (11/20/14)
	1.000 (5-5)	Hatter, Robert vs Cornell (11/21/14)
	1.000 (5-5)	Benkovic, Ivan vs Charlotte (11/20/14)
REBOUNDS	16	Thorne Jr., Mike vs Charlotte (11/20/14)
ASSISTS	6	Cherry, Devin vs Cornell (11/21/14)
STEALS	5	Pretlow,Donte vs Morgan State (11/14/14)
BLOCKS	3	Jovanovic, Nikola vs USC (11/23/14)
	3	Rhoomes, Ryan vs Fordham (11/16/14)
TURNOVERS	5	Pretlow,Donte vs Morgan State (11/14/14)

THE LAST TIME PENN STATE ...

TEAM WON/LOST	
BEAT TOP 25 TEAM	2/27/14 vs. No. 22 Ohio State (65-63)
BEAT TOP 25 TEAM ROAD	1/29/14 at No. 24 Ohio State (71-70(ot))
BEAT TOP 10 TEAM	2/1/09 at No. 9 Michigan State (72-68)
BEAT TOP 5 TEAM	2/27/13 vs. No. 4 Michigan (84-78)
BEAT a BIG TEN TEAM by 20+	3/6/14 at Northwestern (59-32)
WON IN OVERTIME	1/29/14 at No. 24 Ohio State (71-70(ot))
LOST IN OVERTIME	11/20/14 vs. Charlotte (106-97 (2ot))
PLAYED DOUBLE OVERTIME	11/20/14 vs. Charlotte (L, 106-97 (2ot))
CAME FROM 10+DOWN TO WIN	11/25/14 vs Akron (78-72) (-14)
WON BIG TEN ROAD	3/6/14 at Northwestern (59-32)
WON Top 25 BIG TEN ROAD	1/29/14 at No. 24 Ohio State (71-70(ot))
WON NON-CONFERENCE ROAD	12/11/13 @ Duquesne (68-59)
WON NON-CONFERENCE NEUTRAL	11/23/14 vs. Southern California (63-61), Charleston Classic
LOST BIG TEN AT HOME	3/2/14 vs. Wisconsin (71-66)
LOST NON-CONFERENCE AT HOME	12/14/13 vs. Princeton (71-69(ot)) - at Rec Hall

TEAM SCORING

SCORED 100+	12/19/09 vs. Gardner-Webb (104)
ALLOWED 100+	11/20/14 vs. Charlotte (106)
SCORED 90+	11/20/14 vs. Charlotte (97)
ALLOWED 90+	11/20/14 vs. Charlotte (106)
SCORED 80+	11/28/14 at Bucknell (88)
SCORED 80+ IN BIG TEN	2/27/13 vs. No. 4 Michigan (84)
CONSECUTIVE GAMES SCORING 80+	

CONSECUTIVE GAMES SCORING 80+		
3, 11/24 vs. Longwood (93), 11/26 vs. Monmouth (84), 11/29 vs. St. John's (89)		
SCORED UNDER 50	3/2/13 @Minnesota (44)	
SCORED UNDER 40	3/11/11 @ BTT v. Wisconsin (36)	
SCORED 60+ IN A HALF	12/19/09 vs. Gardner-Webb (60 2nd)	
SCORED 50+ IN A HALF	12/22/13 vs Mount St. Mary's (55, 2nd half)	
BENCH SCORED 50+	12/7/05 vs. UMKC (50)	
OPP SCORED 45 OR LESS	3/6/14 at Northwestern (32)	
CONSECUTIVE OPP BELOW 45	2009 @Temple (45) & UMBC (42)	
OPP SCORED 40 OR LESS	3/6/14 at Northwestern (32)	
CONSECUTIVE OPP BELOW 40	2007 vs. Princeton (38) & Denver (39)	
OPP SCORED 10 OR LESS IN HALF	12/15/07 Denver (10)	

NOTING THE BJC

(arena records: page 155 of team guide)

RECORD IN BJC:

175-109 (18th Season) (61%) (283 games) **OPENED:** Jan. 11, 1996 vs. Minnesota (W, 76-51) **CAPACITY:** 15,261

MOST CONTESTS IN A SEASON: 20 (2008-09)
100TH WIN: 56-55 over Hartford, Dec. 6, 2006
LONGEST WIN STREAK: 14; 1/11/96 - 12/27/97
SEASON HOME WINS RECORD: 17-3 (2008-09)
SEASON REST START: 8-0, 2007-08 8, 1996

SEASON BEST START: 8-0, 2007-08 & 1996 TOP SEASON WIN MARKS:

17-3 (2008-09); 13-4 (2007-08);

13-4 (1999-2000); 13-5 (2010-11); 12-2 (1997-98);

TOP SEASON WIN PERCENTAGES:

100.0, 8-0 (1996) .862, 17-3 (2008-09) .857, 12-2 (1997-98)

TOP 10 CROWDS:

1. 15,472 vs. Purdue, 2/1/1997 2. 15,464 vs. Indiana, 1/26/1997 3. 15,455 vs. Ohio State, 3/1/1999 4. 15,435 vs. Ohio State, 2/27/1999 5. 15,420 vs. Indiana, 1/8/2000 6. 15,403 vs. No. 1 Ohio State 3/1/2011 7. 15,389 vs. Northwestern, 2/15/1997 8. 15,377 vs. Michigan State, 2/24/2001 9. 15,355 vs. Indiana, 1/31/1999 10. 15, 232 vs. Indiana, 2/3/2001

TOP CROWDS BY SEASON

2012-13: 11,212 vs. No. 14 Ohio State 1/26 2011-12: 13,103 vs. Nebraska, 2/11 2011-12: 15,403 vs. No. 1 Ohio State, 3/1 2009-10: 14,017 vs. Michigan State, 2/13 2008-09: 15,035 vs. Indiana, 2/28 2007-08: 11,159 vs. Michigan State, 2/2

TEAM SHOOTING

SHOT 60%+ FG	11/25/09 vs. Sacred Heart (63.8)
SHOT 60%+ FG IN BIG TEN	1/3/06 vs Northwestern (64.0)
SHOT 50%+ FG IN BIG TEN	3/6/14 at Northwestern (50.0)
SHOT 70% IN HALF	12/30/06 vs. VMI (70.3, 26-37)
SHOT UNDER 30%	3/2/13 @Minnesota (27.1, 13-48)
SHOT 70%+ FROM 3PT	12/28/05 vs. St. Francis (75.0, 9-12)
SHOT 60%+ FROM 3PT	11/28/10 vs. Furman (12-19, 63.2%)
SHOT 50%+ FROM 3PT	11/28/14 at Bucknell (8-15, 53.3%)
SHOT 95%+ FROM FT	3/13/11 vs Ohio State (9-9, 100%)
SHOT 85%+ FROM FT	3/13/14 vs. Minnesota (13-14, 92.9%)
SHOT 50% OR LESS FT	1/3/12 @ Wisconsin (0-1, 0.0%)
OPP SHOT 60%+ FG	11/13/13 vs. Bucknell (60.9)
OPP SHOT BELOW 30% FG	11/16/14 vs. Fordham (29.3%)

TEAM REBOUNDING

12/11/11/12/2001/2011/4	
50+ REBOUNDS	12/29/12 vs. Duquesne (50)
45+ REBOUNDS	11/20/14 vs. Charlotte (46)
20+ OFFENSIVE REBS	12/7/11 vs. Lafayette (20)
20 OR LESS REBOUNDS	2/29/12 @ Purdue (17)
OPP LESS THAN 20 REBS	1/19/11 vs. Purdue (19)

TEAM STEALS, ASSISTS, TURNOVERS, BLOCKS

15+ STEALS	11/12/11 vs. Hartford (15)
10+ STEALS	2/12/14 at Indiana (11)
30+ ASSISTS	12/30/06 vs. VMI (36)
20+ ASSISTS	12/7/13, vs. Marshall (20)
5 OR FEWER TURNOVERS	11/29/13 vs. St. John's (4), 1/23/14 vs. Nebraska (5)
20 + TURNOVERS	12/10/11 @ Duquesne (23)
OPP 25+ TURNOVERS	11/12/11 vs. Hartford (26)
10+ BLOCKS	12/11/13 @ Duquense (13)
10 PLAYERS 10+ MINUTES	12/19/09 vs. Gardner-Webb (10)

INDIVIDUAL SCORING

INDIVIDUAL SCOTTING	
PLAYER 40+ POINTS	Jesse Arnelle (40) vs. Temple, 1/29/1955
PLAYER 35+ POINTS	D.J. Newbill (35) vs. Charlotte, 11/20/14
PLAYER 30+ POINTS	D.J. Newbill (35) vs. Charlotte, 11/20/14
3 PLAYERS 20+ POINTS	Claxton, Cornley, Hassell vs. VMI, 12/30/06
2 PLAYERS 20+ POINTS	Tim Frazier (24), D.J. Newbill (24) vs. Princeton (12/14/13)
6+ PLAYERS 10+ POINTS	12/19/09 vs. Gardner-Webb (6)
5+ PLAYERS 10+ POINTS	12/22/13 vs. Mount St. Mary's (5)

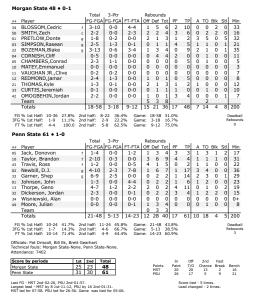
INDIVIDUAL, MISC.

PLAYER 20+ REBOUNDS	A. Johnson (20) vs. Sacred Heart, 11/27/04
PLAYER 15+ REBOUNDS	Gary Claxton (15) @Purdue, 2/18/06
PLAYER 10+ ASSISTS	Tim Frazier (13) @ Duquesne, 12/11/13
PLAYER 5+ STEALS	Jermaine Marshall (5) vs. UNH , 12/23/12
PLAYER 5+ BLOCKS	Jordan Dickerson (5) at Ohio State (1/29/14)
PLAYER 6+ THREES	Talor Battle (6) @Michigan State (2/1/09)

BOX SCORES

Game 1: Penn State 61, Morgan State 48

Nov. 14, 2014 @ Bryce Jordan Center, University Park, Pa.



UNIVERSITY PARK, Pa. - Behind a trio of double-digit scorers, Penn State men's basketball (1-0) earned a 61-48 season-opening victory against Morgan State (0-1) Friday evening at the Bryce Jordan Center. Senior D.J. Newbill (Philadelphia, Pa.) scored 17 points, while freshman Shep Garner (Chester, Pa.) added 14.

Morgan State was led by Cedric Blossom's 10 points and Blake Bozeman's 9. The Bears shot just 18 of 58 from the field and were only 3 of 18 on their 3-point attempts.

Tied at 4-4 in the opening half, Morgan State used a 12-4 run to go up by as many as eight, 16-8, with 9:41 remaining in the frame. Penn State rallied back with a 12-2 stretch to lift the Nittany Lions on top, 21-18, with six minutes left in the period. The Bears answered with a 5-2 strike to keep the frame knotted, 23-23, but PSU regrouped with an 8-2 run to go up by as many as six, 31-25, heading into the intermission.

Garner came out firing to start the second half with his first 3-pointer for a nine-point Penn State lead. Bolstering the lead to as many as 16 in the second half, the Nittany Lions did not let the advantage dip below 10 as PSU powered to a 61-48 win.

POSTGAME NOTES

- Penn State has now won its last 10 season openers. Having not lost a season-opening contest since 2004, the win also marks the fourth consecutive for head coach Patrick Chambers.
- Penn State moves to 89-30 all-time in season openers and 79-10 in yearly home openers.
- The Nittany Lions improve their advantage to 5-0 in all-time series against Morgan State.
- Penn State moves to 13-1 all-time against current squads in the Mid-Eastern Athletic Conference.
- Shep Garner made his first collegiate start for the Nittany Lions against
 Morgan State. Garner is the first true freshman to start in a season
 opener since Trey Lewis in 2011, who made his rookie debut for the
 Nittany Lions Nov. 12, 2011 vs. Hartford. Both Garner (14) and Lewis
 (17) recorded double figure scoring in their debut outings for PSU.
- D.J. Newbill hit the court for his 66th consecutive start in the Blue and White, as he's started every single contest since arriving on campus as a sophomore transfer.
- With 17 points, Newbill recorded his 10th consecutive double-digit scoring outing, having posted double figures in every game since notching 22 against lowa Feb. 15, 2014.
- With 1,125 career points, Newbill needs just 14 more points to move to No. 20 on the Penn State all-time career scoring list.
- Geno Thorpe set a career-high mark with 11 points against Morgan State breaking his previous high (9) that he set last season against Ohio State (2/27/14).

Game 2: Penn State 73, Fordham 54

Nov. 16, 2014 @ Bryce Jordan Center, University Park, Pa.

30 RMOOMES, Ryan r 3-6 l -0 2-2 3 5 8 3 8 0 0 0 3 3 3 5 8 S SENGFELDER, Chris r 3-6 l -2 3 6-6 4 4 8 2 10 2 1 0 0 3 3 3 5 8 S PASCHAEL, Chris r 3-6 l -2 3 6-6 4 4 8 2 10 2 1 0 0 0 3 3 3 5 PASCHAEL, Chris r 3-10 1-5 0 0 1 0 0 1 5 7 0 4 0 1 1 2 1 14 2 2 0 1 1 3 1 2 1 14 1 2 2 1 14 2 2 0 1 1 3 1 2 1 14 1 2 2 1 14 1 2 2 1 14 1 2 2 1 14 1 2 2 1 14 1 2 2 1 14 1 2 2 1 14 1 2 2 1 14 1 2 1 1 14 1 2 1 1 14 1 1 1 1
43 SEMGFELDÉR, Chris
60 ZARKOVIC, Nemanja 9 PASCHALI, Efric 9 PASCHALI
09 PASCHALL_FICE 0 3-10 1-5 0-0 1 0 1 5 7 0 4 0 1 1 2 2 MITH, Byranoin 1-5 1-4 0 -0 1 5 6 4 3 3 1 0 2 2 2 2 3 3 3 1 0 2 2 3 3 3 1 0 1 0 2 3 3 3 1 0 1 0 2 3 3 3 3 1 0 1 2 3 3 3 3 3 3 3 3 3
24 SMITH, Bryan
00 ANDERSOÑ, Antwoine 0 0-0 0-0 1-2 1 1 2 0 1 0 4 0 0 0 1 1 1 1 2 0 1 1 0 4 0 0 0 1 1 1 1 2 0 1 1 0 1 1 2 1 1 2 0 1 1 0 1 1 2 1 1 2 1 0 1 1 1 2 1 1 2 1 1 1 1 2 1 1 1 2 1 1 1 2 1 1 1 1 2 1 1 2 1 1 2 1 1 2 1 1 2 1 1 2 1 1 2 1 1 2 1 1 2 1 1
0: THOMAS, Mandell 3-12 2-7 0-1 1 4 5 3 8 1 1 0 1 12 5 EVERE, Jon 0-5 0-3 0-0 0 0 0 1 0 0 3 0 2 1 4 5 Jan 2 5 EVERE, Jon 0-6 0-5 0-3 0-0 0 0 0 0 1 0 0 0 3 0 2 1 4 5 Jan 2 5 EVERE, Jon 0-7 0-8 5 EVER
10. SEVERE, Jon 4.5 5.7
44 SUAREŽ, Manny 55 BATTEF-ASTON, Dekeb 1-6-0 0-0 0-0 0 0 0 0 0 0 0 0 0 0 0 Team Totals 17-58 8-27 12-19 14 23 37 23 54 9 17 6 8 20 F6 % 1s Haff. 6-30 20,0% 2nd haff. 11-28 39,3% Game: 17-58 29,3% 176 % 1s Haff. 13 23,1%, 2nd haff. 5-14 35,7% Game: 12-72 26 6% F7 % 1s Haff. 6-8 73,0% 2nd haff. 5-14 35,7% Game: 12-19 63,2% Penn State 73 • 2-0 Total Total Total 17-58 8-27 12-19 14 23 37 23 54 9 17 6 8 20 Rebounds F7 % 1s Haff. 6-30 20,0% 2nd haff. 5-14 35,7% Game: 12-19 63,2% Penn State 73 • 2-0 Total F6-F6-ARF-FFA F6-F6-ARF-FFA Off Def Trot F7 TP A TO Bit Stil Market 10 Total T
SS BATTEF-ASTON, Dekeb 0-0 0-0 0-0 0 2 2 0 0 1 0 0 0 0 0 0 0
Team
Totals 17-58 8-27 12-19 14 - 23 - 37 23 - 54 9 - 17 6 - 8 25 FG % 14 tithelf 6-30 20.0%; 27-04 min 11-28 29.3%; Garnet: 17-53 29.5%; FG % 14 tithelf - 31 23.1%; 27-04 min 11-28 29.3%; Garnet: 9-27 29.5%; FT % 15 tithelf - 6-8 75.0%; 27-04 min 16-11 34.5%; Garnet: 19-27 29.5%; Fenn State 73 • 2-0 Total 3-Ptr Rebounds FG-FG-FG-FG-FG-FG-FG-FG-FG-FG-FG-FG-FG-F
FG Vs Lat Naff. 6-30 20.0% 2nd haft. 11-23 39.3% Game: 17-58 20.3% Saff. 12-18 23.5% Lat Naff. 23.5% Lat Naff. 23.6% Lat Naff. 23.6% Lat Naff. 23.6% Saff. 23.6% S
Player FG-FGA FG-FGA FT-FTA Off Def Tot PF TP A TO BIK Sti M
05 Jack, Donovon f 0-0 0-0 0-0 0 4 4 2 0 0 0 1 0 1
10 Taylor, Brandon f 5-6 1-2 0-0 0 6 6 3 11 1 3 0 0 2
43 Trayis, Ross f 4-5 0-0 0-1 3 6 9 3 8 1 4 0 2 2
02 Newbill, D.J. 9 7-15 2-4 2-2 1 2 3 1 18 5 1 0 1 3 3 Garner, Shep 9 4-8 4-8 0-0 0 1 1 2 12 2 2 0 0 2
00 Banks, Payton 0-1 0-0 1-2 0 0 0 0 1 0 0 0 0
01 Johnson, John 2-8 0-2 7-11 0 2 2 0 11 3 1 0 2 2
03 Foster, Devin 0-0 0-0 0-0 0 0 0 0 0 0 0 0
13 Thorpe, Geno 1-5 0-2 2-2 1 2 3 3 4 1 3 0 2 1
21 Washington, Isajah 0-0 0-0 1-2 0 0 0 0 1 0 0 0 0
32 Dickerson, Jordan 0-2 0-0 3-4 1 2 3 4 3 0 0 0 0 1
34 Wisniewski, Alan 0-0 0-0 0-0 0 2 2 0 0 0 0 0 0
44 Moore, Julian 2-3 0-0 0-1 0 2 2 0 4 0 0 1 0 1
Team 3 2 5
Totals 25-53 7-18 16-25 9 31 40 18 73 13 14 2 7 20

UNIVERSITY PARK, Pa. - Four Nittany Lions scored in double figures as Penn State men's basketball (2-0) powered to a 73-54 victory against Fordham (1-1) Sunday evening at the Bryce Jordan Center. Senior D.J. Newbill scored 18 points, freshman Shep Garner added 12 on four 3-pointers. junior Brandon Taylor and senior John Johnson each scored 11 as the Nittany Lions sank 25 of 53 field-goal attempts and seven of 18 3-pointers. The Lions held the Rams to 17-of-55 shooting, including just 8-of-26 3-pointers.

Nemanja Zarkovic scored 14 points for Fordham and Chris Sengfelder added 10.

The Nittany Lions won the rebounding battle (40-37) and held the Rams' Eric Paschall to just seven points. Paschall, who scored 31 against New York Institute of Technology Friday night, fouled out with 12:56 remaining. Senior Ross Travis had nine rebounds and eight points.

Tied up at 10-10 in the first half after some early back-and-forth action, senior John Johnson sparked a 6-0 run with a three-point play that lifted the Nittany Lions ahead by as many as six, 16-10. The Rams cut off the streak with a free throw, but Penn State surged ahead with eight more unanswered points capped off with a dunk by Newbill to stretch the advantage to double-digits, 24-11.

POSTGAME NOTES

- PSU limited Fordham to 29.3 percent shooting from the field marking the first time that the Nittany Lions have held a team to less than 30 percent from the field since Dec. 23, 2012 against New Hampshire (22.6%).
- Four Nittany Lions recorded double-figure scoring in the win including, D.J. Newbill (18), Shep Garner (12), John Johnson (11) and Brandon Taylor (11).
- Penn State's four-guard rotation of Newbill, Garner, Thorpe and Johnson combined for 62 percent of the Nittany Lions' offense scoring 45 of 73 total points.
- The Penn State victory extended the Nittany Lion winning streak to six straight when playing on Nov. 16, as PSU moved to 7-1 all-time on the day.
- Penn State improved to 3-2 in the all-time series against the Rams in the first meeting between the two teams since 1973. The Nittany Lions also move to 1-1 at home in the series against Fordham.
- The Nittany Lions move to 113-77 all-time against Atlantic 10 teams.
 Penn State has two games remaining against A-10 opponents including Duquesne (Dec. 10) and George Washington (Dec. 14).
- With 1,141 career points, Newbill moved into 20th place all-time, passing Mark DuMars (1,139; 1959-61). He now needs 24 to move into a tie for 19th place with Carver Clinton (1964-66).
- With one block, Jack broke into Penn State's all-time Top 10 in the category. With 58 blocks he's tied for 10th on the record list with Tom Hovasse (1986-89).

Game 3: Charlotte 106, Penn State (97)

Nov. 20, 2014 @ Charleston Classic, TD Arena (Charleston, S.C.)

			Total	3-Ptr			ooun								
22	Player	_			FT-FTA					TP			Blk		Mir
05		f	2-5	0-0	0-1	2	0	2	4	4	0	0	1	0	10
10		f	6-15	4-10	3-5	1	8	9	5	19	0	1	1	0	40
43		f	3-7	0-1	0-0	5	4	9	5	6	4	3	0	2	40-
02		g	14-33	4-11	3-5	2	6	8	4	35	1	2	0	2	50
33	Garner, Shep	9	3-11	1-6	7-7	0	3	3	4	14	2	1	0	1	39
00	Banks, Payton		0-1	0-1	0-0	0	1	1	0	0	0	0	0	1	3
01	Johnson, John		1-4	1-3	0-0	1	1	2	3	3	4	3	0	1	19
13	Thorpe, Geno		2-4	1-2	9-10	0	2	2	3	14	2	0	0	1	30
32	Dickerson, Jordan		1-2	0-0	0-0	1	2	3	4	2	0	0	0	0	9
34	Wisniewski, Alan		0-0	0-0	0-0	2	0	2	0	0	0	0	0	0	6
44	Moore, Julian		0-0	0-0	0-0	0	1	1	2	0	0	1	0	0	4
_	Team	Ц				3	1	4				1		_	
	Totals		32-82	11-34	22-28	17	29	46	34	97	13	12	2	8	250
	7% 1st Half: 4-5 80.0% 2	nd	half: 15	-18 83.3	% OT:	3-5	6	0.09	i G	ame:	22-2	28 7	78.69	6	3
٠			Total	3-Ptr		Reh	ooun	ds							
	Player	П	FG-FGA	FG-FGA	FT-FTA	Off	Dof	Tot	PF	TP	Δ	TO	Blk	Stil	Mir
21		f	1-6	0-0	0-1	5	1	6	-5	2	1	3	0	0	18
12		c	9-15	0-0	5-12	3		16	3	23	0	1	0	0	4
01		q	7-11	1-3	11-11	0	2	2	2	26	3	2	0	0	37
14		g	4-7	2-3	3-4	0	2	2	5	13	4	3	0	2	26
15		g	2-9	0-3	4-5	1	6	7	5	8	5	2	0	0	20
02	DORN, Torin	7	3-7	3-5	3-4	1	3	4	1	12	1	3	0	1	33
05	WOODS, Kevshawn		4-7	2-3	1-2	0	2	2	0	11	0	1	0	1	37
11	BENKOVIC, Ivan		1-2	1-2	5-5	0	1	1	3	8	1	0	0	1	11
20	BLAKLEY, Cameron		1-1	0-0	1-2	0	2	2	0	3	0	0	1	0	16
	Team					1	4	5							
	Totals	П	32-65	9-19	33-46	11	36	47	24	106	15	15	1	5	250
3FC	% 1st Half: 6-8 75.0% 2	nd	half: 3-	-26 42.3 -10 30.0 -24 75.0	% OT:	6-1 0-1 11-1		6.2% 0.0% 8.6%	6 G	ame: ame: ame:	9-1	9 4	17.49	6 R	ebour 6
Tecl	cials: Mark Whitehead, Doug Sho nnical fouls: Penn State-None. C ndance: 2517														
	re by periods 1st		2nd OT		Total		Point		In Paint	Of T/I		2nd	Fa Bro		Bench
Don	n State 34		49 7	7	97		Point	s	Paint 28	15		hanci 15	e Bri		Bench 19
	rlotte 40	Ц	43 7	16	106		CHA		30	16		9	- 3		34

CHARLESTON, S.C. (AP) - Led by a career-high 35 points from senior D.J. Newbill, Penn State men's basketball (2-1) fell short in a 106-97, double overtime loss to Charlotte (2-0) on the road in the Charleston Classic Thursday evening at TD Arena. The Nittany Lions rallied back from behind by as many as 17 points in the second half to send the game into two overtimes.

Four Nittany Lions posted double digit scoring, led by Newbill's career-high mark. Newbill is the first Nittany Lion to notch 35 points since Pete Lisicky put up the tally against Penn in 1996. Junior Brandon Taylor finished second on the squad with 19 points, including 11 in the first half.

Sophomore Geno Thorpe finished third on the team with a career-high 14 points, while freshman Shep Garner rounded out the group with 12 points. Senior Ross Travis and Taylor led the team with nine rebounds apiece.

This one looked like a runaway with Charlotte up 63-46 with 11:46 left in regulation. But Penn State used a 37-20 run to the buzzer and tied the game on senior John Johnson's 3-pointer with 1.6 seconds left.

Penn State had a chance to win in the first overtime, but Newbill's drive to the basket with the game tied at 90-all was blocked by Cameron Blakley. Ogbueze got the 49ers going in the second extra session. Thorne added two foul shots and a jam and Charlotte was up 97-93.

POSTGAME NOTES

- Penn State erased a 17-point deficit in the second half to force the game into overtime (83-83) with a clutch three-pointer from John Johnson with two seconds remaining.
- A second overtime was forced (90-90), marking the first double-overtime game for Penn State since March 7, 2009 vs. lowa (lowa, 75-67).
- With a career-high 35 points, senior D.J. Newbill notched his first career 30-point game. The 35 points stand as the most by a Penn State player since Joe Crispin tallied 35 vs. Iowa Jan. 6, 2001.
- Newbill used 33 field-goal attempts in the process, the second-most in program history behind only Gene Harris' 37 vs. Holy Cross in 1962
- Newbill has 1,178 career points, which vaults him into 19th place on the Penn State all-time list. He needs just six more points to match Ron Brown (1972-74) for 18th all-time.
- Sophomore Geno Thorpe finished third on the team with a career-high 14 points, marking the second time this season he's reach double figure scoring.
- Senior John Johnson scored his only three points of the game with a clutch 3-pointer with two seconds remaining in regulation to send the contest into overtime.

BOX SCORES

Game 4: Penn State 72, Cornell 71

Penn State 72 • 3-1

Nov. 21, 2014 @ Charleston Classic, TD Arena (Charleston, S.C.)

re	IIII State /2 • 3-1														
			Total	3-Ptr			ounc								
::	Player		FG-FGA	FG-FGA			Def 1		PF	TP	Α		Blk	Stl	Min
05	Jack, Donovon	f	0-1	0-0	0-0	0	3	3	3	0	1	0	1	1	20
10	Taylor, Brandon	f	4-9	0-4	0-0	1	5	6	4	8	0	1	2	0	24
43	Travis, Ross	f	2-5	0-2	0-3	5	4	9	2	4	1	2	0	0	30
02	Newbill, D.J.	g	9-16	4-5	4-4	2	4	6	3	26	2	2	0	4	39
33	Garner, Shep	g	4-7	2-3	0-0	0	0	0	0	10	0	2	0	2	19
00	Banks, Payton		0-1	0-1	0-0	0	0	0	0	0	0	0	0	0	4
01	Johnson, John		6-9	1-3	4-4	0	3	3	3	17	1	0	0	0	25
13	Thorpe, Geno		1-5	0-3	4-4	2	1	3	1	6	2	2	1	2	28
32	Dickerson, Jordan		0-3	0-0	1-2	1	1	2	1	1	0	1	0	0	10
44	Moore, Julian		0-1	0-0	0-0	0	0	0	0	0	0	0	0	0	1
	Team					2	3	5				2			
	Totals		26-57	7-21	13-17	13	24	37	17	72	7	12	4	9	200
3FG FT	% 1st Half: 9-29 31.0% % 1st Half: 3-12 25.0% % 1st Half: 7-9 77.8% rnell 71 • 2-3	2no	half: 4	-28 60.7 -9 44.4 -8 75.0	1% Gar	ne:	6-57 7-21 3-17	33	.3%						Deadbal tebound 2
			Total	3-Ptr		Ret	ounc	İs							
	Plaver		FG-FGA	FG-FGA	FT-FTA	Off	Def 1	Tot	PF	TP	Α	TO	Blk	Sti	Min
00	Onuorah, David	f	0-1	0-0	0-0	0	5	5	4	0	0	0	1	0	20
32	Miller, Shonn	f	7-12	1-3	0-0	1	2	3	2	15	0	3	2	2	34
ns	Hatter, Robert	q	4-12	4-8	5-5	0	2	2	0	17	1	1	0	0	30
13	Cherry, Devin	q	4-11	1-6	2-3	0	7	7	1	11	6	3	0	0	36
23	Cancer, Galal	q	2-7	1-2	12-12	2	1	3	2	17	2	2	0	2	36
01	Smith, Darryl	,	0-0	0-0	0-0	0	0	0	0	0	0	1	0	0	0
04	LaMore, Dave		3-6	0-0	0-0	3	1	4	2	6	0	- 1	1	0	15
12	Abdur-Ra'oof, Jordan		0-0	0-0	0-0	0	0	0	0	0	0	0	0	0	1
20	Bathurst, Wil		0-0	0-0	0-0	0	0	0	0	ō	0	0	0	0	2
25	Fallas, JoJo		1-2	1-2	2-2	1	1	2	1	5	1	0	0	0	16
35	Tomic, Ned		0-1	0-0	0-0	0	0	0	2	Ö	0	1	0	Ö	7
50	Giddens, Deion		0-0	0-0	0-0	0	0	0	0	0	0	0	0	0	3
	Team					1	1	2				1			
	Totals		21-52	8-21	21-22	8	20	28	14	71	10	13	4	4	200
3FG FT Offic Tech	% 1st Half: 13-30 43.3% % 1st Half: 5-11 45.5% % 1st Half: 6-6 100.0 ials: Tony Greene, John Hamical fouls: Penn State-Non Indance:	2nd 2nd 2nd	half: 3 half: 15 , Kelly Se	If	0% Gar	ne: 2 ne: 1 ne: 2		38	.4% .1% .5%						Deadbal tebound 0
Coo	re by periods	1st	2nd Te	otal					In	0	ar .	2nd		est	
	n State	28		72			Points	5	Paint	T/		∠na Chanc			Bench
Con		37		71			PSU		30	1	0	17		4	24
-011	PLIT	٠,	J				LUR		14	1		9		2	11

Charleston, S.C. (AP) - D.J. Newbill had 26 points including the driving layup as the buzzer sounded to lift Penn State to a 72-71 victory over Cornell at the Charleston Classic on Friday night.

Last FG - PSU 2nd-00:00, COR 2nd-00:44. Largest lead - PSU by 2 1st-17:38, COR by 13 1st-05:11. PSU led for 00:07. COR led for 32:39. Game was tied for 07:10.

The Big Red (2-3) were up 71-70 with four seconds left but threw the inbounds pass into the backcourt to beat the five-second clock. Geno Thorpe picked it up and passed to Newbill on the left side. Newbill dribbled the baseline and went up for the winning shot before time ran out.

It was the first lead for Penn State (3-1) since going up 4-2 less than three minutes into the game.

John Johnson had 17 points, including a high arcing 3-pointer with 4.5 seconds left that drew the Nittany Lions to 71-70.

Galal Cancer and Robert Hatter had 17 points each for Cornell, which faces Drexel for seventh place game Sunday.

It was a dramatic change of fortune for the Nittany Lions in Charleston. They rallied from 17 points down against Charlotte on Thursday night only to fall 106-97 in double overtime.

POSTGAME NOTES

- Penn State trailed by as many as 13 before erasing an 11-point second-half deficit to earn the win with a buzzer-beating layup from D.J. Newbill.
- The 13-point deficit is the largest comeback for a win since the Nittany Lions overcame a 13-point disadvantage to defeat Indiana on the road, 66-65, Feb. 12, 2014.
- Penn State led for all of:07 in the entire contest. The game-winning bucket was its first advantage since the 17:38 mark in the first half.
- The game featured seven ties and three lead changes. Cornell led for 32:39 of the game
- Penn State moves to 6-5 all-time against the Big Red, while head coach Patrick Chambers moves to 3-0 against Cornell in his career at both Penn State and Boston University.
- With 26 points, D.J. Newbill recorded his second-consecutive 20-plus point outing this season and 22nd of his career.
- Newbill tallied 15 first-half points going 3-3 from 3-point range and 4-8 from the field. He finished the evening 4-5 from the 3-point line.
- John Johnson set a season-high mark with 17 points, shooting 6-9 from the field and 4-4 from the free-throw line.
- Thirteen of Johnson's 17 points came in the second half, including a 3-pointer with:04 on the clock to make it a one-point game, 71-70
- Shep Garner put up double-figure scoring (10) for the fourth consecutive game of his career.
- With two steals, his final steal of the evening led to Newbill's game-winning buzzer-beater.

Game 5: Penn State 72, Cornell 71

Nov. 23, 2014 @ Charleston Classic, TD Arena (Charleston, S.C.)

==	Player		FC FCA	FG-FGA	ler era	066	D-6	T-4	DE.	TP		то	DIII.	cul	Min
00	Clark, Darion	f	2-8	0-0	2-5	5	3	8	1	6	1	3	0	0	29
32	Jovanovic, Nikola	f	3-7	0-0	3-5	3	4	7	3	9	0	3	3	0	25
01	Reinhardt, Katin		4-15	4-10	2-2	0	3	3	2	14	4	2	0	0	35
11	McLaughlin, Jordan	9	4-13	2-4	2-4	3	3	6	0	12	4	3	0	3	34
30	Stewart, Elijah	9	2-7	1-6	0-0	0	2	2	1	5	1	0	1	1	26
12	Jacobs, Julian	9	1-3	0-1	0-0	2	1	3	3	2	0	1	1	0	20
14	Gavrilovic, Strahini		2-10	0-1	9-10	6	4	10	4	13	1	0	0	2	21
24	Marquetti, Malik		0-4	0-0	0-1	2	0	2	0	13	0	1	0	1	10
24	Team		0-4	0-0	0-1	8	2	10	U	U	U	1	U	1	10
_	Totals	_	18-66	7-22	18-27	29	22		14	61	11	13	5	7	200
3FC	6 % 1st Half: 3-10 30.0% 6 % 1st Half: 7-10 70.0%	2nd	half: 8- half: 4- half: 11		% Gan	ne: 1 ne: 7 ne: 1	7-22	31	.8%						Deadball ebounds 5
Pe	nn State 63 • 4-1														
			Total	3-Ptr	I		oun								
22	Player			FG-FGA						TP		TO		Stl	
05	Jack, Donovon	f	4-8	0-2	0-0	3	5	8	3	8	0	2	2	1	23
10	Taylor, Brandon	f	2-8	1-6	0-2	0	2	2	4	5	2	4	1	0	26
43	Travis, Ross	f	3-8	0-1	0-0	1	5	6	0	6	0	2	1	0	27
02	Newbill, D.J.	9	8-17	2-4	4-4	2	2	4	4	22	4	2	0	1	39
33	Garner, Shep	9	4-7	4-6	1-2	0	1	1	1	13	2	1	0	0	32
00	Banks, Payton		0-2	0-2	0-0	0	0	0	1	0	0	0	0	0	3
01	Johnson, John		0-1	0-0	0-0	1	1	2	1 2	0	0	2	0	1	15
13	Thorpe, Geno		3-7	0-1	0-0		1			6	2	1	0		21
32	Dickerson, Jordan		1-1	0-0	1-2	0	0	1	3	3	0	1	0	0	10
44	Moore, Julian		0-0	0-0	0-0	0	5		0	0	0	0	1	0	4
	Team Totals		25-59	7-22	6-10	14	23	9 37	19	63		15	5	3	200
3FC	6 % 1st Half: 13-26 50.0% 6 % 1st Half: 5-13 38.5%	2nd 2nd	half: 12 half: 2 half: 6	-33 36.4 -9 22.2 -10 60.0	l% Gan	ne: 2 ne: 3 ne: 6	5-59 7-22	42		03	10	13	5		Deadball Debounds 2
Tecl	nnical fouls: USC-None. Penn S ndance: 1220	tat	-None.	otal					In	0		2nd	Fa		
USO		0		i1			Poin	ts	Paint	T/	0 0	hance	Bre	ak	Bench
	n State 3			53			USC		20	1		23	- 4		15
ren	ii state 5	- 1	J2 C	,,,			PSU		28	1	4	10	4		9
l act	FG - USC 2nd-00:25, PSU 2nd-01	:37	v 13 1st-1									5 time d - 9 t			

Charleston, S.C. (AP) - If Penn State wanted to close the Charleston Classic with a victory, coach Pat Chambers knew D.J. Newbill would have to make the biggest plays.

Newbill came through with 16 of his 22 points in the second half in the Nittany Lions' 63-61 win over Southern Cal in Sunday's fifth place game. He finished the three games with 83 points to set the tournament scoring mark, surpassing the 78 scored by St. Joseph's Carl Jones in 2011.

Penn State opened 4-1 for the third time in Chambers' four seasons.

After the Trojans (2-3) built a 49-43 lead with just under 10 minutes left, Newbill scored 10 of Penn State's next 13 points in their go-ahead run. His second 3-pointer put the Nittany Lions ahead to stay at 56-54.

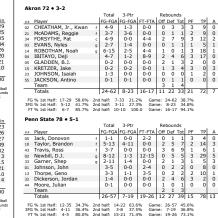
Southern Cal was still within 62-60 on Jordan McLaughlin's foul shot with 1.3 seconds left. But Shep Garner made a foul shot with 0.7 seconds left to provide the final point.

POSTGAME NOTES

- The two wins at the 2014 Charleston Classic mark the first time Penn State has won at least two games at a neutral site tournament since the 2000 ECAC Holiday Classic at Madison Square Garden. The Nittany Lions knocked off Princeton, 65-52, Dec. 26 and Hofstra, 74-71, Dec. 27 before going on to the NCAA Sweet 16 that season.
- The Nittany Lions limited the Trojans to 27.3 percent from the field marking the second time this season Penn State has held a team to less than 30 percent from the field.
- PSU matched a season-high mark with seven team 3-pointers, marking the second-consecutive game the Nittany Lions have reached the mark.
- The Nittany Lions did not attempt a free-throw until the 7:57 mark of the second half. USC had a 22-0 advantage in free-throw attempts to that point and finished with a 27-10 margin.
- With 83 points across all three games of the Charleston Classic, D.J. Newbill now holds the scoring record for the most points in tournament history. The previous record was held by Saint Joseph's Carl Jones (2011) with 78 points.
- Newbill averaged 27.7 points, 6.0 rebounds, 2.3 assists and 2.3 steals over the last three games, while shooting 50 percent from 3-point range, 47 percent from the field and 85 percent from the free-throw line.
- Shep Garner registered 12 points in the first half, shooting 4-5 from both the field and 3-point range. He concluded the night ranked second on the team in scoring with 13 points.

Game 6: Penn State 78, Akron 72

Nov. 25, 2014 @ Bryce Jordan Center, University Park, Pa.



Officials: Brian Dorsey, Chris Beaver, Glenn Mayborg echnical fouls: Akron-JOHNSON, Isaiah. Penn State-Thorpe, Geno.

Score by periods	1st	2nd	Total		In	Off	2nd	Fast	
Akron	45	27	72	Points	Paint 22	T/O	Chance	Break	Benc
Penn State	32	46	78	AKRON PSU	22 30	7	11 6	5 15	19 20
Last FG - AKRON 2nd-00:17 Largest lead - AKRON by 14	1st-06:30, P	SU by					i - 3 times nged - 3 ti		

UNIVERSITY PARK, Pa. (AP) -- Patrick Chambers made it clear to his Penn State players that their first 20 minutes of play against Akron Tuesday night were not acceptable.

His players made it clear in the second half that they heard him. D.J. Newbill scored 29 points, Penn State outscored Akron by 19 points in the second half and the Nittany Lions defeated the Zips 78-72.

Brandon Taylor was 4 of 11 from 3-point range and added 14 for the Lions, who trailed 45-32 at the half. Geno Thorpe scored 10 points. Penn State (5-1) opened the second half by holding Akron (3-2) scoreless for 6:19 and built a 47-45 lead off a 15-0 run.

Deji Ibitayo scored 17 points and Noah Robotham 16 for the Zips, but Akron's second-half shooting woes opened the door for the Nittany Lions.

The Zips, who shot 58.6 percent from the field in the first half, went 6 of 29 in the second (21.2 percent). Penn State was 14 of 22 and shot 45.6 percent overall.

The Lions also got four blocked shots from Jordan Dickerson and three more from Taylor as Penn State increased its pressure on Akron around the rim.

POSTGAME NOTES

- Penn State trailed 45-32 at the half, but came out of the break scoring 16 unanswered points and took a 48-45 lead with 13:55 left in regulation
- The game featured three ties and three lead changes with Penn State taking the lead for good with 8:56 to play (56-54).
- After allowing Akron to shoot 17-of-29 (58.6 percent) in the first half, the Nittany Lions held the Zips to 7-of-33 (21.2 percent) shooting in the second half.
- The Nittany Lions have battled back from deficits of 14 (Akron), 6 (Southern California) and 13 (Cornell) in its three-game winning streak.
- Penn State had a 46-27 advantage in the second half. The Lions are outscoring opponents 236-191 (+45) in the second frame through six games this season, opposed to being outscored 198-194 (-4) in the first period.
- Penn State improved to 5-2 all-time against Akron and 3-0 in games played at home.
- With a game-high 29 points, D.J. Newbill moved into 17th place on Penn State's career scoring list with 1,255 points.
- Newbill posted his fourth-consecutive 20-plus scoring outing and 24th of his career.
- Brandon Taylor had 14 pts, third double-figure scoring game of season.
- Four of Taylor's five field goals were from 3-point range.
- With nine rebounds, Travis moved into 13th place on Penn State's alltime rebounding list with 650 for his career.
- Dickerson posted a career-high tying six rebounds ... He also totaled a season-high four blocks, one off his career high.

BOX SCORES

Game 7: Penn State 88, Bucknell 80

Nov. 28, 2014 @ Sojka Pavilion (Lewisburg, Pa.)

10 Taylor, Brandon r 5-11 1-3 1-2 4 4 8 3 12 1 2 5 2 5 2 1 3 1 7 2 5 2 1 3 3 1 7 2 1 8 2 5 2 1 3 2 1 2 5 2 1 3 3 1 7 2 1 3 1 2 1 2 5 2 1 3 3 3 1 2 1 3 2 5 2 1 3 3 1 7 2 1 3 1 2 1 2 1 2 1 2 1 2 1 2 1 2 1 2 1		re by periods		2nd T	otai					In	0	66	2nd	E-	tze	
	5th	largest crowd in Sojka Pavilio		,												
	Tech	nnical fouls: Penn State-None.	ik, B	ernard Cl knell-Nor	inton ne.											
						™ Gan	ne: :	18-24	/:	.0%						3
															F	
		Totals		26-53	10-16	18-24	7	19	26	24	80	16	14	4	4	20
	44	Oberfeld, Ben		1-2	0-0	0-0				0	2	0	0	0	0	
	22			1-4	0-0	4-4	2	6	8	3	6	1	1	0	0	1
	12						0		1	1						
	03															
February February	00		9					2	2	2	2					1
Fe-FCA FS-FCA FT-FTA Off Def Tot PF TP A TO Bits Stl M								1	1			2	2		2	
Fe-FGA FG-FGA FT-FTA Off Def Tot PF TP A TO Bilk St M																
			-													
						l = = 1				l ne	TO		то.	DII.	CH	L
Feb.			2110		//	70 Gui		20								
															F	
		Iotais		30-54	8-15	20-26	19	23	32	23	88	6	13	4	6	20
Fe, FGA FC, FGA FC, FGA FC, FTA OT Def Tot PF TD A TO Bits Stl Miss 3ack, Donovon f 2-4 0-1 1.2 2 1 3 5 5 0 0 1 1												_		_	_	
Fe-FCA F-FCA F-FTA Off Def Tot PF TP A TO Bits Stl Mills Te-FCA F-FCA F-FTA Off Def Tot PF TP A TO Bits Stl Mills Te-FCA F-FCA F-FTA Off Def Tot PF TP A TO Bits Stl Mills Te-FCA FCA FCA FCA FCA FCA FCA FCA FCA FCA	44			1-1	0-0	0-0				1	2	0	1	0	1	
Fe,FGA FC-FGA FT-FTA OFF Def Tot PF TD A TO Bits Stl Miss Jack, Donovon f 2-4 0-1 1-2 2 1 3 5 5 0 0 1 1 1 1 1 1 1 1	32															
Feet	13							2								
FG-FGA FG-FGA FT-FTA OFF Def Tot PF TD A TO Bits Stl Miles	01	Johnson, John		1-3		4-4										
## Player FG-FGA FG-FGA FT-FTA Off Def Tot Pf TP A TO Bik Stl Mi D5 Jack, Donovon 2-4 0-1 1-2 2 1 3 5 5 0 0 0 0 1 1 D1 Taylor, Brandon 5-11 1-3 1-2 4 4 8 8 3 12 1 2 3 2 3 43 Travis, Ross 6-7 2-3 0-0 0 5 5 4 14 0 3 0 0 0 2	33	Garner, Shep	g	3-4	2-3	0-0		1	1		8					
FG-FGA FG-FGA FG-FTA Off Def Tot PF TP A TO BIK StI M S Jack, Donovon 2-44 0-1 1-2 2 1 3 5 5 0 0 0 1 M 1 10 Taylor, Brandon 5-11 1-3 1 -2 2 4 4 8 8 3 12 1 2 3 2 3 3 Travis, Boss 6-7 2-3 0-0 0 5 5 4 4 4 0 3 0 0 2	02	Newbill, D.J.	g	9-17	1-2	9-12	1	5	6	1	28	2	3	0	1	3
## Player FG-FGA FG-FGA FT-FTA Off Def Tot PF TP A TO BIK Sti Mi DS Jack, Donovon f 2-4 0-1 1-2 2 1 3 5 5 0 0 0 1 1								5					3			2
## Player FG-FGA FG-FGA FT-FTA Off Def Tot PF TP A TO BIK Stil MI	10		f		1-3	1-2						1		3	2	
	05		f													
Total 3-Ptr Rebounds		Player		FG-FGA	FG-FGA	FT-FTA	Off	Def	Tot	PF	TP	A	TO	Blk	Stl	Mi

Lewisburg, Pa. (AP) - D.J. Newbill had 28 points and Penn State pulled away late for an 88-80 victory over Bucknell on Friday. The Nittany Lions (6-1) never trailed but never led by more than 12.

Penn State 39 49 88
Bucknell 33 47 80

Largest lead - PSU 3nd-01:25, BUCKNELL 2nd-00:08
Largest lead - PSU by 12 1st-06:18, BUCKNELL None.

Largest lead - PSU by 12 1st-06:18, BUCKNELL None.

Largest lead - PSU by 12 1st-06:18, BUCKNELL None.

Bucknell (2-5) tied the game once, at 66-all, with 6:19 to play. Penn State answered with a 12-4 run and held steady from there with Newbill scoring six of the Nittany Lions' last 10 points to secure the win.

Ross Travis added 14 points, and Brandon Taylor and Geno Thorpe had 12 apiece. Penn State was 8 of 15 from 3-point range and 30 of 54 from the field.

The Bison used a 16-6 run to pull even late in the second half, but Chris Hass and John Azzinaro turned the ball over on consecutive possessions to halt the momentum.

Haas cut the deficit to 83-78 on a 3-poiner with 1:07 left and the Bison would get no closer. Penn State led 39-33 at halftime, and Newbill scored 21 of his 28 in the second half. Taylor's 3-pointer with 6:18 left in the first half gave Penn State its largest lead at 31-19. The Bison answered with nine straight points

POSTGAME NOTES

- With the 88-80 win on the road at Bucknell, Penn State improves to 6-10n the year, marking the second consecutive year PSU has opened the year with a 6-1 mark under head coach Patrick Chambers.
- The Nittany Lions are 3-1 away from the Bryce Jordan Center and 1-0 after their first true road game. The team has won their first true away game in each of the last two seasons.
- The win also extends the current Nittany Lion winning streak to four straight, marking the third consecutive season PSU has put together a four-game winning streak.
- The Nittany Lions went 30-54 from the field for a season-high 56 percent mark in the win. Penn State also made 20 of 26 attempts from the free throw line for a season-high 77 percent from the charity stripe.
- In the first half alone, Penn State shot 86 percent from the 3-point line, nailing six three's, while also shooting 54 percent from the field in the opening half.
- Penn State made eight 3-pointers for a season-high mark during regulation games. Eight treys also marks the fourth-consecutive game the Nittany Lions have netted at least seven 3's. Penn State finished the night 8-15 (53%) from 3-point range marking the first time PSU has shot 50 percent from three since 2/27/13 against Michigan (10-20, 50%).
- Ross Travis set a season-high in scoring with 14 points, finishing the evening 6-7 from the field. He reached the mark early in the first half with 12 points, shooting 5-5 from the field and 2-2 from three-point range heading into the intermission.
- DJ. Newbill had a game-high 28 points for his fifth-consecutive 20-plus scoring outing and 25th of his career.
- With 1,283 career points, Newbill moves up to No. 16 on the Penn State all-time scoring list, passing Dan Earl (1993-99). He needs just five more points to match Calvin Booth (1995-1999) for No. 15th all-time.