

# PENN STATE MEN'S VOLLEYBALL TWO-TIME NATIONAL CHAMPIONS

31 EIVA CONFERENCE CHAMPIONSHIPS | 27 EIVA CHAMPIONSHIP TITLES

#### 2016 SCHEDULE & RECORD

Overall: 16-7 (Home: 10-6, Away: 6-1) EIVA: 9-1 (Home: 4-1, Away: 5-0)

### 2016 SCHEDULE & RESULTS

#### JANUARY

PAC-12	/Big Ten Challenge (7-8)	
1/7	vs. USC	W, 3-0
1/8	vs. UCLA	L, 3-2
1/9	vs Alumni Match (South Gym)	
1/14	at Loyola	L, 3-0
1/16	at Lewis	W, 3-2
1/22	vs. BALL STATE	W, 3-0
1/23	vs. IPFW	W, 3-0
1/30	at Saint Francis (PA)*	W, 3-0

#### **FEBRUARY**

2/6	vs. MOUNT OLIVE	W, 3-0
2/12	at Harvard*	W, 3-0
2/13	at Sacred Heart*	W, 3-1
2/19	vs. NJIT*	W, 3-1
2/20	vs. PRINCETON* (South Gym)	W, 3-0
2/26	vs. CHARLESTON (WV)*	W, 3-0
2/27	vs. GEORGE MASON*	W, 3-1

#### MARCH

3/4	vs. CAL STATE NORTHRIDGE	L, 3-1
3/5	vs. LONG BEACH STATE	L, 3-1
3/18	vs. SAINT FRANCIS (PA)*	L, 3-1
3/19	vs. OHIO STATE #	L, 3-2
3/21	vs. UC IRVINE	W, 3-1
3/25	vs. LEWIS	W, 3-2
3/26	vs. LOYOLA #	L. 3-1

#### APRIL

4/1 4/2	at Princeton* at NJIT*	W, 3-1 W, 3-0
4/5	at Ohio State #	7 p.m.
4/8	vs. HARVARD*	7 p.m.
4/9	vs. SACRED HEART*	7 p.m.
4/15	at Charleston (WV)*	7 p.m.
4/16	at George Mason*	7 p.m.
4/21	EIVA Semifinals	Site of #1 seed
4/23	EIVA Championship	Site of #1 seed

#### MAY

4/29-30	NCAA Play-in mate	ch TBD
5/5	NCAA Semifinals	University Park, Pa.
5/7	NCAA Finals	University Park, Pa.

Home matches played at Rec Hall in CAPS • All times EST and subject to change • \* Indicates EIVA match • # indicates match will be aired on BTN

#### **ATHLETIC COMMUNICATIONS**

**MVB Contact: Jeff Smith** Email: jzs23@psu.edu 0: (814) 865-3613 | C: (814) 321-5119 101 Brvce Jordan Center University Park, Pa. 16801

### WEEK 14: OHIO STATE

Tuesday, Apr. 5, 2016 | Columbus, Ohio - St. John Arena

### **#11 PENN STATE VS. WEEKEND OPPONENTS**

NITTANY LIONS Record: 14-7 **EIVA:** 7-1



AVCA Rank: #11 Head Coach: Mark Pavlik Overall Record: 517-159

### **FIRST SERVE**

» Penn State hits the road again to compete against the Ohio State Buckeyes Tuesday Apr. 5 at 8 p.m. in Columbus, Ohio at St. John Arena.

**OHIO STATE** 

AVCA Rank: #2

Last Outing: 3/19/2016

Head Coach: Pete Hanson

BUCKEYES

Record: 22-3

MIVA: 13-1

Penn State recorded its 15th and 16th wins of the season this past weekend on the road against Princeton (25-13, 21-25, 25-17, 25-19) and NJIT (29-27, 25-13, 25-20) improving to 9-1 in EIVA play and 16-7 overall on the season.

» Penn State checked in at No. 11 in the latest AVCA Top 15 Coaches Poll. PSU has been in the top 15 the last 12 consecutive weeks since debuting at No. 10 in the AVCA DI-II pre-season poll. The Nittany Lions have now seen or will see a total of nine teams from the top 15 at some point during the regular season.

» Penn State currently leads the EIVA with a 9-1 record in conference play. Harvard is second in the EIVA with a record of 7-3 in conference play and 11-8 overall. NJIT is third with an EIVA record of 7-4 while Saint Francis (Pa.) rounds out the top-four with a 6-4 record in conference play

» The Nittany Lions wrapped up its February slate with a record of 7-0 during the month.

» The Nittany Lions lead the Buckeyes in the all-time series 71-30. Penn State last faced Ohio State on Mar. 19 falling to the Buckeyes in five sets.

» Penn State vs. Ohio State will be broadcast on the Big Ten Network starting at 8 p.m. ET.

» Tuesday's game will be the second Big Ten Network game of the season for the Nittany Lions who last played on BTN Mar. 26 at home in Rec Hall vs. Loyola (Chicago).

» Following a 2015 season that featured Penn State men's volleyball's 17th consecutive trip the NCAA national semifinals, the Nittany Lions return a core group of nine letterwinners and three starters this year, while welcoming four freshmen to the roster

» Penn State is ranked in the top-25 in five different team categories including top-10 rankings in Kills Per Set - 13.19 (3rd), Blocks Per Set - 2.42 (8th) and Assists Per Set - 12.43 (3rd). Individually, Chris Nugent is ranked 11th in the nation in Points Per Set (4.44) and 12th in the nation in Kills Per Set (3.81), while Matt Callaway is currently 17th in the nation in Blocks Per Set averaging 1.06. Taylor Hammond is fourth in the nation in Assists Per Set currently averaging 10.99.

» The 27-time defending EIVA champion Penn State men's volleyball team was selected as this year's EIVA preseason favorite. The Nittany Lions were voted to capture this year's championship crown by the league's seven head coaches, receiving six of a possible eight first-place votes in the preseason poll.

» The Nittany Lions will square off a total of nine teams featured in the this season's AVCA preseason poll including eight teams ranked within the top 15 and two receiving votes.

» University Park will be the site of the 2016 National Collegiate Men's Volleyball Championship, marking the sixth time in school history that Rec Hall has hosted the event. Penn State will serve as the host of the vaunted event on May 5-7, 2016. Penn State men's volleyball was selected as one of two Nittany Lion programs to host an NCAA national championship.

### **PENN STATE AT A GLANCE**

#### THE UNIVERSITY

Location: Universit	y Park, Pa. 16802
Founded:	
Enrollment:	
Colors:	Blue & White
Nickname:	Nittany Lions
Men's Volleyball Conference:	EIVA
President:	Dr. Eric Barron
Director of Athletics:	Sandy Barbour
Facility (capacity):	Rec Hall (5,812)

### **VOLLEYBALL STAFF**

Head Coach:M	lark Pavlik (22nd season)
Alma Mater:	Penn State, 1982
Overall Record (Yrs/Pct	): 519-159 (22/.765)
School Record:	same
Asst. Coaches:Co	lin McMillan (9th season)
R	yan Walthall (1st season)
Office Phone:	(814) 863-7474
Office Fax:	(814) 865-1746
Office Address:	

#### **SEASON IN REVIEW**

2015 Record:	21-10
Home: 11-2	Away: 8-6
Neutral:	
Conference record (finish):	12-0 (1st)
Home: 6-0	Away: 6-0
Final AVCA Ranking:	No. 5
Postseason Play:NCA	A national semifinal
Play-in Match:	. Win, 3-1 vs. Hawaii
Nation Semifinal:Lost	t, 3-1 vs No. 1 Lewis

#### **THE HISTORY**

First Year of Volleyball:	
All-Time Record (Years):	989-282-10
All-Time EIVA Record:	
EIVA Win Pct.:	
EIVA/ECVL Championships	
EIVA Championship Titles	
NCAA Tournament Appearances	
NCAA National Titles	1994 & 2008

### **2016 ROSTER**

No.	Name	Yr.	Pos.	Ht.	Hometown/High School (College)
1	Taylor Hammond	RS-Sr.	S	6-4	Mission Viejo, Calif./Santa Margarita Cath.
2	Zack Parik	Sr.	S	6-4	Woodridge, III./Downers Grove North
3	Frank Melvin	Fr.	OH	6-5	Mohrsville, Pa./Schuylkill Valley
4	Luke Braswell	Fr.	S	6-4	Manchester, Pa./Northeastern School District
6	Royce Clemens	RS-Fr.	L	6-1	York, Pa./Central York
7	Andrew Roberts	RS-Jr.	OPP	6-5	Grantville, Pa./Lower Dauphin
8	Jason Donorovich	Fr.	OH	6-9	Lockport, NY/Lockport
9	Lee Smith	RS-Fr.	ОН	6-6	Sewickley, Pa./Ambridge
10	Chris Nugent	Jr.	OH	6-5	Fairlawn, N.J./Fairlawn
11	Spencer Sauter	RS-Jr.	OH	6-7	Woodridge, III./Naperville North
12	Kevin Gear	RS-Fr.	MB	6-8	Rochester, N.Y./Gates-Chili
13	Matthew McLaren	RS-Fr.	OH	6-4	Aurora, Colo./Cherokee Trail
14	Jalen Penrose	RS-So.	OH	6-8	Cambridge, Mass./Cambridge Ridge & Latin
15	Aidan Albrecht	RS-So.	OH	6-6	Old Bridge, N.J./Old Bridge
16	Calvin Mende	Fr.	OPP	6-11	Redlands, CA/Redlands
17	Matt Callaway	RS-Jr.	MB	6-7	Wheaton, III./Wheaton Warrenville South
18	Matt Seifert	RS-Sr.	MB	6-10	Reading, Pa./Exeter Township

Head Coach: **Assistant Coaches:** 

Athletic Trainer:

Mark Pavlik (Penn State, 1982), 22nd year Colin McMillan (Ohio State, 2000), 9th year Ryan Walthall (Penn State, 2007), 1st Year Scott Campbell (Penn State 2008), 3rd year

ALPHABETICAL No. Name

No.	Name	Yr.	Pos.	Ht.	SP	K/S	%	A/S	SA/S	D/S	B/S
15	Aidan Albrecht	RS-So.	ОН	6-6	52	2.87	.277	0.08	0.25	1.19	0.48
4	Luke Braswell	Fr.	S	6-4	0	0.00	.000	0.00	0.00	0.00	0.00
17	Matt Callaway	RS-Jr.	MB	6-7	62	1.42	.374	0.16	0.03	0.16	1.06
6	Royce Clemens	RS-Fr.	L	6-1	86	0.01	0.00	0.48	0.00	2.40	0.00
8	Jason Donorovich	Fr.	ОН	6-9	0	0.00	.000	0.00	0.00	0.00	0.00
12	Kevin Gear	RS-Fr.	MB	6-8	44	1.23	.438	0.07	0.05	0.14	0.68
1	Taylor Hammond	RS-Sr.	S	6-4	80	0.19	.375	10.99	0.09	1.41	0.56
13	Matthew McLaren	RS-Fr.	ОН	6-4	33	0.67	.261	0.03	0.12	0.39	0.09
3	Frank Melvin	Fr.	OH	6-5	0	0.00	.000	0.00	0.00	0.00	0.00
16	Calvin Mende	Fr.	OPP	6-11	0	0.00	.000	0.00	0.00	0.00	0.00
10	Chris Nugent	Jr.	ОН	6-5	83	3.81	.300	0.12	0.31	1.23	0.59
2	Zack Parik	Sr.	S	6-4	65	0.05	111	1.52	0.08	0.40	0.06
14	Jalen Penrose	RS-So.	ОН	6-8	42	3.19	.215	0.00	0.24	1.17	0.45
7	Andrew Roberts	RS-Jr.	OPP	6-5	74	0.42	.229	0.04	0.11	0.30	0.04
11	Spencer Sauter	RS-Jr.	ОН	6-7	64	2.38	.265	0.09	0.11	1.38	0.61
18	Matt Seifert	RS-Sr.	MB	6-10	81	1.37	.435	0.11	0.09	0.22	0.94
9	Lee Smith	RS-Fr.	OH	6-6	29	2.00	.167	0.14	0.14	0.93	0.24
PEN	IN STATE TOTALS				86	13.19	.293	12.43	1.10	8.63	2.42
OPI	PONENT TOTALS				86	12.01	.251	11.36	1.14	7.59	2.12
PR	ONUNCIATIO	DNS									

Aidan	Aye-DEN
Albrecht	ALL-Breckt
Seifert	Sigh-FERT
McLaren	Mick-lair-EN
Nugent	New-gent

Jalen	Jay-LEN
Sauter	SAW-ter
Pavlik	PAV-lik

### WHAT'S HAPPENING IN THE EIVA

#### **2016 EIVA PRESEASON POLL**

#### **1. PENN STATE**

George Mason
Princeton
T4. NJIT
T4. St. Francis (Pa.)
Harvard
Sacred Heart
Charleston (W.Va.)

#### **2016 EIVA STANDINGS**

		Conf.		C	<b>)ver</b> a	all
Team	W	L	Pct.	W	L.	Pct.
PENN STATE	9	1	.900	16	7	.695
Harvard	7	3	.700	11	8	.578
NJIT	7	4	.636	8	14	.363
St. Francis (Pa.)	6	4	.600	15	8	.652
George Mason	6	4	.600	12	11	.521
Sacred Heart	4	6	.400	6	14	.300
Princeton	3	8	.272	3	<b>16</b>	.157
Charleston (W.Va.	<b>)</b> ()	12	.000	4	21	.160

### **2016 HONORS**

#### **CHRIS NUGENT**

EIVA Offensive Player of the Week (1/26) AVCA National Player of the Week (1/27) EIVA Offensive Player of the Week (2/1) EIVA Offensive Player of the Week (2/15)

#### **MATT SEIFERT**

EIVA Defensive Player of the Week (1/11)

#### **MATT CALLAWAY**

EIVA Defensive Player of the Week (2/22)

#### **2016 DOUBLE-DOUBLES**

#### **SPENCER SAUTER**

1/16	at Lewis	13 kills, 11 digs
3/25	vs Lewis	10 kills, 10 digs

#### **CHRIS NUGENT**

3/18 vs. Saint Francis (Pa.) 17 kills, 12 digs

#### **PENN STATE IN THE NATIONAL RANKINGS**

Penn State is ranked in the top-25 in five different team categories including top-10 rankings in Kills Per Set - 13.19 (3rd), Blocks Per Set - 2.42 (8th) and Assists Per Set - 12.43 (3rd). Individually, Chris Nugent is ranked 11th in the nation in Points Per Set (4.44) and 12th in the nation in Kills Per Set (3.81), while Matt Callaway is currently 17th in the nation in Blocks Per Set averaging 1.06. Taylor Hammond is fourth in the nation in Assists Per Set currently averaging 10.99.

#### PENN STATE VOTED EIVA PRESEASON FAVORITE

The 17-time defending EIVA champion Penn State men's volleyball team has been selected as the 2016 EIVA preseason favorite. The Nittany Lions were voted to capture this year's championship crown by the league's eight head coaches. Penn State received six of a possible eight first-place votes in the preseason poll, while George Mason picked up two. The Patriots are slotted to finish second, while Princeton, NJIT and St. Francis (Pa.) round out the top

five in spots three through five.

#### NITTANY LIONS PICKED 10TH IN AVCA PRESEASON POLL

Penn State, along with No. 6 Ohio State and No. 14 George Mason were the only EIVA schools to earn a spot on this year's AVCA DI-II Men's Volleyball Preseason Poll. The Nittany Lions checked in at No.10. BYU earned this year's No. 1 overall spot, while UC-Irvine grabbed the No. 2 position. Defending

NCAA national champion Loyola-Chicago checked in at No. 3, while Long Beach State and UCLA rounded out the top five at No. 4 and No. 5, respectively.

#### AVCA DIV. I-II MEN'S COACHES POLL: APRIL 4, 2016

Rank	School	Pts.	<b>Record</b>
1	BYU (9)	289	21-3
2	Ohio State (7)	273	22-3
3	Stanford (3)	263	19-3
4	UCLA (1)	254	21-5
5	Long Beach State	220	21-6
6	Pepperdine	193	13-8
7	UC Santa Barbara	182	17-9
8	Ball State	148	20-6
9	Hawai'i	145	14-11
10	CSUN	120	13-14
11	PENN STATE	109	16-7
12	Loyola-Chicago	77	17-7
13	Lewis	58	15-12
14	California Baptist	21	14-14
15	UC Irvine	18	9-18
	Peceiving Votes: G	rand Canvon	11. Saint

**Others Receiving Votes:** Grand Canyon 14; Saint Francis 11; Erskine 3; **Next Poll :** April 11, 2016

#### PSU TO HOST 2016 NCAA NATIONAL CHAMPIONSHIP

University Park will be the site of the 2016 National Collegiate Men's Volleyball Championship, marking the sixth time in school history that Rec Hall has hosted the event. Penn State will serve as the host of the vaunted event on May 5-7, 2016. Penn State men's volleyball was selected as one of two Nittany Lion programs to host an NCAA national championship. The announcement came during the 2014 NCAA announcement of its host sites through the 2017-18 season.

#### ANDERSON, HOLT, AND

#### RUSSELL SET TO REPRESENT TEAM U.S.A FOR 2016 RIO OLYMPICS

Earlier this year Nittany Lion alums Matt Anderson, Max Holt, and Aaron Russell qualified for the 2016 Olympic Games and won the FIVB World Cup Sept. 23 in Tokyo, Japan as a part of the U.S. Men's Volleyball National Team.

#### **LEADING LIONS**

Redshirt senior Matt Seifert and redshirt junior Matt Callaway have been voted as the two team captains for the 2016 season. Seifert is no stranger to the leadership role, having served as one of two team captains during the 2014 & 2015 seasons.

### **PSU IN THE 2016 NATIONAL STANDINGS**

\*As of 4/3/2016

TEAM				
Rank	Catego	ory		Stat
3	Assists	Per Se	t	12.43
8	Blocks	Per Set	t	2.42
3	Kills Pe	er Set		13.19
15	Hitting	Percen	tage	.293
17	Digs P	er Set		8.63
32	Aces P	er Set		1.10
INDIVIDUA	L			
Category		Rank	Name	Stat
Points Per	Set	11	Chris Nugent	4.44
Kills Per S	et	12	Chris Nugent	3.81
Digs Per S	et	13	Royce Clemens	2.40
Assists Pe	r Set	4	Taylor Hammond	10.99
		47	Zack Parik	1.52
Aces Per S	iet	41	Chris Nugent	0.31
Blocks Per	Set	17	Matt Callaway	1.06
		32	Matt Seifert	0.94
Hitting Per	centage	42	Chris Nugent	.300

### IN THE 2016 EIVA STANDINGS

TEAM				
Rank	Catego	ry		Stat
1	Assists	Per Se	t	12.43
1	Kills Pe	r Set		13.19
2	Digs Pe	r Set		8.63
2	Hitting	Percen	tage	.293
5	Aces Pe	er Set		1.10
1	Blocks	Per Set		2.42
INDIVIDUA	L			
Category	-	Rank	Name	Stat
Assists Per	Set	1	Taylor Hammond	10.99
Kills Per Se	et	2	Chris Nugent	3.81
Points Per	Set	1	Chris Nugent	4.44
Hitting Per	centage	4	Chris Nugent	.300
Digs Per Se	et	3	Royce Clemens	2.40

### PAVLIK KNOWS HOW TO WIN

In his 22nd year at the helm of the program, head coach Mark Pavlik has amassed over 500 wins. Pavlik has recorded twelve wins in the 2016 campain totaling 519 for his career.

#### WHO'S BACK?

PSU returns three of its starters from a year ago, with graduating senior, three time EIVA Player of the Year and three-time first team AVCA All-American, Aaron Russell, as one of three seniors lost from last years team. Along with Russell, Conner Curry and Nick Goodell finished up their careers in the blue and white.

#### **FRESH FACES ON THE COURT IN 2016**

The defending EIVA champion men's volleyball team returns a core group of nine letterwinners and three starters this year, while welcoming four freshmen to the roster. The new additions include 6-11 opposite hitter Calvin Mende from Redlands, Calif., Jason Donorovich, a 6-9 outside from Lockport, N.Y., Luke Braswell, a 6-4 setter from Manchester, Pa., and Frank Melvin, a 6-5 outside from Mohrsville, Pa.

### WHAT'S NEXT?

Penn State will return to Rec Hall for matchups with EIVA foes Harvard and Sacred heart Friday Apr. 8 and Saturday Apr. 9, respectively with match times slated for 7 p.m. ET.



PENN STATE VOLLEYBALL | @PennStateMVBALL

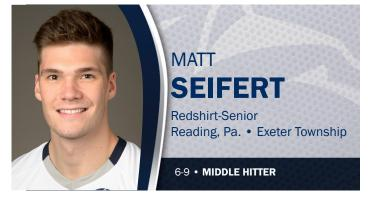
NATIONAL COLLEGIATE

CHAMPIONSHIP

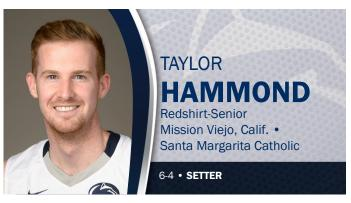
**UNIVERSITY PARK. PA** 

May 5-7, 2016

VOLLEYBALL



2015 (Redshirt-Junior): Played in 23 of the team's 31 matches during the 2015 season, starting every game he played in ... Finished third on the team in blocking with 58 total blocks, averaging 0.67 blocks per set ... Had four kills and three blocks against No. 8 UC Irvine (1/8) ... Tallied one kill, one ace and two blocks against No. 10 Hawaii (1/9) ... Had a season-high nine kills at Ball State (1/16), adding a teamhigh three blocks ... Posted a season-high four blocks against Mount Olive (1/30) ... Made his return to the court against No. 7 USC (3/11), tallying three digs and three blocks ... Posted five kills on .714 hitting with no errors against CSUN (3/14), adding four blocks ... Tied for first on the team with three blocks against No. 11 OSU (3/21) ... Led the team with four blocks against Princeton (3/27) ... Had four kills on .500 hitting and three blocks against NJIT (3/28) ... Recorded four kills on five perfect swings at George Mason (4/4) ... Totaled five kills and four blocks against Sacred Heart (4/11) ... Had five kills at Princeton (4/17) and five kills on five perfect swings at NJIT (4/18) ... Led the team with five blocks at Saint Francis (4/25) ... Had six kills on seven perfect swings in the EIVA semis against Princeton (4/29) ... Posted four kills in the EIVA finals vs. GMU (5/1) ... Posted three kills, two digs and a team-high four blocks in the NCAA play-in against No. 4 Hawaii (5/5) ... Had three kills and a team-high four blocks in the NCAA national semifinals against No. 1 Lewis (5/7).



2015 (Redshirt-junior): Averaged 10.99 assists per set during the year, which closed out the season ranked first in the EIVA and fifth nationally ... Helped the team to a .283 hitting clip, which ranked first in the conference and ninth nationally ... Second Team All-EIVA ... Dished out 33 assists against No. 8 UC Irvine (1/8) ... Had 24 assists, two digs and a block at No. 10 Hawaii (1/9) ... Dished out a career-high 60 assists to go along with five digs at Ball State (1/16) ... Recorded a double-double with 47 assists and a career-high 14 digs vs. No. 1 Loyola (1/23) ... Paced the team to a season-high .425 hitting clip vs. Mount Olive (1/30), adding a team-high nine digs ... Directed the team to a .500 hitting percentage against Erskine (2/6), matching a career-high mark with three blocks ... Recorded a career-high five blocks at No. 12 Ohio State (2/10) ... Paced the team to a .375 hitting clip at No. 2 Lewis, dishing out 43 assists (2/20) ... Directed the offense to a .403 hitting percentage at Sacred Heart (2/27), collecting seven digs ... Paced the team to a .422 hitting clip at No. 7 USC (3/10) ... Tallied a career-high 61 assists against No. 11 Ohio State (3/21) ... Had five blocks vs. NJIT (3/28) ... Paced the team to a .520 hitting clip at GMU (4/4) ... Totaled 56 assists and nine digs vs. Harvard (4/10) ... Posted two aces and three blocks vs. Sacred Heart (4/11) ... Paced the team to a .359 hitting clip at NJIT (4/18), passing out 41 assists ... Directed the team to .333 hitting at Saint Francis (4/25) ... Led the team to .500 hitting in the EIVA semis vs. Princeton (4/29) and in the EIVA finals against GMU (5/1) ... Dished out 54 assists in the NCAA play-in against No. 4 Hawaii (5/5), adding four digs and three total blocks ... Led the team with eight digs and 38 assists in the NCAA national semifinals against No. 1 Lewis (5/7).

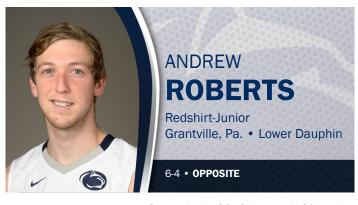
#### **2016 SEASON HIGHS**

Kills:	10, 3x last vs. Princeton (4/1)
Attacks:	15, 2x last vs. Princeton (4/1)
Hitting Percentage:	
Aces:	

Kills:	2, 3x last vs. UC Irvine (3/21)
Attacks:	
Hitting Percentage:	1.000 (2-0-2) vs. CSUN (3/4)
Assists:	61 at Lewis (1/16)
Aces:	1, 7x last vs. NJIT (4/2)
Digs:	11, 2x last vs. CSUN (3/4)
Blocks:	4, 5x last vs. UC Irvine (3/21)



**2015** (Junior): Saw action in 28 of the team's 31 matches during the 2015 season ... Made his 2015 debut against No. 8 UC Irvine (1/8) ... Posted seven assists and one dig at No. 10 Hawaii (1/9) ... Had one ace at Ball State (1/16) ... Posted one dig against Erskine (2/6) ... Recorded a season-high 12 assists and two digs at No. 1 Loyola (2/21) ... Had one ace against CSUN (3/13) ... Logged on ace against NJIT (3/28) ... Matched a career-high mark with two aces against Harvard (4/10) ... Recorded one ace against Sacred Heart (4/11) ... Logged a season-high 16 assists at Princeton (4/17), adding three digs and a solo stuff ... Had three assists at Saint Francis (4/25) ... Had one dig in the EIVA semifinals against Princeton (4/29) ... Had one dig in the NCAA play-in match against No. 4 Hawaii (5/5) ... Had one assist in the NCAA national semifinal match against No. 1 Lewis (5/7).



**2015 (Redshirt-Sophomore):** Saw action in 24 of the team's 31 matches this season ... Tied for first on the team with a career-high two aces against No. 8 UC Irvine (1/8) ... Had one dig at No. 10 Hawaii (1/9) and at No. 13 IPFW (1/13) ... Matched a career-high mark with two aces in the EIVA opener against Saint Francis (1/31) ... Recorded one dig at No. 1 Loyola (2/21) ... Played in the NCAA national semifinal match against No. 1 Lewis (5/7).

#### **2016 SEASON HIGHS**

Kills:1, 3x	last vs. SFU (3/18)
Attacks:	5 vs. UCLA (1/8)
Hitting Percentage:	. Charleston (2/26)
Assists:	27 vs. Loyola (3/26)
Aces:	s. Ball State (1/22)
Digs:4, 2x la	st vs. Loyola (3/18)
Blocks:	

Kills:	
Attacks:	
Hitting Percentage:	
Assists:	2 vs. Ohio State (3/19)
Aces:	
	6 vs. IPFW (1/23)
Blocks:	



2015 (Redshirt sophomore): Started all 31 matches for the Nittany Lions during the 2015 season ... Finished first on the team in blocks with 92 total blocks, averaging 0.81 per set ... Had three kills on .500 hitting and two blocks against No. 8 UC Irvine (1/8) ... Totaled five kills and a team-high four blocks at No. 10 Hawaii (1/9) ... Finished tied for second on the team with two blocks at No. 13 IPFW (1/17) ... Ranked second on the team with four blocks against No. 1 Loyola (1/23) ... Had a career-high 11 kills on .562 hitting against No. 2 Lewis (1/24) ... Served up a career-high two aces against Mount Olive (1/30) ... Matched a season- high mark with four blocks against George Mason (2/14) ... Had five kills and three digs at No. 1 Loyola (2/21) ... Had five kills on .625 hitting and three blocks at No. 7 USC (3/10) ... Posted five kills and three blocks against CSUN (3/13) ... Matched a career-high mark with seven blocks at No. 7 LBSU (3/14) ... Put down seven kills and five digs against No. 11 OSU (3/21) ... Had seven blocks vs. NJIT (3/28) ... Notched five kills on seven perfect swings at GMU (4/4) ... Recorded five kills and five digs vs. Harvard (4/10) ... Posted a career-high 12 blocks vs. Sacred Heart (4/11) ... Recorded a team-high seven blocks at Princeton (4/17) ... Had four kills on nine perfect swings at Saint Francis (4/25) ... Posted four kills on six perfect swings in the EIVA semis vs. Princeton (4/29) ... Totaled a match-high five blocks in the EIVA finals vs. GMU (5/1) ... Had three blocks in the NCAA play-in against No. 4 Hawaii (5/5) ... Recorded three kilss, two digs and two total blocks in the NCAA national semifinals against No. 1 Lewis (5/7).



**2015 (Redshirt-Sophomore):** Played in 10 matches during the 2015 season, making five starts ... Had one ace and three blocks against No. 8 UC Irvine (1/8) ... Matched a career-high mark with seven kills on .462 hitting at No. 10 Hawaii (1/9), while also adding seven digs ... Had a career-high night with nine kills and 10 digs at Ball State (1/16) ... Recorded a career-high 14 kills against No. 1 Loyola (1/30), adding nine digs and a team-high five blocks ... Posted four kills and five digs at No. 2 Lewis (2/20) ... Notched five digs and three kills at No. 1 Loyola (2/21).

2016 SEASON HIGHS	
Kills:	
Attacks:	
Hitting Percentage:	
Assists:	
Aces:	
Blocks:	

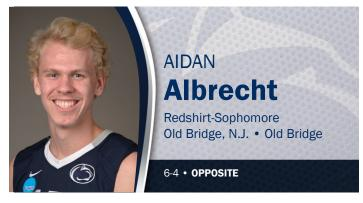
Kills:	
Hitting Percentage:	
Assists:	1, 5x last vs. Loyola (3/26)
Aces:	1, 7x last vs. Loyola (3/26)
Digs:	
Blocks:	5 vs.Princeton (4/1)



2015 (Sophomore): Played in 29 of the team's 31 matches this season, making 26 starts ... Second Team All-EIVA ... 2015 EIVA Championship All-Tournament team ... Closed out the year ranked third on the team with 221 kills, averaging 2.40 per set ... Also finished second on the team in aces, totaling 26 ... Had two kills on .333 hitting against No. 8 UC Irvine (1/8) ... Played at No. 10 Hawaii (1/9) ... Had a career-high five kills at No. 13 IPFW (1/17) ... Had a career-high performance against Mount Olive (1/30), leading the team with 16 kills, three aces, five digs and two blocks ... Set a career-high mark with seven aces in the EIVA opener against Saint Francis (1/31) ... Tied for first on the team with 12 kills against Erskine (2/6), adding two aces and a career-high five blocks ... Had two kills and one dig at No. 1 Loyola (2/21) ... Tied for first on the team with 11 kills at Sacred Heart (2/27) ... Posted a team-high three aces and a career-high eight digs at Harvard (2/28) ... Had nine kills and eight digs at No. 7 USC (3/10) ... Logged 11 kills, four digs and three blocks at No. 8 LBSU (3/14) ... Totaled nine kills and seven digs against No. 11 Ohio State (3/21) ... Logged 10 kills, nine digs and three blocks against NJIT (3/28) ... Had 10 kills at GMU (4/4) ... Notched 12 kills and six digs vs. Harvard (4/10) ... Recorded eight kills on .545 hitting vs. Sacred Heart (4/11) ... Had nine digs and six kills at Princeton (4/17) ... Tallied 10 kills on .389 hitting at NJIT (4/18), adding four digs ... Posted 14 kills on .623 hitting in the EIVA finals vs. GMU (5/1), adding six digs and two aces ... Finished third on the team with 15 kills in the NCAA play-in against No. 4 Hawaii (5/5) ... Had 12 kills and nine digs in the NCAA national finals vs. No. 1 Lewis (5/7).

#### PERSONAL

Born Spencer James Sauter on Aug. 18, 1994 in Woodridge, III. ... parents are Jim and Kristi Sauter ... had two sisters, Nikki Potts and Sidney (20) ... sister, Sidney, played volleyball at West Virginia ... sister, Nikki, was a professional snowboarder ... father, Jim, player professional basketball ... majoring in business.



**2015 (Redshirt freshman):** Started eight matches during the 2015 season ... Made his collegiate debut with two kills, two blocks and one dig in the 2015 EIVA opener against Saint Francis (1/31) ... Recorded his second consecutive start against Erskine (2/6), posted two kills and a season-high four blocks ... Posted a career-high five kills against George Mason (2/14) ... Matched a career-high mark with five kills and three blocks at No. 1 Loyola (2/21).

#### 2014 (Freshman): Redshirt season.

#### **HIGH SCHOOL**

A three-year letter winner at Old Bridge High School and team captain during his senior season ... Collected MVP honors both junior and senior year ... Earned Greater Middlesex Conference All-League Honors both junior and senior year ... Member of the 2012 Boys' Youth National Team and 2013 member of the Boys Youth National Training Team ... Earned N.J. First Team All-State honors in 2012 and 2013 ... Named the 2013 N.J. Player of the Year... Played club for Warren SixPak.

#### PERSONAL

Born Aidan Thomas Albrecht on April 17, 1995 in New Brunswick, N.J. ... Parents are Todd and Kimberly Albrecht...has two brothers, Colin and Logan ... bother, Logan, is a student at Rutgers.

#### **2016 SEASON HIGHS**

Kills:	
	600 (11-2-15) vs. Ball State (1/22)
Assists:	
Aces:	
Digs:	
Blocks:	

Kills:	
Attacks:	
Hitting Percentage:	474 (13-4-19) at Harvard (2/12)
Assists:	
Aces:	
Digs:	
Blocks:	4, 2x last vs. NJIT (4/2)



### JALEN PENROSE Redshirt-Sophomore

Cambridge, Mass. • Cambridge Rindge and Latin School

### 6-7 • OUTSIDE HITTER

2015 (Freshman): Played in 25 of the team's 31 matches this season, making seven starts ... Finished fifth on the team with 128 kills, averaging 1.97 per set ... Had one kill in his collegiate debut vs. No. 8 UC Irvine (1/8) ... Had one dig at Ball State (1/16) and Three kills and one dig at No. 13 IPFW (1/17) ... Posted a then-career-high 10 kills at No. 10 Loyola (2/21), adding three digs and one block ... Had six kills and six digs against CSUN (3/13) ... Tallied a career-high four aces and eight digs to go along with nine kills at No. 8 LBSU (3/14 ... Logged 19 kills on .230 hitting against No. 11 Ohio State (3/21) ... Recorded 10 kills on .571 hitting against Princeton (3/27) ... Posted a career-high 21 kills on .308 hitting against NJIT (3/28), adding five digs and three blocks ... Finished second on the team with 13 kills on .450 hitting with two aces and four digs at GMU (4/4) ... Finished second on the team with 16 kills against Harvard (4/10) ... Had three blocks, including two solo stuffs vs. Sacred Heart (4/11) ... Recorded seven kills on .500 hitting at Princeton (4/17), adding four digs ... Played in the NCAA play-in match against No. 4 Hawaii (5/5) ... Had two blocks in the NCAA national semifinal match against No. 1 Lewis (5/7).

#### **HIGH SCHOOL**

A two-year team captain and MVP at Cambridge Rindge & Latin School in Cambridge, Mas ... Competed in the Dual County League as a three-time All-Star... Recipient of 2012 and 2013 Boston Globe & Boston Herald All Scholastics honors... Helped guide his team to the 2012 State Championship title ... Became a member of his school's 1,000 point club, finishing his interscholastic career with 1,422 total kills ... Played club for Beantown Volleyball... Helped the team to a 2013 NERVA Regional Championship title ... Also earned one letter in basketball

#### PERSONAL

Born Jalen Penrose on December 9, 1994 in Boston, Mass. ... Parents are Corey Penrose and Kelley Leary.



2015 (Freshman): Redshirt season.

#### **HIGH SCHOOL**

The two-time Gates-Chili High School MVP served as team captain his senior year ... Earned First Team All-League honors his junior and senior year and Second Team All-League accolades his sophomore year... A member of the Sectional All-Tournament Team both junior and senior year... An All-Greater Rochester (AGR) selection his senior year and an honorable mention in his junior year... Guided his team to the Division II Championship ... Earned the Scholar-Athlete his senior year... Played club for Victor Volleyball Club ... Earned two letters on the tennis team, garnering MVP honors his senior year.

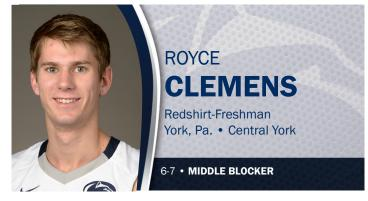
#### PERSONAL

Born Kevin Robert Gear on December 6, 1994 in Rochester, NY. ... Parents are Steven and Christine Gear ... Has one brother, Kyle, and one sister, Shelby... Majoring in engineering.... Sister, Shelby, plays volleyball at Lycoming College.

#### **2016 SEASON HIGHS**

Kills:	
Attacks:	
Hitting Percentage:	556 (12-2-18) vs. Loyola (3/26)
Assists:	
Aces:	
Digs:	
Blocks:	4 at Lewis (1/16)

Kills:	
Attacks:	
Hitting Percentage:	
Assists:	
Aces:	
Blocks:	



2015 (Freshman): Redshirt season.

#### **HIGH SCHOOL**

Earned Pennsylvania District 3-AAA and PIAA all-star honors in 2012 ... Led York Central to a PIAA championship in 2012 ... Earned District 3-AAA Pennsylvania All-State honors in 2013-14 ... Played club with First Capital ... Four-year Distinguished Honor Roll student and member of the National Latin Honor Society.

#### PERSONAL

Born Royce Matthew Clemens November 20, 1995 in York, Pa. ... Parents are Chris and Matthew Clemens ... Has one brother and one sister ... Chris played volleyball at Shippensburg University (Pa.), Matthew played baseball at York College (Pa.).

#### **2016 SEASON HIGHS**

Kills:	1 vs. Princeton (4/1)
Hitting Percentage:	1.000 (1-0-1) vs. Princeton (4/1)
Assists:	
Aces:	
Blocks:	N/A



2015 (Freshman): Redshirt season.

#### HIGH SCHOOL

Led his high school team, Cherokee Trail, to a state title in 2014 ... Picked up 5A Colorado All-State honors during junior and senior season ... Played with Front Range Volleyball Club.

#### PERSONAL

Born Matthew John McLaren March 24, 1996 in Centennial, Colo. ... Parents are Greta and Scott McLaren ... Has two sisters, Haley and Winter.

#### WHY PENN STATE?

"I chose Penn State because of the exceptional mixture between academics, athletics and education."

#### 2016 SEASON HIGHS

Kills:	
Attacks:	
Hitting Percentage:	500 (7-1-12) vs. Charleston (2/26)
Assists:	N/A
Aces:	1, 4x last vs. SFU (3/18)
Digs:	



SMITH

Redshirt-Freshman Sewickley, Pa. • Ambridge

6-6 • OUTSIDE HITTER

#### **2016 SEASON HIGHS**

Kills:	
Attacks:	
Hitting Percentage:	
Assists:	
Aces:	
Digs:	
Blocks:	2, 2x last vs. Charleston (2/26)

## **MEET THE NEWCOMERS**

FRANK **Melvin** 

OH | Freshman | Mohrsville, Pa.

### LUKE BRASWELL

S | Freshman | Manchester, Pa.

### JASON DONOROVICH

OH | Freshman | Lockport, N.Y.

### CALVIN MENDE

OPP | Freshman | Redlands, Ca.

## 2016 TV / RADIO ROSTER



TAYLOR HAMMOND R-Sr. • S • 6-4 Mission Viejo, Calif.



ZACK PARIK Sr. • S • 6-4 Woodridge, III.



FRANK MELVIN Fr. • OH • 6-5 Mohrsville, Pa.



LUKE BRASWELL Fr. • S • 6-4 Manchester, Pa.



**ROYCE CLEMENS** R-Fr. • L • 6-1 York, Pa.



ANDREW ROBERTS R-Jr. • OPP • 6-4 Grantville, Pa.



JASON DONOROVICH LEE SMITH Fr. • OH • 6-9 Lockport, NY



R-Fr. • OH • 5-4 Sewickley, Pa.



**CHRIS NUGENT** Jr. • OH • 6-4 Fair Lawn, N.J.



SPENCER SAUTER R-Jr. • OH • 6-7 Woodridge, III.



**KEVIN GEAR** R-So. • MB • 6-7 Rochester, N.Y.



MATTHEW McCLAREN R-Fr. • OH • 6-4 Aurora, Colo.



**JALEN PENROSE** R-So. • OH • 6-8 Cambridge, Mass.



AIDAN ALBRECHT R-So. • OPP • 6-8 Old Bridge, N.J.



**CALVIN MENDE** Fr.. • OPP • 6-11 Redlands, CA



MATT CALLAWAY R-Jr. • MH/OPP • 6-7 Wheaton, III.



MATT SEIFERT R-Sr. • MH • 6-9 Reading, Pa.



**Mark Pavlik** Head Coach 22nd Season



**COLIN MCMILLAN** Assistant Coach Ninth Season



**RYAN WALTHALL** Assistant Coach First Season

### The Automated ScoreBook Penn State Combined Team Statistics (as of Apr 02, 2016) All matches

	RE	RECORD: OV		OVERALL HOME						AWA	Y		NEUTRAL									
	ALL GAMES				16-7			10	10-6 6-1				0-0									
	CONFERENCE				9-1			4-1			5-0			0-0								
					7-6 6-5																	
	NC	DN-CONF	EKEI	NCE			/-6			6-	.5			1-1				0-0				
			1		Attack			. 5	Set	ı	Serve			Di			В	locking		1		
##	Player	sp		k/s	e	ta	pct			sa	se	sa/s	re	dig	dig/s	bs	ba	total	blk/s	be	bhe	points
12	Gear, Kevin	44		1.23	12	96	.438			2	15	0.05	1	6	0.14	6	24	30	0.68	4	0	74.0
18	Seifert, Matt	81		1.37	20		.435			7	32	0.09	1	18	0.22	16	60	76	0.94	15	1	164.0
1	Hammond, Taylor	80		0.19	3	32	.375			7	33	0.09	0	113	1.41	3	42	45	0.56	1	3	46.0
17	Callaway, Matt	62		1.42	21	179	.374	10		2	8	0.03	1	10	0.16	9	57	66	1.06	10	0	127.5
10	Nugent, Chris	83		3.81	123		.300			26	42	0.31	31	102	1.23	4	45	49	0.59	6	1	368.5
15	Albrecht, Aiden	52		2.87	61	318	.277	4		13	34	0.25	0	62	1.19	3	22	25	0.48	9	2	176.0
11	Sauter, Spencer	64		2.38	57	358	.265	6	0.09	7	16	0.11	15	88	1.38	4	35	39	0.61	2	0	180.5
13	McLaren, Matthew			0.67	10	46	.261	1	0.03	4	14	0.12	2	13	0.39	0	3	3	0.09	0	0	27.5
7	Roberts, Andrew	74		0.42	15	70	.229			8	22	0.11	1	22	0.30	0	3	3	0.04	0	0	40.5
14	Penrose, Jalen	42		3.19	74	279	.215			10	37	0.24	0	49	1.17	4	15	19	0.45	9	1	155.5
9	Smith, Lee	29		2.00	33		.167	4	0.14	4	17	0.14	7	27	0.93	1	6	7	0.24	1	0	66.0
6	Clemens, Royce	86		0.01	1	2	.000		0.48	0	0	0.00	36	206	2.40	0	0	0	0.00	0	0	1.0
2	Parik, Zack	65	3	0.05	4	9	111	99	1.52	5	10	0.08	0	26	0.40	0	4	4	0.06	2	1	10.0
	TM	-	-	-	-	-	-	-	-	-	-	-	3	-	-	-	-	-	-	-	-	-
	PENN STATE			13.19		2391			12.43			1.10	98	742	8.63	50		208.0	2.42		9	1437.0
	Opponents	86	1033	12.01	439	2365	.251	977	11.36	98	328	1.14	93	653	7.59	35	295	182.5	2.12	39	13	1313.5
Теа	m Statistics	F	PSU	(	OPP		Dat	е	Орр	onent					Score	e Sco	ore by	set				Att.
ATT	TACK					-	Jan	07	#12	USC				W	3-0	25-	22,28-	26,29-2	27			552
Kil	lls	1	134	1	1033		Jan	08	#5 U	JCLA				L	2-3	23-	25,25-	22,18-2	25,25-2	1,8-1	15	837
Er	rors		434		439		Jan	14	at #6	6 Loyo	la Chio	cago		L	0-3	26-	28,22-	25,26-2	28			494
То	otal Attacks	2	391	2	2365		Jan	16	at #9	9 Lewi	S	-		W	3-2	19-	25,28-	26,25-2	2,22-2	5,15	-13	1009
At	tack Pct		293		.251		Jan	22	#14	BALL	STATE	Ξ		W	3-0	25-	15,25-	18,25-1	9			911
Kil	lls/Set		13.2		12.0		Jan	23	<b>IPF</b>	N				W	3-0	28-	26,25-	17,25-1	5			957
SE	Г						*Jan	29	at S	FU				W	3-0	25-	16,25-	22,25-2	23			888
As	sists		069		977		Feb		MOU	JNT O	LIVE			W				22,25-2				773
At	tempts		332		2339		*Feb		at H	arvard				W					420			
As	sist Pct		.458		.418		*Feb		at Sa	acred	Heart			W	3-1	21-25,25-22,25-23,25-13			243			
	sists/Set		12.4		11.4		*Feb		NJIT					W				21,25-2		2		451
	RVE						*Feb		PRI					W				20,25-2				555
	es		95		98		*Feb				TON (			W		, , -					454	
	rors		280		328		*Feb				MASO			W		;;;			821			
	tempts		009		1884		Mar					NORTH		GΕι	1-3			39,23-2				959
	erve Pct		.861		.826		Mar				BEACH	H STAT	E	L	1-3			23,15-2				1037
	es/Set		1.1		1.1		*Mai		SFU					L	1-3			25,23-2				884
	RVE RECEPTIONS						Mar				STATE			L				22,19-2			15	1034
	rors		98		93		Mai			UC-IR				W				20,25-1			40	355
	rors/Set		1.1		1.1		Mar			LEWIS				W				23,25-1			-12	755
	tempts		552		1722		Mai				LACH	ICAGO	)	L				25,20-2				1010
	eception Pct		.937		.946		*Apr		at Pl					W				25,25-1		9		855
	FENSE		740		050		*Apr	02	at N	JII				W	3-0	29-	27,25-	13,25-2	20			188
Di			742		653	,	2000	lin 0 -	not	ahaa (	1											
	gs/Set		8.6		7.6				set mate													
	DCKING		50		25				set mate													
	ock Solo		50 316		35 295	ſ	Record	111-5-8	serman	ches. z	2-2											
	ock Assist			1	295 82.5																	
	otal Blocks ocks/Set	20	08.0 2.4	I	02.5 2.1																	
	ock Errors		2.4 59		2.1 39																	
	handling errors		59 9		39 13																	
	FENDANCE		9		13																	
	otal	10	345	/	1097																	
	ates/Avg Per Date		.343 1772		/585																	
	eutral site #/Avg	10/	0/0	1	,000																	
	irrent win streak		2		-																	
	ome win streak		0		-																	
	and minouroun		0																			

#### 2016 SCHEDULE & RESULTS (16-7, 9-1 EIVA)

DATE									
lon 7	OPPONENT	W/L :	SCORE	SET SCORES	SITE		ATT.	RECORD	TIME
Jan. 7	vs. #12 USC	W	3-0	25-22,28-26,29-27	Universit	y Park, Pa.	552	1-0	1:36
Jan. 8	vs. #5 UCLA	L	3-2	25-23,22-25,25-18,21-25,15-8	Universit	y Park, Pa.	837	1-1	2:14
Jan. 14	at #6 Loyola	L	3-0	26-28,22-25,26-28	Chicago,	IL.	494	1-2	1:42
Jan. 16	at #9 Lewis	W	3-2	19-25,28-26,25-22,22-25,15-13	Romeovi	lle, IL.	1,009	2-2	2:38
Jan. 22	vs. #14 Ball State	W	3-0	25-15,25-18,25-19	Universit	y Park, Pa.	911	3-2	1:13
Jan. 23	vs. IPFW	W	3-0	28-26,25-17,25-15	Universit	y Park, Pa.	957	4-2	1:22
Jan. 29	at SFU	w	3-0	25-16,25-22,25-23	Loretto,	· · · · · · · · · · · · · · · · · · ·	888	5-2	1:47
Feb. 6	vs. Mount Olive	W	3-0	25-16,25-22,26-19	· · · · · · · · · · · · · · · · · · ·	y Park, Pa.	773	6-2	1:15
Feb. 12	at Harvard	w	3-0	25-23,25-21,25-21		ge, Mass.	420	7-2	1:22
Feb. 13	at Sacred Heart	w	3-1	21-25,25-22,25-23,25-13	Fairfield,		243	8-2	1:54
Feb. 19	vs. NJIT	Ŵ	3-1	21-25,25-22,25-20,25-15			451	9-2	2:01
				· · · · · ·		y Park, Pa.			
Feb. 20	vs. Princeton	w	3-0	25-20,25-20,25-20		y Park, Pa.	555	10-2	1:31
Feb. 26	vs. Charleston (WV)	W	3-0	25-15,25-13,25-14		y Park, Pa.	454	11-2	1:09
Feb. 27	vs. George Mason	W	3-1	25-23,25-23,16-25,25-20		y Park, Pa.	821	12-2	1:55
Mar. 4	vs. CSUN	L	3-1	25-20,37-39,23-25,21-25		y Park, Pa.	959	12-3	2:13
Mar. 5	vs. Long Beach State	L	3-1	20-25,25-23,15-25,23-25		y Park, Pa.	1037	12-4	2:02
Mar. 18	vs. SFU	L	3-1	21-25,25-22,25-23,25-23	Universit	y Park, Pa.	884	12-5	1:57
Mar. 19	vs. Ohio State	L	3-2	30-28,22-25,25-19,21-25,15-6	Universit	y Park, Pa.	1034	12-6	2:13
Mar. 21	vs. UC Irvine	w	3-1	23-25,25-20,25-16,25-17	Universit	y Park, Pa.	355	13-6	1:45
Mar. 25	vs. #13 Lewis	W	3-2	23-25,25-23,25-18,13-25,15-12	Universit	y Park, Pa.	755	14-6	2:11
Mar. 26	vs. #12 Loyola	L	3-1	25-22,23-25,20-25,19-25		y Park, Pa.	1010	14-7	2:01
Apr. 1	at Princeton	w	3-1	25-13,21-25,25-17,25-19	Princeto	•	855	15-7	1:48
Apr. 2	at NJIT	w	3-0	29-27,25-13,25-20	Newark,		188	16-7	1:25
					,				
	L PLAYER MATCH-BY-MAT								
DATE	OPPONENT	KILLS		ATTACKS	ASSISTS	DIGS			L BLOCKS
Jan. 7	USC	Penrose - 17		Nugent - 28	Hammond - 40	Clemens - 1	1	Ca	allaway - 5
Jan. 8	UCLA	Penrose -17		Penrose - 37	Hammond - 27	Clemens - 8	1		Seifert - 7
Jan. 14	Loyola	Nugent - 12		Nugent - 33	Hammond - 34	Sauter - 6			allaway - 5
Jan. 14	Lewis	Two Tied -22		Two Tied - 48	Hammond - 61	Clemens - 1	2		
							.2		illaway - 7
Jan. 22	BALL STATE	Penrose - 15		Penrose - 25	Hammond - 39	Sauter - 8			Seifert - 4
Jan. 23	IPFW	Nugent - 17		Nugent - 24	Hammond - 35	Hammond -	11	Han	nmond - 2
Jan. 29	SFU	Nugent - 15		Nugent - 27	Hammond - 39	Three Tied -	5		Seifert - 3
Feb. 6	MOUNT OLIVE	Sauter - 10		Albrecht - 21	Hammond - 18	Clemens - 9			llaway - 5
									-
Feb. 12	Harvard	Nugent - 19		Nugent - 30	Hammond - 41	Clemens - 1			Seifert - 5
Feb. 13	Sacred Heart	Penrose - 13		Nugent - 30	Hammond - 48	Clemens - 8	5		Gear - 5
Feb. 19	NJIT	Nugent - 18		Nugent - 31	Hammond - 55	Clemens - 1	1	C	allaway -5
Feb. 20	PRINCETON	Nugent - 12		Nugent - 25	Hammond - 33	Clemens - 5		Ca	Ilaway - 9
Feb. 26	CHARLESTON (WV)	Nugent - 8		Two Tied - 12	Parik - 16	Clemens - 6			Seifert - 3
		-					,		
Feb. 27	GEORGE MASON	Nugent - 16		Nugent - 30	Hammond - 36	Nugent - 8		Inre	ee Tied - 4
Mar. 4	CSUN	Nugent - 18		Nugent - 36	Hammond - 49	Albrecht - 1	3	Thre	ee Tied - 3
Mar. 5	LONG BEACH STATE	Nugent - 18		Nugent - 36	Hammond - 49	Albrecht - 1	3	Thre	ee Tied - 3
Mar. 18	SFU	Nugent - 17		Two Tied - 31	Hammond - 29	Nugent - 12		Ти	vo Tied - 3
Mar. 19	OHIO STATE	-		Nugent - 45	Hammond - 47	Clemens - 1			Seifert - 4
		Nugent - 16							
Mar. 21	UC IRVINE	Albrecht - 12		Nugent - 26	Hammond - 35	Clemens - 1	.0		Seifert - 6
				Albrecht - 39		Clemens - 1	7		Gear - 5
Mar. 25	LEWIS	Albrecht - 20			Hammond - 53	Ciemens - 1			
		Albrecht - 20							
Mar. 26	LOYOLA	Albrecht - 20 Penrose - 12		Nugent - 26	Parik - 27	Clemens - 1	.2		Seifert - 3
Mar. 26 Apr. 1	LOYOLA PRINCETON	Albrecht - 20 Penrose - 12 Albrecht - 15		Nugent - 26 Albrecht - 24	Parik - 27 Hammond - 51	Clemens - 1 Clemens - 6	.2		Seifert - 3 Seifert - 7
Mar. 26	LOYOLA	Albrecht - 20 Penrose - 12		Nugent - 26	Parik - 27	Clemens - 1	.2		Seifert - 3
Mar. 26 Apr. 1 Apr. 2	LOYOLA PRINCETON NJIT	Albrecht - 20 Penrose - 12 Albrecht - 15 Albrecht - 11		Nugent - 26 Albrecht - 24 Albrecht - 23	Parik - 27 Hammond - 51	Clemens - 1 Clemens - 6	.2		Seifert - 3 Seifert - 7
Mar. 26 Apr. 1 Apr. 2 TEAM MAT	LOYOLA PRINCETON NJIT TCH-BY-MATCH STAT COM	Albrecht - 20 Penrose - 12 Albrecht - 15 Albrecht - 11 PARISON *PENI	N STATE/O	Nugent - 26 Albrecht - 24 Albrecht - 23 PPONENT	Parik - 27 Hammond - 51 Hammond - 36	Clemens - 1 Clemens - 6 Clemens - 1	2 0		Seifert - 3 Seifert - 7 Gear - 8
Mar. 26 Apr. 1 Apr. 2 TEAM MAT DATE	LOYOLA PRINCETON NJIT ICH-BY-MATCH STAT COMI OPPONENT	Albrecht - 20 Penrose - 12 Albrecht - 15 Albrecht - 11 PARISON *PENN SETS	N STATE/O	Nugent - 26 Albrecht - 24 Albrecht - 23 PPONENT HITTING % ACES	Parik - 27 Hammond - 51 Hammond - 36 DIGS	Clemens - 1 Clemens - 6 Clemens - 1	2 0	TOTAL PTS	Seifert - 3 Seifert - 7 Gear - 8 SCORED*
Mar. 26 Apr. 1 Apr. 2 TEAM MAT DATE Jan. 7	LOYOLA PRINCETON NJIT ICH-BY-MATCH STAT COMU OPPONENT USC	Albrecht - 20 Penrose - 12 Albrecht - 15 Albrecht - 11 PARISON *PENN <u>SETS</u> 3	N STATE/O Kills 46/39	Nugent - 26       Albrecht - 24       Albrecht - 23       PPONENT       HITTING %       ACES       .277/.256       4/4	Parik - 27 Hammond - 51 Hammond - 36 DIGS 1 30/24	Clemens - 1 Clemens - 6 Clemens - 1 TOTAL TEAM BLOCK 7.0/3.5	2 0	<u>TOTAL PTS</u> 57.0/4	Seifert - 3 Seifert - 7 Gear - 8 SCORED* 6.5
Mar. 26 Apr. 1 Apr. 2 TEAM MAT DATE Jan. 7	LOYOLA PRINCETON NJIT ICH-BY-MATCH STAT COMI OPPONENT	Albrecht - 20 Penrose - 12 Albrecht - 15 Albrecht - 11 PARISON *PENN SETS	N STATE/O	Nugent - 26 Albrecht - 24 Albrecht - 23 PPONENT HITTING % ACES	Parik - 27 Hammond - 51 Hammond - 36 DIGS	Clemens - 1 Clemens - 6 Clemens - 1	2 0	TOTAL PTS	Seifert - 3 Seifert - 7 Gear - 8 SCORED* 6.5
Mar. 26 Apr. 1 Apr. 2 TEAM MAT <u>DATE</u> Jan. 7 Jan. 8	LOYOLA PRINCETON NJIT ICH-BY-MATCH STAT COMU OPPONENT USC	Albrecht - 20 Penrose - 12 Albrecht - 15 Albrecht - 11 PARISON *PENN <u>SETS</u> 3	N STATE/O Kills 46/39	Nugent - 26       Albrecht - 24       Albrecht - 23       PPONENT       HITTING %       ACES       .277/.256       4/4	Parik - 27 Hammond - 51 Hammond - 36 DIGS 1 30/24	Clemens - 1 Clemens - 6 Clemens - 1 TOTAL TEAM BLOCK 7.0/3.5	2 0	<u>TOTAL PTS</u> 57.0/4	Seifert - 3 Seifert - 7 Gear - 8 SCORED* 6.5 77.5
Mar. 26 Apr. 1 Apr. 2 TEAM MAT DATE Jan. 7 Jan. 8 Jan. 14	LOYOLA PRINCETON NJIT ICH-BY-MATCH STAT COMU OPPONENT USC UCLA Loyola	Albrecht - 20 Penrose - 12 Albrecht - 15 Albrecht - 11 PARISON *PENN SETS 3 5 3 3	N STATE/O Kills 46/39 49/54 40/44	Nugent - 26       Albrecht - 24       Albrecht - 23       PPONENT       HITTING %     ACES       .277/.256     4/4       .149/.268     5/7       .172/.329     2/3	Parik - 27 Hammond - 51 Hammond - 36 DIGS 30/24 23/26 21/22	Clemens - 1 Clemens - 6 Clemens - 1 TOTAL TEAM BLOCK 7.0/3.5 10.5/16.5 11.5/11.5	2 0	TOTAL PTS 57.0/4 64.5/7 53.5/5	Seifert - 3 Seifert - 7 Gear - 8 SCORED* 66.5 77.5 88.5
Mar. 26 Apr. 1 Apr. 2 TEAM MAT DATE Jan. 7 Jan. 8 Jan. 14 Jan. 16	LOYOLA PRINCETON NJIT ICH-BY-MATCH STAT COMU OPPONENT USC UCLA Loyola Lewis	Albrecht - 20 Penrose - 12 Albrecht - 15 Albrecht - 11 PARISON *PENN SETS 3 5 3 5 3 5	N STATE/0 Kills 46/39 49/54 40/44 69/55	Nugent - 26       Albrecht - 24       Albrecht - 23       PPONENT       HITTING %     ACES       .277/.256     4/4       .149/.268     5/7       .172/.329     2/3       .272/.279     5/4	Parik - 27 Hammond - 51 Hammond - 36 DIGS 30/24 23/26 21/22 47/34	Clemens - 1 Clemens - 6 Clemens - 1 TOTAL TEAM BLOCK 7.0/3.5 10.5/16.5 11.5/11.5 12.5/12.5	2 0	TOTAL PTS 57.0/4 64.5/7 53.5/5 86.5/7	Seifert - 3 Seifert - 7 Gear - 8 SCORED* 6.5 (7.5 (8.5) (1.5)
Mar. 26 Apr. 1 Apr. 2 TEAM MAT DATE Jan. 7 Jan. 7 Jan. 8 Jan. 14 Jan. 16 Jan. 22	LOYOLA PRINCETON NJIT ICH-BY-MATCH STAT COMU OPPONENT USC UCLA Loyola Lewis BALL STATE	Albrecht - 20 Penrose - 12 Albrecht - 15 Albrecht - 11 PARISON *PENN SETS 3 5 3 5 3 5 3 5 3	N STATE/00 KILLS 46/39 49/54 40/44 69/55 45/31	Nugent - 26       Albrecht - 24       Albrecht - 23       PPONENT       HITTING %     ACES       .277/.256     4/4       .149/.268     5/7       .172/.329     2/3       .272/.279     5/4       .442/.211     6/2	Parik - 27 Hammond - 51 Hammond - 36 DIGS 30/24 23/26 21/22 47/34 29/15	Clemens - 1 Clemens - 6 Clemens - 1 COTAL TEAM BLOCK 7.0/3.5 10.5/16.5 11.5/11.5 12.5/12.5 9.0/3.0	2 0	TOTAL PTS 57.0/4 64.5/7 53.5/5 86.5/7 60.0/3	Seifert - 3 Seifert - 7 Gear - 8 SCORED* -6.5 77.5 -8.5 1.5 -6.0
Mar. 26 Apr. 1 Apr. 2 TEAM MAT	LOYOLA PRINCETON NJIT ICH-BY-MATCH STAT COMU OPPONENT USC UCLA Loyola Lewis	Albrecht - 20 Penrose - 12 Albrecht - 15 Albrecht - 11 PARISON *PENN SETS 3 5 3 5 3 5 3 3 5 3 3 3	N STATE/O KILLS 46/39 49/54 40/44 69/55	Nugent - 26       Albrecht - 24       Albrecht - 23       PPONENT       HITTING %     ACES       .277/.256     4/4       .149/.268     5/7       .172/.329     2/3       .272/.279     5/4       .442/.211     6/2       .314/.167     5/1	Parik - 27 Hammond - 51 Hammond - 36 DIGS 30/24 23/26 21/22 47/34	Clemens - 1 Clemens - 6 Clemens - 6 Clemens - 1 105/16.5 11.5/11.5 12.5/12.5 9.0/3.0 2.0/10.0	2 0	TOTAL PTS 57.0/4 64.5/7 53.5/5 86.5/7	Seifert - 3 Seifert - 7 Gear - 8 SCORED* -6.5 77.5 -8.5 1.5 -6.0
Mar. 26 Apr. 1 Apr. 2 TEAM MAT DATE Jan. 7 Jan. 8 Jan. 14 Jan. 16 Jan. 22	LOYOLA PRINCETON NJIT ICH-BY-MATCH STAT COMU OPPONENT USC UCLA Loyola Lewis BALL STATE	Albrecht - 20 Penrose - 12 Albrecht - 15 Albrecht - 11 PARISON *PENN SETS 3 5 3 5 3 5 3 5 3	N STATE/00 KILLS 46/39 49/54 40/44 69/55 45/31	Nugent - 26       Albrecht - 24       Albrecht - 23       PPONENT       HITTING %     ACES       .277/.256     4/4       .149/.268     5/7       .172/.329     2/3       .272/.279     5/4       .442/.211     6/2	Parik - 27 Hammond - 51 Hammond - 36 DIGS 30/24 23/26 21/22 47/34 29/15	Clemens - 1 Clemens - 6 Clemens - 1 COTAL TEAM BLOCK 7.0/3.5 10.5/16.5 11.5/11.5 12.5/12.5 9.0/3.0	2 0	TOTAL PTS 57.0/4 64.5/7 53.5/5 86.5/7 60.0/3	Seifert - 3 Seifert - 7 Gear - 8 SCORED* 6.5 77.5 8.5 1.5 6.0 4.0
Mar. 26 Apr. 1 Apr. 2 TEAM MAT DATE Jan. 7 Jan. 8 Jan. 14 Jan. 16 Jan. 22 Jan. 23	LOYOLA PRINCETON NJIT TCH-BY-MATCH STAT COMU OPPONENT USC UCLA Loyola Lewis BALL STATE IPFW	Albrecht - 20 Penrose - 12 Albrecht - 15 Albrecht - 11 PARISON *PENN SETS 3 5 3 5 3 5 3 3 5 3 3 3	N STATE/O KILLS 46/39 49/54 40/44 69/55 45/31 44/33 46/34	Nugent - 26       Albrecht - 24       Albrecht - 23       PPONENT       HITTING %     ACES       .277/.256     4/4       .149/.268     5/7       .172/.329     2/3       .272/.279     5/4       .442/.211     6/2       .314/.167     5/1       .372/.222     3/2	Parik - 27 Hammond - 51 Hammond - 36 DIGS 30/24 23/26 21/22 47/34 29/15 35/20 26/20	Clemens - 1 Clemens - 6 Clemens - 1 Clemens - 1 COTAL TEAM BLOCK 7.0/3.5 10.5/16.5 11.5/11.5 12.5/12.5 9.0/3.0 2.0/10.0 5.0/2.0	2 0	TOTAL PTS 57.0/4 64.5/7 53.5/5 86.5/7 60.0/3 51.0/4 54.0/3	Seifert - 3 Seifert - 7 Gear - 8 SCORED* 66.5 (7.5 88.5 (1.5 66.0 (4.0) (8.0)
Mar. 26 Apr. 1 Apr. 2 TEAM MAT DATE Jan. 7 Jan. 7 Jan. 8 Jan. 14 Jan. 16 Jan. 22 Jan. 23 Jan. 29 Feb. 6	LOYOLA PRINCETON NJIT TCH-BY-MATCH STAT COMI OPPONENT USC UCLA Loyola Lewis BALL STATE IPFW SFU MOUNT OLIVE	Albrecht - 20 Penrose - 12 Albrecht - 15 Albrecht - 11 PARISON *PENN SETS 3 5 3 5 3 5 3 3 3 3 3 3 3 3 3	N STATE/O KILLS 46/39 49/54 40/44 69/55 45/31 44/33 46/34 39/29	Nugent - 26       Albrecht - 24       Albrecht - 23       PPONENT       HITTING %     ACES       .277/.256     4/4       .149/.268     5/7       .172/.329     2/3       .272/.279     5/4       .442/.211     6/2       .314/.167     5/1       .372/.222     3/2       .444/.139     3/5	Parik - 27 Hammond - 51 Hammond - 36 DIGS 30/24 23/26 21/22 47/34 29/15 35/20 26/20 23/21	Clemens - 1 Clemens - 6 Clemens - 1 Clemens - 1 COTAL TEAM BLOCK 7.0/3.5 10.5/16.5 11.5/11.5 12.5/12.5 9.0/3.0 2.0/10.0 5.0/2.0 10.0/4.0	2 0	TOTAL PTS 57.0/4 64.5/7 53.5/5 88.5/7 60.0/3 51.0/4 54.0/3 52.0/3	Seifert - 3 Seifert - 7 Gear - 8 SCORED* 66.5 77.5 88.5 1.5 66.0 44.0 88.0 88.0 88.0
Mar. 26 Apr. 1 Apr. 2 TEAM MAT DATE Jan. 7 Jan. 8 Jan. 14 Jan. 16 Jan. 22 Jan. 23 Jan. 29 Feb. 6 Feb. 12	LOYOLA PRINCETON NJIT TCH-BY-MATCH STAT COMI OPPONENT USC UCLA Loyola Lewis BALL STATE IPFW SFU MOUNT OLIVE Harvard	Albrecht - 20 Penrose - 12 Albrecht - 15 Albrecht - 11 PARISON *PENN SETS 3 5 3 5 3 5 3 3 3 3 3 3 3 3 3 3 3	N STATE/O KILLS 46/39 49/54 40/44 69/55 45/31 44/33 46/34 39/29 45/31	Nugent - 26       Albrecht - 24       Albrecht - 23       PPONENT       HITTING %     ACES       .277/.256     4/4       .149/.268     5/7       .172/.329     2/3       .272/.279     5/4       .442/.211     6/2       .314/.167     5/1       .372/.222     3/2       .444/.139     3/5       .314/.179     5/4	Parik - 27 Hammond - 51 Hammond - 36 DIGS 30/24 23/26 21/22 47/34 29/15 35/20 26/20 23/21 32/20	Clemens - 1 Clemens - 6 Clemens - 1 Clemens - 1 COTAL TEAM BLOCK 7.0/3.5 10.5/16.5 11.5/11.5 12.5/12.5 9.0/3.0 2.0/10.0 5.0/2.0 10.0/4.0 10.0/10.5	2 0	TOTAL PTS 57.0/4 64.5/7 53.5/5 86.5/7 60.0/3 51.0/4 54.0/3 52.0/3 60.0/4	Seifert - 3 Seifert - 7 Gear - 8 5 5 5 5 5 5 5 5 5 5 6 6 0 4 4.0 5 8 8 0 5 5 5
Mar. 26 Apr. 1 Apr. 2 TEAM MAT DATE Jan. 7 Jan. 8 Jan. 14 Jan. 16 Jan. 22 Jan. 23 Jan. 29 Feb. 6 Feb. 12 Feb. 13	LOYOLA PRINCETON NJIT TCH-BY-MATCH STAT COMI OPPONENT USC UCLA Loyola Lewis BALL STATE IPFW SFU MOUNT OLIVE Harvard Sacred Heart	Albrecht - 20 Penrose - 12 Albrecht - 15 Albrecht - 11 PARISON *PENN SETS 3 5 3 5 3 3 3 3 3 3 3 4	N STATE/O KILLS 46/39 49/54 40/44 69/55 45/31 44/33 46/34 39/29 45/31 54/48	Nugent - 26       Albrecht - 24       Albrecht - 23       PPONENT       HITTING %     ACES       .277/.256     4/4       .149/.268     5/7       .172/.329     2/3       .272/.279     5/4       .442/.211     6/2       .314/.167     5/1       .372/.222     3/2       .444/.139     3/5       .314/.179     5/4       .336/.248     2/3	Parik - 27 Hammond - 51 Hammond - 36 DIGS 30/24 23/26 21/22 47/34 29/15 35/20 26/20 23/21 32/20 27/26	Clemens - 1 Clemens - 6 Clemens - 1 Clemens - 1 Clemens - 1 COTAL TEAM BLOCK 7.0/3.5 10.5/16.5 11.5/11.5 12.5/12.5 9.0/3.0 2.0/10.0 5.0/2.0 10.0/4.0 10.0/10.5 9.5/6.5	2 0	TOTAL PTS 57.0/4 64.5/7 53.5/5 86.5/7 60.0/3 51.0/4 54.0/3 52.0/3 60.0/4 65.5/5	Seifert - 3 Seifert - 7 Gear - 8 5 5 5 5 5 5 5 5 5 5 5 5 5 5 5 5 5 5 5
Mar. 26 Apr. 1 Apr. 2 TEAM MAT DATE Jan. 7 Jan. 8 Jan. 14 Jan. 16 Jan. 22 Jan. 23 Jan. 29 Feb. 6 Feb. 12	LOYOLA PRINCETON NJIT TCH-BY-MATCH STAT COMI OPPONENT USC UCLA Loyola Lewis BALL STATE IPFW SFU MOUNT OLIVE Harvard	Albrecht - 20 Penrose - 12 Albrecht - 15 Albrecht - 11 PARISON *PENN SETS 3 5 3 5 3 5 3 3 3 3 3 3 3 3 3 3 3	N STATE/O KILLS 46/39 49/54 40/44 69/55 45/31 44/33 46/34 39/29 45/31	Nugent - 26       Albrecht - 24       Albrecht - 23       PPONENT       HITTING %     ACES       .277/.256     4/4       .149/.268     5/7       .172/.329     2/3       .272/.279     5/4       .442/.211     6/2       .314/.167     5/1       .372/.222     3/2       .444/.139     3/5       .314/.179     5/4	Parik - 27 Hammond - 51 Hammond - 36 DIGS 30/24 23/26 21/22 47/34 29/15 35/20 26/20 23/21 32/20	Clemens - 1 Clemens - 6 Clemens - 1 Clemens - 1 COTAL TEAM BLOCK 7.0/3.5 10.5/16.5 11.5/11.5 12.5/12.5 9.0/3.0 2.0/10.0 5.0/2.0 10.0/4.0 10.0/10.5	2 0	TOTAL PTS 57.0/4 64.5/7 53.5/5 86.5/7 60.0/3 51.0/4 54.0/3 52.0/3 60.0/4	Seifert - 3 Seifert - 7 Gear - 8 5 5 5 5 5 5 5 5 5 5 5 5 5 5 5 5 5 5 5
Mar. 26 Apr. 1 Apr. 2 TEAM MAT DATE Jan. 7 Jan. 8 Jan. 14 Jan. 16 Jan. 22 Jan. 23 Jan. 29 Feb. 6 Feb. 12 Feb. 13	LOYOLA PRINCETON NJIT TCH-BY-MATCH STAT COMI OPPONENT USC UCLA Loyola Lewis BALL STATE IPFW SFU MOUNT OLIVE Harvard Sacred Heart	Albrecht - 20 Penrose - 12 Albrecht - 15 Albrecht - 11 PARISON *PENN SETS 3 5 3 5 3 3 3 3 3 3 3 4	N STATE/O KILLS 46/39 49/54 40/44 69/55 45/31 44/33 46/34 39/29 45/31 54/48	Nugent - 26       Albrecht - 24       Albrecht - 23       PPONENT       HITTING %     ACES       .277/.256     4/4       .149/.268     5/7       .172/.329     2/3       .272/.279     5/4       .442/.211     6/2       .314/.167     5/1       .372/.222     3/2       .444/.139     3/5       .314/.179     5/4       .336/.248     2/3	Parik - 27 Hammond - 51 Hammond - 36 DIGS 30/24 23/26 21/22 47/34 29/15 35/20 26/20 23/21 32/20 27/26	Clemens - 1 Clemens - 6 Clemens - 1 Clemens - 1 Clemens - 1 COTAL TEAM BLOCK 7.0/3.5 10.5/16.5 11.5/11.5 12.5/12.5 9.0/3.0 2.0/10.0 5.0/2.0 10.0/4.0 10.0/10.5 9.5/6.5	2 0	TOTAL PTS 57.0/4 64.5/7 53.5/5 86.5/7 60.0/3 51.0/4 54.0/3 52.0/3 60.0/4 65.5/5	Seifert - 3 Seifert - 7 Gear - 8 5 5 5 5 5 5 5 5 5 5 5 5 5 5 5 5 5 5 5
Mar. 26 Apr. 1 Apr. 2 TEAM MAT DATE Jan. 7 Jan. 8 Jan. 14 Jan. 16 Jan. 22 Jan. 23 Jan. 23 Jan. 29 Feb. 6 Feb. 12 Feb. 13 Feb. 19 Feb. 20	LOYOLA PRINCETON NJIT TCH-BY-MATCH STAT COMI OPPONENT USC UCLA Loyola Lewis BALL STATE IPFW SFU MOUNT OLIVE Harvard Sacred Heart NJIT PRINCETON	Albrecht - 20 Penrose - 12 Albrecht - 15 Albrecht - 11 PARISON *PENN SETS 3 5 3 5 3 3 3 3 3 3 4 4 4 3	N STATE/0 KILLS 46/39 49/54 40/44 69/55 45/31 44/33 46/34 39/29 45/31 54/48 63/51 39/40	Nugent - 26       Albrecht - 24       Albrecht - 23       PPONENT       HITTING %     ACES       .277/.256     4/4       .149/.268     5/7       .172/.329     2/3       .272/.279     5/4       .442/.211     6/2       .314/.167     5/1       .372/.222     3/2       .444/.139     3/5       .314/.179     5/4       .336/.248     2/3       .387/.392     4/4       .283/.198     3/0	Parik - 27 Hammond - 51 Hammond - 36 DIGS 30/24 23/26 21/22 47/34 29/15 35/20 26/20 23/21 32/20 27/26 29/21 21/36	Clemens - 1 Clemens - 6 Clemens - 1 Clemens - 1 Clemen	2 0	TOTAL PTS 57.0/4 64.5/7 53.5/5 86.5/7 60.0/3 51.0/4 54.0/3 52.0/3 60.0/4 65.5/5 74.0/6 57.5/4	Seifert - 3 Seifert - 7 Gear - 8 5 5 5 5 6 6 5 5 5 5 5 5 5 5 5 5 5 5 5
Mar. 26 Apr. 1 Apr. 2 TEAM MAT DATE Jan. 7 Jan. 8 Jan. 14 Jan. 16 Jan. 22 Jan. 23 Jan. 29 Feb. 6 Feb. 12 Feb. 13 Feb. 19 Feb. 20 Feb. 26	LOYOLA PRINCETON NJIT TCH-BY-MATCH STAT COMI OPPONENT USC UCLA Loyola Lewis BALL STATE IPFW SFU MOUNT OLIVE Harvard Sacred Heart NJIT PRINCETON CHARLESTON (WV)	Albrecht - 20 Penrose - 12 Albrecht - 15 Albrecht - 11 PARISON *PENN SETS 3 5 3 5 3 3 5 3 3 3 3 4 4 4 3 3 3 3 3 3	N STATE/0 KILLS 46/39 49/54 40/44 69/55 45/31 44/33 46/34 39/29 45/31 54/48 63/51 39/40 33/25	Nugent - 26       Albrecht - 24       Albrecht - 23       PPONENT       HITTING %     ACES       .277/.256     4/4       .149/.268     5/7       .172/.329     2/3       .272/.279     5/4       .442/.211     6/2       .314/.167     5/1       .372/.222     3/2       .444/.139     3/5       .314/.179     5/4       .336/.248     2/3       .387/.392     4/4       .283/.198     3/0       .397/.095     10/0	Parik - 27 Hammond - 51 Hammond - 36 DIGS 30/24 23/26 21/22 47/34 29/15 35/20 26/20 23/21 32/20 27/26 29/21 21/36 23/20	Clemens - 1 Clemens - 6 Clemens - 1 Clemens - 1 Clemen	2 0	TOTAL PTS 57.0/4 64.5/7 53.5/5 86.5/7 60.0/3 51.0/4 54.0/3 52.0/3 60.0/4 65.5/5 74.0/6 57.5/4 49.0/2	Seifert - 3 Seifert - 7 Gear - 8 SCORED* 6.5 7.5 8.5 1.5 6.0 4.4 0 8.0 5.5 5.5 5.0 5.5 8.0
Mar. 26 Apr. 1 Apr. 2 TEAM MAT DATE Jan. 7 Jan. 8 Jan. 14 Jan. 16 Jan. 22 Jan. 23 Jan. 29 Feb. 6 Feb. 12 Feb. 13 Feb. 19 Feb. 20 Feb. 26 Feb. 27	LOYOLA PRINCETON NJIT TCH-BY-MATCH STAT COMI OPPONENT USC UCLA Loyola Lewis BALL STATE IPFW SFU MOUNT OLIVE Harvard Sacred Heart NJIT PRINCETON CHARLESTON (WV) GEORGE MASON	Albrecht - 20 Penrose - 12 Albrecht - 15 Albrecht - 11 PARISON *PENN SETS 3 5 3 5 3 3 5 3 3 3 3 4 4 4 3 3 4 4	N STATE/O KILLS 46/39 49/54 40/44 69/55 45/31 44/33 46/34 39/29 45/31 54/48 63/51 39/40 33/25 43/50	Nugent - 26       Albrecht - 24       Albrecht - 23       PPONENT       HITTING %     ACES       .277/.256     4/4       .149/.268     5/7       .172/.329     2/3       .272/.279     5/4       .442/.211     6/2       .314/.167     5/1       .372/.222     3/2       .444/.139     3/5       .314/.179     5/4       .336/.248     2/3       .387/.392     4/4       .283/.198     3/0       .397/.095     10/0       .221/.241     2/7	Parik - 27 Hammond - 51 Hammond - 36 DIGS 30/24 23/26 21/22 47/34 29/15 35/20 26/20 23/21 32/20 27/26 29/21 21/36 23/20 30/24	Clemens - 1 Clemens - 6 Clemens - 6 Clemens - 1 007AL TEAM BLOCK 7.0/3.5 10.5/16.5 11.5/11.5 12.5/12.5 9.0/3.0 2.0/10.0 5.0/2.0 10.0/4.0 10.0/4.0 10.0/10.5 9.5/6.5 7.0/10.0 15.5/5.5 6.0/3.0 9.0/10.0	2 0	TOTAL PTS 57.0/4 64.5/7 53.5/5 86.5/7 60.0/3 51.0/4 54.0/3 52.0/3 60.0/4 65.5/5 74.0/6 57.5/4 49.0/2 54.0/6	Seifert - 3 Seifert - 7 Gear - 8 SCORED* 6.5 7.5 8.5 1.5 6.0 4.4.0 8.0 8.0 5.5 5.5 5.5 5.5 8.0 5.5 5.5 8.0 5.7.0
Mar. 26 Apr. 1 Apr. 2 TEAM MAT DATE Jan. 7 Jan. 8 Jan. 14 Jan. 16 Jan. 22 Jan. 23 Jan. 23 Jan. 29 Feb. 6 Feb. 12 Feb. 12 Feb. 13 Feb. 19 Feb. 20 Feb. 26 Feb. 27 Mar. 4	LOYOLA PRINCETON NJIT TCH-BY-MATCH STAT COMI OPPONENT USC UCLA Loyola Lewis BALL STATE IPFW SFU MOUNT OLIVE Harvard Sacred Heart NJIT PRINCETON CHARLESTON (WV) GEORGE MASON CSUN	Albrecht - 20 Penrose - 12 Albrecht - 15 Albrecht - 11 PARISON *PENN SETS 3 5 3 5 3 3 3 3 3 3 4 4 4 4 3 3 4 4 4	N STATE/0 KILLS 46/39 49/54 40/44 69/55 45/31 44/33 46/34 39/29 45/31 54/48 63/51 39/40 33/25 43/50 60/64	Nugent - 26       Albrecht - 24       Albrecht - 23       PPONENT       HITTING %     ACES       .277/.256     4/4       .149/.268     5/7       .172/.329     2/3       .272/.279     5/4       .442/.211     6/2       .314/.167     5/1       .372/.222     3/2       .444/.139     3/5       .314/.179     5/4       .336/.248     2/3       .387/.392     4/4       .283/.198     3/0       .397/.095     10/0       .221/.241     2/7       .290/.265     3/8	Parik - 27 Hammond - 51 Hammond - 36 DIGS 30/24 23/26 21/22 47/34 29/15 35/20 26/20 23/21 32/20 27/26 29/21 21/36 23/20 30/24 53/48	Clemens - 1 Clemens - 6 Clemens - 1 Clemens - 1 Clemen	2 0	TOTAL PTS 57.0/4 64.5/7 53.5/5 86.5/7 60.0/3 51.0/4 54.0/3 52.0/3 60.0/4 65.5/5 74.0/6 57.5/4 49.0/2 54.0/6 73.0/8	Seifert - 3 Seifert - 7 Gear - 8 5 5 5 5 5 5 5 5 5 5 5 5 5 5 5 5 5 5 5
Mar. 26 Apr. 1 Apr. 2 TEAM MAT DATE Jan. 7 Jan. 8 Jan. 14 Jan. 16 Jan. 22 Jan. 23 Jan. 29 Feb. 6 Feb. 12 Feb. 13 Feb. 19 Feb. 20 Feb. 26 Feb. 27	LOYOLA PRINCETON NJIT TCH-BY-MATCH STAT COMI OPPONENT USC UCLA Loyola Lewis BALL STATE IPFW SFU MOUNT OLIVE Harvard Sacred Heart NJIT PRINCETON CHARLESTON (WV) GEORGE MASON	Albrecht - 20 Penrose - 12 Albrecht - 15 Albrecht - 11 PARISON *PENN SETS 3 5 3 5 3 3 5 3 3 3 3 4 4 4 3 3 4 4	N STATE/O KILLS 46/39 49/54 40/44 69/55 45/31 44/33 46/34 39/29 45/31 54/48 63/51 39/40 33/25 43/50	Nugent - 26       Albrecht - 24       Albrecht - 23       PPONENT       HITTING %     ACES       .277/.256     4/4       .149/.268     5/7       .172/.329     2/3       .272/.279     5/4       .442/.211     6/2       .314/.167     5/1       .372/.222     3/2       .444/.139     3/5       .314/.179     5/4       .336/.248     2/3       .387/.392     4/4       .283/.198     3/0       .397/.095     10/0       .221/.241     2/7	Parik - 27 Hammond - 51 Hammond - 36 DIGS 30/24 23/26 21/22 47/34 29/15 35/20 26/20 23/21 32/20 27/26 29/21 21/36 23/20 30/24	Clemens - 1 Clemens - 6 Clemens - 6 Clemens - 1 007AL TEAM BLOCK 7.0/3.5 10.5/16.5 11.5/11.5 12.5/12.5 9.0/3.0 2.0/10.0 5.0/2.0 10.0/4.0 10.0/4.0 10.0/10.5 9.5/6.5 7.0/10.0 15.5/5.5 6.0/3.0 9.0/10.0	2 0	TOTAL PTS 57.0/4 64.5/7 53.5/5 86.5/7 60.0/3 51.0/4 54.0/3 52.0/3 60.0/4 65.5/5 74.0/6 57.5/4 49.0/2 54.0/6	Seifert - 3 Seifert - 7 Gear - 8 5 5 5 5 6 6 5 7 7 5 8 5 5 6 6 0 4 4 0 8 8 0 8 5 5 5 5 5 5 5 5 5 5 5 5 5 5 5
Mar. 26 Apr. 1 Apr. 2 TEAM MAT DATE Jan. 7 Jan. 8 Jan. 14 Jan. 16 Jan. 22 Jan. 23 Jan. 23 Jan. 29 Feb. 6 Feb. 12 Feb. 13 Feb. 19 Feb. 19 Feb. 20 Feb. 20 Feb. 26 Feb. 27 Mar. 4 Mar. 5	LOYOLA PRINCETON NJIT TCH-BY-MATCH STAT COMI OPPONENT USC UCLA Loyola Lewis BALL STATE IPFW SFU MOUNT OLIVE Harvard Sacred Heart NJIT PRINCETON CHARLESTON (WV) GEORGE MASON CSUN	Albrecht - 20 Penrose - 12 Albrecht - 15 Albrecht - 11 PARISON *PENN SETS 3 5 3 5 3 3 3 3 3 3 4 4 4 4 3 3 4 4 4	N STATE/0 KILLS 46/39 49/54 40/44 69/55 45/31 44/33 46/34 39/29 45/31 54/48 63/51 39/40 33/25 43/50 60/64	Nugent - 26       Albrecht - 24       Albrecht - 23       PPONENT       HITTING %     ACES       .277/.256     4/4       .149/.268     5/7       .172/.329     2/3       .272/.279     5/4       .442/.211     6/2       .314/.167     5/1       .372/.222     3/2       .444/.139     3/5       .314/.179     5/4       .336/.248     2/3       .387/.392     4/4       .283/.198     3/0       .397/.095     10/0       .221/.241     2/7       .290/.265     3/8	Parik - 27 Hammond - 51 Hammond - 36 DIGS 30/24 23/26 21/22 47/34 29/15 35/20 26/20 23/21 32/20 27/26 29/21 21/36 23/20 30/24 53/48	Clemens - 1 Clemens - 6 Clemens - 1 Clemens - 1 Clemen	2 0	TOTAL PTS 57.0/4 64.5/7 53.5/5 86.5/7 60.0/3 51.0/4 54.0/3 52.0/3 60.0/4 65.5/5 74.0/6 57.5/4 49.0/2 54.0/6 73.0/8	Seifert - 3 Seifert - 7 Gear - 8 SCORED* 66.5 77.5 88.5 11.5 66.0 44.0 88.0 55.5 57.5 55.0 55.5 88.0 57.5 55.0 55.5 88.0 57.0 44.5 2.0
Mar. 26 Apr. 1 Apr. 2 TEAM MAT DATE Jan. 7 Jan. 8 Jan. 14 Jan. 16 Jan. 22 Jan. 23 Jan. 23 Jan. 29 Feb. 6 Feb. 12 Feb. 12 Feb. 13 Feb. 19 Feb. 20 Feb. 26 Feb. 27 Mar. 4 Mar. 5 Mar. 18	LOYOLA PRINCETON NJIT TCH-BY-MATCH STAT COMI OPPONENT USC UCLA Loyola Lewis BALL STATE IPFW SFU MOUNT OLIVE Harvard Sacred Heart NJIT PRINCETON CHARLESTON (WV) GEORGE MASON CSUN LONG BEACH STATE SFU	Albrecht - 20 Penrose - 12 Albrecht - 15 Albrecht - 11 PARISON *PENN SETS 3 5 3 5 3 3 3 3 3 3 4 4 4 4 3 3 4 4 4 4	N STATE/O KILLS 46/39 49/54 40/44 69/55 45/31 44/33 46/34 39/29 45/31 54/48 63/51 39/40 33/25 43/50 60/64 53/55 54/56	Nugent - 26       Albrecht - 24       Albrecht - 23       PPONENT       HITTING %     ACES       .277/.256     4/4       .149/.268     5/7       .172/.329     2/3       .272/.279     5/4       .442/.211     6/2       .314/.167     5/1       .372/.222     3/2       .444/.139     3/5       .314/.179     5/4       .336/.248     2/3       .387/.392     4/4       .283/.198     3/0       .397/.095     10/0       .221/.241     2/7       .290/.265     3/8       .206/.355     0/7       .240/.275     4/3	Parik - 27 Hammond - 51 Hammond - 36 DIGS 30/24 23/26 21/22 47/34 29/15 35/20 26/20 23/21 32/20 27/26 29/21 21/36 23/20 30/24 53/48 45/33 45/44	Clemens - 1 Clemens - 6 Clemens - 6 Clemens - 1 Clemens - 1 Clemen	2 0	TOTAL PTS 57.0/4 64.5/7 53.5/5 86.5/7 60.0/3 51.0/4 54.0/3 52.0/3 60.0/4 65.5/5 74.0/6 57.5/4 49.0/2 54.0/6 73.0/8 59.0/7 64.0/6	Seifert - 3 Seifert - 7 Gear - 8 5 5 5 5 6 6 5 7 7 5 8 8 5 5 5 5 5 5 5 5 5 5 5 5 5 5
Mar. 26 Apr. 1 Apr. 2 TEAM MAT DATE Jan. 7 Jan. 8 Jan. 14 Jan. 16 Jan. 22 Jan. 23 Jan. 23 Jan. 29 Feb. 6 Feb. 12 Feb. 12 Feb. 13 Feb. 19 Feb. 20 Feb. 26 Feb. 27 Mar. 4 Mar. 5 Mar. 18 Mar. 19	LOYOLA PRINCETON NJIT TCH-BY-MATCH STAT COMI OPPONENT USC UCLA Loyola Lewis BALL STATE IPFW SFU MOUNT OLIVE Harvard Sacred Heart NJIT PRINCETON CHARLESTON (WV) GEORGE MASON CSUN LONG BEACH STATE SFU OHIO STATE	Albrecht - 20 Penrose - 12 Albrecht - 15 Albrecht - 11 PARISON *PENN SETS 3 5 3 5 3 3 3 3 3 3 4 4 4 4 3 3 4 4 4 4	N STATE/O KILLS 46/39 49/54 40/44 69/55 45/31 44/33 46/34 39/29 45/31 54/48 63/51 39/40 33/25 43/50 60/64 53/55 54/56 57/56	Nugent - 26       Albrecht - 24       Albrecht - 23       PPONENT       HITTING %     ACES       .277/.256     4/4       .149/.268     5/7       .172/.329     2/3       .272/.279     5/4       .442/.211     6/2       .314/.167     5/1       .372/.222     3/2       .444/.139     3/5       .314/.179     5/4       .336/.248     2/3       .387/.392     4/4       .283/.198     3/0       .397/.095     10/0       .221/.241     2/7       .290/.265     3/8       .206/.355     0/7       .240/.275     4/3       .170/.292     8/7	Parik - 27 Hammond - 51 Hammond - 36 DIGS 30/24 23/26 21/22 47/34 29/15 35/20 26/20 23/21 32/20 27/26 29/21 21/36 23/20 30/24 53/48 45/33 45/44 43/42	Clemens - 1 Clemens - 6 Clemens - 6 Clemens - 1 Clemens - 1 Clemen	2 0	TOTAL PTS 57.0/4 64.5/7 53.5/5 86.5/7 60.0/3 51.0/4 54.0/3 52.0/3 60.0/4 65.5/5 74.0/6 57.5/4 49.0/2 54.0/6 73.0/8 59.0/7 64.0/6 71.0/7	Seifert - 3 Seifert - 7 Gear - 8 SCORED* 6-5 (7.5 8-5 (1.5 6-0 (4-0) 8-8 (
Mar. 26 Apr. 1 Apr. 2 TEAM MAT DATE Jan. 7 Jan. 7 Jan. 8 Jan. 14 Jan. 16 Jan. 22 Jan. 23 Jan. 23 Jan. 29 Feb. 6 Feb. 12 Feb. 13 Feb. 13 Feb. 13 Feb. 13 Feb. 20 Feb. 20 Feb. 26 Feb. 26 Feb. 27 Mar. 4 Mar. 5 Mar. 18 Mar. 19 Mar. 21	LOYOLA PRINCETON NJIT TCH-BY-MATCH STAT COMI OPPONENT USC UCLA Loyola Lewis BALL STATE IPFW SFU MOUNT OLIVE Harvard Sacred Heart NJIT PRINCETON CHARLESTON (WV) GEORGE MASON CSUN LONG BEACH STATE SFU OHIO STATE UC IRVINE	Albrecht - 20 Penrose - 12 Albrecht - 15 Albrecht - 11 PARISON *PENN SETS 3 5 3 3 5 3 3 3 3 3 3 4 4 4 4 3 3 4 4 4 4	N STATE/O KILLS 46/39 49/54 40/44 69/55 45/31 44/33 46/34 39/29 45/31 54/48 63/51 39/40 33/25 43/50 60/64 53/55 54/56 57/56 49/40	Nugent - 26       Albrecht - 24       Albrecht - 23       PPONENT       HITTING %     ACES       .277/.256     4/4       .149/.268     5/7       .172/.329     2/3       .272/.279     5/4       .442/.211     6/2       .314/.167     5/1       .372/.222     3/2       .444/.139     3/5       .314/.179     5/4       .336/.248     2/3       .387/.392     4/4       .283/.198     3/0       .397/.095     10/0       .221/.241     2/7       .290/.265     3/8       .206/.355     0/7       .240/.275     4/3       .170/.292     8/7       .327/.154     5/7	Parik - 27 Hammond - 51 Hammond - 36 DIGS 1 30/24 23/26 21/22 47/34 29/15 35/20 26/20 23/21 32/20 27/26 29/21 21/36 23/20 30/24 53/48 45/33 45/44 43/42 36/28	Clemens - 1 Clemens - 0 Clemens - 0 Clemens - 1 Clemens - 1 Clemen	2 0	TOTAL PTS 57.0/4 64.5/7 53.5/5 86.5/7 60.0/3 51.0/4 54.0/3 52.0/3 60.0/4 65.5/5 74.0/6 57.5/4 49.0/2 54.0/6 73.0/8 59.0/7 64.0/6 71.0/7 66.5/5	Seifert - 3 Seifert - 7 Gear - 8 SCORED* 6-5 (7.5 8-5 (1.5 6-0 (4.0) 8-8 (1.5 (1.5) 6-0 (4.0) 8-8 (1.5) (1.5
Mar. 26 Apr. 1 Apr. 2 TEAM MAT DATE Jan. 7 Jan. 7 Jan. 8 Jan. 14 Jan. 16 Jan. 22 Jan. 23 Jan. 23 Jan. 29 Feb. 6 Feb. 12 Feb. 13 Feb. 19 Feb. 20 Feb. 26 Feb. 27 Mar. 4 Mar. 5 Mar. 18 Mar. 19 Mar. 25	LOYOLA PRINCETON NJIT TCH-BY-MATCH STAT COMI OPPONENT USC UCLA Loyola Lewis BALL STATE IPFW SFU MOUNT OLIVE Harvard Sacred Heart NJIT PRINCETON CHARLESTON (WV) GEORGE MASON CSUN LONG BEACH STATE SFU OHIO STATE UC IRVINE LEWIS	Albrecht - 20 Penrose - 12 Albrecht - 15 Albrecht - 11 PARISON *PENN SETS 3 5 3 3 5 3 3 3 3 3 4 4 4 4 3 3 4 4 4 4	N STATE/O KILLS 46/39 49/54 40/44 69/55 45/31 44/33 46/34 39/29 45/31 54/48 63/51 39/40 33/25 43/50 60/64 53/55 54/56 57/56 49/40 58/57	Nugent - 26       Albrecht - 24       Albrecht - 23       PPONENT       HITTING %     ACES       .277/.256     4/4       .149/.268     5/7       .172/.329     2/3       .272/.279     5/4       .442/.211     6/2       .314/.167     5/1       .372/.222     3/2       .444/.139     3/5       .314/.179     5/4       .336/.248     2/3       .387/.392     4/4       .283/.198     3/0       .397/.095     10/0       .221/.241     2/7       .290/.265     3/8       .206/.355     0/7       .240/.275     4/3       .170/.292     8/7       .327/.154     5/7       .220/.230     6/6	Parik - 27 Hammond - 51 Hammond - 36 DIGS 30/24 23/26 21/22 47/34 29/15 35/20 26/20 23/21 32/20 27/26 29/21 21/36 23/20 30/24 53/48 45/33 45/44 43/42	Clemens - 1 Clemens - 6 Clemens - 1 Clemens - 1 Clemen	2 0	TOTAL PTS 57.0/4 64.5/7 53.5/5 88.5/7 60.0/3 51.0/4 54.0/3 52.0/3 60.0/4 65.5/5 74.0/6 57.5/4 49.0/2 54.0/6 73.0/8 59.0/7 64.0/6 71.0/7 66.5/5 74.0/7	Seifert - 3 Seifert - 7 Gear - 8 5 5 5 6 6 5 7 7 5 8 8 5 5 5 5 5 5 5 5 5 5 5 5 5 5
Mar. 26 Apr. 1 Apr. 2 TEAM MAT DATE Jan. 7 Jan. 7 Jan. 8 Jan. 14 Jan. 16 Jan. 22 Jan. 23 Jan. 29 Feb. 6 Feb. 12 Feb. 13 Feb. 19 Feb. 20 Feb. 26 Feb. 26 Feb. 27 Mar. 4 Mar. 5 Mar. 18 Mar. 19 Mar. 21	LOYOLA PRINCETON NJIT TCH-BY-MATCH STAT COMI OPPONENT USC UCLA Loyola Lewis BALL STATE IPFW SFU MOUNT OLIVE Harvard Sacred Heart NJIT PRINCETON CHARLESTON (WV) GEORGE MASON CSUN LONG BEACH STATE SFU OHIO STATE UC IRVINE	Albrecht - 20 Penrose - 12 Albrecht - 15 Albrecht - 11 PARISON *PENN SETS 3 5 3 3 5 3 3 3 3 3 3 4 4 4 4 3 3 4 4 4 4	N STATE/O KILLS 46/39 49/54 40/44 69/55 45/31 44/33 46/34 39/29 45/31 54/48 63/51 39/40 33/25 43/50 60/64 53/55 54/56 57/56 49/40	Nugent - 26       Albrecht - 24       Albrecht - 23       PPONENT       HITTING %     ACES       .277/.256     4/4       .149/.268     5/7       .172/.329     2/3       .272/.279     5/4       .442/.211     6/2       .314/.167     5/1       .372/.222     3/2       .444/.139     3/5       .314/.179     5/4       .336/.248     2/3       .387/.392     4/4       .283/.198     3/0       .397/.095     10/0       .221/.241     2/7       .290/.265     3/8       .206/.355     0/7       .240/.275     4/3       .170/.292     8/7       .327/.154     5/7	Parik - 27 Hammond - 51 Hammond - 36 DIGS 1 30/24 23/26 21/22 47/34 29/15 35/20 26/20 23/21 32/20 27/26 29/21 21/36 23/20 30/24 53/48 45/33 45/44 43/42 36/28	Clemens - 1 Clemens - 0 Clemens - 0 Clemens - 1 Clemens - 1 Clemen	2 0	TOTAL PTS 57.0/4 64.5/7 53.5/5 86.5/7 60.0/3 51.0/4 54.0/3 52.0/3 60.0/4 65.5/5 74.0/6 57.5/4 49.0/2 54.0/6 73.0/8 59.0/7 64.0/6 71.0/7 66.5/5	Seifert - 3 Seifert - 7 Gear - 8 5 5 5 6 6 5 7 7 5 8 8 5 5 5 5 5 5 5 5 5 5 5 5 5 5
Mar. 26 Apr. 1 Apr. 2 TEAM MAT DATE Jan. 7 Jan. 8 Jan. 16 Jan. 22 Jan. 23 Jan. 23 Jan. 29 Feb. 6 Feb. 12 Feb. 13 Feb. 19 Feb. 20 Feb. 26 Feb. 27 Mar. 4 Mar. 5 Mar. 18 Mar. 19 Mar. 25	LOYOLA PRINCETON NJIT TCH-BY-MATCH STAT COMI OPPONENT USC UCLA Loyola Lewis BALL STATE IPFW SFU MOUNT OLIVE Harvard Sacred Heart NJIT PRINCETON CHARLESTON (WV) GEORGE MASON CSUN LONG BEACH STATE SFU OHIO STATE UC IRVINE LEWIS	Albrecht - 20 Penrose - 12 Albrecht - 15 Albrecht - 11 PARISON *PENN SETS 3 5 3 3 5 3 3 3 3 3 4 4 4 4 3 3 4 4 4 4	N STATE/O KILLS 46/39 49/54 40/44 69/55 45/31 44/33 46/34 39/29 45/31 54/48 63/51 39/40 33/25 43/50 60/64 53/55 54/56 57/56 49/40 58/57	Nugent - 26       Albrecht - 24       Albrecht - 23       PPONENT       HITTING %     ACES       .277/.256     4/4       .149/.268     5/7       .172/.329     2/3       .272/.279     5/4       .442/.211     6/2       .314/.167     5/1       .372/.222     3/2       .444/.139     3/5       .314/.179     5/4       .336/.248     2/3       .387/.392     4/4       .283/.198     3/0       .397/.095     10/0       .221/.241     2/7       .290/.265     3/8       .206/.355     0/7       .240/.275     4/3       .170/.292     8/7       .327/.154     5/7       .220/.230     6/6	Parik - 27 Hammond - 51 Hammond - 36 DIGS 1 30/24 23/26 21/22 47/34 29/15 35/20 26/20 23/21 32/20 27/26 29/21 21/36 23/20 30/24 53/48 45/33 45/44 43/42 36/28 47/40	Clemens - 1 Clemens - 6 Clemens - 1 Clemens - 1 Clemen	2 0	TOTAL PTS 57.0/4 64.5/7 53.5/5 88.5/7 60.0/3 51.0/4 54.0/3 52.0/3 60.0/4 65.5/5 74.0/6 57.5/4 49.0/2 54.0/6 73.0/8 59.0/7 64.0/6 71.0/7 66.5/5 74.0/7	Selfert - 3 Selfert - 7 Gear - 8 5 5 5 5 6 5 7 7 5 8 8 5 5 5 5 5 5 5 5 5 5 5 5 5 5

2016 PENN STATE S	SUPERLATIVES	
THREE SETS	INDIVIDUAL	TEAM
Kills:		
Attack Percentage*:		
Assists:		
Aces:	2, 9x last - L. Smith, C. Nugent, A. Roberts & K. Gear vs. Charleston (2/26)	
Solo Blocks:		
Block Assists:		
Total Blocks:	9 - Matt Callaway vs. Princeton (2/20)	
FOUR SETS	INDIVIDUAL	TEAM
Kills:		
Attacks:		
Attack Percentage*:		
Assists:		
	4 - Aidan Albrecht vs. Princeton (4/1)	
Digs:		
	2, 5x last - Matt Seifert vs. Princeton (4/1)	
Block Assists:		
Total Blocks:		
FIVE SETS	INDIVIDUAL	TEAM
Kills:		
Assists:		
Aces:		
Digs:		
Solo Blocks:		
<b>T</b> ( ) <b>D</b> ( )		

2016 OPPONENT SU	IPERLATIVES	
THREE SETS	INDIVIDUAL	
Kills:		
Attacks:		
Attack Percentage*:		
Assists:		
	2, 2x last - Branden Clemens, Harvard (2/12)	
Digs:		
Block Assists:		
Total Blocks:		
	INDIVIDUAL	
	58 - Sam Porter, CSUN (3/4)	
	5 - Jack Wilson, George Mason (2/27)	
	1, 12x last - Chris Kennedy, Princeton (4/1)	
Total Blocks:		
	INDIVIDUAL	
Kills:		
	2, 2x last - Mitch Perinar, Lewis (3/25)	
	8 - Hagen Smith, UCLA (1/8)	
Total Blocks:	8 - Hagen Smith, UCLA (1/8)	

\* a minimum of six kills required for individual attack percentage \*\* rally-scoring-era school record