

2023 PENN STATE BASEBALL

PENN STATE VS. PITTSBURGH | MARCH 28, 2023 | UNIVERSITY PARK, PA.

2023 SCHEDULE

Time/Result

Date Opponent

FEBRUARY

FEDR		
17	at #22 Miami (ACCNX)	W, 9-5
18	at #22 Miami (ACCNX)	L, 2-10
19	at #22 Miami (ACCNX)	Ĺ, 2-3
24	vs. Northern Illinois ¹ (DH)	W, 7-3/Ŵ, 5-1
25	vs. Maine ¹	Canceled
26	vs. Monmouth ¹	W, 11-3

MARCH

<u></u>			
4	vs. Wagner ¹		W, 17-6
4	vs. Dartmouth		Ŵ, 8-2
5 6	vs. Holy Cross ¹ vs. Holy Cross ¹		L, 5-11 W, 15-2
8	at #14 North Car	olina (ACCNX)	L, 5-15
10	vs. Brown ¹		W, 7-6
11	vs. Brown ¹ (DH)		2)/L, 3-4
12	vs. Brown ¹		anceled
15	NAVY		anceled
17 18	GEORGETOWN GEORGETOWN		anceled W, 6-1
19	GEORGETOWN		W. 7-2
21	BINGHAMTON		W, 7-2 W, 15-1
24	at Michigan*		1 4-13
25	at Michigan*		L, 3-12
26 28	at Michigan* PITT		L, 1-3
31	INDIANA*		6 p.m. 6 p.m.
51			0 p.m.
APRI	L		
1	INDIANA*		2 p.m.
2	INDIANA*		1 p.m.
4		ATE	6 p.m.
7	DELAWARE ST		6 p.m. 6 p.m.
8	DELAWARE ST	ATE	2 p.m.
11	#24 WEST VIR		6 p.m.
14	at Purdue*		6 p.m.
15	at Purdue*		2 p.m.
16 18	at Purdue*	CTATE	1 p.m.
	YOUNGSTOWN	STATE	6 p.m.
21			
21 22	OHIO STATE* OHIO STATE*		6 p.m. 2 p.m.
21 22 23	OHIO STATE* OHIO STATE* OHIO STATE*		2 p.m. 1 p.m.
22 23 25	OHIO STATE* OHIO STATE* at #24 West Vir	ginia 6	2 p.m. 1 p.m. :30 p.m.
22 23 25 28	OHIO STATE* OHIO STATE* at #24 West Vir #25 IOWA* (BT	ginia 6 N)	2 p.m. 1 p.m. :30 p.m. 5 p.m.
22 23 25 28 29	OHIO STATE* OHIO STATE* at #24 West Vir #25 IOWA* (BT #25 IOWA*	ginia 6 N)	2 p.m. 1 p.m. :30 p.m. 5 p.m. 2 p.m.
22 23 25 28 29 30	OHIO STATE* OHIO STATE* at #24 West Vir #25 IOWA* (BT	rginia 6 N)	2 p.m. 1 p.m. :30 p.m. 5 p.m.
22 23 25 28 29 30	OHIO STATE* OHIO STATE* at #24 West Vir #25 IOWA* (BT #25 IOWA*	rginia 6 N)	2 p.m. 1 p.m. :30 p.m. 5 p.m. 2 p.m.
22 23 25 28 29 30 <u>MAY</u>	OHIO STATE* OHIO STATE* at #24 West Vir #25 IOWA* (BT #25 IOWA*	ginia 6 N)	2 p.m. 1 p.m. :30 p.m. 5 p.m. 2 p.m. 1 p.m.
22 23 25 28 29 30 <u>MAY</u> 5 6	OHIO STATE* OHIO STATE* at #24 West Vin #25 IOWA* (BT #25 IOWA* #25 IOWA* at Rutgers* at Rutgers*	ginia 6 N)	2 p.m. 1 p.m. :30 p.m. 5 p.m. 2 p.m. 1 p.m. 6 p.m. 6 p.m.
22 23 25 28 29 30 MAY 5 6 7	OHIO STATE* OHIO STATE* at #24 West Vin #25 IOWA* (BT #25 IOWA* #25 IOWA* at Rutgers* at Rutgers* at Rutgers* at Rutgers*	ginia 6 N)	2 p.m. 1 p.m. :30 p.m. 5 p.m. 2 p.m. 1 p.m. 6 p.m. 6 p.m. 2 p.m.
22 23 25 28 29 30 MAY 5 6 7 10	OHIO STATE* OHIO STATE* at #24 West Vir #25 IOWA* (BT #25 IOWA* #25 IOWA* #25 IOWA* at Rutgers* at Rutgers* at Rutgers* at Rutgers* at Omaha	N)	2 p.m. 1 p.m. :30 p.m. 5 p.m. 2 p.m. 1 p.m. 6 p.m. 6 p.m. 2 p.m. 8 p.m.
22 23 25 28 29 30 MAY 5 6 7 10 12	OHIO STATE* OHIO STATE* at #24 West Vin #25 IOWA* (BT #25 IOWA* #25 IOWA* at Rutgers* at Rutgers* at Rutgers* at Rutgers* at Omaha at Nebraska*	N) 7	2 p.m. 1 p.m. :30 p.m. 5 p.m. 2 p.m. 1 p.m. 6 p.m. 6 p.m. 2 p.m. 8 p.m. :05 p.m.
22 23 25 28 29 30 MAY 5 6 7 10	OHIO STATE* OHIO STATE* at #24 West Vin #25 IOWA* (BT #25 IOWA* #25 IOWA* at Rutgers* at Rutgers* at Rutgers* at Omaha at Nebraska* (E	N) 	2 p.m. 1 p.m. 30 p.m. 5 p.m. 2 p.m. 1 p.m. 6 p.m. 6 p.m. 6 p.m. 2 p.m. 8 p.m. 30 p.m. 7 p.m.
22 23 25 28 29 30 MAY 5 6 7 10 12 13	OHIO STATE* OHIO STATE* at #24 West Vin #25 IOWA* (BT #25 IOWA* #25 IOWA* at Rutgers* at Rutgers* at Rutgers* at Rutgers* at Omaha at Nebraska*	N) 	2 p.m. 1 p.m. :30 p.m. 5 p.m. 2 p.m. 1 p.m. 6 p.m. 6 p.m. 2 p.m. 8 p.m. :05 p.m.
22 23 25 28 29 30 MAY 5 6 7 10 12 13 14 16 18	OHIO STATE* OHIO STATE* at #24 West Vin #25 IOWA* (BT #25 IOWA* (BT #25 IOWA* at Rutgers* at Rutgers* at Rutgers* at Rutgers* at Nebraska* (E at Nebraska* (E at Nebraska* (E at Nebraska* (E at Nebraska* (E at Pitt ² MARYLAND*	N) 	2 p.m. 1 p.m. :30 p.m. 5 p.m. 2 p.m. 1 p.m. 1 p.m. 6 p.m. 6 p.m. 8 p.m. :05 p.m. 7 p.m. noon 6 p.m. 6 p.m.
22 23 25 28 29 30 MAY 5 6 7 10 12 13 14 16 18 19	OHIO STATE* OHIO STATE* at #24 West Vir #25 IOWA* (BT #25 IOWA* #25 IOWA* #25 IOWA* at Rutgers* at Rutgers* at Rutgers* at Nebraska* at Nebraska* (E at Pitt ² MARYLAND* MARYLAND*	N) 	2 p.m. 1 p.m. 30 p.m. 5 p.m. 2 p.m. 1 p.m. 6 p.m. 2 p.m. 6 p.m. 2 p.m. 8 p.m. 105 p.m. 7 p.m. 105 p.m. 6 p.m. 7 p.m. 7 p.m. 7 p.m. 6 p.m. 6 p.m. 6 p.m. 7 p.m. 7 p.m. 7 p.m. 6 p.m. 6 p.m. 7 p.m. 6 p.m. 6 p.m. 6 p.m. 7 p.m. 6 p.m. 7 p.m.
22 23 25 28 29 30 MAY 5 6 7 10 12 13 14 16 18 19 20	OHIO STATE* oHIO STATE* at #24 West Vin #25 IOWA* (BT #25 IOWA* #25 IOWA* #25 IOWA* at Rutgers* at Rutgers* at Rutgers* at Nebraska* at Nebraska* (E at Nebraska* (E at Nebraska* (E at Nebraska* (E at Nebraska* (E at Pitt ² MARYLAND* MARYLAND* MARYLAND*	N) 3TN) 3SPN2)	2 p.m. 1 p.m. 3 O p.m. 5 p.m. 2 p.m. 1 p.m. 6 p.m. 2 p.m. 2 p.m. 2 p.m. 3 p.m. 2 p.m. 3 p.m. 2 p.m. 3 p.m. 3 p.m. 3 p.m. 3 p.m. 5 p.m. 6 p.m. 6 p.m. 6 p.m. 7 p.m. 7 p.m. 7 p.m. 7 p.m. 6 p.m. 6 p.m. 7 p.
22 23 25 28 29 30 MAY 5 6 7 10 12 13 14 16 18 19	OHIO STATE* OHIO STATE* at #24 West Vir #25 IOWA* (BT #25 IOWA* #25 IOWA* #25 IOWA* at Rutgers* at Rutgers* at Rutgers* at Nebraska* at Nebraska* (E at Pitt ² MARYLAND* MARYLAND*	N) 3TN) 3SPN2)	2 p.m. 1 p.m. 30 p.m. 5 p.m. 2 p.m. 1 p.m. 6 p.m. 2 p.m. 6 p.m. 2 p.m. 8 p.m. 105 p.m. 7 p.m. 105 p.m. 6 p.m. 7 p.m. 7 p.m. 7 p.m. 6 p.m. 6 p.m. 6 p.m. 7 p.m. 7 p.m. 7 p.m. 6 p.m. 6 p.m. 7 p.m. 6 p.m. 6 p.m. 6 p.m. 7 p.m. 6 p.m. 7 p.m.
22 23 25 28 29 30 MAY 5 6 7 10 12 13 14 16 18 19 20 24-28 'USA E	OHIO STATE* OHIO STATE* at #24 West Vin #25 IOWA* (BT #25 IOWA* #25 IOWA* at Rutgers* at Rutgers* at Rutgers* at Nebraska* (E at Nebraska* (E) N	N) TN) SPN2) ment ³ (Cary, N.C.)	2 p.m. 1 p.m. 3 O p.m. 5 p.m. 2 p.m. 1 p.m. 6 p.m. 2 p.m. 2 p.m. 2 p.m. 3 p.m. 2 p.m. 3 p.m. 2 p.m. 3 p.m. 3 p.m. 3 p.m. 3 p.m. 5 p.m. 6 p.m. 6 p.m. 6 p.m. 7 p.m. 7 p.m. 7 p.m. 7 p.m. 6 p.m. 6 p.m. 7 p.
22 23 25 28 29 30 <u>MAY</u> 5 6 7 10 12 13 14 16 18 19 20 24-28 ¹ USA E ² PNC	OHIO STATE* OHIO STATE* at #24 West Vin #25 IOWA* (BT #25 IOWA* #25 IOWA* #25 IOWA* at Rutgers* at Rutgers* at Rutgers* at Rutgers* at Rutgers* at Nebraska* at Nebraska* (E at Nebraska* (E at Nebraska* (E at Nebraska* (E at Nebraska* (E at Pitt ² MARYLAND* MARYLAND* MARYLAND* Big Ten Tourna Baseball Complex Park (Pittsburgh, I	N) STN) SPN2) ment³ (Cary, N.C.) 2a.)	2 p.m. 1 p.m. 3 O p.m. 5 p.m. 2 p.m. 1 p.m. 6 p.m. 2 p.m. 2 p.m. 2 p.m. 3 p.m. 2 p.m. 3 p.m. 2 p.m. 3 p.m. 3 p.m. 3 p.m. 3 p.m. 5 p.m. 6 p.m. 6 p.m. 6 p.m. 7 p.m. 7 p.m. 7 p.m. 7 p.m. 6 p.m. 6 p.m. 7 p.
22 23 25 28 29 30 <u>MAY</u> 5 6 7 10 12 13 14 16 18 19 20 24-28 ¹ USA E ² PNC	OHIO STATE* OHIO STATE* at #24 West Vin #25 IOWA* (BT #25 IOWA* #25 IOWA* at Rutgers* at Rutgers* at Rutgers* at Nebraska* (E at Nebraska* (E) N	N) STN) SPN2) ment³ (Cary, N.C.) 2a.)	2 p.m. 1 p.m. 3 O p.m. 5 p.m. 2 p.m. 1 p.m. 6 p.m. 2 p.m. 2 p.m. 2 p.m. 3 p.m. 2 p.m. 3 p.m. 2 p.m. 3 p.m. 3 p.m. 3 p.m. 3 p.m. 5 p.m. 6 p.m. 6 p.m. 6 p.m. 7 p.m. 7 p.m. 7 p.m. 7 p.m. 6 p.m. 6 p.m. 7 p.
22 23 25 28 29 30 <u>MAY</u> 5 6 7 10 12 13 14 16 18 19 20 24-28 ¹ USA E ² PNC I ³ Charl	OHIO STATE* OHIO STATE* at #24 West Vin #25 IOWA* (BT #25 IOWA* #25 IOWA* #25 IOWA* at Rutgers* at Rutgers* at Rutgers* at Nebraska* at Nebraska* (E at Nebraska* (E)	N) STN) SPN2) ment ³ (Cary, N.C.) Pa.) Omaha, Neb.)	2 p.m. 1 p.m. 30 p.m. 5 p.m. 2 p.m. 1 p.m. 6 p.m. 2 p.m. 2 p.m. 8 p.m. 7 p.m. 7 p.m. 7 p.m. 6 p.m. 6 p.m. 1 p.m. 7 p.m. TBD
22 23 25 28 29 30 <u>MAY</u> 5 6 7 10 12 13 14 16 18 19 20 24-28 ¹ USA E ² PNC	OHIO STATE* OHIO STATE* at #24 West Vin #25 IOWA* (BT #25 IOWA* #25 IOWA* #25 IOWA* at Rutgers* at Rutgers* at Rutgers* at Nebraska* at Nebraska* (E at Nebraska* (E)	N) STN) SPN2) ment³ (Cary, N.C.) 2a.)	2 p.m. 1 p.m. 30 p.m. 5 p.m. 2 p.m. 1 p.m. 6 p.m. 2 p.m. 2 p.m. 8 p.m. 7 p.m. 7 p.m. 7 p.m. 6 p.m. 6 p.m. 1 p.m. 7 p.m. TBD
22 23 25 28 29 30 <u>MAY</u> 5 6 7 10 12 13 14 16 18 19 20 24-28 ¹ USA E ² PNC I ³ Charl <i>All Times</i>	OHIO STATE* OHIO STATE* at #24 West Vin #25 IOWA* (BT #25 IOWA* #25 IOWA* at Rutgers* at Rutgers* at Rutgers* at Nebraska* (E at Nebraska* (E) N	N) STN) SPN2) ment ³ (Cary, N.C.) Pa.) Omaha, Neb.) <i>Rankings are D1</i>	2 p.m. 1 p.m. 30 p.m. 5 p.m. 2 p.m. 1 p.m. 6 p.m. 2 p.m. 8 p.m. 05 p.m. 7 p.m. noon 6 p.m. 6 p.m. 6 p.m. 8 p.m. 1 p.m. 7 p.m. 7 p.m. 7 p.m. 6 p.m. 8 p.m. 3 p.m. 3 p.m. 3 p.m. 4 p.m. 5 p.m. 5 p.m. 6 p.m. 7 p.m. 1 p.m. 6 p.m. 8 p.m. 1 p.m. 1 p.m. 8 p.m. 1 p.m. 1 p.m. 8 p.m. 1 p.
22 23 25 28 29 30 <u>MAY</u> 5 6 7 10 12 13 14 16 18 19 20 24-28 ¹ USA E ² PNC I ³ Charl <i>All Times</i>	OHIO STATE* OHIO STATE* at #24 West Vin #25 IOWA* (BT #25 IOWA* #25 IOWA* #25 IOWA* at Rutgers* at Rutgers* at Rutgers* at Nebraska* at Nebraska* (E at Nebraska* (E)	N) STN) SPN2) ment ³ (Cary, N.C.) Pa.) Omaha, Neb.) <i>Rankings are D1</i>	2 p.m. 1 p.m. 30 p.m. 5 p.m. 2 p.m. 1 p.m. 6 p.m. 2 p.m. 8 p.m. 05 p.m. 7 p.m. noon 6 p.m. 6 p.m. 6 p.m. 8 p.m. 1 p.m. 7 p.m. 7 p.m. 7 p.m. 6 p.m. 8 p.m. 3 p.m. 3 p.m. 3 p.m. 4 p.m. 5 p.m. 5 p.m. 6 p.m. 7 p.m. 1 p.m. 6 p.m. 8 p.m. 1 p.m. 1 p.m. 8 p.m. 1 p.m. 1 p.m. 8 p.m. 1 p.
22 23 25 28 29 30 <u>MAY</u> 5 6 7 10 12 13 14 16 18 19 20 24-28 ¹ USA E ² PNC I ³ Charl <i>All Times</i>	OHIO STATE* OHIO STATE* at #24 West Vin #25 IOWA* (BT #25 IOWA* #25 IOWA* at Rutgers* at Rutgers* at Rutgers* at Nebraska* (E at Nebraska* (E) N	N) STN) SPN2) ment ³ (Cary, N.C.) Pa.) Omaha, Neb.) <i>Rankings are DIE</i> IMUNICAT	2 p.m. 1 p.m. 30 p.m. 5 p.m. 2 p.m. 1 p.m. 6 p.m. 2 p.m. 8 p.m. 05 p.m. 7 p.m. noon 6 p.m. 6 p.m. 6 p.m. 8 p.m. 1 p.m. 7 p.m. 7 p.m. 7 p.m. 6 p.m. 8 p.m. 3 p.m. 3 p.m. 3 p.m. 4 p.m. 5 p.m. 5 p.m. 6 p.m. 7 p.m. 1 p.m. 6 p.m. 8 p.m. 1 p.m. 1 p.m. 8 p.m. 1 p.m. 1 p.m. 8 p.m. 1 p.

Email prm5118@psu.edu



PENN STATE NITTANY LIONS (12-8, 0-3 BIG TEN) VS.

PITTSBURGH PANTHERS (11-10, 3-4 ACC)



GOPSUSPORTS.COM | @PENNSTATEBASE | MEDLAR FIELD AT LUBRANO PARK B1G+ | RADIO: 1450 AM/103.7 FM (Brian Tripp, Matt Scalzo)

ONLINE | Links to live video, live audio and live stats available at GoPSUSports.com

LEADING OFF

- Penn State welcomes Pitt for a midweek non-conference matchup.
 - Pitt (89-46-1) is one of five opponents Penn State has played more than 100 times, joining Bucknell (131-31-1), Michigan (49-54), Ohio State (40-73) and West Virginia (72-43).
- The Nittany Lions look to get back on track after falling in all three games at Michigan last weekend.
- Billy Gerlott had eight hits, including a triple, while Thomas Bramley and Johnny Piacentino each had four hits. Bramley recorded two doubles and Piacentino hit his second homer of the year.
- Jaden Henline went six strong innings on Sunday, allowing two runs, and striking out three.
- Kyle Hannon is one of seven Division I players with 5+ homers and 14+ steals this season, while leading the Big Ten in steals per game (0.70) and total steals (14). Daniel Ouderkirk leads the conference in strikeouts per nine innings (14.85), good
- for 10th in the nation, and sits fourth in total strikeouts (44).

PROJECTED STARTERS



Ben DeMell RHP | So. | 6-5 | 205 Concord, Ohio. 4 Appearances/1 Start 0-0, 4.50 ERA, 11K/6BB

POTENTIAL LINEUP

	_							
No.	Name	Pos.	B/T	Ht./Wt.	Yr.	AVG	HR	RBI
41	Josh Spiegel	С	R/R	6-3/230	R-Sr.	.250	1	4
30	Anthony Steele	1B	L/L	6-4/230	So.	.262	1	11
2	Kyle Hannon	2B	L/R	5-10/186	i Jr.	.297	5	11
1	Jay Harry	SS	L/R	6-0/177	Jr.	.293	4	18
0	Grant Norris	ЗB	R/R	6-1/192	Gr.	.306	2	11
13	Tayven Kelley	LF	R/R	6-3/198	Sr.	.274	2	12
22	Johnny Piacentino	CF	R/R	5-11/186	Sr.	.300	2	11
35	Billy Gerlott	RF	R/R	6-1/181	So.	.277	1	8
3	Thomas Bramley	DH	L/R	5-10/180	l Gr.	.315	2	12
Other Po	ssible Starters:							
4	Tyson Cooper	C/IF	S/R	5-9/209	R-Jr.	.286	0	4
7	CJ Pittaro	IF	L/R	6-1/204	Jr.	.300	0	2
23	Jake Cooper	IF	R/R	5-9/199	R-Fr.	.200	0	3
28	Bobby Marsh	1B/OF	L/L	6-3/194	Fr.	.256	2	5
40	Ben Kailher	IF	R/R	5-8/160	Sr.	.259	1	6

PAGE 2 | PENN STATE VS. PITT

No.	Name	Pos.	B/T	Yr.	Ht.	Wt.	Hometown/High School/Last School		
0	Grant Norris	IF	R/R	Gr.	6-1	192	Somerset, Pa./Somerset Area/Duke	AL	PHABETICAL ROSTER
1	Jay Harry	 IF	L/R	Jr.	6-0	177	Metuchen, N.J./Metuchen	3	Thomas Bramley
2	Kvle Hannon	 IF/OF	L/R	Jr.	5-10	186	Harrisburg, Pa./Red Land	34	CJ Carmichael
3	Thomas Bramley	IF/C	L/R	Gr.	5-10	180	Elizabethtown, Pa./Lower Dauphin/Mount St. Mary's	19	Derek Cease
4	Tyson Cooper	C/UT	S/R	R-Jr.	5-9	209	State College, Pa./State College Area	43	Jacob Coffin
5	Carson Ertter	P	L/L	Sr.	5-10	175	Ebensburg, Pa./Bishop Carroll Catholic	36	Aiden Coleman
7	C.J. Pittaro	IF	L/R	Jr.	6-1	204	Hamilton, N.J./Steinert/Vanderbilt	23	Jake Cooper
8	Jimmy Nugent	C	R/R	Fr.	6-2	211	Hamilton, Ohio/Badin	4	Tyson Cooper
9	Connor Throneberry		R/R	So.	6-6	235	St. Louis, Mo./Marguette Senior	10	Ben DeMell
10	Ben DeMell	Ρ	L/R	So.	6-5	205	Concord, Ohio/Gilmour Academy	5	Carson Ertter
10	Chad Rogers	P	R/R	Jr.	6-5	236	Mentor, Ohio/Mentor	15	Brenden Franks
12	Kellan Tulio	P	L/L	Sr.	6-2	225	Emmaus, Pa./Emmaus/Louisville	35	Billy Gerlott
13	Tayven Kelley	OF	R/R	Sr.	6-3	198	Boiling Springs, Pa./Cedar Cliff	17	Seneca Gregory
15	Brenden Franks	1B	R/R	Sr.	6-3	205	State College, Pa./State College	2	Kyle Hannon
17	Seneca Gregory	P	R/R	R-Fr.	6-4	212	Stafford, Va./Mountain View	1 24	Jay Harry
19	Derek Cease	IF/P	R/R	So.	5-8	150	Plymouth, Pa./Greater Nanticoke Area	24 40	Jaden Henline
20	Blaise Sclafani	P	R/R	Sr.+	6-6	198	Souderton, Pa./Souderton/UMass Lowell	40 13	Ben Kailher
20	Steven Miller	P	R/R	Sr.+	6-1	197	Pittsburgh, Pa./North Hills	15 29	Tayven Kelley Carson Kohls
22	Johnny Piacentino	-	R/R	Sr.	5-11	186	Cherry Hill, N.J./Bishop Eustace Prep	29 49	James Lordi
23	Jake Cooper	IF	R/R	R-Fr.		199	State College, Pa./State College Area	49 33	Travis Luensmann
24	Jaden Henline	P	L/R	Jr.	6-2	170	New Cumberland, Pa./Red Land	28	Bobby Marsh
25	Chase Renner	P	R/R	So.	6-4	200	Alburtis, Pa./Brandywine Heights	20	Steven Miller
27	Tommy Molsky	P	R/R	So.	6-1	160	Dillsburg, Pa./Northern York County	27	Tommy Molsky
28	Bobby Marsh	OF/1B	L/L	Fr.	6-3	194	Bellefonte, Pa./Bellefonte Area/Florida Atlantic	37	Jordan Morales
29	Carson Kohls	P	R/R	Jr.	6-0	209	Sacramento, Calif./El Camino	0	Grant Norris
30	Anthony Steele	1B/OF/P	L/L	So.	6-4	230	Shelton, Conn./Shelton	8	Jimmy Nugent
31	Ryan Partridge	P	R/L	Sr.	6-3	230	Wexford, Pa./North Allegheny	44	Daniel Ouderkirk
32	Ty Torti	IF	S/R	Fr.	5-11	192	Raleigh, N.C./Pro5 Baseball Academy	31	Ryan Partridge
33	Travis Luensmann	P	R/R	Jr.	6-6	234	Altoona, Pa./Bellewood-Antis/South Carolina	22	Johnny Piacentino
34	CJ Carmichael	SS	R/R	Fr.	6-1	170	Lancaster, Ohio/Bloom Carroll	7	C.J. Pittaro
35	Billy Gerlott	OF/1B	R/R	R-So.		181	Auburn, Pa./Blue Mountain	25	Chase Renner
36	Aiden Coleman	P	R/R	Fr.	5-10	163	Tyrone, Pa./Tyrone Area	11	Chad Rogers
37	Jordan Morales	P	R/L	Sr.	5-9	168	Souderton, Pa./Souderton/LaSalle	20	Blaise Sclafani
40	Ben Kailher	IF	R/R	Sr.	5-8	160	Rumford, R.I./Providence Country Day	41	Josh Spiegel
40	Josh Spiegel	" C/1B	R/R	R-Sr.		230	Jennette, Pa./Penn Trafford/Oklahoma State	30	Anthony Steele
42	Brandon Wingenroth	- /	R/R	Fr.	6-1	170	Manheim, Pa./Lancaster Catholic	9	Connor Throneberry
43	Jacob Coffin	P	S/L	Fr.	6-0	161	Apex, N.C./Pro5 Baseball Academy	32	Ty Torti
44	Daniel Ouderkirk	P	R/R	Gr.	6-9	256	Penn Laird, Va./Spotswood/West Virginia	12	Kellan Tulio
49	James Lordi	P	L/L	Fr.	6-0	192	Jim Thorpe, Pa./Jim Thorpe Area	42	Brandon Wingenroth
			L/ L		00	152			

19	Derek Cease
40	Ben Kailher
33	Travis Luensmann
44	Daniel Ouderkirk
22	Johnny Piacentino
7	C.J. Pittaro
41	Josh Spiegel
12	Kellan Tulio

See-ce Kal-er Lunns-min Oh-der-kirk Pea-ess-en-tee-no Pi-TAR-o Spee-gol TOO-lee-oh

ROSTER BREAKDOWN BY STATE

California - 1	Ohio - 4
Connecticut - 1	Pennsylvania - 24
Missouri - 1	Rhode Island - 1
New Jersey - 3	Virginia - 2
North Carolina - 2	

ROSTER BREAKDOWN BY ELIGIBILITY

Freshmen - 10 Sophomores - 7

- Juniors 8
- Seniors/Graduates 14

ROSTER BREAKDOWN BY POSITION

Catchers - 4	Le
Infielders - 18	Rigl
Outfielders - 6	

Left-Handed Pitchers - 7 Right-Handed Pitchers - 15

🍠 @PennState<u>Base</u>

#WEARE

🖸 @pennstatebase

PENN STATE VS. PITT | PAGE 3

PENN STATE QUICK FACTS

GENERAL INFORMATION

Location	University Park, Pa.
Founded	
Enrollment	45,901
Colors	Blue and White
Conference	Big Ten
	Big Ten Nittany Lions
Nickname	-

TEAM INFORMATION

2023 Record 12-8
2023 Big Ten Record 0-3
Postseason Big Ten Tournament (1-2)
All-Time Record (Years) 2,117-1,559-21 (134)
All-Time Big Ten Record (Years) 333-431 (31)
NCAA Tournament Appearances 19
NCAA Tournament Record 25-24
NCAA Super Regional Appearances 1
College World Series Appearances 5
(1952, 1957, 1959, 1963, 1973)
Best CWS Finish Second (1957)
Last NCAA Tournament Appearance 2000

BASEBALL STAFF

Head Coach Rob Cooper PSU Record (Years) 185-253 (10)
Career Record (Years) 472-483 (18)
Assistant Coaches
Josh Newman (Pitching)
Sean Moore (Hitting)
Volunteer Asst. Coach
Dallas Burke (Hitting/Catchers)
Dir. of Operations/Player Development
Jake Stone
Athletic Trainer Rebecca Hall Performance Enhancement Jared Jarvi

STADIUM INFORMATION

Home Stadium Medlar Field	d at Lubrano Park
First Season	2007
Capacity	5,406
Press Box Phone (814) 441-9145

MEDIA RELATIONS INFORMATION

Baseball Contact Cell Phone	
Email	prm5118@psu.edu
Website	GoPSUsports.com
Twitter	@PennStateBASE
Instagram	
Facebook Page	facebook.com/
pennstatebaseball	

Nittany Lions Return Experienced Pitching Staff

- The Nittany Lions welcome back an experienced pitching staff.
- Penn State pitchers had a strong start to the 2023 season at No. 22 Miami.
- The Nittany Lions' starting pitchers, Travis Luensmann, Daniel Ouderkirk and Tommy Molsky, combined to throw 13.1 innings, allowing eight hits and four earned runs, while striking out 13 batters.
- The three starters recorded a 2.70 ERA and held Miami hitters to a .170 batting average.
- Penn State set a program record with 503 strikeouts in 2022 as six members of the staff recorded at least 40 strikeouts.
- The Nittany Lions return 406 of their 503 strikeouts (81 percent) from last year.
- Penn State is one of nine Power Five programs, and the only Big Ten school, returning 400+ strikeouts from last season.
- Among Power Five schools returning 400+ strikeouts, only Wake Forest (92%) returns a higher percentage of strikeouts returning.
- In 49 of 55 games last season, Penn State's starting pitcher was a Pennsylvania native.
- Penn State's pitching staff takes a versatile approach with eight different pitchers recording both a start and a save in 2022.
- Since 2016, eight Penn State pitchers have been selected in the MLB Draft, including Conor Larkin (9th round, Toronto Blue Jays), Kyle Virbitsky (17th round, Oakland A's) and Bailey Dees (18th round, New York Yankees) in 2021.

Ouderkirk's Strong Start

.

- Grad student Daniel Ouderkirk, a West Virginia transfer, has made an immediate impact in the Penn State rotation.
- Ouderkirk has tallied 44 strikeouts in 26.2 innings and has multiple strikeouts in 14 different innings this season. In five starts, he has limited opponents to a .221 average.
- The 6-9 righty ranks 10th in the nation in strikeouts per nine innings (14.85), sitting second in the Big Ten. He's fourth in the conference in total strikeouts (44).
- Ouderkirk recorded at least 10 strikeouts in three straight starts: 11 vs. Northern Illinois, 11 vs. Dartmouth and 10 vs. Brown. He has allowed just one earned run in each start against NIU, Dartmouth and Georgetown.
- Ouderkirk became the first Nittany Lion with three straight starts of 10+ strikeouts since at least 2004.
 - He is one of 14 Division I pitchers with multiple starts of 11+ strikeouts and 1 or less earned run this season and one of six DI pitchers with three-straight 10+ strikeout starts this year.

Transfers Provide Spark

.

- The Nittany Lions welcomed four transfers to the program ahead of the 2023 season and all four have had strong starts to the year.
- Joining Ouderkirk are grad students Thomas Bramley (Mount St. Mary's) and Grant Norris (Duke) and freshman Bobby Marsh (Florida Atlantic).
- Through five starts, Ouderkirk has 44 strikeouts in 26.2 innings and an opposing batting average of .221. His 14.85 strikeouts per nine innings lead the Big Ten.
- Fellow grad student Thomas Bramley has started all 20 games, splitting time between catcher, outfield and designated hitter. Bramley is batting .315 with 23 hits, including five doubles, a triple and two homers, and has drawn a team-high 17 walks. He recently snapped a 10-game hit streak, but has reached base in 23-straight games, dating back to 2022.
- The Mount St. Mary's transfer was tabbed as the No. 19 catcher in the nation in the D1Baseball preseason player rankings.
- Norris has started 11 games at third base after transferring from Duke.
- Norris hit his first homer as a Nittany Lion off the foul pole in game two against Northern Illinois and is batting .306 with two homers and 11 RBI.
- Freshman Bobby Marsh, a Bellefonte native and transfer from Florida Atlantic, has played in 16 games (11 starts). He owns four doubles, two homers and five RBI.
- Marsh launched his first career homer against Holy Cross and added a solo homer against Brown.

PAGE 4 | PENN STATE VS. PITT

Balanced Bats

- The Nittany Lion offense has benefitted from multiple strong contributors this season.
- Thomas Bramley is batting a team-best .315 with 23 hits and 17 walks, while Grant Norris is hitting .306 with two homers and 11 RBI.
- Jay Harry and Johnny Piacentino are tied for the team lead with 24 hits, while Harry paces the squad with 18 RBI to go with four homers.
- Kyle Hannon is pacing the team with five homers, 22 runs and 14 steals.
- He is on pace to become Penn State's first player with 10+ homers and 10+ steals in a season since Sean Deegan (12 HR, 15 SB).
- Hannon leads the Big Ten in steals per game (0.70), good for 17th in the nation, and total steals (14), sitting 26th in the country.
- Hannon is one of seven Division I players with 5+ homers and 14+ steals this season.
- Against Binghamton, Anthony Steele went two-for-four with a homer, four RBI and a stolen base before taking the mound and striking out two. Steele is one of three Division I players this season with a homer, a stolen base and a pitched strikeout in the same game, joining Wright State's Jay Luikart and Lafayette's Seif Ingram.

Opening Win Over Miami

- Penn State opened the 2023 season with a 9-5 win over Miami on February 17.
- The Hurricanes were ranked 22nd in the D1Baseball Poll and No. 8 in the Baseball America rankings.
- The Nittany Lions earned the program's first win over Miami and collected the program's first win over a ranked non-conference opponent since an 8-7 win over No. 21 Duke in 2019.
- Travis Luensmann threw five innings in the win, allowing just one run on two hits and striking out four.
- Penn State tallied 16 hits, including six Nittany Lions with multiple hits.

THE OPPOSITION

Scouting Pitt

- Pitt is led by head coach Mike Bell, in his fifth season. Bell has led Pitt to 94 wins in his tenure.
- The Panthers are 11-10 overall and 3-4 in the ACC this year.
- Pitt is coming off a series win over Virginia Tech. Pitt won Friday and Sunday games, both by a 5-4 score.
- Second baseman Justin Acal hit two homers in Saturday's game and drove in five RBI on the weekend.
- Pitt is batting .261 as a team and is patient at the plate, drawing 142 walks, good for 16th in the nation.
- Noah Martinez leads the squad with a .351 average, 26 hits, 26 RBI and 25 walks to go with 25 runs and six homers.
- Jack Anderson is hitting .308 with 24 hits, while Sky Duff has 24 hits and 25 runs. Bellefonte native CJ Funk leads the team with eight homers and 29 runs.
- Pitt has a 6.49 team ERA and a .288 opponent batting average.
- Nash Bryan leads the team with 10 appearances and has 20 strikeouts in 16 innings.

Against The Panthers

- Penn State has played 136 previous times against Pitt, with PSU holding an 89-46-1 lead.
- Pitt is one of five opponents Penn State has played more than 100 times, joining Bucknell (131-31-1), Michigan (49-54), Ohio State (40-73) and West Virginia (72-43).
- In 2022 at PNC Park, the Nittany Lions exploded for 14 runs in the Top 9th to earn a 19-6 win.

BY THE NUMBERS

Penn State Pitt Overall: Penn State Leads, 89-46-1 Last Meeting: W, 19-6; May 17, 2022 Batting Average .286 .261 **Current Streak:** W, 1 Slugging Percentage .458 .451 At Home: 36-16 On-Base Percentage .374 .396 At Pitt: 30-18-1 Runs Scored 138 157 Neutral Site: 4-2 Hits 201 183 Doubles 42 39 N/A: 19-10 Triples 5 2 Last Five Meetings: 23 30 Home Runs 5/17/22 W, 19-6 Stolen Bases-Attempts 33-40 10-12 Ν 4/10/19 н L, 2-7 ERA 4.76 6.49 3/12/19 W. 7-3 <u>Strikeouts</u> 187 211 А 5/8/18 L, 2-3 **Opponent Batting Average** .253 .288 А 4/18/17 Н L, 1-9 Fielding Percentage .970 .972 Errors 22 21

INSIDE THE SERIES

PENN STATE VS. PITT | PAGE 5

STARTING LINEUPS

OPPONENT	С	1B	2B	3B	SS	LF	CF	RF	DH	SP
at Miami (2/17)	Spiegel	Steele	Hannon	Norris	Harry	Kelley	Piacentino	Gerlott	Bramley	Luensmann
at Miami (2/18)	Bramley	Steele	Hannon	Norris	Harry	Kelley	Piacentino	Gerlott	Spiegel	Ouderkirk
at Miami (2/19)	Spiegel	Steele	Hannon	Norris	Harry	Kelley	Piacentino	Gerlott	Bramley	Molsky
vs. Northern Illinois (2/24, 1)	Spiegel	Steele	Hannon	Norris	Harry	Kelley	Piacentino	Gerlott	Bramley	Luensmann
vs. Northern Illinois (2/24, 2)	Bramley	Steele	Hannon	Norris	Harry	Kelley	Piacentino	Gerlott	Spiegel	Ouderkirk
vs. Monmouth (2/26)	Spiegel	Steele	Hannon	Norris	Harry	Kelley	Piacentino	Gerlott	Bramley	Molsky
vs. Wagner (3/4)	Spiegel	Steele	Hannon	Norris	Harry	Bramley	Kelley	Gerlott	Piacentino	Luensmann
vs. Dartmouth (3/4)	Bramley	Steele	Hannon	Norris	Harry	Kelley	Piacentino	Gerlott	Spiegel	Ouderkirk
vs. Holy Cross (3/5)	Spiegel	Steele	Hannon	Norris	Harry	Kelley	Piacentino	Bramley	Marsh	Molsky
vs. Holy Cross (3/6)	Bramley	Steele	Hannon	Kailher	Harry	Marsh	Piacentino	Kelley	J. Cooper	Morales
at North Carolina (3/8)	Bramley	Steele	Hannon	Kailher	Harry	Kelley	Piacentino	Gerlott	Marsh	Miller
vs. Brown (3/10)	Bramley	Steele	Hannon	Kailher	Harry	Kelley	Piacentino	Gerlott	Marsh	Ouderkirk
vs. Brown (3/11, 1)	Bramley	Steele	Hannon	Kailher	Harry	Kelley	Piacentino	Gerlott	Marsh	Luensmann
vs. Brown (3/11, 2)	T. Cooper	Steele	Hannon	J. Cooper	Harry	Bramley	Piacentino	Gerlott	Marsh	Molsky
vs. Georgetown (3/18)	Bramley	Spiegel	Hannon	Kailher	Harry	Kelley	Piacentino	Gerlott	Marsh	Ouderkirk
vs. Georgetown (3/19)	Bramley	Steele	Hannon	Kailher	Harry	Kelley	Piacentino	Gerlott	Marsh	Morales
vs. Binghamton (3/21)	Bramley	Steele	Hannon	Kailher	Harry	Kelley	Piacentino	Gerlott	Marsh	DeMell
at Michigan (3/24)	Bramley	Steele	Hannon	Kailher	Harry	Kelley	Piacentino	Gerlott	Marsh	Ouderkirk
at Michigan (3/25)	Bramley	Steele	Hannon	Norris	Harry	Kelley	Piacentino	Gerlott	Spiegel	Luensmann
at Michigan (3/26)	Bramley	Pittaro	Hannon	Norris	Harry	Kelley	Piacentino	Gerlott	Marsh	Henline

PAGE 6 | PENN STATE VS. PITT BATTING ORDER

OPPONENT	1	2	3	4	5	6	7	8	9	
at Miami (2/17)	Harry	Bramley	Spiegel	Gerlott	Hannon	Piacentino	Steele	Norris	Kelley	
at Miami (2/18)	Harry	Bramley	Spiegel	Gerlott	Hannon	Piacentino	Steele	Norris	Kelley	
at Miami (2/19)	Harry	Bramley	Spiegel	Gerlott	Hannon	Piacentino	Steele	Norris	Kelley	
vs. Northern Illinois (2/24, 1)	Harry	Bramley	Spiegel	Gerlott	Hannon	Piacentino	Steele	Norris	Kelley	
vs. Northern Illinois (2/24, 2)	Harry	Bramley	Spiegel	Gerlott	Piacentino	Hannon	Kelley	Norris	Steele	
vs. Monmouth (2/26)	Harry	Bramley	Spiegel	Gerlott	Piacentino	Hannon	Kelley	Norris	Steele	
vs. Wagner (3/4)	Hannon	Harry	Bramley	Gerlott	Kelley	Steele	Piacentino	Spiegel	Norris	
vs. Dartmouth (3/4)	Hannon	Harry	Bramley	Gerlott	Kelley	Steele	Piacentino	Spiegel	Norris	
vs. Holy Cross (3/5)	Hannon	Harry	Bramley	Kelley	Steele	Piacentino	Spiegel	Norris	Marsh	
vs. Holy Cross (3/6)	Hannon	Piacentino	Kelley	Harry	Bramley	J. Cooper	Kailher	Steele	Marsh	
at North Carolina (3/8)	Hannon	Piacentino	Gerlott	Kelley	Harry	Bramley	Kailher	Steele	Marsh	
vs. Brown (3/10)	Bramley	Harry	Gerlott	Hannon	Kelley	Piacentino	Steele	Marsh	Kailher	
vs. Brown (3/11, 1)	Bramley	Harry	Gerlott	Hannon	Piacentino	Marsh	Steele	Kelley	Kailher	
vs. Brown (3/11, 2)	Bramley	Harry	Gerlott	Hannon	Piacentino	Marsh	Steele	J. Cooper	T. Cooper	
vs. Georgetown (3/18)	Hannon	Piacentino	Spiegel	Gerlott	Harry	Bramley	Kelley	Kailher	Marsh	
vs. Georgetown (3/19)	Bramley	Harry	Hannon	Piacentino	Marsh	Gerlott	Steele	Kelley	Kailher	
vs. Binghamton (3/21)	Bramley	Harry	Hannon	Piacentino	Marsh	Gerlott	Steele	Kelley	Kailher	
at Michigan (3/24)	Hannon	Piacentino	Harry	Gerlott	Bramley	Kailher	Kelley	Marsh	Steele	
at Michigan (3/25)	Bramley	Harry	Hannon	Piacentino	Spiegel	Norris	Steele	Gerlott	Kelley	
at Michigan (3/26)	Bramley	Harry	Hannon	Piacentino	Marsh	Gerlott	Norris	Pittaro	Kelley	

NATIONAL POLLS

D1Baseball (3/27)

Rank	Team	Record	Prev.		
1.	LSU	21-3	1		
2.	Wake Forest	22-3	2 3		
3.	Florida	22-4	3		
4.	Vanderbilt	19-5	4		
<u>5.</u>	Virginia	22-2	4 8 5		
6.	Arkansas	20-4	5		
7.	Stanford	15-5	9		
<u>8.</u>	ECU	19-5	10		
9.	South Carolina	23-2	11		
10.	Tennessee	19-6	12		
11.	Louisville	19-4	6		
12.	UCLA	16-5	7		
<u>13.</u>	North Carolina	18-6	15		
14.	Boston College	17-5	16		
15.	Campbell	19-3	18		
16.	FGCU	21-4	19		
17.	Oklahoma State	20-5	20		
<u>18.</u>	Kentucky	21-3	23		
<u>19.</u>	Coastal Carolina	14-7	-		
<u>20.</u>	UConn	16-5	-		
<u>21.</u>	Texas	18-7	-		
22.	Texas Tech	18-7	14		
23.	Miami	15-9	17		
24.	West Virginia	18-6	24		
25.	lowa	19-3	-		

Coaches Poll	(3/27)
--------------	--------

			_
<u>Rank</u>	Team	Record	Prev.
1.	LSU	21-3	1
2.	Wake Forest	22-3	2
3.	Florida	22-4	<u>2</u> 3
4.	Vanderbilt	19-5	5
<u>5.</u>	Virginia	22-2	
6.	Arkansas	20-4	7 3 9
7.	Stanford	15-5	9
8.	South Carolina	23-2	11
9.	Tennessee	19-6	12
10.	ECU	19-5	10
11.	Louisville	19-4	6
12.	UCLA	16-5	8
13.	Oklahoma State	20-5	15
14.	North Carolina	18-6	16
15.	Campbell	19-3	19
16.	Boston College	17-5	17
17.	Kentucky	21-3	22
18.	FGCU	21-4	23
19.	Texas	18-7	-
20.	UConn	16-5	-
21.	Texas Tech	18-7	14
22.	lowa	19-3	-
23.	Miami	15-9	20
<u>24.</u>	UCSB	16-4	
25.	Ole Miss	15-9	13

	Baseball Amer	ica (3/27)	
Rank	Team	Record	Prev.
1.	LSU	21-3	1
2.	Florida	22-4	2
<u>3.</u>	Wake Forest	22-3	4
4.	Vanderbilt	19-5	5
5.	Virginia	22-2	7
6.	Stanford	15-5	7 8
7.	Arkansas	20-4	6
<u>8.</u>	Louisville	19-4	3
9.	ECU	19-5	10
<u>10.</u>	South Carolina	23-2	14
<u>11.</u>	Tennessee	19-6	11
<u>12.</u>	UCLA	16-5	9
<u>13.</u>	Boston College	17-5	17
14.	Campbell	19-3	21
<u>15.</u>	North Carolina	18-6	19
<u>16.</u>	Miami	15-9	13
17.	Oklahoma State	20-5	20
<u>18.</u>	Kentucky	21-3	25
<u>19.</u>	Texas	18-7	-
<u>20.</u>	Texas Tech	18-7	16
<u>21.</u>	FGCU	21-4	22
<u>22.</u>	lowa	19-3	23
<u>23.</u>	UCSB	17-4	24
<u>24.</u>	UConn	16-5	-
<u>25.</u>	Missouri	17-6	18

PENN STATE VS. PITT | PAGE 7 **AWARDS/HONORS**

<u>Jay Harry</u> Big Ten Player To Watch

<u>Travis Luensmann</u> Big Ten Player To Watch

Josh Spiegel Big Ten Player To Watch

Rank	Team	Record	Prev
1.	LSU	21-3	
2.	Florida	22-4	2
3.	Wake Forest	22-3	4
4.	Vanderbilt	19-5	5
5.	Virginia	22-2	7
6.	Arkansas	20-4	3
7.	South Carolina	23-2	ç
8.	Stanford	15-5	10
9.	ECU	19-5	1
10.	Louisville	19-4	6
<u>11.</u>	Tennessee	19-6	12
12.	UCLA	16-5	8
13.	Oklahoma State	20-5	16
<u>14.</u>	North Carolina	18-6	15
<u>15.</u>	Campbell	19-3	18
16.	Kentucky	21-3	24
<u>17.</u>	Boston College	17-5	20
18.	FGCU	21-4	22
19.	Texas Tech	18-7	14
<u>20.</u>	UCSB	17-4	23
21.	lowa	16-3	28
22.	Ole Miss	15-9	13
23.	Miami	15-9	17
<u>24.</u>	Texas	18-7	-
<u>25.</u>	West Virginia	18-6	26
<u>26.</u>	UConn	16-5	-
<u>27.</u>	TCU	15-9	30
28.	Coastal Carolina	14-7	-
<u>29.</u>	Missouri	17-6	2
30.	Texas A&M	15-9	19

PAGE 8 | PENN STATE VS. PITT MULTI-HIT/RBI GAMES/STREAKS

Multiple Hit Games	2	3	4	5+	Total
1 Harry, Jay	7	1	-	-	8
22 Piacentino, Johnny	5	1	1	-	7
3 Bramley, Thomas	6	-	-	-	6
35 Gerlott, Billy	1	4	-	-	5
13 Kelley, Tayven	3	2	-	-	5
0 Norris, Grant	5	-	-	-	5
2 Hannon, Kyle	2	2	-	-	4
30 Steele, Anthony	3	1	-	-	4
41 Spiegel, Josh	1	1	-	-	2
40 Kailher, Ben	2	-	-	-	2
28 Marsh, Bobby	1	-	-	-	1
4 Cooper, Tyson	1	-	-	-	1
7 Pittaro, CJ	1	-	-	-	1
TEAM	38	12	1	0	51

Hitting Streaks	Longest	Current
3 Bramley, Thomas	10	3
2 Hannon, Kyle	7	4
13 Kelley, Tayven	6	4
41 Spiegel, Josh	5	-
28 Marsh, Bobby	5	-
1 Harry, Jay	4	-
0 Norris, Grant	4	-
40 Kailher, Ben	4	-
22 Piacentino, Johnny	4	4
30 Steele, Anthony	4	-
35 Gerlott, Billy	3	-
7 Pittaro, CJ	2	-
4 Cooper, Tyson	2	-
15 Franks, Brenden	2	2
19 Cease, Derek	1	-
32 Torti, Ty	1	1
23 Cooper, Jake	1	-

Multiple RBI Games	2	3	4	5+	Total
1 Harry, Jay	2	3	-	-	5
13 Kelley, Tayven	1	1	1	-	3
0 Norris, Grant	1	1	1	-	3
35 Gerlott, Billy	1	1	-	-	2
2 Hannon, Kyle	2	-	-	-	2
30 Steele, Anthony	-	-	2	-	2
22 Piacentino, Johnny	2	-	-	-	2
41 Spiegel, Josh	-	1	-	-	1
23 Cooper, Jake	1	-	-	-	1
40 Kailher, Ben	-	-	-	1	1
28 Marsh, Bobby	1	-	-	-	1
4 Cooper, Tyson	-	1	-	-	1
3 Bramley, Thomas	1	-	-	-	1
TEAM	12	8	4	1	25

Reached Base Streaks	Longest	Current
3 Bramley, Thomas	20	20
2 Hannon, Kyle	13	6
1 Harry, Jay	13	-
13 Kelley, Tayven	9	6
0 Norris, Grant	8	-
28 Marsh, Bobby	7	-
30 Steele, Anthony	7	-
35 Gerlott, Billy	6	-
41 Spiegel, Josh	5	-
40 Kailher, Ben	4	-
22 Piacentino, Johnny	4	4
32 Torti, Ty	3	3
7 Pittaro, CJ	2	-
4 Cooper, Tyson	2	-
15 Franks, Brenden	2	2
19 Cease, Derek	1	-
23 Cooper, Jake	1	-

BIG TEN STANDINGS (AS OF 3/26/23)

	Big Ten		Ove	erall
	W-L	Pct.	W-L	Pct.
Indiana	3-0	1.000	17-7	.708
Michigan	3-0	1.000	12-11	.522
Michigan State	2-1	.667	13-8	.619
Nebraska	2-1	.667	13-8-1	.614
Illinois	1-2	.333	11-9	.550
Purdue	1-2	.333	10-12	.455
lowa	0-0	.000	19-3	.864
Maryland	0-0	.000	14-9	.609
Rutgers	0-0	.000	12-11	.522
Minnesota	0-0	.000	5-19	.208
Northwestern	0-0	.000	1-17	.056
Penn State	0-3	.000	12-8	.600
Ohio State	0-3	.000	12-10	.545



This Week Around the B1G

<u>March 27-30</u>

<u>Illinois:</u> vs. Missouri

Indiana: vs. Kent State

lowa: at Illinois State

<u>Maryland:</u> vs. Georgetown

<u>Michigan:</u> vs. Central Michigan

<u>Michigan State:</u> at Western Michigan

Minnesota: Idle

Nebraska: vs. North Dakota State

<u>Northwestern:</u> vs. Northern Illinois

Ohio State: vs. Xavier

<u>Penn State:</u> vs. Pitt

<u>Purdue:</u> at Indiana State

Rutgers: vs. NJIT

NITTANY LIONS IN PROS

Level	Years at PSU	2022 Team	Organization	v J.
TRIPLE-A	Iedis al PSU		Organization	<u>Mi</u> at
Justin Hagenman, P	2016-18	Oklahoma City	Los Angeles Dodgers	
Jim Haley, 3B	2014-16	Durham (Rays org.)	Philadelphia Phillies	<u>Mi</u> Idl
DOUBLE-A				Ne vs.
Dante Biasi, P	2017-18	NW Arkansas	Kansas City Royals	vs.
Taylor Lehman, P	2015-18	Reading	Philadelphia Phillies	Nc vs.
HIGH-A				<u>or</u>
Bailey Dees, P	2018-21	Hudson Valley	New York Yankees	VS.
Conor Larkin, P	2018-21	Vancouver	Toronto Blue Jays	Pe
Kyle Virbitsky, P	2018-21	Lansing	Baltimore Orioles	VS.
		(A's org.)		D.,
Justin Williams, 3B	2019-21	Asheville	Houston Astros	<u>Pu</u> at
ROOKIE				Ru
Matt Wood, C	2020-22	ACL Brewers	Milwaukee Brewers	VS.

*As of 2/13/23

THE LAST TIME...

A Penn State Team
Won 10 or more consecutive games
Scored 10 or more runs in a game
Scored 20 or more runs in a game
Had a 10+ run inning14 (1st), at Pitt; May 17, 2022
Did not strikeoutvs. Niagara; March 18, 2016
Turned a triple play8th inning, Michigan State; May 16, 2014
Shut out an opponentvs. UMass (1-0); March 13, 2022
Shut out consecutive opponentsvs. Monmouth (1-0); February 15, 2019/vs. Monmouth (7-0), February 16, 2019
Was shut out at home
Was shut out on the roadat Ohio State (11-0); May 14, 2022
Was shut out in consecutive games at Delaware (5-0); March 18, 2017/Delaware (8-0); March 19, 2017
Swept a three-game series at home
Swept a three-game series on the roadat Northwestern; April 15-17, 2016
Swept a three-game conference series at home
Swept a three-game conference series on the roadat Northwestern; April 15-17, 2016
Beat a ranked opponentat #22 Miami (9-5); February 17, 2023
Beat a ranked opponent on the road 17, 2023 Beat a ranked opponent on the road
Beat a Top-5 ranked opponentat #1 North Carolina (3-2); March 3, 2007
Won a series against a ranked opponent
Won a series against a ranked opponent on the roadat #16 Michigan (four games); April 12-13, 2007
Played an extra-inning gamevs. Brown (W, 6-4, 12); March 11, 2023
Played a 12+ inning gamevs. Brown (W, 6-4, 12); March 11, 2023
Played a 15+ inning game Illinois (L, 4-2, 15); April 25, 2015

A Penn State Player

A Ferri State Flayer	
	Jay Harry, vs. Brown; March 11, 2023
	Billy Gerlott/Kyle Hannon/Matt Wood (2), at Ohio State; May 13, 2022
	Johnny Piacentino (3), vs. Northwestern; March 7, 2021
Led off game with a home run	Thomas Bramley, vs. Brown; March 11, 2023
Hit a grand slam	Ben Kailher, vs. Holy Cross; March 6, 2023
Hit back-to-back homers	Josh Spiegel/Grant Norris (6th), vs. Wagner; March 4, 2023
	Jay Harry, vs. Brown; March 11, 2023
Hit a pinch-hit home run	Billy Gerlott, at Minnesota; April 24, 2022
	Kris Kremer, Pittsburgh; April 10, 2019
	Ben Kailher (5), vs. Holy Cross; March 6, 2023
	Johnny Piacentino (4), vs. Holy Cross; March 6, 2023
	Jay Harry (6), Michigan State; May 9, 2022
	Jay Harry (6), Michigan State; May 9, 2022
	Kyle Hannon, vs. Northern Illinois (Game 2); February 24, 2023
Had a 20-game nit streak	Matt Wood (26); March 25-May 9, 2022
Had 10 or more strikeouts	
	Jaden Henline, Michigan State; May 8, 2022
	Jaden Henline, Michigan State, May 8, 2022
÷ , ÷	ason Mellott/Tyler Shingledecker/Jaden Henline, vs. UMass; March 13, 2022
	Greg Welsh, Michigan State; May 17, 2013
Pitched a no-hitter	Steven Hill, at Iowa; April 21, 2012

*Active Streak

PAGE 10 | PENN STATE VS. PITT **HITTING/PITCHING CAREER BESTS**



#3 THOMAS BRAMLEY

Career Bests							
Hits	4*	vs. LIU	5/20/22				
Runs	4*	at Coppin State	4/27/22				
Doubles	2*	vs. Sacred Heart	4/11/21				
Triples	1	3x, last vs. Brown	3/10/23				
Home Runs	2*	2x, last vs. George Mason	5/4/22				
RBI	5*	vs. George Mason	5/4/22				
Walks	4*	at Coppin State	4/27/22				
Stolen Bases	s 1	6x, last vs. Brown	3/11/23				
*At Mount St. Ma	ary's (2020-22)						

#19 DEREK CEASE



#34 CJ CARMICHAEL

Career Bests Hits n/a Runs n/a Doubles n/a Triples n/a Home Runs n/a RBI n/a Walks n/a Stolen Bases n/a



#43 JACOB COFFIN

Career Best	s			Career Best	ts		
Hits	3	at Pitt	5/17/22	IP	4.0	vs. Holy Cross	3/5/23
Runs	2	3x, last vs. Omaha	4/30/22	Longest Star	t n/a		
Doubles	1	2x, last vs. Michigan State	5/8/22	Longest Relie	ef 4.0	vs. Holy Cross	3/5/23
Triples	n/a			Hits	0	at Miami	2/18/23
Home Runs	n/a			Runs	0	2x, last vs. Holy Cross	3/5/23
RBI	2	at Pitt	5/17/22	Earned Run	s 0	3x, last at Michigan	3/25/23
Walks	2	3x, last vs. Iowa	5/28/22	Walks	0	2x, last vs. Brown	3/11/23
Stolen Base	s 1	3x, last vs. Michigan State	5/8/22	Strikeouts	4	vs. Holy Cross	3/5/23



#36 AIDEN COLEMAN

Career Bests IP n/a Longest Start n/a Longest Relief n/a Hits n/a Runs n/a Earned Runs n/a Walks n/a Strikeouts n/a



#23 JAKE COOPER

Career Best	s					
Hits	1	2x, last vs. Binghamton	3/21/23			
Runs	2	vs. Holy Cross	3/6/23			
Doubles	n/a					
Triples	n/a					
Home Runs	n/a					
RBI	2	vs. Holy Cross	3/6/23			
Walks	1	vs. Holy Cross	3/6/23			
Stolen Base	s n/a					

HITTING/PITCHING CAREER BESTS



#4 TYSON COOPER

Career Best	s		
Hits	2	2x, last vs. Brown	3/11/23
Runs	2	vs. Mount St. Mary's	4/20/22
Doubles	1	2x, last vs. Wagner	3/4/23
Triples	1	vs. Brown	3/11/23
Home Runs	n/a		
RBI	3	vs. Brown	3/11/23
Walks	3	vs. Michigan	3/27/21
Stolen Bases	s 1	2x, last vs. Dartmouth	3/4/23



PENN STATE VS. PITT | PAGE 11

#10 BEN DEMELL

Caroor Bosts

Career Desis			
IP	4.1	vs. Brown	3/11/23
Longest Start	3.2	vs. Binghamton	3/21/23
Longest Relief	4.1	vs. Brown	3/11/23
Hits	1	vs. LIU	2/19/22
Runs	0	2x, last vs. Brown	3/11/23
Earned Runs	0	2x, last vs. Brown	3/11/23
Walks	0	vs. Binghamton	3/21/23
Strikeouts	6	vs. Wagner	3/4/23



#5 CARSON ERTTER

Career Bests	Career Bests							
IP	0.1	vs. Illinois	5/19/22					
Longest Start	n/a							
Longest Relief	0.1	vs. Illinois	5/19/22					
Hits	0	vs. Illinois	5/19/22					
Runs	0	vs. Illinois	5/19/22					
Earned Runs	0	vs. Illinois	5/19/22					
Walks	1	vs. Illinois	5/19/22					
Strikeouts	1	vs. Illinois	5/19/22					



#15 BRENDEN FRANKS

Career Bests						
Hits	1	4x, last at Michigan	3/25/23			
Runs	1	4x, last at Michigan	3/25/23			
Doubles	1	at Michigan	3/25/23			
Triples	n/a					
Home Runs	n/a					
RBI	n/a					
Walks	1	vs. LIU	2/19/22			
Stolen Bases	s n/a					



5x, last vs. Brown

		#35 BILLY GERLOTT			#1	7 SENE
Career Best	s			Career Be	ests	
Hits	4	at Ohio State	5/13/22	IP	2.1	vs. UN
Runs	3	at Ohio State	5/13/22	Longest St	art n/a	
Doubles	2	2x, last vs. Northern Illinois	2/24/23	Longest Re	elief 2.1	vs. UN
Triples	1	3x, last at Michigan	3/25/23	Hits	0	at VM
Home Runs	2	at Ohio State	5/13/22	Runs	0	3x, las
RBI	5	at Ohio State	5/13/22	Earned Ru	uns O	3x, las
Walks	2	6x, last at Michigan	3/24/23	Walks	0	3x, las



ECA GREGORY

	vs. UMass	3/12/22
3		
	vs. UMass	3/12/22
	at VMI	3/8/22
	3x, last vs. St. Bonaventure	3/30/22
	3x, last vs. St. Bonaventure	3/30/22
	3x, last vs. St. Bonaventure	3/30/22
	vs. UMass	3/12/22

Stolen Bases 1

Strikeouts 4

3/10/23

PAGE 12 | PENN STATE VS. PITT **HITTING/PITCHING CAREER BESTS**



#2 KYLE HANNON

Career Best	s		
Hits	3	3x, last vs. Brown	3/11/23
Runs	3	2x, last vs. Dartmouth	3/4/23
Doubles	1	12x, last at Michigan	3/25/23
Triples	1	2x, last vs. Milwaukee	3/19/22
Home Runs	2	at Ohio State	5/13/22
RBI	3	at Ohio State	5/13/22
Walks	2	8x, last vs. Binghamton	3/21/23
Stolen Base	s 3	vs. Northern Illinois	2/24/23



#1 JAY HARRY

Career Bests					
6	vs. Michigan State	5/9/22			
3	3x, last at Ohio State	5/13/22			
2	vs. Northwestern	3/7/21			
1	3x, last vs. Monmouth	2/26/23			
2	2x, last vs. Brown	3/11/23			
6	vs. Michigan State	5/1/21			
3	vs. Holy Cross	3/6/23			
s 1	7x, last vs. Binghamton	3/21/23			
	6 3 2 1 2 6 3	 6 vs. Michigan State 3 3x, last at Ohio State 2 vs. Northwestern 1 3x, last vs. Monmouth 2 2x, last vs. Brown 6 vs. Michigan State 3 vs. Holy Cross 			



Career Bests

IP 9.0 Longest Start 9.0 Longest Relief 6.0 Hits 0 Runs 0 Earned Runs O Walks 0 Strikeouts 6

Caroor Bosts

#24 JADEN HENLINE

vs. Michigan State	5/8/22
vs. Michigan State	5/8/22
2x, last vs. Brown	3/11/23
5x, last at Miami	2/17/23
11x, last vs. Brown	3/11/23
12x, last vs. Brown	3/11/23
15x, last at Michigan	3/26/23
3x, last vs. Michigan State	5/8/22



#40 BEN KAILHER

Career Bests						
Hits	2	5x, last vs. Georgetown	3/19/23			
Runs	2	3x, last vs. Binghamton	3/21/23			
Doubles	1	4x, last vs. Binghamton	3/21/23			
Triples	1	vs. Fairleigh Dickinson	3/8/20			
Home Runs	2	vs. Holy Cross	3/6/23			
RBI	5	vs. Holy Cross	3/6/23			
Walks	2	4x, last at North Carolina	3/8/23			
Stolen Bases	s 2	vs. Mount St. Mary's	4/20/22			



#13 TAYVEN KELLEY

Career Dests			
Hits	3	3x, last vs. Holy Cross	3/6/23
Runs	3	2x, last vs. Wagner	3/4/23
Doubles	2	vs. Wagner	3/4/23
Triples	1	6x, last vs. Binghamton	3/21/23
Home Runs	1	3x, last vs. Wagner	3/4/23
RBI	4	vs. Wagner	3/4/23
Walks	2	3x, last vs. Georgetown	3/19/23
Stolen Bases	2	vs. Holy Cross	3/5/23



#29 CARSON KOHLS

Career Bests					
IP	3.2	vs. West Virginia	4/12/22		
Longest Start	2.2	vs. Mount St. Mary's	4/20/22		
Longest Relie	ef 3.2	vs. West Virginia	4/12/22		
Hits	0	4x, last vs. Illinois	5/21/22		
Runs	0	9x, last vs. Rutgers	5/27/22		
Earned Run	s 0	13x, last vs. Iowa	5/28/22		
Walks	0	9x, last at Michigan	3/24/23		
Strikeouts	5	vs. Bucknell	4/6/22		

HITTING/PITCHING CAREER BESTS



#49 JAMES LORDI

Career Bests IP n/a Longest Start n/a Longest Relief n/a Hits n/a Runs n/a Earned Runs n/a Walks n/a Strikeouts n/a



#33 TRAVIS LUENSMANN

Career Best	5		
IP	6.0	3x, last at Minnesota	4/23/22
Longest Start	6.0	3x, last at Minnesota	4/23/22
Longest Relief	f 5.0	vs. Georgetown	3/18/23
Hits	0*	2x, last at Winthrop	3/2/21
Runs	0	6x, last vs. Georgetown	3/18/23
Earned Runs	5 O	8x, last vs. Georgetown	3/18/23
Walks	0	5x, last at Northwestern	4/9/22
Strikeouts	8	2x, last vs. Brown	3/11/23
*At South Carolin	na (2021)		



#28 BOBBY MARSH

Career Best	S*		
Hits	2	vs. Georgetown	3/19/23
Runs	2	2x, last vs. Georgetown	3/18/23
Doubles	1	4x, last vs. Georgetown	3/19/23
Triples	n/a		
Home Runs	1	2x, last vs. Brown	3/11/23
RBI	2	vs. Holy Cross	3/6/23
Walks	1	4x, last vs. Binghamton	3/21/23
Stolen Bases	s n/a		



#21 STEVEN MILLER

Career Best	Career Bests					
IP	4.1	at Maryland	4/2/22			
Longest Star	t 3.1	at North Carolina	3/8/23			
Longest Relie	ef 4.1	at Maryland	4/2/22			
Hits	0	10x, last at Miami	2/17/23			
Runs	0	25x, last vs. Dartmouth	3/4/23			
Earned Run	s O	28x, last vs. Georgetown	3/19/23			
Walks	0	21x, last vs. Georgetown	3/19/23			
Strikeouts	6	vs. Milwaukee	3/19/22			



#27 TOMMY MOLSKY

Career Best	s		
IP	6.0	vs. Northeastern	2/20/22
Longest Start	6.0	vs. Northeastern	2/20/22
Longest Relie	f 4.0	vs. Mount St. Mary's	4/20/22
Hits	0	2x, last vs. St. Bonaventure	3/30/22
Runs	0	4x, last at Miami	2/19/23
Earned Runs	5 O	5x, last at Miami	2/19/23
Walks	0	4x, last vs. West Virginia	4/12/22
Strikeouts	6	2x, last vs. UMass	3/12/22



#37 JORDAN MORALES

Career Bests	Career Bests					
IP	7.0*	vs. St. Bonaventure	4/24/21			
Longest Start	7.0*	vs. St. Bonaventure	4/24/21			
Longest Relief	4.0	2x, last vs. Brown	3/10/23			
Hits	0	11x, last vs. Omaha	4/30/22			
Runs	0	27x, last vs. Georgetown	3/19/23			
Earned Runs	0	29x, last vs. Georgetown	3/19/23			
Walks	0	30x, last at Michigan	3/24/23			
Strikeouts	9*	vs. Saint Joseph's	5/8/21			
*At LaSalle (2020)-21)					

PENN STATE VS. PITT | PAGE 13



PAGE 14 | PENN STATE VS. PITT **HITTING/PITCHING CAREER BESTS**



#0 GRANT NORRIS

Career Bests							
Hits	2	5x, last at Michigan	3/25/23				
Runs	2	2x, last vs. Wagner	3/4/23				
Doubles	1	vs. Wagner	3/4/23				
Triples	n/a						
Home Runs	1	3x, last vs. Wagner	3/4/23				
RBI	4	vs. Wagner	3/4/23				
Walks	2	2x, last vs. Dartmouth	3/4/23				
Stolen Bases n/a							



#8 JIMMY NUGENT

Career Bests Hits n/a Runs n/a Doubles n/a Triples n/a Home Runs n/a RBI n/a Walks n/a Stolen Bases n/a



#44 DANIEL OUDERKIRK

Career Bests IP

IP	7.0	vs. Northern Illinois	2/24/23
Longest Start	7.0	vs. Northern Illinois	2/24/23
Longest Relie	f 3.0*	vs. Central Michigan	3/13/21
Hits	0*	9x, last vs. Oklahoma State	4/17/22
Runs	0*	8x, last vs. Charleston (W. Va.)	5/4/22
Earned Runs	0*	10x, last vs. Charleston (W. Va.)	5/4/22
Walks	0*	7x, last vs. Charleston (W. Va.)	5/4/22
Strikeouts	11	2x, last vs. Dartmouth	3/4/23
*At West Virginia	(2021-22)		



#31 RYAN PARTRIDGE

Career Bests	Career Bests						
IP	3.1	vs. Illinois	5/19/22				
Longest Start	n/a						
Longest Relief	3.1	vs. Illinois	5/19/22				
Hits	0	10x, last vs. Holy Cross	3/6/23				
Runs	0	21x, last vs. Binghamton	3/21/23				
Earned Runs	0	22x, last vs. Binghamton	3/21/23				
Walks	0	14x, last vs. Dartmouth	3/4/23				
Strikeouts	5	vs. Brown	3/11/23				



#22 JOHNNY PIACENTINO

Career Bests							
Hits	5	vs. Michigan State	5/1/21				
Runs	4	2x, last vs. Michigan State	5/1/21				
Doubles	3	vs. Michigan State	5/1/21				
Triples	1	4x, last vs. Illinois	5/21/22				
Home Runs	3	vs. Northwestern	3/7/21				
RBI	5	2x, last vs. Michigan State	5/1/21				
Walks	2	8x, last vs. Northern Illinois	2/24/23				
Stolen Base	s 2	3x, last vs. Brown	3/11/23				



#7 CJ PITTARO

Career Best	5		
Hits	2	4x, last vs. Binghamton	3/21/23
Runs	2	2x, last vs. Rutgers	3/25/22
Doubles	1	3x, last at Northwestern	4/9/22
Triples	n/a		
Home Runs	n/a		
RBI	3	2x, last vs. Rutgers	3/26/22
Walks	2	2x, last vs. Purdue	4/14/22
Stolen Bases	s 1	vs. Bucknell	4/6/22



Caroor Bosts

PENN STATE VS. PITT | PAGE 15

HITTING/PITCHING CAREER BESTS



#25 CHASE RENNER

Career Best	Career Bests						
IP	2.2	at Miami	2/18/23				
Longest Start	: 1.0	vs. Rutgers	3/25/22				
Longest Relie	ef 2.2	at Miami	2/18/23				
Hits	0	4x, last vs. West Virginia	4/10/22				
Runs	0	7x, last vs. Iowa	5/28/22				
Earned Run	sО	7x, last vs. Iowa	5/28/22				
Walks	0	4x, last at Minnesota	4/22/22				
Strikeouts	4	vs. Bucknell	4/6/22				



#11 CHAD ROGERS

Career Bests	Career Bests							
IP	3.0	vs. Northwestern	3/7/21					
Longest Start	n/a							
Longest Relief	3.0	vs. Northwestern	3/7/21					
Hits	0	3x, last at Michigan	3/24/23					
Runs	0	5x, last at Michigan	3/24/23					
Earned Runs	0	5x, last at Michigan	3/24/23					
Walks	0	at Georgetown	5/10/22					
Strikeouts	4	at Georgetown	5/10/22					



#20 BLAISE SCLAFANI

Career Bests	Career Bests							
IP	3.0*	vs. Northeastern	4/30/19					
Longest Start	n/a							
Longest Relief	3.0*	vs. Northeastern	4/30/19					
Hits	0	8x, last at North Carolina	3/8/23					
Runs	0	10x, last vs. Rutgers	3/26/22					
Earned Runs	0	12x, last vs. Rutgers	3/26/22					
Walks	0	9x, last vs. Rutgers	3/26/22					
Strikeouts	3*	3x, last vs. Canisius	2/15/20					
*At UMass Lowell	(2020-21)							



#41 JOSH SPIEGEL

Career Bests							
Hits	4	vs. Purdue	4/16/22				
Runs	3	2x, last at Pitt	5/17/22				
Doubles	2	4x, last at Ohio State	5/13/22				
Triples	1	3x, last vs. Bucknell	4/26/22				
Home Runs	2	vs. Northwestern	3/5/21				
RBI	4	2x, last at Pitt	5/17/22				
Walks	3	vs. Minnesota	5/29/21				
Stolen Base	s 1	at Illinois	5/23/21				



#30 ANTHONY STEELE



#30 ANTHONY STEELE (P)

Career Be	sts			Career Bes	ts		
Hits	3	2x, last vs. Monmouth	2/26/23	IP	1.0	4x, last vs. Binghamton	3/21/23
Runs	2	vs. Binghamton	3/21/23	Longest Star	t 0.2	vs. Bucknell	4/6/22
Doubles	1	4x, last vs. Brown	3/10/23	Longest Reli	ef 1.0	4x, last vs. Binghamton	3/21/23
Triples	1	vs. Maine	2/26/22	Hits	0	2x, last vs. Binghamton	3/21/23
Home Rur	ns 1	2x, last vs. Binghamton	3/21/23	Runs	0	4x, last vs. Binghamton	3/21/23
RBI	4	2x, last vs. Binghamton	3/21/23	Earned Rur	ns O	5x, last vs. Binghamton	3/21/23
Walks	2	4x, last vs. Georgetown	3/19/23	Walks	0	3x, last at Ohio State	5/14/22
Stolen Bas	ses 1	4x, last vs. Binghamton	3/21/23	Strikeouts	2	3x, last vs. Binghamton	3/21/23



PAGE 16 | PENN STATE VS. PITT **HITTING/PITCHING CAREER BESTS**



#9 CONNOR THRONEBERRY

Career Bests	5		
IP	2.2	vs. Holy Cross	3/5/23
Longest Start	n/a		
Longest Relief	f 2.2	vs. Holy Cross	3/5/23
Hits	0	at North Carolina	3/8/23
Runs	0	3x, last vs. Binghamton	3/21/23
Earned Runs	; O	3x, last vs. Binghamton	3/21/23
Walks	0	2x, last vs. Binghamton	3/21/23
Strikeouts	3	vs. Holy Cross	3/5/23



Career Best	S		
Hits	1	vs. Binghamton	3/21/23
Runs	1	2x, last vs. Binghamton	3/21/23
Doubles	n/a		
Triples	n/a		
Home Runs	n/a		
RBI	n/a		
Walks	2	vs. Wagner	3/4/23
Stolen Bases	s n/a		





#12 KELLAN TULIO

Career Bests			
IP	6.0	vs. Maine	2/26/22
Longest Start	6.0	vs. Maine	2/26/22
Longest Relief	2.1	2x, last vs. Michigan State	5/9/22
Hits	0	8x, last vs. St. Bonaventure	3/30/22
Runs	0	9x, last vs. Binghamton	3/21/23
Earned Runs	0	9x, last vs. Binghamton	3/21/23
Walks	0	6x, last vs. Binghamton	3/21/23
Strikeouts	7	at Northwestern	4/9/22



#42 BRANDON WINGENROTH

Career Bests IP n/a Longest Start n/a Longest Relief n/a Hits n/a Runs n/a Earned Runs n/a Walks n/a Strikeouts n/a

CAREER STATS

#3 TH	OMA	is Bra	IML	EY	I	:/C		L/	R		SR.	5	-10	/18	30	E	Z/	B		OW	N , 1	₽÷	
Year	Avg	GP-GS	AB	R	н	2B	3B	HR	RBI	тв	SLG%	BB	HBP	SO	GDP	OB %	SF	SH	SB-ATT	PO	A	Е	FLD%
2020*	.211	11-11	38	8	8	2	0	1	2	10	.342	8	0	8	0	.348	0	0	0-0	61	7	0	1.000
2021*	.212	29-24	66	11	14	3	0	3	14	18	.394	12	3	30	0	.358	0	2	1-1	179	20	2	.990
2022*	.307	48-48	176	41	54	4	2	11	38	95	.540	41	4	34	1	.444	2	0	4-5	185	72	7	.973
2023	.315	20-20	73	13	23	5	1	2	12	36	.493	17	2	10	1	.457	0	0	2-3	134	14	0	1.000
TOTAL	.280	108-103	353	73	99	14	3	17	67	159	.476	78	9	82	2	.421	2	0	7-9	559	113	8	.988
at PSU	.315	20-20	73	13	23	5	1	2	12	36	.493	17	2	10	1	.457	2	0	2-3	134	14	0	1.000
*A+ Mo	unt St	Marvis (20	20-22)																			

*At Mount St. Mary's (2020-22)

#34 C	J CA	RMI	D;;/,	YEI	IF			R/	'R	E	R.	6	-1/]	170)	LA	NC	A	STER	l, O	Н П(
Year	Avg	GP-GS	AB	R	Н	2B	3B	HR	RBI	TB	SLG%	BB	HBP	SO	GDP	OB%	SF	SH	SB-ATT	PO	A	Е	FLD%
2023	-	-	-	-	-	-	-	-	-	-	-	-	-	-	-	-	-	-	-	-	-	-	-
TOTAL	-	-	-	-	-	-	-	-	-	-	-	-	-	-	-	-	-	-	-	-	-	-	-

19 D	ERE	K CI	44(S	Ē		/ P		R/	/R	l	R.	5	-8/	15	0	PL	ΥN	ЛОІ	UTH,	, PA	ί.		
Year	Avg	GP-GS	AB	R	н	2B	3B	HR	RBI	TB	SLG%	BB	HBP	SO	GDP	OB %	SF	SH	SB-ATT	PO	A	Е	FLD%
2022	.226	43-28	93	17	21	2	0	0	7	23	.247	19	2	20	1	.368	0	0	3-3	38	76	8	.934
<u>2023</u>	.250	7-0	4	2	1	0	0	0	0	1	.250	0	0	1	0	.250	0	0	0-0	1	0	0	1.000
TOTAL	.227	50-28	97	19	22	2	0	0	7	24	.247	19	2	21	1	.364	0	0	3-3	39	76	8	.935
Year	ERA	W-L	APP	GS	CG	SHO	SV	IP	н	R	ER	BB	SO	2B	3B	HR	BF	BAA	WP	HBP	BK	SFA	SHA
2022	0.00	0-0	1	0	0	0/0	0	1.0	1	1	0	3	1	0	0	0	7	.250	0	0	0	0	0
<u>2023</u>	-	-	-	-	-	-	-	-	-	-	-	-	-	-	-	-	-	-	-	-	-	-	-
TOTAL	0.00	0-0	1	0	0	0/0	0	1.0	1	1	0	3	1	0	0	0	7	.250	0	0	0	0	0

#43 J	ACO	B C(DFF	Ņ	Р	I		S/	L	F	R .	6	-0/	16	L	AF	ΈΣ	K, N.	.C.				
Year	ERA	W-L	APP	GS	CG	SHO	SV	IP	н	R	ER	BB	SO	2B	3B	HR	BF	BAA	WP	HBP	BK	SFA	SHA
2023	1.00	0-0	4	0	0	0/0	0	9.0	7	2	1	3	7	1	0	1	38	.212	1	2	0	0	0
TOTAL	. 1.00	0-0	4	0	0	0/0	0	9.0	7	2	1	3	7	1	0	1	38	.212	1	2	0	0	0

#36 A	111)3	N CO	LEN	ЛAI	I P)		R/	'R	F	R.	5	-10	/16	33	ΤY	R	DNF	, P/	X.				
Year	ERA	W-L	APP	GS	CG	SHO	sv	IP	н	R	ER	BB	SO	2B	3B	HR	BF	BAA	WP	HBP	BK	SFA	SHA	
2023	-	-	-	-	-	-	-	-	-	-	-	-	-	-	-	-	-	-	-	-	-	-	-	
TOTAL	-	-	-	-	-	-	-	-	-	-	-	-	-	-	-	-	-	-	-	-	-	-	-	

#23 J	AKE	CO0	PE	R	I			R/	R	I	R.	5	-9/	19	9	ST	AI	E	COLL	EG	Е, 1	P4	.
Year	Avg	GP-GS	AB	R	н	2B	3B	HR	RBI	тв	SLG%	BB	HBP	so	GDP	OB %	SF	SH	SB-ATT	PO	A	Е	FLD%
2022	.000	8-4	14	0	0	0	0	0	0	0	.000	0	0	6	0	.000	0	1	0-0	1	10	1	.917
<u>2023</u>	.200	7-2	10	2	2	0	0	0	3	2	.200	1	0	4	0	.250	1	0	0-0	0	0	1	.000
TOTAL	083	15-6	24	2	2	0	0	0	3	2	.083	1	0	10	0	.115	1	1	0-0	1	10	2	.846

#	4 TY	'SOI	N COI	DPI	R	C,	/IF		S/	'n	F	ł-JR .	5	-9/	20	9	ST	AT	Έ	COLL	EG	E , 1	P A	.
	Year	Avg	GP-GS	AB	R	н	2B	3B	HR	RBI	тв	SLG%	BB	HBP	SO	GDP	OB %	SF	SH	SB-ATT	PO	A	Е	FLD%
	2021	.111	11-3	18	2	2	1	0	0	2	3	.167	6	0	8	0	.333	0	0	1-1	16	1	0	1.000
	2022	.111	19-10	36	3	4	0	0	0	0	4	.111	6	0	7	1	.238	0	2	0-2	53	12	2	.970
	2023	.286	11-1	14	3	4	1	1	0	4	7	.500	1	0	4	0	.333	0	0	1-1	16	3	1	.950
	TOTAL	.147	41-14	68	8	10	2	1	0	6	13	.206	13	0	19	1	.284	0	2	2-4	85	16	3	.971

#49 E	BEN	DEN	IEL)	i.	P	I		L/]	R	F	l-FR	l. 6	-5/	20	5	CO)N(COR	D, (DHI(
Year	ERA	W-L	APP	GS	CG	SHO	sv	IP	н	R	ER	BB	so	2B	3B	HR	BF	BAA	WP	HBP	BK	SFA	SHA
2022	0.00	0-0	1	0	0	0/0	0	1.2	1	0	0	3	2	0	0	0	10	.167	0	1	0	0	0
2023	4.50	0-0	4	1	0	0/0	1	12.0	15	8	6	6	11	2	0	1	58	.300	0	1	0	1	0
TOTAL	3.95	0-0	5	1	0	0/0	1	13.2	16	8	6	9	13	2	0	1	68	.286	0	2	0	1	0

PAGE 18 | PENN STATE VS. PITT CAREER STATS

#5 CA	RSO	DN E	RT'I	ER	P			L/	L	5	R.	5	-10	/17	75]EI	ISB	ÜR	G, P	A.		
Year	ERA	W-L	APP	GS	CG	SHO	sv	IP	н	R	ER	BB	so	2B	3B	HR	BF	BAA	WP	HBP	BK	SFA	SHA
2020	-	-	-	-	-	-	-	-	-	-	-	-	-	-	-	-	-	-	-	-	-	-	-
2021	-	-	-	-	-	-	-	-	-	-	-	-	-	-	-	-	-	-	-	-	-	-	-
2022	0.00	0-0	1	0	0	0/0	0	0.1	0	0	0	1	1	0	0	0	3	.000	1	1	0	0	0
2023	-	-	-	-	-	-	-	-	-	-	-	-	-	-	-	-	-	-	-	-	-	-	-
TOTAL	0.00	0-0	1	0	0	0/0	0	0.1	0	0	0	1	1	0	0	0	3	.000	1	1	0	0	0

15 B	REN	DEN F	RA	NKS	3 II	•		R/	/R	5	SR.	6	-3/	20	5	ST	AI	E	COLL	EG	E , 1	P/	.
Year	Avg	GP-GS	AB	R	н	2B	3B	HR	RBI	тв	SLG%	BB	HBP	SO	GDP	OB %	SF	SH	SB-ATT	PO	Α	Е	FLD%
2020	.667	4-0	3	1	2	0	0	0	0	2	.667	0	0	1	0	.667	0	0	0-0	2	0	0	1.000
2021	.000	4-0	3	1	0	0	0	0	0	0	.000	0	1	2	0	.250	0	0	0-0	4	0	0	1.000
2022	.000	10-0	5	1	0	0	0	0	0	0	.000	1	0	2	1	.167	0	0	0-0	0	0	0	1.000
2023	1.000	3-0	2	1	2	0	0	0	0	3	1.500	0	0	0	0	1.000	0	0	0-0	2	1	0	1.000
TOTAL	.308	21-0	13	4	4	0	0	0	0	5	.385	1	1	5	1	.400	0	0	0-0	8	1	0	1.000

‡35 E	BILLIN	' GER	LO	ГТ		F/1	B	R/	/R	F	}-50	. 6	-1/]	181		AU	Βl	R	N, PA				
Year	Avg	GP-GS	AB	R	н	2B	3B	HR	RBI	ТВ	SLG%	BB	HBP	SO	GDP	OB %	SF	SH	SB-ATT	PO	A	Е	FLD%
2021	-	-	-	-	-	-	-	-	-	-	-	-	-	-	-	-	-	-	-	-	-	-	-
2022	.237	54-51	190	25	45	12	2	6	33	79	.416	23	5	52	7	.332	2	0	4-6	83	3	1	.989
2023	.277	18-18	65	5	18	3	1	1	8	26	.400	8	2	14	0	.373	0	0	1-1	34	1	0	1.000
TOTAL	.247	72-69	255	30	63	15	3	7	41	105	.412	31	7	66	7	.342	2	0	5-7	117	4	1	.992

l7 S	ENEC	ca gi	RIE(C	DRY	? R	HP		R/	'R	F	-FR	. 6	-4/	21	2	ST	AF	FO	RD,	VA.			
Year	ERA	W-L	APP	GS	CG	SHO	SV	IP	н	R	ER	BB	SO	2B	3B	HR	BF	BAA	WP	HBP	BK	SFA	SHA
2022	10.80	0-0	6	0	0	0/0	0	6.2	10	9	8	4	7	2	0	0	36	.345	1	2	0	0	1
2023	-	-	-	-	-	-	-	-	-	-	-	-	-	-	-	-	-	-	-	-	-	-	-
TOTAL	. 10.80	0-0	6	0	0	0/0	0	6.2	10	9	8	4	7	2	0	0	36	.345	1	2	0	0	1

#2	KY	/LE	HAN	NO	N	I I	F/O	F	L	/R		JR.	ł	5-10)/1	86	H/	١R	RI	SBUR	RG,	PA	ί.	
Ye	ar	Avg	GP-GS	AB	R	н	2B	3B	HR	RBI	тв	SLG%	BB	HBP	SO	GDP	OB %	SF	SH	SB-ATT	РО	Α	Е	FLD%
20)21	.133	12-9	30	3	4	1	1	0	1	7	.233	2	0	12	0	.188	0	1	0-0	15	0	0	1.000
20)22	.230	36-34	126	20	29	7	1	4	19	51	.397	15	2	34	3	.319	1	0	7-7	30	72	14	.879
<u>20</u>)23	.297	20-20	74	22	22	5	0	5	11	42	.568	15	1	11	0	.422	0	0	14-15	32	53	2	.977
тс	TAL	.239	68-63	230	45	55	13	2	9	31	99	.430	32	3	57	3	.338	1	1	21-22	77	125	16	.927

#1	JAN	7 H <i>F</i>	IRRY			IF			L/	R	J	R.	6	-0/	17	7	MI	T	IJC	HEN,	N.	J.		
Ye	ear	Avg	GP-GS	AB	R	н	2B	3B	HR	RBI	тв	SLG%	BB	HBP	SO	GDP	OB %	SF	SH	SB-ATT	PO	A	Е	FLD%
20	021	.268	42-42	142	22	38	10	0	1	18	51	.359	12	4	25	2	,335	3	0	1-1	58	101	11	.935
20	022	.333	54-53	213	40	71	10	2	5	26	101	.469	23	7	24	0	.414	1	0	4-7	63	164	11	.954
20	023	.293	20-20	82	16	24	6	1	4	18	44	.537	9	2	7	1	.372	1	0	2-3	36	50	5	.945
т	OTAL	.304	116-115	437	78	133	26	3	10	62	196	.446	44	13	56	3	.381	5	0	7-11	157	315	27	.946

#24 J	(AD)E	IN HI	INL	INF	F			L/	'R	J	R.	E	j-2 /	17	0	N	W	CUN	/IB)Þ	RLA	ŊΠ	, P/	A .
Year	ERA	W-L	App	GS	CG	SHO	sv	IP	н	R	ER	BB	SO	2B	3B	HR	BF	B/Avg	WP	HBP	BK	SFA	SHA
2021	3.72	0-1	9	3	0	0/0	0	19.1	17	8	8	8	22	2	0	2	86	.230	1	3	0	0	1
2022	5.64	2-3	17	7	1	0/1	3	59.0	74	44	37	16	56	18	4	6	263	.310	6	3	0	1	4
2023	3.47	2-1	7	1	0	0/0	1	23.1	20	9	9	7	16	2	0	2	97	.233	2	2	1	1	1
TOTAL	4.78	4-5	33	11	1	0/1	4	101.2	111	61	54	31	94	22	4	10	446	.278	9	8	1	2	6

CAREER STATS

ŧ	:40 E	JEN	KAII	1:1:	R	II			R/	/R	5	SR.	5	-8/	16	D	RÜ	Μ	FO	RD, I	R.I.			
	Year	Avg	GP-GS	AB	R	н	2B	3B	HR	RBI	ΤВ	SLG%	BB	HBP	SO	GDP	OB %	SF	SH	SB-ATT	PO	Α	Е	FLD%
	2020	.222	9-6	18	4	4	1	2	0	4	9	.500	2	2	6	2	.333	2	0	2-2	3	9	2	.857
	2021	.143	11-0	7	3	1	0	0	0	0	1	.143	0	0	2	0	.143	0	0	1-1	0	2	0	1.000
	2022	.205	32-20	73	12	15	1	0	0	2	16	.219	15	2	18	1	.356	0	0	5-6	23	52	4	.949
	2023	.259	9-8	27	7	7	2	0	1	6	12	.444	4	0	7	0	.355	0	2	2-3	3	11	3	.824
	TOTAL	.216	61-34	125	26	27	4	2	1	12	38	.304	21	4	33	3	.342	2	2	10-11	29	74	9	.920

#	13 T	AYV	EN K	(H A	ΙĘΫ		7		R/	/R	5	R.	6	-3/	19	8	BO	II.I	N(C	SPR	IIN(C	iS , 1	P?	
	Year	Avg	GP-GS	AB	R	н	2B	3B	HR	RBI	тв	SLG%	BB	HBP	SO	GDP	OB%	SF	SH	SB-ATT	PO	A	Е	FLD%
	2020	.188	9-4	16	4	3	2	0	0	1	5	.313	3	1	8	0	.350	0	0	0-0	10	0	0	1.000
	2021	.238	28-27	101	8	24	8	2	1	9	39	.386	10	1	37	2	.313	0	3	0-2	53	1	4	.931
	2022	.192	49-43	172	20	33	6	4	0	20	47	.273	9	1	66	4	.236	0	1	2-3	92	2	6	.940
	2023	.274	19-19	73	15	20	6	1	2	12	34	.466	8	0	26	0	.346	0	0	2-3	38	1	0	1.000
	TOTAL	.221	105-93	362	47	80	22	7	3	42	125	.345	30	3	137	6	.286	0	4	4-8	193	4	10	.952

#29 (CARS	ON 1	KO);	ILS	R	HP		R/	R	J	R.	6	-0/	20	9	SA		RAN	I FIX	TO,	C/		IF.
Year	ERA	W-L	App	GS	CG	SHO	sv	IP	н	R	ER	BB	SO	2B	3B	HR	BF	B/Avg	WP	HBP	BK	SFA	SHA
2021	3.18	0-0	5	0	0	0/0	0	5.2	7	3	2	2	4	1	1	1	27	.304	1	2	0	0	0
2022	4.60	2-0	18	1	0	0/0	0	29.1	29	20	15	21	25	1	2	1	136	.269	5	4	1	1	2
2023	21.60	0-0	2	0	0	0/0	0	1.2	4	4	4	1	2	1	0	1	10	.500	0	0	0	1	0
TOTAL	. 5.15	2-0	25	1	0	0/0	0	36.2	40	27	21	24	31	3	3	3	173	.288	6	6	1	2	2

#49 J	AMI	es l	ORI	DI	Р			L/	i.	F	R.	6	-0/	19	2	JII	ЛΊ	'HO	RP	E, P	A.			
Year	ERA	W-L	APP	GS	CG	SHO	SV	IP	н	R	ER	BB	SO	2B	3B	HR	BF	BAA	WP	HBP	BK	SFA	SHA	
2023	-	-	-	-	-	-	-	-	-	-	-	-	-	-	-	-	-	-	-	-	-	-	-	
TOTAL	-	-	-	-	-	-	-	-	-	-	-	-	-	-	-	-	-	-	-	-	-	-	-	

33 1	RAVI	S LUE	NSM	141NI	N F			R/	/R	J	R.	E	5-6 /	25	34	Al	LT C	DON	A, 1	PA.				
Year	ERA	W-L	Арр	GS	CG	SHO	sv	IP	н	R	ER	BB	so	2B	3B	HR	BF	B/Avg	WP	HBP	BK	SFA	SHA	
2021*	15.43	0-1	4	0	0	0/0	0	2.1	4	6	4	1	2	2	0	0	12	.333	0	0	1	0	0	
2022	4.52	2-3	15	12	0	0/0	2	67.2	68	43	34	34	78	5	3	3	313	.256	7	5	0	3	5	
2023	3.49	4-1	6	5	0	0/0	0	28.1	19	13	11	20	26	2	2	1	126	.194	4	7	0	1	0	
TOTAL	4.48	6-5	25	17	0	0/0	2	98.1	91	62	49	55	106	9	5	4	451	.243	11	12	1	4	5	
at PSU	4.22	6-4	21	17	0	0/0	2	96.0	87	56	45	54	104	7	5	4	439	.239	11	12	0	4	5	
*At Sou	ith Carol	lina (202	1)																					

#28 B	BOBE	3Y M/	4R{	ЭH		F/1	B	L/	L	E	R.	6	-3/	19	4	BÞ	I.I.	EF	ONT	E, I	PA.		
Year	Avg	GP-GS	AB	R	н	2B	3B	HR	RBI	ΤВ	SLG%	BB	HBP	SO	GDP	OB %	SF	SH	SB-ATT	PO	Α	Е	FLD%
2023	.256	16-11	43	10	11	4	0	2	5	21	.488	4	0	13	0	.313	1	0	0-0	0	0	0	.000
TOTAL	256	16-11	43	10	11	4	0	2	5	21	.488	4	0	13	0	.313	1	0	0-0	0	0	0	.000

#21 S	TEV	EN I	ЛПЛ	ER	R	HP		R/	R	5	R. +	6	-1/]	L97	7	PI	ТТ	SBL	JRC	H, I	PA		
Year	ERA	W-L	App	GS	CG	SHO	sv	IP	н	R	ER	BB	SO	2B	3B	HR	BF	B/Avg	WP	HBP	BK	SFA	SHA
2019	3.86	0-0	3	0	0	0/0	0	2.1	4	1	1	1	1	3	0	0	12	.364	1	0	0	0	0
2020	2.70	0-0	3	0	0	0/1	0	3.1	2	1	1	1	6	1	0	0	13	.167	0	0	0	0	0
2021	3.29	0-1	12	0	0	0/2	2	13.2	12	8	5	7	17	2	0	0	58	.245	2	2	0	0	0
2022	6.35	3-4	22	2	0	0/0	1	39.2	52	29	28	22	31	6	1	3	191	.323	4	4	0	3	1
2023	5.60	1-2	7	1	0	0/0	1	17.2	22	13	11	6	20	4	0	2	79	.310	1	1	0	0	1
TOTAL	5.40	4-7	47	3	0	0/3	4	76.2	92	52	46	37	75	16	1	5	353	.303	8	7	0	3	2

PAGE 20 | PENN STATE VS. PITT CAREER STATS

#27 I	'OMIN	ЛŸМ	OLS	κy	R	HP		R/	R	5	:0.	6	-1/]	160)	DI	LL.	SBU	IRG	, PA			
Year	ERA	W-L	APP	GS	CG	SHO	sv	IP	н	R	ER	BB	SO	2B	3B	HR	BF	BAA	WP	HBP	BK	SFA	SHA
2022	6.84	0-6	16	12	0	0/0	1	52.2	66	52	40	25	47	14	2	4	270	.295	8	16	0	2	3
2023	7.15	0-2	4	4	0	0/0	0	11.1	14	12	9	15	10	5	0	1	67	.292	2	4	0	0	0
TOTAL	6.89	0-8	20	16	0	0/0	1	64.0	80	64	49	40	57	19	2	5	337	.294	10	20	0	2	3

#37 J	ORD/	AN M	ORA	I E S	5 L	ΗP		R/	ľ.	5	R.	5	-9/	16	B	SC)UI	DER	TO	N, P	A.		
Year	ERA	W-L	Арр	GS	CG	SHO	sv	IP	н	R	ER	BB	SO	2B	3B	HR	BF	B/Avg	WP	HBP	BK	SFA	SHA
2020*	2.16	0-2	5	0	0	0/1	2	8.1	5	4	2	3	14	1	0	1	37	.167	3	1	1	1	2
2021*	6.11	2-6	16	7	1	0/0	2	45.2	60	35	31	23	49	10	2	4	226	.313	2	8	2	3	0
2022	3.64	3-0	26	2	0	0/0	0	42.0	42	22	17	12	60	6	1	3	182	.258	6	2	3	0	5
2023	4.58	2-0	7	2	0	0/0	1	19.2	19	10	10	7	19	6	0	5	86	.257	2	2	0	1	2
TOTAL	4.67	7-8	54	11	1	0/1	5	115.2	126	71	60	45	142	23	3	13	532	.274	13	13	6	5	9
at PSU	J 3.94	5-0	33	4	0	0/0	1	61.2	61	32	27	19	79	12	1	8	268	.257	8	4	3	1	7
*At Las	Salle (20	20-21)																					

D G	RAN	IT NC	RR	IS	I			R/	R		SR.	6	-1/]	197	2	S 0	MI	R	SET, I	PA.			
Year	Avg	GP-GS	AB	R	н	2B	3B	HR	RBI	ΤВ	SLG%	BB	HBP	SO	GDP	OB %	SF	SH	SB-ATT	PO	Α	Е	FLD%
2020*	.111	10-7	18	3	2	0	0	0	2	2	.111	4	3	9	0	.346	1	0	0-0	15	18	1	.971
2021*	.000	11-3	14	2	0	0	0	0	0	0	.000	3	0	8	0	.176	0	0	0-0	1	6	0	1.000
2022*	.300	11-0	10	3	3	0	0	1	2	6	.600	1	0	5	0	.364	0	0	0-0	3	2	1	.833
2023	.306	11-11	36	7	11	2	0	2	11	19	.528	4	0	13	1	.366	1	0	0-1	4	13	3	.850
TOTAL	.205	43-21	78	15	16	2	0	3	15	27	.346	12	3	35	1	.326	2	0	0-1	23	39	5	.925
at PSU	.306	11-11	36	7	11	2	0	2	11	19	.528	4	0	13	1	.366	1	0	0-1	4	13	3	.850
*1+ 0.1	~ (202C	1 221																					

*At Duke (2020-22)

#8 JII/	ЛM	' NUG) H (Т	C			R/	/R	I	R.	6	-2/	21	L	H/A	М	14	'ON,	DH	[0]		
Year	Avg	GP-GS	AB	R	н	2B	3B	HR	RBI	ΤВ	SLG%	BB	HBP	SO	GDP	OB %	SF	SH	SB-ATT	PO	Α	Е	FLD%
2023	-	-	-	-	-	-	-	-	-	-	-	-	-	-	-	-	-	-	-	-	-	-	-
TOTAL	-	-	-	-	-	-	-	-	-	-	-	-	-	-	-	-	-	-	-	-	-	-	-

ANIE	L OŬI	DERK	KIRV	K P	1		R/	Έ.	C	R.	6	-9/	25	6	PE	INN	J LA	MR	D, V	A.		
ERA	W-L	Арр	GS	CG	SHO	SV	IP	н	R	ER	BB	SO	2B	3B	HR	BF	B/Avg	WP	HBP	BK	SFA	SHA
-	-	-	-	-	-	-	-	-	-	-	-	-	-	-	-	-	-	-	-	-	-	-
-	-	-	-	-	-	-	-	-	-	-	-	-	-	-	-	-	-	-	-	-	-	-
7.94	0-0	14	1	0	0	0	17.0	17	17	15	19	23	6	1	1	88	.262	6	3	0	1	0
6.75	1-0	9	0	0	0	0	8.0	6	9	6	10	15	0	0	1	40	.214	3	0	0	2	0
5.06	1-2	6	6	0	0	0	26.2	23	18	15	17	44	2	1	3	129	.221	4	7	0	0	1
6.27	2-2	29	7	0	0	0	51.2	46	43	36	46	82	8	2	5	257	.234	13	10	0	3	1
5.06	1-2	6	6	0	0	0	26.2	23	18	15	17	44	2	1	3	129	.221	4	7	0	0	1
	ERA - 7.94 6.75 5.06 6.27	ERA W-L - - 7.94 0-0 6.75 1-0 5.06 1-2 6.27 2-2	ERA W-L App - - - 7.94 0-0 14 6.75 1-0 9 5.06 1-2 6 6.27 2-2 29	ERA W-L App GS - - - - 7.94 0-0 14 1 6.75 1-0 9 0 5.06 1-2 6 6 6.27 2-2 29 7	ERA W-L App GS CG - - - - - - - - - - - - - 7.94 0-0 14 1 0 -	7.94 0-0 14 1 0 0 6.75 1-0 9 0 0 0 5.06 1-2 6 6 0 0 6.27 2-2 29 7 0 0	ERA W-L App GS CG SHO SV - <t< td=""><td>ERA W-L App GS CG SHO SV IP - <</td><td>ERA W-L App GS CG SHO SV IP H - <</td><td>ERA W-L App GS CG SHO SV IP H R - <</td><td>ERA W-L App GS CG SHO SV IP H R ER -</td><td>ERA W-L App GS CG SHO SV IP H R ER BB -</td><td>ERA W-L App GS CG SHO SV IP H R ER BB SO -</td><td>ERA W-L App GS CG SHO SV IP H R ER BB SO 2B -</td><td>ERA W-L App GS CG SHO SV IP H R ER BB SO 2B 3B -</td><td>ERA W-L App GS CG SHO SV IP H R ER BB SO 2B 3B HR -</td><td>ERA W-L App GS CG SHO SV IP H R ER BB SO 2B 3B HR BF -<td>ERA W-L App GS CG SHO SV IP H R ER BB SO 2B 3B HR BF B/Avg -</td><td>ERA W-L App GS CG SHO SV IP H R ER BB SO 2B 3B HR BF JAvg WP -</td><td>ERA W-L App GS CG SHO SV IP H R ER BB SO 2B 3B HR BF JAvg WP HBP - <td< td=""><td>ERA W-L App GS CG SHO SV IP H R ER BB SO 2B 3B HR BF JAvg WP HBP BK - <t< td=""><td>ERA W-L App GS CG SHO SV IP H R ER BB SO 2B 3B HR BF JAve WP HBP BK SFA -</td></t<></td></td<></td></td></t<>	ERA W-L App GS CG SHO SV IP - <	ERA W-L App GS CG SHO SV IP H - <	ERA W-L App GS CG SHO SV IP H R - <	ERA W-L App GS CG SHO SV IP H R ER -	ERA W-L App GS CG SHO SV IP H R ER BB -	ERA W-L App GS CG SHO SV IP H R ER BB SO -	ERA W-L App GS CG SHO SV IP H R ER BB SO 2B -	ERA W-L App GS CG SHO SV IP H R ER BB SO 2B 3B -	ERA W-L App GS CG SHO SV IP H R ER BB SO 2B 3B HR -	ERA W-L App GS CG SHO SV IP H R ER BB SO 2B 3B HR BF - <td>ERA W-L App GS CG SHO SV IP H R ER BB SO 2B 3B HR BF B/Avg -</td> <td>ERA W-L App GS CG SHO SV IP H R ER BB SO 2B 3B HR BF JAvg WP -</td> <td>ERA W-L App GS CG SHO SV IP H R ER BB SO 2B 3B HR BF JAvg WP HBP - <td< td=""><td>ERA W-L App GS CG SHO SV IP H R ER BB SO 2B 3B HR BF JAvg WP HBP BK - <t< td=""><td>ERA W-L App GS CG SHO SV IP H R ER BB SO 2B 3B HR BF JAve WP HBP BK SFA -</td></t<></td></td<></td>	ERA W-L App GS CG SHO SV IP H R ER BB SO 2B 3B HR BF B/Avg -	ERA W-L App GS CG SHO SV IP H R ER BB SO 2B 3B HR BF JAvg WP -	ERA W-L App GS CG SHO SV IP H R ER BB SO 2B 3B HR BF JAvg WP HBP - <td< td=""><td>ERA W-L App GS CG SHO SV IP H R ER BB SO 2B 3B HR BF JAvg WP HBP BK - <t< td=""><td>ERA W-L App GS CG SHO SV IP H R ER BB SO 2B 3B HR BF JAve WP HBP BK SFA -</td></t<></td></td<>	ERA W-L App GS CG SHO SV IP H R ER BB SO 2B 3B HR BF JAvg WP HBP BK - <t< td=""><td>ERA W-L App GS CG SHO SV IP H R ER BB SO 2B 3B HR BF JAve WP HBP BK SFA -</td></t<>	ERA W-L App GS CG SHO SV IP H R ER BB SO 2B 3B HR BF JAve WP HBP BK SFA -

*At West Virginia (2019-22)

#31	RYAN	PAR	TRII	DGE	L	ΗP		R/	ľ.	5	R.	6	-3/	23	0	W	EX	FOR	D, I	PA.			
Year	ERA	W-L	Арр	GS	CG	SHO	sv	IP	н	R	ER	BB	so	2B	3B	HR	BF	B/Avg	WP	HBP	BK	SFA	SHA
2020	0.00	0-0	2	0	0	0/0	0	2.0	1	0	0	0	2	0	0	0	6	.167	0	0	0	0	0
2021	0.00	0-0	5	0	0	0/0	0	2.2	4	2	0	3	4	1	0	0	16	.333	0	0	0	1	0
2022	6.94	0-0	20	0	0	0/0	0	23.1	23	18	18	18	18	6	1	1	115	.261	4	6	0	2	1
2023	3 7.04	1-0	6	0	0	0/0	0	7.2	8	6	6	8	11	2	0	0	37	.286	1	1	0	0	0
тот	AL 6.06	1-0	33	0	0	0/0	0	35.2	36	26	24	29	35	9	1	1	174	.269	5	7	0	3	1

CAREER STATS

#	2 2 J	DHINN	Y PIA	CEN	TINC		5		R/	/R	5	SR.	5	-11/	/18	86	CH	EF	R	Y HIII	.L, 1	N.J		
	Year	Avg	GP-GS	AB	R	н	2B	3B	HR	RBI	тв	SLG%	BB	HBP	so	GDP	OB %	SF	SH	SB-ATT	PO	Α	Е	FLD%
	2020	.400	13-10	35	11	14	4	0	2	11	24	.686	10	0	4	0	.511	2	0	4-4	27	0	0	1.000
	2021	.284	42-42	162	30	46	15	0	8	32	85	.525	17	0	40	4	.350	1	1	0-2	83	0	3	.965
	2022	.267	41-41	161	17	43	7	4	2	29	64	.398	16	3	41	4	.339	3	1	1-1	78	0	2	.975
	<u>2023</u>	.300	20-20	80	16	24	3	0	2	11	33	.413	9	1	13	2	.378	0	0	6-6	36	2	0	1.000
	TOTAL	.290	116-113	438	74	127	29	4	14	83	206	.470	52	4	98	10	.366	6	2	11-13	224	2	5	.978

#7 C.J	. PI	TTAF	10		II			L/	'R	J	R.	6	-1/	20	4	H/A	M	11.7	CON,	N.J			
Year	Avg	GP-GS	AB	R	н	2B	3B	HR	RBI	тв	SLG%	BB	HBP	so	GDP	OB%	SF	SH	SB-ATT	PO	A	Е	FLD%
2021*	.333	5-0	3	0	1	0	0	0	3	1	.333	0	0	0	0	.333	0	0	0-0	0	1	0	1.000
2022	.238	32-22	80	14	19	3	0	0	10	22	.275	11	1	23	1	.337	0	0	1-2	15	32	5	.904
2023	.300	7-1	10	1	3	0	0	0	2	3	.300	0	0	2	0	.300	0	0	0-0	15	0	0	1.000
TOTAL	.247	43-23	93	15	23	3	0	0	15	26	.280	11	1	25	1	.333	0	0	1-2	30	33	5	.926
at PSU	.244	39-23	90	15	22	3	0	0	12	25	.278	11	1	25	1	.333	0	0	1-2	30	32	5	.925
*At Var	derbilt	(2021)																					

Vanderbilt (2021)

#6	25 CI	149	ERE	NNE	R	Р			R/]	R	5	0.	6	-4/	20	D	AL	BÜ	IRT	IS, I	PA.		ļ	
	Year	ERA	W-L	APP	GS	CG	SHO	sv	IP	н	R	ER	BB	so	2B	3B	HR	BF	BAA	WP	HBP	BK	SFA	SHA
	2022	6.19	2-2	13	1	0	0/0	1	16.0	17	14	11	16	19	4	0	0	80	.283	4	1	0	1	2
	2023	10.12	0-0	1	0	0	0/0	0	2.2	4	3	3	3	2	0	0	2	14	.364	0	0	0	0	0
	TOTAL	6.75	2-2	14	1	0	0/0	1	18.2	21	17	14	19	21	4	0	2	94	.296	4	1	0	1	2

#11 C	HAD	RO	63;	S	Р			R/	'n	J	R.	6	-5/	23	6	M	ΞN	TOF	l, O	HIO			
Year	ERA	W-L	Арр	GS	CG	SHO	sv	IP	н	R	ER	BB	so	2B	3B	HR	BF	B/Avg	WP	HBP	BK	SFA	SHA
2021	13.50	1-0	3	0	0	0/0	0	4.0	8	6	6	7	1	2	0	0	25	.471	0	0	1	1	0
2022	13.86	0-0	8	0	0	0/0	0	12.1	22	19	19	9	10	4	1	0	71	.400	3	3	0	4	0
<u>2023</u>	2.25	1-0	3	0	0	0/0	0	4.0	1	1	1	4	4	0	1	0	17	.091	3	1	0	1	0
ΤΟΤΑΙ	l 11.51	2-0	14	0	0	0/0	0	20.1	31	26	26	20	15	6	2	0	113	.373	6	4	1	6	0

20 E	BLAIS	e sc	LAF	ANI	i P			R/	'R	5	R. +	6	-6/	19	8	SO)UI	DER	TO	N, P	A.		
Year	ERA	W-L	Арр	GS	CG	SHO	sv	IP	н	R	ER	BB	SO	2B	3B	HR	BF	B/Avg	WP	HBP	BK	SFA	SHA
2019*	4.42	1-0	12	0	0	0/0	0	18.1	12	11	9	19	14	2	0	1	60	.200	2	6	0	3	0
2020*	4.76	0-0	4	0	0	0/0	0	5.2	5	4	3	2	5	0	0	0	20	.250	3	2	0	0	0
2021	18.00	0-0	2	0	0	0/0	0	1.0	2	2	2	4	1	0	0	0	10	.500	2	1	0	1	0
2022	0.00	0-0	4	0	0	0/0	0	1.1	2	1	0	3	1	0	0	1	9	.400	0	1	0	0	0
2023	18.00	0-0	1	0	0	0/0	0	1.0	0	2	2	2	1	1	0	0	6	.000	0	1	0	0	0
TOTAL	5.27	1-0	23	0	0	0/0	0	27.1	21	20	16	30	22	3	0	0	105	.350	7	11	0	4	0
at PSU	10.80	0-0	7	0	0	0/0	0	3.1	4	5	4	9	3	1	0	1	25	.333	2	3	0	1	0
* 1 + 1 / 1	1200 1 0000	11 (2010	201																				

*At UMass Lowell (2019-20)

# 41 JC	JSH	SPIE	C) HI		C	/1 E	}	R/	'R	Ŗ	l-SR	. 6	-3/	23	0	JE	41 N	i Ni E	TTE,	PA	i.		
Year	Avg	GP-GS	AB	R	н	2B	3B	HR	RBI	тв	SLG%	BB	HBP	SO	GDP	OB %	SF	SH	SB-ATT	РО	A	Е	FLD%
2019*										Die	d Not Pl	ay											
2020*	.500	3-0	4	0	2	0	0	0	1	2	.500	0	0	1	0	.500	0	0	0-0	7	0	0	1.000
2021	.261	38-38	134	19	35	10	1	4	22	59	.440	10	2	43	3	.320	1	2	1-1	134	12	4	.973
2022	.300	55-53	207	34	62	17	2	10	43	113	.546	22	4	62	5	.374	2	0	0-0	307	10	8	.975
2023	.250	12-11	44	6	11	1	0	1	4	15	.341	2	0	12	0	.283	0	0	0-0	45	6	1	.981
TOTAL	.283	108-102	389	59	110	28	3	15	70	188	.486	34	6	118	8	.347	3	2	1-1	493	28	13	.976
at PSU	.281	105-102	385	59	108	28	3	15	69	186	.486	34	6	117	8	.346	3	2	1-1	486	28	13	.975
*At Okla	ahoma	State (201	19-20)																				

PAGE 22 | PENN STATE VS. PITT CAREER STATS

#30 A	INTE	ONY	STIE	制度的	1	B/O	F/]	P		Ι	JL	S	0.	6	-4/	230		SH	ELIT	JN,	CO	NN	1
Year	ERA	W-L	APP	GS	CG	SHO	sv	IP	н	R	ER	BB	SO	2B	3B	HR	BF	BAA	WP	НВР	BK	SFA	SHA
2022	15.19	0-0	7	1	0	0/0	0	5.1	10	11	9	7	9	1	1	0	40	.370	2	6	0	0	0
2023	0.00	0-0	1	0	0	0/0	0	1.0	0	0	0	1	2	0	0	0	4	.000	1	0	0	0	0
TOTAL	12.79	0-0	8	1	0	0/0	0	6.1	10	11	9	8	11	1	1	0	44	.333	3	6	0	0	0
Year	Avg	GP-GS	AB	R	н	2B	3B	HR	RBI	тв	SLG%	BB	HBP	so	GDP	OB%	SF	SH	SB-ATT	PO	A	Е	FLD%
2022	.237	38-28	97	5	23	1	1	1	10	29	.299	12	2	30	1	.333	0	0	1-1	38	0	3	.927
2023	.262	19-18	65	10	17	3	0	1	11	23	.354	9	0	20	1	.347	1	0	3-4	127	5	2	.985
TOTAL	.247	57-46	162	15	40	4	1	2	21	52	.321	21	2	50	2	.339	1	0	4-5	165	5	5	.971

#9 co	CONNOR THRONEBERRY 1B/P										R/R	E	R.	E	5-6/	235	5	51	r. Loi	UIS	, N	ΙΟ	
Year	ERA	W-L	APP	GS	CG	SHO	sv	IP	н	R	ER	BB	so	2B	3B	HR	BF	BA/	A WP	HBP	BK	SFA	SHA
2022	-	-	-	-	-	-	-	-	-	-	-	-	-	-	-	-	-	-	-	-	-	-	-
2023	4.15	0-0	5	0	0	0/0	0	8.2	11	4	4	5	8	4	0	0	40	.324	0	0	0	1	0
TOTAL	4.15	0-0	5	0	0	0/0	0	8.2	11	4	4	5	8	4	0	0	40	.324	0	0	0	1	0
Year	Avg	GP-GS	AB	R	н	2B	3B	HR	RBI	ТВ	SLG%	BB	HBP	SO	GDP	OB %	SF	SH	SB-ATT	PO	Α	Е	FLD%
2022	.333	3-0	3	1	1	0	0	0	0	1	.333	0	0	2	0	.333	0	0	0-0	3	0	0	1.000
2023	-	-	-	-	-	-	-	-	-	-	-	-	-	-	-	-	-	-	-	-	-	-	-
TOTAL	.333	3-0	3	1	1	0	0	0	0	1	.333	0	0	2	0	.333	0	0	0-0	3	0	0	1.000

#32 1	TY T	ORTI			I					9	5/R	F	R.	5	-11/	192		RA	ILEI (GH,	N.	C.	
Year	Avg	GP-GS	AB	R	н	2B	3B	HR	RBI	ΤВ	SLG%	BB	HBP	SO	GDP	OB %	SF	SH	SB-ATT	PO	Α	Е	FLD%
2023	1.000	3-0	1	2	1	0	0	0	0	1	1.000	2	1	0	0	1.000	0	0	0-0	2	2	1	.800
TOTAL	. 1.000	3-0	1	2	1	0	0	0	0	1	1.000	2	1	0	0	1.000	0	0	0-0	2	2	1	.800

15 K	Year ERA W-L APP GS				L	ΗP		L/]	i.	J	R.	6	-2/	22	5	EN	ЛŅ	AU	5, P	A.			
Year	ERA	W-L	APP	GS	CG	SHO	sv	IP	н	R	ER	BB	SO	2B	3B	HR	BF	BAA	WP	HBP	BK	SFA	SHA
2020*	6.75	0-0	4	0	0	0/0	0	2.2	4	2	2	2	2	0	0	0	13	.364	0	0	1	0	0
2021*	15.43	0-0	4	0	0	0/0	0	2.1	3	4	4	3	1	0	0	0	14	.300	1	1	0	0	0
2022	6.15	2-3	14	9	0	0/0	1	33.2	32	29	23	25	41	7	1	3	164	.248	4	7	0	1	2
2023	6.00	0-0	2	0	0	0/0	0	3.0	4	2	2	1	4	1	0	0	14	.308	0	0	0	0	0
TOTAL	6.70	2-3	24	9	0	0/0	1	41.2	43	37	31	31	48	8	1	3	205	.264	5	8	0	1	2
at PSU	6.14	2-3	16	9	0	0/0	1	36.2	36	31	25	26	45	8	1	3	178	.254	4	7	0	1	2
*1+100	icvillo (?	020 21																					

*At Louisville	(2020-21)
----------------	-----------

#42 B	R/AINI	DON W	IN(C):	INRO	TH	IF		R/	/R	I	R.	5	-11	/17	0	M	١N	;;;>	IM, I	PA.			
Year	Avg	GP-GS	AB	R	н	2B	3B	HR	RBI	тв	SLG%	BB	HBP	SO	GDP	OB %	SF	SH	SB-ATT	PO	A	Е	FLD%
2023	-	-	-	-	-	-	-	-	-	-	-	-	-	-	-	-	-	-	-	-	-	-	-
TOTAL	-	-	-	-	-	-	-	-	-	-	-	-	-	-	-	-	-	-	-	-	-	-	-

HEAD COACH ROB COOPER

PENN STATE VS. PITT | PAGE 23



16

ROB COOPER MIAMI (FLA.), 1994 OVERALL: 472-483 (18TH YR) PSU: 185-253 (10TH YR)

Head Coach

The 2023 baseball season is Rob Cooper's 10th as head coach of the Nittany Lion baseball program. Cooper was selected as the 14th head baseball coach in Penn State history on August 9, 2013. Not shy about stating his ultimate goal of returning Penn State to Omaha in June, the Lions have made significant strides under his leadership.

Under his tutelage, 12 players have been drafted and 13 total have signed with MLB teams in the last five seasons with a full draft. However, his strong belief in the first part of the term "student-athlete" is perhaps the top reason he has proven to be an excellent fit at Penn State. Even with state-of-the-art facilities, the chance to take on elite competition and a program history that includes five trips to the College World Series, Cooper cites the value of a Penn State degree as one of the top reasons to play baseball at Penn State.

In 2022, Cooper led the Nittany Lions to their first Big Ten Tournament appearance since 2012. Penn State finished the season with a 26-29 record, including an 11-13 mark in the Big Ten. The Nittany Lions earned the No. 6 seed in the Big Ten Tournament, picking up a 5-2 win over No. 3 seed Iowa to open the tournament.

The Nittany Lions won Big Ten series against Purdue, Minnesota and Michigan State, sweeping the Spartans. Penn State also earned a win in each series against Rutgers, No. 23 Maryland, Northwestern and Ohio State.

In non-conference action, the Nittany Lions' wins included an 8-4 win at West Virginia and a 19-6 win over Pitt in PNC Park, highlighted by a 14-run top of the ninth.

Penn State had two All-Big Ten selections, led by first team selection Matt Wood. The junior catcher won the Big Ten batting average title in the regular season (.395) and led the Nittany Lions in average (.379), hits (75), runs (55), homers (12), RBI (53), total bases (132), slugging percentage (.667), on-base percentage (.480) and walks (36). Wood's incredible season included a 26-game hit streak and a 36-game reached-base streak. Wood was PSU's first All-Big Ten first-team selection since Jordan Steranka in 2012) and Penn State's 16th first team selection in program history and the third catcher to earn first team honors.

Wood finished the season ranking fourth at PSU in runs (55), sixth in total bases (132), tied seventh in walks (36), tied eighth in hits (75) and RBI (53) and ninth in homers (12) and slugging percentage (.667).

Wood was selected in the fourth round (132nd overall) by the Milwaukee Brewers in the 2022 MLB Draft. Wood is the highest-selected position player in program history. The previous highest was catcher Ben Heath (fifth round, 153rd overall) by the Houston Astros.

In 24 Big Ten regular season games, Penn State collected 83 extra-base hits, including 43 doubles, 11 triples and 29 homers. Penn State set a program record with 19 triples in 2022, bettering the previous record of 18 in 1986, 2007 and 2010.

On the mound, the Nittany Lions' pitching staff set a program record with 503 strikeouts. Penn State tallied 21 games with 10+ strikeouts and 16 games allowing three or less earned runs. Six pitchers recorded at least 40 strikeouts. In 49 of 55 games, Penn State's starting pitcher was a Pennsylvania native.

In the classroom, Wood was a third-team CoSIDA Academic All-American.

The Nittany Lions finished the 2021 season with an 18-24 record, playing against exclusively Big Ten opponents. The wins included a 3-2 victory over No. 18 Michigan on March 26 and a series sweep over Michigan State in which Penn State out-scored the Spartans, 39-13. The Nittany Lions also won two series against Rutgers. Penn State scored 10 or more runs in six games, Penn State's most against Big Ten opponents since 2008 (8) and the most in a

season since 2016.

Penn State had four players drafted from the 2021 squad. Conor Larkin was selected in the ninth round (272nd overall) by the Toronto Blue Jays. Justin Williams was a 17th round selection (508th overall) by the Houston Astros and Kyle Virbitsky followed, being selected 518th overall by the Oakland A's. Bailey Dees was drafted in the 18th round (543rd overall) by the New York Yankees. All three members of the starting rotation were drafted, making Penn State one of only four schools to accomplish that in 2021.

Penn State baseball's trip to Cuba prior to the 2016 season is perhaps the best example of Cooper's commitment to the first part of the "studentathlete" term. The Nittany Lions attended academic lectures and toured Havana, becoming the first NCAA Division I team to compete against a Cuban National Series team, the first U.S. team at any level to defeat a Cuban National Series team, the first U.S. baseball team to play in Cuba since restoration of diplomatic ties with Cuba, the second NCAA team to play in Cuba since restoration of diplomatic ties (Coastal Carolina men's basketball, August 2015) and the fifth NCAA Division I baseball team to compete in post-revolutionary Cuba. The harmony between academics and athletics was on full display, as multiple Penn State professors and a group of journalism students also joined the travel party.

The rare, once-in-a-lifetime experience helped bring a young Penn State team together, and the Lions went on to earn their first winning record (overall and in conference) since 2012. The starting lineup included at least three freshmen in all but six games and five to six freshmen in 19 games, and took on nine eventual NCAA tournament teams, including a three-game series at home against College World Series participant TCU. The Lions' 28 wins were a 10-win improvement over the previous season, and its 12 Big Ten wins doubled the 2015 total. Haley and Anderson were the first drafted out of Penn State since 2012, and Anderson and senior outfielder Greg Guers became the program's first All-Big Ten picks also since 2012. Pitcher Justin Hagenman became Penn State's first Louisville Slugger Freshman All-American since 1997.

Shortly after Cooper accepted the PSU head coaching position in 2014, the California native traveled to Taichung, Taiwan to serve as the head coach of USA Baseball's 18U National Team at the IBAF U18 World Cup. Cooper steered Team USA to an 8-1 record in World Cup play, including seven consecutive victories to win the gold medal.

Not long after the triumph in Taiwan, Cooper received one of the highest honors bestowed in the profession, as he was announced as the Rod Dedeaux USA Baseball Coach of the Year. With the honor, Cooper became just the 16th individual in the award's history to receive the accolade, joining the likes of Scott Brosius, Davey Johnson and Tommy Lasorda.

Cooper was also a member of the coaching staff for the 2007 and 2009 USA College National teams. The 2007 team earned a silver medal at the Pan Am Games in Rio de Janeiro, Brazil. Fourteen of the 20 players on the 2007 team reached the Major Leagues, including 2013 All-Star Pedro Alvarez. Fourteen of the 22 members of the 2009 team also reached the Major Leagues, including three-time All-Star Gerrit Cole.

Cooper brought an accomplished resume to Penn State that included three NCAA Tournament appearances as a head coach at Wright State and five more at various stops as an assistant coach, including two trips to the College World Series with Miami (Florida). Cooper was twice named the Horizon League Coach of the Year and guided Wright State to three league tournament championships and two regular-season championships after the team suffered six losing seasons in the seven years before his arrival.

Cooper began his coaching career at national power Miami, spending two seasons (1994-95) as a student/graduate assistant on the Hurricanes' staff. While at Miami, Cooper helped the Hurricanes to College World Series berths in 1994 and 1995. Cooper spent the 1996 season as an assistant and team academic coordinator at Wake Forest, then moved on to Tulane for the next two seasons, serving as the Green Wave's hitting coach. In 1997, the Green Wave won the Conference USA regular-season crown, and in 1998, they advanced to the NCAA Tournament. Cooper left Tulane following the 1998 season and returned to Sacramento City College, where he starred in the early 1990's before lettering at Miami in 1993.

Along with his college coaching experience, Cooper also was an associate scout for the Los Angeles Dodgers from 1990-92 and has been selected to four coaching stints with USA Baseball in 2000, 2007, 2009 and 2013.

Cooper earned his bachelor's degree in psychology from Miami in 1994 and a master's in sports sciences/administration from Miami in 1996. He is married to his wife, Maureen, and has two sons, Jake and Tyson, who are both current members of the Penn State baseball team.

PAGE 24 | PENN STATE VS. PITT OVERALL STATS

The Automated ScoreBook Overall Statistics for Penn State (as of Mar 26, 2023) (All games Sorted by Batting avg)

Record: 12-8 Home: 3-0 Away: 1-6 Neutral: 8-2 Conference: 0-3

Player	avg	gp-gs	ab	r	h	2b	Зb	hr	rbi	tb	slg%	bb	hp	SO (gdp	ob%	sf	sh	sb-att	ро	а	е	fld%
3 Bramley, Thomas	.315	20-20	73	13	23	5	1	2	12	36	.493	17	2	10	1	.457	0	0	2-3	134	14	0	1.000
0 Norris, Grant	.306	11-11	36	7	11	2	0	2	11	19	.528	4	0	13	1	.366	1	0	0-1	4	13	3	.850
22 Piacentino, Johnny	.300	20-20	80	16	24	3	0	2	11	33	.413	9	1	13	2	.378	0	0	6-6	36	2	0	1.000
2 Hannon, Kyle	.297	20-20	74	22	22	5	0	5	11	42	.568	15	1	11	0	.422	0	0	14-15	32	53	2	.977
1 Harry, Jay	.293	20-20	82	16	24	6	1	4	18	44	.537	9	2	7	1	.372	1	0	2-3	36	50	5	.945
35 Gerlott, Billy	.277	18-18	65	5	18	3	1	1	8	26	.400	8	2	14	0	.373	0	0	1-1	34	1	0	1.000
13 Kelley, Tayven	.274	19-19	73	15	20	6	1	2	12	34	.466	8	0	26	0	.346	0	0	2-3	38	1	0	1.000
30 Steele, Anthony	.262	19-18	65	10	17	3	0	1	11	23	.354	9	0	20	1	.347	1	0	3-4	127	5	2	.985
28 Marsh, Bobby	.256	16-11	43	10	11	4	0	2	5	21	.488	4	0	13	0	.313	1	0	0-0	0	0	0	.000
41 Spiegel, Josh	.250	12-11	44	6	11	1	0	1	4	15	.341	2	0	12	0	.283	0	0	0-0	45	6	1	.981
15 Franks, Brenden	1.000	3-0	2	1	2	1	0	0	0	3	1.500	0	0	0	0	1.000	0	0	0-0	2	1	0	1.000
32 Torti, Ty	1.000	3-0	1	2	1	0	0	0	0	1	1.000	2	1	0	0	1.000	0	0	0-0	2	2	1	.800
7 Pittaro, CJ	.300	7-1	10	1	3	0	0	0	2	3	.300	0	0	2	0	.300	0	0	0-0	15	0	0	1.000
4 Cooper, Tyson	.286	11-1	14	3	4	1	1	0	4	7	.500	1	0	4	0	.333	0	0	1-1	16	3	1	.950
40 Kailher, Ben	.259	9-8	27	7	7	2	0	1	6	12	.444	4	0	7	0	.355	0	2	2-3	3	11	3	.824
19 Cease, Derek	.250	7-0	4	2	1	0	0	0	0	1	.250	0	0	1	0	.250	0	0	0-0	1	0	0	1.000
23 Cooper, Jake	.200	7-2	10	2	2	0	0	0	3	2	.200	1	0	4	0	.250	1	0	0-0	0	0	1	.000
Totals	.286	20	703	138	201	42	5	23	118	322	.458	93	9	157	6	.374	5	2	33-40	533	188	22	.970
Opponents	.253	20	675	107	171	32	4	19	94	268	.397	106	29	187	15	.375	7	5	12-22	519	181	19	.974

LOB - Team (155), Opp (182). DPs turned - Team (17), Opp (8). IBB - Team (2), Bramley, T. 1, Piacentino 1, Opp (2). Picked off - Hannon, K. 2, Kelley, T. 1.

(All games Sorted by Earned run avg)

Player	era	w-l	app gs	cg	sho	sv	ip	h	r	er	bb	so	2b	3b	hr l	b/avg	wp	hp	bk s	sfa s	sha
24 Henline, Jaden	3.47	2-1	71	0	0/0	1	23.1	20	9	9	7	16	2	0	2	.233	2	2	1	1	1
33 Luensmann, Travis	3.49	4-1	65	0	0/0	0	28.1	19	13	11	20	26	2	2	1	.194	4	7	0	1	0
44 Ouderkirk, Daniel	5.06	1-1	66	0	0/0	0	26.2	23	18	15	17	44	2	1	3	.221	4	7	0	0	1
30 Steele, Anthony	0.00	0-0	1 0	C	0/0	ol	1.0	0	0	0	1	2	0	0	0	.000	1	0	0	0	0
43 Coffin, Jacob	1.00	0-0	4 0	0		0	9.0	7	2	1	3	7	1	0	1	.212	1	2	0	0	0
11 Rogers, Chad	2.25	1-0	3 0	0	0/0	0	4.0	1	1	1	4	4	0	1	0	.091	3	1	0	1	0
9 Throneberry, Connor	4.15	0-0	50	0	0/0	0	8.2	11	4	4	5	8	4	0	0	.324	0	0	0	1	0
10 DeMell, Ben	4.50	0-0	4 1	0	0/0	1	12.0	15	8	6	6	11	2	0	1	.300	0	1	0	1	0
37 Morales, Jordan	4.58	2-0	72	0	0/0	1	19.2	19	10	10	7	19	6	0	5	.257	2	2	0	1	2
21 Miller, Steven	5.60	1-2	71	0	0/0	1	17.2	22	13	11	6	20	4	0	2	.310	1	1	0	0	1
12 Tulio, Kellan	6.00	0-0	20	0	0/0	0	3.0	4	2	2	1	4	1	0	0	.308	0	0	0	0	0
31 Partridge, Ryan	7.04	1-0	60	0	0/0	0	7.2	8	6	6	8	11	2	0	0	.286	1	1	0	0	0
27 Molsky, Tommy	7.15	0-2	44	0	0/0	0	11.1	14	12	9	15	10	5	0	1	.292	2	4	0	0	0
25 Renner, Chase	10.12	0-0	1 0	0	0/0	0	2.2	4	3	3	3	2	0	0	2	.364	0	0	0	0	0
20 Sclafani, Blaise	18.00	0-0	1 0	0	0/0	0	1.0	0	2	2	2	1	0	0	0	.000	0	1	0	0	0
29 Kohls, Carson	21.60	0-0	2 0	0	0/0	0	1.2	4	4	4	1	2	1	0	1	.500	0	0	0	1	0
Totals	4.76	12-7	20 20	C	0/0	4	177.2	171	107	94	106	187	32	4	19	.253	21	29	1	7	5
Opponents	6.35	7-12	20 20	C	0/0	3	173.0	201	138	122	93	157	42	5	23	.286	28	9	2	5	2

PB - Team (2), Bramley, T. 2, Opp (4). Pickoffs - Team (2), Morales 1, Partridge, R 1, Opp (3). SBA/ATT - Bramley, T. (7-14), Spiegel, J. (3-5), Miller, S. (1-4), Luensmann, T (2-4), Ouderkirk, D (2-3), Henline, J. (1-3), DeMell, B. (2-2), Cooper, T. (2-2), Throneberry (2-2), Morales (0-2), Partridge, R (1-1), Molsky, T. (1-1).

The Automated ScoreBook Conference statistics for Penn State (as of Mar 26, 2023) (Conference games only Sorted by Batting avg)

Record: 0-3 Home: 0-0 Away: 0-3 Conference: 0-3

Player	avg	gp-gs	ab	r	h	2b	3b	hr	rbi	tb	slg%	bb	hp	so g	jdp	ob%	sf	sh	sb-att	ро	а	e fld%
35 Gerlott, Billy	.375	3-3	8	0	3	0	1	0	1	5	.625	3	0	1	0	.545	0	0	0-0	6	0	0 1.000
3 Bramley, Thomas	.333	3-3	12	0	4	2	0	0	2	6	.500	0	0	1	0	.333	0	0	0-0	16	3	0 1.000
22 Piacentino, Johnny	.333	3-3	12	1	4	0	0	1	2	7	.583	1	0	1	0	.385	0	0	0-0	3	0	0 1.000
0 Norris, Grant	.333	2-2	6	0	2	1	0	0	1	3	.500	0	0	1	0	.333	0	0	0-0	1	6	2.778
2 Hannon, Kyle	.273	3-3	11	3	3	2	0	0	0	5	.455	2	0	2	0	.385	0	0	1-1	0	8	0 1.000
13 Kelley, Tayven	.273	3-3	11	1	3	0	0	0	0	3	.273	0	0	3	0	.273	0	0	0-0	3	0	0 1.000
1 Harry, Jay	.167	3-3	12	2	2	0	0	1	1	5	.417	0	0	2	0	.167	0	0	0-0	5	11	1 .941
28 Marsh, Bobby	.143	3-2	7	0	1	0	0	0	0	1	.143	0	0	3	0	.143	0	0	0-0	0	0	0 .000
30 Steele, Anthony	.000	2-2	6	0	0	0	0	0	0	0	.000	0	0	1	0	.000	0	0	0-0	17	1	0 1.000
7 Pittaro, CJ	.000	3-1	5	0	0	0	0	0	0	0	.000	0	0	0	0	.000	0	0	0-0	15	0	0 1.000
41 Spiegel, Josh	.000	2-1	5	0	0	0	0	0	0	0	.000	0	0	2	0	.000	0	0	0-0	0	0	0 .000
15 Franks, Brenden	1.000	1-0	1	1	1	1	0	0	0	2	2.000	0	0	0	0	1.000	0	0	0-0	0	1	0 1.000
40 Kailher, Ben	.000	1-1	3	0	0	0	0	0	0	0	.000	0	0	2	0	.000	0	1	0-0	0	0	0 .000
19 Cease, Derek	.000	1-0	1	0	0	0	0	0	0	0	.000	0	0	0	0	.000	0	0	0-0	0	0	0.000
4 Cooper, Tyson	.000	2-0	1	0	0	0	0	0	0	0	.000	0	0	1	0	.000	0	0	0-0	2	0	0 1.000
23 Cooper, Jake	.000	1-0	1	0	0	0	0	0	0	0	.000	0	0	0	0	.000	0	0	0-0	0	0	0.000
Totals	.225	3	102	8	23	6	1	2	7	37	.363	6	0	20	0	.269	0	1	1-1	72	33	4 .963
Opponents	.330	3	100	28	33	10	1	2	27	51	.510	15	3	19	0	.421	3	1	1-2	81	25	1 .991

LOB - Team (20), Opp (22). DPs turned - Team (1), Opp (2).

(Conference games only Sorted by Earned run avg)

Player	era	w-l	app g		cg	sho	sv	ip	h	r	er	bb	so	2b	3b	hr l	b/avg	wp	hp	bk s	sfa s	ha
24 Henline, Jaden	3.00	0-1	1 1		0	0/0	0	6.0	3	2	2	0	3	1	0	0	.158	0	1	0	0	0
33 Luensmann, Travis	9.00	0-1	1 1		0	0/0	0	4.0	6	6	4	4	3	2	1	0	.316	0	0	0	0	0
44 Ouderkirk, Daniel	21.00	0-0	1 1		0	0/0	0	3.0	6	7	7	3	3	1	0	1	.400	0	1	0	0	0
43 Coffin, Jacob	0.00	0-0	1 ()	0	0/0	0	2.0	2	1	0	1	1	1	0	0	.222	0	0	0	0	0
11 Rogers, Chad	0.00	0-0	1 ()	0	0/0	0	1.0	0	0	0	2	1	0	0	0	.000	1	0	0	0	0
21 Miller, Steven	4.50	0-0	1 ()	0	0/0	0	2.0	2	1	1	1	3	0	0	0	.286	0	0	0	0	1
9 Throneberry, Connor	9.00	0-0	1 ()	0	0/0	0	2.0	5	2	2	1	2	2	0	0	.556	0	0	0	1	0
29 Kohls, Carson	18.00	0-0	1 ()	0	0/0	0	1.0	3	2	2	0	1	1	0	0	.600	0	0	0	1	0
37 Morales, Jordan	18.00	0-0	1 ()	0	0/0	0	1.0	2	2	2	0	0	1	0	1	.500	1	0	0	1	0
31 Partridge, Ryan	22.50	0-0	1 ()	0	0/0	0	2.0	4	5	5	3	2	1	0	0	.400	0	1	0	0	0
Totals	9.38	0-2	3	3	0	0/0	0	24.0	33	28	25	15	19	10	1	2	.330	2	3	0	3	1
Opponents	2.67	2-0	3	3	0	0/0	1	27.0	23	8	8	6	20	6	1	2	.225	3	0	0	0	1

PB - Team (1), Bramley, T. 1. SBA/ATT - Bramley, T. (1-2), Henline, J. (0-1), Luensmann, T (1-1).

PAGE 26 | PENN STATE VS. MIAMI RADIO/TV ROSTER



0 Grant Norris IF, Gr.



8 Jimmy Nugent C, Fr.



17 Seneca Gregory RHP, R-Fr.



25 Chase Renner RHP, So.



33 Travis Luensmann RHP, Jr.



Harry IF, Jr.



V

9 Connor Throneberry 1B/P, R-Fr.

19 Derek

Cease

IF/P, So.



10 Ben

DeMell

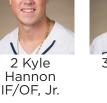
RHP, R-Fr.

20 Blaise Sclafani RHP, Sr.+

1

28 Bobby

Marsh







11 Chad Rogers RHP, Jr.



21 Steven Miller RHP, Sr.+

29 Carson

Kohls

RHP, Jr.

36 Aiden

Coleman

RHP, Fr.


1



4 Tyson Cooper C/IF, R-Jr.



12 Kellan Tulio LHP, Sr.



22 Johnny Piacentino OF, Sr.

1

Steele

1B/OF/P, Fr.



Ertter LHP, Sr.

Kelley

OF, Sr.

23 Jake

Cooper




15 Brenden Franks 1B, Sr.

7 C.J.

Pittaro







Partridge



Torti IF, Fr.





-

27 Tommy

Molsky

34 CJ Carmichael IF, Fr.



35 Billy Gerlott OF/1B, R-So.



Wingenroth ⊘IF/P, Fr.



43 Jacob Coffin LHP, Fr.



44 Daniel Ouderkirk RHP, Gr.



Morales LHP, Sr.



49 James Lordi LHP, Fr.





Spiegel C/IB, R-Sr.

