



2014-15 @PENNSTATEMBB NOTES

GoPSUsports.com



/pennstatebasketball



@PennStateMBB

CONTACT: Alissa Clendenen | 814-863-3163 (o) | 814-777-5126 (c) | @GoPSUALissaC

PENN STATE vs. No. 5 WISCONSIN

Wednesday, Feb. 18, 2015 | 7 p.m. | Bryce Jordan Center | University Park, Pa.

SCHEDULE/RESULTS

DATE	OPPONENT	TV	TIME/RESULT
N14 Fri.	MORGAN STATE	BTN+	W, 61-48
N16 Sun.	FORDHAM	BTN	W, 73-54
N20 Thu.	vs. Charlotte ¹	ESPNU	L, 106-97 (2ot)
N21 Fri.	vs. Cornell ¹	ESPN3	W, 72-71
N23 Sun.	Southern California ¹	ESPN3	W, 63-61
N25 Tue.	AKRON ²	ESPN3	W, 78-72
N28 Fri.	at Bucknell	--	W, 88-80
D3 Wed.	VIRGINIA TECH ³	ESPNU	W, 61-58
D6 Sat.	at Marshall	CBS5	W, 73-69
D10 Wed.	DUQUESNE	BTN	W, 64-62
D14 Sun.	GEORGE WASHINGTON	ESPN3	W, 64-51
D20 Sat.	DREXEL (PPL Center)	ESPN3	W, 73-68
D22 Mon.	DARTMOUTH	BTN+	W, 69-49
D31 Wed.	at No. 4 Wisconsin	BTN	L, 89-72
J3 Sat.	at Rutgers	ESPN2	L, 50-46
J6 Tue.	MICHIGAN	BTN	L, 73-64
J13 Tue.	at Indiana	BTN	L, 76-73
J17 Sat.	PURDUE	ESPNU	L, 84-77 (ot)
J21 Wed.	at Michigan State	BTN	L, 66-60
J24 Sat.	RUTGERS	ESPNU	W, 79-51
J28 Wed.	MINNESOTA	BTN	W, 63-58
J31 Sat.	at Illinois	BTN	L, 60-58
F4 Wed.	at No. 17 Maryland	BTN	L, 64-58
F7 Sat.	NEBRASKA	ESPNU	W, 56-43
F11 Wed.	at No. 23 Ohio State	BTN	L, 75-55
F14 Sat.	No. 19 MARYLAND	BTN	L, 76-73
F18 Wed.	No. 5 WISCONSIN	BTN	7 p.m.
F21 Sat.	at Northwestern	ESPNU	3 p.m.
F28 Sat.	IOWA	ESPNU	6 p.m.
M4 Wed.	No. 23 OHIO STATE	BTN	6 p.m.
M8 Sun.	at Minnesota	CBS/BTN	TBA

B1G TOURNAMENT - Chicago, Ill. (United Center)

M11 Wed.	First Round
M12 Thu.	Second Round
M13 Fri.	Quarterfinals
M14 Sat.	Semifinals
M15 Sun.	Final

- 1 - Charleston Classic (Charleston, S.C.)
- 2 - Charleston Classic (University Park, Pa.)
- 3 - B1G/ACC Challenge (University Park, Pa.)

SINGLE PLAYS

Home	Away
Michigan	Indiana
Purdue	Michigan State
Nebraska	Illinois
Iowa	Northwestern

GAME 27

PENN STATE NITTANY LIONS



2014-15 Record: 15-11, 3-10 Big Ten

Last Game L, 76-73 at Ohio State

Head Coach Patrick Chambers
Career Record 95-98/6th season
Record @ PSU 53-70/4th season

Top Players
D.J. Newbill (20.7 ppg, 4.8 rpg, 3.0 apg)
Brandon Taylor (10.0 ppg, 5.7 rpg)

WISCONSIN BADGERS



2014-15 Record: 23-2, 11-1 Big Ten

Last Game W, 68-49 vs. Indiana

Head Coach Bo Ryan
Career Record 727-226/31st season
Record @ School 344-123/14th season

Top Players
Frank Kaminsky (17.6 ppg, 8.4 rpg, 1.6 bpg)
Sam Dekker (13.0 ppg, 5.2 rpg)

GAMEDAY INFO



TV BTN

Eric Collins (play-by-play)
Stephen Bardo (analysis)

Radio Penn State Sports Network
Steve Jones (play-by-play)
Dick Jerardi (analysis)

Sirius / XM 84 / 84

Series WIS leads, 10-32

Live Stats GoPSUsports.com

Twitter @PennStateMBB

QUICK HITS

SETTING THE SCENE | The Nittany Lions face their third-consecutive ranked foe when it welcomes No. 5 Wisconsin to the Bryce Jordan Center for a 7 p.m. Wednesday matchup on BTN. Penn State opened Big Ten play with the then-No. 4 Badgers on New Years Eve, falling 89-72. D.J. Newbill had 29 points in the Kohl Center loss, a series-high performance, and the team shot 53.7 percent from field (64 percent in the first half).

Penn State (15-11, 3-10 B1G) has faced No. 19 Maryland and No. 23 Ohio State over the last eight days with this being the fifth game vs. a ranked team at the time of meeting this season.

SCORING DEFENSE | In nine of 12 Big Ten games, Penn State has held its opponent below their season scoring average, including seven of the last eight by an average of 11.7 points. Maryland was the first opponent to score above its average (+5.4) since the Purdue game Jan. 17.

WISCONSIN | The Badgers are 23-2 overall and leading the Big Ten with an 11-1 record. They have won each of their last eight games by an average of more than 15 points. [MORE: Page 2]

SO CLOSE | Nine of Penn State's Big Ten games have been decided by single digits, most recently with a three-point loss to Maryland. The eight single-digit losses have been separated by an average of 5.0 points.

ALL CLASS | D.J. Newbill was named one of 10 finalists for the Senior CLASS Award, an accolade presented annually to the senior student-athlete with high accomplishments in all four areas of classroom, community, character and competition. **VOTE:** bit.ly/Vote4Newbill

HEY DJ, THAT'S MY DJ | Senior guard D.J. Newbill, the top scorer among Power 5 conference players and sixth in Division I, has paced Penn State throughout season with 20.8 ppg. The No. 4 scorer all-time at PSU, he also is just second player in PSU history to reach 500 points in three-consecutive seasons. He has second-most points in DI and was second to pass 500-point mark this season. [MORE: 17-18]

UP NEXT | Penn State faces Northwestern at 3 p.m. ET Saturday on ESPNU before returning to the BJC for its final two home games.

POSSIBLE STARTERS

 33 Shep GARNER Fr. G 9.2 ppg, 2.8 rpg, 2.4 apg	 2 D.J. NEWBILL Sr. G 20.8 ppg, 4.8 rpg, 3.1 apg	 13 Geno THORPE So. G 8.3 ppg, 2.8 rpg, 1.0 spg	 10 Brandon TAYLOR Jr. F 10.0 ppg, 5.6 rpg	 32 Jordan DICKERSON Jr. C 2.3 ppg, 3.3 rpg, 1.5 bpg
--	---	--	---	---

TABLE OF CONTENTS

Schedule, Results & Main Storylines	1	Devin Foster	11	Brandon Taylor	19	Records Watch	25
Gameday Info	2	Shep Garner	12	Geno Thorpe	20	2014-15 Statistics & Leaders	26
Notes and Media Info	3-6	Donovan Jack	13	Ross Travis	21	2014-15 Big Ten Stats & Starters	27
Roster, Breakdown & Headshots	7-8	John Johnson	14	Isaiah Washington	22	Highs & Lows	28
PLAYER NOTES	9-22	Kevin Montminy	15	Alan Wisniewski	23	Specialty Stats/Charting PSU	29
Payton Banks	9	Julian Moore	16	HEAD COACH PATRICK CHAMBERS	24	The Last Time	30
Jordan Dickerson	10	D.J. Newbill	17-18	STATISTICS	25-30	BOX SCORES	31-38

GAMEDAY INFO

THE MATCHUP

SCOUTING WISCONSIN

- The Badgers are ranked No. 5/4 in the country with a 23-2 overall record and 11-1 mark in the Big Ten. Their lone conference loss came on the road to Rutgers, 67-62, Jan. 11. Since then, they have defeated opponents by an average of 15.1 points.
- Wisconsin's scoring defense (55.9 ppg) is first in the league and eighth in Division I. The Badgers have allowed 70 or more points just three times this season -- vs. Duke, Indiana and Penn State.
- Frank Kaminsky averages 17.6 ppg on the season (18.8 in league play), as well as 8.4 rpg, 2.5 apg and 1.6 bpg, leading the team in all four categories. He is the Big Ten player of the week after recording a pair of double-doubles in the team's wins last week over Nebraska and Illinois.
- Three players are averaging in double-figures for the Badgers with Sam Dekker (13.0) and Nigel Hayes (12.4) following Kaminsky's lead. All three are averaging higher figures in Big Ten action.
- The Badgers are coached by Chester, Pa., native Bo Ryan who recently was named a finalist to be considered for election in the Class of 2015 for the Naismith Memorial Basketball Hall of Fame.

SERIES HISTORY

- This is the 43rd meeting between the teams with Wisconsin holding a 32-10 advantage in the series and a 15-8 lead when playing in University Park.
- Seven of the last 11 games have been decided by single digits.
- Penn State has faced a Top 25 ranked Wisconsin team 22 times with three meetings taking place with Badgers in the Top 5.
- Penn State's last win over the Badgers came in the 2011 Big Ten Tournament en route to the tourney championship game, a 36-33 decision.
- The last win in the BJC was Jan. 29, 2011, a 56-52 victory for Penn State over then-No. 15 Wisconsin. Talor Battle had 22 points as the Nittany Lions knocked off their third ranked foe of the season at home.

LAST TIME VS. THE BADGERS

MADISON, Wis. (Dec. 31, 2014) - Frank Kaminsky had 18 points and 14 rebounds, Nigel Hayes scored 21 points and No. 4 Wisconsin shot a blistering 63 percent from the field to beat Penn State 89-72. D.J. Newbill scored 29 points for Penn State (12-2), which had its 10-game winning streak snapped. The Big Ten's leading scorer was 5-of-11 shooting in the second half after going 6 of 7 in the first. [MORE: Page 35]

14-15 NITTANY LIONS VS. THE BADGERS

D.J. Newbill is the leading scorer in the series with Wisconsin, producing 21.5 ppg through four meetings. He had a series-high 29 points in the New Year's Eve matchup in Madison. All active players on the current roster have faced the Badgers led by Ross Travis' six games. He is the leading rebounder with 6.6 rpg.

Player	GP-GS	Ppg	Rpg	Misc.	Pts High
D.J. Newbill	4-4	21.5	3.3	3.8 apg	29, at WIS 12/31/14
Shep Garner	1-1	11.0	0.0	2.0 apg	11, at WIS 12/31/14
Geno Thorpe	1-0	11.0	2.0	4-4FTs	11, at WIS 12/31/14
John Johnson	2-0	6.5	4.0	1 steal	8, vs WIS 3/2/14
Brandon Taylor	4-3	4.8	3.8	2 blocks	9, vs WIS 3/2/14
Ross Travis	6-5	4.5	6.8	5.3 d-rpg	10, vs WIS 3/2/14
Donovan Jack	2-0	2.0	2.5	1.0 apg	4, vs WIS 3/2/14
Julian Moore	1-0	4.0	2.0	2-2FGs	4, at WIS 12/31/14
Jordan Dickerson	2-2	2.0	2.5	2-3FGs	2(2x), at WIS 12/31/14
Kevin Montminy	2-0	0.0	0.0	5 mins	--
Alan Wisniewski	1-0	0.0	0.0	0+ mins	--
Payton Banks	1-0	0.0	0.0	4 mins	--
Devin Foster	1-0	0.0	0.0	1 min	--

THREE NOTABLE GAMES

March 11, 2011 (PSU, 36-33): The Lions earned their fourth win over a Top 25 team with a defensive exhibition in the Big Ten tournament quarterfinals, en route to their appearance in the finals. Talor Battle led Penn State with a whopping nine points as the teams shot a combined 31 percent (28-90).

Jan. 31, 2012 (WIS, 52-46): Tim Frazier had 21 points, including 17 of the team's 23 second-half points to keep Penn State within two with 3:36 to play. Jordan Taylor had 18 points for Wisconsin and hit 6-8 free throws in the final minute to seal the win.

Jan. 26, 1995 (PSU, 78-67): The highest combined point total (145) in the 41-game series came in fifth all-time meeting. It was Penn State's first of just two series wins in Madison.

NITTANY LIONS IN THE B1G

First Season	1992-93
Regular-Season Record	118-271 (23rd Season)
Home Record	82-112
Road Record	36-159
Most Wins (season)	12-6 (1996); 2nd place finish
.500+ Seasons	5, last 2010-11
Last Year	6-12 (10th)
Most Road Wins	3 (8x), last 2014
Longest Road Win Streak	2 (3x), last 2010
B1G Tournament Record	9-17

AT A GLANCE

#	PLAYER	GP-GS	PPG	RPG	MISC	SEASON NOTES
0	Payton Banks (6-6, 220, F, R-Fr.)	23-0	2.0	1.5	9.1 mins	Career-high 9 pts vs Minnesota; All but four FGs from 3-range (10/14)
1	John Johnson (6-1, 185, G, Sr.)	16-0	7.4	1.7	43% FG	As of 1/12: suspended from team; Scored 10+ in 5 gms
2	D.J. Newbill (6-4, 205, G, Sr.)	26-26	20.8	4.8	3.1 apg	Top power 5 in scoring; No. 4 in PSU career pts; 500+ last 3 seasons
3	Devin Foster (6-2, 205, G, Jr.)	11-0	3.6	2.4	67% FG	Averaging 5.0 ppg last 7 gms played; Sportscenter Top play at MSU
5	Donovan Jack (6-9, 210, F, Jr.)	26-12	4.2	3.1	0.8 bpg	14-17 FTs in last 10 gms; No. 8 PSU career blocks (76)
10	Brandon Taylor (6-6, 225, F, Jr.)	24-23	10.0	5.6	0.8 bpg	2nd in scoring, rebounds; Missed 2 games w/ sprained knee
13	Geno Thorpe (6-3, 180, G, So.)	26-9	8.3	2.3	87% FT	Started last 8 games; Career-high 19 pts vs. Duquesne, 10+ in 9 gms
14	Kevin Montminy (6-3, 185, G, Sr.)	3-0	0.0	0.0	--	Nominee for NABC Good Works Team, 4.0 GPA last 6 semesters
21	Isaiah Washington (6-3, 160, G, Fr.)	1-0	1.0	0.0	1-2 FTs	Scored first PSU point on FT vs. Fordham
32	Jordan Dickerson (7-1, 245, C, Jr.)	26-12	2.3	3.3	1.5 bpg	13 multi-block games this season; Career-high 6 blocks vs. GW
33	Shep Garner (6-1, 185, G, Fr.)	26-26	9.2	2.8	2.4 apg	2nd on team in assists/3rd in scoring; 10+ in 12 career games
34	Alan Wisniewski (6-10, 235, F, Sr.)	8-0	0.3	0.6	--	First FG of season w/ hook shot at OSU
43	Ross Travis (6-6, 225, F, Sr.)	26-22	4.6	6.0	16 steals	No. 3 in PSU career rbd; Had season-high 14 pts @ Bucknell, Indiana
44	Julian Moore (6-10, 235, C, R-Fr.)	25-0	1.5	1.4	5 blocks	Career-high 10 pts at Illinois; Averaging 3.1 ppg in last eight games

TALE OF THE TAPE

PENN STATE		WISCONSIN	
AVG	B1G	STAT (14-15)	AVG B1G
68.1	64.2	Points Per Game	70.6 66.1
65.9	66.5	Opponent Points Per Game	63.9 66.9
43.0	42.5	Field-Goal Percentage	43.7 39.7
40.6	43.5	Opponent Field-Goal Percentage	40.2 43.2
6.6	6.3	3-pointers Per Game	7.5 7.8
33.2	33.0	3-point Field Goal Percentage	37.2 36.6
32.6	34.3	Opponent 3-point Field Goal %	31.8 35.3
69.8	69.5	Free-Throw Percentage	74.0 73.3
35.6	32.0	Rebounds Per Game	35.7 34.6
34.2	32.5	Opponent Rebounds Per Game	33.2 34.5
10.0	9.8	Assists Per Game	11.2 10.3
12.9	13.0	Turnovers Per Game	12.4 12.8
5.9	5.9	Steals Per Game	5.2 5.5
3.7	2.7	Blocks Per Game	4.4 4.4

B1G STANDINGS (thru 2/15 games)

	Overall		Conference	
	W-L	%	W-L	%
Wisconsin	23-2	.920	11-1	.917
Maryland	21-5	.808	9-4	.692
Purdue	17-9	.654	9-4	.692
Michigan State	17-8	.680	8-4	.667
Ohio State	19-7	.731	8-5	.615
Indiana	18-7	.720	8-5	.615
Illinois	17-9	.654	7-6	.538
Iowa	15-10	.600	6-6	.500
Michigan	13-12	.520	6-7	.462
Minnesota	16-10	.615	5-8	.385
Nebraska	13-12	.520	5-8	.385
PENN STATE	15-11	.577	3-10	.231
Northwestern	11-14	.440	2-10	.167
Rutgers	10-16	.385	2-11	.154

ALL-TIME VS. THE B1G

TEAM	RECORD	LAST
Illinois	13-28	ILL, 60-58 (1/31/15)
Indiana	10-35	IU, 76-73 (1/13/2015)
Iowa	13-26	IOWA, 82-70 (2/15/2014)
Maryland	8-11	MD, 76-73 (2/14/2015)
Michigan	12-31	MICH, 73-64 (1/6/2015)
Michigan State	7-34	MSU, 66-60 (1/21/15)
Minnesota	11-32	PSU, 63-58 (1/28/2015)
Nebraska	5-5	PSU, 56-43 (2/7/2015)
Northwestern	28-15	PSU, 59-32 (3/6/2014)
Ohio State	15-33	OSU, 75-55 (2/11/2015)
Purdue	12-31	PUR, 84-77 (1/17/2015)
Rutgers	38-30	PSU, 79-51 (1/24/2015)
Wisconsin	10-32	WIS, 89-72 (12/31/2014)

THIS WEEK IN THE B1G

Tue, Feb. 17	Michigan State at Michigan	9 p.m., ESPN
Wed, Feb. 18	Wisconsin at Penn State	7 p.m., BTN
	Northwestern at Minnesota	9 p.m., BTN
Thu, Feb. 19	Nebraska at Maryland	7 p.m., BTN
	Purdue at Indiana	7 p.m., ESPN
	Rutgers at Iowa	8 p.m., ESPNU
Sat, Feb. 21	Minnesota at Wisconsin	Noon, ESPN
	Penn State at Northwestern	3 p.m., ESPNU
Sun, Feb. 22	Indiana at Rutgers	5:15 p.m., BTN
	Iowa at Nebraska	3 p.m., BTN
	Michigan State at Illinois	7:30 p.m., BTN
	Ohio State at Michigan	1 p.m., CBS

TEAM NOTABLES

NATIONAL POLLS

AP TOP 25 (Feb. 16)

1	Kentucky (65)	25-0	1,625
2	Virginia	23-1	1,524
3	Gonzaga	26-1	1,475
4	Duke	22-3	1,449
5	Wisconsin	23-2	1,387
6	Villanova	23-2	1,302
7	Arizona	22-3	1,213
8	Kansas	21-4	1,195
9	Utah	20-4	1,051
10	Notre Dame	22-4	1,038
11	Northern Iowa	24-2	955
12	Louisville	20-5	882
13	Wichita St	23-3	862
14	Iowa State	18-6	761
15	North Carolina	18-7	658
16	Maryland	21-5	640
17	Oklahoma	17-8	554
18	Arkansas	20-5	476
19	Butler	18-7	456
20	Baylor	18-7	364
21	SMU	21-5	299
22	Oklahoma St	17-8	240
23	West Virginia	19-6	154
24	Ohio State	19-7	139
25	Va. Commonwealth	19-6	109

Others receiving votes: Texas 70, San Diego St 64, Providence 44, Murray St 38, Temple 28, Georgetown 23, Michigan St 17, Dayton 10, Texas A&M 8, Valparaiso 8, Indiana 7

USA TODAY COACHES POLL (Feb. 16)

1	Kentucky (31)	25-0	799
2	Gonzaga (1)	26-1	745
3	Virginia	23-1	729
4	Wisconsin	23-2	708
5	Duke	22-3	690
6	Villanova	23-2	647
7	Arizona	22-3	589
8	Kansas	21-4	566
9	Utah	20-4	520
10	Notre Dame	22-4	505
11	Northern Iowa	24-2	469
12	Louisville	20-5	444
13	Wichita St	23-3	436
14	Iowa State	18-6	370
15	Maryland	21-5	314
16	North Carolina	18-7	277
17	Arkansas	20-5	257
17	Oklahoma	17-8	257
19	Butler	18-7	226
20	Baylor	18-7	155
21	SMU	21-5	131
22	West Virginia	19-6	119
23	Ohio State	19-7	99
24	Oklahoma St	17-8	69
25	San Diego St	20-6	61

Others receiving votes: Virginia Commonwealth 51, Texas 32, Providence 22, Indiana 20, Michigan St 20, Dayton 17, Georgetown 16, Stephen F. Austin 12, Murray St 10, Valparaiso 8, Texas A&M 3, LSU 2, Iowa 2, Boise State 1, Colorado St 1, Rhode Island 1

RATINGS PERCENTAGE INDEX

SOURCE	RANK	SOS	SOURCE	RANK	SOS
KenPom	88	70	Yahoo	94	89
ESPN	91	95	NCAA	94	--
RealTime	93	90	as of 2/9		



WELCOME, ISAAC!

Following Penn State's win over Dartmouth Dec. 22, head coach Patrick Chambers added a top recruit who signed a letter of intent to join the Nittany Lions for life.

Isaac Bennett, a native of Hollidaysburg, Pa., was presented with a No. 1 jersey and a Certificate of Relentlessness in the postgame ceremony.

Bennett has a non-cancerous, but aggressive brain tumor and signed with Penn State through the Friends of Jaclyn program, which places children battling brain tumors with college and high school sports teams.

For more information about the program, visit: www.friendsofjaclyn.org

SCORING DEFENSE | In nine of 13 Big Ten games, Penn State has held its opponent below their season scoring average, including seven of the last eight by an average of 11.7 points. Maryland was the first team to produce more than its average (+5.4) since the Purdue Jan. 17. The Nittany Lions limited Nebraska to 43 points Feb. 7, 20.7 points below their season average of 63.7 points per game on the year.

Penn State limited Nebraska to 13 first-half points, marking the fewest points by an opponent in the opening frame since 12/12/07 when Princeton scored 11. The Nittany Lions held Nebraska without a made field goal for a stretch of 11:16 of game action in the first half. The Huskers' 43 points in the game are the fewest by a PSU opponent this season and the second-lowest scoring output for any team in the Big Ten during league action.

FIELD-GOAL DEFENSE | Penn State's opponents are scoring on 40.6 percent of their total shots and 32.6 percent of 3-point attempts, defensive marks which both stand as fourth all-time since 1965 (among full-season figures). [Page 137 of Media Guide]

BLOCK PARTY | With one more block from Jordan Dickerson, Penn State will have three players in the Top 100 all-time in career dunks. Donovan Jack owns the No. 8 spot (76), while Brandon Taylor is currently tied for 10th after tallying one vs. Maryland (68). Dickerson is averaging 1.4 blocks in his Penn State career, putting up 67 through 48 career games. [MORE: Page 25]

VS. RANKED TEAMS | Penn State has faced a team ranked in the Top 25 at the time of meeting four times this season, falling to Wisconsin, Maryland (twice) and Ohio State -- with three of four occurring on the road. Six of the Nittany Lions' 2014-15 opponents are currently ranked, or receiving votes, in the AP and/or USA Today polls.

15 WINS | It took Penn State 24 games to reach 15 wins on the season, the fewest games since 2008-09 since the Nittany Lions got to 15 wins in the span of 20 games. It took 30 games a year ago.

SHARE THE LOVE | In Penn State's win over Minnesota Jan. 28, nine players saw action and all tallied at least three points. Four players produced or tied career highs in scoring, while the defense posted a season high in steals and helped limit the Gophers to 19.5 points below their season average. [MORE: Page 36]

40 MINUTES | Patrick Chambers said after the Rutgers game Jan. 24 was the first time the Nittany Lions had played 40 full minutes of Penn State basketball. It resulted in 51 percent shooting, a season-high 18 assists, 10 3-pointers and the six-largest win over a Big Ten team in program history. [MORE: Page 36]

ONE-POSSESSION GAMES | Seven games this season have been separated by one possession with Penn State winning the first four before falling in each of the last three. A year ago, the Lions had eight games decided by three points or fewer in the regular season. They lost each of the first five and won the last three, giving them a seven-game win streak in regular-season, one-possession games.

FIVE-POINT GAMES | Through 26 games, Penn State has had 11 decided by five points or fewer, winning each of the first six plus the decision vs. Minnesota (63-58) to stand at 7-4. The four losses have been separated by four (Rutgers), three (Indiana and Maryland) and two (Illinois) points. Last season, the Lions were 4-8 in regular-season games decided by the same margin.

BENCH MOB | The PSU bench - which has dubbed itself the Bench Mob - is averaging 19.7 ppg this season, up from 14.7 ppg last season, and has outscored the opponent's bench in 13 games. Reserve players have combined to score more than 30 points in four games this season: Duquesne (35), Michigan (33), Marshall (32) and Dartmouth (31). [MORE: Page 28]

WIN STREAK | Wisconsin snapped Penn State's 10-game winning streak, which was the longest for a PSU team since the 1995-96 squad opened the year going 13-0. The longest single-season win streak in program history was 15 games (1952).

NON-CONFERENCE WINS | The 12 non-conference wins were the most for the Nittany Lions in program history, breaking the previous high of 11 set during the 2008-09 season. In the Big Ten era, Penn State was undefeated in conference play in 1995-96 (9-0) and had one-loss seasons in 2000-01 (9-1) and 1994-95 (8-1).

COMEBACKS | The Lions have battled back from second-half deficits of 14 (Akron), 13 (Cornell), 8 (Virginia Tech), 7 (George Washington) and 6 (Southern California) in wins this season. [MORE: Page 29]

CHARLESTON CLASSIC | The two wins at the Charleston Classic stand as the first multi-win performance at a neutral-site, regular-season tournament for Penn State since the 2000 ECAC Holiday Classic.

PLAYER SPOTLIGHTS

D.J. NEWBILL | has likely topped out in the No. 4 spot in career scoring at Penn State (1,650) in just three seasons, needing 336 points to hit the No. 3 spot. He reached 500 points on the season vs. Nebraska (543) -- only one other player - Nittany Lion all-time leading scorer Talor Battle -- has reached 500 points three seasons in a row. [More: Page 17-18]

Newbill is averaging 20.8 ppg, tops in Division I among Power 5 conferences and sixth overall in Division I. It also is the fifth-highest season scoring average all-time at Penn State, among full-season figures, and is the greatest clip since 1963. He is averaging 18.1 ppg over his three seasons with Penn State, a career scoring average which is second all-time, behind only Jesse Arnette (1952-55; 21.0 ppg; 2,138 points). [MORE: Page 25]

Off the court, Newbill was named one of 10 finalists for the Senior CLASS Award, presented annually to the one four-year student-athlete with exceptional accomplishments in all four areas of classroom, community, character and competition. Fans can vote once a day, every day from now until March 25. Newbill is one of just two players from the Big Ten among the candidate pool, joining Wisconsin's Frank Kaminsky. [VOTE: <http://bit.ly/Vote4Newbill>]

BRANDON TAYLOR | missed two games with a mild knee sprain, but returned to the court off the bench at Maryland and has started each of the two games since. He is second on the team in scoring with 10.0 points per game. Over the four games before injury, Taylor averaged 9.2 ppg in the first half alone and was shooting 53 percent from behind the arc. He had nine points, all of 3-pointers, in his return vs. the Terps and added multiple 3-pointers in each of the last three games. Taylor produced the team's first double-double of the season and the first of his career with 14 points and 11 rebounds in win vs. Drexel Dec. 20. [MORE: Page 18]

SHEP GARNER | is third on the team in scoring (9.2 ppg) and second in assists (2.4 apg) as a freshman. He has scored 10+ in 14 games this season, and has seen increased assist and rebound numbers when limited in scoring, leading the team in assists in two of the last three games. He has tied his

career-high 14 points four times, most recently at Illinois. Though limited to 9 points vs. Nebraska (2/7/15), Garner posted a career-high five assists with just one turnover. [More: Page 12]

GENO THORPE | has started each of the last eight games and nine this season. As a starter in the last eight games, he is third on the team in assists (14) and leads the team with 11 steals, while averaging 8.1 ppg. He led the team in scoring for the second time this season with 14 points vs. Nebraska (2/7/15). Thorpe leads the team and is third in the Big Ten with 87 percent free-throw shooting. He is 79-91 from the line overall and 30-33 (91 percent) in league action. [MORE: Page 20]

JORDAN DICKERSON | has blocked multiple shots in 10 of the last 16 games, including a career-high six in the win over George Washington Dec. 14. He leads the team with 38 and is ninth in the Big Ten with 1.4 per game. Dickerson has 67 blocks in 48 PSU career games; he needs just one more to move into the Top 10. [MORE: Page 10]

DEVIN FOSTER | finished the Minnesota game Jan. 28 with eight points and was perfect from the field (3-3) and free throw line (2-2). Foster saw action in just two non-conference games while getting up to speed after transferring from a junior college this semester. Over the last eight games played, Foster is fifth on the team in scoring with 5.0 ppg and 3.3 rebounds in 20.9 minutes. He also is 5-6 from the free-throw line during that stretch. Foster missed the Maryland game Feb. 14 with a knee injury [MORE: Page 11]

DONOVON JACK | is 14-16 from the free-throw line in the last 11 games combined and is averaging 4.3 ppg during the stretch. [MORE: Page 13]

ROSS TRAVIS | is fourth all-time in career rebounds at Penn State (760) after leading the team in 12 games this season. He needs two to tie Gene Harris in third place. [More: Page 20]

CAREER STARTS

PLAYER	10-11	11-12	12-13	13-14	14-15	TOT	Strk	Gms Played
2 D.J. Newbill	32*	DNP	31	34	25	122	90	122 (90 PSU)
43 R. Travis	--	16	27	26	22	91	--	122
10 B. Taylor	--	--	18	30	22	70	2	89
5 D. Jack	--	--	--	27	12	39	--	76
33 S. Garner	--	--	--	--	25	25	25	25
32 J. Dickerson	--	--	--*	7	11	18	2	73 (47 PSU)
13 G. Thorpe	--	--	--	3	8	11	7	57
1 J. Johnson	--	2*	--	2	--	4	--	76 (37 PSU)

* at previous school

CAREER DOUBLE-DOUBLES

Penn State is 7-7 when one of the current players finishes with a double-double and 1-0 this season. Brandon Taylor secured the first one of the season and the first one of his career vs. Drexel.

D.J. NEWBILL (2-1)

Pts/Rbs . GameResult
 23/2 vs. Duquesne, 12/29/12..... W, 84-74
 18/11 vs. Wagner, 11/9/13 W, 74-62
 17/10 at Purdue, 1/18/14 L, 65-64
 12/11 vs. Minnesota, 1/28/15 W, 63-58

BRANDON TAYLOR (1-0)

Pts/Rbs . GameResult
 14/11 vs. Drexel, 12/20/14 W, 73-68

ROSS TRAVIS (3-6)

Pts/Rbs . GameResult
 11/10 vs. Akron, 11/18/12 L, 86-60
 14/10 vs. Army, 12/8/12 W, 78-70
 11/10 @ Michigan, 2/17/13 L, 79-71
 15/12 vs. Michigan, 2/27/13 W, 84-78
 12/11 vs. Michigan, 3/14/13 L, 83-66
 11/13 vs. Longwood, 11/24/13 W, 93-67
 17/13 vs. Mississippi, 11/30/13 L, 79-76
 15/12 vs. Princeton, 12/14/13 L, 81-79 (ot)
 18/13 vs. Minnesota, 1/8/14 L, 68-65

BEFORE & AFTER

LAST TIME OUT

UNIVERSITY PARK, Pa. (AP) - Despite double figure scoring from three Nittany Lions, No. 19 Maryland used strong shooting in the second half to scramble past Penn State 76-73 Saturday night. The Terrapins (21-5, 9-4 Big Ten), the nation's No. 2 team in free throws made with 447, sank 21 of 26 and were 9 of 19 from 3-point range. Penn State (15-11, 3-10) was led by 25 points from D.J. Newbill, who reached double figures for the 100th time in his career. Geno Thorpe added 17 points and Brandon Taylor had 11 for the Nittany Lions.

The Terps led 72-70 with a minute remaining when they committed their 11th turnover. Newbill then slipped and lost control of the ball, and Trimble hit a pair of free throws. Newbill recovered with a long 3-pointer to bring the Lions to 74-73 with 13.6 seconds left. Trimble was fouled on the inbound pass and put the Terps up by three. Newbill took a 25-foot shot that bounced high off the rim and then off the top of the backboard to end the game. [Recap, Notes & Box: Page 39]

UP NEXT

Penn State faces Northwestern in a Saturday matinee, tipping at 3 p.m. ET on ESPNU from Welsh-Ryan Arena. The Wildcats are 11-14 on the season and 2-10 in the Big Ten. They are 8-7 when playing on their home court this season.

Northwestern won its Big Ten opener against Rutgers and its last game, an overtime decision vs. Iowa. The Wildcats have Minnesota on the road Wednesday night before returning to host the Nittany Lions.

Tre Demps and Bryant McIntosh are Northwestern's leading scorers with 12.2 ppg. Alex Olah joins them in double figures with 11.0 ppg, while adding a team-leading 6.5 rpg.

Following the Northwestern game, Penn State will return to the Bryce Jordan Center for its final two home games of the regular season: Feb. 28 vs. Iowa and Senior Night vs. Ohio State March 4.

D.J. NEWBILL

20.8 POINTS PER GAME

- 1st among NCAA Power 5 players | No. 6 in NCAA Div I
- Average is No. 5 all-time at PSU; Highest since 1963
- No. 2 in DI total points (542) | No. 8 in Made FGs (184)

- 14 - 20+ point games | 34 Career
- **37 pts vs Purdue** | 14th most in NCAA 1st B1G | 8th-most all-time at PSU, most since 1965 | BJC arena record

1,650 PSU CAREER POINTS

- No. 4 all-time
- Holds 3-year player record
- 18.1 ppg - No. 2 career avg all-time

1,943 NCAA CAREER POINTS

- No. 9 among active DI players



SEASON NOTES

PENN STATE AND THE BIG TEN TAKE NYC

The Big Ten Conference announced a four-year men's basketball and men's hockey doubleheader series in Madison Square Garden, set to begin in 2016 with Penn State vs. Michigan Jan. 30. Big Ten men's basketball and hockey programs will play regular-season games in late January or early February in 2016 through 2019.

Additionally, the 2018 Big Ten Tournament will take place in MSG, scheduled for Feb. 28-March 4 with all 14 conference programs competing for the Big Ten's automatic berth to the NCAA Tournament. The 2018 event will be held one week earlier than previous tournaments, ending seven days before NCAA Tournament Selection Sunday.

THROWBACK UNIS

Penn State wore new throwback uniforms at Bucknell Nov. 28 and vs. Virginia Tech Dec. 3, going 2-0. The unis are black and pink, honoring the school's original school colors established in 1887. The color pairing lasted just 2.5 years. Problems arose when the pink faded to white after several weeks of exposure to the sun. The students then opted for blue, rather than black, and white. The official announcement of the new choice was made on March 18, 1890.

PLAYER LEADERSHIP

The team elected four captains prior to the start of the season -- D.J. Newbill, who is in his third season as a captain, along with two-time captain Ross Travis, Brandon Taylor and Kevin Montminy. Those four, along with Alan Wisniewski, make up Patrick Chambers' Leadership Council, which the staff relies on for decision making, providing guidance and helping everyone be the best possible teammate.

CHAMBERS BEGINS YEAR FOUR

The 2014-15 season marks the fourth in University Park for head coach Patrick Chambers. The Philly native has seen his win total, both overall and in the power-packed Big Ten, climb each season as he racked up a sweep of Top 25-ranked Ohio State, a road win at Indiana and his first PSU postseason appearance last season.

ROOKIES LOOK TO MAKE IMPACT

Three new faces join the veteran core of Nittany Lions. Devin Foster, a junior college transfer, along with freshmen Shep Garner and Isaiah Washington as Penn State rookies. Garner (Chester, Pa.) and Washington (Williamsport, Pa.) bring the number of Pennsylvania natives on the roster to eight, including four from the Philadelphia area.

MONTMINY EARNS SCHOLARSHIP

Kevin Montminy was awarded a scholarship for the 2014-15 season, Patrick Chambers announced in early August. A three-year walk-on, Montminy has seen action in 40 career games over the last three seasons with 24 total points and 10 rebounds. With a 4.0 grade-point average in each of the last five semesters, Montminy is a Big Ten Distinguished Scholar, Academic All-Big Ten honoree and the team's Academic Award recipient.

CHARLESTON CLASSIC

The Nittany Lions are slated to take part in the 2014 Charleston Classic, Nov. 20-23 in Charleston, S.C. They will open play in the tourney by taking on Charlotte at 5 p.m. Thursday, Nov. 20 on ESPNU and then will face either South Carolina or Cornell on the second day of the three-day event. The remaining teams in the field include Akron, Drexel, Miami (Fla.), and Southern California.

OFFSEASON TRAINING

The Nittany Lions made headlines with their extensive offseason-training regimen. Strength coach Brandon Spayd designed a three-part workout challenge for team members called the Yoke Zone Challenge. Players pushed cars, crawled through sandpits and completed a number of demanding stations in an obstacle course setting. Kevin Montminy and Jordan Dickerson were the top pair among players completed the entire course each week.

Patrick Chambers and his staff also brought in The Program, a leadership development and team building program created and executed by former military personnel. Players completed two days of extensive mental and physical tasks designed to build better leaders and more cohesive teams.

CHAMBERS ADDS ANOTHER FORMER PLAYER TO STAFF

D.J. Irving, a four-year member of the men's basketball team at Boston University, joined the Penn State staff as a graduate manager for the 2014-15 season. He replaced Andrew Jones, who is an assistant coach with the Oklahoma City Thunder's D-League team. Irving is the fourth player coached by Chambers to join his staff. Assistant coach Dwayne Anderson and Ross Condon, director of operations, both played at Villanova with Chambers as an assistant and associate head coach. Irving came into the fold at Boston University and fellow PSU graduate manager Nicholas Colella played two seasons for Chambers as a Lion.

PENN STATE OPENS THE 119TH SEASON

Penn State is competing in its 119th season on the hardwood and its 23rd as a member of the Big Ten conference. The Lions began play in 1897 with a pair of contests vs. Bucknell, which returns to the schedule for the third year in a row. The Lions have made 13 postseason appearances in the last 26 years (4 NCAA, 8 NIT, 1 CBI) and a total of 20 (9 NCAA, 10 NIT, 1 CBI) overall.

PENN STATE'S 2014-15 RECORD WHEN

At home	10-3
On road	2-7
Neutral	3-1
vs. Top 25 teams	0-4
Leading at the half	13-2
Trailing at the half	2-9
Tied at halftime	--
Leading with 5:00 to play	13-1
Trailing with 5:00 to play	1-10
Tied with 5:00 to play	1-0
Shoot 50% or above from field	2-1
Shoot less than 50% from field	13-10
Opp. shoots 50% or above	0-2
Opp. shoots less than 50%	15-9
PSU outshoots opp.	13-1
Opp. outshoots PSU	2-8
Both teams shoot same from floor	0-1
PSU outrebounds opp.	12-3
Opp. outrebounds PSU	2-8
Rebounds are equal	1-0
PSU has more turnovers	7-3
Opp. has more turnovers	5-5
Turnovers are equal	3-3
Game decided by 1-5 pts	7-4
Game decided by 6-10 pts	2-5
Game decided by 11-15 pts	3-0
Game decided by 16+ pts	3-2
PSU scores fewer than 60 pts	1-4
PSU scores 60-69 pts	7-2
PSU scores 70-79 pts	6-4
PSU scores 80+ pts	1-1
Opponent scores fewer than 60 pts	8-1
Opponent scores 60-69 pts	5-2
Opponent scores 70-79 pts	2-4
Opponent scores 80+ pts	1-3
In overtime(s)	0-2
In single overtime	0-1
In double overtime	0-1
One PSU player scores 10+	1-1
Two PSU players score 10+	3-5
Three PSU players score 10+	7-3
Four PSU players score 10+	4-1
Five PSU players score 10+	0-1
Wears white	8-2
Wears gray	3-1
Wears blue	2-8
Wears pink and black	2-0
In November	6-1
In December	6-1
In January	2-6
In February	1-3
In March	--

MEDIA INFORMATION

PENN STATE IN THE B1G & NCAA (thru 2/15 games)

STAT	Total	B1G	NCAA (Top 100)
>> W-L Percentage	57.7	10th	--
>> Scoring	68.1	10th	--
Scoring Defense	65.9	13th	--
Scoring Margin	+2.2	10th	--
>> Field Goal Percentage	43.0	9th	--
Field Goal Pct. Defense	40.6	7th	81st
>> 3-Pointers	172	8th	--
3-Pointers Per Game	6.6	10th	--
3-Point Percentage	33.2	10th	--
3-Point Pct. Defense	32.6	8th	--
>> Free Throw Percentage	69.8	9th	--
Free Throws (made)	368	6th	--
Free Throws (attempted)	527	4th	--
>> Total Rebounds	925	6th	82nd
Rebounds Per Game	35.6	6th	--
Def. Rebounds Per Game	25.1	3rd	78th
Rebounding Margin	+1.4	8th	--
>> Blocks Per Game	3.7	8th	--
>> Assists Per Game	10.0	14th	--
Assist/Turnover Ratio	0.78	14th	--
>> Turnovers Per Game	12.9	12th	--
>> Steals Per Game	5.9	6th	--

PLAYER	STAT	TOTAL	B1G	NCAA (Top 100)
>> J. Dickerson	Blocks PG	1.46	9th	--
	Total Blocks	38	7th	95th
>> D.J. Newbill	Total Points	542	1st	2nd
	Points PG	20.8	1st	6th
	Total FGs	184	1st	7th
	FG Pct	45.7	6th	--
	FTs Made	131	3rd	25th
	FTs Atts	175	2nd	18th
	Total Assists	80	12th	--
	Total Steals	34	11th	--
	MinutesPG	36:53	1st	16th
>> Brandon Taylor	DefRbsPG	4.5	10th	--
	Total Rbs	134	18th	--
>> Geno Thorpe	FT Pct	86.8	3rd	30th
	FTs Made	79	8th	--
>> Ross Travis	Rbs PG	6.0	14th	--
	DefRbsPG	4.2	T-15th	--
	Total Rbs	157	10th	--

CHAMBERS INKS THREE FOR 2015

"We are ecstatic about the direction of our program. The diversity of this class is something that really excites me. Our staff has worked so hard over the past three years, especially in the Philly and DC areas, to get our program to this level." - Patrick Chambers

Patrick Chambers and his staff inked the best recruiting class in the program's history with the signing of three elite high school players National Letters of Intent. The trio is rated as the No. 28 class in the nation by 247 Sports, marking the first Top 30 group to head to Penn State.

Josh Reaves (Fairfax, Va./Oak Hill Academy), Mike Watkins (Philadelphia, Pa./The Phelps School) and Deividas Zengulis (Kaunas, Lithuania/ St. Mary Ryken (Md.)) will join the Nittany Lions for the 2015-16 season.

Reaves and Watkins are both ranked among the Top 100 players in the country by ESPN with Reaves holding the No. 81 spot and Watkins coming in at No. 89.

Josh REAVES | 6-4 | 185 | G | Fairfax, Va.

- Ranked No. 71 in 2015 ESPN Top 100 recruits
- ESPN four-star recruit
- Earned First Team All-Met honors at Paul VI Catholic High
- Played three seasons at Paul VI, leading team to Washington Catholic Athletic Conference title as a junior
- Transferred to Oak Hill Academy (Va.) for senior season
- Played with AAU team "Team Takeover"

Chambers on Reaves: *"Josh is a high-level player whose versatility on the floor makes him a guy who I expect to be a stat sheet stuffer for us. His athleticism and speed make him an excellent defender, which allows him to get out in transition and attack the rim – where he is at his best!"*

Mike WATKINS | 6-8 | 225 | F | Philadelphia, Pa.

- Ranked No. 89 in 2015 ESPN Top 100 recruits
- ESPN four-star recruit
- Played three seasons Math, Civics & Science Charter, leading team to PIAA Class A championship game
- Transferred to Phelps School for senior season
- Played with AAU team "Team Philly"
- Sixth player from the Philadelphia-area brought in by Patrick Chambers in the last 3.5 years

Chambers on Watkins: *"Mike is an elite athlete who will provide us another rim protector. He excels at running the floor in transition and is a phenomenal finisher. It's great to have another Philly product in our program."*

Deividas ZEMGULIS | 6-6 | 220 | F | Kaunas, Lithuania

- Goes by "Davis"
- Played with Lithuanian U16 team at the European Championships in August 2013 before coming to the U.S. as exchange student
- ESPN three-star recruit
- Helped St. Mary Ryken (Leonardtown, Md.) to appearance in the Washington Catholic Athletic Conference quarterfinals in 2014
- Scored more than 13 points per game in 29 contests at St. Mary Ryken
- Played with AAU club team "Threat 220"

Chambers on Zengulis: *"Davis brings us a bigger wing who is a premier three-point shooter with unlimited range. His competitiveness and toughness are things our staff loves about him. His high basketball IQ will help us from day one."*

PENN STATE BASKETBALL SHOW



The "Penn State Basketball Show," Coach Patrick Chambers' weekly call-in radio show, broadcasts live from Damon's Grill in State College beginning Thursday, Dec. 4.

Hosted by Steve Jones, the "Penn State Basketball Show" will air live from the clubhouse at Damon's (1031 E. College Ave.) Thursday nights from 6:05 to 7:00 p.m. Fans are encouraged to ask questions of the coach live and in-person or by calling 1-800-52LIONS (525-4667). Questions will also be taken via twitter at @PennStateMBB. The show can be heard on more than 40 radio stations on the Penn State Sports Network and online at GoPSUsports.com.

MEDIA INFORMATION

Penn State will hold in-person press conferences with head coach Patrick Chambers at 2:30 p.m. primarily on Mondays (with some exceptions) and teleconferences at 11 a.m. on most Fridays throughout the year.

Penn State players will be available immediately following most Monday press conferences for 15-20 minutes prior to practice and at selected times throughout the week.

Coach Chambers will also be available Monday mornings at 10:48 a.m. (ET) via the BIG TEN TELECONFERENCE, beginning Jan 5, 2015.

AVAILABILITY SCHEDULE

Press Conferences	Chambers Teleconference
2:30 p.m., BJC Green Room	11 a.m., # available upon request
Thursday, Feb. 26	Friday, Feb. 20
Monday, March 2	Friday, Feb. 27
Monday, March 9	Friday, March 6

LOOKING AHEAD

18 - WEDNESDAY Nittany Lions vs. Wisconsin, 7 p.m., BJC, BTN	19 - THURSDAY PSUMBB Radio Show @ Damon's, 6-7 p.m.
20 - FRIDAY Patrick Chambers teleconference @ 11 a.m.	21 - SATURDAY Nittany Lions at Northwestern, 3 p.m., Welsh-Ryan Arena, ESPNU
22 - MONDAY Chambers on B1G teleconference, 10:48 a.m. ET	27 - FRIDAY Patrick Chambers teleconference @ 11 a.m.

2014-15 ROSTER / BREAKDOWN

NUMERICAL

NO.	NAME	POS.	ELG.	HGT.	WGT.	HOMETOWN	HIGH SCHOOL / LAST SCHOOL
0	Payton Banks	F	RS FR	6-6	220	Orange, Calif.	Lutheran
1	John Johnson	G	SR	6-1	185	Philadelphia, Pa.	Life Center Academy (N.J.) (Pittsburgh)
2	D.J. Newbill	G	SR	6-4	210	Philadelphia, Pa.	Strawberry Mansion HS (So. Miss.)
3	Devin Foster	G	JR	6-2	205	Dayton, Ohio	Jefferson Township (Vincennes JC)
5	Donovan Jack	F	JR	6-9	210	Reading, Pa.	Berks Catholic
10	Brandon Taylor	F	JR	6-6	225	Tabernacle, N.J.	Trenton Catholic
13	Geno Thorpe	G	SO	6-3	180	Pittsburgh, Pa.	Shaler
14	Kevin Montminy	G	SR	6-3	185	Centre Hall, Pa.	Penns Valley Area
21	Isaiah Washington	G	FR	6-3	160	Williamsport, Pa.	Williamsport
32	Jordan Dickerson	C	JR	7-1	245	Brooklyn, N.Y.	IMG Academy/Abraham Lincoln (SMU)
33	Shep Garner	G	FR	6-1	185	Chester, Pa.	Roman Catholic
34	Alan Wisniewski	F	SR	6-10	235	Sterling Heights, Mich.	Bishop Foley Catholic
43	Ross Travis	F	SR	6-7	235	Chaska, Minn.	Chaska HS
44	Julian Moore	F	RS FR	6-10	235	Philadelphia, Pa.	Germantown Academy

COACHING STAFF

Head Coach: Patrick Chambers (4th at PSU, 6th overall, Philadelphia University '94)
Associate Head Coaches: Keith Urgo (Fairfield, '02) & Brian Daly (Saint Joseph's '92)
Assistant Coaches: Dwayne Anderson (Villanova '07)
Director of Basketball Operations: Ross Condon (Villanova '07)
Director of Player Development: Ryan Devlin (Pittsburgh '05)
Strength Coach: Brandon Spayd (Juniata College '10)
Athletic Trainer: Jon Salazer (Penn State '93)

PLAYERS BY MAJOR

0	Payton Banks	Integrative Arts
32	Jordan Dickerson	Communication Arts & Sciences
3	Devin Foster	Health Policy & Administration
33	Shep Garner	Communication Arts & Sciences
5	Donovan Jack	Kinesiology - Fitness Studies
1	John Johnson	Communication Arts & Sciences
14	Kevin Montminy	Finance (undergraduate) & Accounting (graduate)
44	Julian Moore	Information Systems & Technology
2	D.J. Newbill	Communication Arts & Sciences
10	Brandon Taylor	Broadcast Journalism
13	Geno Thorpe	Communication Arts & Sciences
43	Ross Travis	Telecommunications
21	Isaiah Washington	Health Policy & Administration
34	Alan Wisniewski	Industrial Engineering

PLAYERS BY HEIGHT

32	Jordan Dickerson	7-1
44	Julian Moore	6-10
34	Alan Wisniewski	6-10
5	Donovan Jack	6-9
43	Ross Travis	6-7
0	Payton Banks	6-6
10	Brandon Taylor	6-6
2	D.J. Newbill	6-4
14	Kevin Montminy	6-3
13	Geno Thorpe	6-3
21	Isaiah Washington	6-3
3	Devin Foster	6-2
33	Shep Garner	6-1
1	John Johnson	6-1

BY ELIGIBILITY

SENIORS (5)

1	John Johnson	G
2	D.J. Newbill	G
14	Kevin Montminy	G
34	Alan Wisniewski	F
43	Ross Travis	F

JUNIORS (4)

3	Devin Foster	G
5	Donovan Jack	F
10	Brandon Taylor	F
25	Jordan Dickerson	C

SOPHOMORES (1)

13	Geno Thorpe	G
----	-------------	---

FRESHMEN (4)

0	Payton Banks	F
21	Isaiah Washington	G
33	Shep Garner	G
44	Julian Moore	F

BY STATE

CALIFORNIA (1)

0	Payton Banks
---	--------------

PENNSYLVANIA (8)

1	John Johnson
2	D.J. Newbill
5	Donovan Jack
13	Geno Thorpe
14	Kevin Montminy
21	Isaiah Washington
33	Shep Garner
44	Julian Moore

MICHIGAN (1)

34	Alan Wisniewski
----	-----------------

MINNESOTA (1)

43	Ross Travis
----	-------------

NEW JERSEY (1)

10	Brandon Taylor
----	----------------

NEW YORK (1)

25	Jordan Dickerson
----	------------------

OHIO (1)

3	Devin Foster
---	--------------

PRONUNCIATIONS

ALAN WISNIEWSKI

WIZ-new-SKI

KEVIN MONTMINY

MONT-minny

QUICK FACTS

THE UNIVERSITY

Name	The Pennsylvania State University
Location	University Park, Pa. 16802
Founded	1855
Enrollment	43,831 (38,205 undergrad)
Nickname	Nittany Lions
Colors	Blue & White
Conference	Big Ten Conference
Division	NCAA Division I
Home Court (capacity):	Bryce Jordan Center (15,261)
President	Dr. Eric Barron
Athletic Director	Sandy Barbour
Ticket Office Phone	1-800-NITTANY

BASKETBALL HISTORY

First Year of Basketball:	1897
No. of Seasons	119th
All-Time Record	1,402 - 1,116
Big Ten Record	118-270 (23rd season)
Record In BJC	183-110(18th season)
NCAA Tourney Years (Record)	9 (9-11); Last: 2011
NIT Years (Record)	10 (22-9); Last: 2009 Champs
CBI Years (Record)	1 (1-1); Last: 2014

COACHING STAFF

Head Coach	Patrick Chambers
Alma Mater	Philadelphia Univ. '94
Overall Record (yrs)	95-97 (6th year)
Record at Penn State	53-69 (4th year)
Basketball Office	814-865-5494
Contact	814-863-3163 (SID)
Associate Head Coaches	Keith Urgo (Fairfield '02) Brian Daly (Saint Joseph's '92)
Assistant Coach	Dwayne Anderson (Villanova '09)
Director of Basketball Ops	Ross Condon (Villanova '07)
Director of Player Development	Ryan Devlin
Athletic Trainer	Jon Salazer
Strength & Conditioning Coach	Brandon Spayd


2014-15 TEAM

Letterwinners Returning/Lost	9 / 4
Starters Returning/Lost	4 / 1
2013-14	16-18 (H: 10-8; A: 5-8; N: 1-2)
2014 Big Ten Finish	10th 6-12
2014 Big Ten Tournament	0-1, L, 63-56 vs (7) Minnesota

ATHLETIC COMMUNICATIONS

Assoc. Dir. Athletic Comm./MBB Contact:	Alissa Clendenen
E-Mail	akc16@psu.edu
Office	814-863-3163
Cell	814-777-5126
Twitter:	@PennStateMBB & @GoPSUALissaC
MBB Secondary Contact	Arielle Sargent
E-Mail	ans26@psu.edu
Cell	814-321-8286
Athletic Media Relations Office	814-865-1757
Bryce Jordan Center Press Row	814-863-3294
Website	GoPSUsports.com
Address	101 D Bryce Jordan Center, University Park, PA 16802-7101

TV / RADIO ROSTER



Payton BANKS
R-Fr. | F | 6-6 | 220
Orange, Calif.



John JOHNSON
Sr. | G | 6-1 | 185
Philadelphia, Pa.



D.J. NEWBILL
Sr. | G | 6-4 | 210
Philadelphia, Pa.



Devin FOSTER
Jr. | G | 6-2 | 205
Dayton, Ohio



Donovan JACK
Jr. | F | 6-9 | 210
Reading, Pa.



Brandon TAYLOR
Jr. | F | 6-6 | 225
Tabernacle, N.J.



Geno THORPE
So. | G | 6-3 | 180
Pittsburgh, Pa.




Kevin MONTMINY
Sr. | G | 6-3 | 185
Centre Hall, Pa.



Isaiah WASHINGTON
Fr. | G | 6-3 | 160
Williamsport, Pa.




Jordan DICKERSON
Jr. | C | 7-1 | 245
Brooklyn, N.Y.



Shep GARNER
Fr. | G | 6-1 | 185
Chester, Pa.



Alan WISNIEWSKI
Sr. | F | 6-10 | 235
Sterling Hgts., Mich.



Ross TRAVIS
Sr. | F | 6-7 | 235
Chaska, Minn.



Julian MOORE
R-Fr. | F | 6-10 | 235
Philadelphia, Pa.



Patrick CHAMBERS
Head Coach
Fourth Season



Keith URGO
Associate Head Coach
Fourth Season



Brian DALY
Associate Head Coach
Fourth Season



Dwayne ANDERSON
Assistant Coach
Second Season



Ross CONDON
Director of Operations
Fourth Season



Ryan DEVLIN
Dir. of Player Development
Second Season



Jon SALAZER
Athletic Trainer
18th Season




Brandon SPAYD
Strength Coach
Second Season



Dr. Greg BILLY
Team Physician
Fourth Season



Dave CAPORALETTI
On-Campus Recruiting Coord.
Fourth Season



PAYTON BANKS

Forward | 6-6 / 220 | R - Freshman | Orange, Calif. | Lutheran HS | Major: Integrative Arts

AS A REDSHIRT FRESHMAN (2014-15)

- Has seen action in 23 games this season, including each of the last 19
- Has tallied points in 12 of the last 18 games
- All but four fields goals are from behind arc
- Hit a trio of treys vs. Minnesota (1/28/15), ending with a career-high nine points and three rebounds
- Drained a pair of 3-pointers on only two shots of the day vs. Purdue (1/17/15)
- Scored career-high 7 points in 15 minutes vs. Drexel (12/20) ... Was 2-2 from floor with one trey
- Played three minutes vs. George Washington (12/14), tallying a 3-pointer on only shot attempt on the day
- Produced first career block, two steals and a 2-2 showing from FT line in 6 minutes vs. Duquesne (12/10)
- Hit first career FG at Marshall (12/6), draining a 3-pointer at the 6:37 mark of the first half to give the Lions a 19-17 lead ... The team would not trail again
- Saw first career action in first half vs. Fordham (11/16) and has taken the court in seven games this season
- Scored first career point on a free throw vs. the Rams (11/16)

AS A FRESHMAN (2013-14)

- Redshirted the 2013-14 season to gain experience and has four seasons of eligibility remaining
- Did not see any game action

PRIOR TO PENN STATE

- Rated three-star recruit by Scout.com and 247Sports
- Was a two-time First Team All-CIF Southern Section Division 1AA and Second Team All-Orange County selection
- Averaged 17.9 points, 7.4 rebounds, 1.7 steals and 1.5 assists per game as a senior
- Recorded 466 points and made 33 3-pointers during his senior season
- Scored 20 or more points in 10 games

Full bio page 7 of media guide

CAREER HIGHS

Points
 Career.....9, vs. Minnesota (1/28/15)
 B1G.....9, vs. Minnesota (1/28/15)

Rebounds
 Career.....5, vs. Virginia Tech (12/3/14)
 B1G.....4, vs. Maryland (2/14/15)

Assists
 Career.....1 (2x), last vs. Purdue (1/17/15)
 B1G.....1, vs. Purdue (1/17/15)

Blocks
 Career.....1, vs. Duquesne (12/10/14)
 B1G.....

Steals
 Career.....2, vs. Duquesne (12/10/14)
 B1G.....1, vs. Maryland (2/14/15)

Minutes
 Career.....16, vs. Maryland (2/14/15)
 B1G.....16, vs. Maryland (2/14/15)

Field Goals - Made
 Career.....3, vs. Minnesota (1/28/15)
 B1G.....3, vs. Minnesota (1/28/15)

Field Goals - Attempted
 Career.....7, vs. Rutgers (1/24/15)
 B1G.....7, vs. Rutgers (1/24/15)

3-Point Field Goals - Made
 Career.....3, vs. Minnesota (1/28/15)
 B1G.....3, vs. Minnesota (1/28/15)

3-Point Field Goals - Attempted
 Career.....6, vs. Minnesota (1/28/15)
 B1G.....6, vs. Minnesota (1/28/15)

Free Throws - Made
 Career.....2 (2x), last vs. Drexel (12/20/14)
 B1G.....1, at Ohio State (2/11/15)

Free Throws - Attempted
 Career.....3, vs. Drexel (12/20/14)
 B1G.....2, at Ohio State (2/11/15)

2014-15 GAME-BY-GAME

Opponent	Min	FG	3FG	FT	O-D-R	PF	A	TO	B	S	Pts
11/14 Morgan St.	Did Not Play										
11/16 Fordham	6	0-1	0-0	1-2	0-0-0	0	0	0	0	0	1
11/20 Charlotte	3	0-1	0-1	0-0	0-1-1	-	-	-	-	1	0
11/21 vs. Cornell	4	0-1	0-1	0-0	0-0-0	0	0	0	0	0	0
11/23 vs. USC	3	0-2	0-2	0-0	0-0-0	1	0	0	0	0	0
11/25 Akron	Did Not Play										
11/28 @Bucknell	Did Not Play										
12/3 Va. Tech	12	0-2	0-2	0-1	1-4-5	1	0	0	0	0	0
12/6 @Marshall	4	1-1	1-1	0-0	0-0-0	1	0	1	0	0	3
12/10 Duquesne	6	0-2	0-1	2-2	1-2-3	0	0	1	1	2	2
12/14 Geo. Wash.	2	1-1	1-1	0-0	0-2-2	2	0	0	0	0	3
12/20 Drexel	15	2-2	1-1	2-3	0-0-0	1	0	0	0	0	7
12/22 Dartmouth	9	0-1	0-1	1-2	0-0-0	1	1	0	0	0	1
12/31 @Wisconsin	4	0-0	0-0	0-0	0-0-0	0	0	0	0	0	0
1/3 @Rutgers	9	1-1	0-0	0-0	0-1-1	0	0	1	0	0	2
1/6 Michigan	2	0-0	0-0	0-0	0-0-0	0	0	0	0	0	0
1/13 @Indiana	13	0-2	0-2	0-0	0-2-2	3	0	0	0	0	0
1/17 Purdue	14	2-2	2-2	0-0	1-0-1	1	1	2	0	0	6
1/21 at Mich. St.	10	0-1	0-1	0-0	0-0-0	2	0	0	0	0	0
1/24 Rutgers	12	2-7	1-3	0-0	1-2-3	0	0	1	0	0	5
1/28 Minnesota	15	3-6	3-6	0-0	0-3-3	1	0	1	0	0	9
1/31 at Illinois	12	0-2	0-2	0-0	0-2-2	3	0	2	0	0	0
2/4 @Maryland	12	1-4	0-1	0-0	1-0-1	0	0	0	0	1	2
2/7 Nebraska	13	0-2	0-2	0-0	0-3-3	1	0	0	0	0	0
2/11 at Ohio St.	14	0-3	0-1	1-2	1-2-3	2	0	1	0	0	1
2/14 Maryland	16	1-3	1-2	0-0	0-4-4	1	0	0	0	1	3
2/18 Wisconsin											
2/21 @N'western											
2/28 Iowa											
3/4 Ohio St.											
3/8 @Minnesota											

BANKS' CAREER STATISTICS

YEAR	GP	GS	MIN	AVG	TOTAL			3-POINT			FT	FTA	PCT	REBOUNDS				PF	FO	A	TO	BLK	STL	POINTS	AVG
					FG	FGA	PCT	FG	FGA	PCT				OFF	DEF	TOTAL	AVG								
2014-15	23	0	210	9.1	14	47	.298	10	33	.303	7	12	.583	6	28	34	1.5	21	0	2	10	1	5	45	2.0

YEAR	GP	GS	MIN	AVG	TOTAL			3-POINT			FT	FTA	PCT	REBOUNDS				PF	FO	A	TO	BLK	STL	POINTS	AVG
					FG	FGA	PCT	FG	FGA	PCT				OFF	DEF	TOTAL	AVG								
2014-15	13	0	146	11.2	10	33	.303	7	22	.318	1	2	.500	4	19	23	1.8	14	0	1	8	0	2	28	2.2



JORDAN DICKERSON

Center | 7-1/250 | Junior | Brooklyn, N.Y. | IMG Academy (SMU) | Major: Communications

AS A JUNIOR (2014-15)

- Has seen action in all 26 games, starting 12 ... 19 total starts at Penn State ... Returned to starting lineup vs. Nebraska (2/7/15) after coming off the bench in each of the previous seven games
- Has had multiple blocks in five of the last six games and 13 times this season ... Leads the team with 38 ... 1.5 blocks per game is ninth in B1G
- Needs just one block to enter Top 10 at Penn State in less than two seasons
- Produced career high in back-to-back games with 6 points at Illinois, adding team-leading 6 rebounds and 3 blocks
- Tied career high in scoring with 6 points vs. Minnesota (1/28/15), while adding three blocks
- Came up with career-high six blocks vs. George Washington, adding to six boards and two dunks
- Pulled down career-high eight boards vs. the Hokies (12/3) ... Had a second-half dunk for lone two points
- Posted four blocks in win vs. Akron (11/25/14), one off career high, and grabbed a season-high six rebounds
- Tallied two blocks in the season opener vs. Morgan State (11/14), 10th multi-block game of career

AS A SOPHOMORE (2013-14)

- Saw action in each of the last 22 games of the season, tallying a total of 33 points and 29 blocks
- Started each of the final seven games of the season ... Made first career start vs. Ohio State (2/27/14), ending night with one thunderous dunk and career-high tying four rebounds in 21 minutes of action
- Saw first PSU action against Mount St. Mary's (12/22/13), tallying two blocks in eight minutes of action
- Transferred to Penn State in June of 2013 and was cleared Dec. 20, 2013 by the NCAA to begin play immediately for the Nittany Lions
- Penn State submitted a Legislative Relief Waiver to the NCAA requesting it waive the year in residence requirement that generally applies to transfers in basketball

CAREER HIGHS

Points
 Career.....6 (3x), last at Illinois (1/31/15)
 B1G6 (3x), last at Illinois (1/31/15)

Rebounds
 Career.....8, vs. Virginia Tech (12/31/14)
 B1G6 (2x), last at Nebraska (2/7/15)

Assists
 Career.....2, at Wisconsin (12/31/14)
 B1G2, at Wisconsin (12/31/14)

Blocks
 Career.....6, vs. George Washington (12/14/14)
 B1G5, at Ohio State (1/29/14)

Steals
 Career.....1 (4x), last vs. Minnesota (1/28/15)
 B1G1 (4x), last vs. Minnesota (1/28/15)

Minutes
 Career.....24 (2x), last at Illinois (1/31/15)
 B1G24, at Illinois (1/31/15)

Field Goals - Made
 Career.....3, at Northwestern (3/6/14)
 B1G3, at Northwestern (3/6/14)

Field Goals - Attempted
 Career.....5, at Northwestern (3/6/14)
 B1G5, at Northwestern (3/6/14)

3-Point Field Goals - Made
 Career.....
 B1G

3-Point Field Goals - Attempted
 Career.....
 B1G

Free Throws - Made
 Career.....2 (6x)*, last at Nebraska (2/7/15)
 B1G2 (3x), last at Illinois (1/31/15)

Free Throws - Attempted
 Career.....4 (2x), last vs. Minnesota (1/28/15)
 B1G4 (2x), last vs. Minnesota (1/28/15)

* at SMU

2014-15 GAME-BY-GAME

Opponent	Min	FG	3FG	FT	O-D-R	PF	A	TO	B	S	Pts
11/14 Morgan St.	15	2-3	0-0	0-1	0-2-2	3	1	2	2	0	4
11/16 Fordham	13	0-2	0-0	3-4	1-2-3	4	0	0	0	0	3
11/20 Charlotte	9	1-2	0-0	0-0	1-2-3	4	0	0	0	0	2
11/21 vs. Cornell	10	0-3	0-0	1-2	1-1-2	1	0	1	0	0	1
11/23 vs. USC	10	1-1	0-0	1-2	0-1-1	3	0	1	0	0	3
11/25 Akron	16	1-4	0-0	0-0	2-4-6	3	0	0	4	0	2
11/28 @Bucknell	7	0-0	0-0	0-0	0-2-2	3	0	2	1	0	0
12/3 Va. Tech	16*	1-1	0-0	0-2	2-6-8	2	0	2	1	0	2
12/6 @Marshall	17*	0-1	0-1	1-2	1-1-2	4	0	0	0	0	1
12/10 Duquesne	19*	2-3	0-0	1-2	0-3-3	3	0	1	2	0	5
12/14 Geo. Wash.	24*	2-2	0-0	0-0	2-4-6	2	0	0	6	0	4
12/20 Drexel	18*	2-3	0-0	0-0	3-3-6	3	0	0	2	0	4
12/22 Dartmouth	13*	1-1	0-0	0-0	0-4-4	4	0	0	0	1	2
12/31 @Wisconsin	16*	1-2	0-0	0-0	1-2-3	4	2	0	0	0	2
1/3 @Rutgers	20*	0-1	0-0	0-0	2-1-3	3	0	1	1	0	0
1/6 Michigan	19*	1-4	0-0	0-0	0-0-0	1	0	0	2	0	2
1/13 @Indiana	16	1-1	0-0	0-0	2-1-3	4	0	0	2	0	2
1/17 Purdue	24	0-0	0-0	0-0	0-1-1	5	0	3	2	1	0
1/21 @Mich. St.	9	0-0	0-0	2-2	0-0-0	4	0	1	0	0	2
1/24 Rutgers	2	0-1	0-0	0-0	0-0-0	1	0	0	0	0	0
1/28 Minnesota	16	2-2	0-0	2-4	1-2-3	0	0	0	3	1	6
1/31 @Illinois	24	2-3	0-0	2-3	3-3-6	3	0	0	3	0	6
2/4 @Maryland	21	1-2	0-0	0-0	1-3-4	4	0	1	2	1	2
2/7 Nebraska	22*	0-1	0-0	2-2	3-3-6	1	1	0	2	0	2
2/11 @Ohio St.	19*	0-1	0-0	1-2	1-4-5	3	0	0	1	0	1
2/14 Maryland	16*	1-2	0-0	0-0	2-2-4	5	1	2	2	0	2
2/18 Wisconsin											
2/21 @N'western											
2/28 Iowa											
3/4 Ohio St.											
3/8 @Minnesota											

Full bio page 8-9 of media guide

DICKERSONS' CAREER STATISTICS

YEAR	GP	GS	MIN	AVG	TOTAL			3-POINT			REBOUNDS														
					FGA	PCT	FG	FGA	PCT	FT	FTA	PCT	OFF	DEF	TOT	AVG	PF	FO	A	TO	BLK	STL	PTS	AVG	
2012-13*	26	0	92	3.5	4	11	.364	0	0	.000	5	7	.714	7	16	23	0.9	13	0	3	5	9	0	13	0.5
2013-14	22	7	285	13.0	13	26	.500	0	1	.000	7	11	.636	18	25	43	2.0	51	1	0	14	29	3	33	1.5
2014-15	26	12	411	15.8	22	46	.478	0	1	.000	16	28	.571	29	57	86	3.3	77	2	3	17	38	4	60	2.3
PSU	48	19	696	14.5	35	72	.486	0	2	.000	23	39	.590	47	82	129	2.7	128	3	3	31	67	7	93	1.9
TOTAL*	74	19	788	10.6	39	83	.470	0	2	.000	28	46	.609	54	98	152	2.1	141	3	6	36	76	7	106	1.4

at SMU

BIG TEN STATISTICS

YEAR	GP	GS	MIN	AVG	TOTAL			3-POINT			REBOUNDS														
					FGA	PCT	FG	FGA	PCT	FT	FTA	PCT	OFF	DEF	TOTAL	AVG	PF	FO	A	TO	BLK	STL	POINTS	AVG	
2013-14	18	4	227	12.6	11	20	.550	0	0	.000	3	6	.500	15	18	33	1.8	45	1	0	12	23	2	25	1.4
2014-15	13	6	224	17.2	9	20	.450	0	0	.000	9	13	.692	16	22	38	2.9	38	2	2	8	20	3	27	2.1
TOTAL	31	10	451	14.5	20	40	.500	0	0	.000	12	19	.632	31	40	71	2.3	83	3	2	20	43	5	52	1.7



DEVIN FOSTER

Guard | 6-2/205 | Junior | Dayton, Ohio | Jefferson Twp. (Vincennes JC)
Major: Health Policy & Administration

CAREER NOTE: Transferred to Penn State in Summer 2014 after a two-year junior college career at Vincennes University (Ind.)

AS A JUNIOR (2015-15)

- Has seen action in 11 games this season, including each of last eight
- Averaging 3.6 ppg, 2.4 rpg on the season
- Last seven games: 5.0 ppg, 3.3 rpg, 15-23 FGs, 5-6 FTs
- Scored 8 points vs. Minnesota (1/28/15), going 3-3 from field and 2-2 from free throw line
- Had a career game at Michigan State (1/21/15), posting personal bests in nine categories, including 6 points, 5 rebounds and 2 assists ... Rebounds and assists were tied for the team lead.
- Was No. 3 on Sportscenter top plays for layup at Michigan State, while falling to the floor
- Scored first PSU career field goal vs. Purdue (1/17/15) and converted on the and-1 for three points ... Also tallied first steal
- Played nine minutes vs. Dartmouth (12/22/14), tallying first career points on a pair of FTs while also grabbing 3 rebounds
- Saw first PSU career action vs. Fordham (11/16/14)

AT VINCENNES (2013-14, 2012-13)

- Earned Second Team JUCO All-America honors
- Led the Trail Blazers to a 34-3 record and a third-place finish in the 2014 NJCAA Division I Tournament
- Tallied 12.2 points and 4.8 assists per game with an assist-to-turnover ratio of 3.1
- Shot 39 percent from behind the arc, ending the season with 59 3-pointers and an average of 1.6 per contest
- Helped Trailblazers to a 33-4 record and an appearance in the semifinals of the 2013 NJCAA Division I Tournament

Full bio page 10 of media guide

CAREER HIGHS

Points
Career.....8, vs. Minnesota (1/28/15)
BIG.....8, vs. Minnesota (1/28/15)

Rebounds
Career.....5, at Michigan State (1/21/15)
BIG.....5, at Michigan State (1/21/15)

Assists
Career.....2, at Michigan State (1/21/15)
BIG.....2, at Michigan State (1/21/15)

Blocks
Career.....
BIG.....

Steals
Career.....1 (3x), last at Ohio State (2/11/15)
BIG.....1 (3x), last at Ohio State (2/11/15)

Minutes
Career.....27, at Illinois (1/31/15)
BIG.....27, at Illinois (1/31/15)

Field Goals - Made
Career.....3, vs. Minnesota (1/28/15)
BIG.....3, vs. Minnesota (1/28/15)

Field Goals - Attempted
Career.....4 (3x), last at Ohio State (2/11/15)
BIG.....4 (3x), last at Ohio State (2/11/15)

3-Point Field Goals - Made
Career.....
BIG.....

3-Point Field Goals - Attempted
Career.....1, vs Rutgers (1/24/15)
BIG.....1, vs Rutgers (1/24/15)

Free Throws - Made
Career.....2 (2x), last at Michigan State (1/21/15)
BIG.....2, at Michigan State (1/21/15)

Free Throws - Attempted
Career.....2 (4x), last at Ohio State (2/11/15)
BIG.....2 (3x), at Ohio State (2/11/15)

2014-15 GAME-BY-GAME

Opponent	Min	FG	3FG	FT	O-D-R	PF	A	TO	B	S	Pts
11/14 Morgan St.											
11/16 Fordham	3	0-0	0-0	0-0	0-0-0	0	0	0	0	0	0
11/20 Charlotte											
11/21 vs. Cornell											
11/23 vs. USC											
11/25 Akron											
11/28 @Bucknell											
12/3 Va. Tech											
12/6 @Marshall											
12/10 Duquesne											
12/14 Geo. Wash.											
12/20 Drexel											
12/22 Dartmouth	9	0-0	0-0	2-2	0-3-3	0	0	2	0	0	2
12/31 @Wisconsin	1	0-0	0-0	0-0	0-0-0	0	0	0	0	0	0
1/3 @Rutgers											
1/6 Michigan											
1/13 @Indiana											
1/17 Purdue	4	1-1	0-0	1-1	0-0-0	0	0	0	0	1	3
1/21 @ Mich. St.	22	2-2	0-0	2-2	3-2-5	0	2	0	0	1	6
1/24 Rutgers	15	2-3	0-1	0-0	1-1-2	2	1	1	0	0	4
1/28 Minnesota	23	3-3	0-0	2-2	1-1-2	1	1	2	0	0	8
1/31 @Illinois	27	1-3	0-0	0-0	1-3-4	2	0	3	0	1	2
2/4 @Maryland	22	3-4	0-0	0-0	1-1-2	1	1	1	0	0	6
2/7 Nebraska	16	2-4	0-1	0-0	1-3-4	1	1	2	0	0	4
2/11 @Ohio St.	21	2-4	0-0	1-2	3-1-4	0	1	1	0	1	5
2/14 Maryland											
2/18 Wisconsin											
2/21 @N'western											
2/28 Iowa											
3/4 Ohio St.											
3/8 @Minnesota											

FOSTERS' CAREER STATISTICS

YEAR	GP	GS	MIN	AVG	TOTAL			3-POINT			REBOUNDS			PF	FO	A	TO	BLK	STL	PTS	AVG				
					FG	FGA	PCT	FG	FGA	PCT	FT	FTA	PCT									DEF	TOT	AVG	
2014-15	11	0	163	14.8	16	24	.667	0	2	.000	8	9	.889	11	15	26	2.4	7	0	7	12	0	4	40	3.6

BIG TEN STATISTICS

YEAR	GP	GS	MIN	AVG	TOTAL			3-POINT			REBOUNDS			PF	FO	A	TO	BLK	STL	POINTS	AVG				
					FG	FGA	PCT	FG	FGA	PCT	FT	FTA	PCT									DEF	TOT	AVG	
2014-15	9	0	151	16.8	16	24	.667	0	2	.000	6	7	.857	11	12	23	2.6	7	0	7	10	0	4	38	4.2



SHEP GARNER

Guard | 6-1/185 | Freshman | Chester, Pa. | Roman Catholic | Major: Communications

AS A FRESHMAN (2014-15)

- Has started all 26 games, averaging 9.2 ppg, 2. rpg, 2.4 apg
- Has at least one 3-pointer in all but three games this season and multiple treys in 12 games
- In Big Ten games, scoring 10.1 ppg in seven road contests, compared to 6.8 ppg in the six home games
- Shooting 74 percent (32-43) from the FT line
- Had career-high five assists, with one turnover, in win over Nebraska (2/7/15) ... All nine points cam off treys vs. Huskers
- Scored career-high 14 points for the fourth time this season at Illinois (1/31/15)
- Shot 75 percent from 3-range vs. Rutgers (1/24/15), hitting three to finish with 13 points and career-high tying 4 assists
- Tied career high and shared the team lead with 14 points at Indiana (1/13/15)
- Ended first career Big Ten game at Wisconsin (12/31/14) with 11 points
- Produced career-high four assists in back-to-back games, vs. Duquesne (12/10) and Marshall (12/6)
- Returned to double figures vs. Virginia Tech (12/3), going 4-4 from the FT line and hitting at least four FGs for the fifth time this season
- Limited to 5 points vs. Akron (11/25/14), but posted early career highs in rebounds (3), assists (3), steals (2)
- Hit four-consecutive 3-point field goals in the first half vs. USC (11/23), ending night with 13 points
- Had 10 points and two steals vs. Cornell (11/21/), none more important than the theft on the inbounds pass to set up Newbill's game-winning layup at the buzzer
- Hit all 7 FT attempts in 20T loss to Charlotte (11/20)
- Scored 14 points in the season opener vs. Morgan State (11/14), shooting 67 percent
- Became the first freshman to start in the season opener since Trey Lewis in 2011

Full bio page 11 of media guide

CAREER HIGHS

Points
Career..... 14 (3x), last at Indiana (1/13/15)
BIG..... 14, at Indiana (1/13/15)

Rebounds
Career..... 6, at Marshall (12/6/14)
BIG..... 5 (2x), last vs. Maryland (2/14/15)

Assists
Career..... 5, vs. Nebraska (2/7/15)
BIG..... 5, vs. Nebraska (2/7/15)

Blocks
Career..... 1 (2x), last vs. George Washington (12/14/14)
BIG.....

Steals
Career..... 2 (7x), last vs. Maryland (2/14/15)
BIG..... 2 (5x), last vs. Maryland (2/14/15)

Minutes
Career..... 39, vs. Charlotte (11/20/14)
BIG..... 35, vs. Purdue (1/17/15)

Field Goals - Made
Career..... 6 (2x), last at Indiana (1/13/15)
BIG..... 6, at Indiana (1/13/15)

Field Goals - Attempted
Career..... 16, at Indiana (1/13/15)
BIG..... 16, at Indiana (1/13/15)

3-Point Field Goals - Made
Career..... 4 (2x), last vs. USC (11/23/14)
BIG..... 3, vs. Rutgers (1/24/15)

3-Point Field Goals - Attempted
Career..... 10, at Indiana (1/13/15)
BIG..... 10, at Indiana (1/13/15)

Free Throws - Made
Career..... 7, vs. Charlotte (11/20/14)
BIG..... 2 (2x), last vs. Maryland (2/14/15)

Free Throws - Attempted
Career..... 7, vs. Charlotte (11/20/14)
BIG..... 2 (2x), last vs. Maryland (2/14/15)

2014-15 GAME-BY-GAME

Opponent	Min	FG	3FG	FT	O-D-R	PF	A	TO	B	S	Pts
11/14 Morgan St.	29*	6-9	2-5	0-0	0-2-2	1	2	3	0	1	14
11/16 Fordham	23*	4-8	4-8	0-0	0-1-1	2	2	2	0	0	12
11/20 Charlotte	39*	3-11	1-6	7-7	0-3-3	4	2	1	0	1	14
11/21 vs. Cornell	19*	4-7	2-3	0-0	0-0-0	0	0	2	0	2	10
11/23 vs. USC	32*	4-7	4-6	1-2	0-1-1	1	2	1	0	0	13
11/25 Akron	23*	2-11	1-4	0-0	2-1-3	1	3	3	0	2	5
11/28 @Bucknell	22*	3-4	2-3	0-0	0-1-1	2	2	1	0	0	8
12/3 Va. Tech	25*	4-10	1-6	4-4	1-1-2	1	2	3	0	1	13
12/6 @Marshall	26*	0-2	0-2	3-4	1-5-6	2	4	1	0	0	3
12/10 Duquesne	37*	5-10	3-8	0-0	0-4-4	0	4	0	1	0	13
12/14 Geo. Wash.	25*	4-11	2-7	0-0	0-3-3	0	2	2	1	1	10
12/20 Drexel	28*	2-5	1-2	3-4	0-4-4	2	3	1	0	1	8
12/22 Dartmouth	17*	1-3	1-3	0-0	1-2-3	2	2	1	0	0	3
12/31 @Wisconsin	26*	5-8	1-2	0-0	0-0-0	5	2	1	0	0	11
1/3 @Rutgers	29*	3-10	1-7	1-2	1-4-5	2	1	2	0	0	5
1/6 Michigan	22*	2-3	2-3	0-0	0-2-2	4	3	1	0	2	6
1/13 @Indiana	30*	6-16	2-10	0-0	1-3-4	1	2	2	0	1	14
1/17 Purdue	35*	1-9	1-6	2-2	2-2-4	2	4	2	0	0	5
1/21 @Mich. St.	29*	3-7	2-5	1-4	1-3-4	4	2	1	0	2	9
1/24 Rutgers	28*	5-8	3-4	0-0	0-0-0	1	4	1	0	2	13
1/28 Minnesota	30*	1-4	0-2	1-2	1-1-2	2	3	3	0	2	3
1/31 @Illinois	33*	5-10	1-6	3-3	0-2-2	2	1	3	0	1	14
2/4 @Maryland	32*	2-9	0-5	2-5	0-4-4	1	1	4	0	0	6
2/7 Nebraska	30*	3-7	3-6	0-0	0-4-4	1	5	1	0	1	9
2/11 @Ohio St.	27*	3-11	1-5	2-2	1-3-4	3	3	1	0	0	9
2/14 Maryland	28*	1-8	1-5	2-2	2-3-5	3	1	0	0	2	5
2/18 Wisconsin											
2/21 @N'western											
2/28 Iowa											
3/4 Ohio St.											
3/8 @Minnesota											

GARNERS' CAREER STATISTICS

YEAR	GP	GS	MIN	AVG	TOTAL			3-POINT			REBOUNDS							PTS	AVG						
					FGA	PCT	FG	FGA	PCT	FT	FTA	PCT	OFF	DEF	TOT	AVG	PF			FO	A	TO	BLK	STL	
2014-15	26	26	724	27.8	82	.208	.394	42	129	.326	32	43	.744	14	59	73	2.8	49	1	62	43	2	22	238	9.2

YEAR	GP	GS	MIN	AVG	TOTAL			3-POINT			REBOUNDS							POINTS	AVG						
					FGA	PCT	FG	FGA	PCT	FT	FTA	PCT	OFF	DEF	TOTAL	AVG	PF			FO	A	TO	BLK	STL	
2014-15	13	13	379	29.2	40	.110	.364	18	66	.273	14	22	.636	9	31	40	3.1	31	1	32	22	0	13	112	8.6



DONOVON JACK

Forward | 6-9/210 | Junior | Reading, Pa. | Berks Catholic | Major: Kinesiology

AS A JUNIOR (2014-15)

- Entered the Top 10 in career blocks at Penn State with a single stop vs. Fordham (11/16) ... Now in eighth place with 77 for career [Block Chart: Page 24]
- Has seen action in all 26 games, making 12 starts
- Combined 14-16 from the FT line in the last 10 games
- Had six points, with 4-4 showing from FT line, and put up season-high four blocks vs. Minnesota (1/28/15) ... Moved into eighth all-time in PSU career blocks with performance against the Gophers
- Went 4-4 from the field vs. Michigan (1/6/15) and hit lone free throw attempt for nine points ... Also had four rebounds ... First time in 50 games played without a personal foul vs. the Wolverines
- Well-rounded performance vs. Drexel (12/20/14) with 8 points, 7 rebounds and 2 blocks
- Produced fourth career double-digit scoring outing with 11 vs. Duquesne (12/10), shooting 3-4 from field and 5-6 from FT line
- Had a 30-second span late in the game at Marshall (12/6) with a put-back, defensive rebound and two FTs to help secure win
- Came off the bench vs. Virginia Tech and posted seven boards and four points
- Has been strong in second half of games this season
- Had a huge second half vs. USC (11/23), picking up seven of eight rebounds to go with with eight total points ... No two points were bigger than a tip-in with 2:22 to play to give Penn State a four-point lead, 58-54

Full bio page 12-14 of media guide

CAREER HIGHS

Points
Career..... 18 (2x), last vs. Marshall (12/7/13)
BIG..... 12, at Michigan (1/14/14)

Rebounds
Career..... 12, at Duquesne (12/11/13)
BIG..... 9, at Nebraska (2/20/14)

Assists
Career..... 4, at Northwestern (3/6/14)
BIG..... 4, at Northwestern (3/6/14)

Blocks
Career..... 7, vs. Marshall (12/7/13)
BIG..... 5 (2x), last at Purdue (1/18/14)

Steals
Career..... 3 (2x), last at Indiana (2/12/14)
BIG..... 3 (2x), last at Indiana (2/12/14)

Minutes
Career..... 36, vs. Princeton (12/14/13)
BIG..... 31, at Purdue (1/18/14)

Field Goals - Made
Career..... 8, vs. Marshall (12/7/13)
BIG..... 5, at Michigan (1/14/14)

Field Goals - Attempted
Career..... 12, vs. Marshall (12/7/13)
BIG..... 10 (2x), last vs. Illinois (2/9/14)

3-Point Field Goals - Made
Career..... 4, vs. LaSalle (11/19/13)
BIG..... 3, vs. Michigan State (12/31/13)

3-Point Field Goals - Attempted
Career..... 6 (2x), last vs. Purdue (2/2/14)
BIG..... 6, vs. Purdue (2/2/14)

Free Throws - Made
Career..... 5, vs. Duquesne (12/10/14)
BIG..... 4 (2x), last vs. Minnesota (1/28/15)

Free Throws - Attempted
Career..... 7, at Iowa (2/15/14)
BIG..... 4 (2x), last vs. Minnesota (1/28/15)

2014-15 GAME-BY-GAME

Opponent	Min	FG	3FG	FT	O-D-R	PF	A	TO	B	S	Pts
11/14 Morgan St.	17*	1-4	0-0	1-2	1-3-4	3	1	3	1	2	3
11/16 Fordham	19*	0-0	0-0	0-0	0-4-4	2	0	0	1	0	0
11/20 Charlotte	10*	2-5	0-0	0-1	2-0-2	4	0	0	1	0	4
11/21 vs. Cornell	20*	0-1	0-0	0-0	0-3-3	3	1	0	1	1	0
11/23 vs. USC	23*	4-8	0-2	0-0	3-5-8	3	0	2	2	1	8
11/28 Akron	12*	1-1	0-0	2-2	0-1-1	3	0	0	1	1	4
11/28 @Bucknell	19*	2-4	0-1	1-2	2-1-3	5	0	0	0	1	5
12/3 Va. Tech	16	2-5	0-2	0-0	1-6-7	4	0	1	0	0	4
12/6 @Marshall	17	2-6	0-0	2-2	2-2-4	3	2	0	1	1	6
12/10 Duquesne	12	3-4	0-0	5-6	2-1-3	3	1	1	0	1	11
12/14 Geo. Wash.	8	1-2	0-0	0-0	2-1-3	5	0	1	2	0	2
12/20 Drexel	18	3-5	0-0	2-2	2-5-7	5	0	1	2	0	8
12/22 Dartmouth	21	3-6	0-0	0-0	2-1-3	3	1	0	1	0	6
12/31 @Wisconsin	10	2-2	0-0	0-2	0-1-1	3	1	0	0	1	4
1/3 @Rutgers	18	1-3	0-1	0-0	1-3-4	4	0	0	0	0	2
1/6 Michigan	21	4-4	0-0	1-1	1-3-4	0	1	0	1	0	9
1/13 @Indiana	14*	3-3	0-0	4-4	3-1-4	3	2	2	0	0	10
1/17 Purdue	17*	2-3	0-0	1-2	1-1-2	5	0	3	0	1	5
1/21 at Mich. St.	12	0-1	0-0	2-2	1-1-2	2	0	1	0	0	2
1/24 Rutgers	10	1-3	1-2	0-0	2-1-3	4	0	1	1	1	3
1/28 Minnesota	18*	1-4	0-1	4-4	1-1-2	1	0	0	4	0	6
1/31 at Illinois	10*	0-0	0-0	0-0	1-3-4	2	0	2	0	2	0
2/4 @Maryland	13*	1-2	1-1	0-0	0-0-0	4	0	0	1	1	3
2/7 Nebraska	10	0-1	0-0	1-2	0-1-1	3	0	1	0	0	1
2/11 at Ohio St.	4	0-1	0-0	1-2	1-0-1	0	0	0	0	0	1
2/14 Maryland	11	1-1	0-0	0-0	1-0-1	1	0	1	0	0	2
2/18 Wisconsin											
2/21 @N'western											
2/28 Iowa											
3/4 Ohio St.											
3/8 @Minnesota											

JACK'S CAREER STATISTICS

YEAR	GP	GS	MIN	AVG	TOTAL			3-POINT			REBOUNDS			OFF	DEF	TOT	AVG	PF	FO	A	TO	BLK	STL	PTS	AVG
					FG	FGA	PCT	FG	FGA	PCT	FT	FTA	PCT												
2012-13	17	0	112	6.6	11	23	.478	1	2	.500	6	9	.667	5	12	17	1.0	17	0	0	7	3	2	29	1.7
2013-14	34	27	672	19.8	81	180	.450	19	63	.302	30	51	.588	47	81	128	3.8	113	6	27	16	53	14	211	6.2
2014-15	26	12	380	14.6	40	79	.506	2	10	.200	27	36	.750	32	49	81	3.1	78	4	10	20	20	15	109	4.2
TOTAL	77	39	1164	15.1	132	282	.468	22	75	.293	63	96	.656	84	142	226	2.9	208	10	37	43	76	31	349	4.5

BIG TEN STATISTICS

YEAR	GP	GS	MIN	AVG	TOTAL			3-POINT			REBOUNDS			OFF	DEF	TOTAL	AVG	PF	FO	A	TO	BLK	STL	POINTS	AVG
					FG	FGA	PCT	FG	FGA	PCT	FT	FTA	PCT												
2012-13	8	0	56	7.0	3	11	.273	1	2	.500	2	2	1.000	2	4	6	0.8	9	0	0	5	1	0	9	1.1
2013-14	18	14	354	19.7	43	105	.410	10	41	.244	13	24	.542	33	43	76	4.2	60	3	19	7	21	10	109	6.1
2014-15	13	5	168	12.9	16	28	.571	2	5	.400	14	19	.737	13	16	29	2.2	32	1	4	11	7	7	48	3.7
TOTAL	39	19	578	14.8	62	144	.431	13	48	.271	29	45	.644	48	63	111	2.8	101	4	23	23	29	17	166	4.3



JOHN JOHNSON

Guard | 6-1/185 | Senior | Philadelphia, Pa. | Life Center Academy (Pittsburgh)
Major: Communications

Announced Jan. 12: Johnson has been suspended from the team for because of conduct not consistent with team standards and values. He remains a part of the program, but will not participate in team activities during the suspension.

AS A SENIOR (2014-15)

- Saw action in the first 16 games this season, averaging 7.4 ppg and 1.7 rpg
- Made multiple 3-pointers for the third time this season vs. Michigan (1/6/15), finishing with a career-high tying four 3-pointers and 16 points
- Tied a season high with 17 points at Marshall (12/6) with a career-high tying five rebounds in just 22 minutes
- Tallied season-high 17 points vs. Cornell, with 13 of them coming in the second half ... Nailed a 3-pointer with :04 on the clock to make it a one-point game, 71-70 Cornell
- Only 3 points scored vs. Charlotte (11/20) were on the game-tying 3-pointer with 3 seconds remaining in regulation to force the first of two overtimes
- Took 11 FT attempts vs. Fordham (11/16/14), tied for the most of any player in the Big Ten to start the season

AS A JUNIOR (2013-14)

- Played in 21 contests with an average of 6.9 points per game
- Started in the final two games of the season, the first vs. Hampton (3/19/14) in first round of CBI action, ending night with two points
- One of the first players off the bench in first 19 games once becoming eligible
- Led team in scoring in two games, including his first appearance as a Nittany Lion against Mount St. Mary's (12/22/13) with 20 points
- Sat out the first half of the season before becoming eligible

Full bio page 15-17 of media guide

CAREER HIGHS (*Pitt statistics)

Points
Career.....20, vs. Mount St. Mary's (12/22/13)
BIG.....18, at Illinois (1/4/14)

Rebounds
Career.....5 (2x), last at Marshall (12/6/14)
BIG.....5, vs. Wisconsin (3/2/14)

Assists
Career.....5 (2x), last vs. Cincinnati (1/1/12)*
BIG.....3 (2x), last vs. Michigan (1/6/15)

Blocks
Career.....1, vs. Purdue (2/2/14)
BIG.....1, vs. Purdue (2/2/14)

Steals
Career.....2 (3x), last at Rutgers (1/3/15)
BIG.....2, at Rutgers (1/3/15)

Minutes
Career.....30, vs. Minnesota (3/13/14)
BIG.....30, vs. Minnesota (3/13/14)

Field Goals - Made
Career.....8, Mount St. Mary's (12/22/13)
BIG.....6, at Illinois (1/4/14)

Field Goals - Attempted
Career.....11 (3x), last vs. Michigan (1/6/15)
BIG.....11 (2x), last vs. Michigan (1/6/15)

3-Point Field Goals - Made
Career.....4 (2x), last vs. Michigan (1/6/15)
BIG.....4 (2x), last vs. Michigan (1/6/15)

3-Point Field Goals - Attempted
Career.....6 (2x), last vs. Nebraska (1/23/14)
BIG.....8, vs. Michigan (1/6/15)v

Free Throws - Made
Career.....7 (2x), last at Marshall (12/6/14)
BIG.....3, vs. Purdue (2/2/14)

Free Throws - Attempted
Career.....12, at Marshall (12/6/14)
BIG.....6, vs. Purdue (2/2/14)

2014-15 GAME-BY-GAME

Opponent	Min	FG	3FG	FT	O-D-R	PF	A	TO	B	S	Pts
11/14 Morgan St.	23	1-3	0-0	4-4	0-2-2	1	1	2	0	0	6
11/16 Fordham	25	2-8	0-2	7-11	0-2-2	0	3	1	0	2	11
11/20 Charlotte	19	1-4	1-3	0-0	0-1-1	3	4	3	0	1	3
11/21 vs. Cornell	25	6-9	1-3	4-4	0-3-3	3	1	0	0	0	17
11/23 vs. USC	15	0-1	0-0	0-0	1-1-2	1	0	2	0	1	0
11/25 Akron	22	3-5	0-0	2-4	0-2-2	0	0	0	0	0	8
11/28 @Bucknell	22	1-3	1-2	4-4	0-2-2	1	1	0	0	1	8
12/3 Va. Tech	23	2-4	0-1	1-2	0-1-1	2	1	1	0	0	5
12/6 @Marshall	22	4-7	2-3	7-12	2-3-5	0	0	2	0	1	17
12/10 Duquesne	12	1-2	0-0	0-1	0-0-0	1	0	2	0	0	2
12/14 Geo. Wash.	20	0-3	0-3	0-0	0-1-1	0	0	2	0	0	2
12/20 Drexel	14	1-3	0-2	1-2	0-0-0	3	1	2	0	0	3
12/22 Dartmouth	22	2-5	2-3	4-5	0-0-0	2	0	0	0	0	10
12/31 @Wisconsin	16	2-4	1-2	0-0	1-2-3	2	2	0	0	0	5
1/3 @Rutgers	23	2-5	1-3	3-4	0-1-1	0	2	1	0	2	8
1/6 Michigan	27	5-11	4-8	2-2	1-0-1	3	3	1	0	1	16
1/13 @Indiana											Did Not Play
1/17 Purdue											Did Not Play
1/21 at Mich. St.											Did Not Play
1/24 Rutgers											Did Not Play
1/28 Minnesota											Did Not Play
1/31 at Illinois											Did Not Play
2/4 @Maryland											Did Not Play
2/7 Nebraska											Did Not Play
2/11 at Ohio St.											Did Not Play
2/14 Maryland											Did Not Play
2/18 Wisconsin											
2/21 @N'western											
2/28 Iowa											
3/4 Ohio St.											
3/8 @Minnesota											

JOHNSON'S CAREER STATISTICS

YEAR	GP	GS	MIN	AVG	TOTAL			3-POINT			REBOUNDS			OFF	DEF	TOT	AVG	PF	FO	A	TO	BLK	STL	PTS	AVG
					FG	FGA	PCT	FG	FGA	PCT	FT	FTA	PCT												
2011-12*	39	2	550	14.1	53	132	.402	33	86	.384	25	30	.833	4	21	25	0.6	54	2	46	35	0	12	164	4.2
2013-14	21	2	429	20.4	51	135	.378	21	66	.318	17	22	.773	4	31	35	1.7	42	1	12	26	1	6	140	6.7
2014-15	16	0	330	20.6	33	77	.429	13	35	.371	39	55	.709	6	21	27	1.7	20	0	23	17	0	11	118	7.4
PSU	37	2	759	20.5	84	212	.396	34	101	.337	56	77	.727	10	52	62	1.7	62	1	35	43	1	17	258	7.0
TOTAL*	76	4	1309	17.2	137	344	.398	67	187	.358	81	107	.757	14	73	87	1.1	116	3	81	78	1	29	422	5.6

* at Pitt

BIG TEN STATISTICS

YEAR	GP	GS	MIN	AVG	TOTAL			3-POINT			REBOUNDS			OFF	DEF	TOTAL	AVG	PF	FO	A	TO	BLK	STL	POINTS	AVG
					FG	FGA	PCT	FG	FGA	PCT	FT	FTA	PCT												
2013-14	17	0	341	20.1	38	108	.352	16	57	.281	15	19	.789	4	28	32	1.9	33	1	10	21	1	5	107	6.3
2014-15	3	0	66	22.0	9	20	.450	6	13	.462	5	6	.833	2	3	5	1.7	5	0	7	2	0	3	29	9.7
TOTAL	20	0	407	20.4	47	128	.367	22	70	.314	20	25	.800	6	31	37	1.9	38	1	17	23	1	8	136	6.8



KEVIN MONTMINY

Guard | 6-3/185 | Senior | Centre Hall, Pa. | Penns Valley
 Major: MAAC Program -- Finance (Bachelor's) / Accounting (Master's)

CAREER NOTE: Earned a scholarship prior to the 2014-15 season after spending three seasons as a walk-on.

ASA SENIOR (2014-15)

- Has taken the court in three games this season, most recently vs. Rutgers (1/24/15)
- Grabbed a rebound vs. Scarlet Knights
- Earned sixth-consecutive semester with 4.0 GPA
- Nominated for the NABC Good Works Team, a prestigious community service award
- Serves as president of the student chapter of Coaches vs. Cancer - Penn State

ASA JUNIOR (2013-14)

- Big Ten Distinguished Scholar and Academic All-Big Ten selection
- Earned team's Scholastic Achievement Award
- Took the court in four Big Ten games, including three of the final five regular-season league contests

Full bio page 18-20 of media guide

CAREER HIGHS

Points
 Career..... 5, vs. Iowa (2/14/13)
 B1G..... 5, vs. Iowa (2/14/13)

Rebounds
 Career..... 2 (2x), last vs. Northwestern (1/10/13)
 B1G..... 2, vs. Northwestern (1/10/13)

Blocks
 Career..... 1, at Purdue (1/13/13)
 B1G..... 1, at Purdue (1/13/13)

Steals
 Career..... 1 (2x), last at Northwestern (3/7/13)
 B1G..... 1 (2x), last at Northwestern (3/7/13)

Minutes
 Career..... 12, vs. Northwestern (1/10/13)
 B1G..... 12, vs. Northwestern (1/10/13)

Field Goals - Made
 Career..... 2, vs. Iowa (2/14/13)
 B1G..... 2, vs. Iowa (2/14/13)

Field Goals - Attempted
 Career..... 3, vs. New Hampshire (12/23/12)
 B1G..... 2 (2x), last vs. Iowa (2/14/13)

3-Point Field Goals - Made
 Career..... 1 (4x), last at Iowa (2/14/13)
 B1G..... 1 (3x), last at Iowa (2/14/13)

3-Point Field Goals - Attempted
 Career..... 2 (2x), last at Iowa (1/31/13)
 B1G..... 2, at Iowa (1/31/13)

Free Throws - Made
 Career..... 1 (2x), last vs. Northwestern (1/10/13)
 B1G..... 1, vs. Northwestern (1/10/13)

Free Throws - Attempted
 Career..... 3, vs. Duquesne (12/29/12)
 B1G..... 1 (2x), last at Minnesota (3/2/13)

2014-15 GAME-BY-GAME

Opponent	Min	FG	3FG	FT	O-D-R	PF	A	TO	B	S	Pts
11/14 Morgan St.											
11/16 Fordham											
11/20 Charlotte											
11/21 vs. Cornell											
11/23 vs. USC											
11/25 Akron											
11/28 @Bucknell											
12/3 Va. Tech											
12/6 @Marshall											
12/10 Duquesne											
12/14 Geo. Wash.											
12/20 Drexel											
12/22 Dartmouth	1	0-1	0-0	0-0	0-0-0	0	0	0	0	0	0
12/31 @Wisconsin	0+	0-0	0-0	0-0	0-0-0	0	0	0	0	0	0
1/3 @Rutgers											
1/6 Michigan											
1/13 @Indiana											
1/17 Purdue											
1/21 at Mich. St.											
1/24 Rutgers	1	0-1	0-0	0-2	1-0-1	0	0	0	0	0	0
1/28 Minnesota											
1/31 at Illinois											
2/4 @Maryland											
2/7 Nebraska											
2/11 at Ohio St.											
2/14 Maryland											
2/18 Wisconsin											
2/21 @N'western											
2/28 Iowa											
3/4 Ohio St.											
3/8 @Minnesota											

MONTMINY'S CAREER STATISTICS

YEAR	GP	GS	MIN	AVG	TOTAL			3-POINT			REBOUNDS					PF	FO	A	TO	BLK	STL	PTS	AVG	
					FG	FGA	PCT	FG	FGA	PCT	FT	FTA	PCT	OFF	DEF									TOT
2011-12	9	0	10	1.1	1	2	.500	0	1	.000	0	0	.000	1	0	1	0.1	0	0	0	0	2	0.2	
2012-13	23	0	71	3.1	7	15	.467	4	11	.364	2	5	.400	4	4	8	0.3	15	1	0	2	1	2	0.9
2013-14	8	0	14	1.8	1	1	1.000	0	0	.000	0	0	.000	1	0	1	0.1	2	0	0	0	0	2	0.3
2014-15	3	0	2	0.7	0	2	.000	0	0	.000	0	2	.000	1	0	1	0.3	0	0	0	0	0	0	0.0
TOTAL	43	0	97	2.3	9	20	.450	4	12	.333	2	7	.286	7	4	11	0.3	17	1	0	2	1	2	0.6

BIG TEN STATISTICS

YEAR	GP	GS	MIN	AVG	TOTAL			3-POINT			REBOUNDS					PF	FO	A	TO	BLK	STL	POINTS	AVG	
					FG	FGA	PCT	FG	FGA	PCT	FT	FTA	PCT	OFF	DEF									TOTAL
2011-12	5	5	1.0	0	0	1	.000	0	1	.000	0	0	.000	0	0	0	0.0	0	0	0	0	0	0	0.0
2012-13	15	0	57	3.8	6	10	.600	3	7	.429	1	2	.500	3	2	5	0.3	14	1	0	2	1	2	1.1
2013-14	4	0	6	1.5	0	0	.000	0	0	.000	0	0	.000	0	0	0	0.0	0	0	0	0	0	0	0.0
2014-15	2	0	1	0.5	0	1	.000	0	0	.000	0	2	.000	1	0	1	0.5	0	0	0	0	0	0	0.0
TOTAL	26	0	69	2.7	6	12	.500	3	8	.375	1	4	.250	4	2	6	0.2	14	1	0	2	1	2	0.6



JULIAN MOORE

Forward | 6-10/235 | R-Freshman | Philadelphia, Pa. | Germantown Academy
Major: Information Systems & Technology

ASA REDSHIRT FRESHMAN (2014-15)

- Has seen action in 25 games this season, averaging 1.5 points and 1.4 rebounds per games
- Had career game at Illinois (1/31/15), finishing with 10 points, four rebounds and a 2-2 showing from FT line
- Produced four points in seven minutes vs. Minnesota (1/28/15), tying career high
- Grabbed career-high five rebounds in career-high 22 minutes of play vs. Rutgers (1/24/15)
- Produced first Big Ten block at Indiana (1/13/15)
- Saw first career Big Ten action at Wisconsin (12/31/14), tallying personal-best tying 4 points on 2-2 shooting

ASA FRESHMAN (2013-14)

- Received a medical hardship waiver for the 2013-14 season and has four seasons of eligibility remaining
- Broke nose prior to the Dec. 14, 2013, Princeton game and was unable to compete for the remainder of the season because of various complications stemming from the injury
- Has added nearly 20 pounds of muscle to his frame and has worked tirelessly in the gym and weight room throughout the summer

Full bio page 21-22 of media guide

CAREER HIGHS

Points
Career.....10, at Illinois (1/31/15)
B1G.....10, at Illinois (1/31/15)

Rebounds
Career.....6, vs. Longwood (11/24/13)
B1G.....5, vs. Rutgers (1/24/15)

Assists
Career.....1, at Penn (11/16/13)
B1G.....N/A

Blocks
Career.....1 (8x), last at Indiana (1/13/15)
B1G.....1, at Indiana (1/13/15)

Steals
Career.....1 (4x), last at Indiana (1/13/15)
B1G.....1, at Indiana (1/13/15)

Minutes
Career.....22, vs. Rutgers (1/24/15)
B1G.....22, vs. Rutgers (1/24/15)

Field Goals - Made
Career.....4, at Illinois (1/31/15)
B1G.....4, at Illinois (1/31/15)

Field Goals - Attempted
Career.....7, at Illinois (1/31/15)
B1G.....7, at Illinois (1/31/15)

3-Point Field Goals - Made
Career.....0
B1G.....0

3-Point Field Goals - Attempted
Career.....0
B1G.....0

Free Throws - Made
Career.....2 (4x), last vs. Nebraska (2/7/15)
B1G.....2 (2x), last vs. Nebraska (2/7/15)

Free Throws - Attempted
Career.....4, vs. Nebraska (2/7/15)
B1G.....4, vs. Nebraska (2/7/15)

2014-15 GAME-BY-GAME

Opponent	Min	FG	3FG	FT	O-D-R	PF	A	TO	B	S	Pts
11/14 Morgan St.	8	0-0	0-0	0-1	1-3-4	0	0	1	0	0	0
11/16 Fordham	15	2-3	0-0	0-1	0-2-2	0	0	0	1	0	4
11/20 Charlotte	4	0-0	0-0	0-0	0-1-1	2	0	1	0	0	0
11/21 vs. Cornell	1	0-1	0-0	0-0	0-0-0	0	0	0	0	0	0
11/23 vs. USC	4	0-0	0-0	0-0	0-0-0	0	0	0	1	0	0
11/25 Akron	2	0-1	0-0	0-0	1-0-1	0	0	1	0	0	0
11/28 @Bucknell	7	1-1	0-0	0-0	0-0-0	1	0	1	0	1	2
12/3 Va. Tech	2	0-0	0-0	0-0	0-1-1	0	0	0	1	0	0
12/6 @Marshall	5	1-1	0-0	0-0	0-2-2	2	0	0	0	0	2
12/10 Duquesne	6	0-0	0-0	1-3	0-2-2	3	0	0	0	0	1
12/14 Geo. Wash.	4	0-1	0-0	0-0	0-1-1	0	0	0	1	0	0
12/20 Drexel	3	0-0	0-0	0-0	0-0-0	0	0	0	0	0	0
12/22 Dartmouth	6	0-0	0-0	0-0	0-1-1	0	0	0	0	0	0
12/31 @Wisconsin	8	2-2	0-0	0-0	1-1-2	1	0	0	0	0	4
1/3 @Rutgers	3	0-0	0-0	0-0	0-0-0	0	0	0	0	0	0
1/6 Michigan	Did Not Play										
1/13 @Indiana	9	0-0	0-0	0-2	1-0-1	3	0	0	1	1	0
1/17 Purdue	2	0-0	0-0	0-0	0-0-0	0	0	0	0	0	0
1/21 at Mich. St.	6	1-2	0-0	0-0	0-1-1	2	0	1	0	0	2
1/24 Rutgers	22	1-2	0-0	0-0	1-4-5	0	0	3	0	0	2
1/28 Minnesota	7	2-2	0-0	0-0	1-0-1	2	0	0	0	0	4
1/31 at Illinois	22	4-7	0-0	2-2	3-1-4	1	0	2	0	0	10
2/4 @Maryland	1	0-0	0-0	0-0	0-0-0	1	0	0	0	0	0
2/7 Nebraska	7	0-1	0-0	2-4	0-3-3	1	0	0	0	0	2
2/11 at Ohio St.	12	2-6	0-0	0-0	1-2-3	3	0	3	0	0	4
2/14 Maryland	5	0-0	0-0	1-2	0-1-1	1	0	0	0	0	1
2/18 Wisconsin											
2/21 @N'western											
2/28 Iowa											
3/4 Ohio St.											
3/8 @Minnesota											

MOORE'S CAREER STATISTICS

YEAR	GP	GS	MIN	AVG	TOTAL		3-POINT		FG	FGA	PCT	FT	FTA	PCT	REBOUNDS			PF	FO	A	TO	BLK	STL	PTS	AVG
					FG	FGA	PCT	OFF							DEF	TOT									
2013-14*	7	0	68	9.7	2	6	.333	0	0	.000	4	4	1.000	1	10	11	1.6	12	1	1	0	3	2	8	1.1
2014-15	25	0	171	6.8	16	30	.533	0	0	.000	6	15	.400	10	26	36	1.4	23	0	0	13	5	3	38	1.5
TOTAL	32	0	239	7.5	18	36	.500	0	0	.000	10	19	.526	11	36	47	1.5	35	1	1	13	8	5	46	1.4

*received medical hardship waiver

BIG TEN STATISTICS

YEAR	GP	GS	MIN	AVG	TOTAL		3-POINT		FG	FGA	PCT	FT	FTA	PCT	REBOUNDS			PF	FO	A	TO	BLK	STL	POINTS	AVG
					FG	FGA	PCT	OFF							DEF	TOTAL									
2014-15	12	0	104	8.7	12	22	.545	0	0	.000	5	10	.500	8	13	21	1.8	15	0	0	9	1	2	29	2.4



D.J. NEWBILL

Guard | 6-4/210 | Senior | Philadelphia, Pa. | Strawberry Mansion HS (So. Miss.)
Major: Communications

CAREER HONORS

- 2014-15:** Senior CLASS Award finalist | BIG Player of the Week (Dec. 1)
- 2013-14:** Second Team All-Big Ten (*Coaches & Media*) | BIG Player of the Week (Feb. 3) | Barclays Center Classic all-tourney team
- 2012-13:** Honorable Mention All-Big Ten
- 2010-11 (at So. Miss.):** Conference USA All-Freshman Team

CAREER NOTES

- Owns No. 4 spot in career scoring at Penn State (1,650 points) in just his third season in the program ... Would need 336 points to reach No. 3 Joe Crispin (1,986; 1988-2001) [MORE: Page 25]
- With 542 points this season, Newbill is just the second player in Penn State history to tally at least 500 points in three-consecutive seasons, joining Talor Battle
- Averaging 18.1 ppg over three seasons at Penn State, a career averages which is second all-time
- Has the PSU record for most points by a three-year player
- Has the ninth-most career points (1,943; including So. Miss.) of any active Division I player

2014-15 HIGHLIGHTS

- Averaging 20.8 ppg, 4.8 rpg and 3.1 apg through 26 games ... 20.8 ppg is tops among players in the Big Ten, 6th in NCAA Div I (first among Power 5 conference schools)
- Season ppg (20.8) is the fifth-highest all-time and is the best mark since 1963 when Earl Hoffman finished the year with 21.7 ppg.
- Has the second-most points (542) and seventh-most FGs (184) of any DI player
- Scored 20-plus points in 14 games this season, including nine of the last 16 games (seven vs. Big Ten) ... Two 30-plus point games
- First double-double of season, fourth career, vs. Minnesota with 12 points, 11 rebounds ... Led team in points, rebounds and assists (5)
- 37 points vs. Purdue stand as BJC record, single-game record vs. Big Ten, 8th-most points in a game all-time and most since 1965
- Moved into No. 9 in PSU career scoring with 12 points at Indiana (1/13/15) ... Had a team season-high six assists vs. the Hoosiers
- Tallied then-Big Ten career-high 29 pts in loss at Wisconsin
- Moved into Top 10 in career scoring with 17 vs. Dartmouth

continued on page 18

CAREER HIGHS

Points
Career..... 37, vs. Purdue (1/17/15)
BIG..... 37, vs. Purdue (1/17/15)

Rebounds
Career..... 12, vs. Duquesne (12/29/12)
BIG..... 11, vs. Minnesota (1/28/15)

Assists
Career..... 7 (3x), last vs. Longwood (11/24/13)
BIG..... 7, vs. Purdue (2/5/13)

Blocks
Career..... 1 (20x), last vs. Maryland (2/14/15)
BIG..... 1 (10x), last vs. Maryland (2/14/15)

Steals
Career..... 4 (3x), last vs. Cornell (11/21/14)
BIG..... 4, at Indiana (1/23/13)

Minutes
Career..... 50, vs. Charlotte (11/20/14)
BIG..... 43, at Ohio State (1/29/14)

Field Goals - Made
Career..... 14, vs. Charlotte (11/20/14)
BIG..... 13, vs. Purdue (1/17/15)

Field Goals - Attempted
Career..... 33, vs. Charlotte (11/20/14)
BIG..... 23 (2x), last vs. Purdue (1/17/15)

3-Point Field Goals - Made
Career..... 4 (2x), last vs. Cornell (11/21/14)
BIG..... 3 (6x), last vs. Maryland (2/14/15)

3-Point Field Goals - Attempted
Career..... 11, vs. Charlotte (11/20/14)
BIG..... 7 (2x), last at Nebraska (2/20/14)

Free Throws - Made
Career..... 12 (2x), last vs. Akron (11/25/14)
BIG..... 11 (2x), last Ohio State (2/27/14)

Free Throws - Attempted
Career..... 16, vs. Duquesne (12/29/12)
BIG..... 15, vs. Michigan State (1/16/13)

2014-15 GAME-BY-GAME

Opponent	Min	FG	3FG	FT	O-D-R	PF	A	TO	B	S	Pts
11/14 Morgan St.	36*	4-10	2-3	7-8	1-6-7	1	3	4	0	0	17
11/16 Fordham	32*	7-15	2-4	2-2	1-2-3	1	5	1	0	1	18
11/20 Charlotte	50*	14-33	4-11	3-5	2-6-8	4	1	2	0	2	35
11/21 vs. Cornell	39*	9-16	4-5	4-4	2-4-6	3	2	2	0	4	26
11/23 vs. USC	39*	8-17	2-4	4-4	2-2-4	4	4	2	0	1	22
11/25 Akron	39*	8-12	1-3	12-15	0-5-5	3	5	3	0	1	29
11/28 @Bucknell	36*	9-17	1-2	9-12	1-5-6	1	2	3	0	1	28
12/3 Va. Tech	37*	6-14	1-4	5-9	1-3-4	1	1	2	0	1	18
12/6 @Marshall	36*	5-11	0-3	7-9	3-4-7	4	4	4	0	3	17
12/10 Duquesne	38*	5-17	1-6	0-0	2-3-5	2	2	3	0	0	11
12/14 Geo. Wash.	39*	6-17	1-5	7-7	2-1-3	3	4	2	0	2	20
12/20 Drexel	37*	5-7	1-1	9-12	0-2-2	0	4	1	0	1	20
12/22 Dartmouth	30*	7-12	2-5	1-2	0-2-2	1	4	2	0	1	17
12/31 @Wisconsin	38*	11-18	2-3	5-8	0-2-2	2	1	3	0	2	29
1/3 @Rutgers	36*	4-17	1-6	5-9	1-4-5	1	4	1	0	3	14
1/6 Michigan	34*	7-12	1-4	5-9	2-4-6	4	1	4	0	1	20
1/13 @Indiana	37*	5-15	0-4	2-3	0-5-5	2	6	1	0	1	12
1/17 Purdue	39*	13-23	1-4	10-11	0-3-3	1	4	2	0	0	37
1/21 at Mich. St.	37*	10-22	2-6	5-8	0-2-2	3	2	5	0	1	27
1/24 Rutgers	35*	8-12	2-4	5-5	1-3-4	0	3	0	0	2	23
1/28 Minnesota	37*	4-15	0-3	4-5	2-9-11	1	5	6	1	3	12
1/31 at Illinois	31*	6-14	3-6	5-6	1-4-5	2	0	4	0	1	20
2/4 @Maryland	37*	6-19	2-7	4-6	2-5-7	2	5	1	0	0	18
2/7 Nebraska	35*	4-8	2-4	1-2	1-5-6	3	2	6	0	0	11
2/11 at Ohio St.	35*	5-13	2-4	4-5	1-2-3	3	2	2	0	0	16
2/14 Maryland	37*	8-17	3-5	6-9	1-2-3	3	4	2	1	1	25
2/18 Wisconsin											
2/21 @N'western											
2/28 Iowa											
3/4 Ohio St.											
3/8 @Minnesota											

NEWBILL'S CAREER STATISTICS

YEAR	GP	GS	MIN	AVG	TOTAL			3-POINT			REBOUNDS			PF	FO	A	TO	BLK	STL	PTS	AVG				
					FG	FGA	PCT	FG	FGA	PCT	FT	FTA	PCT									OFF	DEF	TOT	AVG
2010-11*	32	32	977	30.5	100	187	.535	6	14	.429	87	126	.690	97	102	199	6.2	89	2	52	60	3	24	293	9.2
2012-13	31	31	1133	36.5	175	432	.405	20	75	.267	134	196	.684	48	107	155	5.0	90	2	125	120	8	36	504	16.3
2013-14	34	34	1171	34.4	209	462	.452	46	141	.326	140	186	.753	61	106	167	4.9	96	3	58	72	11	27	604	17.8
2014-15	26	26	959	36.9	184	403	.457	43	116	.371	131	175	.749	29	95	124	4.8	55	0	80	68	2	34	542	20.8
PSU	91	91	3263	35.9	568	1297	.438	109	332	.328	405	557	.727	138	308	446	4.9	241	5	263	260	21	97	1650	18.1
TOTAL*	123	123	4240	34.5	668	1484	.450	115	346	.332	492	683	.720	235	410	645	5.2	330	7	315	320	24	121	1943	15.8

*at So. Miss.

BIG TEN STATISTICS

YEAR	GP	GS	MIN	AVG	TOTAL			3-POINT			REBOUNDS			PF	FO	A	TO	BLK	STL	POINTS	AVG				
					FG	FGA	PCT	FG	FGA	PCT	FT	FTA	PCT									OFF	DEF	TOTAL	AVG
2012-13	18	18	666	37.0	102	264	.386	13	45	.289	78	110	.709	25	50	75	4.2	54	1	75	73	5	24	295	16.4
2013-14	18	18	613	34.1	106	244	.434	23	75	.307	71	93	.763	28	43	71	3.9	51	1	23	36	4	12	306	17.0
2014-15	13	13	471	36.2	91	205	.444	21	60	.350	61	86	.709	12	50	62	4.8	27	0	39	37	2	16	264	20.3
TOTAL	49	49	1750	35.7	299	713	.419	57	180	.317	210	289	.727	65	143	208	4.2	132	2	137	146	11	52	865	17.7

17

Stay #relentless.

D.J. NEWBILL, CONT.

(12/22/14)

- Limited to 18 points vs. Virginia Tech (12/3) with 13 coming in second half ... After trailing by 8, scored go-ahead layup at 9:32 to put Lions on top for good
- Named B1G Player of the Week (12/1) after producing 28.5 ppg in wins over Akron and at Bucknell
- Finished the Charleston Classic with 83 total points (27.7 ppg), setting a tournament record for the three-game span
- Shot 50 percent from 3-point range and 47 percent from the field throughout tourney
- Had 26 points vs. Cornell (11/21), including the game-winning bucket at the buzzer, and career-high tying four steals
- Scored 35 points in 20T loss to Charlotte (11/20), the fourth-most points scored by a Division I player to date this season and the most among Big Ten players
- The 35 points also are the most since Joe Crispin tallied 35 vs. Iowa Jan. 6, 2001 ... Took 33 field-goal attempts in the process, the second-most attempts in program history (second only to Gene Harris' 37 vs. Holy Cross in 1962)
- Started his 100th career game vs. the 49ers ... Has started every game of his career (105)

CAREER DOUBLE-DOUBLES

Pts/Rbs Game

23/12	vs. Duquesne, 12/29/12
18/11	vs. Wagner, 11/9/13
17/10	at Purdue, 1/18/14
12/11	vs. Minnesota, 1/28/15

MISCELLANEOUS

Career 20-Pt Games: 30, last vs. Maryland (25; 2/14/15)

Career 30-Pt Games: 2, vs. Purdue (37; 1/17/15)

Full bio page 23-26 of media guide



BRANDON TAYLOR

Forward | 6-6/225 | Junior | Tabernacle, N.J. | Trenton Catholic | Major: Broadcast Journalism

ASA JUNIOR (2014-15)

- Has started 23 of 24 games played with 10.0 ppg and 5.6 rpg to credit ... Missed two games with knee injury before coming back off the bench at Maryland
- Currently second on the team in scoring, rebounds and third in blocks
- Entered the Top 10 in career blocks (68) at Penn State with one block vs. Maryland (2/14)
- Has scored in double-figures in 10 of the last 14 games played
- Has shot 42 percent from 3-range his last six games with three 3-pointers in four of them
- Went 3-3 from behind the arc vs. Purdue (1/17/15)
- Tallied 11 points, five rebounds and a career-high four assists at Indiana (1/13/15)
- Produced the team's first double-double of the season and the first of his career with 14 points, 11 rebounds vs. Drexel (12/20/14)
- Shared the team lead in scoring with 17-point showing at Marshall (12/6/14)
- Had a team-high eight boards and four blocks at Bucknell (11/28/14)
- Averaged 10.7 ppg and 5.3 rpg through three Charleston Classic games
- Had 19 points and team-high tying 9 rebounds vs. Charlotte (11/20/14)
- Shot 5-6 from the field vs. Fordham (11/16) for 11 pts

CAREER DOUBLE-DOUBLES

Pts/Rbs	Game
14/11 vs. Drexel, 12/20/14

Full bio page 27-29 of media guide

CAREER HIGHS

Points
 Career.....25, vs. Longwood (11/24/13)
 B1G.....19, at Ohio State (1/29/14)

Rebounds
 Career.....11, vs. Drexel (12/20/14)
 B1G.....10, vs. Wisconsin (3/2/14)

Assists
 Career.....4, at Indiana (1/13/15)
 B1G.....4, at Indiana (1/13/15)

Blocks
 Career.....4 (3x), last at Bucknell (11/28/14)
 B1G.....4, Minnesota (1/8/14)

Steals
 Career.....2, at Ohio State (1/29/14)
 B1G.....2, at Ohio State (1/29/14)

Minutes
 Career.....40 (2x), last vs. Charlotte (11/20/14)
 B1G.....37, at Ohio State (1/29/14)

Field Goals - Made
 Career.....9, vs. Longwood (11/24/13)
 B1G.....7, at Ohio State (1/29/14)

Field Goals - Attempted
 Career.....16, vs. Longwood (11/24/13)
 B1G.....15, at Indiana (1/13/15)

3-Point Field Goals - Made
 Career.....5, vs. Longwood (11/24/13)
 B1G.....4, at Ohio State (1/29/14)

3-Point Field Goals - Attempted
 Career.....11, vs. Akron (11/25/14)
 B1G.....8 (2x), last vs. Maryland (2/14/15)

Free Throws - Made
 Career.....6, vs. Michigan State (12/31/13)
 B1G.....6, vs. Michigan State (12/31/13)

Free Throws - Attempted
 Career.....6 (2x), last vs. Purdue (2/2/14)
 B1G.....6 (2x), last vs. Purdue (2/2/14)

2014-15 GAME-BY-GAME

Opponent	Min	FG	3FG	FT	O-D-R	PF	A	TO	B	S	Pts
11/14 Morgan St.	31*	2-10	0-3	0-0	3-6-9	4	1	1	1	0	4
11/16 Fordham	21*	5-6	1-2	0-0	0-6-6	3	1	3	0	0	11
11/20 Charlotte	40*	6-15	4-10	3-5	1-8-9	5	0	1	1	0	19
11/21 vs. Cornell	24*	4-9	0-4	0-0	1-5-6	4	0	1	2	0	8
11/23 vs. USC	26*	2-8	1-6	0-2	0-2-2	4	2	4	1	0	5
11/25 Akron	32*	5-13	4-11	0-0	2-5-7	2	3	2	3	0	14
11/28 @Bucknell	34*	5-11	1-3	1-2	4-4-8	3	1	2	4	2	12
12/3 Va. Tech	25*	2-7	1-3	2-3	1-6-7	3	0	2	2	1	7
12/6 @Marshall	33*	7-16	3-9	0-1	0-4-4	3	1	4	0	2	17
12/10 Duquesne	17*	0-5	0-2	0-0	0-1-1	3	1	2	0	2	0
12/14 Geo. Wash.	30*	7-13	3-6	0-0	3-5-8	2	1	2	0	2	17
12/20 Drexel	30*	5-13	4-9	0-0	0-11-11	2	0	3	0	0	14
12/22 Dartmouth	29*	3-11	1-5	3-4	1-7-8	1	1	4	2	1	10
12/31 @Wisconsin	29*	1-7	0-3	0-0	2-0-2	1	0	1	0	0	2
1/3 @Rutgers	29*	3-11	2-9	2-2	0-7-7	4	0	1	0	1	10
1/6 Michigan	34*	1-10	0-3	0-0	2-3-5	2	0	1	1	0	2
1/13 @Indiana	28*	5-15	1-6	0-0	2-3-5	0	4	1	0	0	11
1/17 Purdue	29*	3-8	3-3	0-1	1-3-4	3	0	1	1	1	9
1/21 at Mich. St.	33*	3-8	3-7	1-2	0-5-5	1	1	1	0	0	10
1/24 Rutgers	26*	6-10	2-5	2-2	1-5-6	1	4	1	0	0	16
1/28 Minnesota	Did Not Play - Injury										
1/31 at Illinois	Did Not Play - Injury										
2/4 @Maryland	18	3-7	3-6	0-0	0-3-3	1	0	1	0	0	9
2/7 Nebraska	21*	4-7	3-6	0-0	0-4-4	1	0	3	0	0	11
2/11 at Ohio St.	29*	4-9	3-6	0-1	1-2-3	2	1	2	1	0	11
2/14 Maryland	31*	4-13	2-8	1-1	0-4-4	2	3	2	1	1	11
2/18 Wisconsin											
2/21 @N'western											
2/28 Iowa											
3/4 Ohio St.											
3/8 @Minnesota											

TAYLOR'S CAREER STATISTICS

YEAR	GP	GS	MIN	AVG	TOTAL			3-POINT			REBOUNDS			OFF	DEF	TOT	AVG	PF	FO	A	TO	BLK	STL	PTS	AVG
					FG	FGA	PCT	FG	FGA	PCT	FT	FTA	PCT												
2012-13	31	18	626	20.2	61	175	.349	32	112	.286	11	16	.688	27	75	102	3.3	84	4	8	31	13	9	165	5.3
2013-14	34	30	848	24.9	105	266	.395	46	143	.322	57	65	.877	41	126	167	4.9	98	4	19	33	36	5	313	9.2
2014-15	24	23	677	28.2	90	242	.372	45	135	.333	15	26	.577	25	109	134	5.6	57	1	25	46	19	13	240	10.0
TOTAL	89	71	2151	24.2	256	683	.375	123	390	.315	83	107	.776	93	310	403	4.5	239	9	52	110	68	27	718	8.1

BIG TEN STATISTICS

YEAR	GP	GS	MIN	AVG	TOTAL			3-POINT			REBOUNDS			OFF	DEF	TOTAL	AVG	PF	FO	A	TO	BLK	STL	POINTS	AVG
					FG	FGA	PCT	FG	FGA	PCT	FT	FTA	PCT												
2012-13	18	10	353	19.6	28	101	.277	15	67	.224	1	3	.333	16	41	57	3.2	49	3	4	18	7	6	72	4.0
2013-14	18	14	434	24.1	47	128	.367	22	68	.324	29	33	.879	25	53	78	4.3	47	1	9	24	16	4	145	8.1
2014-15	11	10	305	27.7	37	105	.352	22	62	.355	6	9	.667	9	39	48	4.4	18	0	13	15	4	3	102	9.3
TOTAL	47	34	1092	23.2	112	334	.335	59	197	.299	36	45	.800	50	133	183	3.9	114	4	26	57	27	13	319	6.8



GENO THORPE

Guard | 6-3/180 | Sophomore | Pittsburgh, Pa. | Shaler | Major: Communications

2014-15 HIGHLIGHTS

- Has seen action in all 26 games, making nine starts, at Rutgers (1/3/15) and each of the last eight games
- Averaging 8.3 ppg and 2.3 rpg ... Was top scorer off the bench prior to appearance in starting lineup
- Shooting 87 percent from the FT line (79-81), which stands as third in the B1G ... Has shot 100 percent from the charity stripe in 14 games this season, most recently against Maryland (2/14/15; 3-3) ... Has hit 39 of last 44 shots
- Shooting 91 percent from FT line in B1G play, hitting 30 of 33 attempts
- Had a career game with a B1G-high 17 points vs. Maryland (2/14) to go along with a career-high five rebounds. Also hit a pair of treys and was 3-3 from the free throw line
- Drained multiple 3-pointers for first time in career vs. Minnesota; finished with nine points, four assists and career-high tying three steals
- Led the team in scoring for second time this season with 14 vs. Nebraska (2/7/15)
- Produced double figures for eighth time this season with 10 at Indiana (1/13/15)
- Had 11 points at Wisconsin (12/31/14), a Big Ten career high
- Tallied career-high and team-leading 19 points with 11-14 shooting from FT line and personal-best 4 rebounds in win over Duquesne (12/10/14)
- Played career-high 30 minutes at Bucknell (11/28/14), scoring in double-figures in back-to-back games for the first time in his career
- Hit all three shot attempts vs. Akron (11/25/14), finishing with 10 points
- Scored then-career high 14 points in 2OT loss to Charlotte (11/20), off strength of 9-10 FT shooting
- Missed first FT of the season vs. 49ers, dropping average to 93 percent (13-14)
- Tallied then-career-high 11 points in win over Morgan State (11/14/14), going 4-7 from the field

Full bio page 30-31 of media guide

CAREER HIGHS

Points
 Career..... 19, vs. Duquesne (12/10/14)
 B1G 17, vs. Maryland (2/14/15)

Rebounds
 Career..... 5, vs. Maryland (2/14/15)
 B1G 5, vs. Maryland (2/14/15)

Assists
 Career..... 5, vs. Rutgers (1/24/15)
 B1G 5, vs. Rutgers (1/24/15)

Steals
 Career..... 3 (4x), last vs. Minnesota (1/28/15)
 B1G 3 (4x), last vs. Minnesota (1/28/15)

Minutes
 Career..... 36, vs. Maryland (2/14/15)
 B1G 36, vs. Maryland (2/14/15)

Field Goals - Made
 Career..... 6, vs. Maryland (2/14/15)
 B1G 6, vs. Maryland (2/14/15)

Field Goals - Attempted
 Career..... 10, vs. Maryland (2/14/15)
 B1G 10, vs. Maryland (2/14/15)

3-Point Field Goals - Made
 Career..... 2 (2x), last vs. Maryland (2/14/15)
 B1G 2 (2x), last vs. Maryland (2/14/15)

3-Point Field Goals - Attempted
 Career..... 3 (2x), last vs. Maryland (2/14/15)
 B1G 3, vs. Maryland (2/14/15)

Free Throws - Made
 Career..... 11, vs. Duquesne (12/10/14)
 B1G 4 (3x), last vs. Rutgers (1/24/15)

Free Throws - Attempted
 Career..... 14, vs. Duquesne (12/10/14)
 B1G 6, vs. Minnesota (1/8/14)

2014-15 GAME-BY-GAME

Opponent	Min	FG	3FG	FT	O-D-R	PF	A	TO	B	S	Pts
11/14 Morgan St.	19	4-7	1-2	2-2	2-0-2	4	0	1	0	2	11
11/16 Fordham	16	1-5	0-2	2-2	1-2-3	0	1	3	0	2	4
11/20 Charlotte	30	2-4	1-2	9-10	0-2-2	3	2	0	0	1	14
11/21 vs. Cornell	28	1-5	0-3	4-4	0-3-3	3	2	2	1	2	6
11/23 vs. USC	21	3-7	0-1	0-0	3-1-4	2	2	1	0	0	6
11/25 Akron	21	3-3	1-1	3-5	0-2-2	0	1	2	0	0	10
11/28 @Bucknell	30	3-7	1-1	5-6	2-2-4	3	0	1	0	0	12
12/3 Va. Tech	17	1-5	0-2	4-4	1-1-2	1	0	3	0	1	6
12/6 @Marshall	17	2-6	0-0	0-0	0-3-3	2	2	1	0	0	4
12/10 Duquesne	28	4-9	0-2	11-14	4-0-4	4	0	1	0	1	19
12/14 Geo. Wash.	25	3-9	0-2	2-2	1-0-1	4	1	2	0	0	8
12/20 Drexel	21	1-3	0-1	2-2	0-0-0	4	1	4	0	2	4
12/22 Dartmouth	21	3-5	1-1	5-7	1-3-4	2	1	1	0	1	12
12/31 @Wisconsin	23	3-6	1-2	4-4	0-2-2	2	0	1	0	0	11
1/3 @Rutgers	14*	1-3	0-1	0-0	0-1-1	4	1	4	0	0	2
1/6 Michigan	23	2-6	0-2	4-4	0-2-2	4	2	1	0	1	8
1/13 @Indiana	21	4-6	1-2	1-1	0-2-2	2	0	3	0	3	10
1/17 Purdue	19	1-3	1-3	2-2	0-0-0	4	0	2	0	0	5
1/21 at Mich. St.	12*	1-2	0-0	0-0	0-0-0	4	0	0	0	1	2
1/24 Rutgers	28*	2-6	1-1	4-4	1-2-3	2	5	0	0	3	9
1/28 Minnesota	28*	2-6	2-2	3-4	1-3-4	2	4	1	1	3	9
1/31 at Illinois	31*	0-4	0-2	4-5	1-2-3	1	3	1	0	0	4
2/4 @Maryland	18*	4-7	0-2	2-2	1-0-1	5	0	1	0	0	10
2/7 Nebraska	31*	5-10	1-2	3-4	1-2-3	2	1	2	0	3	14
2/11 at Ohio St.	21*	0-6	0-1	0-0	0-1-1	4	0	1	0	0	0
2/14 Maryland	36*	6-10	2-3	3-3	0-5-5	4	1	0	0	1	17
2/18 Wisconsin											
2/21 @N'western											
2/28 Iowa											
3/4 Ohio St.											
3/8 @Minnesota											

THORPE'S CAREER STATISTICS

YEAR	GP	GS	MIN	AVG	TOTAL			3-POINT			REBOUNDS			PF	FO	A	TO	BLK	STL	PTS	AVG				
					FG	FGA	PCT	FG	FGA	PCT	FT	FTA	PCT									OFF	DEF	TOT	
2013-14	32	3	379	11.8	31	57	.544	3	10	.300	38	55	.691	13	39	52	1.6	42	0	17	20	0	16	103	3.2
2014-15	26	9	599	23.0	62	150	.413	14	43	.326	79	91	.868	22	39	61	2.3	75	1	30	39	2	27	217	8.3
TOTAL	58	12	978	16.9	93	207	.449	17	53	.321	117	146	.801	35	78	113	1.9	117	1	47	59	2	43	320	5.5

BIG TEN STATISTICS

YEAR	GP	GS	MIN	AVG	TOTAL			3-POINT			REBOUNDS			PF	FO	A	TO	BLK	STL	POINTS	AVG				
					FG	FGA	PCT	FG	FGA	PCT	FT	FTA	PCT									OFF	DEF	TOTAL	
2013-14	16	3	188	11.8	14	25	.560	1	4	.250	18	29	.621	6	20	26	1.6	22	0	9	11	0	10	47	2.9
2014-15	13	9	305	23.5	31	75	.413	9	23	.391	30	33	.909	5	22	27	2.1	40	1	17	17	1	15	101	7.8
TOTAL	29	12	493	17.0	45	100	.450	10	27	.370	48	62	.774	11	42	53	1.8	62	1	26	28	1	25	148	5.1



ROSS TRAVIS

Forward | 6-7/235 | Senior | Chaska, Minn. | Chaska | Major: Telecommunications

ASA SENIOR (2014-15)

- Ranked No. 4 among all-time career rebounders at Penn State and should finish among the Top 3 ... Has career boards 760 and needs two to tie Gene Harris for No. 3. [More: Page 24]
- Has started 22 of 25 games with 4.6 ppg and 6.0 rpg
- Leads the team and is 16th in the Big Ten with 6.0 rpg
- Grabbed 12 rebounds vs. Purdue (1/17/15), the team-high for the season and one off career high
- Tied season high with 14 points at Indiana (1/13/15) on a career-high 7 made field goals ... Also had a Big Ten season-high 8 boards vs. the Hoosiers.
- Came up with season-high 10 rebounds vs. George Washington (12/14) and Virginia Tech (12/3)
- Of the 10 boards vs. the Hokies, had six off the offensive glass
- Set a season high in scoring with 14 points at Bucknell (11/28), finishing 6-7 from field ... Shot 5-5 from field and 2-2 from 3-point range in first half
- Has had 9 rebounds in four of the last six games
- Tacked on 6 points and team-high tying 4 assists vs. Charlotte (11/20/14)
- Put in steady effort vs. Fordham (11/16) with 8 pts, 9 rbd
- Among the top rebounders in the B1G after finishing fourth last season with 7.0 per game

Full bio page 32-35 of media guide

CAREER HIGHS

Points
 Career.....20, vs. Marshall (12/7/13)
 B1G.....18, vs. Minnesota (1/8/14)

Rebounds
 Career.....13 (6x), last vs. Minnesota (1/8/14)
 B1G.....13 (2x), last vs. Minnesota (1/8/14)

Assists
 Career.....4 (3x), last vs. Charlotte (11/20/14)
 B1G.....4, vs. Michigan (2/27/13)

Blocks
 Career.....3, vs. Indiana (3/8/12)
 B1G.....3, vs. Indiana (3/8/12)

Steals
 Career.....4, vs. Michigan (2/27/13)
 B1G.....4, vs. Michigan (2/27/13)

Minutes
 Career.....40 (3x), last vs. Charlotte (11/20/14)
 B1G.....39, vs. Purdue (1/17/15)

Field Goals - Made
 Career.....7, at Indiana (1/13/15)
 B1G.....7, at Indiana (1/13/15)

Field Goals - Attempted
 Career.....17, vs. Indiana (1/7/13)
 B1G.....17, vs. Indiana (1/7/13)

3-Point Field Goals - Made
 Career.....2 (4x), last at Bucknell (11/28/14)
 B1G.....2 (2x), last Indiana (1/11/14)

3-Point Field Goals - Attempted
 Career.....5 (3x), last Indiana (1/7/13)
 B1G.....5, Indiana (1/7/13)

Free Throws - Made
 Career.....9 (2x), last Marshall (12/7/13)
 B1G.....8 (2x), last at Michigan State (2/6/14)

Free Throws - Attempted
 Career.....12, at Northwestern (3/7/13)
 B1G.....12, at Northwestern (3/7/13)

2014-15 GAME-BY-GAME

Opponent	Min	FG	3FG	FT	O-D-R	PF	A	TO	B	S	Pts
11/14 Morgan St.	22*	1-2	0-0	0-5	4-1-5	0	1	1	0	0	2
11/16 Fordham	22*	4-5	0-0	0-1	3-6-9	3	1	4	0	2	8
11/20 Charlotte	40*	3-7	0-1	0-0	5-4-9	5	4	3	0	2	6
11/21 vs. Cornell	30*	2-5	0-2	0-3	5-4-9	2	1	2	0	0	4
11/23 vs. USC	27*	3-8	0-1	0-0	1-5-6	0	0	2	1	0	6
11/25 Akron	33*	3-7	0-0	0-0	3-6-9	1	1	1	1	0	6
11/28 @Bucknell	23*	6-7	2-3	0-0	0-5-5	4	0	3	0	0	14
12/3 Va. Tech	27*	2-6	1-4	1-5	6-4-10	3	0	3	0	0	6
12/6 @Marshall	23*	1-4	0-1	1-2	1-8-9	5	0	0	0	0	3
12/10 Duquesne	25*	0-1	0-0	0-0	1-5-6	1	0	0	1	0	0
12/14 Geo. Wash.	23*	0-3	0-0	0-0	5-5-10	2	1	1	1	0	0
12/20 Drexel	16*	2-6	0-1	1-2	0-4-4	2	0	0	0	2	5
12/22 Dartmouth	21*	3-4	0-1	0-2	2-3-5	1	3	1	1	1	6
12/31 @Wisconsin	30*	2-5	0-0	0-0	0-5-5	3	1	3	0	2	4
1/3 @Rutgers	19	0-1	0-0	0-0	1-4-5	2	0	0	0	0	0
1/6 Michigan	18*	0-3	0-0	1-2	0-2-2	2	1	1	0	0	1
1/13 @Indiana	32*	7-8	0-0	0-1	2-6-8	0	0	0	0	2	14
1/17 Purdue	39*	3-7	0-0	1-2	4-8-12	4	0	2	0	2	7
1/21 at Mich. St.	30*	0-2	0-0	0-2	2-3-5	2	0	2	0	2	0
1/24 Rutgers	19*	2-4	0-0	0-2	0-4-4	3	1	0	0	0	4
1/28 Minnesota	26*	3-8	0-0	0-0	0-4-4	2	1	1	0	1	6
1/31 at Illinois	10*	1-2	0-0	0-0	0-1-1	4	0	2	0	0	2
2/4 @Maryland	28*	1-3	0-0	0-0	0-5-5	1	1	1	-	-	2
2/7 Nebraska	14	1-3	0-0	0-0	0-1-1	-	1	1	-	-	2
2/11 at Ohio St.	16	2-4	0-0	1-2	1-5-6	2	0	2	0	0	5
2/14 Maryland	20	3-6	0-0	1-2	1-2-3	1	1	0	0	0	7
2/18 Wisconsin											
2/21 @N'western											
2/28 Iowa											
3/4 Ohio St.											
3/8 @Minnesota											

DOUBLE - DOUBLES

Pts/Rbs	Game	Pts/Rbs	Game
11/10	vs. Akron, 11/18/12	11/13	vs. Longwood, 11/24/13
14/10	vs. Army, 12/8/12	17/13	vs. Mississippi, 11/30/13
11/10	@ Michigan, 2/17/13	15/12	vs. Princeton, 12/14/13
15/12	vs. Michigan, 2/27/13	18/13	vs. Minnesota, 1/8/14
12/11	vs. Michigan, 3/14/13		

TRAVIS' CAREER STATISTICS

YEAR	GP	GS	MIN	AVG	TOTAL			3-POINT			REBOUNDS			OFF	DEF	TOT	AVG	PF	FO	A	TO	BLK	STL	PTS	AVG
					FGA	PCT	FG	FGA	PCT	FT	FTA	PCT													
2011-12	32	16	574	17.9	57	127	.449	4	24	.167	24	50	.480	57	78	135	4.2	69	3	13	24	8	16	142	4.4
2012-13	31	27	972	31.4	78	222	.351	5	40	.125	56	84	.667	67	162	229	7.4	82	4	20	43	12	20	217	7.0
2013-14	34	26	999	29.4	100	228	.439	9	30	.300	75	109	.688	64	175	239	7.0	77	2	33	51	12	19	284	8.4
2014-15	26	22	632	24.3	55	121	.455	3	14	.214	7	33	.212	47	110	157	6.0	55	2	19	36	5	16	120	4.6
TOTAL	123	91	3177	25.8	290	698	.415	21	108	.194	162	276	.587	235	525	760	6.2	283	11	85	154	37	71	763	6.2

BIG TEN STATISTICS

YEAR	GP	GS	MIN	AVG	TOTAL			3-POINT			REBOUNDS			OFF	DEF	TOTAL	AVG	PF	FO	A	TO	BLK	STL	POINTS	AVG
					FGA	PCT	FG	FGA	PCT	FT	FTA	PCT													
2011-12	18	8	322	17.9	27	60	.450	0	4	.000	16	24	.667	31	35	66	3.7	37	2	7	10	1	7	70	3.9
2012-13	18	15	561	31.2	40	122	.328	3	19	.158	31	45	.689	33	96	129	7.2	45	3	13	21	8	13	114	6.3
2013-14	18	12	505	28.1	44	106	.415	2	8	.250	31	45	.689	29	82	111	6.2	38	1	16	18	8	10	121	6.7
2014-15	13	9	300	23.1	25	56	.446	0	0	.000	4	13	.308	11	50	61	4.7	26	0	7	15	0	9	54	4.2
TOTAL	123	91	3177	25.8	290	698	.415	21	108	.194	162	276	.587	235	525	760	6.2	283	11	85	154	37	71	763	6.2



ISAIAH WASHINGTON

Guard | 6-3/160 | Freshman | Williamsport, Minn. | Williamsport
Major: Health Policy & Administration

AS A FRESHMAN

- Saw first career action vs. Fordham (11/16), tallying first PSU point off a free throw in the second half

PRIOR TO PENN STATE

- Finished career at Williamsport ranked first all time in steals, made/attempted free throws and is in the Top 5 of games played
- Averaged 22 points per game as a senior after putting up 16.6 ppg during his junior season at Williamsport in 2012-13, guiding the Millionaires to a 23-3 record
- Earned a District 2/4-AAAA crown before advancing to the second round of the PIAA Class AAAA playoffs
- Started all four seasons for coach Allen Taylor's squad, ending his career as a two-time all-state selection
- Was a former AAU teammate of PSU redshirt-freshman Julian Moore, spending several seasons with We R 1

CAREER HIGHS

Points
Career.....
B1G.....

Rebounds
Career.....
B1G.....

Assists
Career.....
B1G.....

Blocks
Career.....
B1G.....

Steals
Career.....
B1G.....

Minutes
Career.....
B1G.....

Field Goals - Made
Career.....
B1G.....

Field Goals - Attempted
Career.....
B1G.....

3-Point Field Goals - Made
Career.....
B1G.....

3-Point Field Goals - Attempted
Career.....
B1G.....

Free Throws - Made
Career.....
B1G.....

Free Throws - Attempted
Career.....
B1G.....

2014-15 GAME-BY-GAME

Opponent	Min	FG	3FG	FT	O-D-R	PF	A	TO	B	S	Pts
11/14 Morgan St.											
11/16 Fordham	3	0-0	0-0	1-2	0-0-0	0	0	0	0	0	1
11/20 Charlotte											
11/21 vs. Cornell											
11/23 vs. USC											
11/25 Akron											
11/28 @Bucknell											
12/3 Va. Tech											
12/6 @Marshall											
12/10 Duquesne											
12/14 Geo. Wash.											
12/20 Drexel											
12/22 Dartmouth											
12/31 @Wisconsin											
1/3 @Rutgers											
1/6 Michigan											
1/13 @Indiana											
1/17 Purdue											
1/21 at Mich. St.											
1/24 Rutgers											
1/28 Minnesota											
1/31 at Illinois											
2/4 @Maryland											
2/7 Nebraska											
2/11 at Ohio St.											
2/14 Maryland											
2/18 Wisconsin											
2/21 @N'western											
2/28 Iowa											
3/4 Ohio St.											
3/8 @Minnesota											

WASHINGTON'S CAREER STATISTICS

YEAR	GP	GS	MIN	AVG	TOTAL			3-POINT			REBOUNDS					OFF	DEF	TOT	AVG	PF	FO	A	TO	BLK	STL	PTS	AVG
					FG	FGA	PCT	FG	FGA	PCT	FT	FTA	PCT														
2014-15	1	0	3	3.0	0	0	.000	0	0	.000	1	2	.500	0	0	0	0.0	0	0	0	0	0	0	0	1	1.0	

BIG TEN STATISTICS

YEAR	GP	GS	MIN	AVG	TOTAL			3-POINT			REBOUNDS					OFF	DEF	TOTAL	AVG	PF	FO	A	TO	BLK	STL	POINTS	AVG
					FG	FGA	PCT	FG	FGA	PCT	FT	FTA	PCT														
2014-15																											



ALAN WISNIEWSKI

Forward | 6-10/235 | Senior | Sterling Heights, Mich. | Bishop Foley Catholic
Major: Industrial Engineering

AS A SENIOR (2014-15)

- Scored first points of the season with a hook shot at Ohio State (2/1/15)
- Has seen action in eight games this season, often spelling Donovan Jack or Jordan Dickerson when in foul trouble
- Taken court in four Big Ten games, at Wisconsin, at Ohio State and vs. Rutgers and Nebraska

AS A JUNIOR (2013-14)

- Saw action in 20 game last season and 10 Big Ten contests, scoring on lone shot attempts vs. Marshall (12/7/13), Princeton (12/14/13) and Nebraska (2/20/14)
- Took the court in four of the last five regular-season games
- Knocked back two free throws vs. Indiana (1/11/14), his first B1G points of season

AS A SOPHOMORE (2012-13)

- Played in 12 games on the season, 11 in Big Ten play, and saw action in seven of the Lions' last nine games
- Saw the first significant action of his career playing 17 minutes while posting career highs of six points and eight rebounds at Nebraska (2/9), his first points and rebounds in a PSU uniform

AS A REDSHIRT FRESHMAN (2011-12)

- Saw limited action in six games but continued to be a hard working and positive presence in practice

AS A FRESHMAN (2010-11)

- Hit the weight room and added nearly 30 pounds of muscle to his frame during a redshirt season

CAREER HIGHS

Points
Career..... 6, at Nebraska (2/9/13)
B1G 6, at Nebraska (2/9/13)

Rebounds
Career..... 8, at Nebraska (2/9/13)
B1G 8, at Nebraska (2/9/13)

Assists
Career 1 (2x), last at Michigan State (2/6/14)
B1G 1, at Michigan State (2/6/14)

Blocks
Career..... 2, vs. Wagner (11/9/13)
B1G 1 (3x), last at Ohio State (2/11/15)

Minutes
Career..... 17, at Nebraska (2/9/13)
B1G 17, at Nebraska (2/9/13)

Field Goals - Made
Career..... 2, at Nebraska (2/9/13)
B1G 2, at Nebraska (2/9/13)

Field Goals - Attempted
Career..... 3 (2x), last vs. Monmouth (11/26/13)
B1G 3, at Nebraska (2/9/13)

3-Point Field Goals - Made
Career.....
B1G

3-Point Field Goals - Attempted
Career.....
B1G

Free Throws - Made
Career..... 2 (2x), last vs. Indiana (1/11/14)
B1G 2 (2x), last vs. Indiana (1/11/14)

Free Throws - Attempted
Career..... 7, at Nebraska (2/9/13)
B1G 7, at Nebraska (2/9/13)

2014-15 GAME-BY-GAME

Opponent	Min	FG	3FG	FT	O-D-R	PF	A	TO	B	S	Pts
11/14 Morgan St.	0+	0-0	0-0	0-0	0-0-0	0	0	0	0	0	0
11/16 Fordham	2	0-0	0-0	0-0	0-2-2	0	0	0	0	0	0
11/20 Charlotte	6	0-0	0-0	0-0	2-0-2	0	0	0	0	0	0
11/21 vs. Cornell		Did Not Play									
11/23 vs. USC		Did Not Play									
11/25 Akron		Did Not Play									
11/28 @Bucknell		Did Not Play									
12/3 Va. Tech		Did Not Play									
12/6 @Marshall		Did Not Play									
12/10 Duquesne		Did Not Play									
12/14 Geo. Wash.		Did Not Play									
12/20 Drexel		Did Not Play									
12/22 Dartmouth	1	0-0	0-0	0-0	0-1-1	0	0	0	0	0	0
12/31 @Wisconsin	0+	0-0	0-0	0-0	0-0-0	0	0	0	0	0	0
1/3 @Rutgers		Did Not Play									
1/6 Michigan		Did Not Play									
1/13 @Indiana		Did Not Play									
1/17 Purdue		Did Not Play									
1/21 at Mich. St.		Did Not Play									
1/24 Rutgers	2	0-0	0-0	0-0	0-0-0	1	0	0	0	0	0
1/28 Minnesota		Did Not Play									
1/31 at Illinois		Did Not Play									
2/4 @Maryland		Did Not Play									
2/7 Nebraska	1	0-0	0-0	0-0	0-0-0	0	0	0	0	0	0
2/11 at Ohio St.	2	1-1	0-0	0-0	0-0-0	0	0	0	1	0	2
2/14 Maryland		Did Not Play									
2/18 Wisconsin		Did Not Play									
2/21 @N'western		Did Not Play									
2/28 Iowa		Did Not Play									
3/4 Ohio St.		Did Not Play									
3/8 @Minnesota		Did Not Play									

WISNIEWSKI'S CAREER STATISTICS

YEAR	GP	GS	MIN	AVG	TOTAL			3-POINT			REBOUNDS			OFF	DEF	TOT	AVG	PF	FO	A	TO	BLK	STL	PTS	AVG
					FG	FGA	PCT	FG	FGA	PCT	FT	FTA	PCT												
2011-12	6	0	4	0.7	0	0	.000	0	0	.000	0	0	.000	0	0	0	0.0	1	0	0	1	0	0	0.0	
2012-13	12	0	41	3.4	2	3	.667	0	0	.000	3	9	.333	6	2	8	0.7	8	0	0	2	2	0	7	0.6
2013-14	20	0	88	4.4	4	7	.571	0	0	.000	4	6	.667	5	14	19	1.0	23	0	2	2	4	0	12	0.6
2014-15	8	0	14	1.8	1	1	1.000	0	0	.000	0	0	.000	2	3	5	0.6	1	0	0	1	0	2	0.3	
TOTAL	46	0	147	3.2	7	11	.636	0	0	.000	7	15	.467	13	19	32	0.7	33	0	2	5	7	0	21	0.5

BIG TEN STATISTICS

YEAR	GP	GS	MIN	AVG	TOTAL			3-POINT			REBOUNDS			OFF	DEF	TOTAL	AVG	PF	FO	A	TO	BLK	STL	POINTS	AVG
					FG	FGA	PCT	FG	FGA	PCT	FT	FTA	PCT												
2011-12	3	0	3	1.0	0	0	.000	0	0	.000	0	0	.000	0	0	0	0.0	1	0	0	0	0	0	0.0	
2012-13	10	0	38	3.8	2	3	.667	0	0	.000	3	9	.333	6	2	8	0.8	8	0	0	2	2	0	7	0.7
2013-14	10	0	28	2.8	1	1	1.000	0	0	.000	2	2	1.000	1	4	5	0.5	7	0	1	1	0	0	4	0.4
2014-15	4	0	5	1.3	1	1	1.000	0	0	.000	0	0	.000	0	0	0	0.0	1	0	0	0	1	0	2	0.5
TOTAL	27	0	74	2.7	4	5	.800	0	0	.000	5	11	.455	7	6	13	0.5	17	0	1	3	3	0	13	0.5

PATRICK CHAMBERS, HEAD COACH

Fourth Season | Philadelphia '94 | Career Record: 95-98 | PSU Record: 53-70

Newtown Square, Pa. | Wife: Courtney | Children: Grace, Caitlyn & Ryan



Over the last three seasons, Patrick Chambers has reinvigorated Penn State basketball. Since being named the 12th head coach in program history June 6, 2011, the Philly native quickly energized his players and staff, as well as the Penn State fan base with his passion, enthusiasm and his team's all-out style of play.

He has seen his team's win total, both overall and in the power-packed Big Ten, climb each season, racking up a sweep of Top 25-ranked Ohio State and a road win at Indiana last season. In both victory and defeat, Chambers' teams are heralded for their work ethic, perseverance and relentless attitude.

During his time with the Nittany Lions, Chambers has guided three players to a combined five All-Big Ten honors, including Tim Frazier's first-team nod in 2011. Frazier ended his career as the all-time leader in assists at Penn State – a record Chambers holds to this date at his alma mater Philadelphia – before going on to earn a spot on the Boston Celtics training camp roster.

To Penn State students, Chambers is known around campus for his infectious energy. He ordered up a pair of golf carts and began making spur-of-the-moment trips around the University Park campus distributing t-shirts. In his first few years, he visited amusement parks, pep rallies, student groups, and classes and threw out first pitches. Chambers even went as far as to go behind the counter to serve free Big Macs to students at State College's downtown McDonald's and donned a Penn State football jersey and helmet to fire up the famed "Nittanyville" student campout.

The youngest of 12 children (nine boys, three girls) from a Philadelphia Irish Catholic family so large it ate dinner in shifts, Chambers' route to Penn State was anything but usual and stands as a testament to the values of family, faith and attitude, which he holds dear. It was a path shaped by 2011 Naismith Hall of Fame inductee Herb Magee, Philadelphia high school coaching legend Dan Dougherty and highly successful Villanova coach Jay Wright. It was also shaped by a life altering attack that nearly claimed his life 10 years prior to his accepting the Nittany Lion post.

Chambers rise in coaching has been meteoric. He served as a part-time assistant at Episcopal Academy (HS), Director of Operations at Villanova, assistant coach at Villanova, associate head coach on Jay Wright's 2009 NCAA Final Four team and head coach at Boston University in a short seven years prior to leading a Big Ten program. The dizzying pace is reflective of his no holds barred approach to every day.

COACHING HISTORY

BOSTON UNIVERSITY

Year	Record	Pct.	Conf.	Pct.	Finish	Postseason
2009-10	21-14	.600	11-5	.688	4th/2nd in Tour.	CBI Semifinals
2010-11	21-14	.600	12-4	.750	2nd/Won Tour.	NCAA 2nd Round
TOTALS	42-28	.600	23-9	.719		

PENN STATE

Year	Record	Pct.	Conf.	Pct.	Finish	Postseason
2011-12	12-20	.375	4-14	.222	t-11th	
2012-13	10-21	.322	2-16	.111	12th	
2013-14	16-18	.470	6-12	.333	t-10th	CBI Quarterfinals
2014-15	12-1	.919	0-0	.000	—	—
TOTALS	53-70	.430	15-52	.224		

TOTALS

6 Years	95-98	.492	41-69	.373	1 Tournament Title	1 NCAA, 2 CBI
----------------	--------------	-------------	--------------	-------------	---------------------------	----------------------

CHAMBERS VS. OPPONENTS

Akron	1-1	Michigan.....	1-6
Albany	4-0	Michigan State.....	0-5
Army.....	1-0	Minnesota.....	1-5
Binghamton	4-0	Mississippi	0-2
Boston College.....	1-1	Monmouth	1-0
Bucknell.....	3-2	Morehead State.....	1-0
Canisius.....	1-0	Morgan State.....	1-0
Charlotte.....	0-1	Mount St. Mary's.....	3-0
Connecticut.....	0-1	Nebraska.....	3-4
Cornell.....	3-0	Nevada.....	1-0
Dartmouth.....	1-0	New Hampshire.....	5-1
Dayton.....	0-1	N.C. State.....	0-1
Delaware.....	1-0	Northeastern.....	1-1
Delaware State.....	1-0	Northwestern.....	2-3
Duquesne.....	3-1	Ohio State.....	2-3
Drexel.....	1-0	Oregon State.....	1-0
Fordham.....	1-0	Penn.....	2-0
George Washington.....	2-1	Pittsburgh.....	0-1
Georgia Tech.....	0-1	Princeton.....	0-1
Hampton.....	1-1	Providence.....	1-0
Hartford.....	6-1	Purdue.....	2-5
Harvard.....	0-2	Quinnipiac.....	0-1
Illinois.....	1-4	Radford.....	1-0
Indiana.....	2-7	Rutgers.....	1-1
Iona.....	0-1	Saint Francis.....	1-0
Iowa.....	1-4	St. John's.....	1-0
Kansas.....	0-1	Saint Joseph's.....	1-1
Kansas State.....	0-1	Siena.....	0-1
Kentucky.....	0-2	Southern California.....	1-0
Lafayette.....	0-1	South Florida.....	1-0
La Salle.....	1-2	Stony Brook.....	4-2
LIU.....	1-0	UMBC.....	3-1
Longwood.....	1-0	VCU.....	0-1
Maine.....	2-2	Vermont.....	2-3
Marist.....	2-0	Villanova.....	0-1
Marshall.....	2-0	Virginia Tech.....	1-0
Maryland.....	0-2	Wagner.....	1-0
Massachusetts.....	0-1	Wisconsin.....	0-6
		Youngstown State.....	1-0

DYK PATRICK CHAMBERS ...

- Has four of his former student-athletes on staff: Dwayne Anderson (asst. coach), Ross Condon (Dir. of Ops), Nick Collela and D.J. Irving (grad. managers).
- Has been on coaching staffs that have made six NCAA Tournament appearances (17 games) in his 10 seasons in collegiate coaching.
- Is the youngest of 12 children
- Has 3 of 11 siblings who graduated from Penn State.
- Spent 10 years as a highly-successful salesman and part owner of his family's printing business in Philadelphia.
- Was in collegiate coaching just five years before earning his first head coaching position at Boston University.
- Played in college for 2011 Naismith Hall of Fame inductee Herb Magee, also known as "The Shot Doctor."
- Helped lead Villanova to five straight NCAA Tournament appearances and the 2009 Final Four.
- Was instrumental in recruiting the No. 3 ranked recruiting class in the nation according to ESPN.com to Villanova in 2009.
- Has an older brother, Tim, who was the 1984 Ivy League Player of the Year in football and led Penn to three-straight Ivy League titles. He is now a writer, producer and director and released the film "Mighty Macs" about the Immaculata women's 1972 NCAA championship team.
- Has an older brother, Paul, who was a three-year starter at point guard for the Penn Quakers.

RECORDS WATCH

CAREER SCORING

	PTS	FGM	FTM	
1.	2,213	722	452	Talor Battle, 2008-11
2.	2,138	738	662	Jesse Arnelles, 1952-55
3.	1,986	615	448	Joe Crispin, 1998-2001
5.	*1,650	568	405	D.J. Newbill, 2013-present
4.	1,605	525	223	Pete Lisicky, 1995-98
6.	1,579	644	269	Jamelle Cornley, 2006-09
7.	1,570	661	229	DeRon Hayes, 1990-93
8.	1,543	508	453	Tim Frazier, 2010-14
9.	1,542	545	378	Geary Claxton, 2005-08
10.	1,459	532	223	Tom Hovasse, 1986-89
11.	1,372	539	288	Jarrett Stephens, 1996-2000
12.	1,369	413	337	Titus Ivory, 1997-2001
13.	1,342	367	447	Freddie Barnes, 1989-92
14.	1,329	489	351	Ed Fogell, 1986-90
15.	1,310	406	477	John Amaechi, 1993-95
16.	1,288	500	287	Calvin Booth, 1995-1999
17.	1,256	389	284	Dan Earl, 1993-1999
18.	1,244	442	262	Monroe Brown, 1989-92
19.	1,184	521	142	Ron Brown, 1972-74
20.	1,165	485	185	Carver Clinton, 1964-66
21.	1,139	431	277	Mark DuMars, 1959-61
22.	1,091	430	231	Bob Weiss, 1963-65
23.	1,090	419	252	Jeff Persson, 1966-68
24.	1,058	377	303	Gyasi Cline-Heard, 1998-01
25.	1,057	429	199	Steve Kuhn, 1977-80

CAREER SCORING AVERAGE

	PPG	PTS	GMS	
1.	21.0	2,138	102	Jesse Arnelles, 1952-55
2.	18.1	1,650	91	Newbill, D.J., 2013-present
3.	17.8	1,139	64	Mark DuMars, 1959-61
4.	16.5	2,213	134	Talor Battle, 2008-11
5.	16.4	1,165	71	Carver Clinton, 16.4

CAREER FREE THROWS - MADE

	FTM	FTA	%	
1.	662	992	66.7	Jesse Arnelles, 1952-55
2.	*477	687	69.4	John Amaechi, 1993-95
3.	453	585	77.4	Tim Frazier, 2010-14
4.	452	634	71.3	Talor Battle, 2008-11
5.	448	506	88.5	Joe Crispin, 1998-2001
6.	447	554	80.7	Freddie Barnes, 1989-92
7.	405	557	72.7	D.J. Newbill, 2013-present
8.	378	581	65.1	Geary Claxton, 2005-08
9.	351	465	75.5	Ed Fogell, 1986-90
10.	337	403	83.6	Titus Ivory, 1997-2001

CAREER FREE THROWS - ATTEMPTED

	FTA	FTM	%	
1.	992	662	66.7	Jesse Arnelles, 1952-55
2.	*687	477	69.4	John Amaechi, 1993-95
3.	634	452	71.3	Talor Battle, 2008-11
4.	585	453	77.4	Tim Frazier, 2010-14
5.	581	378	65.1	Geary Claxton, 2005-08
6.	557	405	72.7	D.J. Newbill, 2013-present
7.	554	447	80.7	Freddie Barnes, 1989-92
8.	506	448	88.5	Joe Crispin, 1998-2001
9.	496	303	61.1	Gyasi Cline-Heard, 1998-2001
10.	465	351	75.5	Ed Fogell, 1986-90

*3-year player record

SEASON SCORING AVERAGE

	PPG	PLAYER	SEASON
1.	26.1	Jesse Arnelles	1954
2.	21.7	Earl Hoffman	1963
3.	21.3	Mark Dumars	1960
4.	21.1	Jesse Arnelles	1954
5.	20.8	D.J. Newbill	2015
6.	20.2	Talor Battle	2011
7.	19.5	Joe Crispin	2001
8.	18.9	Jesse Arnelles	1952
9.	18.8	Tim Frazier	2012
10.	18.8	Jarrett Stephens	2000

SINGLE-GAME POINTS

	PTS.	FGM	FTM	
1.	46	17	12	Gene Harris, Holy Cross, 1962
2.	44	20	4	Jesse Arnelles, Bucknell, 1955
3.	41	17	7	Jesse Arnelles, Rutgers, 1955
4.	40	15	10	Jesse Arnelles, Georgetown, 1952
	40	11	18	Jesse Arnelles, Temple, 1955
6.	38	10	18	Jesse Arnelles, Syracuse, 1955
	38	17	4	Bob Weiss, Duke, 1965
8.	37	13	10	D.J. Newbill, Purdue, 2015#

BJC Record

PSU Record vs. Big Ten

Most by Big Ten player in 2014-15

SINGLE-GAME FIELD GOAL ATTEMPTS

	FGA	
1.	37	Gene Harris, Holy Cross, 1962
2.	33	D.J. Newbill, Charlotte, 2014
3.	31	Jesse Arnelles, Bucknell, 1955
	31	Bob Weiss, Duke, 1965
	31	Ron Brown, Army, 1972

CAREER REBOUNDS

	RBD	RPG	
1.	1,238	12.3	Jesse Arnelles, 1952-55
2.	912	8.3	Mike Lang, 1980-83
3.	762	11.0	Gene Harris, 1960-62
4.	760	6.2	Ross Travis, 2012-present
5.	755	7.4	Geary Claxton, 2005-08
	755	6.2	Jamelle Cornley, 2006-09
7.	745	8.9	John Amaechi, 1993-95
8.	734	10.3	Carver Clinton, 1964-66
9.	728	6.4	Calvin Booth, 1995-99
10.	713	6.8	Carvin Jefferson, 1976-79

CAREER BLOCKS

	BLK	BPG	
1.	428	3.8	Calvin Booth, 1995-99
2.	191	2.3	John Amaechi, 1993-95
3.	110	1.4	Jan Jagla, 2002-04
4.	107	0.8	G. Cline-Heard, 1998-2001
5.	99	0.9	Carvin Jefferson, 1976-79
6.	90	0.7	Ed Fogell, 1986-90
7.	80	0.6	Jeff Brooks, 2008-11
8.	76	1.0	Donovan Jack, 2013-present
9.	74	0.7	Geary Claxton, 2005-08
10.	68	0.7	Frank Brickowki, 1978-81
	68	0.8	Brandon Taylor, 2013-present

67 1.4..... Jordan Dickerson, 2014-present

SCORING

D.J. Newbill has 1,650 points in his third and final season wearing the Blue and White and ranks No. 4 all-time in career scoring. He also holds the record for scoring among three-year players, passing John Amaechi's 1,310 points with 17 at Marshall Dec. 6.

Newbill passed the 500-point season mark vs. Nebraska (542), becoming just the second person in PSU history to do so in three-consecutive seasons, joining Talor Battle.

REBOUNDS

Ross Travis, who has led the Nittany Lions in rebounding each of the last two seasons and is among the top returning rebounders in the Big Ten, entered the Top 5 in career boards at Penn State. He currently has 760 and owns the No. 4 spot.

By producing the average of his last two seasons (7.2), Travis will entrench himself in the No. 3 spot all-time.

BLOCKS

Donovan Jack entered Penn State's Top 10 with one block vs. Fordham (11/16). He is now ranked No. 8 and has 76 with all but three coming after his freshman season. His 53 blocks as a sophomore are the eighth-most in a single season and the most since the 1998-99 season. Only Calvin Booth, who owns positions 1-4, and John Amaechi (spots 5-7) rank above Jack.

Brandon Taylor entered the Top 10 at Penn State. He is second on the team this season with 18 (0.8 per game).

Jordan Dickerson, who is just one block away from the Top 10, has 38 blocks this season and is averaging 1.4 per game, which ranks ninth in the Big Ten. Last season, Dickerson produced 29 blocks in the 22 games he was eligible to compete last season, an average of 1.3 per game. That average would have placed him among the Top 10 in the Big Ten last season had he reached the minimum number of games to be ranked.

2014-15 STATISTICS

OVERALL STATS

#	Player	gp-gs	min	avg	Total		3-Point		F-Throw		Rebounds				Other				pts	avg		
					fg-fga	fg%	3fg-fga	3fg%	ft-fts	ft%	off	def	tot	avg	pf	dq	a	to			blk	stl
02	Newbill, D.J.	26-26	959	36.9	184-403	.457	43-116	.371	131-175	.749	29	95	124	4.8	55	0	80	68	2	34	542	20.8
10	Taylor, Brandon	24-23	677	28.2	90-242	.372	45-135	.333	15-26	.577	25	109	134	5.6	57	1	25	46	19	13	240	10.0
33	Garner, Shep	26-26	724	27.8	82-208	.394	42-129	.326	32-43	.744	14	59	73	2.8	49	1	62	43	2	22	238	9.2
13	Thorpe, Geno	26-9	599	23.0	62-150	.413	14-43	.326	79-91	.868	22	39	61	2.3	75	1	30	39	2	27	217	8.3
01	Johnson, John	16-0	330	20.6	33-77	.429	13-35	.371	39-55	.709	6	21	27	1.7	20	0	23	17	0	11	118	7.4
43	Travis, Ross	26-22	632	24.3	55-121	.455	3-14	.214	7-33	.212	47	110	157	6.0	55	2	19	36	5	16	120	4.6
05	Jack, Donovan	26-12	380	14.6	40-79	.506	2-10	.200	27-36	.750	32	49	81	3.1	78	4	10	20	20	15	109	4.2
03	Foster, Devin	11-0	163	14.8	16-24	.667	0-2	.000	8-9	.889	11	15	26	2.4	7	0	7	12	0	4	40	3.6
32	Dickerson, Jordan	26-12	411	15.8	22-46	.478	0-1	.000	16-28	.571	29	57	86	3.3	77	2	3	17	38	4	60	2.3
00	Banks, Payton	23-0	210	9.1	14-47	.298	10-33	.303	7-12	.583	6	28	34	1.5	21	0	2	10	1	5	45	2.0
44	Moore, Julian	25-0	171	6.8	16-30	.533	0-0	.000	6-15	.400	10	26	36	1.4	23	0	0	13	5	3	38	1.5
21	Washington, Isaiah	1-0	3	3.0	0-0	.000	0-0	.000	1-2	.500	0	0	0	0.0	0	0	0	0	0	0	1	1.0
34	Wisniewski, Alan	8-0	14	1.8	1-1	1.000	0-0	.000	0-0	.000	2	3	5	0.6	1	0	0	0	1	0	2	0.3
14	Montminy, Kevin	3-0	2	0.7	0-2	.000	0-0	.000	0-2	.000	1	0	1	0.3	0	0	0	0	0	0	0	0.0
Team											39	41	80		1		14					
Total.....		26	5275		615-1430	.430	172-518	.332	368-527	.698	273	652	925	35.6	519	11	261	335	95	154	1770	68.1
Opponents.....		26	5275		582-1433	.406	156-478	.326	394-577	.683	275	614	889	34.2	484	-	288	325	93	150	1714	65.9

TEAM STATS

TEAM STATISTICS	PSU	OPP
SCORING	1770	1714
Points per game	68.1	65.9
Scoring margin	+2.2	-
FIELD GOALS-ATT	615-1430	582-1433
Field goal pct	.430	.406
3 POINT FG-ATT	172-518	156-478
3-point FG pct	.332	.326
3-pt FG made per game	6.6	6.0
FREE THROWS-ATT	368-527	394-577
Free throw pct	.698	.683
F-Throws made per game	14.2	15.2
REBOUNDS	925	889
Rebounds per game	35.6	34.2
Rebounding margin	+1.4	-
ASSISTS	261	288
Assists per game	10.0	11.1
TURNOVERS	335	325
Turnovers per game	12.9	12.5
Turnover margin	-0.4	-
Assist/turnover ratio	0.8	0.9
STEALS	154	150
Steals per game	5.9	5.8
BLOCKS	95	93
Blocks per game	3.7	3.6
ATTENDANCE	102930	116826
Home games-Avg/Game	13-7918	9-12019
Neutral site-Avg/Game	-	4-2163

Score by Periods	1st	2nd	OT	OT2	Totals
Penn State	821	925	17	7	1770
Opponents	778	896	24	16	1714

GAME-BY-GAME LEADERS

DATE	OPPONENT	RESULT	PTS. LEADER	RBS. LEADER	ASSISTS LEADER
11/14	Morgan State	W, 61-48	Newbill (17)	Taylor (9)	Newbill (3)
11/16	Fordham	W, 73-54	Newbill (18)	Travis (9)	Newbill (5)
11/20	vs Charlotte	L, 106-97 (2ot)	Newbill (35)	Travis/Taylor (9)	Travis/Johnson (4)
11/21	vs Cornell	W, 72-71	Newbill (26)	Travis (9)	Newbill/Thorpe (2)
11/23	vs Southern Cal.	W, 63-61	Newbill (22)	Jack (8)	Newbill (4)
11/25	Akron	W, 78-72	Newbill (29)	Travis (9)	Newbill (5)
11/28	at Bucknell	W, 88-80	Newbill (28)	Taylor (8)	Newbill/Garner (2)
12/3	Virginia Tech	W, 61-58	Newbill (18)	Travis (10)	Garner (2)
12/6	at Marshall	W, 73-69	Newbill/Johnson/Taylor (17)	Travis (9)	Newbill/Garner (4)
12/10	Duquesne	W, 64-62	Thorpe (19)	Travis (6)	Garner (4)
12/14	Geo. Washington	W, 64-51	Newbill (20)	Travis (10)	Newbill (4)
12/20	vs. Drexel	W, 73-68	Newbill (20)	Taylor (11)	Newbill (4)
12/22	Dartmouth	W, 69-49	Newbill (17)	Taylor (8)	Newbill (4)
12/31	at Wisconsin	L, 89-72	Newbill (29)	Travis (5)	Garner/Johnson (2)
1/3	at Rutgers	L, 50-46	Newbill (14)	Taylor (7)	Newbill (4)
1/6	Michigan	L, 73-64	Newbill (20)	Newbill (6)	Garner/Johnson (3)
1/13	at Indiana	L, 76-73	Garner/Travis (14)	Travis (8)	Newbill (6)
1/17	Purdue	L, 84-77 (ot)	Newbill (37)	Travis (12)	Newbill/Garner (4)
1/21	at Michigan St.	L, 66-60	Newbill (27)	Taylor/Travis/Foster (5)	Newbill/Garner/Foster (2)
1/24	Rutgers	W, 79-51	Newbill (23)	Taylor (6)	Thorpe (5)
1/28	Minnesota	W, 63-58	Newbill (12)	Newbill (11)	Newbill (5)
1/31	at Illinois	L, 60-58	Newbill (20)	Dickerson (6)	Thorpe (3)
2/4	at Maryland	L, 64-58	Newbill (18)	Newbill (5)	Newbill (5)
2/7	Nebraska	W, 56-43	Thorpe (14)	Newbill/Dickerson (6)	Garner (5)
2/11	at Ohio St.	L, 75-55	Newbill (16)	Travis (6)	Garner (3)
2/14	Maryland	L, 76-73	Newbill (25)	Thorpe/Garner (5)	Newbill (4)
2/18	Wisconsin				
2/21	at N'western				
2/28	Iowa				
3/4	Ohio St.				
3/8	at Minnesota				

OWN/SHARE TEAM LEAD

POINTS: Newbill (23), Thorpe (2), Garner (1), Johnson (1), Taylor (1), Travis (1)

REBOUNDS: Travis (13), Taylor (8), Newbill (4), Dickerson (2), Foster (1), Jack (1), Garner (1), Thorpe (1)

ASSISTS: Newbill (17), Garner (9), Johnson (3), Thorpe (3), Foster (1), Travis (1)

2014-15 STATISTICS

BIG TEN STATS

#	Player	gp-gs	min	avg	Total		3-Point		F-Throw		Rebounds				pf	dq	a	to	blk	stl	pts	avg									
					fg-fga	fg%	3fg-fga	3fg%	ft-fa	ft%	off	def	tot	avg																	
02	Newbill, D.J.	13-13	471	36.2	91-205	.444	21-60	.350	61-86	.709	12	50	62	4.8	27	0	39	37	2	16	264	20.3									
01	Johnson, John	3-0	66	22.0	9-20	.450	6-13	.462	5-6	.833	2	3	5	1.7	5	0	7	2	0	3	29	9.7									
10	Taylor, Brandon	11-10	305	27.7	37-105	.352	22-62	.355	6-9	.667	9	39	48	4.4	18	0	13	15	4	3	102	9.3									
33	Garner, Shep	13-13	379	29.2	40-110	.364	18-66	.273	14-22	.636	9	31	40	3.1	31	1	32	22	0	13	112	8.6									
13	Thorpe, Geno	13-9	305	23.5	31-75	.413	9-23	.391	30-33	.909	5	22	27	2.1	40	1	17	17	1	15	101	7.8									
03	Foster, Devin	9-0	151	16.8	16-24	.667	0-2	.000	6-7	.857	11	12	23	2.6	7	0	7	10	0	4	38	4.2									
43	Travis, Ross	13-9	300	23.1	25-56	.446	0-0	.000	4-13	.308	11	50	61	4.7	26	0	7	15	0	9	54	4.2									
05	Jack, Donovan	13-5	168	12.9	16-28	.571	2-5	.400	14-19	.737	13	16	29	2.2	32	1	4	11	7	7	48	3.7									
44	Moore, Julian	12-0	104	8.7	12-22	.545	0-0	.000	5-10	.500	8	13	21	1.8	15	0	0	9	1	2	29	2.4									
00	Banks, Payton	13-0	146	11.2	10-33	.303	7-22	.318	1-2	.500	4	19	23	1.8	14	0	1	8	0	2	28	2.2									
32	Dickerson, Jordan	13-6	224	17.2	9-20	.450	0-0	.000	9-13	.692	16	22	38	2.9	38	2	2	8	20	3	27	2.1									
34	Wisniewski, Alan	4-0	5	1.3	1-1	1.000	0-0	.000	0-0	.000	0	0	0	0.0	1	0	0	0	1	0	2	0.5									
14	Montminy, Kevin	2-0	1	0.5	0-1	.000	0-0	.000	0-2	.000	1	0	1	0.5	0	0	0	0	0	0	0	0.0									
Team											21	17	38		1		9														
Total.....		13	2625		297-700	.424	85-253	.336	155-222	.698	122	294	416	32.0	255	5	129	163	36	77	834	64.2									
Opponents.....		13	2625		295-673	.438	78-220	.355	197-285	.691	112	309	421	32.4	211	-	158	167	47	76	865	66.5									

BIG TEN TEAM STATS

TEAM STATISTICS	PSU	OPP
SCORING	834	865
Points per game	64.2	66.5
Scoring margin	-2.4	-
FIELD GOALS-ATT	297-700	295-673
Field goal pct	.424	.438
3 POINT FG-ATT	85-253	78-220
3-point FG pct	.336	.355
3-pt FG made per game	6.5	6.0
FREE THROWS-ATT	155-222	197-285
Free throw pct	.698	.691
F-Throws made per game	11.9	15.2
REBOUNDS	416	421
Rebounds per game	32.0	32.4
Rebounding margin	-0.4	-
ASSISTS	129	158
Assists per game	9.9	12.2
TURNOVERS	163	167
Turnovers per game	12.5	12.8
Turnover margin	+0.3	-
Assist/turnover ratio	0.8	0.9
STEALS	77	76
Steals per game	5.9	5.8
BLOCKS	36	47
Blocks per game	2.8	3.6
ATTENDANCE	50209	98760
Home games-Avg/Game	6-8368	7-14109
Neutral site-Avg/Game	-	0-0

Score by Periods	1st	2nd	OT	Totals
Penn State	387	437	10	834
Opponents	396	452	17	865

GAME-BY-GAME STARTERS

DATE	OPPONENT	G	G	F/G	F	F/C	RECORD W/
11/14	Morgan State	Garner	Newbill	Taylor	Travis	Jack	1-0
11/16	Fordham	Garner	Newbill	Taylor	Travis	Jack	2-0
11/20	vs Charlotte	Garner	Newbill	Taylor	Travis	Jack	2-1
11/21	vs Cornell	Garner	Newbill	Taylor	Travis	Jack	3-1
11/23	vs Southern Cal	Garner	Newbill	Taylor	Travis	Jack	4-1
11/25	Akron	Garner	Newbill	Taylor	Travis	Jack	5-1
11/28	at Bucknell	Garner	Newbill	Taylor	Travis	Jack	6-1
12/3	Virginia Tech	Garner	Newbill	Taylor	Travis	Dickerson	1-0
12/6	at Marshall	Garner	Newbill	Taylor	Travis	Dickerson	2-0
12/10	Duquesne	Garner	Newbill	Taylor	Travis	Dickerson	3-0
12/14	Geo. Washington	Garner	Newbill	Taylor	Travis	Dickerson	4-0
12/20	Drexel	Garner	Newbill	Taylor	Travis	Dickerson	5-0
12/22	Dartmouth	Garner	Newbill	Taylor	Travis	Dickerson	6-0
12/31	at Wisconsin	Garner	Newbill	Taylor	Travis	Dickerson	6-1
1/3	at Rutgers	Garner	Newbill	Thorpe	Taylor	Dickerson	0-1
1/6	Michigan	Garner	Newbill	Taylor	Travis	Dickerson	6-2
1/13	at Indiana	Garner	Newbill	Taylor	Travis	Jack	6-2
1/17	Purdue	Garner	Newbill	Taylor	Travis	Jack	6-3
1/21	at Michigan St.	Garner	Newbill	Thorpe	Travis	Taylor	0-1
1/24	Rutgers	Garner	Newbill	Thorpe	Travis	Taylor	1-1
1/28	Minnesota	Garner	Newbill	Thorpe	Travis	Jack	1-0
1/31	at Illinois	Garner	Newbill	Thorpe	Travis	Jack	1-1
2/4	at Maryland	Garner	Newbill	Thorpe	Travis	Jack	1-2
2/7	Nebraska	Garner	Newbill	Thorpe	Taylor	Dickerson	1-1
2/11	at Ohio St.	Garner	Newbill	Thorpe	Taylor	Dickerson	1-2
2/14	Maryland	Garner	Newbill	Thorpe	Taylor	Dickerson	1-3
2/18	Wisconsin						
2/21	at N'western						
2/28	Iowa						
3/4	Ohio St.						
3/8	at Minnesota						

Bold indicates new lineup combination

SEASON HIGHS & LOWS

PENN STATE TOTALS

HIGHS

POINTS	97	vs Charlotte (11/20/14)
FG MADE	32	vs Charlotte (11/20/14)
FG ATTEMPTS	82	vs Charlotte (11/20/14)
FG PCT.	.556 (30-54)	at Bucknell (11/28/14)
3FG MADE	11	vs Charlotte (11/20/14)
3FG ATTEMPTS	34	vs Charlotte (11/20/14)
3FG PCT.	.533 (8-15)	at Bucknell (11/28/14)
FT MADE	22	vs Charlotte (11/20/14)
FT ATTEMPTS	32	at Marshall (12/6/14)
FT PCT.	1.00 (9-9)	GEO. WASHINGTON (12/14/14)
	.842 (16-19)	at Illinois (1/31/15)
REBOUNDS	47	VIRGINIA TECH (12/3/14)
ASSISTS	18	RUTGERS (1/24/15)
STEALS	10	MINNESOTA (1/28/15)
BLOCKS	11	GEO. WASHINGTON (12/14/14)
TURNOVERS	19	at Illinois (1/31/15)
FOULS	34	vs Charlotte (11/20/14)

LOWS

POINTS	46	at Rutgers (1/3/15)
FG MADE	15	at Rutgers (1/3/15)
FG ATTEMPTS	44	NEBRASKA (2/7/15)
FG PCT.	.288 (15-52)	at Rutgers (1/3/15)
3FG MADE	4	at Illinois (1/31/15)
	4	at Indiana (1/13/15)
	4	DUQUESNE (12/10/14)
	4	VIRGINIA TECH (12/3/14)
3FG ATTEMPTS	12	at Wisconsin (12/31/14)
3FG PCT.	.167 (4-24)	at Indiana (1/13/15)
	.167 (4-24)	VIRGINIA TECH (12/3/14)
FT MADE	6	vs USC (11/23/14)
FT ATTEMPTS	9	GEO. WASHINGTON (12/14/14)
FT PCT.	.567 (17-30)	VIRGINIA TECH (12/3/14)
REBOUNDS	22	at Wisconsin (12/31/14)
ASSISTS	4	at Illinois (1/31/15)
	4	VIRGINIA TECH (12/3/14)
STEALS	1	at Ohio State (2/11/15)
BLOCKS	0	at Michigan State (1/21/15)
	0	at Wisconsin (12/31/14)
TURNOVERS	7	MARYLAND (2/14/15)
FOULS	12	MINNESOTA (1/28/15)

PLAYER HIGHS

POINTS	37	Newbill, D.J. vs. Purdue (1/17/15)
FG MADE	14	Newbill, D.J. vs Charlotte (11/20/14)
FG ATTEMPTS	33	Newbill, D.J. vs Charlotte (11/20/14)
FG PCT (min 5)	.857 (7-8)	Travis, Ross at Indiana (1/13/15)
	.857 (6-7)	Travis, Ross at Bucknell (11/28/14)
3FG MADE	4, 8x, last ...	Johnson, John vs Michigan (1/6/15)
3FG ATTEMPTS	11	Taylor, Brandon vs Akron (11/25/14)
	11	Newbill, D.J. vs Charlotte (11/20/14)
3FG PCT (min 2)	1.000 (3-3)	Taylor, Brandon (1/17/15)
	1.000 (2-2)	Banks, Payton vs Purdue (1/17/15)
	.800 (4-5)	Newbill, D.J. vs Cornell (11/21/14)
FT MADE	12	Newbill, D.J. vs Akron (11/25/14)
FT ATTEMPTS	15	Newbill, D.J. vs Akron (11/25/14)
FT PCT (min 5)	1.000 (9-9)	Newbill, D.J. vs Geo. Wash. (12/14/14)
	1.000 (7-7)	Garner, Shep vs Charlotte (11/20/14)
	1.000 (5-5)	Newbill, D.J. vs Rutgers (1/24/15)
REBOUNDS	12	Travis, Ross (1/17/15)
ASSISTS	6	Newbill, D.J. at Indiana (1/13/15)
	5	Thorpe, Geno vs Rutgers (1/24/15)
	5	Newbill, D.J. vs Akron (11/25/14)
	5	Newbill, D.J. vs Fordham (11/16/14)
STEALS	4	Newbill, D.J. vs Cornell (11/21/14)
BLOCKS	6	Dickerson, Jordan vs. Geo. Wash. (12/14/14)
TURNOVERS	5	Newbill, D.J. at Michigan State (1/21/15)
MINUTES	50	Newbill, D.J. vs Charlotte (11/20/14)

OPPONENT TOTALS

HIGHS

POINTS	106	vs Charlotte (11/20/14)
FG MADE	32	vs Charlotte (11/20/14)
FG ATTEMPTS	66	vs USC (11/23/14)
FG PCT.	.638 (30-47)	at Wisconsin (12/31/14)
3FG MADE	10	PURDUE (1/17/15)
	10	at Bucknell (11/28/14)
3FG ATTEMPTS	27	FORDHAM (11/16/14)
3FG PCT.	.625 (10-16)	at Bucknell (11/28/14)
FT MADE	33	vs Charlotte (11/20/14)
FT ATTEMPTS	46	vs Charlotte (11/20/14)
FT PCT.	.955 (21-22)	vs Cornell (11/21/14)
REBOUNDS	51	vs USC (11/23/14)
ASSISTS	18	PURDUE (1/17/15)
STEALS	12	NEBRASKA (2/7/15)
	12	at Illinois (1/31/15)
BLOCKS	6	GEO. WASHINGTON (12/14/14)
	6	AKRON (11/25/14)
	6	FORDHAM (11/16/14)
TURNOVERS	17	FORDHAM (11/16/14)
FOULS	24	at Bucknell (11/28/14)
	24	vs Charlotte (11/20/14)

LOWS

POINTS	43	NEBRASKA (2/7/15)
FG MADE	15	NEBRASKA (2/7/15)
	15	at Rutgers (1/3/15)
FG ATTEMPTS	45	MICHIGAN (1/6/15)
FG PCT.	.273 (18-66)	vs USC (11/23/14)
3FG MADE	0	GEO. WASHINGTON (12/14/14)
3FG ATTEMPTS	8	GEO. WASHINGTON (12/14/14)
3FG PCT.	.000 (0-8)	GEO. WASHINGTON (12/14/14)
FT MADE	4	VIRGINIA TECH (12/3/14)
FT ATTEMPTS	8	MINNESOTA (1/28/15)
FT PCT.	.286 (4-14)	VIRGINIA TECH (12/3/14)
REBOUNDS	25	at Wisconsin (12/31/14)
ASSISTS	6	at Rutgers (1/3/15)
STEALS	1	at Rutgers (1/3/15)
BLOCKS	1	NEBRASKA (2/7/15)
	1	at Indiana (1/13/15)
	1	MICHIGAN (1/6/15)
	1	vs Drexel (12/20/14)
	1	DUQUESNE (12/10/14)
	1	VIRGINIA TECH (12/3/14)
	1	vs Charlotte (11/20/14)
TURNOVERS	8	VIRGINIA TECH (12/3/14)
FOULS	12	at Maryland (1/4/15)

PLAYER HIGHS

POINTS	27	Hill, Malcolm at Illinois (1/31/15)
FG MADE	10	Hill, Malcolm at Illinois (1/31/15)
FG ATTEMPTS	15	Robotham, Noah vs Akron (11/25/14)
	15	Reinhardt, Katin vs USC (11/23/14)
	15	Thorne Jr., Mike vs Charlotte (11/20/14)
FG PCT (min 5)	.857 (6-7)	Graham, Jon at Maryland (1/4/15)
	.800 (8-10)	Wells, Dez at Maryland (1/4/15)
3FG MADE	6	Stephens, Kendall vs Purdue (1/17/15)
3FG ATTEMPTS	12	Stephens, Kendall vs Purdue (1/17/15)
	12	Lee, Damion vs Drexel (12/20/14)
3FG PCT. (min 2)	1.000 (2-2)	Dawkins, Aubrey vs Michigan (1/6/15)
	1.000 (2-2)	LeVert, Caris vs Michigan (1/6/15)
	1.000 (2-2)	Jackson, Traevon at Wisconsin (12/31/14)
	1.000 (2-2)	Manning, Tamron at Marshall (12/6/14)
FT MADE	12	Trimble, Melo vs Maryland (2/14/15)
	12	Cancer, Galal vs Cornell (11/21/14)
FT ATTEMPTS	12	Trimble, Melo vs Maryland (2/14/15)
	12	Cancer, Galal vs Cornell (11/21/14)
	12	Thorne Jr., Mike vs Charlotte (11/20/14)
FT PCT (min 5)	1.000 (12-12)	Trimble, Melo vs Maryland (2/14/15)
	1.000 (12-12)	Cancer, Galal vs Cornell (11/21/14)
	1.000 (11-11)	Ogbueze, Braxton vs Charlotte (11/20/14)
	1.000 (7-7)	Walton Jr., Derrick vs Michigan (1/6/15)
	1.000 (6-6)	Robinson, Stanford at Indiana (1/13/15)
	1.000 (6-6)	Daniels, Bishop at Rutgers (1/3/15)
	1.000 (6-6)	Jackson, Traevon at Wisconsin (12/31/14)
	1.000 (5-5)	Garino, Patricio vs. Geo. Wash. (12/14/14)
	1.000 (5-5)	Hatter, Robert vs Cornell (11/21/14)
	1.000 (5-5)	Benkovic, Ivan vs Charlotte (11/20/14)
REBOUNDS	16	Thorne Jr., Mike vs Charlotte (11/20/14)
ASSISTS	8	Trimble, Melo at Maryland (2/4/15)
STEALS	5	Nunn, Kendrick at Illinois (1/31/15)
	5	Pretlow, Donte vs Morgan State (11/14/14)
BLOCKS	4	Larsen, Kevin vs. Geo. Wash. (12/14/14)
TURNOVERS	7	Hammons, A.J. vs Purdue (1/17/15)

CHARTING PSU

SPECIALTY STATS

Opponent	T/O	POINTS OFF...				Ties	Leads	WL	Score	Leads overcome
		2ndCh	Paint	FastB	Bench					
Morgan State	17	5	26	9	21	2	1	W	61-48	trailed by 8 1st-11:12
Fordham	17	6	28	10	24	1	2	W	73-54	trailed by 5 1st-16:22
vs Charlotte	15	15	28	8	19	3	4	L	97-106	lost 5 1st-12:32
vs Cornell	10	17	30	4	24	6	2	W	72-71	trailed by 13 1st-05:11
vs USC	14	10	28	4	9	1	5	W	63-61	trailed by 6 2nd-10:30
Akron	7	6	30	15	20	2	2	W	78-72	trailed by 14 1st-06:30
at Bucknell	15	11	30	2	21	0	0	W	88-80	did not trail
Virginia Tech	8	16	30	0	15	2	2	W	61-58	trailed by 8 2nd-11:39
at Marshall	11	12	28	6	32	2	2	W	73-69	trailed by 6 1st-16:19
Duquesne	12	11	26	4	35	2	4	W	64-62	trailed by 4 1st-18:49
George Washington	9	8	26	6	13	1	3	W	64-51	trailed by 7 1st-14:57
Drexel	16	4	30	4	22	0	1	W	73-68	trailed by 2 1st-19:08
Dartmouth	17	9	24	10	31	1	1	W	69-49	trailed by 2 1st-15:48
at Wisconsin	10	12	34	4	24	2	4	L	72-89	lost 3 1st-08:59
at Rutgers	16	6	18	4	12	0	0	L	46-50	never led
Michigan	11	5	24	6	33	2	1	L	64-73	lost 4 1st-07:17
at Indiana	11	15	46	13	12	2	3	L	73-76	lost 4 1st-18:47
vs Purdue	19	10	28	8	14	5	5	L	77-84 (ot)	lost 9 1st - 00:40
at Michigan State	15	5	16	4	12	7	0	L	60-66	never led
Rutgers	21	14	28	15	14	2	2	W	79-51	trailed by 6 1st-17:07
Minnesota	23	15	28	8	27	2	5	W	63-58	trailed by 3 1st-14:11
at Illinois	9	9	26	4	18	6	8	L	58-60	lost 3 2nd-10:37
at Maryland	13	7	22	4	19	6	6	L	58-64	lost 4 1st-10:10
Nebraska	13	6	18	15	9	1	2	W	56-43	trailed by 3 1st-15:43
at Ohio State	7	8	20	4	18	0	0	L	55-75	never led
Maryland	14	9	18	2	13	2	2	L	76-73	lost 7 1st-7:06
Totals	350	251	690	173	511	60	67			
Average/Game	13.5	9.7	26.5	6.7	19.7	2.3	2.6			
Opponent	394	260	664	147	489	49	61			
Average/Game	15.2	10.0	25.5	5.7	18.8	1.9	2.3			

POINT DIFFERENTIAL

MARGIN	W	L
1	1	--
2	2	1
3	1	2
4	1	1
5	2	--
6	1	2
7	-	1
8	1	--
9	--	2
13	3	--
17	-	1
19	1	--
20	1	1
28	1	--

BENCH SCORING

TEAM	PSU	OPP
Morgan State	21	16
Fordham	24	12
vs Charlotte	19	34
vs Cornell	24	11
vs USC	9	15
Akron	20	19
at Bucknell	21	20
Virginia Tech	15	30
at Marshall	32	37
Duquesne	35	33
George Washington	13	6
vs Drexel	22	23
Dartmouth	31	11
at Wisconsin	24	9
at Rutgers	12	13
Michigan	33	18
at Indiana	12	15
Purdue	14	28
at Michigan State	12	22
Rutgers	14	17
Minnesota	27	18
at Illinois	18	17
at Maryland	19	23
Nebraska	9	13
at Ohio State	18	18
Maryland	13	11
Penn State bench leads:	9-4	
Opponent bench leads:	6-6	
Benches are tied:	0-1	

THE LAST TIME PENN STATE ...

TEAM WON/LOST

BEAT TOP 25 TEAM	2/27/14 vs. No. 22 Ohio State (65-63)
BEAT TOP 25 TEAM ROAD	1/29/14 at No. 24 Ohio State (71-70(ot))
BEAT TOP 10 TEAM	2/1/09 at No. 9 Michigan State (72-68)
BEAT TOP 5 TEAM	2/27/13 vs. No. 4 Michigan (84-78)
BEAT A BIG TEN TEAM by 20+	1/24/15 vs. Rutgers (28, 79-51)
WON IN OVERTIME	1/29/14 at No. 24 Ohio State (71-70(ot))
LOST IN OVERTIME	1/17/15 vs Purdue (84-77 (ot))
PLAYED DOUBLE OVERTIME	11/20/14 vs. Charlotte (L, 106-97 (2ot))
CAME FROM 10+DOWN TO WIN	11/25/14 vs Akron (78-72) (-14)
WON BIG TEN ROAD	3/6/14 at Northwestern (59-32)
WON TOP 25 BIG TEN ROAD	1/29/14 at No. 24 Ohio State (71-70(ot))
WON NON-CONFERENCE ROAD	12/6/14 at Marshall (73-69)
WON NON-CONFERENCE NEUTRAL	11/23/14 vs. Southern California (63-61), Charleston Classic
LOST BIG TEN AT HOME	2/14/15 vs. Maryland (76-73)
LOST NON-CONFERENCE AT BJC	11/13/14 vs. Bucknell (90-80)
LOST NON-CONFERENCE AT HOME	12/14/13 vs. Princeton (71-69(ot)) - at Rec Hall

TEAM SCORING

SCORED 100+	12/19/09 vs. Gardner-Webb (104)
ALLOWED 100+	11/20/14 vs. Charlotte (106)
SCORED 90+	11/20/14 vs. Charlotte (97)
ALLOWED 90+	11/20/14 vs. Charlotte (106)
SCORED 80+	11/28/14 at Bucknell (88)
SCORED 80+ IN BIG TEN	2/27/13 vs. No. 4 Michigan (84)
CONSECUTIVE GAMES SCORING 80+	3, 11/24 vs. Longwood (93), 11/26 vs. Monmouth (84), 11/29 vs. St. John's (89)
SCORED UNDER 50	1/3/15 at Rutgers (46)
SCORED UNDER 40	3/11/11 at BTT v. Wisconsin (36)
SCORED 60+ IN A HALF	12/19/09 vs. Gardner-Webb (60 2nd)
SCORED 50+ IN A HALF	12/22/13 vs Mount St. Mary's (55, 2nd half)
BENCH SCORED 50+	12/7/05 vs. UMKC (50)
OPP SCORED 45 OR LESS	3/6/14 at Northwestern (32)
CONSECUTIVE OPP BELOW 45	2009 at Temple (45) & UMBC (42)
OPP SCORED 40 OR LESS	3/6/14 at Northwestern (32)
CONSECUTIVE OPP BELOW 40	2007 vs. Princeton (38) & Denver (39)
OPP SCORED 10 OR LESS IN HALF	12/15/07 Denver (10)
OPP SCORED 15 OR LESS IN HALF	2/11/15 Nebraska (13)

NOTING THE BJC

(arena records: page 155 of team guide)

RECORD IN BJC:

183-112 (18th Season) (62%) (294 games)
OPENED: Jan. 11, 1996 vs. Minnesota (W, 76-51)
CAPACITY: 15,261
MOST CONTESTS IN A SEASON: 20 (2008-09)
100TH WIN: 56-55 over Hartford, Dec. 6, 2006
LONGEST WIN STREAK: 14; 1/11/96 - 12/27/97
SEASON HOME WINS RECORD: 17-3 (2008-09)
SEASON BEST START: 8-0, 2007-08 & 1996
TOP SEASON WIN MARKS:
 17-3 (2008-09); 13-4 (2007-08);
 13-4 (1999-2000); 13-5 (2010-11);
 12-2 (1997-98);
TOP SEASON WIN PERCENTAGES:
 100.0, 8-0 (1996)
 .862, 17-3 (2008-09)
 .857, 12-2 (1997-98)

TOP 10 CROWDS:

1. 15,472 vs. Purdue, 2/1/1997
2. 15,464 vs. Indiana, 1/26/1997
3. 15,455 vs. Ohio State, 3/1/1999
4. 15,435 vs. Ohio State, 2/27/1999
5. 15,420 vs. Indiana, 1/8/2000
6. 15,403 vs. No. 1 Ohio State 3/1/2011
7. 15,389 vs. Northwestern, 2/15/1997
8. 15,377 vs. Michigan State, 2/24/2001
9. 15,355 vs. Indiana, 1/31/1999
10. 15,232 vs. Indiana, 2/3/2001

TEAM SHOOTING

SHOT 60%+ FG	11/25/09 vs. Sacred Heart (63.8%)
SHOT 60%+ FG IN BIG TEN	1/3/06 vs Northwestern (64.0%)
SHOT 50%+ FG IN BIG TEN	1/24/15 vs. Rutgers (29-57, 50.9%)
SHOT 70% IN HALF	12/30/06 vs. VMI (26-37, 70.3%)
SHOT UNDER 30%	1/3/15 at Rutgers (15-52, 28.8%)
SHOT 70%+ FROM 3PT	12/28/05 vs. St. Francis (9-12, 75.0%)
SHOT 60%+ FROM 3PT	11/28/10 vs. Furman (12-19, 63.2%)
SHOT 50%+ FROM 3PT	11/28/14 at Bucknell (8-15, 53.3%)
SHOT 95%+ FROM FT	3/13/11 vs Ohio State (9-9, 100%)
SHOT 85%+ FROM FT	3/13/14 vs. Minnesota (13-14, 92.9%)
SHOT 50% OR LESS FT	1/3/12 at Wisconsin (0-1, 0.0%)
OPP SHOT 60%+ FG	12/31/14 at Wisconsin (63.8%)
OPP SHOT BELOW 30% FG	11/16/14 vs. Fordham (29.3%)
OPP SHOT 0.0% 3FG	12/14/14 vs. George Washington (0-8)

TEAM REBOUNDING

50+ REBOUNDS	12/29/12 vs. Duquesne (50)
45+ REBOUNDS	12/3/14 vs. Virginia Tech (47)
20+ OFFENSIVE REBS	12/7/11 vs. Lafayette (20)
20 OR LESS REBOUNDS	2/29/12 at Purdue (17)
OPP LESS THAN 20 REBS	1/19/11 vs. Purdue (19)

TEAM STEALS, ASSISTS, TURNOVERS, BLOCKS

15+ STEALS	11/12/11 vs. Hartford (15)
10+ STEALS	1/28/15 vs. Minnesota (10)
30+ ASSISTS	12/30/06 vs. VMI (36)
20+ ASSISTS	12/7/13, vs. Marshall (20)
5 OR FEWER TURNOVERS	11/29/13 vs. St. John's (4), 1/23/14 vs. Nebraska (5)
20 + TURNOVERS	12/10/11 at Duquesne (23)
OPP 25 + TURNOVERS	11/12/11 vs. Hartford (26)
10+ BLOCKS	12/11/13 at Duquesne (13)
10 PLAYERS 10+ MINUTES	12/19/09 vs. Gardner-Webb (10)

INDIVIDUAL SCORING

PLAYER 40+ POINTS	Jesse Arnelle (40) vs. Temple, 1/29/1955
PLAYER 35+ POINTS	D.J. Newbill (37) vs. Purdue, 1/17/2015 (BJC Record)
PLAYER 30+ POINTS	D.J. Newbill (35) vs. Charlotte, 11/20/14
3 PLAYERS 20+ POINTS	Claxton, Cornley, Hassell vs. VMI, 12/30/06
2 PLAYERS 20+ POINTS	Tim Frazier (24), D.J. Newbill (24) vs. Princeton (12/14/13)
6+ PLAYERS 10+ POINTS	1/13/15 at Indiana (6)
5+ PLAYERS 10+ POINTS	1/13/15 at Indiana (6) 12/22/13 vs. Mount St. Mary's (5)

INDIVIDUAL, MISC.

PLAYER 20+ REBOUNDS	A. Johnson (20) vs. Sacred Heart, 11/27/04
PLAYER 15+ REBOUNDS	Geary Claxton (15) atPurdue, 2/18/06
PLAYER 10+ ASSISTS	Tim Frazier (13) at Duquesne, 12/11/13
PLAYER 5+ STEALS	Jermaine Marshall (5) vs. UNH, 12/23/12
PLAYER 5+ BLOCKS	Jordan Dickerson (5) at Ohio State (1/29/14)
PLAYER 6+ THREES	Talor Battle (6) atMichigan State (2/1/09)

BOX SCORES

Game 1: Penn State 61, Morgan State 48

Nov. 14, 2014 @ Bryce Jordan Center, University Park, Pa.

Morgan State 48 • 0-1

#	Player	Total			3-Pr			Rebounds			PF	TP	A	TO	Blk	Stk	Min
		FG	FGA	FT	FTA	Off	Def	Off	Def								
34	BLOSSOM, Cedric	1	3-10	0-0	4-4	1	5	6	2	10	0	0	2	0	0	33	
50	SMITH, Zach	1	2-2	0-0	2-2	2	2	4	3	6	0	2	2	0	0	16	
01	PRETLOW, Donte	1	1-0	0-0	2-0	1	3	1	2	3	5	0	0	0	0	32	
03	SIMPSON, Rasean	1	2-5	1-3	0-1	0	1	1	4	5	1	1	0	0	1	21	
22	BOZEMAN, Blake	1	3-13	0-6	3-4	1	3	4	0	9	2	1	0	1	0	35	
06	CORNISH, Cliff	0	0-5	0-0	0	3	4	2	0	0	1	0	0	0	0	1	
05	CHAMBERS, Conrad	0	2-3	1-1	0-0	0	0	0	0	0	5	1	0	0	0	5	
10	MATEY, Emmanuel	0	0-0	0-0	0	0	0	0	0	0	0	0	0	0	0	3	
11	VAUGHAN JR., Clive	0	2-2	0-0	0	0	0	0	0	0	0	0	0	0	0	7	
12	REDMOND, Jamar	0	2-4	1-3	0-0	1	1	0	5	0	0	0	0	0	0	8	
21	THOMAS, Kyle	1	1-3	0-1	0-0	2	3	1	2	1	0	0	0	0	0	12	
33	CURTIS, Jeremiah	0	1-1	0-0	0	1	1	0	0	1	0	0	0	0	0	10	
42	OMOGBEHIN, Jordan	2	2-2	0-0	0	1	1	3	4	0	0	1	0	0	0	15	
Team						5	3	8		2						7	
Totals		18-58	3-18	9-12	15	21	36	17	48	7	14	4	8	200		200	

FG % 1st Half: 10-36 27.8% 2nd Half: 8-22 36.4% Game: 18-58 31.0%
 3FG % 1st Half: 1-9 11.1% 2nd Half: 2-9 22.2% Game: 3-18 16.7%
 FT % 1st Half: 4-4 100.0% 2nd Half: 5-8 62.5% Game: 9-12 75.0%

Penn State 61 • 1-0

#	Player	Total			3-Pr			Rebounds			PF	TP	A	TO	Blk	Stk	Min
		FG	FGA	FT	FTA	Off	Def	Off	Def								
05	Jack, Donovan	1	1-4	0-0	1-2	1	3	4	3	1	3	1	2	1	0	17	
40	Taylor, Brandon	1	2-10	0-3	0-0	3	6	9	4	1	1	1	0	0	0	31	
13	Travis, Ross	1	1-0	0-0	0-5	4	1	5	0	2	1	1	0	0	0	22	
02	Newbill, D.J.	1	4-10	2-3	7-8	1	6	7	1	17	3	4	0	0	0	36	
23	Garner, Shep	1	6-9	2-5	0-0	0	2	2	1	14	2	3	0	1	0	29	
01	Johnson, John	1	1-0	0-0	4-4	0	2	2	1	6	1	2	0	0	0	23	
11	Thorpe, Geno	1	4-7	1-2	2-2	2	2	4	1	11	0	1	0	0	0	19	
32	Dickerson, Jordan	0	2-3	0-0	0-1	0	2	3	4	1	2	2	0	0	0	15	
34	Wisniewski, Alan	0	0-0	0-0	0	0	0	0	0	0	0	0	0	0	0	4	
44	Moore, Julian	0	0-0	0-0	0-1	1	3	4	0	1	0	1	0	0	0	8	
Team						3	3	8								3	
Totals		21-48	5-13	14-23	12	26	40	17	61	10	18	4	5	200		200	

FG % 1st Half: 10-24 41.7% 2nd Half: 11-24 45.8% Game: 21-48 43.8%
 3FG % 1st Half: 1-7 14.3% 2nd Half: 4-6 66.7% Game: 5-13 38.5%
 FT % 1st Half: 10-14 71.4% 2nd Half: 4-9 44.4% Game: 14-23 60.9%

Officials: Pat Driscoll, Bill Ek, Brett Gearhart
 Technical Fouls: Morgan State-None, Penn State-None.
 Attendance: 7402

Score by periods	1st	2nd	Total
Morgan State	25	23	48
Penn State	31	30	61

Lead FG - MST 02:02-06, PSU 2nd 01:57.
 Largest lead - MST by 8, PSU by 11, PSU by 16 2nd 01:31.
 MST led for 07:58, PSU led for 26:56. Game was tied for 05:56.

Game 2: Penn State 73, Fordham 54

Nov. 16, 2014 @ Bryce Jordan Center, University Park, Pa.

Fordham 54 • 1-1

#	Player	Total			3-Pr			Rebounds			PF	TP	A	TO	Blk	Stk	Min
		FG	FGA	FT	FTA	Off	Def	Off	Def								
30	RHOOMES, Ryan	1	3-6	0-0	2-2	3	5	8	3	8	0	0	3	3	0	32	
43	FELDER, Chris	1	3-6	1-2	3-6	4	4	8	2	10	2	1	0	0	0	31	
03	ZARKOVIC, Nemanja	1	3-9	2-3	6-8	1	2	1	14	2	2	0	1	0	0	32	
04	PASCALL, Eric	1	3-10	1-5	0-0	1	0	1	5	7	0	4	0	0	0	19	
34	SMITH, Bryan	1	1-5	1-4	0-0	1	5	6	4	3	3	1	1	0	0	28	
00	ANDERSON, Antwone	0	0-0	0-0	0	0	0	0	1	1	0	4	0	0	0	5	
01	THOMAS, Mandell	1	3-12	2-7	0-1	1	4	5	3	8	1	1	0	0	0	27	
10	SEVERE, Jon	0	0-5	0-3	0-0	0	0	0	0	0	0	3	0	0	0	11	
44	SUAREZ, Manny	1	1-5	1-3	0-0	0	0	0	4	3	0	2	0	0	0	8	
35	BATTEEASTON, Dekeb	0	0-0	0-0	0	0	0	0	2	2	0	0	0	0	0	7	
Team						2	1	3								1	
Totals		17-58	8-27	12-19	14	23	37	23	54	9	17	6	8	200		200	

FG % 1st Half: 6-30 20.0% 2nd Half: 11-28 39.3% Game: 17-58 29.3%
 3FG % 1st Half: 3-13 23.1% 2nd Half: 5-14 35.7% Game: 9-27 33.0%
 FT % 1st Half: 6-8 75.0% 2nd Half: 6-11 54.5% Game: 12-19 63.2%

Penn State 73 • 2-0

#	Player	Total			3-Pr			Rebounds			PF	TP	A	TO	Blk	Stk	Min
		FG	FGA	FT	FTA	Off	Def	Off	Def								
05	Jack, Donovan	1	0-0	0-0	0	4	4	2	0	0	0	1	0	0	0	19	
21	CLAYTON, Willie	1	5-6	1-2	0-0	0	6	6	3	11	1	3	0	0	0	21	
43	Travis, Ross	1	4-5	0-0	1-1	3	3	3	8	1	4	0	2	0	0	22	
02	Newbill, D.J.	1	7-15	2-4	2-2	1	2	3	1	18	5	1	0	1	0	32	
33	Garner, Shep	1	4-8	4-8	0-0	1	1	2	12	2	2	0	0	0	0	23	
00	Banks, Rayton	0	0-0	0-0	1-2	0	0	0	1	0	0	0	0	0	0	6	
01	Johnson, John	1	2-8	0-2	7-11	0	2	2	0	11	3	1	0	0	0	25	
03	Foster, Devin	0	0-0	0-0	0	0	0	0	0	0	0	0	0	0	0	0	
11	Thorpe, Geno	1	1-5	0-2	2-2	2	3	4	1	3	0	2	0	0	0	16	
21	Washington, Isahai	0	0-0	0-0	1-2	0	0	0	1	0	0	0	0	0	0	3	
32	Dickerson, Jordan	0	0-0	0-0	3-4	1	2	3	4	3	0	0	0	0	0	13	
34	Wisniewski, Alan	0	0-0	0-0	0	0	0	0	0	0	0	0	0	0	0	2	
44	Moore, Julian	0	2-3	0-0	0-1	2	2	0	4	0	0	1	0	0	0	15	
Team						2	5	5								5	
Totals		25-53	7-18	16-25	9	31	40	18	73	13	14	2	7	200		200	

FG % 1st Half: 12-28 42.9% 2nd Half: 13-25 52.0% Game: 25-53 47.2%
 3FG % 1st Half: 4-10 40.0% 2nd Half: 3-8 37.5% Game: 7-18 38.9%
 FT % 1st Half: 10-14 71.4% 2nd Half: 6-11 54.5% Game: 16-25 64.0%

Officials: Lamont Simpson, Kelly Pfeiffer, Rob Riley
 Technical Fouls: Fordham-None, Penn State-None.
 Attendance: 8607

Score by periods	1st	2nd	Total
Fordham	21	33	54
Penn State	38	35	73

Lead FG - PSU 07:02-06, CHA 07:00-19.
 Largest lead - PSU by 9, CHA by 17 2nd 11:48.
 PSU led for 04:16, CHA led for 43:08. Game was tied for 02:36.

Game 3: Charlotte 106, Penn State (97)

Nov. 20, 2014 @ Charleston Classic, TD Arena (Charleston, S.C.)

Penn State 97 • 2-1

#	Player	Total			3-Pr			Rebounds			PF	TP	A	TO	Blk	Stk	Min
		FG	FGA	FT	FTA	Off	Def	Off	Def								
05	Jack, Donovan	1	2-5	0-0	0-1	2	2	4	4	0	0	1	0	0	0	10	
10	Taylor, Brandon	1	6-15	4-10	3-5	1	8	9	5	19	0	1	1	0	0	40	
43	Travis, Ross	1	3-7	0-1	0-0	5	4	9	5	6	4	3	0	0	0	20	
02	Newbill, D.J.	1	14-33	4-11	3-5	2	6	8	4	35	1	2	0	0	0	50	
33	Garner, Shep	1	3-11	1-6	7-7	0	3	3	4	14	1	2	0	0	0	39	
00	Banks, Payton	0	1-1	0-0	0	1	1	0	0	0	0	0	0	0	0	1	
01	Johnson, John	1	1-4	1-2	9-10	0	1	1	2	3	4	3	0	0	0	19	
11	Thorpe, Geno	1	2-4	0-0	0-0	1	2	3	4	2	0	0	0	0	0	9	
32	Dickerson, Jordan	0	0-0	0-0	0	0	0	0	0	0	0	0	0	0	0	0	
34	Wisniewski, Alan	0	0-0	0-0	0	0	0	0	0	0	0	0	0	0	0	6	
44	Moore, Julian	0	0-0	0-0	0	0	0	0	0	0	0	0	0	0	0	4	
Team						3	1	4								4	
Totals		32-82	11-34	22-28	17	29	46	34	97	13	12	2	8	250		250	

BOX SCORES

Game 4: Penn State 72, Cornell 71

Nov. 21, 2014 @ Charleston Classic, TD Arena (Charleston, S.C.)

Penn State 72 • 3-1

#	Player	Total		3-Ptr		Rebounds		PF	TP	A	T	Bk	Stl	Min
		FG	FGA	FG	FGA	Off	Def							
05	Jack, Donovan	0-1	0-0	0-0	0	3	3	0	1	0	1	1	20	
10	Taylor, Brandon	4-9	0-0	0-0	1	5	4	8	0	1	2	0	24	
43	Travis, Ross	2-5	0-2	0-3	5	4	9	2	4	1	2	0	30	
02	Newbill, D.J.	9-16	4-5	4-4	2	4	6	3	26	2	2	0	4	39
33	Garner, Shep	4-7	2-3	0-0	0	0	0	0	2	0	0	2	19	
00	Banks, Payton	0-1	0-1	0-0	0	0	0	0	0	0	0	0	4	
01	Johnson, John	6-9	1-3	4-4	0	3	3	17	1	0	0	0	25	
13	Thorpe, Geno	1-5	0-3	4-4	2	1	3	1	6	2	2	1	28	
32	Dickerson, Jordan	0-3	0-0	1-2	1	2	1	1	0	1	0	0	10	
44	Moore, Julian	0-1	0-0	0-0	0	0	0	0	0	0	0	0	1	
	Team				2	3	5							
	Totals	26-57	7-21	13-17	13	24	37	17	72	7	12	4	9	200

FG % 1st Half: 9-29 31.0% 2nd half: 17-28 60.7% Game: 26-57 45.6%
 3FG % 1st Half: 3-12 25.0% 2nd half: 4-9 44.4% Game: 7-21 33.3%
 FT % 1st Half: 7-9 77.8% 2nd half: 6-8 75.0% Game: 13-17 76.5%

Cornell 71 • 2-3

#	Player	Total		3-Ptr		Rebounds		PF	TP	A	T	Bk	Stl	Min
		FG	FGA	FG	FGA	Off	Def							
00	Ounorah, David	0-1	0-0	0-0	0	5	4	0	0	0	1	0	20	
32	Miller, Shonn	7-12	1-3	0-0	1	3	2	15	0	3	2	2	34	
03	Miller, Robert	4-12	4-8	5-5	0	2	2	17	1	1	0	0	30	
13	Cherry, Devin	4-11	1-6	2-3	0	7	1	11	6	3	0	0	36	
23	Cancer, Robert	2-7	1-2	12-12	2	1	3	2	17	2	2	0	36	
01	Smith, Darryl	0-0	0-0	0-0	0	0	0	0	0	0	1	0	0	
04	LaMore, Dave	3-6	0-0	0-0	3	1	4	2	6	0	1	1	15	
12	Abdur-Raouf, Jordan	0-0	0-0	0-0	0	0	0	0	0	0	0	0	1	
20	Bathurst, Wil	0-0	0-0	0-0	0	0	0	0	0	0	0	0	2	
25	Fallas, Jojo	1-2	1-2	2-2	1	1	2	1	5	1	0	0	16	
35	Tomic, Ned	0-1	0-0	0-0	0	0	2	0	0	1	0	0	7	
30	Giddens, Delon	0-0	0-0	0-0	0	0	0	0	0	0	0	0	3	
	Team				1	1	2							
	Totals	21-52	8-21	21-22	8	20	28	14	71	10	13	4	4	200

FG % 1st Half: 13-30 43.3% 2nd half: 8-22 36.4% Game: 21-52 40.4%
 3FG % 1st Half: 5-11 45.5% 2nd half: 3-10 30.0% Game: 8-21 38.1%
 FT % 1st Half: 6-6 100.0 2nd half: 15-16 93.8% Game: 21-22 95.5%

Score by periods	1st	2nd	Total
Penn State	23	49	72
Cornell	37	34	71

Officials: Tony Greene, John Hampton, Kelly Seif
 Technical fouls: Penn State-None, Cornell-None.
 Attendance: 1220

Game 5: Penn State 72, Cornell 71

Nov. 23, 2014 @ Charleston Classic, TD Arena (Charleston, S.C.)

USC 61 • 2-3

#	Player	Total		3-Ptr		Rebounds		PF	TP	A	T	Bk	Stl	Min
		FG	FGA	FG	FGA	Off	Def							
00	Clark, Darion	2-8	0-0	2-5	5	3	8	1	6	1	3	0	0	29
32	Jovanovic, Nikola	3-7	0-1	3-5	3	4	7	3	9	0	3	0	0	29
01	Reinhardt, Katin	4-15	4-10	2-2	0	3	2	14	4	2	0	0	35	
11	McLaughlin, Jordan	4-12	2-4	2-4	3	3	6	0	12	4	3	0	34	
30	Stewart, Elijah	2-7	1-6	0-0	0	2	2	1	5	1	0	1	26	
12	Jacobs, Julian	1-3	0-1	0-0	2	1	3	2	0	1	1	0	20	
14	Gavrilovic, Strahinj	2-10	0-0	9-10	6	4	10	4	13	1	0	0	21	
24	Marouetti, Malik	0-4	0-0	0-1	2	0	2	0	0	0	1	0	1	
	Team				8	2	10							
	Totals	18-66	7-22	18-27	29	22	51	14	61	11	13	5	7	200

FG % 1st Half: 10-34 29.4% 2nd half: 8-32 25.0% Game: 18-66 27.3%
 3FG % 1st Half: 3-10 30.0% 2nd half: 4-12 33.3% Game: 7-22 31.8%
 FT % 1st Half: 7-10 70.0% 2nd half: 11-17 64.7% Game: 18-27 66.7%

Penn State 63 • 4-1

#	Player	Total		3-Ptr		Rebounds		PF	TP	A	T	Bk	Stl	Min
		FG	FGA	FG	FGA	Off	Def							
05	Jack, Donovan	4-8	0-2	0-0	3	5	8	0	2	2	1	2	23	
10	Taylor, Brandon	2-8	1-6	0-2	0	2	2	4	5	2	4	1	26	
43	Travis, Ross	3-8	0-1	0-0	1	5	6	0	6	2	1	0	27	
02	Newbill, D.J.	8-17	2-4	4-4	2	2	4	4	22	4	2	0	39	
33	Garner, Shep	4-7	4-6	1-2	0	1	1	13	2	0	0	0	32	
00	Banks, Payton	0-2	0-2	0-0	0	0	0	0	0	0	0	0	3	
01	Johnson, John	0-1	0-0	0-0	1	2	1	0	2	0	2	0	15	
13	Thorpe, Geno	3-7	0-1	0-0	3	1	4	2	6	2	1	0	21	
32	Dickerson, Jordan	1-1	0-0	1-2	0	1	3	3	0	1	0	0	10	
44	Moore, Julian	0-0	0-0	0-0	0	0	0	0	0	0	0	1	4	
	Team				25	59	72							
	Totals	25-59	7-22	6-10	14	23	39	19	63	10	15	5	3	200

FG % 1st Half: 13-26 50.0% 2nd half: 8-33 24.2% Game: 25-59 42.4%
 3FG % 1st Half: 5-13 38.5% 2nd half: 2-9 22.2% Game: 7-22 31.8%
 FT % 1st Half: 0-0 0.0% 2nd half: 6-10 60.0% Game: 6-10 60.0%

Score by periods	1st	2nd	Total
USC	30	31	61
Penn State	31	32	63

Officials: Ted Valentine, John Hampton, Mark Whitehead
 Technical fouls: USC-None, Penn State-None.
 Attendance: 1220

Game 6: Penn State 78, Akron 72

Nov. 25, 2014 @ Bryce Jordan Center, University Park, Pa.

Akron 72 • 3-2

#	Player	Total		3-Ptr		Rebounds		PF	TP	A	T	Bk	Stl	Min
		FG	FGA	FG	FGA	Off	Def							
02	CHEATHAM, Jr., Kwan	4-9	1-3	0-0	0	3	3	3	9	0	2	2	0	27
21	McGee, Reggie	3-7	0-0	0-0	0	1	1	2	9	0	0	2	0	19
34	FORSYTHE, Pat	4-9	0-0	4-4	2	9	3	12	2	2	2	0	33	
03	EVANS, Nyles	2-7	1-4	0-0	0	1	1	5	1	0	1	0	1	18
14	ROBOTHAM, Noah	6-15	2-5	4-4	1	0	1	3	18	1	0	0	35	
04	IBITAYO, Deji	4-7	1-2	8-9	2	4	6	3	17	0	1	0	22	
05	GLADDE, B.J.	0-2	0-0	0-0	2	1	3	2	0	0	0	0	1	
15	KRETZER, Jake	0-2	0-0	0-0	1	3	4	0	3	1	0	0	25	
23	JOHNSON, Isaiah	1-3	0-0	0-0	0	0	0	1	2	0	1	0	7	
55	JACKSON, Antino	0-1	0-1	0-0	0	1	1	0	0	0	0	0	7	
	Team				3	1	4							
	Totals	24-62	8-23	16-17	11	22	33	21	72	7	10	6	5	200

FG % 1st Half: 17-29 58.6% 2nd half: 7-33 21.2% Game: 24-62 38.7%
 3FG % 1st Half: 5-12 41.7% 2nd half: 3-11 27.3% Game: 8-23 34.8%
 FT % 1st Half: 8-7 85.7% 2nd half: 10-10 100.0% Game: 16-17 94.1%

Penn State 78 • 5-1

#	Player	Total		3-Ptr		Rebounds		PF	TP	A	T	Bk	Stl	Min
		FG	FGA	FG	FGA	Off	Def							
05	Jack, Donovan	1-1	0-0	2-2	0	1	1	3	4	0	0	1	1	12
10	Taylor, Brandon	5-13	4-11	0-0	2	5	7	2	14	3	2	3	0	32
43	Travis, Ross	3-7	0-0	0-0	3	6	9	1	6	1	1	1	0	33
02	Newbill, D.J.	8-12	1-3	12-15	0	5	5	3	29	5	3	0	1	39
33	Garner, Shep	2-11	1-4	0-0	2	1	3	1	5	3	0	2	23	
01	Johnson, John	3-5	0-0	2-4	2	2	0	8	0	0	0	0	22	
13	Thorpe, Geno	3-3	1-1	3-5	0	2	2	10	1	2	0	0	21	
32	Dickerson, Jordan	1-4	0-0	0-0	2	4	6	3	2	0	0	4	16	
44	Moore, Julian	0-1	0-0	0-0	1	0	1	0	1	0	0	0	4	
	Team				2	1	3							
	Totals	26-57	7-19	19-26	12	27	39	15	78	13	12	9	4	200

FG % 1st Half: 12-35 34.3% 2nd half: 14-22 63.6% Game: 26-57 45.6%
 3FG % 1st Half: 4-11 36.4% 2nd half: 3-8 37.5% Game: 7-19 36.8%
 FT % 1st Half: 4-5 80.0% 2nd half: 15-21 71.4% Game: 19-26 73.1%

Score by periods	1st	2nd	Total
Akron	45	27	72
Penn State	32	46	78

Officials: Brian Dorsey, Chris Beaver, Glenn Mayborg
 Technical fouls: Akron-JOHNSON, ISAIAH, Penn State-THORPE, GENO.
 Attendance: 6703

Charleston, S.C. (AP) - D.J. Newbill had 26 points including the driving layup as the buzzer sounded to lift Penn State to a 72-71 victory over Cornell at the Charleston Classic on Friday night.

BOX SCORES

Game 7: Penn State 88, Bucknell 80 Nov. 28, 2014 @ Sojka Pavilion (Lewisburg, Pa.)

Penn State 88 • 6-1															
#	Player	FG	FGA	3-PT	3-PTA	FT	FTA	Rebounds	PF	TP	A	To Bk Stl	Min		
05	Jack, Donovan	2	4	0	1	2	1	3	5	0	0	0	1	19	
10	Taylor, Brandon	5	11	1	3	1	2	4	8	3	12	1	2	34	
43	Travis, Ross	6	7	1	2	0	0	5	3	14	0	3	0	23	
02	Newbill, D.J.	9	17	1	2	9	12	1	5	6	28	2	3	0	36
33	Garner, Shep	3	4	2	3	0	0	1	1	2	8	2	1	0	22
01	Johnson, John	1	3	1	2	4	4	0	2	1	7	1	0	1	22
13	Thorpe, Geno	3	7	1	5	6	2	2	4	3	12	0	1	0	30
32	Dickerson, Jordan	0	0	0	0	0	0	2	2	3	0	2	1	0	7
44	Moore, Julian	1	1	0	0	0	0	0	0	1	0	1	0	1	7
Team		0		1		1		23		23		8		6	
Totals		30-54		8-15		20-26		9-23		32		23		88	

FG % 1st Half: 15-28 53.6% 2nd Half: 15-26 57.7% Game: 30-54 55.6% Deadball Rebounds 2
 3FG % 1st Half: 6-7 85.7% 2nd Half: 8-15 53.3% Game: 20-26 76.9%
 FT % 1st Half: 3-4 75.0% 2nd Half: 17-22 77.3% Game: 20-26 76.9%

Bucknell 80 • 2-5															
#	Player	FG	FGA	3-PT	3-PTA	FT	FTA	Rebounds	PF	TP	A	To Bk Stl	Min		
00	Hoffman, Dom	2	6	0	1	2	1	4	5	3	3	2	0	23	
20	Foulland, Nana	5	7	0	0	4	8	1	1	2	14	0	0	2	26
05	Azzarino, John	6	7	1	2	2	2	0	2	0	34	2	0	34	
14	Hass, Chris	8	11	3	4	1	1	1	1	1	14	2	2	0	29
32	Crazier, Ryan	9	12	1	4	4	0	0	4	9	2	3	0	0	17
00	MacLuey, D.J.	1	2	0	0	0	2	2	2	1	0	0	0	8	
02	Brown, Stephen	0	0	0	0	0	0	0	0	0	0	0	0	3	
03	Kaspar, Steven	0	2	0	0	1	1	1	0	1	1	1	0	14	
12	Show, J.C.	3	5	2	4	2	0	1	1	1	10	3	2	0	24
22	Starkey, Cory	1	4	0	0	4	4	2	6	8	3	6	1	0	16
44	Oberfeld, Ben	1	2	0	0	0	1	1	0	1	0	0	0	6	
Team		0		1		3		23		23		8		6	
Totals		26-53		10-16		18-24		7		19		26		24	

FG % 1st Half: 12-25 48.0% 2nd Half: 14-28 50.0% Game: 26-53 49.1% Deadball Rebounds 3
 3FG % 1st Half: 5-8 62.5% 2nd Half: 8-15 53.3% Game: 10-16 62.5%
 FT % 1st Half: 4-7 57.1% 2nd Half: 14-17 82.4% Game: 18-24 75.0%

Officials: Bill McCarthy, Jeff Janoski, Bernard Clinton
 Technical fouls: Penn State-None. Bucknell-None.
 Attendance: 4257
 PSU largest crowd in Sojka Pavilion history

Score by periods	1st	2nd	Total
Penn State	39	49	88
Bucknell	33	47	80

Last FG - PSU 2nd-01:25, BUCKNELL 2nd-00:08.
 Largest lead - PSU by 12 1st-06:31, BUCKNELL None.
 PSU led for 38:50, BUCKNELL led for 00:00. Game was tied for 00:28.

Lewisburg, Pa. (AP) - D.J. Newbill had 28 points and Penn State pulled away late for an 88-80 victory over Bucknell on Friday. The Nittany Lions (6-1) never trailed but never led by more than 12.

Bucknell (2-5) tied the game once, at 66-all, with 6:19 to play. Penn State answered with a 12-4 run and held steady from there with Newbill scoring six of the Nittany Lions' last 10 points to secure the win.

Ross Travis added 14 points, and Brandon Taylor and Geno Thorpe had 12 apiece. Penn State was 8 of 15 from 3-point range and 30 of 54 from the field.

The Bison used a 16-6 run to pull even late in the second half, but Chris Hass and John Azzarino turned the ball over on consecutive possessions to halt the momentum.

Haas cut the deficit to 83-78 on a 3-pointer with 1:07 left and the Bison would get no closer. Penn State led 39-33 at halftime, and Newbill scored 21 of his 28 in the second half. Taylor's 3-pointer with 6:18 left in the first half gave Penn State its largest lead at 31-19. The Bison answered with nine straight points.

POSTGAME NOTES

- With the 88-80 win on the road at Bucknell, Penn State improves to 6-1 on the year, marking the second consecutive year PSU has opened the year with a 6-1 mark under head coach Patrick Chambers.
- The Nittany Lions are 3-1 away from the Bryce Jordan Center and 1-0 after their first true road game. The team has won their first true away game in each of the last two seasons.
- The win also extends the current Nittany Lion winning streak to four straight, marking the third consecutive season PSU has put together a four-game winning streak.
- The Nittany Lions went 30-54 from the field for a season-high 56 percent mark in the win. Penn State also made 20 of 26 attempts from the free throw line for a season-high 77 percent from the charity stripe.
- In the first half alone, Penn State shot 86 percent from the 3-point line, nailing six three's, while also shooting 54 percent from the field in the opening half.
- Penn State made eight 3-pointers for a season-high mark during regulation games. Eight treys also marks the fourth-consecutive game the Nittany Lions have netted at least seven 3's. Penn State finished the night 8-15 (53%) from 3-point range marking the first time PSU has shot 50 percent from three since 2/27/13 against Michigan (10-20, 50%).
- Ross Travis set a season-high in scoring with 14 points, finishing the evening 6-7 from the field. He reached the mark early in the first half with 12 points, shooting 5-5 from the field and 2-2 from three-point range heading into the intermission.
- D.J. Newbill had a game-high 28 points for his fifth-consecutive 20-plus scoring outing and 25th of his career.
- With 1,283 career points, Newbill moves up to No. 16 on the Penn State all-time scoring list, passing Dan Earl (1993-99). He needs just five more points to match Calvin Booth (1995-1999) for No. 15th all-time.

Game 8: Penn State 61, Virginia Tech 58 Dec. 3, 2014 @ Bryce Jordan Center (University Park, Pa.)

Virginia Tech 58 • 4-3															
#	Player	FG	FGA	3-PT	3-PTA	FT	FTA	Rebounds	PF	TP	A	To Bk Stl	Min		
00	Shane Henry	2	5	0	0	0	0	2	3	1	4	0	0	1	
13	Alford Hill	2	8	1	3	1	2	1	8	9	4	6	2	0	
01	Malik Muller	0	5	0	1	0	0	2	2	3	0	0	0	16	
10	Justin Bibbs	5	12	3	5	3	5	1	4	5	16	1	0	0	
11	Devin Pierce	1	6	0	0	2	2	4	2	2	3	3	0	37	
02	Joey van Zegeren	9	14	0	0	0	0	4	6	10	5	18	0	2	
03	Adam Smith	2	8	0	0	0	0	0	2	4	1	0	0	30	
21	Satchel Pierce	1	3	0	0	0	0	1	1	2	2	0	1	0	
23	Jalen Hudson	3	4	0	0	0	0	0	0	6	2	0	0	15	
25	Will Johnson	0	0	0	0	0	0	0	0	1	0	0	0	2	
Team		0		0		0		3		1		4		20	
Totals		25-65		4-14		4-14		12		26		38		25	

FG % 1st Half: 13-35 37.1% 2nd Half: 12-30 40.0% Game: 25-65 38.5% Deadball Rebounds 5,2
 3FG % 1st Half: 1-7 14.3% 2nd Half: 3-7 42.9% Game: 4-14 28.6%
 FT % 1st Half: 0-0 0.0% 2nd Half: 4-6 66.7% Game: 4-14 28.6%

Penn State 61 • 7-1															
#	Player	FG	FGA	3-PT	3-PTA	FT	FTA	Rebounds	PF	TP	A	To Bk Stl	Min		
10	Taylor, Brandon	2	7	1	3	2	3	7	0	2	2	1	25		
43	Travis, Ross	1	2	1	2	1	5	6	4	10	3	6	0	27	
32	Dickerson, Jordan	1	1	0	0	2	2	6	8	2	2	0	2	16	
02	Newbill, D.J.	9	14	4	5	9	1	3	4	1	18	1	2	0	
33	Garner, Shep	9	10	1	2	1	2	1	1	2	1	1	1	25	
00	Banks, Payton	0	2	0	1	1	4	5	1	0	0	0	0	12	
01	Johnson, John	2	4	0	1	1	2	1	1	2	5	1	1	0	
05	Jack, Donovan	2	5	0	0	0	1	6	7	4	4	0	1	0	
13	Thorpe, Geno	1	5	2	4	4	1	1	2	1	3	0	1	17	
44	Moore, Julian	0	0	0	0	0	0	1	1	0	0	0	1	2	
Team		0		0		0		1		1		0		2	
Totals		20-54		4-24		17-30		14		33		47		18	

FG % 1st Half: 9-25 36.0% 2nd Half: 11-29 37.9% Game: 20-54 37.0% Deadball Rebounds 5
 3FG % 1st Half: 3-12 25.0% 2nd Half: 1-12 8.3% Game: 4-24 16.7%
 FT % 1st Half: 9-13 69.2% 2nd Half: 8-17 47.1% Game: 17-30 56.7%

Officials: D.J. Carstensen, Pat Driscoll, Larry Scortto
 Technical fouls: Virginia Tech-None. Penn State-None.
 Attendance: 7326

Score by periods	1st	2nd	Total
Virginia Tech	27	31	58
Penn State	30	31	61

Last FG - VT 2nd-00:15, PSU 2nd-00:18.
 Largest lead - PSU by 8 2nd-11:29, PSU by 9 2nd-04:11.
 VT led for 24:29, PSU led for 13:00. Game was tied for 02:27.

UNIVERSITY PARK, Pa. (AP) - Patrick Chambers was eager to point out that Penn State's defense played a huge role in the Nittany Lions' 61-58 ACC-Big Ten Challenge victory over Virginia Tech Wednesday night. D.J. Newbill scored 18 points and Shep Garner added 13 for Penn State (7-1), but the Lions crafted a 47-38 edge in rebounding. They were led by 10 from Ross Travis, eight from Jordan Dickerson and seven each from Brandon Taylor and Donovan Jack.

Penn State limited the Hokies (4-3) to 38.5 percent shooting from the field and 28.6 from 3-point range during the back-and-forth game in which a 16-2 second-half run turned momentum in Penn State's favor. It was the fourth one-possession game Penn State has played this season.

Joey van Zegeren scored 18 points for the Hokies and Justin Bibbs added 16. But Tech hit only 4 of 14 free throws and 4 of 14 3-pointers. The Hokies (4-3) led by as many as eight points early in the second half but Penn State's Newbill scored 13 second-half points after a 1-of-5 first-half shooting performance.

POSTGAME NOTES

- The Penn State victory extends the Nittany Lions winning streak to five in a row, putting PSU out to its best start (7-1) under head coach Patrick Chambers and for the program since the 2008-09 campaign.
- Eight different Nittany Lions contributed at least two points in the win, led by D.J. Newbill and Shep Garner, who each recorded double figure scoring.
- Powered by a 16-2 run in the second half, Penn State came from behind by as many eight, marking the fourth time this season the Nittany Lions have come back from down by more than six to win (14 vs. Akron, 6 vs. USC and 13 vs. Cornell).
- Penn State trailed by as many as seven in the first half (17-10, 10-38), before closing out the opening frame with nine unanswered points to enter the intermission with a three-point lead, 30-27.
- Penn State out-rebounded Virginia Tech 47-38, posting a season-high mark on the boards and the most since Dec. 7, 2013 vs. Marshall.
- Penn State wore its throwback uniform for the second time this season, improving to 2-0. The pink and black jerseys honor the original schools colors of the University, which were established in 1887.
- Penn State moves to 6-8 in its 14th Challenge appearance, winning its first since 2011.
- With 1,301 career points, Newbill moves into the No. 15 spot on the Penn State all-time scoring list. He needs nine more points to match John Amaechi (1,310; 1993-95) for No. 14 and for the record among players to spend just three years of action at Penn State.

Game 9: Penn State 73, Marshall 69 Dec. 6, 2014 @ Henderson Center (Huntington, W. Va.)

Penn State 73 • 8-1															
#	Player	FG	FGA	3-PT	3-PTA	FT	FTA	Rebounds	PF	TP	A	To Bk Stl	Min		
10	Taylor, Brandon	7	16	3	9	0	1	4	0	4	3	17	1	0	
43	Travis, Ross	1	4	0	1	1	2	1	8	9	5	3	0	0	
32	Dickerson, Jordan	0	1	0	1	2	1	2	4	1	0	0	0	17	
02	Newbill, D.J.	9	11	3	7	9	3	4	7	4	17	4	4	0	
33	Garner, Shep	5	12	2	4	1	5	6	2	3	3	4	1	0	
00	Banks, Payton	1	1	1	1	2	1	1	1	1	1	1	1	0	
01	Johnson, John	4	7	2	3	2	3	2	5	0	17	0	2	0	
05	Jack, Donovan	2	6	0	0	0	3	2	3	4	3	6	2	0	
13	Thorpe, Geno	2	6	0	0	0	3	2	4	2	2	1	0	17	
44	Moore, Julian	1	1	0	0	0	2	2	2	2	0	0	0	8	
Team		0		1		3		4		4		1		20	
Totals		23-55		6-20		21-32		11		35		46		26	

FG % 1st Half: 12-30 40.0% 2nd Half: 11-25 44.0% Game: 23-55 41.8% Deadball Rebounds 6
 3FG % 1st Half: 5-12 41.7% 2nd Half: 1-8 12.5% Game: 6-20 30.0%
 FT % 1st Half: 2-2 100.0% 2nd Half: 19-30 63.3% Game: 21-32 65.6%

Marshall 69 • 3-5														
#	Player	FG	FGA	3-PT	3-PTA	FT	FTA	Rebounds	PF	TP	A	To Bk Stl	Min	
05	SAHE, Cheikh	1	3	0	1	1	3	2	1	0	1	0	0	19
25	TAYLOR, Ryan	3	9	0	2	4	7	1	6	7	4	10	1	5
23	NIKOLIC, Aleksa	4	11	1	4	1	2	0	3					

BOX SCORES

Game 10: Penn State 64, Duquesne 62 Dec. 10, 2014 @ Bryce Jordan Center (University Park, Pa.)

Duquesne 62 • 3-3													
#	Player	Total	3-Ptr	Rebounds			PF	TP	A	T.O	Bk	Stl	Min
		FG-FGA	FG-FGA	FT-FTA	Off	Def							
05	POWELL, TySeean	4-7	0-0	3-6	3	1	4	11	0	0	0	0	22
33	GILL, L.G.	1-4	0-2	0-0	1	2	3	5	2	0	4	0	30
01	COLTER, Derrick	2-5	1-1	0-0	0	0	2	5	4	1	0	0	28
22	MASON, Micah	2-9	1-7	0-0	1	4	5	2	5	0	2	0	28
23	JONES, Jeremiah	2-6	1-2	1-5	6	2	6	2	0	0	2	23	
02	JAMES, Eric	1-3	0-1	1-2	0	2	1	3	0	1	0	2	15
03	MCKOY, Dominique	0-1	0-0	0	1	1	2	1	1	0	0	0	10
35	STEVENS, Jordan	7-17	1-6	3-4	0	1	10	18	3	1	0	1	26
54	LEWIS, Darius	4-4	0-0	1-3	5	5	4	9	0	0	0	0	14
55	ROBINSON, Jordan	0-1	0-0	2-2	2	1	3	2	0	1	1	0	4
	Team				2	3	5						
	Totals	23-57	4-19	12-21	13	25	38	25	62	10	11	5	200
	FG % 1st Half: 3-9	33.3%	2nd half: 1-10	10.0%	Game: 4-19	21.1%	Deatball						
	3FG % 1st Half: 0-3	0.0%	2nd half: 1-10	10.0%	Game: 4-19	21.1%	Rebounds						
	FT % 1st Half: 5-12	41.7%	2nd half: 7-9	77.8%	Game: 12-21	57.1%							

Penn State 64 • 9-1													
#	Player	Total	3-Ptr	Rebounds			PF	TP	A	T.O	Bk	Stl	Min
		FG-FGA	FG-FGA	FT-FTA	Off	Def							
10	Taylor, Brandon	0-5	0-2	0-0	0	1	3	0	1	2	0	2	17
43	Travis, Ross	0-1	0-0	0	1	5	6	1	0	0	1	0	25
32	Dickerson, Jordan	2-3	0-0	1-2	0	3	3	5	0	1	0	0	19
02	Newbill, D.J.	5-17	1-6	0-0	2	3	5	2	11	2	3	0	38
33	Garner, Shep	5-10	3-8	0-0	4	0	13	4	0	1	0	1	37
00	Banks, Payton	0-2	0-1	2-2	1	2	3	0	2	0	1	2	6
01	Johnson, John	1-2	0-0	0-1	0	0	1	2	0	2	0	0	12
05	Jack, Donovan	3-4	0-0	5-6	2	1	3	3	1	1	0	1	12
13	Thorpe, Geno	4-9	0-2	11-14	4	0	4	19	0	1	0	1	28
44	Moore, Julian	0-0	0-0	1-3	0	2	2	3	1	0	0	0	0
	Team				1	2							
	Totals	20-53	4-19	20-28	11	22	33	20	64	8	11	5	200
	FG % 1st Half: 11-27	40.7%	2nd half: 9-26	34.6%	Game: 20-53	37.7%	Deatball						
	3FG % 1st Half: 2-9	22.2%	2nd half: 2-10	20.0%	Game: 4-19	21.1%	Rebounds						
	FT % 1st Half: 5-10	50.0%	2nd half: 15-18	83.3%	Game: 20-28	71.4%							

Officials: Terry Wymer, Rob Riley, Brian Dorsey
 Technical fouls: Duquesne-None, Penn State-None.
 Attendance: 6565

Score by periods	1st	2nd	Total
Duquesne	28	34	62
Penn State	29	35	64

Points	In	Off	2nd	Fast
DUQ	Paint	T/O	Chance	Break
29	33	15	9	8
36	32	11	4	35

Score tied - 4 times.
Lead changed - 7 times.

UNIVERSITY PARK, Pa. (AP) - Penn State has gotten off to its best start in more than a decade because it's been able to finish. The Nittany Lions took the lead late in the first half and never trailed in the second en route to a 64-62 victory over Duquesne Wednesday night. Their seventh straight victory is the longest streak since 2007-08 and is the longest active streak among Big Ten teams.

Geno Thorpe scored a career-high 19 points, freshman Shep Garner added 13 and Penn State upped its record to 9-1, its best start since the Lions' 2000-01 Sweet 16 season. The Dukes (3-3), who were led by 18 points from Jordan Stevens and 11 from TySean Powell, took a potential game-winning shot at the final buzzer, but Micah James's 3-pointer fell short. D.J. Newbill and Donovan Jack each added 11 for Penn State, and Jack made good on four free throws in the final two minutes. Penn State, after a 5-of-10 first-half performance at the free throw line, sank 15 of 18 in the final 20 minutes. Penn State led by 10 early in the second half but Powell and Stevens teamed up for an 8-2 Duquesne run to close to 46-42, and Duquesne got to within 52-51 when Darius Lewis made good on a three-point play.

POSTGAME NOTES

- Penn State matches its best start, 9-1, since the 2000-01 team also started 9-1. That team finished 21-12 and made an appearance in the NCAA Tournament Sweet Sixteen.
- Penn State has now won seven straight games, its most since winning seven in a row in 2007-08 and the longest active streak among Big Ten teams.
- The Lions have had five games decided by five or fewer points and four by just one possession. They have won all of them this season and have been victorious in each of their last seven games decided by three or fewer points, dating back to last season.
- The Nittany Lions held Duquesne to just 4-of-19 from beyond the arc (21.1 percent). The Dukes came into the game shooting 45.8 percent collectively from 3-point range.
- The 35 bench points for Penn State are the most since posting 44 vs. Central Connecticut State on Nov. 22, 2010.
- The Nittany Lions, who led by just one (29-28) at the midpoint, started the second half on an 11-2 run to take a 40-30 lead at the 15:59 mark in the second half.
- Penn State improved to 27-19 all-time against Duquesne.
- Geno Thorpe scored 19 points, a career high. His previous best was 14 against Charlotte on Nov. 20, 2014.
- Shep Garner had 13 points in the game and has now scored in double figures seven times in 10 games this season.
- Garner posted four assists, tying his personal best, which he also did at Marshall (Dec. 6, 2014).

Game 11: Penn State 64, Geo. Wash. 51 Dec. 14, 2014 @ Bryce Jordan Center (University Park, Pa.)

George Washington 51 • 6-3													
#	Player	Total	3-Ptr	Rebounds			PF	TP	A	T.O	Bk	Stl	Min
		FG-FGA	FG-FGA	FT-FTA	Off	Def							
21	LARSEN, Kevin	7-14	0-0	1-5	7	6	13	1	15	2	2	4	0
34	KOPRIVA, John	2-3	0-0	1-2	1	0	1	0	5	0	1	1	0
11	Allen, Kethan	1-7	0-1	5-6	1	1	2	7	1	2	0	2	27
13	GARINO, Patricio	5-12	0-1	5-5	1	5	6	4	15	2	2	1	36
22	MCDONALD, Joe	1-5	0-0	1-3	0	4	3	3	2	3	0	0	32
03	JORGENSEN, Paul	0-1	0-1	0-0	0	0	0	0	0	1	0	0	0
04	Swain, Anthony	0-0	0-0	0	0	0	0	0	0	0	0	0	0
05	GRIFFIN, Nick	0-3	0-0	0-0	0	0	0	0	0	0	0	0	12
12	WATANABE, Yuta	1-7	0-2	2-2	2	3	5	0	4	0	1	0	21
15	BRYANT, Darian	1-1	0-0	0-0	1	0	1	2	0	0	0	0	6
20	MCCOY, Ryan	0-0	0-0	0	0	0	0	1	0	0	0	0	1
45	CEMINO, Matt	0-0	0-0	0-0	0	0	0	0	0	0	0	0	0
	Team				2	1	3						
	Totals	18-53	0-8	15-23	15	20	35	13	51	8	11	6	4
	FG % 1st Half: 11-29	37.9%	2nd half: 7-24	29.2%	Game: 18-53	34.0%	Deatball						
	3FG % 1st Half: 0-3	0.0%	2nd half: 0-5	0.0%	Game: 0-8	0.0%	Rebounds						
	FT % 1st Half: 5-11	45.5%	2nd half: 9-12	75.0%	Game: 15-23	65.2%							

Penn State 64 • 10-1													
#	Player	Total	3-Ptr	Rebounds			PF	TP	A	T.O	Bk	Stl	Min
		FG-FGA	FG-FGA	FT-FTA	Off	Def							
10	Taylor, Brandon	7-13	3-6	0-0	3	5	8	12	17	1	2	0	30
43	Travis, Ross	0-3	0-0	0-0	5	10	2	0	1	1	1	0	23
32	Dickerson, Jordan	2-2	0-0	0-0	2	4	6	2	4	0	0	0	24
02	Newbill, D.J.	6-17	1-5	7-7	2	1	3	20	4	2	0	2	39
33	Garner, Shep	4-11	2-7	0-0	0	3	3	10	2	2	0	1	25
00	Banks, Payton	1-1	1-1	0-0	0	2	2	2	3	0	0	0	2
01	Johnson, John	0-3	0-0	0	1	1	0	2	0	0	0	0	20
05	Jack, Donovan	1-2	0-0	0	0	1	2	0	0	1	2	0	8
13	Thorpe, Geno	3-9	0-2	2-2	1	0	1	4	8	1	2	0	25
44	Moore, Julian	0-1	0-0	0	1	1	0	0	0	0	0	0	4
	Team				1	2							
	Totals	24-62	7-24	9-9	16	24	40	20	64	11	11	11	7
	FG % 1st Half: 12-35	34.3%	2nd half: 12-27	44.4%	Game: 24-62	38.7%	Deatball						
	3FG % 1st Half: 5-13	38.5%	2nd half: 2-11	18.2%	Game: 7-24	29.2%	Rebounds						
	FT % 1st Half: 5-5	100.0	2nd half: 4-4	100.0	Game: 9-9	100.0							

Officials: DJ Carstensen, Buddy Maybong, Earl Walton
 Technical fouls: George Washington-None, Penn State-None.
 Attendance: 4914

Score by periods	1st	2nd	Total
George Washington	28	23	51
Penn State	34	30	64

Points	In	Off	2nd	Fast
GW	Paint	T/O	Chance	Break
34	34	11	17	6
31	26	9	8	13

Score tied - 4 times.
Lead changed - 6 times.

UNIVERSITY PARK, Pa. (AP) - A solid defensive effort enabled Penn State to inch closer to its coach's season-long goal of playing a complete, 40-minute game on Sunday. DJ Newbill scored 20 points, Brandon Taylor added 17, and Penn State defeated GW 64-51 for its eighth straight win. The Nittany Lions (10-1), who also got 10 points from Shep Garner, shot 38.7 percent (18 of 53) from the field and were 9 of 9 from the free throw line. But six blocks from Jordan Dickerson - out of 11 total blocks - and 10 rebounds from Ross Travis helped shut down a Colonial team that averaged nearly 74 points per game.

George Washington (6-3), who was led by 15 points each from Kevin Larsen and Patricio Garino, consistently shot from under the basket but made good on only 18 of 53 shots for 34 percent. The Colonials failed to score on eight 3-point shots and were just 15 of 23 from the free throw line. Penn State's start is its best since the 1995-96 team jumped to a 13-0 record and ultimately advanced to the NCAA Tournament. The Nittany Lions outrebounded GW 40-35. Its 16 offensive rebounds, many of which came late in the second half, enabled Penn State to kick the ball out to the backcourt and kill time while holding leads that ranged from 10 to 15 points down the stretch.

POSTGAME NOTES

- Penn State extends its winning streak to eight in a row with the win against George Washington to move to 10-1 on the year, marking the best start for the Nittany Lions since the 1995-96 season. The streak also is the longest for the Nittany Lions since the 1995-96 season (13).
- Having posted wins in its last eight non-conference games, Penn State's 10 non-conference wins are also the most for PSU since the 2008-09 season (11).
- PSU's eight-game winning stretch is the longest among all 14 Big Ten teams.
- The Nittany Lions registered a season-high mark with 11 blocks in the win, marking the most for PSU since posting 13 against Duquesne in 2013.
- Penn State grabbed a season-high 16 offensive rebounds, posting a 40-35 advantage against GW on the glass.
- GW did not hit a 3-point field goal in the opening 0-8 from behind the arc. The last time Penn State held an opponent without a trey was Feb. 5, 2013 vs. Purdue.
- Penn State held the Colonials to 34 percent shooting on the game, its fourth opponent to shoot below 35 percent this season, and to a stifling 29 percent in the second half.
- Improving to 20-11 all-time against the Colonials, Penn State has won eight of the last 10 games in the series, having claimed a win in the first meeting between the two teams since 1991.
- The Nittany Lions also improve to 6-0 at home, having won its last 11 non-conference games in the Bryce Jordan Center.

Game 12: Penn State 73, Drexel 68 Dec. 20, 2014 @ PPL Center (Allentown, Pa.)

Drexel 68 • 2-8													
#	Player	Total	3-Ptr	Rebounds			PF	TP	A	T.O	Bk	Stl	Min
		FG-FGA	FG-FGA	FT-FTA	Off	Def							
15	Bah, Mohamed	5-8	0-0	0-0	4	4	8	1	10	0	3	0	1
24	Williams, Rodney	0-4	0-0	1-2	3	5	8	4	1	0	2	1	0
11	Allen, Tavon	5-10	3-4	2-2	0	4	4	4	15	1	2	0	11
13	London, Rashann	3-7	0-2	0-0	0	5	5	2	6	2	2	0	1
14	Lee, Damion	9	3-15	2-12	5	6	1	4	5	4	13	3	1
01	Willson, Freddie	1-4	1-3	1-2	0	1	1	0	1	0	4	2	0
02	Mojica, Sammy	5-10	2-5	2-5	1	2	3	5	14	0	0	0	17
55	Myles, Tyshawn	2-2	0-0	1									

BOX SCORES

Game 13: Penn State 69, Dartmouth 49

Dec. 22, 2014 @ Bryce Jordan Center (University Park, Pa.)

Dartmouth 49 • 5-6		Total	3-Ptr	Rebounds		PF	TP	A	TO	Bk	Stl	Min
#	Player	FG	FGA	FT	FTA	Off	Def	Tot	Off	Def	Tot	
01	Boehm, Connor	4-6	0-0	0-0	1-2	3	0	8	0	2	0	28
23	Balden, John	1-3	0-0	1-2	3-3	2	3	1	1	0	1	24
12	Maldunas, Gabas	2-7	0-0	5-6	1-3	4	1	9	0	2	2	13
11	Mitola, Alex	5-11	1-7	2-2	0-1	1	13	1	2	0	0	34
22	Krieger, Miles	1-2	0-3	1-4	0-2	3	5	0	0	0	0	16
00	Carpenter, Tommy	1-5	0-1	0-2	1-2	1	2	3	0	1	0	9
01	Smith, Cameron	1-1	0-0	0-0	1-1	1	2	0	0	0	0	9
02	Ngwudo, Ike	0-1	0-0	0-0	2-2	2	0	0	0	0	0	7
04	Johnson, Taylor	2-5	1-3	0-0	1-0	1	2	5	0	1	0	10
18	Gill, Malik	0-2	0-2	0-0	1-2	3	1	2	0	0	0	11
15	Crescenzi, Kevin	0-3	0-2	0-0	0-2	2	3	0	0	0	0	18
21	Dickinson, Wesley	1-1	0-0	0-0	0-0	1	2	0	0	0	0	7
24	Wolf, Alex	0-0	0-0	0-0	0-0	0	0	0	0	0	0	9
44	Harrison, Cole	0-1	0-0	0-0	1-1	1	0	0	0	0	0	1
Team		1-2		3-3								
Totals		19-54	2-20	9-16	8-22	30	21	49	8	11	3	61

FG % 1st Half: 7-24 29.2% 2nd Half: 12-30 40.0% Game: 19-54 35.2%
 3FG % 1st Half: 0-9 0.0% 2nd Half: 2-11 18.2% Game: 2-20 10.0%
 FT % 1st Half: 2-4 50.0% 2nd Half: 7-12 58.3% Game: 9-16 56.3%

Penn State 69 • 12-1		Total	3-Ptr	Rebounds		PF	TP	A	TO	Bk	Stl	Min	
#	Player	FG	FGA	FT	FTA	Off	Def	Tot	Off	Def	Tot		
10	Taylor, Brandon	3-11	1-5	3-4	1-7	8	10	1	4	2	1	29	
43	Travis, Ross	3-4	0-1	6-2	2-3	5	1	6	3	1	1	21	
32	Dickerson, Jordan	1-1	0-0	0-0	4-4	4	2	0	1	0	0	13	
02	Newbill, D.J.	7-12	2-5	1-2	0-2	2	17	4	2	0	1	30	
23	Garner, Shep	1-3	1-3	0-0	1-2	3	2	1	0	0	0	17	
00	Banks, Payton	0-1	0-1	1-2	0-0	1	1	0	0	0	0	9	
01	Johnson, John	2-5	2-3	4-5	0-0	0	10	2	0	0	0	22	
03	Foster, Devin	0-0	0-0	0-2	0-0	0	2	0	0	0	0	9	
05	Jack, Donovan	3-6	0-0	0-0	2-1	3	3	6	1	0	0	21	
13	Thorpe, Geno	3-5	1-1	5-7	1-3	4	2	12	1	1	0	21	
14	Montmyr, Kevin	0-1	0-0	0-0	0-0	0	0	0	0	0	0	1	
34	Wisniewski, Alan	0-0	0-0	0-0	0-0	0	0	0	0	0	0	1	
44	Moore, Julian	0-0	0-0	0-0	1-3	4	0	0	0	0	0	6	
Team		13-49		7-19		16-24		8-30		15-69		11-4-51	
Totals		41-88	28-69	16-24	8-30	15	69	15	11	4	5	200	

FG % 1st Half: 15-26 57.7% 2nd Half: 8-23 34.8% Game: 23-49 46.9%
 3FG % 1st Half: 1-10 10.0% 2nd Half: 3-9 33.3% Game: 4-19 20.8%
 FT % 1st Half: 7-7 100.0% 2nd Half: 9-17 52.9% Game: 16-24 66.7%

Officials: Lamont Simpson, Evon Burroughs, Courtney Green
 Technical Fouls: Dartmouth-None, Penn State-None.
 Attendance: 6127

Score by periods	1st	2nd	Total
Dartmouth	16	33	49
Penn State	41	28	69

Last FG - DART 2nd-00:29, PSU 2nd-05:41.
 Largest lead - DART by 2, PSU by 18, PSU by 25 2nd-37:05.
 DART led for 00:24, PSU led for 34:51. Game was tied for 04:45.

UNIVERSITY PARK, Pa. (AP) - D.J. Newbill scored 17 points, Geno Thorpe added 12 and Penn State defeated Dartmouth 69-49 Monday for its 10th straight win and a school-record 12th non-conference victory.

John Johnson and Brandon Taylor each added 10 points for Penn State (12-1), which held Dartmouth to 19 of 54 from the field and 2 of 20 from 3-point range. The Nittany Lions shot 47 percent from the field and had a 38-30 edge in rebounding. Alex Mitola had 13 points and Gabas Maldunas had nine to lead Dartmouth (5-6).

Dartmouth opened the second half with more energy, outscoring the Lions 15-11 over the initial 7 1/2 minutes. But the Big Green struggled to stay consistent and remained cold from long range as well as at the foul line. Penn State led by 25 with 10:30 remaining but Maldunas was good on four free throws and Malik Gill lobbed a pass over the basket that Wesley Dickinson slammed through to close Dartmouth's deficit to 60-42. Newbill followed with a driving layup, got the ball from Ross Travis on a team and fed Travis for an easy slam and a 64-42 advantage.

POSTGAME NOTES

- The win against Dartmouth marked the 12th non-conference victory of the season, a program-best mark for Penn State.
- The Nittany Lions extended their winning streak to 10 in a row with a victory against the Big Green. The winning streak is the longest since the 1995-96 season when PSU opened the season 13-0. The 12-1 start also is the best mark since the 1995-96 campaign.
- The 10-game win streak is the longest among all 14 Big Ten teams. Penn State is the first conference team to reach 12 wins this season.
- Penn State limited Dartmouth to a season-low 16 first-half points marking the fewest amount of points allowed in the first half since Northwestern scored 15 on March 16, 2014. The 69-49 final score also marks the first time the Nittany Lions have recorded a 20-point margin of victory since defeating the Wildcats 59-32 in 2014.
- The Nittany Lion bench contributed 31 points in the win, led by double figure scoring from John Johnson (10) and Geno Thorpe (12). Having recorded more than 20 points in nine games this season, the Nittany Lion bench is averaging 22.0 ppg this season. Non-starters produced 15.1 ppg a year ago.
- Along with Johnson and Thorpe, D.J. Newbill and Brandon Taylor posted double figures with 17 and 10, respectively, marking the fifth time this season the Nittany Lions have had four record double digit scoring.
- Penn State improves to 7-0 in the Bryce Jordan Center, marking the most consecutive victories at home for the Nittany Lions since 2007-08, when PSU recorded eight in a row from Nov. 12 - Dec. 31, 2007. They have won each of their last 12 non-conference games in the BJC.
- A season-high tallying 13 players saw action for the Nittany Lions with 10 of them tallying points. Thirteen players also took the court opening weekend vs. Fordham.

Game 14: No. 4 Wisconsin 89, Penn State 72

Dec. 31, 2014 @ Kohl Center (Madison, Wis.)

Penn State 72 • 12-2, 0-1		Total	3-Ptr	Rebounds		PF	TP	A	TO	Bk	Stl	Min
#	Player	FG	FGA	FT	FTA	Off	Def	Tot	Off	Def	Tot	
10	Taylor, Brandon	1-7	0-3	0-0	2-2	0	2	2	1	0	0	29
43	Travis, Ross	2-5	0-0	0-0	0-0	5	3	4	1	3	2	29
32	Dickerson, Jordan	1-2	0-0	0-0	1-3	4	2	0	0	0	0	16
02	Newbill, D.J.	11-18	2-3	5-8	0-2	2	29	1	3	0	2	38
23	Garner, Shep	5-8	1-2	0-0	0-0	0	0	0	1	1	0	26
00	Banks, Payton	0-0	0-0	0-0	0-0	0	0	0	0	0	0	4
01	Johnson, John	2-4	1-2	0-0	1-2	3	2	5	2	0	0	16
03	Foster, Devin	0-0	0-0	0-0	0-0	0	0	0	0	0	0	1
05	Jack, Donovan	2-2	0-0	0-2	0-1	1	3	4	1	0	0	10
13	Thorpe, Geno	3-6	1-2	4-4	0-2	2	11	0	0	0	0	23
14	Montmyr, Kevin	0-0	0-0	0-0	0-0	0	0	0	0	0	0	0+
34	Wisniewski, Alan	0-0	0-0	0-0	0-0	0	0	0	0	0	0	0
44	Moore, Julian	2-2	0-0	0-0	1-2	1	2	4	0	0	0	8
Team		2-2		0-2								
Totals		29-54	5-12	9-14	7-15	22	23	72	7	9	0	200

FG % 1st Half: 16-25 64.0% 2nd Half: 13-29 44.8% Game: 29-54 53.7%
 3FG % 1st Half: 2-6 33.3% 2nd Half: 3-6 50.0% Game: 5-12 41.7%
 FT % 1st Half: 2-3 66.7% 2nd Half: 7-11 63.6% Game: 9-14 64.3%

Wisconsin 89 • 13-1, 1-0		Total	3-Ptr	Rebounds		PF	TP	A	TO	Bk	Stl	Min	
#	Player	FG	FGA	FT	FTA	Off	Def	Tot	Off	Def	Tot		
10	Hayes, Nigel	7-9	2-3	5-6	1-1	2	21	3	1	0	0	31	
15	Dekker, Sam	7-10	1-3	2-3	2-3	5	2	17	1	0	0	29	
44	Kaminsky, Frank	3-13	0-2	4-4	2-12	14	1	18	2	2	0	33	
22	Jackson, Treavor	4-6	2-2	6-6	0-2	2	16	1	3	1	2	31	
23	Garner, Josh	1-3	1-4	0-0	0-0	4	8	0	1	0	1	31	
02	Smith, Jordan	0-0	0-0	0-0	0-0	0	0	0	0	0	0	1	
03	Showalter, Zack	0-0	0-0	1-2	0-0	0	0	0	1	0	0	2	
04	McIntyre, Matt	0-0	0-0	0-0	0-0	0	0	0	0	0	0	0	
05	Moesch, Aaron	0-0	0-0	0-0	0-0	0	0	0	0	0	0	1	
13	Dukan, Dujie	2-4	0-1	2-3	0-0	0	0	6	2	2	0	17	
24	Koenig, Bronson	1-1	0-0	0-0	0-0	0	0	2	2	0	0	15	
30	Brown, Vitto	0-1	0-0	0-0	0-2	1	0	0	0	0	0	7	
35	Dearming, Riley	0-0	0-0	0-0	0-0	0	0	0	0	0	0	1	
Team		30-47		6-13		23-28		5-20		25-13		89-9-9-3-4-200	
Totals		30-47	6-13	23-28	5-20	25	13	89	9	9	3	200	

FG % 1st Half: 16-27 59.3% 2nd Half: 14-20 70.0% Game: 30-47 63.8%
 3FG % 1st Half: 3-9 33.3% 2nd Half: 3-4 75.0% Game: 6-13 46.2%
 FT % 1st Half: 8-10 80.0% 2nd Half: 15-18 83.3% Game: 23-28 82.1%

Officials: Gene Steratore, Lamont Simpson, Lewis Garrison
 Technical Fouls: Penn State-None, Wisconsin-None.
 Attendance: 17279

Score by periods	1st	2nd	Total
Penn State	36	36	72
Wisconsin	43	46	89

Last FG - PSU 2nd-00:26, WIS 2nd-01:18.
 Largest lead - PSU by 31st-08:59, WIS by 22nd-07:35.
 PSU led for 04:06, WIS led for 34:38. Game was tied for 01:15.

MADISON, Wis. (AP) - Frank Kaminsky had 18 points and 14 rebounds, Nigel Hayes scored 21 points and No. 4 Wisconsin shot a blistering 63 percent from the field to beat Penn State 89-72 on Wednesday. The Badgers (13-1) won their sixth straight with Kaminsky leading a balanced attack. The preseason All-American had secured his sixth double-double of the season by midway through the second half with Wisconsin comfortably ahead by double digits.

D.J. Newbill scored 29 points for Penn State (12-2), which had its 10-game winning streak snapped. The Big Ten's leading scorer was 5-of-11 shooting in the second half after going 6 of 7 in the first. Wisconsin's athletic frontcourt asserted control after halftime, with Kaminsky and Hayes getting to the basket at will. Forward Sam Dekker scored 17 after shooting 7 of 10 from the field.

The Nittany Lions withered on both ends of the court to start the second half, when Wisconsin went on an 8-2 run to take a 51-38 lead with 17:03 left on Traevon Jackson's 3-pointer. It was in sharp contrast to the opening 20 minutes, when Penn State stayed step-for-step for much of the time with Wisconsin.

POSTGAME NOTES

- The Nittany Lions scored more points against Wisconsin than any other team this season. As one of two teams to score 70 points against the Badgers, only Duke has been able to put up at least 70 points.
- The Penn State bench tallied 28 points, led by 11 points from Geno Thorpe. The PSU bench is averaging 22.0 ppg this season, up from 15.1 ppg in non-conference games last season.
- Penn State shot 53.7 percent from the field (29-54) against the Badgers, marking a season-best for the Nittany Lions. PSU opened the game shooting 64 percent in the first half alone.
- Three Nittany Lions recorded double figures, led by D.J. Newbill, who put up a team-high 29 points.
- Penn State's 10-game winning streak came to an end as the Nittany Lions move to 12-2 on the year with the loss.
- Penn State moves to 2-1 in true road games this season and 7-16 in Big Ten openers.
- Garner also move to 32-10 in the all-time series against the Nittany Lions.
- D.J. Newbill led the team in scoring with 29, including 15 first-half points, going 6-7 from the field in the opening frame ... His 29 points is his eighth 20-point scoring outing of the season.
- With 1,415 career points, he ranks 10th all-time on the Penn State all-time list. He needs 44 points to match Tom Hovassee (1986-89) for ninth all-time at 1,459.
- Ross Travis finished with five rebounds to take over the No. 10 spot all-time with 704 career rebounds.

Game 15: Rutgers 50, Penn State 46

Jan. 3, 2015 @ The RAC (Piscataway, N.J.)

Penn State 46 • 12-3, 0-2		Total	3-Ptr	Rebounds		PF	TP	A	TO	Bk	Stl	Min
#	Player	FG	FGA	FT	FTA	Off	Def	Tot	Off	Def	Tot	
10	Taylor, Brandon	3-11	2-9	2-2	0-7	7	4	10	0	1	0	29
32	Dickerson, Jordan	0-1	0-0	0-0	2-1	3	3	0	0	1	1	20
02	Newbill, D.J.	4-17	1-6	5-9	1-4	5	1	14	4	1	0	36
13	Thorpe, Geno	1-3	0-0	0-0	0-1	4	2	1	4	2	0	14
33	Garner, Shep	0-1	0-1	1-2	1-1	4	5	2	8	1	4	0
00	Banks, Payton	1-1	0-0	0-0	1-1	0	1	0	2	0	0	9
01	Johnson, John	2-5	1-3	3-4	0-1	1	0	8	2	1	0	23
05	Jack, Donovan	1-3	0-1	0-0	1-3	4	2	0	0	0	0	18
43	Travis, Ross	0-1										

BOX SCORES

Game 16: Michigan 73, Penn State 64 Jan. 6, 2015 @ Bryce Jordan Center (University Park, Pa.)

Michigan 73 • 9-6, 2-1

#	Player	Total		3-Ptr		Rebounds		PF	TP	A	TO	Bk	Stl	Min	
		FG	FGA	FG	FGA	FT	FTA								Off
32	Doyler, Ricky	f	3-5	0-0	2-2	0	3	3	2	8	0	2	0	1	33
02	Albrecht, Spike	g	0-4	0-2	0-0	0	2	2	1	0	6	2	0	0	33
10	Walton Jr., Derrick	g	2-7	1-3	7-7	0	6	6	0	12	3	4	0	1	36
21	Irvin, Zak	g	6-9	2-4	3-5	3	6	9	2	17	2	3	0	1	37
23	LeVert, Caris	g	6-8	2-2	4-5	0	4	4	3	18	2	3	1	1	25
03	Chalmers, Kameron	g	2-5	1-1	0-0	1	0	1	0	5	0	0	0	0	6
11	Abdur-Rahkman, M-A	g	1-1	0-0	0-0	0	0	0	1	3	1	1	0	0	6
24	Dawkins, Aubrey	g	3-4	2-2	0-0	0	2	2	2	8	0	0	0	0	16
31	Donnal, Mark	g	0-1	0-0	0-0	0	0	0	1	0	0	0	0	0	1
44	Bjellfeldt, Max	g	1-1	0-0	0-0	0	1	1	2	2	0	0	0	0	7
Team			2-4	4-5	9-15	16	19	6	25	31	14	73	14	15	4
Totals			24-45	9-15	16-19	6	25	31	14	73	14	15	1	4	200

FG % 1st Half: 12-23 52.2% 2nd half: 12-22 54.5% Game: 24-45 53.3%
3FG % 1st Half: 6-7 85.7% 2nd half: 3-8 37.5% Game: 9-15 60.0%
FT % 1st Half: 6-7 85.7% 2nd half: 10-12 83.3% Game: 16-19 84.2%

Penn State 64 • 12-4, 0-3

#	Player	Total		3-Ptr		Rebounds		PF	TP	A	TO	Bk	Stl	Min	
		FG	FGA	FG	FGA	FT	FTA								Off
10	Taylor, Brandon	f	1-10	0-3	0-0	2	3	5	2	2	0	1	1	0	34
43	Travis, Ross	f	0-3	0-0	1-2	0	2	2	1	1	1	0	0	18	
32	Dickerson, Jordan	c	1-4	0-0	0	0	0	0	1	2	0	0	0	19	
02	Newbill, D.J.	g	7-12	1-4	5-9	2	4	6	4	20	1	4	0	1	34
33	Garner, Shep	g	2-3	2-3	0	0	2	4	6	3	1	0	0	22	
00	Banks, Payton	g	0-0	0-0	0-0	0	0	0	0	0	0	0	0	2	
01	Johnson, John	g	5-11	4-8	2-2	1	0	1	3	16	3	1	0	27	
05	Jack, Donovan	g	4-4	0-0	1-1	1	3	4	0	9	1	0	1	0	21
13	Thorpe, Geno	g	2-6	0-2	4-4	0	2	2	4	8	2	1	0	1	23
Team			22-53	7-20	13-18	9	17	26	20	64	11	10	4	5	200
Totals			22-53	7-20	13-18	9	17	26	20	64	11	10	4	5	200

FG % 1st Half: 9-28 32.1% 2nd half: 13-25 52.0% Game: 22-53 41.5%
3FG % 1st Half: 3-9 33.3% 2nd half: 4-11 36.4% Game: 7-20 35.0%
FT % 1st Half: 8-8 100.0% 2nd half: 5-10 50.0% Game: 13-18 72.2%

Officials: Brian Dorsey, Tim Claugherly, Paul Saab
Technical fouls: Michigan-None, Penn State-None.
Attendance: 5342

Score by periods	1st		2nd		Total
	1st	2nd	1st	2nd	
Michigan	36	37	73		
Penn State	29	35	64		

Last FG - MICH 2nd-00:40, PSU 2nd-00:32
Largest lead - MICH by 10 2nd-44:52, PSU by 4 1st-07:17
MICH led for 33:39, PSU led for 03:57, Game was tied for 02:24.

Game 17: Indiana 76, Penn State 73 Jan. 13, 2015 @ Assembly Hall (Bloomington, Ind.)

Penn State 73 • 12-5, 0-4 BIG

#	Player	Total		3-Ptr		Rebounds		PF	TP	A	TO	Bk	Stl	Min	
		FG	FGA	FG	FGA	FT	FTA								Off
05	Jack, Donovan	f	3-3	0-0	4-4	3	1	4	3	10	2	2	0	0	14
10	Taylor, Brandon	f	5-15	1-6	0-0	2	3	5	0	11	4	1	0	0	28
43	Travis, Ross	f	7-8	0-0	0-1	2	6	8	0	14	0	0	2	32	
02	Newbill, D.J.	g	5-15	0-4	2-3	0	5	5	2	12	6	1	0	1	37
33	Garner, Shep	g	6-16	2-10	0	1	3	4	1	14	2	2	0	1	30
00	Banks, Payton	g	0-2	0-0	0-0	2	2	3	0	0	0	0	0	0	13
13	Thorpe, Geno	g	4-6	1-2	1-1	0	2	2	10	0	3	0	3	21	
32	Dickerson, Jordan	g	1-1	0-0	0-0	2	1	3	4	2	0	0	2	16	
44	Moore, Julian	g	0-0	0-0	0-2	1	1	0	1	3	0	0	1	9	
Team			31-66	4-24	7-11	13	24	37	18	73	14	9	3	8	200
Totals			31-66	4-24	7-11	13	24	37	18	73	14	9	3	8	200

FG % 1st Half: 15-33 45.5% 2nd half: 16-33 48.5% Game: 31-66 47.0%
3FG % 1st Half: 2-13 15.4% 2nd half: 2-11 18.2% Game: 4-24 16.7%
FT % 1st Half: 2-5 40.0% 2nd half: 5-6 83.3% Game: 7-11 63.6%

Indiana 76 • 13-4, 3-1 BIG

#	Player	Total		3-Ptr		Rebounds		PF	TP	A	TO	Bk	Stl	Min	
		FG	FGA	FG	FGA	FT	FTA								Off
05	Williams, Troy	f	7-12	0-0	1-1	0	4	4	2	15	2	2	0	0	32
30	Hartman, James	f	2-6	2-4	2-2	2	3	5	4	8	3	0	0	0	23
01	Blackmon Jr., James	g	4-12	2-6	1-2	0	6	6	1	11	1	1	0	1	29
04	Johnson, Robert	g	7-11	4-6	2-4	0	2	0	2	20	1	0	2	28	
11	Ferrell, Kevin (Vogi)	g	3-8	1-5	0-0	1	2	3	2	7	6	2	0	0	37
02	Zeisloft, Nick	g	0-0	0-0	0-0	0	0	0	0	0	0	0	0	0	9
03	Hoetzel, Max	g	0-0	0-0	2-4	0	1	0	2	0	0	0	0	0	7
10	Burton, Ryan	g	0-0	0-0	0-0	3	0	2	0	0	1	0	0	5	
22	Robinson, Stanford	g	3-6	0-0	6-6	0	4	4	2	12	1	0	1	0	17
25	Holt, Emmitt	g	0-0	0-0	1-2	0	0	2	1	1	0	0	1	13	
Team			26-55	8-18	15-21	6	24	30	16	76	16	9	1	4	200
Totals			26-55	8-18	15-21	6	24	30	16	76	16	9	1	4	200

FG % 1st Half: 13-28 46.4% 2nd half: 13-27 48.1% Game: 26-55 47.3%
3FG % 1st Half: 3-11 27.3% 2nd half: 6-10 60.0% Game: 9-21 42.9%
FT % 1st Half: 10-13 76.9% 2nd half: 5-8 62.5% Game: 15-21 71.4%

Officials: Mark Whitehead, Eric Curry, Chris Beaver
Technical fouls: Penn State-None, Indiana-None.
Attendance: 17472

Score by periods	1st		2nd		Total
	1st	2nd	1st	2nd	
Penn State	34	39	73		
Indiana	39	37	76		

Last FG - PSU 2nd-00:52, IND 2nd-02:03
Largest lead - MICH by 4 1st-18:47, IND by 12 2nd-07:29
PSU led for 04:48, IND led for 32:13, Game was tied for 02:22.

BLOOMINGTON, Ind. (AP) - Penn State was led by Ross Travis and Shep Garner, who each had 14, but a late charge from Indiana was enough to hold off the Nittany Lions 76-73 on Tuesday.

The Hoosiers (13-4, 3-1 Big Ten) have won two straight but had to survive a replay review on Brandon Taylor's 3-pointer that would have forced overtime. Officials determined the shot came after the buzzer.

It was not quite enough to snap a four-game losing streak, but Penn State (12-5, 0-4) certainly had a chance. The Nittany Lions cut a 12-point deficit to 76-73 on Travis' basket with 53.1 seconds to go. After a defensive stop, they took possession on a jump ball with 14.6 seconds left. But D.J. Newbill's contested 3 from the left wing was off and after Taylor grabbed the rebound, raced to the arc and made the shot, the refs waved it off.

POSTGAME NOTES

- The Nittany Lions starting lineup of D.J. Newbill, Donovan Jack, Brandon Taylor, Shep Garner and Ross Travis took the court for the eighth time this season (6-2). All five starters finished in double-figure scoring.
- Geno Thorpe posted 10 points, making him the sixth Nittany Lion with double figure scoring, marking the first time PSU has had six in double figures since 12/19/2009 vs. Gardner Webb.
- Penn State scored 18 of its 39 first-half points in the paint, finishing the game with a season-high 46 points in the paint. The mark is the highest since 3/2/14 vs. Wisconsin when the Nittany Lions tallied 50.
- The Nittany Lions have had five one-possession games this season with this standing as the first loss. They won each of their last three games decided by three points or fewer last season for a seven-game streak.
- Eight games this season have been decided by five or fewer points with Penn State winning the first six in non-conference play and dropping the last two to Big Ten teams.
- PSU picked up eight steals against the Hoosiers, marking the fourth time this season the Nittany Lions have recorded at least eight steals.
- D.J. Newbill finished second on the team with 12 points, scoring 10 in the first half alone for his 17th consecutive double-figure scoring outing of the season.
- With 1,461 career points, Newbill moved into ninth on the Penn State career scoring list. He needs 81 more points to match Geary Claxton (2005-08) for eighth all-time.
- Ross Travis finished tied for first on the team with a season-high tying 14 points. It is the first time he has led or shared the lead in the team in scoring since Dec. 7, 2013 when he tallied 20 points vs. Marshall.
- Travis led the team with eight rebounds, including six on the defensive glass. He has led the team in rebounding in 10 of 17 games this season.

Game 18: Purdue 84, Penn State 77 (ot) Jan. 17, 2015 @ Bryce Jordan Center (University Park, Pa.)

Purdue 84 • 11-7, 3-2

#	Player	Total		3-Ptr		Rebounds		PF	TP	A	TO	Bk	Stl	Min	
		FG	FGA	FG	FGA	FT	FTA								Off
13	Edwards, Vince	f	4-8	1-4	2-3	0	1	1	0	11	2	2	0	1	39
44	Haas, Isaac	c	2-3	0-0	1-2	0	1	1	3	5	0	1	0	0	12
00	Octeus, Jon	g	4-7	2-4	3-6	1	3	4	2	13	7	1	0	4	41
21	Stephens, Kendall	g	7-16	6-12	2-5	2	2	4	1	22	3	1	0	0	39
35	Davis, Raphael	g	2-5	0-1	1-2	3	2	5	5	5	1	0	2	33	
01	Scott, Bryson	g	0-0	0-0	0-0	0	0	0	2	0	1	1	0	0	1
03	Thompson, P.J.	g	0-0	0-0	0-0	0	0	0	0	0	0	0	0	0	3
05	Southerman, Basil	g	0-2	0-0	0-0	0	1	1	0	0	0	0	0	0	0
20	Hammons, A.J.	g	7-11	0-0	7-9	4	8	12	4	21	0	7	3	0	33
31	Mathias, Dakota	g	2-6	1-4	2-2	0	0	0	1	7	4	0	1	1	23
Team			28-58	10-25	18-29	14	21	35	20	84	18	16	5	8	225
Totals			28-58	10-25	18-29	14	21	35	20	84	18	16	5	8	225

FG % 1st Half: 11-29 37.9% 2nd half: 14-26 53.8% OT: 3-3 100.0% Game: 28-58 48.3%
3FG % 1st Half: 1-10 10.0% 2nd half: 9-15 60.0% OT: 0-0 0.0% Game: 10-25 40.0%
FT % 1st Half: 6-7 85.7% 2nd half: 5-12 41.7% OT: 11-14 78.6% Game: 18-29 62.1% 8.1

Penn State 77 • 12-6, 0-5

#	Player	Total		3-Ptr		Rebounds		PF	TP	A	TO	Bk	Stl	Min
		FG	FGA	FG	FGA	FT	FTA							

BOX SCORES

Game 19: Michigan State 66, Penn State 60 Jan. 21, 2015 @ Breslin Center (East Lansing, Mich.)

Penn State 60 • 12-7, 0-6

#	Player	Total		3-Ptr		Rebounds		PF	TP	A	TO	Blk	Stl	Min
		FG	FGA	FG	FGA	FT	FTA							
02	Newbill, D.J.	10-22	2-6	5-8	0	2	2	3	27	2	5	0	1	37
10	Taylor, Brandon	3-8	3-7	1-2	0	3	5	1	10	1	1	0	0	33
11	Thorpe, Geno	1-2	0-0	0-0	0	0	4	2	0	0	0	0	1	12
33	Garner, Shep	3-7	2-5	1-4	1	3	4	9	2	1	0	2	29	
43	Travis, Ross	0-2	0-0	0-2	2	3	2	0	0	2	0	2	30	
00	Banks, Payton	0-1	0-1	0-0	0	0	0	0	0	0	0	0	10	
02	Foster, Devin	2-2	0-0	0-0	3	2	0	0	6	2	0	0	1	22
05	Jack, Donovan	0-1	0-0	0-2	1	1	2	2	0	0	1	0	0	12
32	Dickerson, Jordan	0-0	0-0	0-2	0	0	0	4	2	0	1	0	0	9
44	Moore, Julian	1-2	0-0	0-0	1	1	2	2	0	1	0	0	0	6
Team		20-47	7-19	13-22	8	18	26	60	7	13	0	7	200	

FG % 1st Half: 9-28 32.1% 2nd Half: 11-19 57.9% Game: 20-47 46.2%
3FG % 1st Half: 3-13 23.1% 2nd Half: 4-6 66.7% Game: 7-19 36.8%
FT % 1st Half: 7-12 58.3% 2nd Half: 6-10 60.0% Game: 13-22 59.1%

Michigan State 66 • 13-6, 4-2

#	Player	Total		3-Ptr		Rebounds		PF	TP	A	TO	Blk	Stl	Min
		FG	FGA	FG	FGA	FT	FTA							
02	Bess, Javon	0-1	0-0	0-0	0	2	3	0	0	0	0	0	0	11
20	Trice, Travis	1-4	1-4	1-4	1	5	6	1	10	2	0	2	32	
22	Dawson, Brandon	4-9	0-0	4-6	5	10	1	12	3	0	2	31		
34	Schilling, Gavin	4-9	0-0	3-4	6	4	10	11	1	1	1	1	21	
45	Valentine, Denzel	4-8	0-2	3-5	0	5	4	11	4	3	0	0	25	
02	Clark, Jr., Marvin	0-0	0-0	0-2	1	1	2	2	0	0	0	0	2	
03	Ellis III, Alvin	0-2	0-1	0-0	0	0	0	0	0	0	1	0	5	
05	Forbes, Bryn	3-7	3-6	0-0	0	1	1	9	1	2	0	0	28	
10	Castello, Matt	4-8	0-0	2-2	2	0	4	10	3	0	1	0	19	
11	Nairn Jr., Louwais	0-0	0-0	1-2	0	0	3	1	3	0	0	0	22	
Team		23-54	4-13	16-25	13	29	20	66	16	13	5	5	200	

FG % 1st Half: 9-24 37.5% 2nd Half: 14-30 46.7% Game: 23-54 46.2%
3FG % 1st Half: 1-9 12.5% 2nd Half: 3-5 60.0% Game: 4-13 30.8%
FT % 1st Half: 11-14 78.6% 2nd Half: 5-11 45.5% Game: 16-25 64.0%

Officials: Brian Dorsey, Bill Ek, Kelly Pfeifer
Technical fouls: Penn State-Travis, Ross; TEAM, Michigan State-Castello, Matt.
Attendance: 14797

Score by periods	1st	2nd	Total
Penn State	28	32	60
Michigan State	30	36	66

FG % 1st Half: 10-20 50.0% 2nd Half: 12-20 60.0% Game: 22-40 55.0%
3FG % 1st Half: 3-10 30.0% 2nd Half: 4-10 40.0% Game: 7-20 35.0%
FT % 1st Half: 10-12 83.3% 2nd Half: 10-12 83.3% Game: 20-24 83.3%

Officials: Lamont Simpson, Lewis Garrison, Evan Burroughs
Technical fouls: Rutgers-None, Penn State-None.
Attendance: 8281

Score by periods	1st	2nd	Total
Penn State	28	23	51
Rutgers	41	38	79

FG % 1st Half: 14-29 48.3% 2nd Half: 15-28 53.6% Game: 29-57 50.9%
3FG % 1st Half: 7-12 58.3% 2nd Half: 3-8 37.5% Game: 10-20 50.0%
FT % 1st Half: 6-7 85.7% 2nd Half: 5-7 71.4% Game: 11-15 73.3%

Officials: Lamont Simpson, Lewis Garrison, Evan Burroughs
Technical fouls: Rutgers-None, Penn State-None.
Attendance: 8281

Score by periods	1st	2nd	Total
Penn State	28	32	60
Michigan State	30	36	66

FG % 1st Half: 10-20 50.0% 2nd Half: 12-20 60.0% Game: 22-40 55.0%
3FG % 1st Half: 3-10 30.0% 2nd Half: 4-10 40.0% Game: 7-20 35.0%
FT % 1st Half: 10-12 83.3% 2nd Half: 10-12 83.3% Game: 20-24 83.3%

Officials: Lamont Simpson, Lewis Garrison, Evan Burroughs
Technical fouls: Rutgers-None, Penn State-None.
Attendance: 8281

Score by periods	1st	2nd	Total
Penn State	28	32	60
Michigan State	30	36	66

FG % 1st Half: 10-20 50.0% 2nd Half: 12-20 60.0% Game: 22-40 55.0%
3FG % 1st Half: 3-10 30.0% 2nd Half: 4-10 40.0% Game: 7-20 35.0%
FT % 1st Half: 10-12 83.3% 2nd Half: 10-12 83.3% Game: 20-24 83.3%

Officials: Lamont Simpson, Lewis Garrison, Evan Burroughs
Technical fouls: Rutgers-None, Penn State-None.
Attendance: 8281

Score by periods	1st	2nd	Total
Penn State	28	32	60
Michigan State	30	36	66

FG % 1st Half: 10-20 50.0% 2nd Half: 12-20 60.0% Game: 22-40 55.0%
3FG % 1st Half: 3-10 30.0% 2nd Half: 4-10 40.0% Game: 7-20 35.0%
FT % 1st Half: 10-12 83.3% 2nd Half: 10-12 83.3% Game: 20-24 83.3%

Officials: Lamont Simpson, Lewis Garrison, Evan Burroughs
Technical fouls: Rutgers-None, Penn State-None.
Attendance: 8281

Score by periods	1st	2nd	Total
Penn State	28	32	60
Michigan State	30	36	66

FG % 1st Half: 10-20 50.0% 2nd Half: 12-20 60.0% Game: 22-40 55.0%
3FG % 1st Half: 3-10 30.0% 2nd Half: 4-10 40.0% Game: 7-20 35.0%
FT % 1st Half: 10-12 83.3% 2nd Half: 10-12 83.3% Game: 20-24 83.3%

Officials: Lamont Simpson, Lewis Garrison, Evan Burroughs
Technical fouls: Rutgers-None, Penn State-None.
Attendance: 8281

Score by periods	1st	2nd	Total
Penn State	28	32	60
Michigan State	30	36	66

FG % 1st Half: 10-20 50.0% 2nd Half: 12-20 60.0% Game: 22-40 55.0%
3FG % 1st Half: 3-10 30.0% 2nd Half: 4-10 40.0% Game: 7-20 35.0%
FT % 1st Half: 10-12 83.3% 2nd Half: 10-12 83.3% Game: 20-24 83.3%

Officials: Lamont Simpson, Lewis Garrison, Evan Burroughs
Technical fouls: Rutgers-None, Penn State-None.
Attendance: 8281

Score by periods	1st	2nd	Total
Penn State	28	32	60
Michigan State	30	36	66

FG % 1st Half: 10-20 50.0% 2nd Half: 12-20 60.0% Game: 22-40 55.0%
3FG % 1st Half: 3-10 30.0% 2nd Half: 4-10 40.0% Game: 7-20 35.0%
FT % 1st Half: 10-12 83.3% 2nd Half: 10-12 83.3% Game: 20-24 83.3%

Officials: Lamont Simpson, Lewis Garrison, Evan Burroughs
Technical fouls: Rutgers-None, Penn State-None.
Attendance: 8281

Score by periods	1st	2nd	Total
Penn State	28	32	60
Michigan State	30	36	66

FG % 1st Half: 10-20 50.0% 2nd Half: 12-20 60.0% Game: 22-40 55.0%
3FG % 1st Half: 3-10 30.0% 2nd Half: 4-10 40.0% Game: 7-20 35.0%
FT % 1st Half: 10-12 83.3% 2nd Half: 10-12 83.3% Game: 20-24 83.3%

Officials: Lamont Simpson, Lewis Garrison, Evan Burroughs
Technical fouls: Rutgers-None, Penn State-None.
Attendance: 8281

Score by periods	1st	2nd	Total
Penn State	28	32	60
Michigan State	30	36	66

FG % 1st Half: 10-20 50.0% 2nd Half: 12-20 60.0% Game: 22-40 55.0%
3FG % 1st Half: 3-10 30.0% 2nd Half: 4-10 40.0% Game: 7-20 35.0%
FT % 1st Half: 10-12 83.3% 2nd Half: 10-12 83.3% Game: 20-24 83.3%

Officials: Lamont Simpson, Lewis Garrison, Evan Burroughs
Technical fouls: Rutgers-None, Penn State-None.
Attendance: 8281

Score by periods	1st	2nd	Total
Penn State	28	32	60
Michigan State	30	36	66

FG % 1st Half: 10-20 50.0% 2nd Half: 12-20 60.0% Game: 22-40 55.0%
3FG % 1st Half: 3-10 30.0% 2nd Half: 4-10 40.0% Game: 7-20 35.0%
FT % 1st Half: 10-12 83.3% 2nd Half: 10-12 83.3% Game: 20-24 83.3%

Officials: Lamont Simpson, Lewis Garrison, Evan Burroughs
Technical fouls: Rutgers-None, Penn State-None.
Attendance: 8281

Score by periods	1st	2nd	Total
Penn State	28	32	60
Michigan State	30	36	66

FG % 1st Half: 10-20 50.0% 2nd Half: 12-20 60.0% Game: 22-40 55.0%
3FG % 1st Half: 3-10 30.0% 2nd Half: 4-10 40.0% Game: 7-20 35.0%
FT % 1st Half: 10-12 83.3% 2nd Half: 10-12 83.3% Game: 20-24 83.3%

Game 20: Penn State 79, Rutgers 51 Jan. 24, 2015 @ Bryce Jordan Center (University Park, Pa.)

Rutgers 51 • 10-11, 2-6

#	Player	Total		3-Ptr		Rebounds		PF	TP	A	TO	Blk	Stl	Min
		FG	FGA	FG	FGA	FT	FTA							
00	KONE, Malick	0-0	0-0	0-1	2	3	2	0	1	3	0	1	26	
21	Kadeem, Kadeem	8-12	1-2	2-3	0	3	1	19	2	3	1	1	21	
35	LEWIS, Greg	2-3	0-0	0-0	0	3	3	4	1	0	0	1	19	
02	DANIELS, Bishop	1-4	1-2	0-0	0	1	1	3	1	2	0	0	14	
04	MACK, Myles	3-11	0-0	2-2	1	4	3	8	2	0	0	0	32	
03	OKORO, Kerwin	1-2	0-0	0-0	0	1	0	0	2	0	0	0	5	
05	WILLIAMS, Mike	2-5	1-3	1-2	0	5	5	6	1	1	1	0	25	
21	ZURICH, Stephen	0-0	0-0	0-0	0	0	0	0	0	0	0	0	4	
22	FOREMAN, D.J.	3-8	0-1	1-4	2	1	3	7	1	1	0	1	21	
13	HYDE, Jalen	1-1	0-0	0-0	0	1	1	2	0	0	0	0	4	
33	BATIE, Khalil	0-2	0-1	0-0	0	0	0	0	0	1	1	0	4	
40	DOORSON, Shaquille	0-0	0-0	0-2	1	3	2	0	1	0	0	0	13	
Team		20-47	7-19	13-22	8	18	26	60	7	13	0	7	200	

FG % 1st Half: 11-21 52.4% 2nd Half: 10-27 37.0% Game: 21-48 43.8%
3FG % 1st Half: 1-5 20.0% 2nd Half: 2-8 25.0% Game: 3-13 23.1%
FT % 1st Half: 5-10 50.0% 2nd Half: 1-4 25.0% Game: 6-14 42.9%

Penn State 79 • 13-7, 1-6

#	Player	Total		3-Ptr		Rebounds		PF	TP	A	TO	Blk	Stl	Min
		FG	FGA	FG	FGA	FT	FTA							
10	Taylor, Brandon	6-10	2-5	2-2	1	5	6	1	16	4	1	0	0	26
43	Travis, Ross	2-4	0-0	0-2	0	4	4	3	4	1	0	0	0	19
02	Newbill, D.J.	8-12	2-4	5-5	1	3	4	0	23	3	0	2	35	
13	Thorpe, Geno	5-6	1-1	4-4	1	2	3	2	9	5	0	0	28	
33	Garner, Shep	5-8	3-4	0-0	0	0	0	1	13	4	1	0	28	
00	Banks, Payton	2-7	1-3	0-0	1	2	3	0	5	0	1	0	12	
32	Dickerson, Jordan	2-3	0-1	0-0	1	3	0	0	2	1	0	0	2	
05	Jack, Donovan	1-3	1-2	0-0	2	1	3	4	3	0	1	1	10	
14	Montmirin, Kevin	0-1	0-0	0-2	1	0	1	0	0	0	0	0	1	
32	Dickerson, Jordan	0-1												

BOX SCORES

Game 22: Illinois 60, Penn State 58 Jan. 31, 2015 @ State Farm Center (Champaign, Ill.)

Penn State 58 • 14-8, 2-7		Total		3-Ptr		Rebounds		PF		TP		A TO Blk Stl		Min	
#	Player	FG	FGA	FT	FTA	Off	Def	Tot	PF	TP	A	To	Blk	Stl	Min
05	Jack, Donovan	0-0	0-0	0-0	0-0	1	3	4	2	0	2	0	0	2	10
43	Travis, Ross	1-2	0-0	0-0	0-0	0	1	1	4	2	0	2	0	0	10
02	Newbill, D.J.	6-14	9-14	5-6	1-4	5	2	7	2	2	0	4	0	1	31
13	Thorpe, Geno	0-4	0-2	4-5	1-2	3	1	4	3	1	0	0	0	0	31
33	Garner, Shep	5-10	1-6	3-3	0-2	2	2	4	1	3	0	0	0	1	33
00	Banks, Payton	0-2	0-2	0-0	0-2	3	0	3	0	0	2	0	0	0	12
03	Foster, Devin	1-3	0-0	0-0	0-0	1	3	4	2	0	0	0	0	1	22
24	Dickerson, Jordan	2-3	0-0	2-3	3-3	6	0	6	0	0	0	0	0	0	24
44	Moore, Julian	4-7	0-0	2-2	3-1	4	1	5	1	0	2	0	0	0	22
Team		1-0		1-0		1-0		1-0		1-0		1-0		1-0	
Totals		19-45	4-16	16-19	11	21	32	20	58	4	19	3	5	200	

FG % 1st Half: 9-22 40.9% 2nd Half: 10-23 43.5% Game: 19-45 42.2%
3FG % 1st Half: 1-9 11.1% 2nd Half: 3-7 42.9% Game: 4-16 25.0%
FT % 1st Half: 7-8 87.5% 2nd Half: 9-11 81.8% Game: 16-19 84.2%

Illinois 60 • 14-8, 4-5

Illinois 60 • 14-8, 4-5		Total		3-Ptr		Rebounds		PF		TP		A TO Blk Stl		Min	
#	Player	FG	FGA	FT	FTA	Off	Def	Tot	PF	TP	A	To	Blk	Stl	Min
12	Black, Leron	1-4	0-0	0-0	0-0	1	6	7	4	0	2	0	0	0	22
22	Egwu, Nnanna	0-0	0-0	2-5	3-5	4	0	4	0	2	0	0	0	4	28
01	Tabe, Jaylon	1-4	0-0	0-0	0-0	2	2	4	5	2	0	1	0	32	
21	Hill, Malcolm	4-5	4-5	3-4	2-2	4	2	6	2	2	1	0	0	1	37
25	Nunn, Kendrick	2-14	1-6	5-6	0-0	0	3	3	4	3	1	5	3	34	
03	Starks, Ahmad	3-6	3-4	0-0	1-1	2	9	11	0	0	0	0	0	0	21
22	Morgan, Maverick	2-5	0-0	2-2	1-1	2	1	3	6	1	0	1	1	17	
31	Colbert, Austin	1-1	0-0	0-0	0-0	1	2	3	0	2	0	0	0	9	
Team		2-5		2-4		2-5		2-4		2-5		2-4		2-5	
Totals		20-53	8-15	12-17	11	15	26	17	60	13	3	2	12	200	

FG % 1st Half: 9-25 36.0% 2nd Half: 11-28 39.3% Game: 20-53 37.7%
3FG % 1st Half: 4-7 57.1% 2nd Half: 4-8 50.0% Game: 8-15 53.3%
FT % 1st Half: 8-13 61.5% 2nd Half: 4-4 100.0% Game: 12-17 70.6%

Officials: Glenn Mayberg, Earl Walton, Rob Riley
Technical Fouls: Penn State-None, Illinois-None.
Attendance: 14597

Score by periods	1st	2nd	Total
Penn State	26	32	58
Illinois	30	30	60

Last FG - PSU 2nd-06:09, ILL 2nd-00:04.
Largest lead - PSU by 2 2nd-07:37, ILL by 3 1st-15:25.
PSU led for 07:04, ILL led for 24:56. Game was tied for 07:56.

CHAMPAIGN, ILL. (AP) - D.J. Newbill led Penn State with 20 points, but the Nittany Lions fell to Illinois 60-58 in a game that came down to the very last play.

Illinois forward Malcolm Hill scored 27 points Saturday including two on a layup with four seconds left in the game to put Illinois by two. Newbill raced down the court and drove to the basket but couldn't convert on the layup as time expired.

Shep Garner added 14 for Penn State. Julian Moore posted a career-high 10 points for the Nittany Lions, having entered the game averaging just 1.1 points a game.

The biggest lead of the afternoon was eight, in the first five minutes for Illinois. Kendrick Nunn added 10 points for Illinois. Leron Black had a game-high seven rebounds.

Penn State outrebounded Illinois 32-26, while making 42% of their shots and holding Illinois to 38% shooting. Illinois -- if you take away its 8-of-15 3-point shooting -- shot just 31.6 percent from the field.

The Nittany Lions will play their second straight on the road, traveling to Maryland on Wednesday.

POSTGAME NOTES

- Three Nittany Lions recorded double figure scoring, featuring a team-high 20 points from D.J. Newbill and a career-high 10 points for Julian Moore.
- Six games this season have been separated by one possession with PSU winning the first four before falling short in the last two (Indiana and Illinois). In Big Ten play, six of the team's seven Big Ten losses have been decided by an average of 4.8 points.
- Through 22 games, Penn State has had a total of 10 games decided by five points or fewer, having won the most recent close call earlier this week against Minnesota (63-58).
- Penn State limited Illinois to 60 total points, which is 13.5 points below the Illini's 73.5 ppg average entering the game.
- Penn State outrebounded the Illini 32-26, including a 21-15 margin on the defensive glass. Penn State is 11-2 when outrebounding its opponent this season.
- The Nittany Lions scored 26 points in the paint to Illinois' 14. On the year, Penn State entered the game averaging 27.9 points in the paint.
- Penn State shot 11 percent from behind the arc in the first half before improving to 43 percent in the second half.
- With 1,580 points, D.J. Newbill broke into the Top 5 on the Penn State all-time career scoring list, passing Jamelle Cornely (2006-09). He needs 25 more points to match Pete Lisycky (1995-98) for fourth (1,605).
- Led the team with 20 points, marking his 13th 20-plus scoring outing this season. Newbill has recorded at least 20 points in six of nine Big Ten matchups this season, including four of the last five games.
- Julian Moores scored equal to nearly half his season point total entering the game (21) with a career-high 10 points against the Illini, marking his first double figure scoring outing of his career.
- Shep Garner, finished second on the team with 14 points. In Big Ten games, Garner's averaging 11.2 ppg in five road contests, compared to 6.8 ppg in the four home games.

Game 23: No. 17 Maryland 64, Penn State 58 Feb. 4, 2015 @ Xfinity Center (College Park, Md.)

Penn State 58 • 14-9, 2-8		Total		3-Ptr		Rebounds		PF		TP		A TO Blk Stl		Min	
#	Player	FG	FGA	FT	FTA	Off	Def	Tot	PF	TP	A	To	Blk	Stl	Min
05	Jack, Donovan	1-2	1-1	0-0	0-0	0	0	0	4	3	0	0	1	1	13
43	Travis, Ross	1-3	0-0	0-0	0-0	0	5	5	1	2	1	1	0	0	28
02	Newbill, D.J.	6-19	2-7	4-6	2	5	7	12	5	1	0	0	0	0	37
13	Thorpe, Geno	4-7	0-2	2-2	1	0	1	1	5	1	0	0	0	0	18
33	Garner, Shep	2-9	0-5	2-5	0	4	4	8	1	4	0	0	0	0	12
00	Banks, Payton	1-4	0-1	0-0	0-0	1	0	1	0	0	2	0	0	0	12
03	Foster, Devin	3-4	0-0	0-0	0-0	1	2	3	1	1	1	0	0	0	22
10	Taylor, Brandon	3-7	3-6	0-0	0-3	3	1	4	0	1	0	0	0	0	16
24	Dickerson, Jordan	1-2	0-0	0-0	1-3	4	2	6	1	1	2	1	0	0	21
44	Moore, Julian	0-0	0-0	0-0	0-0	0	0	0	0	0	0	0	0	0	1
Team		1-2		1-2		1-2		1-2		1-2		1-2		1-2	
Totals		22-57	6-22	8-13	7	22	29	20	58	8	11	3	3	200	

FG % 1st Half: 12-29 41.4% 2nd Half: 10-28 35.7% Game: 22-57 38.6%
3FG % 1st Half: 2-13 15.4% 2nd Half: 6-10 60.0% Game: 6-23 27.3%
FT % 1st Half: 2-3 66.7% 2nd Half: 6-10 60.0% Game: 6-13 61.5%

Maryland Terrapins 64 • 19-4, 7-3

Maryland Terrapins 64 • 19-4, 7-3		Total		3-Ptr		Rebounds		PF		TP		A TO Blk Stl		Min	
#	Player	FG	FGA	FT	FTA	Off	Def	Tot	PF	TP	A	To	Blk	Stl	Min
10	JaKe Layman	1-12	0-1	0-0	0-0	1	8	9	2	10	1	2	1	1	33
44	Dez Wells	8-10	2-2	5-6	0-0	7	7	14	2	23	0	5	1	0	31
35	Damonte Dodd	1-2	0-0	2-4	1-2	3	2	5	0	1	1	0	0	0	15
02	Melo Trimble	0-5	0-2	4-5	2-2	4	8	12	0	2	35	0	0	0	35
11	Jared Nickens	1-1	0-1	0-0	0-0	1	1	2	0	0	0	0	0	0	14
01	Evan Smotrycz	2-7	1-4	0-0	2-2	4	0	4	5	3	0	1	0	0	19
05	Dion Wiley	1-4	0-2	0-0	0-0	1	1	2	0	0	0	0	0	0	11
28	Richard Pack	0-4	0-3	0-2	2-2	4	0	4	0	0	2	0	0	0	22
25	Jon Graham	6-7	0-0	4-7	2-4	6	3	9	1	1	1	0	0	0	20
Team		1-0		1-0		1-0		1-0		1-0		1-0		1-0	
Totals		23-52	3-15	15-24	9	29	38	12	64	9	15	4	5	200	

FG % 1st Half: 12-28 42.9% 2nd Half: 11-24 45.8% Game: 23-52 44.2%
3FG % 1st Half: 2-10 20.0% 2nd Half: 1-5 20.0% Game: 3-15 20.0%
FT % 1st Half: 3-6 50.0% 2nd Half: 12-18 66.7% Game: 15-24 62.5%

Officials: Larry Sciotto, Brian Dorsey, Kelly Pfeifer
Technical Fouls: Penn State-None, Maryland Terrapins-None.
Attendance: 14195

Score by periods	1st	2nd	Total
Penn State	28	30	58
Maryland Terrapins	29	35	64

Last FG - PSU 2nd-01:05, UMD 2nd-01:19.
Largest lead - PSU by 4 1st-10:10, UMD by 8 2nd-15:55.
PSU led for 12:01, UMD led for 21:42. Game was tied for 06:05.

COLLEGE PARK, Md. (AP) - Despite double figure scoring performances from D.J. Newbill and Geno Thorpe, Penn State men's basketball came up short in a close 64-58 loss on the road at No. 17 Maryland Wednesday evening.

The Nittany Lions (14-9, 2-8) and the Terrapins (19-4, 7-3 Big Ten) were tied with 4:59 left before Maryland pulled away with a late rally to capture the win.

With Maryland leading 57-52, PSU battled to within one before Wells made two foul shots with 39.3 seconds remaining. Then, after a Penn State miss, Wells grabbed the rebound and added another free throw to clinch it.

Maryland improved to 4-0 this season following a defeat. The Terrapins were coming off an 80-56 loss at Ohio State.

POSTGAME NOTES

- Nine different Nittany Lions scored at least two points, led by D.J. Newbill and Geno Thorpe, who both tallied double figure scoring. Newbill led the way with 18 points, while Thorpe followed with 10.
- Despite 13 lead changes and seven ties, PSU held the lead for 12:01, before the 17th-ranked Terps edged the Nittany Lions, 64-58.
- Penn State limited Maryland's leading scorer Melo Trimble to just four points, holding him scoreless from both the field (0-5) and from three-point range (0-2). Trimble entered the game averaging 15.7 ppg, which ranked eighth in the Big Ten standings.
- While the Nittany Lions entered the intermission shooting 15 percent (2-13) from behind the arc, PSU improved to 44 percent (4-9) in the second half, led by a pair of treys from both Newbill and Brandon Taylor.
- Including Maryland, Penn State has held its opponent under their season scoring averaging in seven of 10 Big Ten games, including each of the last five. The Terps totaled 64 points, having entering tonight's matchup averaging 68.4 ppg.
- D.J. Newbill led the team in points (18), rebounds (7) and assists (5). He has led the team in all three categories twice this season and for the second time in three games. He also did so vs. Minnesota (12, 11 and 5).
- With 1,598 points, Newbill is in sole possession of fifth place on the PSU career scoring list. He needs just seven more points to match Pete Lisycky (1995-98) for fourth all-time.
- With 490 points on the year, Newbill is 10 points shy of becoming the second player in program history to reach 500 points in three consecutive seasons.
- Geno Thorpe finished second on the team with 10 points in his fifth consecutive start for the Nittany Lions.
- His 10 points also marks his ninth double figure scoring performance of the season.
- Sinking both of his free throw attempts against the Terps, Thorpe shot 100 percent from the charity strip in 13 games this season, making 33 of his last 37 shots. His 87 percent (73-84) mark from the free throw line ranks first on the team and third in the conference standings.

Game 24: Penn State 56, Nebraska 43 Feb. 7, 2015 @ Bryce Jordan Center (University Park, Pa.)

Nebraska 43 • 13-10, 5-6		Total		3-Ptr		Rebounds		PF		TP		A TO Blk Stl		Min	
#	Player	FG	FGA	FT	FTA	Off	Def	Tot	PF	TP	A	To	Blk	Stl	Min
02	Rivers, David	1-5	0-0	1-2	1-2	3	1	4	3	0	0	0	0	0	22
31	Shields, Shavon	4-13	1-6	3-4	2-6	8	2	10	2	2	1	1	2	36	
39	Pitchford, Walter	0-6	0-4	2-2	0-1	1	2	3	2	0	0	0	0	0	28
03	Parker, Benny	0-2	0-1	0-0	0-3	2	0	2	0	1	2	0	0	0	20
05	Petteway, Terran	4-12	1-7	4-6	0-4	4	13	3	3	0	3	0	0	0	37
00	Webster, Trent	2-3	0-1	1-1	0-0	1	1	2	5	1	0	0	0	0	16
10	Menke, Trevor	0-0	0-0	0-0	0-0	0	0	0	0	0	0	0	0	0	1
11	Smith, Tarin	4-8	0-1	0-0	0-1	1	1	2	8	0	0	0	0	0	23
12	Abraham, Moses	0-1	0-0	0-0	0-0	0	0	0	1	0	0	0	0	0	16
21	Smith, Lesjoe	0-0	0-0	0-0	0-0	0	0	0	1	0	0	0	0	0	5
23	Fuller, Nick	0-1	0-0	0-0	0-1	1	0	1	0	0	0	0	0	0	5
44	Kurkowski, Kyle	0-0	0-0	0-0</											

BOX SCORES

Game 25: No. 23 Ohio State 75, Penn State 55 Feb. 11, 2015 @ Value City Arena (Columbus, Ohio)

#	Player	Total		3-Ptr		Rebounds		PF	TP	A	T O	Blk	Stl	Min	
		FG	FGA	FG	FGA	FT	FTA								Off
10	Taylor, Brandon	f	4-9	3-6	0-1	1	2	3	11	1	2	1	0	29	
32	Dickerson, Jordan	c	0-1	0-0	1-2	1	4	5	3	1	0	0	1	19	
02	Newbill, D.J.	g	5-13	2-4	4-5	1	2	3	2	16	2	2	0	35	
13	Thorpe, Geno	g	0-6	0-1	0-0	0	1	1	4	0	1	0	0	21	
33	Garner, Shep	g	3-11	1-5	2-2	1	3	4	9	3	1	0	0	27	
00	Banks, Payton	g	0-3	0-1	1-2	1	2	3	2	1	0	1	0	14	
05	Foster, Devin	g	2-4	0-0	1-2	3	1	4	0	5	1	0	0	21	
05	Jack, Donovan	g	0-1	0-0	1-2	1	0	1	0	1	0	0	0	4	
34	Wisniewski, Alan	g	1-1	0-0	0-0	0	0	0	2	0	0	1	0	2	
43	Travis, Ross	g	2-4	0-0	1-2	1	5	6	2	5	0	2	0	16	
44	Moore, Julian	g	2-6	0-0	0-0	1	2	3	4	0	3	0	0	12	
	Team		1	4	5										
	Totals		19-59	6-17	11-18	12	26	38	22	55	7	15	3	1	
	FG % 1st Half:	8-27	29.6%	2nd half:	11-32	34.4%	Game:	19-59	32.2%	Deadball					
	3FG % 1st Half:	2-8	25.0%	2nd half:	4-9	44.4%	Game:	6-17	35.3%	Rebounds					
	FT % 1st Half:	5-8	62.5%	2nd half:	6-10	60.0%	Game:	11-18	61.1%						

#	Player	Total		3-Ptr		Rebounds		PF	TP	A	T O	Blk	Stl	Min	
		FG	FGA	FG	FGA	FT	FTA								Off
01	Tate, Jae'Sean	f	4-6	1-1	0-2	1	2	3	9	0	1	1	0	27	
12	Thompson, Sam	f	6-11	3-5	7-9	1	4	5	2	2	1	2	0	1	
23	Williams, Amir	c	1-2	0-0	3-4	1	6	7	4	5	0	0	1	18	
00	Russell, D'Angelo	g	4-13	1-5	8-10	1	5	6	1	17	7	2	0	1	
03	Scott, Shannon	g	1-4	0-0	2-4	1	9	10	2	4	6	5	0	2	
15	Williams, Kam	g	3-7	1-3	0-0	0	1	1	0	7	1	0	0	19	
33	Bates-Diop, Keita	g	3-8	0-2	1-1	1	4	5	2	7	0	2	3	18	
34	Lorbach, Jake	g	0-0	0-0	0-0	0	0	0	0	0	0	0	0	2	
55	McDonald, Trey	g	2-3	0-0	0-1	0	0	0	2	4	0	0	0	14	
	Team		2	3											
	Totals		24-54	6-16	21-31	8	32	40	16	75	15	12	7	6	
	FG % 1st Half:	13-27	48.1%	2nd half:	11-27	40.7%	Game:	24-54	44.4%	Deadball					
	3FG % 1st Half:	3-8	37.5%	2nd half:	3-8	37.5%	Game:	6-16	37.5%	Rebounds					
	FT % 1st Half:	8-10	80.0%	2nd half:	13-21	61.9%	Game:	21-31	67.7%						

Officials: Terry Wymer, Mike Eades, Steve McClunkins
 Technical fouls: Penn State-None, Ohio State-None.
 Attendance: 13562

Score by periods	1st	2nd	Total
Penn State	23	32	55
Ohio State	37	18	55

Last FG - PSU 2nd-01:11, OSU 2nd-01:30.
 Largest lead - PSU None, OSU by 22 2nd-04:03.
 PSU led for 00:00, OSU led for 39:41, Game was tied for 00:19.

COLUMBUS, Ohio (AP) - D.J. Newbill had 16 points and Brandon Taylor 11 as Penn State men's basketball (15-10, 3-9) fell short in a 75-55 decision on the road at No. 23/21 Ohio State Wednesday evening.

Sam Thompson scored a career-high 22 points, while Russell, the nation's top freshman scorer, added 17 points, six rebounds and seven assists for Ohio State (19-6, 8-4 Big Ten), which has won five of six.

Ohio State never trailed after streaking to a 9-0 lead early in the game. The Nittany Lions scored nine of 11 points during one span to draw as close as 24-16 before Ohio State pulled away for good.

POSTGAME NOTES

- Ten different Nittany Lions contributed at least one point, led by D.J. Newbill and Brandon Taylor, who each recorded double digits.
- In nine of 12 Big Ten games, Penn State has held its opponent to below their season scoring average, including each of the last seven contests. The Nittany Lions limited Ohio State to 75 points as the Buckeyes entered the game averaging 79.0 on the year.
- After shooting 25 percent from three-point range in the first half, PSU shot 44 percent in the second half, behind a trio of treys from Taylor.
- Having tallied six or more 3-pointers in the last three outings as a team, Penn State's averaging 6.5 per game, which ranks 10th in the Big Ten standings.
- Having met the first of three consecutive Top 25 opponents, the Nittany Lions return home to host No. 19 Maryland Saturday, Feb. 14 at 8:30 p.m. in the Bryce Jordan Center.
- D.J. Newbill led the team with 16 points, shooting 2-for-4 from behind the arc and 4-for-5 from the free throw line.
- Averaging 20.7 points per game, Newbill has reached double figures in every game this season.
- With 1,625 points, Newbill remains fourth on the PSU scoring list. He needs 361 more points to match Joe Cripsin (1998-01) for third all-time.
- Taylor posted his second consecutive double figure scoring game, finishing second on the team with 11 points, shooting 4-for-9 from the field and 3-for-6 from the three-point line.
- Ranked second on the team in scoring average with 10.0 ppg, he tallied his 14th double digit scoring performance of the season.
- Coming back from an injury that kept him out for two games, Taylor has recorded at least three treys in the last three consecutive games since his return.

Game 26: No. 19 Maryland 76, Penn State 73 Feb. 14, 2015 @ Bryce Jordan Center (University Park, Pa.)

#	Player	Total		3-Ptr		Rebounds		PF	TP	A	T O	Blk	Stl	Min	
		FG	FGA	FG	FGA	FT	FTA								Off
10	Jake Layman	f	4-11	3-5	2-4	0	4	4	4	13	1	2	2	34	
35	Samuel Dadd	f	2-3	0-0	0-0	0	6	6	3	4	0	1	1	24	
02	Melo Trimble	g	4-6	0-1	12-12	0	6	6	1	20	4	1	0	1	
20	Richard Pack	g	2-3	2-3	0-1	1	0	1	2	6	2	3	0	1	
44	Diez Wells	g	7-10	1-1	7-7	1	5	6	4	22	1	2	0	24	
01	Evan Smotrycz	g	1-4	1-3	0-0	0	2	2	0	3	1	1	0	15	
05	Dion Wiley	g	0-1	0-0	0-0	0	1	1	0	0	0	0	0	4	
11	Jared Nickens	g	2-7	2-6	0-0	0	0	0	0	6	1	0	1	20	
15	Michal Cekovsky	g	0-0	0-0	0-0	0	1	1	2	0	0	0	0	2	
21	Varun Ram	g	0-0	0-0	0-0	0	0	0	1	0	0	0	0	0	
25	Jon Graham	g	1-2	0-0	0-0	0	1	1	1	2	0	1	0	11	
	Team		0	3											
	Totals		23-47	9-19	21-26	2	29	31	18	76	10	11	4	2	
	FG % 1st Half:	11-23	47.8%	2nd half:	12-24	50.0%	Game:	23-47	48.9%	Deadball					
	3FG % 1st Half:	4-8	50.0%	2nd half:	5-11	45.5%	Game:	9-19	47.4%	Rebounds					
	FT % 1st Half:	7-7	100.0	2nd half:	14-19	73.7%	Game:	21-26	80.8%						

#	Player	Total		3-Ptr		Rebounds		PF	TP	A	T O	Blk	Stl	Min	
		FG	FGA	FG	FGA	FT	FTA								Off
10	Taylor, Brandon	f	4-13	2-8	1-1	0	4	4	2	11	3	2	1	31	
32	Dickerson, Jordan	c	1-2	0-0	0-0	2	2	4	5	2	1	2	2	0	
02	Newbill, D.J.	g	8-17	3-5	6-9	1	2	3	25	4	2	1	1	37	
13	Thorpe, Geno	g	6-10	2-3	3-3	0	5	4	17	1	0	0	1	36	
33	Garner, Shep	g	1-8	1-5	2-2	2	3	5	3	5	1	0	0	28	
00	Banks, Payton	g	1-3	1-2	0-0	0	4	4	1	3	0	0	0	16	
05	Jack, Donovan	g	1-1	0-0	0-0	1	0	1	0	1	0	0	0	11	
43	Travis, Ross	g	3-6	0-0	1-2	1	2	3	1	7	1	0	0	20	
44	Moore, Julian	g	0-0	0-0	1-2	1	1	1	1	1	0	0	0	5	
	Team		1	2											
	Totals		25-60	9-23	14-19	8	24	32	21	73	11	7	4	6	
	FG % 1st Half:	14-35	40.0%	2nd half:	11-25	44.0%	Game:	25-60	41.7%	Deadball					
	3FG % 1st Half:	4-12	33.3%	2nd half:	5-11	45.5%	Game:	9-23	39.1%	Rebounds					
	FT % 1st Half:	2-3	66.7%	2nd half:	12-16	75.0%	Game:	14-19	73.7%						

Officials: Lamont Simpson, Rob Riley, Kelly Pfeiler
 Technical fouls: Maryland Terrapins-None, Penn State-None.
 Attendance: 9835

Score by periods	1st	2nd	Total
Maryland Terrapins	33	43	76
Penn State	34	39	73

Last FG - UMD 2nd-01:22, PSU 2nd-00:15.
 Largest lead - UMD by 13 2nd-14:13, PSU by 7 1st-07:06.
 UMD led for 15:46, PSU led for 20:28, Game was tied for 03:45.

UNIVERSITY PARK, Pa. (AP) - Despite double figure scoring from three Nittany Lions, No. 19 Maryland used strong shooting in the second half to scramble past Penn State 76-73 Saturday night. The Terrapins (21-5, 9-4 Big Ten), the nation's No. 2 team in free throws made with 447, sank 21 of 26 and were 9 of 19 from 3-point range. Penn State (15-11, 3-10) was led by 25 points from D.J. Newbill, who reached double figures for the 100th time in his career. Geno Thorpe added 17 points and Brandon Taylor had 11 for the Nittany Lions.

The Terps led 72-70 with a minute remaining when they committed their 11th turnover. Newbill then slipped and lost control of the ball, and Trimble hit a pair of free throws. Newbill recovered with a long 3-pointer to bring the Lions to 74-73 with 13.6 seconds left. Trimble was fouled on the inbounds pass and put the Terps up by three. Newbill took a 25-foot shot that bounced high off the rim and then off the top of the backboard to end the game.

POSTGAME NOTES

- All nine Nittany Lions to see action on the court made it on to the scoreboard with at least one point. D.J. Newbill, Geno Thorpe and Brandon Taylor led the group with double figure scoring.
- The Nittany Lions held Maryland without a bucket for 4:05 during a 13-0 second-half Penn State surge, while also holding the Terps without a field goal for 7:22.
- Through 26 games this season, Penn State has had 11 decided by five points or fewer, moving to 7-4 in five-point games since knocking off Minnesota (63-58). There have been seven one-possession decisions.
- The game featured eight ties and five lead changes with the Nittany Lions holding the lead for 20:28 of the contest (15:46 for UMD, 3:45 tied).
- The Nittany Lions move to 17-15 all-time when playing on Valentine's Day with the last four games being decided by a total of 12 points: 2013 vs. Iowa (L, 74-22); 2009 vs. Minnesota (W, 68-63); 2007 vs. Ohio State (L, 64-62) and 2015 vs. Maryland (76-73).
- Penn State tallied a season-low seven turnovers. Maryland produced 11 turnovers, leading to 14 PSU points.
- Penn State also moves to 10-3 when playing at home in the Bryce Jordan Center this year.
- The Nittany Lions wore their alternate gray uniforms, falling to 3-1 on the season when wearing them.
- The game against the Terps marks PSU's second of three-consecutive outings against ranked opponents. The Lions have faced a ranked team at the time of meeting four times this season; six of the Nittany Lions' 2014-15 opponents are currently ranked, or receiving votes, in the AP and/or USA Today polls.
- Newbill led the team with 25 points, marking his 14th 20-plus point scoring performance of the season and 34th of his career. He shot 3-for-5 from 3-point range and 6-for-9 from the free throw line.
- Having reached double figures in every game this season, Newbill has tallied 100-career double digit outings. His team-high 20.8 ppg also leads the Big Ten and ranks ninth nationally.