

2014-15 **@PENNSTATEMBB** NOTES

GoPSUsports.com

CONTACT: Alissa Clendenen | 814-863-3163 (o) | 814-777-5126 (c) | @GoPSUAlissaC

PENN STATE vs. No. 19 MARYLAND

Saturday, Feb. 14, 2015 | 8:30 p.m. | Bryce Jordan Center | University Park, Pa.

SCHEDULE/RESULTS

DATE		OPPONENT	TV	TIME/RESULT
N14	Fri.	MORGAN STATE	BTN+	W, 61-48
N16	Sun.	FORDHAM	BTN	W, 73-54
N20	Thu.	vs. Charlotte ¹	ESPNU	L, 106-97 (2ot)
N21	Fri.	vs. Cornell ¹	ESPN3	W, 72-71
N23	Sun.	Southern California ¹	ESPN3	W, 63-61
N25	Tue.	AKRON ²	ESPN3	W, 78-72
N28	Fri.	at Bucknell		W, 88-80
D3	Wed.	VIRGINIA TECH ³	ESPNU	W, 61-58
D6	Sat.	at Marshall	CBSS	W, 73-69
D10	Wed.	DUQUESNE	BTN	W, 64-62
D14	Sun.	GEORGE WASHINGTON	ESPN3	W, 64-51
D20	Sat.	DREXEL (PPL Center)	ESPN3	W, 73-68
D22	Mon.	DARTMOUTH	BTN+	W, 69-49
D31	Wed.	at No. 4 Wisconsin	BTN	L, 89-72
J3	Sat.	at Rutgers	ESPN2	L, 50-46
J6	Tue.	MICHIGAN	BTN	L, 73-64
J13	Tue.	at Indiana	BTN	L, 76-73
J17	Sat.	PURDUE	ESPNU	L, 84-77 (ot)
J21	Wed.	at Michigan State	BTN	L, 66-60
J24	Sat.	RUTGERS	ESPNU	W, 79-51
J28	Wed.	MINNESOTA	BTN	W, 63-58
J31	Sat.	at Illinois	BTN	L, 60-58
F4	Wed.	at No. 17 Maryland	BTN	L, 64-58
F7	Sat.	NEBRASKA	ESPNU	W, 56-43
F11	Wed.	at No. 23 Ohio State	BTN	L, 75-55
F14	Sat.	No. 19 MARYLAND	BTN	8:30 p.m.
F18	Wed.	No. 5 WISCONSIN	BTN	7 p.m.
F21	Sat.	at Northwestern	ESPNU	3 p.m.
F28	Sat.	IOWA	ESPNU	6 p.m.
M4	Wed.	No. 23 OHIO STATE	BTN	6 p.m.
M8	Sun.	at Minnesota	CBS/BT	N TBA

B1G TOURNAMENT - Chicago, Ill. (United Center)

M11	Wed.	First Round		
M12	Thu.	Second Round		
M13	Fri.	Quarterfinals		
M14	Sat.	Semifinals		
M15	Sun.	Final		
1 - Chai	leston Clas	sic (Charleston, S.C.)	SINGLE PL	AYS
		sic (University Park, Pa.)	Home	Away
3 - B1G	ACC Challe	nge (University Park, Pa.)	Michigan	Indiana

Purdue

lowa

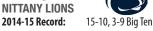
Nebraska

Michigan State

Northwestern

Illinois

1		M	E	2	6	
E	Ν	Ν	S	T/	١	Έ



Last Game L, 75-55 at Ohio State

Head Coach Patrick Chambers Career Record 95-97/6th season Record @ PSU 53-69/4th season

Top Players D.J. Newbill (20.7 ppg, 4.8 rpg, 3.0 apg)

Brandon Taylor (10.0 ppg, 5.7 rpg)

season series Feb. 4 in College Park.

fore hosting No. 5 Wisconsin next week.

SETTING THE SCENE | The Nittany Lions welcome No. 19 Mary-

land to the Bryce Jordan Center for an 8:30 p.m. Valentine's Day

matchup and the second meeting with the Terps in 10 days. Penn State (15-10, 3-9 B1G) was edged, 64-58, in the first round of the

The Nittany Lions, winners of three of their last six games, are

in the midst of three-consecutive contests vs. ranked opponents, after taking on 23rd-ranked Ohio State Wednesday night and be-

SCORING DEFENSE | In nine of 12 Big Ten games, Penn State has

held its opponent below their season scoring average, including

each of the last seven by an average of 11.7 points. The Nittany

Lions limited the Huskers Feb. 7 to 43 points, 20.7 points below their season average of 63.7 points per game on the year.

MARYLAND | The Terps are 20-5 overall and in a three-way tie for

second with an 8-4 record in Big Ten play, after defeating Indiana,

68-66, Wednesday night at the Xfinity Center. Penn State and

MARYLAND
TERRAPINS
2014-15 Record:

Last Game

Head Coach

Top Players

Career Record

Record @ School



W, 68-66 vs. Indiana

329-206/17th season

Melo Trimble (15.5 ppg, 3.0 apg)

OUICK HITS

Dez Wells (14.2 ppg, 4.6 rpg)

79-47/4th season

Mark Turgeon



	1	}	ų	Ň	7	ļ
C				_		1

TV	BTN
	Josh Lewin (play-by-play)
	Shon Morris (analysis)
Radio	Penn State Sports Network
	Steve Jones (play-by-play)
	Dick Jerardi (analysis)
Sirius / XM	134 / 195
Series	UMD leads, 10-8
Live Stats	GoPSUsports.com
Twitter	@PennStateMBB

Maryland have met 18 times, dating back to 1938, with this standing as the second meeting as conference foes. [MORE: Page 2]

ALL CLASS | D.J. Newbill was named one of 10 finalists for the Senior CLASS Award, an accolade presented annually to the senior student-athlete with high accomplishments in all four areas of classroom, community, character and competition.

HEY DJ, THAT'S MY DJ | Senior guard D.J. Newbill, the top scorer among Power 5 conference players and ninth in Division I, has paced Penn State throughout season with 20.7 ppg. The No. 4 scorer all-time at PSU, he became just second player in program history to reach 500 points in three-consecutive seasons with his performance vs. Nebraska. [MORE: 17-18]

UP NEXT | Penn State continues its stretch of three Top 25 foes in an eight-day span by welcoming No. 5 Wisconsin Wednesday. The Badgers defeated the Lions, 89-72, on New Year's Eve in Madison. [MORE: Page 4]

10.0 ppg, 5.7 rpg

POSSIBLE STARTERS



Geno THORPE So 1 G 8.0 ppg, 2.2 rpg, 1.1 spg



Jordan DICKERSON Jr. | C 2.3 ppg, 3.3 rpg, 1.4 bpg

TADLE OF GUNTENTS			
Schedule, Results & Main Storylines1	Devin Foster11	Brandon Taylor19	Records Watch25
Gameday Info2	Shep Garner12	Geno Thorpe	2014-15 Statistics & Leaders
Notes and Media Info3-6	Donovon Jack13	Ross Travis21	2014-15 Big Ten Stats & Starters
Roster, Breakdown & Headshots7-8	John Johnson14	Isaiah Washington22	Highs & Lows
PLAYER NOTES9-22	Kevin Montminy15	Alan Wisniewski23	Specialty Stats/Charting PSU
Payton Banks9	Julian Moore16	HEAD COACH PATRICK CHAMBERS	The Last Time
Jordan Dickerson10	D.J. Newbill17-18	STATISTICS25-30	BOX SCORES



Shep GARNER Fr. | G 9.3 ppg, 2.7 rpg, 2.4 apg







GAMEDAY INFO

THE MATCHUP

ON VALENTINE'S DAY

- The Nittany Lions are 17-14 all-time when playing on Feb. 14 and 3-3 since entering the Big Ten.
- The last three Valentine's Day games have been decided by a total of nine points: 2013 vs. Iowa (L, 74-72); 2009 vs. Minnesota (W, 68-63), 2007 vs. Ohio State (L, 64-62).

SCOUTING MARYLAND

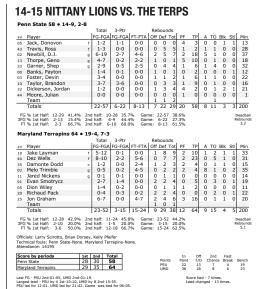
- The Terps are 20-5 on the season with an 8-4 record, tied for second, in their first season of Big Ten action. They are coming off a 68-66 win over Indiana Wednesday night in the Xfinity Center.
- Maryland is ranked No. 19 in both the AP and USA Today polls and has been in the Top 25 for each of the last 11 weeks.
- The Terps are 2-4 on the road in Big Ten play, falling at Illinois, Indiana, Ohio State and Iowa with wins vs. Michigan State and Purdue. The average margin of defeat in the four road losses has been -16.5. Their six wins have been separated by +7.1.
- The last seven games have alternated between wins and losses.
- The Terps have three players averaging in double figures, led by Melo Trimble's 15.5 ppg. Penn State limited Trimble to just four points Feb. 4 in College Park, holding him scoreless from both the field (0-5) and from 3-point range (0-2).
- Dez Wells (14.2 ppg) and Jake Layman (13.6 ppg) also average more than 10.0 ppg, while Layman leads the team in rebounds with 6.7 rpg (7.3 in B1G play).
- Layman has led Maryland in rebounds 13 times and is fourth in the Big Ten in rebounds with 6.7 boards per game.
- With its win vs. Indiana Wednesday, Maryland reached the 20win mark for the first time before February 15 since the 2001-02 season, when the Terps captured the national championship.

SERIES HISTORY

- This is the second meeting between Penn State and Maryland as conference foes. The Terps won 64-58, Feb. 4 in College Park.
- The Terps lead the all-time series with a 10-8 record and has captured each of the last two meetings.
- The teams first met in 1939 and then once a season from 1960-68 with sporadic meetings thereafter.

LAST TIME VS. THE TERRAPINS

COLLEGE PARK, Md. (Feb. 4, 2015) - Despite double figure scoring performances from D.J. Newbill and Geno Thorpe, Penn State men's basketball came up short in a 64-58 loss on the road at No. 17 Maryland. With Maryland leading 57-52, PSU battled to within one before Wells made two foul shots with 39.3 seconds remaining. Then, after a Penn State miss, Wells grabbed the rebound and added another free throw to clinch it. [MORE: Page 38]



THREE MORE NOTABALE GAMES

March 19, 1990 (PSU, 80-78): Ed Fogell tallied 20 points to lead Penn State over Maryland in the second round of the NIT in University Park, en route to a third-place tourney finish. This was the Ione meeting vs. Maryland under Gary Williams.

Nov. 30, 1968 (UMD, 66-56): The last meeting in College Park was a loss for the Nittany Lions in the 1968-69 season opener.

Dec. 7, 1963 (PSU, 91-62): The largest scoring margin in the series was a 29-point decision in Penn State's favor in 1963. Former Maryland head coach Gary Williams was a freshman on that Terrapin squad. Penn State was 2-2 during Williams' time as a player.

NITTANY LIONS IN THE B1G	
First Season	
Regular-Season Record	118-270 (23rd Season)
Home Record	
Road Record	
Most Wins (season)	12-6 (1996); 2nd place finish
.500+ Seasons	5, last 2010-11
Last Year	6-12 (10th)
Most Road Wins	
Longest Road Win Streak	2 (3x), last 2010
B1G Tournament Record	

#	PLAYER	GP-GS	PPG	RPG	MISC	SEASON NOTES			
0	Payton Banks (6-6, 220, F, R-Fr.)	22-0	1.9	1.4	8.8 mins	Career-high 9 pts vs Minnesota; All but four FGs from 3-range (9/13)			
1	John Johnson (6-1, 185, G, Sr.)	16-0	7.4	1.7	43% FG	As of 1/12, suspended from team; Scored 10+ in 5 gms			
2	D.J. Newbill (6-4, 205, G, Sr.)	25-25	20.7	4.8	3.0 apg	Top power 5 in scoring; No. 4 in PSU career pts; 500+ last 3 seasons			
3	Devin Foster (6-2, 205, G, Jr.)	11-0	3.6	2.4	67% FG	Averaging 5.0 ppg last 7 gms; Sportscenter Top play at MSU			
5	Donovon Jack (6-9, 210, F Jr.)	25-12	4.3	3.2	0.8 bpg	14-17 FTs in last 9 gms; No. 8 PSU career blocks (76)			
10	Brandon Taylor (6-6, 225, F, Jr.)	23-22	10.0	5.7	0.8 bpg	2nd in scoring, rebounds; Missed 2 games w/ sprained knee			
13	Geno Thorpe (6-3, 180, G, So.)	25-8	8.0	2.2	86% FT	Started last 7 games; Career-high 19 pts vs. Duquesne, 10+ in 8 gms			
14	Kevin Montminy (6-3, 185, G, Sr.)	3-0	0.0	0.0		Nominee for NABC Good Works Team, 4.0 GPA last 6 semesters			
21	Isaiah Washington (6-3, 160, G, Fr.)	1-0	1.0	0.0	1-2 FTs	Scored first PSU point on FT vs. Fordham			
32	Jordan Dickerson (7-1, 245, C, Jr.)	25-11	2.3	3.3	1.4 bpg	12 multi-block games this season; Career-high 6 blocks vs. GW			
33	Shep Garner (6-1, 185, G, Fr.)	25-25	9.3	2.7	2.4 apg	2nd on team in assists/3rd in scoring; 10+ in 12 career games			
34	Alan Wisniewski (6-10, 235, F, Sr.)	8-0	0.3	0.6		First FG of season w/ hook shot at OSU			
43	Ross Travis (6-6, 225,F, Sr.)	25-22	4.5	6.2	16 steals	14th in B1G rebounding; Had season-high14 pts @ Bucknell, Indiana			
44	Julian Moore (6-10, 235, C, R-Fr.)	24-0	1.5	1.5	5 blocks	Career-high 10 pts at Illinois; Averaging 3.4 ppg in last seven games			

AT A GLANCE

TALE OF THE TAPE PENN STATE MARYLAND AVG **B1G** STAT (14-15) AVG B1G 67.9 63.4 Points Per Game 70.6 66.1 65.5 65.8 **Opponent Points Per Game** 66.9 63.9 43.1 42.5 Field-Goal Percentage 43.7 39.7 403 43.5 **Opponent Field-Goal Percentage** 43.2 40.2 6.5 6.3 3-pointers Per Game 7.5 7.8 32.9 33.0 3-point Field Goal Percentage 37.2 36.6 34.3 32.0 Opponent 3-point Field Goal % 31.8 35.3 69.7 69.5 Free-Throw Percentage 74.0 73.3 35.7 32.0 **Rebounds Per Game** 35.7 34.6 35.7 32.5 **Opponent Rebounds Per Game** 33.2 34.5 Assists Per Game 10.0 9.8 11.2 10.3 13.1 13.0 **Turnovers Per Game** 12.4 12.8 5.9 5.9 Steals Per Game 5.2 5.5

Blocks Per Game

4.4

4.4

B1G STANDINGS (thru 2/12 games)

2.7

3.6

	Overall		Conference
	W-L	%	W-L %
Wisconsin	22-2	.917	10-1 .909
Maryland	20-5	.800	8-4 .667
Ohio State	19-6	.760	8-4 .667
Purdue	16-9	.640	8-4 .667
Michigan State	16-8	.667	7-4 .636
Indiana	17-7	.708	7-5 .583
Illinois	17-8	.680	7-5 .583
lowa	15-9	.625	6-5 .545
Michigan	13-12	.520	6-7 .462
Minnesota	16-9	.640	5-7 .417
Nebraska	13-11	.542	5-7 .417
PENN STATE	15-10	.600	3-9.250
Rutgers	10-16	.385	2-11 .154
Northwestern	10-14	.417	1-10 .091

ALL-TIME VS. THE B1G

TEAM	RECORD	LAST
Illinois	13-28	ILL, 60-58 (1/31/15)
Indiana	10-35	IU, 76-73 (1/13/2015)
lowa	13-26	IOWA, 82-70 (2/15/2014)
Maryland	8-10	MD, 64-58 (2/4/2015)
Michigan	12-31	MICH, 73-64 (1/6/2015)
Michigan State	7-34	MSU, 66-60 (1/21/15)
Minnesota	11-32	PSU, 63-58 (1/28/2015)
Nebraska	5-5	PSU, 56-43 (2/7/2015)
Northwestern	28-15	PSU, 59-32 (3/6/2014)
Ohio State	15-33	OSU, 75-55 (2/11/2015)
Purdue	12-31	PUR, 84-77 1/17/2015)
Rutgers	38-30	PSU, 79-51 (1/24/2015)
Wisconsin	10-32	WIS, 89-72 (12/31/2014)

THIS WEEK IN THE B1G

Tue, Feb. 10	Michigan State at Northwestern	MSU,	,68-44
	#5/4 Wisconsin at Nebraska	WIS,	,65-55
Wed, Feb. 11	Penn State at #23/21 Ohio State	OSU,	75-55
	Indiana at #19/19 Maryland	UMD,	68-66
Thu, Feb. 12	Minnesota at Iowa	MINN,	64-59
<u>.</u>	Purdue at Rutgers	PUR,	61-51
	Michigan at Illinois	ILL, 64-	52 (ot)
Sat, Feb. 14	#23/21 Ohio State at Michigan State	, Noon	ESPN
	#19/19 Maryland at Penn State, 8:30) p.m.	BTN
Sun, Feb. 15	Illinois at #5/4 Wisconsin, 1 p.m.		CBS
	lowa at Northwestern, 3 p.m.		BTN
	Nebraska at Purdue, 5:15 p.m.		BTN
	Minnesota at Indiana, 7:30 p.m.		BTN



TEAM NOTABLES

NATIONAL POLLS

AP TOP 25 (Feb. 9)					
1	Kentucky (65)	23-0	1,625		
2	Virginia	21-1	1,518		
3	Gonzaga	24-1	1,486		
4	Duke	20-3	1,450		
5	Wisconsin	21-2	1,385		
6	Villanova	21-2	1,294		
7	Arizona	20-3	1,185		
8	Kansas	19-4	1,171		
9	Louisville	19-4	1,120		
10	Notre Dame	21-4	948		
<u>11</u>	Utah	18-4	946		
12	North Carolina	18-6	871		
13	Northern Iowa	22-2	846		
14	Iowa State	17-5	842		
15	Wichita St	21-3	743		
16	Baylor	18-5	694		
17	Oklahoma	16-7	565		
18	Butler	18-6	462		
19	Maryland	19-5	347		
20	Va Commonwealth	18-5	296		
21	West Virginia	18-5	273		
21	Oklahoma St	16-7	273		
23	Ohio State	18-6	271		
24	Arkansas	18-5	221		
25	SMU	19-5	81		
Others receiving votes: lowa 38, Providence					
26, Texas 25, Stephen F. Austin 22, Cincinnati					
21, Murray St 20, Indiana 13, Rhode Island 12,					
Georgetown 9, Texas A&M 7, Temple 6, Old Do-					

	<u> </u>		
USA	TODAY COACHES PO	OLL (Feb. 2)	
1	Kentucky (31)	23-0	799
2	Gonzaga (1)	24-1	749
3	Virginia	21-1	727
4	Wisconsin	21-2	704
5	Duke	20-3	694
6	Villanova	21-2	626
7	Arizona	20-3	564
8	Louisville	19-4	560
9	Kansas	19-4	517
10	Utah	18-4	497
<u>11</u>	Notre Dame	21-4	456
12	Northern Iowa	22-2	448
13	Wichita St	21-3	389
14	lowa State	17-5	388
15	North Carolina	18-6	383
16	Baylor	18-5	328
17	Oklahoma	16-7	278
18	Butler	18-6	242
19	Maryland	19-5	206
20	West Virginia	18-5	187
21	Ohio State	18-6	128
22	Va Commonwealth	18-5	120
23	Arkansas	18-5	96
24	Oklahoma St	16-7	63
25	SMU	19-5	39

minion 3, Ole Miss 3, San Diego St 2, Harvard 2, Xavier 2, Valparaiso 1

Others receiving votes: Indiana 26, Iowa 20, Texas A&M 18, Cincinnati 18, San Diego St 18, Texas 15, Stephen F. Austin 15, Providence 14, Ole Miss 10, Colorado St 9, Tulsa 8, Murray St 8, Valparaiso 7, Dayton 7, Rhode Island 5, Georgetown 5, Boise State 4, Wyoming 3, George Washington 2

RATINGS PERCENTAGE INDEX

SOURCE	RANK	SOS	SOURCE	RANK	SOS
KenPom	82	69	Yahoo	92	97
ESPN	89	106	NCAA	92	
RealTime	92	95	as of 2/9		



WELCOME, ISAAC!

Following Penn State's win over Dartmouth Dec. 22, head coach Patrick Chambers added a top recruit who signed a letter of intent to join the Nittany Lions for life.

Isaac Bennett, a native of Hollidaysburg, Pa., was presented with a No. 1 jersey and a Certificate of Relentlessness in the postgame ceremony.

Bennett has a non-cancerous, but aggressive brain tumor and signed with Penn State through the Friends of Jaclyn program, which places children battling brain tumors with college and high school sports teams.

For more information about the program, visit: www.friendsofjaclyn.org

SCORING DEFENSE | In nine of 12 Big Ten games, Penn State has held its opponent below their season scoring average, including each of the last seven by an average of 11.7 points. The Nittany Lions limited Nebraska to 43 points Feb. 7, 20.7 points below their season average of 63.7 points per game on the year. Penn State had not allowed more than 66 points in the span of six games before falling to Ohio State (75-55).

Penn State limited Nebraska to 13 first-half points, marking the fewest points by an opponent in the opening frame since 12/12/07 when Princeton scored 11. The Nittany Lions held Nebraska without a made field goal for a stretch of 11:16 of game action in the first half. The Huskers' 43 points in the game are the fewest by a PSU opponent this season and the second-lowest scoring output for any team in the Big Ten during league action.

FIELD-GOAL DEFENSE | Penn State's opponents are scoring on 40.3 percent of their total shots and 32.0 percent of 3-point attempts, defensive marks which both stand as third all-time since 1965 (among full-season figures). [Page 137 of Media Guide]

VS. RANKED TEAMS Penn State has faced a team ranked in the Top 25 at the time of meeting three times this season, falling to Wisconsin, Maryland and Ohio State -- all on the road. Each of the next two home games are vs. Top 25 foes. Six of the Nittany Lions' 2014-15 opponents are currently ranked, or receiving votes, in the AP and/or USA Today polls.

15 WINS | It took Penn State 24 games to reach 15 wins on the season, the fewest games since 2008-09 since the Nittany Lions got to 15 wins in the span of 20 games. It took 30 games a year ago.

SHARE THE LOVE | In Penn State's win over Minnesota Jan. 28, nine players saw action and all tallied at least three points. Four players produced or tied career highs in scoring, while the defense posted a season high in steals and helped limit the Gophers to 19.5 points below their season average. [MORE: Page 36]

40 MINUTES | Patrick Chambers said after the Rutgers game Jan. 24 was the first time the Nittany Lions had played 40 full minutes of Penn State basketball. It resulted in 51 percent shooting, a season-high 18 assists, 10 3-pointers and the six-largest win over a Big Ten team in program history. [MORE: Page 36]

ONE-POSSESSION GAMES Six games this season have been separated by one possession with Penn State winning the first four before falling to Indiana, 76-73, Jan. 13 and Illinois, 60-58, Saturday. A year ago, the Lions had eight games decided by three points or fewer in the regular season. They lost each of the first five and won the last three, giving them a seven-game win streak in regular-season, one-possession games.

FIVE-POINT GAMES | Through 24 games, Penn State has had 10 decided by five points or fewer, winning each of the first six and the last vs. Minnesota (63-58) to stand at 7-3. The three losses have been separated by four (Rutgers), three (Indiana) and two (Illinois) points. Last season, the Lions were 4-8 in regular-season games decided by the same margin. Six of the team's seven Big Ten losses were decided by an average of fewer than five points (4.8).

BENCH MOB | The PSU bench - which has dubbed itself the Bench Mob - is averaging 19.9 ppg this season, up from 14.7 ppg last season, and has outscored the opponent's bench in 12 games. Reserve players have combined to score more than 30 points in four games this season: Duguesne (35), Michigan (33), Marshall (32) and Dartmouth (31). [MORE: Page 28]

WIN STREAK | Wisconsin snapped Penn State's 10-game winning streak, which was the longest for a PSU team since the 1995-96 squad opened the year going 13-0. The longest single-season win streak in program history was 15 games (1952).

NON-CONFERENCE WINS | The 12 non-conference wins were the most for the Nittany Lions in program history, breaking the previous high of 11 set during the 2008-09 season. In the Big Ten era, Penn State was undefeated in conference play in 1995-96 (9-0) and had one-loss seasons in 2000-01 (9-1) and 1994-95 (8-1).

COMEBACKS | The Lions have battled back from second-half deficits of 14 (Akron), 13 (Cornell), 8 (Virginia Tech), 7 (George Washington) and 6 (Southern California) in wins this season. They trailed Rutgers by 14 Jan. 3 and came to within one late in the second half, and were down 12 to Indiana before closing it to three, but were not able to complete either comeback. [MORE: Page 29]

CHARLESTON CLASSIC | The two wins at the Charleston Classic stand as the first multi-win performance at a neutral-site, regular-season tournament for Penn State since the 2000 ECAC Holiday Classic.

PLAYER SPOTLIGHTS

D.J. NEWBILL | has likely topped out in the No. 4 spot in career scoring at Penn State (1,625) in just three seasons, needing 361 points to hit the No. 3 spot. He reached 500 points on the season vs. Nebraska (518) -- only one other player - Nittany Lion all-time leading scorer Talor Battle -- has reached 500 points three seasons in a row. [More: Page 17-18]

Newbill is averaging 20.7 ppg, tops in Division I among Power 5 conferences and ninth overall in Division I. It also is the fifth-highest season scoring average all-time at Penn State, among full-season figures, and is the greatest clip since 1963. He is averaging 18.1 ppg over his three seasons with Penn State, a career scoring average which is second all-time, behind only Jesse Arnelle (1952-55; 21.0 ppg; 2,138 points). [MORE: Page 25]

Off the court, Newbill was named one of 10 finalists for the Senior CLASS Award, presented annually to the one four-year student-athlete with exceptional accomplishments in all four areas of classroom, community, character and competition. Fans can vote once a day, every day from now until March 25. Newbill is one of just two players from the Big Ten among the candidate pool, joining Wisconsin's Frank Kaminsky. [VOTE: http://bit.lv/Vote4Newbill]

BRANDON TAYLOR | missed two games with a mild knee sprain, but returned to the court off the bench at Maryland and has started each of the two games since. He is second on the team in scoring with 10.0 points per game. Over the four games before injury, Taylor averaged 9.2 ppg in the first half alone and was shooting 53 percent from behind the arc. He had nine points, all of 3-pointers, in his return vs. the Terps and added another trio of 3-pointers in each of the last two games, vs. Nebraska and at Ohio State. Taylor produced the team's first double-double of the season and the first of his career with 14 points and 11 rebounds in win vs. Drexel Dec. 20. [MORE: Page 18]

SHEP GARNER | is third on the team in scoring (9.3 ppg) and second in assists (2.4 apg) as a freshman. He has scored 10+ in all but 12 games this season, and has seen increased assist and rebound numers when limited in scoring, leading the team in assists in each of the last two games. He has tied

CAREER STARTS

UL									
	PLAYER	10-11	11-12	12-13	13-14	14-15	TOT	Strk	Gms Played
2	D.J. Newbill	32*	DNP	31	34	25	122	90	122 (90 PSU)
43	R. Travis		16	27	26	22	91		122
10	B. Taylor			18	30	22	70	2	89
5	D. Jack				27	12	39		76
33	S. Garner					25	25	25	25
32	J. Dickerson			*	7	11	18	2	73 (47 PSU)
13	G. Thorpe				3	8	11	7	57
1	J. Johnson		2*		2		4		76 (37 PSU)
		,							

* at previous school

his career-high 14 points four times, most recently at Illinois. Though limited to 9 points vs. Nebraska (2/7/15), Garner posted a career-high five assists with just one turnover. [More: Page 12]

GENO THORPE | has started each of the last seven games and eight this season. As a starter in the last seven games, he is third on the team in assists (13) and leads the team with 10 steals, while averaging 6.9 ppg. He led the team ins coring for the second time this season with 14 points vs. Nebraska (2/7/15). Thorpe leads the team and is fourth in the Big Ten with 86 percent free-throw shooting. He is 76-88 from the line overall and 27-30 (90 percent) in league action. [MORE: Page 20]

JORDAN DICKERSON | has blocked multiple shots in nine of the last 15 games, including a career-high six in the win over George Washington Dec. 14. He leads the team with 37 and is eighth in the Big Ten with 1.4 per game. Dickerson has 65 blocks in 46 PSU career games; he needs three to move into the Top 10. [MORE: Page 10]

DEVIN FOSTER | finished the Minnesota game Jan. 28 with eight points and was perfect from the field (3-3) and free throw line (2-2). Foster saw action in just two non-conference games while getting up to speed after transferring from a junior college this semester. Over the last eight games, Foster is fifth on the team in scoring with 5.0 ppg and 3.3 rebounds in 20.9 minutes. He also is 5-6 from the freethrow line during that stretch. [MORE: Page 11]

DONOVON JACK | is 14-16 from the free-throw line in the last 10 games combined and is averaging 4.3 ppg during the stretch. [MORE: Page 13]

ROSS TRAVIS | is 14th in the Big Ten in rebounding with 6.2 per game after leading the team in 12 games this season. Travis is fourth all-time at Penn State with 757 boards, passing Jamelle Cornley and Geary Claxton, and with his career average produced this season, will end up in the Top 3. He needs five to tie Gene Harris in third place. [More: Page 20]

CAREER DOUBLE-DOUBLES

Penn State is 7-7 when one of the current players ROSS TRAVIS (3-6) finishes with a double-double and 1-0 this season. Brandon Taylor secured the first one of the season and the first one of his career vs. Drexel.

D.J. NEWBILL (2-1)

Pts/Rbs . Game	Result
23/2 vs. Duquesne, 12/29/12	W, 84-74
18/11 vs. Wagner, 11/9/13	W, 74-62
17/10 at Purdue, 1/18/14	L, 65-64
12/11 vs Minnesota, 1/28/15	W, 63-58

Pts/Rbs . GameResult
11/10 vs. Akron, 11/18/12 L, 86-60
14/10 vs. Army, 12/8/12 W, 78-70
11/10 @ Michigan, 2/17/13 L, 79-71
15/12 vs. Michigan, 2/27/13 W, 84-78
12/11 vs. Michigan, 3/14/13 L, 83-66
11/13 vs. Longwood, 11/24/13 W, 93-67
17/13 vs. Mississippi, 11/30/13 L, 79-76
15/12 vs. Princeton, 12/14/13 L, 81-79 (ot)
18/13 vs. Minnesota, 1/8/14 L, 68-65

BRANDON TAYLOR (1-0)

Pts/Rbs . GameResult 14/11 vs. Drexel, 12/20/14 W, 73-68

BEFORE & AFTER

LAST TIME OUT

COLUMBUS, Ohio. (AP) - D.J. Newbill had 16 points and Brandon Taylor 11 as Penn State men's basketball (15-10, 3-9) fell short in a 75-55 decision on the road at No. 23/21 Ohio State Wednesday evening.

Sam Thompson scored a career-high 22 points, while Russell, the nation's top freshman scorer, added 17 points, six rebounds and seven assists for Ohio State (19-6, 8-4 Big Ten), which has won five of six. Ohio State never trailed after streaking to a 9-0 lead early in the game.

The Nittany Lions scored nine of 11 points during one span to draw as close as 24-16 before Ohio State pulled away for good. Thompson hit a lavup off Russell's assist before Russell made a teardrop and two free throws and Jae'Sean Tate scored inside. After Julian Moore hit a basket for Penn State, Russell poured in a long, arching 3-pointer to make it 35-18. [Recap, Notes & Box: Page 39]

UP NEXT

The Nittany Lions continue their stretch of three-consecutive games vs. Top 25 foes by welcoming No. 5 Wisconsin to the BJC Feb. 18. The Badgers defeated Penn State, 89-72, on New Year's Eve in Madison. Indiana is the only team to put up more points on Wisconsin than Penn State this season with the Hoosiers scoring 78 points in a 92-78 loss.

D.J. Newbill led the team in scoring with 29 points, including 15 first-half points, going 6-7 from the field in the opening frame. Penn State shot 53.7 percent from the field (29-54) against the Badgers, marking a Big Ten season-best for the Nittany Lions. PSU opened the game shooting 64 percent in the first half alone.

The Badgers are 22-2 on the season and leading the Big Ten with a 10-1 mark. Their lone conference loss was to Rutgers, a 67-62 setback in Piscataway. Frank Kaminsky is one of three players averaging in double figures with a team-high 17.3 ppg, 8.3 rpg and 1.7 bpg.

D.J. NEWBILL

20.7 POINTS PER GAME

- 1st among NCAA Power 5 players | No. 9 in NCAA Div I
- Average is No. 4 all-time at PSU; Highest since 1963
- No. 2 in DI total points (517) | No. 7 in Made FGs (176)
- 13 20+ point games | 33 Career
- 37 pts vs Purdue | 14th most in NCAA 1st B1G | 8th-most all-time at PSU, most since 1965 | BJC arena record

1,625 PSU **CAREER POINTS** • No. 4 all-time

- Holds 3-year player record
- 18.1 ppg No. 2 career avg all-time
- 1.918 NCAA **CAREER POINTS** No. 10 among active DI players



SEASON NOTES

PENN STATE AND THE BIG TEN TAKE NYC

The Big Ten Conference announced a four-year men's basketball and men's hockey doubleheader series in Madison Square Garden, set to begin in 2016 with Penn State vs. Michigan Jan. 30. Big Ten men's basketball and hockey programs will play regular-season games in late January or early February in 2016 through 2019.

Additionally, the 2018 Big Ten Tournament will take place in MSG, scheduled for Feb. 28-March 4 with all 14 conference programs competing for the Big Ten's automatic berth to the NCAA Tournament. The 2018 event will be held one week earlier than previous tournaments, ending seven days before NCAA Tournament Selection Sunday.

THROWBACK UNIS

Penn State wore new throwback uniforms at Bucknell Nov. 28 and. vs. Virginia Tech Dec. 3, going 2-0. The unis are black and pink, honoring the school's original school colors established in 1887. The color pairing lasted just 2.5 years. Problems arose when the pink faded to white after several weeks of exposure to the sun. The students then opted for blue, rather than black, and white. The official announcement of the new choice was made on March 18, 1890.

PLAYER LEADERSHIP

The team elected four captains prior to the start of the season -- D.J. Newbill, who is in his third season as a captain, along with two-time captain Ross Travis, Brandon Taylor and Kevin Montminy. Those four, along with Alan Wisniewski, make up Patrick Chambers' Leadership Council, which the staff relies on for decision making, providing guidance and helping everyone be the best possible teammate.

CHAMBERS BEGINS YEAR FOUR

The 2014-15 season marks the fourth in University Park for head coach Patrick Chambers. The Philly native has seen his win total, both overall and in the power-packed Big Ten, climb each season as he racked up a sweep of Top 25-ranked Ohio State, a road win at Indiana and his first PSU postseason appearance last season.

ROOKIES LOOK TO MAKE IMPACT

Three new faces join the veteran core of Nittany Lions. Devin Foster, a junior college transfer, along with freshmen Shep Garner and Isaiah Washington as Penn State rookies. Garner (Chester, Pa.) and Washington (Williamsport, Pa.) bring the number of Pennsylvania natives on the roster to eight, including four from the Philadelphia area.

MONTMINY EARNS SCHOLARSHIP

Kevin Montminy was awarded a scholarship for the 2014-15 season, Patrick Chambers announced in early August. A three-year walk-on, Montminy has seen action in 40 career games over the last three seasons with 24 total points and 10 rebounds. With a 4.0 grade-point average in each of the last five semesters, Montminy is a Big Ten Distinguished Scholar, Academic All-Big Ten honoree and the team's Academic Award recipient.

CHARLESTON CLASSIC

The Nittany Lions are slated to take part in the 2014 Charleston Classic, Nov. 20-23 in Charleston, S.C. They will open play in the tourney by taking on Charlotte at 5 p.m. Thursday, Nov. 20 on ESPNU and then will face either South Carolina or Cornell on the second day of the three-day event. The remaining teams in the field include Akron, Drexel, Miami (Fla.), and Southern California.

OFFSEASON TRAINING

The Nittany Lions made headlines with their extensive offseason-training regimen. Strength coach Brandon Spayd designed a three-part workout challenge for team members called the Yoke Zone Challenge. Players pushed cars, crawled through sandpits and completed a number of demanding stations in an obstacle course setting. Kevin Montminy and Jordan Dickerson were the top pair among players completed the entire course each week.

Patrick Chambers and his staff also brought in The Program, a leadership development and team building program created and executed by former military personnel. Players completed two days of extensive mental and physical tasks designed to build better leaders and more cohesive teams.

CHAMBERS ADDS ANOTHER FORMER PLAYER TO STAFF

D.J. Irving, a four-year member of the men's basketball team at Boston University, joined the Penn State staff as a graduate manager for the 2014-15 season. He replaced Andrew Jones, who is an assistant coach with the Oklahoma City Thunder's D-League team. Irving is the fourth player coached by Chambers to join his staff. Assistant coach Dwayne Anderson and Ross Condon, director of operations, both played at Villanova with Chambers as an assistant and associate head coach. Irving came into the fold at Boston University and fellow PSU graduate manager Nicholas Colella played two seasons for Chambers as a Lion.

PENN STATE OPENS THE 119TH SEASON

Penn State is competing in its 119th season on the hardwood and its 23rd as a member of the Big Ten conference. The Lions began play in 1897 with a pair of contests vs. Bucknell, which returns to the schedule for the third year in a row. The Lions have made 13 postseason appearances in the last 26 years (4 NCAA, 8 NIT, 1 CBI) and a total of 20 (9 NCAA, 10 NIT, 1 CBI) overall.

PENN STATE'S 2014-15 RECORD WHEN

Athoma	10.2
At home On road	10-2 2-7
Neutral	3-1
vs. Top 25 teams	0-3
-	
Leading at the half Trailing at the half	13-1 2-9
Tied at halftime	
Leading with 5:00 to play	13-1
Trailing with 5:00 to play	1-9
Tied with 5:00 to play	1-0
Shoot 50% or above from field	2-1
Shoot less than 50% from field Opp. shoots 50% or above	13-9 0-2
Opp. shoots less than 50%	15-8
PSU outshoots opp. Opp. outshoots PSU	13-1 2-7
Both teams shoot same from floor	0-1
PSU outrebounds opp.	12-2
Opp. outrebounds PSU	2-8
Rebounds are equal	1-0
PSU has more turnovers	7-3
Opp. has more turnovers	5-4
Turnovers are equal	3-3
Game decided by 1-5 pts Game decided by 6-10 pts	7-3 2-5
Game decided by 11-15 pts	3-0
Game decided by 16+ pts	3-2
PSU scores fewer than 60 pts	1-4
PSU scores 60-69 pts	7-2
PSU scores 70-79 pts	6-3
PSU scores 80+ pts	1-1
Opponent scores fewer than 60 pts	8-1
Opponent scores 60-69 pts	5-2 2-3
Opponent scores 70-79 pts Opponent scores 80+ pts	2-3 1-3
In overtime(s) In single overtime	
In double overtime	0 1
One PSU player scores 10+	
Two PSU players score 10+	
Three PSU players score 10+	7-2
Four PSU players score 10+	4-1
Five PSU players score 10+	U-1
Wears white	8-2
Wears gray	3-0 7_8
Wears blue Wears pink and black	2-0
In November In December	
In January	2-6
In February	1-2
In March	

MEDIA INFORMATION

ΝζΛΛ

PENN STATE IN THE B1G & NCAA (thru 2/12 games)

	STAT	Total	B1G	NCAA (Top 100)
>>	W-L Percentage	60.0	10th	
>>	Scoring	67.9	10th	
	Scoring Defense	65.5	13th	
	Scoring Margin	+2.4	10th	
>>	Field Goal Percentage	43.1	10th	
	Field Goal Pct. Defense	40.3	7th	78th
>>	3-Pointers	163	9th	
	3-Pointers Per Game	6.5	10th	
	3-Point Percentage	32.9	10th	
	3-Point Pct. Defense	32.0	6th	91st
>	Free Throw Percentage	69.7	9th	
	Free Throws (made)	354	6th	
	Free Throws (attempted)	508	3rd	
>	Total Rebounds	855	7th	88th
	Rebounds Per Game	35.7	6th	
	Def. Rebounds Per Game	25.1	4th	84th
	Rebounding Margin	+1.4	8th	
»>	Blocks Per Game	3.6	8th	
>	Assists Per Game	10.0	14th	
	Assist/Turnover Ratio	0.76	14th	
>>	Turnovers Per Game	13.1	13th	
>>	Steals Per Game	5.9	6th	

					NCAA
PL	AYER	STAT	TOTAL	B1G	(Top 100)
>>	J. Dickerson	Blocks PG	1.44	8th	
		Total Blocks	36	8th	100th
>>	D.J. Newbill	Total Points	517	1st	2nd
		Points PG	20.7	1st	9th
		Total FGs	176	1st	7th
		FG Pct	45.6	6th	
		FTs Made	125	3rd	23rd
		FTs Atts	166	3rd	22nd
		Total Steals	33	10th	
		MinutesPG	36:52	1st	16th
>>	Brandon Taylor	DefRbsPG	4.6	10th	
		Total Rbs	130	17th	
>>	Geno Thorpe	FT Pct	86.4	4th	31st
		FTs Made	76	14th	
>>	Ross Travis	Rbs PG	6.2	15th	
		Total Rbs	154	6th	

CHAMBERS INKS THREE FOR 2015

"We are ecstatic about the direction of our program. The diversity of this class is something that really excites me. Our staff has worked so hard over the past three years, especially in the Philly and DC areas, to get our program to this level." - Patrick Chambers

Patrick Chambers and his staff inked the best recruiting class in the program's history with the signing of three elite high school players National Letters of Intent. The trio is rated as the No. 28 class in the nation by 247 Sports, marking the first Top 30 group to head to Penn State.

Josh Reaves (Fairfax, Va./Oak Hill Academy), Mike Watkins (Philadelphia, Pa./The Phelps School) and Deividas Zemgulas (Kaunas, Lithuania/ St. Mary Ryken (Md.)) will join the Nittany Lions for the 2015-16 season.

Reaves and Watkins are both ranked among the Top 100 players in the country by ESPN with Reaves holding the No. 81 spot and Watkins coming in at No. 89.

Josh REAVES | 6-4 | 185 | G | Fairfax, Va.

- · Ranked No. 71 in 2015 ESPN Top 100 recruits
- · ESPN four-star recruit
- Earned First Team All-Met honors at Paul VI Catholic High
- Played three seasons at Paul VI, leading team to Washington Catholic Athletic Conference title as a junior
- $\cdot\;$ Transferred to Oak Hill Academy (Va.) for senior season
- $\cdot~$ Played with AAU team "Team Takeover"

Chambers on Reaves: "Josh is a high-level player whose versatility on the floor makes him a guy who I expect to be a stat sheet stuffer for us. His athleticism and speed make him an excellent defender, which allows him to get out in transition and attack the rim – where he is at his best!"

Mike WATKINS | 6-8 | 225 | F | Philadelphia, Pa.

- · Ranked No. 89 in 2015 ESPN Top 100 recruits
- · ESPN four-star recruit
- Played three seasons Math, Civics & Science Charter, leading team to PIAA Class A championship game
- $\cdot \,$ Transferred to Phelps School for senior season
- · Played with AAU team "Team Philly"
- Sixth player from the Philadelphia-area brought in by Patrick Chambers in the last 3.5 years

Chambers on Watkins: "Mike is an elite athlete who will provide us another rim protector. He excels at running the floor in transition and is a phenomenal finisher. It's great to have another Philly product in our program."

Deividas ZEMGULIS | 6-6 | 220 | F | Kaunas, Lithuania · Goes by "Davis"

- Played with Lithuanian U16 team at the European Championships in August 2013 before coming to the U.S. as exchange student
- · ESPN three-star recruit
- Helped St. Mary Ryken (Leonardtown, Md.) to appearance in the Washington Catholic Athletic Conference quarterfinals in 2014
- Scored more than 13 points per game in 29 contests at St. Mary Ryken
- · Played with AAU club team "Threat 220"

Chambers on Zemgulis: "Davis brings us a bigger wing who is a premier three-point shooter with unlimited range. His competiveness and toughness are things our staff loves about him. His high basketball IQ will help us from day one."

PENN STATE BASKETBALL SHOW



The "Penn State Basketball Show," Coach Patrick Chambers' weekly call-in radio show, broadcasts live from Damon's Grill in State College beginning Thursday, Dec. 4.

Hosted by Steve Jones, the "Penn State Basketball Show" will air live from the clubhouse at Damon's (1031 E. College Ave.) Thursday nights from 6:05 to 7:00 p.m. Fans are encouraged to ask questions of the coach live and in-person or by calling 1-800-52LIONS (525-4667). Questions will also be taken via twitter at @PennStateMBB. The show can be heard on more than 40 radio stations on the Penn State Sports Network and online at GoPSUsports.com.

MEDIA INFORMATION

Penn State will hold in-person press conferences with head coach Patrick Chambers at 2:30 p.m. primarily on Mondays (with some exceptions) and teleconferences at 11 a.m. on most Fridays throughout the year.

Penn State players will be available immediately following most Monday press conferences for 15-20 minutes prior to practice and at selected times throughout the week.

Coach Chambers will also be available Monday mornings at 10:48 a.m. (ET) via the BIG TEN TELECONFERENCE, beginning Jan 5, 2015.

AVAILABILITY SCHEDULE

Press Conferences	Chambers Teleconference
2:30 p.m., BJC Green Room	11 a.m., # available upon reques
Monday, Feb. 16	Friday, Feb. 20
Thursday, Feb. 26	Friday, Feb. 27
Monday, March 2	Friday, March 6
Monday, March 9	

LOOKING AHEAD

14 - SATURDAY	16 - MONDAY
Nittany Lions vs. Maryland,	Chambers on B1G teleconfer-
8:30 p.m., BJC, BTN	ence, 10:48 a.m. ET; Weekly
♥ Valentine's Day ♥	availability, 2:30 p.m., BJC
18 - WEDNESDAY	19 - THURSDAY
Nittany Lions vs. Wisconsin,	PSUMBB Radio Show @
7 p.m., BJC, BTN	Damon's, 6-7 p.m.
20 - FRIDAY Patrick Chambers teleconference @ 11 a.m.	21 - SATURDAY Nittany Lions at Northwestern, 3 p.m., Welsh-Ryan Arena, ESPNU



2014-15 ROSTER / BREAKDOWN

NUMERICAL

NO.	NAME	POS.	ELG.	HGT.	WGT.	HOMETOWN	HIGH SCHOOL / LAST SCHOOL
0	Payton Banks	F	RS FR	6-6	220	Orange, Calif.	Lutheran
1	John Johnson	G	SR	6-1	185	Philadelphia, Pa.	Life Center Academy (N.J.) (Pittsburgh)
2	D.J. Newbill	G	SR	6-4	210	Philadelphia, Pa.	Strawberry Mansion HS (So. Miss.)
3	Devin Foster	G	JR	6-2	205	Dayton, Ohio	Jefferson Township (Vincennes JC)
5	Donovon Jack	F	JR	6-9	210	Reading, Pa.	Berks Catholic
10	Brandon Taylor	F	JR	6-6	225	Tabernacle, N.J.	Trenton Catholic
13	Geno Thorpe	G	SO	6-3	180	Pittsburgh, Pa.	Shaler
14	Kevin Montminy	G	SR	6-3	185	Centre Hall, Pa.	Penns Valley Area
21	Isaiah Washington	G	FR	6-3	160	Williamsport, Pa.	Williamsport
32	Jordan Dickerson	C	JR	7-1	245	Brooklyn, N.Y.	IMG Academy/Abraham Lincoln (SMU)
33	Shep Garner	G	FR	6-1	185	Chester, Pa.	Roman Catholic
34	Alan Wisniewski	F	SR	6-10	235	Sterling Heights, Mich.	Bishop Foley Catholic
43	Ross Travis	F	SR	6-7	235	Chaska, Minn.	Chaska HS
44	Julian Moore	F	RS FR	6-10	235	Philadelphia, Pa.	Germantown Academy

COACHING STAFF

Head Coach: Patrick Chambers (4th at PSU, 6th overall, Philadelphia University '94) Associate Head Coaches: Keith Urgo (Fairfield, '02) & Brian Daly (Saint Joseph's '92) Assistant Coaches: Dwayne Anderson (Villanova '07) Director of Basketball Operations: Ross Condon (Villanova '07) Director of Player Development: Ryan Devlin (Pittsburgh '05) Strength Coach: Brandon Spayd (Juniata College '10) Athletic Trainer: Jon Salazer (Penn State '93)

PLAYERS BY MAJOR

0	Payton Banks Integrative Arts
32	Jordan DickersonCommunication Arts & Sciences
3	Devin Foster Health Policy & Administration
33	Shep Garner Communication Arts & Sciences
5	Donovon Jack Kinesiology - Fitness Studies
1	John JohnsonCommunication Arts & Sciences
14	Kevin MontminyFinance (undergraduate) & Accounting (graduate)
44	Julian MooreInformation Systems & Technology
2	D.J. NewbillCommunication Arts & Sciences
10	Brandon TaylorBroadcast Journalism
13	Geno Thorpe Communication Arts & Sciences
43	Ross Travis Telecommunications
21	Isaiah Washington Health Policy & Administration
34	Alan WisniewskiIndustrial Engineering

PLAYERS	DV	UCICUT
PLATERS	DI	ΠΕΙΔΠΙ

r L/	ATENS DI REIURI	
32	Jordan Dickerson	7-1
44	Julian Moore	6-10
34	Alan Wisniewski	6-10
5	Donovon Jack	6-9
43	Ross Travis	6-7
0	Payton Banks	6-6
10	Brandon Taylor	6-6
2	D.J. Newbill	6-4
14	Kevin Montminy	6-3
13	Geno Thorpe	6-3
21	Isaiah Washington	6-3
3	Devin Foster	6-2
33	Shep Garner	6-1
1	John Johnson	6-1

BY ELIGIBILITY

SENIORS (5)1John Johnson2D.J. Newbill14Kevin Montminy

- 34 Alan Wisniewski..... F
- 43 Ross Travis..... F

JUNIORS (4)

- Devin Foster......G
 Donovon Jack.......F
- 10 Brandon Taylor...... F
- 25 Jordan Dickerson....C

SOPHOMORES (1)

13 Geno ThorpeG

FRESHMEN (4)

- 0 Payton Banks F
- 21 Isaiah Washington .G
- 33 Shep Garner.....G
- 44 Julian Moore F
 - ore..... F 10

NEW YORK (1)

25 Jordan Dickerson

OHIO (1)

3 Devin Foster

PRONUNCIATIONS

ALAN WISNIEWSKI

WIZ-new-SKI

MONT-minny

KEVIN MONTMINY

THE UNIVERSITY

Name	The Pennsylvania State University
Location	University Park, Pa. 16802
Founded	1855
Enrollment	43,831 (38,205 undergrad)
Nickname	Nittany Lions
Colors	Blue & White
Conference	Big Ten Conference
Division	NCAA Division I
Home Court (capacity):	Bryce Jordan Center (15,261)
President	Dr. Eric Barron
Athletic Director	Sandy Barbour
Ticket Office Phone	1-800-NITTANY

BASKETBALL HISTORY

First Year of Basketball:	1897
No. of Seasons	119th
All-Time Record	1,402 - 1,116
Big Ten Record	118-270 (23rd season)
Record In BJC	183-110(18th season)
NCAA Tourney Years (Record)	9 (9-11); Last: 2011
NIT Years (Record)	10 (22-9); Last: 2009 Champs
CBI Years (Record)	1 (1-1); Last: 2014

QUICK FACTS

COACHING STAFF	
Head Coach	Patrick Chambers
Alma Mater	Philadelphia Univ. '94
Overall Record (yrs)	95-97 (6th year)
Record at Penn State	53-69 (4th year)
Basketball Office	
Contact	
Associate Head Coaches	Keith Urgo (Fairfield '02)
	Brian Daly (Saint Joseph's '92)
	wayne Anderson (Villanova '09)
Director of Basketball Ops	Ross Condon (Villanova '07)
Director of Player Developme	ent Ryan Devlin
Athletic Trainer	Jon Salazer
	ch Brandon Spayd
2014-15 TEAM	
Lattanuinn an Datumin n/La	• 0/4

Letterwinners Returning/Los	st 9/4
Starters Returning/Lost	4/1
2013-14	16-18 (H: 10-8; A: 5-8; N: 1-2)
2014 Big Ten Finish	10th 6-12
2014 Big Ten Tournament	0-1, L, 63-56 vs (7) Minnesota

7 Stay #relentless.

ATHLETIC COMMUNICATIONS

Assoc. Dir. Athleti	c Comm./MBB Contact:	Alissa Clendenen
E-Mail		akc16@psu.edu
Office		814-863-3163
Cell		814-777-5126
Twitter:	@PennStateMBB	& @GoPSUAlissaC

BB Secondary Contact	Arielle Sargent
E-Mail	ans26@psu.edu
Cell	814-321-8286

Athletic Media Relations Office	814-865-1757
Bryce Jordan Center Press Row	814-863-3294
Website	GoPSUsports.com
Address	101 D Bryce Jordan Center,
U	niversity Park, PA 16802-7101

MICHIGAN (1)		
34	Alan Wisniewski	
MINNESOTA (1)		

BY STATE

CALIFORNIA (1)

0

1

2

5

13

14

21

33

44

Payton Banks

PENNSYLVANIA (8)

John Johnson

D.J. Newbill

Donovon Jack

Geno Thorpe

Shep Garner

Julian Moore

Kevin Montminy

Isaiah Washington

43 Ross Travis

NEW JERSEY (1)

10 Brandon Taylor

TV / RADIO ROSTER



Payton BANKS R-Fr. | F | 6-6 | 220 Orange, Calif.



John JOHNSON Sr. | G | 6-1 | 185 Philadelphia, Pa.



D.J. NEWBILL Sr. | G | 6-4 | 210 Philadelphia, Pa.



Devin FOSTER Jr. | G | 6-2 | 205 Dayton, Ohio



Donovon JACK Jr. | F | 6-9 | 210 Reading, Pa.



Brandon TAYLOR Jr. | F | 6-6 | 225 Tabernacle, N.J.



Geno THORPE So. | G | 6-3 | 180 Pittsburgh, Pa.



Kevin MONTMINY Sr. | G | 6-3 | 185 Centre Hall, Pa.



Isaiah WASHINGTON Fr. | G | 6-3 | 160 Williamsport, Pa.




Jordan DICKERSON Jr. | C | 7-1 | 245 Brooklyn, N.Y.



Shep GARNER Fr. | G | 6-1 | 185 Chester, Pa.



Alan WISNIEWSKI Sr. | F | 6-10 | 235 Sterling Hgts., Mich.



Ross TRAVIS Sr. | F | 6-7 | 235 Chaska, Minn.



Julian MOORE R-Fr. | F | 6-10 | 235 Philadelphia, Pa.



Patrick CHAMBERS Head Coach Fourth Season



Keith URGO Associate Head Coach Fourth Season



Jon SALAZER Athletic Trainer 18th Season



Brian DALY Associate Head Coach Fourth Season



Brandon SPAYD Strength Coach Second Season



Dwayne ANDERSON Assistant Coach Second Season



Dr. Greg BILLY Team Physician Fourth Season



Ross CONDON **Director of Operations** Fourth Season



On-Campus Recruiting Coord. Fourth Season



Ryan DEVLIN Dir. of Player Development Second Season



Dave CAPORALETTI







PAYTON BANKS

CAREER HIGHS

Forward | 6-6/220 | R - Freshman | Orange, Calif. | Lutheran HS | Major: Integrative Arts

AS A REDSHIRT FRESHMAN (2014-15)

- Has seen action in 22 games this season, including each of the last 18
- Has tallied points in 11 of the last 17 games
- All but four fields goals are from behind arc
- Hit a trio of treys vs. Minnesota (1/28/15), ending with a career-high nine points and three rebounds
- Drained a pair of 3-pointers on only two shots of the day vs. Purdue (1/17/15)
- Scored career-high 7 points in 15 minutes vs. Drexel (12/20) ... Was 2-2 from floor with one trey
- Played three minutes vs. George Washington (12/14), tallying a 3-pointer on only shot attempt on the day
- Produced first career block, two steals and a 2-2 showing from FT line in 6 minutes vs. Duquesne (12/10)
- Hit first career FG at Marshall (12/6), draining a 3-pointer at the 6:37 mark of the first half to give the Lions a 19-17 lead ... The team would not trail again
- Saw first career action in first half vs. Fordham (11/16) and has taken the court in seven games this season
- Scored first career point on a free throw vs. the Rams (11/16)

AS A FRESHMAN (2013-14)

- Redshirted the 2013-14 season to gain experience and has four seasons of eligibility remaining
- Did not see any game action

PRIOR TO PENN STATE

- Rated three-star recruit by Scout.com and 247Sports
- Was a two-time First Team All-CIF Southern Section Division
 1AA and Second Team All-Orange County selection
- Averaged 17.9 points, 7.4 rebounds, 1.7 steals and 1.5 assists per game as a senior
- Recorded 466 points and made 33 3-pointers during his senior season
- · Scored 20 or more points in 10 games

Full bio page 7 of media guide

Points Career9, vs. Minnesota (1/28/15) B1G9, vs. Minnesota (1/28/15)	
Rebounds Career5, vs. Virginia Tech (12/3/14) B1G	
Assists Career	
Blocks Career1, vs. Duquesne (12/10/14) B1G	
Steals Career2, vs. Duquesne (12/10/14) B1G	
Minutes Career	
Field Goals - Made Career	
Field Goals - Attempted Career	
3-Point Field Goals - Made Career	
3-Point Field Goals - Attempted Career	
Free Throws - Made Career	
Free Throws - Attempted Career	
	1

Оррс	onent	Min	FG	3FG	FT	O-D-R	PF	A	T0	В	S	Pts
11/14	Morgan St.		Di	d Not P	lay							
11/16	Fordham	6	0-1	0-0	1-2	0-0-0	0	0	0	0	0	1
11/20	Charlotte	3	0-1	0-1	0-0	0-1-1	-	-	-	-	1	0
11/21	vs. Cornell	4	0-1	0-1	0-0	0-0-0	0	0	0	0	0	0
11/23	vs. USC	3	0-2	0-2	0-0	0-0-0	1	0	0	0	0	0
11/25	Akron		Di	d Not P	lay							
11/28	@Bucknell		Di	d Not P	lay							
12/3	Va. Tech	12	0-2	0-2	0-1	1-4-5	1	0	0	0	0	0
12/6	@Marshall	4	1-1	1-1	0-0	0-0-0	1	0	1	0	0	3
12/10	Duquesne	6	0-2	0-1	2-2	1-2-3	0	0	1	1	2	2
12/14	Geo. Wash.	2	1-1	1-1	0-0	0-2-2	2	0	0	0	0	3
12/20	Drexel	15	2-2	1-1	2-3	0-0-0	1	0	0	0	0	7
12/22	Dartmouth	9	0-1	0-1	1-2	0-0-0	1	1	0	0	0	1
12/31	@Wisconsir	4	0-0	0-0	0-0	0-0-0	0	0	0	0	0	0
1/3	@Rutgers	9	1-1	0-0	0-0	0-1-1	0	0	1	0	0	2
1/6	Michigan	2	0-0	0-0	0-0	0-0-0	0	0	0	0	0	0
1/13	@Indiana	13	0-2	0-2	0-0	0-2-2	3	0	0	0	0	0
1/17	Purdue	14	2-2	2-2	0-0	1-0-1	1	1	2	0	0	6
1/21	at Mich. St.	10	0-1	0-1	0-0	0-0-0	2	0	0	0	0	0
1/24	Rutgers	12	2-7	1-3	0-0	1-2-3	0	0	1	0	0	5
1/28	Minnesota	15	3-6	3-6	0-0	0-3-3	1	0	1	0	0	9
1/31	at Illinois	12	0-2	0-2	0-0	0-2-2	3	0	2	0	0	0
2/4	@Maryland	12	1-4	0-1	0-0	1-0-1	0	0	0	0	1	2
2/7	Nebraska	13	0-2	0-2	0-0	0-3-3	1	0	0	0	0	0
2/11	at Ohio St.	14	0-3	0-1	1-2	1-2-3	2	0	1	0	0	1
2/14	Maryland											
2/18	Wisconsin											
2/21	@N'western											
2/28	lowa											
3/4	Ohio St.											
3/8	@Minnesot	a										

BANKS' CAR	EER S	TAT	ISTIC	S																				
					T0	TAL		3-P0I	NT				REB	OUNE)S									
YEAR	GP	GS	MIN	AVG	FG	FGA PCT	FG	FGA	PCT	FT	FTA	PCT	OFF	DEF	TOTAL	AVG	PF	F0	Α	T0	BLK	STL	POINTS	AVG
2014-15	22	0	194	8.8	13	44 .295	9	31	.290	7	12	.583	6	24	30	1.4	20	0	2	10	1	4	42	1.9
BIG TEN STATI	STICS					TOTAL		3-P0I	NT				REB	OUNE)S									
YEAR	GP	GS	MIN	AVG	FG	FGA PCT	FG	FGA	PCT	FT	FTA	PCT	OFF	DEF	TOTAL	AVG	PF	FO	Α	T0	BLK	STL	POINTS	AVG
2014-15	12	0	130	10.8	9	30 .300	6	20	.300	1	2	.500	4	15	19	1.6	13	0	1	8	0	1	25	2.1



JORDAN DICKERSON

Center | 7-1/250 | Junior | Brooklyn, N.Y. | IMG Academy (SMU) | Major: Communications

AS A JUNIOR (2014-15)

- Has seen action in all 25 games, starting 11 ... 18 total starts at Penn State ... Returned to starting lineup vs. Nebraska (2/7/15) after coming off the bench in each of the previous seven games
- Has had multiple blocks in four of the last five games and 12 times this season ... Leads the team with 36 ... 1.4 blocks per game is eighth in B1G
- Needs three blocks to enter Top 10 at Penn State in less than two seasons
- Produced career high in back-to-back games with 6 points at Illinois, adding team-leading 6 rebounds and 3 blocks
- Tied career high in scoring with 6 points vs. Minnesota (1/28/15), while adding three blocks
- Came up with career-high six blocks vs. George Washington, adding to six boards and two dunks
- Pulled down career-high eight boards vs. the Hokies (12/3) ... Had a second-half dunk for lone two points
- Posted four blocks in win vs. Akron (11/25/14), one off career high, and grabbed a season-high six rebounds
- Tallied two blocks in the season opener vs. Morgan State (11/14), 10th multi-block game of career

AS A SOPHOMORE (2013-14)

- Saw action in each of the last 22 games of the season, tallying a total of 33 points and 29 blocks
- Started each of the final seven games of the season ... Made first career start vs. Ohio State (2/27/14), ending night with one thunderous dunk and career-high tying four rebounds in 21 minutes of action
- Saw first PSU action against Mount St. Mary's (12/22/13), tallying two blocks in eight minutes of action
- Transferred to Penn State in June of 2013 and was cleared Dec.
 20, 2013 by the NCAA to begin play immediately for the Nittany Lions
- Penn State submitted a Legislative Relief Waiver to the NCAA requesting it waive the year in residence requirement that generally applies to transfers in basketball

Full bio page 8-9 of media guide

DICKERSONS' CAREER STATISTICS

CAREER HIGHS	
Points Career	1
Rebounds Career	1 1 1
Assists Career 2, at Wisconsin (12/31/14) B1G 2, at Wisconsin (12/31/14)	1 1
Blocks Career6, vs. George Washington (12/14/14) B1G5, at Ohio State (1/29/14)	1 1 1
Steals Career1 (4x), last vs. Minnesota (1/28/15) B1G1 (4x), last vs. Minnesota (1/28/15)	1
Minutes Career	1
Field Goals - Made Career	1
Field Goals - Attempted Career	1
3-Point Field Goals - Made Career	1
3-Point Field Goals - Attempted Career	1
Free Throws - Made Career	2
Free Throws - Attempted Career	2
* at SMU	3

201	Deponent Min FG 3FG FT O-D-R PF A TO B S Pts													
Oppo	nent	Min	FG	3FG	FT	O-D-R	PF	A	T0	B	S	Pts		
11/14	Morgan St.	15	2-3	0-0	0-1	0-2-2	3	1	2	2	0	4		
11/16	Fordham	13	0-2	0-0	3-4	1-2-3	4	0	0	0	0	3		
11/20	Charlotte	9	1-2	0-0	0-0	1-2-3	4	0	0	0	0	2		
11/21	vs. Cornell	10	0-3	0-0	1-2	1-1-2	1	0	1	0	0	1		
11/23	vs. USC	10	1-1	0-0	1-2	0-1-1	3	0	1	0	0	3		
11/25	Akron	16	1-4	0-0	0-0	2-4-6	3	0	0	4	0	2		
11/28	@Bucknell	7	0-0	0-0	0-0	0-2-2	3	0	2	1	0	0		
12/3	Va. Tech	16*	1-1	0-0	0-2	2-6-8	2	0	2	1	0	2		
12/6	@Marshall	17*	0-1	0-1	1-2	1-1-2	4	0	0	0	0	1		
12/10	Duquesne	19*	2-3	0-0	1-2	0-3-3	3	0	1	2	0	5		
12/14	Geo. Wash.	24*	2-2	0-0	0-0	2-4-6	2	0	0	6	0	4		
12/20	Drexel	18*	2-3	0-0	0-0	3-3-6	3	0	0	2	0	4		
12/22	Dartmouth	13*	1-1	0-0	0-0	0-4-4	4	0	0	0	1	2		
12/31	@Wisconsin	16*	1-2	0-0	0-0	1-2-3	4	2	0	0	0	2		
1/3	@Rutgers	20*	0-1	0-0	0-0	2-1-3	3	0	1	1	0	0		
1/6	Michigan	19*	1-4	0-0	0-0	0-0-0	1	0	0	2	0	2		
1/13	@Indiana	16	1-1	0-0	0-0	2-1-3	4	0	0	2	0	2		
1/17	Purdue	24	0-0	0-0	0-0	0-1-1	5	0	3	2	1	0		
1/21	@Mich. St.	9	0-0	0-0	2-2	0-0-0	4	0	1	0	0	2		
1/24	Rutgers	2	0-1	0-0	0-0	0-0-0	1	0	0	0	0	0		
1/28	Minnesota	16	2-2	0-0	2-4	1-2-3	0	0	0	3	1	6		
1/31	@Illinois	24	2-3	0-0	2-3	3-3-6	3	0	0	3	0	6		
2/4	@Maryland	21	1-2	0-0	0-0	1-3-4	4	0	1	2	1	2		
2/7	Nebraska	22*	0-1	0-0	2-2	3-3-6	1	1	0	2	0	2		
2/11	@Ohio St.	19*	0-1	0-0	1-2	1-4-5	3	0	0	1	0	1		
2/14	Maryland													
2/18	Wisconsin													
2/21	@N'western													
2/28	lowa													
3/4	Ohio St.													
3/8	@Minnesot	a												

DICKERS	Crive	CARE	EK DI	ALIZII	S																				
						TOTAL			3-POIN	Г			R	EBOUN	DS										
YEAR	GP	GS	MIN	AVG	FG	FGA	PCT	FG	FGA	PCT	FT	FTA	PCT	OFF	DEF	TOT	AVG	PF	FO	Α	TO	BLK	STL	PTS	AVG
2012-13*	26	0	92	3.5	4	11	.364	0	0	.000	5	7	.714	7	16	23	0.9	13	0	3	5	9	0	13	0.5
2013-14	22	7	285	13.0	13	26	.500	0	1	.000	7	11	.636	18	25	43	2.0	51	1	0	14	29	3	33	1.5
2014-15	25	11	395	15.8	21	44	.477	0	1	.000	16	28	.571	27	55	82	3.3	72	1	2	15	36	4	58	2.3
PSU	47	18	680	14.5	34	70	.486	0	2	.000	23	39	.590	45	80	125	2.7	123	2	2	29	65	7	91	1.9
TOTAL*	73	18	772	10.6	38	81	.469	0	2	.000	28	46	.609	52	96	148	2.0	136	2	5	34	74	7	104	1.4
		••••••								••••••	••••••	••••••	••••••	••••••	••••••			••••••		••••••	••••••	••••••	•••••		

at	SM	U

BIG TEN S	TATIST	CS				TOTAL	3	B-POINT	г			R	EBOUNI	DS											
YEAR	GP	GS	MIN	AVG	FG	FGA	PCT	FG	FGA	PCT	FT	FTA	PCT	OFF	DEF	TOTAL	AVG	PF	FO	Α	T0	BLK	STL	POINTS	AVG
2013-14	18	4	227	12.6	11	20	.550	0	0	.000	3	6	.500	15	18	33	1.8	45	1	0	12	23	2	25	1.4
2014-15	12	5	208	17.3	8	18	.444	0	0	.000	9	13	.692	14	20	34	2.8	33	1	1	6	18	3	25	2.1
TOTAL	30	9	435	14.5	19	38	.500	0	0	.000	12	19	.632	29	38	67	2.2	78	2	1	18	41	5	50	1.7



DEVIN FOSTER

Guard | 6-2/205 | Junior | Dayton, Ohio | Jefferson Twp. (Vincennes JC) Major: Health Policy & Administration

CAREER NOTE: Transferred to Penn State in Summer 2014 after a two-year junior college career at Vincennes University (Ind.)

AS A JUNIOR (2015-15)

- Has seen action in 11 games this season, including each of last eight
- Averaging 3.6 ppg, 2.4 rpg on the season
- Last seven games: 5.0 ppg, 3.3 rpg, 15-23 FGs, 5-6 FTs
- Scored 8 points vs. Minnesota (1/28/15), going 3-3 from field and 2-2 from free throw line
- Had a career game at Michigan State (1/21/15), posting personal bests in nine categories, including 6 points, 5 rebounds and 2 assists ... Rebounds and assists were tied for the team lead.
- Was No. 3 on Sportscenter top plays for layup at Michigan State, while falling to the floor
- Scored first PSU career field goal vs. Purdue (1/17/15) and converted on the and-1 for three points ... Also tallied first steal
- Played nine minutes vs. Dartmouth (12/22/14), tallying first career points on a pair of FTs while also grabbing 3 rebounds
- Saw first PSU career action vs. Fordham (11/16/14)

AT VINCENNES (2013-14, 2012-13)

- Earned Second Team JUCO All-America honors
- Led the Trail Blazers to a 34-3 record and a third-place finish in the 2014 NJCAA Division I Tournament
- Tallied 12.2 points and 4.8 assists per game with an assist-to-turnover ratio of 3.1
- Shot 39 percent from behind the arc, ending the season with 59 3-pointers and an average of 1.6 per contest
- Helped Trailblazers to a 33-4 record and an appearance in the semifinals of the 2013 NJCAA Division I Tournament

Full bio page 10 of media guide

CAREER HIGHS Points .8, vs. Minnesota (1/28/15) Career. B1G .8, vs. Minnesota (1/28/15) Rebounds 5, at Michigan State (1/21/15) Career. B1G 5, at Michigan State (1/21/15) Assists . 2, at Michigan State (1/21/15) . 2, at Michigan State (1/21/15) Career B1G Blocks Career B1G. Steals 1 (3x), last at Ohio State (2/11/15) Career. .1 (3x), last at Ohio State (2/11/15) B1G Minutes . 27, at Illinois (1/31/15) . 27, at Illinois (1/31/15) Career. B1G. Field Goals - Made .3, vs. Minnesota (1/28/15) Career. B1G. .3, vs. Minnesota (1/28/15) ...4 (3x), last at Ohio State (2/11/15) B1G 3-Point Field Goals - Made Career. B1G.... **3-Point Field Goals - Attempted** 1, vs Rutgers (1/24/15) 1, vs Rutgers (1/24/15) Career..... B1G ... Free Throws - Made Free Throws - Attempted . 2 (3x), at Ohio State (2/11/15) B1G..

Opponent	Min	FG	3FG	FT	O-D-R	PF	A	T0	B	S	Pts
11/14 Morgan St.		Di	d Not P	lay							
11/16 Fordham	3	0-0	0-0	0-0	0-0-0	0	0	0	0	0	0
11/20 Charlotte		Di	d Not P	lay							
11/21 vs. Cornell		Di	d Not P	lay							
11/23 vs. USC		Di	d Not P	lay							
11/25 Akron		Di	d Not P	lay							
11/28 @Bucknell		Di	d Not P	lay							
12/3 Va. Tech		Di	d Not P	lay							
12/6 @Marshall		Di	d Not P	lay							
12/10 Duquesne		Di	d Not P	lay							
12/14 Geo. Wash.		Di	d Not P	lay							
12/20 Drexel		Di	d Not P	lay							
12/22 Dartmouth	9	0-0	0-0	2-2	0-3-3	0	0	2	0	0	2
12/31 @Wisconsin	1	0-0	0-0	0-0	0-0-0	0	0	0	0	0	0
1/3 @Rutgers		Di	d Not P	lay							
1/6 Michigan		Di	d Not P	lay							
1/13 @Indiana		Di	d Not P	lay							
1/17 Purdue	4	1-1	0-0	1-1	0-0-0	0	0	0	0	1	3
1/21 @ Mich. St.	22	2-2	0-0	2-2	3-2-5	0	2	0	0	1	6
1/24 Rutgers	15	2-3	0-1	0-0	1-1-2	2	1	1	0	0	4
1/28 Minnesota	23	3-3	0-0	2-2	1-1-2	1	1	2	0	0	8
1/31 @ Illinois	27	1-3	0-0	0-0	1-3-4	2	0	3	0	1	2
2/4 @Maryland	22	3-4	0-0	0-0	1-1-2	1	1	1	0	0	6
2/7 Nebraska	16	2-4	0-1	0-0	1-3-4	1	1	2	0	0	4
2/11 @Ohio St.	21	2-4	0-0	1-2	3-1-4	0	1	1	0	1	5
2/14 Maryland											
2/18 Wisconsin											
2/21 @N'western											
2/28 Iowa											
3/4 Ohio St.											
3/8 @Minnesota											

FOSTER	S' CAR	EER S	STATIS	TICS																					
						TOTAL			3-POIN	Т				R	EBOUN	DS									
YEAR	GP	GS	MIN	AVG	FG	FGA	PCT	FG	FGA	PCT	FT	FTA	PCT	OFF	DEF	TOT	AVG	PF	FO	Α	TO	BLK	STL	PTS	AVG
2014-15	11	0	163	14.8	16	24	.667	0	2	.000	8	9	.889	11	15	26	2.4	7	0	7	12	0	4	40	3.6
BIG TEN S	TATIST	ICS				TOTAL		3-POIN	Т			R	EBOUN	DS											
YEAR	GP	GS	MIN	AVG	FG	FGA	PCT	FG	FGA	PCT	FT	FTA	PCT	OFF	DEF	TOTAL	AVG	PF	FO	Α	TO	BLK	STL	POINTS	AVG
2014-15	9	0	151	16.8	16	24	.667	0	2	.000	6	7	.857	11	12	23	2.6	7	0	7	10	0	4	38	4.2



SHEP **Garner**

Guard | 6-1/185 | Freshman | Chester, Pa. | Roman Catholic | Major: Communications

AS A FRESHMAN (2014-15)

- Has started all 24 games, averaging 9.3 ppg, 2.7 rpg, 2.4 apg
- Has at least one 3-pointer in all but three games this season and multiple treys in 12 games
- In Big Ten games, scoring 10.1 ppg in seven road contests, compared to 7.2 ppg in the five home games
- Shooting 73 percent (30-41) from the FT line
- Had career-high five assists, with one turnover, in win over Nebraska (2/7/15) ... All nine points cam off treys vs. Huskers
- Scored career-high 14 points for the fourth time this season at Illinois (1/31/15)
- Shot 75 percent from 3-range vs. Rutgers (1/24/15), hitting three to finish with 13 points and career-high tying 4 assists
- Tied career high and shared the team lead with 14 points at Indiana (1/13/15)
- Ended first career Big Ten game at Wisconsin (12/31/14) with 11 points
- Produced career-high four assists in back-to-back games, vs. Duquesne (12/10) and Marshall (12/6)
- Returned to double figures vs. Virginia Tech (12/3), going 4-4 from the FT line and hitting at least four FGs for the fifth time this season
- Limited to 5 points vs. Akron (11/25/14), but posted early career highs in rebounds (3), assists (3), steals (2)
- Hit four-consecutive 3-point field goals in the first half vs. USC (11/23), ending night with 13 points
- Had 10 points and two steals vs. Cornell (11/21/), none more important than the theft on the inbounds pass to set up Newbill's game-winning layup at the buzzer
- Hit all 7 FT attempts in 20T loss to Charlotte (11/20)
- Scored 14 points in the season opener vs. Morgan State (11/14), shooting 67 percent
- Became the first freshman to start in the season opener since Trey Lewis in 2011

Full bio page 11 of media guide

CAREER HIGHS

	11
Points	L
Career	
B1G14, at Indiana (1/13/15)	·
Rebounds Career6, at Marshall (12/6/14)	Ŀ
B1G	1
5, ut hutgets (1,5,15)	
Assists	1:
Career5, vs. Nebraska (2/7/15)	
B1G5, vs. Nebraska (2/7/15)	
Blocks	·
Career1 (2x), last vs. George Washington (12/14/14)	
B1G	Ŀ
Steals	
Career	Ŀ
B1G	1:
(<i>n</i>	Ŀ
Minutes	
Career	ŀ
DTG	
Field Goals - Made	Ŀ
Career6 (2x), last at Indiana (1/13/15)	
B1G6, at Indiana (1/13/15)	Ŀ
Field Goals - Attempted	
Career	Ŀ
B1G16, at Indiana (1/13/15)	
	Ŀ
3-Point Field Goals - Made Career4 (2x), last vs. USC (11/23/14)	
B1G	
5, 15, 16(g), 5, (1, 2, 1, 15)	
3-Point Field Goals - Attempted	
Career	1
B1G10, at Indiana (1/13/15)	
Free Throws - Made	
Career7, vs. Charlotte (11/20/14)	
B1G 1, at Rutgers (1/3/15)	
Free Throws - Attempted	
Career7, vs. Charlotte (11/20/14)	
B1G 2, at Rutgers (1/3/15)	
, gue (1, 2, 12)	
	:
	1 3

201	4-15 QA	IVIE	-D1-	UAN								
Oppo	nent	Min	FG	3FG	FT	O-D-R	PF	A	T0	В	S	Pts
11/14	Morgan St.	29*	6-9	2-5	0-0	0-2-2	1	2	3	0	1	14
11/16	Fordham	23*	4-8	4-8	0-0	0-1-1	2	2	2	0	0	12
11/20	Charlotte	39*	3-11	1-6	7-7	0-3-3	4	2	1	0	1	14
11/21	vs. Cornell	19*	4-7	2-3	0-0	0-0-0	0	0	2	0	2	10
11/23	vs. USC	32*	4-7	4-6	1-2	0-1-1	1	2	1	0	0	13
11/25	Akron	23*	2-11	1-4	0-0	2-1-3	1	3	3	0	2	5
11/28	@Bucknell	22*	3-4	2-3	0-0	0-1-1	2	2	1	0	0	8
12/3	Va. Tech	25*	4-10	1-6	4-4	1-1-2	1	2	3	0	1	13
12/6	@Marshall	26*	0-2	0-2	3-4	1-5-6	2	4	1	0	0	3
12/10	Duquesne	37*	5-10	3-8	0-0	0-4-4	0	4	0	1	0	13
12/14	Geo. Wash.	25*	4-11	2-7	0-0	0-3-3	0	2	2	1	1	10
12/20	Drexel	28*	2-5	1-2	3-4	0-4-4	2	3	1	0	1	8
12/22	Dartmouth	17*	1-3	1-3	0-0	1-2-3	2	2	1	0	0	3
12/31	@Wisconsin	26*	5-8	1-2	0-0	0-0-0	5	2	1	0	0	11
1/3	@Rutgers	29*	3-10	1-7	1-2	1-4-5	2	1	2	0	0	5
1/6	Michigan	22*	2-3	2-3	0-0	0-2-2	4	3	1	0	2	6
1/13	@Indiana	30*	6-16	2-10	0-0	1-3-4	1	2	2	0	1	14
1/17	Purdue	35*	1-9	1-6	2-2	2-2-4	2	4	2	0	0	5
1/21	@ Mich. St.	29*	3-7	2-5	1-4	1-3-4	4	2	1	0	2	9
1/24	Rutgers	28*	5-8	3-4	0-0	0-0-0	1	4	1	0	2	13
1/28	Minnesota	30*	1-4	0-2	1-2	1-1-2	2	3	3	0	2	3
1/31	@Illinois	33*	5-10	1-6	3-3	0-2-2	2	1	3	0	1	14
2/4	@Maryland	32*	2-9	0-5	2-5	0-4-4	1	1	4	0	0	6
2/7	Nebraska	30*	3-7	3-6	0-0	0-4-4	1	5	1	0	1	9
2/11	@Ohio St.	27*	3-11	1-5	2-2	1-3-4	3	3	1	0	0	9
2/14	Maryland											
2/18	Wisconsin											
2/21	@N'western											
2/28	lowa											
3/4	Ohio St.											
3/8	@Minnesot	a										

GARNEF	RS' CAF	REER	STATIS	STICS																					
						TOTAL			3-POIN	Г				R	EBOUN	DS									
YEAR	GP	GS	MIN	AVG	FG	FGA	PCT	FG	FGA	PCT	FT	FTA	PCT	OFF	DEF	TOT	AVG	PF	FO	Α	TO	BLK	STL	PTS	AVG
2014-15	25	25	696	27	.881	200	.405	41	124	.331	30	41	.732	12	56	68	2.7	46	1	61	43	2	20	233	9.3
BIG TEN S	TATIST	ICS				TOTAL		3- POI N	Т			R	EBOUNI	DS											
YEAR	GP	GS	MIN	AVG	FG	FGA	PCT	FG	FGA	PCT	FT	FTA	PCT	OFF	DEF	TOTAL	AVG	PF	FO	Α	TO	BLK	STL	POINTS	AVG
2014-15	12	12	351	29	.339	102	.382	17	61	.279	12	20	.600	7	28	35	2.9	28	1	31	22	0	11	107	8.9



DONOVON JACK

Forward | 6-9/210 | Junior | Reading, Pa. | Berks Catholic | Major: Kinesiology

AS A JUNIOR (2014-15)

- Entered the Top 10 in career blocks at Penn State with a single stop vs. Fordham (11/16) ... Now in eighth place with 76 for career [Block Chart: Page 24]
- Has seen action in all 25 games, making 12 starts
- Combined 14-16 from the FT line in the last nine games
- Had six points, with 4-4 showing from FT line, and put up season-high four blocks vs. Minnesota (1/28/15) ... Moved into eighth all-time in PSU career blocks with performance against the Gophers
- Went 4-4 from the field vs. Michigan (1/6/15) and hit lone free throw attempt for nine points ... Also had four rebounds ... First time in 50 games played without a personal foul vs. the Wolverines
- Well-rounded performance vs. Drexel (12/20/14) with 8 points, 7 rebounds and 2 blocks
- Produced fourth career double-digit scoring outing with 11 vs. Duquesne (12/10), shooting 3-4 from field and 5-6 from FT line
- Had a 30-second span late in the game at Marshall (12/6) with a put-back, defensive rebound and two FTs to help secure win
- Came off the bench vs. Virginia Tech and posted seven boards and four points
- Has been strong in second half of games this season
- Had a huge second half vs. USC (11/23), picking up seven of eight rebounds to go with with eight total points ... No two points were bigger than a tip-in with 2:22 to play to give Penn State a four-point lead, 58-54

ΤΟΤΛΙ

61

143

13

.427

48

.271

29

Full bio page 12-14 of media guide

JACK'S CAREER STATISTICS

38

19

567

14.9

TOTAL

CAREER HIGHS

CAREER INGINS	11
Points	
Career	13
B1G 12, at Michigan (1/14/14)	
-	L :
Rebounds	
Career12, at Duquesne (12/11/13)	
B1G9, at Nebraska (2/20/14)	L :
Assists	
Career4, at Northwestern (3/6/14)	Ŀ
B1G	
5 TO THE SECTION OF THE SECTION (5, 6, 7 T)	
Blocks	L 1
Career7, vs. Marshall (12/7/13)	
B1G5 (2x), last at Purdue (1/18/14)	
Steals	
Career	
B1G3 (2x), last at Indiana (2/12/14)	L (
Minutes	
Career	1
B1G	1
5 () () () () () () () ()	
Field Goals - Made	
Career	
B1G5, at Michigan (1/14/14)	
	13
Field Goals - Attempted Career12, vs. Marshall (12/7/13)	
B1G 10 (2x), last vs. Illinois (2/9/14)	1 1
3-Point Field Goals - Made	
Career	L (
B1G3, vs. Michigan State (12/31/13)	
	L :
3-Point Field Goals - Attempted	
Career	
B1G 6, vs. Purdue (2/2/14)	
Free Throws - Made	
Career	1
B1G	
Free Throws - Attempted	11
Career7, at Iowa (2/15/14) B1G	
B1G 4 (2x), last vs. Minnesota (1/28/15)	
	L (
	Ľ

2014-15 GAME-BY-GAME

2014-13 04		.D1-	UAN								
Opponent	Min	FG	3FG	FT	O-D-R	PF	A	T0	В	S	Pts
11/14 Morgan St.	17*	1-4	0-0	1-2	1-3-4	3	1	3	1	2	3
11/16 Fordham	19*	0-0	0-0	0-0	0-4-4	2	0	0	1	0	0
11/20 Charlotte	10*	2-5	0-0	0-1	2-0-2	4	0	0	1	0	4
11/21 vs. Cornell	20*	0-1	0-0	0-0	0-3-3	3	1	0	1	1	0
11/23 vs. USC	23*	4-8	0-2	0-0	3-5-8	3	0	2	2	1	8
11/25 Akron	12*	1-1	0-0	2-2	0-1-1	3	0	0	1	1	4
11/28 @Bucknell	19*	2-4	0-1	1-2	2-1-3	5	0	0	0	1	5
12/3 Va. Tech	16	2-5	0-2	0-0	1-6-7	4	0	1	0	0	4
12/6 @Marshall	17	2-6	0-0	2-2	2-2-4	3	2	0	1	1	6
12/10 Duquesne	12	3-4	0-0	5-6	2-1-3	3	1	1	0	1	11
12/14 Geo. Wash.	8	1-2	0-0	0-0	2-1-3	5	0	1	2	0	2
12/20 Drexel	18	3-5	0-0	2-2	2-5-7	5	0	1	2	0	8
12/22 Dartmouth	21	3-6	0-0	0-0	2-1-3	3	1	0	1	0	6
12/31 @Wisconsin	ı 10	2-2	0-0	0-2	0-1-1	3	1	0	0	1	4
1/3 @Rutgers	18	1-3	0-1	0-0	1-3-4	4	0	0	0	0	2
1/6 Michigan	21	4-4	0-0	1-1	1-3-4	0	1	0	1	0	9
1/13 @Indiana	14*	3-3	0-0	4-4	3-1-4	3	2	2	0	0	10
1/17 Purdue	17*	2-3	0-0	1-2	1-1-2	5	0	3	0	1	5
1/21 at Mich. St.	12	0-1	0-0	2-2	1-1-2	2	0	1	0	0	2
1/24 Rutgers	10	1-3	1-2	0-0	2-1-3	4	0	1	1	1	3
1/28 Minnesota	18*	1-4	0-1	4-4	1-1-2	1	0	0	4	0	6
1/31 at Illinois	10*	0-0	0-0	0-0	1-3-4	2	0	2	0	2	0
2/4 @Maryland	13*	1-2	1-1	0-0	0-0-0	4	0	0	1	1	3
2/7 Nebraska	10	0-1	0-0	1-2	0-1-1	3	0	1	0	0	1
2/11 at Ohio St.	4	0-1	0-0	1-2	1-0-1	0	0	0	0	0	1
2/14 Maryland											
2/18 Wisconsin											
2/21 @N'western											
2/28 lowa											
3/4 Ohio St.											
3/8 @Minnesot	a										

					IUIAL		3-PUINI				K	FROON	D2												
YEAR	GP	GS	MIN	AVG	FG	FGA	PCT	FG	FGA	PCT	FT	FTA	PCT	OFF	DEF	TOT	AVG	PF	FO	Α	T0	BLK	STL	PTS	AVG
2012-13	17	0	112	6.6	11	23	.478	1	2	.500	6	9	.667	5	12	17	1.0	17	0	0	7	3	2	29	1.7
2013-14	34	27	672	19.8	81	180	.450	19	63	.302	30	51	.588	47	81	128	3.8	113	6	27	16	53	14	211	6.2
2014-15	25	12	369	14.8	39	78	.500	2	10	.200	27	36	.750	31	49	80	3	.277	4	10	19	20	15	107	4.3
TOTAL	76	39	1153	13.7	131	280	.466	22	75	.293	63	96	.660	83	142	225	3.0	207	10	37	42	76	31	347	4.6
BIG TEN S	TATIST	ICS				TOTAL	3	B-POIN	г			R	EBOUNI)S											
BIG TEN S Year	TATIST GP	ICS GS	MIN	AVG	FG	TOTAL Fga	3 PCT	B-POIN [.] FG	T FGA	РСТ	FT	R Fta	EBOUNI PCT	OS OFF	DEF	TOTAL	AVG	PF	FO	A	TO	BLK	STL	POINTS	AVG
			MIN 56	AVG 7.0	FG					PCT .500	FT 2				DEF 4	TOTAL 6	AVG 0.8	PF 9	FO 0	A 0	TO 5	BLK	STL	POINTS 9	AVG 1.1
YEAR			MIN 56 354		FG 3 43		PCT				FT 2 13		PCT		DEF 4 43	TOTAL 6 76		PF 9 60	FO 0 3	A 0 19	TO 5 7	BLK 1 21	STL 0 10	POINTS 9 109	11

DEDAUNDO

45

.644

47 63

110

2.9 100

23 22

4

29

17

164

4.3



JOHN JOHNSON

Guard | 6-1/185 | Senior | Philadelphia, Pa. | Life Center Academy (Pittsburgh)

Major: Communications

Announced Jan. 12: Johnson has been suspended from the team for because of conduct not consistent with team standards and values. He remains a part of the program, but will not participate in team activities during the suspension.

AS A SENIOR (2014-15)

- Saw action in the first 16 games this season, averaging 7.4 ppg and 1.7 rpg
- Made multiple 3-pointers for the third time this season vs. Michigan (1/6/15), finishing with a career-high tying four 3-pointers and 16 points
- Tied a season high with 17 points at Marshall (12/6) with a career-high tying five rebounds in just 22 minutes
- Tallied season-high 17 points vs. Cornell, with 13 of them coming in the second half ... Nailed a 3-pointer with :04 on the clock to make it a one-point game, 71-70 Cornell
- Only 3 points scored vs. Charlotte (11/20) were on the game-tying 3-pointer with 3 seconds remaining in regulation to force the first of two overtimes
- Took 11 FT attempts vs. Fordham (11/16/14), tied for the most of any player in the Big Ten to start the season

AS A JUNIOR (2013-14)

- Played in 21 contests with an average of 6.9 points per game
- Started in the final two games of the season, the first vs. Hampton (3/19/14) in first round of CBI action, ending night with two points
- One of the first players off the bench in first 19 games once becoming eligible
- Led team in scoring in two games, including his first appearance as a Nittany Lion against Mount St. Mary's (12/22/13) with 20 points
- Sat out the first half of the season before becoming eligible

Full bio page 15-17 of media guide

JOHNSON'S CAREER STATISTICS

CAREER HIGHS (* Pitt statistics)	
Points	
Career	
B1G 18, at Illinois (1/4/14)	
Rebounds	
Career 5 (2x), last at Marshall (12/6/14)	
B1G5, vs. Wisconsin (3/2/14)	
Assists	
Career 5 (2x), last vs. Cincinnati (1/1/12)*	
B1G 3 (2x), last vs. Michigan (1/6/15)	
Blocks	
Career 1, vs. Purdue (2/2/14)	
B1G 1, vs. Purdue (2/2/14)	
Steals	
Career2 (3x), last at Rutgers (1/3/15)	
B1G 2, at Rutgers (1/3/15)	
Minutes	
Career	
B1G	
Field Goals - Made	
Career	
B1G 6, at Illinois (1/4/14)	
Field Goals - Attempted	
Career 11 (3x), last vs. Michigan (1/6/15) B1G 11 (2x), last vs. Michigan (1/6/15)	
3-Point Field Goals - Made	
Career	
3-Point Field Goals - Attempted	
Career	
Free Throws - Made Career7 (2x), last at Marshall (12/6/14)	
B1G	
· · · ·	
Free Throws - Attempted Career12, at Marshall (12/6/14)	
B1G	
(2/2/11)	

Opponent	Min	FG	3FG	FT	0-D-R	PF	A	T0	B	S	Pts
11/14 Morgan St.	23	1-3	0-0	4-4	0-2-2	1	1	2	0	0	6
11/16 Fordham	25	2-8	0-2	7-11	0-2-2	0	3	1	0	2	11
11/20 Charlotte	19	1-4	1-3	0-0	0-1-1	3	4	3	0	1	3
11/21 vs. Cornell	25	6-9	1-3	4-4	0-3-3	3	1	0	0	0	17
11/23 vs. USC	15	0-1	0-0	0-0	1-1-2	1	0	2	0	1	0
11/25 Akron	22	3-5	0-0	2-4	0-2-2	0	0	0	0	0	8
11/28 @Bucknell	22	1-3	1-2	4-4	0-2-2	1	1	0	0	1	8
12/3 Va. Tech	23	2-4	0-1	1-2	0-1-1	2	1	1	0	0	5
12/6 @Marshall	22	4-7	2-3	7-12	2-3-5	0	0	2	0	1	17
12/10 Duquesne	12	1-2	0-0	0-1	0-0-0	1	0	2	0	0	2
12/14 Geo. Wash.	20	0-3	0-3	0-0	0-1-1	0	0	2	0	0	2
12/20 Drexel	14	1-3	0-2	1-2	0-0-0	3	1	2	0	0	3
12/22 Dartmouth	22	2-5	2-3	4-5	0-0-0	2	0	0	0	0	10
12/31 @Wisconsin	16	2-4	1-2	0-0	1-2-3	2	2	0	0	0	5
1/3 @Rutgers	23	2-5	1-3	3-4	0-1-1	0	2	1	0	2	8
1/6 Michigan	27	5-11	4-8	2-2	1-0-1	3	3	1	0	1	16
1/13 @Indiana		Di	d Not P	lay							
1/17 Purdue		Di	d Not P	lay							
1/21 at Mich. St.		Di	d Not P	lay							
1/24 Rutgers		Di	d Not P	lay							
1/28 Minnesota		Di	d Not P	lay							
1/31 at Illinois		Di	d Not P	lay							
2/4 @Maryland		Di	d Not P	lay							
2/7 Nebraska		Di	d Not P	lay							
2/11 at Ohio St.		Di	d Not P	lay							
2/14 Maryland											
2/18 Wisconsin											
2/21 @N'western											
2/28 Iowa											
3/4 Ohio St.											
3/8 @Minnesota											

10111120	N J (7	VIVE EI	וחוכו	DIK	5																				
					TOTAL		3-POINT	•			R	EBOUN	DS												
YEAR	GP	GS	MIN	AVG	FG	FGA	PCT	FG	FGA	PCT	FT	FTA	PCT	OFF	DEF	TOT	AVG	PF	FO	Α	T0	BLK	STL	PTS	AVG
2011-12*	39	2	550	14.1	53	132	.402	33	86	.384	25	30	.833	4	21	25	0.6	54	2	46	35	0	12	164	4.2
2013-14	21	2	429	20.4	51	135	.378	21	66	.318	17	22	.773	4	31	35	1.7	42	1	12	26	1	6	140	6.7
2014-15	16	0	330	20.6	33	77	.429	13	35	.371	39	55	.709	6	21	27	1.7	20	0	23	17	0	11	118	7.4
PSU	37	2	759	20.5	84	212	.396	34	101	.337	56	77	.727	10	52	62	1.7	62	1	35	43	1	17	258	7.0
TOTAL*	76	4	1309	17.2	137	344	.398	67	187	.358	81	107	.757	14	73	87	1.1	116	3	81	78	1	29	422	5.6
* at Pitt																									

BIG TEN S	TATIST	ICS				TOTAL	3	B-POIN	г			R	EBOUN)S											
YEAR	GP	GS	MIN	AVG	FG	FGA	PCT	FG	FGA	PCT	FT	FTA	PCT	OFF	DEF	TOTAL	AVG	PF	FO	Α	T0	BLK	STL	POINTS	AVG
2013-14	17	0	341	20.1	38	108	.352	16	57	.281	15	19	.789	4	28	32	1.9	33	1	10	21	1	5	107	6.3
2014-15	3	0	66	22.0	9	20	.450	6	13	.462	5	6	.833	2	3	5	1.7	5	0	7	2	0	3	29	9.7
TOTAL	20	0	407	20.4	47	128	.367	22	70	.314	20	25	.800	6	31	37	1.9	38	1	17	23	1	8	136	6.8



KEVIN MONTMINY

Guard | 6-3/185 | Senior | Centre Hall, Pa. | Penns Valley Major: MAAC Program -- Finance (Bachelor's) / Accounting (Master's)

CAREER NOTE: Earned a scholarship prior to the 2014-15 season after spending three seasons as a walk-on.

AS A SENIOR (2014-15)

- Has taken the court in three games this season, most recently vs. Rutgers (1/24/15)
- Grabbed a rebound vs. Scarlet Knights
- Earned sixth-consecutive semester with 4.0 GPA
 Nominated for the NABC Good Works Team, a presti-
- gious community service award
- Serves as president of the student chapter of Coaches vs. Cancer Penn State

AS A JUNIOR (2013-14)

- Big Ten Distinguished Scholar and Academic All-Big Ten selection
- Earned team's Scholastic Achievement Award
- Took the court in four Big Ten games, including three of the final five regular-season league contests

Full bio page 18-20 of media guide

CAREER HIGHS
Points Career
Rebounds Career2 (2x), last vs. Northwestern (1/10/13) B1G2, vs. Northwestern (1/10/13)
Blocks Career1, at Purdue (1/13/13) B1G1, at Purdue (1/13/13)
Steals Career
Minutes Gareer
Field Goals - Made Career
Field Goals - Attempted Career
3-Point Field Goals - Made Career1 (4x), last at Iowa (2/14/13) B1G1 (3x), last at Iowa (2/14/13)
3-Point Field Goals - Attempted Career
Free Throws - Made Gareer1 (2x), last vs. Northwestern (1/10/13) B1G
Free Throws - Attempted Gareer

2014-15 GAME-BY-GAME

Onre	nont A	۱in	FG	3FG	ст	O-D-R	PF	A	то	В	s	Pts
	Morgan St.			d Not P		ע-ע-ג	ГГ	A	IV	D	J	гю
	Fordham											
				d Not P								
	Charlotte			d Not P								
••••••	vs. Cornell			d Not P								
•••••	vs. USC			d Not P								
•••••	Akron			d Not P								
	@Bucknell			d Not P								
•••••	Va. Tech			d Not P								
••••••	@Marshall			d Not P								
	Duquesne			d Not P								
••••••	Geo. Wash.			d Not P								
12/20	Drexel		Die	d Not P	lay							
12/22	Dartmouth	1	0-1	0-0	0-0	0-0-0	0	0	0	0	0	0
12/31	@Wisconsin	0+	0-0	0-0	0-0	0-0-0	0	0	0	0	0	0
1/3	@Rutgers		Die	d Not P	lay							
1/6	Michigan		Die	d Not P	lay							
1/13	@Indiana		Die	d Not P	lay							
1/17	Purdue		Die	d Not P	lay							
1/21	at Mich. St.		Die	d Not P	lay							
1/24	Rutgers	1	0-1	0-0	0-2	1-0-1	0	0	0	0	0	0
1/28	Minnesota		Die	d Not P	lay							
1/31	at Illinois		Die	d Not P	lay							
2/4	@Maryland		Die	d Not P	lay							
2/7	Nebraska		Die	d Not P	lay							
2/11	at Ohio St.		Die	d Not P	lay							
2/14	Maryland											
2/18	Wisconsin											
2/21	@N'western											
2/28	lowa											
3/4	Ohio St.											
3/8	@Minnesota											

MONTMINY'S CAREER STATISTICS

					TOTAL		3-POINT				R	EBOUNI)S												
YEAR	GP	GS	MIN	AVG	FG	FGA	PCT	FG	FGA	PCT	FT	FTA	PCT	OFF	DEF	TOT	AVG	PF	FO	Α	TO	BLK	STL	PTS	AVG
2011-12	9	0	10	1.1	1	2	.500	0	1	.000	0	0	.000	1	0	1	0.1	0	0	0	0	0	0	2	0.2
2012-13	23	0	71	3.1	7	15	.467	4	11	.364	2	5	.400	4	4	8	0.3	15	1	0	2	1	2	20	0.9
2013-14	8	0	14	1.8	1	1	1.000	0	0	.000	0	0	.000	1	0	1	0.1	2	0	0	0	0	0	2	0.3
2014-15	3	0	2	0.7	0	2	.000	0	0	.000	0	2	.000	1	0	1	0.3	0	0	0	0	0	0	0	0.0
TOTAL	43	0	97	2.3	9	20	.450	4	12	.333	2	7	.286	7	4	11	0.3	17	1	0	2	1	2	24	0.6

BIG TEN S	TATIST	ICS				TOTAL	3	B-POIN	r			R	EBOUN)S											
YEAR	GP	GS	MIN	AVG	FG	FGA	PCT	FG	FGA	PCT	FT	FTA	PCT	OFF	DEF	TOTAL	AVG	PF	FO	Α	TO	BLK	STL	POINTS	AVG
2011-12	5	5	1.0	0	0	1	.000	0	1	.000	0	0	.000	0	0	0	0.0	0	0	0	0	0	0	0	0.0
2012-13	15	0	57	3.8	6	10	.600	3	7	.429	1	2	.500	3	2	5	0.3	14	1	0	2	1	2	16	1.1
2013-14	4	0	6	1.5	0	0	.000	0	0	.000	0	0	.000	0	0	0	0.0	0	0	0	0	0	0	0	0.0
2014-15	2	0	1	0.5	0	1	.000	0	0	.000	0	2	.000	1	0	1	0.5	0	0	0	0	0	0	0	0.0
TOTAL	26	0	69	2.7	6	12	.500	3	8	.375	1	4	.250	4	2	6	0.2	14	1	0	2	1	2	16	0.6



IAN **Moore**

Forward | 6-10/235 | R-Freshman | Philadelphia, Pa. | Germantown Academy Major: Information Systems & Technology

AS A REDSHIRT FRESHMAN (2014-15)

- Has seen action in 24 games this season, averaging 1.5 points and 1.5 rebounds per games
- Had career game at Illinois (1/31/15), finishing with 10 points, four rebounds and a 2-2 showing from FT line
- Produced four points in seven minutes vs. Minnesota (1/28/15), tying career high
- Grabbed career-high five rebounds in career-high 22 minutes of play vs. Rutgers (1/24/15)
- Produced first Big Ten block at Indiana (1/13/15)
- Saw first career Big Ten action at Wisconsin (12/31/14), tallying personal-best tying 4 points on 2-2 shooting

AS A FRESHMAN (2013-14)

- Received a medical hardship waiver for the 2013-14 season and has four seasons of eligibility remaining
- Broke nose prior to the Dec. 14, 2013, Princeton game and was unable to compete for the remainder of the season because of various complications stemming from the injury
- Has added nearly 20 pounds of muscle to his frame and has worked tirelessly in the gym and weight room throughout the summer

Full bio page 21-22 of media quide

Points	
	10, at Illinois (1/31/15)
Rebounds	
	6, vs. Longwood (11/24/13)
B1G	5, vs. Rutgers (1/24/15)
Assists	
Blocks	
	1 (8x), last at Indiana (1/13/15)
B1G	
Steals	
	1 (4x), last at Indiana (1/13/15)
010	
Minutes	
Career	
B1G	
Field Goals - Made	
Cdreer	
DTG	
Field Goals - Atten	npted
Career	
B1G	7, at Illinois (1/31/15)
3-Point Field Goal	. Mada
	s - made
3-Point Field Goal	
Career	
Career	
Career	
Career B1G Free Throws - Mad	
Career B1G Free Throws - Mad Career	
Career B1G Free Throws - Mad Career B1G	le 2 (4x), last vs. Nebraska (2/7/15) 2 (2x), last vs. Nebraska (2/7/15)
Career B1G Free Throws - Mad Career B1G Free Throws - Atte	ie 2 (4x), last vs. Nebraska (2/7/15) 2 (2x), last vs. Nebraska (2/7/15) vmpted
Career B1G Free Throws - Mad Career B1G Free Throws - Atte Career	le 2 (4x), last vs. Nebraska (2/7/15) 2 (2x), last vs. Nebraska (2/7/15) mpted
Career B1G Free Throws - Mad Career B1G Free Throws - Atte Career	ie 2 (4x), last vs. Nebraska (2/7/15) 2 (2x), last vs. Nebraska (2/7/15) y mpted
Career B1G Free Throws - Mad Career B1G Free Throws - Atte Career	le 2 (4x), last vs. Nebraska (2/7/15) 2 (2x), last vs. Nebraska (2/7/15) mpted
Career B1G Free Throws - Mad Career B1G Free Throws - Atte Career	le 2 (4x), last vs. Nebraska (2/7/15) 2 (2x), last vs. Nebraska (2/7/15) mpted
Career B1G Free Throws - Mad Career B1G Free Throws - Atte Career	le 2 (4x), last vs. Nebraska (2/7/15) 2 (2x), last vs. Nebraska (2/7/15) mpted
Career B1G Free Throws - Mad Career B1G Free Throws - Atte Career	le 2 (4x), last vs. Nebraska (2/7/15) 2 (2x), last vs. Nebraska (2/7/15) mpted

2014-15 GAME-BY-GAME Opponent Min FG 3FG FT O-D-R PF A TO B S Pts 11/14 Morgan St. 8 0-0 0-0 0-1 1-3-4 0 0 1

0 0

0

11/16	Fordham	15	2-3	0-0	0-1	0-2-2	0	0	0	1	0	4
11/20	Charlotte	4	0-0	0-0	0-0	0-1-1	2	0	1	0	0	0
11/21	vs. Cornell	1	0-1	0-0	0-0	0-0-0	0	0	0	0	0	0
11/23	vs. USC	4	0-0	0-0	0-0	0-0-0	0	0	0	1	0	0
11/25	Akron	2	0-1	0-0	0-0	1-0-1	0	0	1	0	0	0
11/28	@Bucknell	7	1-1	0-0	0-0	0-0-0	1	0	1	0	1	2
12/3	Va. Tech	2	0-0	0-0	0-0	0-1-1	0	0	0	1	0	0
12/6	@Marshall	5	1-1	0-0	0-0	0-2-2	2	0	0	0	0	2
12/10	Duquesne	6	0-0	0-0	1-3	0-2-2	3	0	0	0	0	1
12/14	Geo. Wash.	4	0-1	0-0	0-0	0-1-1	0	0	0	1	0	0
12/20	Drexel	3	0-0	0-0	0-0	0-0-0	0	0	0	0	0	0
12/22	Dartmouth	6	0-0	0-0	0-0	0-1-1	0	0	0	0	0	0
12/31	@Wisconsin	8	2-2	0-0	0-0	1-1-2	1	0	0	0	0	4
1/3	@Rutgers	3	0-0	0-0	0-0	0-0-0	0	0	0	0	0	0
1/6	Michigan		Dic	l Not P	lay							
1/13	@Indiana	9	0-0	0-0	0-2	1-0-1	3	0	0	1	1	0
1/17	Purdue	2	0-0	0-0	0-0	0-0-0	0	0	0	0	0	0
1/21	at Mich. St.	6	1-2	0-0	0-0	0-1-1	2	0	1	0	0	2
1/24	Rutgers	22	1-2	0-0	0-0	1-4-5	0	0	3	0	0	2
1/28	Minnesota	7	2-2	0-0	0-0	1-0-1	2	0	0	0	0	4
1/31	at Illinois	22	4-7	0-0	2-2	3-1-4	1	0	2	0	0	10
2/4	@Maryland	1	0-0	0-0	0-0	0-0-0	1	0	0	0	0	0
2/7	Nebraska	7	0-1	0-0	2-4	0-3-3	1	0	0	0	0	2
2/11	at Ohio St.	12	2-6	0-0	0-0	1-2-3	3	0	3	0	0	4
2/14	Maryland											
2/18	Wisconsin											
2/21	@N'western											
2/28	lowa											
3/4	Ohio St.											
3/8	@Minnesota											

MOORE'S CAREER STATISTICS

					TOTAL		3-POINT				R	EBOUN	DS												
YEAR	GP	GS	MIN	AVG	FG	FGA	PCT	FG	FGA	PCT	FT	FTA	РСТ	OFF	DEF	TOT	AVG	PF	FO	Α	T0	BLK	STL	PTS	AVG
2013-14*	7	0	68	9.7	2	6	.333	0	0	.000	4	4	1.000	1	10	11	1.6	12	1	1	0	3	2	8	1.1
2014-15	24	0	166	6.9	16	30	.533	0	0	.000	5	13	.385	10	25	35	1.5	22	0	0	13	5	3	37	1.5
TOTAL	31	0	234	7.5	18	36	.500	0	0	.000	9	17	.529	11	35	46	1.5	34	1	1	13	8	5	45	1.5
*received me	edical ha	rdship v	vaiver																						

BIG TEN S	TATIST	ICS				TOTAL	:	3- POI N [.]	т			R	EBOUN)S											
YEAR	GP	GS	MIN	AVG	FG	FGA	PCT	FG	FGA	PCT	FT	FTA	PCT	OFF	DEF	TOTAL	AVG	PF	FO	Α	T0	BLK	STL	POINTS	AVG
2014-15	11	0	99	9.0	12	22	.545	0	0	.000	4	8	.500	8	12	20	1.8	14	0	0	9	1	2	28	2.5



D.J. NEWBILL

Guard | 6-4/210 | Senior | Philadelphia, Pa. | Strawberry Mansion HS (So. Miss.)

2014-15 GAME-BY-GAME

Major: Communications

CAREER HONORS

2014-15: Senior CLASS Award finalist | B1G Player of the Week (Dec. 1)

CAREER HIGHS

2013-14: Second Team All-Big Ten (Coaches & Media) | B1G Player of the Week (Feb. 3) | Barclays Center Classic all-tourney team

2012-13: Honorable Mention All-Big Ten

2010-11 (at So. Miss): Conference USA All-Freshman Team

CAREER NOTES

- Owns No. 4 spot in career scoring at Penn State (1,625 points) in just his third season in the program ... Would need 361 points to reach No. 3 Joe Crispin (1,986; 1988-2001) [MORE: Page 25]
- With 517 points this season, Newbill is just the second player in Penn State history to tally at least 500 points in three-consecutive seasons, joining Talor Battle
- Averaging 18.1 ppg over three seasons at Penn State, a career averages which is second all-time
- Has the PSU record for most points by a three-year player
- Has the 10th-most career points (1,918; including So. Miss.) of any active Division I player

2014-15 HIGHLIGHTS

- Averaging 20.7 ppg, 4.8 rpg and 3.0 apg through 25 games
 ... 20.7 ppg is tops among players in the Big Ten, 9th in NCAA Div I (first among Power 5 conference schools)
- Season ppg (20.7) is the fifth-highest all-time and is the best mark since 1963 when Earl Hoffman finished the year with 21.7 ppg.
- Has the second-most points (517) and seventh-most FGs (176) of any DI player
- Scored 20-plus points in 13 games this season, including eight of the last 15 games (six vs. Big Ten) ... Two 30-plus point games
- First double-double of season, fourth career, vs. Minnesota with 12 points, 11 rebounds ... Led team in points, rebounds and assists (5)
- 37 points vs. Purdue stand as BJC record, single-game record vs. Big Ten, 8th-most points in a game all-time and most since 1965
- Moved into No. 9 in PSU career scoring with 12 points at Indiana (1/13/15) ... Had a team season-high six assists vs. the Hoosiers
- Tallied then-Big Ten career-high 29 pts in loss at Wisconsin
- Moved into Top 10 in career scoring with 17 vs. Dartmouth

NEWRILL'S CAREER STATISTICS

continued on page 18

- Career7 (3x), last vs. Longwood (11/24/13) B1G7, vs. Purdue (2/5/13)

Field Goals - Attempted

Career......33, vs. Charlotte (11/20/14) B1G......23 (2x), last vs. Purdue (1/17/15)

3-Point Field Goals - Attempted Career......11, vs. Charlotte (11/20/14) B1G.......7 (2x), last at Nebraska (2/20/14)

Free Throws - Attempted

Career......16, vs. Duquesne (12/29/12) B1G15, vs. Michigan State (1/16/13)

Oppone	ent	Min	FG	3FG	FT	0-D-R	PF	A	T0	B	S	Pts
11/14 Mo	organ St.	36*	4-10	2-3	7-8	1-6-7	1	3	4	0	0	17
11/16 Fo	rdham	32*	7-15	2-4	2-2	1-2-3	1	5	1	0	1	18
11/20 Ch	arlotte	50*	14-33	4-11	3-5	2-6-8	4	1	2	0	2	35
11/21 vs.	Cornell	39*	9-16	4-5	4-4	2-4-6	3	2	2	0	4	26
11/23 vs.	USC	39*	8-17	2-4	4-4	2-2-4	4	4	2	0	1	22
11/25 Ak	ron	39*	8-12	1-3	12-15	0-5-5	3	5	3	0	1	29
11/28 @[Bucknell	36*	9-17	1-2	9-12	1-5-6	1	2	3	0	1	28
12/3 Va	. Tech	37*	6-14	1-4	5-9	1-3-4	1	1	2	0	1	18
12/6 @l	Marshall	36*	5-11	0-3	7-9	3-4-7	4	4	4	0	3	17
12/10 Du	iquesne	38*	5-17	1-6	0-0	2-3-5	2	2	3	0	0	11
12/14 Ge	o. Wash.	39*	6-17	1-5	7-7	2-1-3	3	4	2	0	2	20
12/20 Dr	exel	37*	5-7	1-1	9-12	0-2-2	0	4	1	0	1	20
12/22 Da	rtmouth	30*	7-12	2-5	1-2	0-2-2	1	4	2	0	1	17
12/31 @\	Nisconsin	38*	11-18	2-3	5-8	0-2-2	2	1	3	0	2	29
1/3 @F	Rutgers	36*	4-17	1-6	5-9	1-4-5	1	4	1	0	3	14
1/6 Mi	chigan	34*	7-12	1-4	5-9	2-4-6	4	1	4	0	1	20
1/13 @l	ndiana	37*	5-15	0-4	2-3	0-5-5	2	6	1	0	1	12
1/17 Pu	rdue	39*	13-23	1-4	10-11	0-3-3	1	4	2	0	0	37
1/21 at	Mich. St.	37*	10-22	2-6	5-8	0-2-2	3	2	5	0	1	27
1/24 Ru	tgers	35*	8-12	2-4	5-5	1-3-4	0	3	0	0	2	23
1/28 Mi	nnesota	37*	4-15	0-3	4-5	2-9-11	1	5	6	1	3	12
1/31 at	Illinois	31*	6-14	3-6	5-6	1-4-5	2	0	4	0	1	20
2/4 @1	Maryland	37*	6-19	2-7	4-6	2-5-7	2	5	1	0	0	18
2/7 Ne	braska	35*	4-8	2-4	1-2	1-5-6	3	2	6	0	0	11
2/11 at	Ohio St.	35*	5-13	2-4	4-5	1-2-3	3	2	2	0	0	16
2/14 Ma	aryland											
2/18 Wi	sconsin											
2/21 @1	V'western											
2/28 Iov	wa											
3/4 Oh	iio St.											
3/8 @l	Minnesota	3										

			וותוכו	121163	,																				
						TOTAL			3-POIN	Т				RI	BOUN	DS									
YEAR	GP	GS	MIN	AVG	FG	FGA	PCT	FG	FGA	PCT	FT	FTA	PCT	OFF	DEF	TOT	AVG	PF	FO	Α	TO	BLK	STL	PTS	AVG
2010-11*	32	32	977	30.5	100	187	.535	6	14	.429	87	126	.690	97	102	199	6.2	89	2	52	60	3	24	293	9.2
2012-13	31	31	1133	36.5	175	432	.405	20	75	.267	134	196	.684	48	107	155	5.0	90	2	125	120	8	36	504	16.3
2013-14	34	34	1171	34.4	209	462	.452	46	141	.326	140	186	.753	61	106	167	4.9	96	3	58	72	11	27	604	17.8
2014-15	25	25	922	36.9	176	386	.456	40	111	.360	125	166	.753	28	93	121	4.8	52	0	76	66	1	33	517	20.7
PSU	90	90	3226	35.8	560	1280	.438	106	327	.324	399	548	.728	137	306	443	4.9	238	5	259	258	20	96	1625	18.1
TOTAL*	122	122	4203	34.5	660	1467	.450	112	341	.328	486	674	.721	234	408	642	5.3	327	7	311	318	23	120	1918	15.7
* -+ C - 11:																									

BIG TEN S	TATIST	cs				TOTAL	3	B-POIN	Г			R	EBOUNI	DS											
YEAR	GP	GS	MIN	AVG	FG	FGA	PCT	FG	FGA	PCT	FT	FTA	PCT	OFF	DEF	TOTAL	AVG	PF	FO	Α	T0	BLK	STL	POINTS	AVG
2012-13	18	18	666	37.0	102	264	.386	13	45	.289	78	110	.709	25	50	75	4.2	54	1	75	73	5	24	295	16.4
2013-14	18	18	613	34.1	106	244	.434	23	75	.307	71	93	.763	28	43	71	3.9	51	1	23	36	4	12	306	17.0
2014-15	12	12	434	36.2	83	188	.441	18	55	.327	55	77	.714	11	48	59	4.9	24	0	35	35	1	15	239	19.9
TOTAL	48	48	1713	35.7	291	696	.418	54	175	.309	204	280	.729	64	141	205	4.3	129	2	133	144	10	51	840	17.5

D.J. NEWBILL, CONT.

(12/22/14)

- Limited to 18 points vs. Virginia Tech 12/3) with 13 coming in second half ... After trailing by 8, scored go-ahead layup at 9:32 to put Lions on top for good
- Named B1G Player of the Week (12/1) after producing 28.5 ppg in wins over Akron and at Bucknell
- Finished the Charleston Classic with 83 total points (27.7 ppg), setting a tournament record for the three-game span
- Shot 50 percent from 3-point range and 47 percent from the field throughout tourney
- Had 26 points vs. Cornell (11/21), including the game-winning bucket at the buzzer, and career-high tying four steals
- Scored 35 points in 20T loss to Charlotte (11/20), the fourth-most points scored by a Division I player to date this season and the most among Big Ten players
- The 35 points also are the most since Joe Crispin tallied 35 vs. Iowa Jan. 6, 2001 ... Took 33 field-goal attempts in the process, the second-most attempts in program history (second only to Gene Harris' 37 vs. Holy Cross in 1962)
- Started his 100th career game vs. the 49ers ... Has started every game of his career (105)

Full bio page 23-26 of media guide

CAREER DOUBLE-DOUBLES

Pts/Rbs Game

- 23/12 vs. Duquesne, 12/29/12 18/11 vs. Wagner, 11/9/13
- 18/11vs. Wagner, 11/9/1317/10at Purdue, 1/18/14
- 12/11 vs. Minnesota, 1/28/15

MISCELLANEOUS

Career 20-Pt Games: 29, last vs. Michigan (20; 1/6/15) Career 30-Pt Games: 2, vs. Purdue (37; 1/17/15)



ON TAYLOR

Forward | 6-6/225 | Junior | Tabernacle, N.J. | Trenton Catholic | Major: Broadcast Journalism

AS A JUNIOR (2014-15)

- Has started 22 of 23 games played with 10.0 ppg and 5.7 rpg to credit ... Missed two games with knee injury before coming back off the bench at Maryland
- Currently second on the team in scoring, rebounds and third in blocks
- Needs one block to enter the Top 10 in career blocks at • Penn State (67)
- Has scored in double-figures in nine of the last 13 games played
- Has shot 47 percent from 3-range his last five games with three 3-pointers in four of them
- Went 3-3 from behind the arc vs. Purdue (1/17/15)
- Tallied 11 points, five rebounds and a career-high four assists at Indiana (1/13/15)
- Produced the team's first double-double of the season and the first of his career with 14 points, 11 rebounds vs. Drexel (12/20/14)
- Shared the team lead in scoring with 17-point showing at Marshall (12/6/14)
- · Had a team-high eight boards and four blocks at Bucknell (11/28/14)
- Averaged 10.7 ppg and 5.3 rpg through three **Charleston Classic games**
- Had 19 points and team-high tying 9 rebounds vs. • Charlotte (11/20/14)
- Shot 5-6 from the field vs. Fordham (11/16) for 11 pts

CAREER DOUBLE-DOUBLES

Pts/Rbs	Game
14/11	vs. Drexel, 12/20/14

.336

57

189

.302

35

108

321

Full bio page 27-29 of media guide

TAYLOR'S CAREER STATISTICS

33

46

TOTAL

1061 23.1

CAREER HIGHS

D * 4
Points
Career25, vs. Longwood (11/24/13)
B1G 19, at Ohio State (1/29/14)
Rebounds
Career 11, vs. Drexel (12/20/14)
B1G10, vs. Wisconsin (3/2/14)
Assists
Career
B1G
Blocks
Career
B1G 4, Minnesota (1/8/14)
Steals
Career2, at Ohio State (1/29/14)
B1G2, at Ohio State (1/29/14)
Minutes
Career
B1G
Field Goals - Made
Career9, vs. Longwood (11/24/13)
B1G7, at Ohio State (1/29/14)
Field Goals - Attempted
Career16, vs. Longwood (11/24/13)
B1G 15, at Indiana (1/13/15)
3-Point Field Goals - Made
Career5, vs. Longwood (11/24/13)
B1G4, at Ohio State (1/29/14)
3-Point Field Goals - Attempted
Career11, vs. Akron (11/25/14)
B1G8, vs. Ohio State (1/26/13)
Free Throws - Made
Career6, vs. Michigan State (12/31/13)
B1G6, vs. Michigan State (12/31/13)
Free Throws - Attempted
Career 6 (2x), last vs. Purdue (2/2/14)
B1G 6 (2x), last vs. Purdue (2/2/14)

2014-15 GA	ME	-BY-	GAN	E							
Opponent	Min	FG	3FG	FT	O-D-R	PF	A	T0	B	S	Pts
11/14 Morgan St.	31*	2-10	0-3	0-0	3-6-9	4	1	1	1	0	4
11/16 Fordham	21*	5-6	1-2	0-0	0-6-6	3	1	3	0	0	11
11/20 Charlotte	40*	6-15	4-10	3-5	1-8-9	5	0	1	1	0	19
11/21 vs. Cornell	24*	4-9	0-4	0-0	1-5-6	4	0	1	2	0	8
11/23 vs. USC	26*	2-8	1-6	0-2	0-2-2	4	2	4	1	0	5
11/25 Akron	32*	5-13	4-11	0-0	2-5-7	2	3	2	3	0	14
11/28 @Bucknell	34*	5-11	1-3	1-2	4-4-8	3	1	2	4	2	12
12/3 Va. Tech	25*	2-7	1-3	2-3	1-6-7	3	0	2	2	1	7
12/6 @Marshall	33*	7-16	3-9	0-1	0-4-4	3	1	4	0	2	17
12/10 Duquesne	17*	0-5	0-2	0-0	0-1-1	3	1	2	0	2	0
12/14 Geo. Wash.	30*	7-13	3-6	0-0	3-5-8	2	1	2	0	2	17
12/20 Drexel	30*	5-13	4-9	0-0	0-11-11	2	0	3	0	0	14
12/22 Dartmouth	29*	3-11	1-5	3-4	1-7-8	1	1	4	2	1	10
12/31 @Wisconsin	29*	1-7	0-3	0-0	2-0-2	1	0	1	0	0	2
1/3 @Rutgers	29*	3-11	2-9	2-2	0-7-7	4	0	1	0	1	10
1/6 Michigan	34*	1-10	0-3	0-0	2-3-5	2	0	1	1	0	2
1/13 @Indiana	28*	5-15	1-6	0-0	2-3-5	0	4	1	0	0	11
1/17 Purdue	29*	3-8	3-3	0-1	1-3-4	3	0	1	1	1	9
1/21 at Mich. St.	33*	3-8	3-7	1-2	0-5-5	1	1	1	0	0	10
1/24 Rutgers	26*	6-10	2-5	2-2	1-5-6	1	4	1	0	0	16
1/28 Minnesota		Did	Not Pl	ay - In	ijury						
1/31 at Illinois		Did	Not Pl	ay - In	ijury						
2/4 @Maryland	18	3-7	3-6	0-0	0-3-3	1	0	1	0	0	9
2/7 Nebraska	21*	4-7	3-6	0-0	0-4-4	1	0	3	0	0	11
2/11 at Ohio St.	29*	4-9	3-6	0-1	1-2-3	2	1	2	1	0	11
2/14 Maryland											
2/18 Wisconsin											
2/21 @N'western											
2/28 Iowa											
3/4 Ohio St.											
3/8 @Minnesota	1										

55

23

4

26

129 179 3.9 112

50

.795

6.7

12

308

	2 C/11																								
					TOTAL		3-POIN1				R	EBOUN	DS												
YEAR	GP	GS	MIN	AVG	FG	FGA	PCT	FG	FGA	PCT	FT	FTA	PCT	OFF	DEF	TOT	AVG	PF	FO	Α	T0	BLK	STL	PTS	AVG
2012-13	31	18	626	20.2	61	175	.349	32	112	.286	11	16	.688	27	75	102	3.3	84	4	8	31	13	9	165	5.3
2013-14	34	30	848	24.9	105	266	.395	46	143	.322	57	65	.877	41	126	167	4.9	98	4	19	33	36	5	313	9.2
2014-15	23	22	646	28.1	86	229	.376	43	127	.339	14	25	.560	25	105	130	5.7	55	1	22	44	18	12	229	10.0
TOTAL	88	70	2120	24.4	86	229	.376	43	127	.339	14	25	.560	93	306	399	4.5	237	9	49	108	67	26	707	8.0
BIG TEN S	STATIST	ICS_				TOTAL		B-POIN	Т			R	EBOUNI)S											
YEAR	GP	GS	MIN	AVG	FG	FGA	PCT	FG	FGA	PCT	FT	FTA	PCT	OFF	DEF	TOTAL	AVG	PF	FO	Α	T0	BLK	STL	POINTS	AVG
2012 12	4.0																					-		70	
2012-13	18	10	353	19.6	28	101	.277	15	67	.224	1	3	.333	16	41	57	3.2	49	3	4	18	/	6	/2	4.0
2012-13 2013-14	18	10 14	353 434	19.6 24.1	28 47	101 128	.277 .367	15 22	67 68	.224 .324	1 29	3 33	.333 .879	16 25	41 53	57 78	3.2 4.3	49 47	3	4 9	18 24	16	6 4	72 145	4.0 8.1

ΔΔ



GENO THORPE

Guard | 6-3/180 | Sophomore | Pittsburgh, Pa. | Shaler | Major: Communications

2014-15 HIGHLIGHTS

- Has seen action in all 25 games, making eight starts, at Rutgers (1/3/15) and each of the last seven games
- Averaging 8.0 ppg and 2.2 rpg ... Was top scorer off the bench prior to appearance in starting lineup
- Shooting 86 percent from the FT line (76-88), which stands as fourth in the B1G ... Has shot 100 percent from the charity stripe in 13 games this season, most recently at Maryland (2/4/15; 2-2) ... Has hit 36 of last 41 shots
- Shooting 90 percent from FT line in B1G play, hitting 27 of 30 attempts
- Drained multiple 3-pointers for first time in career vs. Minnesota; finished with nine points, four assists and career-high tying three steals
- Led the team in scoring for second time this season with 14 vs. Nebraska (2/7/15)
- Produced double figures for eighth time this season with 10 at Indiana (1/13/15)
- Had 11 points at Wisconsin (12/31/14), a Big Ten career high
- Tallied career-high and team-leading 19 points with 11-14 shooting from FT line and personal-best 4 rebounds in win over Duquesne (12/10/14)
- Played career-high 30 minutes at Bucknell (11/28/14), scoring in double-figures in back-to-back games for the firset time in his career
- Hit all three shot attempts vs. Akron (11/25/14), finishing with 10 points
- Scored then-career high 14 points in 20T loss to Charlotte (11/20), off strength of 9-10 FT shooting
- Missed first FT of the season vs. 49ers, dropping average to 93 percent (13-14)
- Tallied then-career-high 11 points in win over Morgan State (11/14/14), going 4-7 from the field

Full bio page 30-31 of media guide

THORDE'S CAREER STATISTICS

CAREER HIGHS

Points
Career
B1G 11, at Wisconsin (12/31/14)
Rebounds
Career4 (4x), last vs. Dartmouth (12/22/14)
B1G4, vs. Indiana (1/11/14)
Assists
Career
B1G
DTG
Steals
Career
B1G
(,,,,,,,,,,,,,,,,,,,,,,,,,,,,,,,,,,,,,,
Minutes
Career 30, at Bucknell (11/28/14)
B1G 29, vs. Minnesota (1/8/14
Field Goals - Made
Career
B1G4, at Indiana (1/13/13)
Field Goals - Attempted
Career
B1G
3-Point Field Goals - Made
Career
B1G 2, vs. Minnesota (1/28/15)
3-Point Field Goals - Attempted
Career3, vs. Cornell (11/21/14) B1G
B IG Z (3X), IAST VS. MINNESOTA (1/28/15)
Free Throws - Made
Career
B1G
Free Throws - Attempted
Career
B1G6, vs. Minnesota (1/8/14)

2014-15 GAME-BY-GAME Min FG 3FG FT O-D-R PF A TO B S Pts Opponent 11/14 Morgan St. 19 4-7 1-2 2-2 2-0-2 4 0 1 0 2 11 11/16 Fordham 16 1-5 0-2 2-2 1-2-3 0 1 3 0 2 4 11/20 Charlotte 30 2-4 1-2 9-10 0-2-2 2 0 3 0 1 14 11/21 vs. Cornell 28 1-5 0-3 4-4 0-3-3 3 2 2 1 2 6 11/23 vs. USC 21 3-7 0-1 0-0 3-1-4 2 2 1 0 0 6 11/25 Akron 21 3-3 1-1 3-5 0-2-2 0 1 2 0 0 10 11/28 @Bucknell 30 3-7 1-1 5-6 2-2-4 3 0 1 0 0 12 12/3 Va. Tech 17 1-5 0-2 4-4 1-1-2 1 3 0 0 1 6 12/6 @Marshall 17 2-6 0-0 0-0 0-3-3 2 2 1 0 0 4 12/10 Duquesne 28 4-9 0-2 11-14 4-0-4 4 0 1 0 1 19 12/14 Geo. Wash. 25 3-9 0-2 2-2 1-0-1 4 1 2 0 8 0 12/20 Drexel 21 1-3 0-1 2-2 0-0-0 4 1 4 0 2 4 12/22 Dartmouth 21 3-5 1-1 5-7 1-3-4 2 1 1 0 1 12 12/31 @Wisconsin 23 3-6 1-2 4-4 0-2-2 2 0 1 0 0 11 1/3 @Rutgers 14* 1-3 0-1 0-0 0-1-1 4 1 4 0 0 2 1/6 Michigan 23 2-6 0-2 4-4 0-2-2 4 2 1 0 1 8 1/13 @Indiana 21 4-6 1-2 1-1 0-2-2 2 0 3 0 3 10 1/17 Purdue 19 1-3 1-3 2-2 0-0-0 4 0 2 0 0 5 1/21 at Mich. St. 12* 1-2 0-0 0-0 0-0-0 4 0 0 0 1 2 1/24 Rutgers 28* 2-6 1-1 4-4 1-2-3 2 5 0 0 3 9 1/28 Minnesota 28* 2-6 2 2-2 3-4 1-3-4 4 1 1 3 9 31* 0-4 0-2 4-5 1-2-3 1/31 at Illinois 1 31 0 0 4 2/4 @Maryland 18* 4-7 0-2 2-2 1-0-1 5 0 1 0 0 10 Nebraska 31* 5-10 1-2 3-4 1-2-3 2 1 2 2/7 0 3 14 2/11 at Ohio St. 21* 0-6 0-1 0-0 0-1-1 4 0 1 0 0 0 2/14 Maryland 2/18 Wisconsin 2/21 @N'western 2/28 Iowa 3/4 Ohio St. 3/8 @Minnesota

Πυνισ	. 3 CAI	NEEN .	JIAIL																						
						TOTAL			3-POIN	Т				RE	BOUN	NDS									
YEAR	GP	GS	MIN	AVG	FG	FGA	PCT	FG	FGA	PCT	FT	FTA	PCT	OFF	DEF	TOT	AVG	PF	F0	Α	TO	BLK	STL	PTS	AVG
2013-14	32	3	379	11.8	31	57	.544	3	10	.300	38	55	.691	13	39	52	1.6	42	0	17	20	0	16	103	3.2
2014-15	25	8	563	22.5	56	140	.400	12	40	.300	76	88	.864	22	34	56	2.2	71	1	29	39	2	26	200	8.0
TOTAL	57	11	942	17.2	87	197	.442	15	50	0.300	114	143	.797	35	73	108	1.9	113	1	46	58	2	42	303	5.3
BIG TEN S	STATIST	ICS				TOTAL		3-POIN	Т			R	EBOUNI)S											
YEAR	GP	GS	MIN	AVG	FG	FGA	PCT	FG	FGA	PCT	FT	FTA	PCT	OFF	DEF	TOTAL	AVG	PF	F0	Α	TO	BLK	STL	POINTS	AVG
2013-14	16	3	188	11.8	14	25	.560	1	4	.250	18	29	.621	6	20	26	1.6	22	0	9	11	0	10	47	2.9
2014-15	12	8	269	22.4	25	65	.385	7	20	.350	27	30	.900	5	17	22	1.8	36	1	16	17	1	14	84	7.0



ROSS TRAVIS

CAREER HIGHS

Forward | 6-7/235 | Senior | Chaska, Minn. | Chaska | Major: Telecommunications

AS A SENIOR (2014-15)

- Ranked No. 4 among all-time career rebounders at Penn State and should finish among the Top 3 ... Has career boards 757 and needs five to tie Gene Harris for No. 3. [More: Page 24]
- Has started 22 of 25 games with 4.5 ppg and 6.2 rpg
- Leads the team and is 15th in the Big Ten with 6.2 rpg
- Grabbed 12 rebounds vs. Purdue (1/17/15), the teamhigh for the season and one off career high
- Tied season high with 14 points at Indiana (1/13/15) on a career-high 7 made field goals ... Also had a Big Ten season-high 8 boards vs. the Hoosiers.
- Came up with season-high 10 rebounds vs. George Washington (12/14) and Virginia Tech (12/3)
- Of the 10 boards vs. the Hokies, had six off the offensive glass
- Set a season high in scoring with 14 points at Bucknell (11/28), finishing 6-7 from field ... Shot 5-5 from field and 2-2 from 3-point range in first half
- Has had 9 rebounds in four of the last six games
- Tacked on 6 points and team-high tying 4 assists vs. Charlotte (11/20/14)
- Put in steady effort vs. Fordham (11/16) with 8 pts, 9 rbds
- Among the top rebounders in the B1G after finishing fourth last season with 7.0 per game

Full bio page 32-35 of media guide

DOUBLE - DOUBLES

Pts/Rbs	Game	Pts/Rbs Game
11/10	vs. Akron, 11/18/12	11/13vs. Longwood, 11/24/13
14/10	vs. Army, 12/8/12	17/13 vs. Mississippi, 11/30/13
11/10	@ Michigan, 2/17/13	15/12vs. Princeton, 12/14/13
15/12	vs. Michigan, 2/27/13	18/13 vs. Minnesota, 1/8/14
12/11	vs. Michigan, 3/14/13	

TRAVIS' CAREER STATISTICS

Points Career. . 20, vs. Marshall (12/7/13) B1G18, vs. Minnesota (1/8/14) Rebounds Career... B1G 13 (6x), last vs. Minnesota (1/8/14) . 13 (2x), last vs. Minnesota (1/8/14) Assists Career4 (3x), last vs. Charlotte (11/20/14) B1G4, vs. Michigan (2/27/13) Blocks .3, vs. Indiana (3/8/12) Career. ...3, vs. Indiana (3/8/12) B1G ... Steals 4, vs. Michigan (2/27/13) Career. B1G. .4, vs. Michigan (2/27/13) Minutes 40 (3x), last vs. Charlotte (11/20/14) Career.... B1G.. ... 39, vs. Purdue (1/17/15) Field Goals - Made Career.. B1G7. at Indiana (1/13/15)7, at Indiana (1/13/15) **Field Goals - Attempted** Career..... 17, vs. Indiana (1/7/13) B1G. .17, vs. Indiana (1/7/13) 3-Point Field Goals - Made B1G **3-Point Field Goals - Attempted** Free Throws - Made ... 9 (2x), last Marshall (12/7/13) Career..... B1G ... Free Throws - Attempted Career...12, at Northwestern (3/7/13) B1G

201	4-15 UA	IVIE	DI-	UAN								
Орро	nent	Min	FG	3FG	FT	O-D-R	PF	A	T0	В	S	Pts
11/14	Morgan St.	22*	1-2	0-0	0-5	4-1-5	0	1	1	0	0	2
11/16	Fordham	22*	4-5	0-0	0-1	3-6-9	3	1	4	0	2	8
11/20	Charlotte	40*	3-7	0-1	0-0	5-4-9	5	4	3	0	2	6
11/21	vs. Cornell	30*	2-5	0-2	0-3	5-4-9	2	1	2	0	0	4
11/23	vs. USC	27*	3-8	0-1	0-0	1-5-6	0	0	2	1	0	6
11/25	Akron	33*	3-7	0-0	0-0	3-6-9	1	1	1	1	0	6
11/28	@Bucknell	23*	6-7	2-3	0-0	0-5-5	4	0	3	0	0	14
12/3	Va. Tech	27*	2-6	1-4	1-5	6-4-10	3	0	3	0	0	6
12/6	@Marshall	23*	1-4	0-1	1-2	1-8-9	5	0	0	0	0	3
12/10	Duquesne	25*	0-1	0-0	0-0	1-5-6	1	0	0	1	0	0
12/14	Geo. Wash.	23*	0-3	0-0	0-0	5-5-10	2	1	1	1	0	0
12/20	Drexel	16*	2-6	0-1	1-2	0-4-4	2	0	0	0	2	5
12/22	Dartmouth	21*	3-4	0-1	0-2	2-3-5	1	3	1	1	1	6
12/31	@Wisconsin	30*	2-5	0-0	0-0	0-5-5	3	1	3	0	2	4
1/3	@Rutgers	19	0-1	0-0	0-0	1-4-5	2	0	0	0	0	0
1/6	Michigan	18*	0-3	0-0	1-2	0-2-2	2	1	1	0	0	1
1/13	@Indiana	32*	7-8	0-0	0-1	2-6-8	0	0	0	0	2	14
1/17	Purdue	39*	3-7	0-0	1-2	4-8-12	4	0	2	0	2	7
1/21	at Mich. St.	30*	0-2	0-0	0-2	2-3-5	2	0	2	0	2	0
1/24	Rutgers	19*	2-4	0-0	0-2	0-4-4	3	1	0	0	0	4
1/28	Minnesota	26*	3-8	0-0	0-0	0-4-4	2	1	1	0	1	6
1/31	at Illinois	10*	1-2	0-0	0-0	0-1-1	4	0	2	0	0	2
2/4	@Maryland	28*	1-3	0-0	0-0	0-5-5	1	1	1	-	-	2
2/7	Nebraska	14	1-3	0-0	0-0	0-1-1	-	1	1	-	-	2
2/11	at Ohio St.	16	2-4	0-0	1-2	1-5-6	2	0	2	0	0	5
2/14	Maryland											
2/18	Wisconsin											
2/21	@N'western											
2/28	lowa											
3/4	Ohio St.											
3/8	@Minnesota	a										

INAVIS	CANEI	CN DI	AIISII	S																					
					TOTAL		3-POINT				R	EBOUN	DS												
YEAR	GP	GS	MIN	AVG	FG	FGA	PCT	FG	FGA	PCT	FT	FTA	PCT	OFF	DEF	TOT	AVG	PF	FO	Α	TO	BLK	STL	PTS	AVG
2011-12	32	16	574	17.9	57	127	.449	4	24	.167	24	50	.480	57	78	135	4.2	69	3	13	24	8	16	142	4.4
2012-13	31	27	972	31.4	78	222	.351	5	40	.125	56	84	.667	67	162	229	7.4	82	4	20	43	12	20	217	7.0
2013-14	34	26	999	29.4	100	228	.439	9	30	.300	75	109	.688	64	175	239	7.0	77	2	33	51	12	19	284	8.4
2014-15	25	22	612	24.5	52	115	.452	3	14	.214	6	31	.194	46	108	154	6.2	54	2	18	36	5	16	113	4.5
TOTAL	122	91	3157	25.8	287	692	.415	21	108	.194	161	274	.588	234	532	757	6.2	282	11	84	154	37	71	756	6.2

BIG TEN S	TATIST	ICS				TOTAL	3	B-POIN	г			R	EBOUNI)S											
YEAR	GP	GS	MIN	AVG	FG	FGA	PCT	FG	FGA	PCT	FT	FTA	PCT	OFF	DEF	TOTAL	AVG	PF	FO	Α	T0	BLK	STL	POINTS	AVG
2011-12	18	8	322	17.9	27	60	.450	0	4	.000	16	24	.667	31	35	66	3.7	37	2	7	10	1	7	70	3.9
2012-13	18	15	561	31.2	40	122	.328	3	19	.158	31	45	.689	33	96	129	7.2	45	3	13	21	8	13	114	6.3
2013-14	18	12	505	28.1	44	106	.415	2	8	.250	31	45	.689	29	82	111	6.2	38	1	16	18	8	10	121	6.7
2014-15	12	9	280	23.3	22	50	.440	0	0	.000	3	11	.273	10	48	58	4.8	25	0	6	15	0	9	47	3.9
TOTAL	66	44	1668	25.3	133	338	.393	5	31	.161	81	125	.648	103	261	364	5.5	145	6	42	64	17	39	352	5.3



SAIAH WASHINGTON

Guard | 6-3/160 | Freshman | Williamsport, Minn. | Williamsport Major: Health Policy & Administration

AS A FRESHMAN

• Saw first career action vs. Fordham (11/16), tallying first PSU point off a free throw in the second half

PRIOR TO PENN STATE

- Finished career at Williamsport ranked first all time in steals, made/attempted free throws and is in the Top 5 of games played
- Averaged 22 points per game as a senior after putting up 16.6 ppg during his junior season at Williamsport in 2012-13, guiding the Millionaires to a 23-3 record
- Earned a District 2/4-AAAA crown before advancing to the second round of the PIAA Class AAAA playoffs
- Started all four seasons for coach Allen Taylor's squad, ending his career as a two-time all-state selection
- Was a former AAU teammate of PSU redshirt-freshman Julian Moore, spending several seasons with We R 1

CAREER HIGHS	2014-15 GAM	E-BY-GAME
Points	Opponent Mi	n FG 3FG F
Career	11/14 Morgan St.	Did Not Play
	11/16 Fordham	
Rebounds Career	11/20 Charlotte	
B1G	11/21 vs. Cornell	Did Not Play
Assists Career	11/23 vs. USC	
B1G	11/25 Akron	
Blocks	11/28 @Bucknell	Did Not Play
Career	12/3 Va. Tech	Did Not Play
B1G	12/6 @Marshall	Did Not Play
Steals	12/10 Duquesne	Did Not Play
Career	12/14 Geo. Wash.	
010	12/20 Droval	Did Not Play
Minutes Career	12/22 Dartmouth	Did Not Play
B1G	12/31 @Wisconsin	
		Did Not Play
Field Goals - Made Career	1/3 @Rutgers	
B1G	1/6 Michigan	Did Not Play
Field Goals - Attempted	1/13 @Indiana	Did Not Play
Career	1/17 Purdue	Did Not Play
B1G	1/21 at Mich. St.	Did Not Play
3-Point Field Goals - Made	1/24 Rutgers	Did Not Play
Career	1/28 Minnesota	Did Not Play
D10	1/31 at Illinois	
3-Point Field Goals - Attempted	2/4 @Maryland	Did Not Play
Career		······
	2/7 Nebraska	
Free Throws - Made Career	2/11 at Ohio St.	Did Not Play
B1G	2/14 Maryland	
Free Throws - Attempted	2/18 Wisconsin	
Career	2/21 @N'western	
B1G	<u>2/28 lowa</u>	
	3// Ohio St	
	s,s eminesota	

2014-15 G/	ME	-BY-	GAN	IE							
Opponent		FG	3FG	FT	0-D-R	PF	A	T0	B	S	Pts
11/14 Morgan St.		Di	d Not P	lay							
11/16 Fordham		0-0	0-0	1-2	0-0-0	0	0	0	0	0	1
11/20 Charlotte		Di	d Not P	lay							
11/21 vs. Cornell		Di	d Not P	lay							
11/23 vs. USC		Di	d Not P	lay							
11/25 Akron		Di	d Not P	lay							
11/28 @Bucknell		Di	d Not P	lay							
12/3 Va. Tech		Di	d Not P	lay							
12/6 @Marshall		Di	d Not P	lay							
12/10 Duquesne											
12/14 Geo. Wash.		Di	d Not P	lay							
12/20 Drexel		Di	d Not P	lay							
12/22 Dartmouth		Di	d Not P	lay							
12/31 @Wisconsi	n	Di	d Not P	lay							
1/3 @Rutgers		Di	d Not P	lay							
1/6 Michigan		Di	d Not P	lay							
1/13 @Indiana		Di	d Not P	lay							
1/17 Purdue			d Not P								
1/21 at Mich. St.		Di	d Not P	lay							
1/24 Rutgers		Di	d Not P	lay							
1/28 Minnesota		Di	d Not P	lay							
1/31 at Illinois											
2/4 @Maryland	1		d Not P								
2/7 Nebraska		Di	d Not P	lay							
2/11 at Ohio St.		Di	d Not P	lay							
2/14 Maryland											
2/18 Wisconsin											
2/21 @N'westerr	1										
2/28 Iowa											
3/4 Ohio St.											
3/8 @Minnesot	a										

JTON'	'S CAI	REER S	STATI	STICS																				
				TOTAL		3- POIN 1				R	EBOUN	DS												
GP	GS	MIN	AVG	FG	FGA	PCT	FG	FGA	PCT	FT	FTA	PCT	OFF	DEF	TOT	AVG	PF	FO	Α	TO	BLK	STL	PTS	AVG
1	0	3	3.0	0	0	.000	0	0	.000	1	2	.500	0	0	0	0.0	0	0	0	0	0	0	1	1.0
атісті	rc .				τοται						D	EDAIINI												
			AVIC			-			DCT					DEE	TOTAL	AVIC		50		-	DI I/	CTI	DAINITC	1110
GP	65	MIN	AVG	FG	FGA	PCI	FG	FGA	PCI	- FI	FIA	PCI	UFF	DFF	IUIAL	AVG	۲ŀ	F0	A	10	RTK	SIL	PUINIS	AVG
(GP 1	GP GS 1 0 TISTICS	GP GS MIN 1 0 3 TISTICS	GP GS MIN AVG 1 0 3 3.0 TISTICS	GP GS MIN AVG FG 1 0 3 3.0 0	GP GS MIN AVG FG FGA 1 0 3 3.0 0 0 TISTICS TOTAL	GP GS MIN AVG FG FGA PCT 1 0 3 3.0 0 0 .000 TISTICS TOTAL 3 3 TOTAL 3 .000	GP GS MIN AVG FG FGA PCT FG 1 0 3 3.0 0 0 .000 0 TISTICS TOTAL 3-POINT 3-POINT 3-POINT	GP GS MIN AVG FG FGA PCT FG FGA 1 0 3 3.0 0 0 .000 0 0 TISTICS TOTAL 3-POINT	GP GS MIN AVG FG FGA PCT FG FGA PCT 1 0 3 3.0 0 0 .000 0 0.000 TISTICS TOTAL 3-POINT	TOTAL 3-POINT R GP GS MIN AVG FG FGA PCT FG FGA PCT FT 1 0 3 3.0 0 0 .000 0 0.000 1 TISTICS TOTAL 3-POINT	GP GS MIN AVG FG FGA PCT FG FGA PCT FT FTA 1 0 3 3.0 0 0 .000 0 0.000 1 2 TISTICS TOTAL 3-POINT REBOUND	GP GS MIN AVG FG FGA PCT FG FGA PCT FT FTA PCT 1 0 3 3.0 0 0 .000 0 .000 1 2 .500 TISTICS TOTAL 3-POINT REBOUNDS REBOUNDS	GP GS MIN AVG FG FGA PCT FG FGA PCT FT FTA PCT OFF 1 0 3 3.0 0 0 .000 0 .000 1 2 .500 0 TISTICS TOTAL 3-POINT REBOUNDS	GP GS MIN AVG FG FGA PCT FG FGA PCT FT FTA PCT OFF DEF 1 0 3 3.0 0 0 .000 0 .000 1 2 .500 0 0 TISTICS TOTAL 3-POINT REBOUNDS	GP GS MIN AVG FG FGA PCT FG FGA PCT FT FTA PCT OFF DEF TOT 1 0 3 3.0 0 0 .000 0 .000 1 2 .500 0 0 0 TISTICS TOTAL 3-POINT REBOUNDS	GP GS MIN AVG FG FGA PCT FG FGA PCT FT FTA PCT OFF DEF TOT AVG 1 0 3 3.0 0 0 .000 0 .000 1 2 .500 0 0 0.00 TISTICS TOTAL 3-POINT REBOUNDS REBOUNDS V 0 0 0.00	GP GS MIN AVG FG FGA PCT FG FGA PCT FG FGA PCT FG FT FTA PCT OFF DEF TOT AVG PF 1 0 3 3.0 0 0 .000 0 .000 1 2 .500 0 0 0.00 0 TISTICS TOTAL 3-POINT REBOUNDS REBOUNDS Image: Content of the second se	GP GS MIN AVG FG FGA PCT FG FGA PCT FG FTA PCT OFF DEF TOT AVG PF FO 1 0 3 3.0 0 0 .000 0 .000 1 2 .500 0 0 0.00 0 0 TISTICS TOTAL 3-POINT REBOUNDS REBOUNDS V I REBOUNDS I <thi< th=""> I<td>GP GS MIN AVG FG FGA PCT FG FGA PCT FG FT FTA PCT OFF DEF TOT AVG PF FO A 1 0 3 3.0 0 0 .000 0 1 2 .500 0</td><td>GP GS MIN AVG FG FGA PCT FG FGA PCT FT FTA PCT OFF DEF TOT AVG PF FO A TO 1 0 3 3.0 0 0 .000 0 .000 1 2 .500 0<td>GP GS MIN AVG FG FGA PCT FG FGA PCT FG FFA PCT OFF DEF TOT AVG PF FO A TO BLK 1 0 3 3.0 0 0 .000 0 1 2 .500 0<td>GP GS MIN AVG FG FGA PCT FG FGA PCT FT FTA PCT OFF DEF TOT AVG PF FO A TO BLK STL 1 0 3 3.0 0 0 .000 1 2 .500 0<!--</td--><td>GP GS MIN AVG FG FGA PCT FG FGA PCT FT FTA PCT OFF DEF TOT AVG PF FO A TO BLK STL PTS 1 0 3 3.0 0 0 .000 0 1 2 .500 0 0 0 0 0 0 0 0 0 0 1 TISTICS TOTAL 3-POINT REBOUNDS REBOUNDS Image: Content of the state of</td></td></td></td></thi<>	GP GS MIN AVG FG FGA PCT FG FGA PCT FG FT FTA PCT OFF DEF TOT AVG PF FO A 1 0 3 3.0 0 0 .000 0 1 2 .500 0	GP GS MIN AVG FG FGA PCT FG FGA PCT FT FTA PCT OFF DEF TOT AVG PF FO A TO 1 0 3 3.0 0 0 .000 0 .000 1 2 .500 0 <td>GP GS MIN AVG FG FGA PCT FG FGA PCT FG FFA PCT OFF DEF TOT AVG PF FO A TO BLK 1 0 3 3.0 0 0 .000 0 1 2 .500 0<td>GP GS MIN AVG FG FGA PCT FG FGA PCT FT FTA PCT OFF DEF TOT AVG PF FO A TO BLK STL 1 0 3 3.0 0 0 .000 1 2 .500 0<!--</td--><td>GP GS MIN AVG FG FGA PCT FG FGA PCT FT FTA PCT OFF DEF TOT AVG PF FO A TO BLK STL PTS 1 0 3 3.0 0 0 .000 0 1 2 .500 0 0 0 0 0 0 0 0 0 0 1 TISTICS TOTAL 3-POINT REBOUNDS REBOUNDS Image: Content of the state of</td></td></td>	GP GS MIN AVG FG FGA PCT FG FGA PCT FG FFA PCT OFF DEF TOT AVG PF FO A TO BLK 1 0 3 3.0 0 0 .000 0 1 2 .500 0 <td>GP GS MIN AVG FG FGA PCT FG FGA PCT FT FTA PCT OFF DEF TOT AVG PF FO A TO BLK STL 1 0 3 3.0 0 0 .000 1 2 .500 0<!--</td--><td>GP GS MIN AVG FG FGA PCT FG FGA PCT FT FTA PCT OFF DEF TOT AVG PF FO A TO BLK STL PTS 1 0 3 3.0 0 0 .000 0 1 2 .500 0 0 0 0 0 0 0 0 0 0 1 TISTICS TOTAL 3-POINT REBOUNDS REBOUNDS Image: Content of the state of</td></td>	GP GS MIN AVG FG FGA PCT FG FGA PCT FT FTA PCT OFF DEF TOT AVG PF FO A TO BLK STL 1 0 3 3.0 0 0 .000 1 2 .500 0 </td <td>GP GS MIN AVG FG FGA PCT FG FGA PCT FT FTA PCT OFF DEF TOT AVG PF FO A TO BLK STL PTS 1 0 3 3.0 0 0 .000 0 1 2 .500 0 0 0 0 0 0 0 0 0 0 1 TISTICS TOTAL 3-POINT REBOUNDS REBOUNDS Image: Content of the state of</td>	GP GS MIN AVG FG FGA PCT FG FGA PCT FT FTA PCT OFF DEF TOT AVG PF FO A TO BLK STL PTS 1 0 3 3.0 0 0 .000 0 1 2 .500 0 0 0 0 0 0 0 0 0 0 1 TISTICS TOTAL 3-POINT REBOUNDS REBOUNDS Image: Content of the state of



AN WISNIEWSKI

CAREER HIGHS

Forward | 6-10/235 | Senior | Sterling Heights, Mich. | Bishop Foley Catholic Major: Industrial Engineering

AS A SENIOR (2014-15)

- Scored first points of the season with a hook shot at Ohio State (2/1//15)
- Has seen action in eight games this season, often spelling Donovon Jack or Jordan Dickerson when in foul trouble
- Taken court in four Big Ten games, at Wisconsin, at Ohio State and vs. Rutgers and Nebraska

AS A JUNIOR (2013-14)

- Saw action in 20 game last season and 10 Big Ten contests, scoring on lone shot attempts vs. Marshall (12/7/13), Princeton (12/14/13) and Nebraska (2/20/14)
- Took the court in four of the last five regular-season games
- Knocked back two free throws vs. Indiana (1/11/14), his first B1G points of season

AS A SOPHOMORE (2012-13)

- Played in 12 games on the season, 11 in Big Ten play, and saw action in seven of the Lions' last nine games
- Saw the first significant action of his career playing 17 minutes while posting career highs of six points and eight rebounds at Nebraska (2/9), his first points and rebounds in a PSU uniform

AS A REDSHIRT FRESHMAN (2011-12)

 Saw limited action in six games but continued to be a hard working and positive presence in practice

AS A FRESHMAN (2010-11)

WICHIEWCVIC CADEED CTATICTICS

• Hit the weight room and added nearly 30 pounds of muscle to his frame during a redshirt season

Points	
Career 6, at Nebraska (2/9/13)	
B1G 6, at Nebraska (2/9/13)	
Rebounds	
Career	
B1G 8, at Nebraska (2/9/13)	
Assists	
Career1 (2x), last at Michigan State (2/6/14)	
B1G	
DTG	
Blocks	
Career2, vs. Wagner (11/9/13)	
B1G 1 (3x), last at Ohio State (2/11/15)	
Minutes	
Career 17, at Nebraska (2/9/13)	
B1G 17, at Nebraska (2/9/13)	
Field Goals - Made	
Career	
B1G 2, at Nebraska (2/9/13)	
Field Cools Attempted	
Field Goals - Attempted Career	
B1G	
J IG	
3-Point Field Goals - Made	
Career	
B1G	
3-Point Field Goals - Attempted	

Career.... B1G

Free Throws - Made

Free Throws - Attempte	d
Career	

2014-15 GA	WE	-RÅ-	GAN	IE							
Opponent	Min	FG	3FG	FT	O-D-R	PF	A	TO	B	S	Pts
11/14 Morgan St.	0+	0-0	0-0	0-0	0-0-0	0	0	0	0	0	0
11/16 Fordham	2	0-0	0-0	0-0	0-2-2	0	0	0	0	0	0
11/20 Charlotte	6	0-0	0-0	0-0	2-0-2	0	0	0	0	0	0
11/21 vs. Cornell		Di	d Not P	lay							
11/23 vs. USC		Di	d Not P	lay							
11/25 Akron		Di	d Not P	lay							
11/28 @Bucknell		Di	d Not P	lay							
12/3 Va. Tech		Di	d Not P	lay							
12/6 @Marshall		Di	d Not P	lay							
12/10 Duquesne		Di	d Not P	lay							
12/14 Geo. Wash.		Di	d Not P	lay							
12/20 Drexel		Di	d Not P	lay							
12/22 Dartmouth	1	0-0	0-0	0-0	0-1-1	0	0	0	0	0	0
12/31 @Wisconsin	n 0+	0-0	0-0	0-0	0-0-0	0	0	0	0	0	0
1/3 @Rutgers		Di	d Not P	lay							
1/6 Michigan		Di	d Not P	lay							
1/13 @Indiana		Di	d Not P	lay							
1/17 Purdue		Di	d Not P	lay							
1/21 at Mich. St.		Di	d Not P	lay							
1/24 Rutgers	2	0-0	0-0	0-0	0-0-0	1	0	0	0	0	0
1/28 Minnesota		Di	d Not P	lay							
1/31 at Illinois		Di	d Not P	lay							
2/4 @Maryland		Di	d Not P	lay							
2/7 Nebraska	1	0-0	0-0	0-0	0-0-0	0	0	0	0	0	0
2/11 at Ohio St.	2	1-1	0-0	0-0	0-0-0	0	0	0	1	0	2
2/14 Maryland											
2/18 Wisconsin											
2/21 @N'western											
2/28 lowa											
3/4 Ohio St.											
3/8 @Minnesot	a										

WIDINIE	W DIVI I	S CAR	ICER D	IAIIS	IICS																				
					TOTAL		3-POINT				R	EBOUN	DS												
YEAR	GP	GS	MIN	AVG	FG	FGA	PCT	FG	FGA	PCT	FT	FTA	PCT	OFF	DEF	TOT	AVG	PF	FO	Α	T0	BLK	STL	PTS	AVG
2011-12	6	0	4	0.7	0	0	.000	0	0	.000	0	0	.000	0	0	0	0.0	1	0	0	1	0	0	0	0.0
2012-13	12	0	41	3.4	2	3	.667	0	0	.000	3	9	.333	6	2	8	0.7	8	0	0	2	2	0	7	0.6
2013-14	20	0	88	4.4	4	7	.571	0	0	.000	4	6	.667	5	14	19	1.0	23	0	2	2	4	0	12	0.6
2014-15	8	0	14	1.8	1	1	1.000	0	0	.000	0	0	.000	2	3	5	0.6	1	0	0	0	1	0	2	0.3
TOTAL	46	0	147	3.2	7	11	.636	0	0	.000	7	15	.467	13	19	32	0.7	33	0	2	5	7	0	21	0.5

BIG TEN S	TATIST	ICS				TOTAL	3	B-POIN	г			R	EBOUNI)S											
YEAR	GP	GS	MIN	AVG	FG	FGA	PCT	FG	FGA	PCT	FT	FTA	PCT	OFF	DEF	TOTAL	AVG	PF	FO	Α	T0	BLK	STL	POINTS	AVG
2011-12	3	0	3	1.0	0	0	.000	0	0	.000	0	0	.000	0	0	0	0.0	1	0	0	0	0	0	0	0.0
2012-13	10	0	38	3.8	2	3	.667	0	0	.000	3	9	.333	6	2	8	0.8	8	0	0	2	2	0	7	0.7
2013-14	10	0	28	2.8	1	1	1.000	0	0	.000	2	2	1.000	1	4	5	0.5	7	0	1	1	0	0	4	0.4
2014-15	4	0	5	1.3	1	1	1.000	0	0	.000	0	0	.000	0	0	0	0.0	1	0	0	0	1	0	2	0.5
TOTAL	27	0	74	2.7	4	5	.800	0	0	.000	5	11	.455	7	6	13	0.5	17	0	1	3	3	0	13	0.5

PATRICK CHAMBERS, HEAD COACH

Fourth Season | Philadelphia'94 | Career Record: 95-97 | PSU Record: 53-69 Newtown Square, Pa. | Wife: Courtney | Children: Grace, Caitlyn & Ryan

Over the last three seasons, Patrick Chambers has reinvigorated Penn State basketball. Since being named the 12th head coach in program history June 6, 2011, the Philly native guickly energized his players and staff, as well as the Penn State fan base with his passion, enthusiasm and his team's all-out style of play.

He has seen his team's win total, both overall and in the power-packed Big Ten, climb each season, racking up a sweep of Top 25-ranked Ohio State and a road win at Indiana last season. In both victory and defeat, Chambers' teams are heralded for their work ethic, perseverance and relentless attitude.

During his time with the Nittany Lions, Chambers has guided three players to a combined five All-Big Ten honors, including Tim Frazier's first-team nod in 2011. Frazier ended his career as the all-time leader in assists at Penn State – a record Chambers holds to this date at his alma mater Philadelphia – before going on to earn a spot on the Boston Celtics training camp roster.

To Penn State students, Chambers is known around campus for his infectious energy. He ordered up a pair of golf carts and began making spur-of-the-moment trips around the University Park campus distributing t-shirts. In his first few years, he visited amusement parks, pep rallies, student groups, and classes and threw out first pitches. Chambers even went as far as to go behind the counter to serve free Big Macs to students at State College's downtown McDonald's and donned a Penn State football jersey and helmet to fire up the famed "Nittanyville" student campout.

The youngest of 12 children (nine boys, three girls) from a Philadelphia Irish Catholic family so large it ate dinner in shifts, Chambers' route to Penn State was anything but usual and stands as a testament to the values of family, faith and attitude, which he holds dear. It was a path shaped by 2011 Naismith Hall of Fame inductee Herb Magee, Philadelphia high school coaching legend Dan Dougherty and highly successful Villanova coach Jay Wright. It was also shaped by a life altering attack that nearly claimed his life 10 years prior to his accepting the Nittany Lion post.

Chambers rise in coaching has been meteoric. He served as a part-time assistant at Episcopal Academy (HS), Director of Operations at Villanova, assistant coach at Villanova, associate head coach on Jay Wright's 2009 NCAA Final Four team and head coach at Boston University in a short seven years prior to leading a Big Ten program. The dizzying pace is reflective of his no holds barred approach to every day.

Year	Record	Pct.	Conf.	Pct.	Finish	Postseason
2009-10	21-14	.600	11-5	.688	4th/2nd in Tourn.	CBI Semifinals
2010-11	21-14	.600	12-4	.750	2nd/Won Tourn.	NCAA 2nd Round
TOTALS	42-28	.600	23-9	.719		
PENN STAT	E					
Year	Record	Pct.	Conf.	Pct.	Finish	Postseason
2011-12	12-20	.375	4-14	.222	t-11th	
2012-13	10-21	.322	2-16	.111	12th	
2013-14	16-18	.470	6-12	.333	t-10th	CBI Quarterfinals
2014-15	12-1	.919	0-0	.000		
TOTALS	53-69	.434	15-51	.227		
TOTALS						

CHAMBERS VS. OPPONENTS

Akron 1-1	Michigan
Albany 4-0	Michigan State
Army1-0	Minnesota
Binghampton 4-0	Mississippi
Boston College 1-1	Monmouth
Bucknell	Morehead State
Canisius1-0	Morgan State
Charlotte0-1	Mount St. Mary's
Connecticut0-1	Nebraska
Cornell 3-0	Nevada
Dartmouth1-0	New Hampshire
Dayton 0-1	N.C. State
Delaware1-0	Northeastern
Delaware State 1-0	Northwestern
Duquesne	Ohio State
Drexel1-0	Oregon State
Fordham1-0	Penn
George Washington 2-1	Pittsburgh
Georgia Tech0-1	Princeton
Hampton 1-1	Providence
Hartford 6-1	Purdue
Harvard0-2	Quinnipiac
Illinois1-4	Radford
Indiana 2-7	Rutgers
lona0-1	Saint Francis
lowa1-4	St. John's
Kansas0-1	Saint Joseph's
Kansas State0-1	Siena
Kentucky0-2	Soutern California
Lafayette0-1	South Florida
La Salle 1-2	Stony Brook
LIU 1-0	UMBC
Longwood1-0	VCU
Maine2-2	Vermont
Marist 2-0	Villanova
Marshall2-0	Virginia Tech
Maryland0-1	Wagner
Massachusetts 0-1	Wisconsin
0.4	Voungstown State

Minnesota1-5	
Mississippi0-2	
Monmouth 1-0	
Morehead State 1-0	
Morgan State 1-0	
Mount St. Mary's 3-0	
Nebraska	
Nevada1-0	
New Hampshire 5-1	
N.C. State 0-1	
Northeastern 1-1	
Northwestern 2-3	
Ohio State 2-3	
Oregon State 1-0	
Penn 2-0	
Pittsburgh0-1	
Princeton 0-1	
Providence 1-0	
Purdue 2-5	
Quinnipiac 0-1	
Radford 1-0	
Rutgers 1-1	
Saint Francis 1-0	
St. John's 1-0	
Saint Joseph's 1-1	
Siena0-1	
Soutern California 1-0	
South Florida 1-0	
Stony Brook 4-2	
UMBC3-1	
VCU0-1	
Vermont2-3	
Villanova0-1	
Virginia Tech 1-0	
Wagner 1-0	
Wisconsin0-6	
Youngstown State 1-0	

. 0-5



DYK PATRICK CHAMBERS ...

- · Has four of his former student-athletes on staff: Dwayne Anderson (asst. coach), Ross Condon (Dir. of Ops), Nick Collela and D.J. Irving (grad. managers).
- Has been on coaching staffs that have made six NCAA Tournament appearances (17 games) in his 10 seasons in collegiate coaching.
- Is the youngest of 12 children
- · Has 3 of 11 siblings who graduated from Penn State.
- Spent 10 years as a highly-successful salesman and part owner of his family's printing business in Philadelphia.
- · Was in collegiate coaching just five years before earning his first head coaching position at Boston University.
- Played in college for 2011 Naismith Hall of Fame inductee Herb Magee, also known as "The Shot Doctor."
- Helped lead Villanova to five straight NCAA Tournament appearances and the 2009 Final Four.
- Was instrumental in recruiting the No. 3 ranked recruiting class in the nation according to ESPN.com to Villanova in 2009.
- Has an older brother, Tim, who was the 1984 Ivy League Player of the Year in football and led Penn to three-straight Ivy League titles. He is now a writer, producer and director and released the film "Mighy Macs" about the Immaculata women's 1972 NCAA championship team.
- Has an older brother, Paul, who was a three-year starter at point guard for the Penn Quakers.

CAREER SCORING

CAR	KEEK SCOI	KING	
	PTS	FGM	FTM
1.	2,213	722	452Talor Battle, 2008-11
2.	2,138	738	662Jesse Arnelle, 1952-55
3.	1,986	615	448 Joe Crispin, 1998-2001
5.	*1,625	560	399 D.J. Newbill, 2013-present
4.	1,605	525	223 Pete Lisicky, 1995-98
6.	1,579	644	269 Jamelle Cornley, 2006-09
7.	1,570	661	229DeRon Hayes, 1990-93
8.	1,543	508	453 Tim Frazier, 2010-14
9.	1,542	545	378 Geary Claxton, 2005-08
10.	1,459	532	223Tom Hovasse, 1986-89
11.	1,372	539	288 Jarrett Stephens, 1996-2000
12.	1,369	413	337 Titus Ivory, 1997-2001
13.	1,342	367	447Freddie Barnes, 1989-92
14.	1,329	489	351Ed Fogell, 1986-90
15.	1,310	406	477 John Amaechi, 1993-95
16.	1,288	500	287 Calvin Booth, 1995-1999
17.	1,256	389	284 Dan Earl, 1993-1999
18.	1,244	442	262Monroe Brown, 1989-92
19.	1,184	521	142Ron Brown, 1972-74
20.	1,165	485	185 Carver Clinton, 1964-66
21.	1,139	431	277 Mark DuMars, 1959-61
22.	1,091	430	231 Bob Weiss, 1963-65
23.	1,090	419	252Jeff Persson, 1966-68
24.	1,058	377	303 Gyasi Cline-Heard, 1998-01
25.	1,057	429	199 Steve Kuhn, 1977-80
25.	1,057	429	199 Steve Kunn, 1977-80

CAREER SCORING AVERAGE

	PPG	PTS	GMS
1.	21.0	2,138	102 Jesse Arnelle, 1952-55
2.	18.1	1,625	90 Newbill, D.J., 2013-present
3.	17.8	1,139	64 Mark DuMars, 1959-61
4.	16.5	2,213	134Talor Battle, 2008-11
5.	16.4	1,165	71 Carver Clinton, 16.4

CAREER FREE THROWS - MADE

	FTM	FTA	%
1.	662	992	66.7 Jesse Arnelle, 1952-55
2.	*477	687	69.4 John Amaechi, 1993-95
3.	453	585	77.4Tim Frazier, 2010-14
4.	452	634	71.3Talor Battle, 2008-11
5.	448	506	88.5 Joe Crispin, 1998-2001
6.	447	554	80.7Freddie Barnes, 1989-92
7.	399	548	72.8 D.J. Newbill, 2013-present
8.	378	581	65.1 Geary Claxton, 2005-08
9.	351	465	75.5Ed Fogell, 1986-90
10.	337	403	83.6 Titus Ivory, 1997-2001

CAREER FREE THROWS - ATTEMPTED

	FTA	FTM	%
1.	992	662	66.7Jesse Arnelle, 1952-55
2.	*687	477	69.4 John Amaechi, 1993-95
3.	634	452	71.3Talor Battle, 2008-11
4.	585	453	77.4Tim Frazier, 2010-14
5.	581	378	65.1 Geary Claxton, 2005-08
6.	554	447	80.7Freddie Barnes, 1989-92
7.	548	399	72.8 D.J. Newbill, 2013-present
8.	506	448	88.5 Joe Crispin, 1998-2001
9.	496	303	61.1 Gyasi Cline-Heard, 1998-2001
10.	465	351	75.5Ed Fogell, 1986-90

*3-year player record

RECORDS WATCH

SEASON SCORING AVERAGE

	PPG	PLAYER	SEASON
1.	26.1	Jesse Arnelle	1954
2.	21.7	Earl Hoffman	1963
3.	21.3	Mark Dumars	1960
4.	21.1	Jesse Arnelle	1954
5.	20.7	D.J. Newbill	2015
6.	20.2	Talor Battle	2011
7.	19.5	Joe Crispin	2001
8.	18.9	Jesse Arnelle	1952
9.	18.8	Tim Frazier	2012
10.	18.8	Jarrett Stephens	2000

SINGLE-GAME POINTS

	PTS.	FGN	IFTM
1.	46	17	12 Gene Harris, Holy Cross, 1962
2.	44	20	4 Jesse Arnelle, Bucknell, 1955
3.	41	17	7 Jesse Arnelle, Rutgers, 1955
4.	40	15	10 Jesse Arnelle, Georgetown, 1952
	40	11	18Jesse Arnelle, Temple, 1955
6.	38	10	18Jesse Arnelle, Syracuse, 1955
	38	17	4Bob Weiss, Duke, 1965
8.	37	13	10 D.J. Newbill, Purdue, 2015#

BJC Record

PSU Record vs. Big Ten

FCA

Most by Big Ten player in 2014-15

SINGLE-GAME FIELD GOAL ATTEMPTS

	FGA	
1.	37	Gene Harris, Holy Cross, 1962
2.	33	D.J. Newbill, Charlotte, 2014
3.	31	Jesse Arnelle, Bucknell, 1955
	31	Bob Weiss, Duke, 1965
	31	Ron Brown, Armv, 1972

CAREER REBOUNDS

	RBD	RPG
1.	1,238	12.3Jesse Arnelle, 1952-55
2.	912	8.3 Mike Lang, 1980-83
3.	762	11.0 Gene Harris, 1960-62
4.	757	6.2Ross Travis, 2012-present
5.	755	7.4 Geary Claxton, 2005-08
	755	6.2 Jamelle Cornley, 2006-09
7.	745	8.9 John Amaechi, 1993-95
8.	734	10.3 Carver Clinton, 1964-66
9.	728	6.4 Calvin Booth, 1995-99
10.	713	6.8 Carvin Jefferson, 1976-79

CAREER BLOCKS

1. 2. 3. 4. 5. 6. 7. 8. 9. 10

BLK	BPG	
428	3.8.	Calvin Booth, 1995-99
191	2.3.	John Amaechi, 1993-95
110	1.4.	Jan Jagla, 2002-04
107	0.8.	G. Cline-Heard, 1998-2001
99	0.9.	Carvin Jefferson, 1976-79
90	0.7.	Ed Fogell, 1986-90
80	0.6.	Jeff Brooks, 2008-11
76	1.0.	Donovon Jack, 2013-present
74		Geary Claxton, 2005-08
. 68	0.7.	Frank Brickowki, 1978-81
67	0.8.	Brandon Taylor, 2013-present
65	1.4	Jordan Dickerson, 2014-present

SCORING

D.J. Newbill has 1,625 points in his third and final season wearing the Blue and White and ranks No. 4 all-time in career scoring. He also holds the record for scoring among three-year players, passing John Amaechi's 1,310 points with 17 at Marshall Dec. 6.

Newbill passed the 500-point season mark vs. Nebraska (518), becoming just the second person in PSU history to do so in three-consecutive seasons, joining Talor Battle.

REBOUNDS

Ross Travis, who has led the Nittany Lions in rebounding each of the last two seasons and is among the top returning rebounders in the Big Ten, entered the Top 5 in career boards at Penn State. He curently has 757 and owns the No. 4 spot.

By producing the average of his last two seasons (7.2), Travis will entrench himself in the No. 3 spot all-time.

BLOCKS

Donovon Jack entered Penn State's Top 10 with one block vs. Fordham (11/16). He is now ranked No. 8 and has 76 with all but three coming after his freshman season. His 53 blocks as a sophomore are the eighth-most in a single season and the most since the 1998-99 season. Only Calvin Booth, who owns positions 1-4, and John Amaechi (spots 5-7) rank above Jack.

Brandon Taylor needs one more block to enter the Top 10 at Penn State. He is second on the team this season with 17 (0.9 per game).

Jordan Dickerson, who is three blocks away from the Top 10, has 36 blocks this season and is averaging 1.4 per game, which ranks eighth in the Big Ten. Last season, Dickerson produced 29 blocks in the 22 games he was eligible to compete last season, an average of 1.3 per game. That average would have placed him among the Top 10 in the Big Ten last season had he reached the minimum number of games to be ranked.

2014-15 STATISTICS

OVERALL STATS

					Total		3-Poir	nt	F-Thro	w		Rebou	inds									
<u>##</u>	Player	gp-gs	min	avg	fg-fga	fg%	3fg-fga	3fg%	ft-fta	ft%	off	def	tot	avg	pf	dq	а	to	blk	stl	pts	avg
02	Newbill, D.J.	25-25	922	36.9	176-386	.456	40-111	.360	125-166	.753	28	93	121	4.8	52	0	76	66	1	33	517	20.7
10	Taylor, Brandon	23-22	646	28.1	86-229	.376	43-127	.339	14-25	.560	25	105	130	5.7	55	1	22	44	18	12	229	10.0
33	Garner, Shep	25-25	696	27.8	81-200	.405	41-124	.331	30-41	.732	12	56	68	2.7	46	1	61	43	2	20	233	9.3
13	Thorpe, Geno	25-8	563	22.5	56-140	.400	12-40	.300	76-88	.864	22	34	56	2.2	71	1	29	39	2	26	200	8.0
01	Johnson, John	16-0	330	20.6	33-77	.429	13-35	.371	39-55	.709	6	21	27	1.7	20	0	23	17	0	11	118	7.4
43	Travis, Ross	25-22	612	24.5	52-115	.452	3-14	.214	6-31	.194	46	108	154	6.2	54	2	18	36	5	16	113	4.5
05	Jack, Donovon	25-12	369	14.8	39-78	.500	2-10	.200	27-36	.750	31	49	80	3.2	77	4	10	19	20	15	107	4.3
03	Foster, Devin	11-0	163	14.8	16-24	.667	0-2	.000	8-9	.889	11	15	26	2.4	7	0	7	12	0	4	40	3.6
32	Dickerson, Jordan	25-11	395	15.8	21-44	.477	0-1	.000	16-28	.571	27	55	82	3.3	72	1	2	15	36	4	58	2.3
00	Banks, Payton	22-0	194	8.8	13-44	.295	9-31	.290	7-12	.583	6	24	30	1.4	20	0	2	10	1	4	42	1.9
44	Moore, Julian	24-0	166	6.9	16-30	.533	0-0	.000	5-13	.385	10	25	35	1.5	22	0	0	13	5	3	37	1.5
21	Washington, Isaiah	1-0	3	3.0	0-0	.000	0-0	.000	1-2	.500	0	0	0	0.0	0	0	0	0	0	0	1	1.0
34	Wisniewski, Alan	8-0	14	1.8	1-1	1.000	0-0	.000	0-0	.000	2	3	5	0.6	1	0	0	0	1	0	2	0.3
14	Montminy, Kevin	3-0	2	0.7	0-2	.000	0-0	.000	0-2	.000	1	0	1	0.3	0	0	0	0	0	0	0	0.0
	Team										38	40	78		1			14				
	Total	25	5075		590-1370	.431	163-495	.329	354-508	.697	265	628	893	35.7	498	10	250	328	91	148	1697	67.9
	Opponents	25	5075		559-1386	.403	147-459	.320	373-551	.677	273	585	858	34.3	466	-	278	314	89	148	1638	65.5

TEAM STATS

TEAM STATISTICS			PS	U	OPP
SCORING			169	97	1638
Points per game			67	.9	65.5
Scoring margin			+2	.4	-
FIELD GOALS-ATT		5	90-137	70	559-1386
Field goal pct			.43	31	.403
3 POINT FG-ATT			163-49	95	147-459
3-point FG pct			.32	<u>29</u>	.320
3-pt FG made per game	Э		6	.5	5.9
FREE THROWS-ATT		;	354-50)8	373-551
Free throw pct			.69	97	.677
F-Throws made per gar	me		14	.2	14.9
REBOUNDS			89	93	858
Rebounds per game			35	.7	34.3
Rebounding margin			+1	.4	-
ASSISTS			25	50	278
Assists per game			10		11.1
TURNOVERS				28	314
Turnovers per game			13		12.6
Turnover margin			-0		-
Assist/turnover ratio			-	.8	0.9
STEALS			•	18	148
Steals per game			-	.9	5.9
BLOCKS				91	89
Blocks per game			-	.6	3.6
ATTENDANCE			9309		116826
Home games-Avg/Gam	ie		12-775	58	9-12019
Neutral site-Avg/Game				-	4-2163
Score by Periods	1st	2nd	ОТ	OT2	Totals
Penn State	787	886	17	7	1697
Opponents	745	853	24	16	1638

GAME-BY-GAME LEADERS

DATE	OPPONENT	RESULT	PTS. LEADER	RBS. LEADER	ASSISTS LEADER
11/14	Morgan State	W, 61-48	Newbill (17)	Taylor (9)	Newbill (3)
11/16	Fordham	W, 73-54	Newbill (18)	Travis (9)	Newbill (5)
11/20	vs Charlotte	L, 106-97 (2ot)	Newbill (35)	Travis/Taylor (9)	Travis/Johnson (4)
11/21	vs Cornell	W, 72-71	Newbill (26)	Travis (9)	NewbillThorpe (2)
11/23	vs Southern Cal.	W, 63-61	Newbill (22)	Jack (8)	Newbill (4)
11/25	Akron	W, 78-72	Newbill (29)	Travis (9)	Newbill (5)
11/28	at Bucknell	W, 88-80	Newbill (28)	Taylor (8)	Newbill/Garner (2)
12/3	Virginia Tech	W, 61-58	Newbill (18)	Travis (10)	Garner (2)
12/6	at Marshall	W, 73-69	Newbill/Johnson/Taylor (17)	Travis (9)	Newbill/Garner (4)
12/10	Duquesne	W, 64-62	Thorpe (19)	Travis (6)	Garner (4)
12/14	Geo. Washington	W, 64-51	Newbill (20)	Travis (10)	Newbill (4)
12/20	vs. Drexel	W, 73-68	Newbill (20)	Taylor (11)	Newbill (4)
12/22	Dartmouth	W, 69-49	Newbill (17)	Taylor (8)	Newbill (4)
12/31	at Wisconsin	L, 89-72	Newbill (29)	Travis (5)	Garner/Johnson (2)
1/3	at Rutgers	L, 50-46	Newbill (14)	Taylor (7)	Newbill (4)
1/6	Michigan	L, 73-64	Newbill (20)	Newbill (6)	Garner/Johnson (3)
1/13	at Indiana	L, 76-73	Garner/Travis (14)	Travis (8)	Newbill (6)
1/17	Purdue	L, 84-77 (ot)	Newbill (37)	Travis (12)	Newbill/Garner (4)
1/21	at Michigan St.	L, 66-60	Newbill (27)	Taylor/Travis/Foster (5)	Newbill/Garner/Foster (2)
1/24	Rutgers	W, 79-51	Newbill (23)	Taylor (6)	Thorpe (5)
1/28	Minnesota	W, 63-58	Newbill (12)	Newbill (11)	Newbill (5)
1/31	at Illinois	L, 60-58	Newbill (20)	Dickerson (6)	Thorpe (3)
2/4	at Maryland	L, 64-58	Newbill (18)	Newbill (5)	Newbill (5)
2/7	Nebraska	W, 56-43	Thorpe (14)	Newbill/Dickerson (6)	Garner (5)
2/11	at Ohio St.	L, 75-55	Newbill (16)	Travis (6)	Garner (3)
2/14	Maryland				
2/18	Wisconsin				
2/21	at N'western				
2/28	lowa				
3/4	Ohio St.				
3/8	at MInnesota				

OWN/SHARE TEAM LEAD

POINTS: Newbill (22), Thorpe (2), Garner (1), Johnson (1), Taylor (1), Travis (1) REBOUNDS: Travis (13), Taylor (8), Newbill (4), Dickerson (2), Foster (1), Jack (1) ASSISTS: Newbill (16), Garner (9), Johnson (3), Thorpe (3), Foster (1), Travis (1)



2014-15 STATISTICS

BIG TEN STATS

					Total		3-Poi	nt	F-Thro	w		Rebou	nds									
##	Player	gp-gs	min	avg	fg-fga	fg%	3fg-fga	3fg%	ft-fta	ft%	off	def	tot	avg	pf	dq	а	to	blk	stl	pts	avg
02	Newbill, D.J.	12-12	434	36.2	83-188	.441	18-55	.327	55-77	.714	11	48	59	4.9	24	0	35	35	1	15	239	19.9
01	Johnson, John	3-0	66	22.0	9-20	.450	6-13	.462	5-6	.833	2	3	5	1.7	5	0	7	2	0	3	29	9.7
10	Taylor, Brandon	10-9	274	27.4	33-92	.359	20-54	.370	5-8	.625	9	35	44	4.4	16	0	10	13	3	2	91	9.1
33	Garner, Shep	12-12	351	29.3	39-102	.382	17-61	.279	12-20	.600	7	28	35	2.9	28	1	31	22	0	11	107	8.9
13	Thorpe, Geno	12-8	269	22.4	25-65	.385	7-20	.350	27-30	.900	5	17	22	1.8	36	1	16	17	1	14	84	7.0
03	Foster, Devin	9-0	151	16.8	16-24	.667	0-2	.000	6-7	.857	11	12	23	2.6	7	0	7	10	0	4	38	4.2
43	Travis, Ross	12-9	280	23.3	22-50	.440	0-0	.000	3-11	.273	10	48	58	4.8	25	0	6	15	0	9	47	3.9
05	Jack, Donovon	12-5	157	13.1	15-27	.556	2-5	.400	14-19	.737	12	16	28	2.3	31	1	4	10	7	7	46	3.8
44	Moore, Julian	11-0	99	9.0	12-22	.545	0-0	.000	4-8	.500	8	12	20	1.8	14	0	0	9	1	2	28	2.5
00	Banks, Payton	12-0	130	10.8	9-30	.300	6-20	.300	1-2	.500	4	15	19	1.6	13	0	1	8	0	1	25	2.1
32	Dickerson, Jordan	12-5	208	17.3	8-18	.444	0-0	.000	9-13	.692	14	20	34	2.8	33	1	1	6	18	3	25	2.1
34	Wisniewski, Alan	4-0	5	1.3	1-1	1.000	0-0	.000	0-0	.000	0	0	0	0.0	1	0	0	0	1	0	2	0.5
14	Montminy, Kevin	2-0	1	0.5	0-1	.000	0-0	.000	0-2	.000	1	0	1	0.5	0	0	0	0	0	0	0	0.0
	Team										20	16	36		1			9				
	Total	12	2425		272-640	.425	76-230	.330	141-203	.695	114	270	384	32.0	234	4	118	156	32	71	761	63.4
	Opponents	12	2425		272-626	.435	69-201	.343	176-259	.680	110	280	390	32.5	193	-	148	156	43	74	789	65.8

BIG TEN TEAM STATS

TEAM STATISTICS			PSI	J	OPP
SCORING			76	1	789
Points per game			63.	4	65.8
Scoring margin			-2.	3	-
FIELD GOALS-ATT			272-64	0	272-626
Field goal pct			.42	5	.435
3 POINT FG-ATT			76-23	0	69-201
3-point FG pct			.33	0	.343
3-pt FG made per game	Э		6.	3	5.8
FREE THROWS-ATT			141-20	3	176-259
Free throw pct			.69	5	.680
F-Throws made per gar	me		11.	8	14.7
REBOUNDS			38	4	390
Rebounds per game			32.	0	32.5
Rebounding margin			-0.	5	-
ASSISTS			11	8	148
Assists per game			9.	8	12.3
TURNOVERS			15	6	156
Turnovers per game			13.	0	13.0
Turnover margin			+0.	0	-
Assist/turnover ratio			0.	8	0.9
STEALS			7	1	74
Steals per game			5.	9	6.2
BLOCKS			3	2	43
Blocks per game			2.	7	3.6
ATTENDANCE			4037	4	98760
Home games-Avg/Gam	e		5-807	5	7-14109
Neutral site-Avg/Game				-	0-0
Score by Periods	1st	2nd	ОТ	Tota	
Penn State	353	398	10	76	
Opponents	363	409	17	78	9

GAME-BY-GAME STARTERS

DATE	OPPONENT	G	G	F/G	F	F/C	RECORD W /
11/14	Morgan State	Garner	Newbill	Taylor	Travis	Jack	1-0
11/16	Fordham	Garner	Newbill	Taylor	Travis	Jack	2-(
11/20	vs Charlotte	Garner	Newbill	Taylor	Travis	Jack	2-1
11/21	vs Cornell	Garner	Newbill	Taylor	Travis	Jack	3-1
11/23	vs Southern Cal	Garner	Newbill	Taylor	Travis	Jack	4-1
11/25	Akron	Garner	Newbill	Taylor	Travis	Jack	5-1
11/28	at Bucknell	Garner	Newbill	Taylor	Travis	Jack	6-1
12/3	Virginia Tech	Garner	Newbill	Taylor	Travis	Dickerson	1-(
12/6	at Marshall	Garner	Newbill	Taylor	Travis	Dickerson	2-0
12/10	Duquesne	Garner	Newbill	Taylor	Travis	Dickerson	3-(
12/14	Geo. Washington	Garner	Newbill	Taylor	Travis	Dickerson	4-(
12/20	Drexel	Garner	Newbill	Taylor	Travis	Dickerson	5-0
12/22	Dartmouth	Garner	Newbill	Taylor	Travis	Dickerson	6-(
12/31	at Wisconsin	Garner	Newbill	Taylor	Travis	Dickerson	6-1
1/3	at Rutgers	Garner	Newbill	Thorpe	Taylor	Dickerson	0- 1
1/6	Michigan	Garner	Newbill	Taylor	Travis	Dickerson	6-2
1/13	at Indiana	Garner	Newbill	Taylor	Travis	Jack	6-2
1/17	Purdue	Garner	Newbill	Taylor	Travis	Jack	6-3
1/21	at Michigan St.	Garner	Newbill	Thorpe	Travis	Taylor	0- 1
1/24	Rutgers	Garner	Newbill	Thorpe	Travis	Taylor	1-1
1/28	Minnesota	Garner	Newbill	Thorpe	Travis	Jack	1-(
1/31	at Illinois	Garner	Newbill	Thorpe	Travis	Jack	1-1
2/4	at Maryland	Garner	Newbill	Thorpe	Travis	Jack	1-2
2/7	Nebraska	Garner	Newbill	Thorpe	Taylor	Dickerson	1-1
2/11	at Ohio St.	Garner	Newbill	Thorpe	Taylor	Dickerson	1-2
2/14	Maryland						
2/18	Wisconsin						
2/21	at N'western						
2/28	lowa						
3/4	Ohio St.						
3/8	at Minnesota						

Bold indicates new lineup combination

SEASON HIGHS & LOWS

PENN STATE TOTALS

HIGHS			LOWS					
POINTS	97	vs Charlotte (11/20/14)	POINTS	46	at Rutgers (1/3/15)	PLAYER HIG	uс	
FG MADE	32	vs Charlotte (11/20/14)	FG MADE	15	at Rutgers (1/3/15)	POINTS	37	Newbill, D.J. vs. Purdue (1/17/15)
FG ATTEMPTS	82	vs Charlotte (11/20/14)	FG ATTEMPTS	44	NEBRASKA (2/7/15)	FG MADE	14	Newbill, D.J. vs Charlotte (11/20/14)
FG PCT.	.556 (30-54)	at Bucknell (11/28/14)	FG PCT.	.288 (15-52)	at Rutgers (1/3/15)	FG ATTEMPTS	33	Newbill, D.J. vs Charlotte (11/20/14)
3FG MADE	11	vs Charlotte (11/20/14)	3FG MADE	4	at Illinois (1/31/15)	FG PCT (min 5)	.857 (7-8)	Travis, Ross at Indiana (1/13/15)
3FG ATTEMPTS	34	vs Charlotte (11/20/14)		4	at Indiana (1/13/15)		.857 (6-7)	Travis, Ross at Bucknell (11/28/14)
3FG PCT.	.533 (8-15)	at Bucknell (11/28/14)		4	DUQUESNE (12/10/14)	3FG MADE	4, 8x , last	Johnson, John vs Michigan (1/6/15)
FT MADE	22	vs Charlotte (11/20/14)		4	VIRGINIA TECH (12/3/14)	3FG ATTEMPTS	11	Taylor, Brandon vs Akron (11/25/14)
FT ATTEMPTS	32	at Marshall (12/6/14)	3FG ATTEMPTS	12	at Wisconsin (12/31/14)		11	Newbill, D.J. vs Charlotte (11/20/14)
FT PCT.	1.00 (9-9)	GEO. WASHINGTON (12/14/14)	3FG PCT.	.167 (4-24)	at Indiana (1/13/15)	3FG PCT (min 2)	. ,	Taylor, Brandon (1/17/15)
	.842 (16-19)	at Illinois (1/31/15)		.167 (4-24)	VIRGINIA TECH (12/3/14)		1.000 (2-2)	Banks, Payton vs Purdue (1/17/15)
REBOUNDS	47	VIRGINIA TECH (12/3/14)	FT MADE	6	vs USC (11/23/14)	FT MADE	.800 (4-5)	Newbill, D.J. vs Cornell (11/21/14)
ASSISTS	18	RUTGERS (1/24/15)	FT ATTEMPTS	9	GEO. WASHINGTON (12/14/14)	FT MADE FT ATTEMPTS	12 15	Newbill, D.J. vs Akron (11/25/14) Newbill, D.J. vs Akron (11/25/14)
STEALS	10	MINNESOTA (1/28/15)	FT PCT.	.567 (17-30)	VIRGINIA TECH (12/3/14)	FT PCT (min 5)	1.000 (9-9)	Newbill, D.J. vs. Geo. Wash. (12/14/14)
BLOCKS	11	GEO. WASHINGTON (12/14/14)	REBOUNDS	22	at Wisconsin (12/31/14)		1.000 (9-9)	Garner, Shep vs Charlotte (11/20/14)
TURNOVERS	19	at Illinois (1/31/15)	ASSISTS	4	at Illinois (1/31/15)		1.000 (5-5)	Newbill, D.J. vs Rutgers (1/24/15)
FOULS	34	vs Charlotte (11/20/14)		4	VIRGINIA TECH (12/3/14)	REBOUNDS	12	Travis, Ross (1/17/15)
	5.	15 chanotte (11/20/11)	STEALS	1	at Ohio State (2/11/15)	ASSISTS	6	Newbill, D.J. at Indiana (1/13/15)
			BLOCKS	0	at Michigan State (1/21/15)		5	Thorpe, Geno vs Rutgers (1/24/15)
			DEOCRO	0	at Wisconsin (12/31/14)		5	Newbill, D.J. vs Akron (11/25/14)
			TURNOVERS	9	RUTGERS (1/24/15)		5	Newbill, D.J. vs Fordham (11/16/14)
			TONNOVENS	9	at Indiana (1/13/15)	STEALS	4	Newbill, D.J. vs Cornell (11/21/14)
				9		BLOCKS	6 Die	ckerson, Jordan vs. Geo. Wash. (12/14/14)
			FOULS	ל 12	at Wisconsin (12/31/14)	TURNOVERS	5	Newbill, D.J. at Michigan State (1/21/15)
			FUULS	12	MINNESOTA (1/28/15)	MINUTES	50	Newbill, D.J. vs Charlotte (11/20/14)

OPPONENT TOTALS

HIGHS			LOWS			PLAYER HIG	iHS	
POINTS	106	vs Charlotte (11/20/14)	POINTS	43	NEBRASKA (2/7/15)	POINTS	27	Hill, Malcolm at Illinois (1/31/15)
FG MADE	32	vs Charlotte (11/20/14)	FG MADE	15	NEBRASKA (2/7/15)	FG MADE	10	Hill, Malcolm at Illinois (1/31/15)
FG ATTEMPTS	66	vs USC (11/23/14)		15	at Rutgers (1/3/15)	FG ATTEMPTS	15	Robotham, Noah vs Akron (11/25/14)
FG PCT.	.638 (30-47)	at Wisconsin (12/31/14)	FG ATTEMPTS	45	MICHIGAN (1/6/15)		15	Reinhardt, Katin vs USC (11/23/14)
3FG MADE	10	PURDUE (1/17/15)	FG PCT.	.273 (18-66)	vs USC (11/23/14)		15	Thorne Jr., Mike vs Charlotte (11/20/14)
	10	at Bucknell (11/28/14)	3FG MADE	0	GEO. WASHINGTON (12/14/14)	FG PCT (min 5)	.857 (6-7)	Graham, Jon at Maryland (1/4/15)
3FG ATTEMPTS	27	FORDHAM (11/16/14)	3FG ATTEMPTS	8	GEO. WASHINGTON (12/14/14)		.800 (8-10)	Wells, Dez at Maryland (1/4/15)
3FG PCT.	.625 (10-16)	at Bucknell (11/28/14)	3FG PCT.	.000 (0-8)	GEO. WASHINGTON (12/14/14)	3FG MADE	6	Stephens, Kendall vs Purdue (1/17/15)
FT MADE	33	vs Charlotte (11/20/14)	FT MADE	4	VIRGINIA TECH (12/3/14)	3FG ATTEMPTS	12 12	Stephens, Kendall vs Purdue (1/17/15)
FT ATTEMPTS	46	vs Charlotte (11/20/14)	FT ATTEMPTS	8	MINNESOTA (1/28/15)	3FG PCT. (min 2		Lee, Damion vs Drexel (12/20/14) Dawkins, Aubrey vs Michigan (1/6/15)
FT ATTEMPTS	40 .955 (21-22)	vs Cornell (11/21/14)	FT PCT.	o .286 (4-14)	VIRGINIA TECH (12/3/14)		1.000 (2-2)	LeVert, Caris vs Michigan (1/6/15)
REBOUNDS	.955 (21-22) 51	vs USC (11/23/14)	REBOUNDS	.200 (4-14) 25	at Wisconsin (12/31/14)		1.000 (2-2)	Jackson, Traevon at Wisconsin (12/31/14)
		· · · ·			. ,		1.000 (2-2)	Manning, Tamron at Marshall (12/6/14)
ASSISTS	18	PURDUE (1/17/15)	ASSISTS	6	at Rutgers (1/3/15)	FT MADE	12	Cancer, Galal vs Cornell (11/21/14)
STEALS	12	NEBRASKA (2/7/15)	STEALS	1	at Rutgers (1/3/15)	FT ATTEMPTS	12	Cancer, Galal vs Cornell (11/21/14)
	12	at Illinois (1/31/15)	BLOCKS	1	NEBRASKA (2/7/15)		12	Thorne Jr., Mike vs Charlotte (11/20/14)
BLOCKS	6	GEO. WASHINGTON (12/14/14)		1	at Indiana (1/13/15)	FT PCT (min 5)	1.000 (12-12	2) Cancer, Galal vs Cornell (11/21/14)
	6	AKRON (11/25/14)		1	MICHIGAN (1/6/15)		1.000 (11-1	1) Ogbueze, Braxton vs Charlotte (11/20/14)
	6	FORDHAM (11/16/14)		1	vs Drexel (12/20/14)		1.000 (7-7)	Walton Jr., Derrick vs Michigan (1/6/15)
TURNOVERS	17	FORDHAM (11/16/14)		1	DUQUESNE (12/10/14)		1.000 (6-6)	Robinson, Stanford at Indiana (1/13/15)
FOULS	24	at Bucknell (11/28/14)		1	VIRGINIA TECH (12/3/14)		1.000 (6-6)	Daniels, Bishop at Rutgers (1/3/15)
	24	vs Charlotte (11/20/14)		1	vs Charlotte (11/20/14)		1.000 (6-6)	Jackson, Traevon at Wisconsin (12/31/14)
			TURNOVERS	8	VIRGINIA TECH (12/3/14)		1.000 (5-5)	Garino, Patrico vs. Geo. Wash. (12/14/14)
			FOULS	12	at Maryland (1/4/15)		1.000 (5-5)	Hatter, Robert vs Cornell (11/21/14)
					·		1.000 (5-5)	Benkovic, Ivan vs Charlotte (11/20/14)
						REBOUNDS	16	Thorne Jr., Mike vs Charlotte (11/20/14)
						ASSISTS	7	Octeus, Jon vs Purdue (1/17/15)
						STEALS	5	Nunn, Kendrick at Illinois (1/31/15)
						DIOCKC	5	Pretlow, Donte vs Morgan State (11/14/14)
						BLOCKS	4	Larsen, Kevin vs. Geo. Wash. (12/14/14)

TURNOVERS

7

Hammons, A.J. vs Purdue (1/17/15)

CHARTING PSU

SPECIALTY STATS

		P	DINTS OFF							
Opponent	T/0	2ndCh	Paint	FastB	Bench	Ties	Leads	WL	Score	Leads overcome
Morgan State	17	5	26	9	21	2	1	W	61-48	trailed by 81st-11:12
Fordham	17	6	28	10	24	1	2	W	73-54	trailed by 5 1st-16:22
vs Charlotte	15	15	28	8	19	3	4	L	97-106	lost 5 1st-12:32
vs Cornell	10	17	30	4	24	6	2	W	72-71	trailed by 13 1st-05:11
vs USC	14	10	28	4	9	1	5	W	63-61	trailed by 6 2nd-10:30
Akron	7	6	30	15	20	2	2	W	78-72	trailed by 14 1st-06:30
at Bucknell	15	11	30	2	21	0	0	W	88-80	did not trail
Virginia Tech	8	16	30	0	15	2	2	W	61-58	trailed by 8 2nd-11:39
at Marshall	11	12	28	6	32	2	2	W	73-69	trailed by 6 1st-16:19
Duquesne	12	11	26	4	35	2	4	W	64-62	trailed by 4 1st-18:49
George Washingto	on 9	8	26	6	13	1	3	W	64-51	trailed by 7 1st-14:57
Drexel	16	4	30	4	22	0	1	W	73-68	trailed by 2 1st-19:08
Dartmouth	17	9	24	10	31	1	1	W	69-49	trailed by 2 1st-15:48
at Wisconsin	10	12	34	4	24	2	4	L	72-89	lost 3 1st-08:59
at Rutgers	16	6	18	4	12	0	0	L	46-50	never led
Michigan	11	5	24	6	33	2	1	L	64-73	lost 4 1st-07:17
at Indiana	11	15	46	13	12	2	3	L	73-76	lost 4 1st-18:47
vs Purdue	19	10	28	8	14	5	5	L	77-84 (ot)	lost 9 1st - 00:40
at Michigan State	15	5	16	4	12	7	0	L	60-66	never led
Rutgers	21	14	28	15	14	2	2	W	79-51	trailed by 6 1st-17:07
Minnesota	23	15	28	8	27	2	5	W	63-58	trailed by 3 1st-14:11
at Illinois	9	9	26	4	18	6	8	L	58-60	lost 3 2nd-10:37
at Maryland	13	7	22	4	19	6	6	L	58-64	lost 4 1st-10:10
Nebraska	13	6	18	15	9	1	2	W	56-43	trailed by 3 1st-15:43
at Ohio State	7	8	20	4	18	0	0	L	55-75	never led
Totals	336	242	672	171	498	58	65			
Average/Game	13.4	9.7	26.9	6.8	19.9	2.3	2.6			
Opponent	385	255	640	147	478	43	58			
Average/Game	15.4	10.2	25.6	5.9	19.1	1.7	2.3			

POINT DIFFERENTIAL

MARGIN	W	L
1	1	
2	2	1
3	1	1
4	1	1
5	2	
6	1	2
7	-	1
8	1	
9		2
13	3	
17	-	1
19	1	
20	1	1
28	1	

BENCH SCORING

PSU	OPP
21	16
24	12
19	34
24	11
9	15
20	19
21	20
15	30
32	37
35	33
13	6
22	23
31	11
24	9
12	13
33	18
12	15
14	28
12	22
14	17
27	18
18	17
19	23
9	13
18	18
9-3	
6-6	
0-1	
	21 24 19 24 9 20 21 15 32 35 13 22 31 24 12 33 12 14 12 14 12 14 12 14 9 9 18 99-3 6-6

THE LAST TIME PENN STATE ...

TEAM WON/LOST

BEAT TOP 25 TEAM	2/27/14 vs. No. 22 Ohio State (65-63)
BEAT TOP 25 TEAM ROAD	1/29/14 at No. 24 Ohio State (71-70(ot))
BEAT TOP 10 TEAM	2/1/09 at No. 9 Michigan State (72-68)
BEAT TOP 5 TEAM	2/27/13 vs. No. 4 Michigan (84-78)
BEAT A BIG TEN TEAM by 20+	1/24/15 vs. Rutgers (28, 79-51)
WON IN OVERTIME	1/29/14 at No. 24 Ohio State (71-70(ot))
LOST IN OVERTIME	1/17/15 vs Purdue (84-77 (ot))
PLAYED DOUBLE OVERTIME	11/20/14 vs. Charlotte (L, 106-97 (2ot))
CAME FROM 10+DOWN TO WIN	11/25/14 vs Akron (78-72) (-14)
WON BIG TEN ROAD	3/6/14 at Northwestern (59-32)
WON TOP 25 BIG TEN ROAD	1/29/14 at No. 24 Ohio State (71-70(ot))
WON NON-CONFERENCE ROAD	12/6/14 at Marshall (73-69)
WON NON-CONFERENCE NEUTRAL	11/23/14 vs. Southern California (63-61), Charleston Classic
LOST BIG TEN AT HOME	1/17/14 vs Purdue (84-77 (ot))
LOST NON-CONFERENCE AT BJC	11/13/14 vs. Bucknell (90-80)
LOST NON-CONFERENCE AT HOME	12/14/13 vs. Princeton (71-69(ot)) - at Rec Hall

TEAM SCORING

SCORED 100+	12/19/09 vs. Gardner-Webb (104)
ALLOWED 100+	11/20/14 vs. Charlotte (106)
SCORED 90+	11/20/14 vs. Charlotte (97)
ALLOWED 90+	11/20/14 vs. Charlotte (106)
SCORED 80+	11/28/14 at Bucknell (88)
SCORED 80+ IN BIG TEN	2/27/13 vs. No. 4 Michigan (84)
CONSECUTIVE GAMES SCORING 80+	
3, 11/24 vs. Longwood	(93), 11/26 vs. Monmouth (84), 11/29 vs. St. John's (89)
SCORED UNDER 50	1/3/15 at Rutgers (46)
SCORED UNDER 40	3/11/11 at BTT v. Wisconsin (36)
SCORED 60+ IN A HALF	12/19/09 vs. Gardner-Webb (60 2nd)
SCORED 50+ IN A HALF	12/22/13 vs Mount St. Mary's (55, 2nd half)
BENCH SCORED 50+	12/7/05 vs. UMKC (50)
OPP SCORED 45 OR LESS	3/6/14 at Northwestern (32)
CONSECUTIVE OPP BELOW 45	2009 atTemple (45) & UMBC (42)
OPP SCORED 40 OR LESS	3/6/14 at Northwestern (32)
CONSECUTIVE OPP BELOW 40	2007 vs. Princeton (38) & Denver (39)
OPP SCORED 10 OR LESS IN HALF	12/15/07 Denver (10)
OPP SCORED 15 OR LESS IN HALF	2/11/15 Nebraska (13)

NOTING THE BJC

(arena records: page 155 of team guide)

RECORD IN BJC:

183-111 (18th Season) (62%) (294 games) OPENED: Jan. 11, 1996 vs. Minnesota (W, 76-51) CAPACITY: 15,261 MOST CONTESTS IN A SEASON: 20 (2008-09) 100TH WIN: 56-55 over Hartford, Dec. 6, 2006 LONGEST WIN STREAK: 14; 1/11/96 - 12/27/97 SEASON HOME WINS RECORD: 17-3 (2008-09) SEASON BEST START: 8-0, 2007-08 & 1996 TOP SEASON WIN MARKS:

17-3 (2008-09); 13-4 (2007-08); 13-4 (1999-2000); 13-5 (2010-11); 12-2 (1997-98);

TOP SEASON WIN PERCENTAGES:

100.0, 8-0 (1996) .862, 17-3 (2008-09) .857, 12-2 (1997-98)

TOP 10 CROWDS:

1. 15,472 vs. Purdue, 2/1/1997 2. 15,464 vs. Indiana, 1/26/1997 3. 15,455 vs. Ohio State, 3/1/1999 4. 15,435 vs. Ohio State, 2/27/1999 5. 15,420 vs. Indiana, 1/8/2000 6. 15,403 vs. No. 1 Ohio State 3/1/2011 7. 15,389 vs. Northwestern, 2/15/1997 8. 15,377 vs. Michigan State, 2/24/2001 9. 15,355 vs. Indiana, 1/31/1999 10. 15, 232 vs. Indiana, 2/3/2001

TEAM SHOOTING

SHOT 60%+ FG	11/25/09 vs. Sacred Heart (63.8%)
SHOT 60%+ FG IN BIG TEN	1/3/06 vs Northwestern (64.0%)
SHOT 50%+ FG IN BIG TEN	1/24/15 vs. Rutgers (29-57, 50.9%)
SHOT 70% IN HALF	12/30/06 vs. VMI (26-37, 70.3%)
SHOT UNDER 30%	1/3/15 at Rutgers (15-52, 28.8%)
SHOT 70%+ FROM 3PT	12/28/05 vs. St. Francis (9-12, 75.0%)
SHOT 60%+ FROM 3PT	11/28/10 vs. Furman (12-19, 63.2%)
SHOT 50%+ FROM 3PT	11/28/14 at Bucknell (8-15, 53.3%)
SHOT 95%+ FROM FT	3/13/11 vs Ohio State (9-9, 100%)
SHOT 85%+ FROM FT	3/13/14 vs. Minnesota (13-14, 92.9%)
SHOT 50% OR LESS FT	1/3/12 at Wisconsin (0-1, 0.0%)
OPP SHOT 60%+ FG	12/31/14 at Wisconsin (63.8%)
OPP SHOT BELOW 30% FG	11/16/14 vs. Fordham (29.3%)
OPP SHOT 0.0% 3FG	12/14/14 vs. George Washington (0-8)

TEAM REBOUNDING

50+ REBOUNDS	12/29/12 vs. Duquesne (50)
45+ REBOUNDS	12/3/14 vs. Virginia Tech (47)
20+ OFFENSIVE REBS	12/7/11 vs. Lafayette (20)
20 OR LESS REBOUNDS	2/29/12 at Purdue (17)
OPP LESS THAN 20 REBS	1/19/11 vs. Purdue (19)

TEAM STEALS, ASSISTS, TURNOVERS, BLOCKS

15+ STEALS	11/12/11 vs. Hartford (15)
10+ STEALS	1/28/15 vs. Minnesota (10)
30+ ASSISTS	12/30/06 vs. VMI (36)
20+ ASSISTS	12/7/13, vs. Marshall (20)
5 OR FEWER TURNOVERS	11/29/13 vs. St. John's (4), 1/23/14 vs. Nebraska (5)
20 + TURNOVERS	12/10/11 at Duquesne (23)
OPP 25+ TURNOVERS	11/12/11 vs. Hartford (26)
10+ BLOCKS	12/11/13 at Duquense (13)
10 PLAYERS 10+ MINUTES	12/19/09 vs. Gardner-Webb (10)

INDIVIDUAL SCORING

INDIVIDUAL SUOTINU	
PLAYER 40+ POINTS	Jesse Arnelle (40) vs. Temple, 1/29/1955
PLAYER 35+ POINTS	D.J. Newbill (37) vs. Purdue, 1/17/2015 (BJC Record)
PLAYER 30+ POINTS	D.J. Newbill (35) vs. Charlotte, 11/20/14
3 PLAYERS 20+ POINTS	Claxton, Cornley, Hassell vs. VMI, 12/30/06
2 PLAYERS 20+ POINTS	Tim Frazier (24), D.J. Newbill (24) vs. Princeton (12/14/13)
6+ PLAYERS 10+ POINTS	1/13/15 at Indiana (6)
5+ PLAYERS 10+ POINTS	1/13/15 at Indiana (6)
	12/22/13 vs. Mount St. Mary's (5)

INDIVIDUAL, MISC.

PLAYER 20+ REBOUNDS	A. Johnson (20) vs. Sacred Heart, 11/27/04
PLAYER 15+ REBOUNDS	Geary Claxton (15) atPurdue, 2/18/06
PLAYER 10+ ASSISTS	Tim Frazier (13) at Duquesne, 12/11/13
PLAYER 5+ STEALS	Jermaine Marshall (5) vs. UNH , 12/23/12
PLAYER 5+ BLOCKS	Jordan Dickerson (5) at Ohio State (1/29/14)
PLAYER 6+ THREES	Talor Battle (6) atMichigan State (2/1/09)

Game 1: Penn State 61, Morgan State 48 Nov. 14, 2014 @ Bryce Jordan Center, University Park, Pa.

an State 48 • 0-1

			Total	3-Ptr		Reb	ioun	ds							
	Plaver		FG-FGA	FG-FGA	FT-FTA	Off	Def	Tot	PF	TP	А	то	Blk	Sti	Min
34	BLOSSOM, Cedric	f	3-10	0-0	4-4	1	5	6	2	10	0	0	2	0	33
50		c	2-2	0-0	2-3	2	2	4	3	6	Ő	2	2	ő	16
01		q	1-8	0-2	0-0	2	1	3	1	2	3	5	õ	5	32
03		g	2-5	1-3	0-1	0	1	1	4	5	1	1	0	1	21
22		9 9	3-13	0-6	3-4	1	3	4	0	9	2	1	0	1	35
04	CORNISH.Cliff	9	0-5	0-0	0-0	0	4	4	2	ő	0	1	0	0	11
04	CHAMBERS.Conrad		2-3	1-1	0-0	0	0	4	0	5	0	1	0	0	5
10	MATEY, Emmanuel		0-0	0-0	0-0	0	0	0	0	0	0	0	0	0	3
	VAUGHAN JR., Clive		0-2	0-2	0-0	0	0	0	0	0	0	0	0	0	7
11			2-4	1-3	0-0	1	0	1	0	5	0	0	0	0	8
12	REDMOND, jamar							3		2				0	
21	THOMAS, Kyle		1-3	0-1	0-0	2	1		1		1	0	0		12
33	CURTIS, Jeremiah		0-1	0-0	0-0	0	1	1	1	0	0	1	0	0	10
42	OMOGBEHIN, Jordan		2-2	0-0	0-0	1	0	1	3	4	0	0	0	1	7
	Team	_				5	3	8				2			
	Totals		18-58	3-18	9-12	15	21	36	17	48	7	14	4	8	200
FG	6 % 1st Half: 10-36 27.8% 2	2nc	I half: 8	22 36.4	% Gan	ne: 1	8-58	31	.0%						Deadb
				-9 22.2		ne: 1			.7%						ebour
FT	% 1st Half: 4-4 100.0 2	2nc	I half: 5	-8 62.5	% Gan	ne: 9	9-12	75	.0%						0
_															
Pe	nn State 61 • 1-0														
			Total	3-Ptr			oun								
**	Player			FG-FGA					PF	TP		TO		Stl	Mir
05	Jack, Donovon	f	1-4	0-0	1-2	1	3	4	3	3	1	3	1	2	17
10	Taylor, Brandon	f	2-10	0-3	0-0	3	6	9	4	4	1	1	1	0	31
43	Travis, Ross	f	1-2	0-0	0-5	4	1	5	0	2	1	1	0	0	22
02	Newbill, D.J.	q	4-10	2-3	7-8	1	6	7	1	17	3	4	0	0	36
33		q	6-9	2-5	0-0	0	2	2	1	14	2	3	0	1	29
01	Johnson, John	Ť.	1-3	0-0	4-4	0	2	2	1	6	1	2	0	0	23
13	Thorpe, Geno		4-7	1-2	2-2	2	õ	2	4	11	Ô	ĩ	õ	2	19
32	Dickerson, Jordan		2-3	0-0	0-1	õ	2	2	3	4	1	2	2	õ	15
34	Wisniewski, Alan		0-0	0-0	0-0	0	0	0	0	0	0	õ	0	0	0+
44	Moore, Julian		0-0	0-0	0-1	1	3	4	0	ŏ	0	1	0	0	5
4.4	Team		0-0	0.0	0-1	0	3	3	0	9	0	-	0	0	0
		-	21-48	5-13			28	40	17	61	10	18	4	5	200
	Totals			1 2-12	14-23	12	28	40	1/	01	10	10			
	6 % 1st Half: 10-24 41.7% 2		half: 11	-24 45.8	% Gan	ne: 2	1-48	43	.8%	01	10	10			
3FG	6 % 1st Half: 10-24 41.7% 2 6 % 1st Half: 1-7 14.3% 2	2nc	half: 11 half: 4	-24 45.8 -6 66.7	1% Gan 1% Gan	ne: 2 ne: 1	1-48	43	.8%	01	10	10			eboun
3FG	6 % 1st Half: 10-24 41.7% 2 6 % 1st Half: 1-7 14.3% 2	2nc	half: 11 half: 4	-24 45.8	1% Gan 1% Gan	ne: 2	1-48	43	.8%	01	10	10			
3FG FT	6 % 1st Half: 10-24 41.7% 2 6 % 1st Half: 1-7 14.3% 2	2nd 2nd	i half: 11 I half: 4 I half: 4	-24 45.8 -6 66.7	1% Gan 1% Gan	ne: 2 ne: 1	1-48	43	.8%	01	10	10			ebour
3FG FT Offic Tech	i % 1st Half: 10-24 41.7% 2 % 1st Half: 1-7 14.3% 2 % 1st Half: 1-7 14.3% 2 % 1st Half: 10-14 71.4% 2 ials: Pat Driscoll, Bill Ek, Brett 4 nical fouls: Morgan State-None	2nd 2nd Ge	l half: 11 I half: 4 I half: 4 arhart	-24 45.8 -6 66.7 -9 44.4	1% Gan 1% Gan	ne: 2 ne: 1	1-48	43	.8%	01	10	10			ebour
3FG FT Offic Tech	i % 1st Half: 10-24 41.7% 2 i % 1st Half: 1-7 14.3% 2 % 1st Half: 10-14 71.4% 2 ials: Pat Driscoll, Bill Ek, Brett (2nd 2nd Ge	l half: 11 I half: 4 I half: 4 arhart	-24 45.8 -6 66.7 -9 44.4	1% Gan 1% Gan	ne: 2 ne: 1	1-48	43	.8%	01	10	10			Deadba eboun 3
3FG FT Offic Tech Atte	96 1st Half: 10-24 41.7% 2 96 1st Half: 1-7 14.3% 2 96 1st Half: 10-14 71.4% 2 ials: Pat Driscoll, Bill Ek, Brett 4 1 1 inical fouls: Morgan State-None State-None 1	Cnc Ge	I half: 11 I half: 4 I half: 4 arhart 'enn State	-24 45.8 -6 66.7 -9 44.4 e-None.	1% Gan 1% Gan	ne: 2 ne: 1	1-48	43	.8% .5% .9%					E R	eboun
3FG FT Offic Tech Atte	% 1st Half: 10-24 41.7% 2 % 1st Half: 1-7 14.3% 2 % 1st Half: 10-14 71.4% 2 ials: Pat Driscoll, Bill Ek, Brett i inical fouls: Norgan State-None indance: 7402 1st 1st 1st	End End Ge	I half: 11 I half: 4 I half: 4 arhart 'enn State 2nd Te	-24 45.8 -6 66.7 -9 44.4 -None.	1% Gan 1% Gan	ne: 2 ne: 1	1-48	43 38 60	.8%	of	f	2nd	Fi	R	eboun 3
3FG FT Offic Tech Atte	% 1st Half: 10-24 41.7% 2 % 1st Half: 1-7 14.3% 2 % 1st Half: 1-14 71.4% 2 % 1st Half: 10-14 71.4% 2 inical fouls: Moral State None None ndance: 7402 Te by periods 1s gan State 25 12 12	Ge	I half: 11 I half: 4 I half: 4 arhart 'enn State 2nd Te 23 4	-24 45.8 -6 66.7 -9 44.4 None.	1% Gan 1% Gan	ne: 2 ne: 1	1-48 5-13 4-23 Poin MST	43 38 60	.8% .5% .9% In Paint 20	Of T/0 20	f c	2nd hance 13	Fi 8 Br	I R nst nak 2	Bench
3FG FT Offic Tech Atte	% 1st Half: 10-24 41.7% 2 % 1st Half: 1-7 14.3% 2 % 1st Half: 10-14 71.4% 2 ials: Pat Driscoll, Bill Ek, Brett i inical fouls: Norgan State-None indance: 7402 1st 1st 1st	Ge	I half: 11 I half: 4 I half: 4 arhart 'enn State 2nd Te 23 4	-24 45.8 -6 66.7 -9 44.4 -None.	1% Gan 1% Gan	ne: 2 ne: 1	1-48 5-13 4-23 Poin	43 38 60	.8% .5% .9% In Paint	Of T/0	f c	2nd	Fi 8 Br	E R ast cak	eboun 3 Bench
3FG F1 Offic Tech Atte <u>Sco</u> Mor Pen	% 1st Half: 10-24 41.7% 2 % 1st Half: 1-7 14.3% 2 % % 1st Half: 1-7 14.3% 2 % <	ence ence Ge t. F	I half: 11 I half: 4 I half: 4 arhart 4 Yenn State 1 23 4 30 0	-24 45.8 -6 66.7 -9 44.4 None.	1% Gan 1% Gan	ne: 2 ne: 1	1-48 5-13 4-23 Poin MST	43 38 60	.8% .5% .9% In Paint 20 26	Of T/0 20 17	f c	2nd hance 13 5	Fi Br	I R nst nak 2	Bench
3FG FT Offic Tech Atte Mor Pen ast arg	% 1st Half: 10-24 41.7% 2 % 1st Half: 1-7 14.3% 2 % 1st Half: 1-14 71.4% 2 % 1st Half: 10-14 71.4% 2 inical fouls: Moral State None None ndance: 7402 Te by periods 1s gan State 25 12 12	2nc 2nc Ge 57	I half: 1 I half: 4 I half: 4 arhart 4 'enn State 23 23 4 30 6 (16 2nd-0) 16 2nd-0	-24 45.8 -6 66.7 -9 44.4 -None. 	1% Gan 1% Gan 1% Gan	ne: 2 ne: 1	1-48 5-13 4-23 Poin MST	43 38 60	.8% .5% .9% In Paint 20 26	Of T/0 20	f o c	2nd hanci 13 5 5 time	Fi Br	I R ast eak 2 9	Bench

UNIVERSITY PARK, Pa. - Behind a trio of double-digit scorers, Penn State men's basketball (1-0) earned a 61-48 season-opening victory against Morgan State (0-1) Friday evening at the Bryce Jordan Center. Senior D.J. Newbill (Philadelphia, Pa.) scored 17 points, while freshman Shep Garner (Chester, Pa.) added 14.

Morgan State was led by Cedric Blossom's 10 points and Blake Bozeman's 9. The Bears shot just 18 of 58 from the field and were only 3 of 18 on their 3-point attempts.

Tied at 4-4 in the opening half, Morgan State used a 12-4 run to go up by as many as eight, 16-8, with 9:41 remaining in the frame. Penn State rallied back with a 12-2 stretch to lift the Nittany Lions on top, 21-18, with six minutes left in the period. The Bears answered with a 5-2 strike to keep the frame knotted, 23-23, but PSU regrouped with an 8-2 run to go up by as many as six, 31-25, heading into the intermission.

Garner came out firing to start the second half with his first 3-pointer for a nine-point Penn State lead. Bolstering the lead to as many as 16 in the second half, the Nittany Lions did not let the advantage dip below 10 as PSU powered to a 61-48 win.

POSTGAME NOTES

- Penn State has now won its last 10 season openers. Having not lost a season-opening contest since 2004, the win also marks the fourth consecutive for head coach Patrick Chambers.
- · Penn State moves to 89-30 all-time in season openers and 79-10 in yearly home openers.
- The Nittany Lions improve their advantage to 5-0 in all-time series against Morgan State.
- Penn State moves to 13-1 all-time against current squads in the Mid-Eastern Athletic Conference.
- Shep Garner made his first collegiate start for the Nittany Lions against Morgan State. Garner is the first true freshman to start in a season opener since Trey Lewis in 2011, who made his rookie debut for the Nittany Lions Nov. 12, 2011 vs. Hartford. Both Garner (14) and Lewis (17) recorded double figure scoring in their debut outings for PSU.
- D.J. Newbill hit the court for his 66th consecutive start in the Blue and White, as he's started every single contest since arriving on campus as a sophomore transfer.
- With 17 points, Newbill recorded his 10th consecutive double-digit scoring outing, having posted double figures in every game since notching 22 against Iowa Feb. 15, 2014.
- With 1,125 career points, Newbill needs just 14 more points to move to No. 20 on the Penn State all-time career scoring list.
- Geno Thorpe set a career-high mark with 11 points against Morgan State breaking his previous high (9) that he set last season against Ohio State (2/27/14).

BOX SCORES

Game 2: Penn State 73, Fordham 54

Nov. 16, 2014 @ Bryce Jordan Center, University Park, Pa.

Fo	rdham 54 • 1-1													
		Total	3-Ptr		Reb	oun	ds							
	Plaver	FG-FGA	FG-FGA	FT-FTA	Off I	Def	Tot	PF	TP	I A	то	Blk	Stl	Min
30	RHOOMES, Ryan f	3-6	0-0	2-2	3	5	8	3	8	0	0	3	3	32
43	SENGFELDER, Chris f	3-6	1-2	3-6	4	4	8	2	10	2	1	Ő	Õ	31
03	ZARKOVIC, Nemanja	3-9	2-3	6-8	1	1	2	1	14	2	2	0	1	32
04	PASCHALL, Eric	3-10	1-5	0-0	1	0	1	5	7	0	4	0	1	19
24	SMITH, Bryan	1-5	1-4	0-0	1	5	6	4	3	3	1	1	0	28
00	ANDERSON, Antwoine	0-0	0-0	1-2	1	1	2	0	1	ō	4	0	ō	5
01	THOMAS, Mandell	3-12	2-7	0-1	1	4	5	3	8	1	1	õ	1	27
10	SEVERE, Jon	0-5	0-3	0-0	0	0	0	1	0	0	3	0	2	11
44	SUAREZ, Manny	1-5	1-3	0-0	0	õ	0	4	3	0	õ	2	0	8
55	BATTEE-ASTON, Dekeb	0-0	0-0	0-0	0	2	2	Ó	0	1	ő	õ	Ő	7
	Team				2	1	3				1		-	
	Totals	17-58	8-27	12-19	14	23	37	23	54	9	17	6	8	200
3FC FT	5 % 1st Half: 3-13 23.1% 2n		-28 39.3 -14 35.3 -11 54.5	% Gan	ne: 1 ne: 8 ne: 1	8-27	29	.6%						beadba eboun 3
		Total	3-Ptr		Reb	oun	ds							
	Plaver	FG-FGA	FG-FGA	FT-FTA	Off I	Def	Tot	PF	TP	ΙA	то	Blk	Stl	Min
05	Jack, Donovon f	0-0	0-0	0-0	0	4	4	2	0	0	0	1	0	19
10	Taylor, Brandon f	5-6	1-2	0-0	0	6	6	3	11	1	3	0	0	21
43	Travis, Ross f	4-5	0-0	0-1	3	6	9	3	8	1	4	0	2	22
02	Newbill, D.J. g	7-15	2-4	2-2	1	2	3	1	18	5	1	0	1	32
33	Garner, Shep g	4-8	4-8	0-0	0	1	1	2	12	2	2	ō	õ	23
00	Banks, Payton	0-1	0-0	1-2	0	0	0	0	1	0	0	Ō	0	6
		2-8	0-2	7-11	0	2	2	0	11	3	1			25
	Johnson, John											0		
01	Johnson, John Foster Devin		0-0							0			2	3
01 03	Foster, Devin	0-0	0-0	0-0	0	0	0	0	0	0	0	0	0	3
01 03 13	Foster, Devin Thorpe, Geno	0-0 1-5	0-2	0-0 2-2	0	0	0	0	0	1	0	0	0	16
01 03 13 21	Foster, Devin Thorpe, Geno Washington, Isaiah	0-0 1-5 0-0	0-2 0-0	0-0 2-2 1-2	0 1 0	0 2 0	0 3 0	030	0 4 1	1	0300	0	0 2 0	16 3
01 03 13 21 32	Foster, Devin Thorpe, Geno Washington, Isaiah Dickerson, Jordan	0-0 1-5 0-0 0-2	0-2 0-0 0-0	0-0 2-2 1-2 3-4	0 1 0 1 1	0 2 0 2 2	0303	0 3 0 4	0413	1 0 0	030000000000000000000000000000000000000	0 0 0 0 0	0 2 0	16 3 13
01 03 13 21 32 34	Foster, Devin Thorpe, Geno Washington, Isaiah Dickerson, Jordan Wisniewski, Alan	0-0 1-5 0-0 0-2 0-0	0-2 0-0 0-0 0-0	0-0 2-2 1-2 3-4 0-0	0 1 0 1 0 1 0	0 2 0 2 2 2	03032	0 3 0 4 0	0 4 1 3 0	1 0 0	030000000000000000000000000000000000000	000000000000000000000000000000000000000	020000000000000000000000000000000000000	16 3 13 2
01 03 13 21 32 34	Foster, Devin Thorpe, Geno Washington, Isaiah Dickerson, Jordan Wisniewski, Alan Moore, Julian	0-0 1-5 0-0 0-2	0-2 0-0 0-0	0-0 2-2 1-2 3-4	0 1 0 1 0 0 0 0	0 2 0 2 2 2 2 2	0 3 0 3 2 2	0 3 0 4	0413	1 0 0	030000000000000000000000000000000000000	0 0 0 0 0	0 2 0	16 3 13 2
01 03 13 21 32 34	Foster, Devin Thorpe, Geno Washington, Isaiah Dickerson, Jordan Wisniewski, Alan	0-0 1-5 0-0 0-2 0-0	0-2 0-0 0-0 0-0 0-0	0-0 2-2 1-2 3-4 0-0	0 1 0 1 0 1 0	02022222	03032	0 3 0 4 0 0	0 4 1 3 0 4	1 0 0	030000000000000000000000000000000000000	000000000000000000000000000000000000000	020000000000000000000000000000000000000	16 3 13 2 15
01 03 13 21 32 34 44 FC 3FC FT	Foster, Devin Thorpe, Geno Washington, Isaiah Dickerson, Jordan Wisniewski, Alan Moore, Julian Team Totals % 1st Half: 12-28 42.9% 2n % 1st Half: 12-28 42.9% 2n isa: Lamont Simpson, Kelly Pell	0-0 1-5 0-0 0-2 0-0 2-3 25-53 d half: 13 d half: 13 d half: 6 er, Rob Ri	0-2 0-0 0-0 0-0 0-0 7-18 -25 52.0 -8 37.5 -11 54.5	0-0 2-2 1-2 3-4 0-0 0-1 16-25 % Gan	0 1 0 1 0 1 0 3	0 2 2 2 2 31 5-53 7-18	0 3 2 2 5 40 47 38	0 3 0 4 0 0 18 .2%	0 4 1 3 0 4	1 0 0 0	030000000000000000000000000000000000000	000000000000000000000000000000000000000	0 2 0 0 0 7	16 3 13 2 15 200
01 03 13 21 32 34 44 FC 3FC F Offic Fed Atte	Foster, Devin Thorpe, Geno Washington, Isaiah Dickerson, Jordan Wisniewski, Alan Moore, Julian Team Totals % Ist Half: 12-28 42.9% 2n % Ist Half: 104 00% 2n % Ist Half: 104 00% 2n % Ist Half: 104 00% 2n % Ist Half: Inspective Antipation Component States Learner States Antipation Component Instal Component Component States Component Co	0-0 1-5 0-0 0-2 0-0 2-3 25-53 d half: 13 d half: 3 d half: 6 er, Rob Ri State-No	0-2 0-0 0-0 0-0 0-0 7-18 -25 52.0 -8 37.5 -11 54.5 ley ne.	0-0 2-2 1-2 3-4 0-0 0-1 16-25 % Gan	0 1 0 1 0 3 9 ne: 2 ne: 2	0 2 2 2 2 31 5-53 7-18	0 3 2 2 5 40 47 38	0 3 0 4 0 0 18 .2%	0 4 1 3 0 4	1 0 0 0	030000000000000000000000000000000000000	000000000000000000000000000000000000000	0 2 0 0 0 7	16 3 13 2 15 200 200
01 03 13 21 32 34 44 FC 3FC F Offic Fed Atte	Foster, Devin Thorpe, Geno Washington, Isaiah Dickerson, Jordan Wisniewski, Alan Moore, Julian Team Totals Sk 1st Haff: 12-28 Sk 1st Haff: 12-14 Wisniewski, Alan Moore, Julian Team Totals Sk 1st Haff: 12-28 Sk 1st Haff: 12-28 Sk 1st Haff: 12-28 Yashington, Keily Pfell Minal Tous, Forman-None, Penn Mathematics Mathematics Washington, Statist Haff: 10-14 Totals Teamont Simpson, Keily Pfell Mathematics Washington, Mathematics Washington, Mathematics Teamont Simpson, Keily Pfell Teamont Simpson, Keily Pfell Teamont Simpson, Keily Pfell Washington, Mathematics Washington, Mathematics Teamont Simpson, Keily Pfell Washington, Mathematics Washington, Mathematics Teamont Simpson, Keily Pfell Teamont Simpson, Keily Pfell	0-0 1-5 0-0 0-2 0-0 2-3 25-53 d half: 13 d half: 6 er, Rob Ri State-No 2nd To	0-2 0-0 0-0 0-0 0-0 7-18 -25 52.0 -8 37.5 -11 54.5 hey ne.	0-0 2-2 1-2 3-4 0-0 0-1 16-25 % Gan	0 1 0 1 0 3 9 ne: 2 ne: 2	0 2 2 2 2 31 5-53 7-18	0 3 2 2 5 40 47 38	0 3 0 4 0 0 18 .2%	0 4 1 3 0 4	1 0 0 0	030000000000000000000000000000000000000	000000000000000000000000000000000000000	0 2 0 0 0 7	16 3 13 2 15 200 200
01 03 13 21 32 34 44 FC 3FC FT Offic Tedd Atte	Foster, Devin Thorpe, Geno Washington, Isaiah Dickerson, Jordan Wisniewski, Alan Moore, Julian Team Totals % Ist Half: 12-28 42.9% 2n % Ist Half: 104 00% 2n % Ist Half: 104 00% 2n % Ist Half: 104 00% 2n % Ist Half: Inspective Antipation Component States Learner States Antipation Component Instal Component Component States Component Co	0-0 1-5 0-0 0-2 0-0 2-3 25-53 d half: 13 d half: 3 d half: 6 er, Rob Ri State-No 2 2 3 3 3 3 3 3 3 3 4 3 3 4 3 4 3 4 3 4 3 4 3 4 3 4 3 4 3 4 5 5 5 5 5 5 5 5 5 5 5 5 5	0-2 0-0 0-0 0-0 0-0 7-18 -25 52.0 -8 37.5 -11 54.5 ley ne.	0-0 2-2 1-2 3-4 0-0 0-1 16-25 % Gan	0 1 0 1 0 3 9 ne: 2 ne: 2	0 2 2 2 2 31 5-53 7-18	0 3 2 2 5 40 47 38	0 3 0 4 0 0 18 .2%	0 4 1 3 0 4	1 0 0 0	030000000000000000000000000000000000000	000000000000000000000000000000000000000	0 2 0 0 0 7	16 3 13 2 15 200 200

UNIVERSITY PARK, Pa. - Four Nittany Lions scored in double figures as Penn State men's basketball (2-0) powered to a 73-54 victory against Fordham (1-1) Sunday evening at the Bryce Jordan Center. Senior D.J. Newbill scored 18 points, freshman Shep Garner added 12 on four 3-pointers, junior Brandon Taylor and senior John Johnson each scored 11 as the Nittany Lions sank 25 of 53 field-goal attempts and seven of 18 3-pointers. The Lions held the Rams to 17of-55 shooting, including just 8-of-26 3-pointers.

Nemania Zarkovic scored 14 points for Fordham and Chris Sengfelder added 10.

The Nittany Lions won the rebounding battle (40-37) and held the Rams' Eric Paschall to just seven points. Paschall, who scored 31 against New York Institute of Technology Friday night, fouled out with 12:56 remaining. Senior Ross Travis had nine rebounds and eight points.

Tied up at 10-10 in the first half after some early back-and-forth action, senior John Johnson sparked a 6-0 run with a three-point play that lifted the Nittany Lions ahead by as many as six, 16-10. The Rams cut off the streak with a free throw, but Penn State surged ahead with eight more unanswered points capped off with a dunk by Newbill to stretch the advantage to double-digits, 24-11.

POSTGAME NOTES

- PSU limited Fordham to 29.3 percent shooting from the field marking the first time that the Nittany Lions have held a team to less than 30 percent from the field since Dec. 23, 2012 against New Hampshire (22.6%).
- · Four Nittany Lions recorded double-figure scoring in the win including, D.J. Newbill (18), Shep Garner (12), John Johnson (11) and Brandon Taylor (11).
- Penn State's four-guard rotation of Newbill, Garner, Thorpe and Johnson combined for 62 percent of the Nittany Lions' offense scoring 45 of 73 total points.
- The Penn State victory extended the Nittany Lion winning streak to six straight when playing on Nov. 16, as PSU moved to 7-1 all-time on the day.
- Penn State improved to 3-2 in the all-time series against the Rams in the first meeting between the two teams since 1973. The Nittany Lions also move to 1-1 at home in the series against Fordham.
- The Nittany Lions move to 113-77 all-time against Atlantic 10 teams. Penn State has two games remaining against A-10 opponents including Duquesne (Dec. 10) and George Washington (Dec. 14).
- With 1,141 career points, Newbill moved into 20th place all-time, passing Mark DuMars (1,139; 1959-61). He now needs 24 to move into a tie for 19th place with Carver Clinton (1964-66).
- With one block, Jack broke into Penn State's all-time Top 10 in the category. With 58 blocks he's tied for 10th on the record list with Tom Hovasse (1986-89).

Game 3: Charlotte 106, Penn State (97)

Nov. 20, 2014 @ Charleston Classic, TD Arena (Charleston, S.C.)

Per	nn State 97 • 2-1														
			Total	3-Ptr			oun	ds							
55	Player	FC	G-FGA	FG-FGA	FT-FTA	Off	Def	Tot	PF	TP	A	TO	Blk		Min
05	Jack, Donovon f	Г	2-5	0-0	0-1	2	0	2	4	4	0	0	1	0	10
10	Taylor, Brandon f	10	5-15	4-10	3-5	1	8	9	5	19	0	1	1	0	40
43	Travis, Ross f	1	3-7	0-1	0-0	5	4	9	5	6	4	3	0	2	40-
02	Newbill, D.J. g	1	4-33	4-11	3-5	2	6	8	4	35	1	2	0	2	50
33	Garner, Shep g	1 :	3-11	1-6	7-7	0	3	3	4	14	2	1	0	1	39
00	Banks, Payton		0-1	0-1	0-0	0	1	1	0	0	0	0	0	1	3
01	Johnson, John	1	1-4	1-3	0-0	1	1	2	3	3	4	3	0	1	19
13	Thorpe, Geno		2-4	1-2	9-10	0	2	2	3	14	2	0	0	1	30
32	Dickerson, Jordan	1	1-2	0-0	0-0	1	2	3	4	2	0	0	0	0	9
34	Wisniewski, Alan		0-0	0-0	0-0	2	0	2	0	0	0	0	0	0	6
44	Moore, Julian	1	0-0	0-0	0-0	0	1	1	2	0	0	1	0	0	4
	Team					3	1	4				1			
	Totals	3	2-82	11-34	22-28	17	29	46	34	97	13	12	2	8	250
FG	% 1st Half: 13-33 39.4% 2n		alf- 14	-34 41.2	2% OT:	5-1	5 3	3.39		ame:	37.	.87	39.09		Deadba
			alf: 6			1-5		0.09		ame:					eboun
FT	% 1st Half: 4-5 80.0% 2n	d h	alf: 15	-18 83.3	3% OT:	3-5	6	0.0%	6 G	ame:	22-	28	78.69	6	3
Chi	arlotte 106 • 2-0		Total	3-Ptr			oun								
55	Player	FC	G-FGA	FG-FGA	FT-FTA		Def	Tot		TP			Blk		Min
21	CLAYTON, Willie f		1-6	0-0	0-1	5	1	6	5	2	1	3	0	0	18
12	THORNE JR., Mike c	1 9	9-15	0-0	5-12	3	13	16	3	23	0	1	0	0	43
01	OGBUEZE, Braxton g		7-11	1-3	11-11	0	2	2	2	26	3	2	0	0	37
14	WILLIAMS, Terrence g		4-7	2-3	3-4	0	2	2	5	13	4	3	0	2	26
15	HENRY, Pierria g		2-9	0-3	4-5	1	6	7	5	8	5	2	0	0	29
02	DORN, Torin		3-7	3-5	3-4	1	3	4	1	12	1	3	0	1	33
05	WOODS, Keyshawn		4-7	2-3	1-2	0	2	2	0	11	0	1	0	1	37
11	BENKOVIC, Ivan		1-2	1-2	5-5	0	1	1	3	8	1	0	0	1	11
20	BLAKLEY, Cameron		1-1	0-0	1-2	0	2	2	0	3	0	0	1	0	16
	Team					1	4	5							
	Totals	3	2-65	9-19	33-46	11	36	47	24	106	15	15	1	5	250
FG	% 1st Half: 15-26 57.7% 2n	d h	alf: 11	-26 42.3	3% OT:	6-1	34	6.29	6 6	ame:	32-	65	49.29	6 0	Deadb
			alf: 3-			0-1		0.0%		iame:			47.49		eboun
FT	% 1st Half: 4-8 50.0% 2n	d h	alf: 18	-24 75.0	0% OT:	11-1	4 7	8.6%	6 G	iame:	33-	46	71.79	6	6
Offic	ials: Mark Whitehead, Doug Show	vs.	John G	affnev											
	nical fouls: Penn State-None. Ch	aríc	tte-No	ne.											
Atte	ndance: 2517														
Sco	re by periods 1st	21	d OT	OT2	Total				In	0		2nd		ist	
Pen	n State 34	4	9 7	7	97		Point	s	Paint				e Br		Bench
Cha	flotte 40	4	3 7	16	106		PSU CHA		28 30	1		15 9		3	19 34
Large	FG - PSU OT2-00:42, CHA OT2-00:1 st lead - PSU by 5 1st-12:32, CHA b ed for 04-16, CHA led for 43:08, Gau	y 1	7 2nd-1	1:48.	_				4	icore ti .ead ch	ied -		es.		

CHARLESTON, S.C. (AP) - Led by a career-high 35 points from senior D.J. Newbill, Penn State men's basketball (2-1) fell short in a 106-97, double overtime loss to Charlotte (2-0) on the road in the Charleston Classic Thursday evening at TD Arena. The Nittany Lions rallied back from behind by as many as 17 points in the second half to send the game into two overtimes.

Four Nittany Lions posted double digit scoring, led by Newbill's career-high mark. Newbill is the first Nittany Lion to notch 35 points since Pete Lisicky put up the tally against Penn in 1996. Junior Brandon Taylor finished second on the squad with 19 points, including 11 in the first half.

Sophomore Geno Thorpe finished third on the team with a career-high 14 points, while freshman Shep Garner rounded out the group with 12 points. Senior Ross Travis and Taylor led the team with nine rebounds apiece.

This one looked like a runaway with Charlotte up 63-46 with 11:46 left in regulation. But Penn State used a 37-20 run to the buzzer and tied the game on senior John Johnson's 3-pointer with 1.6 seconds left.

Penn State had a chance to win in the first overtime, but Newbill's drive to the basket with the game tied at 90-all was blocked by Cameron Blakley. Ogbueze got the 49ers going in the second extra session. Thorne added two foul shots and a jam and Charlotte was up 97-93.

- · Penn State erased a 17-point deficit in the second half to force the game into overtime (83-83) with a clutch three-pointer from John Johnson with two seconds remaining.
- A second overtime was forced (90-90), marking the first double-overtime game for Penn State since March 7, 2009 vs. Iowa (Iowa, 75-67).
- · With a career-high 35 points, senior D.J. Newbill notched his first career 30-point game. The 35 points stand as the most by a Penn State player since Joe Crispin tallied 35 vs. Iowa Jan. 6, 2001.
- · Newbill used 33 field-goal attempts in the process, the second-most in program history behind only Gene Harris' 37 vs. Holy Cross in 1962
- · Newbill has 1,178 career points, which vaults him into 19th place on the Penn State all-time list. He needs just six more points to match Ron Brown (1972-74) for 18th all-time.
- · Sophomore Geno Thorpe finished third on the team with a career-high 14 points, marking the second time this season he's reach double figure scoring.
- · Senior John Johnson scored his only three points of the game with a clutch 3-pointer with two seconds remaining in regulation to send the contest into overtime.

Game 4: Penn State 72, Cornell 71

Nov. 21, 2014 @ Charleston Classic, TD Arena (Charleston, S.C.)

	nn State 72 • 3-1														
			Total	3-Ptr			oouno	ds .							
22	Player		FG-FGA	FG-FGA	FT-FTA	Off	Def 1		PF	TP		то	Blk		
05	Jack, Donovon	f	0-1	0-0	0-0	0	3	3	3	0	1	0	1	1	20
10	Taylor, Brandon	f	4-9	0-4	0-0	1	5	6	4	8	0	1	2	0	24
43	Travis, Ross	f	2-5	0-2	0-3	5	4	9	2	4	1	2	0	0	30
02	Newbill, D.J.	q	9-16	4-5	4-4	2	4	6	3	26	2	2	0	4	39
33	Garner, Shep	g	4-7	2-3	0-0	0	0	0	0	10	0	2	0	2	19
00	Banks, Payton	,	0-1	0-1	0-0	0	0	õ	0	0	0	0	0	0	4
01	Johnson, John		6-9	1-3	4-4	ō	3	3	3	17	1	õ	õ	õ	25
13	Thorpe, Geno		1-5	0-3	4-4	2	1	3	1	6	2	2	1	2	28
32	Dickerson, Jordan		0-3	0-0	1-2	1	1	2	1	1	õ	1	Ô	0	10
44	Moore, Julian		0-1	0-0	0-0	0	0	ó	0	0	0	0	0	0	1
44	Team		0.1	0.0	0.0	2	3	5	0	0	0	2	0	0	-
	Totals		26-57	7-21	13-17	13			17	72	7	12	4	9	200
	Totals		20-57	/-21	13-17	112	24	3/1	1/	/2		12	4	9	200
FG		2nd	i half: 17			ne: 2		45.	6%						Deadba
				-9 44.4		ne:			3%					F	teboun
FT	% 1st Half: 7-9 77.8% 2	2nc	i half: 6	5-8 75.0	0% Gar	ne: 1	3-17	76.	5%						2
.															
CO	rnell 71 • 2-3														
			Total	3-Ptr			oouno								
**	Player	_	FG-FGA	FG-FGA	FT-FTA	Off	Def 1		PF	TP	A	TO	Blk	Stl	Min
00	Onuorah, David	f	0-1	0-0	0-0	0	5	5	4	0	0	0	1	0	20
32	Miller, Shonn	f	7-12	1-3	0-0	1	2	3	2	15	0	3	2	2	34
05	Hatter, Robert	q	4-12	4-8	5-5	0	2	2	0	17	1	1	0	0	30
13	Cherry, Devin	q	4-11	1-6	2-3	0	7	7	1	11	6	3	0	0	36
23	Cancer, Galal	g	2-7	1-2	12-12	2	1	3	2	17	2	2	0	2	36
01	Smith, Darryl		0-0	0-0	0-0	0	0	o	0	0	0	1	Ō	0	0
04	LaMore, Dave		3-6	0-0	0-0	3	1	4	2	6	ő	1	1	0	15
12	Abdur-Ra'oof, Jordan		0-0	0-0	0-0	0	0	o	õ	0	ő	0	Ô	0	1
20	Bathurst, Wil		0-0	0-0	0-0	0	0	0	0	0	0	0	0	0	2
20	Fallas, JoJo		1-2	1-2	2-2	1	1	2	1	5	1	0	0	0	16
25	Tomic, Ned		0-1	0-0	0-0	0	0	6	2	0	0	1	0	0	7
	Giddens, Deion		0-0	0-0	0-0	0	0	0	0	0	0	0	0	0	3
50	Team		0-0	0.0	0-0	1	1	2	U	U	0	1	U	0	2
		_	21.52	0.21	21.22					71	10				200
	Totals		21-52	8-21	21-22	8	20	28	14	71	10	13	4	4	200
	% 1st Half: 13-30 43.3%	2nd	i half: 8	-22 36.4	1% Gar	ne: 2	21-52	40.	4%						Deadba
FG														F	tebour
3FG	% 1st Half: 5-11 45.5% 2			-10 30.0		ne: i		38.							
3FG	% 1st Half: 5-11 45.5% 2			-10 30.0 5-16 93.8		ne: 1 ne: 2									0
3FG FT	% 1st Half: 5-11 45.5% 2 % 1st Half: 6-6 100.0 2	2nd	i half: 15	5-16 93.8											0
3FG FT Offic	6 % 1st Half: 5-11 45.5% 2 % 1st Half: 6-6 100.0 2 ials: Tony Greene, John Hampt	2nd	i half: 15 , Kelly Se	5-16 93.8 If											0
3FG FT Offic Tech	% 1st Half: 5-11 45.5% 2 % 1st Half: 6-6 100.0 2	2nd	i half: 15 , Kelly Se	5-16 93.8 If											0
3FG FT Offic Tech Atte	i % 1st Half: 5-11 45.5% 2 % 1st Half: 6-6 100.0 2 itals: Tony Greene, John Hampt mical fouls: Penn State-None. C ndance:	2nd ton Cor	i half: 15 , Kelly Se nell-None	5-16 93.8 :If :.					5%						0
3FG FT Dffic Tech Atte	Would set Half: 5-11 45.5% Would set Half: 6-6 100.0 ials: Tony Greene, John Hampt mical fouls: Penn State-None. ndance: re by periods 1s	ton Cor	1 half: 15 , Kelly Se nell-None 2nd T	5-16 93.8 :If :. otal			1-22	95.	.5% In	0		2nd	Fa		-
3FG FT Offic Tech Atte Pen	1% 1st Half: 5-11 45.5% 2 % 1st Half: 6-6 100.0 2 ials: Tony Greene, John Hampt mical fouls: Penn State-None. 0 ndance: 1 5 n State 28 28	2nd ton Cor	I half: 15 , Kelly Se nell-None 2nd T 44	5-16 93.8 :If :. otal 72			Point:	95.	In Paint	T/	0 0	hanc	e Bro	sak	Bench
3FG FT Dffic Tech Atte	1% 1st Half: 5-11 45.5% 2 % 1st Half: 6-6 100.0 2 ials: Tony Greene, John Hampt mical fouls: Penn State-None. 0 ndance: 1 5 n State 28 28	2nd ton Cor	I half: 15 , Kelly Se nell-None 2nd T 44	5-16 93.8 :If :. otal			1-22	95.	.5% In		0 0			ak	-

Largest lead - PSU by 2 1st-17:38, COR by 13 1st-05:11. PSU led for 00:07. COR led for 32:39. Game was tied for 07:10. Charleston SC (AP) - DI Newhill had 2.

Charleston, S.C. (AP) - D.J. Newbill had 26 points including the driving layup as the buzzer sounded to lift Penn State to a 72-71 victory over Cornell at the Charleston Classic on Friday night.

The Big Red (2-3) were up 71-70 with four seconds left but threw the inbounds pass into the backcourt to beat the five-second clock. Geno Thorpe picked it up and passed to Newbill on the left side. Newbill dribbled the baseline and went up for the winning shot before time ran out.

It was the first lead for Penn State (3-1) since going up 4-2 less than three minutes into the game.

John Johnson had 17 points, including a high arcing 3-pointer with 4.5 seconds left that drew the Nittany Lions to 71-70.

Galal Cancer and Robert Hatter had 17 points each for Cornell, which faces Drexel for seventh place game Sunday.

It was a dramatic change of fortune for the Nittany Lions in Charleston. They rallied from 17 points down against Charlotte on Thursday night only to fall 106-97 in double overtime.

POSTGAME NOTES

- Penn State trailed by as many as 13 before erasing an 11-point second-half deficit to earn the win with a buzzer-beating layup from D.J. Newbill.
- The 13-point deficit is the largest comeback for a win since the Nittany Lions overcame a 13-point disadvantage to defeat Indiana on the road, 66-65, Feb. 12, 2014.
- Penn State led for all of :07 in the entire contest. The game-winning bucket was its first advantage since the 17:38 mark in the first half.
- The game featured seven ties and three lead changes. Cornell led for 32:39 of the game
- Penn State moves to 6-5 all-time against the Big Red, while head coach Patrick Chambers moves to 3-0 against Cornell in his career at both Penn State and Boston University.
- With 26 points, D.J. Newbill recorded his second-consecutive 20-plus point outing this season and 22nd of his career.
- Newbill tallied 15 first-half points going 3-3 from 3-point range and 4-8 from the field. He finished the evening 4-5 from the 3-point line.
- John Johnson set a season-high mark with 17 points, shooting 6-9 from the field and 4-4 from the free-throw line.
- Thirteen of Johnson's 17 points came in the second half, including a 3-pointer with :04 on the clock to make it a one-point game, 71-70
- Shep Garner put up double-figure scoring (10) for the fourth consecutive game of his career.
- With two steals, his final steal of the evening led to Newbill's game-winning buzzer-beater.

BOX SCORES

Game 5: Penn State 72, Cornell 71

Nov. 23, 2014 @ Charleston Classic, TD Arena (Charleston, S.C.)

	Plaver		Total	3-Ptr FG-FGA	ET-ETA		oun		DE	тр		то	Blk	CHI	Mir
<i>33</i>	Clark, Darion	f	2-8	0-0	2-5	5	3	10t 8	1	6	A	3	BIK 0	0	20
32	Jovanovic, Nikola	r f	3-7	0-1	3-5	3	4	7	3	9	0	3	3	0	25
32			4-15	4-10	2-2	0	3	3	2	14	4	2	0	0	3
		9	4-15	2-4	2-2	3	3	6	0	12	4	3	0	3	34
11 30		9	2-7	2-4	0-0	0	2	2	1	12	4	0	1	1	26
		9	1-3	0-1	0-0	2	1	3	3	2	0	1	1	0	20
14	Jacobs, Julian Gavrilovic, Strahinj		2-10	0-0	9-10	6	4	10	4	13	1	0	0	2	21
	Marquetti, Malik		0-4	0-0	0-1	2	4	20	4	13	0	1	0	1	10
24			0-4	0-0	0-1	2	2		0	0	U	1	U	- 1	10
	Team Totals	_	18-66	7-22	18-27			10 51		61	11	13	5	7	200
	Totals		18-00	/-22	18-27	29	22	21	14	61	11	13	э	- 1	200
3F(F	5 % 1st Half: 3-10 30.0% 2	2nd	I half: 8- I half: 4- I half: 11		% Gan	ne: 1 ne: 7 ne: 1	7-22	31	.8%					R	ebou 5
			Total	3-Ptr		Reb	oun	ds							
	Player		EC-ECA	FG-FGA	ET-ETA	Off	Dof	Tot	DE	TP		то	Blk	CHI	Mi
05	Jack, Donovon	f	4-8	0-2	0-0	3	5	8	3	8	0	2	2	1	2
10	Taylor, Brandon	f	2-8	1-6	0-2	0	2	2	4	5	2	4	1	Ó	21
43	Travis, Ross	r f	3-8	0-1	0-2	1	5	6	4	6	0	2	1	0	20
43			8-17	2-4	4-4	2	2	4	4	22	4	2	0	1	30
33		9	8-17	2-4	4-4	2	2	4	4	13	2	2	0	0	3
33	Banks, Payton	9	4-7	0-2	0-0	0	0	0	1	13	0	0	0	0	3
00	Johnson, John		0-2	0-2	0-0	1	1	2	1	0	0	2	0	1	19
	Thorpe, Geno		3-7	0-1	0-0	3	1	4	2	6	2	1	0	0	21
32	Dickerson, Jordan		1-1	0-0	1-2	0	1	1	3	3	0	1	0	0	1
32 44	Moore, Julian		0-0	0-0	0-0	0	0	0	0	0	0	1	1	0	1
44	Team		0-0	0-0	0-0	4	5	9	0	0	0	0	1	9	
	Totals	-	25-59	7-22	6-10	4	23	37	19	63	10	15	5	3	200
3F0	5 % 1st Half: 13-26 50.0% 2 5 % 1st Half: 5-13 38.5% 2	2nd	half: 12	-33 36.4 -9 22.2	% Gan % Gan	ne: 2 ne: 7 ne: 6	5-59	42		0.01	10	15	5		Deadb ebour 2
Tec Atte		t)	2nd To 31 (btal 51 53			Point USC PSU	з	In Paint 20 28	0f T/0 11	0 (7	2nd 1hanc 23 10	Fz e Bro	aak 1	Bend 15 9
Per															

Charleston, S.C. (AP) - If Penn State wanted to close the Charleston Classic with a victory, coach Pat Chambers knew D.J. Newbill would have to make the biggest plays.

Newbill came through with 16 of his 22 points in the second half in the Nittany Lions' 63-61 win over Southern Cal in Sunday's fifth place game. He finished the three games with 83 points to set the tournament scoring mark, surpassing the 78 scored by St. Joseph's Carl Jones in 2011.

Penn State opened 4-1 for the third time in Chambers' four seasons.

After the Trojans (2-3) built a 49-43 lead with just under 10 minutes left, Newbill scored 10 of Penn State's next 13 points in their go-ahead run. His second 3-pointer put the Nittany Lions ahead to stay at 56-54.

Southern Cal was still within 62-60 on Jordan McLaughlin's foul shot with 1.3 seconds left. But Shep Garner made a foul shot with 0.7 seconds left to provide the final point.

POSTGAME NOTES

- The two wins at the 2014 Charleston Classic mark the first time Penn State has won at least two games at a neutral site tournament since the 2000 ECAC Holiday Classic at Madison Square Garden. The Nittany Lions knocked off Princeton, 65-52, Dec. 26 and Hofstra, 74-71, Dec. 27 before going on to the NCAA Sweet 16 that season.
- The Nittany Lions limited the Trojans to 27.3 percent from the field marking the second time this season Penn State has held a team to less than 30 percent from the field.
- PSU matched a season-high mark with seven team 3-pointers, marking the second-consecutive game the Nittany Lions have reached the mark.
- The Nittany Lions did not attempt a free-throw until the 7:57 mark of the second half. USC had a 22-0 advantage in free-throw attempts to that point and finished with a 27-10 margin.
- With 83 points across all three games of the Charleston Classic, D.J. Newbill now holds the scoring record for the most points in tournament history. The previous record was held by Saint Joseph's Carl Jones (2011) with 78 points.
- Newbill averaged 27.7 points, 6.0 rebounds, 2.3 assists and 2.3 steals over the last three games, while shooting 50 percent from 3-point range, 47 percent from the field and 85 percent from the free-throw line.
- Shep Garner registered 12 points in the first half, shooting 4-5 from both the field and 3-point range. He concluded the night ranked second on the team in scoring with 13 points.

Game 6: Penn State 78, Akron 72

Nov. 25, 2014 @ Bryce Jordan Center, University Park, Pa.

Ak	ron 72 • 3-2														
			Total	3-Ptr			oour								
55	Player		FG-FGA	FG-FGA	FT-FTA	Off	Def	Tot	PF	TP	Α	то	Blk	Stl	Min
02	CHEATHAM, Jr., Kwan	f	4-9	1-3	0-0	0	3	3	3	9	0	2	2	0	27
21	McADAMS, Reggie	f	3-7	3-6	0-0	0	1	1	2	9	0	0	2	0	19
34	FORSYTHE, Pat	с	4-9	0-0	4-4	2	7	9	3	12	2	2	2	0	33
03	EVANS, Nyles	g	2-7	1-4	0-0	0	1	1	1	5	1	0	0	1	18
14	ROBOTHAM, Noah	a	6-15	2-5	4-4	1	0	1	3	18	1	1	0	0	35
04	IBITAYO, Deji		4-7	1-2	8-9	2	4	6	3	17	0	1	0	1	22
05	GLADDEN, B.J.		0-2	0-0	0-0	2	1	3	2	0	0	0	0	1	7
15	KRETZER, Jake		0-2	0-2	0-0	1	3	4	3	0	3	1	0	2	25
23	JOHNSON, Isaiah		1-3	0-0	0-0	0	0	0	1	2	0	1	0	0	7
55	JACKSON, Antino		0-1	0-1	0-0	0	1	1	0	0	0	1	0	0	7
	Team					3	1	4				1			
_	Totals		24-62	8-23	16-17	11	22	33	21	72	7	10	6	5	200
3FG FT	5 % 1st Half: 17-29 58.6% 5 % 1st Half: 5-12 41.7% 7 % 1st Half: 6-7 85.7% nn State 78 ● 5-1	2n		-33 21.2 -11 27.3)-10 100	3% Gar	ne: 2 ne: 1 ne: 1	8-23	34	.7% .8% .1%						Deadba ebouni 1,1
Pe	nn State 78 • 5-1		Total	3-Ptr		0-1	2011								
					I										
55	Player				FT-FTA					TP			Blk		
05	Jack, Donovon	f	1-1	0-0	2-2	0	1	1	3	4	0	0	1	1	12
10	Taylor, Brandon	f	5-13	4-11	0-0	2	5	7	2	14	3	2	3	0	32
43	Travis, Ross	f	3-7	0-0	0-0	3	6	9	1	6	1	1	1	0	33
02	Newbill, D.J.	9	8-12	1-3	12-15	0	5	5		29	5	3	0	1	39
33	Garner, Shep	9	2-11	1-4	0-0	2	1	3	1	5	3			2	23
01	Johnson, John		3-5	0-0	2-4			2	0	8		0	0	0	22
13	Thorpe, Geno		3-3	1-1	3-5	0	2	6	2	10	1	2	0	0	21
32	Dickerson, Jordan		1-4	0-0	0-0	2	4		0	2	0	1	4	0	16
44	Moore, Julian		0-1	0-0	0-0	2	1	1	U	0	U	1	0	U	2
	Team Totals		26-57	7-19	19-26	12	27	39	15	78	13	12	9	4	200
3FG FT	5 % 1st Half: 12-35 34.3% 5 % 1st Half: 4-11 36.4% 7 % 1st Half: 4-5 80.0%	2ni 2ni	d half: 14 d half: 3 d half: 15	1-22 63.6 3-8 37.5 5-21 71.4	5% Gar 5% Gar	ne: 2 ne: 1 ne: 1	26-57 7-19	7 45 36	.6%	101	15	12	5		Deadba Debouni 3
Tech Atte	cials: Brian Dorsey, Chris Be nnical fouls: Akron-JOHNSON ndance: 6703	I, Isai	iah. Penn	State-Tho	rpe, Gen										
Sco Akn	ere by periods	1st 45		otal 72			Poin	ts	In Paint	Of T/0	5 0	2nd Chanc		eak	Bench
	n State	32		78			AKR	ON	22	14		11		5	19
ren	n State	32	40 1	/0			PSU		30	7		6	1	5	20
Last	FG - AKRON 2nd-00:17, PSU 2n est lead - AKRON by 14 1st-06: DN led for 26:54. PSU led for 09	30, PS	:02. 5U by 8 2n:	d-03:08.	8:30.		. 30		S	core ti ad ch		- 3 tim	es.	-	20

UNIVERSITY PARK, Pa. (AP) -- Patrick Chambers made it clear to his Penn State players that their first 20 minutes of play against Akron Tuesday night were not acceptable.

His players made it clear in the second half that they heard him. D.J. Newbill scored 29 points, Penn State outscored Akron by 19 points in the second half and the Nittany Lions defeated the Zips 78-72.

Brandon Taylor was 4 of 11 from 3-point range and added 14 for the Lions, who trailed 45-32 at the half. Geno Thorpe scored 10 points. Penn State (5-1) opened the second half by holding Akron (3-2) scoreless for 6:19 and built a 47-45 lead off a 15-0 run.

Deji Ibitayo scored 17 points and Noah Robotham 16 for the Zips, but Akron's second-half shooting woes opened the door for the Nittany Lions.

The Zips, who shot 58.6 percent from the field in the first half, went 6 of 29 in the second (21.2 percent). Penn State was 14 of 22 and shot 45.6 percent overall.

The Lions also got four blocked shots from Jordan Dickerson and three more from Taylor as Penn State increased its pressure on Akron around the rim.

- Penn State trailed 45-32 at the half, but came out of the break scoring 16 unanswered points and took a 48-45 lead with 13:55 left in regulation.
- The game featured three ties and three lead changes with Penn State taking the lead for good with 8:56 to play (56-54).
- After allowing Akron to shoot 17-of-29 (58.6 percent) in the first half, the Nittany Lions held the Zips to 7-of-33 (21.2 percent) shooting in the second half.
- The Nittany Lions have battled back from deficits of 14 (Akron), 6 (Southern California) and 13 (Cornell) in its three-game winning streak.
- Penn State had a 46-27 advantage in the second half. The Lions are outscoring opponents 236-191 (+45) in the second frame through six games this season, opposed to being outscored 198-194 (-4) in the first period.
- Penn State improved to 5-2 all-time against Akron and 3-0 in games played at home.
- With a game-high 29 points, D.J. Newbill moved into 17th place on Penn State's career scoring list with 1,255 points.
- Newbill posted his fourth-consecutive 20-plus scoring outing and 24th of his career.
- Brandon Taylor had 14 pts, third double-figure scoring game of season.
- Four of Taylor's five field goals were from 3-point range.
- With nine rebounds, Travis moved into 13th place on Penn State's alltime rebounding list with 650 for his career.
- Dickerson posted a career-high tying six rebounds ... He also totaled a season-high four blocks, one off his career high.

Game 7: Penn State 88, Bucknell 80 Nov. 28, 2014 @ Sojka Pavilion (Lewisburg, Pa.)

Penn State 88 • 6-1

Player Jack, Donovon Taylor, Brandon Travis, Ross	f	Total FG-FGA	3-Ptr FG-FGA	FT-FTA		boun		PF	TP					
5 Jack, Donovon 0 Taylor, Brandon	f											Blk	Stl	Min
 Taylor, Brandon 		2-4	0-1	1-2	2	1	3	5	5	0	0	0	1	19
	f	5-11	1-3	1-2	4	4	8	3	12	1	2	3	2	34
	f	6-7	2-3	0-0	0	5	5	4	14	0	3	0	2	27
2 Newbill, D.J.		9-17	1-2	9-12	1	5	6	1	28	2	3	0	1	36
3 Garner, Shep	9	3-4	2-3	0-0	0	1	1	2	20	2	1	0	0	22
1 Johnson, John	9	1-3	1-2	4-4	0	2	2	1	7	1	0	0	1	22
3 Thorpe, Geno		3-7	1-2	5-6	2	2	4	3	12	0	1	0	0	30
2 Dickerson, Jordan		0-0	0-0	0-0	0	2	2	3	0	0	2	1	0	50
4 Moore, Julian		1-1	0-0	0-0	0	ő	ó	1	2	0	1	ô	1	- 1
Team			00	00	0	1	1	-	~		-	0	-	- í
Totals	-	30-54	8-15	20-26	9	23	32	23	88	6	13	4	6	200
FG % 1st Half: 6-7 85.7%	2nd	half: 15 half: 2 half: 17	-8 25.0	9% Gan	ne: 3 ne: 1 ne: 2	8-15	53	.6% .3% .9%						Deadb ebour 2
Juckneil 60 • 2-5		Total	3-Ptr		Rok	oun	de							
# Plaver				FT-FTA				PF	тр	А	то	Blk	C+1	Mir
 Hoffman, Dom 	f	2-6	0-0	1-2	1	4	5	2	5	3	3	2	<u>5u</u>	2
 Foulland, Nana 	c	5-7	0-0	4-8	1	1	2	2	14	0	0	2	1	26
s Azzinaro, John	a	6-11	4-7	2-2	0	2	2	3	18	2	2	2	0	34
4 Hass, Chris	q	5-11	3-4	1-1	0	1	1	4	14	2	2	0	2	20
2 Frazier, Rvan	9	2-2	1-1	4-4	0	0	Ó	4	9	2	3	0	0	17
o MacLeay, D.J.	9	1-3	0-0	0-0	0	2	2	2	2	1	0	0	0	1
2 Brown, Stephen		0-0	0-0	0-0	õ	0	õ	2	õ	Ô	0	0	0	-
3 Kaspar, Steven		0-2	0-0	0-1	1	0	1	1	ő	2	1	0	1	14
2 Show, J.C.		3-5	2-4	2-2	Ô	1	1	1	10	3	ź	ŏ	ô	24
2 Starkey, Corv		1-4	0-0	4-4	2	6	8	3	6	1	1	0	0	16
4 Oberfeld, Ben		1-2	0-0	0-0	0	1	1	0	2	Ô	Ô	0	õ	6
Team					2	1	3		~				Ŭ	
Totals	-	26-53	10-16	18-24	7	19	26	24	80	16	14	4	4	200
FG % 1st Half: 5-8 62.5% FT % 1st Half: 4-7 57.1%	2nd 2nd	half: 14	-8 62.5 -17 82.4	% Gan	ne: 2 ne: 1 ne: 1	0-16	62	.5%						Deadb ebour 3
fficials: Bill McCarthy, Jeff Janosik echnical fouls: Penn State-None. I ttendance: 4257 th largest crowd in Sojka Pavilion	Buc his	knell-Non tory	e.											
icore by periods 1s			otal			Point	-	In Paint	Of T/0		2nd hanc		st	Benc
enn State 3			88			PSU		30	15		11	÷ .	2	21
lucknell 3.	3	47 8	30			BUCH	KNE	24	17		5	ē		20
ast FG - PSU 2nd-01:25, BUCKNELL 2 argest lead - PSU by 12 1st-06:18, BU	JCK			. 00.38					ore tie					

Lewisburg, Pa. (AP) - D.J. Newbill had 28 points and Penn State pulled away late for an 88-80 victory over Bucknell on Friday. The Nittany Lions (6-1) never trailed but never led by more than 12.

Bucknell (2-5) tied the game once, at 66-all, with 6:19 to play. Penn State answered with a 12-4 run and held steady from there with Newbill scoring six of the Nittany Lions' last 10 points to secure the win.

Ross Travis added 14 points, and Brandon Taylor and Geno Thorpe had 12 apiece. Penn State was 8 of 15 from 3-point range and 30 of 54 from the field.

The Bison used a 16-6 run to pull even late in the second half, but Chris Hass and John Azzinaro turned the ball over on consecutive possessions to halt the momentum.

Haas cut the deficit to 83-78 on a 3-poiner with 1:07 left and the Bison would get no closer. Penn State led 39-33 at halftime, and Newbill scored 21 of his 28 in the second half. Taylor's 3-pointer with 6:18 left in the first half gave Penn State its largest lead at 31-19. The Bison answered with nine straight points.

POSTGAME NOTES

- With the 88-80 win on the road at Bucknell, Penn State improves to 6-1on the year, marking the second consecutive year PSU has opened the year with a 6-1 mark under head coach Patrick Chambers.
- The Nittany Lions are 3-1 away from the Bryce Jordan Center and 1-0 after their first true road game. The team has won their first true away game in each of the last two seasons.
- · The win also extends the current Nittany Lion winning streak to four straight, marking the third consecutive season PSU has put together a four-game winning streak.
- The Nittany Lions went 30-54 from the field for a season-high 56 percent mark in the win. Penn State also made 20 of 26 attempts from the free throw line for a season-high 77 percent from the charity stripe.
- In the first half alone, Penn State shot 86 percent from the 3-point line, nailing six three's, while also shooting 54 percent from the field in the opening half.
- Penn State made eight 3-pointers for a season-high mark during requlation games. Eight treys also marks the fourth-consecutive game the Nittany Lions have netted at least seven 3's. Penn State finished the night 8-15 (53%) from 3-point range marking the first time PSU has shot 50 percent from three since 2/27/13 against Michigan (10-20, 50%).
- · Ross Travis set a season-high in scoring with 14 points, finishing the evening 6-7 from the field. He reached the mark early in the first half with 12 points, shooting 5-5 from the field and 2-2 from three-point range heading into the intermission.
- D.J. Newbill had a game-high 28 points for his fifth-consecutive 20-plus scoring outing and 25th of his career.
- With 1,283 career points, Newbill moves up to No. 16 on the Penn State all-time scoring list, passing Dan Earl (1993-99). He needs just five more points to match Calvin Booth (1995-1999) for No. 15th all-time.

BOX SCORES

Game 8: Penn State 61, Virginia Tech 58 Dec. 3, 2014 @ Bryce Jordan Center (University Park, Pa.)

VIL	ginia Tech 58 • 4-3													
		Total	3-Ptr			oun	ds .							
s s	Player	FG-FGA	FG-FGA	FT-FTA	Off	Def	Tot	PF	TP	Α	то	Blk	Stl	Min
00	Shane Henry f	2-5	0-0	0-0	1	2	3	1	4	0	0	0	1	8
13	Ahmed Hill f	2-8	1-3	1-2	1	8	9	4	6	2	2	0	0	34
01	Malik Muller	0-5	0-1	0-0	0	2	2	3	0	2	0	0	1	16
10	Justin Bibbs g	5-12	3-5	3-5	1	4	5	5	16	1	0	0	2	37
11	Devin Wilson g	1-6	0-1	0-0	2	2	4	2	2	3	3	0	3	28
02	Joey van Zegeren	9-14	0-0	0-7	4	6	10	5	18	0	2	0	1	22
03	Adam Smith	2-8	0-4	0-0	0	0	0	2	4	1	0	0	0	30
21	Satchel Pierce	1-3	0-0	0-0	0	1	1	2	2	0	1	1	0	8
23	Jalen Hudson	3-4	0-0	0-0	0	0	0	0	6	2	0	0	0	15
25	Will Johnston	0-0	0-0	0-0	0	0	o	1	0	0	0	0	0	2
	Team				3	1	4						-	
	Totals	25-65	4-14	4-14	12	26	38	25	58	11	8	1	8	200
		d half: 12 d half: 3	2-30 40.0		ne: 2			.5% 6%						Deadb
		d half: 4	-6 66.7	7% Gar	ne: <	4-14	28	.6%						5,2
	nn State 61 • 7-1	Total	3-Ptr			oun								
8.8	Player		FG-FGA					PF	TP	A		Blk		
10	Taylor, Brandon f	2-7	1-3	2-3	1	6	7	3	7	0	2	2	1	25
43	Travis, Ross f	2-6	1-4	1-5	6	4	10	3	6	0	3	0	0	27
32	Dickerson, Jordan d	1-1	0-0	0-2	2	6	8	2	2	0	2	1	0	16
02	Newbill, D.J. 9	6-14	1-4	5-9	1	3	4	1	18	1	2	0	1	37
33	Garner, Shep 9	4-10	1-6	4-4	1	1	2	1	13	2	3	0	1	25
00	Banks, Payton	0-2	0-2	0-1	1	4	5	1	0	0	0	0	0	12
01	Johnson, John	2-4	0-1	1-2	0	1	1	2	5	1	1	0	0	23
05	Jack, Donovon	2-5	0-2	0-0	1	6	7	4	4	0	1	0	0	16
13	Thorpe, Geno	1-5	0-2	4-4	1	1	2	1	6	0	3	0	1	17
44	Moore, Julian	0-0	0-0	0-0	0	1	1	0	0	0	0	1	0	2
	Team				0	0	0						_	
	Totals	20-54	4-24	17-30	14	33	47	18	61	4	17	4	4	200
3FG	% 1st Half: 3-12 25.0% 2n		-29 37.9 -12 8.3 -17 47.1	3% Gar	ne: 2 ne: 4 ne: 1	4-24	16	.0% .7% .7%						Deadba leboun 5
Tech	tials: D.J. Carstensen, Pat Driscol mical fouls: Virginia Tech-None. I ndance: 7326													
	re by periods 1st	2nd T	otal					In	0		2nd		ast	
Sco			58			Point	s	Paint	T/	0 0	hand 15		eak 9	Bench 30
	inia Tech 27	31 !												
Virg			51			VT		40	15					
Virg Pen	inia Tech 27 n State 30					VT PSU		30	8		16		9	30 15
Virg Peni Last	inia Tech 27	31	51					30 S		ied -	16 3 tim	es.	õ	

UNIVERSITY PARK, Pa. (AP) - Patrick Chambers was eager to point out that Penn State's defense played a huge role in the Nittany Lions' 61-58 ACC-Big Ten Challenge victory over Virginia Tech Wednesday night. D.J. Newbill scored 18 points and Shep Garner added 13 for Penn State (7-1), but the Lions crafted a 47-38 edge in rebounding. They were led by 10 from Ross Travis, eight from Jordan Dickerson and seven each from Brandon Taylor and Donovon Jack.

Penn State limited the Hokies (4-3) to 38.5 percent shooting from the field and 28.6 from 3-point range during the back-andforth game in which a 16-2 second-half run turned momentum in Penn State's favor. It was the fourth one-possession game Penn State has played this season.

Joey van Zegeren scored 18 points for the Hokies and Justin Bibbs added 16. But Tech hit only 4 of 14 free throws and 4 of 14 3-pointers. The Hokies (4-3) led by as many as eight points early in the second half but Penn State's Newbill scored 13 second-half points after a 1-of-5 first-half shooting performance.

POSTGAME NOTES

- The Penn State victory extends the Nittany Lions winning streak to five in a row, putting PSU out to its best start (7-1) under head coach Patrick Chambers and for the program since the 2008-09 campaign.
- · Eight different Nittany Lions contributed at least two points in the win, led by D.J. Newbill and Shep Garner, who each recorded double figure scorina.
- · Powered by a 16-2 run in the second half, Penn State came from behind by as many eight, marking the fourth time this season the Nittany Lions have come back from down by more than six to win (14 vs. Akron, 6 vs. USC and 13 vs. Cornell).
- Penn State trailed by as many as seven in the first half (17-10, 10:38), before closing out the opening frame with nine unanswered points to enter the intermission with a three-point lead, 30-27.
- Penn State out-rebounded Virginia Tech 47-38, posting a season-high mark on the boards and the most since Dec. 7, 2013 vs. Marshall.
- · Penn State wore its throwback uniform for the second time this season, improving to 2-0. The pink and black jerseys honor the original schools colors of the University, which were established in 1887.
- · Penn State moves to 6-8 in its 14th Challenge appearance, winning its first since 2011.
- With 1,301 career points, Newbill moves into the No. 15 spot on the Penn State all-time scoring list. He needs nine more points to match John Amaechi (1,310; 1993-95) for No. 14 and for the record among players to spend just three years of action at Penn State.

Game 9: Penn State 73, Marshall 69

Dec. 6, 2014 @ Henderson Center (Huntington, W. Va.)

Per	nn State 73 • 8-1													
		Total	3-Ptr			ooun								
**	Player		FG-FGA						TP			Blk		
10	Taylor, Brandon f	7-16	3-9	0-1	0	4	4	3	17	1	4	0	2	33
43	Travis, Ross f	1-4	0-1	1-2	1	8	9	5	3	0	0	0	0	23
32	Dickerson, Jordan c	0-1	0-1	1-2	1	1	2	4	1	0	0	0	0	17
02	Newbill, D.J. g	5-11	0-3	7-9	3	4	7	4	17	4	4	0	3	36
33	Garner, Shep g	0-2	0-2	3-4	1	5	6	2	3	4	1	0	0	26
00	Banks, Payton	1-1	1-1	0-0	0	0	0	1	3	0	1	0	0	4
01	Johnson, John	4-7	2-3	7-12	2	3	5	0	17	0	2	0	1	22
05	Jack, Donovon	2-6	0-0	2-2	2	2	4	3	6	2	0	1	1	17
13	Thorpe, Geno	2-6	0-0	0-0	0	3	3	2	4	2	1	0	0	17
44	Moore, Julian	1-1	0-0	0-0	0	2	2	2	2	0	0	0	0	5
_	Team				1	3	4				1			
	Totals	23-55	6-20	21-32	11	35	46	26	73	13	14	1	7	200
3FG FT	% 1st Half: 5-12 41.7% 2n	d half: 19	-8 12. -30 63.	% Gar	ne: ne: ne:	6-20 21-32	30 65	.8% .0% .6%						Deadball lebound 6
		Total	3-Ptr			ooun								
	Player	FG-FGA	FG-FGA	FT-FTA	Off	Def	Tot	PF	TP	A	то	Blk	Stl	Min
05	SANE, Cheikh f	0-3	0-1	1-3	1	2	3	2	1	0	1	0	0	19
25	TAYLOR, Ryan f	3-9	0-2	4-7	1	6	7	4	10	1	5	0	0	28
21	NIKOLIĆ, Aleksa g	4-11	1-4	1-2	0	3	3	4	10	2	2	0	0	29
23	EDMONDS, Justin g	1-4	1-3	3-5	1	1	2	5	6	1	1	0	0	15
35	LOOP, Austin g	2-5	1-4	0-0	0	1	1	4	5	1	0	1	0	23
03	JOHNSON, Jay	5-11	2-7	7-10	1	1	2	4	19	0	1	1	0	29
15	BOYKINS, Devince	0-1	0-1	2-4	2	0	2	1	2	1	0	0	2	13
31	KAMBOLA, JP	2-5	0-1	0-0	2	6	8	1	4	1	0	2	0	22
32	MANNING, Tamron	5-8	2-2	0-1	0	3	3	2	12	2	1	0	2	22
_	Team				1	3	4						_	
	Totals	22-57	7-25	18-32	9	26	35	27	69	9	11	4	4	200
3FG	% 1st Half: 4-15 26.7% 2n	d half: 15 d half: 3 d half: 13	-10 30.0	1% Gar	ne: ne: ne:	7-25	28	.6% .0% .3%						Deadbal lebound 5
Tech Atter MAR	ials: Paul Janssen, Bert Smith, S inical fouls: Penn State-Dickerson indance: 5158 : #23 Edmonds fouled out with 3 : #43 Travis fouled out with 17.7	n, Jordan. 18.4 secon	Marshall-	the 2nd.	Ryan.									
Sco	re by periods 1st	2nd T	otal					In	0		2nd		ist	
Peni	n State 31		73			Point	ts	Paint 28	T/		hanc		eak 6	Bench
Mar	shall 24	45 (59			MAR		28 24	1		12 5		б 4	32 37
Large	FG - PSU 2nd-00:49, MAR 2nd-00:0 ist lead - PSU by 13 2nd-17:17, MAP	by 6 1st-1	6:19.							ied - nange		es. times		

HUNTINGTON, W. Va. (AP) - D.J. Newbill, John Johnson and Brandon Taylor each scored 17 points, leading Penn State to a 73-69 win over Marshall on Saturday night. Penn State (8-1) is off to its best start since going 9-1 in the 2000-01 season. Newbill added seven rebounds with four assists and Ross Travis grabbed nine boards.

The Nittany Lions opened the second half with a quick 6-0 run, pushing their lead to 13 after Newbill's three-point play and a split pair of free throws from Jordan Dickerson. Marshall stormed back to pull within one after Jay Johnson's free throws with 1:12 left. Donovan Jack followed with a putback and hit two free throws after Johnson's missed 3-pointer to withstand the rally.

Johnson led Marshall with 19 points. Tamron Manning scored 12 while Ryan Taylor and Aleksa Nikolic had 10 points apiece.

- The Nittany Lions improved to 8-1 on the season with the win over Marshall, securing the program's best start since the 2000-01 Sweet 16 season.
- · Penn State has now won six-consecutive games, its longest streak since the 2007-08 campaign. The six-game streak is the longest active winning stretch among all 14 Big Ten teams.
- Penn State has won two true road games in 2014-15 and is 4-1 in games played away from the Bryce Jordan Center.
- The Lions have played in four games decided by five points or fewer so far this season, winning all of them.
- The Lions are 6-0 when leading at the half and with 5:00 remaining on the clock this season.
- D.J. Newbill, Brandon Taylor and John Johnson all tallied 17 points in the win. It is the fourth time this season three players have scored in double-figures.
- Payton Banks hit his first FG of his Penn State career, a 3-pointer at the 6:37 mark of the first half to give the Lions a 19-17 lead. The team would not trail again.
- Marshall's last lead of the game was at 7:52 of the first half (17-16).
- The Penn State bench produced a season-high 32 points, led by Johnson's 17. All 10 players to see action for PSU tallied at least one point.
- With 17 points, D.J. Newbill now has 1,318 career points at Penn State, taking over the point-scoring record for players to spend just three years in the Blue and White, as well as the No. 14 spot all-time from John Amaechi (1,310; 1993-95). Newbill needs 11 to move into 13th-place with Ed Fogell (1,329; 1986-90).
- · Newbill has led, or shared the team lead in points in all nine games this season.

Game 10: Penn State 64, Duguesne 62

Dec. 10, 2014 @ Bryce Jordan Center (University Park, Pa.)

Du	quesne 62 • 3-3														
	-		Total	3-Ptr			oun								
22	Player		FG-FGA	FG-FGA	FT-FTA	Off	Def	Tot	PF	TP	Α	то	Blk	Stl	Mir
05	POWELL, TySean	f	4-7	0-0	3-6	3	1	4	4	11	0	0	0	0	22
33	GILL, L.G.	f	1-4	0-2	0-0	1	2	3	5	2	0	4	0	0	30
01	COLTER, Derrick	q	2-5	1-1	0-0	0	0	0	2	5	4	1	0	0	28
22	MASON, Micah	g	2-9	1-7	0-0	1	4	5	2	5	0	2	0	0	28
23	JONES, Jeremiah	g	2-6	1-2	1-2	1	5	6	2	6	2	0	0	2	2:
02	JAMES, Eric		1-3	0-1	1-2	0	2	2	1	3	0	1	0	2	15
03	McKOY, Dominique		0-1	0-0	1-2	Ő	1	11	2	1	1	1	õ	0	10
35	STEVENS, Jordan		7-17	1-6	3-4	0	1	1	0	18	3	1	0	1	26
54	LEWIS, Darius		4-4	0-0	1-3	3	5	8	4	9	0	0	õ	0	14
55	ROBINSON, Jordan		0-1	0-0	2-2	2	1	3	3	2	0	1	1	0	1
	Team		01	00	~ ~	2	3	5	2	~	0	-	-	0	
	Totals		23-57	4-19	12-21	13	25		25	62	10	11	1	5	200
	Totals		125 57	1 1 2 2		1.5		201		021	10		-	5	1 200
	[™] 1st Half: 5-12 41.79 nn State 64 • 9-1	216		-9 77.8	ne Gai	ne: 1			± /0						
			Total	3-Ptr			oun								
55	Player			FG-FGA					PF	TP			Blk		
10	Taylor, Brandon	f	0-5	0-2	0-0	0	1	1	3	0	1	2	0	2	17
43	Travis, Ross	f	0-1	0-0	0-0	1	5	6	1	0	0	0	1	0	2!
32	Dickerson, Jordan	с	2-3	0-0	1-2	0	3	3	3	5	0	1	2	0	19
02	Newbill, D.J.	9	5-17	1-6	0-0	2	3	5	2	11	2	3	0	0	38
33	Garner, Shep	9	5-10	3-8	0-0	0	4	4	0	13	4	0	1	0	31
00	Banks, Payton		0-2	0-1	2-2	1	2	3	0	2	0	1	1	2	
01	Johnson, John		1-2	0-0	0-1	0	0	0	1	2	0	2	0	0	12
05	Jack, Donovon		3-4	0-0	5-6	2	1	3	3	11	1	1	0	1	12
13	Thorpe, Geno		4-9	0-2	11-14	4	0	4	4	19	0	1	0	1	28
44	Moore, Julian		0-0	0-0	1-3	0	2	2	3	1	0	0	0	0	
	Team					1	1	2							
	Totals		20-53	4-19	20-28	11	22	33	20	64	8	11	5	6	200
3FG	6 % 1st Half: 11-27 40.79 6 % 1st Half: 2-9 22.29 7 % 1st Half: 5-10 50.09	6 2nd	1 half: 2	-26 34.6 -10 20.0 5-18 83.3	0% Gar	ne: 2 ne: 4 ne: 2	1-19	21.	1%						Deadt tebou 5,2
Tech Atte	tials: Terry Wymer, Rob Rile nnical fouls: Duquesne-None ndance: 6565	. Pen	n State-N	one.											
	re by periods			otal			Point	-	In Paint	Of T/I		2nd	Fa e Bri	st	Benc
Duq	uesne	28		52			DUO	2	30	15		.nanc 9		вак В	33
	n State	29	35 (54			PSU		26	12		11		4	35
Pen	ii State														

UNIVERSITY PARK, Pa. (AP) - Penn State has gotten off to its best start in more than a decade because it's been able to finish.

The Nittany Lions took the lead late in the first half and never trailed in the second en route to a 64-62 victory over Duquesne Wednesday night. Their seventh straight victory is the longest streak since 2007-08 and is the longest active streak among Big Ten teams.

Geno Thorpe scored a career-high 19 points, freshman Shep Garner added 13 and Penn State upped its record to 9-1, its best start since the Lions' 2000-01 Sweet 16 season.

The Dukes (3-3), who were led by 18 points from Jordan Stevens and 11 from TySean Powell, took a potential game-winning shot at the final buzzer, but Micah Mason's 3-pointer fell short.

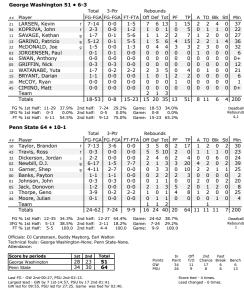
D.J. Newbill and Donovon Jack each added 11 for Penn State. and Jack made good on four free throws in the final two minutes.

Penn State, after a 5-of-10 first-half performance at the free throw line, sank 15 of 18 in the final 20 minutes. Penn State led by 10 early in the second half but Powell and Stevens teamed up for an 8-2 Duguesne run to close to 46-42, and Duguesne got to within 52-51 when Darius Lewis made good on a three-point play. POSTGAME NOTES

- Penn State matches its best start, 9-1, since the 2000-01 team also started 9-1. That team finished 21-12 and made an appearance in the NCAA Tournament Sweet Sixteen
- · Penn State has now won seven straight games, its most since winning seven in a row in 2007-08 and the longest active streak among Big Ten teams.
- The Lions have had five games decided by five or fewer points and four by just one possession. They have won all of them this season and have been victorious in each of their last seven games decided by three or fewer points, dating back to last season.
- The Nittany Lions held Duquesne to just 4-of-19 from beyond the arc (21.1 percent). The Dukes came into the game shooting 45.8 percent collectively from 3-point range.
- The 35 bench points for Penn State are the most since posting 44 vs. Central Connecticut State on Nov. 22, 2010.
- The Nittany Lions, who led by just one (29-28) at the midpoint, started the second half on an 11-2 run to take a 40-30 lead at the 15:59 mark in the second half.
- Penn State improved to 27-19 all-time against Duquesne.
- Geno Thorpe scored 19 points, a career high. His previous best was 14 against Charlotte on Nov. 20, 2014.
- Shep Garner had 13 points in the game and has now scored in double figures seven times in 10 games this season.
- · Garner posted four assists, tying his personal best, which he also did at Marshall (Dec. 6, 2014).

BOX SCORES

Game 11: Penn State 64, Geo. Wash. 51 Dec. 14, 2014 @ Bryce Jordan Center (University Park, Pa.)



UNIVERSITY PARK, Pa. (AP) - A solid defensive effort enabled Penn State to inch closer to its coach's season-long goal of playing a complete, 40-minute game on Sunday. DJ. Newbill scored 20 points, Brandon Taylor added 17, and Penn State defeated GW 64-51 for its eighth straight win. The Nittany Lions (10-1), who also got 10 points from Shep Garner, shot 38.7 percent (18 of 53) from the field and were 9 of 9 from the free throw line. But six blocks from Jordan Dickerson - out of 11 total blocks - and 10 rebounds from Ross Travis helped shut down a Colonials team that averaged nearly 74 points per game.

George Washington (6-3), which was led by 15 points each from Kevin Larsen and Patricio Garino, consistently shot from under the basket but made good on only 18 of 53 shots for 34 percent. The Colonials failed to score on eight 3-point shots and were just 15 of 23 from the free throw line.

Penn State's start is its best since the 1995-96 team jumped to a 13-0 record and ultimately advanced to the NCAA Tournament. The Nittany Lions outrebounded GW 40-35. Its 16 offensive rebounds, many of which came late in the second half, enabled Penn State to kick the ball out to the backcourt and kill time while holding leads that ranged from 10 to 15 points down the stretch.

POSTGAME NOTES

- · Penn State extends its winning streak to eight in a row with the win against George Washington to move to 10-1 on the year, marking the best start for the Nittany Lions since the 1995-96 season. The streak also is the longest for the Nittany Lions since the 1995-96 season (13).
- · Having posted wins in its last eight non-conference games, Penn State's 10 non-conference wins are also the most for PSU since the 2008-09 season (11).
- PSU's eight-game winning stretch is the longest among all 14 Big Ten teams.
- The Nittany Lions registered a season-high mark with 11 blocks in the win, marking the most for PSU since posting 13 against Duguesne in 2013
- · Penn State grabbed a season-high 16 offensive rebounds, posting a 40-35 advantage against GW on the glass.
- GW did not hit a 3-point field goal in the game, going 0-8 from behind the arc. The last time Penn State held an opponent without a trey was Feb. 5, 2013 vs. Purdue.
- · Penn State held the Colonials to 34 percent shooting on the game, its fourth opponent to shoot below 35 percent this season, and to a stifling 29 percent in the second half.
- · Improving to 20-11 all-time against the Colonials, Penn State has won eight of the last 10 games in the series, having claimed a win in the first meeting between the two teams since 1991.
- The Nittany Lions also improve to 6-0 at home, having won its last 11 non-conference games in the Bryce Jordan Center.

Game 12: Penn State 73, Drexel 68 Dec. 20, 2014 @ PPL Center (Allentown, Pa.)

Dre	exel 68 • 2-8														
			Total	3-Ptr			bour								
**	Player		FG-FGA	FG-FGA	FT-FTA	Off	Def	Tot	PF	TP	A	TO	Blk	Stl	Mi
15	Bah, Mohamed f		5-8	0-0	0-0	4	4	8	1	10	0	3	0	1	3
24	Williams, Rodney f		0-4	0-0	1-2	3	5	8	4	1	0	2	1	0	1
11	Allen, Tavon	l	5-10	3-4	2-2	0	0	0	4	15	1	2	0	1	2
13	London, Rashann		3-7	0-2	0-0	0	5	5	2	6	2	2	0	1	2
14	Lee, Damion		3-15	2-12	5-6	1	4	5	4	13	3	1	0	1	3
01	Wilson, Freddie	1	1-4	1-3	1-2	0	1	1	0	4	2	0	0	1	2
02	Mojica, Sammy	1	5-10	2-5	2-5	1	2	3	5	14	1	0	0	1	2
55	Myles, Tyshawn	1	2-2	0-0	1-2	1	2	3	5	5	0	0	0	0	1
	Team	1				1	0	1							
	Totals		24-60	8-26	12-19	11	23	34	25	68	9	10	1	6	20
EC	% 1st Half: 10-26 38.5% 2r		half: 14	-34 41.2	. Car	ne: 7			0%)ead
				-14 35.7		ne:			8%						ehou
				-11 63.6		ne: 1									3
Pe	nn State 73 • 11-1														
			Total	3-Ptr			boun	ds							
	Player		FG-FGA	FG-FGA	FT-FTA	Off	Def	Tot	PF	TP	Α	то	Blk	Stl	M
10	Taylor, Brandon f		5-13	4-9	0-0	0	11	11	2	14	0	3	0	0	3
43	Travis, Ross f		2-6	0-1	1-2	0	4	4	2	5	0	0	0	2	1
32	Dickerson, Jordan		2-3	0-0	0-0	3	3	6	3	4	õ	Õ	2	0	1
02	Newbill, D.J.		5-7	1-1	9-12	0	2	2	0	20	4	1	0	1	3
33	Garner, Shep		2-5	1-2	3-4	0	4	4	2	8	3	1	0	1	2
00	Banks, Payton		2-2	1-1	2-3	0	0	0	1	7	0	0	0	0	1
01	Johnson, John	1	1-3	0-2	1-2	Ō	õ	õ	3	3	1	2	Õ	õ	1
05	Jack, Donovon	1	3-5	0-0	2-2	2	5	7	5	8	0	1	2	0	1
13	Thorpe, Geno	1	1-3	0-1	2-2	0	0	0	4	4	1	4	0	2	2
44	Moore, Julian	1	0-0	0-0	0-0	0	0	0	0	0	0	0	0	0	
	Team	1	00	00	00	ŏ	ő	ŏ	0	ľ	0	0	0		
-	Totals	1	23-47	7-17	20-27	5	29	34	22	73	9	12	4	6	20
		1									-				
			half: 10			ne: 2									Dead
				-4 0.0		ne: ne: 7	7-17		.2%					н	ebou 3
	70 ISCHAIL 3-4 73.0% 21	^{iu}	11dii. 17	-23 /3.5	170 Gai	ne. ,	10-23		.1.70						-
Offic	ials: Terry Wymer, Paul Szelc, Ge	ra	d Willian	ns											
	inical fouls: Drexel-Mojica, Samn	n	/. Penn S	tate-John:	son, John										
Atte	ndance: 4914														
C	re by periods 1st	т	2nd To	otal					In	0		2nd		ast	
Dre				58			Poin	ts	Paint	T/		hanc		eak	Ben
	n State 36	ł		73			DRE	XEL	24	1		10		4	23
ren	n state 30	1	3/ 1	13			PSU		30	1	5	4		4	22
ast	FG - DREXEL 2nd-00:01. PSU 2nd-0	2.	30						S	core t	ed -	0 tim	es.		
	est lead - DREXEL by 2 1st-19:08, P			d-07:23.						ad ch					
JRÉ	EL led for 01:50. PSU led for 37:18	. 1	Same was	s tied for 0	0:52.										

ALLENTOWN, Pa. (AP) - D.J. Newbill scored 20 points, Brandon Taylor had 14 and 11 rebounds and Penn State won its ninthstraight game 73-68 over Drexel on Saturday at the PPL Center.

The Nittany Lions (11-1) made 7 of 8 free throws in the final minute to hold off the Dragons (2-8), who lost their fourth straight. Tavon Allen had 15 points for Drexel with Sammy Mojica adding 14 off the bench, Damion Lee getting 13 and Mohamed Bah 10.

Penn State led 58-38 on a Newbill jumper with 7:23 left before Drexel made a final run. Allen hit the first of two straight 3-pointers at 6:58 and Freddie Wilson followed with a third to fuel a 15-0 run that cut it to 58-53 with 4:13 left.

Newbill hit two free throws, Donovon Jack had a tip-in and the Dragons never got closer until a 3 by Rashann London with 1 second left.

The Dragons got within 40-35 early in the second half before a Newbill layup and four free throws pushed Penn State ahead 46-35. That was the start of a 14-1 run that gave Penn State a 55-36 lead with nine minutes left.

Penn State finished 20 of 27 from the foul line to 12 of 19 for the Dragons, who shot 40 percent from the field while the Nittany Lions were at 49 percent. The rebounding battle was even but Drexel had an 11-5 advantage in offensive boards.

- The Nittany Lions improve to 11-1 on the season, continuing their best start since the 1995-96 season (13-0) and extending their winning streak to nine games.
- The 11 non-conference wins tie the program record set in the 2008-09 season (11-2).
- The nine-game win streak is the longest since the 13-0 start to the 1995-96 season and is the longest active streak among all Big Ten teams.
- · Penn State is the first Big Ten team to 11 wins and stands atop the standings with a 91.7 win percentage.
- As a team, Penn State shot 48.9 percent from the field, its second-highest showing this season (55.6 vs. Bucknell).
- Drexel attempted 47 field goals, a season low by a Penn State opponent.
- The Dragons' Damion Lee entered the game averaging 20.7 points per game, but was held to 13 points (4 in first half) on 33 percent shooting (3-15)
- Penn State has had six games decided by five or fewer points this season. It has won all of them after going 4-8 in similar games a year ago.
- The Nittany Lions improve to 5-0 all-time vs. Drexel with a win in the first meeting between the teams since 1992. It was the first neutral-site meeting in the series.
- · Brandon Taylor finished with 14 points and 11 rebounds for his first career double-double and the first for a PSU player this season. The 11 rebounds are a career high.



Game 13: Penn State 69, Dartmouth 49 Dec. 22, 2014 @ Bryce Jordan Center (University Park, Pa.)

Dartmouth 49 • 5-6 Player Boehm, Connor Golden, John Maldunas, Gabas Mitola, Alex Wright, Miles Carpenter, Tommy Smith, Cameron Ngwudo, Ike Johnson, Taylor Gill, Malik Crescenzi, Kevin Dickinson, Wesley Wolf, Alex Harrison, Cole Team Off Def Tot Playe Min 28 24 23 34 16 9 5 7 10 11 18 7 4-0 1-3 2-7 5-11 2-8 1-5 1-1 0-1 2-5 0-2 0-3 1-1 0-0 0-1 0-0 0-2 0-0 1-7 0-3 0-1 0-0 0-0 1-3 0-2 0-2 0-2 0-0 0-0 0-0 2 0 0 0 1 2 0 0 0 0 0 0 0 0 0 0 0 0 3 1 2 1 3 2 0 0 Team Totals 19-54 2-20 9-16 6 200
 FG %
 1st Half:
 7-24
 29.2%
 2nd half:
 12-30
 40.0%
 Game:
 19-54
 35.2%

 3FG %
 1st Half:
 0-9
 0.0%
 2nd half:
 2-11
 18.2%
 Game:
 2-20
 10.0%

 FF %
 1st Half:
 2-4
 50.0%
 2nd half:
 5-12
 58.3%
 Game:
 9-6
 56.3%
 Deadbal Rebound Penn State 69 • 12-1 Player Taylor, Brandon Travis, Ross Dickerson, Jordan Newbill, D.J. Garner, Shep Banks, Payton Johnson, John Foster, Devin Jack, Donovon Thorpe, Geno Montminy, Kevin Wisniewski, Alan Moore, Julian Min 29 21 13 30 17 9 22 9 21 21 1 1 6 3-11 3-4 1-1 7-12 1-3 0-1 2-5 0-0 3-6 3-5 0-1 0-0 0-0 0-0 1-5 0-1 0-0 2-5 1-3 0-1 2-3 0-0 0-0 1-1 0-0 0-0 0-0 0-0 854230033401 3-4 0-2 0-0 1-2 4-5 2-2 0-0 5-7 0-0 0-0 0-0 1 2 0 3 1 2 6 12 0 0 00000 1 0 2 0 1 0 0 0 0 1 0 0 0 Team Totals 23-49 7-19 16-24 5 200 FG % 1st Half: 15-26 57.7% 2nd half: 8-23 34.8% Game: 23-49 46.9% 3FG % 1st Half: 4-10 40.0% 2nd half: 3-9 33.3% Game: 16-24 66.7% FT % 1st Half: 7-7 100.0 2nd half: 9-17 52.9% Game: 16-24 66.7% Dea Officials: Lamont Simpson, Evon Burroughs, Courtney G Technical fouls: Dartmouth-None. Penn State-None. Attendance: 6127 Score by periods
 1st
 2nd
 Total

 16
 33
 49

 41
 28
 69
 Off 2nd Fast T/O Chance Break Bench 9 6 7 11 17 9 10 31 Points Paint DART 26 PSII 24 Last FG - DART 2nd-00:29, PSU 2nd-05:41. Largest lead - DART by 2 1st-15:48, PSU by 26 2nd-17:05. DART led for 00:24. PSU led for 34:51. Game was tied for 04:45.

UNIVERSITY PARK, Pa. (AP) - D.J. Newbill scored 17 points, Geno Thorpe added 12 and Penn State defeated Dartmouth 69-49 Monday for its 10th straight win and a school-record 12th non-conference victory.

John Johnson and Brandon Taylor each added 10 points for Penn State (12-1), which held Dartmouth to 19 of 54 from the field and 2 of 20 from 3-point range. The Nittany Lions shot 47 percent from the field and had a 38-30 edge in rebounding. Alex Mitola had 13 points and Gabas Maldunas had nine to lead Dartmouth (5-6).

Dartmouth opened the second half with more energy, outscoring the Lions 15-11 over the initial 7 1/2 minutes. But the Big Green struggled to stay consistent and remained cold from long range as well as at the foul line. Penn State led by 25 with 10:30 remaining but Maldunas was good on four free throws and Malik Gill lobbed a pass over the basket that Wesley Dickinson slammed through to close Dartmouth's deficit to 60-42. Newbill followed with a driving layup, got the ball from Ross Travis on a team and fed Travis for an easy slam and a 64-42 advantage.

POSTGAME NOTES

- The win against Dartmouth marked the 12th non-conference victory of the season, a program-best mark for Penn State.
- The Nittany Lions extended their winning streak to 10 in a row with a victory against the Big Green. The winning streak is the longest since the 1995-96 season when PSU opened the season 13-0. The 12-1 start also is the best mark since the 1995-96 campaign.
- The 10-game win streak is the longest among all 14 Big Ten teams. Penn State is the first conference team to reach 12 wins this season.
- Penn State limited Dartmouth to a season-low 16 first-half points marking the fewest amount of points allowed in the first half since Northwestern scored 15 on March 16, 2014. The 69-49 final score also marks the first time the Nittany Lions have recorded a 20-point margin of victory since defeating the Wildcats 59-32 in 2014.
- The Nittany Lion bench contributed 31 points in the win, led by double figure scoring from John Johnson (10) and Geno Thorpe (12). Having recorded more than 20 points in nine games this season, the Nittany Lion bench is averaging 22.0 ppg this season. Non-starters produced 15.1 ppg a year ago.
- Along with Johnson and Thorpe, D.J. Newbill and Brandon Taylor posted double figures with 17 and 10, respectively, marking the fifth time this season the Nittany Lions have had four record double digit scoring.
- Penn State improves to 7-0 in the Bryce Jordan Center, marking the most consecutive victories at home for the Nittany Lions since 2007-08, when PSU recorded eight in a row from Nov. 12 – Dec. 31, 2007. They have won each of their last 12 non-conference games in the BJC.
- A season-high tying 13 players saw action for the Nittany Lions with 10 of them tallying points. Thirteen players also took the court opening weekend vs. Fordham.

BOX SCORES Game 14: No. 4 Wisconsin 89, Penn State 72

Dec. 31, 2014 @ Kohl Center (Madison, Wis.)

	Player	1	Total	3-Ptr	FT-FTA		iound Def T		PF	TP	А	то		Stl	Min
				0-3	0-0					2	0				
10	Taylor, Brandon	f	1-7 2-5			2	0	2	1	2	0	1	0	0	29 29
43	Travis, Ross	f		0-0	0-0										
32	Dickerson, Jordan	c	1-2	0-0	0-0	1	2	3	4	2	0	0	0	0	16
02	Newbill, D.J.	9	11-18	2-3	5-8	0	2	2		29	1	3	0	2	38
33	Garner, Shep	q	5-8	1-2	0-0	0	0	0	5	11	2	1	0	0	26
00	Banks, Payton		0-0	0-0	0-0	0	0	0	0	0	0	0	0	0	4
01	Johnson, John		2-4	1-2	0-0	1	2	3	2	5	2	0	0	0	16
03	Foster, Devin		0-0	0-0	0-0	0	0	0	0	0	0	0	0	0	1
05	Jack, Donovon		2-2	0-0	0-2	0	1	1	3	4	1	0	0	1	10
13	Thorpe, Geno		3-6	1-2	4-4	0	2	2	2	11	0	1	0	0	23
14	Montminy, Kevin		0-0	0-0	0-0	0	0	0	0	0	0	0	0	0	0+
34	Wisniewski, Alan		0-0	0-0	0-0	0	0	0	0	0	0	0	0	0	0+
44	Moore, Julian		2-2	0-0	0-0	1	1	2	1	4	0	0	0	0	8
	Team					2	0	2							
	Totals		29-54	5-12	9-14	7	15	22	23	72	7	9	0	5	200
wi	sconsin 89 • 13-1, 1	-0	Total	3-Ptr		Pot	ound	e							
	Diaman			IFG-FGA	FT-FTA		Def T		PF	TP		то	D II.	Stl	Min
22	Player										А				Min
10	Hayes, Nigel	f	7-9	2-3	5-6	1	1	2	1	21	3	1	1	0	31
15	Dekker, Sam	f	7-10	1-3	2-3	2	3	5	2	17	1	0	0	0	29
44	Kaminsky, Frank	c	7-13	0-2	4-4	2		14	1	18	2	2	0	1	33
12	Jackson, Traevon	9	4-6	2-2	6-6	0	2	2	2	16	1	3	1	2	31
21	Gasser, Josh	9	2-3	1-2	3-4	0	0	0	4	8	0	1	0	1	31
02	Smith, Jordan		0-0	0-0	0-0	0	0	0	0	0	0	0	0	0	1
03	Showalter, Zak		0-0	0-0	1-2	0	0	0	0	1	0	0	0	0	2
04	Ferris, Matt		0-0	0-0	0-0	0	0	0	0	0	0	0	1	0	1
05	Moesch, Aaron		0-0	0-0	0-0	0	0	0	0	0	0	0	0	0	1
13	Dukan, Duje		2-4	0-1	2-3	0	0	0	0	6	2	2	0	0	17
24	Koenig, Bronson		1-1	0-0	0-0	0	0	0	2	2	0	0	0	0	15
30	Brown, Vitto		0-1	0-0	0-0	0	2	2	1	0	0	0	0	0	7
35	Dearring, Riley		0-0	0-0	0-0	0	0	0	0	0	0	0	0	0	1
	Team	_	20.47	6.40	0.0.00	0	0	0			9	9	3		200
	Totals		30-47	6-13	23-28	5	20	25	13	89	9	9	3	4	200
	5 % 1st Half: 16-27 59.39 5 % 1st Half: 3-9 33.39	% 2nd	half: 3	-20 70.0	% Gar	ne: 3 ne: 6 ne: 2	5-13	46.	2%						Deadba ebourn 2
3FC F	F % 1st Half: 8-10 80.0														
3FC F Offic Fecl	cials: Gene Steratore, Lamo hnical fouls: Penn State-Nor indance: 17279	nt Sim ne. Wis	pson, Lev consin-No	one.	on										
3FC F Offic Atte	cials: Gene Steratore, Lamo hnical fouls: Penn State-Nor endance: 17279 ore by periods	nt Sim ne. Wis	pson, Lev consin-No 2nd Te	one.	on				In	Off		2nd	Fa		
3FC F Offic Fect Atte Scc	cials: Gene Steratore, Lamo nnical fouls: Penn State-Nor endance: 17279 ore by periods in State	nt Sim ne. Wis	pson, Lev consin-No 2nd Te 36 7	one. otal 72	n		Points		Paint	T/0		hanc	e Bro	ak	Bench
3FC F Offic Offic Ntte Scc Per	cials: Gene Steratore, Lamo hnical fouls: Penn State-Nor endance: 17279 ore by periods	nt Sim ne. Wis	pson, Lev consin-No 2nd Te 36 7	one.	on		Points PSU WIS				c		e Bre	ak	Bench 24 9
3FC F Offic Atte Scc Per Wis	cials: Gene Steratore, Lamo nnical fouls: Penn State-Nor endance: 17279 ore by periods in State	nt Sim ne. Wis 1st 36 43	pson, Lev consin-No 2nd Te 36 2 46 8	one. otal 72	n		PSU		Paint 34 36	T/O 10		12 8	e Bro	ak 1	24

MADISON, Wis. (AP) - Frank Kaminsky had 18 points and 14 rebounds, Nigel Hayes scored 21 points and No. 4 Wisconsin shot a blistering 63 percent from the field to beat Penn State 89-72 on Wednesday. The Badgers (13-1) won their sixth straight with Kaminsky leading a balanced attack. The preseason All-American had secured his sixth double-double of the season by midway through the second half with Wisconsin comfortably ahead by double digits.

D.J. Newbill scored 29 points for Penn State (12-2), which had its 10-game winning streak snapped. The Big Ten's leading scorer was 5-of-11 shooting in the second half after going 6 of 7 in the first. Wisconsin's athletic frontcourt asserted control after halftime, with Kaminsky and Hayes getting to the basket at will.Forward Sam Dekker scored 17 after shooting 7 of 10 from the field.

The Nittany Lions withered on both ends of the court to start the second half, when Wisconsin went on an 8-2 run to take a 51-38 lead with 17:03 left on Traevon Jackson's 3-pointer. It was in sharp contrast to the opening 20 minutes, when Penn State stayed step-for-step for much of the time with Wisconsin.

POSTGAME NOTES

- The Nittany Lions scored more points against Wisconsin than any other team this season. As one of two teams to score 70 points against the Badgers, only Duke has been able to put up at least 70 points.
- The Penn State bench tallied 28 points, led by 11 points from Geno Thorpe. The PSU bench is averaging 22.0 ppg this season, up from 15.1 ppg in non-conference games last season.
- Penn State shot 53.7 percent from the field (29-54) against the Badgers, marking a season-best for the Nittany Lions. PSU opened the game shooting 64 percent in the first half alone.
- Three Nittany Lions recorded double figures, led by D.J. Newbill, who put up a team-high 29 points.
- Penn State's 10-game winning streak came to an end as the Nittany Lions move to 12-2 on the year with the loss.
- Penn State moves to 2-1 in true road games this season and 7-16 in Big Ten openers.
- The Badgers also move to 32-10 in the all-time series against the Nittany Lions.
- D.J. Newbill led the team in scoring with 29, including 15 first-half points, going 6-7 from the field in the opening frame ... His 29 points is his eighth 20-point scoring outing of the season.
- With 1,415 career points, he ranks 10th all-time on the Penn State alltime list. He needs 44 points to points to match Tom Hovassee (1986-89) for ninth all-time at 1,459.
- Ross Travis finished with five rebounds to take over the No. 10 spot alltime with 704 career rebounds.

Game 15: Rutgers 50, Penn State 46 Jan. 3, 2015 @ The RAC (Piscataway, N.J.)

Jan. 5, 2015 @ The NAC (Fiscalaway, N.J.

Pe	nn State 46 • 12-3, 0-2	2													
			Total	3-Ptr			boun								
: 2	Player		FG-FGA	FG-FGA	FT-FTA	Off	Def	Tot	PF	TP	А	то	Blk	Stl	Min
10	Taylor, Brandon	f	3-11	2-9	2-2	0	7	7	4	10	0	1	0	1	29
32	Dickerson, Jordan	с	0-1	0-0	0-0	2	1	3	3	0	0	1	1	0	20
)2	Newbill, D.J.	q	4-17	1-6	5-9	1	4	5	1	14	4	1	0	3	36
13	Thorpe, Geno	g	1-3	0-1	0-0	0	1	1	4	2	1	4	0	0	14
33	Garner, Shep	q	3-10	1-7	1-2	1	4	5	2	8	1	2	0	0	29
00	Banks, Payton		1-1	0-0	0-0	0	1	1	0	2	0	1	0	0	9
01	Johnson, John		2-5	1-3	3-4	ō	1	1	Ō	8	2	1	õ	2	23
05	Jack, Donovon		1-3	0-1	0-0	1	3	4	4	2	0	0	0	1	18
13	Travis, Ross		0-1	0-0	0-0	1	4	5	2	0	0	0	0	0	19
14	Moore, Julian		0-0	0-0	0-0	0	0	ō	0	Ő	Ő	Ő	Ő	Ő	3
	Team					2	2	4				1			
	Totals		15-52	5-27	11-17	8	28	36	20	46	8	12	1	7	200
~	% 1st Half: 5-26 19.2%			-26 38.5		ne: 1			001						
			I half: 10 I half: 4-	-20 38.3		ne: i ne:			.5%						Deadb; Leboun
				-6 50.0		ne: 1									3
			Total	3-Ptr	FT-FTA		boun		PF	-		-	Blk	Stl	
\$	Player	_					Def			TP	A				Mir
0	ETOU, Junior	f	1-4	0-0	2-3	2	5	.7	3	4	0	1	1	0	32
1	JACK, Kadeem	f	5-13	0-1	2-7	5	6	11	2	12	2	3	0	0	36
5	LEWIS, Greg	с	1-3	0-0	4-6	4	3	7	3	6	1	1	3	0	26
4	MACK, Myles	g	3-10	2-8	2-3	1			1	10	1	3	0		37
15	WILLIAMS, Mike	9	2-7	1-3	0-0	0	2	2		5	1	0	0	0	18
12	DANIELS, Bishop		1-9	0-1	6-6	0		4	3	8	1	4	2	1	30
2	FOREMAN, D.J.		1-3	0-0	1-2	1	2	3	1	3	0	0	0	0	10
13	BATIE, Khalil		0-0	0-0	0-0						0	0		0	1
0	DOORSON, Shaquille		1-1	0-0	0-1	0	1	1	1	2	0	1	2	0	10
	Team			0.10	12.00	0	2	2					-		
	Totals		15-50	3-13	17-28	13	31	44	16	50	6	13	8	1	200
FC	% 1st Half: 11-25 44.0%	2nc	I half: 4-	25 16.0	9% Gan	ne: 1	15-50	30	.0%						Deadba
				-6 16.7		ne:			.1%					F	leboun
F	% 1st Half: 6-9 66.7%	2nc	I half: 11	-19 57.9	% Gan	ne: 1	17-28	8 60	1.7%						5,1
effie	ials: Pat Driscoll, DJ Carstense	en. i	Gerald Wi	lliams											
	nnical fouls: Penn State-None.	Rut	gers-Non	е.											
tte	ndance: 7158														
		st		otal					In	Off		2nd		ist	
		9		16			Poin	ts	Paint 18	T/C 16		hanc 6		tak 1	Bench 12
Rut	gers 3	0	20	50			RUT	GER	18	7		12			13
	FG - PSU 2nd-00:30, RUTGERS 2r est lead - PSU None, RUTGERS by									core tie ad cha					
	est lead - PSU None, RUTGERS by led for 00:00. RUTGERS led for 39			as tied for	00:51.				Le	sad cha	inge	d - 0	times		

PISCATAWAY, N.J. (AP) - Despite trailing by as many as 14 in the first half and 11 at halftime, Penn State men's basketball rallied within one in the final minute of play, but could not complete the comeback in a 50-46 setback on the road at Rutgers.

D.J. Newbill scored 14 for the Nittany Lions (12-3, 0-2), who have dropped two straight. It was the second-lowest scoring output this season for Newbill, who entered the game with Big Ten-leading 21.9 average.

Myles Mack had 10 points and seven rebounds for the Scarlet Knights (9-6, 1-1 Big Ten), who gained their first Big Ten victory since joining the conference this season. Rutgers led the entire game and had its biggest advantage at 30-16 near the end of the first half. Penn State got within one twice, at 45-44 and 47-46. Mack hit two foul shots to put Rutgers up 49-46 with 27.0 to play.

Newbill missed a 3-pointer and Jack was fouled on the rebound. He made 1 of 2 free throws with 9.8 seconds remaining to clinch it. The Nittany Lions return home to the Bryce Jordan Center Tuesday, Jan. 6 to host Michigan in its Big Ten home opener.

- D.J. Newbill and Brandon Taylor led the offense with double digit scoring. Newbill led all scorers with a game-high 14 points.
- Through 15 games, Penn State has had seven decided by five points or fewer, having won all but tonight's matchup against the Scarlet Knights.
- PSU limited the Scarlet Knights to 16 percent from the field in the second half (4-25), while also holding Rutgers to 17 percent from behind the arc (1-6).
- Despite trailing by as many as 14 in the first half and 11 at the intermission, Penn State rallied within one, 47-46, in the final minute of play, but could not complete the comeback in a 50-46 setback to the Scarlet Knights.
- In the 67th meeting between the two teams, Penn State moved to 37-30 all-time in the series against Rutgers.
- The Scarlet Knights also maintain a 21-13 edge at home in the RAC.
- D.J. Newbill overcame a slow offensive first half to finish with a gamehigh 14 points. He's recorded double-figure scoring in all 15 games this season.
- With 1,429 career points, Newbill remains 10th all-time on the PSU career scoring list, just 30 points away from matching Tom Hovassee (1986-89) for 9th.
- Newbill also finished tied for second on the squad with five rebounds.
- Geno Thorpe entered the starting lineup for the first time this season and fourth of his career
- Brandon Taylor finished second on the team with 10 points, marking his ninth double figure scoring outing of the season.
- Taylor also led the team in rebounding with seven boards.



Game 16: Michigan 73, Penn State 64

Jan. 6, 2015 @ Bryce Jordan Center (University Park, Pa.)

MIC	chigan 73 • 9-6, 2-1														
			Total	3-Ptr			ooun								
**	Player			FG-FGA			Def		PF	TP			Blk		Min
32	Doyle, Ricky	f	3-5	0-0	2-2	0	3	3	2	8	0	2	0	1	33
02	Albrecht, Spike	g	0-4	0-2	0-0	0	2	2	1	0	6	2	0	0	33
10	Walton Jr., Derrick	g	2-7	1-3	7-7	0	6	6	0	12	3	4	0	1	36
21	Irvin, Zak	9	6-9	2-4	3-5	3	6	9	2	17	2	3	0	1	37
23	LeVert, Caris	g	6-8	2-2	4-5	0	4	4	3	18	2	3	1	1	25
03	Chatman, Kameron		2-5	1-1	0-0	1	0	1	0	5	0	0	0	0	6
12	Abdur-Rahkman, M-A		1-1	1-1	0-0	0	0	0	1	3	1	1	0	0	6
24	Dawkins, Aubrey		3-4	2-2	0-0	0	2	2	2	8	0	0	0	0	16
34	Donnal, Mark		0-1	0-0	0-0	0	0	0	1	0	0	0	0	0	1 3
44	Bielfeldt, Max		1-1	0-0	0-0	0	1	1	2	2	0	0	0	0	1
	Team					2	1	3							
	Totals		24-45	9-15	16-19	6	25	31	14	73	14	15	1	4	200
EC	% 1st Half: 12-23 52.2%	200	half: 12	-77 54 5	06 Car	ne: 2		53	20/						Deadh
				-22 54.5		ne: 1									Leadd tebour
FT	% 1st Half: 6-7 85.7%	2nd	half: 10	-12 83.3		ne: 1									1
			Total	3-Ptr			oun			-		-		-	
88	Player			FG-FGA			Def		PF	TP	A		Blk	Stl	Mi
10	Taylor, Brandon	f	1-10	0-3	0-0	2	3	5	2	2	0	1	1	0	34
43	Travis, Ross	f	0-3	0-0	1-2	0	2	2	2	1	1	1	0	0	18
32	Dickerson, Jordan	с	1-4	0-0	0-0	0	0	0	1	2	0	0	2	0	19
02	Newbill, D.J.	g	7-12	1-4	5-9	2	4	6	4	20	1	4	0	1	34
33	Garner, Shep	g	2-3	2-3	0-0	0	2	2	4	6	3	1	0	2	22
00	Banks, Payton		0-0	0-0	0-0	0	0	0	0	0	0	0	0	0	1
01	Johnson, John		5-11	4-8	2-2	1	0	1	3	16	3	1	0	1	27
05	Jack, Donovon		4-4	0-0	1-1	1	3	4	0	9	1	0	1	0	2:
13	Thorpe, Geno		2-6	0-2	4-4	0	2	2	4	8	2	1	0	1	23
	Team					3	1	4				1			
	Totals		22-53	7-20	13-18	9	17	26	20	64	11	10	4	5	200
			i half: 13			ne: 2									Deadb
			i half: 4-			ne:			.0%					F	tebour 2
FT	% 1st Half: 8-8 100.0	2nd	i half: 5-	10 50.0	1% Gan	ne: 1	3-18	72	.2%						2
Offic	ials: Brian Dorsey, Tim Clough	hert	v. Paul Sz	elc											
	inical fouls: Michigan-None. Pe	enn	State-Nor	ne.											
Гech															
Tech	ndance: 5342														
Tech Atter		et	2nd To	otal					In	01	Ŧ	2nd	E2	est .	
Tech Atter Sco		st		otal 73			Point		Paint	T/)	b c	hane	e Bri	zak	
Fech Atter Sco Mich	re by periods 1 higan 3	6	37 7	73			MICH		Paint 18	T/) 16	b c	hand	e Bri	eak B	18
Tech Atter Sco Mich	re by periods 1 higan 3		37 7						Paint	T/)	b c	hane	e Bri	eak B	Bench 18 33
Fech Atter Mich Peni	re by periods 1 higan 3	6 9 0:3	37 7 35 0	7 <u>3</u> 54			MICH		Paint 18 24 Si	T/ 16 11	0 0 5 1 ed - :	hanc 9 5 3 tim	e Bri	aak B S	18

UNIVERSITY PARK, Pa. (AP) - D.J. Newbill scored 20 points and John Johnson added 16, but the Penn State men's basketball team fell to Michigan 73-64, Tuesday night at the Bryce Jordan Center.

The Wolverines' Caris LeVert scored 18 points, while Zak Irvin added 17 and Michigan converted on free throws down the stretch to hold off the Nittany Lions. Michigan also had a 31-26 rebounding edge on Penn State as Irvin pulled down nine.

It was the Big Ten home opener for Penn State, which fell to 0-3 in conference play and 12-4 overall. Michigan (9-6, 2-1 Big Ten), relied on 3-point shooting from Irvin, LeVert and Aubrey Dawkins who each had two as the Wolverines were 9 of 13 from 3-point range and 24 of 45 overall.

Each team was stale offensively to open the second half, but Penn State rallied with a 12-2 run that featured slams from Donovon Jack and Jordan Dickerson, and a Newbill 3-pointer and a nifty drive through the lane to tie the game at 53 at the 7:36 mark.

POSTGAME NOTES

- The Nittany Lions had an eight-game Bryce Jordan Center winning streak snapped, dating back to the CBI last season. They opened the year 7-0 on their home floor.
- Penn State earned its first lead of the game following a 14-4 run during a seven-minute stretch in the first half to go up 21-17 after trailing 13-7.
- The Lions went on another lengthy run, this time 12-2 during a four minute stretch midway through the second half, tying the contest at 53 after being down 51-41.
- With D.J. Newbill's 20 points and John Johnson's 16, the Lions have now had at least a pair of players in double-digits in each game this season.
- In the teams' 43rd all-time meeting Penn State now moves to 12-31 vs. Michigan and 1-6 under head coach Patrick Chambers.
- The Nittany Lions are now 7-12 at home vs. the Wolverines.
- DJ. Newbill finished the contest with 20 points, his ninth game with 20plus points this season and 29th on his career . . . He now has scored in double-digits in all of Penn State's 16 games this season.
- Newbill remains in 10th place in all-time career scoring at Penn State, now with 1,449 points. He needs 10 to reach the No. 8 spot with Tom Hovasse (1,459; 1986-89).
- He also led the team in rebounding with six, the first time he has led the team on the boards this season.
- John Johnson equaled his career best for 3-pointers made with four; he previously hit four treys at Illinois, Jan. 4, 2014.
- Johnson tallied 16 points, one off his season high, and the fifth time with double-digits this season.
- Donvovon Jack recorded his 70th career block making him the ninth Nittany Lion to swat 70 or more shots in a career.
- Jack needs four blocks to move into No. 8 all-time at Penn State with Geary Claxton (74; 2005-08).

BOX SCORES

Game 17: Indiana 76, Penn State 73 Jan. 13, 2015 @ Assembly Hall (Bloomington, Ind.)

Penn State 73 • 12-5, 0-4 B1G

			Total	3-Ptr			oouno								
**	Player			FG-FGA	FT-FTA	Off	Def '	Tot	PF	TP	Α	то	Blk	Stl	Mi
05	Jack, Donovon	f	3-3	0-0	4-4	3	1	4	3	10	2	2	0	0	1.
10	Taylor, Brandon	f	5-15	1-6	0-0	2	3	5	0	11	4	1	0	0	2
43	Travis, Ross	f	7-8	0-0	0-1	2	6	8	0	14	0	0	0	2	3
02	Newbill, D.J.	g	5-15	0-4	2-3	0	5	5	2	12	6	1	0	1	3
33	Garner, Shep	g	6-16	2-10	0-0	1	3	4	1	14	2	2	0	1	3
00	Banks, Payton		0-2	0-2	0-0	0	2	2	3	0	0	0	0	0	1
13	Thorpe, Geno		4-6	1-2	1-1	0	2	2	2	10	0	3	0	3	2
32	Dickerson, Jordan		1-1	0-0	0-0	2	1	3	4	2	0	0	2	0	1
44	Moore, Julian		0-0	0-0	0-2	1	0	1	3	0	0	0	1	1	
	Team					2	1	3							
	Totals		31-66	4-24	7-11	13	24	37	18	73	14	9	3	8	20
3FC F1	5 % 1st Half: 15-33 45.5% 5 % 1st Half: 2-13 15.4% 7 % 1st Half: 2-5 40.0% diana 76 • 13-4, 3-1	2nd 2nd	i half: 16 i half: 2 i half: 5		% Gan	ne:	4-24 7-11	16	.7%						Dead lebou 2,:
1110	ulalia 76 • 13-4, 3-1	D10	Total	3-Ptr											
							ound								
**	Player				FT-FTA					TP		TO			
05	Williams, Troy	f	7-12	0-0	1-1	0	4	4	2	15	2	2	0	0	3
30	Hartman, Collin	f	2-6	2-4	2-2	2	3	5	4	8	3	3	0	0	2
01	Blackmon Jr., James	9	4-12	2-6	1-2	0	6	6	1	11	1	2	0	1	2
04	Johnson, Robert	9	7-11	4-6	2-4	0	2	2	0	20	1	0	0	2	2
11	Ferrell, Kevin (Yogi)	9	3-8	1-5	0-0	1	2	3	2	7	6	2	0	0	3
02	Zeisloft, Nick		0-0	0-0	0-0	0	0	0	1	0	0	0	0	0	
03	Hoetzel, Max		0-0	0-0	2-4	0	1	1	0	2	0	0	0	0	
10			0-0	0-0	0-0	3	0	3	2	0	1	0	0	0	
22	Robinson, Stanford		3-6	0-0	6-6	0	4	4	2	12	1	0	1	0	1
25	Holt, Emmitt		0-0	0-0	1-2	0	0	0	2	1	1	0	0	1	1
	Team					0	2	2							
	Totals		26-55	9-21	15-21	6	24	30	16	76	16	9	1	4	20
3F0 F1 Offic Tech	5 % 1st Half: 13-28 46.4% 5 % 1st Half: 3-11 27.3% 7 % 1st Half: 10-13 76.9% cials: Mark Whitehead, Eric C hnical fouls: Penn State-Non- indance: 17472	2nd 2nd	i half: 5 Chris Bea	-10 60.0 i-8 62.5 iver	9% Gan	ne:	9-21 5-21	42	.9%						Dead tebou 4
	ore by periods	1st		otal					In	0		2nd		ist	
Pen	in State	34		73			Point	s	Paint 46	T/ 1		hanc 15		ak 3	Bend 12
Ind	iana	39	37 3	76			IND		26	1		7		2	15
1110															

BLOOMINGTON, Ind. (AP) - Penn State was led by Ross Travis and Shep Garner, who each had 14, but a late charge from Indiana was enough to hold off the Nittany Lions 76-73 on Tuesday.

The Hoosiers (13-4, 3-1 Big Ten) have won two straight but had to survive a replay review on Brandon Taylor's 3-pointer that would have forced overtime. Officials determined the shot came after the buzzer.

It was not quite enough to snap a four-game losing streak, but Penn State (12-5, 0-4) certainly had a chance. The Nittany Lions cut a 12-point deficit to 76-73 on Travis' basket with 53.1 seconds to go. After a defensive stop, they took possession on a jump ball with 14.6 seconds left. But D.J. Newbill's contested 3 from the left wing was off and after Taylor grabbed the rebound, raced to the arc and made the shot, the refs waved it off.

POSTGAME NOTES

- The Nittany Lions starting lineup of D.J. Newbill, Donovon Jack, Brandon Taylor, Shep Garner and Ross Travis took the court for the eighth time this season (6-2). All five starters finished in double-figure scoring.
- Geno Thorpe posted 10 points, making him the sixth Nittany Lion with double figure scoring, marking the first time PSU has had six in double figures since 12/19/2009 vs. Gardner Webb.
- Penn State scored 18 of its 39 first-half points in the paint, finishing the game with a season-high 46 points in the paint. The mark is the highest since 3/2/14 vs. Wisconsin when the Nittany Lions tallied 50.
- The Nittany Lions have had five one-possession games this season with this standing as the first loss. They won each of their last three games decided by three points or fewer last season for a seven-game streak.
- Eight games this season have been decided by five or fewer points with Penn State winning the first six in non-conference play and dropping the last two to Big Ten teams.
- PSU picked up eight steals against the Hoosiers, marking the fourth time this season the Nittany Lions have recorded at least eight steals.
- D.J. Newbill finished second on the team with 12 points, scoring 10 in the first half alone for his 17th consecutive double-figure scoring outing of the season.
- With 1,461 career points, Newbill moved into ninth on the Penn State career scoring list. He needs 81 more points to match Geary Claxton (2005-08) for eighth all-time.
- Ross Travis finished tied for first on the team with a season-high tying 14 points. It is the first time he has led or shared the lead in the team in scoring since Dec. 7, 2013 when he tallied 20 points vs. Marshall.
- Travis led the team with eight rebounds, including six on the defensive glass. He has led the team in rebounding in 10 of 17 games this season.

Game 18: Purdue 84, Penn State 77 (ot)

Jan. 17, 2015 @ Bryce Jordan Center (University Park, Pa.)

			Total	3-Ptr			ouni	ds .							
22	Player			FG-FGA	FT-FTA	Off	Def '	Tot		TP		TO	Blk		Mi
12	Edwards, Vince	f	4-8	1-4	2-3	0	1	1	0	11	2	2	0	1	3
44	Haas, Isaac	с	2-3	0-0	1-2	0	1	1	3	5	0	1	1	0	1.
00	Octeus, Jon	g	4-7	2-4	3-6	1	3	4	2	13	7	1	0	4	4
21	Stephens, Kendall	g	7-16	6-12	2-5	2	2	4	1	22	3	1	0	0	3
35	Davis, Rapheal	g	2-5	0-1	1-2	3	2	5	5	5	1	1	0	2	3
01	Scott, Bryson		0-0	0-0	0-0	0	0	0	2	0	1	1	0	0	
03	Thompson, P.J.		0-0	0-0	0-0	0	0	0	2	0	0	2	0	0	
05	Smotherman, Basil		0-2	0-0	0-0	0	1	1	0	0	0	0	0	0	
20	Hammons, A.J.		7-11	0-0	7-9	4		12	4	21	0	7	3	0	3
31	Mathias, Dakota		2-6	1-4	2-2	0	0	0	1	7	4	0	1	1	2
	Team					4	3	7							
	Totals		28-58	10-25	18-29	14	21	35	20	84	18	16	5	8	22
	r % 1st Half: 2-3 66.7% nn State 77 • 12-6, 0-		I half: 5-		™ OT:	11-1			6 G	ame:	18-3	29 (52.19	6	8,1
			Total	3-Ptr			ouni								
**	Player		FG-FGA	FG-FGA	FT-FTA	Off	Def '	Tot	PF	TP	A	то	Blk	Stl	Mi
05	Jack, Donovon	f	2-3	0-0	1-2	1	1	2	5	5	0	3	0	1	1
10	Taylor, Brandon	f	3-8	3-3	0-1	1	3	4	3	9	0	1	1	1	29
43	Travis, Ross	f	3-7	0-0	1-2	4		12	4	7	0	2	0	2	3
02	Newbill, D.J.	q	13-23	1-4	10-11	0	3	3	1	37	4	2	0	1	4
33	Garner, Shep	9	1-9	1-6	2-2	2	2	4	2	5	4	2	0	0	3
00	Banks, Payton		2-2	2-2	0-0	1	0	1	1	6	1	2	0	0	1.
03	Foster, Devin		1-1	0-0	1-1	0	0	0	0	3	0	0	0	1	
13	Thorpe, Geno		1-3	1-3	2-2	0	0	0	4	5	0	2	0	0	1
32	Dickerson, Jordan		0-0	0-0	0-0	0	1	1	5	0	0	3	2	1	2
44	Moore, Julian Team		0-0	0-0	0-0	0	0	0	0	0	0	0	0	0	
	Totals		26-56	8-18	17-21	12	19	31	25	77	9	17	3	7	22
3FG FT Offic Tech Atte	5 % 1st Half: 4-8 50.0% 6 % 1st Half: 6-7 85.7% cials: Glenn Mayborg, Rob Rile mical fouls: Purdue-None. Per indance: 8949	2nd 2nd sy, Jo n Si	half: 7 hn Gaffn tate-None	-7 57.1 -9 77.8 ey	% OT:	3-1 0-3 4-5	6 0	0.09 0.09 0.09	Ğ	ame: ame: ame:	8-1	8	44.49	6 R	Deadt ebou 0
Sco		lst	2nd OT		7		Deler	_	In Paint	0		2nd	Fi e Br	ist	Benc
Pun		25	42 17	84	-		Point		Paint 30	T/ 1		hanc 19		aak 1	Benc 28
Pen	n State	34	33 10	77			PSU		28	î		10		3	14

UNIVERSITY PARK, Pa. (AP) - Despite 37 points from D.J. Newbill, Purdue slipped past Penn State for an 84-77 overtime victory Saturday afternoon at the Bryce Jordan Center.

Newbill's effort stands as the eighth-most points in a Penn State game all-time and is the most since 1965. Purdue's Kendall Stephens scored 22 points, including a game-tying 3-pointer that sent the game to overtime.

The Boilermakers (11-7, 3-2 Big Ten) trailed throughout the second half, save for one tie, but Stephens' shot from the left corner knotted the score before Purdue outscored Penn State (12-6, 0-5) 17-10 in overtime.

In overtime, Hammons drained a 6-footer and Octeus and Hammons each converted a pair of free throws to give the Boilermakers a 73-67 lead. In the interim, Penn State's Donovon Jack and Jordan Dickerson fouled out and Newbill missed a pair of short, open looks.

- D.J. Newbill led all scorers with a career-high 37 points, setting the record for single-game points by a Penn State player in the Big Ten, passing Joe Crispin's 35 against lowa Jan. 6, 2001. The 37 points stand as the eighthmost scored all-time and the most since 1965 when Bob Weiss tallied 38 vs. Duke.
- With 1,498 total points, Newbill needs 44 points to match Geary Claxton (2005-08) for eighth all-time on the Penn State career scoring list.
- Penn State shot 60 percent from the field in the first half and 50 percent from three-point range, marking the fourth half this season PSU has shot 60 percent or better in a half.
- Devin Foster scored his first career field goal, finishing with career-high three points.
- Ross Travis finished one shy of a career-high mark with a team-high 12 rebounds, grabbing eight in the first half alone.
- With 731 career rebounds, Travis moves into eighth place on the Penn State all-time list, passing Calvin Booth (1995-99). He needs just three more to move into seventh, matching Carver Clinton (1964-66).
- With a team-high two blocks, Jordan Dickerson has blocked multiple shots in five of the last eight games, including a career-high six in the win over George Washington Dec. 14th.

Game 19: Michigan State 66, Penn State 60

Jan. 21, 2015 @ Breslin Center (East Lansing, Mich.)

	Plaver		EC.ECA	FG-FGA	ET-ETA	Off	Dof	ds Tot	PF	TP	A	то	Blk	C+1	Min
	Newbill, D.J.		10-22	2-6	5-8	0	2	2	3	27	2	5	0	<u>5u</u>	37
02	Tavlor, Brandon		3-8	3-7	1-2	0	5	2	1	10	1	1	0	0	33
10			3-8	3-7	0-0	0	0	0	4	2	1	0	0	1	12
13	Thorpe, Geno		3-7	2-5	1-4	1	3	4	4	- 2	2	1	0	2	29
33	Garner, Shep Travis, Ross		3-7	0-0	0-2	2	3	4	4	9	2	2	0	2	30
43		-	0-2	0-1	0-2		0	0	2	0			0		10
00	Banks, Payton		2-2	0-1	2-2	0	2	5	2	6	0	0	0	0	22
03	Foster, Devin		0-1			1	1	2	2	2	0	1	0	0	12
05	Jack, Donovon		0-1	0-0	2-2	0	0	2	4	2	0	1	0	0	12
32	Dickerson, Jordan														6
44	Moore, Julian		1-2	0-0	0-0	0	1	1	2	2	0	1	0	0	6
	Team	_									-	1	_	-	
	Totals		20-47	7-19	13-22	8	18	26	25	60	7	13	0		200
FG	% 1st Half: 9-28 32.1% 2	nd	half: 11	-19 57.9	% Gan	ne: Z	0-47	42	.6%						Deadb
				-6 66.7		ne: 1	7-19	36	.8%					R	ebour
FI	% 1st Half: 7-12 58.3% 2	nd	half: 6	-10 60.0	1% Gan	ne: 1	3-22	2 59	.1%						5
			-												
MIG	higan State 66 • 13-6,	4													
			Total	3-Ptr			oun								
12	Player			FG-FGA					PF	TP	A		Blk		
12	Bess, Javon	٠	0-1	0-0	0-0	0	2	2	3	0	0	3	0	0	11
20	Trice, Travis	٠	4-10	1-4	1-4	1	5	6	1	10	2	0	0	2	32
22	Dawson, Branden	٠	4-9	0-0	4-6	5	5	10	1	12	2	3	3	2	35
34	Schilling, Gavin	٠	4-9	0-0	3-4	6	4	10	2	11	1	1	1	1	21
15	Valentine, Denzel	٠	4-8	0-2	3-5	0	5	5	4	11	4	3	0	0	25
00	Clark Jr., Marvin		0-0	0-0	2-2	1	1	2	1	2	0	0	0	0	2
03	Ellis III, Alvin		0-2	0-1	0-0	0	0	0	0	0	0	1	0	0	5
05	Forbes, Bryn		3-7	3-6	0-0	0	1	1	1	9	1	2	0	0	28
10	Costello, Matt		4-8	0-0	2-2	2	0	2	4	10	3	0	1	0	19
11	Nairn Jr., Lourawls		0-0	0-0	1-2	0	Ő	0	3	1	3	Ő	0	ō	22
	Team					1	õ	1	-			-	-		
	Totals	-	23-54	4-13	16-25		23	39	20	66	16	13	5	5	200
													-		
			half: 14			ne: Z									Deadb
			half: 3			ne: i ne: 1			.8%						6
	% 1st Hair: 11-14 78.6% 2	no	i nair: 5	45.5	im Gan	ie: 1	0-23	0.4	.0%						
	ials: Brian Dorsey, Bill Ek, Kelly														
	nical fouls: Penn State-Travis,	Ro	ss; TEAM	. Michigar	State-Co	stello	,								
fatt															
atte	ndance: 14797														
Sco	re by periods 1s	t	2nd Te	otal					In	0		2nd	Fa	ist	
Pen	n State 28	3	32 0	50			Point	ts	Paint	т/		hane	e Bri		Bench
	nigan State 30	5	36 0	56			PSU MSU		16	1		5		\$ 1	12
		- 1	•				1150		32	1	*	14		-	22

EAST LANSING, Mich. (AP) - Despite a game-high 27 points from D.J. Newbill, Michigan State slipped past Penn State in a 66-60 decision on the road in East Lansing Wednesday evening.

Newbill, the nation's No. 4 scorer, had 18 of his 27 points in the second half and nearly gave the Nittany Lions (12-7, 0-6) their first win since Dec. 22.

Branden Dawson had 12 points, 10 rebounds and three blocked shots to help Michigan State outlast Penn State. Gavin Schilling added 11 points and 10 rebounds for the Spartans (13-6, 4-2 Big Ten). Denzel Valentine scored 11 points and Travis Trice and Matt Costello 10 each.

The Nittany Lions battled back from an eight-point first half deficit to tie the game at 37-37 in the opening part of the second half. Despite keeping it tight, a technical foul on frustrated Penn State coach Patrick Chambers helped Michigan State pull away when the game was tied for the final time at 51. A short jumper from Valentine with 4:04 left gave the Spartans the lead for good at 53-51.

POSTGAME NOTES

- D.J. Newbill and Brandon Taylor paced the offense with double figure scoring, led by a game-high 27 points from Newbill.
- Eight different Nittany Lions contributed at least two points, with a total of 10 seeing time on the court.
- The Nittany Lions trailed by as many as eight, but tied up the game seven times in the second half alone. They were never able to take the lead.
- The last five games have been decided by an average of fewer than six points (5.8), with two being separated by three and four points (Rutgers, Indiana).
- Penn State committed just three turnovers in the opening frame while converting eight points off of eight MSU miscues in the first half.
- The Nittany Lions shot 42.6 percent from the floor for the game and 57.9 percent in the second half.
- After shooting 23 percent from behind the arc in the first half, the Nittany Lions improved to 67 percent in the second half, going 4-for-6 from 3-point range.
- Big Ten leading scorer D.J. Newbill posted his 19th consecutive double digit scoring outing, leading the team with 27 points.
- With 27 points, he has recorded 20-plus scoring 11 times this season, including in four of the last six games.
- With 1,525 career points, Newbill remains in sole possession of ninth place on the Penn State scoring list. He needs just 17 more points to match Geary Claxton (2005-08) for eighth all-time. He is one of nine players score at least 1,500 points in their Penn State career.
- Newbill has tallied 64 points in his last two games (37 vs. Purdue).
- Devin Foster came off the bench for a career-high night, seeing 22 minutes on the court
- Foster posted a career-high six points by going 2-2 from the floor and 2-2 from the free throw line
- · Foster shared the team highs in rebounds (5) and assists (2).

BOX SCORES

Game 20: Penn State 79, Rutgers 51

Jan. 24, 2015 @ Bryce Jordan Center (University Park, Pa.) Rutgers 51 • 10-11, 2-6

			Total	3-Ptr		Reb	ounds							
**	Player		FG-FGA	FG-FGA	FT-FTA	Off	Def To	t PF	TP	A	то	Blk	Stl	Min
00	KONE, Malick	f	0-0	0-0	0-1	2		3 2	0	1	3	0	1	26
11	JACK, Kadeem	f	8-12	1-2	2-3	0		3 1	19	2	3	1	1	31
35	LEWIS, Greg	с	2-3	0-0	0-0	0	3	3 3	4	1	0	0	1	19
02	DANIELS, Bishop	g	1-4	1-2	0-0	0		1 1	3	1	2	0	0	14
04	MACK, Myles	g	3-11	0-4	2-2	1	3 .	4 3	8	3	2	0	0	32
03	OKORO, Kerwin		1-2	0-0	0-0	0		1 0	2	0	2	0	0	5
05	WILLIAMS, Mike		2-5	1-3	1-2	0	5	5 0	6	1	1	1	0	25
21	ZURICH, Stephen		0-0	0-0	0-0	0	0	0 0	0	0	1	0	0	4
22	FOREMAN, D.J.		3-8	0-1	1-4	2	1	3 2	7	1	1	0	1	21
23	HYDE, Jalen		1-1	0-0	0-0	0	1	1 1	2	0	0	0	0	4
33	BATIE, Khalil		0-2	0-1	0-0	0		0 0	0	1	1	0	1	6
40	DOORSON, Shaquille		0-0	0-0	0-2	2	1 .	3 2	0	1	0	0	0	13
	Team					1	0	1						
	Totals		21-48	3-13	6-14	8	20 2	8 15	51	12	16	2	5	200
3FG FT	i % 1st Half: 11-21 52.4% i % 1st Half: 1-5 20.0% i % 1st Half: 5-10 50.0% nn State 79 • 13-7, 1-	2nc 2nc		-27 37.0 -8 25.0 -4 25.0	1% Gan	ne: 2 ne: 3 ne: 6	8-13	43.8% 23.1% 42.9%						ebound 3
Pel	nn State /9 • 13-7, 1-	••	Total	3-Ptr		Rob	ounds							
	Plaver				FT-FTA		Def To		TP	A	то		Sti	Min
10	Taylor, Brandon	f	6-10	2-5	2-2	1		6 1	16	4	1	0	0	26
	Travis, Ross	f	2-4	0-0	0-2	0		4 3	4	1	0	0	0	19
43	Newbill, D.J.		8-12	2-4	5-5	1		4 0	23	3	0	0	2	35
13	Thorpe, Geno	9	2-6	1-1	4-4	1		3 2	23	5	0	0	3	28
33	Garner, Shep	9	5-8	3-4	0-0	Ó			13	4	1	0	2	28
00	Banks, Payton	9	2-7	1-3	0-0	1		3 0	5	0	1	0	0	12
03	Foster, Devin		2-7	0-1	0-0	1		2 2	4	1	1	ő	0	15
05	Jack, Donovon		1-3	1-2	0-0	2		3 4	3	0	1	1	1	10
14	Montminy, Kevin		0-1	0-0	0-2	1		1 0	0	0	0	0	0	1
32	Dickerson, Jordan		0-1	0-0	0-2	0			0	0	0	0	0	2
34	Wisniewski, Alan		0-0	0-0	0-0	0			0	0	0	0	0	2
34 44	Moore, Julian		1-2	0-0	0-0	1		5 0	2	0	3	0	0	22
-4-4	Team		1-2	0-0	0-0	1		1	4	0	1	0	0	22
	Totals		29-57	10-20	11-15		22 3		79	18	9	1	8	200
3FG FT Offic	i % 1st Half: 14-29 48.3% i % 1st Half: 7-12 58.3% % 1st Half: 6-8 75.0% tials: Lamont Simpson, Lewis inical fouls: Ruters-None. Pt	2nd 2nd Garr	I half: 3 I half: 5 rison, Evo		% Gan % Gan	ne: 2 ne: 1 ne: 1		50.9% 50.0% 73.3%						ebound 2,2
Atte	ndance: 8281													
				otal			Points	In Pair	t T/		2nd bano		st	Bench
		28		51			RUTGEI		t 1/ 1		.nano 4	e Bri		17
Pen	n State	41	38 7	79			PSU	28	2		14	i		14
Large	FG - RUTGERS 2nd-00:54, PSU 2 est lead - RUTGERS by 6 1st-17:0 SERS led for 07:16, PSU led for 3	37, P.	SU by 31 2		01:51.				Score t .ead cf					

UNIVERSITY PARK, Pa. (AP) - D.J. Newbill scored 23 points and Brandon Taylor 16 to lead Penn State to a 79-51 win over Rutgers on Saturday for its first Big Ten Conference victory of the season.

The Nittany Lions (13-7, 1-6 Big Ten), losers of six straight games, never trailed after taking a 16-15 lead with just over 10 minutes to play in the opening half. The 28-point spread was Penn State's largest margin of victory since December 2011 against Mount St. Mary's (29).

Shep Garner added 13 points for Penn State, including three 3-pointers. Penn State shot 10 of 20 from 3-point range and its first 12 points of the game were on 3-pointers.

Rutgers (10-11, 2-6) was led by 19 points from Kadeem Jack, the only Scarlet Knight in double figures. Rutgers shot just 10 of 27 in the second half after going 11 of 21 in the first half. The Knights were 3 of 13 from 3-point range.

Penn State forced 16 Rutgers turnovers while committing just nine of its own, and also owned a 32-28 edge in rebounding. **POSTGAME NOTES**

- Penn State's 28-point margin of victory is tied for the sixth-largest win against a Big Ten team in program history and is the largest at home since defeating Northwestern by 38, 83-45, on Jan. 22, 1998.
- The win is the first 20-point Big Ten victory since the Nittany Lions defeated Northwestern 59-32 (27) March 6, 2014 on the road in Evanston. The win also marks the most recent 20-point margin of victory at home against a conference team since PSU topped Purdue 65-45 (20) January 5, 2012.
- PSU totaled 41 first-half points, marking a season high total for the Nittany Lions in Big Ten play this year. The first half tally also marks the first time Penn State has reached the number in Big Ten action since January 11, 2014 and the first half vs. Indiana (41-37).
- The Nittany Lions tallied a Big Ten season-high 10 3-pointers, marking the first time PSU has notched double-digit treys since February 27, 2013 against Michigan. In the opening half alone, Penn State shot 75 percent from 3-point range, sinking 6-of-8 attempts.
- Penn State hit 50 percent of its 3-point attempts on the game for the first time in Big Ten play this season. The Lions season-best performance was 53.3 percent (8-15) at Bucknell.
- Penn State shot above 50 percent from the field for the third time this season and the first time in the Bryce Jordan Center. The Lions finished 50.9 percent from the field (29-57) for the highest shooting percentage at home vs. league teams since also hitting 50.9 percent of shots vs. Northwestern Feb. 25, 2012.
- Nine players tallied points for the Nittany Lions, including three in double figures. Penn State is 6-1 on the season with three players top 10 points.
- The Nittany Lions converted a season-high 21 points off of 16 Scarlet Knight turnovers.
- Penn State totaled a season-high 18 assists, while also matching a season-low mark with just nine turnovers.
- Penn State wore its alternate gray uniforms for the third time this season, improving to 3-0 in them. 37

Game 21: Penn State 63, Minnesota 58

Jan. 28, 2015 @ Bryce Jordan Center (University Park, Pa.)

Mir	nnesota 58 • 13-9, 2	-7													
			Total	3-Ptr		Ret	oun	ds							
	Player		FG-FGA	FG-FGA	FT-FTA	Off	Def	Tot	PF	TP	Α	то	Blk	Stl	Min
15	Walker, Maurice	f	4-10	0-0	1-1	1	3	4	4	9	0	5	1	0	24
24	King, Joev	f	2-6	1-3	2-2	1	Ő	1	4	7	1	2	0	ō	19
01	Hollins, Andre	a	6-10	4-8	1-1	0	3	3	2	17	1	3	ō	1	37
04	Mathieu, DeAndre	g	1-7	0-3	1-2	1	1	2	2	3	3	0	ō	3	35
11	Morris, Carlos	9	2-10	0-4	0-0	0	4	4	0	4	3	4	1	2	30
02	Mason, Nate		2-8	1-3	0-0	ō	1	1	2	5	1	1	0	2	18
21	Konate, Bakary		0-0	0-0	1-2	ō	0	0	1	1	0	0	ō	0	2
	Buggs, Charles		3-5	0-1	0-0	2	3	5	1	6	1	ō	1	ō	21
55	Eliason, Elliott		3-3	0-0	0-0	1	4	5	2	6	3	0	1	0	14
	Team					3	Ó	3		-				-	
_	Totals		23-59	6-22	6-8	9	19	28	18	58	13	15	4	8	200
3FG FT	% 1st Half: 9-30 30.09 % 1st Half: 3-10 30.09 % 1st Half: 2-3 66.79 nn State 63 ● 14-7.2	6 2ni 6 2ni		-29 48.3 -12 25.0 I-5 80.0	0% Gar	ne: 2 ne: 1 ne:		27	.0% .3% .0%						Deadba teboun 3
re	in State 65 • 14-7, 2	2-0	Total	3-Ptr		Ret	oun	ds							
	Player		FG-FGA	FG-FGA	FT-FTA	Off	Def	Tot	PF	TP	Α	то	Blk	Stl	Min
05	Jack, Donovon	f	1-4	0-1	4-4	1	1	2	1	6	0	0	4	0	18
	Travis, Ross	f	3-8	0-0	0-0	Ô	4	4	2	6	1	1	0	1	26
02	Newbill, D.J.	a	4-15	0-3	4-5	2	9	11	1	12	5	6	1	3	37
	Thorpe, Geno	g	2-6	2-2	3-4	1	3	4	2	9	4	1	1	3	28
33	Garner, Shep	a	1-4	0-2	1-2	1	1	2	2	3	3	3	0	2	30
00	Banks, Payton		3-6	3-6	0-0	Ō	3	3	1	9	Ö	1	ō	0	15
03	Foster, Devin		3-3	0-0	2-2	1	1	2	1	8	1	2	0	0	23
32	Dickerson, Jordan		2-2	0-0	2-4	1	2	3	0	6	0	ō	3	1	16
44	Moore, Julian		2-2	0-0	0-0	1	0	1	2	4	0	0	0	0	7
	Team					3	1	4				2			
	Totals		21-50	5-14	16-21	11	25	36	12	63	14	16	9	10	200
3FG	% 1st Half: 11-27 40.7% % 1st Half: 5-9 55.6% % 1st Half: 6-6 100.	6 2ni	: d half: 10 d half: 0 d half: 10	-5 0.0	0% Gar	ne: 2 ne: 1 ne: 1	5-14	35	.7%						Deadba teboun 4,1
Tech Atte	ials: Gene Steratore, Ted V inical fouls: Minnesota-Non ndance: 6100	e. Pen	n State-N	one.											
	re by periods nesota	1st 23		otal 58			Point	s	In Paint	01 T/		2nd Thanc		ast eak	Bench
	n State	33		53			MIN	ĕ	34	2		10		8	18
ast		1.72	50				PSU		28	23	1	15	1	8	27

UNIVERSITY PARK, Pa. (AP) - D.J. Newbill scored 12 points, Jordan Dickerson blocked a shot with 4 seconds left and Penn State held off a late Minnesota rally to defeat the Gophers 63-58 Wednesday night.

Penn State (14-7, 2-6 Big Ten) led by 10 points at the half but the Gophers (13-9, 2-7) shot their way back into a 46-45 lead before Devin Foster gave the Lions a lead they would hold for their second straight conference victory.

Geno Thorpe and Payton Banks each scored nine for the Lions, who shot 42 percent from the field and were 16 of 21 from the free throw line.

Minnesota's Andre Hollins scored 17 points but no other teammates were in double figures and the Gophers were outrebounded by Penn State 36-28.

Hollins' 3-pointer gave Minnesota its only lead of the half.

Elliott Eliason became active under the basket for Minnesota and his second layup made it 57-54, but Penn State's Dickerson put Penn State up 60-54 with a short bank shot and one of two foul shots one possession later.

- All nine Nittany Lions to play in the game scored at least three points, led by D.J. Newbill, who recorded a team-high 12 points.
- Penn State limited the Golden Gophers to just 58 total points. Minnesota entered the matchup averaging 77.5 ppg.
- The Nittany Lions entered the game averaging just over 10 assists per game, but produced 14 vs. the Gophers. Penn State has had an average of 16.0 assists per game over the last two contests.
- Penn State finished with a season-high 10 steals for the first time since nabbing 11 in the win at Indiana 2/12/14. Both Newbill and Geno Thorpe led the way with three apiece.
- PSU won the advantage on the glass, outrebounding the Gophers 36-28.
 Minnesota entered the night with an average of 35 rebounds per game.
 The Lions are 11-1 when outrebounding their opponent this season.
- Four players produced or tied career highs in points on the night: Payton Banks (9), Devin Foster (8), Jordan Dickerson (6) and Julian Moore (4).
- The Nittany Lions outscored the Golden Gophers 27-18 from the bench. The PSU bench is averaging 20.7 ppg this season, up from 14.7 last year, having outscored the opponent's bench in three Big Ten games this season and 11 overall.
- Penn State is 9-2 in the Bryce Jordan Center this season.
- The Nittany Lions improve to 14-7 on the year and 2-6 in Big Ten play, having won its last two conference games.
- The Nittany Lions put an end to a five-game losing streak against Minnesota, moving Penn State to 11-32 in the all-time series. Posted his first double-double of the season and fourth of his career with 12 points and a Big Ten-career high 11 rebounds. It was the senior guard's first double-double since tallying 17 points and 10 rebounds vs. Purdue last season (1/18/14).
- With 1,560 career points, Newbill remains in seventh in the Penn State record book. He needs 10 more points to match DeRon Hayes (1990-93) for sixth all-time.

Game 22: Illinois 60, Penn State 58

Jan. 31, 2015 @ State Farm Center (Champaign, III.)

Pe	nn State 58 • 14-8, 2-3	7													
	-		Total	3-Ptr			boun								
==	Player		FG-FGA	FG-FGA	FT-FTA	Off	Def	Tot	PF	TP	Α	то	Blk	Stl	Min
05	Jack, Donovon	f	0-0	0-0	0-0	1	3	4	2	0	0	2	0	2	10
43	Travis, Ross	f	1-2	0-0	0-0	0	1	1	4	2	0	2	0	0	10
02	Newbill, D.J.	q	6-14	3-6	5-6	1	4	5	2	20	0	4	0	1	31
13	Thorpe, Geno	9	0-4	0-2	4-5	1	2	3	1	4	3	1	0	0	31
33	Garner, Shep	g	5-10	1-6	3-3	0	2	2	2	14	1	3	0	1	33
00	Banks, Payton		0-2	0-2	0-0	0	2	2	3	0	0	2	0	0	12
03	Foster, Devin		1-3	0-0	0-0	1	3	4	2	2	0	3	0	1	27
32	Dickerson, Jordan		2-3	0-0	2-3	3	3	6	3	6	0	0	3	0	24
44	Moore, Julian		4-7	0-0	2-2	3	1	4	1	10	0	2	0	0	22
	Team					1	0	1							
	Totals		19-45	4-16	16-19	11	21	32	20	58	4	19	3	5	200
EG	% 1st Half: 9-22 40.9%	20/	Lbalf- 10	-23 43.5	Sh Gar		19-45	47	296)eadb;
				-7 42 9			4-16		0%						eboun
		2nd	half: 9	11 81.8	% Gan	ne: :	16-19	84	.2%						1,1
	Player		Total FG-FGA	3-Ptr FG-FGA	FT-FTA		boun Def		PF	TP	А	то	Blk	Stl	Min
12	Black, Leron	f	0-4	0-0	0-0	1	6	7	3	0	0	2	0	0	22
32	Egwu, Nnanna	f	1-4	0-0	2-5	3	2	5	4	4	2	3	0	4	28
01	Tate, Jaylon	q	1-4	0-0	0-0	0	0	0	2	2	5	2	0	1	32
21	Hill, Malcolm	g	10-15	4-5	3-4	2	2	4	2	27	1	0	0	1	37
25	Nunn, Kendrick	q	2-14	1-6	5-6	0	0	0	3	10	4	3	1	5	34
03	Starks, Ahmad		3-6	3-4	0-0	1	1	2	2	9	0	0	0	0	21
22	Morgan, Maverick		2-5	0-0	2-2	1	1	2	1	6	1	0	1	1	17
31	Colbert, Austin		1-1	0-0	0-0	1	1	2	0	2	0	0	0	0	9
	Team					2	2	4				3			
	Totals		20-53	8-15	12-17	11	15	26	17	60	13	13	2	12	200
EG	% 1st Half: 9-25 36.0%	20/	i balf: 11	-28 39 3	IN Gar		20-53	37	796)eadba
				-8 50.0			8-15								eboun
FT	% 1st Half: 8-13 61.5%	2nd	I half: 4	-4 100	0.0 Gan	ne: :	12-17	70	.6%						5,2
0.00	ials: Glenn Mayborg, Earl Wal	ton	Dob Dilos												
Tech	inical fouls: Penn State-None.	Illir	ois-None	r											
Atte	ndance: 14597														
C	re by periods 1		2nd Te	otal					In	0		2nd		set	
				58			Point	s	Paint	08 T/I			Fi Br		Bench
Illin				50			PSU		26	. 9		9		4	18
100	015 3	10	50 0				ILL		14	15	5	5		8	17
Last	FG - PSU 2nd-06:09. ILL 2nd-00:0	04							S	ore ti	ed -	12 tir	nes		
arg	est lead - PSU by 3 2nd-10:37, ILI	L by	8 1st-15:2	5.					Le	ad ch	ange	d - 1	5 time	s.	

CHAMPAIGN, ILL. (AP) - D.J. Newbill led Penn State with 20 points, but the Nittany Lions fell to Illinois 60-58 in a game that came down to the very last play.

Illinois forward Malcolm Hill scored 27 points Saturday including two on a layup with four seconds left in the game to put Illinois up by two. Newbill raced down the court and drove to the basket but couldn't convert on the layup as time expired.

Shep Garner added 14 for Penn State. Julian Moore posted a career-high 10 points for the Nittany Lions, having entered the game averaging just 1.1 points a game.

The biggest lead of the afternoon was eight, in the first five minutes for Illinois. Kendrick Nunn added 10 points for Illinois. Leron Black had a game-high seven rebounds.

Penn State outrebounded Illinois 32-26, while making 42% of their shots and holding Illinois to 38% shooting. Illinois -- if you take away its 8-of-15 3-point shooting -- shot just 31.6 percent from the field.

The Nittany Lions will play their second straight on the road, traveling to Maryland on Wednesday.

POSTGAME NOTES

- Three Nittany Lions recorded double figure scoring, featuring a teamhigh 20 points from D.J. Newbill and a career-high 10 points for Julian Moore.
- Six games this season have been separated by one possession with PSU winning the first four before falling short in the last two (Indiana and Illinois). In Big Ten play, six of the team's seven Big Ten losses have been decided by an average of 4.8 points.
- Through 22 games, Penn State has had a total of 10 games decided by five points or fewer, having won the most recent close call earlier this week against Minnesota (63-58).
- Penn State limited Illinois to 60 total points, which is 13.5 points below the Illini's 73.5 ppg average entering the game.
- Penn State outrebounded the Illini 32-26, including a 21-15 margin on the defensive glass. Penn State is 11-2 when outrebounding its opponent this season.
- The Nittany Lions scored 26 points in the paint to Illinois' 14. On the year, Penn State entered the game averaging 27.9 points in the paint.
- Penn State shot 11 percent from behind the arc in the first half before improving to 43 percent in the second half.
- With 1,580 points, D.J. Newbill broke into the Top 5 on the Penn State all-time career scoring list, passing Jamelle Cornely (2006-09). He needs 25 more points to match Pete Lisicky (1995-98) for fourth (1,605).
- Led the team with 20 points, marking his 13th 20-plus scoring outing the season. Newbill has recorded at least 20 points in six of nine Big Ten matchups this season, including four of the last five games.
- Julian Moores scored equal to nearly half his season point total entering the game (21) with a career-high 10 points against the Illini, marking his first double figure scoring outing of his career.
- Shep Garner, finished second on the team with 14 points. In Big Ten games, Garner's averaging 11.2 ppg in five road contests, compared to to 6.8 ppg in the four home games.

BOX SCORES

Game 23: No. 17 Maryland 64, Penn State 58 Feb. 4, 2015 @ Xfinity Center (College Park, Md.)

Penn State 58 • 14-9, 2-8 Total 3-Ptr. Rehounds

			Total	3-Ptr		Rel	boun	ds							
55	Player		FG-FGA	FG-FGA	FT-FTA	Off	Def	Tot	PF	TP	А	то	Blk	Stl	Min
05	Jack, Donovon	f	1-2	1-1	0-0	0	0	0	4	3	0	0	1	1	13
43	Travis, Ross	f	1-3	0-0	0-0	0	5	5	1	2	1	1	0	0	28
02	Newbill, D.J.	a	6-19	2-7	4-6	2	5	7	2	18	5	1	0	0	37
13	Thorpe, Geno	g	4-7	0-2	2-2	1	0	1	5	10	0	1	0	0	18
33	Garner, Shep	a	2-9	0-5	2-5	0	4	4	1	6	1	4	0	0	32
00	Banks, Payton		1-4	0-1	0-0	1	0	1	0	2	0	0	0	1	12
03	Foster, Devin		3-4	0-0	0-0	1	1	2	1	6	1	1	0	0	22
10	Taylor, Brandon		3-7	3-6	0-0	0	3	3	1	9	0	1	0	0	16
32	Dickerson, Jordan		1-2	0-0	0-0	1	3	4	4	2	0	1	2	1	21
44	Moore, Julian		0-0	0-0	0-0	0	0	0	1	0	0	0	0	0	1
	Team					1	1	2				1			
	Totals		22-57	6-22	8-13	7	22	29	20	58	8	11	3	3	200
FT	% 1st Half: 2-13 15.4% % 1st Half: 2-3 66.7% ryland Terrapins 64 •	2nd	i half: 6	-9 44.4 -10 60.0 3-Ptr			6-22 8-13	61	.3% 5%					٢	abound 3,2
	21				FT-FTA				PF	тр		то		~	Min
22	Player Jake Lavman	f	5-12	0-1	0-0	1	Der 8	10t 9	2	10	A 1	2	<u>BIR</u>	1	33
10			8-10	2-2	5-6			7	2			5	1	1	
44 35	Dez Wells Damonte Dodd	f	8-10	0-0	2-4	0	7	3	2	23	0	5	1	0	31
35	Melo Trimble		0-5	0-2	4-5	0	2	2	2	4	8	1	0	2	35
11	Jared Nickens	9	0-3	0-2	0-0	0	1	1	0	0	ő	0	0	2	14
01	Evan Smotrycz	9	2-7	1-4	0-0	2	2	4	0	5	0	3	0	1	19
05	Dion Wiley		1-4	0-2	0-0	ő	1	1	1	ž	0	0	0	Ô	11
20	Richaud Pack		0-4	0-3	0-2	2	2	4	0	õ	0	2	0	1	22
25	Ion Graham		6-7	0-0	4-7	2	4	6	3	16	õ	ĩ	1	Ô	20
	Team					1	0	1							
	Totals		23-52	3-15	15-24	9	29	38	12	64	9	15	4	5	200
3FG FT	% 1st Half: 12-28 42.9% % 1st Half: 2-10 20.0% % 1st Half: 3-6 50.0% ials: Larry Scirotto, Brian Do	2nd 2nd	i half: 12	-5 20.0	0% Gar	ne:	23-52 3-15 15-24	20	.0%						Deadbal lebound 5,1
Tech Atter	nical fouls: Penn State-None ndance: 14195	. Ma	ryland Ter		one.				In	of	ŕ	2nd	F	act	
		28		58			Point	s	Paint	Т/0		hanc			Bench
		29	35 0	54			PSU UMD		22	13		7		4	19 23
Large	FG - PSU 2nd-01:05, UMD 2nd-0 est lead - PSU by 4 1st-10:10, UM led for 12:01, UMD led for 21:42	1D b	8 2nd-15							core tie ad chi				s.	

COLLEGE PARK, Md. (AP) - Despite double figure scoring performances from D.J. Newbill and Geno Thorpe, Penn State men's basketball came up short in a close 64-58 loss on the road at No. 17 Maryland Wednesday evening.

The Nittany Lions (14-9, 2-8) and the Terrapins (19-4, 7-3 Big Ten) were tied with 4:59 left before Maryland pulled away with a late rally to capture the win.

With Maryland leading 57-52, PSU battled to within one before Wells made two foul shots with 39.3 seconds remaining. Then, after a Penn State miss, Wells grabbed the rebound and added another free throw to clinch it.

Maryland improved to 4-0 this season following a defeat. The Terrapins were coming off an 80-56 loss at Ohio State.

POSTGAME NOTES

- Nine different Nittany Lions scored at least two points, led by D.J. Newbill and Geno Thorpe, who both tallied double figure scoring. Newbill led the way with 18 points, while Thorpe followed with 10.
- Despite 13 lead changes and seven ties, PSU held the lead for 12:01, before the 17th-ranked Terps edged the Nittany Lions, 64-58.
- Penn State limited Maryland's leading scorer Melo Trimble to just four points, holding him scoreless from both the field (0-5) and from threepoint range (0-2). Trimble entered the game averaging 15.7 ppg, which ranked eighth in the Big Ten standings.
- While the Nittany Lions entered the intermission shooting 15 percent (2-13) from behind the arc, PSU improved to 44 percent (4-9) in the second half, led by a pair of treys from both Newbill and Brandon Taylor.
- Including Maryland, Penn State has held its opponent under their season scoring averaging in seven of 10 Big Ten games, including each of the last five. The Terps totaled 64 points, having entering tonight's matchup averaging 68.4 ppg.
- D.J. Newbill led the team in points (18), rebounds (7) and assists (5). He has led the team in all three categories twice this season and for the second time in three games. He also did so vs. Minnesota (12, 11 and 5).
- With 1,598 points, Newbill is in sole possession of fifth place on the PSU career scoring list. He needs just seven more points to match Pete Lisicky (1995-98) for fourth all-time.
- With 490 points on the year, Newbill is 10 points shy of becoming the second player in program history to reach 500 points in three consecutive seasons.
- Geno Thorpe finished second on the team with 10 points in his fifth consecutive start for the Nittany Lions.
- His 10 points also marks his ninth double figure scoring performance of the season.
- Sinking both of his free throw attempts against the Terps, Thorpe has shot 100 percent from the charity strip in 13 games this season, making 33 of his last 37 shots. His 87 percent (73-84) mark from the free throw line ranks first on the team and third in the conference standings.

Game 24: Penn State 56, Nebraska 43

Feb. 7, 2015 @ Bryce Jordan Center (University Park, Pa.) Nebraska 43 • 13-10, 5-6

% 1st Half: 1-9 11.1%	f f g g g 2nd 2nd 2nd	1-5 4-13 0-6 0-2 4-12 2-3 0-0 4-8 0-1 0-0 0-1 0-0 15-51 1 half: 11 1 half: 17 1 half: 7	FG-FGA 0-0 1-6 0-4 0-1 1-7 0-0 0-1 0-0 0-1 0-0 0-1 0-0 0-0 0-0 0-0 2-20 -28 3-Ptr FG-FGA 3-6	1-2 3-4 2-2 0-0 4-6 1-1 0-0 0-0 0-0 0-0 0-0 0-0 0-0 0-0 11-15 % Gan % Gan	Off 1 2 0 0 0 0 0 0 0 0 0 0 0 0 0	2 6 1 3 4 1 0 1 0 1 1 1 21 5-51 2-20	Tot 3 8 1 3 4 1 0 0 1 1 3 26 29 10 73 ds Tot	1 2 2 4 2 0 1 1 1 1 0 0 0 16 .4% .0%	TP 3 12 2 0 13 5 0 8 0 0 0 0 43 TP 11	A 0 2 0 1 3 1 0 0 0 0 0 0 0 0 7 7 A 0	TO 0 1 2 2 3 1 0 0 0 0 1 0 0 0 1 0 0 1 0 0 0 1 2 3 3 1 1 0 0 0 0 1 1 2 2 3 3 1 1 0 0 0 0 1 1 2 2 3 3 1 1 0 0 0 0 1 1 0 0 0 0 1 1 0 0 0 0	Blk 0 0 0 0 0 0 0 0 0 0 0 0 0 0 0 0 0 0 0	0 2 0 3 4 0 2 1 1 0 0 0 0 1 2 1 1 2 1 2 1 1 0 0 0 0	22 36 28 20 37 16 1 23 6 5 5 1 200 200 2 2 200 2 2 200 2 2 2 200 2 2 2 200 2 7 1 200 2 8 20 37 1 23 6 5 5 5 2 8 20 20 20 20 20 20 20 20 20 20 20 20 20
Nivers, David Shields, Shavon Nitchford, Walter arker, Benny Yetteway, Terran Wenke, Trevor Smith, Leslee Uiller, Nick Gurkowski, Kye Diala Ni sti Hait: 4-2 17.1% Ni sti Hait: 4-7 57.1% n State 56 • 15-9, 3-1 Wayer Taylor, Brandon Olckerson, Jordan	f f g g g 2nd 2nd 2nd 2nd	1-5 4-13 0-6 0-2 4-12 2-3 0-0 4-8 0-1 0-0 4-8 0-1 0-0 15-51 1 half: 11 1 half: 1-1 1 half: 1-1 1 half: 1-1 1 half: 1-7 Total FG-FGA 4-7	0-0 1-6 0-4 0-1 1-7 0-1 1-7 0-1 0-0 0-1 0-0 0-0 0-0 0-0 2-20 2-20 3-Ptr FG-FGA 3-6	1-2 3-4 2-2 0-0 4-6 1-1 0-0 0-0 0-0 0-0 0-0 0-0 0-0 0-0 11-15 % Gan % Gan	1 2 0 0 0 0 0 0 0 0 0 0 0 0 0 0 0 0 0 0	2 6 1 3 4 1 0 0 1 1 1 21 5-51 1 2-20 0 1-15 000000	3 8 1 3 4 1 0 1 0 0 1 1 3 26 29 10 73 ds Tot	1 2 2 4 2 0 1 1 1 1 0 0 0 16 .4% .0% .3%	3 12 2 0 13 5 0 8 0 0 0 0 0 43	0 2 0 1 3 1 0 0 0 0 0 0 0 7 7	0 1 2 3 1 0 0 0 0 1 0 0 0 1 10	0 1 0 0 0 0 0 0 0 0 0 0 0 0 0 0 0 0 0 0	0 2 0 3 4 0 2 1 1 0 0 0 0 1 2 1 1 2 1 2 1 1 0 0 0 0	222 36 28 20 37 16 1 23 6 5 5 1 200 Deadbaa 2 Min 21
Shields, Shavon Yichford, Walter Parker, Benny Vebster, Tai Henke, Trevor Henke, Tai Henke, Tai Hen	f f g g g 2nd 2nd 2nd 8	4-13 0-6 0-2 4-12 2-3 0-0 4-8 0-1 0-0 0-1 0-0 15-51 half: 11 half: 1 half: 7 Total FG-FGA 4-7	1-6 0-4 0-1 1-7 0-0 0-0 0-0 0-0 0-0 0-0 0-0 2-20 -28 39.: -11 9.1 '-8 87.5 3-Ptr FG-FGA 3-6	3-4 2-2 0-0 4-6 1-1 0-0 0-0 0-0 0-0 0-0 0-0 0-0 111-15 % Gan % Gan FT-FTA 0-0	2 0 0 0 0 0 0 0 0 0 0 0 0 0 0 0 0 0 0 0	6 1 3 4 1 0 0 1 1 1 21 5-51 1-15 000000	8 1 3 4 1 0 1 0 1 1 3 26 29 10 73 ds Tot	2 2 4 2 0 1 1 1 1 0 0 0 16 .4% .0% .3%	12 2 0 13 5 0 8 0 0 0 0 0 43	2 0 1 3 1 0 0 0 0 0 0 0 7 7	1 2 2 3 1 0 0 0 0 1 0 0 0 1 0 0 0 1 0 0 0 1 0 0 0 0 1 0	1 0 0 0 0 0 0 0 0 0 0 0 0 0 0 0 0 0 0 0	2 0 3 4 0 2 1 1 0 0 0 0 12 12 8 8 8 12 0 0 0 0 0	366 288 200 377 166 1 23 6 5 5 5 1 200 Deadbz eboun 2 Min 21
Nichford, Walter Parker, Benny Yetteway, Terran Vetteway, Terran Vetteway, Terran Webster, Tai Smith, Tarin Smith, Leslee Juller, Nick Gam Gam<	f 9 9 2nd 2nd 2nd 8 8	0-6 0-2 4-12 2-3 0-0 4-8 0-1 0-0 0-1 0-0 15-51 half: 11 half: 1 half: 1 half: 7 Total FG-FGA 4-7	0-4 0-1 1-7 0-0 0-1 0-0 0-0 0-0 0-0 0-0 2-20 -28 39.: -11 9.1 -8 87.5 3-Ptr FG-FGA 3-6	2-2 0-0 4-6 1-1 0-0 0-0 0-0 0-0 0-0 0-0 0-0 11-15 8% Gan 8% Gan FT-FTA 0-0	0 0 0 0 0 0 0 0 0 0 0 0 0 0 0 0 0 0 0	1 3 4 1 0 0 1 1 1 21 5-51 2-20 1-15	1 3 4 1 0 1 0 1 1 3 26 29 10 73 26 73 ds Tot	2 2 4 2 0 1 1 1 1 0 0 0 16 .4% .0% .3%	2 0 13 5 0 8 0 0 0 0 0 43	0 1 3 1 0 0 0 0 0 0 7 7	2 2 3 1 0 0 0 1 0 0 1 0 0 10	0 0 0 0 0 0 0 0 0 0 0 0 0 0 1 1 8 Ik	0 3 4 0 2 1 0 0 0 0 12 8 8 8 12 8 8 12 12 12 12 10 0 0	28 20 37 16 1 23 6 5 5 5 1 200 Deadbar 2 Min 21
Parker, Benny Varker, Tai Webster, Tai Menke, Trevor smith, Tarin Worker, Nose Standard, Mose "Uller, Nick Curkowski, Kye Geam Stathaff: 4-23 Stathaff: 4-23 Stathaff: 4-23 Stathaff: 4-7 Stathaff S	9 9 9 2nd 2nd 2nd 8 8	0-2 4-12 2-3 0-0 4-8 0-1 0-0 0-1 0-0 15-51 half: 11 half: 1- half: 1- half: 7 Total FG-FGA 4-7	0-1 1-7 0-1 0-0 0-1 0-0 0-0 0-0 0-0 2-20 -28 39.: -11 9.1 -8 87.5 3-Ptr FG-FGA 3-6	0-0 4-6 1-1 0-0 0-0 0-0 0-0 0-0 0-0 11-15 % Gan % Gan FT-FTA 0-0	0 0 0 0 0 0 0 0 0 0 0 0 0 0 0 0 0 0 0	3 4 1 0 0 1 1 1 1 21 5-51 2-20 11-15	3 4 1 0 1 0 0 1 1 3 26 29 10 73 73 ds Tot	2 4 2 0 1 1 0 0 16 .4% .0% .3%	0 13 5 0 8 0 0 0 0 43	1 3 1 0 0 0 0 0 0 0 7 7	2 3 1 0 0 0 1 0 0 0 1 0 0 10	0 0 0 0 0 0 0 0 0 0 0 0 0 0 1 8 Ik	0 3 4 0 2 1 1 0 0 0 0 12 12 8 8 8 5tt	20 37 16 1 23 6 5 5 5 1 200 Deadbac 2 Min 21
Petteway, Terran Wesber, Tai Wenke, Trevor Smith, Tarin Abraham, Moses Smith, Lesle Uarkowski, Kye Learn Orals % 1st Haff: -2-23 % 1st Haff: -24 % 1st Haff: -24 % 1st Haff: -25 % 1st Haff: -	9 2nd 2nd 2nd 8 8	4-12 2-3 0-0 4-8 0-1 0-0 0-1 0-0 15-51 15-51 16 half: 11 16 half: 17 7 Total FG-FGA 4-7	1-7 0-1 0-0 0-1 0-0 0-0 0-0 0-0 2-20 2-28 39.: -11 9.: -8 87.5 3-Ptr FG-FGA 3-6	4-6 1-1 0-0 0-0 0-0 0-0 0-0 0-0 11-15 % Gan % Gan % Gan	0 0 0 0 0 0 0 0 0 0 0 0 0 0 0 0 0 0 0	4 1 0 1 1 1 21 5-51 2-20 1-15 bound	4 1 0 1 1 3 26 29 10 73 73 ds Tot	4 2 0 1 1 1 0 0 16 .4% .0% .3%	13 5 0 8 0 0 0 0 0 43	3 1 0 0 0 0 0 0 7	3 1 0 0 1 0 0 1 0 0 0 1 0 0 1 0 0 0 1 0 0 0 1 1 0 0 0 0 1 1 0 0 0 0 1 1 0 0 0 0 0 1 1 0 0 0 0 0 1 1 0	0 0 0 0 0 0 0 0 0 0 0 0 0 0 0	3 4 0 2 1 1 0 0 0 0 0 12 12 8 8 5tt	37 16 1 23 6 5 5 5 1 200 Deadbz eboun 2 Min 21
Webster, Tai Wenke, Trevor Smith, Tarin Shraham, Moses Smith, Leslee Juller, Nick Gam Totals Nisk Sist Hair: Nist Hair: Nist Hair: Sist Hair: Nist Hair: Sist Hair: Mayer Taylor, Brandon Sickerson, Jordan	2nd 2nd 2nd 8	2-3 0-0 4-8 0-1 0-0 0-1 0-0 15-51 half: 11 half: 7 Total FG-FGA 4-7	0-1 0-0 0-1 0-0 0-0 0-0 0-0 2-20 2-20 2-	1-1 0-0 0-0 0-0 0-0 0-0 0-0 11-15 % Gan % Gan % Gan	0 0 0 0 0 2 5 ne: 1 ne: 1 ne: 1 Reb Off	1 0 1 1 1 1 21 5-51 2-20 .1-15	1 0 1 0 1 1 3 26 29 10 73 ds Tot	2 0 1 1 0 0 16 .4% .0% .3%	5 0 8 0 0 0 0 43	1 0 0 0 0 0 7	1 0 0 1 0 0 10 10	0 0 0 0 0 0 0 0 1 8 Ik	4 0 2 1 0 0 0 0 0 12 12 8 8 5tt	16 1 23 6 5 5 1 200 200 2 eadbz eboun 2 Min 21
Menke, Trevor smith, Tarin Abraham, Moses Smith, Iesle Uiller, Nick Curkowski, Kye Team Totals % 1st Haff: -9 %	2nd 2nd 8	0-0 4-8 0-1 0-0 0-1 15-51 half: 11 half: 1- half: 7 Total FG-FGA 4-7	0-0 0-1 0-0 0-0 0-0 2-20 -28 39.: -11 9.1 -8 87.: 3-Ptr FG-FGA 3-6	0-0 0-0 0-0 0-0 0-0 0-0 11-15 % Gan % Gan % Gan	0 0 0 0 2 5 ne: 1 ne: 1 ne: 1 Reb Off	0 1 0 1 1 1 21 5-51 2-20 .1-15 Dound	0 1 0 1 1 3 26 29 10 73 ds Tot	0 1 1 0 0 16 .4% .0% .3%	0 8 0 0 0 43	0 0 0 0 0 0 7	0 0 1 0 10	0 0 0 0 1 1 Blk	0 2 1 0 0 0 0 12 8 8 8 8 8 8 8 8 8 9	1 23 6 5 1 200 200 2 0eadbz eboun 2 Min 21
Smith, Tarin Shraham, Moses Smith, Leslee Uiller, Nick Gam Fotals Nather	2nd 2nd 8	4-8 0-1 0-0 0-1 15-51 1 half: 11 half: 1 half: 7 Total FG-FGA 4-7	0-1 0-0 0-0 0-0 2-20 -28 39.3 -11 9.1 -18 87.5 3-Ptr FG-FGA 3-6	0-0 0-0 0-0 0-0 11-15 % Gan % Gan % Gan	0 0 0 2 5 ne: 1 ne: 1 Reb Off	1 0 1 1 21 5-51 2-20 .1-15	1 0 1 1 3 26 29 10 73 ds Tot	1 1 0 0 16 .4% .0% .3%	8 0 0 0 43	0 0 0 0 0 7	0 0 1 0 0 10	0 0 0 0	2 1 0 0 12 R Stl	23 6 5 1 200 200 2 0eadbz eboun 2 Min 21
Abraham, Moses Smith, Lesles Uller, Nick Curkowski, Kye Fotals 6 ist Half: 4-23 6 ist Half: 4-23 7 ist Half: 4-7 1 11.96 6 ist Half: 4-7 7 ist	2nd 2nd 8	0-1 0-0 0-1 0-0 15-51 half: 11 half: 1 half: 7 Total FG-FGA 4-7	0-0 0-0 0-0 2-20 -28 39.3 -11 9.1 -8 87.5 3-Ptr FG-FGA 3-6	0-0 0-0 0-0 0-0 11-15 % Gan % Gan FT-FTA 0-0	0 0 0 2 5 ne: 1 ne: 1 ne: 1 Reb Off	0 1 1 21 5-51 2-20 1-15 Dound	0 1 1 3 26 29 10 73 ds Tot	1 0 0 16 .4% .0% .3%	0 0 0 43	0 0 0 0 7	0 1 0 10	0 0 0 1	1 0 0 12 R Stl	6 5 5 1 200 200 2 2 Min 21
Smith, Leslee Fuller, Nick Curkowski, Kye Feam Totals % 1st Half: 4-23 % 1st Half: 4-7 % 1st Half: 4-7 57.1% n State 56 • 15-9, 3-6 Mayer Taylor, Brandon Jockerson, Jordan	2nd 2nd 8	0-0 0-1 0-0 15-51 half: 11 half: 7 Total FG-FGA 4-7	0-0 0-0 2-20 -28 39.3 -11 9.1 -8 87.5 3-Ptr FG-FGA 3-6	0-0 0-0 11-15 % Gan % Gan FT-FTA 0-0	0 0 2 5 ne: 1 ne: 1 ne: 1 Reb Off	0 1 1 21 5-51 2-20 .1-15	0 1 3 26 29 10 73 ds Tot	1 0 0 16 .4% .0% .3%	0 0 43	0 0 7 7	1 0 10 10	0 0 0	0 0 12 R Stl	5 5 1 200 2eadba eboun 2 Min 21
Uller, Nick (urkowski, Kye Feam Fotals % 1st Half: 4-23 17.4% % 1st Half: 4-7 57.1% n State 56 • 15-9, 3-8 Player Faylor, Brandon Dickerson, Jordan	2nd 2nd 8	0-1 0-0 15-51 half: 11 half: 7 Total FG-FGA 4-7	0-0 0-0 2-20 -28 39.3 -11 9.1 -8 87.5 3-Ptr FG-FGA 3-6	0-0 0-0 11-15 % Gan % Gan % Gan FT-FTA 0-0	0 2 5 ne: 1 ne: 1 ne: 1 Reb	1 1 21 5-51 2-20 1-15	1 3 26 29 10 73 ds Tot	0 0 16 .4% .0% .3%	0 0 43 TP	0 0 7 A	0 0 10	0 0 1 Blk	0 0 12 R Stl	5 1 200 Deadba eboun 2 Min 21
Kurkowski, Kye <u>Feam</u> fotals % 1st Haff: 4-23 17.4% % 1st Haff: 1-9 11.1% % 1st Haff: 4-7 57.1% n State 56 • 15-9, 3-8 <u>Mayer</u> Taylor, Brandon Dickerson, Jordan	2nd 2nd 8	0-0 15-51 half: 11 half: 1- half: 7 Total FG-FGA 4-7	0-0 2-20 -28 39.3 -11 9.1 '-8 87.5 3-Ptr FG-FGA 3-6	0-0 11-15 % Gan % Gan % Gan <u>FT-FTA</u> 0-0	0 2 5 ne: 1 ne: 1 Reb Off	1 21 5-51 2-20 1-15	1 3 26 29 10 73 ds Tot	0 16 .4% .0% .3%	0 43 TP	0 7 A	0 10 TO	0 1 Blk	0 12 R Stl	1 200 Deadba ebound 2 Min 21
Feam Fotals % 1st Half: 4-23 17.4% % 1st Half: 1-9 11.1% % 1st Half: 4-7 57.1% n State 56 • 15-9, 3-8 Player Taylor, Brandon Dickerson, Jordan	2nd 2nd 8	15-51 half: 11 half: 1- half: 7 Total FG-FGA 4-7	2-20 -28 39.3 -11 9.1 -8 87.5 3-Ptr FG-FGA 3-6	11-15 % Gan % Gan % Gan <u>FT-FTA</u> 0-0	2 5 ne: 1 ne: 1 Reb Off	1 21 5-51 2-20 1-15	3 26 10 73 ds Tot	16 .4% .0% .3%	43 TP	7 7	10 TO	1 Blk	12 R Stl	200 Deadba ebouns 2 Min 21
Fotals % 1st Helf: 4-23 17.4% % 1st Helf: 1-9 11.1% % 1st Helf: 4-7 57.1% n State 56 ◆ 15-9, 3-8 <u>Player</u> Faylor, Brandon Dickerson, Jordan	2nd 2nd 8	half: 11 half: 1- half: 7 Total FG-FGA 4-7	-28 39.3 -11 9.1 -8 87.5 3-Ptr FG-FGA 3-6	% Gan % Gan % Gan <u>FT-FTA</u> 0-0	5 ne: 1 ne: 1 ne: 1 Reb	21 .5-51 2-20 .1-15 Dound	26 29 10 73 ds Tot	.4% .0% .3%	ТР	A	то	Blk	sti	2 Min 21
% 1st Half: 4-23 17.4% % 1st Half: 1-9 11.1% % 1st Half: 4-7 57.1% n State 56 • 15-9, 3-8 Player Faylor, Brandon Dickerson, Jordan	2nd 2nd 8	half: 11 half: 1- half: 7 Total FG-FGA 4-7	-28 39.3 -11 9.1 -8 87.5 3-Ptr FG-FGA 3-6	% Gan % Gan % Gan <u>FT-FTA</u> 0-0	ne: 1 ne: 1 ne: 1 Reb	.5-51 2-20 .1-15 Dound	29 10 73 ds Tot	.4% .0% .3%	ТР	A	то	Blk	sti	2 Min 21
% 1st Half: 1-9 11.1% % 1st Half: 4-7 57.1% n State 56 • 15-9, 3-8 Mayer Faylor, Brandon Dickerson, Jordan	2nd 2nd 8	Total FG-FGA	-11 9.1 '-8 87.5 3-Ptr FG-FGA 3-6	96 Gan 96 Gan FT-FTA 0-0	ne: 1 Reb	2-20 1-15 bound Def 1	10 73 ds Tot	.0% .3% PF					R Stl	ebound 2 <u>Min</u> 21
% 1st Half: 4-7 57.1% n State 56 • 15-9, 3-8 <u>Player</u> Taylor, Brandon Dickerson, Jordan	2nd 8 f	Total FG-FGA 4-7	-8 87.5 3-Ptr FG-FGA 3-6	% Gan FT-FTA 0-0	Reb	.1-15 bound Def 1	73 ds Tot	.3%					Stl 0	2 Min 21
n State 56 • 15-9, 3-8 Player Taylor, Brandon Dickerson, Jordan	8 f	Total FG-FGA 4-7	3-Ptr FG-FGA 3-6	FT-FTA	Reb	ound Def 1	ds Tot	PF					0	Min 21
Player Faylor, Brandon Dickerson, Jordan	f	FG-FGA 4-7	FG-FGA 3-6	0-0	Off	Def 1	Tot						0	21
Player Faylor, Brandon Dickerson, Jordan	f	FG-FGA 4-7	FG-FGA 3-6	0-0	Off	Def 1	Tot						0	21
Faylor, Brandon Dickerson, Jordan	f	FG-FGA 4-7	FG-FGA 3-6	0-0	Off	Def 1	Tot						0	21
Faylor, Brandon Dickerson, Jordan	f	4-7	3-6	0-0									0	21
Dickerson, Jordan					0					0	3	0		
	с	0-1	0-0				4							
				2-2	3	3	6	1	2	1	0	2	0	22
vewbill, D.J.	9	4-8	2-4	1-2	1	5	6	3	11	2	6	0	0	35
Thorpe, Geno	q	5-10	1-2	3-4	1	2	3	2	14	1	2	0	3	31
Sarner, Shep	q	3-7	3-6	0-0	0	4	4	1	9	5	1	0	1	30
Banks, Payton		0-2	0-2	0-0	0	3	3	1	0	0	0	0	0	13
oster, Devin		2-4	0-1	0-0	1	3	4	1	4	1	2	0	0	16
lack, Donovon		0-1	0-0	1-2	0	1	1	3	1	0	1	0	o	10
Visniewski, Alan		0-0	0-0	0-0	0	0	ol	0	0	0	0	0	0	1
Fravis, Ross		1-3	0-0	0-0	0	1	1	0	2	1	1	0	o	14
Moore, Julian		0-1	0-0	2-4	0	3	3	1	2	0	0	0	1	7
Team					0	4	4						- 1	
Totals		19-44	9-21	9-14	6	33	39	14	56	11	16	2	- 5	200
					-							-		
														Deadba
													к	eboun 3
10 ISCHAIL 0-8 75.0%	∠n0	i iiaii: 3	-0 50.0	ine Gan	ie. 3	2-14	04	. J 70						2
				on										
	Penn	State-No	ne.											
Jance: 11702														
by periode	Let	2nd Tr	Intel					In	04		2nd	E	art.	
						Points	s	Paint						Bench
						NEB		24	16	5	7	. 8	8	13
	44	JH 3	00			PSU		18	13	8	6	1	.5	9
State														
5 - NEB 2nd-01:12. PSU 2nd-00:	1-45							C.	core ti	- he	1 time			
	ack, Donovon Visniewski, Alan ravis, Ross 40ore, Julian 2007 Vala 2007 2018 2019 2019 2019 2019 2019 2019 2019 2019	ack, Ďonovon Visniewski, Alan ravis, Ross 40ore, Julian eam Otals 6 ist Half: 6-20 30.0% 2nc 6 ist Half: 6-20 30.0% 2nc 6 ist Half: 6-7 70.0% 2nc 6 ist Half: 6-7 75.0% 2nc 16 ist Half: 6-7 75.0% 2nc 16 rust: Neroska-None. Penn Iance: 11702 15 by periods 1st ska 13	ack, Donovon 0-1 Visniewski, Alm 0-0 ravis, Ross 1-3 doore, Julia 0-0 team 0-1 team 0-1 team 0-1 team 0-1 team 19-44 team 19-44 team 19-44 team 10-00% zorbants team 11-00% zorbants	ack, Donovon 0-1 0-0 Yaniewski, Akan 0-0 0-0 Tavis, Ross 1-3 0-0 Ocre, Julian 0-1 0-0 Cobre, Julian 0-1 0-0 Valis 19-44 9-21 is trait 6-00 (3-0) (3-00 (3-00 (3-0) (3-00 (3-0) (3-00 (3-0) (3-00 (3-0) (3-00 (3-0) (3-0) (3-00 (3-0) (ack, Donovon 0-1 0-0 1-2 Wisniewski, Alan 0-0 0-0 0-0 Tavis, Ross 1-3 0-0 0-0 Joore, Julian 0-1 0-0 0-0 Otals 19-44 9-21 9-14 List Hard 6-00 0-0 0-4 List Hard 6-00 1-2 5-11 5-5% List Hard 6-00 2-44 9-21 9-14 List Hard 6-00 0-0 2-4 9-14 List Hard 6-21 19-14 9-21 9-14 List Hard 6-20 0.0% 2-11 5-5% 6an List Hard 6-30 0.0% 2-11 5-5% 6an List Hard 6-8 5.0% 2-11 5-5% 6an List Hard 6-8 5.0% 2-14 5-5% 6an List Hard 6-8 5.0% 2-14 5-5% 6an List Hard 6-8 <t< td=""><td>ack, Donovon 0-1 0-0 1-2 0 Visnievski, Alan 0-0 0-0 0 0 0 Tavis, Ross 1-3 0-0 0 0 0 0 Oore, Julian 0-1 0-0 2.4 0 <td< td=""><td>ack, Donovon 0-1 0-0 1-2 0 Nieniewski, Jahan 0-0 0-0 0 0 0 Tavis, Ross 1-3 0-0 0-0 0 0 0 Tavis, Ross 1-3 0-0 2-4 0 3 0 Gem 0-1 0-0 2-4 0 4 0 3 Gain 19-44 9-21 9-14 6 33 1 1.444 6 33 List Mark 6-20 30.0% 2nd haif: 1.3-24 5.2% Game: 9-14 5.3 Game: 9-14 5.3 Game: 9-14 5.4 6.3 Game: 9-14 5.4 6.3 Game: 9-14 5.4 6.3 Game: 9-14 5.4 6.3 Game: 9-14 5.4 6.4 6.3 6.3 Game: 9-14 5.4 6.4 6.3 6.3 Game: 9-14 6.3 6.3 Game: 9-14 6.3 6.3 Game: 9-14 6.3 6.3 Game: 9-14 6.3 6.3</td></td<><td>ack, Donvon 0-1 0-0 1-2 0 1 Wisniewski, Alan 0-0 0-0 0</td><td>ack, Donvon 0-1 0-0 1-2 0 1 3 Yisniewski, Alan 0-0 0-0 0-0 0</td><td>$\begin{array}{c c c c c c c c c c c c c c c c c c c$</td><td>ack, Donvon 0-1 0-0 1-2 0 1 3 1 0 Tavis, Ross 1-3 0-0 0-0 0</td><td>$\begin{array}{c c c c c c c c c c c c c c c c c c c$</td><td>$\begin{array}{c c c c c c c c c c c c c c c c c c c$</td><td>$\begin{array}{c c c c c c c c c c c c c c c c c c c$</td></td></t<>	ack, Donovon 0-1 0-0 1-2 0 Visnievski, Alan 0-0 0-0 0 0 0 Tavis, Ross 1-3 0-0 0 0 0 0 Oore, Julian 0-1 0-0 2.4 0 <td< td=""><td>ack, Donovon 0-1 0-0 1-2 0 Nieniewski, Jahan 0-0 0-0 0 0 0 Tavis, Ross 1-3 0-0 0-0 0 0 0 Tavis, Ross 1-3 0-0 2-4 0 3 0 Gem 0-1 0-0 2-4 0 4 0 3 Gain 19-44 9-21 9-14 6 33 1 1.444 6 33 List Mark 6-20 30.0% 2nd haif: 1.3-24 5.2% Game: 9-14 5.3 Game: 9-14 5.3 Game: 9-14 5.4 6.3 Game: 9-14 5.4 6.3 Game: 9-14 5.4 6.3 Game: 9-14 5.4 6.3 Game: 9-14 5.4 6.4 6.3 6.3 Game: 9-14 5.4 6.4 6.3 6.3 Game: 9-14 6.3 6.3 Game: 9-14 6.3 6.3 Game: 9-14 6.3 6.3 Game: 9-14 6.3 6.3</td></td<> <td>ack, Donvon 0-1 0-0 1-2 0 1 Wisniewski, Alan 0-0 0-0 0</td> <td>ack, Donvon 0-1 0-0 1-2 0 1 3 Yisniewski, Alan 0-0 0-0 0-0 0</td> <td>$\begin{array}{c c c c c c c c c c c c c c c c c c c$</td> <td>ack, Donvon 0-1 0-0 1-2 0 1 3 1 0 Tavis, Ross 1-3 0-0 0-0 0</td> <td>$\begin{array}{c c c c c c c c c c c c c c c c c c c$</td> <td>$\begin{array}{c c c c c c c c c c c c c c c c c c c$</td> <td>$\begin{array}{c c c c c c c c c c c c c c c c c c c$</td>	ack, Donovon 0-1 0-0 1-2 0 Nieniewski, Jahan 0-0 0-0 0 0 0 Tavis, Ross 1-3 0-0 0-0 0 0 0 Tavis, Ross 1-3 0-0 2-4 0 3 0 Gem 0-1 0-0 2-4 0 4 0 3 Gain 19-44 9-21 9-14 6 33 1 1.444 6 33 List Mark 6-20 30.0% 2nd haif: 1.3-24 5.2% Game: 9-14 5.3 Game: 9-14 5.3 Game: 9-14 5.4 6.3 Game: 9-14 5.4 6.3 Game: 9-14 5.4 6.3 Game: 9-14 5.4 6.3 Game: 9-14 5.4 6.4 6.3 6.3 Game: 9-14 5.4 6.4 6.3 6.3 Game: 9-14 6.3 6.3 Game: 9-14 6.3 6.3 Game: 9-14 6.3 6.3 Game: 9-14 6.3 6.3	ack, Donvon 0-1 0-0 1-2 0 1 Wisniewski, Alan 0-0 0-0 0	ack, Donvon 0-1 0-0 1-2 0 1 3 Yisniewski, Alan 0-0 0-0 0-0 0	$ \begin{array}{c c c c c c c c c c c c c c c c c c c $	ack, Donvon 0-1 0-0 1-2 0 1 3 1 0 Tavis, Ross 1-3 0-0 0-0 0	$ \begin{array}{c c c c c c c c c c c c c c c c c c c $	$ \begin{array}{c c c c c c c c c c c c c c c c c c c $	$ \begin{array}{c c c c c c c c c c c c c c c c c c c $

UNIVERSITY PARK, Pa. (AP) - Geno Thorpe scored 14 points, Brandon Taylor and D.J. Newbill had 11 as Penn State was able to take advantage of Nebraska's cold shooting to beat the Huskers 56-43 on Saturday. The teams combined for just 35 first-half points before picking up the pace in the second half. Nebraska shot 15 of 51 from the field and just 2 of 20 from 3-point range. Nebraska (13-10, 5-6 Big Ten) trailed by as many as 11 points late in the game but closed to within 44-41 before Penn State (15-9, 3-8) pulled away with just over 3 minutes to play.

Shep Garner's 3-pointer, Thorpe's steal and layup and the same combination from D.J. Newbill gave the Lions a 55-43 lead with 34 seconds to play. Nebraska, led by 13 points from Terran Petteway and 12 from Shavon Shields, has yet to win a road game in conference play. Newbill added 11 points for Penn State and moved to fourth place on Penn State's career scoring chart with 1,609 points. He is just the second player in program history to score 500 points in three consecutive seasons.The Lions were 19 of 44 from the floor and 9 of 21 from long range. They outrebounded Nebraska 39-26 as Newbill and Jordan Dickerson each had six.

- Three Nittany Lions recorded double figure scoring in the win, led by Geno Thorpe, who tallied a game and Big Ten career-high 14 points. A total of eight different Nittany Lions contributed at least two points, with four putting up at least one 3-pointer.
- Penn State limited the Huskers to just 13 first-half points, marking the fewest points by an opponent in the opening frame since 12/12/07 when Princeton scored 11. The Nittany Lions held Nebraska without a made field goal for a stretch of 11:16 of game action in the first half.
- The Huskers' 43 points in the game are the fewest by a PSU opponent this season and the second-lowest scoring output for any team in the Big Ten during league action. The last time Penn State held an opponent under 45 points was March 6, 2014, at Northwestern (32).
- PSU held Nebraska to 29 percent shooting from the field (15-51) and a Big Ten season- low, 10 percent (2-20) from the 3-point line.
- In eight of 11 Big Ten games, Penn State has held its opponent to less than their season scoring average, including each of the last six by an average of 13.0. The Nittany Lions limited the Huskers to 43 points, 20.7 points below their season average of 63.7 points per game on the year.
- With 11 points, D.J. Newbill increased his PSU career total to 1,609 points to move into fourth place on the Penn State career scoring list ahead of Pete Lisicky (1,605; 1995-98). He would need 377 more points to move into the Top 3 and match Joe Crispin (1,986; 1998-01).
- Newbill has 501 points on the season, becoming just the second Nittany Lion player all-time to score at least 500 points in three-consecutive seasons, joining Talor Battle (2009-11).

BOX SCORES

Game 25: No. 23 Ohio State 75, Penn State 55

Feb. 11, 2015 @ Value City Arena (Columbus, Ohio)

		Total	3-Ptr		Reb									
22	Player		FG-FGA					PF	TP			Blk		Min
10	Taylor, Brandon f	4-9	3-6	0-1	1	2	3	2	11	1	2	1	0	29
32	Dickerson, Jordan		0-0	1-2	1	4	5	3	1	0	0	1	0	19
02	Newbill, D.J. 9	5-13	2-4	4-5	1	2	3	3	16	2	2	0	0	35
13	Thorpe, Geno g	0-6	0-1	0-0	0	1	1	4	0	0	1	0	0	21
33	Garner, Shep g	3-11	1-5	2-2	1	3	4	3	9	3	1	0	0	27
00	Banks, Payton	0-3	0-1	1-2	1	2	3	2	1	0	1	0	0	14
03	Foster, Devin	2-4	0-0	1-2	3	1	4	0	5	1	1	0	1	21
05	Jack, Donovon	0-1	0-0	1-2	1	0	1	0	1	0	0	0	0	4
34	Wisniewski, Alan	1-1	0-0	0-0	0	0	0	0	2	0	0	1	0	2
43	Travis, Ross	2-4	0-0	1-2	1	5	6	2	5	0	2	0	0	16
44	Moore, Julian	2-6	0-0	0-0	1	2	3	3	4	0	3	0	0	12
	Team				1	4	5				2			
	Totals	19-59	6-17	11-18	12	26	38	22	55	7	15	3	1	200
Oh	io State 75 • 19-6, 8-4 E	1G Total	3-Ptr		Rob	IOUD	de							
_	Player			FT-FTA					TP		TO			Min
01	Tate, Jae'Sean f	4-6	1-1	0-2	1	2	3	3	9	0	1	1	0	27
01 12	Tate, Jae'Sean f Thompson, Sam f	4-6 6-11	1-1 3-5	0-2 7-9	1	2 4	3	3 2	9 22	0	1	1	0	27 39
01 12 23	Tate, Jae'Sean f Thompson, Sam f Williams, Amir d	4-6 6-11 1-2	1-1 3-5 0-0	0-2 7-9 3-4	1 1 1	2 4 6	3 5 7	3 2 4	9 22 5	0 1 0	1 2 0	1 0 1	0 1 0	27 39 18
01 12 23 00	Tate, Jae'Sean f Thompson, Sam f Williams, Amir c Russell, D'Angelo g	4-6 6-11 1-2 4-13	1-1 3-5 0-0 1-5	0-2 7-9 3-4 8-10	1 1 1	2 4 6 5	3 5 7 6	3 2 4 1	9 22 5 17	0 1 0 7	1 2 0 2	1 0 1 0	0 1 0 1	27 39 18 35
01 12 23 00 03	Tate, Jae'Sean f Thompson, Sam f Williams, Amir c Russell, D'Angelo g Scott, Shannon g	4-6 6-11 1-2 4-13 1-4	1-1 3-5 0-0 1-5 0-0	0-2 7-9 3-4 8-10 2-4	1 1 1 1	2 4 6 5 9	3 5 7 6 10	3 2 4 1 2	9 22 5 17 4	0 1 0 7 6	1 2 0 2 5	1 0 1 0 0	0 1 0 1 2	27 39 18 35 28
23 00 00 03 15	Tate, Jae'Sean f Thompson, Sam f Williams, Amir c Russell, D'Angelo g Scott, Shannon g Williams, Kam	4-6 6-11 1-2 4-13 1-4 3-7	1-1 3-5 0-0 1-5 0-0 1-3	0-2 7-9 3-4 8-10 2-4 0-0	1 1 1 1 0	2 4 6 5 9	3 5 7 6 10	3 2 4 1 2 0	9 22 5 17 4 7	0 1 0 7 6 1	1 2 0 2 5 0	1 0 1 0 0	0 1 0 1 2 0	27 39 18 35 28 19
01 12 23 00 03 15 33	Tate, Jae'Sean f Thompson, Sam f Williams, Amir Russell, D'Angelo g Scott, Shannon g Williams, Kam Bates-Diop, Keita	4-6 6-11 1-2 4-13 1-4 3-7 3-8	1-1 3-5 0-0 1-5 0-0 1-3 0-2	0-2 7-9 3-4 8-10 2-4 0-0 1-1	1 1 1 1 1 0	2 4 6 5 9 1 4	3 5 7 6 10 1 5	3 2 4 1 2 0 2	9 22 5 17 4 7 7	0 1 0 7 6 1 0	1 2 0 2 5 0 2	1 0 1 0 0 0 3	0 1 0 1 2 0 2	27 39 18 35 28 19 18
01 12 23 00 03 15 33 34	Tate, Jae'Sean f Thompson, Sam f Williams, Amir Russell, D'Angelo g Scott, Shannon g Williams, Kam Bates-Diop, Keita Lorbach, Jake	4-6 6-11 1-2 4-13 1-4 3-7 3-8 0-0	1-1 3-5 0-0 1-5 0-0 1-3 0-2 0-0	0-2 7-9 3-4 8-10 2-4 0-0 1-1 0-0	1 1 1 1 1 0 1 0	2 4 6 5 9 1 4 0	3 5 7 10 1 5 0	3 2 4 1 2 0 2 0	9 22 5 17 4 7 7 0	0 1 0 7 6 1 0 0	1 2 0 2 5 0 2 0 2 0	1 0 1 0 0 0 3 0	0 1 2 0 2 0	27 39 18 35 28 19 18 2
01 12 23 00 03 15 33	Tate, Jae'Sean f Thompson, Sam f Williams, Amir Russell, D'Angelo Scott, Shannon g Williams, Kam Bates-Diop, Keita Lorbach, Jake McDonald, Trey	4-6 6-11 1-2 4-13 1-4 3-7 3-8	1-1 3-5 0-0 1-5 0-0 1-3 0-2	0-2 7-9 3-4 8-10 2-4 0-0 1-1	1 1 1 1 1 0 1 0 0	2 4 5 9 1 4 0 0	3 5 7 6 10 1 5 0	3 2 4 1 2 0 2	9 22 5 17 4 7 7	0 1 0 7 6 1 0	1 2 0 2 5 0 2	1 0 1 0 0 0 3	0 1 0 1 2 0 2	27 39 18 35 28 19 18
01 12 23 00 03 15 33 34	Tate, Jae'Sean f Thompson, Sam f Williams, Amir Russell, D'Angelo Scott, Shannon Williams, Kam Bates-Diop, Keita Lorbach, Jake McDonald, Trey Team	4-6 6-11 1-2 4-13 1-4 3-7 3-8 0-0 2-3	1-1 3-5 0-0 1-5 0-0 1-3 0-2 0-0 0-0	0-2 7-9 3-4 8-10 2-4 0-0 1-1 0-0 0-1	1 1 1 1 1 0 1 0 0 2	2 4 5 9 1 4 0 0 1	3 5 7 6 10 1 5 0 3	3 2 4 1 2 0 2 0 2	9 22 5 17 4 7 7 0 4	0 1 7 6 1 0 0 0	1 2 5 0 2 5 0 2 0 0	1 0 1 0 0 3 0 2	0 1 2 0 2 0 0	27 39 18 35 28 19 18 2 14
01 12 23 00 03 15 33 34 55	Tate, Jae'Sean f Thompson, Sam f Williams, Amir Scott, Shannon g Williams, Kam Bates-Diop, Keita Lorbach, Jake McDonald, Trey Team Totals % Ist Half: 13-27 48.1% 27	4-6 6-11 1-2 4-13 1-4 3-7 3-8 0-0 2-3 24-54 d half: 1	1-1 3-5 0-0 1-5 0-0 1-3 0-2 0-0 0-0 0-0 6-16	0-2 7-9 3-4 8-10 2-4 0-0 1-1 0-0 0-1 21-31	1 1 1 1 1 0 1 0 0	2 4 5 9 1 4 0 1 32 4-54	3 5 7 6 10 1 5 0 3 40 44	3 2 4 1 2 0 2 0 2 16	9 22 5 17 4 7 7 0	0 1 0 7 6 1 0 0	1 2 0 2 5 0 2 0 2 0	1 0 1 0 0 0 3 0	0 1 2 0 2 0 0 0	27 39 18 35 28 19 18 2 14 200
01 12 23 00 03 15 33 34 55 FG 3FG	Tate, Jae'Sean f Thompson, Sam f Williams, Amir c Russell, D'Angelo Scott, Shannon 9 Scott, Shannon 9 Bates-Diop, Keita Lorbach, Jake McDonald, Trey Team McDonald, Trey Team Totals 9 % 1st Half: 13-27 48.1% 27 % 1st Half: 13-27	4-6 6-11 1-2 4-13 1-4 3-7 3-8 0-0 2-3 24-54 d half: 11 d half: 11	1-1 3-5 0-0 1-5 0-0 1-3 0-2 0-0 0-0 0-0 6-16	0-2 7-9 3-4 8-10 2-4 0-0 1-1 0-0 0-1 21-31 % Gan	1 1 1 1 0 1 0 0 2 8	2 4 5 9 1 4 0 1 32 4-54 5-16	3 5 7 6 10 1 5 0 3 40 44 37	3 2 4 1 2 0 2 0 2 16 .5%	9 22 5 17 4 7 7 0 4	0 1 7 6 1 0 0 0	1 2 5 0 2 5 0 2 0 0	1 0 1 0 0 3 0 2	0 1 2 0 2 0 0 0	27 39 18 35 28 19 18 2 14 200
01 12 23 00 03 15 33 34 55 FG 3FG FT Offic	Tate, Jae Sean r Thompson, Sam r Williams, Amir c. Kussell, D'Angelo g. Russell, D'Angelo g. Scott, Shannon g. Bates-Diop, Keta Lorbach, Jake McDonald, Trey Team Totals 37.5% as 75.% as 75.% as 75.% as 73.% as 14.6% as 00.0% ar 14.6% as 14.6% as 01.6% as 14.6% as 14.6\% as 14.6\% as 14.6\% as 14.6	4-6 6-11 1-2 4-13 1-4 3-7 3-8 0-0 2-3 24-54 d half: 1: d half: 1: 5teve McD	1-1 3-5 0-0 1-5 0-0 1-3 0-2 0-0 0-0 6-16 1-27 40.7 3-21 61.5 3-21 61.5	0-2 7-9 3-4 8-10 2-4 0-0 1-1 0-0 0-1 21-31 % Gan	1 1 1 1 1 1 0 1 0 2 8 me: 2 me: 6	2 4 5 9 1 4 0 1 32 4-54 5-16	3 5 7 6 10 1 5 0 3 40 44 37	3 2 4 1 2 0 2 0 2 16 .5%	9 22 5 17 4 7 7 0 4	0 1 7 6 1 0 0 0	1 2 5 0 2 5 0 2 0 0	1 0 1 0 0 3 0 2	0 1 2 0 2 0 0 0	27 39 18 35 28 19 18 2 14 200 0eadbz ebourn
01 12 23 00 03 15 33 34 55 FG 3FG FG 3FG FG Offic Tech	Tate, Jae'Sean r T Thompson, Sam r T Williams, Amir Russell, D'Angelo g Scott, Shannon V Williams, Keta Uorbach, Jake McDonald, Trey Team Totals % 1st Hart: 3-27 48.1% 27 % 1st Hart: 3-81 75% 27 % 1st Hart: 8-10 80.0% 27 % 1st Hart: 8-10 80.0% 23 % 1st	4-6 6-11 1-2 4-13 1-4 3-7 3-8 0-0 2-3 24-54 d half: 1 d half: 1 5teve Mchio State-M	1-1 3-5 0-0 1-5 0-0 1-3 0-2 0-0 0-0 6-16 1-27 40.7 3-8 37.5 3-21 61.5 inkins lone.	0-2 7-9 3-4 8-10 2-4 0-0 1-1 0-0 0-1 21-31 % Gan	1 1 1 1 1 1 0 1 0 2 8 me: 2 me: 6	2 4 5 9 1 4 0 1 32 4-54 5-16	3 5 7 6 10 1 5 0 3 40 44 37	3 2 4 1 2 0 2 0 2 16 .4% .5% .7%	9 22 5 17 4 7 7 0 4 7 7 5	0 1 0 7 6 1 0 0 0 0	1 2 0 2 5 0 2 0 0 0	1 0 0 0 3 0 2 7	0 1 2 0 2 0 0 0 0	27 39 18 35 28 19 18 2 14 200 0eadba eboun
01 12 23 00 33 34 55 370 3F0 55 7 7 7 7 7 7 7 7 7 7 7 7 7 7 7 7 7 7	Tate, Jae "Sean r Thompson, Sam, Mit Williams, Amir Willams, Amir g Russell, D'Angelo g Scott, Shannon g Scott, Shannon g Bates-Diop, Keta Lorbach, Jake McDonald, Trey Team Totals 37.5%, J Willams, Kate 30.5%, J Wist Haft: 33-37.5%, J 30.5%, J Jaki: Tery Wymer, Mile Edades, J J Table J J	4-6 6-11 1-2 4-13 1-4 3-7 3-8 0-0 2-3 2-3 24-54 d half: 1 d half: 1 5teve McDrio State-h	1-1 3-5 0-0 1-5 0-0 1-3 0-2 0-0 0-0 6-16 1-27 40.7 3-8 37.5 3-21 61.5 Jone.	0-2 7-9 3-4 8-10 2-4 0-0 1-1 0-0 0-1 21-31 % Gan	1 1 1 1 1 1 0 0 0 2 8 8 e: 2 1 e: 6 he: 2	2 4 5 9 1 4 0 0 1 32 4-54 5-16 1-31	3 5 7 6 10 1 5 0 0 3 40 44 37 67	3 2 4 1 2 0 2 0 2 16 .5% .5% .7%	9 22 5 17 4 7 0 4 7 7 0 4 75	0 1 7 6 1 0 0 0 1 5	1 2 5 0 2 0 0 0 12	1 0 0 0 3 0 2 7	0 1 2 0 2 0 0 0 0 1 2 8 8	27 39 18 35 28 19 18 2 14 200 beadba ebound 5
01 12 23 00 03 15 33 34 55 FG 3FG FG 3FG FG 3FG FG 3FG FG 3FG FG 55 FG 3FG 55 55 FG 55 FG	Tate, Jae'Sean r T Thompson, Sam r T Williams, Amir Russell, D'Angelo g Scott, Shannon V Williams, Keta Uorbach, Jake McDonald, Trey Team Totals % 1st Hart: 3-27 48.1% 27 % 1st Hart: 3-81 75% 27 % 1st Hart: 8-10 80.0% 27 % 1st Hart: 8-10 80.0% 23 % 1st	4-6 6-11 1-2 4-13 1-4 3-7 3-8 0-0 2-3 24-54 d half: 1: 5teve McInio State-h	1-1 3-5 0-0 1-5 0-0 1-3 0-2 0-0 0-0 6-16 1-27 40.7 3-8 37.5 3-21 61.5 inkins lone.	0-2 7-9 3-4 8-10 2-4 0-0 1-1 0-0 0-1 21-31 % Gan	1 1 1 1 1 1 0 0 0 2 8 8 8 8 8 8 8 8 8 8 8 8 8 8 8 8	2 4 5 9 1 4 0 1 32 4-54 5-16	3 5 7 6 10 1 5 0 0 3 40 44 37 67	3 2 4 1 2 0 2 0 2 16 .4% .5% .7%	9 22 5 17 4 7 7 0 4 7 7 5	0 1 7 6 1 0 0 0 1 5	1 2 5 0 2 0 0 0 12	1 0 0 0 3 0 2 7	0 1 2 0 2 0 0 0 0 1 2 8 8	27 39 18 35 28 19 18 2 14 200 eadba

Largest lead - PSU None, OSU by 22 2nd-04:03. PSU led for 00:00. OSU led for 39:41. Game was tied for 00:19.

COLUMBUS, Ohio (AP) - D.J. Newbill had 16 points and Brandon Taylor 11 as Penn State men's basketball (15-10, 3-9) fell short in a 75-55 decision on the road at No. 23/21 Ohio State Wednesday evening.

Sam Thompson scored a career-high 22 points, while Russell, the nation's top freshman scorer, added 17 points, six rebounds and seven assists for Ohio State (19-6, 8-4 Big Ten), which has won five of six.

Ohio State never trailed after streaking to a 9-0 lead early in the game. The Nittany Lions scored nine of 11 points during one span to draw as close as 24-16 before Ohio State pulled away for good.

- Ten different Nittany Lions contributed at least one point, led by D.J. Newbill and Brandon Taylor, who each recorded double digits.
- In nine of 12 Big Ten games, Penn State has held its opponent to below their season scoring average, including each of the last seven contests. The Nittany Lions limited Ohio State to 75 points as the Buckeyes entered the game averaging 79.0 on the year.
- After shooting 25 percent from three-point range in the first half, PSU shot 44 percent in the second half, behind a trio of treys from Taylor.
- Having tallied six or more 3-pointers in the last three outings as a team, Penn State's averaging 6.5 per game, which ranks 10th in the Big Ten standings.
- Having met the first of three consecutive Top 25 opponents, the Nittany Lions return home to host No. 19 Maryland Saturday, Feb. 14 at 8:30 p.m. in the Bryce Jordan Center.
- D.J. Newbill led the team with 16 points, shooting 2-for-4 from behind the arc and 4-for-5 from the free throw line.
- Averaging 20.7 points per game, Newbill has reached double figures in every game this season.
- With 1,625 points, Newbill remains fourth on the PSU scoring list. He needs 361 more points to match Joe Cripsin (1998-01) for third all-time.
- Taylor posted his second consecutive double figure scoring game, finishing second on the team with 11 points, shooting 4-for-9 from the field and 3-for-6 from the three-point line.
- Ranked second on the team in scoring average with 10.0 ppg, he tallied his 14th double digit scoring performance of the season.
- Coming back from an injury that kept him out for two games, Taylor has recorded at least three treys in the last three consecutive games since his return.