

SCHEDULE/RESULTS

DATE	DAY	OPPONENT	TIME/RESULT	т
N14	Fri.	MORGAN STATE	W, 61-48	BTN+
N16	Sun.	FORDHAM	W, 73-54	BTN
N20	Thu.	vs. Charlotte ¹	L, 106-97 (2ot) ESPNU
N21	Fri.	vs. Cornell ¹	W, 72-71	ESPN3
N23	Sun.	Southern California ¹	W, 63-61	ESPN3
N25	Tue.	AKRON ²	W, 78-72	ESPN3
N28	Fri.	at Bucknell	W, 88-80	
D3	Wed.	VIRGINIA TECH ³	W, 61-58	ESPNU
D6	Sat.	at Marshall	W, 73-69	CBSS
D10	Wed.	DUQUESNE	9 p.m.	BTN
D14	Sun.	GEORGE WASHINGTO	N Noon	ESPN3
D20	Sat.	DREXEL (PPL Center)	2 p.m.	ESPN3
D22	Mon.	DARTMOUTH	4 p.m.	BTN+
D31	Wed.	at Wisconsin	TBA	BTN
J3	Sat.	at Rutgers	6/8:30 p.m.	ESPN2
J6	Tue.	MICHIGAN	7 p.m.	BTN
J13	Tue.	at Indiana	7 p.m.	BTN
J17	Sat.	PURDUE	1 p.m.	ESPNU
J21	Wed.	at Michigan State	7 p.m.	BTN
J24	Sat.	RUTGERS	Noon	ESPNU
J28	Wed.	MINNESOTA	7 p.m.	BTN
J31	Sat.	at Illinois	1 p.m.	BTN
F4	Wed.	at Maryland	8:30 p.m.	BTN
F7	Sat.	NEBRASKA	4 p.m.	ESPNU
F11	Wed.	at Ohio State	7 p.m.	BTN
F14	Sat.	MARYLAND	8:30 p.m.	BTN
F18	Wed.	WISCONSIN	7 p.m.	BTN
F21	Sat.	at Northwestern	3 p.m.	ESPNU
F28	Sat.	IOWA	6 p.m.	ESPNU
M4	Wed.	OHIO STATE	6 p.m.	BTN
M8	Sun.	at Minnesota	TBA	CBS/BTN

GAME 10	
PENN STATI	U 22.
2014-15 Record:	8-1, 0-0 Big Ter
Last Game	W, 73-69 at Marshal

Patrick Chamber **Head Coach** Career Record 88-88/sixth seaso Record @ PSU 46-60/fourth seaso

Top Players

D.J. Newbill (23.3 ppg, 5.6 rpg) Brandon Taylor (10.8 ppg, 6.4 rpg, 1.4 bpg)

>> Penn State looks to continue its winning ways when it hosts

in-state foe Duguesne at 9 p.m. Wednesday in the Bryce Jordan

Center. The Nittany Lions are 8-1 on the season, marking the

best start to the season since 2000-01, and have won six-con-

>> The game vs. the Dukes will be broadcast on BTN with Josh

Lewin and former Nittany Lion Jon Crispin on the call. It also is

>> Penn State leads the all-time series with Duquesne 26-19 and

has wins in five of the last six meetings, including a 68-59 victo-

ry last season in CONSOL Energy Center. The teams have met in

>> The Nittany Lions are ranked among the Big Ten and NCAA best in several categories, including win percentage, rebound-

ing and field goal percentage defense. [Chart: Page 5]

available on the radio through the Penn State Sports Network.

secutive games for the longest streak since 2007-08.

each of the last four seasons. [MORE: Page 2]

en	DUQUESNE DUKES 2014-15 Record:	3-2, 0-0 A10
all	Last Game	L, 76-62 vs. Pittsburgh
rs on on	Head Coach Career Record Record @ School	Jim Ferry 278-209/17th season 24-41/third season
ı)	Top Players	ens (16.8 nna 1.5 sna)

ordan Stevens (16.8 ppg, 1.5 spg Tysean Powell (13.2 ppg, 4.2 rpg)

OUICK HITS

	GAMEDAY
0	TV



	38409 12 W. 1 1 1 1 1 1 1 1 1 1 1 1 1 1 1 1 1 1
TV	BTN
	Josh Lewin (play-by-play)
	Jon Crispin (analysis)
Radio	Penn State Sports Network
	Steve Jones (play-by-play)
	Dick Jerardi (analysis)
Series	PSU, 26-19
Live Stats	GoPSUsports.com
Twitter	@PennStateMBB

>> The Big Ten announced an extended partnership with Madison Square Garden, including the 2018 Big Ten Tournament and a series of four men's basketball and hockey doubleheaders beginning in 2016 with Penn State vs. Michigan. [More: Page 4]

» At six games, Penn State has the longest winning streak among all 14 big Ten teams and is tied with Maryland and Wisconsin for the highest win percentage (.889).

>> Through nine games, Penn State has had three decided by one possession, winning each of them. Last season, the Lions had eight games decided by three points or fewer in the regular season. They lost each of the first five and won the last three, giving them a six-game win streak in regular-season one-possession games.

>>The Lions are outscoring opponents 358-314 (+47) in the second frame through nine games this season. They average 32.7 points in the first half, while putting up nearly 40 in the second,

B1G TOURNAMENT - Chicago, Ill. (United Center)

M11	Wed.	First Round
M12	Thu.	Second Round
M13	Fri.	Quarterfinals
M14	Sat.	Semifinals
M15	Sun.	Final
		sic (Charleston, S.C.)

2 - Charleston Classic (University Park, Pa.)

3 - B1G/ACC Challenge (University Park, Pa.)

TA

Sch

Qui

Not


Ros

Rad

PL/

ABLE OF CONTENTS			
chedule, Results & Main Storylines1	Jordan Dickerson9	D.J. Newbill16	STATISTICS
uick Facts & Gameday Focus2	Devin Foster 10	Brandon Taylor17	2013-14 Statistics23
lotes and Media Info3-5	Shep Garner11	Geno Thorpe18	Records Watch24
oster & Breakdown6	Donovon Jack12	Ross Travis19	Highs & Lows25
adio / TV Headshots7	John Johnson13	Isaiah Washington 20	The Last Time26
PLAYER NOTES8-21	Kevin Montminy14	Alan Wisniewski21	BOX SCORES
Pavton Banks 8	Iulian Moore 15	HEAD COACH PATRICK CHAMBERS 22	





D.J. NEWBILL Sr. | G 10.2 ppg, 2.1 apg, 88% FT 23.3 ppg, 5.6 rpg, 3.0 apg



241122

Brandon TAYLOR Jr. | F 10.8 ppg, 6.4 rpg, 1.4 bpg

Ross TRAVIS Sr. | F 6.1 ppg, 7.9 rpg

Jordan DICKERSON Jr. | C 2.0 ppg, 3.2 rpg, 0.9 bpg

- #F	ગ્ડા	JM	В	B

uisng the points to battle back from second-half deficits of 14 (Akron), 13 (Cornell), 8 (Virginia Tech) and 6 (Southern California) in recent wins.

>> D.J. Newbill is averaging 23.3 ppg, tops in the Big Ten and third in the country among DI players. Through Tuesday games this week, his 210 total points and 70 made field goals were the second-most of any DI player in both categories. [More: Page 16]

>> With 1,318 career points at Penn State, Newbill holds the record among players to spend just three years in the Blue and White and is No. 14 all-time, taking over both positions from John Amaechi (1,310; 1993-95) [More: Page 23]

>> Newbill earned Big Ten Player of the Week honors Dec. 1 after producing 28.5 ppg and 5.6 rpg in the Lions' wins over Akron and at Bucknell. [MORE: Page 16]

GAMEDAY INFO

>> Ross Travis is third in the Big Ten in rebounding with 7.9 per game after a 10-carmon outing vs. Virginia Tech. He is 13th alltime at Penn State and with his career average produced this season, will end up in the Top 3. [More: Page 19]

>> **Shep Garner** is third on the team in both scoring (10.2 ppg) and second in assists (2.1 apg) as a freshman. He has scored 10+ in all but three games this season, but has seen increased assist and rebound numers when limited in scoring. [More: Page 11]

>> The PSU coaching staff recently signed its best recruiting class in program history with the No. 28 class according to 247. Josh Reaves and Mike Watkins are each ESPN Top 100 recruits with Deividas Zemgulis joining them as an ESPN 3-Star recruit. [MORE: Page 4]

THE MATCHUP

SCOUTING DUQUESNE

The Dukes enter the game Wednesday with a 3-2 record after falling to Pitt, 76-62, last Friday. They have posted wins over Bluefield State, Abilene Christian and Howard this season with the losses coming to NJIT and the Panthers.

Jordan Stevens leads four players averaging in double figures with 16.8 points per game. Jerimiah Jones is the team's leading rebounder per game with 4.8, with 2.8 of those coming off the offensive glass. Micah Mason has 4.2 assists per game to his credit to go with 12.0 ppg.

Duquesne began the week ranked first in the nation in 3-pont percentage (.458) and has shot above 50 percent from the arc as a team in three of five games. The Dukes average nearly 11 treys per game with a season-high 14 vs. Abilene Christian in the season opener.

SERIES HISTORY

This will be the 46th meeting between the Dukes and Nittany Lions, dating back to the 1924 season and a 43-40 Penn State victory. This will be the fifth-consecutive season the teams have met with the Lions going 3-1 in that stretch.

LAST TIME VS. THE DUKES

PITTSBURGH (Dec. 11, 2013) - Reserve Allen Roberts had 15 points and D.J. Newbill added 13 points as Penn State won for the sixth time in its past eight games, 68-59 against Duguesne in **CONSOL Energy Center.**

Tim Frazier had a career-high 13 assists along with 11 points for the Nittany Lions (8-3), who won despite having only 10 freethrow attempts as compared to the Dukes' 34. Ovie Soko had 19 points to lead the Dukes (3-4), who shot 27 percent from the field and made just four of 23 attempts from 3-point range.

Soko, who made 12 of 14 free throws, played just 22 minutes before fouling out. Duquesne has lost four of its past six and fell to the Nittany Lions for the second consecutive season.

Penn State's Donovon Jack also had nine points, 12 rebounds and six blocks.

Penn State 68 • (8-3)

	Total 3-Ptr Rebounds												
## Player	FG-FGA		FT-FTA	Off	Def	Tot	PF	TP	Α	то	Blk	Stl	Min
os Jack, Donovon f	4-9	1-2	0-1	3	9	12	2	9	1	1	6	0	32
10 Taylor, Brandon f	3-9	1-5	0-0	0	4	4	5	7	1	0	3	0	17
43 Travis, Ross f	4-8	1-3	0-1	4	9	13	4	9	0	3	2	1	31
02 Newbill, D.J. g	6-11	1-3	0-0	0	1	1	4	13	1	1	1	0	27
23 Frazier, Tim g	3-10	2-4	3-4	1	0	1	3	11	13	4	0	1	38
03 Woodward, Graham	0-1	0-0	0-0	1	1	2	1	0	0	0	0	0	8
11 Roberts, Allen	5-11	3-8	2-2	0	3	3	4	15	2	1	0	1	25
13 Thorpe, Geno	1-2	0-0	2-2	0	1	1	1	4	0	1	0	0	15
34 Wisniewski, Alan	0-0	0-0	0-0	0	1	1	1	0	0	0	1	0	7
Team				3	4	7							
Totals	26-61	9-25	7-10	12	33	45	25	68	18	11	13	3	200
FT % 1st Half: 6-6 100.0 2nd half: 1-4 25.0% Game: 7-10 70.0%							ebounds						
Duquesne 59 • (3-4)	1 nair: 1	4 25.0)% Gan	ne: :	7-10	70	.0%						0
	Total	4 25.0 3-Ptr)% Gar		7-10 boun		.0%						0
	Total FG-FGA	3-Ptr FG-FGA	FT-FTA	Ret Off	oun	ds	PF	тр	А	то	Bik	Stl	Min
Duquesne 59 • (3-4) ## Player 00 SOKO, Ovie f	Total FG-FGA 3-8	3-Ptr FG-FGA 1-2	FT-FTA 12-14	Ret Off 2	ooun Def 7	ds Tot 9	PF 5	19	0	1	0	1	Min 22
Duquesne 59 • (3-4) ## Player 00 SOKO, Ovie f 03 MCKOY, Dominique f	Total FG-FGA 3-8 5-6	3-Ptr FG-FGA 1-2 0-0	FT-FTA 12-14 2-5	Ret Off 2 4	Doun Def 7 6	ds Tot 9 10	PF 5 0	19 12	0	1	0	1	Min 22 34
Duquesne 59 • (3-4) ## Player 00 SOKO, Ovie f 03 MCKOY, Dominique f 23 JONES, Jeremiah f	Total FG-FGA 3-8 5-6 3-9	3-Ptr FG-FGA 1-2 0-0 2-6	FT-FTA 12-14 2-5 4-6	Ret Off 2 4 2	00000 Def 7 6 2	ds Tot 9 10 4	PF 5 0 2	19 12 12	0	1 3 0	0 2 0	1 3 0	Min 22 34 29
Buquesne 59 • (3-4) ## Player 00 SOKO, Ovie 03 MCKOY, Dominique 7 JONES, Jeremiah 10 COLTER, Derrick g	Total FG-FGA 3-8 5-6 3-9 2-9	3-Ptr FG-FGA 1-2 0-0 2-6 0-3	FT-FTA 12-14 2-5 4-6 1-3	Ret Off 2 4 2	0000 7 6 2 3	ds Tot 9 10 4 5	PF 5 0 2 2	19 12 12 5	0 0 1 3	1 3 0 1	0 2 0	1 3 0 1	Min 22 34 29 27
Buquesne 59 • (3-4) ## Player 00 SOKO, Ovie 03 MCKOY, Dominique 103 MCKOY, Dominique 11 COLTER, Derrick 02 WHITE, Tra'Vaughn 9	Total FG-FGA 3-8 5-6 3-9 2-9 1-12	3-Ptr FG-FGA 1-2 0-0 2-6 0-3 0-4	FT-FTA 12-14 2-5 4-6 1-3 1-2	Ret Off 2 4 2 2 0	0000 Def 7 6 2 3 2	ds Tot 9 10 4 5 2	PF 5 0 2 2 0	19 12 12 5 3	0 0 1 3 1	1 3 0 1 0	0 2 0 0	1 3 0 1	Min 22 34 29 27 22
Buquesne 59 • (3-4) ## Player 00 SOKO, Ovie 03 MCKOY, Dominique 123 JONES, Jeremiah 10 COLTER, Derrick 02 WHITE, Tra'Vaughn 03 JONES, Jerery	Total FG-FGA 3-8 5-6 3-9 2-9 1-12 1-6	3-Ptr FG-FGA 1-2 0-0 2-6 0-3 0-4 0-2	FT-FTA 12-14 2-5 4-6 1-3 1-2 0-0	Ret Off 2 4 2 2 0 1	Def 7 6 2 3 2	ds Tot 9 10 4 5 2 2	PF 5 0 2 2 0 1	19 12 12 5 3 2	0 1 3 1 1	1 3 0 1 0	0 2 0 0 0	1 3 0 1 0	Min 22 34 29 27 22 16
Duquesne 59 • (3-4) ## Player 00 SOKO, Ovie 03 MCKOY, Dominique 14 Taylone 15 JONES, Jeremiah 16 OCITER, Derrick g 05 JONES, Jerry 3 13 WATKINS, Isaiah 4	Total FG-FGA 3-8 5-6 3-9 2-9 1-12 1-6 1-5	3-Ptr FG-FGA 1-2 0-0 2-6 0-3 0-4 0-2 0-0	FT-FTA 12-14 2-5 4-6 1-3 1-2 0-0 0-2	Ret Off 2 4 2 2 0 1 3	Def 7 6 2 3 2 1 2	ds Tot 9 10 4 5 2 2 5	PF 5 0 2 2 0 1	19 12 12 5 3 2	0 1 3 1 1 0	1 3 0 1 0 0 0	0 2 0 0 0 0 0	1 3 0 1 0 0 0	Min 22 34 29 27 22 16 12
Buquesne 59 • (3-4) ## Player 00 SOKO, Ovie f 03 MCKOY, Dominique f 03 MCKOY, Derrick g 02 WHITE, Tra'Vaughn g 03 JONES, Jerry 13 WATKINS, Isaiah 2 RIDENOUR, Desmond	Total FG-FGA 3-8 5-6 3-9 2-9 1-12 1-6 1-5 0-3	3-Ptr FG-FGA 1-2 0-0 2-6 0-3 0-4 0-2 0-0 0-3	FT-FTA 12-14 2-5 4-6 1-3 1-2 0-0 0-2 1-2	Ret Off 2 4 2 2 0 1 3 0	0000 Def 7 6 2 3 2 1 2 1 2 1	ds Tot 9 10 4 5 2 2 5 1	PF 5 0 2 2 0 1 1 2	19 12 12 5 3 2 2 2	0 1 3 1 1 0 3	1 3 0 1 0 0 0 0 2	0 2 0 0 0 0 0 0 0 0 0	1 3 0 1 0 0 0 0	Min 22 34 29 27 22 16 12 19
Duquesne 59 • (3-4) ## Player 00 SOKO, Ovie f 01 SOKO, Doninique f 02 JONES, Jaremiah f 03 ONES, Jaremiah f 04 ONES, Jaremiah f 05 JONES, Jaremiah f 05 JONES, Jaremiah f 13 WATKINS, Isalah 32 WATKINS, Isalah 23 GILL, L.G. GL	Total FG-FGA 3-8 5-6 3-9 2-9 1-12 1-6 1-5	3-Ptr FG-FGA 1-2 0-0 2-6 0-3 0-4 0-2 0-0	FT-FTA 12-14 2-5 4-6 1-3 1-2 0-0 0-2	Ret Off 2 4 2 2 0 1 3 0 0 0	Def 7 6 2 3 2 1 2 1 2	ds Tot 9 10 4 5 2 2 5 1 0	PF 5 0 2 2 0 1	19 12 12 5 3 2	0 1 3 1 1 0	1 3 0 1 0 0 0	0 2 0 0 0 0 0	1 3 0 1 0 0 0	Min 22 34 29 27 22 16 12
Buquesne 59 • (3-4) ## Player 00 SOKO, Ovie f 03 MCKOY, Dominique f 03 MCKOY, Derrick g 02 WHITE, Tra'Vaughn g 03 JONES, Jerry 13 WATKINS, Isaiah 2 RIDENOUR, Desmond	Total FG-FGA 3-8 5-6 3-9 2-9 1-12 1-6 1-5 0-3	3-Ptr FG-FGA 1-2 0-0 2-6 0-3 0-4 0-2 0-0 0-3	FT-FTA 12-14 2-5 4-6 1-3 1-2 0-0 0-2 1-2	Ret Off 2 4 2 2 0 1 3 0	0000 Def 7 6 2 3 2 1 2 1 2 1	ds Tot 9 10 4 5 2 2 5 1	PF 5 0 2 2 0 1 1 2	19 12 12 5 3 2 2 2	0 1 3 1 1 0 3	1 3 0 1 0 0 0 2	0 2 0 0 0 0 0 0 0 0 0	1 3 0 1 0 0 0 0	Min 22 34 29 27 22 16 12 19

FG % 1st Half: 7-28 25.0% 2nd half: 10-35 28.6% Game: 17-63 27.0% 3FG % 1st Half: 2-12 16.7% 2nd half: 2-11 18.2% Game: 4-23 17.4% FT % 1st Half: 10-17 58.8% 2nd half: 11-17 64.7% Game: 21-34 61.8% : Chuck Bullock, Mike Eades, DJ Cartensen Il fouls: Penn State-None. Duquesne-None. nce: 5246 :Duquesne vs. Robert Morris 12/14;Penn St. vs. Princeton 12/14 Score by periods 1st 2nd Total

Penn State	35	33	68
Duquesne	26	33	59

Last FG - PSU 2nd-02:14, DUQ 2nd-00:28. Largest lead - PSU by 19 2nd-02:14, DUQ by 1 1st-15:37.

Points Paint T/O Chance Break PSU 28 10 11 6 DUO 22 13 16 11

Bench 19

				AT	A GLA	NCE
0	F	Payton Banks (6-6, 220, R-Fr.)	0.7 ppg	1.2 rpg	1 steal	1st PSU FG at Marshall to take lead for good, Career-high 5 rbds vs. VT
1	G	John Johnson (6-1, 185, Sr.)	8.2 ppg	2.7 rpg	46% FG	Had team-high tying 17 pts on 57% shooting at Marshall
2	G	D.J. Newbill (6-4, 205, Sr.)	23.3 ppg	5.6 rpg	3.0 apg	4th in NCAA Div I in scoring; 2nd most total pts/FGs in DI
3	G	Devin Foster (6-2, 205, Jr.)	0.0 ppg	0.0 rpg		JUCO transfer; has seen action in one game
5	F	Donovon Jack (6-9, 210, Jr.)	3.8 ppg	4.0 rpg	8 blocks	Shines in late-game situations; No. 10 all-time PSU career blocks (63)
10	F	Brandon Taylor (6-2, 225, Jr.)	10.8 ppg	6.4 rpg	1.4 bpg	2nd in scoring/rebounds; Leads team in blocks w/ 13
13	G	Geno Thorpe (6-3, 180, So.)	8.1 ppg	2.8 rpg	88% FT	Career-high 14 pts vs. Charlotte, Provides defensive spark
14	G	Kevin Montminy (6-3, 185, Sr.)				Nominee for NABC Good Works Team, 4.0 GPA last 5 semesters
21	G	Isaiah Washington (6-3, 160, Fr.)	1.0 ppg	0.0 rpg	1-2 FTs	Scored first PSU point on FT vs. Fordham
32	С	Jordan Dickerson (7-1, 245, Jr.)	2.0 ppg	3.2 rpg	8 blocks	First season start vs. VT; Had career-high 8 rbds vs. Hokies
33	G	Shep Garner (6-1, 185, Fr.)	10.2 ppg	2.1 rpg	2.1 apg	Third on team in scoring/2nd assists; Has exceptional game sense
34	F	Alan Wisniewski (6-10, 235, Sr.)	0.0 ppg	1.3 rpg		Spells big men when in foul trouble
43	F	Ross Travis (6-6, 225,Sr.)	6.1 ppg	7.9 rpg	4 steals	Had season-high14 pts @ Bucknell, 3rd in B1G rebounding
44	С	Julian Moore (6-10, 235, R-Fr.)	0.9 ppg	1.2 rpg	3 blocks	Has seen action in all 9 games; Tallied 3rd block vs. Va. Tech

TALE OF THE TAPE

PSU	STAT (14-15)	DUQ
74.0	Points Per Game	83.4
68.8	Opponent Points Per Game	71.0
43.9	Field-Goal Percentage	49.3
37.9	Opponent Field-Goal Percentage	38.7
6.9	3-pointers Per Game	10.8
33.3	3-point Field Goal Percentage	45.8
34.6	Opponent 3-point Field Goal %	38.7
68.2	Free-Throw Percentage	59.6
40.4	Rebounds Per Game	39.4
36.8	Opponent Rebounds Per Game	34.6
9.9	Assists Per Game	17.8
14.1	Turnovers Per Game	13.4
5.9	Steals Per Game	7.0
3.9	Blocks Per Game	3.4

ALL-TIME VS. 2014-15 OPPONENTS

NON-CONFERENCE	RECORD	LAST
Morgan State	5-0	W, 61-48 (11/14/2014)
Fordham	3-2	W, 73-54 (11/16/2014)
Charlotte	0-3	L, 76-67 (12/17/1983)
Cornell	5-5	W, 74-67 (12/21/2011)
Southern California	2-0	W, 70-61 (3/20/1954)
Akron	5-2	L, 85-60 (11/18/2012)
Bucknell	77-25	L, 90-80 (11/13/2013)
Virginia Tech	2-6	L, 79-69 (12/12/2010)
Marshall	7-0	W, 90-77 (12/7/2013)
Duquesne	26-19	W, 68-59 (12/11/2013)
George Washington	19-11	L, 71-57 (12/27/1991)
Drexel	4-0	W, 73-64 (12/21/1992)
Dartmouth	3-1	W, 72-67 (12/15/1973)
		······································
BIGTEN	RECORD	LAST
	RECORD 13-27	
BIG TEN		LAST
BIG TEN Illinois	13-27	LAST ILL, 60-55 (2/9/2014)
BIG TEN Illinois Indiana	13-27 10-34	LAST ILL, 60-55 (2/9/2014) PSU, 66-65 (2/12/14)
BIG TEN Illinois Indiana Iowa	13-27 10-34 13-26	LAST ILL, 60-55 (2/9/2014) PSU, 66-65 (2/12/14) IOWA, 82-70 (2/15/2014)
BIG TEN Illinois Indiana Iowa Michigan	13-27 10-34 13-26 12-30	LAST ILL, 60-55 (2/9/2014) PSU, 66-65 (2/12/14) IOWA, 82-70 (2/15/2014) MICH, 80-67 (1/14/2014)
BIG TEN Illinois Indiana Iowa Michigan Michigan State	13-27 10-34 13-26 12-30 7-33	LAST ILL, 60-55 (2/9/2014) PSU, 66-65 (2/12/14) IOWA, 82-70 (2/15/2014) MICH, 80-67 (1/14/2014) MSU, 82-67 (2/6/2014)
BIG TEN Illinois Indiana Iowa Michigan Michigan State Minnesota	13-27 10-34 13-26 12-30 7-33 10-32	LAST ILL, 60-55 (2/9/2014) PSU, 66-65 (2/12/14) IOWA, 82-70 (2/15/2014) MICH, 80-67 (1/14/2014) MSU, 82-67 (2/6/2014) MINN, 63-56 (3/13/14)
BIG TEN Illinois Indiana Iowa Michigan Michigan State Minnesota Nebraska	13-27 10-34 13-26 12-30 7-33 10-32 4-5	LAST ILL, 60-55 (2/9/2014) PSU, 66-65 (2/12/14) IOWA, 82-70 (2/15/2014) MICH, 80-67 (1/14/2014) MSU, 82-67 (2/6/2014) MINN, 63-56 (3/13/14) NEB, 80-67 (2/20/2014)
BIG TEN Illinois Indiana Iowa Michigan Michigan State Minnesota Nebraska Northwestern	13-27 10-34 13-26 12-30 7-33 10-32 4-5 28-15	LAST ILL, 60-55 (2/9/2014) PSU, 66-65 (2/12/14) IOWA, 82-70 (2/15/2014) MICH, 80-67 (1/14/2014) MSU, 82-67 (2/6/2014) MINN, 63-56 (3/13/14) NEB, 80-67 (2/20/2014) PSU, 59-32 (3/6/2014)
BIG TEN Illinois Indiana Iowa Michigan Michigan State Minnesota Nebraska Northwestern Ohio State	13-27 10-34 13-26 12-30 7-33 10-32 4-5 28-15 15-32	LAST ILL, 60-55 (2/9/2014) PSU, 66-65 (2/12/14) IOWA, 82-70 (2/15/2014) MICH, 80-67 (1/14/2014) MSU, 82-67 (2/6/2014) MINN, 63-56 (3/13/14) NEB, 80-67 (2/20/2014) PSU, 59-32 (3/6/2014) PSU, 65-63 (2/27/2014)

CAREER STARTS

PL/	YER	10-11	11-12	12-13	13-14	14-15	тот	Strk	Gms
2	D.J. Newbill	32*	DNP	31	34	9	106	74	106 (74 PSU)
43	R. Travis		16	27	26	9	78	9	106
10	B. Taylor			18	30	9	57	15	74
5	D. Jack				27	7	34		60
33	S. Garner					9	9	9	9
32	J. Dickerson			*	7	2	9	2	57 (31 PSU)
1	J. Johnson		2		2		4		69 (30 PSU)
13	G. Thorpe				3		3		41
	d. morpe				, J		J		

* at previous school

SEASON NOTES

PENN STATE AND THE BIG TEN TAKE NYC

The Big Ten Conference announced a four-year men's basketball and men's hockey doubleheader series in Madison Square Garden, set to begin in 2016 with Penn State vs. Michigan Jan. 30. Big Ten men's basketball and hockey programs will play regular-season games in late January or early February in 2016 through 2019.

Additionally, the 2018 Big Ten Tournament will take place in MSG, scheduled for Feb. 28-March 4 with all 14 conference programs competing for the Big Ten's automatic berth to the NCAA Tournament. The 2018 event will be held one week earlier than previous tournaments, ending seven days before NCAA Tournament Selection Sunday.

THROWBACK UNIS

Penn State wore new throwback uniforms at Bucknell Nov. 28 and. vs. Virginia Tech Dec. 3, going 2-0. The unis are black and pink, honoring the school's original school colors established in 1887. The color pairing lasted just 2.5 years. Problems arose when the pink faded to white after several weeks of exposure to the sun. The students then opted for blue, rather than black, and white. The official announcement of the new choice was made on March 18, 1890.

PLAYER LEADERSHIP

The team elected four captains prior to the start of the season -- D.J. Newbill, who is in his third season as a captain, along with two-time captain Ross Travis, Brandon Taylor and Kevin Montminy. Those four, along with Alan Wisniewski, make up Patrick Chambers' Leadership Council, which the staff relies on for decision making, providing guidance and helping everyone be the best possible teammate.

CHAMBERS BEGINS YEAR FOUR

The 2014-15 season marks the fourth in University Park for head coach Patrick Chambers. The Philly native has seen his win total, both overall and in the power-packed Big Ten, climb each season as he racked up a sweep of Top 25-ranked Ohio State, a road win at Indiana and his first PSU postseason appearance last season.

ROOKIES LOOK TO MAKE IMPACT

Three new faces join the veteran core of Nittany Lions. Devin Foster, a junior college transfer, along with freshmen Shep Garner and Isaiah Washington as Penn State rookies. Garner (Chester, Pa.) and Washington (Williamsport, Pa.) bring the number of Pennsylvania natives on the roster to eight, including four from the Philadelphia area.

MONTMINY EARNS SCHOLARSHIP

Kevin Montminy was awarded a scholarship for the 2014-15 season, Patrick Chambers announced in early August. A three-year walk-on, Montminy has seen action in 40 career games over the last three seasons with 24 total points and 10 rebounds. With a 4.0 grade-point average in each of the last five semesters, Montminy is a Big Ten Distinguished Scholar, Academic All-Big Ten honoree and the team's Academic Award recipient.

CHARLESTON CLASSIC

The Nittany Lions are slated to take part in the 2014 Charleston Classic, Nov. 20-23 in Charleston, S.C. They will open play in the tourney by taking on Charlotte at 5 p.m. Thursday, Nov. 20 on ESPNU and then will face either South Carolina or Cornell on the second day of the three-day event. The remaining teams in the field include Akron, Drexel, Miami (Fla.), and Southern California.

OFFSEASON TRAINING

The Nittany Lions made headlines with their extensive offseason-training regimen. Strength coach Brandon Spayd designed a three-part workout challenge for team members called the Yoke Zone Challenge. Players pushed cars, crawled through sandpits and completed a number of demanding stations in an obstacle course setting. Kevin Montminy and Jordan Dickerson were the top pair among players completed the entire course each week.

Patrick Chambers and his staff also brought in The Program, a leadership development and team building program created and executed by former military personnel. Players completed two days of extensive mental and physical tasks designed to build better leaders and more cohesive teams.

CHAMBERS ADDS ANOTHER FORMER PLAYER TO STAFF

D.J. Irving, a four-year member of the men's basketball team at Boston University, joined the Penn State staff as a graduate manager for the 2014-15 season. He replaced Andrew Jones, who is an assistant coach with the Oklahoma City Thunder's D-League team. Irving is the fourth player coached by Chambers to join his staff. Assistant coach Dwayne Anderson and Ross Condon, director of operations, both played at Villanova with Chambers as an assistant and associate head coach. Irving came into the fold at Boston University and fellow PSU graduate manager Nicholas Colella played two seasons for Chambers as a Lion.

PENN STATE OPENS THE 119TH SEASON

Penn State is competing in its 119th season on the hardwood and its 23rd as a member of the Big Ten conference. The Lions began play in 1897 with a pair of contests vs. Bucknell, which returns to the schedule for the third year in a row. The Lions have made 13 postseason appearances in the last 26 years (4 NCAA, 8 NIT, 1 CBI) and a total of 20 (9 NCAA, 10 NIT, 1 CBI) overall.

4 Stay #relentless.

PENN STATE'S 2014-15 RECORD WHEN

At home:	4-0
On road:	2-0
Neutral:	2-1
Leading at the half:	6-0
Trailing at the half:	2-1
Tied at halftime:	
Leading with 5:00 to play:	6-0
Trailing with 5:00 to play:	1-1
Tied with 5:00 to play:	1-0
Shoot 50% or above from field:	1-0
Shoot less than 50% from field:	7-1
Opp. shoots 50% or above:	
Opp. shoots less than 50%:	8-1
PSU outshoots opp.:	7-0
Opp. outshoots PSU:	1-1
Both teams shoot same from floor:	
PSU outrebounds opp.:	7-0
Opp. outrebounds PSU:	1-1
Rebounds are equal:	
PSU has more turnovers:	4-0
Opp. has more turnovers:	4-1
Turnovers are equal:	
Game decided by 1-5 pts:	4-0
Game decided by 6-10 pts:	2-1
Game decided by 11-15 pts:	1-0
Game decided by 16+ pts:	1-0
PSU scores fewer than 60 pts:	
PSU scores 60-69 pts:	3-0
PSU scores 70-79 pts:	4-0
PSU scores 80+ pts:	1-1
Opponent scores fewer than 60 pts:	3-0
Opponent scores 60-69 pts:	2-0
Opponent scores 70-79 pts:	2-0
Opponent scores 80+ pts:	1-1
PSU in overtime:	0-1
One PSU player scores 10+:	
Two PSU players score 10+:	2-0
Three PSU players score 10+:	4-0
Four PSU players score 10+:	2-1
Five PSU players score 10+:	
	3-0 1-0 2-1 2-0
In November: In December: In January: In February: In March:	6-1 2-0

MEDIA INFORMATION

PENN STATE IN THE B1G & NCAA (thru 12/8 games)

STAT	Total	B1G	NCAA (Top 100)	PL	AYER	STAT	TOTAL	B1G	NCAA (Top 100)
>> W-L Percentage	.889	1st	13th	>>	Shep Garner	Total 3FGs	17	10th	
>> Scoring	74.0	9th	82nd	>>	D.J. Newbill	Total Points	210	1st	2nd
Scoring Defense	68.8	13th				Points PG	23.3	1st	4th
Scoring Margin	+5.2	12th				Total FGs	70	1st	2nd
>> Total Points	666	7th	34th			FG Pct	48.3	8th	
>> Field Goal Percentage	43.9	11th				Total 3FGs	17	10th	
Field Goal Pct. Defense	37.9	7th	48th			FTs Made	53	3rd	6th
>> 3-Pointers	62	8th	71st			FTs Atts	68	2nd	7th
3-Pointers Per Game	6.9	9th							701
3-Point Percentage	33.3	10th				Total Steals	14	9th	
3-Point Pct. Defense	34.6	12th				MinutesPG	38:13	1st	5th
>> Free Throw Percentage	68.2	10th		>>	Brandon Taylor	DefRbsPG	5.1	8th	
Free Throws (made)	148	3rd	27th			Total Rbs	58	7th	
Free Throws (attempted)	217	3rd	24th			BlocksPG	1.4	11th	
>> Total Rebounds	364	2nd	17th			Total Blocks	13	10th	
Rebounds Per Game	39.8	2nd	N/A	>>	Geno Thorpe	FT Pct	87.9	4th	58th
Rebounding Margin	+3.7	8th		>>	Ross Travis	Rbs PG	7.9	3rd	
>> Blocks Per Game	3.9	11th			nood name	OffRbsPG	3.2	1st	79th
>> Assists Per Game	9.9	14th				DefRbsPG	4.8	11th	
Assist/Turnover Ratio	0.670	14th				Total Rbs	71	3rd	52nd
>> Turnovers Per Game	14.1	11th				IULAI KDS	/	210	52110
>> Steals Per Game	5.9	10th							

CHAMBERS INKS THREE FOR 2015

"We are ecstatic about the direction of our program. The diversity of this class is something that really excites me. Our staff has worked so hard over the past three years, especially in the Philly and DC areas, to get our program to this level." - Patrick Chambers

Patrick Chambers and his staff inked the best recruiting class in the program's history with the signing of three elite high school players National Letters of Intent. The trio is rated as the No. 28 class in the nation by 247 Sports, marking the first Top 30 group to head to Penn State.

Josh Reaves (Fairfax, Va./Oak Hill Academy), Mike Watkins (Philadelphia, Pa./The Phelps School) and Deividas Zemgulas (Kaunas, Lithuania/ St. Mary Ryken (Md.)) will join the Nittany Lions for the 2015-16 season.

Reaves and Watkins are both ranked among the Top 100 players in the country by ESPN with Reaves holding the No. 81 spot and Watkins coming in at No. 89.

Josh REAVES | 6-4 | 185 | G | Fairfax, Va.

- Ranked No. 71 in 2015 ESPN Top 100 recruits
- · ESPN four-star recruit
- · Earned First Team All-Met honors at Paul VI Catholic High
- Played three seasons at Paul VI, leading team to Washington Catholic Athletic Conference title as a junior
- Transferred to Oak Hill Academy (Va.) for senior season
- $\cdot~$ Played with AAU team "Team Takeover"

Chambers on Reaves: "Josh is a high-level player whose versatility on the floor makes him a guy who I expect to be a stat sheet stuffer for us. His athleticism and speed make him an excellent defender, which allows him to get out in transition and attack the rim – where he is at his best!"

Mike WATKINS | 6-8 | 225 | F | Philadelphia, Pa.

- · Ranked No. 89 in 2015 ESPN Top 100 recruits
- · ESPN four-star recruit
- Played three seasons Math, Civics & Science Charter, leading team to PIAA Class A championship game
- Transferred to Phelps School for senior season
- Played with AAU team "Team Philly"
- Sixth player from the Philadelphia-area brought in by Patrick Chambers in the last 3.5 years

Chambers on Watkins: "Mike is an elite athlete who will provide us another rim protector. He excels at running the floor in transition and is a phenomenal finisher. It's great to have another Philly product in our program."

Deividas ZEMGULIS | 6-6 | 220 | F | Kaunas, Lithuania • Goes by "Davis"

- Played with Lithuanian U16 team at the European Championships in August 2013 before coming to the U.S. as exchange student
- ESPN three-star recruit
- Helped St. Mary Ryken (Leonardtown, Md.) to appearance in the Washington Catholic Athletic Conference quarterfinals in 2014
- Scored more than 13 points per game in 29 contests at St. Mary Ryken
- · Played with AAU club team "Threat 220"

Chambers on Zemgulis: "Davis brings us a bigger wing who is a premier three-point shooter with unlimited range. His competiveness and toughness are things our staff loves about him. His high basketball IQ will help us from day one."

PENN STATE BASKETBALL SHOW

The "Penn State Basketball Show," Coach Patrick Chambers' weekly call-in radio show, broadcasts live from Damon's Grill in State College beginning Thursday, Dec. 4.

Hosted by Steve Jones, the "Penn State Basketball Show" will air live from the clubhouse at Damon's (1031 E. College Ave.) Thursday nights from 6:05 to 7:00 p.m. Fans are encouraged to ask questions of the coach live and in-person or by calling 1-800-52LIONS (525-4667). Questions will also be taken via twitter at @PennStateMBB. The show can be heard on more than 40 radio stations on the Penn State Sports Network and online at GoPSUsports.com.

MEDIA INFORMATION

Penn State will hold in-person press conferences with head coach Patrick Chambers at 2:30 p.m. primarily on Mondays (with some exceptions) and teleconferences at 11 a.m. on most Fridays throughout the year.

Penn State players will be available immediately following most Monday press conferences for 15-20 minutes prior to practice and at selected times throughout the week.

Coach Chambers will also be available Monday mornings at 10:40 a.m. (ET) via the BIG TEN TELECONFERENCE, beginning Jan 5, 2015.

AVAILABILITY SCHEDULE

Press Conferences	Chambers Teleconference
2:30 p.m., BJC Green Room	11 a.m., # available upon request
Thursday, Dec. 18	Friday, Dec. 12
Monday, Dec. 29	Friday, Dec. 19
Monday, Jan. 5	Friday, Jan. 2
Monday, Jan. 12	Friday, Jan. 16
Monday, Jan. 19	Friday, Jan. 23
Monday, Jan. 26	Friday, Jan. 30
Monday, Feb. 2	Friday, Feb. 6
Monday, Feb. 9	Friday, Feb. 13
Monday, Feb. 16	Friday, Feb. 20
Thursday, Feb. 26	Friday, Feb. 27
Monday, March 2	Friday, March 6
Monday, March 9	

LOOKING AHEAD

10 - WEDNESDAY Nittany Lions vs. Duquesne, 9 p.m., BJC, BTN	11 - THURSDAY Penn State Basketball Show, radio show, 6-7 p.m., Damon's
12 - FRIDAY Patrick Chambers teleconference @ 11 a.m.	14 - SUNDAY Nittany Lions vs. George Washington, Noon, BJC, ESPN3
18 - THURSDAY Media availability, TBA #PSUMBB radio show, 6-7 p.m., Damon's	19 - FRIDAY In the Paint debuts check local listings

2014-15 ROSTER / BREAKDOWN

NUMERICAL

NO.	NAME	POS.	ELG.	HGT.	WGT.	HOMETOWN	HIGH SCHOOL / LAST SCHOOL
0	Payton Banks	F	RS FR	6-6	220	Orange, Calif.	Lutheran
1	John Johnson	G	SR	6-1	185	Philadelphia, Pa.	Life Center Academy (N.J.) (Pittsburgh)
2	D.J. Newbill	G	SR	6-4	210	Philadelphia, Pa.	Strawberry Mansion HS (So. Miss.)
3	Devin Foster	G	JR	6-2	205	Dayton, Ohio	Jefferson Township (Vincennes JC)
5	Donovon Jack	F	JR	6-9	210	Reading, Pa.	Berks Catholic
10	Brandon Taylor	F	JR	6-6	225	Tabernacle, N.J.	Trenton Catholic
13	Geno Thorpe	G	SO	6-3	180	Pittsburgh, Pa.	Shaler
14	Kevin Montminy	G	SR	6-3	185	Centre Hall, Pa.	Penns Valley Area
21	Isaiah Washington	G	FR	6-3	160	Williamsport, Pa.	Williamsport
32	Jordan Dickerson	C	JR	7-1	245	Brooklyn, N.Y.	IMG Academy/Abraham Lincoln (SMU)
33	Shep Garner	G	FR	6-1	185	Chester, Pa.	Roman Catholic
34	Alan Wisniewski	F	SR	6-10	235	Sterling Heights, Mich.	Bishop Foley Catholic
43	Ross Travis	F	SR	6-7	235	Chaska, Minn.	Chaska HS
44	Julian Moore	F	RS FR	6-10	235	Philadelphia, Pa.	Germantown Academy

COACHING STAFF

Head Coach: Patrick Chambers (4th at PSU, 6th overall, Philadelphia University '94) Associate Head Coaches: Keith Urgo (Fairfield, '02) & Brian Daly (Saint Joseph's' 92) Assistant Coaches: Dwayne Anderson (Villanova '07) Director of Basketball Operations: Ross Condon (Villanova '07) Director of Player Development: Ryan Devlin (Pittsburgh '05) Strength Coach: Brandon Spayd (Juniata College '10) Athletic Trainer: Jon Salazer (Penn State '93)

PLAYERS BY MAJOR

0	Payton Banks Integrative Arts
32	Jordan DickersonCommunication Arts & Sciences
3	Devin Foster Health Policy & Administration
33	Shep Garner Communication Arts & Sciences
5	Donovon Jack Kinesiology - Fitness Studies
1	John JohnsonCommunication Arts & Sciences
14	Kevin MontminyFinance (undergraduate) & Accounting (graduate)
44	Julian MooreInformation Systems & Technology
2	D.J. NewbillCommunication Arts & Sciences
10	Brandon TaylorBroadcast Journalism
13	Geno Thorpe Communication Arts & Sciences
43	Ross Travis Telecommunications
21	Isaiah Washington Health Policy & Administration
34	Alan WisniewskiIndustrial Engineering

PLAYERS BY HEIGHT	PLAY	ERS	BY	HE	GHT
-------------------	------	------------	----	----	-----

F L/	ATENS DT HEIGHT	
32	Jordan Dickerson	
44	Julian Moore	6-10
34	Alan Wisniewski	6-10
5	Donovon Jack	6-9
43	Ross Travis	6-7
0	Payton Banks	6-6
10	Brandon Taylor	6-6
2	D.J. Newbill	6-4
14	Kevin Montminy	6-3
13	Geno Thorpe	6-3
21	Isaiah Washington	6-3
3	Devin Foster	6-2
33	Shep Garner	6-1
1	John Johnson	6-1

BY ELIGIBILITY

SENIORS (5) John Johnson.....G 1 2 D.J. Newbill.....G 14 Kevin MontminyG

- 34 Alan Wisniewski..... F
- 43 Ross Travis..... F

JUNIORS (4)

- Devin Foster.....G 3 5 Donovon Jack...... F
- 10 Brandon Taylor...... F
- Jordan Dickerson....C 25

SOPHOMORES (1)

13 Geno ThorpeG

FRESHMEN (4)

- Payton Banks F 0
- 21 Isaiah Washington .G
- 33 Shep Garner.....G
- 44 Julian Moore F

BY STATE

CALIFORNIA (1)

0

1

2

5

13

14

21

33

44

34

Payton Banks

PENNSYLVANIA (8)

John Johnson

D.J. Newbill

Donovon Jack

Geno Thorpe

Shep Garner

Julian Moore

Alan Wisniewski

MICHIGAN (1)

MINNESOTA (1)

Kevin Montminy

Isaiah Washington

Jordan Dickerson 25

OHIO (1)

PRONUNCIATIONS

ALAN WISNIEWSKI

WI7-new-SKI

MONT-minny

KEVIN MONTMINY

THE UNIVERSITY

Name	The Pennsylvania State University
Location	U
Founded	1855
Enrollment	43,831 (38,205 undergrad)
Nickname	Nittany Lions
Colors	Blue & White
Conference	Big Ten Conference
Division	NCAA Division I
Home Court (capacity):	Bryce Jordan Center (15,261)
President	Dr. Eric Barron
Athletic Director	Sandy Barbour
Ticket Office Phone	1-800-NITTANY

BASKETBALL HISTORY

1897
119th
1,395 - 1,106
177-109 (18th Season)
9 (9-11); Last: 2011
10 (22-9); Last: 2009 Champs
1 (1-1); Last: 2014
125-276 (22 Seasons)

OUICK FACTS

COACHING STAFF	
Head Coach	Patrick Chambers
Alma Mater	Philadelphia Univ. '94
Overall Record (yrs)	87-88 (6th year)
Record at Penn State	45-60 (4th year)
Basketball Office	814-865-5494
Contact	
Associate Head Coaches	Keith Urgo (Fairfield '02)
	Brian Daly (Saint Joseph's '92)
	wayne Anderson (Villanova '09)
Director of Basketball Ops	Ross Condon (Villanova '07)
Director of Player Developm	ent Ryan Devlin
Athletic Trainer	Jon Salazer
Strength & Conditioning Coa	
2014-15 TEAM	
Lottorwinners Poturning/Lo	ct 0//

Letterwinners Returning/Lo	st 9/4
Starters Returning/Lost	4/1
2013-14	16-18 (H: 10-8; A: 5-8; N: 1-2)
2014 Big Ten Finish	10th 6-12
2014 Big Ten Tournament	0-1, L, 63-56 vs (7) Minnesota

Stay #relentless.

ATHLETIC COMMUNICATIONS

Assoc. Dir. Athleti	c Comm./MBB Contact: Alissa Clendenen
E-Mail	akc16@psu.edu
Office	814-863-3163
Cell	814-777-5126
Twitter:	@PennStateMBB & @GoPSUAlissaC

BB Secondary Contact	Arielle Sargent
E-Mail	ans26@psu.edu
Cell	814-321-8286

Athletic Media Relations Office	814-865-1757
Bryce Jordan Center Press Row	814-863-3294
Website	GoPSUsports.com
Address	101 D Bryce Jordan Center,
Un	iversity Park, PA 16802-7101

Ross Travis 43 **NEW JERSEY (1)** 10 **Brandon Taylor**

NEW YORK (1)

3

Devin Foster

6

TV / RADIO ROSTER



Payton BANKS R-Fr. | F | 6-6 | 220 Orange, Calif.



John JOHNSON Sr. | G | 6-1 | 185 Philadelphia, Pa.



D.J. NEWBILL Sr. | G | 6-4 | 210 Philadelphia, Pa.



Devin FOSTER Jr. | G | 6-2 | 205 Dayton, Ohio



Donovon JACK Jr. | F | 6-9 | 210 Reading, Pa.



Brandon TAYLOR Jr. | F | 6-6 | 225 Tabernacle, N.J.



Geno THORPE So. | G | 6-3 | 180 Pittsburgh, Pa.



Kevin MONTMINY Sr. | G | 6-3 | 185 Centre Hall, Pa.



Isaiah WASHINGTON Fr. | G | 6-3 | 160 Williamsport, Pa.



Jordan DICKERSON Jr. | C | 7-1 | 245 Brooklyn, N.Y.



Shep GARNER Fr. | G | 6-1 | 185 Chester, Pa.



Alan WISNIEWSKI Sr. | F | 6-10 | 235 Sterling Hgts., Mich.



Ross TRAVIS Sr. | F | 6-7 | 235 Chaska, Minn.



Julian MOORE R-Fr. | F | 6-10 | 235 Philadelphia, Pa.



Patrick CHAMBERS Head Coach Fourth Season



Keith URGO Associate Head Coach Fourth Season



Jon SALAZER Athletic Trainer 18th Season



Brian DALY Associate Head Coach Fourth Season



Brandon SPAYD Strength Coach Second Season



Dwayne ANDERSON Assistant Coach Second Season



Dr. Greg BILLY Team Physician Fourth Season

7 Stay #relentless.



Ross CONDON Director of Operations Fourth Season




Dave CAPORALETTI On-Campus Recruiting Coord. Fourth Season



Dir. of Player Development Second Season







PAYTON BANKS

Forward | 6-6/220 | R - Freshman | Orange, Calif. | Lutheran HS | Major: Integrative Arts

AS A REDSHIRT FRESHMAN (2014-15)

- Hit first career FG at Marshall (12/6), draining a 3-pointer at the 6:37 mark of the first half to give the Lions a 19-17 lead ... The team would not trail again
- Saw first career action in first half vs. Fordham (11/16) and has taken the court in five games this season
- Scored first career point on a free throw vs. the Rams (11/16)

AS A FRESHMAN (2013-14)

- Redshirted the 2013-14 season to gain experience and has four seasons of eligibility remaining
- Did not see any game action

PRIOR TO PENN STATE

- Rated three-star recruit by Scout.com and 247Sports
- Was a two-time First Team All-CIF Southern Section Division 1AA and Second Team All-Orange County selection
- Averaged 17.9 points, 7.4 rebounds, 1.7 steals and 1.5 assists per game as a senior
- Recorded 466 points and made 33 3-pointers during his senior season
- Scored 20 or more points in 10 games

Full bio page 7 of media guide

CAREER HIGHS

Points Career3, at Marshall (12/6/14) B1G
Rebounds Career1, vs. Charlotte (11/20/14) B1G
Assists Career
Blocks Career
Steals Career1, vs. Charlotte (11/20/14) B1G
Minutes Career
Field Goals - Made Career
Field Goals - Attempted Career
3-Point Field Goals - Made Career
3-Point Field Goals - Attempted Career
Free Throws - Made Career
Free Throws - Attempted Career

2014-15 GAME-BY-GAME Min FG 3FG FT O-D-R PF A TO B S Pts **Opponent** 11/14 Morgan St. **Did Not Play** 11/16 Fordham 6 0-1 0-0 1-2 0-0-0 0 0 0 0 0 1 11/20 Charlotte 3 0-1 0-1 0-0 0-1-1 - - - - 1 0 0 0 11/21 vs. Cornell 4 0-1 0-1 0-0 0-0-0 0 0 0 0 11/23 vs. USC 3 0-2 0-2 0-0 0-0-0 1 0 0 0 0 11/25 Akron Did Not Play 11/28 @Bucknell Did Not Plav 12/3 Va. Tech 12 0-2 0-2 0-1 1-4-5 1 0 0 0 4 1-1 1-1 0-0 0-0-0 1 0 1 0 0 12/6 @Marshall 3 12/10 Duquesne 12/14 Geo. Wash. 12/20 Drexel 12/22 Dartmouth 12/31 @Wisconsin 1/3 @Rutgers 1/6 Michigan 1/13 @Indiana 1/17 Purdue 1/21 at Mich. St. 1/24 Rutgers 1/28 Minnesota 1/31 at Illinois 2/4 @Maryland Nebraska 2/7 2/11 at Ohio St. 2/14 Maryland 2/18 Wisconsin 2/21 @N'western 2/28 lowa 3/4 Ohio St. 3/8 @Minnesota

BANKS' CARE	ER S	TAT	ISTIC	S																					
					TO	TAL			3-P0	INT				REE	OUN	DS									
YEAR	GP	GS	MIN	AVG	FG	FG/	A PCT	FG	FG/	A PCT	FT	FTA	PCT	OFF	DEF	TOTAL	AVG	PF	FO	Α	TO	BLK	STL	POINTS	AVG
2014-15	6	0	32	5.3	1	8	.125	1	7	.143	1	3	.333	1	5	6	1.0	3	0	0	1	0	1	4	0.7
BIG TEN STATIS	ICS					TOTA	۱L		3-P0	INT				REE	OUN	DS									
YEAR	GP	GS	MIN	AVG	FG	FG/	A PCT	FG	FG/	A PCT	FT	FTA	PCT	OFF	DEF	TOTAL	AVG	PF	FO	Α	TO	BLK	STL	POINTS	AVG
2014-15	-	-	-	-	-	-	-	-	-	-	-	-	-	-	-	-	-	-	-	-	-	-	-	-	-



DAN **Dickerson**

CAREER HIGHS

Center | 7-1/250 | Junior | Brooklyn, N.Y. | IMG Academy (SMU) | Major: Communications

AS A JUNIOR (2014-15)

- · Has seen action in each of first nine games this season, making his first start of the season and eighth of his career vs. Virginia Tech (12/3)
- Has started each of the last two games
- Pulled down career-high eight boards vs. the Hokies (12/3) ... Had a second-half dunk for lone two points
- Posted four blocks in win vs. Akron (11/25/14), one off career high, and gradded a season-high six rebounds
- Tallied two blocks in the season opener vs. Morgan State (11/14), 10th multi-block game of career

AS A SOPHOMORE (2013-14)

- Saw action in each of the last 22 games of the season, tallying a total of 33 points and 29 blocks
- · Started each of the final seven games of the season ... Made first career start vs. Ohio State (2/27/14), ending night with one thunderous dunk and career-high tying four rebounds in 21 minutes of action
- As a starter in seven games, produced 3.1 ppg and 2.9 rpg, compared to 1.5 ppg and 2.0 rpg on the season
- Saw first PSU action against Mount St. Mary's (12/22/13), tallying two blocks in eight minutes of action
- Transferred to Penn State in June of 2013 and was cleared Dec. 20, 2013 by the NCAA to begin play immediately for the Nittany Lions
- · Penn State submitted a Legislative Relief Waiver to the NCAA requesting it waive the year in residence requirement that generally applies to transfers in basketball

AS A FRESHMAN AT SMU (2012-13)

Played in 26 games for the Mustangs and posted a total of 13 points, 23 rebounds and nine blocks in 92 minutes (3.5 mpg)

Full bio page 8-9 of media guide

DICVEDCONC/CADEED CTATICTICS

Points
Career6, at Northwestern (3/6/14)
B1G6, at Northwestern (3/6/14)
Dahaunda
Rebounds Career
B1G4 (2x), last vs. Ohio State (2/27/14)
510
Assists
Career 1 (3x), last at Marshall (1/30/13)*
B1G
Blocks
Career
B1G5, at Ohio State (1/29/14)
, , , ,
Steals
Career1 (3x), last vs. Purdue (1/18/14)
B1G1 (3x), last vs. Purdue (1/18/14)
Minutes
Career
B1G
, , ,
Field Goals - Made
Career
B1G3, at Northwestern (3/6/14)
Field Goals - Attempted
Career5, at Northwestern (3/6/14)
B1G5, at Northwestern (3/6/14)
3-Point Field Goals - Made
Career
B1G
3-Point Field Goals - Attempted
Career
B1G
Free Throws - Made
Career
Eareer
5102 vs, 10Wa (2/15/14)
Free Throws - Attempted
Career4, vs. lowa (2/15/14)
B1G4, vs. lowa (2/15/14)
* at SMU

2014-15 GAME-BY-GAME

2017 13 04		וש	UAN								
Opponent	Min	FG	3FG	FT	O-D-R	PF	A	TO	B	S	Pts
11/14 Morgan St.	15	2-3	0-0	0-1	0-2-2	3	1	2	2	0	4
11/16 Fordham	13	0-2	0-0	3-4	1-2-3	4	0	0	0	0	3
11/20 Charlotte	9	1-2	0-0	0-0	1-2-3	4	0	0	0	0	2
11/21 vs. Cornell	10	0-3	0-0	1-2	1-1-2	1	0	1	0	0	1
11/23 vs. USC	10	1-1	0-0	1-2	0-1-1	3	0	1	0	0	3
11/25 Akron	16	1-4	0-0	0-0	2-4-6	3	0	0	4	0	2
11/28 @Bucknell	7	0-0	0-0	0-0	0-2-2	3	0	2	1	0	0
12/3 Va. Tech	16*	1-1	0-0	0-2	2-6-8	2	0	2	1	0	2
12/6 @Marshall	17*	0-1	0-1	1-2	1-1-2	4	0	0	0	0	1
12/10 Duquesne											
12/14 Geo. Wash.											
12/20 Drexel											
12/22 Dartmouth											
12/31 @Wisconsin	1										
1/3 @Rutgers											
1/6 Michigan											
1/13 @Indiana											
1/17 Purdue											
1/21 at Mich. St.											
1/24 Rutgers											
1/28 Minnesota											
1/31 at Illinois											
2/4 @Maryland											
2/7 Nebraska											
2/11 at Ohio St.											
2/14 Maryland											
2/18 Wisconsin											
2/21 @N'western											
2/28 lowa											
3/4 Ohio St.											
3/8 @Minnesot	a										

DICKERS	DINZ	CAKE	EKSI	ALISTI	S																				
						TOTAL			3-POIN	ſ			R	EBOUN	DS										
YEAR	GP	GS	MIN	AVG	FG	FGA	PCT	FG	FGA	PCT	FT	FTA	PCT	OFF	DEF	TOT	AVG	PF	FO	Α	T0	BLK	STL	PTS	AVG
2012-13*	26	0	92	3.5	4	11	.364	0	0	.000	5	7	.714	7	16	23	0.9	13	0	3	5	9	0	13	0.5
2013-14	22	7	285	13.0	13	26	.500	0	1	.000	7	11	.636	18	25	43	2.0	51	1	0	14	29	3	33	1.5
2014-15	9	2	113	12.6	6	17	.353	0	1	.000	6	13	.462	8	21	29	3.2	27	0	1	8	8	0	18	2.0
PSU	31	9	398	12.8	19	43	.442	0	2	.000	13	24	.542	26	46	72	2.3	78	1	1	22	37	3	51	1.6
TOTAL*	57	9	490	8.6	23	54	.426	0	2	.000	18	31	.581	33	62	95	1.7	91	1	4	27	46	3	64	1.1
* at SMU																									

BIG TEN S	TATIST	ICS				TOTAL	3	B-POIN	г			R	EBOUNI	DS											
YEAR	GP	GS	MIN	AVG	FG	FGA	PCT	FG	FGA	PCT	FT	FTA	PCT	OFF	DEF	TOTAL	AVG	PF	FO	Α	TO	BLK	STL	POINTS	AVG
2013-14	18	4	227	12.6	11	20	.550	0	0	.000	3	6	.500	15	18	33	1.8	45	1	0	12	23	2	25	1.4



DEVIN FOSTER

Guard | 6-2/205 | Junior | Dayton, Ohio | Jefferson Twp. (Vincennes JC) Major: Health Policy & Administration

CAREER NOTE: Transferred to Penn State in Summer 2014 after a two-year junior college career at Vincennes University (Ind.)

AS A JUNIOR (2015-15)

• Saw first PSU career action vs. Fordham (11/16)

AS A SOPHOMORE AT VINCENNES (2013-14)

- Earned Second Team JUCO All-America honors
- Led the Trail Blazers to a 34-3 record and a third-place finish in the 2014 NJCAA Division I Tournament
- Tallied 12.2 points and 4.8 assists per game with an assist-to-turnover ratio of 3.1
- Shot 39 percent from behind the arc, ending the season with 59 3-pointers and an average of 1.6 per contest
- Produced 20 or more points in eight games last season, including a career-high 28 on 10-of-14 shooting vs. Richard J. Daley College (1/3/14)
- Came up with at least five assists in 22 games with a career-best 11 (with one turnover) against Lindsey Wilson (11/19/13)

AS A FRESHMAN AT VINCENNES (2012-13)

 Helped Trailblazers to a 33-4 record and an appearance in the semifinals of the 2014 NJCAA Division I Tournament

Full bio page 10 of media guide

CAREER HIGHS
Points
Career
B1G
Rebounds
Career
B1G
Assists
Career
B1G
Blocks
Career
B1G
Steals
Career
B1G
Minutes
Career
B1G
Field Goals - Made
Career
B1G
Field Goals - Attempted
Career
B1G
3-Point Field Goals - Made
Career
B1G
3-Point Field Goals - Attempted
Career
B1G
Free Throws - Made
Career
B1G
Free Throws - Attempted
Career
B1G

2014-15 GA	IVIE	DI-	UAN								
Opponent	Min	FG	3FG	FT	O-D-R	PF	A	T0	B	S	Pts
11/14 Morgan St.		Di	d Not P	lay							
11/16 Fordham	3	0-0	0-0	0-0	0-0-0	0	0	0	0	0	0
11/20 Charlotte		Di	d Not P	lay							
11/21 vs. Cornell		Di	d Not P	lay							
11/23 vs. USC		Di	d Not P	lay							
11/25 Akron		Di	d Not P	lay							
11/28 @Bucknell		Di	d Not P	lay							
12/3 Va. Tech		Di	d Not P	lay							
12/6 @Marshall		Di	d Not P	lay							
12/10 Duquesne											
12/14 Geo. Wash.											
12/20 Drexel											
12/22 Dartmouth											
12/31 @Wisconsin											
1/3 @Rutgers											
1/6 Michigan											
1/13 @Indiana											
1/17 Purdue											
1/21 at Mich. St.											
1/24 Rutgers											
1/28 Minnesota											
1/31 at Illinois											
2/4 @Maryland											
2/7 Nebraska											
2/11 at Ohio St.											
2/14 Maryland											
2/18 Wisconsin											
2/21 @N'western											
2/28 Iowa											
3/4 Ohio St.											
3/8 @Minnesota	a										

2014-15 GAME-RV-GAME

FOSTER	S' CAR	EER S	TATIS	TICS																					
						TOTAL			3-POIN	Г				R	EBOUN	DS									
YEAR	GP	GS	MIN	AVG	FG	FGA	PCT	FG	FGA	PCT	FT	FTA	PCT	OFF	DEF	TOT	AVG	PF	FO	Α	T0	BLK	STL	PTS	AVG
2014-15	1	0	3	3.0	0	0	0.0	0	0	0.0	0	0	0.0	0	0	0	0.0	0	0	0	0	0	0	0	0.0
BIG TEN S	STATIST	ICS				TOTAL		3-POIN	т			R	EBOUNI	DS											
YEAR	GP	GS	MIN	AVG	FG	FGA	PCT	FG	FGA	PCT	FT	FTA	PCT	OFF	DEF	<u>total</u>	AVG	PF	F0	A	TO	BLK	STL	POINTS	AVG
2014-15																									



GARNER

Guard | 6-1/185 | Freshman | Chester, Pa. | Roman Catholic | Major: Communications

AS A FRESHMAN (2014-15)

- Has started each of the first nine games, averaging 10.2 ppg and 2.1 apg
- Shooting 92 percent (15-17) from the FT line
- Tallies 3.0 apg in games limited to single-digit scoring, compared to 1.7 when scoring 10+ ... Also comes up with 3.3 rpg, compared to 1.5
- First PSU freshman in at least 10 years to start the season with five-consecutive games of 10-plus points
- Produced career-high four assists
- Returned to double figures vs. Virginia Tech (12/3), going • 4-4 from the FT line and hitting at least four FGs for the fifth time this season
- Limited to 5 points vs. Akron (11/25/14), but posted early career highs in rebounds (3), assists (3), steals (2)
- Hit four-consecutive 3-point field goals in the first half vs. • USC (11/23), ending night with 13 points
- Had 10 points and two steals vs. Cornell (11/21/), none more important than the theft on the inbounds pass to set up Newbill's game-winning layup at the buzzer
- Hit all 7 FT attempts in 20T loss to Charlotte (11/20)
- Scored 14 points in the season opener vs. Morgan State • (11/14), shooting 67 percent
- Became the first freshman to start in the season opener since Trey Lewis in 2011

PRIOR TO PENN STATE

- · Was a three-time All-Catholic, all-state selection at Roman Catholic in Philadelphia
- Averaged just under 16 points per outing over his career, topping 1,000 points
- Led the Cahillites to the District 12-AAAA title and the state playoffs, finishing with a 19-7 record
- Ran the point for both his high school team and Team Final during AAU play
- · Advanced to the semifinals of the Peach Jam with Nike EYBL Finals, tallying 8.7 points, 5.5 assists and four rebounds per game

Full bio page 11 of media guide

NEDCICADEED CTATICTICS

CAREER HIGHS	
	2x), last vs. Charlotte (11/20/14)
	6, at Marshall (12/6/14)
	4, at Marshall (12/6/14)
Blocks Career B1G	
	2, vs. Akron (11/25/14)
Minutes Career	
Field Goals - Made Career	6, vs. Morgan State (11/14/14)
Field Goals - Attempte Career	
3-Point Field Goals - M Career	lade 4 (2x), last vs. USC (11/23/14)
3-Point Field Goals - A Career	
Free Throws - Made Career	
B1G Free Throws - Attempt	ted

.7, vs. Charlotte (11/20/14) Career. B1G

2014-15 GAME-BY-GAME

Opponent	Min	FG	3FG	FT	0-D-R	PF	A	T0	B	S	Pts
11/14 Morgan St.	29*	6-9	2-5	0-0	0-2-2	1	2	3	0	1	14
11/16 Fordham	23*	4-8	4-8	0-0	0-1-1	2	2	2	0	0	12
11/20 Charlotte	39*	3-11	1-6	7-7	0-3-3	4	2	1	0	1	14
11/21 vs. Cornell	19*	4-7	2-3	0-0	0-0-0	0	0	2	0	2	10
11/23 vs. USC	32*	4-7	4-6	1-2	0-1-1	1	2	1	0	0	13
11/25 Akron	23*	2-11	1-4	0-0	2-1-3	1	3	3	0	2	5
11/28 @Bucknell	22*	3-4	2-3	0-0	0-1-1	2	2	1	0	0	8
12/3 Va. Tech	25*	4-10	1-6	4-4	1-1-2	1	2	3	0	1	13
12/6 @Marshall	26*	0-2	0-2	3-4	1-5-6	2	4	1	0	0	3
12/10 Duquesne											
12/14 Geo. Wash.											
12/20 Drexel											
12/22 Dartmouth											
12/31 @Wisconsin											
1/3 @Rutgers											
1/6 Michigan											
1/13 @Indiana											
1/17 Purdue											
1/21 at Mich. St.											
1/24 Rutgers											
1/28 Minnesota											
1/31 at Illinois											
2/4 @Maryland											
2/7 Nebraska											
2/11 at Ohio St.											
2/14 Maryland											
2/18 Wisconsin											
2/21 @N'western											
2/28 lowa											
3/4 Ohio St.											

GAKNER	IS' CAH	KEEK (STATES	SIICS																					
					TOTAL		3-POINT				R	EBOUN	DS												
YEAR	GP	GS	MIN	AVG	FG	FGA	PCT	FG	FGA	PCT	FT	FTA	PCT	OFF	DEF	TOT	AVG	PF	FO	Α	T0	BLK	STL	PTS	AVG
2014-15	9	9	238	26.4	30	69	.435	17	43	.395	15	17	.882	4	15	19	2.1	14	0	19	17	0	7	92	10.2
BIG TEN S	TATIST	ICS				TOTAL	3	B-POIN	Г			R	EBOUNI	DS											
YEAR	GP	GS	MIN	AVG	FG	FGA	PCT	FG	FGA	PCT	FT	FTA	PCT	OFF	DEF	TOTAL	AVG	PF	FO	A	T0	BLK	STL	POINTS	AVG
2014-15																									



DONOVON JACK

Forward | 6-9/210 | Junior | Reading, Pa. | Berks Catholic | Major: Kinesiology

AS A JUNIOR (2014-15)

- Entered the Top 10 in career blocks at Penn State with a single stop vs. Fordham (11/16) ... Now has 63 for his career [Block Chart: Page 23]
- Started each of the first seven games
- Averaging 5.0 ppg coming off the bench the last two games, compared to 3.4 ppg as a starter
- Had a 30-second span late in the game at Marshall (12/6) with a put-back, defensive rebound and two FTs to help secure win
- Came off the bench vs. Virginia Tech and posted seven boards and four points
- Has been strong in second half of games this season
- Had a huge second half vs. USC (11/23), picking up seven of eight rebounds to go with with eight total points ... No two points were bigger than a tip-in with 2:22 to play to give Penn State a four-point lead, 58-54

AS A SOPHOMORE (2013-14)

- Started the first 27 games before coming off the bench on the final six
- Put up at least five blocks in four games this season
- Led the team (49) and was seventh in the B1G with 1.5 bpg
- Posted a combined 13 blocks, 19 rebounds and 27 points in the Marshall (12/7/13) and Duquesne (12/11/13) games ... Career highs were posted in eight categories between the two contests
- Entered the PSU record book with a seven-block performance vs. Marshall (12/7/13), the most for a Nittany Lion since 1999 and the first entry into the Top 10 single-game performances (t-10th) by a player other than Calvin Booth

Full bio page 12-14 of media guide

JACK'S CAREER STATISTICS

26

14

410 15.8

46

116

.397

11

TOTAL

CAREER HIGHS

	1 1
Points	
Career 18 (2x), last vs. Marshall (12/7/13)	1
B1G 12, at Michigan (1/14/14)	-
Rebounds	1
Career	1
B1G	
, , , ,	1
Assists	1
Career4, at Northwestern (3/6/14) B1G4, at Northwestern (3/6/14)	
D 104, at Northwestern (5/0/14)	1
Blocks	<u> </u>
Career7, vs. Marshall (12/7/13)	1
B1G5 (2x), last at Purdue (1/18/14)	1
Steals	
Career	-
B1G	1
	1
Minutes	1
Career	l "
51, at 1 utdue (1/10/14)	1
Field Goals - Made	1
Career	
B1G5, at Michigan (1/14/14)	-
Field Goals - Attempted	1
Career12, vs. Marshall (12/7/13)	1
B1G 10 (2x), last vs. Illinois (2/9/14)	1
3-Point Field Goals - Made	· ·
Career	1
B1G	1
, , , ,	1
3-Point Field Goals - Attempted	
Career	4
DTG 0, VS. Fuldue (2/2/14)	
Free Throws - Made	
Career 4 (2x), last vs. lowa (2/15/14)	
B1G4, vs. Iowa (2/15/14)	4
Free Throws - Attempted	1
Career	
B1G	
	3

2014-15 GAME-BY-GAME

2014-13 0/		יוט	UAN								
Opponent	Min	FG	3FG	FT	0-D-R	PF	A	T0	B	S	Pts
11/14 Morgan St.	17*	1-4	0-0	1-2	1-3-4	3	1	3	1	2	3
11/16 Fordham	19*	0-0	0-0	0-0	0-4-4	2	0	0	1	0	0
11/20 Charlotte	10*	2-5	0-0	0-1	2-0-2	4	0	0	1	0	4
11/21 vs. Cornell	20*	0-1	0-0	0-0	0-3-3	3	1	0	1	1	0
11/23 vs. USC	23*	4-8	0-2	0-0	3-5-8	3	0	2	2	1	8
11/25 Akron	12*	1-1	0-0	2-2	0-1-1	3	0	0	1	1	4
11/28 @Bucknell	19*	2-4	0-1	1-2	2-1-3	5	0	0	0	1	5
12/3 Va. Tech	16	2-5	0-2	0-0	1-6-7	4	0	1	0	0	4
12/6 @Marshall	17	2-6	0-0	2-2	2-2-4	3	2	0	1	1	6
12/10 Duquesne											
12/14 Geo. Wash.											
12/20 Drexel											
12/22 Dartmouth											
12/31 @Wisconsir	1										
1/3 @Rutgers											
1/6 Michigan											
1/13 @Indiana											
1/17 Purdue											
1/21 at Mich. St.											
1/24 Rutgers											
1/28 Minnesota											
1/31 at Illinois											
2/4 @Maryland											
2/7 Nebraska											
2/11 at Ohio St.											
2/14 Maryland											
2/18 Wisconsin											
2/21 @N'western											
2/28 lowa											
3/4 Ohio St.											
3/8 @Minnesot	а										

					TOTAL		3- POIN 1				R	REBOUN	DS												
YEAR	GP	GS	MIN	AVG	FG	FGA	PCT	FG	FGA	PCT	FT	FTA	PCT	OFF	DEF	TOT	AVG	PF	FO	Α	T0	BLK	STL	PTS	AVG
2012-13	17	0	112	6.6	11	23	.478	1	2	.500	6	9	.667	5	12	17	1.0	17	0	0	7	3	2	29	1.7
2013-14	34	27	672	19.8	81	180	.450	19	63	.302	30	51	.588	47	81	128	3.8	113	6	27	16	53	14	211	6.2
2014-15	9	7	153	17.0	14	34	.412	0	5	.000	6	9	.667	11	25	36	4.0	30	1	4	6	8	7	34	3.8
TOTAL	60	34	937	15.6	106	237	.447	20	70	.286	42	69	.609	63	118	181	3.0	160	7	31	29	64	23	274	4.6
BIG TEN S	TATIST	ICS				TOTAL	3	B-POIN	т			R	EBOUNI	DS											
YEAR	GP	GS	MIN	AVG	FG	FGA	PCT	FG	FGA	PCT	FT	FTA	PCT	OFF	DEF	TOTAL	AVG	PF	FO	Α	T0	BLK	STL	POINTS	AVG
2012-13	8	0	56	7.0	3	11	.273	1	2	.500	2	2	1.000	2	4	6	0.8	9	0	0	5	1	0	9	1.1
2013-14	18	14	354	19.7	43	105	.410	10	41	.244	13	24	.542	33	43	76	4.2	60	3	19	7	21	10	109	6.1

26

.577

35 47 82

3.2

69

3

19 12

22

10

118

4.5

.256

43

15

JOHN JOHNSON

Guard | 6-1/185 | Senior | Philadelphia, Pa. | Life Center Academy (Pittsburgh)

Major: Communications

CAREER HIGHS (* Pitt statistics)

AS A SENIOR (2014-15)

 Has seen action in the first nine games this season, averaging 8.2 ppg and 2.3 rpg

PENN STATE

- Tied a season high with 17 points at Marshall (12/6) with a career-high tying five rebounds in just 22 minutes
- Tallied season-high 17 points vs. Cornell, with 13 of them coming in the second half ... Nailed a 3-pointer with :04 on the clock to make it a one-point game, 71-70 Cornell
- Only 3 points scored vs. Charlotte (11/20) were on the game-tying 3-pointer with 3 seconds remaining in regulation to force the first of two overtimes
- Took 11 FT attempts vs. Fordham (11/16/14), tied for the most of any player in the Big Ten to start the season

AS A JUNIOR (2013-14)

- Played in 21 contests with an average of 6.9 points per game
- Started in the final two games of the season, the first vs. Hampton (3/19/14) in first round of CBI action, ending night with two points
- One of the first players off the bench in first 19 games once becoming eligible
- Led team in scoring in two games, including his first appearance as a Nittany Lion against Mount St. Mary's (12/22/13) with 20 points
- Sat out the first half of the season before becoming eligible

Full bio page 15-17 of media guide

Points Career	
Rebounds Career	
Assists Career	
Blocks 1, vs. Purdue (2/2/14) B1G 1, vs. Purdue (2/2/14)	
Steals 2, at Notre Dame (12/27/11)* B1G	
Minutes Career	
Field Goals - Made Career	
Field Goals - Attempted Career	
3-Point Field Goals - Made Career4, at Illinois (1/4/14) B1G4, at Illinois (1/4/14)	
3-Point Field Goals - Attempted Career	
Free Throws - Made Career	
Free Throws - Attempted Career	

2014-15 GAME-BY-GAME

2014-13 0		יוש	UAN								
Opponent	Min	FG	3FG	FT	O-D-R	PF	A	TO	B	S	Pts
11/14 Morgan St	. 23	1-3	0-0	4-4	0-2-2	1	1	2	0	0	6
11/16 Fordham	25	2-8	0-2	7-11	0-2-2	0	3	1	0	2	11
11/20 Charlotte	19	1-4	1-3	0-0	0-1-1	3	4	3	0	1	3
11/21 vs. Cornell	25	6-9	1-3	4-4	0-3-3	3	1	0	0	0	17
11/23 vs. USC	15	0-1	0-0	0-0	1-1-2	1	0	2	0	1	0
11/25 Akron	22	3-5	0-0	2-4	0-2-2	0	0	0	0	0	8
11/28 @Bucknell	22	1-3	1-2	4-4	0-2-2	1	1	0	0	1	8
12/3 Va. Tech	23	2-4	0-1	1-2	0-1-1	2	1	1	0	0	5
12/6 @Marshall	22	4-7	2-3	7-12	2-3-5	0	0	2	0	1	17
12/10 Duquesne											
12/14 Geo. Wash	•										
12/20 Drexel											
12/22 Dartmouth	1										
12/31 @Wisconsi	n										
1/3 @Rutgers											
1/6 Michigan											
1/13 @Indiana											
1/17 Purdue											
1/21 at Mich. St	•										
1/24 Rutgers											
1/28 Minnesota											
1/31 at Illinois											
2/4 @Marylan	d										
2/7 Nebraska											
2/11 at Ohio St.											
2/14 Maryland											
2/18 Wisconsin											
2/21 @N'wester	n										
2/28 lowa											
3/4 Ohio St.											
3/8 @Minneso	ta										

JOHNSON'S CAREER STATISTICS

					TOTAL		3-POINT				R	EBOUNI	DS												
YEAR	GP	GS	MIN	AVG	FG	FGA	PCT	FG	FGA	PCT	FT	FTA	PCT	OFF	DEF	TOT	AVG	PF	FO	Α	TO	BLK	STL	PTS	AVG
2011-12*	39	2	550	14.1	53	132	.402	33	86	.384	25	30	.833	4	21	25	0.6	54	2	46	35	0	12	164	4.2
2013-14	21	2	429	20.4	51	135	.378	21	66	.318	17	22	.773	4	31	35	1.7	42	1	12	26	1	6	140	6.7
2014-15	9	0	196	21.8	20	44	.455	5	14	.357	29	41	.707	4	17	21	2.3	11	0	11	11	0	6	74	8.2
PSU	30	2	625	20.8	71	179	.397	26	80	.325	46	63	.730	8	48	56	1.9	53	1	23	37	1	12	214	7.1
TOTAL*	69	4	1175	17.0	124	311	.399	59	166	.355	71	93	.763	12	69	81	1.2	107	3	69	72	1	24	378	5.5
* at Pitt																									•

BIG TEN S	TATIST	ICS				TOTAL	3	B-POIN	Г			R	EBOUN)S											
YEAR	GP	GS	MIN	AVG	FG	FGA	PCT	FG	FGA	PCT	FT	FTA	PCT	OFF	DEF	TOTAL	AVG	PF	FO	Α	T0	BLK	STL	POINTS	AVG
2013-14	17	0	341	20.1	38	108	.352	16	57	.281	15	19	.789	4	28	32	1.9	33	1	10	21	1	5	107	6.3



KEVIN MONTMINY

Guard | 6-3/185 | Senior | Centre Hall, Pa. | Penns Valley Major: MAAC Program -- Finance (Bachelor's) / Accounting (Master's)

CAREER NOTE: Earned a scholarship prior to the 2014-15 season after spending three seasons as a walk-on.

AS A SENIOR (2014-15)

- Nominated for the NABC Good Works Team, a prestigious community service award
- Serves as president of the student chapter of Coaches vs. Cancer Penn State

AS A JUNIOR (2013-14)

- Big Ten Distinguished Scholar and Academic All-Big Ten selection
- Earned team's Scholastic Achievement Award
- Took the court in four Big Ten games, including three of the final five regular-season league contests

AS A SOPHOMORE (2012-13)

- Big Ten Distinguished Scholar and Academic All-Big Ten selection
- Earned team's Scholastic Achievement Award
- Saw action in 23 games on the year, including first half minutes in 12 Big Ten games
- Scored in seven games, five in the Big Ten, and made a three in four games

AS A FRESHMAN (2011-12)

- Earned the team's Scholastic Achievement Award after earning Dean's List honors in his first semester on campus
- Saw action in nine games on the year and scored a field goal in the closing minutes vs. No. 2 Kentucky (11/19) for his first career points

.600

.000

.545

0

3

0

8

10

0

11

6

0

6

Full bio page 18-20 of media guide

2012-13

2013-14

TOTAL

15

4

24

MONTMINY'S CAREER STATISTICS

0

0

57

6

68

3.8

1.5

2.8

CAREER HIGHS

Points	
Career 5, vs. lowa (2/14/13)	
B1G 5, vs. lowa (2/14/13)	
Rebounds	
Career2 (2x), last vs. Northwestern (1/10/13)	
B1G	
Blocks Career1, at Purdue (1/13/13)	
Lareer	
B1G1, at Purdue (1/13/13)	
Steals	
Career1 (2x), last at Northwestern (3/7/13)	
B1G1 (2x), last at Northwestern (3/7/13)	
Minutes	
Career 12, vs. Northwestern (1/10/13)	
B1G 12, vs. Northwestern (1/10/13)	
Field Cools, Made	
Field Goals - Made	
Career	
B1G 2, vs. Iowa (2/14/13)	
Field Goals - Attempted	
Career	
B1G2 (2x), last vs. lowa (2/14/13)	
3-Point Field Goals - Made	
Career	
B1G1 (3x), last at lowa (2/14/13)	
3-Point Field Goals - Attempted	
Career	
B1G2, at lowa (1/31/13)	
Free Throws - Made	
Career1 (2x), last vs. Northwestern (1/10/13)	
B1G 1, vs. Northwestern (1/10/13)	
Free Throws - Attempted	
Career	
B1G1 (2x), last at Minnesota (3/2/13)	
(J/2/13)	

2014-15 GAME-BY-GAME

2014-15 GAME	-DI-GAME						
Opponent Min	FG 3FG FT	0-D-R	PF	A TO	B	S	Pts
11/14 Morgan St.	Did Not Play						
11/16 Fordham	Did Not Play						
11/20 Charlotte	Did Not Play						
11/21 vs. Cornell	Did Not Play						
11/23 vs. USC	Did Not Play						
11/25 Akron	Did Not Play						
11/28 @Bucknell	Did Not Play						
12/3 Va. Tech	Did Not Play						
12/6 @Marshall	Did Not Play						
12/10 Duquesne							
12/14 Geo. Wash.							
12/20 Drexel							
12/22 Dartmouth							
12/31 @Wisconsin							
1/3 @Rutgers							
1/6 Michigan							
1/13 @Indiana							
1/17 Purdue							
1/21 at Mich. St.							
1/24 Rutgers							
1/28 Minnesota							
1/31 at Illinois							
2/4 @Maryland							
2/7 Nebraska							
2/11 at Ohio St.							
2/14 Maryland							
2/18 Wisconsin							
2/21 @N'western							
2/28 Iowa							
3/4 Ohio St.							
3/8 @Minnesota							

1.1

0.0

0.7

16

0

16

					TOTAL		3-P0IN1				F	EBOUN	DS												
YEAR	GP	GS	MIN	AVG	FG	FGA	PCT	FG	FGA	PCT	FT	FTA	РСТ	OFF	DEF	TOT	AVG	PF	FO	Α	T0	BLK	STL	PTS	AVG
2011-12	9	0	10	1.1	1	2	.500	0	1	.000	0	0	.000	1	0	1	0.1	0	0	0	0	0	0	2	0.2
2012-13	23	0	71	3.1	7	15	.467	4	11	.364	2	5	.400	4	4	8	0.3	15	1	0	2	1	2	20	0.9
2013-14	8	0	14	1.8	1	1	1.000	0	0	.000	0	0	.000	1	0	1	0.1	2	0	0	0	0	0	2	0.3
TOTAL	40	0	95	2.4	9	18	.500	4	12	.333	2	5	.400	6	4	10	0.3	17	1	0	2	1	2	24	0.6
BIG TEN S	TATIST	ICS				TOTAI	L :	B-POIN	т			R	EBOUN	DS											
YEAR	GP	GS	MIN	AVG	FG	FGA	PCT	FG	FGA	PCT	FT	FTA	PCT	OFF	DEF	TOTAL	AVG	PF	FO	Α	TO	BLK	STL	POINTS	AVG
2011-12	5	5	1.0	0	0	1	.000	0	1	.000	0	0	.000	0	0	0	0.0	0	0	0	0	0	0	0	0.0

.500

.000

.500

0

0.3

0.0

0.2

14

0

14

0

.429

.000

.375

0



JULIAN MOORE

CAREER HIGHS

Forward | 6-10/235 | R-Freshman | Philadelphia, Pa. | Germantown Academy Major: Information Systems & Technology

AS A REDSHIRT FRESHAMN (2014-15)

 Has come off the bench in each of the first nine games of the season, tallying a total of 8 points, 11 rebounds and 3 blocks

AS A FRESHAMN (2013-14)

- Received a medical hardship waiver for the 2013-14 season and has four seasons of eligibility remaining
- Broke nose prior to the Dec. 14, 2013, Princeton game and was unable to compete for the remainder of the season because of various complications stemming from the injury
- Has added nearly 20 pounds of muscle to his frame and has worked tirelessly in the gym and weight room throughout the summer

Full bio page 21-22 of media guide

Points	
Career	
B1G	-
Rebounds	
Career	
010	
Assists	
	1, at Penn (11/16/13)
B1G	
Blocks	
	6x), last vs.Virginia Tech (12/3/14)
Steals	
Career 1 (2	2x), last vs. Monmouth (11/26/13)
Minutes	
	19, vs. Longwood (11/24/13)
DIG	
Field Goals - Made	
Career	2, vs. Fordham (11/16/14)
Field Cools Attenue	
Field Goals - Attempt	
DIU	
3-Point Field Goals -	Made
B1G	
3-Point Field Goals -	Attomated
	Attempted
Free Throws - Made	
	last vs. vs. Monmouth (11/26/13)
B1G	
Free Throug Attern	had
Free Throws - Attem	
	last vs. vs. Monmouth (11/26/13)
B1G	

2014-15 GAME-BY-GAME

2014-15 GAME-DI-GAME											
Opponent	Min	FG	3FG	FT	O-D-R	PF	A	T0	B	S	Pts
11/14 Morgan St.	8	0-0	0-0	0-1	1-3-4	0	0	1	0	0	0
11/16 Fordham	15	2-3	0-0	0-1	0-2-2	0	0	0	1	0	4
11/20 Charlotte	4	0-0	0-0	0-0	0-1-1	2	0	1	0	0	0
11/21 vs. Cornell	1	0-1	0-0	0-0	0-0-0	0	0	0	0	0	0
11/23 vs. USC	4	0-0	0-0	0-0	0-0-0	0	0	0	1	0	0
11/25 Akron	2	0-1	0-0	0-0	1-0-1	0	0	1	0	0	0
11/28 @Bucknell	7	1-1	0-0	0-0	0-0-0	1	0	1	0	1	2
12/3 Va. Tech	2	0-0	0-0	0-0	0-1-1	0	0	0	1	0	0
12/6 @Marshall	5	1-1	0-0	0-0	0-2-2	2	0	0	0	0	2
12/10 Duquesne											
12/14 Geo. Wash.											
12/20 Drexel											
12/22 Dartmouth											
12/31 @Wisconsir	1										
1/3 @Rutgers											
1/6 Michigan											
1/13 @Indiana											
1/17 Purdue											
1/21 at Mich. St.											
1/24 Rutgers											
1/28 Minnesota											
1/31 at Illinois											
2/4 @Maryland	l										
2/7 Nebraska											
2/11 at Ohio St.											
2/14 Maryland											
2/18 Wisconsin											
2/21 @N'western											
2/28 lowa											
3/4 Ohio St.											
3/8 @Minnesot	а										

MOORE '	S CAR	EER S	TATIS	TICS																					
					TOTAL		3-POIN	Т			R	EBOUN	DS												
YEAR	GP	GS	MIN	AVG	FG	FGA	PCT	FG	FGA	PCT	FT	FTA	PCT	OFF	DEF	TOT	AVG	PF	FO	Α	TO	BLK	STL	PTS	AVG
2013-14	7	0	68	9.7	2	6	.333	0	0	.000	4	4	1.000	1	10	11	1.6	12	1	1	0	3	2	8	1.1
2014-15	9	0	48	5.3	4	7	.571	0	0	.000	0	2	.000	2	9	11	1.2	5	0	0	4	3	1	8	0.9
TOTAL	16	0	116	7.3	6	13	.462	0	0	.000	4	6	.667	3	19	22	1.4	17	1	1	4	6	3	16	1.0
BIG TEN S	TATIST	ICS				TOTAL		3-POINT				R		E		В		0		U		Ν		D	S
YEAR	GP	GS	MIN	AVG	FG	FGA	PCT	FG	FGA	PCT	FT	FTA	PCT	OFF	DEF	TOTAL	AVG	PF	FO	Α	TO	BLK	STL	POINTS	AVG
2014-15																									





CAREER HIGHS

Guard | 6-4/210 | Senior | Philadelphia, Pa. | Strawberry Mansion HS (So. Miss.)

Major: Communications

CAREER NOTES

- Owns No. 14 spot in career scoring at Penn State (1,318 points) in just his third season in the program [MORE: Page 23]
- Has the PSU record for most points by a three-year player
- Has the 10th-most career points (1,611; including So. Miss.) of any
- active Division I player Scored more than 500 points in each season with the Nittany Lions (504 in 2012-13, 604 in 2013-14).

2014-15 HIGHLIGHTS

- Averaging 23.3 ppg and 5.6 rpg through nine games ... 23.3 ppg is tops among players in the Big Ten and fourth in NCAA Div I
- Has second-most total points (1210), made FGs (70) of any DI player Scored 20-plus points in five-consecutive games
- Limited to 18 points vs. Virginia Tech 12/3) with 13 coming in second
- half ... After trailing by 8, scored go-ahead layup at 9:32 to put Lions on top for good Named B1G Player of the Week (12/1) after producing 28.5 ppg in .
- wins over Akron and at Bucknell
- Finished the Charleston Classic with 83 total points (27.7 ppg), setting a tournament record for the three-game span
- Shot 50 percent from 3-point range and 47 percent from the field throughout tourney
- Had 26 points vs. Cornell (11/21), including the game-winning bucket at the buzzer, andc areer-high tying four steals
- Scored 35 points in 20T loss to Charlotte (11/20), the fourth-most points scored by a Division I player to date this season and the most among Big Ten players
- The 35 points also are the most since Joe Crispin tallied 35 vs. Iowa Jan. 6, 2001 ... Took 33 field-goal attempts in the process, the second-most attempts in program history (second only to Gene Harris' 37 vs. Holy Cross in 1962)
- Started his 100th career game vs. the 49ers ... Has started every game of his career (105)

Full bio page 23-26 of media guide

CAREER DOUBLE-DOUBL Pts/Rbs 23/2 vs. Duquesne, 18/11 vs. Wagner 17/10 at Purdue	Game 12/29/12 ; 11/9/13	CAREER HONORS 2014-15 - B1G Player of the Week (Dec. 1) 2013-14 - Second Team All-Big Ten (Coaches & Media)
MISCELLANEOUS Career 20-Pt Games: last vat Bucknell (11/28/14	25, .)	- B1G Player of the Week (Feb. 3) - Barclays Center Classic all-tourney team
Career 30-Pt Games vs. Charlotte (35; 11/20/14	1, 4)	2012-13 - Honorable Mention All-Big Ten

N

Career 30- vs. Charlo			1,	2012-1 - Hone		ention All-	Big Ten																		
NEWBIL	L'S CA	REER	STAT	STICS		TOTAL			3-POIN	ſ				RE	BOUN	DS									
YEAR	GP	GS	MIN	AVG	FG	FGA	PCT	FG	FGA	PCT	FT	FTA	PCT	OFF	DEF	TOT	AVG	PF	F0	Α	TO	BLK	STL	PTS	AVG
2010-11*	32	32	977	30.5	100	187	.535	6	14	.429	87	126	.690	97	102	199	6.2	89	2	52	60	3	24	293	9.2
2012-13	31	31	1133	36.5	175	432	.405	20	75	.267	134	196	.684	48	107	155	5.0	90	2	125	120	8	36	504	16.3
2013-14	34	34	1171	34.4	209	462	.452	46	141	.326	140	186	.753	61	106	167	4.9	96	3	58	72	11	27	604	17.8
2014-15	9	9	344	38.2	70	145	.483	17	39	.436	53	68	.779	13	37	50	5.6	22	0	27	23	0	14	210	23.3
PSU	74	74	2648	35.8	454	1039	.437	83	255	.325	327	450	.727	122	250	372	5.0	208	5	210	215	19	77	1318	17.8
TOTAL*	106	106	3625	34.2	554	1226	.452	89	269	.331	414	576	.719	219	352	571	5.4	297	7	262	275	22	101	1611	15.2
*																									••••••

BIG TEN S	TATIST	ICS				TOTAL	3	B-POIN	Г			R	EBOUND)S											
YEAR	GP	GS	MIN	AVG	FG	FGA	PCT	FG	FGA	PCT	FT	FTA	PCT	OFF	DEF	TOTAL	AVG	PF	FO	Α	TO	BLK	STL	POINTS	AVG
2012-13	18	18	666	37.0	102	264	.386	13	45	.289	78	110	.709	25	50	75	4.2	54	1	75	73	5	24	295	16.4
2013-14	18	18	613	34.1	106	244	.434	23	75	.307	71	93	.763	28	43	71	3.9	51	1	23	36	4	12	306	17.0
TOTAL	36	36	1279	35.5	208	508	.409	36	120	.300	149	203	.734	53	93	146	4.1	105	2	98	109	9	36	601	16.7

Points .. 35, vs. Charlotte (11/20/14) Career B1G Rebounds Career.....12, vs. Duquesne (12/29/12) B1G 10, at Purdue (1/18/14) Assists Career 7 (3x), last vs. Longwood (11/24/13) B1G Blocks ... 1 (17x), last vs. Hampton (3/19/14) Career... B1G Steals Career.... B1G4, at Indiana (1/23/13) Minutes Career..... B1G Field Goals - Made 14, vs. Charlotte (11/20/14) Career.... B1G Field Goals - Attempted B1G 3-Point Field Goals - Made Career......4 (2x), last vs. Cornell (11/21/14) B1G 3 (5x), last at MInnesota (3/9/14) **3-Point Field Goals - Attempted** Free Throws - Made Career.....12 (2x), last vs. Akron (11/25/14) B1G Free Throws - Attempted

2014-15 GAME-BY-GAME

Opponent	Min	FG	3FG	FT	0-D-R	PF	A	TO	В	s	Pts
	36*		2-3	7-8		1				0	
11/14 Morgan St.		4-10			1-6-7		3	4	0		17
11/16 Fordham	32*	7-15	2-4	2-2	1-2-3	1	5	1	0	1	18
11/20 Charlotte		14-33	4-11	3-5	2-6-8	4	1	2	0	2	35
11/21 vs. Cornell		9-16	4-5	4-4	2-4-6	3	2	2	0	4	26
11/23 vs. USC	39*	8-17	2-4	4-4	2-2-4	4	4	2	0	1	22
11/25 Akron	39*	8-12		12-15		3	5	3	0	1	29
11/28 @Bucknell	36*	9-17	1-2	9-12	1-5-6	1	2	3	0	1	28
12/3 Va. Tech		6-14	1-4	5-9	1-3-4	1	1	2	0	1	18
12/6 @Marshall	36*	5-11	0-3	7-9	3-4-7	4	4	4	0	3	17
12/10 Duquesne											
12/14 Geo. Wash.											
12/20 Drexel											
12/22 Dartmouth											
12/31 @Wisconsin	1										
1/3 @Rutgers											
1/6 Michigan											
1/13 @Indiana											
1/17 Purdue											
1/21 at Mich. St.											
1/24 Rutgers											
1/28 Minnesota											
1/31 at Illinois											
2/4 @Maryland											
2/7 Nebraska											
2/11 at Ohio St.											
2/14 Maryland											
2/18 Wisconsin											
2/21 @N'western											
2/28 Iowa											
3/4 Ohio St.											
3/8 @Minnesot	а										•••••
s, c emincou											



BRANDON TAYLOR

Forward | 6-6/225 | Junior | Tabernacle, N.J. | Trenton Catholic | Major: Broadcast Journalism

AS A JUNIOR (2014-15)

- Has started each of the first nine games with 10.8 ppg and 6.4 rpg to credit
- Moved up to second on the team in scoring after a 17-point showing at Marshall (12/6)
- Had a team-high eight boards and four blocks at Bucknell (11/28/14)
- Averaged 10.7 ppg and 5.3 rpg through three Charleston Classic games
- Had 19 points and team-high tying 9 rebounds vs. Charlotte (11/20/14)
- Shot 5-6 from the field vs. Fordham (11/16) for 11 pts

AS A SOPHOMORE (2013-14)

- Played in all 34 games, making 30 starts and averaging 9.2 points and 4.9 rebounds per game
- Tied for the team lead in 3-pointers with 46, hitting 32 percent (46-143) of chances
- Shot 88 percent from the FT line (57-65) to lead the team
- In the six Big Ten wins, was third on team in scoring with 11.5 ppg, while shooting 46 percent from 3-point range
- Had multiple blocks in 10 games this season ... Second on team in blocks with 36

Full bio page 27-29 of media guide

TAYLOR'S CAREER STATISTICS

CAREER HIGHS

Points	
	25, vs. Longwood (11/24/13)
B1G	
Rebounds	
Career	10, vs. Wisconsin (3/2/14)
	10, vs. Wisconsin (3/2/14)
	(3,2, 1)
Assists	
	3,vs. Akron (11/25/14)
	2 (2x), last vs. Ohio State (2/27/14)
DTG 2	(2x), last vs. offio state (2/2// 14)
Blocks	
Divento	4 (3x), last at Bucknell (11/28/14)
BIG	4, Minnesota (1/8/14)
<i>c</i> , 1	
Steals	
	2, at Ohio State (1/29/14)
B1G	2, at Ohio State (1/29/14)
Minutes	
Career 40	(2x), last vs. Charlotte (11/20/14)
B1G	
Field Goals - Made	
Career	9, vs. Longwood (11/24/13)
B1G	
	(1,2), 1)
Field Goals - Attemp	ited
DIG	
3-Point Field Goals -	Mada
DIG	4, at Ohio State (1/29/14)
3-Point Field Goals -	
RIG	8, vs. Ohio State (1/26/13)
Free Throws - Made	
	6, vs. Michigan State (12/31/13)
B1G	6, vs. Michigan State (12/31/13)
Free Throws - Attem	pted
Career	6 (2x), last vs. Purdue (2/2/14)
	6 (2x), last vs. Purdue (2/2/14)
	,

Opponent Hin FG JFG FT 0-D-R PF A TO B S Pts 11/14 Morgan St. 31* 2-10 0-3 0-0 3-6-9 4 1 1 1 0 4 11/16 Fordham 21* 5-6 1-2 0-0 0-6-6 3 1 3 0 0 111 11/20 Charlotte 40* 6-15 4-0 0-5 4 0 1 2 0 8 11/20 Charlotte 40* 6-1 0-0 1-5-6 4 0 1 2 0 8 11/23 vs. USC 26* 2-8 1-6 0-2 2-5-7 2 3 0 1 1 0 12 12 12 12 1 1 0 1 1 1 1 1 1 1 1 1 1 1 1 1<	2014-15 G	AME	-BY-	GAN	E							
11/16 Fordham 21* 5-6 1-2 0-0 0-6-6-6 3 1 3 0 0 11 11/20 Charlotte 40* 6-15 4-10 3-5 1-8-9 5 0 1 1 0 19 11/21 vs. Cornell 24* 4-9 0-4 0-0 1-5-6 4 0 1 2 0 8 11/23 vs. USC 26* 2-8 1-6 0-2 0-2-2 4 2 4 1 0 5 11/25 Akron 32* 5-13 4-11 0-0 2-5-7 2 3 2 1 7 12/8 @Bucknell 34* 5-11 1-3 1-2 4-4-8 3 1 4 0 2 17 12/6 @Marshall 33* 7-16 3-9 0-1 0-4-4 3 1 4 0 2 17 12/10 Duguesne 12/20 Drexel 12/21 0 1/2 1/2 1/2 1/2 1/2 1/2 1/2 1/2 1/2 1/2 <td< th=""><th>Opponent</th><th>Min</th><th>FG</th><th>3FG</th><th>FT</th><th>O-D-R</th><th>PF</th><th>A</th><th>T0</th><th>В</th><th>S</th><th>Pts</th></td<>	Opponent	Min	FG	3FG	FT	O-D-R	PF	A	T0	В	S	Pts
11/16 Fordham 21* 5-6 1-2 0-0 0-6-6 3 1 3 0 0 11 11/20 Charlotte 40* 6-15 4-10 3-5 1-8-9 5 0 1 1 0 19 11/21 vs. Cornell 24* 4-9 0-4 0-0 1-5-6 4 0 1 2 0 8 11/21 vs. Cornell 24* 4-9 0-4 0-0 1-5-6 4 0 1 2 0 8 11/23 vs. USC 26* 2-8 1-6 0-2 0-2-2 4 2 4 1 0 5 11/25 Akron 32* 5-13 4-11 1-3 1-2 4-4-8 3 1 2 4 2 12 12/3 Va. Tech 25* 2-7 1-3 2-3 1-6-7 3 0 2 1 7 12/10 Duguesne 12/20 Drexel 12/21 4 0 2 17 12/21 @Wisconsin 1/3 @Indiana 1 4	11/14 Morgan St.	31*	2-10	0-3	0-0	3-6-9	4	1	1	1	0	4
11/21 vs. Cornell 24* 4-9 0-4 0-0 1-5-6 4 0 1 2 0 8 11/23 vs. USC 26* 2-8 1-6 0-2 0-2-2 4 2 4 1 0 5 11/23 vs. USC 26* 2-8 1-6 0-2 0-2-2 4 2 4 1 0 5 11/25 Akron 32* 5-13 4-11 0-0 2-5-7 2 3 2 3 0 14 11/28 @Bucknell 34* 5-11 1-3 1-2 4-4-8 3 1 2 4 2 12 12/3 Va. Tech 25* 2-7 1-3 2-3 1-6-7 3 0 2 17 12/10 Duguesne 12/14 Geo. Wash. 12/21 1 4 0 2 17 12/20 Drexel 12/21 Dartmouth 1 1 4 0 2 1 1/3 @Rutgers 1 4 0 2 1 1 1 <td>11/16 Fordham</td> <td>21*</td> <td>5-6</td> <td>1-2</td> <td>0-0</td> <td>0-6-6</td> <td>3</td> <td>1</td> <td>3</td> <td>0</td> <td>0</td> <td></td>	11/16 Fordham	21*	5-6	1-2	0-0	0-6-6	3	1	3	0	0	
11/23 vs. USC 26* 2-8 1-6 0-2 0-2-2-2 4 2 4 1 0 5 11/25 Akron 32* 5-13 4-11 0-0 2-5-7 2 3 2 3 0 14 11/28 @Bucknell 34* 5-11 1-3 1-2 4-4-8 3 1 2 4 2 12 12/3 Va. Tech 25* 2-7 1-3 2-3 1-6-7 3 0 2 2 1 7 12/6<@Marshall	11/20 Charlotte	40*	6-15	4-10	3-5	1-8-9	5		1	1	0	19
11/25 Akron 32* 5-13 4-11 0-0 2-5-7 2 3 2 3 0 14 11/28 @Bucknell 34* 5-11 1-3 1-2 4-4.8 3 1 2 4 2 12 12/3 Va. Tech 25* 2-7 1-3 2-3 1-6-7 3 0 2 2 1 7 12/6 @Marshall 33* 7-16 3-9 0-1 0-4-4 3 1 4 0 2 17 12/10 Duquesne	11/21 vs. Cornell	24*	4-9	0-4	0-0	1-5-6	4	0	1	2	0	8
11/28 @Bucknell 34* 5-11 1-3 1-2 4-4-8 3 1 2 4 2 12 12/3 Va. Tech 25* 2-7 1-3 2-3 1-6-7 3 0 2 2 1 7 12/6 @Marshall 33* 7-16 3-9 0-1 0-4-4 3 1 4 0 2 17 12/10 Duquesne	11/23 vs. USC	26*	2-8	1-6	0-2	0-2-2	4	2	4	1	0	5
12/3 Va. Tech 25* 2-7 1-3 2-3 1-6-7 3 0 2 2 1 7 12/6 @Marshall 33* 7-16 3-9 0-1 0-4-4 3 1 4 0 2 17 12/6 @Marshall 33* 7-16 3-9 0-1 0-4-4 3 1 4 0 2 17 12/10 Duguesne 12/14 Geo. Wash. 1 4 0 2 17 12/10 Duguesne 12/20 Drexel 1 4 0 2 17 12/20 Drexel 1 4 0 2 17 12/20 Drexel 1 4 0 2 17 12/21 @Wisconsin 1 4 0 2 17 1/3 @Indiana 1 1 1 1 1 1 1 1 1 1 1 1 1 1 1 1 1 1 1 1 1<	11/25 Akron	32*	5-13	4-11	0-0	2-5-7	2	3	2	3	0	14
12/6 @Marshall 33* 7-16 3-9 0-1 0-4-4 3 1 4 0 2 17 12/10 Duquesne 12/14 Geo. Wash. 12/14 Geo. Wash. 12/10 12/10 12/10 12/10 12/10 12/10 12/10 12/10 12/10 12/10 12/10 12/10 12/10 12/11 12/11 12/11 12/11 12/11 12/11 12/11 12/11 12/11 12/11 12/11 12/11 12/11 12/11 12/11 12/11 12/11 12/11 12/11 12/11 12/11 12/11 12/11 12/11 12/11 12/11 12/11 12/11 12/11 12/11 12/11 12/11 12/11 12/11 12/11 12/11 12/11 12/11 12/11 12/11 12/11 12/11 12/11 12/11 12/11 12/11 12/11 12/11 12/11 12/11 12/11 12/11 12/11 12/11 12/11 12/11 12/11 12/11 12/11 12/11 12/11 12/11 12/11 12/11	11/28 @Bucknell	34*	5-11	1-3	1-2	4-4-8	3	1	2	4	2	12
12/10 Duquesne 12/14 Geo. Wash. 12/20 Drexel 12/22 Dartmouth 12/31 @Wisconsin 1/3 @Rutgers 1/6 Michigan 1/13 @Indiana 1/17 Purdue 1/21 at Mich. St. 1/22 Minnesota 1/31 at Illinois 2/4 @Maryland 2/7 Nebraska 2/11 at Ohio St. 2/14 Maryland 2/21 @Wiwestern 2/28 Iowa 3/4 Ohio St.	12/3 Va. Tech	25*	2-7	1-3	2-3	1-6-7	3	0	2	2	1	7
12/14 Geo. Wash. 12/20 Drexel 12/22 Dartmouth 12/31 @Wisconsin 1/3 @Rutgers 1/6 Michigan 1/13 @Indiana 1/17 Purdue 1/21 at Mich. St. 1/28 Minnesota 1/31 at Illinois 2/4 @Maryland 2/7 Nebraska 2/11 at Ohio St. 2/14 Maryland 2/21 @Wiwestern 2/28 Iowa 3/4 Ohio St.	12/6 @Marshall	33*	7-16	3-9	0-1	0-4-4	3	1	4	0	2	17
12/20 Drexel 12/22 Dartmouth 12/31 @Wisconsin 1/3 @Rutgers 1/6 Michigan 1/13 @Indiana 1/17 Purdue 1/21 at Mich. St. 1/24 Rutgers 1/28 Minnesota 1/31 at Illinois 2/4 @Maryland 2/7 Nebraska 2/11 at Ohio St. 2/14 Maryland 2/21 @N'western 2/28 Iowa 3/4 Ohio St.	12/10 Duquesne											
12/22 Dartmouth 12/31 @Wisconsin 1/3 @Rutgers 1/6 Michigan 1/13 @Indiana 1/17 Purdue 1/17 Purdue 1/21 at Mich. St. 1/24 Rutgers 1/28 Minnesota 1/31 at Illinois 2/4 @Maryland 2/7 Nebraska 2/11 at Ohio St. 2/14 Maryland 2/18 Wisconsin 2/21 @N'western 2/28 Iowa 3/4 Ohio St.	12/14 Geo. Wash.											
12/31 @Wisconsin 1/3 @Rutgers 1/6 Michigan 1/17 Purdue 1/17 Purdue 1/21 at Mich. St. 1/24 Rutgers 1/28 Minnesota 1/31 at Illinois 2/4 @Maryland 2/7 Nebraska 2/11 at Ohio St. 2/14 Maryland 2/21 @N'western 2/28 Iowa 3/4 Ohio St.	12/20 Drexel											
1/3 @Rutgers 1/6 Michigan 1/13 @Indiana 1/17 Purdue 1/21 at Mich. St. 1/24 Rutgers 1/28 Minnesota 1/31 at Illinois 2/4 @Maryland 2/7 Nebraska 2/11 at Ohio St. 2/14 Maryland 2/18 Wisconsin 2/21 @N'western 2/28 Iowa 3/4 Ohio St.	12/22 Dartmouth	1										
1/6 Michigan 1/13 @Indiana 1/17 Purdue 1/21 at Mich. St. 1/24 Rutgers 1/24 Rutgers 1/28 Minnesota 1/31 at Illinois 2/4 @Maryland 2/7 Nebraska 2/11 at Ohio St. 2/14 Maryland 2/18 Wisconsin 2/21 @N'western 2/28 Iowa 3/4 Ohio St.	12/31 @Wisconsi	n										
1/13 @Indiana 1/17 Purdue 1/21 at Mich. St. 1/24 Rutgers 1/28 Minnesota 1/31 at Illinois 2/4 @Maryland 2/7 Nebraska 2/11 at Ohio St. 2/14 Maryland 2/18 Wisconsin 2/21 @N'western 2/28 Iowa 3/4 Ohio St.	1/3 @Rutgers											
1/17 Purdue 1/21 at Mich. St. 1/24 Rutgers 1/28 Minnesota 1/31 at Illinois 2/4 @Maryland 2/7 Nebraska 2/11 at Ohio St. 2/14 Maryland 2/18 Wisconsin 2/21 @N'western 2/28 Iowa 3/4 Ohio St.	1/6 Michigan											
1/21 at Mich. St. 1/24 Rutgers 1/28 Minnesota 1/31 at Illinois 2/4 @Maryland 2/7 Nebraska 2/11 at Ohio St. 2/14 Maryland 2/18 Wisconsin 2/21 @N'western 2/28 Iowa 3/4 Ohio St.	1/13 @Indiana											
1/24 Rutgers 1/28 Minnesota 1/31 at Illinois 2/4 @Maryland 2/7 Nebraska 2/11 at Ohio St. 2/14 Maryland 2/18 Wisconsin 2/21 @N'western 2/28 Iowa 3/4 Ohio St.												
1/28 Minnesota 1/31 at Illinois 2/4 @Maryland 2/7 Nebraska 2/11 at Ohio St. 2/14 Maryland 2/14 Maryland 2/18 Wisconsin 2/21 @N'western 2/28 Iowa 3/4 Ohio St.	1/21 at Mich. St.	•										
1/31 at Illinois 2/4 @Maryland 2/7 Nebraska 2/11 at Ohio St. 2/14 Maryland 2/18 Wisconsin 2/21 @N'western 2/28 Iowa 3/4 Ohio St.	1/24 Rutgers											
2/4 @Maryland 2/7 Nebraska 2/11 at Ohio St. 2/14 Maryland 2/18 Wisconsin 2/21 @N'western 2/28 Iowa 3/4 Ohio St.	1/28 Minnesota											
2/7 Nebraska 2/11 at Ohio St. 2/14 Maryland 2/18 Wisconsin 2/21 @N'western 2/28 Iowa 3/4 Ohio St.												
2/11 at Ohio St. 2/14 Maryland 2/18 Wisconsin 2/21 @N'western 2/28 Iowa 3/4 Ohio St.	2/4 @Maryland	1										
2/14 Maryland 2/18 Wisconsin 2/21 @N'western 2/28 Iowa 3/4 Ohio St.	2/7 Nebraska											
2/18 Wisconsin 2/21 @N'western 2/28 Iowa 3/4 Ohio St.	2/11 at Ohio St.											
2/21 @N'western 2/28 Iowa 3/4 Ohio St.	2/14 Maryland											
2/28 lowa 3/4 Ohio St.	2/18 Wisconsin											
3/4 Ohio St.	2/21 @N'westerr	l										
	2/28 Iowa											
3/8 @Minnesota	3/4 Ohio St.											
	3/8 @Minneso	ta										

					TOTAL		3-POINT				R	REBOUN	DS												
YEAR	GP	GS	MIN	AVG	FG	FGA	PCT	FG	FGA	PCT	FT	FTA	PCT	OFF	DEF	TOT	AVG	PF	FO	Α	TO	BLK	STL	PTS	AVG
2012-13	31	18	626	20.2	61	175	.349	32	112	.286	11	16	.688	27	75	102	3.3	84	4	8	31	13	9	165	5.3
2013-14	34	30	848	24.9	105	266	.395	46	143	.322	57	65	.877	41	126	167	4.9	98	4	19	33	36	5	313	9.2
2014-15	9	9	266	29.6	38	95	.400	15	51	.294	6	13	.462	12	46	58	6.4	31	1	9	20	13	5	97	10.8
TOTAL	74	57	1740	23.5	204	536	.381	93	306	.304	74	94	.787	80	247	327	4.4	213	9	36	84	62	19	575	7.8
BIG TEN S	STATIST	ICS				TOTAL	3	B-POIN	т			R	EBOUN	DS											
YEAR	GP	GS	MIN	AVG	FG	FGA	PCT	FG	FGA	PCT	FT	FTA	PCT	OFF	DEF	TOTAL	AVG	PF	FO	Α	T0	BLK	STL	POINTS	AVG
2012-13	18	10	353	19.6	28	101	.277	15	67	.224	1	3	.333	16	41	57	3.2	49	3	4	18	7	6	72	4.0
2013-14	18	14	434	24.1	47	128	.367	22	68	.324	29	33	.879	25	53	78	4.3	47	1	9	24	16	4	145	8.1
TOTAL	36	24	787	21.9	75	229	.328	37	135	.274	30	36	.833	41	94	135	3.8	96	-	4.0	42	23	10	217	6.0



GENO THORPE

Guard | 6-3/180 | Sophomore | Pittsburgh, Pa. | Shaler | Major: Communications

2014-15 HIGHLIGHTS

- Has seen action in all nine games, averaging 8.1 ppg, 2.8 rpg and 0.9 spg
- Shooting 88 percent from the FT line (29-33)
- Played career-high 30 minutes at Bucknell (11/28/14), scoring in double-figures in back-to-back games for the firset time in his career
- Hit all three shot attempts vs. Akron (11/25/14), finishing with 10 points
- Scored career-high 14 points in 20T loss to Charlotte (11/20), off strength of 9-10 FT shooting
- Missed first FT of the season vs. 49ers, dropping average to 93 percent (13-14)
- Tallied then-career-high 11 points in win over Morgan State (11/14/14), going 4-7 from the field

AS A FRESHMAN (2013-14)

- Played in 32 games on the season, making three starts
- Averaged 3.2 points and 1.6 rebounds per game
- Was third on the team in steals with 16, including 10 in conference play
- Started in three games with a combined 15 points and seven rebounds
- Tallied career-high 10 points and five rebounds in CBI first-round game vs. Hampton (3/19/14), going 6-6 from the free-throw line, including a 4-4 effort in the final 30 seconds of play
- Hit each of final 11 free-throw attempts of the season

Full bio page 30-31 of media guide

CAREER HIGHS	
	14, vs. Charlotte (11/20/14) 9, vs. Ohio State (2/27/14)
Rebounds	
	4 (2x), last vs. Indiana (1/11/14) 4, vs. Indiana (1/11/14)
Assists	
Steals	
Minutes	
Career B1G	
Field Goals - Made	
	4, vs. Morgan State (11/14/14) 3, vs. Ohio State (2/27/14)
Field Goals - Attempte	ed
	(4x), last at Bucknell (11/28/14) 7, vs. Minnesota (1/8/14)
3-Point Field Goals - N	lade
	(7x), last at Bucknell (11/28/14) 1, vs. Indiana (1/11/14)
3-Point Field Goals - A	ttempted
	last vs. Morgan State (11/14/14) 2, vs. Minnesota (1/8/14)
Free Throws - Made	
Free Throws - Attemp	ted
	10, vs. Charlotte (11/20/14)

2014-15 GA	ME	-BY-	GAN	IE							
Opponent	Min	FG	3FG	FT	O-D-R	PF	A	T0	B	S	Pts
11/14 Morgan St.	19	4-7	1-2	2-2	2-0-2	4	0	1	0	2	11
11/16 Fordham	16	1-5	0-2	2-2	1-2-3	0	1	3	0	2	4
11/20 Charlotte	30	2-4	1-2	9-10	0-2-2	3	2	0	0	1	14
11/21 vs. Cornell	28	1-5	0-3	4-4	0-3-3	3	2	2	1	2	6
11/23 vs. USC	21	3-7	0-1	0-0	3-1-4	2	2	1	0	0	6
11/25 Akron	21	3-3	1-1	3-5	0-2-2	0	1	2	0	0	10
11/28 @Bucknell	30	3-7	1-1	5-6	2-2-4	3	0	1	0	0	12
12/3 Va. Tech	17	1-5	0-2	4-4	1-1-2	1	0	3	0	1	6
12/6 @Marshall	17	2-6	0-0	0-0	0-3-3	2	2	1	0	0	4
12/10 Duquesne											
12/14 Geo. Wash.											
12/20 Drexel											
12/22 Dartmouth											
12/31 @Wisconsir	1										
1/3 @Rutgers											
1/6 Michigan											
1/13 @Indiana											
1/17 Purdue											
1/21 at Mich. St.											
1/24 Rutgers											
1/28 Minnesota											
1/31 at Illinois											
2/4 @Maryland											
2/7 Nebraska											
2/11 at Ohio St.											
2/14 Maryland											
2/18 Wisconsin											
2/21 @N'western											
2/28 Iowa											
3/4 Ohio St.											
3/8 @Minnesot	2										

THORPE	'S CAF	REER	STATIS	STICS																					
						TOTAL			3-POIN	Г				RI	EBOUN	DS									
YEAR	GP	GS	MIN	AVG	FG	FGA	PCT	FG	FGA	PCT	FT	FTA	PCT	OFF	DEF	TOT	AVG	PF	FO	Α	TO	BLK	STL	PTS	AVG
2013-14	32	3	379	11.8	31	57	.544	3	10	.300	38	55	.691	13	39	52	1.6	42	0	17	20	0	16	103	3.2
2014-15	9	0	199	22.1	20	49	.408	4	14	.286	29	33	.879	11	14	25	2.8	21	0	10	14	1	8	73	8.1
TOTAL	41	3	578	14.1	51	106	.481	7	24	.292	67	88	.761	24	53	77	1.9	63	0	27	34	1	24	176	4.3
BIG TEN S	TATIST	ICS				TOTAL		3- PO IN [.]	т			R	EBOUN)S											
YEAR	GP	GS	MIN	AVG	FG	FGA	PCT	FG	FGA	PCT	FT	FTA	PCT	OFF	DEF	TOTAL	AVG	PF	FO	Α	TO	BLK	STL	POINTS	AVG
2013-14	16	3	188	11.8	14	25	.560	1	4	.250	18	29	.621	6	20	26	1.6	22	0	9	11	0	10	47	2.9



S TRAVIS

Forward | 6-7/235 | Senior | Chaska, Minn. | Chaska | Major: Telecommunications

2014-15 GAME-BY-GAME

AS A SENIOR (2014-15)

- Entered the Top 15 of all-time career rebounders at Penn State and now ranks 13th with 674 [More: Page 23]
- Has started each of first nine games with 6.1 ppg and 7.9 rpg •
- Leads the team and is third in the Big Ten with 7.9 rpg •
- Pulled down season-high 10 boards vs. Virginia Tech, including • six off the offensive glass
- Set a season high in scoring with 14 points at Bucknell (11/28), finishing 6-7 from field ... Shot 5-5 from field and 2-2 from 3-point range in first half
- Has had 9 rebounds in four of the last six games
- Tacked on 6 points and team-high tying 4 assists vs. Charlotte • (11/20/14)
- Put in steady effort vs. Fordham (11/16) with 8 pts, 9 rbds
- Among the top rebounders in the B1G after finishing fourth last season with 7.0 per game

AS A JUNIOR (2013-14)

- Played in all 34 games, making 26 starts and averaging 8.4 points with a team-high 7.0 rebounds per game
- Led the team in rebounding 18 times on the year ... Finished fourth in B1G in rebounds per game (7.0) after being the leading returning rebounder in the conference from year ago
- · Produced four double-doubles on the season and now has nine for his career

Full bio page 32-35 of media guide

DOUBLE - DO	UBLES	
Pts/Rbs	Game	Result
11/10	vs. Akron, 11/18/12	L, 86-60
14/10	vs. Army, 12/8/12	W, 78-70
11/10	@ Michigan, 2/17/13	L, 79-71
15/12	vs. Michigan, 2/27/13	W, 84-78
12/11	vs. Michigan, 3/14/13	L, 83-66
11/13	vs. Longwood, 11/24/13	W, 93-67
17/13	vs. Mississippi, 11/30/13	L, 79-76
15/12	vs. Princeton, 12/14/13	L, 81-79 (ot)
18/13	vs. Minnesota, 1/8/14	L, 68-65

TRAVIS' CAREER STATISTICS

Points	
Career	
B1G	
Rebounds	
B1G	
Assists	
B1G	4, vs. Michigan (2/27/13)
Blocks	
B1G	3, vs. Indiana (3/8/12)
Steals	
B1G	4, vs. Michigan (2/27/13)
Minutes	
	40 (3x), last vs. Charlotte (11/20/14)
B1G	
Field Goals - N	
Career	
B1G	6 (2x), last vs. Minnesota (1/8/14)
Field Goals - A	
B1G	17, vs. Indiana (1/7/13)
3-Point Field	
B1G	2 (2x), last Indiana (1/11/14)
	Goals - Attempted
Career	
B1G	5, Indiana (1/7/13)
Free Throws -	Made
Career	
B1G	8 (2x), last at Michigan State (2/6/14)
Free Throws -	
B1G	

11/14 Morgan St. 22* 1-2 0-0 0-5 4-1-5 0 1 1 0 0 2 11/16 Fordham 22* 4-5 0-0 0-1 3-6-9 3 1 4 0 2 8 11/20 Charlotte 40* 3-7 0-1 0-0 5-4-9 2 1 2 0 0 4 11/21 vs. Cornell 30* 2-5 0-2 0-3 5-4-9 2 1 2 0 0 4 11/23 vs. USC 27* 3-8 0-1 0-0 1-5-6 0 0 2 1 0 6 11/25 Akron 33* 3-7 0-0 0-0 3-6-9 1 1 1 1 0 6 11/28 @Bucknell 23* 6-7 2-3 0-0 0-5-5 4 0 3 0 0 0 3 12/4 @Bucknell 23* 1-4 1-5 6-4-10 3 0 0 0 3 12/10 Quesne 12/20 Drexel 12/20<	Opponent	Min	FG	3FG	FT	0-D-R	PF	A	TO	B	S	Pts
11/20 Charlotte 40* 3-7 0-1 0-0 5-4-9 5 4 3 0 2 6 11/21 vs. Cornell 30* 2-5 0-2 0-3 5-4-9 2 1 2 0 0 4 11/23 vs. USC 27* 3-8 0-1 0-0 1-5-6 0 0 2 1 0 6 11/25 Akron 33* 3-7 0-0 0-0 3-6-9 1 1 1 1 0 6 11/28 @Bucknell 23* 6-7 2-3 0-0 0-5-5 4 0 3 0 0 14 12/3 Va. Tech 27* 2-6 1-4 1-5 6-4-10 3 0 0 0 3 12 12/10 Dugesne 12/1 1-2 1-8-9 5 0 0 0 0 3 12 12/10 Dugesnsin 1 1 1-2 1-8-9 5 0 0 0 0 </td <td>11/14 Morgan St.</td> <td>22*</td> <td>1-2</td> <td>0-0</td> <td>0-5</td> <td>4-1-5</td> <td>0</td> <td>1</td> <td>1</td> <td>0</td> <td>0</td> <td>2</td>	11/14 Morgan St.	22*	1-2	0-0	0-5	4-1-5	0	1	1	0	0	2
11/21 vs. Cornell 30* 2-5 0-3 5-4-9 2 1 2 0 0 4 11/23 vs. USC 27* 3-8 0-1 0-0 1-5-6 0 0 2 1 0 6 11/23 vs. USC 27* 3-8 0-1 0-0 1-5-6 0 0 2 1 0 6 11/25 Akron 33* 3-7 0-0 0-0 3-6-9 1 1 1 1 0 6 11/28 @Bucknell 23* 6-7 2-3 0-0 0-5-5 4 0 3 0 0 6 12/6 @Marshall 23* 1-4 0-1 1-2 1-8-9 5 0 0 0 0 3 12/10 Duquesne 12/14 Geo. Wash. 1 1 1 1 1 1 1 1 1 1 1 1 1 1 1 1 1 1 1 1 1 1 1 1 1 1 <t< td=""><td>11/16 Fordham</td><td>22*</td><td>4-5</td><td>0-0</td><td>0-1</td><td>3-6-9</td><td>3</td><td>1</td><td>4</td><td>0</td><td>2</td><td>8</td></t<>	11/16 Fordham	22*	4-5	0-0	0-1	3-6-9	3	1	4	0	2	8
11/23 vs. USC 27* 3-8 0-1 0-0 1-5-6 0 0 2 1 0 6 11/23 kkron 33* 3-7 0-0 0-0 3-6-9 1 1 1 1 0 6 11/28 @Bucknell 23* 6-7 2-3 0-0 0-5-5 4 0 3 0 0 14 12/3 Va. Tech 27* 2-6 1-4 1-5 6-4-10 3 0 3 0 0 6 12/6 @Marshall 23* 1-4 0-1 1-2 1-8-9 5 0 0 0 3 3 1 0 6 12/10 Duquesne 12/14 Geo. Wash. 1 12 1-8-9 5 0 0 0 3 3 1 1 1 1 1 1 1 1 1 1 1 1 1 1 1 1 1 1 1 1 1 1 1 1 1 1 1 1<	11/20 Charlotte	40*	3-7	0-1	0-0	5-4-9	5	4	3	0	2	6
11/25 Akron 33* 3-7 0-0 0-0 3-6-9 1 1 1 1 0 6 11/28 @Bucknell 23* 6-7 2-3 0-0 0-5-5 4 0 3 0 0 14 12/3 Va. Tech 27* 2-6 1-4 1-5 6-4-10 3 0 3 0 0 6 12/6 @Marshall 23* 1-4 0-1 1-2 1-8-9 5 0 0 0 3 3 12/10 12/10 Duquesne 12/14 Geo. Wash. 12/20 1-2 1-8-9 5 0 0 0 3 3 12/12 1-2 1-8-9 5 0 0 0 3 12/14 12/12 1-2 1-8-9 5 0 0 0 3 12/12 1-2 1-8-9 5 0 0 0 3 12/14 1-2 1-8-9 5 0 0 0 1-2 1-8-9 5 0 0 0 1-2 1-8-10	11/21 vs. Cornell	30*	2-5	0-2	0-3	5-4-9	2	1	2	0	0	4
11/28 @Bucknell 23* 6-7 2-3 0-0 0-5-5 4 0 3 0 0 14 12/3 Va. Tech 27* 2-6 1-4 1-5 6-4-10 3 0 3 0 0 6 12/6 @Marshall 23* 1-4 0-1 1-2 1-8-9 5 0 0 0 3 3 12/10 Duquesne 1-4 0-1 1-2 1-8-9 5 0 0 0 3 3 12/14 12/10 Duquesne 12/20 Drexel 1-2 1-8-9 5 0 0 0 3 3 12/14 1-8-9 5 0 0 0 3 14 12/14 Geo. Wash. 12/22 Dartmouth 12/22 Dartmouth 12/23 12/23 14 16/3 16/4 16/4 17/4 17/4 16/4 16/4 16/4 16/4 16/4 17/2 17/2 16/4 16/4 16/4 16/4 16/4 16/4 16/4 16/4	11/23 vs. USC	27*	3-8	0-1	0-0	1-5-6	0	0	2	1	0	6
12/3 Va. Tech 27* 2-6 1-4 1-5 6-4-10 3 0 3 0 0 6 12/6 @Marshall 23* 1-4 0-1 1-2 1-8-9 5 0 0 0 3 12/10 Duquesne 1-2 1-8-9 5 0 0 0 3 12/10 Duquesne 1-2 1-8-9 5 0 0 0 3 12/10 Duquesne 1-2 1-8-9 5 0 0 0 3 12/10 Duquesne 12/20 Drexel 1-2 1-8-9 5 0 0 0 3 12/20 Drexel 12/20 Drexel 1-2 1-8-9 5 0 0 0 3 1 12/20 Drexel 1-2 1-8 9 5 0 0 0 3 0 1 1 1 6 Minfaita 1 1 1 1 1 1 1 1 1 1 <t< td=""><td>11/25 Akron</td><td>33*</td><td>3-7</td><td>0-0</td><td>0-0</td><td>3-6-9</td><td>1</td><td>1</td><td>1</td><td>1</td><td>0</td><td>6</td></t<>	11/25 Akron	33*	3-7	0-0	0-0	3-6-9	1	1	1	1	0	6
12/6 @Marshall 23* 1-4 0-1 1-2 1-8-9 5 0 0 0 3 12/10 Duquesne 12/14 Geo. Wash. 12/14 Geo. Wash. 12/10 12/10 12/10 12/14 Geo. Wash. 12/10 12/10 12/10 12/10 12/10 12/11 12/10 12/10 12/11 12/10 12/10 12/11 12/10 12/11 12/11 12/11 12/11 12/11 12/11 12/11 12/11 12/11 12/11 12/11 12/11 12/11 12/11 12/11 12/11 12/11 12/11 12/11 12/11 12/11 12/11 12/11 12/11 12/11 12/11 12/11 12/11 12/11 12/11 12/11 12/11 12/11 12/11 12/11 12/11 12/11 12/11 12/11 12/11 12/11 12/11 12/11 12/11 12/11 12/11 12/11 12/11 12/11 12/11 12/11 12/11 12/11 12/11 12/11 12/11 12/11 12/11 12/11 12/11 <td>11/28 @Bucknell</td> <td>23*</td> <td>6-7</td> <td>2-3</td> <td>0-0</td> <td>0-5-5</td> <td>4</td> <td>0</td> <td>3</td> <td>0</td> <td>0</td> <td>14</td>	11/28 @Bucknell	23*	6-7	2-3	0-0	0-5-5	4	0	3	0	0	14
12/10 Duquesne 12/14 Geo. Wash. 12/20 Drexel 12/22 Dartmouth 12/23 @Wisconsin 1/3 @Rutgers 1/6 Michigan 1/13 @Indiana 1/17 Purdue 1/21 at Mich. St. 1/24 Rutgers 1/28 Minnesota 1/31 at Illinois 2/4 @Maryland 2/7 Nebraska 2/11 at Ohio St. 2/18 Wisconsin 2/21 @N'western 2/28 Iowa 3/4 Ohio St.	12/3 Va. Tech	27*	2-6	1-4	1-5	6-4-10	3	0	3	0	0	6
12/14 Geo. Wash. 12/20 Drexel 12/22 Dartmouth 12/31 @Wisconsin 1/3 @Rutgers 1/6 Michigan 1/13 @Indiana 1/17 Purdue 1/21 at Mich. St. 1/24 Rutgers 1/28 Minnesota 1/31 at Illinois 2/4 @Maryland 2/7 Nebraska 2/11 at Ohio St. 2/18 Wisconsin 2/21 @Wiwestern 2/28 Iowa 3/4 Ohio St.	12/6 @Marshall	23*	1-4	0-1	1-2	1-8-9	5	0	0	0	0	3
12/20 Drexel 12/22 Dartmouth 12/31 @Wisconsin 1/3 @Rutgers 1/6 Michigan 1/13 @Indiana 1/17 Purdue 1/17 Purdue 1/21 at Mich. St. 1/28 Minnesota 1/31 at Illinois 2/4 @Maryland 2/7 Nebraska 2/11 at Ohio St. 2/14 Maryland 2/21 @Wiwestern 2/28 Iowa 3/4 Ohio St.	12/10 Duquesne											
12/22 Dartmouth 12/31 @Wisconsin 1/3 @Rutgers 1/6 Michigan 1/13 @Indiana 1/17 Purdue 1/21 at Mich. St. 1/24 Rutgers 1/28 Minnesota 1/31 at Illinois 2/4 @Maryland 2/7 Nebraska 2/11 at Ohio St. 2/14 Maryland 2/21 @N'western 2/28 Iowa 3/4 Ohio St.	12/14 Geo. Wash.											
12/31 @Wisconsin 1/3 @Rutgers 1/6 Michigan 1/17 @Undiana 1/17 Purdue 1/17 Purdue 1/21 at Mich. St. 1/24 Rutgers 1/28 Minnesota 1/31 at Illinois 2/4 @Maryland 2/7 Nebraska 2/11 at Ohio St. 2/14 Maryland 2/18 Wisconsin 2/21 @Wivestern 2/28 Iowa 3/4 Ohio St.	12/20 Drexel											
1/3 @Rutgers 1/6 Michigan 1/13 @Indiana 1/17 Purdue 1/21 at Mich. St. 1/24 Rutgers 1/28 Minnesota 1/31 at Illinois 2/4 @Maryland 2/7 Nebraska 2/11 at Ohio St. 2/18 Wisconsin 2/21 @N'western 2/28 Iowa 3/4 Ohio St.	12/22 Dartmouth											
1/6Michigan1/13@Indiana1/17Purdue1/21at Mich. St.1/24Rutgers1/28Minnesota1/31at Illinois2/4@Maryland2/7Nebraska2/11at Ohio St.2/14Maryland2/18Wisconsin2/21@N'western2/28Iowa3/4Ohio St.	12/31 @Wisconsii	า										
1/13 @Indiana 1/17 Purdue 1/21 at Mich. St. 1/24 Rutgers 1/28 Minnesota 1/31 at Illinois 2/4 @Maryland 2/7 Nebraska 2/11 at Ohio St. 2/14 Maryland 2/18 Wisconsin 2/21 @N'western 2/28 Iowa 3/4 Ohio St.	1/3 @Rutgers											
1/17 Purdue 1/21 at Mich. St. 1/24 Rutgers 1/28 Minnesota 1/31 at Illinois 2/4 @Maryland 2/7 Nebraska 2/11 at Ohio St. 2/14 Maryland 2/18 Wisconsin 2/21 @N'western 2/28 Iowa 3/4 Ohio St.	1/6 Michigan											
1/21 at Mich. St. 1/24 Rutgers 1/28 Minnesota 1/31 at Illinois 2/4 @Maryland 2/7 Nebraska 2/11 at Ohio St. 2/14 Maryland 2/18 Wisconsin 2/21 @Wwestern 2/28 Iowa 3/4 Ohio St.	1/13 @Indiana											
1/24 Rutgers 1/28 Minnesota 1/31 at Illinois 2/4 @Maryland 2/7 Nebraska 2/11 at Ohio St. 2/14 Maryland 2/18 Wisconsin 2/21 @Wwestern 2/28 Iowa 3/4 Ohio St.	1/17 Purdue											
1/28 Minnesota 1/31 at Illinois 2/4 @Maryland 2/7 Nebraska 2/11 at Ohio St. 2/14 Maryland 2/14 Maryland 2/18 Wisconsin 2/21 @W'western 2/28 Iowa 3/4 Ohio St.	1/21 at Mich. St.											
1/31 at Illinois 2/4 @Maryland 2/7 Nebraska 2/11 at Ohio St. 2/14 Maryland 2/18 Wisconsin 2/21 @N'western 2/28 Iowa 3/4 Ohio St.	1/24 Rutgers											
2/4 @Maryland 2/7 Nebraska 2/11 at Ohio St. 2/14 Maryland 2/18 Wisconsin 2/21 @N'western 2/28 Iowa 3/4 Ohio St.	1/28 Minnesota											
2/7 Nebraska 2/11 at Ohio St. 2/14 Maryland 2/18 Wisconsin 2/21 @Wwestern 2/28 Iowa 3/4 Ohio St.	1/31 at Illinois											
2/11 at Ohio St. 2/14 Maryland 2/18 Wisconsin 2/21 @Wwestern 2/28 Iowa 3/4 Ohio St.	2/4 @Maryland	I										
2/14 Maryland 2/18 Wisconsin 2/21 @N'western 2/28 Iowa 3/4 Ohio St.	2/7 Nebraska											
2/18 Wisconsin 2/21 @N'western 2/28 Iowa 3/4 Ohio St.	2/11 at Ohio St.											
2/21 @N'western 2/28 Iowa 3/4 Ohio St.	2/14 Maryland											
2/28 Iowa 3/4 Ohio St.	2/18 Wisconsin											
3/4 Ohio St.	2/21 @N'western											
	2/28 Iowa											
3/8 @Minnesota	3/4 Ohio St.											
	3/8 @Minnesot	a										

INAVIS	CANEI		HIJH	G																					
					TOTAL		3-POINT				R	EBOUN	DS												
YEAR	GP	GS	MIN	AVG	FG	FGA	PCT	FG	FGA	PCT	FT	FTA	PCT	OFF	DEF	TOT	AVG	PF	FO	Α	TO	BLK	STL	PTS	AVG
2011-12	32	16	574	17.9	57	127	.449	4	24	.167	24	50	.480	57	78	135	4.2	69	3	13	24	8	16	142	4.4
2012-13	31	27	972	31.4	78	222	.351	5	40	.125	56	84	.667	67	162	229	7.4	82	4	20	43	12	20	217	7.0
2013-14	34	26	999	29.4	100	228	.439	9	30	.300	75	109	.688	64	175	239	7.0	77	2	33	51	12	19	284	8.4
2014-15	9	9	247	27.4	25	51	.490	3	12	.250	2	16	.125	28	43	71	7.9	23	2	8	19	2	4	55	6.1
TOTAL	106	78	2792	26.3	260	628	.414	21	106	.198	157	259	.606	216	458	674	6.4	251	11	74	137	34	59	698	6.6

BIG TEN S	TATIST	ICS				TOTAL	3	B-POIN	г			R	EBOUNI)S											
YEAR	GP	GS	MIN	AVG	FG	FGA	PCT	FG	FGA	PCT	FT	FTA	PCT	OFF	DEF	TOTAL	AVG	PF	FO	Α	TO	BLK	STL	POINTS	AVG
2011-12	18	8	322	17.9	27	60	.450	0	4	.000	16	24	.667	31	35	66	3.7	37	2	7	10	1	7	70	3.9
2012-13	18	15	561	31.2	40	122	.328	3	19	.158	31	45	.689	33	96	129	7.2	45	3	13	21	8	13	114	6.3
2013-14	18	12	505	28.1	44	106	.415	2	8	.250	31	45	.689	29	82	111	6.2	38	1	16	18	8	10	121	6.7
TOTAL	54	35	1388	25.7	111	288	.385	5	31	.161	78	114	.684	93	213	306	5.7	120	6	36	49	17	30	305	6.6



SAIAH WASHINGTON

Guard | 6-3/160 | Freshman | Williamsport, Minn. | Williamsport Major: Health Policy & Administration

AS A FRESHMAN

• Saw first career action vs. Fordham (11/16), tallying first PSU point off a free throw in the second half

PRIOR TO PENN STATE

- Finished career at Williamsport ranked first all time in steals, made/attempted free throws and is in the Top 5 of games played
- Averaged 22 points per game as a senior after putting up 16.6 ppg during his junior season at Williamsport in 2012-13, guiding the Millionaires to a 23-3 record
- Earned a District 2/4-AAAA crown before advancing to the second round of the PIAA Class AAAA playoffs
- Started all four seasons for coach Allen Taylor's squad, ending his career as a two-time all-state selection
- Was a former AAU teammate of PSU redshirt-freshman Julian Moore, spending several seasons with We R 1

CAREER HIGHS
Points
Career
B1G
Rebounds
Career
B1G
Assists
Career
B1G
Blocks
Career
B1G
Steals
Career
B1G
Minutes
Career
B1G
Field Goals - Made
Career
B1G
Field Goals - Attempted
Career
B1G
3-Point Field Goals - Made
Career
B1G
3-Point Field Goals - Attempted
Career
B1G
Free Throws - Made
Career
B1G
Free Throws - Attempted
Career
B1G

11/14 Morgan St. 11/16 Fordham	Min	FG	3FG	FT	O-D-R	ЪΓ				~	-
11/16 Fordham		D:			<u>v v n</u>	PF	A	TO	B	S	Pts
		DI	d Not P	lay							
11/20 Charlette	3	0-0	0-0	1-2	0-0-0	0	0	0	0	0	1
11/20 Charlotte		Di	d Not P	lay							
11/21 vs. Cornell		Di	d Not P	Play							
11/23 vs. USC		Di	d Not P	lay							
11/25 Akron		Di	d Not P	lay							
11/28 @Bucknell		Di	d Not P	lay							
12/3 Va. Tech		Di	d Not P	lay							
12/6 @Marshall		Di	d Not P	lay							
12/10 Duquesne											
12/14 Geo. Wash.											
12/20 Drexel											
12/22 Dartmouth											
12/31 @Wisconsin	1										
1/3 @Rutgers											
1/6 Michigan											
1/13 @Indiana											
1/17 Purdue											
1/21 at Mich. St.											
1/24 Rutgers											
1/28 Minnesota											
1/31 at Illinois											
2/4 @Maryland											
2/7 Nebraska											
2/11 at Ohio St.											
2/14 Maryland											
2/18 Wisconsin											
2/21 @N'western											
2/28 lowa											
3/4 Ohio St.											
3/8 @Minnesota	a										

2014 15 CAME DV CAME

WASHIN	WASHINGTON'S CAREER STATISTICS TOTAL 3-POINT REBOUNDS																								
YEAR	GP	GS	MIN	AVG	FG	FGA	РСТ	FG	FGA	PCT	FT	FTA	PCT	OFF	DEF	TOT	AVG	PF	FO	Α	TO	BLK	STL	PTS	AVG
2014-15	1	0	3	3.0	0	0	.000	0	0	.000	1	2	.500	0	0	0	0.0	0	0	0	0	0	0	1	1.0
BIG TEN S						TOTAL		3-POIN					EBOUNI												
YEAR	GP	GS	MIN	AVG	FG	FGA	PCT	FG	FGA	PCT	FT	FTA	PCT	OFF	DEF	TOTAL	AVG	PF	FO	A	T0	BLK	STL	POINTS	AVG
2014-15																									



LAN WISNIEWSKI

CAREER HIGHS

Forward | 6-10/235 | Senior | Sterling Heights, Mich. | Bishop Foley Catholic Major: Industrial Engineering

AS A SENIOR (2014-15)

• Has seen action in three games this season, often spelling Donovon Jack or Jordan Dickerson when in foul trouble

AS A JUNIOR (2013-14)

- Saw action in 20 game this season and 10 Big Ten contests, scoring on lone shot attempts vs. Marshall (12/7/13), Princeton (12/14/13) and Nebraska (2/20/14)
- Took the court in four of the last five regular-season games
- Knocked back two free throws vs. Indiana (1/11/14), his first B1G points of season

AS A SOPHOMORE (2012-13)

- Played in 12 games on the season, 11 in Big Ten play, and saw action in seven of the Lions' last nine games
- Saw the first significant action of his career playing 17 minutes while posting career highs of six points and eight rebounds at Nebraska (2/9), his first points and rebounds in a PSU uniform

AS A REDSHIRT FRESHMAN (2011-12)

• Saw limited action in six games but continued to be a hard working and positive presence in practice

AS A FRESHMAN (2010-11)

• Hit the weight room and added nearly 30 pounds of muscle to his frame during a redshirt season

Points	1
Career	
B1G	1
DTG	
Rebounds	
Career	
B1G	-
DTG	1
Assists	
Career1 (2x), last at Michigan State (2/6/14)	
B1G1, at Michigan State (2/6/14)	1
Blocks	
Career2, vs. Wagner (11/9/13)	1
B1G 1 (2x), last at Northwestern (3/7/13)	
Minutes	
Career	-
B1G 17, at Nebraska (2/9/13)	1
Field Goals - Made	
Career	1
B1G	
_ , _ , _ , _ , _ , _ , _ , _ , _ , _ ,	
Field Goals - Attempted	1
Career	
B1G	1
· · · · · · · · · · · · · · · · · · ·	
3-Point Field Goals - Made	
Career	1
B1G	
3-Point Field Goals - Attempted	1
Career	
B1G	
	1
Free Throws - Made	
Career 2 (2x), last vs. Indiana (1/11/14)	1
B1G 2 (2x), last vs. Indiana (1/11/14)	
	1
Free Throws - Attempted	4
Career7, at Nebraska (2/9/13)	
B1G7, at Nebraska (2/9/13)	1

2014-15 GAME-BY-GAME												
Орра	onent	Min	FG	3FG	FT	O-D-R	PF	A	T0	B	S	Pts
11/14	Morgan St.	0+	0-0	0-0	0-0	0-0-0	0	0	0	0	0	0
11/16	Fordham	2	0-0	0-0	0-0	0-2-2	0	0	0	0	0	0
11/20) Charlotte	6	0-0	0-0	0-0	2-0-2	0	0	0	0	0	0
11/21	vs. Cornell		Di	d Not P	lay							
11/23	vs. USC		Di	d Not P	lay							
11/25	Akron		Di	d Not P	lay							
11/28	8 @Bucknell		Di	d Not P	lay							
12/3	Va. Tech		Di	d Not F	lay							
12/6	@Marshall		Di	d Not P	lay							
12/10) Duquesne											
12/14	Geo. Wash.											
12/20) Drexel											
12/22	2 Dartmouth	1										
12/31	@Wisconsi	n										
1/3	@Rutgers											
1/6	Michigan											
1/13	@Indiana											
1/17	Purdue											
1/21	at Mich. St	•										
1/24	Rutgers											
1/28	Minnesota											
1/31	at Illinois											
2/4	@Maryland	d										
2/7	Nebraska											
2/11	at Ohio St.											
2/14	Maryland											
2/18	Wisconsin											
2/21	@N'westerr	۱										
2/28	lowa											
3/4	Ohio St.											
3/8	@Minneso	ta										

WISNIEWSKI'S	CAREER	STATIS	TICS

					TOTAL		3-POINT				R	EBOUNI	DS												
YEAR	GP	GS	MIN	AVG	FG	FGA	PCT	FG	FGA	PCT	FT	FTA	PCT	OFF	DEF	TOT	AVG	PF	FO	Α	TO	BLK	STL	PTS	AVG
2011-12	6	0	4	0.7	0	0	.000	0	0	.000	0	0	.000	0	0	0	0.0	1	0	0	1	0	0	0	0.0
2012-13	12	0	41	3.4	2	3	.667	0	0	.000	3	9	.333	6	2	8	0.7	8	0	0	2	2	0	7	0.6
2013-14	20	0	88	4.4	4	7	.571	0	0	.000	4	6	.667	5	14	19	1.0	23	0	2	2	4	0	12	0.6
2014-15	3	0	8	2.7	0	0	.000	0	0	.000	0	0	.000	2	2	4	1.3	0	0	0	0	0	0	0	0.0
TOTAL	41	0	141	3.4	6	10	.600	0	0	.000	7	15	.467	/13	18	31	0.8	32	0	2	5	6	0	19	0.5

BIG TEN S	TATIST	ICS				TOTAL		3-POIN	т			R	EBOUNI	DS											
YEAR	GP	GS	MIN	AVG	FG	FGA	PCT	FG	FGA	PCT	FT	FTA	PCT	OFF	DEF	TOTAL	AVG	PF	FO	Α	TO	BLK	STL	POINTS	AVG
2011-12	3	0	3	1.0	0	0	.000	0	0	.000	0	0	.000	0	0	0	0.0	1	0	0	0	0	0	0	0.0
2012-13	10	0	38	3.8	2	3	.667	0	0	.000	3	9	.333	6	2	8	0.8	8	0	0	2	2	0	7	0.7
2013-14	2	0	2	1.0	0	0	.000	0	0	.000	0	0	.000	0	2	2	1.0	0	0	0	0	0	0	0	0.0
TOTAL	40	0	135	3.4	6	10	.600	0	0	.000	7	15	.467	11	18	29	0.7	32	0	2	5	6	0	19	0.5

PATRICK CHAMBERS, HEAD COACH

 Fourth Season
 Philadelphia '94
 Career Record: 88-88
 PSU Record: 46-60

 Newtown Square, Pa.
 Wife: Courtney
 Children: Grace, Caitlyn & Ryan

Over the last three seasons, Patrick Chambers has reinvigorated Penn State basketball. Since being named the 12th head coach in program history June 6, 2011, the Philly native quickly energized his players and staff, as well as the Penn State fan base with his passion, enthusiasm and his team's all-out style of play.

He has seen his team's win total, both overall and in the power-packed Big Ten, climb each season, racking up a sweep of Top 25-ranked Ohio State and a road win at Indiana last season. In both victory and defeat, Chambers' teams are heralded for their work ethic, perseverance and relentless attitude.

During his time with the Nittany Lions, Chambers has guided three players to a combined five All-Big Ten honors, including Tim Frazier's first-team nod in 2011. Frazier ended his career as the all-time leader in assists at Penn State – a record Chambers holds to this date at his alma mater Philadelphia – before going on to earn a spot on the Boston Celtics training camp roster.

To Penn State students, Chambers is known around campus for his infectious energy. He ordered up a pair of golf carts and began making spur-of-the-moment trips around the University Park campus distributing t-shirts. In his first few years, he visited amusement parks, pep rallies, student groups, and classes and threw out first pitches. Chambers even went as far as to go behind the counter to serve free Big Macs to students at State College's downtown McDonald's and donned a Penn State football jersey and helmet to fire up the famed "Nittanyville" student campout.

The youngest of 12 children (nine boys, three girls) from a Philadelphia Irish Catholic family so large it ate dinner in shifts, Chambers' route to Penn State was anything but usual and stands as a testament to the values of family, faith and attitude, which he holds dear. It was a path shaped by 2011 Naismith Hall of Fame inductee Herb Magee, Philadelphia high school coaching legend Dan Dougherty and highly successful Villanova coach Jay Wright. It was also shaped by a life altering attack that nearly claimed his life 10 years prior to his accepting the Nittany Lion post.

Chambers rise in coaching has been meteoric. He served as a part-time assistant at Episcopal Academy (HS), Director of Operations at Villanova, assistant coach at Villanova, associate head coach on Jay Wright's 2009 NCAA Final Four team and head coach at Boston University in a short seven years prior to leading a Big Ten program. The dizzying pace is reflective of his no holds barred approach to every day.

Year	Record	Pct.	Conf.	Pct.	Finish	Postseason
2009-10	21-14	.600	11-5	.688	4th/2nd in Tourn.	CBI Semifinals
2010-11	21-14	.600	12-4	.750	2nd/Won Tourn.	NCAA 2nd Round
TOTALS	42-28	.600	23-9	.719		
PENN STAT	E					
Year	Record	Pct.	Conf.	Pct.	Finish	Postseason
2011-12	12-20	.375	4-14	.222	t-11th	
2012-13	10-21	.322	2-16	.111	12th	
2013-14	16-18	.470	6-12	.333	t-10th	CBI Quarterfinals
2014-15	5-1	.833	0-0	.000		
TOTALS	46-60	.434	12-42	.222		
TOTALS						
			38-59	.391	1 Tournament Title	

UNAMBENS VS.	UFFUI	
Akron	1-1	Minnes
Albany	4-0	Mississ
Army	1-0	Monmo
Binghampton	4-0	Morehe
Boston College	1-1	Morgai
Bucknell	3-2	Mount
Canisius	1-0	Nebras
Charlotte		Nevada
Connecticut		New Ha
Cornell		N.C. Sta
Dayton	0-1	Northe
Delaware		Northv
Delaware State		Ohio St
Duquesne		Oregon
Fordham		Penn
George Washington		Pittsbu
Georgia Tech		Princet
Hampton		Provide
Hartford		Purdue
Harvard		Quinni
Illinois		Radfor
Indiana		Saint F
lona		St. Johr
lowa		Saint Jo
Kansas		Siena
Kansas State		Souteri
Kentucky		South F
Lafayette		Stony E
La Salle		UMBC.
LIU		VCU
Longwood		Vermoi
Maine		Villano
Marist		Virginia
Marshall		Wagne
Massachusetts		Wiscon
Michigan		Youngs
Michigan State	0-4	5

Minnesota0-5
Mississippi0-2
Monmouth 1-0
Morehead State 1-0
Morgan State 1-0
Mount St. Mary's 3-0
Nebraska2-4
Nevada 1-0
New Hampshire 5-1
N.C. State 0-1
Northeastern 1-1
Northwestern2-3
Ohio State 2-2
Oregon State1-0
Penn 2-0
Pittsburgh0-1
Princeton 0-1
Providence 1-0
Purdue 2-4
Quinnipiac0-1
Radford 1-0
Saint Francis1-0
St. John's 1-0
Saint Joseph's1-1
Siena0-1
Soutern California 1-0
South Florida 1-0
Stony Brook 4-2
UMBC 3-1
VCU0-1
Vermont2-3
Villanova0-1
Virginia Tech 1-0
Wagner 1-0
Wisconsin0-5
Youngstown State 1-0

DYK PATRICK CHAMBERS ...

- Has four of his former student-athletes on staff: Dwayne Anderson (asst. coach), Ross Condon (Dir. of Ops), Nick Collela and D.J. Irving (grad. managers).
- Has been on coaching staffs that have made six NCAA Tournament appearances (17 games) in his 10 seasons in collegiate coaching.
- Is the youngest of 12 children
- Has 3 of 11 siblings who graduated from Penn State.
- Spent 10 years as a highly-successful salesman and part owner of his family's printing business in Philadelphia.
- Was in collegiate coaching just five years before earning his first head coaching position at Boston University.
- Played in college for 2011 Naismith Hall of Fame inductee Herb Magee, also known as "The Shot Doctor."
- Helped lead Villanova to five straight NCAA Tournament appearances and the 2009 Final Four.
- Was instrumental in recruiting the No.
 3 ranked recruiting class in the nation according to ESPN.com to Villanova in 2009.
- Has an older brother, Tim, who was the 1984 lvy League Player of the Year in football and led Penn to three-straight lvy League titles. He is now a writer, producer and director and released the film "Mighy Macs" about the Immaculata women's 1972 NCAA championship team.
- Has an older brother, Paul, who was a three-year starter at point guard for the Penn Quakers.

RECORDS WATCH

CAREER SCORING

	UNING		
PTS.	FGM	FTM	
2,213	722	452 Talor Battle, 2008-11	
2,138	738	662Jesse Arnelle, 1952-55	
1,986	615	448 Joe Crispin, 1998-2001	
1,605	525	223 Pete Lisicky, 1995-98	
1,579	644	269Jamelle Cornley, 2006-09	
1,570	661	229DeRon Hayes, 1990-93	
1,543	508	453 Tim Frazier, 2010-14	
1,542	545	378 Geary Claxton, 2005-08	
1,459	532	223Tom Hovasse, 1986-89	
1,372	539	288Jarrett Stephens, 1996-2000	
1,369	413	337 Titus Ivory, 1997-2001	
1,342	367	447Freddie Barnes, 1989-92	
1,329	489	351 Ed Fogell, 1986-90	
1,318	454	327 D.J. Newbill, 2013-present	<
1,310	406	477John Amaechi, 1993-95	
1,288	500	287 Calvin Booth, 1995-1999	
1,256	389	284 Dan Earl, 1993-1999	
1,244	442	262Monroe Brown, 1989-92	
1,184	521	142Ron Brown, 1972-74	
1,165	485	185 Carver Clinton, 1964-66	
1,139	431	277 Mark DuMars, 1959-61	
1,091	430	231 Bob Weiss, 1963-65	
1,090	419	252Jeff Persson, 1966-68	
1,058	377	303 Gyasi Cline-Heard, 1998-01	
1,057	429	199 Steve Kuhn, 1977-80	
	PTS. 2,213 2,138 1,986 1,605 1,579 1,570 1,543 1,542 1,459 1,372 1,369 1,342 1,329 1,318 1,310 1,288 1,256 1,244 1,184 1,165 1,139 1,091 1,090 1,058	PTS.FGM2,2137222,1387381,9866151,6055251,5796441,5706611,5435081,5425451,4595321,3725391,3694131,3423671,3294891,2104061,2885001,2563891,2444421,1654851,1394311,0914301,0904191,058377	2,213722452

CAREER BLOCKS

C/111	EFU DEA		
	BLK	BPG	
1.	428	3.8Calvin Booth, 1	995-99
2.	191	2.3John Amaechi, 1	993-95
3.	110	1.4 Jan Jagla, 2	002-04
4.	107	0.8 G. Cline-Heard, 199	8-2001
5.	99	0.9Carvin Jefferson, 1	976-79
6.	90	0.7Ed Fogell, 1	986-90
7.	80	0.6Jeff Brooks, 2	008-11
8.	74	0.7Geary Claxton, 2	005-08
9.	68	0.7Frank Brickowki, 1	978-81
10.	63	1.0 Donovon Jack, 2013-p	resent

« 3-year player record

SCORING

D.J. Newbill has 1,318 points in his third season wearing the Blue and White and ranks No. 14 all-time in career scoring. He also holds the record for scoring among three-year players, passing John Amaechi's 1,310 points with 17 at Marshall Dec. 6.

With his junior point total (604) replicated, Newbill would enter the Top 4 at Penn State. With at least a 500-point season, Newbill would become just the second PSU player to do so in three-consecutive seasons, joining Talor Battle.

REBOUNDS

Ross Travis, who has led the Nittany Lions in rebounding each of the last two seasons and is among the top returning rebounders in the Big Ten, entered the Top 15 in career boards at Penn State. He curently has 674.

By producing the average of his last two seasons (7.2), Travis would entrench himself in the No. 3 spot all-time.

BLOCKS

Donovon Jack entered Penn State's Top 10 with one block vs. Fordham (11/16). He has 63 with all but three coming after his freshman season. His 53 blocks as a sophomore are the eighth-most in a single season and the most since the 1998-99 season. Only Calvin Booth, who owns positions 1-4, and John Amaechi (spots 5-7) rank above Jack.

Jordan Dickerson produced 31 blocks in the 24 games he was eligible to compete last season, an average of 1.3 per game. That average would have placed him among the Top 10 in the Big Ten last season had he reached the minimum number of games to be ranked.

CAREER REBOUNDS

FGA

1.

2.

3.

SINGLE-GAME FIELD GOAL ATTEMPTS

37Gene Harris, Holy Cross, 1962

33 D.J. Newbill, Charlotte, 2014

31..... Jesse Arnelle, Bucknell, 1955

31.....Bob Weiss, Duke, 1965

31..... Ron Brown, Army, 1972

	RBD	RPG	
1.	1,238	12.3Jesse /	Arnelle, 1952-55
2.	912	8.3Mik	e Lang, 1980-83
3.	762	11.0 Gene	e Harris, 1960-62
4.	755	7.4 Geary C	laxton, 2005-08
	755	6.2Jamelle (Cornley, 2006-09
6.	745	8.9 John Ar	maechi, 1993-95
7.	734	10.3 Carver	Clinton, 1964-66
8.	728	6.4 Calvin	Booth, 1995-99
9.	713	6.8 Carvin Je	fferson, 1976-79
10.	703	5.9Jarrett Stepl	nens, 1996-2000
11.	692	9.9Randy I	Meister, 1973-75
12.	681	5.1 Andrew	v Jones, 2008-11
13.	674	6.3Ross Travis	, 2012-present
14.	642	5.3 G. Cline-H	eard, 1998-2001
15.	625	4.7 Talor	r Battle, 2008-11

2014-15 STATISTICS

OVERALL STATS

						TOTAL		3-POINT					REB	DUNDS	5								
##	PLAYER	GP	GS	MIN	AVG	FG-FGA	%	3FG-FGA	%	FT-FTA	PCT	0FF	DEF	TOT	AVG	PF	F0	Α	TO	BLK	STL	PTS	AVG
02	Newbill, D.J.	9	9	344	38.2	70-145	.483	17-39	.436	53-68	.779	13	37	50	5.6	22	0	27	23	0	14	210	23.3
10	Taylor, Brandon	9	9	266	29.6	38-95	.400	15-51	.294	6-13	.462	12	46	58	6.4	31	1	9	20	13	5	97	10.8
33	Garner, Shep	9	9	238	26.4	30-69	.435	17-43	.395	15-17	.882	4	15	19	2.1	14	0	19	17	0	7	92	10.2
01	Johnson, John	9	0	196	21.8	20-44	.455	5-14	.357	29-41	.707	4	17	21	2.3	11	0	11	11	0	6	74	8.2
13	Thorpe, Geno	9	0	199	22.1	20-49	.408	4-14	.286	29-33	.879	11	14	25	2.8	21	0	10	14	1	8	73	8.1
43	Travis, Ross	9	9	247	27.4	25-51	.490	3-12	.250	2-16	.125	28	43	71	7.9	23	2	8	19	2	4	55	6.1
05	Jack, Donovon	9	7	153	17.0	14-34	.412	0-5	.000	6-9	.667	11	25	36	4.0	30	1	4	6	8	7	34	3.8
32	Dickerson, Jordan	9	2	113	12.6	6-17	.353	0-1	.000	6-13	.462	8	21	29	3.2	27	0	1	8	8	0	18	2.0
21	Washington, Isaiah	1	0	3	3.0	0-0	.000	0-0	.000	1-2	.500	0	0	0	0.0	0	0	0	0	0	0	1	1.0
44	Moore, Julian	9	0	48	5.3	4-7	.571	0-0	.000	0-2	.000	2	9	11	1.2	5	0	0	4	3	1	8	0.9
00	Banks, Payton	6	0	32	5.3	1-8	.125	1-7	.143	1-3	.333	1	5	6	1.0	3	0	0	1	0	1	4	0.7
03	Foster, Devin	1	0	3	3.0	0-0	.000	0-0	.000	0-0	.000	0	0	0	0.0	0	0	0	0	0	0	0	0.0
34	Wisniewski, Alan	3	0	8	2.7	0-0	.000	0-0	.000	0-0	.000	2	2	4	1.3	0	0	0	0	0	0	0	0.0
TM	TEAM											5	19	34	3.8	0			4			0	
	Total	9				228-519	.439	62-186	.333	148-217	.682	111	253	364	40.4	187	4	89	127	35	53	666	74.0
	Opponents	9				203-536	.379	64-185	.346	149-213	.700	116	215	331	36.8	189	-	95	115	35	53	619	68.8

TEAM STATS

SCORING Points per game Scoring margin	PSU 666 74.0 +5.2		OPP 619 68.8			
FIELD GOALS-ATT Field goal pct		228-51 .439	9	203-536 .379		
3 POINT FG-ATT 3-point FG pct 3-pt FG made per	game	62-186 .333 6.9	5	64-185 .346 7.1		
FREE THROWS-ATT Free throw pct F-Throws made p	er game	148-21 .682 16.4	7	149-21 .700 16.6	3	
REBOUNDS Rebounds per gar Rebounding marc		364 40.4 +3.7		331 36.8 -		
ASSISTS Assists per game		89 9.9		95 10.6		
TURNOVERS Turnovers per gan Turnover margin Assist/turnover ra		127 14.1 -1.3 0.7		115 12.8 - 0.8		
STEALS Steals per game		53 5.9		53 5.9		
BLOCKS Blocks per game		35 3.9		35 3.9		
ATTENDANCE Home games-Avg Neutral site-Avg/0		30038 4-7510 -)	13152 2-4708 3-1246		
SCORE BY PERIODS: Penn State Opponents	1st 294 282	2nd 358 314	0T 7 7	0T2 7 16	Total 666 619	

GAME-BY-GAME STATS

LEADERS						
DATE	OPPONENT	RESULT	PTS. LEADER	RBS. LEADER	ASSISTS LEADER	
11/14	Morgan State	W, 61-48	Newbill (17)	Taylor (9)	Newbill (3)	
11/16	Fordham	W, 73-54	Newbill (18)	Travis (9)	Newbill (5)	
11/20	vs Charlotte	L, 106-97 (2ot)	Newbill (35)	Travis/Taylor (9)	Travis/Johnson (4)	
11/21	vs Cornell	W, 72-71	Newbill (26)	Travis (9)	NewbillThorpe (2)	
11/23	vs Southern Cal.	W, 63-61	Newbill (22)	Jack (8)	Newbill (4)	
11/25	Akron	W, 78-72	Newbill (29)	Travis (9)	Newbill (5)	
11/28	at Bucknell	W, 88-80	Newbill (28)	Taylor (8)	Newbill/Garner (2)	
12/3	Virginia Tech	W, 61-58	Newbill (18)	Travis (10)	Garner (2)	
12/6	at Marshall	W, 73-69	Newbill/Johnson/Taylor (17)	Travis (9)	Newbill/Garner (4)	

POINTS	REBOUNDS	ASSISTS
Newbill (9)	Travis (6)	Newbill (6)
Johnson (1)	Taylor (3)	Garner (3)
Taylor (1)	Jack (1)	Johnson (1)
		Thorpe (1)
		Travis (1)

STARTERS

DATE	OPPONENT	G	G	F/G	F	F/C	RECORD W /
11/14	Morgan State	Garner	Newbill	Taylor	Travis	Jack	1-0
11/16	Fordham	Garner	Newbill	Taylor	Travis	Jack	2-0
11/20	vs Charlotte	Garner	Newbill	Taylor	Travis	Jack	2-1
11/21	vs Cornell	Garner	Newbill	Taylor	Travis	Jack	3-1
11/23	vs Southern Cal	Garner	Newbill	Taylor	Travis	Jack	4-1
11/25	Akron	Garner	Newbill	Taylor	Travis	Jack	5-1
11/28	at Bucknell	Garner	Newbill	Taylor	Travis	Jack	6-1
12/3	Virginia Tech	Garner	Newbill	Tavlor	Travis	Dickerson	1-0
12/6	at Marshall	Garner	Newbill	Tavlor	Travis	Dickerson	2-0

Bold indicates new lineup combination

SEASON HIGHS & LOWS

HIGHS			LOWS			PLAYER HIGHS			
HIGHS POINTS FG MADE FG ATTEMPTS FG PCT. 3FG MADE 3FG ATTEMPTS 3FG PCT. FT MADE FT ATTEMPTS FT PCT. REBOUNDS ASSISTS STEALS	97 32 82 .556 (30-54) 11 34 .533 (8-15) 22 32 .786 (22-28) 47 13 13 13 13 13 9	vs Charlotte (11/20/14) vs Charlotte (11/20/14) vs Charlotte (11/20/14) at Bucknell (11/28/14) vs Charlotte (11/20/14) at Bucknell (11/28/14) vs Charlotte (11/20/14) at Marshall (12/6/14) vs Charlotte (11/20/14) VIRGINIA TECH (12/3/14) at Marshall (12/6/14) AKRON (11/25/14) vs Charlotte (11/20/14) FORDHAM (11/16/14) vs Cornell (11/21/14)	LOWS POINTS FG MADE FG ATTEMPTS FG PCT. 3FG MADE 3FG ATTEMPTS 3FG PCT. FT MADE FT ATTEMPTS FT PCT. REBOUNDS ASSISTS STEALS BLOCKS TURNOVERS	61 20 48 .370 (20-54) 4 13 .167 6 10 .567 (17-30) 32 4 3 1 12 12	MORGAN STATE (11/14/14) VIRGINIA TECH (12/3/14) MORGAN STATE (11/14/14) VIRGINIA TECH (12/3/14) VIRGINIA TECH (12/3/14) MORGAN STATE (11/14/14) VIRGINIA TECH (12/3/14) vs USC (11/23/14) vs USC (11/23/14) VIRGINIA TECH (12/3/14) at Bucknell (11/28/14) VIRGINIA TECH (12/3/14) vs USC (11/23/14) at Marshall (12/6/14) AKRON (11/25/14) vs Charlotte (11/20/14)	PLAYER HIG POINTS FG MADE FG ATTEMPTS FG PCT (min 5) 3FG MADE 3FG ATTEMPTS 3FG ATTEMPTS FT MADE FT ATTEMPTS FT PCT (min 5) REBOUNDS ASSISTS STEALS BLOCKS	35 14 33 .857 (6-7) 4, 6x, last 11 11 .800 (4-5) 12 15 1.000 (7-7) 10 5 5 4	Newbill, D.J. vs Charlotte (11/20/14 Newbill, D.J. vs Charlotte (11/20/14 Newbill, D.J. vs Charlotte (11/20/14 Travis, Ross at Bucknell (11/28/14 Taylor, Brandon vs Akron (11/25/14 Taylor, Brandon vs Akron (11/25/14 Newbill, D.J. vs Charlotte (11/20/14 Newbill, D.J. vs Cornell (11/21/14 Newbill, D.J. vs Akron (11/25/14 Garner, Shep vs Charlotte (11/20/14 Travis, Ross vs Virginia Tech (12/3/14 Newbill, D.J. vs Fordham (11/16/14 Newbill, D.J. vs Fordham (11/16/14 Newbill, D.J. vs Cornell (11/21/14 Newbill, D.J. vs Cornell (11/21/14 Newbill, D.J. vs Cornell (11/21/14 Newbill, D.J. vs Cornell (11/21/14 Jack, Donovon vs USC (11/23/14	
BLOCKS TURNOVERS FOULS	9 18 34	AKRON (11/25/14) MORGAN STATE (11/14/14) vs Charlotte (11/20/14)	FOULS	12 17 17	vs Cornell (11/21/14) MORGAN STATE (11/14/14) vs Cornell (11/21/14)	TURNOVERS MINUTES	2 2 Dicker 4, 6x, last 50	Taylor, Brandon vs Cornell (11/21/ rson, Jordan vs Morgan State (11/14/14 Newbill & Taylor at Marshall (12/6/14 Newbill, D.J. vs Charlotte (11/20/14	

OPPONENT TOTALS

HIGHS			LOWS			PLAYER HIG	HS	
POINTS	106	vs Charlotte (11/20/14)	POINTS	48	MORGAN STATE (11/14/14)	POINTS	26	Ogbueze, Braxton vs Charlotte (11/20/14)
FG MADE	32	vs Charlotte (11/20/14)	FG MADE	17	FORDHAM (11/16/14)	FG MADE	9	Thorne Jr., Mike vs Charlotte (11/20/14)
FG ATTEMPTS	66	vs USC (11/23/14)	FG ATTEMPTS	52	vs Cornell (11/21/14)	FG ATTEMPTS	15	Robotham, Noah vs Akron (11/25/14)
FG PCT.	.492 (32-65)	vs Charlotte (11/20/14)	FG PCT.	.273 (18-66)	vs USC (11/23/14)		15	Reinhardt, Katin vs USC (11/23/14)
3FG MADE	10	at Bucknell (11/28/14)	3FG MADE	3	MORGAN STATE (11/14/14)		15	Thorne Jr., Mike vs Charlotte (11/20/14)
3FG ATTEMPTS	27	FORDHAM (11/16/14)	3FG ATTEMPTS	16	at Bucknell (11/28/14)	FG PCT (min 5)	.714 (5-7)	Foulland, Nana at Bucknell (11/28/14)
3FG PCT.	.625 (10-16)	at Bucknell (11/28/14)	3FG PCT.	.167 (3-18)	MORGAN STATE (11/14/14)	3FG MADE	4	Azzinaro, John at Bucknell (11/28/14)
FT MADE	33	vs Charlotte (11/20/14)	FT MADE	4	VIRGINIA TECH (12/3/14)		4	Reinhardt, Katin vs USC (11/23/14)
FT ATTEMPTS	46	vs Charlotte (11/20/14)	FT ATTEMPTS	12	MORGAN STATE (11/14/14)	3FG ATTEMPTS	4 10	Hatter, Robert vs Cornell (11/21/14) Reinhardt. Katin vs USC (11/23/14)
FT PCT.	.955 (21-22)	vs Cornell (11/21/14)	FT PCT.	.286 (4-14)	VIRGINIA TECH (12/3/14)	3FG PCT. (min 2)		Hass, Chris at Bucknell (11/28/14)
REBOUNDS	.555 (21-22) 51	vs USC (11/23/14)	REBOUNDS	.200 (+-1+) 26	at Bucknell (11/28/14)	FT MADE	.750 (5-4) 12	Cancer, Galal vs Cornell (11/21/14)
		· · · ·		20		FT ATTEMPTS	12	Cancer, Galal vs Cornell (11/21/14)
ASSISTS	16	at Bucknell (11/28/14)	ASSISTS	/	AKRON (11/25/14)	FLATIENT	12	Thorne Jr., Mike vs Charlotte (11/20/14)
STEALS	8	VIRGINIA TECH (12/3/14)		7	MORGAN STATE (11/14/14)			
	8	FORDHAM (11/16/14)	STEALS	4	at Marshall (12/6/14)	FT PCT (min 5)	1.000 (12-1	, , ,
	8	MORGAN STATE (11/14/14)		4	at Bucknell (11/28/14)			1) Ogbueze, Braxton vs Charlotte (11/20/14)
BLOCKS	6	AKRON (11/25/14)		4	vs Cornell (11/21/14)		1.000 (5-5) 1.000 (5-5)	Hatter, Robert vs Cornell (11/21/14) Benkovic, Ivan vs Charlotte (11/20/14)
	6	FORDHAM (11/16/14)	BLOCKS	1	VIRGINIA TECH (12/3/14)	REBOUNDS	1.000 (5-5)	Thorne Jr., Mike vs Charlotte (11/20/14)
TURNOVERS	17	FORDHAM (11/16/14)		1	vs Charlotte (11/20/14)	ASSISTS	6	Cherry, Devin vs Cornell (11/21/14)
FOULS	24	at Bucknell (11/28/14)	TURNOVERS	8	VIRGINIA TECH (12/3/14)	STEALS		Pretlow, Donte vs Morgan State (11/14/14)
	24	vs Charlotte (11/20/14)	FOULS	14	vs Cornell (11/21/14)	BLOCKS	3	Jovanovic, Nikola vs USC (11/23/14)
				14	vs USC (11/23/14)		3	Rhoomes, Ryan vs Fordham (11/16/14)
						TURNOVERS	5	Taylor, Ryan at Marshall (12/6/14)
							5	Pretlow, Donte vs Morgan State (11/14/14)

THE LAST TIME PENN STATE ...

TEAM WON/LOST 2/27/14 vs. No. 22 Ohio State (65-63) BEAT TOP 25 TEAM 1/29/14 at No. 24 Ohio State (71-70(ot)) BEAT TOP 25 TEAM ROAD BEAT TOP 10 TEAM 2/1/09 at No. 9 Michigan State (72-68) **BEAT TOP 5 TEAM** 2/27/13 vs. No. 4 Michigan (84-78) BEAT A BIG TEN TEAM by 20+ 3/6/14 at Northwestern (59-32) WON IN OVERTIME 1/29/14 at No. 24 Ohio State (71-70(ot)) LOST IN OVERTIME 11/20/14 vs. Charlotte (106-97 (2ot)) PLAYED DOUBLE OVERTIME 11/20/14 vs. Charlotte (L, 106-97 (2ot)) CAME FROM 10+DOWN TO WIN 11/25/14 vs Akron (78-72) (-14) WON BIG TEN ROAD 3/6/14 at Northwestern (59-32) WON Top 25 BIG TEN ROAD 1/29/14 at No. 24 Ohio State (71-70(ot)) WON NON-CONFERENCE ROAD 12/11/13 @ Duquesne (68-59) WON NON-CONFERENCE NEUTRAL 11/23/14 vs. Southern California (63-61), Charleston Classic LOST BIG TEN AT HOME 3/2/14 vs. Wisconsin (71-66) LOST NON-CONFERENCE AT HOME 12/14/13 vs. Princeton (71-69(ot)) - at Rec Hall

TEAM SCORING

SCORED 100+	12/19/09 vs. Gardner-Webb (104)
ALLOWED 100+	11/20/14 vs. Charlotte (106)
SCORED 90+	11/20/14 vs. Charlotte (97)
ALLOWED 90+	11/20/14 vs. Charlotte (106)
SCORED 80+	11/28/14 at Bucknell (88)
SCORED 80+ IN BIG TEN	2/27/13 vs. No. 4 Michigan (84)
CONSECUTIVE GAMES SCORING 80+	
3, 11/24 vs. Longwood	(93), 11/26 vs. Monmouth (84), 11/29 vs. St. John's (89)
SCORED UNDER 50	3/2/13 @Minnesota (44)
SCORED UNDER 40	3/11/11 @ BTT v. Wisconsin (36)
SCORED 60+ IN A HALF	12/19/09 vs. Gardner-Webb (60 2nd)
SCORED 50+ IN A HALF	12/22/13 vs Mount St. Mary's (55, 2nd half)
BENCH SCORED 50+	12/7/05 vs. UMKC (50)
OPP SCORED 45 OR LESS	3/6/14 at Northwestern (32)
CONSECUTIVE OPP BELOW 45	2009 @Temple (45) & UMBC (42)
OPP SCORED 40 OR LESS	3/6/14 at Northwestern (32)
CONSECUTIVE OPP BELOW 40	2007 vs. Princeton (38) & Denver (39)
OPP SCORED 10 OR LESS IN HALF	12/15/07 Denver (10)

NOTING THE BJC

(arena records: page 155 of team guide)

RECORD IN BJC:

176-109 (18th Season) (61%) (284 games) **OPENED:** Jan. 11, 1996 vs. Minnesota (W, 76-51) CAPACITY: 15,261

MOST CONTESTS IN A SEASON: 20 (2008-09) 100TH WIN: 56-55 over Hartford, Dec. 6, 2006 LONGEST WIN STREAK: 14; 1/11/96 - 12/27/97 SEASON HOME WINS RECORD: 17-3 (2008-09) SEASON BEST START: 8-0, 2007-08 & 1996

TOP SEASON WIN MARKS:

17-3 (2008-09); 13-4 (2007-08); 13-4 (1999-2000); 13-5 (2010-11); 12-2 (1997-98);

TOP SEASON WIN PERCENTAGES:

100.0, 8-0 (1996) .862, 17-3 (2008-09) .857, 12-2 (1997-98)

TOP 10 CROWDS:

1. 15,472 vs. Purdue, 2/1/1997 2. 15,464 vs. Indiana, 1/26/1997 3. 15,455 vs. Ohio State, 3/1/1999 4. 15,435 vs. Ohio State, 2/27/1999 5. 15,420 vs. Indiana, 1/8/2000 6. 15,403 vs. No. 1 Ohio State 3/1/2011 7. 15,389 vs. Northwestern, 2/15/1997 8. 15,377 vs. Michigan State, 2/24/2001 9. 15,355 vs. Indiana, 1/31/1999 10. 15, 232 vs. Indiana, 2/3/2001

TOP CROWDS BY SEASON

2012-13: 11,212 vs. No. 14 Ohio State 1/26 2011-12: 13,103 vs. Nebraska, 2/11 2011-12: 15,403 vs. No. 1 Ohio State, 3/1 2009-10: 14,017 vs. Michigan State, 2/13 2008-09: 15,035 vs. Indiana, 2/28 2007-08: 11,159 vs. Michigan State, 2/2

TEAM SHOOTING

SHOT 60%+ FG	11/25/09 vs. Sacred Heart (63.8)
SHOT 60%+ FG IN BIG TEN	1/3/06 vs Northwestern (64.0)
SHOT 50%+ FG IN BIG TEN	3/6/14 at Northwestern (50.0)
SHOT 70% IN HALF	12/30/06 vs. VMI (70.3, 26-37)
SHOT UNDER 30%	3/2/13 @Minnesota (27.1, 13-48)
SHOT 70%+ FROM 3PT	12/28/05 vs. St. Francis (75.0, 9-12)
SHOT 60%+ FROM 3PT	11/28/10 vs. Furman (12-19, 63.2%)
SHOT 50%+ FROM 3PT	11/28/14 at Bucknell (8-15, 53.3%)
SHOT 95%+ FROM FT	3/13/11 vs Ohio State (9-9, 100%)
SHOT 85%+ FROM FT	3/13/14 vs. Minnesota (13-14, 92.9%)
SHOT 50% OR LESS FT	1/3/12 @ Wisconsin (0-1, 0.0%)
OPP SHOT 60%+ FG	11/13/13 vs. Bucknell (60.9)
OPP SHOT BELOW 30% FG	11/16/14 vs. Fordham (29.3%)

TEAM REBOUNDING

50+ REBOUNDS	12/29/12 vs. Duquesne (50)
45+ REBOUNDS	12/3/14 vs. Virginia Tech (47)
20+ OFFENSIVE REBS	12/7/11 vs. Lafayette (20)
20 OR LESS REBOUNDS	2/29/12 @ Purdue (17)
OPP LESS THAN 20 REBS	1/19/11 vs. Purdue (19)

TEAM STEALS, ASSISTS, TURNOVERS, BLOCKS

15+ STEALS	11/12/11 vs. Hartford (15)
10+ STEALS	2/12/14 at Indiana (11)
30+ ASSISTS	12/30/06 vs. VMI (36)
20+ ASSISTS	12/7/13, vs. Marshall (20)
5 OR FEWER TURNOVERS	11/29/13 vs. St. John's (4), 1/23/14 vs. Nebraska (5)
20 + TURNOVERS	12/10/11 @ Duquesne (23)
OPP 25+ TURNOVERS	11/12/11 vs. Hartford (26)
10+ BLOCKS	12/11/13 @ Duquense (13)
10 PLAYERS 10+ MINUTES	12/19/09 vs. Gardner-Webb (10)

INDIVIDUAL SCORING

PLAYER 40+ POINTS	Jesse Arnelle (40) vs. Temple, 1/29/1955
PLAYER 35+ POINTS	D.J. Newbill (35) vs. Charlotte, 11/20/14
PLAYER 30+ POINTS	D.J. Newbill (35) vs. Charlotte, 11/20/14
3 PLAYERS 20+ POINTS	Claxton, Cornley, Hassell vs. VMI, 12/30/06
2 PLAYERS 20+ POINTS	Tim Frazier (24), D.J. Newbill (24) vs. Princeton (12/14/13)
6+ PLAYERS 10+ POINTS	12/19/09 vs. Gardner-Webb (6)
5+ PLAYERS 10+ POINTS	12/22/13 vs. Mount St. Mary's (5)
•••••••••••••••••••••••••••••••••••••••	

INDIVIDUAL MISC

A. Johnson (20) vs. Sacred Heart, 11/27/04	PLAYER 20+ REBOUNDS
Geary Claxton (15) @Purdue, 2/18/06	PLAYER 15+ REBOUNDS
Tim Frazier (13) @ Duquesne, 12/11/13	PLAYER 10+ ASSISTS
Jermaine Marshall (5) vs. UNH , 12/23/12	PLAYER 5+ STEALS
Jordan Dickerson (5) at Ohio State (1/29/14)	PLAYER 5+ BLOCKS
Talor Battle (6) @Michigan State (2/1/09)	PLAYER 6+ THREES

Game 1: Penn State 61, Morgan State 48 Nov. 14, 2014 @ Bryce Jordan Center, University Park, Pa.

ויט שי ויד, בט ויד שי ט ארב סטועמוו כפוונפו, טווועפוטונא PdIK, P Morgan State 48 • 0-1

1.10	igan State 40 • 0-1		Total	3-Ptr		Ret	oun	ds							
	Plaver			FG-FGA	FT-FTA		Def		PF	TP	А	то	BIŁ	Sti	Min
_	BLOSSOM.Cedric	f	3-10	0-0	4-4	1	5	6	2	10	0	0	2	0	33
34 50	SMITH.Zech	c	2-2	0-0	2-3	2	2	4	3	6	0	2	2	0	16
	PRETLOW,Donte		1-8	0-2	0-0	2	1	3	1	2	3	5	0	5	32
01		9							4	5					
03	SIMPSON,Rasean	9	2-5	1-3	0-1	0	1	1		- 5	1	1	0	1	21
22	BOZEMAN, Blake	9	3-13	0-6	3-4	1	3	4	0		2	1	0	1	35
04	CORNISH, Cliff		0-5	0-0	0-0	0	4	4	2	0	0	1	0	0	11
05	CHAMBERS,Conrad		2-3	1-1	0-0	0	0	0	0	5	0	1	0	0	5
10	MATEY, Emmanuel		0-0	0-0	0-0	0	0	0	0	0	0	0	0	0	3
11	VAUGHAN JR., Clive		0-2	0-2	0-0	0	0	0	0	0	0	0	0	0	7
12	REDMOND, jamar		2-4	1-3	0-0	1	0	1	0	5	0	0	0	0	8
21	THOMAS, Kyle		1-3	0-1	0-0	2	1	3	1	2	1	0	0	0	12
33	CURTIS, Jeremiah		0-1	0-0	0-0	0	1	1	1	0	0	1	0	0	10
42	OMOGBEHIN.Jordan		2-2	0-0	0-0	1	0	1	3	4	0	0	0	1	7
	Team					5	3	8				2			
	Totals		18-58	3-18	9-12	15	21	36	17	48	7	14	4	8	200
3FG	% 1st Half: 10-36 27.8% % 1st Half: 1-9 11.1% % 1st Half: 4-4 100.0	2nd	i half: 2	-22 36.4 2-9 22.2 5-8 62.5	2% Gar	ne: 1 ne: 1	3-18	16	.0% .7% .0%						eboun 0
Pe	nn State 61 • 1-0		Total	3-Ptr		Ret	oun	ds							
	Plaver		EG-EGA	FG-FGA	FT-FTA	Off	Def	Tot	PF	TP	А	то	Blk	Stl	Min
05	Jack, Donovon	f	1-4	0-0	1-2	1	3	4	3	3	1	3	1	2	17
10	Taylor, Brandon	f	2-10	0-3	0-0	3	6	9	4	4	1	1	1	õ	31
43	Travis, Ross	r.	1-2	0-0	0-5	4	1	5	0	2	1	1	Ô	0	22
02	Newbill, D.J.	a	4-10	2-3	7-8	1	6	7	1	17	3	4	0	Ő	36
33	Garner, Shep		6-9	2-5	0-0	0	2	2	1	14	2	3	0	1	29
	Johnson, John	9	1-3	0-0	4-4	0	2	2	1	6	1	2	0	Ó	23
01					2-2	2	2	2	4	11	1	2	0		19
13	Thorpe, Geno		4-7	1-2										2	
32	Dickerson, Jordan		2-3	0-0	0-1	0	2	2	3	4	1	2	2	0	15
34	Wisniewski, Alan		0-0	0-0	0-0	0	0	0	0	0	0	0	0	0	0+
44	Moore, Julian		0-0	0-0	0-1	1	3	4	0	0	0	1	0	0	8
	Team					0	3	3							
3FG	Totals % 1st Half: 10-24 41.7% % 1st Half: 1-7 14.3% % 1st Half: 10-14 71.4%	2nd		5-13 1-24 45.8 1-6 66.7	% Gar	12 ne: 2 ne: 1	1-48	38	.5%	61	10	18	4		200 Neadba eboun 3
Tech Atter	ials: Pat Driscoll, Bill Ek, Bre nical fouls: Morgan State-N ndance: 7402	one. F	enn Stat												
	re by periods	1st		otal			Point		In Paint	Of T/0		2nd bance	Fa		Bench
	an State	25		48			MST		20	20		13		2	16
Pen	1 State	31	30 0	51			PSU		26	17		5	-	9	21
Large	FG - MST 2nd-02:26, PSU 2nd- st lead - MST by 8 1st-11:12, led for 07:58. PSU led for 26:5	PSU by	y 16 2nd-0		5.					core tie sad cha					

UNIVERSITY PARK, Pa. - Behind a trio of double-digit scorers, Penn State men's basketball (1-0) earned a 61-48 season-opening victory against Morgan State (0-1) Friday evening at the Bryce Jordan Center. Senior D.J. Newbill (Philadelphia, Pa.) scored 17 points, while freshman Shep Garner (Chester, Pa.) added 14.

Morgan State was led by Cedric Blossom's 10 points and Blake Bozeman's 9. The Bears shot just 18 of 58 from the field and were only 3 of 18 on their 3-point attempts.

Tied at 4-4 in the opening half, Morgan State used a 12-4 run to go up by as many as eight, 16-8, with 9:41 remaining in the frame. Penn State rallied back with a 12-2 stretch to lift the Nittany Lions on top, 21-18, with six minutes left in the period. The Bears answered with a 5-2 strike to keep the frame knotted, 23-23, but PSU regrouped with an 8-2 run to go up by as many as six, 31-25, heading into the intermission.

Garner came out firing to start the second half with his first 3-pointer for a nine-point Penn State lead. Bolstering the lead to as many as 16 in the second half, the Nittany Lions did not let the advantage dip below 10 as PSU powered to a 61-48 win.

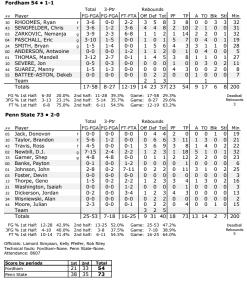
POSTGAME NOTES

- Penn State has now won its last 10 season openers. Having not lost a season-opening contest since 2004, the win also marks the fourth consecutive for head coach Patrick Chambers.
- Penn State moves to 89-30 all-time in season openers and 79-10 in yearly home openers.
- The Nittany Lions improve their advantage to 5-0 in all-time series against Morgan State.
- Penn State moves to 13-1 all-time against current squads in the Mid-Eastern Athletic Conference.
- Shep Garner made his first collegiate start for the Nittany Lions against Morgan State. Garner is the first true freshman to start in a season opener since Trey Lewis in 2011, who made his rookie debut for the Nittany Lions Nov. 12, 2011 vs. Hartford. Both Garner (14) and Lewis (17) recorded double figure scoring in their debut outings for PSU.
- D.J. Newbill hit the court for his 66th consecutive start in the Blue and White, as he's started every single contest since arriving on campus as a sophomore transfer.
- With 17 points, Newbill recorded his 10th consecutive double-digit scoring outing, having posted double figures in every game since notching 22 against Iowa Feb. 15, 2014.
- With 1,125 career points, Newbill needs just 14 more points to move to No. 20 on the Penn State all-time career scoring list.
- Geno Thorpe set a career-high mark with 11 points against Morgan State breaking his previous high (9) that he set last season against Ohio State (2/27/14).

BOX SCORES

Game 2: Penn State 73, Fordham 54

Nov. 16, 2014 @ Bryce Jordan Center, University Park, Pa.



UNIVERSITY PARK, Pa. - Four Nittany Lions scored in double figures as Penn State men's basketball (2-0) powered to a 73-54 victory against Fordham (1-1) Sunday evening at the Bryce Jordan Center. Senior D.J. Newbill scored 18 points, freshman Shep Garner added 12 on four 3-pointers. junior Brandon Taylor and senior John Johnson each scored 11 as the Nittany Lions sank 25 of 53 field-goal attempts and seven of 18 3-pointers. The Lions held the Rams to 17-of-55 shooting, including just 8-of-26 3-pointers.

Nemanja Zarkovic scored 14 points for Fordham and Chris Sengfelder added 10.

The Nittany Lions won the rebounding battle (40-37) and held the Rams' Eric Paschall to just seven points. Paschall, who scored 31 against New York Institute of Technology Friday night, fouled out with 12:56 remaining. Senior Ross Travis had nine rebounds and eight points.

Tied up at 10-10 in the first half after some early back-and-forth action, senior John Johnson sparked a 6-0 run with a three-point play that lifted the Nittany Lions ahead by as many as six, 16-10. The Rams cut off the streak with a free throw, but Penn State surged ahead with eight more unanswered points capped off with a dunk by Newbill to stretch the advantage to double-digits, 24-11.

POSTGAME NOTES

- PSU limited Fordham to 29.3 percent shooting from the field marking the first time that the Nittany Lions have held a team to less than 30 percent from the field since Dec. 23, 2012 against New Hampshire (22.6%).
- Four Nittany Lions recorded double-figure scoring in the win including, D.J. Newbill (18), Shep Garner (12), John Johnson (11) and Brandon Taylor (11).
- Penn State's four-guard rotation of Newbill, Garner, Thorpe and Johnson combined for 62 percent of the Nittany Lions' offense scoring 45 of 73 total points.
- The Penn State victory extended the Nittany Lion winning streak to six straight when playing on Nov. 16, as PSU moved to 7-1 all-time on the day.
- Penn State improved to 3-2 in the all-time series against the Rams in the first meeting between the two teams since 1973. The Nittany Lions also move to 1-1 at home in the series against Fordham.
- The Nittany Lions move to 113-77 all-time against Atlantic 10 teams. Penn State has two games remaining against A-10 opponents including Duquesne (Dec. 10) and George Washington (Dec. 14).
- With 1,141 career points, Newbill moved into 20th place all-time, passing Mark DuMars (1,139; 1959-61). He now needs 24 to move into a tie for 19th place with Carver Clinton (1964-66).
- With one block, Jack broke into Penn State's all-time Top 10 in the category. With 58 blocks he's tied for 10th on the record list with Tom Hovasse (1986-89).

Game 3: Charlotte 106, Penn State (97)

Nov. 20, 2014 @ Charleston Classic, TD Arena (Charleston, S.C.)

Image: Solution of the second secon	% 1st Half: 4-11 36.4% 2r % 1st Half: 4-5 80.0% 2r rlotte 106 • 2-0 Player CLAYTON, Willie f	2-5 6-15 3-7 14-33 3-11 0-1 1-4 2-4 1-2 0-0 0-0 32-82 d half: 1 d half: 6 d half: 1 Total FG-FGA	4-34 41.2	0-1 3-5 0-0 3-5 7-7 0-0 0-0 9-10 0-0 0-0 0-0 0-0 22-28 2% 0T: 3% 0T: 3% 0T:	Off 1 2 1 5 2 0 0 1 5 2 0 0 1 1 2 0 0 1 1 2 0 0 1 1 7 5 5 7 8 8 8 8 8 8 8 8 8 8 9 8 9 8 9 8 9 8 9	5 33.	ot 2 9 9 8 3 1 2 2 3 2 1 4 4 6 3 3 0%	4 5 1 5 4 3 4 1 0 3 3 1 4 0 2 3 3 4 9 Gam	4 9 5 4 3 4 2 0 0 7 1 8 : 3 8 : 1	0 1 4 3 1 2 2 1 0 0 4 3 2 0 0 0 0 0 0 0 0 1 1 3 12 2-82	1 0 0 0 0 0 0 0 0 0 0 0 0 0 0 0 0 0 0 0	0 0 2 2 1 1 1 1 1 0 0 0 0 8 6 1 6 8	10 40- 50 39 3 19 30 9 6 4
Image: Solution of the second secon	Jack, Donovon r Jack, Donovon r Travis, Raylor, Brandom r Travis, Ross r Webill, D.J. g Banks, Payton g Dionson, John Thorpe, Geno Diokerson, Jordan Wisniewski, Alan Wisniewski, Alan Yoore, Julian Totals 38.44%, 27.85% Wistiewski, 4.33 30.4%, 27. Wistiewski, 4.33 30.4%, 27. Wistiewski, 4.33 30.4%, 27. Wistiewski, 4.33 30.4%, 27. Vistiewski, 4.33 30.4%, 27. Vistiewski, 4.30 30.0%, 27. rickte 106 e 2-0 "Javer ZUAYTON, Willie r	2-5 6-15 3-7 14-33 3-11 0-1 1-4 2-4 1-2 0-0 0-0 32-82 d half: 1 d half: 6 d half: 1 Total FG-FGA	0-0 4-10 0-1 4-11 1-6 0-1 1-3 1-2 0-0 0-0 0-0 0-0 11-34 4-34 41.: 5-18 83.: 3-Ptr FG-FGA	0-1 3-5 0-0 3-5 7-7 0-0 0-0 9-10 0-0 0-0 0-0 0-0 22-28 2% 0T: 3% 0T: 3% 0T:	2 1 5 2 0 0 1 1 2 0 3 17 5-15 3-5 Reb	0 8 4 6 3 1 1 2 2 0 1 1 2 9 4 5 33 5 20 60	2 9 9 8 3 1 2 2 3 2 1 4 4 6 3 % .0%	4 5 1 5 4 3 4 1 0 3 3 1 4 0 2 3 3 4 9 Gam	4 9 5 4 3 4 2 0 0 7 1 8 : 3 8 : 1	0 0 0 1 4 3 1 2 2 1 0 0 4 3 2 0 0 0 1 3 2 0 0 0 1 3 1 2 -82 -34	1 0 0 0 0 0 0 0 0 0 0 0 0 0 0 0 0 0 0 0	0 0 2 2 1 1 1 1 1 0 0 0 0 8 6 1 6 8	10 40- 50 39 3 19 30 9 6 4 250
10 T 13 T 133 C 133 C 133 T 134 W T T 135 F 144 M 15 F 121 C 122 E 122 E 122 E 122 E 125 W 141 E	Taylor, Parandom r 1 Yewbill, D.J. Somer, Shep o Samer, Samer, Sa	6-15 3-7 14-33 3-11 0-1 1-4 2-4 1-2 0-0 0-0 32-82 d half: 1 d half: 1 Total FG-FGA	4-10 0-1 4-11 1-6 0-1 1-3 1-2 0-0 0-0 0-0 111-34 4-34 41.: 5-18 83.: 3-Ptr FG-FGA	3-5 0-0 3-5 7-7 0-0 0-0 9-10 0-0 0-0 0-0 22-28 2% 0T: 3% 0T: 3% 0T:	1 5 2 0 1 1 2 0 3 17 5-15 3-5 Reb	8 4 6 3 1 2 2 0 1 2 9 4 5 33. 20. 60.	9 9 8 3 1 2 2 3 2 1 4 4 6 3 8 3 2 1 4 4 6 3 8 0%	5 1 5 4 3 4 1 0 3 1 4 0 2 84 9 Gam	9 6 5 4 0 3 4 2 0 0 7 1 e: 3 e: 1	0 1 4 3 1 2 2 1 0 0 4 3 2 0 0 0 0 0 0 0 0 1 1 3 12 2 -82 34	1 0 0 0 0 0 0 0 0 0 0 0 0 0 0 0 0 0 0 0	0 2 2 1 1 1 1 1 1 0 0 0 0 8 8 6 8	40 40- 50 39 39 30 9 6 4 250 Deadb
13 T 13 T 13 T 13 T 13 T 13 T 14 N 15 T 16 T 17 T 18 T 19 T 10 T 11 T 11 T 11 T 11 T 12 T 12 T 13 T 14 Y 15 H 12 T 12 T 12 T 12 T 12 T 14 Y 15 H 12 T 12 T 12 T 12 T 13 T	Travis, Ross r Travis, Ross r Samer, Shep g Samks, Payton Johnson, John Ihonson, John homson, John Ninsiewski, Alan Yoore, Julian Team Totals Visniewski, Alan Yoore, Julian Team Totals Visniewski, Boothe Za Potter You Statiatti, 4-11 36.4% You Statiatti, 4-13 36.4% Visit Haff, 4-13 36.4% You Statiatti, 4-13 36.4% Visit Haff, 4-14 40.4%	3-7 14-33 3-11 0-1 1-4 2-4 1-2 0-0 0-0 32-82 d half: 1 d half: 6 d half: 1 Total	0-1 4-11 1-6 0-1 1-3 1-2 0-0 0-0 0-0 111-34 4-34 41.1 5-18 83.3 3-Ptr FG-FGA	0-0 3-5 7-7 0-0 0-0 9-10 0-0 0-0 0-0 22-28 2% 0T: 3% 0T: 5% 0T:	5 2 0 1 2 0 1 2 0 3 17 5-13 1-5 3-5 8eb	4 6 3 1 2 2 0 1 2 2 0 1 1 29 4 5 33 20 60	9 8 3 1 2 2 3 2 1 4 4 6 3 % .0%	5 4 3 4 1 0 3 1 4 0 2 34 9 Gam Gam	6 5 4 3 4 2 0 7 1 e: 3 e: 1	4 3 2 1 0 0 4 3 2 0 0 0 0 0 0 0 0 1 1 3 12 2-82 1-34	0 0 0 0 0 0 0 0 0 0 0 0 0 0 0 0 0 0 0	2 2 1 1 1 0 0 0 8	40- 50 39 39 30 9 6 4 250 Deadb
33 G 34 N 35 F 9 F 9 F 9 F 9 F 9 F 9 F 9 F 9 F 9 F 9 F 9 F 9 F 9 F 9 F 9 F 9 F 9 F 9 F 9 F 9 F 9	Newbill, D.J. s Samer, Shey op g Banks, Payton ohnson, John Ihorpe, Geno Jordan Jokerson, Jordan more, Julaian Team Totals Totals 33 39.4%, 27 Nisthaft: 4-11 36.4%, 27 Nisthaft: 4-13 36.0%, 27 rictte 106 • 2-0 Vayer CLAYTON, Willie r	14-33 3-11 0-1 1-4 2-4 1-2 0-0 0-0 32-82 32-82 d half: 1 d half: 1 Total FG-FGA	4-11 1-6 0-1 1-3 1-2 0-0 0-0 0-0 0-0 11-34 4-34 41.: 5-18 83.: 5-18 83.: 3-Ptr FG-FGA	3-5 7-7 0-0 9-10 0-0 0-0 0-0 22-28 2% 0T: 3% 0T: 5% 0T:	2 0 1 2 0 3 17 5-15 3-5 Reb	6 3 1 2 2 0 1 2 9 4 5 33. 20. 60.	8 3 1 2 2 3 2 1 4 46 3 % .0%	4 3 4 1 0 3 1 4 0 2 34 9 Gam Gam	5 4 3 4 2 0 7 1 e: 3 e: 1	2 1 2 1 2 0 4 3 2 0 0 0 0 0 0 1 1 3 12 2-82 1-34	0 0 0 0 0 0 0 0 0 0 0 0 0 0 0 0 0 0 0	2 1 1 1 0 0 0 8	50 39 39 30 9 6 4 250 Deadb
33 G E 33 G E 30 E J 31 T J 32 E J 33 G K 34 V V 44 N T FG 9 FF 9 FT 9 FF 9 Char FI C C FI C C C <td< td=""><td>Garner, Shep 9 Banks, Payton 9 Johnson, John 10 Thorpe, Geno 0 Dickerson, Jordan Wisniewski, Alan Money, Julian 12 Totals 13 Wisniewski, Alan 13 Visit Haft - 13-33 30.4% Jist Haft - 4-11 36.4% Wist Haft - 4-10 36.4% Zurdtott - 006 2-0 Mayer CLAYTON, Willie</td><td>3-11 0-1 1-4 2-4 1-2 0-0 0-0 32-82 d half: 1 d half: 6 d half: 1 Total FG-FGA</td><td>1-6 0-1 1-3 1-2 0-0 0-0 0-0 11-34 4-34 41.: 5-18 33.: 5-18 83.: 5-18 FG-FGA</td><td>7-7 0-0 9-10 0-0 0-0 22-28 2% 0T: 3% 0T: 3% 0T:</td><td>0 0 1 2 0 3 17 5-15 3-5 Reb</td><td>3 1 2 2 0 1 1 29 4 5 33. 20. 60.</td><td>3 1 2 3 2 1 4 4 6 3% .0%</td><td>4 1 0 3 1 4 0 2 34 9 Gam Gam</td><td>4 3 4 2 0 7 1 e: 3 e: 1</td><td>2 1 2 0 4 3 2 0 0 0 0 0 0 1 1 3 12 2-82 1-34</td><td>0 0 0 0 0 0 0 0 2 39.0%</td><td>1 1 1 0 0 0 8</td><td>39 39 30 9 6 4 250 Deadbo</td></td<>	Garner, Shep 9 Banks, Payton 9 Johnson, John 10 Thorpe, Geno 0 Dickerson, Jordan Wisniewski, Alan Money, Julian 12 Totals 13 Wisniewski, Alan 13 Visit Haft - 13-33 30.4% Jist Haft - 4-11 36.4% Wist Haft - 4-10 36.4% Zurdtott - 006 2-0 Mayer CLAYTON, Willie	3-11 0-1 1-4 2-4 1-2 0-0 0-0 32-82 d half: 1 d half: 6 d half: 1 Total FG-FGA	1-6 0-1 1-3 1-2 0-0 0-0 0-0 11-34 4-34 41.: 5-18 33.: 5-18 83.: 5-18 FG-FGA	7-7 0-0 9-10 0-0 0-0 22-28 2% 0T: 3% 0T: 3% 0T:	0 0 1 2 0 3 17 5-15 3-5 Reb	3 1 2 2 0 1 1 29 4 5 33. 20. 60.	3 1 2 3 2 1 4 4 6 3% .0%	4 1 0 3 1 4 0 2 34 9 Gam Gam	4 3 4 2 0 7 1 e: 3 e: 1	2 1 2 0 4 3 2 0 0 0 0 0 0 1 1 3 12 2-82 1-34	0 0 0 0 0 0 0 0 2 39.0%	1 1 1 0 0 0 8	39 39 30 9 6 4 250 Deadbo
00 E 01 J 13 T 13 T 13 T 13 T 13 T 13 T FG 9 FT 9 FT 10 Char 12 T T 12 T 13 T 14 V 15 F 12 T 12 T 12 T 14 V 15 F 12 T 13 T	Banks, Payton Ohnson, John Thorpe, Geno Dickerson, Jordan Wisniewski, Alan Moore, Julian Team Totals % Ist Half: 13.3 30.4%, 22 % Ist Half: 4.11 36.4% 27 % Ist Half: 4.5 80.0% 2r rlotte 106 • 2-0 Player CLAYTON, Willie (0-1 1-4 2-4 1-2 0-0 0-0 32-82 d half: 1 d half: 6 d half: 1 Total FG-FGA	0-1 1-3 1-2 0-0 0-0 0-0 11-34 4-34 4.13 5-18 83.3 3-Ptr FG-FGA	0-0 0-0 9-10 0-0 0-0 0-0 22-28 2% 0T: 3% 0T: 3% 0T: 5% 0T:	0 1 0 1 2 0 3 17 5-15 1-5 3-5 Reb	1 2 0 1 29 2 33 5 33 5 20 60	1 2 3 2 1 4 46 .0%	0 3 3 1 4 0 2 34 9 Gam Gam	0 3 4 2 0 7 1 e: 3 e: 1	0 0 4 3 2 0 0 0 0 0 1 1 3 12 2-82 1-34	0 0 0 0 0 0 2 39.0%	1 1 0 0 0 8	3 19 30 9 6 4 250 Deadba
00 E 01 J 13 T 13 T 13 T 13 T 13 T 13 T FG 9 FT 9 FT 10 Char 12 T T 12 T 13 T 14 V 15 F 12 T 12 T 12 T 14 V 15 F 12 T 13 T	Banks, Payton Ohnson, John Thorpe, Geno Dickerson, Jordan Wisniewski, Alan Moore, Julian Team Totals % Ist Half: 13.3 30.4%, 22 % Ist Half: 4.11 36.4% 27 % Ist Half: 4.5 80.0% 2r rlotte 106 • 2-0 Player CLAYTON, Willie (1-4 2-4 1-2 0-0 0-0 32-82 ad half: 1 d half: 6 d half: 1 Total FG-FGA	1-3 1-2 0-0 0-0 11-34 4-34 41.: 5-18 33.: 5-18 83.: 3-Ptr FG-FGA	0-0 9-10 0-0 0-0 22-28 2% 0T: 3% 0T: 3% 0T: 3% 0T:	1 0 1 2 0 3 17 5-15 3-5 Reb	1 2 0 1 29 4 5 33 20 60	2 2 3 2 1 4 4 .3% .0%	3 1 4 0 2 34 9 Gam	3 4 2 0 7 1 e: 3 e: 1	4 3 2 0 0 0 0 1 1 3 12 2-82 2-82	0 0 0 0 0 2 39.0%	1 0 0 0 8	19 30 9 6 4 250 Deadba
13 T 32 E 34 V 44 N T T FG 9 FT 9 FT 9 Char 10 Char 10 <	Thorpe, Geno Dickerson, Jordan Wisniewski, Alan Moore, Julian Team Totals % 1st Half: 13-33 39.4% 27 % 1st Half: 13-33 49, 27 % 1st Half: 13-34% 27 % 1st Half: 13-34% 27 % 1st Half: 4-5 80.0% 27 rlotte 106 • 2-0 Player CLAYTON, Willie f	2-4 1-2 0-0 0-0 32-82 ad half: 1 ad half: 1 Total FG-FGA	1-2 0-0 0-0 11-34 4-34 41.2 5-18 33.3 5-18 83.3 3-Ptr FG-FGA	9-10 0-0 0-0 22-28 2% 0T: 3% 0T: 3% 0T:	0 1 2 0 3 17 5-15 3-5 Reb	2 0 1 29 5 33 20 60	2 3 1 4 46 .0% .0%	3 1 4 0 2 34 9 Gam Gam	4 2 0 7 1 e: 3 e: 1	2 0 0 0 0 1 1 3 12 2-82 2-82	0 0 0 0 2 39.0%	1 0 0 8 8	30 9 6 4 250 Deadbo
32 E 34 V 44 M T T T T T T T Char 21 C 21 C 21C	Dickerson, Jordan Wisniewski, Alan Moore, Julian Team Totals % 1st Half: 4.13 3.39.4% 2r % 1st Half: 4.11 3.6.4% 2r % 1st Half: 4.13 3.6% 2r % 1st Half: 4.5 80.0% 2r rlotte 106 • 2-0 Player CLAYTON, Willie f	1-2 0-0 0-0 32-82 d half: 1 d half: 6 d half: 1 Total FG-FGA	0-0 0-0 0-0 11-34 4-34 41.2 5-18 33.2 5-18 83.2 3-Ptr FG-FGA	0-0 0-0 0-0 22-28 2% 0T: 3% 0T: 3% 0T: 5% 0T:	1 2 0 3 17 5-15 3-5 Reb	2 0 1 29 4 5 33. 20. 60.	3 2 1 46 .3% .0%	4 0 2 34 9 Gam	2 0 0 7 1 e: 3 e: 1	0 0 0 0 0 1 1 3 12 2-82 2-82	0 0 0 2 39.0% 32.4%	0 0 8 6 R	250 Deadby
34 V 44 M T FG 9 37FG 9 FT 9 Char *** P Char *** P Char *** P Char *** P 121 C 12 T 101 C 14 V 15 F 101 C 12 T 101 C 101 C 10	Wisniewski, Alan Moore, Julian Totals Nist Half: 13-33 39.4% 27 % Ist Half: 4-11 36.4% 27 % Ist Half: 4-5 80.0% 2r rlotte 106 • 2-0 Player CLAYTON, Willie f	0-0 0-0 32-82 d half: 1 d half: 6 d half: 1 Total FG-FGA	0-0 0-0 11-34 4-34 41.2 5-18 33.2 5-18 83.2 3-Ptr FG-FGA	0-0 0-0 22-28 2% 0T: 3% 0T: 3% 0T:	2 0 3 17 5-11 1-5 3-5 Reb	0 1 29 4 5 33 20 60	2 1 4 46 .3% .0%	0 2 34 9 Gam Gam	0 0 7 1 e: 3 e: 1	0 0 0 1 1 3 12 2-82 2-82	0 0 2 39.0% 32.4%	0 0 8 6 L	250 Deadba
34 V 44 M T FG 9 37FG 9 FT 9 Char *** P Char *** P Char *** P Char *** P 121 C 12 T 101 C 14 V 15 F 101 C 12 T 101 C 101 C 10	Wisniewski, Alan Moore, Julian Totals Nist Half: 13-33 39.4% 27 % Ist Half: 4-11 36.4% 27 % Ist Half: 4-5 80.0% 2r rlotte 106 • 2-0 Player CLAYTON, Willie f	0-0 32-82 ad half: 1 ad half: 6 ad half: 1 Total FG-FGA	0-0 11-34 4-34 41.2 5-18 33.3 5-18 83.3 3-Ptr FG-FGA	0-0 22-28 2% 0T: 3% 0T: 3% 0T:	0 3 17 5-15 3-5 Reb	1 29 4 5 33 20 60	1 46 .3% .0%	2 34 9 Gam Gam	0 7 1 e: 3 e: 1) 1 1 3 12 2-82 1-34	0 2 39.0% 32.4%	0 8 6 L	250 Deadba
T FG 9 FT 9 FT 9 Char ## P 21 C 12 T 12 T 12 T 12 T 12 T 12 T 12 T 12 T	Team Totals % 1st Haif: 13-33 39.4% 2r % 1st Haif: 4-11 36.4% 2r % 1st Haif: 4-5 80.0% 2r rlotte 106 • 2-0 Player CLAYTON, Willie f	32-82 ad half: 1 ad half: 6 ad half: 1 Total FG-FG/	11-34 4-34 41.2 5-18 33.3 5-18 83.3 3-Ptr FG-FGA	22-28 2% OT: 3% OT: 3% OT: 5% OT:	3 17 5-15 3-5 Reb	1 29 4 5 33 20 60	4 16 3 .3% .0%	- 34 9 Gam Gam	7 1 e: 3 e: 1	1 3 12 -82 -34	2 39.0% 32.4%	8 6 L	250 Deadba
T FG 9 FT 9 FT 9 Char ## P 21 C 12 T 12 T 12 T 12 T 12 T 12 T 12 T 12 T	Team Totals % 1st Haif: 13-33 39.4% 2r % 1st Haif: 4-11 36.4% 2r % 1st Haif: 4-5 80.0% 2r rlotte 106 • 2-0 Player CLAYTON, Willie f	d half: 1 d half: 6 d half: 1 Total	4-34 41.2 5-18 33.2 5-18 83.2 3-Ptr FG-FGA	2% OT: 3% OT: 3% OT: 	17 5-13 1-5 3-5 Reb	29 4 5 33 20 60	16 3 .3% .0% .0%	Gam Gam	e: 3. e: 1	3 12 2-82 -34	- 39.0% 32.4%	6 E	Deadb
FG 9 3FG 9 FT 9 Char 12 12 12 12 12 12 14 15 15 15 15 15 10 12 15 15 10 10 10 10 10 10 10 10 10 10 10 10 10	M 1st Half: 13-33 39.4% 2r % 1st Half: 4-11 36.4% 2r % 1st Half: 4-5 80.0% 2r rlotte 106 • 2-0 Mayer CLAYTON, Willie f	d half: 1 d half: 6 d half: 1 Total	4-34 41.2 5-18 33.2 5-18 83.2 3-Ptr FG-FGA	2% OT: 3% OT: 3% OT: 	5-15 1-5 3-5 Reb	5 33 20 60	.3% .0% .0%	Gam Gam	e: 3. e: 1	2-82 -34	- 39.0% 32.4%	6 E	Deadb
FT 9 FT 9 Char FT 9 Char	% 1st Half: 4-11 36.4% 2r % 1st Half: 4-5 80.0% 2r rlotte 106 • 2-0 Player CLAYTON, Willie f	d half: 6 d half: 1 Total	5-18 33. 5-18 83. 3-Ptr FG-FGA	3% OT: 3% OT: 	1-5 3-5 Reb	20. 60.	.0%	Gam	e: 1	-34	32.49	6 R	tebour
21 C 12 T 11 C 14 V 15 H 15 H 102 E 105 V 11 E	CLAYTON, Willie f	FG-FGA	FG-FGA			ound							
21 C 12 T 11 C 14 V 15 H 15 H 102 E 105 V 11 E	CLAYTON, Willie f				lorri		s						
12 T 01 C 14 V 15 F 02 E 05 V 11 E		1-6	0-0			Def T	ot	PF T	PL.	л то	Blk	Stil	Min
12 T 01 C 14 V 15 F 02 E 05 V 11 E				0-1	5	1	6	5		3	0	0	18
01 C 14 V 15 F 02 C 05 V 11 E	THORNE JR., Mike	9-15	0-0	5-12	3	13 1	16	3 2	3) 1	0	0	43
14 V 15 H 02 E 05 V 11 E	OGBUEZE, Braxton	7-11	1-3	11-11	0	2	2	2 2	6	3 2	0	0	37
02 E 05 V	WILLIAMS, Terrence	4-7	2-3	3-4	0	2	2	5 1	3 .	1 3	0	2	26
05 V	HENRY, Pierria	2-9	0-3	4-5	1	6	7	5	8	52	0	0	29
11 E	DORN, Torin	3-7	3-5	3-4	1	3	4	1 1	2	L 3	0	1	33
	WOODS, Keyshawn	4-7	2-3	1-2	0	2	2	0 1	1) 1	0	1	37
	BENKOVIC, Ivan	1-2	1-2	5-5	0	1	1	3	8	L 0	0	1	11
20 E	BLAKLEY, Cameron	1-1	0-0	1-2	0	2	2	0	3) ()	1	0	16
Т	Team				1	4	5						
Т	Totals	32-65	9-19	33-46	11	36 4	17 2	24 10	6 1	5 15	1	5	250
FG 9	% 1st Half: 15-26 57.7% 2r	d balf: 1	1-26 42	3% OT:	6-13	3 46	.2%	Gam	a' 3	-65	40 70		Deadb
3FG 9	% 1st Half: 6-8 75.0% 2r	nd half: 3	-10 30.0	0% OT:	0-1	0.	.0%	Gam	e: 9	-19	47.49	6 R	tebour
FT 9	% 1st Half: 4-8 50.0% 2r	nd half: 1	8-24 75.0	0% OT:	11-1	4 78	.6%	Gam	e: 3	8-46	71.79	6	6
officia	als: Mark Whitehead. Doug Sho	ws. John (Saffney										
	ical fouls: Penn State-None. Ch												
Score		iariotte-ivi											
	ical fouls: Penn State-None. Cr dance: 2517			Total				In	Off	204		-+	
Charlo	ical fouls: Penn State-None. Cr dance: 2517	2nd 0 49 7	T 0T2	Total 97		Points		In Paint 28	Off T/O 15	2nd Chanc 15	Fa Bro	ak	Bench

Last FG - PSU 0T2-00:42, CHA 0T2-00:19. Largest lead - PSU by 5 1st-12:32, CHA by 17 2nd-11:48. PSU led for 04:16. CHA led for 43:08. Game was tied for 02:36.

CHARLESTON, S.C. (AP) - Led by a career-high 35 points from senior D.J. Newbill, Penn State men's basketball (2-1) fell short in a 106-97, double overtime loss to Charlotte (2-0) on the road in the Charleston Classic Thursday evening at TD Arena. The Nittany Lions rallied back from behind by as many as 17 points in the second half to send the game into two overtimes.

Score tied - 5 times. Lead changed - 8 times

Four Nittany Lions posted double digit scoring, led by Newbill's career-high mark. Newbill is the first Nittany Lion to notch 35 points since Pete Lisicky put up the tally against Penn in 1996. Junior Brandon Taylor finished second on the squad with 19 points, including 11 in the first half.

Sophomore Geno Thorpe finished third on the team with a career-high 14 points, while freshman Shep Garner rounded out the group with 12 points. Senior Ross Travis and Taylor led the team with nine rebounds apiece.

This one looked like a runaway with Charlotte up 63-46 with 11:46 left in regulation. But Penn State used a 37-20 run to the buzzer and tied the game on senior John Johnson's 3-pointer with 1.6 seconds left.

Penn State had a chance to win in the first overtime, but Newbill's drive to the basket with the game tied at 90-all was blocked by Cameron Blakley. Ogbueze got the 49ers going in the second extra session. Thorne added two foul shots and a jam and Charlotte was up 97-93.

POSTGAME NOTES

- Penn State erased a 17-point deficit in the second half to force the game into overtime (83-83) with a clutch three-pointer from John Johnson with two seconds remaining.
- A second overtime was forced (90-90), marking the first double-overtime game for Penn State since March 7, 2009 vs. Iowa (Iowa, 75-67).
- With a career-high 35 points, senior D.J. Newbill notched his first career 30-point game. The 35 points stand as the most by a Penn State player since Joe Crispin tallied 35 vs. Iowa Jan. 6, 2001.
- Newbill used 33 field-goal attempts in the process, the second-most in program history behind only Gene Harris' 37 vs. Holy Cross in 1962
- Newbill has 1,178 career points, which vaults him into 19th place on the Penn State all-time list. He needs just six more points to match Ron Brown (1972-74) for 18th all-time.
- Sophomore Geno Thorpe finished third on the team with a career-high 14 points, marking the second time this season he's reach double figure scoring.
- Senior John Johnson scored his only three points of the game with a clutch 3-pointer with two seconds remaining in regulation to send the contest into overtime.

Game 4: Penn State 72, Cornell 71

Nov. 21, 2014 @ Charleston Classic, TD Arena (Charleston, S.C.)

	nn State 72 • 3-1														
			Total	3-Ptr			ouni	ds .							
22	Player		FG-FGA	FG-FGA	FT-FTA	Off	Def			TP	A	то	Blk		
05	Jack, Donovon	f	0-1	0-0	0-0	0	3	3	3	0	1	0	1	1	20
10	Taylor, Brandon	f	4-9	0-4	0-0	1	5	6	4	8	0	1	2	0	24
43	Travis, Ross	f	2-5	0-2	0-3	5	4	9	2	4	1	2	0	0	30
02	Newbill, D.J.	q	9-16	4-5	4-4	2	4	6	3	26	2	2	0	4	39
33	Garner, Shep	q	4-7	2-3	0-0	0	0	0	0	10	0	2	0	2	19
00	Banks, Payton		0-1	0-1	0-0	0	0	0	0	0	0	0	0	0	4
01	Johnson, John		6-9	1-3	4-4	0	3	3	3	17	1	0	0	0	25
13	Thorpe, Geno		1-5	0-3	4-4	2	1	3	1	6	2	2	1	2	28
32	Dickerson, Jordan		0-3	0-0	1-2	1	1	2	1	1	0	1	0	0	10
44	Moore, Julian		0-1	0-0	0-0	0	0	0	0	0	0	0	0	0	1
	Team					2	3	5		-	-	2	-	-	-
	Totals		26-57	7-21	13-17	13		37	17	72	7	12	4	9	200
	10(0)5		120 57	1 / 22	1 10 17	110	~ .	5/1	- /						200
			half: 17			ne: 2									Deadba
				-9 44.4 5-8 75.0		ne: 1			.3%					P	2 tebound
r i	1 % 1St Hall: 7-9 77.6%	zno	inair: c	o-o /5.u	J% Gar	ne: 1	3-17	/6	.5%						*
6	rnell 71 • 2-3														
			Total	3-Ptr		Rot	ouni	de							
	Plaver			FG-FGA			Def		PF	тр		то	Blk	CH	Min
		_													
00	Onuorah, David	f	0-1	0-0	0-0	0	5	5	4	0	0	0	1	0	20
32	Miller, Shonn	f	7-12	1-3	0-0	1	2	3	2	15	0	3	2	2	34
05	Hatter, Robert	q	4-12	4-8	5-5	0	2	2	0	17	1	1	0	0	30
	Cherry, Devin	g	4-11	1-6	2-3	0	7	7	1	11	6	3	0	0	36
23	Cancer, Galal	g	2-7	1-2	12-12	2	1	3	2	17	2	2	0	2	36
01	Smith, Darryl		0-0	0-0	0-0	0	0	0	0	0	0	1	0	0	0
04	LaMore, Dave		3-6	0-0	0-0	3	1	4	2	6	0	1	1	0	15
12	Abdur-Ra'oof, Jordan		0-0	0-0	0-0	0	0	0	0	0	0	0	0	0	1
20	Bathurst, Wil		0-0	0-0	0-0	0	0	0	0	0	0	0	0	0	2
25	Fallas, JoJo		1-2	1-2	2-2	1	1	2	1	5	1	0	0	0	16
35	Tomic, Ned		0-1	0-0	0-0	0	0	0	2	0	0	1	0	0	7
50	Giddens, Deion		0-0	0-0	0-0	0	0	0	0	0	0	0	0	0	3
	Team					1	1	2				1			
	Totals		21-52	8-21	21-22	8	20	28	14	71	10	13	4	4	200
										1					
				-22 36.4		ne: 2									Deadba tebound
				-10 30.0		ne: i			.1%					P	lebound 0
3FG								05	5%						
3FG				5-16 93.8		ne: 2		95	.5%						
3FG FT Offic	1 % 1st Half: 6-6 100.0	2nd	i half: 15 , Kelly Se	5-16 93.8 If				95	.5%						
3FG FT Offic Tech	7 % 1st Half: 6-6 100.0 ials: Tony Greene, John Hampi nnical fouls: Penn State-None. (2nd	i half: 15 , Kelly Se	5-16 93.8 If				95	.5%						
3FG FT Offic Tech	1 % 1st Half: 6-6 100.0	2nd	i half: 15 , Kelly Se	5-16 93.8 If				95	.5%						
3FG FT Offic Tech Atte	% 1st Half: 6-6 100.0 :lals: Tony Greene, John Hampi nnical fouls: Penn State-None. (ndance:	2nd ton Cor	i half: 15 , Kelly Se nell-None	5-16 93.8 If t.				95		0	ff	2nd	Fa	vet	
3FG FT Dffic Tech Atte	Vist Half: 6-6 100.0 Calas: Tony Greene, John Hampl nnical fouls: Penn State-None. (ndance: re by periods 1s	2nd ton Cor	half: 15 , Kelly Se nell-None	5-16 93.8 str b. otal			Point		In Paint	0 T/	0 0		e Bro		Bench
3FG FT Offic Tech Atte	Solution Solution	2nd ton Cor	i half: 15 , Kelly Se nell-None 2nd T 44	5-16 93.8 If t.			1-22		In		0 0		e Bre	sak	

Last FG - PSU 2nd-00:00, COR 2nd-00:44. Largest lead - PSU by 2 1st-17:38, COR by 13 1st-05:11. PSU led for 00:07. COR led for 32:39. Game was tied for 07:10.

Charleston, S.C. (AP) - D.J. Newbill had 26 points including the driving layup as the buzzer sounded to lift Penn State to a 72-71 victory over Cornell at the Charleston Classic on Friday night.

The Big Red (2-3) were up 71-70 with four seconds left but threw the inbounds pass into the backcourt to beat the five-second clock. Geno Thorpe picked it up and passed to Newbill on the left side. Newbill dribbled the baseline and went up for the winning shot before time ran out.

It was the first lead for Penn State (3-1) since going up 4-2 less than three minutes into the game.

John Johnson had 17 points, including a high arcing 3-pointer with 4.5 seconds left that drew the Nittany Lions to 71-70.

Galal Cancer and Robert Hatter had 17 points each for Cornell, which faces Drexel for seventh place game Sunday.

It was a dramatic change of fortune for the Nittany Lions in Charleston. They rallied from 17 points down against Charlotte on Thursday night only to fall 106-97 in double overtime.

POSTGAME NOTES

- Penn State trailed by as many as 13 before erasing an 11-point second-half deficit to earn the win with a buzzer-beating layup from D.J. Newbill.
- The 13-point deficit is the largest comeback for a win since the Nittany Lions overcame a 13-point disadvantage to defeat Indiana on the road, 66-65, Feb. 12, 2014.
- Penn State led for all of :07 in the entire contest. The game-winning bucket was its first advantage since the 17:38 mark in the first half.
- The game featured seven ties and three lead changes. Cornell led for 32:39 of the game
- Penn State moves to 6-5 all-time against the Big Red, while head coach Patrick Chambers moves to 3-0 against Cornell in his career at both Penn State and Boston University.
- With 26 points, D.J. Newbill recorded his second-consecutive 20-plus point outing this season and 22nd of his career.
- Newbill tallied 15 first-half points going 3-3 from 3-point range and 4-8 from the field. He finished the evening 4-5 from the 3-point line.
- John Johnson set a season-high mark with 17 points, shooting 6-9 from the field and 4-4 from the free-throw line.
- Thirteen of Johnson's 17 points came in the second half, including a 3-pointer with :04 on the clock to make it a one-point game, 71-70
- Shep Garner put up double-figure scoring (10) for the fourth consecutive game of his career.
- With two steals, his final steal of the evening led to Newbill's game-winning buzzer-beater.

BOX SCORES

Game 5: Penn State 72, Cornell 71

Nov. 23, 2014 @ Charleston Classic, TD Arena (Charleston, S.C.)

55	Plaver		EC-ECA	FG-FGA	ET-ETA		oun Dof		DE	TP		то	Blk	CHI	Mir
00	Clark, Darion	f	2-8	0-0	2-5	5	3	8	1	6	1	3	0	0	20
32	Jovanovic, Nikola	f	3-7	0-1	3-5	3	4	7	3	9	0	3	3	0	2
01	Reinhardt, Katin	9	4-15	4-10	2-2	0	3	3	2	14	4	2	0	0	31
11	McLaughlin, Jordan	9	4-12	2-4	2-2	3	3	6	0	12	4	3	0	3	34
30	Stewart, Elijah	9	2-7	1-6	0-0	0	2	2	1	5	1	0	1	1	20
	Jacobs, Julian	9	1-3	0-1	0-0	2	1	3	3	2	0	1	1	0	20
14	Gavrilovic, Strahini		2-10	0-0	9-10	6	4	10	4	13	1	0	0	2	21
24			0-4	0-0	0-1	2	0	2	0	13	0	1	0	1	10
24	Team		0=4	0-0	0-1	8	2	10	0	0	0	1	0	-1	10
	Totals	-	18-66	7-22	18-27	29	22	51	1.4	61	11	13	5	7	200
	10(813		10-00	/-22						01		15	5	1	20
			half: 8-		% Gan	ne: 1									leadb
			half: 4			ne: 3								R	ebour 5
F	T % 1st Half: 7-10 70.0% 2	Zno	nair: 11	-17 64.7	% Gan	ne: 1	8-27	66	.7%						3
Pe	nn State 63 • 4-1														
			Total	3-Ptr		Rot	nun	de							
	Player			FG-FGA	-				DE	тр		то	Blk	cul	Mi
33	Jack, Donovon	f	4-8	0-2	0-0	3	5	8	3	8	0	2	2	5u	2
10	Taylor, Brandon	f	2-8	1-6	0-2	0	2	2	4	5	2	4	1	0	2
	Travis, Ross		2-8	0-1	0-2	1	2	2	4	5	2	4	1	0	20
43		f	3-8	2-4	4-4	2	2	4	4	22	4	2	0	1	30
02	Newbill, D.J.	9													3
33	Garner, Shep	9	4-7	4-6	1-2	0	1	1	1	13	2	1	0	0	
00	Banks, Payton		0-2	0-2	0-0					0		0	0		
01	Johnson, John		0-1	0-0	0-0	1	1	2	1	0	0	2	0	1	15
	Thorpe, Geno		3-7	0-1	0-0	3	1	4	2	6	2	1	0	0	21
32	Dickerson, Jordan		1-1	0-0	1-2	0	1	1	3	3	0	1	0	0	10
44	Moore, Julian		0-0	0-0	0-0	0			0	0	0	0	1	0	4
	Team					4	5	9					_		
	Totals		25-59	7-22	6-10	14	23	37	19	63	10	15	5	3	200
3F0	3 % 1st Half: 5-13 38.5%	2nd		-33 36.4 -9 22.2 -10 60.0	% Gan	14 ne: 2 ne: 3	7-22	31	.4% .8% .0%	63	10	15	5		20 ea ebo
	cials: Ted Valentine, John Hamp hnical fouls: USC-None. Penn St			'hitehead											
Atte	endance: 1220														
_		_													
				otal			Point		In Paint	Of T/		2nd hanc	Fa e Bre		Bend
US				51			USC		20	11	7	23	4	1	15
Per	in State 31	1	32 6	53			PSU		28	14	4	10	4	4	9
	FG - USC 2nd-00:25. PSU 2nd-01:									core ti					

Charleston, S.C. (AP) - If Penn State wanted to close the Charleston Classic with a victory, coach Pat Chambers knew D.J. Newbill would have to make the biggest plays.

Newbill came through with 16 of his 22 points in the second half in the Nittany Lions' 63-61 win over Southern Cal in Sunday's fifth place game. He finished the three games with 83 points to set the tournament scoring mark, surpassing the 78 scored by St. Joseph's Carl Jones in 2011.

Penn State opened 4-1 for the third time in Chambers' four seasons.

After the Trojans (2-3) built a 49-43 lead with just under 10 minutes left, Newbill scored 10 of Penn State's next 13 points in their go-ahead run. His second 3-pointer put the Nittany Lions ahead to stay at 56-54.

Southern Cal was still within 62-60 on Jordan McLaughlin's foul shot with 1.3 seconds left. But Shep Garner made a foul shot with 0.7 seconds left to provide the final point.

POSTGAME NOTES

- The two wins at the 2014 Charleston Classic mark the first time Penn State has won at least two games at a neutral site tournament since the 2000 ECAC Holiday Classic at Madison Square Garden. The Nittany Lions knocked off Princeton, 65-52, Dec. 26 and Hofstra, 74-71, Dec. 27 before going on to the NCAA Sweet 16 that season.
- The Nittany Lions limited the Trojans to 27.3 percent from the field marking the second time this season Penn State has held a team to less than 30 percent from the field.
- PSU matched a season-high mark with seven team 3-pointers, marking the second-consecutive game the Nittany Lions have reached the mark.
- The Nittany Lions did not attempt a free-throw until the 7:57 mark of the second half. USC had a 22-0 advantage in free-throw attempts to that point and finished with a 27-10 margin.
- With 83 points across all three games of the Charleston Classic, D.J. Newbill now holds the scoring record for the most points in tournament history. The previous record was held by Saint Joseph's Carl Jones (2011) with 78 points.
- Newbill averaged 27.7 points, 6.0 rebounds, 2.3 assists and 2.3 steals over the last three games, while shooting 50 percent from 3-point range, 47 percent from the field and 85 percent from the free-throw line.
- Shep Garner registered 12 points in the first half, shooting 4-5 from both the field and 3-point range. He concluded the night ranked second on the team in scoring with 13 points.

Game 6: Penn State 78, Akron 72

Nov. 25, 2014 @ Bryce Jordan Center, University Park, Pa.

	ron 72 • 3-2														
			Total	3-Ptr		Rel	ooun	ds							
55	Player		FG-FGA	FG-FGA	FT-FTA	Off	Def	Tot	PF	TP	Α	то	Blk	Stl	Min
02	CHEATHAM, Jr., Kwan	f	4-9	1-3	0-0	0	3	3	3	9	0	2	2	0	27
21	McADAMS, Reggie	f	3-7	3-6	0-0	0	1	1	2	9	0	0	2	0	19
34	FORSYTHE, Pat	c	4-9	0-0	4-4	2	7	9	3	12	2	2	2	0	33
03	EVANS, Nyles	g	2-7	1-4	0-0	0	1	1	1	5	1	0	0	1	18
14	ROBOTHAM, Noah	g	6-15	2-5	4-4	1	0	1	3	18	1	1	0	0	35
04	IBITAYO, Deji		4-7	1-2	8-9	2	4	6	3	17	0	1	0	1	22
05	GLADDEN, B.J.		0-2	0-0	0-0	2	1	3	2	0	0	0	0	1	7
15	KRETZER, Jake		0-2	0-2	0-0	1	3	4	3	0	3	1	0	2	25
23	JOHNSON, Isaiah		1-3	0-0	0-0	0	0	0	1	2	0	1	0	0	7
55	JACKSON, Antino		0-1	0-1	0-0	0	1	1	0	0	0	1	0	0	7
	Team					3	1	4				1			
	Totals		24-62	8-23	16-17	11	22	33	21	72	7	10	6	5	200
FG	% 1st Half: 17-29 58.6%	2nd	I half: 7	33 21.2	% Gan	ne: 2	4-62	38	.7%						Deadba
3FG	% 1st Half: 5-12 41.7%	2nd	I half: 3-	11 27.3	% Gan	ne:	8-23	34	.8%					F	tebour
FT	% 1st Half: 6-7 85.7%	2nd	I half: 10	-10 100	0.0 Gan	ne: 1	6-17	94	.1%						1,1
n	nn State 78 • 5-1														
Per	In State 78 • 5-1		Total	3-Ptr		0-1	ากมาก								
				3-Ptr FG-FGA											
33	Player									TP	A		Blk		
05	Jack, Donovon	f	1-1	0-0	2-2	0	1	1	3	4	0	0	1	1	12
10	Taylor, Brandon	f	5-13	4-11	0-0	2	5	7		14				0	32
43	Travis, Ross	f	3-7	0-0	0-0	3	6	9	1	6	1	1	1	0	33
02	Newbill, D.J.	9	8-12	1-3	12-15	0	5	5	3	29	5	3	0	1	39
33	Garner, Shep	9	2-11	1-4	0-0	2	1		1	5	3	3	0	2	23
	Johnson, John			0-0	2-4		2	2		8					
13	Thorpe, Geno		3-3	1-1	3-5	0	2	2	2	10	1	2	0	0	21
			1-4			2	4		0		0		4	0	
44	Moore, Julian		0-1	0-0	0-0	2	1	1	0	0	0	1	0	0	2
	Team		26-57	7-19	19-26	12	27	39	15	78	13	12	9	4	200
	lotais		20-57	/ /-19	19-26	112	27	39	15	78	13	12	9	4	200
	% 1st Half: 12-35 34.3%		i half: 14			ne: 2									Deadba
	% 1st Half: 4-11 36.4%			-8 37.5		ne:			.8%					F	teboun 3
FI	% 1st Half: 4-5 80.0%	200	i half: 15	-21 /1.4	5% Gan	ne: 1	9-26	13	.1%						2
Offic	ials: Brian Dorsey, Chris Bear	ver.	Glenn Ma	vbora											
	inical fouls: Akron-JOHNSON,	Isai	ah. Penn	State-Tho	rpe, Geno	٥.									
Atter	ndance: 6703														
Sco	re by periods	1st	2nd Te	otal					In	of	¥	2nd	Fz	tze	
		45		72			Point		Paint	T/I	0 0	hand	e Bre	eak	Bench
Akre		32		78			AKR0	DN	22	14		11		5	19
Akro															
Akro	n State	32	46	0			PSU		30	7		6	1	5	20
Peni	FG - AKRON 2nd-00:17. PSU 2nd						PSU			7 core ti		-		5	20

UNIVERSITY PARK, Pa. (AP) -- Patrick Chambers made it clear to his Penn State players that their first 20 minutes of play against Akron Tuesday night were not acceptable.

His players made it clear in the second half that they heard him. D.J. Newbill scored 29 points, Penn State outscored Akron by 19 points in the second half and the Nittany Lions defeated the Zips 78-72.

Brandon Taylor was 4 of 11 from 3-point range and added 14 for the Lions, who trailed 45-32 at the half. Geno Thorpe scored 10 points. Penn State (5-1) opened the second half by holding Akron (3-2) scoreless for 6:19 and built a 47-45 lead off a 15-0 run.

Deji Ibitayo scored 17 points and Noah Robotham 16 for the Zips, but Akron's second-half shooting woes opened the door for the Nittany Lions.

The Zips, who shot 58.6 percent from the field in the first half, went 6 of 29 in the second (21.2 percent). Penn State was 14 of 22 and shot 45.6 percent overall.

The Lions also got four blocked shots from Jordan Dickerson and three more from Taylor as Penn State increased its pressure on Akron around the rim.

POSTGAME NOTES

- Penn State trailed 45-32 at the half, but came out of the break scoring 16 unanswered points and took a 48-45 lead with 13:55 left in regulation.
- The game featured three ties and three lead changes with Penn State taking the lead for good with 8:56 to play (56-54).
- After allowing Akron to shoot 17-of-29 (58.6 percent) in the first half, the Nittany Lions held the Zips to 7-of-33 (21.2 percent) shooting in the second half.
- The Nittany Lions have battled back from deficits of 14 (Akron), 6 (Southern California) and 13 (Cornell) in its three-game winning streak.
- Penn State had a 46-27 advantage in the second half. The Lions are outscoring opponents 236-191 (+45) in the second frame through six games this season, opposed to being outscored 198-194 (-4) in the first period.
- Penn State improved to 5-2 all-time against Akron and 3-0 in games played at home.
- With a game-high 29 points, D.J. Newbill moved into 17th place on Penn State's career scoring list with 1,255 points.
- Newbill posted his fourth-consecutive 20-plus scoring outing and 24th of his career.
- Brandon Taylor had 14 pts, third double-figure scoring game of season.
- Four of Taylor's five field goals were from 3-point range.
- With nine rebounds, Travis moved into 13th place on Penn State's alltime rebounding list with 650 for his career.
- Dickerson posted a career-high tying six rebounds ... He also totaled a season-high four blocks, one off his career high.

Game 7: Penn State 88, Bucknell 80 Nov. 28, 2014 @ Sojka Pavilion (Lewisburg, Pa.)

Penn State 88 • 6-1

		0.01										
	Total	3-Ptr		Rebo								
## Player			FT-FTA				TP			Blk		Min
os Jack, Donovon f	2-4	0-1	1-2	2	1 3	5	5	0	0	0	1	19
10 Taylor, Brandon f	5-11	1-3	1-2	4	4 8	3	12	1	2	3	2	34
43 Travis, Ross f	6-7	2-3	0-0	0	5 5	4	14	0	3	0	0	23
02 Newbill, D.J. g	9-17	1-2	9-12		5 6	1	28	2	3	0	1	36
33 Garner, Shep g	3-4	2-3	0-0	0	1 1	2	8	2	1	0	0	22
01 Johnson, John	1-3	1-2	4-4		2 2	1	7	1	0	0	1	22
13 Thorpe, Geno	3-7	1-1	5-6	2	2 4	3	12	0	1	0	0	30
32 Dickerson, Jordan	0-0	0-0	0-0	0	2 2	3	0	0	2	1	0	7
44 Moore, Julian	1-1	0-0	0-0	0	0 0	1	2	0	1	0	1	7
Team				0	1 1							
Totals	30-54	8-15	20-26	92	23 32	23	88	6	13	4	6	200
3FG % 1st Half: 6-7 85.7% 2n	d half: 15 d half: 2 d half: 17	-8 25.0	9% Gan	ne: 30 ne: 8- ne: 20		i.6% I.3% i.9%						Deadba lebound 2
	Total	3-Ptr		Rebo	unde							
## Player			FT-FTA			PF	TP	А	то	Blk	C+1	Min
50 Hoffman, Dom f	2-6	0-0	1-2	1	4 5	2	5	3	3	2	<u>5u</u>	23
20 Foulland, Nana c	5-7	0-0	4-8	1	1 2	2	14	0	0	2	1	25
	6-11	4-7	2-2	0	2 2	3	18	2	2	2	0	34
14 Hass, Chris g	5-11	3-4	1-1	0	1 1	4	14	2	2	0	2	29
	2-2	1-1	4-4	0	0 0	4	9	2	3	0	2	17
32 Frazier, Ryan g 00 MacLeay, D.J.	1-3	0-0	0-0	0	2 2	2	2	1	0	0	0	- 17
Brown, Stephen	0-0	0-0	0-0	0	0 0	2	0	0	0	0	0	3
3 Kaspar, Steven	0-2	0-0	0-1	1	0 1	1	0	2	1	0	1	14
12 Show, J.C.	3-5	2-4	2-2	Ô	1 1	1	10	3	2	ő	ô	24
22 Starkey, Cory	1-4	0-0	4-4	2	6 8	3	6	1	1	0	0	16
44 Oberfeld, Ben	1-7	0-0	0-0	0	1 1	0	2	0	0	0	0	6
Team	1-2	0-0	0-0	2	1 3		- 4	0	0	0		0
Totals	26-53	10-16	18-24		9 26	24	80	16	14	4	4	200
3FG % 1st Half: 5-8 62.5% 2n FT % 1st Half: 4-7 57.1% 2n Officials: Bill McCarthy, Jeff Janosik, E fechnical fouls: Penn State-None. Bu	d half: 14 Sernard Cl	-8 62.5 -17 82.4 inton	5% Gan	ne: 10	-53 49 -16 62 -24 75	2.5%						Deadba iebouni 3
Attendance: 4257 5th largest crowd in Sojka Pavilion hi Score by periods 1st		otal				In			2nd	6.	st	
Penn State 39		38			oints	Paint	T/1	ċс	hanc	e Bri	zak	Bench
Bucknell 33		30			SU	30 24	15	5	11 5	-	2	21 20
ast FG - PSU 2nd-01:25, BUCKNELL 2nd argest lead - PSU by 12 1st-06:18, BUCK				-		s	core ti ead ch	ed - :	1 tim			-

Lewisburg, Pa. (AP) - D.J. Newbill had 28 points and Penn State pulled away late for an 88-80 victory over Bucknell on Friday. The Nittany Lions (6-1) never trailed but never led by more than 12.

Bucknell (2-5) tied the game once, at 66-all, with 6:19 to play. Penn State answered with a 12-4 run and held steady from there with Newbill scoring six of the Nittany Lions' last 10 points to secure the win.

Ross Travis added 14 points, and Brandon Taylor and Geno Thorpe had 12 apiece. Penn State was 8 of 15 from 3-point range and 30 of 54 from the field.

The Bison used a 16-6 run to pull even late in the second half, but Chris Hass and John Azzinaro turned the ball over on consecutive possessions to halt the momentum.

Haas cut the deficit to 83-78 on a 3-poiner with 1:07 left and the Bison would get no closer. Penn State led 39-33 at halftime, and Newbill scored 21 of his 28 in the second half. Taylor's 3-pointer with 6:18 left in the first half gave Penn State its largest lead at 31-19. The Bison answered with nine straight points.

POSTGAME NOTES

- With the 88-80 win on the road at Bucknell, Penn State improves to 6-1on the year, marking the second consecutive year PSU has opened the year with a 6-1 mark under head coach Patrick Chambers.
- The Nittany Lions are 3-1 away from the Bryce Jordan Center and 1-0 after their first true road game. The team has won their first true away game in each of the last two seasons.
- · The win also extends the current Nittany Lion winning streak to four straight, marking the third consecutive season PSU has put together a four-game winning streak.
- The Nittany Lions went 30-54 from the field for a season-high 56 percent mark in the win. Penn State also made 20 of 26 attempts from the free throw line for a season-high 77 percent from the charity stripe.
- In the first half alone, Penn State shot 86 percent from the 3-point line, nailing six three's, while also shooting 54 percent from the field in the opening half.
- Penn State made eight 3-pointers for a season-high mark during requlation games. Eight treys also marks the fourth-consecutive game the Nittany Lions have netted at least seven 3's. Penn State finished the night 8-15 (53%) from 3-point range marking the first time PSU has shot 50 percent from three since 2/27/13 against Michigan (10-20, 50%).
- · Ross Travis set a season-high in scoring with 14 points, finishing the evening 6-7 from the field. He reached the mark early in the first half with 12 points, shooting 5-5 from the field and 2-2 from three-point range heading into the intermission.
- D.J. Newbill had a game-high 28 points for his fifth-consecutive 20-plus scoring outing and 25th of his career.
- With 1,283 career points, Newbill moves up to No. 16 on the Penn State all-time scoring list, passing Dan Earl (1993-99). He needs just five more points to match Calvin Booth (1995-1999) for No. 15th all-time.

BOX SCORES

Game 8: Penn State 61, Virginia Tech 58 Dec. 3, 2014 @ Bryce Jordan Center (University Park, Pa.)

<i>ss</i>	Plaver		Total	3-Ptr		Ret	boun	ds							
_	Player														
			FG-FGA	FG-FGA	FT-FTA	Off	Def	Tot	PF	TP	A	то	Blk	Stl	Min
	Shane Henry	f	2-5	0-0	0-0	1	2	3	1	4	0	0	0	1	8
13	Ahmed Hill	f	2-8	1-3	1-2	1	8	9	4	6	2	2	Ő	ō	34
01	Malik Muller	q	0-5	0-1	0-0	0	2	2	3	0	2	0	0	1	16
10	Justin Bibbs	q	5-12	3-5	3-5	1	4	5	5	16	1	Ő	Ő	2	37
11	Devin Wilson	0	1-6	0-1	0-0	2	2	4	2	2	3	3	0	3	28
02	Joey van Zegeren	ĩ	9-14	0-0	0-7	4	6	10	5	18	Ö	2	Ő	1	22
03	Adam Smith		2-8	0-4	0-0	0	0	0	2	4	1	0	0	0	30
21	Satchel Pierce		1-3	0-0	0-0	0	1	1	2	2	0	1	1	0	8
23	Jalen Hudson		3-4	0-0	0-0	0	0	0	0	6	2	0	0	0	15
25	Will Johnston		0-0	0-0	0-0	Ō	ō	ō	1	ō	0	Ő	Ő	ō	2
	Team					3	1	4						_	
	Totals	-	25-65	4-14	4-14	12	26	38	25	58	11	8	1	8	200
_			half: 17			ne: 7)eadb
F			half: 4	-7 42.9 -6 66.7		ne:		28	.6% .6%						ebour 5,2
			Total	3-Ptr			boun								
s s	Player				FT-FTA					TP	A		Blk	Stl	Min
10	Taylor, Brandon	f	2-7	1-3	2-3	1	6	7	3	7	0	2	2	1	25
43	Travis, Ross	f	2-6	1-4	1-5	6	4	10	3	6	0	3	0	0	27
32	Dickerson, Jordan	с	1-1	0-0	0-2	2	6	8	2	2	0	2	1	0	16
02	Newbill, D.J.	g	6-14	1-4	5-9	1	3	4	1	18	1	2	0	1	37
33	Garner, Shep	g	4-10	1-6	4-4	1	1	2	1	13	2	3	0	1	25
00	Banks, Payton		0-2	0-2	0-1	1	4	5	1	0	0	0	0	0	12
01	Johnson, John		2-4	0-1	1-2	0	1	1	2	5	1	1	0	0	23
05	Jack, Donovon		2-5	0-2	0-0	1	6	7	4	4	0	1	0	0	16
13	Thorpe, Geno		1-5	0-2	4-4	1	1	2	1	6	0	3	0	1	17
44	Moore, Julian		0-0	0-0	0-0	0	1	1	0	0	0	0	1	0	2
	Team					0	0	0						_	
	Totals		20-54	4-24	17-30	14	33	47	18	61	4	17	4	4	200
3FC FT	5 % 1st Half: 3-12 25.0% 7 % 1st Half: 9-13 69.2%	2nd 2nd	half: 8	12 8.3 17 47.1	% Gan	ne: 2 ne: 4 ne: 1	4-24	16	.7%						ebour 5
Tecl Atte	tials: D.J. Carstensen, Pat Driso nnical fouls: Virginia Tech-None ndance: 7326	. P	enn State	-None.											
				otal			Poin		In Paint	Of T/I		2nd Thanc		ist	Bench
	inia Tech 2			58			VT		40 Paint	15		_nanc 15		вак 9	30
Pen	n State 3	U	31 0	51			PSU		30	8		16	ċ	Ď	15
Larg	FG - VT 2nd-00:05, PSU 2nd-00:1 est lead - VT by 8 2nd-11:39, PSU ed for 24:29, PSU led for 13:00, G	by								core ti tad ch					

UNIVERSITY PARK, Pa. (AP) - Patrick Chambers was eager to point out that Penn State's defense played a huge role in the Nittany Lions' 61-58 ACC-Big Ten Challenge victory over Virginia Tech Wednesday night. D.J. Newbill scored 18 points and Shep Garner added 13 for Penn State (7-1), but the Lions crafted a 47-38 edge in rebounding. They were led by 10 from Ross Travis, eight from Jordan Dickerson and seven each from Brandon Taylor and Donovon Jack.

Penn State limited the Hokies (4-3) to 38.5 percent shooting from the field and 28.6 from 3-point range during the back-andforth game in which a 16-2 second-half run turned momentum in Penn State's favor. It was the fourth one-possession game Penn State has played this season.

Joey van Zegeren scored 18 points for the Hokies and Justin Bibbs added 16. But Tech hit only 4 of 14 free throws and 4 of 14 3-pointers. The Hokies (4-3) led by as many as eight points early in the second half but Penn State's Newbill scored 13 second-half points after a 1-of-5 first-half shooting performance.

POSTGAME NOTES

- The Penn State victory extends the Nittany Lions winning streak to five in a row, putting PSU out to its best start (7-1) under head coach Patrick Chambers and for the program since the 2008-09 campaign.
- · Eight different Nittany Lions contributed at least two points in the win, led by D.J. Newbill and Shep Garner, who each recorded double figure scorina.
- · Powered by a 16-2 run in the second half, Penn State came from behind by as many eight, marking the fourth time this season the Nittany Lions have come back from down by more than six to win (14 vs. Akron, 6 vs. USC and 13 vs. Cornell).
- Penn State trailed by as many as seven in the first half (17-10, 10:38), before closing out the opening frame with nine unanswered points to enter the intermission with a three-point lead, 30-27.
- Penn State out-rebounded Virginia Tech 47-38, posting a season-high mark on the boards and the most since Dec. 7, 2013 vs. Marshall.
- · Penn State wore its throwback uniform for the second time this season, improving to 2-0. The pink and black jerseys honor the original schools colors of the University, which were established in 1887.
- · Penn State moves to 6-8 in its 14th Challenge appearance, winning its first since 2011.
- With 1,301 career points, Newbill moves into the No. 15 spot on the Penn State all-time scoring list. He needs nine more points to match John Amaechi (1,310; 1993-95) for No. 14 and for the record among players to spend just three years of action at Penn State.

Game 9: Penn State 73, Marshall 69

Dec. 6, 2014 @ Henderson Center (Huntington, W. Va.)

Per	nn State 73 • 8-1													
		Total	3-Ptr			ooun								
	Player		FG-FGA						TP			Blk		
10	Taylor, Brandon f	7-16	3-9	0-1	0	4	4	3	17	1	4	0	2	33
43	Travis, Ross f	1-4	0-1	1-2	1	8	9	5	3	0	0	0	0	23
32	Dickerson, Jordan c	0-1	0-1	1-2	1	1	2	4	1	0	0	0	0	17
02	Newbill, D.J. g	5-11	0-3	7-9	3	4	7	4	17	4	4	0	3	36
33	Garner, Shep g	0-2	0-2	3-4	1	5	6	2	3	4	1	0	0	26
00	Banks, Payton	1-1	1-1	0-0	0	0	0	1	3	0	1	0	0	4
01	Johnson, John	4-7	2-3	7-12	2	3	5	0	17	0	2	0	1	22
05	Jack, Donovon	2-6	0-0	2-2	2	2	4	3	6	2	0	1	1	17
13	Thorpe, Geno	2-6	0-0	0-0	0	3	3	2	4	2	1	0	0	17
44	Moore, Julian	1-1	0-0	0-0	0	2	2	2	2	0	0	0	0	5
_	Team				1	3	4				1			
	Totals	23-55	6-20	21-32	11	35	46	26	73	13	14	1	7	200
3FG FT	% 1st Half: 5-12 41.7% 2n	d half: 19	-8 12. -30 63.	% Gar	ne: ne: ne:	6-20 21-32	30 65	.8% .0% .6%						Deadball lebound 6
		Total	3-Ptr			ooun								
	Player	FG-FGA	FG-FGA	FT-FTA	Off	Def	Tot	PF	TP	A	то	Blk	Stl	Min
05	SANE, Cheikh f	0-3	0-1	1-3	1	2	3	2	1	0	1	0	0	19
25	TAYLOR, Ryan f	3-9	0-2	4-7	1	6	7	4	10	1	5	0	0	28
21	NIKOLIĆ, Aleksa g	4-11	1-4	1-2	0	3	3	4	10	2	2	0	0	29
23	EDMONDS, Justin g	1-4	1-3	3-5	1	1	2	5	6	1	1	0	0	15
35	LOOP, Austin g	2-5	1-4	0-0	0	1	1	4	5	1	0	1	0	23
03	JOHNSON, Jay	5-11	2-7	7-10	1	1	2	4	19	0	1	1	0	29
15	BOYKINS, Devince	0-1	0-1	2-4	2	0	2	1	2	1	0	0	2	13
31	KAMBOLA, JP	2-5	0-1	0-0	2	6	8	1	4	1	0	2	0	22
32	MANNING, Tamron	5-8	2-2	0-1	0	3	3	2	12	2	1	0	2	22
_	Team				1	3	4						_	
	Totals	22-57	7-25	18-32	9	26	35	27	69	9	11	4	4	200
3FG	% 1st Half: 4-15 26.7% 2n	d half: 15 d half: 3 d half: 13	-10 30.0	1% Gar	ne: ne: ne:	7-25	28	.6% .0% .3%						Deadbal lebound 5
Tech Atter MAR	ials: Paul Janssen, Bert Smith, S inical fouls: Penn State-Dickerson indance: 5158 : #23 Edmonds fouled out with 3 : #43 Travis fouled out with 17.7	n, Jordan. 18.4 secon	Marshall-	the 2nd.	Ryan.									
Sco	re by periods 1st	2nd T	otal					In	0		2nd		ist	
Peni	n State 31		73			Point	ts	Paint 28	T/		hanc		eak 6	Bench
Mar	shall 24	45 (59			MAR		28 24	1		12 5		б 4	32 37
Large	FG - PSU 2nd-00:49, MAR 2nd-00:0 ist lead - PSU by 13 2nd-17:17, MAP	by 6 1st-1	6:19.							led - nange		es. times		

HUNTINGTON, W. Va. (AP) - D.J. Newbill, John Johnson and Brandon Taylor each scored 17 points, leading Penn State to a 73-69 win over Marshall on Saturday night. Penn State (8-1) is off to its best start since going 9-1 in the 2000-01 season. Newbill added seven rebounds with four assists and Ross Travis grabbed nine boards.

The Nittany Lions opened the second half with a quick 6-0 run, pushing their lead to 13 after Newbill's three-point play and a split pair of free throws from Jordan Dickerson. Marshall stormed back to pull within one after Jay Johnson's free throws with 1:12 left. Donovan Jack followed with a putback and hit two free throws after Johnson's missed 3-pointer to withstand the rally.

Johnson led Marshall with 19 points. Tamron Manning scored 12 while Ryan Taylor and Aleksa Nikolic had 10 points apiece.

POSTGAME NOTES

- The Nittany Lions improved to 8-1 on the season with the win over Marshall, securing the program's best start since the 2000-01 Sweet 16 season.
- · Penn State has now won six-consecutive games, its longest streak since the 2007-08 campaign. The six-game streak is the longest active winning stretch among all 14 Big Ten teams.
- Penn State has won two true road games in 2014-15 and is 4-1 in games played away from the Bryce Jordan Center.
- The Lions have played in four games decided by five points or fewer so far this season, winning all of them.
- The Lions are 6-0 when leading at the half and with 5:00 remaining on the clock this season.
- D.J. Newbill, Brandon Taylor and John Johnson all tallied 17 points in the win. It is the fourth time this season three players have scored in double-figures.
- Payton Banks hit his first FG of his Penn State career, a 3-pointer at the 6:37 mark of the first half to give the Lions a 19-17 lead. The team would not trail again.
- Marshall's last lead of the game was at 7:52 of the first half (17-16).
- The Penn State bench produced a season-high 32 points, led by Johnson's 17. All 10 players to see action for PSU tallied at least one point.
- With 17 points, D.J. Newbill now has 1,318 career points at Penn State, taking over the point-scoring record for players to spend just three years in the Blue and White, as well as the No. 14 spot all-time from John Amaechi (1,310; 1993-95). Newbill needs 11 to move into 13th-place with Ed Fogell (1,329; 1986-90).
- · Newbill has led, or shared the team lead in points in all nine games this season.