



# **2012 PENN STATE MEN'S VOLLEYBALL**

Susan Bedsworth, Asst. Dir. of Athletic Communications • Work: 814-865-1757 • Cell: 814-308-2273 • Fax: 814-863-3165 27-Time EIVA Champions • 1994 & 2008 NCAA National Collegiate Champions

## No. 8 Penn State Nittany Lions



#### March 30

Penn State at Princeton 7 p.m. • Princeton, N.J. Dillon Gym

#### March 31

Penn State at George Mason 7 p.m. • Fairfax, Va. Recreation & Athletic Complex



#### **Nittany Lion Preview**

The Nittany Lions improved to 16-3 overall and remain undefeated in EIVA action at 9-0 after defeating NJIT and Rutgers-Newark on the road on March 23-24.

Redshirt senior Joe Sunder (Greensburg, Pa.) led Penn State with 4.29 kills per set, while junior Tom Comfort (Orchard Park, N.Y.) posted 3.67 kills per set. Redshirt senior Edgardo Goas (San Juan, Puerto Rico) dished out 10.43 assists per set, while junior Nick Turko (Lewisberry, Pa.) had a team-best 1.00 aces per set. Redshirt freshman Connor Curry (Newport Beach, Calif.) registered 2.57 digs per set and Sunder led the team in blocks with 0.71 blocks per set.

For the weekend Penn State hit .339 and averaged 13.00 kills per set, 12.00 assists per set, 1.57 aces per set, 9.00 digs per set and 2.36 blocks per set.

#### Penn State vs. Princeton

The Nittany Lions are 44-2 all-time against the Tigers dating back to 1977. The teams met previously this season in Rec Hall with Penn State earning a 3-0 (25-18, 25-15, 25-18) win. Of the EIVA opponents Penn State has played this season, Princeton recorded the highest hitting percentage of any other league team against the Nittany Lions at .234.

#### Last three meetings:

2/24/12, H	W, 25-18, 25-15, 25-18
3/25/11, A	W, 25-21, 25-16, 25-16
2/12/11 H	W 25-17 25-16 25-23

#### **Scouting the Tigers**

Princeton is currently sitting in fifth place in the EIVA with a 5-5 league record and April a 7-7 overall record. After a three-match winning streak from Feb. 25-March 2, the Tigers went on to lose their next three matches before rebounding with a 3-2 victory against Juniata on March 24.

#### Penn State vs. George Mason

The Nittany Lions own an 88-14 series record with the Patriots dating back to 1977. Penn State and George Mason met earlier this season on Feb. 25 where the Nittany Lions walked away with a 3-0 sweep at home in Rec Hall.

#### Last three meetings:

2/25/12, H	W, 25-13, 25-22, 25-20
4/12/11, H	W, 28-26, 26-20, 25-23
2/26/11. A	W. 25-19, 25-19, 25-20

#### **Scouting the Patriots**

George Mason is 7-13 overall and 3-4 in the EIVA and currently in sixth place. They have won two of their last five matches, sweeping Princeton and Sacred Heart on March 3 and March 10, respectively. Most recently the Patriots made a trip to California where they lost matches with USC and Pepperdine in three sets each. The Patriots will face Saint Francis on Friday, March 30 before taking on Penn State.

### 2012 Schedule

#### **January**

at No. 8 Ohio State	W, 3-0		
at No. 14 Loyola	W, 3-0		
at No. 9 Lewis	L, 3-1		
Ken and Dave Dunlap Invitational (at Ohio State)			
vs. No. 4 Stanford	W, 3-1		
vs. No. 12 Pacific	W, 3-1		
	at No. 8 Ohio State at No. 14 Loyola at No. 9 Lewis and Dave Dunlap Invitational (at 0 vs. No. 4 Stanford vs. No. 12 Pacific		

#### **February**

3	vs. Mount Olive	W, 3-0
4	vs. Cal-Baptist	W, 3-0
10	vs. Rutgers-Newark*	W, 3-0
11	vs. NJIT*	W, 3-0
17	at Harvard*	W, 3-0
18	at Sacred Heart*	W, 3-0
24	vs. Princeton*	W, 3-0
25	vs. George Mason*	W, 3-0

#### **March**

3	vs. No. 9 Ohio State	W, 3-2
8	at No. 10 Pepperdine	L, 3-2
9	at No. 4 USC	L, 3-0
17	at Saint Francis*	W, 3-0
23	at NJIT*	W, 3-1
24	at Rutgers-Newark*	W, 3-0
30	at Princeton*	7 p.m.
31	at George Mason*	7 p.m.

6	vs. Sacred Heart*	7 p.m.
7	vs. Harvard*	2 p.m.
13	at BYU	9 p.m.
14	at BYU	9 p.m.
21	vs. Saint Francis*	7 p.m.
26	EIVA Semifinals	TBA
28	EIVA Championship	TBA

#### May

3	NCAA Semifinals	Los Angeles, Calif.
5	NCAA Finals	Los Angeles, Calif.

Home matches played at Rec Hall in **bold** • All times ET and subject to change • \* Indicates EIVA match



### **Quick Facts**

The I	<u>Universit</u>	v
	<u> </u>	-

Location:Un	iversity Park, Pa. 16802
Founded:	1855
Enrollment:	44,112
Colors:	Blue & White
Nickname:	Nittany Lions
Conference:	Big Ten
President:	Dr. Rodney Erickson
Director of Athletics:	Tim Curley
Acting Director of Athletics:	Dr. Dave Joyner
Facility (capacity):	Rec Hall (5,812)

#### **Volleyball Staff**

Head Coach:Mark Pavlik (18th season)
Alma Mater:Penn State, 1982
Overall Record (Yrs/Pct):414/120 (.775)
School Record: same
Asst. Coaches:
Jay Hosack (3rd season)
Office Phone: (814) 863-7475 or (814) 863-7474
Office Fax:(814) 865-1746
Office Address:

#### Season in Review

2011 Record:	24-7
Home: 15-2	Away: 7-4
Neutral: 2-1	
Conference record (finish):.	10-0 (1st)
Home: 5-0	Away: 5-0
Final AVCA Ranking:	No. 9
Postseason Play:	NCAA National Semifinal
National Samifinal	.lost 3-1 to No. 3 Ohio State

#### **The History**

First Year of Volleyball:	77
All-Time Record (Years):	3-9
All-Time EIVA Record:	11
EIVA Win Pct.:	%)
EIVA/ECVL Championships	27
EIVA Championship Titles	23
NCAA Tournament Appearances	26
NCAA National Titles1994 & 20	08

### 2012 Penn State Roster

No.	<u>Name</u>	<u>Yr.</u>	Pos.	Ht.	Hometown/High School
1	Taylor Hammond	Fr.	S	6-4	Mission Viejo, Calif./Santa Margarita Catholic
2	Tor Covello	Sr.	S	6-4	Yardley, Pa./Pennsbury
3	Connor Curry	RS-Fr.	L	6-0	Newport Beach, Calif./Newport Harbor
4	Nick Goodell	RS-Fr.	ОН	6-4	Ambridge, Pa./Ambridge
5	Kyle Mars	Jr.	ОН	6-3	Rochester, N.Y./Gates-Chili
7	Edgardo Goas	Sr.	S	6-5	San Juan, Puerto Rico/Colegio Marista
8	Aaron Russell	Fr.	M	6-9	Ellicott City, Md./Centennial
9	Peter Russell	So.	ОН	6-5	Ellicott City, Md./Centennial
10	Nick Turko	Jr.	MH	6-5	Lewisberry, Pa./Red Land
11	Jace Olsen	So.	ОН	6-7	Manhattan Beach, Calif./Mira Costa
12	Ian Hendries	Jr.	MH	6-8	Cardiff, Calif./La Costa Canyon
13	Tom Comfort	Jr.	Opp.	6-6	Orchard Park, N.Y./Orchard Park
14	Ryan Wolf	Sr.	ОН	6-3	York, Pa./Central York
15	Scott Kegerreis	RS-So.	ОН	6-6	Honeybrook, Pa./Twin Valley
16	Kyle Gregan	Fr.	MH	6-8	Pittsburgh, Pa./North Allegheny
17	Joe Sunder	Sr.	ОН	6-7	Greensburg, Pa./Hempfield
18	Matt Seifert	Fr.	MH	6-9	Reading, Pa./Exeter Township Senior

Head Coach:Mark Pavlik (Penn State, 1982), 18th yearAssistant Coaches:Jay Hosack (UC Santa Cruz, 1997) 3rd yearColin McMillan (Ohio State, 2000), 4th yearTrainer:Kelly Saxton (East Carolina, 2006), 3rd year

#### **Weekly Recap**

The Nittany Lions are 16-3 overall and 9-0 in league play after defeating NJIT, 3-1, on March 23 and Rutgers-Newark, 3-0, on March 24.. Redshirt senior Joe Sunder had a team-best 30 kills, whil redshirt senior Edgardo Goas posted 73 assists. Junior Nick Turko had a team-leading six aces, while redshirt freshman Connor Curry was dependable on defense with 18 digs. Sunder had a team-high five blocks, while junior Tom Comfort, Turko and freshman Aaron Russell had four blocks apiece.

#### What's Next?

The Nittany Lions return home after a seven-match road trip on April 6-7 when they host EIVA foes Sacred Heart and Harvard. Penn State faces SHU on Friday, April 6 at 7 p.m. followed by Harvard on Saturday, April 7 at 2 p.m. Both matches are at Rec Hall.

#### **The Statistical Story**

Here are season numbers for Penn State and its weekend opponents.

	Penn State	Princeton	George Mason
Hitting %	.335	.268	.186
Kills per set	13.17	11.50	10.93
Assists per set	12.22	10.87	10.31
Aces per set	1.69	0.67	0.89
Digs per set	8.34	7.63	9.05
Blocks per set	2.14	2.33	2.74



# AVCA Div. I-II Men's Coaches Poll

March 26, 2012

20	1	2

Rank	School	Pts.	<u>LW</u>	Record
1	UC Irvine (16)	270	18-3	1
2	USC	246	16-4	2
3	UCLA	236	19-4	2
4	BYU	210	18-5	4
5	Stanford	203	14-5	5
6	Lewis	178	19-4	6
7	Pepperdine	159	12-10	7
8	Penn State	142	16-3	8
9	LBSU	134	11-12	9
10	Ohio State	89	14-8	10
11	Pacific	76	7-14	t-11
12	CS-Northridge	75	10-13	t-11
13	UC San Diego	46	6-16	13
14	Hawai'i	37	7-16	12
15	UCSB	20	5-15	14

Others Receiving Votes: Harvard 19; Loyola 15; Ball State 4

## Volleyball Magazine

March 27, 2012

Rank	<u>School</u>	Pts.	<u>LW</u>
1	UC Irvine (10)	100	1
2	USC	88	3
3	BYU	77	4
4	UCLA	75	2
5	Stanford	54	5
6	Penn State	45	6
7	Lewis	43	7
8	Pepperdine	36	8
9	Ohio state	18	9
10	LBSU	7	10

Others Receiving Votes: Hawaii, Pacific, Loyola, Harvard, Grand Canyon

#### **Curry Picks Up EIVA Defensive Player of the Week Honors**

Redshirt freshman Connor Curry was named the EIVA Defensive Player of the Week on March 26. It was the third honor of his career. Curry was the starting libero for the Nittany Lions against both NJIT and Rutgers-Newark on March 23-24. Curry led the team in digs with 18, averaging 2.57 digs per set. His effective passing aided Penn State to a .339 hitting percentage for the week. Against NJIT, Curry matched his personal best with 13 digs, and he had zero reception errors in 16 attempts. Against Rutgers-Newark, Curry was second on the team in digs with five and had only two reception errors in 10 attempts.

#### Sunder Garners EIVA Offensive Player of the Week Laurels

Redshirt senior Joe Sunder earned EIVA Offensive Player of the Week honors on March 19. Sunder helped Penn State remain undefeated in EIVA player with a 3-0 win at Saint Francis on March 17. He posted a team-best 13 kills on .500 hitting, while also tallying a squad-best five digs. He totaled 16 points for the match after also serving three aces. Sunder averaged 4.33 kills, 1.00 aces, 1.67 digs and 5.33 points per set.

#### **Curry Selected EIVA Defensive Player of the Week**

Redshirt freshman Connor Curry was named the EIVA Defensive Player of the Week on March 12. It was his second honor of the season. Curry aided the Nittany Lions in battles against two top 15 teams, including No. 10 Pepperdine on March 8 and No. 4 USC on March 9. Against the Waves, Curry was second on the team with seven digs and had zero reception errors in 35 attempts. Against the Trojans, Curry had a team-high 10 digs and just one error in 20 reception attempts. He averaged 2.12 digs per set in the two matches.

#### **Goas Named EIVA Offensive Player of the Week**

Redshirt senior Edgardo Goas was named the EIVA Offensive Player of the Week on Feb. 27. It was the first conference honor of the season for Goas.

Goas led the Nittany Lions to two wins against EIVA foes Princeton and George Mason. He averaged 11.17 assists per set and guided Penn State to a .389 hitting percentage for the weekend. In addition, three of his primary hitters had hitting percentages of .364 or higher.

#### **Goodell & Curry Nab EIVA Weekly Awards**

Redshirt freshmen Nick Goodell and Connor Curry were named the EIVA Offensive and Defensive Players of the Week, respectively, on Feb. 20. The pair guided Penn State to wins against Harvard and Sacred Heart. Goodell hit .750 against Harvard with 15 kills on 20 errorless swings before tallying eight kills on .429 hitting. Curry was the starting libero in both matches. He averaged 3.67 digs per set, posting nine digs vs. Harvard and a career-high 13 vs. SHU.

#### Mike Anderson Penn State Player of the Game

In honor of All-American MAtt Anderson's father Mike Anderson, who passed away unexpectedly in 2010, the Penn State volleyball family has chosen to honor one Nittany Lion at the conclusion of each match in honor of Mike.

2/3 - Peter Russell	2/24 - Edgardo Goas
2/4 - Nick Goodell	2/25 - Joe Sunder
2/10 - Aaron Russell	3/3 - Nick Goodell
2/11 - Peter Russell	

#### Russell Tabbed EIVA Offensive Player of the Week

Sophomore Peter Russell was named the EIVA Offensive Player of the Week on Feb. 6. Russell started both matches of the weekend at outside hitter. Against the Trojans, Russell posted a team-high nine kills on 14 errorless swings for a .643 hitting percentage. He also tallied an ace and two blocks. The following night against the Lancers, Russell tied for first on the team with eight kills with three digs and a block. For the weekend, Russell had a team-high 17 kills, averaging 2.83 kills per set on .474 hitting. He also contributed five digs and three blocks.



### By The Numbers...

by The Numbers	
Overall	
At home	
On the road	
On a neutral court	
Non-conference matches	
Against ranked D1 opponents	
Against unranked D1 opponents	
Against EIVA opponents	
Against MIVA opponents	3-1
Against MPSF opponents	
In front of a crowd of 2,000+	0-0
By Individual Set	
Three sets	
Four Sets	
Five Sets	
Sets over 25 points	
Fifth sets over 15 points	0-0
When	
Winning 1-0	
Winning 2-0	
Losing 1-0	
Losing 2-0	
On TV	
On Radio	7-0
By Kills	
Leading in kills	
Trailing in kills	
Tied in kills	0-0
By Digs	
Leading in digs	
Trailing in digs	
Tied in digs	1-0
By Hitting Percentage	
Leading/tied in hitting pct	
Trailing in hitting pct	
Hitting .400 or above	
Hitting .300399	
Hitting .200299	
Hitting .100199	
Hitting below .100	
Holding opponents below .200	
Holding opponents to .100 or below	3-0
By Blocks	
Leading in blocks	
Trailing in blocks	
Tied in blocks	1-0
By Day of the Week	
Tuesday/Wednesday/Thursday	
Friday	
Saturday/Sunday	9-1
By the Players	
Two or more players with double-digit kills	
Two or more players with double-digit dig	
The team has 10 or more blocks	3 (

## Goas Named Primetime Performer of the Week

Redshirt senior setter Edgardo Goas was named a Primetime Performer of the Week for men's volleyball. Goas was one of 16 honorees across 21 Division I sports. Goas guided the Nittany Lions to 3-1 victories against No.4 Stanford and No. 12 Pacific on the Ken and Dave Dunlap Invitational hosted by Ohio State on Feb. 27-28. As

EIVA		
School	Conference	<b>Overall</b>
Penn State	9-0	16-3
Harvard	6-2	14-3
NJIT	4-3	9-12
Saint Francis	5-4	10-12
Princeton	5-5	7-7
George Mason	3-4	7-13
Rutgers-Newark	1-7	8-10
Sacred Heart	1-9	4-17

the starting setter in both matches, Goas paced the Penn State offense to a .377 hitting percentage for the weekend and averaged 13.50 assists per set. His five primary hitters had .333 attack percentages or better. Goas also contributed defensively with 1.62 digs per set and 0.50 blocks per set.

#### **Goodell Earns EIVA Offensive Player of the Week Laurels**

Redshirt freshman Nick Goodell (Ambridge, Pa.) was named the EIVA Player of the Week on Jan. 30. This is the first honor of Goodell's career.

Goodell was integral to Penn State's wins against No.4 Stanford and No. 12 Pacific at the Ken and Dave Dunlap Invitational hosted by Ohio State on Jan. 27-28. Against the Cardinal, Goodell played three sets tallying 10 kills on .333 hitting and contributed two blocks. The following night against the Tigers, Goodell made his first start. Goodell led the team with 17 kills on .382 hitting. He also had a team-high three aces, as well as six digs and five blocks. For the weekend, Goodell was second on the team with 27 kills and had a .364 hitting percentage. He was also second on the squad with seven total blocks.

#### **Season Opening Record**

The Nittany Lions opened the 2012 season in Columbus, Ohio with a 3-0 sweep of the defending national champion Ohio State Buckeyes. Under head coach Mark Pavlik the Nittany Lions improved to 10-8 in season openers since 1995.

#### **Penn State Newcomers**

The Nittany Lions welcome the addition of four newcomers to this year's squad, including 6-4 setter Taylor Hammond, 6-9 middle hitter Aaron Russell, 6-8 middle hitter Kyle Gregan and 6-9 middle hitter Matt Seifert. In addition, redshirt freshmen Connor Curry (6-0, Libero) and Nick Goodell (6-4, Outside Hitter) will also have the opportunity to see time on the court this season.

#### **Season-Opening Change**

For the first time in five years, the Nittany Lion men's volleyball team will not open its season at the Hawaiian Outrigger Invitational in Honolulu, Hawaii. Penn State heads to Ohio State on Jan. 14 to take on the Buckeyes, who are 1-2 so far this season. The Nittany Lions last opened their season at Ohio State in both 2001 and 2002.

### Men's Volleyball Debuts at No. 7 in AVCA Div. I-II Preseason Coaches Poll

The Penn State men's volleyball team debuts in the 2012 AVCA Division I-II Preseason Coaches Poll at No. 7. The Nittany Lions face eight teams in 2012 that are ranked in this year's preseason poll, including No. 8 Ohio State, No. 10 Loyola, No. 13 Lewis, No. 4 Stanford, No. 15 Pacific, No. 9 Pepperdine, No. 5 USC and No. 1

#### Two Nittany Lions Named Off The Block Preseason All-Americans

Two members of the Penn State men's volleyball team were named to the Off the Block Preseason All-America Teams for Division I-II. Seniors Edgardo Goas and Joe Sunder were each selected. Penn State was one of five teams with multiple Preseason All-Americans selected. BYU, Stanford, UCLA and USC each had three players honored as First or Second Team honorees.



Nittany Lion Individual Season Bests							
<u>Player</u>	<b>Hitting Pct.</b>	<u>Assists</u>	<u>Kills</u>	<u>Aces</u>	<u>Digs</u>	<b>Blocks</b>	<u>Points</u>
Tor Covello	N/A	13 (NJIT)	1 (Mt. Olive)	1 (Mt. Olive)	2 (RN)	1 (Mt. Olive)	2.5 (Mt. Olive)
Connor Curry	N/A	4 (Pepperdine)	N/A	N/A	13 (2x)	N/A	N/A
Nick Goodell	.750 (Harvard)	1 (2x)	20 (OSU)	3 (4x)	7 (Cal-Baptist)	5 (Pacific)	22.5 (Pacific)
Kyle Mars	N/A	1 (Mt. Olive)	3 (2x)	N/A	N/A	2 (RN)	4.0 (RN)
Edgardo Goas	.857 (OSU)	59 (Pacific)	6 (OSU)	3 (Princeton)	9 (GMU)	4 (Loyola)	6.0 (OSU)
Aaron Russell	1.000 (SFU)	3 (NJIT)	10 (Loyola)	2 (3x)	5 (NJIT)	7 (Cal-Baptis	t) 13.0 (Mt. Olive)
Peter Russell	.643 (2x)	1 (Mt. Olive)	15 (Pacific)	1 (7x)	8 (OSU)	4 (OSU)	17.0 (Pacific)
Nick Turko	.750 (RN)	1 (2x)	10 (Pacific)	5 (OSU)	3 (3x)	5 (3x)	14.5 (Pepperdine)
Jace Olsen	.417 (Mt. Olive)	1 (4x)	11 (Loyola)	2 (Mt. Olive)	10 (OSU)	2 (OSU)	11.0 (2x)
Ian Hendries	N/A	2 (RN)	3 (RN)	N/A	1 (3x)	3 (RN)	4.5 (RN)
Tom Comfort	.600 (RN)	1 (4x)	12 (OSU)	2 (SHU)	4 (2x)	4 (RN)	13.5 (OSU)
Ryan Wolf	N/A	N/A	2 (NJIT)	N/A	3 (GMU)	N/A	2.0 (NJIT)
Scott Kegerreis	N/A	N/A	3 (NJIT)	N/A	N/A	1 (Mt. Olive)	3.0 (NJIT)
Kyle Gregan	N/A	N/A	1 (Mt. Olive)	N/A	N/A	1 (RN)	1.0 (Mt. Olive)
Joe Sunder	.667 (NJIT)	4 (OSU)	21 (Pepperdine)	3 (SFU)	13 (OSU)	3 (3x)	23.5 (Pepperdine)

Penn State in the Polls				
		AVCA	<b>VB Magazine</b>	
	Preseason	7	5	
	Jan. 9	7	5	
	Jan. 16/17	6	5	
	Jan. 23/24	8	7	
	Jan. 30/31	5	5	
	Feb. 6/7	5	5	
	Feb. 13/14	5	5	
	Feb. 20/21	5	5	
	Feb. 24/25	6	4	
	Mar. 5/6	6	3	
	Mar. 12/13	8	6	
	Mar. 19/20	8	6	
	Mar. 26/27	8	6	

#### **Record Watch!**

Two Nittany Lions are making their way up the Penn State Career Records charts. Redshirt seniors Joe Sunder and Edgardo Goas are working on etching their names in the record books as two of the top players in Nittany Lion history.

Rank	<u>Kills</u>	<u>Name</u>	Year
1	2,089	Ivan Contreras	1994-97
2	1,839	Carlos Guerra	2000-03
3	1,693	Ramon Hernandez	1991-94
4	1,457	Zeljko Koljesar	2000-03
5	1,362	Tony Mazzullo	1997-99
6	1,353	Joe Sunder	2009-present
7	1,336	Matt Proper	2003-06
Rank	A 000	Name	Voor
<u>nalik</u> 1	Aces		<u>Year</u>
	207	Max Holt	2006-09
2	130	Zeljko Koljesar	2000-03
3	126	Carlos Guerra	2000-03
4	108	Matt Proper	2003-06
5	100	Will Price	2008-10
		Joe Sunder	2009-present
7	99	Jose Quinones	1999-02
Rank	Assists	Name	Year
1	6,364	Jose Quinones	1999-02
2	4,993	Dan O'Dell	2003-06
3	<b>4,794</b>	Edgardo Goas	2009-present
4	4,760	Dan Pollock	1996-99
	,		
5	3,562	Jim Schall	1989-92



### **Career Milestones**

Several Nittany Lions are nearing career milestones in 2012:

#### **Edgardo Goas**

Has 4,794 assists. Needs six to reach 4,800.
Has 74 aces. Needs 26 to reach 100.

#### **Tom Comfort**

• Has 416 kills. Needs 84 to reach 500.

#### Ian Hendries

• Has 107 total blocks. Needs 93 to reach 200.

#### Joe Sunder

Has 1,353 kills. Needs 147 to reach 1,500.Has 100 aces. Needs 50 to reach 150.

#### **Nick Turko**

Has 175 total blocks. Needs 25 to reach 200.
Has 72 aces. Needs 28 to reach 100.

#### Jace Olsen

• Has 233 kills. Needs 67 to reach 300.

### **Career Leaders**

Below are the career leaders in each statistical category:

#### **Kills**

2,089 Ivan Contreras, 1994-97 1,839 Carlos Guerra, 2000-03

#### **Hitting Percentage**

.523 Keith Kowal, 2002-05 .501 Max Lipsitz, 2007-10

#### **Digs**

1,260 Dennis Del Valle, 2008-11 909 Ricky Mattei, 2001-04

#### **Total Blocks**

527 Keith Kowal, 2002-05 504 Max Lipsitz, 2007-10

#### **Assists**

6,364 Jose Quinones, 1999-02 4,993 Dan O'Dell, 2003-06

#### **Aces**

207 Max Holt, 2006-09 130 Zeljko Koljesar, 2000-03

#### Penn State in the top 10 EIVA Stats (as of March 26, 2012)

Category	All Matches	Rank (leader)
Hitting Pct	335	1st
Aaron Russell		
Joe Sunder	359	5th
Nick Goodell	338	7th
Opp. Hitting Pct	196	1st
Assists Per Set	12.22	1st
Edgardo Goas	11.29	1st
Kills Per Set	13.17	1st
Joe Sunder	3.59	4th
Nick Goodell	3.27	9th
Blocks Per Set	2.14	5th (SFU - 2.86)
Aaron Russell	1.02	6th
Service Aces Per S	et1.69	1st
Nick Turko	0.52	3rd
Joe Sunder	0.38	5th
Nick Goodell	0.31	8th
Digs Per Set	8.34	5th (NJIT - 9.34)
Connor Curry	2.08	5th
Joe Sunder	1.83	10th

### Penn State in the top 30 National Stats (as of March 26, 2012)

Category	All Match	<u>es</u> <u>Rank</u>	Leader	Stats
Hitting Pct	335	4th	UC Irvine	367
Joe Sunder	359	3rd		477
Nick Goodell	338	8th		
Peter Russell	290	23rd		
Assists Per Set	12.22	7th	UC Irvine	13.16
Edgardo Goas	11.29	4th	E. Barry, Stanford	12.00
Kills Per Set	13.17	5th	UC Irvine	13.92
Joe Sunder	3.59	15th	S. Sangrey, OSU	4.80
Blocks Per Set	2.14	23rd	BYU	3.31
Aaron Russell	1.02	26th	R. Feathers, USC	1.62
Service Aces Per	Set1.68	2nd	UC Irvine	1.82
Nick Turko	0.52	3rd		0.56
Joe Sunder	0.38	11th		
Nick Goodell	0.31	20th		
Digs Per Set	8.34	22nd	Grand Canyon	10.08
Connor Curry	2.08	20th	P. Jasaitis, Loyola-Chi	2.75



### 2012 Honors

#### **Edgardo Goas**

Off the Block Preseason All-America Primetime Performer of the Week (1/31) Mike Anderson Player of the Game (2/24) EIVA Offensive Player of the Week (2/27)

#### Joe Sunder

Off the Block Preseason All-America Mike Anderson Player of the Game (2/25) EIVA Offensive Player of the Week (3/19)

#### **Peter Russell**

EIVA Offensive Player of the Week (2/6) Mike Anderson Player of the Game (2/3, 2/11)

#### **Nick Goodell**

EIVA Offensive Player of the Week (1/30, 2/18) Mike Anderson Player of the Game (2/4, 3/3)

#### **Aaron Russell**

Mike Anderson Player of the Game (2/10)

#### **Connor Curry**

EIVA Defensive Player of the Week (2/20, 3/12, 3/26)

		Ma	tch-	-By-	Match	Start	ing Li	neu	os	
<u>Date</u>	Орр.	W/L	<u>Score</u>	Setter	Opp.	<u>OH</u>	<u> </u>	MB	MB	L
1/14	Ohio St.	W	3-0	Goas	Comfort	Olsen	Sunder	Turko	A. Russell	Curry
1/20	Loyola	W	3-0	Goas	Comfort	Olsen	Sunder	Turko	A. Russell	Curry
1/21	Lewis	L	3-1	Goas	Comfort	Olsen	Sunder	Turko	A. Russell	Curry
1/27	Stanford	W	3-1	Goas	Comfort	Olsen	Sunder	Turko	A. Russell	Curry
1/28	Pacific	W	3-1	Goas	Goodell	P. Russell	Sunder	Turko	A. Russell	Curry
2/3	Mt. Olive	W	3-0	Goas	Goodell	P. Russell,	Olsen	Turko	A. Russell	Curry
2/4	CBU	W	3-0	Goas	Goodell	P. Russell	Sunder	Turko	A. Russell	Curry
2/10	RNU	W	3-0	Goas	Goodell	P. Russell	Sunder	Turko	A. Russell	Curry
2/11	NJIT	W	3-0	Goas	Goodell	P. Russell	Sunder	Turko	A. Russell	Curry
2/17	Harvard	W	3-0	Goas	Goodell	P. Russell	Sunder	Turko	A. Russell	Curry
2/18	SHU	W	3-0	Goas	Goodell	P. Russell	Sunder	Turko	A. Russell	Curry
2/24	Princeto	nW	3-0	Goas	Goodell	P. Russell	Sunder	Turko	A. Russell	Curry
2/25	GMU	W	3-0	Goas	Goodell	P. Russell	Sunder	Turko	A. Russell	Curry
3/3	OSU	W	3-2	Goas	Goodell	P. Russell	Sunder	Turko	A. Russell	Curry
3/8	PU	L	3-2	Goas	Goodell	P. Russell	Sunder	Turko	A. Russell	Curry
3/9	USC	L	3-0	Goas	Comfort	P. Russell	Sunder	Turko	A. Russell	Curry
3/17	SFU	W	3-0	Goas	Goodell	Olsen	Sunder	Turko	A. Russell	Curry
3/23	NJIT	W	3-1	Goas	Goodell	P. Russell	Sunder	Turko	A. Russell	Curry
3/24	RNU	W	3-0	Goas	Goodell	P. Russell	Sunder	Turko	Hendries	Curry

## **Nittany Lion Team Highs**

#### **Hitting Pct.**

• .544 (44-7-68) vs. Mt. Olive (2/3)

#### <u>Kills</u>

• 67 vs. Ohio State (3/3)

#### **Assists**

• 62, 2x, last at Pepperdine (3/8)

#### Aces

• 9, 2x, last at Saint Francis (3/17)

#### <u>Digs</u>

• 44 vs. Ohio State (3/3)

#### **Solo Blocks**

• 4 vs. Cal-Baptist (2/4)

#### **Block Assists**

• 19 vs. Pacific (1/28)

#### **Total Blocks**

• 11.5 vs. Mt. Olive (2/3)

#### **Points**

• 81.5 vs. Ohio State (3/3)



## **2012 Schedule and Results**

Date	Opponent	W/L	Score	Set Scores	Site	Att.	Record	Time
1/14	at Ohio State	W	3-0	25-22, 25-23, 25-17	Columbus, Ohio	1,084	1-0	1:24
1/20	at Loyola	W	3-0	25-21, 25-21, 26-24	Chicago, III.	1,827	2-0	1:36
1/21	at Lewis	L	3-1	23-25, 25-22, 19-25, 20-25	Romeoville, III.	1,310	2-1	1:48
1/27	vs. Stanford	W	3-1	26-24, 16-25, 25-17, 25-17	Columbus, Ohio	-	3-1	1:33
1/28	vs. Pacific	W	3-1	23-25, 25-17, 25-23, 25-17	Columbus, Ohio	-	4-1	1:40
2/3	vs. Mt. Olive	W	3-0	25-20, 25-6, 25-12	University Park, Pa.	1,331	5-1	1:09
2/4	vs. Cal-Baptist	W	3-0	25-19, 25-11, 25-17	University Park, Pa.	1,402	6-1	1:11
2/10	vs. Rutgers-Newark	W	3-0	25-17, 25-14, 25-19	University Park, Pa.	852	7-1	1:05
2/11	vs. NJIT	W	3-0	25-15, 25-15, 25-23	University Park, Pa.	621	8-1	1:14
2/17	at Harvard	W	3-0	25-20, 25-13, 25-17	Cambridge, Mass.	323	9-1	0:57
2/18	at Sacred Heart	W	3-0	25-15, 25-20, 25-15	Fairfield, Conn.	1078	10-1	1:12
2/24	vs. Princeton	W	3-0	25-18, 25-15, 25-18	University Park, Pa.	365	11-1	1:16
2/25	vs. George Mason	W	3-0	25-13, 25-22, 25-20	University Park, Pa.	513	12-1	1:17
3/3	vs. Ohio State	W	3-2	25-17, 25-19, 27-29, 22-25, 15-13	University Park, Pa.	1,825	13-1	2:09
3/8	at Pepperdine	L	3-2	26-24, 20-25, 21-25, 25-20, 10-15	Malibu, Calif.	352	13-2	2:02
3/9	at USC	L	3-0	19-25, 15-25, 20-25	Los Angeles, Calif.	750	13-3	1:12
3/17	at Saint Francis	W	3-0	25-18, 25-21, 25-17	Loretto, Pa.	450	14-3	1:05
3/23	at NJIT	W	3-1	25-15, 25-21, 22-25, 25-20	Newark, N.J.	-	15-3	
3/24	at Rutgers-Newark	W	3-0	25-9, 25-20, 25-23	Newark, N.J.	118	16-3	1:06



## **Individual Player Match-By-Match Highs**

Date	Opponent	Kills	Attacks	Assists	Digs	Total Blocks
1/14	at Ohio State	Comfort - 12	Sunder - 24	Goas - 40	Olsen - 10	Turko - 5
1/20	at Loyola	Olsen - 11	Sunder - 21	Goas - 38	Curry - 7	Goas - 6
1/21	at Lewis	Sunder - 11 Sunder - 15	Sunder - 28	Goas - 40	Sunder - 7	A. Russell - 2
1/27	vs. Stanford	Sunder - 17	Sunder - 25	Goas - 49	Sunder - 7	A. Russell - 6
1/28	vs. Pacific	Goodell - 17	Goodell - 34	Goas - 59	Curry - 9	Turko - 5
1720	10.1 400			0000	ouny o	Goodell - 5
2/3	vs. Mt. Olive	P. Russell - 9	P. Russell - 14	Goas - 24	Curry - 7	A. Russell - 4
2/4	vs. Cal-Baptist	Goodell - 8	P. Russell - 17	Goas - 30	Goodell - 7	A. Russell - 5
	'	P. Russell - 8				
2/10	vs. Rutgers-Newarl	c Comfort - 7	Comfort - 10	Goas - 17	Curry - 8	A. Russell - 3
2/11	vs. NJIT	P. Russell - 9	Comfort - 15	Goas - 25	Curry - 5	Turko - 2
		Comfort - 9				Goas - 2
						Hendries - 2
2/17	at Harvard	Goodell - 15	Goodell - 20	Goas - 38	Curry - 9	Goas - 2
						A. Russell - 2
2/18	at Sacred Heart	Sunder - 9	Sunder - 21	Goas - 30	Curry - 13	A. Russell - 4
2/24	vs. Princeton	Goodell - 10	Goodell - 17	Goas - 37	Curry - 5	Goas, A. Russell - 1
		Sunder - 10			Goas - 5	P. Russell, Turko - 1
						Sunder, Hendries - 1
						Comfort - 1
2/25	vs. George Mason	Goodell - 13	Goodell - 26	Goas - 30	Goas - 9	A. Russell - 5
		Sunder - 13				
3/3	vs. Ohio State	Goodell - 20	Goodell - 42	Goas - 54	Sunder - 13	A. Russell - 5
3/8	at Pepperdine	Sunder - 21	Sunder - 32	Goas - 56	Sunder - 9	Turko - 5
3/9	at USC	Comfort - 9	Sunder - 29	Goas - 29	Curry - 10	Hendries - 2
3/17	at Saint Francis	Sunder - 13	Goodell - 21	Goas - 31	Sunder - 5	Turko - 4
3/23	at NJIT	Sunder - 19	Sunder - 34	Goas - 46	Curry - 13	A. Russell - 4
3/24	at Rutgers-Newark	Sunder - 11	Sunder - 19	Goas - 27	Goas - 8	Turko - 4
						Comfort - 4
Totals (	including ties)	Sunder - 10	Sunder - 9	Goas - 19	Curry - 10	A. Russell - 11
		Goodell - 6	Goodell - 6		Sunder - 4	Turko - 7
		Comfort - 4	Comfort - 2		Goas - 3	Goas - 4
		P. Russell - 3	P. Russell - 2		Goodell - 1	Hendries - 3
		Olsen - 1			Olsen - 1	Comfor - 1
						P. Russell - 1
						Goodell - 1
						Sunder - 1



## **Team Match-By-Match State Comparison**

<b>Date</b>	<b>Opponent</b>	<u>Sets</u>	<u>Kills</u>	Hitting %	<u>Aces</u>	<u>Digs</u>	Total Team Blocks	Total Points Scored*
1/14	at Ohio State	3	41/28	.236/.152	7/1	32/26	9.5/8.5	57.5/37.5
1/20	at Loyola	3	43/31	.346/.224	3/2	25/18	8.0/12.5	54.0/45.5
1/21	at Lewis	4	42/50	.213/.429	9/3	27/26	2.5/10,0	53.5/63.0
1/27	vs. Stanford	4	54/48	.361/.309	5/2	24/27	9.0/7.5	68.0/57.5
1/28	vs. Pacific	4	64/52	.391/.305	7/4	41/39	9.5/5.5	80.5/61.5
2/3	vs. Mt. Olive	3	41/20	.507/.016	7/0	21/12	11.5/3.0	59.5/23.0
2/4	vs. Cal-Baptist	3	38/18	.397/068	4/3	27/21	10.0/2.5	52.0/23.5
2/10	vs. Rutgers-Newark	< 3	35/29	.475/.127	5/3	20/17	7.5/2.0	47.5/34.0
2/11	vs. NJIT	3	42/27	.486/.182	6/2	21/15	4.0/1.0	52.0/30.0
2/17	at Harvard	3	44/26	.544/.227	6/2	26/13	3.0/0.0	53.0/28.0
2/18	at Sacred Heart	3	37/25	.289/.060	3/1	42/26	7.5/5.5	47.5/31.5
2/24	vs. Princeton	3	46/27	.462/.234	7/0	19/19	3.5/6.0	56.5/33.0
2/25	vs. George Mason	3	37/28	.316/.037	5/1	26/23	10.5/7.0	52.5/36.0
3/3	vs. Ohio State	5	67/53	.273/.262	6/3	44/47	8.5/13.0	81.5/69.0
3/8	at Pepperdine	5	65/46	.273/.367	7/4	26/28	6.0/18.5	78.0/68.5
3/9	at USC	3	40/32	.069/.295	4/2	38/37	14.0/5.0	39.0/58.0
3/17	at Saint Francis	3	37/27	.315/.152	9/1	20/15	7.0/7.0	53.0/35.0
3/23	at NJIT	4	53/39	.300/.132	4/2	37/29	7.0/9.5	64.0/50.5
3/24	at Rutgers-Newark	3	38/28	.397/.101	7/7	26/20	9.5/4.0	54.5/39.0

<sup>\*</sup> indicates total points scored by a team (kills, aces, blocks), not the cumulative total game scores, which also take into account opponent errors



	2012 Penn State Superlatives	<u>S</u>
Three sets	Individual	Team
Kills:	15 - Nick Goodell at Harvard (2/17)	46 - vs. Princeton (2/24)
Attacks:	29 - Joe Sunder at USC (3/9)	
Attack Percentage*:	750 (15-0-20) - Nick Goodell at Harvard (2/17)	
Assists:	41 - Èdgardo Goas at Loyola (1/20) 4 - 2x, last, N. Turko at Rutgers-Newark (3/24)	42 - vs. Princeton (2/24)
	13 - Connor Curry at Sacred Heart (2/18)	
Solo Blocks	2 - 2x, last, P. Russell at Rutgers-Newark (3/24)	3 - 2y last at Rutgers-Newark (3/24)
	5 - 2x, last, A. Russell vs. Cal-Baptist (2/4)	
Total Blocks:	5 - 2x, last, A. Russell vs. George Mason (2/25)	
Four sets	Individual	Team
	19 - Joe Sunder at NJIT (3/23)	
Attacks:	34 - 2x, last, J. Sunder at NJIT (3/23)	
Attack Percentage*:	640 (17-1-25) - Joe Sunder vs. Stanford (1/27)	391 (64-14-128) - vs. Pacific (1/28)
Assists:	59 - Edgardo Goas vs. Pacific (1/28)	
Aces:	3 - Nick Goodell 2x, last vs. Pacific (1/28)	9 - at Lewis (1/21)
Solo Blocks	1 - 4x, last, N. Goodell, E. Goas, A. Russell at NJIT (3/23)	3 - at N.IIT (3/23)
Block Assists:	6 - Aaron Russell vs. Stanford (1/27)	19 - vs. Pacific (1/28)
Total Blocks:	6 - Aaron Russell vs. Stanford (1/27)	9.5- vs. Pacific (1/28)
Five sets	Individual	Team
	21 - Joe Sunder at Pepperdine (3/8)	
Attacks:	42 - Nick Goodell vs. Ohio State (3/3)	
	469 (21-6-32) - Joe Sunder at Pepperdine (3/8)	
Assists:	56 - Edgardo Goas at Pepperdine (3/8)	62 - at Pepperdine (3/8)
	5 - Nick Turko vs. Ohio State (3/3)	
Solo Blocks	1 - Aaron Russell vs. Ohio State (3/3)	1 - vs. Ohio State (3/3)
	5 - Nick Turko at Pepperdine (3/8)	
Total Blocks:	5 - 2x, last, N. Turko at Pepperdine (#/8)	8.5 - vs. Ohio State (3/3)
	2012 Opponent Superlatives	
Three cots		
	<u>Individual</u>	<u>Team</u>
Kills:	<u>Individual</u>	<u>Team</u> 32 - USC (3/9)
Kills: Attacks: Attack Percentage*:	Individual	
Kills: Attacks: Attack Percentage*: Assists:	Individual	
Kills:	Individual	Team  32 - USC (3/9)
Kills:	Individual  14 - Tony Ciarelli, USC (3/9)  35 - Nick Hunt, Sacred Heart (2/18)  583 - Nick Madden, Harvard (2/17)  31 - Micah Christenson, USC (3/9)  3 - 2x, last, A. Pappas, Rutgers-Newark (3/24)  9 - Micah Christenson, USC (3/9)  2 - 2x, last, E. Daliege, Loyola (1/20)  6 - Micah Christenson, USC (3/9)  6 - 2x, last, M. Christenson, USC (3/9)	Team  32 - USC (3/9)  .100 - Sacred Heart (2/18) .295 (40-12-95) - USC (3/9) .38 - USC (3/9) .7 - Rutgers-Newark (3/24) .37 - USC (3/9) .4 - Ohio State (1/14) .22 - USC (3/9) .14.0 - USC (3/9)
Kills:	Individual	Team
Kills:	Individual	
Kills:	Individual  14 - Tony Ciarelli, USC (3/9)  35 - Nick Hunt, Sacred Heart (2/18)  583 - Nick Madden, Harvard (2/17)  31 - Micah Christenson, USC (3/9)  3 - 2x, last, A. Pappas, Rutgers-Newark (3/24)  9 - Micah Christenson, USC (3/9)  2 - 2x, last, E. Daliege, Loyola (1/20)  6 - Micah Christenson, USC (3/9)  6 - 2x, last, M. Christenson, USC (3/9)  Individual  14 - Greg Petty, Lewis (1/21)  34 - Taylor Hughes, Pacific (1/28)	Team  32 - USC (3/9)  100 - Sacred Heart (2/18)  295 (40-12-95) - USC (3/9)  38 - USC (3/9)  7 - Rutgers-Newark (3/24)  37 - USC (3/9)  4 - Ohio State (1/14)  22 - USC (3/9)  14.0 - USC (3/9)  Team  52 - Pacific (1/28)  118 - Pacific (1/28)
Kills:	Individual  14 - Tony Ciarelli, USC (3/9)  35 - Nick Hunt, Sacred Heart (2/18)  583 - Nick Madden, Harvard (2/17)  31 - Micah Christenson, USC (3/9)  9 - Micah Christenson, USC (3/9)  9 - Micah Christenson, USC (3/9)  6 - 2x, last, M. Christenson, USC (3/9)  Individual  14 - Greg Petty, Lewis (1/21)  34 - Taylor Hughes, Pacific (1/28)  667 (9-1-12) - Christian Ahlin, Pacific (1/28)	Team  32 - USC (3/9)  100 - Sacred Heart (2/18)  295 (40-12-95) - USC (3/9)  38 - USC (3/9)  7 - Rutgers-Newark (3/24)  37 - USC (3/9)  4 - Ohio State (1/14)  22 - USC (3/9)  14.0 - USC (3/9)  Team  52 - Pacific (1/28)  118 - Pacific (1/28)  .429 (50-11-91) - at Lewis (1/21)
Kills:	Individual  14 - Tony Ciarelli, USC (3/9)  35 - Nick Hunt, Sacred Heart (2/18)  583 - Nick Madden, Harvard (2/17)  31 - Micah Christenson, USC (3/9)  9 - Micah Christenson, USC (3/9)  2 - 2x, last, E. Daliege, Loyola (1/20)  6 - Micah Christenson, USC (3/9)  6 - 2x, last, M. Christenson, USC (3/9)  Individual  14 - Greg Petty, Lewis (1/21)  34 - Taylor Hughes, Pacific (1/28)  667 (9-1-12) - Christian Ahlin, Pacific (1/28)  48 - Patrick Tunnell, Pacific (1/28)	Team  32 - USC (3/9)  100 - Sacred Heart (2/18)  295 (40-12-95) - USC (3/9)  38 - USC (3/9)  7 - Rutgers-Newark (3/24)  37 - USC (3/9)  4 - Ohio State (1/14)  22 - USC (3/9)  14.0 - USC (3/9)  Team  52 - Pacific (1/28)  118 - Pacific (1/28)  429 (50-11-91) - at Lewis (1/21)  50 - Pacific (1/28)
Kills:	Individual  14 - Tony Ciarelli, USC (3/9)  35 - Nick Hunt, Sacred Heart (2/18)  583 - Nick Madden, Harvard (2/17)  31 - Micah Christenson, USC (3/9)  3 - 2x, last, A. Pappas, Rutgers-Newark (3/24)  9 - Micah Christenson, USC (3/9)  2 - 2x, last, E. Daliege, Loyola (1/20)  6 - Micah Christenson, USC (3/9)  6 - 2x, last, M. Christenson, USC (3/9)  Individual  14 - Greg Petty, Lewis (1/21)  34 - Taylor Hughes, Pacific (1/28)  667 (9-1-12) - Christian Ahlin, Pacific (1/28)  48 - Patrick Tunnell, Pacific (1/28)  3 - Jay Petty, Lewis (1/21)  16 - Javier Caceres, Pacific (1/28)	Team  32 - USC (3/9)  100 - Sacred Heart (2/18)  295 (40-12-95) - USC (3/9)  38 - USC (3/9)  7 - Rutgers-Newark (3/24)  37 - USC (3/9)  4 - Ohio State (1/14)  22 - USC (3/9)  14.0 - USC (3/9)  Team  52 - Pacific (1/28)  118 - Pacific (1/28)  429 (50-11-91) - at Lewis (1/21)  50 - Pacific (1/28)  4 - Pacific (1/28)  4 - Pacific (1/28)  39 - Pacific (1/28)
Kills:	Individual	Team  32 - USC (3/9)  100 - Sacred Heart (2/18)  295 (40-12-95) - USC (3/9)  38 - USC (3/9)  7 - Rutgers-Newark (3/24)  37 - USC (3/9)  4 - Ohio State (1/14)  22 - USC (3/9)  14.0 - USC (3/9)  Team  52 - Pacific (1/28)  118 - Pacific (1/28)  4- Pacific (1/28)  4 - Pacific (1/28)  39 - Pacific (1/28)  39 - Pacific (1/28)  4 - NJIT (3/23)
Kills: Attacks: Attack Percentage*: Assists: Aces: Digs: Solo Blocks: Block Assists: Total Blocks:  Four sets Kills: Attack: Attack Percentage*: Assists: Aces: Digs: Solo Blocks: Block Assists:	Individual	Team  32 - USC (3/9)  100 - Sacred Heart (2/18)  295 (40-12-95) - USC (3/9)  38 - USC (3/9)  7 - Rutgers-Newark (3/24)  37 - USC (3/9)  4 - Ohio State (1/14)  22 - USC (3/9)  14.0 - USC (3/9)  Team  52 - Pacific (1/28)  118 - Pacific (1/28)  429 (50-11-91) - at Lewis (1/21)  50 - Pacific (1/28)  4 - Pacific (1/28)  4 - Pacific (1/28)  39 - Pacific (1/28)  4 - NJIT (3/23)  14 - at Lewis (1/21)
Kills: Attacks: Attack Percentage*: Assists: Aces: Digs: Solo Blocks: Block Assists: Total Blocks:  Four sets Kills: Attacks: Attack Percentage*: Assists: Aces: Digs: Solo Blocks: Block Assists: Total Blocks:	Individual	Team  32 - USC (3/9)  100 - Sacred Heart (2/18)  295 (40-12-95) - USC (3/9)  38 - USC (3/9)  7 - Rutgers-Newark (3/24)  37 - USC (3/9)  4 - Ohio State (1/14)  22 - USC (3/9)  14.0 - USC (3/9)  14.0 - USC (3/9)  14.0 - USC (3/9)  25 - Pacific (1/28)  118 - Pacific (1/28)  118 - Pacific (1/28)  4- Pacific (1/28)  39 - Pacific (1/28)  39 - Pacific (1/28)  4 - NJIT (3/23)  14 - at Lewis (1/21)  10.0 - at Lewis (1/21)
Kills: Attacks: Attack Percentage*: Assists: Aces: Digs: Solo Blocks: Block Assists: Total Blocks:  Four sets Kills: Attacks: Attack Percentage*: Assists: Aces: Digs: Solo Blocks: Block Assists: Total Blocks: Attack Percentage*: Assists: Aces: Digs: Solo Blocks: Block Assists: Total Blocks:	Individual  14 - Tony Ciarelli, USC (3/9)  35 - Nick Hunt, Sacred Heart (2/18)  583 - Nick Madden, Harvard (2/17)  31 - Micah Christenson, USC (3/9)  3 - 2x, last, A. Pappas, Rutgers-Newark (3/24)  9 - Micah Christenson, USC (3/9)  2 - 2x, last, E. Daliege, Loyola (1/20)  6 - Micah Christenson, USC (3/9)  6 - Micah Christenson, USC (3/9)  6 - 2x, last, M. Christenson, USC (3/9)  Individual  14 - Greg Petty, Lewis (1/21)  34 - Taylor Hughes, Pacific (1/28)	Team  32 - USC (3/9)  100 - Sacred Heart (2/18)  295 (40-12-95) - USC (3/9)  38 - USC (3/9)  7 - Rutgers-Newark (3/24)  37 - USC (3/9)  4 - Ohio State (1/14)  22 - USC (3/9)  14.0 - USC (3/9)  14.0 - USC (3/9)  Team  52 - Pacific (1/28)  118 - Pacific (1/28)  429 (50-11-91) - at Lewis (1/21)  50 - Pacific (1/28)  4 - Pacific (1/28)  39 - Pacific (1/28)  4 - NJIT (3/23)  14 - at Lewis (1/21)  10.0 - at Lewis (1/21)
Kills: Attacks: Attack Percentage*: Assists: Aces: Digs: Solo Blocks: Block Assists: Total Blocks:  Four sets Kills: Attacks: Attack Percentage*: Assists: Aces: Digs: Solo Blocks: Block Assists: Total Blocks:	Individual  14 - Tony Ciarelli, USC (3/9)  35 - Nick Hunt, Sacred Heart (2/18)  583 - Nick Madden, Harvard (2/17)  31 - Micah Christenson, USC (3/9)  3 - 2x, last, A. Pappas, Rutgers-Newark (3/24)  9 - Micah Christenson, USC (3/9)  2 - 2x, last, E. Daliege, Loyola (1/20)  6 - Micah Christenson, USC (3/9)  6 - 2x, last, M. Christenson, USC (3/9)  Individual  14 - Greg Petty, Lewis (1/21)  34 - Taylor Hughes, Pacific (1/28)  667 (9-1-12) - Christian Ahlin, Pacific (1/28)  48 - Patrick Tunnell, Pacific (1/28)  3 - Jay Petty, Lewis (1/21)  16 - Javier Caceres, Pacific (1/28)  2 - 2x, last, K. Van Oss, NJIT (3/23)  5 - 3x, last Evan Barry, Stanford (1/27)  7.5 - Matt Gallik, Lewis (1/21)  Individual  24 - Shawn Sangrey, Ohio State (3/3)	Team  32 - USC (3/9)  100 - Sacred Heart (2/18)  295 (40-12-95) - USC (3/9)  38 - USC (3/9)  7 - Rutgers-Newark (3/24)  37 - USC (3/9)  4 - Ohio State (1/14)  22 - USC (3/9)  14.0 - USC (3/9)  Team  52 - Pacific (1/28)  118 - Pacific (1/28)  118 - Pacific (1/28)  4- Pacific (1/28)  4 - Pacific (1/28)  4 - NJIT (3/23)  14 - at Lewis (1/21)  10.0 - at Lewis (1/21)  Team  53 - Ohio State (3/3)
Kills: Attacks: Attack Percentage*: Assists: Aces: Digs: Solo Blocks: Block Assists: Total Blocks:  Four sets Kills: Attacks: Attack Percentage*: Assists: Aces: Digs: Solo Blocks: Block Assists: Total Blocks: Attack Percentage*: Assists: Aces: Digs: Solo Blocks: Block Assists: Total Blocks: Block Assists: Total Blocks: Kills: Attacks:	Individual  14 - Tony Ciarelli, USC (3/9)  35 - Nick Hunt, Sacred Heart (2/18)  583 - Nick Madden, Harvard (2/17)  31 - Micah Christenson, USC (3/9)  3 - 2x, last, A. Pappas, Rutgers-Newark (3/24)  9 - Micah Christenson, USC (3/9)  2 - 2x, last, E. Daliege, Loyola (1/20)  6 - Micah Christenson, USC (3/9)  6 - 2x, last, M. Christenson, USC (3/9)  Individual  14 - Greg Petty, Lewis (1/21)  34 - Taylor Hughes, Pacific (1/28)  667 (9-1-12) - Christian Ahlin, Pacific (1/28)  48 - Patrick Tunnell, Pacific (1/28)  3 - Jay Petty, Lewis (1/21)  16 - Javier Caceres, Pacific (1/28)  2 - 2x, last, K. Van Oss, NJIT (3/23)  5 - 3x, last Evan Barry, Stanford (1/27)  7.5 - Matt Gallik, Lewis (1/21)  Individual  24 - Shawn Sangrey, Ohio State (3/3)  48 - Shawn Sangrey, Ohio State (3/3)	Team  32 - USC (3/9)  100 - Sacred Heart (2/18)  295 (40-12-95) - USC (3/9)  38 - USC (3/9)  7 - Rutgers-Newark (3/24)  37 - USC (3/9)  4 - Ohio State (1/14)  22 - USC (3/9)  14.0 - USC (3/9)  Team  52 - Pacific (1/28)  118 - Pacific (1/28)  118 - Pacific (1/28)  4 - Pacific (1/28)  4 - Pacific (1/28)  39 - Pacific (1/28)  4 - NJIT (3/23)  14 - at Lewis (1/21)  10.0 - at Lewis (1/21)  Team  53 - Ohio State (3/3)  122 - Ohio State (3/3)
Kills: Attacks: Attack Percentage*: Assists: Aces: Digs: Solo Blocks: Block Assists: Total Blocks:  Four sets Kills: Attacks: Attack Percentage*: Assists: Aces: Digs: Solo Blocks: Block Assists: Total Blocks: Attack Percentage*: Assists: Aces: Digs: Solo Blocks: Block Assists: Total Blocks: Block Assists: Total Blocks: Attack Percentage*: Kills: Attacks: Attack	Individual	Team  32 - USC (3/9)  100 - Sacred Heart (2/18)  295 (40-12-95) - USC (3/9)  38 - USC (3/9)  7 - Rutgers-Newark (3/24)  37 - USC (3/9)  4 - Ohio State (1/14)  22 - USC (3/9)  14.0 - USC (3/9)  Team  52 - Pacific (1/28)  118 - Pacific (1/28)  118 - Pacific (1/28)  4 - Pacific (1/28)  4 - Pacific (1/28)  4 - Pacific (1/28)  39 - Pacific (1/28)  4 - NJIT (3/23)  14 - at Lewis (1/21)  10.0 - at Lewis (1/21)  Team  53 - Ohio State (3/3)  122 - Ohio State (3/3)
Kills: Attacks: Attack Percentage*: Assists: Aces: Digs: Solo Blocks: Block Assists: Total Blocks:  Four sets Kills: Attacks: Attack Percentage*: Assists: Aces: Digs: Solo Blocks: Block Assists: Total Blocks: Attack Percentage*: Assists: Aces: Digs: Solo Blocks: Block Assists: Total Blocks: Block Assists: Total Blocks: Attack Percentage*: Kills: Attacks: Attacks: Attacks: Attacks: Attacks: Attacks: Attacks: Attack Percentage*: Assists:	Individual  14 - Tony Ciarelli, USC (3/9)  35 - Nick Hunt, Sacred Heart (2/18)  583 - Nick Madden, Harvard (2/17)  31 - Micah Christenson, USC (3/9)  3 - 2x, last, A. Pappas, Rutgers-Newark (3/24)  9 - Micah Christenson, USC (3/9)  2 - 2x, last, E. Daliege, Loyola (1/20)  6 - Micah Christenson, USC (3/9)  6 - 2x, last, M. Christenson, USC (3/9)  Individual  14 - Greg Petty, Lewis (1/21)  34 - Taylor Hughes, Pacific (1/28)  .667 (9-1-12) - Christian Ahlin, Pacific (1/28)  48 - Patrick Tunnell, Pacific (1/28)  3 - Jay Petty, Lewis (1/21)  16 - Javier Caceres, Pacific (1/28)  2 - 2x, last, K. Van Oss, NJIT (3/23)  5 - 3x, last Evan Barry, Stanford (1/27)  7.5 - Matt Gallik, Lewis (1/21)  Individual  24 - Shawn Sangrey, Ohio State (3/3)  48 - Shawn Sangrey, Ohio State (3/3)  .667 (8-0-12) - Matt Pollock, Pepperdine (3/8)  46 - Peter Heinen, Ohio State (3/3)	Team  32 - USC (3/9)  100 - Sacred Heart (2/18)  295 (40-12-95) - USC (3/9)  38 - USC (3/9)  7 - Rutgers-Newark (3/24)  37 - USC (3/9)  4 - Ohio State (1/14)  22 - USC (3/9)  14.0 - USC (3/9)  14.0 - USC (3/9)  Team  52 - Pacific (1/28)  118 - Pacific (1/28)  118 - Pacific (1/28)  4- Pacific (1/28)  4 - Pacific (1/28)  39 - Pacific (1/28)  4 - NJIT (3/23)  14 - at Lewis (1/21)  10.0 - at Lewis (1/21)  Team  53 - Ohio State (3/3)  122 - Ohio State (3/3)  367 (46-13-90) - Pepperdine (3/8)  51 - Ohio State (3/3)
Kills: Attacks: Attack Percentage*: Assists: Aces: Digs: Solo Blocks: Block Assists: Total Blocks:  Four sets Kills: Attacks: Attack Percentage*: Assists: Aces: Digs: Solo Blocks: Block Assists: Total Blocks:  Five sets Kills: Attacks: Aces: Digs: Solo Blocks: Block Assists: Total Blocks:  Five sets Kills: Attacks: Attack Percentage*: Assists: Attacks: Attacks: Attacks: Attack Percentage*: Assists: Aces: Digs: Digs: Attack Percentage*: Assists: Aces: Digs:	Individual	Team  32 - USC (3/9)  100 - Sacred Heart (2/18)  295 (40-12-95) - USC (3/9)  38 - USC (3/9)  7 - Rutgers-Newark (3/24)  37 - USC (3/9)  4 - Ohio State (1/14)  22 - USC (3/9)  14.0 - USC (3/9)  14.0 - USC (3/9)  Team  52 - Pacific (1/28)  118 - Pacific (1/28)  429 (50-11-91) - at Lewis (1/21)  50 - Pacific (1/28)  4 - Pacific (1/28)  4 - NJIT (3/23)  14 - at Lewis (1/21)  10.0 - at Lewis (1/21)  Team  53 - Ohio State (3/3)  367 (46-13-90) - Pepperdine (3/8)  51 - Ohio State (3/3)  4 - Pepperdine (3/8)  4 - Pepperdine (3/8)  4 - Pepperdine (3/8)  4 - Pepperdine (3/8)
Kills: Attacks: Attack Percentage*: Assists: Aces: Digs: Solo Blocks: Block Assists: Total Blocks:  Four sets Kills: Attacks: Attack Percentage*: Assists: Aces: Digs: Solo Blocks: Block Assists: Total Blocks:  Five sets Kills: Attack Percentage*: Assists: Aces: Digs: Solo Blocks: Block Assists: Total Blocks:  Five sets Kills: Attack Percentage*: Assists: Attack Percentage*: Assists: Attack Percentage*: Assists: Aces: Digs: Solo Blocks:	Individual  14 - Tony Ciarelli, USC (3/9)  35 - Nick Hunt, Sacred Heart (2/18)	Team  32 - USC (3/9)  100 - Sacred Heart (2/18)  295 (40-12-95) - USC (3/9)  38 - USC (3/9)  7 - Rutgers-Newark (3/24)  37 - USC (3/9)  4 - Ohio State (1/14)  22 - USC (3/9)  14.0 - USC (3/9)  14.0 - USC (3/9)  Team  52 - Pacific (1/28)  118 - Pacific (1/28)  429 (50-11-91) - at Lewis (1/21)  50 - Pacific (1/28)  4 - Pacific (1/28)  39 - Pacific (1/28)  4 - NJIT (3/23)  14 - at Lewis (1/21)  10.0 - at Lewis (1/21)  Team  53 - Ohio State (3/3)  122 - Ohio State (3/3)  367 (46-13-90) - Pepperdine (3/8)  51 - Ohio State (3/3)  4 - Pepperdine (3/8)  47 - Ohio State (3/3)  47 - Ohio State (3/3)  6 - Ohio State (3/3)
Kills:	Individual	Team  32 - USC (3/9)  100 - Sacred Heart (2/18)  295 (40-12-95) - USC (3/9)  38 - USC (3/9)  7 - Rutgers-Newark (3/24)  37 - USC (3/9)  4 - Ohio State (1/14)  22 - USC (3/9)  14.0 - USC (3/9)  14.0 - USC (3/9)  18 - Pacific (1/28)  118 - Pacific (1/28)  429 (50-11-91) - at Lewis (1/21)  50 - Pacific (1/28)  4 - Pacific (1/28)  4 - NJIT (3/23)  14 - at Lewis (1/21)  10.0 - at Lewis (1/21)  Team  53 - Ohio State (3/3)  122 - Ohio State (3/3)  367 (46-13-90) - Pepperdine (3/8)  4 - Pepperdine (3/8)  47 - Ohio State (3/3)  4 - Pepperdine (3/8)  47 - Ohio State (3/3)  6 - Ohio State (3/3)







Posted eight assists, one ace and a block against Mount Olive (2/3) ... registered 10 assists and two digs vs. Rutgers-Newark (2/10) ... had 13 assists vs. NJIT (2/11).


0010 CEACON LUCUC	
2012 SEASON HIGHS	
Kills:	N/A
Attacks:	N/A
Hitting Percentage:	
Assists:	
Aces:	
Digs:	
Blocks:	
CAREER HIGHS	
Kills:	N/A
Attacks:	
Hitting Percentage:	
Assists:	N/A
Aces:	N/A
Digs:	
Blocks:	

2012 SEASON HIGHS	
Kills:	1 vs. Mt. Olive (2/3)
Attacks:	1 vs. Mt. Olive (2/3)
Hitting Percentage:	N/A
	13 vs. NJIT (2/11)
	1 vs. Mt. Olive (2.3)
Digs:	2 vs. Rutgers-Newark (2/10)
Blocks:	1 vs. Mt. Olive (2/3)
CAREER HIGHS	
Kills:	
	N/A
Assists:	
Aces:	
	4 at Saint Francis (3/19/10)
Blocks:	2, 3x, last at Saint Francis (3/19/10)





EIVA Defensive Player of the Week (2/20, 3/12, 3/26) ... made collegiate debut at Ohio State (1/14) and posted seven digs ... tallied seven digs at Loyola (1/20) ... recorded nine digs vs. Pacific (1/28) ... had seven digs vs. Mount Olive (2/3) ... registered a team-best eight digs vs. Rutgers-Newark (2/10) ... led the team with nine digs vs. Harvard (2/17) ... had a match-high 13 digs at Sacred Heart (2/18) ... had a team-high five digs vs. Princeton (2/24) ... second on the team with 10 digs vs. Ohio State (3/3) ... had 10 digs at USC (3/9) ... tied his personal best with 13 digs at NJIT (3/23).



EIVA Offensive Player of the Week (1/30, 2/20) ... Mike Anderson Player of the Game (2/4, 3/3) ... made collegiate debut at Loyola (1/20) ... registered 10 kills at Lewis (1/21) ... had 10 kills vs. Stanford (1/27) ... put down 17 kills on .382 hitting with five blocks vs. Pacific (1/28) ... had five kills on nine errorless swings and a team-high three aces vs. Rutgers-Newark (2/10) ... had 15 kills on 20 errorless swings for a .750 hitting percentage vs. Harvard (2/17) ... led the team with 10 kills against Princeton (2/24) ... had a team-high 13 kills and three aces against George Mason (2/25) ... led the team with 20 kills vs. Ohio State (3/3) ... had 11 kills at NJIT (3/23).

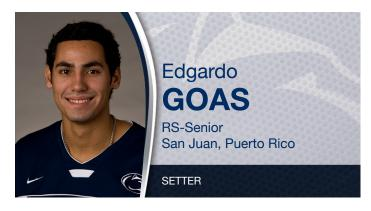
N/A
N/A
N/A
4 at Pepperdine (3/8)
N/Á
13, 2x, last at NJIT (3/23)
N/Á
N/A
N/A
N/A
4 at Pepperdine (3/8//12)
N/A
13, 2x, last at NJIT (3/2312)
N/A

2012 SEASON HIGHS	
Kills:	
Attacks:	42 vs. Ohio State (3/3)
Hitting Percentage:	
Assists:	1, 2x, last vs. George Mason(2/25)
	3, 4x, last vs. George Mason (2/25)
	7 vs. Cal-Baptist (2/4)
	5 vs. Pacific (1/28)
	,
CAREER HIGHS	
Kills:	20 vs. Ohio State (3/3/12)
Attacks:	42 vs. Ohio State (3/3/12)
Hitting Percentage:	750 (15-0-20) at Harvard (2/17/12)
	1, 2x, last vs. George Mason (2/25/12)
	3, 4x, last vs. George Mason (2/25/12)
	7 vs. Cal-Baptist (2/4/12)
Disakar	





Had a kill and a block vs. Mount Olive (2/3)  $\dots$  posted three kills and two blocks vs. Rutgers-Newark (2/10)  $\dots$  had three kills vs. NJIT (2/11).



EIVA Offensive Player of the Week (2/27) ... Primetime Performer of the Week (1/31) ... Off the Block Preseason All-American ... Mike Anderson Player of the Game (2/24) ... had 38 assists and four blocks while leading Penn State to a .346 hitting percentage at Loyola (1/20) ... had 49 assists as Penn State hit .361 vs. Stanford (1/27) ... had two kills, 59 assists and paced Penn State to .391 hitting vs. Pacific (1/28) ... tallied 24 assists while guiding Penn State to a .507 hitting percentage vs. Mount Olive (2/3) ... recorded 30 assists as Penn State hit .397 vs. Cal-Baptist (2/4) ... paced Penn State to a .475 hitting percentage against Rutgers-Newark (2/10) ... had 25 asssts and guided PSU to a .486 hitting percentage vs. NJIT (2/11) ... guided Penn State to a .544 hitting percentage at Harvard (2/17). ... had 37 assists, three aces and tied for team lead with five digs vs. Princeton (2/24) ... had 30 assists and a team-best nine digs vs. George Mason (2/25) ... had six kills on seven errorless swings, 54 assists and eight digs vs. Ohio State (3/3) ... had 46 assists at NJIT (3/23) ... led the team with eight digs at Rutgers-Newark (3/24).

	3, 2x, last vs. NJIT (2/11) 8 vs. Rutgers-Newark (2/10)
	250 (3-1-8) vs. Rutgers-Newark (2/10)
Assists:	1 vs. Mt. Olive (2/3)
	N/A
Digs:	N/A
Blocks:	2 vs. Rutgers-Newark (2/10)
Attacks:	4 at Springfield (1/23/10) 10 at Springfield (1/23/10) (3-1-8) vs. Rutgers-Newark (2/10/12) 1, 2x, last vs. Mt. Olive (2/3/12) 
	1, 2x, last vs. Ohio State (3/21/10)
BIOCKS:	2 vs. Rutgers-Newark (2/10/12)

Attacks: Hitting Percentage:	
Aces:	3 vs. Princeton (2/24)
Digs:	9 vs. George Mason (2/25)
Blocks:	4 at Loyola (1/20)
CAREER HIGHS Kills:	7 at George Mason (4/17/10)
	11, 3x, last at Hawaii (1/14/11)
Hitting Percentage:	1.000 (6-0-6) vs. Lewis (2/27/09)
Assists:	81 at UC Irvine (3/10/10)
	3, 3x, last vs. Princeton (2/25/12)
	13 at Loyola (1/30/10)
Blocks:	8 at George Mason (4/17/10)





Mike Anderson Player of the Game (2/10) ... made collegiate debut at Ohio State with four blocks (1/14) ... had 10 kills on 16 errorless swings (.625) at Loyola (1/20) ... tallied six kills and six blocks vs. Stanford (1/27) ... had nine kills vs. Pacific (1/28) ... had seven kills in nine errorless swings (.778) with six blocks vs. Mount Olive (2/3) ... had seven blocks vs. Cal-Baptist (2/4) ... had five kills on five errorless swings vs. Rutgers-Newark (2/1) ... had seven kills on nine errorless swings at Harvard (2/17) ... posted four blocks at Sacred Heart (2/18) ... posted a teambest five blocks vs. George Mason (2/25) ... had a team-high five blocks vs. Ohio State (3/3) ... had eight kills in eight errorless swings at Saint Francis (3/17) ... posted four blocks at NJIT (3/23).



EIVA Offensive Player of the Week (2/6) ... Mike Anderson Player of the Game (2/3, 2/11) ... had 15 kills on .393 hitting vs. Pacific (1/28) ... had nine kills on 14 errorless swings (.643) against Mount Olive (2/3) ... had eight kills vs. Cal-Baptist (2/4) ... posted nine kills on 14 errorless swings vs. NJIT (2/11) ... tallied eight kills on .462 hitting at Harvard (2/17) ... had 11 kills, eight digs and four blocks vs. Ohio State (3/3).

2012 SEASON HIGHS	
Kills:	10 at Loyola (1/20)
	22 vs. Ohio State (3/3)
Hitting Percentage:	. 1.000 (8-0-8) at Saint Francis (3/17)
Assists:	3 at NJIT (3/23)
	2, 3x, last at USC (3/9)
Digs:	5 at NJIT (3/23)
Blocks:	7 vs. Cal-Baptist (2/4)
CAREER HIGHS	
Kills:	10 at Loyola (1/20/12)
	22 vs. Ohio State (3/3/12)
	000 (8-0-8) at Saint Francis (3/17/12)
	3 at NJIT (3/23/12)
	5 at NJIT (3/23/12)
Blocks:	7 vs. Cal-Baptist (2/4/12)

2012 SEASON HIGHS	
	643 (9-0-14), 2x, last vs. NJIT (2/11)
	1 vs. Mt. Olive (2/3)
	1, 7x, last vs. Rutgers-Newark (3/24)
	8 vs. Ohio State (3/3)
CAREER HIGHS	
Kills:	
	29 vs. Ohio State (3/3/12)
Hitting Percentage:	643 (9-0-14), 2x, last vs. NJIT (2/11/12)
	1, 9x, last vs. Rutgers-Newark (3/24/12)
	8 vs. Ohio State (3/3/12)
Blocks:	4 vs. Ohio State (3/3/12)





Had five blocks at Ohio State (1/14) ... had six kills in nine errorless swings at Lewis (1/21) ... posted 10 kills vs. Pacific with five blocks (1/28) ... had five kills on nine errorless swings at Harvard (2/17) ... had six kills, five aces and three blocks vs. Ohio State (3/3) ... led the team with five blocks at Pepperdine (3/8) ... had a team-best four aces and four blocks at Saint Francis (3/17) ... posted seven kills in eight swings with four aces and four blocks at Rutgers-Newark (3/24).



Tallied 10 kills at Ohio State (1/14) ... posted 11 kills at Loyola (1/20) ... recorded seven kills on .417 hitting vs. Mount Olive (2/3)

2012 SEASON HIGHS	
Kills:	28)
Attacks: 17 at Pepperdine (3/	<sub>(8)</sub>
Hitting Percentage:750 (7-1-8), 2x, last at Rutgers-Newark (3/2	24)
Assists:	(4)
Aces: 5 vs. Ohio State (3/	
Digs:3, 2x, last vs. Pacific (1/2	
Blocks:	
	,
CAREER HIGHS	
Kills:13 vs. Rutgers-Newark (2/11/1	1)
Attacks: 18, 4x, last vs. UCSB (3/11/1	1)
Hitting Percentage:1.000 (7-0-7) vs. Princeton (5/1/1	0)
Assists:	
Aces: 5 vs. Ohio State (3/3/1	
Digs:	
Blocks:7 vs. Lees McRae (2/19/1	1)
	,

2012 SEASON HIGHS	
Kills:	11 at Loyola (1/20)
Attacks:	
Aces:	2 vs. Mt. Olive (2/3)
	2 vs. Ohio State (1/14)
CAREER HIGHS	
Kills:	15 vs. Loyola-Chicago (1/28/11)
Attacks:	29 at LBSU (3/12/11)
Hitting Percentage:	545 (15-3-22) vs. Loyola (1/28/11)
Assists:	5 vs. Springfield (1/22/11)
Aces:	3, 4x, last vs. George Mason (4/2/11)
Digs:	
DI I	4, 2x, last at Springfield (3/5/11)





Posted three blocks vs. Mount Olive (2/3)  $\dots$  had two solo blocks vs. NJIT (2/11)  $\dots$  had two blocks at USC (3/9).



Tallied 12 kills on .409 hitting with three blocks at Ohio State (1/14) ... had seven kills at Loyola (1/20) ... registered three blocks vs. Mount Olive (2/3) ... led the team with seven kills on .600 hitting vs. Rutgers-Newark (2/10) ... had nine kills on .533 hitting vs. NJIT (2/11) ... tallied two aces and two blocks at Sacred Heart (2/18) ... posted five kills vs. Princeton (2/24) .. had eight kills at Pepperdine (3/8) ... had a team-best nine kills at USC (3/9) ... posted six kills and four blocks at Rutgers-Newark (3/24).

Attacks:	
Attacks:	

2012 SEASON HIGHS	
Attacks:	22 vs. Ohio State (1/14)
Hitting Percentage:	600 (7-1-10) vs. Rutgers-Newark (2/10)
Assists:	1, 4x, last at Rutgers-Newark (3/24)
Aces:	2 at Sacred Heart (2/18)
Digs:	4, 2x, last at Rutgers -Newark (3/24)
Blocks:	4 at Rutgers-Newark (3/24)
CAREER HIGHS	
	21 at Hawaii (1/8/10)
Kills:	21 at Hawaii (1/8/10) 43 at UCLA (3/9/11)
Kills: Attacks:	· · · · · · · · · · · · · · · · · · ·
Kills:Attacks:Hitting Percentage:6	43 at UCLA (3/9/11)
Kills:	43 at UCLA (3/9/11) 00 (7-1-10) vs. Rutgers-Newark (2/10/12)
Kills: Attacks: Hitting Percentage:6 Assists: Aces:	





Had two digs vs. Rutgers-Newark (2/10) ... posted two kills against NJIT (2/11) ... had three digs vs. George Mason (2/25) ... had a kill, a dig and a block vs. Ohio State (3/3).



Had three kills vs. NJIT (2/11).

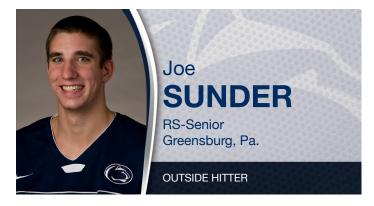
2012 SEASON HIGHS	
	2 vs. NJIT (2/11)
Attacks:	6 at NJIT (3/23)
Hitting Percentage:	N/A
	N/A
	N/A
Digs:	3 vs. George Mason (2/25)
Blocks:	1 vs. Ohio State (3/3)
CAREER HIGHS	
	15 vs. Lees MCRae (2/19/11)
Attacks:	32 vs. Lees McRae (2/19/11)
Hitting Percentage:	667 (6-0-9) at Rutgers-Newark (3/26/11)
	2, 4x, last vs. CS-Northridge (5/6/10)
Aces:	
	12 at Ball State (4/1/10)
Blocks:	6 vs. Lees McRae (2/19/11)

2012 SEASON HIGHS	
Kills:	3 vs. NJIT (2/11)
	5 vs. NJIT (2/11)
	N/Á
Assists:	N/A
	N/A
Digs:	N/A
	1 vs. Mt. Olive (2/3)
	` ´
CAREER HIGHS	
Kills:	14, 2x, last vs. CS_Northridge (2/5/11)
Attacks:	27, 2x, last vs. CS_Northridge (2/5/11)
Hitting Percentage:	417 (14-4-24) vs. Loyola (1/28/11)
Assists:	2 vs. Rutgers-Newark (2/11/11)
	3 vs. Loyola (1/28/11)
	3. 2x. last vs. CS-Northridge (2/5/11)





Made career debut vs. Mount Olive with one kill (2/3) ... had a block vs. Rutgers-Newark (2/10).



EIVA Offensive Player of the Week (3/19) ... Mike Anderson Player of the Game (2/25) ... Off the Block Preseason All-American ... had 11 kills, six digs and three blocks at Ohio State (1/14) ... tallied 11 kills at Loyola (1/20) ... posted 15 kills at Lewis (1/210 ... had 17 kills on .640 hitting vs. Stanford (1/27) ... put down 11 kills vs. Pacific (1/28) ... had eight kills on .467 hitting with two blocks vs. Cal-Baptist (2/4) ... had seven kils vs. NJIT (2/11) ... recorded seven kills and two aces at Harvard (2/17) ... had a team-best nine kills and was second on the team with 10 digs at Sacred Heart (2/18) ... posted 10 kills vs. Princeton (2/24) ... had 13 kills and five digs vs. George Mason (2/25) ... second on the team with 15 kills and led the team with 13 digs vs. Ohio State (3/3) ... had a team-best 21 kills and nine digs at Pepperdine (3/8) ... posted a team-high 13 kills, five digs and three aces at Saint Francis (3/17) ... tallied 19 kills at NJIT (3/23) ... led the Lions with 11 kills at NJIT (3/24).

2012 SEASON HIGHS	
Kills:	1 vs. Mt. Olive (2/3)
	1 vs. Mt. Olive (2/3)
	N/A
	N/A
	N/A
Digs:	N/A
Blocks:	1 vs. Rutgers-Newark (2/10)
CARFER HIGHS	
0,	1 vs. Mt. Olive (2/3/12)
Kills:	1 vs. Mt. Olive (2/3/12)
Kills: Attacks:	1 vs. Mt. Olive (2/3/12)
Kills:Attacks: Hitting Percentage:	1 vs. Mt. Olive (2/3/12) N/A
Kills:	1 vs. Mt. Olive (2/3/12) N/A N/A
Kills:	1 vs. Mt. Olive (2/3/12) N/A
Kills: Attacks: Hitting Percentage: Assists: Aces:	1 vs. Mt. Olive (2/3/12) 
Kills:	1 vs. Mt. Olive (2/3/12) N/A N/A

2012 SEASON HIGHS	
Kills:	
Attacks:	
Hitting Percentage:	643 (10-1-14) vs. Princeton (2/24)
Assists:	4 vs. Ohio State (3/3)
Aces:	3 at Saint Francis (3/17)
Digs:	
Blocks:	3, 3x, last at Rutgers-Newark (3/24)
CAREER HIGHS	
Kills:	33 at Hawaii (1/14/11)
Attacks:	57 vs. Loyola (1/28/11)
Hitting Percentage:	789 (15-0-19) vs. Springfield (4/29/10)
	4 vs. Ohio State (3/3/12)
	4, 2x, last vs. Saint Francis (1/15/10)
Digs:	
Blocks:	7 at IPFW (4/2/10)





2011 SEASON HIGHS	
Kills:	N/A
Attacks:	N/A
Hitting Percentage:	
Assists:	
Aces:	
Digs:	
Blocks:	
CAREER HIGHS	
Kills:	N/A
Attacks:	N/A
Hitting Percentage:	N/A
Assists:	
Aces:	
Digs:	N/A
Blocks:	