2015-16 **PENN STATE** BASKETB

#PSUMBB GAME 23



PENN STATE at No. 5/7 IOWA WEDNESDAY, FEB. 3 » 7 PM ET/6 CT

CARVER-HAWKEYE ARENA » IOWA CITY, IOWA » ESPNU

THE MATCHUP



PENN STATE NITTANY LIONS GoPSUsports com

uui 303poi 13.00111		
2015-16 Record: Last Game		
Head Coach Career Record	Patrick Chambers	i
Record @ Penn State		_
Points Leader	Brandon Taylor (16.3 ppg)	I
Rebounds Leader		I
Assists Leader		1
Blocks Leader	Jordan Dickerson (1.6 bpg)	EF
All-Time Series	14-27	N
Home		L
Away		(

Last Game Head Coach Career Record	
Rebounds Leader Assists Leader	Jarrod Uthoff (18.6 ppg) Adam Woodbury (7.0 rpg) Mike Gesell (6.5 apg) Jarrod Uthoff (2.9 bpg)
Neutral	

IOWA HAWKEYES HawkeyeSports.com

Last Meeting PSU, 67-58; 3/12/2015 (Chicago - B1G 2nd Round) Chambers vs. Opponent 2-5

IN THESE NOTES

Season / Big Ten Stats 8-9

Stats/Charts 10-13

Recaps/Box Scores...... 35-42

Radio/TV Roster43

Patrick Chambers

3

4-5

6-7

14-33

Roster & Info ...

Gameday Info

Season Notes...

Player Bios

Current Notes

STORYLINES

- Penn State (11-11, 2-9 B1G) faces No. 5/7 Iowa (17-4, 8-1 B1G) for the first time in the span of 14 days when it travels to lowa City for a 7 p.m. ET/6 CT matchup on ESPNU. The teams will meet in exactly two weeks with a 6:30 p.m. Wednesday, Feb. 17 matchup in the Bryce Jordan Center.
- Three of the NIttany Lions' next four games are vs. ranked foes, including both games this week.
- This is Penn State's 13th game away from home this season and seventh in the first 10 Big Ten games. • The Nittany Lions are coming off a neutral-site loss to Michigan, 79-72, Saturday as part of the first Big
- Ten Super Saturday Hoops & Hockey Doubleheader at Madison Square Garden Saturday.
- Three Nittany Lions are scoring in double-figures: Brandon Taylor (16.3 ppg), Shep Garner (13.9) and Payton Banks (10.7) with Taylor controlling the boards (6.0) and Garner also leading in assists (3.1).
- Brandon Taylor produced his fourth double-double of the season Saturday vs. Michigan, tallying a Big Ten career-high 24 points and 10 rebounds. He is one of 11 league players with at least four d-ds.

LAST GAME STARTERS

	#33 SHEP GARNER <i>So.</i> <i>G</i> <i>6-1</i> <i>185</i> GP/GS: 22/22 13.9 ppg 3.0 rpg 3.1 apg 34.5 mpg	•	Leads squad in assists (3.1) and steals (1.2); Second in scoring Scored 22 pts vs. Michigan, fifth 20-plus point game of season Averaging 5.0 ppg in first half compared to 8.9 ppg in second Hit 8 3-pointers vs. BC (12/2), second-most in a PSU game all-time
	#3 DEVIN FOSTER Sr. G 6-2 205 GP/GS: 22/2 4.0 ppg 2.8 rpg 0.9 apg 20.0 mpg	•	Made first career start against Ohio State (1/25), finishing with 6 points and 4 rebounds in 32 minutes Last 5 gms: fourth on the team in scoring with 7.0 ppg and 1.8 apg Described by Chambers as an "elite finisher"
9	#0 PAYTON BANKS So. F 6-6 220 GP/GS: 22/22 10.7 ppg 4.9 rpg 1.2 apg 28.5 mpg	•	Biggest increase in scoring from year ago (+9.0 ppg); 1.7 in 2014-15 Third on team in scoring w/ 10.7 ppg Had career-high 24 vs. Minnesota Double figures in all but seven games this season
	#10 BRANDON TAYLOR Sr. F 6-6 225 GP/GS: 22/22 16.3 ppg 6.0 rpg 1.7 apg 32.1 mpg	•	Leads team in scoring (16.3 ppg); and rebounds (6.0 rpg) Has 1,128 career points (No. 22 all-time) Has led team in scoring 13 times this season, including each of last fives games; Had fourth double-double of season vs. Michigan (24pts/10rbds)
	#44 JULIAN MOORE So. F 6-10 235 GP/GS: 22/8 4.5 ppg 3.9 rpg 47 FG% 16.9 mpg	•	Has started 9 games this season, including each of last four Averaging 4.5 ppg on the season and 5.4 ppg as a starter this season Leading rebounder over last 5 games with 5.4 rpg Scored Big Ten career high with 13 vs. MSU (1/20)

2015-16 » SCHEDULE & RESULTS

>>	OVERALL RECORD	11-11
RECORDS	BIG TEN NON-CONFERENCE	
	HOME	
B	AWAY NEUTRAL	

DAT	E	OPPONENT	TV	TIME
N14	Sat.	VMI	BTN Plus	W, 62-50
N17	Tue.	DePAUL ¹	ESPNU	W, 68-62
N20	Fri.	at Duquesne		L, 78-52
N24	Tue.	RADFORD	BTN	L, 86-74
N28	Sat.	BUCKNELL	BTN Plus	W, 62-58
D2	Wed.	at Boston College ²	ESPNU	W, 67-58
D5	Sat.	EASTERN MICHIGAN	BTN	W, 81-70
D8	Tue.	at No. rv/rv Geo.Washington	CSN	L, 76-66
D10	Thu.	CANISIUS ²	BTN Plus	W, 81-67
D12	Sat.	LOUISIANA - MONROE 3	BTN	W, 54-50
D19	Sat.	at Drexel ⁴		W, 63-57
D22	Tue.	vs. No. rv/rv Colorado ⁵		L, 71-70
D23	Wed.	vs. Kent State ⁵	FoxSports1	W, 75-69
D30	Wed.	at No. 4/4 Maryland	ESPN2	L, 70-64
J2	Sat.	at Michigan	BTN	L, 79-56
J5	Tue.	MINNESOTA	BTN	W, 86-77
J10	Sun.	No. 5/5 MICHIGAN STATE	BTN	L, 92-65
J13	Wed.	at No. 24/24 Purdue	BTN	L, 60-39
J16	Sat.	at Northwestern	ESPNU	W, 71-62
J21	Thu.	WISCONSIN	BTN	L, 66-60
J25	Mon.	at Ohio State	BTN	L, 66-46
J30	Sat.	vs. MICHIGAN 6	BTN	L, 79-72
F3	Wed.	at No. 5/7 Iowa	ESPNU	7 p.m.
F6	Sat.	No. 22/21 INDIANA	BTN	8 p.m.
F13	Sat.	at Nebraska	ESPNU	6 p.m.
F17	Wed.	IOWA	BTN	6:30 p.m.
F20	Sat.	at Rutgers	ESPNU	1 p.m.
F25	Thu.	NEBRASKA	ESPNU	7 p.m.
F28	Sun.	at Michigan State	BTN	Noon
M3	Thu.	NORTHWESTERN	ESPNU	9 p.m.
M6	Sun.	ILLINOIS	BTN	Noon
M9-13	3	Indianapolis, Ind. (Bankers		
1 - Gav	itt Tipoff	Games 5 - Las V	egas Classic (Orl	eans Arena)

2 - BIG/ACC Challenge
3 - Return to Rec /Las Vegas Classic
4 - The Palestra (Philadelphia)

6 - Hoops & Hockey Doubleheader Madison Square Garden; New York



ROSTER & INFO

PRONUNCIATION GUIDE

Davis ZEMGULIS zim-gool-iss

Alex ZHAO

PLAYERS BY STATE CALIFORNIA (1)

0 Payton Banks

PENNSYLVANIA (5)

21 Isaiah Washington

5 Donovon Jack

24 Mike Watkins

33 Shep Garner

44 Julian Moore

NEW JERSEY (1)

NEW YORK (2) 13 Terrence Samuel 25 Jordan Dickerson

10 Brandon Taylor

Sam HALLE

No.	Name	Pos.	Elg.	Ht.	Wt.	Hometown	High School (Last School)
0	Payton Banks	F	So.	6-6	220	Orange, Calif.	Lutheran
1	Deividas "Davis" Zemgulis	F	Fr.	6-6	220	Kaunas, Lithuania	St. Mary Ryken (Md.)
3	Devin Foster	G	Sr.	6-2	205	Dayton, Ohio	Jefferson Township (Vincennes JC)
5	Donovon Jack	F	Sr.	6-9	210	Reading, Pa.	Berks Catholic
10	Brandon Taylor	F	Sr.	6-6	225	Tabernacle, N.J.	Trenton Catholic
11	Sam Halle	G	Jr.	6-0	185	Springfield, Va.	West Springfield
13	Terrence Samuel#	G	Jr.	6-4	205	Brooklyn, N.Y.	Victory Collegiate (UConn)
21	Isaiah Washington	G	R-Fr.	6-3	160	Williamsport, Pa.	Williamsport
23	Josh Reaves	G	Fr.	6-4	190	Fairfax, Va.	Oak Hill Academy (Va.)
24	Mike Watkins	F	Fr.	6-8	225	Philadelphia, Pa.	Phelps School
32	Jordan Dickerson	C	Sr.	7-1	245	Brooklyn, N.Y.	IMG Academy/Abraham Lincoln (SMU
33	Shep Garner	G	So.	6-1	185	Chester, Pa.	Roman Catholic
35	Alex Zhao	F	Fr.	6-6	220	Shenyang, China	Bishop O'Dowd (Calif.)
44	Julian Moore	F	So.	6-10	235	Philadelphia, Pa.	Germantown Academy

will sit out the 2015-16 season to satisfy NCAA transfer rules and have two years of eligibility remaining

COACHING STAFE

GUAGHING STAFF	
Head Coach	Patrick Chambers (Philadelphia '94)
Associate Head Coach	Keith Urgo (Fairfield '02)
Assistant Coach	Dwayne Anderson (Villanova '09)
Assistant Coach	Ross Condon (Villanova '07)
Director of Basketball Ops	David Caporaletti (Philadelphia '9)
Director of Player Development	Ryan Devlin (Pittsburgh '05)
Athletic Trainer	Jon Salazer (Penn State '93)
Strength & Conditioning Coach	Brandon Spayd (Juniata '10)

PLAYERS BY MAJOR

0	Payton BanksIntegrative Arts
32	Jordan DickersonCommunications
3	Devin Foster Health Policy & Admin.
33	Shep Garner Undecided
11	Sam Halle Kinesiology
5	Donovon JackKinesiology - Fitness Studies
44	Julian MooreInformation Systems & Tech.
23	Josh Reaves Criminology
13	Terrence Samuel Sociology
10	Brandon TaylorBroadcast Journalism
21	Isaiah Washington Health Policy & Admin.
24	Mike Watkins Undecided
1	Deividas Zemgulis. Hospitality Management
35	Alex Zhao Undecided

Brandon Spayd (Juniata '10)			
PL	AYERS BY HEIGHT		
32	Jordan Dickerson	7-1	
44	Julian Moore	6-10	
5	Donovon Jack	6-9	
24	Mike Watkins	6-8	
0	Payton Banks	6-6	
1	Deividas Zemgulis	6-6	
10	Brandon Taylor	6-6	
35	Alex Zhao	6-6	
23	Josh Reaves	6-4	
13	Terrence Samuel	6-4	
21	Isaiah Washington	6-3	
3	Devin Foster	6-2	
33	Shep Garner	6-1	
11	Sam Halle		

MEDIA INFORMATION

CHAMBERS AVAILABILITY

All interview requests for head coach Patrick Chambers should be directed to Alissa Clendenen in the Strategic Communications office. Coach Chambers will hold weekly press conferences and teleconferences during the season. A schedule will be emailed out every Monday. Coach Chambers will not be available on game day prior to tip-off. Post game press conferences will be held after each game, home and away.

PLAYER INTERVIEWS

All player interviews must be arranged through Alissa Clendenen in the Strategic Communications office at least two days in advance. Players will generally be available on a weekly basis throughout the season, in conjunction with head coach Patrick Chambers' weekly press conference. Interviews will not be granted on game day prior to tip-off. Player phone numbers will not be released. Following games, requested Penn State players will be brought to the postgame media interview room. The Penn State locker room is closed.

CREDENTIALS

Single game and season press credentials are issued to accredited members of the working media only. Requests for credentials should be directed to Alissa Clendenen. Please submit requests for game credentials at least one week in advance of each game. Press credentials can be picked up at Media Will Call, which is located at the Media/Team entrance, on the south side of the Bryce Jordan Center, near Parking Lot 8. Penn State is a member of the Big Ten Conference and all press box and game day policies will conform to Big Ten guidelines.

PHOTOGRAPHERS

A photo pass must be issued to gain access courtside in the Bryce Jordan Center. Please contact Alissa Clendenen one week in advance for photo passes. Courtside photographers must follow NCAA guidelines, which prohibit entry to the bench areas and the stands. Photographers must remain seated at all times.

RADIO NETWORKS

The Penn State Sports Network originates from the first row of Booth C23 in the press area. Visiting radio stations are located on the first row of Booth C22 in the press area. Visiting radio is provided one phone line and one ISDN line.

PRESS ROW SEATING

To access the press seating area, turn left out of the media room, walk down the hallway and take the elevator to the Concourse level. Please allow several minutes when taking the elevator to the press room or the media room. When leaving the elevator, turn right. The press area is at Portal 23.

WEEKLY RADIO SHOW

"The Penn State Coaches Show – Featuring Pat Chambers and Presented by Pepsi" with Steve Jones and Roger Corey, airs live from Lettermans Sports Grill in State College Thursday nights from 6:05-7:00 pm beginning Dec. 3, 2015 and ending in early March. The live show features head coach Patrick Chambers and Nittany Lion players answering questions from the audience at LettermanS or via GoPSUsports.com. "The Penn State Coaches Show" and game broadcasts can also be heard viaGoPSUsports.com/allaccess.

QUICK FACTS

THE UNIVERSITY	
Name	The Pennsylvania State University
Location	University Park, Pa. 16802
Founded	
Enrollment	
Nickname	Nittany Lions
Colors	Blue & White
Conference	Big Ten Conference
Division	NCAA Division I
Home Court (capacity):	Bryce Jordan Center (15,261)
President	Dr. Eric Barron
Athletic Director	Sandy Barbour
Deputy Athletic Director/CO0	Phil Esten
Ticket Office Phone	

BASKETBALL HISTORY

First Year of Basketball:	
All-Time Record	1,415 - 1,131 (120th Season)
Big Ten Record	130-296 (24th Season)
Record In BJC	198-126 (20th Season)
NCAA Tourney Years (Record)	9 (9-11); Last: 2011
NIT Years (Record)	10 (22-9); Last: 2009 Champs
CBI Years (Record)	1 (1-1); Last: 2014

COACHING STAFF

hal-lee

OHIO(1)

3 Devin Foster

VIRGINIA (2)

11 Sam Halle

23 Josh Reaves

LITHUANIA (1)

CHINA (1)

35 Alex Zhao

1 Deividas Zemgulis

... ZOW

Head Coach	Patrick Chambers
Alma Mater	Philadelphia Univ. '94
Overall Record (yrs)	109-114 (7th year)
Record at Penn State	68-86 (5th year)
Basketball Office	
Associate Head Coach	Keith Urgo (Fairfield '02)
Assistant Coach	Dwayne Anderson (Villanova '09)
Assistant Coach	Ross Condon (Villanova '07)
Director of Operations	David Caporaletti (Philadelphia '93)
Director of Player Development	Ryan Devlin
Director of On-Campus Recruiting	Nicholas Colella
Athletic Trainer	Jon Salazer
Strength & Conditioning Coach	Brandon Spayd

2015-16 TEAM

Letterwinners Returning/	Lost
Starters Returning/Lost	
2014-15	
2015 Big Ten Finish	
2015 Big Ten Tournament	Quarterfinals, 2-1, L 64-54 vs Purdue

STRATEGIC COMMUNICATIONS

Assoc. Dir. Strategic Comm./MBB Contact:	Alissa Clendenen
E-Mail	AlissaC@psu.edu
Office / Cell 814-863-3	163 / 814-777-5126
Twitter:@PennStateMB	B & @GoPSUAlissaC
MBB Secondary Contact	Arielle Sargent
E-Mail	ans26@psu.edu
Cell	814-321-8286
Athletic Strategic Communications Office	814-865-1757
Bryce Jordan Center Press Row	814-863-3294
Website	GoPSUsports.com
Address 101 D Bryce Jordan Center, University P	ark, PA 16802-7101

WEEKLY MEDIA SCHEDULE

Wednesday, Feb. 3	Nittany Lions at Iowa - 7 p.m. ET (ESPNU)
Thursday, Feb. 4	Penn State Radio Show - 6-7 p.m. (Lettermans)
Saturday, Feb. 6	Nittany Lions vs. Indiana - 8 p.m. (BJC)
	ALUMNI WEEKEND
Thursday, Feb. 11	Penn State Radio Show - 6-7 p.m. (Lettermans)
Friday, Feb. 12	Weekly Teleconference - 11 a.m.
Saturday, Feb. 13	Nittany Lions at Nebraska - 6 p.m. ET (ESPNU)

GAMEDAY INFO

TALE OF THE TAPE

PSU	STAT	IOWA
66.0	Points Per Game	81.2
69.0	Opponent Points Per Game	68.4
41.3	Field-Goal Percentage	46.6
42.3	Opponent Field-Goal Percentage	41.1
5.9	3-Pointers Per Game	9.0
29.9	3-Point Field Goal Percentage	39.8
36.7	Opponent 3-point Field Goal %	30.3

SCOUTING IOWA

Ranked No. 5 in the *AP* Top 25 and No. 7 in the *USA Today* poll this week, the Hawkeyes dropped their first conference game of the season last week, falling to Maryland, 74-68, Jan. 28 in College Park. They had won their previous nine games, including each of the first seven league contests. Iowa defeated Northwestern at home Sunday, 85-71, with 23 points from Big Ten leading scorer Jared Uthoff (18.6 ppg). Iowa ranks third in the nation with a 1.71 assist-to-turnover ratio, averaging 17.0 assists per game with 58.6 percent of field goals coming off an assist. Mike Gesell ranks 14th in Division I with 6.5 apg. Iowa has won each of its last 14 home games, dating back to last February. In five Big Ten home games, the Hawkeyes average 82.0 ppg with a scoring margin of +12.2.

SERIES HISTORY

- » lowa holds a 27-14 advantage in the series vs. Penn State and has won seven of the last 10 meetings. Nine of the last 12 matchups have been decided by single-digits, including both last season.
- » The Nittany Lions were victorious in the last meeting of the series, a 67-58 win in the second round of the 2015 Big Ten Tournament.
- » The Hawkeyes took the lone meeting of regular season last year, an 81-77 overtime decision Feb. 28 in the BJC.
- » Penn State's last win in Carver-Hawkeye Arena was March 1, 2001, a 78-73 victory.
- » Penn State is 5-8 all-time vs. teams ranked No. 7 in the USA Today poll at the time of meeting.

CURRENT ROSTER VS. IOWA

Ten current players have taken off Michigan with five seeing their first action in the Jan. 2 meeting in Ann Arbor. Brandon Taylor has 18 points in the loss, the highest scoring output of any current PSU player vs. the Wolverines.

Player	GP-GS	PPG	RPG	SERIES HIGH
S. Garner	2-2	11.5	1.0	17, vs IOWA (2/28/15)
B. Taylor	5-2	5.6	3.6	8, at IOWA (1/31/13)
J. Dickerson	3-2	3.7	3.7	5, vs IOWA (2/28/15)
D. Jack	4-1	3.0	2.3	8, vs IOWA (2/15/14)

PSU	9	STAT	IOWA		
69.5	Free-Thro	w Percentage	72.9		
34.7	Reboun	Rebounds Per Game			
35.5	Opponent Re	Opponent Rebounds Per Game			
9.6	Assists	Assists Per Game			
11.2	Turnove	10.0			
4.9	Steals	7.2			
4.4	Blocks Per Game		5.7		
D. Foster	2-0 3.0	1.0 3, 2x, last vs l	OWA (3/12/15		

LAST TIME VS. THE HAWKEYES

2-1

2-0

2.5

0.0

J. Moore

P. Banks

CHICAGO (March 12, 2015) - The Nittany Lions knocked off fifth-seeded lowa, 67-58, in second-round action of the 2015 Big Ten tournament. Penn State outscored lowa 48-31 in the second half, shooting 54 percent in the period compared to lowa's 22 percent showing. The Lions opened the second half with a 17-7 run to take 36-34 lead with 11:01 to play and did not trail for the remainder of the game. D.J. Newbill finished with 18 points and Ross Travis scored a season-high 17 points on 6-for-9 shooting for the 13th-seeded Nittany Lions.

2.5

1.0

3, vs IOWA (3/12/15)

NOTABLE GAMES IN THE SERIES

Feb. 16, 2012 (PSU, 69-64): Having reduced a 16-point Penn State lead to three with 24 seconds to play, lowa intentionally put redshirt freshman Jon Graham on the foul line. He hit both to effectively ice a 69-64 victory for the Nittany Lions.

Jan. 26, 2011 (PSU, 65-51): One of the two home games in the last eight not separated by five or fewer points was decided by Talor Battle's 23-point outing that gave Penn State its third-consecutive Big Ten home win.

March 27, 1995 (PSU, 67-64): Pete Lisicky nailed a 3-pointer with 2.1 seconds left to send the Nittany Lions to the semifinals of the NIT.

UP NEXT

The Nittany Lions will play their first game since Jan. 21 when it hosts No. 22/21 Indiana at 8 p.m. Saturday in the Bryce Jordan Center. The game is the highlight of the program's Alumni Weekend. Nearly 40 alums are expected to return to University Park, headlined by honorary captain John Amaechi.

LAST 10 MEETINGS W/ IOWA

3/7/2009	А	67	75	L
1/16/2010	А	64	67	L
1/26/2011	Н	65	51	W
2/4/2012	А	64	77	L
2/16/2012	Н	69	64	W
1/31/2013	А	67	76	L
2/14/2013	Н	72	74	L
2/15/2014	Н	70	82	L
2/28/2015	Н	77	81	L-OT
3/12/15	Ν	67	58	W-B10

PENN STATE VS. OPPONENTS

TEAM	SERIES	LAST
VMI	4-1	PSU, 62-50 (11/14/2015)
DePaul	1-6	PSU, 68-62 (11/17/2015)
Duquesne	27-20	DUQ, 78-52 (11/20/2015)
Radford	1-1	RU, 86-74 (11/24/2015)
Bucknell	78-25	PSU, 62-58 (11/28/2015)
Boston College	7-7	PSU, 67-58 (12/2/2015)
Eastern Michigan	1-1	PSU, 81-70 (12/5/2015)
George Washington	20-12	GW, 76-66 (12/8/2015)
Canisius	3-0	PSU, 81-67 (12/10/2015)
Louisiana-Monroe	1-0	PSU, 54-50 (12/12/2015)
Drexel	6-0	PSU, 63-57 (12/19/2015)
Colorado	0-2	CU, 71-70 (12/22/2015)
Kent State	13-3	PSU, 75-69 (12/23/2015)

BIG TEN TEAMS

Illinois	13-28	ILL, 60-58 (1/31/15)
Indiana	10-35	IU, 76-73 (1/13/2015)
IOWA	14-27	PSU, 67-58 (3/12/2015)
Maryland	8-11	MD, 70-64 (12/30/15)
Michigan	12-33	MICH, 79-72 (1/30/16)
Michigan State	7-35	MSU, 92-65 (1/10/16)
Minnesota	13-32	PSU, 86-77 (1/5/2016)
Nebraska	6-5	PSU, 68-65 (3/11/2015)
Northwestern	29-16	PSU, 71-62 (1/16/16)
Ohio State	15-35	OSU, 66-46 (1/25/16)
Purdue	12-33	PUR, 64-59 (3/13/2015)
Rutgers	38-30	PSU, 79-51 (1/24/2015)
Wisconsin	10-34	WIS, 66-60 (1/21/16)

AT A GLANCE MISC # PLAYER **GP-GS** PPG RPG SEASON NOTES BRANDON Payton Banks (6-6, 220, F, R-Fr.) 22-22 10.7 4.9 77 FT% 3rd on team in scoring / 2nd rebounds; Career-high 24 pts vs Minnesota (1/5) 0 TAYLOR 1st career start vs. Purdue (1/13); Career-high 11 pts vs Kent State (12/23) Deividas Zemgulis (6-6, 220, F, Fr.) 19-1 3.5 1.9 13.9 mpg Devin Foster (6-2, 205, G, Sr.) 22-1 20.0 mpg Started last 2 games; Last 5 games: 7.0 ppg/3.4 rpg 3 4.0 2.8 Donovon Jack (6-9, 210, F, Sr.) 22-3 Last 5 Games: 6.4 ppg, 4.2 rpg; No. 7 PSU career blocks (91) 5 4.1 2.7 13.1 mpg Has led team in scoring 13 times, each of last 5 games, 4 double-doubles 🖘 **10** Brandon Taylor (6-6, 225, F, Jr.) 22-22 16.3 6.0 1.7 apg Added to PSU roster as walk-on 11 Sam Halle (6-0, 185, G, Jr.) 13 Terrence Samuel (6-4, 205, G, Jr.) UConn transfer; Will sit out 2015-16 and have two years of eligibility remaining Produced fourth double-double of the 21 Isaiah Washington (6-3, 160, G, R-Fr.) 17-0 1.9 0.8 8.5 mpg Career-high 9 pts/2 treys at Michigan season vs. Michigan Saturday, tallying a 23 Josh Reaves (6-4, 190, G, Fr.) 17-14 6.4 3.9 1.2 spg Will miss multiple games w/ mono; 2nd on team in steals (1.2 spg), blocks (1.0 bpg) Big Ten career-high 24 points to go with 10 rebounds 24 Mike Watkins (6-8, 245, F, Fr.) Was not cleared by the NCAA to compete this season Taylor is one of 11 league players to **32** Jordan Dickerson (7-1, 245, C, Sr.) 22-15 3.0 3.1 1.6 bpg No. 3 PSU career blocks (118); Career-high 9 pts vs. Boston College (12/2) tally at least four double-doubles on 3.0 Double-figures in 14 games; 5 gms with 20+; Has led team in scoring 6x the season 33 Shep Garner (6-1, 185, G, So.) 22-22 13.9 3.1 apg Has led the team in scoring 13 times this 35 Alex Zhao (6-6, 220, F, Fr.) Joined team as walk-on in fall; cleared for competition beginning 12/19 season, including each of the last five games (17.6 ppg last 5 games) 44 Julian Moore (6-10, 235, C, So.) 22-9 4.5 16.9 mpg B1G Career high vs. MSU (13); Career-high 16 points vs. Radford (11/24) 3.9

2015-16 PENN STATE BASKETBALL | GOPSUSPORTS.COM » @PENNSTATEMBB | PAGE 3

THIS & THAT

LAST TIME OUT » Zak Irvin scored 20 points and Muhammad-Ali Abdur-Rahkman added 15 as Michigan swept the season series from Penn State with a 79-72 victory at Madison Square Garden on Saturday. The game was part of the inaugural Big Ten Super Saturday Hoops & Hockey Doubleheader in the World's Most Famous Arena. Brandon Taylor had 24 points and 10 rebounds for the Nittany Lions. [BOX/NOTES: Page 42]

HOOPS & HOCKEY » The matchup Saturday vs. Michigan was part of the inaugural Big Ten Super Saturday Hoops & Hockey Doubleheader in Madison Square Garden with the men's hockey programs from both schools facing off later in the evening. This was the first of four annual events at "The World's Most Famous Arena," which also will host the 2018 Big Ten Men's Basketball Tournament Feb. 28-March 4 of that year. Big Ten men's basketball and hockey programs will play regular-season games at Madison Square Garden in late January or early February in 2016 through 2019.

WITHOUT REAVES » Penn State has been playing without freshman standout Josh Reaves for the last five games (1-4) as he recovers from mono. There is no specific timetable for this return. Reaves saw action in the first 17 games of the season, starting 14 and averaging 6.4 ppg. He is second on the team in both steals (22) and blocks (17).

SOS » According to ESPN RPI figures, Penn State's conference strength of schedule is third in the league, trailing lowa and Rutgers. The Nittany Lions played three ranked teams within the first five games of the Big Ten season and now have three games vs. ranked opponents in the next four contests.

ROAD WARRIORS » The Nittany Lions are playing their 13th game of the year away from University Park Wednesday at Iowa, wrapping up a stretch of seven of their first 10 league games away from home, including back-to-back road or neutral games four times in that stretch. Only Illinois has played as many road/neutral site games with their first six "home" games played prior to the opening of State Farm Center.

1,000-POINT SCORER » Brandon Taylor became the 32nd Penn State player all-time to pass the 1,000-point mark when he scored 18 against Michigan Jan. 2. He has 1,128 career points and is ranked No. 22 on the Penn State all-time scoring chart. [Page 28]

TAYLOR TRANSFORMATION » Brandon Taylor has nearly twice as many 2-point buckets (99) this season than all of last year (55) and has converted on more than twice as many free throws (74) than were even attempted (30) last season. He is shooting 73 percent from charity stripe, as opposed to 63percent as a junior.

	CAREER STARTS							
PL/	YER	12-13	13-14	14-15	15-16	TOT	Strk	Gms
10	Brandon Taylor	18	30	25	22	95	22	118
33	Shep Garner			33	22	55	25	55
5	Donovon Jack		27	12	3	42	-	106
32	Jordan Dickerson	0*	7	19	15	41	-	104 (78 PSU)
0	Payton Banks				22	22	22	51
23	Josh Reaves				14	14	-	17
44	Julian Moore		0	1	9	10	4	62
1	Davis Zemgulis				1	1	-	18
3	Devin Foster			0	2	2	2	41
*at	* at previous school							

BIG TEN STANDINGS (THRU 1/27 GAMES)

STANDINGS CONF. PCT. PF PA OVERALL PCT. PF PA HOME AWAY NEUTRAL LAST 10 STREAK .889 68.5 3-2 Indiana 8-1 79.7 66.4 18-4 .818 85.2 13-0 2-2 9-1 W1 8-1 .889 79.3 69.0 17-4 .810 81.2 68.4 11-0 4-2 2-2 9-1 W1 lowa Maryland 8-2 .800 72.7 64.0 19-3 .864 76.8 64.1 12-0 3-3 4-0 8-2 W2 7-2 .778 74.4 11-1 W4 Michigan 69.6 17-5 .773 77.4 64.4 3-3 3-1 8-2 Purdue 7-3 .700 76.5 67.8 19-4 .826 79.0 62.6 13-1 4-2 2-1 7-3 W2 6-4 .600 76.2 19-4 .826 79.0 62.4 10-2 4-2 5-0 6-4 W3 Michigan State 66.0 6-4 .600 69.5 14-9 .609 70.7 65.8 11-4 2-4 Ohio State 69.6 1-1 6-4 L1 5-4 .556 67.2 64.4 13-9 .591 69.2 64.8 9-5 3-3 1-1 6-4 W4 Wisconsin Nebraska 4-5 .444 74.8 73.3 12-10 .545 74.1 68.7 8-5 3-4 1-1 5-5 L2 3-7 .300 Northwestern 63.4 70.9 15-8 .652 72.7 66.8 10-4 4-3 1-1 3-7 15 PENN STATE 2-7 .222 64.1 73.9 11-11 .500 66.0 69.0 7-3 3-6 1-2 3-7 L3 Illinois 2-7 .222 67.7 76.1 10-12 .455 72.9 75.1 4-5 1-4 5-3 3-7 L2 0-9 .000 63.1 87.9 6-16 .273 67.1 78.4 6-7 0-7 0-2 1-9 L9 Rutgers Minnesota 0-10 .000 64.7 75.6 6-16 .273 69.5 73.9 5-9 0-5 1-2 0-10 L11

DOUBLE-DOUBLES » Brandon Taylor tallied his fourth double-double of the year against Michigan Saturday, tallying a Big Ten career-high 24 points to go with 10 rebounds. He previously tallied double-doubles vs. Maryland (15 points/10 rebounds), Eastern Michigan (27/12 -- both career highs) and Bucknell (19/11).

BANK ON IT » Payton Banks is third on the team in scoring with 10.7 ppg, showing the biggest increase in scoring among members of the team last year (+9.0 ppg). He has produced double-figure scoring in all but seven games this season after tallying career-high point (24), field goal (8), free throw (6) and steal (3) totals against Minnesota (1/5).

FOSTER-ING PROGRESS » Devin Foster has produced 7.8 points and 1.8 assists per game over the last six games, with a career-high 12 points against Michigan State (1/10). He also reached double-figures vs. Wisconsin, finishing night with 10 points. He is the team's fourth-leading scorer over the last five games.

VS. RANKED TEAMS » The Nittany Lions are 0-3 vs. teams ranked in the Top 25 at the time of meeting this season, falling to No. 4 Maryland and No. 5 Michigan State and No. 24 Purdue within the first five Big Ten games. With three games vs. ranked opponents coming up in a span of four contests, the Lions have nine games scheduled against teams ranked in the Top 25 or receiving votes in the current polls.

LESS THAN 70 » The Nittany Lions are 9-2 when holding their opponents below 70 points this season. The two losses came in the last two weeks, vs. Wisconsin and Ohio State, who both tallied 66 points.

SINGLE-DIGIT SEPARATION » Penn State is 8-4 this season in games separated by nine or fewer points. The first two losses came within a span of three games, vs. Colorado (-1) and at Maryland (-6), followed setbacks to Wisconsin (-6) and Michigan (-7). Last season, the Nittany Lions had 24 of 34 games decided by single-digits with the team going 13-11 in those contests (8-1 in non-conference play).

UNDER 40 PERCENT » Eight of Penn State's 11 wins this season have come when holding opponents below 40 percent shooting. Foes are shooting at at a 38 percent clip in PSU victories with the Nittany Lions hitting 43 percent of shots in the same games. Penn State holds a 44-17 record under head coach Patrick Chambers when limiting opponents to a sub-40 percent field-goal percentage, and an 8-2 mark this season, after the losses to Colorado and Maryland.

BLK	BPG	
	Dru	
428	3.8	Calvin Booth, 1995-99
191	2.3	John Amaechi, 1993-95
118	1.6	Jordan Dickerson, 2014-
110	1.4	Jan Jagla, 2002-04
107	0.8	G. Cline-Heard, 1998-2001
99	0.9	Carvin Jefferson, 1976-79
91	0.9	Donovon Jack, 2013-
90	0.7	Ed Fogell, 1986-90
86	0.7	Brandon Taylor, 2013-
80	0.6	Jeff Brooks, 2008-11
	191 118 110 107 99 91 90 86	191 2.3 118 1.6 110 1.4 107 0.8 99 0.9 91 0.9 90 0.7 86 0.7



JORDAN DICKERSON

 Has blocked multiple shots in three games this season, against DePaul (11/17), Bucknell (11/28) and Canisius (12/10). He has 36 this season and 118 in 2.5 seasons.

THIS & THAT

LIONS IN THE BIG TEN/NCAA

thru 1/31 games

		B1G	NCAA
STAT	Total	(Top 10)	(Top 100)
Field Goal Pct. Defense	42.3	7	
Scoring Defense	69.0	6	
Offensive Rebounds	10.3	9	
Rebounding Defense	34.0	8	
Total Blocks	96	8	68
Blocks Per Game	4.4	7	79
Turnovers Per Game	11.2	5	39
Turnover Margin	+0.4	7	
Fewest Turnoveres	247	5	72
		B1G	NCAA
STAT	Total	(Top 15)	(Top 100
Jordan Dickerson			
Blocks Per Game	1.6	5	90
Total Blocks	36	5	77
Shep Garner			
Points Per Game	13.9	15	
Total Points	306	12	
3-Pointers Made	2.2	7	
Steals Per Game	1.2	t-9	
Minutes Played	34.5	6	89
Josh Reaves			
Steals Per Game	1.2	t-9	
Brandon Taylor			
Points Per Game	16.0	7	
Total Points	359	6	
Rebounds Per Game	6.0	t-14	
Field Goals Made	128		91
Def. Rebounds Per Game	4.5	t-15	

LAST FIVE GAMES (1-4)

PLAYER	GP-GS	PPG	RPG	ASSTS	BLKS	STLS
B. Taylor	5-5	17.6	4.8	8	5	2
S. Garner	5-5	10.6	3.8	22	1	3
P. Banks	5-5	8.6	3.6	7	1	1
D. Foster	5-2	7.0	3.4	9	0	2
D. Jack	5-0	6.4	4.2	0	2	0
J. Dickerson	5-3	3.4	1.2	1	2	3
D. Zemgulis	5-1	3.4	2.6	5	0	1
J. Moore	5-4	3.2	5.4	0	4	4
I. Washington	5-0	1.0	1.2	2	1	1

COMEBACKS (SINCE 2000-01)

-	OPPONENT	DEFICIT	TIME	FINAL
17	at Drexel, 12/19/15	15-32	5:53 (1st)	63-57
16	at Illinois, 2/4/06	20-36	3:58 (1st)	66-65
15	vs. Michigan, 2/27/13	51-64	10:39 (2nd)	84-78
15	vs. Seton Hall, 12/8/07	35-50	1:34 (1st)	89-86
15	vs. UMKC, 12/7/05	0-15	12:26 (1st)	75-71
15	vs. Northeastern, 12/4/02	6-21	8:58 (1st)	79-67

REMEMBERING JOHN BACH » John Bach, former Penn State men's basketball head coach and NBA coaching veteran, died Monday, Jan. 18. He was 91. Bach led the Nittany Lions to a 122-121 record over 10 seasons, from 1969-78. His PSU teams were renowned for their pressure man-to-man defense with four squads ranked in the nation's top 20 in scoring defense. His teams posted back-toback records of 17-8 and 15-8 in 1972 and 1973 respectively.

LINEUPS » Penn State has used six different starting lineup combinations this season and over 70 in-game combinations. The lineup of Shep Garner, Josh Reaves, Payton Banks, Brandon Taylor and Jordan Dickerson started in nine games this season. [Page 11]

BOSTON THREE PARTY » Shep Garner's performance at Boston College Dec. 2 produced eight 3-pointers, the second-most in a single game for a Nittany Lion in program history, trailing just Pete Lisicky's nine tallied vs. Penn in 1996. The effort tied the Conte Forum record, set previously by two players.

COMEBACK » Penn State battled back from a 17-point deficit against Drexel Dec. 19 in Philadelphia, its largest comeback for a win in at least 15 years. Since the 2000-01 season, the Nittany Lions have come back from at least 14 points down to win 10 times, three under head coach Patrick Chambers.

CENTURY MARK » Brandon Taylor played in his 100th career game against Bucknell Nov. 28 and has now seen action in 118. He has started 95 games, the most of any current Nittany Lion, and is averaging 9.2 points per game over his four-year career. Donovon Jack saw action in his 100th career game against Michigan Jan. 2 (107). He has 42 career starts over his four-yer career with a scoring average of 4.3 ppg.

CLOSE CALLS » Penn State's four-point win over Louisiana-Monroe Dec. 12 was the eighth-consecutive win in non-conference play decided by five points or fewer, dating back to last season. The Nittany Lions had six non-conference games separated by 1-5 points in 2014-15, winning each of them, and are 2-0 so far this season, also winning vs. Bucknell (62-58). The loss to Colorado ended that streak.

B1G OPENERS » Penn State is 7-17 in conference lidlifters with the last opener win coming Dec. 27, 2010 at Indiana, 69-60. This was the sixth time in the last seven years the Nittany Lions have opened the conference slate on the road and the second-consecutive season they have done so vs. the No. 4 team in the country.

EARLY-SEASON TOURNEYS » Penn State is 76-89 in early-season tournaments after going 3-1 in the Las Vegas Classic to finish in third. The Lions have participated in at least one each season since 1981 and have captured 10 tourney championships, 12 second-place and 27 third-place finishes.

IN THE CHALLENGE » With the win over Boston College Dec. 2, Penn State moves to 6-3 in its last nine Big Ten/ACC Challenge games and has won four of its last five Big Ten/ACC Challenge road games. The Lions hold a 7-8 record in 15 Challenge appearances.

-	OPPONENT	DEFICIT	TIME	FINAL
14	vs. Akron, 11/25/14	18-32	6:30 (1st)	78-72
14	vs. lowa, 1/24/09	33-47	12:35 (2nd)	63-59
14	vs. Buffalo, 1/4/03	24-38	1:52 (1st)	68-60
14	vs. Northwestern, 1/13/0)1 33-47	16:31 (2nd)	73-66

BOLD under head coach Patrick Chambers

PLAYER ACCOMPLISHMENTS

SCORING DOUBLE-DIGITS	15-16	CAREER
Brandon Taylor	20	56
Shep Garner	14	29
Payton Banks	14	14
Donovon Jack	2	8
Julian Moore	3	4
Josh Reaves	3	3
Devin Foster	2	2
Davis Zemgulis	1	1
REBOUNDING DOUBLE-DIGITS	15-16	CAREER
Brandon Taylor	4	6
Julian Moore	1	1
Donovon Jack	-	1
DOUBLE-DOUBLES	15-16	CAREER
Brandon Taylor	4	5
20-POINT GAMES	15-16	CAREER
Brandon Taylor	5	6
Shep Garner	5	5
Payton Banks	2	2
30-POINT GAMES	15-16	CAREER
Shep Garner	1	1
LED TEAM IN SCORING	15-16	CAREER
Brandon Taylor	13	17
Shep Garner	6	7
Payton Banks	2	2
Donovon Jack	-	1
Julian Moore	1	1
LED TEAM IN REBOUNDING	15-16	CAREER
Brandon Taylor	10	27
Donovon Jack	2	7
Payton Banks	6	6
Julian Moore	4	4
Josh Reaves	2	2
Devin Foster	-	1
Davis Zemgulis	1	1
LED TEAM IN ASSISTS	15-16	CAREER
Shep Garner	14	26
Josh Reaves	7	7
Brandon Taylor	6	6
Donovon Jack	-	4
Devin Foster	3	3
Payton Banks	3	3
Julian Moore	2	2
Jordan Dickerson	1	1
LED TEAM IN BLOCKS	15-16	CAREER
Jordan Dickerson	11	42
Donovon Jack	2	26
Brandon Taylor		27
Julian Moore	4	9
Josh Reaves	5	5
Isaiah Washington	1	1
LED TEAM IN STEALS	15-16	CAREER
Shep Garner	10	18
Brandon Taylor	2	12
Josh Reaves	6	6
	-	6
Donovon Jack		6
Donovon Jack Jordan Dickerson	1	0
	3	4
Jordan Dickerson Devin Foster Julian Moore		••••••
Jordan Dickerson Devin Foster	3	4

CHAMBERS TAKES ON YEAR FIVE

The 2015-16 season marks the fifth year at the helm of the Nittany Lions for head coach Patrick Chambers. The Philly native is coming off his best season in University Park after posting a win total (18) that had been topped just twice in the last decade and four times since 2000. Chambers has seen his overall win total climb each of the last three years and has continued to make waves in Big Ten play.

SUITS AND SNEAKERS

Head coach Patrick Chambers will don suits and sneakers for every game during the 2015-16, in honor of the 20th season of Coaches vs. Cancer - Penn State. The school's chapter of CVC is consistently ranks among the Top 10 CVC organizations in the nation. It was started in 1995 under then head coach Bruce Parkhill and raises funds to support the American Cancer Society as well as the Bob Perks Fund (BPF), a local initiative that provides direct support for community members and families fighting cancer. Coaches vs. Cancer - Penn State has raised nearly \$2.5 million to date through a series of year-round events. To get involved please visit CVCPENNSTATE.ORG or call 814-234-1023.

FACILITY UPGRADES

The Penn State basketball program recently moved into new training table and video room facilities in the Bryce Jordan Center. The \$1.2 million project was propelled by a generous gift from Peter and Ann Tombros and allows the Nittany Lions to utilize state of the art technologies. The concourse of the BJC also got a makeover in the offseason, and features Nittany and Lady Lion basketball graphics surrounding the circumference, as well at the main entrances.

SENIOR LEADERSHIP

A pair of four-year players - Brandon Taylor and Donovon Jack were selected team captains for the season by a player vote. Combined with Jordan Dickerson, who has played a year and a half in Happy Valley, and Devin Foster, who joined the Lions last year, the group makes up the 2015-16 senior class. Taylor and Jack have been a part of 44 wins in their first three years, the most since the 2011-12 class entered its final year with 57 victories.

BOOKIE RECOGNITION

The freshman class of Josh Reaves, Mike Watkins and Deividas Zemgulis make up the most heralded group to sign at Penn State to date. The trio was rated as the No. 28 class in the nation by 247 Sports, marking the first Top 30 group to join the Nittany Lions. Both four-star players, Reaves and Watkins were each ranked among the Top 100 players in the country by ESPN with Reaves holding the No. 81 spot and Watkins coming in at No. 89 at the time of their signing. Zemgulis was a three-star recruit and a Top 12 prospect from Maryland.

LIONS GAIN UCONN TRANSFER

Terrence Samuel joined the Nittany Lions in July after playing two years at the University of Connecticut. He will have two seasons of eligibility remaining after sitting out the 2015-16 campaign to satisfy NCAA transfer rules. A member of the Huskies' 2014 NCAA Championship team, Samuel saw action in 65 career games with eight starts as a sophomore. He averaged 3.6 points and 2.5 rebounds per game in his second season in Storrs with career averages of 3.0 ppg and 1.7 rpg.

SEASON NOTES

BLOCK PARTY

The Nittany Lions have a total of three players in the Penn State Top 10 in the blocks category. Donovon Jack and Jordan Dickerson entered the season tied at No. 8 with 82 career blocks, while Brandon Taylor was 10th with 74. Jack and Dickerson also share the No. 8 position in single-season blocks with 53 after putting up the total in 2013-14 and 2014-15, respectively. It was the first time Penn State had a player produce more than 50 blocks in backto-back seasons since 1998 and 1999 when Calvin Booth did so.

RETURN TO REC ... TIMES TWO

Penn State's non-conference schedule is highlighted by two games to be played in historic Rec Hall. The Nittany Lions will take on Canisius and Louisiana-Monroe Dec. 10 and 12, respectively, as part of the second Return to Rec. Penn State last played in Rec Hall during the 2013-14 season in a Return to Rec event that marked the first men's basketball game played there since the Nittany Lions defeated Wisconsin, 79-50, in the building on Jan. 7, 1996. From 1926-96, the Lions compiled a stellar 514-183 (73.7%) record in Rec Hall, including a 45-game win streak from 1951-55.

PSU TAKES NYC

The Nittany Lion basketball and men's hockey programs will take over Madison Square Garden Jan. 30 in the first Big Ten Super Saturday - Hoops and Hockey doubleheader. The teams will both take on Michigan with tip slated for noon and puck drop scheduled for 7 p.m., both on Big Ten Network. This is the first of four annual events at "The World's Most Famous Arena," which also will host the 2018 Big Ten Men's Basketball Tournament Feb. 28-March 4 of that year. Big Ten men's basketball and hockey programs will play regular-season games at Madison Square Garden in late January or early February in 2016 through 2019.

LAS VEGAS CLASSIC

Penn State took part in the Continental Tire Las Vegas Classic Dec. 22-23 at the Orleans Arena in Las Vegas, falling to Colorado by one, 71-70, before defeating Kent State, 75-69, in the consolation game. Each team played four games in the Classic – the first two at on-campus sites and the final two rounds at the Orleans Arena. Penn State's two games are vs. Canisus and Louisiana-Monroe in the Return to Rec series. The Lions finished the tourney 3-1.

STAFF CHANGES

Head coach Patrick Chambers announced a series of staff changes in the offseason, beginning with the move by Ross Condon from director of operations to assistant coach in wake of the departure of Brian Daly. David Caporaletti, who previously spent four seasons as the director of on-campus recruiting, filled Condon's former post. Nicholas Colella then moved into the recruiting role and graduate managers Evann Baker and Kevin Hacke were added to the mix.

NCAA ANNIVERSARIES

The 2015-16 marks significant anniversaries for each of the last four NCAA tournament appearances by the Nittany Lions.

2011	NCAA First Round	5 Years
2001	Sweet Sixteen	15 Years
1996	NCAA First Round	20 Years
1991	NCAA Second Round	25 Years

TWENTY SEASONS IN THE BJC

The 2015-16 campaign will be the 20th season in the Bryce Jordan Center. Since opening its doors to basketball Jan. 7, 1996, with a 79-50 win over Wisconsin, the BJC has hosted 316 Nittany Lion games with the team holding a winning percentage of 61.1 in those contests. Penn State has won at least 10 home games in four of the last five seasons.

120TH SEASON PENN STATE BASKETBALL

The Nittany Lions embark on the 120th season of basketball at Penn State and their 25th as a member of the Big Ten in 2015-16. The Lions began play in 1897 with a pair of contests vs. Bucknell, who they will face for the fourth-consecutive season and the 102nd time overall. Penn State has made 13 postseason appearances in the last 27 years (4 NCAA, 8 NIT, 1 CBI) and a total of 20 (9 NCAA, 10 NIT, 1 CBI) overall.

SEASON OPENERS

Penn State has won its last 11 season openers dating to 2005, including all five under Patrick Chambers. The Lions are 89-30 overall in season openers and 79-10 in home season openers.





CLASS OF 2015 UPDATE



ROSS TRAVIS Member of the Kansas City Chiefs (yes, NFL) practice squad.

ALAN WISNIEWSKI

Manufacturing engineer for Ford Motor Company as a part of the Ford College Graduate program. Currently working as a Virtual Assembly Engineer.



first-round win of FIBA World Cup Dec. 1.


bachelor's in finance.

D.J. NEWBILL

KEVIN MONTMINY Graduate student in Penn State's Smeal College of Business finishing master's in

Playing professionally in France. Spent time with ASVEL Basket located outside Lyon, France. The team competes in the French Pro A league. Tallied 33 points in

SIGNING DAY



Penn State men's basketball coach Patrick Chambers inked the highest-rated recruiting class in program history, signing four standout players to NCAA Letters of Intent to play for the Nittany Lions on Nov. 11.

Nazeer Bostick, Tony Carr and Lamar Stevens, all products of Philadelphia's Roman Catholic and AAU Team Final, along with Oak Hill/ DC Premier export Joe Hampton will join the Penn State squad for the 2016-17 season. The group is touted as the sixth-ranked class in the country according to ESPN at the start of the day, which also ranked three of the individuals among their Top 100 players.

"Today marks the culmination of three years of hard work and dedication by this coaching staff to building relationships with these players and their families," Chambers said. "We are excited to watch these four guys come together and are impressed with their dedication to directing the course of Penn State basketball.

"All four believe in the vision we have for this program – in building it piece by piece and achieving success while earning degrees, developing men and serving our community. I want to welcome Nazeer, Tony, Joe and Lamar to the Penn State family."

The signing of the class was celebrated with an event the night of Nov. 11 with season ticket holders and invited guests. All four members of the 2016-17 class participated via Skype.

WATCH VIDEO OF EVENT:

https://youtu.be/YTV2WczWmPs



Nazeer BOSTICK | 6-4 | 170 | F | Philadelphia, Pa. (Roman Catholic)

- ESPN three-star recruit
- ESPN No. 7-rated player from Pennsylvania
- Led Roman Catholic to a PIAA AAAA State Championship with a 31-2 record his junior season
- Third team selection to 2015 PIAA Class AAAA all-state team
- One of three 2016 recruits from Roman Catholic (Lamar Stevens, Tony Carr)
- Played with AAU team "Team Final"

Chambers on Bostick: "Nazeer's nickname is "Horse" for a reason – he takes pride in doing the heavy lifting and the dirty work. He is the heart and soul of this Roman Catholic team, driven by being a fierce competitor with a tremendous amount of passion for the game."

Tony CARR | 6-3 | 170 | G | Philadelphia, Pa. (Roman Catholic)

- Ranked No. 50 in 2016 ESPN Top 100 recruits
- ESPN four-star recruit
- ESPN top-rated player from Pennsylvania
- Led Roman Catholic to a PIAA AAAA State Championship with a 31-2 record his junior season
- First-team selection to the 2015 PIAA Class AAAA all-state team
- Named 2015 PIAA Class AAAA player of the year
- One of three 2016 recruits from Roman Catholic (Lamar Stevens, Nazeer Bostick)
- Played with AAU team "Team Final" in which he led in assists and finished second in scoring behind Lamar Stevens

Chambers on Carr: "Tony is the leader of his team – like a quarterback who is steady and poised while working to make everyone around him better. He can undoubtedly score, but his focus is on being a pass-first point guard and to create winning plays."

Joe HAMPTON | 6-7 | 275 | F | Mouth of Wilson, Va. (Oak Hill (Va.))

- Ranked No. 98 in 2016 ESPN Top 100 recruits
- ESPN four-star recruit
- ESPN fourth-rated player from Virginia
- Played two seasons at DeMatha Catholic
- Transferred to Oak Hill Academy (Va.) before junior season
- Led Oak Hill Academy alongside current Penn State freshman Josh Reaves to a record-setting 47-1 mark the 2014-15 season
- Played with AAU team "DC Premier"

Chambers on Hampton: "Joe is a skilled big man, who can shoot 3's and also get inside. With a high basketball IQ, he simply has a knack for scoring and stretching the floor while playing hard at all times."

Lamar STEVENS | 6-6 | 215 | F | Philadelphia, Pa. (Roman Catholic)

- Ranked No. 100 in 2016 ESPN Top 100 recruits
- ESPN four-star recruit
- ESPN No. 3-rated player from Pennsylvania
- Played at Haverford during his sophomore and junior seasons
- Earned third and then second team honors on the 2013 and 2014 PIAA Class AAAA all-state team respectively
- Transferred to Roman Catholic for his senior season
- One of three 2016 recruits from Roman Catholic (Tony Carr, Nazeer Bostick)
- Played with AAU team "Team Final" in which he led in scoring, rebounding, and blocked shots

Chambers on Stevens: "Lamar is going to thrive in the Big Ten with his talent and physical abilities. He creates a mismatch no matter who is guarding him and has the skillset to do a little bit of everything."

OVERALL STATISTICS

RECORD:	OVERALL	HOME	AWAY	NEUTRAL
ALL GAMES	11-11	7-3	3-6	1-2
CONFERENCE	2-7	1-2	1-4	0-1
NON-CONFERENCE	9-4	6-1	2-2	1-1

					Total		3-Poir	nt	F-Thro	w		Rebou	inds									
<u>##</u>	Player	gp-gs	min	avg	fg-fga	fg%	3fg-fga	3fg%	ft-fta	ft%	off	def	tot	avg	pf	dq	а	to	blk	stl	pts	avg
10	Taylor, Brandon	22-22	707	32.1	128-289	.443	29-88	.330	74-102	.725	33	98	131	6.0	61	1	37	54	12	15	359	16.3
33	Garner, Shep	22-22	759	34.5	94-254	.370	48-133	.361	70-90	.778	6	59	65	3.0	46	1	68	42	4	26	306	13.9
00	Banks, Payton	22-22	626	28.5	85-211	.403	23-81	.284	43-56	.768	29	78	107	4.9	46	1	27	32	2	15	236	10.7
23	Reaves, Josh	17-14	416	24.5	44-122	.361	3-33	.091	17-23	.739	23	44	67	3.9	39	0	31	28	17	22	108	6.4
44	Moore, Julian	22-9	372	16.9	35-74	.473	0-2	.000	29-41	.707	25	61	86	3.9	38	0	5	16	14	7	99	4.5
05	Jack, Donovon	22-3	289	13.1	32-67	.478	7-21	.333	20-38	.526	15	44	59	2.7	58	2	4	18	9	2	91	4.1
03	Foster, Devin	22-2	441	20.0	28-61	.459	6-12	.500	25-44	.568	17	45	62	2.8	43	0	21	19	0	9	87	4.0
01	Zemgulis, Davis	19-1	264	13.9	23-55	.418	9-34	.265	12-18	.667	16	21	37	1.9	18	0	8	10	0	3	67	3.5
32	Dickerson, Jordan	22-15	381	17.3	24-43	.558	0-0	.000	19-33	.576	28	40	68	3.1	65	3	8	14	36	7	67	3.0
21	Washington, Isaiah	17-0	145	8.5	9-39	.231	4-27	.148	10-14	.714	3	11	14	0.8	21	0	3	6	2	2	32	1.9
	Team										32	35	67					8				
	Total	22	4400		502-1215	.413	129-431	.299	319-459	.695	227	536	763	34.7	435	8	212	247	96	108	1452	66.0
	Opponents	22	4400		507-1200	.423	159-433	.367	344-493	.698	223	558	781	35.5	418	10	270	255	66	118	1517	69.0

TE	AM 3	STA	λTS		
TEAM STATISTICS			PSU	OPP	
SCORING			1452	1517	
Points per game			66.0	69.0	
Scoring margin			-3.0	-	
FIELD GOALS-ATT		5	02-1215	507-1200	
Field goal pct			.413	.423	
3 POINT FG-ATT			129-431	159-433	
3-point FG pct			.299	.367	
3-pt FG made per gam	е		5.9	7.2	
FREE THROWS-ATT		;	319-459	344-493	
Free throw pct			.695	.698	
F-Throws made per ga	me		14.5	15.6	
REBOUNDS			763	781	
Rebounds per game			34.7	35.5	
Rebounding margin			-0.8	-	
ASSISTS			212	270	
Assists per game			9.6	12.3	
TURNOVERS			247	255	
Turnovers per game			11.2	11.6	
Turnover margin			+0.4	-	
Assist/turnover ratio			0.9	1.1	
STEALS			108	118	
Steals per game			4.9	5.4	
BLOCKS			96	66	
Blocks per game			4.4	3.0	
ATTENDANCE			64282	87601	
Home games-Avg/Gan			10-6428	9-8388	
Neutral site-Avg/Game			-	3-4036	
Score by Periods	1st		Totals		
Penn State	648	804	1452		
Opponents	698	819	1517		

	15-16 RESULTS											
_	Date	Opponent		Score	Att.							
	11/14/15	VMI	W	62-50	5959							
	11/17/15	DEPAUL	W	68-62	5023							
	11/20/15	at Duquesne	L	52-78	3520							
	11/24/15	RADFORD	L	74-86	4675							
	11/28/15	BUCKNELL	W	62-58	5097							
	12/02/15	at Boston College	W	67-58	2165							
	12/05/15	EASTERN MICHIGAN	W	81-70	10303							
	12/08/15	at GW	L	66-76	3262							
	12/10/15	CANISIUS	W	81-67	4509							
	12/12/15	ULM	W	54-50	4824							
	12/19/15	at Drexel	W	63-57	3033							
	12/22/15	vs COLORADO	L	70-71	0							
	12/23/15	vs KENT STATE	W	75-69	0							
*	12/30/15	at Maryland	L	64-70	17950							
*	01/02/16	at Michigan	L	56-79	12707							
*	01/05/16	MINNESOTA	W	86-77	5892							
*	01/10/16	MICHIGAN STATE	L	65-92	10855							
*	01/13/16	at Purdue	L	57-74	13802							
*	01/16/16	at Northwestern	W	71-62	7512							
*	1/21/16	WISCONSIN	L	60-66	7145							
*]	01/25/16	at Ohio State	L	46-66	11542							
*	1/30/16	vs MICHIGAN	L	72-79	12108							

* = Conference game

BIG TEN STATISTICS

RECORD:	OVERALL	HOME	AWAY	NEUTRAL
ALL GAMES	2-7	1-2	1-4	0-1
CONFERENCE	2-7	1-2	1-4	0-1
NON-CONFERENCE	0-0	0-0	0-0	0-0

					Total		3-Poi	nt	F-Thro	w		Rebou	inds									
##	Player	gp-gs	min	avg	fg-fga	fg%	3fg-fga	3fg%	ft-fta	ft%	off	def	tot	avg	pf	dq	а	to	blk	stl	pts	avg
10	Taylor, Brandon	9-9	316	35.1	58-125	.464	9-34	.265	24-28	.857	11	40	51	5.7	26	1	17	21	7	4	149	16.6
33	Garner, Shep	9-9	307	34.1	34-102	.333	17-58	.293	30-38	.789	3	27	30	3.3	22	1	33	20	2	6	115	12.8
00	Banks, Payton	9-9	239	26.6	29-79	.367	10-31	.323	16-19	.842	12	26	38	4.2	16	1	10	12	1	5	84	9.3
03	Foster, Devin	9-2	205	22.8	16-33	.485	4-8	.500	15-24	.625	5	22	27	3.0	21	0	11	9	0	3	51	5.7
05	Jack, Donovon	9-0	120	13.3	15-29	.517	4-13	.308	8-13	.615	6	20	26	2.9	25	2	0	7	5	0	42	4.7
23	Reaves, Josh	4-4	80	20.0	7-19	.368	0-5	.000	4-6	.667	5	9	14	3.5	10	0	7	11	3	4	18	4.5
01	Zemgulis, Davis	9-1	171	19.0	12-34	.353	5-21	.238	8-13	.615	9	12	21	2.3	11	0	8	4	0	2	37	4.1
44	Moore, Julian	9-4	160	17.8	9-21	.429	0-0	.000	13-17	.765	4	30	34	3.8	15	0	0	10	5	4	31	3.4
32	Dickerson, Jordan	9-7	138	15.3	12-19	.632	0-0	.000	7-14	.500	6	8	14	1.6	23	2	1	4	8	5	31	3.4
21	Washington, Isaiah	7-0	64	9.1	5-16	.313	3-11	.273	6-7	.857	0	6	6	0.9	8	0	2	1	1	1	19	2.7
	Team										15	11	26					6				
	Total	9	1800		197-477	.413	52-181	.287	131-179	.732	76	211	287	31.9	177	7	89	105	32	34	577	64.1
	Opponents	9	1800		230-505	.455	69-182	.379	136-199	.683	95	229	324	36.0	167	4	119	95	25	53	665	73.9

TE	TEAM STATS										
TEAM STATISTICS			PSU	OPP							
SCORING			577	665							
Points per game			64.1	73.9							
Scoring margin			-9.8	-							
FIELD GOALS-ATT			197-477	230-505							
Field goal pct			.413	.455							
3 POINT FG-ATT			52-181	69-182							
3-point FG pct			.287	.379							
3-pt FG made per gam	e		5.8	7.7							
FREE THROWS-ATT			131-179	136-199							
Free throw pct			.732	.683							
F-Throws made per ga	ime		14.6	15.1							
REBOUNDS			287	324							
Rebounds per game			31.9	36.0							
Rebounding margin			-4.1	-							
ASSISTS			89	119							
Assists per game			9.9	13.2							
TURNOVERS			105	95							
Turnovers per game			11.7	10.6							
Turnover margin			-1.1	-							
Assist/turnover ratio			0.8	1.3							
STEALS			34	53							
Steals per game			3.8	5.9							
BLOCKS			32	25							
Blocks per game			3.6	2.8							
ATTENDANCE			23892	75621							
Home games-Avg/Gar			3-7964	5-12703							
Neutral site-Avg/Game	•		-	1-12108							
Score by Periods	1st										
Penn State	243	334	•••								
Opponents	307	358	665								

_	Date	Opponent		Score	Att.
*	12/30/15	at Maryland	L	64-70	17950
*	01/02/16	at Michigan	L	56-79	12707
*	01/05/16	MINNESOTA	W	86-77	5892
*	01/10/16	MICHIGAN STATE	L	65-92	10855
*	01/13/16	at Purdue	L	57-74	13802
*	01/16/16	at Northwestern	W	71-62	7512
*	1/21/16	WISCONSIN	L	60-66	7145
*]	01/25/16	at Ohio State	L	46-66	11542
*	1/30/16	vs MICHIGAN	L	72-79	12108

15-16 RESULTS

* = Conference game

THE LAST TIME

TEAM WON/LOSS

BEAT TOP 25 TEAM	2/27/14 vs. No. 22 Ohio State (65-63)
BEAT TOP 25 TEAM ROAD	1/29/14 at No. 24 Ohio State (71-70(ot))
BEAT TOP 10 TEAM	2/1/09 at No. 9 Michigan State (72-68)
BEAT TOP 5 TEAM	2/27/13 vs. No. 4 Michigan (84-78)
BEAT A BIG TEN TEAM BY 20+	1/24/15 vs. Rutgers (28, 79-51)
WON IN OVERTIME	1/29/14 at No. 24 Ohio State (71-70(ot))
LOST IN OVERTIME	2/28/15 vs. lowa (81-77 (ot))
PLAYED DOUBLE OVERTIME	11/20/14 vs. Charlotte (L, 106-97 (2ot))
CAME FROM 20+ DOWN TO WIN	3/15/95 (NIT) vs Miami (62-56) (-20)
CAME FROM 15+ DOWN TO WIN	12/19/15 at Drexel (63-57) (-17)
CAME FROM 10-14 DOWN TO WIN	11/25/14 vs Akron (78-72) (-14)
WON BIG TEN ROAD	1/16/16 at Northwestern (71-62)
WON TOP 25 BIG TEN ROAD	1/29/14 at No. 24 Ohio State (71-70(ot))
WON NON-CONFERENCE ROAD	12/19/15 at Drexel (63-57)
WON NON-CONFERENCE NEUTRAL	12/23/15 vs. Kent State (75-69)
LOST BIG TEN AT HOME	1/21/16 vs. Wisconsin (66-60)
LOST NON-CONFERENCE AT BJC	11/24/15 vs. Radford (86-74)
LOST NON-CONFERENCE AT REC HALL	12/14/13 vs. Princeton (71-69(ot)) - at Rec Hall

TEAM SCORING

SCORED 100+	12/19/09 vs. Gardner-Webb (104)
ALLOWED 100+	11/20/14 vs. Charlotte (106)
SCORED 90+	11/20/14 vs. Charlotte (97)
ALLOWED 90+	1/10/16 vs. Michigan State (92)
SCORED 80+	12/10/15 vs. Canisius (81)
SCORED 80+ IN BIG TEN	2/27/13 vs. No. 4 Michigan (84)
CONSECUTIVE GAMES SCORING 80+	
3, 11/24/13 vs. Longwood (93), 11	1/26/13 vs. Monmouth (84), 11/29/13 vs. St. John's (89)
SCORED UNDER 50	1/25/16 at Ohio State (46)
SCORED UNDER 40	2/21/15 at Northwestern (39)
SCORED 60+ IN A HALF	12/19/09 vs. Gardner-Webb (60 2nd)
SCORED 50+ IN A HALF	12/22/13 vs Mount St. Mary's (55, 2nd half)
BENCH SCORED 50+	12/7/05 vs. UMKC (50)
OPP SCORED 45 OR LESS	2/7/15 vs. Nebraska (43)
CONSECUTIVE OPP BELOW 45	2009 at Temple (45) & UMBC (42)
OPP SCORED 40 OR LESS	3/6/14 at Northwestern (32)
CONSECUTIVE OPP BELOW 40	2007 vs. Princeton (38) & Denver (39)
OPP SCORED 10 OR LESS IN HALF	12/15/07 Denver (10)
OPP SCORED 15 OR LESS IN HALF	2/7/15 Nebraska (13)
	······

TEAM SHOOTING

SHOT 60%+ FG	11/25/09 vs. Sacred Heart (63.8%)
SHOT 60%+ FG IN BIG TEN	1/3/06 vs Northwestern (64.0%)
SHOT 50%+ FG IN BIG TEN	1/24/15 vs. Rutgers (29-57, 50.9%)
SHOT 70% IN HALF	12/30/06 vs. VMI (26-37, 70.3%)
SHOT 60% IN HALF	1/5/2016 vs. Minnesota (16-26, 61.5%)
SHOT UNDER 30%	11/20/15 at Duquesne (19-64, 29.7%)
SHOT 70%+ FROM 3PT	12/28/05 vs. St. Francis (9-12, 75.0%)
SHOT 60%+ FROM 3PT	11/28/10 vs. Furman (12-19, 63.2%)
SHOT 50%+ FROM 3PT	11/28/14 at Bucknell (8-15, 53.3%)
SHOT 95%+ FROM FT	3/13/11 vs Ohio State (9-9, 100%)
SHOT 85%+ FROM FT	12/10/15 vs Canisius (22-26, 84.6%)
SHOT 50% OR LESS FT	1/3/12 at Wisconsin (0-1, 0.0%)
OPP SHOT 60%+ FG	12/31/14 at Wisconsin (63.8%)
OPP SHOT BELOW 30% FG	11/28/15 vs. Bucknell (17-57; 29.8%)
OPP SHOT 0.0% 3FG	12/14/14 vs. George Washington (0-8)

TEAM REBOUNDING

50+ REBOUNDS	12/29/12 vs. Duquesne (50)
45+ REBOUNDS	12/5/15 vs. Eastern Michigan (49)
20+ OFFENSIVE REBS	12/7/11 vs. Lafayette (20)
20 OR LESS REBOUNDS	2/29/12 at Purdue (17)
OPP LESS THAN 20 REBS	1/19/11 vs. Purdue (19)

TEAM STEALS, ASSISTS, TURNOVERS, BLOCKS

15+ STEALS	11/12/11 vs. Hartford (15)
10+ STEALS	1/28/15 vs. Minnesota (10)
30+ ASSISTS	12/30/06 vs. VMI (36)
20+ ASSISTS	12/7/13 vs. Marshall (20)
15+ ASSISTS	1/5/2016 vs. Minnesota (15)
5 OR FEWER TURNOVERS	11/24/15 vs. Radford (5)
20 + TURNOVERS	12/10/15 vs Canisius (21)
OPP 25+ TURNOVERS	11/12/11 vs. Hartford (26)
10+ BLOCKS	12/12/15 vs. Louisiana-Monroe (12)
10 PLAYERS 10+ MINUTES	12/19/09 vs. Gardner-Webb (10)

INDIVIDUAL SCORING

PLAYER 40+ POINTS	Jesse Arnelle (40) vs. Temple, 1/29/1955
PLAYER 35+ POINTS	D.J. Newbill (37) vs. Purdue, 1/17/2015 (BJC Record)
PLAYER 30-34 POINTS	Shep Garner (31) at Boston College, 12/2/2015
3 PLAYERS 20+ POINTS	Claxton, Cornley, Hassell vs. VMI, 12/30/06
2 PLAYERS 20+ POINTS	Brandon Taylor (24) & Shep Garner (22) vs. Michigan (1/30/16)
6+ PLAYERS 10+ POINTS	1/13/15 at Indiana (6)
5+ PLAYERS 10+ POINTS	11/24/15 vs Radford (5)

MISC. INDIVIDUAL

PLAYER 20+ REBOUNDS	A. Johnson (20) vs. Sacred Heart, 11/27/04		
PLAYER 15+ REBOUNDS	Geary Claxton (15) at Purdue, 2/18/06		
PLAYER 10+ ASSISTS	Tim Frazier (13) at Duquesne, 12/11/13		
PLAYER 5+ STEALS	Jermaine Marshall (5) vs. UNH , 12/23/12		
PLAYER 5+ BLOCKS	Jordan Dickerson (7) vs Louisiana-Monroe (12/12/15)		
PLAYER 6+ THREES	Shep Garner (8) at Boston College (12/2/2015)		

PSU CHARTS

	OPP.	G	G/F	F	F	F/C	RECORD
11/11	VMI	Garner	Reaves	Banks	Taylor	Dickerson	1-0
11/17	DePaul	Garner	Reaves	Banks	Taylor	Dickerson	2-0
11/20	@Duquesne	Garner	Reaves	Banks	Taylor	Dickerson	2-1
11/24	Radford	Garner	Reaves	Banks	Taylor	Moore	0-1
11/28	Bucknell	Garner	Reaves	Banks	Taylor	Moore	1-1
12/2	@Boston College	Garner	Reaves	Banks	Taylor	Moore	2-1
12/5	E. Michigan	Garner	Reaves	Banks	Taylor	Moore	3-1
12/8	Geo. Washington	Garner	Reaves	Banks	Taylor	Moore	3-2
12/10	Canisius	Garner	Banks	Taylor	Jack	Dickerson	1-0
12/12	LaMonroe	Garner	Banks	Taylor	Jack	Dickerson	2-0
12/18	@Drexel	Garner	Banks	Taylor	Jack	Dickerson	3-0
12/22	vs Colorado	Garner	Reaves	Banks	Taylor	Dickerson	2-2
12/23	vs Kent State	Garner	Reaves	Banks	Taylor	Dickerson	3-2
12/30	@Maryland	Garner	Reaves	Banks	Taylor	Dickerson	3-3
1/2	@Michigan	Garner	Reaves	Banks	Taylor	Dickerson	3-4
1/5	Minnesota	Garner	Reaves	Banks	Taylor	Dickerson	4-4
1/10	Michigan State	Garner	Reaves	Banks	Taylor	Dickerson	4-5
1/13	@Purdue	Garner	Zemgulis	Banks	Taylor	Dickerson	0-1
1/16	@Northwestern	Garner	Banks	Taylor	Moore	Dickerson	1-0
1/21	Wisconsin	Garner	Banks	Taylor	Moore	Dickerson	1-1
1/25	@Ohio State	Garner	Foster	Banks	Taylor	Moore	0-1
1/30	vs Michigan	Garner	Foster	Banks	Taylor	Moore	0-2
2/3	@lowa						
2/6	Indiana						
2/13	@Nebraska						
2/17	lowa						
2/20	@Rutgers						
2/25	Nebraska						
2/28	@Michigan State						
8/3	Northwestern						
3/6	Illinois						

GAME	-BY-GAME LEAD	DERS				
	OPP.	RESULT	POINTS	REBOUNDS	ASSISTS	BLOCKS
11/11	VMI	W, 62-50	Garner: 15	Three w/ 6	Four w/ 1	Reaves: 3
11/17	DePaul	W, 68-60	Taylor: 22	Moore: 8	Garner: 5	Dickerson: 4
11/20	@Duquesne	L, 78-52	Taylor: 14	Banks: 6	Taylor: 2	Reaves: 2
11/24	Radford	L, 86-74	Moore: 16	Banks: 8	Garner: 8	Moore/Reaves: 1
11/28	Bucknell	W, 62-58	Taylor: 19	Taylor: 11	Four w/ 2	Dickerson: 4
12/2	@Boston College	W, 67-58	Garner: 30	Jack: 8	Garner: 3	Jack: 2
12/5	E. Michigan	W, 81-70	Taylor: 27	Taylor: 12	Garner: 6	
12/8	Geo. Washington	L, 76-66	Garner: 22	Garner/Taylor: 6	Three w/ 3	Dickerson: 3
12/10	Canisius	W, 81-67	Taylor: 18	Reaves: 10	Reaves: 7	Dickerson: 4
12/12	LaMonroe	W, 54-50	Taylor: 16	Taylor: 7	Tayor: 3	Dickerson: 7
12/18	@Drexel	W, 63-57	Banks: 20	Reaves: 7	There w/ 2	Dickerson/Taylor: 2
12/22	vs Colorado	L, 71-70	Garner: 26	Banks: 6	Three w/ 2	Dickerson: 2
12/23	vs Kent State	W, 75-69	Taylor: 29	Banks: 8	Three w/ 2	Moore: 4
12/30	@Maryland	L, 70-64	Garner: 17	Taylor: 10	Taylor/Reaves: 2	Dickerson/Jack: 2
1/2	@Michigan	L, 79-56	Taylor: 18	Taylor: 6	Garner: 4	Dickerson/Reaves: 2
1/5	Minnesota	W, 86-77	Banks: 24	Taylor: 6	Garner: 6	Reaves/Jack: 1
1/10	Michigan State	L, 92-65	Garner: 19	Taylor: 5	Reaves: 3	Dickerson: 2
1/13	@Purdue	L, 74-57	Taylor: 21	Zemgulis/Moore: 5	Garner: 5	
1/16	@Northwestern	W, 71-62	Taylor: 19	Jack: 9	Foster: 5	Taylor: 2
1/21	Wisconsin	L, 66-60	Taylor: 13	Moore: 10	Garner: 4	Moore: 2
1/25	@Ohio State	L, 66-46	Taylor: 11	Banks: 6	Garner: 6	3 w/ 1
1/30	vs Michigan	L, 79-72	Taylor: 24	Taylor: 10	Garner: 4	Moore: 2
2/3	@lowa					
2/6	Indiana					
2/13	@Nebraska					
2/17	lowa					
2/20	@Rutgers					
2/25	Nebraska					
2/28	@Michigan State					
3/3	Northwestern					
3/6	Illinois					

PENN STATE'S RECORD WHEN

At home	7-3
at Rec Hall	2-0
On road	3-6
Veutral	1-2
vs. Top 25 teams	0-3
eading at the half	8-1
Frailing at the half	3-9
lied at halftime	0-1
eading with 5:00 to play	9-1
Frailing with 5:00 to play	2-10
Fied with 5:00 to play	
	7.0
Shoot 40% or above from field	7-8
Shoot less than 40% from field	4-4
Opp. shoots 40% or above	3-9
Opp. shoots less than 40%	8-2
PSU outshoots opp.	7-2
Opp. outshoots PSU	3-9
Both teams shoot same from floor	
PSU outrebounds opp.	8-2
Dpp. outrebounds PSU	2-9
Rebounds are equal	1-0
PSU has more turnovers	5-5
Opp. has more turnovers	6-6
urnovers are equal	
Game decided by 1-5 pts	2-1
Game decided by 6-10 pts	6-4
Game decided by 11-15 pts	2-1
Game decided by 16+ pts	1-5
PSU scores fewer than 60 pts	1-4
PSU scores 60-69 pts	5-4
PSU scores 70-79 pts	2-3
PSU scores 80+ pts	3-0
Opponent scores fewer than 60 pts	5-0
Opponent scores 60-69 pts	4-2
Opponent scores 70-79 pts	2-7
Opponent scores 80+ pts	0-2
n overtime(s)	
n single overtime	
n double overtime	
One PSU player scores 10+	2-2
wo PSU players score 10+	1-1
Three PSU players score 10+	
Four PSU players score 10+	2-2
ive PSU players score 10+	0-1
Nears white	6-4
Nears gray	
Vears blue	4-7
Nears pink and black	
n November	3-2
n Desember	ر ک
n January n February	2-0

POINT DIFFERENTIAL

MARGIN	W	L
1	0	1
4	2	0
6	3	2
7	0	1
9	3	0
10	0	1
11	1	0
12	1	1
17	1	1
20	0	1
23	0	1
26	0	1
27	0	1

-2		BENCH P	OINTS	
-2		TEAM	PSU	OPP
-0	11/11	VMI	16	12
_	11/17	DePaul	8	22
5	<u>11/20</u>	@Duquesne	8	16
-6	11/24	Radford	13	33
	11/28	Bucknell	15	13
·1	12/2	@Boston College	20	8
-4	12/5	E. Michigan	12	16
-1 -5	12/8	Geo. Washington	14	20
	12/10	Canisius	32	14
-4	12/12	LaMonroe	10	2
4	12/18	@Drexel	19	5
-3 -0	12/22	vs Colorado	9	13
-0	12/23	vs Kent State	24	29
-0	12/30	@Maryland	16	39
2	1/2	@Michigan	22	18
7	1/5	Minnesota	7	8
-2	1/10	Michigan State	30	38
	1/13	@Purdue	19	25
	1/16	@Northwestern	26	19
	1/21	Wisconsin	17	13
-2	1/25	@Ohio State	15	9
-1	1/30	vs Michigan	8	12
-5	2/3	@lowa		
-2	2/6	Indiana		
-1	2/13	@Nebraska		
-4	2/17	lowa		
	2/20	@Rutgers		
-7	2/25	Nebraska		
-0	2/28	@Michigan State		
-2	3/3	Northwestern		
-3	3/6	Illinois		
-6	PSU Ber	nch Advantage: 7-3	3	
	Орр. Ве	nch Advantage: 4-	8	

In March

OVERALL HIGHS/LOWS

PENN STATE TOTALS

HIGHS		
POINTS	86	MINNESOTA (1/5/16)
FGs MADE	29	vs Kent State (12/23/15)
FG ATTEMPTS	64	at Duquesne (11/20/15)
FG%	56.0 (28-50)	CANISIUS (12/10/15)
3FG MADE	10	at Boston College (12/2/15)
	10	DEPAUL (11/17/15)
3 PT FG ATTS	29	vs Michigan (1/30/16)
3 PT FG%	47.6 (10-21)	DEPAUL (11/17/15)
PTs in PAINT	50	CANISIUS (12/10/15)
FTs MADE	28	EASTERN MICHIGAN (12/5/15)
FT ATTEMPTS	38	EASTERN MICHIGAN (12/5/15)
FT%	87.5 (14-16)	at Michigan (1/2/16)
REBOUNDS	49	EASTERN MICHIGAN (12/5/15)
ASSISTS	16	CANISIUS (12/10/15)
STEALS	8	MINNESOTA (1/5/16)
BLOCKED SHOTS	9	BUCKNELL (11/28/15)
TURNOVERS	21	CANISIUS (12/10/15)
FOULS	29	WISCONSIN (1/21/16)

LOWS		
POINTS	46	at Ohio State (1/25/16)
FGs MADE	17	WISCONSIN (1/21/16)
FG ATTEMPTS	44	WISCONSIN (1/21/16)
	44	at Northwestern (1/16/16)
FG%	29.7 (19-64)	at Duquesne (11/20/15)
3FG MADE	3	MICHIGAN STATE (1/10/16)
	3	vs Kent State (12/23/15)
	3	ULM (12/12/15)
	3	CANISIUS (12/10/15)
3 PT FG ATTS	18	BUCKNELL (11/28/15)
3 PT FG %	23.8 (5-21)	at Duquesne (11/20/15)
PTs in PAINT	12	WISCONSIN (1/21/16)
FTs MADE	2	at Ohio State (1/25/16)
FT ATTEMPTS	5	at Ohio State (1/25/16)
FT%	40.0 (2-5)	at Ohio State (1/25/16)
REBOUNDS	25	at Purdue (1/13/16)
ASSISTS	4	VMI (11/14/15)
STEALS	2	at Northwestern (1/16/16)
	2	at Maryland (12/30/15)
BLOCKED SHOTS	0	at Purdue (1/13/16)
	0	EASTERN MICHIGAN (12/5/15)
TURNOVERS	5	RADFORD (11/24/15)
FOULS	10	at Michigan (1/2/16)

PLAYER HIG	HS	
Points	30	Shep Garner at Boston College (12/2/15)
FGs Made	12	Brandon Taylor vs Kent State (12/23/15)
Field Goal Att.	21	Brandon Taylor vs Kent State (12/23/15)
FG Pct (min 5)	1.000 (5-5)	Josh Reaves vs Colorado (12/22/15)
	70.0 (7-10)	Brandon Taylor vs DePaul (11/17/15)
3FG Made	8	Shep Garner at Boston College (12/2/15)
3FG Att.	12	Shep Garner vs Michgian (1/30/16)
	12	Shep Garner at Boston College (12/2/15)
3FG % (min 3)	66.7 (8-12)	Shep Garner at Boston College (12/2/15)
	66.7 (4-6)	Shep Garner vs VMI (11/14/15)
FTs Made	12	Brandon Taylor vs. Canisius (12/10/15)
FT Attempts	15	Brandon Taylor vs. Canisius (12/10/15)
FT Pct (min 5)	1.00 (8-8)	Shep Garner vs. E. Michigan (12/5/15)
	1.00 (6-6)	Shep Garner vs Wisconsin (1/21/16)
	1.00 (6-6)	Brandon Taylor at Michigan (1/2/16)
	1.00 (6-6)	Julian Moore vs. Canisius (12/10/15)
	1.00 (5-5)	Payton Banks at Drexel (12/19/15)
	1.00 (5-5)	Brandon Taylor vs. E. Michigan (12/5/15)
Rebounds	12	Brandon Taylor vs. E. Michigan (12/5/15)
Assists	8	Shep Garner vs Radford (11/24/15)
Steals	4	Josh Reaves vs. Canisius (12/10/15)
	4	Shep Garner at Duquesne (11/20//15)
Blocked Shots	7	Jordan Dickerson vs ULM (12/12/15)
Turnovers	7	Shep Garner at Purdue (1/13/16)
Fouls	5, 8x, last	Shep Garner vs Wisconsin (1/21/16)
		Payton Banks vs Wisconsin (1/21/16)
Minutes	40	Shep Garner at Boston College (12/2/15)

OPPONENT TOTALS

92	MICHIGAN STATE (1/10/16)
35	MICHIGAN STATE (1/10/16)
70	MICHIGAN STATE (1/10/16)
59.2 (29-49)	at Michigan (1/2/16)
17	at Duquesne (11/20/15)
34	at Duquesne (11/20/15)
56.0 (14-25)	at Michigan (1/2/16)
28	vs Colorado (12/22/15)
39	vs Colorado (12/22/15)
83.3 (20-24)	DEPAUL (11/17/15)
47	ULM (12/12/15)
20	at Duquesne (11/20/15)
12	CANISIUS (12/10/15)
9	at Duquesne (11/20/15)
18	ULM (12/12/15)
18	at Duquesne (11/20/15)
27	at Northwestern (1/16/16)
	35 70 59.2 (29-49) 17 34 56.0 (14-25) 28 39 83.3 (20-24) 47 20 12 9 18 18 18

LOWS		
POINTS	50	ULM (12/12/15)
	50	VMI (11/14/15)
FGs MADE	16	at Drexel (12/19/15)
FG ATTEMPTS	47	at Boston College (12/2/15)
FG%	29.8 (17-57)	BUCKNELL (11/28/15)
3 FGs MADE	2	ULM (12/12/15)
	2	DEPAUL (11/17/15)
3 PT FG ATTS	8	vs Kent State (12/23/15)
3 PT FG %	11.5 (3-26)	at Northwestern (1/16/16)
FTs MADE	7	at Northwestern (1/16/16)
	7	at Michigan (1/2/16)
	7	at Duquesne (11/20/15)
	7	VMI (11/14/15)
FT ATTEMPTS	10	ULM (12/12/15)
FT%	46.7 (7-15)	at Northwestern (1/16/16)
REBOUNDS	26	MINNESOTA (1/5/16)
ASSISTS	4	DEPAUL (11/17/15)
STEALS	3, 7x, last	at Ohio State (1/25/16)
BLOCKED SHOTS	0	vs Kent State (12/23/15)
	0	BUCKNELL (11/28/15)
	0	VMI (11/14/15)
TURNOVERS	4	at Northwestern (1/16/16)
FOULS	12	at Ohio State (1/25/16)
	12	at Michigan (1/2/16)

PLAYER HIGHS Diamond Stone at Maryland (12/30/15) Points 39 FGs Made 10 Diamond Stone at Maryland (12/30/15) 10 Derrick Colter at Duquesne (11/20/15) FG Att. 20 at Northwestern (1/16/16) 1.000 (6-6) Jae'Sean Tate at Ohio State (1/25/16) FG % (min 5) 1.000 (5-5) Aubrey Dawkins at Michigan (1/2/16) 3FG Made Bryn Forbes vs Michigan State (1/10/16) 6 6 Derrick Colter at Duquesne (11/20/15) 3FG Att. 10 Micah Mason at Duquesne (11/20/15) 10 QJ Peterson vs VMI (11/14/15) 1.000 (4-4) 3FG % (min 2) Vince Edwards at Purdue (1/13/16) 1.000 (3-3) Aubrey Dawkins at Michigan (1/2/16) FTs Made 19 Diamond Stone at Maryland (12/30/15) FT Att. 25 Diamond Stone at Maryland (12/30/15) 1.000 (8-8) Billy Garrett vs DePaul (11/17/15) FT % (min 5) 1.000 (6-6) Joey King (1/5/16) 1.000 (6-6) Chris Hass vs Bucknell (11/28/15) 1.000 (5-5) Terrell Allen at Drexel (12/19/15) Rebounds 14 James Thompson vs E. Michigan (12/5/15) 10 Bryant McIntosh at Northwestern (1/16/16) Assists Steals 4 Matt Costello vs Michigan State (1/10/16) **Blocked Shots** Keita Bates-Diop at Ohio State (1/25/16) 4 4 Josh Scott vs. Colorado (12/22/15) Turnovers Derrick Walton Jr. at Michigan (1/2/16) 6 5 (10x), last Sanjay Lumpkin at Northwestern (1/16/16) Fouls 5 Scottie Lindsey at Northwestern (1/16/16)

BIG TEN HIGHS/LOWS

PENN STATE TOTALS

HIGHS		
POINTS	86	MINNESOTA (1/5/16)
FGs MADE	28	MINNESOTA (1/5/16)
FG ATTEMPTS	62	vs Michigan (1/30/16)
FG%	50.9 (28-55)	MINNESOTA (1/5/16)
3FG MADE	9	vs Michigan (1/30/16)
3 PT FG ATTS	29	vs Michigan (1/30/16)
3 PT FG%	33.3 (7-21)	MINNESOTA (1/5/16)
PTs in PAINT	34	MINNESOTA (1/5/16)
FTs MADE	23	MINNESOTA (1/5/16)
FT ATTEMPTS	31	MINNESOTA (1/5/16)
FT%	87.5 (14-16)	at Michigan (1/2/16)
REBOUNDS	32	MICHIGAN STATE (1/10/16)
ASSISTS	15	MINNESOTA (1/5/16)
STEALS	8	MINNESOTA (1/5/16)
BLOCKED SHOTS	5	MICHIGAN STATE (1/10/16)
	5	at Michigan (1/2/16)
TURNOVERS	13	WISCONSIN (1/21/16)
	13	MICHIGAN STATE (1/10/16)
FOULS	29	WISCONSIN (1/21/16)

LOWS		
POINTS	46	at Ohio State (1/25/16)
FGs MADE	17	WISCONSIN (1/21/16)
FG ATTEMPTS	44	WISCONSIN (1/21/16)
	44	at Northwestern (1/16/16)
FG%	33.3 (20-60)	at Ohio State (1/25/16)
3FG MADE	3	MICHIGAN STATE (1/10/16)
3 PT FG ATTS	18	at Michigan (1/2/16)
3 PT FG %	16.0 (4-25)	at Ohio State (1/25/16)
PTs in PAINT	12	WISCONSIN (1/21/16)
FTs MADE	2	at Ohio State (1/25/16)
FT ATTEMPTS	5	at Ohio State (1/25/16)
FT%	40.0 (2-5)	at Ohio State (1/25/16)
REBOUNDS	25	at Purdue (1/13/16)
ASSISTS	5	MICHIGAN STATE (1/10/16)
STEALS	2	at Northwestern (1/16/16)
	2	at Maryland (12/30/15)
BLOCKED SHOTS	0	at Purdue (1/13/16)
TURNOVERS	10	MINNESOTA (1/5/16)
FOULS	10	at Michigan (1/2/16)

Points	24	Brandon Taylor vs. Michigan (1/30/16
	24	Payton Banks vs. Minnesota (1/5/16
FGs Made	11	Brandon Taylor vs. Michigan (1/30/16
Field Goal Att.	19	Brandon Taylor vs. Michigan (1/30/16
FG Pct (min 5)	72.7 (8-11)	Payton Banks vs. Minnesota (1/5/16
3FG Made	5	Shep Garner vs. Michigan (1/30/16
3FG Att.	12	Shep Garner vs. Michigan (1/30/16
3FG % (min 3)	75.0 (3-4)	Payton Banks vs Wisconsin (1/21/16
FTs Made	6	Devin Foster vs Michigan State (1/10/16
	6	Payton Banks vs. Minnesota (1/5/16
	6	Shep Garner vs. Minnesota (1/5/16
	6	Brandon Taylor at Michigan (1/2/16
FT Attempts	8	Devin Foster vs Michigan State (1/10/16
	8	Shep Garner vs. Minnesota (1/5/16
FT Pct (min 5)	1.00 (6-6)	Shep Garner vs Wisconsin (1/21/16
	1.00 (6-6)	Brandon Taylor at Michigan (1/2/16
Rebounds	10	Brandon Taylor vs. Michigan (1/30/16
	10	Julian Moore vs. Wisconsin (1/21/16
	10	Brandon Taylor at Maryland (12/30/15
Assists	6	Shep Garner at Ohio State (1/25/16
	6	Shep Garner vs. Minnesota (1/5/16
Steals	3	Payton Banks vs. Minnesota (1/5/16
Blocked Shots	2, 8x, last	Julian Moore vs. Michigan (1/30/16
Turnovers	7	Shep Garner at Purdue (1/13/16
Fouls	5, 7x, last	Shep Garner vs Wisconsin (1/21/16
		Payton Banks vs Wisconsin (1/21/16
Minutes	38	Brandon Taylor at Northwestern (1/16/16
	38	Shep Garner at Purdue (1/13/16
	38	Brandon Taylor at Maryland (12/30/15

OPPONENT TOTALS

92	MICHIGAN STATE (1/10/16)
35	MICHIGAN STATE (1/10/16)
70	MICHIGAN STATE (1/10/16)
59.2	at Michigan (1/2/16)
14	at Michigan (1/2/16)
25	at Michigan (1/2/16)
56.0 (14-25)	at Michigan (1/2/16)
27	at Maryland (12/30/15)
38	at Maryland (12/30/15)
80.0 (12-15)	MICHIGAN STATE (1/10/16)
42	at Purdue (1/13/16)
18	at Michigan (1/2/16)
7	MICHIGAN STATE (1/10/16)
8	at Ohio State (1/25/16)
17	MINNESOTA (1/5/16)
27	at Northwestern (1/16/16)
	35 70 59.2 14 25 56.0 (14-25) 27 38 80.0 (12-15) 42 18 7 8 8 17

LOWS		
POINTS	62	at Northwestern (1/16/16)
FGs MADE	19	at Maryland (12/30/15)
FG ATTEMPTS	48	WISCONSIN (1/21/16)
	48	MINNESOTA (1/5/16)
FG%	33.3 (19-57)	at Maryland (12/30/15)
3FG MADE	3	at Northwestern (1/16/16)
3 PT FG ATTS	20	MINNESOTA (1/5/16)
3 PT FG %	11.5 (3-26)	at Northwestern (1/16/16)
PTs in PAINT	26	at Maryland (12/30/15)
FTs MADE	7	at Northwestern (1/16/16)
	7	at Michigan (1/2/16)
FT ATTEMPTS	11	at Michigan (1/2/16)
FT%	46.7 (7-15)	at Northwestern (1/16/16)
REBOUNDS	26	MINNESOTA (1/5/16)
ASSISTS	9	WISCONSIN (1/21/16)
STEALS	3	at Ohio State (1/25/16)
BLOCKED SHOTS	1	at Northwestern (1/16/16)
	1	MICHIGAN STATE (1/10/16)
	1	MINNESOTA (1/5/16)
TURNOVERS	4	at Northwestern (1/16/16)
FOULS	12	at Ohio State (1/25/16)
	12	at Michigan (1/2/16)

PLAYER HIGHS

PLAYEK HIG	HS	
Points	39	Diamond Stone at Maryland (12/30/15)
FGs Made	10	Diamond Stone at Maryland (12/30/15)
FG Att.	20	Tre Demps at Northwestern (1/16/16)
FG % (min 5)	1.000 (6-6)	Jae'Sean Tate at Ohio State (1/25/16)
	1.000 (5-5)	Aubrey Dawkins at Michigan (1/2/16)
3FG Made	6	Bryn Forbes vs Michigan State (1/10/16)
3FG Att.	8	Bryn Forbes vs Michigan State (1/10/16)
	8	Duncan Robinson at Michigan (1/2/16
3FG % (min 3)	1.000 (4-4)	Vince Edwards at Purdue (1/13/16)
	1.000 (3-3)	Aubrey Dawkins at Michigan (1/2/16
FTs Made	19	Diamond Stone at Maryland (12/30/15)
FT Att.	25	Diamond Stone at Maryland (12/30/15)
FT % (min 5)	1.000 (6-6)	Derrick Walton Jr. vs. Michigan (1/30/16)
	1.000 (6-6)	Joey King vs. Minnesota (1/5/16)
Rebounds	12	Diamond Stone at Maryland (12/30/15)
Assists	10	Bryant McIntosh at Northwestern (1/16/16)
Steals	4	Matt Costello vs Michigan State (1/10/16)
Blocked Shots	4	Keita Bates-Diop at Ohio State (1/25/16)
Turnovers	6	Derrick Walton Jr. at Michigan (1/2/16)
Fouls	5	Sanjay Lumpkin at Northwestern (1/16/16)
	5	Scottie Lindsey at Northwestern (1/16/16)



#O PASTON BANKS

Sophomore | Forward | 6-6 / 220 Orange, Calif. | Lutheran HS | Major: Integrative Arts

- » Has started all22 games of the 2015-16 season
- » Has seen action in 51 career games over last two seasons after redshirting his freshman campaign in 2013-14
- » Third on the team in scoring with 10.7 ppg ... Has shown biggest increase in scoring among members of the team last year (+9.0 ppg)
- » Has produced double-figure scoring in all but seven games this season
- » Produced career-high point (24), field goal (8), free throw (6) and steal (3) totals against Minnesota (1/5)
- » Had then-Big Ten career highs at Maryland (12/30) in points (12) and rebounds (8)
- » Limited to eight points vs. Kent State (12/23), after averaging 13.7 ppg in the previous six games
- » Scored a career-high 20 points against Drexel (12/19), with 16 of them coming in the second half

EARNED THE ROLE » Payton Banks earned his role in the starting lineup in the final week of the preseason after not starting in either of the team's two secret scrimmages. He made the most of his first career start, producing a then-career high 12 points and a then-high six rebounds in the season opener vs. VMI (11/14).

EMU SECOND HALF » Banks scored 13 of 17 points in the second half against Eastern Michigan (12/5). He shot 50 percent from the field and converting on a career-high 5-7 free throws.

REBOUND EFFORT » Banks has led the team in rebounding in three games this season and is second on the team with 5.1 per game. He grabbed a career-high eight vs. Radford (11/24) and again vs. Kent State (12/23) and Maryland (12/30).

BANKS' CAREER STATS

			Total		3-Point		F-Throw	s		Rebo	ounds								Scori	ng
Season	gp-gs	min/avg	fg-fga	pct	fg-fga	pct	ft-fta	pct	off	def	tot	avg	pf	fo	ast	to	blk	stl	pts	avg
2014-15	29-0	252/8.7	15-53	.283	11-39	.282	8-16	.500	6	32	38	1.3	24	0	2	12	2	7	49	1.7
2015-16	22-22	626/28.5	85-211	.403	23-81	.284	43-56	.768	29	78	107	4.9	46	1	27	32	2	15	236	10.7
TOTAL	51-22	878/17.2	100-264	.379	34-120	.283	51-72	.708	35	110	145	2.8	70	1	29	44	4	22	285	5.6

			Total		3-Point		F-Throw	s		Rebo	unds								Scori	ng
Season	gp-gs	min/avg	fg-fga	pct	fg-fga	pct	ft-fta	pct	off	def	tot	avg	pf	fo	ast	to	blk	stl	pts	avg
2014-15	17-0	185/10.9	11-39	.282	8-28	.286	2-6	.333	4	23	27	1.6	17	0	1	10	1	4	32	1.9
2015-16	9-9	239/26.6	29-79	.367	10-31	.323	16-19	.842	12	26	38	4.2	16	1	10	12	1	5	84	9.3
TOTAL	26-9	424/16.3	40-118	.339	18-59	.305	18-25	.720	16	49	65	2.5	33	1	11	22	2	9	116	4.5

SEASON & CAREER HIGHS

POINTS 2015-16	5)
Career	
BIG Career	
, , , , , , , , , , , , , , , , , , , ,	í
REBOUNDS	
2015-16 8, 3x, last at Maryland (12/30/15	5)
Career	5)
B1G Career	5)
ASSISTS	- 1
2015-16	
Career	
B1G Career))
BLOCKS	
2015-16 1, at George Washington (12/8/15	5)
Career 1, 2x, last at Northwestern (2/21/15	
B1G Career	
,	í
STEALS	
2015-16 3, 2x, last vs. Minnesota (1/5/16	
Career3, 2x, last vs. Minnesota (1/5/16	
B1G Career	5)
MINUTES	- \
2015-16	
Career	
BIG Career))
FIELD GOALS - MADE	
FIELD GOALS - MADE 2015-16	5)
2015-16	
	5)
2015-16	5)
2015-16	5) 5)
2015-16	5) 5) 5)
2015-16	5) 5) 5) 5)
2015-16	5) 5) 5) 5) 5)
2015-16	5) 5) 5) 5) 5) 5)
2015-16	5) 5) 5) 5) 5) 5)
2015-16	5) 5) 5) 5) 5) 5)
2015-16	5) 5) 5) 5) 5) 5) 5) 5) 5)
2015-16	5) 5) 5) 5) 5) 5) 5) 5) 5) 5) 5) 5) 5)
2015-16	5) 5) 5) 5) 5) 5) 5) 5) 5) 5) 5) 5) 5)
2015-16	5) 5) 5) 5) 5) 5) 5) 5) 5) 5) 5) 5) 5)
2015-16	5) 5) 5) 5) 5) 5) 5) 5) 5) 5) 5)
2015-16	5) 5) 5) 5) 5) 5) 5) 5) 5) 5) 5)
2015-16	5) 5) 5) 5) 5) 5) 5) 5) 5) 5) 5) 5) 5) 5
2015-16	5) 5) 5) 5) 5) 5) 5) 5) 5) 5) 5) 5) 5) 5
2015-16	5) 5) 5) 5) 5) 5) 5) 5) 5) 5) 5) 5) 5) 5
2015-16	5) 5) 5) 5) 5) 5) 5) 5) 5) 5) 5) 5) 5) 5) 5) 5) 5) 5) 5) 5) 5) 5) 5) 5) 5) 5) 5) 5)
2015-16	5) 5)
2015-16	5) 5) 5) 5) 5) 5) 5) 5) 5) 5) 5) 5) 5) 5

PAYTON BANKS 15-16 GAME-BY-GAME

				Total		3-Point	ers	Free th	rows		Rebou	nds								
Opponent	Date	gs	min	fg-fga	pct	3fg-fga	pct	ft-fta	pct	off	def	tot	avg	pf	а	t/o	blk	stl	pts	avg
VMI	11/14/15	*	30	4-10	.400	1-6	.167	3-4	.750	1	5	6	6.0	0	1	2	0	0	12	12.0
DEPAUL	11/17/15	*	33	4-9	.444	2-4	.500	0-0	.000	0	2	2	4.0	3	1	2	0	1	10	11.0
at Duquesne	11/20/15	*	30	4-10	.400	1-4	.250	3-5	.600	3	3	6	4.7	1	1	2	0	1	12	11.3
RADFORD	11/24/15	*	27	4-10	.400	1-4	.250	1-2	.500	2	6	8	5.5	3	1	1	0	0	10	11.0
BUCKNELL	11/28/15	*	29	3-8	.375	1-2	.500	2-2	1.000	1	1	2	4.8	2	1	1	0	1	9	10.6
at Boston College	12/02/15	*	22	3-8	.375	1-3	.333	2-2	1.000	3	2	5	4.8	3	1	2	0	1	9	10.3
EASTERN MICHIGAN	12/05/15	*	33	5-10	.500	2-4	.500	5-7	.714	1	3	4	4.7	3	1	2	0	0	17	11.3
at GW	12/08/15	*	32	4-13	.308	1-7	.143	1-3	.333	0	5	5	4.8	3	3	2	1	2	10	11.1
CANISIUS	12/10/15	*	29	5-7	.714	1-3	.333	0-0	.000	1	6	7	5.0	3	3	3	0	0	11	11.1
ULM	12/12/15	*	30	4-12	.333	0-4	.000	2-3	.667	0	4	4	4.9	0	2	0	0	1	10	11.0
at Drexel	12/19/15	*	34	7-16	.438	1-4	.250	5-5	1.000	2	4	6	5.0	2	0	0	0	0	20	11.8
vs COLORADO	12/22/15	*	35	6-14	.429	0-3	.000	2-3	.667	1	5	6	5.1	3	2	1	0	3	14	12.0
vs KENT STATE	12/23/15	*	23	3-5	.600	1-2	.500	1-1	1.000	2	6	8	5.3	4	0	2	0	0	8	11.7
at Maryland	12/30/15	*	35	4-11	.364	0-3	.000	4-4	1.000	2	6	8	5.5	0	1	1	0	0	12	11.7
at Michigan	01/02/16	*	21	0-5	.000	0-1	.000	0-0	.000	1	2	3	5.3	0	0	0	0	1	0	10.9
MINNESOTA	01/05/16	*	32	8-11	.727	2-4	.500	6-7	.857	2	3	5	5.3	2	2	1	0	3	24	11.8
MICHIGAN STATE	01/10/16	*	24	2-9	.222	0-4	.000	1-2	.500	2	2	4	5.2	1	0	1	0	0	5	11.4
at Purdue	01/13/16	*	22	1-8	.125	0-1	.000	0-0	.000	0	3	3	5.1	0	1	1	0	0	2	10.8
at Northwestern	01/16/16	*	17	2-5	.400	1-2	.500	5-6	.833	1	2	3	5.0	2	1	4	0	0	10	10.8
WISCONSIN	1/21/16	*	30	4-10	.400	3-4	.750	0-0	.000	2	4	6	5.1	5	3	3	1	0	11	10.8
at Ohio State	01/25/16	*	24	4-10	.400	1-5	.200	0-0	.000	2	4	6	5.1	2	0	0	0	1	9	10.7
vs MICHIGAN	1/30/16	*	34	4-10	.400	3-7	.429	0-0	.000	0	0	0	4.9	4	2	1	0	0	11	10.7
Totals		22	626	85-211	.403	23-81	.284	43-56	.768	29	78	107	4.9	46	27	32	2	15	236	10.7

Senior | Center | 7-1/245 Brooklyn, N.Y. | IMG Academy | SMU Major: Communications

» Has started 15 games this season and seen action in all 22

DICKERS

- » Has played in 78 career games at Penn State since transferring from SMU, starting 41 of them
- » Currently sits in the No. 3 spot on the PSU all-time career blocks chart with 118 ... Would need 73 blocks to reach the No. 2 spot
- » Tallied 7 points against Ohio State (1/25), tying a personal-best with 2 made field goals
- » Scored a Big Ten-career high 8 points vs. Minnesota (1/5), going 3-4 from field

BLOCK PARTY » Jordan Dickerson tallied seven against Louisiana-Monroe (12/12), the 11th time in his career he has produced three or more blocks in a single game. He averaged 6.0 blocks per game in the two Rec Hall games. His career average of 1.6 per game ranks third all-time, while the overall figure (118) also is third.

OFF THE BENCH » Dickerson tied and topped his career-high scoring total in the three games after moving into a reserve role. He tallied eight in the win over Bucknell (11/28) before producing a personal-best nine in the victory at Boston College (12/2).

CAREER BLOCKS

BLK	BPG	
428	3.8	Calvin Booth, 1995-99
191	2.3	John Amaechi, 1993-95
118	1.6	Jordan Dickerson, 2014-
110	1.4	Jan Jagla, 2002-04
107	0.8	G. Cline-Heard, 1998-2001
	428 191 118 110	428 3.8 191 2.3 118 1.6 110 1.4

DICKERSON'S CAREER STATS

			Total		3-Point		F-Throw	's		Rebo	ounds								Scori	ng
Season	gp-gs	min/avg	fg-fga	pct	fg-fga	pct	ft-fta	pct	off	def	tot	avg	pf	fo	ast	to	blk	stl	pts	avg
2013-14	22-7	285/13.0	13-26	.500	0-1	.000	7-11	.636	18	25	43	2.0	51	1	0	14	29	3	33	1.5
2014-15	34-19	582/17.1	33-68	.485	0-1	.000	24-40	.600	42	71	113	3.3	105	3	9	23	53	10	90	2.6
2015-16	22-15	381/17.3	24-43	.558	0-0	.000	19-33	.576	28	40	68	3.1	65	3	8	14	36	7	67	3.0
TOTAL	78-41	1248/16.0	70-137	.511	0-2	.000	50-84	.595	88	136	224	2.9	221	7	17	51	118	20	190	2.4

			Total		3-Point		F-Throw	s		Rebo	ounds								Scori	ng
Season	gp-gs	min/avg	fg-fga	pct	fg-fga	pct	ft-fta	pct	off	def	tot	avg	pf	fo	ast	to	blk	stl	pts	avg
2013-14	18-4	227/12.6	11-20	.550	0-0	.000	3-6	.500	15	18	33	1.8	45	1	0	12	23	2	25	1.4
2014-15	18-10	338/18.8	18-34	.529	0-0	.000	12-18	.667	25	33	58	3.2	55	2	6	12	31	8	48	2.7
2015-16	9-7	138/15.3	12-19	.632	0-0	.000	7-14	.500	6	8	14	1.6	23	2	1	4	8	5	31	3.4
TOTAL	45-21	703/15.6	41-73	.562	0-0	.000	22-38	.579	46	59	105	2.3	123	5	7	28	62	15	104	2.3

SEASON & CAREER HIGHS

POINTS	
2015-16	n College (12/2/15)
Career	
B1G Career	
REBOUNDS	
2015-16	
Career	
B1G Career	. NEDIASKA (2/7/15)
ASSISTS	
2015-16 2, vs. Eastern	Michigan (12/5/15)
Career 2, vs. Eastern	
B1G Career 1, 7x, last at Nort	hwestern (1/16/16)
BLOCKS	(42 (42 (45)
2015-16	
Career	
Die Career	mo State (1/23/14)
STEALS	
2015-16 1, 3x, last a	at Purdue (1/13/16)
Career	, vs. Iowa (2/28/15)
B1G Career 3,	vs. Iowa (2/28/15)
MINUTES	D I(1/11/24/15)
2015-16	Radford $(11/24/15)$
Career	
Did Carcer	, vs. 10wa (2/20/15)
FIELD GOALS - MADE	
2015-16 3, 4x, last at 0	
Career	
B1G Career 3, 3x, last at 0	hio State (1/25/16)
FIELD GOALS - ATTEMPTED	
2015-16	n College (12/2/15)
Career	
B1G Career	
<u>3-POINT FIELD GOALS - MADE</u>	
Career	
B1G Career	
3-POINT FIELD GOALS - ATTEMP	TED
2015-16	
Career1, at	Marshall (12/6/14)
B1G Career	
FREE THROWS - MADE 2015-164, vs. 1	Quelenall (11/20/15)
2015-16 4, vs. l Career 4, vs. l	
B1G Career	
2 1 3 Career	act araac (1/15/10)
FREE THROWS - ATTEMPTED	
2015-16 6, vs. 1	Bucknell (11/28/15)
Career6, vs. 1	Bucknell (11/28/15)
B1G Career 4, 4x, last	at Purdue (1/13/16)

JORDAN DICKERSON 15-16 GAME-BY-GAME

				Tota	al	3-Point	ers	Free th	rows		Rebou	nds	1							
Opponent	Date	gs	min	fg-fga	pct	3fg-fga	pct	ft-fta	pct	off	def	tot	avg	pf	а	t/o	blk	stl	pts	avg
VMI	11/14/15	*	18	0-0	.000	0-0	.000	0-0	.000	2	3	5	5.0	3	1	1	1	0	0	0.0
DEPAUL	11/17/15	*	23	0-2	.000	0-0	.000	2-2	1.000	1	4	5	5.0	3	1	0	4	1	2	1.0
at Duquesne	11/20/15	*	16	1-2	.500	0-0	.000	0-0	.000	1	4	5	5.0	3	0	1	0	0	2	1.3
RADFORD	11/24/15		10	0-1	.000	0-0	.000	0-0	.000	1	0	1	4.0	2	0	1	0	0	0	1.0
BUCKNELL	11/28/15		20	2-2	1.000	0-0	.000	4-6	.667	1	2	3	3.8	4	0	2	3	0	8	2.4
at Boston College	12/02/15		30	3-6	.500	0-0	.000	3-5	.600	3	3	6	4.2	1	1	1	1	1	9	3.5
EASTERN MICHIGAN	12/05/15		11	0-0	.000	0-0	.000	0-0	.000	2	0	2	3.9	5	2	0	0	0	0	3.0
at GW	12/08/15		14	0-0	.000	0-0	.000	0-0	.000	1	2	3	3.8	3	0	0	3	0	0	2.6
CANISIUS	12/10/15	*	26	3-3	1.000	0-0	.000	1-2	.500	2	4	6	4.0	4	1	2	5	0	7	3.1
ULM	12/12/15	*	26	2-3	.667	0-0	.000	2-2	1.000	4	1	5	4.1	2	0	0	7	0	6	3.4
at Drexel	12/19/15	*	12	0-1	.000	0-0	.000	0-0	.000	1	2	3	4.0	4	0	0	2	0	0	3.1
vs COLORADO	12/22/15	*	25	1-2	.500	0-0	.000	0-0	.000	1	3	4	4.0	4	0	0	2	0	2	3.0
vs KENT STATE	12/23/15	*	12	0-2	.000	0-0	.000	0-2	.000	2	4	6	4.2	4	1	2	0	0	0	2.8
at Maryland	12/30/15	*	11	1-2	.500	0-0	.000	0-0	.000	1	0	1	3.9	5	0	0	2	0	2	2.7
at Michigan	01/02/16	*	16	2-4	.500	0-0	.000	0-0	.000	1	2	3	3.9	1	0	0	2	1	4	2.8
MINNESOTA	01/05/16	*	26	3-4	.750	0-0	.000	2-4	.500	1	1	2	3.8	1	0	0	0	1	8	3.1
MICHIGAN STATE	01/10/16	*	7	0-1	.000	0-0	.000	0-0	.000	1	1	2	3.6	4	0	1	2	0	0	2.9
at Purdue	01/13/16	*	16	1-1	1.000	0-0	.000	2-4	.500	0	2	2	3.6	2	0	1	0	1	4	3.0
at Northwestern	01/16/16	*	24	2-2	1.000	0-0	.000	1-2	.500	2	0	2	3.5	5	1	1	1	0	5	3.1
WISCONSIN	1/21/16	*	9	0-0	.000	0-0	.000	1-2	.500	0	1	1	3.4	4	0	0	0	0	1	3.0
at Ohio State	01/25/16		20	3-4	.750	0-0	.000	1-2	.500	0	1	1	3.2	0	0	0	1	1	7	3.2
vs MICHIGAN	1/30/16		9	0-1	.000	0-0	.000	0-0	.000	0	0	0	3.1	1	0	1	0	1	0	3.0
Totals		15	381	24-43	.558	0-0	.000	19-33	.576	28	40	68	3.1	65	8	14	36	7	67	3.0



#3 DEVIN FOSTER

Senior | Guard | 6-2/205 | Dayton, Ohio | Jefferson Twp. Vincennes JC (Ind.) | Major: Health Policy & Administration

- » Made first career start against Ohio State (1/25), finishing with 6 points and 4 rebounds
- » Has taken the court in all 22 games this season, starting each of the last two, and averaging 20.0 minutes and 4.0 points per game
- » Averaging 7.0 ppg in 26.0 minutes per game of action over the last five contests, sitting in fourth place on the team in scoring over the span
- » Had nine points and a career-high five assists at Northwestern (1/16)
- » Shot 75 percent from field (3-4) for second-consecutive game, at Purdue (1/13)
- » Had a career day vs. Michigan State (1/10), finishing with 12 points on 75 percent shooting from the field (3-4) and free-throw line (6-8)
- » Scored in each of the last five non-conference games, averaging 3.2 ppg in the stretch
- » Grabbed a career-high six rebounds in the win at Drexel (12/19)
- » Devin Foster produced a then career-high 10 points against Radford (11/24), with a 2-2 showing from behind the arc.
- » Has seen action 30 career games since coming to Penn State from Vincennes Junior College in Indiana prior to last season

FOSTER'S CAREER STATS

			Total		3-Point		F-Throw	s		Rebo	unds								Scori	ng
Season	gp-gs	min/avg	fg-fga	pct	fg-fga	pct	ft-fta	pct	off	def	tot	avg	pf	fo	ast	to	blk	stl	pts	avg
2014-15	19-0	243/12.8	19-33	.576	2-5	.400	12-19	.632	14	24	38	2.0	21	0	11	15	1	6	52	2.7
2015-16	22-2	441/20.0	28-61	.459	6-12	.500	25-44	.568	17	45	62	2.8	43	0	21	19	0	9	87	4.0
TOTAL	41-2	684/16.7	47-94	.500	8-17	.471	37-63	.587	31	69	100	2.4	64	0	32	34	1	15	139	3.4

			Total		3-Point		F-Throw	s		Rebo	ounds								Scori	ng
Season	gp-gs	min/avg	fg-fga	pct	fg-fga	pct	ft-fta	pct	off	def	tot	avg	pf	fo	ast	to	blk	stl	pts	avg
2014-15	14-0	190/13.6	17-28	.607	1-4	.250	8-11	.727	13	13	26	1.9	14	0	9	13	1	5	43	3.1
2015-16	9-2	205/22.8	16-33	.485	4-8	.500	15-24	.625	5	22	27	3.0	21	0	11	9	0	3	51	5.7
TOTAL	23-2	395/17.2	33-61	.541	5-12	.417	23-35	.657	18	35	53	2.3	35	0	20	22	1	8	94	4.1

SEASON & CAREER HIGHS

POINTS	
2015-16	12, vs. Michigan State (1/10/16)
Career	12, vs. Michigan State (1/10/16)
B1G Career	12, vs. Michigan State (1/10/16)
REBOUNDS	
	6, at Drexel (12/19/15)
Career	
B1G Career	5, 2x, last at Michigan (1/2/16)
ASSISTS	
B1G Career	5, at Northwestern (1/16/16)
BLOCKS	
2015-16	
BIG Career	1, vs. Iowa (2/28/15)
STEALS	
	2, vs. Bucknell (11/28/15)
B1G Career	1, 7x, last at Northwestern (1/16/16)
MINUTES	
B1G Career	
FIELD GOALS - I	
	4, vs. Radford (11/24/15)
BIG Career	
FIELD GOALS - /	
big Career	6, at Ohio State (1/25/16)
3-POINT FIELD	
BIG Career	2, vs. Wisconsin (1/21/16)
	GOALS - ATTEMPTED
B1G Career	
FREE THROWS	MADE
Career	6, vs. Michigan State (1/10/16)
FREE THROWS	ATTEMPTED

DEVIN FOSTER 15-16 GAME-BY-GAME

				Tota	al	3-Poin	ters	Free th	rows		Rebou	nds								
Opponent	Date	gs	min	fg-fga	pct	3fg-fga	pct	ft-fta	pct	off	def	tot	avg	pf	а	t/o	blk	stl	pts	avg
VMI	11/14/15		21	1-2	.500	0-0	.000	2-4	.500	0	3	3	3.0	1	0	0	0	0	4	4.0
DEPAUL	11/17/15		13	0-1	.000	0-0	.000	0-0	.000	0	1	1	2.0	1	0	0	0	0	0	2.0
at Duquesne	11/20/15		10	0-3	.000	0-1	.000	0-0	.000	1	0	1	1.7	0	0	1	0	0	0	1.3
RADFORD	11/24/15		18	4-5	.800	2-2	1.000	0-2	.000	0	1	1	1.5	2	0	0	0	1	10	3.5
BUCKNELL	11/28/15		27	2-4	.500	0-0	.000	0-0	.000	1	3	4	2.0	1	2	1	0	2	4	3.6
at Boston College	12/02/15		25	0-0	.000	0-0	.000	2-2	1.000	0	5	5	2.5	1	2	2	0	0	2	3.3
EASTERN MICHIGAN	12/05/15		18	0-3	.000	0-0	.000	0-0	.000	3	1	4	2.7	4	0	2	0	0	0	2.9
at GW	12/08/15		6	0-0	.000	0-0	.000	0-0	.000	0	1	1	2.5	3	0	2	0	0	0	2.5
CANISIUS	12/10/15		21	2-5	.400	0-1	.000	1-1	1.000	0	2	2	2.4	2	2	0	0	0	5	2.8
ULM	12/12/15		20	0-0	.000	0-0	.000	1-4	.250	2	2	4	2.6	1	0	0	0	1	1	2.6
at Drexel	12/19/15		21	1-2	.500	0-0	.000	2-4	.500	4	2	6	2.9	0	0	1	0	1	4	2.7
vs COLORADO	12/22/15		21	0-1	.000	0-0	.000	2-2	1.000	1	2	3	2.9	3	2	0	0	0	2	2.7
vs KENT STATE	12/23/15		15	2-2	1.000	0-0	.000	0-1	.000	0	0	0	2.7	3	2	1	0	1	4	2.8
at Maryland	12/30/15		17	0-3	.000	0-0	.000	0-0	.000	0	2	2	2.6	2	0	2	0	1	0	2.6
at Michigan	01/02/16		20	1-3	.333	0-1	.000	2-2	1.000	1	4	5	2.8	2	0	4	0	0	4	2.7
MINNESOTA	01/05/16		8	0-1	.000	0-0	.000	0-1	.000	0	0	0	2.6	2	0	0	0	0	0	2.5
MICHIGAN STATE	01/10/16		30	3-4	.750	0-0	.000	6-8	.750	0	3	3	2.6	2	2	0	0	0	12	3.1
at Purdue	01/13/16		25	3-4	.750	1-1	1.000	0-0	.000	0	2	2	2.6	1	0	0	0	0	7	3.3
at Northwestern	01/16/16		25	2-5	.400	1-2	.500	4-6	.667	1	5	6	2.8	3	5	2	0	1	9	3.6
WISCONSIN	1/21/16		28	3-5	.600	2-3	.667	2-5	.400	1	2	3	2.8	4	1	0	0	0	10	3.9
at Ohio State	01/25/16	*	32	3-6	.500	0-1	.000	0-1	.000	1	3	4	2.9	1	1	0	0	0	6	4.0
vs MICHIGAN	1/30/16	*	20	1-2	.500	0-0	.000	1-1	1.000	1	1	2	2.8	4	2	1	0	1	3	4.0
Totals		2	441	28-61	.459	6-12	.500	25-44	.568	17	45	62	2.8	43	21	19	0	9	87	4.0



- » Has started all but one career game as a Nittany Lion (senior day last season)
- $\,$ * Second on team in points (13.9) and leads in steals (1.2) per game and assists (3.1)
- » Producing 3.7 assists per game in league contests and 4.6 in the last seven games
- » Has scored in double-digits 15 times this season and led the team in scoring in six games
- » Had Big Ten career-high 22 points against Michigan in MSG (1/30), hitting 5 3-pointers, while also grabbing career-high tying 6 rebounds ... Fifth 20-plus point outing of the season
- » Scored 20 points vs. Minnesota (1/5), including 16 in the second half, marking fourth 20-plus point game this season
- » Had six assists vs. Gophers, marking a Big Ten-high and a career-high for assists with zero turnovers

BOSTON THREE PARTY » Shep Garner's performance at Boston College Dec. 2 produced eight 3-pointers, the second-most in a single game for a Nittany Lion in program history, trailing just Pete Lisicky's nine tallied vs. Penn in 1996. The effort tied the Conte Forum record, set previously by two players.

BIG WEEK » Garner averaged 23.3 points per game in wins over Boston College (12/2) and Eastern Michigan (12/5) with a 30-point performance vs. BC and 16 against EMU. He has tallied the game high twice so far this season, in the opener vs. VMI (11/14) and at Boston College (12/2).

GARNER'S CAREER STATS

			Total		3-Point		F-Throw	s		Rebo	ounds								Scori	ng
Season	gp-gs	min/avg	fg-fga	pct	fg-fga	pct	ft-fta	pct	off	def	tot	avg	pf	fo	ast	to	blk	stl	pts	avg
2014-15	34-33	979/28.8	104-286	.364	59-175	.337	46-58	.793	17	75	92	2.7	69	2	77	48	2	33	313	9.2
2015-16	22-22	759/34.5	94-254	.370	48-133	.361	70-90	.778	6	59	65	3.0	46	1	68	42	4	26	306	13.9
TOTAL	56-55	1738/31.0	198-540	.367	107-308	.347	116-148	.784	23	134	157	2.8	115	3	145	90	6	59	619	11.1

			Total		3-Point		F-Throw	s		Rebo	unds								Scori	ng
Season	gp-gs	min/avg	fg-fga	pct	fg-fga	pct	ft-fta	pct	off	def	tot	avg	pf	fo	ast	to	blk	stl	pts	avg
2014-15	18-17	540/30.0	54-165	.327	28-97	.289	21-29	.724	11	44	55	3.1	45	2	43	25	0	19	157	8.7
2015-16	9-9	307/34.1	34-102	.333	17-58	.293	30-38	.789	3	27	30	3.3	22	1	33	20	2	6	115	12.8
TOTAL	27-26	847/31.4	88-267	.330	45-155	.290	51-67	.761	14	71	85	3.1	67	3	76	45	2	25	272	10.1

SEASON & CAREER HIGHS

POINTS	
	. 30, at Boston College (12/2/15)
	30, at Boston College (12/2/15)
REBOUNDS	· · · · · · · · · · · · · · · · · · ·
	5, 4x, last vs. Michigan (1/30/16) 5, 6x, last vs. Michigan (1/30/16)
	5, 3x, last vs. Michigan (1/30/16)
	, 5x, 105t v3. Michigan (1/30/10/
ASSISTS	
B1G Career 6	, 2x, last at Ohio State (1/25/16)
BLOCKS	
	ast vs. Michigan State (1/10/16)
Career	ast vs. Michigan State (1/10/16)
	1, vs. Michigan State (1/10/16)
STEALS	
DIG Career2,	9X, IdSt VS. WISCONSIII (1/21/10)
MINUTES	
2015-16	40, at Boston College (12/2/15)
	40, at Boston College (12/2/15)
B1G Career	
FIELD GOALS - MADE	
2015-16	. 10, at Boston College (12/2/15)
	10, at Boston College (12/2/15)
	7, 2x, last vs. Michigan (1/30/16)
FIELD GOALS - ATTEM	
	20, vs. Colorado (12/22/15) 20, vs. Colorado (12/22/15)
3-POINT FIELD GOALS	
	8, at Boston College (12/2/15)
	8, at Boston College (12/2/15)
BIG Career	5, vs. Michigan (1/30/16)
3-POINT FIELD GOALS	- ATTEMPTED
	2, 2x, last vs. Michigan (1/30/16)
Career 12	2, 2x, last vs. Michigan (1/30/16)
B1G Career	12, vs. Michigan (1/30/16)
FREE THROWS - MADE	: 2x, last vs. Colorado (12/22/15)
	2x, last vs. Colorado (12/22/15) 2x, last vs. Colorado (12/22/15)
	, 2x, last vs. Wisconsin (1/21/16)
	,
FREE THROWS - ATTEN	
BIG Career	

SHEP GARNER 15-16 GAME-BY-GAME

				Total		3-Point	ers	Free th	rows	I	Rebou	nds								
Opponent	Date	gs	min	fg-fga	pct	3fg-fga	pct	ft-fta	pct	off	def	tot	avg	pf	а	t/o	blk	stl	pts	avg
VMI	11/14/15	*	31	5-11	.455	4-6	.667	1-1	1.000	1	2	3	3.0	0	0	2	0	2	15	15.0
DEPAUL	11/17/15	*	37	5-14	.357	3-6	.500	3-6	.500	0	2	2	2.5	1	5	1	0	2	16	15.5
at Duquesne	11/20/15	*	37	4-15	.267	2-7	.286	2-5	.400	0	4	4	3.0	1	1	2	0	4	12	14.3
RADFORD	11/24/15	*	38	4-10	.400	1-5	.200	2-4	.500	0	3	3	3.0	1	8	2	0	2	11	13.5
BUCKNELL	11/28/15	*	31	4-7	.571	1-3	.333	0-0	.000	0	1	1	2.6	4	0	1	1	1	9	12.6
at Boston College	12/02/15	*	40	10-16	.625	8-12	.667	2-2	1.000	1	3	4	2.8	2	3	2	0	2	30	15.5
EASTERN MICHIGAN	12/05/15	*	39	3-11	.273	2-6	.333	8-8	1.000	0	6	6	3.3	2	6	1	0	2	16	15.6
at GW	12/08/15	*	38	7-13	.538	3-6	.500	5-7	.714	0	6	6	3.6	1	3	0	0	0	22	16.4
CANISIUS	12/10/15	*	32	4-9	.444	1-4	.250	2-2	1.000	0	0	0	3.2	2	2	2	1	1	11	15.8
ULM	12/12/15	*	27	3-7	.429	0-3	.000	2-2	1.000	0	0	0	2.9	2	1	2	0	2	8	15.0
at Drexel	12/19/15	*	35	3-11	.273	2-5	.400	3-4	.750	0	3	3	2.9	2	2	3	0	2	11	14.6
vs COLORADO	12/22/15	*	37	7-20	.350	4-9	.444	8-9	.889	0	2	2	2.8	3	2	2	0	0	26	15.6
vs KENT STATE	12/23/15	*	30	1-8	.125	0-3	.000	2-2	1.000	1	0	1	2.7	3	2	2	0	0	4	14.7
at Maryland	12/30/15	*	35	5-13	.385	3-9	.333	4-4	1.000	0	1	1	2.6	2	1	1	0	0	17	14.9
at Michigan	01/02/16	*	35	2-10	.200	1-6	.167	1-2	.500	1	2	3	2.6	1	4	1	0	0	6	14.3
MINNESOTA	01/05/16	*	36	5-14	.357	4-10	.400	6-8	.750	0	4	4	2.7	2	6	0	0	1	20	14.6
MICHIGAN STATE	01/10/16	*	27	7-14	.500	1-3	.333	4-5	.800	1	2	3	2.7	1	0	3	1	2	19	14.9
at Purdue	01/13/16	*	38	3-9	.333	1-5	.200	2-2	1.000	0	1	1	2.6	2	5	7	0	0	9	14.6
at Northwestern	01/16/16	*	36	2-8	.250	1-5	.200	4-6	.667	0	6	6	2.8	2	3	2	1	0	9	14.3
WISCONSIN	1/21/16	*	33	2-7	.286	0-0	.000	6-6	1.000	1	1	2	2.8	5	4	3	0	2	10	14.1
at Ohio State	01/25/16	*	30	1-9	.111	1-8	.125	0-0	.000	0	4	4	2.8	3	6	3	0	0	3	13.5
vs MICHIGAN	1/30/16	*	37	7-18	.389	5-12	.417	3-5	.600	0	6	6	3.0	4	4	0	0	1	22	13.9
Totals		22	759	94-254	.370	48-133	.361	70-90	.778	6	59	65	3.0	46	68	42	4	26	306	13.9

#5 DONOVON JACK CAPTAIN | Senior | Forward | 6-9/210 Reading, Pa. | Berks Catholic | Major: Kinesiology

» Has started three games this season and seen action in all 22

- » Has seen action in 107 career games with 43 total starts
- » Averaging 4.1 ppg and 2.7 rpg in senior season
- » Was one rebound away from first career double-double, finishing the Northwestern win with a season and Big Ten career high 14 points and 9 rebounds; has established season/B1G career high in each of the last two games
- » Played just 14 minutes at Purdue (1/13) because of foul trouble, but tallied 12 points on 71 percent (5-7) shooting
- » Knocked down a pair of 3-pointers vs. the Boilermakers (1/13) for first game with multiple treys since 3/4/15 vs. Ohio State (2)
- » Averaged 8.0 points and 5.0 rebounds per game in the three games leading up to the Rec Hall game against Canisius (12/10)
- » Ranks No. 8 on Penn State's all-time career blocks chart with 89

CENTURY MARK » Jack played in his 100th career game against Michigan (1/2), the second-most on the team behind fellow senior Brandon Taylor. He has 43 career starts over his four-yer career with a scoring average of 4.2 ppg.

CAREER BLOCKS

	BLK	BPG	
1.	428	3.8	Calvin Booth, 1995-99
2.	191	2.3	John Amaechi, 1993-95
3.	118	1.4	Jordan Dickerson, 2014-
4.	110	1.4	Jan Jagla, 2002-04
5.	107	0.8	G. Cline-Heard, 1998-2001
6.	99	0.9	Carvin Jefferson, 1976-79
7.	91	0.9	Donovon Jack, 2013-
8.	90	0.7	Ed Fogell, 1986-90
9.	86	0.8	Brandon Taylor, 2013-
10.	80	0.6	Jeff Brooks, 2008-11

JACK'S CAREER STATS

			Total		3-Point		F-Throw	s		Rebo	ounds								Scori	ng
Season	gp-gs	min/avg	fg-fga	pct	fg-fga	pct	ft-fta	pct	off	def	tot	avg	pf	fo	ast	to	blk	stl	pts	avg
2012-13	17-0	112/6.6	11-23	.478	1-2	.500	6-9	.667	5	12	17	1.0	17	0	0	7	3	2	29	1.7
2013-14	34-27	672/19.8	81-180	.450	19-63	.302	30-51	.588	47	81	128	3.8	113	6	27	16	53	14	211	6.2
2014-15	34-12	444/13.1	43-95	.453	3-18	.167	30-40	.750	36	57	93	2.7	97	4	10	22	26	15	119	3.5
2015-16	22-3	289/13.1	32-67	.478	7-21	.333	20-38	.526	15	44	59	2.7	58	2	4	18	9	2	91	4.1
TOTAL	107-42	1517/14.2	167-365	.458	30-104	.288	86-138	.623	103	194	297	2.8	285	12	41	63	91	33	450	4.2

			Total		3-Point		F-Throw	/s		Rebo	ounds								Scori	ng
Season	gp-gs	min/avg	fg-fga	pct	fg-fga	pct	ft-fta	pct	off	def	tot	avg	pf	fo	ast	to	blk	stl	pts	avg
2012-13	8-0	56/7.0	3-11	.273	1-2	.500	2-2	1.000	2	4	6	0.8	9	0	0	5	1	0	9	1.1
2013-14	18-14	354/19.7	43-105	.410	10-41	.244	13-24	.542	33	43	76	4.2	60	3	19	7	21	10	109	6.1
2014-15	18-5	211/11.7	17-35	.486	2-7	.286	16-21	.762	16	20	36	2.0	43	1	4	13	10	7	52	2.9
2015-16	9-0	120/13.3	15-29	.517	4-13	.308	8-13	.615	6	20	26	2.9	25	2	0	7	5	0	42	4.7
TOTAL	53-19	741/14.0	78-180	.433	17-63	.270	39-60	.650	57	87	144	2.7	137	6	23	32	37	17	212	4.0

SEASON & CAREER HIGHS

POINTS
2015-16 14, at Northwestern (1/16/16)
Career
B1G Career
REBOUNDS
2015-16
Career
B1G Career 9, 2x, last at Northwestern (1/16/16)
ASSISTS
2015-16 1, 3x, last at Boston College (12/2/15)
Career4, at Northwestern (3/6/14)
B1G Career
BLOCKS
2015-16
Career
B1G Career
STEALS
2015-16 1, 2x, last vs. Colorado (12/22/15)
Career
B1G Career
MINUTES
2015-16 23, at Boston College
Career
B1G Career
FIELD GOALS - MADE
2015-16
Career
B1G Career 5, 2x, last at Purdue (1/13/16)
FIELD GOALS - ATTEMPTED
2015-16
Career
BIG Career
3-POINT FIELD GOALS - MADE
2015-16 2, at Purdue (1/13/16)
Career4, vs. La Salle (11/19/13)
B1G Career3, vs. Michigan State (12/31/13)
3-POINT FIELD GOALS - ATTEMPTED
2015-16 4, at Purdue (1/13/16)
Career6, 2x, last vs. Purdue (2/2/14)
B1G Career
FREE THROWS - MADE 2015-16
Career
BIG Career
Did Cureer
FREE THROWS - ATTEMPTED
2015-16
Career
B1G Career

DONOVON JACK 15-16 GAME-BY-GAME

				Tot	al	3-Poin	ters	Free th	ows		Rebou	nds	- 1							
Opponent	Date	gs	min	fg-fga	pct	3fg-fga	pct	ft-fta	pct	off	def	tot	avg	pf	а	t/o	blk	stl	pts	avg
VMI	11/14/15		18	2-2	1.000	0-0	.000	0-0	.000	0	1	1	1.0	3	0	1	0	0	4	4.0
DEPAUL	11/17/15		12	1-3	.333	1-2	.500	1-2	.500	0	2	2	1.5	4	0	0	1	0	4	4.0
at Duquesne	11/20/15		14	1-3	.333	0-0	.000	2-3	.667	0	4	4	2.3	3	1	0	0	0	4	4.0
RADFORD	11/24/15		14	0-3	.000	0-2	.000	1-2	.500	0	2	2	2.3	3	1	0	0	0	1	3.3
BUCKNELL	11/28/15		7	0-0	.000	0-0	.000	0-0	.000	1	2	3	2.4	1	0	2	0	0	0	2.6
at Boston College	12/02/15		23	3-7	.429	1-2	.500	2-6	.333	1	7	8	3.3	4	1	1	2	0	9	3.7
EASTERN MICHIGAN	12/05/15		19	2-7	.286	0-0	.000	4-7	.571	2	1	3	3.3	2	1	1	0	1	8	4.3
at GW	12/08/15		15	3-5	.600	1-1	1.000	0-1	.000	3	1	4	3.4	2	0	2	0	0	7	4.6
CANISIUS	12/10/15	*	5	1-2	.500	0-1	.000	0-0	.000	0	0	0	3.0	3	0	1	0	0	2	4.3
ULM	12/12/15	*	9	1-2	.500	0-0	.000	2-4	.500	0	1	1	2.8	1	0	1	0	0	4	4.3
at Drexel	12/19/15	*	11	1-2	.500	0-0	.000	0-0	.000	1	0	1	2.6	0	0	0	1	0	2	4.1
vs COLORADO	12/22/15		18	1-1	1.000	0-0	.000	0-0	.000	1	3	4	2.8	3	0	1	0	1	2	3.9
vs KENT STATE	12/23/15		4	1-1	1.000	0-0	.000	0-0	.000	0	0	0	2.5	4	0	1	0	0	2	3.8
at Maryland	12/30/15		22	3-5	.600	0-0	.000	2-4	.500	0	1	1	2.4	5	0	1	2	0	8	4.1
at Michigan	01/02/16		9	1-1	1.000	0-0	.000	0-0	.000	0	0	0	2.3	0	0	0	0	0	2	3.9
MINNESOTA	01/05/16		5	0-2	.000	0-1	.000	0-0	.000	0	2	2	2.3	2	0	1	1	0	0	3.7
MICHIGAN STATE	01/10/16		12	0-0	.000	0-0	.000	0-0	.000	0	2	2	2.2	4	0	0	0	0	0	3.5
at Purdue	01/13/16		14	5-7	.714	2-4	.500	0-0	.000	1	3	4	2.3	5	0	0	0	0	12	3.9
at Northwestern	01/16/16		19	4-6	.667	1-3	.333	5-7	.714	1	8	9	2.7	1	0	0	1	0	14	4.5
WISCONSIN	1/21/16		14	1-4	.250	0-2	.000	1-2	.500	2	1	3	2.7	3	0	3	0	0	3	4.4
at Ohio State	01/25/16		15	1-3	.333	1-3	.333	0-0	.000	0	2	2	2.7	3	0	1	0	0	3	4.3
vs MICHIGAN	1/30/16		10	0-1	.000	0-0	.000	0-0	.000	2	1	3	2.7	2	0	1	1	0	0	4.1
Totals		3	289	32-67	.478	7-21	.333	20-38	.526	15	44	59	2.7	58	4	18	9	2	91	4.1



#44 JULIAN MOORE

Sophomore | Forward | 6-10/235 | Philadelphia, Pa. Germantown Aca. | Major: Information Systems & Technology

- » Has started nine games this season, including each of the last four, and seen action in all 22
- ${\rm *}\,$ Has started each of the last four games, tallying 4.0 ppg and 5.5 rpg
- » Averaging 4.5 points per game on the season
- $\ensuremath{\,{\rm w}}$ Has seen action in 62 career games with 10 total starts
- » Grabbed career-high 10 rebounds vs. Wisconsin (1/21) to go with with 8 points
- » Posted a Big Ten career-high 13 points vs. Michigan State (1/10), going 4-for-5 from the field and 5-for-7 from free-throw line

ALMOST PERFECT » Had an almost perfect shooting night going 4 of 5 from the field and 6 of 6 from the stripe against Canisius (12/10) ... Production from the foul line resulted in career highs in both attempts and makes ... 14 points were second on the team.

FIRST START » Julian Moore made the most of his first start of this season against Radford (11/24), tallying a game and career-high 16 points on 7-11 shooting.

MOORE'S CAREER STATS

			Total		3-Poin	t	F-Throv	vs		Rebo	ounds								Scori	ng
Season	gp-gs	min/avg	fg-fga	pct	fg-fga	pct	ft-fta	pct	off	def	tot	avg	pf	fo	ast	to	blk	stl	pts	avg
2013-14	7-0	68/9.7	2-6	.333	0-0	.000	4-4	1.000	1	10	11	1.6	12	1	1	0	3	2	8	1.1
2014-15	33-1	250/7.6	21-40	.525	1-1	1.000	7-18	.389	18	36	54	1.6	34	0	1	17	12	3	50	1.5
2015-16	22-9	372/16.9	35-74	.473	0-2	.000	29-41	.707	25	61	86	3.9	38	0	5	16	14	7	99	4.5
TOTAL	62-10	690/11.1	58-120	.483	1-3	.333	40-63	.635	44	107	151	2.4	84	1	7	33	29	12	157	2.5

			Total		3-Poin	t	F-Throw	s		Rebo	unds								Scori	ng
Season	gp-gs	min/avg	fg-fga	pct	fg-fga	pct	ft-fta	pct	off	def	tot	avg	pf	fo	ast	to	blk	stl	pts	avg
2014-15	17-1	157/9.2	15-29	.517	1-1	1.000	5-12	.417	14	21	35	2.1	22	0	0	12	6	2	36	2.1
2015-16	9-4	160/17.8	9-21	.429	0-0	.000	13-17	.765	4	30	34	3.8	15	0	0	10	5	4	31	3.4
TOTAL	26-5	317/12.2	24-50	.480	1-1	1.000	18-29	.621	18	51	69	2.7	37	0	0	22	11	6	67	2.6

SEASON & CAREER HIGHS

POINTS	
2015-16	
Career	16, vs. Radford (11/24/15)
B1G Career 13,	vs. Michigan State (1/20/16)
,	······································
REBOUNDS	
2015-16	10, vs. Wisconsin (1/21/16)
Career	10, vs. Wisconsin (1/21/16)
B1G Career	
ASSISTS	
2015-16	2, vs. Bucknell (11/28/15)
Career	2, vs. Bucknell (11/28/15)
B1G Career	
BLOCKS	
2015-16	
Career	
B1G Career 2, 4x	r, last vs. Michigan (1/30/16)
STEALS	
2015-16 1, 2x	
Career	
B1G Career	1, 2x, last Nebraska (2/7/15)
MINUTES	
2015-16	
Career	
B1G Career	34, vs. Wisconsin (1/21/16)
FIELD GOALS - MADE	
2015-16	
Career	
B1G Career 4, 2x, 1a	ast Michigan State (1/20/16)
FIELD GOALS - ATTEMPTI	
2015-16	
Career	
B1G Career	
3-POINT FIELD GOALS - N 2015-16	
Career	1 vs Wicconsin (2/18/15)
B1G Career	
	1, VS. WISCUIISIII (2/ 10/ 15)
3-POINT FIELD GOALS - A	TTEMPTED
2015-16	
Career 1, 3>	
B1G Career	
FREE THROWS - MADE	
2015-16	6, vs. Canisius (12/10/15)
Career	
B1G Career5,	
	J (, IV)
FREE THROWS - ATTEMP	TED
2015-167,	
Career7,	
B1G Career 7, 9	

JULIAN MOORE 15-16 GAME-BY-GAME

			1	Tota	al	3-Point	ers	Free throws		Rebounds		nds	1							
Opponent	Date	gs	min	fg-fga	pct	3fg-fga	pct	ft-fta	pct	off	def	tot	avg	pf	а	t/o	blk	stl	pts	avg
VMI	11/14/15		14	2-3	.667	0-0	.000	0-1	.000	3	3	6	6.0	2	1	1	0	0	4	4.0
DEPAUL	11/17/15		19	1-4	.250	0-0	.000	2-2	1.000	4	4	8	7.0	1	1	0	0	0	4	4.0
at Duquesne	11/20/15		13	1-5	.200	0-0	.000	0-0	.000	3	1	4	6.0	2	0	1	0	0	2	3.3
RADFORD	11/24/15	*	25	7-11	.636	0-1	.000	2-3	.667	2	1	3	5.3	3	0	0	1	1	16	6.5
BUCKNELL	11/28/15	*	20	3-6	.500	0-1	.000	0-2	.000	2	5	7	5.6	0	2	0	1	1	6	6.4
at Boston College	12/02/15	*	9	0-2	.000	0-0	.000	0-0	.000	1	2	3	5.2	1	1	0	0	0	0	5.3
EASTERN MICHIGAN	12/05/15	*	13	1-3	.333	0-0	.000	4-5	.800	2	6	8	5.6	4	0	2	0	0	6	5.4
at GW	12/08/15	*	17	1-1	1.000	0-0	.000	1-2	.500	1	1	2	5.1	2	0	0	0	0	3	5.1
CANISIUS	12/10/15		20	4-5	.800	0-0	.000	6-6	1.000	0	3	3	4.9	0	0	1	1	0	14	6.1
ULM	12/12/15		8	0-1	.000	0-0	.000	0-0	.000	1	0	1	4.5	1	0	0	1	1	0	5.5
at Drexel	12/19/15		17	2-3	.667	0-0	.000	0-0	.000	1	2	3	4.4	2	0	1	1	0	4	5.4
vs COLORADO	12/22/15		10	1-3	.333	0-0	.000	0-0	.000	0	0	0	4.0	2	0	0	0	0	2	5.1
vs KENT STATE	12/23/15		27	3-6	.500	0-0	.000	1-3	.333	1	3	4	4.0	3	0	0	4	0	7	5.2
at Maryland	12/30/15		9	0-0	.000	0-0	.000	0-0	.000	0	0	0	3.7	3	0	1	0	0	0	4.9
at Michigan	01/02/16		14	0-1	.000	0-0	.000	2-2	1.000	1	1	2	3.6	0	0	1	0	0	2	4.7
MINNESOTA	01/05/16		5	0-0	.000	0-0	.000	0-0	.000	1	0	1	3.4	0	0	2	0	0	0	4.4
MICHIGAN STATE	01/10/16		23	4-5	.800	0-0	.000	5-7	.714	1	3	4	3.5	1	0	1	1	0	13	4.9
at Purdue	01/13/16		14	0-2	.000	0-0	.000	0-0	.000	0	5	5	3.6	3	0	1	0	2	0	4.6
at Northwestern	01/16/16	*	22	1-3	.333	0-0	.000	0-0	.000	0	5	5	3.6	2	0	1	0	1	2	4.5
WISCONSIN	1/21/16	*	34	2-4	.500	0-0	.000	4-4	1.000	0	10	10	4.0	2	0	1	2	1	8	4.7
at Ohio State	01/25/16	*	15	1-2	.500	0-0	.000	0-0	.000	0	3	3	3.9	1	0	2	0	0	2	4.5
vs MICHIGAN	1/30/16	*	24	1-4	.250	0-0	.000	2-4	.500	1	3	4	3.9	3	0	0	2	0	4	4.5
Totals		9	372	35-74	.473	0-2	.000	29-41	.707	25	61	86	3.9	38	5	16	14	7	99	4.5



- » Announced 1/15: Will miss multiple games after being diagnosed with mono; First game out was Purdue (1/13)
- » Has started 14 games of his freshman season and seen action in 17
- » Shines when turning his defense (second on team in steals and blocks) into fast-break offense
- » Averaging 6.4 ppg on the season
- » Had Big Ten-high 9 points and 4 rebounds with 2 steals in win over Minnesota (1/5)
- » Averaged 9.2 points, 5.8 rebounds and 2.6 assists over the last five games of the non-conference schedule
- » Tied career-high scoring effort (10) in each of the last two non-conference games, vs. Colorado (12/22) and Kent State (12/23) in the Las Vegas Classic
- » Produced career highs in rebounds (10), assists (7) and steals (4) against Canisius (12/10), narrowly missing first career double-double with eight points
- » Knocked down first career 3-pointer in win over Eastern Michigan (12/5)

OPENING ACTION » Reaves opened scoring for Penn State in each of his first two career games with a steal and dunk. He is second on the team in steals with 11 after tallying seven in the last five games.

BLOCK PARTY » Reaves second on the team in blocks with 17 and has tallied multiple blocks in six games this season. He has a season-high three in both the opener against VMI (11/14) and vs. Louisiana-Monroe (12/12).

REAVES' CAREER STATS

			Total		3-Point		F-Throw	s		Rebo	unds								Scoring		
Season	gp-gs	min/avg	fg-fga	pct	fg-fga	pct	ft-fta	pct	off	def	tot	avg	pf	fo	ast	to	blk	stl	pts	avg	
2015-16 TOTAL	17-14 17-14	416/24.5 416/24.5	44-122 44-122	.361 .361	3-33 3-33	.091 .091	17-23 17-23	.739 .739	23 23	44 44	67 67	3.9 3.9	39 39	0 0	31 31	28 28	17 17	22 22		6.4 6.4	

			Total		3-Point		F-Throw	s		Rebo	unds								Scori	ng
Season	gp-gs	min/avg	fg-fga	pct	fg-fga	pct	ft-fta	pct	off	def	tot	avg	pf	fo	ast	to	blk	stl	pts	avg
2015-16	4-4	80/20.0	7-19	.368	0-5	.000	4-6	.667	5	9	14	3.5	10	0	7	11	3	4	18	4.5
TOTAL	4-4	80/20.0	7-19	.368	0-5	.000	4-6	.667	5	9	14	3.5	10	0	7	11	3	4	18	4.5

SEASON/CAREER HIGHS

POINTS
2015-16 10, 3x, last vs. Kent State (12/23/15
BIG
210
REBOUNDS
2015-16
B1G
,
ASSISTS
2015-167, vs. Canisius (12/10/15
B1G2, at Maryland (12/30/15
BLOCKS
2015-16
B1G
STEALS
2015-16 4, vs. Canisius (12/10/15
B1G2, 2x, last vs. Minnesota (1/6/16
MINUTES
2015-16
B1G 27, vs. Minnesota (1/6/16
FIELD GOALS - MADE
2015-16 4, 6x, last vs. Minnesota (1/6/16
B1G
FIELD GOALS - ATTEMPTED
2015-16
BIG
3-POINT FIELD GOALS - MADE
2015-16 1, 3x, last at Drexel (12/19/15
B1G
3-POINT FIELD GOALS - ATTEMPTED
2015-164, 2x, last vs. Louisiana-Monroe (12/12/15
B1G2, 2x, last vs. Minnesota (1/6/16
FREE THROWS - MADE
2015-16 4, 2x, last vs. Kent State (12/23/15
B1G2, at Maryland (12/30/15
FREE THROWS - ATTEMPTED
2015-16 5, vs. Bucknell (11/28/15
B1G2, 2x, last vs. Minnesota (1/6/16

JOSH REAVES 15-16 GAME-BY-GAME

				Tota	ıl	3-Point	ters	Free th	rows		Rebou	nds								
Opponent	Date	gs	min	fg-fga	pct	3fg-fga	pct	ft-fta	pct	off	def	tot	avg	pf	а	t/o	blk	stl	pts	avg
VMI	11/14/15	*	26	3-6	.500	0-1	.000	0-0	.000	2	3	5	5.0	2	0	0	3	2	6	6.0
DEPAUL	11/17/15	*	34	4-10	.400	0-1	.000	2-2	1.000	1	2	3	4.0	1	2	1	0	2	10	8.0
at Duquesne	11/20/15	*	24	2-9	.222	0-1	.000	0-0	.000	2	1	3	3.7	4	1	2	2	0	4	6.7
RADFORD	11/24/15	*	37	4-10	.400	0-4	.000	1-2	.500	0	1	1	3.0	2	2	1	1	0	9	7.3
BUCKNELL	11/28/15	*	21	0-6	.000	0-3	.000	4-5	.800	1	4	5	3.4	4	2	1	2	0	4	6.6
at Boston College	12/02/15	*	18	2-5	.400	0-3	.000	2-2	1.000	0	2	2	3.2	3	1	0	1	1	6	6.5
EASTERN MICHIGAN	12/05/15	*	13	1-6	.167	1-2	.500	0-0	.000	1	1	2	3.0	1	0	0	0	1	3	6.0
at GW	12/08/15	*	17	1-6	.167	0-3	.000	0-0	.000	2	1	3	3.0	2	3	0	0	1	2	5.5
CANISIUS	12/10/15		33	4-7	.571	0-0	.000	0-0	.000	4	6	10	3.8	1	7	5	0	4	8	5.8
ULM	12/12/15		29	4-13	.308	1-4	.250	0-2	.000	0	5	5	3.9	1	1	1	3	0	9	6.1
at Drexel	12/19/15		27	4-11	.364	1-3	.333	0-0	.000	1	6	7	4.2	4	2	1	0	3	9	6.4
vs COLORADO	12/22/15	*	22	5-5	1.000	0-0	.000	0-0	.000	0	1	1	3.9	4	1	1	0	1	10	6.7
vs KENT STATE	12/23/15	*	35	3-9	.333	0-3	.000	4-4	1.000	4	2	6	4.1	0	2	4	2	3	10	6.9
at Maryland	12/30/15	*	15	0-2	.000	0-1	.000	2-2	1.000	0	1	1	3.9	3	2	2	0	0	2	6.6
at Michigan	01/02/16	*	23	3-7	.429	0-2	.000	0-0	.000	2	3	5	3.9	3	1	2	2	2	6	6.5
MINNESOTA	01/05/16	*	27	4-8	.500	0-2	.000	1-2	.500	1	3	4	3.9	3	1	2	1	2	9	6.7
MICHIGAN STATE	01/10/16	*	15	0-2	.000	0-0	.000	1-2	.500	2	2	4	3.9	1	3	5	0	0	1	6.4
at Purdue	01/13/16		dnp	-	-	-	-	-	-	-	-	-	-	-	-	-	-	-	-	-
at Northwestern	01/16/16		dnp	-	-	-		-		-	-	-	-	-	-	-	-	-	-	-
WISCONSIN	1/21/16		dnp	-	-	-	-	-	-	-	-	-	-	-	-	-	-	-	-	-
at Ohio State	01/25/16		dnp	-	-		-	-	-	-	-	-	-	-	-	-	-	-	-	-
vs MICHIGAN	1/30/16		dnp	-	-	-	-	-	-	-	-	-	-	-	-	-	-	-	-	-
Totals		14	416	44-122	.361	3-33	.091	17-23	.739	23	44	67	3.9	39	31	28	17	22	108	6.4



» Has started all 22 games and 95 total in his four-year career, playing in 119 total games

- » Leads team with 16.3 ppg on the season, which is seventh in the Big Ten
- » Averaging 16.6 ppg over the eight games of Big Ten play, which is 8th among league players
- » Produced Big Ten career-high 24 points in loss to Michigan in MSG (1/30) and grabbed 10 rebounds for fourth double-double of the season and fifth of career ... All 22 points from the field vs. the Wolverines were scored inside the arc.
- » Tallied 21 points against Purdue (1/13), knocking down 10 field goals on 67 percent shooting from field
- » With 18 points vs. Michigan (1/2), became Penn State's 32nd 1,000-point scorer ... Now has 1,104 over his fouryear career and is ranked No. 22 all-time
- » Has shot over 50 percent from the field in eight games this season, including five Big Ten contests
- » Second on team in assists (1.6 apg) with a career-high 5 vs. Minnesota (1/5/16)
- » Owns No. 9 spot in Penn State all-time career blocks with 85
- » Has led the team in scoring 12 times this season, most recently with 11 points at Ohio State ... Team is 7-5 in games with Taylor as leading scorer

DOUBLE-DOUBLES » Brandon Taylor is the lone player on the team to produce a double-double this season and has done so in four games this season. He is one of 11 Big Ten players to have at least four double-doubles on the season.

TAYLOR TRANSFORMATION » Brandon Taylor has nearly double the 2-point buckets (99) this season than all of last year (55) and has converted on more than twice as many free throws (74) than were even attempted (30) last season. He is shooting 73 percent from charity stripe, as opposed to 63 percent as a junior.

CAPTAIN | Senior | Forward | 6-6/225 | Tabernacle, N.J.

Trenton Catholic | Major: Broadcast Journalism

<u>2015-</u>	16 (2)	
19	11	vs. Bucknell, 11/28/15
27	12	vs. Eastern Michigan, 12/5/15
15	10	at Maryland, 12/30/15
24	10	vs. Michigan, 1/30/16

CAREER BLOCKS

	BLK	BPG	
1.	428	3.8	Calvin Booth, 1995-99
2.	191	2.3	John Amaechi, 1993-95
3.	118	1.5	Jordan Dickerson, 2014-
4.	110	1.4	Jan Jagla, 2002-04
5.	107	0.8	G. Cline-Heard, 1998-2001
6.	99	0.9	Carvin Jefferson, 1976-79
7.	91	0.9	Donovon Jack, 2013-
8.	90	0.7	Ed Fogell, 1986-90
9.	86	0.8	Brandon Taylor, 2013-
10.	80	0.6	Jeff Brooks, 2008-11

PTS	FGM	FTM	
			Talor Battle, 2008-11
			Jesse Arnelle, 1952-55
			Joe Crispin, 1998-2001
			D.J. Newbill, 2013-15
			Pete Lisicky, 1995-98
·····			Jamelle Cornley, 2006-2009
			DeRon Hayes, 1990-93
			Tim Frazier, 2010-14
			Geary Claxton, 2005-2008
			Tom Hovasse, 1986-89
			Jarrett Stephens, 1996-2000
			Titus Ivory, 1997-2001
			Freddie Barnes, 1989-92
			Ed Fogell, 1986-90
1,310	406	477	John Amaechi, 1993-95
1,288	500	287	Calvin Booth, 1995-1999
1,256	389	284	Dan Earl, 1993-1999
1,244	442	262	Monroe Brown, 1989-92
1,184	521	142	Ron Brown, 1972-74
1,165	485	185	Carver Clinton, 1964-66
1,139	431	277	Mark DuMars, 1959-61
1,128	403	161	Brandon Taylor, 2013-pres
1,091	430	231	Bob Weiss, 1963-65
1,090	419	252	Jeff Persson, 1966-68
1.058	377	303	Gyasi Cline-Heard, 1998-01
1.057	429	199	Steve Kuhn, 1977-80
1.025	357	309	James Barnes, 1987-91
	345	230	Tony Ward, 1985-88
	429		Mike Edelman, 1979-82
	420	178	Gene Harris, 1960-62
			Mike Lang, 1980-83
1,008	431	146	Jeff Miller, 1975-78
	1,256 1,244 1,184 1,165 1,139 1,128 1,091 1,090 1,058 1,057 1,025 1,020 1,019 1,018 1,014	2,138 738 1,986 615 1,812 627 1,659 644 1,570 661 1,543 508 1,543 508 1,543 508 1,459 532 1,369 413 1,320 489 1,320 489 1,320 489 1,320 489 1,288 500 1,256 389 1,244 442 1,165 433 1,057 428 1,091 430 1,091 430 1,091 430 1,091 420 1,057 429 1,025 357 1,020 345 1,014 381	2,138 738 662 1,986 615 448 1,812 627 431 1,605 525 223 1,570 661 229 1,570 661 229 1,543 508 453 1,545 532 223 1,345 532 223 1,345 532 233 1,345 532 233 1,342 367 447 1,310 406 417 1,310 406 417 1,285 508 288 1,246 422 262 1,184 431 217 1,165 485 185 1,139 431 217 1,164 430 231 1,091 430 231 1,091 430 231 1,058 377 303 1,057 429 199 1,025 </td

TAYLOR'S CAREER STATS

			Total		3-Point		F-Throw	rs		Rebo	ounds						Scoring			
Season	gp-gs	min/avg	fg-fga	pct	fg-fga	pct	ft-fta	pct	off	def	tot	avg	pf	fo	ast	to	blk	stl	pts	avg
2012-13	31-18	626/20.2	61-175	.349	32-112	.286	11-16	.688	27	75	102	3.3	84	4	8	31	13	9	165	5.3
2013-14	34-30	848/24.9	105-266	.395	46-143	.322	57-65	.877	41	126	167	4.9	98	4	19	33	36	5	313	9.2
2014-15	32-25	860/26.9	109-294	.371	54-161	.335	19-30	.633	28	142	170	5.3	65	1	29	55	25	17	291	9.1
2015-16	22-22	707/32.1	128-289	.443	29-88	.330	74-102	.725	33	98	131	6.0	61	1	37	54	12	15	359	16.3
TOTAL	119-95	3041/25.6	403-1024	.394	161-504	.319	161-213	.756	129	441	570	4.8	308	10	93	173	86	46	1128	9.5

			Total		3-Point		F-Throw	s		Rebo	ounds							Scoring		
Season	gp-gs	min/avg	fg-fga	pct	fg-fga	pct	ft-fta	pct	off	def	tot	avg	pf	fo	ast	to	blk	stl	pts	avg
2012-13	18-10	353/19.6	28-101	.277	15-67	.224	1-3	.333	16	41	57	3.2	49	3	4	18	7	6	72	4.0
2013-14	18-14	434/24.1	47-128	.367	22-68	.324	29-33	.879	25	53	78	4.3	47	1	9	24	16	4	145	8.1
2014-15	16-12	412/25.8	48-137	.350	28-81	.346	8-11	.727	11	56	67	4.2	24	0	16	21	5	6	132	8.3
2015-16	9-9	316/35.1	58-125	.464	9-34	.265	24-28	.857	11	40	51	5.7	26	1	17	21	7	4	149	16.6
TOTAL	61-45	1515/24.8	181-491	.369	74-250	.296	62-75	.827	63	190	253	4.1	146	5	46	84	35	20	498	8.2

SEASON & CAREER HIGHS

POINTS
2015-16 29, vs. Kent State (12/23/15)
Career 29, vs. Kent State (12/23/15)
B1G Career
REBOUNDS
2015-16 12, vs. Eastern Michigan (12/5/15)
Career 12, vs. Eastern Michigan (12/5/15)
B1G Career
ASSISTS
2015-16
Career
B1G Career
BLOCKS
2015-16 1, 2x, last at Boston College (12/2/15)
Career
B1G Career
STEALS
2015-16
Career2, 9x, vs. Kent State (12/23/15)
B1G Career 2, 3x, last at Ohio State (1/25/16)
MINUTEC
MINUTES 2015-16
Career 40, 2x, last Charlotte (20t) (11/20/14)
B1G Career
FIELD GOALS - MADE
2015-16 12, vs. Kent State (12/23/15) Career 12, vs. Kent State (12/23/15)
BIG Career
FIELD GOALS - ATTEMPTED
2015-16
Career 19, 2x, last vs. Michigan (1/30/16) B1G Career
BIG Career
3-POINT FIELD GOALS - MADE
2015-16 4, 3x, last at Northwestern (1/16/16)
Career
B1G Career 4, 2x, last at Northwestern (1/16/16)
3-POINT FIELD GOALS - ATTEMPTED
2015-16 8, vs. Eastern Michigan (12/5/15)
Career 11, vs. Akron (11/25/14)
B1G Career9, at Rutgers (1/3/15)
FREE THROWS - MADE
2015-16 12, vs. Canisius (12/10/15)
Career 12, vs. Canisius (12/10/15)
B1G Career 6, 2x, last at Michigan (1/2/16)
FREE THROWS - ATTEMPTED
2015-16
Career
B1G Career

BRANDON TAYLOR 15-16 GAME-BY-GAME

				Total	1	3-Point	ers	Free thr	ows		Rebou	nds								
Opponent	Date	gs	min	fg-fga	pct	3fg-fga	pct	ft-fta	pct	off	def	tot	avg	pf	а	t/o	blk	stl	pts	avg
VMI	11/14/15	*	30	4-14	.286	0-2	.000	5-8	.625	3	3	6	6.0	1	1	1	1	2	13	13.0
DEPAUL	11/17/15	*	26	7-10	.700	4-7	.571	4-6	.667	0	2	2	4.0	3	2	6	0	1	22	17.5
at Duquesne	11/20/15	*	30	6-12	.500	2-4	.500	0-2	.000	1	3	4	4.0	2	2	3	0	1	14	16.3
RADFORD	11/24/15	*	25	5-9	.556	2-3	.667	3-4	.750	3	4	7	4.8	4	1	0	0	0	15	16.0
BUCKNELL	11/28/15	*	33	6-15	.400	2-6	.333	5-7	.714	2	9	11	6.0	2	2	1	0	0	19	16.6
at Boston College	12/02/15	*	18	1-5	.200	0-2	.000	0-0	.000	0	3	3	5.5	4	2	1	1	0	2	14.2
EASTERN MICHIGAN	12/05/15	*	37	9-19	.474	4-8	.500	5-5	1.000	3	9	12	6.4	1	3	3	0	0	27	16.0
at GW	12/08/15	*	34	6-13	.462	1-3	.333	2-3	.667	1	5	6	6.4	4	0	3	0	2	15	15.9
CANISIUS	12/10/15	*	28	3-10	.300	0-2	.000	12-15	.800	2	4	6	6.3	4	1	6	0	0	18	16.1
ULM	12/12/15	*	36	4-14	.286	2-6	.333	6-8	.750	3	4	7	6.4	2	3	3	1	1	16	16.1
at Drexel	12/19/15	*	38	4-12	.333	0-2	.000	3-4	.750	0	6	6	6.4	2	2	2	2	1	11	15.6
vs COLORADO	12/22/15	*	19	3-10	.300	2-4	.500	1-2	.500	2	2	4	6.2	4	0	2	0	1	9	15.1
vs KENT STATE	12/23/15	*	37	12-21	.571	1-5	.200	4-10	.400	2	4	6	6.2	2	1	2	0	2	29	16.2
at Maryland	12/30/15	*	38	7-12	.583	1-4	.250	0-0	.000	1	9	10	6.4	4	2	3	0	1	15	16.1
at Michigan	01/02/16	*	33	6-16	.375	0-2	.000	6-6	1.000	1	5	6	6.4	3	2	2	1	0	18	16.2
MINNESOTA	01/05/16	*	36	7-13	.538	0-2	.000	4-5	.800	2	4	6	6.4	5	5	2	0	1	18	16.3
MICHIGAN STATE	01/10/16	*	36	3-12	.250	1-4	.250	3-4	.750	0	5	5	6.3	1	0	2	1	0	10	15.9
at Purdue	01/13/16	*	32	10-15	.667	1-3	.333	0-1	.000	0	1	1	6.0	4	0	1	0	0	21	16.2
at Northwestern	01/16/16	*	38	5-13	.385	4-7	.571	5-6	.833	1	6	7	6.1	2	3	2	2	0	19	16.4
WISCONSIN	1/21/16	*	34	4-9	.444	1-3	.333	4-4	1.000	1	3	4	6.0	4	1	3	1	0	13	16.2
at Ohio State	01/25/16	*	32	5-16	.313	1-5	.200	0-0	.000	0	2	2	5.8	2	1	4	1	2	11	16.0
vs MICHIGAN	1/30/16	*	37	11-19	.579	0-4	.000	2-2	1.000	5	5	10	6.0	1	3	2	1	0	24	16.3
Totals		22	707	128-289	.443	29-88	.330	74-102	.725	33	98	131	6.0	61	37	54	12	15	359	16.3



R-Freshman | Guard | 6-3/160

Williamsport, Pa. | Williamsport | Major: Health Policy & Administration

- » Has seen action in 17 games this season, incuding seven Big Ten contests
- » Averaging 1.9 points per appearance
- » Went 3-3 from charity stripe vs. Michigan in MSG (1/30), ending game with 5 points
- » Saw 13 minutes of action at Ohio State (1/25), a Big Ten career high in minutes
- » Played 10 minutes at Michigan (1/2), finishing with career-high 9 points off a 2-3 showing from behind the arc and a 3-4 performance from the free-throw line
- » First game with multiple 3-pointers against the Wolverines
- » Scored first career field goals in the season opener against VMI (11/14)
- » Hit first career 3-pointer in win over Bucknell (11/28)
- » Played in one game last season before redshirting the year

WASHINGTON'S CAREER STATS

			Total		3-Point	:	F-Throw	s		Rebo	unds								Scori	ng
Season	gp-gs	min/avg	fg-fga	pct	fg-fga	pct	ft-fta	pct	off	def	tot	avg	pf	fo	ast	to	blk	stl	pts	avg
2014-15	1-0	3/3.0	0-0	.000	0-0	.000	1-2	.500	0	0	0	0.0	0	0	0	0	0	0	1	1.0
2015-16	17-0	145/8.5	9-39	.231	4-27	.148	10-14	.714	3	11	14	0.8	21	0	3	6	2	2	32	1.9
TOTAL	18-0	148/8.2	9-39	.231	4-27	.148	11-16	.688	3	11	14	0.8	21	0	3	6	2	2	33	1.8

			Total		3-Point		F-Throw	s		Rebo	unds								Scori	ng
Season	gp-gs	min/avg	fg-fga	pct	fg-fga	pct	ft-fta	pct	off	def	tot	avg	pf	fo	ast	to	blk	stl	pts	avg
2015-16	7-0	64/9.1	5-16	.313	3-11	.273	6-7	.857	0	6	6	0.9	8	0	2	1	1	1	19	2.7
TOTAL	7-0	64/9.1	5-16	.313	3-11	.273	6-7	.857	0	6	6	0.9	8	0	2	1	1	1	19	2.7

SEASON & CAREER HIGHS

POINTS
2015-16
Career
B1G Career
REBOUNDS
2015-16
Career
BIG Calleel
ASSISTS
2015-16 1, vs. Louisiana-Monroe (12/12/15)
Career 1, 2x, last at Purdue (1/13/16)
B1G Career 1, at Purdue (1/13/16)
BLOCKS
2015-16 1, at Duquesne (11/20/15)
Career1, at Duquesne (11/20/15)
B1G Career
STEALS
2015-16 1, 2x, last at Purdue (1/13/16)
Career
BIG Career
,,
MINUTES
2015-16 19, at Duquesne (11/20/15)
Career
B1G Career 15, vs. Michigan (1/30/16)
FIELD GOALS - MADE 2015-162, 3x, last vs. Michigan State (1/10/16)
Career
B1G Career
, , J ,
FIELD GOALS - ATTEMPTED
2015-16
Career
B1G Career 4, 2x, last vs. Michigan (1/30/16)
3-POINT FIELD GOALS - MADE
2015-16
Career
BIG Career
,
3-POINT FIELD GOALS - ATTEMPTED
2015-16 4, at Duquesne (11/20/15)
Career4, at Duquesne (11/20/15)
B1G Career
FREE THROWS - MADE
2015-16
Career
Did Career
FREE THROWS - ATTEMPTED
2015-16
Career
B1G Career

ISAIAH WASHINGTON 15-16 GAME-BY-GAME

				Tota		3-Poin	iters	Free th	rows		Rebour	nds								
Opponent	Date	gs	min	fg-fga	pct	3fg-fga	pct	ft-fta	pct	off	def	tot	avg	pf	а	t/o	blk	stl	pts	avg
VMI	11/14/15		9	2-4	.500	0-2	.000	0-0	.000	1	1	2	2.0	1	0	1	0	0	4	4.(
DEPAUL	11/17/15		3	0-1	.000	0-1	.000	0-0	.000	0	1	1	1.5	1	0	0	0	0	0	2.0
at Duquesne	11/20/15		19	0-5	.000	0-4	.000	0-0	.000	2	1	3	2.0	2	0	2	1	0	0	1.3
RADFORD	11/24/15		6	0-1	.000	0-1	.000	2-2	1.000	0	1	1	1.8	1	0	0	0	1	2	1.5
BUCKNELL	11/28/15		12	1-5	.200	1-3	.333	0-0	.000	0	0	0	1.4	1	0	0	0	0	3	1.8
at Boston College	12/02/15		8	0-1	.000	0-0	.000	0-0	.000	0	0	0	1.2	3	0	0	0	0	0	1.5
EASTERN MICHIGAN	12/05/15		6	0-1	.000	0-1	.000	2-5	.400	0	0	0	1.0	2	0	2	0	0	2	1.6
at GW	12/08/15		11	1-4	.250	0-3	.000	0-0	.000	0	1	1	1.0	2	0	0	0	0	2	1.6
CANISIUS	12/10/15		dnp		-	-		-	-	-	-	-	-		-	-	-	-	-	
ULM	12/12/15		5	0-1	.000	0-1	.000	0-0	.000	0	0	0	0.9	0	1	0	0	0	0	1.4
at Drexel	12/19/15		dnp		-	-		-	-	-	-	-	-		-	-	-	-	-	
vs COLORADO	12/22/15		2	0-0	.000	0-0	.000	0-0	.000	0	0	0	0.8	0	0	0	0	0	0	1.3
vs KENT STATE	12/23/15		dnp		-	-		-	-	-	-	-	-		-	-	-	-	-	
at Maryland	12/30/15		dnp	-	-	-	-	-	-	-	-	-	-	-	-	-	-	-	-	
at Michigan	01/02/16		10	2-3	.667	2-3	.667	3-4	.750	0	0	0	0.7	0	0	0	0	0	9	2.0
MINNESOTA	01/05/16		dnp	-	-	-	-	-	-	-	-	-	-	-	-	-	-	-	-	
MICHIGAN STATE	01/10/16		6	2-2	1.000	1-1	1.000	0-0	.000	0	0	0	0.7	1	0	0	0	0	5	2.
at Purdue	01/13/16		12	0-4	.000	0-2	.000	0-0	.000	0	0	0	0.6	1	1	0	0	1	0	2.1
at Northwestern	01/16/16		6	0-0	.000	0-0	.000	0-0	.000	0	0	0	0.6	0	0	0	0	0	0	1.9
WISCONSIN	1/21/16		2	0-0	.000	0-0	.000	0-0	.000	0	0	0	0.5	0	0	0	0	0	0	1.6
at Ohio State	01/25/16		13	0-3	.000	0-2	.000	0-0	.000	0	3	3	0.7	3	1	0	1	0	0	1.7
vs MICHIGAN	1/30/16		15	1-4	.250	0-3	.000	3-3	1.000	0	3	3	0.8	3	0	1	0	0	5	1.9
Totals		0	145	9-39	.231	4-27	.148	10-14	.714	3	11	14	0.8	21	3	6	2	2	32	1.9



#1 DAVIG ZEMGULIS

Freshman | Forward | 6-6/220

Kaunas, Lithuania | St. Mary Ryken (Md.) | Major: Criminology

- » Made first career start at Purdue (1/13); Has seen action in 20 games this season, missing two with a knee injury (Radford and Bucknell)
- $\ensuremath{\mathsf{w}}$ Has tallied a single 3-pointer in five Big Ten games and in nine overall
- $\ensuremath{\mathsf{w}}$ Averaging 3.5 ppg on the season and 4.1 ppg in Big Ten play
- » All eight assists on the season have come in league action Earned first multi-assist game with a pair vs. Michigan in MSG (1/30)
- » In first career start at Purdue (1/13), played career-high 27 minutes and grabbed a high in rebounds with five
- » Played 25 minutes vs. Minnesota (1/10), ending night with 7 points, including 4 from the free-throw line after a 4-4 showing
- » Produced career-high 11 points in win over Kent State in Las Vegas Classic (12/23), finishing second on the team in scoring
- » Knocked down first career 3-pointer at George Washington (12/8) and ended night with multiple FGs (2) for first time
- » Scored first career field goal in win over Eastern Michigan (12/5)
- » Scored first career points on a pair of FTs at Duquesne (11/20)

ZEMGULIS' CAREER STATS

			Total		3-Point		F-Throw	s		Rebo	unds								Scori	ng
Season	gp-gs	min/avg	fg-fga	pct	fg-fga	pct	ft-fta	pct	off	def	tot	avg	pf	fo	ast	to	blk	stl	pts	avg
2015-16	19-1	264/13.9	23-55	.418	9-34	.265	12-18	.667	16	21	37	1.9	18	0	8	10	0	3	67	3.5
TOTAL	19-1	264/13.9	23-55	.418	9-34	.265	12-18	.667	16	21	37	1.9	18	0	8	10	0	3	67	3.5

			Total		3-Point	:	F-Throw	s		Rebo	unds								Scori	ng
Season	gp-gs	min/avg	fg-fga	pct	fg-fga	pct	ft-fta	pct	off	def	tot	avg	pf	fo	ast	to	blk	stl	pts	avg
2015-16	9-1	171/19.0	12-34	.353	5-21	.238	8-13	.615	9	12	21	2.3	11	0	8	4	0	2	37	4.1
TOTAL	9-1	171/19.0	12-34	.353	5-21	.238	8-13	.615	9	12	21	2.3	11	0	8	4	0	2	37	4.1

SEASON/CAREER HIGHS

POINTS	
2015-1611, vs. Kent State (12/23/7	
B1G6, at Maryland (12/30/7	15)
REBOUNDS	
2015-16 5, at Purdue (1/15/7	16)
B1G 5, at Purdue (1/15/7	16)
ASSISTS	
2015-16 2, last vs. Michigan (1/30/7	
B1G2, last vs. Michigan (1/30/7	16)
BLOCKS	
2015-16	
B1G	
CTEAL C	
STEALS	
2015-16 1, vs. Colorado (12/22/	
B1G	••••
MINUTEC	
MINUTES 2015-16	10
B1G 27, at Purdue (1/15/7	16)
FIELD GOALS - MADE	
2015-16	15)
B1G	
2 • • • • • • • • • • • • • • • • • • •	5)
FIELD GOALS - ATTEMPTED	
2015-16	16)
B1G	
3-POINT FIELD GOALS - MADE	
2015-161, 8x, last at Northwestern (1/16/	16)
B1G1, 4x, last at Northwestern (1/16/7	16)
3-POINT FIELD GOALS - ATTEMPTED	
2015-16	
B1G 3, 4x, last vs. Michigan (1/30/7	16)
FREE THROWS - MADE	
2015-16	
B1G	16)
FREE THROWS - ATTEMPTED	
2015-16 4, 2x, last vs. Wisconsin (1/21/ ⁷	
B1G 4, 2x, last vs. Wisconsin (1/21/7	16)

DAVIS ZEMGULIS 15-16 GAME-BY-GAME

			Tot	al I	3-Poin	ters	Free th	rows		Rebou	nds	1							
Opponent	Date g	ıs min	fg-fga	pct	3fg-fga	pct	ft-fta	pct	off	def	tot	avg	pf	а	t/o	blk	stl	pts	avg
VMI	11/14/15	3	0-2	.000	0-2	.000	0-0	.000	0	0	0	0.0	3	0	0	0	0	0	0.0
DEPAUL	11/17/15	dnp	-	-	-	-	-	-	-	-	-	-	-	-	-	-	-	-	-
at Duquesne	11/20/15	7	0-0	.000	0-0	.000	2-2	1.000	0	0	0	0.0	0	0	0	0	0	2	1.0
RADFORD	11/24/15	dnp	-	-	-	-	-	-	-	-	-	-	-	-	-	-	-	-	-
BUCKNELL	11/28/15	dnp	-	-	-	-	-	-	-	-	-	-	-	-	-	-	-	-	-
at Boston College	12/02/15	7	0-1	.000	0-0	.000	0-0	.000	0	2	2	0.7	0	0	0	0	0	0	0.7
EASTERN MICHIGAN	12/05/15	11	1-1	1.000	0-0	.000	0-1	.000	2	2	4	1.5	1	0	2	0	0	2	1.0
at GW	12/08/15	16	2-4	.500	1-3	.333	0-0	.000	1	3	4	2.0	0	0	2	0	0	5	1.8
CANISIUS	12/10/15	6	2-2	1.000	1-1	1.000	0-0	.000	1	0	1	1.8	1	0	1	0	0	5	2.3
ULM	12/12/15	10	0-2	.000	0-2	.000	0-0	.000	1	0	1	1.7	1	0	1	0	0	0	2.0
at Drexel	12/19/15	5	1-1	1.000	0-0	.000	0-0	.000	0	0	0	1.5	0	0	0	0	0	2	2.0
vs COLORADO	12/22/15	11	1-3	.333	1-3	.333	0-0	.000	0	0	0	1.3	1	0	0	0	1	3	2.1
vs KENT STATE	12/23/15	17	4-5	.800	1-2	.500	2-2	1.000	2	2	4	1.6	0	0	0	0	0	11	3.0
at Maryland	12/30/15	18	3-5	.600	1-2	.500	1-2	.500	2	1	3	1.7	2	1	0	0	0	8	3.5
at Michigan	01/02/16	19	2-4	.500	1-3	.333	0-0	.000	0	0	0	1.6	0	1	1	0	0	5	3.6
MINNESOTA	01/05/16	25	1-2	.500	1-2	.500	4-4	1.000	1	0	1	1.5	1	1	1	0	0	7	3.8
MICHIGAN STATE	01/10/16	20	0-2	.000	0-2	.000	0-0	.000	0	4	4	1.7	1	0	0	0	1	0	3.6
at Purdue	01/13/16	* 27	1-4	.250	0-3	.000	0-1	.000	2	3	5	1.9	3	1	0	0	1	2	3.5
at Northwestern	01/16/16	13	1-2	.500	1-2	.500	0-0	.000	0	0	0	1.8	1	1	0	0	0	3	3.4
WISCONSIN	1/21/16	16	1-5	.200	0-3	.000	2-4	.500	1	2	3	1.9	2	0	0	0	0	4	3.5
at Ohio State	01/25/16	19	2-7	.286	0-1	.000	1-2	.500	2	2	4	2.0	0	1	1	0	0	5	3.6
vs MICHIGAN	1/30/16	14	1-3	.333	1-3	.333	0-0	.000	1	0	1	1.9	1	2	1	0	0	3	3.5
Totals		1 264	23-55	.418	9-34	.265	12-18	.667	16	21	37	1.9	18	8	10	0	3	67	3.5



HEAD COACH **PATRICK CHAMBERS**

Fifth Season | Philadelphia '94 | Career Record: 109-114 | PSU Record: 67-86 Newtown Square, Pa. | Wife: Courtney | Children: Grace, Caitlyn, Ryan and Patrick

Over the last three seasons, Patrick Chambers has reinvigorated Penn State basketball. Since being named the 12th head coach in program history June 6, 2011, the Philly native guickly energized his players and staff, as well as the Penn State fan base with his passion, enthusiasm and his team's all-out style of play.

He has seen his team's win total, both overall and in the power-packed Big Ten, climb each season, racking up a sweep of Top 25-ranked Ohio State and a road win at Indiana last season. In both victory and defeat, Chambers' teams are heralded for their work ethic, perseverance and relentless attitude.

During his time with the Nittany Lions, Chambers has guided three players to a combined five All-Big Ten honors, including Tim Frazier's first-team nod in 2011. Frazier ended his career as the all-time leader in assists at Penn State – a record Chambers holds to this date at his alma mater Philadelphia – before going on to earn a spot on the Boston Celtics training camp roster.

To Penn State students, Chambers is known around campus for his infectious energy. He ordered up a pair of golf carts and began making spur-of-the-moment trips around the University Park campus distributing t-shirts. In his first few years, he visited amusement parks, pep rallies, student groups, and classes and threw out first pitches. Chambers even went as far as to go behind the counter to serve free Big Macs to students at State College's downtown McDonald's and donned a Penn State football jersey and helmet to fire up the famed "Nittanyville" student campout.

The youngest of 12 children (nine boys, three girls) from a Philadelphia Irish Catholic family so large it ate dinner in shifts, Chambers' route to Penn State was anything but usual and stands as a testament to the values of family, faith and attitude, which he holds dear. It was a path shaped by 2011 Naismith Hall of Fame inductee Herb Magee, Philadelphia high school coaching legend Dan Dougherty and highly successful Villanova coach Jay Wright. It also was shaped by a life altering attack that nearly claimed his life 10 years prior to his accepting the Nittany Lion post.

Chambers rise in coaching has been meteoric. He served as a part-time assistant at Episcopal Academy (HS), Director of Operations at Villanova, assistant coach at Villanova, associate head coach on Jay Wright's 2009 NCAA Final Four team and head coach at Boston University in a short seven years prior to leading a Big Ten program. The dizzying pace is reflective of his no holds barred approach to every day.

BOSTON	UNIVERSIT	1				
Year	Record	Pct.	Conf.	Pct.	Season Finish	Postseason
2009-10	21-14	60.0	11-5	68.8	4th	CBI Semifinals
2010-11	21-14	60.0	12-4	75.0	2nd	NCAA 2nd Round
TOTALS	42-28	60.0	23-9	71.9		
7	/0 Games		32 Games			
PENN ST	ATE					
Year	Record	Pct.	Conf.	Pct.	Finish	Postseason
2011-12	12-20	37.5	4-14	22.2	t-11th	
2012-13	10-21	32.2	2-16	11.1	12th	
2013-14	16-18	47.0	6-12	33.3	t-10th	CBI Quarterfinals
2014-15	18-16	52.9	4-14	22.2	13th	
2015-16	4-2	66.7				
TOTALS	67-86	43.8	18-63	22.2		
15	3 Games		81 Games			
TOTALS						
7th Year	109-114	48.9	41-72	36.3	1 title	1 NCAA, 2 CBI
	3 Games	1	13 Games			

RECO	RDS VS. OPPONE	NTS
Akron 1-1	lowa2-5	Northwestern
Albany4-0	Kansas0-1	Ohio State2-5
Army1-0	Kansas State0-1	Oregon State1-0
Binghampton4-0	Kent State1-0	Penn2-0
Boston College 2-1	Kentucky0-2	Pittsburgh0-1
Bucknell4-2	Lafayette0-1	Princeton0-1
Canisius2-0	La Salle1-2	Providence 1-0
Charlotte0-1	LIU1-0	Purdue2-6
Colorado0-1	LaMonroe1-0	Quinnipiac0-1
Connecticut0-1	Longwood1-0	Radford 1-1
Cornell	Maine2-2	Rutgers 1-1
Dartmouth1-0	Marist2-0	Saint Francis1-0
Dayton0-1	Marshall2-0	St. John's 1-0
Delaware1-0	Maryland0-3	Saint Joseph's1-1
Delaware State 1-0	Massachusetts0-1	Siena0-1
DePaul1-0	Michigan1-8	USC1-0
Drexel2-0	Michigan State0-6	South Florida1-0
Duquesne3-2	Minnesota3-5	Stony Brook4-2
Eastern Michigan 1-0	Mississippi0-2	UMBC3-1
Fordham 1-0	Monmouth1-0	VCU0-1
Geo. Washington 2-2	Morehead State 1-0	Vermont2-3
Georgia Tech0-1	Morgan State1-0	Villanova0-1
Hampton1-1	Mount St. Mary's3-0	VMI1-0
Hartford6-1	Nebraska4-4	Virginia Tech1-0
Harvard0-2	Nevada1-0	Wagner 1-0
Illinois1-4	New Hampshire5-1	Wisconsin0-8
Indiana2-7	N.C. State0-1	Youngstown State1-0
lona0-1	Northeastern1-1	

DYK PATRICK	CHAMBERS
-------------	----------

- · Has three of his former student-athletes on staff: Dwayne Anderson (asst. coach), Ross Condon (asst. coach) and Nicholas Colella (dir. of on-campus recruiting).
- Has been on coaching staffs that have made six NCAA Tournament appearances (17 games) in his 10 seasons in collegiate coaching.
- Is the youngest of 12 children
- Has 3 of 11 siblings who graduated from Penn State
- Spent 10 years as a highly-successful salesman and part owner of his family's printing business in Philadelphia.
- Was in collegiate coaching just five years before earning his first head coaching position at Boston University.
- Played in college for 2011 Naismith Hall of Fame inductee Herb Magee, also known as "The Shot Doctor."
- Helped lead Villanova to five straight NCAA Tournament appearances and the 2009 Final Four.
- Was instrumental in recruiting the No. 3 ranked recruiting class in the nation according to ESPN.com to Villanova in 2009.

- Has an older brother, Tim, who was the 1984 Ivy League Player of the Year in football and led Penn to three-straight Ivy League titles. He is now a writer, producer and director and released the film "Mighy Macs" about the Immaculata women's 1972 NCAA championship team.
- Has an older brother, Paul, who was a three-year starter at point quard for the Penn Ouakers.

Game 1: Penn State 62, VMI 50 Nov. 14, 2015 @ Bryce Jordan Center (University Park, Pa.) VMI 50 • 0-1 Min 26 37 30 17 34 11 28 3 3 11 4-7 4-6 3-18 0-2 4-7 0-0 2-7 0-0 0-1 1-1 1-2 0-0 2-10 0-2 3-4 0-0 0-2 0-0 0-1 1-1 0 4 4 2 1 4 1 2 0 3 0 0 0 4 0 0 0 1 1 3 0-1 0-3 0-0 2-2 1-2 2-2 2-2 2-2 0-0 0-0 4 5 3 0 4 0 1 4 3 3 3 3 0 4 1 2 0 0 0 0 0 0 1 0 1 1 0 0 0 0 0 0 8 0 13 1 6 2 0 3 1 3 0 1 1 2 0 0 0 2 1 4 3 0 2 1 2 2 Team Totals 7-12 10 23 18-49 7-22 3 200 FG % 1st Half: 9-30 30.0% 2nd half: 9-19 47.4% 3FG % 1st Half: 4-14 28.6% 2nd half: 3-8 37.5% FT % 1st Half: 2-4 50.0% 2nd half: 5-8 62.5% Game: 18-49 36.7% Game: 7-22 31.8% Game: 7-12 58.3% Deadball Rebounds Penn State 62 • 1-0 FG-FG 4-10 4-14 0-0 3-6 5-11 0-2 1-2 2-2 2-4 2-3 FG-FG/ 1-6 0-2 0-0 0-1 4-6 0-2 0-0 0-0 0-0 0-2 0-0 0-2 0-0 Min 30 30 18 26 31 3 21 18 9 14 5-8 0-0 1-1 0-0 2-4 0-0 0-0 0-1 3 3 2 3 2 3 1 2 0 0 0 3 0 1 1 1 3 3 655303126 2 0 2 2 0 0 0 0 0 0 0 0 0 13 0 6 15 0 4 4 4 4 2 0 3 1 3 1 2 23-54 5-19 11-18 13 25 38 16 6 200 FG % 1st Half: 11-26 42.3% 2nd half: 12-28 42.9% Game: 23-54 42.6% 3FG % 1st Half: 1-7 14.3% 2nd half: 4-12 33.3% Game: 5-19 26.3% FT % 1st Half: 6-9 66.7% 2nd half: 5-9 55.6% Game: 11-18 61.1% Deadbal Rebound Officials: Ted Valentine, Brian Dorsey, Earl Wi Technical fouls: VMI-None. Penn State-None. Attendance: 5959 Score by periods 1st 2nd Total 24 26 50 29 33 62

UNIVERSITY PARK, Pa. (AP) - Shep Garner scored 10 of his 15 points in the second half and Penn State beat VMI 62-50 on Saturday in the season opener for both teams.

Garner hit back-to-back 3-pointers, including a 4-point play, to extend Penn State's lead to 51-31 midway through the second half. Garner finished with four of Penn State's five 3-pointers.

Penn State led 29-24 at halftime and opened the second half on a 15-4 run to build a 44-28 lead. Brandon Taylor added 13 points for Penn State and Payton Banks had 12. Julian Eleby led VMI with 13 points and Trey Chapman added nine. The Keydets were held to 18-of-49 shooting (37 percent) and turned it over 14 times.

POSTGAME NOTES

- Penn State has now won its last 11 season openers, including each of last five under head coach Patrick Chambers.
- Penn State moves to 90-30 all-time in season openers and 80-10 in home season openers.
- After giving up 24 points in the first half, Penn State allowed only 4 points in the first 10 minutes of the second. VMI shot
- Penn State had three players in double-figures, marketing the seventh-consecutive game (dating back to last season) that at least two players scored 10 points or more.
- The Nittany Lions improve their advantage to 4-1 in the all-time series against VMI including 4-0 at home.
- Penn State moves to 9-1 all-time against current squads in the Southern Conference.
- Josh Reaves made his first collegiate start for the Nittany Lions against VMI. This is the second-straight season opener featuring a true freshman in the starting lineup with Shep Garner starting last season ... In his first college game, Reaves filled the stat sheet with six points, five rebounds, two steals and three blocks.
- Shep Garner made his second consecutive season opening start for the Nittany Lions against VMI ... Garner was the lone bright spot from behind the arc going 4-6, leading the team with 15 points. It is the second time in his career he led the team in scoring (at Indiana, 1/13/15).
- Payton Bank notched his first collegiate start and had a personal record day, including a team of high plus/minus of plus 17 ... Banks notched 12 points setting a career high. His previous high was 7 points against Drexel (12/20/14). He also set a career high in rebounds with 6.

BOX SCORES

Game 2: Penn State 68, DePaul 62 Nov. 17, 2015 @ Bryce Jordan Center (University Park, Pa.) Gavitt Tipoff Games | ESPN Tip-off Marathon

De	Paul 62 • 1-1														
			Total	3-Ptr		Ret	ound	ds							
**	Plaver		EG-EGA	FG-EGA	FT-FTA	Off	Def 1	Tot	PE	TP	А	то	Blk	Stil	Mir
03	Stimage, Rashaun	f	0-3	0-0	2-2	2	2	4	2	2	0	1	1	0	21
04	Henry, Myke	f	7-9	0-1	3-6	4	5	9	4	17	ő	3	Ô	ŏ	28
02	Hamilton, Tommy	c	2-7	0-2	3-3	0	9	9	2	7	õ	4	ō	õ	37
05	Garrett,Billy	9	3-10	0-0	8-8	1	3	4	3	14	2	2	1	Õ	24
23	Gazi,Erten	g	0-1	0-1	0-0	1	0	1	3	0	0	1	0	2	21
01	Wood, Darrick		0-5	0-3	2-2	0	4	4	0	2	0	0	0	0	13
11	Cain,Eli		6-14	1-3	0-0	0	3	3	2	13	2	2	0	2	21
15	Simpson, Aaron		2-4	1-1	2-3	0	1	1	3	7	0	0	1	0	2
30	Ryckbosch,Peter		0-0	0-0	0-0	1	0	1	0	0	0	0	0	0	5
	Team					2	1	3							
	Totals		20-53	2-11	20-24	11	28	39	19	62	4	13	3	4	200
EG	% 1st Half: 7-26 26.9%	201	i half: 13	-27 48.1	% Gar	ne: 2	0-53	37	7%						Deadt
	% 1st Half: 1-7 14.3%			-4 25.0		ne:		18							ebou
	% 1st Half: 10-11 90.9%		i half: 10			ne: 7									3
	Player				FT-FTA				PF	TP	A			Stl	
			FG-FGA 4-9							10 10	A 1			Sti 1	Mii 31
00	Banks, Payton Taylor, Brandon	f	4-9	2-4 4-7	0-0	0	2	2	3	10	2	2	0	1	3.
10 32	Dickerson, Jordan		0-2	4-7	2-2	1	4	2	3	22	2	0	4	1	21
32 23	Reaves, Josh	c	4-10	0-0	2-2	1	2	3	1	10	2	1	4	2	34
23	Garner, Shep	9	5-14	3-6	3-6		2	2	1	16	2	1	0	2	3
03	Foster, Devin	9	0-1	0-0	0-0	0	1	1	1	0	0	0	0	0	1
05	Jack, Donovon		1-3	1-2	1-2	l õ	2	2	4	4	0	0	1	ő	1
21	Washington, Isaiah		0-1	0-1	0-0	0	1	1	1	o	0	0	0	ő	
44	Moore, Julian		1-4	0-0	2-2	4	4	8	1	4	1	0	0	ő	19
	Team					1	3	4	-	1	-			Ŭ	-
	Totals		22-54	10-21	14-20	7	23	30	18	68	12	10	5	7	200
										1	-		-		
	% 1st Half: 11-31 35.5% % 1st Half: 6-13 46.2%		i half: 11 i half: 4	-23 47.8		ne: 2 ne: 1									Deadb ebour
	% 1st Half: 3-4 75.0%		i half: 11			ne: 1									3
Offic	tials: Ed Corbett, John Gaffr nnical fouls: DePaul-None P	ey, Je	ff Clark												
	nical fouls: DePaul-None. P ndance: 5023	enn S	tate-None												
	itt Tipoff Games														
ESPI	N Tip-off Marathon														
Sco	re by periods	1st	2nd Te	tal					In	0		2nd		ist	
DeP	aul	25		52			Points DPU	s	Paint 30	T/		hand			Bencl 22
	n State	31	37 0	58			DPU PSU		30 20	1		9 5		2 6	22
Pen															
ast	FG - DPU 2nd-00:04, PSU 2nd- est lead - DPU None, PSU by 10		0-21							ore ti ad ch					

UNIVERSITY PARK, Pa. (AP) - Helped out by double figure scoring from four Nittany Lions, Penn State men's basketball (2-0) took down DePaul (1-1) 68-62 Tuesday evening at the Bryce Jordan Center. After picking up two fouls early, Brandon Taylor scored 19 of his 22 points in the second half and Penn State led DePaul whistle to whistle in the Gavitt Tipoff Series.

Shep Garner added 7 of his 16 points in the final two minutes to keep the Blue Demons at bay. Penn State jumped out to an early lead when Josh Reaves and Garner turned back-to-back steals into easy layups. The Nittany Lion guards combined to score the next eight points, giving Penn State it's largest lead of the half 11-2.

POSTGAME NOTES

- Penn State never trailed on the way to a 68-62 victory against DePaul Tuesday evening at the Bryce Jordan Center. It was the first time since Nov. 28, 2014, that the Nittany Lions did not relinquish a lead.
- Four Nittany Lions fueled the offense with double-digit scoring, led by a 22-point performance from senior Brandon Taylor.
 Sophomore Shep Garner finished with 16 points, while junior Payton Banks and freshman Josh Reaves totaled 10 points each.
- With the win against DePaul, Penn State has won each of its last 12 regular-season non-conference games. The win also stretches the Penn State Bryce Jordan Center home winning streak to 13 in a row against non-league foes.
- Penn State shot a season-high 48 percent (10-21) from 3-point range in the win against DePaul, helped out by multiple treys from three different Nittany Lions. Taylor knocked down a teamhigh four triples, while Garner added three and Banks had two.
- Penn State limited the Blue Demons to a season-low 38 percent shooting from the field (20-53), after holding DePaul to 27 percent (7-26) in the first half. PSU also limited the Blue Demons to just 18 percent shooting from three-point range (2-11).
- Head coach Patrick Chambers earned his 100th career win as a collegiate head coach in the victory against DePaul. Chambers has led the Nittany Lions to a 2-0 start for the third time in his PSU career and each of the last two seasons.
- The Nittany Lions earned their first program victory against DePaul, to move to 1-6 in the all-time series against the Blue Demons ...PSU also moves to 36-41 all-time against current teams in the Big East conference, having played its first Big East conference opponent since 2013.

Game 3: Duquesne 78, Penn State 52 Nov. 20, 2015 @ CONSOL Energy Center (Pittsburgh, Pa.

	,				57			· ·			2	'		,
Pe	nn State 52 • (2-1)													
			Total	3-Ptr		Re	bounds							
==	Player		FG-FGA	FG-FGA	FT-FTA	Off	Def Te	ot PF	TP	A	то	Blk	Stl	Min
00	Banks, Payton	f	4-10	1-4	3-5	3	3	6 1	12	1	2	0	1	30
10	Taylor, Brandon	f	6-12	2-4	0-2	1	3	4 2	14	2	3	0	1	30
32	Dickerson, Jordan	c	1-2	0-0	0-0	1	4	5 3	2	0	1	0	0	16
23	Reaves, Josh	a	2-9	0-1	0-0	2	1	3 4	4	1	2	2	0	24
33	Garner, Shep	a	4-15	2-7	2-5	0	4	4 1	12	1	2	0	4	37
01	Zemgulis, Davis		0-0	0-0	2-2	l õ	0	ol a			0	Ő	0	-
03	Foster, Devin		0-3	0-1	0-0	1	0	1 0	0	0	1	0	Ő	10
05	Jack, Donovon		1-3	0-0	2-3	Ō	4	4 3	4	1	0	Ő	Ö	14
21	Washington, Isaiah		0-5	0-4	0-0	2	1	3 2			2	1	0	19
44	Moore, Julian		1-5	0-0	0-0	3		4 2			1	0	0	1
	Team		1.2	0.0	0.0	2	1	3 4	-		1	0	0	1.
	Totals		19-64	5-21	9-17	15		7 18	52	6	14	3	6	200
												5		
	% 1st Half: 10-35 28.6%			29 31.0				29.7%						Deadb
	5 % 1st Half: 3-13 23.1% 5 % 1st Half: 3-6 50.0%			-8 25.0		ne: ne:		23.8%					F	lebou 3
FI.	F % 1st Half: 3-6 50.0%	2nc	d half: 6	-11 54.5	Gan Gan	ne:	9-1/	52.9%	5					2
Du	auesne 78 • (3-0)													
			Total	3-Ptr		Ro	hound	-						
	Plaver			FG-FGA			Def Te		ТР	A	то	Blk	Stl	Mi
12														
23	JONES, Jeremiah	f	3-5	3-5	2-4	0		4 3			2	0	1	3:
33	GILL, L.G.	f	3-9	2-7	1-1	1		6 4			3	1	0	28
00	LEWIS, Darius	с	1-1	0-0	0-0	0		5 5			3	3	0	2
01	COLTER, Derrick	g	10-18	6-9	0-0	1		3 1			1	1	0	30
22	MASON, Micah	9	5-14	4-10	0-0	0		4 1			3	0	1	3
02	JAMES, Eric		1-1	0-0	3-4	1		1 0			1	1	0	1
04	CASTRO, Rene		1-2	1-2	0-0	0	1	1 0			1	0	0	
20	SANDERS, Nakye		1-1	0-0	0-2	1		.0 2			2	3	0	17
30	STEEL, Josh		1-2	1-1	0-0	0		0 3			1	0	1	
55	ROBINSON, Jordan		1-1	0-0	1-2	0	1	1 1	3	0	1	0	0	. (
	Team					3	4	7						
	Totals		27-54	17-34	7-13	7	35 4	2 20	78	20	18	9	3	20
						۰.				•			÷.,	
	5 % 1st Half: 13-31 41.9% 5 % 1st Half: 7-17 41.2%		1 half: 14 1 half: 10	-23 60.9			27-54 17-34	50.0% 50.0%						Deadb
	5 % 1st Half: 7-17 41.2%			-1/ 58.8		ne: . ne:		53.8%						4
	ials: Brian Dorsey, D.J. Cars													
	nnical fouls: Penn State-None	. Duo	quesne-No	one.										
	ndance: 3520 t Up: Duquesne vs Pepperdir	. 14	122 (0.14	Conet Ch-										
	t Up: Duquesne vs Pepperdir n State vs. Radford 11/24	e 11/	rza (Gulf i	Loast Sho	wcase)									
- III	- State +3. hadiold 11/24													
Sco	are by periods	1st	2nd Te	otal				In		Off	2nd		ast	
Pen	n State	26	26	52			Points	Pai	nt T		Chang		eak	Benc
Duo	uesne	37	41 7	78			PSU DUO	2		8	11		6	8 16
							DUQ	10						10
	FG - PSU 2nd-00:50, DUQ 2nd-1								Score					
	est lead - PSU by 2 1st-08:50, D								Lead c	hange	d - 1	0 time	25.	
SU	led for 04:03. DUQ led for 33:26	5. Gan	ne was tie	d for 02:27										

PITTSBURGH (AP) - Penn State (2-1) fell short to hot-shooting Duquesne (3-0) on the road at the CONSOL Energy Center Friday evening. Senior Brandon Taylor led Penn State with 14 points. Sophomores Payton Banks and Shep Garner added 12 points apiece. The trio of double figure scorers marks the third straight game the Nittany Lions have ahaed at least three with 10 or more points. Penn State led by one with 3:14 remaining in the first half by hitting back-to-back 3-pointers. The Dukes answered with a 12-0 run to close the half and did not relinquish the lead. The Dukes finished 50 percent from behind the arc, where they took 34 of their 54 shots, while the Nittany Lions made 29.7 percent of their field goals.

- Penn State fell short to hot-shooting Duquesne in a 78-52 decision at the CONSOL Energy Center, moving the Nittany Lions to 2-1 on the year.
- Three Nittany Lions recorded double digit scoring, led by a teamhigh 14 points from Brandon Taylor. Sophomores Payton Banks and Shep Garner added 12 points apiece. The trio of double figure scorers marks the third straight game PSU has had at least three Nittany Lions with 10 or more points.
- Eight of 10 Nittany Lions who saw action against the Dukes put up at least two points.
- Penn State posted its second-highest rebounding total of the season, grabbing 37 rebounds, helped out by at least four boards from six of 10 Nittany Lions to see the court. Banks led the team for the second time this season with six rebounds.
- Penn State totaled a 6-3 advantage in steals against the Dukes, led by a career-high four steals from Garner. Taylor and Banks chipped in one each.
- The Nittany Lions posted a 22-16 advantage against Duquesne in points scored in the paint.
- Penn State moves to 27-20 in the all-time series against Duquesne and 4-2 in the most recent six outings against the Dukes, surrendering its first loss since 2011.
- The Nittany Lions also slide to 115-78 against Atlantic 10 teams. PSU is set to meet A10 team, George Washington on the road next month, Tuesday, Dec. 8.

Game 4: Radford 74, Penn State 68 Nov. 24, 2015 @ Bryce Jordan Center (University Park, Pa.) Radford 86 • 4-2 Player BROWN, Kion HOLCOMB, Brandon JONES, Cameron DAVIS, Rashun COUSIN, Justin OWENS, Taj TANNER, Caleb ANDERSON, YaYa CHRISTY, Sterling POLITE JR, Ed LUTETE, Christian BOLSTAD, Darius Team Totals Off Der lot O 1 1 2 9 11 0 4 4 0 3 3 0 0 2 2 0 0 2 2 0 1 1 2 2 0 0 0 1 1 2 2 0 2 2 0 2 2 0 2 2 0 2 2 0 1 1 1 2 2 0 1 1 1 1 1 1 1 1 2 2 4 4 4 4 4 4 6 <t A TO Blk 1 0 0 3 1 3 0 9 2 0 0 2 0 0 0 2 0 0 0 0 0 0 0 0 0 0 1 0 2 0 0 0 0 1 1 0 2 0 0 0 0 1 0 Min 9 25 33 33 10 6 2 26 10 22 9 15 1-6 4-4 8-11 7-10 0-2 0-1 1-2 5-9 0-0 4-6 0-3 1-1 0-0 5-7 2-2 0-2 0-0 1-2 4-6 0-0 0-0 0-3 0-0 0-0 2-3 2-3 2-4 0-0 0-0 0-0 0-0 1-2 5-7 0-0 0-0 10 23 18 0 3 14 13 0 2 3 2 2 1 0 1 2 0 1 2 0 2 31-55 12-22 12-19 3 200 FG % 1st Half: 13-26 50.0% 2nd half: 18-29 62.1% Game: 31-55 56.4% 3FG % 1st Half: 7-15 46.7% 2nd half: 5-7 71.4% Game: 12-22 54.5% FT % 1st Half: 4-8 50.0% 2nd half: 8-11 72.7% Game: 12-19 63.2% Deadball Rebounds Penn State 74 • 2-2 3-Pt

**	Player		FG-FGA	FG-FGA	FT-FTA	Off	Def	Tot	PF	TP	Α	TO	Blk	Stl	Min
00	Banks, Payton	f	4-10	1-4	1-2	2	6	8	3	10	1	1	0	0	27
10	Taylor, Brandon	f	5-9	2-3	3-4	3	4	7	4	15	1	0	0	0	25
44	Moore, Julian	с	7-11	0-1	2-3	2	1	3	3	16	0	0	1	1	25
23	Reaves, Josh	g	4-10	0-4	1-2	0	1	1	2	9	2	1	1	0	37
33	Garner, Shep	9	4-10	1-5	2-4	0	3	3	1	11	8	2	0	2	38
03	Foster, Devin		4-5	2-2	0-2	0	1	1	2	10	0	0	0	1	18
05	Jack, Donovon		0-3	0-2	1-2	0	2	2	3	1	1	0	0	0	14
21	Washington, Isaiah		0-1	0-1	2-2	0	1	1	1	2	0	0	0	1	6
32	Dickerson, Jordan		0-1	0-0	0-0	1	0	1	2	0	0	1	0	0	10
	Team					0	2	2							
	Totals		28-60	6-22	12-21	8	21	29	21	74	13	5	2	5	200
3F0 F1	6 % 1st Half: 12-26 46.2% 6 % 1st Half: 4-12 33.3% 7 % 1st Half: 6-9 66.7% cials: Gene Steratore, John (nnical fouls: Radford-None.)	a 2n 2n Gaffne	d half: 6-	-10 20.0 -12 50.0	9% Gan	ne:	8-60 6-22 2-21	27	.7% .3% .1%						Deadball tebound: 6
Atte	ndance: 4675	1st	2nd To	otal					In	0		2nd	F		

UNIVERSITY PARK, Pa. (AP) - Despite double figure scoring from five Nittany Lions, Penn State (2-2) fell short in an 86-54 decision to Radford (4-2) Tuesday evening at the Bryce Jordan Center. There were four ties and 17 lead changes in the game. Jones and Anderson scored eight points apiece during a 22-9 run the Highlanders used to take control with 8:03 to play. Penn State chipped away and made it a two-possession game with 3:36 left but Davis hit his second 3-pointer with 3:17 remaining to put it out of reach. Julian Moore led a group of five Nittany Lion double digit scorers with a career-high 16 points. Brandon Taylor finished with 15 points, including a 2-for-3 mark from three point range. Shep Garner tallied 11 points to go along with a career-high eight assists.

POSTGAME NOTES

- Five Nittany Lions turned in double figure scoring performances, marking the first time Penn State has had five reach double figures in a non-conference outing since Dec. 22, 2013 against Mount St. Mary's. Penn State had at least five in double figures most recently in a Big Ten conference game at Indiana January 13, 2015 (6).
- The group of double digit scorers marks the ninth-consecutive game (dating back to last season) that at least two Nittany Lions have scored 10 or more points.
- Junior Julian Moore led the team with a career-high 16 points, while senior Brandon Taylor finished with 15 points, including a 2-for-3 mark from three-point range. Sophomore Shep Garner tallied 11 points, while senior Devin Foster and junior Payton Banks posted 10 points each.
- Sophomore Shep Garner dished out a career-high eight assists, marking the most for a Nittany Lion since Tim Frazier passed out eight against Minnesota at home January 8, 2014.
- Junior Payton Banks recorded a team-high eight rebounds, marking the third game he's led the Nittany Lions in the category. Senior Brandon Taylor finished second on the team with a season-high seven boards.
- Penn State scored a season-high 42 points in the paint, the most since producing 46 against Indiana last season on Jauary 13, 2015.
- The Nittany Lions committed a season-low five turnovers, marking the first time the Nittany Lions have had five or fewer turnovers in a regular season game since playing Nebraska at home January 23, 2014.
- Penn State logged a season-high 47 percent shooting from the field, finishing 28-for-60 on the night.

BOX SCORES

Game 5: Penn State 62, Bucknell 58

Nov. 28, 2015 @ Bryce Jordan Center (University Park, Pa.) Player
 Thomas, Zach
 Foulland, Nana
 Brown, Stephen
 Hass, Chris
 Frazier, Ryan
 MacLeay, D.J.
 MacLeay, D.J.
 MacLearzie, Kimba
 Azzinaro, John
 Jones, Nate
 Hoffman, Dom Team TP 14 8 2 18 3 6 0 0 0 7 Min 25 27 28 32 31 13 11 8 10 15 4-9 2-9 1-6 5-17 1 1 1 3 8 3 3 1-3 0-0 2-8 1-2 1-1 0-1 0-1 0-1 1-1 5-6 4-7 0-0 6-6 0-0 1-1 0-0 0-0 0-0 2-2 3 2 1 3 0 1 2 2 0 1 944152004 0 0 2 1 0 0 0 0 0 1-3 2-4 0-3 0-2 0-1 2-3 1 2 0 0 3 Team Totals 17-57 6-20 18-22 12 26 5 38 15 5 200
 FG % 1st Half:
 10-28
 35.7%
 2nd half:
 7-29
 24.1%

 3FG % 1st Half:
 3-6
 50.0%
 2nd half:
 3-14
 21.4%

 FT % 1st Half:
 6-8
 75.0%
 2nd half:
 12-14
 85.7%
 Game: 17-57 29.8% Game: 6-20 30.0% Game: 18-22 81.8% Penn State 62 • 3-2 Player Banks, Payton Taylor, Brandon Moore, Julian Reaves, Josh Garner, Shep Foster, Devin 00 10 44 23 FG-FG 3-8 6-15 3-6 0-6 4-7 2-4 0-0 1-5 2-2 Min 29 33 20 21 31 27 7 12 20 1-2 2-6 0-1 0-3 1-3 0-0 0-0 1-3 0-0 1 9 1 5 4 1 1 2 1 2 0 2 1 0 1 2 1 0 2 0 2 0 0 0 2 0 0 1 2 2-2 5-7 0-2 4-5 0-0 0-0 0-0 0-0 0-0 4-6 9 6 4 9 4 0 3 8 2 0 4 4 1 0 1 1 0 0
1
2
0
0
0
0
0 1 0 0 0 3 33 03 05 21 32 Foster, Devin Jack, Donovon Washington, Isaiah Dickerson, Jordan Team 1 1 4 2 38 19 5 200
 FG % 1st Half:
 11-23
 47.8%
 2nd half:
 10-30
 33.3%

 3FG % 1st Half:
 4-8
 50.0%
 2nd half:
 1-10
 10.0%

 FT % 1st Half:
 4-6
 66.7%
 2nd half:
 11-16
 68.8%
 Game: 21-53 39.6% Game: 5-18 27.8% Deadbal Rebound Officials: Pat Driscoll, Bill Ek, Steve McJunkins Technical fouls: Bucknell-None. Penn State-None. Mtendance: 5097
 Score by periods
 1st
 2nd
 Total

 Bucknell
 29
 29
 58

 Penn State
 30
 32
 62
 Off T/O 9 12 2nd Fast Chance Break 12 6 13 4 In Paint 22 29 Bench 13 15 Last FG - BUCKNELL 2nd-05:37, PSU 2nd-00:23. Largest lead - BUCKNELL by 8 2nd-05:37, PSU by 5 1st-00:59. BUCKNELL led for 14:44. PSU led for 14:06. Game was tied for 11:10. Score tied - 10 times. Lead changed - 13 times

UNIVERSITY PARK, Pa. (AP) - Brandon Taylor scored 19 points, Payton Banks added nine and Penn State overcame an 8-point deficit over the final 5:30 to beat Bucknell 62-58 on Saturday. Banks was quiet in the second half but drilled a 3-pointer with 23 seconds to play. It broke a 58-58 tie and secured the win for Penn State (3-2). Chris Haas led Bucknell (3-3) with 18 points. Nine of them came over a 1:24 span that gave Bucknell its 8-point lead, the largest for either team, with 5:37 to play. But Haas missed what would've been the tying 3-pointer with 2.9 seconds left. Taylor came down with the rebound, drew a foul and made a free throw to seal it.

POSTGAME NOTES

- Penn State closed the game on a 13-1 run to overcome an eightpoint deficit at 5:30 and defeat Bucknell 62-58.
- Payton Banks knocked a 3-pointer with 23 seconds to play to break a 58-58 tie. Brandon Taylor hit 1-of-2 free throws with :03 on clock to make it a two-possession game and secure the win.
- Penn State finished with nine turnovers, the third time this season it has made single-digit miscues.
- Bucknell shot 29.8 percent for the game, a season-low by a PSU opponent this season. The last opponent held below 30 percent shooting was lowa in the Big Ten tournament last season (26.3%, 3/12/15).
- The Bison came in to the game averaging 86.2 points per game and shooting 49.8 percent from field/37.9 percent from behind the arc. They were limited to 58 points, 29.8 percent shooting and 30.0 percent from 3-point range. The last time Bucknell was held under 60 points was Feb. 11, 2015 in a 52-51 win over Navy.
- This was the 103rd meeting between Penn State and Bucknell, dating back to 1897. Bucknell is one of four opponents Penn State has faced over 100 times, trailing only Pittsburgh (147), West Virginia (119) and Syracuse (105).
- The Nittany Lions hold a 78-25 advantage in the all-time series with the Bison, including wins in 14 of the last 15 meetings.
- Brandon Taylor finished with 19 points and 11 rebounds for his second career double-double and a tie for his career high in boards. His previous double-double was vs. Drexel last season (12/20/14) with 14 points and 11 rebounds.
- Jordan Dickerson had a career-high eight points vs. Bucknell, topping his previous high of 6 set four times.
- With three blocks, Dickerson now has 90 for his career and holds on to a tie for No. 6 all-time at Penn State with Ed Fogell for the No. 6 spot (90, 1986-90).

Game 6: Penn State 67, Boston College 58 Dec. 2, 2015 @ Conte Forum (Chestnut Hill, Mass.)

	, , , , ,														
Pe	nn State 67 • 4-2														
			Total	3-Ptr			ioun								
**	Player		FG-FGA	FG-FGA	FT-FTA	Off	Def	Tot	PF	TP	Α	то	Blk	Stl	Mir
00	Banks, Payton	f	3-8	1-3	2-2	3	2	5	3	9	1	2	0	1	22
10	Taylor, Brandon	f	1-5	0-2	0-0	0	3	3	4	2	2	1	1	0	18
44	Moore, Julian	f	0-2	0-0	0-0	1	2	3	1	0	1	0	0	0	9
23	Reaves, Josh	q	2-5	0-3	2-2	0	2	2	3	6	1	0	1	1	18
33	Garner, Shep	9	10-16	8-12	2-2	1	3	4	2	30	3	2	0	2	40
01	Zemgulis, Davis		0-1	0-0	0-0	0	2	2	0	0	0	0	0	0	7
03	Foster, Devin		0-0	0-0	2-2	0	5	5	1	2	2	2	0	0	25
05	Jack, Donovon		3-7	1-2	2-6	1	7	8	4	9	1	1	2	0	23
21	Washington, Isaiah		0-1	0-0	0-0	0	0	0	3	0	0	0	0	0	٤
32	Dickerson, Jordan		3-6	0-0	3-5	3	3	6	1	9	1	1	1	1	30
	Team					0	2	2				1			
	Totals		22-51	10-22	13-19	9	31	40	22	67	12	10	5	5	200
FG	% 1st Half: 9-28 32.1%	201	balf: 13	-23 56 5	% Gan	ne: 2	2-51	43	1%						headh
				10 40.0		ne: 1									ebour
FT	% 1st Half: 5-7 71.4%	2nd	half: 8	12 66.7	% Gan	ne: 1	3-19	68	.4%						1
.															
BO	ston College 58 • 3-4														
			Total	3-Ptr			oun								
**	Player				FT-FTA	Off			PF	TP		TO		Stl	Min
05	Garland Owens	f	1-2	0-0	2-4	1	4	5	3	4	1	0	0	0	23
11	A.J. Turner	f	3-9	3-7	6-8	0	5	5	1	15	2	0	1	1	33
24	Dennis Clifford	с	6-10	0-0	5-7	1	5	6	4	17	0	1	1	0	29
01	Jerome Robinson	g	3-9	1-4	0-0	0	2	2	0	7	6	2	0	0	36
03	Eli Carter	9	2-8	1-4	2-4	0	2	2	1	7	3	2	0	2	31
04	Idy Diallo		0-3	0-0	0-0	1	3	4	1	0	1	0	1	0	11
10	Ervins Meznieks		1-2	1-2	0-1	0	1	1	5	3	1	0	0	0	17
22	Matt Milon		0-0	0-0	0-0	0	0	0	1	0	0	0	0	0	
55	S. Barnes-Thompkins		2-4	0-1	1-1	0	2		4	5	0	0	0	0	13
_	Team	_	10.47	6.40	16.25	0	0	0	20	50		1	2		200
	Totals		18-47	6-18	16-25	3	24	27	20	58	14	6	3	3	200
				-25 36.0		ne: 1			.3%						Deadb
				-9 11.1		ne: (.3%					R	ebour
FT	% 1st Half: 7-13 53.8%	2nd	I half: 9	-12 75.0	1% Gan	ne: 1	6-25	64	.0%						4,1
Offic	ials: Jerry Heater, Sean Hull, :	lam	es Luckie												
Tech	inical fouls: Penn State-None.			ge-None.											
	ndance: 2165														
BIG .	Ten/ ACC Challenge														
Sco				otal					In	of		2nd	Fa		
Pen	n State 2	9		57			Poin	s	Paint	T/)			e Bri		Bench
Bost	ton College 3	0	28	58			PSU BC		18 14	4		8 4		2	20 8
Last	FG - PSU 2nd-02:22, BC 2nd-00:2 est lead - PSU by 12 2nd-00:54, B	3.		_					Sc	ore ti	ed - 1	tim			

CHESTNUT HILL, Mass. (AP) - Shep Garner hit 8-of-12 on 3-point shots and finished with a career-high 30 points, carrying Penn State to 67-58 victory over Penn State Wednesday in the ACC/Big Ten Challenge. Garner fell one 3-point basket away from the school record, set by Pete Lisicky in 1996. Jordan Dickerson, Payton Banks and Donovan Jack each scored nine points for the Nittany Lions (4-2). Dennis Clifford led the Eagles (3-4) with 17 points. A.J. Turner scored 15. BC now has lost four straight. The Nittany Lions trailed 38-31 before Garner hit three straight from beyond the arc in a 64-second span during a 15-2 run that pushed Penn State ahead by six. The Eagles closed it to 48-47 on Jerome Robinson's driving basket, but Penn State took charge by scoring the next seven points.

- •Behind a career-high shooting performance from sophomore Shep Garner, Penn State pushed past Boston College, 67-58, on the road at Conte Forum in the Big Ten/ACC Challenge.
- -Garner powered the offense with a career-high 30 points, finishing 10-for-16 from the field and 8-for-12 from 3-point range. He's the first Nittany Lion to record a 30-point outing since D.J. Newbill totaled 31 points in the regular-season finale at Minnesota last season.
- •With eight triples, Garner produced the second-most 3-pointers in Penn State history, trailing only Pete Lisicky's record-setting nine 3-pointers against Penn in 1996. Garner's effort also tied a Conte Forum record, which was originally set by Jose Powell (New Hampshire) in 1991 and matched again by Tyrese Rice (BC) March 1, 2008.
- •Penn State shot 32 percent from the field in the first half, before improving to 57 percent in second half to finish with a 43 percent clip (22-51).
- •The Nittany Lions tied a season-high mark with 10 3-pointers, finishing 46 percent from behind the arc (10-22). Penn State opened the game shooting 50 percent from the 3-point line in the first half, helped out by five triples from Garner in the first 10 minutes of the game.
- -The Nittany Lion bench outscored the Boston College bench with a season-high 20 points. Penn State's bench has contributed double digit scoring in each of the last three games, averaging 13.3 points per game on the year.
- -The Penn State defense limited BC's leading scorer, Eli Carter (18.0) to just seven points, including a 3-for-9 mark from the field and 1-for-4 showing from 3-point range.
- -Penn State out-rebounded Boston College 40-27, a season high for the Lions, helped out by at least five boards from four Nittany Lions. Donovon Jack led the team with eight rebounds, while Jordan Dickerson had six. Payton Banks and Devin Foster added five each.
- -Penn State moves to 6-3 in its last nine Big Ten/ACC Challenge games and has won four of its last five Big Ten/ACC Challenge road games.
- •Penn State's last two Big Ten/ACC Challenge outings have both been decided by fewer than 10 points, with PSU edging VT 61-58 at home last year.

	ame 7: Pe														
	ec. 5, 2015 @ I		ce Jo	rdan	Cent	er	(Un	١İV	ers	ity	Pa	ark	, P	'a.,)
Eas	tern Michigan 70 • !	5-3		3-Ptr											
	Player		Total FG-FGA	IFG-FGA	FT-FTA		Def 1		PF	тр	A	то	BIŁ	Stil	l Min
04	NAZIONE, Brandon	f	2-4	0-0	3-4	0	6	6	4	7	0	2	0	2	24
04	THOMPSON, James	c	4-5	0-0	10-14	5		14	4	18	1	3	2	2	39
01	BOND, Tim	g	3-6	0-0	0-0	ő	Ő	0	5	6	5	2	Õ	ő	30
10	MANGUM, Willie	9	7-14	1-4	0-0	0	1	1	5	15	1	1	0	2	29
32	TONEY, Ty	g	2-10	0-2	4-9	ŏ	5	5	3	8	1	3	Ő	2	32
00	LEE, Raven	9	3-8	1-3	1-2	1	2	3	3	8	0	2	1	2	17
00	PRICE, Jodan		2-7	2-7	2-2	0	0	0	2	8	0	0	0	1	27
15	NOBLES, Jordan		0-0	0-0	0-0	0	0	0	0	0	0	0	0	Ó	2
13	Team		0=0	0.0	0.0	ŏ	3	3	J	0	0	0	0	U	- 4
	Totals		23-54	4-17	20-31	6		32	26	70	8	13	3	11	200
										20	0		5		
	% 1st Half: 9-28 32.1%		d half: 14			ne: 2			.6%						Deadb
	% 1st Half: 1-8 12.5% % 1st Half: 5-13 38.5%			3-9 33.3 5-18 83.3		ne:	4-17		.5%					R	tebour 5,1
	Player Banks, Payton	f	Total FG-FGA 5-10	3-Ptr FG-FGA 2-4	FT-FTA		Def 1		PF 3	TP 17	A	то 2	Blk	Stl 0	Mii 3
00		f	9-19	4-8	5-7	3		4	1	27	3	2	0	0	32
10	Taylor, Brandon		1-3	4-8	5-5 4-5	2	6	8	4	6	3	2	0	0	13
44	Moore, Julian Reaves, Josh	f			4-5	1	1	2	4	3	0	0	0	1	13
23		9	1-6 3-11	1-2 2-6	8-8	0	6	6	2	16	6	1	0	2	39
33	Garner, Shep	9											0		
01	Zemgulis, Davis		1-1	0-0	0-1	2	2	4	1	2	0	2	0	0	11
03	Foster, Devin		0-3		4-7	2		4	2	8	1		0	0	10
05	Jack, Donovon		2-7	0-0			1					1			
21	Washington, Isaiah		0-1	0-1	2-5	0		0	2	2	0	2	0	0	6
32	Dickerson, Jordan		0-0	0-0	0-0	2	0	2	э	0	2	0	0	0	11
	Team Totals		22-61	9-21	28-38	19		4 49	25	81	13	16	0	4	200
3FG	% 1st Half: 11-33 33.3% % 1st Half: 4-10 40.0% % 1st Half: 8-14 57.1%	2n	d half: 11 d half: 5		5% Gan 5% Gan	ne: 2 ne: 1	2-61	36 42	.1%	01	113	10	U		Deadb tebour 3,1
Tech	ials: Lewis Garrison, Todd V nical fouls: Eastern Michiga ndance: 10303	n-THO	OMPSON,	James. Pe		None									
_	re by periods	1st		otal			Points		In Paint	0 T/		2nd banc		ist	Bencl
East	ern Michigan	24		70			EMU	-	34	i	6	4	1	0	16
East		24 34		70 81				-			6		1		

Largest lead - EMU by 4 1st-07:24, PSU by 23 2nd-11:47. EMU led for 04:51. PSU led for 32:15. Game was tied for 02:54

UNIVERSITY PARK, Pa. (AP) - Brandon Taylor scored 14 of his 27 points in the second half and Penn State beat Eastern Michigan 81-70 on Saturday. Taylor found his shot midway through the first half when he made his first of four 3-pointers to tie it 19-19. He drilled his second moments later to spark a 15-5 run the Nittany Lions (5-2) used to take a 34-24 halftime lead. Penn State led the entire second half and built a 23-point lead with 11:47 to play. Payton Banks added 17 points and Shep Garner finished with 16 for the Nittany Lions who won their third straight. James Thompson led Eastern Michigan with 18 points. Willie Mangum added 15 for the Eagles (5-3) who had a three-game winning streak snapped.

POSTGAME NOTES

- Led by three double figure scorers, Penn State downed Eastern Michigan, 81-70, in front of a season-high crowd of 10,303 fans at the Bryce Jordan Center. Penn State improves to 5-2 on the year, having won each of its last three games.
- · Brandon Taylor led the way with his third career and second double-double in the last three games. He finished with a career-high 27 points for his second 20-point performance of the season, while also leading the team with a career-high 12 rebounds.
- Payton Banks tallied a career-high 17 points, while Shep Garner added 16 to mark the fifth time the Nittany Lions have had at least three post double figures in scoring this season.
- Penn State shot 43 percent from 3-point range, helped out by triples from four Nittany Lions. Penn State has totaled at least nine triples in each of the last two games.
- Penn State grabbed a season-high 49 rebounds, out-rebounding Eastern Michigan 49-32, including a 19-6 advantage on the offensive glass. The board total is the most since grabbing 50 on Dec. 29, 2012, vs. Duquesne.
- Ten of 11 Nittany Lions to see the court tallied at least two rebounds, with Julian Moore finishing second on the team with eight.
- The Nittany Lions out-scored the Eagles in the paint, putting up a 34-24 advantage.
- The Penn State bench totaled double digit points for the fourth consecutive outing, out-scoring the EMU bench, 16-12. On the year, the Nittany Lion bench is averaging 13.7 points per game.
- The Nittany Lions shot a season-high 74 percent (28-38) from the free throw line, helped out by perfect performance at the charity stripe from both Taylor (5-5) and Garner (8-8).
- · Penn State's season-high attendance of 10,303 marks the largest Nittany Lion crowd for a non-conference matchup since PSU drew 11,237 to the Bryce Jordan Center against Virginia Tech Dec. 12, 2009.

BOX SCORES

Pe	nn State 66 • (5-3)														
			Total	3-Ptr			oun								
	Player			FG-FGA	FT-FTA	Off			PF	TP	Α	TO	Blk	Stl	Min
00	Banks, Payton	f	4-13	1-7	1-3	0	5	5	3	10	3	2	1	2	32
10	Taylor, Brandon	f	6-13	1-3	2-3	1	5	6	4	15	0	3	0	2	34
44	Moore, Julian	f	1-1	0-0	1-2	1	1	2	2	3	0	0	0	0	17
23	Reaves, Josh	g	1-6	0-3	0-0	2	1	3	2	2	3	0	0	1	17
33	Garner, Shep	9	7-13	3-6	5-7	0	6	6	1	22	3	0	0	0	38
01	Zemgulis, Davis		2-4	1-3	0-0	1	3	4	0	5	0	2	0	0	16
3	Foster, Devin		0-0	0-0	0-0	0	1	1	3	0	0	2	0	0	6
05	Jack, Donovon		3-5	1-1	0-1	3	1	4	2	7	0	2	0	0	15
21	Washington, Isaiah		1-4	0-3	0-0	0	1	1	2	2	0	0	0	0	11
32	Dickerson, Jordan		0-0	0-0	0-0	1	2	3	3	0	0	0	3	0	14
	Team					2	0	2			-			-	
	Totals		25-59	7-26	9-16	11	26	37	22	66	9	11	4	5	200
	6 % 1st Half: 5-12 41.7%		d half: 2-	14 14.3	3% Gan		7-26	26	.9%					R	ebounds
FT	% 1st Half: 6-10 60.0%		d half: 3	-6 50.0		ne: 1	9-16	56	.9% .3%					R	ebounds 1
FT GV	™ 1st Half: 6-10 60.0%		i half: 3	-6 50.0	3% Gan	ne: ! Ret	9-16 Ioun	56 ds .	.3%						1
FT GV	™ 1st Half: 6-10 60.0% ₩ 76 • (8-1) Player	5 2nd	f half: 3 Total FG-FGA	-6 50.0 3-Ptr FG-FGA)% Gan	Reb	9-16 Ioun Def	56 ds Tot	.3% PF	ТР		то		Sti	1 Min
F1 GV	™ 1st Half: 6-10 60.0% ▼ 76 ● (8-1) Player WATANABE, Yuta	2nd	Total FG-FGA 5-8	-6 50.0 3-Ptr FG-FGA 4-7	FT-FTA	Reb Off 0	9-16 Ioun Def	56 ds Tot 5	.3% PF 2	14	3	1	0	Stl 0	1 <u>Min</u> 33
FT GV 12 21	 ™ 1st Half: 6-10 60.0% ✓ 76 ● (8-1) Player WATANABE, Yuta LARSEN, Kevin 	f f	Total FG-FGA 5-8 2-7	-6 50.0 3-Ptr FG-FGA 4-7 0-0	0% Gan	Reb Off 0 2	9-16 Ioun Def 5 5	56 ds Tot 5 7	.3% PF 2 2	14 6	3 5	1	0	Stl 0 1	1 Min 33 36
FT GV 12 21 34	% 1st Half: 6-10 60.0% V 76 • (8-1) Player WATANABE, Yuta LARSEN, Kevin CAVANAUGH, Tyler	f f	Total FG-FGA 5-8 2-7 5-12	3-Ptr FG-FGA 4-7 0-0 1-2	5% Gan FT-FTA 0-2 2-2 7-9	Reb Off 0 2 2	9-16 Ioun Def 5 5 8	56 ds Tot 5 7 10	.3% PF 2 2 2	14 6 18	3 5 2	1 4 2	000000000000000000000000000000000000000	Stl 0 1 0	1 Min 33 36 34
FT GV 12 21 34 13	% 1st Half: 6-10 60.0% V 76 • (8-1) Player WATANABE, Yuta LARSEN, Kevin CAVANAUGH, Tyler GARINO, Patricio	f f g	Total FG-FGA 5-8 2-7 5-12 1-5	3-Ptr FG-FGA 4-7 0-0 1-2 0-2	5% Gan FT-FTA 0-2 2-2 7-9 0-0	Ret Off 2 2 2	9-16 ioun Def 5 5 8 0	56 ds Tot 5 7 10 2	.3% PF 2 2 2 3	14 6 18 2	3 5 2 2	1 4 2 1	0 0 0	Stl 0 1 0 2	1 Min 33 36 34 24
FT GV 12 12 13 13 13 13	% 1st Half: 6-10 60.0% V 76 • (8-1) Player WATANABE, Yuta LARSEN, Kevin CAVANAUGH, Tyler GARINO, Patricio McDONALD, Joe	f f	Total FG-FGA 5-8 2-7 5-12 1-5 4-7	3-Ptr FG-FGA 4-7 0-0 1-2 0-2 0-1	 FT-FTA 0-2 2-2 7-9 0-0 8-9 	Reb Off 0 2 2 2 0	9-16 Ioun Def 5 5 8 0 6	56 ds Tot 5 7 10 2 6	.3% PF 2 2 2 3 2	14 6 18 2 16	3 5 2 2 3	1 4 2 1 0	0 0 1 0	Stl 0 1 0 2 0	1 Min 33 36 34 24 31
FT GV 12 12 13 13 13 22 01	% 1st Half: 6-10 60.0% V 76 • (8-1) Player WATANABE, Yuta LARSEN, Kevin CAVANAUGH, Tyler GARINO, Patricio McDONALD, Joe MITOLA, Alex	f f g	Total FG-FGA 5-8 2-7 5-12 1-5 4-7 1-3	3-Ptr FG-FGA 4-7 0-0 1-2 0-2 0-1 1-3	FT-FTA 0-2 2-2 7-9 0-0 8-9 1-2	Reb Off 0 2 2 2 0 0	9-16 loun Def 5 5 8 0 6 1	56 ds Tot 5 7 10 2 6 1	.3% PF 2 2 2 3 2 1	14 6 18 2 16 4	3 5 2 2 3 0	1 4 2 1 0 0	0 0 1 0	Stl 0 1 0 2 0 2	1 Min 33 36 34 24 31 7
FT GV ## 12 21 34 13 22 21 34 13 22 31 33	% 1st Half: 6-10 60.0% V 76 • (8-1) Player WATANABE, Yuta LARSEN, Kevin CAVANAUGH, Tyler GARINO, Patricio MCDONALD, Joe MITOLA, Alex JORGENSEN, Paul	f f g	Total FG-FGA 5-8 2-7 5-12 1-5 4-7 1-3 4-5	3-Ptr FG-FGA 4-7 0-0 1-2 0-2 0-1 1-3 2-3	Gan FT-FTA 0-2 2-2 7-9 0-0 8-9 1-2 1-2	Reb Off 0 2 2 2 0 0 0	9-16 loun Def 5 5 8 0 6 1 1	56 ds Tot 5 7 10 2 6 1 1	.3% PF 2 2 2 3 2 1 2	14 6 18 2 16 4 11	3 5 2 2 3 0	1 4 2 1 0 0	0 0 1 0 0 0	Stl 0 1 0 2 0 2 0	1 Min 33 36 34 24 31 7 17
FT GV 12 21 34 13 22 01 03 04	% 1st Half: 6-10 60.0% V 76 • (8-1) Player WATANABE, Yuta LARSEN, Kevin CAVANAUGH, Tyler GARINO, Patricio McDONALD, Joe MITOLA, Alex JORGENSEN, Paul SWAN, Anthony	f f g	Total FG-FGA 5-8 2-7 5-12 1-5 4-7 1-3 4-5 0-0	3-Ptr FG-FGA 4-7 0-0 1-2 0-2 0-1 1-3 2-3 0-0	FT-FTA 0-2 2-2 7-9 0-0 8-9 1-2 1-2 0-0	Reb Off 0 2 2 2 0 0 0 0	0000 0000 0000 5 5 5 8 0 6 1 1 0	56 ds Tot 5 7 10 2 6 1 1 0	PF 2 2 2 2 3 2 1 2 2 2 2 2 2 2 2 2 2 2 2 2	14 6 18 2 16 4 11 0	3 5 2 3 0 1	1 4 2 1 0 0 1 0	0 0 1 0 0 0 0	Stl 0 1 0 2 0 2 0 0	1 Min 33 36 34 24 31 7 17 6
FT GV ## 12 21 34 13 22 01 03 04 14	% 1st Half: 6-10 60.0% V 76 • (8-1) Player WATANABE, Yuta LARSEN, Kevin CAVANAU, FALTYLE GAVANAU, FALTYLE GAVANAU, FALTYLE MITOLA, Alex JORGENSEN, Paul SWAN, Anthony ROLAND, Jordan	f f g	Total FG-FGA 5-8 2-7 5-12 1-5 4-7 1-3 4-5 0-0 0-0	-6 50.0 -6 50.0 FG-FGA 4-7 0-0 1-2 0-2 0-1 1-3 2-3 0-0 0-0 0-0	6 Gan FT-FTA 0-2 2-2 7-9 0-0 8-9 1-2 1-2 1-2 0-0 0-0	Reb Off 0 2 2 2 0 0 0 0 0 0 0	9-16 loun Def 5 5 8 0 6 1 1 0 0 0	56 ds Tot 5 7 10 2 6 1 1 0 0	.3% PF 2 2 2 2 3 2 1 2 2 1 2 1 2 1	14 6 18 2 16 4 11 0 0	3 5 2 3 0 1 0 0	1 4 2 1 0 0 1 0 0	0 0 1 0 0 0 0 0	Stl 0 1 0 2 0 2 0 0 0 0	1 <u>Min</u> 33 36 34 24 31 7 17 6 3
FT GV 12 12 13 13 13 13 13 14 14 130	⁵ % ist Half: 6-10 60.0% V 76 (8-1) Player WATANABE, Yuta LARSEN, Kevin CAVANUCH, Tyler GARINO, Patricio MCDONALD, Joe MITOLA, Alex JORGENSEN, Paul SWAN, Anthony ROLAND, Jordan HART, Matt	f f g	Total FG-FGA 5-8 2-7 5-12 1-5 4-7 1-3 4-5 0-0 0-0 0-0 1-2	-6 50.0 -6 50.0 -6 50.0 -7 -0 -7 -0 -0 -2 -1 -3 2-3 0-0 0-0 1-2 0-0 1-2 0-0 1-3 2-3 0-0 0-0 1-2	6 Gan FT-FTA 0-2 2-2 7-9 0-0 8-9 1-2 0-0 0-0 2-2	Reb Off 0 2 2 2 2 0 0 0 0 0 0 0 0	9-16 Def 5 5 8 0 6 1 1 0 0 0 0	56 ds Tot 5 7 10 2 6 1 1 0 0 0 0	.3% PF 2 2 2 3 2 1 2 1 2 1 1 1	14 6 18 2 16 4 11 0 5	3 5 2 3 0 1 0 0 0 0	1 4 2 1 0 0 1 0 0 1 0 0	0 0 1 0 0 0 0 0 0 0	Stl 0 1 0 2 0 2 0 0 0 0 0 0	1 <u>Min</u> 33 36 34 24 31 7 17 6 3 7
FT 2 2 11 14 .3 12 11 13 14 .4 10	¹ % ist Half: 6-10 60.0% VT 66 (8-1) Player WATANABE, Yuta LARSEN, Kevin CAVANAUGH, Tyler GARINO, Patricio MITOLA, Alex MITOLA, Alex SWAN, Anthony ROLAND, Jordan HART, Matt GOSS, Collin	f f g	Total FG-FGA 5-8 2-7 5-12 1-5 4-7 1-3 4-5 0-0 0-0	-6 50.0 -6 50.0 FG-FGA 4-7 0-0 1-2 0-2 0-1 1-3 2-3 0-0 0-0 0-0	6 Gan FT-FTA 0-2 2-2 7-9 0-0 8-9 1-2 1-2 1-2 0-0 0-0	Reb Off 0 2 2 2 0 0 0 0 0 0 0	9-16 loun Def 5 5 8 0 6 1 1 0 0 0	56 ds Tot 5 7 10 2 6 1 1 0 0 0 0 0	.3% PF 2 2 2 2 3 2 1 2 2 1 2 1 2 1	14 6 18 2 16 4 11 0 0	3 5 2 3 0 1 0 0	1 4 2 1 0 0 1 0 0	0 0 1 0 0 0 0 0	Stl 0 1 0 2 0 2 0 0 0 0	1 <u>Min</u> 33 36 34 24 31 7 17 6 3
FT GV 12 12 13 13 13 13 13 14 14 130	⁵ % ist Half: 6-10 60.0% V 76 (8-1) Player WATANABE, Yuta LARSEN, Kevin CAVANUCH, Tyler GARINO, Patricio MCDONALD, Joe MITOLA, Alex JORGENSEN, Paul SWAN, Anthony ROLAND, Jordan HART, Matt	f f g	Total FG-FGA 5-8 2-7 5-12 1-5 4-7 1-3 4-5 0-0 0-0 0-0 1-2	-6 50.0 -6 50.0 -6 50.0 -7 -0 -7 -0 -0 -2 -1 -3 2-3 0-0 0-0 1-2 0-0 1-2 0-0 1-3 2-3 0-0 0-0 1-2	6 Gan FT-FTA 0-2 2-2 7-9 0-0 8-9 1-2 0-0 0-0 2-2	Reb Off 0 2 2 2 2 0 0 0 0 0 0 0 0 0 0 0 0 0 0	9-16 Def 5 5 8 0 6 1 1 0 0 0 0 0 0	56 ds Tot 5 7 10 2 6 1 1 0 0 0	.3% PF 2 2 2 3 2 1 2 1 2 1 1 1	14 6 18 2 16 4 11 0 5	3 5 2 3 0 1 0 0 0 0 0	1 4 2 1 0 0 1 0 0 1 0 0	0 0 1 0 0 0 0 0 0 0	Stl 0 1 0 2 0 0 0 0 0 0 0 0 0	1 <u>Min</u> 33 36 34 24 31 7 17 6 3 7
FT 22 11 13 14 10 13 FG	Twist Half: 6-10 60.0% Y76 - (8-1) Player WATANABE, Yuta LARSEN, Kevin CAVANAUGH, Tyler CAVANAUGH, Tyler CAVANAUGH, Tyler CAVANAUGH, Tyler CAVANAUGH, Tyler MITOLA, Alex JORGENSEN, Paul SWAN, Anthony ROLAND, Jordan MOSS Walth Half: 7-14 50.0% % Ist Half: 7-14 50.0% % Ist Half: 7-10 70.0%	f f f g g g 2nc 2nc 2nc 2nc	Total FG-FGA 5-8 2-7 5-12 1-5 4-7 1-3 4-5 0-0 0-0 1-2 0-0 23-49 5 half: 10 5 half: 10	6 50.0 3-Ptr FG-FGA 4-7 0-0 1-2 0-2 0-1 1-3 2-3 0-0 0-0 1-2 0-1 -13 2-3 0-0 0-0 1-2 0-0 -0 9-20 -24 -24 41.7 -6 33.3 -18 77.8	FT-FTA 0-2 2-2 7-9 0-0 8-9 1-2 1-2 0-0 2-2 0-0 2-2 0-0 2-2 0-0 2-2 0-0 2-1-28 7% Gan 3% Gan	Ret Off 0 2 2 2 0 0 0 0 0 0 0 0 0 0 0 0 0 0 0	9-16 0000 000 0 0 0 0 0 0 0 0 0	56 ds Tot 5 7 10 2 6 1 1 0 0 0 0 0 2 34 46 45	3% PF 2 2 2 3 2 1 1 1 1 1 9% .0%	14 6 18 2 16 4 11 0 0 5 0	3 5 2 3 0 1 0 0 0 0 0	1 4 2 1 0 0 1 0 1 0 1 0	0 0 1 0 0 0 0 0 0 0	Stl 0 1 0 2 0 2 0 0 0 0 0 0 0 0 5	1 <u>Min</u> 33 36 34 24 31 7 17 6 3 7 2
F1 GV 12 12 12 13 14 13 14 13 14 13 14 13 14 13 14 15 16 17 17 17 17 17 17 17 17 17 17	***. ist init: 6-10 60.0% Y76 + (B3) Prayer WATANABE, Yuta LARSEN, Kevin LARSEN, Kevin CAVANUCH, Tyler CAVANUCH, Tyler Marking MITOLA, Alex JORGENSEN, Paul JORGENSEN, Paul JORGENSEN, Paul VARANDALD, Joe MiTOLA, Alex JORGENSEN, Paul JORGENSEN, Paul GOSS, Collin Team Totals *13.13-55.20% ** ist inti: 7:14 50.0% ** ist inti: 7:10 70.0% ** ist inti: 7:10 70.0%	f f f g g g s 2nc s 2nc s 2nc s 2nc s s e, GW	Total FG-FGA 5-8 2-7 5-12 1-5 4-7 1-3 4-5 0-0 0-0 1-2 0-0 23-49 3 half: 10 1 half: 2 1 half: 14 ay Perone (-None.	-6 50.0 -6 50.0 -6 50.0 -6 50.0 -7 -2 -1 -2 -2 -2 -2 -2 -2 -2 -2 -2 -2	FT-FTA 0-2 2-2 7-9 0-0 8-9 1-2 1-2 0-0 2-2 0-0 2-2 0-0 2-2 0-0 2-2 0-0 2-1-28 7% Gan 3% Gan	Reb Off 0 2 2 2 2 0 0 0 0 0 0 0 0 0 0 0 0 0 0	9-16 0000 000 0 0 0 0 0 0 0 0 0	56 ds Tot 5 7 10 2 6 1 1 0 0 0 0 0 2 34 46 45	3% PF 2 2 2 2 3 2 2 1 1 2 2 1 1 1 1 1 9% .0%	14 6 18 2 16 4 11 0 0 5 0 76	3 5 2 3 0 1 0 0 0 0 0 16	1 4 2 1 0 0 1 0 0 1 0 1 0	0 0 1 0 0 0 0 0 0 0 0 1	Stl 0 1 0 2 0 0 0 0 0 0 0 0 0 0 0 0 0 0 0 0	1 Min 33 36 34 24 31 7 17 6 3 7 2 200 Decadball
F1 GV ## 12 21 34 13 22 01 03 04 30 33 FG 36 FG 56 56 56 56 56 56 56 56 56 56	***. ist init: 5-10 60.0% 776 + (8-1) Bayer WATANABE, Yuta CAUANABE, Yuta LARSEN, Kevin CAVANAUCH, Tyler CAVANAUCH, Tyler McDONALD, Joe MCDONALD, Joe SWAN, Anthony SWAN, Anthony SWAN, Anthony Totals Totals ** ist init: 1-22 ** ist init: 1-22 50.0% ** ist init: 1-21 70.0% ** ist init: 1-21 70.0%	f f f g g g 2nc 2nc 2nc 2nc 2nc	Total FG-FGA 5-8 2-7 5-12 1-5 4-7 1-3 4-5 0-0 1-2 0-0 1-2 0-0 1-2 0-0 1-2 0-0 1-2 0-0 1-2 0-0 1-2 0-0 1-2 0-0 1-2 0-0 1-2 0-0 1-2 1-2 1-5 4-7 1-2 1-5 4-7 1-2 1-5 4-7 1-5 1-5 4-7 1-5 1-5 4-7 1-5 1-5 4-7 1-5 1-5 4-7 1-5 1-5 4-7 1-5 1-5 4-7 1-5 1-5 4-7 1-5 1-5 1-5 4-7 1-5 1-5 1-5 1-5 1-5 1-5 1-5 1-5 1-5 1-5	6 50.0 3-Ptr FG-FGA 4-7 0-0 1-2 0-2 0-1 1-3 2-3 0-0 0-0 1-2 0-1 -13 2-3 0-0 0-0 1-2 0-0 -0 9-20 -24 -24 41.7 -6 33.3 -18 77.8	FT-FTA 0-2 2-2 7-9 0-0 8-9 1-2 1-2 0-0 2-2 0-0 2-2 0-0 2-2 0-0 2-2 0-0 2-1-28 7% Gan 3% Gan	Reb Off 0 2 2 2 2 0 0 0 0 0 0 0 0 0 0 0 0 0 0	9-16 0000 000 0 0 0 0 0 0 0 0 0	56 ds Tot 5 7 10 2 6 1 1 0 0 0 0 2 34 46 45 75 75	3% PF 2 2 2 3 2 1 1 1 1 1 9% .0%	14 6 18 2 16 4 11 0 0 5 0 76	3 5 2 3 0 1 0 0 0 0 0 16	1 4 2 1 0 0 1 0 1 0 1 0	0 0 1 0 0 0 0 0 0 0 0 1	Stl 0 1 0 2 0 0 0 0 0 0 0 0 0 0 0 0 0 0 0 0	1 Min 33 36 34 24 31 7 17 6 3 7 2 200 Decadball

WASHINGTON (AP) - Shep Garner led Penn State (5-3) with 22 points as the Nittany Lions fell to George Washington 76-66 Tuesday night. Penn State could get no closer than 71-62 in the second half on 3-pointer by Brandon Taylor with 4:09 remaining. The Co-Ionials (8-1) led by 18 after two Joe McDonald free throws made it 56-38 early in the second half. After trading lead changes over the first six minutes, George Washington took the lead for good at 13-12 on Alex Mitola's 3-pointer with 13:24 left. George Washington hit on 7 of 14 first-half 3-pointers in taking a 40-33 advantage into halftime.

POSTGAME NOTES

- After trailing by as many as 18, Penn State trimmed the deficit to single digits but could not complete the comeback, falling to George Washington 76-66 on the road at the Smith Center.
- Three Nittany Lions finished with double figure scoring, marking the sixth time this season Penn State has had at least three in double digits.
- Shep Garner led the group of double digit performers with his second 20-point game of the season, recording a game-high 22 points. Brandon Taylor tallied 15 points, while Payton Banks added 10
- Five Nittany Lions knocked down at least one 3-pointer against George Washington, led by three from Garner. Penn State sunk five triples in the first half alone, marking the fifth straight game Penn State has put up at least four treys in the first half.
- The Nittany Lions held GW leading scorer Patricio Garino to just two points, including a 1-for-5 showing from the field and an 0-for-2 mark from 3-point range.
- All 10 Nittany Lions to see the court grabbed at least one rebound as Penn State out-rebounded George Washington 37-34. Taylor and Garner led the way with six boards each, while Banks chipped in five.
- GW is 31-3 on its home court over the last three seasons and 5-0 this season, including a win over then-No. 6 Virginia.
- Penn State moves to 20-12 in the all-time series against George Washington, having lost to the Colonels for the first time since 1991.
- The Nittany Lions also move to 115-79 all-time against teams in the current Atlantic 10 Conference.
- Shep Garner logged his second 20-point performance of the season, finishing with 22 points, including a 3-for-6 mark from 3-point range and a 5-for-7 showing from the free throw line.
- · Davis Zemgulis had a career-high outing, totaling five points in 16 minutes on the court. He highlighted night with first career triple.

Game 9: Penn State 81, Canisius 67 Dec. 10, 2015 @ Rec Hall (University Park, Pa.)

									•						
Ca	nisius 67 • 3-5														
			Total	3-Ptr		Ret	ooun	ds							
55	Player		FG-FGA	FG-FGA	FT-FTA	Off	Def	Tot	PF	TP	А	то	Blk	Stl	Min
22	Valenti, Phil	f	8-17	3-6	5-6	2	1	3	4	24	1	4	0	0	27
14	Bleeker, Kevin	c	0-2	0-1	2-2	0	0	0	4	2	0	0	1	3	17
01	McMillan, Malcolm	q	3-11	2-7	3-6	1	2	3	4	11	6	2	0	1	34
05	Robertson, Kassius	g	4-9	1-6	0-1	3	1	4	2	9	0	1	0	1	34
23	Reynolds, Jamal	q	3-5	0-0	1-2	4	2	6	3	7	1	3	0	3	26
02	Crumpton, Jermaine		3-12	1-5	3-4	0	4	4	3	10	3	1	0	1	29
04	Douse, Keifer		0-1	0-0	0-0	1	0	1	0	0	1	0	0	0	2
11	Atkinson, Chris		0-3	0-2	0-0	0	0	0	1	0	0	0	0	1	11
13	Gurley, Isaiah		1-3	1-2	0-0	1	1	2	1	3	0	1	1	0	11
25	Weir, Adam		0-2	0-2	1-2	0	0	0	1	1	0	0	0	2	9
	Team					6	0	6				1			
	Totals		22-65	8-31	15-23	18	11	29	23	67	12	13	2	12	200
EG	% 1st Half: 8-30 26.7%	200	half: 14	-35 40 0	1% Gan	ne: 2	2-65	33	.8%						Deadball
	% 1st Half: 3-15 20.0%			-16 31.3		ne:			.8%						ebounds
FT	% 1st Half: 6-10 60.0%	2nd	i half: 9	13 69.2	2% Gan	ne: 1	5-23	65	.2%						6
_															
Pe	nn State 81 • 6-3														
			Total	3-Ptr			ooun								
55	Player			FG-FGA					PF	TP	A		Blk		
00	Banks, Payton	f	5-7	1-3	0-0	1	6	7	3	11	3	3	0	0	29
05	Jack, Donovon	f	1-2	0-1	0-0	0	0	0	3	2	0	1	0	0	5
10	Taylor, Brandon	f	3-10	0-2	12-15	2	4	6	4	18	1	6	0	0	28
32	Dickerson, Jordan	с	3-3	0-0	1-2	2	4	6	4	7	1	2	5	0	26
33	Garner, Shep	g	4-9	1-4	2-2	0	0	0	2	11	2	2	1	1	32
01	Zemgulis, Davis		2-2	1-1	0-0	1	0	1	1	5	0	1	0	0	6
03	Foster, Devin		2-5	0-1	1-1	0	2	2	2	5	2	0	0	0	21
23	Reaves, Josh		4-7	0-0	0-0	4	6	10	1	8	7	5	0	4	33
44	Moore, Julian		4-5	0-0	6-6	0	3	3	0	14	0	1	1	0	20
	Team					3	2	5							
	Totals		28-50	3-12	22-26	13	27	40	20	81	16	21	7	5	200
50	% 1st Half: 16-25 64.0%	204	i half: 12	-25 48 0	0% Com	ne: 5	-		.0%						Deadhall
	% 1st Half: 2-6 33.3%			-6 16.7		ne: 1			0%						ebounds
FT	% 1st Half: 6-7 85.7%	2nd	i half: 16	-19 84.2	% Gan	ne: 2	2-26	84	.6%						2
Offic	tials: Larry Scirotto, Brian Do Inical fouls: Canisius-None, P	rsey,	Steve Me	Junkins											
	ndance: 4509	enni	State-NUI	ie.											
Retu	irn to Rec														
Cont	tinental Tire Las Vegas Classi	2													
	- he was to do		2nd Te	otal					In	0		2nd		vst .	
		Lst 25		S7			Point		Paint	T.		2nd banc		ist Nak	Bench
		40		31			CAN		28	1		15		2	14
ren	n State	4U	41 6	1			PSU		50	1	9	12	1	6	32
art.	FG - CAN 2nd-00:54, PSU 2nd-0	1-12							c/		od - 1) time			
Large	est lead - CAN None. PSU by 17 2	2nd-1	9:22.									d - 0			
	led for 00:00. PSU led for 39:42.			d for 00:18											

UNIVERSITY PARK, Pa. (AP) - Brandon Taylor scored 10 of his 18 points in the second half and Penn State beat Canisius 81-67 on Thursday night. Taylor went 6 for 6 from the free-throw line in the final minute to pad Penn State's lead in a game the Nittany Lions never trailed. Julian Moore scored 14 points and Payton Banks and Shep Garner each added 11 points for Penn State (6-3) to help secure the Nittany Lions' first win at Rec Hall since 1996. Phil Valenti led Canisius (3-5) with 24 points, scoring 18 in the second half. The Golden Griffins pulled within nine twice in the final 10 minutes but couldn't get any closer.

- Penn State returned to Rec Hall for the first time since 2013 for its game vs. Canisius. This victory marks the first for the Blue and White in Rec Hall, since beating Wisconsin 79-50 on January 7th, 1996. The Nittany Lions are now 515-184 when playing in the venue.
- With 6:26 left in the first half and leading 17-16, Penn State finished the half on a 23-9 run. The Nittany Lions shot 64 percent from the field in the first half highlighted by 28 points scored in the paint.
- The Nittany Lions spread the ball as around and for the first time this season, all nine Lions who saw minutes during the game scored. Eight of the nine also scored at least 5 points.
- Shooting 56 percent from the field, the Nittany Lions enjoyed their best shooting performance of the season. Attributing to their shooting success, Penn State also scored a season-high 50 points in the paint.
- Penn State set a season-high in free throw shooting, going 22-26 from the line for 85%. This was the first time Penn State shot 85% from the line since shooting 13-14 for 92.9% in a game against Minnesota (3/13/14).
- Defensively, Penn State held a Canisius squad who coming into the game was averaging 87.3 points per game ranking 11th in the country to a season-low 67 points. Additionally, Malcolm McMillian entered the game 20th in the country in scoring average with 21.3 points per game and was held to only 11 points on 3 of 11 shooting.
- Canisius ended the night with eight 3-pointers, two shy of its season average of 10.4 per game on 31 attempts resulting in a season low 25.8 percent.
- Four Nittany Lions finished with double-figure scoring, marking the third time this season Penn State has had at least four in double digits. Taylor led the way with 18, followed by Moore with 14, and Banks and Garner each added 11 as well.
- Penn State outrebounded Canisius 40-29, marking the fifth game this season the Nittany Lions have outrebounded their opponents.

ULI	M 50 • 4-4		Total	3-Ptr		Reh	ound	1s							
	Player		FG-FGA	FG-FGA	FT-FTA	Off I	Def 1	Tot	PF	TP	A	то	Blk	stil	Min
01	Munnings, Travis	f	8-14	1-1	5-6	4	6	10	4	22	3	2	0	2	38
02	Harvey, DeMondre	f	1-4	0-0	0-0	3	5	8	5	2	1	3	0	1	26
05	Samuel, Jamaal	f	4-11	0-5	3-4	1	6	7	2	11	2	5	3	0	35
11	Coppola, Nick	g	2-12	0-5	0-0	1	3	4	2	4	4	3	0	0	37
32	Roberson, Justin	9	4-11	1-1	0-0	0	4	4	1	9	1	0	0	0	34
03	Washington, Marcus		0-1	0-0	0-0	0	0	0	2	0	0	0	0	0	8
04	Foster, Mack		0-0	0-0	0-0	0	0	0	1	0	0	0	0	0	0+
14	Cooper, Prince		1-4	0-0	0-0	0	2	2	2	2	0	2	0	0	20
22	Richard, Lance		0-1	0-1	0-0	0	0	0	1	0	0	0	0	0	1
24	Taylor, Roderick		0-0	0-0	0-0	0	0	0	0	0	0	0	0	0	0+
25	Martin, Wade		0-1	0-0	0-0	1	0	1	0	0	0	0	0	0	1
	Team					8		11				3		_	
	Totals		20-59	2-13	8-10	18	29	47	20	50	11	18	3	3	200
	% 1st Half: 3-4 75.0%		i half: 1 i half: 5	5-6 83.3	3% Gar	ne: 2 ne: 8	2-13 8-10		.4% .0%					Ra	3
Per	nn State 54 • 7-3		i half: 5	3-Ptr		ne: 8 Reb	8-10 ound	80. ds	.0%	1					3
Per	nn State 54 • 7-3 Player	2nd	Total	3-Ptr FG-FGA	FT-FTA	Reb	ounc	80. ds Tot	.0%	TP		TO		Sti	3 Min
Per	nn State 54 • 7-3 Player Banks, Payton	2nd	Total FG-FGA 4-12	3-Ptr FG-FGA 0-4	FT-FTA	Reb Off I	ound Def	80. ds Tot 4	.0% PF 0	10	2	0	0	Stl	3 <u>Min</u> 30
Per	nn State 54 • 7-3 Player Banks, Payton Jack, Donovon	2nd f	Total FG-FGA 4-12 1-2	3-Ptr FG-FGA 0-4 0-0	FT-FTA 2-3 2-4	Reb Off I 0	ound Def 1 4	80 ds Tot 4	.0% PF 0 1	10 4	2 0	0	0	Stl 1 0	3 Min 30 9
Per 00 05	nn State 54 • 7-3 Player Banks, Payton Jack, Donovon Taylor, Brandon	2nd f f	Total FG-FGA 4-12 1-2 4-14	3-Ptr FG-FGA 0-4 0-0 2-6	FT-FTA 2-3 2-4 6-8	Reb Off I 0 3	ound Def 4 1 4	80. ds Tot 4 1 7	0% PF 0 1 2	10 4 16	2 0 3	0 1 3	0 0 1	Stl 1 0 1	3 Min 30 9 36
Per 00 05 10 32	Player Banks, Payton Jack, Donovon Taylor, Brandon Dickerson, Jordan	f f c	Total FG-FGA 4-12 1-2 4-14 2-3	3-Ptr FG-FGA 0-4 0-0 2-6 0-0	FT-FTA 2-3 2-4 6-8 2-2	Reb Off I 0 3 4	ound Def 4 1 4	80. ds Tot 4 1 7 5	PF 0 1 2 2	10 4 16 6	2 0 3 0	0 1 3 0	0 0 1 7	Stl 1 0 1 0	3 Min 30 9 36 26
Per 20 10 10 10 10 10 10 10 10 10 1	Player Banks, Payton Jack, Donovon Taylor, Brandon Dickerson, Jordan Garner, Shep	2nd f f	Total FG-FGA 4-12 1-2 4-14	3-Ptr FG-FGA 0-4 0-0 2-6	FT-FTA 2-3 2-4 6-8	Reb Off I 0 3	ound Def 4 1 4	80. ds Tot 4 1 7	0% PF 0 1 2	10 4 16	2 0 3	0 1 3	0 0 1	Stl 1 0 1	3 Min 30 9 36
Per 00 05 10 32 33 01	Player Banks, Payton Jack, Donovon Taylor, Brandon Dickerson, Jordan Garner, Shep Zemgulis, Davis	f f c	Total FG-FGA 4-12 1-2 4-14 2-3 3-7	3-Ptr FG-FGA 0-4 0-0 2-6 0-0 0-3	FT-FTA 2-3 2-4 6-8 2-2 2-2 2-2	Reb Off I 0 3 4 0	ound Def 4 1 4 1 0 0	80. ds Tot 4 1 7 5 0	.0% PF 0 1 2 2 2	10 4 16 6 8 0	2 0 3 0	0 1 3 0 2	0 0 1 7 0	Stl 1 0 1 0 2 0	3 Min 30 9 36 26 27
Pei 20 20 20 20 20 20 20 20 20 20	Player Banks, Payton Jack, Donovon Taylor, Brandon Dickerson, Jordan Garner, Shep	f f c	Total FG-FGA 4-12 1-2 4-14 2-3 3-7 0-2	3-Ptr FG-FGA 0-4 0-0 2-6 0-0 0-3 0-2	FT-FTA 2-3 2-4 6-8 2-2 2-2 2-2 0-0	Reb Off I 0 0 3 4 0	ound Def 4 1 4 1 0	80. 1 1 7 5 0 1	.0% PF 0 1 2 2 2 1	10 4 16 6 8	2 0 3 0 1	0 1 3 0 2 1	0 0 1 7 0 0	Stl 1 0 1 0 2	3 Min 30 9 36 26 27 10
Per ## 00 05 10 32 33 01 03 21	hin State 54 • 7-3 Player Banks, Payton Jack, Donovon Taylor, Brandon Dickerson, Jordan Garner, Shep Zemgulis, Davis Foster, Devin	f f c	Total FG-FGA 4-12 1-2 4-14 2-3 3-7 0-2 0-0	3-Ptr FG-FGA 0-4 0-0 2-6 0-0 0-3 0-2 0-0	FT-FTA 2-3 2-4 6-8 2-2 2-2 2-2 0-0 1-4	Reb Off I 0 3 4 0 1 2	B-10 Def 4 1 4 1 0 0 2	80 1s Tot 4 1 7 5 0 1 4	.0% PF 0 1 2 2 2 1 1	10 4 16 6 8 0 1	2 0 3 0 1 0 0	0 1 3 0 2 1 0	0 0 1 7 0 0 0	Stl 1 0 1 0 2 0 1	3 Min 30 9 36 26 27 10 20
Per 22 23 21 23 23 23 23 23 23 23 23 23 23	nn State 54 • 7-3 Player Banks, Payton Jack, Donovon Taylor, Brandon Dickerson, Jordan Garner, Shep Zemgulis, Davis Foster, Devin Washington, Isaiah	f f c	Total FG-FGA 4-12 1-2 4-14 2-3 3-7 0-2 0-0 0-1	3-Ptr FG-FGA 0-4 0-0 2-6 0-0 0-3 0-2 0-0 0-1	FT-FTA 2-3 2-4 6-8 2-2 2-2 0-0 1-4 0-0	Reb Off I 0 3 4 0 1 2 0	00000 0000 0000 0000 0000 00000 0000000	80. ds Tot 4 1 7 5 0 1 4 0 5 1	0% PF 0 1 2 2 2 1 1 0	10 4 16 6 8 0 1 0	2 0 3 0 1 0 0 1	0 1 3 0 2 1 0 0 0	0 1 7 0 0 0 0	Stl 1 0 1 0 2 0 1 0	3 Min 30 9 36 26 27 10 20 5
Per 22 23 21 23 23 23 23 23 23 23 23 23 23	nn State 54 • 7-3 Player Banks, Payton Jack, Donovon Taylor, Brandon Dickerson, Jordan Garner, Shep Zemgulis, Davis Foster, Devin Washington, Isaiah Moore, Julian Team	f f c	Total FG-FGA 4-12 1-2 4-14 2-3 3-7 0-2 0-0 0-1 4-13 0-1	3-Ptr FG-FGA 0-4 0-0 2-6 0-0 0-3 0-2 0-0 0-1 1-4 0-0	FT-FTA 2-3 2-4 6-8 2-2 2-2 0-0 1-4 0-0 0-2 0-0	Reb Off I 0 3 4 0 1 2 0 0		80. ds Tot 4 1 7 5 0 1 4 0 5 1 3	PF 0 1 2 2 1 1 0 1 1	10 4 16 8 0 1 0 9 0	2 0 3 0 1 0 0 1 1 0	0 1 3 0 2 1 0 0 1 0	0 0 1 7 0 0 0 0 3 1	Stl 1 0 1 0 2 0 1 1 0 1 0 1 0 1 0 1 0 1 0 1 0 1 0 1 0 0 1 0 1 0 1 0 1 0 1 0 1 0 1 0 1 0 1 0 1 0 1 0 1 0 1 0 1 0 1 0 1 0 1 0 0 1 0 0 1 1 0 1 1 0 1 0 1 0 1 1 1 1 1 1 1 1 1 1 1 1 1	3 30 9 36 26 27 10 20 5 29 8
Per 22 23 21 23 23 23 23 23 23 23 23 23 23	nn State 54 • 7-3 Player Banks, Payton Jack, Donovon Taylor, Brandon Dickerson, Jordan Garner, Shep Zemgulis, Davis Foster, Devin Washington, Isalah Reaves, Josh Moore, Julian	f f c	Total FG-FGA 4-12 1-2 4-14 2-3 3-7 0-2 0-0 0-1 4-13	3-Ptr FG-FGA 0-4 0-0 2-6 0-0 0-3 0-2 0-2 0-2 0-1 1-4	FT-FTA 2-3 2-4 6-8 2-2 2-2 0-0 1-4 0-0 0-2	Reb Off I 0 3 4 0 1 2 0 0 1		80. ds Tot 4 1 7 5 0 1 4 0 5 1	PF 0 1 2 2 1 1 0 1	10 4 16 6 8 0 1 1 0 9	2 0 3 0 1 0 0 1 1 1	0 1 3 0 2 1 0 0 1 0	0 0 1 7 0 0 0 0 0 3	Stl 1 0 1 0 2 0 1 0 1 0 0 0 0	3 Min 30 9 36 26 27 10 20 5 29
Pei 7 # 100 155 100 132 133 14 FG 3FG 3FG	nn State 54 • 7-3 Player Banks, Payton Jack, Donovon Taylor, Brandon Dickerson, Jordan Garner, Shep Zemgulis, Davis Foster, Devin Washington, Isaiah Moore, Julian Team	f f f c q	Total FG-FGA 4-12 1-2 4-14 2-3 3-7 0-2 0-0 0-1 4-13 0-1 18-55 balf: 10 balf: 10	3-Ptr FG-FGA 0-4 0-0 2-6 0-0 0-3 0-2 0-0 0-1 1-4 0-0 3-20	FT-FTA 2-3 2-4 6-8 2-2 2-2 0-0 1-4 0-0 0-2 0-0 15-25 7% Gar	Reb Off 0 0 3 4 0 1 2 0 0 1 0 1 0	00000 0000 0000 0000 0000 00000 00000 0000	80. ds Tot 4 1 7 5 0 1 4 0 5 1 3 31 32. 15	PF 0 1 2 2 1 1 0 1 1	10 4 16 8 0 1 0 9 0	2 0 3 0 1 0 0 1 1 0	0 1 3 0 2 1 0 0 1 0	0 0 1 7 0 0 0 0 3 1	Stl 1 0 1 0 2 0 1 0 0 1 0 1 0 0 1 0 0 1 0 0 1 0 0 1 0 0 1 0 0 0 1 0 0 0 0 0 0 0 0 0 0 0 0 0	3 Min 30 9 36 26 27 10 20 5 29 8 200 eadba
Per 100 15 100 15 100 15 100 132 14 FG 14 FG 14 FG 14 FG 14 FG 14 FG 15 14	n State 54 • 7-3 Player Banks, Payton Jack, Donovon Taylor, Brandon Dickerson, Jordan Garner, Shep Zemgulis, Davis Foster, Devin Washington, Isaiah Reaves, Josh Moore, Julian Team Totals % 1st Haff: 8-31 25.8% % 1st Haff: 8-31 421.4%	f f f c q 2nc 2nc 2nc 2nc 2nc 2nc	Total FG-FGA 4-12 1-2 4-14 2-3 3-7 0-2 0-0 0-1 4-13 0-1 18-55 1 half: 10 half: 0 half:	3-Ptr FG-FGA 0-4 0-0 2-6 0-0 0-3 0-2 0-0 0-1 1-4 0-0 3-20 0-2 4 41.7 -5 6 0.0	FT-FTA 2-3 2-4 6-8 2-2 2-2 0-0 1-4 0-0 0-2 0-0 15-25 7% Gar	Reb Off I 0 0 3 4 0 1 2 0 0 1 1 0 11 ne: 1 ne: 3	00000 0000 0000 0000 0000 00000 00000 0000	80. ds Tot 4 1 7 5 0 1 4 0 5 1 3 31 32. 15	PF 0 1 2 2 2 1 1 0 1 1 1 1 1 1 1 1 1 1 1 1	10 4 16 8 0 1 0 9 0	2 0 3 0 1 0 0 1 1 0	0 1 3 0 2 1 0 0 1 0	0 0 1 7 0 0 0 0 3 1	Stl 1 0 1 0 2 0 1 0 0 1 0 1 0 0 1 0 0 1 0 0 1 0 0 1 0 0 1 0 0 0 1 0 0 0 0 0 0 0 0 0 0 0 0 0	3 Min 30 9 36 26 27 10 20 20 5 29 8 200 eadba
Pei ## 00 05 10 32 33 01 03 21 23 44 FG 3FG FT Office Cont	n State 54 • 7-3 Player Banks, Parton Banks, Parton Taylor, Brandon Dickerson, Jordan Gamer, Shep Zengulis, Davis Coster, Devin Washington, Isalah Moore, Julian Team Visit Hat: 8-31 254% % Ist Hat: 8-31 254% % Ist Hat: 8-31 254% % Ist Hat: 8-31 254%	f f f c q 2nc 2nc 2nc 2nc 2nc 2nc	Total FG-FGA 4-12 1-2 4-14 2-3 3-7 0-2 0-0 0-1 4-13 0-1 18-55 1 half: 10 1 half: 0 1 half: 9 rtney Gree-None.	3-Ptr FG-FGA 0-4 0-0 2-6 0-0 0-3 0-2 0-0 0-1 1-4 0-0 3-20 0-2 4 41.7 -5 6 0.0	FT-FTA 2-3 2-4 6-8 2-2 2-2 0-0 1-4 0-0 0-2 0-0 15-25 7% Gar	Reb Off 1 0 0 3 4 0 0 1 1 2 0 0 1 1 1 1 ne: 1	3-10 Def 4 1 4 1 0 0 2 0 5 0 3 20 5-25 -25	80. ds Tot 4 1 7 5 0 1 4 0 1 3 31 32. 15. 60.	PF 0 1 2 2 1 1 1 0 1 1 1 1 1 1 1 1 1 1 1 1	10 4 16 6 8 0 1 0 9 0 54	2 0 3 0 1 1 0 0 1 1 0 8	0 1 3 0 2 1 0 0 1 0	0 0 1 7 0 0 0 0 3 1	Stl 1 0 1 0 1 0 1 0 1 0 1 0 1 0 1 0 1 0 1 0 1 0 1 0 1 0 1 0 1 0 1 0 1 0 1 0 0 1 0 0 1 0 0 1 0 0 1 0 0 0 0 1 0 0 0 0 0 0 0 0 0 0 0 0 0	3 Min 30 9 36 26 27 10 20 20 5 29 8 200 eadba
Pei ## 00 05 10 32 33 01 03 21 23 44 FG 3FG FT Office Cont	n State 54 • 7-3 Player Banks, Parton Banks, Parton Banks, Parton Dickerson, Jordan Dickerson, Jordan Gamer, Shep Zemgulis, Davis Foster, Devin Todats % tst Hat: 8-31 25,8% % tst Hat: 8-31 42,14% % tst Hat: 8-31 42,14% % tst Hat: 8-31 42,14%	f f f c 2nc f f c 2nc 2nc 2nc 2nc 2nc 2nc 2nc	Total FG-FGA 4-12 1-2 4-12 1-2 4-14 2-3 3-7 0-2 0-0 0-1 4-13 0-1 18-55 5 half: 10 5 half: 20 5 half: 9 rtney Gree e-None. 2nd T	3-Ptr FG-FGA 0-4 0-0 2-6 0-0 0-2 0-0 0-1 1-4 0-0 3-20 -15 60.0 en	FT-FTA 2-3 2-4 6-8 2-2 2-2 0-0 1-4 0-0 0-2 0-0 15-25 7% Gar	Reb Off 0 0 3 4 0 0 1 2 0 0 1 1 0 0 1 1 0 0 1 1 0 0 1 1 0 0 1 1 0 0 0 1 0 0 0 1 0 0 0 0 3 4 0 0 0 0 0 0 0 0 0 0 0 0 0 0	00000 0000 0000 0000 0000 00000 00000 0000	80. ds Tot 4 1 7 5 0 1 4 0 1 3 31 32. 15. 60.	PF 0 1 2 2 2 1 1 0 1 1 1 1 1 1 1 1 1 1 1 1	10 4 16 6 8 0 1 0 9 0 54	2 0 3 0 1 0 0 1 1 0 8	0 1 3 0 2 1 0 0 1 0 8	0 0 1 7 0 0 0 0 0 3 1 1 2 5as	Stl 1 0 1 1 1 1 1 1 1 1 1 1 1 1 1	3 Min 30 9 36 26 27 10 20 20 5 29 8 200 eadba

UNIVERSITY PARK, Pa. (AP) - Brandon Taylor scored 16 points and Penn State beat Louisiana-Monroe 54-50 on Saturday. Taylor sparked Penn State's comeback when he made a second-chance layup with 11:10 to play. It started a 22-13 run the Nittany Lions (7-3) used to take the lead for good after their 25-24 halftime advantage disappeared quickly. Travis Munnings led Louisiana-Monroe (4-4) with 22 points and 10 rebounds. Jamaal Samuel added 11 for the Warhawks, who took a six-point lead with 16:13 to play despite missing top scorer Majok Deng, who sat out with a lower leg injury. Taylor made two free throws and Donovon Jack added another in the final minute to seal the win. Jordan Dickerson had seven blocks for Penn State, who outscored the Warhawks 30-20 in the paint and 16-4 in points off of turnovers.

POSTGAME NOTES

- Led by double figure scoring from Brandon Taylor and Payton Banks, Penn State pushed past Louisiana-Monroe, 54-50, to close out its two-game Return to Rec series. With the victory, Penn State improves to 516-184 all-time when playing at Rec Hall and 2-1 since moving to the Bryce Jordan Center in 1996.
- Taylor posted 16 points, while also leading the team in rebounds (7) and assists (3). Payton Banks tallied 10 points, while also adding four rebounds and two assists.
- Penn State held Louisiana-Monroe well below its season scoring average, as the Warhawks totaled 50 points, having entered the game averaging 70.7 on the year.
- The Nittany Lions also limited the Warhawk offense to 34 percent shooting from the field and 15 percent from 3-point range. Six of Penn State's seven wins this season have come when holding opponents below 40 percent shooting.
- Penn State is 42-15 under head coach Patrick Chambers when limiting its opponent to below 40% from the field and 6-0 this season.
- Penn State out-blocked Louisiana-Monroe 12-3, powered by a career-high seven blocks from Jordan Dickerson. Four Nittany Lions helped PSU to the season-high total with at least one block. Josh Reaves matched a career-high mark with three blocks while Brandon Taylor and Julian Moore had one block apiece.
- PSU's 12 blocks are the most for the Nittany Lions since Penn State had 16 in last year's Big Ten Tournament victory over Nebraska March 11, 2015.
- The Nittany Lions out-scored Louisiana-Monroe in the paint, 30-20, marking the second consecutive game Penn State has scored at least 30 points in the paint.

BOX SCORES

Dec. 19, 2015 (Penn State 63 • 8-3	۳ III	ic i ai	estia	(PIII	Idü	ei	וונ	Id)						
Feini State 05 • 0-5		Total	3-Ptr		Rot	nouni	de							
## Plaver				FT-FTA				PF	TP	А	то	Blk	Stil	Min
Banks, Payton	f	7-16	1-4	5-5	2	4	6	2	20	0	0	0	0	34
s Jack, Donovon	f	1-2	0-0	0-0	1	0	1	0	2	0	Ō	1	0	11
 Taylor, Brandon 	f	4-12	0-2	3-4	0	6	6	2	11	2	2	2	1	38
2 Dickerson, Jordan	c	0-1	0-0	0-0	1	2	3	4	0	0	0	2	0	12
3 Garner, Shep	9	3-11	2-5	3-4	0	3	3	2	11	2	3	0	2	35
1 Zemgulis, Davis		1-1	0-0	0-0	0	0	0	0	2	0	0	0	0	5
3 Foster, Devin		1-2	0-0	2-4	4	2	6	0	4	0	1	0	1	21
3 Reaves, Josh		4-11	1-3	0-0	1	6	7	4	9	2	1	0	3	27
4 Moore, Julian		2-3	0-0	0-0	1	2	3	2	4	0	1	1	0	17
Team Totals		23-59	4-14	13-17	3	2	5 40	16	63	6	8	6	7	200
FG % 1st Half: 11-31 35.5 FG % 1st Half: 2-8 25.0 FT % 1st Half: 3-4 75.0 Drexel 57 • 1-8	% 2nd	d half: 12 d half: 2 d half: 10	-6 33.3	3% Gar	ne: 2 ne: 4 ne: 1	4-14	28	.0% .6% .5%						Deadball ebound: 4,1
		Total	3-Ptr			oun								
# Player		FG-FGA	FG-FGA	FT-FTA	Off	Def '	Tot	PF	TP	Α	то	Blk	Stl	Min
5 Bah, Mohamed	f	1-4	0-0	4-6	1	4	5	3	6	1	1	2	0	31
Abif, Kazembe	f	2-12	0-2	2-3	2	3	5	5	6	2	1	0	1	31
1 Allen, Tavon	q	4-15	3-9	5-6	1	4	5	4	16	2	0	1	1	34
2 Allen, Terrell	9	6-15	1-4	5-5	0	3 2	- 3	2	18	1	2	0	1	37
3 London, Rashann 12 Mojica, Sammy	q	2-4 1-3	2-3 1-1	0-0	0	2	2	0	6	2	5	0	1	30 23
s Myles, Tyshawn		0-0	0-0	2-2	2	1	3	1	2	2	0	2	0	14
Team		0-0	0-0	2"2	2	2	4	1	4	0	1	2	0	14
Totals		16-53	7-19	18-22	10		32	16	57	10	10	6	4	200
FG % 1st Half: 10-27 37.0 IFG % 1st Half: 4-10 40.0 FT % 1st Half: 10-11 90.5 fficials: Matt Smith, Mike Mil echnical fouls: Penn State-No	% 2nd % 2nd lione, G	d half: 3 d half: 8- ary Duda	26 23.: -9 33.: 11 72.:	3% Gar	ne: 1 ne: 1	7-19	36	.8%						Deadball ebounds 3,1
Attendance: 3033								In	0	ff	2nd	E 1	ist	
Score by periods	1st													
Score by periods	27	36 6	3			Point	s	Paint	Τ/	0 0	hance	a Bri	zak	Bench
		36 6				Point PSU DREX				0 0 3		Bn		19 5

PHILADELPHIA (AP) - Payton Banks scored 20 points and keyed a second-half rally as Penn State overcame a 17-point deficit to beat Drexel 63-57 Saturday night at the Palestra. Brandon Taylor and Shep Garner added 11 points apiece for the Nittany Lions (8-3), who have won three straight and six of their last seven. Terrell Allen scored 18 points and Tavon Allen had 16 for Drexel (1-8), which shot just 23.1 percent from the field in the second half. Penn State took its first lead of the game with five minutes remaining on Taylor's spinning drive. Moments later, Garner hit a transition layup and Banks followed with a 3-point play with 4:06 left to cap a 15-3 run and put the Nittany Lions ahead 53-47. Banks scored the next six points for his team, including an acrobatic drive with 50 seconds left, to help the Nittany Lions close it out.

POSTGAME NOTES

- Penn State rallied from down by as many as 17 points to top Drexel 63-57 on the road at the Palestra Saturday evening. The comefrom-behind victory marks the largest comeback for the Nittany Lions in at least 15 years.
- Payton Banks, Brandon Taylor and Shep Garner all reached double figures in scoring, powered by a career-high 20 points from Banks. Taylor and Garner finished tied for second with 11 points each.
- After trailing by as many as 17 in the first half, Penn State cut the deficit back to seven, 34-27, at halftime, holding the Dragons without a field goal for the final 5:53 of the frame while going on a 12-0 run. The Nittany Lions took their first lead of the game, following a layup from Taylor with 5:07 remaining in the second half and did not relinquish the advantage.
- The Nittany Lions held Drexel to its second-lowest scoring clip of the season, as the Dragons finished 30.2 percent from the field. Drexel shot just 23.1 percent (6-26) in the second half.
- Seven of Penn State's eight wins this season have come when holding opponents below 40% shooting. The Nittany Lions improve to 43-15 under head coach Patrick Chambers when keeping opponents to a sub-40% FG percentage and a 7-0 this year.
- Penn State was helped out by 19 points from the bench, marking the ninth outing of the season the Nittany Lion bench has contributed at least 12 points. The Drexel bench produced five points, making Penn State 6-0 on the year with the higher-scoring reserves.
- The Nittany Lions out-scored Drexel 32-14 in total points in the paint. They now average 29.8 paint points per game.
- PSU also led 40-32 on the boards, led by seven rebounds from Josh Reaves. Penn State moved to 5-1 on the year when out-rebounding its opponent. In the last five games, the Nittany Lions are averaging 39.4 rebounds per game.

Game 12: Colorado 71, Penn State 70 Dec. 22, 2015 @ Orleans Arena (Las Vegas)

	NN STATE 70 • 8-4													
		Total	3-Ptr		Reb	ound	ds							
**	Player	FG-FGA	FG-FGA	FT-FTA	Off I	Def '	Tot	PF	TP	Α	то	Blk	Stl	Min
00	Banks, Payton f	6-14	0-3	2-3	1	5	6	3	14	2	1	0	3	35
10	Taylor, Brandon f	3-10	2-4	1-2	2	2	4	4	9	0	2	0	1	19
32	Dickerson, Jordan	1-2	0-0	0-0	1	3	4	4	2	0	0	2	0	25
23	Reaves, Josh g	5-5	0-0	0-0	0	1	1	4	10	1	1	0	1	22
33	Garner, Shep g	7-20	4-9	8-9	0	2	2	3	26	2	2	0	0	37
01	Zemgulis, Davis	1-3	1-3	0-0	0	0	0	1	3	0	0	0	1	11
03	Foster, Devin	0-1	0-0	2-2	1	2	3	3	2	2	0	0	0	21
05	Jack, Donovon	1-1	0-0	0-0	1	3	4	3	2	0	1	0	1	18
21	Washington, Isaiah	0-0	0-0	0-0	0	0	0	0	0	0	0	0	0	2
44	Moore, Julian	1-3	0-0	0-0	0	0	0	2	2	0	0	0	0	10
	Team				0	3	3						-	
_	Totals	25-59	7-19	13-16	6	21	27	27	70	7	7	2	7	200
FG	% 1st Half: 10-28 35.7% 2nd	Lbalf: 15	-31 48.4	Gar	ne: 7	5-50	47	496						Deadb
		half: 5			ne: 1			8%						lebour
FT	% 1st Half: 3-4 75.0% 2nd	half: 10	-12 83.3	% Gar	ne: 1	3-16	81	.3%						2
	Player		3-Ptr FG-FGA		Off	oune Def	Tot		TP			Blk		Mir
01	Gordon, Wesley f	2-5	0-0	6-8	2	4	6	1	10	2	2	3	1	31
40	Scott, Josh f	5-11	0-0	8-12	3	5	8	1	18	1	1	4	0	34
10	Fletcher, Tre'Shaun 9	1-5	1-2	2-2	2	2	4	1	5	1	0	0	1	25
15	Collier, Dominique 9	4-8	2-3	2-4	0	5	5	3	12	3	2	0	1	34
44	Fortune, Josh 9	3-6	3-4	4-4	0	1	1	3	13	3	3	0	0	27
	Akyazili, Thomas	0-2	0-1	1-2	0	1	1	2	1	1	2	0	0	6
	Talton, Xavier	0-5	0-2	0-0	0	2	2	2	0	0	0	0	0	13
14	Miller, Tory	0-0	0-0	3-4	2	2	4	0	3	0	1	0	0	12
24	King, George	3-6	1-4	2-3	1	3	4	0	9	1	0	0	0	18
	Team				1	4	5							
	Totals	18-48	7-16	28-39	11	29	40	13	71	12	11	7	3	200
						~ ~	.01		1					
			-26 46.2		' ne: 1	8-48	37	.5%	1					
3FG	% 1st Half: 1-7 14.3% 2nd	half: 6	-9 66.7	% Gar	ne: 7	8-48 7-16	37 43	.5%	1					ebour
3FG	% 1st Half: 1-7 14.3% 2nd	half: 6		% Gar		8-48 7-16	37 43	.5%	1					
3FG FT Offic	% 1st Half: 1-7 14.3% 2nd % 1st Half: 12-16 75.0% 2nd ials: ANDREW MAIRA, WILLIAM P	I half: 6 I half: 16 ULLIAM, E	i-9 66.7 i-23 69.6 ERIC AND	% Gar % Gar ERSON	ne: 7	8-48 7-16	37 43	.5%						ebour
3FG FT Offic Tech	% 1st Half: 1-7 14.3% 2nc % 1st Half: 12-16 75.0% 2nc ials: ANDREW MAIRA, WILLIAM P inical fouls: PENN STATE-Taylor, E	I half: 6 I half: 16 ULLIAM, E	i-9 66.7 i-23 69.6 ERIC AND	% Gar % Gar ERSON	ne: 7	8-48 7-16	37 43	.5%						ebour
3FG FT Offic Tech	% 1st Half: 1-7 14.3% 2nd % 1st Half: 12-16 75.0% 2nd ials: ANDREW MAIRA, WILLIAM P	I half: 6 I half: 16 ULLIAM, E	i-9 66.7 i-23 69.6 ERIC AND	% Gar % Gar ERSON	ne: 7	8-48 7-16	37 43	.5%						ebour
3FG FT Offic Tech	% 1st Half: 1-7 14.3% 2nc % 1st Half: 12-16 75.0% 2nc ials: ANDREW MAIRA, WILLIAM P inical fouls: PENN STATE-Taylor, E	I half: 6 I half: 16 ULLIAM, E Brandon. I	i-9 66.7 i-23 69.6 ERIC AND	% Gar % Gar ERSON	ne: 7	8-48 7-16	37 43	.5% .8% .8%	0	f	2nd		F	ebour
3FG FT Offic Tech Atter	% 1st Half: 1-7 14.3% 2nc % 1st Half: 12-16 75.0% 2nc ials: ANDREW MAIRA, WILLIAM P inical fouls: PENN STATE-Taylor, E ndance:	I half: 6 I half: 16 ULLIAM, E Brandon. I 2nd Te	-9 66.7 -23 69.6 ERIC AND COLORAD	% Gar % Gar ERSON	ne: 7	.8-48 7-16 :8-39 Point:	37 43 71	.5% .8% .8% In Paint	0	ff o	2nd	e Br	F	Bench
3FG FT Offic Tech Atter Sco PEN	% 1st Half: 1-7 14.3% 2nc % 1st Half: 12-16 75.0% 2nc ials: ANDREW MAIRA, WILLIAM P mical fouls: PENN STATE-Taylor, E ndance: 1st	I half: 6 I half: 16 ULLIAM, E Brandon. 1 2nd To 45 7	-9 66.7 -23 69.6 ERIC AND COLORAD	% Gar % Gar ERSON	ne: 7	8-48 7-16 8-39 Point PSU	37 43 71	.5% .8% .8% In Paint 30	01 T/	f (2nd Chanc 3	e Br	F nst eak 6	Bench 9
3FG FT Offic Tech Atter Sco PEN COL	% 1st Half: 1-7 14.3% 2nc % 1st Half: 12-16 75.0% 2nc % 1st Half: 12-16 75.0% 2nc ist: ANDREW MAIRA, WILLIAM P mical follow: PENN STATE-Taylor, F ndance: re by periods Ist N STATE 25 ORADO 25 State State State	I half: 6 I half: 16 ULLIAM, E 3randon. 2nd Te 45 7 46 7	-9 66.7 -23 69.6 ERIC AND COLORAD otal 70	% Gar % Gar ERSON	ne: 7	.8-48 7-16 :8-39 Point:	37 43 71	.5% .8% .8% In Paint 30 16	01 T/ 6 8	ff (2nd hanc 3 15	e Br	F	Bench
3FG FT Offic Tech Atter Sco PEN COL	% 1st Half: 1-7 14.3% 2nc % 1st Half: 12-16 75.0% 2nc ials: ANDREW MAIRA, WILLIAM P Nincial fouls: PENN STATE-Taylor, 8 indance: re by periods 1st N STATE 25 25	I half: 6 I half: 16 ULLIAM, E 3 andon. 1 2nd Te 45 7 46 7 0. 1	-9 66.7 i-23 69.6 ERIC AND COLORAD	% Gar % Gar ERSON	ne: 7	8-48 7-16 8-39 Point PSU	37 43 71	.5% .8% .8% In Paint 30 16	01 T/	ff c ed - :	2nd hanc 3 15 7 tim	e Br	F nst bak 6 4	Benct

LAS VEGAS (AP) - Josh Scott scored 18, grabbed eight rebounds and had four blocks to lead Colorado past Penn State 71-70 in the Las Vegas Classic Tuesday night as the Buffaloes nearly blew a 10 point-lead with four minutes remaining. Shep Garner led Penn State (8-4) with 26 points, while Payton Banks added 14 and six rebounds. Colorado built its largest lead at 64-53 with 4 minutes left. But the Nittany Lions trimmed the lead to 68-65 with 26 seconds left and 71-70 with one second left on a Garner three, but could not foul before the final buzzer

- Three Nittany Lions finished with double figure scoring, marking the seventh time this season Penn State has had at least three in double digits.
- Shep Garner led the Nittany Lions with 26 points, while Payton Banks added 14 points. Josh Reaves rounded out the group with 10 points, finishing 5-for-5 from the field.
- PSU spread the scoring around, as nine of 10 Nittany Lions to see the court scored at least two points.
- Penn State limited Colorado to 38 percent shooting from the field, down from the Buffs' 47.5 percent season shooting clip heading into the matchup. Seven of Penn State's eight wins this season have come when holding opponents to less than 40 percent shooting. The Nittany Lions are 43-16 under head coach Patrick Chambers when keeping opponents to a sub-40 percent fieldgoal percentage and 7-1 this year.
- The foul count 27-13 Penn State with Colorado going 28-39 from the free-throw line.
- The Nittany Lions also held the Buffs to 71 total points, which is well below Colorado's 85.7 points per game average heading into the night.
- As a team, Penn State shot 42 percent from the field, while also posting a 37 percent shooting clip from 3-point range. Brandon Taylor and Garner led the way with at least two treys apiece, while Davis Zemgulis tallied one.
- Penn State out-scored Colorado 30-16 in the paint. The Nittany Lions are averaging 33.6 points in the paint in the last five games
- The Nittany Lions move to 5-1 on the year in games separated by nine or fewer points, having previously rallied to defeat Drexel by six points, 63-57 last week. PSU is also 2-1 this season in non-conference outings decided by five or fewer points.

PENN STATE 7.5 + 9-43 Total 3-Ptr Rebounds ITOTAL 3-Ptr Rebounds ITOTAL 3-Ptr Rebounds ITOTAL 3-Ptr Rebounds ITOTAL 3-Ptr Rebounds 0 Banks, Payton 1 2 A	0 0 2 0 2 3 0 0 1 2 3 3 0 0 1 2 3 0 0 3 0 0 1 0 1 1 0 0 4 0 2
$\begin{array}{c} s_{s} p_{iyyer} & \hline r_{0}c_{r}cA_{1}r_{c}cA_{1}r_{c}r_{c}A_{1}r_{c}r_{r}r_{I}r_{I} \mbox{ (or per trac } pr & r_{0} \mbox{ prime} r_{0} \mbox{ array} \mbox{ A to Back}, \\ s_{s} s_$	0 0 2 3 0 0 1 2 3 3 0 0 1 2 3 3 0 0 3 0 0 1 1 1 0 0 1 4 0 2 6 6 20
Banks, Payton r 3-5 1-2 1-1 2 6 8 4 8 0 2 0 Darkyor, Brandon r 2-21 1-5 4-10 2 4 6 4 0 2 0 0 2 29 1 2 0 0 2 2 1 2 4 6 4 0 1 2 0 2 2 1 2 4 4 4 0 1 2 0 2 2 1 2 4 4 2 6 1 1 2 2 2 4 4 2 6 0 10 2 4 2 2 1 1 0 0 2 2 2 4 1 1 0 0 2 2 2 4 1 0 0 3 3 7 0 1 1 0 0 <th>0 0 2 3 0 0 1 2 3 3 0 0 1 2 3 3 0 0 3 0 0 1 1 1 0 0 1 4 0 2 6 6 20</th>	0 0 2 3 0 0 1 2 3 3 0 0 1 2 3 3 0 0 3 0 0 1 1 1 0 0 1 4 0 2 6 6 20
$\begin{array}{c c c c c c c c c c c c c c c c c c c $	0 2 3 0 0 1 2 3 3 0 0 3 0 0 1 1 1 0 1 1 0 0 4 0 2 6 6 20
22 Dickerson, Jordan c 0-2 0-2 0-2 4 6 4 0 1 2 0 20 Dickerson, Jordan 0 9 0-3 4-4 4 2 6 0 10 2 4 6 4 0 10 0 10 2 4 2 3 0 10 1 1 0 10 2 4 2 3 0 11 0 0 10 2 4 2 10 1 3 4 2 2 0 10 1 10 0 0 0 3 4 2 1 0 0 0 3 4 2 1 0 0 0 3 4 2 1 0 0 3 4 2 1 0 0 3 4 2 1 0 3 4 2 1 0	0 0 1 2 3 3 0 0 3 0 0 1 0 1 1 0 0 4 0 2 6 6 20
$\begin{array}{c ccccccccccccccccccccccccccccccccccc$	2 3 3 0 0 3 0 0 1 0 1 1 0 0 4 0 2 6 6 20
$\begin{array}{c c c c c c c c c c c c c c c c c c c $	0 0 3 0 0 1 0 1 1 0 0 4 0 2 6 6 20
$\begin{array}{ c c c c c c c c c c c c c c c c c c c$	0 0 1 0 1 1 0 0 4 0 2 6 6 20
31 Fostér, Devin 2-2 0-0 0-1 0 0 3 4 2 1 0 504C, Doroven 1-1 0-0 0-0 0 0 4 2 1 0 14 More, Julian 3-6 0-0 1-3 1 3 4 2 1 0 Team 2.3 5 3-1.5 14-25 16 24 40 2.3 5 8 14 6 Totals 2.9.5% 3-15 14-25 16 24 40 2.3 5 8 14 6 Totals 2.9.5% 3-16 6-mic 3+9 92.1% 2 14 6 70 14 14 7 16 92.1% 14 14 14 14 14 14 14 14 15 14 14 14 14 14 14 14 14 14 14 14 14	0 1 1 0 0 4 0 2 6 6 20
ss Jack, Donavon 1-1 0-0 0-0 0 0 4 2 0 1 0 Moore, Julian 3-6 0-0 1-3 1 3 4 3 7 0 0 4 Team 2 3 5 3 7 0 0 4 2 3 5 7 0 0 4 2 3 5 7 0 0 4 2 3 5 7 0 0 4 2 3 5 7 0 0 4 4 0 2 3 5 7 8 14 6 75 8 14 6 75 8 14 6 75 8 14 6 75 15 14 22 9 14 9 14 4 4 4 4 4 4 4 4 4 4 4 4	0 0 4 0 2 6 6 20
Image: Weak of the second state of the seco	4 0 2 6 6 20 Dead
Team 2 3 5 Totals 29-59 3-15 14-25 16 24 40 23 75 8 14 6 FG % 1st Haft: 17-30 56.7% 2nd haff: 12-29 41.4% Game: 29-59 94.2%	6 6 20 Dead
Totals 29-59 3-15 14-25 16 24 40 23 75 8 14 6 FG %1 st Half: 17-30 56.7% 2nd half: 12-29 41.4% Game: 29-59 49.2%	Dead
FG % 1st Half: 17-30 56.7% 2nd half: 12-29 41.4% Game: 29-59 49.2%	Dead
CENT STATE 69 • 7-4 Total 3-Ptr Rebounds	
is HALL, Jimmy f 6-15 1-1 2-3 2 6 8 4 15 0 4 0	
n SPICER, Khaliq c 4-7 0-0 1-3 3 3 6 2 9 0 1 0	0 0 2
	0 2 3
	0 2 3
3 WALKER, Jaylin q 2-6 0-2 0-0 1 1 2 4 4 0 1 0	0 2 3 0 0 1 0 1 2
o AVERY, Jalen 0-2 0-1 0-0 0 2 2 1 0 1 1 0	0 2 3 0 0 1 0 1 2 0 1
Image: Non-AVERY, Jalen 0-2 0-1 0-0 0 2 2 1 0 1 1 0 In POLLARD, Xavier 4-6 0-1 3-6 0 2 2 1 11 3 0 0	0 2 3 0 0 1 0 1 2 0 1 0 0 3
Image: Non-Application 0-2 0-1 0-0 0 2 2 1 0 1 1 0 1 POLLARD, Xavier 4-6 0-1 3-6 2 2 1 1 1 0 3 JONES, Marvin 4-6 0-1 3-6 2 2 1 1 1 3 0 3 JONES, Marvin 1-2 0-0 0 0 1 1 0 2 0 0 0	0 2 3 0 0 1 0 1 2 0 1 0 0 3 0 0
00 AVERY, Jalen 0-2 0-1 0-0 0 2 2 1 0 1 1 0 11 POLARD, Xavier 4-6 0-1 3-6 0 2 2 1 11 3 0 12 JONES, Marvin 1-2 0-0 0 0 1 1 0	0 2 3 0 0 1 0 1 2 0 1 0 0 3 0 0 0 2 2
0 AVERY, Jalen 0-2 0-1 0-0 0 2 2 1 0 1 1 0 1 POLLARD, Xavier 4-6 0-1 3-6 0 2 2 1 11 10 13 JONES, Marvin 1-2 0-0 0-0 0 1 1 0 2 0 0 0 1 1 0 1 0 0 0 0 1 1 0 1 0 0 0 1 1 0 1 0 0 0 0 1 1 0 0 0 0 0 1 1 0 0 0 0 0 1 1 0 0 0 1 1 0 0 1 1 0 0 0 0 0 0 0 0 0 0 0 0 0 0 0 0 0	0 2 3 0 0 1 0 1 2 0 1 0 0 3 0 0 3 0 0 0 2 2 0 0
0 AVERY, Jalen 0-2 0-1 0-0 0 2 2 1 0 1 1 0 11 POLLARD, Xavier 4-6 0-1 3-6 0 2 2 1 11 3 0 0 12 POLLARD, Xavier 4-6 0-1 3-6 0 2 2 1 11 3 0 13 JONES, Marvin 1-2 0-0 0 0 1 1 0 2 0 0 0 0 4 3 11 1 1 1 0 2 0	0 2 3 0 0 1 0 1 2 0 1 0 0 3 0 0 3 0 0 0 2 2 0 0

LAS VEGAS (AP) - Senior forward Brandon Taylor scored a career-high 29 points and grabbed six rebounds to lead Penn State over Kent State 75-69 in the Las Vegas Classic consolation game Wednesday night. Taylor, who also had two steals, was 12 of 21 from the field as the Nittany Lions split their two Las Vegas games the past two nights in their first trip out West in 14 years. Davis Zemgulis added 11 points and Josh Reaves had 10 for the Nittany Lions (9-4). Trailing by five at halftime, the Golden Flashes rallied to tie it twice, then took the lead on a 3-pointer by Chris Ortiz, who scored nine points in a 9-2 run, for a 57-51 Kent State advantage. Penn State scored the next six, and took the lead 61-59 and stayed ahead for good on Reaves' emphatic putback dunk with 4:26 left.

POSTGAME NOTES

- Behind career-high performances from Brandon Taylor and Davis Zemgulis, Penn State rallied past Kent State, 75-69 in the final game of the Las Vegas Classic Wednesday at Orleans Arena. The Lions have now won four of their last five games.
- Three Nittany Lions reached double figure scoring for the eighth time this season, led by a career-high 29 points from Taylor. Zemgulis followed with a career-best 11 points while Josh Reaves added 10.
- As a team, Penn State logged a season-high 49% shooting performance, finishing 29-for-59 from the field. The Nittany Lions move to 5-4 on year when shooting 40% or better from field.
- Penn State rallied from behind by as many as 10 in the first half, closing out the first half on a 14-6 run, sparked by a triple from Zemgulis, to take over a five-point lead,42-37, heading into the intermission.
- The Nittany Lions shot 57% (17-30) from the field in the opening frame, led by 19 points from Taylor. Penn State owns a 7-0 mark on the year when leading an opponent at the half.
- Out-rebounding the Flashes 40-29, Penn State is averaging 37.7 rebounds per game in the last seven games. The Nittany Lions are 6-1 on the year when grabbing more boards than its opponent.
- Penn State was helped out by at least four rebounds from seven of 10 Nittany Lions to see the court. Payton Banks led the way with eight boards.
- The Nittany Lion bench tallied 24 points, marking the 10th time this season the Penn State bench has contributed double figure points. The PSU bench has totaled 20 or more points three times this season.

BOX SCORES

			otal	3-Ptr			oun								
	Player			FG-FGA	FT-FTA				PF	TP		то	Blk		
00	Banks, Payton f		-11	0-3	4-4	2	6	8	0	12	1	1	0	0	35
10	Taylor, Brandon f		-12	1-4	0-0	1	9	10	4	15	2	3	0	1	38
32	Dickerson, Jordan c		-2	0-0	0-0	1	0	1	5	2	0	0	2	0	11
23	Reaves, Josh g		1-2	0-1	2-2	0	1	1	3	2	2	2	0	0	15
33	Garner, Shep 9		-13	3-9	4-4	0	1	1	2	17	1	1	0	0	35
01	Zemgulis, Davis		-5	1-2	1-2	2	1	3	2	8	1	0	0	0	18
03	Foster, Devin Jack, Donovon		-3	0-0	2-4	0	2	1	5	0	0	2	2	1	22
05 44	Moore, Julian			0-0	0-0	0	0	0	3	8	0	1	2	0	22
44	Team	0	-0	0-0	0-0	3	1	4	2	0	0	1	0	0	9
_	Totals	23	-53	5-19	13-16	9	22	31	26	64	7	11	4	2	200
						-				0.1					
			f: 10 f: 3-			ne: 2			.4%						Deadba
				-12 83.3		ne: 1									2,1
	ryland Terrapins 70 • 12 Player	Ť	otal	3-Ptr FG-FGA	FT-FTA		oun Def		PF	тр	А	то	Blk	Stl	Min
	Player	FG-	otal -FGA	FG-FGA		Off I	Def	Tot							
Ma ## 04 10		FG-	otal		FT-FTA 1-3 3-4				PF 4 0	TP 11 8	A 2 0	TO 1 1	Blk 0 1	<u>Stl</u>	Min 28 34
<i>##</i>	Player Robert Carter f	FG- 4- 2	-FGA	FG-FGA 2-2	1-3	Off I	Def 7 3 2	Tot 9	4 0 1	11	2	1	0	1	28
## 04 10 35	Player Robert Carter f Jake Layman f	FG- 4- 2 0	-FGA -10	FG-FGA 2-2 1-5	1-3 3-4	0ff 2 1	Def 7 3	Tot 9 4	4 0 1 2	11	2 0	1	0	1	28 34
22 04 10 35 00	Player Robert Carter f Jake Layman f Damonte Dodd c Rasheed Sulaimon g Melo Trimble g	FG- 4- 2 0 3-	-FGA -10 -6 -1 -1 -5 -15	FG-FGA 2-2 1-5 0-0 0-2 2-7	1-3 3-4 1-2 1-2 2-2	0ff 2 1 2 1 2	Def 7 3 2 2 0	Tot 9 4 3 4	4 0 1 2 3	11 8 1 1 10	2 0 0 2 6	1 1 1 0 2	0 1 0 0	1 0 0 2	28 34 13 35 32
## 04 10	Player Robert Carter fr Jake Layman fr Damonte Dodd ca Rasheed Sulaimon g Melo Trimble o Jaylen Brantley	FG- 2 0 3- 0	-FGA -10 -6 -1 -5 -15 -0	FG-FGA 2-2 1-5 0-0 0-2 2-7 0-0	1-3 3-4 1-2 1-2 2-2 0-0	Off 2 1 2 1 2 1 0	Def 7 3 2 2 0 0	Tot 9 4 3 4 1 0	4 0 1 2 3 0	11 8 1 10 0	2 0 2 6 0	1 1 0 2 0	0 1 0 0 0	1 0 0 2 0	28 34 13 35 32 4
## 04 10 35 00 02 01 11	Player Robert Carter r Jake Layman r Damonte Dodd c Rasheed Sulaimon g Melo Trimble g Jaylen Brantley Jared Nickens	FG- 2 0 0 3- 0 0	-TGA -10 -6 -1 -5 -15 -0 -5	FG-FGA 2-2 1-5 0-0 0-2 2-7 0-0 0-5	1-3 3-4 1-2 1-2 2-2 0-0 0-0	Off 1 1 2 1 2 1 0 0	Def 7 3 2 2 0 0 0 2	Tot 9 4 3 4 1 0 2	4 0 1 2 3 0 3	11 8 1 10 0 0	2 0 2 6 0 0	1 1 0 2 0	0 1 0 0 0 0 1	1 0 0 2 0 0	28 34 13 35 32 4 20
22 04 10 35 00 02 01 11 15	Player Robert Carter r Jake Layman r Damonte Dodd c Rasheed Sulaimon g Melo Trimble o Jaylen Brantley Jared Nickens Michal Cekovsky	FG- 2 0 0 3- 0 0 0 0	-FGA -10 -6 -1 -5 -15 -0 -5 -0	FG-FGA 2-2 1-5 0-0 0-2 2-7 0-0 0-5 0-0	1-3 3-4 1-2 1-2 2-2 0-0 0-0 0-0 0-0	Off 1 2 1 2 1 0 0 0	Def 7 3 2 2 0 0 2 0 2 0 0 2 0	Tot 9 4 3 4 1 0 2 0	4 0 1 2 3 0 3 1	11 8 1 10 0 0 0	2 0 2 6 0 0 0	1 1 0 2 0 1 0	0 1 0 0 0 0 1 0	1 0 0 2 0 0 0	28 34 13 35 32 4 20 2
22 04 10 35 00 02 01 11 15 21	Player Robert Carter r Jake Layman r Damonte Dodd c Rasheed Sulaimon g Melo Trimble g Jayten Brantley Jayten Brantley Jared Nickens Michal Cekovsky Varun Ram	Tc FG- 2 0 3- 0 0 0 0 0 0	-10 -6 -15 -15 -15 -0 -5 -0 -0 -0	FG-FGA 2-2 1-5 0-0 0-2 2-7 0-0 0-5 0-0 0-5 0-0 0-0	1-3 3-4 1-2 2-2 0-0 0-0 0-0 0-0 0-0	Off 1 2 1 2 1 0 0 0 0 0	Def 7 3 2 2 0 0 0 2 0 0 0 0	Tot 9 4 3 4 1 0 2 0	4 0 1 2 3 0 3 1 0	11 8 1 10 0 0 0 0 0	2 0 2 6 0 0 0 0	1 1 0 2 0 1 0 0	0 1 0 0 0 0 1 0 0	1 0 2 0 0 0 0	28 34 13 35 32 4 20 2 0+
04 10 35 00 02 01 11 15 21	Player Robert Carter r Jake Layman r Damonte Dodd cc Rasheed Sulaimon o Melo Trimble o Jaylen Brantley Jared Nickens Michal Cekovsky Varun Ram Diamond Stone	Tc FG- 2 0 3- 0 0 0 0 0 0	-FGA -10 -6 -1 -5 -15 -0 -5 -0	FG-FGA 2-2 1-5 0-0 0-2 2-7 0-0 0-5 0-0	1-3 3-4 1-2 1-2 2-2 0-0 0-0 0-0 0-0	Off 2 1 2 1 2 1 0 0 0 0 8	Def 7 3 2 2 0 0 2 0 0 2 0 0 4	Tot 9 4 3 4 1 0 2 0 0 12	4 0 1 2 3 0 3 1	11 8 1 10 0 0 0	2 0 2 6 0 0 0	1 1 0 2 0 1 0	0 1 0 0 0 0 1 0	1 0 0 2 0 0 0	28 34 13 35 32 4 20 2
04 10 35 00 02 01 11 15 21	Player Robert Carter r Jake Layman r Damonte Dodd c Rasheed Sulaimon g Melo Trimble g Jayten Brantley Jayten Brantley Jared Nickens Michal Cekovsky Varun Ram	Tc FG- 2 0 3- 0 0 0 0 0 0 0 0 0 0 0 0	-TGA -10 -6 -1-1 -5 -15 -0 -0 -0 -0 -15	FG-FGA 2-2 1-5 0-0 0-2 2-7 0-0 0-5 0-0 0-5 0-0 0-0 0-0	1-3 3-4 1-2 2-2 0-0 0-0 0-0 0-0 0-0 19-25	Off 1 2 1 1 2 1 0 0 0 0 8 4	Def 7 3 2 2 0 0 2 0 0 2 0 0 4 2	Tot 9 4 3 4 1 0 2 0 12 6	4 0 1 2 3 0 3 1 0 3	11 8 1 10 0 0 0 39	2 0 2 6 0 0 0 0 0 0	1 1 0 2 0 1 0 0	0 1 0 0 0 0 1 0 0	1 1 0 2 0 0 0 0 0 1	28 34 13 35 32 4 20 2 0+
## 04 10 35 00 02 01 11 15 21 33	Player Robert Carter r Jake Layman r Damonte Dodd c Rasheed Sulaimon o Melo Trimble o Jaylen Brantley Jared Nickens Michal Cekovsky Varun Ram Diamond Stone Team Totals	To FG- 2 0 0 3- 0 0 0 0 0 10	-10 -6 -15 -5 -0 -5 -0 -5 -15 -0 -5 -15 -0 -5 -15 -0 -5 -15 -0 -15 -0 -15 -0 -15 -10 -5 -5 -5 -10 -5 -5 -5 -5 -5 -5 -5 -5 -5 -5 -5 -5 -5	FG-FGA 2-2 1-5 0-0 0-2 2-7 0-0 0-5 0-0 0-0 0-0 0-0 0-0 5-21	1-3 3-4 1-2 1-2 2-2 0-0 0-0 0-0 0-0 19-25 27-38	Off 2 1 1 2 1 0 0 0 0 0 8 4 19	Def 7 3 2 2 0 0 2 0 0 2 0 0 4 2 2 2 2 2 2	Tot 9 4 3 4 1 0 2 0 0 12 6 41	4 0 1 2 3 0 3 1 0 3 1 0 3	11 8 1 10 0 0 0 0 0	2 0 2 6 0 0 0 0	1 1 0 2 0 1 0 0 3	0 1 0 0 0 1 0 0 2	1 0 2 0 0 0 1 5	28 34 13 35 32 4 20 2 0+ 32 200
## 04 10 35 00 02 01 11 15 21 33	Player Robert Carter r Jake Layman r Damonte Dodd Carsheed Sulaimon o Rasheed Sulaimon o Michai Cekovsky Varun Ram Diamond Stone Team Totals % 1st Half: 6-24 25.0% 2n	To FG- 2 0 0 3- 0 0 0 0 10 10	otal -FGA -10 -6 -1 -5 -15 -0 -5 -0 -0 -5 -0 -5 -0 -5 -0 -5 -0 -5 -15 -0 -5 -15 -0 -5 -15 -0 -5 -15 -0 -15 -15 -15 -15 -15 -15 -15 -15	FG-FGA 2-2 1-5 0-0 0-2 2-7 0-0 0-5 0-0 0-0 0-0 0-0 0-0 0-0 0-0	1-3 3-4 1-2 1-2 2-2 0-0 0-0 0-0 0-0 0-0 19-25 27-38	Off 1 2 1 1 2 1 0 0 0 0 0 8 4 19 ne: 1	Def 7 3 2 2 0 0 2 0 0 2 0 0 4 2 2 2 2 2 9-57	Tot 9 4 3 4 1 0 2 0 0 12 6 41 33	4 0 1 2 3 0 3 1 0 3 1 7 7	11 8 1 10 0 0 0 39	2 0 2 6 0 0 0 0 0 0	1 1 0 2 0 1 0 0 3	0 1 0 0 0 1 0 0 2	1 0 0 0 0 0 0 1 5	28 34 13 35 32 4 20 2 0+ 32 200
## 04 10 35 00 02 01 11 15 21 33 FG 3FG	Rayer Robert Carter and Robert Carter and Robert Carter and Robert Carter and Robert R	To FG- 2 0 3- 0 0 0 0 0 0 0 0 0 0 0 0 0 0 0 0 0	otal -FGA -10 -6 -11 -5 -15 -0 -5 -0 -0 -5 -0 -5 -0 -5 -0 -5 -0 -5 -15 -0 -5 -15 -0 -15 -0 -5 -15 -0 -15 -15 -0 -15 -15 -15 -15 -15 -15 -15 -15	FG-FGA 2-2 1-5 0-0 0-2 2-7 0-0 0-5 0-0 0-0 0-0 0-0 0-0 0-0 0-0	1-3 3-4 1-2 1-2 2-2 0-0 0-0 0-0 0-0 19-25 27-38	Off 2 1 1 2 1 0 0 0 0 0 8 4 19	Def 7 3 2 2 0 0 2 0 0 2 0 0 4 2 2 2 2 2 9-57 5-21	Tot 9 4 3 4 1 0 2 0 0 2 0 0 12 6 41 33 23	4 0 1 2 3 0 3 1 0 3 1 17 .3% .8%	11 8 1 10 0 0 0 39	2 0 2 6 0 0 0 0 0 0	1 1 0 2 0 1 0 0 3	0 1 0 0 0 1 0 0 2	1 0 0 0 0 0 0 1 5	28 34 13 35 32 4 20 2 0+ 32 200
## 04 10 35 00 02 01 11 15 21 33 FG 3FG FT	Payer Robert Carter r Robert Carter r Damonte Dodd c Rasheed Svialmon g Meio Trimble Marka Tarribie Michai Cekovsky Varun Ram Diamond Stone Team Totals (% List Mair: 2-8 25.0% 2n % List Mair: 2-8 25.0% 2n % List Mair: 2-8 4.3% 2n % List M	Tc FG- FG- 2 2 0 0 0 0 0 0 0 0 0 0 10 10 10 10 10 10 10 10 10 10 10 10 10	btal -FGA -10 -6 -11 -5 -0 -5 -0 -5 -0 -5 -0 -5 -0 -5 -0 -5 -0 -5 -0 -5 -0 -5 -6 -6 -5 -6 -6 -6 -6 -6 -5 -6 -6 -5 -6 -6 -6 -6 -6 -7 -6 -6 -7 -6 -7 -7 -7 -7 -7 -7 -7 -7 -7 -7	FG-FGA 2-2 1-5 0-0 0-2 2-7 0-0 0-5 0-0 0-0 0-0 0-0 5-21 -33 39.4 13 23.1 -24 75.0	1-3 3-4 1-2 1-2 2-2 0-0 0-0 0-0 0-0 19-25 27-38	Off 1 2 1 1 2 1 0 0 0 0 8 4 19 ne: 1 ne: 1	Def 7 3 2 2 0 0 2 0 0 2 0 0 4 2 2 2 2 2 9-57 5-21	Tot 9 4 3 4 1 0 2 0 0 2 0 0 12 6 41 33 23	4 0 1 2 3 0 3 1 0 3 1 17 .3% .8%	11 8 1 10 0 0 0 39	2 0 2 6 0 0 0 0 0 0	1 1 0 2 0 1 0 0 3	0 1 0 0 0 1 0 0 2	1 0 0 0 0 0 0 1 5	28 34 13 35 32 4 20 2 0+ 32 200 0+ 32 200
## 04 10 35 00 02 01 11 15 21 33 FG 3FG FT Offic	Rayer Robert Carter and Robert Carter and Robert Carter and Robert Carter and Robert R	Tc FG- 2 0 0 3- 0 0 0 0 0 0 0 10 10 10 19 d hall d hall d hall to, Pa	-FGA -FGA -10 10 15 15 0 15 0 15 0 15 0 15 0 15 0 15 0 15 0 15 0 15 15	FG-FGA 2-2 1-5 0-0 0-2 2-7 0-0 0-0 0-0 0-0 0-0 0-0 5-21 -33 39.4 13 23.1 13 23.1 13 23.5 13 23.5 13 23.5	1-3 3-4 1-2 1-2 2-2 0-0 0-0 0-0 0-0 0-0 19-25 27-38 1% Gan % Gan	Off 1 2 1 1 2 1 0 0 0 0 8 4 19 ne: 1 ne: 1	Def 7 3 2 2 0 0 2 0 0 2 0 0 4 2 2 2 2 2 9-57 5-21	Tot 9 4 3 4 1 0 2 0 0 2 0 0 12 6 41 33 23	4 0 1 2 3 0 3 1 0 3 1 17 .3% .8%	11 8 1 10 0 0 0 39	2 0 2 6 0 0 0 0 0 0	1 1 0 2 0 1 0 0 3	0 1 0 0 0 1 0 0 2	1 0 0 0 0 0 0 1 5	28 34 13 35 32 4 20 2 0+ 32 200 Deadba
## 04 10 35 00 02 01 11 15 21 33 3FG FT Offic Tech	Naver r Robert Carter r Jakk Layman r Jakk Layman r Jakka Tayman r Jaron Brantley Jared Nickens Michal Cekovsky Varun Ram Diamond Stone Diamond Stone Diamond Stone Diamond Stone Diamond Stone Collars Mistar 6-24 250% 27 % Ist Natir - 9-24 64.3% (2) % Ist Natir - 9-14 64.3% (2) % Ist Natir - 9-14 64.3% (2)	Tc FG- 2 0 0 3- 0 0 0 0 0 0 0 10 10 10 19 d hall d hall d hall to, Pa	-FGA -FGA -10 10 15 15 0 15 0 15 0 15 0 15 0 15 0 15 0 15 0 15 0 15 15	FG-FGA 2-2 1-5 0-0 0-2 2-7 0-0 0-0 0-0 0-0 0-0 0-0 5-21 -33 39.4 13 23.1 13 23.1 13 23.5 13 23.5 13 23.5	1-3 3-4 1-2 1-2 2-2 0-0 0-0 0-0 0-0 0-0 19-25 27-38 1% Gan % Gan	Off 1 2 1 1 2 1 0 0 0 0 8 4 19 ne: 1 ne: 1	Def 7 3 2 2 0 0 2 0 0 2 0 0 4 2 2 2 2 2 9-57 5-21	Tot 9 4 3 4 1 0 2 0 0 2 0 0 12 6 41 33 23	4 0 1 2 3 0 3 1 0 3 1 17 .3% .8%	11 8 1 10 0 0 0 39	2 0 2 6 0 0 0 0 0 0	1 1 0 2 0 1 0 0 3	0 1 0 0 0 1 0 0 2	1 0 0 0 0 0 0 1 5	28 34 13 35 32 4 20 2 0+ 32 200 0+ 32 200
## 04 10 35 00 02 01 11 15 21 33 3FG 5T 0ffic Tech Atte	Player r Robert Carter r Damonte Dodd non c Jake Layman r Damonte Dodd non c Jake Layman r Jarken Brantley - Jared Nickens - Michal Cekovsky V Varun Ram Diamond Stone - Diamond Stone - Diamond Stone - Totals - % List Nati - 624 250% 20 % List Nati - 624 250% 20 % List Nati - 643% 200% 20 % List Nati - 944 64.3% (Jake Stone, Ne ndiame: 17500	Tc FG- 2 0 0 0 0 0 0 0 0 0 0 0 0 0 0 0 0 0 0	btal -FGA -10 -5 -15 -0 -5 -0 -5 -0 -5 -0 -5 -0 -5 -0 -5 -0 -5 -0 -5 -0 -5 -15 -0 -5 -15 -0 -5 -15 -0 -5 -15 -0 -5 -15 -0 -5 -15 -0 -5 -15 -0 -5 -15 -0 -5 -15 -0 -5 -15 -0 -5 -15 -0 -5 -15 -0 -5 -15 -0 -5 -15 -0 -5 -15 -0 -5 -15 -0 -5 -15 -15 -15 -15 -15 -15 -15	FG-FGA 2-2 1-5 0-0 0-2 2-7 0-0 0-5 0-0 0-0 0-0 0-0 5-21 13 23.1 -24 75.0 elc rapins-No	1-3 3-4 1-2 1-2 2-2 0-0 0-0 0-0 0-0 0-0 19-25 27-38 1% Gan % Gan	Off 1 2 1 1 2 1 0 0 0 0 8 4 19 ne: 1 ne: 1	Def 7 3 2 2 0 0 2 0 0 2 0 0 4 2 2 2 2 2 9-57 5-21	Tot 9 4 3 4 1 0 2 0 0 2 0 0 12 6 41 33 23	4 0 1 2 3 0 3 1 0 3 1 0 3 1 1 7 .3% .8% .1%	11 8 1 10 0 0 0 0 39 70	2 0 2 6 0 0 0 0 0 0 10	1 1 0 2 0 1 0 0 3 3	0 1 0 0 0 1 0 0 2 4	1 0 0 0 0 0 0 1 8	28 34 13 35 32 4 20 2 0+ 32 200 0+ 32 200
## 04 10 35 00 02 01 11 15 21 33 FG 3FG 5FG 7FG 0ffic Tech Atte	Player r Robert Carter r Jake Layman r Damothe Dodd ne Rasheed Sulainon o Meio Trimble Jaylen Brantley Jarda Nickens Michal Cakwasky Michal Cakwasky Michal Cakwasky Michal Cakwasky Diamond Stone Team Totals % List Natir - 242 250% 20 % List Natir - 244 250% 20 % List Natir - 246 4.53% 20 Michal Cakwasky Michal Cakwasky Micha	Tc FG- 2 0 0 3- 0 0 0 0 0 0 0 10 10 10 19 d hall d hall d hall to, Pa	btal -FGA -10 -6 -15 -0 -5 -0 -5 -0 -5 -0 -5 -0 -5 -0 -5 -0 -5 -0 -5 -0 -5 -0 -5 -15 -0 -5 -15 -0 -5 -15 -0 -5 -15 -0 -5 -15 -0 -5 -15 -0 -5 -15 -0 -5 -15 -0 -5 -15 -0 -5 -15 -0 -5 -15 -0 -15 -0 -15 -15 -0 -15 -15 -0 -15 -15 -0 -15 -15 -15 -15 -15 -15 -15 -15	FG-FGA 2-2 1-5 0-0 0-2 2-7 0-0 0-0 0-0 0-0 0-0 0-0 5-21 -33 39.4 13 23.1 13 23.1 13 23.5 13 23.5 13 23.5	1-3 3-4 1-2 1-2 2-2 0-0 0-0 0-0 0-0 0-0 19-25 27-38 1% Gan % Gan	Off 2 1 1 2 1 2 1 0 0 0 0 0 8 4 19 me: 1 19 me: 2	Def 7 3 2 2 0 0 2 0 0 2 0 0 4 2 2 2 2 2 9-57 5-21	Tot 9 4 3 4 1 0 2 0 0 12 6 1 2 3 3 23 71	4 0 1 2 3 0 3 1 0 3 1 17 .3% .8%	11 8 1 10 0 0 0 39	2 0 2 6 0 0 0 0 0 0 10	1 1 0 2 0 1 0 0 3	0 1 0 0 0 1 0 0 2 4	1 0 0 0 0 0 0 0 1 5 8	28 34 13 35 32 4 20 2 0+ 32 200 0+ 32 200

COLLEGE PARK, Md. (AP) - Diamond Stone scored 39 points, the most-ever by a Maryland freshman, and had 12 rebounds, leading the fourth-ranked Terrapins to a 70-64 victory over Penn State in their Big Ten opener. Robert Carter had another dominant performance and finished with 11 points for Maryland (12-1). Melo Trimble, the Big Ten Preseason Player of the Year, shook off a slow start and had 10 points for the Terrapins, who extended their winning streak to six games. Shep Garner scored 12 of his 17 points in the first half for Penn State (9-5). Brandon Taylor added 15 points and 10 rebounds, while Payton Banks finished with 12 points for the Nittany Lions, who have lost two of their past three games.

POSTGAME NOTES

- Penn State has opened the Big Ten schedule on the road in six of the last seven years and each of the last two vs. the Top 4 team in the country. The Lions are 7-17 in conference lidlifters.
- Three Nittany Lions reached double-figure scoring for the ninth time this season, led by 17 points from Shep Garner. Brandon Taylor finished second on the team with 15 points, adding 10 rebounds for his third double-double of the season. Payton Banks rounded out the group with 12 points, finishing second on the team with eight boards.
- Maryland had a 38-16 advantage in free-throw attempts.
- Penn State built its lead to as high as nine in the opening frame, using a 24-12 stretch to come back from a deficit as large as six to finish the first half on top, 31-23. Penn State is now 7-1 on the year when leading an opponent at the half, taking its first loss vs. the Terps Wednesday.
- The Nittany Lions held the Terps without a field goal for 9:16 during the streak, limiting Maryland to a season-low 25 percent (6-24) shooting from the field in the first half.
- Penn State shot 50 percent from the field (13-26) in the first half, led by 12 points from Garner, who also hit a pair of first-half triples.
- As a team, Penn State finished with a 43 percent (23-53) shooting clip on the night, moving the Nittany Lions to 5-5 on the year when shooting 40 percent or better from the field. PSU has shot at least 43 percent from the field in the last two games.
- Penn State out-scored Maryland 32-26 in the paint, marking the seventh-consecutive game the Nittany Lions have scored at least 30 points in the paint. On the year, Penn State is averaging 30.7 points per game in the paint.
- Eight of nine Nittany Lions to see the court grabbed at least one board, led by Taylor's 10 rebounds. Penn State is averaging 36.9 rebounds per game in the last eight games.

Game 15: Michigan 79, Penn State 56 Jan. 2, 2016 @ Crisler Center (Ann Arbor, Mich.)

	nn State 56 • 9-6 (0	-2)													
			Total	3-Ptr			boun								
22	Player				FT-FTA		Def			TP			Blk		
00	Banks, Payton	f	0-5	0-1	0-0	1	2	3	0	0	0	0	0	1	21
10	Taylor, Brandon	f	6-16	0-2	6-6	1	5	6	3	18	2	2	1	0	33
32	Dickerson, Jordan	с	2-4	0-0	0-0	1	2	3	1	4	0	0	2	1	16
23	Reaves, Josh	g	3-7	0-2	0-0	2	3	5	3	6	1	2	2	2	23
33	Garner, Shep	9	2-10	1-6	1-2	1	2	3	1	6	4	1	0	0	35
01	Zemgulis, Davis		2-4	1-3	0-0	0	0	0	0	5	1	1	0	0	19
03	Foster, Devin		1-3	0-1	2-2	1	4	5	2	4	0	4	0	0	20
05	Jack, Donovon		1-1	0-0	0-0	0	0	0	0	2	0	0	0	0	9
21	Washington, Isaiah		2-3	2-3	3-4	0	0	0	0	9	0	0	0	0	10
44	Moore, Julian		0-1	0-0	2-2	1	1	2	0	2	0	1	0	0	14
	Team					1	0	1							
_	Totals		19-54	4-18	14-16	9	19	28	10	56	8	11	5	4	200
	% 1st Half: 10-31 32.3%		I half: 9-	.23 39.1		ne: 1			.2%						Deadba
	5 % 1st Half: 10-31 32.3%			-23 39.1		ne: : ne:			2%						Lebound
	% 1st Half: 6-6 100.0			10 80.0		ne: 1									0
Mi	chigan 79 • 12-3 (2-	0)													
			Total	3-Ptr		Rel	boun	ds							
	Player		EG-EGA	EG-EGA	FT-FTA	Off	Def	Tot	PF	TP	A	то	Blk	Stl	Min
34	Donnal, Mark	f	7-10	0-1	2-4	2	6	8	2	16	1	1	1	0	23
10	Walton Jr., Derrick	9	2-6	2-4	0-0	õ	5	5	2	6	3	6	0	2	32
10	Abdur-Rahkman, M-A	9	5-7	2-3	2-3	0	2	2	1	14	0	ő	0	1	30
21	Irvin, Zak		5-11	4-6	2-2	0	3	3	1	16	7	3	0	1	34
21	Robinson, Duncan	9	3-8	3-8	0-0	0	2	2	1	9	6	0	1	0	34
03	Chatman, Kameron	9	0-0	0-0	0-0	0	0	0	0	0	0	1	0	0	3
03	Wilson, D.J.		0-0	0-0	1-2	0	0	0	0	1	0	0	0	0	3
			0-0	0-0	0-0	0	2	2	0	0	1	1	0	1	13
11	Dakich, Andrew					0	2	2	1	4	0	0	0	0	13
13	Wagner, Moritz		2-2	0-0	0-0										
24	Dawkins, Aubrey		5-5	3-3	0-0	0	2	2	3	13	0	0	0	0	14
32	Doyle, Ricky		0-0	0-0	0-0	0	1	1	1	0	0	0	0	0	7
	Team					1	3	4				1		_	
	Totals		29-49	14-25	7-11	3	27	30	12	79	18	13	2	5	200
FC	% 1st Half: 19-29 65.5%	201	half: 10	-20 50.0	1% Gan	ne: 2	9-49	59	2%						Deadbal
3FG	% 1st Half: 10-15 66.7%	5 2nd	I half: 4	10 40.0	1% Gan	ne: 1			.0%						tebound
FT	% 1st Half: 1-1 100.0) 2nd	half: 6	10 60.0	9% Gan	ne:	7-11	63	.6%						2,1
	cials: Lamont Simpson, Terr nnical fouls: Penn State-Non				115										
	ndance: 12707														
San	ne Duration 1:37														
Sco	re by periods	1st		otal			Point		In Paint	0		2nd	Fz e Bri	ast	Bench
	n State	28		56			POIN	6	30	1/1		.nanc 10		еак 0	22
		49	30 3	79			MICH		30	î		4		ă	18
Pen Mic	nigan	49	50 .												

ANN ARBOR, Mich. (AP) - Penn State fell to Michigan, 79-56, in its second consecutive Big Ten road game Saturday afternoon at the Crisler Center. Brandon Taylor led the Nittany Lions (9-6, 0-2) with 18 points. With 18 points, Taylor became the 32nd 1,000-point scorer in Penn State program history. Nine of 10 Nittany Lions to see the court scored at least two points, with seven of 10 contributing at least four points. Isaiah Washington finished second on the team with a career-high nine points while Josh Reaves and Shep Garner added six apiece.

- Penn State fell to Michigan 79-56 in its second consecutive Big Ten road game Saturday afternoon at the Crisler Center. The Nittany Lions have opened conference play on the road in six of the last seven years and for the second season in a row with back-to-back road games.
- Brandon Taylor led the team with 18 points, while also becoming the 32nd 1,000-point scorer in Penn State program history. Taylor made all six free-throw attempts and ended the the first half with 12 points.
- Nine of 10 Nittany Lions to see the court scored at least two points, with seven of 10 contributing at least four points. Isaiah Washington finished second on the team with a career-high nine points while Josh Reaves and Shep Garner added six apiece.
- Penn State finished 14-of-16 from the free throw line (88 percent), helped by perfect stat lines from Taylor (6-6), Devin Foster (2-2) and Julian Moore (2-2).
- Penn State was an even 30-30 in points scored in the paint against Michigan. The Nittany Lions have scored at least 30 points in the paint in each of the last eight games. On the year, Penn State is averaging 30.6 points per game in the paint.
- The Nittany Lion bench tallied 22 points, marking the 12th time this season the Penn State bench has contributed double figure points. The PSU bench has totaled 20 or more points four times this season.
- After completing a five-game road swing, Penn State will return home to open the Big Ten home schedule with back-to-back games in the BJC, beginning Tuesday, Jan. 5 against Minnesota.
- The Nittany Lions move to 21-32 all-time against Michigan and 2-19 against the Wolverines on the road in PSU's first trip to Ann Arbor since Jan. 14, 2014.

Game 16: Penn State 86, Minnesota 77 Jan. 8, 2016 @ Bryce Jordan Center (University Park, Pa.)

## 03															
			Total	3-Ptr			oour								
03	Player		FG-FGA	FG-FGA	FT-FTA	Off				TP	A		Blk		Min
	Murphy, Jordan	f	2-3	2-2	3-4	1	6	7	5	9	0	2	0	0	21
24	King, Joey	f	6-13	4-7	6-6	0	3	3	3	22	1	3	0	0	38
21	Konate, Bakary	с	2-2	0-0	0-0	2	0	2	4	4	1	0	1	1	20
02	Mason, Nate	9	7-13	1-4	4-4	0	3	3	4	19	3	3	0	2	34
11	Morris, Carlos	9	6-10	2-4	1-2	1	2	3	3	15	1	2	0	0	29
01	McBrayer, Dupree		1-4	1-1	1-2	0	0	0	1	4	2	2	0	2	18
04	Dorsey, Kevin		0-1	0-0	1-2	0	1	1	1	1	2	2	0	0	11
23	Buggs, Charles		1-1	1-1	0-1	0	3	3	1	3	1	0	0	0	12
32	Gilbert, Ahmad		0-1	0-1	0-0	0	1	1	1	0	0	0	0	0	13
41			0-0	0-0	0-0	0	0	0	1	0	0	1	0	0	4
	Team					1	2	3				2			
	Totals		25-48	11-20	16-21	5	21	26	24	77	11	17	1	5	200
3FG	% 1st Half: 7-12 58.3%	2nd		-27 48.1 -8 50.0 -15 73.3	% Gan	ne: 2 ne: 1 ne: 1	1-20	55	.0%						Deadb Jebour 4
Pe	nn State 86 • 10-6, 1-2 Player	2	Total FG-FGA	3-Ptr FG-FGA	FT-FTA	Rel Off	ooun Def	Tot	PF	ТР	А	то	Blk	Stl	Mir
00	Banks, Payton	f	8-11	2-4	6-7	2	3	5	2	24	2	1	0	3	32
10	Taylor, Brandon	f	7-13	0-2	4-5	2	4	6	5	18	5	2	0	1	36
32	Dickerson, Jordan	с	3-4	0-0	2-4	1	1	2	1	8	0	0	0	1	26
23	Reaves, Josh	9	4-8	0-2	1-2	1	3	4	3	9	1	2	1	2	27
33	Garner, Shep	9	5-14	4-10	6-8	0	4	4	2	20	6	0	0	1	36
01	Zemgulis, Davis		1-2	1-2	4-4	1	0	1	1	7	1	1	0	0	25
03	Foster, Devin		0-1	0-0	0-1	0	0	0	2	0	0	0	0	0	8
05	Jack, Donovon		0-2	0-1	0-0	0	2	2	2	0	0	1	1	0	5
44	Moore, Julian		0-0	0-0	0-0	1	0	1	0	0	0	2	0	0	5
	Team	_				2	1	3				1			
3FC	% 1st Half: 3-11 27.3%	2nd	28-55 half: 16 half: 4- half: 18		% Gan	10 ne: 2 ne: 2 ne: 2	7-21	33	.9% .3% .2%	86	15	10	2		200 Deadb tebour 4,1
Tech Atte	cials: Pat Driscoll, Donnie Epple nnical fouls: Minnesota-None. P ndance: 5892	enr	1 State-Ne	one.											
				otal			Poin		In Paint	0 T/		2nd	Fi e Br	ast	Bench
	nesota 3			7			MIN		14	- 7		9		6	8
Pen	n State 3	2	54 8	36			PSU		34	1	4	9		4	7
arg	FG - MINN 2nd-00:50, PSU 2nd-01 est lead - MINN by 8 2nd-16:34, P 9 led for 28:10, PSU led for 07:54.	SU I	oy 9 2nd-0		5.					ore ti ad ch					

UNIVERSITY PARK, Pa. (AP) - Payton Banks scored 24 points and Penn State beat Minnesota 86-77. The Nittany Lions (10-6, 1-2 Big Ten) used a 23-6 run to earn their earliest Big Ten win since 2012 and spoiled a hot-shooting night for the Golden Gophers (6-9, 0-3 Big Ten), who made 11 3-pointers and led for most of the game. Shep Garner finished with 20 points and Brandon Taylor added 18 for Penn State. Garner drained a go-ahead 3-pointer to spark Penn State's late run after the Nittany Lions trailed for 28:10. Banks added five points during the run and was 3 of 3 from the free-throw line to close. The Gophers built a 36-32 halftime lead and made 7 of 12 3-pointers in the first half. Mason scored 11 points in the first while Banks added 13 to keep Penn State within reach.

POSTGAME NOTES

- Trailing by as many as eight in the second half, 71-63, Penn State rallied and closed out the game on a 23-6 run, holding Minnesota scoreless for 5:10 during the stretch to secure the win.
- Penn State's 86 points in the win against the Golden Gophers mark the highest single game total for the Nittany Lions in a Big Ten conference game since scoring 87 vs. Ohio State March 3, 2001.
- The Nittany Lion victory marks Penn State's earliest conference win since the 2011-12 season when it defeated Purdue in its third Big Ten game of the season, 65-45, in the BJC January 5, 2012.
- Payton Banks and Shep Garner led a group of three double-digit scorers, posting 24 and 20 points, respectively. It was the first time two Nittany Lion players had 20-plus points since Tim Frazier and D.J. Newbill each tallied 24 against Princeton Dec. 14, 2013.
- As a team, Penn State shot 51 percent from the field (28-55), marking the first time the Nittany Lions have shot above 50 percent in a conference game since shooting 50.9 percent against Rutgers January 24, 2015.
- The Nittany Lions shot 61.5 percent in the second half, its highest second-half field goal percentage in a Big Ten game since converting on 66.7 percent of its shots (18-27) vs. Ohio State March 1, 2011.
- Penn State outscored the Golden Gophers 34-14 in the paint. The Nittany Lions have scored at least 30 points in the paint in each of the last nine games. On the year, Penn State is averaging 30.7 points per game in the paint.
- The Nittany Lions also recorded a season-high eight steals, led by three from Banks and two from Josh Reaves. Penn State has recorded at least five steals in all three Big Ten conference outings.
- Penn State also celebrated its 20th anniversary in the Bryce Jordan Center this evening. The Nittany Lions captured a 76-61 win against Minnesota in the first Nittany Lion basketball game in the BJC January 11, 1996.

BOX SCORES

Mi	chigan State 92 • 16	-1(3													
			Total	3-Ptr			ound	ds .							
**	Player		FG-FGA	FG-FGA	FT-FTA	Off I	Def 1	Tot	PF	TP	Α	то	Blk	Stl	Min
10	Costello, Matt	f	4-9	0-0	0-0	3	6	9	2	8	1	0	0	4	17
34	Schilling, Gavin	f	5-8	0-0	3-3	2	5	7	2	13	0	1	0	0	19
05	Forbes, Bryn	q	7-10	6-8	0-0	0	2	2	1	20	3	0	0	0	26
11	Nairn Jr., Lourawls	9	0-3	0-0	0-0	0	1	1	2	0	5	1	0	0	25
14	Harris, Eron	q	5-10	1-2	2-2	2	3	5	3	13	0	1	0	0	21
00	Ahrens, Kyle		1-1	1-1	0-0	0	0	0	0	3	1	0	0	0	5
02	Bess, Javon		2-3	0-0	0-2	1	2	3	0	4	0	0	0	0	9
03	Ellis III, Alvin		0-1	0-0	0-0	0	0	0	0	0	0	0	0	0	6
15 20	Clark Jr., Marvin McOuaid, Matt		2-3	1-2	4-5	0	0	0	4	4	0	0	1	0	11 q
	Davis, Devonta		3-7	0-0	0-0	0	4	4	3	6	0	1	0	1	16
23 25	Goins, Kenny		0-0	0-0	0-0	0	0	0	1	ő	0	0	0	Ó	3
30	Van Dvk, Matt		0-0	0-0	2-2	0	0	0	0	2	0	0	0	ő	2
41	Wollenman, Colby		0-0	0-0	0-0	Ő	1	1	2	Ô	2	Ő	ő	ŏ	8
45	Valentine, Denzel		4-11	1-6	1-1	1	3	4	0	10	4	2	0	2	23
	Team					3	1	4						- 1	
3FG FT	Totals 5 % 1st Half: 16-39 41.0% 5 % 1st Half: 7-13 53.8% 7 % 1st Half: 1-3 33.3% cmn State 65 • 10-7 (% 2nd	i half: 3 i half: 11 31G)		% Gan	12 ne: 3 ne: 1 ne: 1	0-20 2-15	50 80	25 .0% .0%	92	17	6	1		Deadbi
FI Pe	5 % 1st Half: 16-39 41.0% 5 % 1st Half: 7-13 53.8% T % 1st Half: 1-3 33.3% Inn State 65 • 10-7 (% 2nd	i half: 19 i half: 3 i half: 11 31G) Total	9-31 61.3 8-7 42.9 1-12 91.7 3-Ptr	1% Gan 1% Gan 1% Gan	ne: 3 ne: 1 ne: 1 Reb	5-70 0-20 2-15	50 50 80	.0% .0%			-	-	R	Deadba leboun 1
Pe	5 % 1st Half: 16-39 41.09 5 % 1st Half: 7-13 53.89 7 % 1st Half: 1-3 33.39 mn State 65 • 10-7 (Player	% 2nd % 2nd 1-3 E	half: 19 half: 3 half: 11 half: 11 half: 11 31G) Total FG-FGA	-31 61.3 3-7 42.9 1-12 91.7 3-Ptr FG-FGA	9% Gan 9% Gan 9% Gan	ne: 3 ne: 1 ne: 1 Reb	5-70 0-20 2-15 ounc	50 50 80 ds Tot	.0% .0% .0%	ТР	A	то	Blk	Sti	Deadba bebourn 1 Min
3FG F1 Pe	3 % 1st Half: 16-39 41.0% 3 % 1st Half: 7-13 53.8% 7 % 1st Half: 1-3 33.3% enn State 65 • 10-7 (<u>Player</u> Banks, Payton	% 2nd % 2nd 1-3 E	1 half: 19 1 half: 3 1 half: 11 31G) Total FG-FGA 2-9	-31 61.3 3-7 42.9 1-12 91.7 3-Ptr FG-FGA 0-4	% Gan % Gan % Gan <u>FT-FTA</u> 1-2	ne: 3 ne: 1 ne: 1 Reb Off I 2	5-70 0-20 2-15 ound Def 1 2	50 50 80 ds Tot 4	.0% .0% .0% PF	TP 5	<u>A</u>	<u>TO</u>	Blk 0	Stl	Deadba aboun 1 Min 24
3FG FT Pe 38 00 10	5 % 1st Half: 16-39 41.0% 5 % 1st Half: 7-13 53.8% T % 1st Half: 1-3 33.3% whn State 65 • 10-7 (<u>Player</u> Banks, Payton Taylor, Brandon	6 2nd 6 2nd 1-3 E	haif: 19 haif: 3 haif: 11 31G) Total FG-FGA 2-9 3-12	3-31 61.3 3-7 42.9 1-12 91.7 3-Ptr FG-FGA 0-4 1-4	% Gan % Gan % Gan % Gan 1-2 3-4	ne: 3 ne: 1 ne: 1 Reb Off I 2 0	5-70 0-20 2-15 ound Def 1 2 5	50 50 80 ds Tot 4 5	.0% .0% .0% PF 1	TP 5	A 0 0	TO 1 2	Blk 0 1	Stl 0	Min 24 36
3FG FT Pe ## 00 10 32	5 % 1st Half: 16-39 41.0% 5 % 1st Half: 7-13 53.8% T % 1st Half: 1-3 33.3% mn State 65 • 10-7 (Player Banks, Payton Taylor, Brandon Dickerson, Jordan	6 2nd 6 2nd 1-3 E	haif: 19 haif: 3 haif: 11 31G) Total FG-FGA 2-9 3-12 0-1	3-31 61.3 3-7 42.9 1-12 91.7 3-Ptr FG-FGA 0-4 1-4 0-0	 № Gan № Gan № Gan № Gan 1-2 3-4 0-0 	ne: 3 ne: 1 ne: 1 Reb Off 1 2 0 1	5-70 0-20 2-15 ound <u>Def 1</u> 2 5 1	50 50 80 ds Tot 4 5 2	.0% .0% .0% PF 1 4	TP 5 10 0	A 0 0	TO 1 2 1	Blk 0 1 2	Sti 0 0	Min 24 36 7
3FG FT Pe 32 10 32 23	5 % 1st Half: 16-39 41.0% 5 % 1st Half: 7-13 53.8% T % 1st Half: 1-3 33.3% inn State 65 • 10-7 (Player Banks, Payton Taylor, Brandon Dickerson, Jordan Reaves, Josh	% 2nd % 2nd 1-3 E	half: 19 half: 3 half: 11 half: 11 half: 11 half: 11 half: 11 half: 11 half: 11 half: 12 half: 19 half: 3 half: 19 half: 3 half: 3 half: 19 half: 3 half: 3 half: 19 half: 3 half: 11 half: 11 half: 11 half: 12 half: 3 half: 11 half: 12 half: 3 half: 11 half: 12 half: 3 half: 11 half: 11 half: 12 half: 12 half	-31 61.3 -7 42.9 -12 91.7 3-Ptr FG-FGA 0-4 1-4 0-0 0-0	% Gan % Gan % Gan % Gan FT-FTA 1-2 3-4 0-0 1-2 3-4	ne: 3 ne: 1 ne: 1 Reb Off I 2 0 1 2	5-70 0-20 2-15 ound Def 1 2 5 1 2	50 50 80 ds Tot 4 5 2 4	.0% .0% .0% PF 1 4	TP 5 10 0 1	A 0 0 3	TO 1 2 1 5	Blk 0 1 2 0	Stl 0 0 0	Min 24 36 7
3FG FT Pe 00 10 32 23 33	5 % 1st Half: 16-39 41.0% 5 % 1st Half: 7-13 53.8% 7 % 1st Half: 1-3 33.3% nn State 65 • 10-7 (Player Banks, Payton Taylor, Brandon Dickerson, Jordan Reaves, Josh Garner, Shep	6 2nd 6 2nd 1-3 E	half: 19 half: 3 half: 11 31G) Total FG-FGA 2-9 3-12 0-1 0-2 7-14	-31 61.3 -7 42.9 -12 91.7 3-Ptr FG-FGA 0-4 1-4 0-0 0-0 1-3	% Gan % Gan % Gan % Gan # Gan	ne: 3 ne: 1 ne: 1 Reb Off 1 2 0 1 2 1	5-70 0-20 2-15 0und Def 1 2 5 1 2 2 2	50 50 80 ds Tot 4 5 2 4 3	.0% .0% .0% PF 1 4 1	TP 5 10 0 1 19	A 0 0 0 3 0	TO 1 2 1 5 3	Blk 0 1 2 0 1	Stl 0 0 0 2	Min 24 36 7 15 27
3FG Fl Pe ## 00 10 32 23 33 01	5 % ist Half: 16-39 41.0% 5 % ist Half: 7-13 53.8% 7% ist Half: 1-3 33.3% mn State 65 • 10-7 (<u>Player</u> Banks, Payton Taylor, Brandon Dickerson, Jordan Reaves, Josh Garmer, Shep Zemgulis, Davis	% 2nd % 2nd 1-3 E	half: 19 half: 3 half: 11 half: 11 half: 11 half: 11 half: 11 half: 11 half: 11 half: 12 half: 19 half: 3 half: 19 half: 3 half: 3 half: 19 half: 3 half: 3 half: 19 half: 3 half: 11 half: 11 half: 11 half: 12 half: 3 half: 11 half: 12 half: 3 half: 11 half: 12 half: 3 half: 11 half: 11 half: 12 half: 12 half	-31 61.3 -7 42.9 -12 91.7 3-Ptr FG-FGA 0-4 1-4 0-0 0-0	% Gan % Gan % Gan % Gan FT-FTA 1-2 3-4 0-0 1-2 3-4	ne: 3 ne: 1 ne: 1 Reb Off I 2 0 1 2	5-70 0-20 2-15 ound Def 1 2 5 1 2	50 50 80 ds Tot 4 5 2 4 3 4	.0% .0% .0% PF 1 4 1 1 1	TP 5 10 0 1	A 0 0 3	TO 1 2 1 5	Blk 0 1 2 0	Stl 0 0 0	Min 24 36 7 15 27 20
3FG FT Pe ## 00 10 32 23 33 01 03	5 % 1st Half: 16-39 41.0% 5 % 1st Half: 7-13 53.8% 7 % 1st Half: 1-3 33.3% nn State 65 • 10-7 (Player Banks, Payton Taylor, Brandon Dickerson, Jordan Reaves, Josh Garner, Shep	% 2nd % 2nd 1-3 E	half: 19 half: 19 half: 11 half: 12 half: 12 hal	3-91 61.3 3-7 42.9 1-12 91.7 3-Ptr FG-FGA 0-4 1-4 0-0 0-0 1-3 0-2	% Gan % Gan	ne: 3 ne: 1 ne: 1 0 0 1 2 0 1 2 1 0	5-70 0-20 2-15 0und Def 1 2 5 1 2 2 4	50 50 80 ds Tot 4 5 2 4 3	.0% .0% .0% PF 1 4 1	TP 5 10 0 1 19 0	A 0 0 3 0	TO 1 2 1 5 3 0	Blk 0 1 2 0 1 0	Stl 0 0 0 2 1	Min 24 36 7 15 27 20 30
3FG FT Pe 00 10 32 23 33 01 03 05	5 % 1st Half: 16-39 41.0% 5 % 1st Half: 7-13 53.8% 7 % 1st Half: 1-3 33.3% nn State 65 • 10-7 (Player Banks, Payton Taylor, Brandon Dickerson, Jordan Reaves, Josh Garner, Shep Zemgulis, Davis Foster, Devin	% 2nd % 2nd 1-3 E	half: 19 half: 3 half: 3 half: 11 half:		FT-FTA 1-2 3-4 0-0 1-2 4-5 0-0 6-8 0-0 0-0 0-0	ne: 3 ne: 1 ne: 1 Reb Off 1 2 0 1 2 0 1 2 0 1 0 0 0 0 0 0	5-70 0-20 2-15 0und Def 2 5 1 2 2 4 3 2 4 3 2 0	50 50 80 ds Tot 4 5 2 4 3 4 3 2 0	.0% .0% .0% PF 1 1 4 1 1 1 2	TP 5 10 0 1 19 0 12 0 5	A 0 0 0 3 0 0 2 0 0	TO 1 2 1 5 3 0 0	Blk 0 1 2 0 1 0 0 0 0 0	Stl 0 0 0 2 1 0 0 0 0 0	0eadbi 2ebourn 1 Min 24 36 7 15 27 20 30 12 6
3FG FT Pe 23 00 10 32 23 33 01 03 05 21	5 % 15 Hair: 16-39 41.09 % 7 % 15 Hair: 1-3 33.8% 7 % 15 Hair: 1-3 33.8% nn State 65 • 10-7 (Player Banks, Payton Taylor, Brandon Dickerson, Jordan Reaves, Josh Garner, Shep Zenguli, Bulan Moore, Julian	% 2nd % 2nd 1-3 E	half: 19 half: 3 half: 3 half: 11 half: 12 half:		FT-FTA FT-FTA 1-2 3-4 0-0 1-2 4-5 0-0 6-8 0-0	ne: 3 ne: 1 ne: 1 Ne: 1 0 0 1 2 0 1 2 0 1 2 0 1 0 0 0 0 0 1	5-70 0-20 2-15 ound Def 1 2 5 1 2 2 2 4 3 2 0 3	50 50 80 15 15 14 5 2 4 3 4 3 2 0 4	0% .0% .0% PF 1 1 4 1 1 2 4	TP 5 10 0 1 19 0 12 0	A 0 0 3 0 0 2 0	TO 1 2 1 5 3 0 0 0	Blk 0 1 2 0 1 0 0 0	Stl 0 0 0 2 1 0	0eadbi 2ebourn 1 Min 24 36 7 15 27 20 30 12 6
3FG FT Pe 23 00 10 32 23 33 01 03 05 21	5 % 15 Haif: 16-39 41.00 % 6 % 15 Haif: 7-13 52.8% 7% 15 Haif: 7-3 33.3% mn State 65 • 10-7 (<u>Plaver</u> Banko; Paroton Tokkerson, Jordan Reaves, Josh Garner, Shep Zemgulis, Davis Foster, Devin Jack, Donovon Jack, Donovon, Jaulian Moore, Julian	% 2nd % 2nd 1-3 E	half: 19 half: 13 half: 13 half: 11 B1G) Total FG-FGA 2-9 3-12 0-1 0-2 7-14 0-2 7-14 0-2 3-4 0-0 2-2 4-5	3-Ptr -31 61.3 -7 42.9 -12 91.7 3-Ptr FG-FGA 0-4 1-4 0-0 0-0 0-0 1-3 0-2 0-0 0-0 1-1 0-0	FT-FTA 1-2 3-4 0-0 1-2 4-5 0-0 6-8 0-0 0-0 5-7	ne: 3 ne: 1 ne: 1 0 0 1 2 0 1 2 1 0 0 1 2 1 0 0 0 0 0 0	5-70 0-20 2-15 0 0 0 1 2 5 1 2 2 5 1 2 2 4 3 2 0 3 1	50 50 80 15 15 4 5 2 4 3 4 3 4 3 2 0 4 1	0% 0% 0% 1 1 1 4 1 1 2 4 1 1 1 2 4 1	TP 5 10 0 1 19 0 12 0 5 13	A 0 0 0 3 0 0 0 2 0 0 0 0 0	TO 1 2 1 5 3 0 0 0 0 0 1	Blk 0 1 2 0 1 0 0 0 0 0 1	Stl 0 0 0 2 1 0 0 0 0 0 0 0 0 0 0 0 0	Min 24 36 7 15 27 20 30 12 6 23
3FG FT Pe 23 00 10 32 23 33 01 03 05 21	5 % 15 Hair: 16-39 41.09 % 7 % 15 Hair: 1-3 33.8% 7 % 15 Hair: 1-3 33.8% nn State 65 • 10-7 (Player Banks, Payton Taylor, Brandon Dickerson, Jordan Reaves, Josh Garner, Shep Zenguli, Bulan Moore, Julian	% 2nd % 2nd 1-3 E	half: 19 half: 3 half: 3 half: 3 half: 11 half: 3 half: 11 half: 3 half: 11 half: 3 half: 11 half: 3 half: 11 half: 3 half: 11 half: 3 half: 3 half		FT-FTA 1-2 3-4 0-0 1-2 4-5 0-0 6-8 0-0 0-0 0-0	ne: 3 ne: 1 ne: 1 Ne: 1 0 0 1 2 0 1 2 0 1 2 0 1 0 0 0 0 0 1	5-70 0-20 2-15 ound Def 1 2 5 1 2 2 2 4 3 2 0 3	50 50 80 15 15 14 5 2 4 3 4 3 2 0 4	0% .0% .0% PF 1 1 4 1 1 2 4 1	TP 5 10 0 1 19 0 12 0 5	A 0 0 0 3 0 0 2 0 0	TO 1 2 1 5 3 0 0 0 0 0	Blk 0 1 2 0 1 0 0 0 0 0	Stl 0 0 0 2 1 0 0 0 0 0	Min 24 36 7 15 27 20 30 12 6 23
3FG FT Pe 00 10 32 23 33 01 03 05 21 44 FG	5 % 15 Hair: 16-39 41.00 % % 15 Hair: 1-3 33.89 % 15 Hair: 1-3 33.89 % 15 Hair: 1-3 33.89 mn State 65 • 10-7 (Player Parks, Payton Dickerson, Jordan Reaves, Josh Garner, Shep Zemgulis, Davis Foster, Devin Moore, Julian Team Totals 5 % 15 Hair 7-22 31.89	% 2nd % 2nd f f f c g g g	f half: 15 half: 3 half: 3 half: 11 31G) Total FG-FGA 2-9 3-12 0-1 0-2 7-14 0-2 3-4 0-2 3-4 0-2 3-4 0-2 3-4 0-2 3-4 0-1 0-2 3-4 0-1 0-2 3-4 10 0-2 3-4 10 0-1 0-2 3-4 10 0-1 0-2 3-12 0-1 0-2 3-12 0-1 0-1 0-2 10 0-1 0-1 0-2 10 0-1 0-1 0-1 0-1 0-1 0-1 0-1 0-1 0-1	3-Ptr FG-FGA 0-4 1-4 0-0 1-3 0-2 0-0 1-1 0-0 1-1 0-0 3-14 4-29 48.3	FT-FTA 1-2 3-4 0-0 1-2 3-4 0-0 1-2 3-4 0-0 5-7 20-28 3% Gan	ne: 3 ne: 1 ne: 1 Reb 0 1 2 0 1 2 0 1 2 0 1 2 0 1 0 0 0 0 0 1 0 7 me: 2	5-70 0-20 2-15 0 0 2 5 1 2 2 5 1 2 2 2 4 3 2 0 3 1 25 1-51	50 50 80 15 15 14 5 2 4 3 4 3 2 0 4 1 32 41	PF 1 1 1 1 1 1 1 1 1 1 1 1 1	TP 5 10 0 1 19 0 12 0 5 13	A 0 0 0 3 0 0 0 2 0 0 0 0 0	TO 1 2 1 5 3 0 0 0 0 0 1	Blk 0 1 2 0 1 0 0 0 0 0 1	Stl 0 0 0 0 0 0 0 0 0 0 0 0 0 0 0 0 0 0 0	Deadbi iebourn 1 24 36 7 15 27 20 30 12 6 23 200 200 Deadbi
3FG FT Pe 23 23 33 01 03 21 44 FG 3FG	5 % 15.45.37 3.16% 6 % 15.45.41% 1.3 3.16% 7 % 15.45.41% 1.3 3.16% 7 % 15.45.41% 1.3 3.16% 7 % 15.44.41% 1.3 3.16% 7 % 15.44.41% 1.3 3.16% 7 % 15.44.41% 1.3 3.16% 7 % 15.44.41% 1.6% 1.6% 7 % 15.44.41% 1.6% 1.6% 7 % 15.44.41% 1.6% 1.6% 7 % 15.44.41% 1.6% 1.6% 8 % 15.44.41% 1.0 10.0%	% 2nd % 2nd 1-3 E f f c g g g	I half: 15 I half: 11 SIG 11 Total FG-FGA FG-76A 2-9 3-12 0-1 0-2 7-14 0-2 3-4 3-4 0-0 2-2 7-14 0-1 2-2 3-4 10-1 1-1 12 1-2 3-4 1-3 14 1-4 1-5 1-51 14		FT-FTA. 1-2 3-4 0-0 1-2 4-5 0-0 5-7 20-28 8% Gan 6% Gan	ne: 3 ne: 1 ne: 1 Reb 0 1 2 0 1 2 1 0 0 0 0 0 0 0 0 1 0 0 0 0	5-70 0-20 2-15 0 0 2 5 1 2 2 4 3 2 2 4 3 2 0 3 1 25 1 -51 1-51 1-514	50 50 80 15 15 4 5 2 4 3 4 3 2 0 4 1 32 41 21	PF 1 1 1 1 1 1 1 1 1 1 1 1 1 1 1 1 1 1 1	TP 5 10 0 1 19 0 12 0 5 13	A 0 0 0 3 0 0 0 2 0 0 0 0	TO 1 2 1 5 3 0 0 0 0 0 1	Blk 0 1 2 0 1 0 0 0 0 0 1	Stl 0 0 0 0 0 0 0 0 0 0 0 0 0 0 0 0 0 0 0	Deadbi iebourn 1 24 36 7 15 27 20 30 12 6 23 200 200 Deadbi
3FG FT Pe 23 23 33 01 03 21 44 FG 3FG	5 % 15 Hair: 16-39 41.00 % % 15 Hair: 1-3 33.89 % 15 Hair: 1-3 33.89 % 15 Hair: 1-3 33.89 mn State 65 • 10-7 (Player Parks, Payton Dickerson, Jordan Reaves, Josh Garner, Shep Zemgulis, Davis Foster, Devin Moore, Julian Team Totals 5 % 15 Hair 7-22 31.89	% 2nd % 2nd 1-3 E f f c g g g	I half: 15 I half: 11 SIG 11 Total FG-FGA FG-76A 2-9 3-12 0-1 0-2 7-14 0-2 3-4 3-4 0-0 2-2 7-14 0-1 2-2 3-4 10-1 1-1 12 1-2 3-4 1-3 14 1-4 1-5 1-51 14	3-Ptr FG-FGA 0-4 1-4 0-0 1-3 0-2 0-0 1-1 0-0 1-1 0-0 3-14 4-29 48.3	FT-FTA. 1-2 3-4 0-0 1-2 4-5 0-0 5-7 20-28 8% Gan 6% Gan	ne: 3 ne: 1 ne: 1 Reb 0 1 2 0 1 2 0 1 2 0 1 2 0 1 0 0 0 0 0 1 0 7 me: 2	5-70 0-20 2-15 0 0 2 5 1 2 2 4 3 2 2 4 3 2 0 3 1 25 1 -51 1-51 1-514	50 50 80 15 15 4 5 2 4 3 4 3 2 0 4 1 32 41 21	PF 1 1 1 1 1 1 1 1 1 1 1 1 1 1 1 1 1 1 1	TP 5 10 0 1 19 0 12 0 5 13	A 0 0 0 3 0 0 0 2 0 0 0 0	TO 1 2 1 5 3 0 0 0 0 0 1	Blk 0 1 2 0 1 0 0 0 0 0 1	Stl 0 0 0 0 0 0 0 0 0 0 0 0 0 0 0 0 0 0 0	Min 24 366 7 15 27 20 30 200 200 200 200 200 200
3FG Pe 00 10 32 23 33 01 03 05 21 44 FG 3FG FI Doffic	2% ist Hit 16-39 10.0% % ist Hit 7-3 53.0% % ist Hit 7-3 53.0% mn State 65 > 10-7 (Payer Banks, Payton Taylor, Brandon Dickerson, Jordan Reaves, Joah Zempulis, Davis Zempulis, Davis Zempulis, Davis Postar, Devin Jack, Donovon Washington, Isalah Moors, Julian Totals % ist Hit 7-22 31.6% % ist Hit 7-22 31.6% % ist Hit 7-10 10.00% % ist Hit 7-10 10.00%	% 2nc % 2nc 1-3 F f f f c g g 9 % 2nc % 2n	I half: 19 I half: 3 I half: 3 I half: 11 BIG FG-FGA 2-9 3-12 0-1 0-2 7-14 0-2 7-14 0-2 2-2 4-5 21-51 I half: 14 I half: 2 I half: 14 I half: 2 I half: 14 I half: 14 I half: 14 I half: 15 I half: 15 I half: 15 I half: 15 I half: 15 I half: 16 I half: 16 I half: 17 I half: 17 I half: 16 I half: 16 I half: 17 I half: 18 I half	3-Ptr FG-FGA 0-4 1-4 0-0 0-0 0-0 0-0 0-0 0-0 0-0 0-0 1-1 0-0 0-0	FT-FTA. 1-2 3-4 0-0 1-2 4-5 0-0 5-7 20-28 8% Gan 6% Gan	ne: 3 ne: 1 ne: 1 Reb 0 1 2 0 1 2 1 0 0 0 0 0 0 0 0 1 0 0 0 0	5-70 0-20 2-15 0 0 2 5 1 2 2 4 3 2 2 4 3 2 0 3 1 25 1 -51 1-51 1-514	50 50 80 15 15 4 5 2 4 3 4 3 2 0 4 1 32 41 21	PF 1 1 1 1 1 1 1 1 1 1 1 1 1 1 1 1 1 1 1	TP 5 10 0 1 19 0 12 0 5 13	A 0 0 0 3 0 0 0 2 0 0 0 0	TO 1 2 1 5 3 0 0 0 0 0 1	Blk 0 1 2 0 1 0 0 0 0 0 1	Stl 0 0 0 0 0 0 0 0 0 0 0 0 0 0 0 0 0 0 0	Min 24 366 7 15 27 20 30 12 23 200 0 200 0 200
3FG FT Pe 00 10 32 33 01 03 21 44 FG 3FG FT 00 00 10 32 33 01 03 05 21 44	2% is the first 1:5-39 of LOP & % is the first 1:5-37 of LOP & % is the first 1:3 53.8% mm State 65 * 10-7C (<u>Player</u> Banks, Parton Taylor, Brandon Reaves, John Garmer, Shey Zenguilto, Bank Jack, Donrown Washington, Isalah Moors, Julian Totals % is the first 1:1-00 (LOP %) % is the first 1:1-00 (LOP %)	% 2nc % 2nc 1-3 F f f f c g g 9 % 2nc % 2n	I half: 19 I half: 3 I half: 3 I half: 11 BIG FG-FGA 2-9 3-12 0-1 0-2 7-14 0-2 7-14 0-2 2-2 4-5 21-51 I half: 14 I half: 2 I half: 14 I half: 2 I half: 14 I half: 14 I half: 14 I half: 15 I half: 15 I half: 15 I half: 15 I half: 15 I half: 16 I half: 16 I half: 17 I half: 17 I half: 16 I half: 16 I half: 17 I half: 18 I half	3-Ptr FG-FGA 0-4 1-4 0-0 0-0 0-0 0-0 0-0 0-0 0-0 0-0 1-1 0-0 0-0	FT-FTA. 1-2 3-4 0-0 1-2 4-5 0-0 5-7 20-28 8% Gan 6% Gan	ne: 3 ne: 1 ne: 1 Reb Off 1 2 0 1 2 1 0 0 0 0 0 0 0 0 0 0 0 7 7 ne: 2 2	5-70 0-20 2-15 0 0 2 5 1 2 2 4 3 2 2 4 3 2 0 3 1 25 1 -51 1-51 1-514	50 50 80 15 15 4 5 2 4 3 4 3 2 0 4 1 32 41 21	PF 1 1 1 1 1 1 1 1 1 1 1 1 1 1 1 1 1 1 1	TP 5 10 0 1 19 0 12 0 5 13	A 0 0 0 3 0 0 0 2 0 0 0 0	TO 1 2 1 5 3 0 0 0 0 0 1	Blk 0 1 2 0 1 0 0 0 0 0 1	Stl 0 0 0 0 0 0 0 0 0 0 0 0 0 0 0 0 0 0 0	Min 24 366 7 15 27 20 30 200 200 200 200 200 200
3FG FI 00 10 32 23 33 01 03 05 21 44 FG 3FG FI 05 21 44	2% is the file 7.6.39 store % is the full: 7.13 52.0% % is the full: 7.13 52.0% m State 65 > 10-7 (Player Banks, Payton Taylor, Brandon Dickerson, Jordan Reaves, Josh Zemguis, Davis Canguis, Davis Can	% 2nc % 2nc 1-3 F f f f c g g 9 % 2nc % 2n	I half: 15 I half: 13 I half: 13 I half: 11 SIG) Total FG-FGA 2-9 3-12 0-1 0-2 7-14 0-2 3-4 0-0 2-2 3-4 0-0 2-2 3-4 1 half: 14 1 half: 14 1 half: 14 Penn Sta 2	3-Ptr FG-FGA 0-4 1-4 0-0 0-0 0-0 0-0 0-0 0-0 0-0 0-0 1-1 0-0 0-0	FT-FTA. 1-2 3-4 0-0 1-2 4-5 0-0 5-7 20-28 8% Gan 6% Gan	ne: 3 ne: 1 ne: 1 Reb Off 1 2 0 1 2 1 0 0 0 0 0 0 0 0 0 0 0 7 7 ne: 2 2	5-70 0-20 2-15 0 0 2 5 1 2 2 4 3 2 2 4 3 2 0 3 1 25 1 -51 1-51 1-514	50 50 80 15 15 4 5 2 4 3 4 3 2 0 4 1 32 41 21	PF 1 1 1 1 1 1 1 1 1 1 1 1 1 1 1 1 1 1 1	TP 5 10 0 1 19 0 12 0 5 13	A 0 0 0 0 0 0 0 0 0 0 0 5	TO 1 2 1 5 3 0 0 0 0 0 1	Blk 0 1 2 0 1 0 0 0 0 0 1	Stl 0 0 0 0 0 0 0 0 0 0 0 0 0 0 0 0 0 0 0	Min 24 366 7 15 27 20 30 12 23 200 0 200 0 200
3FG FI 00 10 32 23 33 01 03 05 21 44 FG 3FG FI 05 5CG	2% is the thir 16-39 st.0% % is the thir 16-39 st.0% % is the thir 1-3 st.0% mon State 65 s 10-7 (<u>Player</u> Banks, Payton Taylor, Brandon Deckerson, Jordan Deckerson, Jordan Camer, Shep Zemgulis, Davis Fostar, Devin Moore, Julian Team Team Teats % is their 7-20 st.0% % is	% 2nd % 2nd 1-3 F f f f f f f c 9 9 9 % 2nd % 2n	I half: 15 I half: 13 I half: 13 I half: 11 S1G) Total FG-FGA 2-9 3-12 0-1 0-2 7-14 0-2 3-4 2-9 2-4-5 21-51 I half: I half: 14 half: 21-51 I half: 14 Penn Sta Penn Sta 2nd Tot		FT-FTA. 1-2 3-4 0-0 1-2 4-5 0-0 5-7 20-28 8% Gan 6% Gan	Reb 0ff 2 0 1 2 1 0 0 0 0 0 0 0 0 0 0 0 0 0	5-70 0-20 2-15 0 0 2 5 1 2 2 4 3 2 2 4 3 2 0 3 1 25 1 -51 1-51 1-514	50 50 80 50 80 50 80 50 80 50 80 50 80 80 80 80 80 80 80 80 80 80 80 80 80	PF 1 1 4 1 1 1 2 4 1 1 1 1 1 2 4 4 1 1 1 7 .2% .4%	TP 5 10 0 1 1 9 0 0 12 0 5 13 65	A 0 0 0 0 0 0 0 0 0 0 0 0 0 0 0 0 0 0 0	TO 1 2 1 5 3 0 0 0 0 1 1 3	Bik 0 1 2 0 1 0 0 0 1 5	Stl 0 0 0 0 0 0 0 0 0 0 0 0 0 0 0 0 0 0 0	Min 24 366 7 15 27 20 30 12 23 200 0 200 0 200

UNIVERSITY PARK, Pa. (AP) - Bryn Forbes scored 20 points, and No. 5 Michigan State welcomed back Denzel Valentine with a 92-65 defeat of Penn State on Sunday. Forbes made six of the Spartans' 10 3-pointers and scored all his points in the first half in a game in which they never trailed. Eron Harris and Gavin Schilling each scored 13 points, and Valentine returned from his knee injury to add 10. Michigan State (16-1, 3-1 Big Ten) led by as many as 31 points midway through the second half. Shep Garner scored 19 points for Penn State (10-7, 1-3). Julian Moore added 13 and Devin Foster had 12.

POSTGAME NOTES

- Despite double figure scoring from four Nittany Lions, Penn State dropped a 92-65 decision to No. 5 Michigan State at home in the Bryce Jordan Center Sunday afternoon.
- For the first time in conference play and the third time this season, four Nittany Lions produced double digit scoring. Shep Garner led the way with 19 points while Julian Moore and Devin Foster added 13 and 12, respectively. Brandon Taylor rounded out the group with 10 points.
- At least three Nittany Lions have reached double figures in scoring 11 times this season, including three of the last four Big Ten outings.
- Penn State matched a Big Ten season-high mark with five blocks against the Spartans. Jordan Dickerson led the way with two, while Taylor, Garner and Moore added one each. In four conference games, only lowa (11) and Penn State (5) have blocked more than two Michigan State shots.
- Penn State logged 30 points in the paint, marking the 10th consecutive game the Nittany Lions have scored at least 30 points in the paint. On the year, Penn State is averaging 30.6 points per game in the paint.
- Nine of 10 Nittany Lions to see the court tallied at least two rebounds, led by five from Taylor. Payton Banks, Moore, Josh Reaves and Davis Zemgulis all finished with four boards apiece.
- PSU limited Michigan State leading scorer Denzel Valentine (18.5) to 10 points, holding him scoreless in the first half of the game.
- Penn State paid tribute to a special cause during this afternoon's Coaches vs. Cancer game. Members of both the Penn State and Michigan State coaching staff wore sneakers with their suits as Penn State celebrated its 20th season supporting the cause.
- The Nittany Lions hit the road for five of their next six Big Ten games. First up, Penn State travels to No. 20/18 Purdue to take on the Boilermakers Wednesday, Jan. 13 at 8:30 p.m. ET in West Lafayette.

Game 18: Purdue 74, Penn State 57 Jan. 13, 2016 @ Mackey Arena (West Lafayette, Ind.)

	nn State 57 • 10-8, 1-4														
			Total	3-Ptr		Ret	oun	ds							
	Player		FG-FGA	FG-FGA	FT-FTA	Off	Def	Tot	PF	TP	Α	то	Blk	Stl	Min
00	Banks, Payton	f	1-8	0-1	0-0	0	3	3	0	2	1	1	0	0	22
01	Zemgulis, Davis	f	1-4	0-3	0-1	2	3	5	3	2	1	ō	Ő	1	27
10	Taylor, Brandon	f	10-15	1-3	0-1	0	1	1	4	21	0	1	0	0	32
32	Dickerson, Jordan	c	1-1	0-0	2-4	0	2	2	2	4	0	1	0	1	10
33	Garner, Shep	•	3-9	1-5	2-2	0	1	1	2	9	5	7	0	0	38
03	Foster, Devin	1	3-4	1-1	0-0	0	2	2	1	7	0	0	0	0	2!
05	Jack, Donovon		5-7	2-4	0-0	1	3	4	5	12	0	0	0	0	14
21	Washington, Isaiah		0-4	0-2	0-0	0	0	0	1	0	1	0	0	1	1
44	Moore, Julian		0-2	0-0	0-0	0	5	5	3	0	0	1	0	2	14
	Team					2	0	2				1			
	Totals		24-54	5-19	4-8	5	20	25	21	57	8	12	0	5	20
								1							
			half: 13	-28 46.4		ne: 2	4-54 5-19		.4%						Deadb ebou
				-6 50.0			4-8		.0%						0,1
Pu	rdue 74 • 15-3, 3-2														
			Total	3-Ptr		Ret	oun	ds							
	Player		FG-FGA	FG-FGA	FT-FTA	Off	Def '	Tot	PF	TP	Α	то	Blk	Stl	Mi
12	Edwards, Vince	f	6-8	4-4	3-4	4	1	5	1	19	0	0	0	1	29
50	Swanigan, Caleb	f	5-12	1-3	2-2	1	8	9	3	13	0	5	0	1	2
20	Hammons, A.J.	c	6-11	0-0	1-6	2	5	7	2	13	2	3	2	1	20
01	Hill, Johnny	q	1-6	0-0	0-0	3	1	4	2	2	3	1	1	3	2
35	Davis, Rapheal	9	1-5	0-3	0-0	0	3	3	0	2	1	2	0	2	28
03	Thompson, P.J.	1	0-2	0-2	2-2	0	1	1	3	2	2	0	0	1	1
14	Cline, Ryan		1-5	1-5	0-0	0	1	1	0	3	2	0	0	0	1
21	Stephens, Kendall		0-1	0-1	0-0	0	0	0	1	0	1	0	0	0	
31	Mathias, Dakota		2-3	2-3	0-0	õ	5	5	1	6	4	ō	Õ	õ	20
44	Haas, Isaac		5-6	0-0	4-5	0	2	2	2	14	0	2	1	0	14
	Team					4	1	5							
	Totals		27-59	8-21	12-19	14	28	42	15	74	15	13	4	9	20
_															
			half: 15	-30 50.0		ne: 2 ne: 3			.8%						Deadb ebou
				-4 50.0		ne: 1									4,1
	% 1st Half: 10-15 66.7% 7														
FT															
FT Offic	ials: Ted Valentine, DJ Carsten	ser	n, Terry O	glesby											
FT Offic Tech	ials: Ted Valentine, DJ Carsten inical fouls: Penn State-None. P	ser	n, Terry O	glesby											
FT Offic Tech	ials: Ted Valentine, DJ Carsten	ser	n, Terry O	glesby											
FT Offic Tech Atte	ials: Ted Valentine, DJ Carsten inical fouls: Penn State-None. P ndance: 13802	ser	n, Terry O due-None	glesby					In	of		2nd		ist	
FT Offic Tech Atte	ials: Ted Valentine, DJ Carsten inical fouls: Penn State-None. F ndance: 13802 re by periods 1s n State 25	sei Pur	n, Terry O due-None 2nd To 32 5	otal			Point	s	Paint	T/)	0 0	hand	e Bri	zak	
FT Offic Tech Atte Sco Pen	ials: Ted Valentine, DJ Carsten inical fouls: Penn State-None. P ndance: 13802 re by periods 1s n State 25	sei Pur	n, Terry O due-None 2nd To 32 5	iglesby							р (e Bri		Benc 19 25
FT Offic Tech Atte Sco Pen Pure	ials: Ted Valentine, DJ Carsten inical fouls: Penn State-None. P ndance: 13802 re by periods state 25 due 36	sei Pur	n, Terry O due-None <u>2nd To</u> <u>32 5</u> <u>36 7</u>	otal			Point		Paint 24 26	T/ 13 13	D 0	6 10	e Bri	zak D	19
FT Offic Tech Atte Sco Pen Pure	ials: Ted Valentine, DJ Carsten inical fouls: Penn State-None. F ndance: 13802 re by periods 1s n State 25	ser Pur 5 3	n, Terry O due-None <u>2nd Te</u> <u>32 5</u> <u>36 7</u> :01.	otal 57 74			Point		Paint 24 26 Si	T/)	0 0 7 8 ed - :	6 10 3 tim	e Bri	zak D	19

WEST LAFAYETTE, Ind. (AP) - Vince Edwards scored 19 points, Isaac Haas had 14 and Caleb Swanigan added 13 as No. 24 Purdue defeated Penn State 74-57. Penn State was led by Brandon Taylor, who finished with 21 points despite playing most of the second half in foul trouble. Donovon Jack scored 12 in the Nittany Lions' second straight loss. The Boilermakers finished the first half on a 10-3 run to build a 38-25 lead, then opened the second half on an 8-3 spurt to make it 46-28 with 17:09 to play, sealing the outcome.

- Despite a game-high 21 points from Brandon Taylor, Penn State men's basketball fell short in a 74-57 decision on the road at Mackey Arena Wednesday evening.
- Along with Taylor, Donovon Jack also recorded double digits, finishing second on the team with a season-high 12 points.
- As a team, Penn State shot 44 percent from the field (24-54), helped out by at least two points from seven of nine Nittany Lions to see the court. The Nittany Lions have shot at least 40 percent from the field in all but one Big Ten game this season.
- Eight of nine Nittany Lions to see the court grabbed at least one rebound against Purdue. Davis Zemgulis and Julian Moore led the way with five rebounds apiece while Jack added four.
- Penn State moves to 0-3 on the year against teams ranked in the Top 25 at the time of meeting. Including tonight's matchup against the Boilermakers, Penn State has eight games slated against teams either ranked or receiving votes in the Top 25.
- The Nittany Lions remain on the road for their second game this week, traveling to Northwestern to take on the Wildcats in Evanston, Saturday, Jan. 16 at 8:30 p.m. on ESPNU.
- Penn State has at least two consecutive road/neutral league contests four times in the 18-game conference slate with a stretch of seven out of the first 10 on the road.
- Brandon Taylor logged his fourth 20-point game outing of the year and 16th double figure scoring performance of the season, tallying a game-high 21 points.
- Taylor went 10-for-15 from the field, posting 12 points in the second half, shooting 6-for-8 from the field in the final period.
- With 1,061 career points, Taylor moves to 24th all-time on Penn State's career scoring list. Nearly three weeks ago, he reached the 1,000 career points mark to become the Nittany Lions' 32nd 1,000-point scorer.
- Donovon Jack recorded his first double figure scoring performance of the season, finishing second on the team with 12 points.

Pe	an. 16, 2016 @ \ nn State 71 • 11-8, 2-			·	Aren	α (all	510	п,	ш.)			
			Total	3-Ptr			ooun								
55	Player		FG-FGA	FG-FGA	FT-FTA	Off	Def	Tot	PF	TP	A	то	Blk	Stl	Min
0	Banks, Payton	f	2-5	1-2	5-6	1	2	3	2	10	1	4	0	0	17
10	Taylor, Brandon	f	5-13	4-7	5-6	1	6	7	2	19	3	2	2	0	38
44	Moore, Julian	f	1-3	0-0	0-0	0	5	5	2	2	0	1	0	1	22
32	Dickerson, Jordan	c	2-2	0-0	1-2	2	0	2	5	5	1	1	1	0	24
33	Garner, Shep	q	2-8	1-5	4-6	0	6	6	2	9	3	2	1	0	36
1	Zemgulis, Davis		1-2	1-2	0-0	0	0	0	1	3	1	0	0	0	13
21	Washington, Isaiah		0-0	0-0	0-0	0	0	0	0	0	0	0	0	0	6
3	Foster, Devin		2-5	1-2	4-6	1	5	6	3	9	5	2	0	1	25
5	Jack, Donovon		4-6	1-3	5-7	1	8	9	1	14	0	0	1	ō	19
	Team					1	3	4				1			
_	Totals	_	19-44	9-21	24-33	7	35	42	18	71	14	13	5	2	200
No	T % 1st Half: 2-5 40.0% orthwestern 62 • 15-4,		I half: 22 3 B1G Total	3-Ptr		Rol	20110	de							
				3-Ptr EG-EGA					PF						
	Player									TP		TO			
55		f	1-2	0-0	0-0	1	5	6	5	2	0	1	0	2	22
34	Lumpkin, Sanjay														
34 35	Falzon, Aaron	f	2-11	1-9	0-2	2	2	4	4	5	1	0	Ō	1	24
34 35 1	Falzon, Aaron van Zegeren, Joey	с	1-1	0-0	0-0	2	0	1	3	2	0	0	0	1	24 13
34 35 1 14	Falzon, Aaron van Zegeren, Joey Demps, Tre	c g	1-1 9-20	0-0 2-8	0-0 2-3	2	0	1	3	2 22	0	0	0 1 0	1 0 0	24 13 40-
34 35 1 14 30	Falzon, Aaron van Zegeren, Joey Demps, Tre McIntosh, Bryant	с	1-1 9-20 6-15	0-0 2-8 0-3	0-0 2-3 0-0	2 1 0 2	0 2 2	1 2 4	3 1 2	2 22 12	0 3 10	001	0 1 0 0 0	1 0 0	24 13 40- 38
34 35	Falzon, Aaron van Zegeren, Joey Demps, Tre McIntosh, Bryant Lindsey, Scottie	c g	1-1 9-20 6-15 1-5	0-0 2-8 0-3 0-3	0-0 2-3 0-0 0-0	2 1 0 2 1	0 2 2 2	1 2 4 3	3 1 2 5	2 22 12 2	0 3 10 0	0 0 1 0	0 1 0 0 0 0 0	1 0 0 0	24 13 40- 38 17
34 35 1 14 30 20 22	Falzon, Aaron van Zegeren, Joey Demps, Tre McIntosh, Bryant Lindsey, Scottie Olah, Alex	c g	1-1 9-20 6-15 1-5 1-4	0-0 2-8 0-3 0-3 0-0	0-0 2-3 0-0 0-0 3-4	2 1 0 2 1 0	0 2 2 2 2 2	1 2 4 3 2	3 1 2 5 1	2 22 12 2 5	0 3 10 0	0 0 1 0 0 0 0	0 1 0 0 0 0 0 0	1 0 0 0 0	24 13 40- 38 17 7
34 35 1 14 30 20	Falzon, Aaron van Zegeren, Joey Demps, Tre McIntosh, Bryant Lindsey, Scottie Olah, Alex Ash, Jordan	c g	1-1 9-20 6-15 1-5 1-4 0-0	0-0 2-8 0-3 0-3 0-0 0-0	0-0 2-3 0-0 0-0 3-4 0-0	2 1 0 2 1 0 0	0 2 2 2 2 2 0	1 2 4 3 2 0	3 1 2 5 1 2	2 22 12 2 5 0	0 3 10 0 0	0 0 1 0 0 0 0 0 0	0 1 0 0 0 0 0 0 0 0	1 0 0 0 0 0	24 13 40- 38 17 7 2
34 35 1 14 30 20 22 23 32	Falzon, Aaron van Zegeren, Joey Demps, Tre McIntosh, Bryant Lindsey, Scottie Olah, Alex Ash, Jordan Taphorn, Nathan	c g	1-1 9-20 6-15 1-5 1-4 0-0 0-2	0-0 2-8 0-3 0-3 0-0 0-0 0-0 0-2	0-0 2-3 0-0 0-0 3-4 0-0 0-1	2 1 0 2 1 0 0 0	0 2 2 2 2 2 0	1 2 4 3 2 0 1	3 1 2 5 1 2 0	2 22 12 2 5 0 0	0 3 10 0 0 0 0	0 0 1 0 0 0 0 1 0 0 1 1	0 1 0 0 0 0 0 0 0 0 0 0 0	1 0 0 0 0 0 0 0	24 13 40- 38 17 7 2 14
34 35 1 14 30 20 22 23 32 44	Falzon, Aaron van Zeqeren, Joey Demps, Tre McIntosh, Bryant Lindsey, Scottie Olah, Alex Ash, Jordan Taphorn, Nathan Skelly, Gavin	c g	1-1 9-20 6-15 1-5 1-4 0-0 0-2 0-1	0-0 2-8 0-3 0-3 0-0 0-0 0-0 0-2 0-1	0-0 2-3 0-0 0-0 3-4 0-0 0-1 0-0	2 1 0 2 1 0 0 0 0	0 2 2 2 2 0 1	1 2 4 3 2 0 1 0	3 1 2 5 1 2 0 3	2 22 12 2 5 0 0 0	0 3 10 0 0 0 0 0	001000000000000000000000000000000000000	0 1 0 0 0 0 0 0 0 0 0 0 0 0 0 0 0 0 0 0	1 0 0 0 0 0 0 0 0	24 13 40- 38 17 7 2 14 3
34 35 1 14 30 20 22 23 32 44	Falzon, Aaron van Zegeren, Joey Demps, Tre McIntosh, Bryant Lindsey, Scottie Olah, Alex Ash, Jordan Taphorn, Nathan Skelly, Gavin Pardon, Dererk	c g	1-1 9-20 6-15 1-5 1-4 0-0 0-2	0-0 2-8 0-3 0-3 0-0 0-0 0-0 0-2	0-0 2-3 0-0 0-0 3-4 0-0 0-1	2 1 0 2 1 0 0 0 0 0 1	0 2 2 2 2 2 0 1 0 4	1 2 4 3 2 0 1 0 5	3 1 2 5 1 2 0	2 22 12 2 5 0 0	0 3 10 0 0 0 0	001100000000000000000000000000000000000	0 1 0 0 0 0 0 0 0 0 0 0 0	1 0 0 0 0 0 0 0	24 13 40- 38 17 7 2 14
34 35 1 14 30 20 22 23 32 44	Falzon, Aaron van Zegeren, Joey Demps, Tre McIntosh, Bryant Lindsey, Scottie Olah, Alex Ash, Jordan Taphorn, Nathan Skelly, Gavin Pardon, Dererk Team	c g	1-1 9-20 6-15 1-5 1-4 0-0 0-2 0-1 5-6	0-0 2-8 0-3 0-3 0-0 0-0 0-0 0-2 0-1 0-0	0-0 2-3 0-0 0-0 3-4 0-0 0-1 0-0 2-5	2 1 0 2 1 0 0 0 0 0 1 4	0 2 2 2 2 2 0 1 0 4 2	1 2 4 3 2 0 1 0 5 6	3 1 2 5 1 2 0 3 1	2 22 12 5 0 0 0 12	0 3 10 0 0 0 0 0 0	001000000000000000000000000000000000000	0 1 0 0 0 0 0 0 0 0 0 0 0 0 0 0 0 0 0 0	1 0 0 0 0 0 0 0 0 2	24 13 40- 38 17 7 2 14 3 20
34 35 1 14 30 22 23 32 44 5 FC 3FC	Falzon, Aaron van Zegeren, Joey Demps, Tre McIntosh, Bryant Lindsey, Scottie Olah, Alex Ash, Jordan Taphorn, Nathan Skelly, Gavin Pardon, Dererk	c 9 9	1-1 9-20 6-15 1-5 1-4 0-0 0-2 0-1 5-6 26-67 half: 17 half: 3	0-0 2-8 0-3 0-3 0-0 0-0 0-0 0-2 0-1 0-0 3-26	0-0 2-3 0-0 0-0 3-4 0-0 0-1 0-0 2-5 7-15	2 1 0 2 1 0 0 0 0 1 4 12 ne: 2	0 2 2 2 2 0 1 0 4 2 2 2 2 2 2 2 2 2 2 2 2 2 2 2 2 2 2	1 2 4 3 2 0 1 0 5 6 34 38 11	3 1 2 5 1 2 0 3	2 22 12 2 5 0 0 0	0 3 10 0 0 0 0 0 0	001100000000000000000000000000000000000	0 1 0 0 0 0 0 0 0 0 0 0 0 0 0 0 0 0 0 0	1 0 0 0 0 0 0 2 5	24 11 40 31 11 14 20 200
34 35 1 14 30 20 22 23 32 44 5 FO 3FC FO 0ffi Teccl Mtte	Falzon, Aaron van Zeqeren, Joey Demps, Tre McIntosh, Brvant Lindsey, Scottie Olah, Alex Alex Alex Alex Alex Alex Alex Monther Selly, Gavin Pardon, Dererk Team Totals S ¹⁰ is that S ¹⁰ s-912 28.1% S ¹⁰ s-912 28.1%S ¹⁰ s-912 28.1	c g q 2nd 2nd 2nd 2nd 2nd 2nd 2nd 2nd 2nd 2nd	1-1 9-20 6-15 1-5 1-4 0-0 0-2 0-1 5-6 26-67 half: 17 half: 3 half: 3 half: 2 Beaver thwesterr	0-0 2-8 0-3 0-0 0-0 0-0 0-2 0-1 0-0 3-26 	0-0 2-3 0-0 0-0 3-4 0-0 0-1 0-0 2-5 7-15	2 1 0 2 1 0 0 0 0 1 4 12 ne: 2	0 2 2 2 2 2 0 1 0 4 2 2 2 2 0 1 0 4 2 2 2 2 0 1 0 4 2 2 2 2 0 1 0 4 2 2 2 2 2 0 1 0 5 4 5 7 5 7 5 7 5 7 5 7 5 7 5 7 5 7 5 7	1 2 4 3 2 0 1 0 5 6 34 38 11 46	1 2 5 1 2 0 3 1 2 7 8% 5% 1 2 7%	2 22 2 2 5 0 0 0 0 12 62	0 3 10 0 0 0 0 0 0 14	0 0 1 0 0 0 1 0 0 0 1 4 4	0 1 0 0 0 0 0 0 0 0 1	1 0 0 0 0 0 0 0 0 0 0 0 0 0 0 0 0 0 0 0	24 13 40 38 17 7 2 2 14 3 20 200 200 0eadb ebour 2
34 35 1 30 20 22 23 32 44 5 F(3F(3F(5) F(5) 6 F(5) 6 F(5) 6 F(5) 7 F(7) 7 F(5) 7 F(7) 7 F(5) 7 F(7) 7 7 F(7) 7 7 7 7 7 7 7 7 7 7 7 7 7 7 7 7 7 7	Falzon, Aaron van Zegeren, Joev Demps, Tre McIntosh, Brvant Ublah, Adex Ottas, David Ash, Jordan Taphorn, Nathan Skelly, Gavin Pardon, Dererk Team Totals % List Mar. Social 2, 8, 16, % List Mar. Social 2, 20, 16, % L	c g q 2nd 2nd 2nd 2nd 2nd 2nd 2nd	1-1 9-20 6-15 1-5 1-4 0-0 0-2 0-1 5-6 26-67 half: 17 half: 37 half: 17 half: 2 Beaver thwesterr	0-0 2-8 0-3 0-3 0-0 0-0 0-2 0-1 0-0 3-26 3-25 48.6 -14 21.4 -8 25.0	0-0 2-3 0-0 0-0 3-4 0-0 0-1 0-0 2-5 7-15	2 1 0 2 1 0 0 0 0 1 4 12 ne: 2	0 2 2 2 2 0 1 0 4 2 2 2 0 1 0 4 2 2 2 0 1 0 4 2 2 0 1 0 4 2 2 0 1 0 2 2 2 0 1 0 2 2 2 0 1 0 1 0 1	1 2 4 3 2 0 1 0 5 6 34 38 11 46	3 1 2 5 1 2 5 1 2 0 3 1 1 2 7 8% .5% .7%	2 22 2 2 5 0 0 0 0 12 62	0 3 10 0 0 0 0 0 0 0 14	0 0 1 0 0 0 1 0 0 1 4	0 1 0 0 0 0 0 0 0 0 0 0 0 0 0 0 0 0 0 0	1 0 0 0 0 0 0 0 0 0 0 0 0 0 0 0 0 0 0 0	24 13 40- 38 17 2 14 3 20 200 200

EVANSTON, III. (AP) - Brandon Taylor scored 19 points and Donovon Jack had 14 as Penn State beat Northwestern 71-62 on Saturday night. Payton Banks added 10 for the Nittany Lions, who shot 9-for-21 from 3-point range. Tre Demps had 22 points and Bryant McIntosh and Dererk Pardon added 12 apiece for Northwestern. Jack completed a 3-point play with 15:23 left for a 38-27 Penn State lead. Garner and Taylor each nailed a 3 to extend the lead to 48-31. Demps then hit Northwestern's first 3-pointer with 10:21 remaining to snap the Wildcats' 0-for-17 skid from beyond the arc. But Jordan Dickerson answered on the other end with a dunk to keep Penn State ahead 50-34. Jack hit a jumper to give the Nittany Lions their largest lead at 18.

POSTGAME NOTES

- Three Nittany Lions led the offense with double figure scoring for the 12th time this season, led by 19 points from Brandon Taylor.
 Donovon Jack finished second on the team with a Big Ten career-high 14 points, while Payton Banks added 10.
- The senior class Taylor, Jack, Devin Foster and Jordan Dickerson combined for 66 percent of the team's scoring.
- Penn State highlighted the night with its best 3-point shooting of the Big Ten slate, finishing 43 percent (9-21), with triples from six of 10 Nittany Lions to see the court.
- PSU held Northwestern to just 62 points on the night, which is nearly 15 points below their season average of 76.8 points per game heading into the matchup. Penn State is 7-0 on the year when holding its opponent to less than 70 points in a game.
- The Wildcats also entered the game shooting 47.3 percent from the field and 37 percent from behind the arc, with an average of 9.1 triples per game. Penn State held Northwestern to 39 percent (26-for-67) from the field and just 11.5 percent from 3-point range (3-for-26). NU missed each of its first 17 attempts from beyond arc.
- Penn State owned a 42-34 rebounding advantage against Northwestern, helped out by at least five rebounds from five different Nittany Lions. Penn State is 8-1 on the year when out-rebounding its opponent.
- Penn State improves to 29-16 in the all-time series against Northwestern and 13-10 all-time when playing in Evanston.
- The Nittany Lions have defeated Northwestern on the road in three of the last four trips to Evanston.
- Each of the last four meetings in the series and six of the last eight have taken place in Evanston. Northwestern will makes first trip to University Park since 2013 on March 2.



UNIVERSITY PARK, Pa. (AP) - Ethan Happ had 20 points and 11 rebounds and Wisconsin held off Penn State for a 66-60 win. Nigel Hayes added 15 points for the Badgers who won their second straight Big Ten game. Brandon Taylor scored 13 for Penn State. Wisconsin (11-9, 3-4 Big Ten) led by as many as 17 in the middle of the second half but Taylor came alive late. Although Penn State's leading scorer attempted just one first-half shot, he scored nine of Penn State's final 11 points including his lone 3-pointer with 6:20 to play. It sparked a 12-3 run to pull Penn State within five with 3:16 left.Devin Foster drilled a 3-pointer to cut Wisconsin's lead to 63-60 with 30 seconds left. Happ secured the win with three free throws.

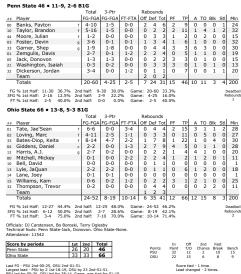
Score tied - 0 times.

POSTGAME NOTES

Last FG - WIS 2nd-01:38, PSU 2nd-00:30. Largest lead - WIS by 17 2nd-14:02, PSU by 3 1st-18:26. WIS led for 36:25, PSU led for 02:08. Game was tied for 00:37

- Penn State battled back from a deficit as large as 17 to shrink the gap to three with :30 to play, but the late rally fell short in a 66-60 loss to Wisconsin Thursday evening at the Bryce Jordan Center.
- Four Nittany Lions reached double digits in scoring for the fourth time this season, led by 13 points from Brandon Taylor. Payton Banks finished second on the team with 11 points, while Devin Foster and Shep Garner added 10 points each. At least three Nittany Lions have produced 10 or more points in 13 games this season.
- Three Nittany Lions were perfect from the free throw line as Penn State shot 74 percent (20-27) from the charity stripe against the Badgers. Garner finished 6-for-6, while Taylor and Moore were both 4-for-4.
- Eight of nine Nittany Lions to see the court grabbed at least one rebound, led by a career-high 10 boards from Julian Moore. Banks finished second on the team with six, while Taylor added four.
- Penn State shot 40 percent (6-15) from 3-point range for the second consecutive outing, helped out by multiple treys from Banks and Foster. Banks and Foster both matched career-high marks knocking down three and two triples, respectively. Five of the Lions' six 3-pointers came in the final 6:20 of the game.
- Penn State returns to the road next week, traveling to Ohio State to square off against the Buckeyes Monday, Jan. 25 at 7 p.m. on Big Ten Network.
- Ten of the last 11 meetings against Wisconsin have been decided by 10 or fewer points.
- Penn State moves to 10-34 in the all-time series against the Badgers and 8-17 when playing at home in the Bryce Jordan Center.

Game 21: Ohio State 66, Penn State 46 Jan. 25, 2016 @ Value City Arena (Columbus, Ohio)



COLUMBUS, Ohio (AP) - Keita Bates-Diop scored 22 points and Ohio State defeated Penn State 66-46 on Monday night. The Buckeyes (13-8, 5-3) led for all but 36 seconds of game action. Bouncing back from a scoreless game at Purdue four days earlier, Bates-Diop found his shooting stroke early against the Nittany Lions. He scored 13 points in the first half, including a 3-pointer less than three minutes in that put Ohio State on top for good. Bates-Diop finished the night 8 of 14 from the field, including 4 of 7 from long range. Jae'Sean Tate scored 15 points for Ohio State, while Marc Loving added 11. Brandon Taylor led Penn State (11-10, 2-6) with 11 points.

- Brandon Taylor led the team with 11 points, while Payton Banks finished second on the team with nine points.
- All nine Nittany Lions to see the court recorded at least one rebound, led by six from Banks. Devin Foster, Shep Garner and Davis Zemgulis grabbed four boards apiece.
- Penn State out-scored Ohio State in the paint, putting up 32 points to the Buckeyes' 22 points. The Nittany Lions have posted at least 30 points in the paint in four Big Ten conference games this season.
- The Nittany Lion bench out-scored the Buckeye bench 15-9, marking the 17th time this season and fifth consecutive game the Penn State bench has contributed double figure scoring.
- Penn State trailed by as many as 15 in the first half before closing out the opening frame on a 12-4 run to narrow the gap to seven, 33-26, at the intermission.
- Penn State heads to New York City this weekend, taking part in the first portion of the first Big Ten Super Saturday Hoops and Hockey doubleheader against Michigan at Madison Square Garden Saturday Jan. 30. Tip time is set for noon.
- Penn State slides to 15-34 in the all-time series against the Buckeyes and 4-19 when playing on the road in Columbus.
- Penn State also moves to 2-3 in the last five outings against OSU, having swept the series against Ohio State in 2013-14.
- Brandon Taylor led the team for the 12th time this season with his 19th double figure scoring outing of the season.
- Taylor also tallied one block, marking his third straight game with at least one block.
- With 1,104 career points, Taylor currently ranks 22nd on Penn State's career scoring list. He needs just 35 more points to match Mark DuMars (1959-61) for 21st all-time.

BOX SCORES


Jā	an. 30, 2016 @	Ма	adiso	n Sqı	Jare	Gar	de	n	(Ne	W	Yo	rk)			
MI	CHIGAN 79														
			Total	3-Ptr		Roh	ound	1c							
	Playor			FG-FGA			Def 1		PF	TP	А	то	BIL	Stil	Min
55	Player														
21	Irvin, Zak	f	7-12	2-4	4-7	0	2	2	1	20	1	1	0	0	34
22	Robinson, Duncan	f	2-6	1-5	4-4	1	1	2	3	9	2	0	0	1	27
34	Donnal, Mark	c	2-4	0-0	6-8		2	6	3	10	1	1	1	0	25
10	Walton Jr., Derrick	9	3-9	1-4	6-6	1		10	2	13	7	0	0	3	39
12	Abdur-Rahkman, M-A	9	7-13	0-2	1-2	2	3	5	2	15	1	2	0	1	35
05	Wilson, D.J.		0-2	0-1	0-0	0	0	0	0	0	0	1	0	0	4
11	Dakich, Andrew		0-0	0-0	0-0	0	0	0	0	0	0	1	0	0	1
24	Dawkins, Aubrey		2-5	2-4	1-2	1	1	2	2	7	1	1	0	2	19
32	Doyle, Ricky		2-4	0-0	1-2	1	2	3	1	5	0	0	1	0	16
	Team					1	3	4	_		_	_	_	_	
	Totals		25-55	6-20	23-31	11	23	34	14	79	13	7	2	7	200
3FG FT	FG % List Half: 13-27 48.1% 204 half: 12-28 42.9% Game: 25-55 45.5% Deschal 376 % List Half: 15-14 35.7% and 27.7% Game: 25-58 45.5% Reschal 71 % List Half: 7-11 63.6% 204 half: 16-20 80.0% Game: 23-31 74.2% 4 PENN STATE 72 2 4 4 4 4														ebounds
			Total	3-Ptr			ound								
	Player			FG-FGA	FT-FTA				PF	TP	А	то	Blk	Stil	Min
00	Banks, Pavton	f	4-10	3-7	0-0	0	0	0	4	11	2	1	0	0	34
10	Taylor, Brandon	f	11-19	0-4	2-2	5		10	1	24	3	2	1	0	37
44	Moore, Julian		1-4	0-0	2-2	1	3	4	3	4	0	0	2	0	24
03	Foster, Devin	g	1-4	0-0	1-1	1	1	2	4	3	2	1	0	1	24
33	Garner, Shep	9	7-18	5-12	3-5	0	6	6	4	22	4	0	0	1	37
01	Zemgulis, Davis	4	1-3	1-3	0-0	1	0	1	1	3	2	1	0	Ó	14
01	Jack, Donovon		0-1	0-0	0-0	2	1	3	2	0	0	1	1	0	10
05 21	Washington, Isaiah		1-4	0-0	3-3	0	3	3	3	5	0	1	0	ŏ	10
21			0-1	0-3	0-0	0	3	0	3	0	0	1	0	1	15
32	Dickerson, Jordan Team		0-1	0-0	0-0	3	4	7	1	J	J	3	U	- 1	9
_	Totals		26-62	9-29	11-15	13		36	23	72	13	11	4	3	200
	roudits		20-02	9-29	11-12	113	23	20	23	12	13	11	4	٦	200
3FG FT	5 % 1st Half: 8-25 32.0% 5 % 1st Half: 3-12 25.0% 7 % 1st Half: 7-8 87.5%	2nd 2nd	d half: 4	-17 35.3 -7 57.1	% Gan	ne: 2 ne: 9 ne: 1	9-29	31.	.9% .0% .3%						Deadball Bebound: 4
Tech	cials: Gene Steratore, John G nnical fouls: MICHIGAN-None ndance: 12108														
Sco	re by periods			otal					In	01		2nd	Fa		
MIC	HIGAN	38	41 7	79			Points		Paint	Τ/		hance			Bench
PEN	IN STATE	26	46 7	72			MICH PSU		34 34	1		7	1		12
Last Large	FG - MICH 2nd-02:35, PSU 2nd est lead - MICH by 17 2nd-09:44 I led for 38:24. PSU led for 00:0	6, PSU	J None.	:d for 01:3	6.				Sc	core ti	ed - :	o 1 time d - 0 1			v

Game 22: Michigan 79, Penn State 72

NEW YORK (AP) - Zak Irvin scored 20 points and Muhammad-Ali Abdur-Rahkman added 15 as Michigan swept the season series from Penn State with a 79-72 victory at Madison Square Garden on Saturday. The game was part of the inaugural Big Ten Super Saturday Hoops & Hockey Doubleheader in the World's Most Famous Arena. Derrick Walton Jr. had 13 points, 10 rebounds and seven assists for the Wolverines (17-5, 7-2 Big Ten), who won for the fifth time in six games. The Wolverines led throughout the game and looked to be putting it away until Penn State managed one last drive to keep it close.Brandon Taylor had 24 points and 10 rebounds for the Nittany Lions (11-11, 2-7), who have lost five of six.

- Penn State men's basketball's late rally fell short as Michigan defeated the Nittany Lions,79-72, in the first game of the 2016 Super Saturday College Hoops and Hockey doubleheader at Madison Square Garden.
- Shep Garner and Brandon Taylor led the team with a pair of 20-point performances, while Payton Banks added 11 points. The trio of double figure scorers marks the 14th game this season that at least three Nittany Lions have reached double digits in scoring.
- Taylor also dominated on the boards, grabbing a team-high 10 rebounds for his fourth double-double of the year and second in a Big Ten conference game.
- Penn State trailed by as many as 17 in the second half before using a 29-18 stretch featuring three triples from Shep Garner to trim the gap to six, 78-72, with 12 seconds remaining.
- The Nittany Lions and the Wolverines scored an even 34 points in the paint apiece. Penn State has produced at least 30 points in the pain in four Big Ten conference games this season, including each of the last two outings.
- Penn State limited Michigan's Duncan Robinson to just two triples and a 2-6 mark from 3-point range. Robinson entered the afternoon ranked third nationally, shooting 51% from behind the arc.
- The Nittany Lions move to 8-4 on the year in games separated by nine or fewer points, as this afternoon's outing marks Penn State's third Big Ten game decided by less than nine points.
- The matchup against Michigan marked Penn State's 12th game of the year away from University Park. After the lowa trip next week, the Nittany Lions will have played seven of their 10 league games away from home, including back-to-back road or neutral games four times in that stretch.
- Making its 17th appearance in the current Madison Square Garden, Penn State moved to 10-7 all-time in games played in the historic building.

HEADSHOT ROSTER



So. | F | 6-6 | 220 Orange, Calif.



#11 SAM HALLE Jr. | G | 6-0 | 185 Springfield, Va.



Fr. | F | 6-6 | 220 Kaunas, Lithuania



Jr. | G | 6-4 | 205 Brooklyn, N.Y.



Sr. | C | 7-1 | 245 Brooklyn, N.Y.



Sr. | G | 6-2 | 205 Dayton, Ohio



#5 DONOVON JACK Sr. | F | 6-9 | 210 Reading, Pa.



Fr. | G | 6-4 | 190 Fairfax, Va.



So. | F | 6-10 | 235 Philadelphia, Pa.



#10 BRANDON TAYLOR

Sr. | F | 6-6 | 225 Tabernacle, N.J.



#24 MIKE WATKINS Fr. | F | 6-8 | 245 Philadelphia, Pa.





#21 ISAIAH WASHINGTON

#33 SHEP GARNER So. | G | 6-1 | 185 Chester, Pa.











Dir. of Player Development | Third Season



JON SALAZER Athletic Trainer | 19th Seasor





Strength Coach | Third Season





DAVID CAPORALETTI

Dir. of Operations | Fifth Season