2023-24 PENN STATE MEN

PENN STATE AT BIG TEN TOU

2023-24 SCHEDULE

NOVEMBER

NOV	<u>'EMBER</u>	
6	DELAWARE STATE	W, 79-45
10	LEHIGH	W, 74-65
14	ST. FRANCIS (PA.)	W, 83-53
17	MOREHEAD STATE	W, 74-51
23	vs. #12 Texas A&M %	L, 77-89
24	vs. Butler %	L, 78-88
26	vs. VCU %	L, 74-86
DEC	EMBER	
2	BUCKNELL	L, 67-76
6	at Maryland*	L, 75-81 (OT)
9	OHIO STATE*	W. 83-80
16	vs. Georgia Tech ^	L, 81-82 (OT)
21	LE MOYNE	W, 72-55
29	RIDER	W, 90-63
63	RIDER	W, 30-03
	UARY	
4	at Michigan State*	L, 61-92
7	MICHIGAN* &	W, 79-73
10	NORTHWESTERN*	L, 72-76
13	at #1 Purdue*	L, 78-95
16	#11 WISCONSIN*	W, 87-83
20	at Ohio State*	L, 67-79
27	MINNESOTA*	L, 74-83
31	at Rutgers*	W, 61-46
FEB	RUARY	
3	at Indiana*	W, 85-71
8	IOWA*	W, 89-79
11	at Northwestern*	L, 63-68
14	MICHIGAN STATE*	L, 72-80
17	at Nebraska*	L, 49-68
21	#12 ILLINOIS* !	W, 90-89
24	INDIANA*	Ŵ, 83-74
27	at Iowa*	L, 81-90
MAR	СН	
2	at Minnesota*	L, 70-75
10	MARYLAND*	W, 85-69
	n Tournament - Target Center	•
13	vs. Michigan	66-57
14	vs. Indiana	9 PM
15	Ouarterfinals	9 PM
16	Semifinals	3:30 PM
10	Championship	3:30 PM
Τſ	Gnanipionsnip	5:50 PW
0	6 - ESPN Events Invitational (Kiss	

^ - Madison Square Garden (New York, N.Y.) & - The Palestra (Philadelphia, Pa.) ! - Rec Hall (University Park, Pa.)

- * Big Ten Opponent HOME GAMES IN CAPS
- All times Eastern Standard Time

STRATEGIC COMMUNICATIONS

<u>11</u>

<u>12</u>

<u>14</u>

15

<u>21</u>

<u>33</u>

Leo O'Boyle

Favour Aire

Dan Conlan

Andy Christos

Demetrius Lilley

RayQuawndis Mitchell G

F

F

F

G

G

6-7/225 Gr.

6-11/220 So.

6-10/245 So.

6-4/186 Sr.

6-5/195 Gr.

6-5/186 Sr.

MBB Primary Contact Cell Phone	
Email	

5	BASI			=				
IAMEN	NT MARCH 14,	2024	4 TAR(GET C	ENTE	R – MIN	INEAF	POLI
			AY IN					
Į		IND	FATE NJ 6-16 9-1 VS IANA H 13 10-1	1 Big Te 3. 10051	ERS	15		
INDI/	ANA HOOSIERS	10	10 10	_		TATE NIT		IONS
NET Ra	anking	Record: Record	62-39 same 94	Head C NET Ra	oachn	Mi Penn Sta Career	ke Rhoad ate Record Record: 3	es (1st) d: 16-16 89-205 89
	ım Ranking ıt Streak							
		G/	ME CO	VERAG	GE			
	Big Ten Network - Kevi V RADIO Penn State Sport NATIONA	n Kugle ts Netw	r (pxp), Rob	ibie Humr FM & 145	nel (analys O AM - Ste	ve Jones 8		
OPE	NING TIPS							
• Po	stseason play continues	s when t	ho 11th oo	!! N!!++	onvlione		حام م م م ا	
- in /						Lake on six	an-seede	d India
	the second round of the	Big Ten	Tourname	nt Thurso	lay night.			
• Pe se	the second round of the nn State took down Mic cond round. Zach Hicks (Big Ten higan 61 (20 poin	Tourname 6-57 in Wec ts) and Ace	nt Thurso Inesday's e Baldwin	lay night. s opening r Jr. (17 poir	ound to ac nts, 6 assis	lvance to sts, 5 rebo	the ounds)
• Pe se Pe	the second round of the nn State took down Mic	Big Ten higan 61 (20 poin ons finis	Tourname 6-57 in Wec ts) and Ace hed the reg	nt Thurso Inesday's e Baldwin gular sea	lay night. opening r Jr. (17 poir son at 9-1	ound to ac nts, 6 assis 1 in confere	dvance to sts, 5 rebo ence play.	the ounds)
• Pe se Pe • Big	the second round of the nn State took down Mic cond round. Zach Hicks (nn State. The Nittany Lic	Big Ten higan 61 (20 poin ons finis f the Yea	Tourname 6-57 in Wec ts) and Ace hed the rep ar Ace Bald	nt Thursc Inesday's e Baldwin gular sea win Jr. lea	lay night. s opening r Jr. (17 poir son at 9-1 ads the Nit	ound to ac nts, 6 assis 1 in confere	dvance to sts, 5 rebo ence play.	the ounds)
• Pe se • Big ter	the second round of the onn State took down Mic cond round. Zach Hicks (inn State. The Nittany Lic g Ten Defensive Player of am-best 6.0 assists and ENN STATE BEA	Big Ten higan 60 (20 poin ons finis f the Yea a Big Te	Tourname 5-57 in Wec ts) and Ace hed the re ar Ace Bald en-best 2.7 NDIAN	nt Thursc dnesday's e Baldwin gular sea win Jr. lea 2 steals p A	day night. s opening r Jr. (17 poir son at 9-1 ads the Nit per game.	round to ac nts, 6 assis 1 in confer tany Lions	dvance to ats, 5 rebo ence play. a with 14.3	the ounds) } points
Pe se Pe Big tea IF PE · Pe	the second round of the nn State took down Mic cond round. Zach Hicks (nn State. The Nittany Lic g Ten Defensive Player of am-best 6.0 assists and	Big Ten higan 60 (20 poin ons finis f the Yea a Big Te ATS II to the c	Tourname 5-57 in Wec ts) and Ace hed the re ar Ace Bald en-best 2.76 NDIAN quarterfina	nt Thurso dnesday's e Baldwin gular sea win Jr. lea 2 steals p A Is of the	lay night. s opening r Jr. (17 poir son at 9-1: ads the Nit per game. Big Ten To	round to ac nts, 6 assis 1 in confere tany Lions urnament f	dvance to ats, 5 rebo ence play. a with 14.3	the ounds) } point:
Pe Se Pe Big tea IF PE se	the second round of the onn State took down Mic cond round. Zach Hicks (nn State. The Nittany Lic g Ten Defensive Player of am-best 6.0 assists and ENN STATE BEA onn State would advance	Big Ten higan 61 (20 poin ons finis f the Yea a Big Te ATS III to the o ght at a	Tourname 5-57 in Wec ts) and Ace hed the re ar Ace Bald en-best 2.76 NDIAN quarterfina pproximate	nt Thurso dnesday's e Baldwin gular sea win Jr. lea 2 steals p A Is of the ely 9 p.m.	day night. s opening r Jr. (17 poir son at 9-1: ads the Nit per game. Big Ten To ET/8 p.m.	round to ac hts, 6 assis 1 in confero tany Lions urnament f CT.	dvance to sts, 5 rebo ence play. with 14.3 to face th	the ounds) } points
Pe Se Pe Big tea IF PE se	the second round of the ann State took down Mici cond round. Zach Hicks (ann State. The Nittany Lic g Ten Defensive Player of am-best 6.0 assists and ENN STATE BEA ann State would advance eded Nebraska Friday ni e Nittany Lions would wi	Big Ten higan 60 (20 poin ons finis f the Yea a Big Te ATS II to the o ght at a n their f	Tourname 5-57 in Wec ts) and Ace hed the re ar Ace Bald en-best 2.76 NDIAN quarterfina pproximate	nt Thurso dnesday's Baldwin gular sea win Jr. lea 2 steals p A Is of the aly 9 p.m. ht game a	day night. s opening r Jr. (17 poir son at 9-1: ads the Nit per game. Big Ten To ET/8 p.m. against the	round to ac nts, 6 assis 1 in confero tany Lions urnament f CT. e Hoosiers	dvance to sts, 5 rebo ence play. with 14.3 to face th	the ounds) } points
Pe se Pe Big tea IF PE se	the second round of the onn State took down Mic cond round. Zach Hicks (onn State. The Nittany Lic g Ten Defensive Player of am-best 6.0 assists and ENN STATE BEA onn State would advance eded Nebraska Friday ni e Nittany Lions would wi LAST #1 ACE BALDWIN J	Big Ten higan 61 (20 poin ons finis f the Yea a Big Te to the o ght at a n their f	Tourname 6-57 in Weo ts) and Ace hed the rej ar Ace Bald en-best 2.77 NDIAN quarterfina pproximate ifth-straig ESTA PPG	nt Thursc Inesday's Baldwin gular sea win Jr. lea 2 steals p A Is of the aly 9 p.m. ht game a RPG	day night. s opening r Jr. (17 poir son at 9-1: ads the Nit ber game. Big Ten To ET/8 p.m. against the G LIN APG	ound to ac tts, 6 assis 1 in conferr ttany Lions urnament f CT. e Hoosiers EUP MPG	dvance to sts, 5 rebo ence play. with 14.3 to face th	the ounds) } points
Pe se Pe Big tea IF PE se	the second round of the onn State took down Mic cond round. Zach Hicks (mn State. The Nittany Lic g Ten Defensive Player of am-best 6.0 assists and ENN STATE BEA onn State would advance eded Nebraska Friday ni e Nittany Lions would wi	Big Ten higan 61 (20 poin ons finis f the Yea a Big Te to the o ght at a n their f	Tourname 6-57 in Weo ts) and Ace hed the rej ar Ace Bald en-best 2.77 NDIAN quarterfina pproximate iffth-straig	nt Thurso dnesday's Baldwin gular sea win Jr. lea 2 steals p Is of the aly 9 p.m. ht game a	day night. s opening r Jr. (17 poir son at 9-1: ads the Nit ber game. Big Ten To ET/8 p.m. against the G LIN	round to ac nts, 6 assis 1 in conferr ctany Lions urnament f CT. e Hoosiers EUP	dvance to sts, 5 rebo ence play. with 14.3 to face th	the ounds) } points
Pe se Pe Big tea IF PE se	the second round of the onn State took down Mic cond round. Zach Hicks (onn State. The Nittany Lic g Ten Defensive Player of am-best 6.0 assists and ENN STATE BEA onn State would advance eded Nebraska Friday ni e Nittany Lions would wi LAST #1 ACE BALDWIN J	Big Ten higan 60 (20 poin ons finis f the Yea a Big Te XTS II to the o ght at a n their f GAM R.	Tourname 6-57 in Weo ts) and Ace hed the rej ar Ace Bald en-best 2.77 NDIAN quarterfina pproximate ifth-straig ESTA PPG	nt Thursc Inesday's Baldwin gular sea win Jr. lea 2 steals p A Is of the aly 9 p.m. ht game a RPG	day night. s opening r Jr. (17 poir son at 9-1: ads the Nit ber game. Big Ten To ET/8 p.m. against the G LIN APG	ound to ac tts, 6 assis 1 in conferr ttany Lions urnament f CT. e Hoosiers EUP MPG	dvance to sts, 5 rebo ence play. with 14.3 to face th	the ounds) } points
Pe se Pe Big tea IF PE se	the second round of the onn State took down Mic cond round. Zach Hicks (mn State. The Nittany Lic g Ten Defensive Player of am-best 6.0 assists and ENN STATE BEA onn State would advance eded Nebraska Friday nij e Nittany Lions would wi LAST #1 ACE BALDWIN J Sr. G 6-1 190	Big Ten higan 60 (20 poin ons finis f the Yea a Big Te XTS II to the o ght at a n their f GAM R.	Tourname 6-57 in Weo ts) and Ace hed the rej ar Ace Bald en-best 2.77 NDIAN quarterfina pproximate iifth-straigl IESTA PPG 14.3	nt Thursc Inesday's Baldwin gular sea win Jr. lea 2 steals p A Is of the aly 9 p.m. ht game a RETIN RPG 2.6	day night. s opening r Jr. (17 poir son at 9-1: ads the Nit ber game. Big Ten To ET/8 p.m. against the GLIN APG 6.0	ound to ac nts, 6 assis 1 in conferr tany Lions urnament f CT. e Hoosiers EUP MPG 35.8	dvance to sts, 5 rebo ence play. with 14.3 to face th	the ounds) } points
Pe se Pe Big tea IF PE se	the second round of the onn State took down Mic cond round. Zach Hicks (onn State. The Nittany Lic g Ten Defensive Player of am-best 6.0 assists and ENN STATE BEA onn State would advance eded Nebraska Friday nij e Nittany Lions would wi LAST #1 ACE BALDWIN J Sr. G 6-1 190 #2 D'MARCO DUNN	Big Ten higan 60 (20 poin ons finis f the Yea a Big Te XTS II to the o ght at a n their f GAM R.	Tourname 6-57 in Wec ts) and Ace hed the rej ar Ace Bald en-best 2.77 NDIAN quarterfina pproximate iifth-straig PPG 14.3 PPG	nt Thursc Inesday's Baldwin gular sea win Jr. lea 2 steals p A Is of the aly 9 p.m. ht game a RPG 2.6 RPG	day night. s opening r Jr. (17 poir son at 9-1: ads the Nit ber game. Big Ten To ET/8 p.m. against the G LIN APG 6.0 APG	ound to ac tts, 6 assis 1 in conferr ttany Lions urnament f CT. e Hoosiers EUP MPG 35.8 MPG	dvance to sts, 5 rebo ence play. with 14.3 to face th	the ounds) } points
Pe se Pe Big tea IF PE se	the second round of the onn State took down Mic cond round. Zach Hicks (onn State. The Nittany Lic g Ten Defensive Player of am-best 6.0 assists and ENN STATE BEA onn State would advance eded Nebraska Friday ni e Nittany Lions would wi LAST #1 ACE BALDWIN J Sr. G 6-1 190 #2 D'MARCO DUNN Jr. G 6-5 195	Big Ten higan 60 (20 poin ons finis f the Yea a Big Te XTS II to the o ght at a n their f GAM R.	Tourname 6-57 in Weo ts) and Ace hed the rey ar Ace Bald en-best 2.77 NDIAN quarterfina pproximate iffth-straig PPG 14.3 PPG 6.8	nt Thursc Inesday's Baldwin gular sea win Jr. lea 2 steals p A Is of the aly 9 p.m. ht game a RPG 2.6 RPG 1.8	day night. s opening r Jr. (17 poir son at 9-1: ads the Nit ber game. Big Ten To ET/8 p.m. against the G LIN APG 6.0 APG 0.7	ound to ac nts, 6 assis 1 in conferr tany Lions urnament f CT. e Hoosiers EUP MPG 35.8 MPG 18.0	dvance to sts, 5 rebo ence play. with 14.3 to face th	the ounds) } points
Pe Se Pe Big tea IF PE se	the second round of the onn State took down Mic cond round. Zach Hicks (onn State. The Nittany Lic g Ten Defensive Player of am-best 6.0 assists and ENN STATE BEA onn State would advance eded Nebraska Friday ni e Nittany Lions would wi LAST #1 ACE BALDWIN J Sr. G 6-1 190 #2 D'MARCO DUNN Jr. G 6-5 195 #3 NICK KERN JR. Jr. G 6-6 200	Big Ten higan 61 (20 poin ons finis f the Yea a Big Te to the o ght at a n their f CAM R.	Tourname 6-57 in Weg ts) and Ace hed the rey ar Ace Bald en-best 2.77 NDIAN quarterfina pproximate fifth-straig PPG 14.3 PPG 6.8 PPG 8.7	nt Thursc Inesday's Baldwin gular sea win Jr. lea 2 steals p Is of the ely 9 p.m. ht game a RPG 2.6 RPG 1.8 RPG 1.8 RPG 4.0	day night. s opening r Jr. (17 poir son at 9-1: ads the Nit ber game. Big Ten To ET/8 p.m. against the GLUN APG 6.0 APG 0.7 APG 1.5	ound to ac nts, 6 assis 1 in conferr tany Lions urnament f CT. e Hoosiers EUP MPG 35.8 MPG 18.0 MPG 25.0	dvance to sts, 5 rebo ence play. with 14.3 to face th	the ounds) } points
Pe Se Pe Big tea IF PE se	the second round of the onn State took down Mic cond round. Zach Hicks (onn State. The Nittany Lic g Ten Defensive Player of am-best 6.0 assists and ENN STATE BEA onn State would advance eded Nebraska Friday nij e Nittany Lions would wi LAST #1 ACE BALDWIN J Sr. G 6-1 190 #2 D'MARCO DUNN Jr. G 6-5 195 #3 NICK KERN JR. Jr. G 6-6 200 #22 QUDUS WAHA	Big Ten higan 61 (20 poin ons finis f the Yea a Big Te to the o ght at a n their f CAM R.	Tourname 6-57 in Wec ts) and Ace hed the rej ar Ace Bald en-best 2.77 NDIAN quarterfina pproximate fifth-straigl PPG 14.3 PPG 6.8 PPG	nt Thursc Inesday's Baldwin gular sea win Jr. lea 2 steals p A Is of the aly 9 p.m. ht game a RPG 2.6 RPG 1.8 RPG	day night. s opening r Jr. (17 poir son at 9-1: ads the Nit ber game. Big Ten To ET/8 p.m. against the GLUN APG 6.0 APG 0.7 APG	ound to ac tts, 6 assis 1 in conferr ttany Lions Uurnament f CT. e Hoosiers EUP MPG 35.8 MPG 18.0 MPG	dvance to sts, 5 rebo ence play. with 14.3 to face th	the ounds) } points
Pe Se Pe Big tea IF PE Se	the second round of the onn State took down Mic cond round. Zach Hicks (inn State. The Nittany Lic g Ten Defensive Player of am-best 6.0 assists and ENN STATE BEA onn State would advance eded Nebraska Friday nij e Nittany Lions would wi LAST #1 ACE BALDWIN J Sr. G 6-1 190 #2 D'MARCO DUNN Jr. G 6-5 195 #3 NICK KERN JR. Jr. G 6-6 200 #22 QUDUS WAHA Gr. F 6-11 245	Big Ten higan 61 (20 poin ons finis f the Yea a Big Te to the o ght at a n their f CAM R.	Tourname 6-57 in Weg ts) and Ace hed the rej ar Ace Bald en-best 2.77 NDIAN quarterfina pproximate iffth-straigl IESTA PPG 14.3 PPG 8.7 PPG 9.9	nt Thursc Inesday's Baldwin gular sea win Jr. lea 2 steals p A Is of the aly 9 p.m. ht game a RPG 2.6 RPG 1.8 RPG 1.8 RPG 4.0 RPG 7.8	day night. s opening r Jr. (17 poir son at 9-1: ads the Nit ber game. Big Ten To ET/8 p.m. against the G LUN APG 6.0 APG 0.7 APG 1.5 APG 0.5	ound to ac nts, 6 assis 1 in conferr trany Lions Hoosiers EUP MPG 35.8 MPG 18.0 MPG 25.0 MPG 25.3	dvance to sts, 5 rebo ence play. with 14.3 to face th	the ounds) } points
Pe Se Pe Big tea IF PE se	the second round of the onn State took down Mic cond round. Zach Hicks (onn State. The Nittany Lic g Ten Defensive Player of am-best 6.0 assists and ENN STATE BEA onn State would advance eded Nebraska Friday nig e Nittany Lions would wi LAST #1 ACE BALDWIN J Sr. G 6-1 190 #2 D'MARCO DUNN Jr. G 6-5 195 #3 NICK KERN JR. Jr. G 6-6 200 #22 QUDUS WAHA Gr. F 6-11 245 #24 ZACH HICKS	Big Ten higan 61 (20 poin ons finis f the Yea a Big Te to the o ght at a n their f CAM R.	Tourname 6-57 in Wec ts) and Ace hed the rej ar Ace Bald en-best 2.77 NDIAN quarterfina pproximate iffth-straig PPG 14.3 PPG 8.7 PPG 9.9 PPG	nt Thursd Inesday's Baldwin gular sea win Jr. lea 2 steals p A Is of the aly 9 p.m. ht game a RPG 2.6 RPG 1.8 RPG 1.8 RPG 7.8 RPG 7.8	day night. s opening r Jr. (17 poir son at 9-1: ads the Nit ber game. Big Ten To ET/8 p.m. against the CLIN APG 6.0 APG 0.7 APG 1.5 APG 0.5 APG	ound to ac nts, 6 assis 1 in conferr trany Lions Hoosiers EUP MPG 35.8 MPG 18.0 MPG 25.0 MPG 25.3 MPG	dvance to sts, 5 rebo ence play. with 14.3 to face th	the ounds) } points
Pe Se Pe Big tea IF PE se	the second round of the onn State took down Mic cond round. Zach Hicks (inn State. The Nittany Lic g Ten Defensive Player of am-best 6.0 assists and ENN STATE BEA onn State would advance eded Nebraska Friday nij e Nittany Lions would wi LAST #1 ACE BALDWIN J Sr. G 6-1 190 #2 D'MARCO DUNN Jr. G 6-5 195 #3 NICK KERN JR. Jr. G 6-6 200 #22 QUDUS WAHA Gr. F 6-11 245	Big Ten higan 61 (20 poin ons finis f the Yea a Big Te to the o ght at a n their f CAM R.	Tourname 6-57 in Weg ts) and Ace hed the rej ar Ace Bald en-best 2.77 NDIAN quarterfina pproximate iffth-straig PPG 14.3 PPG 8.7 PPG 8.7 PPG 9.9	nt Thursc Inesday's Baldwin gular sea win Jr. lea 2 steals p A Is of the aly 9 p.m. ht game a RPG 2.6 RPG 1.8 RPG 1.8 RPG 4.0 RPG 7.8	day night. s opening r Jr. (17 poir son at 9-1: ads the Nit ber game. Big Ten To ET/8 p.m. against the G LIN APG 6.0 APG 0.7 APG 1.5 APG 0.5 APG 0.9	round to ac nts, 6 assis 1 in conferr tany Lions Uurnament f CT. e Hoosiers EUP MPG 35.8 MPG 18.0 MPG 25.0 MPG 25.3 MPG 25.3 MPG 26.7	dvance to sts, 5 rebo ence play. with 14.3 to face th	the ounds) } points
 Pese Pee See Pee Big ter FPE Pe See Third 	the second round of the onn State took down Mic cond round. Zach Hicks (inn State. The Nittany Lic g Ten Defensive Player of am-best 6.0 assists and ENN STATE BEA onn State would advance eded Nebraska Friday nij e Nittany Lions would wi LAST #1 ACE BALDWIN J sr. G 6-1 190 #2 D'MARCO DUNN Jr. G 6-5 195 #3 NICK KERN JR. Jr. G 6-6 200 #22 QUDUS WAHA Gr. F 6-11 245 #24 ZACH HICKS Jr. F 6-8 200 NIT	Big Ten higan 61 (20 poin ons finis f the Yea a Big Te XTS II to the o ght at a n their f GAM R .	Tourname 6-57 in Wec ts) and Ace hed the rey ar Ace Bald en-best 2.77 NDIAN quarterfina pproximate iifth-straigl PPG 14.3 PPG 6.8 PPG 8.7 PPG 9.9 PPG 8.3 YLION	nt Thursc inesday's Baldwin gular sea win Jr. lea 2 steals p A Is of the ely 9 p.m. ht game a RPG 2.6 RPG 1.8 RPG 1.8 RPG 4.0 RPG 3.9 NIRES	day night. s opening r Jr. (17 poir son at 9-1: ads the Nit ber game. Big Ten To ET/8 p.m. against the GLUN APG 6.0 APG 0.7 APG 0.7 APG 0.5 APG 0.5 APG 0.9	ound to ac the format of the second lin conferri- trany Lions terms Hoosiers EUP MPG 35.8 MPG 18.0 MPG 25.0 MPG 25.3 MPG 25.3 MPG 26.7	dvance to sts, 5 rebo ence play. with 14.3 to face th	the bunds) } points ird-
 Pese Pee Big tea 	the second round of the onn State took down Mic cond round. Zach Hicks (inn State. The Nittany Lic g Ten Defensive Player of am-best 6.0 assists and ENN STATE BEA onn State would advance eded Nebraska Friday nije e Nittany Lions would wi LAST #1 ACE BALDWIN J Sr. G 6-1 190 #2 D'MARCO DUNN Jr. G 6-5 195 #3 NICK KERN JR. Jr. G 6-6 200 #22 QUDUS WAHA Gr. F 6-11 245 #24 ZACH HICKS Jr. F 6-8 200 NIT Name	Big Ten higan 61 (20 poin ons finis f the Yea a Big Te NTS II to the o ght at a n their f GAM R. B B	Tourname 6-57 in Wec ts) and Ace hed the rey ar Ace Bald en-best 2.77 NDIAN quarterfina pproximate iffth-straigl ISTA PPG 14.3 PPG 8.7 PPG 8.7 PPG 8.3 YLIOF Ht./Wt.	nt Thursc Inesday's Baldwin gular sea win Jr. lea 2 steals p A Is of the ely 9 p.m. ht game a RPG 2.6 RPG 1.8 RPG 1.8 RPG 4.0 RPG 3.9 NIRES Elig.	day night. s opening r Jr. (17 poir son at 9-1: ads the Nit ber game. Big Ten To ET/8 p.m. against the G LIN APG 6.0 APG 0.7 APG 1.5 APG 0.5 APG 0.9 CIERVIE PPG	ound to ac nts, 6 assis 1 in conferr trany Lions Hoosiers EUP MPG 35.8 MPG 18.0 MPG 25.0 MPG 25.3 MPG 25.3 MPG 26.7 ES RPG	Avance to sts, 5 rebo ence play. with 14.3 to face th	the bunds) } points ird-
 Pese Pee See Pee Big ter FPE Pe See Third 	the second round of the onn State took down Mic cond round. Zach Hicks (inn State. The Nittany Lic g Ten Defensive Player of am-best 6.0 assists and ENN STATE BEA onn State would advance eded Nebraska Friday nij e Nittany Lions would wi LAST #1 ACE BALDWIN J sr. G 6-1 190 #2 D'MARCO DUNN Jr. G 6-5 195 #3 NICK KERN JR. Jr. G 6-6 200 #22 QUDUS WAHA Gr. F 6-11 245 #24 ZACH HICKS Jr. F 6-8 200 NIT	Big Ten higan 61 (20 poin ons finis f the Yea a Big Te XTS II to the o ght at a n their f GAM R .	Tourname 6-57 in Wec ts) and Ace hed the rey ar Ace Bald en-best 2.77 NDIAN quarterfina pproximate iifth-straigl PPG 14.3 PPG 6.8 PPG 8.7 PPG 9.9 PPG 8.3 YLION	nt Thursc inesday's Baldwin gular sea win Jr. lea 2 steals p A Is of the ely 9 p.m. ht game a RPG 2.6 RPG 1.8 RPG 1.8 RPG 4.0 RPG 3.9 NIRES	day night. s opening r Jr. (17 poir son at 9-1: ads the Nit ber game. Big Ten To ET/8 p.m. against the GLUN APG 6.0 APG 0.7 APG 0.7 APG 0.5 APG 0.5 APG 0.9	ound to ac the format of the second lin conferri- trany Lions terms Hoosiers EUP MPG 35.8 MPG 18.0 MPG 25.0 MPG 25.3 MPG 25.3 MPG 26.7	dvance to sts, 5 rebo ence play. with 14.3 to face th	the bunds) } points ird-

0.9

1.0

2.6

0.3

1.4

0.5

0.2

0.0

0.2

0.0

0.3

0.0

2.0

0.6

2.8

0.3

3.2

0.0

11.0

4.6

9.2

1.5

9.0

1.3

PAGE 2 | GAME 33 | PENN STATE VS. INDIANA - BIG TEN TOURNAMENT SECOND ROUND

PENN STATE QUICK FACTS

UNIVERSITY INFORMATION

Location	University Park, Pa.
Founded	
Enrollment	
Nickname	Nittany Lions
School Colors	Blue and White
Conference	Big Ten
President	Dr. Neeli Bendapudi
VP For Intercollegiate Athletics	Dr. Patrick Kraft
Deputy AD (MBB Administrator)	Adam Miller
Facility (Capacity)Bryc	e Jordan Center (15,261)
All-Time Record at BJC	290-163 (28th season)

MEN'S BASKETBALL STAFF

Head CoachMike Rhoade	s (Lebanon Valley College '95)
Penn Sta	ate Record: 16-16 (1st season)
Career R	ecord: 389-205 (20th season)
Assoc. Head Coach Jama	al Brunt (Randolph-Macon 'O3)
Assistant Coach	Brent Scott (Rice '03)
Assistant Coach	Jimmy Martelli (Dickinson '05)
Assistant to Head Coach	Joe Crispin (Penn State 'O1)
Chief of StaffTiana	Myers Rich (George Wash. '12)
Dir. of Player Dev	Clay Conner (Shippinsburg '18)
Dir. of Operations Pat Do	rney (Lebanon Valley Coll. '93)
Dir. of Recruiting	Brandon Rozzell (VCU '11)
Video CoordJak	e Szczecina (Misericordia '18)
Grad. Assistant Cedri	ic Blossom (Morgan State '16)
Grad. Assistant Davi	d Duda (East Stroudsburg '23)
Grad. AssistantJus	stin Pisapia (West Virginia '23)
Strength & Conditioning	Greg Goldin (Canisius '11)
Athletic Trainer	Justin Pomar (Iowa State '14)

PROGRAM HISTORY

First Year of Men's Basketball	
No. of Seasons	127 (128th in 2023-24)
All-Time Record	
All-Time Big Ten Record	
NCAA Tournament App./Last	
NCAA Tournament Record	
NIT App./Last	
NIT Record	
CBI App./Last	
CBI Record	1-1

TEAM INFORMATION

2022-23 Record	
	Home - 13-4
	Away - 4-7
	Neutral - 6-3
Big Ten Record (finish)	10-10 (t-9)
	Home - 6-4
	Away - 4-6
Letterwinners Returning/Lost.	
Starters Returning/Lost	0/5
Big Ten Tournament	Championship Game
PostseasonNCAA	Fournament Second Round

#WEARE

Men's Basketball Twitter	@PennStateMBB
Men's Basketball Instagram	pennstateMBB
Men's Basketball Facebook	Penn State Basketball
Penn State Athletics Twitter	@GoPSUSports
Penn State Athletics Website	gopsusports.com
Hashtags	#WeAre

CONTACT

Ticket Office Phone	1-800-NITTANY
Bryce Jordan Center Press Row	814-863-3294
Strategic Communications Office	

MARCHING ON

second round of the Big Ten Tournament by a Penn State team that returned just 5.0% way of a 66-57 win over 14th-seeded Michigan in Wednesday's first round game.

The Penn State defense held Michigan to a 34.5 FG% while Zach Hicks (20 points, 6 3FG, 6 rebounds), Ace Baldwin Jr. (17 points, 6 assists, 5 rebounds, 3 steals) and Oudus Wahab (13 points, 8 rebounds) fueled the Nittany Lion offense.

Ten Tournament for the sixth time in the last seven completed tournaments (not including Wisconsin is the highest-ranked win under a 2020 which was canceled due to the Covid-19 pandemic).

Ten Tournament guarterfinals for the thirdstraight year. Penn State would face No. 3 seed Nebraska Friday at approximately 9 p.m. ET/8 p.m. CT.

HOT AGAINST THE HOOSIERS

Penn State has won the last four meetings with Indiana, including a regular-season sweep of the Hoosiers this season. Penn State's offense was firing on all cylinders in the two regular-season matchups:

vs. Indiana	Season Avg.
84.0	75.6
51.4%	44.3%
48.8%	33.6%
	84.0 51.4%

Penn State players vs. IU this season:

Ace Baldwin Jr. - 22.5 ppg, 8.5 apg, 57.7 FG% Zach Hicks - 18.0 ppg, 6.0 rpg, 50.0 3FG% Qudus Wahab - 12.5 ppg, 9.0 rpg, 64.7 FG% D'Marco Dunn - 11.5 ppg

BIG DPOY

Naismith Defensive Player of the Year Semifinalist Ace Baldwin Jr. was named the Big Ten Defensive Player of the Year Tuesday:

Leads the Big Ten and ranks fourth in the country in steals (87) and fifth in the country in steals per game (2.72). His 2.72 steals per game rank second amongst Power Six conference players.

His 2.72 steals per game overall tracks to be the most by a Big Ten player in a single season in the last 31 years (since 1993 - Pat Baldwin (Northwestern) 2.96 steals per game).

His 2.70 steals per Big Ten game are the most by a Big Ten player in a single season in the last 10 years (since 2014 - Aaron Craft (Ohio State) 2.72 steals per Big Ten game).

Leader of a Penn State defense that leads the Big Ten in steals and ranks second in turnovers forced per game and turnover margin.

ON THE RIGHT RHOADES

The 11th-seeded Nittany Lions advanced to the First-year head coach Mike Rhoades inherited of its scoring production from a 2022-23 season that saw the Nittany Lions advance to the second round of the NCAA Tournament. Notable accomplishments so far in Rhoades' first year at the helm include:

> Nine regular-season Big Ten wins are the second-most by a first-year head coach in program history.

Penn State has now won a game at the Big Owns two wins over top-15 ranked teams (#12 Illinois & #11 Wisconsin). Win over #11 first-year head coach in program history.

Earned regular-season sweep of Indiana for The Nittany Lions look to advance to the Big just the second time in program history and the first time since 2009. Defeated Indiana at Assembly Hall for the first time under a firstyear head coach in program history and the first time overall since 2014.

> Won consecutive Big Ten road games (at Rutgers & at Indiana) by 12-plus points for the first time in program history.

> On track to have the highest-scoring offense under a first-year head coach at Penn State since 1954-55.

Signed top-40 recruiting class in the country.

80+

Penn State has scored 80 or more points 11 times this season, eight of which come in Big Ten play. Penn State's eight 80+ point efforts in Big Ten play are the most in a single season in school history.

FIRST-YEAR OFFENSE

Penn State enters Thursday's Big Ten Tournament game averaging 75.6 points per game in Mike Rhoades' debut season. That mark is on track to be Penn State's best offensive output since the 2000-01 team averaged 76.8 points per game en route to a Sweet 16 appearance.

It is also on pace to be Penn State's best offensive output under a first-vear head coach since 1954-55 when the Nittany Lions put up 78.7 ppg under John Egli.

Penn State's 75.2 points per Big Ten game is the second-highest in Penn State's 32 seasons in the Big Ten, behind only the 2000-O1 PSU team's 75.4 points per Big Ten game.

TURN UP THE PRESSURE

Penn State leads the Big Ten with 8.5 steals per game. The Nittany Lions have forced their opponents into 14.8 turnovers per game, a mark that ranks second in the conference and top 30 in the country. Penn State's +3.63 turnover margin ranks top 20 in the country and second in the Big Ten.

DEFENDING THE ARC

Penn State leads the Big Ten and ranks in the top 25 in the country in 3-point percentage defense as the Nittany Lions have allowed their opponents to shoot just 30.4 percent from downtown. Penn State's 3-point percentage defense has been a key factor in the Nittany Lions' success:

<u>16 Wins</u> <u>16 Losses</u> 3-Point % Defense 25.8% 35.1%

GOT AN ACE UP OUR SLEEVE

Ace Baldwin Jr. is averaging 14.3 points per game, a team-best 6.0 assists per contest and a Big Ten-best 2.72 steals per game.

Should he finish the season averaging 14.0+ points per game, 6+ assists per game and 2+ steals per game, Baldwin Jr. would be one of just four Big Ten players to do so since 1992-93 (31 years) and the first since former Nittany Lion standout Tim Frazier did so in 2011-12:

2023-24: Ace Baldwin Jr. (PSU) - 14.3/6.0/2.72

2011-12: Tim Frazier (PSU) - 18.8/6.2/2.4 1997-98: Mateen Cleaves (MSU) - 16.1/7.2/2.4 1992-93: Tracy Webster (WIS) - 14.1/6.4/2.4

Baldwin Jr. is the ONLY active Division I player with 1,000+ career points (1,288), 600+ career assists (612) and 250+ career steals (270). His 270 career steals rank second amongst active Division I players, while his 612 assists rank 17th.

BIG Q

Honorable mention All-Big Ten (coaches) selection Qudus Wahab is having the most efficient season of his five-year collegiate career, shooting a career-best 61.8 percent (123-199) from the field.

He owns career marks of 1,348 points and 985 rebounds. His 985 rebounds rank 17th amongst active Division I players and he is one of just 31 active Division I players with upwards of 1,000 career points and 900 career rebounds.

HICKS HEATING UP

Honorable mention All-Big Ten (coaches) honoree Zach Hicks has turned it up a notch as of late, scoring in double figures in eight of the last 11 games.

Zach Hicks	Last 11	First 21
Points per game	12.3	6.2
3FG%	41.1%	29.3%

EFFICIENCY UP

Honorable mention All-Big Ten (coaches) selection Nick Kern Jr. was one of Penn State's most productive players in conference play, averaging 10.3 points per Big Ten game while shooting 58.0 percent from the field.

COMEBACK CATS

Four of the Nittany Lions' nine conference victories saw Penn State erase a double-digit deficit to come back and win.

<u>Opponent</u>	<u>Deficit - Time Left</u>	Final Score
#12 Illinois (2/21)	14 - 13:57 2H	90-89
at Indiana (2/3)	11 - 5:15 1H	85-71
Michigan (1/7)	14 - 3:15 1H	79-73
Ohio State (12/9)	18 - 15:31 2H	83-80

THE OPPOSITION

SCOUTING INDIANA

- The Hoosiers earned the No. 6 seed in the Big Ten Tournament by way of a 10-10 conference mark that is part of an 18-13 overall record. Indiana rides a four-game win streak into Thursday's matchup and the Hoosiers haven't lost a game since falling at Penn State on Feb. 24.
- The dynamic big man duo of Kel'el Ware (16.1 ppg, 9.8 rpg) and Malik Reneau (15.7 ppg, 5.9 rpg) leads the Hoosiers.

AGAINST THE HOOSIERS

- Penn State and Indiana meet in the Big Ten Tournament for the second-straight year. The Nittany Lions took down the Hoosiers 77-73 in last year's Big Ten Tournament semifinals as Penn State booked its first trip to the Big Ten Tournament championship game since 2011.
- The Nittany Lions swept the regular-season series against the Hoosiers this season for just the second time in program history and the first time since 2009.
- Penn State earned its first win inside Assembly Hall since 2014 in the season's first meeting as the Nittany Lions took down the Hoosiers 85-71 on Feb. 3. The Nittany Lions then secured the regular-season sweep on Feb. 24 with an 83-74 home win.
- Penn State has won each of the last four and five of the last six meetings with Indiana.

BY THE NUMBERS

STATISTIC	PENN STATE	INDIANA
Scoring Offense	75.6	72.9
Scoring Defense	73.8	74.2
Scoring Margin	+1.8	-1.3
Field Goal Pct.	44.3	48.3
<u>Field Goal Pct. Defense</u>	45.4	42.2
Free Throw Pct.	74.4	65.4
<u>3FG Made Per Game</u>	7.8	5.1
<u>3FG Pct.</u>	33.6	32.8
<u>3FG Pct. Defense</u>	30.4	34.2
Rebounding	32.1	34.7
Rebounding Allowed	36.8	34.7
Rebounding Margin	-4.7	0.0
Assists	12.7	15.3
<u>Steals</u>	8.5	5.2
Turnovers	11.1	12.1

INSIDE THE SERIES

Overall: Last Meeting:		Indiana leads, 42-17 I - Penn State 83-74
Current Streak:		Penn State, 4
Against Indiana at Ho	ome:	10-16
Against Indiana on th	ne Road:	4-23
Big Ten Tournament v	3-2	
<u>Last Five Meetings:</u>		
Feb. 24, 2024 (Home)		Penn State 83-74
Feb. 3, 2024 (Away)		Penn State 85-71
March 11, 2023 (Neut	ral - BTT)	Penn State 77-73
Jan. 11, 2023 (Home)		Penn State 85-66
Jan. 26, 2022 (Away)		Indiana 74-57

PAGE 4 | GAME 33 | PENN STATE VS. INDIANA - BIG TEN TOURNAMENT SECOND ROUND

TWO TOP-15 DUBS

The Nittany Lions own a pair of top-15 wins this season, with the most recent being Penn State's epic comeback victory over #12 Illinois (90-89) on Feb. 21 inside Rec Hall. Penn State also took down then-#11 Wisconsin (87-83) on Jan. 16 inside the Bryce Jordan Center.

ALL RHOADES LEAD TO HAPPY VALLEY

Mike Rhoades was announced as the 15th men's basketball head coach in Penn State history on March 29, 2023.

Rhoades came to Penn State following a sixyear stint as the head coach at VCU in which he guided the Rams to three NCAA Tournament appearances, a 129-60 overall record and 72-32 Atlantic 10 Conference record. In his 19 seasons as a collegiate head coach prior to arrival at Penn State, Rhoades, a Mahanoy City, Pennsylvania native, produced a 373-189 record, a winning percentage of .664, seven NCAA Tournament appearances and nine national postseason appearances.

ALLOW US TO REINTRODUCE OURSELVES

Mike Rhoades and his Nittany Lion coaching staff signed 10 players in a matter of 59 days upon arrival to Happy Valley this spring to build the 2023-24 Penn State roster.

Rhoades and his staff signed nine transfers and one freshman in a span of 59 days from April to June, listed in order from first to last signing below:

Ace Baldwin Jr. - VCU Nick Kern Jr. - VCU Zach Hicks - Temple Puff Johnson - North Carolina Qudus Wahab - Georgetown Leo O'Boyle - Lafayette RayQuawndis Mitchell - Kansas City Bragi Guðmundsson - Freshman Favour Aire - Miami (Fla.) D'Marco Dunn - North Carolina LIONS IN THE LEAGUE

Penn State is well-represented on 2023-24 NBA rosters.

Lamar Stevens '20 Memphis Grizzlies - Fourth season in NBA Spent first three NBA seasons with Cleveland

Jalen Pickett '23

Denver Nuggets - Rookie season Drafted as No. 32 overall pick by Nuggets in 2023 NBA Draft

Seth Lundy '23

Atlanta Hawks - Rookie season Drafted as No. 46 overall pick by Hawks in 2023 NBA Draft

Andrew Funk M'23

Chicago Bulls - First season Undrafted; Signed two-way with Bulls in Feb. 2024 after five months in G-League

Calvin Booth '98

General Manager - Denver Nuggets Front office mastermind behind Denver's first title run in franchise history in 2023

Andrew Jones '11

Assistant Coach - Toronto Raptors First season with Raptors after previous stops with Pistons, 76ers

CAREER MILESTONE WATCH

1,400 Points Oudus Wahab

1,300 Points

Current Mark 1,348 Current Mark 1,288

Ace Baldwin Jr.

1,100 Points Leo O'Boyle

1,000 Rebounds Qudus Wahab

Ace Baldwin Jr.

Ace Baldwin Jr.

650 Assists

300 Steals

Current Mark 270

SINGLE-SEASON RECORD WATCH

Steals - Ace Baldwin Jr. - 87 Penn State single-season record: 97 (Ron Brown,

1974)

MEDIA INFORMATION

RHOADES AVAILABILITY

Penn State head coach Mike Rhoades will be available for weekly media sessions during the regular season. Interview requests outside of these availabilities should be arranged through Chelsea Vielhauer in the Strategic Communications office.

PLAYER INTERVIEWS

All student-athlete interviews must be arranged through Chelsea Vielhauer at least 72 hours in advance. Interviews will not be granted on game day prior to tip-off. Player phone numbers will not be released. Following games, requested Penn State student-athletes will be made available. The Penn State locker room is closed.

CREDENTIALS

Press credentials are issued to accredited members of the working media only. Requests for credentials should be directed to Chelsea Vielhauer at least one week in advance of each game. Press credentials can be picked up at the media entrance to the Bryce Jordan Center.

PHOTOGRAPHERS

A photo pass must be issued to gain access courtside in the Bryce Jordan Center. Please contact Chelsea Vielhauer one week in advance for photo passes. Courtside photographers must follow NCAA guidelines.

RADIO NETWORKS

The Penn State Sports Network originates from the first row of Booth C23 in the press area. Visiting radio stations are located on the first row of Booth C22 in the press area. Visiting radio is provided Ethernet, POTS and ISDN connections.

PRESS ROW SEATING

The press seating area is located atop section 122 and 123 of the Bryce Jordan Center. Please allow several minutes when taking the elevator to the press room or media seating areas.

GAME NOTES

Game notes will be provided at least 24 hours in advance of each game. Penn State, Big Ten and opposing team game notes will be available online. If you would like to receive game notes via email, please contact Chelsea Vielhauer in the Strategic Communications office.

	MEDIA SCHEDOLE: MARCH II-1/														
MONDAY	TUESDAY	WEDNESDAY	THURSDAY	FRIDAY	SATURDAY	SUNDAY									
Pre-B1G Tourney Availability		Big Ten Tournament First Round	Big Ten Tournament Second Round	Big Ten Tournament Quarterfinals	Big Ten Tournament Semifinals	Big Ten Tournament Championship									
1:15 PM: Mike Rhoades 1:35 PM: Players		ll-seed Penn State vs. 14-seed Michigan	ll-seed Penn State vs. 6-seed Indiana												
BJC Green Room		Minneapolis	Minneapolis	Minneapolis	Minneapolis	Minneapolis									

Current Mark 1,092 Current Mark

985

Current Mark 612

Ace Baldwin Jr. Named Big Ten Defensive Player of the Year, Five Nittany Lions Earn Big Ten Awards

Ace Baldwin Jr. - Big Ten Defensive Player of the Year, Third Team All-Big Ten (coaches & media), All-Defensive Team Baldwin Jr. becomes the third Penn State player to win Big Ten Defensive Player of the Year, following Josh Reaves in 2019 and Calvin Booth in 1998. The point guard was also a third team All-Big Ten selection (coaches & media) and earned a spot on the Big Ten All-Defensive Team.

Baldwin Jr. wrapped up the regular season leading the Big Ten and ranking fourth in the country in steals (84) and fifth in the country in steals per game (2.71). His 2.71 steals per game rank second amongst Power Six conference players.

His 2.71 steals per game overall tracks to be the most by a Big Ten player in a single season in the last 31 years (since 1993 - Pat Baldwin (Northwestern) 2.96 steals per game). His 2.70 steals per Big Ten game are the most by a Big Ten player in a single season in the last 10 years (since 2014 - Aaron Craft (Ohio State) 2.72 steals per Big Ten game).

The Baltimore, Md. native is the leader of a Penn State defense that leads the Big Ten in steals and ranks second in turnovers forced per game and turnover margin. He was one of 15 players in the country named to the Naismith National Defensive Player of the Year Watchlist in February.

Baldwin Jr. is averaging 14.3 points per game, a team-best 6.0 assists per contest and 2.71 steals per game overall, with marks of 14.5 points, 7.0 assists and 2.7 steals per Big Ten game. Should he finish the season averaging 14.0+ points per game, 6+ assists per game and 2+ steals per game, Baldwin Jr. would be one of just four Big Ten players to do so since 1992-93 (31 years) and the first since former Nittany Lion standout Tim Frazier did so in 2011-12.

Baldwin Jr. is the only active Division I player with 1,000+ career points (1,271), 600+ career assists (606) and 250+ career steals (267). His 267 career steals rank second amongst active Division I players, while his 606 assists rank 17th. He earned Atlantic 10 Defensive Player of the Year honors a season ago while playing at VCU and is now the Big Ten Defensive Player of the Year in his first season at Penn State.

Qudus Wahab - Honorable Mention All-Big Ten (coaches)

Wahab picks up honorable mention All-Big Ten honors from the conference coaches after putting together a strong season as Penn State's go-to big man. He finished the regular season averaging 9.8 points and 7.7 rebounds per game while shooting a career-best 62.8 percent (120-191) from the field.

Wahab finished the season as Penn State's leader in rebounds (240), blocks (46) and field goal percentage (62.8%). He has tallied five doubledoubles, 14 double-digit scoring efforts and nine double-digit rebounding games this season. He led Penn State in rebounding in 23 contests. He is coming off a monster double-double in his most recent game as his 19 points and 15 rebounds led the Nittany Lions to a dominant Senior Night win over Maryland.

Wahab owns career marks of 1,335 points and 977 rebounds. His 977 rebounds rank 17th amongst active Division I players and he is one of just 31 active Division I players with upwards of 1,000 career points and 900 career rebounds.

Nick Kern Jr. - Honorable Mention All-Big Ten (coaches)

Kern Jr. earned honorable mention All-Big Ten honors from the Big Ten coaches after putting together a highly efficient and productive conference season.

The St. Louis native averaged 10.3 points and 4.0 rebounds while shooting 58.0 percent (80-138) from the field in Big Ten games, and is averaging 8.8 points, 4.0 rebounds and 55.5 FG% overall this season.

Kern Jr. tallied 12 double-digit scoring efforts in his first season at Penn State, including a career-best 22 points in Penn State's Feb. 21 upset of #12 Illinois inside Rec Hall. Eleven of his 12 double figure scoring performances came in Big Ten play. Other noticeable performances include 18 points behind 7-for-9 shooting in a road game at then-No. 1 Purdue on Jan. 13, and an 18-point, seven-rebound performance on the road at Northwestern on Feb. 11.

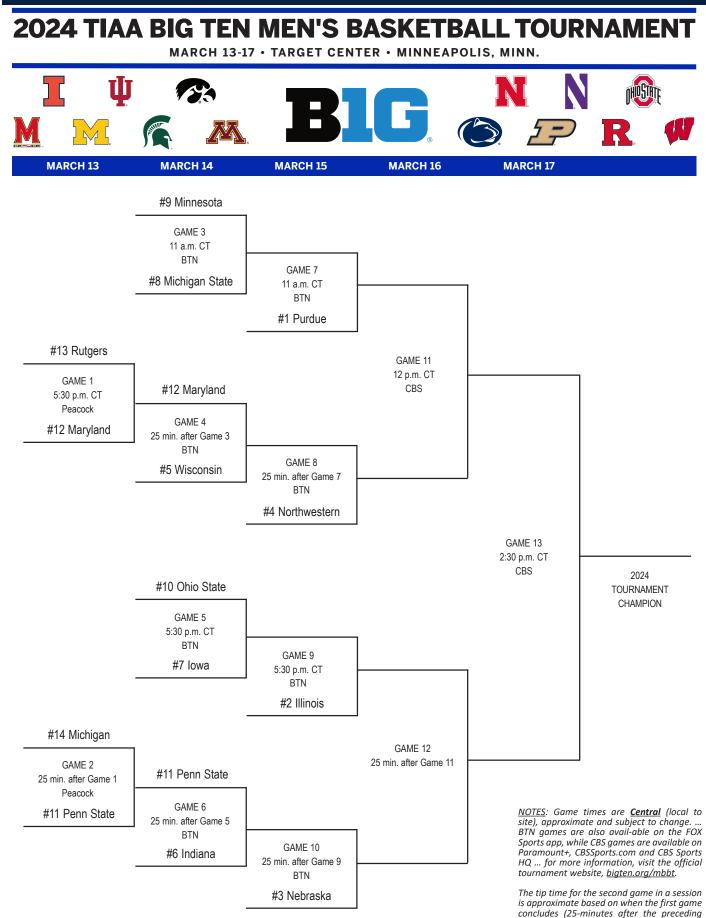
Zach Hicks - Honorable Mention All-Big Ten (coaches)

Hicks collects honorable mention All-Big Ten honors from the conference coaches following a strong Big Ten season in which he averaged 9.0 points and 4.1 rebounds per game while leading the Nittany Lions with 41 3-pointers in conference play. Hicks saved his best for last and has averaged 11.5 points per game while shooting 38.7 percent from 3-point range over the final 10 games of the season.

The Camden, N.J. native started all 31 games for the Nittany Lions in his first season in the Blue & White and finished the regular-season with 12 double-digit scoring performances. Notable games include his 19-point, five-rebound effort in Penn State's Feb. 3 win road win at Indiana, the Nittany Lions' first win in Assembly Hall in 10 years, and 17 points and seven rebounds in Penn State's home win over the Hoosiers on Feb. 24.

Puff Johnson - Big Ten Sportsmanship Award

Johnson was named Penn State's recipient of the Big Ten Sportsmanship Award. The sportsmanship award is given to student-athletes from each Big Ten school who have distinguished themselves through sportsmanship and ethical behavior. All recipients must also be in good academic standing and have demonstrated good citizenship outside of the sports-competition setting. A team co-captain in his first season in the Blue & White, Johnson has been a key culture driver and consummate teammate for the Nittany Lions. He finished the regular season averaging 7.0 points and 3.0 rebounds per game. The Moon Township, Pa. native has tallied six double-digit scoring games this season, including each of the last two games of the season with 19 points at Minnesota and 13 in Penn State's Senior Night win over Maryland.



game).

PENN STATE B1G TOURNAMENT HISTORY

		PE	Νh	151
DATE	OPPONENT (LOCATION)	W/	L	SCORE
1998	UNITED CENTER, CHIC			
3/5/98	#7 Penn State vs. #10 Wiscor Leading PSU scorer: Pete Lisic		L	52-51
1999	UNITED CENTER, CHIC			
3/4/99	#9 Penn State vs. #8 Northw Leading PSU scorer: Joe Crispin		L	54-44
2000	UNITED CENTER, CHICAGO - S	SEMIFI	INAL	
3/9/00	#9 Penn State vs. #8 Michiga Leading PSU scorer: Joe Crispi		W	76-66
3/10/00	#9 Penn State vs. #1 Ohio Sta Leading PSU scorer: Jarrett St		W , 21	71-66
3/11/00	#9 Penn State vs. #4 Illinois Leading PSU scorer: Jarrett St	ephens	-	94-84
2001	UNITED CENTER, CHICAGO - 9	SEMIFI	INAL	
3/8/01	#7 Penn State vs. #10 Michig Leading PSU scorer: Gyasi Clin		W 1, 24	82-80
3/8/01	#7 Penn State vs. #2 Michiga Leading PSU scorer: Joe Crispi		W	65-63
3/10/01	#7 Penn State vs. #6 Iowa Leading PSU scorer: Gyasi Cline	e-Hearc	L 1, 26	94-74
2002	CONSECO FIELDHOUSE, IND	IANAPO	LIS	
3/7/02	#11 Penn State vs. #6 Minnes Leading PSU scorer: Sharif Cha			84-60
2003	UNITED CENTER, CHIC			
3/13/03	#11 Penn State vs. #6 Indiana Leading PSU scorer: Brandon V		-	77-49
2004	CONSECO FIELDHOUSE, IND	IANAPO	LIS	
	#11 Penn State vs. #6 Northw			
Lead 2005	ing PSU scorers: Aaron Johnson 14, UNITED CENTER, CHIC		Smit	h, 14
	#11 Penn State vs. #6 Ohio St		1	72-69
0,10,00	Leading PSU scorer: Travis Par		-	12 00
2006	CONSECO FIELDHOUSE, IND			
3/9/06	#8 Penn State vs. #9 Northw Leading PSU scorer: Geary Clay			60-42
3/10/06	#8 Penn State vs. #1 Ohio Sta Leading PSU scorer: Jamelle Co			63-56
2007	UNITED CENTER, CHIC	CAGO		
3/8/07	#11 Penn State vs. #6 Illinois Leading PSU scorer: Mike Walk		L	66-60
2008	CONSECO FIELDHOUSE, IND	IANAPO	LIS	
3/13/08	#7 Penn State vs. #10 Illinois Leading PSU scorer: Talor Batt		L	64-63
2009	CONSECO FIELDHOUSE, IND	IANAPO	LIS	
3/12/09	#6 Penn State vs. #11 Indiana Leading PSU scorer: Jamelle Co	а	W	66-51
3/13/09	#6 Penn State vs. #3 Purdue Leading PSU scorer: Jamelle Co	ornley, á	L 20	79-65
2010 3/11/10	CONSECO FIELDHOUSE, IND #11 Penn State vs. #6 Minnes		LIS	76-55
	ing PSU scorer: Battle, Babb, Ja		3 Jon	
2011	CONSECO FIELDHOUSE, IND	IANAPO	LIS	
3/10/11	FINAL #6 Penn State vs. #11 Indiana Leading PSU scorer: Jeff Brook		W	61-55
3/11/11	#6 Penn State vs. #3 Wiscons Leading PSU scorer: Talor Batt	sin	W	36-33
3/12/11	#6 Penn State vs. #7 Mich. St Leading PSU scorer:Talor Battl	tate	W	61-48
3/13/11	BIG TEN CHAMPIONSHIF #6 Penn State vs. #1 Ohio Sta Leading PSU scorer:Talor Battl	ate	L	71-60

AIE	BIG IUURNAIVI	E	
DATE	OPPONENT (LOCATION) W/L	9	SCORE
2012	CONSECO FIELDHOUSE, INDIANAPOLI	s	
3/8/12	#12 Penn State vs. #5 Indiana Leading PSU scorer: Tim Frazier, 26	L	75-58
2013 3/4/13	UNITED CENTER, CHICAGO #12 Penn State vs. #5 Michigan Leading PSU scorer: D.J. Newbill, 20	L	83-66
2014 3/9/14	CONSECO FIELDHOUSE, INDIANAPOLI #10 Penn State vs. #7 Minnesota Leading PSU scorer: D.J. Newbill, 16		63-56
2015 3/11/15	UNITED CENTER, CHICAGO - QUARTERFI #13 Penn State vs. #12 Nebraska Leading PSU scorer: D.J. Newbill, 26		68-65
3/12/15	#13 Penn State vs. #5 Iowa Leading PSU scorer: D.J. Newbill, 18	W	67-58
3/13/15	#13 Penn State vs. #4 Purdue Leading PSU scorer: D.J. Newbill, 19	L	64-59
2016 3/10/16	BANKERS LIFE FIELDHOUSE, INDIANAPO #10 Penn State vs. #7 Ohio State Leading PSU scorer: Shep Garner, 25	DLIS	
2017	VERIZON CENTER, WASHINGTON		
3/8/17	#13 Penn State vs. #12 Nebraska W Leading PSU scorer: Mike Watkins, 18	OT	76-67
3/9/17 Lead	#13 Penn State vs. #5 Michigan St. ing PSU scorer: Tony Carr, 16; Lamar Stev		51-78 5, 16
2018	MADISON SQUARE GARDEN, NEW YOR	ĸ	
3/1/18	#7 Penn State vs. #12 Northwestern Leading PSU scorer: Tony Carr, 25	W	65-57
3/2/18	#7 Penn State vs. #2 Ohio State Leading PSU scorer: Tony Carr, 25	W	69-68
3/3/18	#7 Penn State vs. #3 Purdue Leading PSU scorer: Shep Garner, 33	L	70-78
2019	UNITED CENTER, CHICAGO		
3/14/19	#10 Penn State vs. #7 Minnesota l Leading PSU scorer: Lamar Stevens, 24	.ot	72-77
2020 3/12/20	BANKERS LIFE FIELDHOUSE, INDIANAPO #6 Penn State vs. #11 Indiana car	DLIS nce	
Ren	nainder of tournament canceled on Ma due to COVID-19 pandemic.	arcł	ı 12
2021 3/10/21	LUCAS OIL STADIUM, INDIANAPOLIS #11 Penn State vs. #14 Nebraska Leading PSU scorer: Jamari Wheeler, 19	B W	72-66
3/11/21	#11 Penn State vs. #6 Wisconsin Leading PSU scorer: Sam Sessoms, 18	L	74-75
2022 3/9/22	GAINBRIDGE FIELDHOUSE, INDIANAPO #11 Penn State vs. #14 Minnesota Leading PSU scorer: Jalen Pickett, 22	LIS W	60-51
3/10/22	#11 Penn State vs. #6 Ohio St. Leading PSU scorer: Sam Sessoms, 18	W	71-68
3/11/22	#11 Penn State vs. #3 Purdue Leading PSU scorer: Jalen Pickett, 16	L	61-69
2023	UNITED CENTER, CHICAGO FINAL		
3/9/23	#10 Penn State vs. #7 Illinois Leading PSU scorer: Andrew Funk, 20	W	79-76
3/10/23	#10 Penn State vs. #2 NWestern W Leading PSU scorer: Seth Lundy, 16	67-	65 (OT)
3/11/23	#10 Penn State vs. #3 Indiana Leading PSU scorer: Jalen Pickett, 28	W	77-73
3/12/23	BIG TEN CHAMPIONSHIP GAME #10 Penn State vs. #1 Purdue Leading PSU scorer: Seth Lundy, 19	L	65-67

DATE	OPPONENT (LOCATION) W/I	-	SCORE				
2024	TARGET CENTER, MINNEAPOLIS						
3/13/24	#11 Penn State vs. #14 Michigan Leading PSU scorer: Zach Hicks, 20		/ 66-57				

3/14/24 #11 Penn State vs. #6 Indiana

MISCELLANEOUS

Tournaments: 26 Record: 21-25 Final: 2 (0-2): (2023, 2011) Semis: 5 (2-3); (2023, 2018, 2011, 2001, 2000) Overtime: 3 (2-1); (W-2017, L-2019, W-2023) **5-Point or less games:** 10-8, Last: 3/12/2023 vs. Purdue, (L, 65-67)

MOST POINTS

PSU: L, 94-84 vs. Illinois (2000) OPP: L, 94-84 vs. Illinois (2000) L, 94-74 vs. Iowa (2001)

LARGEST MARGIN OF VICTORY

PSU: 18; 60-42 vs. Northwestern (2006) OPP: 28; 77-49 vs. Indiana (2003)

CONSECUTIVE WINS: 3 (2023, 2011) Last 10: 7-3 Last 5: 3-2

ALL-TOURNAMENT TEAM

2023: Seth Lundy, G/F; Jalen Pickett, G 2018: Tony Carr, G 2015: D.J. Newbill, G 2011: Talor Battle, G 2001: Joe Crispin, G 2000: Jarrett Stephens, F; Joe Crispin, G

PENN STATE SEEDS

1998:	7	2012:	
1999:	9	2013:	
2000:	9	2014:	10
2001:	7	2015:	13
2002:	11	2016:	10
2003:	11	2017:	13
2004:	11	2018:	7
2005:	11	2019:	10
2006:	8	2020:	#6
2007:	11	2021:	11
2008:	7	2022	11
2009:	6	2023	10
2010:	11	2024	11
2011:	6		

RECORD BY	ROUND	
First Round:		
Second Round:*	# 4-4	
Quarterfinals:	5-4	
Semifinals:		
Final:		
A 1.1111		

*additional round added in 2015

RECORD BY	SEED
No. 6	# 4-2
No. 7	
No. 8	1-1
No. 9	
No. 10	3-4
No. 11	
No. 12	0-2
No. 13	
# Did not compete in 2020 a	fter remainder of

tournament canceled

2023-24 PENN STATE MEN'S BASKETBALL - #WeAre - @PennStateMBB | 7

PAGE 8 | GAME 33 | PENN STATE VS. INDIANA - BIG TEN TOURNAMENT SECOND ROUND

PENN STATE VS. OPPONENTS IN BIG TEN TOURNAMENT

Illinois - 1-3		Nebraska - 3-0								
3/11/2000	#4 Illinois 94, #9 Penn State 84	3/11/2015	#13 Penn State 68, #12 Nebraska 65							
3/8/2007	#6 Illinois 66, #11 Penn State 60	3/8/2017	#13 Penn State 76, #12 Nebraska 67 (ot)							
3/13/2008	#10 Illinois 64, #7 Penn State 63	3/10/2021	#11 Penn State 72, #14 Nebraska 66							
3/9/2023	#10 Penn State 79, #7 Illinois 76									
		Northweste	rn - 3-2							
Indiana - 3-		3/4/1999	#8 Northwestern 54, #9 Penn State 44							
3/13/2003	#6 Indiana 77, #11 Penn State 49	3/11/2004	#6 Northwestern 57, #11 Penn State 52							
3/12/2009	#6 Penn State 66, #11 Indiana 51	3/9/2006	#8 Penn State 60, #9 Northwestern 42							
3/10/2011	#6 Penn State 61, #11 Indiana 55	3/1/2018	# 7 Penn State 65, #12 Northwestern 57							
3/8/2012	#5 Indiana 75, #12 Penn State 58	3/10/2023	#10 Penn State 67, #2 Northwestern 65							
3/11/2023	#10 Penn State 77, #3 Indiana 73									
		Ohio State 3								
Iowa - 1-1		3/10/2000	#9 Penn State71, #1 Ohio State 66							
3/10/2001	#6 Iowa 94, #7 Penn State 74	3/10/2005	#6 Ohio State 72, #11 Penn State 69							
3/12/2015	#13 Penn State 67, #5 Iowa 58	3/10/2006	#1 Ohio State 63, #8 Penn State 56							
		3/13/2011	#1 Ohio State 71, #6 Penn State 60							
Michigan - i		3/10/2016	#7 Ohio State 79, #10 Penn State 75							
3/9/2000	#9 Penn State 76, #8 Michigan 66		#7 Penn State 69, # 2 Ohio State 68							
3/8/2001	#7 Penn State 82, #10 Michigan 80		#11 Penn State 71, #6 Ohio State 68							
3/14/2013	#5 Michigan 83, #12 Penn State 66									
3/13/2024	#11 Penn State 66, #14 Michigan 57	Purdue - 0-5								
		3/13/2009	#3 Purdue 79, #6 Penn State 65							
Michigan St		3/13/2015	#4 Purdue 64, #13 Penn State 59							
3/9/2001	#7 Penn State 65, #2 Michigan State 63	3/3/2018	#3 Purdue 78, #7 Penn State 70							
3/12/2011	#6 Penn State 61, #7 Michigan State 48	3/11/2022	#3 Purdue 69, #11 Penn State 61							
3/9/2017	#5 Michigan State 78, #13 Penn State 51	3/12/2023	#1 Purdue 67, #10 Penn State 65							
Minnesota ·	- 1-4	Wisconsin -	1-2							
3/7/2002	#6 Minnesota 84, #11 Penn State 60									
3/11/2010	#6 Minnesota 76, #11 Penn State 55		#10 Wisconsin 52, #7 Penn State 51							
3/13/2014	#7 Minnesota 63, #10 Penn State 56	3/11/2011	#6 Penn State 36, #3 Wisconsin 33							
3/14/2019	#7 Minnesota 77, #10 Penn State 72 (ot)	3/11/2021	#6 Wisconsin 75, #11 Penn State 74							

Maryland & Rutgers - no meetings

CURRENT PENN STATE PLAYERS BIG TEN TOURNAMENT CAREER STATS

#1 ACE BALDWIN JR.

			TOTAL		3-POIN	т	REBOUNDS													
YEAR	GP-GS	6 MIN/AVG	FG-FGA	PCT	FG-FGA	PCT	FT-FTA	PCT	OFF	DEF	TOT	AVG	PF	FO	Α	TO	BLK	STL	PTS	AVG
3/13/24-Michigan	1-1	39/39.0	5-12	.417	1-4	.250	6-8	.750	1	4	5	5.0	1	0	6	2	1	3	17	17.0
Total	1-1	39/39.0	5-12	.417	1-4	.250	6-8	.750	1	4	5	5.0	1	0	6	2	1	3	17	17.0

#2 D'MARCO DUNN

			TOTAL		3-POI	NT	REBOUNDS													
YEAR	GP-GS	MIN/AVG	FG-FGA	PCT	FG-FGA	PCT	FT-FTA	PCT	OFF	DEF	TOT	AVG	PF	FO	Α	TO	BLK	STL	PTS	AVG
3/13/24-Michigan	1-1	11/11.0	0-1	.000	0-0	.000	0-0	.000	0	0	0	0.0	3	0	0	2	1	0	0	0.0
Total	1-1	11/11.0	0-1	.000	0-0	.000	0-0	.000	0	0	0	0.0	3	0	0	2	1	0	0	0.0

#3 NICK KERN JR.

			TOTAL		3-POI	NT			F	REBOUI	NDS									
YEAR	GP-GS	MIN/AVG	FG-FGA	PCT	FG-FGA	PCT	FT-FTA	PCT	OFF	DEF	TOT	AVG	PF	FO	Α	TO	BLK	STL	PTS	AVG
3/13/24-Michigan	1-1	27/27.0	1-3	.333	0-0	.000	4-4	1.000	1	1	2	2.0	2	0	2	2	0	1	6	6.0
Total	1-1	27/27.0	1-3	.333	0-0	.000	4-4	1.000	1	1	2	2.0	2	0	2	2	0	1	6	6.0

#4 PUFF JOHNSON

			TOTAL		3-POII	т			F	REBOUI	NDS									
YEAR	GP-GS	MIN/AVG	FG-FGA	PCT	FG-FGA	PCT	FT-FTA	PCT	OFF	DEF	TOT	AVG	PF	FO	Α	TO	BLK	STL	PTS	AVG
3/13/24-Michigan	1-0	25/25.0	1-6	.167	0-1	.000	5-5	1.000	0	2	2	2.0	4	0	0	0	1	0	7	7.0
Total	1-0	25/25.0	1-6	.167	0-1	.000	5-5	1.000	0	2	2	2.0	4	0	0	0	1	0	7	7.0

CURRENT PENN STATE PLAYERS BIG TEN TOURNAMENT CAREER STATS

#5 JAMEEL BROWN

			TOTAL		3-POI	T			F	REBOUI	NDS									
YEAR	GP-GS	MIN/AVG	FG-FGA	PCT	FG-FGA	PCT	FT-FTA	PCT	OFF	DEF	TOT	AVG	PF	FO	Α	TO	BLK	STL	PTS	AVG
3/13/24-Michigan	1-0	10/10.0	0-0	.000	0-0	.000	0-0	.000	0	2	2	2.0	1	0	0	0	0	2	0	0.0
Total	1-0	10/10.0	0-0	.000	0-0	.000	0-0	.000	0	2	2	2.0	1	0	0	0	0	2	0	0.0

#6 BRAGI GUÐMUNDSSON

			TOTAL		3-POIN	Т			R	EBOU	NDS									
YEAR	GP-GS	MIN/AVG	FG-FGA	PCT	FG-FGA	PCT	FT-FTA	PCT	OFF	DEF	TOT	AVG	PF	FO	Α	TO	BLK	STL	PTS	AVG
3/13/24-Michigan	1-0	1/1.0	0-0	.000	0-0	.000	0-0	.000	0	0	0	0.0	1	0	0	1	0	0	0	0.0
Total	1-0	1/1.0	0-0	.000	0-0	.000	0-0	.000	0	0	0	0.0	1	0	0	1	0	0	0	0.0

#11 LEO O'BOYLE

			TOTAL		3-POI	NT			F	REBOUI	NDS									
YEAR	GP-GS	MIN/AVG	FG-FGA	PCT	FG-FGA	PCT	FT-FTA	PCT	OFF	DEF	TOT	AVG	PF	FO	Α	TO	BLK	STL	PTS	AVG
3/13/24-Michigan	1-0	7/7.0	0-0	.000	0-0	.000	0-0	.000	0	0	0	0.0	1	0	1	0	0	0	0	0.0
Total	1-0	7/7.0	0-0	.000	0-0	.000	0-0	.000	0	0	0	0.0	1	0	1	0	0	0	0	0.0

#14 DEMETRIUS LILLEY

			TOTAL		3-POII	T			R	EBOU	NDS									
YEAR	GP-GS	MIN/AVG	FG-FGA	PCT	FG-FGA	PCT	FT-FTA	PCT	OFF	DEF	TOT	AVG	PF	FO	Α	TO	BLK	STL	PTS	AVG
3/13/24-Michigan	1-0	5/5.0	1-2	.500	0-0	.000	1-1	1.000	0	3	3	3.0	1	0	0	0	0	0	3	3.0
Total	1-0	5/5.0	1-2	.500	0-0	.000	1-1	1.000	0	3	3	3.0	1	0	0	0	0	0	3	3.0

#15 DAN CONLAN

			TOTAL		3-POI	NT			R	EBOU	NDS									
YEAR	GP-GS	MIN/AVG	FG-FGA	PCT	FG-FGA	PCT	FT-FTA	PCT	OFF	DEF	TOT	AVG	PF	FO	Α	TO	BLK	STL	PTS	AVG
3/13/24-Michigan	1-0	1/1.0	0-1	.000	0-1	.000	0-0	.000	0	0	0	0.0	0	0	0	0	1	0	0	0.0
Total	1-0	1/1.0	0-1	.000	0-1	.000	0-0	.000	0	0	0	0.0	0	0	0	0	1	0	0	0.0

#21 RAYQUAWNDIS MITCHELL

			TOTAL		3-POI	NT			F	REBOUI	NDS									
YEAR	GP-GS	MIN/AVG	FG-FGA	PCT	FG-FGA	PCT	FT-FTA	PCT	OFF	DEF	TOT	AVG	PF	FO	Α	TO	BLK	STL	PTS	AVG
3/13/24-Michigan	1-0	9/9.0	0-0	.000	0-0	.000	0-0	.000	0	1	1	1.0	0	0	0	1	0	0	0	0.0
Total	1-0	9/9.0	0-0	.000	0-0	.000	0-0	.000	0	1	1	1.0	0	0	0	1	0	0	0	0.0

#22 QUDUS WAHAB (includes as Maryland player in 2021-22)

			TOTAL		3-POIN	Т			R	EBOUN	NDS									
YEAR	GP-GS	MIN/AVG	FG-FGA	PCT	FG-FGA	PCT	FT-FTA	PCT	OFF	DEF	TOT	AVG	PF	FO	Α	TO	BLK	STL	PTS	AVG
3/10/22-Michigan St.	1-1	16/16.0	0-1	.000	0-0	.000	0-2	.000	0	2	2	2.0	0	0	0	1	0	0	0	0.0
3/13/24-Michigan	1-1	29/22.5	3-8	.375	0-0	.000	7-11	.636	2	6	8	5.0	2	0	0	2	1	1	13	6.5
Total	2-2	45/22.5	3-9	.333	0-0	.000.	7-13	.538	2	8	10	5.0	2	0	0	3	1	1	13	6.5

#24 ZACH HICKS

			TOTAL		3-POIN	Т			R	EBOU	NDS									
YEAR	GP-GS	MIN/AVG	FG-FGA	PCT	FG-FGA	PCT	FT-FTA	PCT	OFF	DEF	TOT	AVG	PF	FO	Α	TO	BLK	STL	PTS	AVG
3/13/24-Michigan	1-1	35/35.0	7-14	.500	6-11	.545	0-0	.000	0	6	6	6.0	2	0	0	0	1	0	20	20.0
Total	1-1	35/35.0	7-14	.500	6-11	.545	0-0	.000	0	6	6	6.0	2	0	0	0	1	0	20	20.0

#33 ANDY CHRISTOS

			TOTAL		3-POI	NT			F	EBOU	NDS									
YEAR	GP-GS	MIN/AVG	FG-FGA	PCT	FG-FGA	PCT	FT-FTA	PCT	OFF	DEF	TOT	AVG	PF	FO	Α	TO	BLK	STL	PTS	AVG
3/9/22-Minnesota	1-0	1/1.0	0-0	.000	0-0	.000	0-0	.000	0	0	0	0.0	0	0	0	0	0	0	0	0.0
3/13/24-Michigan	1-0	1/1.0	0-0	.000	0-0	.000	0-0	.000	0	0	0	0.0	0	0	0	0	0	0	0	0.0
Total	1-0	1/1.0	0-0	.000	0-0	.000	0-0	.000	0	0	0	0.0	0	0	0	0	0	0	0	0.0

PAGE 10 | GAME 33 | PENN STATE VS. INDIANA - BIG TEN TOURNAMENT SECOND ROUND

PENN STATE BIG TEN TOURNAMENT RECORDS

TEAM - GAME INDIVIDUAL - GAME ▶ Points: 84, vs. Illinois, 3/11/00 Points: 33, Shep Garner, vs. Purdue, 3/3/18 ▶ Points/fewest: 36 (won), vs. Wisconsin, 3/11/11 ▶ **Rebounds:** 14, John Harrar, vs. Nebraska, 3/10/21 Points/in a half: 49 (2nd), vs. Nebraska, 3/10/21 ▶ Rebounds: 45, vs. Nebraska (OT), 3/8/17 Defensive Rebounds: 10, John Harrar, vs. Nebraska, 3/10/21 regulation: 43, vs. Nebraska, 3/10/21 ► Assists: 11, Joe Crispin, vs. Illinois, 3/11/00 ▶ Offensive Rebounds: 18, vs. Illinois, 3/13/08 ▶ Blocks: **8, Mike Watkins, vs. Nebraska, 3/8/17 Defensive Rebounds: 34, vs. Nebraska (OT), 3/8/17 Steals: 5, Tim Frazier, vs. Indiana, 3/8/12 regulation: 30, vs. Minnesota, 3/10/22; 30, vs. Michigan State, 3/12/11 ▶ Field Goals: 10, D.J. Newbill, vs. Michigan, 3/4/13; Assists: 22, vs. Michigan, 3/9/00 Jarrett Stephens, vs. Ohio State, 3/10/00 ▶ Blocks: 16**, vs. Nebraska, 3/11/15 ▶ Steals: 15, vs. Illinois, 3/11/02 Indiana, 3/8/12 ▶ Fouls: 29, vs. lowa, 3/10/01 ▶ 3-Pt Field Goals: 7 **, Mike Walker, vs. Illinois, 3/8/07 Turnovers/most: 26, vs. Northwestern, 3/11/04 ▶ 3-Pt Field Goal Att: 14**, Joe Crispin, vs. Northwestern, 3/4/99 Turnovers/fewest: 5, vs. Northwestern, 3/1/18; ▶ Free Throws: 12, Gyasi Cline-Heard, vs. lowa, 3/10/01 vs. Wisconsin, 3/11/11 ▶ Free Throw Attempts: 14, Gyasi Cline-Heard, vs. Iowa, 3/10/01 ▶ Field Goals: 30, vs. Minnesota (OT), 3/14/19 ** Big Ten Tournament Record regulation: 29, vs. Illinois, 3/9/23, vs. Michigan, 3/4/13 **INDIVIDUAL - CAREER** ▶ Field Goal Attempts: 71, vs. Minnesota (OT), 3/14/19 regulation: 64, vs. Ohio State, 3/10/06 ► Games Played: 10, Myles Dread (2019-23) Field Goal %: .519, vs. Ohio State, 3/10/00

- ▶ 3-Pt Field Goals: 13, vs. Northwestern, 3/1/18
- ▶ 3-Pt Field Goal Attempts: 29, vs. Northwestern, 3/1/18
- ▶ 3-Pt Field Goal Pct: .474, (9-19) vs. Ohio State, 3/2/18
- ▶ Free Throws: 26, vs. lowa, 3/10/01
- Free Throw Attempts: 30, vs. lowa, 3/10/01
- ▶ Free Throw %: .933 (14-15), vs. Purdue, 3/12/23

** Big Ten Tournament Record

TEAM - TOURNAMENT

- Points: 288, 2023 (4 games)
- ▶ Rebounds: 144, 2023 (4 games)
- ▶ Offensive Rebounds: 48, 2011 (4 games)
- ▶ Defensive Rebounds: 113, 2023 (4 games)
- ► Assists: 58, 2000 (3 games)
- Blocks: 20, 2015 (3 games)
- ▶ Steals: 32, 2000 (3 games)
- ▶ Fouls: 75, 2023 (4 games)
- ► Turnovers/most: 43, 2023 (4 games)
- ▶ Turnovers/fewest: (Min. 2 games): 18, 2006 (Min. 3 games): 22, 2018
- ▶ Field Goals: 95, 2023 (4 games)
- ▶ Field Goal Attempts: 215, 2023 (4 games)
- ▶ Field Goal %: (Min. 2 games): .479, 2000
- ▶ 3-Pt Field Goals: 30, 2023 (4 games); 2018 (3 games)
- ▶ 3-Pt Field Goal Attempts: 87, 2023 (4 games)
- > 3-Pt Field Goal %: (Min. 2 games): .429, 2018 (3 games)
- ▶ Free Throws: 68, 2023 (4 games)
- Free Throw Attempts: 92, 2023 (4 games)
- ▶ Free Throw Percentage: (min. 2 games): .826, 2001

- ▶ Offensive Rebounds: 6; John Harrar, vs. Purdue, 3/11/22, Jeff Brooks, vs. Illinois, 3/8/08
- ▶ Field Goal Attempts: 25, Lamar Stevens vs. Minnesota (OT), 3/4/19; 24, Tim Frazier, vs.

- ▶ Points: 135, Shep Garner, 9 games (2015-18)
- ▶ Rebounds: 72, John Harrar, 9 games (2018-22)
- Offensive Rebounds: 29, John Harrar, 9 games (2018-22)
- ▶ Defensive Rebounds: 43, Jalen Pickett, 7 games (2022-23); John Harrar, 9 games (2018-22)
- ▶ Assists: 40, Joe Crispin, 8 games (1998-2001)
- ▶ Blocks: 11, Mike Watkins, 3 games, 2017 & 2019 (10 blocks in 2017, 1 block in 2019)
- ▶ Steals: 16, Titus Ivory, 8 games
- ▶ Field Goals: 42, Jalen Pickett, 7 games (2022-23)
- ▶ Field Goal Attempts: 107, Talor Battle, 8 games (2008-11)
- ▶ 3-Pt Field Goals: 29, Shep Garner, 9 games (2015-18)
- ▶ 3-Pt Field Goal Attempts: 70, Shep Garner, 9 games (2015-18)
- ► Free Throws: 32, Gyasi Cline-Heard, 8 games (1998-2001)
- Free Throw Attempts: 48, Gyasi Cline-Heard, 8 games (1998-2001)





MINNEAPOLIS 2024

PENN STATE BIG TEN TOURNAMENT RECORDS

► C	AREE	R SCORING	
1.	135	Shep Garner	2015, 16, 17, 18
2.	127	Joe Crispin	1998, 99, 2000, 01
3.	120	Jalen Pickett	2022, 23
4.	116	Talor Battle	2008, 09, 10, 11
5.	103	Seth Lundy	2021, 22, 23
6.	99	D.J. Newbill	2013, 14, 15
7.	96	Gyasi Cline-Heard	1998, 99, 2000, 01
8.	93	Lamar Stevens	2017, 18, 19
	93	Titus Ivory	1998, 99, 2000, 01
10.	89	Tony Carr	2017, 18
► TC	OURNA	MENT SCORING	
1.	71	Talor Battle	2011
2.	68	Seth Lundy	2023
3.	66	Jalen Pickett	2023
4.	63	D.J. Newbill	2015
5.	62	Tony Carr	2018
6.	61	Jeff Brooks	2011
7.	60	Gyasi Cline-Heard	2001
8.	58	Shep Garner	2018
9.	55	Joe Crispin	2000
.	55	Jarrett Stephens	2000
11.	54	Jalen Pickett	2022
► G		SCORING	
1.	33	Shep Garner	vs. Purdue, 3/3/18
2.	28	Jalen Pickett	vs. Indiana, 3/11/23
3.	26	D.J. Newbill	vs. Nebraska, 3/11/15
	26	Tim Frazier	vs. Indiana, 3/8/12
	26	Gyasi Cline-Heard	vs. Iowa, 3/10/01
6.	25	Tony Carr	vs. Ohio State, 3/2/18
	25	Tony Carr	vs. Northwestern, 3/1/18
	25	Shep Garner	vs. Ohio State, 3/10/16
	25	Talor Battle	vs. Michigan St., 3/12/11
10.	24	Lamar Stevens	vs. Minnesota (OT), 3/14/19
	24	Talor Battle	vs. Ohio State, 3/13/11
	24	Gyasi Cline-Heard	vs. Michigan, 3/8/01
		Jarrett Stephens	vs. Illinois, 3/11/00

► CAREER 3-PT FIELD GOALS

1.	20	Joe Crispin (8 gms)	1998, 99, 2000, 01
2.	19	Talor Battle	2008, 09, 10, 11
3.	16	Seth Lundy	2021, 22, 23
4.	13	Myles Dread	2019, 21, 22, 23
	13	Shep Garner	2015, 16, 17, 18
	13	Titus Ivory	1998, 99, 2000, 01

► TOURNAMENT 3-PT FIELD GOALS

1.	14	Talor Battle	2011
2.	13	Shep Garner	2018
3.	11	Andrew Funk	2023
	11	Tony Carr	2018
5.	9	Seth Lundy	2023

► GAME 3-PT FIELD GOALS

1.	7	Mike Walker	vs. Illinois, 3/8/07
2.	6	ZACH HICKS	vs. Michigan, 3/13/24
	6	Andrew Funk	vs. Illinois, 3/9/23
	6	Shep Garner	vs. Purdue, 3/3/18
	6	Tony Carr	vs. Northwestern, 3/1/18
	6	Talor Battle	vs. Michigan St., 3/12/11

► CAREER REBOUNDING

1.	72	John Harrar	2018, 2019, 2021, 2022
2.	53	Seth Lundy	2021, 22, 23
3.	51	Jeff Brooks	2008, 09, 10, 11
4.	50	Jalen Pickett	2022, 23
5.	44	Geary Claxton	2005, 06, 07

► TOURNAMENT REBOUNDING

1.	33	John Harrar	2022
2.	32	Jeff Brooks	2011
3.	31	Seth Lundy	2023
	31	Jalen Pickett	2023
5.	26	Jarrett Stephens	2000

► GAME REBOUNDING

1.	14	John Harrar	vs. Nebraska, 3/10/21
2.	13	Geary Claxton	vs. Ohio State, 3/10/05
	13	Aaron Johnson	vs. Northwestern, 3/11/04
4.	12	John Harrar	vs. Purdue, 3/11/22
	12	John Harrar	vs. Minnesota, 3/10/22
_	12	Geary Claxton	vs. Ohio State, 3/10/06
	12	Jarrett Stephens	vs. Ohio State, 3/10/00
	12	Calvin Booth	vs. Northwestern, 3/4/99
8.	11	Mike Watkins	vs. Nebraska (OT), 3/8/17
	11	Ross Travis	vs. Michigan, 3/4/13
	11	Jan Jagla	vs. Northwestern, 3/1104
11.	10	Seth Lundy	vs. Illinois, 3/9/23
	10	John Harrar	vs. Wisconsin, 3/11/21
	10	Geary Claxton	vs Northwestern, 3/9/06
	10	G. Cline-Heard	vs. Ohio State, 3/10/00

► CAREER ASSISTS

1.	40	Joe Crispin	1998, 99, 2000, 01
2.	33	Jalen Pickett	2022, 23
3.	27	Talor Battle	2008, 09, 10, 11
4.	22	Tony Carr	2017, 18

► TOURNAMENT ASSISTS

1.	27	Joe Crispin	2000

► GAME ASSISTS

Assists:

P U		771212	
1.	11	Joe Crispin	vs. Illinois, 3/11/00
2.	10	Jarrett Stephens	vs. Michigan, 3/9/00
3.	9	Ben Luber	vs. Ohio State, 3/10/06
	9	Joe Crispin	vs. Michigan, 3/9/00
5.	8	Jalen Pickett	vs. Illinois, 3/9/23
	8	Titus Ivory	vs. Michigan, 3/8/01
7.	7	Jermaine Marshall	vs. Michigan, 3/4/13
	7	Joe Crispin	vs. Ohio State, 3/10/00
9.	6	ACE BALDWIN JR.	vs. Michigan, 3/13/24
	6	Jalen Pickett	vs. Purdue, 3/11/22
	6	Tony Carr	vs. Nebraska (OT), 3/8/17
	6	Tim Frazier	vs. Michigan State, 3/12/11
	6	Talor Battle	vs. Indiana, 3/12/09
	6	Ben Luber	vs. Ohio State, 3/10/05
	6	Ben Luber	vs. Northwestern, 3/11/04

OPPONENT GAME RECORDS Scoring: 30, Reggie Evans, Iowa, 2001 Rebounding: 18, Reggie Evans, Iowa, 2001

10, Rich McBride, Illinois, 2007

PAGE 12 | GAME 33 | PENN STATE VS. INDIANA - BIG TEN TOURNAMENT SECOND ROUND

NATIONAL POLLS

AP TOP 25

<u>Rank</u>	Team	Record	Pts.	Prev.
1.	Houston (52)	28-3	1540	1
2.	UConn (6)	28-3	1471	2
<u>3.</u>	Purdue (4)	28-3	1453	3
4.	North Carolina	25-6	1361	7
5.	Tennessee	24-7	1291	4
<u>6.</u>	Arizona	24-7	1125	5
7.	Iowa State	24-7	1120	6
8.	Creighton	23-8	1094	10
9.	Kentucky	23-8	1018	15
10.	Marquette	23-8	1011	8
11.	Duke	24-7	976	9
12.	Auburn	24-7	914	13
13.	Illinois	23-8	802	12
14.	Baylor	22-9	786	11
15.	South Carolina	25-6	567	17
<u>16.</u>	Kansas	22-9	558	14
17.	Gonzaga	24-6	511	19
18.	Utah State	26-5	486	22
19.	Alabama	21-10	432	16
20.	BYU	22-9	381	20
21.	Saint Mary's	24-7	306	23
22.	Washington Stat	e 23-8	239	18
23.	Nevada	26-6	223	RV
24.	Dayton	24-6	155	25
25.	Texas Tech	22-9	149	RV

Others receiving votes: Boise State 46, South Florida 27, San Diego State 21, Drake 16, James Madison 14, Texas 14, Florida Atlantic 11, Florida 8, Princeton 7, **Nebraska 6**, New Mexico 4, McNeese 2, Colorado 2, Indiana State 1, Wake Forest 1, Colorado State 1

COACHES POLL

Rank	Team	Record	Pts.	Prev.
1.	Houston (29)	28-3	772	1
2.	UConn	28-3	732	2
<u>3.</u>	Purdue (2)	28-3	728	3
4.	North Carolina	25-6	671	7
5.	Tennessee	24-7	653	4
<u>6.</u>	Creighton	23-8	569	10
7.	Arizona	24-7	566	5
8.	Iowa State	24-7	546	6
<u>9</u> .	Kentucky	23-8	513	13
10.	Marquette	23-8	487	9
11.	Duke	24-7	481	8
12.	Auburn	24-7	423	14
<u>13.</u>	Baylor	22-9	387	11
<u>14.</u>	Illinois	23-8	385	12
<u>15.</u>	Gonzaga	24-6	274	18
<u>16.</u>	South Carolina	25-6	273	16
<u>17.</u>	Kansas	22-9	256	15
<u>18.</u>	Utah State	26-5	249	22
<u>19.</u>	Alabama	21-10	217	17
20.	Saint Mary's	24-7	193	21
21.	BYU	22-9	166	23
22.	Nevada	26-6	109	RV
23.	Texas Tech	22-9	104	RV
24.	Dayton	24-6	103	RV
25.	Washington Sta	ite 23-8	82	20
	receiving votes:			
	Diego State 19, Flor			
11, Nebr	r aska 7 , Florida Atla	antic 6, Uklal	noma 6, L	Joiorado 3,

11, Nebraska 7, Florida Atlantic 6, Oklahoma 6, Colorado 3, Indiana State 1, Princeton 1, Northwestern 1

Bold denotes 2023-24 opponent

	5	STAR	TING L	INEUP	S	
OPP.	G	G	G	G/F	F	Rec
at RMU (Exh.)	Baldwin Jr.	Clary	Kern Jr.	Hicks	Wahab	
Delaware State	Baldwin Jr.	Clary	Kern Jr.	Hicks	Wahab	1-0
Lehigh	Clary	Dunn	Kern Jr.	Hicks	Wahab	1-0
Lehigh St. Francis (Pa.)	Baldwin Jr.	Clarv	Kern Jr.	Hicks	Wahab	2-0
Morehead State	Baldwin Jr.	Clarv	Kern Jr.	Hicks	Wahab	3-0
vs. #12 Texas A&M	Baldwin Jr.	Clarv	Kern Jr.	Hicks	Wahab	3-1
vs. Butler	Baldwin Jr.	Clary	Kern Jr.	Hicks	Wahab	3-2 3-3 0-1
/s. VCU	Baldwin Jr.	Clary	Kern Jr.	Hicks	Wahab	3-3
Bucknell	Clary	Hicks	Johnson	O'Boyle	Wahab	0-1
at Maryland	Baldwin Jr.	Clary	Johnson	Hicks	Wahab	0-1 1-1
Dhio State	Baldwin Jr.	Clary	Johnson	Hicks	Wahab	1-1
vs. Georgia Tech	Baldwin Jr.	Clary	Johnson	Hicks	Wahab	1-2
Le Moyne	Baldwin Jr.	Clary	Johnson	Hicks	Wahab	2-2
Rider	Baldwin Jr.	Clary	Johnson	Hicks	Wahab	3-2
at Michigan St.	Baldwin Jr.	Clary	Johnson	Hicks	Wahab	3-3
Michigan	Baldwin Jr.	Clary	Johnson	Hicks	Wahab	4-3
Northwestern	Baldwin Jr.	Clary	Johnson	Hicks	Wahab	4-4
at #1 Purdue	Baldwin Jr.	Clarv	Johnson	Hicks	Wahab	4-5
#11/8 Wisconsin	Baldwin Jr.	Clarv	Kern Jr.	Hicks	Wahab	4-3
at Ohio State	Baldwin Jr.	Clary	Kern Jr.	Hicks	Wahab	4-4
Vinnesota	Baldwin Jr.	Clary	Kern Jr.	Hicks	Wahab	4-5
at Rutgers	Baldwin Jr.	Dunn	Kern Jr.	Hicks	Wahab	1-0 2-0
at Indiana	Baldwin Jr.	Dunn	Kern Jr.	Hicks	Wahab	2-0
Iowa	Baldwin Jr.	Dunn	Kern Jr.	Hicks	Wahab	3-0
at Northwestern	Baldwin Jr.	Dunn	Kern Jr.	Hicks	Wahab	3-1
Michigan State	Baldwin Jr.	Dunn	Kern Jr.	Hicks	Wahab	3-2
at Nebraska	Baldwin Jr.	Dunn	Kern Jr.	Hicks	Wahab	3-3
#12 Illinois	Baldwin Jr.	Dunn	Kern Jr.	Hicks	Wahab	4-3
Indiana	Baldwin Jr.	Dunn	Kern Jr.	Hicks	Wahab	5-3
at Iowa	Baldwin Jr.	Dunn	Kern Jr.	Hicks	Wahab	5-4
at Minnesota	Baldwin Jr.	Kern Jr.	Johnson	Hicks	Wahab	0-1
Maryland	Baldwin Jr.	Dunn	Kern Jr.	Hicks	Wahab	6-4
vs. Michigan	Baldwin Jr.	Dunn	Kern Jr.	Hicks	Wahab	7-4

MISCELLANEOUS STATISTICS

Games Led Penn State in Scoring*	
Clary	
Baldwin Jr	9
Wahab	
Hicks	
Johnson	2
Kern Jr.	

Games Led Penn State in Rebounds*

Vahab24	4.
licks	8
ern Ir.	3
illev	Ž
ire	1
aldwin Ir	ī

Games Led Penn State in Assists*

Baldwin Jr	27
Clary	6
Hicks	2

Games Double-Figure Scoring

3aldwin Jr	27
Clary	17
Vahab	15
licks	13
Kern Jr	12
Junn	10
ohnson	6
3rown	4
Aitchell	2
)'Boyle	1

Games With 20 or more Points

Clary	0
Baldwin Jr.	6
Brown	ī
Hicks	ī
Kern Jr.	î

Games With 10 or more Rebounds

Wahab	9
Games With 5 or more Assists	
Baldwin Jr.	22
Clary	5
-	
Double-Doubles	
Wahab	5
Baldwin Jr	3

* - includes tied for team lead

PENN STATE WHEN...

Played at home (BJC)	11-
Played at home (Rec Hall)	1-
Played on the road	2-
Played at a neutral location	2-
vs. Top 10 teams	0-
vs. Top 25 teams	2-
Games decided by 3 points or less	2
Games decided by 4-10 points	6-
Games decided by 11-19 points	4-
Games decided by 20 points or more	4
Led at the half	11-
Trailed at the half	4-]
Was tied at the half	1-
Went to overtime	0-
Went to double overtime	0-
Scored 90 or more points	2-
Scored 80-89 points	7-
Scored 70-79 points	5-
Scored 60-69 points	2-
Scored 50-59 points	0-
Scored fewer than 50 points	0-
Allowed 90 or more points	0-
Allowed 80-89	3-
Allowed 70-79	4-
Allowed 60-69	3-
Allowed 50-59	4-
Allowed fewer than 50 points	2-
Shot 50% or more	5
Shot 40-49%	7-
Shot 30-39%	3-
Shot under 30%	1-
Allowed 50% or more	3-
Allowed 40-49%	4-
Allowed 30-39%	8-
Allowed under 30%	1-
Shot better from the field	12-
Shot same/worse from the field	4-1
Shot better from the FT line	8-
Shot same/worse from the FT line	8-1
Outrebounded opponents	5-
Was outrebounded	10-]
Tied opponent in rebounding	1-
Committed fewer turnovers	14-
Committed more turnovers	2·
Turnovers are even	0·
Committed 15 or more turnovers	4-
Committed 14 or less turnovers	12-1
Records 7 or more steals	14-
Records 6 or less steals	2:
PSU wins the tip	5-
Opponent wins the tip	11-1

NITTANY LIONS...

11-4 1-0	By Time Day Game (before 5 p.m. local)	4-10
2-8 2-4	Night Game	12-6
	By Month	
0-1 2-2	November December	4-3 3-3
	January	3-5
2-1	February	4-4
6-9 4-5	March	2-1
4-1	By Day	
	Sunday	2-2
11-5 4-11	Monday Tuesday	1-0 2-1
1-0	Wednesday	3-3
0-2	Thursday	5-5
0-0	Friday	3-1
2-0	Saturday	3-7
7-3	By Uniform Color	
5-8	Wearing white	14-5
2-4 0-0	Wearing blue Wearing gray	2-10 0-1
0-1	Noaring gray	01
0.0	Vs. The Conferences	0.1
0-3 3-6	ACC Atlantic 10	0-1 0-1
4-5	BIG EAST	0-1
3-2	Big Ten	10-11
4-0 2-0	MAAC MEAC	1-0 1-0
	NEC	2-0
5-1	Ohio Valley	1-0
7-9 3-5	Patriot League SEC	1-1 0-1
1-0	526	01
3-8 4-6		
8-2		
1-0		
12-1		
4-14		
8-5 8-11		
0 11		
5-5		
10-11 1-0		
10		
14-8		
2-7 0-1		
4-3		
12-13		
14-9		
14-3 2-7		
5-5 11-11		

BIG TEN STANDINGS

	Big	Ten	Ove	erall
	W-L	Pct.	W-L	Pct.
Purdue	17-3	.850	28-3	.903
Illinois	14-6	.700	23-8	.742
Nebraska	12-8	.600	22-9	.710
Northwestern	12-8	.600	21-10	.677
Wisconsin	11-9	.550	19-12	.613
Indiana	10-10	.500	18-13	.581
Iowa	10-10	.500	18-13	.581
Michigan St.	10-10	.500	18-13	.581
Minnesota	9-11	.450	18-13	.581
Ohio State	9-11	.450	19-12	.613
Penn State	9-11	.450	16-16	.500
Maryland	7-13	.350	16-16	.500
Rutgers	7-13	.350	15-17	.469
Michigan	3-17	.150	8-24	.250



This Week Around the B1G

2024 Big Ten Men's Basketball Tournament March 13-17 Target Center - Minneapolis

BIG Media Services

1010 ext. 146.

<u>Big Ten Weekly Release/Statistics</u>
The Big Ten Conference men's basketball release,
with standings and statistics, is available at www.
bigten.org.
Big Ten Player of the Week
The Big Ten Conference announces Players of the
Week every Monday during the regular season.
<u>Big Ten Tournament</u>
The 2024 Big Ten Men's Basketball Tournament
is scheduled for March 13-17 at the Target Center
in Minneapolis. For media credential information,
contact the Big Ten Conference office at (847) 696-

PAGE 14 | GAME 33 | PENN STATE VS. INDIANA - BIG TEN TOURNAMENT SECOND ROUND

THE LAST TIME...

PLAYED TOP 25 TEAM	2/21/24 vs. No. 12 Illinois (90-89)
BEAT TOP 25 TEAM	2/21/24 vs. No. 12 Illinois (90-89)
BEAT TOP 25 TEAM ROAD	12/10/22 at No. 17 Illinois (74-59)
BEAT TOP 10 TEAM	2/12/19 vs. No. 6 Michigan (75-69)
BEAT TOP 5 TEAM	12/10/19 vs. No. 4 Maryland (76-69)
BEAT A BIG TEN TEAM BY 20+	1/29/23 vs. Michigan (83-61)
WON IN OVERTIME	3/10/23 vs. Northwestern (67-65 (ot))
LOST IN OVERTIME	12/16/23 vs. Georgia Tech (L, 82-81 (ot))
PLAYED DOUBLE OVERTIME	11/29/22 at Clemson (L, 101-94 (2ot))
PLAYED TRIPLE OVERTIME	2/1/17 at Indiana (L, 110-102 (3ot))
NEVER TRAILED	12/29/23 vs. Rider (90-63)
CAME FROM 20+ DOWN TO WIN	3/15/95 (NIT) vs Miami (62-56) (-20)
CAME FROM 15+ DOWN TO WIN	12/9/23 vs. Ohio State (55-37, 15:31 2H) (-18)
CAME FROM 10-14 DOWN TO WIN	2/21/24 vs. No. 12 Illinois (47-61) (-14)
WON BIG TEN ROAD	2/3/24 at Indiana (85-71)
WON BIG TEN NEUTRAL	3/13/24 vs. Michigan (66-57)
WON TOP 25 BIG TEN ROAD	12/10/22 at No. 17 Illinois (74-59)
WON NON-CONFERENCE ROAD	12/8/20 at No. 15 Virginia Tech (75-55)
WON NON-CONFERENCE NEUTRAL	3/16/23 vs. No. 17 Texas A&M, NCAAT (76-59)
LOST BIG TEN AT HOME	2/14/24 vs. Michigan State (72-80)
LOST NON-CONFERENCE AT BJC	12/2/23 vs. Bucknell (67-76)
LOST NON-CONFERENCE AT REC HAL	L 12/14/13 vs. Princeton (71-69 (ot))

TEAM WON / LOSS

TEAM SCORING						
SCORED 100+	2/1/17 at Indiana (102 (3ot))					
ALLOWED 100+	11/29/22 at Clemson, (101 (2ot))					
BOTH TEAMS SCORED 100+	2/1/17 at Indiana (L, 110-102 (3ot))					
SCORED 90+	2/21/24 vs. No. 12 Illinois (90)					
ALLOWED 90+	1/13/24 at No. 1 Purdue (95)					
SCORED 80+	3/10/24 vs. Maryland (85)					
CONSECUTIVE GAMES SCORING 80+						
	2/24/24 vs. Indiana (83) & 2/27/24 at Iowa (81)					
	d Eastern Shore (84), 11/9/19 vs. Wagner (91)					
	Georgetown (81) & 11/19/19 vs. Bucknell (98)					
SCORED UNDER 50	2/17/24 at Nebraska (49)					
	2/21/15 at Northwestern (39)					
SCORED 60+ IN A HALF	12/19/09 vs. Gardner-Webb (60 2nd)					
SCORED 50+ IN FIRST HALF	2/14/23 vs. Illinois (53)					
SCORED 50+ IN SECOND HALF	1/7/24 vs. Michigan (52)					
SCORED 45+ IN FIRST HALF	11/27/23 vs. Minnesota (45)					
BENCH Scored 50+	12/7/05 vs. UMKC (50)					
OPP SCORED 45 OR LESS	11/6/23 vs. Delaware State (45)					
CONSECUTIVE OPP BELOW 45	2009 at Temple (45) & UMBC (42)					
OPP SCORED 40 OR LESS	3/6/14 at Northwestern (32)					
CONSECUTIVE OPP BELOW 40	2007 vs. Princeton (38) & Denver (39)					
OPP SCORED 10 OR LESS IN HALF	12/15/07 Denver (10)					
OPP SCORED 15 OR LESS IN HALF	2/7/15 Nebraska (13)					

INDIVIDUAL SCORING

PLAYER 40+ POINTS	Jalen Pickett (41) vs. Illinois, 2/14/23
PLAYER 35+ POINTS	Jalen Pickett (41) vs. Illinois, 2/14/23
PLAYER 30-34 POINTS	Jalen Pickett (32) at Minnesota, 2/18/23
3 PLAYERS 20+ POINTS	Wynter, Lundy & Pickett at Clemson, 11/29/22 (2ot)
2 PLAYERS 20+ POINTS	Kanye Clary (27) & Ace Baldwin Jr. (20)
	vs. No. 11 Wisconsin, 1/16/24
6+ PLAYERS 10+ POINTS	12/6/20 vs. Seton Hall (6)
5+ PLAYERS 10+ POINTS	3/10/24 vs. Maryland (5)
2+ PLAYERS DOUBLE-DOUBLES	3/10/24 vs. Maryland
Qudus Wahab	(19 pts/15 reb) & Ace Baldwin Jr. (17 pts/11 assists)
NITTANY LION TRIPLE DOUBLE	11/14/22 by Jalen Pickett vs. Butler
	(15 points, 10 rebounds, 11 assists)

SHOT 60%+ FG	11/19/19 vs. Bucknell (60.0%)
SHOT 60%+ FG IN BIG TEN	1/3/06 vs Northwestern (64.0%)
SHOT 50%+ FG IN BIG TEN	2/21/24 vs. No. 12 Illinois (53.8%)
SHOT 70% IN HALF	11/10/22 vs. Loyola Maryland (19-27, 70.4%)
SHOT 60% IN HALF	3/10/24 vs. Maryland (18-30, 60.0%)
SHOT UNDER 30%	11/17/23 vs. Morehead State (19-64, 29.7%)
SHOT 70%+ FROM 3PT	PSU record - 1/25/18 at 13/13 Ohio State, (11-14, 78.6%)
SHOT 60%+ FROM 3PT	11/28/10 vs. Furman (12-19, 63.2%)
SHOT 50%+ FROM 3PT	2/14/24 vs. Michigan State (12-23, 52.2%)
SHOT 95%+ FROM FT	2/14/24 vs. Michigan State (12-12, 100%)
SHOT 90%+ FROM FT	2/14/24 vs. Michigan State (12-12, 100%)
SHOT 85% FROM FT	3/10/24 vs. Maryland (19-22, 86.4%)
SHOT 40% OR LESS FT	2/5/23 at Nebraska (1-4, 25.0%)
SHOT 0.0% FT	1/3/12 at Wisconsin (0-1, 0.0%)
OPP SHOT 60%+ FG	1/10/24 vs. Northwestern (61.4%)
OPP SHOT BELOW 30% FG	11/6/23 vs. Delaware State (19-66, 28.8%)
OPP SHOT 0.0% 3FG	12/17/17 at George Mason (0-14)

TEAM REBOUNDING

50+ REBOUNDS	1/31/22 vs. Iowa (53, 2OT)
45+ REBOUNDS	3/10/24 vs. Maryland (47)
20+ OFFENSIVE REBS	1/17/21 at Purdue (23)
20 OR LESS REBOUNDS	11/23/23 vs. No. 12 Texas A&M (20)
OPP 20 OR LESS REBOUNDS	2/11/17 at Illinois (20)

•	TEAM STEALS, ASSISTS, TURNOVERS & BLOCKS
	15+ STEALS 11/28/20 vs VMI (18)
·	10+ STEALS 2/21/24 vs. No. 12 Illinois (11)
·	30+ ASSISTS 12/30/06 vs. VMI (36)
·	20+ ASSISTS 1/29/23 vs. Michigan (20)
·	CONSEC. GAMES/ 20+ ASSISTS:
·	11/10/22 vs. Loyola Maryland (21), 11/7/22 vs. Winthrop (24)
·	5 OR FEWER TURNOVERS 1/16/24 vs. No. 11 Wisconsin (5)
·	CONSEC. GAMES/ 5 OR FEWER TURNOVERS:
·	12/18/22 vs. Canisius (3), 12/22/22 vs. Quinnipiac (3)
·	20 + TURNOVERS 11/6/23 vs. Delaware State (21)
·	OPP 25+ TURNOVERS 11/17/23 Morehead State (29)
·	10+ BLOCKS 2/11/24 at Northwestern (10)
·	10 PLAYERS 10+ MINUTES 11/17/23 vs. Morehead State (10)
·	NITTANY LION TRIPLE DOUBLE 11/14/22 by Jalen Pickett vs. Butler
·	(15 points, 10 rebounds, 11 assists)

MISCELLANEOUS INDIVIDUAL STATS

John Harrar (20) vs. Northwestern, 2/25/22
Qudus Wahab (15) vs. Maryland, 3/10/24
Ace Baldwin Jr. (11) vs. Maryland, 3/10/24
Ace Baldwin Jr. (5) at Nebraska, 2/17/24
Qudus Wahab (5) at Northwestern, 2/11/24
Mike Watkins (5) vs. Albany, 11/11/16;
Duquesne, 11/13/16
Zach Hicks (6) vs. Michigan, 3/13/24

MISCELLANEOUS TEAM INFORMATION

PENN STATE RANKED ASSOCIATED PRESS	3/2/2020, No. 20
PENN STATE RANKED ASSOCIATED PRESS TOP 10	2/17/2020, No. 9

14 | 2023-24 PENN STATE MEN'S BASKETBALL - #WeAre - @PennStateMBB

NUMERICAL ROSTER

#	NAME	POS	CL	НТ	WT	HOMETOWN	HIGH SCHOOL / LAST SCHOOL
1	Ace Baldwin Jr.	G	Sr.	6-1	190	Baltimore, Md.	St. Frances Academy/VCU
2	D'Marco Dunn	G	Jr.	6-5	195	Tucson, Ariz.	Westover (N.C.)/North Carolina
3	Nick Kern Jr.	G	Jr.	6-6	200	St. Louis, Mo.	Vashon/VCU
4	Puff Johnson	G/F	Sr.	6-8	205	Moon Township, Pa.	Hillcrest Prep (Az.)/North Carolina
5	Jameel Brown	G	So.	6-4	188	Philadelphia, Pa.	Westtown School
6	Bragi Guðmundsson	G	Fr.	6-5	175	Grindavik, Iceland	Sudurnes Comprehensive
11	Leo O'Boyle	F	Gr.	6-7	225	Scranton, Pa.	Scraton Prep/Lafayette
12	Favour Aire	F	So.	6-11	220	Ekpoma, Nigeria	Bishop McNamara (Md.)/Miami
14	Demetrius Lilley	F	So.	6-10	245	Philadelphia, Pa.	Lower Merion
15	Dan Conlan	G	Sr.	6-4	186	Sewickley, Pa.	Quaker Valley/Dickinson
21	RayQuawndis Mitche	ell G	Gr.	6-5	195	Blaine, Minn.	Blaine/Kansas City/UIC/Otero/Idaho
22	Qudus Wahab	F	Gr.	6-11	245	Lagos, Nigeria	Flint Hill (Va.)/Georgetown/Maryland
24	Zach Hicks	F	Jr.	6-8	200	Camden, N.J.	Camden Catholic/Temple
33	Andy Christos	G	Sr.	6-5	186	Madison, N.J.	Madison/Vermont Academy

	ALPHABETICAL ROSTER							
#	NAME	POS	CL	HT	WT	HOMETOWN	HIGH SCHOOL / LAST SCHOOL	
12	Favour Aire	F	So.	6-11	220	Ekpoma, Nigeria	Bishop McNamara (Md.)/Miami	
1	Ace Baldwin Jr.	G	Sr.	6-1	190	Baltimore, Md.	St. Frances Academy/VCU	
5	Jameel Brown	G	So.	6-4	188	Philadelphia, Pa.	Westtown School	
33	Andy Christos	G	Sr.	6-5	186	Madison, N.J.	Madison/Vermont Academy	
15	Dan Conlan	G	Sr.	6-4	186	Sewickley, Pa.	Quaker Valley/Dickinson	
2	D'Marco Dunn	G	Jr.	6-5	195	Tucson, Ariz.	Westover (N.C.)/North Carolina	
6	Bragi Guðmundsson	G	Fr.	6-5	175	Grindavik, Iceland	Sudurnes Comprehensive	
24	Zach Hicks	F	Jr.	6-8	200	Camden, N.J.	Camden Catholic/Temple	
4	Puff Johnson	G/F	Sr.	6-8	205	Moon Township, Pa.	Hillcrest Prep (Az.)/North Carolina	
З	Nick Kern Jr.	G	Jr.	6-6	200	St. Louis, Mo.	Vashon/VCU	
14	Demetrius Lilley	F	So.	6-10	245	Philadelphia, Pa.	Lower Merion	
21	RayQuawndis Mitche	ell G	Gr.	6-5	195	Blaine, Minn.	Blaine/Kansas City/UIC/Otero/Idaho	
11	Leo O'Boyle	F	Gr.	6-7	225	Scranton, Pa.	Scraton Prep/Lafayette	
22	Qudus Wahab	F	Gr.	6-11	245	Lagos, Nigeria	Flint Hill (Va.)/Georgetown/Maryland	

COACHING STAFF

Peter and Ann Tombros Endowed Head Coach: Mike Rhoades (Lebanon Valley College '95) Associate Head Coach: Jamal Brunt (Randolph-Macon '03) Assistant Coach: Brent Scott (Rice '03) Assistant Coach: Jimmy Martelli (Dickinson '05) Assistant to the Head Coach: Joe Crispin (Penn State '01) Chief of Staff: Tiana Myers Rich (George Washington '12) Director of Player Development: Clay Conner (Shippensburg '18) Director of Operations: Patrick Dorney (Lebanon Valley College '93) Director of Recruiting: Brandon Rozzell (VCU '11) Video Coordinator: Jake Szczecina (Misericordia '18) Graduate Assistant: Cedric Blossom (Morgan State '16) Graduate Assistant: David Duda (East Stroudsburg '23) Graduate Assistant: Justin Pisapia (West Virginia '23) Strength & Conditioning Coach: Greg Goldin (Canisius '11) Athletic Trainer: Justin Pomar (Iowa State '14)

PRONUNCIATIONS

#6 Bragi Guðmundsson: BRAH-gee (hard g)
#12 Favour Aire: FAY-vurr EYE-ray
#21 RayQuawndis Mitchell: Ray-KWAN-dis
#22 Qudus Wahab: KW00-dis Wah-hob

BY ELIGIBILITY

GRADUATE (3)

11	Leo O'Boyle	F
21	RayQuawndis Mitchel	IG
22	Qudus Wahab	F
SENIO	R (4)	
1	Ace Baldwin Jr.	G

4	Puff Johnson	G/F
15	Dan Conlan	G
33	Andy Christos	G

JUNIOR (3)

2	D'Marco Dunn	G
3	Nick Kern Jr.	G
24	Zach Hicks	F

SOPHOMORE (3)

5	Jameel Brown	G
12	Favour Aire	F
14	Demetrius Lilley	F

FRESHMAN (1)

6	Bragi	Guðmundsson	G
	·····		

BY STATE/COUNTRY

ARIZO)NA (1)	
2	D'Marco Dunn	G
ICELA	ND (1)	
6	Bragi Guðmundsson	G
MARY	'LAND (1)	
1	Ace Baldwin Jr.	G
MINN	ESOTA (1)	
21	RayQuawndis Mitche	ell G
MISS	OURI (1)	
3	Nick Kern Jr.	G
NEW J	ERSEY (2)	
24	Zach Hicks	F
	Andy Christos	
NIGEF	RIA (2)	
12	Favour Aire	F
	Qudus Wahab	
PENN	SYLVANIA (5)	
4	Puff Johnson	G/F
	Jameel Brown	
11	Leo O'Boyle	F
	Demetrius Lilley	
	Dan Conlan	

PAGE 16 | GAME 33 | PENN STATE VS. INDIANA - BIG TEN TOURNAMENT SECOND ROUND

PETER AND ANN TOMBROS ENDOWED HEAD COACH

MIKE RHOADES

Mike Rhoades was announced as the 15th men's basketball head coach in Penn State history on March 29, 2023, and enters his first season in Happy Valley in 2023-24. In 19 seasons as a collegiate head coach, Rhoades, a Mahanoy City, Pennsylvania native, has produced a 373-189 record, a winning percentage of .664, seven NCAA Tournament appearances and nine national postseason appearances.

Rhoades comes to Penn State following a six-year stint as the head coach at VCU in which he guided the Rams to three NCAA Tournament appearances, a 129-60 overall record and 72-32 Atlantic 10 Conference record. He is the fourth-winningest coach in VCU history. Rhoades developed a pair of Atlantic 10 Players of the Year and 13 all-conference selections throughout his six years in Richmond. On the recruiting trail, Rhoades has signed the Atlantic 10's top-ranked recruiting class in three of the past four years. In his time as an assistant and head coach at VCU, he was responsible for signing eight of the top nine all-time Ram recruits per 247Sports.

The Rams won both the Atlantic 10 regular-season and tournament championships during the 2022-23 season, making their third NCAA Tournament appearance under Rhoades and finishing 27-8 overall. The Rams' 27 wins were the most under Rhoades and the most for VCU since the 2012-13 season. Rhoades mentored VCU junior point guard Ace Baldwin Jr. to Atlantic 10 Player of the Year and Defensive Player of the Year honors in the 2022-23 season.

In just his second season in 2018-19, Rhoades led the Rams back to the NCAA Tournament, as well as their first Atlantic 10 Conference outright regularseason championship. VCU's 25 total wins, including 16 conference victories, tied program regular-season marks. For his efforts, he was named Atlantic 10 Coach of the Year and was a finalist for the Jim Phelan National Coach of the Year award. Rhoades led the Rams back to the NCAA Tournament in 2020-21 following a 19-7 campaign in which the Black and Gold reached the A-10 Championship Game.

Under Rhoades tutelage, VCU saw players selected in back-to-back NBA Drafts, when Nah'Shon "Bones" Hyland was selected 26th overall by the Denver Nuggets in 2021, and Vince Williams Jr. was picked 47th overall by the Memphis Grizzlies in 2022. Justin Tillman also spent time with the Atlanta Hawks active roster during the 2021-22 season. Additionally, former VCU players Larry Sanders, Troy Daniels, Briante Weber and Treveon Graham, who each played for Rhoades during his days as an assistant coach at VCU from 2009-14, all spent time in the NBA. Mo Alie-Cox played basketball for Rhoades at VCU and has gone on to be a tight end for the NFL's Indianapolis Colts.

Prior to his six years in the head chair at VCU, Rhoades engineered a stunning turnaround at Rice as head coach of the Owls from 2014-17. Rhoades led Rice to its first 20-win campaign since 2003-04 and the program's first postseason appearance since 2011-12. Rice's 23-12 mark in 2016-17 was an 11-win improvement over the 2015-16 season and the 23 wins were the second-most in Owls' history. Rhoades assumed the reins at Rice in 2014-15 and led the school to an immediate five-win improvement. The Owls were a combined 12-49 in the two seasons prior to his arrival.

Rhoades spent 2009-14 as an assistant coach and associate head coach at VCU prior to taking the head coaching job at Rice. VCU reached the NCAA Tournament four times and appeared in the postseason all five years of that stretch. The Rams were 137-46 during that period and won the 2012 CAA Championship. He was integral in recruiting and developing the players that would lead the Rams to a historic Final Four appearance in 2010-11. In 2012, after VCU toppled Wichita State in the First Round of the NCAA Tournament, Rhoades was named one of the top 10 assistant coaches under 40 in the country by ESPN.com.

Prior to his VCU tenure, Rhoades enjoyed a wildly successful run at Division III Randolph-Macon in Ashland, Virginia. In 10 seasons as head coach of the Yellow Jackets, Rhoades compiled a 197-76 record (.722 win percentage) and led RMC to four NCAA Tournament appearances, including trips to the Sweet 16 in 2002 and 2003. Rhoades' teams won six Old Dominion Athletic Conference (ODAC) championships and earned national No. 1 rankings in two seasons. He was named ODAC Coach of the Year in three-straight seasons from 2001-O3, coached three ODAC Players of the Year, five ODAC Freshmen of the Year, as well as 17 All-ODAC selections. In 2003, he was named NABC South District Coach of the Year and State Coach of the Year by the Richmond Times-Dispatch.

He began his coaching career at age 23 as an assistant at Randolph-Macon in 1996 under long-time head coach Hal Nunnally. The Yellow Jackets posted winning records in all three seasons with Rhoades on staff before he was elevated to head coach in 1999 at age 25.

Rhoades played collegiately under coaches Pat Flannery and Brad McAlester at Lebanon Valley College in his home state of Pennsylvania. Rhoades guided the Flying Dutchmen to the 1994 NCAA Division III National Championship with a 66-59 overtime win over NYU. He was named the tournament's Co-Outstanding Player. The entire team was inducted into the school's Athletic Hall of Fame in October 2014, the 20th anniversary of the title. The guard was the USA Today Division III National Player of the Year in 1995, two-time NABC All-American, threetime NABC All-Region and three-time Middle Atlantic Conference Player of the Year. He was the school's alltime scoring leader (2,050) until 1999, but still holds Lebanon Valley records in free-throw percentage (.845), assists (668) and steals (212). His No. 5 jersey is one of five basketball jerseys retired by LVC.

Rhoades is a member of the Mahanoy Area High School Hall of Fame, Lebanon Valley College Hall of Fame (team and individual), Middle Atlantic Conference (MAC) Hall of Fame, Central Chapter Pennsylvania Sports Hall of Fame, Eastern Chapter Pennsylvania Sports Hall of Fame and Jerry Wolman, Northern Anthracite Chapter of the Pennsylvania Sports Hall of Fame.

Rhoades graduated from Lebanon Valley with a degree in history in 1995 and earned his masters from VCU's Center for Sport Leadership in 2002.

The Mahanoy City, Pennsylvania native and his wife, Jodie, have two sons, Logan and Chase, and one daughter, Porter.



RECORD Penn State: 16-16 (first season) Career: 389-205 (20th season)

> SEASON First

ALMA MATER Lebanon Valley College '95 (B.A.) VCU '02 (M.S.)

> HOMETOWN Mahanoy City, Pa.

indinanoy oney, i e

FAMILY Wife: Jodie Children: Logan, Porter and Chase

COACHING EXPERIENCE

2023-PRESENT Penn State Head Coach 16-16

2017-23

VCU Head Coach 129-61; .679

2014-17

Rice Head Coach 47-52; .475

2009-14 VCU

Associate Head Coach - 2011-14 Assistant Coach - 2009-11

1999-2009

Randolph-Macon College Head Coach 197-76; .722

1996-1999

Randolph-Macon College Assistant Coach

PLAYING EXPERIENCE

1991-95

Lebanon Valley College 1995 Division III National Player of the Year 1994 National Championship team Two-time NABC All-American

1 ACE BALDWIN JR.

Sr. • Guard • 6-1 • 190 lbs. Baltimore, Md./St. Frances Academy

VCU

Major: Criminology

2023-24 AWARDS

- Big Ten Defensive Player of the Year
- Third Team All-Big Ten (coaches & media); Big Ten All-Defensive Team
- Naismith Defensive Player of the Year Semifinalist

CAREER STATS

				Field Go	als	3-Poi	3-Point		ws		Rebo	unds			Scoring					
SEASON	TEAM	GP-GS	MIN/AVG	FG-FGA	FG%	3FG-3FGA	3FG%	FT-FTA	FT%	OFF	DEF	тот	AVG	PF-FO	Α	то	BLK	STL	PTS	AVG
2020-21	VCU	26-26	777/29.9	61-164	.372	13-50	.260	40-52	.769	23	61	84	3.2	53-0	114	63	1	55	175	6.7
2021-22	VCU	24-24	803/33.4	95-228	.417	31-75	.413	52-70	.743	15	70	85	3.5	59-2	132	78	5	61	273	11.4
2022-23	VCU	30-30	1046/34.9	125-297	.421	38-111	.342	93-117	.795	18	69	87	2.9	66-1	173	80	4	67	381	12.7
2023-24	PSU	32-30	1145/35.8	143-360	.397	48-139	.345	125-151	.828	18	65	83	2.6	63-0	193	84	8	87	459	14.3
TOTAL FO	OR PSU	32-30	1145/35.8	143-360	.397	48-139	.345	125-151	.828	18	65	83	2.6	63-0	193	84	8	87	459	14.3
тоти	AL.	112-110	3771/33.7	424-1049	.404	130-375	.347	310-390	.795	74	265	339	3.0	241-3	612	305	18	270	1288	11.5

2023-24 GAME-BY-GAME STATS

				Total		3-Pointe	ers	Free th	rows		Rebo	unds	5							
Opponent	Date	GS	MIN	FG-FGA	РСТ	3FG-3FGA	РСТ	FT-FTA	PCT	OFF	DEF '	тот	AVG	PF	Α	то	BLK	STL	PTS	AVG
Delaware St.	11/06/2023	*	26:04	1-8	.125	0-4	.000	3-4	.750	0	2	2	2.0	1	5	2	1	4	5	5.0
Lehigh	11/10/2023		33:53	6-14	.429	2-5	.400	2-2	1.000	0	1	1	1.5	3	2	3	0	3	16	10.5
Saint Francis (PA)	11/14/2023	*	24:09	4-9	.444	1-4	.250	2-2	1.000	1	3	4	2.3	2	4	1	0	3	11	10.7
Morehead St.	11/17/2023	*	31:28	4-13	.308	1-5	.200	3-5	.600	1	4	5	3.0	1	4	2	0	2	12	11.0
vs Texas A&M	11/23/2023	*	35:20	4-10	.400	3-6	.500	1-2	.500	0	0	0	2.4	2	2	1	0	1	12	11.2
vs Butler	11/24/2023	*	31:43	4-12	.333	3-8	.375	4-4	1.000	0	1	1	2.2	3	1	2	0	0	15	11.8
vs VCU	11/26/2023	*	40:00	8-19	.421	2-7	.286	9-13	.692	1	2	3	2.3	1	5	3	1	2	27	14.0
Bucknell	12/02/2023		33:04	5-10	.500	0-3	.000	7-7	1.000	0	1	1	2.1	0	3	3	0	4	17	14.4
at Maryland	12/06/2023	*	37:51	3-13	.231	1-5	.200	9-9	1.000	0	0	0	1.9	4	5	4	0	2	16	14.6
Ohio St.	12/09/2023	*	34:59	4-11	.364	1-5	.200	0-0	.000	2	1	3	2.0	4	5	0	0	3	9	14.0
vs Georgia Tech	12/16/2023	*	43:27	7-16	.438	4-8	.500	0-2	.000	1	0	1	1.9	2	7	2	0	4	18	14.4
Le Moyne	12/21/2023	*	27:53	2-6	.333	2-4	.500	3-4	.750	0	1	1	1.8	3	6	3	0	4	9	13.9
Rider	12/29/2023	*	32:15	2-8	.250	0-3	.000	6-8	.750	0	1	1	1.8	3	9	3	0	3	10	13.6
at Michigan St.	01/04/2024	*	24:12	0-7	.000	0-2	.000	2-2	1.000	0	2	2	1.8	1	3	2	1	0	2	12.8
Michigan	01/07/2024	*	37:20	8-13	.615	0-2	.000	9-10	.900	1	1	2	1.8	1	4	2	1	3	25	13.6
Northwestern	01/10/2024	*	37:28	2-9	.222	0-3	.000	2-2	1.000	0	3	3	1.9	2	5	3	0	8	6	13.1
at Purdue	01/13/2024	*	34:48	2-8	.250	0-3	.000	3-4	.750	0	2	2	1.9	2	13	3	0	5	7	12.8
Wisconsin	01/16/2024	*	35:06	7-11	.636	4-5	.800	2-2	1.000	0	3	3	1.9	4	5	0	0	2	20	13.2
at Ohio St.	01/20/2024	*	34:49	4-11	.364	2-4	.500	0-0	.000	0	1	1	1.9	2	3	1	0	1	10	13.0
Minnesota	01/27/2024	*	39:44	6-10	.600	3-5	.600	1-2	.500	0	2	2	1.9	1	6	3	0	1	16	13.2
at Rutgers	01/31/2024	*	40:00	5-11	.455	1-3	.333	4-6	.667	1	4	5	2.0	2	10	2	1	5	15	13.2
at Indiana	02/03/2024	*	40:00	8-14	.571	3-5	.600	3-4	.750	1	1	2	2.0	1	8	3	0	2	22	13.6
lowa	02/08/2024	*	36:46	5-7	.714	3-4	.750	9-9	1.000	0	2	2	2.0	3	6	5	0	4	22	14.0
at Northwestern	02/11/2024	*	38:41	4-13	.308	1-5	.200	8-9	.889	0	5	5	2.2	2	8	3	0	2	17	14.1
Michigan St.	02/14/2024	*	40:00	3-11	.273	1-4	.250	8-8	1.000	0	2	2	2.2	0	7	2	0	0	15	14.2
at Nebraska	02/17/2024	*	37:05	4-11	.364	2-5	.400	0-0	.000	1	2	3	2.2	2	2	3	0	5	10	14.0
Illinois	02/21/2024	*	40:00	3-12	.250	1-4	.250	3-4	.750	1	1	2	2.2	1	12	4	1	2	10	13.9
Indiana	02/24/2024	*	40:00	7-12	.583	1-3	.333	8-8	1.000	2	2	4	2.3	2	9	4	1	4	23	14.2
at Iowa	02/27/2024	*	40:00	5-15	.333	0-2	.000	1-2	.500	1	3	4	2.3	3	9	4	0	2	11	14.1
at Minnesota	03/02/2024	*	40:00	5-11	.455	3-5	.600	4-5	.800	2	4	6	2.4	1	8	5	0	2	17	14.2
Maryland	03/10/2024	*	38:11	6-13	.462	2-4	.500	3-4	.750	1	4	5	2.5	3	11	4	0	1	17	14.3
vs Michigan	03/13/2024	*	38:52	5-12	.417	1-4	.250	6-8	.750	1	4	5	2.6	1	6	2	1	3	17	14.3
Totals		30	1145:08	143-360	.397	48-139	.345	125-151	.828	18	65	83	2.6	63	193	84	8	87	459	14.3

2023-24 NOTES

- Stuffed the stat sheet with 17 points, six assists, five rebounds and three steals in Big Ten Tournament win over Michigan (3/13).
- Had third double-double of the season with 17 points and 11 rebounds in Senior Night win over Maryland (3/10).
- Went off for 23 points, nine assists, four steals and four rebounds in win over Indiana (2/24).
- Registered second double-double in a Penn State uniform with 10 points and a game-high 12 assists in comeback win over #12 Illinois (2/21).
- Scored 13 of team-best 22 points in game's final 3:48 to lead Penn State to win over Iowa (2/8) while adding six
 assists, four steals and two rebounds.
- Tallied team-best marks of 22 points and eight assists to go along with two steals in dominant road win at Indiana (2/3).
- Led the Nittany Lions to road win at Rutgers (1/31) with first double-double as a Nittany Lion, finishing with 15 points, 10 assists, five rebounds and five steals (1/31).
- Drilled four 3-pointers en route to 20 points, five assists and three rebounds in win over #11/8 Wisconsin (1/16).
 Dished a career-high 13 assists at #1 Purdue (1/13) to go along with seven points and five steals.
- Tied single-game program record and set Bryce Jordan Center facility record with eight steals against Northwestern (1/10).
- Went off for 25 points on 8-of-13 shooting and 9-for-10 showing from free throw line in come-from-behind win over Michigan (1/7).
- Scored 1,000th career point with a free throw with 19.7 seconds remaining in the first half of win over Rider (12/29)...Finished with 10 points and season-high nine assists.
- Nailed game-tying basket and go-ahead triple in final minutes of comeback win against Ohio State (12/9)...
 Finished with nine points, three rebounds, five assists and three steals.



SEASON/CAREER HIGHS

 Season
 27 vs. VCU (11/26/23)

 Big Ten
 25 vs. Michigan (1/7/24)

 Career
 37 at Saint Louis (2/3/23)

Rebounds

<u>Season</u>	6 at Minnesota (3/2/24)
Big Ten	6 at Minnesota (3/2/24)
<u>Career</u>	9 vs. GMU (1/25/23)

Assists

Season	13 at Purdue (1/13/24)
Big Ten	13 at Purdue (1/13/24)
Career	13 at Purdue (1/13/24)

Steals

Geason	<u>8 vs. NWestern (1/10/24)</u>
Big Ten	8 vs. NWestern (1/10/24)
Career	8 vs. NWestern (1/10/24)

Blocks

Geason	1, 8 times (last: 3/13/24)
Big Ten	1, 6 times (last: 3/13/24)
Career	2 vs. Richmond (2/24/23)

FG Made

 Season
 8, 3 times (last: 2/3/24)

 Big Ten
 8, 2 times (last: 2/3/24)

 Career
 12 at Saint Louis (2/3/23)

FG Attempted

 Season
 19 vs. VCU (11/26/23)

 Big Ten
 15 at Iowa (2/27/24)

 Career
 21 vs. Dayton (2/7/23)

3FG Made

 Season
 4. 2 times (last: 1/16/24)

 Big Ten
 4 vs. Wisconsin (1/16/24)

 Career
 5 vs. La Salle (12/31/22)

3FG Attempted

 Season
 8, 2 times (last: 12/16/23)

 Big Ten
 5, 7 times (last: 3/2/24)

 Career
 8, 3 times (last: 12/16/23)

FT Made

 Season
 9,4 times (last: 2/8/24)

 Big Ten
 9,3 times (last: 2/8/24)

 Career
 10 vs. Vanderbilt (11/30/22)

FT Attempted

Geason	13 vs. VCU (11/26/23)
Big Ten	10 vs. Michigan (1/7/24)
Career	13 vs. VCU (11/26/23)

Minutes

 Season
 43 vs. GA Tech (12/16/23)

 Big Ten
 40, 7 times (last: 3/2/24)

 Career
 43 vs. GA Tech (12/16/23)

2 D'MARCO DUNN Jr. • Guard • 6-5 • 195 lbs.

Tucson, Ariz./Westover (N.C.)

North Carolina

Major: African American Studies

CAREER STATS

				Field G	oals	3-Point		F-Throws											Scor	ring
SEASON	TEAM	GP-GS	MIN/AVG	FG-FGA	FG%	3FG-3FGA	3FG%	FT-FTA	FT%	OFF	DEF	тот	AVG	PF-FO	A	то	BLK	STL	PTS	AVG
2021-22	UNC	23-0	94/4.1	9-31	.290	3-15	.200	1-3	.333	1	6	7	0.3	8-0	7	6	0	1	22	1.0
2022-23	UNC	27-0	276/10.2	28-66	.424	12-37	.324	6-10	.600	7	13	20	0.7	31-0	6	6	6	7	74	2.7
2023-24	PSU	32-12	576/18.0	73-185	.395	29-80	.363	41-57	.719	13	46	59	1.8	53-1	21	24	5	19	216	6.8
TOTAL F	OR PSU	32-12	576/18.0	73-185	.395	29-80	.363	41-57	.719	13	46	59	1.8	53-1	21	24	5	19	216	6.8
тот	AL	82-12	947/11.5	110-282	.390	44-132	.333	48-70	.686	21	65	86	1.0	92-1	34	36	11	27	312	3.8

2023-24 GAME-BY-GAME STATS

				Tot	al	3-Point	ers	Free th	nrows	I	Rebo	unds	5							
Opponent	Date	GS	MIN	FG-FGA	РСТ	3FG-3FGA	РСТ	FT-FTA	РСТ	OFF	DEF	тот	AVG	PF	Α	то	BLK	STL	PTS	AVG
Delaware St.	11/06/2023		15:50	1-4	.250	1-3	.333	0-0	.000	1	1	2	2.0	1	2	1	0	1	3	3.0
Lehigh	11/10/2023	*	19:18	4-7	.571	1-2	.500	0-0	.000	0	1	1	1.5	0	1	0	0	0	9	6.0
Saint Francis (PA)	11/14/2023		17:25	3-7	.429	0-1	.000	1-2	.500	1	2	3	2.0	3	0	0	0	0	7	6.3
Morehead St.	11/17/2023		13:33	1-4	.250	0-2	.000	0-0	.000	0	0	0	1.5	0	0	0	0	0	2	5.3
vs Texas A&M	11/23/2023		07:45	2-2	1.000	1-1	1.000	0-0	.000	0	1	1	1.4	2	0	0	0	0	5	5.2
vs Butler	11/24/2023		14:57	1-7	.143	0-3	.000	0-0	.000	2	2	4	1.8	0	0	0	0	1	2	4.7
vs VCU	11/26/2023		16:12	4-7	.571	3-3	1.000	0-0	.000	0	1	1	1.7	3	0	3	0	0	11	5.6
Bucknell	12/02/2023		10:26	0-2	.000	0-1	.000	0-0	.000	0	1	1	1.6	2	0	1	0	0	0	4.9
at Maryland	12/06/2023		00:40	0-0	.000	0-0	.000	0-0	.000	0	1	1	1.6	0	0	1	0	0	0	4.3
Ohio St.	12/09/2023		19:51	7-11	.636	2-4	.500	0-3	.000	2	2	4	1.8	1	1	1	0	3	16	5.5
vs Georgia Tech	12/16/2023		29:32	5-12	.417	3-7	.429	4-6	.667	2	1	3	1.9	0	3	1	0	2	17	6.5
Le Moyne	12/21/2023		25:29	3-9	.333	1-4	.250	3-4	.750	0	2	2	1.9	0	0	1	0	1	10	6.8
Rider	12/29/2023		19:30	2-4	.500	1-2	.500	7-8	.875	0	2	2	1.9	1	0	2	0	1	12	7.2
at Michigan St.	01/04/2024		18:56	2-7	.286	0-5	.000	0-0	.000	1	1	2	1.9	0	1	1	0	0	4	7.0
Michigan	01/07/2024		17:43	4-7	.571	2-4	.500	3-5	.600	0	2	2	1.9	1	0	1	0	2	13	7.4
Northwestern	01/10/2024		23:07	2-5	.400	2-3	.667	0-0	.000	0	1	1	1.9	1	0	2	0	0	6	7.3
at Purdue	01/13/2024		15:08	2-7	.286	0-4	.000	1-1	1.000	0	1	1	1.8	2	2	0	0	0	5	7.2
Wisconsin	01/16/2024		12:11	2-3	.667	0-0	.000	1-2	.500	0	0	0	1.7	3	1	0	0	0	5	7.1
at Ohio St.	01/20/2024		22:15	1-7	.143	0-2	.000	2-2	1.000	0	1	1	1.7	3	0	0	0	0	4	6.9
Minnesota	01/27/2024		08:31	0-2	.000	0-2	.000	2-4	.500	0	0	0	1.6	3	0	0	1	0	2	6.7
at Rutgers	01/31/2024	*	22:29	6-10	.600	2-4	.500	0-0	.000	2	5	7	1.9	3	1	1	1	3	14	7.0
at Indiana	02/03/2024	*	27:42	4-9	.444	1-3	.333	1-2	.500	1	2	3	1.9	1	4	0	0	0	10	7.1
Iowa	02/08/2024	*	30:31	4-8	.500	2-3	.667	2-2	1.000	0	2	2	1.9	1	0	0	0	2	12	7.3
at Northwestern	02/11/2024	*	28:58	1-5	.200	1-3	.333	1-2	.500	0	4	4	2.0	3	0	2	2	0	4	7.2
Michigan St.	02/14/2024	*	14:45	1-3	.333	1-3	.333	0-0	.000	0	1	1	2.0	0	0	1	0	0	3	7.0
at Nebraska	02/17/2024	*	25:55	3-11	.273	1-5	.200	2-3	.667	0	3	3	2.0	2	1	1	0	1	9	7.1
Illinois	02/21/2024	*	20:20	3-5	.600	1-1	1.000	0-0	.000	0	1	1	2.0	2	1	0	0	0	7	7.1
Indiana	02/24/2024	*	22:42	3-6	.500	2-3	.667	5-5	1.000	0	1	1	1.9	4	1	0	0	1	13	7.3
at Iowa	02/27/2024	*	15:21	0-3	.000	0-0	.000	4-4	1.000	1	1	2	1.9	5	0	0	0	0	4	7.2
at Minnesota	03/02/2024		12:03	0-3	.000	0-1	.000	2-2	1.000	0	0	0	1.9	1	1	2	0	1	2	7.0
Maryland	03/10/2024	*	15:04	2-7	.286	1-1	1.000	0-0	.000	0	3	3	1.9	2	1	0	0	0	5	7.0
vs Michigan	03/13/2024	*	11:45	0-1	.000	0-0	.000	0-0	.000	0	0	0	1.8	3	0	2	1	0	0	6.8
Totals		12	575:54	73-185	.395	29-80	.363	41-57	.719	13	46	59	1.8	53	21	24	5	19	216	6.8

2023-24 NOTES

- Registered 13 points in win over Indiana (2/24).
- Tallied 12 points, two steals and two rebounds in win over Iowa (2/8).
- Had 10 points, four assists and three rebounds in dominant road win at Indiana (2/3).
- Finished with 14 points, a career-best seven rebounds and three steals in road win at Rutgers (1/31).
 Had a personal 8-0 run that helped complete Penn State's 14-point rally in win over Michigan at the
- Had a personal 8-0 run that helped complete Penh States 14-point raily in win over Michigan at the Palestra (1/7)...Scored go-ahead 3-pointer in second half as part of 13-point performance.
- Had fourth-straight double-digit scoring game with 12 points behind a 7-for-8 showing from the charity stripe in win over Rider (12/29).
- Registered third-straight double-digit scoring effort with 10 points in win over Le Moyne (12/21).
- Had second-straight career-best effort with 17 points in one-point overtime loss to Georgia Tech (12/16).
 Scored career-best 16 points behind 7-for-11 shooting in comeback win over Ohio State (12/9)...Added four rebounds, an assist and career-high three steals.
- Was 3-for-3 from beyond the arc to finish with season-high 11 points against VCU (11/26).
- Tallied seven points and three rebounds in 17 minutes in win over St. Francis (Pa.) (11/14).
- Started first collegiate game against Lehigh (11/10) and finished with nine points and a rebound in 19 minutes of action.
- Enters his first season at Penn State after playing first two collegiate seasons at North Carolina where he saw action in 50 career games...Played in 27 games during sophomore season at UNC, averaging 2.7 points per game in 2022-23...Played in 23 games during Tarheels' 2021-22 run to the National Championship game. Was the No. 68 recruit in his class coming out of high school per the 247Sports composite rankings.



SEASON/CAREER HIGHS

 Season
 17 vs. GA Tech (12/16/23)

 Big Ten
 16 vs. Ohio St. (12/9/23)

 Career
 17 vs. GA Tech (12/16/23)

Rebounds

<u>Season</u>	7 at Rutgers (1/31/24)
Big Ten	7 at Rutgers (1/31/24)
Career	7 at Rutgers (1/31/24)

Assists

Season	4 at Indiana (2/3/24)
Big Ten	4 at Indiana (2/3/24)
Career	4 at Indiana (2/3/24)

Steals

Season	<u>3, 2 times (last: 1/31/24)</u>
Big Ten	<u>3, 2 times (last: 1/31/24)</u>
Career	3, 2 times (last: 1/31/24)

Blocks

Season	2 at NWestern (2/11/24)
<u>Big Ten</u>	2 at NWestern (2/11/24)
Career	<u>2 at NWestern (2/11/24)</u>

FG Made

 Season
 7 vs. Ohio St. (12/9/23)

 Big Ten
 7 vs. Ohio St. (12/9/23)

 Career
 7 vs. Ohio St. (12/9/23)

FG Attempted

 Season
 12 vs. GA Tech (12/6/23)

 Big Ten
 11, 2 times (last: 2/17/24)

 Career
 12 vs. GA Tech (12/6/23)

3FG Made

 Season
 3. 2 times (last: 12/16/23)

 Big Ten
 2. 6 times (last: 2/24/24)

 Career
 3. 2 times (last: 12/16/23)

3FG Attempted

Season	7 vs. GA Tech (12/16/23)
Big Ten	5, 2 times (last: 2/17/24)
Career	7 vs. GA Tech (12/16/23)

FT Made

В

<u>C</u>

eason	7 vs. Rider (12/29/23)
ig Ten	5 vs. Indiana (2/24/24)
areer	7 vs. Rider (12/29/23)

FT Attempted

Season	8 vs. Rider (12/29/23)
Big Ten	5, 2 times (last: 2/24/24)
Career	8 vs. Rider (12/29/23)

Minutes

<u>Season</u>	30 vs. Iowa (2/8/24)
<u>Big Ten</u>	30 vs. Iowa (2/8/24)
Career	<u> 30 vs. Iowa (2/8/24)</u>

3 NICK KERN JR.

Jr. • Guard • 6-6 • 200 lbs.

St. Louis, Mo./Vashon

VCU

Major: Rehabilitation Human Services

2023-24 AWARDS

Honorable Mention All-Big Ten (coaches)

CAREER STATS

				Field G	oals	3-Poir	F-Thre	Rebounds					Scoring							
SEASON	TEAM	GP-GS	MIN/AVG	FG-FGA	FG%	3FG-3FGA	3FG%	FT-FTA	FT%	OFF	DEF	тот	AVG	PF-FO	Α	то	BLK	STL	PTS	AVG
2021-22	VCU	31-0	314/10.1	24-62	.387	0-7	.000	13-16	.813	13	29	42	1.4	30-0	9	17	3	12	61	2.0
2022-23	VCU	35-19	617/17.6	80-129	.620	2-8	.250	23-38	.605	26	68	94	2.7	64-0	29	32	9	24	185	5.3
2023-24	PSU	31-22	775/25.0	102-185	.551	4-17	.235	61-89	.685	33	90	123	4.0	82-2	48	63	15	31	269	8.7
TOTAL FO	R PSU	31-22	775/25.0	102-185	.551	4-17	.235	61-89	.685	33	90	123	4.0	82-2	48	63	15	31	269	8.7
TOTA	\L	97-41	1706/17.6	206-376	.548	6-32	.188	97-143	.678	72	187	259	2.7	176-2	86	112	27	67	515	5.3

2023-24 GAME-BY-GAME STATS

				Tota	I	3-Point	ers	Free t	hrows		Rebo	ounds	5							
Opponent	Date	GS	MIN	FG-FGA	РСТ	3FG-3FGA	РСТ	FT-FTA	PCT	OFF	DEF	тот	AVG	PF	Α	то	BLK	STL	PTS	AVG
Delaware St.	11/06/2023	*	22:40	1-2	.500	0-1	.000	2-4	.500	2	3	5	5.0	2	3	4	3	1	4	4.0
Lehigh	11/10/2023	*	27:32	2-4	.500	0-1	.000	2-2	1.000	0	4	4	4.5	3	1	2	2	1	6	5.0
Saint Francis (PA)	11/14/2023	*	22:45	2-6	.333	0-1	.000	2-2	1.000	1	4	5	4.7	1	2	1	1	1	6	5.3
Morehead St.	11/17/2023	*	22:35	2-6	.333	0-0	.000	0-0	.000	1	4	5	4.8	1	2	1	0	2	4	5.0
vs Texas A&M	11/23/2023	*	24:19	3-5	.600	0-1	.000	3-5	.600	0	2	2	4.2	3	2	1	0	1	9	5.8
vs Butler	11/24/2023	*	25:39	6-9	.667	0-0	.000	0-0	.000	2	3	5	4.3	3	1	4	0	1	12	6.8
vs VCU	11/26/2023	*	24:43	2-5	.400	0-1	.000	3-4	.750	1	4	5	4.4	4	1	2	1	1	7	6.9
Bucknell	12/02/2023		21:40	2-4	.500	0-1	.000	0-1	.000	0	3	3	4.3	1	1	4	0	0	4	6.5
at Maryland	12/06/2023		32:40	4-7	.571	0-0	.000	1-2	.500	3	5	8	4.7	1	4	0	2	0	9	6.8
Ohio St.	12/09/2023		14:37	1-2	.500	0-0	.000	0-0	.000	0	1	1	4.3	4	2	3	0	1	2	6.3
vs Georgia Tech	12/16/2023		11:26	0-0	.000	0-0	.000	2-2	1.000	0	0	0	3.9	3	0	1	0	3	2	5.9
Le Moyne	12/21/2023		22:50	1-3	.333	0-0	.000	2-2	1.000	3	5	8	4.3	1	1	2	0	1	4	5.8
at Michigan St.	01/04/2024		22:02	4-6	.667	0-0	.000	2-3	.667	1	3	4	4.2	2	0	3	1	2	10	6.1
Michigan	01/07/2024		24:12	1-2	.500	0-0	.000	2-3	.667	2	6	8	4.5	4	1	1	1	0	4	5.9
Northwestern	01/10/2024		24:01	6-9	.667	0-1	.000	2-4	.500	3	4	7	4.7	4	1	3	0	0	14	6.5
at Purdue	01/13/2024		26:49	7-9	.778	1-2	.500	3-4	.750	0	4	4	4.6	1	1	3	0	0	18	7.2
Wisconsin	01/16/2024	*	25:05	4-7	.571	0-0	.000	7-9	.778	0	1	1	4.4	5	0	0	0	2	15	7.6
at Ohio St.	01/20/2024	*	26:44	5-10	.500	0-1	.000	2-3	.667	1	3	4	4.4	3	2	1	0	0	12	7.9
Minnesota	01/27/2024	*	27:52	4-10	.400	1-2	.500	2-2	1.000	1	2	3	4.3	1	2	3	0	4	11	8.1
at Rutgers	01/31/2024	*	23:33	2-4	.500	0-1	.000	1-2	.500	2	0	2	4.2	4	1	3	0	1	5	7.9
at Indiana	02/03/2024	*	24:11	1-4	.250	0-0	.000	0-0	.000	0	0	0	4.0	4	1	0	0	0	2	7.6
Iowa	02/08/2024	*	22:08	1-3	.333	0-0	.000	4-4	1.000	1	2	3	4.0	1	4	1	0	1	6	7.5
at Northwestern	02/11/2024	*	27:43	7-9	.778	0-0	.000	4-4	1.000	2	5	7	4.1	5	3	2	1	1	18	8.0
Michigan St.	02/14/2024	*	23:01	6-7	.857	2-2	1.000	0-0	.000	0	2	2	4.0	4	0	5	0	0	14	8.3
at Nebraska	02/17/2024	*	33:21	3-6	.500	0-1	.000	1-4	.250	0	5	5	4.0	1	1	2	1	1	7	8.2
Illinois	02/21/2024	*	33:05	10-17	.588	0-0	.000	2-6	.333	1	3	4	4.0	2	2	0	1	2	22	8.7
Indiana	02/24/2024	*	33:34	2-4	.500	0-0	.000	7-9	.778	2	3	5	4.1	3	1	3	0	0	11	8.8
at Iowa	02/27/2024	*	26:49	3-8	.375	0-1	.000	1-3	.333	1	2	3	4.0	3	3	2	1	1	7	8.8
at Minnesota	03/02/2024	*	23:38	4-6	.667	0-0	.000	0-0	.000	1	3	4	4.0	3	2	4	0	0	8	8.7
Maryland	03/10/2024	*	26:38	5-8	.625	0-0	.000	0-1	.000	1	3	4	4.0	3	1	0	0	2	10	8.8
vs Michigan	03/13/2024	*	27:05	1-3	.333	0-0	.000	4-4	1.000	1	1	2	4.0	2	2	2	0	1	6	8.7
Totals		22	774:57	102-185	.551	4-17	.235	61-89	.685	33	90	123	4.0	82	48	63	15	31	269	8.7

2023-24 NOTES

- Had 11 points and five rebounds with the help of a 7-for-9 effort from the charity stripe in win over Indiana (2/24).
- Scored a career-best 22 points, including 13-straight Penn State points in the second half, while adding four rebounds, two steals and a block to lead Penn State to comeback win over #12 Illinois.
- Finished with 14 points behind a 6-for-7 showing from the floor against Michigan State (2/14).
- Shot 7-for-9 from the floor and added four free throws in 18-point, seven-rebound performance at Northwestern (2/11).
- Had 15 points with the help of a 7-for-9 showing from the free throw line in win over #11/8 Wisconsin (1/16).
- Was 7-for-9 from the field for a career-best 18 points at #1 Purdue (1/13)...Added four rebounds and an assist.
- Had 10 points, four rebounds, two steals and a block at Michigan State (1/4).
- Stuffed the stat sheet with nine points, eight rebounds, four assists and two blocks at Maryland (12/6).
- Contributed 12 points on 6-of-9 shooting and five rebounds against Butler (11/24).
- Registered nine points, two rebounds, two assists and a steal against #12 Texas AGM (11/23).
- Had six points, five rebounds, two assists, a block and a steal in win over St. Francis (Pa.) (11/14).
- Registered six points, four rebounds, two blocks and a steal against Lehigh (11/10).
- Tallied four points, five rebounds, three assists and three blocks in Penn State debut against Delaware State (11/6)



SEASON/CAREER HIGHS

 Season
 22 vs. Illinois (2/21/24)

 Big Ten
 22 vs. Illinois (2/21/24)

 Career
 22 vs. Illinois (2/21/24)

Rehounds

Season	8, 3 times (last: 1/7/24)
Big Ten	8, 2 times (last: 1/7/24)
Career	9 vs. Davidson (3/9/23)

Assists

<u>Season</u>	4, 2 times (last: 2/8/24)
Big Ten	4, 2 times (last: 2/8/24)
Career	4, 3 times (last: 2/8/24)

Steals

 Season
 4 vs. Minnesota (1/27/24)

 Big Ten
 4 vs. Minnesota (1/27/24)

 Career
 4 vs. Minnesota (1/27/24)

Blocks

 Season
 3 vs. Del. St. (11/6/23)

 Big Ten
 2 at Maryland (12/6/23)

 Career
 3 vs. Del. St. (11/6/23)

FG Made

 Season
 10 vs. Illinois (2/21/24)

 Big Ten
 10 vs. Illinois (2/21/24)

 Career
 10 vs. Illinois (2/21/24)

FG Attempted

 Season
 17 vs. Illinois (2/21/24)

 Big Ten
 17 vs. Illinois (2/21/24)

 Career
 17 vs. Illinois (2/21/24)

3FG Made

 Season
 2 vs. Mich. St. (2/14/24)

 Big Ten
 2 vs. Mich. St. (2/14/24)

 Career
 2 vs. Mich. St. (2/14/24)

3FG Attempted

 Season
 2.3 times (last: 2/14/24)

 Big Ten
 2.3 times (last: 2/14/24)

 Career
 2.3 times (last: 2/14/24)

FT Made

 Season
 7, 2 times (last: 2/24/24)

 Big Ten
 7, 2 times (last: 2/24/24)

 Career
 7, 2 times (last: 2/24/24)

FT Attempted

 Season
 9.2 times (last: 2/24/24)

 Big Ten
 9.2 times (last: 2/24/24)

 Career
 9.2 times (last: 2/24/24)

Minutes

 Season
 33 vs. Indiana (2/24/24)

 Big Ten
 33 vs. Indiana (2/24/24)

 Career
 33 vs. Indiana (2/24/24)

4 PUFF JOHNSON

Sr. • Guard/Forward • 6-8 • 205 lbs. Moon Township, Pa./Hillcrest Prep (Ariz.)/Moon Area High School

North Carolina

Major: African American Studies

2023-24 AWARDS

Big Ten Sportsmanship Award

CAREER STATS

				Field G	oals	3-Poi	nt	F-Thr	ows		Rebo	ounds	;						Sco	ring
SEASON	TEAM	GP-GS	MIN/AVG	FG-FGA	FG%	3FG-3FGA	3FG%	FT-FTA	FT%	OFF	DEF	тот	AVG	PF-FO	Α	то	BLK	STL	PTS	AVG
2020-21	UNC	14-0	59/4.2	6-14	.429	1-9	.111	2-2	1.000	1	6	7	0.5	5-0	1	2	1	1	15	1.1
2021-22	UNC	24-0	251/10.4	28-61	.459	6-26	.231	13-18	.722	18	29	47	2.0	26-0	11	3	4	7	75	3.1
2022-23	UNC	27-2	432/16.0	36-93	.387	13-46	.283	25-38	.658	29	43	72	2.7	55-0	10	9	1	16	110	4.1
2023-24	PSU	28-11	540/19.3	64-150	.427	24-69	.348	44-58	.759	27	55	82	2.9	61-1	5	3	5	18	196	7.0
TOTAL FO	OR PSU	28-11	540/19.3	64-150	.427	24-69	.348	44-58	.759	27	55	82	2.9	61-1	5	3	5	18	196	7.0
тоти	۹L	93-13	1282/13.8	134-318	.421	44-150	.293	84-116	.724	75	133	208	2.2	147-1	27	17	11	42	396	4.3

2023-24 GAME-BY-GAME STATS

				Tota	al	3-Point	ers	Free t	hrows		Rebo	ounds	5							
Opponent	Date	GS	MIN	FG-FGA	РСТ	3FG-3FGA	PCT	FT-FTA	РСТ	OFF	DEF	тот	AVG	PF	A	то	BLK	STL	PTS	AVG
Saint Francis (PA)	11/14/2023		15:40	2-4	.500	1-2	.500	1-3	.333	3	1	4	4.0	1	0	0	0	0	6	6.0
Morehead St.	11/17/2023		16:12	1-4	.250	0-2	.000	2-2	1.000	0	0	0	2.0	4	0	0	1	1	4	5.0
vs Texas A&M	11/23/2023		29:42	5-8	.625	1-2	.500	4-5	.800	4	0	4	2.7	3	0	0	0	0	15	8.3
vs Butler	11/24/2023		21:05	1-5	.200	1-2	.500	1-2	.500	1	1	2	2.5	2	0	0	0	0	4	7.3
vs VCU	11/26/2023		21:51	2-4	.500	0-1	.000	3-4	.750	1	1	2	2.4	0	0	0	0	2	7	7.2
Bucknell	12/02/2023	*	22:36	2-7	.286	1-4	.250	2-4	.500	2	1	3	2.5	1	0	0	0	1	7	7.2
at Maryland	12/06/2023	*	13:39	0-4	.000	0-2	.000	0-0	.000	1	1	2	2.4	1	0	0	0	1	0	6.1
Ohio St.	12/09/2023	*	18:40	0-5	.000	0-2	.000	1-3	.333	0	2	2	2.4	2	1	0	0	0	1	5.5
vs Georgia Tech	12/16/2023	*	33:24	6-16	.375	3-12	.250	0-0	.000	1	3	4	2.6	4	0	0	0	2	15	6.6
Le Moyne	12/21/2023	*	20:07	3-7	.429	2-5	.400	0-0	.000	4	4	8	3.1	2	1	0	1	0	8	6.7
Rider	12/29/2023	*	24:56	3-8	.375	0-4	.000	4-4	1.000	1	5	6	3.4	3	0	0	0	4	10	7.0
at Michigan St.	01/04/2024	*	19:28	1-7	.143	1-3	.333	2-2	1.000	2	3	5	3.5	4	0	1	0	0	5	6.8
Michigan	01/07/2024	*	20:22	2-6	.333	1-4	.250	0-0	.000	1	2	3	3.5	4	0	0	1	1	5	6.7
Northwestern	01/10/2024	*	17:02	3-5	.600	0-2	.000	0-2	.000	0	1	1	3.3	3	0	0	0	1	6	6.6
at Purdue	01/13/2024	*	15:04	1-3	.333	0-1	.000	1-2	.500	0	0	0	3.1	1	0	0	0	1	3	6.4
Wisconsin	01/16/2024		08:02	0-1	.000	0-0	.000	0-0	.000	0	1	1	2.9	1	0	1	0	0	0	6.0
at Ohio St.	01/20/2024		19:52	5-6	.833	3-4	.750	0-0	.000	1	6	7	3.2	2	0	0	0	0	13	6.4
Minnesota	01/27/2024		10:12	1-3	.333	0-0	.000	2-2	1.000	1	0	1	3.1	1	0	0	0	0	4	6.3
at Rutgers	01/31/2024		11:27	1-2	.500	0-1	.000	6-6	1.000	0	2	2	3.0	1	0	1	0	0	8	6.4
at Indiana	02/03/2024		17:49	2-3	.667	0-0	.000	0-2	.000	1	3	4	3.1	2	0	0	0	0	4	6.3
Michigan St.	02/14/2024		19:09	2-5	.400	2-2	1.000	2-2	1.000	1	2	3	3.0	1	0	0	0	0	8	6.3
at Nebraska	02/17/2024		08:54	0-1	.000	0-0	.000	0-0	.000	0	2	2	3.0	2	0	0	0	0	0	6.0
Illinois	02/21/2024		10:58	2-3	.667	0-1	.000	3-3	1.000	0	0	0	2.9	2	0	0	0	1	7	6.1
Indiana	02/24/2024		20:17	3-4	.750	2-3	.667	0-0	.000	0	1	1	2.8	0	0	0	0	1	8	6.2
at Iowa	02/27/2024		18:44	4-6	.667	1-1	1.000	0-0	.000	0	5	5	2.9	3	1	0	0	2	9	6.3
at Minnesota	03/02/2024	*	33:27	7-10	.700	4-5	.800	1-1	1.000	1	2	3	2.9	5	1	0	0	0	19	6.8
Maryland	03/10/2024		26:35	4-7	.571	1-3	.333	4-4	1.000	1	4	5	3.0	2	1	0	1	0	13	7.0
vs Michigan	03/13/2024		24:53	1-6	.167	0-1	.000	5-5	1.000	0	2	2	2.9	4	0	0	1	0	7	7.0
Totals		11	540:07	64-150	.427	24-69	.348	44-58	.759	27	55	82	2.9	61	5	3	5	18	196	7.0

2023-24 NOTES

- Had 13 points, five rebounds, an assist and a block in Senior Night win over Maryland (3/10).
- Went off for a career-high 19 points behind 7-of-10 shooting and 4-for-5 showing from 3-point range at Minnesota (3/2).
- Scored nine points behind 4-for-6 shooting and added five rebounds and two steals at Iowa (2/27).
- Was 3-for-4 from the floor for eight points in win over Indiana (2/24).
- Had clutch layup in final 30 seconds to highlight seven-point performance in comeback win over #12 Illinois (2/21).
- Tallied eight points and two rebounds in road win at Rutgers (1/31), with all eight points coming in the final 5:37 to seal the road victory.
- Registered 13 points on 5-of-6 shooting to go along with seven rebounds at Ohio State (1/20).
- Had 10 points, six rebounds and career-high four steals in win over Rider (12/29).
- Pulled down career-best eight rebounds to go along with eight points against Le Moyne (12/21).
- Had season high-tying 15 points, four rebounds and two steals in overtime loss to Georgia Tech (12/16).
- Started first game in the Blue & White against Bucknell (12/2).
- Tallied 15 points on 5-of-8 shooting and added four rebounds against #12 Texas A&M (11/23).
- Enters his first season at Penn State after appearing in 68 games through the first three seasons of his collegiate career at North Carolina...Helped Tarheels to 2022 National Championship game, tallying 11 points and six rebounds in title contest. A top 100 recruit in the 2020 class and the 2019 Pennsylvania Class 5A Player of the Year.



SEASON/CAREER HIGHS

Points

Season 19 at Minnesota (3/2/24) Big Ten 19 at Minnesota (3/2/24) Career 19 at Minnesota (3/2/24)

Rebounds

Season 8 vs. Le Moyne (12/21/23) Big Ten 7 at Ohio St. (1/20/24) Career 8 vs. Le Moyne (12/21/23)

Assists

Season	1, 5 times (last: 3/10/24)
Big Ten	1, 4 times (last: 3/10/24)
Career	2, 3 times (last: 2/11/23)

Steals

Se Bi <u>Ca</u>

eason	4 vs. Rider (12/29/23)
g Ten	2 at Iowa (2/27/24)
areer	4 vs. Rider (12/29/23)

Blocks

Season 1, 5 times (last: 3/13/24) Big Ten 1, 3 times (last: 3/13/24) Career 1, 10 times (last: 3/13/24)

FG Made

7 at Minnesota (3/2/24) Season Big Ten 7 at Minnesota (3/2/24) Career 7 at Minnesota (3/2/24)

FG Attempted

Season 12 vs. GA Tech (12/16/23) Big Ten 10 at Minnesota (3/2/24) Career 12, 2 times (last: 12/16/23)

3FG Made

Season 4 at Minnesota (3/2/24) 4 at Minnesota (3/2/24) Big Ten Career 4 at Minnesota (3/2/24)

3FG Attempted

Season	12 vs. GA Tech (12/16/23)
Big Ten	5 at Minnesota (3/2/24)
Career	12 vs. GA Tech (12/16/23)

FT Made

Season	6 at Rutgers (1/31/24)
Big Ten	6 at Rutgers (1/31/24)
Career	6, 3 times (last: 1/31/24)

FT Attempted

6 at Rutgers (1/31/24) Season Big Ten 6 at Rutgers (1/31/24) Career 7, 2 times (last: 11/30/22)

Minutes

Season	<u>33 at Minnesota (3/2/24)</u>
<u>Big Ten</u>	33 at Minnesota (3/2/24)
Career	48 vs. Alabama (11/27/22)

5 JAMEEL BROWN So. • Guard • 6-4 • 188 lbs.

Philadelphia, Pa./Westtown School **Major: Rehabilitation Human Services**

CAREER STATS

	-			Field G	oals	3-Poir	nt	F-Thr	ows		Rebo	ound	5						Scor	ring
SEASON	TEAM	GP-GS	MIN/AVG	FG-FGA	FG%	3FG-3FGA	3FG%	FT-FTA	FT%	OFF	DEF	тот	AVG	PF-FO	Α	то	BLK	STL	PTS	AVG
2022-23	PSU	14-0	64/4.6	3-16	.188	2-14	.143	4-5	.800	0	14	14	1.0	5-0	3	2	1	2	12	0.9
2023-24	PSU	26-0	269/10.3	37-106	.349	29-90	.322	6-12	.500	3	17	20	0.8	20-0	8	14	1	15	109	4.2
тоти	AL	40-0	333/8.3	40-122	.328	31-104	.298	10-17	.588	3	31	34	0.9	25-0	11	16	2	17	121	3.0

2023-24 GAME-BY-GAME STATS

				Tota	al	3-Point	ers	Free th	nrows		Rebo	unds	5							
Opponent	Date	GS	MIN	FG-FGA	РСТ	3FG-3FGA	РСТ	FT-FTA	РСТ	OFF	DEF	тот	AVG	PF	A	то	BLK	STL	PTS	AVG
Delaware St.	11/06/2023		17:28	7-9	.778	6-8	.750	0-0	.000	0	0	0	0.0	0	0	1	1	1	20	20.0
Lehigh	11/10/2023		14:38	3-4	.750	2-2	1.000	0-0	.000	0	2	2	1.0	1	0	0	0	1	8	14.0
Saint Francis (PA)	11/14/2023		06:11	0-0	.000	0-0	.000	0-0	.000	0	0	0	0.7	0	0	0	0	0	0	9.3
Morehead St.	11/17/2023		11:09	3-7	.429	3-6	.500	0-0	.000	0	0	0	0.5	2	0	0	0	2	9	9.3
vs Texas A&M	11/23/2023		05:21	0-1	.000	0-1	.000	0-0	.000	0	0	0	0.4	0	0	0	0	0	0	7.4
vs Butler	11/24/2023		06:43	0-2	.000	0-1	.000	0-0	.000	0	0	0	0.3	0	0	0	0	0	0	6.2
vs VCU	11/26/2023		06:06	0-0	.000	0-0	.000	0-0	.000	0	0	0	0.3	0	0	1	0	0	0	5.3
Rider	12/29/2023		02:56	0-1	.000	0-1	.000	0-0	.000	0	1	1	0.4	1	0	1	0	0	0	4.6
at Michigan St.	01/04/2024		07:15	0-7	.000	0-7	.000	0-0	.000	0	0	0	0.3	0	0	0	0	0	0	4.1
Michigan	01/07/2024		02:22	0-1	.000	0-1	.000	0-0	.000	0	0	0	0.3	2	0	0	0	0	0	3.7
at Purdue	01/13/2024		16:54	5-9	.556	3-7	.429	0-1	.000	0	3	3	0.5	1	0	0	0	1	13	4.5
Wisconsin	01/16/2024		05:30	0-2	.000	0-2	.000	0-0	.000	1	1	2	0.7	0	1	0	0	0	0	4.2
at Ohio St.	01/20/2024		07:13	2-4	.500	2-4	.500	0-0	.000	0	0	0	0.6	0	1	0	0	0	6	4.3
Minnesota	01/27/2024		02:27	0-1	.000	0-1	.000	0-0	.000	0	0	0	0.6	0	0	0	0	0	0	4.0
at Rutgers	01/31/2024		14:29	0-6	.000	0-6	.000	0-1	.000	0	1	1	0.6	1	0	2	0	1	0	3.7
at Indiana	02/03/2024		16:50	4-5	.800	4-5	.800	2-3	.667	0	0	0	0.6	2	2	0	0	1	14	4.4
lowa	02/08/2024		14:12	3-8	.375	3-8	.375	0-2	.000	0	1	1	0.6	2	0	1	0	1	9	4.6
at Northwestern	02/11/2024		11:30	1-3	.333	1-3	.333	0-0	.000	0	1	1	0.6	1	0	2	0	0	3	4.6
Michigan St.	02/14/2024		12:04	1-5	.200	1-4	.250	0-0	.000	0	0	0	0.6	0	0	1	0	0	3	4.5
at Nebraska	02/17/2024		21:09	2-7	.286	1-5	.200	2-3	.667	0	2	2	0.7	1	0	2	0	1	7	4.6
Illinois	02/21/2024		17:49	4-8	.500	3-7	.429	0-0	.000	0	2	2	0.7	2	0	1	0	3	11	4.9
Indiana	02/24/2024		13:31	0-5	.000	0-4	.000	0-0	.000	1	0	1	0.7	1	2	1	0	0	0	4.7
at Iowa	02/27/2024		10:57	1-6	.167	0-4	.000	2-2	1.000	1	1	2	0.8	2	0	1	0	1	4	4.7
at Minnesota	03/02/2024		03:57	0-1	.000	0-1	.000	0-0	.000	0	0	0	0.8	0	1	0	0	0	0	4.5
Maryland	03/10/2024		10:52	1-4	.250	0-2	.000	0-0	.000	0	0	0	0.7	0	1	0	0	0	2	4.4
vs Michigan	03/13/2024		09:30	0-0	.000	0-0	.000	0-0	.000	0	2	2	0.8	1	0	0	0	2	0	4.2
Totals		0	269:04	37-106	.349	29-90	.322	6-12	.500	3	17	20	0.8	20	8	14	1	15	109	4.2

2023-24 NOTES

- Registered 11 points, including a clutch 3-pointer in the final 35 seconds, and three steals in comeback win over #12 Illinois (2/21).
- Finished with seven points, two rebounds and a steal in a career-high 21 minutes at Nebraska (2/17).
- Had nine points behind three first-half triples in win over Iowa (2/8).
- Was 4-for-5 from deep to finish with 14 points in dominant road win at Indiana (2/3).
- Went 5-for-9 from the field with three 3-pointers for 13 points and three rebounds at #1 Purdue (1/13).
- Drilled three 3-pointers and added two steals in win over Morehead State (11/17).
- Was 2-for-2 from downtown en route to eight points against Lehigh (11/10).
- Went off for career-high 20 points behind a 6-for-8 showing from 3-point range in season opener against Delaware State (11/6).
- Returns to Penn State after playing in 14 games in true freshman season, tallying 12 points and 14 rebounds in 64 minutes of playing time.
- Former ESPN 4-star prospect and the No. 24 shooting guard in his class...Helped lead Team Final to 2021 Nike EYBL Peach Jam Championship in summer 2021.



SEASON/CAREER HIGHS Points

Season 20 vs. Del. St. (11/6/23) <u>Big Ten</u> 14 at Indiana (2/3/24) 20 vs. Del. St. (11/6/23) Career

Rebounds

Season	3 at Purdue (1/13/24)
Big Ten	3 at Purdue (1/13/24)
Career	<u>3, 3 times (last: 1/13/24)</u>

Assists

Season	2, 2 times (last: 2/24/24)
Big Ten	2, 2 times (last: 2/24/24)
Career	2, 2 times (last: 2/24/24)

Steals

Geason	<u>3 vs. Illinois (2/21/24)</u>
Big Ten	3 vs. Illinois (2/21/24)
Career	3 vs. Illinois (2/21/24)

Blocks

<u>Season</u>	l vs. Del. St. (11/6/23)
Big Ten	_
Career	1, 2 times (last: 11/6/23)

FG Made

<u>Season</u>	7 vs. Del. St. (11/6/23)
Big Ten	5 at Purdue (1/13/24)
Career	7 vs. Del. St. (11/6/23)

FG Attempted

Season 9, 2 times (last: 1/13/24) Big Ten 9 at Purdue (1/13/24) Career 9, 2 times (last: 1/13/24)

3FG Made

<u>Season</u> 6 vs. Del. St. (11/6/23) Big Ten 4 at Indiana (2/3/24) 6 vs. Del. St. (11/6/23) Career

3FG Attempted

Season	8, 2 times (last: 2/8/24)
Big Ten	8 vs. Iowa (2/8/24)
Career	8, 2 times (last: 2/8/24)

FT Made

Season 2, 3 times (last: 2/27/24) Big Ten 2, 3 times (last: 2/27/24) Career 2, 5 times (last: 2/27/24)

FT Attempted

Season	3, 2 times (last: 2/17/24)
Big Ten	<u>3, 3 times (last: 2/17/24)</u>
Career	3, 3 times (last: 2/17/24)

Minutes

Season 21 at Nebraska (2/17/24) Big Ten 21 at Nebraska (2/17/24) Career 21 at Nebraska (2/17/24)

6 BRAGI GUÐMUNDSSON

Fr. • Guard • 6-5 • 175 lbs. Grindavik, Iceland/Sudurnes Comprehensive Major: Division of Undergraduate Studies

CAREER STATS

Field					ioals	3-Point		F-Thr	F	Rebo		Scoring								
SEASON 1	TEAM	GP-GS	MIN/AVG	FG-FGA	FG%	3FG-3FGA	3FG%	FT-FTA	FT%	OFF	DEF	тот	AVG	PF-FO	A	то	BLK	STL	PTS /	٩VG
2023-24	PSU	7-0	12/1.7	3-6	.500	0-2	.000	0-1	.000	2	0	2	0.3	3-0	1	3	1	0	6	0.9
ΤΟΤΑ	L	7-0	12/1.7	3-6	.500	0-2	.000	0-1	.000	2	0	2	0.3	3-0	1	3	1	0	6	0.9

2023-24 GAME-BY-GAME STATS

				Tot	al	3-Pointe	ers	Free th	rows		Rebo	unds								
Opponent	Date	GS	MIN	FG-FGA	РСТ	3FG-3FGA	РСТ	FT-FTA	РСТ	OFF	DEF	тот /	٩VG	PF	A	то	BLK	STL I	PTS	AVG
Delaware St.	11/06/2023		02:01	1-1	1.000	0-0	.000	0-0	.000	0	0	0	0.0	0	0	0	0	0	2	2.0
Saint Francis (PA)	11/14/2023		02:45	0-2	.000	0-1	.000	0-0	.000	0	0	0	0.0	0	0	1	0	0	0	1.0
Morehead St.	11/17/2023		01:51	0-0	.000	0-0	.000	0-0	.000	1	0	1	0.3	0	1	0	0	0	0	0.7
Rider	12/29/2023		01:21	0-0	.000	0-0	.000	0-0	.000	0	0	0	0.3	1	0	1	0	0	0	0.5
at Michigan St.	01/04/2024		02:12	2-3	.667	0-1	.000	0-1	.000	1	0	1	0.4	0	0	0	1	0	4	1.2
Maryland	03/10/2024		00:50	0-0	.000	0-0	.000	0-0	.000	0	0	0	0.3	1	0	0	0	0	0	1.0
vs Michigan	03/13/2024		01:04	0-0	.000	0-0	.000	0-0	.000	0	0	0	0.3	1	0	1	0	0	0	0.9
Totals		0	12:04	3-6	.500	0-2	.000	0-1	.000	2	0	2	0.3	3	1	3	1	0	6	0.9

2023-24 NOTES

- Tallied four points, a rebound and a block in two minutes of action at Michigan State (1/4).
- Had a rebound and an assist in win over Morehead State (11/17).
- · Scored first collegiate points in season opener against Delaware State (11/6).
- Played for U.M.F. Grindavik in the Iceland-Subway League, the top professional league and highest level of competition in Iceland...Averaged 10.0 points, 4.0 rebounds and 1.8 assists over 25 games during the most recent regular season...Tallied 34 points, eight assists and seven rebounds per game while playing with the U23 Grindavik team before moving up to the top level of competition...Has played for the U16 and U18 Icelandic National Team and was invited to compete with the U20 National Team in the summer of 2023.



SEASON/CAREER HIGHS Points Season 4 at Mich. St. (1/4/24) 4 at Mich. St. (1/4/24) <u>Big Ten</u> 4 at Mich. St. (1/4/24) Career Rehnunds Season 1, 2 times (last: 1/4/24) 1 at Mich. St. (1/4/24) Bia Ten <u>Career</u> <u>1, 2 times (last: 1/4/24)</u> Assists Season 1 vs. Morehead (11/17/23) <u>Big Ten</u> 1 vs. Morehead (11/17/23) Career Steals Season Big Ten Career Blocks <u>Season</u> 1 at Mich. St. (1/4/24) Big Ten 1 at Mich. St. (1/4/24) Career 1 at Mich. St. (1/4/24) FG Made Season 2 at Mich. St. (1/4/24) Big Ten 2 at Mich. St. (1/4/24) 2 at Mich. St. (1/4/24) Career FG Attempted 3 at Mich. St. (1/4/24) Season <u>Big Ten</u> 3 at Mich. St. (1/4/24) Career 3 at Mich. St. (1/4/24) 3FG Made Season <u>Big Ten</u> Career **3FG** Attempted Season 1, 2 times (last: 1/4/24) 1 at Mich. St. (1/4/24) Big Ten <u>Career</u> 1, 2 times (last: 1/4/24) FT Made Season <u>Big Ten</u> Career FT Attempted 1 of Mich C+ (1////2/1) Coocon

1003011	$\pm u \cup w \cup (u \cup u) \cup (u \cup$
Big Ten	1 at Mich. St. (1/4/24)
Career	1 at Mich. St. (1/4/24)

Minutes

<u>Season</u>	<u>2 vs. St. Francis (11/14/23)</u>
<u>Big Ten</u>	2 at Mich. St. (1/4/24)
Career	2 vs. St. Francis (11/14/23)

11 LEO O'BOYLE

Gr. • Forward • 6-7 • 225 lbs.

Scranton, Pa./Scranton Prep

Lafayette

Graduate Certificate: Counterterrorism

CAREER STATS

				Field G	oals	3-Poir	nt	F-Thro	ws		Rebo	unds			Scoring					
SEASON	TEAM	GP-GS	MIN/AVG	FG-FGA	FG%	3FG-3FGA	3FG%	FT-FTA	FT%	OFF	DEF	тот	AVG	PF-FO	Α	то	BLK	STL	PTS	AVG
2019-20	Laf	31-12	512/16.5	68-173	.393	40-113	.354	43-55	.782	22	43	65	2.1	44-0	30	17	3	10	219	7.1
2020-21	Laf	15-14	371/24.7	39-111	.351	26-70	.371	23-27	.852	10	35	45	3.0	36-1	22	14	3	9	127	8.5
2021-22	Laf	30-30	843/28.1	97-255	.380	56-157	.357	47-63	.746	19	61	80	2.7	84-2	42	35	4	21	297	9.9
2022-23	Laf	33-32	1030/31.2	120-283	.424	74-182	.407	70-81	.864	34	85	119	3.6	79-0	53	34	10	31	384	11.6
2023-24	PSU	32-1	351/11.0	20-61	.328	15-51	.294	10-13	.769	10	18	28	0.9	62-3	7	10	4	13	65	2.0
TOTAL FO	R PSU	32-1	351/11.0	20-61	.328	15-51	.294	10-13	.769	10	18	28	0.9	62-3	7	10	4	13	65	2.0
TOTA	AL.	141-89	3107/22.0	344-883	.390	211-573	.368	193-239	.808	95	242	337	2.4	305-6	154	110	24	84	1092	7.7

2023-24 GAME-BY-GAME STATS

				Tot	al	3-Point	ers	Free t	hrows		Rebo	unds	6							
Opponent	Date	GS	MIN	FG-FGA	PCT	3FG-3FGA	РСТ	FT-FTA	РСТ	OFF	DEF	тот	AVG	PF	A	то	BLK	STL	PTS	AVG
Delaware St.	11/06/2023		13:08	1-5	.200	0-4	.000	0-0	.000	0	1	1	1.0	4	0	0	0	1	2	2.0
Lehigh	11/10/2023		12:52	0-2	.000	0-2	.000	0-0	.000	0	2	2	1.5	1	0	1	1	0	0	1.0
Saint Francis (PA)	11/14/2023		15:15	1-5	.200	0-3	.000	2-2	1.000	1	0	1	1.3	2	1	0	0	0	4	2.0
Morehead St.	11/17/2023		12:21	1-1	1.000	1-1	1.000	0-0	.000	1	1	2	1.5	2	0	2	1	2	3	2.3
vs Texas A&M	11/23/2023		08:07	0-0	.000	0-0	.000	0-0	.000	0	1	1	1.4	2	0	0	0	0	0	1.8
vs Butler	11/24/2023		14:09	1-4	.250	1-4	.250	0-0	.000	0	1	1	1.3	3	0	0	0	0	3	2.0
vs VCU	11/26/2023		08:06	0-0	.000	0-0	.000	2-2	1.000	0	0	0	1.1	1	0	0	0	0	2	2.0
Bucknell	12/02/2023	*	07:13	0-1	.000	0-1	.000	0-0	.000	0	1	1	1.1	3	0	0	0	0	0	1.8
at Maryland	12/06/2023		18:47	2-4	.500	2-4	.500	1-1	1.000	0	0	0	1.0	5	0	0	0	1	7	2.3
Ohio St.	12/09/2023		24:60	4-5	.800	4-5	.800	3-3	1.000	1	3	4	1.3	2	0	0	0	1	15	3.6
vs Georgia Tech	12/16/2023		13:04	0-1	.000	0-1	.000	0-0	.000	1	0	1	1.3	4	0	0	1	0	0	3.3
Le Moyne	12/21/2023		13:20	0-4	.000	0-3	.000	1-2	.500	1	1	2	1.3	1	0	0	0	1	1	3.1
Rider	12/29/2023		18:06	1-2	.500	1-2	.500	0-0	.000	1	1	2	1.4	1	1	0	0	0	3	3.1
at Michigan St.	01/04/2024		12:50	1-4	.250	0-2	.000	0-0	.000	0	1	1	1.4	1	0	1	0	1	2	3.0
Michigan	01/07/2024		10:50	0-0	.000	0-0	.000	0-0	.000	1	0	1	1.3	1	2	0	0	1	0	2.8
Northwestern	01/10/2024		12:20	0-0	.000	0-0	.000	0-0	.000	0	0	0	1.3	2	0	0	0	1	0	2.6
at Purdue	01/13/2024		05:44	1-2	.500	0-1	.000	0-0	.000	0	0	0	1.2	3	0	0	0	0	2	2.6
Wisconsin	01/16/2024		13:22	1-4	.250	1-4	.250	0-0	.000	0	1	1	1.2	1	0	0	1	1	3	2.6
at Ohio St.	01/20/2024		07:42	0-0	.000	0-0	.000	0-0	.000	0	1	1	1.2	2	0	1	0	0	0	2.5
Minnesota	01/27/2024		16:24	0-2	.000	0-1	.000	0-0	.000	1	1	2	1.2	5	0	0	0	0	0	2.4
at Rutgers	01/31/2024		10:29	0-1	.000	0-1	.000	0-0	.000	0	0	0	1.1	1	0	2	0	1	0	2.2
at Indiana	02/03/2024		05:11	0-1	.000	0-1	.000	0-0	.000	0	0	0	1.1	2	1	0	0	0	0	2.1
lowa	02/08/2024		05:18	0-1	.000	0-1	.000	0-0	.000	0	1	1	1.1	0	0	0	0	0	0	2.0
at Northwestern	02/11/2024		05:03	0-0	.000	0-0	.000	1-3	.333	0	0	0	1.0	1	0	0	0	0	1	2.0
Michigan St.	02/14/2024		07:05	0-1	.000	0-1	.000	0-0	.000	0	0	0	1.0	1	0	0	0	0	0	1.9
at Nebraska	02/17/2024		04:34	0-0	.000	0-0	.000	0-0	.000	0	0	0	1.0	0	0	1	0	0	0	1.8
Illinois	02/21/2024		09:16	1-1	1.000	1-1	1.000	0-0	.000	1	0	1	1.0	3	0	0	0	0	3	1.9
Indiana	02/24/2024		02:27	0-1	.000	0-0	.000	0-0	.000	0	0	0	0.9	2	0	1	0	0	0	1.8
at Iowa	02/27/2024		09:37	2-3	.667	2-3	.667	0-0	.000	0	0	0	0.9	0	0	0	0	0	6	2.0
at Minnesota	03/02/2024		17:11	2-5	.400	2-5	.400	0-0	.000	0	1	1	0.9	5	0	0	0	1	6	2.1
Maryland	03/10/2024		09:10	1-1	1.000	0-0	.000	0-0	.000	1	0	1	0.9	0	1	1	0	1	2	2.1
vs Michigan	03/13/2024		07:14	0-0	.000	0-0	.000	0-0	.000	0	0	0	0.9	1	1	0	0	0	0	2.0
Totals		1	351:15	20-61	.328	15-51	.294	10-13	.769	10	18	28	0.9	62	7	10	4	13	65	2.0

2023-24 NOTES

- Drilled two triples for six points in nine minutes at Iowa (2/27).
- Went off for a 4-for-5 showing from beyond the arc to finish with 15 points and four rebounds in comeback win over Ohio State (12/9).
- Contributed seven points behind a pair of 3-pointers in Big Ten opener at Maryland (12/6).
- Started first game in a Penn State uniform against Bucknell (12/2).
- Made first 3-pointer in the Blue & White and added two rebounds and two steals against Morehead State (11/17).
- Scored four points and added a rebound and an assist in win over St. Francis (Pa.) (11/14/23).
- Enters his first season at Penn State after tallying 1,027 career points, 309 career rebounds and 196 career 3-pointers through strong four-year career at Lafayette...Played in 109 games while making 88 starts.



SEASON/CAREER HIGHS

Points

 Season
 15 vs. Ohio St. (12/9/23)

 Big Ten
 15 vs. Ohio St. (12/9/23)

 Career
 24 vs. Bucknell (1/8/23)

Rebounds

4 vs. Ohio St. (12/9/23)
4 vs. Ohio St. (12/9/23)
9, 2 times (last: 3/2/23)

Assists

Season	2 vs. Michigan (1/7/24)
Big Ten	2 vs. Michigan (1/7/24)
Career	4, 6 times (last: 12/4/22)

Steals

 Season
 2 vs. Morehead (11/17/23)

 Big Ten
 1, 9 times (last: 3/10/24)

 Career
 3, 6 times (last: 1/25/23)

Blocks

 Season
 1,4 times (last: 1/16/24)

 Big Ten
 1 vs. Wisconsin (1/16/24)

 Career
 3 at Quinnipiac (12/10/22)

FG Made

 Season
 4 vs. Ohio St. (12/9/23)

 Big Ten
 4 vs. Ohio St. (12/9/23)

 Career
 8, 3 times (last: 1/8/23)

FG Attempted

 Season
 5, 4 times (last: 3/2/24)

 Big Ten
 5, 2 times (last: 3/2/24)

 Career
 17 at UMBC (11/18/22)

3FG Made

 Season
 4 vs. Ohio St. (12/9/23)

 Big Ten
 4 vs. Ohio St. (12/9/23)

 Career
 6 vs. American (3/5/23)

3FG Attempted

5, 2 times (last: 3/2/24)
5, 2 times (last: 3/2/24)
10, 5 times (last: 12/2/21)

FT Made Season

Season	3 vs. Ohio St. (12/9/23)
Big Ten	3 vs. Ohio St. (12/9/23)
Career	8 at Rutgers (11/22/21)

FT Attempted

Geason	<u>3, 2 times (last: 2/11/24)</u>
Big Ten	<u> 3, 2 times (last: 2/11/24)</u>
Career	9 at Rutgers (11/22/21)

Minutes

F

 Season
 24 vs. Ohio St. (12/9/23)

 Big Ten
 24 vs. Ohio St. (12/9/23)

 Career
 44 vs. American (3/5/23)

12 FAVOUR AIRE

So. • Forward • 6-11 • 220 lbs. Ekpoma, Nigeria/Bishop McNamara (Md.) Miami (Fla.) **Major: Telecommunications**

CAREER STATS

				Field G	ioals	3-Poi	nt	F-Thr	ows	I	Rebo	und	5						Sco	ring
SEASON	TEAM	GP-GS	MIN/AVG	FG-FGA	FG%	3FG-3FGA	3FG%	FT-FTA	FT%	OFF	DEF	тот	AVG	PF-FO	A	то	BLK	STL	PTS	AVG
2022-23	UM	14-0	38/2.7	3-7	.429	0-0	.000	3-7	.429	4	4	8	0.6	13-0	0	3	2	2	9	0.6
2023-24	PSU	12-0	55/4.6	3-8	.375	0-0	.000	1-5	.200	5	7	12	1.0	14-0	0	5	6	4	7	0.6
TOTAL FO	R PSU	12-0	55/4.6	3-8	.375	0-0	.000	1-5	.200	5	7	12	1.0	14-0	0	5	6	4	7	0.6
тот	4L	26-0	93/3.6	6-15	.400	0-0	.000	4-12	.333	9	11	20	0.8	27-0	0	8	8	6	16	0.6

2023-24 GAME-BY-GAME STATS

				Tot	al	3-Pointe	ers	Free th	rows		Rebo	unds	5							
Opponent	Date	GS	MIN	FG-FGA	РСТ	3FG-3FGA	РСТ	FT-FTA	РСТ	OFF	DEF	тот	AVG	PF	Α	то	BLK	STL	PTS	AVG
Rider	12/29/2023		03:48	1-2	.500	0-0	.000	0-1	.000	1	0	1	1.0	1	0	0	0	1	2	2.0
at Michigan St.	01/04/2024		00:31	0-0	.000	0-0	.000	0-0	.000	0	0	0	0.5	0	0	0	0	0	0	1.0
Northwestern	01/10/2024		02:25	0-0	.000	0-0	.000	0-0	.000	0	0	0	0.3	1	0	0	0	0	0	0.7
at Purdue	01/13/2024		01:22	0-0	.000	0-0	.000	0-0	.000	0	0	0	0.3	1	0	0	0	0	0	0.5
at Ohio St.	01/20/2024		01:37	0-0	.000	0-0	.000	0-0	.000	0	0	0	0.2	3	0	0	0	0	0	0.4
at Northwestern	02/11/2024		10:54	1-2	.500	0-0	.000	0-0	.000	0	2	2	0.5	2	0	0	1	0	2	0.7
Michigan St.	02/14/2024		18:46	1-1	1.000	0-0	.000	0-0	.000	1	3	4	1.0	2	0	0	2	1	2	0.9
at Nebraska	02/17/2024		08:46	0-1	.000	0-0	.000	0-2	.000	1	2	3	1.3	1	0	4	3	2	0	0.8
Illinois	02/21/2024		01:58	0-0	.000	0-0	.000	0-0	.000	0	0	0	1.1	1	0	1	0	0	0	0.7
Indiana	02/24/2024		02:17	0-1	.000	0-0	.000	0-0	.000	0	0	0	1.0	2	0	0	0	0	0	0.6
at Iowa	02/27/2024		01:13	0-1	.000	0-0	.000	0-0	.000	0	0	0	0.9	0	0	0	0	0	0	0.5
Maryland	03/10/2024		01:49	0-0	.000	0-0	.000	1-2	.500	2	0	2	1.0	0	0	0	0	0	1	0.6
Totals		0	55:26	3-8	.375	0-0	.000	1-5	.200	5	7	12	1.0	14	0	5	6	4	7	0.6

2023-24 NOTES

- Finished with three block, three rebounds and two steals in eight minutes of action at Nebraska (2/17).
- Tallied two points and career-best marks of four rebounds and two blocks in career-high 18 minutes of action vs. Michigan State (2/14).
- Scored first field goal of conference play and added two rebounds and a block at Northwestern . (2/11).
- Returned from injury to make season debut against Rider (12/29), finishing with two points, a . rebound and a steal in three minutes of action.
- Begins first season at Penn State after playing freshman year at Miami (Fla.)... Saw action in . 14 games in Hurricanes' 2022-23 run to the Final Four...Registered a total of nine points, eight rebounds, two blocks and two steals in 38 minutes.
- Former four-star prospect who was ranked as the No. 61 recruit in his class by Rivals.



SEASON/CAREER HIGHS Points

Season 2, 3 times (last: 2/14/24) Big Ten 2, 2 times (last: 2/14/24) Career 6 at Louisville (12/4/22)

Rebounds

Season	4 vs. Mich. St. (2/14/24)
Big Ten	4 vs. Mich. St. (2/14/24)
Career	4 vs. Mich. St. (2/14/24)

Assists

Season	
Big Ten	
Career	

Steals

Season	2 at Nebraska (2/17/24)
Big Ten	2 at Nebraska (2/17/24)
Career	2 at Nebraska (2/17/24)
Jareer	2 at Nebraska (2/17/24)

Blocks

Season	3 at Nebraska (2/17/24)
Big Ten	3 at Nebraska (2/17/24)
Career	<u>3 at Nebraska (2/17/24)</u>

FG Made

Season 1, 3 times (last: 2/14/24) Big Ten 1, 2 times (last: 2/14/24) Career 2 at Louisville (12/4/22)

FG Attempted

	•
Season	2, 2 times (last: 2/11/24)
Big Ten	2 at NWestern (2/11/24)
Career	3 at Louisville (12/4/22)

3FG Made

0

Geason	
Big Ten	
Career	

3FG Attempted

Season	
Big Ten	
Career	

FT Made

<u>Season</u>	1 vs. Maryland (3/10/24)
Big Ten	1 vs. Maryland (3/10/24)
Career	2 at Louisville (12/4/22)

FT Attempted

Season 2, 2 times (last: 3/10/24) Big Ten 2, 2 times (last: 3/10/24) 3 at Louisville (12/4/22) Career

Minutes

Season	18 vs. Mich. St. (2/14/24)
Big Ten	18 vs. Mich. St. (2/14/24)
Career	18 vs. Mich. St. (2/14/24)

14 DEMETRIUS LILLEY

So. • Forward • 6-10 • 245 lbs. Philadelphia, Pa./Lower Merion

Major: Rehabilitation Human Services

CAREER STATS

	Field Goals					3-Point F-Throws			ows	1	Rebo	unds	5		Scoring					
SEASON	TEAM	GP-GS	MIN/AVG	FG-FGA	FG%	3FG-3FGA	3FG%	FT-FTA	FT%	OFF	DEF	тот	AVG	PF-FO	Α	то	BLK	STL	PTS	AVG
2022-23	PSU	5-0	14/2.9	2-3	.667	0-0	.000	0-3	.000	0	2	2	0.4	4-0	0	2	1	0	4	0.8
2023-24	PSU	19-0	176/9.2	25-35	.714	0-1	.000	4-7	.571	20	30	50	2.6	29-1	4	8	3	5	54	2.8
тоти	AL	24-0	190/7.9	27-38	.711	0-1	.000	4-10	.400	20	32	52	2.2	33-1	4	10	4	5	58	2.4

2023-24 GAME-BY-GAME STATS

				Tot	al	3-Pointe	ers	Free th	nrows		Rebo	unds	6							
Opponent	Date	GS	MIN	FG-FGA	PCT	3FG-3FGA	РСТ	FT-FTA	PCT	OFF	DEF	тот	AVG	PF	A	то	BLK	STL	PTS	AVG
Delaware St.	11/06/2023		09:47	1-1	1.000	0-0	.000	0-0	.000	0	4	4	4.0	1	0	2	0	0	2	2.0
Lehigh	11/10/2023		04:50	1-1	1.000	0-0	.000	0-1	.000	1	0	1	2.5	0	0	0	0	0	2	2.0
Saint Francis (PA)	11/14/2023		10:44	3-3	1.000	0-0	.000	2-3	.667	4	1	5	3.3	0	0	0	0	1	8	4.0
Morehead St.	11/17/2023		05:34	1-2	.500	0-1	.000	0-0	.000	0	2	2	3.0	1	0	0	0	0	2	3.5
at Maryland	12/06/2023		07:53	1-1	1.000	0-0	.000	0-0	.000	2	0	2	2.8	5	0	0	0	0	2	3.2
vs Georgia Tech	12/16/2023		05:59	0-2	.000	0-0	.000	0-0	.000	1	0	1	2.5	1	0	0	0	0	0	2.7
Le Moyne	12/21/2023		07:58	1-1	1.000	0-0	.000	0-0	.000	0	2	2	2.4	0	0	1	0	0	2	2.6
Rider	12/29/2023		08:24	1-2	.500	0-0	.000	1-2	.500	0	2	2	2.4	3	0	0	0	0	3	2.6
at Michigan St.	01/04/2024		09:39	0-1	.000	0-0	.000	0-0	.000	0	2	2	2.3	1	1	1	1	0	0	2.3
Michigan	01/07/2024		01:32	0-0	.000	0-0	.000	0-0	.000	0	0	0	2.1	0	0	0	0	0	0	2.1
at Purdue	01/13/2024		14:19	2-2	1.000	0-0	.000	0-0	.000	2	2	4	2.3	3	1	0	0	0	4	2.3
Wisconsin	01/16/2024		18:34	2-2	1.000	0-0	.000	0-0	.000	2	4	6	2.6	0	0	0	1	2	4	2.4
at Ohio St.	01/20/2024		14:08	1-3	.333	0-0	.000	0-0	.000	2	3	5	2.8	2	1	2	0	1	2	2.4
Minnesota	01/27/2024		12:56	4-6	.667	0-0	.000	0-0	.000	3	0	3	2.8	3	0	1	1	1	8	2.8
at Rutgers	01/31/2024		08:52	2-2	1.000	0-0	.000	0-0	.000	0	2	2	2.7	3	0	0	0	0	4	2.9
at Indiana	02/03/2024		07:13	0-0	.000	0-0	.000	0-0	.000	0	0	0	2.6	1	1	0	0	0	0	2.7
lowa	02/08/2024		13:42	2-2	1.000	0-0	.000	0-0	.000	2	2	4	2.6	4	0	1	0	0	4	2.8
at Iowa	02/27/2024		08:11	2-2	1.000	0-0	.000	0-0	.000	1	1	2	2.6	0	0	0	0	0	4	2.8
vs Michigan	03/13/2024		05:24	1-2	.500	0-0	.000	1-1	1.000	0	3	3	2.6	1	0	0	0	0	3	2.8
Totals		0	175:40	25-35	.714	0-1	.000	4-7	.571	20	30	50	2.6	29	4	8	3	5	54	2.8

2023-24 NOTES

- Had three points and three rebounds in five minutes of action in Big Ten Tournament win over Michigan (3/13).
- Registered a Big Ten career-best eight points to go along with three rebounds, a block and a steal against Minnesota (1/27).
- Had career-high six rebounds and two steals to go along with four points in win over #11/8 Wisconsin (1/16).
- Contributed four points, four rebounds and an assist at #1 Purdue (1/13).
- Tallied three points and two rebounds in eight minutes of action against Rider (12/29).
- Had two points and two rebounds in Big Ten opener at Maryland (12/6).
- Had career-best marks in points (8) and rebounds (5) in win over St. Francis (Pa.) (11/14).
- Tallied four rebounds and two points in nine minutes of action in season opener vs. Delaware State (11/6).
- Returns to Penn State after playing in five games in true freshman season.
- Former three-star prospect out of Lower Merion High School where he led the Aces to backto-back PIAA District 1 6A championships as a junior and senior... First Lower Merion player to average a double-double in three consecutive seasons since Kobe Bryant.



SEASON/CAREER HIGHS

<u>Season 8, 2 times (last: 1/27/24)</u>

 Big Ten
 8 vs. Minnesota (1/27/24)

 Career
 8, 2 times (last: 1/27/24)

Rebounds

Season	6 vs. Wisconsin (1/16/24)
Big Ten	6 vs. Wisconsin (1/16/24)
Career	6 vs. Wisconsin (1/16/24)

Assists

Season	1, 4 times (last: 2/3/24)
Big Ten	1, 4 times (last: 2/3/24)
Career	1, 4 times (last: 2/3/24)

Steals

 Season
 2 vs. Wisconsin (1/16/24)

 Big Ten
 2 vs. Wisconsin (1/16/24)

 Career
 2 vs. Wisconsin (1/16/24)

Blocks

 Season
 1, 3 times (last: 1/27/24)

 Big Ten
 1, 3 times (last: 1/27/24)

 Career
 1, 4 times (last: 1/27/24)

FG Made

 Season
 4 vs. Minnesota (1/27/24)

 Big Ten
 4 vs. Minnesota (1/27/24)

 Career
 4 vs. Minnesota (1/27/24)

FG Attempted

 Season
 6 vs. Minnesota (1/27/24)

 Big Ten
 6 vs. Minnesota (1/27/24)

 Career
 6 vs. Minnesota (1/27/24)

3FG Made

jeason	_
Big Ten	_
Career	_
	_

3FG Attempted

<u>Season</u>	1 vs. Morehead (11/17/23)
Big Ten	
Career	1 vs. Morehead, 11/17/23

FT Made

 Season
 2 vs. St. Francis (11/14/23)

 Big Ten
 1 vs. Michigan (3/13/24)

 Career
 2 vs. St. Francis (11/14/23)

FT Attempted

 Season
 3 vs. St. Francis (11/14/23)

 Big Ten
 1 vs. Michigan (3/13/24)

 Career
 3 vs. St. Francis (11/14/23)

Minutes

 Season
 18 vs. Wisconsin (1/16/24)

 Big Ten
 18 vs. Wisconsin (1/16/24)

 Career
 18 vs. Wisconsin (1/16/24)

15 DAN CONLAN Sr. • Guard • 6-4 • 186 lbs.

Sewickley, Pa./Quaker Valley Dickinson

Masters Program: Real Estate

CAREER STATS

				Field G	ioals	3-Poi	nt	t F-Throws				und	5		Scoring					
SEASON	TEAM	GP-GS	MIN/AVG	FG-FGA	FG%	3FG-3FGA	3FG%	FT-FTA	FT%	OFF	DEF	тот	AVG	PF-FO	Α	то	BLK	STL	PTS	AVG
2019-20	DC	21-4	376/17.9	40-107	.374	24-69	.348	21-37	.568	5	35	40	1.9	27-0	12	20	7	7	125	6.0
2021-22	PSU	3-0	5/1.6	0-0	.000	0-0	.000	0-0	.000	0	0	0	0.0	0-0	0	0	0	0	0	0.0
2022-23	PSU	6-0	13/2.1	0-3	.000	0-0	.000	0-0	.000	0	1	1	0.2	1-0	0	0	0	1	0	0.0
2023-24	PSU	7-0	11/1.5	0-3	.000	0-3	.000	2-2	1.000	1	1	2	0.3	0-0	0	0	1	0	2	0.3
TOTAL FO	R PSU	16-0	28/1.8	0-6	.000	0-3	.000	2-2	1.000	1	2	3	0.2	1-0	0	0	1	1	2	0.1
TOTA	AL	37-4	404/10.9	40-113	.354	24-72	.333	23-39	.590	6	37	43	1.2	28-0	12	20	8	8	127	3.4

2023-24 GAME-BY-GAME STATS

				Tota	al	3-Point	ers	Free t	hrows		Rebo	ound	s							
Opponent	Date	GS	MIN	FG-FGA	РСТ	3FG-3FGA	РСТ	FT-FTA	PCT	OFF	DEF	тот	AVG	PF	A	то	BLK	STL	PTS	AVG
Delaware St.	11/06/2023		00:33	0-0	.000	0-0	.000	0-0	.000	0	0	0	0.0	0	0	0	0	0	0	0.0
Saint Francis (PA)	11/14/2023		01:58	0-0	.000	0-0	.000	0-0	.000	0	0	0	0.0	0	0	0	0	0	0	0.0
Morehead St.	11/17/2023		01:51	0-1	.000	0-1	.000	0-0	.000	0	0	0	0.0	0	0	0	0	0	0	0.0
Rider	12/29/2023		01:21	0-0	.000	0-0	.000	2-2	1.000	0	1	1	0.3	0	0	0	0	0	2	0.5
at Michigan St.	01/04/2024		02:12	0-0	.000	0-0	.000	0-0	.000	1	0	1	0.4	0	0	0	0	0	0	0.4
Maryland	03/10/2024		01:49	0-1	.000	0-1	.000	0-0	.000	0	0	0	0.3	0	0	0	0	0	0	0.3
vs Michigan	03/13/2024		00:48	0-1	.000	0-1	.000	0-0	.000	0	0	0	0.3	0	0	0	1	0	0	0.3
Totals		0	10:32	0-3	.000	0-3	.000	2-2	1.000	1	1	2	0.3	0	0	0	1	0	2	0.3

2023-24 NOTES

- Scored first points as a Nittany Lion with a pair of free throws in win over Rider (12/29).
- Third season as a walk-on at Penn State...Has seen action in 16 games in the Blue & White... Two-time Big Ten Distinguished Scholar and two-time Academic All-Big Ten selection.
- Played one season at Dickinson in 2019-20...Son of Shane Conlan, who won two national championships as an All-American linebacker on the Penn State football team in 1982 and 1986 before going on to have an illustrious NFL career and being inducted into the College Football Hall of Fame in 2014.



and the second sec
SEASON/CAREER HIGHS
-
Points Season 2 vs. Rider (12/29/23)
Big Ten
Career 16, 2 times (last: 2/22/20)
Rebounds
Season 1, 2 times (last 1/4/24)
Big Ten 1 at Mich. St. (1/4/24)
Career 7 vs. Johns Hopkins (1/9/20)
Assists
Season —
Big Ten
Career 2, 3 times (last: 2/15/20)
Steals
Season -
Big Ten
Career 2 vs. Ursinus (2/8/20)
Blocks
Season 1 vs. Michigan (3/13/24)
Big Ten 1 vs. Michigan (3/13/24)
Career 1, 8 times (last: 3/13/24)
FG Made
Season
Big Ten
Career 6 at Wash. Col. (2/22/20)
FG Attempted
Season 1, 3 times (last: 3/13/24)
Big Ten 1, 2 times (last: 3/13/24)
Career10 at Mt. Aloysius (11/23/19)
3FG Made
Season -
Big Ten
3FG Attempted
Season 1, 3 times (last: 3/13/24)
Big Ten 1, 2 times (last: 3/13/24)
Career 7 at Wash. Col. (2/22/20)
FT Made
Season 2 vs. Rider (12/29/23)
Big Ten
Career 5 at Swarthmore (2/15/20)
FT Attempted
Season 2 vs. Rider (12/29/23)
Big Ten
Career 7 at Johns Hopkins (1/9/20)
Minutes
JEASUII E AL IVIICII. SL. (1/4/24)
Rig Ten 3 ve Minnacata (2/17/22)
Season 2 at Mich. St. (1/4/24) Big Ten 3 vs. Minnesota (2/17/22) Career 36 at Wash. Col. (2/22/20)

21 RAYQUAWNDIS MITCHELL

Gr. • Guard • 6-5 • 195 lbs. Blaine, Minn./Blaine Kansas City/UIC/Otero JC/Idaho Graduate Certificate: Business Architechure

CAREER STATS

				Field G	oals	3-Point		F-Thro		Rebo	ounds								ring	
SEASON	TEAM	GP-GS	MIN/AVG	FG-FGA	FG%	3FG-3FGA	3FG%	FT-FTA	FT%	OFF	DEF	тот	AVG	PF-FO	Α	то	BLK	STL	PTS	AVG
2018-19	UI	31-10	564/18.2	39-113	.345	27-80	.338	31-38	.816	5	50	55	1.8	31-0	37	31	0	6	136	4.4
2020-21	UIC	16-8	459/28.7	41-122	.336	29-95	.305	22-27	.815	7	39	46	2.9	30-1	15	17	1	5	133	8.3
2022-23	KC	32-32	1135/35.5	161-467	.345	79-259	.305	152-182	.835	29	91	120	3.8	67-2	52	98	2	26	553	17.3
2023-24	PSU	21-0	189/9.0	17-40	.425	6-19	.316	28-43	.651	5	25	30	1.4	17-0	7	14	0	9	68	3.2
TOTAL FO	R PSU	21-0	189/9.0	17-40	.425	6-19	.316	28-43	.651	5	25	30	1.4	17-0	7	14	0	9	68	3.2
тоти	AL	100-50	2347/23.5	258-742	.348	141-453	.311	233-290	.803	46	205	251	2.5	145-3	111	160	3	46	890	8.9

2023-24 GAME-BY-GAME STATS

				Total		3-Point	ers	Free t	Rebounds											
Opponent	Date	GS	MIN	FG-FGA	РСТ	3FG-3FGA	PCT	FT-FTA	РСТ	OFF	DEF	тот	AVG	PF	A	то	BLK	STL	PTS	AVG
Delaware St.	11/06/2023		13:24	0-2	.000	0-1	.000	0-2	.000	0	0	0	0.0	0	1	0	0	1	0	0.0
Lehigh	11/10/2023		05:00	0-0	.000	0-0	.000	0-0	.000	0	1	1	0.5	1	0	1	0	0	0	0.0
Saint Francis (PA)	11/14/2023		13:56	0-3	.000	0-2	.000	3-4	.750	0	2	2	1.0	0	1	2	0	1	3	1.0
Morehead St.	11/17/2023		10:28	0-1	.000	0-1	.000	7-9	.778	1	1	2	1.3	2	0	0	0	3	7	2.5
vs Texas A&M	11/23/2023		06:12	0-0	.000	0-0	.000	3-4	.750	0	1	1	1.2	0	0	1	0	0	3	2.6
vs VCU	11/26/2023		18:52	1-2	.500	0-0	.000	1-2	.500	1	3	4	1.7	3	1	0	0	0	3	2.7
Bucknell	12/02/2023		07:45	1-3	.333	0-1	.000	2-2	1.000	0	0	0	1.4	2	0	0	0	0	4	2.9
at Maryland	12/06/2023		10:52	0-1	.000	0-0	.000	1-2	.500	0	3	3	1.6	3	0	0	0	1	1	2.6
Ohio St.	12/09/2023		03:09	0-2	.000	0-1	.000	0-0	.000	0	0	0	1.4	0	0	0	0	0	0	2.3
vs Georgia Tech	12/16/2023		01:37	0-1	.000	0-1	.000	0-0	.000	0	0	0	1.3	0	0	0	0	0	0	2.1
Le Moyne	12/21/2023		12:08	2-4	.500	2-4	.500	1-2	.500	1	1	2	1.4	0	0	1	0	0	7	2.5
Rider	12/29/2023		13:50	2-2	1.000	1-1	1.000	0-0	.000	0	2	2	1.4	1	0	2	0	2	5	2.8
at Michigan St.	01/04/2024		05:18	0-1	.000	0-1	.000	0-1	.000	0	0	0	1.3	1	0	0	0	0	0	2.5
at Purdue	01/13/2024		01:49	0-1	.000	0-1	.000	0-0	.000	0	1	1	1.3	0	1	0	0	0	0	2.4
at Rutgers	01/31/2024		03:49	0-2	.000	0-0	.000	0-0	.000	0	1	1	1.3	0	0	0	0	0	0	2.2
Illinois	02/21/2024		05:15	2-2	1.000	0-0	.000	0-2	.000	0	1	1	1.3	1	0	0	0	0	4	2.3
Indiana	02/24/2024		01:49	0-0	.000	0-0	.000	0-0	.000	0	0	0	1.2	0	0	0	0	0	0	2.2
at lowa	02/27/2024		14:12	6-6	1.000	1-1	1.000	3-5	.600	1	4	5	1.4	1	0	2	0	1	16	2.9
at Minnesota	03/02/2024		08:26	0-2	.000	0-0	.000	1-2	.500	0	1	1	1.4	1	3	1	0	0	1	2.8
Maryland	03/10/2024		21:52	3-5	.600	2-4	.500	6-6	1.000	1	2	3	1.5	1	0	3	0	0	14	3.4
vs Michigan	03/13/2024		09:06	0-0	.000	0-0	.000	0-0	.000	0	1	1	1.4	0	0	1	0	0	0	3.2
Totals		0	188:48	17-40	.425	6-19	.316	28-43	.651	5	25	30	1.4	17	7	14	0	9	68	3.2

2023-24 NOTES

- Had 14 points and three rebounds in Senior Night win over Maryland (3/10).
- Was a perfect 6-for-6 from the field en route to a season-best 16 points and five rebounds at Iowa (2/27).
- Had four points and a rebound in five minutes of action in comeback win over #12 Illinois (2/21).
- Drilled two 3-pointers to finish with seven points in win over Le Moyne (12/21).
- Tallied seven points behind a 7-for-9 effort from the free throw line in win over Morehead State (11/17).
- Scored first points as a Nittany Lion with a 3-for-4 showing from the free throw line to finish with three points, two rebounds and an assist against St. Francis (Pa.) (11/14).
- Enters his first season at Penn State after strong senior season at Kansas City... Led the Roos with 17.3 points per game in addition to his 3.8 rebounds and 1.6 assists per contest to earn second-team All-Summit League honors as well as a spot on the Summit League All-Newcomer team. Made previous stops at UIC (2020-21), Otero Junior College (2019-20) and Idaho (2018-19).



SEASON/CAREER HIGHS Points Season 16 at Iowa (2/27/24) Big Ten 16 at Iowa (2/27/24) 35 vs. Toledo (11/21/22) Career Rebounds Season 5 at Iowa (2/27/24) Big Ten 5 at Iowa (2/27/24) Career 7, 3 times (last: 12/3/22) Assists Season <u>3 at Minnesota (3/2/24)</u> Big Ten 3 at Minnesota (3/2/24) Career 6 at Denver (12/29/22) Steals Season 3 vs. Morehead (11/17/23) Big Ten 1, 2 times (last: 2/27/24) Career 3, 3 times (last: 11/17/23) Blocks Season Bia Ten Career 1, 3 times (last: 11/26/22) FG Made 6 at Iowa (2/27/24) Season Bia Ten 6 at Iowa (2/27/24) Career 9, 2 times (last: 11/23/22)

FG Attempted

 Season
 6 at Iowa (2/27/24)

 Big Ten
 6 at Iowa (2/27/24)

 Career
 26 vs Western III. (1/14/23)

3FG Made

 Season
 2, 2 times (last: 3/10/24)

 Big Ten
 2 vs. Maryland (3/10/24)

 Career
 6, 2 times (last: 12/31/22)

3FG Attempted

 Season
 4. 2 times (last: 3/10/24)

 Big Ten
 4 vs. Maryland (3/10/24)

 Career
 17 vs. Western III. (1/14/23)

FT Made

 Season
 7 vs. Morehead (11/17/23)

 Big Ten
 6 vs. Maryland (3/10/24)

 Career
 18 vs. Toledo (11/21/22)

FT Attempted

 Season
 9 vs. Morehead (11/17/23)

 Big Ten
 6 vs. Maryland (3/10/24)

 Career
 20 vs. Toledo (11/21/22)

Minutes

 Season
 21 vs. Maryland (3/10/24)

 Big Ten
 21 vs. Maryland (3/10/24)

 Career
 40, 7 times (last: 2/16/23)

22 QUDUS WAHAB

Gr. • Forward • 6-11 • 245 lbs. Lagos, Nigeria/Flint Hill (Va.) Georgetown/Maryland Masters Program: International Affairs

2023-24 AWARDS

Honorable Mention All-Big Ten (coaches)

CAREER STATS

										1										•
				Field G	oais	3-Poir	π	F-Thro	ws		Rebo	unas							Scor	ing
SEASON	TEAM	GP-GS	MIN/AVG	FG-FGA	FG%	3FG-3FGA	3FG%	FT-FTA	FT%	OFF	DEF	тот	AVG	PF-FO	Α	то	BLK	STL	PTS	AVG
2019-20	GTown	32-7	469/14.7	70-120	.583	0-0	.000	36-57	.632	46	92	138	4.3	76-1	11	26	30	8	176	5.5
2020-21	GTown	26-25	722/27.8	127-215	.591	0-0	.000	76-113	.673	67	146	213	8.2	81-2	5	51	41	10	330	12.7
2021-22	MD	32-31	618/19.3	95-170	.559	0-2	.000	56-84	.667	54	126	180	5.6	62-1	12	41	24	7	246	7.7
2022-23	GTown	29-25	680/23.5	97-190	.511	0-1	.000	84-118	.712	81	125	206	7.1	71-3	13	36	21	17	278	9.6
2023-24	PSU	32-32	810/25.3	123-199	.618	0-0	.000	72-102	.706	83	165	248	7.8	81-2	17	37	47	26	318	9.9
TOTAL F	OR PSU	32-32	810/25.3	123-199	.618	0-0	.000	72-102	.706	83	165	248	7.8	81-2	17	37	47	26	318	9.9
тот	AL	151-120	3299/21.8	512-894	.573	0-3	.000	324-474	.684	331	654	985	6.5	371-9	58	191	163	68	1348	8.9


2023-24 GAME-BY-GAME STATS

				Tota	h	3-Pointe	ers	Free th	nrows		Rebo	ounds	5								
Opponent	Date	GS	MIN	FG-FGA	PCT	3FG-3FGA	РСТ	FT-FTA	PCT	OFF	DEF	тот	AVG	PF	A	то	BLK	STL	PTS	AVG	
Delaware St.	11/06/2023	*	25:37	3-3	1.000	0-0	.000	1-2	.500	4	9	13	13.0	3	0	4	2	0	7	7.0	
Lehigh	11/10/2023	*	25:27	4-7	.571	0-0	.000	3-3	1.000	4	14	18	15.5	2	1	1	2	1	11	9.0	
Saint Francis (PA)	11/14/2023	*	18:35	4-5	.800	0-0	.000	4-4	1.000	2	4	6	12.3	3	0	0	2	0	12	10.0	
Morehead St.	11/17/2023	*	23:35	2-5	.400	0-0	.000	10-13	.769	6	6	12	12.3	3	1	0	1	0	14	11.0	
vs Texas A&M	11/23/2023	*	23:40	4-5	.800	0-0	.000	1-2	.500	2	3	5	10.8	4	1	1	1	2	9	10.6	
vs Butler	11/24/2023	*	22:04	1-3	.333	0-0	.000	1-2	.500	5	2	7	10.2	2	1	0	1	1	3	9.3	
vs VCU	11/26/2023	*	26:48	5-7	.714	0-0	.000	4-7	.571	2	4	6	9.6	3	0	1	2	0	14	10.0	
Bucknell	12/02/2023	*	31:35	7-8	.875	0-0	.000	4-6	.667	2	6	8	9.4	2	3	2	0	0	18	11.0	
at Maryland	12/06/2023	*	27:46	3-5	.600	0-0	.000	0-0	.000	1	8	9	9.3	5	0	3	3	1	6	10.4	
Ohio St.	12/09/2023	*	21:41	4-5	.800	0-0	.000	2-2	1.000	3	2	5	8.9	2	0	1	1	1	10	10.4	
vs Georgia Tech	12/16/2023	*	34:22	1-6	.167	0-0	.000	4-6	.667	3	7	10	9.0	2	1	0	2	1	6	10.0	
Le Moyne	12/21/2023	*	24:13	5-9	.556	0-0	.000	1-2	.500	3	6	9	9.0	1	0	0	1	1	11	10.1	
Rider	12/29/2023	*	22:04	4-5	.800	0-0	.000	0-0	.000	3	4	7	8.8	2	0	2	0	0	8	9.9	
at Michigan St.	01/04/2024	*	22:55	3-3	1.000	0-0	.000	2-3	.667	4	4	8	8.8	3	0	1	1	0	8	9.8	
Michigan	01/07/2024	*	29:43	4-6	.667	0-0	.000	0-0	.000	1	4	5	8.5	2	1	2	2	2	8	9.7	
Northwestern	01/10/2024	*	24:39	4-5	.800	0-0	.000	5-6	.833	3	7	10	8.6	0	1	2	1	1	13	9.9	
at Purdue	01/13/2024	*	22:15	1-3	.333	0-0	.000	2-2	1.000	1	2	3	8.3	4	0	1	0	1	4	9.5	
Wisconsin	01/16/2024	*	12:15	2-3	.667	0-0	.000	0-0	.000	0	2	2	7.9	4	0	1	4	0	4	9.2	
at Ohio St.	01/20/2024	*	16:32	2-7	.286	0-0	.000	0-0	.000	5	5	10	8.1	1	0	1	0	1	4	8.9	
Minnesota	01/27/2024	*	27:04	7-8	.875	0-0	.000	1-2	.500	0	5	5	7.9	2	0	0	2	2	15	9.3	
at Rutgers	01/31/2024	*	30:42	2-7	.286	0-0	.000	5-6	.833	3	8	11	8.0	2	0	1	2	1	9	9.2	
at Indiana	02/03/2024	*	30:48	7-8	.875	0-0	.000	0-0	.000	2	5	7	8.0	4	0	2	0	2	14	9.5	
lowa	02/08/2024	*	25:46	6-8	.750	0-0	.000	2-2	1.000	4	3	7	8.0	2	3	1	0	0	14	9.7	
at Northwestern	02/11/2024	*	27:42	2-2	1.000	0-0	.000	0-0	.000	0	5	5	7.8	2	0	1	5	0	4	9.4	
Michigan St.	02/14/2024	*	14:05	2-6	.333	0-0	.000	0-0	.000	3	1	4	7.7	0	0	0	3	0	4	9.2	
at Nebraska	02/17/2024	*	25:12	1-3	.333	0-0	.000	1-1	1.000	4	1	5	7.6	1	1	1	2	0	3	9.0	
Illinois	02/21/2024	*	26:16	6-10	.600	0-0	.000	1-2	.500	2	2	4	7.4	4	0	0	2	1	13	9.1	
Indiana	02/24/2024	*	30:58	4-9	.444	0-0	.000	3-5	.600	2	9	11	7.6	3	0	1	0	0	11	9.2	
at Iowa	02/27/2024	*	27:31	8-11	.727	0-0	.000	2-7	.286	2	5	7	7.6	4	0	1	0	1	18	9.5	
at Minnesota	03/02/2024	*	29:01	5-9	.556	0-0	.000	1-1	1.000	0	6	6	7.5	5	1	2	2	3	11	9.5	
Maryland	03/10/2024	*	30:02	7-10	.700	0-0	.000	5-5	1.000	5	10	15	7.7	1	2	2	2	2	19	9.8	
vs Michigan	03/13/2024	*	29:13	3-8	.375	0-0	.000	7-11	.636	2	6	8	7.8	3	0	2	1	1	13	9.9	
Totals		32	810:05	123-199	.618	0-0	.000	72-102	.706	83	165	248	7.8	81	17	37	47	26	318	9.9	

2023-24 NOTES

Tallied 13 points and team-best eight rebounds in Big Ten Tournament win over Michigan (3/13).
 Had a monster double-double with season-high 19 points and game-high 15 rebounds in Senior Night win over

- Maryland (3/10).
- Had Big Ten career-best 18 points behind 8-of-11 shooting to go along with seven rebounds at iowa (2/27).
- Registered a double-double with 11 points and 11 rebounds in win over Indiana (2/24).
- Finished with 13 points, four rebounds, two blocks and a steal in comeback win over #12 Illinois (2/21).
- Was 6-for-8 from the field for 14 points, seven rebounds and three assists in win over Iowa (2/8).
- Tallied 14 points on 7-of-8 shooting, seven rebounds and two steals in road win at Indiana (2/3).
- Had nine points, game-high 11 rebounds and two blocks in road win at Rutgers (1/31).
- Was 7-for-8 from the field for a Big Ten career-best 15 points against Minnesota (1/27).
- Had first double-double of conference play against Northwestern (1/10), finishing with 13 points and 10 rebounds.
- Finished with 10 points, five rebounds, a block and a steal in comeback win over Ohio State (12/9).
- Had season-best 18 points while adding eight rebounds and a career-best three assists against Bucknell (12/2).
- Notched second double-double of the season 14 points and 12 rebounds against Morehead State (11/17)... Made a career-best 10 free throws on a 10-for-13 effort from the charity stripe.
 Desistance first double of DCL with 11 points and server best 18 rebounds against Labieb (11/10).
- Registered first double-double at PSU with 11 points and career-best 18 rebounds against Lehigh (11/10).



SEASON/CAREER HIGHS

oints

 Season
 19 vs. Maryland (3/10/24)

 Big Ten
 19 vs. Maryland (3/10/24)

 Career
 23 vs. La Salle (11/20/22)

Rebounds

 Season
 18 vs. Lehigh (11/10/23)

 Big Ten
 15 vs. Maryland (3/10/24)

 Career
 18 vs. Lehigh (11/10/23)

Assists

Season	<u>3, 2 times (last: 2/8/24)</u>
Big Ten	3 vs. Iowa (2/8/24)
Career	3, 2 times (last: 2/8/24)

Steals

 Season
 3 at Minnesota (3/2/24)

 Big Ten
 3 at Minnesota (3/2/24)

 Career
 4 vs. American (11/23/22)

Blocks

 Season
 5 at NWestern [2/11/24]

 Big Ten
 5 at NWestern [2/11/24]

 Career
 9 vs. St. John's (12/13/20)

FG Made

 Season
 8 at Iowa (2/27/24)

 Big Ten
 8 at Iowa (2/27/24)

 Career
 8, 4 times (last: 2/27/24)

FG Attempted

 Season
 11 at Iowa (2/27/24)

 Big Ten
 11 at Iowa (2/27/24)

 Career
 14.2 times (last: 11/20/22)

3FG Made

Season	_
Big Ten	-
Career	-

3FG Attempted

<u>Season</u>	
<u>Big Ten</u>	1, 2 times (last: 3/2/22)
Career	1, 3 times (last: 12/20/22)

FT Made

 Season
 10 vs. Morehead (11/17/23)

 Big Ten
 5, 3 times (last: 3/10/24)

 Career
 10 vs. Morehead (11/17/23)

FT Attempted

 Season
 13 vs. Morehead (11/17/23)

 Big Ten
 8 vs. NWestern (12/5/21)

 Career
 13 vs. Morehead (11/17/23)

Minutes

 Season
 34 vs. GA Tech (12/16/23)

 Big Ten
 30 vs. Indiana (2/24/24)

 Career
 38 vs. St. John's (12/13/20)

24 ZACH HICKS

Jr. • Forward • 6-8 • 200 lbs. Camden, N.J./Camden Catholic Temple

Major: Labor and Human Resources

2023-24 AWARDS

Honorable Mention All-Big Ten (coaches)

CAREER STATS


				Field G	oals	3-Poi	3-Point			Rebounds					Scoring					
SEASON	TEAM	GP-GS	MIN/AVG	FG-FGA	FG%	3FG-3FGA	3FG%	FT-FTA	FT%	OFF	DEF	тот	AVG	PF-FO	Α	то	BLK	STL	PTS	AVG
2021-22	Temple	28-0	599/21.4	77-207	.372	61-163	.374	16-26	.615	14	101	115	4.1	30-0	17	14	10	19	231	8.3
2022-23	Temple	32-32	1033/32.3	102-293	.348	80-225	.356	22-32	.688	22	142	164	5.1	54-0	51	45	20	22	306	9.6
2023-24	PSU	32-32	854/26.7	89-254	.350	64-189	.339	24-30	.800	25	100	125	3.9	61-0	30	27	8	21	266	8.3
TOTAL F	OR PSU	32-32	854/26.7	89-254	.350	64-189	.339	24-30	.800	25	100	125	3.9	61-0	30	27	8	21	266	8.3
тот	AL	92-64	2486/27.0	268-754	.355	205-577	.355	62-88	.705	61	343	404	4.4	145-0	98	86	38	62	803	8.7

2023-24 GAME-BY-GAME STATS

				Tota	al	3-Point	ers	Free t	nrows		Rebo	unds								
Opponent	Date	GS	MIN	FG-FGA	РСТ	3FG-3FGA	PCT	FT-FTA	PCT	OFF	DEF	тот	AVG	PF	Α	то	BLK	STL	PTS	AVG
Delaware St.	11/06/2023	*	24:58	4-9	.444	4-9	.444	0-0	.000	1	3	4	4.0	0	1	3	0	1	12	12.0
Lehigh	11/10/2023	*	28:41	1-11	.091	0-7	.000	0-0	.000	0	1	1	2.5	2	2	0	1	2	2	7.0
Saint Francis (PA)	11/14/2023	*	20:32	4-10	.400	3-8	.375	1-1	1.000	2	2	4	3.0	2	1	1	0	0	12	8.7
Morehead St.	11/17/2023	*	21:00	1-6	.167	1-4	.250	0-0	.000	1	1	2	2.8	4	0	1	0	0	3	7.3
vs Texas A&M	11/23/2023	*	26:49	2-8	.250	1-6	.167	0-0	.000	1	1	2	2.6	2	0	1	0	0	5	6.8
vs Butler	11/24/2023	*	28:48	4-7	.571	3-5	.600	0-0	.000	2	6	8	3.5	1	3	2	0	0	11	7.5
vs VCU	11/26/2023	*	28:02	1-7	.143	0-5	.000	1-3	.333	0	6	6	3.9	3	1	0	0	3	3	6.9
Bucknell	12/02/2023	*	36:29	4-6	.667	3-5	.600	2-2	1.000	2	5	7	4.3	0	2	1	1	0	13	7.6
at Maryland	12/06/2023	*	34:15	3-10	.300	3-9	.333	0-0	.000	0	1	1	3.9	4	1	0	0	2	9	7.8
Ohio St.	12/09/2023	*	29:20	4-7	.571	2-4	.500	1-2	.500	2	4	6	4.1	1	1	2	0	0	11	8.1
vs Georgia Tech	12/16/2023	*	14:03	0-1	.000	0-1	.000	0-0	.000	0	0	0	3.7	1	1	0	0	0	0	7.4
Le Moyne	12/21/2023	*	11:20	0-4	.000	0-4	.000	0-0	.000	0	2	2	3.6	1	2	0	0	0	0	6.8
Rider	12/29/2023	*	19:09	2-5	.400	2-4	.500	0-0	.000	0	1	1	3.4	2	0	3	0	1	6	6.7
at Michigan St.	01/04/2024	*	19:13	2-6	.333	1-5	.200	0-0	.000	1	3	4	3.4	1	0	2	0	0	5	6.6
Michigan	01/07/2024	*	21:18	2-7	.286	2-6	.333	0-0	.000	0	1	1	3.3	2	1	0	0	1	6	6.5
Northwestern	01/10/2024	*	25:11	1-8	.125	0-6	.000	0-0	.000	1	2	3	3.3	1	2	1	0	2	2	6.3
at Purdue	01/13/2024	*	18:22	2-5	.400	2-4	.500	0-0	.000	1	1	2	3.2	3	0	0	0	1	6	6.2
Wisconsin	01/16/2024	*	31:30	3-7	.429	3-6	.500	0-0	.000	0	2	2	3.1	1	1	1	0	0	9	6.4
at Ohio St.	01/20/2024	*	19:22	1-6	.167	1-5	.200	0-0	.000	1	2	3	3.1	1	1	0	0	0	3	6.2
Minnesota	01/27/2024	*	22:28	3-8	.375	1-6	.167	0-0	.000	0	1	1	3.0	2	1	0	0	1	7	6.3
at Rutgers	01/31/2024	*	34:10	2-7	.286	2-7	.286	0-0	.000	2	5	7	3.2	2	0	1	0	1	6	6.2
at Indiana	02/03/2024	*	30:16	5-10	.500	4-8	.500	5-5	1.000	2	3	5	3.3	2	0	1	0	2	19	6.8
lowa	02/08/2024	*	32:53	3-9	.333	3-6	.500	5-6	.833	1	5	6	3.4	0	2	2	1	2	14	7.1
at Northwestern	02/11/2024	*	35:51	5-11	.455	3-7	.429	1-2	.500	0	5	5	3.5	4	2	1	1	0	14	7.4
Michigan St.	02/14/2024	*	27:55	5-8	.625	5-6	.833	0-0	.000	0	2	2	3.4	1	0	1	0	0	15	7.7
at Nebraska	02/17/2024	*	35:04	5-14	.357	1-7	.143	2-3	.667	1	5	6	3.5	3	1	0	1	0	13	7.9
Illinois	02/21/2024	*	35:03	4-7	.571	2-4	.500	3-3	1.000	0	8	8	3.7	1	0	0	2	2	13	8.1
Indiana	02/24/2024	*	32:25	5-11	.455	4-8	.500	3-3	1.000	1	6	7	3.8	4	1	0	0	0	17	8.4
at Iowa	02/27/2024	*	27:25	1-10	.100	0-5	.000	0-0	.000	3	4	7	3.9	2	1	0	0	0	2	8.2
at Minnesota	03/02/2024	*	32:18	2-9	.222	2-6	.333	0-0	.000	0	3	3	3.9	2	1	3	1	0	6	8.1
Maryland	03/10/2024	*	15:19	1-6	.167	0-5	.000	0-0	.000	0	3	3	3.8	4	0	0	0	0	2	7.9
vs Michigan	03/13/2024	*	34:34	7-14	.500	6-11	.545	0-0	.000	0	6	6	3.9	2	1	0	0	0	20	8.3
Totals		32	854:03	89-254	.350	64-189	.339	24-30	.800	25	100	125	3.9	61	30	27	8	21	266	8.3

2023-24 NOTES

- Scored season-best 20 points behind six 3-pointers and added six rebounds in Big Ten Tournament win over Michigan (3/13).
- Completed a dagger of a four-point play in the final minutes to seal Penn State's 83-74 win over Indiana (2/24) and highlight 17-point, seven-rebound performance.
- Nailed three go-ahead free throws in final seconds to highlight 13-point, eight-rebound performance in comeback win over #12 Illinois (2/21).
- Has scored in double figures in each of the last five games while shooting 47.1% from 3-point range (16-34).
- Was 5-for-6 from deep for 15 points against Michigan State (2/14).
- Tallied second-straight double-digit scoring game with 14 points and six rebounds in win over Iowa (2/8). Went off for season-best 19 points with the help of four 3-pointers while adding five rebounds and two steals in road win at Indiana (2/3).
- Pulled down a Big Ten-career best seven rebounds to go along with six points in road win at Rutgers (1/31).
- Made three 3-pointers to finish with nine points and two rebounds in win over #11/8 Wisconsin (1/18).
- Finished with 11 points and six rebounds in comeback victory over Ohio State (12/9).
- Begins first season at Penn State after playing in 60 games throughout freshman and sophomore seasons at Temple...Led the Owls in 3-point field goals in both years, drilling 141 triples at a 36.3 percent clip during his freshman and sophomore campaigns.



SEASON/CAREER HIGHS

Points

Season 20 vs. Michigan (3/13/24) Big Ten 20 vs. Michigan (3/13/24) Career 35 vs. Del. St. (12/22/21)

Rebounds

Season 8, 2 times (last: 2/21/24) Big Ten 8 vs. Illinois (2/21/24) 11 at SMU (2/8/23) Career

Assists

Season	3 vs. Butler (11/24/23)
Big Ten	2, 3 times (last: 2/11/24)
Career	5 vs. St. John's (11/21/22)

Steals

Season 3 vs. VCU (11/26/23) Big Ten 2, 5 times (last: 2/21/24) Career 4, 2 times (last: 11/11/22)

Blocks

2 vs. Illinois (2/21/24) Season Big Ten 2 vs. Illinois (2/21/24) 2, 7 times (last: 2/21/24) Career

FG Made

Season 7 vs. Michigan (3/13/24) Big Ten 7 vs. Michigan (3/13/24) Career 12 vs. Del. St. (12/22/21)

FG Attempted

Season 14, 2 times (last: 3/13/24) Big Ten 14, 2 times (last: 3/13/24) Career 18 vs. Del. St. (12/22/21)

3FG Made

Season 6 vs. Michigan (3/13/24) Big Ten 6 vs. Michigan (3/13/24) Career 10 vs. Del. St. (12/22/21)

3FG Attempted

Season	11 vs. Michigan (3/13/24)
	11 vs. Michigan (3/13/24)
Career	16 vs. Del. St. (12/22/21)

FT Made

Season	5, 2 times (last: 2/8/24)
Big Ten	5, 2 times (last: 2/8/24)
Career	5, 3 times (last: 2/8/24)

FT Attempted

Season	6 vs. Iowa (2/8/24)
Big Ten	6 vs. Iowa (2/8/24)
Career	6, 2 times (last: 2/8/24)

Minutes

Season 36 vs. Bucknell (12/2/23) Big Ten 35 at NWestern (2/11/24) Career 43 at Cincinnati (2/22/23)

33 ANDY CHRISTOS

Sr. • Guard • 6-5 • 186 lbs. Madison, N.J./Vermont Academy/Madison Major: Marketing

CAREER STATS

				Field G	ioals	3-Poir	nt	F-Thr	ows	I	Rebo	und	5						Sco	ring
SEASON	TEAM	GP-GS	MIN/AVG	FG-FGA	FG%	3FG-3FGA	3FG%	FT-FTA	FT%	OFF	DEF	тот	AVG	PF-FO	A	то	BLK	STL	PTS	AVG
2021-22	PSU	4-0	9/2.3	0-1	.000	0-1	.000	0-0	.000	0	1	1	0.3	1-0	0	0	0	0	0	0.0
2022-23	PSU	2-0	3/1.7	0-1	.000	0-1	.000	0-0	.000	0	0	0	0.0	0-0	0	0	0	0	0	0.0
2023-24	PSU	6-0	8/1.3	0-0	.000	0-0	.000	0-0	.000	0	3	3	0.5	1-0	0	0	0	0	0	0.0
тоти	AL	12-0	21/1.7	0-2	.000	0-2	.000	0-0	.000	0	4	4	0.3	2-0	0	0	0	0	0	0.0

2023-24 GAME-BY-GAME STATS

				Tota	al	3-Pointe	ers	Free th	rows	I	Rebo	unds	5							
Opponent	Date	GS	MIN	FG-FGA	РСТ	3FG-3FGA	РСТ	FT-FTA	РСТ	OFF	DEF	тот	AVG	PF	Α.	то	BLK	STL P	тs	AVG
Delaware St.	11/06/2023		00:33	0-0	.000	0-0	.000	0-0	.000	0	0	0	0.0	0	0	0	0	0	0	0.0
Saint Francis (PA)	11/14/2023		01:58	0-0	.000	0-0	.000	0-0	.000	0	1	1	0.5	1	0	0	0	0	0	0.0
Morehead St.	11/17/2023		01:51	0-0	.000	0-0	.000	0-0	.000	0	0	0	0.3	0	0	0	0	0	0	0.0
Rider	12/29/2023		01:21	0-0	.000	0-0	.000	0-0	.000	0	0	0	0.3	0	0	0	0	0	0	0.0
Maryland	03/10/2024		01:49	0-0	.000	0-0	.000	0-0	.000	0	2	2	0.6	0	0	0	0	0	0	0.0
vs Michigan	03/13/2024		00:33	0-0	.000	0-0	.000	0-0	.000	0	0	0	0.5	0	0	0	0	0	0	0.0
Totals		0	08:05	0-0	.000	0-0	.000	0-0	.000	0	3	3	0.5	1	0	0	0	0	0	0.0

2023-24 NOTES

- Pulled down career-best two rebounds in Senior Night win over Maryland (3/10).
- Enters fourth season as a walk-on with Penn State...Has seen action in 12 career games...Twotime Academic All-Big Ten selection.



SEASON/CAREER HIGHS Points <u>Season</u> <u>Big Ten</u> Career Rebounds Season 2 vs. Maryland (3/10/24) Big Ten 2 vs. Maryland (3/10/24) Career 2 vs. Maryland (3/10/24) Assists Season <u>Big Ten</u> Career Steals Season <u>Big Ten</u> Career Blocks <u>Season</u> Big Ten Career FG Made Season **Big Ten** <u>Career</u> FG Attempted Season <u>Big Ten</u> Career 1, 2 times (last: 12/18/22) 3FG Made Season <u>Big Ten</u> Career **3FG** Attempted Season <u>Big Ten</u> Career 1, 2 times (last: 12/18/22) FT Made Season <u>Big Ten</u> Career FT Attempted <u>Season</u> Big Ten <u>Career</u> Minutes Season 1 vs. St. Francis (11/14/23) Big Ten 3 vs. Nebraska (2/27/22) Career 3 vs. Nebraska (2/27/22)

EXHIBITION: Penn State 68, Robert Morris 58 Oct. 27, 2023 - UPMC Events Center - Moon Township, Pa.

GAME 1: Penn State 79, Delaware State 45

Nov. 6, 2023 - Bryce Jordan Center - University Park, Pa.

enn St 68	Record: 0-					-	· -	Delaware St 45	
	FG	3P FT		Fouls TF	AS TO ST Block		ting By Period		F
NO. Name 22 Qudus Wahab F	Min M-A	M-A M-A		PF FD 1 2 15	BS B	1 st FG%	14-33 42.4% 2-9 22.2%	NO. Name 1 Alston Andrews	Min F 20:5
22 Qudus Wahab F 24 Zach Hicks F		2-10 1-3		1 2 15		0 3 3PT% 0 12 FT%	2-9 22.2% 5-8 62.5%	1 Alston Andrews 23 Brandon Stone	F 20:5 C 18:4
0 Kanye Clary G	a 25:47 3-8	0-0 4-6	1 4 5	1 4 10	0 3 2 0 3	3 7 2 nd FG%	12-27 44.4%	2 Corey Perkins	G 30:5
1 Ace Baldwin Jr. G 3 Nick Kern G		1-2 0-0 0-1 3-4		2 4 13 2 2 9		0 7 3PT% 0 9 FT%		3 Martaz Robinson 5 Jevin Muniz	G 24:5 G 23:5
12 Favour Aire	13:55 0-1	0-0 0-0		1 1 0		0 6 GM FG%	6-9 66.7% 26-60 43.3%	11 Khyrie Staten	17:2
2 D'Marco Dunn	25:20 3-4	2-2 0-0		0 1 8	1 2 1 0 0	0 6 3PT%	6 5-18 27.8%	0 Deywilk Tavarez	10:2
21 RayQuawndis Mitchell 14 Demetrius Lillev	06:16 0-2 01:54 0-0	0-1 0-0		1 0 0 0 0 0		0 -1 FT% 0 1 Dea	11-17 64.7%	24 Raymond Somerville 15 Wesley Oba	14:0
5 Jameel Brown	05:18 1-3	0-2 0-0		2 1 2		0 0 Dea	d Ball Rebounds: 3, 0	4 Kyle Johnson	14:3
Feam			2 1 3	0	0			10 Cameron Stitt	09:2
Totals	26-60	5-18 11-1	7 10 29 39	11 17 68				22 Dean Shepherd	04:0
obert Morris - 58	Record: 0-	-0			Technical Fouls:	:NONE		Team Totals	
	FG	3P FT		Fouls TP	AS TO ST Blocks		ting By Period		
NO. Name 7 Alvaro Folgueiras F	Min M-A 19:50 0-5	M-A M-A 0-2 0-0		PF FD	2 1 1 0 0		11-28 39.3% 5-15 33.3%	Penn St 79	F
0 Markeese Hastings G		0-0 1-2		3 3 11	2 1 3 1 0		3-3 100%	NO. Name	Min
1 Justice Williams G				1 1 9	3 3 1 0 0		11-32 34.4%	22 Qudus Wahab	F 25:3
12 Jackson Last G 32 Josh Corbin G		1-5 0-0 3-9 2-2	1 1 2 0 2 2	4 1 5 1 1 13	1 0 1 1 2 3 3 1 0 0		6 4-11 36.4% 2-4 50%	24 Zach Hicks 0 Kanye Clary	F 24:5 G 27:5
5 TJ Wainwright	26:01 5-9	4-6 1-2		3 2 15	1 5 0 0 0		22-60 36.7%	1 Ace Baldwin Jr.	G 26:0
23 Chris Ford	23:39 2-3	1-2 0-0		4 0 5	0 2 1 1 0			3 Nick Kern	G 22:4
50 Trey James Feam	06:30 0-0	0-0 0-0	0 0 0	1 0 0	0 1 0 0 0		5-7 71.4% d Ball Rebounds: 1, 0	2 D'Marco Dunn 11 Leo O'Boyle	15:5
fotals	22-60	9-26 5-7	-	17 11 58	12 16 8 3 2		s san neoounus: 1,0	14 Demetrius Lilley	09:4
					Technical Fouls:			5 Jameel Brown	17:28
PSU	RMU	Points from	n PSU RM	AU Perior	hu Davied Court			21 RayQuawndis Mitchell 6 Bragi Gudmundsson	13:24
Biggest lead 12 (2 nd 7:34)		Turnovers	12 12		1 by Period Scoring 1st 2nd TOT			15 Dan Conlan	00:34
Best Scoring Run 9(1st 12:56)		Paint	40 2	2				33 Andy Christos	00:3
ead Changes 0		Second Ch		6 PSU	35 33 68			Team	
Times Tied 1 Time with Lead 38:32		Fast Break Bench	s 6 7 10 2		30 28 58			Totals	
ine with Lead 38:32	00.00	DenCII	10 2	<u> </u>				DSU	PS
								Biggest lead 0 (1 st 20:0	
								Best Scoring Run 4(2 nd 11:0	
								Lead Changes	0
								Times Tied	1
								Time with Lead 00:00	38
			7/1 1		05			00005-0-1	
GAME 2: Per						Da.		GAME 3: F Nov. 14, 2023	
						Þa.			
ov. 10, 2023 - E	Bryce Jo Record: 0	rdan C	enter -	Unive	rsity Park, F		ting By Davies		
ov. 10, 2023 - E	Bryce Jo	rdan C	enter -		rsity Park, F	s t/- Shoo	ting By Period 15-33 45.5%	Nov. 14, 2023	- Br
ehigh - 65 NO. Name 23 Bube Momah F	Record: 0- Record: 0- FG Min M-A 23:07 2-7	-2 -2 -2 -2 -2 -2 -2 -2 -2 -2 -2 -2 -2 -	Rebounds OR DR TOT 0 2 2	Fouls PF FD 3 2 8	AS TO ST Block BS	Shoo A +/- 0 -10 Shoo 1 st FG% 3PT%	15-33 45.5% 6 1-4 25.0%	Nov. 14, 2023 Saint Francis (PA) - 53 NO. Name 3 Miles Webb	F 07:2
ov. 10, 2023 - E ehigh - 65 23 Bube Momah F 23 Bube Momah F S 35 Dominic Parolin C	Record: 0- Record: 0- Record: 0- FG Min M-A 23:07 2-7 25:55 2-8	-2 -2 -2 -2 -2 -2 -2 -2 -2 -2 -2 -2 -2 -	Rebounds OR DR TOT 0 2 2 3 4 7	Fouls TP 3 2 8 3 1 4	As TO ST Block 2 0 1 0 3 1 1 0	s +/- A +/- 0 -10 0 -25 FT%	15-33 45.5% 6 1-4 25.0% 7-8 87.5%	Nov. 14, 2023 Saint Francis (PA) - 53 NO. Name 3 Miles Webb 21 Gestin Liberis	F 07:2 F 18:2
ov. 10, 2023 - E ehigh - 65 VO. Name 23 Bube Momah 35 Dominic Parolin CD 36 Keith Higgins Jr. C	Record: 0- Record: 0- Record	-2 -2 -2 -2 -2 -2 -2 -2 -2 -2 -2 -2 -2 -	Rebounds OR DR TOT 0 2 2 3 4 7 2 6 8	Fouls PF FD 3 2 8 3 1 4 1 4 23	AS TO ST Block 2 0 1 0 0 0 3 1 1 0 2 0 1 0 0 0 3 1 0 0 0 3 1 0 0 0 3 0 1 0 0 0 3 0 1 0	Ist Shoo 1st FG% -10 3PT% -25 FT% 0 -13 2nd FG%	15-33 45.5% 6 1-4 25.0% 7-8 87.5% 9-30 30.0%	Nov. 14, 2023 Saint Francis (PA) - 53 NO. Name 3 Miles Webb 21 Gestin Liberis 0 Cam Gregory	F 07:2 F 18:2 G 27:2
ov. 10, 2023 - E high - 65 No. Name 23 Bube Momah 55 Dominic Parolin C 13 Keith Higgins Jr. C 22 Tyler Whitney-Sidney C 55 Jain Sinclair C	Record: 0 Record: 0 Min M-A 23:07 2-7 25:55 2-8 30:32 9-16 30:32 9-16 4.13 1-6 4.13 1-6 4.15	-2 -2 -2 -2 -2 -2 -2 -2 -2 -2	Rebounds or DR TOT 0 2 2 3 4 7 2 6 8 1 4 5 0 4 4	Fouls TP PF FD 3 2 3 1 1 4 1 2 0 0	As TO ST Block 2 0 1 0 0 3 1 1 0 0 2 0 1 0 0 1 4 3 0 4 2 1 0 0 0	s +/- Shoo 0 -10 3PT' 0 -25 FT% 0 -13 2 nd FG% 4 -10 3PT' 0 -5 FT%	15-33 45.5% 6 1-4 25.0% 7-8 87.5% 9-30 30.0%	Nov. 14, 2023 Saint Francis (PA) - 53 No. Name 3 Miles Webb 21 Gestin Liberis 0 Cam Gregory 11 Chris Moncrief 23 Wilser Sanon	F 07:2 F 18:2 G 27:2 G 24:2 G 23:5
ov. 10, 2023 - E high - 65 VO. Name 23 Bube Momah F 35 Dominic Parolin C 13 Keith Highs Jr. C 22 Tyler Whitney-Sidney C 55 Jalin Sinclair G 0 Cam Gillus	Record: 0 Record: 0 Min M-A 23:07 2-7 25:55 2-8 30:32 9-16 25:19 4-13 17:18 1-6 22:42 2-3	Product FT 3P FT 0-0 4-4 0-1 0-0 2-7 3-4 0-2 1-4 0-1 0-0 1-1 0-0	Rebounds on DR TOT 0 2 2 3 4 7 2 6 8 1 4 5 0 4 4 1 2 3	Fouls TP PF FD 3 1 1 2 0 0 1 2 1 2 1 2 1 2 1 2 1 2 1 2 1 2	As TO ST Block 2 0 1 0 0 3 1 1 0 0 1 4 3 0 4 2 1 0 0 0 1 4 3 0 4 2 1 0 0 0 3 4 1 0 0	Ist -/- Shoo 0 -10 1 st FG% 0 -25 FT% 3PT? 0 -10 3PT? -30 4 -10 3PT? -5 0 -5 FT% 0 0 -4 GM FG% GM FG%	15-33 45.5% 6 1-4 25.0% 7-8 87.5% 9-30 30.0% 6 2-9 22.2% 7-11 63.6% 24-63 38.1%	Nov. 14, 2023 Saint Francis (PA) - 53 NO. Name 3 Miles Webb 21 Gestin Liberts 0 Cam Gregory 11 Chris Moncrief 23 Wisler Sanon 4 Carlos Lopez, Jr.	F 07:2 F 18:2 G 27:2 G 24:2 G 23:5 13:4
ov. 10, 2023 - E shigh - 65 VO. Name 23 Bube Momah 5 Domitic Parolin 25 Jain Sinclar 5 Jain Sinclar 6 Jain Cillus 4 Joshua Ingram	Record: 0 Record: 0 Min M4A 23:07 2-7 25:55 2-8 30:32 9-16 25:19 4-13 17:18 1-6 22:42 2-3 10:57 2-2	SP FT M-A M-A 0-0 4-4 0-1 0-0 2-7 3-4 0-2 1-4 0-1 0-0 1-1 2-2 0-0 0-0	Rebounds on pr tot 0 2 2 3 4 7 2 6 8 1 4 5 0 4 4 1 2 3 1 2 3	Fouls TP 3 2 8 3 1 4 1 4 23 1 2 9 0 0 2 1 2 7 1 0 4	As to st Block 2 0 1 0 0 2 0 1 0 0 2 0 1 0 0 1 4 3 0 4 2 1 0 0 0 3 4 1 0 0 1 1 0 0 0	Ist Shoo 1 1st FG% 0 -10 3PT% 0 -13 2nd FG% 4 -10 3PT% 0 -4 GM FG% 0 0 3PT%	15-33 45.5% 6 1-4 25.0% 7-8 87.5% 9-30 30.0% 6 2-9 22.2% 7-11 63.6% 24-63 24-63 38.1% 53.13	Nov. 14, 2023 Saint Francis (PA) - 53 NO. Name 3 Miles Webb 21 Gestin Liberis 0 Cam Gregory 11 Chris Monorief 23 Wisler Sanon 4 Carlos Lopez, Jr. 5 El Wilborn	F 07:2 F 18:2 G 27:2 G 24:2 G 23:5 13:4 23:4
ov. 10, 2023 - E shigh - 65 VO. Name 23 Bube Momah 5 Domitic Parolin 25 Jain Sinclar 5 Jain Sinclar 6 Jain Cillus 4 Joshua Ingram	Record: 0 Record: 0 Min M-A 23:07 2-7 25:55 2-8 30:32 9-16 25:19 4-13 17:18 1-6 22:42 2-3	P P FT MA MA MA 0-0 4.4 0-0 2.7 0.2 1.4 0.0 1.0 0.2 1.4 0.0 0.0 0.0 4.4 0.0 0.0 0.0 0.4 0.0 0.0	Rebounds OR DR TOT 0 2 3 4 1 4 1 2 1 2 1 2 1 0 0 0	Fouls TP PF FD 3 2 3 1 1 4 1 2 0 0 1 2 1 2 0 0 1 2 0 0 1 2 4 3 4 3 4 3 0 0	As TO ST Block 2 0 1 0 0 0 3 1 1 0 2 0 1 0 0 1 4 3 0 4 2 1 1 0 0 1 1 0 0 0 1 1 1 0 0 0 0 1 0 0 0 0 0 0 0 1	s +/- Shoo 1st FG% 3PT9 0 -25 FT% 0 -13 2rd FG% 0 -13 SPT9 0 -5 FT% 0 -4 GM FG% 0 0 3PT9	15-33 45.5% 6 1-4 25.0% 7-8 87.5% 9-30 30.0% 6 2-9 22.2% 7-11 63.6% 24-63 38.1%	Nov. 14, 2023 Saint Francis (PA) - 53 NO. Name 3 Miles Webb 21 Gestin Liberis 0 Card Gregory 11 Chris Moncief 23 Wisler Sanon 4 Carlos Lopez, Jr. 5 El Wiltorn 32 Aidan Harris 2 Aidan Harris	F 07:2 F 18:2 G 27:2 G 24:2 G 24:2 13:4 23:4 10:0
Ov. 10, 2023 - E shigh - 65 O. Name 23 Bube Momah F 35 Dominic Parolin C 31 Keith Higgins Jr. C 32 Tyler Whitney-Sidney C 35 Jain Sinclair C 0 Cam Gillus 4 Joshua Ingram 42 JTTan 1 Nasir Whitlock 21 Burke Chebuhara	Record: 0 FG Min M-A 23:07 2-7 25:55 2-8 3:03:22 9-16 3:25:19 4-13 3:17:18 1-6 22:42 2-3 10:57 2-2 07:53 1-3 10:23 0-0	SP FT MA MA 0-0 4.4 0-1 0-0 2.7 3.4 0-2.7 3.4 0-1 0-0 1.7 2.2 0.0 0.4 0-1 0.0 1.1 2.2 0.0 0.4 0.1 0.0 0.0 0.4 0.1 0.0 0.0 0.0	Rebounds 0 2 2 3 4 7 2 6 8 1 4 5 0 4 4 1 2 3 1 2 3 1 2 3 0 0 0	Fouls TP PF FD 3 2 3 1 1 4 1 2 1 2 1 2 1 2 1 2 1 2 1 2 1 2 1 2 1 2 1 2 1 2 1 2 1 2 1 2 1 2 1 2 1 2 1 0 0 0 0 0	As To ST Block 2 0 1 0 0 2 0 1 0 0 2 0 1 0 0 2 0 1 0 0 1 4 0 0 0 3 4 1 0 0 0 0 1 0 0 0 0 1 0 1 0 0 0 0 0 1	Is +/- Shoc 1st FG% FT% 0 -25 FT% 1-13 2nd FG% 2nd FG% 0 -5 FT% 0 0 3PTF 0 0 SPT 1 4 FT% 0 0 Deato 0 0 Deato 0 0 Deato 0 0 Deato	15-33 45.5% 1-4 25.0% 7-8 87.5% 9-30 30.0% 6 2.9 7-11 63.6% 24-63 38.1% 6 3-31 23.1% 14-19 73.7%	Nov. 14, 2023 saint Francis (PA) - 53 NO. Name 3 Miles Webb 21 Gestin Lberis 0 Can Gregory 11 Chris Moncrief 23 Wisler Sanon 4 Carlos Lopez, Jr. 5 El Wilborn 2 Adan Harris 2 Aaron Talbert 14 Bobby Rosenberger	F 07:2 F 18:2 G 27:2 G 24:2 G 23:5 13:4 10:0 17:4 18:4
Ov. 10, 2023 - E whigh - 65 40. Name 23 Bube Mornah 53 Dominic Parolin 13 Keith Higgins Jr. 27 Lyfer Whitney-Sidney G 25 Tyler Whitney-Sidney G 40 Gard Billus 10 Gard Billus 11 Nasir Whitock 21 Ber Knostman	Bryce Jo Record: 0 Min MA 23:07 2-7 25:55 2-8 30:32 9-16 25:19 4-13 17:18 1-6 22:42 2-3 10:57 2-2 07:53 1-3 13:12 1-3 01:23 0-0 21:21 0-2	Product Product 3P FT MA MA 0:0 4.4 0:1 0.0 2:7 3.4 0:0 1.4 0:1 0.0 1:1 2.7 0:0 0.0 0:0 0.0 0:0 0.0 0:0 0.0 0:0 0.0 0:0 0.0 0:0 0.0 0:0 0.0	Rebounds on DR TOT 0 2 2 3 4 7 2 6 8 1 2 3 1 2 3 1 2 3 1 2 3 1 2 3 1 0 1 0 0 0 0 0 0	Fouls TP PF FD PF 3 1 4 1 2 9 0 0 2 1 2 9 0 0 2 1 2 3 0 0 2 1 0 4 4 3 6 0 0 2 1 1 1	As TO ST Block Bs Bs	Image: second	15-33 45.5% 1-4 25.0% 7-8 87.5% 9-30 30.0% 6 2.9 7-11 63.6% 24-63 38.1% 6 3-31 23.1% 14-19 73.7%	Nov. 14, 2023 Saint Francis (PA) - 53 NO. Name 3 Miles Webb 21 Gestin Liberis 0 Carn Gregory 11 Chris Moncrief 23 Wisler Sanon 4 Carlos Lopez, Jr. 5 El Wiltorn 32 Adan Harris 2 Aaron Tabert 14 Bobby Rosenberger 1 Braylen Blue	F 07:2 F 18:2 G 27:2 G 24:5 G 24:5 G 23:5 13:4 23:4 10:0 17:4 18:4 06:1
Ov. 10, 2023 - E whigh - 65 VO. Name 23 Bube Momah 55 Dominic Parolin 75 Jain Sinclair 62 Jain Sinclair 60 Can Gillus 4 Joshua Ingram 42 Joshua Ingram 11 Nasir Whitock 21 Burke Chebuhar 2 Berkin Kinasa	Record: 0 FG Min M-A 23:07 2-7 25:55 2-8 3:03:22 9-16 3:25:19 4-13 3:17:18 1-6 22:42 2-3 10:57 2-2 07:53 1-3 10:23 0-0	SP FT MA MA 0-0 4.4 0-1 0-0 2.7 3.4 0-2.7 3.4 0-1 0-0 1.7 2.2 0.0 0.4 0-1 0.0 1.1 2.2 0.0 0.4 0.1 0.0 0.0 0.4 0.1 0.0 0.0 0.0	Rebounds on DR TOT 0 2 2 3 4 7 2 6 8 1 4 5 0 4 4 1 2 3 1 0 1 0 0 0 0 0 0	Fouls TP PF FD 3 2 3 1 1 4 1 2 1 2 1 2 1 2 1 2 1 2 1 2 1 2 1 2 1 2 1 2 1 2 1 2 1 2 1 2 1 2 1 2 1 2 1 0 0 0 0 0	As To ST Block 2 0 1 0 0 2 0 1 0 0 2 0 1 0 0 2 0 1 0 0 1 4 0 0 0 3 4 1 0 0 0 0 1 0 0 0 0 1 0 1 0 0 0 0 0 1	Image: second	15-33 45.5% 1-4 25.0% 7-8 87.5% 9-30 30.0% 6 2.9 7-11 63.6% 24-63 38.1% 6 3-31 23.1% 14-19 73.7%	Nov. 14, 2023 saint Francis (PA) - 53 NO. Name 3 Miles Webb 21 Gestin Lberis 0 Can Gregory 11 Chris Moncrief 23 Wisler Sanon 4 Carlos Lopez, Jr. 5 El Wilborn 2 Adan Harris 2 Aaron Talbert 14 Bobby Rosenberger	F 07:2 F 18:2 G 27:2 G 24:2 G 24:5 13:4 23:4 10:0 17:4 18:4 06:1
bitsh - 65 Ko. Name 23 Bube Momah F 35 Domine Parolin C 13 Keth Higgins Jr. G 23 Bube Momah F 35 Domine Parolin C 21 Statistical Statistat Statistical Statistical Statistical Statisti Statisti	Bryce Jo Record: 0 Min MA 23:07 2-7 25:55 2-8 30:32 9-16 25:19 4-13 17:18 1-6 22:42 2-3 10:57 2-2 07:53 1-3 13:12 1-3 01:23 0-0 21:21 0-2	SP FT MA MAA 0:0 4.4 0:1 0:0 2:7 3.4 0:2 1.4 0:1 0:0 1:1 2:2 0:0 0:0 0:0 0:0 0:0 0:0 0:0 0:0 0:0 0:0 0:0 0:0 0:0 0:0	Rebounds on Day Tot 01 0 2 3 4 7 2 3 4 7 2 6 8 1 4 5 0 4 4 1 2 3 1 4 5 0 4 4 1 2 3 1 0 1 0	Fouls T PF FD TP 3 2 8 3 1 4 1 4 23 0 0 2 1 2 9 0 0 2 1 2 7 1 2 7 4 3 6 0 0 2 0 0 2 1 1 0 0 0 0 0 0 0	As TO ST Block Bs Bs Bs <td>s +/- Shoo 0 -10 3P1% 0 -25 FT% 0 -13 2rd FG% 0 -13 2rd FG% 0 -13 3P1% 1 10 3P1% -10 -4 GM FG% 0 0 3P1% 4 4 5 0 0 3P1% 1 3 0 7 -9 -9</td> <td>15-33 45.5% 1-4 25.0% 7-8 87.5% 9-30 30.0% 6 2.9 7-11 63.6% 24-63 38.1% 6 3-31 23.1% 14-19 73.7%</td> <td>Nov. 14, 2023</td> <td>F 07:2 F 18:2 G 27:2 G 24:5 G 24:5 G 23:5 13:4 23:4 10:0 17:4 18:4 06:1</td>	s +/- Shoo 0 -10 3P1% 0 -25 FT% 0 -13 2rd FG% 0 -13 2rd FG% 0 -13 3P1% 1 10 3P1% -10 -4 GM FG% 0 0 3P1% 4 4 5 0 0 3P1% 1 3 0 7 -9 -9	15-33 45.5% 1-4 25.0% 7-8 87.5% 9-30 30.0% 6 2.9 7-11 63.6% 24-63 38.1% 6 3-31 23.1% 14-19 73.7%	Nov. 14, 2023	F 07:2 F 18:2 G 27:2 G 24:5 G 24:5 G 23:5 13:4 23:4 10:0 17:4 18:4 06:1
No. 10,2023 - E ahigh - 65 VO. Name 23 Bube Momah F 35 Dominic Parolin C 13 Keith Higgins Jr. C 23 Bube Momah F 35 Dominic Parolin C 21 Keith Higgins Jr. C 0 Cam Gillus 4 42 Joshua Ingram 42 14 Jarl Tan 1 1 Nasir Whitlock 21 21 Burke Chebuhar 2 23 Henri Adiassa Totals	Record: 0 Min MA 23:07 2.7 25:55 2.8 30:32 9.16 21:17:18 1.6 17:18 1.6 10:57 2.2 00:22 0.0 21:17:18 1.6 10:30 1.7 13:12 1.3 01:23 0.0 21:22 0.0 22:463 24:63	P P 3P FT MA MA 0-0 4-4 0-1 0-0 2.7 3-4 0-1 0-0 0-1 0-0 1-1 2-2 0-0 0-1 0-1 0-0 1-1 2-2 0-0 0-0 0-1 0-0 0-1 0-0 0-1 0-0 0-1 0-0 0-1 0-0 0-0 0-1 0-0 0-1 0-0 0-1 0-0 0-1 0-0 0-1 0-0 0-1 0-0 0-1 0-0 0-0 3-13 14-1	Rebounds 0 2 2 0 0 2 2 3 4 7 2 6 8 1 4 5 0 4 4 1 2 3 1 0 1 0 0 4 4 5 0 4 4 5 0 4 4 5 0 4 4 5 0 4 4 5 0 4 4 5 0 0 0 0 0 0 0 0 0 2 2 3 9 11 29 40	Fouls TP 3 2 8 3 1 4 23 1 2 9 0 0 2 1 2 9 0 0 2 1 2 3 6 0 0 2 0 0 0 0 0 1 1 0 0 0 1 1 0 0 0 1 1 0 0 0 1 1 0 0 0 1 1 0 0 0 1 1 0 0 0 1 1 0 0 0 0 1 1 0 </td <td>AS TO ST Block BS B. 2 0 1 0 0 2 0 1 0 0 2 0 1 0 0 2 0 1 0 0 1 4 1 0 0 3 4 1 0 0 0 0 1 1 0 0 0 0 0 1 0 0 0 0 1 0 0 0 0 0 1 1 0 0 0 0 0 0 0 0 1 0 0 0 0</td> <td>s +/- Shoo 0 -10 3P1% 0 -25 FT% 0 -13 2rd FG% 0 -13 2rd FG% 0 -13 3P1% 1 10 3P1% -10 -4 GM FG% 0 0 3P1% 4 4 5 0 0 3P1% 1 3 0 7 -9 -9</td> <td>15-33 45.5% 1-4 25.0% 7-8 87.5% 9-30 30.0% 6 2.9 7-11 63.6% 24-63 38.1% 6 3-31 23.1% 14-19 73.7%</td> <td>Nov. 14, 2023 saint Francis (PA) - 53 NO. Name 3 Miles Webb 21 Gestin Liberis 0 Cam Gregory 11 Chris Moncrief 23 Wisler Sanon 4 Carlos Lopez, Jr. 5 El Wilborn 32 Aidan Harris 2 Aaron Talbert 14 Bobby Rosenberger 1 Braylen Blue 15 Aaron Humphries, Jr. Team</td> <td>F 07:2 F 18:2 G 27:2 G 24:2 G 23:5 13:4 23:4 10:0 17:4 18:4 06:1 08:2</td>	AS TO ST Block BS B. 2 0 1 0 0 2 0 1 0 0 2 0 1 0 0 2 0 1 0 0 1 4 1 0 0 3 4 1 0 0 0 0 1 1 0 0 0 0 0 1 0 0 0 0 1 0 0 0 0 0 1 1 0 0 0 0 0 0 0 0 1 0 0 0 0	s +/- Shoo 0 -10 3P1% 0 -25 FT% 0 -13 2rd FG% 0 -13 2rd FG% 0 -13 3P1% 1 10 3P1% -10 -4 GM FG% 0 0 3P1% 4 4 5 0 0 3P1% 1 3 0 7 -9 -9	15-33 45.5% 1-4 25.0% 7-8 87.5% 9-30 30.0% 6 2.9 7-11 63.6% 24-63 38.1% 6 3-31 23.1% 14-19 73.7%	Nov. 14, 2023 saint Francis (PA) - 53 NO. Name 3 Miles Webb 21 Gestin Liberis 0 Cam Gregory 11 Chris Moncrief 23 Wisler Sanon 4 Carlos Lopez, Jr. 5 El Wilborn 32 Aidan Harris 2 Aaron Talbert 14 Bobby Rosenberger 1 Braylen Blue 15 Aaron Humphries, Jr. Team	F 07:2 F 18:2 G 27:2 G 24:2 G 23:5 13:4 23:4 10:0 17:4 18:4 06:1 08:2
NO. Name Provide <	Record: 0 Record: 2 Record: 2	P A	Rebounds 0<	Fouls TP PF FD TP 3 2 8 3 1 4 1 2 9 0 0 2 1 2 9 0 0 2 1 0 0 0 0 0 1 1 0 0 0 0 1 1 0 0 0 0 0 1 5 5 5	As TO ST Block Bs Buck Bs 2 0 1 0 0 2 0 1 0 0 2 0 1 0 0 2 0 1 0 0 2 0 1 0 0 2 0 1 0 0 2 0 1 0 0 3 4 1 0 0 0 0 1 0 0 0 0 0 0 0 1 1 0 0 0 0 0 0 0 0 1 1 0 0 0 0 0 0 0 0 1 1 1 1 1 1 1 1 2 7 Technical Fouls: Stouls Stouls	Image: second	15.33 45.5% 5 1.4 25.0% 7-8 87.5% 9-30 30.0% 2 -9 22.2% 7-11 63.6% 2 4-63 38.1% 2 4-63 38.1% 1 4-19 73.7% d Ball Rebounds: 3,0 sting By Period	Nov. 14, 2023 Saint Francis (PA) - 53 NO. Name 3 Miles Webb 21 Gestin Liberis 0 Cam Gregory 11 Chris Moncrief 23 Wisler Sanon 4 Carlos Lopez, Jr. 5 El Willorn 32 Aidan Harris 2 Aaron Tabert 14 Bobby Rosenberger 15 Aaron Humphries, Jr. Team Totals Penn SL - 63	F 07:2 F 07:2 F 18:2 G 27:2 G 24:2 G 24:2 G 24:4 10:0 17:4 18:4 06:1 08:2
NO. 10, 2023 - E ehigh - 65 NO. Name 23 Bube Mornah 33 Bube Mornah 43 Bube Mornah 53 Dominic Parolin C0 23 Bube Mornah 65 23 Bube Mornah 65 23 Bube Mornah 65 25 Julin Sinclair 0 Cam Gillus 0 Cam Gillus 21 JTram 1 21 Ber Knostnan 22 Hern Adassa Fean Totals enn St 74 NO. Name	Record: 0 Min MA 23:07 27 25:55 248 30:32 9:16 25:19 4:13 17:18 16 22:42 23 10:75 1:3 12:24 2:3 0:123 0:02 0:123 0:02 0:124 0:02 0:125 1:0 12:21 0:22 0:22 0:02 24:63 FG Min Ma	Product Product 3P FT MA MA 0.0 4.4 0.1 0.0 0.2 1.4 0.1 0.0 0.2 1.4 0.1 0.0 0.2 1.4 0.1 0.0 0.0 0.4 0.1 0.0 0.0 0.1 0.0 0.0 3.13 14.1 9 3P FT MA MA	Rebounds on pn ror 0 p p ror 0 2 2 3 4 7 2 6 8 1 4 5 0 4 4 1 2 3 1 0 1 1 0 0 0 0 0 0 0 0 0 0 0 2 3 4 5 9 11 29 40 Rebounds Rebounds On pn ror	Fouls FF FF PF FD 72 8 3 2 8 1 4 1 4 23 1 4 1 4 23 1 1 2 0 0 2 1 0 0 2 0 0 0 0 0 1 1 0 0 0 1 1 0 0 0 0 0 1 1 0 0 0 0 0 0 1 1 0 1 1 0 0 0 0 15 15 5 5 5 5 5 5 5	As TO ST Block 2 0 1 0 0 2 0 1 0 0 2 0 1 0 0 2 0 1 1 0 2 0 1 1 0 2 0 1 1 0 2 1 0 0 0 1 4 3 4 1 0 1 1 0 0 0 0 0 0 0 0 0 0 1 1 0 0 0 0 0 0 0 0 0 0 1 1 1 9 2 7 Technical Folds	Is +/- Shock 1*I F0% 3PT3 0 -25 FT% 0 -3 2rd F0% 0 -3 2rd F0% 0 -3 2rd F0% 0 -5 FT% 0 -5 F0% 4 -10 GM F0% 0 0 FT% 0 0 14 5 Des 0 1 13 0 0 -9 :NONE Shock 1# F0%	15-33 45.5% 6 1-4 25.0% 7-8 67.5% 9-30 30.0% 6 2-9 22.2% 7-11 63.6% 4-63 88.1 4-63 88.1 4-63 88.1 4-19 73.7% d Ball Rebounds: 3, 0 ting By Period 15-32 46.5%	Nov. 14, 2023 Saint Francis (PA) - 53 NO. Name Geslin Liberis Geslin Liberis Geslin Liberis Geslin Liberis Geslin Liberis Geslin Chris Monorief Geslin Chris Monorief Geslin Chris Monorief Geslin Chris	F 07:2 F 07:2 G 27:5 G 27:2 G 24:2 G 23:5 13:4 23:4 10:0 17:4 18:4 06:1 08:2 F Min
ov. 10, 2023 - E whigh - 65 VO. Name 23 Bube Momah 23 Bube Momah 53 Dominic Parolin 13 Keith Higgins Jr. 22 Tyler Whitney-Sidney 25 Jalin Sinclair 60 2 Tyler Whitney-Sidney 42 JTTan 1 Nasir Whitock 21 Ben Knostman 32 Henri Adiassa eam fotals enn St 74 NO. Name 22 Oudus Wahab	Record: 0 FG 23:07 27 25:55 248 30:32 9-16 25:19 413 17:18 1-6 20:57 248 21:10 27:18 17:18 1-6 21:47 2:24 21:21 0-2 21:21 0-2 0:22 0-0	second state second state 3P FT MA MA 0-0 4.4 0-1 0-0 2-7 3.4 0-0 4.4 0-1 0-0 1-1 2.2 0-0 0-0 1-1 2.2 0-0 0-0 0-0 0-0 0-0 0-0 3-13 14.1 0 3.13 MA MA 0-0 3.13	Rebounds 0 0 2 2 3 4 7 2 6 8 1 4 5 1 4 5 1 4 5 1 4 5 0 0 0 0 0 0 0 0 0 0 0 0 0 2 3 5 9 1 12 3 1 0 0 0 0 0 0 0 2 2 0 0 0 2 2 3 5 9 11 29 40 14 1	Fouls Fr FP FP FP FP FP FP FP FO S 2 8 3 1 4 1 4 23 1 4 1 1 2 9 0 0 2 1 1 4 23 1 1 4 23 1 0 0 2 0	As TO ST Block as a 2 0 1 0 2 3 1 1 0 2 2 0 1 0 2 3 4 1 0 0 1 4 3 0 4 2 1 0 0 0 3 4 1 0 0 0 0 1 0 1 0 0 0 0 0 0 0 1 1 0 0 0 0 0 0 0 0 0 0 1 1 0 0 0 0 12 14 9 2 7	s +/- Shoo 1 FG% 3PT9 -25 FT% 3PT9 -13 2rd FG% 2rd FG% -13 2rd FG% 3PT9 -5 FT% 3H -5 FT% 3PT9 -4 5 00 0 3PT9 FT% 1 13 00 7 -9	15-33 45.5% 6 1-4 25.0% 7-8 67.5% 9-30 30.0% 6 2-9 22.2% 7-11 63.6% 4-63 88.1 4-63 88.1 4-63 88.1 4-19 73.7% d Ball Rebounds: 3, 0 ting By Period 15-32 46.5%	Nov. 14, 2023 Saint Francis (PA) - 53 NO. Name 3 Miles Webb 21 Gestin Liberis 0 Carn Gregory 11 Chris Monorief 23 Wisler Sanon 4 Carlos Lopez, Jr. 5 Ei Wilborn 32 Aidan Harris 24 Aaron Tabert 14 Bobby Rosenberger 15 Aaron Humphries, Jr. Team Totals Penn SL - 83 NO. Name 22 Qudus Wahab	F 07:2 F 18:3 G 27:2 G 24:3 G 23:5 G 24:4 C 23:5 G 24:4 C 23:5 G 24:4 C 23:5 C 24:4 C 23:5 C 24:4 C 23:5 C 24:4 C 23:5 C 24:4 C 24:4 C 24:5 C
ov. 10, 2023 - E whigh - 65 VO. Name 23 Bube Momah 25 Jalin Sinclair 0 Can Gillus 42 JTTan 1 Nasir Whitock 21 Bue Knostman 32 Henri Adiassa ream Otals eam 20 Judus Wahab F 22 Oudus Wahab F 22 Oudus Wahab	Record: 0 FG 30:70 27.3 23:07 27.7 25:55 24.8 30:32 9-16 30:32 9-16 30:32 9-16 30:32 9-16 30:32 9-16 30:32 9-16 30:32 9-16 30:32 9-16 30:32 0-0 21:21 0-2 0:22 0-0 21:21 0-2 0:22 0-0 X 44-63 X 44-7 25:27 4.7 28:41 1-11 27:49 8-14 27:49 8-14	second state second state 3P FT MA MA 0-0 44 0-1 0-0 2-7 3-4 0-0 0-1 0-1 0-0 1-1 2-2 0-0 0-1 0-0 0-0 0-0 0-0 0-0 0-0 0-0 0-0 0-0 0-0 3-13 14-1 -0 3-3 0-0 3-3 0-0 3-3 0-7 0-0	Rebounds on pa ror 0 2 2 3 4 7 2 6 8 1 4 5 0 2 8 1 4 5 0 4 4 1 2 3 1 0 0 0 0 0 0 0 0 2 3 5 9 11.29 40 Rebounds on bit 11.29 0 11.29 40 Robounds 0 1 1 0 1 1 1 0 1 1 1	Fouls TP 3 2 8 3 2 8 3 1 4 1 4 2 1 2 9 0 0 2 1 2 7 1 0 0 0 0 0 0 0 0 1 1 0 0 0 0 1 1 0 0 0 0 0 0 0 0 0 0 0 0 0 0 0 0 0 0 0 0 0 0 0 1 0 0 2 5 2 3 2 2 3 2	As TO ST Block Bs 2 0 1 0 3 1 1 0 2 0 1 0 2 0 1 0 2 1 0 0 2 1 0 0 2 1 0 0 3 4 1 0 0 0 1 0 1 0 0 0 0 1 1 1 0 0 0 1 1 0 0 0 1 1 0 0 0 1 1 1 2 2 1 1 1 2 1 2 0 2 1 1 1 1 1 2 2 2 1 1 2 2 2 <td< td=""><td>s +/- Shoo 1 1 FG% 3PT9 2-25 FT% 2rd FG% 3PT9 1-10 2rd FG% 3PT9 3PT9 1-3 2rd FG% 3PT9 3PT9 1-4 5 0 3PT9 1 4 5 Dea 0 0 SPT9 Additional state 1 13 0 0 SPT9 NONE Shoo 14 FG% Dea 0 13 3PT9 2rd FG% SPT9 0 13 3PT9 SPT6 SPT9 0 16 FT% 14 FG% 0 16 2rd FG% 2rd FG% SPT9</td><td>15-33 45.5% 5 1-4 25.0% 7-8 67.5% 9-30 30.0% 9-29 22.2% 7-11 63.6% 4-4-3 83.1% 14-19 73.7% d Ball Rebounds: 3.0 d Ball Rebounds: 3.0 5-32 46.9% 5-512 41.7% 3-5 60% 14-32 43.6%</td><td>Nov. 14, 2023 Saint Francis (PA) - 53 NO. Name 3 Miles Webb 1 Gestin Liberis 0 Card Gregory 11 Chris Moncrief 23 Wisler Sanon 4 Carlos Lopez, Jr. 5 Ei Wilborn 32 Aidan Harris 2 Aaron Tabert 14 Bobby Rosenberger 15 Aaron Humphries, Jr. Team Totals Penn SL - 83 NO. Name 22 Qudus Wahab 24 Zach Hicks 0 Kanye Clary</td><td>F 07:2 G 27:2 G 27:2 G 22:5 G 23:5 G 23:5 G</td></td<>	s +/- Shoo 1 1 FG% 3PT9 2-25 FT% 2rd FG% 3PT9 1-10 2rd FG% 3PT9 3PT9 1-3 2rd FG% 3PT9 3PT9 1-4 5 0 3PT9 1 4 5 Dea 0 0 SPT9 Additional state 1 13 0 0 SPT9 NONE Shoo 14 FG% Dea 0 13 3PT9 2rd FG% SPT9 0 13 3PT9 SPT6 SPT9 0 16 FT% 14 FG% 0 16 2rd FG% 2rd FG% SPT9	15-33 45.5% 5 1-4 25.0% 7-8 67.5% 9-30 30.0% 9-29 22.2% 7-11 63.6% 4-4-3 83.1% 14-19 73.7% d Ball Rebounds: 3.0 d Ball Rebounds: 3.0 5-32 46.9% 5-512 41.7% 3-5 60% 14-32 43.6%	Nov. 14, 2023 Saint Francis (PA) - 53 NO. Name 3 Miles Webb 1 Gestin Liberis 0 Card Gregory 11 Chris Moncrief 23 Wisler Sanon 4 Carlos Lopez, Jr. 5 Ei Wilborn 32 Aidan Harris 2 Aaron Tabert 14 Bobby Rosenberger 15 Aaron Humphries, Jr. Team Totals Penn SL - 83 NO. Name 22 Qudus Wahab 24 Zach Hicks 0 Kanye Clary	F 07:2 G 27:2 G 27:2 G 22:5 G 23:5 G
ov. 10, 2023 - E ahigh - 65 VO. Name 23 Bube Momah 25 Domicic Parolin 26 Julo Sinolar 27 Tyler Whitney-Sidney 28 Julo Kainolar 20 O Cam Gillus 42 JT Tan 1 1 28 Herri Adassa eam Totals 22 Oudus Wahab F 22 2 Qudus Wahab F 22 2 Qudus Wahab F 24 Zach Hicks F 24 Qudus Wahab F 24 Zach Durn	Record: 0 FG 23:07 27 25:55 24 30:32 9-16 20:37 17:18 10:57 22 07:53 1.33 11:12 1.04 0:122 0.00 21:21 0.22 0:022 0.00 24:63 55:27 28:41 1.11 27:49 8-14 9:78 1.91	3P FT 3P FT MA MA 0.00 4.4 0.1 0.0 2.7 3.4 0.01 1.1 0.01 0.1 0.01 0.1 0.01 0.1 0.00 0.0 0.00 0.0 3.13 14.1 0 3.13 0.01 0.0 0.02 2.4 0.03 0.7 0.04 2.4 1.2 0.0	Rebounds OR DR TOT 0 2 2 3 4 7 2 6 8 1 4 5 0 4 4 1 2 3 1 0 2 0 4 4 1 2 3 1 0 0 0 0 0 0 0 0 2 3 5 9 11 29 400 Rebounds Tor 4 14 18 0 1 1 0 2 2 0 1 1 0 2 2	Fouls TP 3 2 8 3 2 8 1 4 23 1 2 9 0 0 2 1 2 7 1 2 7 1 0 0 0 0 0 1 1 0 0 0 0 15 15 65 Fouls TP PF FD TP 2 0 1 2 0 1 2 0 1 2 0 1 2 0 1 2 0 1	AS TO ST Block BS Block BSBS Block BSBS	Image: second state Shoot 1 1 FG% 1 1 FG% 0 -25 FT% 0 -13 2 nd FG% 0 -5 FT% 0 -5 FT% 0 -5 FT% 0 -5 FT% 0 0 BFT% 0 0 BFT% 1 4 FT% 1 0 1 7 -9 . NONE Shoot 14 1 1 FT% 1 1 2 nd FG% 0 13 FT% 1 9 2 nd FG% 0 -1 SPT	15-33 45.5% 6 1-4 25.0% 7-8 87.5% 9-30 30.0% 2-4 63 38.1% 2-4 63 38.1% 2-4 63 38.1% 14-19 73.7% d Ball Rebounds: 3,0 ting By Period 15-32 46.9% 5-12 41.5% 3-5 60% 14-32 43.8% 2-4 18.2%	Nov. 14, 2023 Saint Francis (PA) - 53 No. Name 3 Miles Webb 21 Gestin Liberis 0 Cam Gregory 11 Chris Moncrief 23 Wisler Sanon 4 Carlos Lopez, Jr. 5 Ei Wilborn 32 Aidan Harris 2 Araon Talbert 14 Bobby Rosenberger 1 Braylen Blue 15 Araon Humphrides, Jr. Team Totals Penn St83 No. Name 22 Qudus Wahab 24 Zach Hicks 0 Kanye Clary 1 Ace Badwin Jr.	F 072-78 F 182-86 G 272-2 G 243-53 G 243-53 G 243-53 G 243-53 G 243-53 G 243-53 G 243-53 F 183-3 F 183-3 F 183-3 F 183-3 F 183-3 F 183-3 F 203-3 G 243-0 G 244-0 G 245-0 G 245
NO. 10, 2023 - E ehigh - 65 NO. Name 23 Bube Momah 25 Julan Sinclair 20 Cam Gilus 42 JTTan 1 Nasir Whitlock 21 Ben Knostman 22 Ben Knostman 23 Ben Knostman 24 Jenni Adiassa ream Fotals ens SL - 74 NO. Name 22 Qudus Wahab 23 Kach Hicks 9 Karye Clary 0 Karye Clary 2 Di Marco Dunn 3 Nick Kerm	Record: 0 Record: 1 Record: 2 Record: 3 Record: 4 Record: 4 <th< td=""><td>Product Product 3P FT MMA MAA 0-0 4-4 0-1 0-0 2-7 3-4 0-0 1-0 0-1 0-0 0-0 0-0 0-0 0-0 0-0 0-0 0-0 0-0 0-0 0-0 0-0 0-0 3-13 14-1 0 3-3 0-7 0-0 2-4 2-4 1-2 0-0 0-1 2-2</td><td>Rebounds OR DR TOT OR DR TOT O 2 3 4 1 2 3 1 4 1 2 0 0 0 1 2 0 0 0 0 0 0 0 0 0 0 0 0 0 0 0 0 0 2 0 11 0 0 0 0 0 0 0 0 0 0 0 0 0 1 0</td><td>Fouls TP 3 2 8 3 2 8 3 1 4 1 4 2 1 2 9 0 2 7 1 2 7 1 0 2 0 0 0 1 1 0 0 0 0 1 1 0 0 0 0 1 1 0 0 0 0 1 1 0 0 0 0 1 1 0 0 0 0 2 5 11 2 3 20 0 0 9 3 1 6</td><td>As TO ST Block Bs Block BsBs Block BsBs</td><td>s +/- Shoo 1 1 FG% 3 FF% 0 -10 -25 FT% 3 FF% 0 -13 2nd FG% 3 FT% 3 FT% 1 -5 FT% 6 M GM FG% 5 0 3 1 3 0 0 3 FT% 0 3 1 3 0 0 3 1 1 3 0 0 3 1 1 1 3 0 0 3 1 1 1 3 0 0 3 1</td><td>15-33 45.5% 5 1-4 25.0% 7-8 67.5% 9-30 30.0% 2-9 22.2% 7-11 63.8% 4-63 88.1% 4-63 88.1% 14-19 73.7% d Ball Rebounds: 3.0 8 and 8 and</td><td>Nov. 14, 2023 Saint Francis (PA) - 53 NO. Name 3 Miles Webb 21 Gestin Liberis 0 Cam Gregory 11 Chris Moncrief 23 Wisler Sanon 4 Carlos Lopez, Jr. 5 El Wilsor 32 Aidan Harris 2 Aaron Albert 14 Bobby Rosenberger 15 Aaron Humphries, Jr. Team Tetals Penn St 83 NO. Name 22 Qudus Wahab 24 Zach Hicks 0 Kanye Clary 1 Ace Baldwin Jr. 3 Nick Kern</td><td>F 07227 F 182327 G 27274 G 27274 G 2425 G 255 G 254 G 652 G 2440 G 224 G 224</td></th<>	Product Product 3P FT MMA MAA 0-0 4-4 0-1 0-0 2-7 3-4 0-0 1-0 0-1 0-0 0-0 0-0 0-0 0-0 0-0 0-0 0-0 0-0 0-0 0-0 0-0 0-0 3-13 14-1 0 3-3 0-7 0-0 2-4 2-4 1-2 0-0 0-1 2-2	Rebounds OR DR TOT OR DR TOT O 2 3 4 1 2 3 1 4 1 2 0 0 0 1 2 0 0 0 0 0 0 0 0 0 0 0 0 0 0 0 0 0 2 0 11 0 0 0 0 0 0 0 0 0 0 0 0 0 1 0	Fouls TP 3 2 8 3 2 8 3 1 4 1 4 2 1 2 9 0 2 7 1 2 7 1 0 2 0 0 0 1 1 0 0 0 0 1 1 0 0 0 0 1 1 0 0 0 0 1 1 0 0 0 0 1 1 0 0 0 0 2 5 11 2 3 20 0 0 9 3 1 6	As TO ST Block Bs Block BsBs Block BsBs	s +/- Shoo 1 1 FG% 3 FF% 0 -10 -25 FT% 3 FF% 0 -13 2nd FG% 3 FT% 3 FT% 1 -5 FT% 6 M GM FG% 5 0 3 1 3 0 0 3 FT% 0 3 1 3 0 0 3 1 1 3 0 0 3 1 1 1 3 0 0 3 1 1 1 3 0 0 3 1	15-33 45.5% 5 1-4 25.0% 7-8 67.5% 9-30 30.0% 2-9 22.2% 7-11 63.8% 4-63 88.1% 4-63 88.1% 14-19 73.7% d Ball Rebounds: 3.0 8 and 8 and	Nov. 14, 2023 Saint Francis (PA) - 53 NO. Name 3 Miles Webb 21 Gestin Liberis 0 Cam Gregory 11 Chris Moncrief 23 Wisler Sanon 4 Carlos Lopez, Jr. 5 El Wilsor 32 Aidan Harris 2 Aaron Albert 14 Bobby Rosenberger 15 Aaron Humphries, Jr. Team Tetals Penn St 83 NO. Name 22 Qudus Wahab 24 Zach Hicks 0 Kanye Clary 1 Ace Baldwin Jr. 3 Nick Kern	F 07227 F 182327 G 27274 G 27274 G 2425 G 255 G 254 G 652 G 2440 G 224 G 224
ov. 10, 2023 - E high - 65 VO. Name 23 Bube Momah F 35 Dominic Parolin C 35 Jalin Sinclair C 55 Jalin Sinclair C 0 Cam Gillus C 51 Jalin Sinclair C 52 Jalin Sinclair C 53 Jalin Sinclair C 54 Jobhua Ingram 42 JTTan 1 Nasir Whitock 21 Burk Chebuhar 22 Ben Knostnan 32 Henri Adiassa C eam fotals eam fotals eam fotals 24 Zach Hicks F 0 Kanye Clary C 2 DMarco Dunn C 3 Nick Ken 5 Janeel Brown	Record: 0 Record: 0 Min MA 23.07 27 2555 248 30.32 27 2555 248 30.32 9-16 25.94 413 17.18 16 2242 23 13.12 13.3 13.21 13.3 13.22 10.2 0.22 0.02 0.022 0.02 21.21 0.2 21.21 0.2 21.21 0.2 22.24 23.35 24.63 8.14 27.49 8.14 27.49 8.14 27.49 8.14 27.73 6.74 27.73 6.74 27.74 8.14 27.73 6.74 27.74 8.14 27.75 6.74 27.75 6.74 27.75 6.74 27.75 6.74	SP FT 3P FT MA MA 0.0 4.4 0.1 0.0 2.7 3.4 0.2 7.4.4 0.1 0.0 0.1 0.2 0.0 0.0 0.1 0.0 0.1 0.0 0.0 0.0 0.0 0.0 0.0 0.0 3.13 14.1 0 3.3 0.7 0.0 2.4 2.4 1.2 0.0 2.5 2.2 2.5 2.2	Rebounds OR DR TOT 0 2 2 3 4 7 2 6 8 1 4 5 0 4 4 1 2 3 1 4 5 0 0 0 0 0 0 0 0 0 0 0 0 2 3 3 5 9 11 29 40 Rebounds Rebounds 0 1 1 0 2 2 0 0 1 1 0 2 2 0 1 4 18 0 2 1 0 1 1 0 2 1 0 1 1 0 2 1 1 1 20	Fouls TP 3 2 8 3 2 8 3 2 8 1 2 9 0 0 2 1 2 9 0 0 2 1 2 0 0 0 0 0 0 0 0 0 0 1 1 0 0 0 0 0 0 0 1 1 0 0 0 0 0 0 0 0 0 0 0 0 0 2 5 11 2 3 20 0 3 1 0 8 3 3 1 1 0 8 3	As TO ST Block Bs 2 0 1 0 3 1 1 0 2 0 1 0 3 1 1 0 1 0 0 1 1 2 0 1 0 0 1 1 0 0 0 3 4 1 0 0 0 0 0 1 0 0 0 0 0 1 0 0 0 0 0 0 0 0 0 0 0 0 0 0 0 0 0 0 0 0 0 0 0 0 0 0 0 0 0 0 2 2 7 3 1 1 1 2 <td< td=""><td>s +/- Shoc 1 1 FG% 3PT% 0 -25 FT% 3PT% 1 -10 2rd FG% 3PT% 0 -5 FT% 3PT% 0 5 FT% 6M FG% 0 0 ST% 0 1 5 Des 0 0 0 ST% Des 1 13 0 0 3PT% 0 14 FG% Des 0 13 ST% 3PT% 0 13 ST% 3PT% 0 13 ST% 3PT% 0 13 ST% 3PT% 0 14 ST% 3PT% 0 8 FT% 3PT% 0 3 ST% ST% 0 14 ST% ST%</td><td>15.33 45.5% 6 1.4 25.0% 7-8 87.5% 9-30 30.0% 6 2-9 22.2% 7-11 63.8% 24-63 38.1% 24-63 38.1% 6 3-13 23.1% 14-19 73.7% d Ball Rebounds: 3,0 15.32 46.9% 6 5-12 41.7% 3-5 60% 6 2-11 18.2% 6-7 85.7%</td><td>Nov. 14, 2023 Saint Francis (PA) - 53 NO. Name 3 Miles Webb 21 Gestin Liberis 0 Cam Gregory 11 Chris Moncrief 23 Wisler Sanon 4 Carlos Lopez, Jr. 5 El Wilsorn 32 Aidan Harris 2 Aaron Albert 14 Bobby Rosenberger 15 Aaron Humphries, Jr. Team Tetals Penn SL - 83 NO. Name 22 Oudus Wahab 24 Zach Hicks 0 Kanye Clary 1 Ace Baldwin Jr. 3 Nick Kern 4 Puff Johnson 2 DMarco Dunn</td><td>F 07:27 F 07:27 F 07:27 G 27:27 G 27:2</td></td<>	s +/- Shoc 1 1 FG% 3PT% 0 -25 FT% 3PT% 1 -10 2rd FG% 3PT% 0 -5 FT% 3PT% 0 5 FT% 6M FG% 0 0 ST% 0 1 5 Des 0 0 0 ST% Des 1 13 0 0 3PT% 0 14 FG% Des 0 13 ST% 3PT% 0 13 ST% 3PT% 0 13 ST% 3PT% 0 13 ST% 3PT% 0 14 ST% 3PT% 0 8 FT% 3PT% 0 3 ST% ST% 0 14 ST% ST%	15.33 45.5% 6 1.4 25.0% 7-8 87.5% 9-30 30.0% 6 2-9 22.2% 7-11 63.8% 24-63 38.1% 24-63 38.1% 6 3-13 23.1% 14-19 73.7% d Ball Rebounds: 3,0 15.32 46.9% 6 5-12 41.7% 3-5 60% 6 2-11 18.2% 6-7 85.7%	Nov. 14, 2023 Saint Francis (PA) - 53 NO. Name 3 Miles Webb 21 Gestin Liberis 0 Cam Gregory 11 Chris Moncrief 23 Wisler Sanon 4 Carlos Lopez, Jr. 5 El Wilsorn 32 Aidan Harris 2 Aaron Albert 14 Bobby Rosenberger 15 Aaron Humphries, Jr. Team Tetals Penn SL - 83 NO. Name 22 Oudus Wahab 24 Zach Hicks 0 Kanye Clary 1 Ace Baldwin Jr. 3 Nick Kern 4 Puff Johnson 2 DMarco Dunn	F 07:27 F 07:27 F 07:27 G 27:27 G 27:2
NO. Name Provide Provide 32 Bube Momah F S 33 Bube Momah F S 34 Bube Momah F S 35 Dominic Parolin C C 13 Keith Higgins Jr. C 22 Tyler Whitney-Sidney C 55 Jain Sinclair G C O Cam Gillus 4 Joshua Ingram 42 JTan 1 1 Nair Whitock 2 Ben Knostman 2 Ben Knostman 2 Ben Knostman 2 Ben Knostman 2 2 Odus Wahab F 22 2 Quby Wahab F 22 2 Quby Wahab F 24 Zeh Hicks F 0 Xary Clary C 2 Nick Kern G 2 Nick Kern G 2 Nick Kern G 2 Nick Kern G 3 Nick Kern G 3 Nick Kern G 3 Nick Kern G <	Bryce Jo Record: 0 FG 23:07 25:55 25:55 25:55 25:55 25:55 25:55 27:78 10:77 22:42 01:32 11:31:2 13:12 13:12 13:12 13:12 13:12 13:12 13:12 13:12 13:12 13:12 14:33 12:24 20:022 0:021 0:022 0:022 0:021 27:40 27:43 21:41 13:53 11:13 33:53 11:13 33:53 27:48 41:43 31:43 11:43 31:44 12:52	SP FT 3P FT MA MA 0.0 4.4 0.1 0.0 2.7 3.4 0.0 1.1 0.1 0.0 0.1 0.0 0.0 0.0 0.1 0.0 0.0 0.0 0.0 0.0 0.0 0.0 0.0 0.0 3.31 14.1 0.0 0.3 0.7 0.0 2.4 1.2 0.0 0.1 0.2 2.4 1.2 0.0 0.1 2.2 2.2 0.0 0.1 2.2	Rebounds on pa ror 0 2 2 3 4 7 2 6 8 1 4 5 0 2 4 1 2 3 1 0 1 0 0 0 0 0 0 0 0 0 0 0 0 2 3 5 9 11 29 11 1 2 0 0 0 0 2 3 11 10 2 0 1 1 0 2 1 0 2 2 0 1 1 0 2 2 0 1 1 0 2 2 0 1 1 0 2 2	Fouls T 8 7 3 2 8 1 2 9 0 0 2 1 2 9 0 0 2 1 2 9 0 0 0 0 0 0 0 0 0 0 0 0 1 1 0 0 0 0 1 1 0 0 0 0 1 1 0 0 0 0 1 1 0 0 0 0 15 15 15 5 5 11 2 3 2 0 2 3 2 3 2 3 1 6 3 1 3 1	As To ST Block Bs 2 0 1 0 0 2 0 1 0 0 2 0 1 0 0 2 0 1 0 0 2 0 1 0 0 2 0 1 0 0 2 0 1 0 0 3 4 1 0 0 0 0 1 0 1 0 0 0 0 0 0 0 1 1 0 0 0 0 1 1 1 1 2 2 2 1 1 2 2 1 2 2 7 3 1 2 2 3 1 1 0 0 0 0 0 1 <td< td=""><td>s +/- 1st Fors, 3PT 0 -10 3PT 0 -25 FT% 0 -13 2nd Fors, 2nd</td><td>15-33 45.5% 5 1.4 25.0% 7-8 87.5% 9-30 30.0% 9-29 22.2% 7-11 63.6% 24-63 88.1% 14-19 73.7% d Ball Rebounds: 3,0 15-32 46.9% 5 5-12 41.7% 3-5 60% 5 5-12 41.7% 3-5 60% 4-32 43.8% 5 5-12 43.2% 5 5-12 5-12 5-2% 5 5-2% 5 5-12 5-2% 5 5-2% 5 5-2% 5 5-2% 5</td><td>Nov. 14, 2023 Saint Francis (PA) - 53 No. Name 3 3 4 2 9 1 1 2 2 3 3 3 4 2 3 4 2 4 2 4 2 4 2 4 2 4 2 4 2 3 4 3 4 1 2 4 4 4 4 4 5 4 5 4 4 4 4 4 4 4</td><td>F Organization F 0.23.5 F 0.23.5 G 2.24.2 G 2.24.2 G 2.35.5 G 2.24.4 10.03.2 2.34.4 06.17.4 18.84.4 06.10 0.82.2 F 2.03.6 G 2.40.4 15.41 15.44 15.41 15.44</td></td<>	s +/- 1st Fors, 3PT 0 -10 3PT 0 -25 FT% 0 -13 2nd Fors, 2nd	15-33 45.5% 5 1.4 25.0% 7-8 87.5% 9-30 30.0% 9-29 22.2% 7-11 63.6% 24-63 88.1% 14-19 73.7% d Ball Rebounds: 3,0 15-32 46.9% 5 5-12 41.7% 3-5 60% 5 5-12 41.7% 3-5 60% 4-32 43.8% 5 5-12 43.2% 5 5-12 5-12 5-2% 5 5-2% 5 5-12 5-2% 5 5-2% 5	Nov. 14, 2023 Saint Francis (PA) - 53 No. Name 3 3 4 2 9 1 1 2 2 3 3 3 4 2 3 4 2 4 2 4 2 4 2 4 2 4 2 4 2 3 4 3 4 1 2 4 4 4 4 4 5 4 5 4 4 4 4 4 4 4	F Organization F 0.23.5 F 0.23.5 G 2.24.2 G 2.24.2 G 2.35.5 G 2.24.4 10.03.2 2.34.4 06.17.4 18.84.4 06.10 0.82.2 F 2.03.6 G 2.40.4 15.41 15.44 15.41 15.44
NO. 10, 2023 - E ehigh - 65 NO. Name 23 Bube Momah 33 Bube Momah 53 Dominic Parolin CG 13 Keith Higgins Jr. 25 Tyler Whitney-Sidney 65 Jain Sinclair 0 Cam Gillus 1 Cashua Ingram 4 Joshua Ingram 42 JTTam 1 Nasir Whitlock 21 Ber Knostman 22 Ber Knostman 32 Henri Adiassa Fean Totals 42 Zach Hicks 24 Zach Hicks 9 Vadues Wahab 24 Zach Hicks 25 Jameel Brown 11 Leo O'Boyle 12 RayQuawrids Mitchell	Record: 0 Record: 2 Record: 2 <t< td=""><td>Product Product 3P FT MA MA 0.0 4.4 0.1 0.0 2.7 3.4 0.2 7.3.4 0.2 7.4.4 0.1 0.0 0.1 0.2 0.1 0.2 0.1 0.2 0.1 0.2 0.1 0.2 0.1 0.2 0.0 0.4 0.0 0.4 0.0 0.0 3.13 14.1 0.0 3.3 0.7 0.0 2.4 2.4 1.2 0.0 0.2 2.2 0.2 2.2 0.2 0.2 0.2 0.2 0.2 0.0 0.2 0.0 0.2 0.0</td><td>Rebounds OR DR TOT OR DR TOT O 2 3 4 7 2 6 8 1 4 5 0 4 4 1 2 3 1 4 5 0 0 0 0 0 0 0 0 0 0 0 0 0 2 2 0 0 0 0 2 2 0 0 0 2 3 5 9 11 29 40 Rebounds 0 1 1 0 2 2 0 0 1 1 0 4 4 0 1 1 0 2 2 0 4 4 0 1 1 0 2 2 0 2 2 0 2 2 0 2 2 0 2 2 0 2 2 0 1 1</td><td>Fouls TP 3 1 4 1 2 8 3 1 4 1 2 8 3 1 4 1 2 9 0 0 2 1 2 7 1 2 0 0 0 0 0 0 0 0 0 0 0 0 0 2 0 2 2 2 3 2 2 2 2 3 2 3 1 1 3 1 1 3 1 1 1 1 1</td><td>As TO ST Block 2 0 1 0 0 2 0 1 0 0 2 0 1 0 0 2 0 1 1 0 2 0 1 1 0 2 0 1 0 0 1 4 3 0 4 2 1 0 0 0 0 0 0 0 1 1 0 0 0 0 1 1 0 0 0 0 1 1 0 0 0 0 0 1 0 0 0 0 0 1 0 0 0 0 1 1 0 0 0 1 1 2 1 2 0 2 1<</td><td>s +/- Shock 1 1 FG% 3 1 3 3 1 3 1 3 1 3 1 3 1 1 1 1 1 1 1 1 1 1 3 1 3 1 3 1 3 1 3 1 3 1 3 1 3 1 3 2 7 5 0 1 3 # 3 # 3 # 3 # 3 # 3 # 3 # 3 # 3 # 3 # 3 # 3 # 3 # 3</td><td>15-33 45.5% 6 1-4 25.0% 7-8 67.5% 9-30 30.0% 2-9 22.2% 7-11 63.6% 4-63 88.1 4-63 88.1 4-63 88.1 4-63 88.1 4-19 73.7% d Ball Rebounds: 3, 0 5-32 46.9% 5-32 46.9% 5-32 43.8% 6 2-11 18.2% 6 2-11 18.2% 2-74 45.5% 2-94 45.5% 2-94 45.5%</td><td>Nov. 14, 2023 Saint Francis (PA) - 53 No. Name 3 Miles Webb 21 Gestin Liberis 0 Cam Gregory 11 Chris Moncrief 23 Wisler Sanon 4 Carlos Lopez, Jr. 5 El Wiltorn 32 Aidan Harris 2 Aaron Tabert 14 Bobby Rosenberger 15 Aaron Humphries, Jr. Team Totals Penn St 83 No. Name 22 Oudus Wahab 24 Zach Hicks 0 Karnye Clary 1 Ace Baldwin Jr. 3 Nick Kem 4 Puff Johnson 2 DMarco Dunn 11 Leo O'Boyle 5 Jameel Brown</td><td>F 07:27 State 1 State</td></t<>	Product Product 3P FT MA MA 0.0 4.4 0.1 0.0 2.7 3.4 0.2 7.3.4 0.2 7.4.4 0.1 0.0 0.1 0.2 0.1 0.2 0.1 0.2 0.1 0.2 0.1 0.2 0.1 0.2 0.0 0.4 0.0 0.4 0.0 0.0 3.13 14.1 0.0 3.3 0.7 0.0 2.4 2.4 1.2 0.0 0.2 2.2 0.2 2.2 0.2 0.2 0.2 0.2 0.2 0.0 0.2 0.0 0.2 0.0	Rebounds OR DR TOT OR DR TOT O 2 3 4 7 2 6 8 1 4 5 0 4 4 1 2 3 1 4 5 0 0 0 0 0 0 0 0 0 0 0 0 0 2 2 0 0 0 0 2 2 0 0 0 2 3 5 9 11 29 40 Rebounds 0 1 1 0 2 2 0 0 1 1 0 4 4 0 1 1 0 2 2 0 4 4 0 1 1 0 2 2 0 2 2 0 2 2 0 2 2 0 2 2 0 2 2 0 1 1	Fouls TP 3 1 4 1 2 8 3 1 4 1 2 8 3 1 4 1 2 9 0 0 2 1 2 7 1 2 0 0 0 0 0 0 0 0 0 0 0 0 0 2 0 2 2 2 3 2 2 2 2 3 2 3 1 1 3 1 1 3 1 1 1 1 1	As TO ST Block 2 0 1 0 0 2 0 1 0 0 2 0 1 0 0 2 0 1 1 0 2 0 1 1 0 2 0 1 0 0 1 4 3 0 4 2 1 0 0 0 0 0 0 0 1 1 0 0 0 0 1 1 0 0 0 0 1 1 0 0 0 0 0 1 0 0 0 0 0 1 0 0 0 0 1 1 0 0 0 1 1 2 1 2 0 2 1<	s +/- Shock 1 1 FG% 3 1 3 3 1 3 1 3 1 3 1 3 1 1 1 1 1 1 1 1 1 1 3 1 3 1 3 1 3 1 3 1 3 1 3 1 3 1 3 2 7 5 0 1 3 # 3 # 3 # 3 # 3 # 3 # 3 # 3 # 3 # 3 # 3 # 3 # 3 # 3	15-33 45.5% 6 1-4 25.0% 7-8 67.5% 9-30 30.0% 2-9 22.2% 7-11 63.6% 4-63 88.1 4-63 88.1 4-63 88.1 4-63 88.1 4-19 73.7% d Ball Rebounds: 3, 0 5-32 46.9% 5-32 46.9% 5-32 43.8% 6 2-11 18.2% 6 2-11 18.2% 2-74 45.5% 2-94 45.5% 2-94 45.5%	Nov. 14, 2023 Saint Francis (PA) - 53 No. Name 3 Miles Webb 21 Gestin Liberis 0 Cam Gregory 11 Chris Moncrief 23 Wisler Sanon 4 Carlos Lopez, Jr. 5 El Wiltorn 32 Aidan Harris 2 Aaron Tabert 14 Bobby Rosenberger 15 Aaron Humphries, Jr. Team Totals Penn St 83 No. Name 22 Oudus Wahab 24 Zach Hicks 0 Karnye Clary 1 Ace Baldwin Jr. 3 Nick Kem 4 Puff Johnson 2 DMarco Dunn 11 Leo O'Boyle 5 Jameel Brown	F 07:27 State 1 State
NO. Name Participant	Bryce Jo Record: 0 FG 23:07 25:55 25:55 25:55 25:55 25:55 25:55 27:78 10:77 22:42 01:32 11:31:2 13:12 13:12 13:12 13:12 13:12 13:12 13:12 13:12 13:12 13:12 14:33 12:24 20:022 0:021 0:022 0:022 0:021 27:40 27:43 21:41 13:53 11:13 33:53 11:13 33:53 27:48 41:43 31:43 11:43 31:44 12:52	SP FT 3P FT MA MA 0.0 4.4 0.1 0.0 2.7 3.4 0.0 1.1 0.1 0.0 0.1 0.0 0.0 0.0 0.1 0.0 0.0 0.0 0.0 0.0 0.0 0.0 0.0 0.0 3.31 14.1 0.0 0.3 0.7 0.0 2.4 1.2 0.0 0.1 0.2 2.4 1.2 0.0 0.1 2.2 2.2 0.0 0.1 2.2	Rebounds on pa ror 0 2 2 3 4 7 2 6 8 1 4 5 0 2 4 1 2 3 1 0 1 0 0 0 0 0 0 0 0 0 0 0 0 2 3 5 9 11 29 11 1 2 0 0 0 0 2 3 11 10 2 0 1 1 0 2 1 0 2 2 0 1 1 0 2 2 0 1 1 0 2 2 0 1 1 0 2 2	Fouls T 8 7 3 2 8 1 2 9 0 0 2 1 2 9 0 0 2 1 2 9 0 0 0 0 0 0 0 0 0 0 0 0 1 1 0 0 0 0 1 1 0 0 0 0 1 1 0 0 0 0 1 1 0 0 0 0 15 15 15 5 5 11 2 3 2 0 2 3 2 3 2 3 1 6 3 1 3 1	As TO ST Block 2 0 1 0 0 2 0 1 0 0 2 0 1 0 0 2 0 1 1 0 2 0 1 1 0 2 0 1 0 0 1 4 3 0 4 2 1 0 0 0 0 0 0 0 1 1 0 0 0 0 1 1 0 0 0 0 1 1 0 0 0 0 0 1 0 0 0 0 0 1 0 0 0 0 1 1 0 0 0 1 1 2 1 2 0 2 1<	s +/- 1st Fors, 3PT 0 -10 3PT 0 -25 FT% 0 -13 2nd Fors, 2nd	15-33 45.5% 5 1.4 25.0% 7-8 87.5% 9-30 30.0% 9-29 22.2% 7-11 63.6% 24-63 88.1% 14-19 73.7% d Ball Rebounds: 3,0 15-32 46.9% 5 5-12 41.7% 3-5 60% 5 5-12 41.7% 3-5 60% 4-32 43.8% 5 5-12 43.2% 5 5-12 5-12 5-2% 5 5-2% 5 5-12 5-2% 5 5-2% 5	Nov. 14, 2023 Saint Francis (PA) - 53 No. Name 3 3 4 2 9 1 1 2 2 3 3 3 4 2 3 4 2 4 2 4 2 4 2 4 2 4 2 4 2 3 4 3 4 1 2 4 4 4 4 4 5 4 5 4 4 4 4 4 4 4	F 07:27 F 10:22 G 24:25 G 24:15 G 24:1
NO. 10, 2023 - E ehigh - 65 NO. Name 23 Bube Mornah 38 Dominic Parolin 13 Keith Higgins Jr. 23 Tyler Whitney-Sidney OC 25 Jalin Sinclair 0 Cam Gillus 2 JTar Mithney-Sidney OC 2 Jarair Whitlock 21 Burke Chebuhar 2 Ben Knostnan 32 Henri Adiassa ream Totals enn SL - 74 NO. Name 22 Qudus Wahab 42 Zach Hicks 0 Kanny Clary 2 DMarco Dunn 2 RayQuawrdis Mitchell 1 Lao O'Boyle 21 RayQuawrdis Mitchell 21 RayQuawrdis Mitchell	Bryce Jo Record: 0 Min MA 23:07 2-7 2555 2-8 30:32 9-16 30:32 9	Product Product 3P FT MA MA 0.0 4.4 0.1 0.0 2.7 3.4 0.2 7.3.4 0.2 7.4.4 0.1 0.0 0.1 0.2 0.1 0.2 0.1 0.2 0.1 0.2 0.1 0.2 0.1 0.2 0.0 0.4 0.0 0.4 0.0 0.0 3.13 14.1 0.0 3.3 0.7 0.0 2.4 2.4 1.2 0.0 0.2 2.2 0.2 2.2 0.2 0.2 0.2 0.2 0.2 0.0 0.2 0.0 0.2 0.0	Rebounds on ph Tori 0 2 3 4 1 2 3 4 1 2 3 1 1 2 3 1 1 2 0 0 0 0 0 0 0 0 0 0 0 0 2 3 3 2 9 11 0 1 0 1 0 0 0 1 0 1 0 1 0 1 0 1 0 1 0 1 0 1 0 1 0 2 0 2 0 1 0 1 0 1	Fouls TP 3 1 4 3 2 8 3 2 8 1 2 9 0 0 2 1 2 9 0 0 2 1 0 0 0 0 0 0 0 0 0 0 0 1 1 0 0 0 0 1 1 0 0 0 0 1 1 0 0 0 2 2 5 11 2 3 1 2 3 1 1 0 2 3 1 1 3 1 3 3 1 3 1 3 1	AS TO ST Block BS 2 0 1 0 0 2 0 1 0 0 2 0 1 0 0 2 0 1 0 0 2 1 0 0 1 1 2 0 1 0 0 1 1 2 0 2 1 0 0 1 1 0 0 1 1 0 0 1 1 0 0 1 1 0 0 1 1 0 0 1 1 0 0 0 1 <td< td=""><td>s +/- shoo 0 -10 -11 11 FG% 0 -25 FT% 2nd FG% 0 -13 2nd FG% 3PT9 0 -25 FT% -6 0 -5 FT% -6 0 0 FT% -7 1 4 -7 -9 NONE Shoo -1 14 FG% 1 9 -1 3PT9 0 13 2nd FG% 3PT9 0 13 2nd FG% 3PT9 0 13 2nd FG% 3PT9 0 3 Shoo 3 1 4 2nd FG% 3PT9 0 3 GM FG% 3PT9 0 3 Shoo 3 1 4 Dea -6</td><td>15-33 45.5% 5 1.4 25.0% 7-8 87.5% 9-30 30.0% 9-29 22.2% 7-11 63.6% 24-63 88.1% 14-19 73.7% d Ball Rebounds: 3,0 15-32 46.9% 5 5-12 41.7% 3-5 60% 5 5-12 41.7% 3-5 60% 4-32 43.8% 5 5-12 43.2% 5 5-12 5-12 5-2% 5 5-2% 5 5-12 5-2% 5 5-2% 5 5-2% 5 5-2% 5</td><td>Nov. 14, 2023 Saint Francis (PA) - 53 NO. Name 3 Miles Webb 1 Geshin Liberis 0 Card Gregory 11 Chris Monorief 23 Wisler Sanon 4 Carlos Lopez, Jr. 5 Ei Wilborn 32 Aidan Harris 2 Aaron Tabert 14 Bobby Rosenberger 15 Aaron Humphries, Jr. 1eam Totals Penn SL - 83 NO. Name 22 Qudus Wahab 24 Zach Hicks 0 Kanye Clary 1 Ace Baldwin Jr. 3 Nick Kem 4 Puff Johnson 2 DMarco Dunn 11 Les O'Boyle 5 Jameel Brown 2 RayQuawnds Mitchell 14 Demetrus Liley 6 Brage Gudmundsson</td><td>F 1072 G 22:2 G 22:2 G 22:5 G 22:4 G 22:5 G 22:4 G 22:5 G 22:4 G 22:5 G 22:4 G 22:5 G 22:5 G 22:5 G 22:4 G 22:5 G 22:5 G</td></td<>	s +/- shoo 0 -10 -11 11 FG% 0 -25 FT% 2nd FG% 0 -13 2nd FG% 3PT9 0 -25 FT% -6 0 -5 FT% -6 0 0 FT% -7 1 4 -7 -9 NONE Shoo -1 14 FG% 1 9 -1 3PT9 0 13 2nd FG% 3PT9 0 13 2nd FG% 3PT9 0 13 2nd FG% 3PT9 0 3 Shoo 3 1 4 2nd FG% 3PT9 0 3 GM FG% 3PT9 0 3 Shoo 3 1 4 Dea -6	15-33 45.5% 5 1.4 25.0% 7-8 87.5% 9-30 30.0% 9-29 22.2% 7-11 63.6% 24-63 88.1% 14-19 73.7% d Ball Rebounds: 3,0 15-32 46.9% 5 5-12 41.7% 3-5 60% 5 5-12 41.7% 3-5 60% 4-32 43.8% 5 5-12 43.2% 5 5-12 5-12 5-2% 5 5-2% 5 5-12 5-2% 5 5-2% 5	Nov. 14, 2023 Saint Francis (PA) - 53 NO. Name 3 Miles Webb 1 Geshin Liberis 0 Card Gregory 11 Chris Monorief 23 Wisler Sanon 4 Carlos Lopez, Jr. 5 Ei Wilborn 32 Aidan Harris 2 Aaron Tabert 14 Bobby Rosenberger 15 Aaron Humphries, Jr. 1eam Totals Penn SL - 83 NO. Name 22 Qudus Wahab 24 Zach Hicks 0 Kanye Clary 1 Ace Baldwin Jr. 3 Nick Kem 4 Puff Johnson 2 DMarco Dunn 11 Les O'Boyle 5 Jameel Brown 2 RayQuawnds Mitchell 14 Demetrus Liley 6 Brage Gudmundsson	F 1072 G 22:2 G 22:2 G 22:5 G 22:4 G 22:5 G 22:4 G 22:5 G 22:4 G 22:5 G 22:4 G 22:5 G 22:5 G 22:5 G 22:4 G 22:5 G
NO. 10, 2023 - E ehigh - 65 NO. Name 23 Bube Mornah 38 Dominic Parolin 13 Keith Higgins Jr. 23 Tyler Whitney-Sidney OC 25 Jalin Sinclair 0 Cam Gillus 2 JTar Mithney-Sidney OC 2 Jarair Whitlock 21 Burke Chebuhar 2 Ben Knostnan 32 Henri Adiassa ream Totals enn SL - 74 NO. Name 22 Qudus Wahab 42 Zach Hicks 0 Kanny Clary 2 DMarco Dunn 2 RayQuawrdis Mitchell 1 Lao O'Boyle 21 RayQuawrdis Mitchell 21 RayQuawrdis Mitchell	Bryce Jo Record: 0 Min MA 23:07 2-7 2555 2-8 30:32 9-16 30:32 9	P 3P FT MA MA 0-0 4-4 0-1 0-0 2 2 0-0 4-4 0-1 0-0 2-7 3-4 0-1 0-0 0-1 0-0 0-1 0-0 0-1 0-0 0-1 0-0 0-0 0-1 0-0 0-0 0-0 0-1 0-0 3-13 14-1 20 0-0 0-3 0-1 0-0 2-3 2-2 0-0 0-1 0-2 2-2 0-2 0-2 0-2 0-2 0-2 0-2 0-2 0-2 0-2 0-2 0-2 0-2 0-2 0-2 0-2 0-0 0-1 0-1	Rebounds on ph Tori 0 2 3 4 1 2 3 4 1 2 3 1 1 2 3 1 1 2 0 0 0 0 0 0 0 0 0 0 0 0 2 3 3 2 9 11 0 1 0 1 0 0 0 1 0 1 0 1 0 1 0 1 0 1 0 1 0 1 0 1 0 2 0 2 0 1 0 1 0 1	Fouls TP 3 1 4 1 2 8 3 1 4 1 2 9 0 0 2 1 2 9 0 0 2 1 2 7 1 0 0 0 0 0 0 0 0 0 0 0 15 15 65 Fer FD TP 2 2 3 20 2 0 2 1 6 0 0 0 0 9 3 1 6 1 1 0 1 1 0 8 1 3 1 1 0 1 1 2 2 1 0 1 1 0 1	AS TO ST Block BS 2 0 1 0 0 2 0 1 0 0 2 0 1 0 0 2 0 1 0 0 2 1 0 0 1 1 2 0 1 0 0 1 1 2 0 2 1 0 0 1 1 0 0 1 1 0 0 1 1 0 0 1 1 0 0 1 1 0 0 1 1 0 0 0 1 <td< td=""><td>s +/- Shock 1 1 FG% 3 PT% 0 -10 -25 FT% 3 PT% 1 -10 2 PT% 3 PT% 1 -10 5 FT% 6 0 3 PT% 1 4 5 0 0 3 PT% 1 1 3 0 0 3 PT% 0 1 1 3 0 0 3 PT% 0 1 1 1 3 0 0 3 PT% 0 1 1 3 0 0 3 PT% 3 PT% 3 0 0 3 3 0 3 3 0 3</td></td<> <td>15-33 45.5% 5 1.4 25.0% 7-8 87.5% 9-30 30.0% 9-29 22.2% 7-11 63.6% 24-63 88.1% 14-19 73.7% d Ball Rebounds: 3,0 15-32 46.9% 5 5-12 41.7% 3-5 60% 5 5-12 41.7% 3-5 60% 4-32 43.8% 5 5-12 43.2% 5 5-12 5-12 5-2% 5 5-2% 5 5-12 5-2% 5 5-2% 5 5-2% 5 5-2% 5</td> <td>Nov. 14, 2023 Saint Francis (PA) - 53 No. Name 3 Miles Webb 21 Gestin Liberis 0 Cam Gregory 11 Chris Moncrief 23 Wisler Sanon 4 Carlos Lopez, Jr. 5 El Wilborn 32 Aidan Harris 2 Aaron Tabert 14 Bobby Rosenberger 1 Braylen Blue 15 Aaron Humphries, Jr. Team Totals Penn SL - 83 No. Name 22 Cudus Wehab 24 Zach Hicks 0 Karye Clary 1 Ace Badwin Jr. 3 Nick Kem 24 Put Johnson 2 DMarco Dunn 11 Leo Oroyle 5 Jameel Brown 21 RayOawndis Mitchell 4 Demetrus Liley 6 Brag Gudmundsson 15 Dan Conlan</td> <td>F 0122 F 0122 F 01222 G 2423 G 2423 G 2423 F 1834 06:1: 06:1: 0747 F 1833 G 2400 G 2240 G 2400 G 2240 G 2400 G 2240 G 2400 G 2240 G 2400 G 2240 G 2400 G 2240 G 2400 G 240</td>	s +/- Shock 1 1 FG% 3 PT% 0 -10 -25 FT% 3 PT% 1 -10 2 PT% 3 PT% 1 -10 5 FT% 6 0 3 PT% 1 4 5 0 0 3 PT% 1 1 3 0 0 3 PT% 0 1 1 3 0 0 3 PT% 0 1 1 1 3 0 0 3 PT% 0 1 1 3 0 0 3 PT% 3 PT% 3 0 0 3 3 0 3 3 0 3	15-33 45.5% 5 1.4 25.0% 7-8 87.5% 9-30 30.0% 9-29 22.2% 7-11 63.6% 24-63 88.1% 14-19 73.7% d Ball Rebounds: 3,0 15-32 46.9% 5 5-12 41.7% 3-5 60% 5 5-12 41.7% 3-5 60% 4-32 43.8% 5 5-12 43.2% 5 5-12 5-12 5-2% 5 5-2% 5 5-12 5-2% 5 5-2% 5	Nov. 14, 2023 Saint Francis (PA) - 53 No. Name 3 Miles Webb 21 Gestin Liberis 0 Cam Gregory 11 Chris Moncrief 23 Wisler Sanon 4 Carlos Lopez, Jr. 5 El Wilborn 32 Aidan Harris 2 Aaron Tabert 14 Bobby Rosenberger 1 Braylen Blue 15 Aaron Humphries, Jr. Team Totals Penn SL - 83 No. Name 22 Cudus Wehab 24 Zach Hicks 0 Karye Clary 1 Ace Badwin Jr. 3 Nick Kem 24 Put Johnson 2 DMarco Dunn 11 Leo Oroyle 5 Jameel Brown 21 RayOawndis Mitchell 4 Demetrus Liley 6 Brag Gudmundsson 15 Dan Conlan	F 0122 F 0122 F 01222 G 2423 G 2423 G 2423 F 1834 06:1: 06:1: 0747 F 1833 G 2400 G 2240 G 2400 G 2240 G 2400 G 2240 G 2400 G 2240 G 2400 G 2240 G 2400 G 2240 G 2400 G 240
NO. 10, 2023 - E ehigh - 65 NO. Name 23 Bube Mornah 4 Joshua Ingram 4 Joshua Ingram 24 JT Tan 1 Nasir Whitlock 21 Bur Knostnan 22 Hort Whitnek 28 Ber Knostnan 29 Her Knostnan 24 Zach Hicks 24 Zach Hicks 24 Zach Hicks 20 Marco Durn 20 Zaka Kern 21 RayQuawrdia Mitchell 14 Deo Boyler 21 RayQuawrdia Mitchell 12 RayQuawrdia Mitchell 14 Demetrius Lilley Fean Totals	Record: 0 Record: 2 Record: 2 <t< td=""><td>Prime Max Max 3P FT Max Max 0-0 4-4 0-1 0-0 2-7 0-1 0-0 2-7 3-4 0-0 1-1 0-0 1-1 0-0 1-1 0-0 1-1 0-2 1-4 0-1 0-0</td><td>Rebounds OR DR TOT OR DR TOT O 2 3 4 1 2 3 1 4 1 2 0 0 0 1 2 0 0 0 0 0 0 0 0 2 0 0 0 0 0 0 2 0 2 0 2 0 1 0 0 1 0 0 1 0 1 0 1 0 1 0 <</td><td>Fouls TP 3 2 8 3 2 8 3 2 8 3 2 8 1 2 9 0 0 2 1 2 9 0 0 2 1 2 0 0 0 0 0 0 0 1 1 0 0 0 0 15 15 65 Fouls TP 2 3 20 0 0 0 15 15 65 7 2 3 20 0 0 9 3 1 1 0 1 1 1 1 1 0 1 1 1 1 1 1 1 1 1</td><td>AS TO ST Block Bs 2 0 1 0 3 1 1 0 2 0 1 0 3 1 1 0 1 0 0 1 1 2 0 1 0 0 1 1 0 0 0 3 4 1 0 0 0 0 1 0 0 0 0 0 0 0 1 1 0 0 0 0 0 0 0 0 0 0 0 0 0 2 1 1 2 2 2 2 3 1 1 1 1 1 2 2 2 3 0 0 1 1 1 1 <td< td=""><td>s +/- Shock 1 1 FG% 3 PT% 0 -10 -25 FT% 3 PT% 1 -10 2 PT% 3 PT% 1 -10 5 FT% 6 0 3 PT% 1 4 5 0 0 3 PT% 1 1 3 0 0 3 PT% 0 1 1 3 0 0 3 PT% 0 1 1 1 3 0 0 3 PT% 0 1 1 3 0 0 3 PT% 3 PT% 3 0 0 3 3 0 3 3 0 3</td></td<><td>15-33 45.5% 5 1.4 25.0% 7-8 87.5% 9-30 30.0% 9-29 22.2% 7-11 63.6% 24-63 88.1% 14-19 73.7% d Ball Rebounds: 3,0 15-32 46.9% 5 5-12 41.7% 3-5 60% 5 5-12 41.7% 3-5 60% 4-32 43.8% 5 5-12 43.2% 5 5-12 5-12 5-2% 5 5-2% 5 5-12 5-2% 5 5-2% 5 5-2% 5 5-2% 5</td><td>Nov. 14, 2023 Saint Francis (PA) - 53 NO. Name 3 Miles Webb 1 Geshin Liberis 0 Card Gregory 11 Chris Monorief 23 Wisler Sanon 4 Carlos Lopez, Jr. 5 Ei Wilborn 32 Aidan Harris 2 Aaron Tabert 14 Bobby Rosenberger 15 Aaron Humphries, Jr. 1eam Totals Penn SL - 83 NO. Name 22 Qudus Wahab 24 Zach Hicks 0 Kanye Clary 1 Ace Baldwin Jr. 3 Nick Kem 4 Puff Johnson 2 DMarco Dunn 11 Les O'Boyle 5 Jameel Brown 2 RayQuawnds Mitchell 14 Demetrus Liley 6 Brage Gudmundsson</td><td>F 0122 F 0122 F 01222 G 2423 G 2423 G 2423 F 1834 06:1: 06:1: 0747 F 1833 G 2400 G 2240 G 2400 G 2240 G 2400 G 2240 G 2400 G 2240 G 2400 G 2240 G 2400 G 2240 G 2400 G 240</td></td></t<>	Prime Max Max 3P FT Max Max 0-0 4-4 0-1 0-0 2-7 0-1 0-0 2-7 3-4 0-0 1-1 0-0 1-1 0-0 1-1 0-0 1-1 0-2 1-4 0-1 0-0	Rebounds OR DR TOT OR DR TOT O 2 3 4 1 2 3 1 4 1 2 0 0 0 1 2 0 0 0 0 0 0 0 0 2 0 0 0 0 0 0 2 0 2 0 2 0 1 0 0 1 0 0 1 0 1 0 1 0 1 0 <	Fouls TP 3 2 8 3 2 8 3 2 8 3 2 8 1 2 9 0 0 2 1 2 9 0 0 2 1 2 0 0 0 0 0 0 0 1 1 0 0 0 0 15 15 65 Fouls TP 2 3 20 0 0 0 15 15 65 7 2 3 20 0 0 9 3 1 1 0 1 1 1 1 1 0 1 1 1 1 1 1 1 1 1	AS TO ST Block Bs 2 0 1 0 3 1 1 0 2 0 1 0 3 1 1 0 1 0 0 1 1 2 0 1 0 0 1 1 0 0 0 3 4 1 0 0 0 0 1 0 0 0 0 0 0 0 1 1 0 0 0 0 0 0 0 0 0 0 0 0 0 2 1 1 2 2 2 2 3 1 1 1 1 1 2 2 2 3 0 0 1 1 1 1 <td< td=""><td>s +/- Shock 1 1 FG% 3 PT% 0 -10 -25 FT% 3 PT% 1 -10 2 PT% 3 PT% 1 -10 5 FT% 6 0 3 PT% 1 4 5 0 0 3 PT% 1 1 3 0 0 3 PT% 0 1 1 3 0 0 3 PT% 0 1 1 1 3 0 0 3 PT% 0 1 1 3 0 0 3 PT% 3 PT% 3 0 0 3 3 0 3 3 0 3</td></td<> <td>15-33 45.5% 5 1.4 25.0% 7-8 87.5% 9-30 30.0% 9-29 22.2% 7-11 63.6% 24-63 88.1% 14-19 73.7% d Ball Rebounds: 3,0 15-32 46.9% 5 5-12 41.7% 3-5 60% 5 5-12 41.7% 3-5 60% 4-32 43.8% 5 5-12 43.2% 5 5-12 5-12 5-2% 5 5-2% 5 5-12 5-2% 5 5-2% 5 5-2% 5 5-2% 5</td> <td>Nov. 14, 2023 Saint Francis (PA) - 53 NO. Name 3 Miles Webb 1 Geshin Liberis 0 Card Gregory 11 Chris Monorief 23 Wisler Sanon 4 Carlos Lopez, Jr. 5 Ei Wilborn 32 Aidan Harris 2 Aaron Tabert 14 Bobby Rosenberger 15 Aaron Humphries, Jr. 1eam Totals Penn SL - 83 NO. Name 22 Qudus Wahab 24 Zach Hicks 0 Kanye Clary 1 Ace Baldwin Jr. 3 Nick Kem 4 Puff Johnson 2 DMarco Dunn 11 Les O'Boyle 5 Jameel Brown 2 RayQuawnds Mitchell 14 Demetrus Liley 6 Brage Gudmundsson</td> <td>F 0122 F 0122 F 01222 G 2423 G 2423 G 2423 F 1834 06:1: 06:1: 0747 F 1833 G 2400 G 2240 G 2400 G 2240 G 2400 G 2240 G 2400 G 2240 G 2400 G 2240 G 2400 G 2240 G 2400 G 240</td>	s +/- Shock 1 1 FG% 3 PT% 0 -10 -25 FT% 3 PT% 1 -10 2 PT% 3 PT% 1 -10 5 FT% 6 0 3 PT% 1 4 5 0 0 3 PT% 1 1 3 0 0 3 PT% 0 1 1 3 0 0 3 PT% 0 1 1 1 3 0 0 3 PT% 0 1 1 3 0 0 3 PT% 3 PT% 3 0 0 3 3 0 3 3 0 3	15-33 45.5% 5 1.4 25.0% 7-8 87.5% 9-30 30.0% 9-29 22.2% 7-11 63.6% 24-63 88.1% 14-19 73.7% d Ball Rebounds: 3,0 15-32 46.9% 5 5-12 41.7% 3-5 60% 5 5-12 41.7% 3-5 60% 4-32 43.8% 5 5-12 43.2% 5 5-12 5-12 5-2% 5 5-2% 5 5-12 5-2% 5 5-2% 5	Nov. 14, 2023 Saint Francis (PA) - 53 NO. Name 3 Miles Webb 1 Geshin Liberis 0 Card Gregory 11 Chris Monorief 23 Wisler Sanon 4 Carlos Lopez, Jr. 5 Ei Wilborn 32 Aidan Harris 2 Aaron Tabert 14 Bobby Rosenberger 15 Aaron Humphries, Jr. 1eam Totals Penn SL - 83 NO. Name 22 Qudus Wahab 24 Zach Hicks 0 Kanye Clary 1 Ace Baldwin Jr. 3 Nick Kem 4 Puff Johnson 2 DMarco Dunn 11 Les O'Boyle 5 Jameel Brown 2 RayQuawnds Mitchell 14 Demetrus Liley 6 Brage Gudmundsson	F 0122 F 0122 F 01222 G 2423 G 2423 G 2423 F 1834 06:1: 06:1: 0747 F 1833 G 2400 G 2240 G 2400 G 2240 G 2400 G 2240 G 2400 G 2240 G 2400 G 2240 G 2400 G 2240 G 2400 G 240
NO. 10, 2023 - E ehigh - 65 NO. Name 23 Bube Momah 33 Dominic Parolin C0 34 Bube Momah 53 Dominic Parolin C0 23 Bube Momah 54 Johns Insclair C0 23 Tyler Whitney-Sidney 4< Johna Ingram	Record: 0 Record: 0 Min #4.4 23.07 2.7 25.55 2.48 30.32 2.71 25.55 2.48 30.23 9.16 25.91 4.13 17.18 1.4 22.42 2.3 0.52 2.4 0.121 0.2 0.222 0.0 21.21 0.2 21.21 0.2 21.21 0.2 21.21 0.2 21.21 0.2 0.22 0.0 41.212 0.2 0.22 0.0 21.21 0.2 21.21 0.2 0.22 0.0 21.21 0.2 21.21 0.2 21.21 0.2 21.21 0.2 0.23 6.14 12.23 6.14 12.24 0.2 0.500 0.0	P 3P FT MA MA 0-0 4-4 0-1 0-0 2 2 0-0 4-4 0-1 0-0 2-7 3-4 0-1 0-0 0-1 0-0 0-1 0-0 0-1 0-0 0-1 0-0 0-0 0-1 0-0 0-0 0-0 0-1 0-0 3-13 14-1 20 0-0 0-3 0-1 0-0 2-3 2-2 0-0 0-1 0-2 2-2 0-2 0-2 0-2 0-2 0-2 0-2 0-2 0-2 0-2 0-2 0-2 0-2 0-2 0-2 0-2 0-0 0-1 0-1	Rebounds 0 PD PR TOT 0 2 2 3 4 7 2 6 8 1 4 5 0 4 4 1 2 3 1 4 5 0 0 0 0 0 0 0 0 0 0 0 0 0 0 0 2 3 5 9 11 29 40 Rebounds 0 1 1 0 2 2 0 0 1 1 0 2 2 0 1 1 0 2 2 0 1 1 0 2 2 0 1 1 0 2 2 0 1 1 0 2 2 0 1 1 0 2 2 0 1 1 0 2 2 0 1 1 1 0 1 3 2 5 8 30 38 N LEH PS	Fouls TP 3 2 8 3 2 8 3 2 8 3 2 8 1 2 9 0 0 2 1 2 9 0 0 2 1 2 0 0 0 0 0 0 0 1 1 0 0 0 0 15 15 65 Fouls Pre Fo PP 2 3 20 0 0 0 15 15 65 1 1 0 1 1 1 0 1 1 0 1 1 0 1 1 1 1 1 0 1 1 1 1 1	AS TO ST Block Bs 2 0 1 0 3 1 1 0 2 0 1 0 3 1 1 0 3 1 1 0 4 3 0 4 1 1 0 0 3 4 1 0 0 0 0 1 0 0 0 0 0 0 0 1 1 9 2 7 TO T T 1 0 0 0 0 0 0 1 1 1 2 2 2 0 2 1 1 1 1 2 2 1 1 1 2 2 1 1 1 2 2 1 <t< td=""><td>s +/- Shock 1 1 FG% 3 PT% 0 -10 -25 FT% 3 PT% 1 -10 2 PT% 3 PT% 1 -10 5 FT% 6 0 3 PT% 1 4 5 0 0 3 PT% 1 1 3 0 0 3 PT% 0 1 1 3 0 0 3 PT% 0 1 1 1 3 0 0 3 PT% 0 1 1 3 0 0 3 PT% 3 PT% 3 0 0 3 3 0 3 3 0 3<td>15-33 45.5% 5 1.4 25.0% 7-8 87.5% 9-30 30.0% 9-29 22.2% 7-11 63.6% 24-63 88.1% 14-19 73.7% d Ball Rebounds: 3,0 15-32 46.9% 5 5-12 41.7% 3-5 60% 5 5-12 41.7% 3-5 60% 4-32 43.8% 5 5-12 43.2% 5 5-12 5-12 5-2% 5 5-2% 5 5-12 5-2% 5 5-2% 5 5-2% 5 5-2% 5</td><td>Nov. 14, 2023 Saint Francis (PA) - 53 NO. Name 3 Miles Webb 21 Gestin Liberis 0 Card Gregory 11 Chris Moncrief 23 Wisler Sanon 4 Carlos Lopez, Jr. 5 El Wilson 32 Aidan Harris 2 Aaron Albert 14 Bobby Rosenberger 15 Aaron Humphries, Jr. Team Totals Penn St 83 NO. Name 22 Qudus Wahab 24 Zach Hicks 0 Kanye Clary 1 Ace Baldwin Jr. 3 Nick Kem 4 Puff Johnson 2 DMarco Dunn 11 Leo O'Boyle 5 Jameel Brown 21 RayQuawndis Mitchell 14 Dometrius Lilley 6 Bragi Gudmundsson 15 Dan Conlan 33 Andy Christos</td><td>F Oracle F 072 G 242.0 G 242.0 G 242.0 G 240.0 T 74.0 F 103.0 T 74.0 G 240.0 G</td></td></t<>	s +/- Shock 1 1 FG% 3 PT% 0 -10 -25 FT% 3 PT% 1 -10 2 PT% 3 PT% 1 -10 5 FT% 6 0 3 PT% 1 4 5 0 0 3 PT% 1 1 3 0 0 3 PT% 0 1 1 3 0 0 3 PT% 0 1 1 1 3 0 0 3 PT% 0 1 1 3 0 0 3 PT% 3 PT% 3 0 0 3 3 0 3 3 0 3 <td>15-33 45.5% 5 1.4 25.0% 7-8 87.5% 9-30 30.0% 9-29 22.2% 7-11 63.6% 24-63 88.1% 14-19 73.7% d Ball Rebounds: 3,0 15-32 46.9% 5 5-12 41.7% 3-5 60% 5 5-12 41.7% 3-5 60% 4-32 43.8% 5 5-12 43.2% 5 5-12 5-12 5-2% 5 5-2% 5 5-12 5-2% 5 5-2% 5 5-2% 5 5-2% 5</td> <td>Nov. 14, 2023 Saint Francis (PA) - 53 NO. Name 3 Miles Webb 21 Gestin Liberis 0 Card Gregory 11 Chris Moncrief 23 Wisler Sanon 4 Carlos Lopez, Jr. 5 El Wilson 32 Aidan Harris 2 Aaron Albert 14 Bobby Rosenberger 15 Aaron Humphries, Jr. Team Totals Penn St 83 NO. Name 22 Qudus Wahab 24 Zach Hicks 0 Kanye Clary 1 Ace Baldwin Jr. 3 Nick Kem 4 Puff Johnson 2 DMarco Dunn 11 Leo O'Boyle 5 Jameel Brown 21 RayQuawndis Mitchell 14 Dometrius Lilley 6 Bragi Gudmundsson 15 Dan Conlan 33 Andy Christos</td> <td>F Oracle F 072 G 242.0 G 242.0 G 242.0 G 240.0 T 74.0 F 103.0 T 74.0 G 240.0 G</td>	15-33 45.5% 5 1.4 25.0% 7-8 87.5% 9-30 30.0% 9-29 22.2% 7-11 63.6% 24-63 88.1% 14-19 73.7% d Ball Rebounds: 3,0 15-32 46.9% 5 5-12 41.7% 3-5 60% 5 5-12 41.7% 3-5 60% 4-32 43.8% 5 5-12 43.2% 5 5-12 5-12 5-2% 5 5-2% 5 5-12 5-2% 5 5-2% 5	Nov. 14, 2023 Saint Francis (PA) - 53 NO. Name 3 Miles Webb 21 Gestin Liberis 0 Card Gregory 11 Chris Moncrief 23 Wisler Sanon 4 Carlos Lopez, Jr. 5 El Wilson 32 Aidan Harris 2 Aaron Albert 14 Bobby Rosenberger 15 Aaron Humphries, Jr. Team Totals Penn St 83 NO. Name 22 Qudus Wahab 24 Zach Hicks 0 Kanye Clary 1 Ace Baldwin Jr. 3 Nick Kem 4 Puff Johnson 2 DMarco Dunn 11 Leo O'Boyle 5 Jameel Brown 21 RayQuawndis Mitchell 14 Dometrius Lilley 6 Bragi Gudmundsson 15 Dan Conlan 33 Andy Christos	F Oracle F 072 G 242.0 G 242.0 G 242.0 G 240.0 T 74.0 F 103.0 T 74.0 G 240.0 G
NO. 10, 2023 - E ehigh - 65 NO. Name 23 Bube Momah 25 Jalin Sinclair 0 Carn Gillus 22 Tyter Whiteck 21 Bur Knotskaa 22 Ben Knostman 32 Henri Adiassa Feam Totals VO. Name 22 Oudus Wahab F 24 Zach Hicks 5 Jameel Brown 1 Ace Batkwin Jr. 5 Jameel Brown 1 Lao OBoyle 21 RayQuawrdis Mitchell 1 Aberntrus Liley Feam Totals	Record: 0 Record: 0 Min M-A 23:07 27 25:55 24 30:32 9-16 30:32 9-16 30:12 27 25:55 24 30:32 9-16 30:22 9-16 30:32 9-16 30:13 17.18 10:57 2-2 00:22 0-0 21:21 0-2 21:21 0-2 0:22 0-0 X 44-63 X 4-77 25:47 4-7 27:49 8-11 30:73 6-14 30:74 8-14 30:74 8-14 30:74 8-14 30:74 8-14 30:74 8-14 30:55 6-14 14:38 3-4 12:52 0-2 0:64:50 1-11 14:38 3-14	Points Prime Max Ma	Rebounds on pr tor 0 2 2 3 4 7 2 6 8 1 4 5 0 4 4 1 2 3 1 4 5 0 2 2 0 0 0 0 0 0 0 0 0 2 3 5 9 11.29 40 1 1 2 2 3 5 9 11.29 40 0 1 1 0 2 2 0 1 1 0 2 2 0 1 1 0 2 2 0 1 1 0 2 2 1 1 1 1 1 1	Fouls TP 3 2 8 3 2 8 1 2 9 1 2 9 1 2 9 1 2 9 1 0 0 0 0 0 0 0 0 0 0 0 0 0 0 1 1 0 0 0 0 1 1 0 0 1 1 0 0 2 2 5 11 2 3 2 3 1 1 1 1 0 1 1 0 1 1 0 1 1 0 1 1 0 1 1 0 1 1 0 <	AS TO ST Block Bs 2 0 1 0 0 2 0 1 0 0 2 0 1 0 0 2 0 1 0 0 2 0 1 0 0 2 0 1 0 0 2 0 1 0 0 3 4 1 0 0 0 0 0 0 0 0 0 0 0 0 1 1 1 1 2 2 1 1 1 2 2 3 1 2 0 2 1 2 2 1 2 2 7 3 1 2 2 3 3 0 0 1 0 1 0 1 0 <td< td=""><td>s +/- Shock 1 1 FG% 3 PT% 0 -10 -25 FT% 3 PT% 1 -10 2 PT% 3 PT% 1 -10 5 FT% 6 0 3 PT% 1 4 5 0 0 3 PT% 1 1 3 0 0 3 PT% 0 1 1 3 0 0 3 PT% 0 1 1 1 3 0 0 3 PT% 0 1 1 3 0 0 3 PT% 3 PT% 3 0 0 3 3 0 3 3 0 3</td></td<> <td>15-33 45.5% 5 1.4 25.0% 7-8 87.5% 9-30 30.0% 9-29 22.2% 7-11 63.6% 24-63 88.1% 14-19 73.7% d Ball Rebounds: 3,0 15-32 46.9% 5 5-12 41.7% 3-5 60% 5 5-12 41.7% 3-5 60% 4-32 43.8% 5 5-12 43.2% 5 5-12 5-12 5-2% 5 5-2% 5 5-12 5-2% 5 5-2% 5 5-2% 5 5-2% 5</td> <td>Nov. 14, 2023 Saint Francis (PA) - 53 No. Name 3 Miles Webb 21 Gestin Liberis 0 Cam Gregory 11 Chris Monorief 23 Wisler Sanon 4 Carlos Lopez, Jr. 5 El Willson 32 Aidan Harris 24 Aaron Tabert 14 Bobby Rosenberger 1 Braylen Blue 15 Aaron Humphries, Jr. Team Totals Penn St - 63 No. Name 22 Oudus Wahab 24 Zach Hicks 0 Kanye Clary 1 Ace Baldwin Jr. 3 Nick Kem 4 Puff Johnson 2 DiMarco Dunn 11 Leo O'Boyle 5 Jameel Brown 2 RayQuawndis Mitchell 14 Demetrius Liley 6 Brag Gudmundsson 15 Dan Contan 33 Andy Christos Team</td> <td>F Oracle F 072 G 242.0 G 242.0 G 242.0 G 240.0 T 74.0 F 103.0 T 74.0 G 240.0 G</td>	s +/- Shock 1 1 FG% 3 PT% 0 -10 -25 FT% 3 PT% 1 -10 2 PT% 3 PT% 1 -10 5 FT% 6 0 3 PT% 1 4 5 0 0 3 PT% 1 1 3 0 0 3 PT% 0 1 1 3 0 0 3 PT% 0 1 1 1 3 0 0 3 PT% 0 1 1 3 0 0 3 PT% 3 PT% 3 0 0 3 3 0 3 3 0 3	15-33 45.5% 5 1.4 25.0% 7-8 87.5% 9-30 30.0% 9-29 22.2% 7-11 63.6% 24-63 88.1% 14-19 73.7% d Ball Rebounds: 3,0 15-32 46.9% 5 5-12 41.7% 3-5 60% 5 5-12 41.7% 3-5 60% 4-32 43.8% 5 5-12 43.2% 5 5-12 5-12 5-2% 5 5-2% 5 5-12 5-2% 5 5-2% 5	Nov. 14, 2023 Saint Francis (PA) - 53 No. Name 3 Miles Webb 21 Gestin Liberis 0 Cam Gregory 11 Chris Monorief 23 Wisler Sanon 4 Carlos Lopez, Jr. 5 El Willson 32 Aidan Harris 24 Aaron Tabert 14 Bobby Rosenberger 1 Braylen Blue 15 Aaron Humphries, Jr. Team Totals Penn St - 63 No. Name 22 Oudus Wahab 24 Zach Hicks 0 Kanye Clary 1 Ace Baldwin Jr. 3 Nick Kem 4 Puff Johnson 2 DiMarco Dunn 11 Leo O'Boyle 5 Jameel Brown 2 RayQuawndis Mitchell 14 Demetrius Liley 6 Brag Gudmundsson 15 Dan Contan 33 Andy Christos Team	F Oracle F 072 G 242.0 G 242.0 G 242.0 G 240.0 T 74.0 F 103.0 T 74.0 G 240.0 G
ov. 10, 2023 - E ehigh - 65 VO. Name 23 Bube Momah 23 Dianis Paraina 4 Joshua Ingram 4 Joshua Ingram 2 JTan 1 Nasir Whitlock 21 Bar Knostnan 32 Henri Adiassa ean Totals ann St 74 NO. Name 22 Oudus Wahab 23 Alder Kern 0 Kanya Clary 2 Abel Nick Kern 11 Leo O'Boyle 2 RayQuawrids Mitchell 12 RayQuawrids Mitchell 13 Derefrus Lilley ean Totals Best Scoring Run 13(1*922) Best Scoring Run 13(1*922)	Record: 0 Record: 1 Record: 2 Record: 2 <t< td=""><td>Product Product 3P FT MA MA 0-0 4-4 0-1 0-0 2-7 3-4 0-1 0-0 2-7 3-4 0-1 0-0 1-1 2-2 0-0 0-0 0-0 0-1 0-0 0-0 0-0 0-1 0-0 0-0 3-13 14-1 0-0 3-3 0-7 0-0 2-2 2-2 0-0 0-1 1-2 0-0 0-1 2-2 0-1 2-2 0-2 0-2 0-2 0-2 0-2 0-0 0-1 2-2 2-2 0-0 0-0 0-0 0-1 2-2 0-0 0-0 0-0 0-0 0-1 2-2 1-2<</td><td>Rebounds on on ror on on ror 2 2 Rebounds on on ror 2 3 A T 1 2 2 3 4 7 2 6 8 1 4 5 0 4 4 1 2 3 1 7 2 6 8 1 2 3 1 7 2 6 0 1 1 2 3 1 2 3 1 2 3 1 2 3 1 1 2 3 1 2 3 1 1 2 3 1 2 3 5 3 1</td><td>Fouls TP 3 2 8 3 2 8 1 2 9 0 0 2 1 2 9 0 0 2 1 0 0 0 0 0 0 0 0 1 1 0 0 0 0 15 15 15 5 5 Foolis TP P# FD 2 3 0 0 15 15 1 0 1 1 0 1 1 3 0 1 1 0 1 1 0 1 1 0 1 1 0 1 1 1 0</td><td>As TO ST Block Bs 2 0 1 0 2 0 1 0 2 0 1 0 2 0 1 0 2 0 1 0 2 0 1 0 2 1 0 0 2 1 0 0 3 4 1 0 0 0 1 0 0 0 0 0 1 1 0 0 1 1 1 2 2 1 9 2 To St Block 1 1 1 2 2 2 1 1 2 2 2 1 1 2 2 3 3 0 0 1 1 0 0</td><td>s +/- Shock 1 1 FG% 3 PT% 0 -10 -25 FT% 3 PT% 1 -10 2 PT% 3 PT% 1 -10 5 FT% 6 0 3 PT% 1 4 5 0 0 3 PT% 1 1 3 0 0 3 PT% 0 1 1 3 0 0 3 PT% 0 1 1 1 3 0 0 3 PT% 0 1 1 3 0 0 3 PT% 3 PT% 3 0 0 3 3 0 3 3 0 3<td>15-33 45.5% 5 1.4 25.0% 7-8 87.5% 9-30 30.0% 9-29 22.2% 7-11 63.6% 24-63 88.1% 14-19 73.7% d Ball Rebounds: 3.0 15-32 46.9% 5 5-12 41.7% 3-5 60% 5 5-12 41.7% 3-5 60% 4-32 43.8% 5 5-12 43.2% 5 5-12 5-12 5-2% 5 5-2% 5 5-12 5-2% 5 5-2% 5 5-2% 5 5-2% 5</td><td>Nov. 14, 2023 Saint Francis (PA) - 53 No. Name 3 Miles Webb 21 Gestin Liberis 0 Cam Gregory 11 Chris Monorief 23 Wisler Sanon 4 Carlos Lopez, Jr. 5 El Willsorn 32 Aidan Harris 22 Aarda Tabert 14 Bobby Rosenberger 15 Aaron Humphries, Jr. Team Totals Penn St 83 No. Name 22 Oudus Wahab 24 Zach Hicks 0 Kanye Clary 1 Ace Baldwin Jr. 3 Nick Kem 2 Put St 83 No. Name 2 Oudus Wahab 24 Zach Hicks 0 Kanye Clary 1 Ace Baldwin Jr. 3 Nick Kem 1 Lieo Obyle 5 Jameel Brown 2 DiMarco Dunn 11 Lieo Obyle 5 Jameel Brown 2 DiMarco Dunn 11 Leo Obyle 5 Jameel Brown 2 DiMarco Dunn 11 Leo Obyle 5 Jameel Brown 2 Dan Conlan 33 Andy Christos Team Totals</td><td>F OT2 F 072 G 2422 G 2424 1334 1061 0610 0622 F 1033 G 2404 T544 1544 051 1544 0153 0154 0155 0154</td></td></t<>	Product Product 3P FT MA MA 0-0 4-4 0-1 0-0 2-7 3-4 0-1 0-0 2-7 3-4 0-1 0-0 1-1 2-2 0-0 0-0 0-0 0-1 0-0 0-0 0-0 0-1 0-0 0-0 3-13 14-1 0-0 3-3 0-7 0-0 2-2 2-2 0-0 0-1 1-2 0-0 0-1 2-2 0-1 2-2 0-2 0-2 0-2 0-2 0-2 0-0 0-1 2-2 2-2 0-0 0-0 0-0 0-1 2-2 0-0 0-0 0-0 0-0 0-1 2-2 1-2<	Rebounds on on ror on on ror 2 2 Rebounds on on ror 2 3 A T 1 2 2 3 4 7 2 6 8 1 4 5 0 4 4 1 2 3 1 7 2 6 8 1 2 3 1 7 2 6 0 1 1 2 3 1 2 3 1 2 3 1 2 3 1 1 2 3 1 2 3 1 1 2 3 1 2 3 5 3 1	Fouls TP 3 2 8 3 2 8 1 2 9 0 0 2 1 2 9 0 0 2 1 0 0 0 0 0 0 0 0 1 1 0 0 0 0 15 15 15 5 5 Foolis TP P# FD 2 3 0 0 15 15 1 0 1 1 0 1 1 3 0 1 1 0 1 1 0 1 1 0 1 1 0 1 1 1 0	As TO ST Block Bs 2 0 1 0 2 0 1 0 2 0 1 0 2 0 1 0 2 0 1 0 2 0 1 0 2 1 0 0 2 1 0 0 3 4 1 0 0 0 1 0 0 0 0 0 1 1 0 0 1 1 1 2 2 1 9 2 To St Block 1 1 1 2 2 2 1 1 2 2 2 1 1 2 2 3 3 0 0 1 1 0 0	s +/- Shock 1 1 FG% 3 PT% 0 -10 -25 FT% 3 PT% 1 -10 2 PT% 3 PT% 1 -10 5 FT% 6 0 3 PT% 1 4 5 0 0 3 PT% 1 1 3 0 0 3 PT% 0 1 1 3 0 0 3 PT% 0 1 1 1 3 0 0 3 PT% 0 1 1 3 0 0 3 PT% 3 PT% 3 0 0 3 3 0 3 3 0 3 <td>15-33 45.5% 5 1.4 25.0% 7-8 87.5% 9-30 30.0% 9-29 22.2% 7-11 63.6% 24-63 88.1% 14-19 73.7% d Ball Rebounds: 3.0 15-32 46.9% 5 5-12 41.7% 3-5 60% 5 5-12 41.7% 3-5 60% 4-32 43.8% 5 5-12 43.2% 5 5-12 5-12 5-2% 5 5-2% 5 5-12 5-2% 5 5-2% 5 5-2% 5 5-2% 5</td> <td>Nov. 14, 2023 Saint Francis (PA) - 53 No. Name 3 Miles Webb 21 Gestin Liberis 0 Cam Gregory 11 Chris Monorief 23 Wisler Sanon 4 Carlos Lopez, Jr. 5 El Willsorn 32 Aidan Harris 22 Aarda Tabert 14 Bobby Rosenberger 15 Aaron Humphries, Jr. Team Totals Penn St 83 No. Name 22 Oudus Wahab 24 Zach Hicks 0 Kanye Clary 1 Ace Baldwin Jr. 3 Nick Kem 2 Put St 83 No. Name 2 Oudus Wahab 24 Zach Hicks 0 Kanye Clary 1 Ace Baldwin Jr. 3 Nick Kem 1 Lieo Obyle 5 Jameel Brown 2 DiMarco Dunn 11 Lieo Obyle 5 Jameel Brown 2 DiMarco Dunn 11 Leo Obyle 5 Jameel Brown 2 DiMarco Dunn 11 Leo Obyle 5 Jameel Brown 2 Dan Conlan 33 Andy Christos Team Totals</td> <td>F OT2 F 072 G 2422 G 2424 1334 1061 0610 0622 F 1033 G 2404 T544 1544 051 1544 0153 0154 0155 0154</td>	15-33 45.5% 5 1.4 25.0% 7-8 87.5% 9-30 30.0% 9-29 22.2% 7-11 63.6% 24-63 88.1% 14-19 73.7% d Ball Rebounds: 3.0 15-32 46.9% 5 5-12 41.7% 3-5 60% 5 5-12 41.7% 3-5 60% 4-32 43.8% 5 5-12 43.2% 5 5-12 5-12 5-2% 5 5-2% 5 5-12 5-2% 5 5-2% 5	Nov. 14, 2023 Saint Francis (PA) - 53 No. Name 3 Miles Webb 21 Gestin Liberis 0 Cam Gregory 11 Chris Monorief 23 Wisler Sanon 4 Carlos Lopez, Jr. 5 El Willsorn 32 Aidan Harris 22 Aarda Tabert 14 Bobby Rosenberger 15 Aaron Humphries, Jr. Team Totals Penn St 83 No. Name 22 Oudus Wahab 24 Zach Hicks 0 Kanye Clary 1 Ace Baldwin Jr. 3 Nick Kem 2 Put St 83 No. Name 2 Oudus Wahab 24 Zach Hicks 0 Kanye Clary 1 Ace Baldwin Jr. 3 Nick Kem 1 Lieo Obyle 5 Jameel Brown 2 DiMarco Dunn 11 Lieo Obyle 5 Jameel Brown 2 DiMarco Dunn 11 Leo Obyle 5 Jameel Brown 2 DiMarco Dunn 11 Leo Obyle 5 Jameel Brown 2 Dan Conlan 33 Andy Christos Team Totals	F OT2 F 072 G 2422 G 2424 1334 1061 0610 0622 F 1033 G 2404 T544 1544 051 1544 0153 0154 0155 0154
ov. 10, 2023 - E whigh - 65 VO. Name 23 Bube Momah 25 Jalin Sinclair 0 Cam Gillus 21 Tyler Whitock 21 Bur Knotska 22 Ber Knostman 23 Ber Knostman 24 Jach Hicks 70als 22 Oudus Wahab 23 Nick Kern 24 Zach Hicks 25 Jameel Brown 11 Leo O'Boyle 21 RayQuawride Mitchell 14 Demetrius Lilley ceam Totals Biggest lead 6(11 ^{eg} -92) Biggest lead 6(11 ^{eg} -92) ead Changes 2	Record: 0 Record: 1 Record: 2 Record: 2 <th< td=""><td>Pitter Pitter 3P FT MMA MAA 0-0 4-4 0-1 0-0 2-7 3-4 0-0 1-1 0-2 1-4 0-1 0-0 1-1 2-2 0-0 0-0 0-0 0-0 0-0 0-0 0-0 0-0 0-0 0-0 3-13 14-1 0 3-3 0-7 0-0 2-2 2-5 2-2 2-0 0-2 0-0 0-2 0-0 0-2 0-0 0-2 2-2 0-0 0-0 0-1 2-2 0-1 2-2 0-1 2-2 0-0 0-0 0-1 2-2 0-0 0-0 0-0 0-0 0-1 2-2 0-0<td>Rebounds on pa ror 0 2 2 3 4 7 2 6 8 1 4 5 0 4 4 1 2 3 1 0 1 0 0 0 0 0 0 0 0 0 0 0 0 0 0 0 0 0 2 3 5 9 11 2 3 5 9 0 0 0 0 0 2 3 5 9 11 0 1 1 0 2 0 1 1 0 2 2 0 1 1 0 2 2 0 1 1 0 1 1 0 2 2 2 0 1</td><td>Fouls TP 3 1 4 3 2 8 3 1 4 1 2 8 3 1 4 1 2 9 0 0 2 1 2 7 1 1 0 0 0 0 0 0 0 0 0 0 0 0 0 0 15 15 65 Fouls Per FD 1 2 3 2 3 1 1 0 1 1 0 1 1 0 1 2 1 1 1 0 1 1 1 1 0 1 1 1 1 0 1 1 1 1 0</td><td>AS TO ST Block Bs 2 0 1 0 2 0 1 0 1 2 0 1 0 0 2 0 1 0 0 2 0 1 0 0 2 0 1 0 0 2 0 1 0 0 3 4 1 0 0 0 0 0 0 0 0 0 0 0 0 1 1 1 1 2 2 1 1 1 2 2 3 1 2 0 2 1 2 2 1 2 2 7 3 1 2 2 3 3 0 0 1 0 1 0 1 0 0 <td< td=""><td>s +/- Shock 1 1 FG% 3 PT% 0 -10 -25 FT% 3 PT% 1 -10 2 PT% 3 PT% 1 -10 5 FT% 6 0 3 PT% 1 4 5 0 0 3 PT% 1 1 3 0 0 3 PT% 0 1 1 3 0 0 3 PT% 0 1 1 1 3 0 0 3 PT% 0 1 1 3 0 0 3 PT% 3 PT% 3 0 0 3 3 0 3 3 0 3</td></td<><td>15-33 45.5% 5 1.4 25.0% 7-8 87.5% 9-30 30.0% 9-29 22.2% 7-11 63.6% 24-63 88.1% 14-19 73.7% d Ball Rebounds: 3.0 15-32 46.9% 5 5-12 41.7% 3-5 60% 5 5-12 41.7% 3-5 60% 4-32 43.8% 5 5-12 43.2% 5 5-12 5-12 5-2% 5 5-2% 5 5-12 5-2% 5 5-2% 5 5-2% 5 5-2% 5</td><td>Nov. 14, 2023 Saint Francis (PA) - 53 No. Name 3 Miles Webb 21 Gestin Liberis 0 Cam Gregory 11 Chris Moncrief 23 Wisler Sanon 4 Carlos Lopez, Jr. 5 El Wilborn 32 Aidan Harris 2 Aaron Tabert 18 Bobby Rosenberger 1 Braylen Bue 15 Aaron Humphries, Jr. Team Totals Penn St 83 No. Name 22 Oudus Wahab 24 Zach Hicks 0 Kanye Clary 1 Ace Bidwin Jr. 3 Nick Kem 2 D'Maco Dunn 1 Loo O'Boyle 3 Andy Christos Team 3 Andy Christos Team 3 Andy Christos 14 Dem Etros 15 Dan Coralan 3 Andy Christos Team 3 Biggest lead 0 (1**20.0)</td><td>F Min F 70.2 G 22.4 G 23.5 13.4 06.2 G 22.4 Non. 68.2 F 18.2 G 22.4 Non. 68.2 G 22.4 G 22.4 IS.4 10.4 0.5 10.4 0.153 01.53 O.154 01.53</td></td></td></th<>	Pitter Pitter 3P FT MMA MAA 0-0 4-4 0-1 0-0 2-7 3-4 0-0 1-1 0-2 1-4 0-1 0-0 1-1 2-2 0-0 0-0 0-0 0-0 0-0 0-0 0-0 0-0 0-0 0-0 3-13 14-1 0 3-3 0-7 0-0 2-2 2-5 2-2 2-0 0-2 0-0 0-2 0-0 0-2 0-0 0-2 2-2 0-0 0-0 0-1 2-2 0-1 2-2 0-1 2-2 0-0 0-0 0-1 2-2 0-0 0-0 0-0 0-0 0-1 2-2 0-0 <td>Rebounds on pa ror 0 2 2 3 4 7 2 6 8 1 4 5 0 4 4 1 2 3 1 0 1 0 0 0 0 0 0 0 0 0 0 0 0 0 0 0 0 0 2 3 5 9 11 2 3 5 9 0 0 0 0 0 2 3 5 9 11 0 1 1 0 2 0 1 1 0 2 2 0 1 1 0 2 2 0 1 1 0 1 1 0 2 2 2 0 1</td> <td>Fouls TP 3 1 4 3 2 8 3 1 4 1 2 8 3 1 4 1 2 9 0 0 2 1 2 7 1 1 0 0 0 0 0 0 0 0 0 0 0 0 0 0 15 15 65 Fouls Per FD 1 2 3 2 3 1 1 0 1 1 0 1 1 0 1 2 1 1 1 0 1 1 1 1 0 1 1 1 1 0 1 1 1 1 0</td> <td>AS TO ST Block Bs 2 0 1 0 2 0 1 0 1 2 0 1 0 0 2 0 1 0 0 2 0 1 0 0 2 0 1 0 0 2 0 1 0 0 3 4 1 0 0 0 0 0 0 0 0 0 0 0 0 1 1 1 1 2 2 1 1 1 2 2 3 1 2 0 2 1 2 2 1 2 2 7 3 1 2 2 3 3 0 0 1 0 1 0 1 0 0 <td< td=""><td>s +/- Shock 1 1 FG% 3 PT% 0 -10 -25 FT% 3 PT% 1 -10 2 PT% 3 PT% 1 -10 5 FT% 6 0 3 PT% 1 4 5 0 0 3 PT% 1 1 3 0 0 3 PT% 0 1 1 3 0 0 3 PT% 0 1 1 1 3 0 0 3 PT% 0 1 1 3 0 0 3 PT% 3 PT% 3 0 0 3 3 0 3 3 0 3</td></td<><td>15-33 45.5% 5 1.4 25.0% 7-8 87.5% 9-30 30.0% 9-29 22.2% 7-11 63.6% 24-63 88.1% 14-19 73.7% d Ball Rebounds: 3.0 15-32 46.9% 5 5-12 41.7% 3-5 60% 5 5-12 41.7% 3-5 60% 4-32 43.8% 5 5-12 43.2% 5 5-12 5-12 5-2% 5 5-2% 5 5-12 5-2% 5 5-2% 5 5-2% 5 5-2% 5</td><td>Nov. 14, 2023 Saint Francis (PA) - 53 No. Name 3 Miles Webb 21 Gestin Liberis 0 Cam Gregory 11 Chris Moncrief 23 Wisler Sanon 4 Carlos Lopez, Jr. 5 El Wilborn 32 Aidan Harris 2 Aaron Tabert 18 Bobby Rosenberger 1 Braylen Bue 15 Aaron Humphries, Jr. Team Totals Penn St 83 No. Name 22 Oudus Wahab 24 Zach Hicks 0 Kanye Clary 1 Ace Bidwin Jr. 3 Nick Kem 2 D'Maco Dunn 1 Loo O'Boyle 3 Andy Christos Team 3 Andy Christos Team 3 Andy Christos 14 Dem Etros 15 Dan Coralan 3 Andy Christos Team 3 Biggest lead 0 (1**20.0)</td><td>F Min F 70.2 G 22.4 G 23.5 13.4 06.2 G 22.4 Non. 68.2 F 18.2 G 22.4 Non. 68.2 G 22.4 G 22.4 IS.4 10.4 0.5 10.4 0.153 01.53 O.154 01.53</td></td>	Rebounds on pa ror 0 2 2 3 4 7 2 6 8 1 4 5 0 4 4 1 2 3 1 0 1 0 0 0 0 0 0 0 0 0 0 0 0 0 0 0 0 0 2 3 5 9 11 2 3 5 9 0 0 0 0 0 2 3 5 9 11 0 1 1 0 2 0 1 1 0 2 2 0 1 1 0 2 2 0 1 1 0 1 1 0 2 2 2 0 1	Fouls TP 3 1 4 3 2 8 3 1 4 1 2 8 3 1 4 1 2 9 0 0 2 1 2 7 1 1 0 0 0 0 0 0 0 0 0 0 0 0 0 0 15 15 65 Fouls Per FD 1 2 3 2 3 1 1 0 1 1 0 1 1 0 1 2 1 1 1 0 1 1 1 1 0 1 1 1 1 0 1 1 1 1 0	AS TO ST Block Bs 2 0 1 0 2 0 1 0 1 2 0 1 0 0 2 0 1 0 0 2 0 1 0 0 2 0 1 0 0 2 0 1 0 0 3 4 1 0 0 0 0 0 0 0 0 0 0 0 0 1 1 1 1 2 2 1 1 1 2 2 3 1 2 0 2 1 2 2 1 2 2 7 3 1 2 2 3 3 0 0 1 0 1 0 1 0 0 <td< td=""><td>s +/- Shock 1 1 FG% 3 PT% 0 -10 -25 FT% 3 PT% 1 -10 2 PT% 3 PT% 1 -10 5 FT% 6 0 3 PT% 1 4 5 0 0 3 PT% 1 1 3 0 0 3 PT% 0 1 1 3 0 0 3 PT% 0 1 1 1 3 0 0 3 PT% 0 1 1 3 0 0 3 PT% 3 PT% 3 0 0 3 3 0 3 3 0 3</td></td<> <td>15-33 45.5% 5 1.4 25.0% 7-8 87.5% 9-30 30.0% 9-29 22.2% 7-11 63.6% 24-63 88.1% 14-19 73.7% d Ball Rebounds: 3.0 15-32 46.9% 5 5-12 41.7% 3-5 60% 5 5-12 41.7% 3-5 60% 4-32 43.8% 5 5-12 43.2% 5 5-12 5-12 5-2% 5 5-2% 5 5-12 5-2% 5 5-2% 5 5-2% 5 5-2% 5</td> <td>Nov. 14, 2023 Saint Francis (PA) - 53 No. Name 3 Miles Webb 21 Gestin Liberis 0 Cam Gregory 11 Chris Moncrief 23 Wisler Sanon 4 Carlos Lopez, Jr. 5 El Wilborn 32 Aidan Harris 2 Aaron Tabert 18 Bobby Rosenberger 1 Braylen Bue 15 Aaron Humphries, Jr. Team Totals Penn St 83 No. Name 22 Oudus Wahab 24 Zach Hicks 0 Kanye Clary 1 Ace Bidwin Jr. 3 Nick Kem 2 D'Maco Dunn 1 Loo O'Boyle 3 Andy Christos Team 3 Andy Christos Team 3 Andy Christos 14 Dem Etros 15 Dan Coralan 3 Andy Christos Team 3 Biggest lead 0 (1**20.0)</td> <td>F Min F 70.2 G 22.4 G 23.5 13.4 06.2 G 22.4 Non. 68.2 F 18.2 G 22.4 Non. 68.2 G 22.4 G 22.4 IS.4 10.4 0.5 10.4 0.153 01.53 O.154 01.53</td>	s +/- Shock 1 1 FG% 3 PT% 0 -10 -25 FT% 3 PT% 1 -10 2 PT% 3 PT% 1 -10 5 FT% 6 0 3 PT% 1 4 5 0 0 3 PT% 1 1 3 0 0 3 PT% 0 1 1 3 0 0 3 PT% 0 1 1 1 3 0 0 3 PT% 0 1 1 3 0 0 3 PT% 3 PT% 3 0 0 3 3 0 3 3 0 3	15-33 45.5% 5 1.4 25.0% 7-8 87.5% 9-30 30.0% 9-29 22.2% 7-11 63.6% 24-63 88.1% 14-19 73.7% d Ball Rebounds: 3.0 15-32 46.9% 5 5-12 41.7% 3-5 60% 5 5-12 41.7% 3-5 60% 4-32 43.8% 5 5-12 43.2% 5 5-12 5-12 5-2% 5 5-2% 5 5-12 5-2% 5 5-2% 5	Nov. 14, 2023 Saint Francis (PA) - 53 No. Name 3 Miles Webb 21 Gestin Liberis 0 Cam Gregory 11 Chris Moncrief 23 Wisler Sanon 4 Carlos Lopez, Jr. 5 El Wilborn 32 Aidan Harris 2 Aaron Tabert 18 Bobby Rosenberger 1 Braylen Bue 15 Aaron Humphries, Jr. Team Totals Penn St 83 No. Name 22 Oudus Wahab 24 Zach Hicks 0 Kanye Clary 1 Ace Bidwin Jr. 3 Nick Kem 2 D'Maco Dunn 1 Loo O'Boyle 3 Andy Christos Team 3 Andy Christos Team 3 Andy Christos 14 Dem Etros 15 Dan Coralan 3 Andy Christos Team 3 Biggest lead 0 (1**20.0)	F Min F 70.2 G 22.4 G 23.5 13.4 06.2 G 22.4 Non. 68.2 F 18.2 G 22.4 Non. 68.2 G 22.4 G 22.4 IS.4 10.4 0.5 10.4 0.153 01.53 O.154 01.53
ov. 10, 2023 - E whigh - 65 VO. Name 23 Bube Momah 25 Jalin Sinclair 0 Cam Gillus 21 Tyler Whitock 21 Bur Knotska 22 Ber Knostman 23 Ber Knostman 24 Jach Hicks 70als 22 Oudus Wahab 23 Nick Kern 24 Zach Hicks 25 Jameel Brown 11 Leo O'Boyle 21 RayQuawride Mitchell 14 Demetrius Lilley ceam Totals Biggest lead 6(11 ^{eg} -92) Biggest lead 6(11 ^{eg} -92) ead Changes 2	Record: 0 Record: 1 Record: 2 Record: 2 <th< td=""><td>Product Product 3P FT MA MA 0-0 4-4 0-1 0-0 2-7 3-4 0-1 0-0 2-7 3-4 0-1 0-0 1-1 2-2 0-0 0-0 0-0 0-1 0-0 0-0 0-0 0-1 0-0 0-0 3-13 14-1 0-0 3-3 0-7 0-0 2-2 2-2 0-0 0-1 1-2 0-0 0-1 2-2 0-1 2-2 0-2 0-2 0-2 0-2 0-2 0-0 0-1 2-2 2-2 0-0 0-0 0-0 0-1 2-2 0-0 0-0 0-0 0-0 0-1 2-2 1-2<</td><td>Rebounds on pa ror 0 2 2 3 4 7 2 6 8 1 4 5 0 4 4 1 2 3 1 0 1 0 0 0 0 0 0 0 0 0 0 0 0 0 0 0 0 0 2 3 5 9 11 2 3 5 9 0 0 0 0 0 2 3 5 9 11 0 1 1 0 2 0 1 1 0 2 2 0 1 1 0 2 2 0 1 1 0 1 1 0 2 2 2 0 1</td><td>Fouls TP 3 1 4 3 2 8 3 1 4 1 2 8 3 1 4 1 2 9 0 0 2 1 2 7 1 1 0 0 0 0 0 0 0 0 0 0 0 0 0 0 15 15 65 Fouls Per FD 1 2 3 2 3 1 1 0 1 1 0 1 1 0 1 2 1 1 1 0 1 1 1 1 0 1 1 1 1 0 1 1 1 1 0</td><td>AS TO ST Block as a 2 0 1 0 0 2 0 1 0 0 2 0 1 0 0 2 0 1 0 0 2 0 1 0 0 2 0 1 0 0 2 1 0 0 0 3 4 1 0 0 0 0 1 0 1 0 0 0 0 0 0 0 1 1 1 2 7 7 Technical Fuels: As TO St Block as a Block as a 1 1 1 2 2 1 2 2 7 3 0 0 0 0 1 1 1 2 2 1</td><td>s +/- Shock 1 1 FG% 3 PT% 0 -10 -25 FT% 3 PT% 1 -10 2 PT% 3 PT% 1 -10 5 FT% 6 0 3 PT% 1 4 5 0 0 3 PT% 1 1 3 0 0 3 PT% 0 1 1 3 0 0 3 PT% 0 1 1 1 3 0 0 3 PT% 0 1 1 3 0 0 3 PT% 3 PT% 3 0 0 3 3 0 3 3 0 3<td>15-33 45.5% 5 1.4 25.0% 7-8 87.5% 9-30 30.0% 9-29 22.2% 7-11 63.6% 24-63 88.1% 14-19 73.7% d Ball Rebounds: 3.0 15-32 46.9% 5 5-12 41.7% 3-5 60% 5 5-12 41.7% 3-5 60% 4-32 43.8% 5 5-12 43.2% 5 5-12 5-12 5-2% 5 5-2% 5 5-12 5-2% 5 5-2% 5 5-2% 5 5-2% 5</td><td>Nov. 14, 2023 Saint Francis (PA) - 53 NO. Name 3 Miles Webb 21 Gestin Liberis 20 Cardis Liberis 21 Gestin Liberis 23 Wisler Sanon 4 Carlos Lopez, Jr. 5 El Wilforn 32 Aidan Harris 2 Aron Tabert 14 Bobby Rosenberger 15 Aaron Humphries, Jr. Tearm Totals Penn SL - 83 NO. Name 22 22 Oudus Wahab 24 Zach Hicks 0 Kanye Clary 1 Ace Baldwin Jr. 3 Nick Kern 4 Puff Johnson 2 Dydaron Dunn 11 Leo O'Boyle 3 Jandy Christos Team Totals Biggest lead 0(11*20:0) Biggest lead 0(11*20:0) Biggest lead 0(11*20:0) </td><td>F Min F 07.2 G 22.4 G 23.4 10:0 23.4 10:0 23.4 10:0 23.4 10:0 62.2 13:4 23.4 10:0 08.2 5 13:4 06:1 13:4 06:2 23.4 10:4 06.2 11:54 06.1 11:54 06.1 11:54 01.53 01:55 01.53 01:55 01.53</td></td></th<>	Product Product 3P FT MA MA 0-0 4-4 0-1 0-0 2-7 3-4 0-1 0-0 2-7 3-4 0-1 0-0 1-1 2-2 0-0 0-0 0-0 0-1 0-0 0-0 0-0 0-1 0-0 0-0 3-13 14-1 0-0 3-3 0-7 0-0 2-2 2-2 0-0 0-1 1-2 0-0 0-1 2-2 0-1 2-2 0-2 0-2 0-2 0-2 0-2 0-0 0-1 2-2 2-2 0-0 0-0 0-0 0-1 2-2 0-0 0-0 0-0 0-0 0-1 2-2 1-2<	Rebounds on pa ror 0 2 2 3 4 7 2 6 8 1 4 5 0 4 4 1 2 3 1 0 1 0 0 0 0 0 0 0 0 0 0 0 0 0 0 0 0 0 2 3 5 9 11 2 3 5 9 0 0 0 0 0 2 3 5 9 11 0 1 1 0 2 0 1 1 0 2 2 0 1 1 0 2 2 0 1 1 0 1 1 0 2 2 2 0 1	Fouls TP 3 1 4 3 2 8 3 1 4 1 2 8 3 1 4 1 2 9 0 0 2 1 2 7 1 1 0 0 0 0 0 0 0 0 0 0 0 0 0 0 15 15 65 Fouls Per FD 1 2 3 2 3 1 1 0 1 1 0 1 1 0 1 2 1 1 1 0 1 1 1 1 0 1 1 1 1 0 1 1 1 1 0	AS TO ST Block as a 2 0 1 0 0 2 0 1 0 0 2 0 1 0 0 2 0 1 0 0 2 0 1 0 0 2 0 1 0 0 2 1 0 0 0 3 4 1 0 0 0 0 1 0 1 0 0 0 0 0 0 0 1 1 1 2 7 7 Technical Fuels: As TO St Block as a Block as a 1 1 1 2 2 1 2 2 7 3 0 0 0 0 1 1 1 2 2 1	s +/- Shock 1 1 FG% 3 PT% 0 -10 -25 FT% 3 PT% 1 -10 2 PT% 3 PT% 1 -10 5 FT% 6 0 3 PT% 1 4 5 0 0 3 PT% 1 1 3 0 0 3 PT% 0 1 1 3 0 0 3 PT% 0 1 1 1 3 0 0 3 PT% 0 1 1 3 0 0 3 PT% 3 PT% 3 0 0 3 3 0 3 3 0 3 <td>15-33 45.5% 5 1.4 25.0% 7-8 87.5% 9-30 30.0% 9-29 22.2% 7-11 63.6% 24-63 88.1% 14-19 73.7% d Ball Rebounds: 3.0 15-32 46.9% 5 5-12 41.7% 3-5 60% 5 5-12 41.7% 3-5 60% 4-32 43.8% 5 5-12 43.2% 5 5-12 5-12 5-2% 5 5-2% 5 5-12 5-2% 5 5-2% 5 5-2% 5 5-2% 5</td> <td>Nov. 14, 2023 Saint Francis (PA) - 53 NO. Name 3 Miles Webb 21 Gestin Liberis 20 Cardis Liberis 21 Gestin Liberis 23 Wisler Sanon 4 Carlos Lopez, Jr. 5 El Wilforn 32 Aidan Harris 2 Aron Tabert 14 Bobby Rosenberger 15 Aaron Humphries, Jr. Tearm Totals Penn SL - 83 NO. Name 22 22 Oudus Wahab 24 Zach Hicks 0 Kanye Clary 1 Ace Baldwin Jr. 3 Nick Kern 4 Puff Johnson 2 Dydaron Dunn 11 Leo O'Boyle 3 Jandy Christos Team Totals Biggest lead 0(11*20:0) Biggest lead 0(11*20:0) Biggest lead 0(11*20:0) </td> <td>F Min F 07.2 G 22.4 G 23.4 10:0 23.4 10:0 23.4 10:0 23.4 10:0 62.2 13:4 23.4 10:0 08.2 5 13:4 06:1 13:4 06:2 23.4 10:4 06.2 11:54 06.1 11:54 06.1 11:54 01.53 01:55 01.53 01:55 01.53</td>	15-33 45.5% 5 1.4 25.0% 7-8 87.5% 9-30 30.0% 9-29 22.2% 7-11 63.6% 24-63 88.1% 14-19 73.7% d Ball Rebounds: 3.0 15-32 46.9% 5 5-12 41.7% 3-5 60% 5 5-12 41.7% 3-5 60% 4-32 43.8% 5 5-12 43.2% 5 5-12 5-12 5-2% 5 5-2% 5 5-12 5-2% 5 5-2% 5	Nov. 14, 2023 Saint Francis (PA) - 53 NO. Name 3 Miles Webb 21 Gestin Liberis 20 Cardis Liberis 21 Gestin Liberis 23 Wisler Sanon 4 Carlos Lopez, Jr. 5 El Wilforn 32 Aidan Harris 2 Aron Tabert 14 Bobby Rosenberger 15 Aaron Humphries, Jr. Tearm Totals Penn SL - 83 NO. Name 22 22 Oudus Wahab 24 Zach Hicks 0 Kanye Clary 1 Ace Baldwin Jr. 3 Nick Kern 4 Puff Johnson 2 Dydaron Dunn 11 Leo O'Boyle 3 Jandy Christos Team Totals Biggest lead 0(11*20:0) Biggest lead 0(11*20:0) Biggest lead 0(11*20:0)	F Min F 07.2 G 22.4 G 23.4 10:0 23.4 10:0 23.4 10:0 23.4 10:0 62.2 13:4 23.4 10:0 08.2 5 13:4 06:1 13:4 06:2 23.4 10:4 06.2 11:54 06.1 11:54 06.1 11:54 01.53 01:55 01.53 01:55 01.53
NO. 10, 2023 - E ehigh - 65 NO. Name 23 Bube Momah 23 Ust Whitney-Sidney 21 Jiar Whitlock 21 Bur Knostman 22 Ben Knostman 23 Ben Knostman 24 Jach Hicks Feam 70tals 22 Oudus Wahab 21 Agroup More Clary 22 Divarco Dunn 30 Nick Kern 21 Agroup Brown 11 Loo O'Boyle 21 RayOuwardie Mitchell 14 Demetrius Lilley Feam 7otals Baggest lead 6(11 ^{eg} -22) Bast Scoring Run 13(1 ^{eg} -22) 22 Bard Knange 2	Record: 0 Record: 1 Record: 2 Record: 2 <th< td=""><td>Pitter Pitter 3P FT MMA MAA 0-0 4-4 0-1 0-0 2-7 3-4 0-0 1-1 0-2 1-4 0-1 0-0 1-1 2-2 0-0 0-0 0-0 0-0 0-0 0-0 0-0 0-0 0-0 0-0 3-13 14-1 0 3-3 0-7 0-0 2-2 2-5 2-2 2-0 0-2 0-0 0-2 0-0 0-2 0-0 0-2 2-2 0-0 0-0 0-1 2-2 0-1 2-2 0-1 2-2 0-0 0-0 0-1 2-2 0-0 0-0 0-0 0-0 0-1 2-2 0-0<td>Rebounds on pa ror 0 2 2 3 4 7 2 6 8 1 4 5 0 4 4 1 2 3 1 0 1 0 0 0 0 0 0 0 0 0 0 0 0 0 0 0 0 0 2 3 5 9 11 2 3 5 9 0 0 0 0 0 2 3 5 9 11 0 1 1 0 2 0 1 1 0 2 2 0 1 1 0 2 2 0 1 1 0 1 1 0 2 2 2 0 1</td><td>Fouls TP 3 1 4 3 2 8 3 1 4 1 2 8 3 1 4 1 2 9 0 0 2 1 2 7 1 1 0 0 0 0 0 0 0 0 0 0 1 1 0 15 15 65 Fouls TP 2 5 11 2 3 2 3 1 0 3 1 1 0 1 2 1 1 0 1 1 0 1 1 0 1 1 0 1 1 0 1 1 0</td><td>AS TO ST Block as a 2 0 1 0 0 2 0 1 0 0 2 0 1 0 0 2 0 1 0 0 2 0 1 0 0 2 0 1 0 0 2 1 0 0 0 3 4 1 0 0 0 0 1 0 1 0 0 0 0 0 0 0 1 1 1 2 7 7 Technical Fuels: As TO St Block as a Block as a 1 1 1 2 2 1 2 2 7 3 0 0 0 0 1 1 1 2 2 1</td><td>s +/- Shock 1 1 FG% 3 PT% 0 -10 -25 FT% 3 PT% 1 -10 2 PT% 3 PT% 1 -10 5 FT% 6 0 3 PT% 1 4 5 0 0 3 PT% 1 1 3 0 0 3 PT% 0 1 1 3 0 0 3 PT% 0 1 1 1 3 0 0 3 PT% 0 1 1 3 0 0 3 PT% 3 PT% 3 0 0 3 3 0 3 3 0 3<td>15-33 45.5% 5 1.4 25.0% 7-8 87.5% 9-30 30.0% 9-29 22.2% 7-11 63.6% 24-63 88.1% 14-19 73.7% d Ball Rebounds: 3.0 15-32 46.9% 5 5-12 41.7% 3-5 60% 5 5-12 41.7% 3-5 60% 4-32 43.8% 5 5-12 43.2% 5 5-12 5-12 5-2% 5 5-2% 5 5-12 5-2% 5 5-2% 5 5-2% 5 5-2% 5</td><td>Nov. 14, 2023 Saint Francis (PA) - 53 No. Name 3 Miles Webb 21 Gestin Liberis 0 Cam Gregory 11 Chris Monorief 23 Wisler Sanon 4 Carlos Lopez, Jr. 5 El Wilborn 32 Aidan Harris 22 Ardan Harris 24 Araon Tabert 14 Bobby Rosenberger 15 Aaron Humphries, Jr. Team Totals Penn St 83 No. Name 22 Oudus Wahab 24 Zach Hicks 0 Kanye Clary 1 Ace Baldwin Jr. 3 Nick Kem 2 Budwunds Michell 14 Demetrius Liley 5 Jameel Brown 2 DiMarco Dunn 11 Leo Ofeyle 5 Jameel Brown 2 DiMarco Dunn 11 Leo Ofeyle 5 Jameel Brown 15 Dan Corlan 33 Andy Christos Team Totals</td><td>F OT2 F 072 G 2422 G 2423 G 2424 081 0812 F 1033 G 24244 1544 1544 061 1544 1544 1544 0155 1044 0158 0158 0159 1019 1019 1019 1019 1019</td></td></td></th<>	Pitter Pitter 3P FT MMA MAA 0-0 4-4 0-1 0-0 2-7 3-4 0-0 1-1 0-2 1-4 0-1 0-0 1-1 2-2 0-0 0-0 0-0 0-0 0-0 0-0 0-0 0-0 0-0 0-0 3-13 14-1 0 3-3 0-7 0-0 2-2 2-5 2-2 2-0 0-2 0-0 0-2 0-0 0-2 0-0 0-2 2-2 0-0 0-0 0-1 2-2 0-1 2-2 0-1 2-2 0-0 0-0 0-1 2-2 0-0 0-0 0-0 0-0 0-1 2-2 0-0 <td>Rebounds on pa ror 0 2 2 3 4 7 2 6 8 1 4 5 0 4 4 1 2 3 1 0 1 0 0 0 0 0 0 0 0 0 0 0 0 0 0 0 0 0 2 3 5 9 11 2 3 5 9 0 0 0 0 0 2 3 5 9 11 0 1 1 0 2 0 1 1 0 2 2 0 1 1 0 2 2 0 1 1 0 1 1 0 2 2 2 0 1</td> <td>Fouls TP 3 1 4 3 2 8 3 1 4 1 2 8 3 1 4 1 2 9 0 0 2 1 2 7 1 1 0 0 0 0 0 0 0 0 0 0 1 1 0 15 15 65 Fouls TP 2 5 11 2 3 2 3 1 0 3 1 1 0 1 2 1 1 0 1 1 0 1 1 0 1 1 0 1 1 0 1 1 0</td> <td>AS TO ST Block as a 2 0 1 0 0 2 0 1 0 0 2 0 1 0 0 2 0 1 0 0 2 0 1 0 0 2 0 1 0 0 2 1 0 0 0 3 4 1 0 0 0 0 1 0 1 0 0 0 0 0 0 0 1 1 1 2 7 7 Technical Fuels: As TO St Block as a Block as a 1 1 1 2 2 1 2 2 7 3 0 0 0 0 1 1 1 2 2 1</td> <td>s +/- Shock 1 1 FG% 3 PT% 0 -10 -25 FT% 3 PT% 1 -10 2 PT% 3 PT% 1 -10 5 FT% 6 0 3 PT% 1 4 5 0 0 3 PT% 1 1 3 0 0 3 PT% 0 1 1 3 0 0 3 PT% 0 1 1 1 3 0 0 3 PT% 0 1 1 3 0 0 3 PT% 3 PT% 3 0 0 3 3 0 3 3 0 3<td>15-33 45.5% 5 1.4 25.0% 7-8 87.5% 9-30 30.0% 9-29 22.2% 7-11 63.6% 24-63 88.1% 14-19 73.7% d Ball Rebounds: 3.0 15-32 46.9% 5 5-12 41.7% 3-5 60% 5 5-12 41.7% 3-5 60% 4-32 43.8% 5 5-12 43.2% 5 5-12 5-12 5-2% 5 5-2% 5 5-12 5-2% 5 5-2% 5 5-2% 5 5-2% 5</td><td>Nov. 14, 2023 Saint Francis (PA) - 53 No. Name 3 Miles Webb 21 Gestin Liberis 0 Cam Gregory 11 Chris Monorief 23 Wisler Sanon 4 Carlos Lopez, Jr. 5 El Wilborn 32 Aidan Harris 22 Ardan Harris 24 Araon Tabert 14 Bobby Rosenberger 15 Aaron Humphries, Jr. Team Totals Penn St 83 No. Name 22 Oudus Wahab 24 Zach Hicks 0 Kanye Clary 1 Ace Baldwin Jr. 3 Nick Kem 2 Budwunds Michell 14 Demetrius Liley 5 Jameel Brown 2 DiMarco Dunn 11 Leo Ofeyle 5 Jameel Brown 2 DiMarco Dunn 11 Leo Ofeyle 5 Jameel Brown 15 Dan Corlan 33 Andy Christos Team Totals</td><td>F OT2 F 072 G 2422 G 2423 G 2424 081 0812 F 1033 G 24244 1544 1544 061 1544 1544 1544 0155 1044 0158 0158 0159 1019 1019 1019 1019 1019</td></td>	Rebounds on pa ror 0 2 2 3 4 7 2 6 8 1 4 5 0 4 4 1 2 3 1 0 1 0 0 0 0 0 0 0 0 0 0 0 0 0 0 0 0 0 2 3 5 9 11 2 3 5 9 0 0 0 0 0 2 3 5 9 11 0 1 1 0 2 0 1 1 0 2 2 0 1 1 0 2 2 0 1 1 0 1 1 0 2 2 2 0 1	Fouls TP 3 1 4 3 2 8 3 1 4 1 2 8 3 1 4 1 2 9 0 0 2 1 2 7 1 1 0 0 0 0 0 0 0 0 0 0 1 1 0 15 15 65 Fouls TP 2 5 11 2 3 2 3 1 0 3 1 1 0 1 2 1 1 0 1 1 0 1 1 0 1 1 0 1 1 0 1 1 0	AS TO ST Block as a 2 0 1 0 0 2 0 1 0 0 2 0 1 0 0 2 0 1 0 0 2 0 1 0 0 2 0 1 0 0 2 1 0 0 0 3 4 1 0 0 0 0 1 0 1 0 0 0 0 0 0 0 1 1 1 2 7 7 Technical Fuels: As TO St Block as a Block as a 1 1 1 2 2 1 2 2 7 3 0 0 0 0 1 1 1 2 2 1	s +/- Shock 1 1 FG% 3 PT% 0 -10 -25 FT% 3 PT% 1 -10 2 PT% 3 PT% 1 -10 5 FT% 6 0 3 PT% 1 4 5 0 0 3 PT% 1 1 3 0 0 3 PT% 0 1 1 3 0 0 3 PT% 0 1 1 1 3 0 0 3 PT% 0 1 1 3 0 0 3 PT% 3 PT% 3 0 0 3 3 0 3 3 0 3 <td>15-33 45.5% 5 1.4 25.0% 7-8 87.5% 9-30 30.0% 9-29 22.2% 7-11 63.6% 24-63 88.1% 14-19 73.7% d Ball Rebounds: 3.0 15-32 46.9% 5 5-12 41.7% 3-5 60% 5 5-12 41.7% 3-5 60% 4-32 43.8% 5 5-12 43.2% 5 5-12 5-12 5-2% 5 5-2% 5 5-12 5-2% 5 5-2% 5 5-2% 5 5-2% 5</td> <td>Nov. 14, 2023 Saint Francis (PA) - 53 No. Name 3 Miles Webb 21 Gestin Liberis 0 Cam Gregory 11 Chris Monorief 23 Wisler Sanon 4 Carlos Lopez, Jr. 5 El Wilborn 32 Aidan Harris 22 Ardan Harris 24 Araon Tabert 14 Bobby Rosenberger 15 Aaron Humphries, Jr. Team Totals Penn St 83 No. Name 22 Oudus Wahab 24 Zach Hicks 0 Kanye Clary 1 Ace Baldwin Jr. 3 Nick Kem 2 Budwunds Michell 14 Demetrius Liley 5 Jameel Brown 2 DiMarco Dunn 11 Leo Ofeyle 5 Jameel Brown 2 DiMarco Dunn 11 Leo Ofeyle 5 Jameel Brown 15 Dan Corlan 33 Andy Christos Team Totals</td> <td>F OT2 F 072 G 2422 G 2423 G 2424 081 0812 F 1033 G 24244 1544 1544 061 1544 1544 1544 0155 1044 0158 0158 0159 1019 1019 1019 1019 1019</td>	15-33 45.5% 5 1.4 25.0% 7-8 87.5% 9-30 30.0% 9-29 22.2% 7-11 63.6% 24-63 88.1% 14-19 73.7% d Ball Rebounds: 3.0 15-32 46.9% 5 5-12 41.7% 3-5 60% 5 5-12 41.7% 3-5 60% 4-32 43.8% 5 5-12 43.2% 5 5-12 5-12 5-2% 5 5-2% 5 5-12 5-2% 5 5-2% 5	Nov. 14, 2023 Saint Francis (PA) - 53 No. Name 3 Miles Webb 21 Gestin Liberis 0 Cam Gregory 11 Chris Monorief 23 Wisler Sanon 4 Carlos Lopez, Jr. 5 El Wilborn 32 Aidan Harris 22 Ardan Harris 24 Araon Tabert 14 Bobby Rosenberger 15 Aaron Humphries, Jr. Team Totals Penn St 83 No. Name 22 Oudus Wahab 24 Zach Hicks 0 Kanye Clary 1 Ace Baldwin Jr. 3 Nick Kem 2 Budwunds Michell 14 Demetrius Liley 5 Jameel Brown 2 DiMarco Dunn 11 Leo Ofeyle 5 Jameel Brown 2 DiMarco Dunn 11 Leo Ofeyle 5 Jameel Brown 15 Dan Corlan 33 Andy Christos Team Totals	F OT2 F 072 G 2422 G 2423 G 2424 081 0812 F 1033 G 24244 1544 1544 061 1544 1544 1544 0155 1044 0158 0158 0159 1019 1019 1019 1019 1019
NO. 10, 2023 - E ehigh - 65 NO. Name 23 Bube Momah 23 Bube Momah 23 Bube Momah 53 Dominic Parolin 13 Keith Higgins Jr. 22 Tyter Whitney-Sidney 23 Jube Momah 24 Jart Tan 1 Nasir Whitock 21 Ber Knostman 22 Audus Wahab Fean 7otals 21 Agyduawids Mitchell 14 Dometrius Lilley Feam Totals 21 RayQuawids Mitchell 14 Dometrius Lilley Feam Totals Biggest lead 6 (1*9:22) Bast Scoring Run 13 (1*8:422) ead Changes 2 2 2	Record: 0 Record: 1 Record: 2 Record: 2 <th< td=""><td>Pitter Pitter 3P FT MMA MAA 0-0 4-4 0-1 0-0 2-7 3-4 0-0 1-1 0-2 1-4 0-1 0-0 1-1 2-2 0-0 0-0 0-0 0-0 0-0 0-0 0-0 0-0 0-0 0-0 3-13 14-1 0 3-3 0-7 0-0 2-2 2-5 2-2 2-0 0-2 0-0 0-2 0-0 0-2 0-0 0-2 2-2 0-0 0-0 0-1 2-2 0-1 2-2 0-1 2-2 0-0 0-0 0-1 2-2 0-0 0-0 0-0 0-0 0-1 2-2 0-0<td>Rebounds on pa ror 0 2 2 3 4 7 2 6 8 1 4 5 0 4 4 1 2 3 1 0 1 0 0 0 0 0 0 0 0 0 0 0 0 0 0 0 0 0 2 3 5 9 11 2 3 5 9 0 0 0 0 0 2 3 5 9 11 0 1 1 0 2 0 1 1 0 2 2 0 1 1 0 2 2 0 1 1 0 1 1 0 2 2 2 0 1</td><td>Fouls TP 3 1 4 3 2 8 3 1 4 1 2 8 3 1 4 1 2 9 0 0 2 1 2 7 1 1 0 0 0 0 0 0 0 0 0 0 1 1 0 15 15 65 Fouls TP 2 5 11 2 3 2 3 1 0 3 1 1 0 1 2 1 1 0 1 1 0 1 1 0 1 1 0 1 1 0 1 1 0</td><td>AS TO ST Block as a 2 0 1 0 0 2 0 1 0 0 2 0 1 0 0 2 0 1 0 0 2 0 1 0 0 2 0 1 0 0 2 1 0 0 0 3 4 1 0 0 0 0 1 0 1 0 0 0 0 0 0 0 1 1 1 2 7 7 Technical Fuels: As TO St Block as a Block as a 1 1 1 2 2 1 2 2 7 3 0 0 0 0 1 1 1 2 2 1</td><td>s +/- Shock 1 1 FG% 3 PT% 0 -10 -25 FT% 3 PT% 1 -10 2 PT% 3 PT% 1 -10 5 FT% 6 0 3 PT% 1 4 5 0 0 3 PT% 1 1 3 0 0 3 PT% 0 1 1 3 0 0 3 PT% 0 1 1 1 3 0 0 3 PT% 0 1 1 3 0 0 3 PT% 3 PT% 3 0 0 3 3 0 3 3 0 3<td>15-33 45.5% 5 1.4 25.0% 7-8 87.5% 9-30 30.0% 9-29 22.2% 7-11 63.6% 24-63 88.1% 14-19 73.7% d Ball Rebounds: 3.0 15-32 46.9% 5 5-12 41.7% 3-5 60% 5 5-12 41.7% 3-5 60% 4-32 43.8% 5 5-12 43.2% 5 5-12 5-12 5-2% 5 5-2% 5 5-12 5-2% 5 5-2% 5 5-2% 5 5-2% 5</td><td>Nov. 14, 2023 Saint Francis (PA) - 53 NO. Name 3 Miles Webb 21 Gestin Liberis 0 Cam Gregory 11 Chris Moncrief 23 Wisler Sanon 4 Carlos Lopez, Jr. 5 El Wilsor 32 Aidan Harris 2 Aaron Tabert 14 Bobby Rosenberger 15 Aaron Humphries, Jr. Team Totals Penn SL - 83 NO. Name 22 Ourdus Wahab 24 Zach Hicks 0 Kanye Clary 1 Ace Baldwin Jr. 3 Nick Kem 4 Puff Johnson 2 DMarco Dunn 11 Leo O'Boyle 5 Jameel Brown 21 RayClawndis Mitcheil 14 Demotrius Liley 6 Brag Gudmundsson 15 Dan Contas Totals Voltais Team Totals</td><td>F Min F 07.2 G 24.2 G 24.0 O 0155 O 0</td></td></td></th<>	Pitter Pitter 3P FT MMA MAA 0-0 4-4 0-1 0-0 2-7 3-4 0-0 1-1 0-2 1-4 0-1 0-0 1-1 2-2 0-0 0-0 0-0 0-0 0-0 0-0 0-0 0-0 0-0 0-0 3-13 14-1 0 3-3 0-7 0-0 2-2 2-5 2-2 2-0 0-2 0-0 0-2 0-0 0-2 0-0 0-2 2-2 0-0 0-0 0-1 2-2 0-1 2-2 0-1 2-2 0-0 0-0 0-1 2-2 0-0 0-0 0-0 0-0 0-1 2-2 0-0 <td>Rebounds on pa ror 0 2 2 3 4 7 2 6 8 1 4 5 0 4 4 1 2 3 1 0 1 0 0 0 0 0 0 0 0 0 0 0 0 0 0 0 0 0 2 3 5 9 11 2 3 5 9 0 0 0 0 0 2 3 5 9 11 0 1 1 0 2 0 1 1 0 2 2 0 1 1 0 2 2 0 1 1 0 1 1 0 2 2 2 0 1</td> <td>Fouls TP 3 1 4 3 2 8 3 1 4 1 2 8 3 1 4 1 2 9 0 0 2 1 2 7 1 1 0 0 0 0 0 0 0 0 0 0 1 1 0 15 15 65 Fouls TP 2 5 11 2 3 2 3 1 0 3 1 1 0 1 2 1 1 0 1 1 0 1 1 0 1 1 0 1 1 0 1 1 0</td> <td>AS TO ST Block as a 2 0 1 0 0 2 0 1 0 0 2 0 1 0 0 2 0 1 0 0 2 0 1 0 0 2 0 1 0 0 2 1 0 0 0 3 4 1 0 0 0 0 1 0 1 0 0 0 0 0 0 0 1 1 1 2 7 7 Technical Fuels: As TO St Block as a Block as a 1 1 1 2 2 1 2 2 7 3 0 0 0 0 1 1 1 2 2 1</td> <td>s +/- Shock 1 1 FG% 3 PT% 0 -10 -25 FT% 3 PT% 1 -10 2 PT% 3 PT% 1 -10 5 FT% 6 0 3 PT% 1 4 5 0 0 3 PT% 1 1 3 0 0 3 PT% 0 1 1 3 0 0 3 PT% 0 1 1 1 3 0 0 3 PT% 0 1 1 3 0 0 3 PT% 3 PT% 3 0 0 3 3 0 3 3 0 3<td>15-33 45.5% 5 1.4 25.0% 7-8 87.5% 9-30 30.0% 9-29 22.2% 7-11 63.6% 24-63 88.1% 14-19 73.7% d Ball Rebounds: 3.0 15-32 46.9% 5 5-12 41.7% 3-5 60% 5 5-12 41.7% 3-5 60% 4-32 43.8% 5 5-12 43.2% 5 5-12 5-12 5-2% 5 5-2% 5 5-12 5-2% 5 5-2% 5 5-2% 5 5-2% 5</td><td>Nov. 14, 2023 Saint Francis (PA) - 53 NO. Name 3 Miles Webb 21 Gestin Liberis 0 Cam Gregory 11 Chris Moncrief 23 Wisler Sanon 4 Carlos Lopez, Jr. 5 El Wilsor 32 Aidan Harris 2 Aaron Tabert 14 Bobby Rosenberger 15 Aaron Humphries, Jr. Team Totals Penn SL - 83 NO. Name 22 Ourdus Wahab 24 Zach Hicks 0 Kanye Clary 1 Ace Baldwin Jr. 3 Nick Kem 4 Puff Johnson 2 DMarco Dunn 11 Leo O'Boyle 5 Jameel Brown 21 RayClawndis Mitcheil 14 Demotrius Liley 6 Brag Gudmundsson 15 Dan Contas Totals Voltais Team Totals</td><td>F Min F 07.2 G 24.2 G 24.0 O 0155 O 0</td></td>	Rebounds on pa ror 0 2 2 3 4 7 2 6 8 1 4 5 0 4 4 1 2 3 1 0 1 0 0 0 0 0 0 0 0 0 0 0 0 0 0 0 0 0 2 3 5 9 11 2 3 5 9 0 0 0 0 0 2 3 5 9 11 0 1 1 0 2 0 1 1 0 2 2 0 1 1 0 2 2 0 1 1 0 1 1 0 2 2 2 0 1	Fouls TP 3 1 4 3 2 8 3 1 4 1 2 8 3 1 4 1 2 9 0 0 2 1 2 7 1 1 0 0 0 0 0 0 0 0 0 0 1 1 0 15 15 65 Fouls TP 2 5 11 2 3 2 3 1 0 3 1 1 0 1 2 1 1 0 1 1 0 1 1 0 1 1 0 1 1 0 1 1 0	AS TO ST Block as a 2 0 1 0 0 2 0 1 0 0 2 0 1 0 0 2 0 1 0 0 2 0 1 0 0 2 0 1 0 0 2 1 0 0 0 3 4 1 0 0 0 0 1 0 1 0 0 0 0 0 0 0 1 1 1 2 7 7 Technical Fuels: As TO St Block as a Block as a 1 1 1 2 2 1 2 2 7 3 0 0 0 0 1 1 1 2 2 1	s +/- Shock 1 1 FG% 3 PT% 0 -10 -25 FT% 3 PT% 1 -10 2 PT% 3 PT% 1 -10 5 FT% 6 0 3 PT% 1 4 5 0 0 3 PT% 1 1 3 0 0 3 PT% 0 1 1 3 0 0 3 PT% 0 1 1 1 3 0 0 3 PT% 0 1 1 3 0 0 3 PT% 3 PT% 3 0 0 3 3 0 3 3 0 3 <td>15-33 45.5% 5 1.4 25.0% 7-8 87.5% 9-30 30.0% 9-29 22.2% 7-11 63.6% 24-63 88.1% 14-19 73.7% d Ball Rebounds: 3.0 15-32 46.9% 5 5-12 41.7% 3-5 60% 5 5-12 41.7% 3-5 60% 4-32 43.8% 5 5-12 43.2% 5 5-12 5-12 5-2% 5 5-2% 5 5-12 5-2% 5 5-2% 5 5-2% 5 5-2% 5</td> <td>Nov. 14, 2023 Saint Francis (PA) - 53 NO. Name 3 Miles Webb 21 Gestin Liberis 0 Cam Gregory 11 Chris Moncrief 23 Wisler Sanon 4 Carlos Lopez, Jr. 5 El Wilsor 32 Aidan Harris 2 Aaron Tabert 14 Bobby Rosenberger 15 Aaron Humphries, Jr. Team Totals Penn SL - 83 NO. Name 22 Ourdus Wahab 24 Zach Hicks 0 Kanye Clary 1 Ace Baldwin Jr. 3 Nick Kem 4 Puff Johnson 2 DMarco Dunn 11 Leo O'Boyle 5 Jameel Brown 21 RayClawndis Mitcheil 14 Demotrius Liley 6 Brag Gudmundsson 15 Dan Contas Totals Voltais Team Totals</td> <td>F Min F 07.2 G 24.2 G 24.0 O 0155 O 0</td>	15-33 45.5% 5 1.4 25.0% 7-8 87.5% 9-30 30.0% 9-29 22.2% 7-11 63.6% 24-63 88.1% 14-19 73.7% d Ball Rebounds: 3.0 15-32 46.9% 5 5-12 41.7% 3-5 60% 5 5-12 41.7% 3-5 60% 4-32 43.8% 5 5-12 43.2% 5 5-12 5-12 5-2% 5 5-2% 5 5-12 5-2% 5 5-2% 5	Nov. 14, 2023 Saint Francis (PA) - 53 NO. Name 3 Miles Webb 21 Gestin Liberis 0 Cam Gregory 11 Chris Moncrief 23 Wisler Sanon 4 Carlos Lopez, Jr. 5 El Wilsor 32 Aidan Harris 2 Aaron Tabert 14 Bobby Rosenberger 15 Aaron Humphries, Jr. Team Totals Penn SL - 83 NO. Name 22 Ourdus Wahab 24 Zach Hicks 0 Kanye Clary 1 Ace Baldwin Jr. 3 Nick Kem 4 Puff Johnson 2 DMarco Dunn 11 Leo O'Boyle 5 Jameel Brown 21 RayClawndis Mitcheil 14 Demotrius Liley 6 Brag Gudmundsson 15 Dan Contas Totals Voltais Team Totals	F Min F 07.2 G 24.2 G 24.0 O 0155 O 0
NO. 10, 2023 - E ehigh - 65 NO. Name 23 Bube Momah 23 Ust Whitney-Sidney 21 Jiar Whitlock 21 Bur Knostman 22 Ben Knostman 23 Ben Knostman 24 Jach Hicks Feam 70tals 22 Oudus Wahab 21 Agroup More Clary 22 Divarco Dunn 30 Nick Kern 21 Agroup Brown 11 Loo O'Boyle 21 RayOuwardie Mitchell 14 Demetrius Lilley Feam 7otals Baggest lead 6(11 ^{eg} -22) Bast Scoring Run 13(1 ^{eg} -22) 22 Bard Knange 2	Record: 0 Record: 1 Record: 2 Record: 2 <th< td=""><td>Pitter Pitter 3P FT MMA MAA 0-0 4-4 0-1 0-0 2-7 3-4 0-0 1-1 0-2 1-4 0-1 0-0 1-1 2-2 0-0 0-0 0-0 0-0 0-0 0-0 0-0 0-0 0-0 0-0 3-13 14-1 0 3-3 0-7 0-0 2-2 2-5 2-2 2-0 0-2 0-0 0-2 0-0 0-2 0-0 0-2 2-2 0-0 0-0 0-1 2-2 0-1 2-2 0-1 2-2 0-0 0-0 0-1 2-2 0-0 0-0 0-0 0-0 0-1 2-2 0-0<td>Rebounds on pa ror 0 2 2 3 4 7 2 6 8 1 4 5 0 4 4 1 2 3 1 0 1 0 0 0 0 0 0 0 0 0 0 0 0 0 0 0 0 0 2 3 5 9 11 2 3 5 9 0 0 0 0 0 2 3 5 9 11 0 1 1 0 2 0 1 1 0 2 2 0 1 1 0 2 2 0 1 1 0 1 1 0 2 2 2 0 1</td><td>Fouls TP 3 1 4 3 2 8 3 1 4 1 2 8 3 1 4 1 2 9 0 0 2 1 2 7 1 1 0 0 0 0 0 0 0 0 0 0 1 1 0 15 15 65 Fouls TP 2 5 11 2 3 2 3 1 0 3 1 1 0 1 2 1 1 0 1 1 0 1 1 0 1 1 0 1 1 0 1 1 0</td><td>AS TO ST Block as a 2 0 1 0 0 2 0 1 0 0 2 0 1 0 0 2 0 1 0 0 2 0 1 0 0 2 0 1 0 0 2 1 0 0 0 3 4 1 0 0 0 0 1 0 1 0 0 0 0 0 0 0 1 1 1 2 7 7 Technical Fuels: As TO St Block as a Block as a 1 1 1 2 2 1 2 2 7 3 0 0 0 0 1 1 1 2 2 1</td><td>s +/- Shock 1 1 FG% 3 PT% 0 -10 -25 FT% 3 PT% 1 -10 2 PT% 3 PT% 1 -10 5 FT% 6 0 3 PT% 1 4 5 0 0 3 PT% 1 1 3 0 0 3 PT% 0 1 1 3 0 0 3 PT% 0 1 1 1 3 0 0 3 PT% 0 1 1 3 0 0 3 PT% 3 PT% 3 0 0 3 3 0 3 3 0 3<td>15-33 45.5% 5 1.4 25.0% 7-8 87.5% 9-30 30.0% 9-29 22.2% 7-11 63.6% 24-63 88.1% 14-19 73.7% d Ball Rebounds: 3.0 15-32 46.9% 5 5-12 41.7% 3-5 60% 5 5-12 41.7% 3-5 60% 4-32 43.8% 5 5-12 43.2% 5 5-12 5-12 5-2% 5 5-2% 5 5-12 5-2% 5 5-2% 5 5-2% 5 5-2% 5</td><td>Nov. 14, 2023 Saint Francis (PA) - 53 No. Name 3 Miles Webb 21 Gestin Liberis 0 Cam Gregory 11 Chris Monorief 23 Wisler Sanon 4 Carlos Lopez, Jr. 5 El Wilborn 32 Aidan Harris 22 Ardan Harris 24 Araon Tabert 14 Bobby Rosenberger 15 Aaron Humphries, Jr. Team Totals Penn St 83 No. Name 22 Oudus Wahab 24 Zach Hicks 0 Kanye Clary 1 Ace Baldwin Jr. 3 Nick Kem 2 Budwunds Michell 14 Demetrius Liley 5 Jameel Brown 2 DiMarco Dunn 11 Leo Ofeyle 5 Jameel Brown 2 DiMarco Dunn 11 Leo Ofeyle 5 Jameel Brown 15 Dan Corlan 33 Andy Christos Team Totals</td><td>F OT2 F 072 G 2422 G 2423 G 2424 081 0812 F 1033 G 24244 1544 1544 061 1544 1544 1544 0155 1044 0158 0158 0159 1019 1019 1019 1019 1019</td></td></td></th<>	Pitter Pitter 3P FT MMA MAA 0-0 4-4 0-1 0-0 2-7 3-4 0-0 1-1 0-2 1-4 0-1 0-0 1-1 2-2 0-0 0-0 0-0 0-0 0-0 0-0 0-0 0-0 0-0 0-0 3-13 14-1 0 3-3 0-7 0-0 2-2 2-5 2-2 2-0 0-2 0-0 0-2 0-0 0-2 0-0 0-2 2-2 0-0 0-0 0-1 2-2 0-1 2-2 0-1 2-2 0-0 0-0 0-1 2-2 0-0 0-0 0-0 0-0 0-1 2-2 0-0 <td>Rebounds on pa ror 0 2 2 3 4 7 2 6 8 1 4 5 0 4 4 1 2 3 1 0 1 0 0 0 0 0 0 0 0 0 0 0 0 0 0 0 0 0 2 3 5 9 11 2 3 5 9 0 0 0 0 0 2 3 5 9 11 0 1 1 0 2 0 1 1 0 2 2 0 1 1 0 2 2 0 1 1 0 1 1 0 2 2 2 0 1</td> <td>Fouls TP 3 1 4 3 2 8 3 1 4 1 2 8 3 1 4 1 2 9 0 0 2 1 2 7 1 1 0 0 0 0 0 0 0 0 0 0 1 1 0 15 15 65 Fouls TP 2 5 11 2 3 2 3 1 0 3 1 1 0 1 2 1 1 0 1 1 0 1 1 0 1 1 0 1 1 0 1 1 0</td> <td>AS TO ST Block as a 2 0 1 0 0 2 0 1 0 0 2 0 1 0 0 2 0 1 0 0 2 0 1 0 0 2 0 1 0 0 2 1 0 0 0 3 4 1 0 0 0 0 1 0 1 0 0 0 0 0 0 0 1 1 1 2 7 7 Technical Fuels: As TO St Block as a Block as a 1 1 1 2 2 1 2 2 7 3 0 0 0 0 1 1 1 2 2 1</td> <td>s +/- Shock 1 1 FG% 3 PT% 0 -10 -25 FT% 3 PT% 1 -10 2 PT% 3 PT% 1 -10 5 FT% 6 0 3 PT% 1 4 5 0 0 3 PT% 1 1 3 0 0 3 PT% 0 1 1 3 0 0 3 PT% 0 1 1 1 3 0 0 3 PT% 0 1 1 3 0 0 3 PT% 3 PT% 3 0 0 3 3 0 3 3 0 3<td>15-33 45.5% 5 1.4 25.0% 7-8 87.5% 9-30 30.0% 9-29 22.2% 7-11 63.6% 24-63 88.1% 14-19 73.7% d Ball Rebounds: 3.0 15-32 46.9% 5 5-12 41.7% 3-5 60% 5 5-12 41.7% 3-5 60% 4-32 43.8% 5 5-12 43.2% 5 5-12 5-12 5-2% 5 5-2% 5 5-12 5-2% 5 5-2% 5 5-2% 5 5-2% 5</td><td>Nov. 14, 2023 Saint Francis (PA) - 53 No. Name 3 Miles Webb 21 Gestin Liberis 0 Cam Gregory 11 Chris Monorief 23 Wisler Sanon 4 Carlos Lopez, Jr. 5 El Wilborn 32 Aidan Harris 22 Ardan Harris 24 Araon Tabert 14 Bobby Rosenberger 15 Aaron Humphries, Jr. Team Totals Penn St 83 No. Name 22 Oudus Wahab 24 Zach Hicks 0 Kanye Clary 1 Ace Baldwin Jr. 3 Nick Kem 2 Budwunds Michell 14 Demetrius Liley 5 Jameel Brown 2 DiMarco Dunn 11 Leo Ofeyle 5 Jameel Brown 2 DiMarco Dunn 11 Leo Ofeyle 5 Jameel Brown 15 Dan Corlan 33 Andy Christos Team Totals</td><td>F OT2 F 072 G 2422 G 2423 G 2424 081 0812 F 1033 G 24244 1544 1544 061 1544 1544 1544 0155 1044 0158 0158 0159 1019 1019 1019 1019 1019</td></td>	Rebounds on pa ror 0 2 2 3 4 7 2 6 8 1 4 5 0 4 4 1 2 3 1 0 1 0 0 0 0 0 0 0 0 0 0 0 0 0 0 0 0 0 2 3 5 9 11 2 3 5 9 0 0 0 0 0 2 3 5 9 11 0 1 1 0 2 0 1 1 0 2 2 0 1 1 0 2 2 0 1 1 0 1 1 0 2 2 2 0 1	Fouls TP 3 1 4 3 2 8 3 1 4 1 2 8 3 1 4 1 2 9 0 0 2 1 2 7 1 1 0 0 0 0 0 0 0 0 0 0 1 1 0 15 15 65 Fouls TP 2 5 11 2 3 2 3 1 0 3 1 1 0 1 2 1 1 0 1 1 0 1 1 0 1 1 0 1 1 0 1 1 0	AS TO ST Block as a 2 0 1 0 0 2 0 1 0 0 2 0 1 0 0 2 0 1 0 0 2 0 1 0 0 2 0 1 0 0 2 1 0 0 0 3 4 1 0 0 0 0 1 0 1 0 0 0 0 0 0 0 1 1 1 2 7 7 Technical Fuels: As TO St Block as a Block as a 1 1 1 2 2 1 2 2 7 3 0 0 0 0 1 1 1 2 2 1	s +/- Shock 1 1 FG% 3 PT% 0 -10 -25 FT% 3 PT% 1 -10 2 PT% 3 PT% 1 -10 5 FT% 6 0 3 PT% 1 4 5 0 0 3 PT% 1 1 3 0 0 3 PT% 0 1 1 3 0 0 3 PT% 0 1 1 1 3 0 0 3 PT% 0 1 1 3 0 0 3 PT% 3 PT% 3 0 0 3 3 0 3 3 0 3 <td>15-33 45.5% 5 1.4 25.0% 7-8 87.5% 9-30 30.0% 9-29 22.2% 7-11 63.6% 24-63 88.1% 14-19 73.7% d Ball Rebounds: 3.0 15-32 46.9% 5 5-12 41.7% 3-5 60% 5 5-12 41.7% 3-5 60% 4-32 43.8% 5 5-12 43.2% 5 5-12 5-12 5-2% 5 5-2% 5 5-12 5-2% 5 5-2% 5 5-2% 5 5-2% 5</td> <td>Nov. 14, 2023 Saint Francis (PA) - 53 No. Name 3 Miles Webb 21 Gestin Liberis 0 Cam Gregory 11 Chris Monorief 23 Wisler Sanon 4 Carlos Lopez, Jr. 5 El Wilborn 32 Aidan Harris 22 Ardan Harris 24 Araon Tabert 14 Bobby Rosenberger 15 Aaron Humphries, Jr. Team Totals Penn St 83 No. Name 22 Oudus Wahab 24 Zach Hicks 0 Kanye Clary 1 Ace Baldwin Jr. 3 Nick Kem 2 Budwunds Michell 14 Demetrius Liley 5 Jameel Brown 2 DiMarco Dunn 11 Leo Ofeyle 5 Jameel Brown 2 DiMarco Dunn 11 Leo Ofeyle 5 Jameel Brown 15 Dan Corlan 33 Andy Christos Team Totals</td> <td>F OT2 F 072 G 2422 G 2423 G 2424 081 0812 F 1033 G 24244 1544 1544 061 1544 1544 1544 0155 1044 0158 0158 0159 1019 1019 1019 1019 1019</td>	15-33 45.5% 5 1.4 25.0% 7-8 87.5% 9-30 30.0% 9-29 22.2% 7-11 63.6% 24-63 88.1% 14-19 73.7% d Ball Rebounds: 3.0 15-32 46.9% 5 5-12 41.7% 3-5 60% 5 5-12 41.7% 3-5 60% 4-32 43.8% 5 5-12 43.2% 5 5-12 5-12 5-2% 5 5-2% 5 5-12 5-2% 5 5-2% 5	Nov. 14, 2023 Saint Francis (PA) - 53 No. Name 3 Miles Webb 21 Gestin Liberis 0 Cam Gregory 11 Chris Monorief 23 Wisler Sanon 4 Carlos Lopez, Jr. 5 El Wilborn 32 Aidan Harris 22 Ardan Harris 24 Araon Tabert 14 Bobby Rosenberger 15 Aaron Humphries, Jr. Team Totals Penn St 83 No. Name 22 Oudus Wahab 24 Zach Hicks 0 Kanye Clary 1 Ace Baldwin Jr. 3 Nick Kem 2 Budwunds Michell 14 Demetrius Liley 5 Jameel Brown 2 DiMarco Dunn 11 Leo Ofeyle 5 Jameel Brown 2 DiMarco Dunn 11 Leo Ofeyle 5 Jameel Brown 15 Dan Corlan 33 Andy Christos Team Totals	F OT2 F 072 G 2422 G 2423 G 2424 081 0812 F 1033 G 24244 1544 1544 061 1544 1544 1544 0155 1044 0158 0158 0159 1019 1019 1019 1019 1019
NO. 10, 2023 - E ehigh - 65 NO. Name 23 Bube Momah 23 Ust Whitney-Sidney 21 Jiar Whitlock 21 Bur Knostman 22 Ben Knostman 23 Ben Knostman 24 Jach Hicks Feam 70tals 22 Oudus Wahab 21 Agroup More Clary 22 Divarco Dunn 30 Nick Kern 21 Agroup Brown 11 Loo O'Boyle 21 RayOuwardie Mitchell 14 Demetrius Lilley Feam 7otals Baggest lead 6(11 ^{eg} -22) Bast Scoring Run 13(1 ^{eg} -22) 22 Bard Knange 2	Record: 0 Record: 1 Record: 2 Record: 2 <th< td=""><td>Pitter Pitter 3P FT MMA MAA 0-0 4-4 0-1 0-0 2-7 3-4 0-0 1-1 0-2 1-4 0-1 0-0 1-1 2-2 0-0 0-0 0-0 0-0 0-0 0-0 0-0 0-0 0-0 0-0 3-13 14-1 0 3-3 0-7 0-0 2-2 2-5 2-2 2-0 0-2 0-0 0-2 0-0 0-2 0-0 0-2 2-2 0-0 0-0 0-1 2-2 0-1 2-2 0-1 2-2 0-0 0-0 0-1 2-2 0-0 0-0 0-0 0-0 0-1 2-2 0-0<td>Rebounds on pa ror 0 2 2 3 4 7 2 6 8 1 4 5 0 4 4 1 2 3 1 0 1 0 0 0 0 0 0 0 0 0 0 0 0 0 0 0 0 0 2 3 5 9 11 2 3 5 9 0 0 0 0 0 2 3 5 9 11 0 1 1 0 2 0 1 1 0 2 2 0 1 1 0 2 2 0 1 1 0 1 1 0 2 2 2 0 1</td><td>Fouls TP 3 1 4 3 2 8 3 1 4 1 2 8 3 1 4 1 2 9 0 0 2 1 2 7 1 1 0 0 0 0 0 0 0 0 0 0 1 1 0 15 15 65 Fouls TP 2 5 11 2 3 2 3 1 0 3 1 1 0 1 2 1 1 0 1 1 0 1 1 0 1 1 0 1 1 0 1 1 0</td><td>AS TO ST Block as a 2 0 1 0 0 2 0 1 0 0 2 0 1 0 0 2 0 1 0 0 2 0 1 0 0 2 0 1 0 0 2 1 0 0 0 3 4 1 0 0 0 0 1 0 1 0 0 0 0 0 0 0 1 1 1 2 7 7 Technical Fuels: As TO St Block as a Block as a 1 1 1 2 2 1 2 2 7 3 0 0 0 0 1 1 1 2 2 1</td><td>s +/- Shock 1 1 FG% 3 PT% 0 -10 -25 FT% 3 PT% 1 -10 2 PT% 3 PT% 1 -10 5 FT% 6 0 3 PT% 1 4 5 0 0 3 PT% 1 1 3 0 0 3 PT% 0 1 1 3 0 0 3 PT% 0 1 1 1 3 0 0 3 PT% 0 1 1 3 0 0 3 PT% 3 PT% 3 0 0 3 3 0 3 3 0 3<td>15-33 45.5% 5 1.4 25.0% 7-8 87.5% 9-30 30.0% 9-29 22.2% 7-11 63.6% 24-63 88.1% 14-19 73.7% d Ball Rebounds: 3.0 15-32 46.9% 5 5-12 41.7% 3-5 60% 5 5-12 41.7% 3-5 60% 4-32 43.8% 5 5-12 43.2% 5 5-12 5-12 5-2% 5 5-2% 5 5-12 5-2% 5 5-2% 5 5-2% 5 5-2% 5</td><td>Nov. 14, 2023 Saint Francis (PA) - 53 NO. Name 3 Miles Webb 21 Gestin Liberis 0 Cam Gregory 11 Chris Moncrief 23 Wisler Sanon 4 Carlos Lopez, Jr. 5 El Wilsor 32 Aidan Harris 2 Aaron Tabert 14 Bobby Rosenberger 15 Aaron Humphries, Jr. Team Totals Penn SL - 83 NO. Name 22 Ourdus Wahab 24 Zach Hicks 0 Kanye Clary 1 Ace Baldwin Jr. 3 Nick Kem 4 Puff Johnson 2 DMarco Dunn 11 Leo O'Boyle 5 Jameel Brown 21 RayClawndis Mitcheil 14 Demotrius Liley 6 Brag Gudmundsson 15 Dan Contas Totals Voltais Team Totals</td><td>F Min F 07.2 G 24.2 G 24.0 O 0155 O 0</td></td></td></th<>	Pitter Pitter 3P FT MMA MAA 0-0 4-4 0-1 0-0 2-7 3-4 0-0 1-1 0-2 1-4 0-1 0-0 1-1 2-2 0-0 0-0 0-0 0-0 0-0 0-0 0-0 0-0 0-0 0-0 3-13 14-1 0 3-3 0-7 0-0 2-2 2-5 2-2 2-0 0-2 0-0 0-2 0-0 0-2 0-0 0-2 2-2 0-0 0-0 0-1 2-2 0-1 2-2 0-1 2-2 0-0 0-0 0-1 2-2 0-0 0-0 0-0 0-0 0-1 2-2 0-0 <td>Rebounds on pa ror 0 2 2 3 4 7 2 6 8 1 4 5 0 4 4 1 2 3 1 0 1 0 0 0 0 0 0 0 0 0 0 0 0 0 0 0 0 0 2 3 5 9 11 2 3 5 9 0 0 0 0 0 2 3 5 9 11 0 1 1 0 2 0 1 1 0 2 2 0 1 1 0 2 2 0 1 1 0 1 1 0 2 2 2 0 1</td> <td>Fouls TP 3 1 4 3 2 8 3 1 4 1 2 8 3 1 4 1 2 9 0 0 2 1 2 7 1 1 0 0 0 0 0 0 0 0 0 0 1 1 0 15 15 65 Fouls TP 2 5 11 2 3 2 3 1 0 3 1 1 0 1 2 1 1 0 1 1 0 1 1 0 1 1 0 1 1 0 1 1 0</td> <td>AS TO ST Block as a 2 0 1 0 0 2 0 1 0 0 2 0 1 0 0 2 0 1 0 0 2 0 1 0 0 2 0 1 0 0 2 1 0 0 0 3 4 1 0 0 0 0 1 0 1 0 0 0 0 0 0 0 1 1 1 2 7 7 Technical Fuels: As TO St Block as a Block as a 1 1 1 2 2 1 2 2 7 3 0 0 0 0 1 1 1 2 2 1</td> <td>s +/- Shock 1 1 FG% 3 PT% 0 -10 -25 FT% 3 PT% 1 -10 2 PT% 3 PT% 1 -10 5 FT% 6 0 3 PT% 1 4 5 0 0 3 PT% 1 1 3 0 0 3 PT% 0 1 1 3 0 0 3 PT% 0 1 1 1 3 0 0 3 PT% 0 1 1 3 0 0 3 PT% 3 PT% 3 0 0 3 3 0 3 3 0 3<td>15-33 45.5% 5 1.4 25.0% 7-8 87.5% 9-30 30.0% 9-29 22.2% 7-11 63.6% 24-63 88.1% 14-19 73.7% d Ball Rebounds: 3.0 15-32 46.9% 5 5-12 41.7% 3-5 60% 5 5-12 41.7% 3-5 60% 4-32 43.8% 5 5-12 43.2% 5 5-12 5-12 5-2% 5 5-2% 5 5-12 5-2% 5 5-2% 5 5-2% 5 5-2% 5</td><td>Nov. 14, 2023 Saint Francis (PA) - 53 NO. Name 3 Miles Webb 21 Gestin Liberis 0 Cam Gregory 11 Chris Moncrief 23 Wisler Sanon 4 Carlos Lopez, Jr. 5 El Wilsor 32 Aidan Harris 2 Aaron Tabert 14 Bobby Rosenberger 15 Aaron Humphries, Jr. Team Totals Penn SL - 83 NO. Name 22 Ourdus Wahab 24 Zach Hicks 0 Kanye Clary 1 Ace Baldwin Jr. 3 Nick Kem 4 Puff Johnson 2 DMarco Dunn 11 Leo O'Boyle 5 Jameel Brown 21 RayClawndis Mitcheil 14 Demotrius Liley 6 Brag Gudmundsson 15 Dan Contas Totals Voltais Team Totals</td><td>F Min F 07.2 G 24.2 G 24.0 O 0155 O 0</td></td>	Rebounds on pa ror 0 2 2 3 4 7 2 6 8 1 4 5 0 4 4 1 2 3 1 0 1 0 0 0 0 0 0 0 0 0 0 0 0 0 0 0 0 0 2 3 5 9 11 2 3 5 9 0 0 0 0 0 2 3 5 9 11 0 1 1 0 2 0 1 1 0 2 2 0 1 1 0 2 2 0 1 1 0 1 1 0 2 2 2 0 1	Fouls TP 3 1 4 3 2 8 3 1 4 1 2 8 3 1 4 1 2 9 0 0 2 1 2 7 1 1 0 0 0 0 0 0 0 0 0 0 1 1 0 15 15 65 Fouls TP 2 5 11 2 3 2 3 1 0 3 1 1 0 1 2 1 1 0 1 1 0 1 1 0 1 1 0 1 1 0 1 1 0	AS TO ST Block as a 2 0 1 0 0 2 0 1 0 0 2 0 1 0 0 2 0 1 0 0 2 0 1 0 0 2 0 1 0 0 2 1 0 0 0 3 4 1 0 0 0 0 1 0 1 0 0 0 0 0 0 0 1 1 1 2 7 7 Technical Fuels: As TO St Block as a Block as a 1 1 1 2 2 1 2 2 7 3 0 0 0 0 1 1 1 2 2 1	s +/- Shock 1 1 FG% 3 PT% 0 -10 -25 FT% 3 PT% 1 -10 2 PT% 3 PT% 1 -10 5 FT% 6 0 3 PT% 1 4 5 0 0 3 PT% 1 1 3 0 0 3 PT% 0 1 1 3 0 0 3 PT% 0 1 1 1 3 0 0 3 PT% 0 1 1 3 0 0 3 PT% 3 PT% 3 0 0 3 3 0 3 3 0 3 <td>15-33 45.5% 5 1.4 25.0% 7-8 87.5% 9-30 30.0% 9-29 22.2% 7-11 63.6% 24-63 88.1% 14-19 73.7% d Ball Rebounds: 3.0 15-32 46.9% 5 5-12 41.7% 3-5 60% 5 5-12 41.7% 3-5 60% 4-32 43.8% 5 5-12 43.2% 5 5-12 5-12 5-2% 5 5-2% 5 5-12 5-2% 5 5-2% 5 5-2% 5 5-2% 5</td> <td>Nov. 14, 2023 Saint Francis (PA) - 53 NO. Name 3 Miles Webb 21 Gestin Liberis 0 Cam Gregory 11 Chris Moncrief 23 Wisler Sanon 4 Carlos Lopez, Jr. 5 El Wilsor 32 Aidan Harris 2 Aaron Tabert 14 Bobby Rosenberger 15 Aaron Humphries, Jr. Team Totals Penn SL - 83 NO. Name 22 Ourdus Wahab 24 Zach Hicks 0 Kanye Clary 1 Ace Baldwin Jr. 3 Nick Kem 4 Puff Johnson 2 DMarco Dunn 11 Leo O'Boyle 5 Jameel Brown 21 RayClawndis Mitcheil 14 Demotrius Liley 6 Brag Gudmundsson 15 Dan Contas Totals Voltais Team Totals</td> <td>F Min F 07.2 G 24.2 G 24.0 O 0155 O 0</td>	15-33 45.5% 5 1.4 25.0% 7-8 87.5% 9-30 30.0% 9-29 22.2% 7-11 63.6% 24-63 88.1% 14-19 73.7% d Ball Rebounds: 3.0 15-32 46.9% 5 5-12 41.7% 3-5 60% 5 5-12 41.7% 3-5 60% 4-32 43.8% 5 5-12 43.2% 5 5-12 5-12 5-2% 5 5-2% 5 5-12 5-2% 5 5-2% 5	Nov. 14, 2023 Saint Francis (PA) - 53 NO. Name 3 Miles Webb 21 Gestin Liberis 0 Cam Gregory 11 Chris Moncrief 23 Wisler Sanon 4 Carlos Lopez, Jr. 5 El Wilsor 32 Aidan Harris 2 Aaron Tabert 14 Bobby Rosenberger 15 Aaron Humphries, Jr. Team Totals Penn SL - 83 NO. Name 22 Ourdus Wahab 24 Zach Hicks 0 Kanye Clary 1 Ace Baldwin Jr. 3 Nick Kem 4 Puff Johnson 2 DMarco Dunn 11 Leo O'Boyle 5 Jameel Brown 21 RayClawndis Mitcheil 14 Demotrius Liley 6 Brag Gudmundsson 15 Dan Contas Totals Voltais Team Totals	F Min F 07.2 G 24.2 G 24.0 O 0155 O 0

Delaw	/are St 45			Re	cord: 0	4																-
					FG	3P	FT	Ret	ound	is I	Fou	ls	ΤР	AS	то	ST	Blo	cks		Shooti	ng By Pe	eriod
NO.	Name			Min	M-A	M-A	M-A	OR	DR T	от р	PFF	۶D	IP	AS	10	51	BS	ва	+/-	1 st FG%	8-27	29.6%
1	Alston Andrew	vs	F	20:54	1-5	0-0	2-2	2	6	8 :	2	2	4	1	1	1	1	0	-20	3PT%	1-7	14.3%
23	Brandon Ston	e	С	18:41	1-5	0-1	0-0	2	2	4	3	2	2	0	1	1	0	0	-19	FT%	1-1	100%
2	Corey Perkins	5 (G	30:50	4-7	0-2	1-1	0	1	1	3	2	9	1	5	0	0	0	-22	2 nd FG%	11-39	28.2%
3	Martaz Robin:	son (G	24:59	4-10	0-0	1-2	1	1 :	2	3	3	9	0	8	3	0	1	-21	3PT%	0-9	0.0%
5	Jevin Muniz		G	23:58	1-6	0-2	0-0	1	1 :	2	1	0	2	3	1	2	0	1	-20	FT%	5-6	83.3%
11	Khyrie Staten			17:23	3-14	1-7	0-0	2	1 :	3	0	0	7	0	2	0	0	2	-23	GM FG%	19-66	28.8%
0	Deywilk Tava	rez		10:24	1-6	0-1	0-0	2	0	2	1	1	2	0	0	1	0	1	-13	3PT%	1-16	6.3%
24	Raymond Sor	nerville		14:08	1-4	0-0	0-0	2	2	4	1	1	2	0	1	0	2	0	-4	FT%	6-7	85.7%
15	Wesley Oba			10:31	1-2	0-0	0-0	0	2	2	1	1	2	1	1	1	0	1	-8	Dead	Ball Rebo	unds: 0, 0
4	Kyle Johnson			14:37	1-3	0-0	0-0	0			0	1	2	1	1	2	0	1	-11			
10	Cameron Stitt			09:27	1-4	0-3	2-2	1	2	3	1	1	4	0	0	0	0	0	-9			
22	Dean Shephe	rd		04:08	0-0	0-0	0-0	0	0	0	0	0	0	0	0	0	0	0	0			
Tean	n							4	2	6			0		2							
Tota	ls				19-66	1-16	6-7	17	22 3	39 1	6 1	14	45	7	23	11	3	7	-34			
														Т	echr	nical	Fou	ls::N	ONE			
Penn	St 79			Re	cord: 1	0																
					FG	3P	FT	F	Rebou	unds	Fo	ouls	s				Bl	ocks		Shooti	ng By Pe	eriod
NO.	Name			Min	M-A	M-A	M-A	0	R DR	тот	PF	FD	5 TF	P AS	STC	51	BS	BA	+/-	1 st FG%	13-29	44.8%
22	Qudus Wahab		F	25:37	3-3	0-0	1-2	1	19	13	3	2	7	0	4	0	2	0	20	3PT%	6-17	35.3%
24	Zach Hicks	1	F	24:58	4-9	4-9	0-0	1	13	4	0	0	12	1	3	1	0	0	30	FT%	7-8	87.5%
0	Kanye Clary	(3	27:56	7-11	1-2	7-9	1	16	7	2	5	22	1	4	1	0	1	24	2 nd FG%	14-26	53.8%
1	Ace Baldwin J	ir. C	3	26:04	1-8	0-4	3-4	. (2	2	1	3	5	5	2	4	1	1	25	- 3PT%	6-15	40.0%
3	Nick Kern	(3	22:40	1-2	0-1	2-4	1	2 3	5	2	4	4	3	4	1	3	0	14	FT%	6-13	46.2%
2	D'Marco Dunn	ı		15:50	1-4	1-3	0-0	1	1 1	2	1	1	3	2	1	1	0	1	6	GM FG%	27-55	49.1%
11	Leo O'Boyle			13:08	1-5	0-4	0-0	0) 1	1	4	0	2	0	0	1	0	0	16	3PT%	12-32	37.5%
14	Demetrius Lille	ву		09:47	1-1	0-0	0-0	0) 4	4	1	0	2	0	2	0	0	0	4	FT%	13-21	61.9%
5	Jameel Brown	ı		17:28	7-9	6-8	0-0	0	0 0	0	0	0	20	0	1	1	1	0	20	Dead	Ball Rebo	unds: 4, 0
21	RayQuawndis			13:24	0-2	0-1	0-2	2 0	0 0	0	0	- 1	0	1	0	1	0	0	11			
6	Bragi Gudmur	ndsson		02:01	1-1	0-0	0-0	0	0 0	0	0	0	2	0	0	0	0	0	2			
15	Dan Conlan			00:34	0-0	0-0	0-0	0	0 (0	0	0	0	0	0		0	0	-1			
33	Andy Christos			00:34	0-0	0-0	0-0) (0	0	0		0		0	0	0	-1			
Tean	n								12	3			0		0							
Tota	ls				27-55	12-32	13-2	1 1	0 31	41	14	16	5 79	13	3 21	11	7	3	34			
-														Т	echr	nical	Fou	ls::N	ONE			
		DSU		PSU								_										
Bigg	est lead		36	6 (2 nd (Points			DSL	J PS		Pe	eriod		Peri							
		4(2 nd 11:06)	_	12(1 st 7		Paint	vers		26	2	-			1s	t 2	nd	TO	Г				
	Changes	· · · ·	0	2(1.1.7	.03)	Secon	d Ch	ance		1	-	D	SU	18	3 2	27	45					
	es Tied		1		_	Fast B			9	1	_	\vdash		-	+			_				
-	e with Lead	00:00	÷	38:23		Bench		,	19	2		P	SU	39	9 4	40	79					
inne	e with read	00.00		J0:2	2	Dench			19	2	7											

nn State 83, St. Francis (Pa.) 53

Bryce Jordan Center - University Park, Pa.

					FG	3P	FT	Rel	bour	nds	Fou	ıls	ΤР	AS		ST	Blo	cks	,	Shooti	ng By Pe	riod
NC	D. Name			Min	M-A	M-A	M-A	OR	DR	тот	PF	FD	IP	AS	то	SI	BS	ва	+/-	1 st FG%	7-25	28.0%
3	Miles Web)	F	07:22	0-0	0-0	0-0	0	1	1	1	1	0	0	0	0	0	0	-7	3PT%	1-10	10.0%
2	1 Gestin Libe	ris	F	18:22	2-6	0-0	0-0	1	1	2	2	0	4	0	2	0	0	1	-20	FT%	3-4	75%
0	Cam Greg	ory	G	27:23	2-10	2-4	0-0	1	4	5	2	1	6	0	2	0	1	0	-30	2 nd FG%	14-35	40.0%
11	1 Chris Mon	rief	G	24:22	0-4	0-1	3-4	1	2	3	0	3	3	3	2	0	1	1	-25	3PT%	4-9	44.4%
23	3 Wisler San	on	G	23:51	2-7	0-2	0-0	1	5	6	3	4	4	4	6	0	0	0	-24	FT%	3-4	75%
4	Carlos Lop	ez, Jr.		13:48	2-5	0-3	0-0	1	1	2	1	0	4	2	2	0	0	0	-16	GM FG%	21-60	35.0%
	Eli Wilborn			23:40	3-8		0-0	3	3	6	3	1	6	2	0	0	0	0	-10	3PT%	5-19	26.3%
	2 Aidan Harr			10:06	2-3	0-1	0-0	0	1	1	3	1	4	0	1	0	0	1	-10	FT%	6-8	75.0%
	Aaron Talb			17:40	0-4		0-0	2	1	3	0	2	0	1	1	0	1	0	-7	Dead	Ball Rebo	unds: 1, I
14	4 Bobby Ros			18:44	7-10		2-2	5	3	8	4	1	19	1	0	1	0	0	1			
1	,			06:17	0-1		0-0	0	0	0	0	0	0	0	0	0	0	0	-2			
15	5 Aaron Hurr	phries, Jr.		08:25	1-2	0-1	1-2	0	0	0	1	1	3	0	1	0	0	0	0			
Tei	am							1	2	3			0		3							
To	tals				21-6	0 5-19	6-8	16	24	40	20	15	53	13	20	1	3	3	-30			
														Т	echr	nical	Foul	s::N	ONE			
Pen	in St 83			Rec	ord: 3	3-0																
					FG	3P	FT	R	ebo	und	s Fo	ouls	TP	AS	-		Blo	cks		Shoot	ng By Pe	riod
NC	D. Name			Min	M-A	M-A	M-A	0	R DR	то	T PF	FD	TP	AS	10	ST	BS	ва	+/-	1 st FG%	17-31	54.8%
22	2 Qudus Wa	nab	F	18:35	4-5	0-0	4-4	2	4	6	3	2	12	0	0	0	2	0	17	3PT%	5-13	38.5%
24	4 Zach Hicks		F	20:32	4-10	3-8	1-1	2	2	4	2	2	12	1	1	0	0	0	25	FT%	7-10	70%
0	Kanye Clar	у	G	28:07	6-12	2-6	0-0	0	1	1	0	1	14	3	2	1	0	0	28	2 nd FG%	12-35	34.3%
1	Ace Baldwi	n Jr.	G	24:09	4-9	1-4	2-2	1	3	4	2	1	11	4	1	3	0	0	23	3PT%	2-15	13.3%
	Nick Kern		G	22:45	2-6	0-1	2-2			5		3	6	2	1	1	1	1	16	FT%	11-13	84.6%
4	Puff Johns	on		15:40	2-4	1-2	1-3	3	1	4	1	2	6	0	0	0	0	0	19	GM FG%	29-66	43.9%
	D'Marco D			17:25	3-7	0-1	1-2			3	3	1	7	0	0	0	0	1	4	3PT%	7-28	25.0%
	1 Leo O'Boyl			15:15	1-5	0-3	2-2			1	2	3	4	1	0	0	0	0	2	FT%	18-23	78.3%
	Jameel Bro			06:11	0-0	0-0	0-0			0		0	0	0	0	0	0	0	11	Dead	Ball Rebo	unds: 2, I
	1 RayQuawr			13:56	0-3	0-2	3-4			2		3	3	1	2	1	0	1	16			
	4 Demetrius			10:44	3-3	0-0	2-3	_		5	0	2	8	0	0	1	0	0	7			
6				02:45	0-2	0-1	0-0			0	0	0	0	0	1	0	0	0	-6			
	5 Dan Conlai			01:58	0-0	0-0	0-0			0	0	0	0	0	0	0	0	0	-6			
	3 Andy Chris	tos		01:58	0-0	0-0	0-0			1	1	0	0	0	0	0	0	0	-6			
-	am							1	3	4			0		0	_						
To	tals				29-66	5 7-28	18-2	3 16	5 24	40	15	20	83		8	7	3	3	30			
														T	echr	nical	Foul	s::N	ONE			
		SFU	Γ	PSU		Points			SF			_						_				
Bic	gest lead	0 (1 st 20:00)	3	o (ond a	-56)			n			SU	Pe	erioc		_		corin					
	st Scoring R		-	. (.		Turno	vers		8		28			1st	: 21	nd	TOT					
		(.)		2(1 st 9:	13)	Paint			2		38	5	FU	18	2	35	53					
	ad Changes		0			Secon					22	Ľ						_				
	nes Tied		0			Fast E		s	5		12	F	SU	46	3	37	83					
Tin	ne with Lead	00:00	L	39:39	·	Bench	1		3	5	28	L			_							

PAGE 32 | GAME 33 | PENN STATE VS. INDIANA - BIG TEN TOURNAMENT SECOND ROUND

GAME 4: Penn State 74, Morehead State 51

Nov. 17, 2023 - Bryce Jordan Center - University Park, Pa.

GAME 5: #12 Texas A&M 89, Penn State 77 Nov. 23, 2023 - State Farm Field House - Kissimmee, Fla. ESPN Events Invitational

| No. Name
22 Riley Minix
23 Dieonte Miles
2 Jordan Lathor
3 Drew Thelwel
15 Kalil Thomas
4 Eddie Ricks I
 | F |
 | FG | 3P | FT | Roh
 | ounds | Fouls
 | | | | | Blocks |
 | | | | |
|---
--|--
--
---|---|---|--
--|--
---|--|--|--|---|---
--|---|---|---|--|
| 23 Dieonte Miles
2 Jordan Lathor
3 Drew Thelwel
15 Kalil Thomas
4 Eddie Ricks I
 | F | Min
 | M-A | M-A | M-A | OR D
 | в тот | PF FD
 | TP | AS | | ST | BS BA | +/-
 | 1 st FG% | ng By Pe
11-23 | 47.8% | N |
| Jordan Lathor Drew Thelwel Kalil Thomas Eddie Ricks I
 | |
 | 3-10 | 0-3 | 1-2 | 0 6
 | | 5 4
 | 7 | 1 | | 0 | 1 1 | -1
 | 3PT% | 3-11 | 27.3% | 2 |
| 3 Drew Thelwel
15 Kalil Thomas
4 Eddie Ricks I
 | F |
 | 2-4 | 0-0 | 0-0 | 1 5
 | | 2 0
 | 4 | 0 | | 0 | | -25
 | FT% | 1-4 | 25% | 2 |
| 15 Kalil Thomas
4 Eddie Ricks I
 | |
 | 0-1 | 0-1 | 0-0 | 0 2
 | | 2 0
 | 0 | 1 | | 0 | 0 0 | -5
 | 2 nd FG% | 5-19 | 26.3% | 0 |
| 4 Eddie Ricks I
 | I G |
 | 2-6 | 1-5
3-6 | 2-2 | 0 1
 | | 0 2
 | 7 | 3 | | 1 | 0 0 | -22
 | 3PT% | 1-7 | 14.3% | 1 |
|
 | - | 28:56
 | 1-5 | 0-2 | 8-10 | 0 6
 | | 3 7
 | 14 | 1 | | 1 | 0 1 | -19
 | FT%
GM FG% | 14-20
16-42 | 70%
38.1% | 4 |
| 11 Trent Scott
 | 1 | 20:53
 | 2-5 | 0-1 | 1-4 | 0 3
 | | 4 3
 | 5 | 0 | | 1 | 1 1 | -22
 | GM FG%
3PT% | 4-18 | 38.1% | 1 |
| 5 Zach lyeyemi
 | | 05:08
 | 0-0 | 0-0 | 2-4 | 0 2
 | | 4 2
 | 2 | 0 | | 0 | 0 0 | -4
 | FT% | 15-24 | 62.5% | 2 |
| 1 Jerone Morto
 | ı | 06:05
 | 0-0 | 0-0 | 0-0 | 0 0
 | | 4 0
 | 0 | 1 | | 0 | 0 0 | з
 | Dead | | ounds: 5, 0 | 5 |
| 12 George Mars
 | | 12:21
 | 1-2 | 0-0 | 0-0 | 0 1
 | 1 | 3 0
 | 2 | 0 | | 0 | 0 0 | -6
 | | | | 2 |
| eam
 | |
 | | | | 4 (
 | |
 | 0 | | 2 | | |
 | | | | Te |
| otals
 | |
 | 16-42 | 4-18 | 15-24 | 6 3
 | 6 42 | 27 20
 | 51 | 7 | | 3 | 4 3
Fouls::N | -23
 | | | | То |
| nn St 74
 | | Re
 | cord: 4- | | |
 | |
 | 1 | | semm | cai | |
 | | | | Tex |
| IO. Name
 | | Min
 | FG
M-A | 3P
M-A | FT
M-A | Reb
OR D
 | DUNDS
R TOT | Fouls
PF FD
 | ΤР | AS | то | ST | Blocks
BS BA | +/-
 | Shooti
1 st FG% | ng By Pe
10-33 | eriod
30.3% | N |
| 22 Qudus Wahal
 |) F |
 | 2-5 | 0.0 | 10-13 | 6 1
 | | 3 7
 | 14 | 1 | 0 | 0 | 1 0 | 23
 | 3PT% | 1-9 | 11.1% | 1 |
| 24 Zach Hicks
 | F |
 | 1-6 | 1-4 | 0-0 |
 | 1 2 | 4 0
 | 3 | 0 | 1 | 0 | 0 1 | 25
 | FT% | 16-19 | 84.2% | 1 |
| 0 Kanye Clary
 | G |
 | 3-14 | 0-2 | 8-9 |
 | 1 4 | 0 7
 | 14 | 2 | 2 | 2 | 0 1 | 32
 | 2 nd FG% | 9-31 | 29.0% | 2 |
| 1 Ace Baldwin
 | Ir. G |
 | 4-13 | 1-5 | 3-5 | 1 4
 | 4 5 | 1 4
 | 12 | 4 | 2 | 2 | 0 1 | 17
 | 3PT% | 5-16 | 31.3% | 4 |
| 3 Nick Kern
 | G |
 | 2-6 | 0-0 | 0-0 |
 | 1 5 | 1 0
 | 4 | 2 | 1 | 2 | 0 1 | 20
 | FT% | 14-19 | 73.7% | 2 |
| 2 D'Marco Dun
 | n | 13:33
 | 1-4 | 0-2 | 0-0 | 0 (
 | 0 (| 0 0
 | 2 | 0 | 0 | 0 | 0 0 | 1
 | GM FG% | 19-64 | 29.7% | 1 |
| 11 Leo O'Boyle
 | | 12:21
 | 1-1 | 1-1 | 0-0 | 1 1
 | 2 | 2 1
 | 3 | 0 | 2 | 2 | 1 0 | 0
 | 3PT% | 6-25 | 24.0% | C |
| 4 Puff Johnson
 | | 16:12
 | 1-4 | 0-2 | 2-2 | 0 (
 | 0 (| 4 2
 | 4 | 0 | 0 | 1 | 1 0 | -2
 | FT% | 30-38 | 78.9% | 5 |
| 5 Jameel Brown
 | | 11:09
 | 3-7 | 3-6 | 0-0 | 0 (
 | | 2 0
 | 9 | 0 | 0 | 2 | 0 0 | -3
 | Dead | Ball Rebo | ounds: 3, 0 | 13 |
| 21 RayQuawndis
 | | 10:28
 | 0-1 | 0-1 | 7-9 | 1
 | | 2 6
 | 7 | 0 | 0 | 3 | 0 0 | 7
 | | | | 3 |
| 14 Demetrius Lill
 | | 05:34
 | 1-2 | 0-1 | 0-0 | 0
 | | 1 0
 | 2 | 0 | 0 | 0 | 0 0 | 4
 | | | | Te |
| 6 Bragi Gudmu
 | ndsson | 01:51
 | 0-0 | 0-0 | 0-0 |
 |) 1 | 0 0
 | 0 | 1 | 0 | 0 | 0 0 | -3
 | | | | То |
| 15 Dan Conlan
 | | 01:51
 | 0-1 | 0-1 | 0-0 |
 | 0 0 | 0 0
 | 0 | 0 | 0 | 0 | 0 0 | -3
 | | | | |
| 33 Andy Christos
 | 1 | 01:51
 | 0-0 | 0-0 | 0-0 |
 | 0 (| 0 0
 | 0 | 0 | 0 | 0 | 0 0 | -3
 | | | | |
| eam
otals
 | |
 | 19-64 | 6-25 | 30-38 | 2 14 2
 | 4 38 | 20 27
 | 0 | 10 | 0 | 14 | 3 4 | 23
 | | | | Bi |
|
 | |
 | | | |
 | |
 | | | | cal | Fouls::NO | ONE
 | | | | Be |
| iggest lead
 | MSU
4 (1 st 11:16) | PS
27 (2 nd
 | | | ts fron | n I
 | |
 | Perio | | | | coring |
 | | | | Tir |
| est Scoring Run
 | 1 -7 | 12(2 nd
 | - / | Turn
Paint | overs |
 | | 32
 | | 1: | st 2 | nd | TOT |
 | | | | Tir |
|
 | 10(1**11:16) | 12(2
 | 16:52) | | |
 | |
 | MSU | J 2 | 6 2 | 25 | 51 |
 | | | | |
| ead Changes
 | | 2
 | | | nd Ch |
 | | 21
 | | | - | | |
 | | | | |
| imes Tied
 | | 3
 | | Benc | Break | s
 | 4 | 14
 | PSU | 1 3 | 7 3 | 37 | 74 |
 | | | | |
| ime with Lead
 | 03:04 | 33:
 | 50 | Denc | n |
 | 19 | 27
 | | | | | |
 | | | | |
|
 | |
 | | | |
 | |
 | | | | | |
 | | | | |
| AME 6
 | 6: But | lei
 | . 8 | 8. | Pe | enr
 | ı S | tal
 | te | 7 | 8 | | |
 | | | | G |
| ov. 24, 2
 | 023 - 9 | Stat
 | e Fa | | |
 | |
 | | | | ee | e, Fla. |
 | | | | No |
| ov. 24, 2
GPN Even
 | 023 - 9 | Stati
atio
 | e Fa
nal | rm | Fiel | d H
 | ous | e - K
 | | | | | |
 | | | | No
ES |
| ov. 24, 2
6PN Even
mn St 78
 | 023 - 9 | Statio
 | e Fa
nal | rm | Fiel |
 | OUS |
 | | sin | nm | 2т | Blocks | +/-
 | | ng By Pe
16-35 | ariod
45.7% | No
ES |
| OV. 24, 2
SPN Even
ann St 78
10. Name
 | 023 - 9
ts Invit | Statio
atio
 | e Fa
nal | 2
2
3P | Fiel | d H
 | OUS | Fouls
 | (is
TP | sin | nm
TO S | 2т | Blocks
BS BA | +/-
 | Shootir
1 st FG%
3PT% | 16-35 | 45.7% | |
| OV. 24, 2
6PN Even
ann St 78
10. Name
22 Qudus Wahal
 | 023 - 9
ts Invit | Statio
atio
Re
Min
22:04
 | e Fa
nal
^{cord: 4-} | 2
2
3P
M-A | Fiel | Rebo
 | OUS
unds
TOT | Fouls
 | (is: | sin | пт
то s | БТ
1 | Blocks
BS BA
1 0 | _
 | 1 st FG% | | | |
| DV. 24, 2
SPN Even
IN St 78
IO. Name
22 Qudus Wahal
24 Zach Hicks
 | D23 - 9 | Etatio
Re
Min
22:04
28:48
 | cord: 4-
FG
M-A | 2
3P
M-A
0-0 | Fiel | Rebo
 | UUS
unds
TOT
7 | Fouls
PF FD
2 2
 | (is:
TP
3 | AS 1 | TO S
0 2 (| ST
1 | Blocks
BS BA
1 0
0 0 | +/-
-6
 | 1 st FG%
3PT% | 16-35
4-12 | 45.7%
33.3% | |
| DV. 24, 2
SPN Even
Inn St 78
IO. Name
22 Qudus Wahal
24 Zach Hicks
0 Kanye Clary
 | D23 - 9 | Re
Min
22:04
28:48
34:52
 | e Fa
nal
cord: 4-
FG
M-A
1-3
4-7 | 2
3P
M-A
0-0
3-5 | Fiel | Rebo
or DR
5 2
2 6
 | UNDS | Fouls
PF FD
2 2
1 0
 | (is:
TP
3
11 | AS
1
3 | TO S
0 2 0
2 3 | 5T
1
0
2 | Blocks
BS BA
1 0
0 0
0 0 | +/-
-6
-4
 | 1 st FG%
3PT%
FT% | 16-35
4-12
3-4 | 45.7%
33.3%
75% | |
| DV. 24, 2
SPN Even
ann St 78
10. Name
22 Qudus Wahal
24 Zach Hicks
0 Kanye Clary
1 Ace Baldwin
 | D23 - 9 | Re
Min
22:04
28:48
34:52
31:43
 | E Fa
nal
FG
M-A
1-3
4-7
13-22 | 2
3P
M-A
0-0
3-5
2-8 | Fiel | Rebo
or DR
5 2
2 6
1 4
 | unds
TOT
7
8
5 | Fouls
PF FD
2 2
1 0
1 2
 | (is:
TP
3
11
28 | AS
1
3 | TO S
0 2 2
2 2 | 5T
1
2
0 | Blocks
BS BA
1 0
0 0
0 0
0 0
0 0 | +/-
-6
-4
 | 1 st FG%
3PT%
FT%
2 nd FG% | 16-35
4-12
3-4
15-36 | 45.7%
33.3%
75%
41.7% | Per
Per
2
2
0
0 |
| DV. 24, 2
SPN Even
Inn St 78
O. Name
22 Oudus Wahal
24 Zach Hicks
0 Kanye Clary
1 Ace Baldwin,
3 Nick Kern
4 Puff Johnson
 | D23 - 9 | Re
Min
22:04
28:48
34:52
31:43
 | e Fa
nal
cord: 4-
FG
M-A
1-3
4-7
13-22
4-12 | 2
3P
M-A
0-0
3-5
2-8
3-8 | Fiel | Rebo
or DR
5 2
2 6
1 4
0 1
 | unds
ToT
7
8
5
1 | Fouls
PF FD
2 2
1 0
1 2
3 2
3 2
2 1
 | TP
3
11
28
15
12
4 | AS
1
3
1
1
0 | TO S
0 2 0
2 4
2 0
4 0 | 5T
1
0
2
0
1
0 | Blocks BS BA 1 0 0 0 0 0 0 0 0 0 0 0 0 0 | +/-
-6
-4
-5
-16
 | 1 st FG%
3PT%
FT%
2 nd FG%
3PT% | 16-35
4-12
3-4
15-36
6-19 | 45.7%
33.3%
75%
41.7%
31.6% | Per
Per
2
2
0
1
2
2
2
0 |
| DV. 24, 20
GPN Even
mn St 78
10. Name
22. Oudus Wahal
24. Zach Hicks
0. Kanye Clary
1. Ace Baldwin,
3. Nick Kern
4. Puff Johnson
11. Leo O'Boyle
 | D23 - 9 | Re
Re
Min
22:04
28:48
34:52
31:43
25:39
21:05
14:09
 | E Fa
nal
rord: 4-
FG
M-A
1-3
4-7
13-22
4-12
6-9
1-5
1-4 | 2
3P
M-A
0-0
3-5
2-8
3-8
0-0
1-2
1-4 | Fiel | Rebo
or DR
5 2
2 6
1 4
0 1
2 3
1 1
0 1
 | UIND
TOT
7
8
5
1
5
2
1 | Fouls
PF FD
2 2
1 0
1 2
3 2
3 2
2 1
3 0
 | TP
3
11
28
15
12
4
3 | AS 1 3 1 1 0 0 | TO S
0 2 0
2 2 0
4 0
0 0 | 5T
1
0
2
0
1
0
0 | BIOCKS BA 1 0 0 0 0 0 0 0 0 1 0 1 0 1 0 1 0 1 0 1 | +/-
-6
-4
-5
-16
-19
-12
-1
 | 1 st FG%
3PT%
FT%
2 nd FG%
3PT%
FT% | 16-35
4-12
3-4
15-36
6-19
3-4 | 45.7%
33.3%
75%
41.7%
31.6%
75%
43.7%
32.3% | Per
Per |
| by. 24, 20
SPN Even
mn St 78
C. Name
22 Oudus Wahal
22 Oudus Wahal
24 Zach Hicks
0 Kanye Clary
1 Ace Baldwin,
3 Nick Kern
4 Puff Johnson
11 Leo O'Boyle
D'Marco Duni
 | D23 - 9
ts Invit | Min 22:04 28:48 34:52 31:43 25:39 21:05 14:09 14:57
 | E Fa
nal
rord: 4-
FG
M-A
1-3
4-7
13-22
4-12
6-9
1-5
1-4
1-7 | 2
3P
M-A
0-0
3-5
2-8
3-8
0-0
1-2
1-4
0-3 | Fiel | Rebo
or DR
5 2
2 6
1 4
0 1
2 3
1 1
0 1
2 2
 | UIDUS
TOT
7
8
5
1
5
2
1
4 | Fouls
PF FD
2 2
1 0
1 2
3 2
3 2
2 1
3 0
0 1
 | TP
3
11
28
15
12
4
3
2 | AS
1
3
1
1
0
0
0
0 | TO S
0 2 0
2 2
2 0
4 0
0 0
0 0 | 5T
1
0
2
0
1
0
0
1 | BIOCKS BA 1 0 0 0 0 0 0 0 0 0 0 1 0 1 0 0 1 0 0 1 0 0 1 0 | +/-
-6
-4
-5
-16
-19
-12
-1
5
 | 1 st FG%
3PT%
FT%
2 nd FG%
3PT%
FT%
3PT%
FT% | 16-35
4-12
3-4
15-36
6-19
3-4
31-71
10-31
6-8 | 45.7%
33.3%
75%
41.7%
31.6%
75%
43.7%
32.3%
75.0% | |
| DV. 24, 20
SPN Even
mn St 78
O. Name
22 Oudus Wahal
24 Zach Hicks
0 Kanye Clary
1 Ace Baldwin -
3 Nick Kern
4 Puff Johnson
11 Leo O'Boyle
2 D'Marco Dumi
5 Jameel Browi
 | D23 - 9
ts Invit | Re
Re
Min
22:04
28:48
34:52
31:43
25:39
21:05
14:09
 | E Fa
nal
rord: 4-
FG
M-A
1-3
4-7
13-22
4-12
6-9
1-5
1-4 | 2
3P
M-A
0-0
3-5
2-8
3-8
0-0
1-2
1-4 | Fiel | Rebo
or DR
5 2
2 6
1 4
0 1
2 3
1 1
0 1
 | UNDS
TOT
7
8
5
1
5
2
1
4
0 | Fouls
PF FD
2 2
1 0
1 2
3 2
3 2
2 1
3 0
 | TP
3
11
28
15
12
4
3
2
0 | AS 1 3 1 1 0 0 | TO S
0 2 0
2 2 0
4 0
0 0
0 0
0 0 | 5T
1
0
2
0
1
0
0 | BIOCKS BA 1 0 0 0 0 0 0 0 0 1 0 1 0 1 0 1 0 1 0 1 | +/-
-6
-4
-5
-16
-19
-12
-1
 | 1 st FG%
3PT%
FT%
2 nd FG%
3PT%
FT%
3PT%
FT% | 16-35
4-12
3-4
15-36
6-19
3-4
31-71
10-31
6-8 | 45.7%
33.3%
75%
41.7%
31.6%
75%
43.7%
32.3% | Per
22
2
2
2
2
2
2
2
2
2
2
2
2
2
2
2
2
2 |
| DV. 24, 20
SPN Even
inn St78
10. Name
20. Outos Wahal
24. Zach Hicks
0 Kanye Clary
1 Ace Baldwin
1 Ace Baldwin
2 Difference
2 Difference
3 Nick Kern
4 Puff Johnson
1 Leo O'Boyle
2 Difference
5 Jameel Brown
8 Ace Baldwin
1 Ac
 | D23 - 9
ts Invit | Min 22:04 28:48 34:52 31:43 25:39 21:05 14:09 14:57
 | е Fa
mal
FG
м-А
1-3
4-7
13-22
4-12
6-9
1-5
1-4
1-7
0-2 | 2
3P
M-A
0-0
3-5
2-8
3-8
0-0
1-2
1-4
0-3
0-1 | Fiel | Rebo
OR DR
5 2
2 6
1 4
0 1
2 3
1 1
0 1
2 2
0 0
1 2
 | UINDE
TOT
7
8
5
1
5
2
1
4
0
3 | Fouls
PF FD
2 2
1 0
1 2
3 2
2 1
3 2
2 1
3 0
0 1
0 1
0 0
 | TP
3
11
28
15
12
4
3
2
0
0
0 | AS
1
3
1
1
0
0
0
0
0 | TO S
0 1
2 0
2 2
2 0
4 1
0 0
0 0
0 0
0 0 | ST
1
2
0
1
0
0
1
0
0 | Biocks BA 1 0 0 0 0 0 0 0 0 0 0 1 0 0 1 0 0 1 0 0 1 0 0 1 0 0 0 1 0 0 | +/-
-6
-4
-5
-16
-19
-12
-1
5
8 | 1 st FG%
3PT%
FT%
2 nd FG%
3PT%
FT%
3PT%
FT% | 16-35
4-12
3-4
15-36
6-19
3-4
31-71
10-31
6-8 | 45.7%
33.3%
75%
41.7%
31.6%
75%
43.7%
32.3%
75.0% | Per
22
2
2
2
2
2
2
2
2
2
2
2
2
2
2
2
2
2
 |
| DV. 24, 20
SPN Even
inn St78
10. Name
20. Outos Wahal
24. Zach Hicks
0 Kanye Clary
1 Ace Baldwin
1 Ace Baldwin
2 Difference
2 Difference
3 Nick Kern
4 Puff Johnson
1 Leo O'Boyle
2 Difference
5 Jameel Brown
8 Ace Baldwin
1 Ac
 | D23 - 9
ts Invit | Min 22:04 28:48 34:52 31:43 25:39 21:05 14:09 14:57
 | E Fa
nal
rord: 4-
FG
M-A
1-3
4-7
13-22
4-12
6-9
1-5
1-4
1-7 | 2
3P
M-A
0-0
3-5
2-8
3-8
0-0
1-2
1-4
0-3
0-1 | Fiel | Rebo
or DR
5 2
2 6
1 4
0 1
2 3
1 1
0 1
2 2
 | UNDS
TOT
7
8
5
1
5
2
1
4
0 | Fouls
PF FD
2 2
1 0
1 2
3 2
3 2
2 1
3 0
0 1
 | TP
3
11
28
15
12
4
3
2
0 | AS
1
3
1
1
0
0
0
0
9 | TO S
0 7
2 0
4 7
0 0
0 0
0 1
0 1
0 1
0 1
0 1 | 5 | Blocks BA BS BA 1 0 0 0 0 0 0 0 0 1 0 1 0 1 0 1 0 1 0 1 0 0 1 3 | +/-
-6
-4
-5
-16
-19
-12
-1
5
8
-10 | 1 st FG%
3PT%
FT%
2 nd FG%
3PT%
FT%
3PT%
FT% | 16-35
4-12
3-4
15-36
6-19
3-4
31-71
10-31
6-8 | 45.7%
33.3%
75%
41.7%
31.6%
75%
43.7%
32.3%
75.0% |
 |
| DV. 24, 20
SPN Even
mn St 78
10. Name
22. Oudus Wahal
24. Zach Hicks
0. Kanye Clary
1. Ace Baldwin, 3
Nick Kern
4. Puff Johnson
11. Leo O'Boyle
2. D'Marco Dunu
5. Jameel Brown
eam
otals
 | D23 - 9
ts Invit | Min 22:04 28:48 34:52 31:43 25:39 21:05 14:57 06:43
 | e Fa
nal
FG
MA
1-3
4-7
13-22
4-12
6-9
1-5
1-4
1-7
0-2
31-71
3-71
-71
-72
-72
-72
-72
-72
-72
-72
-72
-72
-72 | 2
3P
M-A
0-0
3-5
2-8
3-8
3-8
3-8
0-0
1-2
1-4
0-3
0-1
10-31
2 | Fiel | Rebo
or DR
5 2 6
2 6
1 4
0 1
2 3
1 1
0 1
2 2
0 0
1 2
14 22
 | Uunds
TOT
7
8
5
1
5
2
1
4
0
3
3
6 | Fouls
PF FD
2 2
1 0
1 2
3 2
2 1
3 0
1 3
0 1
0 0
15 10
 | TP
3
11
28
15
12
4
3
2
0
0
0 | AS
1
3
1
1
0
0
0
0
9 | TO S
0 7
2 0
4 7
0 0
0 0
0 1
0 1
0 1
0 1
0 1 | 5 | Blocks
BS BA
1 0
0 0
0 0
0 1
0 1
0 0
1 0
0
1 3
Fouls::NC | +/-
-6
-4
-5
-16
-19
-12
-1
5
8
-10
 | 1 st FG%
3PT%
FT%
2 nd FG%
3PT%
FT%
GM FG%
3PT%
FT%
Dead 1 | 16-35
4-12
3-4
15-36
6-19
3-4
31-71
10-31
6-8
Ball Rebo | 45.7%
33.3%
75%
41.7%
31.6%
75%
43.7%
32.3%
75.0% | Per
Per
2
2
1
1
2
2
1
1
2
2
1
1
1
2
2
1
1
1
2
1
1
2
1
1
1
2
1
1
1
1
1
1
1
1
1
1
1
1
1
1
1
1
1
1
1
1 |
| DV. 24, 20
SPN Even
mn St 78
10. Name
22. Oudus Wahal
24. Zach Hicks
0 Kanye Clary
4. Zach Hicks
0 Kanye Clary
1. Ace Baldwin
1. Ace Baldwin
1. Ace Baldwin
1. Ace Baldwin
1. Ace Baldwin
5. Jameel Brown
eam
otals
ther - 88
 | D23 - 9
ts Invit | Min 22:04 28:48 34:52 31:43 25:39 21:05 14:09 14:57 06:43
 | e Fa
nal
FG
MA
1-3
4-7
13-22
4-12
6-9
1-5
1-4
1-7
0-2
31-71
31-71 | Prime
3P
M-A
0-0
3-5
2-8
3-8
3-8
0-0
1-2
1-4
0-3
0-1
10-31
2
3P | Fiel
FT
MA
1-2
0-0
0-0
1-2
0-0
0-0
0-0
0-0
1-2
0-0
0-0
0-0
1-2
0-0
0-0
0-0
1-2
FT
FT
FT
FT
FT
FT
FT
FT
FT
FT | Rebo
or DR
5 2
2 6
1 4
0 1
2 3
1 1
1 2
2 3
1 1
2 2
0 0
1 2
14 22
14 22
 | unds
ToT
7
8
5
1
5
2
1
4
0
3
36 | Fouls
Fouls
Fouls
Fouls
 | TP
3
11
28
15
12
4
3
2
0
0
0 | AS
1
3
1
1
0
0
0
0
9 | TO S
0 2 0
2 2 2
2 0
4 2
0 0
0 1
0 0
10 2
2 2
2 0
0 0
0 10
0 1 | 5 | Blocks
BS BA
1 0
0 0
0 0
0 1
0 0
1 0
0 1
0 0
1 3
Fouls::NC
Blocks | +/-
-6
-4
-5
-16
-19
-12
-1
5
8
-10
 | 1 st FG%
3PT%
FT%
2 nd FG%
3PT%
FT%
GM FG%
3PT%
FT%
Dead I | 16-35
4-12
3-4
15-36
6-19
3-4
31-71
10-31
6-8
Ball Rebo | 45.7%
33.3%
75%
41.7%
31.6%
43.7%
32.3%
75.0%
vunds:2,0 | Per
Per
2
2
2
2
2
2
2
2
2
2
2
2
2
2
2
2
2
2
2 |
| OV. 24, 20 SPN Even ann St 78 IO. Name 22 Oudus Wahat 23 Oudus Wahat 24 Zach Hicks 0 3 Nick Kern 4 Puff Johnson 20 Oldus Wahat 20 Oldus Wahat 5 Jameel Brown catal otals uter - 88 IO. Name
 | | Min Re 22:04 28:48 34:52 31:43 25:39 21:05 14:09 14:57 06:43 Re Min Min
 | E Fa
nal
cord: 4-
FG
M-A
1-3
4-7
13-22
4-12
4-12
6-9
1-5
1-4
1-7
0-2
31-71
31-71
0-2
31-71 | 2
3P
M-A
0-0
3-5
2-8
3-8
0-0
1-2
1-4
0-3
0-1
10-31
2
3P
M-A | Fiel
MA
1-2
0-0
0-0
4-4
0-0
1-2
0-0
0-0
0-0
0-0
1
6-8
FT
MA | Rebo
OR DR
5 2
2 6
1 4
0 1
2 3
1 1
0 1
2 3
1 1
0 1
2 3
1 4
2 3
1 1
0 1
2 3
1 4
2 3
1 1
0 1
2 2
0 0
0 0
0 0
0 0
0 0
0 0
0 0
 | Unds
TOT
7
8
5
1
5
2
1
4
0
3
36
S
R TOT | E - K
Fouls
PF FD
2 2
1 0
1 2 2
1 0
1 2 2
2 1
3 2
2 1
3 0
0 1
0 1
15 10
FOULS
PF FD
FD
FD
FD
FD
FD
FD
FD
FD
FD
 | TP
3
11
28
15
12
4
3
2
0
0
78
TP | AS
1
3
1
1
0
0
0
0
9
9
Te
AS | TO S
0 (
2 2
2 2
4 (
0 (
0 (
0 (
0 (
0 (
0 (
0 (
0 | ST
1
0
2
0
1
0
1
0
5
ST | Biocks BS BA 1 0 0 0 0 0 0 0 0 1 0 0 0 1 0 0 0 1 0 0 0 1 Fouris::NC Biocks BS | +/-
-6
-4
-5
-16
-19
-12
-1
5
8
-10
DNE
+/-
 | 1 st FG%
3PT%
FT%
2 nd FG%
3PT%
FT%
GM FG%
3PT%
FT%
Dead 1
shootir
1 st FG% | 16-35
4-12
3-4
15-36
6-19
3-4
31-71
10-31
6-8
Ball Rebo | 45.7%
33.3%
75%
41.7%
31.6%
43.7%
32.3%
75.0%
vunds: 2, 0 | No
ES
2
2
2
2
2
1
1
1
2
2
4
1
1
2
2
4
1
1
2
5
7
1
7
1
7
1
7
1
7
1
7
1
7
1
7
1
7
1
7 |
| ov. 24, 20 SPN Even wm st 78 IO. Name 22 Ududus Wahal 24 2ach Hicks 0 Kanye Clary 1 Ace Baldwin 3 Nick Kern 4 Puff Johnson 11 Leo O'Boyle 2 D'Marco Dum otals ster - 88 IO. Name 1 Jalen Thomas
 | | Min 21:01 14:57 06:43 Re Min 21:05 21:05 21:05 21:05 21:05 21:05 21:05 21:05 21:05 21:05 21:05 21:05 21:05 21:05 21:05 21:05
 | E Fa
nal
cord: 4-
FG
M-A
1-3
4-72
13-22
4-12
4-12
6-9
1-5
1-4
1-7
0-2
31-71
31-71
0-2
31-71
5
6
9
8
-
7
6
9
-
31-71
-
7
6
-
8
-
9
-
31-71
-
3
-
-
2
-
-
-
-
-
-
-
-
-
-
-
-
-
-
- | 2
3P
M-A
0-0
3-5
2-8
3-8
0-0
1-2
1-4
0-3
0-1
10-31
2
3P
M-A
0-0
0-0 | FT
M-A
1-2
0-0
0-0
0-0
0-0
0-0
0-0
0-0
0 | Rebo OR DR 5 2 6 1 4 0 1 2 3 1 1 0 1 2 3 1 1 1 2 2 14 22 0 0 1 14 22 14 22 14
 | Unds
TOT
7
8
5
1
5
2
1
4
0
3
36
S
R
TOT
4
4
0
3
36
S
1
4
4
0
3
36
S
1
5
5
5
5
5
5
5
5
5
5
5
5
5 | e - k
Fouls
PF FD
2 2 2
1 2 2
1 2
3 2 2
3 2
2 1
3 0
1
0 1
0 0
Fouls
PF FD
2 2 2
1 3
2 2
1 3
2 2
1 1
2 3
2 2
1 3
0 1
0 0
Fouls
PF FD
2 2 2
1 1
2 2
2 1
1 1
2 2
1 1
2 2
2 1
1 1
2 2
2 1
1 1
2 2
2 1
1 1
2 2
1 1
1 1
 | TP
3
11
28
15
12
4
3
2
0
0
78
TP
6 | AS
1
3
1
1
0
0
0
9
Te
AS
0 | TO S
0 (
2 (
2 (
2 (
0 (
0 (
0 (
0 (
0 (
0 (
0 (
0 | ST
1
0
2
0
1
0
0
1
0
0
5
5
Call
ST
0 | BIOCKS BA 1 0 0 0 0 0 0 0 0 0 0 0 0 1 0 0 1 0 0 1 0 0 1 0 Fouls::NO Fouls::NO | +/-
-6
-4
-5
-16
-19
-12
-1
5
8
-10
DNE
+/-
2 | 1 st FG%
3PT%
FT%
2 nd FG%
3PT%
FT%
GM FG%
3PT%
Dead I
1 st FG%
3PT% | 16-35
4-12
3-4
15-36
6-19
3-4
31-71
10-31
6-8
Ball Rebo |
45.7%
33.3%
75%
41.7%
31.6%
75%
43.7%
32.3%
75.0%
vunds:2,0 | NC
ES
Per
2
2
2
2
2
2
2
2
2
2
2
2
2
2
2
2
2
2
2 |
| DV. 24, 21 SPN Even mn SL - 78 O. Name 22 Oudus Wahat 23 Oudus Wahat 24 Zach Hicks 0 Kanye Clayn 3 Nick Kern 4 Puff Johnson 3 Nick Kern 5 Jameel Brown eam otals tter - 88 10 Name 4 DJ Pavis
 | | Min Re 22:04 31:43 25:39 21:05 14:09 14:57 06:43 06:43
 | E Fa
nal
cord: 4
FG
MA
1-3
4-7
13-22
4-12
6-9
1-5
1-4
1-7
0-2
31-71
0-2
31-71
0-2
31-71
5
6-9
1-5
1-4
1-7
0-2
31-71
5
5
6
9
1-5
1-7
7
9
1-5
1-7
9
1-5
1-7
9
1-7
9
1-7
9
1-7
9
1-7
9
1-7
9
1-7
9
1-7
9
1-7
9
1-7
9
1-7
9
1-7
9
1-7
9
1-7
9
1-7
9
1-7
9
1-7
9
1-7
9
1-7
9
1-7
9
1-7
9
1-7
9
1-7
9
1-7
9
1-7
9
1-7
9
1-7
9
1-7
9
1-7
9
1-7
9
1-7
9
1-7
9
1-7
9
1-7
9
1-7
9
1-7
9
1-7
9
1-7
9
1-7
9
1-7
9
1-7
9
1-7
9
1-7
9
1-7
9
1-7
1-7
1-7
1-7
1-7
1-7
1-7
1-7
1-7
1-7 | 2
3P
M-A
0-0
3-5
2-8
3-8
3-8
3-8
3-8
0-0
1-2
1-4
0-3
0-1
10-31
2
3P
M-A
0-0
2-7 | Fiel
M-A
1-2
0-0
0-0
0-0
0-0
0-0
0-0
0-0
0 | Rebo OR DR 5 2 6 1 4 0 1 1 2 3 1 1 2 2 0 0 1 2 1 2 0 0 14 22 0 0 0 0 0 0
 | Unds
TOT
7
8
5
1
5
2
1
4
0
3
3
6
S
R
TOT
4
7
8
5
1
5
2
1
4
0
3
3
6
S
7
7
8
5
7
8
5
7
8
5
7
8
5
7
8
5
7
8
5
7
8
5
7
8
5
7
8
5
7
8
8
7
8
8
7
8
8
7
8
8
7
8
8
7
8
8
7
8
8
8
8
8
8
8
8
8
8
8
8
8 | Fouls PF FD 2 2 3 2 3 2 3 2 3 0 15 10 FF FD 8 9 7 15 10 15 10 13 3 10 10 10 10 10 10 115 10
 | TP
3
11
28
15
12
4
3
2
0
0
78
TP
6
14 | AS
1
3
1
1
0
0
0
0
9
Te
0
3 | TTO S
0 2 0
2 2 2
2 0
4 2
0 0
0 0
0 0
0 0
0 0
0 0
0 0
0 0
0 0
0 | ST
1
0
2
0
1
0
1
0
1
0
5
Call
1
0
1
0
1
0
1
0
1
0
1
0
1
0
1
0
1
0
1
0
1
0
1
0
1
0
1
0
1
0
1
0
1
0
1
0
1
0
1
0
1
0
1
0
1
0
1
0
1
0
1
0
1
0
1
0
1
0
1
0
1
0
1
0
1
0
1
0
1
0
1
0
1
0
1
0
1
0
1
0
1
0
1
0
1
0
1
0
1
0
1
0
1
0
1
0
1
0
1
0
1
0
1
0
1
0
1
0
1
0
1
0
1
0
1
0
1
0
1
0
1
0
1
0
1
0
1
0
1
0
1
0
1
0
1
0
1
0
1
0
1
1
0
1
1
0
1
1
1
1
1
1
1
1
1
1
1
1
1 | BIOCKS BA 1 0 0 0 0 0 0 0 0 0 1 0 0 0 0 0 1 0 0 0 0 1 3 - Fouls::NC BIS BA 1 0 0 | +/-
-6
-4
-5
-16
-19
-12
-1
5
8
-10
DNE
+/-
2
14
 | 1 st FG%
3PT%
FT%
2 nd FG%
3PT%
FT%
GM FG%
3PT%
Dead I
1 st FG%
3PT%
FT% | 16-35
4-12
3-4
15-36
6-19
3-4
31-71
10-31
6-8
Ball Rebo
16-32
3-13
7-8 | 45.7%
33.3%
75%
41.7%
31.6%
43.7%
32.3%
75.0%
uunds:2,0
\$50.0%
23.1%
87.5% | Per
Per
2
2
2
2
4
1
1
2
2
5
4
1
2
2
5
4
1
1
2
2
5
5
7
7
7
7
7
7
7
7
7
7
7
7
7
7
7
7 |
| ov. 24, 20 SPN Even ann St 78 IO. Name 22 Ududus Wahal 23 Vadus Wahal 24 Zach Hicks 0 Kanye Clary 1 Ace Baldwin 3 Nick Kern 2 D'Marco Dunit 2 D'Marco Dunit 2 D'Marco Dunit 2 D'Marco Dunit 5 Jameel Browie otals utter - 88 IO. Name 1 Jalen Thomas 4 DJ Davis 5 Posh Alexance
 | | Min Re 22:04 83 34:52 31:43 25:39 21:05 11:43 25:39 14:57 06:43 Re Min 21:11 31:30 21:11 31:30 17:46
 | E Fa
nal
cord: 4
FG
MA
1-3
4-7
13-22
6-9
1-5
1-4
1-7
0-2
31-71
5
31-71
5
5
6-9
1-5
1-4
1-7
0-2
31-71
7
7
8
6-9
1-5
1-4
1-7
7
8
9
1-5
1-5
1-4
1-7
9
1-5
1-5
1-7
9
1-5
1-5
1-7
9
1-5
1-5
1-7
9
1-5
1-5
1-7
9
1-5
1-5
1-7
9
1-5
1-5
1-7
1-7
1-7
1-7
1-7
1-7
1-7
1-7
1-7
1-7 | 2
3P
M-A
0-0
3-5
2-8
3-8
0-0
1-2
1-2
1-4
0-3
0-1
10-31
2
3P
M-A
0-0
2-7
0-2 | Fiel
FT
MA
1-2
0-0
0-0
0-0
0-0
0-0
0-0
0-0
0 | Rebo OR DR 5 2 6 1 2 6 1 4 0 1 2 3 1 1 2 3 1 1 2 3 0 0 1 2 14 22 14 22 14 22 14 22 14 22 14 22 14 22 14 22 14 22 14 22 14 22 14 22 14 22 14 22 14 22 14 22 15 16 16 16 17 16 18 16 19 16
 | Uunds
TOT
7
8
5
1
5
2
1
4
0
3
3
6
0
3
3
6
0
0
3
3
6
0
1
4
0
3
3
6
0
1
4
0
7
1
4
0
1
1
4
0
1
1
1
1
1
1
1
1
1
1
1
1
1 | Fouls PF F0 2 2 1 2 3 2 3 2 3 2 3 0 0 1 0 0 15 10 Fouls PF FD 2 3 4 0
 | TP
3
11
28
15
12
4
3
2
0
0
78
TP
6
14
4
4 | AS
1
3
1
1
0
0
0
0
0
0
0
0
0
0
0
0
0 | TO S
0 2 0
2 2 2
2 0
4 2
0 0
0 0
0 0
0 0
0 0
0 0
0 0
0 0
0 0
0 | ST
1
0
2
0
1
0
1
0
5
Call
ST
0
1
0
1
0 | Blocks BA 1 0 0 0 0 0 0 0 0 0 0 0 0 0 1 0 0 1 0 0 1 0 0 1 0 0 0 1 3 - Fouls::NC - - Blocks BS BA 1 0 0 0 0 0 | +/-
-6
-4
-5
-16
-19
-12
-1
5
8
-10
DNE
+/-
2
14
8
 | 1 st FG%
3PT%
FT%
2 nd FG%
3PT%
FT%
GM FG%
3PT%
FT%
Dead 1
1 st FG%
3PT%
FT%
2 nd FG% | 16-35
4-12
3-4
15-36
6-19
3-4
31-71
10-31
6-8
Ball Rebo
16-32
3-13
7-8
15-30 | 45.7%
33.3%
75%
41.7%
31.6%
75%
43.7%
32.3%
32.3%
32.3%
95.0%
stod
50.0%
50.0% | NC
ES
Per
2
2
2
2
2
2
2
2
2
2
2
2
2
2
2
2
2
2
2 |
| ov. 24, 20 SPN Even ann SL - 78 VO. Name 22 Volus Wahal 24 26.1 10.0 22 24 26.1 24 25.1 24 26.1 3 Nick Kern 4 20 VMarco Duni 5 3 Vitarco Duni 5 3 4 1 20 VMarco Duni 5 7 4 1 20 VMarco Duni 3 4.0 4.0 2.0 5 2.0 2.0 2.0 2.0 2.0 2.0 2.0 2.0 2.0
 | D23 - 5 | Min 22:04 28:48 34:52 31:43 25:39 21:05 14:07 14:57 06:43 Re Min 21:11 13:30 66:43
 | E Fa
nal
cord: 4-
FG
MA
1-3
1-3
2-2
4-12
6-9
1-5
1-4
1-7
0-2
31-71
31-71
0-2
31-71
5-5
6
M-A
3-6
4-11
7-74
7-14 | 2
3P
M-A
0-0
3-55
2-8
3-8
0-0
1-2
1-4
0-3
0-1
10-31
2
3P
M-A
0-0
2-7
0-2
1-4 | Fiel
FT
M-A
1-2
0-0
0-0
0-0
1-2
0-0
0-0
0-0
0-0
0-0
0-0
0-0
0 | Rebo OR DR 5 2 2 6 1 1 2 3 1 1 2 2 0 1 2 2 0 1 1 2 14 22 0 0 0 1 0 0 0 1 0 1 0 1 1 2
 | Uunds
TOT
7
8
5
1
5
2
1
5
2
1
4
0
3
3
6
0
3
3
6
0
1
5
2
1
4
0
3
3
6
0
1
5
2
1
4
0
3
3
6
1
5
2
1
5
2
1
5
2
1
5
2
1
5
2
1
5
2
1
5
2
1
5
2
1
5
5
2
1
5
5
2
1
5
5
2
1
5
5
2
1
5
5
2
1
5
5
2
1
5
5
5
5
5
5
5
5
5
5
5
5
5 | Fouls PF FD 2 2 1 0 1 2 3 2 2 1 3 2 2 1 3 2 2 1 3 0 0 0 15 10 2 0 3 4 0 4 0 4 <td>TP
3
11
28
15
12
4
3
2
0
0
78
TP
6
14
4
18</td> <td>AS
1
3
1
1
0
0
0
0
9
Te
AS
0
3
2
2</td> <td>TO S
0 2 (
2 2 2
2 (
4 0
0 (
0 0
0 0
10 5
0 0
0 1
0 1
0 1
0 1
0 1
0 1
0 1
0 1
0 1</td>
<td>ST
1
0
2
0
1
0
0
1
0
5
Call
ST
0
1
0
1
0
1
0
1
0
1
0
1
0
1
0
1
0
1
0
1
0
1
0
0
1
0
0
1
0
0
1
0
0
1
0
0
1
0
0
1
0
0
1
0
0
1
0
0
1
0
0
1
0
0
1
0
0
1
0
0
1
0
0
1
0
0
1
0
0
1
0
0
1
0
0
1
0
0
1
0
0
1
0
0
1
0
0
1
0
0
1
0
0
1
0
0
1
0
0
1
0
0
1
0
0
1
0
0
1
0
0
1
0
0
1
0
0
1
0
1
0
0
1
0
0
1
0
0
1
0
0
1
0
0
0
1
0
0
1
0
0
1
0
0
1
0
0
1
0
0
1
0
0
1
0
1
0
0
1
0
0
1
0
1
0
0
1
0
0
1
0
0
1
0
0
1
0
0
1
0
0
1
0
0
1
0
0
1
0
0
1
0
0
1
0
0
1
0
0
1
0
0
1
0
1
0
0
1
0
0
1
0
0
1
0
0
1
0
0
1
0
0
1
0
0
1
0
0
1
0
0
1
0
0
0
1
0
0
0
0
0
0
0
0
0
0
0
0
0</td> <td>Blocks BS BA 1 0 0 0 0 0 0 0 0 0 0 0 0 0 0 0 1 0 0 0 0 1 0 0 1 0 0 0 0 0 Blocks BS BA 1 0 0 0 0 0 1 0 0 0 0 1 1 0 0 0 0 1 1 0 0 0 1 1 0 0 0 1 1 0 0 0 0 1 1 0 0 0 1 1 0 0 0 1 1 0 0 0 0 1 1 0 0 0 0 1 1 0 0 0 0 0 0 0<</td> <td>+/-
-6
-4
-5
-16
-19
-12
-1
5
8
-10
DNE
+/-
2
14
8
9</td> <td>1st FG%
3PT%
FT%
2nd FG%
3PT%
FT%
GM FG%
3PT%
FT%
3PT%
FT%
2nd FG%
3PT%
FT%</td> <td>16-35
4-12
3-4
15-36
6-19
3-4
31-71
10-31
6-8
Ball Rebo
16-32
3-13
7-8
15-30
6-15</td> <td>45.7%
33.3%
75%
31.6%
75%
43.7%
32.3%
75.0%
vunds: 2, 0
store
50.0%
23.1%
87.5%
50.0%
50.0%
40.0%</td> <td>NC
ES
Per
2
2
2
0
0
1
2
2
2
0
0
0
1
2
2
0
0
0
1
2
2
0
0
0
1
2
2
0
0
0
1
2
2
0
0
0
1
2
2
0
0
0
1
5
7
ES</td> | TP
3
11
28
15
12
4
3
2
0
0
78
TP
6
14
4
18 | AS
1
3
1
1
0
0
0
0
9
Te
AS
0
3
2
2 | TO S
0 2 (
2 2 2
2 (
4 0
0 (
0 0
0 0
10 5
0 0
0 1
0 1
0 1
0 1
0 1
0 1
0 1
0 1
0 1 | ST
1
0
2
0
1
0
0
1
0
5
Call
ST
0
1
0
1
0
1
0
1
0
1
0
1
0
1
0
1
0
1
0
1
0
1
0
0
1
0
0
1
0
0
1
0
0
1
0
0
1
0
0
1
0
0
1
0
0
1
0
0
1
0
0
1
0
0
1
0
0
1
0
0
1
0
0
1
0
0
1
0
0
1
0
0
1
0
0
1
0
0
1
0
0
1
0
0
1
0
0
1
0
0
1
0
0
1
0
0
1
0
0
1
0
0
1
0
0
1
0
0
1
0
0
1
0
0
1
0
0
1
0
1
0
0
1
0
0
1
0
0
1
0
0
1
0
0
0
1
0
0
1
0
0
1
0
0
1
0
0
1
0
0
1
0
0
1
0
1
0
0
1
0
0
1
0
1
0
0
1
0
0
1
0
0
1
0
0
1
0
0
1
0
0
1
0
0
1
0
0
1
0
0
1
0
0
1
0
0
1
0
0
1
0
0
1
0
1
0
0
1
0
0
1
0
0
1
0
0
1
0
0
1
0
0
1
0
0
1
0
0
1
0
0
1
0
0
0
1
0
0
0
0
0
0
0
0
0
0
0
0
0 | Blocks BS BA 1 0 0 0 0 0 0 0 0 0 0 0 0 0 0 0 1 0 0 0 0 1 0 0 1 0 0 0 0 0 Blocks BS BA 1 0 0 0 0 0 1 0 0 0 0 1 1 0 0 0 0 1 1 0 0 0 1 1 0 0 0 1 1 0 0 0 0 1 1 0 0 0 1 1 0 0 0 1 1 0 0 0 0 1 1 0 0 0 0 1 1 0 0 0 0 0 0 0< | +/-
-6
-4
-5
-16
-19
-12
-1
5
8
-10
DNE
+/-
2
14
8
9
 | 1 st FG%
3PT%
FT%
2 nd FG%
3PT%
FT%
GM FG%
3PT%
FT%
3PT%
FT%
2 nd FG%
3PT%
FT% | 16-35
4-12
3-4
15-36
6-19
3-4
31-71
10-31
6-8
Ball Rebo
16-32
3-13
7-8
15-30
6-15 | 45.7%
33.3%
75%
31.6%
75%
43.7%
32.3%
75.0%
vunds: 2, 0
store
50.0%
23.1%
87.5%
50.0%
50.0%
40.0% | NC
ES
Per
2
2
2
0
0
1
2
2
2
0
0
0
1
2
2
0
0
0
1
2
2
0
0
0
1
2
2
0
0
0
1
2
2
0
0
0
1
2
2
0
0
0
1
5
7
ES |
| ov. 24, 20 SPN Even ann St 78 O. Name 22 Qudus Wahal 24 Zach Hicks 0 Karye Clary 1 Ace Baldwin - 3 Nick Kern 4 Puff Johnson 1 Leo CRoyle 2 D'Marco Dun 5 Jameel Browie eam otals dater - 88 No. Name 1 Jalen Thomas 5 Posh Alexanc 1 Porre Brooks
 | D23 - 9 | Min Re 22:04 28:48 22:04 28:48 34:52 39:32 21:05 21:05 14:09 14:57 06:43 06:43 Re Min 21:11 31:30 17:46 26:29 37:55
 | E Fa
mal
FG
MA
1-3
4-7
13-22
4-12
4-12
4-12
1-5
1-4
1-7
0-2
31-71
0-2
31-71
2-4
1-5
1-4
1-7
0-2
31-71
2-4
1-2
3-6
4-11
2-4
4-12
2-5
1-5
1-5
1-5
1-5
1-5
1-5
1-5
1-5
1-5
1 | 2
3P
M-A
0-0
3-5
2-8
3-8
0-0
1-2
1-4
0-3
0-1
10-31
2
2
3P
M-A
0-0
2-7
0-2
1-4
5-9 | Fiel
FT
MA
1-2
0-0
0-0
4-4
0-0
0-0
0-0
0-0
0-0 | Rebo OR DR 5 2 2 6 1 2 0 1 2 2 0 1 2 2 0 1 2 2 0 0 1 2 0 0 0 1 0 1 1 2 1 2
 | UINDS
TOT
7
8
5
1
5
2
1
4
0
3
3
6
3
6
5
1
5
2
1
4
0
3
3
6
5
5
1
5
2
1
4
0
3
6
5
5
1
5
2
1
4
0
3
6
5
5
1
5
5
5
1
5
5
5
1
5
5
5
1
5
5
5
1
5
5
5
5
1
5
5
5
1
5
5
5
1
5
5
5
1
5
5
5
1
5
5
5
5
5
5
5
5
5
5
5
5
5 | Fouls PF FD 2 1 2 1 3 2 1 3 2 1 3 2 1 0 15 10 0 15 10 0 15 10 3 4 0 4 0 0 4 0 0 4 0 0 4 0 0 4 0 4 0 4 0 4
 | TP
3
11
28
15
12
4
3
2
0
0
78
TP
6
14
4
18
26 | AS
1
3
1
1
3
1
1
0
0
0
0
0
0
0
0
0
0
0
0
0 | TO S
0 2 0
2 0
2 0
2 0
2 0
2 0
2 0
2 0
2 0
2 | ST
1
0
2
0
1
0
1
0
5
Call
ST
0
1
0
1
0
1
0
1
0
1
0
1
0
1
0
1
0
1
0
0
1
0
0
1
0
0
1
0
0
1
0
0
0
1
0
0
0
1
0
0
0
1
0
0
0
1
0
0
0
1
0
0
0
1
0
0
0
1
0
0
0
1
0
0
0
1
0
0
0
1
0
0
1
0
0
0
1
0
0
0
1
0
0
0
1
0
0
0
1
0
0
0
1
0
0
0
1
0
0
0
1
0
0
0
1
0
0
0
1
0
0
0
1
0
0
0
0
0
0
0
0
0
0
0
0
0 | Blocks
BS BA
1 0
0 0
0 0
0 1
0 1
0 0
1 0
0 1
Fouls::NC
BS BA
1 0
0 0
0 0
0 1
0 0
0 1
0 0
0 1
0 0
0 0 | +/-
-6
-4
-5
-16
-19
-12
-1
5
8
-10
DNE
+/-
2
14
8
9
14
 | 1 st FG%
3PT%
FT%
2 nd FG%
3PT%
FT%
GM FG%
3PT%
FT%
Dead I
1 st FG%
3PT%
FT%
2 nd FG%
3PT%
FT% | 16-35
4-12
3-4
15-36
6-19
3-4
31-71
10-31
6-8
Ball Rebo
16-32
3-13
7-8
15-30
6-15
10-11 | 45.7%
33.3%
75%
41.7%
31.6%
75%
32.3%
32.3%
75.0%
vunds:2,0
\$
\$
\$0.0%
87.5%
\$
\$0.0%
87.5%
40.0%
90.9% | NC
ES
2
2
2
2
2
2
2
2
2
2
2
2
2
2
2
2
2
2 |
| ov. 24, 20
SPN Even
mn St 78
V. Name
22 Oudus Wahal
24 Zach Hicks
0 Kanye Clary
24 Zach Hicks
0 Kanye Clary
24 Zach Hicks
0 Kanye Clary
1 Ace Baldwin
3 Nick Kern
1 Leo CBoyle
2 D'Marco Duni
5 Jameel Brown
eam
otals
V. Name
1 Jalen Thomas
4 Du Davis
5 Posh Alexanc
11 Jahrn Thomas
5 Posh Alexano
11 Jahrn Thomas
5 Posh Alexano
11 Jahrn Thomas
5 Posh Alexano
11 Jahrn Thomas
4 Landon Moor
 | D23 - 5 | Min 22:04 22:04 28:48 34:52 31:43 25:39 21:05 14:09 14:57 06:43 8 Min 21:11 31:30 17:46 36:25 23:34
 | E Fa
mal
FG
MA
1-3
4-7
13-22
4-12
6-9
1-5
1-4
1-7
0-2
31-71
31-71
31-71
3-22
5
31-71
2-4
7-14
3-6
4-11
2-4
7-14
2-5 | 2
3P
M-A
0-0
3-5
2-8
3-8
0-0
1-2
1-4
0-3
0-1
10-31
2
3P
M-A
0-3
0-1
2
3P
1-4
5-9
0-3
3-9
0-3
3-9
1-4
1-4
1-4
1-4
1-4
1-4
1-4
1-4 | Fiel
FT
M-A
1-2
0-0
0-0
0-0
4-4
0-0
0-0
0-0
0-0 | Rebo OR DR 5 2 2 6 1 4 0 1 2 2 0 1 2 3 1 1 2 0 1 2 0 1 0 1 0 1 0 1 1 2 0 1 1 2 0 1
 | DUS
unds
TOT
7
8
5
1
5
2
1
4
0
3
3
6
0
4
7
7
8
5
1
5
2
1
4
0
3
3
6
0
4
7
7
8
5
1
5
2
1
4
0
3
6
5
1
1
5
2
1
4
0
3
6
5
1
1
5
2
1
4
0
3
6
5
1
1
5
2
1
4
0
3
6
1
1
5
2
1
4
0
3
6
1
1
5
2
1
4
0
1
1
1
1
1
1
1
1
1
1
1
1
1 | e - K Fouls PF FD 2 2 1 0 1 2 2 1 3 2 2 1 3 2 2 1 3 2 2 1 3 2 1 3 0 1 0 0 1 1 1 1 0 0 1 </td <td>TP
3
11
28
15
12
4
3
2
0
0
78
TP
6
14
4
18
26
6</td> <td>AS
1
3
1
1
3
1
1
0
0
0
0
0
0
0
0
0
0
0
0
0</td> <td>TO S
0 2 0
2 0
2 0
2 0
2 0
2 0
0 0
0 0
0 0
0</td>
<td>ST
1
0
2
0
1
0
1
0
5
Call
ST
0
1
0
1
0
1
0
1
0
1
0
0
1
0
0
1
0
0
1
0
0
1
0
0
0
1
0
0
0
1
0
0
0
0
0
0
0
0
0
0
0
0
0</td> <td>BIOCKS BS BA 1 0<</td> <td>+/-
-6
-4
-5
-19
-12
-1
5
8
-10
DNE
+/-
2
14
8
9
14
4</td> <td>1st FG%
3PT%
FT%
2nd FG%
3PT%
FT%
GM FG%
3PT%
FT%
2nd FG%
3PT%
FT%
2nd FG%
3PT%
FT%
GM FG%</td> <td>16-35
4-12
3-4
15-36
6-19
3-4
31-71
10-31
6-8
Ball Rebo
16-32
3-13
7-8
15-30
6-15
10-11
31-62</td> <td>45.7%
33.3%
75%
41.7%
31.6%
75%
43.7%
32.3%
75.0%
wunds:2,0
eriod
50.0%
50.0%</td> <td>Per
Per
2
2
2
3
4
1
1
2
2
5
5
5
7
6
7
7
6
7
7
7
7
7
7
7
7
7
7
7
7</td> | TP
3
11
28
15
12
4
3
2
0
0
78
TP
6
14
4
18
26
6 | AS
1
3
1
1
3
1
1
0
0
0
0
0
0
0
0
0
0
0
0
0 | TO S
0 2 0
2 0
2 0
2 0
2 0
2 0
0 0
0 0
0 0
0 | ST
1
0
2
0
1
0
1
0
5
Call
ST
0
1
0
1
0
1
0
1
0
1
0
0
1
0
0
1
0
0
1
0
0
1
0
0
0
1
0
0
0
1
0
0
0
0
0
0
0
0
0
0
0
0
0 | BIOCKS BS BA 1 0< | +/-
-6
-4
-5
-19
-12
-1
5
8
-10
DNE
+/-
2
14
8
9
14
4
 | 1 st FG%
3PT%
FT%
2 nd FG%
3PT%
FT%
GM FG%
3PT%
FT%
2 nd FG%
3PT%
FT%
2 nd FG%
3PT%
FT%
GM FG% | 16-35
4-12
3-4
15-36
6-19
3-4
31-71
10-31
6-8
Ball Rebo
16-32
3-13
7-8
15-30
6-15
10-11
31-62 | 45.7%
33.3%
75%
41.7%
31.6%
75%
43.7%
32.3%
75.0%
wunds:2,0
eriod
50.0%
50.0% | Per
Per
2
2
2
3
4
1
1
2
2
5
5
5
7
6
7
7
6
7
7
7
7
7
7
7
7
7
7
7
7 |
| ov. 24, 20 SPN Even ann St 78 VO. Name 22 Qudus Wahal 23 Qudus Wahal 24 Zach Hicks 0 3 Nick Kern 4 Puff Johnson 5 Janeel Brown catal otals dater - 88 IO. Name 1 Jalen Thomas 4 D Javis 5 7 1 Jalen Thomas 4 D Javis 5 7 1 Jalen Thomas 1 Jalany Tetlor 1 Pierre Brooks 4 Andom Moorr 2 2 2
 | D23 - 9
ts Invit
p F
F
G
G
G
G
G
G
G
G
G
G
G
G
G
G
G
G
G
G | Bit Re Min 22:04 28:48 34:52 31:43 25:39 21:05 14:09 14:57 06:43
 | E Fa
nal
FG
MA
1-3
4-7
13-22
4-12
31-71
3-22
4-12
31-71
3-22
4-12
5
1-4
7-7
4
9-13
3-6
9
1-5
1-4
7
7
4
9
1-5
3-1-71
7
7
8
9
9
1-5
1-7
1-7
9
1-7
1-7
1-7
1-7
1-7
1-7
1-7
1-7
1-7
1-7 | 2
3P
M-A
0-00
3-5
2-8
3-8
3-8
3-8
0-0
1-2
1-4
0-3
0-1
10-31
2
3P
M-A
0-0
0-1
10-31
2
3P
1-2
1-2
1-2 | Fiel
FT
M-A
1-2
0-0
0-0
4-4
0-0
0-0
0-0
0-0
1-2
0-0
0-0
0-0
0-0
0-0
0-0
0-0
0 | Rebo OR DR 5 2 6 1 2 6 1 4 0 1 2 2 0 0 1 2 14 22 0 0 0 1 1 2 0 1 0 1 1 2 0 1 1 2 0 1 1 2 0 1 1 2 1 2 0 1 0 1 0 1 0 1
 | DUUS
TOT
7
8
5
1
5
2
1
4
0
3
3
6
0
0
0
0 | Fouls PF F0 2 2 1 1 2 3 3 2 2 3 0 0 0 0 15 10 15 10 0 3 3 4 0 3 1 1 0 4 0 3 1 0
 | TP
3
11
28
15
12
4
3
2
0
0
78
TP
6
14
4
18
26
3
14
20
0
0
78
TP
6
14
4
3
2
0
0
78
TP
6
14
15
15
15
15
15
15
15
15
15
15 | AS
1
3
1
1
3
1
1
0
0
0
0
9
Te
AS
0
3
2
2
2
3
0 | TO S
0 2 0
2 2 2
2 0
4 2
0 0
0 0
0 0
0 0
0 0
0 0
0 0
0 0
0 0
0 | ST
1
0
2
0
1
0
0
1
0
5
ST
0
1
0
1
0
1
0
1
0
0
1
0
0
1
0
0
1
0
0
1
0
0
1
0
0
0
1
0
0
0
1
0
0
0
1
0
0
0
1
0
0
0
1
0
0
0
1
0
0
0
1
0
0
0
1
0
0
0
1
0
0
0
1
0
0
0
1
0
0
0
1
0
0
0
1
0
0
0
1
0
0
0
1
0
0
0
1
0
0
0
1
0
0
0
1
0
0
0
1
0
0
0
1
0
0
0
0
0
1
0
0
0
0
0
0
0
0
0
0
0
0
0 | Biocks BA 1 0 0 0 0 0 0 0 0 1 0 0 0 1 0 1 0 0 0 1 0 0 0 1 0 0 0 0 0 0 0 0 0 0 0 0 0 0 0 0 0 0 0 0 0 0 0 0 0 0 0 0 | +/-
-6
-4
-5
-19
-12
-1
5
8
-10
DNE
+/-
2
14
8
9
14
4
-3
 | 1 st FG%
3PT%
FT%
2 nd FG%
3PT%
FT%
GM FG%
3PT%
Dead I
3PT%
2 nd FG%
3PT%
GM FG%
3PT% | 16-35
4-12
3-4
15-36
6-19
3-4
31-71
10-31
6-8
3-3
3-3
16-32
3-13
7-8
15-30
6-15
10-11
10-15
10-15
10-15 | 45.7%
33.3%
75%
41.7%
31.6%
75%
43.7%
32.3%
75.0%
unds:2,0
sriod
50.0%
87.5%
50.0%
87.5%
50.0%
90.9%
50.0%
90.9%
50.0% | NC
ES
Per
2
2
2
2
2
2
2
2
2
2
2
2
2
2
2
2
2
2
2 |
| ov. 24, 20 SPN Even ann St 78 VO. Name 22 42 24 25 24 25 24 24 24 24 25 24 26 27 28 29 29 20 20 20 20 20 20 20 20 20 20 20 20 20 21 20 21 21 21 21 21 21 21 20 20 20 21 21 21 21 21 21 </td <td>D23 - 5</td> <td>Min 22:04 28:48 34:52 39:21:05 34:52 39:21:05 34:52 39:01 14:09 14:57 06:43 34:52 39:01 14:09 14:57 06:43 34:52 39:01 17:46 36:29 37:55 23:34 36:29 37:55 23:34 05:36 11:13 13:00 11:13 15:30 11:13 15:30 11:13 15:30 11:13 15:30 11:13 15:30 11:13 15:30 15:51 <td< td=""><td>E Fa
nal
ma
1-3
4-7
13-22
6-9
1-5
1-4
1-4
1-7
0-2
31-71
31-71
2-5
5
5
6
9
31-71
2-5
7-14
9-13
2-5
2-3</td><td>2
3P
M-A
0-0
3-5
2-8
3-8
0-0
1-2
1-4
0-3
0-1
10-31
2
3P
M-A
0-0
2-7
3P
M-A
0-0
0-2
1-4
5-9
0-3
0-2
1-2
1-4
5-9
0-3
0-2
0-2
1-4
0-0
0-1
0-1
0-1
0-1
0-1
0-1
0-1</td><td>FT
M-A
1-2
0-0
0-0
0-0
0-0
0-0
0-0
0-0
0</td><td>Rebo or Dr 0r Dr 2 6 1 4 0 1 2 3 1 1 0 0 1 2 14 22 0 0 1 2 0 1 1 2 0 1 1 2 0 1 1 2 0 1 1 2 0 1 1 2 0 1 1 2 0 1 1 2 0 1 0 1 0 1 0 1</td><td>DUUS
TOT
7
8
5
1
5
2
1
4
0
3
3
6
7
8
5
1
5
2
1
4
0
3
3
6
7
8
5
1
5
2
1
4
0
3
3
6
6
7
1
5
2
1
4
0
0
3
3
6
6
6
7
1
5
1
5
2
1
1
5
2
1
1
5
2
1
1
5
2
1
1
5
2
1
1
5
2
1
1
5
2
1
1
5
2
1
1
5
2
1
1
5
2
1
1
5
2
1
1
5
1
5
1
5
1
5
1
5
1
5
1
5
1
5
1
5
1
5
1
5
1
5
1
5
1
5
1
5
1
5
1
5
1
5
1
5
1
5
1
5
1
5
1
5
1
5
1
5
1
5
1
5
1
5
1
5
1
5
1
5
1
5
1
5
1
5
1
5
1
5
1
5
1
5
1
5
1
5
1
5
1
5
1
5
1
5
1
5
1
5
1
5
1
5
1
5
1
5
1
5
1
5
1
5
1
5
1
5
1
5
1
5
1
5
1
5
1
5
1
5
1
5
1
5
1
5
1
5
1
5
1
5
1
5
1
5
1
5
1
5
1
5
1
5
1
5
1
5
1
5
1
5
1
5
1
5
1
5
1
5
1
5
1
5
1
5
1
5
1
5
1
5
1
5
1
5
1
5
1
5
1
5
1
5
1
5
1
5
1
5
1
5
1
5
1
5
1
5
1
5
1
5
1
5
1
5
1
5
1
5
1
5
1
5
1
5
1
5
1
5
1
5
1
5
1
5
1
5
1
5
1
5
1
5
1
5
1
5
5
1
5
1
5
1
5
1
5
1
5
1
5
1
5
1
5
1
5
1
5
1
5
1
5
1
5
1
5
1
5
1
5
1
5
1
5
1
5
1
5
1
5
1
5
1
5
1
5
1
5
1
5
1
5
1
5
1
5
1
5
1
5
1
5
1
5
1
5
1
5
1
5
1
5
1
5
1
5
1
5
1
5
1
5
1
5
1
5
1
5
1
5
1
5
1
5
1
5
1
5
1
5
1
5
1
5
1
5
1
5
1
5
1
5
1
5
1
5
1
5
1
5
1
5
1
5
1
5
1
5
1
5
1
5
1
5
1
5
1
5
1
5
1
5
1
5
1
5
1
5
1
5
1
5
1
5
1
5
1
5
1
5
1
5
1
5
1
5
1
5
1
5
1
5
1
5
1
5
1
5
1
5
1
5
1
5
1
5
1
5
1
5
1
5
1
5
1
5
1
5
1
5
1
5
1
5
1
5
1
5
1
5
1
5
1
5
1
5
1
5
1
5
1
5
1
5
1
5
1
5
1
5
1
5
1
5
1
5
1
5
1
5
1
5
1
5
1
5
1
5
1
5
1
5
1
5
1
5
1
5
1
5
1
5
1
5
1
5
1
5
1
5
1
5
1
5
1
5
1
5
1
5
1
5
1
5
1
5
1
5
1
5
1
5
1
5
1
5
1
5
1
5
1
5
1
5
1
5
1
5
1
5
1
5
1
5
1
5
1
5
1
5
1
5
1
5
1
5
1
5
1
5
1
5
1
5
1
5
1
5
5</td><td>Fouls PF F0 2 2 1 0 3 2 3 2 3 2 3 2 3 2 3 0 15 10 FPF FD 2 0 3 3 4 0 0 0 0 0 0 0 0 0</td><td>TP
3
11
28
15
12
4
3
2
0
0
78
TP
6
14
4
18
26
19
78</td><td>AS
1
3
1
1
0
0
0
0
9
Te
AS
0
3
2
2
3
0
0
0
0
0
0
0
0
0
0
0
0
0</td><td>TO S
0 · 2 2
2 2
4 · 2
0 0 0
0 0
0 0
0 0
0 0
0 0
0 0
0 0
0 0</td><td>ST
1
0
1
0
1
0
0
1
0
5
Call
0
1
0
1
0
1
0
0
1
0
0
1
0
0
1
0
0
1
0
0
0
1
0
0
0
0
0
0
0
0
0
0
0
0
0</td><td>BIDCKS
BS EA
SS EA
SS EA
SS EA
CONTRACTOR
SS EA
SS EA
SS</td><td>+/-
-6
-4
-5
-16
-19
-12
-1
5
8
-10
DNE
+/-
2
14
8
9
14
4
-3
2</td><td>1st FG%
3PT%
FT%
2nd FG%
3PT%
FT%
GM FG%
3PT%
FT%
2nd FG%
3PT%
5PT%
GM FG%
3PT%
FT%</td><td>16-35
4-12
3-4
15-36
6-19
3-4
31-71
10-31
3-4
3-1
7-8
3-3
17-1
10-32
3-13
7-8
6-15
10-11
31-62
9-28
17-19</td><td>45.7%
33.3%
75%
41.7%
31.6%
75%
32.3%
75.0%
uunds:2,0</td><td>Per
Per
2
2
2
2
2
2
2
2
2
2
2
2
2</td></td<></td> | D23 - 5 | Min 22:04 28:48 34:52 39:21:05 34:52 39:21:05 34:52 39:01 14:09 14:57 06:43 34:52 39:01 14:09 14:57 06:43 34:52 39:01 17:46 36:29 37:55 23:34 36:29 37:55 23:34 05:36 11:13 13:00 11:13 15:30 11:13 15:30 11:13 15:30 11:13 15:30 11:13 15:30 11:13 15:30 15:51 <td< td=""><td>E Fa
nal
ma
1-3
4-7
13-22
6-9
1-5
1-4
1-4
1-7
0-2
31-71
31-71
2-5
5
5
6
9
31-71
2-5
7-14
9-13
2-5
2-3</td><td>2
3P
M-A
0-0
3-5
2-8
3-8
0-0
1-2
1-4
0-3
0-1
10-31
2
3P
M-A
0-0
2-7
3P
M-A
0-0
0-2
1-4
5-9
0-3
0-2
1-2
1-4
5-9
0-3
0-2
0-2
1-4
0-0
0-1
0-1
0-1
0-1
0-1
0-1
0-1</td><td>FT
M-A
1-2
0-0
0-0
0-0
0-0
0-0
0-0
0-0
0</td><td>Rebo or Dr 0r Dr 2 6 1 4 0 1 2 3 1 1 0 0 1 2 14 22 0 0 1 2 0 1 1 2 0 1 1 2 0 1 1 2 0 1 1 2 0 1 1 2 0 1 1 2 0 1 1 2 0 1 0 1 0 1 0 1</td><td>DUUS
TOT
7
8
5
1
5
2
1
4
0
3
3
6
7
8
5
1
5
2
1
4
0
3
3
6
7
8
5
1
5
2
1
4
0
3
3
6
6
7
1
5
2
1
4
0
0
3
3
6
6
6
7
1
5
1
5
2
1
1
5
2
1
1
5
2
1
1
5
2
1
1
5
2
1
1
5
2
1
1
5
2
1
1
5
2
1
1
5
2
1
1
5
2
1
1
5
2
1
1
5
1
5
1
5
1
5
1
5
1
5
1
5
1
5
1
5
1
5
1
5
1
5
1
5
1
5
1
5
1
5
1
5
1
5
1
5
1
5
1
5
1
5
1
5
1
5
1
5
1
5
1
5
1
5
1
5
1
5
1
5
1
5
1
5
1
5
1
5
1
5
1
5
1
5
1
5
1
5
1
5
1
5
1
5
1
5
1
5
1
5
1
5
1
5
1
5
1
5
1
5
1
5
1
5
1
5
1
5
1
5
1
5
1
5
1
5
1
5
1
5
1
5
1
5
1
5
1
5
1
5
1
5
1
5
1
5
1
5
1
5
1
5
1
5
1
5
1
5
1
5
1
5
1
5
1
5
1
5
1
5
1
5
1
5
1
5
1
5
1
5
1
5
1
5
1
5
1
5
1
5
1
5
1
5
1
5
1
5
1
5
1
5
1
5
1
5
1
5
1
5
1
5
1
5
1
5
1
5
1
5
1
5
1
5
1
5
1
5
1
5
1
5
1
5
1
5
1
5
1
5
1
5
1
5
1
5
1
5
5
1
5
1
5
1
5
1
5
1
5
1
5
1
5
1
5
1
5
1
5
1
5
1
5
1
5
1
5
1
5
1
5
1
5
1
5
1
5
1
5
1
5
1
5
1
5
1
5
1
5
1
5
1
5
1
5
1
5
1
5
1
5
1
5
1
5
1
5
1
5
1
5
1
5
1
5
1
5
1
5
1
5
1
5
1
5
1
5
1
5
1
5
1
5
1
5
1
5
1
5
1
5
1
5
1
5
1
5
1
5
1
5
1
5
1
5
1
5
1
5
1
5
1
5
1
5
1
5
1
5
1
5
1
5
1
5
1
5
1
5
1
5
1
5
1
5
1
5
1
5
1
5
1
5
1
5
1
5
1
5
1
5
1
5
1
5
1
5
1
5
1
5
1
5
1
5
1
5
1
5
1
5
1
5
1
5
1
5
1
5
1
5
1
5
1
5
1
5
1
5
1
5
1
5
1
5
1
5
1
5
1
5
1
5
1
5
1
5
1
5
1
5
1
5
1
5
1
5
1
5
1
5
1
5
1
5
1
5
1
5
1
5
1
5
1
5
1
5
1
5
1
5
1
5
1
5
1
5
1
5
1
5
1
5
1
5
1
5
1
5
1
5
1
5
1
5
1
5
1
5
1
5
1
5
1
5
1
5
1
5
1
5
1
5
1
5
1
5
1
5
1
5
1
5
1
5
1
5
1
5
1
5
1
5
1
5
1
5
1
5
1
5
1
5
1
5
1
5
1
5
1
5
1
5
1
5
1
5
1
5
5</td><td>Fouls PF F0 2 2 1 0 3 2 3 2 3 2 3 2 3 2 3 0 15 10 FPF FD 2 0 3 3 4 0 0 0 0 0 0 0 0 0</td><td>TP
3
11
28
15
12
4
3
2
0
0
78
TP
6
14
4
18
26
19
78</td><td>AS
1
3
1
1
0
0
0
0
9
Te
AS
0
3
2
2
3
0
0
0
0
0
0
0
0
0
0
0
0
0</td><td>TO S
0 · 2 2
2 2
4 · 2
0 0 0
0 0
0 0
0 0
0 0
0 0
0 0
0 0
0 0</td><td>ST
1
0
1
0
1
0
0
1
0
5
Call
0
1
0
1
0
1
0
0
1
0
0
1
0
0
1
0
0
1
0
0
0
1
0
0
0
0
0
0
0
0
0
0
0
0
0</td><td>BIDCKS
BS EA
SS EA
SS EA
SS EA
CONTRACTOR
SS EA
SS EA
SS</td><td>+/-
-6
-4
-5
-16
-19
-12
-1
5
8
-10
DNE
+/-
2
14
8
9
14
4
-3
2</td><td>1st FG%
3PT%
FT%
2nd FG%
3PT%
FT%
GM FG%
3PT%
FT%
2nd FG%
3PT%
5PT%
GM FG%
3PT%
FT%</td><td>16-35
4-12
3-4
15-36
6-19
3-4
31-71
10-31
3-4
3-1
7-8
3-3
17-1
10-32
3-13
7-8
6-15
10-11
31-62
9-28
17-19</td><td>45.7%
33.3%
75%
41.7%
31.6%
75%
32.3%
75.0%
uunds:2,0</td><td>Per
Per
2
2
2
2
2
2
2
2
2
2
2
2
2</td></td<> | E Fa
nal
ma
1-3
4-7
13-22
6-9
1-5
1-4
1-4
1-7
0-2
31-71
31-71
2-5
5
5
6
9
31-71
2-5
7-14
9-13
2-5
2-3 | 2
3P
M-A
0-0
3-5
2-8
3-8
0-0
1-2
1-4
0-3
0-1
10-31
2
3P
M-A
0-0
2-7
3P
M-A
0-0
0-2
1-4
5-9
0-3
0-2
1-2
1-4
5-9
0-3
0-2
0-2
1-4
0-0
0-1
0-1
0-1
0-1
0-1
0-1
0-1 | FT
M-A
1-2
0-0
0-0
0-0
0-0
0-0
0-0
0-0
0 | Rebo or Dr 0r Dr 2 6 1 4 0 1 2 3 1 1 0 0 1 2 14 22 0 0 1 2 0 1 1 2 0 1 1 2 0 1 1 2 0 1 1 2 0 1 1 2 0 1 1 2 0 1 1 2 0 1 0 1 0 1 0 1 | DUUS
TOT
7
8
5
1
5
2
1
4
0
3
3
6
7
8
5
1
5
2
1
4
0
3
3
6
7
8
5
1
5
2
1
4
0
3
3
6
6
7
1
5
2
1
4
0
0
3
3
6
6
6
7
1
5
1
5
2
1
1
5
2
1
1
5
2
1
1
5
2
1
1
5
2
1
1
5
2
1
1
5
2
1
1
5
2
1
1
5
2
1
1
5
2
1
1
5
2
1
1
5
1
5
1
5
1
5
1
5
1
5
1
5
1
5
1
5
1
5
1
5
1
5
1
5
1
5
1
5
1
5
1
5
1
5
1
5
1
5
1
5
1
5
1
5
1
5
1
5
1
5
1
5
1
5
1
5
1
5
1
5
1
5
1
5
1
5
1
5
1
5
1
5
1
5
1
5
1
5
1
5
1
5
1
5
1
5
1
5
1
5
1
5
1
5
1
5
1
5
1
5
1
5
1
5
1
5
1
5
1
5
1
5
1
5
1
5
1
5
1
5
1
5
1
5
1
5
1
5
1
5
1
5
1
5
1
5
1
5
1
5
1
5
1
5
1
5
1
5
1
5
1
5
1
5
1
5
1
5
1
5
1
5
1
5
1
5
1
5
1
5
1
5
1
5
1
5
1
5
1
5
1
5
1
5
1
5
1
5
1
5
1
5
1
5
1
5
1
5
1
5
1
5
1
5
1
5
1
5
1
5
1
5
1
5
1
5
1
5
1
5
1
5
1
5
1
5
1
5
1
5
1
5
1
5
1
5
1
5
5
1
5
1
5
1
5
1
5
1
5
1
5
1
5
1
5
1
5
1
5
1
5
1
5
1
5
1
5
1
5
1
5
1
5
1
5
1
5
1
5
1
5
1
5
1
5
1
5
1
5
1
5
1
5
1
5
1
5
1
5
1
5
1
5
1
5
1
5
1
5
1
5
1
5
1
5
1
5
1
5
1
5
1
5
1
5
1
5
1
5
1
5
1
5
1
5
1
5
1
5
1
5
1
5
1
5
1
5
1
5
1
5
1
5
1
5
1
5
1
5
1
5
1
5
1
5
1
5
1
5
1
5
1
5
1
5
1
5
1
5
1
5
1
5
1
5
1
5
1
5
1
5
1
5
1
5
1
5
1
5
1
5
1
5
1
5
1
5
1
5
1
5
1
5
1
5
1
5
1
5
1
5
1
5
1
5
1
5
1
5
1
5
1
5
1
5
1
5
1
5
1
5
1
5
1
5
1
5
1
5
1
5
1
5
1
5
1
5
1
5
1
5
1
5
1
5
1
5
1
5
1
5
1
5
1
5
1
5
1
5
1
5
1
5
1
5
1
5
1
5
1
5
1
5
1
5
1
5
1
5
1
5
1
5
1
5
1
5
1
5
1
5
1
5
1
5
1
5
1
5
1
5
1
5
1
5
1
5
1
5
1
5
1
5
1
5
1
5
1
5
1
5
1
5
1
5
1
5
1
5
1
5
1
5
1
5
1
5
1
5
1
5
1
5
1
5
1
5
1
5
1
5
1
5
1
5
1
5
1
5
5 | Fouls PF F0 2 2 1 0 3 2 3 2 3 2 3 2 3 2 3 0 15 10 FPF FD 2 0 3 3 4 0 0 0 0 0 0 0 0 0 | TP
3
11
28
15
12
4
3
2
0
0
78
TP
6
14
4
18
26
19
78 | AS
1
3
1
1
0
0
0
0
9
Te
AS
0
3
2
2
3
0
0
0
0
0
0
0
0
0
0
0
0
0 | TO S
0 · 2 2
2 2
4 · 2
0 0 0
0 0
0 0
0 0
0 0
0 0
0 0
0 0
0 0 | ST
1
0
1
0
1
0
0
1
0
5
Call
0
1
0
1
0
1
0
0
1
0
0
1
0
0
1
0
0
1
0
0
0
1
0
0
0
0
0
0
0
0
0
0
0
0
0 | BIDCKS
BS EA
SS EA
SS EA
SS EA
CONTRACTOR
SS EA
SS | +/-
-6
-4
-5
-16
-19
-12
-1
5
8
-10
DNE
+/-
2
14
8
9
14
4
-3
2 | 1 st FG%
3PT%
FT%
2 nd FG%
3PT%
FT%
GM FG%
3PT%
FT%
2 nd FG%
3PT%
5PT%
GM FG%
3PT%
FT% | 16-35
4-12
3-4
15-36
6-19
3-4
31-71
10-31
3-4
3-1
7-8
3-3
17-1
10-32
3-13
7-8
6-15
10-11
31-62
9-28
17-19 | 45.7%
33.3%
75%
41.7%
31.6%
75%
32.3%
75.0%
uunds:2,0 | Per
Per
2
2
2
2
2
2
2
2
2
2
2
2
2 |
| ov. 24, 20 SPN Even ann St 78 VO. Name 22 Quckus Wahat 23 Quckus Wahat 24 Zach Hicks 0 Kanye Clainy 1 Ace Baldwin 3 Nick Kern 4 Puff Johnson 5 Jameel Browne otals utter - 88 40 Davis 5 Posh Alexant 1 Jalen Thomas 20 Connor Turnb 21 Jinne Rookst 22 Connor Turnb 23 Andre Screen 3 Finley Bizjack
 | D23 - 9
ts Invit
p F
F
G
G
G
G
G
G
G
G
G
G
G
G
G
G
G
G
G
G | Min Re 22:04 28:48 34:52 31:43 25:39 21:05 14:09 14:57 06:43 21:01 21:11 31:30 21:12 31:33 17:46 36:29 23:34 05:36 11:13 07:10
 | E Fa
nal
FG
MA
1-3
4-7
13-22
6-9
1-5
1-4
4-12
6-9
1-5
1-4
1-7
0-2
31-71
31-71
0-2
31-71
0-2
31-71
0-2
31-71
0-2
31-71
0-2
31-71
0-2
0-2
31-71
0-2
0-2
31-71
0-2
0-2
0-2
0-2
0-2
0-2
0-2
0-2
0-2
0-2 | 2
3P
M-A
0-0
3-5
2-8
3-8
3-8
0-0
1-2
1-4
0-3
0-1
10-31
2
3P
M-A
0-0
2-7
0-2
2-7
0-2
2-7
0-2
3P
1-4
5-9
0-3
1-2
0-0
0-0
0-1
0-1
0-1
0-1
0-1
0-1 | Fiel
FT
0-0
0-0
0-0
0-0
1-2
0-0
0-0
0-0
1-2
0-0
0-0
0-0
1-2
0-0
0-0
0-0
1-2
0-0
0-0
0-0
0-0
0-0
0-0
0-0
0 | Rebo OR DR OR DR DR DR 2 2 6 1 1 2 2 6 1 1 1 1 1 1 1 1 1 1 1 1 2 0 1 2 1 1 2 1 2 1 2 1 2 1 2 1 2 1 2 1 2 1 2 1 2 1 2 1 2 1 2 1 2 1 2 1 2 1 2 1 2 1 2 1 1 2 1 1 2 1
 | DUS
TOT
7
8
5
1
5
2
1
4
0
3
3
6
9
9
9
9
1
1
5
2
1
1
4
0
3
3
6
9
9
9
9
9
9
9
9
9
9
9
9
9 | E - K FP FD 2 2 1 0 2 2 3 2 2 3 2 3 2 2 3 2 1 3 0 0 0 0 0 15 10 0 0 0 0 4 0 0 3 1 1 0 0 3 1 1 0 0 0 0 0 0 0 0 0 0
 | TP
3
11
28
15
12
4
3
2
0
0
78
TP
6
14
4
18
26
6
14
4
18
26
6
19
0
0
0
0
0
0
0
0
0
0
0
0
0 | AS
1
3
1
1
0
0
0
9
Te
AS
0
3
2
2
3
0
0
0
0
0
0
0
0
0
0
0
0
0 | TTO S
0 0 1
2 0
2 0
2 2
2 0
4 0
0 0
0 0
0 0
0 0
0 0
0 0
0 0
0 0
0 | ST
1
0
1
0
1
0
0
1
0
5
Call
0
1
0
1
0
1
0
0
1
0
0
1
0
0
0
1
0
0
0
0
0
0
0
0
0
0
0
0
0 | BIOCKS
BS EA
1
0
0
0
0
0
0
1
1
0
0
0
1
0
0
0
0
0
0
0
0
0
0
0
0
0 | +/-
-6
-4
-5
-19
-12
-1
5
8
-10
DNE
+/-
2
14
8
9
14
4
-3
2
-6
 | 1 st FG%
3PT%
FT%
2 nd FG%
3PT%
FT%
GM FG%
3PT%
FT%
2 nd FG%
3PT%
5PT%
GM FG%
3PT%
FT% | 16-35
4-12
3-4
15-36
6-19
3-4
31-71
10-31
3-4
3-1
7-8
3-3
17-1
10-32
3-13
7-8
6-15
10-11
31-62
9-28
17-19 | 45.7%
33.3%
75%
41.7%
31.6%
75%
43.7%
32.3%
75.0%
unds:2,0
sriod
50.0%
87.5%
50.0%
87.5%
50.0%
90.9%
50.0%
90.9%
50.0% | Nc ES Per N 2 2 2 2 1 2 2 1 1 2 1 1 1 1 2 2 1 1 1 2 2 1 1 1 2 2 1 1 2 2 1 1 2 2 1 2 2 2 1 2 2 2 1 2 2 2 1 2 2 2 1 2 2 2 2 2 2 2 2 2 2 2 2 2 2 2 2 2 |
| 0 Kanye Clary
1 Ace Bałdwin, 3
Nick Kem
4 Puff Johnson
11 Leo O'Boyle
2 D'Marco Duni
5 Jameel Brown
Totals
wither - 88
W. Name
1 Jalen Thomas
4 DJ Davis
5 Posh Alexanc
11 Jahmy Telfor
5 Posh Alexanc
2 Pierre Brooks
14 Landon Moorr
2 Andre Screen
3 Enden Kapke | D23 - 9
ts Invit
p F
F
G
G
G
G
G
G
G
G
G
G
G
G
G
G
G
G
G
G | Min 22:04 28:48 34:52 39:21:05 34:52 39:21:05 34:52 39:01 14:09 14:57 06:43 34:52 39:01 14:09 14:57 06:43 34:52 39:01 17:46 36:29 37:55 23:34 36:29 37:55 23:34 05:36 11:13 13:00 11:13 15:30 11:13 15:30 11:13 15:30 11:13 15:30 11:13 15:30 11:13 15:30 15:51 <td< td=""><td>E Fa
nal
ma
1-3
4-7
13-22
6-9
1-5
1-4
1-4
1-7
0-2
31-71
31-71
2-5
5
5
6
9
31-71
2-5
7-14
9-13
2-5
2-3</td><td>2
3P
M-A
0-0
3-5
2-8
3-8
0-0
1-2
1-4
0-3
0-1
10-31
2
3P
M-A
0-0
2-7
3P
M-A
0-0
0-2
1-4
5-9
0-3
0-2
1-2
1-4
5-9
0-3
0-2
0-2
1-4
0-0
0-1
0-1
0-1
0-1
0-1
0-1
0-1</td><td>FT
M-A
1-2
0-0
0-0
0-0
0-0
0-0
0-0
0-0
0</td><td>Rebo 0R DR 5 2 6 1 1 1 2 3 1 1 2 3 1 1 2 0 0 1 14 22 0 1 1 2 0 1 0 1 0 1 0 1 0 1 0 1 0 1 0 1 0 1 0 1 0 1 0 1 0 1 0 1 0 1</td><td>DUUS
TOT
7
8
5
1
5
2
1
4
0
3
3
6
4
0
3
6
7
7
8
5
2
1
4
0
3
3
6
7
7
8
5
2
1
5
2
1
4
0
3
1
5
2
1
4
0
3
1
5
2
1
4
0
3
1
5
2
1
4
0
3
1
1
5
2
1
4
0
3
1
1
5
2
1
4
0
3
1
1
5
2
1
4
0
3
1
1
5
2
1
4
0
3
1
1
5
2
1
4
0
1
1
5
2
1
4
0
1
1
5
2
1
4
0
1
1
5
2
1
4
0
0
1
1
5
2
1
4
0
0
1
1
5
2
1
1
5
2
1
1
5
2
1
1
5
2
1
1
5
2
1
1
5
2
1
7
7
7
7
7
7
7
7
7
7
7
7
7</td><td>Fouls PF F0 2 2 1 0 3 2 3 2 3 2 3 2 3 2 3 0 15 10 FPF FD 2 0 3 3 4 0 0 0 0 0 0 0 0 0</td><td>TP
3
11
28
15
12
4
3
2
0
0
78
TP
6
14
4
18
26
6
3
9
0
2
10
12
12
12
12
12
12
12
12
12
12</td><td>AS
1
3
1
1
0
0
0
0
9
Te
AS
0
3
2
2
3
0
0
0
0
0
0
0
0
0
0
0
0
0</td><td>TTO S
0 2 0
2 2 0
2 2 0
2 2 0
2 2 0
0 0
0</td><td>ST
1
0
1
0
1
0
0
1
0
5
Call
0
1
0
1
0
1
0
0
1
0
0
1
0
0
1
0
0
1
0
0
0
1
0
0
0
0
0
0
0
0
0
0
0
0
0</td><td>BIDCKS
BS EA
SS EA
SS EA
SS EA
CONTRACTOR
SS EA
SS EA
SS</td><td>+/-
-6
-4
-5
-16
-19
-12
-1
5
8
-10
DNE
+/-
2
14
8
9
14
4
-3
2</td><td>1st FG%
3PT%
FT%
2nd FG%
3PT%
FT%
GM FG%
3PT%
FT%
2nd FG%
3PT%
5PT%
GM FG%
3PT%
FT%</td><td>16-35
4-12
3-4
15-36
6-19
3-4
31-71
10-31
3-4
3-1
7-8
3-3
17-1
10-32
3-13
7-8
6-15
10-11
31-62
9-28
17-19</td><td>45.7%
33.3%
75%
41.7%
31.6%
75%
32.3%
75.0%
uunds:2,0</td><td>Nc ES Pere N: 2 2 0 0 1 2 2 2 1 2 1 2 1 2 1 2 2 2 1 2 2 2 1 2 1 2 1 2 1 1 2 1 1 1 1 1 1 1 1 1 1 1 1 1 1 1 1 1 1 1 1 1</td></td<> | E Fa
nal
ma
1-3
4-7
13-22
6-9
1-5
1-4
1-4
1-7
0-2
31-71
31-71
2-5
5
5
6
9
31-71
2-5
7-14
9-13
2-5
2-3 | 2
3P
M-A
0-0
3-5
2-8
3-8
0-0
1-2
1-4
0-3
0-1
10-31
2
3P
M-A
0-0
2-7
3P
M-A
0-0
0-2
1-4
5-9
0-3
0-2
1-2
1-4
5-9
0-3
0-2
0-2
1-4
0-0
0-1
0-1
0-1
0-1
0-1
0-1
0-1 | FT
M-A
1-2
0-0
0-0
0-0
0-0
0-0
0-0
0-0
0 | Rebo 0R DR 5 2 6 1 1 1 2 3 1 1 2 3 1 1 2 0 0 1 14 22 0 1 1 2 0 1 0 1 0 1 0 1 0 1 0 1 0 1 0 1 0 1 0 1 0 1 0 1 0 1 0 1 0 1 | DUUS
TOT
7
8
5
1
5
2
1
4
0
3
3
6
4
0
3
6
7
7
8
5
2
1
4
0
3
3
6
7
7
8
5
2
1
5
2
1
4
0
3
1
5
2
1
4
0
3
1
5
2
1
4
0
3
1
5
2
1
4
0
3
1
1
5
2
1
4
0
3
1
1
5
2
1
4
0
3
1
1
5
2
1
4
0
3
1
1
5
2
1
4
0
3
1
1
5
2
1
4
0
1
1
5
2
1
4
0
1
1
5
2
1
4
0
1
1
5
2
1
4
0
0
1
1
5
2
1
4
0
0
1
1
5
2
1
1
5
2
1
1
5
2
1
1
5
2
1
1
5
2
1
1
5
2
1
7
7
7
7
7
7
7
7
7
7
7
7
7 | Fouls PF F0 2 2 1 0 3 2 3 2 3 2 3 2 3 2 3 0 15 10 FPF FD 2 0 3 3 4 0 0 0 0 0 0 0 0 0 | TP
3
11
28
15
12
4
3
2
0
0
78
TP
6
14
4
18
26
6
3
9
0
2
10
12
12
12
12
12
12
12
12
12
12 | AS
1
3
1
1
0
0
0
0
9
Te
AS
0
3
2
2
3
0
0
0
0
0
0
0
0
0
0
0
0
0 | TTO S
0 2 0
2 2 0
2 2 0
2 2 0
2 2 0
0 0
0 | ST
1
0
1
0
1
0
0
1
0
5
Call
0
1
0
1
0
1
0
0
1
0
0
1
0
0
1
0
0
1
0
0
0
1
0
0
0
0
0
0
0
0
0
0
0
0
0 | BIDCKS
BS EA
SS EA
SS EA
SS EA
CONTRACTOR
SS EA
SS | +/-
-6
-4
-5
-16
-19
-12
-1
5
8
-10
DNE
+/-
2
14
8
9
14
4
-3
2 | 1 st FG%
3PT%
FT%
2 nd FG%
3PT%
FT%
GM FG%
3PT%
FT%
2 nd FG%
3PT%
5PT%
GM FG%
3PT%
FT% | 16-35
4-12
3-4
15-36
6-19
3-4
31-71
10-31
3-4
3-1
7-8
3-3
17-1
10-32
3-13
7-8
6-15
10-11
31-62
9-28
17-19 | 45.7%
33.3%
75%
41.7%
31.6%
75%
32.3%
75.0%
uunds:2,0 | Nc ES Pere N: 2 2 0 0 1 2 2 2 1 2 1 2 1 2 1 2 2 2 1 2 2 2 1 2 1 2 1 2 1 1 2 1 1 1 1 1 1 1 1 1 1 1 1 1 1 1 1 1 1 1 1 1 |
| ov. 24, 20 SPN Even ann St 78 VO. Name 22 Qudus Wahat 24 Zach Hicks 0 Kanye Clain, 1 2 Ace Baldwin, 3 Nick Kern 4 Puff Johnson 3 Nick Kern 4 Puff Johnson 5 Jameel Brown carr ottals vuter - 88 NO. Name 1 Jalen Thomas 4 Du Davis 5 Posh Alexand 2 Connor Turno 2 Connor Turno 2 Andre Screen 3 Finley Bizjack
 | D23 - 9
ts Invit
p F
F
G
G
G
G
G
G
G
G
G
G
G
G
G
G
G
G
G
G | Min Re 22:04 28:48 34:52 31:43 25:39 21:05 14:09 14:57 06:43 21:01 21:11 31:30 21:12 31:33 17:46 36:29 23:34 05:36 11:13 07:10
 | E Fa
nal
ma
1-3
4-7
13-22
6-9
1-5
1-4
4-12
6-9
1-5
1-4
1-7
0-2
31-71
31-71
31-71
0-2
31-71
0-2
31-71
0-2
31-71
0-2
31-71
0-2
31-71
0-2
31-71
0-2
31-71
0-2
0-2
31-71
0-2
0-2
31-71
0-2
0-2
31-71
0-2
0-2
0-2
0-1
0-2
0-2
0-2
0-1
0-2
0-2
0-2
0-2
0-2
0-2
0-2
0-2
0-2
0-2 | 3P
3P
M-A
0-0
3-5
2-8
3-8
3-8
3-8
0-0
1-2
1-4
5-9
M-A
0-2
1-2
1-4
5-9
0-2
1-2
1-2
0-0
0-1
0-2
1-2
1-2
0-0
0-2
1-2
1-2
0-0
0-2
1-2
1-2
0-0
0-2
1-2
1-2
1-2
1-2
1-2
1-2
1-2
1 | Fiel
FT
MA
1-2
0-0
0-0
4-4
0-0
0-0
0-0
0-0
0-0 | Rebo 0 R 0 R 0 R 0 R 1 1 2 3 1 1 2 3 1 1 2 3 1 1 2 3 1 1 2 3 1 1 2 0 0 1 2 0 0 1 1 2 0 1 1 2 0 1 1 2 0 1 1 2 0 1 1 2 1 1 2 0 1 1 1 2 0 1 1 1 2 1 2 1 1 2 1 1 2 1 1 2 1 1 2 1 2 1 2 1 2 1 2 1 2 1 2 1 2
 | DUUS
TOT
7
8
5
1
5
2
1
4
0
3
3
6
9
0
4
4
0
3
3
6
9
0
1
4
0
3
3
6
9
1
1
5
2
1
1
5
2
1
1
5
2
1
1
5
2
1
1
5
2
1
1
5
2
1
1
5
2
1
1
5
2
1
1
5
2
1
1
5
2
1
1
5
2
1
1
5
2
1
1
5
2
1
1
5
2
1
1
5
2
1
1
5
2
1
1
5
2
1
1
5
2
1
1
5
2
1
1
5
2
1
1
5
2
1
1
5
2
1
1
5
2
1
1
5
2
1
1
5
2
1
7
7
7
7
7
7
7
7
7
7
7
7
7 | E - K FP FD 2 2 1 0 2 2 3 2 2 3 2 3 2 2 3 2 1 3 0 0 0 0 0 15 10 0 0 0 0 4 0 0 3 1 1 0 0 3 1 1 0 0 0 0 0 0 0 0 0 0
 | TP
3
11
28
15
12
4
3
2
0
0
78
TP
6
14
4
3
2
0
0
78
TP
6
14
4
3
2
0
0
0
0
0
0
0
0
0
0
0
0
0 | AS
1
1
3
1
1
0
0
0
0
9
Te
AS
0
3
2
2
2
3
0
0
0
1
1
1
1
1
1
1
1
1
1
1
1
1 | TTO S
0 2 4
2 2 4
2 4
0 4
0 1
0 1
1 0
1 1
2 2
0 1
1 1
0 1
1 1
0 1
1 1
0 1
9 1 | ST
0
1
0
1
0
1
0
1
0
1
0
1
0
1
0
1
0
1
0
1
0
1
0
1
0
1
0
1
0
1
0
1
0
1
0
1
0
1
0
1
0
1
0
1
0
1
0
1
0
1
0
1
0
1
0
1
0
1
0
1
0
1
0
1
0
1
0
1
0
1
0
1
0
1
0
1
0
1
0
1
0
1
0
1
0
1
0
1
0
1
0
1
0
1
0
1
0
1
0
1
0
1
0
1
0
1
0
1
0
1
0
1
0
1
0
1
0
1
0
1
0
1
0
1
0
1
0
1
0
1
0
1
0
1
0
1
0
1
0
1
0
1
0
1
0
1
0
1
0
1
0
1
0
1
0
1
0
1
0
1
0
1
0
1
0
1
0
1
0
0
1
0
0
1
0
0
1
0
0
1
0
0
1
0
0
1
0
0
1
0
0
0
1
0
0
0
0
0
0
1
0
0
0
0
0
0
0
0
0
0
0
0
0 | Bio cks Ba Bis BA 0 0 0 0 0 0 0 0 0 0 0 0 0 1 0 0 1 0 1 0 0 0 1 0 0 0 0 0 0 0 0 0 2 0 0 0 2 0 0 0 2 0 0 0 3 1 | +/-
-6
-4
-5
-16
-19
-12
-1
5
8
-10
DNE
+/-
2
14
8
9
14
4
-3
2
-6
6
10
112
-6
6
114
114
114
114
114
114
114
 | 1 st FG%
3PT%
FT%
2 nd FG%
3PT%
FT%
GM FG%
3PT%
FT%
2 nd FG%
3PT%
5PT%
GM FG%
3PT%
FT% | 16-35
4-12
3-4
15-36
6-19
3-4
31-71
10-31
3-4
3-1
7-8
3-3
17-1
10-32
3-13
7-8
6-15
10-11
31-62
9-28
17-19 | 45.7%
33.3%
75%
41.7%
31.6%
75%
32.3%
75.0%
uunds:2,0 | Nc ES Pere N: 2 2 0 0 1 2 2 2 1 2 1 2 1 2 1 2 2 2 1 2 2 2 1 2 1 2 1 2 1 1 2 1 1 1 1 1 1 1 1 1 1 1 1 1 1 1 1 1 1 1 1 1 |
| ov. 24, 20 SPN Even ann St 78 VO. Name 22 Qudus Wahal 23 Zach Hicks 0 Kanye Clany 1 Ace Baldwin, 3 1 Ace Baldwin, 4 Puff Johnson 3 Nick Kern 4 Puff Johnson 5 Jameel Brown otals utler - 88 4 DJ Davis 5 Posh Alexanci 1 Jahm Ji Telfor 11 Jahmyi Telfor 23 Andre Screen 33 Boden Kapke 6am
 | D23 - 5 | Min 22:04 28:48 34:52 28:48 34:52 29:04 28:48 34:52 21:05 11:409 14:57 06:43 14:57 06:43 14:57 21:11 31:30 17:46 37:55 23:34 05:36 11:13 37:30 27:36 11:11 37:30 77:10 07:36 11:11 11:1
 | e Fa
nal
FG
MA
1-3
1-7
13-22
4-12
4-12
1-7
0-2
31-71
1-7
0-2
31-71
2-4
1-7
0-2
31-71
2-4
1-7
0-2
31-71
2-5
1-4
4-11
2-4
7-14
9-13
2-5
1-4
1-3
3-62
0-1
1-1
31-62 | Imm 3P 0.0 3-5 2 3-6 3-7 10-31 10-31 10-31 10-31 10-31 10-31 10-31 10-31 10-31 10-31 10-31 10-31 10-31 10-31 10-31 2 3P M-A 0-0 2-1-4 5-9 0-3 1-2 0-0 0-1 0-2 1-4 5-9 0-3 1-2 0-0 0-1 0-2 1-2 0-3 1-2 0-0 0-1 0-2 1-2 0-3 1-2 0-3 < | FT
M-A
1-2
0-0
0-0
4-4
0-0
0-0
0-0
0-0
0-0
0-0
0-0 | Rebo 0R DR 5 2 6 0 1 1 2 3 1 1 2 2 0 1 2 3 1 1 2 2 0 1 2 1 0 1 0 1 1 2 0 1 1 2 0 1 1 2 0 1 1 2 0 1 1 2 0 1 1 2 0 1 1 2 0 1 2 1 2 1
 | unds tot 7 8 5 1 5 1 5 1 5 1 5 1 5 1 5 1 36 0 4 7 8 0 4 7 8 0 4 7 8 0 4 7 8 0 1 2 336 9 0 1 1 1 2 3 1 2 3 1 2 3 3 4 | Fouls Free PF FD 2 2 1 2 3 2 2 1 3 2 2 1 3 2 2 1 3 2 15 10 15 10 0 0 1 1 0 0 1 1 0 0 1 1 0 0 0 0 1 1 0 0 1 1 0 0 0 0 10 10
 | TP
3
11
28
15
12
4
3
2
0
0
78
TP
6
14
4
3
2
0
0
78
TP
6
14
4
3
2
0
0
0
0
0
0
0
0
0
0
0
0
0 | AS
1
1
3
1
1
0
0
0
0
9
Te
AS
0
3
2
2
2
3
0
0
0
1
1
1
1
1
1
1
1
1
1
1
1
1 | TTO S
0 2 4
2 2 4
2 4
0 4
0 1
0 1
1 0
1 1
2 2
0 1
1 1
0 1
1 1
0 1
1 1
0 1
9 1 | ST
0
1
0
1
0
1
0
1
0
1
0
1
0
1
0
1
0
1
0
1
0
1
0
1
0
1
0
1
0
1
0
1
0
1
0
1
0
1
0
1
0
1
0
1
0
1
0
1
0
1
0
1
0
1
0
1
0
1
0
1
0
1
0
1
0
1
0
1
0
1
0
1
0
1
0
1
0
1
0
1
0
1
0
1
0
1
0
1
0
1
0
1
0
1
0
1
0
1
0
1
0
1
0
1
0
1
0
1
0
1
0
1
0
1
0
1
0
1
0
1
0
1
0
1
0
1
0
1
0
1
0
1
0
1
0
1
0
1
0
1
0
1
0
1
0
1
0
1
0
1
0
1
0
1
0
1
0
1
0
1
0
1
0
1
0
1
0
1
0
0
1
0
0
1
0
0
1
0
0
1
0
0
1
0
0
1
0
0
1
0
0
0
1
0
0
0
0
0
0
1
0
0
0
0
0
0
0
0
0
0
0
0
0 | Blocks
88 84
0 0
0 0
0 0
0 0
1 0
0 0
0 | +/-
-6
-4
-5
-16
-19
-12
-1
5
8
-10
DNE
+/-
2
14
8
9
14
4
-3
2
-6
6
10
112
-6
6
114
114
114
114
114
114
114
 | 1 st FG%
3PT%
FT%
2 nd FG%
3PT%
FT%
GM FG%
3PT%
FT%
2 nd FG%
3PT%
5PT%
GM FG%
3PT%
FT% | 16-35
4-12
3-4
15-36
6-19
3-4
31-71
10-31
3-4
3-1
7-8
3-3
17-1
10-32
3-13
7-8
6-15
10-11
31-62
9-28
17-19 | 45.7%
33.3%
75%
41.7%
31.6%
75%
32.3%
75.0%
uunds:2,0 | No E S Per N 2 7 1 1 2 2 2 2 2 2 2 1 1 2 2 2 2 2 2 1 1 2 2 2 2 2 2 2 2 2 1 1 2 2 2 2 2 2 1 1 2 2 2 2 2 1 1 2 2 1 1 2 2 1 1 2 2 1 1 2 2 |
| ov. 24, 20
SPN Even
ann St 78
V. Name
22 Qudus Wahal
24 Zach Hicks
0 Kanye Clary
3 Nick Kern
4 Puff Johnson
1 Leo O'Boyle
2 D'Marco Duni
5 Jameel Brown
earn
tuter 88
V. Name
1 Jalen Thoma:
4 DJ Davis
5 Posh Alexanc
1 Jahrn Thoma:
4 DJ Davis
5 Posh Alexanc
1 Jahrn Thoma:
2 Andre Screen
3 Boden Kapke
earn
otals
 | D23 - S
ts Invit
P F
G
G
G
G
G
G
G
G
G
G
G
G
G
G
G
G
G
G
G | Min Min 22:04 28:48 34:52 23:39 21:05 7:06:43 80:0 21:11 31:30 7:55 23:34 05:36 11:13 07:36 07:36
 | e Fa
nal
FG
MA
1-3
1-7
13-22
4-12
4-7
13-22
1-4
1-7
0-2
31-71
0-2
31-71
0-2
31-71
0-2
31-71
0-2
31-71
0-2
31-71
0-2
31-71
0-2
31-71
0-2
31-71
0-2
31-71
0-2
31-71
0-2
31-71
0-2
31-71
0-2
31-71
0-2
31-71
0-2
31-71
0-2
31-71
0-2
31-71
0-2
31-71
0-2
31-71
0-2
31-71
0-2
31-71
0-2
31-71
0-2
31-71
0-2
31-71
0-2
31-71
0-2
31-71
0-2
31-71
0-2
31-71
0-2
31-71
0-2
31-71
0-2
31-71
0-2
31-71
0-2
31-71
0-2
31-71
0-2
31-71
0-2
31-71
0-2
31-71
0-2
31-71
0-2
31-71
0-2
31-71
0-2
31-71
0-2
31-71
0-2
31-71
0-2
31-71
0-2
31-71
0-2
31-71
0-2
31-71
0-2
31-71
0-2
31-71
0-2
31-71
0-2
31-71
0-2
31-71
0-2
31-71
0-2
31-71
0-2
31-71
0-2
31-71
0-2
31-71
0-2
31-71
0-2
31-71
0-2
31-71
0-2
31-71
0-2
31-71
0-2
31-71
0-2
31-71
0-2
31-71
0-2
31-71
0-2
31-71
0-2
31-71
0-2
31-71
0-2
31-71
0-2
31-71
0-2
31-71
0-2
31-71
0-2
31-71
0-2
31-71
0-2
31-71
0-2
31-71
0-2
31-71
0-2
31-71
0-2
31-71
0-2
31-71
0-2
31-71
0-2
31-71
0-2
31-71
0-2
31-71
0-2
31-71
0-2
31-71
0-2
31-71
0-2
31-71
0-2
31-71
0-2
31-71
0-2
31-71
0-2
31-71
0-2
31-71
0-2
31-71
0-2
31-71
0-2
31-71
0-2
31-71
0-2
31-71
0-2
31-71
0-2
31-71
0-2
31-71
0-2
31-71
0-2
31-71
0-2
31-71
0-2
31-71
0-2
31-71
0-2
31-71
0-2
31-71
0-2
31-71
0-2
31-71
0-2
31-71
0-2
31-71
0-2
31-71
0-2
31-71
0-2
31-71
0-2
31-71
0-2
31-71
0-2
31-71
0-2
31-71
0-2
31-71
0-2
31-71
0-2
31-71
0-2
31-71
0-2
31-71
0-2
31-71
0-2
31-71
0-2
31-71
0-2
31-71
0-2
31-71
0-2
31-71
0-2
31-71
0-2
31-71
0-2
31-71
0-2
31-71
0-2
31-71
0-2
31-71
0-2
31-71
0-2
31-71
0-2
31-71
0-2
31-71
0-2
31-71
0-2
31-71
0-2
31-71
0-2
31-71
0-2
31-71
0-2
31-71
0-2
31-71
0-2
31-71
0-2
31-71
0-2
31-71
0-2
31-71
0-2
31-71
0-2
31-71
0-2
31-71
0-2
31-71
0-2
31-71
0-2
31-71
0-2
31-71
0-2
31-71
0-2
31-71
0-2
31-71
0-2
31-71
0-2
31-71
0-2
31-71
0-2
31-71
0-2
31-71
0-2
31-71
0-2
31-71
0-2
31-71
0-2
31-71
0-2
31-71
0-2
31-71
0-2
31-71
0-2
31-71
0-2
31-71
0-2
31-71
0-2
31-71
0-2
31-71
0-2
31-71
0-2
31-71
0-2
31-71
0-2
31-71
0-2
31-71
0-2
31-71
0-2
31-71
0-2
31-71
0-2
31-71
0-2
31-71
0-2
31-71
0-2
31-71
0-2
31-71
0-2
31-71
0-2
31-71
0-2
31-71
0-2
31-71
0-2
31-71
0-2
31-71
0-2 | 3P
M-A
0-0
3-2-8
3-8
0-0
3-2-8
3-8
0-0
1-2
1-4
0-3
1-2
1-4
0-3
1-2
1-4
0-3
1-2
1-4
0-3
1-2
1-4
0-3
1-2
1-4
0-3
1-2
1-4
0-3
1-2
1-4
0-3
1-2
1-4
0-3
1-2
1-4
0-3
1-2
1-4
0-3
1-2
1-4
0-3
1-2
1-4
0-3
1-2
1-4
0-3
1-2
1-4
1-4
0-3
1-2
1-4
1-4
0-3
1-2
1-4
1-4
1-4
1-4
1-4
1-4
1-4
1-4 | FT M-A
1-2
0-0
0-0
4-4
0-0
0-0
1-2
0-0
0-0
4-4
0-0
0-0
0-0
0-0
0-0
0-0
0-0 | Rebo OR DB 5 2 2 6 1 1 1 1 2 1 4 0 1 1 1 1 2 2 0 1 1 1 1 1 0 1 2 0 1 2 0 1 0 0 2 0 1 2 0 1 0 0 2 0 1 2 0 1 0 0 2 0 1 2 0 1 0 0 0 0 0 0 0 0 0 0 0 0 0 0 0 0 0 0 0 0 0 0 0 0 0 0 0
<td>Unds
TOT
7
8
5
1
5
2
1
1
5
2
1
1
5
2
1
1
5
2
1
1
5
2
1
1
5
2
1
1
5
2
1
1
5
2
1
1
5
5
2
1
1
5
2
2
1
1
5
5
1
5
2
2
1
1
5
5
1
5
2
2
1
1
5
5
5
1
5
2
2
1
1
5
5
5
1
5
2
2
1
1
5
2
1
1
5
2
2
1
1
5
5
2
1
1
5
2
2
1
1
5
2
2
1
1
5
2
1
1
5
2
1
1
5
2
1
1
5
2
1
1
5
2
1
1
5
2
1
1
5
2
1
1
5
2
1
1
5
2
1
1
5
2
1
1
5
2
1
1
5
2
1
1
5
2
1
1
5
2
1
1
5
2
1
1
5
7
7
1
7
1
5
2
3
5
1
1
5
2
3
5
1
1
5
2
3
5
1
1
5
2
3
5
1
1
5
2
3
5
5
5
5
5
5
5
5
5
5
5
5
5</td> <td>Fouls Fouls PF F0 1 0 1 2 3 2 2 1 0 1 2 3 0 1 15 10 15 10 15 10 0 0 0 0 0 0 0 0 0 0 0 0 0 0 0 0 0 0 0 0 0 0 0 0</td> <td>TP
3
11
28
15
12
4
3
2
0
0
78
TP
6
14
18
26
6
14
4
18
26
6
14
4
18
26
19
0
0
0
8
0
0
0
0
0
0
0
0
0
0
0
0
0</td> <td>AS
1
3
3
1
1
0
0
0
0
9
Te
AS
0
0
0
1
1
3
2
2
2
3
0
0
0
1
1
1
0
0
0
0
0
0
0
1
1
1
1
1
1
1
1
1
1
1
1
1</td> <td>TO S 0 2 2 2 2 2 2 2 2 4 2 2 4 2 2 4 2 2 0 0 0 10 3 2 0 0 1 10 3 2 0 1 2 0 1 2 0 1 1 0 9 9 scchnic 9 9</td> <td>ST
0
1
0
2
0
1
0
0
1
0
1
0
1
0
1
0
1
0
1
0
1
0
0
1
0
0
1
0
0
1
0
0
0
1
0
0
0
0
1
0
0
0
0
0
0
0
0
0
0
0
0
0</td> <td>Blocks
BS EA
1 0
0 0
0 0
0 0
1
0 1
0 1
1
5
Fouls:NC
Blocks
BS EA
1 0
0 0
1
0
0
0
0
0
0
0
0
0
0
0
0
0</td> <td>+/-
-6
-4
-5
-16
-19
-12
-1
5
8
-10
DNE
+/-
2
14
8
9
14
4
-3
2
-6
6
10
112
-6
6
114
114
114
114
114
114
114</td> <td>1st FG%
3PT%
FT%
2nd FG%
3PT%
FT%
GM FG%
3PT%
FT%
2nd FG%
3PT%
5PT%
GM FG%
3PT%
FT%</td> <td>16-35
4-12
3-4
15-36
6-19
3-4
31-71
10-31
3-4
3-1
7-8
3-3
17-1
10-32
3-13
7-8
6-15
10-11
31-62
9-28
17-19</td> <td>45.7%
33.3%
75%
41.7%
31.6%
75%
32.3%
75.0%
uunds:2,0</td> <td>No E</td> | Unds
TOT
7
8
5
1
5
2
1
1
5
2
1
1
5
2
1
1
5
2
1
1
5
2
1
1
5
2
1
1
5
2
1
1
5
2
1
1
5
5
2
1
1
5
2
2
1
1
5
5
1
5
2
2
1
1
5
5
1
5
2
2
1
1
5
5
5
1
5
2
2
1
1
5
5
5
1
5
2
2
1
1
5
2
1
1
5
2
2
1
1
5
5
2
1
1
5
2
2
1
1
5
2
2
1
1
5
2
1
1
5
2
1
1
5
2
1
1
5
2
1
1
5
2
1
1
5
2
1
1
5
2
1
1
5
2
1
1
5
2
1
1
5
2
1
1
5
2
1
1
5
2
1
1
5
2
1
1
5
2
1
1
5
2
1
1
5
7
7
1
7
1
5
2
3
5
1
1
5
2
3
5
1
1
5
2
3
5
1
1
5
2
3
5
1
1
5
2
3
5
5
5
5
5
5
5
5
5
5
5
5
5 | Fouls Fouls PF F0 1 0 1 2 3 2 2 1 0 1 2 3 0 1 15 10 15 10 15 10 0 0 0 0 0 0 0 0 0 0 0 0 0 0 0 0 0 0 0 0 0 0 0 0
 | TP
3
11
28
15
12
4
3
2
0
0
78
TP
6
14
18
26
6
14
4
18
26
6
14
4
18
26
19
0
0
0
8
0
0
0
0
0
0
0
0
0
0
0
0
0 | AS
1
3
3
1
1
0
0
0
0
9
Te
AS
0
0
0
1
1
3
2
2
2
3
0
0
0
1
1
1
0
0
0
0
0
0
0
1
1
1
1
1
1
1
1
1
1
1
1
1 | TO S 0 2 2 2 2 2 2 2 2 4 2 2 4 2 2 4 2 2 0 0 0 10 3 2 0 0 1 10 3 2 0 1 2 0 1 2 0 1 1 0 9 9 scchnic 9 9 | ST
0
1
0
2
0
1
0
0
1
0
1
0
1
0
1
0
1
0
1
0
1
0
0
1
0
0
1
0
0
1
0
0
0
1
0
0
0
0
1
0
0
0
0
0
0
0
0
0
0
0
0
0 | Blocks
BS EA
1 0
0 0
0 0
0 0
1
0 1
0 1
1
5
Fouls:NC
Blocks
BS EA
1 0
0 0
1
0
0
0
0
0
0
0
0
0
0
0
0
0 | +/-
-6
-4
-5
-16
-19
-12
-1
5
8
-10
DNE
+/-
2
14
8
9
14
4
-3
2
-6
6
10
112
-6
6
114
114
114
114
114
114
114
 | 1 st FG%
3PT%
FT%
2 nd FG%
3PT%
FT%
GM FG%
3PT%
FT%
2 nd FG%
3PT%
5PT%
GM FG%
3PT%
FT% | 16-35
4-12
3-4
15-36
6-19
3-4
31-71
10-31
3-4
3-1
7-8
3-3
17-1
10-32
3-13
7-8
6-15
10-11
31-62
9-28
17-19 | 45.7%
33.3%
75%
41.7%
31.6%
75%
32.3%
75.0%
uunds:2,0 | No E |
| ov. 24, 24 SPN Even ann SL - 78 O. Name 22 Qudus Wahat 23 Qudus Wahat 24 Zach Hicks 0 Kanye Clary 1 Ace Baldwin. 3 Nick Kern 4 Puff Johnson 5 Jameel Brown eam otals viter - 88 1 Jalen Thomas 4 DJ Davis 5 Posh Alexant 2 Connor Turnb 23 Andre Screen 3 Finley Bizjack 3 Boden Kapke eam otals
 | D23 - 9
ts Invit
 | Min 22:04 28:48 34:52:04 21:05 14:09 14:09 14:09 14:09 14:09 14:09 14:09 14:07 21:01 31:30 17:46 05:36 07:10 07:36
 | E Fa
a
a
a
a
a
a
a
a | 2
3P
M-A
0-0
3-5
2-8
3-8
3-8
3-8
0-0
1-2
1-4
0-0
2-7
3P
M-A
0-0
2-7
3P
1-2
0-0
1-2
1-4
5-9
0-3
1-2
1-2
1-4
5-9
0-3
5
2-8
3-8
0-0
1-2
1-2
1-2
1-2
1-2
1-2
1-2
1-2 | FT M-A
1-2
0-0
0-0
4-4
0-0
0-0
1-2
0-0
0-0
4-4
0-0
0-0
0-0
0-0
0-0
0-0
0-0 | Rebo OR DR 5 2 6 1 4 1 0 1 2 1 1 1 0 1 2 14 22 0 0 1 2 0 0 1 2 0 1 0 1 1 2 0 1 0 1 0 1 0 1 0 1 0 1 1 2 0 1 0 1 0 1 0 2 1 2 1 2 1 2 1 2 1 2 1 2 2 2 2 2 2<
 | unds tot Tot 7 8 5 1 5 2 1 4 0 36 36 9 0 4 7 4 7 7 8 8 36 9 0 4 8 9 0 1 2 2 3 1 2 4 0 0 0 1 2 6 35 0 12 0 12 | PF FOULS PF FOU 3 2 1 0 3 2 1 3 3 2 1 3 3 0 0 1 15 10 7 7 7 7 8 7 9 7 15 10 15 10 10 4 0 4 0 4 0 4 0 4 0 4 0 4 0 4 0 4 0 10 10 10 10 10
 | TP
3
11
28
15
12
4
3
2
0
0
78
TP
6
14
18
26
6
14
4
18
26
6
14
4
18
26
19
0
0
8
0
0
10
10
10
10
10
10
10
10 | AS
1
3
1
1
0
0
0
0
9
Te
AS
0
3
2
2
2
3
0
0
1
1
3
Te
Te | TO S 0 2 0 2 0 0 2 2 0 4 0 0 0 0 0 0 0 0 0 0 0 0 0 0 0 0 0 0 0 0 0 0 0 0 1 2 0 1 2 0 1 1 0 9 9 | ST
0
1
0
2
0
1
0
0
1
0
1
0
1
0
1
0
1
0
1
0
1
0
0
1
0
0
1
0
0
1
0
0
0
1
0
0
0
0
1
0
0
0
0
0
0
0
0
0
0
0
0
0 | Biocks Ba 1 0 0 0 0 0 0 0 1 0 0 1 0 0 1 0 0 1 0 0 1 0 0 1 0 0 1 0 0 0 0 0 0 0 0 0 0 0 0 0 0 0 0 0 0 0 0 0 0 0 0 0 0 0 0 0 0 0 0 0 0 0 0 0 0 0 0 0 0 0 0 0 0 0 0 0 0 0 < | +/-
-6
-4
-5
-16
-19
-12
-1
5
8
-10
DNE
+/-
2
14
8
9
14
4
-3
2
-6
6
10
112
-6
6
114
114
114
114
114
114
114
 | 1 st FG%
3PT%
FT%
2 nd FG%
3PT%
FT%
GM FG%
3PT%
FT%
2 nd FG%
3PT%
5PT%
GM FG%
3PT%
FT% | 16-35
4-12
3-4
15-36
6-19
3-4
31-71
10-31
3-4
3-1
7-8
3-3
17-1
10-32
3-13
7-8
6-15
10-11
31-62
9-28
17-19 | 45.7%
33.3%
75%
41.7%
31.6%
75%
32.3%
75.0%
uunds:2,0 | NC
ES
2
2
2
1
2
2
2
2
2
2
2
2
2
2
2
2
2
2
2 |
| ov. 24, 20
SPN Even
mn St 78
10. Name
22. Oudus Wahal
24. Zach Hicks
0 Kanye Clary
24. Zach Hicks
0 Kanye Clary
24. Zach Hicks
0 Kanye Clary
1 Ace Baldwin
3 Nick Kern
4 Puff Johnson
1 Jaen Clary
1 Leo CBoyle
2 D'Marco Duni
5 Jameel Brown
eam
otals
0. Name
1 Jalen Thomas
4 Du Davis
5 Posh Alexanc
11 Jahmyl Telfor
5 Posh Alexanc
11 Jahmyl Telfor
5 Posh Alexanc
12 Pierre Brooks
24. Connor Turnb
25 Andre Screen
3 Boden Kapke
eam
otals
13 Boden Kapke
eam
 | D23 - \$ ts Invit p F p F p G <tr ttr=""></tr> | Min 22:04 28:48 34:52 31:43 25:39 21:05 31:43 25:39 21:05 31:43 25:39 21:05 31:43 25:39 21:05 36:29 37:55 23:34 05:36 07:10 07:36 BUT 4 (20:42: (20:41:8:)
 | P Fa
mal
500
FG
MA
1-3
1-3
1-7
13-22
4-12
6-9
1-5
1-4
1-7
13-22
6-9
1-5
1-4
1-7
13-22
6-9
1-5
1-4
1-7
13-22
6-9
1-5
1-3
1-3
1-7
11
3-22
6-9
1-5
1-3
1-3
1-7
12-22
6-9
1-5
1-4
1-7
1-7
12-22
6-9
1-5
1-4
1-7
12-22
6-9
1-5
1-4
1-7
12-22
6-9
1-5
1-4
1-7
12-22
6-9
1-5
1-4
1-7
1-7
12-22
6-9
1-5
1-4
1-7
1-7
12-22
6-9
1-5
1-4
1-7
1-7
12-22
6-9
1-5
1-4
1-7
1-7
12-22
6-9
1-5
1-4
1-7
1-7
12-22
6-9
1-5
1-4
1-7
1-7
1-7
2
1-7
1-7
1-7
1-7
2
1-7
1-7
1-7
1-7
1-7
1-7
1-7
1-7
1-7
1-7 | 3P
M-A
0-0
3-5
2-8
3-8
3-8
3-8
0-1
10-31
10-31
2
3P
M-A
0-0
2-7
0-2
2-7
0-2
2-7
0-2
0-7
0-2
1-4
5-9
0-3
5-5
9
0-3
5-5
9
0-3
5-5
1-2
1-4
10-31
5-5
1-2
1-4
10-31
5-5
1-2
10-31
5-5
1-2
1-4
10-31
5-5
1-2
10-31
5-5
1-2
1-4
10-31
5-5
1-2
1-4
10-31
5-5
1-2
1-4
10-31
5-5
1-2
1-4
10-31
5-5
1-2
1-4
10-31
5-5
1-2
1-4
10-31
5-5
1-2
1-4
1-2
1-4
1-2
1-4
1-2
1-4
1-2
1-4
1-2
1-4
1-2
1-4
1-2
1-4
1-2
1-4
1-2
1-4
1-2
1-4
1-2
1-4
1-2
1-4
1-2
1-4
1-2
1-4
1-2
1-4
1-2
1-4
1-2
1-2
1-4
1-2
1-2
1-4
1-2
1-2
1-2
1-4
1-2
1-2
1-2
1-2
1-2
1-2
1-2
1-2 | FT MAA
1-2
0-0
0-0
0-0
0-0
0-0
0-0
0-0
0 | C H
Rebo
0 0 0 0
5 2
2 2
1 4
0 1
1 1
0 1
2 0
0 1
2 0
1 4
2 0
0 0
1 2
1 4
2 0
0 0
0 4
2 0
0 0
0 4
2 0
0 0
0 4
0 1
2 0
0 0
0 4
0 1
2 0
0 0
0 4
0 1
2 0
0 0
0 4
0 1
0 1
2 0
0 0
0 4
0 0
0 1
0 1
0 1
0 1
0 1
0 1
0 1
 | UIIIIIIIIIIIIIIIIIIIIIIIIIIIIIIIIIIIII | Pouls Prevent PF FD 2 2 1 0 3 2 3 2 3 2 3 0 15 10 15 10 15 10 10 0 0 0 0 0 0 0 0 0 10 15
 | TP 3 11 28 15 12 4 3 2 0 0 78 | AS
1
3
1
1
0
0
0
9
Te
AS
0
0
3
2
2
3
0
0
0
1
1
3
7
Te
py Pee
1
1
3
1
1
0
0
0
0
0
0
0
1
1
1
0
0
0
0
0
0
0
0
1
1
1
0
0
0
0
0
0
0
0
0
0
0
0
0 | TO S 0 2 2 2 2 2 2 2 2 4 - 0 0 0 0 0 0 0 0 0 0 10 2 2 0 0 0 10 2 2 0 1 2 0 1 2 0 1 1 0 9 9 schnic 2 | ST 1 0 2 0 1 0 1 0 1 0 1 0 1 0 1 0 1 0 1 0 0 0 1 0 0 | Blocks ss s. 1 0 0 0 0 0 0 0 0 0 0 0 0 0 0 0 0 0 0 0 0 0 0 1 0< | +/-
-6
-4
-5
-16
-19
-12
-1
5
8
-10
DNE
+/-
2
14
8
9
14
4
-3
2
-6
6
10
112
-6
6
114
114
114
114
114
114
114
 | 1 st FG%
3PT%
FT%
2 nd FG%
3PT%
FT%
GM FG%
3PT%
FT%
2 nd FG%
3PT%
5PT%
GM FG%
3PT%
FT% | 16-35
4-12
3-4
15-36
6-19
3-4
31-71
10-31
3-4
3-1
7-8
3-3
17-1
15-30
6-15
10-11
31-62
9-28
17-19 | 45.7%
33.3%
75%
41.7%
31.6%
75%
32.3%
75.0%
uunds:2,0 | Per
Nu
2 2
2 0
1 2
2 2
0
1 2
2 2
0
1 2
2 2
0
1 2
2 2
0
1 2
2 2
0
0
1 2
2 2
0
0
1 2
2 2
0
0
1 2
2 2
0
0
1 2
2 2
0
0
1 1
2 2
2 2
0
0
1 1
2 2
2 2
0
0
1 1
2 1
2 1
1 1
2 1
2 1
1 1
1 1
2 1
1 1
1 |
|
 | |
 | | | |
 | |
 | | | | | |
 | | | | |
| ov. 24, 24 SPN Even ann SL - 78 O. Name 22 Qudus Wahat 23 Qudus Wahat 24 Zach Hicks 0 Kanye Clary 1 Ace Baldwin. 3 Nick Kern 4 Puff Johnson 5 Jameel Brown eam otals viter - 88 1 Jalen Thomas 4 DJ Davis 5 Posh Alexant 2 Connor Turnb 23 Andre Screen 3 Finley Bizjack 3 Boden Kapke eam otals
 | D23 - 9
ts Invit
 | Min 22:04 28:48 34:52 31:43 25:39 21:05 31:43 25:39 21:05 31:43 25:39 21:05 31:43 25:39 21:05 36:29 37:55 23:34 05:36 07:10 07:36 BUT 4 (20:42: (20:41:8:)
 | E Fa
nal
cord: 4-
FG
M-A
4-12
6-9
1-5
1-4
1-7
0-2
31-71
9-15
5-
0-2
31-71
9-15
5-
0-2
31-71
9-15
9-15
1-4
9-15
9-15
9-15
9-15
9-15
9-15
9-15
9-15
9-15
9-15
9-15
9-15
9-15
9-15
9-15
9-15
9-15
9-15
9-15
9-15
9-15
9-15
9-15
9-15
9-15
9-15
9-15
9-15
9-15
9-15
9-15
9-15
9-15
9-15
9-15
9-15
9-15
9-15
9-15
9-15
9-15
9-15
9-15
9-15
9-15
9-15
9-15
9-15
9-15
9-15
9-15
9-15
9-15
9-15
9-15
9-15
9-15
9-15
9-15
9-15
9-15
9-15
9-15
9-15
9-15
9-15
9-15
9-15
9-15
9-15
9-15
9-15
9-15
9-15
9-15
9-15
9-15
9-15
9-15
9-15
9-15
9-15
9-15
9-15
9-15
9-15
9-15
9-15
9-15
9-15
9-15
9-15
9-15
9-15
9-15
9-15
9-15
9-15
9-15
9-15
9-15
9-15
9-15
9-15
9-15
9-15
9-15
9-15
9-15
9-15
9-15
9-15
9-15
9-15
9-15
9-15
9-15
9-15
9-15
9-15
9-15
9-15
9-15
9-15
9-15
9-15
9-15
9-15
9-15
9-15
9-15
9-15
9-15
9-15
9-15
9-15
9-15
9-15
9-15
9-15
9-15
9-15
9-15
9-15
9-15
9-15
9-15
9-15
9-15
9-15
9-15
9-15
9-15
9-15
9-15
9-15
9-15
9-15
9-15
9-15
9-15
9-15
9-15
9-15
9-15
9-15
9-15
9-15
9-15
9-15
9-15
9-15
9-15
9-15
9-15
9-15
9-15
9-15
9-15
9-15
9-15
9-15
9-15
9-15
9-15
9-15
9-15
9-15
9-15
9-15
9-15
9-15
9-15
9-15
9-15
9-15
9-15
9-15
9-15
9-15
9-15
9-15
9-15
9-15
9-15
9-15
9-15
9-15
9-15
9-15
9-15
9-15
9-15
9-15
9-15
9-15
9-15
9-15
9-15
9-15
9-15
9-15
9-15
9-15
9-15
9-15
9-15
9-15
9-15
9-15
9-15
9-15
9-15
9-15
9-15
9-15
9-15
9-15
9-15
9-15
9-15
9-15
9-15
9-15
9-15
9-15
9-15
9-15
9-15
9-15
9-15
9-15
9-15
9-15
9-15
9-15
9-15
9-15
9-15
9-15
9-15
9-15
9-15
9-15
9-15
9-15
9-15
9-15
9-15
9-15
9-15
9-15
9-15
9-15
9-15
9-15
9-15
9-15
9-15
9-15
9-15
9-15
9-15
9-15
9-15
9-15
9-15
9-15
9-15
9-15
9-15
9-15
9-15
9-15
9-15
9-15
9-15
9-15
9-15
9-15
9-15
9-15
9-15
9-15
9-15
9-15
9-15
9-15
9-15
9-15
9-15
9-15
9-15
9-15
9-15
9-15
9-15
9-15
9-15
9-1 | 3P
M-A
0-0
3-5
2-8
3-8
3-8
3-8
0-1
10-31
10-31
2
3P
M-A
0-0
2-7
0-2
2-7
0-2
2-7
0-2
0-7
0-2
1-4
5-9
0-3
5-5
9
0-3
5-5
9
0-3
5-5
1-2
1-4
10-31
5-5
1-2
1-4
10-31
5-5
1-2
10-31
5-5
1-2
1-4
10-31
5-5
1-2
10-31
5-5
1-2
1-4
10-31
5-5
1-2
1-4
10-31
5-5
1-2
1-4
10-31
5-5
1-2
1-4
10-31
5-5
1-2
1-4
10-31
5-5
1-2
1-4
10-31
5-5
1-2
1-4
1-2
1-4
1-2
1-4
1-2
1-4
1-2
1-4
1-2
1-4
1-2
1-4
1-2
1-4
1-2
1-4
1-2
1-4
1-2
1-4
1-2
1-4
1-2
1-4
1-2
1-4
1-2
1-4
1-2
1-4
1-2
1-4
1-2
1-2
1-4
1-2
1-2
1-4
1-2
1-2
1-2
1-4
1-2
1-2
1-2
1-2
1-2
1-2
1-2
1-2 | FT MAA
1-2
0-0
0-0
1-2
0-0
0-0
1-2
0-0
0-0
1-2
0-0
0-0
1-2
0-0
0-0
1-2
0-0
0-0
0-0
1-2
0-0
0-0
0-0
0-0
0-0
0-0
0-0
0 | C H
Rebo
0 0 0 0
5 2
2 2
1 4
0 1
1 1
0 1
2 0
0 1
2 0
1 4
2 0
0 0
1 2
1 4
2 0
0 0
0 4
2 0
0 0
0 4
2 0
0 0
0 4
0 1
2 0
0 0
0 4
0 1
2 0
0 0
0 4
0 1
2 0
0 0
0 4
0 1
0 1
2 0
0 0
0 4
0 0
0 1
0 1
0 1
0 1
0 1
0 1
0 1
 | UIDS
TOT
7
8
5
1
5
2
1
4
0
3
3
6
3
6
3
5
2
1
4
0
3
3
6
0
1
2
1
4
0
3
3
6
0
0
1
5
2
1
4
0
0
3
6
0
1
5
2
1
4
0
0
3
6
0
1
5
1
5
2
1
4
0
0
0
0
1
5
1
5
2
1
4
0
0
0
0
1
5
1
5
2
1
4
0
0
0
0
1
5
1
5
2
1
4
0
0
0
0
1
5
1
5
2
1
4
0
0
0
0
1
5
1
5
2
1
4
0
0
0
1
5
1
5
2
1
4
0
0
0
1
5
1
5
2
1
4
4
0
0
0
1
5
1
5
1
5
2
1
4
4
7
7
1
5
1
5
1
5
2
1
4
4
7
7
1
5
1
5
1
5
2
1
4
4
7
7
1
5
1
5
1
5
1
5
1
5
1
5
1
5
1
5
1
5
1
5
1
5
1
5
1
5
1
5
1
5
1
5
1
5
1
5
1
5
1
5
1
5
1
5
1
5
1
5
1
5
1
5
1
5
1
5
1
5
1
5
1
5
1
5
1
5
1
5
1
5
1
5
1
5
1
5
1
5
1
5
1
5
1
5
1
5
1
5
1
5
1
5
1
5
1
5
1
5
1
5
1
5
1
5
1
5
1
5
1
5
1
5
1
5
1
5
1
5
1
5
1
5
1
5
1
5
1
5
1
5
1
5
1
5
1
5
1
5
1
5
1
5
1
5
1
5
1
5
1
5
1
5
1
5
1
5
1
5
1
5
1
5
1
5
1
5
1
5
1
5
1
5
1
5
1
5
1
5
1
5
1
5
1
5
1
5
1
5
1
5
1
5
1
5
1
5
1
5
1
5
1
5
1
5
1
5
1
5
1
5
1
5
1
5
1
5
1
5
1
5
1
5
1
5
1
5
1
5
1
5
1
5
1
5
1
5
1
5
1
5
1
5
1
5
1
5
1
5
1
5
1
5
1
5
1
5
1
5
1
5
1
5
1
5
1
5
1
5
1
5
1
5
1
5
1
5
1
5
1
5
1
5
1
5
1
5
1
5
1
5
1
5
1
5
1
5
1
5
1
5
1
5
1
5
1
5
1
5
1
5
1
5
1
5
1
5
1
5
1
5
1
5
1
5
1
5
1
5
1
5
1
5
1
5
1
5
1
1
5
1
5
1
5
1
5
1
5
1
5
1
5
1
5
1
5
1
5
1
5
1
5
1
5
1
5
1
5
1
5
1
5
1
1
1
1
1
1
1
1
1
1
1
1
1 | Pr Fouls PF FD 2 2 3 2 3 2 3 2 1 0 0 0 15 10 PF FO 2 0 15 10 PF FO 3 3 4 0 0 3 1 1 0 0 0 0 0 0 0 0 10 10 10 10 10 10 PF PF PF PF
 | TP 3 11 28 15 12 4 3 2 0 0 78 | AS
1
3
3
1
1
0
0
0
0
9
Te
AS
0
0
0
1
1
3
2
2
2
3
0
0
0
1
1
1
1
0
0
0
0
0
0
0
1
1
1
1
1
1
1
1
1
1
1
1
1 | TO S 0 2 2 2 2 2 2 2 2 4 2 2 4 2 2 4 2 2 0 0 0 10 3 2 0 0 1 10 3 2 0 1 2 0 1 2 0 1 1 0 9 9 scchnic 9 9 | ST 1 0 2 0 1 0 1 0 1 0 1 0 1 0 1 0 1 0 1 0 0 0 1 0 0 | Blocks
BS EA
1 0
0 0
0 0
0 1
0 1
0 1
1 3
Fouls:NC
Blocks
BS EA
1 0
0 0
1 0
0 0
1 0
0 0
1 0
0 0
0 |
+/-
-6
-4
-5
-16
-19
-12
-1
5
8
-10
DNE
+/-
2
14
8
9
14
4
-3
2
-6
6
10
112
-6
112
-6
114
-7
-6
-19
-112
-7
-6
-19
-112
-10
-112
-112
-115
-112
-112
-115
-112
-115
-112
-115
-112
-115
-112
-115
-112
-115
-112
-115
-112
-115
-112
-115
-112
-115
-112
-115
-112
-115
-112
-115
-112
-115
-112
-115
-115
-115
-115
-115
-115
-115
-115
-115
-115
-115
-115
-115
-115
-115
-115
-115
-115
-115
-115
-115
-115
-115
-115
-115
-115
-115
-115
-115
-115
-115
-115
-115
-115
-115
-115
-115
-115
-115
-115
-115
-115
-115
-115
-115
-115
-115
-115
-115
-115
-115
-115
-115
-115
-115
-115
-115
-115
-115
-115
-115
-115
-115
-115
-115
-115
-115
-115
-115
-115
-115
-115
-115
-115
-115
-115
-115
-115
-115
-115
-115
-115
-115
-115
-115
-115
-115
-115
-115
-115
-115
-115
-115
-115
-115
-115
-115
-115
-115
-115
-115
-115
-115
-115
-115
-115
-115
-115
-115
-115
-115
-115
-115
-115
-115
-115
-115
-115
-115
-115
-115
-115
-115
-115
-115
-115
-115
-115
-115
-115
-115
-115
-115
-115
-115
-115
-115
-115
-115
-115
-115
-115
-115
-115
-115
-115
-115
-115
-115
-115
-115
-115
-115
-115
-115
-115
-115
-115
-115
-115
-115
-115
-115
-115
-115
-115
-115
-115
-115
-115
-115
-115
-115
-115
-115
-115
-115
-115
-115
-115
-115
-115
-115
-115
-115
-115
-115
-115
-115
-115
-115
-115
-115
-115
-115
-115
-115
-115
-115
-115
-115
-115
-115
-115
-115
-115
-115
-115
-115
-115
-115
-115
-115
-115
-115
-115
-115
-115
-115
-115
-115
-115
-115
-115
-115
-115
-115
-115
-115
-115
-115
-115
-115
-115
-115
-115
-115
-115
-115
-115
-115
-115
-115
-115
-115
-115
-115
-115
-115
-115
-115
-115
-115
-115
-115
-115
-115
-115
-115
-115
-115
-115
-115
-115
-115
-115
-115
-115
-115
-115
-115
-115
-115
-115
-115
-115
-115
-115
-115
-115
-115
- | 1 st FG%
3PT%
FT%
2 nd FG%
3PT%
FT%
GM FG%
3PT%
FT%
2 nd FG%
3PT%
5PT%
GM FG%
3PT%
FT% | 16-35
4-12
3-4
15-36
6-19
3-4
31-71
10-31
3-4
3-1
7-8
3-3
17-1
15-30
6-15
10-11
31-62
9-28
17-19 | 45.7%
33.3%
75%
41.7%
31.6%
75%
32.3%
75.0%
uunds:2,0 | NC
ES
2
2
1
2
2
2
1
2
2
2
2
2
2
2
2
2
2
2
2 |

Bonr	n St 77	Po	cord: 4-																	
			FG	3P	FT	Rebou		Fouls	тр	AS	то		Blo		+/-			ing By		riod
	Name Qudus Wahab	Min F 23:40	M-A 4-5	M-A 0-0	M-A	OR DR	TOT 5	PF FD	9	1	1	2	BS 1	BA	-15		G% PT%	10-2		38.5%
	Zach Hicks		4-5 2-8	0-0	1-2 0-0	2 3	-	4 2	9 5			2	1	1	-15		ирт% ≅т%	3-9 9-1		33.3% 75%
0	Kanye Clary C		8-14	0-2	3-4	0 2	2	1 4	19	4	3	1	0	0	-13	2 nd F	G%	18-2	27	66.7%
1	Ace Baldwin Jr. 0	G 35:20	4-10	3-6	1-2	0 0		2 1	12		1	1	0	0	-14		PT%	3-1		30.0%
3	Nick Kern C Puff Johnson	G 24:19 29:42	3-5 5-8	0-1	3-5 4-5	0 2 4 0	2	3 3 3 4	9 15	2	1	1	0	0	4 -6		T%	6-1		60%
4		08:07	0-0	0-0	4-5 0-0	4 0	4	2 0	0			0	0	0	-0	GM F	G% PT%	28-5 6-1		52.8% 31.6%
2		07:45	2-2	1-1	0-0	0 1		2 0	5			0	0	0	-3		T%	15-2		68.2%
5	Jameel Brown	05:21	0-1	0-1	0-0	0 0	0	0 0	0	0	0	0	0	0	-7		Dead	i Ball R	lebou	unds: 4,
21		06:12	0-0	0-0	3-4	0 1	1	0 2	3	0	1	0	0	0	-6					
Tea Tota			00.50	C 10	15.00	0 2	2	19 17	0	9	1	5	1	1	-12					
101	ais		28-53	0-19	13-22	/ 13	20	19 17	11	-		5		s::N						
Теха	as A&M - 89	Re	cord: 5-	0						104	ciiii	cari	i oui	3						
			FG	3P	FT	Rebou		Fouls	TP	AS	то	ST	Blo		+/-			ing By		
). Name	Min	M-A	M-A	M-A	OR DR	тот	PF FD		-	-	-	BS	BA		1 st F		14-2		56.0%
	Wildens Leveque I Henry Coleman III I	F 05:55 F 32:19	0-0 8-11	0-0	2-2 8-10	1 0 2 4	1	0 1 1 8	2 24	0	0	0	1 0	0	2 16		РТ% •Т%	2-8 9-1		25.0% 81.8%
2	Hayden Hefner C		2-3	1-2	0-0	0 0	0	3 0	5	1	2	0	0	0	3	ond F		20-3		62.5%
4	Wade Taylor IV C		8-13	2-5	5-7	0 6	6	3 6	23	3	6	1	0	0	14	~ .	PT%	3-6	-	50.09
23	Tyrece Radford C	G 33:34	7-12	0-2	0-0	2 4	6	1 1	14	1	0	0	0	0	10	F	т%	7-1	0	70%
	Andersson Garcia	28:14	1-1	0-0	0-0	4 1	5	2 0	2	4	0	1	0	0	4	GM F		34-5		59.6%
0	Jace Carter	23:22	2-9	1-3	1-2	1 3	4	3 1	6	0	1	0	0	0	9		PT%	5-1		35.79
5 13		07:45	1-2 3-3	1-2 0-0	0-0	0 1	1	0 1 3 1	3 6	1	0	0	0	0	-3 2	F	T%	16-2		76.2% unds: 3.
	Manny Obaseki	07:11	2-3	0-0	0-0	2 1	0	1 0	ь 4	0	1	0	0	0	3		Dead	i Ball R	ebou	unds: 3
Tea		07.11	20	00	00	0 1	1		0	•	0	v	Ŭ	0	Ŭ					
Tota			34-57	5-14	16-21	12 21	33	17 19	89	12	10	3	1	1	12					
										Te	chni	cal I	Foul	s::N	ONE					
	PSU	TAN	1 1	Doint	s from	DCI								_						
Big	gest lead 4 (1st 11:36)	12 (2 nd	0.071	Turno		13			riod I				TOT							
Bes	st Scoring Run 7(1st 15:32)			Paint		38								-						
	d Changes 8			Secon	nd Cha	nce 7	23	3 P	SU	32	45	5	77							
Lea	nes Tied 4	4			Breaks	13	2	1	АМ	39	50		89							
Lea									AM	39	50									
Lea Tim	e with Lead 06:48	31:4	8	Bench	1	23	21													
Lea Tim Tim	AME 7: VCI	1 8 1	6,	Pe	nn	St	at	:e ī						la						
Lea Tim Tim Tim		J 8 Stat	6, e Fa	Pe	nn	St	at	:e ī			ım			la						_
Lea Fim Tim Tim	AME 7: VCl ov. 26, 2023 - PN Events Invi	J 8 Stat	6, e Fa	Pe	nn	St	at	:e ī			ım			la						_
Lea Tim Tim Tim No ES	AME 7: VCl ov. 26, 2023 - PN Events Invi ^{n SL-74}	J8 Stat tatic	6, e Fa mal	Pe Irm	Fiel	d Ha	at Jusi	e - K	ise	sim		IEE	e, F	cks						
Lea Fim Fim No ES	AME 7: VCl IV. 26, 2023 - PN Events Invit ^{n SL - 74} 2. Name	J8 Stat tatic Min	6 , le Fa anal	Pe arm ³	FT MA	d Ha	at ouso	E - K	ise TP /	sin [.]	то	IEE	e, F Bloc	CKS BA	+/-	1 st F	G%	12-2	25	48.0%
Lea Fin Fin Fin NO ESI Pen NO 222	AME 7: VCU DV. 26, 2023 - PN Events Invit n <u>st - 74</u> D. Name 2 Oudus Wahab	J8 Stat tatic F 26:48	6, e Fa mal ^{FG} 5-7	Pe Irm 3 <u>3</u> P <u>M-A</u> 0-0	FT MA 4-7	Rebou or DR 2 4	nds ToT 6	E - K	(İS S TP /	AS 1	TO	IEE ST	e, F Bloc BS 2	cks BA 0	+/-	1 st F 3	G% PT%	12-2 3-7	25	48.0% 42.9%
Lea Fin Fin Fin NO ESI Pen NO 222	AME 7: VCl DV. 26, 2023 - PN Events Invit n SL - 74 D. Name 2 Qudus Wahab 4 Zach Hicks	J 8 Stat tatic F 26:48	6, e Fa mal ^{cord: 4-} 5-7 1-7	Pe rm 39 <u>MA</u> 0-0 0-5	Fiel Fre 4-7 1-3	Rebou d Ha 2 4 0 6	inds TOT 6 6	Fouls PF FD 3 5 3 2	TP /	AS -	TO 1 0	186 ST 0 3	e, F Bloc BS 2 0	cks BA 0 1	+/- -14 -10	1 st F 3 F	G% PT% T%	12-2 3-7 13-1	25 7 18	48.0% 42.9% 72.2%
Lea Fim Fim Fim Fim Fin Fin Fin Fin Fin Fin Fin Fin Fin Fin	AME 7: VCL bv. 26, 2023 - PN Events Invit n St. 74 2. Name 2 Qudus Wahab 4 Zach Hicks Kanye Clary	J 8 Stat tatic F 26:42 5 28:02 3 09:20	6, e Fa mal ^{FG} 5-7	Pe rm ³ ³ ^M 0.0 0.5 0.0	FT MA 4-7	Rebou or pr 2 4 0 6 0 0	mds ToT 6 6 0	Fouls PF FD 3 5 3 2 1 0	TP 14 3	AS -	TO 1 0	186 ST 0 3 0	Blog BS 2 0	Cks BA 0 1	+/- -14 -10 -11	1 st F 3 F 2 nd F	G% PT%	12-2 3-7	25 7 18 27	48.0% 42.9% 72.2% 40.7%
Les Fim Fim No ES Penne 22 24 0	AME 7: VCL DV. 26, 2023 - PN Events Invit n st 74 2 Oudus Wahab 4 Zach Hicks Kanye Clary Ace Baldwin Jr.	J 8 Stat tatic F 28:48 5 09:20 3 09:20	6 , e Fa mal ^{cord: 4} FG MA 5-7 1-7 0-1	Pe rm 39 <u>MA</u> 0-0 0-5	FT MA 4-7 1-3 0-0	Rebou or pr 2 4 0 6 0 0	mds ToT 6 6 0	Fouls PF FD 3 5 3 2	TP /	AS -	TO 1 0	186 ST 0 3 0	e, F Bloc BS 2 0	cks BA 0 1 0 3	+/- -14 -10	1 st F 3 F 2 nd F 3	G% PT% T% G%	12-2 3-7 13-1 11-2	25 7 18 27 0	48.0% 42.9% 72.2% 40.7% 20.0%
Lee Finn Finn Finn NO ES Penn NO 222 24 0 1 3 2	AME 7: VCU DV. 26, 2023 - PN Events Invit n st74 2 Oudus Wahab 4 Zach Hicks Kanye Clary Ace Baldwin Jr. O Nick Kern D'Marco Dunn	J 8 Stat tatic F 28.42 3 09:20 3 24:43 16:12	6 , e Fa onal cord: 4 FG MA 5-7 0-1 8-19 2-5 4-7	Pe 3 3P M-A 0-0 0-5 0-0 2-7 0-1 3-3	Fiel Fiel 1-3 0-0 9-13 3-4 0-0	Rebou or DR 2 4 0 6 1 2 1 4 0 1 2 4 0 0 0 0 1 2 1 4 0 1	а тот 6 6 0 3 5 1	Fouls PF FD 3 52 1 0 1 7 4 3 1	TP / 14 3 0 27 7 11	AS -	TO 1 0 3 2 3	ST 0 3 0 2 1 0	е, F вю 2 0 0 1 1	cks BA 0 1 0 3 0 2	+/- -14 -10 -11 -12 -11 3	1 st F 3 F 2 nd F 3 F GM F	G% PT% T% G% PT% T% G%	12-2 3-7 13-1 11-2 2-1 10-1 23-5	25 7 18 27 0 17	48.0% 42.9% 72.2% 40.7% 20.0% 58.8% 44.2%
Leee Tim Tim Tim Vo ES Penen ES Penen 222 24 0 1 1 3 2 2 4	AME 7: VCL by. 26, 2023 - PN Events Invit n St. 74 2 Oudus Wahab 4 Zach Hicks Kanye Clary Ace Baldwin Jr. Nick Kem Nick Kem O DMarco Dunn Puff Johnson	J 8 Stat tatic F 28:48 3 09:20 3 24:31 3 24:32 21:51	6, e Fa ma 5-7 1-7 1-7 0-1 8-19 2-5 4-7 2-4 2-4	3 3 3 9 4 3 9 4 3 9 6 0 5 0 -0 2 -7 0 -1 3 3 0 -1	FT M-A 4-7 1-3 0-0 9-13 3-4 0-0 9-13 3-4	Rebou or pr 2 0 1 1	inds TOT 6 6 0 3 5 1 2	Fouls PF FD 3 5 3 2 1 0 1 7 4 2 3 0 2	TP / 14 3 0 27 7 11 7	AS 0 1 0 5 1 0 0	TO 1 0 3 2 3 0	ST 0 3 0 2 1 0 2	е, F вю вя 2 0 0 1 1 0 0	cks BA 0 1 0 3 0 2 0	+/- -14 -10 -11 -12 -11 3 -3	1 st F 3 P 2 nd F 3 F GM F 3	G% PT% T% G% PT% T% G% PT%	12-2 3-7 13-1 11-2 2-11 10-1 23-5 5-1	25 7 18 27 0 17 52 7	48.0% 42.9% 72.2% 40.7% 20.0% 58.8% 44.2% 29.4%
Leee Timm Tim Tim Tim Tim Tim Tim Tim Tim Ti	AME 7: VCL by. 26, 2023 - PN Events Invit n st74 2 Oudus Wahab 4 Zach Hicks Kanye Clary 4 Zach Hicks Kanye Clary 0 Marco Dunn Puff Johnson Leo O'Boyle	J 8 Stat tatic F 26:48 F 26:48 3 09:20 3 40:00 3 24:43 16:12 21:51 09:20 00:06	6, е Fa nal сота: 4 FG ма 5-7 1-7 0-1 8-19 2-5 4-7 2-4 7 2-4 0-0	Pee M-A 0-0 0-5 0-0 2-7 0-1 3-3 0-1 0-0 0-1 3-3 0-1 0-0	FT Fiel 9-13 3-4 0-0 3-4 0-0 3-4 2-2	Rebou OR DR 0 0 0 0 1 2 0 0 1 2 0 0 1 2 0 0 1 2 0 1 1 4 0 1 1 0	inds τοτ 6 0 3 5 1 2 0	Fouls PF FD 3 2 1 0 1 7 3 1 0 2 3 1 1 1	TP 14 3 0 27 7 11 7 2	AS -	TO 1 0 3 2 3 0 0	ST 0 3 0 2 1 0 2 0	Blog BS 2 0 1 1 0 0	cks BA 0 1 0 3 0 2 0 0 0	+/- -14 -10 -11 -12 -11 3 -3 1	1 st F 3 F 2 nd F 3 GM F 3 F	G% PT% T% G% PT% G% PT% T%	12-2 3-7 13-1 11-2 2-1 10-1 23-5 5-1 23-3	25 7 18 27 0 17 52 7 85	48.0% 42.9% 72.2% 40.7% 20.0% 58.8% 44.2% 29.4% 65.7%
Lee Tim Tim Tim Tim Tim Tim Tim Tim Tim Tim	AME 7: VCL by. 26, 2023 - PN Events Invit n St. 74 2 Oudus Wahab 4 Zach Hicks Kanye Clary Vick Kem Nick Kem O'Marco Dunn Puff Johnson Leo O'Boyle RayQuawndis Mitchell	J 8 Stat tatic F 28.48 5 09:20 3 24.43 16:12 21:51 16:52 21:51 18:52	6 , e Fa mal ^{cord: 4} FG MA 5-7 0-1 8-19 2-5 4-7 2-4 0-0 1-2	3 3P 0-0 0-5 0-0 2-7 0-1 3-3 0-1 3-3 0-1 0-0 0-0	FT MA 4-7 1-3 0-0 9-13 3-4 0-0 3-4 2-2 1-2	Rebou OR DR DR 2 4 0 1 1 1 1 1 1 1 1 1 1	inds TOT 6 6 6 0 3 5 1 2 0 4	Fouls Frouis Fre FD 1 0 1 7 3 1 0 2 3 1 0 2 3 1 0 2 3 1 0 2 3 2 3 2 1 0 1 7 4 1 0 1 7 4 1 0 1 2 3 1 2 3 1 0 1 0 1 7 1 0 1 0 1 0 1 0 1 0 1 0 1 0 1 0	TP / 114 3 0 27 7 11 7 2 3	AS - 0 - 1 - 0 - 0 - 0 - 0 - 0 - 0 - 0 - 0	TO 1 0 0 3 2 3 0 0 0 0	ST 0 3 0 2 1 0 2 0 0	Bloc BS 2 0 1 1 0 0 0	cks BA 0 1 0 3 0 2 0 0 0 0	+/- -14 -10 -11 -12 -11 3 -3 1 1	1 st F 3 F 2 nd F 3 GM F 3 F	G% PT% T% G% PT% G% PT% T%	12-2 3-7 13-1 11-2 2-1 10-1 23-5 5-1 23-3	25 7 18 27 0 17 52 7 85	48.0% 42.9% 72.2% 40.7% 20.0% 58.8% 44.2% 29.4% 65.7%
Lee Tim Tim Tim Tim Tim Tim Tim Tim Tim Tim	AME 7: VCL bv. 26, 2023 - PN Events Invit n St 74 2. Name 2. Qudus Wahab 4. Zach Hicks Kanye Clary C. Ace Baldwin Jr. C. D'Marco Dunn Puff Johnson Leo O'Boyle RayQuawndis Mitchell Jameel Brown	J 8 Stat tatic F 26:48 F 26:48 3 09:20 3 40:00 3 24:43 16:12 21:51 09:20 00:06	6, е Fa nal сота: 4 FG ма 5-7 1-7 0-1 8-19 2-5 4-7 2-4 7 2-4 0-0	3 3 3 3 3 3 3 3 3 3 3 3 3 3	FT Fiel 9-13 3-4 0-0 3-4 0-0 3-4 2-2	Rebou OR DR 2 4 0 0 1 1 1 1 1 1 0 0	inds τοτ 6 0 3 5 1 2 0	Fouls PF FD 3 2 1 0 1 7 3 1 0 2 3 1 1 1	TP 14 3 0 27 7 11 7 2	AS -	TO 1 0 3 2 3 0 0	ST 0 3 0 2 1 0 2 0	Blog BS 2 0 1 1 0 0	cks BA 0 1 0 3 0 2 0 0 0	+/- -14 -10 -11 -12 -11 3 -3 1	1 st F 3 F 2 nd F 3 GM F 3 F	G% PT% T% G% PT% G% PT% T%	12-2 3-7 13-1 11-2 2-1 10-1 23-5 5-1 23-3	25 7 18 27 0 17 52 7 85	48.0% 42.9% 72.2% 40.7% 20.0% 58.8% 44.2% 29.4% 65.7%
Less Tim Tim Tim Tim To S S S S S S S S S S S S S S S S S S	AME 7: VCL bv. 26, 2023 - PN Events Invit n St 74 2. Name 2. Qudus Wahab 4. Zach Hicks Kanye Clary C. Ace Baldwin Jr. C. D'Marco Dunn Puff Johnson Leo O'Boyle RayQuawndis Mitchell Jameel Brown	J 8 Stat tatic F 28.48 5 09:20 3 24.43 16:12 21:51 16:52 21:51 18:52	6 , e Fa mal 5-7 0-1 8-19 2-5 4-7 2-4 0-0 1-2 0-0	3 3P 3P 0-0 0-5 0-0 2-7 0-1 3-3 0-1 0-0 0-0 0-0 0-0	FT MA 4-7 1-3 0-0 9-13 3-4 0-0 3-4 2-2 1-2	Rebou OR DR 2 4 0 6 0 1 1 4 0 1 1 3 0 0 1 7 22	Inds Tor 6 6 0 3 5 1 2 0 4 0 2 2 9	Fouls From FD FF FD 3 5 3 2 3 1 0 1 1 7 4 3 1 0 2 0 0 20 22 20 22	TP 14 3 0 27 7 11 7 2 3 0 0 7 4	AS 0 1 0 1 0 0 0 1 0 0 1 0 8	TO 1 1 0 0 3 2 3 0 0 0 1 1 1 1	ST 0 3 0 2 1 0 2 0 0 0 0 8	Bloc BS 2 0 0 1 1 0 0 0 1 4	Cks BA 0 1 0 3 0 2 0 0 0 0 0 0 0 0	+/- -14 -10 -11 -12 -11 3 -3 1 1 -4 -12	1 st F 3 F 2 nd F 3 GM F 3 F	G% PT% T% G% PT% G% PT% T%	12-2 3-7 13-1 11-2 2-1 10-1 23-5 5-1 23-3	25 7 18 27 0 17 52 7 85	48.0% 42.9% 72.2% 40.7% 20.0% 58.8% 44.2% 29.4% 65.7%
Leee Tim Tim Tim Tim No ESS Pene ESS 22 24 0 1 1 3 2 2 4 111 27 5 Tece Tot	AME 7: VCL by. 26, 2023 - PN Events Invit n st74 2 Qudus Wahab 4 Zach Hicks Kanye Clary 2 Cab Hicks Kanye Clary 2 Cab Hicks Char Clary 2 Cab Hicks 2	J 8 Stat tatic F 28.48 5 09:20 3 24.43 16:12 21:51 16:52 21:51 18:52	6 , e Fa mal 5-7 0-1 8-19 2-5 4-7 2-4 0-0 1-2 0-0	3 3P 3P 0-0 0-5 0-0 2-7 0-1 3-3 0-1 0-0 0-0 0-0 0-0	FT M-A 4-7 1-3 0-0 9-13 3-4 0-0	Rebou OR DR 2 4 0 6 0 1 1 4 0 1 1 3 0 0 1 7 22	Inds Tor 6 6 0 3 5 1 2 0 4 0 2 2 9	Fouls PF FD 3 5 1 0 1 4 2 3 1 0 1 4 2 3 1 1 1 1 3 2 0 0	TP 14 3 0 27 7 11 7 2 3 0 0 7 4	AS 0 1 0 1 0 0 0 1 0 0 1 0 8	TO 1 1 0 0 3 2 3 0 0 0 1 1 1 1	ST 0 3 0 2 1 0 2 0 0 0 0 8	Bloc BS 2 0 0 1 1 0 0 0 1 4	Cks BA 0 1 0 3 0 2 0 0 0 0 0 0 0 0	+/- -14 -10 -11 -12 -11 3 -3 1 1 -4 -12	1 st F 3 F 2 nd F 3 GM F 3 F	G% PT% T% G% PT% G% PT% T%	12-2 3-7 13-1 11-2 2-1 10-1 23-5 5-1 23-3	25 7 18 27 0 17 52 7 85	48.0% 42.9% 72.2% 40.7% 20.0% 58.8% 44.2% 29.4% 65.7%
Leee Tim Tim Tim Tim No ESS Penen ESS 22 24 0 1 1 3 2 2 4 111 27 5 Tece Tot	AME 7: VCL DV. 26, 2023 - PN Events Invit n SL - 74 2 Outus Wahab 4 Zach Hicks Kanye Clary C Ace Baldwin Jr. C Nick Kern D'Marco Dunn Puff Johnson Leo O'Boyle RayQuawndis Mitchell Jameel Brown an	J 8 Stat tatic F 26:44 5 40:00 3 40:00 3 24:43 16:12 21:51 16:22 06:06	Б, е Fa mal сога: 4 FG MA FG MA 5-7 1-7 0-1 9-55 4-7 2-5 2-4 0-0 1-2 0-0 1-2 0-0 0 1-2 0-0 0 23-52 соста: 4	3 3P 3P 3P 3P 3P 3A 0-0 0-0 0-0 0-0 2-7 0-1 0-0 0-0 0-0 0-0 0-0 0-0 0-0	FT MA 4-7 1-3 0-0 9-13 3-4 0-0 0-23-35	Rebout 0 Bor Dra 2 4 0 6 0 1 2 4 0 1 1 4 0 1 1 1 1 3 0 1 1 3 0 1 1 3 0 1 1 3 0 1 1 3 0 1 1 3 0 1 1 3 0 1 1 3 0 1 1 3 0 1	Inds TOT 6 6 0 3 5 1 2 0 4 0 2 29 cchnic	Fouls PF FD 3 2 1 0 2 2 2 22 al Foul	TP 14 3 0 27 7 11 7 2 3 0 0 7 4 s :Dur	AS 0 1 0 1 0 0 0 0 1 0 0 0 1 0 0 1 0 0 1 0 0 1 0 0 1 0 0 0 1 0 0 0 1 0 0 0 1 0 0 0 1 0 0 0 1 0 0 0 0 0 0 0 0 0 0 0 0 0	TO 1 0 0 3 2 3 0 0 0 1 1 1 1 1 1 1 1 1 1 1 1 1	ST 0 2 1 0 2 0 0 0 0 8	Bloc Bs 2 0 0 1 1 0 0 0 1 1 0 0 0 4 2 0	cks BA 0 1 0 3 0 2 0 0 0 0 0 0 0 0 0 0 0 0 2 1 0 0 0 0 0 0 0 0 0 0 0 0 0	+/- -14 -10 -11 -12 -11 3 -3 1 1 -4 -12	1 st F 9 2 nd F 3 F GM F 3 F	G% PT% G% PT% F7% F7% F7% F7% Dead	12-2 3-7 13-1 11-2 2-11 10-1 23-5 5-1 23-3 IBall R	25 7 18 27 0 7 7 52 7 85 85	48.0% 42.9% 72.2% 40.7% 20.0% 58.8% 44.2% 29.4% 65.7%
GA Tim Tim No ESI Pener S 22 24 0 1 1 1 2 2 2 2 4 4 1 11 2 2 5 5 Teee To vo	AME 7: VCL by. 26, 2023 - PN Events Invit n St 74 2 Oudus Wahab 2 Zach Hicks Kanye Clary CC Nick Kem CC D'Marco Dunn Putf Johnson 1 Leo O'Boyle 1 RayQuawndis Mitchell Jameel Brown am tals	J 8 Stat tatic Re P 28:02 3 09:20 21:51 18:52 06:06	6 , e Fa anal cord: 4 FG 8 -19 2-5 2-4 7 2-4 0-0 1-2 0-0 23-52 FG	3 3P 3P 3P 3P 3P 3-1 0-0 0-0 0-0 2-7 0-1 3-1 0-0 0-0 0-0 5-17 3 3P	FT 9-103 9-133 3-4 0-0 3-4 0-0 3-4 0-0 23-35 FT	Rebou or pr 2 4 0 1 1 1 1 1 1 1 1 1 1 1 1 1 7 Te Reboot	Inds Tor 6 6 0 3 5 1 2 0 4 0 2 29 cchnic curds	Fouls PF FD 3 5 3 2 1 0 1 7 3 1 0 2 1 7 3 1 0 2 1 3 2 0 0 0 20 22 al Fouls Fouls Fouls 1 0 1 0 2 1 3 1 0 2 1 1 3 2 0 0 2 1 1 3 2 1 1 3 1 3 2 1 1 3 1 3 1 3 1 3 1 3 1 3 1 3 1	TP 14 3 0 27 7 11 7 2 3 0 0 7 4 s :Dur	AS 0 1 0 1 0 0 0 0 1 0 0 0 1 0 0 1 0 0 1 0 0 1 0 0 1 0 0 0 1 0 0 0 1 0 0 0 1 0 0 0 1 0 0 0 1 0 0 0 0 0 0 0 0 0 0 0 0 0	TO 1 0 0 3 2 3 0 0 0 1 1 1 1 1 1 1 1 1 1 1 1 1	ST 0 3 0 2 1 0 2 0 0 0 0 8	е, F вв 2 0 1 1 0 0 0 0 0 1 1 0 0 0 0 1 1 0 0 0 0 1 1 8 10 0 0 0	cks BA 0 1 0 2 0 0	+/- -14 -10 -11 -12 -11 3 -3 1 1 -4 -12	1 st F 3 F 2 nd F 3 F GM F 3 F S	G% PT% G% PT% G% PT% C% T% Dead	12-2 3-7 13-1 11-2 2-10 10-1 23-5 5-11 23-3 (Ball R	25 7 18 27 0 17 52 7 35 7 85 85 85 9 85 9 9 9 9 9 9 9 9 9 9 9 9 9	48.0% 42.9% 72.2% 40.7% 20.0% 58.8% 44.2% 29.4% 65.7% inds: 4,
GA Tim Tim No ESI Pener S 22 24 0 1 1 1 2 2 2 2 4 4 1 11 2 2 5 5 Teee To vo	AME 7: VCL DV. 26, 2023 - PN Events Invit n SL - 74 D. Name 2 Qudus Wahab 4 Zach Hicks Kanye Clary 4 Zach Hicks Kanye Clary 0 Warco Dunn Puff Johnson 1 Leo O'Bayle 1 RayQuawndis Mitchell Jameel Brown an Lao 5 Johnson 2 Johnson 1 Loo O'Bayle 1 RayQuawndis Mitchell Jameel Brown an Loo Shary 1 Loo Shary 1 Loo Shary 1 Loo Shary 1 Loo Shary 2 Johnson 2 Loo Shary 1 Loo Shary 2 Johnson 2 Loo Shary 2 Johnson 2 Loo Shary 2 Johnson 2 Loo Shary 2 Johnson 2 Johnson 2 Johnson 2 Loo Shary 2 Johnson 2 Johns	J 8 Stat tatic F 26:44 5 40:00 3 40:00 3 24:43 16:12 21:51 16:22 06:06	Б, е Fa mal сога: 4 FG MA FG MA 5-7 1-7 0-1 9-55 4-7 2-5 2-4 0-0 1-2 0-0 1-2 0-0 0 1-2 0-0 0 23-52 соста: 4	3 3P 3P 3P 3P 3P 3A 0-0 0-0 0-0 0-0 2-7 0-1 0-0 0-0 0-0 0-0 0-0 0-0 0-0	FT MA 4-7 1-3 0-0 9-13 3-4 0-0 0-23-35	Rebout 0 Bor Dra 2 4 0 6 0 1 2 4 0 1 1 4 0 1 1 1 1 3 0 1 1 3 0 1 1 3 0 1 1 3 0 1 1 3 0 1 1 3 0 1 1 3 0 1 1 3 0 1 1 3 0 1	Inds Tor 6 6 0 3 5 1 2 0 4 0 2 29 cchnic curds	Fouls PF FD 3 2 1 0 2 2 2 22 al Foul	TP 14 3 0 27 7 11 7 2 3 0 0 7 4 s :Dur	AS 0 1 0 1 0 0 0 0 1 0 0 0 1 0 0 1 0 0 1 0 0 1 0 0 1 0 0 0 1 0 0 0 1 0 0 0 1 0 0 0 1 0 0 0 1 0 0 0 0 0 0 0 0 0 0 0 0 0	TO 1 0 0 3 2 3 0 0 0 1 1 1 1 1 1 1 1 1 1 1 1 1	ST 0 2 1 0 2 0 0 0 0 8	Bloc Bs 2 0 0 1 1 0 0 0 1 1 0 0 0 4 2 0	cks BA 0 1 0 2 0 0	+/- -14 -10 -11 -12 -11 3 -3 1 1 -4 -12 5:58	1 st F 3 F 2 nd F 3 F GM F 3 F 1 st F	G% PT% G% PT% G% PT% C% T% Dead	12-2 3-7 13-1 11-2 2-11 10-1 23-5 5-1 23-3 IBall R	25 7 18 27 0 17 7 25 7 85 19 90 90 90 90 90 90 90 90 90 90 90 90 90	48.0% 42.9% 72.2% 40.7% 20.0% 58.8% 44.2% 29.4% 65.7%
GA Tim Tim Tim Tim Tim Tim Tim Tim	AME 7: VCU NY. 26, 2023 - PN Events Invit n St. 74 2 Oudus Wahab 4 Zach Hicks Kanye Clary 7 Ace Baldwin Jr. Co D'Marco Dunn Puff Johnson 1 Leo O'Boyle 1 RayOuawndis Mitchell Jameel Brown am Tals J. 86 D. Name Michael Belle	J 8 Stat tatic real s 28:02 3 40:00 18:52 08:06 18:52 06:06 18:52 06:06 18:52 06:06 18:52 06:06 18:52 06:06 18:52 19:511	6 , e Fa inal cord: 4 5-7 0-1 1-7 0-1 1-7 0-1 1-7 0-1 1-7 0-1 2-5 2-4 7 0-0 0-0 23-52 2 3-52 2 4 7 7 8 9 9 9 9 9 9 9 9 9 9 9 9 9 9 9 9 9	Pe 3 3 3 3 3 3 3 3 3 3 3 3 3	FT HAA 4-7 1-3 0-0 3-4 2-2-2 0-0 2-3-35 FT MA	Reboul or pr 2 4 0 1 0 1 0 1 0 1 0 1 0 1 1 0 1 1 0 1 1 0 1 1 0 1 1 0 0 1 0 0 1 1 0 1 1 1 0 0 1 1 0 1 1 0 1 1 1 0 1	Inds Tor 6 6 6 0 3 5 1 2 0 4 0 2 29 chnic: Tor	Fouls Fr FD 3 5 1 0 2 2 2 22 al Fouls Fouls Fouls 1 1 2 0 2 22 2 2 2 br>2 2 2 2 2 2 2 2 2 2 2 2	TP 1 14 3 0 27 7 11 7 2 3 0 0 7 4 5 Dur TP	AS 0 1 0 5 1 0 0 0 1 0 0 1 0 0 1 0 8 MS 2 2	TO 1 0 3 2 3 0 0 1 1 1 1 1 1 1 1 TO	ST 0 2 1 0 2 0 0 0 0 8	Blog Blog BS 2 0 1 1 0 0 0 1 1 0 0 0 0 1 1 0 0 0 0 1 1 0 0 0 0 1 1 0 0 0 0 1 1 0 0 0 0 0 1 1 0 0 0 0 0 0 0 0 0 0 0 0 0	cks BA 0 1 0 2 0 0	+/- -14 -10 -11 -12 -11 3 -3 1 1 -4 -12 5:58 +/-	1 st F 3 F 2 nd F 3 F GM F 3 F 1 st F 3	G% PT% G% PT% G% PT% C% PT% Dead	12-2 3-7 13-1 11-2 2-11 10-1 23-5 5-11 23-3 3-3 Ball R	25 7 18 27 0 17 26 19 26 19 26	48.0% 42.9% 72.2% 40.7% 20.0% 58.8% 44.2% 65.7% inds: 4,
GA Fin Fin Fin Fin Fin Fin Fin Fin	AME 7: VCL NY. 26, 2023 - PN Events Invit n St. 74 2 Oudus Wahab 4 Zach Hicks Kanye Clary 4 Zach Hicks Kanye Clary C D'Marco Dunn Puff Johnson Leo O'Boyle RayQuawndis Mitchell Jameel Brown an tals J. 66 2 Name Michael Belle 3 Kuary Kuary Christan Fermin (C) Christan Fermin (C) C) Christan Fermin (C) C) C	J 8 Statt tatic Min F 26:44 F 28:02 21:51 08:06	6 , e Fa mal 6 7 7 7 7 7 7 7 7 7 7	3 3 3 3 3 3 3 3 3 3 3 3 3 3	FT MAA 4-7 1-3 0-0 9-13 3-4 0-0 23-35 FT MAA 3-4 0-0 0-0	Rebou or pr 2 4 0 6 0 1 1 1 1 7 2 Te Rebool 0	inds TOT 6 6 0 3 5 1 2 0 4 0 2 29 3 3	Fouls PF FD 3 5 5 2 1 7 4 1 7 4 3 1 2 2 3 1 2 1 1 7 4 1 3 2 2 0 20 22 20 23 20 22 20 23 20 22 20 23 20 20 20 22 20 23 3 5 0	TP / 14 3 0 27 7 11 7 2 3 0 0 0 7 4 5 Dur TP 7 2 0 0 0 7 1 2 3 0 0 0 7 1 1 7 2 3 0 0 0 7 7 1 7 1 7 1 7 1 7 1 7 1 7 1 7 1 7 1 7 1 7 1 7 1 7 1 7 1 7 1 7 1 7 1 7 7 1 7 7 1 7 7 7 7 1 7 7 7 7 7 7 7 7 7 7 7 7 7	AS 0 1 0 1 0 5 1 0 0 0 1 0 0 0 1 0 0 1 0 0 1 0 0 1 0 0 1 0 0 1 0 0 1 0 0 1 0 0 1 0 0 1 0 0 1 0 0 1 0 0 1 0 0 1 0 0 1 0 0 1 0 0 0 1 0 0 1 0 0 1 0 0 0 1 0 0 0 1 0 0 0 1 0 0 0 1 0 0 0 1 0 0 0 1 0 0 0 1 0 0 1 0 0 1 0 0 1 0 0 1 0 0 1 0 0 1 0 0 1 0 0 0 1 0 0 1 0 0 0 1 0 0 0 1 0 0 0 1 0 0 0 1 0 0 0 1 0 0 0 1 0 0 0 1 0 0 0 1 0 0 0 1 0 0 0 1 0 0 0 1 0 0 0 1 0 0 0 1 0 0 0 1 0 0 0 0 0 1 0 0 0 0 1 0 0 0 0 1 0 0 0 0 1 0 0 0 0 1 0 0 0 0 0 0 0 0 0 0 0 0 0	TO 1 0 0 3 2 3 0 0 1 1 1 1 1 1 1 1 1 1 1 1 1	ST 0 3 0 2 1 0 2 0 0 0 0 0 ST 1 0 1 0 1 0	Bloc Bs 2 0 0 1 1 0 0 0 0 1 1 0 0 0 0 0 1 1 1 0 0 0 1 1 1 0 1	Cks BA 0 1 0 2 0 2 0 0 0 0 0 0 0 0 0 0 0 0 0 0 0 0 0 0 0 0 0 0 0 1 0 1	+/- -14 -10 -11 -12 -11 3 -3 1 1 -4 -12 5:58 +/- 9 4 10	1 st F 3 F 2 nd F 3 F GM F 3 F 1 st F 3	G% PT% T% G% PT% G% PT% T% Dead	12-2 3-7 13-1 11-2 2-11 10-1 23-5 5-11 23-3 3-3 Ball R ing By 16-2 1-4	25 7 18 27 0 17 32 7 85 7 85 7 85 7 85 8 6 1 7	48.0% 42.9% 72.2% 40.7% 20.0% 58.8% 44.2% 29.4% 65.7% 65.7% 65.7% 65.7% 65.7% 65.7% 65.7% 25.0%
Control Control Final Final Fina	AME 7: VCU by. 26, 2023 - PN Events Invit n St 74 2. Oudus Wahab 4. Zach Hicks Kanye Clary 2. Cary 2. Cary 4. Zach Hicks Kanye Clary C. Co Baldwin Jr. 4. Cach Baldwin Jr. 4. Cach Baldwin Jr. 4. Cach Baldwin Jr. 5. Name Michael Brown am 1. 86 5. Name Michael Belle 5. Kuany Kuany Christian Fermin Cach Jackson 1. Cach Ja	J 8 Stat tatic F 28:48 3 40:00 08:06 18:52 08:06 18:52 08:06 18:52 08:06 18:52 08:06 18:52 08:06 18:52 08:06 18:52 19:57	6, e Fa mal 5-7 0-1 8-19 2-5 4-7 0-0 223-52 23-52 0-0 23-52 0-0 23-52 0-0 23-52 0-0 23-52 0-0 0 23-52 0-0 0 23-52 0-0 1-2 0-0 0 0 23-52 0 1-2 0-0 0 0 0 0 0 0 0 0 0 0 0 0 0 0 0 0 0	Рес з 3Р м-а 0-0 0-0 0-0 0-0 0-0 0-0 0-0 0-0 0-0 0	FT MA Fiel FT 4-7 1-3 0-0 9-13 3-4 2-2 0-0 23-35 FT MA 0-0 0-0 23-35 FT MA 4-7 1-2 0-0 -12 0-0 -12 0-0 -12 0-0 -12 -12 -12 -12 -12 -12 -12 -12	Rebound or Don or Don 0 6 0 1 2 0 0 1 2 0 0 1 2 0 0 1 2 0 0 1 2 0 0 1 2 0 0 1 2 0 0 1 1 1 1 7 22 0 0 1 1 7 22 0 0 1 1 7 22 0 0 1 1 7 22 0 0 1 1 7 22 0 0 1 1 7 22 0 3 0 3 1 6	inds tor f f f f f f f f	Fouls Fouls Fouls Fouls Fouls Fouls Fouls Fouls Fouls Fouls Fouls Fouls Fouls Fouls Fouls Fouls Fouls Fouls Fouls Fouls Fouls Fouls Fouls Fouls Fouls Fouls Fouls Fouls Fouls Fouls Fouls Fouls Fouls Fouls Fouls Fouls Fouls Fouls Fouls Fouls Fouls Fouls Fouls Fouls Fouls Fouls Fouls Fouls Fouls Fouls Fouls Fouls Fouls Fouls Fouls Fouls Fouls Fouls Fouls Fouls Fouls Fouls Fouls Fouls Fouls Fouls Fouls Fouls Fouls Fouls Fouls Fouls Fouls Fouls Fouls Fouls Fouls Fouls Fouls Fouls Fouls Fouls Fouls Fouls Fouls Fouls Fouls Fouls Fouls Fouls Fouls Fouls Fouls Fouls Fouls Fouls Fouls Fouls Fouls Fouls Fouls Fouls Fouls Fouls Fouls Fouls Fouls Fouls Fouls Fouls Fouls Fouls Fouls Fouls Fouls Fouls Fouls Fouls Fouls Fouls Fouls Fouls Fouls Fouls Fouls Fouls Fouls Fouls Fouls Fouls Fouls Fouls Fouls Fouls Fouls Fouls Fouls Fouls Fouls Fouls Fouls Fouls Fouls Fouls Fouls Fouls Fouls Fouls Fouls Fouls Fouls Fouls Fouls Fouls Fouls Fouls Fouls Fouls Fouls Fouls Fouls Fouls Fouls Fouls Fouls Fouls Fouls Fouls Fouls Fouls Fouls Fouls Fouls Fouls Fouls Fouls Fouls Fouls Fouls Fouls Fouls Fouls Fouls Fouls Fouls Fouls Fouls Fouls Fouls Fouls Fouls Fouls Fouls Fouls Fouls Fouls Fouls Fouls Fouls Fouls Fouls Fouls Fouls Fouls Fouls Fouls Fouls Fouls Fouls Fouls Fouls Fouls Fouls Fouls Fouls Fouls Fouls Fouls Fouls Fouls Fouls Fouls Fouls Fouls Fouls Fouls Fouls Fo	TP I 114 3 0 27 7 11 7 2 3 0 0 7 7 1 7 2 3 0 7 2 7 2 0 7 2 2 7 2 0 22	AS 0 1 0 5 1 0 0 0 1 0 0 1 0 0 1 0 0 1 0 0 1 0 0 0 1 0 0 0 1 0 0 1 0 0 1 0 0 1 0 0 1 0 0 1 0 0 1 0 0 0 1 0 0 0 1 0 0 0 1 0 0 0 1 0 0 0 1 0 0 0 1 0 0 0 1 0 0 0 1 0 0 0 0 1 0 0 0 0 0 1 0 0 0 0 0 0 0 0 0 0 0 0 0	TO 1 0 0 3 2 3 0 0 0 1 1 1 1 1 1 1 1 1 1 1 1 1	ST 0 3 0 2 1 0 2 0 0 0 0 8 0 0 0 1 1 1	Blog BS 2 0 1 1 0 0 0 0 0 0 0 0 0 0 0 0 0	cks BA 0 1 0 2 0 2 0 0 0 0 0 0 0 0 0 0 0 0 0 0 0 0 0 0 0 1 1 2	+/- -14 -10 -11 -12 -11 3 -3 1 1 -4 -12 5:58 +/- 9 4 10 13	1 st F 3 2 nd F 3 F GM F 3 F S 1 st F 2 nd F 3 F 3 F 3 5 5 2 nd F 3 7 5 7 8 7 8 7 8 7 8 7 8 8 7 8 7 8 8 8 8	G% PT% G% PT% G% PT% G% PT% Dead	12-2 3-7 13-1 11-2 2-10 10-1 23-5 5-1 23-3 3-3 18all R 16-2 1-4 13-1 12-2 2 1-4 13-1 12-2 7-1	25 7 88 27 0 17 7 85 85 85 17 26 1 7 26 1	48.0% 42.9% 72.2% 40.7% 20.0% 58.8% 44.2% 29.4% 65.7% inds: 4, iod 61.5% 25.0% 76.5% 46.2% 63.6%
G/ No ES Per No 222 24 24 1 1 1 21 2 1 2 1 2 2 1 1 2 2 2 1	AME 7: VCL by. 26, 2023 - PN Events Invit n St74 2. Oudus Wahab 4. Zach Hicks Karye Clary C. Zach Jucks Karye Clary C. Collogie Ace Baldwin Jr. Nick Kem Puff Johnson Leo O'Boyle RayQuawndis Mitchell Jameel Brown am tals J. 66 D. Name Michael Belle 3. Kuary Kuary Christian Fermin Cab Jackson Cab Cab Cab Cab Cab Cab	J 8 Stat tatic Re Min F 28:02 3 09:20 3 09:20 3 09:20 08:06 F 37:427 C 17:23 3 36:47 C 17:23 3 36:47	Б, е Fa onal cord: 4- FG bnal 5-7 1-7 1-7 1-7 2-4 7 7 2-5 4-7 2-5 4-7 2-5 4-7 2-5 4-7 2-5 2-5 2-5 2-5 2-5 2-5 2-5 2-5 2-5 2-5	3 3 3 3 3 3 3 3 3 3 3 3 3 3	FT Fiel Fiel 53-35 FT FT FT MA 3-4 0-0 0-0 23-35 FT FT MA 3-4 0-0 0-0 0-0 4-7 1-2 0-0 0-0 0-0 10-10	Rebou or pr 2 4 0 2 4 0 1 1 1 1 1 1 1 7 22 7 7 7 7 7 7 7 7 7 7 7 8 1 1 1 1 1 1 1 1 1 1 1 1 1 1 1 1 1 1 2 1 1 1 1 1	inds TOT 6 6 6 0 3 5 1 2 2 9 4 0 2 2 9 5 1 2 2 9 5 7 7 6	Fouls Free - K Free - K	TP I 114 3 0 27 7 11 7 2 3 0 0 74 s::Dur 7 2 0 0 7 1 7 2 3 0 0 77 2 10 2 10 2 10 2 11 1 12 1	AS 0 1 0 1 0 5 1 0 0 1 0 0 1 0 0 1 0 0 1 0 0 1 0 0 1 0 0 1 0 0 1 0 0 1 0 0 1 0 0 1 0 0 1 0 0 1 0 0 0 1 0 0 0 1 0 0 0 1 0 0 0 1 0 0 0 1 0 0 0 1 0 0 0 1 0 0 0 1 0 0 0 1 0 0 0 1 0 0 0 0 1 0 0 0 0 1 0 0 0 0 1 0 0 0 0 0 1 0 0 0 0 0 0 0 0 0 0 0 0 0	TO 1 0 3 2 3 0 0 1 1 1 1 1 1 1 1 1 1 1 1 3 1 1 2 3 1 1 2 3 0 0 0 1 1 1 1 1 1 1 1 1 1 1 1 1	ST 0 3 0 2 1 0 2 0 0 0 0 0 0 0 0 1 1 2 0 0 0 1 1 2	Bloc Bloc Bloc Bloc Bloc Bloc Bloc Bloc Bloc Bloc Bloc Bloc Bloc Bloc Bloc Bloc Bloc Bloc Bloc Bloc Bloc Bloc Bloc Bloc Bloc Bloc Bloc Bloc Bloc Bloc Bloc Bloc Bloc Bloc Bloc Bloc Bloc Bloc Bloc Bloc Bloc Bloc Bloc Bloc Bloc Bloc Bloc Bloc Bloc Bloc Bloc Bloc Bloc Bloc Bloc Bloc Bloc Bloc Bloc Bloc Bloc Bloc Bloc Bloc Bloc Bloc Bloc Bloc Bloc Bloc Bloc Bloc Bloc Bloc Bloc Bloc Bloc Bloc Bloc Bloc Bloc Bloc Bloc Bloc Bloc Bloc Bloc Bloc Bloc Bloc Bloc Bloc Bloc Bloc Bloc Bloc Bloc Bloc Bloc Bloc Bloc Bloc Bloc Bloc Bloc Bloc Bloc Bloc Bloc Bloc Bloc Bloc Bloc Bloc Bloc Bloc Bloc Bloc Bloc Bloc Bloc Bloc Bloc Bloc Bloc Bloc Bloc Bloc Bloc Bloc Bloc Bloc Bloc Bloc Bloc Bloc Bloc Bloc Bloc Bloc Bloc Bloc Bloc Bloc Bloc Bloc Bloc Bloc Bloc Bloc Bloc Bloc Bloc Bloc Bloc Bloc Bloc Bloc Bloc Bloc Bloc Bloc Bloc Bloc Bloc Bloc Bloc Bloc Bloc Bloc Bloc Bloc Bloc Bloc Bloc Bloc Bloc Bloc Bloc Bloc Bloc Bloc Bloc Bloc Bloc Bloc Bloc Bloc Bloc Bloc Bloc Bloc Bloc Bloc Bloc Bloc Bloc Bloc Bloc Bloc Bloc Bloc Bloc Bloc Bloc Bloc Bloc Bloc Bloc Bloc Bloc Bloc Bloc Bloc Bloc Bloc Bloc Bloc Bloc Bloc Bloc Bloc Bloc Bloc Bloc Bloc Bloc Bloc Bloc Bloc Bloc Bloc Bloc Bloc Bloc Bloc Bloc Bloc Bloc Bloc Bloc Bloc Bloc Bloc Bloc Bloc Bloc Bloc Bloc Bloc Bloc Bloc Bloc Bloc Bloc Bloc	cks BA 0 1 0 2 0 0 0 0 0 0 0 0 0 0 0 0 6 2 nd 1 1 0 1 0 2 0	+/- -14 -10 -11 -12 -11 3 -3 1 1 -4 -12 5:58 +/- 9 4 10 13 10	1 st F 3 F 2 nd F 3 F GM F 3 F 2 nd F 2 nd F 3 F 2 nd F 3 F	G% PT% G% PT% G% PT% C% T% Dead	12-2 3-7 13-1 11-2 2-11 10-1 23-5 5-11 23-3 3-3 Ball R 16-2 1-4 13-1 12-2 1-4 13-1 12-2 7-1 9-1	25 7 88 27 0 17 7 85 85 17 26 1 1 1	48.0% 42.9% 72.2% 40.7% 20.0% 58.8% 44.2% 29.4% 65.7% mds: 4, 61.5% 25.0% 76.5% 46.2% 63.6% 81.8%
Control Control Final Final Fina	AME 7: VCL by. 26, 2023 - PN Events Invit n st74 2 Qudus Wahab 2 Qudus Wahab 3 Kuany Kuany 2 Christan Fermin 2 Christan	J 8 Stat tatic F 26:48 3 40:00 3 40:00 18:52 21:51 08:06 06:06 F 37:42 06:06 F 37:42 F 37:42 06:06 06:06 F 37:42 F 37:	6, e Fa mal 5-7 0-1 8-19 2-5 4-7 0-0 223-52 23-52 0-0 23-52 0-0 23-52 0-0 23-52 0-0 23-52 0-0 0 23-52 0-0 0 23-52 0-0 1-2 0-0 0 0 23-52 0 1-2 0-0 0 0 0 0 0 0 0 0 0 0 0 0 0 0 0 0 0	3 3 3 3 3 3 3 3 4 0 0 5 -17 3 3 3 4 0 0 0 0 0 0 0 0 0 0 0 0 0	FT MA 4-7 9-13 3-4 9-13 3-4 9-13 3-4 9-13 3-4 9-23 3-4 23-35 FT MA 8-4 9-0 0-0 23-35	Rebound on print 0 0 0 0 1 0 1 1 0 1 1 0 1 1 0 1	inds tor f f f f f f f f	Fouls PF FD 3 5 2 1 0 20 22 3 0 20 22 3 0 5 0 5 0 5 0 5 0 5 0 5 0 5 0 5 0 5	TP / 14 3 0 27 7 11 7 2 3 0 0 7 7 11 7 2 3 0 0 7 7 7 7 7 7 7 7 7 7 7 7 7	AS 0 0 1 0 5 1 0 0 0 1 0 0 0 1 0 0 1 0 0 1 0 0 1 0 0 1 0 0 1 0 0 1 0 0 1 0 0 1 0 0 1 0 0 1 0 0 1 0 0 0 1 0 0 0 1 0 0 0 0 0 0 0 0 0 0 0 0 0	TO 1 0 0 3 2 3 0 0 1 1 1 1 1 1 1 1 1 1 1 1 1	ST 0 3 0 2 1 0 2 0 0 0 0 8 10Cc ST 1 0 1 1 2 1	вю вз 2 0 0 1 1 0 0 0 1 1 0 0 0 0 1 1 0 0 0 1 1 0 0 0 0 1 1 0 0 0 0 1 1 0 0 0 0 0 0 0 0 0 0 0 0 0	cks BA 0 1 0 2 0 0 0 0 0 0 0 0 0 0 0 0 0 0 0 0 0 0 0 0 0 1 2 0 0 1 2 0	+/- -14 -10 -11 3 -3 1 -12 -11 3 -3 1 -12 5:58 +/- 9 4 10 -12 5:58 +/- 9 4 10 13 10 12 10 13 10 13 10 13 10 10 11 12 12 10 11 12 12 12 12 12 12 12 12 12	1 st F 3 F 2 nd F 3 F GM F 3 F 5 1 st F 3 2 nd F 3 F 5 GM F 3 GM F 3 GM F	G% PT% G% PT% G% PT% T% Dead Dead bhoot G% PT% G% PT% G% PT% G%	12-2 3-7 13-11 11-2 2-10 10-1 23-5 5-11 23-3 Ball R 16-2 1-4 13-1 12-2 7-11 9-11 28-5	25 7 88 27 0 0 7 52 7 55 7 85 8 8 9 8 9 8 9 8 9 8 9 8 9 8 9 8 9 9 8 9	48.0% 42.9% 72.2% 40.7% 20.0% 58.8% 44.2% 29.4% 65.7% inds: 4, 61.5% 25.0% 76.5% 46.2% 53.8% 53.8%
G/ No ESI Pener NO 2244 0 1 1 3 2 2 4 4 11 121 21 2 1 1 1 1 21 2 121 21 2 1 11 1	AWE 7: VCL NY. 26, 2023 - PN Events Invit n St - 74 2 Qudus Wahab 4 Zach Hicks Kanye Clary 2 Qudus Wahab 4 Zach Hicks Kanye Clary C D'Marco Dunn Putf Johnson 1 Leo O'Boyle 1 RayQuawndis Mitchell Jameel Brown am tals J - 86 2 Name Michael Belle 3 Kuary Kuary 1 Christian Fermin 2 Zeb Jackson C Zeb Zeb C Zeb C Zeb Zeb C Zeb Zeb C Zeb Zeb C Zeb C Zeb C Zeb C Zeb Zeb C Ze	J 8 Stat tatic Re Min F 28:02 3 09:20 3 09:20 3 09:20 08:06 F 37:427 C 17:23 3 36:47 C 17:23 3 36:47	6 , e Fa mal 5-7 0-1 1-7 0-1 1-7 0-1 2-5 2-4 7 0-0 0-0 23-52 2-4 0-0 0-2 2-5 2 -5 7 -7 0-1 2-5 2-5 2-5 2-5 2-5 2-5 2-5 -2 -2 -2 -2 -2 -2 -2 -2 -2 -2 -2 -2 -2	3 3 3 3 3 3 3 3 3 3 3 3 3 3	FT Fiel Fiel 53-35 FT FT FT MA 3-4 0-0 0-0 23-35 FT FT MA 3-4 0-0 0-0 0-0 4-7 1-2 0-0 0-0 0-0 10-10	Rebou or pr 2 4 0 2 4 0 1 1 1 1 1 1 1 7 22 7 7 7 7 7 7 7 7 7 7 7 8 1 1 1 1 1 1 1 1 1 1 1 1 1 1 1 1 1 1 2 1 1 1 1 1	inds Tot 6 6 0 3 5 1 2 0 4 0 2 2 9 3 3 7 6 0 4 0 2 2 9 3 3 7 7 6 0 4 0 2 0 4 0 2 0 4 0 0 2 0 1 1 1 0 1 0 1 1 1 1 1 1 1 1 1 1 1 1 1	Fouls Free - K Free - K	TP I 114 3 0 27 7 11 7 2 3 0 0 74 s::Dur 7 2 0 0 7 1 7 2 3 0 0 77 2 10 2 10 2 10 2 11 1 12 1	AS 0 1 0 1 0 5 1 0 0 1 0 0 1 0 0 1 0 0 1 0 0 1 0 0 1 0 0 1 0 0 1 0 0 1 0 0 1 0 0 1 0 0 1 0 0 1 0 0 0 1 0 0 0 1 0 0 0 1 0 0 0 1 0 0 0 1 0 0 0 1 0 0 0 1 0 0 0 1 0 0 0 1 0 0 0 1 0 0 0 0 1 0 0 0 0 1 0 0 0 0 1 0 0 0 0 0 1 0 0 0 0 0 0 0 0 0 0 0 0 0	TO 1 0 0 3 2 3 0 0 1 1 1 1 1 1 1 1 1 1 1 1 1	ST 0 3 0 2 1 0 2 0 0 0 0 ST 1 0 1 1 2 0 1 1 2 0 0 0 0 0 0 0 0 0 0 0 0 0	Bloc Bloc Bloc Bloc Bloc Bloc Bloc Bloc Bloc Bloc Bloc Bloc Bloc Bloc Bloc Bloc Bloc Bloc Bloc Bloc Bloc Bloc Bloc Bloc Bloc Bloc Bloc Bloc Bloc Bloc Bloc Bloc Bloc Bloc Bloc Bloc Bloc Bloc Bloc Bloc Bloc Bloc Bloc Bloc Bloc Bloc Bloc Bloc Bloc Bloc Bloc Bloc Bloc Bloc Bloc Bloc Bloc Bloc Bloc Bloc Bloc Bloc Bloc Bloc Bloc Bloc Bloc Bloc Bloc Bloc Bloc Bloc Bloc Bloc Bloc Bloc Bloc Bloc Bloc Bloc Bloc Bloc Bloc Bloc Bloc Bloc Bloc Bloc Bloc Bloc Bloc Bloc Bloc Bloc Bloc Bloc Bloc Bloc Bloc Bloc Bloc Bloc Bloc Bloc Bloc Bloc Bloc Bloc Bloc Bloc Bloc Bloc Bloc Bloc Bloc Bloc Bloc Bloc Bloc Bloc Bloc Bloc Bloc Bloc Bloc Bloc Bloc Bloc Bloc Bloc Bloc Bloc Bloc Bloc Bloc Bloc Bloc Bloc Bloc Bloc Bloc Bloc Bloc Bloc Bloc Bloc Bloc Bloc Bloc Bloc Bloc Bloc Bloc Bloc Bloc Bloc Bloc Bloc Bloc Bloc Bloc Bloc Bloc Bloc Bloc Bloc Bloc Bloc Bloc Bloc Bloc Bloc Bloc Bloc Bloc Bloc Bloc Bloc Bloc Bloc Bloc Bloc Bloc Bloc Bloc Bloc Bloc Bloc Bloc Bloc Bloc Bloc Bloc Bloc Bloc Bloc Bloc Bloc Bloc Bloc Bloc Bloc Bloc Bloc Bloc Bloc Bloc Bloc Bloc Bloc Bloc Bloc Bloc Bloc Bloc Bloc Bloc Bloc Bloc Bloc Bloc Bloc Bloc Bloc Bloc Bloc Bloc Bloc Bloc Bloc Bloc Bloc Bloc Bloc Bloc Bloc Bloc Bloc Bloc Bloc Bloc Bloc Bloc Bloc Bloc Bloc Bloc Bloc Bloc Bloc Bloc Bloc Bloc Bloc Bloc Bloc	cks BA 0 1 0 2 0 0 0 0 0 0 0 0 0 0 0 0 6 2 nd 1 1 0 1 0 2 0	+/- -14 -10 -11 -12 -11 3 -3 1 1 -4 -12 5:58 +/- 9 4 10 13 10	1 st F 3 F 2 nd F 3 F GM F 3 F 1 st F 3 F 2 nd F 3 F 5 S 6 M F 3 GM F 3 GM F 3 S	G% PT% G% PT% G% PT% C% T% Dead	12-2 3-7 13-1 11-2 2-11 10-1 23-5 5-11 23-3 3-3 Ball R 16-2 1-4 13-1 12-2 1-4 13-1 12-2 7-1 9-1	25 7 88 27 0 0 7 7 52 7 85 7 85 6 1 1 1 1 5 5	48.09 42.99 72.29 40.79 20.09 58.89 44.29 29.49 65.79 inds: 4, 65.79 65.59 76.59 46.29 63.69 81.89

 06:17
 1-1
 0-0
 0
 0
 1
 4
 0
 2
 0
 0
 0
 0
 PT%
 22.28
 7.88.%

 28-52
 8-15
 22.28
 7
 29
 36
 25.18
 86
 11
 15
 6
 6
 4
 12

 Technical Fouls:Kuary ¹⁶9:12Wheeler 2nd15.58Coach 2nd13.48

	PSU	VCU							
Disperset land	- und un and		Points from	PSU	VCU	Period	by Pe	eriod S	Scoring
	3 (2 nd 13:37)	14 (2.3 3:53)	Turnovers	13	12		1st	2nd	TOT
Best Scoring Run	8(1st 13:12)	8(2 nd 4:22)	Paint	34	32				
Lead Changes	8		Second Chance	4	6	PSU	40	34	74
Times Tied	10		Fast Breaks	12	20	VCU	46	40	86
Time with Lead	01:30	34:06	Bench	23	36	VCU	40	40	00

GAME 8: Bucknell 76, Penn State 67

Dec. 2, 2023 - Bryce Jordan Center - University Park, Pa.

GAME 9: Maryland 81, Penn State 75 (OT) Dec. 6, 2023 - XFinity Center - College Park, Md.

ucknell - 76	Record: 3-7					Penn St	75	Record: 4-5	(0-1)					-		
NO. Name 22 Ruot Bijiek 3 Noah Williamson 23 Brady Muller 13 Josh Bascoe 24 Jack Forrest 11 Josh Adoh 11 Ian Mota 23 Pip Ajayi 10 Brandon McCreesh 12 Quin Berger Feam Totals	FG 3P Min MA MA F 36:30 3-8 2-4 G 35:15 9-13 1-3 1-3 G 05:14 0-1 0-1 G G 35:51 8-14 7 0-4 G 35:51 8-14 7 0-0 08:03 0-1 0-1 17:11 4-4 0-0 04:45 1-1 0-0 04:42 0-0 0-0 17:11 1-1	$\begin{array}{cccccccccccccccccccccccccccccccccccc$	FD IP AS IO S 2 8 2 1 3 3 21 0 2 0 2 0 0 0 0 0 5 11 10 4 3 3 23 2 3 3 0 0 0 0 0 0 1 1 0 2 0 2 0 2 0 2 0 0 0 1	BS BA 2 0 1 1 0 0 0 0 -9 3 0 0 3 0 0 1 1 0 0 0 0 1 1 0 0 1 0 0 0 0 0 0 0 0 0 0	2 nd FG% 18-26 65 3PT% 5-9 55 FT% 8-11 72 GM FG% 29-50 56 3PT% 10-21 47 FT% 8-11 72	NO. Nam 22 Quc 0% 22 Quc 2% 0 Kan 6% 1 Ace 7% 4 Puff 0% 3 Nick 6% 11 Loe 7% 14 Den 11, 0 21 Ray	ne us Wahab F h Hicks F ye Clary G Baldwin Jr. G Johnson G ; Kern	FG Min M-A F 27:46 3-5 F 34:15 3-10 3 37:52 3-13 3 13:40 0-4 2:240 4-7 18:47 2:4:0 4-7 10:52 0:0:40 0-0 0-0	3P FT Re	8 9 5 1 1 4 0 0 4 1 2 1 5 8 1 0 0 5 0 2 5 3 3 3 1 1 0 0 1 1	FD IP 1 6 0 9 4 25 6 16 0 0 4 9 2 7 2 2 2 1 0 0	2 2 5 4 0 0 4 0 0 0 0 0 0 0 0 0 0 1 2	BS BA 1 3 1 2 0 0 1 0 1 2 0 0 1 0 1 2 0 0 1 0 0 0 2 1 1 0 0 0 0 0 1 0 0 0 0 0	+/- 5 -6 6 2 ⁿ -17 -5 -6 0 1 6 0 1 5 .0 0 1 5 .0 0 1 1 6 0 1 1 6	Shooting E st FG% 12: 3PT% 2: FT% 4 nd FG% 12: 3PT% 6: FT% 11: DT FG% 0: 3PT% 0: FT% 4 M FG% 0: SPT% 0: FT% 4 SPT% 0: FT% 4 SPT% 0: FT% 19: Dead Ball 0:	-26 46.2% -6 33.3% -5 80% -58 42.9% 15 40.0% -12 91.7% -8 0.0% -4 100% -62 38.7% 25 32.0%
enn St 67	Record: 4-4			al Fouls::NONE		Maryland -	81	Record: 5-4				al Fouls:E	Baldwin Jr. 1			
VO. Name 11 Leo O'Boyle 2 Oudus Wahab 22 Oudus Wahab 24 Zach Hicks 0 Kanye Clary 4 Puff Johnson 1 Ace Baldwin Jr. 2 DMarco Dunn 3 Nick Kern 21 RayQuawndis Mitchell eam fotals	Min и.л. F 07:13 0.1 0.1 F 31:35 7.8 0.0 F 36:29 4.6 3.5 G 29:12 2.8 0.3 3 G 22:36 2.7 1.4 1.0 10:26 0.20 0.1 1.2 1.2 12:40 2.4 0.2 0.1 1.2	$\begin{array}{cccccccccccccccccccccccccccccccccccc$	FD I AS IO S 0 0 0 0 0 0 5 18 3 2 0 1 13 2 1 0 0 4 6 1 1 4 7 0 0 1 0 1 0 0 1 0 1 0 2 4 0 0 1 0 0 0 2 4 0 0 0 0 0 0 1 4 1 4 0 0 0 0 2 4 0 0 0 0 0 0 18 67 15 12 6 15 12 6	BS BA 0 0 0 6 0 0 0 -5 0 1 0 -9 1 0 1 -6 1 0 0 -2 4 0 0 -12 0 0 0 -2 0 0 0 -12	3PT% 3-11 27 FT% 6-7 85 2nd FG% 11-24 45 3PT% 1-8 12 FT% 11-15 72 GM FG% 23-49 46 3PT% 4-19 21 FT% 17-22 77 Dead Ball Rebounds	NO. Nan 10 Julia 7% 22 Jorc 8% 24 Don 5% 1 Jahn 3% 5 DeS 9% 2 Jahn 1% 12 Jam 3% 11 Noa	In Reese F lan Geronimo F ta Scott F nir Young G hawn Harris-Smith G	Min м-А F 41:51 7:11 F 36:14 2-8 F 27:23 2-11 G 43:52 7:19 G 35:51 2-6 10:02 1-4 27:23 2-8 01:55 0-0 00:29 0-0		DR TOT P 9 15 2 2 4 4 6 10 3 7 8 2 4 8 4 0 0 2 1 3 5 0 0 0 1 5 0	0 4 2 4 7 28 3 7 1 4 3 10 0 0 0 0 0 0 0 0 229 81	2 2 0 1 0 2 3 6 4 2 0 1 0 1 0 1 0 0 0 0 0 0 1 9 16	ST Blocks BS BA 1 0 1 1 0 2 1 1 0 1 3 1 0 0 1 0 0 0 0 0 0 0 <td< th=""><th>+/- 1 12 -3 12 8 -2 9 -5 -2 GM</th><th>Shooting E st FG% 9-3 3PT% 3- FT% 7- nd FG% 19- DT FG% 3- 3PT% 0- FT% 4- M FG% 2- SPT% 0- FT% 5- FT% 30- Dead Ball -</th><th>32 28.1% 14 21.4% 11 63.6% -27 40.7% -8 25.0% -22 86.4% -3 0.0% -6 66.7% -67 34.3% 25 20.0%</th></td<>	+/- 1 12 -3 12 8 -2 9 -5 -2 GM	Shooting E st FG% 9-3 3PT% 3- FT% 7- nd FG% 19- DT FG% 3- 3PT% 0- FT% 4- M FG% 2- SPT% 0- FT% 5- FT% 30- Dead Ball -	32 28.1% 14 21.4% 11 63.6% -27 40.7% -8 25.0% -22 86.4% -3 0.0% -6 66.7% -67 34.3% 25 20.0%
BUCK Biggest lead 9 (2 nd 0:07 Rest Scoring Run 6(2 nd 11:38 ead Changes Times Tied Time with Lead 08:36	B) 9(2 nd 18:38) Paint	vers 18 12 32 34 d Chance 7 5 ireaks 13 12	1st 2 BUCK 27	add Scoring 2nd TOT 49 76 34 67		Biggest I Best Sco Lead Cha Times Tie Time with	ring Run 9(2 nd 12:11) inges 1 ed 1) 6 (1 ^{st OT} 0:10) 8(2 nd 6:52) 17 12	Points from Turnovers Paint Second Chanc Fast Breaks Bench	PSU UM 16 10 26 28 e 8 18 9 5 19 14	Perio	1st 2nd 30 41	od Scoring OT1 TOT 4 75 10 81			
IEC. 9, 2023 - Ihio St 80 NO. Name	Record: 8-2 (1-1) FG 3P Min M-A M-A	Center - Uni	uls TP AS TO S	BIOCKS BS BA +/-		Georgia Te	ne	Record: 6-3 Min M-A	Square (3P FT Re MA MA OR	bounds F	Duls FD TP	w Yor	K, N.Y. ST Blocks BS BA	+/- 1 ^{SI}	Shooting E St FG% 16	-33 48.5%
Abio St 80 No. Name 10 Jamison Battle 34 Felix Okpara 1 Roddy Gayle Jr. 2 Bruce Thornton 12 Evan Maaffey 4 Dale Bonner 23 Zed Key 0 Scotty Middleton Team Totals	Bryce Jordan Record: 8-2 (1-1) FG Min Ma Ma F 333 5-10 3-6 0-7 C 1959 4-5 0-0 22:55 0-0 28:215 4-11 3-6 0-1 21:24 2-7 0-0 19:34 2-4 7 0-0 15:47 3-7 2-5 19:44 2-7 0-0 15:47 3-7 2-5 19:47 3-7 2-5 0-0 21:24 2-7 0-0 19:54 7 7 2-5 0-1 15:47 3-7 2-5	FT Rebounds Form 0-0 2 2 4 3 1-2 3 5 8 3 2-2 2 1 3 5 3 1-2 2 3 5 3 1 1 3 1-2 2 3 5 3 0-1 1 3 1-2 0 5 5 1 </td <td>Image: bold by the second se</td> <td>BIOCKS +/- BS BA 1 1 1 1 0 1 1 0 0 0 0 0 0 0 0 0 0 0 0 0 0 0 1 0 1 0 1 0 1 0 1 0 1 0 1 0 1 0 1 0 1 0 1 0 2 3 1 0</td> <td>141 FG% 15.28 5 3PT% 6-14 4 FT% 6-14 4 FT% 6-14 4 FT% 5-9 5 2md FG% 12.32 3 5-12 4 FT% 10-13 7 GM FG% 17.60 4 3 FT% 10-13 7 6 FT% 10-13 7 11-28 4 FT% 15-22 6 Dead Ball Rebound E E E E E E</td> <td>Resc. 1 6% NO. Nan 9% 10 Ebg 13 Mile 2 Nai 9% 1 Kow 13 Mile 3 Mile 2% 1 S Mile 2% 1 S Mile 2% 1 Kow 1 Zaw 5 Tafa 24 Am Toam Totals 1</td> <td>ch - 82 the the X X X X X X X X X X X X X X X X X X X</td> <td>Madison Record: 6-3 Min FG M2 FG 34:58 5-7 C 10:22 33:15 4-6 37:02 3-13 31:52 5-12 14:09 4-6 28:36 7-16 06:49 1-2 03:58 0-1</td> <td>Square (</td> <td>bounds F DR TOT PR 15 19 3 1 1 1 2 5 3 4 5 1 2 2 1 2 2 1 2 2 1 2 2 1 2 2 1 2 2 1 2 2 1 2 2 1 0 2 2 0 2 1 0 0 0 0 0 0</td> <td>Duis TP 5 12 0 8 4 10 4 15 0 8 2 5 3 20 0 2 0 0</td> <td>AS TO 2 1 0 1 1 1 1 8 3 6 2 0 5 3 5 3 0 0 1 1 1 1 0 2 0 2 0 5 3 3 5 3 0 0 1 1 0 2 0 0 0 25 17 0 0</td> <td>Blocks BIOCKS BS BA 0 1 0 0 0 0 1 0 0 0 0 0 1 1 0 0 1 0 0 0 1 0 0 0 1 0 0</td> <td>+/- -2 -8 -10 0 -5 6 10 11 2 1 8 6 10 11 1 2 1</td> <td>Shooting E at FG% 16 3PT% 3- FT% 4 nd FG% 13 3FT% 2- FT% 5- SPT% 3- FT% 5- SPT% 0- FT% 4- MFG% 32- SPT% 0- FT% 4- MFG% 32- SPT% 3- SPT% 13- FT% 13-</td> <td>33 48.5% 12 25.0% -7 57.1% -30 43.3% -8 25.0% -8 62.5% -8 0.0% -2 0.0% -4 100% -71 45.1% 22 22.7%</td>	Image: bold by the second se	BIOCKS +/- BS BA 1 1 1 1 0 1 1 0 0 0 0 0 0 0 0 0 0 0 0 0 0 0 1 0 1 0 1 0 1 0 1 0 1 0 1 0 1 0 1 0 1 0 1 0 2 3 1 0	141 FG% 15.28 5 3PT% 6-14 4 FT% 6-14 4 FT% 6-14 4 FT% 5-9 5 2md FG% 12.32 3 5-12 4 FT% 10-13 7 GM FG% 17.60 4 3 FT% 10-13 7 6 FT% 10-13 7 11-28 4 FT% 15-22 6 Dead Ball Rebound E E E E E E	Resc. 1 6% NO. Nan 9% 10 Ebg 13 Mile 2 Nai 9% 1 Kow 13 Mile 3 Mile 2% 1 S Mile 2% 1 S Mile 2% 1 Kow 1 Zaw 5 Tafa 24 Am Toam Totals 1	ch - 82 the the X X X X X X X X X X X X X X X X X X X	Madison Record: 6-3 Min FG M2 FG 34:58 5-7 C 10:22 33:15 4-6 37:02 3-13 31:52 5-12 14:09 4-6 28:36 7-16 06:49 1-2 03:58 0-1	Square (bounds F DR TOT PR 15 19 3 1 1 1 2 5 3 4 5 1 2 2 1 2 2 1 2 2 1 2 2 1 2 2 1 2 2 1 2 2 1 2 2 1 0 2 2 0 2 1 0 0 0 0 0 0	Duis TP 5 12 0 8 4 10 4 15 0 8 2 5 3 20 0 2 0 0	AS TO 2 1 0 1 1 1 1 8 3 6 2 0 5 3 5 3 0 0 1 1 1 1 0 2 0 2 0 5 3 3 5 3 0 0 1 1 0 2 0 0 0 25 17 0 0	Blocks BIOCKS BS BA 0 1 0 0 0 0 1 0 0 0 0 0 1 1 0 0 1 0 0 0 1 0 0 0 1 0 0	+/- -2 -8 -10 0 -5 6 10 11 2 1 8 6 10 11 1 2 1	Shooting E at FG% 16 3PT% 3- FT% 4 nd FG% 13 3FT% 2- FT% 5- SPT% 3- FT% 5- SPT% 0- FT% 4- MFG% 32- SPT% 0- FT% 4- MFG% 32- SPT% 3- SPT% 13- FT% 13-	33 48.5% 12 25.0% -7 57.1% -30 43.3% -8 25.0% -8 62.5% -8 0.0% -2 0.0% -4 100% -71 45.1% 22 22.7%
34 Feik Okpara 34 Feik Okpara 1 Roddy Gayle Jr. 2 Bruce Thomton 12 Evan Mahafley 4 Dale Bonner 23 Zed Key 0 Scottly Middleton Team Totals 24 Zach Hicks 22 Cudus Wahab 24 Zach Hicks 0 Kanye Clary 1 Ace Baldwin Jr. 4 Puff-Johnson 3 Nick Kem 11 Leo O'Boyle 21 RayQuawndis Mitchell 2 Dudarco Dunn Team Team Totals Ostu	Bryce Jordan	FT Rebounds Form 0-0 2 2 4 3 1-2 3 5 8 3 1-2 2 3 5 3 1-2 2 1 3 2 1-2 2 1 3 2 1-2 2 1 3 2 1-2 0 5 5 1 1-2 0 5 5 1 1-2 2 3 2 2 15-22 15 28 43 18 FT Rebounds Form Form 2/2 3 2 5 2 15-22 15 28 43 18 FT Rebounds 70 P 2 2/2 3 5 2 1 1-2 2 4 1 3 3/3 1 3 4	uis re TP AS TO S 1 13 3 3 1 1 19 0 3 1 2 11 4 3 6 1 2 5 6 3 1 2 1 4 3 2 1 4 3 2 1 1 1 9 0 1 1 18 80 21 16 1 2 10 0 1 2 9 5 0 2 1 1 9 5 0 0 2 1 1 2 1 1 0 1 1 2 2 1 1 0 0 0 2 1 1 0 1 1 1 1 1 1 1 1 1 1 1 1 1 1	T Biocks Bio Eak +/- 1 0 0 3 1 0 0 1 1 1 0 0 3 1 1 0 0 1 1 1 1 1 0 - 1 1 1 1 1 0 0 0 1 1 1 0 1 0 0 0 1 0 0 0 1 0 0 0 0 1 0 0 0 0 1 0 0 0 1 1 0 0 0 1 1 0 0	141 FG% 15.28 S 2mT% 5.9 S 2mT% 5.9 S 2md FG% 12.32 3 S	Been.l Second and the seco	ch - 82 te	Record: 6-3 FG Min FG 34:58 5-7 6 33:15 25-12 14 33:152 5-512 14:09 4-6 23:59 2-43 23:59 2-4 23:59 2-44 23:59 2-4 23:59 2-4 23:59 2-4 23:59 2-4 23:59 2-4 23:59 2-4 23:59 2-4 23:59 2-4 23:59 2-4 23:59 2-4 23:59 2-4 23:59 2-4 23:59 2-4 23:59 2-4 23:59 2-4 33:152 5-12 11:26 0-1 33:04 0-1 3:55 12:51 13:04 0-1 0:559 0:2 0:1:37 0-1 13:7 0-1	Square (3P FT Re MA MA 0 0 00 2.3 4 00 0.0 2 2 00 0.0 0.0 2 00 0.0 0.0 2 10 0.0 3 3 36 3.4 2 0.0 0.0 0 3 36 3.4 2 0.0 0.0 2 3 36 3.4 2 0.0 0.0 3 37 1.6 0 38/2 13.19 2 31 1.0 1 31 1.1 1 37 4.6 2 37 4.6 2 37 4.6 2 37 4.6 2 37 4.6 2 38 1 0.0 37 <t< td=""><td>bounds F DR TOT F DR TOT F 15 19 3 1 1 1 1 1 1 2 5 3 4 5 1 2 2 1 2 2 1 2 2 1 2 2 1 2 2 1 3 6 2 0 0 0 3 6 1 0 0 0 0 0 1 0 0 1 3 4 4 0 1 4 0 1 4 0 1 4 0 1 4 0 1 4 1 1 5</td><td>ouis FD TP FD 5 12 0 2 0 0 2 0 4 10 2 5 12 0 2 5 3 2 5 3 0 0 0 0 0 0 0 0 2 0 0 2 0 0 2 2 5 5 3 17 5 4 1 2 5 5 2 2 5 5 2 2 3 3 17 2 4 1 2 4 1 2 5 3 17 4 1 2 4 1 2 5 0 0 0 0 0 </td></t<> <td>AS TO 1 0 1 1 1 1 1 0 2 0 3 5 3 5 3 5 3 5 3 5 3 5 3 5 3 5 3 5 3 5 3 5 4 0 1 0 1 0 1 0 3 1 0 0 3 1 0 0 0 0 0 0 0 0 15 6</td> <td>K, N.Y. Blocks 0 1 0 0 1 0 0 0 1 0 0 0 2 0 0 0 1 0 0 1 0 0 1 0 1 2 1 1 2 1 1 2 1 1 0 0 1 0 0 1 0 0 1 0 0 1 0 0 1 0 0 1 0 0 2 0 1 3 0 0 0 0 0 0 0 0</td> <td>+/- -2- -100 -5- 6- -00 -5- 6- -00 -5- 6- -00 -5- 6- -00 -5- 6- -00 -5- 7- -00 -5- -00 -5- -00 -5- -00 -5- -00 -00</td> <td>Shooting E st FG% 16 3PT% 3- FT% 4 def FG% 13 3PT% 2 FT% 5 STG 3 3PT% 0 3PT% 0 3PT% 13 Dead Ball 3PT% Shooting E 3PT% SPT% 13 Dead Ball 3PT% SPT% 13 SPT% 14 SPT% 16 SPT% 17 SPT% 17 SPT% 17 SPT% 17 SPT% 17 SPT% 17 SPT% 12 SPT%<!--</td--><td>33 48.5% 12 25.0% 12 25.0% 130 43.3% 8 25.0% 8 25.0% 8 25.0% 8 25.5% 8 25.5% 8 37.5% 8 37.5% 9 77.4% 30 3.3% 42 2.7% 14 42.9% 9 77.78% 30 3.5.7% 8 500% 12 33.3% 5 20.0% 0 0% 5 20.0% 0 90% 74 39.2% 30 36.4%</td></td>	bounds F DR TOT F DR TOT F 15 19 3 1 1 1 1 1 1 2 5 3 4 5 1 2 2 1 2 2 1 2 2 1 2 2 1 2 2 1 3 6 2 0 0 0 3 6 1 0 0 0 0 0 1 0 0 1 3 4 4 0 1 4 0 1 4 0 1 4 0 1 4 0 1 4 1 1 5	ouis FD TP FD 5 12 0 2 0 0 2 0 4 10 2 5 12 0 2 5 3 2 5 3 0 0 0 0 0 0 0 0 2 0 0 2 0 0 2 2 5 5 3 17 5 4 1 2 5 5 2 2 5 5 2 2 3 3 17 2 4 1 2 4 1 2 5 3 17 4 1 2 4 1 2 5 0 0 0 0 0	AS TO 1 0 1 1 1 1 1 0 2 0 3 5 3 5 3 5 3 5 3 5 3 5 3 5 3 5 3 5 3 5 3 5 4 0 1 0 1 0 1 0 3 1 0 0 3 1 0 0 0 0 0 0 0 0 15 6	K, N.Y. Blocks 0 1 0 0 1 0 0 0 1 0 0 0 2 0 0 0 1 0 0 1 0 0 1 0 1 2 1 1 2 1 1 2 1 1 0 0 1 0 0 1 0 0 1 0 0 1 0 0 1 0 0 1 0 0 2 0 1 3 0 0 0 0 0 0 0 0	+/- -2- -100 -5- 6- -00 -5- 6- -00 -5- 6- -00 -5- 6- -00 -5- 6- -00 -5- 7- -00 -5- -00 -5- -00 -5- -00 -5- -00 -00	Shooting E st FG% 16 3PT% 3- FT% 4 def FG% 13 3PT% 2 FT% 5 STG 3 3PT% 0 3PT% 0 3PT% 13 Dead Ball 3PT% Shooting E 3PT% SPT% 13 Dead Ball 3PT% SPT% 13 SPT% 14 SPT% 16 SPT% 17 SPT% 17 SPT% 17 SPT% 17 SPT% 17 SPT% 17 SPT% 12 SPT% </td <td>33 48.5% 12 25.0% 12 25.0% 130 43.3% 8 25.0% 8 25.0% 8 25.0% 8 25.5% 8 25.5% 8 37.5% 8 37.5% 9 77.4% 30 3.3% 42 2.7% 14 42.9% 9 77.78% 30 3.5.7% 8 500% 12 33.3% 5 20.0% 0 0% 5 20.0% 0 90% 74 39.2% 30 36.4%</td>	33 48.5% 12 25.0% 12 25.0% 130 43.3% 8 25.0% 8 25.0% 8 25.0% 8 25.5% 8 25.5% 8 37.5% 8 37.5% 9 77.4% 30 3.3% 42 2.7% 14 42.9% 9 77.78% 30 3.5.7% 8 500% 12 33.3% 5 20.0% 0 0% 5 20.0% 0 90% 74 39.2% 30 36.4%
Dec. 9, 2023 - Dhio St 80 NO. Name 10 Jamison Battle 34 Felix Okpara 1 1 1 28 Jekix Okpara 1 1 1 1 1 2 2 2 2 2 2 2 2 2 3 2 2 2 2 2 2 2 3 2 2 3 2 2 2 2 2 1 2 2 2 2 3 4 1 2 2 2 2	Beruce Jordan Fe Fe Ma Ma F 333 5-10 3-8 F 333 5-10 3-8 C 1959 4-5 0-0 G 22:15 4-11 3-6 G 32:12 2-7 0-3 19:09 4-7 0-0 15-47 19:09 4-7 0-0 15-47 J:0:09 4-7 0-0 15-47 V 27-60 11-26 11-26 F 21:14 4-5 0-0 F 21:43 7-7 2-4 G 23:45 11-1 5-5 G 18:40 0-5 0-2 14:30 0-5 0-2 14:37 19:51 7-11 2-4 0-7 19:51 7-11 2-4 12-0 24:00 0-5 0-5 0-2 19:51 7-11 2-4 2-7 </td <td>FT Rebounds FO 0-0 2 2 4 3 1-2 3 5 8 3 2-2 2 4 3 2 6-7 0 1 3 3 1-2 2 3 5 3 0-1 0 4 4 11 0 1-2 2 3 5 5 1 1-2 0 5 5 1 1 1-2 2 3 2 5 2 15-22 15 28 43 18 FT Rebounds FO 9 1 2-2 3 2 5 2 0-2 15-22 1 2 3 1 12-2 2 3 5 2 4 1-3 0 2 2 2 3 3 3-3 1</td> <td>uis re TP AS TO S 1 13 3 3 1 1 19 0 3 1 2 11 4 3 6 1 2 5 6 3 1 2 1 4 3 2 1 4 3 2 1 1 1 9 0 1 1 18 80 21 16 1 2 10 0 1 2 9 5 0 2 1 1 9 5 0 0 2 1 1 2 1 1 0 1 1 2 2 1 1 0 0 0 2 1 1 0 1 1 1 1 1 1 1 1 1 1 1 1 1 1</td> <td>Item Blocks -/- 1 0 0 3 1 0 0 3 1 0 0 6 0 0 1 1 1 0 0 6 0 0 1 1 7 1 0 0 6 0 0 1 1 1 1 2 3 1 -3 3 1 1 0 2 1 -3 1 1 0 2 3 0 1 1 0 2 3 0 1 0 0 2 3 0 1 0 0 2 3 0 1 1 0 0 2 1 0 2 1 0 0 1 1 0 2 0 <</td> <td>141 FG% 15.28 S 2mT% 5.9 S 2mT% 5.9 S 2md FG% 12.32 3 S</td> <td>Biggest I 4.6% No. Nan 11 Bay 5% 10 5% 13 13 Mile 2% 13 2% 13 2% 13 2% 14 2% 7% 4% Pen SL - 24 Am 7% 4 14 Aput 2% 24 24 24 24 24 24 24 14 Pen 12 12 24 24 24 24 13 Nick 12 20 14 Pen 2 14 2 14 14 Pen 2 14 14 Pen 2 14 14 Pen 2 14 14</td> <td>ch - 82 te /td> <td>Record: 6-3 Record: 6-3 Min FQ 10:22 1.4 33:15 1.6 37:02 3.13 31:52 5.71 14:09 4-6 37:02 3.13 31:52 5.72 14:09 4-6 03:09 2.4 23:59 2.4 20:59 2.4 20:59 2.4 20:59 2.4 20:59 2.4 20:59 2.4 20:59 2.4 20:59 2.4 20:59 2.4 20:35 0.1 32:71 12 8:06 10.19 3:3:24 16 1:3:26 0.0 1:3:26 0.0 1:3:26 0.0 1:3:26 0.0 1:3:26 0.0 1:3:26 0.2 1:3:26 0.2 1:3:26 0.2<!--</td--><td>Square (3P FT Re Max 00 0.0 2.3 4 0.0 2.3 4 0.0 0.0 2.3 0.0 1.0 0.0 0.0 1.0 0.0 0.0 1.0 0.0 0.0 1.0 0.0 0.0 1.0 0.0 0.0 1.0 0.0 0.0 1.0</td><td>bounds F DR TOT F DR TOT F 15 19 3 1 1 1 1 1 1 2 5 3 4 5 1 2 2 1 2 2 1 2 2 1 2 2 1 2 2 1 3 6 2 0 0 0 3 6 1 0 0 0 0 0 1 0 0 1 3 4 4 0 1 4 0 1 4 0 1 4 0 1 4 0 1 4 1 1 5</td><td>ouis F FD TP 5 12 0 8 4 10 0 8 4 10 0 8 3 20 0 0 0 8 2 3 2 18 2 2 0 2 2 2 2 2 3 17 1 2 0 0 0 0 0 0 0 0 0 0 0 0 0 0 0 0 0 0 0 0 0 0 0 0 0 0 0 0 0 0 0 0 0 0 0 0</td><td>AS TO 1 0 1 1 1 1 1 1 1 1 1 0 1 1 1 1 1 0 2 0 2 0 2 0 2 0 2 0 2 0 2 0 2 0 3 1 0 1 1 0 3 2 7 2 0 1 0 1 0 1 0 0 0 0 0 0 1 0 1 0 1 0 1 0 1 0 1 0 1 0</td><td>K, N.Y. BT Blocks 0 1 0 0 0 0 1 0 0 0 0 2 0 0 0 2 0 0 0 0 1 0 0 0 1 0 0 3 5 3 ST Blocks BA 1 0 0 0 4 0 2 0 1 3 0 0 0 1 3 0 1 0 0 4 0 2 0 1 3 0 0 0 0 0 1 0 0 0 0 13 3 5 5 5 5 6 Forustriation 1 5 5 5 </td><td>+/- -2- -100 -5- 6- -00 -5- 6- -00 -5- 6- -00 -5- 6- -00 -5- 6- -00 -5- 7- -00 -5- -00 -5- -00 -5- -00 -5- -00 -00</td><td>Shooting E st FG% 16 3PT% 3- FT% 4 def FG% 13 3PT% 2 FT% 5 STG 3 3PT% 0 3PT% 0 3PT% 13 Dead Ball 3PT% Shooting E 3PT% SPT% 13 Dead Ball 3PT% SPT% 13 SPT% 14 SPT% 16 SPT% 17 SPT% 17 SPT% 17 SPT% 17 SPT% 17 SPT% 17 SPT% 12 SPT%<!--</td--><td>33 48.5% 2 25.0% 7 57.1% 30 43.3% 8 25.5% 8 62.5% 8 62.5% 8 62.5% 8 62.5% 8 62.5% 9 78.7% 9 22.2% 19 68.4% 12 22.9% 9 77.8% 14 42.9% 9 77.8% 14 35.7% 15 20.0% 0 92.6% 15 20.0% 0 96.4% 12 33.3% 14 35.7% 15 20.0% 0 96.4% 12 33.3% 13 36.4% 13 36.4% 14 64.7%</td></td></td>	FT Rebounds FO 0-0 2 2 4 3 1-2 3 5 8 3 2-2 2 4 3 2 6-7 0 1 3 3 1-2 2 3 5 3 0-1 0 4 4 11 0 1-2 2 3 5 5 1 1-2 0 5 5 1 1 1-2 2 3 2 5 2 15-22 15 28 43 18 FT Rebounds FO 9 1 2-2 3 2 5 2 0-2 15-22 1 2 3 1 12-2 2 3 5 2 4 1-3 0 2 2 2 3 3 3-3 1	uis re TP AS TO S 1 13 3 3 1 1 19 0 3 1 2 11 4 3 6 1 2 5 6 3 1 2 1 4 3 2 1 4 3 2 1 1 1 9 0 1 1 18 80 21 16 1 2 10 0 1 2 9 5 0 2 1 1 9 5 0 0 2 1 1 2 1 1 0 1 1 2 2 1 1 0 0 0 2 1 1 0 1 1 1 1 1 1 1 1 1 1 1 1 1 1	Item Blocks -/- 1 0 0 3 1 0 0 3 1 0 0 6 0 0 1 1 1 0 0 6 0 0 1 1 7 1 0 0 6 0 0 1 1 1 1 2 3 1 -3 3 1 1 0 2 1 -3 1 1 0 2 3 0 1 1 0 2 3 0 1 0 0 2 3 0 1 0 0 2 3 0 1 1 0 0 2 1 0 2 1 0 0 1 1 0 2 0 <	141 FG% 15.28 S 2mT% 5.9 S 2mT% 5.9 S 2md FG% 12.32 3 S	Biggest I 4.6% No. Nan 11 Bay 5% 10 5% 13 13 Mile 2% 13 2% 13 2% 13 2% 14 2% 7% 4% Pen SL - 24 Am 7% 4 14 Aput 2% 24 24 24 24 24 24 24 14 Pen 12 12 24 24 24 24 13 Nick 12 20 14 Pen 2 14 2 14 14 Pen 2 14 14 Pen 2 14 14 Pen 2 14 14	ch - 82 te	Record: 6-3 Record: 6-3 Min FQ 10:22 1.4 33:15 1.6 37:02 3.13 31:52 5.71 14:09 4-6 37:02 3.13 31:52 5.72 14:09 4-6 03:09 2.4 23:59 2.4 20:59 2.4 20:59 2.4 20:59 2.4 20:59 2.4 20:59 2.4 20:59 2.4 20:59 2.4 20:59 2.4 20:35 0.1 32:71 12 8:06 10.19 3:3:24 16 1:3:26 0.0 1:3:26 0.0 1:3:26 0.0 1:3:26 0.0 1:3:26 0.0 1:3:26 0.2 1:3:26 0.2 1:3:26 0.2 </td <td>Square (3P FT Re Max 00 0.0 2.3 4 0.0 2.3 4 0.0 0.0 2.3 0.0 1.0 0.0 0.0 1.0 0.0 0.0 1.0 0.0 0.0 1.0 0.0 0.0 1.0 0.0 0.0 1.0 0.0 0.0 1.0</td> <td>bounds F DR TOT F DR TOT F 15 19 3 1 1 1 1 1 1 2 5 3 4 5 1 2 2 1 2 2 1 2 2 1 2 2 1 2 2 1 3 6 2 0 0 0 3 6 1 0 0 0 0 0 1 0 0 1 3 4 4 0 1 4 0 1 4 0 1 4 0 1 4 0 1 4 1 1 5</td> <td>ouis F FD TP 5 12 0 8 4 10 0 8 4 10 0 8 3 20 0 0 0 8 2 3 2 18 2 2 0 2 2 2 2 2 3 17 1 2 0 0 0 0 0 0 0 0 0 0 0 0 0 0 0 0 0 0 0 0 0 0 0 0 0 0 0 0 0 0 0 0 0 0 0 0</td> <td>AS TO 1 0 1 1 1 1 1 1 1 1 1 0 1 1 1 1 1 0 2 0 2 0 2 0 2 0 2 0 2 0 2 0 2 0 3 1 0 1 1 0 3 2 7 2 0 1 0 1 0 1 0 0 0 0 0 0 1 0 1 0 1 0 1 0 1 0 1 0 1 0</td> <td>K, N.Y. BT Blocks 0 1 0 0 0 0 1 0 0 0 0 2 0 0 0 2 0 0 0 0 1 0 0 0 1 0 0 3 5 3 ST Blocks BA 1 0 0 0 4 0 2 0 1 3 0 0 0 1 3 0 1 0 0 4 0 2 0 1 3 0 0 0 0 0 1 0 0 0 0 13 3 5 5 5 5 6 Forustriation 1 5 5 5 </td> <td>+/- -2- -100 -5- 6- -00 -5- 6- -00 -5- 6- -00 -5- 6- -00 -5- 6- -00 -5- 7- -00 -5- -00 -5- -00 -5- -00 -5- -00 -00</td> <td>Shooting E st FG% 16 3PT% 3- FT% 4 def FG% 13 3PT% 2 FT% 5 STG 3 3PT% 0 3PT% 0 3PT% 13 Dead Ball 3PT% Shooting E 3PT% SPT% 13 Dead Ball 3PT% SPT% 13 SPT% 14 SPT% 16 SPT% 17 SPT% 17 SPT% 17 SPT% 17 SPT% 17 SPT% 17 SPT% 12 SPT%<!--</td--><td>33 48.5% 2 25.0% 7 57.1% 30 43.3% 8 25.5% 8 62.5% 8 62.5% 8 62.5% 8 62.5% 8 62.5% 9 78.7% 9 22.2% 19 68.4% 12 22.9% 9 77.8% 14 42.9% 9 77.8% 14 35.7% 15 20.0% 0 92.6% 15 20.0% 0 96.4% 12 33.3% 14 35.7% 15 20.0% 0 96.4% 12 33.3% 13 36.4% 13 36.4% 14 64.7%</td></td>	Square (3P FT Re Max 00 0.0 2.3 4 0.0 2.3 4 0.0 0.0 2.3 0.0 1.0 0.0 0.0 1.0 0.0 0.0 1.0 0.0 0.0 1.0 0.0 0.0 1.0 0.0 0.0 1.0 0.0 0.0 1.0	bounds F DR TOT F DR TOT F 15 19 3 1 1 1 1 1 1 2 5 3 4 5 1 2 2 1 2 2 1 2 2 1 2 2 1 2 2 1 3 6 2 0 0 0 3 6 1 0 0 0 0 0 1 0 0 1 3 4 4 0 1 4 0 1 4 0 1 4 0 1 4 0 1 4 1 1 5	ouis F FD TP 5 12 0 8 4 10 0 8 4 10 0 8 3 20 0 0 0 8 2 3 2 18 2 2 0 2 2 2 2 2 3 17 1 2 0 0 0 0 0 0 0 0 0 0 0 0 0 0 0 0 0 0 0 0 0 0 0 0 0 0 0 0 0 0 0 0 0 0 0 0	AS TO 1 0 1 1 1 1 1 1 1 1 1 0 1 1 1 1 1 0 2 0 2 0 2 0 2 0 2 0 2 0 2 0 2 0 3 1 0 1 1 0 3 2 7 2 0 1 0 1 0 1 0 0 0 0 0 0 1 0 1 0 1 0 1 0 1 0 1 0 1 0	K, N.Y. BT Blocks 0 1 0 0 0 0 1 0 0 0 0 2 0 0 0 2 0 0 0 0 1 0 0 0 1 0 0 3 5 3 ST Blocks BA 1 0 0 0 4 0 2 0 1 3 0 0 0 1 3 0 1 0 0 4 0 2 0 1 3 0 0 0 0 0 1 0 0 0 0 13 3 5 5 5 5 6 Forustriation 1 5 5 5	+/- -2- -100 -5- 6- -00 -5- 6- -00 -5- 6- -00 -5- 6- -00 -5- 6- -00 -5- 7- -00 -5- -00 -5- -00 -5- -00 -5- -00 -00	Shooting E st FG% 16 3PT% 3- FT% 4 def FG% 13 3PT% 2 FT% 5 STG 3 3PT% 0 3PT% 0 3PT% 13 Dead Ball 3PT% Shooting E 3PT% SPT% 13 Dead Ball 3PT% SPT% 13 SPT% 14 SPT% 16 SPT% 17 SPT% 17 SPT% 17 SPT% 17 SPT% 17 SPT% 17 SPT% 12 SPT% </td <td>33 48.5% 2 25.0% 7 57.1% 30 43.3% 8 25.5% 8 62.5% 8 62.5% 8 62.5% 8 62.5% 8 62.5% 9 78.7% 9 22.2% 19 68.4% 12 22.9% 9 77.8% 14 42.9% 9 77.8% 14 35.7% 15 20.0% 0 92.6% 15 20.0% 0 96.4% 12 33.3% 14 35.7% 15 20.0% 0 96.4% 12 33.3% 13 36.4% 13 36.4% 14 64.7%</td>	33 48.5% 2 25.0% 7 57.1% 30 43.3% 8 25.5% 8 62.5% 8 62.5% 8 62.5% 8 62.5% 8 62.5% 9 78.7% 9 22.2% 19 68.4% 12 22.9% 9 77.8% 14 42.9% 9 77.8% 14 35.7% 15 20.0% 0 92.6% 15 20.0% 0 96.4% 12 33.3% 14 35.7% 15 20.0% 0 96.4% 12 33.3% 13 36.4% 13 36.4% 14 64.7%

PAGE 34 | GAME 33 | PENN STATE VS. INDIANA - BIG TEN TOURNAMENT SECOND ROUND

GAME 12: Penn State 72, Le Moyne 55 Dec. 21, 2023 - Bryce Jordan Center - University Park, Pa.

GAME 13: Penn State 90, Rider 63

Dec. 29, 2023 - Bryce Jordan Center - University Park, Pa.

Le Mayne - 55 Record: 5-8 No. Name Mi Ma Ma Record: 5-8 No. Name Mi Ma Ma Record: 5-8 Statule Sublestand F 33:18 2:12 0.5 0.0 0 5 5 2 1 4 3 0	Nider - 63 Record: 3-10 No. name FG 3P FT Rebounds FO P S TO ST Blocks #/ P Store P Store
NO. Name Min Max Ma	Totals 22-59 21-6 17-19 13 20 20 63 0 23 2 27 Generation of the second states 2" digits Technical Foulis:Bench 1t ¹⁰ -35:James 2" digits Technical Foulis:Bench 1t ¹⁰ -35:James 2" digits No. name Technical Foulis:Bench 1t ¹⁰ -35:James 2" digits No. Name Technical Foulis:Bench 1t ¹⁰ -35:James 2" digits 22 Oudus Wahab F 22:04 4.5 0.0 0.1 1 2 0 0 1 0 0 1 0 0 1 0 0 1 0 0 1 0 0 1 0 0 1 0 0 1 0 0 1 0 0 1 0 0 1 0 0 1 0 0 1 0 0 1 0 0 1 0 0 1 0 0 1 0 0
$\begin{array}{c c c c c c c c c c c c c c c c c c c $	Gende 15: Penne State 79, Michigan 73 Jan 7, 2024 - The Palestra - Philadelphia, Pal Meter 7 Recritering Nitigar 7 Recritering
Is Dan Conlan 02:12 0 1	NO. Name FG 3P FT Reburds Four and the probability Four and the probability Shoeing by Period Shoeing by Period 22 Outus Wahab F 243 46 0.0 0.1 4 5 2 0 8 1 2 2 0 2 0 0 1 4 5 2 0 8 1 2 2 0 2 0 0 1 1 2 1 0 1 0 1 0 1 0 1 4 0 0 1 1 2 1 8 1 0 1 4 0 0 1 1 1 1 1 1 1 1 1 1 1 1 1 1 1 1 1 1 1 4 2 1 1 1 1 1 1 1 1 1 1 1 1

GAME 16: Northwestern 76, Penn State 72

Jan. 10, 2024 - Bryce Jordan Center - University Park, Pa.

GAME 17: #1 Purdue 95, Penn State 78

Jan. 13, 2024 - Mackey Arena - West Lafayette, Ind.

Outsome of the set of	Image: Name Image: Name Image: Name Image: Name Image: Name Image: Name Nam Name Nam Nam	FG 3P FT Min M-A M-A M-A				Penn St 78	Reco	
	33 Luke Hunger F 1' 0 Boo Buie G 3' 3 Ty Berry G 3' 5 Ryan Langborg G 2' 13 Brooks Barnhizer G 3' 4 Matthew Nicholson 2' 2 2 Nick Martinelli 2'		TP AS					
	0 Boo Buie G 34 3 Ty Berry G 34 5 Ryan Langborg G 24 13 Brooks Barnhizer G 34 44 Matthew Nicholson 27 Nick Martinelli 24	11:12 1-3 0-0 0-0	OR DR TOT PF FD	BS BA				
	3 Ty Berry G 3 5 Ryan Langborg G 2 13 Brooks Barnhizer G 3 34 Matthew Nicholson 2' 2 Nick Martinelli 24							
	5 Ryan Langborg G 29 13 Brooks Barnhizer G 39 34 Matthew Nicholson 21 2 Nick Martinelli 24							
	3 Brooks Barnhizer G 34 4 Matthew Nicholson 22 2 Nick Martinelli 24							
Abstanding and product of the set of the s	2 Nick Martinelli 28							
min r.z.								
Ame 12 - 41 1 / 20 1 5 / 12 2 / 20 1 / 12 1 / 14 1 + 10		J1:26 0-0 0-0 2-2						
Technics Flock Strong 1*407 0. Strong Carly Strong		27-44 7-12 15-2	* *		Dead bail Rebounds. 0, 1			
Main Total Products	otalo	2, 11 / 12 10 2				5 Jameel Brown	16:54	
O. Mare No.	nn St 72						01:49	
22 Outs Musice Field 4.5 0.6 5.6 7.10 <	IO. Name		TP AS	TO ST		Totals	2	
O Long Colors O State Hain S 1	22 Qudus Wahab F 24						_	
$\frac{1}{2} = \frac{1}{2} = \frac{1}$						Purdue - 95		
						NO. Name		
2 Mike Lem 22 Mike Lem 22 Mike Lem 23 Mike Lem 24 Mike Lem						4 Trey Kaufman-Renn F	16:06	
1 to C Dipyon 1 to Dipyon			0 1 1 1 0 6 0					
2 2 Distant Constraint Constraint Constraint Constraint 2 Seven Origin 10 0								
Image: 1								
Date Experiment Note					Deau bail Hebounds: 1, 0	0 Mason Gillis	18:19	
		25-54 3-17 19-2					12:42	
Provide Provide <t< td=""><td></td><td></td><td></td><td></td><td></td><td></td><td></td></t<>								
Signet Let Point No Point Poin	NII	PSU						
Booting Part (1) Booting Part (1)<		Points fro	i chica by i					
Baid Changes I Second Change I No Second Change Second		ramovere		2nd TOT		44 Will Berg	02:43	
Bit of the state First Broad So to the state So to the sta				44 76				
ne with Lead 11/25 26/59 Bench 13 20 PSU 00 26 7.4 Trans The description of the second			ke 6 10				01:03	
AME 18: Penn State 87, #11/8 Wisconsin 83 n. 16, 2024 - Bryce Jordan Center - University Park, Pa. Rome Min Ka Kara No. Rest Science 80 (1 + 0 + 0 + 0) Science 80 (1 + 0 + 0)				32 72			3	
$ \begin{array}{c c c c c c c c c c c c c c c c c c c $								
Second g. M. $\frac{1}{12}$ $\frac{1}{2}$ $\frac{1}{2}$ $\frac{1}{1}$ $\frac{1}{1}$ $\frac{1}{2}$								
AME 18: Penn State 87, #11/8 Wisconsin 83 In. 16, 2024 - Bryce Jordan Center - University Park, Pa. Some Min								
AME IS: Penn State 87, #11/8 Wisconsin 83 n. 16, 2024 - Bryce Jordan Center - University Park, Pa. Nome Min Second: 12 (51) O Name Min Second: 12 (51) Provide 12 (51) Provide 12 (51) State 6 2 Stree Cond 5 Type With 2 Stree Cond 12 (51) Provide 12 (51) Provide 12 (51) Nume Min Second: 12 (51) State 6 12 (51) 12 (51) 12 (51) Provide 12 (51) Provide 12 (51) State 6 State 6 State 6 State 6 State 6 State 6 Provide 12 (51)							17(1 st 9:	
AME 18: Penn State 87, #11/8 Wisconsin 83 n. 16, 2024 - Bryce Jordan Center - University Park, Pa. consin -6 Record: 13-46*0 Name Min Ra Ra Record: 13-46*0 Name Min Ra							3	
AME 18: Penn State 87, #11/8 Wisconsin 83 n. 16, 2024 - Bryce Jordan Center - University Park, Pa. Becond: B Record: 14 (61) O. Name Min KA RA Record: 12 (61) O. Name No KA Record: 12 (61) Posting by Period J. Store Min KA RA Record: 12 (61) Posting by Period J. Mare No Name KA Record: 12 (61) Posting by Period J. Mare Name KA RA Record: 12 (61) Posting by Period J. Mare Name KA Record: 12 (61) Posting by Period Posting by Period J. Mare Sold 64 (22 (20) (20) (20) (20) (20) (20) (20)								
n. 16, 2024 - Bryce Jordan Center - University Park, Pa. Jan. 20, 2024 - Value score: 13 - 4(5-1) Score: 13 - 4(5-1) <td co<="" td=""><td></td><td></td><td></td><td></td><td></td><td></td><td>00.20</td></td>	<td></td> <td></td> <td></td> <td></td> <td></td> <td></td> <td>00.20</td>							00.20
sconsin - 83 Record: 13-4 (5-1) Part of price to the					103			
O. Name Min KA, MA A, No OP FT Rebounds Four per pro Pro St To St		-	Sheer Oniversity	r an, r a.				
O. Name Min Max Ka	sconsin - 83		Rebounde Foulo	Blocks	Shooting By Period	Penn State - 67	Reco	
5 Tyler Wahl F 33:47 37 0.0 56 2 5 7 3 5 11 2 2 5 7 3 2 0 2 1 1 2 2 1 6 2 Steven Crow F 3050 8-11 0.0 1+5 5 6 11 2 2 1 7 3 2 0 2 1 4 5 2 AJ Storr G 34:45 7.17 3.7 66 1 4 5 5 0 10 1 2 2 0 0 0 1 5 5 1 0 0 0 3 9 2 AJ Storr G 34:45 7.17 3.7 66 1 4 5 5 0 0 1 1 2 1 0 0 0 0 9 3 Chucky Hepbur G 38:46 0 4 0 2 0 0 0 1 1 2 1 0 1 2 1 0 0 0 0 0 0 3 3 Chucky Hepbur G 38:46 0 4 0 2 0 0 0 1 1 2 1 0 0 1 1 2 0 0 0 0 0 0	O. Name					NO. Name	Min	
2 Silven Crowi F 30:50 8.11 0.0 1+1 5 6 11 2 2 17 3 2 2 0 0 2 1 5 1 Max Klesmit G 14:49 4.5 2.2 0 0 0 0 0 5 0 10 1 2 0 0 0 0 0 5 3 Chucky Hepburn G 36:48 0 4 0.2 0-0 0 1 1 2 1 0 5 2 1 0 0 0 4 3 Chucky Hepburn G 36:48 0 4 0.2 0-0 0 1 1 2 1 0 5 2 1 0 0 0 4 5 John Blackwell 23:16 3.8 1.2 7.8 1 1 2 3 6 14 0 0 0 0 2 5 5 3 Chucky Hepburn G 35:1 0 0 0-0 0 0 0 0 0 1 1 0 0 1 0 0 0 0 0	5 Tyler Wahl F 33	33:47 3-7 0-0 5-6	2 5 7 3 5 11 2	5 1 1 2 2	3PT% 2-8 25.0%	22 Qudus Wahab F	16:32	
1 Max Klesmit G 1443 4.5 2.2 0.0 0 0 5 0 10 1 2 0 0 0 3 3 Acket Glimore 0.55 0			5 6 11 2 2 17 3			24 Zach Hicks F		
3 Chucky Hepburn G 36:48 0.4 0.2 0.0 0 1 1 1 2 1 0 5 2 1 0 0 0.3 FT% 15:18 83.3% 5 1.4 Carter Gilmone 0 65:1 0 0 0.0 0 0 0 1 1 2 0 0 1 3 1 0 0 0 0 0 0 0 0 0 1 2 2 0 0 0 0 0 0 0								
4 Carter Collinione 4 Carter Collinion 4 Carter Collinio 4 Carter Collini 4 Carter Collinio 4 Carter Collinio 4 C								
5 John Blackweil 23:16 3.8 1-2 7.8 1 1 2 3 6 14 0 0 0 0 2 5 5 1 Cannor Essegian 0632 13 0-2 12 0 1 1 1 0 1 3 1 0 0 0 0 0 0 1 5 1 Name Mine 0428 1-2 0-0 0-0 1 2 3 0 0 1 1 0 0 1 0 0 0 0 0 0 0 0 0 0 0 0								
a) Connor Essegian 06.32 1.3 0.2 1.2 0 1 1 1 1 0 0 0 0 1 <td< td=""><td></td><td>23:16 3-8 1-2 7-8</td><td>1 1 2 3 6 14 0</td><td>0 0 0 2 5</td><td></td><td>2 D'Marco Dunn</td><td></td></td<>		23:16 3-8 1-2 7-8	1 1 2 3 6 14 0	0 0 0 2 5		2 D'Marco Dunn		
1 Nota Winter 0428 12 0 0 1 2 0 0 1 0					FT% 20-23 87.0%	4 Puff Johnson	22:15	
5 Marku silver 0 dsac Lindsey 0 0.07 0 d 0 lsac Lindsey 0 0.07 0 d 0 d 0 d 0 d 0 d 0 d 0 d 0 d	Connor Essegian 06				Dead Ball Rebounds: 1, 1		19:52	
1 stace 0 0 0 0 0 0	Connor Essegian 06 Kamari McGee 03						19:52 07:13	
am 0 1 0 0 1 1 0 0 1 tals 28-58 7.16 20-23 11 25 36 16 22 83 15 13 2 4 6 4 m St87 Record: 9-0(-4) For Record: 9-0(-4)	Connor Essegian 06 Kamari McGee 03 Nolan Winter 04						19:52 07:13 07:42	
Name Name <th< td=""><td>Connor Essegian 06 Kamari McGee 03 Nolan Winter 04 Markus Ilver 04</td><td></td><td>0 1 1 0</td><td>0</td><td></td><td></td><td>19:52 07:13 07:42</td></th<>	Connor Essegian 06 Kamari McGee 03 Nolan Winter 04 Markus Ilver 04		0 1 1 0	0			19:52 07:13 07:42	
n St 97 Record: 9-9 (3-4) Form Rebounds Fouls TP A.S TO ST Blocks #/ #/ Min Min 2. Outs Wahab F 11:15 2:3 0:0 0:0 0:2 2 4 0 1 0 4 0 1 1 0 4 0 1 1 0 4 0 1 1 0 4 0 1 1 0 4 0 1 1 0 0 1 1 0 0 1 1 0 0 1 1 0 0 1 1 0 0 1 1 0 0 1 1 0 0 1 1 0 0 1 1 0 0 1 1 0 0 1 1 0 0 1 0 0 1 1 0 0 1 1 0 0 1 0 0 1 0 0 1 0 0 0	Connor Essegian 06 Kamari McGee 00 Nolan Winter 04 Markus liver 06 I Isaac Lindsey 00 am	00:07 0-0 0-0 0-0	111 25 36 16 22 83 15	13 2 4 6 4		Totals	19:52 07:13 07:42	
Name Nin wave wave ord ore rot prove Partial	Connor Essegian 06 Kamari McGee 00 Nolan Winter 04 Markus liver 06 I Isaac Lindsey 00 am	00:07 0-0 0-0 0-0					19:52 07:13 07:42 01:37	
2 Qudus Wahab F 12:15 2:3 0:0 0:0 0 2 2 4 0 1 0 4 0 1 0 4 0 1 0 4 0 1 0 4 0 1 0 0 1 1 0 0 1 1 0 0 1 1 0 0 1 1 0 0 0 1 1 0 0 1 1 0 0 0 1 1 0 0 0 1 1 0 0 0 1 1 0 0 0 1 1 0 0 0 1 1 0 0 0 1 1 0 0 0 1 1 0 0 1 1 0 0 1 1 0 0 1 1 0 0 1 1 0 0 1 1 0 0 1 1 0 0 1 1 0	I Connor Essegian 06 Kamari McGee 00 Nolan Winter 04 Markus Ilver 04 Isaac Lindsey 00 am tals	00:07 0-0 0-0 0-0 28-58 7-16 20-23 Record: 9-9 (3-4)	Tec	chnical Fouls::NONE		Ohio State - 79	19:52 07:13 07:42 01:37	
4 Zach Hicks F 31:30 3.7 3.6 0.0 0 2 1 0 0 0 1 1 0 0 0 1 1 0 0 0 1 1 0 0 0 1 1 Rody Gaye Lr. G 33:51 0 Karnye Claus G 33:506 7.11 4.5 2.2 0 3 3 4 2 0.5 5 0 2 0 2 4 3 6 7.11 4.7 57.1% 4.7 7.1% 2 1 Rody Gaye Lr. G 33:51 2 1 0 0 1 1 2.0 2 4 0 0 2 4 4 3 6 0 0 0 0 0 1 1 0 0 0 0 1 1 2 2 0 0 0 0 0 0 0 0 0 0 0 0 0 0 0 0 1 0 0 0	a Connor Essegian 06 4 Kamari McGee 00 5 Markus Ilver 04 0 Isaac Lindsey 04 0 Isaac Lindsey 04 arm art 14 stals 15 16	00:07 0-0 0-0 0-0 28-58 7-16 20-23 Record: 9-9 (3-4) FG 3P FT	Rebounds Fouls TP AS 1	chnical Fouls::NONE		Ohio State - 79 NO. Name	19:52 07:13 07:42 01:37 Reco Min	
i Aange Clary G 3225 11:20 0.3 5.7 0 4 3 6 27 3 2 1 0 0 4 3 6 27 3 2 1 0 0 4 3 6 27 3 2 1 0 0 4 3 6 27 3 2 2 0 2 4 0 0 2 4 0 0 2 4 0 0 2 0 2 7 3 3 4 2 0 0 1 1 0 0 1 0 0 2 0 2 7 3 0 0 1 0 0 0 0 0 0 0 1 0	Connor Essegian 06 Kamari McGee 03 Kolar Winter 04 Markus liver 04 Josac Lindsey 07 am an st 87 D. Name N	00:07 0-0 0-0 0-0 28-58 7-16 20-23 Record: 9-9 (3-4) FG 3P FT Min M-A M-A M-A	Rebounds Fouls OR DR TOT PF FD TP AS 1	TO ST Blocks BS BA +/-	1 st FG% 15-32 46.9%	Ohio State - 79 NO. Name 10 Jamison Battle F	19:52 07:13 07:42 01:37 Rec Min 29:01	
Ace Baldwin Jr. G 35.06 7.11 4.5 2.2 0 3 3 4 2 20 5 0 2 0 2 7.4 2 20 7.4 0 7.4 0 7.4 0 1 5 5 0 2 2 7.4 0 7.4 0 1 5 5 1 0 0 7.4 0 1 1 5 5 1 0 0 2 7.4 0 1 1 1 1 1 1 1 1 1 1 1 1 1 0 0 1 1 0 0 1 1 0 0 1 1 0 0 0 1 0 0 1 1 0 0 0 0 0 1 1 0 0 0 0 0 0 0 1 0 0 0 0 0 0 0 0 0 0 0 0 0 0 1 <t< td=""><td>Connor Essegian Kamari McGee C0 Kakara McGee C0 Saac Lindsey O Saac Lindsey O</td><td>0:07 0-0 0-0 0-0 28-58 7-16 20-23 Record: 9-9 (3-4) FG 3P FT Min M-A M-A 12:15 2-3 0-0 0-0</td><td>Rebounds Fouls TP AS 1 0 DR TOT PF FD 4 0 4 0</td><td>String Blocks +/- 1 0 4 0 14</td><td>1st FG% 15-32 46.9% 3PT% 5-12 41.7%</td><td>Ohio State - 79 NO. Name 10 Jamison Battle F 34 Felix Okpara C</td><td>19:52 07:13 07:42 01:37 Recc Min 29:01 28:40</td></t<>	Connor Essegian Kamari McGee C0 Kakara McGee C0 Saac Lindsey O	0:07 0-0 0-0 0-0 28-58 7-16 20-23 Record: 9-9 (3-4) FG 3P FT Min M-A M-A 12:15 2-3 0-0 0-0	Rebounds Fouls TP AS 1 0 DR TOT PF FD 4 0 4 0	String Blocks +/- 1 0 4 0 14	1 st FG% 15-32 46.9% 3PT% 5-12 41.7%	Ohio State - 79 NO. Name 10 Jamison Battle F 34 Felix Okpara C	19:52 07:13 07:42 01:37 Recc Min 29:01 28:40	
1 0 0 0 0 2 4 6 0 1 1 0 0 2 1 0 1 1 0 0 2 1 0 1 1 0 0 2 1 0 1 0 0 2 1 0 1 1 0 0 2 1 0 1 0 0 0 2 1 0 1 0 0 0 0 2 1 0	Connor Essegian 06 Kamari McGee 00 I Nolan Winter 04 D Isaac Lindsey 00 So Amme N 2 Qudus Wahab F1 1 Zach Hicks F1 Xanyo Clary G 33	0:07 0-0 0-0 0-0 28-58 7-16 20-23 Record: 9-9 (3-4) Min M-A M-A 12:15 2-3 0-0 0-0 31:30 3-7 3-6 0-0 38:25 11-20 0-3 5-7	Rebounds Fouls OR DR TOT FP FD PP AS T 0 2 2 4 0 4 0 0 2 1 9 1 0 0 4 4 3 6 27 3<	Shnical Fouls::NONE TO ST Blocks BS +/- 1 0 4 0 14 1 0 0 1 1 2 1 0 0 4	1 st FG% 15-32 46.9% 3PT% 5-12 41.7% FT% 4-7 57.1%	Ohio State - 79 NO. Name 10 Jamison Battle F 34 Felix Okpara C 1 Roddy Gayle Jr. G 2 Bruce Thornton G	19:52 07:13 07:42 01:37 Recc Min 29:01 28:40 33:51 31:37	
10 Marco Dunn 12:11 2:3 0-0 1 1 0 1 0 0 0 0 1 0 0 0 1 1 0 0 0 1 1 0 0 0 0 1 1 0 0 0 1 1 0 0 0 1 1 0 0 0 1 1 0 0	Connor Essegian 06 Kamari McGae 00 1 Nolan Winter 04 5 Markus Ilver 04 1 Isaac Lindsey 00 am n st - 87 2 Oudus Wabab F 13 4 Zach Hicks F 33 Kanye Clary G 38 Ace Baldwin Jr. G 33	00:07 0-0 0-0 0-0 28-58 7.16 20.23 Record: 9-9 (3-4) FG 3P FT Im MA MA MA 12:15 2-3 0-0 0.0 13:03 3-7 3-6 0-0 13:25 11-20 0-3 5-7 5:506 7-11 4-5 2-2	Rebounds Fouls OR DR TP AS T 0 2 2 4 0 4 0 0 2 2 4 0 4 0 0 9 1 0 4 4 3 6 27 3 0 3 4 2 5	ST Blocks +/- 1 0 4 0 14 2 1 0 4 1 14 0 0 0 1 <td< td=""><td>1st FG% 15-32 46.9% 3PT% 5-12 41.7% FT% 4-7 57.1% 2nd FG% 17-28 60.7% 3PT% 3-8 37.5%</td><td>Ohio State - 79 NO. Name 10 Jamison Battle FF 34 Feik Okpara C 1 Roddy Gayle Jr. G 2 Bruce Thornton G 12 Evan Mahaftey G</td><td>19:52 07:13 07:42 01:37 Recc Min 28:40 33:51 33:37 31:41</td></td<>	1 st FG% 15-32 46.9% 3PT% 5-12 41.7% FT% 4-7 57.1% 2 nd FG% 17-28 60.7% 3PT% 3-8 37.5%	Ohio State - 79 NO. Name 10 Jamison Battle FF 34 Feik Okpara C 1 Roddy Gayle Jr. G 2 Bruce Thornton G 12 Evan Mahaftey G	19:52 07:13 07:42 01:37 Recc Min 28:40 33:51 33:37 31:41	
i Put Johnson 06:02 0:1 0:0 0:1 1 0 0 0 1 0 0 0 1 0 0 0 1 0 0 0 1 0 0 0 1 0 0 0 1 0 0 0 1 0 0 0 1 0 0 0 1 0 0 0 1 0 0 0 1 0 0 0 1 0 0 0 1 1 0 0 1 1 0 0 1 1 0 0 1 1 0 0 1 1 0 0 1 1 0 0 1 1 0 0 1 1 0 0 1 1 0 0 1 1 0 0 1 1 0 0 1 1 0 0 1 1 0 0 1 1 0 0 1 1 0 0 <td>Connor Essegian Kamari McGee Color Status Kamari McGee Color Status Kamari McGee Color Status Color Status Color Status Color Status Color Status Kamari McGee K Color Status Color Status Color Status Kamari McGee K Color Status Col</td> <td>0:07 0-0 0-0 0-0 28-58 7-16 20-27 Records - 9 Min 4A 4A 4A 12:15 2-3 0-0 0-0 80 13:03 3-7 3-6 0-0 80-0 80-0 80-2 80-2 55-0 7-17 45-5 2-2 55-5 4-7 0-3 5-7 9-9 5-9 1-9<</td> <td>Rebounds Fouls per point TP AS T 0 2 2 4 0 4 0 0 2 1 0 9 1 0 0 2 1 0 9 1 0 4 4 0 6 27 3 0 3 3 4 2 20 5 0 1 1 5 5 0 1 1 5 1 5 1 0 3 4 2 20 5 0 1 1 5 1 1 5 1 1 5 1 1 5 1 1 5 1 1 1 5 1<</td> <td>Image: Second Stress Blocks BS BA +/- 1 0 4 0 14 1 0 0 1 12 1 0 0 0 1 2 0 2 4 0 2 0 2 0 2 0 2 7 7 7</td> <td>1st FG% 15-32 46.9% 3PT% 5-12 41.7% FT% 4-7 57.1% 2nd FG% 17-28 60.7% 3PT% 3-8 37.5% FT% 11-13 84.6%</td> <td>Ohio State - 79 NO. Name 10 Jamison Battle F 34 Felix Okpara C 1 Roddy Gayle Jr. G 2 Bruce Thomton G 12 Evan Mahafey G 4 Dale Bonner</td> <td>19:52 07:13 07:42 01:37 Recc Min 22:01 228:40 33:51 33:51 31:37 31:41 25:07</td>	Connor Essegian Kamari McGee Color Status Kamari McGee Color Status Kamari McGee Color Status Color Status Color Status Color Status Color Status Kamari McGee K Color Status Color Status Color Status Kamari McGee K Color Status Col	0:07 0-0 0-0 0-0 28-58 7-16 20-27 Records - 9 Min 4A 4A 4A 12:15 2-3 0-0 0-0 80 13:03 3-7 3-6 0-0 80-0 80-0 80-2 80-2 55-0 7-17 45-5 2-2 55-5 4-7 0-3 5-7 9-9 5-9 1-9<	Rebounds Fouls per point TP AS T 0 2 2 4 0 4 0 0 2 1 0 9 1 0 0 2 1 0 9 1 0 4 4 0 6 27 3 0 3 3 4 2 20 5 0 1 1 5 5 0 1 1 5 1 5 1 0 3 4 2 20 5 0 1 1 5 1 1 5 1 1 5 1 1 5 1 1 5 1 1 1 5 1<	Image: Second Stress Blocks BS BA +/- 1 0 4 0 14 1 0 0 1 12 1 0 0 0 1 2 0 2 4 0 2 0 2 0 2 0 2 7 7 7	1 st FG% 15-32 46.9% 3PT% 5-12 41.7% FT% 4-7 57.1% 2nd FG% 17-28 60.7% 3PT% 3-8 37.5% FT% 11-13 84.6%	Ohio State - 79 NO. Name 10 Jamison Battle F 34 Felix Okpara C 1 Roddy Gayle Jr. G 2 Bruce Thomton G 12 Evan Mahafey G 4 Dale Bonner	19:52 07:13 07:42 01:37 Recc Min 22:01 228:40 33:51 33:51 31:37 31:41 25:07	
5 Jameel Brown 0530 0-2 0-2 0-0 1 1 2 0 1 0 1 0 1 0 0 0 0 1 1 Dead Bail Rebounds:3,0 Totals Totals Totals Totals Totals 32-60 8-20 15-20 4 21 25 22 16 87 11 6 8 6 4 4 E Control Cont	3 Connor Essegian 06 4 Kamari McGae 02 5 Markus liver 04 0 Isaac Lindsey 02 am 0 Isaac Lindsey 02 am 1 1 1 2 Outsawa 1 1 2 Outsawa 1 1 4 Zach Hicks 1 3 1 Ace Baldwin Jr. G 3 3 Nick Kern G 2 4 Demetrius Lilley 1 1	0:07 0-0 0-0 0-0 28-58 7-16 20-25 Record: 9-9 (3-4) FG 3P FT Min M-A M-A M-A 12-15 2-3 0-0 0-0 13:03 3-7 3-6 0-0 13:25 11:-20 0-3 5-7 15:56 7-11 4-5 2-2 5:55 4-7 0-0 0-0 3:24 2-2 0-0 0-0	Rebounds Fouls OR BR TOT PF F0 TP AS 0 2 2 1 0 9 1 3 6 27 3 0 3 3 4 2 20 5 5 0 1 1 5 5 15 0 0 1 4 0 1 4 0 1 5 15	Strical Fouls::NONE Biocks +/- 1 0 4 0 14 1 0 0 1 12 1 0 4 0 1 2 1 0 0 1 2 2 2 1 0 0 2 1 0 1 1 0 0 1 1 1 0 0 1 1 1 0 0 1 1 1 0 0 1 1 1 0 0 1 1 1 0 0 1 1 0 0 2 1 0 1 1 1 0 1 1 1 0 1 1 1 0 2 1 0 2 1 1 1 1 1 1 1 1 1 1 1 1 1 1 1 1 1 1	1 st FG% 15-32 46.9% 3PT% 5-12 41.7% FT% 4-7 57.1% 2nd FG% 17-28 60.7% 3PT% 3-8 37.5% FT% 11-13 84.6% GM FG% 32-60 53.3%	Ohio State - 79 NO. Name 10 Jamison Battle F 34 Felix Okpara CC 1 Roddy Gayle Jr. G 2 Bruce Thomton G 12 Evan Mahafley G 4 Dale Bonner 23 Zed Key	19:52 07:13 07:42 01:37 Reco 8 9 29:01 28:40 33:51 31:37 31:37 31:37 31:41 25:07 11:30	
am 1 2 3 0 1	3 Connor Essegian 06 4 Kamari McGee 03 1 Nolari Winter 04 0 Isaac Lindsey 07 0 Isaac Lindsey 07 am 1 1 1 Azach Hicks 17 2 Ouds Wahab F 2 Azach Hicks F 3 Karye Clary G 3 Nick Kern G 24 Demotrius Lilley 112 2 DUdus Datom F 13	0:07 0-0 0-0 0-0 28-58 7-16 20-27 Record: 9-9 (3-4) FG 39 FT Min M-A M-A M-A 130 3-7 3-6 0-0 3825 11-20 0-3 5-7 505 4-7 0-0 7-9 824 -22 0-0 0-0 1-2	Rebounds Fouls on on tor 0 2 2 Top 6 4 Top 6 5 Top 6 4 AS Top 7 3 AS Top 7 3 AS AS<	Image: Second	1 ⁸¹ FG% 15-32 46.9% 3PT% 5-12 41.7% FT% 4-7 57.1% 2nd FG% 17-28 60.7% 3PT% 3-8 37.5% FT% 11-13 84.6% GM FG% 2.60 53.3% 3PT% 8-20 40.0%	Ohio State - 79 NO. Name 10 Jamison Battle F 34 Felix Okpara C 1 Roddy Gayle Jr. C 2 Bruce Thornton G 12 Evan Mahaffey G 4 Dale Bonner 23 Zed Key 3 Taison Chatman	19:52 07:13 07:42 01:37 Recc 29:01 28:40 33:51 31:37 31:41 25:07 11:30 03:20	
VISC PSU OSU ggest lead 2 (2 rd 5:01) 12 (1 rd 6:56) 11 1 8 6 4 4 PSU OSU ggest lead 2 (2 rd 5:01) 12 (1 rd 6:56) Pints from WISC PSU Period Scoring Turnovers 8 15 1st 2nd ToT Tist 2nd 70 1st 2nd 70 Times Tied 0 35 48 8.3 ad Changes 2 Second Chance 19 7 Times Tied 9 4 9 4 8 32	3 Connor Essegian 06 4 Kamari MeGee 02 1 Nofan Winter 04 0 India Winter 04 1 India Winter 05 Anne Name Name 2 Oudb Welab F 2 Jub Welab F 2 Jub Welab F 3 Nack Kern G 3 Nick Kern G 2 Dridhirus Lilley 18 2 Dridhirus Lilley 18 2 Dridhirus Lilley 18 2 Dridhirus Lilley 18 3 Jameel Brown 06	0:07 0-0 0-0 0-0 28-58 7-16 20-22 Record: 9-9 (3-4) FG 9-87 FT Min M-A M-A M-A 1215 2-3.0 0-0 0-0 13:03 3-7 3-6 0-0 15:06 7-11 4-5 2-2 55:06 7-10 7-9 3-6 14:34 2-2 0-0 0-0 12:11 2-3 0-0 1-2 16:30 0-1 0-0 0-0 12:11 2-3 0-0 1-2 15:30 0-2 0-0 0-2	Rebounds Fouls on on tor 2 Fouls FF FD TP AS T 0 2 2 4 0 4 0 0 0 2 1 0 9 1 0 9 1 0 9 1 0 4 3 6 27 3 0 3 3 4 2 20 5 0 2 4 0 0 2 4 0 0 0 2 4 0 0 0 0 1 5 1 5 1 5 1 5 1 1 0 0 0 1 1 1 0 0 1 1 1 1 1 1 1 1 1 0 1	State Blocks */- 1 0 4 0 14 1 0 0 0 1 2 1 0 4 0 14 0 2 0 2 4 0 0 2 0 2 7 0 2 7 0 0 0 0 2 1 0 7 0 0 0 0 2 1	1 ⁴¹ FG% 15-32 46.9% 3P7% 5-12 41.7% FT% 4-7 57.1% 2nd FG% 17-28 60.7% 3P7% 3-8 37.5% FT% 3-8 35.5% GM FG% 32-60 53.3% FT% 8-20 40.0% FT% 15-20 75.0%	Ohio State - 79 NO. Name 10 Jamison Battle F 34 Felix Okpara C 1 Rody Gayle Jr. C 2 Bruce Thornton G 12 Evan Mahaftey G 4 Dale Bonner 23 Zed Key 3 Taison Chafman 21 Devin Royal Team	19:52 07:13 07:42 01:37 Recc 29:01 28:40 33:51 31:37 31:41 25:07 11:30 03:20	
WISC PSU Points from WISC PSU Points from WISC PSU Period Scoring Biggest lead 0 (1st 20.00) 23 (2rd 7: 24.00) 20 (1st 20.00) 23 (2rd 7: 24.00)	3 Connor Essegian 00 4 Kamari McGee 00 5 Markus liver 04 0 Isaac Lindsey 00 isaac Lindsey 00 isaac Lindsey 00 smm Stafe 2 Outs Wahab F 4 Zach Hicks F 5 Narwe N 4 Zach Hicks F 3 Nick Kern G 4 Demetrius Lilley 18 2 DHarco Dunn 12 2 Jung Chruson 00 5 Jameel Brown 00 1 Leo O'Boyle 11	0:07 0-0 0-0 0-0 28-58 7-16 20-22 Record: 9-9 (3-4) FG 9-87 FT Min M-A M-A M-A 1215 2-3.0 0-0 0-0 13:03 3-7 3-6 0-0 15:06 7-11 4-5 2-2 55:06 7-10 7-9 3-6 14:34 2-2 0-0 0-0 12:11 2-3 0-0 1-2 16:30 0-1 0-0 0-0 12:11 2-3 0-0 1-2 15:30 0-2 0-0 0-2	Rebounds Fouls On an tor 0 2 2 4 Fouls 0 4 Tor 0 2 Fouls 0 4 Tor 0 4 AS Tor 0 3 AS Tor 0 4 AS Tor 0 5 Tor 0 1 Tor 0 5 Tor 0 1 Tor 0 5 Tor 0 1 Tor 0 5 <	ST Blocks BS +/- 1 0 4 0 14 1 0 0 0 1 2 1 0 0 1 2 1 0 2 4 0 2 0 2 4 0 2 0 2 7 0 2 1 0 7 0 2 1 0 7 0 0 0 0 2 0 0 0 0 2 0 0 0 0 2 0 0 0 0 3 0 0 0 1 1	1 ⁴¹ FG% 15-32 46.9% 3P7% 5-12 41.7% FT% 4-7 57.1% 2nd FG% 17-28 60.7% 3P7% 3-8 37.5% FT% 3-8 35.5% GM FG% 32-60 53.3% FT% 8-20 40.0% FT% 15-20 75.0%	Ohio State - 79 NO. Name 10 Jamison Battle F 34 Felix Okpara C 1 Rody Gayle Jr. C 2 Bruce Thornton G 12 Evan Mahaftey G 4 Dale Bonner 23 Zed Key 3 Taison Chafman 21 Devin Royal Team	19:52 07:13 07:42 01:37 Recc 29:01 28:40 33:51 31:37 31:41 25:07 11:30 03:20	
WISC PSU Points from WISC [PSU] Period by Period Scoring Best Scoring Run 7(2nd 5.04) 16(1=1): gest lead 2 (2nd 5.01) 2(1nd 5.52) Faint 0 36 1st 2nd TOT Lead Changes 0 ad Changes 2 Second Chance 19 7 WISC 35 8 8 7	3 Connor Essegian 06 4 Kamari McGee 00 15 Markus liver 04 05 Markus liver 04 03 Isaac Lindsey 00 arm 04 05 nst. 87 05 O. Name N 14 22 Outus Wahab F 14 Zach Hicks F 24 Zach Hicks F 34 Ace Baldwin Jr. G 33 Nick Kern G 24 Demetrius Lilley 11 25 Jameel Brown 06 5 Jameel Brown 07 14 DeroBrijke 11	0:07 0-0 0-0 0-0 28-58 7-16 20-25 Record: 9-9 (3-4) FG 9P HT Min M-A M-A M-A 1215 2-3 0-0 0-0 1323 3-7 3-6 0-0 1325 11-20 0-3 5-7 8255 11-20 0-3 5-7 8256 7-11 4-5 2-2 9356 7-11 4-5 2-2 9456 7-10 0 0-0 1211 2-3 0-0 10-0 1211 2-3 0-0 0-0 1211 2-3 0-0 0-0 1232 0-2 0-2 0-0 1323 0-2 0-0 0-0 1323 0-2 0-0 0-0 1323 0-2 0-0 0-0 1324 10-0 0-0 0-0 1325 0-2 <td>Rebounds Fouls on on ror Frous FF FD TP AS T 0 2 2 4 0 9 1 0 2 2 1 0 9 1 0 2 2 1 0 9 1 0 2 2 1 0 9 1 0 4 3 6 27 3 0 0 3 3 4 2 20 5 0 0 1 1 5 1 5 0 2 4 0 0 0 0 1 1 0 0 1 1 0 0 1 1 0 0 1 1 0 0 1 1 0 1 1 0 1 1 0 1 1 1 0 1 1 1 0 1 1 1</td> <td>ST Blocks BS BA +/- 1 0 4 0 14 1 0 0 1 14 2 1 0 1 1 2 0 2 1 2 1 0 2 0 2 7 7 0 2 1 0 7 7 0 0 0 0 2 1 0 1 0 0 3 1 0 1 1 9 1 1 9 1 1 1 9 9 1 1 1 9 1</td> <td>1⁴¹ FG% 15-32 46.9% 3P7% 5-12 41.7% FT% 4-7 57.1% 2nd FG% 17-28 60.7% 3P7% 3-8 37.5% FT% 3-8 35.5% GM FG% 32-60 53.3% FT% 8-20 40.0% FT% 15-20 75.0%</td> <td>Ohio State - 79 NO. Name 10 Jamison Battle 74 Felix Okpara 2 Bruce Thomton 3 Eruce Thomton 3 Eruce Thomton 3 Evan Mahaffey 3 Taison Chatman 21 Devin Royal Team Totals</td> <td>19:52 07:13 07:42 01:37 20:37 20:37 20:37 31:41 25:07 11:30 03:20 05:14 2</td>	Rebounds Fouls on on ror Frous FF FD TP AS T 0 2 2 4 0 9 1 0 2 2 1 0 9 1 0 2 2 1 0 9 1 0 2 2 1 0 9 1 0 4 3 6 27 3 0 0 3 3 4 2 20 5 0 0 1 1 5 1 5 0 2 4 0 0 0 0 1 1 0 0 1 1 0 0 1 1 0 0 1 1 0 0 1 1 0 1 1 0 1 1 0 1 1 1 0 1 1 1 0 1 1 1	ST Blocks BS BA +/- 1 0 4 0 14 1 0 0 1 14 2 1 0 1 1 2 0 2 1 2 1 0 2 0 2 7 7 0 2 1 0 7 7 0 0 0 0 2 1 0 1 0 0 3 1 0 1 1 9 1 1 9 1 1 1 9 9 1 1 1 9 1	1 ⁴¹ FG% 15-32 46.9% 3P7% 5-12 41.7% FT% 4-7 57.1% 2nd FG% 17-28 60.7% 3P7% 3-8 37.5% FT% 3-8 35.5% GM FG% 32-60 53.3% FT% 8-20 40.0% FT% 15-20 75.0%	Ohio State - 79 NO. Name 10 Jamison Battle 74 Felix Okpara 2 Bruce Thomton 3 Eruce Thomton 3 Eruce Thomton 3 Evan Mahaffey 3 Taison Chatman 21 Devin Royal Team Totals	19:52 07:13 07:42 01:37 20:37 20:37 20:37 31:41 25:07 11:30 03:20 05:14 2	
ggest read 2 (2 ¹⁶ S.50) Turnovers 8 16 est Scoring Run 8(2 ^{2d} 5.01) 7(1 ⁴⁶ S.52) Turnovers 8 16 est Scoring Run 8(2 ^{2d} 5.01) 7(1 ⁴⁶ S.52) Paint 40 36 WISC 35 48 83 Times Tied 0 mes Tied 7 Fast Breaks 7 11 Pet 97 Pet 90 48 97	3 Connor Essegian 00 4 Kamari McGee 00 15 Markus Ilver 04 05 Markus Ilver 04 06 Issac Lindsey 00 arm Jam 04 stals 5 Jamme N Name N 2 Outus Wahab F 12 Acah Hicks F 2 Outus Wahab F 14 Zach Hicks F 2 Outus Wahab F 12 Acape Clary G 13 Ace Baldwin Jr. G 2 D'Marco Dunn 12 2 Puff Johnson 00 5 Jameel Brown 00 5 Jameel Brown 02 Sam Atals Sam Sam	0:07 0-0 0-0 0-0 28-58 7-16 20-22 Record: 94 0-0 0-0 Im MA MA MA MA J25 2-3 0-0 0-0 1-23 5-27 5-26 5-7 550 7-7 0-7 9 8-34 2-2 0-0 0-0 1-21 8-30 0-2 1-2 0-0 0-1 1-21 8-30 0-1 1-21 8-30 0-1 1-21 8-30 0-1 0-1 1-21 8-30 0-1 0-0 0-15/30 0-22 0-0 0-0 1-22 8-30 0-1 1-21 8-30 0-1 0-1 1-24 1-4 0-0 0-15/30 0-22 0-0 0-0 1-22 1-24 0-0 0-15/30 0-22 0-0 0-0 1-24 0-0 1-24 0-0 1-24 0-0 1-24 0-0 1-24 0-0 1-24 0-0 1-24 0-0	Rebounds Fouls on on ror Free For FF FD TP AS T 0 2 2 4 0 9 1 0 2 2 1 0 9 1 0 2 2 1 0 9 1 0 4 3 6 27 3 3 4 2 20 5 0 0 3 3 4 2 20 5 0 2 4 0 0 0 1 4 0 0 0 0 1 1 0 0 0 1 1 0 0 1 1 0 0 1 1 0 1 1 1 0 1	ST Blocks BS BA +/- 1 0 4 0 14 1 0 0 1 14 2 1 0 1 1 2 0 2 1 2 1 0 2 0 2 7 7 0 2 1 0 7 7 0 0 0 0 2 1 0 1 0 0 3 1 0 1 1 0 9 1 1 1 1 9 1 1 0 1 1 9 9 1 1 6 8 6 4 4	1 ⁴¹ FG% 15-32 46.9% 3P7% 5-12 41.7% FT% 4-7 57.1% 2nd FG% 17-28 60.7% 3P7% 3-8 37.5% FT% 3-8 35.5% GM FG% 32-60 53.3% FT% 8-20 40.0% FT% 15-20 75.0%	Ohio State - 79 NO. Name 10 Jamison Battle F 14 Felix Okpara C 1 Roddy Gayle Jr. G 2 Bruce Thornton G 12 Evan Mahaffey G 4 Dale Bonner 23 Zed Key 3 Taison Chatman 21 Devin Royal Team Totals PSU PSU	19:52 07:13 07:42 01:37 29:01 28:40 33:51 31:41 25:07 11:30 03:20 05:14 22 05:U	
Second Changes 2 Second Changes 9 7 Times Tied 0 mes Tied 7 Fast Breaks 7 11 Det 9 40 97	3 Connor Essegian 06 4 Kamari McGee 00 55 Markus liver 04 05 Markus liver 04 01 Isaac Lindsey 00 arm Datas 07 statis 00 10 statis 00 10 20 20.4018 F 20 20.4018 Valas 20 20.4018 Valas 20 20.4018 Valas 31 Nick Kern G 32 Nick Kern G 33 Nick Kern G 21 Demetrius Lilley 11 21 Demetrius Lilley 15 32 Jameel Brown 06 5 Jameel Brown 07 32m Statis Statis	0:00 0.0 0.0 0.0 28-58 7-16 20-25 Record: 9-9 (3-4) FG 9P FT Min M-A M-A M-A 125 2-3 00 0.0 1303 3-7 3-6 0.0 1325 11-20 0.5 7. 15505 7-11 4-5 2-2 1505 7-11 4-5 2-2 12.3 0.0 1.0 0.1 121 2-3 0.0 1.0 1233 0.2 0.0 0.0 1233 0.2 0.0 0.0 1530 0.2 0.2 0.0 1322 1-4 1.4 0.0 1322 1-4 1.4 0.0 1324 2-2 0.0 1.3 144 1.4 0.0 1.4 144 1.4 0.0 1.4 1542 1.	Rebounds Fouls on on tor 0 2 Top FF FD Top 9 AS 0 2 2 4 0 4 0 0 2 2 1 0 9 1 0 2 2 1 0 9 1 0 2 2 1 0 9 1 0 3 3 4 2 20 5 0 1 5 5 15 0 2 4 6 0 1 4 0 0 0 3 3 5 1 0 0 1 1 1 0 0 0 1 1 0 0 1 1 1 0 1 0 0 0 0 1 1 0 0 0 0 1 1 0 0 0 0 1 1 0	ST Blocks +/- 1 0 4 0 1 2 1 0 0 1 2 1 0 0 1 2 1 0 0 1 2 1 0 0 1 2 1 0 0 1 0 2 0 2 7 0 0 0 0 7 0 0 0 0 1 1 0 0 0 1 1 0 0 0 1 1 0 0 1 1 1 1 1 1 1 1 1 1 1 1 1 1 1 1 1 1 1 1 1 1	1 ⁴¹ FG% 15-32 46.9% 3P7% 5-12 41.7% FT% 4-7 57.1% 2nd FG% 17-28 60.7% 3P7% 3-8 37.5% FT% 3-8 35.5% GM FG% 32-60 53.3% FT% 8-20 40.0% FT% 15-20 75.0%	Ohio State - 79 NO. Name 10 Jamison Battle 74 Felix Okpara 02 Bruce Thornton 62 Bruce Thornton 62 Bruce Thornton 63 Edites Chatman 73 Taison Chatman 71 Devin Royal Team Totals Biggest lead 0 (1 st 20.00)	19:52 07:13 07:42 01:37 29:01 28:40 33:51 31:41 25:07 11:30 03:20 05:14 223 (2 nd 7:	
ad unance 19 / mes Tied 7 Fast Breaks 7 111 Pott 20 4 97	3 Connor Essegian 06 4 Kamari McGee 00 55 Markus liver 04 01 Isaac Lindsey 00 03 O Isaac Lindsey 00 aam or 04 R 05 04 04 05 07 06 07 07 07 07 07 08 07 08 07 08 07 08 07 08 07 08 07 08 07 08 07 08 07 08 07 08 07 08 07<	0:007 0-0 0-0 0-0 28-58 7-16 20-25 Record: 9-9 (3-4) FG 3P FT Min M-A M-A M-A 1215 2-3 0-0 0-0 1303 3-7 3-6 0-0 1325 11-20 0-3 5-7 5505 7-11 4-5 2-2 5505 4-7 0-0 0-0 1214 2-3 0-0 10-0 1320 0-1 0-0 00 1320 0-1 0-0 00 1320 0-1 0-0 00 1320 0-1 0-0 00 1320 0-1 0-0 00 1322 1-4 1-4 0-0 1322 1-4 1-4 0-0 1322 1-4 1-4 0-0 1324 15-20 15-20 14-4 0-0 <	Rebounds Fouls on on tor 0 2 Top F F 0 Tp 8 To 0 AS 0 2 2 1 0 9 1 0 2 2 1 0 9 1 0 2 2 1 0 9 1 0 2 2 1 0 9 1 0 4 3 6 2 20 5 0 1 5 5 0 1 1 0 0 0 1 1 0 0 1 1 0 0 1 1 0 0 1 1 0 0 1 1 0 0 1 1 0 0 1 1 0 0 1 1 0 0 1 1 0 1 1 0 1 1 0 1 1 1 0 1 1 1	String Blocks IS #/ 10 4 / 4 1 0 4 2 1 0 4 2 0 2 4 0 2 0 2 4 0 2 0 2 7 0 0 0 1 1 0 3 0 0 0 0 1 1 9 9 1 0 0 0 1 1 9 9 1 1 0 0 0 1 1 9 9 1 1 1 0 0 1 9 9 1 1 9 9 1 1 9 9 1 1 9 9 1 1 1 1 1 1 1 1 1 1 1 1 1 1 1 1	1 ⁴¹ FG% 15-32 46.9% 3P7% 5-12 41.7% FT% 4-7 57.1% 2nd FG% 17-28 60.7% 3P7% 3-8 37.5% FT% 3-8 35.5% GM FG% 32-60 53.3% FT% 8-20 40.0% FT% 15-20 75.0%	Ohio State - 79 NO. Name 10 Jamison Battle 34 Felix Okpara 02 1	19:52 07:13 07:42 01:37 Recc Min 29:01 28:40 33:51 33:51 33:51 25:07 11:30 03:20 05:14 25:07 11:30 03:20 05:14 25:01 25:01 24:02 23:02 05:14 25:07 11:30 11:30 12:14 25:07 11:30 12:14 25:07 11:30 12:14 25:07 11:30 12:14 25:07 11:30 12:14 25:07 11:30 12:14 12:1	
	3 Connor Essegian 00 4 Kamari McGee 00 15 Narkus liver 04 05 Markus liver 04 01 Isaac Lindsey 00 sam 01 sam 0 2 Oudus Wahab F 11 24 Zach Hicks F 31 1 Ace Baldwin Jr. G 32 3 Nick Kern G 24 4 Demetrius Lilley 16 2 DMarco Dunn 12 2 Jameel Brown 00 5 Jameel Brown 02 sam 3 stals 5 Sam 1 Leo O'Boyle stals 1 gagest lead 2 (2 nd 5.01) 12 (' gagest lead 2 (2 nd 5.01) 12 ('	0:07 0-0 0-0 0-0 28-58 7-16 20-27 Record: 99 (3-4) Min M-A M-A M-A 215 2-3 0-0 0-0 13:03 3-7 3-6 0-0 0-0 13:03 3-7 3-6 0-0 0-0 13:20 3-7 1-6 0-0 0-12 15:20 7-11 4-5 2-2 0-0 0-0 12:10 2-3 0-0 1-0 0 <t< td=""><td>Rebounds Fouls On an tor per point TP AS T 00 a 2 2 1 0 9 1 0 0 2 1 0 9 1 0 2 2 1 0 9 1 0 9 1 0 2 1 0 9 1 0 3 3 4 2 20 5 15 15 0 1 1 5 5 15 0 1 1 0 0 0 3 1 5 1 0 0 0 1 1 0 0 1 1 0 0 1 1 0 0 1 1 0 0 1 1 0 0 1 1 0 0 1 1 0 0 1 1 0 0 1 1 0 0 1 1 0 0 1 1 0 0 1 1 0 0 0 1 1 1 1 1 1</td><td>ST Blocks IS +/- 10 4 0 4 1 0 4 0 1 1 0 4 0 1 2 1 0 4 0 2 1 0 4 0 0 2 0 2 4 0 2 0 2 4 0 2 0 2 4 1 0 0 0 2 1 0 0 0 1 1 0 0 0 9 1 1 0 0 9 1 1 1 1 1 6 8 6 4 4 Thick 4 4 1 Tot Tot 1 1 1</td><td>1⁴¹ FG% 15-32 46.9% 3P7% 5-12 41.7% FT% 4-7 57.1% 2nd FG% 17-28 60.7% 3P7% 3-8 37.5% FT% 3-8 35.5% GM FG% 32-60 53.3% FT% 8-20 40.0% FT% 15-20 75.0%</td><td>Ohio State - 79 NO. Name 10 Jamison Battle 34 Felix Okpara 02 Bruce Thomton 12 Evan Mahafey 2 Bruce Thomton 12 Evan Mahafey 4 Dale Bonner 23 Zed Key 3 Taison Chatman 21 Devin Royal Team Totals Biggest lead 0 (1⁴¹ 20:00)2 Best Scoring Run 7(2nd 5:04) Lead Changes 0 Times Tied 0</td><td>19:52 07:13 07:42 01:37 2 8ecc 28:40 33:51 31:41 25:07 11:30 03:20 03:20 03:20 03:21 05:14</td></t<>	Rebounds Fouls On an tor per point TP AS T 00 a 2 2 1 0 9 1 0 0 2 1 0 9 1 0 2 2 1 0 9 1 0 9 1 0 2 1 0 9 1 0 3 3 4 2 20 5 15 15 0 1 1 5 5 15 0 1 1 0 0 0 3 1 5 1 0 0 0 1 1 0 0 1 1 0 0 1 1 0 0 1 1 0 0 1 1 0 0 1 1 0 0 1 1 0 0 1 1 0 0 1 1 0 0 1 1 0 0 1 1 0 0 1 1 0 0 0 1 1 1 1 1 1	ST Blocks IS +/- 10 4 0 4 1 0 4 0 1 1 0 4 0 1 2 1 0 4 0 2 1 0 4 0 0 2 0 2 4 0 2 0 2 4 0 2 0 2 4 1 0 0 0 2 1 0 0 0 1 1 0 0 0 9 1 1 0 0 9 1 1 1 1 1 6 8 6 4 4 Thick 4 4 1 Tot Tot 1 1 1	1 ⁴¹ FG% 15-32 46.9% 3P7% 5-12 41.7% FT% 4-7 57.1% 2nd FG% 17-28 60.7% 3P7% 3-8 37.5% FT% 3-8 35.5% GM FG% 32-60 53.3% FT% 8-20 40.0% FT% 15-20 75.0%	Ohio State - 79 NO. Name 10 Jamison Battle 34 Felix Okpara 02 Bruce Thomton 12 Evan Mahafey 2 Bruce Thomton 12 Evan Mahafey 4 Dale Bonner 23 Zed Key 3 Taison Chatman 21 Devin Royal Team Totals Biggest lead 0 (1 ⁴¹ 20:00)2 Best Scoring Run 7(2 nd 5:04) Lead Changes 0 Times Tied 0	19:52 07:13 07:42 01:37 2 8ecc 28:40 33:51 31:41 25:07 11:30 03:20 03:20 03:20 03:21 05:14	
	3 Connor Essegian 06 4 Kamari McGee 00 5 Markus Ilver 04 05 Markus Ilver 04 0 Isaac Lindsey 00 oram 0 0 sam stals 1 nn St. + 87 0 0 20 adus Wahab F 11 42 2ach Hicks F 31 14 Ace Baldwin Jr. G 33 1 Ace Baldwin Jr. G 33 3<	0:07 0-0 0-0 0-0 28-58 7-16 20-25 Record: 9-9 (3-4) FG 9P FT Min M-A M-A M-A 125 2-3 0-0 0-0 1303 3-7 3-6 0-0 1325 11-20 0-3 5-7 1506 7-11 4-5 2-2 14-20 0-0 0-0 1211 243 2-2 0-0 0-0 1211 2-3 0-0 1-0 15230 0-2 0-2 0-0 15230 0-2 0-2 0-0 15230 0-2 0-2 0-0 15240 1-4 1-4 0-0 1322 1-4 1-4 0-0 132-6 8-20 15-27 PSU Points from Turnovers 14 15-55 Paint	Rebounds Fouls TP AS To on on tor per point TP AS To To AS To T	ST Blocks IS +/- 10 4 0 4 1 0 4 0 1 1 0 4 0 1 2 1 0 4 0 2 1 0 4 0 0 2 0 2 4 0 2 0 2 4 0 2 0 2 4 1 0 0 0 2 1 0 0 0 1 1 0 0 0 9 1 1 0 0 9 1 1 1 1 1 6 8 6 4 4 Thick 4 4 1 Tot Tot 1 1 1	1 ⁴¹ FG% 15-32 46.9% 3P7% 5-12 41.7% FT% 4-7 57.1% 2nd FG% 17-28 60.7% 3P7% 3-8 37.5% FT% 3-8 35.5% GM FG% 32-60 53.3% FT% 8-20 40.0% FT% 15-20 75.0%	Ohio State - 79 NO. Name 10 Jamison Battle 34 Felix Okpara 02 Bruce Thomton 12 Evan Mahafey 2 Bruce Thomton 12 Evan Mahafey 4 Dale Bonner 23 Zed Key 3 Taison Chatman 21 Devin Royal Team Totals Biggest lead 0 (1 ⁴¹ 20:00)2 Best Scoring Run 7(2 nd 5:04) Lead Changes 0 Times Tied 0	19:52 07:13 07:42 01:37 2 8ecc 28:40 33:51 31:41 25:07 11:30 03:20 03:20 03:20 03:21 05:14	
	3 Connor Essegian 06 1 Nakan Winde 04 0 Isaac Lindsey 07 1 Nakau Winde 04 0 Isaac Lindsey 07 1 Nakau Silver 04 0 Isaac Lindsey 07 am unst.e87 0 2 Name N 2 Ouds Wahab F1 4 Zach Hicks F3 1 Acase Clary G3 3 Nick Kern G2 4 Danch Hicks F3 1 Acase Clary G3 1 Acase Clary G3 1 Acase Clary G3 1 Det Gohyne 12 2 Damore Dunn 11 1 Leo Cloyle 12 2 Damore Dunn 13 1 Leo Cloyle 12 ggest lead 2 (2 ^{end} Stot) 17 (15 2 Storing Ru	0:07 0-0 0-0 0-0 28-58 7-16 20.22 Record: 3-9 Min FG 3P Mr. All MA MA MA FA 21:5 2-3 0-0 0-0 0 31:30 37 3-6 0-0 0 31:30 37 3-6 0-0 0 31:30 37 3-6 0-0 0 31:30 37 3-6 0-0 0 32:50 4-7 0-0 1-2 2 32:20 1-4 0-0 0-0 0 0 32:20 1-4 1-0 0-0 0 0 32:20 1-4 1-4 0 0 0 32:40 8-20 15-20 Foints from 1 11:52) Second Char Fast Breaks Fast Breaks	Rebounds Fouls on an tor 0 2 2 Fouls 0 4 TP AS T 0 2 2 1 0 9 1 0 9 1 0 2 2 1 0 9 1 0 9 1 0 3 2 2 1 0 9 1 0 9 1 0 3 3 4 2 20 5 15 0 2 2 1 0 0 1 4 0 0 0 1 1 0 0 1 1 0 0 1 1 0 0 1 1 0 0 1 1 0 0 1 1 0 0 1 1 0 0 1 1 0 0 1 1 0 0 1 1 0 0 1 1 0 0 1 1 0 0 1 1 0 0 1 1 0 0 1 <td< td=""><td>String Blocks IS #/ 10 4 4 1 0 4 2 1 0 4 2 0 2 4 0 2 0 2 4 0 2 0 2 7 0 0 0 1 1 0 3 0 0 0 0 1 1 9 9 1 0 0 0 1 1 9 9 1 0 0 0 1 9 9 1 1 0 0 9 9 9 1 1 0 0 9 9 9 1 1 0 0 9 9 9 1 1 0 0 9 9 9 9 1 1 0 1 1</td><td>1⁴¹ FG% 15-32 46.9% 3P7% 5-12 41.7% FT% 4-7 57.1% 2nd FG% 17-28 60.7% 3P7% 3-8 37.5% FT% 3-8 35.5% GM FG% 32-60 53.3% FT% 8-20 40.0% FT% 15-20 75.0%</td><td>Ohio State - 79 NO. Name 10 Jamison Battle 34 Felix Okpara 02 Bruce Thomton 12 Evan Mahafey 2 Bruce Thomton 12 Evan Mahafey 4 Dale Bonner 23 Zed Key 3 Taison Chatman 21 Devin Royal Team Totals Biggest lead 0 (1⁴¹ 20:00)/2 Best Scoring Run 7(2nd 5:04) Lead Changes 0</td><td>19:52 07:13 07:42 01:37 2 8ecc 28:40 33:51 31:41 25:07 11:30 03:20 03:20 03:20 03:21 05:14</td></td<>	String Blocks IS #/ 10 4 4 1 0 4 2 1 0 4 2 0 2 4 0 2 0 2 4 0 2 0 2 7 0 0 0 1 1 0 3 0 0 0 0 1 1 9 9 1 0 0 0 1 1 9 9 1 0 0 0 1 9 9 1 1 0 0 9 9 9 1 1 0 0 9 9 9 1 1 0 0 9 9 9 1 1 0 0 9 9 9 9 1 1 0 1 1	1 ⁴¹ FG% 15-32 46.9% 3P7% 5-12 41.7% FT% 4-7 57.1% 2nd FG% 17-28 60.7% 3P7% 3-8 37.5% FT% 3-8 35.5% GM FG% 32-60 53.3% FT% 8-20 40.0% FT% 15-20 75.0%	Ohio State - 79 NO. Name 10 Jamison Battle 34 Felix Okpara 02 Bruce Thomton 12 Evan Mahafey 2 Bruce Thomton 12 Evan Mahafey 4 Dale Bonner 23 Zed Key 3 Taison Chatman 21 Devin Royal Team Totals Biggest lead 0 (1 ⁴¹ 20:00)/2 Best Scoring Run 7(2 nd 5:04) Lead Changes 0	19:52 07:13 07:42 01:37 2 8ecc 28:40 33:51 31:41 25:07 11:30 03:20 03:20 03:20 03:21 05:14	
	3 Connor Essegian 06 1 Nakan Winde 04 0 Isaac Lindsey 07 1 Nakau Winde 04 0 Isaac Lindsey 07 1 Nakau Silver 04 0 Isaac Lindsey 07 am unst.e87 0 2 Name N 2 Ouds Wahab F1 4 Zach Hicks F3 1 Acase Clary G3 3 Nick Kern G2 4 Danch Hicks F3 1 Acase Clary G3 1 Acase Clary G3 1 Acase Clary G3 1 Det Gohyne 12 2 Damore Dunn 11 1 Leo Cloyle 12 2 Damore Dunn 13 1 Leo Cloyle 12 ggest lead 2 (2 ^{end} Stot) 17 (15 2 Storing Ru	0:07 0-0 0-0 0-0 28-58 7-16 20.22 Record: 3-9 Min FG 3P Mr. All MA MA MA FA 21:5 2-3 0-0 0-0 0 31:30 37 3-6 0-0 0 31:30 37 3-6 0-0 0 31:30 37 3-6 0-0 0 31:30 37 3-6 0-0 0 32:50 4-7 0-0 1-2 2 32:20 1-4 0-0 0-0 0 0 32:20 1-4 1-0 0-0 0 0 32:20 1-4 1-4 0 0 0 32:40 8-20 15-20 Foints from 1 11:52) Second Char Fast Breaks Fast Breaks	Rebounds Fouls on an tor 0 2 2 Fouls 0 4 TP AS T 0 2 2 1 0 9 1 0 9 1 0 2 2 1 0 9 1 0 9 1 0 3 2 2 1 0 9 1 0 9 1 0 3 3 4 2 20 5 15 0 2 2 1 0 0 1 4 0 0 0 1 1 0 0 1 1 0 0 1 1 0 0 1 1 0 0 1 1 0 0 1 1 0 0 1 1 0 0 1 1 0 0 1 1 0 0 1 1 0 0 1 1 0 0 1 1 0 0 1 1 0 0 1 1 0 0 1 <td< td=""><td>String Blocks IS #/ 10 4 4 1 0 4 2 1 0 4 2 0 2 4 0 2 0 2 4 0 2 0 2 7 0 0 0 1 1 0 3 0 0 0 0 1 1 9 9 1 0 0 0 1 1 9 9 1 0 0 0 1 9 9 1 1 0 0 9 9 9 1 1 0 0 9 9 9 1 1 0 0 9 9 9 1 1 0 0 9 9 9 9 1 1 0 1 1</td><td>1⁴¹ FG% 15-32 46.9% 3P7% 5-12 41.7% FT% 4-7 57.1% 2nd FG% 17-28 60.7% 3P7% 3-8 37.5% FT% 3-8 35.5% GM FG% 32-60 53.3% FT% 8-20 40.0% FT% 15-20 75.0%</td><td>Ohio State - 79 NO. Name 10 Jamison Battle 34 Felix Okpara 02 Bruce Thomton 12 Evan Mahafey 2 Bruce Thomton 12 Evan Mahafey 4 Dale Bonner 23 Zed Key 3 Taison Chatman 21 Devin Royal Team Totals Biggest lead 0 (1⁴¹ 20:00)/2 Best Scoring Run 7(2nd 5:04) Lead Changes 0</td><td>19:52 07:13 07:42 01:37 2 8ecc 28:40 33:51 31:41 25:07 11:30 03:20 03:20 03:20 03:21 05:14</td></td<>	String Blocks IS #/ 10 4 4 1 0 4 2 1 0 4 2 0 2 4 0 2 0 2 4 0 2 0 2 7 0 0 0 1 1 0 3 0 0 0 0 1 1 9 9 1 0 0 0 1 1 9 9 1 0 0 0 1 9 9 1 1 0 0 9 9 9 1 1 0 0 9 9 9 1 1 0 0 9 9 9 1 1 0 0 9 9 9 9 1 1 0 1 1	1 ⁴¹ FG% 15-32 46.9% 3P7% 5-12 41.7% FT% 4-7 57.1% 2nd FG% 17-28 60.7% 3P7% 3-8 37.5% FT% 3-8 35.5% GM FG% 32-60 53.3% FT% 8-20 40.0% FT% 15-20 75.0%	Ohio State - 79 NO. Name 10 Jamison Battle 34 Felix Okpara 02 Bruce Thomton 12 Evan Mahafey 2 Bruce Thomton 12 Evan Mahafey 4 Dale Bonner 23 Zed Key 3 Taison Chatman 21 Devin Royal Team Totals Biggest lead 0 (1 ⁴¹ 20:00)/2 Best Scoring Run 7(2 nd 5:04) Lead Changes 0	19:52 07:13 07:42 01:37 2 8ecc 28:40 33:51 31:41 25:07 11:30 03:20 03:20 03:20 03:21 05:14	

NO. Name No. Main Main Main Main Main Main No.	NO. Name Nin Na		St 78		.10	FG	9 (2-4) 3P	FT	Ro	ho	inde	Ec	ule					BIA	cke		Sheeti	na Ry D	prind						
22 Queues Waheb F 22:1:3 0-0 2.2 1 2 3 4 1 4 0 1 1 0 1 13 0 6 0 0 1 1 0 1 13 0 6 0 0 1 </th <th>22 Quasi Wahab F 22/15 3 0.0 2.0 1 2.0 1 1 1 1 0 1 1 0 1 1 0 1 1 0 1 1 0 1<th>NO</th><th>Namo</th><th></th><th>Min</th><th></th><th></th><th></th><th></th><th></th><th></th><th></th><th></th><th>ΤР</th><th>AS</th><th>то</th><th>ST</th><th></th><th></th><th>+/-</th><th></th><th></th><th></th></th>	22 Quasi Wahab F 22/15 3 0.0 2.0 1 2.0 1 1 1 1 0 1 1 0 1 1 0 1 1 0 1 1 0 1 <th>NO</th> <th>Namo</th> <th></th> <th>Min</th> <th></th> <th></th> <th></th> <th></th> <th></th> <th></th> <th></th> <th></th> <th>ΤР</th> <th>AS</th> <th>то</th> <th>ST</th> <th></th> <th></th> <th>+/-</th> <th></th> <th></th> <th></th>	NO	Namo		Min									ΤР	AS	то	ST			+/-									
242 Zach Hicks F 1922 2.5 2.4 0.0 1 1 2 3 0 6 0 1 1 0 0 1 0 0 1 0 0 1 0 0 1 0 0 1 0 0 1 0 0 1 0 0 1 0 0 1 0 0 1 0 0 1 0 0 1 1 0 0 1 1 0 0 0 1 0 0 0 1 0 0 0 1 0 <td>Part Part Part</td> <td></td> <td></td> <td>D F</td> <td></td> <td></td> <td></td> <td></td> <td>-</td> <td></td> <td>-</td> <td>_</td> <td></td> <td>4</td> <td>0</td> <td>1</td> <td>1</td> <td></td> <td></td> <td>-13</td> <td></td> <td></td> <td>40.0</td>	Part			D F					-		-	_		4	0	1	1			-13			40.0						
0 Kanve Clary G [2728 6-16 3.5 1.3 0 1 1 1 1 1 6 1 1 1 0 0 0 2 1.3 [2726 6-16 3.3 4.4 0 2 0 2 2 2 1 3 3 4.4 0 2 0 2 2 2 1 3 3 0 0 1 0 0 0 1 0 0 0 0 0 0 0 0 0 0	0 Mary Clary C C/226 Fris 3 5 1	24					~ ~			-	-	3	0		0		1	~			ET%		50						
1 Acc Baldwin Jr. G G4448 2.8 0.3 3.4 0 2 2 3 7 13 3 5 0 0 12 0 <td< td=""><td></td><td></td><td></td><td></td><td></td><td></td><td></td><td></td><td></td><td></td><td></td><td></td><td></td><td></td><td></td><td></td><td></td><td></td><td></td><td></td><td></td><td></td><td>48.5</td></td<>																							48.5						
4 Putf Johnson G 1504 1:3 0.1 1:2 3 0 0 1 0 0 1 0 0 1 0 0 1 0	4 Pdf Johnson G 1504 13 0.1 12 3 0	-		-			~ ~		-			· ·							-				23.1						
2 DMarco Dunn 15:08 2.7 0.4 1.1 0 1 1 2 1 5 2 0	2 DATACO Dunn 1508 2/2 0 1																												
3 Nick Kern 26:49 7-9 1-2 3-4 0 4 4 1 5 18 1 3 0	3 Nakk form 26.49 79 1.2 3.4 0.4 4 1 5 8 1 0	2		- n				1-1			1	2	1		2	0	0	0											
12 Favour Aire 0122 0-0 0-0 0	12 Factor Are 11 10 20 0 20 0 0																												
11 Leo O'Boyle 05:44 1.2 0.1 0.0 0 <td>11 Leo O'Boyle 0544 12 0</td> <td>-</td> <td></td> <td></td> <td></td> <td></td> <td></td> <td></td> <td>-</td> <td></td> <td></td> <td>1 °</td> <td>-</td> <td></td> <td></td> <td></td> <td>~</td> <td>~</td> <td></td> <td></td> <td></td> <td></td> <td></td>	11 Leo O'Boyle 0544 12 0	-							-			1 °	-				~	~											
14 Denrius Lilley 14:19 22 00 00 2 2 4 0 </td <td>14 Dentrius Lilley 14:19 22 0 0 0 2 2 4 3 0 4 1 0<td></td><td></td><td></td><td></td><td></td><td></td><td></td><td></td><td></td><td></td><td></td><td></td><td></td><td></td><td></td><td></td><td></td><td></td><td></td><td></td><td></td><td></td></td>	14 Dentrius Lilley 14:19 22 0 0 0 2 2 4 3 0 4 1 0 <td></td>																												
5 Jameel Brown 1654 5-9 3-7 0-1 0 3 3 1 1 0 0 0 1 0 1 0 0 0 0 0 0 0 0	5 Janed Brown 1654 5-9 3.7 0-1 0 3 1 2 1 1 0			ev																	Deau	Dail Nebu	Julius. c						
PayQuawndis Mitchell 01:49 0-1 0-1 0-0 0 1 1 0 <	21 RayQuawndis Mitchell 01 + 40 0.1 0.0 0 1 0										3																		
eam 2 1 3 0 1 1 otals 29-65 9-28 11-17 6 18 24 22 15 19 9 0 3 -17 Technical Fouls: NONE Technical Fouls: NONE Technical Fouls: NONE None Min MA On on ror Pr AS To ST Blocks 4 If 606 IF Record: 15-2 (4-2) Technical Fouls: NONE Technical Fouls: NONE Stach Edge C 12:41 13 2 2 2 Stach Edge C Stach Edge Colspan="6"Statacccccccccccccccccccccccccccccccccc	eam																												
otals 29-65 9-28 11-17 6 18 24 22 15 78 19 9 0 3 1-17 Technical Fouls: NONE Second: 15-2 (4-2) Technical Fouls: NONE Technical Fouls: NONE <th colspan="6" td="" technic<=""><td>Image: Second Base /td><td>ear</td><td></td><td></td><td></td><td></td><td></td><td></td><td></td><td>1</td><td>3</td><td></td><td>-</td><td></td><td></td><td>1</td><td></td><td></td><td></td><td></td><td></td><td></td><td></td></th>	<td>Image: Second Base /td> <td>ear</td> <td></td> <td></td> <td></td> <td></td> <td></td> <td></td> <td></td> <td>1</td> <td>3</td> <td></td> <td>-</td> <td></td> <td></td> <td>1</td> <td></td> <td></td> <td></td> <td></td> <td></td> <td></td> <td></td>						Image: Second Base	ear								1	3		-			1							
Undue - 96 Record: 15-2 (4-2) Technical Fouls::NONE VD. Name Min M-A M-A OR OR TO FO ST Blocks +/- 41 Trey Kaufman-Renn F1606 1-4 0-1 3-0 2 2 2 5 0 1 0 0 0 1-1 51 Zach Edey C 3022 10-12 0-0 10-14 6 14 20 1 13 30 3 4 0 3 0 2 2 2 5 1 0 0 0 1 1 30 3 4 0 3 0 0 0 1 1 1 1 1 30 3 4 0 3 0	Undue - 95 Record: 15-2 (4-2) Technical Fouls::NONE Undue - 95 Record: 15-2 (4-2) Technical Fouls::NONE O. Name Min MA MA MA Name Image: None provided in the	ota	ls			29-65	9-28	11-17		18	-	22	15		19	9	9	0	3	-17									
undue -95 Recort: 15-2 (A-2) No. Name Min K-4 No.	undue - 95 Record: 15-2 (4-2) (b) Name Min Ka Min Ka Name Min Name Min Name Min Name Min Name Min Name Name Name Name Min Name Min Name Name Name Name Min Name Name Name Name Name Name Name Name Name Min Name	018	13			20-00	5-20	11-17	0	10	24	22	15	10					-										
Image: Notating Participant State Image: Notating Partitipant State Image: Notating Participant State<	Name Min FG 3P FT Rebounds Folia TP As TO ST Bitochs Bitochs St Bitochs														16	schn	icai	FOU	IS:.IV	ONE									
No. Name Min Max Max Max No.	Name Min k. N.A N.A or or </td <td>urdı</td> <td>ue - 95</td> <td></td> <td>Re</td> <td></td> <td></td> <td></td> <td>-</td> <td></td> <td></td> <td>-</td> <td></td> <td></td> <td></td> <td></td> <td></td> <td></td> <td></td> <td>-</td> <td></td> <td></td> <td></td>	urdı	ue - 95		Re				-			-								-									
4 Trey Raufman-Renn F F16:06 1.4 0.1 3.4 2 0 2 2 5 0 1 0 0 0 1 1 3 0 2 2 5 0 1 0 0 0 1 1 0 0 0 1 1 0 0 0 1 1 1 0 0 0 1 1 0 0 0 1 1 0 0 0 1 1 3 0 0 0 0 1 1 3 0 0 0 0 0 1 <td< td=""><td>4 Tey Kaufman-Renn F F1606 1-4 0 1 1 0</td></td<> <td></td> <td>ΤР</td> <td>AS</td> <td>то</td> <td>ST</td> <td></td> <td></td> <td>+/-</td> <td></td> <td></td> <td></td>	4 Tey Kaufman-Renn F F1606 1-4 0 1 1 0													ΤР	AS	то	ST			+/-									
15 Zach Edeby C 30.22 10-12 0-0 10-14 6 14 20 1 13 30 3 4 0 3 0 1 1 30 3 4 0 3 0 1 1 30 3 4 0 3 0 0 0 1 1 30 3 4 0	15 Zach Edeby C 30:22 10:12 0.0 10:14 6 14 20 1 1 30 3 4 0 3 0 2 0 0 1 1 3 0 0 0 0 0 1 1 3 0 0 0 0 0 1 1 3 0 0 0 0 1 1 3 0 0 0 0 1 <td< td=""><td></td><td></td><td></td><td></td><td></td><td></td><td></td><td></td><td></td><td></td><td></td><td></td><td>_</td><td>_</td><td></td><td></td><td></td><td></td><td></td><td></td><td></td><td></td></td<>													_	_														
2 Fielder Loyer G G 1 4 1 3 2 0 2 2 1 1 1 0 0 0 0 1 2 2 1 1 1 1 0 0 0 0 0 0 1 1 1 1 1 1 0 0 0 0 0 1 <	2 Pietobr Loyer G G141 44 1 3 2 0 2 2 1 1 1 1 0																-						50.0						
3 Braden Smith G 3053 2.5 2.3 0.0 0 4 0 1 6 11 2 1 0 0 1 1 5 Lance Jones G 22.04 5.9 3.7 1.1 0 1 4 4 4 1 1.4 4 3 0 0 0 1	3 Braden Smith G 0363 25 2.3 0.0 0.4 4 0 1 6 11 6 11 6 11 6 11 6 11 6 11 4 3 0 0 0 0 1																						80						
55 Lace Jones G 2204 5.9 3.7 1.1 0 4 4 1 14 4 3 0 0 0 10 0 Mason Gillis 18:19 2.5 2.5 1.1 0 1 <td< td=""><td>S5 Lace Jones G 2204 59 3.7 1.1 0 4 4 1 14 4 3 0</td><td>-</td><td></td><td></td><td></td><td></td><td></td><td></td><td></td><td></td><td></td><td></td><td></td><td></td><td></td><td></td><td></td><td></td><td></td><td></td><td></td><td></td><td>56.0</td></td<>	S5 Lace Jones G 2204 59 3.7 1.1 0 4 4 1 14 4 3 0	-																					56.0						
0 Mason Gillis 18:19 2.5 2.5 1.1 0 1 1 2 1 7 2 0 <td>0 Mason Gillis 18:19 2.5 1.1 0 1 1 2 1 7 2 0</td> <td></td> <td>37.5</td>	0 Mason Gillis 18:19 2.5 1.1 0 1 1 2 1 7 2 0																						37.5						
23 Candon Heide 12:42 2:2 2:2 2:3 0 1 1 0 1 8 0 <td>23 Cambon Holde 1242 2.2 2.2 2.3 0 1 1 0 1 0<!--</td--><td></td><td></td><td>G</td><td></td><td></td><td></td><td></td><td></td><td></td><td></td><td></td><td></td><td></td><td></td><td></td><td></td><td></td><td></td><td></td><td></td><td></td><td>57.1</td></td>	23 Cambon Holde 1242 2.2 2.2 2.3 0 1 1 0 1 0 </td <td></td> <td></td> <td>G</td> <td></td> <td>57.1</td>			G																			57.1						
25 Ethan Morton 16:11 0-0 0-0 0 1 1 0 0 2 1 1 0 0 6 1 1 0 0 0 2 1 1 0 0 6 1 1 0 0 0 2 1 1 0 0 16 1 1 0 <td>25 Ethan Morton 16:11 0.0 0.0 0.1 1 1 0.0 1 1 0.0 1 1 0.0 1 1 0.0 1 1 0.0 1 1 0.0 1 1 0.0 1 1 0.0 1 1 0.0 1 1 0.0 1 1 0.0 1 1 0.0 0 0.0 <th0.0< th=""> <th1.2< th=""> 0.0<!--</td--><td>-</td><td></td><td></td><td></td><td></td><td></td><td></td><td></td><td></td><td></td><td></td><td></td><td></td><td></td><td></td><td></td><td></td><td></td><td></td><td></td><td></td><td>58.2</td></th1.2<></th0.0<></td>	25 Ethan Morton 16:11 0.0 0.0 0.1 1 1 0.0 1 1 0.0 1 1 0.0 1 1 0.0 1 1 0.0 1 1 0.0 1 1 0.0 1 1 0.0 1 1 0.0 1 1 0.0 1 1 0.0 1 1 0.0 0 0.0 <th0.0< th=""> <th1.2< th=""> 0.0<!--</td--><td>-</td><td></td><td></td><td></td><td></td><td></td><td></td><td></td><td></td><td></td><td></td><td></td><td></td><td></td><td></td><td></td><td></td><td></td><td></td><td></td><td></td><td>58.2</td></th1.2<></th0.0<>	-																					58.2						
1 Caleb Furst 1230 34 0-0 1.2 2 1 3 2 1 7 0	1 Calob Furst 1230 3.4 0.0 1.2 2 1 3 1 7 0 0 0 0 1.6 5 Myles Colvin 11.40 3.6 1.3 0.2 0			e														-					45.8						
5 Myles Colvin 1140 3-6 1-3 0-2 0 2 2 0 1 7 1 2 0	5 Myles Cavin 1140 36 13 02 0 2 0 1 7 1 2 0																			-			69.0						
11 Brian Waddell 02:43 0-0 0-0 0 <td>11 Bran Waddell 0243 00 00 0</td> <td></td> <td></td> <td></td> <td></td> <td>0.1</td> <td></td> <td></td> <td></td> <td></td> <td></td> <td></td> <td></td> <td></td> <td>v</td> <td>-</td> <td>•</td> <td>~</td> <td></td> <td></td> <td>Dead</td> <td>Ball Rebo</td> <td>ounds: 4</td>	11 Bran Waddell 0243 00 00 0					0.1									v	-	•	~			Dead	Ball Rebo	ounds: 4						
Vill Berg 02:43 0-0 0-0 0-1 1 0	44 Will Berg 02:43 0:0 0:0 0 1 1 0																												
22 Chasse Marin 01:03 0-0 0-0 0	22 Chase Marin 01:03 0-0 <td></td> <td></td> <td></td> <td></td> <td></td> <td></td> <td></td> <td></td> <td></td> <td>-</td> <td></td> <td></td> <td></td> <td></td> <td></td> <td></td> <td></td> <td>-</td> <td></td> <td></td> <td></td> <td></td>										-								-										
34 Carson Barrett 01:03 0-0 0-0 0-0 0	34 Carson Barrett 01:03 0-0 0-0 0-0 0																												
PEN PUR Points from PEN / Paint Paint Paint Paint <t< td=""><td>Permit 0 2 0</td></t<> <td></td>	Permit 0 2 0																												
PEN PUR Points from PEN Period System Period System Period System Points from PEN Pur Biggest lead 2 (1 ^{s1} 19.35) 28 (2 ^{rd1} 14.03) Trumovers 17 8 Seet Scoring Run 7(2 ^{rd2} 7.20) 17(1 ^{s1} 9:54) Scond Chance 4 14 78 mise Tied 3 Faits Breaks 12 21 Pen 90	Pen PUR Points from PEN VR Points from PEN VR Pender from Pender from VR			tt	01:03	0-0	0-0	0-0				0	0		0		0	0	0	-2									
PEN PUR Points from PEN PUR Period by Period Scoring Biggest lead 2 (1 ^{s1} 19:35) 28 (2 nd 14:03) Turnovers 17 8 1st 2nd ToT Sest Scoring Run 7(2 nd 7:20) 17(1 ^{s1} 9:54) Paint 36 38 PEN 36 42 78 Times Tied 3 Fast Breaks 12 21 PUD 56 20 56	PEN PUR 3lggest lead 2 (1 st 19.35) 28 (2 nd 14.03) 2 (1 st 19.35) 28 (2 nd 14.03) Turnovers 3lest Scoring Run 7(2 nd 7.20) 17(1 st 9.54) Paint 3ead Changes 3 3ead Changes 3 3ing with Lead 00.50 3628 Bench 42 29 PUR 56 39 95 BAME 19: Ohio State 79, Penn State 67								-																				
PEN PUR Points from PEN PUR Biggest lead 2 (1 ^{st1} 19:35) 28 (2 ^{nd1} 14:03) Turnovers 17 8 Seet Scoring Run 7(2 ^{nd1} 7:20) 17(1 ^{st1} 9:54) Paint 36 38 ead Changes 3 Second Chance 4 14 imes Tied 3 Fast Breaks 12 21	PEN PUR POINTS from PEN (PUR) 3iggest lead 2 (1 ^{st1} 19.55) 2 (2 ^{st1} 19.55) 2 (2 ^{st1} 19.55) 17 8 Sead Changes 3 3 36 38 38 38 38 Second Chance 4 14 Fast Breaks 12 21 PUR 56 39 95 Time with Lead 00:50 36:28 Bench 42 28 PUR 56 39 95	Γota	ls			32-55	11-24	20-29	10	33	43	15	22	95	26	14	3	3	0	17									
Biggest lead 2 (1 ⁴¹ 19.35) 28 (2 nd 14.03) Peints from PEN PUR Period by Period Scoring Best Scoring Run 7(2 nd 7.20) 17(1 ⁴¹ 9.54) 28 (2 nd 14.03) 11st 2nd TOT Best Scoring Run 7(2 nd 7.20) 17(1 ⁴¹ 9.54) Peint 36 38 PEN 90 and TOT Immes Tied 3 Fast Breaks 12 21 PEN 90 and 78	Biggest lead 2 (1 st 19:35) 28 (2 ^{cd} 14:03) Peints from PEN PUR Period by Period Scoring Best Scoring Run 7(2 ^{cd} 7:20) 17(1 st 9:54) 18 36 38 1st 2nd 1oT Sead Changes 3 56 36 38 12 21 PEN Pur 56 39 95 Scame 19: Ohio State 79, Penn State 67														Te	chn	ical	Fou	ls::N	ONE									
Siggest lead 2 (1 ^{s1} 19:35) 28 (2 nd 14:03) Turnovers 17 8 Seet Scoring Run 7(2 nd 7:20) 17(1 st 9:54) Paint 36 38 Field of year and ToT sead Changes 3 Second Chance 4 14 Tot immes Tied 3 Fast Breaks 12 21 PIID 56 20 0.5	Siggest lead 2 (1419,35) 22 (2741,20) 17 (1419,35) Tumovers 17 8 Seat Scoring Run 7 (270,720) 17 (1419,35) 22 (2860,000,000,000,000,000,000,000,000,000,			PEN	PUI	R	Deint		_																				
Bast Scoring Run 7(2 rd 7.20) 17(1 ^{s1} 9.54) Paint 36 38 181 270 101 ead Changes 3 Second Chance 4 14 PEN 36 42 78 immes Tied 3 Fast Breaks 12 21 PUIs 56 90 95	Bast Scoring Run 7(2 rd 720) 17(1 rd 9.54) Paint 36 36 Second Chance 4 14 Pines Tied 3 Filme with Lead 00:50 36:28 Bench 42 29 Filme With Lead 00:50 36:28 Bench 42 29 SAME 19: Ohio State 79, Penn State 67	Bigg	jest lead	2 (1 st 19:35)	28 (2 nd -	14:03)			_	_			P	erio															
Lead Changes 3 Second Chance 4 14 PEN 36 42 78 Times Tied 3 Fast Breaks 12 21 PUB 56 20 05	Lead Changes 3 4 78 Immes Tied 3 Fast Breaks 12 21 Pur th Lead 00:50 36:28 Bench 42 29 Fast Breaks 12 21 Pur 56 39 95	Rael	Scoring Run	1	- 1								⊢⊢		15	at 2	nd	TC	DT										
Times Tied 3 Fast Breaks 12 21	Sector Crance 4 14 Times Tied 3 Filme with Lead 00:50 36:28			1 -7		9:54)							F	PEN	36	5	42	7	в										
	GAME 19: Ohio State 79, Penn State 67				-								Ľ		-	-			-										
ime with Lead 00:50 36:28 Bench 42 29 6 6 6 6	GAME 19: Ohio State 79, Penn State 67					-			;				F	PUR	56	5	39	9	5										
		ime	e with Lead	00:50	36:2	8	Benc	h		4	2	29	L																
				00:50	36:2	8						29		PUR	56	6	39	9!	5										
EG 2D ET Pohoundo Foulo Plooko Chasting Pu Paris		ar	n. 20, 20		/alue	e Cit	y Ai	rena	a -	Ć	olu	Im	bu	IS,	Oł	nio					Shoot	ing By P	eriod						
FG 3P FT Rebounds Fouls TP AS TO ST Blocks A/C Shooting By Perio		ar _{enn}	n. 20, 20 State - 67		/alue _{Re}	cord: 9 FG	y Ai	rena	Rel	Ć	olu	For	bu IIs	IS,	Oł	nio		Blo	cks										
NO. Name Min M-A M-A M-A M-A GR DR TOT PF FD AS TO ST Blocks +/- Shooting By Perio	NO. Name Min M-A M-A M-A OR DR TOT PF FD IP AS IO SI BS BA +/- 1 st FG% 7-32 21.		Name	D24 - N	Alue Re Min	cord: 9 FG M-A	ту Ан 10 (3-5) 3Р м-а	FT M-A	Rel OR	C I	nds	For PF	bu IIS FD	IS, TP	Oł AS	nio то	ST	Blo	CKS BA	+/-	1 st FG%	7-32	21.9						
NO. Name Min #6 #4 3P #4 TR mode Rounds on partor Fouls prop prop prop prop prop prop prop pro	NO. Name Min M-A M-A M-A OR R TO PF FO IP AS IO S1 BS BA I+F 141 FG% 7-32 21. 22 Qudus Wahab F 16:32 2-7 0-0 0-0 5 5 10 1 1 0 1 -9 3PT% 5-13 38.	enn NO. 22	Name Qudus Wahat	D24 - \	Re Min 16:32	Cord: 9 FG M-A 2-7	ту Ан (3-5) 3Р м-а 0-0	FT M-A 0-0	Rel OR 5		nds TOT 10	For PF	IIS FD	IS, TP 4	Oł AS 0	ום דס 1	ST	Blo BS 0	BA 1	+/-	1 st FG% 3PT%	7-32 5-13	21.9 38.5						
NO. Name Min Ma Ma Rad OR Rot or FP As TO ST Blocks +/- Shooting By Perio 22 Oudus Wahab F 16:32 2:7 0:0 0:0 5 5 10 1 1 0 1 9 3PT% 5:13 3 24 Zach Hicks F 19:22 1:6 1:5 0:0 1 1 0 0 0:3 3 0 0 0:3 3 7 6:0 1:5 3 1 0 1 3 3 1 0 0 0:3 3 1 0 0 0:3 3 1 0 0 0 3 3 3 1 0 0 0 0 3 3 3 0 0 0 0 3 3 3 3 3 3 3 3 3 3 3 3 <t< td=""><td>NO. Name Min Ma Ma Ma Ma No. A Prove P PF PI PS PS</td><td>enn 22 24</td><td>State - 67 Name Qudus Wahat Zach Hicks</td><td>D24 - \</td><td>Re Min 16:32 19:22</td><td>Cord: 9- FG M-A 2-7 1-6</td><td>-10 (3-5) 3P M-A 0-0 1-5</td><td>FT M-A 0-0 0-0</td><td>Rel 0R 5</td><td>DR 5 2</td><td>nds ToT 10 3</td><td>For PF</td><td>IIS FD 1</td><td>IS, TP 4 3</td><td>01 AS 0 1</td><td>то 1 0</td><td>ST 1</td><td>Blo BS 0</td><td>ocks BA 1 0</td><td>+/- -9 -13</td><td>1st FG% 3PT% FT%</td><td>7-32 5-13 0-0</td><td>21.9 38.5 0</td></t<>	NO. Name Min Ma Ma Ma Ma No. A Prove P PF PI PS	enn 22 24	State - 67 Name Qudus Wahat Zach Hicks	D24 - \	Re Min 16:32 19:22	Cord: 9- FG M-A 2-7 1-6	-10 (3-5) 3P M-A 0-0 1-5	FT M-A 0-0 0-0	Rel 0R 5	DR 5 2	nds ToT 10 3	For PF	IIS FD 1	IS, TP 4 3	01 AS 0 1	то 1 0	ST 1	Blo BS 0	ocks BA 1 0	+/- -9 -13	1 st FG% 3PT% FT%	7-32 5-13 0-0	21.9 38.5 0						
NO. Name FG 3P FT Rebounds Fouls TP AS TO ST Blocks 4+/ Stonding by Perio 22 Oudus Wahab F 16:32 2-7 0-0 0-0 5 5 10 1 4 0 1 0 1 9 3PTs 5-73 2 24 Zach Hicks F 1922 1-6 1-5 0-0 1 2 1<0	NO. Name Min Ma. Ma	enn 22 24 0	State - 67 Name Qudus Wahat Zach Hicks Kanye Clary	D24 - \	Re Min 16:32 19:22 29:45	Cord: 9- FG M-A 2-7 1-6 5-16	то (3-5) 10 (3-5) 3Р м-А 0-0 1-5 3-4	FT M-A 0-0 0-0 0-0	Rel 0R 5 1 0	DR 5 2	nds 10 3	For PF 1 2	IIS FD 1 0	TP 4 13	0 AS 0 1 2	то 1 1	ST 1 0	Blo BS 0 0	Cks BA 1 0 0	+/- -9 -13 -10	1 st FG% 3PT% FT% 2 nd FG%	7-32 5-13 0-0 19-38	21.9 38.5 0 50.0						
NO. Name Min #G 3P FT Rebounds Fouls TP AS TO ST Blocks +/ Shooting By Perio 20.duts Wahab F11632 2.7 00 0.0 5 10 1 4 0 1 1 0 1 1 0 1 1 1 1 1 1 1 0 1 1 0 1 1 1 0 0 0 1 1 1 0 0 0 0 5 1 1 1 0 0 0 1 1 0 0 0 1 1 0 0 0 1 1 0 0 0 0 1 1 0 0 0 1 1 0 0 0 1 1 0 0 0 1 1 0 0 0 1 1 0 0 0	NO. Name Min Ma Ma Ma Ma No. A No. B No. To Per I Pol So So So So Pat Pol Pat Pat </td <td>enn 22 24 0</td> <td>State - 67 Name Qudus Wahat Zach Hicks Kanye Clary Ace Baldwin J</td> <td></td> <td>Re Min 16:32 19:22 29:45 34:49</td> <td>Cord: 9- FG M-A 2-7 1-6 5-16 4-11</td> <td>то (3-5) 3Р м-А 0-0 1-5 3-4 2-4</td> <td>FT M-A 0-0 0-0 0-0 0-0</td> <td>Rel 0R 5 1 0 0</td> <td>C bou DR 5 2 1 1</td> <td>nds ToT 10 3 1 1</td> <td>Foi PF 1 2 2</td> <td>1 1 0 3</td> <td>TP 4 13 10</td> <td>AS 0 1 2 3</td> <td>TO 1 1 1</td> <td>ST 1 0 1</td> <td>Blo BS 0 0 0 0</td> <td>cks BA 1 0 0 1</td> <td>+/- -9 -13 -10 -17</td> <td>1st FG% 3PT% FT% 2nd FG% 3PT%</td> <td>7-32 5-13 0-0 19-38 6-11</td> <td>21.9 38.5 0 50.0 54.5</td>	enn 22 24 0	State - 67 Name Qudus Wahat Zach Hicks Kanye Clary Ace Baldwin J		Re Min 16:32 19:22 29:45 34:49	Cord: 9- FG M-A 2-7 1-6 5-16 4-11	то (3-5) 3Р м-А 0-0 1-5 3-4 2-4	FT M-A 0-0 0-0 0-0 0-0	Rel 0R 5 1 0 0	C bou DR 5 2 1 1	nds ToT 10 3 1 1	Foi PF 1 2 2	1 1 0 3	TP 4 13 10	AS 0 1 2 3	TO 1 1 1	ST 1 0 1	Blo BS 0 0 0 0	cks BA 1 0 0 1	+/- -9 -13 -10 -17	1 st FG% 3PT% FT% 2 nd FG% 3PT%	7-32 5-13 0-0 19-38 6-11	21.9 38.5 0 50.0 54.5						
No. Name FG 3P FT Rebounds Fouls TP AS TO ST Blocks 4/r 22 Oudus Wahab F 16.32 2.7 0-0 0 5 5 10 1 4 0 1 1 0 1 9 3PT% 5-10 2 3 1 1 0 1 9 3PT% 5-13 2 3 1 1 0 1 9 3PT% 5-13 2 1 0 1 1 0 1 9 3PT% 5-13 2 1 0 1 1 0 1 9 3PT% 5-13 2 1 0 1 0 0 0 0 3PT% 5-13 2 1 0 0 0 0 3PT% 5-13 3PT% 6-13 3PT% 6-13 3PT% 6-13 3PT% 6-13 3PT% 6-13 3PT%	NO. Name Min Ma	22 24 0 1 3	state - 67 Name Qudus Wahat Zach Hicks Kanye Clary Ace Baldwin J Nick Kern	D24 - \	Re Min 16:32 19:22 29:45 34:49 26:44	Cord: 9 FG M-A 2-7 1-6 5-16 4-11 5-10	10 (3-5) 3P M-A 0-0 1-5 3-4 2-4 0-1	FT M-A 0-0 0-0 0-0 0-0 2-3	Rel 0R 5 1 0 1	DR 5 2 1 3	nds <u>TOT</u> 10 3 1 1 4	For PF 1 2 2 3	11s FD 1 0 3 2	TP 4 13 10 12	0 AS 0 1 2 3 2	TO 1 1 1 1	ST 1 0 1 0	Blo BS 0 0 0 0 0	Cks BA 1 0 0 1	+/- -9 -13 -10 -17 -15	1 st FG% 3PT% FT% 2 nd FG% 3PT% FT%	7-32 5-13 0-0 19-38 6-11 4-5	21.9 38.5 0 50.0 54.5 80						
No. Name Min FG 3P FT Rebounds Fouls TP AS TO ST Blocks +/ 22 Oudus Wahab F 16:32 2:7 0:0 0:0 0:5 10 1 4 0	NO. Name Min Ma Ma Ma Ma No. A No. B No. F PT I PS I PS RA PA PA OR PT PF I PA I PS TA PA	enn 22 24 0 1 3 14	State - 67 Name Qudus Wahat Zach Hicks Kanye Clary Ace Baldwin A Nick Kern Demetrius Lill	D24 - V	Re Min 16:32 19:22 29:45 34:49 26:44 14:08	Cord: 9- FG M-A 2-7 1-6 5-16 4-11 5-10 1-3	3P M-A 0-0 1-5 3-4 2-4 0-1 0-0	FT M-A 0-0 0-0 0-0 2-3 0-0	Rel or 5 1 0 1 2	Contraction Contra	nds TOT 10 3 1 1 4 5	Foi PF 1 2 3 2	bu IIS FD 1 0 3 2 1	TP 4 3 13 10 12 2	0 AS 0 1 2 3 2 1	TO 1 1 1 1 2	ST 1 0 1 0 1 0	Blo BS 0 0 0 0 0 0	BA 1 0 1 1 1 0 1 1 0	+/- -9 -13 -10 -17 -15 -4	1 st FG% 3PT% FT% 2 nd FG% 3PT% FT% GM FG%	7-32 5-13 0-0 19-38 6-11 4-5 26-70	21.9 38.5 0 50.0 54.5 80 37.1						
NO. Name Min FG 3P FT Rebounds Fouls TP AS TO ST Blocks +/ Shooting By Perio 20.udus Wahab F1632 2.7 00 0.0 5.5 10 1 4 0 0 1 4 0 1 1 0 1 1 0 1 1 0 1 0 0 0 5.7 2 2 2 2 2 1 0 0 1 1 0 1 1 0 0 0 5.7 2 2 3 1 0 0 1 1 0 0 0 1 1 0 0 0 0 1 1 2 1 0 0 0 1 3 1 0 0 0 1 3 1 0 0 0 1 3 3 3 1 1 0	NO. Name Min Ma Ma Ma Ma Ma No. A Prove Prove Prove </td <td>enn 22 24 0 1 3 14 2</td> <td>A. 20, 20 State - 67 Name Oudus Wahat Zach Hicks Kanye Clary Ace Baldwin J Nick Kern Demetrius Lill D'Marco Duni</td> <td>D24 - V</td> <td>Re Min 16:32 19:22 29:45 34:49 26:44 14:08 22:15</td> <td>Cord: 9- FG M-A 2-7 1-6 5-16 4-11 5-10 1-3 1-7</td> <td>TIO (3-5) 3P M-A 0-0 1-5 3-4 2-4 0-1 0-0 0-2</td> <td>FT M-A 0-0 0-0 0-0 2-3 0-0 2-2</td> <td>Rel or 5 1 0 0 1 2 0</td> <td>Contraction of the second seco</td> <td>nds TOT 10 3 1 1 4 5 1</td> <td>Foi PF 1 2 3 2 3</td> <td>bu IIS FD 1 0 3 2 1 1 1</td> <td>TP 4 3 13 10 12 2 4</td> <td>AS 0 1 2 3 2 1 0</td> <td>TO 1 1 1 1 2 0</td> <td>ST 1 0 1 0 1 0 1 0</td> <td>Blo BS 0 0 0 0 0 0 0 0</td> <td>bcks BA 1 0 1 1 1 0 1 1 1 0 1</td> <td>+/- -9 -13 -10 -17 -15 -4 -1</td> <td>1st FG% 3PT% FT% 2nd FG% 3PT% FT% GM FG% 3PT%</td> <td>7-32 5-13 0-0 19-38 6-11 4-5 26-70 11-24</td> <td>21.9 38.5 50.0 54.5 80 37.1 45.8</td>	enn 22 24 0 1 3 14 2	A. 20, 20 State - 67 Name Oudus Wahat Zach Hicks Kanye Clary Ace Baldwin J Nick Kern Demetrius Lill D'Marco Duni	D24 - V	Re Min 16:32 19:22 29:45 34:49 26:44 14:08 22:15	Cord: 9- FG M-A 2-7 1-6 5-16 4-11 5-10 1-3 1-7	TIO (3-5) 3P M-A 0-0 1-5 3-4 2-4 0-1 0-0 0-2	FT M-A 0-0 0-0 0-0 2-3 0-0 2-2	Rel or 5 1 0 0 1 2 0	Contraction of the second seco	nds TOT 10 3 1 1 4 5 1	Foi PF 1 2 3 2 3	bu IIS FD 1 0 3 2 1 1 1	TP 4 3 13 10 12 2 4	AS 0 1 2 3 2 1 0	TO 1 1 1 1 2 0	ST 1 0 1 0 1 0 1 0	Blo BS 0 0 0 0 0 0 0 0	bcks BA 1 0 1 1 1 0 1 1 1 0 1	+/- -9 -13 -10 -17 -15 -4 -1	1 st FG% 3PT% FT% 2 nd FG% 3PT% FT% GM FG% 3PT%	7-32 5-13 0-0 19-38 6-11 4-5 26-70 11-24	21.9 38.5 50.0 54.5 80 37.1 45.8						
NO. Name Min FG base 3P base FT base Rounds base Fouls prote TP base AS base TO base Blocks base Stonding base Stondis base Ston	NO. Name Min Ma Ma Ma Ma No. No	enn 22 24 0 1 3 14 2 4	A. 20, 20 State - 67 Name Oudus Wahat Zach Hicks Kanye Clary Ace Baldwin J Nick Kern Demetrius Lill D'Marco Duni Puff Johnson	D24 - V	Re Min 16:32 19:22 29:45 34:49 26:44 14:08 22:15 19:52	Cord: 9 FG M-A 2-7 1-6 5-16 4-11 5-10 1-3 1-7 5-6	TIO (3-5) 3P M-A 0-0 1-5 3-4 2-4 0-1 0-0 0-2 3-4	FT M-A 0-0 0-0 0-0 2-3 0-0 2-2 0-0	Rel 0R 5 1 0 1 2 0 1 2 0 1	D R 5 2 1 3 3 1 6	nds <u>тот</u> 10 3 1 1 4 5 1 7	For PF 1 2 2 3 2 3 2 2	bu IIS FD 1 0 3 2 1 1 0	TP 4 3 13 10 12 2 4 13	AS 0 1 2 3 2 1 0 0	TO 1 1 1 1 2 0 0	ST 1 0 1 0 1 0 1 0	Blo BS 0 0 0 0 0 0 0 0 0 0 0	BA BA 1 0 0 1 1 0 1 0 1 0	+/- -9 -13 -10 -17 -15 -4 -1 4	1 st FG% 3PT% FT% 2 nd FG% 3PT% FT% GM FG% 3PT% FT%	7-32 5-13 0-0 19-38 6-11 4-5 26-70 11-24 4-5	21.9 38.5 50.0 54.5 80 37.1 45.8 80.0						

1

-24 4-5 11

 FG
 3P
 FT

 MA
 MA
 MA

 4-6
 1.2
 2.2

 4.9
 0.0
 0.0

 6-13
 0.3
 4.4

 1.9
 1.7
 0.0

 6.9
 0.0
 4.4

 1.4
 1.4
 4.6

 2.5
 0.1
 6.7

 0.1
 0.1
 0.2

Bench

3 3

36 21

Rebounds ouls

25 25

-18 22-25 9 34 43 8

Points fromPSUOSUTurnovers54

 Turnovers
 5
 4

 Paint
 24
 40

 Second Chance
 9
 8

 Fast Breaks
 2
 0

1

0.09

87.5% 45.2%

30.0% 88.2% 45.8% 16.7% 88.0%

ng By

 * FG%
 13-28

 3PT%
 0-8

 FT%
 7-8

 FG%
 14-31

 3PT%
 3-10

 FT%
 15-17

 M FG%
 27-59

 3PT%
 3-18

 FT%
 22-25

 Deart Rall Rebox
 1

Dead

FG% 13-28 46.4

-13 -10 -17 -15 -4 -1 4 4 4 4

17

-1 2

0

10 8 3 0 4 -12

Technical Fouls::NONE

 Home
 Tom
 State
 Bit of the state</

15 6 5 4 0 12 Technical Fouls::NONE

> 79 46

0

Period by Period Scoring 1st 2nd TOT

PSU 19 48 67

osu 33

1-6 5-16 4-11 5-10 1-3 1-7 5-6 2-4 0-0 1-5 3-4 2-4 0-1 0-0 0-2 3-4 2-4 0-0

0-0 0-0 0-0 0 0 0 0 0 0 -3

PAGE 36 | GAME 33 | PENN STATE VS. INDIANA - BIG TEN TOURNAMENT SECOND ROUND

GAME 20: Minnesota 83, Penn State 74

Jan. 27, 2024 - Bryce Jordan Center - University Park, Pa.

GAME 21: Penn State 61, Rutgers 46

Jan. 31, 2024 - Jersey Mike's Arena - Piscataway, N.J.

Record: 10-11 (4-6)

Ainnesota - 83	Re	cord: 13	3-7 (4-5 3P) FT	Roh	ounds	Fouls				P	ocks		Sheet	ing By P	Period	Penn St 61
NO. Name	Min	M-A	M-A	M-A	ORE		PF FD	TP	AS	TO S	T BS	BA	+/-	1 st FG%	11-23	47.8	NO. Name
1 Joshua Ola-Joseph	F 26:28	4-7	0-1	6-6		35	1 4	14	0	1 0		0	7	3PT%	1-7	14.39	% 22 Qudu
3 Dawson Garcia	F 33:44	7-13	1-2	5-5	2	24	2 4	20	3	3 0	0	2	11	FT%	8-10	809	% 24 Zach
0 Elijah Hawkins	G 25:49	2-4	2-3	2-2		56	5 5	8	5	2 1		0	13	2 nd FG%	17-29	58.65	
2 Mike Mitchell Jr.	G 38:16	4-7	0-1	3-4		33	3 2	11	4	3 0		0	14	3PT%	3-7	42.99	
24 Cam Christie	G 37:17	7-11	1-5	4-5		78	3 3	19	5	1 2		0	4	FT%	15-16	93.8	
4 Braeden Carrington	10:13	0-4	0-2	0-0		0 0	0 0	0	0	1 0		2	-2	GM FG%	28-52	53.8	
23 Parker Fox	18:47	4-5	0-0	3-4		23	1 2	11	0	0 0		0	5	3PT%	4-14	28.6	
5 Isaiah Ihnen	05:36	0-1	0-0	0-0		1 1	1 0	0	1	0 0		0	-2	FT%	23-26	88.5	
15 Kadyn Betts	01:40	0-0	0-0	0-0		0 0	0 0	0	0	0 0		0	-3	Dead	Ball Reb	ounds: 0	
33 Jack Wilson	02:10	0-0	0-0	0-0	0	1 1	0 0	0	0	0 0	0	0	-2				11 Leo O
Team					1 1	12		0		1							Team
Totals		28-52	4-14	23-26	8 2	5 33	16 20	83		12 3		4	9				Totals
Penn St 74	Re	cord: 9-	11 (3-6)					Те	chnica	l Fou	Is::N	ONE				Rutgers - 46
	Min	FG M-A	3P M-A	FT M-A		DUNDS R TOT	Fouls PF FD	ΤР	AS	TO ST	r Blo	BA	+/-		ing By P	eriod 52.9	
NO. Name 22 Oudus Wahab		7-8						45	0			0 0	-18	1 st FG%	18-34		
			0-0	1-2	0 5		2 1	15		0 2	2			3PT%	4-11	36.49	
24 Zach Hicks	F 22:28	3-8	1-6	0-0	0 .		2 0	7		0 1	0	0	-17	FT%	5-6	83.3	
0 Kanye Clary	G 32:22	3-12	0-2	5-6	1 3		24	11	5	0 0	0	2	10	2 nd FG%	10-28	35.79	
 Ace Baldwin Jr. 	G 39:44	6-10	3-5	1-2	0 2		1 4	16		3 1		0	-8	3PT%	1-8	12.5	
3 Nick Kern	G 27:52	4-10	1-2	2-2	1 2	2 3	1 2	11	2	3 4	0	1	5	FT%	8-12	66.75	6 24 Austi
14 Demetrius Lilley	12:56	4-6	0-0	0-0	3 () 3	3 0	8	0	1 1	1	1	9	GM FG%	28-62	45.25	
2 D'Marco Dunn	08:31	0-2	0-2	2-4	0 0		3 2	2	0	0 0	1	0	-21	3PT%	5-19	26.3	% 2 Noah
4 Puff Johnson	10:12	1-3	0-0	2-2	1 () 1	1 1	4	0	0 0	0	0	-13	FT%	13-18	72.2	
11 Leo O'Boyle	16:24	0-2	0-1	0-0	1 1		5 2	0	0	0 0	0	0	13		Ball Reb		
5 Jameel Brown	02:27	0-1	0-1	0-0	0 0		0 0	0	0	0 0	0	0	-5	0480	Sail neo	ounus: 4	9 Oska
Team	02.27	V-1	V.1	0.0	3 4		0	0	~	0 0	v	5	5				Team
Totals		28-62	5-19	13-18	-		20 16	74	14	7 9	4	4	-9				Totals
			-						Те	chnica	l Fou	IIS::N	ONE				
MIN Biggest lead 9 (2 nd (SU ¹ 19:39)		nts fro		MINN		Peri		Perio]				Biggest lea
				novers	3	11	16			1st 2	nd	TOT					
Best Scoring Run 12(2nd 1	7:04) 15(1 ^s	^t 2:50)	Pair	nt		34	40	ми	IN	31 5	52	83					Best Scori
Lead Changes	10		Sec	ond C	hance	13	12	IVIII		31	2	63					Lead Char
Times Tied	3		Fas	t Breal	ks	14	4	PS		45 2	29	74	1				Times Tiec
Fime with Lead 23:1	•	:27	Ber			11	14										Time with
											1						GAM Feb. 8,
eb. 3, 2024 -	Assem	1bly	Hal	1 - E	loc	omir	ngto	n, 1							-		
eb. 3, 2024 -	Asserr		Hal	6) FT	Bloo	ounds	Fouls	n, 1	[nd		BI	ocks	+/-		ng By P		Feb. 8,
eb. 3, 2024 - ^{Venn St 85} NO. Name	Asserr	cord: 11 FG M-A	Hal	6) FT M-A	Ret		Fouls PF FD	n, 1	Enc As	то s [.]	T BI	BA		1 st FG%	15-29	51.79	Feb. 8,
eeb. 3, 2024 - Monn St 85 NO. Name 22 Qudus Wahab	Asserr Re Min F 30:48	Cord: 11 FG M-A 7-8	Hal	6) FT M-A 0-0	Ret OR 2	ounds	Fouls PF FD 4 1	п,] тр	AS 0	I. TO S [*] 2 2	T BI BS	ва 0	14	1 st FG% 3PT%	15-29 6-12	51.79 50.09	Feb. 8,
eb. 3, 2024 - ^{Venn St 85} NO. Name	Asserr	cord: 11 FG M-A	Hal	6) FT M-A	Ret OR 2		Fouls PF FD	n, 1	Enc As	то s [.]	T BI BS	BA		1 st FG%	15-29	51.79	Feb. 8,
eeb. 3, 2024 - Monn St 85 NO. Name 22 Qudus Wahab	Asserr Re Min F 30:48	Cord: 11 FG M-A 7-8	Hal	6) FT M-A 0-0	Rek 0R 2 2	ounds	Fouls PF FD 4 1	п,] тр	AS 0	I. то s ⁻ 2 2	T BI BS	ва 0	14	1 st FG% 3PT% FT%	15-29 6-12 1-2	51.79 50.09 509	Feb. 8,
eeb. 3, 2024 - een st 85 NO. Name 22 Oudus Wahab 24 Zach Hicks	Assem Re Min F 30:48 F 30:16 G 40:00	cord: 11 FG M-A 7-8 5-10	Hal	6) FT M-A 0-0 5-5	Ret 0R 2 2 1	Dounds DR TOT 5 7 3 5	Fouls PF FD 4 1 2 2 1 6	TP	AS 0	TO S ^T 2 2 1 2	T BI BS 0 0 0	ва 0 0	14 12	1 st FG% 3PT% FT% 2 nd FG%	15-29 6-12 1-2 16-25	51.79 50.09 509 64.09	Feb. 8, lowa - 79 NO. Name 23 Ben K 32 Owen 4 Josh I
No. Name 22 Cudus Wahab 24 Zach Hicks 1 Ace Baldwin Jr. 2 DMarco Dunn	Re Re Min F 30:48 F 30:16 G 40:00 G 27:42	Cord: 11 FG M-A 7-8 5-10 8-14 4-9	Hal	6) FT M-A 0-0 5-5 3-4 1-2	Rek 0R 2 2 1 1	000000ds DR TOT 5 7 3 5 1 2 2 3	Fouls PF FD 4 1 2 2 1 6 1 2	TP 14 19 22 10	AS 0 0 8 4	TO S 2 2 1 2 3 2 0 0	T BI BS 0 0 0 0 0 0	BA 0 0 1	14 12 14 12	1 st FG% 3PT% FT% 2 nd FG% 3PT%	15-29 6-12 1-2 16-25 6-10	51.79 50.09 509 64.09 60.09	NO. Name 23 Ben K 32 Owen 4 Josh I 11 Tony I
Penn St 85 NO. Name 22 Qudus Wahab 24 Zach Hicks 1 Ace Baldwin Jr. 2 DiMarco Dunn 3 Nick Kern	Re Re Min F 30:48 F 30:16 G 40:00 G 27:42 G 24:11	Cord: 11 FG M-A 7-8 5-10 8-14 4-9 1-4	Hal -11 (5-1 3P M-A 0-0 4-8 3-5 1-3 0-0	6) FT M-A 0-0 5-5 3-4 1-2 0-0	Ret or 2 1 1 0	00000ds 00000ds 000 TOT 5 7 3 5 1 2 2 3 0 0	Fouls PF FD 4 1 2 2 1 6 1 2 4 0	TP 14 19 22 10 2	AS 0 0 8 4 1	TO S 2 2 1 2 3 2 0 0 0 0	T BI BS 0 0 0 0 0 0 0 0	BA 0 1 1 0	14 12 14 12 5	1 st FG% 3PT% FT% 2 nd FG% 3PT% FT%	15-29 6-12 1-2 16-25 6-10 10-14	51.79 50.09 509 64.09 60.09 71.49	Feb. 8,
eeb. 3, 2024 - venn St 85 NO. Name 22 Oudus Wahab 24 Zach Hicks 2 DMarco Dunn 3 Nick Kern 4 Putf Johnson	Re Re Min F 30:48 F 30:16 G 40:00 G 27:42 G 27:42 G 24:11 17:49	Cord: 11 FG M-A 7-8 5-10 8-14 4-9 1-4 2-3	Hal -11 (5- 3P M-A 0-0 4-8 3-5 1-3 0-0 0-0 0-0	6) FT M-A 0-0 5-5 3-4 1-2 0-0 0-2	Ret 0R 2 2 1 1 0 1	00000ds 00000ds 000 TOT 5 7 3 5 1 2 2 3 0 0 3 4	Fouls FF FD 4 1 2 2 1 6 1 2 4 0 2 1	TP 14 19 22 10 2 4	AS 0 0 8 4 1 0	TO S 2 2 1 2 3 2 0 0 0 0 0 0 0 0	T BI BS 0 0 0 0 0 0 0 0 0 0 0	BA 0 0 1 1 0 0	14 12 14 12 5 6	1 st FG% 3PT% FT% 2 nd FG% 3PT% FT% GM FG%	15-29 6-12 1-2 16-25 6-10 10-14 31-54	51.79 50.09 509 64.09 60.09 71.49 57.49	NO. Name 23 Ben K 32 Owen 4 Josh I 11 Tonyi 20 Paytor 5 Dasor
Penn St 85 NO. Name 22 Oudus Wahab 24 Zach Hicks 1 Ace Baldwin Jr. 2 DMarco Dunn 3 Nick Kern 4 Fulf Johnson 5 Jameel Brown	Re Min F 30:48 F 30:16 G 40:00 G 27:42 G 24:11 17:49 16:50	Cord: 11 FG M-A 7-8 5-10 8-14 4-9 1-4 2-3 4-5	Hal -11 (5-1 3P M-A 0-0 4-8 3-5 1-3 0-0 0-0 4-5	6) FT M-A 0-0 5-5 3-4 1-2 0-0 0-2 2-3	Ret 0R 2 2 1 1 0 1 0	00000ds 00000ds 000 T TOT 5 7 3 5 1 2 2 3 0 0 3 4 0 0	Fouls Fouls FF FD 4 1 2 2 1 6 1 2 4 0 2 1 2 1	TP 14 19 22 10 2 4 14	AS 0 0 8 4 1 0 2	TO S 2 2 1 2 3 2 0 0 0 0 0 0 0 1	T BI BS 0 0 0 0 0 0 0 0 0 0 0 0 0 0 0 0	BA 0 0 1 1 1 0 0 0	14 12 14 12 5 6 8	1 st FG% 3PT% FT% 2 nd FG% 3PT% FT% GM FG% 3PT%	15-29 6-12 1-2 16-25 6-10 10-14 31-54 12-22	51.79 50.09 509 64.09 60.09 71.49 57.49 54.59	No. Name 23 Ben K 32 Owen 4 Josh I 11 Tory I 20 Payloi 5 Dason 2 Denking
eb. 3, 2024 - tenn St85 NO. Name 22 Oudus Wahab 24 Zach Hicks 24 Zach Hicks 24 Arach Hicks 24 Arach Hicks 24 Arach Hicks 3 Nick Kern 3 Nick Kern 4 Puff Johnson 5 Jameel Brown 14 Demetrizu silley	Re Min F 30:48 F 30:46 G 40:00 G 27:42 G 24:11 17:49 16:50 07:13	Cord: 11 FG M-A 7-8 5-10 8-14 4-9 1-4 2-3 4-5 0-0	Hal -11 (5- 3P M-A 0-0 4-8 3-5 1-3 0-0 0-0 4-5 0-0	6) FT M-A 0-0 5-5 3-4 1-2 0-0 0-2 2-3 0-0	Ret or 2 2 1 1 0 1 0 0 0	00000ds DR TOT 5 7 3 5 1 2 2 3 0 0 3 4 0 0 0 0 0 0	Fouls PF FD 4 1 2 2 1 6 1 2 4 0 2 1 2 1 1 0	TP 14 19 22 10 2 4 14 14 0	AS 0 0 8 4 1 0	TO S 2 2 1 2 3 2 0 0 0 0 0 0 0 1 0 0	Bi BS 0 0 0 0 0 0 0 0 0 0 0 0 0 0 0 0 0 0	BA 0 0 1 1 1 0 0 0 0 0	14 12 14 12 5 6	1 st FG% 3PT% FT% 2 nd FG% 3PT% FT% GM FG%	15-29 6-12 1-2 16-25 6-10 10-14 31-54	51.79 50.09 509 64.09 60.09 71.49 57.49	No. Name 23 Ben K 32 Owen K 4 Josh D 5 Dason 6 11 7 Torry for 6 20 6 11 7 Torry for 6 13 13 Lady E
Penn St 85 NO. Name 22 Oudus Wahab 24 Zach Hicks 24 Zach Hicks 24 Zach Hicks 24 Zach Hicks 24 Argen Johnson 3 Nick Kern 4 Puff Johnson 5 Jameel Brown 14 Demetrixs Lilley	Re Min F 30:48 F 30:16 G 40:00 G 27:42 G 24:11 17:49 16:50	Cord: 11 FG M-A 7-8 5-10 8-14 4-9 1-4 2-3 4-5	Hal -11 (5-1 3P M-A 0-0 4-8 3-5 1-3 0-0 0-0 4-5	6) FT M-A 0-0 5-5 3-4 1-2 0-0 0-2 2-3	Ret 0R 2 2 1 1 0 1 0	00000ds 00000ds 000 T TOT 5 7 3 5 1 2 2 3 0 0 3 4 0 0	Fouls Fouls FF FD 4 1 2 2 1 6 1 2 4 0 2 1 2 1	TP 14 19 22 10 2 4 14	AS 0 0 8 4 1 0 2	TO S 2 2 1 2 3 2 0 0 0 0 0 0 0 1	Bi BS 0 0 0 0 0 0 0 0 0 0 0 0 0 0 0 0 0 0	BA 0 0 1 1 1 0 0 0	14 12 14 12 5 6 8	1 st FG% 3PT% FT% 2 nd FG% 3PT% FT% GM FG% 3PT% FT%	15-29 6-12 1-2 16-25 6-10 10-14 31-54 12-22	51.79 50.09 509 64.09 60.09 71.49 57.49 54.59 68.89	Feb. 8,
No. Rame 22 Oudus Wahab 22 Oudus Wahab 24 Zach Hicks 1 Ace Baldwin Jr. 2 DMarco Dunn 3 Nick Kern 4 Puft Johnson 5 Jameel Brown 14 Demetrius Lilley 11 Leo O'Boyle	Re Min F 30:48 F 30:46 G 40:00 G 27:42 G 24:11 17:49 16:50 07:13	Cord: 11 FG M-A 7-8 5-10 8-14 4-9 1-4 2-3 4-5 0-0	Hal -11 (5- 3P M-A 0-0 4-8 3-5 1-3 0-0 0-0 4-5 0-0	6) FT M-A 0-0 5-5 3-4 1-2 0-0 0-2 2-3 0-0	Ret or 2 2 1 1 0 1 0 0 0 0 0	00000ds DR TOT 5 7 3 5 1 2 2 3 0 0 3 4 0 0 0 0 0 0	Fouls PF FD 4 1 2 2 1 6 1 2 4 0 2 1 2 1 1 0	TP 14 19 22 10 2 4 14 0 0	AS 0 0 8 4 1 0 2	TO S 2 2 1 2 3 2 0 0 0 0 0 0 0 0 0 0 0 0 0 0 0 0 0 0 0	Bi BS 0 0 0 0 0 0 0 0 0 0 0 0 0 0 0 0 0 0	BA 0 0 1 1 1 0 0 0 0 0	14 12 14 12 5 6 8 0	1 st FG% 3PT% FT% 2 nd FG% 3PT% FT% GM FG% 3PT% FT%	15-29 6-12 1-2 16-25 6-10 10-14 31-54 12-22 11-16	51.79 50.09 509 64.09 60.09 71.49 57.49 54.59 68.89	Feb. 8, No. Name 23 Ben K 32 Owen 4 Josh C 11 Tony I 20 Payton 5 Dason 22 Patrici 1 3 Ladj C 1 2 Brock
Penn St 85 Penn St 85 NO. Name 22 Oudus Wahab 24 Zach Hicks 25 Jameel Brown 15 Jameel Brown 11 Leo O'Boyle Team	Re Min F 30:48 F 30:46 G 40:00 G 27:42 G 24:11 17:49 16:50 07:13	согd: 11 FG M-A 7-8 5-10 8-14 4-9 1-4 2-3 4-5 0-0 0-1	Hal 3P M-A 0-0 4-8 3-5 1-3 0-0 0-0 4-5 0-0 0-1	6) FT M-A 0-0 5-5 3-4 1-2 0-0 0-2 2-3 0-0 0-0 0-0	Ret 0R 2 2 1 1 0 1 0 0 0 0 0 0	Dumin DB TOT 5 7 3 5 1 2 2 3 0 0 3 4 0 0 0 0 0 0 1 1	Fouls PF FD 4 1 2 2 1 6 1 2 4 0 2 1 2 1 1 0 2 0	TP 14 19 22 10 2 4 14 0 0 0 0	AS 0 0 8 4 1 0 2 1 1 1	TO S 2 2 1 2 3 2 0 0 0 0 0 0 0 0 0 0 0 0 0 0 0 0 0 0 0	Bi BS 0 0 0 0 0 0 0 0 0 0 0 0 0 0 0 0 0 0	BA 0 0 1 1 1 0 0 0 0 0 0	14 12 14 12 5 6 8 0 -1	1 st FG% 3PT% FT% 2 nd FG% 3PT% FT% GM FG% 3PT% FT%	15-29 6-12 1-2 16-25 6-10 10-14 31-54 12-22 11-16	51.79 50.09 509 64.09 60.09 71.49 57.49 54.59 68.89	Feb. 8,
Penn St 85 Penn St 85 NO. Name 22 Oudus Wahab 24 Zach Hicks 25 Jameel Brown 15 Jameel Brown 11 Leo O'Boyle Team	Re Min F 30:48 F 30:46 G 40:00 G 27:42 G 24:11 17:49 16:50 07:13	Cord: 11 FG M-A 7-8 5-10 8-14 4-9 1-4 2-3 4-5 0-0	Hal 3P M-A 0-0 4-8 3-5 1-3 0-0 0-0 4-5 0-0 0-1	6) FT M-A 0-0 5-5 3-4 1-2 0-0 0-2 2-3 0-0 0-0 0-0	Ret 0R 2 2 1 1 0 1 0 0 0 0 0 0	00000ds 00000ds 00000ds 00000 0000 0000 0000 0000 0000 0000 0000 0000 0000 0000 0000 0000 000000	Fouls PF FD 4 1 2 2 1 6 1 2 4 0 2 1 2 1 1 0 2 0	TP 14 19 22 10 2 4 14 0 0 0 0	AS 0 0 8 4 1 0 2 1 1 1 1 17	TO S 2 2 1 2 3 2 0 0 0 0 0 0 0 0 0 0 0 0 0 0 0 0 0 0 0	Bi Bs 8 0 1 0 2 0 4 0 5 0 6 0 7 0	BA 0 0 1 1 0 0 0 0 0 0 0	14 12 14 12 5 6 8 0 -1	1 st FG% 3PT% FT% 2 nd FG% 3PT% FT% GM FG% 3PT% FT%	15-29 6-12 1-2 16-25 6-10 10-14 31-54 12-22 11-16	51.79 50.09 509 64.09 60.09 71.49 57.49 54.59 68.89	Feb. 8,
24 Zach Hicks 1 Ace Baldwin Jr. 2 D'Marco Dunn 3 Nick Kern 4 Puff Johnson 5 Jameel Brown 14 Demetrius Lilley	Assern Re Min F 30:48 F 30:46 G 40:00 G 27:42 G 24:11 17:49 16:50 07:13 05:11	Cord: 11 FG M-A 7-8 5-10 8-14 4-9 1-4 2-3 4-5 0-0 0-1 31-54 cord: 13	Hal	6) FT M-A 0-0 5-5 3-4 1-2 0-2 2-3 0-0 0-2 2-3 0-0 0-2 2-3 0-0 0-2 2-3 0-0 0-2 2-3 0-0 0-0 0-2 2-3 0-0 0-0 0-2 1-2 1-2 1-2 1-2 1-2 1-2 1-2 1	Retorn 0R 2 2 2 1 0 1 0 0 0 0 0 0 0 0 0 0 0	00000000000000000000000000000000000000	Fouls PF FD 4 1 2 2 1 6 1 2 4 0 2 1 1 0 2 0 19 13	TP 14 19 22 10 2 4 14 0 0 0 0	AS 0 0 8 4 1 0 2 1 1 1 1 17	TO S 2 2 1 2 3 2 0 0 0 0 0 0 0 0 0 0 0 0 0 0 0	Bi Bi BS 0 1 0 2 0 1 0 1 0 1 0 1 0 1 0 1 0	BA 0 0 1 1 0 0 0 0 0 0 0 2 1 1 5::N	14 12 14 12 5 6 8 0 -1	1 st FG% 3PT% FT% 2 nd FG% 3PT% FT% GM FG% 3PT% FT% Dead	15-29 6-12 1-2 16-25 6-10 10-14 31-54 12-22 11-16 Ball Reb	51.79 50.09 509 64.09 71.49 57.49 54.59 68.89 ounds: 3,	Feb. 8, No. Name 23 Ben K 32 Owen 4 Josh I 11 Tony I 20 Paytor 5 Dasor 12 Brock 13 Ladj E 13 Ladj E 13 Ladj F 14 Pryce
Penn St 85 No. Name 22 Oudus Wahab 24 Zach Hicks 1 Ace Baldwin Jr. 2 Mick Kem 3 Nick Kem 4 Diffarce Dunn 3 Nick Kem 4 Diffarce Dunn 3 Nick Kem 4 Diffarce Dunn 1 Nick Kem 1 Diffarce Dunn 1 Nick Kem 1 Diffarce Dunn 1 Loo O'Boyle Team Totals	Re Re 30:48 F 30:48 F 30:16 G 40:00 G 27:42 G 24:11 17:49 16:50 07:13 05:11 Re	Cord: 11 FG M-A 7-8 5-10 8-14 4-9 1-4 2-3 4-5 0-0 0-1 31-54	Hal	6) FT M-A 0-0 5-5 3-4 1-2 0-0 0-2 2-3 0-0 0-0 0-0 2-3 0-0 0-0 1-2 1-2 1-2 1-2 1-2 1-2 1-2 1-2	Ret Ret 0R 2 2 2 1 1 0 1 0 0 0 0 0 0 0 0 0 0 0 0 0 0 0 0 0 0	Dumin DB TOT 5 7 3 5 1 2 2 3 0 0 3 4 0 0 0 0 0 0 1 1	Fouls PF FD 4 1 2 2 1 6 1 2 4 0 2 1 2 1 1 0 2 0	TP TP 14 19 22 10 2 4 14 19 22 10 2 4 14 19 22 10 2 4 14 14 19 22 10 2 4 14 10 2 10 2 10 2 10 10 10 10 10 10 10 10 10 10 10 10 10 10 10 10 10 10 10 10 10 10 10 10 10 10 10 10 10 10 10 10 10 10 10 10 10 10 10 10 10 10 10 10 10 10 10 10 10 10 10 10 10 10 10 10 10 10 10 10 10 10 10 10 10 10 10 10 10 10 10 10 10 10 10 10 10 10 10 10 10 10 10 10 10 10 10 10 10 10 10 10 10 10 10 10 10 10 10 10 10 10 10 10 10 10 10 10 10 10 10 10 10 10 10 10 10 10 10 10 10 10 10 10 10 10 10 10 10 10 10 10 10 10 10 10 10 10 10 10 10 10 10 10 10 10 10 10 10 10 10 10 10 10 10 10 10 10 10 10 10 10 10 10 10 10 10 10 10 10 10 10 10 10 10 10 10 10 10 10 10 10 10 10 10 10 10 10 10 10 10 10 10 10 10 10 10 10 10 10 10 10 10 10 10 10 10 10 10 10 10 10 10 10 10 10 10 10 10 10 10 10 10 1 10 10 10 10 10 10 10 10 10 10 10 10 10 10 10 10 10 10 10 10 10 10 10 10 10 10 10 10 10 10 10 10 10 10 10 10 10 10 10 10 10 10 10 10 10 10 10 10 10 10 10 10 10 10 10 10 10 10 10 10 10 10 10 10 10 10 10 10 10 10 10 10 10 10 10 10 10 10 10 10 10 10 10 10 10	AS 0 0 8 4 1 0 2 1 1 1 17 Tee	TO S 2 2 1 2 3 2 0 0 0 0 0 0 0 0 0 0 0 0 0 0 0	Bi BS 0	BA 0 0 1 1 0 0 0 0 0 0 0	14 12 14 12 5 6 8 0 -1	1 st FG% 3PT% FT% 2 nd FG% 3PT% FT% GM FG% 3PT% FT% Dead	15-29 6-12 1-2 16-25 6-10 10-14 31-54 12-22 11-16 Ball Reb	51.79 50.09 509 64.09 60.09 71.49 57.49 54.59 68.89 ounds: 3, eriod	Feb. 8, 10wa - 79 NO. Name 23 Ben K 32 Owen 4 Josh T 20 Paylor 5 Dasor 1 2 Daylor 2 Patrici 1 3 Ladj E 2 Brock 0 Even I 24 Pryce Team Totals
Penn St 85 NO. Name 22 Oduku Wahab 24 Zach Hicks 24 Zach Hicks 3 Nick Kern 5 Jarneot Hicks 5 Ja	Assert Re Min F 30:48 F 30:48 G 40:00 G 27:42 G 27:42 G 27:42 G 27:42 I 7:49 05:11 7:49 05:11 Re Min Min	cord: 111 FG MA 7-8 5-10 8-14 4-9 1-4 2-3 4-5 0-0 0-1 31-54 (31-54 FG MA	Hal 11 (5- 3P M-A 0-0 4-5 0-0 0-1 12-22 3-9 (5-6) 3P M-A	6) FT M-A 6) FT M-A 6) FT M-A	Reb οR 2 2 2 1 1 0 0 0 0 0 0 0 0 0 0 0 0 0 0 0 0 0 0 0 0 0 0 0 0 0 0 0 0	Downds DR TOT 5 7 3 5 1 2 2 3 0 0 0 0 0 0 1 1 15 22 DRUE DRUE DRUE DRUE	Fouls PF F0 4 1 2 2 1 6 1 2 2 1 1 2 1 0 2 1 1 0 2 1 1 1 2 1 1 1 2 1 1 1 <	TP TP TP TP	AS 0 0 8 4 1 1 1 17 Ter AS	TO S ² 2 2 2 3 2 0 0 0 0 0 0 0 0 0 0 0 0 0 0 0 0 0 0 0	Bit Bit 2 0 2 0 2 0 0 0 0 0 0 0 0 0 1 0 7 0 1 Four 8 Bit 9 0	ВА 0 0 1 1 1 0 0 0 0 0 0 0 0 2 2 Is::N	14 12 14 12 5 6 8 0 -1 14 2 NE +/-	1 st FG% 3PT% FT% 2 nd FG% 3PT% FT% GM FG% Dead	15-29 6-12 1-2 16-25 6-10 10-14 31-54 12-22 11-16 Ball Reb	51.79 50.09 509 64.09 60.09 71.49 57.49 54.59 68.89 ounds: 3, eriod 57.19	Feb. 8,
Penn St 85 Pe	Re Re 30:48 F 30:48 F 30:48 G 24:41 17:49 16:50 07:13 05:11 Re Re Min F 32:36	cord: 11 FG M-A 7-8 5-10 8-14 4-9 1-4 2-3 4-5 0-0 0-1 31-54 Cord: 13 FG M-A 6-10	Hall 	6) FT MA 0-0 5-5 3-4 1-2 0-0 0-2 2-3 0-0 0-2 2-3 0-0 0-2 2-3 0-0 0-0 0-2 2-3 0-0 0-0 0-2 2-3 0-0 0-0 0-0 0-2 2-3 0-0 0-0 0-0 0-2 1-2 1-2 1-2 1-2 1-2 1-2 1-2 1	Ret on 2 2 1 1 0 1 0 0 0 δ 7	Descention Descenies 5 7 3 5 1 2 2 3 0 0 0 0 0 0 0 0 1 1 15 22 5 7 7 7 7 7 8 TOT 2 5	Fouls PF FD 4 1 2 2 1 2 2 1 2 1 2 1 2 1 1 1 2 0 19 13	TP 14 14 19 22 10 2 4 14 0 0 2 4 14 0 0 5 85 TP	AS 0 0 0 8 4 1 0 2 1 1 1 17 Ter 3	TO S ¹ 2 2 2 1 2 2 0 0 0 0 0 0 0 0 0 0 0 0 0 0 0 0 0 0	T Bi BS 2 0 2 0 1 0 1 0 1 0 1 0 0 1 0 0 1 0 0 1 Four BIC BS 0	BA 0 0 1 1 0 0 1 0 0 0 0 0 0 0 0 0 0 0 0 0 0 0 0 0	14 12 14 12 5 6 8 0 -1 14 14 2 NE +/- -20	1 st FG% 3PT% FT% 2 nd FG% 3PT% FT% GM FG% 3PT% Dead	15-29 6-12 1-2 16-25 6-10 10-14 31-54 12-22 11-16 Ball Reb	51.79 50.09 509 64.09 60.09 71.49 57.49 54.59 68.89 ounds: 3, eriod 57.19 33.39	Feb. 8, 1000 - 79 1000 - 79 10
Penn St. + 85 NO. Name 22 Ordus Wahab 24 Zach Hicks 1 Ace Baldwin Jr. 2 DMarco Dunn 3 Nick Kern 4 Jaroeh Hicks 1 Ace Baldwin Jr. 2 DMarco Dunn 3 Nick Kern 4 Jarden Stown 14 Demetrius Lilley Team Totals ndiana - 71 NO. Name 2 Mackenzie Mgbako	Assert Re Mina F 30:16 G 40:00 G 27:42 G 24:11 16:50 07:13 05:11 F 30:56 F 32:56 F 31:59 F 31:59	cord: 11 FG M-A 7-8 5-10 8-14 2-3 4-5 0-0 0-1 31-54 FG M-A 5-10 0-1 31-54 FG M-A 6-10 4-10	Hal 11 (5-1 3P M-A 0-0 4-8 3-5 1-3 0-0 0-0 0-0 4-5 0-0 0-1 12-22 3P M-A 0-1 2-6	6) FT M-A 0-0 5-5 3-4 FT M-A 4-5 3-4	Retorn 0R 2 2 1 0 1 0 </td <td>oounds DR TOT 5 7 3 5 1 2 3 5 1 2 3 4 0 0 0 0 1 1 15 22 5 7 9 0 10 0 0 0 11 1 12 2 5 5</td> <td>Fouls PF FO 4 1 2 2 1 2 2 1 2 1 2 2 1 2 2 1 2 1 2 1 2 1 2 1 2 1 2 1 2 1 1 1 0 2 0 2 0 2 0 2 0 2 0 2 0 2 0 2 0 2 0 2 0 2 0 2 0 2 0 2 0 2 0 3</td> <td>TP 14 14 19 22 10 2 4 14 0 0 2 4 14 0 0 14 19 22 10 2 4 14 14 19 22 10 2 4 14 14 19 22 10 14 14 14 19 22 10 14 14 14 14 19 22 10 14 14 14 14 14 14 14 14 14 14</td> <td>AS 0 0 8 4 1 1 17 Ter 3 2</td> <td>TO S' 2 2 1 2 3 2 0 0 0 0 0 0 0 0 0 0 0 0 0 0 0 0 0 0 0 0 0 0 0 0 0 0 0 0 0 0 1 0</td> <td>T BI BS 0 0 0 0 0 0 0 0 0 0 0 0 0 0 0 0 0 0</td> <td>BA 0 0 1 1 0</td> <td>14 12 14 12 5 6 8 0 -1 14 20 -4</td> <td>1st FG% 3PT% FT% 2nd FG% 3PT% FT% GM FG% 3PT% Dead</td> <td>15-29 6-12 1-2 16-25 6-10 10-14 31-54 12-22 11-16 Ball Reb ng By P 16-28 3-9 6-7</td> <td>51.79 50.09 509 64.09 60.09 71.49 57.49 54.59 68.89 ounds: 3, eriod 57.19 33.39 85.79</td> <td>Feb. 8, Iowa - 79 NO. Name 23 Ben K 32 Owen 4 Josh C 11 Tony I 20 Paytor 5 Dasor 22 Patrici 5 Dasor 24 Pryce Team Totals Penn St - 89 NO. Name</td>	oounds DR TOT 5 7 3 5 1 2 3 5 1 2 3 4 0 0 0 0 1 1 15 22 5 7 9 0 10 0 0 0 11 1 12 2 5 5	Fouls PF FO 4 1 2 2 1 2 2 1 2 1 2 2 1 2 2 1 2 1 2 1 2 1 2 1 2 1 2 1 2 1 1 1 0 2 0 2 0 2 0 2 0 2 0 2 0 2 0 2 0 2 0 2 0 2 0 2 0 2 0 2 0 2 0 3	TP 14 14 19 22 10 2 4 14 0 0 2 4 14 0 0 14 19 22 10 2 4 14 14 19 22 10 2 4 14 14 19 22 10 14 14 14 19 22 10 14 14 14 14 19 22 10 14 14 14 14 14 14 14 14 14 14	AS 0 0 8 4 1 1 17 Ter 3 2	TO S' 2 2 1 2 3 2 0 0 0 0 0 0 0 0 0 0 0 0 0 0 0 0 0 0 0 0 0 0 0 0 0 0 0 0 0 0 1 0	T BI BS 0 0 0 0 0 0 0 0 0 0 0 0 0 0 0 0 0 0	BA 0 0 1 1 0	14 12 14 12 5 6 8 0 -1 14 20 -4	1 st FG% 3PT% FT% 2 nd FG% 3PT% FT% GM FG% 3PT% Dead	15-29 6-12 1-2 16-25 6-10 10-14 31-54 12-22 11-16 Ball Reb ng By P 16-28 3-9 6-7	51.79 50.09 509 64.09 60.09 71.49 57.49 54.59 68.89 ounds: 3, eriod 57.19 33.39 85.79	Feb. 8, Iowa - 79 NO. Name 23 Ben K 32 Owen 4 Josh C 11 Tony I 20 Paytor 5 Dasor 22 Patrici 5 Dasor 24 Pryce Team Totals Penn St - 89 NO. Name
Penn St 85 NO. Name 22 Oudus Wahab 24 Zach Hicks 3 Nick Kern 4 Puff Johnson 5 Jameel Brown 14 Demetrisus Lilley 11 Leo O'Boyle Team Totals mdiana - 71 No. Name 21 Mackenzie Mgbako 14 Kelel Ware	Assert Re Min F 30:48 F 30:46 G 40:00 G 27:42 G 24:11 17:49 16:50 07:13 05:11 F 32:36 F 31:59 C 37:24 Min F 32:45 C 31:59 C 37:59 C 37:59	cord: 11 FG MA 7-8 5-10 8-14 4-9 1-4 2-3 8-14 4-9 1-4 4-5 0-0 0-1 31-54 cord: 11 S-10 8-14 4-5 0-0 0-1 31-54 S-10 8-14 4-5 0-0 0-1 31-54 S-10 8-14 8-15 8-14 8-14 8-15 8-15 8-	Hal 	6) FT M-A 0-0 5-5 3-4 1-2 0-0 0-2 2-3 0-0 0-2 2-3 0-0 0-2 2-3 0-0 0-2 2-3 0-0 0-2 2-3 0-0 0-0 0-2 2-3 0-0 0-0 0-2 2-3 0-0 0-0 0-0 0-2 2-3 0-0 0-0 0-0 0-2 2-3 0-0 0-0 0-0 0-2 2-3 0-0 0-0 0-2 2-3 0-0 0-0 0-2 2-3 0-0 0-0 0-2 2-3 0-0 0-0 0-2 2-3 0-0 0-0 0-0 0-2 2-3 0-0 0-0 0-0 0-2 2-3 0-0 0-0 0-0 0-0 0-2 2-3 0-0 0-0 0-0 0-0 0-0 0-0 0-0 0	Reb 0R 0R 2 2 1 0 1 0 1 1 4	oounds DB TOT 5 7 3 5 1 2 2 3 4 0 0 0	Fouls PF FD 4 1 2 2 1 2 4 0 2 1 1 0 2 1 1 0 2 1 1 1 2 0	TP 14 14 19 22 10 2 4 14 10 2 4 14 10 2 10 2 4 14 10 2 10 2 10 10 2 10 10 10 10 10 10 10 10 10 10	AS 0 0 8 4 1 1 1 17 Ter 3 2 0	TO S 2 2 2 1 2 3 2 0 0 0 0 0 0 0 0 0 0 0 0 0 0 0 0 0 0 0	T BI BS 2 0 2 0 3 0 3 0 4 0 3 0 4 0 4 0 0 4 0 0 0 4 0 0 0 0 0 0 7 0 0 1 Four BIC BS 0 1 1 1	BA 0 0 1 1 0	14 12 14 12 5 6 8 0 -1 14 20 -4 -9	1 st FG% 3PT% FT% 2 nd FG% 3PT% FT% GM FG% 3PT% Dead	15-29 6-12 1-2 16-25 6-10 10-14 31-54 12-22 11-16 Ball Reb	51.79 50.09 509 64.09 60.09 71.49 57.49 54.59 68.89 ounds: 3, eriod 57.19 33.39	Feb. 8, 1000 - 79 1000 - 79 10
Penn St. + 85 NO. Name 22 Ordus Wahab 24 Zach Hicks 1 Ace Baldwin Jr. 2 DMarco Dunn 3 Nick Kern 4 Jaroeh Hicks 1 Ace Baldwin Jr. 2 DMarco Dunn 3 Nick Kern 4 Jarden Stown 14 Demetrius Lilley Team Totals ndiana - 71 NO. Name 2 Mackenzie Mgbako	Assert Re Mina F 30:16 G 40:00 G 27:42 G 24:11 16:50 07:13 05:11 F 30:56 F 32:56 F 31:59 F 31:59	cord: 11 FG M-A 7-8 5-10 8-14 2-3 4-5 0-0 0-1 31-54 FG M-A 5-10 0-1 31-54 FG M-A 6-10 4-10	Hal 11 (5-1 3P M-A 0-0 4-8 3-5 1-3 0-0 0-0 0-0 4-5 0-0 0-1 12-22 3P M-A 0-1 2-6	6) FT M-A 0-0 5-5 3-4 FT M-A 4-5 3-4	Retorn 0R 2 2 1 0 1 0 </td <td>oounds DB TOT 5 7 3 5 1 2 2 3 4 0 0 0</td> <td>Fouls PF FO 4 1 2 2 1 2 2 1 2 1 2 2 1 2 2 1 2 1 2 1 2 1 2 1 2 1 2 1 2 1 1 1 0 2 0 2 0 2 0 2 0 2 0 2 0 2 0 2 0 2 0 2 0 2 0 2 0 2 0 2 0 2 0 3</td> <td>TP 14 14 19 22 10 2 4 4 14 0 0 0 85 TP 16 13 25 2</td> <td>AS 0 0 8 4 1 1 1 17 Ter 3 2 0</td> <td>TO S' 2 2 1 2 3 2 0 0 0 0 0 0 0 0 0 0 0 0 0 0 0 0 0 0 0 0 0 0 0 0 0 0 0 0 0 0 1 0</td> <td>T BI BS 0 0 0 0 0 0 0 0 0 0 0 0 0 0 0 0 0 0</td> <td>BA 0 0 1 1 0</td> <td>14 12 14 12 5 6 8 0 -1 14 20 -4</td> <td>1st FG% 3PT% FT% 2nd FG% 3PT% FT% GM FG% 3PT% FT% 2nd FG% 3PT% FT% 3PT%</td> <td>15-29 6-12 1-2 16-25 6-10 10-14 31-54 12-22 11-16 Ball Reb ng By P 16-28 3-9 6-7</td> <td>51.79 50.09 509 64.09 60.09 71.49 57.49 54.59 68.89 ounds: 3, eriod 57.19 33.39 85.79</td> <td>Feb. 8,</td>	oounds DB TOT 5 7 3 5 1 2 2 3 4 0 0 0	Fouls PF FO 4 1 2 2 1 2 2 1 2 1 2 2 1 2 2 1 2 1 2 1 2 1 2 1 2 1 2 1 2 1 1 1 0 2 0 2 0 2 0 2 0 2 0 2 0 2 0 2 0 2 0 2 0 2 0 2 0 2 0 2 0 2 0 3	TP 14 14 19 22 10 2 4 4 14 0 0 0 85 TP 16 13 25 2	AS 0 0 8 4 1 1 1 17 Ter 3 2 0	TO S' 2 2 1 2 3 2 0 0 0 0 0 0 0 0 0 0 0 0 0 0 0 0 0 0 0 0 0 0 0 0 0 0 0 0 0 0 1 0	T BI BS 0 0 0 0 0 0 0 0 0 0 0 0 0 0 0 0 0 0	BA 0 0 1 1 0	14 12 14 12 5 6 8 0 -1 14 20 -4	1 st FG% 3PT% FT% 2 nd FG% 3PT% FT% GM FG% 3PT% FT% 2 nd FG% 3PT% FT% 3PT%	15-29 6-12 1-2 16-25 6-10 10-14 31-54 12-22 11-16 Ball Reb ng By P 16-28 3-9 6-7	51.79 50.09 509 64.09 60.09 71.49 57.49 54.59 68.89 ounds: 3, eriod 57.19 33.39 85.79	Feb. 8,
Penn St 85 NO. Name 22 Oudus Wahab 24 Zach Hicks 1 Ace Badwin Jr. 2 DiArco Dunn 3 Nick Kern 4 Putl Johnson 5 Jameel Erown 14 Dendrius Lilley Team Totals Maik Reneau 21 Mackenzie Mgbako 2 Malk Reneau 21 Mackenzie Mgbako 2 Cabe Cupps	Assert Re Min F 30:48 F 30:46 G 40:00 G 27:42 G 24:11 17:49 16:50 07:13 05:11 F 32:36 F 31:59 C 37:24 Min F 32:45 C 31:59 C 37:59 C 37:59	cord: 11 FG MA 7-8 5-10 8-14 4-9 1-4 2-3 8-14 4-9 1-4 4-5 0-0 0-1 31-54 cord: 11 S-10 8-14 4-5 0-0 0-1 31-54 S-10 8-14 4-5 0-0 0-1 31-54 S-10 8-14 8-15 8-14 8-14 8-15 8-15 8-	Hal 	6) FT M-A 0-0 5-5 3-4 1-2 0-0 0-2 2-3 0-0 0-2 2-3 0-0 0-2 2-3 0-0 0-2 2-3 0-0 0-2 2-3 0-0 0-0 0-2 2-3 0-0 0-0 0-2 2-3 0-0 0-0 0-0 0-2 2-3 0-0 0-0 0-0 0-2 2-3 0-0 0-0 0-0 0-2 2-3 0-0 0-0 0-2 2-3 0-0 0-0 0-2 2-3 0-0 0-0 0-2 2-3 0-0 0-0 0-2 2-3 0-0 0-0 0-0 0-2 2-3 0-0 0-0 0-0 0-2 2-3 0-0 0-0 0-0 0-0 0-2 2-3 0-0 0-0 0-0 0-0 0-0 0-0 0-0 0	Reb 0R 0R 2 2 1 0 1 0 1 1 4	Downds DR TOT 5 7 3 5 2 3 0 0	Fouls PF FD 4 1 2 2 1 2 4 0 2 1 1 0 2 1 1 0 2 1 1 1 2 0	TP 14 14 19 22 10 2 4 14 10 2 4 14 10 2 10 2 4 14 10 2 10 2 10 10 2 10 10 10 10 10 10 10 10 10 10	AS 0 0 8 4 1 1 1 17 Ter 3 2 0 0 0	TO S 2 2 2 1 2 3 2 0 0 0 0 0 0 0 0 0 0 0 0 0 0 0 0 0 0 0	T BI BS 2 0 2 0 3 0 3 0 4 0 3 0 4 0 4 0 0 4 0 0 0 4 0 0 0 0 0 0 7 0 0 1 Four BIC BS 0 1 1 1	BA 0 0 1 1 0	14 12 14 12 5 6 8 0 -1 14 20 -4 -9	1 st FG% 3PT% FT% 2 nd FG% 3PT% FT% GM FG% 3PT% FT% Dead 1 st FG% 3PT% FT% 2 nd FG%	15-29 6-12 1-2 16-25 6-10 10-14 31-54 12-22 11-16 Ball Reb 16-28 3-9 6-7 9-24	51.79 50.09 509 64.09 60.09 71.49 57.49 54.59 68.89 ounds: 3, eriod 57.19 33.39 85.79 37.59	Feb. 8,
Penn St 85 NO. Name 22 Oudus Wahab 24 Zach Hicks 2 DMarco Dunn 3 Nick Kern 4 Purti Johnson 5 Jameel Brown 14 Demetrius Lilley 11 Loo O'Boyle Team Teata Maik Reneau 21 Mackenzie Mgolako 1 Kefel Ware 2 Gabe Cupps 2 Tery Galloway	Assert Re Min F 30:48 F 30:48 G 40:00 G 27:42 G 27:42 G 27:42 G 27:42 G 27:42 F 30:16 F 31:59 C 37:24 G 32:49 G 40:00 G 40	Cord: 11 FG M-A 7-8 5-10 8-14 4-9 1-4 2-3 8-14 4-9 1-4 2-3 0-0 0-1 31-54 6-10 4-10 4-10 8-12 1-2	Hal 11 (5-1 3P M-A 0-0 4-8 3-5 1-3 0-0 0-0 4-5 0-0 0-1 12-22 3P M-A 0-1 12-22 3P M-A 0-1 12-22 0-0 0-0 1-2 0-0 0-0 0-0 1-2 0-0 0-0 0-0 1-3 0-0 0-0 0-0 0-0 1-3 0-0 0-0 0-0 1-3 0-0 0-0 0-0 1-3 0-0 0-0 0-0 1-3 1-3 0-0 0-0 0-0 1-3 1-3 0-0 0-0 0-0 1-3 1-3 1-3 0-0 0-0 1-3 1-3 1-3 1-3 1-3 1-3 1-3 1-3	6) FT M-A 0-0 5-5 4 1-2 0-0 0-2 2-3 0-0 0-0 0-0 111-16 M-A 4-5 3-4 8-8 8-8 0-1	Reto 0R 2 2 2 2 1 0 0 0 0 0 0 0 0 0 0 0 0 0 0 0 1 0 1	Description Description DBR TOT 5 7 7 1 2 3 3 5 1 2 2 3 3 4 0 0 0 0 0 0 1 1 15 22 5 5 7 11 2 2 0 1	Fouls PF F0 PF F0 1 2 2 1 6 1 2 2 1 6 1 2 2 1 6 1 2 2 1 1 0 2 1 2 1 1 1 0 2 1	TP 14 14 19 22 10 2 4 4 14 0 0 0 85 TP 16 13 25 2	AS 0 0 8 4 1 1 1 1 7 Ter 3 2 0 0 6	TO S' 2 2 1 2 3 2 0 0 0 0 0 0 0 0 0 0 0 0 0 0 0 0 0 0 0 0 0 0 1 0 1 1	T BI BS 0 0 0 0 0 0 0 0 0 0 0 0 0 0 0 0 0 0	BA 0 0 1 1 0	14 12 14 12 5 6 8 0 -1 14 20 -4 -9 -16	1 st FG% 3PT% FT% 2 nd FG% 3PT% FT% GM FG% 3PT% FT% 2 nd FG% 3PT% FT% 2 nd FG% 3PT% FT%	15-29 6-12 1-2 16-25 6-10 10-14 31-54 12-22 11-16 Ball Reb Ball Reb 16-28 3-9 6-7 9-24 2-10 10-12	51.79 50.09 509 64.09 64.09 71.49 57.49 54.59 68.89 ounds: 3 eriod 57.19 33.39 85.79 37.59 85.79 32.09 83.39	Feb. 8,
Penn St 85 NO. Name 22 Oudus Wahab 24 Zach Hicks 2 DMarco Dunn 3 Nick Kern 4 Purti Johnson 5 Jameel Brown 14 Demetrius Lilley 11 Loo O'Boyle Team Teata Maik Reneau 21 Mackenzie Mgolako 1 Kefel Ware 2 Gabe Cupps 2 Tery Galloway	Assert Re Min F 30:48 F 30:16 G 40:00 G 27:42 G 24:11 17:49 16:50 07:13 05:11 F 32:36 F 31:59 C 37:24 G 32:49 G 32:49 G 32:49 G 32:49	cord: 11 FG MA 7-8 8-14 4-9 1-4 2-3 4-5 0-0 0-1 31-54 5-10 8-14 4-9 0-1 31-54 5-12 5-12	Hal	6) FT M-A 0-0 5-5 3-4 1-2 0-0 0-2 2-3 0-0 0-2 2-3 0-0 0-2 2-3 0-0 0-2 2-3 0-0 0-2 2-3 0-0 0-0 0-0 0-2 2-3 0-0 0-0 0-2 2-3 0-0 0-0 0-2 2-3 0-0 0-0 0-2 2-3 1-1-1 0-1 0-0 0-2 1-2 1-2 1-2 1-2 1-2 1-2 1-2 1	Retorn 0R 2 2 2 1 0 0 0 0 0 0 1 2 1 0 0 0 0 0 0 1 4 7 1 0 1 0 1 0	DBR TOT DDR TOT 5 7 5 7 1 2 2 3 0 0 0 0 0 0 0 0 0 0 1 1 15 22 5 7 1 1 2 5 7 11 2 2 5 7 11 2 2 5 5 7 11 2 2 5 5 5 7 11 2 2 0 1 1 0	Fouls PF FD 2 2 1 6 1 2 1 6 2 1 1 1 2 2 1 1 2 0 2 1 5 8 2 3 5 8 2 1 5 8 2 1	TP TP TP TP TP T T T T T T T T	AS 0 0 0 8 4 1 1 1 17 Ter 3 2 0 0 6 0	TO S 2 2 1 2 3 2 0 0 0 0 0 0 0 0 0 0 0 0 0 0 0	T BI BS 0 0 0 0 0 0 0 0 0 0 0 0 0 0 0 0 0 0	BA 0 0 1 1 0	14 12 14 12 5 6 8 0 -1 14 25 6 8 0 -1 14 20 -1 14 20 -1 -20 -4 -9 -16 -13	1 st FG% 3PT% FT% 2 nd FG% 3PT% FT% GM FG% 3PT% FT% 2 nd FG% 3PT% FT% 3PT%	15-29 6-12 1-2 16-25 6-10 10-14 31-54 12-22 11-16 Ball Reb Ball Reb 9-24 2-10	51.79 50.09 509 64.09 64.09 57.49 54.59 68.89 ounds: 3, eriod 57.19 33.39 85.79 37.59 20.09	Iowa - 73 No. Name 23 Ben Ki 32 Oshi 4 Josh D 5 11 Tory F 6 11 Tory F 7 Daylor 7 Daylor 8 Denki 8 Josh D 9 Daylor 1 Saigh 1 Saigh 2 Perck 2 Brock 0 Even E 2 Pryce Team 7 Octals 9 8 2 Oudus 2 Zoudus 2 DMar 2 DMar

| | | | FG | 3P | FT | Re | ebou | nds | Fo
 | uls | ΤР

 | AS | то | ST | Blo
 | icks
 | +/- | Shooti | ng By Pe | eriod |
|---|--|--|--|---|---|---|--|---
--
--|---
--
--|---|--

--
---|---|---|---
--|
| Name | | Min | M-A | M-A | M-A | OR | DR | тот | PF
 | FD | "

 | 42 | 10 | 31 | BS
 | BA
 | +/- | 1 st FG% | 10-29 | 34.5% |
| Qudus Wahab | F | 30:42 | 2-7 | 0-0 | 5-6 | 3 | 8 | 11 | 2
 | 3 | 9

 | 0 | 1 | 1 | 2
 | 1
 | 11 | 3PT% | 2-12 | 16.7% |
| Zach Hicks | F | 34:10 | 2-7 | 2-7 | 0-0 | 2 | 5 | 7 | 2
 | 0 | 6

 | 0 | 1 | 1 | 0
 | 0
 | 10 | FT% | 4-7 | 57.1% |
| Ace Baldwin Jr. | G | 40:00 | 5-11 | 1-3 | 4-6 | 1 | 4 | 5 | 2
 | 5 | 15

 | 10 | 2 | 5 | 1
 | 1
 | 15 | 2 nd FG% | 10-23 | 43.5% |
| D'Marco Dunn | G | 22:29 | 6-10 | 2-4 | 0-0 | 2 | 5 | 7 | 3
 | 0 | 14

 | 1 | 1 | 3 | 1
 | 1
 | 9 | 3PT% | 3-11 | 27.3% |
| Nick Kern | G | 23:33 | 2-4 | 0-1 | 1-2 | 2 | 0 | 2 | 4
 | 2 | 5

 | 1 | 3 | 1 | 0
 | 0
 | 17 | FT% | 12-14 | 85.7% |
| Demetrius Lilley | | 08:52 | 2-2 | 0-0 | 0-0 | 0 | 2 | 2 | 3
 | 1 | 4

 | 0 | 0 | 0 | 0
 | 0
 | 5 | GM FG% | 20-52 | 38.5% |
| Puff Johnson | | 11:27 | 1-2 | 0-1 | 6-6 | 0 | 2 | 2 | 1
 | 4 | 8

 | 0 | 1 | 0 | 0
 | 0
 | 8 | 3PT% | 5-23 | 21.7% |
| Jameel Brown | | 14:29 | 0-6 | 0-6 | 0-1 | 0 | 1 | 1 | 1
 | 1 | 0

 | 0 | 2 | 1 | 0
 | 0
 | -7 | FT% | 16-21 | 76.2% |
| RayQuawndis Mitchell | | 03:49 | 0-2 | 0-0 | 0-0 | 0 | 1 | 1 | 0
 | 0 | 0

 | 0 | 0 | 0 | 0
 | 1
 | -4 | Dead | Ball Rebo | unds: 5, 0 |
| Leo O'Boyle | | 10:29 | 0-1 | 0-1 | 0-0 | 0 | 0 | 0 | 1
 | 1 | 0

 | 0 | 2 | 1 | 0
 | 0
 | 11 | | | |
| n | | | | | | 1 | 1 | 2 |
 | | 0

 | | 3 | |
 |
 | | | | |
| ls | | | 20-52 | 5-23 | 16-21 | 11 | 29 | 40 | 19
 | 17 | 61

 | 12 | 16 | 13 | 4
 | 4
 | 15 | | | |
| | | | FG | 3P | | - | | |
 | |

 | | | |
 |
 | | | | |
| Name | | | | | FT | Re | bou | nds | Fo
 | uls |

 | | - | - | Blo
 | cks
 | | Shooti | ng By Pe | riod |
| | | Min | M-A | M-A | FT
M-A | | bou
DR | | Fo
 | | ΤР

 | AS | то | sт | Blo
BS
 | CKS
BA
 | +/- | Shooti
1 st FG% | ng By Pe
8-24 | ariod
33.3% |
| Mawot Mag | F | | M-A
0-3 | | | | | |
 | | тр
0

 | AS
0 | то
2 | ST |
 |
 | +/- | | | |
| Mawot Mag
Aundre Hyatt | F | 14:55 | | M-A | M-A | OR | DR | тот | PF
 | FD |

 | | - | ST | BS
 | BA
 | | 1 st FG% | 8-24 | 33.3% |
| | | 14:55 | 0-3 | M-A
0-1 | M-A
0-0 | OR
0 | DR
1 | тот
1 | PF
2
 | FD
0 | 0

 | 0 | 2 | 1 | BS
0
 | ва
0
 | -11 | 1 st FG%
3PT% | 8-24
0-7 | 33.3%
0.0% |
| Aundre Hyatt | F | 14:55
14:48 | 0-3
1-4 | M-A
0-1
0-2 | M-A
0-0
3-5 | 0R
0
1 | DR
1
1 | тот
1
2 | PF
2
2
 | FD
0
2 | 0

 | 0 | 2 | 1
1 | BS
0
0
 | ва
0
0
 | -11
-13 | 1 st FG%
3PT%
FT% | 8-24
0-7
8-13 | 33.3%
0.0%
61.5% |
| Aundre Hyatt
Clifford Omoruyi | F | 14:55
14:48
29:41 | 0-3
1-4
3-5 | M-A
0-1
0-2
0-0 | M-A
0-0
3-5
2-3 | OR
0
1 | DR
1
1
5 | тот
1
2
6 | PF
2
2
3
 | FD
0
2
5 | 0 5 8

 | 0 0 0 | 2
0
4 | 1
1
0 | BS
0
0
3
 | ва
0
0
 | -11
-13
-15 | 1 st FG%
3PT%
FT%
2 nd FG% | 8-24
0-7
8-13
9-26 | 33.3%
0.0%
61.5%
34.6% |
| Aundre Hyatt
Clifford Omoruyi
Derek Simpson | F
C
G | 14:55
14:48
29:41
30:24 | 0-3
1-4
3-5
1-7 | M-A
0-1
0-2
0-0
0-4 | M-A
0-0
3-5
2-3
5-7 | OR
0
1
1
3 | DR
1
5
5 | тот
1
2
6
8 | PF
2
3
1
 | FD
0
2
5
5 | 0
5
8
7

 | 0
0
0
3 | 2
0
4
3 | 1
1
0
2 | BS
0
3
0
 | BA
0
0
0
 | -11
-13
-15
-11 | 1 st FG%
3PT%
FT%
2 nd FG%
3PT% | 8-24
0-7
8-13
9-26
1-10 | 33.3%
0.0%
61.5%
34.6%
10.0% |
| Aundre Hyatt
Clifford Omoruyi
Derek Simpson
Austin Williams
Jamichael Davis
Noah Fernandes | F
C
G | 14:55
14:48
29:41
30:24
19:14 | 0-3
1-4
3-5
1-7
1-3
5-12
0-4 | M-A
0-1
0-2
0-0
0-4
0-1
0-3
0-2 | M-A
0-0
3-5
2-3
5-7
1-5 | OR
0
1
1
3
1 | DR
1
5
5
1 | TOT
1
2
6
8
2 | PF
2
2
3
1
 | FD
0
2
5
5
4 | 0
5
8
7
3
10
0

 | 0
0
3
0 | 2
0
4
3
2
1
2 | 1
1
0
2
0 | BS
0
0
3
0
0
 | BA
0
0
0
0
2
 | -11
-13
-15
-11
-14 | 1 st FG%
3PT%
FT%
2 nd FG%
3PT%
FT% | 8-24
0-7
8-13
9-26
1-10
3-9 | 33.3%
0.0%
61.5%
34.6%
10.0%
33.3% |
| Aundre Hyatt
Clifford Omoruyi
Derek Simpson
Austin Williams
Jamichael Davis
Noah Fernandes
Gavin Griffiths | F
C
G | 14:55
14:48
29:41
30:24
19:14
22:39 | 0-3
1-4
3-5
1-7
1-3
5-12
0-4
5-9 | M-A
0-1
0-2
0-0
0-4
0-1
0-3 | M-A
0-0
3-5
2-3
5-7
1-5
0-2 | OR
0
1
1
3
1
1 | DR
1
5
5
1
3 | TOT
1
2
6
8
2
4
0
3 | PF
2
2
3
1
1
1
 | FD
0
2
5
5
4
2 | 0
5
8
7
3
10

 | 0
0
0
3
0
2 | 2
0
4
3
2
1 | 1
1
0
2
0
2 | BS
0
0
3
0
0
1
 | BA
0
0
0
0
2
 | -11
-13
-15
-11
-14
-2 | 1 st FG%
3PT%
FT%
2 nd FG%
3PT%
FT%
GM FG% | 8-24
0-7
8-13
9-26
1-10
3-9
17-50 | 33.3%
0.0%
61.5%
34.6%
10.0%
33.3%
34.0% |
| Aundre Hyatt
Clifford Omoruyi
Derek Simpson
Austin Williams
Jamichael Davis
Noah Fernandes | F
C
G | 14:55
14:48
29:41
30:24
19:14
22:39
22:12 | 0-3
1-4
3-5
1-7
1-3
5-12
0-4 | M-A
0-1
0-2
0-0
0-4
0-1
0-3
0-2 | M-A
0-0
3-5
2-3
5-7
1-5
0-2
0-0 | OR
0
1
1
3
1
1
1
0 | DR
1
5
5
1
3
0 | TOT
1
2
6
8
2
4
0 | PF
2
3
1
1
1
0
 | FD
0
2
5
5
4
2
0 | 0
5
8
7
3
10
0

 | 0
0
3
0
2
3 | 2
0
4
3
2
1
2 | 1
1
0
2
0
2
0 | BS
0
0
3
0
0
1
0
 | BA
0
0
0
2
1
1
 | -11
-13
-15
-11
-14
-2
1 | 1 st FG%
3PT%
FT%
2 nd FG%
3PT%
FT%
GM FG%
3PT%
FT% | 8-24
0-7
8-13
9-26
1-10
3-9
17-50
1-17
11-22 | 33.3%
0.0%
61.5%
34.6%
10.0%
33.3%
34.0%
5.9%
50.0% |
| Aundre Hyatt
Clifford Omoruyi
Derek Simpson
Austin Williams
Jamichael Davis
Noah Fernandes
Gavin Griffiths | F
C
G | 14:55
14:48
29:41
30:24
19:14
22:39
22:12
24:15 | 0-3
1-4
3-5
1-7
1-3
5-12
0-4
5-9 | M-A
0-1
0-2
0-0
0-4
0-1
0-3
0-2
1-3 | M-A
0-0
3-5
2-3
5-7
1-5
0-2
0-0
0-0
0-0 | 0R
0
1
1
3
1
1
0
1
2
0 | DR
1
5
5
1
3
0
2
0
1 | тот
1
2
6
8
2
4
0
3
2
1 | PF 2 2 3 1 1 1 0 3
 | FD
0
2
5
5
4
2
0
1 | 0
5
8
7
3
10
0
11
2
0

 | 0
0
3
0
2
3
1 | 2
0
4
3
2
1
2
3
1
1 | 1
1
2
0
2
0
0
0
0 | BS
0
0
3
0
0
1
0
0
0
0
 | BA
0
0
0
2
1
1
0
 | -11
-13
-15
-11
-14
-2
1
-6 | 1 st FG%
3PT%
FT%
2 nd FG%
3PT%
FT%
GM FG%
3PT%
FT% | 8-24
0-7
8-13
9-26
1-10
3-9
17-50
1-17
11-22 | 33.3%
0.0%
61.5%
34.6%
10.0%
33.3%
34.0%
5.9%
50.0% |
| Aundre Hyatt
Clifford Omoruyi
Derek Simpson
Austin Williams
Jamichael Davis
Noah Fernandes
Gavin Griffiths
Antwone Woolfolk | F
C
G | 14:55
14:48
29:41
30:24
19:14
22:39
22:12
24:15
10:19 | 0-3
1-4
3-5
1-7
1-3
5-12
0-4
5-9
1-2
0-1 | M-A
0-1
0-2
0-0
0-4
0-1
0-3
0-2
1-3
0-0
0-1 | M-A
0-0
3-5
2-3
5-7
1-5
0-2
0-0
0-0
0-0
0-0
0-0
0-0 | 0R
0
1
1
3
1
1
0
1
2
0
1 | DR
1
1
5
5
1
3
0
2
0
1
2
2
1
2 | TOT
1
2
6
8
2
4
0
3
2
1
3 | PF 2 2 3 1 1 1 0 3 3 1
 | FD
0
2
5
5
4
2
0
1
0
0
0 | 0
5
8
7
3
10
0
11
2
0
0

 | 0
0
3
0
2
3
1
0 | 2
0
4
3
2
1
2
3
1
1
1 | 1
1
2
0
2
0
0
1 | BS
0
3
0
1
0
0
1
0
0
0
 | BA
0
0
0
2
1
1
0
0
 | -11
-13
-15
-11
-14
-2
1
-6
0 | 1 st FG%
3PT%
FT%
2 nd FG%
3PT%
FT%
GM FG%
3PT%
FT% | 8-24
0-7
8-13
9-26
1-10
3-9
17-50
1-17
11-22 | 33.3%
0.0%
61.5%
34.6%
10.0%
33.3%
34.0%
5.9%
50.0% |
| Aundre Hyatt
Clifford Omoruyi
Derek Simpson
Austin Williams
Jamichael Davis
Noah Fernandes
Gavin Griffiths
Antwore Woolfolk
Oskar Palmquist | F
C
G | 14:55
14:48
29:41
30:24
19:14
22:39
22:12
24:15
10:19 | 0-3
1-4
3-5
1-7
1-3
5-12
0-4
5-9
1-2
0-1 | M-A
0-1
0-2
0-0
0-4
0-1
0-3
0-2
1-3
0-0
0-1 | M-A
0-0
3-5
2-3
5-7
1-5
0-2
0-0
0-0
0-0
0-0 | 0R
0
1
1
3
1
1
0
1
2
0
1 | DR
1
1
5
5
1
3
0
2
0
1
2
2
1
2 | тот
1
2
6
8
2
4
0
3
2
1 | PF 2 2 3 1 1 1 0 3 3 1
 | FD
0
2
5
5
4
2
0
1
0 | 0
5
8
7
3
10
0
11
2
0

 | 0
0
3
0
2
3
1
0 | 2
0
4
3
2
1
2
3
1
1 | 1
1
2
0
2
0
0
1 | BS
0
3
0
1
0
0
1
0
0
0
 | BA
0
0
0
2
1
1
0
0
 | -11
-13
-15
-11
-14
-2
1
-6
0 | 1 st FG%
3PT%
FT%
2 nd FG%
3PT%
FT%
GM FG%
3PT%
FT% | 8-24
0-7
8-13
9-26
1-10
3-9
17-50
1-17
11-22 | 33.3%
0.0%
61.5%
34.6%
10.0%
33.3%
34.0%
5.9% |
| | Zach Hicks
Ace Baldwin Jr.
D'Marco Dunn
Nick Kern
Demetrius Lilley
Puff Johnson
Jameel Brown
RayOuawndis Mitchell
Leo O'Boyle
n
Is
Is | Zach Hicks F
Ace Baldwin Jr. G
D'Marco Dunn G
Nick Kern G
Demetrius Lilley
Puff Johnson
Jameel Brown
RayQuawndis Mitchell
Leo O'Boyle
n
Is
srs - 46 | Zach Hicks F 34:10 Ace Baldwin Jr. G 40:00 D'Marco Dunn G 22:29 Nick Kern G 23:33 Demetrius Lilley 08:52 29 Juff Johnson 11:27 Jameel Brown 14:29 RayOuawndis Mitchell 10:29 10:29 n Is Is | Zach Hicks F 34.10 2.7 Ace Baldwin Jr. G 40.00 5.11 D'Marco Dunn G 22.29 6.10 Nick Kern G 23.33 2.4 Demetrius Lilley 08.52 2.2 Puff Johnson 11.27 1.2 Jameel Brown 14.22 0.6 RayQuawndis Mitchell 03.49 0.2 Leo Oboyle 10.28 -1 1 1 n * * * 1 | Zach Hicks F 34:10 2.7 2.7 Ace Baldwin Jr. 640:00 5-11 1.3 DMarco Dunn G 2229 6-10 2.4 Nick Kern G 23:33 2.4 0.1 Demetrius Lilley 08:52 2.2 0.1 Jameel Brown 11:27 1.2 0.1 Jameel Brown 11:22 1.2 0.1 Jameel Brown 11:22 0.6 0.6 RayQuawndis Mitchell 03:49 0.2 0.0 Leo Oboyle 10:29 0.1 0.1 n arx 20:52 5:23 | Zach Hicks F 34:10 2.7 2.7 0.0 Ace Badwin Jr. 64:000 5.11 1.3 4.6 DMarco Dunn G.22:29 6.10 2.4 0.0 Nick Kern G.23:33 2.4 0.0 1.2 Demetrius Lilley 08:52 2.2 0.0 0.0 Puff Johnson 11:27 1.2 0.1 1.2 Jameel Brown 14:29 0.6 0.6 0.1 RayQuawndis Mitchell 03:49 0.2 0.0 0.0 Leo Oboyle 10:28 0.1 0.1 0.0 n mt 20:52 5.23 16:21 | Zach Hicks F 34:10 2.7 2.7 0.0 2 Ace Baldwin Jr. G 40:00 5:11 1:3 4-6 1 DMarco Dunn G 22:29 6:10 2.4 0.1 1:2 Nick Kern G 23:33 2.4 0.1 1:2 2 Demetrius Lilley 08:52 2:0 0.0 0.0 0 1:2 2 Jameel Brown 11:27 1:2 0.1 6:6 0.1 0 2 Jameel Brown 11:27 1:2 0.1 0.6 0.1 0 0 0 RayQuawndis Mitchell 03:49 0:2 0:0 0.0 0 | Zach Hicks F 34:10 2.7 2.7 0.0 2 5 Ace Baldwin Jr. G 40:00 5.11 1.3 4.6 1 4 DMarco Dunn G 22.9 6-10 2.4 0.40 2 5 Nick Kern G 23.33 2.4 0.1 1.2 2 0 Demetrius Lilley 08:52 2.2 0.0 0.0 0.2 2 Puff Johnson 11:27 1.2 0.1 6.6 0 2 Jameel Brown 14:29 0.6 0.6 0.1 0.1 1 Lao Oboyle 10:29 0.6 0.1 0.1 0.0 0 1 n 11 1.2 0.2 0.4 0.4 0.5 0 0 0 n 10:29 0.6 0.6 0.1 0.1 0 0 0 0 n 11 19 29 523 10:21 11 | Zach Hicks F 34:10 2.7 2.7 0.0 2 5 7 Ace Baldwin Jr. G 40:00 5:11 1.3 4.6 1 4 5 7 Ace Baldwin Jr. G 40:00 5:11 1.3 4.6 1 4 5 7 Nack Redwin Jr. G 20:20 6:10 1.1 1.4 5 7 Nick Kern G 23:33 2.4 0.1 1.2 2 0 2 2 1.0 1.2 2 0 2 2 Putf Johnson 11:27 1.2 0.1 6:0 0 2 2 Putf Johnson 14:29 0:6 0:6 0 0 1 <td>Zach Hicks F 34:10 2.7 2.7 0.0 2 5 7 2 Ace Baldwin Jr. G 40:00 5-11 1.3 4-6 1 4 5 7 2 Ace Baldwin Jr. G 40:00 5-11 1.3 4-6 1 4 5 7 3 Nick Kern G 22:39 6-10 2.4 0.0 2 5 7 3 Puff Johnson 11:27 1.2 0.1 6.6 0 2 2 3 Jameel Brown 14:29 6-6 0.6 0.1 1 1 1 Jameel Brown 14:29 0-6 0.6 0.1 1 1 1 Lao Obyle 10:29 0-1 0-1 0.0 0 0 1 1 1 La 20:52 5-23 16-21 11 2 40 19</td> <td>Zach Hicks F 34:10 2.7 2.7 0.0 2 5 7 2 0.0 2 5 7 2 0.0 2 5 7 2 0.0 2 5 7 2 0.0 2 5 7 2 0.0 2 5 7 2 0 0 2 5 7 2 0 0 2 5 7 2 0 0 0 2 5 7 2 0 0 0 2 2 0 0 0 2 2 0 <th< td=""><td>Zach Hickis F 34:10 2.7 2.7 0.0 2 5 7 2 0 6 Ace Baldwin Jr. G 00:00 5:11 1:3 4-6 1 4 5 2 5 15 DMarco Dunn G 22:29 6:10 2 0.0 0 0 2 5 7 3 0 14 5 2 5 15 Dometrius Lilley 08:22 6:10 2 0.0 0 0 2 2 3 1 4 8 Jameel Brown 11:27 1:2 0:1 6:6 0 0 1 1 1 0 0 0 1 1 1 0 0 0 0 1 1 1 0 0 0 0 1 1 1 0 0 0 0 0 0 0 0 0 0 0 0</td><td>Zach Hicks F 34:10 2-7 2-7 0-0 2 5 7 2 0 6 0 Ace Baldwin Jr. G 40:00 5-11 1-3 4-6 1 4 5 2 5 15 10 DMarco Dunn G 229 6-10 2 5 7 3 0 14 1 Nick Kern G 2333 2-4 0-1 1-2 2 0 2 3 1 4 0 Juff
Johnson 1127 1-2 0 6-6 0-1 0 1 1 1 1 0 0 Jameel Brown 1422 0-0 0-0 0 0 0 0 1 1 0</td><td>Zach Hicks F 34:10 2-7 0-0 2 5 7 2 0 6 0 1 Ace Baldwin Jr. G 40:00 5-11 1.3 4-6 1 4 5 2 5 15 10 2 DMarco Dund G 22.28 6-10 2 5 7 3 0 1 0 0 1 1 1 0 0 0 1 1 1 0 0 0 1 1 1 0 0 0 0 0 0 0 0 0 0<td>Zach Hicks F 34:10 2.7 2.7 0.0 2 5 7 2 0 6 0 1 1 Ace Badwin Jr. G 40:00 5:11 1:3 46 1 4 5 2 5 7 2 0 6 0 1 1 DMacro Dum G 22:99 6:10 2 6 0 1 1 3 1:4 1 3 1:4 1 3 Nick Kem G 23:33 2:4 0:1 1:2 2 0 2 2 2 1 1 1 3 0:4 0<td>Zach Hicks F 34:10 2-7 2-7 0-0 2 5 7 2 0 6 0 1 1 0 Ace Badwin Jr. G 40:00 5-11 1-3 4-6 1 4 5 2 5 15 10 2 5 1 DMarco Dum G 22.99 6-10 2 5 0 0 1 1 3 1 10 0 2 5 1 3 1 1 3 1 1 3 1 1 0 0 0 2 2 2 2 1 0 0 0 0 0<td>Zach Hicks F 34:10 2-7 2-7 0-0 2 5 7 2 0 6 0 1 1 0 0 Ace Badwin Jr. G 40:00 5-11 1.3 4-6 1 4 5 2 5 15 10 2 5 1 0 0 0 0 0 0 0 0<</td><td>Zach Hicks F 34:10 2.7 2.7 0.0 2 5 7 2 0 6 0 1 1 0 0 0 Ace Badwin Jr. G 40.00 5-11 1.3 4-6 1 4 5 2 5 15 10 2 5 1 0 0 0 0<</td><td>Zach Hicks F 34:10 2.7 2.7 0.0 2 5 7 2 0 6 0 1 1 0 0 10 FT%. Ace Badwin Jr. G 40.00 5 1 1 4 1 4 5 2 5 1 10 0 0 10 get 7%. DMaco Dum G 62292 6 1 4 6 1 4 5 2 5 1 0 0 0 0 1 1 1 1 1 0 0 0 0 0<td>Zach Hicks F 34:10 2-7 2-7 0-0 2 5 7 2 0 6 0 1 1 0 0 10 PT% 4-7 Ace Badwin Jr. G 40.00 511 1-3 4-6 1 4 5 2 5 1 1 1 0 0 10 PT% 4-7 DMaco Dum G G2239 6-10 1 4 5 2 5 1 1 1 1 9 PT% 3-11 Nick Kern G 2333 2-4 0 2 2 1 4 0 0 0 0 0 0 0 1 1 1 0 <t< td=""></t<></td></td></td></td></td></th<></td> | Zach Hicks F 34:10 2.7 2.7 0.0 2 5 7 2 Ace Baldwin Jr. G 40:00 5-11 1.3 4-6 1 4 5 7 2 Ace Baldwin Jr. G 40:00 5-11 1.3 4-6 1 4 5 7 3 Nick Kern G 22:39 6-10 2.4 0.0 2 5 7 3 Puff Johnson 11:27 1.2 0.1 6.6 0 2 2 3 Jameel Brown 14:29 6-6 0.6 0.1 1 1 1 Jameel Brown 14:29 0-6 0.6 0.1 1 1 1 Lao Obyle 10:29 0-1 0-1 0.0 0 0 1 1 1 La 20:52 5-23 16-21 11 2 40 19 | Zach Hicks F 34:10 2.7 2.7 0.0 2 5 7 2 0.0 2 5 7 2 0.0 2 5 7 2 0.0 2 5 7 2 0.0 2 5 7 2 0.0 2 5 7 2 0 0 2 5 7 2 0 0 2 5 7 2 0 0 0 2 5 7 2 0 0 0 2 2 0 0 0 2 2 0 0 0 0 0 0 0 0 0 0 0 0 0 0
0 0 <th< td=""><td>Zach Hickis F 34:10 2.7 2.7 0.0 2 5 7 2 0 6 Ace Baldwin Jr. G 00:00 5:11 1:3 4-6 1 4 5 2 5 15 DMarco Dunn G 22:29 6:10 2 0.0 0 0 2 5 7 3 0 14 5 2 5 15 Dometrius Lilley 08:22 6:10 2 0.0 0 0 2 2 3 1 4 8 Jameel Brown 11:27 1:2 0:1 6:6 0 0 1 1 1 0 0 0 1 1 1 0 0 0 0 1 1 1 0 0 0 0 1 1 1 0 0 0 0 0 0 0 0 0 0 0 0</td><td>Zach Hicks F 34:10 2-7 2-7 0-0 2 5 7 2 0 6 0 Ace Baldwin Jr. G 40:00 5-11 1-3 4-6 1 4 5 2 5 15 10 DMarco Dunn G 229 6-10 2 5 7 3 0 14 1 Nick Kern G 2333 2-4 0-1 1-2 2 0 2 3 1 4 0 Juff Johnson 1127 1-2 0 6-6 0-1 0 1 1 1 1 0 0 Jameel Brown 1422 0-0 0-0 0 0 0 0 1 1 0</td><td>Zach Hicks F 34:10 2-7 0-0 2 5 7 2 0 6 0 1 Ace Baldwin Jr. G 40:00 5-11 1.3 4-6 1 4 5 2 5 15 10 2 DMarco Dund G 22.28 6-10 2 5 7 3 0 1 0 0 1 1 1 0 0 0 1 1 1 0 0 0 1 1 1 0 0 0 0 0 0 0 0 0 0<td>Zach Hicks F 34:10 2.7 2.7 0.0 2 5 7 2 0 6 0 1 1 Ace Badwin Jr. G 40:00 5:11 1:3 46 1 4 5 2 5 7 2 0 6 0 1 1 DMacro Dum G 22:99 6:10 2 6 0 1 1 3 1:4 1 3 1:4 1 3 Nick Kem G 23:33 2:4 0:1 1:2 2 0 2 2 2 1 1 1 3 0:4 0<td>Zach Hicks F 34:10 2-7 2-7 0-0 2 5 7 2 0 6 0 1 1 0 Ace Badwin Jr. G 40:00 5-11 1-3 4-6 1 4 5 2 5 15 10 2 5 1 DMarco Dum G 22.99 6-10 2 5 0 0 1 1 3 1 10 0 2 5 1 3 1 1 3 1 1 3 1 1 0 0 0 2 2 2 2 1 0 0 0 0 0<td>Zach Hicks F 34:10 2-7 2-7 0-0 2 5 7 2 0 6 0 1 1 0 0 Ace Badwin Jr. G 40:00 5-11 1.3 4-6 1 4 5 2 5 15 10 2 5 1 0 0 0 0 0 0 0 0<</td><td>Zach Hicks F 34:10 2.7 2.7 0.0 2 5 7 2 0 6 0 1 1 0 0 0 Ace Badwin Jr. G 40.00 5-11 1.3 4-6 1 4 5 2 5 15 10 2 5 1 0 0 0 0<</td><td>Zach Hicks F 34:10 2.7 2.7 0.0 2 5 7 2 0 6 0 1 1 0 0 10 FT%. Ace Badwin Jr. G 40.00 5 1 1 4 1 4 5 2 5 1 10 0 0 10 get 7%. DMaco Dum G 62292 6 1 4 6 1 4 5 2 5 1 0 0 0 0 1 1 1 1 1 0 0 0 0 0<td>Zach Hicks F 34:10 2-7 2-7 0-0 2 5 7 2 0 6 0 1 1 0 0 10 PT% 4-7 Ace Badwin Jr. G 40.00 511 1-3 4-6 1 4 5 2 5 1 1 1 0 0 10 PT% 4-7 DMaco Dum G G2239 6-10 1 4 5 2 5 1 1 1 1 9 PT% 3-11 Nick Kern G 2333 2-4 0 2 2 1 4 0 0 0 0 0 0 0 1 1 1 0
 0 0 0 0 0 <t< td=""></t<></td></td></td></td></td></th<> | Zach Hickis F 34:10 2.7 2.7 0.0 2 5 7 2 0 6 Ace Baldwin Jr. G 00:00 5:11 1:3 4-6 1 4 5 2 5 15 DMarco Dunn G 22:29 6:10 2 0.0 0 0 2 5 7 3 0 14 5 2 5 15 Dometrius Lilley 08:22 6:10 2 0.0 0 0 2 2 3 1 4 8 Jameel Brown 11:27 1:2 0:1 6:6 0 0 1 1 1 0 0 0 1 1 1 0 0 0 0 1 1 1 0 0 0 0 1 1 1 0 0 0 0 0 0 0 0 0 0 0 0 | Zach Hicks F 34:10 2-7 2-7 0-0 2 5 7 2 0 6 0 Ace Baldwin Jr. G 40:00 5-11 1-3 4-6 1 4 5 2 5 15 10 DMarco Dunn G 229 6-10 2 5 7 3 0 14 1 Nick Kern G 2333 2-4 0-1 1-2 2 0 2 3 1 4 0 Juff Johnson 1127 1-2 0 6-6 0-1 0 1 1 1 1 0 0 Jameel Brown 1422 0-0 0-0 0 0 0 0 1 1 0 | Zach Hicks F 34:10 2-7 0-0 2 5 7 2 0 6 0 1 Ace Baldwin Jr. G 40:00 5-11 1.3 4-6 1 4 5 2 5 15 10 2 DMarco Dund G 22.28 6-10 2 5 7 3 0 1 0 0 1 1 1 0 0 0 1 1 1 0 0 0 1 1 1 0 0 0 0 0 0 0 0 0 0 <td>Zach Hicks F 34:10 2.7 2.7 0.0 2 5 7 2 0 6 0 1 1 Ace Badwin Jr. G 40:00 5:11 1:3 46 1 4 5 2 5 7 2 0 6 0 1 1 DMacro Dum G 22:99 6:10 2 6 0 1 1 3 1:4 1 3 1:4 1 3 Nick Kem G 23:33 2:4 0:1 1:2 2 0 2 2 2 1 1 1 3 0:4 0<td>Zach Hicks F 34:10 2-7 2-7 0-0 2 5 7 2 0 6 0 1 1 0 Ace Badwin Jr. G 40:00 5-11 1-3 4-6 1 4 5 2 5 15 10 2 5 1 DMarco Dum G 22.99 6-10 2 5 0 0 1 1 3 1 10 0 2 5 1 3 1 1 3 1 1 3 1 1 0 0 0 2 2 2 2 1 0 0 0 0 0<td>Zach Hicks F 34:10 2-7 2-7 0-0 2 5 7 2 0 6 0 1 1 0 0 Ace Badwin Jr. G 40:00 5-11 1.3 4-6 1 4 5 2 5 15 10 2 5 1 0 0 0 0 0 0 0 0<</td><td>Zach Hicks F 34:10 2.7 2.7 0.0 2 5 7 2 0 6 0 1 1 0 0 0 Ace Badwin Jr. G 40.00 5-11 1.3 4-6 1 4 5 2 5 15 10 2 5 1 0 0 0 0<</td><td>Zach Hicks F 34:10 2.7 2.7 0.0 2 5 7 2 0 6 0 1 1 0 0 10 FT%. Ace Badwin Jr. G 40.00 5 1 1 4 1 4 5 2 5 1 10 0 0 10 get 7%. DMaco Dum G 62292 6 1 4 6 1 4 5 2 5 1 0 0 0 0 1 1 1 1 1 0 0 0 0 0<td>Zach Hicks F 34:10 2-7 2-7 0-0 2 5 7 2 0 6 0 1 1 0 0 10 PT% 4-7 Ace Badwin Jr. G 40.00 511 1-3 4-6 1 4 5 2 5 1 1 1 0 0 10 PT% 4-7 DMaco Dum G G2239 6-10 1 4 5 2 5 1 1 1 1 9 PT% 3-11 Nick Kern G 2333 2-4 0 2 2 1 4 0 0 0 0 0 0 0 1 1 1 0 <t< td=""></t<></td></td></td></td> | Zach Hicks F 34:10 2.7 2.7 0.0 2 5
7 2 0 6 0 1 1 Ace Badwin Jr. G 40:00 5:11 1:3 46 1 4 5 2 5 7 2 0 6 0 1 1 DMacro Dum G 22:99 6:10 2 6 0 1 1 3 1:4 1 3 1:4 1 3 Nick Kem G 23:33 2:4 0:1 1:2 2 0 2 2 2 1 1 1 3 0:4 0 <td>Zach Hicks F 34:10 2-7 2-7 0-0 2 5 7 2 0 6 0 1 1 0 Ace Badwin Jr. G 40:00 5-11 1-3 4-6 1 4 5 2 5 15 10 2 5 1 DMarco Dum G 22.99 6-10 2 5 0 0 1 1 3 1 10 0 2 5 1 3 1 1 3 1 1 3 1 1 0 0 0 2 2 2 2 1 0 0 0 0 0<td>Zach Hicks F 34:10 2-7 2-7 0-0 2 5 7 2 0 6 0 1 1 0 0 Ace Badwin Jr. G 40:00 5-11 1.3 4-6 1 4 5 2 5 15 10 2 5 1 0 0 0 0 0 0 0 0<</td><td>Zach Hicks F 34:10 2.7 2.7 0.0 2 5 7 2 0 6 0 1 1 0 0 0 Ace Badwin Jr. G 40.00 5-11 1.3 4-6 1 4 5 2 5 15 10 2 5 1 0 0 0 0<</td><td>Zach Hicks F 34:10 2.7 2.7 0.0 2 5 7 2 0 6 0 1 1 0 0 10 FT%. Ace Badwin Jr. G 40.00 5 1 1 4 1 4 5 2 5 1 10 0 0 10 get 7%. DMaco Dum G 62292 6 1 4 6 1 4 5 2 5 1 0 0 0 0 1 1 1 1 1 0 0 0 0 0<td>Zach Hicks F 34:10 2-7 2-7 0-0 2 5 7 2 0 6 0 1 1 0 0 10 PT% 4-7 Ace Badwin Jr. G 40.00 511 1-3 4-6 1 4 5 2 5 1 1 1 0 0 10 PT% 4-7 DMaco Dum G G2239 6-10 1 4 5 2 5 1 1 1 1 9 PT% 3-11 Nick Kern G 2333 2-4 0 2 2 1 4 0 0 0 0 0 0 0 1 1 1 0 <t< td=""></t<></td></td></td> | Zach Hicks F 34:10 2-7 2-7 0-0 2 5 7 2 0 6 0 1 1 0 Ace Badwin Jr. G 40:00 5-11 1-3 4-6 1 4 5 2 5 15 10 2 5 1 DMarco Dum G 22.99 6-10 2 5 0 0 1 1 3 1 10 0 2 5 1 3 1 1 3 1 1 3 1 1 0 0 0 2 2 2 2 1 0 0 0 0 0 <td>Zach Hicks F 34:10 2-7 2-7 0-0 2 5 7 2 0 6 0 1 1 0 0 Ace Badwin Jr. G 40:00 5-11 1.3 4-6 1 4 5 2 5 15 10 2 5 1 0 0 0 0 0 0 0 0<</td> <td>Zach Hicks F 34:10 2.7 2.7 0.0 2 5 7 2 0 6 0 1 1 0 0 0 Ace Badwin Jr. G 40.00 5-11 1.3 4-6 1 4 5 2 5 15 10 2 5 1 0 0 0 0<</td> <td>Zach Hicks F 34:10 2.7 2.7 0.0 2 5 7 2 0 6 0 1 1 0 0 10 FT%. Ace Badwin Jr. G 40.00 5 1
1 4 1 4 5 2 5 1 10 0 0 10 get 7%. DMaco Dum G 62292 6 1 4 6 1 4 5 2 5 1 0 0 0 0 1 1 1 1 1 0 0 0 0 0<td>Zach Hicks F 34:10 2-7 2-7 0-0 2 5 7 2 0 6 0 1 1 0 0 10 PT% 4-7 Ace Badwin Jr. G 40.00 511 1-3 4-6 1 4 5 2 5 1 1 1 0 0 10 PT% 4-7 DMaco Dum G G2239 6-10 1 4 5 2 5 1 1 1 1 9 PT% 3-11 Nick Kern G 2333 2-4 0 2 2 1 4 0 0 0 0 0 0 0 1 1 1 0 <t< td=""></t<></td></td> | Zach Hicks F 34:10 2-7 2-7 0-0 2 5 7 2 0 6 0 1 1 0 0 Ace Badwin Jr. G 40:00 5-11 1.3 4-6 1 4 5 2 5 15 10 2 5 1 0 0 0 0 0 0 0 0< | Zach Hicks F 34:10 2.7 2.7 0.0 2 5 7 2 0 6 0 1 1 0 0 0 Ace Badwin Jr. G 40.00 5-11 1.3 4-6 1 4 5 2 5 15 10 2 5 1 0 0 0 0< | Zach Hicks F 34:10 2.7 2.7 0.0 2 5 7 2 0 6 0 1 1 0 0 10 FT%. Ace Badwin Jr. G 40.00 5 1 1 4 1 4 5 2 5 1 10 0 0 10 get 7%. DMaco Dum G 62292 6 1 4 6 1 4 5 2 5 1 0 0 0 0 1 1 1 1 1 0 0 0 0 0 <td>Zach Hicks F 34:10 2-7 2-7 0-0 2 5 7 2 0 6 0 1 1 0 0 10 PT% 4-7 Ace Badwin Jr. G 40.00 511 1-3 4-6 1 4 5 2 5 1 1 1 0 0 10 PT% 4-7 DMaco Dum G G2239 6-10 1 4 5 2 5 1 1 1 1 9 PT% 3-11 Nick Kern G 2333 2-4 0 2 2 1 4 0 0 0 0 0 0 0 1 1 1 0 <t< td=""></t<></td> | Zach Hicks F 34:10 2-7 2-7 0-0 2 5 7 2 0 6 0 1 1 0 0 10 PT% 4-7 Ace Badwin Jr. G 40.00 511 1-3 4-6 1 4 5 2 5 1 1 1 0 0 10 PT% 4-7 DMaco Dum G G2239 6-10 1 4 5 2 5 1 1 1 1 9 PT% 3-11 Nick Kern G 2333 2-4 0 2 2 1 4 0 0 0 0 0 0 0 1 1 1 0 <t< td=""></t<> |

	PSU	RU	1								
Dimensional de la companya de la comp		-	Points from	PSU	RU	J Period by Period Scori					
Biggest lead	est lead 15 (2 nd 3:07) 7 (1 st 12:3		Turnovers	16	11		1st	2nd	TOT		
Best Scoring Run	7(1 st 6:35)	6(1st 17:54)	Paint	28	26						
Lead Changes	1	ĺ	Second Chance	9	10	PSU	26	35	61		
Times Tied	1		Fast Breaks	11	8	RU	24	22	46		
Time with Lead	25:43	13:04	Bench	12	23	RU	24	22	40		

ME 23: Penn State 89, Iowa 79

. 8, 2024 - Bryce Jordan Center - University Park, Pa.

| | | | FG | 3P | FT | | ebo
 |
 | | uls
 | тр | ۸C
 | TO | ст
 | Dic | ocks | +/- | | 0
 | ng By Pe | |
|---|--|--|--|---|--|--
--
---|---|---
--
---|--
--
--|--|---|---|--
---|--|--
--|--|
| Name | | Min | M-A | M-A | M-A | OF | R DF
 |
 | PF | FD
 | | 79
 | .0 | 51
 | BS | BA | . | 1 | st FG%
 | 15-29 | 51.7% |
| Qudus Wahab | F | 30:48 | 7-8 | 0-0 | 0-0 | 2 | 5
 | 7
 | 4 | 1
 | 14 | 0
 | 2 | 2
 | 0 | 0 | 14 | | 3PT%
 | 6-12 | 50.0% |
| | F | 30:16 | 5-10 | 4-8 | 5-5 | 2 | 3
 | 5
 | 2 | 2
 | 19 | 0
 | 1 | 2
 | 0 | 0 | 12 | | FT%
 | 1-2 | 50% |
| Ace Baldwin Jr. | G | 40:00 | 8-14 | 3-5 | 3-4 | 1 | 1
 | 2
 | 1 | 6
 | | 8
 | 3 | 2
 | 0 | 1 | 14 | 2 | nd FG%
 | 16-25 | 64.09 |
| D'Marco Dunn | | | 4-9 | 1-3 | 1-2 | | _
 | 3
 | 1 | 2
 | | 4
 | 0 | 0
 | 0 | 1 | 12 | | 3PT%
 | 6-10 | 60.09 |
| Nick Kern | G | | | 0-0 | 0-0 | - | -
 | 0
 | 4 | 0
 | - | 1
 | 0 | 0
 | 0 | 0 | 5 | | FT%
 | 10-14 | 71.49 |
| Puff Johnson | | 17:49 | 2-3 | 0-0 | 0-2 | |
 | 4
 | 2 | 1
 | 4 | 0
 | 0 | 0
 | 0 | 0 | 6 | G | M FG%
 | 31-54 | 57.49 |
| | | 16:50 | 4-5 | 4-5 | 2-3 | 0 | 0
 | 0
 | 2 | 1
 | 14 | 2
 | 0 | 1
 | 0 | 0 | 8 | | 3PT%
 | 12-22 | 54.5% |
| Demetrius Lilley | | 07:13 | 0-0 | 0-0 | 0-0 | 0 | 0
 | 0
 | 1 | 0
 | 0 | 1
 | 0 | 0
 | 0 | 0 | 0 | | FT%
 | 11-16 | 68.89 |
| Leo O'Boyle | | 05:11 | 0-1 | 0-1 | 0-0 | 0 | 0
 | 0
 | 2 | 0
 | 0 | 1
 | 0 | 0
 | 0 | 0 | -1 | | Dead
 | Ball Rebo | unds: 3 |
| ı | | | | | | 0 | 1
 | 1
 | |
 | 0 |
 | 0 |
 | | | | |
 | | |
| s | | | 31-54 | 12-22 | 11-16 | 5 7 | 15
 | 22
 | 19 | 13
 | 85 | 17
 | 6 | 7
 | 0 | 2 | 14 | | | | |
 | | |
| na - 71 | | Re | cord: 13 | | | |
 |
 | |
 | | Те
 | chni |
 | | | ONE | _ |
 | | |
| na - 71 | | Rei | cord: 13 | -9 (5-6)
3P | FT | Re | bou
 | nds
 | Fou | ıls
 | тр |
 | |
 | Foul | | | Γ | Shootin
 | ng By Pe | eriod |
| na - 71
Name | | Ree
Min | | | | |
 | nds
TOT
 | Fou |
 | TP |
 | chni
TO |
 | | | 0NE
+/- | 1' | Shootii
st FG%
 | ng By Pe
16-28 | |
| | F | | FG | 3P | FT | |
 |
 | |
 | TP 16 |
 | |
 | Blo | cks | | 1 |
 | | 57.19
33.39 |
| Name | | Min | FG
M-A | 3P
M-A | FT
M-A | OR | DR
 | тот
 | PF | FD
 | | AS
 | то | ST
 | Blo | CKS
BA | +/- | 1 | st FG%
 | 16-28 | 57.19
33.39 |
| Name
Malik Reneau
Mackenzie Mgbako
Kel'el Ware | F | Min
32:36
31:59
37:24 | FG
M-A
6-10
4-10
8-12 | 3P
M-A
0-1
2-6
1-2 | FT
M-A
4-5
3-4
8-8 | OR
3
1
4 | DR
2
4
7
 | тот
5
5
11
 | PF
5
2
1 | FD
8
 | 16
13
25 | AS
3
2
0
 | TO
3
1
3 | ST
0
0
 | Blo
BS
0 | Cks
BA
0
0 | +/-
-20
-4
-9 | ľ | st FG%
3PT%
 | 16-28
3-9 | 57.19
33.39
85.79 |
| Name
Malik Reneau
Mackenzie Mgbako | F | Min
32:36
31:59 | FG
M-A
6-10
4-10 | 3P
M-A
0-1
2-6
1-2
0-0 | FT
M-A
4-5
3-4 | OR
3
1 | DR
2
4
 | тот
5
5
 | рғ
5
2 | FD
8
3
 | 16
13 | AS
3
2
 | TO
3
1 | ST
0
0
 | Blo
BS
0 | Cks
BA
0 | +/-
-20
-4 | ľ | st FG%
3PT%
FT%
 | 16-28
3-9
6-7 | 57.19
33.39
85.79
37.59 |
| Name
Malik Reneau
Mackenzie Mgbako
Kel'el Ware
Gabe Cupps
Trey Galloway | F
C
G | Min
32:36
31:59
37:24
32:49
35:41 | FG
M-A
6-10
4-10
8-12
1-2
5-12 | 3P
M-A
0-1
2-6
1-2
0-0
2-7 | FT
M-A
4-5
3-4
8-8
0-1
0-0 | OR
3
1
4
0 | DR
2
4
7
2
0
 | TOT
5
5
11
2
1
 | PF
5
2
1 | FD
8
3
5
1
 | 16
13
25 | AS
3
2
0
0
6
 | TO
3
1
3
1
1 | ST
0
0
0
0
2
 | Blo
BS
0
1 | cks
BA
0
0
0
0
0 | +/-
-20
-4
-9
-16
-13 | ľ | st FG%
3PT%
FT%
nd FG%
 | 16-28
3-9
6-7
9-24 | 57.19
33.39
85.79
37.59
20.09 |
| Name
Malik Reneau
Mackenzie Mgbako
Kel'el Ware
Gabe Cupps
Trey Galloway
Anthony Walker | F
C
G | Min
32:36
31:59
37:24
32:49
35:41
05:16 | FG
M-A
6-10
4-10
8-12
1-2
5-12
0-1 | 3P
M-A
0-1
2-6
1-2
0-0
2-7
0-0 | FT
M-A
4-5
3-4
8-8
0-1
0-0
0-0 | OR
3
1
4
0
1
0 | DR
2
4
7
2
 | тот
5
5
11
 | PF
2
1
2
1
1 | FD
8
3
5
1
1
0
 | 16
13
25
2
12
0 | AS
3
2
0
0
 | TO
3
1
3
1
1
1
0 | ST
0
0
0
2
0
 | Blo
BS
0
1
1
0
0
0 | Cks
BA
0
0
0
0
0
0
0 | +/-
-20
-4
-9
-16
-13
-1 | 2 | st FG%
3PT%
FT%
FT%
3PT%
FT%
SM FG%
 | 16-28
3-9
6-7
9-24
2-10 | 57.19
33.39
85.79
37.59
20.09
83.39
48.19 |
| Name
Malik Reneau
Mackenzie Mgbako
Kefel Ware
Gabe Cupps
Trey Galloway
Anthony Walker
Anthony Leal | F
C
G | Min
32:36
31:59
37:24
32:49
35:41
05:16
13:44 | FG
M-A
6-10
4-10
8-12
1-2
5-12
0-1
0-2 | 3P
M-A
0-1
2-6
1-2
0-0
2-7
0-0
0-2 | FT
M-A
4-5
3-4
8-8
0-1
0-0
0-0
0-0 | OR
3
1
4
0
1
0
0 | DR
2
4
7
2
0
 | TOT
5
5
11
2
1
0
1
 | PF
2
1
2 | FD
8
3
5
1
1
0
0
 | 16
13
25
2
12
0
0 | AS
3
2
0
0
6
0
1
 | TO
3
1
3
1
1
1
0
2 | ST
0
0
0
2
0
0
 | Blo
BS
0
1
1
0
0
0
0
0 | cks
BA
0
0
0
0
0
0
0
0
0 | +/-
-20
-4
-9
-16
-13
-1
-1
-6 | 2 | FG%
3PT%
FT%
3PT%
3PT%
FT%
3PT%
3PT%
 | 16-28
3-9
6-7
9-24
2-10
10-12
25-52
5-19 | 57.19
33.39
85.79
37.59
20.09
83.39
48.19
26.39 |
| Name
Malik Reneau
Mackenzie Mgbako
Kelfel Ware
Gabe Cupps
Trey Galloway
Anthony Walker
Anthony Leal
CJ Gunn | F
C
G | Min
32:36
31:59
37:24
32:49
35:41
05:16 | FG
M-A
6-10
4-10
8-12
1-2
5-12
0-1 | 3P
M-A
0-1
2-6
1-2
0-0
2-7
0-0 | FT
M-A
4-5
3-4
8-8
0-1
0-0
0-0 | OR
3
1
4
0
1
0
0
1 | DR
2
4
7
2
0
0
1
1
 | TOT
5
5
11
2
1
 | PF
2
1
2
1
1 | FD
8
3
5
1
1
0
 | 16
13
25
2
12
0
0
3 | AS
3
2
0
0
6
 | TO
3
1
3
1
1
1
0
2
0 | ST
0
0
0
2
0
 | Blo
BS
0
1
1
0
0
0 | Cks
BA
0
0
0
0
0
0
0 | +/-
-20
-4
-9
-16
-13
-1 | 2 | st FG%
3PT%
FT%
FT%
3PT%
FT%
SM FG%
 | 16-28
3-9
6-7
9-24
2-10
10-12
25-52 | 57.19
33.39
85.79
37.59
20.09
83.39
48.19
26.39 |
| Name
Malik Reneau
Mackenzie Mgbako
Kefel Ware
Gabe Cupps
Trey Galloway
Anthony Walker
Anthony Leal | F
C
G | Min
32:36
31:59
37:24
32:49
35:41
05:16
13:44 | FG
M-A
6-10
4-10
8-12
1-2
5-12
0-1
0-2
1-3 | 3P
M-A
0-1
2-6
1-2
0-0
2-7
0-0
0-2
0-1 | FT
M-A
4-5
3-4
8-8
0-1
0-0
0-0
0-0
0-0
1-1 | OR
3
1
4
0
1
0
0
1
1 | DR
2
4
7
2
0
0
1
1
1
0
 | TOT
5
5
11
2
1
0
1
2
1
2
1
 | PF
2
1
2
1
1
1
0
1 | FD
8
3
5
1
1
0
0
1
 | 16
13
25
2
12
0
0
3
0 | AS
3
2
0
0
6
0
1
1
 | TO
3
1
3
1
1
1
0
2 | ST
0
0
0
2
0
0
 | Blo
BS
0
1
1
0
0
0
0
0 | cks
BA
0
0
0
0
0
0
0
0
0 | +/-
-20
-4
-9
-16
-13
-1
-1
-6 | 2 | ** FG%
3PT%
FT%
3PT%
FT%

 | 16-28
3-9
6-7
9-24
2-10
10-12
25-52
5-19 | 57.19
33.39
85.79
37.59
20.09
83.39
48.19
26.39
84.29 |
| Name
Malik Reneau
Mackenzie Mgbako
Kelfel Ware
Gabe Cupps
Trey Galloway
Anthony Walker
Anthony Leal
CJ Gunn | F
C
G | Min
32:36
31:59
37:24
32:49
35:41
05:16
13:44 | FG
M-A
6-10
4-10
8-12
1-2
5-12
0-1
0-2 | 3P
M-A
0-1
2-6
1-2
0-0
2-7
0-0
0-2
0-1 | FT
M-A
4-5
3-4
8-8
0-1
0-0
0-0
0-0
0-0
1-1 | OR
3
1
4
0
1
0
0
1
1 | DR
2
4
7
2
0
0
1
1
1
0
 | TOT
5
5
11
2
1
0
1
 | PF
2
1
2
1
1 | FD
8
3
5
1
1
0
0
1
 | 16
13
25
2
12
0
0
3
0 | AS
3
2
0
0
6
0
1
 | TO
3
1
3
1
1
1
0
2
0 | ST
0
0
0
2
0
0
 | Blo
BS
0
1
1
0
0
0
0
0 | cks
BA
0
0
0
0
0
0
0
0
0 | +/-
-20
-4
-9
-16
-13
-1
-1
-6 | 2 | ** FG%
3PT%
FT%
3PT%
FT%

 | 16-28
3-9
6-7
9-24
2-10
10-12
25-52
5-19
16-19 | 57.1%
33.3%
85.7%
20.0%
83.3%
48.1%
26.3%
84.2% |
| | Qudus Wahab
Zach Hicks
Ace Baldwin Jr.
D'Marco Dunn
Nick Kern
Puff Johnson
Jameel Brown
Demetrius Lilley
Leo O'Boyle | Qudus Wahab F
Zach Hicks F
Ace Baldwin Jr. G
D'Marco Dunn G
Nick Kern G
Puff Johnson
Jameel Brown
Demetrius Lilley
Leo O'Boyle | Qudus Wahab F 30:48 Zach Hicks F 30:16 Ace Batdwin Jr. G 40:00 D'Marco Dunn G 27:42 Jinkick Kern G 24:11 Puff Johnson 17:59 Jameel Brown Jameel Brown 16:50 Demetrius Lilley 07:13 Leo O'Boyle 05:11 1 1 | Qudus Wahab F 30.48 7.8 Zach Hicks F 30.16 5-10 Zach Hicks G 40.00 8-14 D'Marco Dunn G 27.42 4-9 Nick Kern G 41.11 1.4 Jameel Brown 16:50 4.5 Jameel Brown 16:50 4.5 Demetrius Lilley 07:13 0-0 Leo O'Soyle 05:11 1-1 | Qudus Wahab F 30:48 7.8 0.0 Zach Hicks F 30:16 7.8 0.0 Zach Hicks G 40:00 8.14 35 DMarco Dunn G 27:42 4.9 1.3 Nick Kern G 41:11 1.4 0.0 Puff Johnson 17:49 2.3 0.0 Jameel Brown 16:50 4.5 4.5 Demetrius Lilley 07:13 0.0 0.0 Leo O'Boyle 05:11 0.1 0.1 | Qudus Wahab F 30:48 7.8 0.0 0.0 Zach Hicks F 30:48 7.8 0.0 0.0 Zach Hicks F 30:46 5.10 4.8 5.5 Zach Hicks G 40:00 8-14 3.5 3.4 D'Marco Dunn G 27:42 4.9 1.3 1.2 Nick Kern G 42:11 1.4 0.0 0.0 Puff Johnson 17:49 2.3 0.0 0.2 Jameel Brown 16:50 4.5 4.5 2.3 Demetrius Lilley 07:13 0.0 0.0 0.0 Leo O'Boyle 05:11 0.1 0.1 0.1 | Qudus Wahab F 30.48 7.8 0.0 0.0 5.5 2 Zach Hicks F 30:16 5-10 4.8 5.5 2 Zach Hicks F 30:16 5-10 8.4 3.5 3.4 1 D'Marco Dunn G 27.42 4.9 1.3 1.2 1 Nick Kern G 24.11 1.4 0.0 </td <td>Oudus Wahab F 30:48 7.8 0.0 0.0 2 5 Zach Hicks F 30:16 5-10 4.8 5.5 2 3 Ace Baldwin Jr. G 0000 8:14 3.5 3.4 1 1 2 1 D'Marco Dum G 27:02 3 0.0 0.2 1 2 3 Nick Kern G 24:11 1.4 0.0 <</td> <td>Oudus Wahab F 30:48 7-8 0-0 0.0 2 5 7 Zach Hicks F 30:16 5-10 4-8 5-5 2 3 5 Ace Baldwin /r. G 0000 8-14 3-5 3-4 1 1 2 D'Marco Dum G 27.02 8 5 4 1 1 2 D'Marco Dum G 27.42 4-9 1-3 1.2 1 2 3 5 Nick Kern G 21.11 1-4 0-0 0</td> <td>Oudus Wahab F 30:48 7:8 0:0 0:0 2 5 7 4 Zach Hicks F 30:16 5:10 4:48 5:5 3:1 1 1 2 3 5 2 3 5 2 3 5 2 3 5 2 1 1 1 1 1 0 0 0 0 1 1 1 1 1 0<td>Oudus Wahab F 30:48 7.8 0.0 0.0 2 5 7 4 1 Zach Hicks F 30:46 7.8 0.0 0.0 2 5 7 4 1 2 3 1 2 1 6 0</td><td>Name Min isA isA<td>Name Min MA MA MA MA MA MA OR OR TOT PF D Zach Hicks F 0.048 7-8 0.0 0.2 2 7 4 1 1 0 Zach Hicks F 0.048 7.8 0.0 2 2 3 5 2 1 9 0 2.6 7.8 0.0 0.2 2 3 1 2 1 6 2.0 8 0.00 0.0 0.0 0.4 0.2 1 1 1 1 0.0 0</td><td>Name Min ti-A Min No. R OP PF PO PS PO PS PO PS PO PS PO PS PO PS PS</td><td>Oudus Wahab F 30:48 7.8 0.0 0.0 2 5 7 4 1 1 0 2 2 Zach Hicks F 30:46 5-10 4-8 5-5 2 2 1 1 0 2 2 Zach Hicks F 30:16 5-10 4-8 5-5 2 2 1 1 0 2 2 DMarco Dunn G 27:40 1-3 1-2 1 2 3 1 0 0 0 3 2 1 6 2 2 1 1 2 3 1 1 1 0 0 0 0 0 0 0 0 0 0 0 0 0 0 0 0 0 0 0 1 1 0 0 1 1 0 0 1 1 0 0 0 1 0</td><td>Name Min u-A <thu-a< th=""> <thu-a< th=""></thu-a<></thu-a<></td><td>Name Min M-A M-A<td>Name Min is A is A</td><td>Name Min tex. tex.</td><td>Name Min M-M M-M<td>Name Min teA teA</td></td></td></td></td> | Oudus Wahab F 30:48 7.8 0.0 0.0 2 5 Zach Hicks F 30:16 5-10 4.8 5.5 2 3 Ace Baldwin Jr. G 0000 8:14 3.5 3.4 1 1 2 1 D'Marco Dum G 27:02 3 0.0 0.2 1 2 3 Nick Kern G 24:11 1.4 0.0 < | Oudus Wahab F 30:48 7-8 0-0 0.0 2 5 7 Zach Hicks F 30:16 5-10 4-8 5-5 2 3 5 Ace Baldwin /r. G 0000 8-14 3-5 3-4 1 1 2 D'Marco Dum G 27.02 8 5 4 1 1 2 D'Marco Dum G 27.42 4-9 1-3 1.2 1 2 3 5 Nick Kern G 21.11 1-4 0-0 0 | Oudus Wahab F 30:48 7:8 0:0 0:0 2 5 7 4 Zach Hicks F 30:16 5:10 4:48 5:5 3:1 1 1 2 3 5 2 3 5 2 3 5 2 3 5 2 1 1 1 1 1 0 0 0 0 1 1 1 1 1 0 <td>Oudus Wahab F 30:48 7.8 0.0 0.0 2 5 7 4 1 Zach Hicks F 30:46 7.8 0.0 0.0 2 5 7 4 1 2 3 1 2 1 6 0</td> <td>Name Min isA isA<td>Name Min MA MA MA MA MA MA OR OR TOT PF D Zach Hicks F 0.048 7-8 0.0 0.2 2 7 4 1 1 0 Zach Hicks F 0.048 7.8 0.0 2 2 3 5 2 1 9 0 2.6 7.8 0.0 0.2 2 3 1 2 1 6 2.0 8 0.00 0.0 0.0 0.4 0.2 1 1 1 1 0.0 0</td><td>Name Min ti-A Min No. R OP PF PO PS PO PS PO PS PO PS PO PS PO PS PS</td><td>Oudus Wahab F 30:48 7.8 0.0 0.0 2 5 7 4 1 1 0 2 2 Zach Hicks F 30:46 5-10 4-8 5-5 2 2 1 1 0 2 2 Zach Hicks F 30:16 5-10 4-8 5-5 2 2 1 1 0 2 2 DMarco Dunn G 27:40 1-3 1-2 1 2 3 1 0 0 0 3 2 1 6 2 2 1 1 2 3 1 1 1 0 0 0 0 0 0 0 0 0 0 0 0 0 0 0 0 0 0 0 1 1 0 0 1 1 0 0 1 1 0 0 0 1 0</td><td>Name Min u-A <thu-a< th=""> <thu-a< th=""></thu-a<></thu-a<></td><td>Name Min M-A M-A<td>Name Min is A is A</td><td>Name Min tex. tex.</td><td>Name Min M-M M-M<td>Name Min teA teA</td></td></td></td> | Oudus Wahab F 30:48 7.8 0.0 0.0 2 5 7 4 1 Zach Hicks F 30:46 7.8 0.0 0.0 2 5 7 4 1 2 3 1 2 1 6 0 | Name Min isA isA <td>Name Min MA MA MA MA MA MA OR OR TOT PF D Zach Hicks F 0.048 7-8 0.0 0.2 2 7 4 1 1 0 Zach Hicks F 0.048 7.8 0.0 2 2 3 5 2 1 9 0 2.6 7.8 0.0 0.2 2 3 1 2 1 6 2.0 8 0.00 0.0 0.0 0.4 0.2 1 1 1 1 0.0 0</td> <td>Name Min ti-A Min No. R OP PF PO PS PO PS PO PS PO PS PO PS PO PS PS</td> <td>Oudus Wahab F 30:48 7.8 0.0 0.0 2 5 7 4 1 1 0 2 2 Zach Hicks F 30:46 5-10 4-8 5-5 2 2 1 1 0 2 2 Zach Hicks F 30:16 5-10 4-8 5-5 2 2 1 1 0 2 2 DMarco Dunn G 27:40 1-3 1-2 1 2 3 1 0 0 0 3 2 1 6 2 2 1 1 2 3 1 1 1 0 0 0 0 0 0 0 0 0 0 0 0 0 0 0 0 0 0 0 1 1 0 0 1 1 0 0 1 1 0 0 0 1 0</td> <td>Name Min u-A <thu-a< th=""> <thu-a< th=""></thu-a<></thu-a<></td> <td>Name Min M-A M-A<td>Name Min is A is A</td><td>Name Min tex. tex.</td><td>Name Min M-M M-M<td>Name Min teA teA</td></td></td> | Name Min MA MA MA MA MA MA OR OR TOT PF D Zach Hicks F 0.048 7-8 0.0 0.2 2 7 4 1 1 0 Zach Hicks F 0.048 7.8 0.0 2 2 3 5 2 1 9 0 2.6 7.8 0.0 0.2 2 3 1 2 1 6 2.0 8 0.00 0.0 0.0 0.4 0.2 1 1 1 1 0.0 0 | Name Min ti-A Min No. R OP PF PO PS PO PS PO PS PO PS PO PS PO PS PS | Oudus Wahab F 30:48 7.8 0.0 0.0 2 5 7 4 1 1 0 2 2 Zach Hicks F 30:46 5-10 4-8 5-5 2 2 1 1 0 2 2 Zach Hicks F 30:16 5-10 4-8 5-5 2 2 1 1 0 2 2 DMarco Dunn G 27:40 1-3 1-2 1 2 3 1 0 0 0 3 2 1 6 2 2 1 1 2 3 1 1 1 0 0 0 0 0 0 0 0 0 0 0 0 0 0 0 0 0 0 0 1 1 0 0 1 1 0 0 1 1 0 0 0 1 0 | Name Min u-A u-A <thu-a< th=""> <thu-a< th=""></thu-a<></thu-a<> | Name Min M-A M-A <td>Name Min is A is A</td> <td>Name Min tex. tex.</td> <td>Name Min M-M M-M<td>Name Min teA teA</td></td> | Name Min is A is A | Name Min tex. tex. | Name Min M-M M-M <td>Name Min teA teA</td> | Name Min teA teA |

IND									
	Points from	PSU	IND	Period by Period Scoring					
1 /	Turnovers	17	13		1st	2nd	TOT		
8(1 st 13:08)	Paint	34	40	-	07		05		
1	Second Chance	13	14	PSU	37	48	85		
D	Fast Breaks	2	9	IND	44		71		
21:14	Bench	18	3	IND	41	30	71		
	11 (1 st 5:15) 8(1 st 13:08)	Points from 11 (1 st 5:15) 8(1 st 13:08) Paint Second Chance Fast Breaks	Interm Points from PSU 11 (1st 5:15) Turnovers 17 8(1st 13:08) Paint 34 1 Second Chance 13 50 Fast Breaks 2	Points from PSU IND 11 (1 st 5:15) Turnovers 17 13 8(1 st 13:08) Paint 34 40 1 Second Chance 13 14 0 Fast Breaks 2 9	Points from PSU IND Period 11 (1 st 5:15) Turnovers 17 13 13 8(1 st 13:08) Paint 34 40 PSU 1 Second Chance 13 14 PSU 0 Fast Breaks 2 9 IND	Points from PSU IND Period by Priod 11 (1 st 5:15) Turnovers 17 13 8(1 st 13:08) Paint 34 40 1 Second Chance 13 14 PSU 37 13 13 1 Fast Breaks 2 9 IND 41	I11 (1475:515) Points from PSU IND Period by Period S 8(1 ⁵¹ 13:08) Turnovers 17 13 18 1 1 2 1 8(1 ⁵¹ 13:08) Paint 34 40 PSU 37 48 9 Fast Breaks 2 9 IND 41 30		

| | | FG | 3P
 | FT
 | Re | ebou | nds | Fo | uls | -

 | | - | | Blo | cks |
 | Shooti | ng By Pe | riod |
|--------|---|--
--

---|---|--|---|--

--
---|---|--|--|--|--
--|---|--
--|
| | Min | M-A | M-A
 | M-A
 | OR | DR | тот | PF | FD | TP

 | AS | то | ST | BS | ва | +/-
 | 1 st FG% | 14-30 | 46.7% |
| F | 38:35 | 10-18 | 0-0
 | 2-3
 | 3 | 2 | 5 | 4 | 3 | 22

 | 0 | 4 | 1 | 0 | 0 | -7
 | 3PT% | 2-8 | 25.0% |
| an F | 25:43 | 4-4 | 0-0
 | 1-1
 | 0 | 5 | 5 | 2 | 1 | 9

 | 0 | 0 | 2 | 1 | 0 | 1
 | FT% | 4-4 | 100% |
| G | 22:11 | 3-5 | 0-0
 | 3-3
 | 1 | 1 | 2 | 3 | 2 | 9

 | 0 | 2 | 1 | 0 | 1 | -4
 | 2 nd FG% | 19-29 | 65.5 |
| G | 31:23 | 5-8 | 1-2
 | 0-0
 | 3 | 1 | 4 | 3 | 0 | 11

 | 8 | 5 | 1 | 0 | 0 | 0
 | 3PT% | 2-7 | 28.69 |
| ort G | 27:17 | 3-9 | 2-7
 | 0-0
 | 0 | 3 | 3 | 1 | 2 | 8

 | 0 | 2 | 0 | 0 | 0 | -7
 | FT% | 5-6 | 83.3 |
| en | 07:56 | 0-2 | 0-2
 | 0-0
 | 0 | 0 | 0 | 2 | 0 | 0

 | 1 | 0 | 0 | 0 | 0 | -11
 | GM FG% | 33-59 | 55.9 |
| iffery | 21:48 | 5-7 | 0-1
 | 1-1
 | 0 | 2 | 2 | 2 | 1 | 11

 | 2 | 2 | 1 | 0 | 0 | -18
 | 3PT% | 4-15 | 26.7 |
| 9 | 10:56 | 0-1 | 0-1
 | 0-0
 | 1 | 2 | 3 | 1 | 0 | 0

 | 2 | 2 | 1 | 0 | 0 | -9
 | FT% | 9-10 | 90.09 |
| g | 03:10 | 1-2 | 0-0
 | 2-2
 | 0 | 0 | 0 | 1 | 3 | 4

 | 1 | 0 | 2 | 0 | 0 | 3
 | Dead | Ball Rebo | unds: 0 |
| | 02:46 | 0-0 | 0-0
 | 0-0
 | 0 | 1 | 1 | 1 | 1 | 0

 | 0 | 0 | 0 | 0 | 0 | -1
 | | | |
| rt | 08:17 | 2-3 | 1-2
 | 0-0
 | 1 | 1 | 2 | 2 | 1 | 5

 | 1 | 0 | 0 | 0 | 0 | з
 | | | |
| | | |
 |
 | 0 | 1 | 1 | | | 0

 | | 1 | | | |
 | | | |
| | | 33-59 | 4-15
 | 9-10
 | 9 | 19 | 28 | 22 | 14 | 79

 | 15 | 18 | 9 | 1 | 1 | -10
 | | | |
| | nan G
G
S G
Ifort G
ven
affery
Ie | F 38:35 aan F 25:43 G 22:11 3 s G 31:23 ifort G 27:17 ven 07:56 34fery affery 21:48 10:56 09 03:10 03:40 | Min #A F 38:35 10.18 Han F 28:35 10.18 G 22:11 3.5 G 31:23 5.8 Idort G 27:17 3.9 9 <td>Min #+A #A F 38:35 110:18 0:0 tan F 38:35 110:18 0:0 G 22:11 35 0:0 35 123 5:88 1:2 Idort G 27:17 3:93 2.7 reading 2:148 5:7 0:1 1:1 1:0 1:</td> <td>Min MA MA MA MA F 38:35 10:18 0.0 2.3 tan F 28:35 14.0 0.0 1.1 G 22:11 3.5 0.0 1.1 G 22:12 3.8 1.2 0.0 Ider 0.756 0.2 0.2 0.0 affery 21:48 5.7 0.1 1.1 le 10:56 0.1 0.1 0.2 2.2 affery 21:48 5.7 0.1 1.1 le 00:56 0.1 0.1 0.1 0.1 affery 21:48 5.7 0.1 1.1 le 00:56 0.2 0.2 2.2 0.0 affery 21:48 5.7 0.1 1.1 le 00:56 0.2 0.2 2.2 acc 02:46 0.0 0.0 0.0 acc 02:46 0.0<td>Min bk.a DA DA DA DA F 36.35 10-18 0.0 2.3 3 tan F 254.31 4.4 0.0 1.1 0.0 2.3 3 tan F 254.31 4.4 0.0 1.4 0.0</td><td>Min UA MA UA Ma UA Ma UA Ma UA <thua< th=""> UA UA UA<</thua<></td><td>Min Min Ma M</td><td>Min Min LA LA GR DR T F F 38:35 10:18 0:0 2:3 2 5 4 Man F 28:35 14 0 11:1 0 5 2 G 22:11 3 2 5 4 0 0 1.1 0 5 2 G 22:11 3:5 0:0 3:51 1 1 2 3 2 4 3 fort G 22:11 3:9 2:7 00:0 1 0 0 0 0 0 1 4 3 fort G 21:17 3:9 2:7 0:0 1<0</td> 0 0 0 0 0 0 2 2 2 effort 21:48 5:7 0:1 1:1 1<0</td> 2 2 2 effort 0:56 0:1 0:1 <td< td=""><td>Min Ma A Ma P D T P F0 tan F 38:36 10:18 0:0 2:3 3 2 5 4 3 tan F 25:33 4:0 10:10 0:0 10:1 0 5 2 1 3 2 5 4 3 G 22:11 3:5 0:0 3:1 1 2 2 1 4 3 2 5 6 3:1 2 0 3 3 1 2 0 3 4 0 0 0 0 2 2 0 1 1 3 2 0 0 1 1 1 1 0 0 0 0 0 0 1 1 1 0 0 0 0 1 1 0 0 0 1 1 1 0 0 0 <td< td=""><td>Min 64. 64. 64. 64. 64. 64. 64. 77</td><td>Min UA MA UA Ma VA VA</td><td>Min Min Ma M</td><td>Min Max Ka Ka OR OR TO F OI PI AS TO ST han F 38:35 10:18 00 0:7 3 2 5 4 3 2 0 0 4 1 han F 38:35 10:18 0 1:0 1:1 0 5 5 1 1 0</td><td>Min Ma Ma</td><td>Min Min Min<td>Min Min Min<td>Min Ma Ma</td><td>Min MA MA MA No No</td></td></td></td<></td></td<> | Min #+A #A F 38:35 110:18 0:0 tan F 38:35 110:18 0:0 G 22:11 35 0:0 35 123 5:88 1:2 Idort G 27:17 3:93 2.7 reading 2:148 5:7 0:1 1:1 1:0 1: | Min MA MA MA MA F 38:35 10:18 0.0 2.3 tan F 28:35 14.0 0.0 1.1 G 22:11 3.5 0.0 1.1 G 22:12 3.8 1.2 0.0 Ider 0.756 0.2 0.2 0.0 affery 21:48 5.7 0.1 1.1 le 10:56 0.1 0.1 0.2 2.2 affery 21:48 5.7 0.1 1.1 le 00:56 0.1 0.1 0.1 0.1 affery 21:48 5.7 0.1 1.1 le 00:56 0.2 0.2 2.2 0.0 affery 21:48 5.7 0.1 1.1 le 00:56 0.2 0.2 2.2 acc 02:46 0.0 0.0 0.0 acc 02:46 0.0 <td>Min bk.a DA DA DA DA F 36.35 10-18 0.0 2.3 3 tan F 254.31 4.4 0.0 1.1 0.0 2.3 3 tan F 254.31 4.4 0.0 1.4 0.0</td> <td>Min UA MA UA Ma UA Ma UA Ma UA <thua< th=""> UA UA UA<</thua<></td> <td>Min Min Ma M</td> <td>Min Min LA LA GR DR T F F 38:35 10:18 0:0 2:3 2 5 4 Man F 28:35 14 0 11:1 0 5 2 G 22:11 3 2 5 4 0 0 1.1 0 5 2 G 22:11 3:5 0:0 3:51 1 1 2 3 2 4 3 fort G 22:11 3:9 2:7 00:0 1 0 0 0 0 0 1 4 3 fort G 21:17 3:9 2:7 0:0 1<0</td> 0 0 0 0 0 0 2 2 2 effort 21:48 5:7 0:1 1:1 1<0 | Min bk.a DA DA DA DA F 36.35 10-18 0.0 2.3 3 tan F 254.31 4.4 0.0 1.1 0.0 2.3 3 tan F 254.31 4.4 0.0 1.4 0.0 | Min UA MA UA Ma UA Ma UA Ma UA UA <thua< th=""> UA UA UA<</thua<> | Min Min Ma M | Min Min LA LA GR DR T F F 38:35 10:18 0:0 2:3 2 5 4 Man F 28:35 14 0 11:1 0 5 2 G 22:11 3 2 5 4 0 0 1.1 0 5 2 G 22:11 3:5 0:0 3:51 1 1 2 3 2 4 3 fort G 22:11 3:9 2:7 00:0 1 0 0 0 0 0 1 4 3 fort G 21:17 3:9 2:7 0:0 1<0 | Min Ma A Ma P D T P F0 tan F 38:36 10:18 0:0 2:3 3 2 5 4 3 tan F 25:33 4:0 10:10 0:0 10:1 0 5 2 1 3 2 5 4 3 G 22:11 3:5 0:0 3:1 1 2 2 1 4 3 2 5 6 3:1 2 0 3 3 1 2 0 3 4 0 0 0 0 2 2 0 1 1 3 2 0 0 1 1 1 1 0 0 0 0 0 0 1 1 1 0 0 0 0 1 1 0 0 0 1 1 1 0 0 0 <td< td=""><td>Min 64. 64. 64. 64. 64. 64. 64. 77</td><td>Min UA MA UA Ma VA VA</td><td>Min Min Ma M</td><td>Min Max Ka Ka OR OR TO F OI PI AS TO ST han F 38:35 10:18 00 0:7 3 2 5 4 3 2 0 0 4 1 han F 38:35 10:18 0 1:0 1:1 0 5 5 1 1 0</td><td>Min Ma Ma</td><td>Min Min Min<td>Min Min Min<td>Min Ma Ma</td><td>Min MA MA MA No No</td></td></td></td<> | Min 64. 64. 64. 64. 64. 64. 64. 77 | Min UA MA UA Ma VA VA | Min Min Ma M | Min Max Ka Ka OR OR TO F OI PI AS TO ST han F 38:35 10:18 00 0:7 3 2 5 4 3 2 0 0 4 1 han F 38:35 10:18 0 1:0 1:1 0 5 5 1 1 0 | Min Ma Ma | Min Min <td>Min Min Min<td>Min Ma Ma</td><td>Min MA MA MA No No</td></td> | Min Min <td>Min Ma Ma</td> <td>Min MA MA MA No No</td> | Min Ma Ma | Min MA MA MA No No |

Penn	St 89	Re	cord: 12	2-11 (6-6)															
			FG	3P	FT	Re	ebou	nds	Fc	ouls	тп	AS	то	ст	Blo	ocks	+/-	Shoot	ing By P	eriod
NO.	Name	Min	M-A	M-A	M-A	OR	DR	тот	PF	FD	IP	AS	10	51	BS	ва	+/-	1 st FG%	13-25	52.0%
22	Qudus Wahab I	25:46	6-8	0-0	2-2	4	3	7	2	2	14	3	1	0	0	0	13	3PT%	6-13	46.2%
24	Zach Hicks F	32:53	3-9	3-6	5-6	1	5	6	0	3	14	2	2	2	1	0	6	FT%	10-14	71.4%
1	Ace Baldwin Jr. 0	36:46	5-7	3-4	9-9	0	2	2	3	7	22	6	5	4	0	1	16	2 nd FG%	13-25	52.0%
2	D'Marco Dunn 0	i 30:31	4-8	2-3	2-2	0	2	2	1	1	12	0	0	2	0	0	11	3PT%	6-10	60.0%
3	Nick Kern 0	a 22:08	1-3	0-0	4-4	1	2	3	1	2	6	4	1	1	0	0	17	FT%	15-17	88.2%
0	Kanye Clary	18:44	2-4	1-1	3-6	0	0	0	1	4	8	3	2	1	0	0	-5	GM FG%	26-50	52.0%
14	Demetrius Lilley	13:42	2-2	0-0	0-0	2	2	4	4	1	4	0	1	0	0	0	-6	3PT%	12-23	52.2%
5	Jameel Brown	14:12	3-8	3-8	0-2	0	1	1	2	1	9	0	1	1	0	0	-4	FT%	25-31	80.6%
11	Leo O'Boyle	05:18	0-1	0-1	0-0	0	1	1	0	1	0	0	0	0	0	0	2	Dead	Ball Reb	ounds: 3,
Tear	n					0	0	0			0		0							
Tota	ls		26-50	12-23	25-31	8	18	26	14	22	89	18	13	11	1	1	10			

Technical Fouls::NONE

	IOWA	PSU							
1			Points from	IOWA	PSU	Period b		rind S	coring
Biggest lead	7 (1 st 14:25)	11 (2 nd 0:53)	Turnovers	15	14	r enoù i		2nd	TOT
Best Scoring Run	8(2 nd 9:54)	11(1st6:21)	Paint	46	26	101114	~		70
Lead Changes		6	Second Chance	13	14	IOWA	34	45	79
Times Tied		7	Fast Breaks	10	3	PSU	42	47	89
Time with Lead	08:28	27:45	Bench	20	21	P50	42	47	69

GAME 24: Northwestern 68, Penn State 63

Feb. 12, 2024 - Welsh-Ryan Arena - Evanston, Ill.

GAME 25: Michigan State 80, Penn State 72

Feb. 14, 2024 - Bryce Jordan Center - University Park, Pa.

enn SL - 63 VO. Name 22 Qudus Wahab F 24 Zach Hicks F 1 Ace Baldwin Jr. G 2 D'Marco Dunn G 3 Nick Kerm G 0 Kanye Clary 11 Leo O'Boyle 5 5 Jameel Brown 12 Favour Aire eam totals totals	FG 27:42 2-2 35:51 5-11 38:41 4-11 28:58 1-5 27:43 7-5 13:38 0-3 05:03 0-0 11:30 1-5 10:54 1-2	N-A N-A N 2 0-0 0 1 3-7 1 3 1-5 8 5 1-3 1 9 0-0 4 3 0-1 0 48 0-13 0 48 6-19 15	M-A OR 0-0 0 1-2 0 3-9 0 1-2 0 4-4 2 0-0 0 1-3 0 0-0 0 0-0 0 1-3 0 0-0 0 0-0 0	DR TOT I 5 5 5 5 5 5 5 4 5 7 0 0 0 0 0 1 1 1 2 2 3 4 4	Fouls TF 2 1 4 2 1 4 2 7 17 3 1 4 5 3 18 1 0 0 1 1 1 2 1 2 0 1 1 1 1 3 2 1 2 0 2 1 0 2 1 0 2 1 0 2 1 0 2 1 0 2 1 0 2 1 0 3 1 0 3 1	0 1 2 1 8 3 0 2 3 2 1 0 0 0 0 2 0 0 0 0 0 0 0 0 14 11	BIOCKS BS BA 0 5 0 1 0 2 0 1 0 2 1 1 1 0 1 0 0 0 0 1 0 0 1 0 0 1 0 1 0 1 0 1 0 1 0 1 1 1 0 1 0 1	+/- -11 3P1 2 FT -5 2nd FG 2 3P 11 FT -15 GM FG -6 3P -8 FT 5 D	"% 2-8 6 7-9 % 12-28 10 4-11 % 8-11 % 21-48 1% 6-19 % 15-20	45.0% 25.0% 77.8% 42.9% 36.4% 72.7% 43.8% 31.6%	Michigan St 80 NO. Name 25 Malik Hall 22 Mady Sisso 2 Tyson Valik 3 Jaden Akins 11 A.J. Hoggan 5 Tre Holloma 15 Carson Coo 55 Coen Carr 0 Jaxon Kohle 34 Xavier Book Team Totals
vorthwestern - 68 VO. Name 2 Nick Martinelli F 34 Matthew Nicholson C 0 Boo Buie G 5 Ryan Langborg G 11 Jordan Clayton 3 32 Luke Hunger 43 43 Blake Smith G Gean 5 1 ⁴¹ 17.12) Biggest lead 5 1 ⁴¹ 47.12) Best Scoring Run (6(1 ⁴¹ 8.52)) 9 Time Tied 9 9 Time With Lead 07:42 1	Min #4 36:21 5-1 27:57 4-7 38:21 4-1 32:28 3-1 40:00 3-1 11:30 0-0 11:33 1-3 01:50 0-0 20:65 NU	M.A. M.A. M.A. M.A. 3 0-2 1 7 0-0 3 4 1-4 6 1 3-5 5 5 1-3 7 0 0-0 0 3 1-2 0 0 0-0 0	M-A OR 1-2 4 3-3 2 6-6 0 5-6 1 -10 1 1 -10 1 0 0 0 0 0 0 0 0 0 0 0 0 0	DR TOT 4 8 6 8 5 5 1 2 8 9 1 1 1 1 0 0 0 5	PSU	2 0 3 2 6 2 1 0 2 2 0 0 0 0 0 0 0 0 0 0 0 0 0 0 14 6		+/- 1st FG 0 3P1 -2 FT 7 2nd FG -2 3P1 5 FT 13 GM FG 7 3P1 -3 FT 0 D	7% 3-6 10-11 12-35 7% 3-10 12-16 20-63 7% 6-16 6 22-27	Period 28.6% 50.0% 90.9% 34.3% 30.0% 75% 81.5% bounds: 5, 0	Penn St 72 NO. Name 22 Gudus Wah. 24 Zach Hicks 1 Ace Baldwin 2 D'Marco Du 3 Nick Kern 4 Puff Johnson 12 Favour Aire 0 Kanye Clary 5 Jameel Brow 11 Leo O'Boyle Team Totals Biggest lead Best Scoring Ru Lead Changes Times Tied Times With Lead
SAME 26: Ne eb. 17, 2024 - Pi Penn St 49 <u>NO. Name</u> 22 Qudus Wahab 24 7ach Heks	Recon Min M- 25:12 1-	e Bank d: 12-14 (6-4 G 3P F A M-A N 3 0-0 1	9) FT Reb M-A OR 1 1-1 4	oounds F or TOT F 1 5		n, Neb. As то s	T Blocks BS BA 0 2 0	+/- 1 st FG ⁹ -8 3PT	% 2-12	eriod 30.8% 16.7%	Feb. 21, 2 Illinois - 89 <u>NO. Name</u> 3 Marcus Dor
eb. 17, 2024 - Pi Penn St 49 NO. Name	Record Min # 25:12 1- 35:04 5-1 37:05 4- 25:55 3- 32:12 3- 08:46 0- 21:09 2- 08:54 0- 04:34 0- 18-	Bank d: 12-14 (65 G 3P A MA 3 0-0 11 2-5 11 2-5 11 2-5 11 2-5 1 0-0 1 0-0 24 5-2 54 5-23 d: 18-8 (8-7)	B) Reb FT Reb M-A OR 1-1 4 2-3 1 2-3 0 1-4 0 0-2 1 2-3 0 0-2 1 2-3 0 0-2 1 2-3 0 0-0 0 1-4 0 1-4 0 1-4 0 1-4 0 1-6 8 1 -16	Nounce F R TOT F 2 3 3 5 5 3 2 3 3 2 2 2 2 2 2 2 2 2 2 2 2 0 0 1 2 3 31 1 2 3 31 1	Fouls TF F F0 F 1 3 3 3 1 13 2 3 10 2 3 10 1 2 7 1 1 0 1 1 7 2 1 0 0 0 0 33 15 49	AS TO S 1 1 0 2 3 1 1 1 2 0 4 0 0 0 1 0 0 6 14 1 Fouls: Bala	Blocks BS BA 0 2 0 1 0 0 1 0 0 1 0 0 2 3 0 0 0 0 0 0 0 0 0 0 0 7 0 win Jr. 2 nd	+/- -8 -8 -14 -17 -17 -17 -17 -17 -17 -14 -15 -5 -5 -5 -5 -5 -5 -10 -19 -2255	6 8-26 % 2-12 6 10-28 % 3-11 6 4-9 6 18-54 % 5-23	30.8% 16.7% 57.1% 35.7% 27.3% 44.4% 33.3% 21.7% 50.0% sunds: 5, 0	

Michi	gan St 80	Re	cord: 16	5-9 (8-6)													_			
			FG	3P	FT	Re	bou	nds	Fo	uls	тр	AS	то	ST	Blo	cks	+/-		Shooti	ng By Pe	eriod
NO.	Name	Min	M-A	M-A	M-A	OR	DR	тот	PF	FD		AS	10	31	BS	BA	+/-	18	FG%	18-32	56.3%
25	Malik Hall F		10-13	1-1	8-8	3	7	10	2	4	29	3	1	0	0	0	7		3PT%	5-9	55.6%
22	Mady Sissoko C	17:12	1-2	0-0	1-2	1	0	1	1	1	з	0	0	0	0	0	-11		FT%	4-5	80%
2	Tyson Walker G	33:49	3-8	0-2	0-0	1	5	6	1	2	6	1	з	1	0	1	7	2 ⁿ	d FG%	12-27	44.4%
3	Jaden Akins G	32:01	8-17	4-9	0-0	0	3	3	0	0	20	1	0	2	0	1	11		3PT%	1-6	16.7%
11	A.J. Hoggard G	25:25	2-9	0-2	0-0	0	1	1	4	0	4	5	1	3	1	1	3		FT%	10-11	90.9%
5	Tre Holloman	22:16	0-1	0-0	1-2	1	2	3	1	1	1	4	2	0	0	0	13	GI	/ FG%	30-59	50.8%
15	Carson Cooper	18:17	3-4	0-0	4-4	2	2	4	0	2	10	1	2	0	1	1	17		3PT%	6-15	40.0%
55	Coen Carr	06:29	1-1	0-0	0-0	0	0	0	1	0	2	0	1	0	0	0	-10		FT%	14-16	87.5%
0	Jaxon Kohler	06:01	0-2	0-0	0-0	0	2	2	1	0	0	0	0	0	1	1	3		Dead	Ball Rebo	unds: 3, 0
34	Xavier Booker	04:53	2-2	1-1	0-0	0	0	0	0	0	5	0	0	0	0	0	0				
Tear	n					3	0	3			0		1								
Tota	ls		30-59	6-15	14-16	11	22	33	11	10	80	15	11	6	3	5	8				
												Τe	echn	ical	Fou	ls::N	ONE				
Penn	St 72	Re	cord: 12	2-13 (6-	B)																
-			FG	3P	FT	B	ebou	inds	Fc	uls					Blo	cks		Г	Shooti	ng By Pe	eriod
NO.	Name	Min	M-A	M-A	M-A	OF	DR	тот		FD	ΤР	AS	то	ST	BS	BA	+/-	15	FG%	11-29	37.9%
22	Qudus Wahab F		2-6	0-0	0-0	3	1	4	0	0	4	0	0	0	3	1	-11	Ľ	3PT%	6-14	42.9%
24	Zach Hicks F	27:55	5-8	5-6	0-0	0	2	2	1	0	15	0	1	0	0	0	1		FT%	3-3	100%
1	Ace Baldwin Jr. G	40:00	3-11	1-4	8-8	0	2	2	0	6	15	7	2	0	ō	1	-8	20	d FG%	13-24	54.2%
2	D'Marco Dunn G	14:45	1-3	1-3	0-0	0	1	1	0	0	3	0	1	0	Ō	0	1	2	3PT%	6-9	66.7%
3	Nick Kern G		6-7	2-2	0-0	0	2	2	4	1	14	0	5	0	0	0	-6		FT%	9-9	100%
4	Puff Johnson	19:09	2-5	2-2	2-2	1	2	3	1	1	8	0	0	0	0	1	-11	GI	A EG%	24-53	45.3%
12	Favour Aire	18:46	1-1	0-0	0-0	1	3	4	2	0	2	0	0	1	2	0	5		3PT%	12-23	52.2%
0	Kanye Clary	23:10	3-6	0-1	2-2	0	2	2	1	3	8	5	3	2	0	0	-1		FT%	12-12	100.0%
5	Jameel Brown	12:04	1-5	1-4	0-0	0	0	0	0	0	3	0	1	0	0	0	-8	-	Dead	Ball Rebr	unds: 1.0
11	Leo O'Boyle	07:05	0-1	0-1	0-0	0	0	0	1	0	0	0	0	0	0	0	-2				
Tear						1	2	3		-	0		2			-					
Tota	ls		24-53	12-23	12-12	6	17	23	10	11	72	12	15	3	5	3	-8				
	-			-				-				Te	chn	ical	Fou	le…N	ONF				
	MSU	PSU																			
				Points	from	1	MSU	J PS	U	Per	iod	by P	erio	d Sc	orin	a					
Bigg	jest lead 17 (1 st 2:29) 5	i (1 st 16	:59)	Furnov	/ers		20	11				1st	21		TOT						
Best	Scoring Run 10(1st 6:07) 7	(2 nd 18	:44)	Paint			40	22	2				1	-	-						
Lead	Changes 1			Secon	d Chan	се	15	8		M	SU	45	3	5	80						
	es Tied 2		F	ast B	reaks		12	5		_			1.								
	with Lead 33:01	05:56		Bench			18	21		PS	50	31	4	1	72						
L									_	L		-			-	_					

GAME 27: Penn State 90, #12 Illinois 89

eb. 21, 2024 - Rec Hall - University Park, Pa.

NO.	Name		Min	M-A	M-A	M-A	OR	DR	тот	PF	FD		70			BS	BA	T /-	1 st FG%	17-32	53.1%
				FG	3P	FT	Re	bou	nds	Fo	uls	тр	20	то	sт	Blog	cks	+/-	Shooti	ng By Pe	eriod
Penn	St 90		Re	cord: 13	-14 (7-	9)															
						. —				. —			Te	chn	ical	Foul	s::N	ONE			
Tota	lls			31-64	9-24	18-27	19	30	49	17	19	89	15	18	4	2	6	-1			
Tear	n						4	2	6			0		0							
10	Luke Goode		22:05	3-5	3-5	0-0	1	4	5	2	0	9	0	1	0	0	0	-1			
35	Amani Hansberry		06:00	2-3	0-0	0-0	2	1	3	2	1	4	0	0	0	0	0	-1	Dead	Ball Rebo	ounds: 3
2	Dra Gibbs-Lawhorn		05:39	1-3	0-2	0-0	0	1	1	1	0	2	0	0	0	0	0	4	FT%	18-27	66.7
42	Dain Dainja		01:50	0-1	0-0	2-2	0	0	0	0	1	2	0	1	0	0	0	-5	3PT%	9-24	37.5
4	Justin Harmon		24:47	1-4	0-0	0-0	2	2	4	1	0	2	4	1	1	0	2	-4	GM FG%	31-64	48.4
20	Ty Rodgers	G	16:05	3-3	0-0	0-0	5	2	7	4	0	6	3	1	1	0	0	0	FT%	13-19	68.4
0	Terrence Shannon Jr.	G	37:50	10-18	2-7	13-19	2	9	11	2	11	35	0	4	1	1	2	1	3PT%	4-10	40.0
33	Coleman Hawkins	F	33:14	3-11	3-7	0-2	1	4	5	1	2	9	1	5	1	1	1	з	2 nd FG%	12-28	42.9
13	Quincy Guerrier	F	14:42	2-3	1-1	0-1	1	3	4	3	2	5	1	1	0	0	0	-3	FT%	5-8	62.5
3	Marcus Domask	F	37:48	6-13	0-2	3-3	1	2	3	1	2	15	6	4	0	0	1	1	3PT%	5-14	35.7

 FG
 3P
 FT
 Rebounds
 Fouls
 TP
 AS
 TO
 Stroting By Period

 Min
 MA
 MA
 MA
 NA
 No
 Ro
 FF
 D
 AS
 TO
 ST
 Blocks
 +/ Shooting By Period

 1st
 FG%
 19.36
 52.8%
 -</

NO.	Name		Min	M-A	M-A	M-A	OR	DR	тот	PF	FD		-	-	-	BS	BA		1 st FG%	17-32	53.1%
22	Qudus Wahab	F	26:16	6-10	0-0	1-2	2	2	4	4	2	13	0	0	1	2	0	-10	3PT%	3-7	42.9%
24	Zach Hicks	F	35:03	4-7	2-4	3-3	0	8	8	1	2	13	0	0	2	2	0	-1	FT%	4-7	57.1%
1	Ace Baldwin Jr.	G	40:00	3-12	1-4	3-4	1	1	2	1	2	10	12	4	2	1	0	1	2nd FG%	18-33	54.5%
2	D'Marco Dunn	G	20:20	3-5	1-1	0-0	0	1	1	2	1	7	1	0	0	0	0	-7	3PT%	5-11	45.5%
3	Nick Kern	G	33:05	10-17	0-0	2-6	1	з	4	2	5	22	2	0	2	1	2	2	FT%	8-13	61.5%
12	Favour Aire		01:58	0-0	0-0	0-0	0	0	0	1	0	0	0	1	0	0	0	-5	GM FG%	35-65	53.8%
5	Jameel Brown		17:49	4-8	3-7	0-0	0	2	2	2	1	11	0	1	3	0	0	16	3PT%	8-18	44.4%
11	Leo O'Boyle		09:16	1-1	1-1	0-0	1	0	1	3	0	3	0	0	0	0	0	5	FT%	12-20	60.0%
4	Puff Johnson		10:58	2-3	0-1	3-3	0	0	0	2	3	7	0	0	1	0	0	13	Dead	Ball Rebo	unds: 3, 0
21	RayQuawndis Mitchell		05:15	2-2	0-0	0-2	0	1	1	1	1	4	0	0	0	0	0	-9			
Tear	m						0	2	2			0		0							
Toto				32 32	0 10	12.20	5	20	25	10	17	00	15	6	11	6	2	1			

35-65 8-18 12-20 5 20 25 19 17 90 15 6 11 6 2 1 Technical Fouls::NONE

	ILL	PSU							
L			Points from	ILL	PSU	Period	by Pr	eriod S	Scoring
Biggest lead	14 (2 nd 15:59)	9 (1 st 16:08)	Turnovers	10	15		1st	2nd	TOT
Best Scoring Run	7(1st 13:56)	9(1st 17:06)	Paint	44	48				
Lead Changes	5		Second Chance	19	3	ILL	48	41	89
Times Tied	3		Fast Breaks	22	20	PSU	41	49	90
Time with Lead	23:27	14:27	Bench	19	25	-50	41	49	30

PAGE 38 | GAME 33 | PENN STATE VS. INDIANA - BIG TEN TOURNAMENT SECOND ROUND

GAME 28: Penn State 83, Indiana 74

Feb. 24, 2024 - Bryce Jordan Center - University Park, Pa.

GAME 29: Iowa 90, Penn State 81

Feb. 27, 2024 - Carver-Hawkeye Arena - Iowa City, Iowa

|
 | | |

 |
 | | |
 |
 |
 | | | - |
 | | | |
|---
---|---|--
--

--
--|---|--
--
---	---	---
--	--	---
 | diana - 74 | |

 | Rebounds
 | Fouls | 40 70 - | Blocks
 | Shootir
 | ng By Period
 | Penn St 81 | | Re |
 | | | |
|
 | O. Name | Min M-A | M-A M-A

 | OR DR TOT
 | PF FD | | BS BA
 | 1 st FG%
 | 12-27 44.4%
 | | ab | | M-A
 | M-A | | |
|
 | 1 Mackenzie Mgbako | F 25:24 3-7 |

 |
 | 4 3 7 | |
 |
 |
 | 24 Zach Hicks | | |
 | | | |
|
 | | |

 |
 | | |
 |
 |
 | | | |
 | | | |
|
 | 2 Trey Galloway | G 33:52 4-9 | 0-2 3-7

 | 1 3 4
 | 0 5 11 | | 00-8
 | FT%
 |
 | | | | 3-8
 | 0-1 | | |
|
 | 1 CJ Gunn
1 Anthony Walker | |

 |
 | | |
 |
 |
 | | | |
 | | | |
|
 | 3 Anthony Leal | |

 |
 | | |
 |
 |
 | | | |
 | | | |
|
 | 4 Payton Sparks | 03:30 0-0 | 0-0 0-0

 |
 | | | 0 0 0 -1
 | Dead I
 | Ball Rebounds: 6, 0
 | | | |
 | | | |
| $ \frac{1}{2} - 1$
 | | 29-5 | 7 2-15 14-25

 |
 | | | 5 3 1 -9
 | ,
 | |
 | | | |
 | | |
| 10.1 10 1
 | | |

 | , <u> </u>
 | | Technic | al Fouls::NON
 | E
 |
 | | | | 32.71
 | 4-17 | | |
|
 | n St 83 | |

 | Rebounds
 | Fouls TD | | Blocks
 | Shootir
 | ng By Period
 | Totala | | | 02-71
 | +17 | | |
|
 | | |

 |
 | PF FD | | BS BA
 |
 |
 | lowa - 90 | | Re |
 | | | |
|
 | Zach Hicks | F 32:25 5-11 | 1 4-8 3-3

 | 1 6 7
 | 4 2 17 | 1 0 | 0 0 0 8
 |
 |
 | NO. Name | | Min | -
 | - | | |
|
 | | |

 |
 | | |
 |
 |
 | | | |
 | | | |
|
 | | | 0-0 7-9

 |
 | | |
 |
 |
 | | | |
 | | | |
|
 | | |

 |
 | | |
 |
 |
 | | | |
 | | | |
|
 | | |

 |
 | | |
 | 0
 |
 | | | |
 | | | |
|
 | | |

 |
 | | |
 |
 | Ball Rebounds: 3, 0
 | 2 Brock Hard | ing | 16:57 | 1-4
 | 1-1 | | |
| $\frac{1}{1000} = \frac{1}{10000} \left \frac{1}{10000000000000000000000000000000000$
 | | 02.27 0-1 | 0-0 0-0

 |
 | | | 0 0 0 -7
 |
 |
 | | | |
 | | | |
| $100 \times 100 \times 10$
 | als | 24-5 | 3 9-21 26-30

 |
 | | |
 |
 | | Team |
 | | |
 | | |
|
 | IND | PSU | 1

 |
 | | |
 | E
 |
 | Totals | | | 25-53
 | 8-16 | | |
| $\frac{4 \text{ solving } \log_{10} \log_{1$
 | | |

 |
 | | |
 |
 | |
 | | | | Point
 | | |
| $\frac{\mathbf{a} \cdot \mathbf{r} \cdot \mathbf{v}}{\mathbf{a} \cdot \mathbf{r} \cdot \mathbf{v}} = \frac{\mathbf{a} \cdot \mathbf{r} \cdot \mathbf{v}}{\mathbf{a} \cdot \mathbf{v} \cdot \mathbf{r} \cdot \mathbf{v}} = \frac{\mathbf{r} \cdot \mathbf{r} \cdot \mathbf{v}}{\mathbf{a} \cdot \mathbf{v} \cdot \mathbf{v}} = \frac{\mathbf{r} \cdot \mathbf{v} \cdot \mathbf{v}}{\mathbf{a} \cdot \mathbf{v} \cdot \mathbf{v}} = \frac{\mathbf{r} \cdot \mathbf{v} \cdot \mathbf{v}}{\mathbf{a} \cdot \mathbf{v} \cdot \mathbf{v}} = \frac{\mathbf{r} \cdot \mathbf{v} \cdot \mathbf{v}}{\mathbf{a} \cdot \mathbf{v} \cdot \mathbf{v}} = \frac{\mathbf{r} \cdot \mathbf{v} \cdot \mathbf{v}}{\mathbf{a} \cdot \mathbf{v} \cdot \mathbf{v}} = \frac{\mathbf{r} \cdot \mathbf{v} \cdot \mathbf{v}}{\mathbf{a} \cdot \mathbf{v} \cdot \mathbf{v}} = \frac{\mathbf{r} \cdot \mathbf{v} \cdot \mathbf{v}}{\mathbf{a} \cdot \mathbf{v} \cdot \mathbf{v}} = \frac{\mathbf{r} \cdot \mathbf{v} \cdot \mathbf{v}}{\mathbf{a} \cdot \mathbf{v} \cdot \mathbf{v}} = \frac{\mathbf{r} \cdot \mathbf{v} \cdot \mathbf{v}}{\mathbf{a} \cdot \mathbf{v} \cdot \mathbf{v}} = \frac{\mathbf{r} \cdot \mathbf{v} \cdot \mathbf{v}}{\mathbf{a} \cdot \mathbf{v} \cdot \mathbf{v}} = \frac{\mathbf{r} \cdot \mathbf{v} \cdot \mathbf{v}}{\mathbf{a} \cdot \mathbf{v} \cdot \mathbf{v}} = \frac{\mathbf{r} \cdot \mathbf{v} \cdot \mathbf{v}}{\mathbf{a} \cdot \mathbf{v} \cdot \mathbf{v}} = \frac{\mathbf{r} \cdot \mathbf{v} \cdot \mathbf{v}}{\mathbf{a} \cdot \mathbf{v} \cdot \mathbf{v}} = \frac{\mathbf{r} \cdot \mathbf{v} \cdot \mathbf{v}}{\mathbf{a} \cdot \mathbf{v} \cdot \mathbf{v}} = \frac{\mathbf{r} \cdot \mathbf{v} \cdot \mathbf{v}}{\mathbf{a} \cdot \mathbf{v} \cdot \mathbf{v}} = \frac{\mathbf{r} \cdot \mathbf{v} \cdot \mathbf{v}}{\mathbf{a} \cdot \mathbf{v} \cdot \mathbf{v}} = \frac{\mathbf{r} \cdot \mathbf{v} \cdot \mathbf{v}}{\mathbf{a} \cdot \mathbf{v} \cdot \mathbf{v}} = \frac{\mathbf{r} \cdot \mathbf{v} \cdot \mathbf{v}}{\mathbf{a} \cdot \mathbf{v} \cdot \mathbf{v}} = \frac{\mathbf{r} \cdot \mathbf{v} \cdot \mathbf{v}}{\mathbf{a} \cdot \mathbf{v} \cdot \mathbf{v}} = \frac{\mathbf{r} \cdot \mathbf{v} \cdot \mathbf{v}}{\mathbf{a} \cdot \mathbf{v} \cdot \mathbf{v}} = \frac{\mathbf{r} \cdot \mathbf{v} \cdot \mathbf{v}}{\mathbf{a} \cdot \mathbf{v} \cdot \mathbf{v}} = \frac{\mathbf{r} \cdot \mathbf{v} \cdot \mathbf{v}}{\mathbf{a} \cdot \mathbf{v} \cdot \mathbf{v}} = \frac{\mathbf{r} \cdot \mathbf{v} \cdot \mathbf{v}}{\mathbf{a} \cdot \mathbf{v} \cdot \mathbf{v}} = \frac{\mathbf{r} \cdot \mathbf{v} \cdot \mathbf{v}}{\mathbf{a} \cdot \mathbf{v} \cdot \mathbf{v}} = \frac{\mathbf{r} \cdot \mathbf{v} \cdot \mathbf{v}}{\mathbf{a} \cdot \mathbf{v}} = \frac{\mathbf{r} \cdot \mathbf{v} \cdot \mathbf{v}}{\mathbf{a} \cdot \mathbf{v}} = \frac{\mathbf{r} \cdot \mathbf{v} \cdot \mathbf{v}}{\mathbf{a} \cdot \mathbf{v} \cdot \mathbf{v}} = \frac{\mathbf{r} \cdot \mathbf{v} \cdot \mathbf{v}}{\mathbf{a} \cdot \mathbf{v} \cdot \mathbf{v}} = \frac{\mathbf{r} \cdot \mathbf{v} \cdot \mathbf{v}}{\mathbf{a} \cdot \mathbf{v} \cdot \mathbf{v}} = \frac{\mathbf{r} \cdot \mathbf{v} \cdot \mathbf{v}}{\mathbf{a} \cdot \mathbf{v} \cdot \mathbf{v}} = \frac{\mathbf{r} \cdot \mathbf{v} \cdot \mathbf{v}}{\mathbf{a} \cdot \mathbf{v}} = \frac{\mathbf{r} \cdot \mathbf{v} \cdot \mathbf{v}} = \frac{\mathbf{r} \cdot \mathbf{v} \cdot \mathbf{v}}{\mathbf{v} \cdot \mathbf{v}} = \frac{\mathbf{r} \cdot \mathbf{v} \cdot \mathbf{v}} = \frac{\mathbf{r} \cdot \mathbf{v} \mathbf{v}} = \frac{\mathbf{r} \cdot \mathbf{v} \cdot $
 | | , (, |

 |
 | | |
 |
 |
 | | | | ,
 | | | |
| a with Law 05 50 27 16 Barch 11 0 P90 40 45 83 Amme 50 50 27 16 Barch 11 0 P90 40 45 83 Amme 50 50 27 16 Barch 11 0 P90 40 45 83 Amme 50 50 27 16 Barch 11 0 11 0 11 0 11 <th< td=""><td></td><td>-</td><td></td><td></td><td>6</td><td></td><td></td><td></td><td></td><td></td><td>8(13, 7:45)</td><td></td><td>U:49)</td><td></td></th<>
 | | - |

 |
 | 6 | |
 |
 |
 | | 8(13, 7:45) | | U:49)
 | | | |
| $\frac{\text{AME 3O: Minnesota 75, Penn State 70}{\text{arch 2, 0264 - Williams Arena - Minneapolis, Minn.}} \\ \frac{\text{Star Area}}{\text{Arch 2, 0264 - Williams Arena - Minneapolis, Minn.} \\ \frac{\text{Star Area}}{\text{Arch 2, 0264 - Williams Arena - Minneapolis, Minn.} \\ \frac{\text{Star Area}}{\text{Arch 2, 0264 - Williams Arena - Minneapolis, Minn.} \\ \frac{\text{Star Area}}{\text{Arch 2, 0264 - Williams Arena - Minneapolis, Minn.} \\ \frac{\text{Star Area}}{\text{Arch 2, 0264 - Williams Arena - Minneapolis, Minn.} \\ \frac{\text{Star Area}}{\text{Arch 2, 0264 - Williams Arena - Minneapolis, Minn.} \\ \frac{\text{Star Area}}{\text{Arch 2, 0264 - Williams Arena - Minneapolis, Minn.} \\ \frac{\text{Star Area}}{\text{Arch 2, 0264 - Williams Area - Minneapolis, Minn.} \\ \frac{\text{Star Area}}{\text{Arch 2, 0264 - Williams Area - Minneapolis, Minn.} \\ \frac{\text{Star Area}}{\text{Arch 2, 0264 - Bryce Jord}} \\ \text{$
 | | |

 |
 | | 40 43 | \$ 83
 |
 | | Times Tied
 | | 1 | | Fast I
 | | |
| Arach 2, 2024 - Williams Arena - Minneapolis, Minn. Arach 2, 2024 - Williams Arena - Minneapolis, Minn. ast - 7 Recet: 1419 (9:1) Second: 16 abounds 1 for a train train for a train train train for a train train train for a train for a train for a train train train for a train train train train train train train train for a train t
 | | |

 |
 | | |
 |
 | | Time with Lead
 | 00:22 | 38:1 | 0 | Benc
 | | |
| St70 Record: 14-16 (6-11) Maryland Record: 15-16 (7-13) Name Min Max Max Record: 15-17 (7-13) S
 | | |

 |
 | | |
 |
 |
 | | | |
 | | | |
| Name Min FG application FOUL SP TP Rebundle Fouls Rebund
 | | |

 |
 | | |
 |
 | |
 | | | |
 | | |
| 0. Name Min Value Value <th< th=""><th></th><th></th><th></th><th></th><th></th><th></th><th></th><th></th><th></th><th></th><th></th><th></th><th></th><th></th></th<>
 | | |

 |
 | | |
 |
 | |
 | | |
 | | | |
| 2 Octoa 6 6 2 1 1 2 2 0 0 2 Oxtoa 6 6 2 1 1 2 0 0 4 Zach Hakk F 2 0 0 0 2 1 1 2 2 0 1 2 0 1 2 0 1 2 1 0 1 2 0 0 1 2 0 1 1 2 1 1 2 1 1 2 1 1 2 1 1 2 1 1 2 1 1 2 1 1 2 1 1 1 1 2 1
 | arch 2, 2024 | l - Willian | ns Arena

 |
 | | |
 |
 |
 | March 10 | | - Br | yce
 | Jor | | |
| Acce Baltwin Jr. G 4000 51 3 4 5 17 6 5 1 2 1 1 0 1 3 1 6 1 1 1 2 1 1 0 0 1
 | arch 2, 2024 | + - Willian
Record:
FG | ns Arena

 | a - Minn
Rebounds
 | Fouls TP | is, Mir | IN.
 |
 |
 | March 10 | | - Br | yce
 | Jor
5-16 (7-1
3P | | |
| Nick Kern, Or. G 23.8 4.6 0 0 1 3 1 8 2 4 0 0 1 1.1 <th1.1< th=""> <th1.1< th=""></th1.1<></th1.1<>
 | n St 70
N. Name | FG
Min M-A | 14-16 (8-11)
3 3P FT
4 M-A M-A

 | Rebounds
 | Fouls
PF FD TP | is, Mir | TH.
Blocks
BS BA +/
 | 1 st FG%
 | 14-27 51.9%
 | March 10
Maryland - 69
NO. Name
14 Mady Traor |), 2024 | - Br
Re
Min
F 09:25 | Cord: 15
FG
M-A
1-1
 | Jore
5-16 (7-1
3P
M-A
0-0 | | |
| Put Johnson G 32.27 7.10 4.5 1.1 1 2 3 5 4.4 100% 2.2 0.0 0 0 0 2 1.5 Desknam 1.5 Desknam 1.6 1.2 1 <th1< th=""> 1 1</th1<>
 | n SL - 70
D. Name
2 Oudus Wahab
4 Zach Hicks | F 29:01 5-9
F 32:18 2-9 | 14-16 (8-11)
3 3P FT
M-A M-A
3 0-0 1-1
3 2-6 0-0

 | Rebounds
OR DR TOT
0 6 6
0 3 3
 | Fouls
PF FD
5 2 11
2 1 6 | AS TO S
1 2
1 3 | BIOCKS
BIOCKS
BS
BA
H
3 2 0 9
0 1 2 -3
 | (* 1 st FG%
3PT%
3 FT%
 | 14-27 51.9%
9-13 69.2%
5-7 71.4%
 | March 10
Maryland - 69
NO. Name
14 Mady Traor
22 Jordan Gen | e
ponimo | - Br
Re
Min
F 09:25
F 19:15 | yce
cord: 15
FG
M-A
1-1
0-4
 | Jord
5-16 (7-
3P
M-A
0-0
0-1 | | |
| Jame Brown 0357 0-1 0-1 0
 | nst 70
Name
Oudus Wahab
Zach Hicks
Acce Baldwin Jr. | Hecord: Record: Min MA F 29:01 59 F 32:18 2-9 G 40:00 5-1' | 14-16 (8-11)
3 3P FT
4 M-A M-A
9 0-0 1-1
9 2-6 0-0
1 3-5 4-5

 | Rebounds
OR DR TOT
0 6 6
0 3 3
2 4 6
 | Fouls
PF FD
5 2 11
2 1 6
1 5 17 | AS TO S | Blocks
Blocks
Bs
Ba
4
3 2 0 9
0 1 2 -5
2 0 1 -5
 | 1 st FG% 3PT% FT% 5 2 nd FG%
 | 14-27 51.9% 9-13 69.2% 5-7 71.4% 11-29 37.9%
 | March 10
Maryland - 69
NO. Name
14 Mady Traor
22 Jordan Ger
24 Donta Scott | e
onimo | - Br
Re
Min
F 09:25
F 19:15
F 20:09 | yce
FG
M-A
1-1
0-4
3-9
 | Jore
5-16 (7-1
3P
M-A
0-0
0-1
1-6 | | |
| Leo OBoyle 17.11 2.5 2.5 0.0 1
 | n SL - 70
Name
Cudus Wahb
Zach Hicks
Ace Baddwin Jr.
Nick Kern
Puff Johnson | Record:
Record:
Record:
Record:
Record:
Record:
Record:
Record:
Record:
Record:
Record:
Record:
Record:
Record:
Record:
Record:
Record:
Record:
Record:
Record:
Record:
Record:
Record:
Record:
Record:
Record:
Record:
Record:
Record:
Record:
Record:
Record:
Record:
Record:
Record:
Record:
Record:
Record:
Record:
Record:
Record:
Record:
Record:
Record:
Record:
Record:
Record:
Record:
Record:
Record:
Record:
Record:
Record:
Record:
Record:
Record:
Record:
Record:
Record:
Record:
Record:
Record:
Record:
Record:
Record:
Record:
Record:
Record:
Record:
Record:
Record:
Record:
Record:
Record:
Record:
Record:
Record:
Record:
Record:
Record:
Record:
Record:
Record:
Record:
Record:
Record:
Record:
Record:
Record:
Record:
Record:
Record:
Record:
Record:
Record:
Record:
Record:
Record:
Record:
Record:
Record:
Record:
Record:
Record:
Record:
Record:
Record:
Record:
Record:
Record:
Record:
Record:
Record:
Record:
Record:
Record:
Record:
Record:
Record:
Record:
Record:
Record:
Record:
Record:
Record:
Record:
Record:
Record:
Record:
Record:
Record:
Record:
Record:
Record:
Record:
Record:
Record:
Record:
Record:
Record:
Record:
Record:
Record:
Record:
Record:
Record:
Record:
Record:
Record:
Record:
Record:
Record:
Record:
Record:
Record:
Record:
Record:
Record:
Record:
Record:
Record:
Record:
Record:
Record:
Record:
Record:
Record:
Record:
Record:
Record:
Record:
Record:
Record:
Record:
Record:
Record:
Record:
Record:
Record:
Record:
Record:
Record:
Record:
Record:
Record:
Record:
Record:
Record:
Record:
Record:
Record:
Record:
Record:
Record:
Record:
Record:
Record:
Record:
Record:
Record:
Record:
Record:
Record:
Record:
Record:
Record:
Record:
Record:
Record:
Record:
Record:
Record:
Record:
Record:
Record:
Record:
Record:
Record:
Record:
Record:
Record:
Record:
Record:
Record:
Record:
Record:
Record:
Rec | 14-16 (8-11)
3 3P FT
4 M-A M-A
9 0-0 1-11
9 2-6 0-01
1 3-5 4-55
5 0-00 00
0 4-5 1-11

 | Rebounds OR DR TOT 0 6 0 3 2 4 1 3
 | Fouls TP PF FD 11 2 1 1 1 5 17 3 1 8 5 4 19 | AS TO S
AS TO S
1 2
1 3
8 5
2 4
1 0 | Biocks + 3 2 0 9 0 1 2 - 0 1 1 - 0 0 1 - 0 0 1 - 0 0 1 - 0 0 2 -
 | 1st FG% 3 3PT% 5 2nd FG% 7 3PT% 5 FT%
 | 14-27 51.9% 9-13 69.2% 5-7 71.4% 11-29 37.9% 2-10 20.0%
 | March 10
Maryland - 69
NO. Name
14. Mady Traor
22. Jordan Gen
24. Donta Scott
1. Jahmir You
5. DeShawn H | e
onimo
ng
aarris-Smith | - Bry
Re
Min
F 09:25
F 19:15
F 20:09
G 30:14
G 28:01 | yce
cord: 15
FG
M-A
1-1
0-4
3-9
4-14
4-8
 | Jord
5-16 (7-1
3P
M-A
0-0
0-1
1-6
0-5
1-2 | | |
| an is is<
 | n st 70
D. Name
2 Cudus Wahab
4 Zach Hicks
Ace Baldwin Jr.
Nick Kern
Puff Johnson
D'Marco Dunn | Feedback Feedback Record: FG Record: FG Science FG G 20:18 G 32:18 G 30:338 G 33:32 G 32:37 12:03 0-3 | 14-16 (8-11)
3 3P FT
M M-A M-A
3 0-0 1-11
3 2-6 0-0
1 3-5 4-5
5 0-0 0 4-5 1-11
3 0-1 2-2

 | Rebounds
OR DR TOT
0 6 6
0 3 3
2 4 6
1 3 4
1 2 3
0 0 0
 | Fouls TP PF FD 11 2 11 2 1 5 1 5 5 4 19 1 1 | AS TO S
AS TO S
1 2
1 3
8 5
2 4
1 0
1 2 | Blocks + 3 2 0 9 0 1 2 - 2 0 1 - 0 0 2 - 0 0 2 - 0 0 2 - 1 0 0 3
 | 1st FG% 3 3PT% 5 2nd FG% 7 3PT% 5 FT% 5 FT% 5 GM FG% 5 FT%
 | 14-27 51.9% 9-13 69.2% 5-7 71.4% 11-29 37.9% 2-10 20.0% 4-4 100% 25-56 44.6%
 | March 10
Maryland - 69
NO. Name
14 Mady Traor
24 Donta Scott
1 Jahmir You
5 DeShawn H
2 Jahari Long | e
onimo
ng
larris-Smith | F 09:25
F 19:15
F 20:09
G 30:14
G 28:01
22:49 | yce
FG
M-A
1-1
0-4
3-9
4-14
4-8
2-4
 | Jord
5-16 (7-7
3P
M-A
0-0
0-1
1-6
0-5
1-2
1-2
1-2 | | |
| als 25-56 11-23 9-11 9 22 31 57 7 3 8 5 Technical Fous::NONE Image: Total Sector 15-11 (9-9) Name Min Food 3 Technical Fous::NONE Name Min Food 3 Technical Fous::NONE Dawson Garcia F 24:02 2:6 0:02 Technical Fous::NONE Dawson Garcia F 2:4 10 1 1 1 1 1 1:5 1:5
 | n st 70
- Name
- Oudus Wahab
- Zach Hicks
- Ace Bałdwin Jr.
Nick Kern
Puff Johnson
D Marco Dunn
Jameel Brown
Leo O'Boyle | F CRU C C C C C C C C C C C C C C C C C C | Ans Arena 14-16 (8-11) 3P FI 3 3P FI 4 M-A N-A 9 0-0 1-1 9 2-6 0-0 1 3-5 4-5 0 4-5 1-1 3 0-1 2-2 1 0-1 2-2 0 1-0 10 0 2-5 0-0

 | Rebounds OR DR TOT 0 6 0 3 2 4 1 2 0 0 0 0
 | Fouls TP 5 2 11 2 1 6 1 5 17 3 1 8 5 4 19 1 1 2 0 0 0 | AS TO S
AS TO S
1 2
1 3
8 5
2 4
1 0
1 2
1 0
0 0 | Biocks + B3 BA + 3 2 0 9 0 1 2 -5 2 0 1 2 -5 0 0 1 -1 -1 0 0 2 -5 -5 1 0 0 3 -5 0 0 0 0 3 0 0 0 -1 -1
 | 1st FG% 3 FT% 5 2nd FG% 7 3PT% 5 FT% 8 GM FG% 8 3PT% 4 FT%
 | 14-27 51.9% 9-13 69.2% 5-7 71.4% 11-29 37.9% 2-10 20.0% 4-4 100% 25-56 44.6% 11-23 47.8%
 | March 10
Maryland - 69
NO. Name
14 Mady Traor
22 Jordan Gen
24 Donta Scott
1 Jahmir You
5 DeShawn I
2 Jahari Long
12 Jahari Long
12 Jahari Long
13 Jahari Long
14 Jahari Kang
13 Jahari Long | e
onimo
ng
larris-Smith
ar, Jr.
elor | - Bry
Re
Min
F 09:25
F 19:15
F 20:09
G 30:14
G 28:01
22:49
27:12
18:00 | yce
FG
M-A
1-1
0-4
3-9
4-14
4-8
2-4
4-8
3-7
 | Jord
3P
M-A
0-0
0-1
1-6
0-5
1-2
1-2
1-3
3-7 | | |
| Technical Pouls: Note Name Min Record: 18-11 (9-9) Shooting Py Period Dame of Min Min Mice Mitchell 2005 Pharke Fox Scoting Py Period Diarke Fox Fox Scoting Py Period Pharke Fox G 3636 4-10 Fox Pharke Fox Scoting Py Period Cance Origin Colspan="6">Colspan="6">Colspan="6">Pharke Fox Scoting Py Period Pharke Fox Scoting Pharke Fox Scoting Pin Pharke Fox Scoting Pharke Fox Scoting Pin Scoting Pin Pharke Fox Scoting Pin Scoting Pin
 | n St 70
Name
2 Oucks Wahab
2 Zach Hicks
Ace Baldwin Jr.
Nick Kern
Puff Johnson
D'Marco Drumn
Jameel Brown
Leo O'Boyle
RayQuawrdis Mitchell | F CRU C C C C C C C C C C C C C C C C C C | Ans Arena 14-16 (8-11) 3P FI 3 3P FI 4 M-A N-A 9 0-0 1-1 9 2-6 0-0 1 3-5 4-5 0 4-5 1-1 3 0-1 2-2 1 0-1 2-2 0 1-0 10 0 2-5 0-0

 | Rebounds OR DR TOT 0 6 0 3 2 4 1 2 0 0 0 0 0 1 0 0
 | Fouls TP PF FD 11 2 1 5 1 5 1 3 1 8 5 4 19 1 1 2 0 0 0 5 0 6 1 1 1 | AS TO S
AS TO S
1 2
1 2
1 3
2 4
1 0
1 2
1 0
1 2
1 0
3 3
3 1 | Biocks + B3 BA + 3 2 0 9 0 1 2 -5 2 0 1 2 -5 0 0 1 -1 -1 0 0 2 -5 -5 1 0 0 3 -5 0 0 0 0 3 0 0 0 -1 -1
 | 1st FG% 3 FT% 5 2nd FG% 7 3PT% 5 FT% 6 GM FG% 8 3PT% 4 FT%
 | 14-27 51.9% 9-13 69.2% 5-7 71.4% 11-29 37.9% 2-10 20.0% 4-4 100% 25-56 44.6% 11-23 47.8% 9-11 81.8%
 | March 10
Maryland - 69
No. Name
14. Mady Traor
22. Jordan Gen
24. Dortal Scott
1 Jahrimi You
5. DeShawn H
2. Jahria Kaisi
11. Noah Batich
13. Noah Batich
14. Noah Batich | e
onimo
ng
larris-Smith
er, Jr.
elor
anton-Rodger | F 09:25
F 19:15
F 20:09
G 30:14
G 28:01
22:49
27:12
18:00
21:39 | yce
FG
M-A
1-1
0-4
3-9
4-14
4-8
2-4
4-8
3-7
1-2
 | Jord
3P
M-A
0-0
0-1
1-6
0-5
1-2
1-2
1-2
1-3
3-7
0-0 | | |
| Name Min u.a u.a <thu.a< th=""> <thu.a< th=""></thu.a<></thu.a<>
 | INCH 2, 2024
ISL - 70
Oudus Wahab
Zach Hicks
Ace Baldwin Jr.
Nick Kern
Putf Johnson
D'Marce Drumn
JMarce Drumn
Leo O'Boyle
RayQuavndis Mitchell
m | Record: FG Min F 29:01 F 29:01 G 40:00 59 G 33:27 7:10 12:03 03:57 17:11 25:18 | 14-16 (8-11) 3 3P FT 4 MA MA 0 0-0 1.11 9 2-6 0-0 1 3-5 4-5 4-5 5 0-0 0-0 1.11 3 0-1 2-0 0-0 4 4-5 1.11 3-5 0-1 0-0 5 0-1 0-10 0-0 5 2-5 0-0 2 0-0 1-2 0 0-1 0-0 1-2 0-0 1-2 0-0 1-2

 | Rebounds OR DR TOT 0 6 0 3 2 4 1 3 4 2 0 0 0 0 0 1 1 1 1 1
 | Fouls TP PF F0 5 2 1 5 7 1 8 5 5 4 1 1 1 1 0 0 5 6 1 1 1 1 1 1 1 1 1 1 | AS TO S 1 2 1 2 1 3 5 2 4 1 0 1 2 1 0 0 3 1 2 4 1 0 0 3 1 2 0 0 3 1 2 0 0 1 2 1 1 0 0 3 1 0 1 1 1 0 0 1 1 | Blocks + BS BA + 3 2 0 9 0 1 2 - 0 0 1 - 0 0 1 - 0 0 1 - 1 0 0 3 1 0 0 - 0 0 2 - 1 0 0 - 0 0 2 - 7 3 8 -
 | 1st FG% 3PT% 5 2nd FG% 3PT% 7 3PT% 7 3PT% 6 GM FG% 3PT% FT% 1 Dead 5
 | 14-27 51.9% 9-13 69.2% 5-7 71.4% 11-29 37.9% 2-10 20.0% 4-4 100% 25-56 44.6% 11-23 47.8% 9-11 81.8%
 | Maryland - 69
No. Name
14 Mady Traor
22 Jordan Gen
24 Dorta Scott
1 Jahmir You
5 DeShawn H
2 Jahrai Long
12 Jamie Kaisa
11 Noah Batch
35 Caelum Sw
0 Jahnathan I
Team | e
onimo
ng
larris-Smith
er, Jr.
elor
anton-Rodger | F 09:25
F 19:15
F 20:09
G 30:14
G 28:01
22:49
27:12
18:00
21:39 | yce
FG
M-A
1-1
0-4
3-9
4-14
4-8
2-4
4-8
3-7
1-2
0-1
 | Jord
3P
MA
0-0
0-1
1-6
0-5
1-2
1-2
1-3
3-7
0-0
0-1 | | |
| Darker Fox F2/206 2/3 1/2 2 4 0 3 2 1 1 1 0 0 1 1 4 0 1 1 4 0 1 1 4 0 1 1 4 0 1 1 4 0 1 1 4 0 1 1 4 0 1 1 4 0 1 1 4 0 1 1 4 0 1 1 4 0 1 1 4 0 1 1 4 0 1 1 4 0 0 0 0 1 1 4 0 1 1 1 1 4 0 0 0 0 1
 | n St 70
Name
2 Ouchs Wahab
2 Zach Hikas
Ace Baldwin Jr.
Nick Kern
Puff Johnson
D'Marco Bruwn
Jameel Bruwn
Leo O'Boyle
RayQuawndis Mitchell
am | Record: F 29:01 5:9 F 29:01 5:9 G 40:00 5:1 G 32:18 2:9 G 40:00 5:1 G 32:18 2:9 G 40:00 5:1 G 32:7 7:11 12:03 0:3 7:0 12:03 0:3 7:0 17:11 2:5 0:26 Record: | A MA MA a 3P FT b 3P FT a MA MAA b 2 6 0.0 1 3-5 4-5 0.0 1 3-5 1-1 2-2 0 4-5 1-1 2-2 0 0-1 0-1 0-5 2 0-0 1-2 0-1 36 11-23 9-11 1-2 36 11-23 9-11 1-2

 | Rebounds
on DR TOT 0 6 0 3 2 4 1 3 4 1 2 3 0 0 0 1 1 3 4 1 2 3 0 0 0 1 1 1 5 2 7 9 2 31
 | Fouls TP F F0 TP 5 2 1 5 1 5 5 4 1 1 5 0 5 0 5 0 5 0 5 0 5 0 6 1 1 1 0 0 23 15 | is, Mir
As To s
1 2
1 3
8 5
2 4
1 0
1 2
1 3
8 5
2 4
1 0
1 2
1 0
1 2
1 0
1 1
0
1 2
1 0
1 1
2 1
1 0
1 1
1 0
1 1
1 1
1 1
1 1
1 | Blocks +1 Bs Bs +3 0 1 2 0 1 2 0 0 1 -2 0 0 1 -1 0 0 2 -1 1 0 0 3 0 0 2 -1 7 3 8 <
 | 1st FG% 3PT% 3PT% 3PT% 5 2nd FG% 3PT% 5 77 5 76 77 3PT% 5 76 77 3PT% 5 77 3PT%
 | 14-27 51.9%
9-13 69.2%
5-7 71.4%
11-29 37.9%
2-10 20.0%
4-4 100%
25-56 44.6%
11-23 47.8%
9-11 81.8%
Ball Rebounds: 1, 0
 | March 10
Maryland - 69
NO. Name
14 Mady Traor
22 Jordan Ger
42 Dorta Scott
1 Jahmir You
5 DeShawn H
2 Jahari Long
12 Jahari Kais
11 Noah Balch
35 Caelum Sw
0 Jahnathan I
Team
Totals | e
onimo
ng
larris-Smith
er, Jr.
elor
anton-Rodger | F 09:25
F 19:15
F 20:09
G 30:14
G 28:01
22:49
27:12
18:00
21:39
03:16 | yce
FG
1-1
0-4
3-9
4-14
4-8
2-4
4-8
3-7
1-2
0-1
22-58
 | Jord
3P
MA
0-0
0-1
1-6
0-5
1-2
1-3
3-7
0-0
0-1
7-27 | | |
| Elijah Hawkins G 40:00 5-10 3-6 5-6 0 2 2 2 1 1 4 1 2 0 0 5 7 % 2 4 1 1 4 5 0 5 7 % 3 1 1 1 1 1 1 2 1 1 1 2 1 1 1 2 1 1 1 2 1 1 1 2 1 1 2 1 1 2 1 1 2 1 1 2 1 1 2 1 1 2 1 1 2 1 1 2 1 1 2 1 1 2 1 1 2 1 1 2 1 1 2 1 1 2 2 1 1 2 2 1 1 2 2 2 1 1 1 1 1 1 1 1 1 1 1 1<
 | Arch 2, 2024
Ast - 70
Oudus Wahab
Zach Hicks
Ace Baldwin Jr.
Nick Kern
Puff Johnson
D'Marcel Brunn
JMarcel Brunn
Leo O'Boyle
RayQuayndis Mitchell
m
als
Leota - 75
. Name | H Record: Re Min MA F 29:01 5-9 F 32:18 2-9 G 40:00 5-11 G 23:38 4-6 G 33:27 7-11 G 23:38 4-6 G 33:27 7-11 17:11 2:5-5 25-5 Record: Record: | State (B-11) 3P FT MAA MAA 9 26 0.0 1 35 45 5 0.0 0.0 0.0 0 4.5 1.1 3.5 4.5 0 0.4 1.1 0.2 2.5 0.0 0 0.1 2.2 2.5 0.0 1.2 0 2.5 0.0 1.2 9.11 2.5 0 1.1 0.2 2.5 0.0 1.2 9.11 5 5 0.0 1.23 9.11 1.2 9.11 5 5 0.0 1.23 9.11 1.2 9.11 5
1.23 9.11 1.2 9.11 1.2 9.11
 | Rebounds 08 DR TOT 08 DR TOT 0 6 6 6 0 3 3 2 4 6 1 3 4 1 2 3 0 0 0 0 0 0 1 1 5 2 7 9 22 31
 | Fouls TP PF FD 5 2 1 5 1 5 1 1 0 0 5 0 1 1 0 0 23 15 70 15 | is, Mir
As To s
1 2
1 3
8 5
2 4
1 0
1 2
1 3
8 5
2 4
1 0
1 2
1 0
1 2
1 0
1 1
0
1 2
1 0
1 1
2 1
1 0
1 1
1 0
1 1
1 1
1 1
1 1
1 | Blocks * 85 86 * 0 1 2 5 0 1 2 5 0 0 1 -1 0 0 1 -1 0 0 2 -5 0 0 1 0 0 0 0 2 -1 0 0 2 -1 0 0 2 -1 0 0 2 -1 0 0 2 -1 0 0 2 -1 7 3 8 -4 atl Fouls: -1 -1
 | 1st FG% 3PT% 3PT% 5 2nd FG% 3PT% 5 2nd FG% 3PT% 6 GM FG% 3PT% 1 Dead 5 1E 6 Shooti
 | 14-27 51.9%
9-13 69.2%
17.7 71.4%
11-29 37.9%
2-10 20.0%
4-4 100%
25.56 44.6%
11-123 47.8%
9-11 81.8%
Ball Rebounds: 1, 0
 | March 1C
Maryland - 69
NO. Name
14 Mady Traor
22 Jordan Ger
14 Jahmir You
5 DeShawn H
2 Jahari Cong
12 Jahari Cong
12 Jahari Kaisa
11 Noah Batch
35 Caelum Sw
0 Jaharathan I
Team
Totals
Penn SL - 85 | e
onimo
ng
larris-Smith
er, Jr.
elor
anton-Rodger | - Br
Re
Min
F 09:25
F 19:15
F 20:09
G 30:14
G 28:01
22:49
27:12
18:00
21:39
03:16
 | yce
FG
MA
1-1
0-4
3-9
4-14
4-8
3-7
1-2
0-1
22-58
FG
 | Jord
3P
MAA
0-0
0-1
1-6
0-5
1-2
1-2
1-2
1-3
3-7
0-0
0-1
7-27
3P
3P
4
5
1 -6
5
1 -2
1 -2
1 -2
1 -2
1 -2
1 -3
3 -7
0 -0
1
1 -6
1 -2
1 -2
1 -2
1 -2
1 -2
1 -2
1 -2
1 -3
7
1 -2
1 -3
3 -7
1 -0
1
1 -6
1 -2
1 -2
1 -2
1 -2
1 -3
3 -7
1 -27
5 -16 (9 ⁻⁵) | | |
| Cam Christie G 31:2 5:4 1.4 4.8 1 2 2 1 1 2 9 1 1 2 9 1 1 2 9 1 1 2 9 1 1 2 9 0 1 1 2 9 0 0 0 1 1 2 9 0 0 0 0 0 0 0 1 1 2 0
 | Artch 2, 2024
Ast - 70
. Name
Oudus Wahab
Zach Hicks
Ace Baldwin Jr.
Nick Kern
Puff Johnson
D Marco Dunn
Jameel Brown
Leo O'Boyle
RayQuawndis Mitchell
mesota - 75
. Name
Dawson Garcia | Hector: Record: Min MA F 29:01 5-9 G 40:00 5-1 G 23:218 2:9 G 40:00 5-1 G 23:38 4-6 G 3:27 7-16 I 20:38 4-6 J 08:26 0-2 I 08:26 0-2 Record: 25-5 Record: F Min MA F 24:02 2-6 | Intels (B-11) Image: Second S

 | Rebounds
on bn ror 0 6 0 3 2 4 1 2 0 0 1 2 0 0 0 0 1 2 3 2 4 0 0 0 0 0 0 1 5 2 9 22 3 3 4 5 2 3
 | Fouls PF FD 5 2 1 6 5 2 1 6 3 1 8 5 4 19 1 2 0 0 0 0 0 5 4 19 1 1 0 0 0 0 2 1 1 1 1 0 0 2 23 15 70 0 2 1 9 F FD PF FD 9 6 8 3 6 8 | is, Mir As TO \$ 1 2 1 2 1 3 8 5 2 2 4 1 0 1 2 1 0 1 0 1 2 1 0 1 18 17 Technic As To 2 1 <th1< th=""></th1<> | Biocks # 3 2 0 0 1 2 0 0 1 1 0 0 1 0 0 1 0 0 1 0 0 1 0 2 7 3 8 4 Fouls::NON St Blocks 1 1
 | 1st FG% 3PT% 3PT% 50 2nd FG% 3PT% 50 2nd FG% 3PT% GM FG% 3PT% FT% 6 1 5 9 6 1 5 1 5 1 5 1 5 1 5 6 1 5 6 5
 | 14-27 51.9%
9-13 69.2%
5-7 71.4%
11-29 37.9%
2-10 20.0%
4-4 100%
25-56 44.6%
11-23 47.8%
9-11 81.8%
Ball Rebounds: 1, 0
Ball Rebounds: 1, 0 | Maryland - 69
NO. Name
14 Mady Traor
22 Jordan Ger
24 Dorta Scot
1 Jahmi You
5 DeShawn H
2 Jahrai Long
12 Jamie Kais
11 Noah Batch
35 Caelum Sw
0 Jahnathan I
Team
Totals
Penn SL - 85
NO. Name
 | e
onimo
ng
arris-Smith
ýr, Jr.
elor
anton-Rodger
anton-Rodger | - Br
Re
Min
F 09:25
F 20:09
G 30:14
G 28:01
22:49
27:12
18:00
21:39
03:16
Re
Min | Coord: 15
FG
MA
1-1
0-4
3-9
4-14
4-8
3-7
1-2
0-1
22-58
FG
M-A | 5-16 (7-
3P
MA
0-0
0-1
1-6
0-5
1-2
1-2
1-3
3-7
0-0
0-1
1-3
3-7
0-0
0-1
1-2
1-2
1-2
1-3
3-7
0-0
0-1
1-4
8
-2
-2
-2
-2
-2
-2
-2
-2
-2
-2
 | | |
| Pharrel Payne 24.05 2.2 0.0 4.4 0 3 3 5 8 2 4 1 2 0 0 0 0 0 1 1 2 0 0 0 0 1 1 2 0
 | Arch 2, 2024
hst - 70
hst - 75
hst - 75
hs | I - Willian Record: Record: Record: Min MA F F 2201 5.9 S218 2.9 G 40:00 5.1' S238 4.6 G 32:27 7.11 S238 4.6 G 32:37 7.11 S25 S25 0:6:26 0.2 S25 S25 Concept Conc | 14-16 (B-11) a 3P FT a M FT a M FT a M FT a A M a 0.0 0.0 a 0.4 C a 0.4 C a 0.4 C b 0.4 C a 0.4 C a 0.4 C <th c<="" colspan="2" td="" th<=""><td>Rebounds
OR DR TOT
0 R DR TOT
0 0 0 0
0 1 1
5 2 7
1 9 22 31 Rebounds
0 R DR TOT
0 0 5 5
2 4 6 Rebounds
0 R DR TOT
0 5 5</td><td>Fouls TP FF FD TP 5 2 11 2 1 6 1 5 17 3 1 8 5 4 19 1 1 2 0 0 0 5 2 11 0 0 0 5 4 19 1 1 2 0 0 0 0 0 0 23 15 70 8 6 8 3 2 11</td><td>AS TO S 1 2 1 2 1 2 1 0 1 2 1 0 1 0 0 0 1 1 0 1 1 0 0 0 1 1 0 0 1 1 0 0 1 1 1 0 1 1 1 1 0 1 18 17 Technic 2 1 1 2 1 1</td><td>Blocks + 85 8.4 + 3 2 0 0 0 1 2 - 2 0 1 - 0 0 1 - 1 0 0 2 - 7 3 8 - 4 Four-strong Four-strong - 7 3 8 - 4 1 0 1 1 1 1 0 1 - 7 3 8 - - 7 3 8 - - 1 1 0 1 - 0 1 1 0 1 - 0 -</td><td>1st FG% 3PT% FT% 2nd FG% 2nd FG% FT% GM FG% FT% SPT% FT% Dead 1 1st FG% Shooti 1st FG% FT% FT% FT% FT% Shooti 1st FG% SPT% FT% FF% FF%</td><td>14.27 51.9%
9-13 69.2%
57 71.4%
11.29 37.9%
44 100%
25.56 44,6%
9-11 81.8%
Ball Rebounds: 1,0
Ball Rebounds: 1,0</td><td>March 1C
Maryland - 69
NO. Name
14 Mady Traor
22 Jordan Ger
24 Dorta Scot
1 Jahmir You
5 DeShawn I
2 Jahari Long
12 Jahari Kata
5 DeShawn I
2 Jahari Long
12 Jahari Kata
11 Noah Batch
35 Caelum Swi
13 Jahari Kata
14 March 12 Jahari Kata
15 March 12 Jahari Kata
16 March 12 Jahari Kata
17 March 12 Jahari Kata
18 March 12 Jahari Kata
19 March 12</td><td>e
onimo
ng
arris-Smith
r, Jr.
elor
anton-Rodger
amothe</td><td>- Br
Re
Min
F 09:25
F 19:15
F 19:09
G 30:14
22:49
27:12
18:00
21:39
03:16
</td><td>Cord: 15
FG
MA
1.1
0.4
3.9
4.14
4.8
3.7
1.2
0.1
22-58
FG
MA
7.10
1.6</td><td>5-16 (7-1
3P
MA
0-0
0-1
1-2
1-2
1-2
1-2
1-2
1-2
1-2
1</td></th>
 | <td>Rebounds
OR DR TOT
0 R DR TOT
0 0 0 0
0 1 1
5 2 7
1 9 22 31 Rebounds
0 R DR TOT
0 0 5 5
2 4 6 Rebounds
0 R DR TOT
0 5 5</td> <td>Fouls TP FF FD TP 5 2 11 2 1 6 1 5
 17 3 1 8 5 4 19 1 1 2 0 0 0 5 2 11 0 0 0 5 4 19 1 1 2 0 0 0 0 0 0 23 15 70 8 6 8 3 2 11</td> <td>AS TO S 1 2 1 2 1 2 1 0 1 2 1 0 1 0 0 0 1 1 0 1 1 0 0 0 1 1 0 0 1 1 0 0 1 1 1 0 1 1 1 1 0 1 18 17 Technic 2 1 1 2 1 1</td> <td>Blocks + 85 8.4 + 3 2 0 0 0 1 2 - 2 0 1 - 0 0 1 - 1 0 0 2 - 7 3 8 - 4 Four-strong Four-strong - 7 3 8 - 4 1 0 1 1 1 1 0 1 - 7 3 8 - - 7 3 8 - - 1 1 0 1 - 0 1 1 0 1 - 0 -</td> <td>1st FG% 3PT% FT% 2nd FG% 2nd FG% FT% GM FG% FT% SPT% FT% Dead 1 1st FG% Shooti 1st FG% FT% FT% FT% FT% Shooti 1st FG% SPT% FT% FF% FF%</td> <td>14.27 51.9%
9-13 69.2%
57 71.4%
11.29 37.9%
44 100%
25.56 44,6%
9-11 81.8%
Ball Rebounds: 1,0
Ball Rebounds: 1,0</td> <td>March 1C
Maryland - 69
NO. Name
14 Mady Traor
22 Jordan Ger
24 Dorta Scot
1 Jahmir You
5 DeShawn I
2 Jahari Long
12 Jahari Kata
5 DeShawn I
2 Jahari Long
12 Jahari Kata
11 Noah Batch
35 Caelum Swi
13 Jahari Kata
14 March 12 Jahari Kata
15 March 12 Jahari Kata
16 March 12 Jahari Kata
17 March 12 Jahari Kata
18 March 12 Jahari Kata
19 March 12</td> <td>e
onimo
ng
arris-Smith
r, Jr.
elor
anton-Rodger
amothe</td> <td>- Br
Re
Min
F 09:25
F 19:15
F 19:09
G 30:14
22:49
27:12
18:00
21:39
03:16
</td> <td>Cord: 15
FG
MA
1.1
0.4
3.9
4.14
4.8
3.7
1.2
0.1
22-58
FG
MA
7.10
1.6</td> <td>5-16 (7-1
3P
MA
0-0
0-1
1-2
1-2
1-2
1-2
1-2
1-2
1-2
1</td> | | Rebounds
OR DR TOT
0 R DR TOT
0 0 0 0
0 1 1
5 2 7
1 9 22 31 Rebounds
0 R DR TOT
0 0 5 5
2 4 6 Rebounds
0 R DR TOT
0 5 5 | Fouls TP FF FD TP 5 2 11 2 1 6 1 5 17 3 1
 8 5 4 19 1 1 2 0 0 0 5 2 11 0 0 0 5 4 19 1 1 2 0 0 0 0 0 0 23 15 70 8 6 8 3 2 11 | AS TO S 1 2 1 2 1 2 1 0 1 2 1 0 1 0 0 0 1 1 0 1 1 0 0 0 1 1 0 0 1 1 0 0 1 1 1 0 1 1 1 1 0 1 18 17 Technic 2 1 1 2 1 1
 | Blocks + 85 8.4 + 3 2 0 0 0 1 2 - 2 0 1 - 0 0 1 - 1 0 0 2 - 7 3 8 - 4 Four-strong Four-strong - 7 3 8 - 4 1 0 1 1 1 1 0 1 - 7 3 8 - - 7 3 8 - - 1 1 0 1 - 0 1 1 0 1 - 0 -
 | 1st FG% 3PT% FT% 2nd FG% 2nd FG% FT% GM FG% FT% SPT% FT% Dead 1 1st FG% Shooti 1st FG% FT% FT% FT% FT% Shooti 1st FG% SPT% FT% FF% FF% | 14.27 51.9%
9-13 69.2%
57 71.4%
11.29 37.9%
44 100%
25.56 44,6%
9-11 81.8%
Ball Rebounds: 1,0
Ball Rebounds: 1,0 | March 1C
Maryland - 69
NO. Name
14 Mady Traor
22 Jordan Ger
24 Dorta Scot
1 Jahmir You
5 DeShawn I
2 Jahari Long
12 Jahari Kata
5 DeShawn I
2 Jahari Long
12 Jahari Kata
11 Noah Batch
35 Caelum Swi
13 Jahari Kata
14 March 12 Jahari Kata
15 March 12 Jahari Kata
16 March 12 Jahari Kata
17 March 12 Jahari Kata
18 March 12 Jahari Kata
19 March 12 | e
onimo
ng
arris-Smith
r, Jr.
elor
anton-Rodger
amothe
 | - Br
Re
Min
F 09:25
F 19:15
F 19:09
G 30:14
22:49
27:12
18:00
21:39
03:16
 | Cord: 15
FG
MA
1.1
0.4
3.9
4.14
4.8
3.7
1.2
0.1
22-58
FG
MA
7.10
1.6 | 5-16 (7-1
3P
MA
0-0
0-1
1-2
1-2
1-2
1-2
1-2
1-2
1-2
1 |
| Joshua Ola-Joseph 0625 0-1 0-0 0 2 1 3 1 0 0 0 0 1 1 Salah Ihmen 02:15 0-1 0-0 0 <td< td=""><td>Anrch 2, 2024
n St - 70
Anne
2 Oucha Wahab
2 Zoch Hicks
Ace Baldwin Jr.
Ace Baldwin Jr.
Ace Baldwin Jr.
Nick Kern
PMI Johnson
D'Marcel Brunn
D'Marcel Brunn
Leo O'Boyle
RayQuawndis Mitchell
arr
BayCuawndis Mitchell
Tarker Fox
Elijah Hawkins
Elijah Hawkins</td><td>I Record: Min FQ F 22:01 5-9 G 40:0 5-1 G 23:38 4-6 G 32:37 7-11 G 23:38 4-6 G 32:37 7-11 1 17:11 2-5 0:0:26 25:5 7 V 0:8:26 0-2 V 25:5 7 F 24:02 2-6 F 24:02 2-6 F 24:02 2-6 G 42:02 2-6 F 24:02 2-6 G 40:00 5-11 G 36:55 4-11</td><td>14-16 (B-11) a 3P FT a MA MAA MAA a 0 0.00 1-1 a 9P FT MA a 0.00 1-1 35 a 0.45 1-1 2-2 a 0.45 1-1 2-2 a 0.45 1-1 2-2 a 11-23 9-11 2-3 a 11-24 9-11 2-3 4-4 b 0.3 4-5 5-0 0-0 2-3 a 10-4 2-3 4-5 5-5 0-0 1-2 2-3 1-3 1-4 1-4 1-4 1-4 1-4</td><td>Rebounds OR DR TOT 0 G DR TOT 0 D O D 0 T 1 5 2 7 9 22 31 Rebounds 0 S 5 2 4 6 0 2 2 6 0 5 5 2 4 2 0 2 2 5</td><td>Fouls TP PF FD 5 2 1 5 1 5 1 5 1 1 20 0 5 0 5 0 0 0 23 15 700 23 15 700</td><td>is, Mir As TO \$ 1 2 1 2 1 3 \$ \$ 2 4 1 0 1 1 2 4 1 0 1 1 0 0 3 1 1 0 0 1 18 17 Technic 2 1 18 17 \$ 2 1 0 1 1 8 2 1 4 1</td><td>Blocks + 85 8.4 + 3 2 0 6 0 1 2 - 2 0 1 - 0 0 1 - 1 0 0 2 - 7 3 8 - 1 0 0 1 - 0 0 2 - - 7 3 8 - - 1 1 0 1 - 0 8 Februstrix-No - - - 7 3 8 - - 1 1 0 0 1 - 1 1 0 0 5 - 2 0 0 5 0 0 5</td><td>Ist FG%s 1st FG%s 5 2nd FG%s 5 2nd FG%s 6 MFG%s 7 FT%s 1 Dead 5 2nd FG%s 6 MFG%s 7 FT%s 9 FT%s 9 PT%s 9 PT%s 9 PT%s 9 PT%s 9 PT%s 9 PT%s 9 PT%s</td><td>14.27 51.9%
9-13 69.2%
57 71.4%
11.29 37.9%
44 100%
2556 44.0%
5256 44.0%
8all Rebounds: 1,0
Ball Rebounds: 1,0
8.24 33.3%
1.11 9.2%
13.14 92.9%
15.26 57.7%
4.9 44.4%</td><td>March 10
Maryland - 69
NO. Name
14 Mady Trace
24 Donta Scott
1 Jahmir You
5 DeShawn H
2 Jahari Long
12 Jahmi Kaisi
11 Noah Batch
35 Caelum Sw
0 Jahnathan I
Team
Totals
Penn St 85
NO. Name
22 Qudus Wat
24 Zach Hicks
1 Ace Batkwi</td><td>e
e
onimo
ng
artris-Smith
ar, Jr.
elor
anton-Rodger
amothe</td><td>- Br
</td><td>Cord: 15
FG
MA
1.1
0.4
3.9
4.14
4.8
2.4
8
3.7
1.2
0.1
22-58
FG
MA
22-58
FG
MA
7-10
6-13</td><td>5-16 (7-1
3Р
МА
0-0
0-1
1-2
1-2
1-2
1-2
1-2
1-2
1-2
1</td></td<>
 | Anrch 2, 2024
n St - 70
Anne
2 Oucha Wahab
2 Zoch Hicks
Ace Baldwin Jr.
Ace Baldwin Jr.
Ace Baldwin Jr.
Nick Kern
PMI Johnson
D'Marcel Brunn
D'Marcel Brunn
Leo O'Boyle
RayQuawndis Mitchell
arr
BayCuawndis Mitchell
Tarker Fox
Elijah Hawkins
Elijah Hawkins | I Record: Min FQ F 22:01 5-9 G 40:0 5-1 G 23:38 4-6 G 32:37 7-11 G 23:38 4-6 G 32:37 7-11 1 17:11 2-5 0:0:26 25:5 7 V 0:8:26 0-2 V 25:5 7 F 24:02 2-6 F 24:02 2-6 F 24:02 2-6 G 42:02 2-6 F 24:02 2-6 G 40:00 5-11 G 36:55 4-11 | 14-16 (B-11) a 3P FT a MA MAA MAA a 0 0.00 1-1 a 9P FT MA a 0.00 1-1 35 a 0.45 1-1 2-2 a 0.45 1-1 2-2 a 0.45 1-1 2-2 a 11-23 9-11 2-3 a 11-24 9-11 2-3 4-4 b 0.3 4-5 5-0 0-0 2-3 a 10-4 2-3 4-5 5-5 0-0 1-2 2-3 1-3 1-4 1-4 1-4 1-4 1-4

 | Rebounds OR DR TOT 0 G DR TOT 0 D O D 0 T 1 5 2 7 9 22 31 Rebounds 0 S 5 2 4 6 0 2 2 6 0 5 5 2 4 2 0 2 2 5
 | Fouls TP PF FD 5 2 1 5 1 5 1 5 1 1 20 0 5 0 5 0 0 0 23 15 700 23 15 700 | is, Mir As TO \$ 1 2 1 2 1 3 \$ \$ 2 4 1 0 1 1 2 4 1 0 1 1 0 0 3 1 1 0 0 1 18 17 Technic 2 1 18 17 \$ 2 1 0 1 1 8 2 1 4 1 | Blocks + 85 8.4 + 3 2 0 6 0 1 2 - 2 0 1 - 0 0 1 - 1 0 0 2 - 7 3 8 - 1 0 0 1 - 0 0 2 - - 7 3 8 - - 1 1 0 1 - 0 8 Februstrix-No - - - 7 3 8 - - 1 1 0 0 1 - 1 1 0 0 5 - 2 0 0 5 0 0 5
 | Ist FG%s 1st FG%s 5 2nd FG%s 5 2nd FG%s 6 MFG%s 7 FT%s 1 Dead 5 2nd FG%s 6 MFG%s 7 FT%s 9 FT%s 9 PT%s
 | 14.27 51.9%
9-13 69.2%
57 71.4%
11.29 37.9%
44 100%
2556 44.0%
5256 44.0%
8all Rebounds: 1,0
Ball Rebounds: 1,0
8.24 33.3%
1.11 9.2%
13.14 92.9%
15.26 57.7%
4.9 44.4%
 | March 10
Maryland - 69
NO. Name
14 Mady Trace
24 Donta Scott
1 Jahmir You
5 DeShawn H
2 Jahari Long
12 Jahmi Kaisi
11 Noah Batch
35 Caelum Sw
0 Jahnathan I
Team
Totals
Penn St 85
NO. Name
22 Qudus Wat
24 Zach Hicks
1 Ace Batkwi | e
e
onimo
ng
artris-Smith
ar, Jr.
elor
anton-Rodger
amothe | - Br
 | Cord: 15
FG
MA
1.1
0.4
3.9
4.14
4.8
2.4
8
3.7
1.2
0.1
22-58
FG
MA
22-58
FG
MA
7-10
6-13
 | 5-16 (7-1
3Р
МА
0-0
0-1
1-2
1-2
1-2
1-2
1-2
1-2
1-2
1 | | |
| PSU UMN PSU PSU UMN PSU PSU <td>arch 2, 2024
a SL - 70
Oudus Wahab
Zach Hicks
Ace Bałdwin Jr.
Nick Kern
Pułł Johnson
D'Marco Dunn
Jameel Brown
Leo O'Boyle
RayQuawrds Mitchell
m
mesota - 75
Dawson Garcia
Parken Fox
Elijah Hawkins
Mike Mitchell Jr.
Caan Christe</td> <td>Record: Min FA F 29:01 5:9 F 29:01 5:9 G 40:00 5:1 G 32:18 2:9 G 40:00 5:1 G 32:38 4:6 G 32:37 7:11 G 32:37 7:11 10:57 0:1 17:11 25:5 Record: 25:5 Record: F 24:02 2:6 F 24:02 6:6 6:6 G 40:00 5:11 6:56 F 24:02 2:6 5:6 G 40:00 5:11 6:3 G 30:55 4:10 5:11 G 39:55 4:10 5:11</td> <td>Intel®(B+11) a SP FT a M FT a M FT a SP FT a M FT b 2.5 0.0 a 0.45 1.12 b 1.2 0.0 1.2 b 3.4 M FT b 3.4 5 0.0 1.2 0.0 <th colspa="</td"><td>Rebounds
on per tors 0 6 6 0 3 2 4 6 1 3 3 2 4 6 1 3 3 0 0 0 0 0 0 0 0 0 0 1 1 5 2 7 9 92 31 Rebounds
on per tors 0 5 2 4 6 0 5 5 2 4 6 0 2 5 5 2 4 6 0 2 5</td><td>Fouls PF FD PF F0 TP F0 1 5 2 11 1 2 1 5 2 11 2 1 5 7 1 5 2 1 1 2 0 5 0 0 0 0 0 0 2 1 <</td><td>is, Mir
As To s
1 2
1 3
8 5
2 4
1 0
1 2
1 3
8 5
2 4
1 0
1 2
1 0
1 2
1 0
1 2
1 0
1 2
2 4
1 0
1 2
2 1
0 0
3 1
1 0
1 0
2 1
1 0
1 0
1 0
1 0
1 0
1 0
1 0
1</td><td>BIOCKS # 31 2 0 3 2 0 9 0 1 2 2 0 0 1 2 0 0 1 2 1 0 0 1 1 0 0 2 7 3 8 - call Fouls::NON 5 0 0 1 1 0 1 1 2 0 1 - - 7 3 8 - 6 Books + - 1 1 0 0 1 2 0 0 5 0 0 2 0 0 5 0 0 2 0 0 5 0 0 5 0 0 4 1 1 </td><td>14! FG%s 3 3PT%s 5 2749 FG%s 5 3PT%s 5 3PT%s 5 3PT%s 6 3PT%s 7 3PT%s 9 3PT%s</td><td>14-27 51.9%
9-13 69.2%
9-13 69.2%
9-2%
11-29 37.9%
4-4 100%
2-556 44.6%
11-23 47.8%
9-11 81.3%
Ball Rebounds: 1, 0
8-24 33.3%
1-11 9.1%
13-14 92.2%
15-26 57.7%
4-9 44.4%
11-13 84.6%</td><td>March 10
Maryland - 69
NO. Name
14 Mady Trace
24 Donta Scott
1 Jahmir You
5 DeShawn H
2 Jahari Long
12 Jahmir Kais
11 Noah Batch
5 Caelum Sw
0 Jahnathan I
Team
Team
Penn St - 85
NO. Name
22 Qudus Waf
24 Zach Hicks
1 Ace Baldwii
2 Diffarco D
1 Sink Kem</td><td>e
e
onimo
ng
ar, Jr.
elor
antor-Rodger
antor-Rodger
antor-Rodger</td><td>- Br
</td><td>yce
FG
MA
1-1
0-4
3-9
4-14
4-8
3-7
1-2
0-1
22-58
FG
MA
7-10
1-6
6-13
2-7
5-8</td><td>3P
MA
0-0
0-1
1-6
0-5
1-2
1-2
1-2
1-3
3-7
0-0
0-1
7-27
7-27
7-27
5-16 (9-
-
-
-
-
-
-
-
-
-
-
-
-
-</td></th></td>
 | arch 2, 2024
a SL - 70
Oudus Wahab
Zach Hicks
Ace Bałdwin Jr.
Nick Kern
Pułł Johnson
D'Marco Dunn
Jameel Brown
Leo O'Boyle
RayQuawrds Mitchell
m
mesota - 75
Dawson Garcia
Parken Fox
Elijah Hawkins
Mike Mitchell Jr.
Caan Christe | Record: Min FA F 29:01 5:9 F 29:01 5:9 G 40:00 5:1 G 32:18 2:9 G 40:00 5:1 G 32:38 4:6 G 32:37 7:11 G 32:37 7:11 10:57 0:1 17:11 25:5 Record: 25:5 Record: F 24:02 2:6 F 24:02 6:6 6:6 G 40:00 5:11 6:56 F 24:02 2:6 5:6 G 40:00 5:11 6:3 G 30:55 4:10 5:11 G 39:55 4:10 5:11 | Intel®(B+11) a SP FT a M FT a M FT a SP FT a M FT b 2.5 0.0 a 0.45 1.12 b 1.2 0.0 1.2 b 3.4 M FT b 3.4 5 0.0 1.2 0.0 <th colspa="</td"><td>Rebounds
on per tors 0 6 6 0 3 2 4 6 1 3 3 2 4 6 1 3 3 0 0 0 0 0 0 0 0 0 0 1 1 5 2 7 9 92 31 Rebounds
on per tors 0 5 2 4 6 0 5 5 2 4 6 0 2 5 5 2 4 6 0 2 5</td><td>Fouls PF FD PF F0 TP F0 1 5 2 11 1 2 1 5 2 11 2 1 5 7 1 5 2 1 1 2 0 5 0 0 0 0 0 0 2 1 <</td><td>is, Mir
As To s
1 2
1 3
8 5
2 4
1 0
1 2
1 3
8 5
2 4
1 0
1
2
1 0
1 2
1 0
1 2
1 0
1 2
2 4
1 0
1 2
2 1
0 0
3 1
1 0
1 0
2 1
1 0
1 0
1 0
1 0
1 0
1 0
1 0
1</td><td>BIOCKS # 31 2 0 3 2 0 9 0 1 2 2 0 0 1 2 0 0 1 2 1 0 0 1 1 0 0 2 7 3 8 - call Fouls::NON 5 0 0 1 1 0 1 1 2 0 1 - - 7 3 8 - 6 Books + - 1 1 0 0 1 2 0 0 5 0 0 2 0 0 5 0 0 2 0 0 5 0 0 5 0 0 4 1 1 </td><td>14! FG%s 3 3PT%s 5 2749 FG%s 5 3PT%s 5 3PT%s 5 3PT%s 6 3PT%s 7 3PT%s 9 3PT%s</td><td>14-27 51.9%
9-13 69.2%
9-13 69.2%
9-2%
11-29 37.9%
4-4 100%
2-556 44.6%
11-23 47.8%
9-11 81.3%
Ball Rebounds: 1, 0
8-24 33.3%
1-11 9.1%
13-14 92.2%
15-26 57.7%
4-9 44.4%
11-13 84.6%</td><td>March 10
Maryland - 69
NO. Name
14 Mady Trace
24 Donta Scott
1 Jahmir You
5 DeShawn H
2 Jahari Long
12 Jahmir Kais
11 Noah Batch
5 Caelum Sw
0 Jahnathan I
Team
Team
Penn St - 85
NO. Name
22 Qudus Waf
24 Zach Hicks
1 Ace Baldwii
2 Diffarco D
1 Sink Kem</td><td>e
e
onimo
ng
ar, Jr.
elor
antor-Rodger
antor-Rodger
antor-Rodger</td><td>- Br
</td><td>yce
FG
MA
1-1
0-4
3-9
4-14
4-8
3-7
1-2
0-1
22-58
FG
MA
7-10
1-6
6-13
2-7
5-8</td><td>3P
MA
0-0
0-1
1-6
0-5
1-2
1-2
1-2
1-3
3-7
0-0
0-1
7-27
7-27
7-27
5-16 (9-
-
-
-
-
-
-
-
-
-
-
-
-
-</td></th>
 | <td>Rebounds
on per tors 0 6 6 0 3 2 4 6 1 3 3 2 4 6 1 3 3 0 0 0 0 0 0 0 0 0 0 1 1 5 2 7 9 92 31 Rebounds
on per tors 0 5 2 4 6 0 5 5 2 4 6 0 2 5 5 2 4 6 0 2 5</td> <td>Fouls PF FD PF F0 TP F0 1 5 2 11 1 2 1 5 2 11 2 1 5 7 1 5 2 1 1 2 0 5 0 0 0 0 0 0 2 1 <</td> <td>is, Mir
As To s
1 2
1 3
8 5
2 4
1 0
1 2
1 3
8 5
2 4
1 0
1 2
1 0
1 2
1 0
1 2
1 0
1 2
2 4
1 0
1 2
2 1
0 0
3 1
1 0
1 0
2 1
1 0
1 0
1 0
1 0
1 0
1 0
1 0
1</td> <td>BIOCKS # 31 2 0 3 2 0 9 0 1 2 2 0 0 1 2 0 0 1 2 1 0 0 1 1 0 0 2 7 3 8 - call Fouls::NON 5 0 0 1 1 0 1 1 2 0 1 - - 7 3 8 - 6 Books + - 1 1 0 0 1 2 0 0 5 0 0 2 0 0 5 0 0 2 0 0 5 0 0 5 0 0 4 1 1 </td> <td>14! FG%s 3 3PT%s 5 2749 FG%s 5 3PT%s 5 3PT%s 5 3PT%s 6 3PT%s 7 3PT%s 9 3PT%s</td> <td>14-27 51.9%
9-13 69.2%
9-13 69.2%
9-2%
11-29 37.9%
4-4 100%
2-556 44.6%
11-23 47.8%
9-11 81.3%
Ball Rebounds: 1, 0
8-24 33.3%
1-11 9.1%
13-14 92.2%
15-26 57.7%
4-9 44.4%
11-13 84.6%</td> <td>March 10
Maryland - 69
NO. Name
14 Mady Trace
24 Donta Scott
1 Jahmir You
5 DeShawn H
2 Jahari Long
12 Jahmir Kais
11 Noah Batch
5 Caelum Sw
0 Jahnathan I
Team
Team
Penn St - 85
NO. Name
22 Qudus Waf
24 Zach Hicks
1 Ace Baldwii
2 Diffarco D
1 Sink Kem</td> <td>e
e
onimo
ng
ar, Jr.
elor
antor-Rodger
antor-Rodger
antor-Rodger</td> <td>- Br
</td> <td>yce
FG
MA
1-1
0-4
3-9
4-14
4-8
3-7
1-2
0-1
22-58
FG
MA
7-10
1-6
6-13
2-7
5-8</td> <td>3P
MA
0-0
0-1
1-6
0-5
1-2
1-2
1-2
1-3
3-7
0-0
0-1
7-27
7-27
7-27
5-16 (9-
-
-
-
-
-
-
-
-
-
-
-
-
-</td>
 | Rebounds
on per tors 0 6 6 0 3 2 4 6 1 3 3 2 4 6 1 3 3 0 0 0 0 0 0 0 0 0 0 1 1 5 2 7 9 92 31 Rebounds
on per tors 0 5 2 4 6 0 5 5 2 4 6 0 2 5 5 2 4 6 0 2 5 | Fouls PF FD PF F0 TP F0 1 5 2 11 1 2 1 5 2 11 2 1 5 7 1 5 2 1 1 2 0 5 0 0 0 0 0 0 2 1 < | is, Mir
As To s
1 2
1 3
8 5
2 4
1 0
1 2
1 3
8 5
2 4
1 0
1 2
1 0
1 2
1 0
1 2
1 0
1 2
2 4
1 0
1 2
2 1
0 0
3 1
1 0
1 0
2 1
1 0
1 0
1 0
1 0
1 0
1 0
1 0
1
 | BIOCKS # 31 2 0 3 2 0 9 0 1 2 2 0 0 1 2 0 0 1 2 1 0 0 1 1 0 0 2 7 3 8 - call Fouls::NON 5 0 0 1 1 0 1 1 2 0 1 - - 7 3 8 - 6 Books + - 1 1 0 0 1 2 0 0 5 0 0 2 0 0 5 0 0 2 0 0 5 0 0 5 0 0 4 1 1
 | 14! FG%s 3 3PT%s 5 2749 FG%s 5 3PT%s 5 3PT%s 5 3PT%s 6 3PT%s 7 3PT%s 9 3PT%s | 14-27 51.9%
9-13 69.2%
9-13 69.2%
9-2%
11-29 37.9%
4-4 100%
2-556 44.6%
11-23 47.8%
9-11 81.3%
Ball Rebounds: 1, 0
8-24 33.3%
1-11 9.1%
13-14 92.2%
15-26 57.7%
4-9 44.4%
11-13 84.6%
 | March 10
Maryland - 69
NO. Name
14 Mady Trace
24 Donta Scott
1 Jahmir You
5 DeShawn H
2 Jahari Long
12 Jahmir Kais
11 Noah Batch
5 Caelum Sw
0 Jahnathan I
Team
Team
Penn St - 85
NO. Name
22 Qudus Waf
24 Zach Hicks
1 Ace Baldwii
2 Diffarco D
1 Sink Kem | e
e
onimo
ng
ar, Jr.
elor
antor-Rodger
antor-Rodger
antor-Rodger | - Br
 | yce
FG
MA
1-1
0-4
3-9
4-14
4-8
3-7
1-2
0-1
22-58
FG
MA
7-10
1-6
6-13
2-7
5-8
 | 3P
MA
0-0
0-1
1-6
0-5
1-2
1-2
1-2
1-3
3-7
0-0
0-1
7-27
7-27
7-27
5-16 (9-
-
-
-
-
-
-
-
-
-
-
-
-
- | |
| PSU UMN Points from PSU UMN Period Scoring Output Period Scoring Output Psi d Changes Output Output </td <td>Arch 2, 2024
n St 70
2 Oudus Wahab
2 Zach Hicks
Ace Baldwin Jr.
Nick Kern
Puff Johnson
D/Ameel Brown
Leo O'Boyle
RayQuawndis Mitchell
m
als
meaota - 75
D Arsen
D Arse</td> <td>Record: Min FA F 29:01 59 F 22:18 2.9 G 40:00 5-11 G 23:38 46 G 32:27 7-11 G 23:38 46 G 32:37 7-11 106:13 25:57 10 06:26 0-2 25:57 Record: F 24:02 C Min Ma F 24:02 2-66 G 39:56 4:10 G 39:56 4:10 G 39:56 4:10 G 39:51 5:14 24:05 2:2 0:62:5</td> <td>Intels(8-11) a SP FT a M FT a A FT a A SP FT a B FT a B FT a B A SP FT a<</td> <td>Rebounds
on per tor 0 6 6 0 7 0 6 0 7 0 7 0 6 6 3 2 2 4 6 1 3 1 2 3 0 0 0 0 1 1 2 3 1 0 0 1 1 1 1 0 1 1 0 1 1 0 0 1 1 0 1 1 0 0 1 1 0 0 1 1 0 0 1 1 0 3 2 2 1 3 0 3 2 1 3 2 1 3 3</td> <td>Fouls TP PF FD TP 5 2 11 2 1 5 1 5 17 3 1 8 5 4 19 1 5 17 0 0 0 0 0 0 23 15 70 PF FD PP 70 3 2 11 2 4 19 3 2 111 2 4 19 3 2 4 1 2 4 3 5 8 1 0 0</td> <td>is, Mir
As TO 5
1 2
1 2
1 3
5 2
4 4
1 0
1 2
1 3
8 5
2 4
1 0
1 2
1 3
8 5
2 4
1 0
1 2
1 3
8 5
2 4
1 0
0 1
2 1
8 5
2 4
1 0
0 1
1 0
1 0
1 0
1 0
1 0
1 0</td> <td>Biocks + 85 8.0 + 3 2 0 9 0 1 2 - 0 0 1 - 0 0 1 - 0 0 2 - 1 0 0 2 7 3 8 - 1 0 0 1 1 0 0 1 1 0 0 1 1 0 0 1 1 0 0 1 2 0 0 2 3 8 - - 1 1 0 0 1 2 0 0 5 0 0 1 1 0 0 4 1 1 2 0 0 1 1 1 1 0</td> <td>Init FG%s 3 FT%s 5 274 FG%s 7 375%s 7 375%s 8 FT%s 9 FT%s 1 Dead 1 147 FG%s 375%s 375%s 9 75%s 9 76%s 9 76%s</td> <td>14-27 51.9%
9-13 69.2%
9-13 69.2%
9-2%
11-29 37.9%
2-10 20.0%
4-4 100%
5-56 44.6%
11-23 47.8%
9-11 81.3%
Ball Rebounds: 1, 0
8-24 33.3%
1-11 9.1%
13-14 92.9%
15-26 57.7%
4-9 44.4%
23-50 46.0%
5-20 25.0%</td> <td>March 1C
Maryland - 69
No. Name
14 Mady Traor
22 Jordan Ger
42 Dorta Scott
1 Jahmir You
5 DeShawn H
2 Jahari Cong
12 Jahari Cong
13 Jahari Kaisa
11 Noah Batch
35 Caelum Sw
0 Jaharahan I
Team
Totals
Penn SL - 85
No. Name
22 Qudis Wa'
24 Zach Hicks
1 A Ace Baldwi
2 Diffareo Di
3 Nick Kem
4 Putl Johnsc</td> <td>e
e
pnimo
ng
antri-Smith
anton-Rodger
anton-Rodger
amothe
ab
h Jr.
nn
n</td> <td>- Br - </td> <td>yce
FG
MA
1-1
1-1
0-4
3-9
4-14
4-8
2-4
4-8
3-7
1-2
0-1
22-58
Correl 15
FG
MA
2-4
4-8
3-7
1-2
0-1
22-58
Correl 1-2
Correl 1-2</td> <td>3-16 (7-17
3P
MA
0-0
0-1
1-6
0-5
1-2
1-2
1-2
1-2
1-2
1-2
1-2
1-2</td> | Arch 2, 2024
n St 70
2 Oudus Wahab
2 Zach Hicks
Ace Baldwin Jr.
Nick Kern
Puff Johnson
D/Ameel Brown
Leo O'Boyle
RayQuawndis Mitchell
m
als
meaota - 75
D Arsen
D Arse | Record: Min FA F 29:01 59 F 22:18 2.9 G 40:00 5-11 G 23:38 46 G 32:27 7-11 G 23:38 46 G 32:37 7-11 106:13 25:57 10 06:26 0-2 25:57 Record: F 24:02 C Min Ma F 24:02 2-66 G 39:56 4:10 G 39:56 4:10 G 39:56 4:10 G 39:51 5:14 24:05 2:2 0:62:5
 | Intels(8-11) a SP FT a M FT a A FT a A SP FT a B FT a B FT a B A SP FT a<
 | Rebounds
on per tor 0 6 6 0 7 0 6 0 7 0 7 0 6 6 3 2 2 4 6 1 3 1 2 3 0 0 0 0 1 1 2 3 1 0 0 1 1 1 1 0 1 1 0 1 1 0 0 1 1 0 1 1 0 0 1 1 0 0 1 1 0 0 1 1 0 3 2 2 1 3 0 3 2 1 3 2 1 3 3
 | Fouls TP PF FD TP 5 2 11 2 1 5 1 5 17 3 1 8 5 4 19 1 5 17 0 0 0 0 0 0 23 15 70 PF FD PP 70 3 2 11 2 4 19 3 2 111 2 4 19 3 2 4 1 2 4 3 5 8 1 0 0 | is, Mir
As TO 5
1 2
1 2
1 3
5 2
4 4
1 0
1 2
1 3
8 5
2 4
1 0
1 2
1 3
8 5
2 4
1 0
1 2
1 3
8 5
2 4
1 0
0 1
2 1
8 5
2 4
1 0
0 1
1 0
1 0
1 0
1 0
1 0
1 0 | Biocks + 85 8.0 + 3 2 0 9 0 1 2 - 0 0 1 - 0 0 1 - 0 0 2 - 1 0 0 2 7 3 8 - 1 0 0 1 1 0 0 1 1 0 0 1 1 0 0 1 1 0 0 1 2 0 0 2 3 8 - - 1 1 0 0 1 2 0 0 5 0 0 1 1 0 0 4 1 1 2 0 0 1 1 1 1 0
 | Init FG%s 3 FT%s 5 274 FG%s 7 375%s 7 375%s 8 FT%s 9 FT%s 1 Dead 1 147 FG%s 375%s 375%s 9 75%s 9 76%s
 | 14-27 51.9%
9-13 69.2%
9-13 69.2%
9-2%
11-29 37.9%
2-10 20.0%
4-4 100%
5-56 44.6%
11-23 47.8%
9-11 81.3%
Ball Rebounds: 1, 0
8-24 33.3%
1-11 9.1%
13-14 92.9%
15-26 57.7%
4-9 44.4%
23-50 46.0%
5-20 25.0%
 | March 1C
Maryland - 69
No. Name
14 Mady Traor
22 Jordan Ger
42 Dorta Scott
1 Jahmir You
5 DeShawn H
2 Jahari Cong
12 Jahari Cong
13 Jahari Kaisa
11 Noah Batch
35 Caelum Sw
0 Jaharahan I
Team
Totals
Penn SL - 85
No. Name
22 Qudis Wa'
24 Zach Hicks
1 A Ace Baldwi
2 Diffareo Di
3 Nick Kem
4 Putl Johnsc | e
e
pnimo
ng
antri-Smith
anton-Rodger
anton-Rodger
amothe
ab
h Jr.
nn
n | - Br - | yce
FG
MA
1-1
1-1
0-4
3-9
4-14
4-8
2-4
4-8
3-7
1-2
0-1
22-58
Correl 15
FG
MA
2-4
4-8
3-7
1-2
0-1
22-58
Correl 1-2
Correl 1-2 | 3-16 (7-17
3P
MA
0-0
0-1
1-6
0-5
1-2
1-2
1-2
1-2
1-2
1-2
1-2
1-2
 | | |
| PSU UMN Points from PSU UMN Period Scoring 15 Data Contan 01:49 0-1 0-1 0-1 4 Scoring Run 12(1 ⁴⁸ 8:22) 10(2 ⁷⁴ 9:02) Paint 24 32 4 Scoring Run 12(1 ⁴⁸ 8:22) 10(2 ⁷⁴ 9:02) Paint 24 32 e sTied 2 Fast Breaks 15 12 PSU 42 70 e with Lead 33:56 05:05 Bench 9 8 5 Foot Foot<
 | Arch 2, 2024
Ast - 70
Oudus Wahab
Zach Hicks
Ace Baldwin Jr.
Nick Kern
Puf Johnson
DMarco Dunn
DMarco Dunn
DMarco Dunn
BayCuawndis Mitchell
m
als
esota - 75
Name
Dawson Garcia
Parker Fox
Elijah Hawins
Mike Mitchell Jr.
Cam Christie
Pharcel Payne
Joshua Ola-Joseph
Jasiah Ihmen | Record: Min FA F 29:01 59 F 22:18 2.9 G 40:00 5-11 G 23:38 46 G 32:27 7-11 G 23:38 46 G 32:37 7-11 106:13 25:57 10 06:26 0-2 25:57 Record: F 24:02 C Min Ma F 24:02 2-66 G 39:56 4:10 G 39:56 4:10 G 39:56 4:10 G 39:51 5:14 24:05 2:2 0:62:5 | Intels(B-11) a BF FT a M FT a M FT a D I I I I I I I I I I I I I I I I I I I

 | Rebounds
OR DR TOT 0 6 0 3 2 4 6 1 1 2 3 2 0 0 1 1 3 0 0 0 0 1 1 2 0 0 0 1 1 2 0 0 0 1 5 2 0 0 0 1 0 0 0 1 1 2 0 2 0 2 0 2 0 3 2 1 0 3 2 1 0 3
 | Fouls TP pr FD TP 2 1 5 2 1 5 2 11 1 5 1 1 5 4 19 1 1 0 0 0 5 0 6 1 1 1 2 0 0 0 23 15 70 6 8 2 11 0 0 2 4 18 2 11 2 4 18 2 11 1 2 2 4 18 2 11 | is, Mir As to s 1 2 1 3 1 2 1 3 8 5 2 4 1 2 1 0 0 0 1 2 1 0 0 0 18 17 Technic As To 2 1 0 1 2 1 0 2 1 0 2 1 4 2 2 4 0 0 2 4 0 0 | Biocks + 85 8.0 + 3 2 0 9 0 1 2 - 0 0 1 - 0 0 1 - 0 0 2 - 1 0 0 2 7 3 8 - 1 0 0 1 1 0 0 1 1 0 0 1 1 0 0 1 1 0 0 1 2 0 0 2 3 8 - - 1 1 0 0 1 2 0 0 5 0 0 1 1 0 0 4 1 1 2 0 0 1 1 1 1 0
 | Int FG%s 3 141 FG%s 5 244 FG%s 5 274 FG%s 5 FT%s Sorts 6 MI FG%s Sorts 7 ST%s Sorts 8 Sorts Sorts 1 Dead Dead 5 FT%s Sorts 9 FT%s Sorts 9 FT%s Sorts 9 FT%s Sorts 1 Sorts Sorts
 | 14.27 51.9%
9-13 69.2%
5-7 71.4%
11.29 37.9%
4-4 100%
25-56 4.4%
11.23 47.9%
9-11 81.9%
8-24 33.3%
1-11 91.1%
13.14 92.9%
15-28 57.9%
15-28 57.9%
15-28 57.9%
15-28 64.0%
5-20 25.0%
 | March 10: Maryland - 69 NO. Name 14 Mady Tranc 24 Donta Scott 1 Jahmir You 5 DeShawn - 2 Jordan Ger 12 Jahmir You 5 DeShawn - 2 Jordan Ger 13 Jahmir You 5 DeShawn - 2 Jahari Long 14 Jahmir You 3 Stark Barb 7 Coulds Penn SL - 65 Nick Kem 2 Zach Walts 3 Nick Kem 4 Puff Johnsz 3 Nick Kem 4 Puff Johnsz 5 Jameel Bro | e
e
onimo
ng
sr. Jr.
eloron-Rodger
amothe
ab | - Br, - Re Re - Re - Re - Re - Re - Re - Re - Re - Re | yce
FG
MA
3-9
4-14
4-8
2-4
4-8
2-7
1-2
0-1
22-58
MA
7-10
1-6
-6-13
2-7
5-8
4-7
5-8
4-7
1-4 | 5-16 (7-7
3P
MA
0-0
0-1
1-6
0-5
1-2
1-3
3-7
0-0
0-1
7-27
5-16 (9-
5-16 (9-
5-16 (9-
0-5
2-4
1-1
0-0
0-5
2-4
1-1
1-1
0-5
0-5
2-4
1-1
1-1
0-5
0-5
0-5
0-5
0-5
0-5
0-5
0-5
 | | |
| gest lead 23 (1 ⁴⁵ 5.04) 7 (2 rd 0.15) Turnovers 15 20 rd Period Scoring 15 coring Run 12(1 ⁴⁵ 8.22) 10(2 rd 9.02) Paint 24 32 4 Changes 8 Second Chance (14 6 PSU 42 28 07 tes Tied 2 Fast Breaks 15 12 PSU 42 28 07 tes Tied 2 Fast Breaks 15 12 PMN 30 45 75 Biggest lead 3(1 ⁴⁵ 5.19) 17 (2 rd 3.57) Turnove 17 (2 rd 3.57) Turnove Totals 3 56 05.05 Bench 9 8 VMN 30 45 75
 | Arch 2, 2024
hst - 70
hst - 75
hst - 75
hs | Image: second: Record: F 29:01 50 F 29:01 50 F 32:18 2.9 G 40:00 5:11 G 32:33 4:6 G 32:37 7:11 I 20:30 6:6 G 32:37 7:11 I 7:11 2:5 0:6:26 0:2 2 V 25:5 5 E 0:6:26 6:2 Min MA F F 24:02 2:6 G 30:56 4:11 G 39:12 5:1-1 24:05 2:2 5:1 0:2:15 0:12 5:1-1 | Interferential Interferential <th colspan<="" td=""><td>Rebounds
OR DR TOT
0 R DR TOT
0 S S
2 4 6
0 0 0
0 1 1
5 2 7
1 9 22 31 Rebounds
0 R DR TOT
0 S S
5 1
1 2 3
0 0 0
0 1 1
5 5
2 4 6
0 2 2 1
0 5 5
5 1 1 2
2 4 6
0 2 2 31 Rebounds
0 R DR TOT
0 S S
1 1 2
3 2 4
0 5 0
5 1 1 2
3 2 4
0 5 0
5 1 1 2
1 2 3
0 5 1 1 2
1 3
0 0 0
0 0 0
0 0 0
0 1 1
0 5 5
1 1 2 3
0 5 1 5
1 1 2 3
0 5 1 5
1 1 2 3
0 5 1 1 2
1 3
0 0 0 0
0 3 3
2 1 3
0 0 0 0
0 0 0</td><td>Fouls TP FF FD 5 2 1 5 1 5 7 1 8 5 9 1 1 5 1 1 2 1 0 0 0 0 23 15 700 0 5 4 1 1 2 1 7 1 8 5 700 0 5 6 8 70 70 1 1 1 2 1 2 1 2 4 1 2 1 2 1 2 1 2 1 2 1 2 15 0 0</td><td>is, Mir
As TO 8
1 2
1 3
8 5
2 4
1 0
1 2
1 2
1 2
1 2
1 2
1 2
1 2
1 2</td><td>Blocks + 85 8.0 + 3 2 0 0 1 0 1 2 2 0 1 2 2 0 1 2 0 0 1 1 0 0 2 - 7 3 8 - 1 0 0 1 0 0 2 - 7 3 8 - 1 1 0 0 5 Blocks + 1 1 0 6 1 1 0 0 5 5 0 4 1 2 9 1 1 2 9 1 1 2 0 0 1 1 0 0 -</td><td>Init FG%s SPT%s 3 FT%s 5 274 FG%s 7 375%s 8 FT%s 9 75 14 FT%s 15 274 FG%s 16 MFG%s 17 PT%s 17 PT%s</td><td>14.27 51.9%
9-13 69.2%
5-7 71.4%
11.29 37.9%
4-4 100%
25-56 4.4%
11.23 47.9%
9-11 81.9%
8-24 33.3%
1-11 91.1%
13.14 92.9%
15-28 57.9%
15-28 57.9%
15-28 57.9%
15-28 64.0%
5-20 25.0%</td><td>Maryland - 69 No. Name 14 Mady Traor 22 Jordan Ger 23 Jordan Ger 24 Dorta Scott 1 Jahmir You 2 Johna
Scott 1 Jahmir You 2 Jahari Long 11 Noah Batch 3 Scalum Swi 0 Jahnarhan I Team Totals Penn St 85 No. Name 22 Qudus Wat 24 Zach Hicks 1 Abarco Du 3 Nick Kem 4 Puff Johnsc 5 Jameel Bro 11 Leo O'Boyk 21 RayQuawn</td><td>e
ennimo
ng
arris-Smith
r, Jr.
elor
anton-Rodger
anton-Rodger
anton-Rodger
anton-Rodger
anton-Rodger
anton-Rodger
anton-Rodger
anton-Rodger
anton-Rodger
anton-Rodger
anton-Rodger
anton-Rodger
anton-Rodger
anton-Rodger
anton-Rodger
anton-Rodger
anton-Rodger
anton-Rodger
anton-Rodger
anton-Rodger
anton-Rodger
anton-Rodger
anton-Rodger
anton-Rodger
anton-Rodger
anton-Rodger
anton-Rodger
anton-Rodger
anton-Rodger
anton-Rodger
anton-Rodger
anton-Rodger
anton-Rodger
anton-Rodger
anton-Rodger
anton-Rodger
anton-Rodger
anton-Rodger
anton-Rodger
anton-Rodger
anton-Rodger
anton-Rodger
anton-Rodger
anton-Rodger
anton-Rodger
anton-Rodger
anton-Rodger
anton-Rodger
anton-Rodger
anton-Rodger
anton-Rodger
anton-Rodger
anton-Rodger
anton-Rodger
anton-Rodger
anton-Rodger
anton-Rodger
anton-Rodger
anton-Rodger
anton-Rodger
anton-Rodger
anton-Rodger
anton-Rodger
anton-Rodger
anton-Rodger
anton-Rodger
anton-Rodger
anton-Rodger
anton-Rodger
anton-Rodger
anton-Rodger
anton-Rodger
anton-Rodger
anton-Rodger
anton-Rodger
anton-Rodger
anton-Rodger
anton-Rodger
anton-Rodger
anton-Rodger
anton-Rodger
anton-Rodger
anton-Rodger
anton-Rodger
anton-Rodger
anton-Rodger
anton-Rodger
anton-Rodger
anton-Rodger
anton-Rodger
anton-Rodger
anton-Rodger
anton-Rodger
anton-Rodger
anton-Rodger
anton-Rodger
anton-Rodger
anton-Rodger
anton-Rodger
anton-Rodger
anton-Rodger
anton-Rodger
anton-Rodger
anton-Rodger
anton-Rodger
anton-Rodger
anton-Rodger
anton-Rodger
anton-Rodger
anton-Rodger
anton-Rodger
anton-Rodger
anton-Rodger
anton-Rodger
anton-Rodger
anton-Rodger
anton-Rodger
anton-Rodger
anton-Rodger
anton-Rodger
anton-Rodger
anton-Rodger
anton-Rodger
anton-Rodger
anton-Rodger
anton-Rodger
anton-Rodger
anton-Rodger
anton-Rodger
anton-Rodger
anton-Rodger
anton-Rodger
anton-Rodger
anton-Rodger
anton-Rodger
anton-Rodger
anton-Rodger
anton-Rodger
anton-Rodger
anton-Rodger
anton-Rodger
anton-Rodger
anton-Rodger
anton-Rodger
anton-Rodger
anton-Rodger
anton-Rodger
anton-Rodger
anton-Rodger
anton-Rodger
anton-Rodger
anton-Rodger
anton-Rodger
anton-Rodger
anton-Ro</td><td>■ Br Re Min F 09:25 F 19:02 G 30:14 Z7:12 13:00 Q3:16 22:49 Min 50:02 F 30:02 C 21:39 Q3:16 21:32 C Min G 15:19 G 26:35 10:52 20:39 Q9:10:52 10:52 Q9:10:52 10:52 Q9:10:52 10:52 Q9:10:52 10:52</td><td>yce
ref
ref
ref
ref
ref
ref
ref
re</td><td>5-16 (7-
3P
M-A
0-0
0-1
1-6
0-5
1-2
1-2
1-2
1-2
1-2
1-2
1-2
1-2</td></th>
 | <td>Rebounds
OR DR TOT
0 R DR TOT
0 S S
2 4 6
0 0 0
0 1 1
5 2 7
1 9 22 31 Rebounds
0 R DR TOT
0 S S
5 1
1 2 3
0 0 0
0 1 1
5 5
2 4 6
0 2 2 1
0 5 5
5 1 1 2
2 4 6
0 2 2 31 Rebounds
0 R DR TOT
0 S S
1 1 2
3 2 4
0 5 0
5 1 1 2
3 2 4
0 5 0
5 1 1 2
1 2 3
0 5 1 1 2
1 3
0 0 0
0 0 0
0 0 0
0 1 1
0 5 5
1 1 2 3
0 5 1 5
1 1 2 3
0 5 1 5
1 1 2 3
0 5 1 1 2
1 3
0 0 0 0
0 3 3
2 1 3
0 0 0 0
0 0 0</td> <td>Fouls TP FF FD 5 2 1 5 1 5 7 1 8 5 9 1 1 5 1 1 2 1 0 0 0 0 23 15 700 0 5 4 1 1 2 1 7 1 8 5 700 0 5 6 8 70 70 1 1 1 2 1 2 1 2 4 1 2 1 2 1 2 1 2 1 2 1 2 15 0 0</td> <td>is, Mir
As TO 8
1 2
1 3
8 5
2 4
1 0
1 2
1 2
1 2
1 2
1 2
1 2
1 2
1 2</td> <td>Blocks + 85 8.0 + 3 2 0 0 1 0 1 2 2 0 1 2 2 0 1 2 0 0 1 1 0 0 2 - 7 3 8 - 1 0 0 1 0 0 2 - 7 3 8 - 1 1 0 0 5 Blocks + 1 1 0 6 1 1 0 0 5 5 0 4 1 2 9 1 1 2 9 1 1 2 0 0 1 1 0 0 -</td> <td>Init FG%s SPT%s 3 FT%s 5 274 FG%s 7 375%s 8 FT%s 9 75 14 FT%s 15 274 FG%s 16 MFG%s 17 PT%s 17 PT%s</td> <td>14.27 51.9%
9-13 69.2%
5-7 71.4%
11.29 37.9%
4-4 100%
25-56 4.4%
11.23 47.9%
9-11 81.9%
8-24 33.3%
1-11 91.1%
13.14 92.9%
15-28 57.9%
15-28 57.9%
15-28 57.9%
15-28 64.0%
5-20 25.0%</td> <td>Maryland - 69 No. Name 14 Mady Traor 22 Jordan Ger 23 Jordan Ger 24 Dorta Scott 1 Jahmir You 2 Johna Scott 1 Jahmir You 2 Jahari Long 11 Noah Batch 3 Scalum Swi 0 Jahnarhan I Team Totals Penn St 85 No. Name 22 Qudus Wat 24 Zach Hicks 1 Abarco Du 3 Nick Kem 4 Puff Johnsc 5 Jameel Bro 11 Leo O'Boyk 21 RayQuawn</td> <td>e
ennimo
ng
arris-Smith
r, Jr.
elor
anton-Rodger
anton-Rodger
anton-Rodger
anton-Rodger
anton-Rodger
anton-Rodger
anton-Rodger
anton-Rodger
anton-Rodger
anton-Rodger
anton-Rodger
anton-Rodger
anton-Rodger
anton-Rodger
anton-Rodger
anton-Rodger
anton-Rodger
anton-Rodger
anton-Rodger
anton-Rodger
anton-Rodger
anton-Rodger
anton-Rodger
anton-Rodger
anton-Rodger
anton-Rodger
anton-Rodger
anton-Rodger
anton-Rodger
anton-Rodger
anton-Rodger
anton-Rodger
anton-Rodger
anton-Rodger
anton-Rodger
anton-Rodger
anton-Rodger
anton-Rodger
anton-Rodger
anton-Rodger
anton-Rodger
anton-Rodger
anton-Rodger
anton-Rodger
anton-Rodger
anton-Rodger
anton-Rodger
anton-Rodger
anton-Rodger
anton-Rodger
anton-Rodger
anton-Rodger
anton-Rodger
anton-Rodger
anton-Rodger
anton-Rodger
anton-Rodger
anton-Rodger
anton-Rodger
anton-Rodger
anton-Rodger
anton-Rodger
anton-Rodger
anton-Rodger
anton-Rodger
anton-Rodger
anton-Rodger
anton-Rodger
anton-Rodger
anton-Rodger
anton-Rodger
anton-Rodger
anton-Rodger
anton-Rodger
anton-Rodger
anton-Rodger
anton-Rodger
anton-Rodger
anton-Rodger
anton-Rodger
anton-Rodger
anton-Rodger
anton-Rodger
anton-Rodger
anton-Rodger
anton-Rodger
anton-Rodger
anton-Rodger
anton-Rodger
anton-Rodger
anton-Rodger
anton-Rodger
anton-Rodger
anton-Rodger
anton-Rodger
anton-Rodger
anton-Rodger
anton-Rodger
anton-Rodger
anton-Rodger
anton-Rodger
anton-Rodger
anton-Rodger
anton-Rodger
anton-Rodger
anton-Rodger
anton-Rodger
anton-Rodger
anton-Rodger
anton-Rodger
anton-Rodger
anton-Rodger
anton-Rodger
anton-Rodger
anton-Rodger
anton-Rodger
anton-Rodger
anton-Rodger
anton-Rodger
anton-Rodger
anton-Rodger
anton-Rodger
anton-Rodger
anton-Rodger
anton-Rodger
anton-Rodger
anton-Rodger
anton-Rodger
anton-Rodger
anton-Rodger
anton-Rodger
anton-Rodger
anton-Rodger
anton-Rodger
anton-Rodger
anton-Rodger
anton-Rodger
anton-Rodger
anton-Rodger
anton-Rodger
anton-Rodger
anton-Rodger
anton-Rodger
anton-Rodger
anton-Rodger
anton-Rodger
anton-Rodger
anton-Rodger
anton-Rodger
anton-Rodger
anton-Rodger
anton-Rodger
anton-Rodger
anton-Rodger
anton-Ro</td> <td>■ Br Re Min F 09:25 F 19:02 G 30:14 Z7:12 13:00 Q3:16 22:49 Min 50:02 F 30:02 C 21:39 Q3:16 21:32 C Min G 15:19 G 26:35 10:52 20:39 Q9:10:52 10:52 Q9:10:52 10:52 Q9:10:52 10:52 Q9:10:52 10:52</td> <td>yce
ref
ref
ref
ref
ref
ref
ref
re</td> <td>5-16 (7-
3P
M-A
0-0
0-1
1-6
0-5
1-2
1-2
1-2
1-2
1-2
1-2
1-2
1-2</td>
 | Rebounds
OR DR TOT
0 R DR TOT
0 S S
2 4 6
0 0 0
0 1 1
5 2 7
1 9 22 31 Rebounds
0 R DR TOT
0 S S
5 1
1 2 3
0 0 0
0 1 1
5 5
2 4 6
0 2 2 1
0 5 5
5 1 1 2
2 4 6
0 2 2 31 Rebounds
0 R DR TOT
0 S S
1 1 2
3 2 4
0 5 0
5 1 1 2
3 2 4
0 5 0
5 1 1 2
1 2 3
0 5 1 1 2
1 3
0 0 0
0 0 0
0 0 0
0 1 1
0 5 5
1 1 2 3
0 5 1 5
1 1 2 3
0 5 1 5
1 1 2 3
0 5 1 1 2
1 3
0 0 0 0
0 3 3
2 1 3
0 0 0 0
0 0 0 | Fouls TP FF FD 5 2 1 5 1 5 7 1 8 5 9 1 1 5 1 1 2 1 0 0 0 0 23 15 700 0 5 4 1 1 2 1 7 1 8 5 700 0 5 6 8 70 70 1 1 1 2 1 2 1 2 4 1 2 1 2 1 2 1 2 1 2 1 2 15 0 0 | is, Mir
As TO 8
1 2
1 3
8 5
2 4
1 0
1 2
1 2
1 2
1 2
1 2
1 2
1 2
1 2
 | Blocks + 85 8.0 + 3 2 0 0 1 0 1 2 2 0 1 2 2 0 1 2 0 0 1 1 0 0 2 - 7 3 8 - 1 0 0 1 0 0 2 - 7 3 8 - 1 1 0 0 5 Blocks + 1 1 0 6 1 1 0 0 5 5 0 4 1 2 9 1 1 2 9 1 1 2 0 0 1 1 0 0 -
 | Init FG%s SPT%s 3 FT%s 5 274 FG%s 7 375%s 8 FT%s 9 75 14 FT%s 15 274 FG%s 16 MFG%s 17 PT%s | 14.27 51.9%
9-13 69.2%
5-7 71.4%
11.29 37.9%
4-4 100%
25-56 4.4%
11.23 47.9%
9-11 81.9%
8-24 33.3%
1-11 91.1%
13.14 92.9%
15-28 57.9%
15-28 57.9%
15-28 57.9%
15-28 64.0%
5-20 25.0% | Maryland - 69 No. Name 14 Mady Traor 22 Jordan Ger 23 Jordan Ger 24 Dorta Scott 1 Jahmir You 2 Johna Scott 1 Jahmir You 2 Jahari Long 11 Noah Batch 3 Scalum Swi 0 Jahnarhan I Team Totals Penn St 85 No. Name 22 Qudus Wat 24 Zach Hicks 1 Abarco Du 3 Nick Kem 4 Puff Johnsc 5 Jameel Bro 11 Leo O'Boyk 21 RayQuawn
 | e
ennimo
ng
arris-Smith
r, Jr.
elor
anton-Rodger
anton-Rodger
anton-Rodger
anton-Rodger
anton-Rodger
anton-Rodger
anton-Rodger
anton-Rodger
anton-Rodger
anton-Rodger
anton-Rodger
anton-Rodger
anton-Rodger
anton-Rodger
anton-Rodger
anton-Rodger
anton-Rodger
anton-Rodger
anton-Rodger
anton-Rodger
anton-Rodger
anton-Rodger
anton-Rodger
anton-Rodger
anton-Rodger
anton-Rodger
anton-Rodger
anton-Rodger
anton-Rodger
anton-Rodger
anton-Rodger
anton-Rodger
anton-Rodger
anton-Rodger
anton-Rodger
anton-Rodger
anton-Rodger
anton-Rodger
anton-Rodger
anton-Rodger
anton-Rodger
anton-Rodger
anton-Rodger
anton-Rodger
anton-Rodger
anton-Rodger
anton-Rodger
anton-Rodger
anton-Rodger
anton-Rodger
anton-Rodger
anton-Rodger
anton-Rodger
anton-Rodger
anton-Rodger
anton-Rodger
anton-Rodger
anton-Rodger
anton-Rodger
anton-Rodger
anton-Rodger
anton-Rodger
anton-Rodger
anton-Rodger
anton-Rodger
anton-Rodger
anton-Rodger
anton-Rodger
anton-Rodger
anton-Rodger
anton-Rodger
anton-Rodger
anton-Rodger
anton-Rodger
anton-Rodger
anton-Rodger
anton-Rodger
anton-Rodger
anton-Rodger
anton-Rodger
anton-Rodger
anton-Rodger
anton-Rodger
anton-Rodger
anton-Rodger
anton-Rodger
anton-Rodger
anton-Rodger
anton-Rodger
anton-Rodger
anton-Rodger
anton-Rodger
anton-Rodger
anton-Rodger
anton-Rodger
anton-Rodger
anton-Rodger
anton-Rodger
anton-Rodger
anton-Rodger
anton-Rodger
anton-Rodger
anton-Rodger
anton-Rodger
anton-Rodger
anton-Rodger
anton-Rodger
anton-Rodger
anton-Rodger
anton-Rodger
anton-Rodger
anton-Rodger
anton-Rodger
anton-Rodger
anton-Rodger
anton-Rodger
anton-Rodger
anton-Rodger
anton-Rodger
anton-Rodger
anton-Rodger
anton-Rodger
anton-Rodger
anton-Rodger
anton-Rodger
anton-Rodger
anton-Rodger
anton-Rodger
anton-Rodger
anton-Rodger
anton-Rodger
anton-Rodger
anton-Rodger
anton-Rodger
anton-Rodger
anton-Rodger
anton-Rodger
anton-Rodger
anton-Rodger
anton-Rodger
anton-Rodger
anton-Rodger
anton-Rodger
anton-Rodger
anton-Rodger
anton-Rodger
anton-Rodger
anton-Rodger
anton-Rodger
anton-Rodger
anton-Rodger
anton-Rodger
anton-Rodger
anton-Rodger
anton-Ro | ■ Br Re Min F 09:25 F 19:02 G 30:14 Z7:12 13:00 Q3:16 22:49 Min 50:02 F 30:02 C 21:39 Q3:16 21:32 C Min G 15:19 G 26:35 10:52 20:39 Q9:10:52 10:52 Q9:10:52 10:52 Q9:10:52 10:52 Q9:10:52 10:52 | yce
ref
ref
ref
ref
ref
ref
ref
re | 5-16 (7-
3P
M-A
0-0
0-1
1-6
0-5
1-2
1-2
1-2
1-2
1-2
1-2
1-2
1-2
 | |
| Minivers 10/2 nd 9/2 nd 10/2 nd 9/2 nd Team tat 2nd 10/2 dot Chance 14t 2nd 10/2 add Chance 14t 2nd 10/2 add Chance 14t 2nd 10/2 add Chance 1 Totals add Chance 1 add Chance 1 add Chance 1 add Chance 1 1 Totals <td>n St 70 Name 2 Ouclus Wahab 4 Cach Hicks Ace Baldwin Jr. Nick Kern PMI Johnson DMarco Dunn DMarco Dunn DMarco Dunn DMarco Dunn BayOuawndis Mitchell am am bescha 75 Name Dawson Garcia Balgah Hawkins Mike Mitchell Jr. 4 Cam Christie Bilgah Hawkins Mike Mitchell Jr. 5 Oxnon Drayson Garcia Balgah Hawkins Mike Mitchell Jr. 4 Cam Christie Doharoo Garcia Balgah Hawkins Mike Mitchell Jr. 5 Cam Christie Bilgah Hawkins Mike Mitchell Jr. 5 Oxnon Drayson Garcia Balgah Hawkins Mike Mitchell Jr. 5 Cam Christie Bilgah Hawkins Mike Mitchell Jr. 5 Cam Christie Bilgah Hawkins Mike Mitchell Jr. 5 Cam Christie Balah Hhen am Christie Balah Hhen</td> <td>Image: second: Record: Image: second: Record:</td> <td>Interferential Interferential <th colspan<="" td=""><td>Rebounds
OR DR TOT
0 R DR TOT
0 S S
2 4 6
0 0 0
0 1 1
5 2 7
1 9 22 31 Rebounds
0 R DR TOT
0 S S
5 1
1 2 3
0 0 0
0 1 1
5 5
2 4 6
0 2 2 1
0 5 5
5 1 1 2
2 4 6
0 2 2 31 Rebounds
0 R DR TOT
0 S S
1 1 2
3 2 4
0 5 0
5 1 1 2
3 2 4
0 5 0
5 1 1 2
1 2 3
0 5 1 1 2
1 3
0 0 0
0 0 0
0 0 0
0 1 1
0 5 5
1 1 2 3
0 5 1 5
1 1 2 3
0 5 1 5
1 1 2 3
0 5 1 1 2
1 3
0 0 0 0
0 3 3
2 1 3
0 0 0 0
0 0 0</td><td>Fouls TP FF FD 5 2 1 5 1 5 7 1 8 5 9 1 1 5 1 1 2 1 0 0 0 0 23 15 700 0 5 4 1 1 2 1 7 1 8 5 700 0 5 6 8 70 70 1 1 1 2 1 2 1 2 4 1 2 1 2 1 2 1 2 1 2 1 2 15 0 0</td><td>is, Mir
As TO 5
1 2
1 3
5 2
4 4
1 0
1 2
1 3
5 2
4 4
1 0
1 2
1 3
5 2
4 4
1 0
1 2
1 3
5 2
4 4
1 0
0 1
2 4
0 0
1 1 2
1 0
0 1
1 0
0 1
0 1</td><td>Biocks + 3 2 0 3 2 0 0 1 2 0 1 2 0 1 2 0 0 2 1 0 0 1 0 0 1 0 0 7 3 8 1 1 0 1 1 0 1 1 0 1 1 0 1 1 0 1 1 0 1 1 0 1 2 0 2 0 0 1 2 0 1 2 0 1 2 0 1 2 0 2 0 0 1 2 0 0 0 0 <t< td=""><td>Image: Project State State<!--</td--><td>14.27 51.9%
9-13 69.2%
5-7 71.4%
11.29 37.9%
4-4 100%
25-56 4.4%
11.23 47.9%
9-11 81.9%
8-24 33.3%
1-11 91.1%
13.14 92.9%
15-28 57.9%
15-28 57.9%
15-28 57.9%
15-28 64.0%
5-20 25.0%</td><td>March 10 Maryland - 69 No. Name 14 Mady Traor 22 Jordan Ger 24 Dorta Scott 1 Jahmir You 5 DeShawn I 2 Jahari Long 11 Madh Batch 25 DeShawn I 2 Jahari Long 12 Jahari Kagi 11 Noah Batch 15 DeShawn I 14 Madh Batch 16 Jamir Kagi 17 Manb Batch 18 Donahahan I Team 20 Jaharathan I 24 Zach Hicks 1 Ace Batdwill 20 Marco Di 3 Nick Kem 2 Jamee Brog 3 Nick Kem 2 Jamee Brog 2 Jamee Brog 3 Nick Kem 2 Hay Quawn 12 Favour Airie 15 Dan Conlar</td><td>e
e
ponimo
ng
arris-Smith
arris-Smith
arris-Smith
arris-Smith
elor
anton-Rodger
anton-Rodger
anton-Rodger
anton-Rodger
anton-Rodger
anton-Rodger
anton-Rodger
anton-Rodger
anton-Rodger
anton-Rodger
anton-Rodger
anton-Rodger
anton-Rodger
anton-Rodger
anton-Rodger
anton-Rodger
anton-Rodger
anton-Rodger
anton-Rodger
anton-Rodger
anton-Rodger
anton-Rodger
anton-Rodger
anton-Rodger
anton-Rodger
anton-Rodger
anton-Rodger
anton-Rodger
anton-Rodger
anton-Rodger
anton-Rodger
anton-Rodger
anton-Rodger
anton-Rodger
anton-Rodger
anton-Rodger
anton-Rodger
anton-Rodger
anton-Rodger
anton-Rodger
anton-Rodger
anton-Rodger
anton-Rodger
anton-Rodger
anton-Rodger
anton-Rodger
anton-Rodger
anton-Rodger
anton-Rodger
anton-Rodger
anton-Rodger
anton-Rodger
anton-Rodger
anton-Rodger
anton-Rodger
anton-Rodger
anton-Rodger
anton-Rodger
anton-Rodger
anton-Rodger
anton-Rodger
anton-Rodger
anton-Rodger
anton-Rodger
anton-Rodger
anton-Rodger
anton-Rodger
anton-Rodger
anton-Rodger
anton-Rodger
anton-Rodger
anton-Rodger
anton-Rodger
anton-Rodger
anton-Rodger
anton-Rodger
anton-Rodger
anton-Rodger
anton-Rodger
anton-Rodger
anton-Rodger
anton-Rodger
anton-Rodger
anton-Rodger
anton-Rodger
anton-Rodger
anton-Rodger
anton-Rodger
anton-Rodger
anton-Rodger
anton-Rodger
anton-Rodger
anton-Rodger
anton-Rodger
anton-Rodger
anton-Rodger
anton-Rodger
anton-Rodger
anton-Rodger
anton-Rodger
anton-Rodger
anton-Rodger
anton-Rodger
anton-Rodger
anton-Rodger
anton-Rodger
anton-Rodger
anton-Rodger
anton-Rodger
anton-Rodger
anton-Rodger
anton-Rodger
anton-Rodger
anton-Rodger
anton-Rodger
anton-Rodger
anton-Rodger
anton-Rodger
anton-Rodger
anton-Rodger
anton-Rodger
anton-Rodger
anton-Rodger
anton-Rodger
anton-Rodger
anton-Rodger
anton-Rodger
anton-Rodger
anton-Rodger
anton-Rodger
anton-Rodger
anton-Rodger
anton-Rodger
anton-Rodger
anton-Rodger
anton-Rodger
anton-Rodger
anton-Rodger
anton-Rodger
anton-Rodger
anton-Rodger
anton-Rodger
anton-Rodger
anton-Rodger
anton-Rodger
anton-Rodger
anton-Rodger
anton-Rodger
anton-Rodger
anton-Rodger
anton-Rodger
anton-Rodger
ant</td><td>Br Re Min G 28:49 27:12 28:49 27:12 21:39 03:16 G 28:31 21:39 03:16 G 15:04 G 28:31 21:39 03:16 03:16 03:17</td><td>yce
ref
rg
</td><td>3P
MA
0-0
0-1
1-6
0-5
1-2
1-2
1-2
1-2
1-2
1-2
1-2
1-2</td></td></t<></td></th></td>
 | n St 70 Name 2 Ouclus Wahab 4 Cach Hicks Ace Baldwin Jr. Nick Kern PMI Johnson DMarco Dunn DMarco Dunn DMarco Dunn DMarco Dunn BayOuawndis Mitchell am am bescha 75 Name Dawson Garcia Balgah Hawkins Mike Mitchell Jr. 4 Cam Christie Bilgah Hawkins Mike Mitchell Jr. 5 Oxnon Drayson Garcia Balgah Hawkins Mike Mitchell Jr. 4 Cam Christie Doharoo Garcia Balgah Hawkins Mike Mitchell Jr. 5 Cam Christie Bilgah Hawkins Mike Mitchell Jr. 5 Oxnon Drayson Garcia Balgah Hawkins Mike Mitchell Jr. 5 Cam Christie Bilgah Hawkins Mike Mitchell Jr. 5 Cam Christie Bilgah Hawkins Mike Mitchell Jr. 5 Cam Christie Balah Hhen am Christie Balah Hhen | Image: second: Record: | Interferential Interferential <th colspan<="" td=""><td>Rebounds
OR DR TOT
0 R DR TOT
0 S S
2 4 6
0 0 0
0 1 1
5 2 7
1 9 22 31 Rebounds
0 R DR TOT
0 S S
5 1
1 2 3
0 0 0
0 1 1
5 5
2 4 6
0 2 2 1
0 5 5
5 1 1 2
2 4 6
0 2 2 31 Rebounds
0 R DR TOT
0 S S
1 1 2
3 2 4
0 5 0
5 1 1 2
3 2 4
0 5 0
5 1 1 2
1 2 3
0 5 1 1 2
1 3
0 0 0
0 0 0
0 0 0
0 1 1
0 5 5
1 1 2 3
0 5 1 5
1 1 2 3
0 5 1 5
1 1 2 3
0 5 1 1 2
1 3
0 0 0 0
0 3 3
2 1 3
0 0 0 0
0 0 0</td><td>Fouls TP FF FD 5 2 1 5 1 5 7 1 8 5 9 1 1 5 1 1 2 1 0 0 0 0 23 15 700 0 5 4 1 1 2 1 7 1 8 5 700 0 5 6 8 70 70 1 1 1 2 1 2 1 2 4 1 2 1 2 1 2 1 2 1 2 1 2 15 0 0</td><td>is, Mir
As TO 5
1 2
1 3
5 2
4 4
1 0
1 2
1 3
5 2
4 4
1 0
1 2
1 3
5 2
4 4
1 0
1 2
1 3
5 2
4 4
1 0
0 1
2 4
0 0
1 1 2
1 0
0 1
1 0
0 1
0 1</td><td>Biocks + 3 2 0 3 2 0 0 1 2 0 1 2 0 1 2 0 0 2 1 0 0 1 0 0 1 0 0 7 3 8 1 1 0 1 1 0 1 1 0 1 1 0 1 1 0 1 1 0 1 1 0 1 2 0 2 0 0 1 2 0 1 2 0 1 2 0 1 2 0 2 0 0 1 2 0 0 0 0 <t< td=""><td>Image: Project State State<!--</td--><td>14.27 51.9%
9-13 69.2%
5-7 71.4%
11.29 37.9%
4-4 100%
25-56 4.4%
11.23 47.9%
9-11 81.9%
8-24 33.3%
1-11 91.1%
13.14 92.9%
15-28 57.9%
15-28 57.9%
15-28 57.9%
15-28 64.0%
5-20 25.0%</td><td>March 10 Maryland - 69 No. Name 14 Mady Traor 22 Jordan Ger 24 Dorta Scott 1 Jahmir You 5 DeShawn I 2 Jahari Long 11 Madh Batch 25 DeShawn I 2 Jahari Long 12 Jahari Kagi 11 Noah Batch 15 DeShawn I 14 Madh Batch 16 Jamir Kagi 17 Manb Batch 18 Donahahan I Team 20 Jaharathan I 24 Zach Hicks 1 Ace Batdwill 20 Marco Di 3 Nick Kem 2 Jamee Brog 3 Nick Kem 2 Jamee Brog 2 Jamee Brog 3 Nick Kem 2 Hay Quawn 12 Favour Airie 15 Dan
Conlar</td><td>e
e
ponimo
ng
arris-Smith
arris-Smith
arris-Smith
arris-Smith
elor
anton-Rodger
anton-Rodger
anton-Rodger
anton-Rodger
anton-Rodger
anton-Rodger
anton-Rodger
anton-Rodger
anton-Rodger
anton-Rodger
anton-Rodger
anton-Rodger
anton-Rodger
anton-Rodger
anton-Rodger
anton-Rodger
anton-Rodger
anton-Rodger
anton-Rodger
anton-Rodger
anton-Rodger
anton-Rodger
anton-Rodger
anton-Rodger
anton-Rodger
anton-Rodger
anton-Rodger
anton-Rodger
anton-Rodger
anton-Rodger
anton-Rodger
anton-Rodger
anton-Rodger
anton-Rodger
anton-Rodger
anton-Rodger
anton-Rodger
anton-Rodger
anton-Rodger
anton-Rodger
anton-Rodger
anton-Rodger
anton-Rodger
anton-Rodger
anton-Rodger
anton-Rodger
anton-Rodger
anton-Rodger
anton-Rodger
anton-Rodger
anton-Rodger
anton-Rodger
anton-Rodger
anton-Rodger
anton-Rodger
anton-Rodger
anton-Rodger
anton-Rodger
anton-Rodger
anton-Rodger
anton-Rodger
anton-Rodger
anton-Rodger
anton-Rodger
anton-Rodger
anton-Rodger
anton-Rodger
anton-Rodger
anton-Rodger
anton-Rodger
anton-Rodger
anton-Rodger
anton-Rodger
anton-Rodger
anton-Rodger
anton-Rodger
anton-Rodger
anton-Rodger
anton-Rodger
anton-Rodger
anton-Rodger
anton-Rodger
anton-Rodger
anton-Rodger
anton-Rodger
anton-Rodger
anton-Rodger
anton-Rodger
anton-Rodger
anton-Rodger
anton-Rodger
anton-Rodger
anton-Rodger
anton-Rodger
anton-Rodger
anton-Rodger
anton-Rodger
anton-Rodger
anton-Rodger
anton-Rodger
anton-Rodger
anton-Rodger
anton-Rodger
anton-Rodger
anton-Rodger
anton-Rodger
anton-Rodger
anton-Rodger
anton-Rodger
anton-Rodger
anton-Rodger
anton-Rodger
anton-Rodger
anton-Rodger
anton-Rodger
anton-Rodger
anton-Rodger
anton-Rodger
anton-Rodger
anton-Rodger
anton-Rodger
anton-Rodger
anton-Rodger
anton-Rodger
anton-Rodger
anton-Rodger
anton-Rodger
anton-Rodger
anton-Rodger
anton-Rodger
anton-Rodger
anton-Rodger
anton-Rodger
anton-Rodger
anton-Rodger
anton-Rodger
anton-Rodger
anton-Rodger
anton-Rodger
anton-Rodger
anton-Rodger
anton-Rodger
anton-Rodger
anton-Rodger
anton-Rodger
anton-Rodger
anton-Rodger
anton-Rodger
anton-Rodger
anton-Rodger
anton-Rodger
anton-Rodger
ant</td><td>Br Re Min G 28:49 27:12 28:49 27:12 21:39 03:16 G 28:31 21:39 03:16 G 15:04 G 28:31 21:39 03:16 03:16 03:17</td><td>yce
ref
rg
</td><td>3P
MA
0-0
0-1
1-6
0-5
1-2
1-2
1-2
1-2
1-2
1-2
1-2
1-2</td></td></t<></td></th>
 | <td>Rebounds
OR DR TOT
0 R DR TOT
0 S S
2 4 6
0 0 0
0 1 1
5 2 7
1 9 22 31 Rebounds
0 R DR TOT
0 S S
5 1
1 2 3
0 0 0
0 1 1
5 5
2 4 6
0 2 2 1
0 5 5
5 1 1 2
2 4 6
0 2 2 31 Rebounds
0 R DR TOT
0 S S
1 1 2
3 2 4
0 5 0
5 1 1 2
3 2 4
0 5 0
5 1 1 2
1 2 3
0 5 1 1 2
1 3
0 0 0
0 0 0
0 0 0
0 1 1
0 5 5
1 1 2 3
0 5 1 5
1 1 2 3
0 5 1 5
1 1 2 3
0 5 1 1 2
1 3
0 0 0 0
0 3 3
2 1 3
0 0 0 0
0 0 0</td> <td>Fouls TP FF FD 5 2 1 5 1 5 7 1 8 5 9 1 1 5 1 1 2 1 0 0 0 0 23 15 700 0 5 4 1 1 2 1 7 1 8 5 700 0 5 6 8 70 70 1 1 1 2 1 2 1 2 4 1 2 1 2 1 2 1 2 1 2 1 2 15 0 0</td> <td>is, Mir
As TO 5
1 2
1 3
5 2
4 4
1 0
1 2
1 3
5 2
4 4
1 0
1 2
1 3
5 2
4 4
1 0
1 2
1 3
5 2
4 4
1 0
0 1
2 4
0 0
1 1 2
1 0
0 1
1 0
0 1
0 1</td> <td>Biocks + 3 2 0 3 2 0 0 1 2 0 1 2 0 1 2 0 0 2 1 0 0 1 0 0 1 0 0 7 3 8 1 1 0 1 1 0 1 1 0 1 1 0 1 1 0 1 1 0 1 1 0 1 2 0 2 0 0 1 2 0 1 2 0 1 2 0 1 2 0 2 0 0 1 2 0 0 0 0 <t< td=""><td>Image: Project State State<!--</td--><td>14.27 51.9%
9-13 69.2%
5-7 71.4%
11.29 37.9%
4-4 100%
25-56 4.4%
11.23 47.9%
9-11 81.9%
8-24 33.3%
1-11 91.1%
13.14 92.9%
15-28 57.9%
15-28 57.9%
15-28 57.9%
15-28 64.0%
5-20 25.0%</td><td>March 10 Maryland - 69 No. Name 14 Mady Traor 22 Jordan Ger 24 Dorta Scott 1 Jahmir You 5 DeShawn I 2 Jahari Long 11 Madh Batch 25 DeShawn I 2 Jahari Long 12 Jahari Kagi 11 Noah Batch 15 DeShawn I 14 Madh Batch 16 Jamir Kagi 17 Manb Batch 18 Donahahan I Team 20 Jaharathan I 24 Zach Hicks 1 Ace Batdwill 20 Marco Di 3 Nick Kem 2 Jamee Brog 3 Nick Kem 2 Jamee Brog 2 Jamee Brog 3 Nick Kem 2 Hay Quawn 12 Favour Airie 15 Dan Conlar</td><td>e
e
ponimo
ng
arris-Smith
arris-Smith
arris-Smith
arris-Smith
elor
anton-Rodger
anton-Rodger
anton-Rodger
anton-Rodger
anton-Rodger
anton-Rodger
anton-Rodger
anton-Rodger
anton-Rodger
anton-Rodger
anton-Rodger
anton-Rodger
anton-Rodger
anton-Rodger
anton-Rodger
anton-Rodger
anton-Rodger
anton-Rodger
anton-Rodger
anton-Rodger
anton-Rodger
anton-Rodger
anton-Rodger
anton-Rodger
anton-Rodger
anton-Rodger
anton-Rodger
anton-Rodger
anton-Rodger
anton-Rodger
anton-Rodger
anton-Rodger
anton-Rodger
anton-Rodger
anton-Rodger
anton-Rodger
anton-Rodger
anton-Rodger
anton-Rodger
anton-Rodger
anton-Rodger
anton-Rodger
anton-Rodger
anton-Rodger
anton-Rodger
anton-Rodger
anton-Rodger
anton-Rodger
anton-Rodger
anton-Rodger
anton-Rodger
anton-Rodger
anton-Rodger
anton-Rodger
anton-Rodger
anton-Rodger
anton-Rodger
anton-Rodger
anton-Rodger
anton-Rodger
anton-Rodger
anton-Rodger
anton-Rodger
anton-Rodger
anton-Rodger
anton-Rodger
anton-Rodger
anton-Rodger
anton-Rodger
anton-Rodger
anton-Rodger
anton-Rodger
anton-Rodger
anton-Rodger
anton-Rodger
anton-Rodger
anton-Rodger
anton-Rodger
anton-Rodger
anton-Rodger
anton-Rodger
anton-Rodger
anton-Rodger
anton-Rodger
anton-Rodger
anton-Rodger
anton-Rodger
anton-Rodger
anton-Rodger
anton-Rodger
anton-Rodger
anton-Rodger
anton-Rodger
anton-Rodger
anton-Rodger
anton-Rodger
anton-Rodger
anton-Rodger
anton-Rodger
anton-Rodger
anton-Rodger
anton-Rodger
anton-Rodger
anton-Rodger
anton-Rodger
anton-Rodger
anton-Rodger
anton-Rodger
anton-Rodger
anton-Rodger
anton-Rodger
anton-Rodger
anton-Rodger
anton-Rodger
anton-Rodger
anton-Rodger
anton-Rodger
anton-Rodger
anton-Rodger
anton-Rodger
anton-Rodger
anton-Rodger
anton-Rodger
anton-Rodger
anton-Rodger
anton-Rodger
anton-Rodger
anton-Rodger
anton-Rodger
anton-Rodger
anton-Rodger
anton-Rodger
anton-Rodger
anton-Rodger
anton-Rodger
anton-Rodger
anton-Rodger
anton-Rodger
anton-Rodger
anton-Rodger
anton-Rodger
anton-Rodger
anton-Rodger
anton-Rodger
anton-Rodger
anton-Rodger
anton-Rodger
anton-Rodger
anton-Rodger
anton-Rodger
anton-Rodger
anton-Rodger
ant</td><td>Br Re Min G 28:49 27:12 28:49 27:12 21:39 03:16 G 28:31 21:39 03:16 G 15:04 G 28:31 21:39 03:16 03:16 03:17</td><td>yce
ref
rg
</td><td>3P
MA
0-0
0-1
1-6
0-5
1-2
1-2
1-2
1-2
1-2
1-2
1-2
1-2</td></td></t<></td> | Rebounds
OR DR TOT
0 R DR TOT
0 S S
2 4 6
0 0 0
0 1 1
5 2 7
1 9 22 31 Rebounds
0 R DR TOT
0 S S
5 1
1 2 3
0 0 0
0 1 1
5 5
2 4 6
0 2 2 1
0 5 5
5 1 1 2
2 4 6
0 2 2 31 Rebounds
0 R DR TOT
0 S S
1 1 2
3 2 4
0 5 0
5 1 1 2
3 2 4
0 5 0
5 1 1 2
1 2 3
0 5 1 1 2
1 3
0 0 0
0 0 0
0 0 0
0 1 1
0 5 5
1 1 2 3
0 5 1 5
1 1 2 3
0 5 1 5
1 1 2 3
0 5 1 1 2
1 3
0 0 0 0
0 3 3
2 1 3
0 0 0 0
0 0 0 | Fouls TP FF FD 5 2 1 5 1 5 7 1 8 5 9 1
 1 5 1 1 2 1 0 0 0 0 23 15 700 0 5 4 1 1 2 1 7 1 8 5 700 0 5 6 8 70 70 1 1 1 2 1 2 1 2 4 1 2 1 2 1 2 1 2 1 2 1 2 15 0 0 | is, Mir
As TO 5
1 2
1 3
5 2
4 4
1 0
1 2
1 3
5 2
4 4
1 0
1 2
1 3
5 2
4 4
1 0
1 2
1 3
5 2
4 4
1 0
0 1
2 4
0 0
1 1 2
1 0
0 1
1 0
0 1
0 1 | Biocks + 3 2 0 3 2 0 0 1 2 0 1 2 0 1 2 0 0 2 1 0 0 1 0 0 1 0 0 7 3 8 1 1 0 1 1 0 1 1 0 1 1 0 1 1 0 1 1 0 1 1 0 1 2 0 2 0 0 1 2 0 1 2 0 1 2 0 1 2 0 2 0 0 1 2 0 0 0 0 <t< td=""><td>Image: Project State State<!--</td--><td>14.27 51.9%
9-13 69.2%
5-7 71.4%
11.29 37.9%
4-4 100%
25-56 4.4%
11.23 47.9%
9-11 81.9%
8-24 33.3%
1-11 91.1%
13.14 92.9%
15-28 57.9%
15-28 57.9%
15-28 57.9%
15-28 64.0%
5-20 25.0%</td><td>March 10 Maryland - 69 No. Name 14 Mady Traor 22 Jordan Ger 24 Dorta Scott 1 Jahmir You 5 DeShawn I 2 Jahari Long 11 Madh Batch 25 DeShawn I 2 Jahari Long 12 Jahari Kagi 11 Noah Batch 15 DeShawn I 14 Madh Batch 16 Jamir Kagi 17 Manb Batch 18 Donahahan I Team 20 Jaharathan I 24 Zach Hicks 1 Ace Batdwill 20 Marco Di 3 Nick Kem 2 Jamee Brog 3 Nick Kem 2 Jamee Brog 2 Jamee Brog 3 Nick Kem 2 Hay Quawn 12 Favour Airie 15 Dan
Conlar</td><td>e
e
ponimo
ng
arris-Smith
arris-Smith
arris-Smith
arris-Smith
elor
anton-Rodger
anton-Rodger
anton-Rodger
anton-Rodger
anton-Rodger
anton-Rodger
anton-Rodger
anton-Rodger
anton-Rodger
anton-Rodger
anton-Rodger
anton-Rodger
anton-Rodger
anton-Rodger
anton-Rodger
anton-Rodger
anton-Rodger
anton-Rodger
anton-Rodger
anton-Rodger
anton-Rodger
anton-Rodger
anton-Rodger
anton-Rodger
anton-Rodger
anton-Rodger
anton-Rodger
anton-Rodger
anton-Rodger
anton-Rodger
anton-Rodger
anton-Rodger
anton-Rodger
anton-Rodger
anton-Rodger
anton-Rodger
anton-Rodger
anton-Rodger
anton-Rodger
anton-Rodger
anton-Rodger
anton-Rodger
anton-Rodger
anton-Rodger
anton-Rodger
anton-Rodger
anton-Rodger
anton-Rodger
anton-Rodger
anton-Rodger
anton-Rodger
anton-Rodger
anton-Rodger
anton-Rodger
anton-Rodger
anton-Rodger
anton-Rodger
anton-Rodger
anton-Rodger
anton-Rodger
anton-Rodger
anton-Rodger
anton-Rodger
anton-Rodger
anton-Rodger
anton-Rodger
anton-Rodger
anton-Rodger
anton-Rodger
anton-Rodger
anton-Rodger
anton-Rodger
anton-Rodger
anton-Rodger
anton-Rodger
anton-Rodger
anton-Rodger
anton-Rodger
anton-Rodger
anton-Rodger
anton-Rodger
anton-Rodger
anton-Rodger
anton-Rodger
anton-Rodger
anton-Rodger
anton-Rodger
anton-Rodger
anton-Rodger
anton-Rodger
anton-Rodger
anton-Rodger
anton-Rodger
anton-Rodger
anton-Rodger
anton-Rodger
anton-Rodger
anton-Rodger
anton-Rodger
anton-Rodger
anton-Rodger
anton-Rodger
anton-Rodger
anton-Rodger
anton-Rodger
anton-Rodger
anton-Rodger
anton-Rodger
anton-Rodger
anton-Rodger
anton-Rodger
anton-Rodger
anton-Rodger
anton-Rodger
anton-Rodger
anton-Rodger
anton-Rodger
anton-Rodger
anton-Rodger
anton-Rodger
anton-Rodger
anton-Rodger
anton-Rodger
anton-Rodger
anton-Rodger
anton-Rodger
anton-Rodger
anton-Rodger
anton-Rodger
anton-Rodger
anton-Rodger
anton-Rodger
anton-Rodger
anton-Rodger
anton-Rodger
anton-Rodger
anton-Rodger
anton-Rodger
anton-Rodger
anton-Rodger
anton-Rodger
anton-Rodger
anton-Rodger
anton-Rodger
anton-Rodger
anton-Rodger
anton-Rodger
anton-Rodger
anton-Rodger
anton-Rodger
anton-Rodger
anton-Rodger
ant</td><td>Br Re Min G 28:49 27:12 28:49 27:12 21:39 03:16 G 28:31 21:39 03:16 G 15:04 G 28:31 21:39 03:16 03:16 03:17</td><td>yce
ref
rg
</td><td>3P
MA
0-0
0-1
1-6
0-5
1-2
1-2
1-2
1-2
1-2
1-2
1-2
1-2</td></td></t<> | Image: Project State State </td <td>14.27 51.9%
9-13 69.2%
5-7 71.4%
11.29 37.9%
4-4 100%
25-56 4.4%
11.23 47.9%
9-11 81.9%
8-24 33.3%
1-11 91.1%
13.14 92.9%
15-28 57.9%
15-28 57.9%
15-28 57.9%
15-28 64.0%
5-20 25.0%</td> <td>March 10 Maryland - 69 No. Name 14 Mady Traor 22 Jordan Ger 24 Dorta Scott 1 Jahmir You 5 DeShawn I 2 Jahari Long 11 Madh Batch 25 DeShawn I 2 Jahari Long 12 Jahari Kagi 11 Noah Batch 15 DeShawn I 14 Madh Batch 16 Jamir Kagi 17 Manb Batch 18 Donahahan I Team 20 Jaharathan I 24 Zach Hicks 1 Ace Batdwill 20 Marco Di 3 Nick Kem 2 Jamee Brog 3 Nick Kem 2 Jamee Brog 2 Jamee Brog 3 Nick Kem 2 Hay Quawn 12 Favour Airie 15 Dan Conlar</td>
<td>e
e
ponimo
ng
arris-Smith
arris-Smith
arris-Smith
arris-Smith
elor
anton-Rodger
anton-Rodger
anton-Rodger
anton-Rodger
anton-Rodger
anton-Rodger
anton-Rodger
anton-Rodger
anton-Rodger
anton-Rodger
anton-Rodger
anton-Rodger
anton-Rodger
anton-Rodger
anton-Rodger
anton-Rodger
anton-Rodger
anton-Rodger
anton-Rodger
anton-Rodger
anton-Rodger
anton-Rodger
anton-Rodger
anton-Rodger
anton-Rodger
anton-Rodger
anton-Rodger
anton-Rodger
anton-Rodger
anton-Rodger
anton-Rodger
anton-Rodger
anton-Rodger
anton-Rodger
anton-Rodger
anton-Rodger
anton-Rodger
anton-Rodger
anton-Rodger
anton-Rodger
anton-Rodger
anton-Rodger
anton-Rodger
anton-Rodger
anton-Rodger
anton-Rodger
anton-Rodger
anton-Rodger
anton-Rodger
anton-Rodger
anton-Rodger
anton-Rodger
anton-Rodger
anton-Rodger
anton-Rodger
anton-Rodger
anton-Rodger
anton-Rodger
anton-Rodger
anton-Rodger
anton-Rodger
anton-Rodger
anton-Rodger
anton-Rodger
anton-Rodger
anton-Rodger
anton-Rodger
anton-Rodger
anton-Rodger
anton-Rodger
anton-Rodger
anton-Rodger
anton-Rodger
anton-Rodger
anton-Rodger
anton-Rodger
anton-Rodger
anton-Rodger
anton-Rodger
anton-Rodger
anton-Rodger
anton-Rodger
anton-Rodger
anton-Rodger
anton-Rodger
anton-Rodger
anton-Rodger
anton-Rodger
anton-Rodger
anton-Rodger
anton-Rodger
anton-Rodger
anton-Rodger
anton-Rodger
anton-Rodger
anton-Rodger
anton-Rodger
anton-Rodger
anton-Rodger
anton-Rodger
anton-Rodger
anton-Rodger
anton-Rodger
anton-Rodger
anton-Rodger
anton-Rodger
anton-Rodger
anton-Rodger
anton-Rodger
anton-Rodger
anton-Rodger
anton-Rodger
anton-Rodger
anton-Rodger
anton-Rodger
anton-Rodger
anton-Rodger
anton-Rodger
anton-Rodger
anton-Rodger
anton-Rodger
anton-Rodger
anton-Rodger
anton-Rodger
anton-Rodger
anton-Rodger
anton-Rodger
anton-Rodger
anton-Rodger
anton-Rodger
anton-Rodger
anton-Rodger
anton-Rodger
anton-Rodger
anton-Rodger
anton-Rodger
anton-Rodger
anton-Rodger
anton-Rodger
anton-Rodger
anton-Rodger
anton-Rodger
anton-Rodger
anton-Rodger
anton-Rodger
anton-Rodger
anton-Rodger
anton-Rodger
anton-Rodger
anton-Rodger
anton-Rodger
anton-Rodger
ant</td> <td>Br Re Min G 28:49 27:12 28:49 27:12 21:39 03:16 G 28:31 21:39 03:16 G 15:04 G 28:31 21:39 03:16 03:16 03:17</td> <td>yce
ref
rg
</td> <td>3P
MA
0-0
0-1
1-6
0-5
1-2
1-2
1-2
1-2
1-2
1-2
1-2
1-2</td> | 14.27 51.9%
9-13 69.2%
5-7 71.4%
11.29 37.9%
4-4 100%
25-56 4.4%
11.23 47.9%
9-11 81.9%
8-24 33.3%
1-11 91.1%
13.14 92.9%
15-28 57.9%
15-28 57.9%
15-28 57.9%
15-28 64.0%
5-20 25.0% | March 10 Maryland - 69 No. Name 14 Mady Traor 22 Jordan Ger 24 Dorta Scott 1 Jahmir You 5 DeShawn I 2 Jahari Long 11 Madh Batch 25 DeShawn I 2 Jahari Long 12 Jahari Kagi 11 Noah Batch 15 DeShawn I 14 Madh Batch 16 Jamir Kagi 17 Manb Batch 18 Donahahan I Team 20 Jaharathan I 24 Zach Hicks 1 Ace Batdwill 20 Marco Di 3 Nick Kem 2 Jamee Brog 3 Nick Kem 2 Jamee Brog 2 Jamee Brog 3 Nick Kem 2 Hay Quawn 12 Favour Airie 15 Dan Conlar |
e
e
ponimo
ng
arris-Smith
arris-Smith
arris-Smith
arris-Smith
elor
anton-Rodger
anton-Rodger
anton-Rodger
anton-Rodger
anton-Rodger
anton-Rodger
anton-Rodger
anton-Rodger
anton-Rodger
anton-Rodger
anton-Rodger
anton-Rodger
anton-Rodger
anton-Rodger
anton-Rodger
anton-Rodger
anton-Rodger
anton-Rodger
anton-Rodger
anton-Rodger
anton-Rodger
anton-Rodger
anton-Rodger
anton-Rodger
anton-Rodger
anton-Rodger
anton-Rodger
anton-Rodger
anton-Rodger
anton-Rodger
anton-Rodger
anton-Rodger
anton-Rodger
anton-Rodger
anton-Rodger
anton-Rodger
anton-Rodger
anton-Rodger
anton-Rodger
anton-Rodger
anton-Rodger
anton-Rodger
anton-Rodger
anton-Rodger
anton-Rodger
anton-Rodger
anton-Rodger
anton-Rodger
anton-Rodger
anton-Rodger
anton-Rodger
anton-Rodger
anton-Rodger
anton-Rodger
anton-Rodger
anton-Rodger
anton-Rodger
anton-Rodger
anton-Rodger
anton-Rodger
anton-Rodger
anton-Rodger
anton-Rodger
anton-Rodger
anton-Rodger
anton-Rodger
anton-Rodger
anton-Rodger
anton-Rodger
anton-Rodger
anton-Rodger
anton-Rodger
anton-Rodger
anton-Rodger
anton-Rodger
anton-Rodger
anton-Rodger
anton-Rodger
anton-Rodger
anton-Rodger
anton-Rodger
anton-Rodger
anton-Rodger
anton-Rodger
anton-Rodger
anton-Rodger
anton-Rodger
anton-Rodger
anton-Rodger
anton-Rodger
anton-Rodger
anton-Rodger
anton-Rodger
anton-Rodger
anton-Rodger
anton-Rodger
anton-Rodger
anton-Rodger
anton-Rodger
anton-Rodger
anton-Rodger
anton-Rodger
anton-Rodger
anton-Rodger
anton-Rodger
anton-Rodger
anton-Rodger
anton-Rodger
anton-Rodger
anton-Rodger
anton-Rodger
anton-Rodger
anton-Rodger
anton-Rodger
anton-Rodger
anton-Rodger
anton-Rodger
anton-Rodger
anton-Rodger
anton-Rodger
anton-Rodger
anton-Rodger
anton-Rodger
anton-Rodger
anton-Rodger
anton-Rodger
anton-Rodger
anton-Rodger
anton-Rodger
anton-Rodger
anton-Rodger
anton-Rodger
anton-Rodger
anton-Rodger
anton-Rodger
anton-Rodger
anton-Rodger
anton-Rodger
anton-Rodger
anton-Rodger
anton-Rodger
anton-Rodger
anton-Rodger
anton-Rodger
anton-Rodger
anton-Rodger
anton-Rodger
anton-Rodger
anton-Rodger
anton-Rodger
anton-Rodger
anton-Rodger
ant | Br Re Min G 28:49 27:12 28:49 27:12 21:39 03:16 G 28:31 21:39 03:16 G 15:04 G 28:31 21:39 03:16 03:16 03:17 | yce
ref
rg
 | 3P
MA
0-0
0-1
1-6
0-5
1-2
1-2
1-2
1-2
1-2
1-2
1-2
1-2 | |
| ad Changes 8 Gecond Chance 14 6 PSU 42 28 70 nes Tied 2 Fast Breaks 15 12 UMN 30 45 75 ne with Lead 33:56 05:05 Bench 9 8 UMN 30 45 75 Biggest lead 3(1 ⁴⁵)5:19) 17 (2 rd 3:57) Turnove Best Bar Past Bar Times Tied 3 3 45 75
 | an St 70 Anne St 70 Anne Comparison Status Ace Badwin Jr. | I Record: Record: F Min MA F 22011 G 3218 2901 59 G 32218 2901 51 G 3238 46 3327 1203 0-3 03:57 0-1 17:11 2:5 06:26 0-2 V 25:5 Record: 56 40:00 511 33:12 51-1 24:02 2:6 52:05 54:0 103:12 51-1 24:03 52:5 102:15 0-1 22:55 0-1 22:55 0-1 | Intel 6(8-11) a B FT b 39 FT b 39 FT b 39 FT b 30 CO c 26 00 1 35 45 3 0-1 2.2 c 11-23 0-1 20 26 00 5 2.5 0.0 5 2.5 0.0 5 2.5 0.0 5 2.5 0.0 5 2.5 0.0 6 11-23 9-11 18-11 (09) 4 MA 4 MA MA 4 0.0 1.4 0.0 1.6 2.3 1 1.4 8.8 2.0 4.4 4 0.0 0.0 1 0.0 5.5 0.0 1 0.0 0.0<

 | Rebounds
OR DR TOT 0 6 0 3 2 4 1 2 3 2 4 1 1 2 3 3 0 0 0 1 5 2 0 1 0 1 5 2 0 1 5 2 0 5 1 2 0 5 1 2 0 5 1 1 2 4 0 5 1 1 2 4 0 0 0 0 2 2 4 7 9 2 4 7 9 1
 | Fouls TP FF FD 5 2 1 5 1 5 7 1 8 5 9 1 1 1 0 0 23 15 70 1 1 1 0 0 23 15 70 75 8 0 1 1 2 1 1 1 1 1 23 15 70 75 8 0 0 0 0 0 15 23 75 75 | is, Mir
As TO 5
1 2
1 2
1 3
8 5
2 4
1 0
1 2
1 3
8 5
2 4
1 0
1 2
1 3
8 5
2 4
1 0
1 2
1 3
8 5
2 4
1 0
0 0
3 11
1 0
0 0
3 11
1 0
1 0
0 0
3 11
1 0
0 0
3 11
1 0
0 0
1 18
17
Technic
0 0
0 1
1 1
1 0
0 0
3 1
1 0
0 0
1 18
17
Technic
0 0
0 0
3 1
1 0
0 0
0 0
3 1
1 0
0 0
0 0
3 1
1 0
0 0
0 0
1 18
17
Technic
0 0
0 0
1 18
1 0
0 0
1 18
1 7
1 0
0 1
1 2
1 0
0 1
1 8
1 7
1 0
0 1
1 8
1 7
1 0
0 0
0 0
0 0
1 8
1 0
0 0
0 0
0 0
0 1
1 8
1 7
1 0
0 0
0 0
0 0
0 0
0 0
0 0
0 0 | Biocks + 3 2 0 3 2 0 0 1 2 0 0 1 0 0 1 1 0 0 1 0 0 1 0 0 1 0 2 7 3 8 1 1 0 1 1 0 1 1 0 1 1 0 1 1 0 1 1 0 1 1 0 1 1 0 1 2 0 1 2 0 1 2 0 1 2 0 1 2 0 1 2 0 1 2 1 2 0 0 <t< td=""><td>Image: Project State State<!--</td--><td>14.27 51.9%
9-13 69.2%
5-7 71.4%
11.29 37.9%
4-4 100%
25-56 4.4%
11.23 47.9%
9-11 81.9%
8-24 33.3%
1-11 91.1%
13.14 92.9%
15-28 57.9%
15-28 57.9%
15-28 57.9%
15-28 64.0%
5-20 25.0%</td><td>March 10
Maryland - 69
NO. Name
14 Mady Traor
22 Jordan Ger
15 DeShawn H
2 Jahani You
5 DeShawn H
2 Jahani Long
12 Jahani You
5 DeShawn H
2 Jahani Kaisa
11 Noah Batch
35 Caelum Sw
0 Jahnathan I
Totals
Pann St 65
NO. Name
22 Qudus Wa'
24 Zach Hicks
1 Ace Baldwii
2 DMarco Dr
3 Nick Kem
4 Puff Johnso
5 Jameel Bro
11 Leo O'Boyki
21 RayQuawn
12 RayQuawn
12 RayQuawn
12 RayQuawn
14 RayQuawn
15 Dan Contan
33 Andy Christi</td><td>e
e
onimo
ng
arris-Smith
yr, Jr.
elor
anton-Rodger
anton-Rodger
anton-Rodger
ator.
Si Si Mitchell</td><td>- Br
- Br
- Min
F 00:25
F 19:15
F 20:09
G 30:14
F 20:09
G 22:49
27:12
22:49
03:16
G 28:01
F 30:02
23:39
G 30:16
F 10:15
G 30:16
F 10:15
F 10:15
F 10:15
G 30:16
F 10:15
F /td><td>VCE
FG
MA
1-1
0-4
1-1
0-4
3-9
4-14
4-8
3-9
4-14
4-8
3-9
4-14
4-8
3-9
4-14
4-8
3-9
4-14
4-8
3-9
4-14
4-8
3-9
4-14
4-8
3-9
4-14
4-8
3-9
4-14
4-8
3-9
4-14
4-8
3-9
4-14
4-8
3-9
4-14
4-8
3-9
4-14
4-8
3-9
4-14
4-8
3-9
4-14
4-8
3-9
4-14
4-8
3-9
4-14
4-8
3-9
4-12
1-2
1-2
1-2
1-2
1-2
1-2
1-2</td><td>3P
MA
0-0
0-1
1-6
0-5
1-2
1-2
1-2
1-2
1-2
1-2
1-2
1-2</td></td></t<> | Image: Project State State </td <td>14.27 51.9%
9-13 69.2%
5-7 71.4%
11.29 37.9%
4-4 100%
25-56 4.4%
11.23 47.9%
9-11 81.9%
8-24 33.3%
1-11 91.1%
13.14 92.9%
15-28 57.9%
15-28 57.9%
15-28 57.9%
15-28 64.0%
5-20 25.0%</td> <td>March 10
Maryland - 69
NO. Name
14 Mady Traor
22 Jordan Ger
15 DeShawn H
2 Jahani You
5 DeShawn H
2 Jahani Long
12 Jahani You
5 DeShawn H
2 Jahani Kaisa
11 Noah Batch
35 Caelum Sw
0 Jahnathan I
Totals
Pann St 65
NO. Name
22 Qudus Wa'
24 Zach Hicks
1 Ace Baldwii
2 DMarco Dr
3 Nick Kem
4 Puff Johnso
5 Jameel Bro
11 Leo O'Boyki
21 RayQuawn
12 RayQuawn
12 RayQuawn
12 RayQuawn
14 RayQuawn
15 Dan Contan
33 Andy Christi</td> <td>e
e
onimo
ng
arris-Smith
yr, Jr.
elor
anton-Rodger
anton-Rodger
anton-Rodger
ator.
Si Si Mitchell</td> <td>- Br
- Br
- Min
F 00:25
F 19:15
F 20:09
G 30:14
F 20:09
G 22:49
27:12
22:49
03:16
G 28:01
F 30:02
23:39
G 30:16
F 10:15
G 30:16
F 10:15
F 10:15
F 10:15
G 30:16
F 10:15
F /td> <td>VCE
FG
MA
1-1
0-4
1-1
0-4
3-9
4-14
4-8
3-9
4-14
4-8
3-9
4-14
4-8
3-9
4-14
4-8
3-9
4-14
4-8
3-9
4-14
4-8
3-9
4-14
4-8
3-9
4-14
4-8
3-9
4-14
4-8
3-9
4-14
4-8
3-9
4-14
4-8
3-9
4-14
4-8
3-9
4-14
4-8
3-9
4-14
4-8
3-9
4-14
4-8
3-9
4-14
4-8
3-9
4-14
4-8
3-9
4-12
1-2
1-2
1-2
1-2
1-2
1-2
1-2</td>
<td>3P
MA
0-0
0-1
1-6
0-5
1-2
1-2
1-2
1-2
1-2
1-2
1-2
1-2</td> | 14.27 51.9%
9-13 69.2%
5-7 71.4%
11.29 37.9%
4-4 100%
25-56 4.4%
11.23 47.9%
9-11 81.9%
8-24 33.3%
1-11 91.1%
13.14 92.9%
15-28 57.9%
15-28 57.9%
15-28 57.9%
15-28 64.0%
5-20 25.0%
 | March 10
Maryland - 69
NO. Name
14 Mady Traor
22 Jordan Ger
15 DeShawn H
2 Jahani You
5 DeShawn H
2 Jahani Long
12 Jahani You
5 DeShawn H
2 Jahani Kaisa
11 Noah Batch
35 Caelum Sw
0 Jahnathan I
Totals
Pann St 65
NO. Name
22 Qudus Wa'
24 Zach Hicks
1 Ace Baldwii
2 DMarco Dr
3 Nick Kem
4 Puff Johnso
5 Jameel Bro
11 Leo O'Boyki
21 RayQuawn
12 RayQuawn
12 RayQuawn
12 RayQuawn
14 RayQuawn
15 Dan Contan
33 Andy Christi | e
e
onimo
ng
arris-Smith
yr, Jr.
elor
anton-Rodger
anton-Rodger
anton-Rodger
ator.
Si Si Mitchell | - Br
- Br
- Min
F 00:25
F 19:15
F 20:09
G 30:14
F 20:09
G 22:49
27:12
22:49
03:16
G 28:01
F 30:02
23:39
G 30:16
F 10:15
G 30:16
F 10:15
F 10:15
F 10:15
G 30:16
F 10:15
F | VCE
FG
MA
1-1
0-4
1-1
0-4
3-9
4-14
4-8
3-9
4-14
4-8
3-9
4-14
4-8
3-9
4-14
4-8
3-9
4-14
4-8
3-9
4-14
4-8
3-9
4-14
4-8
3-9
4-14
4-8
3-9
4-14
4-8
3-9
4-14
4-8
3-9
4-14
4-8
3-9
4-14
4-8
3-9
4-14
4-8
3-9
4-14
4-8
3-9
4-14
4-8
3-9
4-14
4-8
3-9
4-14
4-8
3-9
4-12
1-2
1-2
1-2
1-2
1-2
1-2
1-2 | 3P
MA
0-0
0-1
1-6
0-5
1-2
1-2
1-2
1-2
1-2
1-2
1-2
1-2
 | | |
| we with Lead 33:56 05:05 Bench 9 8 UMN 30 45 7.5 Biggest lead 3 (1 st 5:19) 17 (2 rd 3:57) Paint 1 Lead Changes 4 4 5 5 5 5 5 6 6 6 6 6 6 6 6 7
 | Arcch 2, 2024 n St 70 Anne Cudus Wahab Cach Hicks Ace Baldwin Jr. Nick Kern Puff Johnson D/Ameeo Brown Lee O'Boyle RayQuawndis Mitchell m ats Nesota - 75 Anne Dawson Garcia Barken Fox Elijah Hawkins Mike Mitchell Jr. Coam Christie Pharel Poly-loseph Lsaiah Ihnen ats Parken Fox Elijah Hawkins Mike Mitchell Jr. Coam Christie Pharel Poly-loseph Lsaiah Ihnen ats Put gest lead 23 (1 st 5.0 | Record: Number Record: F 29:01 59 F 29:01 59 F 29:01 59 F 29:01 59 F 22:18 29 G 30:57 0-1 102:33 46 33:27 105:37 0-1 17:11 2:33 46 0-2 E 20:30 0-2 E 20:05 0-1 G 39:51 1-1 20:55 0-1 0-2:15 20:25 0-1 0-2:15 20:215 0-1 0-2:15 | Interfegention Interinterfegention <th co<="" td=""><td>Rebounds
on per tor
0 on per tor
0 on per tor
0 on per tor
0 on per tor
1 2 4 6
1 3 4
1 2 3
0 0 0
0 1 1
5 2 7
1 9 22 31 Rebounds
0 0 0 0
0 1 1
5 2 7
1 9 22 31 Rebounds
0 0 0 0
0 1 1
5 2 7
1 9 22 31 Rebounds
0 0 0 0
0 1 1
5 2 7
1 1 2
2 4 6
0 2 5
5 5
2 1 3
2 1 3
0 0 0
0 0
5 5
2 3 3
0 0 0
0 5
5 2 3
1 1 2
3 3
0 0 0
0 0
5 5
2 3 3
0 0 0
0 0
1 1 2
2 4 6
0 3 3
2 4 6
0 5 5
2 3
1 1 2
3 3
0 0 0
0 0
0 1 1
1 2 3
3 3
0 0 0
0 0
1 1 2 3
3 3
0 0 0
1 1 1 2
1 2 3
1 1 2 3
1 3 0 0 0
1 1 1 2 3
1 1 2 3
1 3 0 0 0
1 1 1 2 1 3
1 2 2 1 3
1 1 2 2 3
1 1 1 2 3
1 3 0 0 0
1 1 1 2 1 3
1 2 2 1 3
1 1 2 2 1 3
1 0 0 0 0
1 1 1 2 2 1 3
1 0 0 0 0
1 1 1 2 2 1 3
1 0 0 0 0
1 1 1 2 2 1 3
1 0 0 0 0
1 1 1 2 2 1 3
1 0 0 0 0
1 1 1 2 2 1 3 3
1 0 0 0
0
1 2 2 2 4 1 1 2 3 30</td><td>Fouls TP 5 2 11 2 1 6 3 1 5 5 4 19 1 5 1 2 1 6 3 6 1 1 1 1 2 15 70 8 6 8 3 2 11 2 4 19 3 2 11 2 4 18 1 2 1 2 4 19 3 0 0 1 0 0 1 2 1 2 4 19 3 0 0 15 23 75</td><td>is, Mir
As TO 5
1 2
1 3
8 5
2 4
1 0
1 2
1 3
8 5
2 4
1 0
1 2
1 3
8 5
2 4
1 0
1 2
0 1
1 2
0 1
1 2
1 3
8 5
2 4
1 0
1 2
1 0
1 1
8 2
1 1
8 2
1 1
8 2
1 1
8 2
1 2
1 1
8 2
1 2
1 1
8 2
1 2
1 2
1 2
1 2
1 2
1 2
1 2
1</td><td>Biocks + 85 8.4 + 3 2 0 9 0 1 2 2 2 0 1 2 2 0 1 2 1 0 0 2 - 7 3 8 - 4 1 1 0 6 5 0 4 1 1 0 1 1 0 5 0 4 1 1 0 5 0 4 1 1 0 0 5 0 0 0 0 1 1 0 0 1 1 2 0 0 - - 1 2 0 0 - - - 1 1 2 0 0 - - - 1 1</td><td>Image: Project State State<!--</td--><td>14.27 51.9%
9-13 69.2%
5-7 71.4%
11.29 37.9%
4-4 100%
25-56 4.4%
11.23 47.9%
9-11 81.9%
8-24 33.3%
1-11 91.1%
13.14 92.9%
15-28 57.9%
15-28 57.9%
15-28 57.9%
15-28 64.0%
5-20 25.0%</td><td>March 10
Maryland - 69
NO. Name
14 Mady Trace
24 Donta Scott
1 Jahmir You
5 DeShawn H
2 Jahari Long
12 Jahmi Kais
11 Noah Batch
5 Caelum Sw
0 Jahnathan I
Team
Totals
Penn St - 85
NO. Name
22 Qudus Wai
24 Zach Hicks
1 Ace Baldwii
2 DMarco DU
3 Nick Kem
4 Puff Johnsz
5 Jameel Bro
11 Leo O'Boyk
21 RayQuawn
12 Favou Aire
5 Jameel Bro
11 Leo O'Boyk
21 RayQuawn
12 Favou Aire
5 Bragi Gudri
7 Eam</td><td>e
e
onimo
ng
arris-Smith
yr, Jr.
elor
anton-Rodger
anton-Rodger
anton-Rodger
ator.
Si Si Mitchell</td><td>- Br
- Br
- Min
F 00:25
F 19:15
F 20:09
G 30:14
F 20:09
G 22:49
27:12
22:49
03:16
G 28:01
F 30:02
23:39
G 30:16
F 10:15
G 30:16
F 10:15
F 10:15
F 10:15
G 30:16
F 10:15
F /td><td>yce
FG
MA
1-1
0-4
1-2
0-1
22-58
4-7
1-2
0-1
22-58
FG
MA
7-10
6-13
2-7
5-8
4-7
1-4
1-1
3-9
4-14
4-8
3-9
4-14
4-8
3-9
4-14
4-8
3-9
4-14
4-8
3-9
4-14
4-8
3-9
4-14
4-8
3-9
4-14
4-8
3-9
4-14
4-8
3-9
4-14
4-8
3-9
4-14
4-8
3-9
4-14
4-8
3-9
4-12
1-2
0-1
1-2
1-2
1-2
1-2
1-2
1-2
1-2
1</td><td>5-16 (7-
3P
MA
0-0
0-1
1-6
0-5
1-2
1-3
3-7
0-0
0-1
1-2
1-3
3-7
0-0
0-1
1-2
1-3
3-7
0-0
0-1
1-2
1-3
3-7
0-0
0-1
1-2
1-3
3-7
0-0
0-1
1-2
1-2
1-2
1-3
3-7
0-0
0-1
1-2
1-2
1-2
1-2
1-2
1-2
1-2
1</td></td></th> | <td>Rebounds
on per tor
0 on per tor
0 on per tor
0 on per tor
0 on per tor
1 2 4 6
1 3 4
1 2 3
0 0 0
0 1 1
5 2 7
1 9 22 31 Rebounds
0 0 0 0
0 1 1
5 2 7
1 9 22 31 Rebounds
0 0 0 0
0 1 1
5 2 7
1 9 22 31 Rebounds
0 0 0 0
0 1 1
5 2 7
1 1 2
2 4 6
0 2 5
5 5
2 1 3
2
1 3
0 0 0
0 0
5 5
2 3 3
0 0 0
0 5
5 2 3
1 1 2
3 3
0 0 0
0 0
5 5
2 3 3
0 0 0
0 0
1 1 2
2 4 6
0 3 3
2 4 6
0 5 5
2 3
1 1 2
3 3
0 0 0
0 0
0 1 1
1 2 3
3 3
0 0 0
0 0
1 1 2 3
3 3
0 0 0
1 1 1 2
1 2 3
1 1 2 3
1 3 0 0 0
1 1 1 2 3
1 1 2 3
1 3 0 0 0
1 1 1 2 1 3
1 2 2 1 3
1 1 2 2 3
1 1 1 2 3
1 3 0 0 0
1 1 1 2 1 3
1 2 2 1 3
1 1 2 2 1 3
1 0 0 0 0
1 1 1 2 2 1 3
1 0 0 0 0
1 1 1 2 2 1 3
1 0 0 0 0
1 1 1 2 2 1 3
1 0 0 0 0
1 1 1 2 2 1 3
1 0 0 0 0
1 1 1 2 2 1 3 3
1 0 0 0 0
1 2 2 2 4 1 1 2 3 30</td> <td>Fouls TP 5 2 11 2 1 6 3 1 5 5 4 19 1 5 1 2 1 6 3 6 1 1 1 1 2 15 70 8 6 8 3 2 11 2 4 19 3 2 11 2 4 18 1 2 1 2 4 19 3 0 0 1 0 0 1 2 1 2 4 19 3 0 0 15 23 75</td> <td>is, Mir
As TO 5
1 2
1 3
8 5
2 4
1 0
1 2
1 3
8 5
2 4
1 0
1 2
1 3
8 5
2 4
1 0
1 2
0 1
1 2
0 1
1 2
1 3
8 5
2 4
1 0
1 2
1 0
1 1
8 2
1 1
8 2
1 1
8 2
1 1
8 2
1 2
1 1
8 2
1 2
1 1
8 2
1 2
1 2
1 2
1 2
1 2
1 2
1 2
1</td> <td>Biocks + 85 8.4 + 3 2 0 9 0 1 2 2 2 0 1 2 2 0 1 2 1 0 0 2 - 7 3 8 - 4 1 1 0 6 5 0 4 1 1 0 1 1 0 5 0 4 1 1 0 5 0 4 1 1 0 0 5 0 0 0 0 1 1 0 0 1 1 2 0 0 - - 1 2 0 0 - - - 1 1 2 0 0 - - - 1 1</td> <td>Image: Project State State<!--</td--><td>14.27 51.9%
9-13 69.2%
5-7 71.4%
11.29 37.9%
4-4 100%
25-56 4.4%
11.23 47.9%
9-11 81.9%
8-24 33.3%
1-11 91.1%
13.14 92.9%
15-28 57.9%
15-28 57.9%
15-28 57.9%
15-28 64.0%
5-20 25.0%</td><td>March 10
Maryland - 69
NO. Name
14 Mady Trace
24 Donta Scott
1 Jahmir You
5 DeShawn H
2 Jahari Long
12 Jahmi Kais
11 Noah Batch
5 Caelum Sw
0 Jahnathan I
Team
Totals
Penn St - 85
NO. Name
22 Qudus Wai
24 Zach Hicks
1 Ace Baldwii
2 DMarco DU
3 Nick Kem
4 Puff Johnsz
5 Jameel Bro
11 Leo O'Boyk
21 RayQuawn
12 Favou Aire
5 Jameel Bro
11 Leo O'Boyk
21 RayQuawn
12 Favou Aire
5 Bragi Gudri
7 Eam</td><td>e
e
onimo
ng
arris-Smith
yr, Jr.
elor
anton-Rodger
anton-Rodger
anton-Rodger
ator.
Si Si Mitchell</td><td>- Br
- Br
- Min
F 00:25
F 19:15
F 20:09
G 30:14
F 20:09
G 22:49
27:12
22:49
03:16
G 28:01
F 30:02
23:39
G 30:16
F 10:15
G 30:16
F 10:15
F 10:15
F 10:15
G 30:16
F 10:15
F /td><td>yce
FG
MA
1-1
0-4
1-2
0-1
22-58
4-7
1-2
0-1
22-58
FG
MA
7-10
6-13
2-7
5-8
4-7
1-4
1-1
3-9
4-14
4-8
3-9
4-14
4-8
3-9
4-14
4-8
3-9
4-14
4-8
3-9
4-14
4-8
3-9
4-14
4-8
3-9
4-14
4-8
3-9
4-14
4-8
3-9
4-14
4-8
3-9
4-14
4-8
3-9
4-14
4-8
3-9
4-12
1-2
0-1
1-2
1-2
1-2
1-2
1-2
1-2
1-2
1</td><td>5-16 (7-
3P
MA
0-0
0-1
1-6
0-5
1-2
1-3
3-7
0-0
0-1
1-2
1-3
3-7
0-0
0-1
1-2
1-3
3-7
0-0
0-1
1-2
1-3
3-7
0-0
0-1
1-2
1-3
3-7
0-0
0-1
1-2
1-2
1-2
1-3
3-7
0-0
0-1
1-2
1-2
1-2
1-2
1-2
1-2
1-2
1</td></td> | Rebounds
on per tor
0 on per tor
0 on per tor
0 on per tor
0 on per tor
1 2 4 6
1 3 4
1 2 3
0 0 0
0 1 1
5 2 7
1 9 22 31 Rebounds
0 0 0 0
0 1 1
5 2 7
1 9 22 31 Rebounds
0 0 0 0
0 1 1
5 2 7
1 9 22 31 Rebounds
0 0 0 0
0 1 1
5 2 7
1 1 2
2 4 6
0 2 5
5 5
2 1 3
2 1 3
0 0 0
0 0
5 5
2 3 3
0 0 0
0 5
5 2 3
1 1 2
3 3
0 0 0
0 0
5 5
2 3 3
0 0 0
0 0
1 1 2
2 4 6
0 3 3
2 4 6
0 5 5
2 3
1 1 2
3 3
0 0 0
0 0
0 1 1
1 2 3
3 3
0 0 0
0 0
1 1 2 3
3 3
0 0 0
1 1 1 2
1 2 3
1 1 2 3
1 3 0 0 0
1 1 1 2 3
1 1 2 3
1 3 0 0 0
1 1 1 2 1 3
1 2 2 1 3
1 1 2 2 3
1 1 1 2 3
1 3 0 0 0
1 1 1 2 1 3
1 2 2 1 3
1 1 2 2 1 3
1 0 0 0 0
1 1 1 2 2 1 3
1 0 0 0 0
1 1 1 2 2 1 3
1 0 0 0 0
1 1 1 2 2 1 3
1 0 0 0 0
1 1 1 2 2 1 3
1 0 0 0 0
1 1 1 2 2 1 3 3
1 0 0 0 0
1 2 2 2 4 1 1 2 3 30 | Fouls TP 5 2 11 2 1 6 3 1 5 5 4 19 1 5 1 2 1 6 3 6 1 1 1 1 2 15 70 8 6 8 3 2 11 2 4 19 3 2 11 2 4 18 1 2 1 2 4 19 3 0 0 1 0 0 1 2 1 2 4 19 3 0 0 15 23 75 | is, Mir
As TO 5
1 2
1 3
8 5
2 4
1 0
1 2
1 3
8 5
2 4
1 0
1 2
1 3
8 5
2 4
1 0
1 2
0 1
1 2
0 1
1 2
1 3
8 5
2 4
1 0
1 2
1 0
1 1
8 2
1 1
8 2
1 1
8 2
1 1
8 2
1 2
1 1
8 2
1 2
1 1
8 2
1 2
1 2
1 2
1 2
1 2
1 2
1 2
1
 | Biocks + 85 8.4 + 3 2 0 9 0 1 2 2 2 0 1 2 2 0 1 2 1 0 0 2 - 7 3 8 - 4 1 1 0 6 5 0 4 1 1 0 1 1 0 5 0 4 1 1 0 5 0 4 1 1 0 0 5 0 0 0 0 1 1 0 0 1 1 2 0 0 - - 1 2 0 0 - - - 1 1 2 0 0 - - - 1 1
 | Image: Project State State </td <td>14.27 51.9%
9-13 69.2%
5-7 71.4%
11.29 37.9%
4-4 100%
25-56 4.4%
11.23 47.9%
9-11 81.9%
8-24 33.3%
1-11 91.1%
13.14 92.9%
15-28 57.9%
15-28 57.9%
15-28 57.9%
15-28 64.0%
5-20 25.0%</td> <td>March 10
Maryland - 69
NO. Name
14 Mady Trace
24 Donta Scott
1 Jahmir You
5 DeShawn H
2 Jahari Long
12 Jahmi Kais
11 Noah Batch
5 Caelum Sw
0 Jahnathan I
Team
Totals
Penn St - 85
NO. Name
22 Qudus Wai
24 Zach Hicks
1 Ace Baldwii
2 DMarco DU
3 Nick Kem
4 Puff Johnsz
5 Jameel Bro
11 Leo O'Boyk
21 RayQuawn
12 Favou Aire
5 Jameel Bro
11 Leo O'Boyk
21 RayQuawn
12 Favou Aire
5 Bragi Gudri
7 Eam</td> <td>e
e
onimo
ng
arris-Smith
yr, Jr.
elor
anton-Rodger
anton-Rodger
anton-Rodger
ator.
Si Si Mitchell</td> <td>- Br
- Br
- Min
F 00:25
F 19:15
F 20:09
G 30:14
F 20:09
G 22:49
27:12
22:49
03:16
G 28:01
F 30:02
23:39
G 30:16
F 10:15
G 30:16
F 10:15
F 10:15
F 10:15
G 30:16
F 10:15
F /td> <td>yce
FG
MA
1-1
0-4
1-2
0-1
22-58
4-7
1-2
0-1
22-58
FG
MA
7-10
6-13
2-7
5-8
4-7
1-4
1-1
3-9
4-14
4-8
3-9
4-14
4-8
3-9
4-14
4-8
3-9
4-14
4-8
3-9
4-14
4-8
3-9
4-14
4-8
3-9
4-14
4-8
3-9
4-14
4-8
3-9
4-14
4-8
3-9
4-14
4-8
3-9
4-14
4-8
3-9
4-12
1-2
0-1
1-2
1-2
1-2
1-2
1-2
1-2
1-2
1</td> <td>5-16 (7-
3P
MA
0-0
0-1
1-6
0-5
1-2
1-3
3-7
0-0
0-1
1-2
1-3
3-7
0-0
0-1
1-2
1-3
3-7
0-0
0-1
1-2
1-3
3-7
0-0
0-1
1-2
1-3
3-7
0-0
0-1
1-2
1-2
1-2
1-3
3-7
0-0
0-1
1-2
1-2
1-2
1-2
1-2
1-2
1-2
1</td> | 14.27 51.9%
9-13 69.2%
5-7 71.4%
11.29 37.9%
4-4 100%
25-56 4.4%
11.23 47.9%
9-11 81.9%
8-24 33.3%
1-11 91.1%
13.14 92.9%
15-28 57.9%
15-28 57.9%
15-28 57.9%
15-28 64.0%
5-20 25.0% | March 10
Maryland - 69
NO. Name
14 Mady Trace
24 Donta Scott
1 Jahmir You
5 DeShawn H
2 Jahari Long
12 Jahmi Kais
11 Noah Batch
5 Caelum Sw
0 Jahnathan I
Team
Totals
Penn St - 85
NO. Name
22 Qudus Wai
24 Zach Hicks
1 Ace Baldwii
2 DMarco DU
3 Nick Kem
4 Puff Johnsz
5 Jameel Bro
11 Leo O'Boyk
21 RayQuawn
12 Favou Aire
5 Jameel Bro
11 Leo O'Boyk
21 RayQuawn
12 Favou Aire
5 Bragi Gudri
7 Eam
 | e
e
onimo
ng
arris-Smith
yr, Jr.
elor
anton-Rodger
anton-Rodger
anton-Rodger
ator.
Si Si Mitchell | - Br
- Br
- Min
F 00:25
F 19:15
F 20:09
G 30:14
F 20:09
G 22:49
27:12
22:49
03:16
G 28:01
F 30:02
23:39
G 30:16
F 10:15
G 30:16
F 10:15
F 10:15
F 10:15
G 30:16
F 10:15
F | yce
FG
MA
1-1
0-4
1-2
0-1
22-58
4-7
1-2
0-1
22-58
FG
MA
7-10
6-13
2-7
5-8
4-7
1-4
1-1
3-9
4-14
4-8
3-9
4-14
4-8
3-9
4-14
4-8
3-9
4-14
4-8
3-9
4-14
4-8
3-9
4-14
4-8
3-9
4-14
4-8
3-9
4-14
4-8
3-9
4-14
4-8
3-9
4-14
4-8
3-9
4-14
4-8
3-9
4-12
1-2
0-1
1-2
1-2
1-2
1-2
1-2
1-2
1-2
1 | 5-16 (7-
3P
MA
0-0
0-1
1-6
0-5
1-2
1-3
3-7
0-0
0-1
1-2
1-3
3-7
0-0
0-1
1-2
1-3
3-7
0-0
0-1
1-2
1-3
3-7
0-0
0-1
1-2
1-3
3-7
0-0
0-1
1-2
1-2
1-2
1-3
3-7
0-0
0-1
1-2
1-2
1-2
1-2
1-2
1-2
1-2
1 | |
| Biggest lead 3 (1 ⁴⁵ :519) 17 (2 ¹¹³ :3:57) Turnove Best Scoring Run 8(1 ⁴¹⁵ :519) 10(2 ¹¹⁴) 10(2 ¹¹⁴) Paint Lead Changes 4 Second Second Fast Bre Times Tied 3 Fast Bre Second Fast Bre
 | n St 70 Anne St 70 Anne Comparison C | Image: square | Interfegention Interfegentinterfegentinterfegentinterfegentinterfegentint

 | Rebounds
on pr Rebounds
on pr 0 6 6 0 3 2 4 1 2 3 6 1 2 4 6 1 3 3 2 4 6 0 1 1 1 2 3 0 0 0 0 0 0 0 1 1 1 5 2 7 1 9 22 31 1 2 2 4 6 0 2 2 4 0 0 5 5 1 1 2 2 1 3 0 0 0 2 2 1 3 0 0 0 2 2 1 3 0 0 0 2 2 2 1 3 0 0 0 2 2 2 3 0 0 0 2 2
 | Fouls TP 5 2 11 2 1 5 1 5 1 2 1 5 1 5 1 2 1 5 1 5 1 2 1 5 0 0 0 5 4 19 1 1 1 2 1 70 PF FD PF 3 2 1 2 4 19 3 5 8 0 0 0 0 0 0 0 0 0 0 0 0 15 23 75 IN Period 2 2 PSU 1 | is, Mir
As TO 5
1 2
1 3
8 5
2 4
1 0
1 2
1 3
8 5
2 4
1 0
1 2
1 3
8 5
2 4
1 0
1 2
0 1
1 2
0 1
1 2
1 3
8 5
2 4
1 0
1 2
1 0
1 1
8 2
1 1
8 2
1 1
8 2
1 1
8 2
1 2
1 1
8 2
1 2
1 1
8 2
1 2
1 2
1 2
1 2
1 2
1 2
1 2
1 | Biocks + 85 8.4 + 3 2 0 9 0 1 2 2 2 0 1 2 2 0 1 2 1 0 0 2 - 7 3 8 - 4 1 1 0 6 5 0 4 1 1 0 1 1 0 5 0 4 1 1 0 5 0 4 1 1 0 0 5 0 0 0 0 1 1 0 0 1 1 2 0 0 - - 1 2 0 0 - - - 1 1 2 0 0 - - - 1 1 | Image: Project State State </td <td>14.27 51.9%
9-13 69.2%
5-7 71.4%
11.29 37.9%
4-4 100%
25-56 4.4%
11.23 47.9%
9-11 81.9%
8-24 33.3%
1-11 91.1%
13.14 92.9%
15-28 57.9%
15-28 57.9%
15-28 57.9%
15-28 64.0%
5-20 25.0%</td> <td>March 10
Maryland - 69
NO. Name
14 Mady Trace
24 Donta Scott
1 Jahmir You
5 DeShawn H
2 Jahari Long
12 Jahmi Kais
11 Noah Batch
5 Caelum Sw
0 Jahnathan I
Team
Totals
Penn St - 85
NO. Name
22 Qudus Wai
24 Zach Hicks
1 Ace Baldwii
2 DMarco DU
3 Nick Kem
4 Puff Johnsz
5 Jameel Bro
11 Leo O'Boyk
21 RayQuawn
12 Favou Aire
5 Jameel Bro
11 Leo O'Boyk
21 RayQuawn
12 Favou Aire
5 Bragi Gudri
7 Eam</td> <td>e
e
onimo
ng
arris-Smith
yr, Jr.
elor
anton-Rodger
anton-Rodger
anton-Rodger
ator.
Si Si Mitchell</td> <td>- Br
- Br
- Min
F 00:25
F 19:15
F 20:09
G 30:14
F 20:09
G 22:49
27:12
22:49
03:16
G 28:01
F 30:02
23:39
G 30:16
F 10:15
G 30:16
F 10:15
F 10:15
F 10:15
G 30:16
F 10:15
F /td>
<td>yce
FG
MA
1-1
0-4
1-2
0-1
22-58
4-7
1-2
0-1
22-58
FG
MA
7-10
6-13
2-7
5-8
4-7
1-4
1-1
3-9
4-14
4-8
3-9
4-14
4-8
3-9
4-14
4-8
3-9
4-14
4-8
3-9
4-14
4-8
3-9
4-14
4-8
3-9
4-14
4-8
3-9
4-14
4-8
3-9
4-14
4-8
3-9
4-14
4-8
3-9
4-14
4-8
3-9
4-12
1-2
0-1
1-2
1-2
1-2
1-2
1-2
1-2
1-2
1</td> <td>5-16 (7-
3P
MA
0-0
0-1
1-6
0-5
1-2
1-3
3-7
0-0
0-1
1-2
1-3
3-7
0-0
0-1
1-2
1-3
3-7
0-0
0-1
1-2
1-3
3-7
0-0
0-1
1-2
1-3
3-7
0-0
0-1
1-2
1-2
1-2
1-3
3-7
0-0
0-1
1-2
1-2
1-2
1-2
1-2
1-2
1-2
1</td> | 14.27 51.9%
9-13 69.2%
5-7 71.4%
11.29 37.9%
4-4 100%
25-56 4.4%
11.23 47.9%
9-11 81.9%
8-24 33.3%
1-11 91.1%
13.14 92.9%
15-28 57.9%
15-28 57.9%
15-28 57.9%
15-28 64.0%
5-20 25.0%
 | March 10
Maryland - 69
NO. Name
14 Mady Trace
24 Donta Scott
1 Jahmir You
5 DeShawn H
2 Jahari Long
12 Jahmi Kais
11 Noah Batch
5 Caelum Sw
0 Jahnathan I
Team
Totals
Penn St - 85
NO. Name
22 Qudus Wai
24 Zach Hicks
1 Ace Baldwii
2 DMarco DU
3 Nick Kem
4 Puff Johnsz
5 Jameel Bro
11 Leo O'Boyk
21 RayQuawn
12 Favou Aire
5 Jameel Bro
11 Leo O'Boyk
21 RayQuawn
12 Favou Aire
5 Bragi Gudri
7 Eam | e
e
onimo
ng
arris-Smith
yr, Jr.
elor
anton-Rodger
anton-Rodger
anton-Rodger
ator.
Si Si Mitchell | - Br
- Br
- Min
F 00:25
F 19:15
F 20:09
G 30:14
F 20:09
G 22:49
27:12
22:49
03:16
G 28:01
F 30:02
23:39
G 30:16
F 10:15
G 30:16
F 10:15
F 10:15
F 10:15
G 30:16
F 10:15
F | yce
FG
MA
1-1
0-4
1-2
0-1
22-58
4-7
1-2
0-1
22-58
FG
MA
7-10
6-13
2-7
5-8
4-7
1-4
1-1
3-9
4-14
4-8
3-9
4-14
4-8
3-9
4-14
4-8
3-9
4-14
4-8
3-9
4-14
4-8
3-9
4-14
4-8
3-9
4-14
4-8
3-9
4-14
4-8
3-9
4-14
4-8
3-9
4-14
4-8
3-9
4-14
4-8
3-9
4-12
1-2
0-1
1-2
1-2
1-2
1-2
1-2
1-2
1-2
1
 | 5-16 (7-
3P
MA
0-0
0-1
1-6
0-5
1-2
1-3
3-7
0-0
0-1
1-2
1-3
3-7
0-0
0-1
1-2
1-3
3-7
0-0
0-1
1-2
1-3
3-7
0-0
0-1
1-2
1-3
3-7
0-0
0-1
1-2
1-2
1-2
1-3
3-7
0-0
0-1
1-2
1-2
1-2
1-2
1-2
1-2
1-2
1 | | |
| Lead Changes 4 Second Times Tied 3 Fast Bre
 | n St 70 Annovember 20 Annovembe | Record: Record: Min MA F 29:01 5-9 F 29:01 5-9 F 22:18 2-9 G 40:00 5-1 G 23:38 4-6 G 33:27 7-11 G 23:8 4-6 G 33:27 7-11 I 06:26 0-2 F 24:02 2-6 F 24:00 5-1 G 35:56 4-11 G 35:52 5-1 20:55 0-1 23-5 1:04) 7 (2nd 0-15) 22) 20:215 0-1 23-5 | 14-16 (8-11) a B D O 1 3 9 PC0 D <thd< t<="" td=""><td>Rebounds
OR DR TOT 0 6 0 3 2 4 1 2 3 2 4 6 1 3 0 0 1 2 0 0 0 1 1 2 0 0 0 1 1 2 0 0 1 1 2 2 0 5 1 1 2 0 0 2 0 3 2 1 2 2 7 23 0 3 2 4 7 23 0 2 1 1 2 4 7 23 0 3 1 1</td><td>Fouls TP 5 2 11 5 2 16 1 5 17 3 1 8 7 5 4 9 1 1 1 1 2 0 0 0 23 15 70 Fouls TP 7 3 6 8 2 4 18 1 2 119 2 4 18 1 2 19 1 5 8 1 0 0 0 0 0 15 23 75 15 23 75 16 2 100</td><td>AS TO S 1 2 3 1 2 1 2 3 5 2 4
1 2 1 2 3 1 2 1 2 1 2 1 2 1 2 1 2 1 2 1 1 2 1 3 1 1 0 0 3 1 1 0 1 3 1 1 0 1 3 1 1 0 1 1 1 0 1 3 1 1 0 1</td><td>Biocks + 85 8.4 + 3 2 0 9 0 1 2 2 0 0 1 2 1 0 0 1 2 1 0 0 1 1 0 0 1 1 0 1 0 0 0 1 1 0 1 0 0 0 1 1 0 1 1 0 1 1 0 1 1 0 1 1 0 1 1 0 1 1 0 1 1 0 1</td><td>Image: Project State State<!--</td--><td>14.27 51.9%
9-13 69.2%
5-7 71.4%
11.29 37.9%
4-4 100%
25-56 4.4%
11.23 47.9%
9-11 81.9%
8-24 33.3%
1-11 91.1%
13.14 92.9%
15-28 57.9%
15-28 57.9%
15-28 57.9%
15-28 64.0%
5-20 25.0%</td><td>March 10
Maryland - 69
NO. Name
14 Mady Trace
24 Donta Scott
1 Jahmir You
5 DeShawn H
2 Jahari Long
12 Jahmi Kais
11 Noah Batch
5 Caelum Sw
0 Jahnathan I
Team
Totals
Penn St - 85
NO. Name
22 Qudus Wai
24 Zach Hicks
1 Ace Baldwii
2 DMarco DU
3 Nick Kem
4 Puff Johnsz
5 Jameel Bro
11 Leo O'Boyk
21 RayQuawn
12 Favou Aire
5 Jameel Bro
11 Leo O'Boyk
21 RayQuawn
12 Favou Aire
5 Bragi Gudri
7 Eam</td><td>e
e
poimo
ng
antor-Rodger
antor-Rodger
antor-Rodger
dis Mitchell
os
undsson</td><td>- Br
- Br
- Re
- Min 1920
- 1920</td><td>VCC
cord: 15
FG
MA
1-1
0-4
3-9
4-14
3-9
4-14
3-7
1-2
0-2
-58
Cord: 15
FG
MA
3-7
1-2
0-2
-58
Cord: 15
Cord: 15
Cor</td><td>5-16 (7-7
3P
MA
0-0
0-1
1-2
1-2
1-2
1-2
1-2
1-2
1-2
1</td></td></thd<> | Rebounds
OR DR TOT 0 6 0 3 2 4 1 2 3 2 4 6 1 3 0 0 1 2 0 0 0 1 1 2 0 0 0 1 1 2 0 0 1 1 2 2 0 5 1 1 2 0 0 2 0 3 2 1 2 2 7 23 0 3 2 4 7 23 0 2 1 1 2 4 7 23 0 3 1 1
 | Fouls TP 5 2 11 5 2 16 1 5 17 3 1 8 7 5 4 9 1 1 1 1 2 0 0 0 23 15 70 Fouls TP 7 3 6 8 2 4 18 1 2 119 2 4 18 1 2 19 1 5 8 1 0 0 0 0 0 15 23 75 15 23 75 16 2 100 | AS TO S 1 2 3 1 2 1 2 3 5 2 4 1 2 1 2 3 1 2 1 2 1 2 1 2 1 2 1 2 1 2 1 1 2 1 3 1 1 0 0 3 1 1 0 1 3 1 1 0 1 3 1 1 0 1 1 1 0 1 3 1 1 0 1 | Biocks + 85 8.4 + 3 2 0 9 0 1 2 2 0 0 1 2 1 0 0 1 2 1 0 0 1 1 0 0 1 1 0 1 0 0 0 1 1 0 1 0 0 0 1 1 0 1 1 0 1 1 0 1 1 0 1 1 0 1 1 0 1 1 0 1 1 0 1
 1 1 1 1 | Image: Project State State </td <td>14.27 51.9%
9-13 69.2%
5-7 71.4%
11.29 37.9%
4-4 100%
25-56 4.4%
11.23 47.9%
9-11 81.9%
8-24 33.3%
1-11 91.1%
13.14 92.9%
15-28 57.9%
15-28 57.9%
15-28 57.9%
15-28 64.0%
5-20 25.0%</td> <td>March 10
Maryland - 69
NO. Name
14 Mady Trace
24 Donta Scott
1 Jahmir You
5 DeShawn H
2 Jahari Long
12 Jahmi Kais
11 Noah Batch
5 Caelum Sw
0 Jahnathan I
Team
Totals
Penn St - 85
NO. Name
22 Qudus Wai
24 Zach Hicks
1 Ace Baldwii
2 DMarco DU
3 Nick Kem
4 Puff Johnsz
5 Jameel Bro
11 Leo O'Boyk
21 RayQuawn
12 Favou Aire
5 Jameel Bro
11 Leo O'Boyk
21 RayQuawn
12 Favou Aire
5 Bragi Gudri
7 Eam</td> <td>e
e
poimo
ng
antor-Rodger
antor-Rodger
antor-Rodger
dis Mitchell
os
undsson</td> <td>- Br
- Br
- Re
- Min 1920
- 1920</td> <td>VCC
cord: 15
FG
MA
1-1
0-4
3-9
4-14
3-9
4-14
3-7
1-2
0-2
-58
Cord: 15
FG
MA
3-7
1-2
0-2
-58
Cord: 15
Cord: 15
Cor</td> <td>5-16 (7-7
3P
MA
0-0
0-1
1-2
1-2
1-2
1-2
1-2
1-2
1-2
1</td>
 | 14.27 51.9%
9-13 69.2%
5-7 71.4%
11.29 37.9%
4-4 100%
25-56 4.4%
11.23 47.9%
9-11 81.9%
8-24 33.3%
1-11 91.1%
13.14 92.9%
15-28 57.9%
15-28 57.9%
15-28 57.9%
15-28 64.0%
5-20 25.0% | March 10
Maryland - 69
NO. Name
14 Mady Trace
24 Donta Scott
1 Jahmir You
5 DeShawn H
2 Jahari Long
12 Jahmi Kais
11 Noah Batch
5 Caelum Sw
0 Jahnathan I
Team
Totals
Penn St - 85
NO. Name
22 Qudus Wai
24 Zach Hicks
1 Ace Baldwii
2 DMarco DU
3 Nick Kem
4 Puff Johnsz
5 Jameel Bro
11 Leo O'Boyk
21 RayQuawn
12 Favou Aire
5 Jameel Bro
11 Leo O'Boyk
21 RayQuawn
12 Favou Aire
5 Bragi Gudri
7 Eam | e
e
poimo
ng
antor-Rodger
antor-Rodger
antor-Rodger
dis Mitchell
os
undsson
 | - Br
- Br
- Re
- Min 1920
- 1920 | VCC
cord: 15
FG
MA
1-1
0-4
3-9
4-14
3-9
4-14
3-7
1-2
0-2
-58
Cord: 15
FG
MA
3-7
1-2
0-2
-58
Cord: 15
Cord: 15
Cor | 5-16 (7-7
3P
MA
0-0
0-1
1-2
1-2
1-2
1-2
1-2
1-2
1-2
1 | | |
| Times Tied 3 Fast Bre
 | n st 70 Anne nne A | Record: Record: Min MA F 29:01 5-9 F 29:01 5-9 F 22:18 2-9 G 40:00 5-1 G 23:38 4-6 G 33:27 7-11 G 23:8 4-6 G 33:27 7-11 I 06:26 0-2 F 24:02 2-6 F 24:00 5-1 G 35:56 4-11 G 35:52 5-1 20:55 0-1 23-5 1:04) 7 (2nd 0-15) 22) 20:215 0-1 23-5 | 14-16 (8-11) a B D O 1 3 9 PC0 D <thd< t<="" td=""><td>Rebounds
OR DR TOT 0 6 0 3 2 4 1 2 3 2 4 6 1 3 0 0 1 2 0 0 0 1 1 2 0 0 0 1 1 2 0 0 1 1 2 2 0 5 1 1 2 0 0 2 0 3 2 1 2 2 7 23 0 3 2 4 7 23 0 2 1 1 2 4 7 23 0 3 1 1</td><td>Fouls TP 5 2 11 5 2 16 1 5 17 3 1 8 7 5 4 9 1 1 1 1 2 0 0 0 23 15 70 Fouls TP 7 3 6 8 2 4 18 1 2 119 2 4 18 1 2 19 1 5 8 1 0 0 0 0 0 15 23 75 15 23 75 16 2 100</td><td>AS TO S 1
2 3 1 2 1 2 3 5 2 4 1 2 1 2 3 1 2 1 2 1 2 1 2 1 2 1 2 1 2 1 1 2 1 3 1 1 0 0 3 1 1 0 1 3 1 1 0 1 3 1 1 0 1 1 1 0 1 3 1 1 0 1</td><td>Biocks + 85 8.4 + 3 2 0 9 0 1 2 2 0 0 1 2 1 0 0 1 2 1 0 0 1 1 0 0 1 1 0 1 0 0 0 1 1 0 1 0 0 0 1 1 0 1 1 0 1 1 0 1 1 0 1 1 0 1 1 0 1 1 0 1 1 0 1</td><td>Image: Project State State<!--</td--><td>14.27 51.9%
9-13 69.2%
5-7 71.4%
11.29 37.9%
4-4 100%
25-56 4.4%
11.23 47.9%
9-11 81.9%
8-24 33.3%
1-11 91.1%
13.14 92.9%
15-28 57.9%
15-28 57.9%
15-28 57.9%
15-28 64.0%
5-20 25.0%</td><td>March 10
Maryland - 69
NO. Name
14 Mady Trace
24 Donta Scott
1 Jahmir You
5 DeShawn H
2 Jahari Long
12 Jahmi Kaisi
11 Noah Batch
5 Caelum Sw
0 Jahnathan I
Team
Totals
Penn St - 85
NO. Name
22 Qudus Wat
24 Zach Hicks
1 Ace Baldwii
2 DMarco DJ
3 Nick Kem
4 Puff Johnsz
5 Jameel Bro
11 Leo OBdyk
21 RayQuawn
12 Favou Aire
5 Jameel Bro
11 Leo OBdyk
21 RayQuawn
12 Favou Aire
5 Bragi Gudr
Team
Totals</td><td>e
enimo
ng
artris-Smith
artris-Smith
artris-Smith
artris-Smith
andron-Rodger
andron-Rodger
andron-Rodger
andron-Rodger
andron-Rodger
andron-Rodger
andron-Rodger
andron-Rodger
andron-Rodger
andron-Rodger
andron-Rodger
andron-Rodger
andron-Rodger
andron-Rodger
andron-Rodger
andron-Rodger
andron-Rodger
andron-Rodger
andron-Rodger
andron-Rodger
andron-Rodger
andron-Rodger
andron-Rodger
andron-Rodger
andron-Rodger
andron-Rodger
andron-Rodger
andron-Rodger
andron-Rodger
andron-Rodger
andron-Rodger
andron-Rodger
andron-Rodger
andron-Rodger
andron-Rodger
andron-Rodger
andron-Rodger
andron-Rodger
andron-Rodger
andron-Rodger
andron-Rodger
andron-Rodger
andron-Rodger
andron-Rodger
andron-Rodger
andron-Rodger
andron-Rodger
andron-Rodger
andron-Rodger
andron-Rodger
andron-Rodger
andron-Rodger
andron-Rodger
andron-Rodger
andron-Rodger
andron-Rodger
andron-Rodger
andron-Rodger
andron-Rodger
andron-Rodger
andron-Rodger
andron-Rodger
andron-Rodger
andron-Rodger
andron-Rodger
andron-Rodger
andron-Rodger
andron-Rodger
andron-Rodger
andron-Rodger
andron-Rodger
andron-Rodger
andron-Rodger
andron-Rodger
andron-Rodger
andron-Rodger
andron-Rodger
andron-Rodger
andron-Rodger
andron-Rodger
andron-Rodger
andron-Rodger
andron-Rodger
andron-Rodger
andron-Rodger
andron-Rodger
andron-Rodger
andron-Rodger
andron-Rodger
andron-Rodger
andron-Rodger
andron-Rodger
andron-Rodger
andron-Rodger
andron-Rodger
andron-Rodger
andron-Rodger
andron-Rodger
andron-Rodger
andron-Rodger
andron-Rodger
andron-Rodger
andron-Rodger
andron-Rodger
andron-Rodger
andron-Rodger
andron-Rodger
andron-Rodger
andron-Rodger
andron-Rodger
andron-Rodger
andron-Rodger
andron-Rodger
andron-Rodger
andron-Rodger
andron-Rodger
andron-Rodger
andron-Rodger
andron-Rodger
andron-Rodger
andron-Rodger
andron-Rodger
andron-Rodger
andron-Rodger
andron-Rodger
andron-Rodger
andron-Rodger
andron-Rodger
andron-Rodger
andron-Rodger
andron-Rodger
andron-Rodger
andron-Rodger
andron-Rodger
andron-Rodger
andron-Rodger
andron-Rodger
andron-Rodger
andron-Rodger
andron-Rodger
andron-Rodger
andron-Ro</td><td>- Br
- Br
- Min
F 09:25
F 19:15
F 19:15
F 20:09
0 30:14
22:49
22:49
21:39
0 3:16
F 09:25
8 30:14
18:00
21:39
0 3:11
F 09:25
0 3:01
21:39
0 3:11
F 09:25
0 3:01
21:39
0 3:11
F 09:25
0 3:01
19:55
10:55
0 3:01
10:55
0 1:49
0 1</td><td>yce
ord: 15
FG
MA
1-1
1-1
0-4
3-9
0-4
4-14
4-8
2-4
8-2-4
1-2
22-58
8-3-7
1-2
22-58
8-3-7
1-2
22-58
8-3-7
1-2
1-2
1-2
1-2
1-2
1-2
1-2
1-2</td><td>5-16 (7-
5-16 (7-
7-27
5-16 (9-
1-2
1-2
1-2
1-2
1-2
1-2
1-2
1-</td></td></thd<> | Rebounds
OR DR TOT 0 6 0 3 2 4 1 2 3 2 4 6 1 3 0 0 1 2 0 0 0 1 1 2 0 0
 0 1 1 2 0 0 1 1 2 2 0 5 1 1 2 0 0 2 0 3 2 1 2 2 7 23 0 3 2 4 7 23 0 2 1 1 2 4 7 23 0 3 1 1 | Fouls TP 5 2 11 5 2 16 1 5 17 3 1 8 7 5 4 9 1 1 1 1 2 0 0 0 23 15 70 Fouls TP 7 3 6 8 2 4 18
 1 2 119 2 4 18 1 2 19 1 5 8 1 0 0 0 0 0 15 23 75 15 23 75 16 2 100 | AS TO S 1 2 3 1 2 1 2 3 5 2 4 1 2 1 2 3 1 2 1 2 1 2 1 2 1 2 1 2 1 2 1 1 2 1 3 1 1 0 0 3 1 1 0 1 3 1 1 0 1 3 1 1 0 1 1 1 0 1 3 1 1 0 1 | Biocks + 85 8.4 + 3 2 0 9 0 1 2 2 0 0 1 2 1 0 0 1 2 1 0 0 1 1 0 0 1 1 0 1 0 0 0 1 1 0 1 0 0 0 1 1 0 1 1 0 1 1 0 1 1 0 1 1 0 1 1 0 1 1 0 1 1 0 1 | Image: Project State State </td <td>14.27 51.9%
9-13 69.2%
5-7 71.4%
11.29 37.9%
4-4 100%
25-56 4.4%
11.23 47.9%
9-11 81.9%
8-24 33.3%
1-11 91.1%
13.14 92.9%
15-28 57.9%
15-28 57.9%
15-28 57.9%
15-28 64.0%
5-20 25.0%</td> <td>March 10
Maryland - 69
NO. Name
14 Mady Trace
24 Donta Scott
1 Jahmir You
5 DeShawn H
2 Jahari Long
12 Jahmi Kaisi
11 Noah Batch
5 Caelum Sw
0 Jahnathan I
Team
Totals
Penn St - 85
NO. Name
22 Qudus Wat
24 Zach Hicks
1 Ace Baldwii
2 DMarco DJ
3 Nick Kem
4 Puff Johnsz
5 Jameel Bro
11 Leo OBdyk
21 RayQuawn
12 Favou Aire
5 Jameel Bro
11 Leo OBdyk
21 RayQuawn
12 Favou Aire
5 Bragi Gudr
Team
Totals</td>
<td>e
enimo
ng
artris-Smith
artris-Smith
artris-Smith
artris-Smith
andron-Rodger
andron-Rodger
andron-Rodger
andron-Rodger
andron-Rodger
andron-Rodger
andron-Rodger
andron-Rodger
andron-Rodger
andron-Rodger
andron-Rodger
andron-Rodger
andron-Rodger
andron-Rodger
andron-Rodger
andron-Rodger
andron-Rodger
andron-Rodger
andron-Rodger
andron-Rodger
andron-Rodger
andron-Rodger
andron-Rodger
andron-Rodger
andron-Rodger
andron-Rodger
andron-Rodger
andron-Rodger
andron-Rodger
andron-Rodger
andron-Rodger
andron-Rodger
andron-Rodger
andron-Rodger
andron-Rodger
andron-Rodger
andron-Rodger
andron-Rodger
andron-Rodger
andron-Rodger
andron-Rodger
andron-Rodger
andron-Rodger
andron-Rodger
andron-Rodger
andron-Rodger
andron-Rodger
andron-Rodger
andron-Rodger
andron-Rodger
andron-Rodger
andron-Rodger
andron-Rodger
andron-Rodger
andron-Rodger
andron-Rodger
andron-Rodger
andron-Rodger
andron-Rodger
andron-Rodger
andron-Rodger
andron-Rodger
andron-Rodger
andron-Rodger
andron-Rodger
andron-Rodger
andron-Rodger
andron-Rodger
andron-Rodger
andron-Rodger
andron-Rodger
andron-Rodger
andron-Rodger
andron-Rodger
andron-Rodger
andron-Rodger
andron-Rodger
andron-Rodger
andron-Rodger
andron-Rodger
andron-Rodger
andron-Rodger
andron-Rodger
andron-Rodger
andron-Rodger
andron-Rodger
andron-Rodger
andron-Rodger
andron-Rodger
andron-Rodger
andron-Rodger
andron-Rodger
andron-Rodger
andron-Rodger
andron-Rodger
andron-Rodger
andron-Rodger
andron-Rodger
andron-Rodger
andron-Rodger
andron-Rodger
andron-Rodger
andron-Rodger
andron-Rodger
andron-Rodger
andron-Rodger
andron-Rodger
andron-Rodger
andron-Rodger
andron-Rodger
andron-Rodger
andron-Rodger
andron-Rodger
andron-Rodger
andron-Rodger
andron-Rodger
andron-Rodger
andron-Rodger
andron-Rodger
andron-Rodger
andron-Rodger
andron-Rodger
andron-Rodger
andron-Rodger
andron-Rodger
andron-Rodger
andron-Rodger
andron-Rodger
andron-Rodger
andron-Rodger
andron-Rodger
andron-Rodger
andron-Rodger
andron-Rodger
andron-Rodger
andron-Rodger
andron-Rodger
andron-Rodger
andron-Rodger
andron-Rodger
andron-Rodger
andron-Ro</td> <td>- Br
- Br
- Min
F 09:25
F 19:15
F 19:15
F 20:09
0 30:14
22:49
22:49
21:39
0 3:16
F 09:25
8 30:14
18:00
21:39
0 3:11
F 09:25
0 3:01
21:39
0 3:11
F 09:25
0 3:01
21:39
0 3:11
F 09:25
0 3:01
19:55
10:55
0 3:01
10:55
0 1:49
0 1</td> <td>yce
ord: 15
FG
MA
1-1
1-1
0-4
3-9
0-4
4-14
4-8
2-4
8-2-4
1-2
22-58
8-3-7
1-2
22-58
8-3-7
1-2
22-58
8-3-7
1-2
1-2
1-2
1-2
1-2
1-2
1-2
1-2</td> <td>5-16 (7-
5-16 (7-
7-27
5-16 (9-
1-2
1-2
1-2
1-2
1-2
1-2
1-2
1-</td> | 14.27 51.9%
9-13 69.2%
5-7 71.4%
11.29 37.9%
4-4 100%
25-56 4.4%
11.23 47.9%
9-11 81.9%
8-24 33.3%
1-11 91.1%
13.14 92.9%
15-28 57.9%
15-28 57.9%
15-28 57.9%
15-28 64.0%
5-20 25.0%
 | March 10
Maryland - 69
NO. Name
14 Mady Trace
24 Donta Scott
1 Jahmir You
5 DeShawn H
2 Jahari Long
12 Jahmi Kaisi
11 Noah Batch
5 Caelum Sw
0 Jahnathan I
Team
Totals
Penn St - 85
NO. Name
22 Qudus Wat
24 Zach Hicks
1 Ace Baldwii
2 DMarco DJ
3 Nick Kem
4 Puff Johnsz
5 Jameel Bro
11 Leo OBdyk
21 RayQuawn
12 Favou Aire
5 Jameel Bro
11 Leo OBdyk
21 RayQuawn
12 Favou Aire
5 Bragi Gudr
Team
Totals | e
enimo
ng
artris-Smith
artris-Smith
artris-Smith
artris-Smith
andron-Rodger
andron-Rodger
andron-Rodger
andron-Rodger
andron-Rodger
andron-Rodger
andron-Rodger
andron-Rodger
andron-Rodger
andron-Rodger
andron-Rodger
andron-Rodger
andron-Rodger
andron-Rodger
andron-Rodger
andron-Rodger
andron-Rodger
andron-Rodger
andron-Rodger
andron-Rodger
andron-Rodger
andron-Rodger
andron-Rodger
andron-Rodger
andron-Rodger
andron-Rodger
andron-Rodger
andron-Rodger
andron-Rodger
andron-Rodger
andron-Rodger
andron-Rodger
andron-Rodger
andron-Rodger
andron-Rodger
andron-Rodger
andron-Rodger
andron-Rodger
andron-Rodger
andron-Rodger
andron-Rodger
andron-Rodger
andron-Rodger
andron-Rodger
andron-Rodger
andron-Rodger
andron-Rodger
andron-Rodger
andron-Rodger
andron-Rodger
andron-Rodger
andron-Rodger
andron-Rodger
andron-Rodger
andron-Rodger
andron-Rodger
andron-Rodger
andron-Rodger
andron-Rodger
andron-Rodger
andron-Rodger
andron-Rodger
andron-Rodger
andron-Rodger
andron-Rodger
andron-Rodger
andron-Rodger
andron-Rodger
andron-Rodger
andron-Rodger
andron-Rodger
andron-Rodger
andron-Rodger
andron-Rodger
andron-Rodger
andron-Rodger
andron-Rodger
andron-Rodger
andron-Rodger
andron-Rodger
andron-Rodger
andron-Rodger
andron-Rodger
andron-Rodger
andron-Rodger
andron-Rodger
andron-Rodger
andron-Rodger
andron-Rodger
andron-Rodger
andron-Rodger
andron-Rodger
andron-Rodger
andron-Rodger
andron-Rodger
andron-Rodger
andron-Rodger
andron-Rodger
andron-Rodger
andron-Rodger
andron-Rodger
andron-Rodger
andron-Rodger
andron-Rodger
andron-Rodger
andron-Rodger
andron-Rodger
andron-Rodger
andron-Rodger
andron-Rodger
andron-Rodger
andron-Rodger
andron-Rodger
andron-Rodger
andron-Rodger
andron-Rodger
andron-Rodger
andron-Rodger
andron-Rodger
andron-Rodger
andron-Rodger
andron-Rodger
andron-Rodger
andron-Rodger
andron-Rodger
andron-Rodger
andron-Rodger
andron-Rodger
andron-Rodger
andron-Rodger
andron-Rodger
andron-Rodger
andron-Rodger
andron-Rodger
andron-Rodger
andron-Rodger
andron-Rodger
andron-Rodger
andron-Rodger
andron-Rodger
andron-Rodger
andron-Ro | - Br
- Br
- Min
F 09:25
F 19:15
F 19:15
F 20:09
0 30:14
22:49
22:49
21:39
0 3:16
F 09:25
8 30:14
18:00
21:39
0 3:11
F 09:25
0 3:01
21:39
0 3:11
F 09:25
0 3:01
21:39
0 3:11
F 09:25
0 3:01
19:55
10:55
0 3:01
10:55
0 1:49
0 1 | yce
ord: 15
FG
MA
1-1
1-1
0-4
3-9
0-4
4-14
4-8
2-4
8-2-4
1-2
22-58
8-3-7
1-2
22-58
8-3-7
1-2
22-58
8-3-7
1-2
1-2
1-2
1-2
1-2
1-2
1-2
1-2
 | 5-16 (7-
5-16 (7-
7-27
5-16 (9-
1-2
1-2
1-2
1-2
1-2
1-2
1-2
1- | | |
|
 | n st 70 Anne nne A | Record: Record: Min MA F 29:01 5-9 F 29:01 5-9 F 22:18 2-9 G 40:00 5-1 G 23:38 4-6 G 33:27 7-11 G 23:8 4-6 G 33:27 7-11 I 06:26 0-2 F 24:02 2-6 F 24:00 5-1 G 35:56 4-11 G 35:52 5-1 20:55 0-1 23-5 1:04) 7 (2nd 0-15) 22) 20:215 0-1 23-5 | 14-16 (8-11) a B D O 1 3 9 PC0 D <thd< t<="" td=""><td>Rebounds
OR DR TOT 0 6 0 3 2 4 1 2 3 2 4 6 1 3 0 0 1 2 0 0 0 1 1 2 0 0 0 1 1 2 0 0 1 1 2 2 0 5 1 1 2 0 0 2 0 3 2 1 2 2 7 23 0 3 2 4 7 23 0 2 1 1 2 4 7 23 0 3 1 1</td><td>Fouls TP 5 2 11 5 2 16 1 5 17 3 1 8 7 5 4 1 1 1 0 0 0 23 15 70 Fouls 7 7 3 6 3 2 4 1 1 1 2 4 18 1 2 19 1 2 19 1 2 19 1 1 1 2 4 18 1 0 0 0 0 0 15 23 75 15 23 75 16 2
100</td><td>AS TO S 1 2 3 1 2 1 2 3 5 2 4 1 2 1 2 3 1 2 1 2 1 2 1 2 1 2 1 2 1 2 1 1 2 1 3 1 1 0 0 3 1 1 0 1 3 1 1 0 1 3 1 2 1 0 1 3 1 2 1 0 1 3 1 2 1 2 1 2 4 2 0 0 0 0 0 0 1 3 1 1 2 4 2 0 0 0 0 0 0 0 1 3 1 1 1 1 1 1 1 1 1</td><td>Biocks + 85 8.4 + 3 2 0 9 0 1 2 2 0 0 1 2 1 0 0 1 2 1 0 0 1 1 0 0 1 1 0 1 0 0 0 1 1 0 1 0 0 0 1 1 0 1 1 0 1 1 0 1 1 0 1 1 0 1 1 0 1 1 0 1 1 0 1</td><td>Image: Project State State<!--</td--><td>14.27 51.9%
9-13 69.2%
5-7 71.4%
11.29 37.9%
4-4 100%
25-56 4.4%
11.23 47.9%
9-11 81.9%
8-24 33.3%
1-11 91.1%
13.14 92.9%
15-28 57.9%
15-28 57.9%
15-28 57.9%
15-28 64.0%
5-20 25.0%</td><td>March 10
Maryland - 69
NO. Name
14 Mady Traor
22 Jordan Ger
14 Jahmir You
5 DeShawn I-
23 Jahari Long
13 Jahmir You
5 Jahari Long
14 Jahmir You
5 Jahari Long
14 Jahmir You
5 Jahari Long
15 Den St 85
NO. Name
22 Qudus Wa'
24 Zach Hicks
11 Ace Baldwii
20 Jahare Da
23 Nick Kem
24 Zach Hicks
14 Jahmes
24 Zach Hicks
15 Jamee Blor
15 Dan Conlan
33 Andy Christ
6 Brag (Gudr
Team
Totals
Biggest lead
Best Scoring Ru</td><td>e
ponimo
ng
antaris-Smith
ar, Jr.
elor
anton-Rodger
anton-Rodger
anton-Rodger
anton-Rodger
anton-Rodger
anton-Rodger
anton-Rodger
anton-Rodger
anton-Rodger
anton-Rodger
anton-Rodger
anton-Rodger
anton-Rodger
anton-Rodger
anton-Rodger
anton-Rodger
anton-Rodger
anton-Rodger
anton-Rodger
anton-Rodger
anton-Rodger
anton-Rodger
anton-Rodger
anton-Rodger
anton-Rodger
anton-Rodger
anton-Rodger
anton-Rodger
anton-Rodger
anton-Rodger
anton-Rodger
anton-Rodger
anton-Rodger
anton-Rodger
anton-Rodger
anton-Rodger
anton-Rodger
anton-Rodger
anton-Rodger
anton-Rodger
anton-Rodger
anton-Rodger
anton-Rodger
anton-Rodger
anton-Rodger
anton-Rodger
anton-Rodger
anton-Rodger
anton-Rodger
anton-Rodger
anton-Rodger
anton-Rodger
anton-Rodger
anton-Rodger
anton-Rodger
anton-Rodger
anton-Rodger
anton-Rodger
anton-Rodger
anton-Rodger
anton-Rodger
anton-Rodger
anton-Rodger
anton-Rodger
anton-Rodger
anton-Rodger
anton-Rodger
anton-Rodger
anton-Rodger
anton-Rodger
anton-Rodger
anton-Rodger
anton-Rodger
anton-Rodger
anton-Rodger
anton-Rodger
anton-Rodger
anton-Rodger
anton-Rodger
anton-Rodger
anton-Rodger
anton-Rodger
anton-Rodger
anton-Rodger
anton-Rodger
anton-Rodger
anton-Rodger
anton-Rodger
anton-Rodger
anton-Rodger
anton-Rodger
anton-Rodger
anton-Rodger
anton-Rodger
anton-Rodger
anton-Rodger
anton-Rodger
anton-Rodger
anton-Rodger
anton-Rodger
anton-Rodger
anton-Rodger
anton-Rodger
anton-Rodger
anton-Rodger
anton-Rodger
anton-Rodger
anton-Rodger
anton-Rodger
anton-Rodger
anton-Rodger
anton-Rodger
anton-Rodger
anton-Rodger
anton-Rodger
anton-Rodger
anton-Rodger
anton-Rodger
anton-Rodger
anton-Rodger
anton-Rodger
anton-Rodger
anton-Rodger
anton-Rodger
anton-Rodger
anton-Rodger
anton-Rodger
anton-Rodger
anton-Rodger
anton-Rodger
anton-Rodger
anton-Rodger
anton-Rodger
anton-Rodger
anton-Rodger
anton-Rodger
anton-Rodger
anton-Rodger
anton-Rodger
anton-Rodger
anton-Rodger
anton-Rodger
anton-Rodger
anton-Rodger
anton-Rodger
anton-Rodger
anton-Rodger
anton-Rodger
anton-Rodger
anton-Rodger
anton-Rodger
anton-Rodger
anton-Rodger
anton-Rodger
anton</td><td>- Br
- Br</td><td>yce
ord: 15
FG
MA
1-1
0-4
1-1
0-4
1-1
0-4
1-1
0-4
1-1
0-4
1-1
0-4
1-1
0-4
1-1
0-4
1-1
0-4
1-1
0-4
1-1
0-4
1-1
0-4
1-1
0-4
1-1
0-4
1-1
0-4
1-1
0-4
1-1
0-4
1-1
1-2
0-1
1-2
1-2
1-2
1-2
1-2
1-2
1-2
1</td><td>5-16 (7-7
3P
MA
0-0
1-6
(7-27
7-27
7-27
7-27
7-27
7-27
7-27
7-27
7-27
7-27
7-27
7-27
7-27
7-27
7-27
7-27
7-27
7-27
7-27
7-27
7-27
7-27
7-27
7-27
7-27
7-27
7-27
7-27
7-27
7-27
7-27
7-27
7-27
7-27
7-27
7-27
7-27
7-27
7-27
7-27
7-27
7-27
7-27
7-27
7-27
7-27
7-27
7-27
7-27
7-27
7-27
7-27
7-27
7-27
7-27
7-27
7-27
7-27
7-27
7-27
7-27
7-27
7-27
7-27
7-27
7-27
7-27
7-27
7-27
7-27
7-27
7-27
7-27
7-27
7-27
7-27
7-27
7-27
7-27
7-27
7-27
7-27
7-27
7-27
7-27
7-27
7-27
7-27
7-27
7-27
7-27
7-27
7-27
7-27
7-27
7-27
7-27
7-27
7-27
7-27
7-27
7-27
7-27
7-27
7-27
7-27
7-27
7-27
7-27
7-27
7-27
7-27
7-27
7-27
7-27
7-27
7-27
7-27
7-27
7-27
7-27
7-27
7-27
7-27
7-27
7-27
7-27
7-27
7-27
7-27
7-27
7-27
7-27
7-27
7-27
7-27
7-27
7-27
7-27
7-27
7-27
7-27
7-27
7-27
7-27
7-27
7-27
7-27
7-27
7-27
7-27
7-27
7-27
7-27
7-27
7-27
7-27
7-27
7-27
7-27
7-27
7-27
7-27
7-27
7-27
7-27
7-27
7-27
7-27
7-27
7-27
7-27
7-27
7-27
7-27
7-27
7-27
7-27
7-27
7-27
7-27
7-27
7-27
7-27
7-27
7-27
7-27
7-27
7-27
7-27
7-27
7-27
7-27
7-27
7-27
7-27
7-27
7-27
7-27
7-27
7-27
7-27
7-27
7-27
7-27
7-27
7-27
7-27
7-27
7-27
7-27
7-27
7-27
7-27
7-27
7-27
7-27
7-27
7-27
7-27
7-27
7-27
7-27
7-27
7-27
7-27
7-27
7-27
7-27
7-27
7-27
7-27
7-27
7-27
7-27
7-27
7-27
7-27
7-27
7-27
7-27
7-27
7-27
7-27
7-27
7-27
7-27
7-27
7-27
7-27
7-27
7-27
7-27
7-27
7-27
7-27
7-27
7-27
7-27
7-27
7-27
7-27
7-27
7-27
7-27
7-27
7-27
7-27
7-27
7-27
7-27
7-27
7-27
7-27
7-27
7-27
7-27
7-27
7-27
7-27
7-27
7-27
7-27
7-27
7-27
7-27
7-27
7-27
7-27
7-27
7-27
7-27
7-27
7-27
7-27
7-27
7-27
7-27
7-27
7-27
7-27
7-27
7-27
7-27
7-27
7-27
7-27
7-27
7-27
7-27
7-27
7-27
7-27
7-27
7-27
7-27
7-27
7-27
7-27
7-27
7-27
7-27
7-27
7-27
7-27
7-27
7-27
7-27
7-27
7-27
7-27
7-27
7-27
7-27
7-27
7-27</td></td></thd<> | Rebounds
OR DR TOT 0 6 0 3 2 4 1 2 3 2 4 6 1 3 0 0 1 2 0 0 0 1 1 2 0 0 0 1 1 2 0 0 1 1 2 2 0 5 1 1 2 0 0 2 0 3 2 1 2 2 7 23 0 3 2 4 7 23 0 2 1 1 2 4 7 23 0 3 1 1
 | Fouls TP 5 2 11 5 2 16 1 5 17 3 1 8 7 5 4 1 1 1 0 0 0 23 15 70 Fouls 7 7 3 6 3 2 4 1 1 1 2 4 18 1 2 19 1 2 19 1 2 19 1 1 1 2 4 18 1 0 0 0 0 0 15 23 75 15 23 75 16 2 100
 | AS TO S 1 2 3 1 2 1 2 3 5 2 4 1 2 1 2 3 1 2 1 2 1 2 1 2 1 2 1 2 1 2 1 1 2 1 3 1 1 0 0 3 1 1 0 1 3 1 1 0 1 3 1 2 1 0 1 3 1 2 1 0 1 3 1 2 1 2 1 2 4 2 0 0 0 0 0 0 1 3 1 1 2 4 2 0 0 0 0 0 0 0 1 3 1 1 1 1 1 1 1 1 1 | Biocks + 85 8.4 + 3 2 0 9 0 1 2 2 0 0 1 2 1 0 0 1 2 1 0 0 1 1 0 0 1 1 0 1 0 0 0 1 1 0 1 0 0 0 1 1 0 1 1 0 1 1 0 1 1 0 1 1 0 1 1 0 1 1 0 1 1 0 1 | Image: Project State State </td <td>14.27 51.9%
9-13 69.2%
5-7 71.4%
11.29 37.9%
4-4 100%
25-56 4.4%
11.23 47.9%
9-11 81.9%
8-24 33.3%
1-11 91.1%
13.14 92.9%
15-28 57.9%
15-28 57.9%
15-28 57.9%
15-28 64.0%
5-20 25.0%</td> <td>March 10
Maryland - 69
NO. Name
14 Mady Traor
22 Jordan Ger
14 Jahmir You
5 DeShawn I-
23 Jahari Long
13 Jahmir You
5 Jahari Long
14 Jahmir You
5 Jahari Long
14 Jahmir You
5 Jahari Long
15 Den St 85
NO. Name
22 Qudus Wa'
24 Zach Hicks
11 Ace Baldwii
20 Jahare Da
23 Nick Kem
24 Zach Hicks
14 Jahmes
24 Zach Hicks
15 Jamee Blor
15 Dan Conlan
33 Andy Christ
6 Brag (Gudr
Team
Totals
Biggest lead
Best Scoring Ru</td> <td>e
ponimo
ng
antaris-Smith
ar,
Jr.
elor
anton-Rodger
anton-Rodger
anton-Rodger
anton-Rodger
anton-Rodger
anton-Rodger
anton-Rodger
anton-Rodger
anton-Rodger
anton-Rodger
anton-Rodger
anton-Rodger
anton-Rodger
anton-Rodger
anton-Rodger
anton-Rodger
anton-Rodger
anton-Rodger
anton-Rodger
anton-Rodger
anton-Rodger
anton-Rodger
anton-Rodger
anton-Rodger
anton-Rodger
anton-Rodger
anton-Rodger
anton-Rodger
anton-Rodger
anton-Rodger
anton-Rodger
anton-Rodger
anton-Rodger
anton-Rodger
anton-Rodger
anton-Rodger
anton-Rodger
anton-Rodger
anton-Rodger
anton-Rodger
anton-Rodger
anton-Rodger
anton-Rodger
anton-Rodger
anton-Rodger
anton-Rodger
anton-Rodger
anton-Rodger
anton-Rodger
anton-Rodger
anton-Rodger
anton-Rodger
anton-Rodger
anton-Rodger
anton-Rodger
anton-Rodger
anton-Rodger
anton-Rodger
anton-Rodger
anton-Rodger
anton-Rodger
anton-Rodger
anton-Rodger
anton-Rodger
anton-Rodger
anton-Rodger
anton-Rodger
anton-Rodger
anton-Rodger
anton-Rodger
anton-Rodger
anton-Rodger
anton-Rodger
anton-Rodger
anton-Rodger
anton-Rodger
anton-Rodger
anton-Rodger
anton-Rodger
anton-Rodger
anton-Rodger
anton-Rodger
anton-Rodger
anton-Rodger
anton-Rodger
anton-Rodger
anton-Rodger
anton-Rodger
anton-Rodger
anton-Rodger
anton-Rodger
anton-Rodger
anton-Rodger
anton-Rodger
anton-Rodger
anton-Rodger
anton-Rodger
anton-Rodger
anton-Rodger
anton-Rodger
anton-Rodger
anton-Rodger
anton-Rodger
anton-Rodger
anton-Rodger
anton-Rodger
anton-Rodger
anton-Rodger
anton-Rodger
anton-Rodger
anton-Rodger
anton-Rodger
anton-Rodger
anton-Rodger
anton-Rodger
anton-Rodger
anton-Rodger
anton-Rodger
anton-Rodger
anton-Rodger
anton-Rodger
anton-Rodger
anton-Rodger
anton-Rodger
anton-Rodger
anton-Rodger
anton-Rodger
anton-Rodger
anton-Rodger
anton-Rodger
anton-Rodger
anton-Rodger
anton-Rodger
anton-Rodger
anton-Rodger
anton-Rodger
anton-Rodger
anton-Rodger
anton-Rodger
anton-Rodger
anton-Rodger
anton-Rodger
anton-Rodger
anton-Rodger
anton-Rodger
anton-Rodger
anton-Rodger
anton-Rodger
anton-Rodger
anton-Rodger
anton-Rodger
anton-Rodger
anton-Rodger
anton-Rodger
anton</td> <td>- Br
- Br</td> <td>yce
ord: 15
FG
MA
1-1
0-4
1-1
0-4
1-1
0-4
1-1
0-4
1-1
0-4
1-1
0-4
1-1
0-4
1-1
0-4
1-1
0-4
1-1
0-4
1-1
0-4
1-1
0-4
1-1
0-4
1-1
0-4
1-1
0-4
1-1
0-4
1-1
0-4
1-1
1-2
0-1
1-2
1-2
1-2
1-2
1-2
1-2
1-2
1</td> <td>5-16 (7-7
3P
MA
0-0
1-6
(7-27
7-27
7-27
7-27
7-27
7-27
7-27
7-27
7-27
7-27
7-27
7-27
7-27
7-27
7-27
7-27
7-27
7-27
7-27
7-27
7-27
7-27
7-27
7-27
7-27
7-27
7-27
7-27
7-27
7-27
7-27
7-27
7-27
7-27
7-27
7-27
7-27
7-27
7-27
7-27
7-27
7-27
7-27
7-27
7-27
7-27
7-27
7-27
7-27
7-27
7-27
7-27
7-27
7-27
7-27
7-27
7-27
7-27
7-27
7-27
7-27
7-27
7-27
7-27
7-27
7-27
7-27
7-27
7-27
7-27
7-27
7-27
7-27
7-27
7-27
7-27
7-27
7-27
7-27
7-27
7-27
7-27
7-27
7-27
7-27
7-27
7-27
7-27
7-27
7-27
7-27
7-27
7-27
7-27
7-27
7-27
7-27
7-27
7-27
7-27
7-27
7-27
7-27
7-27
7-27
7-27
7-27
7-27
7-27
7-27
7-27
7-27
7-27
7-27
7-27
7-27
7-27
7-27
7-27
7-27
7-27
7-27
7-27
7-27
7-27
7-27
7-27
7-27
7-27
7-27
7-27
7-27
7-27
7-27
7-27
7-27
7-27
7-27
7-27
7-27
7-27
7-27
7-27
7-27
7-27
7-27
7-27
7-27
7-27
7-27
7-27
7-27
7-27
7-27
7-27
7-27
7-27
7-27
7-27
7-27
7-27
7-27
7-27
7-27
7-27
7-27
7-27
7-27
7-27
7-27
7-27
7-27
7-27
7-27
7-27
7-27
7-27
7-27
7-27
7-27
7-27
7-27
7-27
7-27
7-27
7-27
7-27
7-27
7-27
7-27
7-27
7-27
7-27
7-27
7-27
7-27
7-27
7-27
7-27
7-27
7-27
7-27
7-27
7-27
7-27
7-27
7-27
7-27
7-27
7-27
7-27
7-27
7-27
7-27
7-27
7-27
7-27
7-27
7-27
7-27
7-27
7-27
7-27
7-27
7-27
7-27
7-27
7-27
7-27
7-27
7-27
7-27
7-27
7-27
7-27
7-27
7-27
7-27
7-27
7-27
7-27
7-27
7-27
7-27
7-27
7-27
7-27
7-27
7-27
7-27
7-27
7-27
7-27
7-27
7-27
7-27
7-27
7-27
7-27
7-27
7-27
7-27
7-27
7-27
7-27
7-27
7-27
7-27
7-27
7-27
7-27
7-27
7-27
7-27
7-27
7-27
7-27
7-27
7-27
7-27
7-27
7-27
7-27
7-27
7-27
7-27
7-27
7-27
7-27
7-27
7-27
7-27
7-27
7-27
7-27
7-27
7-27
7-27
7-27
7-27
7-27
7-27
7-27
7-27
7-27
7-27
7-27
7-27
7-27
7-27
7-27
7-27
7-27
7-27
7-27
7-27
7-27
7-27
7-27
7-27
7-27
7-27
7-27
7-27
7-27
7-27
7-27
7-27
7-27
7-27
7-27
7-27
7-27
7-27
7-27
7-27</td> | 14.27 51.9%
9-13 69.2%
5-7 71.4%
11.29 37.9%
4-4 100%
25-56 4.4%
11.23 47.9%
9-11 81.9%
8-24 33.3%
1-11 91.1%
13.14 92.9%
15-28 57.9%
15-28 57.9%
15-28 57.9%
15-28 64.0%
5-20 25.0%
 | March 10
Maryland - 69
NO. Name
14 Mady Traor
22 Jordan Ger
14 Jahmir You
5 DeShawn I-
23 Jahari Long
13 Jahmir You
5 Jahari Long
14 Jahmir You
5 Jahari Long
14 Jahmir You
5 Jahari Long
15 Den St 85
NO. Name
22 Qudus Wa'
24 Zach Hicks
11 Ace Baldwii
20 Jahare Da
23 Nick Kem
24 Zach Hicks
14 Jahmes
24 Zach Hicks
15 Jamee Blor
15 Dan Conlan
33 Andy Christ
6 Brag (Gudr
Team
Totals
Biggest lead
Best Scoring Ru | e
ponimo
ng
antaris-Smith
ar, Jr.
elor
anton-Rodger
anton-Rodger
anton-Rodger
anton-Rodger
anton-Rodger
anton-Rodger
anton-Rodger
anton-Rodger
anton-Rodger
anton-Rodger
anton-Rodger
anton-Rodger
anton-Rodger
anton-Rodger
anton-Rodger
anton-Rodger
anton-Rodger
anton-Rodger
anton-Rodger
anton-Rodger
anton-Rodger
anton-Rodger
anton-Rodger
anton-Rodger
anton-Rodger
anton-Rodger
anton-Rodger
anton-Rodger
anton-Rodger
anton-Rodger
anton-Rodger
anton-Rodger
anton-Rodger
anton-Rodger
anton-Rodger
anton-Rodger
anton-Rodger
anton-Rodger
anton-Rodger
anton-Rodger
anton-Rodger
anton-Rodger
anton-Rodger
anton-Rodger
anton-Rodger
anton-Rodger
anton-Rodger
anton-Rodger
anton-Rodger
anton-Rodger
anton-Rodger
anton-Rodger
anton-Rodger
anton-Rodger
anton-Rodger
anton-Rodger
anton-Rodger
anton-Rodger
anton-Rodger
anton-Rodger
anton-Rodger
anton-Rodger
anton-Rodger
anton-Rodger
anton-Rodger
anton-Rodger
anton-Rodger
anton-Rodger
anton-Rodger
anton-Rodger
anton-Rodger
anton-Rodger
anton-Rodger
anton-Rodger
anton-Rodger
anton-Rodger
anton-Rodger
anton-Rodger
anton-Rodger
anton-Rodger
anton-Rodger
anton-Rodger
anton-Rodger
anton-Rodger
anton-Rodger
anton-Rodger
anton-Rodger
anton-Rodger
anton-Rodger
anton-Rodger
anton-Rodger
anton-Rodger
anton-Rodger
anton-Rodger
anton-Rodger
anton-Rodger
anton-Rodger
anton-Rodger
anton-Rodger
anton-Rodger
anton-Rodger
anton-Rodger
anton-Rodger
anton-Rodger
anton-Rodger
anton-Rodger
anton-Rodger
anton-Rodger
anton-Rodger
anton-Rodger
anton-Rodger
anton-Rodger
anton-Rodger
anton-Rodger
anton-Rodger
anton-Rodger
anton-Rodger
anton-Rodger
anton-Rodger
anton-Rodger
anton-Rodger
anton-Rodger
anton-Rodger
anton-Rodger
anton-Rodger
anton-Rodger
anton-Rodger
anton-Rodger
anton-Rodger
anton-Rodger
anton-Rodger
anton-Rodger
anton-Rodger
anton-Rodger
anton-Rodger
anton-Rodger
anton-Rodger
anton-Rodger
anton-Rodger
anton-Rodger
anton-Rodger
anton-Rodger
anton-Rodger
anton-Rodger
anton-Rodger
anton-Rodger
anton-Rodger
anton-Rodger
anton-Rodger
anton-Rodger
anton-Rodger
anton-Rodger
anton-Rodger
anton-Rodger
anton | - Br
- Br | yce
ord: 15
FG
MA
1-1
0-4
1-1
0-4
1-1
0-4
1-1
0-4
1-1
0-4
1-1
0-4
1-1
0-4
1-1
0-4
1-1
0-4
1-1
0-4
1-1
0-4
1-1
0-4
1-1
0-4
1-1
0-4
1-1
0-4
1-1
0-4
1-1
0-4
1-1
1-2
0-1
1-2
1-2
1-2
1-2
1-2
1-2
1-2
1 | 5-16
(7-7
3P
MA
0-0
1-6
(7-27
7-27
7-27
7-27
7-27
7-27
7-27
7-27
7-27
7-27
7-27
7-27
7-27
7-27
7-27
7-27
7-27
7-27
7-27
7-27
7-27
7-27
7-27
7-27
7-27
7-27
7-27
7-27
7-27
7-27
7-27
7-27
7-27
7-27
7-27
7-27
7-27
7-27
7-27
7-27
7-27
7-27
7-27
7-27
7-27
7-27
7-27
7-27
7-27
7-27
7-27
7-27
7-27
7-27
7-27
7-27
7-27
7-27
7-27
7-27
7-27
7-27
7-27
7-27
7-27
7-27
7-27
7-27
7-27
7-27
7-27
7-27
7-27
7-27
7-27
7-27
7-27
7-27
7-27
7-27
7-27
7-27
7-27
7-27
7-27
7-27
7-27
7-27
7-27
7-27
7-27
7-27
7-27
7-27
7-27
7-27
7-27
7-27
7-27
7-27
7-27
7-27
7-27
7-27
7-27
7-27
7-27
7-27
7-27
7-27
7-27
7-27
7-27
7-27
7-27
7-27
7-27
7-27
7-27
7-27
7-27
7-27
7-27
7-27
7-27
7-27
7-27
7-27
7-27
7-27
7-27
7-27
7-27
7-27
7-27
7-27
7-27
7-27
7-27
7-27
7-27
7-27
7-27
7-27
7-27
7-27
7-27
7-27
7-27
7-27
7-27
7-27
7-27
7-27
7-27
7-27
7-27
7-27
7-27
7-27
7-27
7-27
7-27
7-27
7-27
7-27
7-27
7-27
7-27
7-27
7-27
7-27
7-27
7-27
7-27
7-27
7-27
7-27
7-27
7-27
7-27
7-27
7-27
7-27
7-27
7-27
7-27
7-27
7-27
7-27
7-27
7-27
7-27
7-27
7-27
7-27
7-27
7-27
7-27
7-27
7-27
7-27
7-27
7-27
7-27
7-27
7-27
7-27
7-27
7-27
7-27
7-27
7-27
7-27
7-27
7-27
7-27
7-27
7-27
7-27
7-27
7-27
7-27
7-27
7-27
7-27
7-27
7-27
7-27
7-27
7-27
7-27
7-27
7-27
7-27
7-27
7-27
7-27
7-27
7-27
7-27
7-27
7-27
7-27
7-27
7-27
7-27
7-27
7-27
7-27
7-27
7-27
7-27
7-27
7-27
7-27
7-27
7-27
7-27
7-27
7-27
7-27
7-27
7-27
7-27
7-27
7-27
7-27
7-27
7-27
7-27
7-27
7-27
7-27
7-27
7-27
7-27
7-27
7-27
7-27
7-27
7-27
7-27
7-27
7-27
7-27
7-27
7-27
7-27
7-27
7-27
7-27
7-27
7-27
7-27
7-27
7-27
7-27
7-27
7-27
7-27
7-27
7-27
7-27
7-27
7-27
7-27
7-27
7-27
7-27
7-27
7-27
7-27
7-27
7-27
7-27
7-27
7-27
7-27
7-27
7-27
7-27
7-27
7-27
7-27
7-27
7-27
7-27
7-27
7-27
7-27
7-27
7-27
7-27
7-27
7-27 | | |
|
 | n st 70 Anne nne A | Record: Record: Min MA F 29:01 5-9 F 29:01 5-9 F 22:18 2-9 G 40:00 5-1 G 23:38 4-6 G 33:27 7-11 G 23:8 4-6 G 33:27 7-11 I 06:26 0-2 F 24:02 2-6 F 24:00 5-1 G 35:56 4-11 G 35:52 5-1 20:55 0-1 23-5 1:04) 7 (2nd 0-15) 22) 20:215 0-1 23-5 | 14-16 (8-11) a B D O 1 3 9 PC0 D <thd< t<="" td=""><td>Rebounds
OR DR TOT 0 6 0 3 2 4 1 2 3 2 4 6 1 3 0 0 1 2 0 0 0 1 1 2 0 0 0 1 1 2 0 0 1 1 2 2 0 5 1 1 2 0 0 2 0 3 2 1 2 2 7 23 0 3 2 4 7 23 0 2 1 1 2 4 7 23 0 3 1 1</td><td>Fouls TP 5 2 11 5 2 16 1 5 17 3 1 8 7 5 4 1 1 1 0 0 0 23 15 70 Fouls 7 7 3 6 3 2 4 1 1 1 2 4 18 1 2 19 1 2 19 1 2 19 1 1 1 2 4 18 1 0 0 0 0 0 15 23 75 15 23 75 16 2
100</td><td>AS TO S 1 2 3 1 2 1 2 3 5 2 4 1 2 1 2 3 1 2 1 2 1 2 1 2 1 2 1 2 1 2 1 1 2 1 3 1 1 0 0 3 1 1 0 1 3 1 1 0 1 3 1 2 1 0 1 3 1 2 1 0 1 3 1 2 1 2 1 2 4 2 0 0 0 0 0 0 1 3 1 1 2 4 2 0 0 0 0 0 0 0 1 3 1 1 1 1 1 1 1 1 1</td><td>Biocks + 85 8.4 + 3 2 0 9 0 1 2 2 0 0 1 2 1 0 0 1 2 1 0 0 1 1 0 0 1 1 0 1 0 0 0 1 1 0 1 0 0 0 1 1 0 1 1 0 1 1 0 1 1 0 1 1 0 1 1 0 1 1 0 1 1 0 1</td><td>Image: Project State State<!--</td--><td>14.27 51.9%
9-13 69.2%
5-7 71.4%
11.29 37.9%
4-4 100%
25-56 4.4%
11.23 47.9%
9-11 81.9%
8-24 33.3%
1-11 91.1%
13.14 92.9%
15-28 57.9%
15-28 57.9%
15-28 57.9%
15-28 64.0%
5-20 25.0%</td><td>March 10
Maryland - 69
NO. Name
14 Mady Trace
24 Donta Scott
1 Jahmir You
5 DeShawn H
2 Jahari Long
12 Jahmi Kais
11 Noah Batch
35 Caelum Sw
0 Jahnathan I
Team
Totals
Penn St - 85
NO. Name
22 Qudus War
24 Zach Hicks
1 Ace Baldwi
2 DMarco DU
31 Nick Kem
4 Puff Johnse
5 Jameel Bro
11 Leo OBqW
21 RayOuawn
12 Favour Aire
15 Dan Confam
33 Andy Chrisi
6 Bragi Gudr
Team
Totals
Biggest lead
Best Scoring Rit
Lead Changes</td><td>e
enimo
ng
artris-Smith
r, Jr.
elor
antor-Rodger
antor-Rodger
antor-Rodger
antor-Rodger
dis Mitchell
os
undsson
3 (1⁴¹ 5:19)
n (1⁴¹ 5:19)</td><td>- Br Re Min F 09:25 G 30:14 F 19:15 G 20:49 G 30:14 Z:12 21:39 Q3:16 38:11 G 15:04 Z:152 26:38 Q:152 21:52 Q:10:49 01:49 Q:149 01:49 Q:149 01:49 Q:150 10:52 Q:172 21:52 Q:172 21:52 Q:10:49 01:49 Q:50 11:52</td><td>yce
cord: 15
FG
MA
3.9
4.14
4.8
3.7
1.2
0.1
22.58
6.13
2.7
5.8
0.0
1.2
0.1
22.58
6.13
2.7
5.8
0.0
1.1
0.4
1.2
0.1
1.2
0.1
1.2
0.1
1.2
0.1
1.2
0.1
1.2
0.1
1.2
0.1
1.2
0.1
1.2
0.1
1.2
0.1
1.2
0.1
1.2
0.1
1.2
0.1
1.2
0.1
1.2
0.1
1.2
0.1
1.2
0.1
1.2
0.1
1.2
0.1
1.2
0.1
1.2
0.1
1.2
0.1
1.2
0.1
1.2
0.1
1.2
0.1
1.2
0.1
1.2
0.1
1.2
0.1
1.2
0.1
1.2
0.1
1.2
1.2
0.1
1.2
1.2
0.1
1.2
1.2
0.1
1.2
1.2
0.1
1.2
1.2
1.2
0.1
1.2
1.2
0.1
0.1
0.6
1.3
0.0
0.1
0.1
0.5
0.0
0.1
0.1
0.5
0.0
0.1
0.1
0.5
0.0
0.1
0.1
0.5
0.0
0.1
0.1
0.0
0.0
0.1
0.1
0.0
0.0</td><td>5-16 (7-7
3P
MA
0-0
1-2
1-2
1-2
1-2
1-2
1-2
1-2
1-2</td></td></thd<>
 | Rebounds
OR DR TOT 0 6 0 3 2 4 1 2 3 2 4 6 1 3 0 0 1 2 0 0 0 1 1 2 0 0 0 1 1 2 0 0 1 1 2 2 0 5 1 1 2 0 0 2 0 3 2 1 2 2 7 23 0 3 2 4 7 23 0 2 1 1 2 4 7 23 0 3 1 1
 | Fouls TP 5 2 11 5 2 16 1 5 17 3 1 8 7 5 4 1 1 1 0 0 0 23 15 70 Fouls 7 7 3 6 3 2 4 1 1 1 2 4 18 1 2 19 1 2 19 1 2 19 1 1 1 2 4 18 1 0 0 0 0 0 15 23 75 15 23 75 16 2 100 | AS TO S 1 2 3 1 2 1 2 3 5 2 4 1 2 1 2 3 1 2 1 2 1 2 1 2 1 2 1 2 1 2 1 1 2 1 3 1 1 0 0 3 1 1 0 1 3 1 1 0 1 3 1 2 1 0 1 3 1 2 1 0 1 3 1 2 1 2 1 2 4 2 0 0 0 0 0 0 1 3 1 1 2 4 2 0 0 0 0 0 0 0 1 3 1 1 1 1 1 1 1 1 1 | Biocks + 85 8.4 + 3 2 0 9 0 1 2 2 0 0 1 2 1 0 0 1 2 1 0 0 1 1 0 0 1 1 0 1 0 0 0 1 1 0 1 0 0 0 1 1 0 1 1 0 1 1 0 1 1 0 1 1 0 1 1 0 1 1 0 1 1 0 1
 | Image: Project State State </td <td>14.27 51.9%
9-13 69.2%
5-7 71.4%
11.29 37.9%
4-4 100%
25-56 4.4%
11.23 47.9%
9-11 81.9%
8-24 33.3%
1-11 91.1%
13.14 92.9%
15-28 57.9%
15-28 57.9%
15-28 57.9%
15-28 64.0%
5-20 25.0%</td> <td>March 10
Maryland - 69
NO. Name
14 Mady Trace
24 Donta Scott
1 Jahmir You
5 DeShawn H
2 Jahari Long
12 Jahmi Kais
11 Noah Batch
35 Caelum Sw
0 Jahnathan I
Team
Totals
Penn St - 85
NO. Name
22 Qudus War
24 Zach Hicks
1 Ace Baldwi
2 DMarco DU
31 Nick Kem
4 Puff Johnse
5 Jameel Bro
11 Leo OBqW
21 RayOuawn
12 Favour Aire
15 Dan Confam
33 Andy Chrisi
6 Bragi Gudr
Team
Totals
Biggest lead
Best Scoring Rit
Lead Changes</td> <td>e
enimo
ng
artris-Smith
r, Jr.
elor
antor-Rodger
antor-Rodger
antor-Rodger
antor-Rodger
dis Mitchell
os
undsson
3 (1⁴¹ 5:19)
n (1⁴¹ 5:19)</td> <td>- Br Re Min F 09:25 G 30:14 F 19:15 G 20:49 G 30:14 Z:12 21:39 Q3:16 38:11 G 15:04 Z:152 26:38 Q:152 21:52 Q:10:49 01:49 Q:149 01:49 Q:149 01:49 Q:150 10:52 Q:172 21:52 Q:172 21:52 Q:10:49 01:49 Q:50 11:52</td> <td>yce
cord: 15
FG
MA
3.9
4.14
4.8
3.7
1.2
0.1
22.58
6.13
2.7
5.8
0.0
1.2
0.1
22.58
6.13
2.7
5.8
0.0
1.1
0.4
1.2
0.1
1.2
0.1
1.2
0.1
1.2
0.1
1.2
0.1
1.2
0.1
1.2
0.1
1.2
0.1
1.2
0.1
1.2
0.1
1.2
0.1
1.2
0.1
1.2
0.1
1.2
0.1
1.2
0.1
1.2
0.1
1.2
0.1
1.2
0.1
1.2
0.1
1.2
0.1
1.2
0.1
1.2
0.1
1.2
0.1
1.2
0.1
1.2
0.1
1.2
0.1
1.2
0.1
1.2
0.1
1.2
0.1
1.2
0.1
1.2
1.2
0.1
1.2
1.2
0.1
1.2
1.2
0.1
1.2
1.2
0.1
1.2
1.2
1.2
0.1
1.2
1.2
0.1
0.1
0.6
1.3
0.0
0.1
0.1
0.5
0.0
0.1
0.1
0.5
0.0
0.1
0.1
0.5
0.0
0.1
0.1
0.5
0.0
0.1
0.1
0.0
0.0
0.1
0.1
0.0
0.0</td> <td>5-16 (7-7
3P
MA
0-0
1-2
1-2
1-2
1-2
1-2
1-2
1-2
1-2</td>
 | 14.27 51.9%
9-13 69.2%
5-7 71.4%
11.29 37.9%
4-4 100%
25-56 4.4%
11.23 47.9%
9-11 81.9%
8-24 33.3%
1-11 91.1%
13.14 92.9%
15-28 57.9%
15-28 57.9%
15-28 57.9%
15-28 64.0%
5-20 25.0% | March 10
Maryland - 69
NO. Name
14 Mady Trace
24 Donta Scott
1 Jahmir You
5 DeShawn H
2 Jahari Long
12 Jahmi Kais
11 Noah Batch
35 Caelum Sw
0 Jahnathan I
Team
Totals
Penn St - 85
NO. Name
22 Qudus War
24 Zach Hicks
1 Ace Baldwi
2 DMarco DU
31 Nick Kem
4 Puff Johnse
5 Jameel Bro
11 Leo OBqW
21 RayOuawn
12 Favour Aire
15 Dan Confam
33 Andy Chrisi
6 Bragi Gudr
Team
Totals
Biggest lead
Best Scoring Rit
Lead Changes | e
enimo
ng
artris-Smith
r, Jr.
elor
antor-Rodger
antor-Rodger
antor-Rodger
antor-Rodger
dis Mitchell
os
undsson
3 (1 ⁴¹ 5:19)
n (1 ⁴¹ 5:19)
 | - Br Re Min F 09:25 G 30:14 F 19:15 G 20:49 G 30:14 Z:12 21:39 Q3:16 38:11 G 15:04 Z:152 26:38 Q:152 21:52 Q:10:49 01:49 Q:149 01:49 Q:149 01:49 Q:150 10:52 Q:172 21:52 Q:172 21:52 Q:10:49 01:49 Q:50 11:52 | yce
cord: 15
FG
MA
3.9
4.14
4.8
3.7
1.2
0.1
22.58
6.13
2.7
5.8
0.0
1.2
0.1
22.58
6.13
2.7
5.8
0.0
1.1
0.4
1.2
0.1
1.2
0.1
1.2
0.1
1.2
0.1
1.2
0.1
1.2
0.1
1.2
0.1
1.2
0.1
1.2
0.1
1.2
0.1
1.2
0.1
1.2
0.1
1.2
0.1
1.2
0.1
1.2
0.1
1.2
0.1
1.2
0.1
1.2
0.1
1.2
0.1
1.2
0.1
1.2
0.1
1.2
0.1
1.2
0.1
1.2
0.1
1.2
0.1
1.2
0.1
1.2
0.1
1.2
0.1
1.2
0.1
1.2
0.1
1.2
1.2
0.1
1.2
1.2
0.1
1.2
1.2
0.1
1.2
1.2
0.1
1.2
1.2
1.2
0.1
1.2
1.2
0.1
0.1
0.6
1.3
0.0
0.1
0.1
0.5
0.0
0.1
0.1
0.5
0.0
0.1
0.1
0.5
0.0
0.1
0.1
0.5
0.0
0.1
0.1
0.0
0.0
0.1
0.1
0.0
0.0 | 5-16 (7-7
3P
MA
0-0
1-2
1-2
1-2
1-2
1-2
1-2
1-2
1-2 | | |
|
 | an St 70 | Record: Record: Min MA F 29:01 5-9 F 29:01 5-9 F 22:18 2-9 G 40:00 5-1 G 23:38 4-6 G 33:27 7-11 G 23:8 4-6 G 33:27 7-11 I 06:26 0-2 F 24:02 2-6 F 24:00 5-1 G 35:56 4-11 G 35:52 5-1 20:55 0-1 23-5 1:04) 7 (2nd 0-15) 22) 20:215 0-1 23-5 | 14-16 (8-11) a B D O 1 3 9 PC0 D
 D D <thd< t<="" td=""><td>Rebounds
OR DR TOT 0 6 0 3 2 4 1 2 3 2 4 6 1 3 0 0 1 2 0 0 0 1 1 2 0 0 0 1 1 2 0 0 1 1 2 2 0 5 1 1 2 0 0 2 0 3 2 1 2 2 7 23 0 3 2 4 7 23 0 2 1 1 2 4 7 23 0 3 1 1</td><td>Fouls TP 5 2 11 5 2 16 1 5 17 3 1 8 7 5 4 1 1 1 0 0 0 23 15 70 Fouls 7 7 3 6 3 2 4 1 1 1 2 4 18 1 2 19 1 2 19 1 2 19 1 1 1 2 4 18 1 0 0 0 0 0 15 23 75 15 23 75 16 2 100</td><td>AS TO S 1 2 3 1 2 1 2 3 5 2 4 1 2 1 2 3 1 2 1 2 1 2 1 2 1 2 1 2 1 2 1 1 2 1 3 1 1 0 0 3 1 1 0 1 3 1 1 0 1 3 1 2 1 0 1 3 1 2 1 0 1 3 1 2 1 2 1 2 4 2 0 0 0 0 0 0 1 3 1 1 2 4 2 0 0 0 0 0 0 0 1 3 1 1 1 1 1 1 1 1 1</td><td>Biocks + 85 8.4 + 3 2 0 9 0 1 2 2 0 0 1 2 1 0 0 1 2 1 0 0 1 1 0 0 1 1 0 1 0 0 0 1 1 0 1 0 0 0 1 1 0 1 1 0 1 1 0 1 1 0 1 1 0 1 1 0 1 1 0 1 1 0 1</td><td>Image: Project State State<!--</td--><td>14.27 51.9%
9-13 69.2%
5-7 71.4%
11.29 37.9%
4-4 100%
25-56 4.4%
11.23 47.9%
9-11 81.9%
8-24 33.3%
1-11 91.1%
13.14 92.9%
15-28 57.9%
15-28 57.9%
15-28 57.9%
15-28 64.0%
5-20 25.0%</td><td>March 10
Maryland - 69
NO. Name
14 Mady Traor
22 Jordan Geot
1 Jahmir You
5 DeShawn I-
2 Jahari Long
1 Jahmir You
5 JeShawn I-
2 Jahari Long
1 Jahmir You
3 Jahari Long
Pann St 65
NO. Name
22 Qudus Wa'
24 Zach Hidsa
1 Ace Baldwi
2 DMarco Di,
3 Nick Kern
2 DMarco Di,
3 Nick Kern
1 Leo O'Boyle
21 Jameel Bro
5 Jameel Bro
11 Leo O'Boyle
21 Jameel Conges
6 Bragi Guder
Team
Totals
Biggest lead
Best Scoring Ri
Lead Changes
1 Leo Changes
1</td><td>e
e
nimo
ng
arris-Smith
r, Jr.
elor
elor
anton-Rodger
anton-Rodger
anton-Rodger
anton-Rodger
anton-Rodger
anton-Rodger
anton-Rodger
anton-Rodger
anton-Rodger
anton-Rodger
anton-Rodger
anton-Rodger
anton-Rodger
anton-Rodger
anton-Rodger
anton-Rodger
anton-Rodger
anton-Rodger
anton-Rodger
anton-Rodger
anton-Rodger
anton-Rodger
anton-Rodger
anton-Rodger
anton-Rodger
anton-Rodger
anton-Rodger
anton-Rodger
anton-Rodger
anton-Rodger
anton-Rodger
anton-Rodger
anton-Rodger
anton-Rodger
anton-Rodger
anton-Rodger
anton-Rodger
anton-Rodger
anton-Rodger
anton-Rodger
anton-Rodger
anton-Rodger
anton-Rodger
anton-Rodger
anton-Rodger
anton-Rodger
anton-Rodger
anton-Rodger
anton-Rodger
anton-Rodger
anton-Rodger
anton-Rodger
anton-Rodger
anton-Rodger
anton-Rodger
anton-Rodger
anton-Rodger
anton-Rodger
anton-Rodger
anton-Rodger
anton-Rodger
anton-Rodger
anton-Rodger
anton-Rodger
anton-Rodger
anton-Rodger
anton-Rodger
anton-Rodger
anton-Rodger
anton-Rodger
anton-Rodger
anton-Rodger
anton-Rodger
anton-Rodger
anton-Rodger
anton-Rodger
anton-Rodger
anton-Rodger
anton-Rodger
anton-Rodger
anton-Rodger
anton-Rodger
anton-Rodger
anton-Rodger
anton-Rodger
anton-Rodger
anton-Rodger
anton-Rodger
anton-Rodger
anton-Rodger
anton-Rodger
anton-Rodger
anton-Rodger
anton-Rodger
anton-Rodger
anton-Rodger
anton-Rodger
anton-Rodger
anton-Rodger
anton-Rodger
anton-Rodger
anton-Rodger
anton-Rodger
anton-Rodger
anton-Rodger
anton-Rodger
anton-Rodger
anton-Rodger
anton-Rodger
anton-Rodger
anton-Rodger
anton-Rodger
anton-Rodger
anton-Rodger
anton-Rodger
anton-Rodger
anton-Rodger
anton-Rodger
anton-Rodger
anton-Rodger
anton-Rodger
anton-Rodger
anton-Rodger
anton-Rodger
anton-Rodger
anton-Rodger
anton-Rodger
anton-Rodger
anton-Rodger
anton-Rodger
anton-Rodger
anton-Rodger
anton-Rodger
anton-Rodger
anton-Rodger
anton-Rodger
anton-Rodger
anton-Rodger
anton-Rodger
anton-Rodger
anton-Rodger
anton-Rodger
anton-Rod</td><td>Br Br Br</td><td>yce
reference in the second s</td><td>Jord
</td></td></thd<> | Rebounds
OR DR TOT 0 6 0 3 2 4 1 2 3 2 4 6 1 3 0 0 1 2 0 0 0 1 1 2 0 0 0 1 1 2 0 0 1 1 2 2 0 5 1 1 2 0 0 2 0 3 2 1 2 2 7 23 0 3 2 4 7 23 0 2 1 1 2 4 7 23 0 3 1 1
 | Fouls TP 5 2 11 5 2 16 1 5 17 3 1 8 7 5 4 1 1 1 0 0 0 23 15 70 Fouls 7 7 3 6 3 2 4 1 1 1 2 4 18 1 2 19 1 2 19 1 2 19 1 1 1 2 4 18 1 0 0 0 0 0 15 23 75 15 23 75 16 2 100 | AS TO S 1 2 3 1 2 1 2 3 5 2 4 1 2 1 2 3 1 2 1 2 1 2 1 2 1 2 1 2 1 2 1 1 2 1 3 1 1 0 0 3 1 1 0 1 3 1 1 0 1 3 1 2 1 0 1 3 1 2 1 0 1 3 1 2 1
 2 1 2 4 2 0 0 0 0 0 0 1 3 1 1 2 4 2 0 0 0 0 0 0 0 1 3 1 1 1 1 1 1 1 1 1 | Biocks + 85 8.4 + 3 2 0 9 0 1 2 2 0 0 1 2 1 0 0 1 2 1 0 0 1 1 0 0 1 1 0 1 0 0 0 1 1 0 1 0 0 0 1 1 0 1 1 0 1 1 0 1 1 0 1 1 0 1 1 0 1 1 0 1 1 0 1 | Image: Project State State </td <td>14.27 51.9%
9-13 69.2%
5-7 71.4%
11.29 37.9%
4-4 100%
25-56 4.4%
11.23 47.9%
9-11 81.9%
8-24 33.3%
1-11 91.1%
13.14 92.9%
15-28 57.9%
15-28 57.9%
15-28 57.9%
15-28 64.0%
5-20 25.0%</td> <td>March 10
Maryland - 69
NO. Name
14 Mady Traor
22 Jordan Geot
1 Jahmir You
5 DeShawn I-
2 Jahari Long
1 Jahmir You
5 JeShawn I-
2 Jahari Long
1 Jahmir You
3 Jahari Long
Pann St 65
NO. Name
22 Qudus Wa'
24 Zach Hidsa
1 Ace Baldwi
2 DMarco Di,
3 Nick Kern
2 DMarco Di,
3 Nick Kern
1 Leo O'Boyle
21 Jameel Bro
5 Jameel Bro
11 Leo O'Boyle
21 Jameel Conges
6 Bragi Guder
Team
Totals
Biggest lead
Best Scoring Ri
Lead Changes
1 Leo Changes
1</td> <td>e
e
nimo
ng
arris-Smith
r,
Jr.
elor
elor
anton-Rodger
anton-Rodger
anton-Rodger
anton-Rodger
anton-Rodger
anton-Rodger
anton-Rodger
anton-Rodger
anton-Rodger
anton-Rodger
anton-Rodger
anton-Rodger
anton-Rodger
anton-Rodger
anton-Rodger
anton-Rodger
anton-Rodger
anton-Rodger
anton-Rodger
anton-Rodger
anton-Rodger
anton-Rodger
anton-Rodger
anton-Rodger
anton-Rodger
anton-Rodger
anton-Rodger
anton-Rodger
anton-Rodger
anton-Rodger
anton-Rodger
anton-Rodger
anton-Rodger
anton-Rodger
anton-Rodger
anton-Rodger
anton-Rodger
anton-Rodger
anton-Rodger
anton-Rodger
anton-Rodger
anton-Rodger
anton-Rodger
anton-Rodger
anton-Rodger
anton-Rodger
anton-Rodger
anton-Rodger
anton-Rodger
anton-Rodger
anton-Rodger
anton-Rodger
anton-Rodger
anton-Rodger
anton-Rodger
anton-Rodger
anton-Rodger
anton-Rodger
anton-Rodger
anton-Rodger
anton-Rodger
anton-Rodger
anton-Rodger
anton-Rodger
anton-Rodger
anton-Rodger
anton-Rodger
anton-Rodger
anton-Rodger
anton-Rodger
anton-Rodger
anton-Rodger
anton-Rodger
anton-Rodger
anton-Rodger
anton-Rodger
anton-Rodger
anton-Rodger
anton-Rodger
anton-Rodger
anton-Rodger
anton-Rodger
anton-Rodger
anton-Rodger
anton-Rodger
anton-Rodger
anton-Rodger
anton-Rodger
anton-Rodger
anton-Rodger
anton-Rodger
anton-Rodger
anton-Rodger
anton-Rodger
anton-Rodger
anton-Rodger
anton-Rodger
anton-Rodger
anton-Rodger
anton-Rodger
anton-Rodger
anton-Rodger
anton-Rodger
anton-Rodger
anton-Rodger
anton-Rodger
anton-Rodger
anton-Rodger
anton-Rodger
anton-Rodger
anton-Rodger
anton-Rodger
anton-Rodger
anton-Rodger
anton-Rodger
anton-Rodger
anton-Rodger
anton-Rodger
anton-Rodger
anton-Rodger
anton-Rodger
anton-Rodger
anton-Rodger
anton-Rodger
anton-Rodger
anton-Rodger
anton-Rodger
anton-Rodger
anton-Rodger
anton-Rodger
anton-Rodger
anton-Rodger
anton-Rodger
anton-Rodger
anton-Rodger
anton-Rodger
anton-Rodger
anton-Rodger
anton-Rodger
anton-Rodger
anton-Rodger
anton-Rodger
anton-Rod</td> <td>Br Br Br</td> <td>yce
reference in the second s</td> <td>Jord
</td> | 14.27 51.9%
9-13 69.2%
5-7 71.4%
11.29 37.9%
4-4 100%
25-56 4.4%
11.23 47.9%
9-11 81.9%
8-24 33.3%
1-11 91.1%
13.14 92.9%
15-28 57.9%
15-28 57.9%
15-28 57.9%
15-28 64.0%
5-20 25.0% | March 10
Maryland - 69
NO. Name
14 Mady Traor
22 Jordan Geot
1 Jahmir You
5 DeShawn I-
2 Jahari Long
1 Jahmir You
5 JeShawn I-
2 Jahari Long
1 Jahmir You
3 Jahari Long
Pann St 65
NO. Name
22 Qudus Wa'
24 Zach Hidsa
1 Ace Baldwi
2 DMarco Di,
3 Nick Kern
2 DMarco Di,
3 Nick Kern
1 Leo O'Boyle
21 Jameel Bro
5 Jameel Bro
11 Leo O'Boyle
21 Jameel Conges
6 Bragi Guder
Team
Totals
Biggest lead
Best Scoring Ri
Lead Changes
1 Leo Changes
1 | e
e
nimo
ng
arris-Smith
r,
Jr.
elor
elor
anton-Rodger
anton-Rodger
anton-Rodger
anton-Rodger
anton-Rodger
anton-Rodger
anton-Rodger
anton-Rodger
anton-Rodger
anton-Rodger
anton-Rodger
anton-Rodger
anton-Rodger
anton-Rodger
anton-Rodger
anton-Rodger
anton-Rodger
anton-Rodger
anton-Rodger
anton-Rodger
anton-Rodger
anton-Rodger
anton-Rodger
anton-Rodger
anton-Rodger
anton-Rodger
anton-Rodger
anton-Rodger
anton-Rodger
anton-Rodger
anton-Rodger
anton-Rodger
anton-Rodger
anton-Rodger
anton-Rodger
anton-Rodger
anton-Rodger
anton-Rodger
anton-Rodger
anton-Rodger
anton-Rodger
anton-Rodger
anton-Rodger
anton-Rodger
anton-Rodger
anton-Rodger
anton-Rodger
anton-Rodger
anton-Rodger
anton-Rodger
anton-Rodger
anton-Rodger
anton-Rodger
anton-Rodger
anton-Rodger
anton-Rodger
anton-Rodger
anton-Rodger
anton-Rodger
anton-Rodger
anton-Rodger
anton-Rodger
anton-Rodger
anton-Rodger
anton-Rodger
anton-Rodger
anton-Rodger
anton-Rodger
anton-Rodger
anton-Rodger
anton-Rodger
anton-Rodger
anton-Rodger
anton-Rodger
anton-Rodger
anton-Rodger
anton-Rodger
anton-Rodger
anton-Rodger
anton-Rodger
anton-Rodger
anton-Rodger
anton-Rodger
anton-Rodger
anton-Rodger
anton-Rodger
anton-Rodger
anton-Rodger
anton-Rodger
anton-Rodger
anton-Rodger
anton-Rodger
anton-Rodger
anton-Rodger
anton-Rodger
anton-Rodger
anton-Rodger
anton-Rodger
anton-Rodger
anton-Rodger
anton-Rodger
anton-Rodger
anton-Rodger
anton-Rodger
anton-Rodger
anton-Rodger
anton-Rodger
anton-Rodger
anton-Rodger
anton-Rodger
anton-Rodger
anton-Rodger
anton-Rodger
anton-Rodger
anton-Rodger
anton-Rodger
anton-Rodger
anton-Rodger
anton-Rodger
anton-Rodger
anton-Rodger
anton-Rodger
anton-Rodger
anton-Rodger
anton-Rodger
anton-Rodger
anton-Rodger
anton-Rodger
anton-Rodger
anton-Rodger
anton-Rodger
anton-Rodger
anton-Rodger
anton-Rodger
anton-Rodger
anton-Rodger
anton-Rodger
anton-Rodger
anton-Rodger
anton-Rodger
anton-Rodger
anton-Rodger
anton-Rod | Br | yce
reference in the second s | Jord
 | | |
|
 | arch 2, 2024 nn St 70 . Name 22 Outous Wahab 42 Zach Hicks 14 Azach Hicks 14 Azach Hicks 14 Puft Johnson 25 DMarco Dunn 26 DMarco Dunn 26 DMarco Dunn 27 DMarco Dunn 26 DMarco Dunn 27 DMarco Dunn 27 DMarco Dunn 28 DMarco Dunn 29 DMarco Dunn 20 Dispin Hawkins 20 Marce 20 Marce 21 Pharcel Payne 1 Joshua Ola-Joseph 21 Joshua Ola-Joseph 21 Joshua Ola-Joseph 23 Hisd 23 (11 So 20 Soring Run 12(11 8.22) 24 Can Christie 25 Soring Run 12(11 8.22) 25 Soring Run 1 | Record: Record: Min MA F 29:01 5-9 F 29:01 5-9 F 22:18 2-9 G 40:00 5-1 G 23:38 4-6 G 33:27 7-11 G 23:8 4-6 G 33:27 7-11 I 06:26 0-2 F 24:02 2-6 F 24:00 5-1 G 35:56 4-11 G 35:52 5-1 20:55 0-1 23-5 1:04) 7 (2nd 0-15) 22) 20:215 0-1 23-5 | 14-16 (8-11) a B D O 1 3 9 PC0 D <thd< t<="" td=""><td>Rebounds
OR DR TOT 0 6 0 3 2 4 1 2 3 2 4 6 1 3 0 0 1 2 0 0 0 1 1 2 0 0 0 1 1 2 0 0 1 1 2 2 0 5 1 1 2 0 0 2 0 3 2 1 2 2 7 23 0 3 2 4 7 23 0 2 1 1 2 4 7 23 0 3 1 1</td><td>Fouls TP 5 2 11 5 2 16 1 5 17 3 1 8 7 5 4 1 1 1 0 0 0 23 15 70 Fouls 7 7 3 6 3 2 4 1 1 1 2 4 18
1 2 19 1 2 19 1 2 19 1 1 1 2 4 18 1 0 0 0 0 0 15 23 75 15 23 75 16 2 100</td><td>AS TO S 1 2 3 1 2 1 2 3 5 2 4 1 2 1 2 3 1 2 1 2 1 2 1 2 1 2 1 2 1 2 1 1 2 1 3 1 1 0 0 3 1 1 0 1 3 1 1 0 1 3 1 2 1 0 1 3 1 2 1 0 1 3 1 2 1 2 1 2 4 2 0 0 0 0 0 0 1 3 1 1 2 4 2 0 0 0 0 0 0 0 1 3 1 1 1 1 1 1 1 1 1</td><td>Biocks + 85 8.4 + 3 2 0 9 0 1 2 2 0 0 1 2 1 0 0 1 2 1 0 0 1 1 0 0 1 1 0 1 0 0 0 1 1 0 1 0 0 0 1 1 0 1 1 0 1 1 0 1 1 0 1 1 0 1 1 0 1 1 0 1 1 0 1</td><td>Image: Project State State<!--</td--><td>14.27 51.9%
9-13 69.2%
5-7 71.4%
11.29 37.9%
4-4 100%
25-56 4.4%
11.23 47.9%
9-11 81.9%
8-24 33.3%
1-11 91.1%
13.14 92.9%
15-28 57.9%
15-28 57.9%
15-28 57.9%
15-28 64.0%
5-20 25.0%</td><td>March 10
Maryland - 69
NO. Name
14 Mady Traor
22 Jordan Geot
1 Jahmir You
5 DeShawn I-
2 Jahari Long
1 Jahmir You
5 JeShawn I-
2 Jahari Long
1 Jahmir You
3 Jahari Long
Pann St 65
NO. Name
22 Qudus Wa'
24 Zach Hidsa
1 Ace Baldwi
2 DMarco Di,
3 Nick Kern
2 DMarco Di,
3 Nick Kern
1 Leo O'Boyle
21 Jameel Bro
5 Jameel Bro
11 Leo O'Boyle
21 Jameel Conges
6 Bragi Guder
Team
Totals
Biggest lead
Best Scoring Ri
Lead Changes
1 Leo Changes
1</td><td>e
e
nimo
ng
arris-Smith
r, Jr.
elor
elor
anton-Rodger
anton-Rodger
anton-Rodger
anton-Rodger
anton-Rodger
anton-Rodger
anton-Rodger
anton-Rodger
anton-Rodger
anton-Rodger
anton-Rodger
anton-Rodger
anton-Rodger
anton-Rodger
anton-Rodger
anton-Rodger
anton-Rodger
anton-Rodger
anton-Rodger
anton-Rodger
anton-Rodger
anton-Rodger
anton-Rodger
anton-Rodger
anton-Rodger
anton-Rodger
anton-Rodger
anton-Rodger
anton-Rodger
anton-Rodger
anton-Rodger
anton-Rodger
anton-Rodger
anton-Rodger
anton-Rodger
anton-Rodger
anton-Rodger
anton-Rodger
anton-Rodger
anton-Rodger
anton-Rodger
anton-Rodger
anton-Rodger
anton-Rodger
anton-Rodger
anton-Rodger
anton-Rodger
anton-Rodger
anton-Rodger
anton-Rodger
anton-Rodger
anton-Rodger
anton-Rodger
anton-Rodger
anton-Rodger
anton-Rodger
anton-Rodger
anton-Rodger
anton-Rodger
anton-Rodger
anton-Rodger
anton-Rodger
anton-Rodger
anton-Rodger
anton-Rodger
anton-Rodger
anton-Rodger
anton-Rodger
anton-Rodger
anton-Rodger
anton-Rodger
anton-Rodger
anton-Rodger
anton-Rodger
anton-Rodger
anton-Rodger
anton-Rodger
anton-Rodger
anton-Rodger
anton-Rodger
anton-Rodger
anton-Rodger
anton-Rodger
anton-Rodger
anton-Rodger
anton-Rodger
anton-Rodger
anton-Rodger
anton-Rodger
anton-Rodger
anton-Rodger
anton-Rodger
anton-Rodger
anton-Rodger
anton-Rodger
anton-Rodger
anton-Rodger
anton-Rodger
anton-Rodger
anton-Rodger
anton-Rodger
anton-Rodger
anton-Rodger
anton-Rodger
anton-Rodger
anton-Rodger
anton-Rodger
anton-Rodger
anton-Rodger
anton-Rodger
anton-Rodger
anton-Rodger
anton-Rodger
anton-Rodger
anton-Rodger
anton-Rodger
anton-Rodger
anton-Rodger
anton-Rodger
anton-Rodger
anton-Rodger
anton-Rodger
anton-Rodger
anton-Rodger
anton-Rodger
anton-Rodger
anton-Rodger
anton-Rodger
anton-Rodger
anton-Rodger
anton-Rodger
anton-Rodger
anton-Rodger
anton-Rodger
anton-Rodger
anton-Rodger
anton-Rodger
anton-Rodger
anton-Rodger
anton-Rodger
anton-Rodger
anton-Rodger
anton-Rod</td><td>Br Br Br</td><td>yce
reference in the second s</td><td>Jord
</td></td></thd<> | Rebounds
OR DR TOT 0 6 0 3 2 4 1 2 3 2 4 6 1 3 0 0 1 2 0 0 0 1 1 2 0 0 0 1 1 2 0 0 1 1 2 2 0 5 1 1 2 0 0 2 0 3 2 1 2 2 7 23 0 3 2 4 7 23 0 2 1 1 2 4 7 23 0 3 1 1
 | Fouls TP 5 2 11 5 2 16 1 5 17 3 1 8 7 5 4 1 1 1 0 0 0 23 15 70 Fouls 7 7 3 6 3 2 4 1 1 1 2 4 18 1 2 19 1 2 19 1 2 19 1 1 1 2 4 18 1 0 0 0 0 0 15 23 75 15 23 75 16 2 100 | AS TO S 1 2 3 1 2 1 2 3 5 2 4 1 2 1 2 3 1 2 1 2 1 2 1 2 1 2 1 2 1 2 1 1 2 1 3 1 1 0 0 3 1 1 0 1 3 1 1 0 1 3 1 2 1 0 1 3 1 2 1 0 1 3 1 2 1 2 1 2 4 2 0 0 0 0 0 0 1 3 1 1 2 4 2 0 0 0 0 0 0 0 1 3 1 1 1 1 1 1 1 1 1 | Biocks + 85 8.4 + 3 2 0 9 0 1 2 2 0 0 1 2 1 0 0 1 2 1 0 0 1 1 0 0 1 1 0 1 0 0 0 1 1 0 1 0 0 0 1 1 0 1 1 0 1 1 0 1 1 0 1 1 0 1 1 0 1 1 0 1 1 0 1
 | Image: Project State State </td <td>14.27 51.9%
9-13 69.2%
5-7 71.4%
11.29 37.9%
4-4 100%
25-56 4.4%
11.23 47.9%
9-11 81.9%
8-24 33.3%
1-11 91.1%
13.14 92.9%
15-28 57.9%
15-28 57.9%
15-28 57.9%
15-28 64.0%
5-20 25.0%</td> <td>March 10
Maryland - 69
NO. Name
14 Mady Traor
22 Jordan Geot
1 Jahmir You
5 DeShawn I-
2 Jahari Long
1 Jahmir You
5 JeShawn I-
2 Jahari Long
1 Jahmir You
3 Jahari Long
Pann St 65
NO. Name
22 Qudus Wa'
24 Zach Hidsa
1 Ace Baldwi
2 DMarco Di,
3 Nick Kern
2 DMarco Di,
3 Nick Kern
1 Leo O'Boyle
21 Jameel Bro
5 Jameel Bro
11 Leo O'Boyle
21 Jameel Conges
6 Bragi Guder
Team
Totals
Biggest lead
Best Scoring Ri
Lead Changes
1 Leo Changes
1</td> <td>e
e
nimo
ng
arris-Smith
r, Jr.
elor
elor
anton-Rodger
anton-Rodger
anton-Rodger
anton-Rodger
anton-Rodger
anton-Rodger
anton-Rodger
anton-Rodger
anton-Rodger
anton-Rodger
anton-Rodger
anton-Rodger
anton-Rodger
anton-Rodger
anton-Rodger
anton-Rodger
anton-Rodger
anton-Rodger
anton-Rodger
anton-Rodger
anton-Rodger
anton-Rodger
anton-Rodger
anton-Rodger
anton-Rodger
anton-Rodger
anton-Rodger
anton-Rodger
anton-Rodger
anton-Rodger
anton-Rodger
anton-Rodger
anton-Rodger
anton-Rodger
anton-Rodger
anton-Rodger
anton-Rodger
anton-Rodger
anton-Rodger
anton-Rodger
anton-Rodger
anton-Rodger
anton-Rodger
anton-Rodger
anton-Rodger
anton-Rodger
anton-Rodger
anton-Rodger
anton-Rodger
anton-Rodger
anton-Rodger
anton-Rodger
anton-Rodger
anton-Rodger
anton-Rodger
anton-Rodger
anton-Rodger
anton-Rodger
anton-Rodger
anton-Rodger
anton-Rodger
anton-Rodger
anton-Rodger
anton-Rodger
anton-Rodger
anton-Rodger
anton-Rodger
anton-Rodger
anton-Rodger
anton-Rodger
anton-Rodger
anton-Rodger
anton-Rodger
anton-Rodger
anton-Rodger
anton-Rodger
anton-Rodger
anton-Rodger
anton-Rodger
anton-Rodger
anton-Rodger
anton-Rodger
anton-Rodger
anton-Rodger
anton-Rodger
anton-Rodger
anton-Rodger
anton-Rodger
anton-Rodger
anton-Rodger
anton-Rodger
anton-Rodger
anton-Rodger
anton-Rodger
anton-Rodger
anton-Rodger
anton-Rodger
anton-Rodger
anton-Rodger
anton-Rodger
anton-Rodger
anton-Rodger
anton-Rodger
anton-Rodger
anton-Rodger
anton-Rodger
anton-Rodger
anton-Rodger
anton-Rodger
anton-Rodger
anton-Rodger
anton-Rodger
anton-Rodger
anton-Rodger
anton-Rodger
anton-Rodger
anton-Rodger
anton-Rodger
anton-Rodger
anton-Rodger
anton-Rodger
anton-Rodger
anton-Rodger
anton-Rodger
anton-Rodger
anton-Rodger
anton-Rodger
anton-Rodger
anton-Rodger
anton-Rodger
anton-Rodger
anton-Rodger
anton-Rodger
anton-Rodger
anton-Rodger
anton-Rodger
anton-Rodger
anton-Rodger
anton-Rodger
anton-Rodger
anton-Rodger
anton-Rodger
anton-Rod</td> <td>Br Br Br</td> <td>yce
reference in the second s</td> <td>Jord
</td> | 14.27 51.9%
9-13 69.2%
5-7 71.4%
11.29 37.9%
4-4 100%
25-56 4.4%
11.23 47.9%
9-11 81.9%
8-24 33.3%
1-11 91.1%
13.14 92.9%
15-28 57.9%
15-28 57.9%
15-28 57.9%
15-28 64.0%
5-20 25.0%
 | March 10
Maryland - 69
NO. Name
14 Mady Traor
22 Jordan Geot
1 Jahmir You
5 DeShawn I-
2 Jahari Long
1 Jahmir You
5 JeShawn I-
2 Jahari Long
1 Jahmir You
3 Jahari Long
Pann St 65
NO. Name
22 Qudus Wa'
24 Zach Hidsa
1 Ace Baldwi
2 DMarco Di,
3 Nick Kern
2 DMarco Di,
3 Nick Kern
1 Leo O'Boyle
21 Jameel Bro
5 Jameel Bro
11 Leo O'Boyle
21 Jameel Conges
6 Bragi Guder
Team
Totals
Biggest lead
Best Scoring Ri
Lead Changes
1 Leo Changes
1 | e
e
nimo
ng
arris-Smith
r, Jr.
elor
elor
anton-Rodger
anton-Rodger
anton-Rodger
anton-Rodger
anton-Rodger
anton-Rodger
anton-Rodger
anton-Rodger
anton-Rodger
anton-Rodger
anton-Rodger
anton-Rodger
anton-Rodger
anton-Rodger
anton-Rodger
anton-Rodger
anton-Rodger
anton-Rodger
anton-Rodger
anton-Rodger
anton-Rodger
anton-Rodger
anton-Rodger
anton-Rodger
anton-Rodger
anton-Rodger
anton-Rodger
anton-Rodger
anton-Rodger
anton-Rodger
anton-Rodger
anton-Rodger
anton-Rodger
anton-Rodger
anton-Rodger
anton-Rodger
anton-Rodger
anton-Rodger
anton-Rodger
anton-Rodger
anton-Rodger
anton-Rodger
anton-Rodger
anton-Rodger
anton-Rodger
anton-Rodger
anton-Rodger
anton-Rodger
anton-Rodger
anton-Rodger
anton-Rodger
anton-Rodger
anton-Rodger
anton-Rodger
anton-Rodger
anton-Rodger
anton-Rodger
anton-Rodger
anton-Rodger
anton-Rodger
anton-Rodger
anton-Rodger
anton-Rodger
anton-Rodger
anton-Rodger
anton-Rodger
anton-Rodger
anton-Rodger
anton-Rodger
anton-Rodger
anton-Rodger
anton-Rodger
anton-Rodger
anton-Rodger
anton-Rodger
anton-Rodger
anton-Rodger
anton-Rodger
anton-Rodger
anton-Rodger
anton-Rodger
anton-Rodger
anton-Rodger
anton-Rodger
anton-Rodger
anton-Rodger
anton-Rodger
anton-Rodger
anton-Rodger
anton-Rodger
anton-Rodger
anton-Rodger
anton-Rodger
anton-Rodger
anton-Rodger
anton-Rodger
anton-Rodger
anton-Rodger
anton-Rodger
anton-Rodger
anton-Rodger
anton-Rodger
anton-Rodger
anton-Rodger
anton-Rodger
anton-Rodger
anton-Rodger
anton-Rodger
anton-Rodger
anton-Rodger
anton-Rodger
anton-Rodger
anton-Rodger
anton-Rodger
anton-Rodger
anton-Rodger
anton-Rodger
anton-Rodger
anton-Rodger
anton-Rodger
anton-Rodger
anton-Rodger
anton-Rodger
anton-Rodger
anton-Rodger
anton-Rodger
anton-Rodger
anton-Rodger
anton-Rodger
anton-Rodger
anton-Rodger
anton-Rodger
anton-Rodger
anton-Rodger
anton-Rodger
anton-Rodger
anton-Rodger
anton-Rodger
anton-Rodger
anton-Rodger
anton-Rodger
anton-Rodger
anton-Rod | Br | yce
reference in the second s | Jord

 | | |
|
 | arch 2, 2024 nn St 70 Name | Record: Record: Min MA F 29:01 5-9 F 29:01 5-9 F 22:18 2-9 G 40:00 5-1 G 23:38 4-6 G 33:27 7-11 G 23:8 4-6 G 33:27 7-11 I 06:26 0-2 F 24:02 2-6 F 24:00 5-1 G 35:56 4-11 G 35:52 5-1 20:55 0-1 23-5 1:04) 7 (2nd 0-15) 22) 20:215 0-1 23-5 | 14-16 (8-11) a B D O 1 3 9 PC0 D
 D D <thd< t<="" td=""><td>Rebounds
OR DR TOT 0 6 0 3 2 4 1 2 3 2 4 6 1 3 0 0 1 2 0 0 0 1 1 2 0 0 0 1 1 2 0 0 1 1 2 2 0 5 1 1 2 0 0 2 0 3 2 1 2 2 7 23 0 3 2 4 7 23 0 2 1 1 2 4 7 23 0 3 1 1</td><td>Fouls TP 5 2 11 5 2 16 1 5 17 3 1 8 7 5 4 1 1 1 0 0 0 23 15 70 Fouls 7 7 3 6 3 2 4 1 1 1 2 4 18 1 2 19 1 2 19 1 2 19 1 1 1 2 4 18 1 0 0 0 0 0 15 23 75 15 23 75 16 2 100</td><td>AS TO S 1 2 3 1 2 1 2 3 5 2 4 1 2 1 2 3 1 2 1 2 1 2 1 2 1 2 1 2 1 2 1 1 2 1 3 1 1 0 0 3 1 1 0 1 3 1 1 0 1 3 1 2 1 0 1 3 1 2 1 0 1 3 1 2 1 2 1 2 4 2 0 0 0 0 0 0 1 3 1 1 2 4 2 0 0 0 0 0 0 0 1 3 1 1 1 1 1 1 1 1 1</td><td>Biocks + 85 8.4 + 3 2 0 9 0 1 2 2 0 0 1 2 1 0 0 1 2 1 0 0 1 1 0 0 1 1 0 1 0 0 0 1 1 0 1 0 0 0 1 1 0 1 1 0 1 1 0 1 1 0 1 1 0 1 1 0 1 1 0 1 1 0 1</td><td>Image: Project State State<!--</td--><td>14.27 51.9%
9-13 69.2%
5-7 71.4%
11.29 37.9%
4-4 100%
25-56 4.4%
11.23 47.9%
9-11 81.9%
8-24 33.3%
1-11 91.1%
13.14 92.9%
15-28 57.9%
15-28 57.9%
15-28 57.9%
15-28 64.0%
5-20 25.0%</td><td>March 10
Maryland - 69
NO. Name
14 Mady Traor
22 Jordan Geot
1 Jahmir You
5 DeShawn I-
2 Jahari Long
1 Jahmir You
5 JeShawn I-
2 Jahari Long
1 Jahmir You
3 Jahari Long
Pann St 65
NO. Name
22 Qudus Wa'
24 Zach Hidsa
1 Ace Baldwi
2 DMarco Di,
3 Nick Kern
2 DMarco Di,
3 Nick Kern
1 Leo O'Boyle
21 Jameel Bro
5 Jameel Bro
11 Leo O'Boyle
21 Jameel Conges
6 Bragi Guder
Team
Totals
Biggest lead
Best Scoring Ri
Lead Changes
1 Leo Changes
1</td><td>e
e
nimo
ng
arris-Smith
r, Jr.
elor
elor
anton-Rodger
anton-Rodger
anton-Rodger
anton-Rodger
anton-Rodger
anton-Rodger
anton-Rodger
anton-Rodger
anton-Rodger
anton-Rodger
anton-Rodger
anton-Rodger
anton-Rodger
anton-Rodger
anton-Rodger
anton-Rodger
anton-Rodger
anton-Rodger
anton-Rodger
anton-Rodger
anton-Rodger
anton-Rodger
anton-Rodger
anton-Rodger
anton-Rodger
anton-Rodger
anton-Rodger
anton-Rodger
anton-Rodger
anton-Rodger
anton-Rodger
anton-Rodger
anton-Rodger
anton-Rodger
anton-Rodger
anton-Rodger
anton-Rodger
anton-Rodger
anton-Rodger
anton-Rodger
anton-Rodger
anton-Rodger
anton-Rodger
anton-Rodger
anton-Rodger
anton-Rodger
anton-Rodger
anton-Rodger
anton-Rodger
anton-Rodger
anton-Rodger
anton-Rodger
anton-Rodger
anton-Rodger
anton-Rodger
anton-Rodger
anton-Rodger
anton-Rodger
anton-Rodger
anton-Rodger
anton-Rodger
anton-Rodger
anton-Rodger
anton-Rodger
anton-Rodger
anton-Rodger
anton-Rodger
anton-Rodger
anton-Rodger
anton-Rodger
anton-Rodger
anton-Rodger
anton-Rodger
anton-Rodger
anton-Rodger
anton-Rodger
anton-Rodger
anton-Rodger
anton-Rodger
anton-Rodger
anton-Rodger
anton-Rodger
anton-Rodger
anton-Rodger
anton-Rodger
anton-Rodger
anton-Rodger
anton-Rodger
anton-Rodger
anton-Rodger
anton-Rodger
anton-Rodger
anton-Rodger
anton-Rodger
anton-Rodger
anton-Rodger
anton-Rodger
anton-Rodger
anton-Rodger
anton-Rodger
anton-Rodger
anton-Rodger
anton-Rodger
anton-Rodger
anton-Rodger
anton-Rodger
anton-Rodger
anton-Rodger
anton-Rodger
anton-Rodger
anton-Rodger
anton-Rodger
anton-Rodger
anton-Rodger
anton-Rodger
anton-Rodger
anton-Rodger
anton-Rodger
anton-Rodger
anton-Rodger
anton-Rodger
anton-Rodger
anton-Rodger
anton-Rodger
anton-Rodger
anton-Rodger
anton-Rodger
anton-Rodger
anton-Rodger
anton-Rodger
anton-Rodger
anton-Rodger
anton-Rodger
anton-Rodger
anton-Rodger
anton-Rodger
anton-Rodger
anton-Rodger
anton-Rodger
anton-Rodger
anton-Rodger
anton-Rodger
anton-Rod</td><td>Br Br Br</td><td>yce
reference in the second s</td><td>Jord
</td></td></thd<> | Rebounds
OR DR TOT 0 6 0 3 2 4 1 2 3 2 4 6 1 3 0 0 1 2 0 0 0 1 1 2 0 0 0 1 1 2 0 0 1 1 2 2 0 5 1 1 2 0 0 2 0 3 2 1 2 2 7 23 0 3 2 4 7 23 0 2 1 1 2 4 7 23 0 3 1 1
 | Fouls TP 5 2 11 5 2 16 1 5 17 3 1 8 7 5 4 1 1 1 0 0 0 23 15 70 Fouls 7 7 3 6 3 2 4 1 1 1 2 4 18 1 2 19 1 2 19 1 2 19 1 1 1 2 4 18 1 0 0 0 0 0 15 23 75 15 23 75 16 2 100 | AS TO S 1 2 3 1 2 1 2 3 5 2 4 1 2 1 2 3 1 2 1 2 1 2 1 2 1 2 1 2 1 2 1 1 2 1 3 1 1 0 0 3 1 1 0 1 3 1 1 0 1 3 1 2 1 0 1 3 1 2 1 0 1 3 1 2 1
 2 1 2 4 2 0 0 0 0 0 0 1 3 1 1 2 4 2 0 0 0 0 0 0 0 1 3 1 1 1 1 1 1 1 1 1 | Biocks + 85 8.4 + 3 2 0 9 0 1 2 2 0 0 1 2 1 0 0 1 2 1 0 0 1 1 0 0 1 1 0 1 0 0 0 1 1 0 1 0 0 0 1 1 0 1 1 0 1 1 0 1 1 0 1 1 0 1 1 0 1 1 0 1 1 0 1 | Image: Project State State </td <td>14.27 51.9%
9-13 69.2%
5-7 71.4%
11.29 37.9%
4-4 100%
25-56 4.4%
11.23 47.9%
9-11 81.9%
8-24 33.3%
1-11 91.1%
13.14 92.9%
15-28 57.9%
15-28 57.9%
15-28 57.9%
15-28 64.0%
5-20 25.0%</td> <td>March 10
Maryland - 69
NO. Name
14 Mady Traor
22 Jordan Geot
1 Jahmir You
5 DeShawn I-
2 Jahari Long
1 Jahmir You
5 JeShawn I-
2 Jahari Long
1 Jahmir You
3 Jahari Long
Pann St 65
NO. Name
22 Qudus Wa'
24 Zach Hidsa
1 Ace Baldwi
2 DMarco Di,
3 Nick Kern
2 DMarco Di,
3 Nick Kern
1 Leo O'Boyle
21 Jameel Bro
5 Jameel Bro
11 Leo O'Boyle
21 Jameel Conges
6 Bragi Guder
Team
Totals
Biggest lead
Best Scoring Ri
Lead Changes
1 Leo Changes
1</td> <td>e
e
nimo
ng
arris-Smith
r,
Jr.
elor
elor
anton-Rodger
anton-Rodger
anton-Rodger
anton-Rodger
anton-Rodger
anton-Rodger
anton-Rodger
anton-Rodger
anton-Rodger
anton-Rodger
anton-Rodger
anton-Rodger
anton-Rodger
anton-Rodger
anton-Rodger
anton-Rodger
anton-Rodger
anton-Rodger
anton-Rodger
anton-Rodger
anton-Rodger
anton-Rodger
anton-Rodger
anton-Rodger
anton-Rodger
anton-Rodger
anton-Rodger
anton-Rodger
anton-Rodger
anton-Rodger
anton-Rodger
anton-Rodger
anton-Rodger
anton-Rodger
anton-Rodger
anton-Rodger
anton-Rodger
anton-Rodger
anton-Rodger
anton-Rodger
anton-Rodger
anton-Rodger
anton-Rodger
anton-Rodger
anton-Rodger
anton-Rodger
anton-Rodger
anton-Rodger
anton-Rodger
anton-Rodger
anton-Rodger
anton-Rodger
anton-Rodger
anton-Rodger
anton-Rodger
anton-Rodger
anton-Rodger
anton-Rodger
anton-Rodger
anton-Rodger
anton-Rodger
anton-Rodger
anton-Rodger
anton-Rodger
anton-Rodger
anton-Rodger
anton-Rodger
anton-Rodger
anton-Rodger
anton-Rodger
anton-Rodger
anton-Rodger
anton-Rodger
anton-Rodger
anton-Rodger
anton-Rodger
anton-Rodger
anton-Rodger
anton-Rodger
anton-Rodger
anton-Rodger
anton-Rodger
anton-Rodger
anton-Rodger
anton-Rodger
anton-Rodger
anton-Rodger
anton-Rodger
anton-Rodger
anton-Rodger
anton-Rodger
anton-Rodger
anton-Rodger
anton-Rodger
anton-Rodger
anton-Rodger
anton-Rodger
anton-Rodger
anton-Rodger
anton-Rodger
anton-Rodger
anton-Rodger
anton-Rodger
anton-Rodger
anton-Rodger
anton-Rodger
anton-Rodger
anton-Rodger
anton-Rodger
anton-Rodger
anton-Rodger
anton-Rodger
anton-Rodger
anton-Rodger
anton-Rodger
anton-Rodger
anton-Rodger
anton-Rodger
anton-Rodger
anton-Rodger
anton-Rodger
anton-Rodger
anton-Rodger
anton-Rodger
anton-Rodger
anton-Rodger
anton-Rodger
anton-Rodger
anton-Rodger
anton-Rodger
anton-Rodger
anton-Rodger
anton-Rodger
anton-Rodger
anton-Rodger
anton-Rodger
anton-Rodger
anton-Rodger
anton-Rodger
anton-Rodger
anton-Rodger
anton-Rodger
anton-Rod</td> <td>Br Br Br</td> <td>yce
reference in the second s</td> <td>Jord
</td> | 14.27 51.9%
9-13 69.2%
5-7 71.4%
11.29 37.9%
4-4 100%
25-56 4.4%
11.23 47.9%
9-11 81.9%
8-24 33.3%
1-11 91.1%
13.14 92.9%
15-28 57.9%
15-28 57.9%
15-28 57.9%
15-28 64.0%
5-20 25.0% | March 10
Maryland - 69
NO. Name
14 Mady Traor
22 Jordan Geot
1 Jahmir You
5 DeShawn I-
2 Jahari Long
1 Jahmir You
5 JeShawn I-
2 Jahari Long
1 Jahmir You
3 Jahari Long
Pann St 65
NO. Name
22 Qudus Wa'
24 Zach Hidsa
1 Ace Baldwi
2 DMarco Di,
3 Nick Kern
2 DMarco Di,
3 Nick Kern
1 Leo O'Boyle
21 Jameel Bro
5 Jameel Bro
11 Leo O'Boyle
21 Jameel Conges
6 Bragi Guder
Team
Totals
Biggest lead
Best Scoring Ri
Lead Changes
1 Leo Changes
1 | e
e
nimo
ng
arris-Smith
r,
Jr.
elor
elor
anton-Rodger
anton-Rodger
anton-Rodger
anton-Rodger
anton-Rodger
anton-Rodger
anton-Rodger
anton-Rodger
anton-Rodger
anton-Rodger
anton-Rodger
anton-Rodger
anton-Rodger
anton-Rodger
anton-Rodger
anton-Rodger
anton-Rodger
anton-Rodger
anton-Rodger
anton-Rodger
anton-Rodger
anton-Rodger
anton-Rodger
anton-Rodger
anton-Rodger
anton-Rodger
anton-Rodger
anton-Rodger
anton-Rodger
anton-Rodger
anton-Rodger
anton-Rodger
anton-Rodger
anton-Rodger
anton-Rodger
anton-Rodger
anton-Rodger
anton-Rodger
anton-Rodger
anton-Rodger
anton-Rodger
anton-Rodger
anton-Rodger
anton-Rodger
anton-Rodger
anton-Rodger
anton-Rodger
anton-Rodger
anton-Rodger
anton-Rodger
anton-Rodger
anton-Rodger
anton-Rodger
anton-Rodger
anton-Rodger
anton-Rodger
anton-Rodger
anton-Rodger
anton-Rodger
anton-Rodger
anton-Rodger
anton-Rodger
anton-Rodger
anton-Rodger
anton-Rodger
anton-Rodger
anton-Rodger
anton-Rodger
anton-Rodger
anton-Rodger
anton-Rodger
anton-Rodger
anton-Rodger
anton-Rodger
anton-Rodger
anton-Rodger
anton-Rodger
anton-Rodger
anton-Rodger
anton-Rodger
anton-Rodger
anton-Rodger
anton-Rodger
anton-Rodger
anton-Rodger
anton-Rodger
anton-Rodger
anton-Rodger
anton-Rodger
anton-Rodger
anton-Rodger
anton-Rodger
anton-Rodger
anton-Rodger
anton-Rodger
anton-Rodger
anton-Rodger
anton-Rodger
anton-Rodger
anton-Rodger
anton-Rodger
anton-Rodger
anton-Rodger
anton-Rodger
anton-Rodger
anton-Rodger
anton-Rodger
anton-Rodger
anton-Rodger
anton-Rodger
anton-Rodger
anton-Rodger
anton-Rodger
anton-Rodger
anton-Rodger
anton-Rodger
anton-Rodger
anton-Rodger
anton-Rodger
anton-Rodger
anton-Rodger
anton-Rodger
anton-Rodger
anton-Rodger
anton-Rodger
anton-Rodger
anton-Rodger
anton-Rodger
anton-Rodger
anton-Rodger
anton-Rodger
anton-Rodger
anton-Rodger
anton-Rodger
anton-Rodger
anton-Rodger
anton-Rodger
anton-Rodger
anton-Rodger
anton-Rodger
anton-Rodger
anton-Rodger
anton-Rod | Br | yce
reference in the second s | Jord
 | | |
|
 | n st 70 Anne nne A | Record: Record: Min MA F 29:01 5-9 F 29:01 5-9 F 22:18 2-9 G 40:00 5-1 G 23:38 4-6 G 33:27 7-11 G 23:8 4-6 G 33:27 7-11 I 06:26 0-2 F 24:02 2-6 F 24:00 5-1 G 35:56 4-11 G 35:52 5-1 20:55 0-1 23-5 1:04) 7 (2nd 0-15) 22) 20:215 0-1 23-5 | 14-16 (8-11) a B D O 1 3 9 PC0 D <thd< t<="" td=""><td>Rebounds
OR DR TOT 0 6 0 3 2 4 1 2 3 2 4 6 1 3 0 0 1 2 0 0 0 1 1 2 0 0 0 1 1 2 0 0 1 1 2 2 0 5 1 1 2 0 0 2 0 3 2 1 2 2 7 23 0 3 2 4 7 23 0 2 1 1 2 4 7 23 0 3 1 1</td><td>Fouls TP 5 2 11 5 2 16 1 5 17 3 1 8 7 5 4 1 1 1 3 1 8 7 7 7 8 3 2 1 1 1 2 3 15 70 2 15 70 2 15 70 3 1 8 2 11 2 4 18 1 2 1 2 4 18 1 0 0 0 0 0 15 23 75 9 Period 2 1000</td><td>AS
 TO S 1 2 3 1 2 1 2 3 5 2 4 1 2 1 2 3 1 2 1 2 1 2 1 2 1 2 1 2 1 2 1 1 2 1 3 1 1 0 0 3 1 1 0 1 3 1 1 0 1 3 1 2 1 0 1 3 1 2 1 0 1 3 1 2 1 2 1 1 2 2 1 2 4 2 0 0 0 0 0 1 1 1 2 4 0 0 0 1 1 1 1 1 1 1 1 1 1 1 1 1 1</td><td>Biocks + 85 8.4 + 3 2 0 9 0 1 2 2 0 0 1 2 1 0 0 1 2 1 0 0 1 1 0 0 1 1 0 1 0 0 0 1 1 0 1 0 0 0 1 1 0 1 1 0 1 1 0 1 1 0 1 1 0 1 1 0 1 1 0 1 1 0 1</td><td>Image: Project State State<!--</td--><td>14.27 51.9%
9-13 69.2%
5-7 71.4%
11.29 37.9%
4-4 100%
25-56 4.4%
11.23 47.9%
9-11 81.9%
8-24 33.3%
1-11 91.1%
13.14 92.9%
15-28 57.9%
15-28 57.9%
15-28 57.9%
15-28 64.0%
5-20 25.0%</td><td>March 10
Maryland - 69
NO. Name
14 Mady Traor
22 Jordan Geot
1 Jahmir You
5 DeShawn I-
2 Jahari Long
1 Jahmir You
5 JeShawn I-
2 Jahari Long
1 Jahmir You
3 Jahari Long
Pann St 65
NO. Name
22 Qudus Wa'
24 Zach Hidsa
1 Ace Baldwi
2 DMarco Di,
3 Nick Kern
2 DMarco Di,
3 Nick Kern
1 Leo O'Boyle
21 Jameel Bro
5 Jameel Bro
11 Leo O'Boyle
21 Jameel Conges
6 Bragi Guder
Team
Totals
Biggest lead
Best Scoring Ri
Lead Changes
1 Leo Changes
1</td><td>e
e
nimo
ng
arris-Smith
r, Jr.
elor
elor
anton-Rodger
anton-Rodger
anton-Rodger
anton-Rodger
anton-Rodger
anton-Rodger
anton-Rodger
anton-Rodger
anton-Rodger
anton-Rodger
anton-Rodger
anton-Rodger
anton-Rodger
anton-Rodger
anton-Rodger
anton-Rodger
anton-Rodger
anton-Rodger
anton-Rodger
anton-Rodger
anton-Rodger
anton-Rodger
anton-Rodger
anton-Rodger
anton-Rodger
anton-Rodger
anton-Rodger
anton-Rodger
anton-Rodger
anton-Rodger
anton-Rodger
anton-Rodger
anton-Rodger
anton-Rodger
anton-Rodger
anton-Rodger
anton-Rodger
anton-Rodger
anton-Rodger
anton-Rodger
anton-Rodger
anton-Rodger
anton-Rodger
anton-Rodger
anton-Rodger
anton-Rodger
anton-Rodger
anton-Rodger
anton-Rodger
anton-Rodger
anton-Rodger
anton-Rodger
anton-Rodger
anton-Rodger
anton-Rodger
anton-Rodger
anton-Rodger
anton-Rodger
anton-Rodger
anton-Rodger
anton-Rodger
anton-Rodger
anton-Rodger
anton-Rodger
anton-Rodger
anton-Rodger
anton-Rodger
anton-Rodger
anton-Rodger
anton-Rodger
anton-Rodger
anton-Rodger
anton-Rodger
anton-Rodger
anton-Rodger
anton-Rodger
anton-Rodger
anton-Rodger
anton-Rodger
anton-Rodger
anton-Rodger
anton-Rodger
anton-Rodger
anton-Rodger
anton-Rodger
anton-Rodger
anton-Rodger
anton-Rodger
anton-Rodger
anton-Rodger
anton-Rodger
anton-Rodger
anton-Rodger
anton-Rodger
anton-Rodger
anton-Rodger
anton-Rodger
anton-Rodger
anton-Rodger
anton-Rodger
anton-Rodger
anton-Rodger
anton-Rodger
anton-Rodger
anton-Rodger
anton-Rodger
anton-Rodger
anton-Rodger
anton-Rodger
anton-Rodger
anton-Rodger
anton-Rodger
anton-Rodger
anton-Rodger
anton-Rodger
anton-Rodger
anton-Rodger
anton-Rodger
anton-Rodger
anton-Rodger
anton-Rodger
anton-Rodger
anton-Rodger
anton-Rodger
anton-Rodger
anton-Rodger
anton-Rodger
anton-Rodger
anton-Rodger
anton-Rodger
anton-Rodger
anton-Rodger
anton-Rodger
anton-Rodger
anton-Rodger
anton-Rodger
anton-Rodger
anton-Rodger
anton-Rodger
anton-Rodger
anton-Rodger
anton-Rodger
anton-Rod</td><td>Br Br Br</td><td>yce
reference in the second s</td><td>Jord
</td></td></thd<> | Rebounds
OR DR TOT 0 6 0 3 2 4 1 2 3 2 4 6 1 3 0 0 1 2 0 0 0 1 1 2 0 0 0 1 1 2 0 0 1 1 2 2 0 5 1 1 2 0 0 2 0 3 2 1 2 2 7 23 0 3 2 4 7 23 0 2 1 1 2 4 7 23 0 3 1 1
 | Fouls TP 5 2 11 5 2 16 1 5 17 3 1 8 7 5 4 1 1 1 3 1 8 7 7 7 8 3 2 1 1 1 2 3 15 70 2 15 70 2 15 70 3 1 8 2 11 2 4 18 1 2 1 2 4 18 1 0 0 0 0 0 15 23 75 9 Period 2 1000 | AS TO S 1 2 3 1 2 1 2 3 5 2 4 1 2 1 2 3 1 2 1 2 1 2 1 2 1 2 1 2 1 2 1 1 2 1 3 1 1 0 0 3 1 1 0 1 3 1 1 0 1 3 1 2 1 0 1 3 1 2 1 0 1 3 1 2 1 2 1 1 2 2 1 2 4 2 0 0 0 0 0 1 1 1 2 4 0 0 0 1 1 1 1 1 1 1 1 1 1 1 1 1 1 | Biocks + 85 8.4 + 3 2 0 9 0 1 2 2 0 0 1 2 1 0 0 1 2 1 0 0 1 1 0 0 1 1 0 1 0 0 0 1 1 0 1 0 0 0 1 1 0 1 1 0 1 1 0 1 1 0 1 1 0 1 1 0 1 1 0 1 1 0 1
 | Image: Project State State </td <td>14.27 51.9%
9-13 69.2%
5-7 71.4%
11.29 37.9%
4-4 100%
25-56 4.4%
11.23 47.9%
9-11 81.9%
8-24 33.3%
1-11 91.1%
13.14 92.9%
15-28 57.9%
15-28 57.9%
15-28 57.9%
15-28 64.0%
5-20 25.0%</td> <td>March 10
Maryland - 69
NO. Name
14 Mady Traor
22 Jordan Geot
1 Jahmir You
5 DeShawn I-
2 Jahari Long
1 Jahmir You
5 JeShawn I-
2 Jahari Long
1 Jahmir You
3 Jahari Long
Pann St 65
NO. Name
22 Qudus Wa'
24 Zach Hidsa
1 Ace Baldwi
2 DMarco Di,
3 Nick Kern
2 DMarco Di,
3 Nick Kern
1 Leo O'Boyle
21 Jameel Bro
5 Jameel Bro
11 Leo O'Boyle
21 Jameel Conges
6 Bragi Guder
Team
Totals
Biggest lead
Best Scoring Ri
Lead Changes
1 Leo Changes
1</td> <td>e
e
nimo
ng
arris-Smith
r, Jr.
elor
elor
anton-Rodger
anton-Rodger
anton-Rodger
anton-Rodger
anton-Rodger
anton-Rodger
anton-Rodger
anton-Rodger
anton-Rodger
anton-Rodger
anton-Rodger
anton-Rodger
anton-Rodger
anton-Rodger
anton-Rodger
anton-Rodger
anton-Rodger
anton-Rodger
anton-Rodger
anton-Rodger
anton-Rodger
anton-Rodger
anton-Rodger
anton-Rodger
anton-Rodger
anton-Rodger
anton-Rodger
anton-Rodger
anton-Rodger
anton-Rodger
anton-Rodger
anton-Rodger
anton-Rodger
anton-Rodger
anton-Rodger
anton-Rodger
anton-Rodger
anton-Rodger
anton-Rodger
anton-Rodger
anton-Rodger
anton-Rodger
anton-Rodger
anton-Rodger
anton-Rodger
anton-Rodger
anton-Rodger
anton-Rodger
anton-Rodger
anton-Rodger
anton-Rodger
anton-Rodger
anton-Rodger
anton-Rodger
anton-Rodger
anton-Rodger
anton-Rodger
anton-Rodger
anton-Rodger
anton-Rodger
anton-Rodger
anton-Rodger
anton-Rodger
anton-Rodger
anton-Rodger
anton-Rodger
anton-Rodger
anton-Rodger
anton-Rodger
anton-Rodger
anton-Rodger
anton-Rodger
anton-Rodger
anton-Rodger
anton-Rodger
anton-Rodger
anton-Rodger
anton-Rodger
anton-Rodger
anton-Rodger
anton-Rodger
anton-Rodger
anton-Rodger
anton-Rodger
anton-Rodger
anton-Rodger
anton-Rodger
anton-Rodger
anton-Rodger
anton-Rodger
anton-Rodger
anton-Rodger
anton-Rodger
anton-Rodger
anton-Rodger
anton-Rodger
anton-Rodger
anton-Rodger
anton-Rodger
anton-Rodger
anton-Rodger
anton-Rodger
anton-Rodger
anton-Rodger
anton-Rodger
anton-Rodger
anton-Rodger
anton-Rodger
anton-Rodger
anton-Rodger
anton-Rodger
anton-Rodger
anton-Rodger
anton-Rodger
anton-Rodger
anton-Rodger
anton-Rodger
anton-Rodger
anton-Rodger
anton-Rodger
anton-Rodger
anton-Rodger
anton-Rodger
anton-Rodger
anton-Rodger
anton-Rodger
anton-Rodger
anton-Rodger
anton-Rodger
anton-Rodger
anton-Rodger
anton-Rodger
anton-Rodger
anton-Rodger
anton-Rodger
anton-Rodger
anton-Rodger
anton-Rodger
anton-Rodger
anton-Rodger
anton-Rodger
anton-Rodger
anton-Rod</td> <td>Br Br Br</td> <td>yce
reference in the second s</td> <td>Jord
</td> | 14.27 51.9%
9-13 69.2%
5-7 71.4%
11.29 37.9%
4-4 100%
25-56 4.4%
11.23 47.9%
9-11 81.9%
8-24 33.3%
1-11 91.1%
13.14 92.9%
15-28 57.9%
15-28 57.9%
15-28 57.9%
15-28 64.0%
5-20 25.0%
 | March 10
Maryland - 69
NO. Name
14 Mady Traor
22 Jordan Geot
1 Jahmir You
5 DeShawn I-
2 Jahari Long
1 Jahmir You
5 JeShawn I-
2 Jahari Long
1 Jahmir You
3 Jahari Long
Pann St 65
NO. Name
22 Qudus Wa'
24 Zach Hidsa
1 Ace Baldwi
2 DMarco Di,
3 Nick Kern
2 DMarco Di,
3 Nick Kern
1 Leo O'Boyle
21 Jameel Bro
5 Jameel Bro
11 Leo O'Boyle
21 Jameel Conges
6 Bragi Guder
Team
Totals
Biggest lead
Best Scoring Ri
Lead Changes
1 Leo Changes
1 | e
e
nimo
ng
arris-Smith
r, Jr.
elor
elor
anton-Rodger
anton-Rodger
anton-Rodger
anton-Rodger
anton-Rodger
anton-Rodger
anton-Rodger
anton-Rodger
anton-Rodger
anton-Rodger
anton-Rodger
anton-Rodger
anton-Rodger
anton-Rodger
anton-Rodger
anton-Rodger
anton-Rodger
anton-Rodger
anton-Rodger
anton-Rodger
anton-Rodger
anton-Rodger
anton-Rodger
anton-Rodger
anton-Rodger
anton-Rodger
anton-Rodger
anton-Rodger
anton-Rodger
anton-Rodger
anton-Rodger
anton-Rodger
anton-Rodger
anton-Rodger
anton-Rodger
anton-Rodger
anton-Rodger
anton-Rodger
anton-Rodger
anton-Rodger
anton-Rodger
anton-Rodger
anton-Rodger
anton-Rodger
anton-Rodger
anton-Rodger
anton-Rodger
anton-Rodger
anton-Rodger
anton-Rodger
anton-Rodger
anton-Rodger
anton-Rodger
anton-Rodger
anton-Rodger
anton-Rodger
anton-Rodger
anton-Rodger
anton-Rodger
anton-Rodger
anton-Rodger
anton-Rodger
anton-Rodger
anton-Rodger
anton-Rodger
anton-Rodger
anton-Rodger
anton-Rodger
anton-Rodger
anton-Rodger
anton-Rodger
anton-Rodger
anton-Rodger
anton-Rodger
anton-Rodger
anton-Rodger
anton-Rodger
anton-Rodger
anton-Rodger
anton-Rodger
anton-Rodger
anton-Rodger
anton-Rodger
anton-Rodger
anton-Rodger
anton-Rodger
anton-Rodger
anton-Rodger
anton-Rodger
anton-Rodger
anton-Rodger
anton-Rodger
anton-Rodger
anton-Rodger
anton-Rodger
anton-Rodger
anton-Rodger
anton-Rodger
anton-Rodger
anton-Rodger
anton-Rodger
anton-Rodger
anton-Rodger
anton-Rodger
anton-Rodger
anton-Rodger
anton-Rodger
anton-Rodger
anton-Rodger
anton-Rodger
anton-Rodger
anton-Rodger
anton-Rodger
anton-Rodger
anton-Rodger
anton-Rodger
anton-Rodger
anton-Rodger
anton-Rodger
anton-Rodger
anton-Rodger
anton-Rodger
anton-Rodger
anton-Rodger
anton-Rodger
anton-Rodger
anton-Rodger
anton-Rodger
anton-Rodger
anton-Rodger
anton-Rodger
anton-Rodger
anton-Rodger
anton-Rodger
anton-Rodger
anton-Rodger
anton-Rodger
anton-Rodger
anton-Rodger
anton-Rodger
anton-Rodger
anton-Rodger
anton-Rod | Br | yce
reference in the second s | Jord

 | | |

| Name
Qudus Waha | | | Re | cord: 14 | 4-15 (8-
 | .10) | | | |
 | | |
 | | |
 | | | | |
 |
|--|--|-----------------------|---|--
--|--|--
--|--|---|---

--|---|--|--
--|---|--
--|
| | | | | |
 | | - | | -
 | | | | |
 | | - |
 | | | | |
 |
| | | | Min | FG
M-A | 3P
M-A
 | FT
M-A | Reb
OR I | DR TOT | Fouls
 | ΤР | AS | то
 | ST | Bloc
BS | KS
BA
 | +/- | Sho
1 st FG | | g By Po
15-38 | eriod
39.5%
 |
| | ıb | F | 27:31 | 8-11 | 0-0
 | 2-7 | | 5 7 | 4 4
 | 18 | 0 | 1
 | 1 | | 0
 | -10 | 3P1 | | 1-9 | 11.1%
 |
| Zach Hicks | | F | 27:25 | 1-10 | 0-5
 | 0-0 | | 4 7 | 2 0
 | 2 | 1 | 0
 | 0 | 0 | 1
 | 1 | FT? | | 8-12 | 66.7%
 |
| Ace Baldwin | | G | 40:00 | 5-15
0-3 | 0-2
 | 1-2 | | 3 4 | 3 4
5 4
 | 11 | 9 | 4
 | 2 | 0 | 2
 | -9 | 2 nd FG | | 17-33 | 51.5%
 |
| D'Marco Dur
Nick Kern | 111 | G | 15:21
26:49 | 3-8 | 0-0
0-1
 | 4-4
1-3 | | 1 2
2 3 | 3 3
 | 4 | 0 | 0
 | 0 | 0 | 1
 | -7
-17 | 3PT
FT% | | 3-8
5-11 | 37.5%
45.5%
 |
| Jameel Brow | 'n | | 10:57 | 1-6 | 0-4
 | 2-2 | 1 | 1 2 | 2 1
 | 4 | 0 | 1
 | 1 | 0 | 0
 | -3 | GM FG | | 32-71 | 45.1%
 |
| Puff Johnson | | | 18:44 | 4-6 | 1-1
 | 0-0 | | 55 | 3 1
 | 9 | 1 | 0
 | 2 | 0 | 0
 | -3 | 3P1 | | 4-17 | 23.5%
 |
| Demetrius Li
RayQuawndi | | | 08:11
14:12 | 2-2
6-6 | 0-0
 | 0-0
3-5 | | 1 2
4 5 | 0 0
 | 4 | 0 | 0
 | 0 | 0 | 0
 | 4 | FT? | | 13-23 | 56.5%
 |
| Leo O'Boyle | S WIICHEII | | 09:37 | 2-3 | 2-3
 | 0-0 | | 4 5
0 0 | 0 0
 | 6 | 0 | 2
 | 0 | 0 |
 | -7 | De | ad B | all Rebo | ounds: 4,
 |
| Favour Aire | | | 01:13 | 0-1 | 0-0
 | 0-0 | | 0 0 | 0 0
 | 0 | 0 | 0
 | 0 | 0 | 0
 | 0 | | | |
 |
| m | | | | 1 |
 | | | 0 4 |
 | 0 | | 2
 | | |
 | | | | |
 |
| als | | | | 32-71 | 4-17
 | 13-23 | | 26 41 | 24 20
 | | 14 | 12
 | 8 | 1 | 5
 | -9 | | | |
 |
| | | | | |
 | | Tecl | hnical F | ouls:C
 | oach | 1 st 9: | 43Ba
 | aldwi | n Jr. | 2 nd 1
 | 7:09 | | | |
 |
| - 90 | | | Re | cord: 17 | 7-12 (9-
3P
 | 9)
FT | Rot | ounds | Fouls
 | | |
 | | Blo | rke
 | | She | otin | g By Po | eriod
 |
| . Name | | | Min | M-A | M-A
 | M-A | | DR TOT | PF FE
 | ITP | AS | то
 | ST | | BA
 | +/- | 1 st FG | | 16-32 | 50.0%
 |
| Ben Krikke | | F | 22:39 | 1-5 | 0-0
 | 5-6 | 1 | 1 2 | 2 4
 | 7 | 0 | 1
 | 1 | 0 | 0
 | 1 | 3P1 | | 5-9 | 55.6%
 |
| Owen Freem
Josh Dix | an | F | 25:46 | 5-9 | 0-0
 | 1-4 | 2 | 6 8 | 3 3
 | | 0 | 1
 | 1 | 1 | 0
 | 7 | FT? | | 10-12 | 83.3%
 |
| Josh Dix | | G | 34:08 | 8-10 | 2-3
 | 2-2 | 0 | 0 0 | 2 2
 | 20 | 1 | 2
 | 1 | 0 | 0
 | 0 | 2 nd FG | | 9-21 | 42.9%
 |
| Tony Perkins
Payton Sand | | | 27:33
37:24 | 3-4
3-11 | 0-1
 | 4-4 | | 5 5
10 10 | 3 3
 | 10
26 | 5
10 | 4
 | 2 | 1 | 0
 | 13
16 | 3P1
FT3 | | 3-7
22-25 | 42.9%
88%
 |
| Patrick McCa | | ŭ | 20:53 | 1-6 | 1-2
 | 2-2 | | 2 2 | 1 2
 | | 0 | 0
 | 0 | 0 | 0
 | 4 | GM FG | | 25-53 | 47.2%
 |
| Brock Hardin | | | 16:57 | 1-4 | 1-1
 | 0-0 | 0 | 1 1 | 1 0
 | 3 | 4 | 1
 | 0 | 0 | 0
 | -6 | 3P1 | | 8-16 | 50.0%
 |
| Ladji Dembel | | | 08:54 | 2-3 | 1-1
 | 0-0 | 1 | 2 3 | 4 0
 | | 1 | 0
 | 0 | 0 | 0
 | 2 | FT? | | 32-37 | 86.5%
 |
| Pryce Sandfo
m | π | | 05:46 | 1-1 | 1-1
 | 0-0 | 0 | 0 0
3 3 | 2 0
 | 3 | 1 | 0
 | 0 | 0 | 0
 | 8 | De | ad B | all Rebo | ounds: 3,
 |
| lls | | | | 25-53 | 8-16
 | 32-37 | _ | 30 34 | 20 22
 | - | 22 | 12
 | 6 | 5 | 1
 | 9 | | | |
 |
-				
 | | | |
 | | |
 | ical | Fouls | ::NC
 | ONE | | | |
 |
	PSU	T	IOW	Α
 | | | |
 | | |
 | | | _
 | | | | |
 |
| gest lead | 2 (1 st 18:5 | 9) · | 17 (1 st s | |
 | s from | | 13 PSU IC | 16
 | Perio | | | |
 | | |
 | | | | |
 |
| t Scoring Rur | | | 0(2 nd 1 | 0.49) | Paint
 | | | - | 32
 | | | 1st :
 | 2nd | то | 1
 | | | | |
 |
| d Changes | 0(1 7.10 | 1 | 0(2 1 | 0.10) |
 | nd Cha | ince | 20 | 2
 | PSI | U | 39
 | 42 | 81 |
 | | | | |
 |
| es Tied | | 1 | | |
 | Breaks | | | 13
 | IOW | /A | 47
 | 43 | 90 |
 | | | | |
 |
| e with Lead | 00:22 | | 38:1 | 0 | Benc
 | h | | 39 | 16
 | 1011 | ~ | 4/
 | 40 | 30 | <u></u>
 | | | | |
 |
 | | | |
 | | |
 | | |
 | | | | |
 |
 | | | |
 | | |
 | | |
 | | | | |
 |
| ME 3 | 31: P | e | nn | SI | tat
 | te l | 85 | 5, N | /laı
 | ۲V | la | nc
 | l I | 69 | 3
 | | | | |
 |
ME 3				
 | | | |
 | | |
 | | |
 | Pa | | | |
 |
ME 3				
 | | | |
 | | |
 | | |
 | Pa | | | |
 |
| rch 10, | | | Br | yce | Jor
 | dan | | | |
 | | |
 | | |
 | Pa | • | - | |
 |
| | | | Br | yce | Jor
5-16 (7-
 | dan
13) | Ce | nter | · - Uı
 | nīv | er | sity
 | y F | Par | k,
 | | - | otine | | eriod
 |
| and - 69 | | | Br | yce | Jor
 | dan | Ce | ounds |
 | | | sity
 | y F | Par | k,
 | Pa | - | | 9 Ву Ре
10-29 | eriod
34.5%
 |
| nch 10,
and - 69
<u>Name</u>
Mady Traore | 2024 | | Bry
Rec
Min
09:25 | yce | Jor
5-16 (7-
3P
 | dan
13)
FT | Reb
OR E | ounds | Fouls
PF FD
0 0
 | nīv | er | зіt <u>у</u>
то
0
 | y F | Bloc | ks
BA
 | +/- | Sho | 6 | |
 |
| nch 10,
and - 69
Name
Mady Traore
Jordan Geror | 2024 | F
F | Bry
Rec
Min
09:25
19:15 | yce
cord: 15
FG
M-A
1-1
0-4 | Jor
5-16 (7-
3P
M-A
0-0
0-1
 | dan
13)
FT
M-A
0-0
0-2 | Reb
or c | ounds
or ToT
1 2
2 3 | Fouls
PF FD
0 0
2 2
 | | AS | то
2
 | у F
sт
1 | Bloc
BS
0 | ks
BA
0
 | +/-
-9
·13 | Sho
1 st FG?
3PT
FT? | 6
'%
5 | 10-29
3-14
9-10 | 34.5%
21.4%
90%
 |
| nch 10,
and - 69
Name
Mady Traore
Jordan Geror
Donta Scott | 2024 | F
F
F | Rec
Min
09:25
19:15
20:09 | yce
FG
M-A
1-1
0-4
3-9 | Jor
-16 (7-
3P
M-A
0-0
0-1
1-6
 | 13)
FT
M-A
0-0
0-2
1-1 | Reb
OR E | ounds
or tor
1 2
2 3
2 2 | Fouls
PF FD
0 0
2 2
1 1
 | TP | AS | TO
2
2
 | y F
st
1 | Bloc
BS
0
1 | ks
BA
0
1
 | +/-
-9
-13
-8 | Sho
1 st FG?
3PT
FT?
2 nd FG? | 6 ·
%
6 · | 10-29
3-14
9-10
12-29 | 34.5%
21.4%
90%
41.4%
 |
| nch 10,
and - 69
Name
Mady Traore
Jordan Geror
Donta Scott
Jahmir Young | 12024 | F
F
G | Bry
Rec
Min
09:25
19:15 | yce
cord: 15
FG
M-A
1-1
0-4 | Jor
5-16 (7-
3P
M-A
0-0
0-1
 | dan
13)
FT
M-A
0-0
0-2 | Reb
or c
1
1
1 | ounds
or ToT
1 2
2 3 | Fouls
PF FD
0 0
2 2
 | | AS | то
2
 | у F
sт
1 | Bloc
BS 0
0
1
0 | k,
ks
0
1
0
2
 | +/-
-9
·13 | Sho
1 st FG?
3PT
FT? | 6 ·
%
6 ·
% | 10-29
3-14
9-10 | 34.5%
21.4%
90%
41.4%
30.8%
 |
| nch 10,
and - 69
Name
Mady Traore
Jordan Geror
Donta Scott
Jahmir Young
DeShawn Ha
Jahari Long | nimo
grris-Smith | F
F
G | Rec
Min
09:25
19:15
20:09
30:14
28:01
22:49 | yce
FG
M-A
1-1
0-4
3-9
4-14
4-8
2-4 | Jor
-16 (7-
3P
M-A
0-0
0-1
1-6
0-5
1-2
1-2
 | 13)
FT
M-A
0-0
0-2
1-1
8-9
0-2
2-2 | Reb
OR 0
1
1
2
0 | ounds
DR TOT
1 2
2 3
2 2
6 7
2 4
3 3 | Fouls
PF FD
0 0
2 2
1 1
1 6
3 2
0 1
 | TP
2
0
8
16
9
7 | AS
1
1
4
3
2 | TO
2
2
3
0
0
 | y F
st
0
1
1
3
1
0 | Bloc
BS
0
1
0
1
0 | ks
BA
0
1
2
0
0
0
 | +/-
-9
-13
-8
-21
0
-12 | Sho
1 st FG9
3PT
FT9
2 nd FG9
3PT | 6
5
6
7
8 | 10-29
3-14
9-10
12-29
4-13 | 34.5%
21.4%
90%
41.4%
 |
| nch 10,
and - 69
Mady Traore
Jordan Geror
Donta Scott
Jahmir Young
DeShawn Ha
Jahari Long
Jahari Long | nimo
grris-Smith
, Jr. | F
F
G | Rec
Min
09:25
19:15
20:09
30:14
28:01
22:49
27:12 | yce
FG
M-A
1-1
0-4
3-9
4-14
4-8
2-4
4-8 | Jor
3P
M-A
0-0
0-1
1-6
0-5
1-2
1-2
1-3
 | 13)
FT
M-A
0-0
0-2
1-1
8-9
0-2
2-2
4-5 | Reb
or c
1
1
2
0
0 | ounds
or TOT
1 2
2 3
2 2
6 7
2 4
3 3
1 1 | Fouls
PF FD
0 0
2 2
1 1
1 6
3 2
0 1
4 3
 | TP
2
0
8
16
9
7
13 | AS
1
1
1
3
2
0 | TO
2
2
3
0
0
0
 | y F
st
0
1
1
3
1
0
2 | Bloc
BS
0
1
0
1
0
1
0
1
0 | ks
BA
0
1
2
-
0
0
0
-
0
 | +/-
-9
-13
-8
-21
0
-12
-9 | Sha
1 st FG?
3PT
FT?
2 nd FG?
3PT
FT?
GM FG?
3PT | 6 ·
%
6 ·
% | 10-29
3-14
9-10
12-29
4-13
9-15
22-58
7-27 | 34.5%
21.4%
90%
41.4%
30.8%
60%
37.9%
25.9%
 |
| nch 10,
and - 69
Mady Traore
Jordan Geror
Donta Scott
Jahmir Young
DeShawn Ha
Jahari Long
Jahari Long
Jamie Kaiser
Noah Batchei | 2024
nimo
gris-Smith
or | F
F
F
G
G | Rec
Min
09:25
19:15
20:09
30:14
28:01
22:49
27:12
18:00 | yce
FG
M-A
1-1
0-4
3-9
4-14
4-8
2-4
4-8
3-7 | Jor
3P
M-A
0-0
0-1
1-6
0-5
1-2
1-2
1-3
3-7
 | 13)
FT
M-A
0-0
0-2
1-1
8-9
0-2
2-2
4-5
0-0 | Reb
or c
1
1
2
2
0
0
0 | ounds
partor
1 2
2 3
2 2
6 7
2 4
3 3
1 1
0 0 | Fouls
PF FD
0 0
2 2
1 1
1 6
3 2
0 1
4 3
1 0
 | TP
2
0
8
16
9
7
13
9 | AS
1
1
1
0
4
3
2
0
0
0 | TO
0
2
3
0
0
1
 | ST
0
1
1
3
1
0
2
0 | Bloc
BB 0
0
1
0
1
0
0 | ks
BA
0
1
2
0
0
0
0
0
 | +/-
-9
-13
-8
21
0
.12
-9
-3 | Sha
1 st FG ⁹
3PT
FT ⁹
2 nd FG ⁹
3PT
FT ⁹
GM FG ⁹
3PT
FT ⁹ | 6
6
6
6
6
6
8
6
8 | 10-29
3-14
9-10
12-29
4-13
9-15
22-58
7-27
18-25 | 34.5%
21.4%
90%
41.4%
30.8%
60%
37.9%
25.9%
72.0%
 |
| nch 10,
and - 69
Name
Mady Traore
Jordan Geror
Donta Scott
Jahmir Young
DeShawn Ha
Jahari Long
Jamie Kaiser
Noah Batchel
Caelum Swar | nimo
rris-Smith
, Jr.
lor
nton-Rodger | F
F
F
G
G | Rec
Min
09:25
19:15
20:09
30:14
28:01
22:49
27:12
18:00
21:39 | yce
FG
M-A
1-1
0-4
3-9
4-14
4-8
2-4
4-8
3-7
1-2 | Jor
3P
M-A
0-0
0-1
1-6
0-5
1-2
1-2
1-3
 | dan
FT
M-A
0-0
0-2
1-1
8-9
0-2
2-2
4-5
0-0
3-4 | Reb
or c
1
1
2
0
0
0
0
1 | ounds
be tot
1 2
2 3
2 2
6 7
2 4
3 3
1 1
0 0
2 3 | Fouls
PF FD
0 0
2 2
1 1
1 6
3 2
0 1
4 3
1 0
5 2
 | TP
2
0
8
16
9
7
13
9
5 | AS
1
1
1
0
4
3
2
0
0
0
0 | TO
0
2
3
0
0
1
0
 | ST
0
1
1
3
1
0
2
0
0 | Bloc
BB 0
0
1
0
0
1
0
0
0
0
0
0 | ks
BA
0
1
0
2
0
0
0
0
0
0
0
0
0
 | +/-
-9
-13
-8
-21
0
-12
-9
-3
-5 | Sha
1 st FG ⁹
3PT
FT ⁹
2 nd FG ⁹
3PT
FT ⁹
GM FG ⁹
3PT
FT ⁹ | 6
6
6
6
6
6
8
6
8 | 10-29
3-14
9-10
12-29
4-13
9-15
22-58
7-27
18-25 | 34.5%
21.4%
90%
41.4%
30.8%
60%
37.9%
25.9%
 |
| nch 10,
and - 69
Name
Mady Tracre
Jordan Geror
Donta Scott
Jahmir Young
DeShawn Ha
Jahari Long
Jamie Kaiser
Noah Batche
Caelum Swai
Jahnathan La | nimo
rris-Smith
, Jr.
lor
nton-Rodger | F F G G | Rec
Min
09:25
19:15
20:09
30:14
28:01
22:49
27:12
18:00 | yce
FG
M-A
1-1
0-4
3-9
4-14
4-8
2-4
4-8
3-7
1-2
0-1 | Jor
3P
M-A
0-0
0-1
1-6
0-5
1-2
1-2
1-3
3-7
0-0
0-1
 | 13)
FT
M-A
0-0
0-2
1-1
8-9
0-2
2-2
4-5
0-0 | Reb
or t
1
1
2
0
0
0
0
1
0 | ounds
partor
1 2
2 3
2 2
6 7
2 4
3 3
1 1
0 0 | Fouls
PF FD
0 0
2 2
1 1
1 6
3 2
0 1
4 3
1 0
 | TP
2
0
8
16
9
7
13
9 | AS
1
1
1
0
4
3
2
0
0
0 | TO
0
2
3
0
0
1
 | ST
0
1
1
3
1
0
2
0 | Bloc
BB 0
0
1
0
0
1
0
0
0
0
0
0 | ks
BA
0
1
2
0
0
0
0
0
 | +/-
-9
-13
-8
21
0
.12
-9
-3 | Sha
1 st FG ⁹
3PT
FT ⁹
2 nd FG ⁹
3PT
FT ⁹
GM FG ⁹
3PT
FT ⁹ | 6
6
6
6
6
6
8
6
8 | 10-29
3-14
9-10
12-29
4-13
9-15
22-58
7-27
18-25 | 34.5%
21.4%
90%
41.4%
30.8%
60%
37.9%
25.9%
72.0%
 |
| rch 10,
and - 69
Name
Mady Traore
Jordan Geror
Donta Scott
Jahmir Young
DeShawn Ha
Jahmir Young
Jahmir Kaung
Jahmir Kaung
Jaharithan La
Jahnathan La | nimo
rris-Smith
, Jr.
lor
nton-Rodger | F F G G | Rec
Min
09:25
19:15
20:09
30:14
28:01
22:49
27:12
18:00
21:39 | yce
FG
M-A
1-1
0-4
3-9
4-14
4-8
2-4
4-8
3-7
1-2 | Jor
3P
M-A
0-0
0-1
1-6
0-5
1-2
1-2
1-3
3-7
0-0
0-1
 | dan
FT
M-A
0-0
0-2
1-1
8-9
0-2
2-2
4-5
0-0
3-4 | Reb
or c
1
1
2
0
0
0
0
1
0
1 | ounds
prot
1 2
2 3
2 2
6 7
4
3 3
1 1
0 0
2 3
0 0 | Fouls
PF FD
0 0
2 2
1 1
1 6
3 2
0 1
4 3
1 0
5 2
 | TP
2
0
8
16
9
7
13
9
5
0 | AS
1
1
1
0
4
3
2
0
0
0
0
0
11 | TO
0
2
3
0
0
0
1
9
 | ST
0
1
1
3
1
0
2
0
0
0
0
8 | Bloc
BS 0
0
1
0
0
1
0
0
0
0
0
0
0
0
0
2 | ks
BA
0
1
0
2
0
0
0
0
0
0
0
0
0
0
0
0
0
0
0
0
 | +/-
-9
-13
-8
-21
0
-12
-9
-3
-5
0
-16 | Sha
1 st FG ⁹
3PT
FT ⁹
2 nd FG ⁹
3PT
FT ⁹
GM FG ⁹
3PT
FT ⁹ | 6
6
6
6
6
6
8
6
8 | 10-29
3-14
9-10
12-29
4-13
9-15
22-58
7-27
18-25 | 34.5%
21.4%
90%
41.4%
30.8%
60%
37.9%
25.9%
72.0%
 |
| rch 10,
and - 69
<u>Name</u>
Mady Traore
Jordan Geroor
Donta Scott
Jahari Long
Jahari Long
Jahari Long
Jahari Lang
Jahari Lang
Jahari tang
Jahari tang Jahari tang Jahari tang Jahari tang Jaha | nimo
rris-Smith
, Jr.
lor
nton-Rodger | F F G G | Rec
Min
09:25
19:15
20:09
30:14
22:49
27:12
18:00
21:39
03:16 | Cord: 15
FG
MA
1-1
0-4
3-9
4-14
4-8
2-4
4-8
3-7
1-2
0-1
22-58 | 3P
MA
0-0
0-1
1-6
0-5
1-2
1-2
1-3
3-7
0-0
0-1
7-27 | 13)
FT
M-A
0-0
0-2
1-1
8-9
0-2
2-2
4-5
0-0
3-4
0-0
3-4
0-0
18-25 | Reb
or c
1
1
2
0
0
0
0
1
0
1 | ounds
prot
1 2
2 3
2 2
6 7
2 3
3 3
1 1
0 0
2 3
0 0
0 1 | Fouls
PF FD
0 0
2 2
1 1
1 6
3 2
0 1
4 3
1 0
5 2
2 0 | TP
2
0
8
16
9
7
13
9
5
0
0 | AS
1
1
1
0
4
3
2
0
0
0
0
0
11 | TO
0
2
3
0
0
0
1
9 | ST
0
1
1
3
1
0
2
0
0
0
0
8 | Bloc
BS
0
0
1
0
0
1
0
0
0
0
0
0
0 | ks
BA
0
1
0
2
0
0
0
0
0
0
0
0
0
0
0
0
0
0
0
0 | +/-
-9
-13
-8
-21
0
-12
-9
-3
-5
0
-16 | Sha
1 st FG ⁹
3PT
FT ⁹
2 nd FG ⁹
3PT
FT ⁹
GM FG ⁹
3PT
FT ⁹ | 6
6
6
6
6
6
8
6
8 | 10-29
3-14
9-10
12-29
4-13
9-15
22-58
7-27
18-25 | 34.5%
21.4%
90%
41.4%
30.8%
60%
37.9%
25.9%
72.0% |
| rch 10,
and -69
Name
Mady Traore
Jordan Geror
Dorita Scott
Jahmir Young
Jahmir Young
Jahari Long
Jahmir Kaiser
Naah Batche
Caelum Sway
Jahnathan La
n
Is | nimo
rris-Smith
, Jr.
lor
nton-Rodger | F F G G | Rec
Min
09:25
19:15
20:09
30:14
22:49
27:12
18:00
21:39
03:16 | yce
FG
M-A
1-1
0-4
3-9
4-14
4-8
2-4
4-8
3-7
1-2
0-1 | Jor
3P
MA
0-0
0-1
1-6
0-5
1-2
1-2
1-3
3-7
0-0
0-1
7-27
3P
3P
3P
3P
3P
3-7
0-0
0-1
1-3
3-7
0-0
0-1
1-4
3-7
1-2
1-2
1-3
3-7
1-2
1-3
3-7
1-2
1-3
3-7
1-2
1-3
3-7
1-2
1-3
3-7
1-2
1-3
3-7
1-2
1-3
3-7
1-2
1-3
3-7
1-2
1-3
3-7
1-2
1-3
3-7
1-2
1-3
3-7
1-2
1-3
3-7
1-2
1-3
3-7
1-2
1-3
3-7
1-2
1-3
3-7
1-2
1-2
1-3
3-7
1-2
1-2
1-3
3-7
1-2
1-2
1-2
1-2
1-2
1-2
1-2
1-2
 | 13)
FT
M-A
0-0
0-2
1-1
8-9
0-2
2-2
4-5
0-0
3-4
0-0
18-25
11)
FT | Reb
or 1
1
1
2
0
0
0
0
1
1
7
1 | ounds
prot
1 2
2 3
2 2
6 7
2 3
3 3
1 1
0 0
2 3
0 0
0 1 | Fouls
PF FD
0 0
2 2
1 1
1 6
3 2
0 1
4 3
1 0
5 2
2 0
 | TP
2
0
8
16
9
7
13
9
5
0
0
69 | AS
1
1
1
0
4
3
2
0
0
0
0
0
0
11
Te | TO
0
2
2
3
0
0
0
1
0
0
1
9
9
9
 | y F
ST
0
1
1
3
1
0
2
0
0
0
0
0
0
0
0
0
0
0
0
0 | Bloc
BS 0
0
1
0
0
1
0
0
0
0
0
0
0
0
0
2 | ks
BA
0
1
0
2
0
0
0
0
0
0
0
0
0
0
0
0
0
0
0
0
 | +/-
-9
13
-8
-21
0
-12
-9
-3
-5
0
16
DNE | Sho
1 st FG%
3PT
FT%
2 nd FG%
3PT
FT%
GM FG%
3PT
FT% | 6 **
6 **
6 **
6 **
8 **
8 ** | 10-29
3-14
9-10
12-29
4-13
9-15
22-58
7-27
18-25 | 34.5%
21.4%
90%
41.4%
30.8%
60%
37.9%
25.9%
72.0%
punds: 3, 4
 |
| rch 10,
and - 69
Name
Mady Traore
Jordan Geror
Donta Scott
Jahmit Young
Dashawn Ha
Jahari Long
DeShawn Ha
Jahari Long
Jahna Kaiser
Noah Batche
Sta - 85
Name | nimo
g
rris-Smith
, Jr.
lor
Inton-Rodgeu
mothe | F F F G G | Bry
Rec
Min
09:25
19:15
20:09
30:14
22:49
27:12
18:00
21:39
03:16
8
8
8
8
8
8
8
8
8
8
8
8
8
8
8
8
8
8
8 | VCE
FG
MA
1-1
0-4
3-9
4-14
4-8
3-7
1-2
0-1
22-58
FG
MA | 5-16 (7-
3P
M-A
0-0
0-1
1-6
0-5
1-2
1-2
1-2
1-3
3-7
0-0
0-1
7-27
5-16 (9-
3P
M-A
 | dan
13)
FT
M-A
0-0
0-2
1-1
8-9
0-2
2-2
4-5
0-0
3-4
0-0
18-25
11)
FT
M-A | Reb
08 1
1
1
1
2
0
0
1
1
0
0
1
1
0
0
1
1
0
0
1
1
0
0
1
1
0
0
1
1
1
0
1
1
1
1
0
1
1
1
1
1
1
1
1
1
1
1
1
1 | OUINDS
DR TOT
1 2 2
2 2
2 2
2 2
2 2
2 2
2 3
0 0
0 1
19 26
OUINDS
DR TOT | Fouls
PF FD
0 0 0
2 2
1 1
1 6
3 2
2 0 1
4 3
1 0
5 2
2 0
0 1
4 3
7
19 17
Fouls
PF FD
 | TP
2
0
8
16
9
7
13
9
5
0
0
69
TP | AS
1
1
1
0
4
3
2
0
0
0
0
0
0
111
Te | TO
0
2
2
3
0
0
0
1
9
Extension
TO
 | y F
ST
0
1
1
3
1
0
2
0
0
0
0
0
cal f
ST
ST | Bloc
BS
0
0
1
0
0
1
0
0
1
0
0
0
0
0
0
0
0
0
0
0
0
0 | ks
BA
0
1
0
0
0
0
0
0
0
0
0
0
0
0
0
 | +/-
-9
-13
-8
-21
0
-12
-9
-3
-5
0
-16
0NE
+/- | Sha
1 st FG ⁹
3PT
FT ⁹
2 nd FG ⁹
3PT
FT ⁹
De
Sha
1 st FG ⁹ | 6 %
6 %
6 2 %
6 2 %
6 2 %
7 %
6 2 % | 10-29
3-14
9-10
12-29
4-13
9-15
22-58
7-27
18-25
all Rebo | 34.5%
21.4%
90%
41.4%
30.8%
60%
37.9%
25.9%
72.0%
ounds: 3,1
eriod
37.5%
 |
| rch 10,
and - 69
Name
Mady Traore
Jordan Geror
Doshara Long
Jamie Kaiser
Noah Batche
Caelum Swai
Jahrathan La
Noah Batche
St 85
Name
Qudus Waha | nimo
g
rris-Smith
, Jr.
lor
Inton-Rodgeu
mothe | F F G G | Bry
Rec
Min
09:25
19:15
20:09
30:14
28:01
27:12
18:00
03:16
Rec
Min
30:02 | VCE
FG
M-A
1-1
0-4
3-9
4-14
4-8
2-4
4-8
2-4
4-8
2-4
4-8
2-4
4-8
2-4
0-1
1-2
0-1
22-58
FG
M-A
7-10 | 5-16 (7-
3P
M-A
0-0
0-1
1-6
0-5
1-2
1-2
1-3
3-7
0-0
0-1
7-27
5-16 (9-
3P
M-A
0-0
0-1
7-27
5-16 (9-
5-2
1-2
1-2
1-3
1-2
1-2
1-3
1-2
1-2
1-2
1-2
1-2
1-2
1-2
1-2
 | (13)
FT
M-A
0-0
0-2
2-2
2-2
4-5
0-0
0-2
2-2
2-2
4-5
0-0
0-2
2-2
1-1
18-25
(14)
FT
FT
M-A
5-5 | Reb
or t
1
1
1
2
0
0
0
1
0
0
1
0
0
1
0
0
1
0
0
1
0
0
1
0
0
1
0
0
1
0
0
1
0
0
1
0
0
1
0
0
1
0
0
8
1
1
0
0
8
1
1
0
0
8
1
1
0
0
8
1
1
0
1
0 | OULDS
DR TOT
1 2 2
2 2 2
6 7
2 4
3 3
1 1
0 0
0 0
0 1
19 26
OULDS
OULDS
OULDS
OULDS
OULDS
OULDS
OULDS
OULDS
OULDS
OULDS
OULDS
OULDS
OULDS
OULDS
OULDS
OULDS
OULDS
OULDS
OULDS
OULDS
OULDS
OULDS
OULDS
OULDS
OULDS
OULDS
OULDS
OULDS
OULDS
OULDS
OULDS
OULDS
OULDS
OULDS
OULDS
OULDS
OULDS
OULDS
OULDS
OULDS
OULDS
OULDS
OULDS
OULDS
OULDS
OULDS
OULDS
OULDS
OULDS
OULDS
OULDS
OULDS
OULDS
OULDS
OULDS
OULDS
OULDS
OULDS
OULDS
OULDS
OULDS
OULDS
OULDS
OULDS
OULDS
OULDS
OULDS
OULDS
OULDS
OULDS
OULDS
OULDS
OULDS
OULDS
OULDS
OULDS
OULDS
OULDS
OULDS
OULDS
OULDS
OULDS
OULDS
OULDS
OULDS
OULDS
OULDS
OULDS
OULDS
OULDS
OULDS
OULDS
OULDS
OULDS
OULDS
OULDS
OULDS
OULDS
OULDS
OULDS
OULDS
OULDS
OULDS
OULDS
OULDS
OULDS
OULDS
OULDS
OULDS
OULDS
OULDS
OULDS
OULDS
OULDS
OULDS
OULDS
OULDS
OULDS
OULDS
OULDS
OULDS
OULDS
OULDS
OULDS
OULDS
OULDS
OULDS
OULDS
OULDS
OULDS
OULDS
OULDS
OULDS
OULDS
OULDS
OULDS
OULDS
OULDS
OULDS
OULDS
OULDS
OULDS
OULDS
OULDS
OULDS
OULDS
OULDS
OULDS
OULDS
OULDS
OULDS
OULDS
OULDS
OULDS
OULDS
OULDS
OULDS
OULDS
OULDS
OULDS
OULDS
OULDS
OULDS
OULDS
OULDS
OULDS
OULDS
OULDS
OULDS
OULDS
OULDS
OULDS
OULDS
OULDS
OULDS
OULDS
OULDS
OULDS
OULDS
OULDS
OULDS
OULDS
OULDS
OULDS
OULDS
OULDS
OULDS
OULDS
OULDS
OULDS
OULDS
OULDS
OULDS
OULDS
OULDS
OULDS
OULDS
OULDS
OULDS
OULDS
OULDS
OULDS
OULDS
OULDS
OULDS
OULDS
OULDS
OULDS
OULDS
OULDS
OULDS
OULDS
OULDS
OULDS
OULDS
OULDS
OULDS
OULDS
OULDS
OULDS
OULDS
OULDS
OULDS
OULDS
OULDS
OULDS
OULDS
OULDS
OULDS
OULDS
OULDS
OULDS
OULDS
OULDS
OULDS
OULDS
OULDS
OULDS
OULDS
OULDS
OULDS
OULDS
OULDS
OULDS
OULDS
OULDS
OULDS
OULDS
OULDS
OULDS
OULDS
OULDS
OULDS
OULDS
OULDS
OULDS
OULDS
OULDS
OULDS
OULDS
OULDS
OULDS
OULDS
OULDS
OULDS
OULDS
OULDS
OULDS
OULDS
OULDS
OULDS
OULDS
OULDS
OULDS
OULDS
OULDS
OULDS
OULDS
OULDS
OULDS
OULDS
OULDS
O | Fouls
FF FD
0 0
2 2
1 1
6 3
2 0
1 3
2 0
1 0
5 2
2 0
19 17
FF FOULS
FF FF FE
1 4
3 7
1 0
1 0
1 1
1 1
1 1
1 1
1 1
1 1
 | TP
2
0
8
16
9
7
13
9
5
0
0
69
7
13
9
5
0
0
69 | AS
1
1
1
0
4
3
2
0
0
0
0
0
0
11
Te
AS
2 | TO 0 2 2 3 0 0 2 2 3 0 0 1 1 0 0 1 1 9 9 0 1 1 9 0 1 1 9 0 1 1 9 0 1 1 9 0 1 1 9 0 1 1 9 0 1 1 9 0 1 <th1< th=""> 1 <th1< th=""> <th1< th=""></th1<></th1<></th1<>
 | y F
ST
0
1
1
3
1
0
2
0
0
0
0
0
cal f
ST
2 | Bloc
BS
0
0
1
0
0
1
0
0
1
0
0
0
0
0
0
0
0
0
0
0
0
0 | ks
BA
0
1
0
0
0
0
0
0
0
0
0
0
0
0
0
 | +/-
-9
-13
-8
-21
0
-12
-9
-3
-5
0
-16
DNE
+/-
20 | Sho
1 st FG°
3PT
FT°
2 nd FG°
3PT
FT°
0
GM FG°
3PT
T st FG°
3PT | 6 %
6 %
6 2
%
6 2
% | 10-29
3-14
9-10
12-29
4-13
9-15
22-58
7-27
18-25
all Rebo | 34.5%
21.4%
90%
41.4%
30.8%
60%
37.9%
25.9%
72.0%
bunds: 3,1
ariod
37.5%
25.0%
 |
| rch 10,
and - 69
Name
Mady Traore
Jordan Geror
Donta Scott
Jahnif Young
Doshawn Ha
Jahari Long
Jamie Kaiser
Noah Batche
Caelum Swai
Jahnafhan La
Jahanithan La
Jahanithan La
Jahanathan La
St 85
Name
Qudus Waha
Zach Hicks | himo
arris-Smith
, Jr.
Ior
Inton-Rodger
mothe | F F F G G F F | Bry
Min
09:25
19:15
20:09
27:12
18:00
27:12
18:00
21:39
03:16
Rec
Min
30:02
15:19 | VCE
FG
M-A
1-1
0-4
4-14
4-8
2-4
4-14
4-8
2-4
4-14
4-8
2-4
4-14
4-8
2-4
4-14
4-8
2-4
4-14
4-8
7-10
1-6 | 5-16 (7-27
3P
MA
0-0
0-1
1-6
0-5
1-2
1-2
1-3
3-7
0-0
0-1
7-27
3P
MA
0-0
0-1
1-6
(9-9
3P
MA
0-0
0-1
1-6
(9-1
1-6
(9-1
1-2
1-2
1-3
3-7
0-0
0-1
1-3
3-7
0-0
0-1
1-4
(9-1
1-4
(9-1
1-2
1-2
1-2
1-2
1-2
1-2
1-2
1
 | dan
13)
FT
M-A
0-0
0-2
1-1
8-9
0-2
1-1
8-9
0-2
2-2
2-2
2-2
2-2
1-1
8-9
0-2
1-1
8-9
0-2
1-1
1-1
8-9
0-2
1-1
1-1
8-9
0-2
1-1
1-1
8-9
0-2
1-1
1-1
8-9
0-2
1-1
1-1
8-9
0-2
1-1
1-1
8-9
0-2
1-1
1-1
8-9
0-2
1-1
1-1
8-9
0-2
1-1
1-1
8-9
0-2
1-1
1-1
8-9
0-2
1-1
1-1
8-9
0-2
1-1
1-1
8-9
0-2
1-1
1-1
8-9
0-2
1-1
1-1
8-9
0-2
1-1
1-1
8-9
0-2
1-1
1-1
8-5
0-0
1-1
1-1
8-5
0-0
1-1
1-1
8-5
0-0
1-1
1-1
8-5
1-1
1-1
8-5
1-1
1-1
8-5
1-1
1-1
8-5
1-1
1-1
8-5
1-1
1-1
8-5
1-1
1-1
8-5
1-1
1-1
8-5
1-1
1-1
8-5
1-1
1-1
8-5
1-1
1-1
1-1
1-1
1-1
1-1
1-1
1 | Reb
OR 1
1
1
2
0
0
1
1
0
0
1
1
0
0
1
1
0
0
1
1
0
0
0
1
1
0
0
0
1
1
0
0
1
0
0
1
0
1
0
0
1
0
0
1
0
0
1
0
0
0
0
0
0
0
0
0
0
0
0
0 | ounds
DR TOT
1 2 2
2 2 2
6 7
2 4
3 3
2 3
0 0
0 1
19 26
DOUNDES
DR TOT
10 15 3
3 3 | Fouls PF FD 0 0 2 2 1 1 3 2 0 1 4 3 1 0 5 2 0 1 1 1 5 2 0 1 1 1 7 1 4 4
 | TP
2
0
8
16
9
7
13
9
5
0
0
69
TP
19
2 | AS
1
1
1
1
0
4
3
2
0
0
0
0
0
0
0
0
0
0
0
0
0 | TO
0
2
3
0
0
0
1
0
0
1
9
Schni
2
0
TO
2
3
0
0
0
1
9
Schni
 | y F
ST
0
1
1
3
1
0
2
0
0
0
0
0
8
ST
2
0
0
0
0
0
0
0
0
0
0
0
0
0 | Bloc
BS 0
0
1
0
0
1
0
0
0
1
0
0
0
0
0
0
0
0
0
0 | k,
ks
ва
0
1
0
2
0
0
0
0
0
0
0
0
0
0
0
0
0
 | +/-
-9
-13
-8
-21
0
-12
-9
-3
-5
0
-16
DNE
+/-
20
8 | Sha
1 st FG ⁹
3PT
FT ⁹
2 nd FG ⁹
3PT
FT ⁹
De
5
5
5
5
7
7
7
7
7
7
7
7
7
7
7
7
7
7
7 | 6
%
6
%
6
3
8
4
8
8
8
8
8
8
8
8
8
8
8
8
8
8
8
8
8 | 10-29
3-14
9-10
12-29
4-13
9-15
22-58
7-27
18-25
18-25
18-25
18-25
18-25
18-25
18-25
18-25
12-29
18-25
18-25
18-25
19-10
18-29
18-29
18-29
18-29
18-29
18-29
18-29
18-29
18-29
18-29
18-29
18-29
18-29
18-29
18-29
18-25
18-25
18-25
18-25
18-25
18-25
18-25
18-25
18-25
18-25
18-25
18-25
18-25
18-25
18-25
18-25
18-25
18-25
18-25
18-25
18-25
18-25
18-25
18-25
18-25
18-25
18-25
18-25
19-15
18-25
18-25
18-25
18-25
18-25
18-25
18-25
18-25
18-25
18-25
18-25
18-25
18-25
18-25
18-25
18-25
18-25
18-25
18-25
18-25
18-25
18-25
18-25
18-25
18-25
18-25
18-25
18-25
18-25
18-25
18-25
18-25
18-25
18-25
18-25
18-25
18-25
18-25
18-25
18-25
18-25
18-25
18-25
18-25
18-25
18-25
18-25
18-25
18-25
18-25
18-25
18-25
18-25
18-25
18-25
18-25
18-25
18-25
18-25
18-25
18-25
18-25
18-25
18-25
18-25
18-25
19-25
19-25
19-25
19-25
19-25
19-25
19-25
19-25
19-25
19-25
19-25
19-25
19-25
19-25
19-25
19-25
19-25
19-25
19-25
19-25
19-25
19-25
19-25
19-25
19-25
19-25
19-25
19-25
19-25
19-25
19-25
19-25
19-25
19-25
19-25
19-25
19-25
19-25
19-25
19-25
19-25
19-25
19-25
19-25
19-25
19-25
19-25
19-25
19-25
19-25
19-25
19-25
19-25
19-25
19-25
19-25
19-25
19-25
19-25
19-25
19-25
19-25
19-25
19-25
19-25
19-25
19-25
19-25
19-25
19-25
19-25
19-25
19-25
19-25
19-25
19-25
19-25
19-25
19-25
19-25
19-25
19-25
19-25
19-25
19-25
19-25
19-25
19-25
19-25
19-25
19-25
19-25
19-25
19-25
19-25
19-25
19-25
19-25
19-25
19-25
19-25
19-25
19-25
19-25
19-25
19-25
19-25
19-25
19-25
19-25
19-25
19-25
19-25
19-25
19-25
19-25
19-25
19-25
19-25
19-25
19-25
19-25
19-25
19-25
19-25
19-25
19-25
19-25
19-25
19-25
19-25
19-25
19-25
19-25
19-25
19-25
19-25
19-25
19-25
19-25
19-25
19-25
19-25
19-25
19-25
19-25
19-25
19-25
19-25
19-25
19-25
19-25
19-25
19-25
19-25
19-25
19-25
19-25
19-25
19-25
19-25
19-25 | 34.5%
21.4%
90%
41.4%
30.8%
60%
37.9%
25.9%
72.0%
bunds: 3,1
ariod
37.5%
25.0%
90.9%
 |
| rch 10,
and - 69
Mady Traore
Jordan Gerory
Donta Scott
Jahmir Young
Doshawn Ha
Jahari Long
Jahari Kaiser
Noah Batchel
Caelum Swas
St 95
Name
St 95
Name
Qudus Waha
Zach Hicks
Ace Baldwin. | himo
g
rris-Smith
, Jr.
lor
nton-Rodgen
mothe | F F F G G F F | Bry
Rec
Min
09:25
19:15
20:09
30:14
28:01
27:12
18:00
03:16
Rec
Min
30:02 | VCE
FG
M-A
1-1
0-4
3-9
4-14
4-8
2-4
4-8
2-4
4-8
2-4
4-8
2-4
4-8
2-4
0-1
1-2
0-1
22-58
FG
M-A
7-10 | 5-16 (7-
3P
M-A
0-0
0-1
1-6
0-5
1-2
1-2
1-3
3-7
0-0
0-1
7-27
5-16 (9-
3P
M-A
0-0
0-1
7-27
5-16 (9-
5-2
1-2
1-2
1-3
1-2
1-2
1-3
1-2
1-2
1-2
1-2
1-2
1-2
1-2
1-2
 | (13)
FT
M-A
0-0
0-2
2-2
2-2
4-5
0-0
0-2
2-2
2-2
4-5
0-0
0-2
2-2
1-1
18-25
(14)
FT
FT
M-A
5-5 | Reb
OR 1
1
1
2
0
0
1
1
0
0
1
1
0
0
1
1
0
0
1
1
0
0
1
1
0
0
1
1
0
1
0
1
0
1
0
1
0
1
0
1
0
1
0
1
0
1
0
1
0
1
0
1
0
1
0
1
0
1
0
1
0
1
0
1
0
1
0
1
0
1
0
1
0
1
0
1
0
1
0
1
0
1
0
1
0
1
0
1
0
1
0
1
0
1
0
1
0
1
0
1
0
1
0
1
0
1
0
1
0
1
0
1
0
1
0
1
0
1
0
1
0
1
0
1
0
1
0
1
0
1
0
1
0
1
0
1
0
1
0
1
0
1
0
1
0
1
0
1
0
1
0
1
0
1
0
1
0
1
0
1
0
1
0
1
0
1
0
1
0
1
0
1
0
1
0
1
0
1
0
1
0
1
0
1
0
1
0
1
0
1
0
1
0
1
0
1
0
1
0
1
0
1
0
1
0
1
0
1
0
1
0
1
0
1
0
1
0
1
0
1
0
1
0
1
0
1
0
1
0
1
0
1
0
1
0
1
0
1
0
1
0
1
0
1
0
1
0
1
0
1
0
1
0
1
0
1
0
1
0
1
0
1
1
1
1
1
1
1
1
1
1
1
1
1 | OULDS
DR TOT
1 2 2
2 2 2
6 7
2 4
3 3
1 1
0 0
0 0
0 1
19 26
OULDS
OULDS
OULDS
OULDS
OULDS
OULDS
OULDS
OULDS
OULDS
OULDS
OULDS
OULDS
OULDS
OULDS
OULDS
OULDS
OULDS
OULDS
OULDS
OULDS
OULDS
OULDS
OULDS
OULDS
OULDS
OULDS
OULDS
OULDS
OULDS
OULDS
OULDS
OULDS
OULDS
OULDS
OULDS
OULDS
OULDS
OULDS
OULDS
OULDS
OULDS
OULDS
OULDS
OULDS
OULDS
OULDS
OULDS
OULDS
OULDS
OULDS
OULDS
OULDS
OULDS
OULDS
OULDS
OULDS
OULDS
OULDS
OULDS
OULDS
OULDS
OULDS
OULDS
OULDS
OULDS
OULDS
OULDS
OULDS
OULDS
OULDS
OULDS
OULDS
OULDS
OULDS
OULDS
OULDS
OULDS
OULDS
OULDS
OULDS
OULDS
OULDS
OULDS
OULDS
OULDS
OULDS
OULDS
OULDS
OULDS
OULDS
OULDS
OULDS
OULDS
OULDS
OULDS
OULDS
OULDS
OULDS
OULDS
OULDS
OULDS
OULDS
OULDS
OULDS
OULDS
OULDS
OULDS
OULDS
OULDS
OULDS
OULDS
OULDS
OULDS
OULDS
OULDS
OULDS
OULDS
OULDS
OULDS
OULDS
OULDS
OULDS
OULDS
OULDS
OULDS
OULDS
OULDS
OULDS
OULDS
OULDS
OULDS
OULDS
OULDS
OULDS
OULDS
OULDS
OULDS
OULDS
OULDS
OULDS
OULDS
OULDS
OULDS
OULDS
OULDS
OULDS
OULDS
OULDS
OULDS
OULDS
OULDS
OULDS
OULDS
OULDS
OULDS
OULDS
OULDS
OULDS
OULDS
OULDS
OULDS
OULDS
OULDS
OULDS
OULDS
OULDS
OULDS
OULDS
OULDS
OULDS
OULDS
OULDS
OULDS
OULDS
OULDS
OULDS
OULDS
OULDS
OULDS
OULDS
OULDS
OULDS
OULDS
OULDS
OULDS
OULDS
OULDS
OULDS
OULDS
OULDS
OULDS
OULDS
OULDS
OULDS
OULDS
OULDS
OULDS
OULDS
OULDS
OULDS
OULDS
OULDS
OULDS
OULDS
OULDS
OULDS
OULDS
OULDS
OULDS
OULDS
OULDS
OULDS
OULDS
OULDS
OULDS
OULDS
OULDS
OULDS
OULDS
OULDS
OULDS
OULDS
OULDS
OULDS
OULDS
OULDS
OULDS
OULDS
OULDS
OULDS
OULDS
OULDS
OULDS
OULDS
OULDS
OULDS
OULDS
OULDS
OULDS
OULDS
OULDS
OULDS
OULDS
OULDS
OULDS
OULDS
OULDS
OULDS
OULDS
OULDS
OULDS
OULDS
OULDS
OULDS
OULDS
OULDS
OULDS
OULDS
OULDS
OULDS
OULDS
OULDS
OULDS
OULDS
OULDS
OULDS
OULDS
OULDS
OULDS
OULDS
OULDS
OULDS
OULDS
OULDS
OULDS
OULDS
OULDS
OULDS
OULDS
OULDS
OULDS
OULDS
O | Fouls
FF FD
0 0
2 2
1 1
6 3
2 0
1 3
2 0
1 0
5 2
2 0
19 17
FF FOULS
FF FF FE
1 4
3 7
1 0
1 0
1 1
1 1
1 1
1 1
1 1
1 1
 | TP
2
0
8
16
9
7
13
9
5
0
0
69
7
13
9
5
0
0
69 | AS
1
1
1
0
4
3
2
0
0
0
0
0
0
11
Te
AS
2 | TO 0 2 2 3 0 0 2 2 3 0 0 1 1 0 0 1 1 9 9 0 1 1 9 0 1 1 9 0 1 1 9 0 1 1 9 0 1 1 9 0 1 1 9 0 1 1 9 0 1 <th1< th=""> 1 <th1< th=""> <th1< th=""></th1<></th1<></th1<>
 | y F
ST
0
1
1
3
1
0
2
0
0
0
0
0
cal f
ST
2 | Bloc
BS
0
0
1
0
0
1
0
0
1
0
0
0
0
0
0
0
0
0
0
0
0
0 | k,
ks
ва
0
1
0
2
0
0
0
0
0
0
0
0
0
0
0
0
0
 | +/-
-9
-13
-8
-21
0
-12
-9
-3
-5
0
-16
DNE
+/-
20 | Sho
1 st FG°
3PT
FT°
2 nd FG°
3PT
FT°
0
GM FG°
3PT
T st FG°
3PT | 6
%
6
%
6
3
8
4
8
8
8
8
8
8
8
8
8
8
8
8
8
8
8
8
8 | 10-29
3-14
9-10
12-29
4-13
9-15
22-58
7-27
18-25
all Rebo | 34.5%
21.4%
90%
41.4%
30.8%
60%
37.9%
25.9%
72.0%
bunds: 3,1
ariod
37.5%
25.0%
 |
| rch 10,
and - 69
Mady Traore
Jordan Geror
Donta Scott
Jahmir Young
Dortha Scott
Jahmir Xuane
Noah Batche
Caelum Swai
Jahnathan La
Is
St 85
Name
Oudus Waha
Zach Hicks
Mame
DMarco Dun
Nick Kern | b
b
Jr.
n | F F F G G F F G G | Bry
Rec
09:25
19:15
20:09
30:14
28:01
27:12
18:00
21:39
03:16
03:16
03:16
03:16
03:16
03:16
03:16
03:16
03:16
03:16
03:16
03:16
03:16
03:16
03:16
03:16
03:16
03:16
03:16
03:16
03:16
03:16
03:16
03:16
03:16
03:16
03:16
03:16
03:16
03:16
03:16
03:16
03:16
03:16
03:16
03:16
03:16
03:16
03:16
03:16
03:16
03:16
03:16
03:16
03:16
03:16
03:16
03:16
03:16
03:16
03:16
03:16
03:16
03:16
03:16
03:16
03:16
03:16
03:16
03:16
03:16
03:16
03:16
03:16
03:16
03:16
03:16
03:16
03:16
03:16
03:16
03:16
03:16
03:16
03:16
03:16
03:16
03:16
03:16
03:16
03:16
03:16
03:16
03:16
03:16
03:16
03:16
03:16
03:16
03:16
03:16
03:16
03:16
03:16
03:16
03:16
03:16
03:16
03:16
03:16
03:16
03:16
03:16
03:16
03:16
03:16
03:16
03:16
03:16
03:16
03:16
03:16
03:16
03:16
03:16
03:16
03:16
03:16
03:16
03:16
03:16
03:16
03:16
03:16
03:16
03:16
03:16
03:16
03:16
03:16
03:16
03:16
03:16
03:16
03:16
03:16
03:16
03:16
03:16
03:16
03:16
03:16
03:16
03:16
03:16
03:16
03:16
03:16
03:16
03:16
03:16
03:16
03:16
03:16
03:16
03:16
03:16
03:16
03:16
03:16
03:16
03:16
03:16
03:16
03:16
03:16
03:16
03:16
03:16
03:16
03:16
03:16
03:16
03:16
03:16
03:16
03:16
03:16
03:16
03:16
03:16
03:16
03:16
03:16
03:16
03:16
03:16
03:16
03:16
03:16
03:16
03:16
03:16
03:16
03:16
03:16
03:16
03:16
03:16
03:16
03:16
03:16
03:16
03:16
03:16
03:16
03:16
03:16
03:16
03:16
03:16
03:16
03:16
03:16
03:16
03:16
03:16
03:16
03:16
03:16
03:16
03:16
03:16
03:16
03:16
03:16
03:16
03:16
03:16
03:16
03:16
03:16
03:16
03:16
03:16
03:16
03:16
03:16
03:16
03:16
03:16
03:16
03:16
03:16
03:16
03:16
03:16
03:16
03:16
03:16
03:16
03:16
03:16
03:16
03:16
03:16
03:16
03:16
03:16
03:16
03:16
03:16
03:16
03:16
03:16
03:16
03:16
03:16
03:16
03:16
03:16
03:16
03:16
03:16
03:16
03:16
03:16
03:16
03:16
03:16
03:16
03:16
03:16
03:16
03:16
03:16
03:16
03:16
03:16
03:16
03:16
03:16
03:16
03:16
03:16
03:16
03:16
03:16
03:16
03:16
03:16
03:16
03:16
03:16
03:16
03:16
03:16
03:16
03:16
03:16
03:16
03:16
03:16
03:16
03:16
03:16
03:16
03:16
03:16
03:16
03:16
03:16
03:16
03:16
03:16
03:16
03:16
03:16
03:16
03:16
03:16
03:1 | yCE
FG
MA
1-1
1-1
0-4
3-9
4-14
4-8
3-7
1-2
0-1
22-58
FG
MA
7-10
1-6
6-13
2-7
5-8 | 3-16 (7-27
3P
M-A
0-0
0-1
1-2
1-2
1-2
1-2
1-2
1-2
1-2
1 | dan
13)
FT
M-A
0-0
0-2
1-1
8-9
0-2
1-1
8-9
0-2
2-2
4-5
0-0
3-4
0-0
18-25
11)
FT
FT
M-A
5-5
0-0
3-4
0-0
0-2
1-1
8-9
0-2
1-1
8-9
0-2
1-1
8-9
0-2
1-1
8-9
0-2
1-1
8-9
0-2
1-1
8-9
0-2
1-1
8-9
0-2
1-1
8-9
0-2
1-1
8-9
0-2
1-1
8-9
0-2
1-1
8-9
0-2
1-1
8-9
0-2
1-1
8-9
0-2
1-1
8-9
0-2
1-1
8-9
0-2
1-1
8-9
0-2
1-1
8-9
0-2
1-1
8-9
0-2
1-1
8-9
0-2
1-1
8-9
0-2
1-1
8-9
0-2
1-1
8-9
0-2
1-1
8-9
0-2
1-1
8-9
0-2
1-1
8-9
1-1
8-9
0-2
1-1
8-9
0-2
1-1
8-9
1-1
8-9
1-1
8-9
0-2
1-1
8-9
1-1
8-9
1-1
8-9
1-1
8-9
1-1
8-9
1-1
8-9
1-1
8-9
1-1
8-9
1-1
8-9
1-1
8-9
1-1
8-9
1-1
8-9
1-1
8-9
1-1
8-9
1-1
8-9
1-1
8-9
1-1
8-9
1-1
8-9
1-1
8-9
1-1
8-9
1-1
8-9
1-1
8-9
1-1
1-1
1-1
1-1
1-1
1-1
1-1
1 | Reb
OR 1
1
1
2
0
1
2
0
1
0
1
0
1
0
1
0
1
1
1
1
2
0
0
1
1
1
1
1
0
1
1
1
1
1
0
1
1
1
1
1
0
1
1
1
1
1
0
1
1
1
1
1
0
1
1
1
1
0
1
1
1
1
0
1
1
1
1
1
1
0
1
1
1
1
1
1
1
1
1
1
1
1
1 | Counds
R TOT
1 2 2 3
2 2 2 2
2 3
2 2 2
4 3
3 3
1 1 1
2 3
0 0
0 1
19 26
Counds
Counds
Counds
Counds
Counds
Counds
Counds
Counds
Counds
Counds
Counds
Counds
Counds
Counds
Counds
Counds
Counds
Counds
Counds
Counds
Counds
Counds
Counds
Counds
Counds
Counds
Counds
Counds
Counds
Counds
Counds
Counds
Counds
Counds
Counds
Counds
Counds
Counds
Counds
Counds
Counds
Counds
Counds
Counds
Counds
Counds
Counds
Counds
Counds
Counds
Counds
Counds
Counds
Counds
Counds
Counds
Counds
Counds
Counds
Counds
Counds
Counds
Counds
Counds
Counds
Counds
Counds
Counds
Counds
Counds
Counds
Counds
Counds
Counds
Counds
Counds
Counds
Counds
Counds
Counds
Counds
Counds
Counds
Counds
Counds
Counds
Counds
Counds
Counds
Counds
Counds
Counds
Counds
Counds
Counds
Counds
Counds
Counds
Counds
Counds
Counds
Counds
Counds
Counds
Counds
Counds
Counds
Counds
Counds
Counds
Counds
Counds
Counds
Counds
Counds
Counds
Counds
Counds
Counds
Counds
Counds
Counds
Counds
Counds
Counds
Counds
Counds
Counds
Counds
Counds
Counds
Counds
Counds
Counds
Counds
Counds
Counds
Counds
Counds
Counds
Counds
Counds
Counds
Counds
Counds
Counds
Counds
Counds
Counds
Counds
Counds
Counds
Counds
Counds
Counds
Counds
Counds
Counds
Counds
Counds
Counds
Counds
Counds
Counds
Counds
Counds
Counds
Counds
Counds
Counds
Counds
Counds
Counds
Counds
Counds
Counds
Counds
Counds
Counds
Counds
Counds
Counds
Counds
Counds
Counds
Counds
Counds
Counds
Counds
Counds
Counds
Counds
Counds
Counds
Counds
Counds
Counds
Counds
Counds
Counds
Counds
Counds
Counds
Counds
Counds
Counds
Counds
Counds
Counds
Counds
Counds
Counds
Counds
Counds
Counds
Counds
Counds
Counds
Counds
Counds
Counds
Counds
Counds
Counds
Counds
Counds
Counds
Counds
Counds
Counds
Counds
Counds
Counds
Counds
Counds
Counds
Counds
Counds
Counds
Counds
Counds
Counds
Counds
Counds
Counds
Co | Fouls PF FD 2 2 1 1 3 2 1 1 5 2 1 1 5 2 1 1 1 0 1 1 1 1 1 1 1 1 1 1 1 1 1 1 1 1 1 1 1 1 1 1 1 1 1 1 2 2 3 1 2 2 3 1 | TP
2
0
8
16
9
7
13
9
5
0
0
69
TP
19
2
17
5
10 | AS
1
1
1
0
4
3
2
0
0
0
0
0
0
0
0
0
0
0
0
0 | TO
0
2
2
3
0
0
0
1
9
Schni
TO
2
0
4
0
0
1
9
Schni | ST
0
1
1
3
1
0
2
0
0
0
0
0
ST
2
0
1
0
2
0
0
0
0
0
0
2
0
0
0
0
0
0
0
0
0
0
0
0
0 | Bloc
BS
0
0
1
0
0
1
0
0
1
0
0
0
1
0
0
0
0
0
0 | k,
ks
BA
0
1
0
0
0
0
0
0
0
0
0
0
0
0
0 | +/-
-9
13
-8
-21
0
12
-9
-3
-5
0
16
DNE
+/-
20
8
17
4
1 | -
Shoo
1 st FG ³
2 nd FG ³
2 nd FG ³
3PT
FT ⁹
CM FG ³
3PT
FT ⁹
De
Shoo
3PT
FT ⁹
2 nd FG ³
3PT
FT ⁹
2 nd FG ³
3PT
FT ⁹
2 nd FG ³
3PT
FT ⁹
2 nd FG ³
3PT
FT ⁹
5 nd FG ³
5 nd FG ³ | 6
%
6
6
5
6
8
8
8
6
%
6
6
%
6
6
% | 10-29
3-14
9-10
12-29
4-13
9-15
22-58
7-27
18-25
all Rebo
2-8
10-11
18-30
4-12
9-11 | 34.5%
21.4%
90%
41.4%
60%
37.9%
25.9%
72.0%
ounds: 3.4
ariod
37.5%
25.0%
90.9%
60.0%
33.3%
81.8% |
| rch 10,
and - 69
Name
Mady Traore
Jordan Geror
Donta Scott
Jaharit Youn,
Dorshawn Ha
Jahari Long
Jahari Long
Jahari Long
Jahari Long
Jahari Long
Jahari Long
Jaharit Long
Jaha | a 2024 | F F F G G F F G G | Rec
Min
09:25
19:15
20:09
30:14
22:49
27:12
18:00
03:16
8
8
8
8
8
8
8
8
8
8
8
8
8 | yCE
FG
MA
3-9
4-14
3-9
4-14
3-9
4-14
4-8
2-4
4-8
2-4
4-8
2-4
4-8
2-4
4-8
2-4
4-8
2-4
4-8
2-4
4-8
2-4
4-8
2-4
4-8
2-4
4-8
2-4
4-8
2-4
4-8
2-4
4-8
2-4
4-8
2-4
4-8
2-4
4-8
2-4
4-8
2-4
4-8
2-4
4-8
2-4
4-8
2-4
4-8
2-4
4-8
2-4
4-8
2-4
4-8
2-4
4-8
2-4
4-8
2-4
4-8
2-4
4-8
3-7
1-2
2-55
6
6
6
6
6
6
6
6
6
6
6
6
6 | 3P
MA
0-0
0-1
1-6
0-5
1-2
1-2
1-3
3-7
0-0
0-1
7-27
3P
MA
0-0
0-1
7-27
3P
MA
0-0
0-1
3P
MA
0-0
0-1
3 -7
0-0
0-1
3 -7
3 -7
0-0
0-1
3 -7
3 -7
0-0
0-1
3 -7
3 - | dan
13)
FT
M-A
0-0
0-2
1-1
8-9
0-2
2-2
4-5
0-0
18-25
10
18-25
11)
FT
M-A
0-0
18-25
0-0
18-25
0-0
18-25
0-0
0-0
18-25
0-0
0-0
0-2
1-1
18-25
0-0
0-0
0-2
1-1
18-25
0-0
0-0
0-2
1-1
18-25
0-0
0-0
0-2
1-1
18-25
0-0
0-0
0-2
1-1
18-25
0-0
0-0
0-2
1-1
18-25
0-0
0-0
0-2
18-25
0-0
0-0
0-2
18-25
0-0
0-0
0-2
18-25
0-0
0-0
0-2
18-25
0-0
0-0
18-25
0-0
0-0
0-0
0-0
18-25
0-0
0-0
0-0
0-0
0-0
0-0
0-0
0- | Reb
or 1
1
1
1
1
0
1
1
0
0
1
1
0
0
1
1
0
0
1
1
0
0
1
1
0
0
1
1
0
0
1
1
0
0
1
1
0
0
0
1
1
0
1
0
1
0
0
0
0
1
0
1
0
0
0
0
1
0
0
0
0
1
0
0
0
0
0
1
0
0
0
0
0
1
0
0
0
0
1
0
0
0
0
1
0
0
0
0
1
0
0
0
0
1
0
0
0
0
0
0
1
0
0
0
0
1
0
0
0
0
1
0
0
0
0
1
0
0
0
0
1
0
0
0
0
1
0
0
0
0
1
0
0
0
0
0
0
0
0
0
0
0
0
0 | ounds
rot
rot
2 3
2 3
2 3
2 3
2 3
2 3
2 4
3 3
4 1
1 1
2 2
3 2
2 4
3 3
4 5
3 4 5
3 5
4 5
5 7
5 7
5 7
5 7
5 7
5 7
5 7
5 | Fouls PF FD 0 0 2 1 1 6 3 2 0 1 1 5 2 2 0 1 1 4 3 2 0 19 17 7 Foulss 4 0 3 3 4 2 2 3 1 2 3 1 | TP 2
0
8
16
9
7
13
9
5
0
0
69
7
19
2
7
17
5
10
13 | AS
1
1
1
0
4
3
2
0
0
0
0
0
0
0
0
0
0
0
0
0 | TO 0 2 2 3 0 0 1 0 0 1 0 0 1 0 0 1 1 9 9 ochni 0 0 1 1 9 9 0 1 1 9 1 1 9 1 </td <td>y F
ST
0
1
1
3
1
0
2
0
0
0
0
0
0
0
0
1
1
3
1
0
2
0
0
0
0
0
0
0
0
0
0
0
0
0</td> <td>Bloc
B
0
0
1
0
0
1
0
0
1
0
0
0
0
B
B
C
0
0
0
0
B
C
0
0
0
1
0
0
0
1
0
0
0
0
1
0
0
0
0
1
0
0
0
0
0
1
0
0
0
0
0
0
0
0
0
0
0
0
0</td> <td>k,
ks
BA
0
1
0
0
0
0
0
0
0
0
0
0
0
0
0</td> <td>+/-
-9
-13
-8
-21
0.12
-9
-3
-5
0
116
0NE
+/-
20
8
17
4
1
12</td> <td>Shoh
3PT
2nd FG3
3PT
FT3
CM FG3
3PT
FT3
De
Shoh
1st FG9
3PT
FT3
2nd FG3
3PT
FT3
CM FG3
3PT
FT3
CM FG3
Shoh
CM FG3
Shoh
Shoh
CM FG3
Shoh
Shoh
CM FG3
Shoh
Shoh
Shoh
Shoh
Shoh
Shoh
Shoh
Shoh
Shoh
Shoh
Shoh
Shoh
Shoh
Shoh
Shoh
Shoh
Shoh
Shoh
Shoh
Shoh
Shoh
Shoh
Shoh
Shoh
Shoh
Shoh
Shoh
Shoh
Shoh
Shoh
Shoh
Shoh
Shoh
Shoh
Shoh
Shoh
Shoh
Shoh
Shoh
Shoh
Shoh
Shoh
Shoh
Shoh
Shoh
Shoh
Shoh
Shoh
Shoh
Shoh
Shoh
Shoh
Shoh
Shoh
Shoh
Shoh
Shoh
Shoh
Shoh
Shoh
Shoh
Shoh
Shoh
Shoh
Shoh
Shoh
Shoh
Shoh
Shoh
Shoh
Shoh
Shoh
Shoh
Shoh
Shoh
Shoh
Shoh
Shoh
Shoh
Shoh
Shoh
Shoh
Shoh
Shoh
Shoh
Shoh
Shoh
Shoh
Shoh
Shoh
Shoh
Shoh
Shoh
Shoh
Shoh
Shoh
Shoh
Shoh
Shoh
Shoh
Shoh
Shoh
Shoh
Shoh
Shoh
Shoh
Shoh
Shoh
Shoh
Shoh
Shoh
Shoh
Shoh
Shoh
Shoh
Shoh
Shoh
Shoh
Shoh
Shoh
Shoh
Shoh
Shoh
Shoh
Shoh
Shoh
Shoh
Shoh
Shoh
Shoh
Shoh
Shoh
Shoh
Shoh
Shoh
Shoh
Shoh
Shoh
Shoh
Shoh
Shoh
Shoh</td> <td>6
%
6
%
6
6
%
6
6
%
6
6
%
6
6
%
6
6
%
6
6
%</td> <td>10-29
3-14
9-10
12-29
4-13
9-15
22-58
9-15
22-58
7-27
18-25
all Rebo
9-11
18-30
4-12
9-11
30-62</td> <td>34.5%
21.4%
90%
41.4%
30.8%
60%
37.9%
25.9%
72.0%
72.0%
72.0%
9.9%
90.9%
90.9%
60.0%
33.3%
81.8%
48.4%</td> | y F
ST
0
1
1
3
1
0
2
0
0
0
0
0
0
0
0
1
1
3
1
0
2
0
0
0
0
0
0
0
0
0
0
0
0
0 | Bloc
B
0
0
1
0
0
1
0
0
1
0
0
0
0
B
B
C
0
0
0
0
B
C
0
0
0
1
0
0
0
1
0
0
0
0
1
0
0
0
0
1
0
0
0
0
0
1
0
0
0
0
0
0
0
0
0
0
0
0
0 | k,
ks
BA
0
1
0
0
0
0
0
0
0
0
0
0
0
0
0 | +/-
-9
-13
-8
-21
0.12
-9
-3
-5
0
116
0NE
+/-
20
8
17
4
1
12 | Shoh
3PT
2nd FG3
3PT
FT3
CM FG3
3PT
FT3
De
Shoh
1st FG9
3PT
FT3
2nd FG3
3PT
FT3
CM FG3
3PT
FT3
CM FG3
Shoh
CM FG3
Shoh
Shoh
CM FG3
Shoh
Shoh
CM FG3
Shoh
Shoh
Shoh
Shoh
Shoh
Shoh
Shoh
Shoh
Shoh
Shoh
Shoh
Shoh
Shoh
Shoh
Shoh
Shoh
Shoh
Shoh
Shoh
Shoh
Shoh
Shoh
Shoh
Shoh
Shoh
Shoh
Shoh
Shoh
Shoh
Shoh
Shoh
Shoh
Shoh
Shoh
Shoh
Shoh
Shoh
Shoh
Shoh
Shoh
Shoh
Shoh
Shoh
Shoh
Shoh
Shoh
Shoh
Shoh
Shoh
Shoh
Shoh
Shoh
Shoh
Shoh
Shoh
Shoh
Shoh
Shoh
Shoh
Shoh
Shoh
Shoh
Shoh
Shoh
Shoh
Shoh
Shoh
Shoh
Shoh
Shoh
Shoh
Shoh
Shoh
Shoh
Shoh
Shoh
Shoh
Shoh
Shoh
Shoh
Shoh
Shoh
Shoh
Shoh
Shoh
Shoh
Shoh
Shoh
Shoh
Shoh
Shoh
Shoh
Shoh
Shoh
Shoh
Shoh
Shoh
Shoh
Shoh
Shoh
Shoh
Shoh
Shoh
Shoh
Shoh
Shoh
Shoh
Shoh
Shoh
Shoh
Shoh
Shoh
Shoh
Shoh
Shoh
Shoh
Shoh
Shoh
Shoh
Shoh
Shoh
Shoh
Shoh
Shoh
Shoh
Shoh
Shoh
Shoh
Shoh
Shoh
Shoh
Shoh
Shoh
Shoh
Shoh
Shoh
Shoh
Shoh
Shoh
Shoh
Shoh
Shoh | 6
%
6
%
6
6
%
6
6
%
6
6
%
6
6
%
6
6
%
6
6
% | 10-29
3-14
9-10
12-29
4-13
9-15
22-58
9-15
22-58
7-27
18-25
all Rebo
9-11
18-30
4-12
9-11
30-62 | 34.5%
21.4%
90%
41.4%
30.8%
60%
37.9%
25.9%
72.0%
72.0%
72.0%
9.9%
90.9%
90.9%
60.0%
33.3%
81.8%
48.4% |
| rch 10,
and - 69
Mady Traore
Jordan Geror
Donta Scott
Jahmir Young
Dorkawn Ha
Jahari Kaiser
Noah Batche
Caelum Swai
Jahnathan La
Is
St 85
Name
Oudus Waha
Zach Hicks
Mame
DMarco Dun
Nick Kem
Puff Johnson
JameBarson | a 2024 | F F F G G F F G G | Bry
Rec
Min
09:25
19:15
20:09
30:14
22:49
27:12
18:00
30:12
21:39
03:16
Rec
Min
30:02
Rec
Min
15:19
38:11
15:04
26:38
26:38
26:35
10:52 | yCE
FG
M-A
1-1
1-1
1-4
3-9
4-14
4-8
2-4
4-8
2-4
4-8
2-4
4-8
3-9
1-2
0-1
22-58
FG
M-A
7-10
1-6
6-13
2-7
5-8
4-7
1-4
1-4
1-4
1-1
1-1
1-1
1-1
1-1 | 5-16 (7-
3P
MA
0-0
0-1
1-6
0-5
1-2
1-2
1-2
1-2
1-2
1-2
1-2
1-2
 | dan
13)
FT
M-A
0-0
0-2
1-1
1-1
18-89
0-2
2-2
2-2
2-2
2-2
2-2
2-2
2-2 | Reb
or 1
1
1
1
2
3
0
0
1
1
0
0
1
1
0
0
1
1
5
0
0
1
1
0
0
1
1
0
0
1
1
0
0
1
1
0
0
1
1
1
0
0
0
1
1
1
0
0
0
1
1
1
0
0
0
0
1
0
0
0
0
1
0
0
0
0
0
0
0
0
0
0
0
0
0
0
0
0
0
0
0
0 | ounds
ror
ror
ror
ror
ror
ror
ror
ro | Fouls PF FD 0 0 2 2 1 1 3 2 2 0 1 0 5 2 2 0 1 1 5 2 2 0 1 1 4 3 4 2 3 4 2 2 3 4 2 2 3 4 2 2 3 4 2 2 3 1 2 3 3 1 2 3 3 1 2 3 3 1
 | TP 2
0
8
16
9
7
13
9
5
0
0
69
7
10
69
7
19
2
17
5
10
13
2 | AS
1
1
1
0
4
3
2
0
0
0
0
0
0
0
0
0
0
0
0
0 | TO 0 2 2 3 0 0 1 0 0 1 0 0 1 0 0 1 1 9 9 ochni 0 0 1 1 9 9 0 1 1 9 9 0 1 1 1 1 1 9 1 </td <td>y F
ST
0
1
1
3
1
0
2
0
0
0
0
0
0
0
0
0
0
0
0
0</td> <td>Bloc
BBS
0
0
1
0
0
1
0
0
0
0
0
0
0
0
0
0
0
0
0</td> <td>k,
ks
BA
0
1
-
-
-
-
-
-
-
-
-
-
-
-
-</td> <td>+/-
-9
-13
-8
-21
0.12
-9
-3
-5
0
116
0NE
+/-
20
8
17
4
1
29</td> <td>-
Shot
1st FG3
3FT
FT3
2nd FG3
3FT
FT3
De
Shot
1st
FG3
3FT
FT3
De
Shot
3FT
FT3
De
Shot
3FT
FT3
Composition
Shot
3FT
Shot
3FT
Shot
3FT
Shot
3FT
Shot
3FT
Shot
3FT
Shot
3FT
Shot
3FT
Shot
3FT
Shot
3FT
Shot
3FT
Shot
3FT
Shot
3FT
Shot
3FT
Shot
3FT
Shot
3FT
Shot
3FT
Shot
3FT
Shot
3FT
Shot
3FT
Shot
3FT
Shot
3FT
Shot
3FT
Shot
3FT
Shot
3FT
Shot
3FT
Shot
3FT
Shot
3FT
Shot
3FT
Shot
3FT
Shot
3FT
Shot
3FT
Shot
3FT
Shot
3FT
Shot
3FT
Shot
3FT
Shot
3FT
Shot
3FT
Shot
3FT
Shot
3FT
Shot
3FT
Shot
3FT
Shot
3FT
Shot
3FT
Shot
3FT
Shot
3FT
Shot
3FT
Shot
3FT
Shot
3FT
Shot
3FT
Shot
3FT
Shot
3FT
Shot
3FT
Shot
3FT
Shot
3FT
Shot
3FT
Shot
3FT
Shot
3FT
Shot
3FT
Shot
3FT
Shot
3FT
Shot
3FT
Shot
3FT
Shot
3FT
Shot
3FT
Shot
3FT
Shot
Shot
3FT
Shot
Shot
Shot
Shot
Shot
Shot
Shot
Shot
Shot
Shot
Shot
Shot
Shot
Shot
Shot
Shot
Shot
Shot
Shot
Shot
Shot
Shot
Shot
Shot
Shot
Shot
Shot
Shot
Shot
Shot
Shot
Shot
Shot
Shot
Shot
Shot
Shot
Shot
Shot
Shot
Shot
Shot
Shot
Shot
Shot
Shot
Shot
Shot
Shot
Shot
Shot
Shot
Shot
Shot
Shot
Shot
Shot
Shot
Shot
Shot
Shot
Shot
Shot
Shot
Shot
Shot
Shot
Shot
Shot
Shot
Shot
Shot
Shot
Shot
Shot
Shot
Shot
Shot
Shot
Shot
Shot
Shot
Shot
Shot
Shot
Shot
Shot
Shot
Shot
Shot
Shot
Shot
Shot
Shot
Shot
Shot
Shot
Shot
Shot
Shot
Shot
Shot
Shot
Shot
Shot
Shot
Shot
Shot
Shot
Shot
Shot
Shot
Shot
Shot
Shot
Shot
Shot
Shot
Shot
Shot
Shot
Shot
Shot
Shot
Shot
Shot
Shot
Shot
Shot
Shot
Shot
Shot
Shot
Shot
Shot
Shot
Shot
Shot
Shot</td> <td>6
%
6
%
6
6
%
6
6
%
6
6
%
6
6
%
6
6
%
7%</td> <td>10-29
3-14
9-10
12-29
4-13
9-15
12-25
8-25
8-25
18-25
12-32
2-8
10-11
18-30
4-12
9-11
18-30
6-20</td> <td>34.5%
21.4%
90%
41.4%
30.8%
60%
37.9%
25.9%
72.0%
72.0%
72.0%
72.0%
72.0%
72.0%
72.0%
73.5%
25.0%
90.9%
60.0%
33.3%
81.8%
30.0%</td> | y F
ST
0
1
1
3
1
0
2
0
0
0
0
0
0
0
0
0
0
0
0
0 | Bloc
BBS
0
0
1
0
0
1
0
0
0
0
0
0
0
0
0
0
0
0
0
 | k,
ks
BA
0
1
-
-
-
-
-
-
-
-
-
-
-
-
- | +/-
-9
-13
-8
-21
0.12
-9
-3
-5
0
116
0NE
+/-
20
8
17
4
1
29 | -
Shot
1st FG3
3FT
FT3
2nd FG3
3FT
FT3
De
Shot
1st FG3
3FT
FT3
De
Shot
3FT
FT3
De
Shot
3FT
FT3
Composition
Shot
3FT
Shot
3FT
Shot
3FT
Shot
3FT
Shot
3FT
Shot
3FT
Shot
3FT
Shot
3FT
Shot
3FT
Shot
3FT
Shot
3FT
Shot
3FT
Shot
3FT
Shot
3FT
Shot
3FT
Shot
3FT
Shot
3FT
Shot
3FT
Shot
3FT
Shot
3FT
Shot
3FT
Shot
3FT
Shot
3FT
Shot
3FT
Shot
3FT
Shot
3FT
Shot
3FT
Shot
3FT
Shot
3FT
Shot
3FT
Shot
3FT
Shot
3FT
Shot
3FT
Shot
3FT
Shot
3FT
Shot
3FT
Shot
3FT
Shot
3FT
Shot
3FT
Shot
3FT
Shot
3FT
Shot
3FT
Shot
3FT
Shot
3FT
Shot
3FT
Shot
3FT
Shot
3FT
Shot
3FT
Shot
3FT
Shot
3FT
Shot
3FT
Shot
3FT
Shot
3FT
Shot
3FT
Shot
3FT
Shot
3FT
Shot
3FT
Shot
3FT
Shot
3FT
Shot
3FT
Shot
3FT
Shot
3FT
Shot
3FT
Shot
3FT
Shot
3FT
Shot
3FT
Shot
Shot
3FT
Shot
Shot
Shot
Shot
Shot
Shot
Shot
Shot
Shot
Shot
Shot
Shot
Shot
Shot
Shot
Shot
Shot
Shot
Shot
Shot
Shot
Shot
Shot
Shot
Shot
Shot
Shot
Shot
Shot
Shot
Shot
Shot
Shot
Shot
Shot
Shot
Shot
Shot
Shot
Shot
Shot
Shot
Shot
Shot
Shot
Shot
Shot
Shot
Shot
Shot
Shot
Shot
Shot
Shot
Shot
Shot
Shot
Shot
Shot
Shot
Shot
Shot
Shot
Shot
Shot
Shot
Shot
Shot
Shot
Shot
Shot
Shot
Shot
Shot
Shot
Shot
Shot
Shot
Shot
Shot
Shot
Shot
Shot
Shot
Shot
Shot
Shot
Shot
Shot
Shot
Shot
Shot
Shot
Shot
Shot
Shot
Shot
Shot
Shot
Shot
Shot
Shot
Shot
Shot
Shot
Shot
Shot
Shot
Shot
Shot
Shot
Shot
Shot
Shot
Shot
Shot
Shot
Shot
Shot
Shot
Shot
Shot
Shot
Shot
Shot
Shot
Shot
Shot
Shot
Shot
Shot
Shot
Shot
Shot
Shot
Shot
Shot
Shot
Shot | 6
%
6
%
6
6
%
6
6
%
6
6
%
6
6
%
6
6
%
7% | 10-29
3-14
9-10
12-29
4-13
9-15
12-25
8-25
8-25
18-25
12-32
2-8
10-11
18-30
4-12
9-11
18-30
6-20
 | 34.5%
21.4%
90%
41.4%
30.8%
60%
37.9%
25.9%
72.0%
72.0%
72.0%
72.0%
72.0%
72.0%
72.0%
73.5%
25.0%
90.9%
60.0%
33.3%
81.8%
30.0% |
| rch 10,
and - 69
Mady Tracre
Jordan Geror
Donta Scott
Jahmir Young
Dorshawn Ha
Jahari Long
Jahari Long
Jahari Kaise
Noah Batche
Caelum Swau
Jahnathan La
St 85
Name
Qudus Waha
Zach Hicks
Ace Baldwin
DMarco Dun
Nick Kern
Putf Johnsoo Jameel Brow
Leo O'Boyle | himo
g
g
ntor-Rodgen
mothe
b
b
Jr.
n | F F F G G F F G G | Bry
Rec
Min
09:25
19:15
20:09
27:12
27:12
27:12
27:12
27:12
27:13
00:14
27:39
03:16
18:00
21:39
03:16
Rec
Min
30:02
15:19
38:11
15:04
26:35
10:52
10:52
10:52
10:52
10:54
10:54
10:54
10:55
10:55
10:55
10:55
10:55
10:55
10:55
10:55
10:55
10:55
10:55
10:55
10:55
10:55
10:55
10:55
10:55
10:55
10:55
10:55
10:55
10:55
10:55
10:55
10:55
10:55
10:55
10:55
10:55
10:55
10:55
10:55
10:55
10:55
10:55
10:55
10:55
10:55
10:55
10:55
10:55
10:55
10:55
10:55
10:55
10:55
10:55
10:55
10:55
10:55
10:55
10:55
10:55
10:55
10:55
10:55
10:55
10:55
10:55
10:55
10:55
10:55
10:55
10:55
10:55
10:55
10:55
10:55
10:55
10:55
10:55
10:55
10:55
10:55
10:55
10:55
10:55
10:55
10:55
10:55
10:55
10:55
10:55
10:55
10:55
10:55
10:55
10:55
10:55
10:55
10:55
10:55
10:55
10:55
10:55
10:55
10:55
10:55
10:55
10:55
10:55
10:55
10:55
10:55
10:55
10:55
10:55
10:55
10:55
10:55
10:55
10:55
10:55
10:55
10:55
10:55
10:55
10:55
10:55
10:55
10:55
10:55
10:55
10:55
10:55
10:55
10:55
10:55
10:55
10:55
10:55
10:55
10:55
10:55
10:55
10:55
10:55
10:55
10:55
10:55
10:55
10:55
10:55
10:55
10:55
10:55
10:55
10:55
10:55
10:55
10:55
10:55
10:55
10:55
10:55
10:55
10:55
10:55
10:55
10:55
10:55
10:55
10:55
10:55
10:55
10:55
10:55
10:55
10:55
10:55
10:55
10:55
10:55
10:55
10:55
10:55
10:55
10:55
10:55
10:55
10:55
10:55
10:55
10:55
10:55
10:55
10:55
10:55
10:55
10:55
10:55
10:55
10:55
10:55
10:55
10:55
10:55
10:55
10:55
10:55
10:55
10:55
10:55
10:55
10:55
10:55
10:55
10:55
10:55
10:55
10:55
10:55
10:55
10:55
10:55
10:55
10:55
10:55
10:55
10:55
10:55
10:55
10:55
10:55
10:55
10:55
10:55
10:55
10:55
10:55
10:55
10:55
10:55
10:55
10:55
10:55
10:55
10:55
10:55
10:55
10:55
10:55
10:55
10:55
10:55
10:55
10:55
10:55
10:55
10:55
10:55
10:55
10:55
10:55
10:55
10:55
10:55
10:55
10:55
10:55
10:55
10:55 | yCE
FG
MA
3-9
4-14
3-9
4-14
3-9
4-14
4-8
2-4
4-8
2-4
4-8
2-4
4-8
2-4
4-8
2-4
4-8
2-4
4-8
2-4
4-8
2-4
4-8
2-4
4-8
2-4
4-8
2-4
4-8
2-4
4-8
2-4
4-8
2-4
4-8
2-4
4-8
2-4
4-8
2-4
4-8
2-4
4-8
2-4
4-8
2-4
4-8
2-4
4-8
2-4
4-8
2-4
4-8
2-4
4-8
2-4
4-8
2-4
4-8
2-4
4-8
2-4
4-8
3-7
1-2
2-55
6
6
6
6
6
6
6
6
6
6
6
6
6 | 3P
MA
0-0
0-1
1-6
0-5
1-2
1-2
1-3
3-7
0-0
0-1
7-27
3P
MA
0-0
0-1
7-27
3P
MA
0-0
0-1
3P
MA
0-0
0-1
3 -7
0-0
0-1
3 -7
3 -7
0-0
0-1
3 -7
3 -7
0-0
0-1
3 -7
3 - | dan
13)
FT
M-A
0-0
0-2
1-1
8-9
0-2
2-2
4-5
0-0
18-25
10
18-25
11)
FT
M-A
0-0
18-25
0-0
18-25
0-0
18-25
0-0
0-0
18-25
0-0
0-0
0-2
1-1
18-25
0-0
0-0
0-2
1-1
18-25
0-0
0-0
0-2
1-1
18-25
0-0
0-0
0-2
1-1
18-25
0-0
0-0
0-2
1-1
18-25
0-0
0-0
0-2
1-1
18-25
0-0
0-0
0-2
18-25
0-0
0-0
0-2
18-25
0-0
0-0
0-2
18-25
0-0
0-0
0-2
18-25
0-0
0-0
18-25
0-0
0-0
0-0
0-0
18-25
0-0
0-0
0-0
0-0
0-0
0-0
0-0
0- | Reb
or 1
1
1
2
0
0
1
1
0
1
1
0
1
1
0
1
1
0
1
1
0
1
1
0
1
1
1
1
1
1
1
1
2
1
0
1
1
1
1
1
1
1
1
1
1
1
1
1 | ounds
rot
rot
2 3
2 3
2 3
2 3
2 3
2 3
2 4
3 3
4 1
1 1
2 2
3 2
2 4
3 3
4 5
3 4 5
3 5
4 5
5 7
5 7
5 7
5 7
5 7
5 7
5 7
5 | Fouls PF FD 0 0 2 1 1 6 3 2 0 1 1 5 2 2 0 1 1 4 3 2 0 19 17 7 Foulss 4 0 3 3 4 2 2 3 1 2 3 1 | TP 2
0
8
16
9
7
13
9
5
0
0
69
7
19
2
7
17
5
10
13 | AS
1
1
1
0
4
3
2
0
0
0
0
0
0
0
0
0
0
0
0
0 | TO 0 2 2 3 0 0 1 0 0 1 0 0 1 0 0 1 1 9 9 ochni 0 0 1 1 9 9 0 1 1 9 1 1 9 1 </td <td>y F
ST
0
1
1
3
1
0
2
0
0
0
0
0
0
0
0
1
1
3
1
0
2
0
0
0
0
0
0
0
0
0
0
0
0
0</td> <td>Bloc
B
0
0
1
0
0
1
0
0
1
0
0
0
0
B
B
C
0
0
0
0
B
C
0
0
0
1
0
0
0
1
0
0
0
0
1
0
0
0
0
1
0
0
0
0
0
1
0
0
0
0
0
0
0
0
0
0
0
0
0</td> <td>k,
ks
a
0
1
0
0
0
0
0
0
0
0
0
0
0
0
0</td> <td>+/-
-9
-13
-8
-21
0
-12
-9
-3
-5
0
-16
0
NE
+/-
20
8
17
4
1
12
9
-8</td> <td>Shot
1⁸¹ FG9
3PT
2nd FG9
3PT
FT9
GM FG9
3PT
5
PT
5
PT
5
PT
5
PT
5
PT
5
PT
5
PT</td> <td>6 %
6 6 2
%
6 8
%
6 8
%
6 8
%
6 8
%
6 8
%
6 8
%</td> <td>10-29
3-14
9-10
12-29
4-13
9-15
12-25
8-25
7-27
18-25
18-25
12-32
2-8
10-11
18-30
4-12
9-11
130-62
9-20
19-22</td> <td>34.5%
21.4%
90%
41.4%
60%
33.9%
60%
37.9%
25.9%
72.0%
72.0%
72.0%
72.0%
81.0%
81.8%
81.8%
81.8%
81.8%
81.8%
81.8%
81.8%
81.8%
81.8%
81.8%
81.8%
81.8%
81.8%
81.8%
81.8%
81.8%
81.8%
81.8%
81.8%
81.8%
81.8%
81.8%
81.8%
81.8%
81.8%
81.8%
81.8%
81.8%
81.8%
81.8%
81.8%
81.8%
81.8%
81.8%
81.8%
81.8%
81.8%
81.8%
81.8%
81.8%
81.8%
81.8%
81.8%
81.8%
81.8%
81.8%
81.8%
81.8%
81.8%
81.8%
81.8%
81.8%
81.8%
81.8%
81.8%
81.8%
81.8%
81.8%
81.8%
81.8%
81.8%
81.8%
81.8%
81.8%
81.8%
81.8%
81.8%
81.8%
81.8%
81.8%
81.8%
81.8%
81.8%
81.8%
81.8%
81.8%
81.8%
81.8%
81.8%
81.8%
81.8%
81.8%
81.8%
81.8%
81.8%
81.8%
81.8%
81.8%
81.8%
81.8%
81.8%
81.8%
81.8%
81.8%
81.8%
81.8%
81.8%
81.8%
81.8%
81.8%
81.8%
81.8%
81.8%
81.8%
81.8%
81.8%
81.8%
81.8%
81.8%
81.8%
81.8%
81.8%
81.8%
81.8%
81.8%
81.8%
81.8%
81.8%
81.8%
81.8%
81.8%
81.8%
81.8%
81.8%
81.8%
81.8%
81.8%
81.8%
81.8%
81.8%
81.8%
81.8%
81.8%
81.8%
81.8%
81.8%
81.8%
81.8%
81.8%
81.8%
81.8%
81.8%
81.8%
81.8%
81.8%
81.8%
81.8%
81.8%
81.8%
81.8%
81.8%
81.8%
81.8%
81.8%
81.8%
81.8%
81.8%
81.8%
81.8%
81.8%
81.8%
81.8%
81.8%
81.8%
81.8%
81.8%
81.8%
81.8%
81.8%
81.8%
81.8%
81.8%
81.8%
81.8%
81.8%
81.8%
81.8%
81.8%
81.8%
81.8%
81.8%
81.8%
81.8%
81.8%
81.8%
81.8%
81.8%
81.8%
81.8%
81.8%
81.8%
81.8%
81.8%
81.8%
81.8%
81.8%
81.8%
81.8%
81.8%
81.8%
81.8%
81.8%
81.8%
81.8%
81.8%
81.8%
81.8%
81.8%
81.8%
81.8%
81.8%
81.8%
81.8%
81.8%
81.8%
81.8%
81.8%
81.8%
81.8%
81.8%
81.8%
81.8%
81.8%
81.8%
81.8%
81.8%
81.8%
81.8%
81.8%
81.8%
81.8%
81.8%
81.8%
81.8%
81.8%
81.8%
81.8%
81.8%
81.8%
81.8%
81.8%
81.8%
81.8%
81.8%
81.8%
81.8%
81.8%
81.8%
81.8%
81.8%
81.8%
81.8%
81.8%
81.8%
81.8%
81.8%
81.8%
81.8%
81.8%
81.8%
81.8%
81.8%
81.8%
81.8%
81.8%
81.8%
81.8%
81.8%
81.8%
81.8%
81.8%
81.8%
81.8%
81.8%
81.8%
81.8%
81.8%
81.8%
81.8%
81.8%
81.8%
81.8%
81.8%
81.8%
81.8%
81.8%
81.8%
81.8%
81.8%
81.8%
81.8%
81.8%
81.8%
81.8%
81.8%
81.8%
81.8%
81.8%
81.8%
81.8%
81.8%
81.8%
81.8%
81.8%
81.8%
81.8%
81.8%
81.8%
81.8%
81.8%
81.8%
81.8%
81.8%
81.8%
81.8%
81.8%
81.8%
81.8%
81.8%
81.8%
81.8%
81.8%
81.8%
81.8%
81.8%
81.8%
81.8%
81.8%</td> | y F
ST
0
1
1
3
1
0
2
0
0
0
0
0
0
0
0
1
1
3
1
0
2
0
0
0
0
0
0
0
0
0
0
0
0
0 | Bloc
B
0
0
1
0
0
1
0
0
1
0
0
0
0
B
B
C
0
0
0
0
B
C
0
0
0
1
0
0
0
1
0
0
0
0
1
0
0
0
0
1
0
0
0
0
0
1
0
0
0
0
0
0
0
0
0
0
0
0
0 | k,
ks
a
0
1
0
0
0
0
0
0
0
0
0
0
0
0
0 | +/-
-9
-13
-8
-21
0
-12
-9
-3
-5
0
-16
0
NE
+/-
20
8
17
4
1
12
9
-8 | Shot
1 ⁸¹ FG9
3PT
2 nd FG9
3PT
FT9
GM FG9
3PT
5
PT
5
PT
5
PT
5
PT
5
PT
5
PT
5
PT | 6 %
6 6 2
%
6 8
%
6 8
%
6 8
%
6 8
%
6 8
%
6 8
% | 10-29
3-14
9-10
12-29
4-13
9-15
12-25
8-25
7-27
18-25
18-25
12-32
2-8
10-11
18-30
4-12
9-11
130-62
9-20
19-22 | 34.5%
21.4%
90%
41.4%
60%
33.9%
60%
37.9%
25.9%
72.0%
72.0%
72.0%
72.0%
81.0%
81.8%
81.8%
81.8%
81.8%
81.8%
81.8%
81.8%
81.8%
81.8%
81.8%
81.8%
81.8%
81.8%
81.8%
81.8%
81.8%
81.8%
81.8%
81.8%
81.8%
81.8%
81.8%
81.8%
81.8%
81.8%
81.8%
81.8%
81.8%
81.8%
81.8%
81.8%
81.8%
81.8%
81.8%
81.8%
81.8%
81.8%
81.8%
81.8%
81.8%
81.8%
81.8%
81.8%
81.8%
81.8%
81.8%
81.8%
81.8%
81.8%
81.8%
81.8%
81.8%
81.8%
81.8%
81.8%
81.8%
81.8%
81.8%
81.8%
81.8%
81.8%
81.8%
81.8%
81.8%
81.8%
81.8%
81.8%
81.8%
81.8%
81.8%
81.8%
81.8%
81.8%
81.8%
81.8%
81.8%
81.8%
81.8%
81.8%
81.8%
81.8%
81.8%
81.8%
81.8%
81.8%
81.8%
81.8%
81.8%
81.8%
81.8%
81.8%
81.8%
81.8%
81.8%
81.8%
81.8%
81.8%
81.8%
81.8%
81.8%
81.8%
81.8%
81.8%
81.8%
81.8%
81.8%
81.8%
81.8%
81.8%
81.8%
81.8%
81.8%
81.8%
81.8%
81.8%
81.8%
81.8%
81.8%
81.8%
81.8%
81.8%
81.8%
81.8%
81.8%
81.8%
81.8%
81.8%
81.8%
81.8%
81.8%
81.8%
81.8%
81.8%
81.8%
81.8%
81.8%
81.8%
81.8%
81.8%
81.8%
81.8%
81.8%
81.8%
81.8%
81.8%
81.8%
81.8%
81.8%
81.8%
81.8%
81.8%
81.8%
81.8%
81.8%
81.8%
81.8%
81.8%
81.8%
81.8%
81.8%
81.8%
81.8%
81.8%
81.8%
81.8%
81.8%
81.8%
81.8%
81.8%
81.8%
81.8%
81.8%
81.8%
81.8%
81.8%
81.8%
81.8%
81.8%
81.8%
81.8%
81.8%
81.8%
81.8%
81.8%
81.8%
81.8%
81.8%
81.8%
81.8%
81.8%
81.8%
81.8%
81.8%
81.8%
81.8%
81.8%
81.8%
81.8%
81.8%
81.8%
81.8%
81.8%
81.8%
81.8%
81.8%
81.8%
81.8%
81.8%
81.8%
81.8%
81.8%
81.8%
81.8%
81.8%
81.8%
81.8%
81.8%
81.8%
81.8%
81.8%
81.8%
81.8%
81.8%
81.8%
81.8%
81.8%
81.8%
81.8%
81.8%
81.8%
81.8%
81.8%
81.8%
81.8%
81.8%
81.8%
81.8%
81.8%
81.8%
81.8%
81.8%
81.8%
81.8%
81.8%
81.8%
81.8%
81.8%
81.8%
81.8%
81.8%
81.8%
81.8%
81.8%
81.8%
81.8%
81.8%
81.8%
81.8%
81.8%
81.8%
81.8%
81.8%
81.8%
81.8%
81.8%
81.8%
81.8%
81.8%
81.8%
81.8%
81.8%
81.8%
81.8%
81.8%
81.8%
81.8%
81.8%
81.8%
81.8%
81.8%
81.8%
81.8%
81.8%
81.8%
81.8%
81.8%
81.8%
81.8%
81.8%
81.8%
81.8%
81.8%
81.8%
81.8%
81.8%
81.8%
81.8%
81.8%
81.8%
81.8%
81.8%
81.8%
81.8%
81.8%
81.8%
81.8%
81.8%
81.8%
81.8%
81.8%
81.8%
81.8%
81.8%
81.8%
81.8%
81.8%
81.8%
81.8%
81.8%
81.8%
81.8%
81.8%
81.8%
81.8%
81.8%
81.8%
81.8%
81.8% |
| rch 10,
and - 69
Mady Traore
Jordan Gerory
Donia Scott
Jahmir Young
Donis Ascott
Jahmir Kaiser
Noah Batche
Caelum Swau
Jahnathan La
tes
St - 85
Name
Qudus Waha
Zach Hicks
Ace Baldwin.
D'Marco Dun
Nick Kern
Puff Johnson
Jameel Brow
Lao O'Boyle
RayQuawndi
Fayour Aire | himo
g
g
ntor-Rodgen
mothe
b
b
Jr.
n | F F F G G F F G G | Bry
Min
09:25
19:15
20:09
30:14
28:01
22:49
03:16
7:12
18:00
21:39
03:16
Min
30:02
15:19
30:14
26:38
26:35
10:52
09:10
21:52
09:10
21:52
09:10
21:52
09:10
21:52
09:10
21:52
09:10
21:52
09:10
21:52
09:10
21:52
09:10
21:52
09:10
21:52
09:10
21:52
09:10
21:52
09:11
15:04
21:59
21:59
21:59
21:59
21:59
21:59
21:59
21:59
21:59
21:59
21:59
21:59
21:59
21:59
21:59
21:59
21:59
21:59
21:59
21:59
21:59
21:59
21:59
21:59
21:59
21:59
21:59
21:59
21:59
21:59
21:59
21:59
21:59
21:59
21:59
21:59
21:59
21:59
21:59
21:59
21:59
21:59
21:59
21:59
21:59
21:59
21:59
21:59
21:59
21:59
21:59
21:59
21:59
21:59
21:59
21:59
21:59
21:52
21:52
21:52
21:52
21:52
21:52
21:52
21:52
21:52
21:52
21:52
21:52
21:52
21:52
21:52
21:52
21:52
21:52
21:52
21:52
21:52
21:52
21:52
21:52
21:52
21:52
21:52
21:52
21:52
21:52
21:52
21:52
21:52
21:52
21:52
21:52
21:52
21:52
21:52
21:52
21:52
21:52
21:52
21:52
21:52
21:52
21:52
21:52
21:52
21:52
21:52
21:52
21:52
21:52
21:52
21:52
21:52
21:52
21:52
21:52
21:52
21:52
21:52
21:52
21:52
21:52
21:52
21:52
21:52
21:52
21:52
21:52
21:52
21:52
21:52
21:52
21:52
21:52
21:52
21:52
21:52
21:52
21:52
21:52
21:52
21:52
21:52
21:52
21:52
21:52
21:52
21:52
21:52
21:52
21:52
21:52
21:52
21:52
21:52
21:52
21:52
21:52
21:52
21:52
21:52
21:52
21:52
21:52
21:52
21:52
21:52
21:52
21:52
21:52
21:52
21:52
21:52
21:52
21:52
21:52
21:52
21:52
21:52
21:52
21:52
21:52
21:52
21:52
21:52
21:52
21:52
21:52
21:52
21:52
21:52
21:52
21:52
21:52
21:52
21:52
21:52
21:52
21:52
21:52
21:52
21:52
21:52
21:52
21:52
21:52
21:52
21:52
21:52
21:52
21:52
21:52
21:52
21:52
21:52
21:52
21:52
21:52
21:52
21:52
21:52
21:52
21:52
21:52
21:52
21:52
21:52
21:52
21:52
21:52
21:52
21:52
21:52
21:52
21:52
21:52
21:52
21:52
21:52
21:52
21:52
21:52
21:52
21:52
21:52
21:52
21 | yce
FG
MA
1-1
0-4
3-9
4-14
4-8
2-4
4-8
2-4
4-8
2-7
1-2
0-1
22-58
FG
FG
FG
FG
7-10
1-6
6-13
2-7
5-8
4-7
1-4
1-1
1-2
1-2
1-2
1-2
1-2
1-2
1-2 | 5-16 (7-
3P
M-A
0-0
0-1
1-6
0-5
1-2
1-3
3-7
0-0
0-1
7-27
5-16 (9-
3P
M-A
0-0
0-1
5-16 (9-
3-
7-27
5-16 (9-
1-2
1-2
1-2
1-2
1-2
1-2
1-2
1-
 | dan
13)
FT
MA
0-0
0-2
1-1
0-0
0-2
2-2
2-2
4-5
3-4
0-0
3-4
0-0
3-4
0-0
18-25
11
FT
FT
FT
A
4-0
0-0
0-0
0-2
1-1
1-1
5-5
0-0
0-0
0-0
0-2
1-1
1-1
5-5
0-0
0-0
0-0
0-2
1-1
1-1
1-1
5-5
0-0
0-0
0-2
1-1
1-1
1-1
5-5
0-0
0-0
0-0
0-2
1-1
1-1
1-1
5-5
0-0
0-0
0-2
1-1
1-1
5-5
0-0
0-0
0-2
1-1
1-1
1-1
1-1
1-1
1-1
1-1
1 | Reb
or 1
1
1
2
0
0
1
1
0
1
1
0
1
1
0
1
1
0
1
1
0
1
1
0
1
1
1
1
1
1
1
1
2
1
0
1
1
1
1
1
1
1
1
1
1
1
1
1 | ounds DR TOT 1 2 2 2 6 7 3 3 1 1 0 0 1 1 0 0 1 1 0 0 1 1 0 0 1 1 0 0 1 1 0 0 1 1 0 1 19 26 | Fouls
Fouls
Fr FD
0
0
2
2
1
1
6
3
2
0
1
1
6
3
2
0
1
1
6
3
2
0
1
1
6
3
2
0
0
1
1
6
3
2
0
0
1
1
6
1
6
1
0
0
0
0
0
0
1
1
6
1
6
1
0
1
1
6
1
1
6
1
1
6
1
1
1
6
1
1
1
1
1
1
1
1
1
1
1
1
1
 | TP 2
0 8
16
9 7
13
9 5
0 0
69
7
19
2
17
5
10
13
2
2 | AS
1
1
1
1
0
4
3
2
0
0
0
0
0
0
0
0
0
0
0
0
0 | TO 0 2 2 3 0 0 1 0 0 1 0 0 1 0 0 1 0 0 1 0 0 1 0 0 1 0 0 1 0 0 1 0 0 1 0 0 1 0 0 1 0 0 1 0 0 1 0 0 1 1 0 0 1 1 0 0 1 1 0 0 1 1 0 0 1 1 0 0 1 1 0 0 1 1 0 0 1 1 0 0 1 <th1< th=""> 1 <th1< th=""> <th1< th=""></th1<></th1<></th1<>
 | y F
ST
0
1
1
3
1
0
2
0
0
0
0
0
0
1
1
3
1
0
2
0
0
0
0
0
0
0
0
1
1
3
1
0
2
0
0
0
1
1
1
3
1
0
2
0
0
0
0
0
1
1
1
0
2
0
0
0
0
0
0
0
0
0
0
0
0
0 | Bloc
BBIOC
BBIOC
0
1
0
0
1
0
0
0
0
0
0
0
0
0
0
0
0
0 | k,
ks
BA
0
1
0
2
0
0
0
0
0
0
0
0
0
0
0
0
0
 | +/-
-9
-13
-8
-21
0.12
-9
-3
-5
0
116
0NE
+/-
20
8
17
4
1
12
9 | Shot
1 ⁸¹ FG9
3PT
2 nd FG9
3PT
FT9
GM FG9
3PT
5
PT
5
PT
5
PT
5
PT
5
PT
5
PT
5
PT | 6 %
6 6 2
%
6 8
%
6 8
%
6 8
%
6 8
%
6 8
%
6 8
% | 10-29
3-14
9-10
12-29
4-13
9-15
12-25
8-25
7-27
18-25
18-25
12-32
2-8
10-11
18-30
4-12
9-11
130-62
9-20
19-22 | 34.5%
21.4%
90%
41.4%
30.8%
60%
37.9%
25.9%
72.0%
72.0%
72.0%
72.0%
72.0%
72.0%
72.0%
73.5%
25.0%
90.9%
60.0%
33.3%
81.8%
30.0%
 |
| rch 10,
and - 69
Name
Mady Traore
Jordan Geror
Donta Scott
Jahmir Young
Donts Ascott
Jahmir Koung
Donts Ascott
Jahmir Kaise
Name
Alahnathan La
Jaharathan La | himo
g
rris-Smith
Jr.
hor
hor-Rodger
mothe
b
Jr.
n
s Mitchell | F F F G G F F G G | Rec
Min
09:25
19:15
19:15
20:09
30:14
28:01
21:39
03:16
Rec
Min
30:16
Non
21:39
03:16
Non
21:39
03:16
Non
21:39
03:16
Non
21:39
03:16
Non
21:39
03:16
Non
21:39
03:16
Non
21:39
03:16
Non
21:39
03:16
Non
21:39
03:16
Non
21:39
03:16
Non
21:39
03:16
Non
21:39
03:16
Non
21:39
03:16
Non
21:39
03:16
Non
21:39
03:16
Non
21:39
03:16
Non
21:39
03:16
Non
21:39
03:16
Non
21:39
03:16
Non
21:39
03:16
Non
21:39
03:16
Non
21:39
03:16
Non
21:39
03:16
Non
21:39
03:16
Non
21:39
03:16
Non
21:39
03:16
Non
21:39
03:16
Non
21:39
03:16
Non
21:39
03:16
Non
21:39
03:16
Non
21:39
03:16
Non
21:39
03:16
Non
21:39
03:16
Non
21:39
03:16
Non
21:39
03:16
Non
21:39
03:16
Non
21:39
03:16
Non
21:39
03:16
Non
21:39
03:16
Non
21:59
03:16
Non
21:59
01:59
01:59
01:59
01:59
01:59
01:59
01:59
01:59
01:59
01:59
01:59
01:59
01:59
01:59
01:59
01:59
01:59
01:59
01:59
01:59
01:59
01:59
01:59
01:59
01:59
01:59
01:59
01:59
01:59
01:59
01:59
01:59
01:59
01:59
01:59
01:59
01:59
01:59
01:59
01:59
01:59
01:59
01:59
01:59
01:59
01:59
01:59
01:59
01:59
01:59
01:59
01:59
01:59
01:59
01:59
01:59
01:59
01:59
01:59
01:59
01:59
01:59
01:59
01:59
01:59
01:59
01:59
01:59
01:59
01:59
01:59
01:59
01:59
01:59
01:59
01:59
01:59
01:59
01:59
01:59
01:59
01:59
01:59
01:59
01:59
01:59
01:59
01:59
01:59
01:59
01:59
01:59
01:59
01:59
01:59
01:59
01:59
01:59
01:59
01:59
01:59
01:59
01:59
01:59
01:59
01:59
01:59
01:59
01:59
01:59
01:59
01:59
01:59
01:59
01:59
01:59
01:59
01:59
01:59
01:59
01:59
01:59
01:59
01:59
01:59
01:59
01:59
01:59
01:59
01:59
01:59
01:59
01:59
01:59
01:59
01:59
01:59
01:59
01:59
01:59
01:59
01:59
01:59
01:59
01:59
01:59
01:59
01:59
01:59
01:59
01:59
01:59
01:59
01:59
01:59
01:59
01:59
01:59
01:59
01:59
01:59
01:59
01:59
01:59
01:59
01:59
01:59
01:59
01:59
01:59
0 | yCE
FG
MA
1-1
0-4
1-1
0-4
4-8
3-9
4-14
4-8
3-9
4-14
4-8
3-7
1-2
22-58
0-1
22-58
FG
MA
1-2
5-8
4-7
5-8
4-7
1-6
6-13
2-7
5-8
4-7
1-6
1-6
1-6
1-6
1-6
1-6
1-6
1-6 | Jor
3P
MA
0-0
0-1
1-6
0-5
1-2
1-2
1-2
1-2
1-2
1-2
1-2
1-2 | dan
13)
FT
MA
0-0
0-2
1-1
8-9
0-2
2-2
4-5
0-0
3-4
4-5
0-0
18-25
11)
FT
MA
8-9
0-2
1-1
8-9
0-2
2-2
4-5
0-0
1-1
8-9
0-2
1-1
8-9
0-2
1-1
8-9
0-2
1-1
8-9
0-2
1-1
8-9
0-2
1-1
8-9
0-2
1-1
8-9
0-2
1-1
8-9
0-2
1-1
8-9
0-2
1-1
8-9
0-2
1-1
8-9
0-2
1-1
8-9
0-2
1-1
8-9
0-2
1-1
8-9
0-2
1-1
8-9
0-2
1-1
8-9
0-2
1-1
8-9
0-2
1-1
8-9
0-2
1-1
8-9
0-2
1-1
8-9
0-2
1-1
8-9
0-0
1-1
8-9
0-0
1-1
8-9
0-0
1-1
8-9
0-0
1-1
8-9
0-0
1-1
8-9
0-0
1-1
8-9
0-0
1-1
8-9
0-0
1-1
8-9
0-0
1-1
8-9
0-0
1-1
8-9
0-0
1-1
8-9
0-0
1-1
8-9
0-0
1-1
8-9
0-0
1-1
8-2
1-1
8-2
1-1
8-2
1-1
8-2
1-1
8-2
1-1
8-2
1-1
8-2
1-1
8-2
1-1
8-2
1-1
8-2
1-1
8-2
1-1
8-2
1-1
1-1
8-2
1-1
1-1
8-2
1-1
1-1
1-1
1-1
1-1
1-1
1-1
1 | Reb
0
0
1
1
1
2
0
0
1
1
0
0
1
1
0
0
1
1
0
0
1
1
0
0
1
1
0
0
1
1
0
0
1
1
0
0
1
1
0
0
1
1
0
0
1
1
0
0
0
1
1
0
0
0
1
1
0
0
0
1
1
0
0
1
1
0
0
0
1
1
0
0
0
1
1
0
0
0
1
1
0
0
0
1
1
0
0
0
1
1
0
0
1
0
0
1
0
1
0
1
0
1
0
0
1
0
1
0
1
0
1
0
0
1
0
1
0
0
1
0
1
0
0
1
0
0
1
0
0
1
0
1
0
0
1
0
0
1
0
0
1
0
0
1
0
1
0
0
1
0
1
0
0
1
0
1
0
0
1
0
1
0
0
1
0
1
0
1
0
0
1
0
1
0
0
1
0
1
0
1
0
1
0
0
1
0
1
0
0
1
0
1
0
0
1
0
1
0
0
1
0
1
0
1
0
0
1
0
1
0
0
0
1
0
1
0
0
0
1
0
0
0
0
0
0
0
0
0
0
0
0
0 | ounds ounds R Tot 1 2 2 2 3 3 1 1 2 2 6 7 2 3 0 0 1 1 2 3 0 0 19 26 3 3 4 5 3 3 4 5 0 0 12 3 0 1 2 3 0 1 2 3 0 1 2 3 0 1 2 3 0 1 | Fouls
PF FD
0 0 0
2 2
0 1
1 1
1 6
3 2
0 1
1 4
3 1
0 1
4 3
1 0
5 2
0 0
1 1
1 5
2 0
0 1
1 1
4 3
1 0
5 2
2 0
0 1
1 1
1 4
3 1
0 1
1 4
0 0 0
0 0 0 0 0 0 0 0 0 0 0 0 0 0 0 0 | TP 2
0 8
16
9 7
13 9
5 0
0
69
TP 2
17
5 10
13 2
2 11
1
3 2
2 11
1 0 | AS
1
1
1
1
0
4
3
2
0
0
0
0
0
0
0
0
0
0
0
0
0 | TO
0
2
2
3
0
0
0
1
9
CO
1
9
CO
1
9
CO
1
9
CO
1
9
CO
1
9
CO
1
9
CO
1
9
CO
1
9
CO
1
9
CO
1
9
CO
1
9
CO
1
9
CO
1
9
CO
1
9
CO
1
9
CO
1
9
CO
1
9
CO
1
9
CO
1
9
CO
1
9
CO
1
9
CO
1
9
CO
1
9
CO
1
9
CO
1
9
CO
1
9
CO
1
9
CO
1
9
CO
1
9
CO
1
9
CO
1
9
CO
1
9
CO
1
9
CO
1
9
CO
1
9
CO
1
0
0
0
1
0
0
0
1
0
0
0
0
1
0
0
0
0
0
0
0
0
0
0
0
0
0 | st 0 0 1 1 3 0 2 0 0 8 cal f st 2 0 1 0 2 0 1 0 2 0 1 0 2 0 1 0 0 0 0 | Bloc
BB
0
0
1
0
0
1
0
0
0
0
0
0
0
0
0
0
0
0 | k,
ва
0
1
0
0
0
0
0
0
0
0
0
0
0
0
0 | +/-
-9
-13
-8
-21
0
-12
-9
-3
-5
0
-16
DNE
+/-
20
8
17
4
1
29
-8
19
-1
-1
-1
-1
-1
-12
-8
-13
-8
-12
-9
-3
-5
0
-112
-9
-3
-5
0
-112
-9
-3
-5
0
-112
-9
-3
-5
0
-112
-9
-3
-5
0
-112
-9
-3
-5
0
-112
-9
-3
-5
0
-112
-9
-3
-5
0
-112
-112
-112
-112
-112
-112
-112
-1 | Shot
1 ⁸¹ FG9
3PT
2 nd FG9
3PT
FT9
GM FG9
3PT
5
PT
5
PT
5
PT
5
PT
5
PT
5
PT
5
PT | 6 %
6 6 2
%
6 8
%
6 8
%
6 8
%
6 8
%
6 8
%
6 8
% | 10-29
3-14
9-10
12-29
4-13
9-15
12-25
8-25
7-27
18-25
18-25
12-32
2-8
10-11
18-30
4-12
9-11
130-62
9-20
19-22 | 34.5%
21.4%
90%
41.4%
60%
33.9%
60%
37.9%
25.9%
72.0%
72.0%
72.0%
72.0%
81.0%
81.8%
81.8%
81.8%
81.8%
81.8%
81.8%
81.8%
81.8%
81.8%
81.8%
81.8%
81.8%
81.8%
81.8%
81.8%
81.8%
81.8%
81.8%
81.8%
81.8%
81.8%
81.8%
81.8%
81.8%
81.8%
81.8%
81.8%
81.8%
81.8%
81.8%
81.8%
81.8%
81.8%
81.8%
81.8%
81.8%
81.8%
81.8%
81.8%
81.8%
81.8%
81.8%
81.8%
81.8%
81.8%
81.8%
81.8%
81.8%
81.8%
81.8%
81.8%
81.8%
81.8%
81.8%
81.8%
81.8%
81.8%
81.8%
81.8%
81.8%
81.8%
81.8%
81.8%
81.8%
81.8%
81.8%
81.8%
81.8%
81.8%
81.8%
81.8%
81.8%
81.8%
81.8%
81.8%
81.8%
81.8%
81.8%
81.8%
81.8%
81.8%
81.8%
81.8%
81.8%
81.8%
81.8%
81.8%
81.8%
81.8%
81.8%
81.8%
81.8%
81.8%
81.8%
81.8%
81.8%
81.8%
81.8%
81.8%
81.8%
81.8%
81.8%
81.8%
81.8%
81.8%
81.8%
81.8%
81.8%
81.8%
81.8%
81.8%
81.8%
81.8%
81.8%
81.8%
81.8%
81.8%
81.8%
81.8%
81.8%
81.8%
81.8%
81.8%
81.8%
81.8%
81.8%
81.8%
81.8%
81.8%
81.8%
81.8%
81.8%
81.8%
81.8%
81.8%
81.8%
81.8%
81.8%
81.8%
81.8%
81.8%
81.8%
81.8%
81.8%
81.8%
81.8%
81.8%
81.8%
81.8%
81.8%
81.8%
81.8%
81.8%
81.8%
81.8%
81.8%
81.8%
81.8%
81.8%
81.8%
81.8%
81.8%
81.8%
81.8%
81.8%
81.8%
81.8%
81.8%
81.8%
81.8%
81.8%
81.8%
81.8%
81.8%
81.8%
81.8%
81.8%
81.8%
81.8%
81.8%
81.8%
81.8%
81.8%
81.8%
81.8%
81.8%
81.8%
81.8%
81.8%
81.8%
81.8%
81.8%
81.8%
81.8%
81.8%
81.8%
81.8%
81.8%
81.8%
81.8%
81.8%
81.8%
81.8%
81.8%
81.8%
81.8%
81.8%
81.8%
81.8%
81.8%
81.8%
81.8%
81.8%
81.8%
81.8%
81.8%
81.8%
81.8%
81.8%
81.8%
81.8%
81.8%
81.8%
81.8%
81.8%
81.8%
81.8%
81.8%
81.8%
81.8%
81.8%
81.8%
81.8%
81.8%
81.8%
81.8%
81.8%
81.8%
81.8%
81.8%
81.8%
81.8%
81.8%
81.8%
81.8%
81.8%
81.8%
81.8%
81.8%
81.8%
81.8%
81.8%
81.8%
81.8%
81.8%
81.8%
81.8%
81.8%
81.8%
81.8%
81.8%
81.8%
81.8%
81.8%
81.8%
81.8%
81.8%
81.8%
81.8%
81.8%
81.8%
81.8%
81.8%
81.8%
81.8%
81.8%
81.8%
81.8%
81.8%
81.8%
81.8%
81.8%
81.8%
81.8%
81.8%
81.8%
81.8%
81.8%
81.8%
81.8%
81.8%
81.8%
81.8%
81.8%
81.8%
81.8%
81.8%
81.8%
81.8%
81.8%
81.8%
81.8%
81.8%
81.8%
81.8%
81.8%
81.8%
81.8%
81.8%
81.8%
81.8%
81.8%
81.8%
81.8%
81.8%
81.8%
81.8%
81.8%
81.8%
81.8%
81.8%
81.8%
81.8%
81.8%
81.8%
81.8%
81.8%
81.8% |
| rch 10,
and - 69
Mady Traore
Jordan Gerory
Donta Scott
Jahmir Young
Dorshawn Ha
Jahari Long
Jahari Kaiser
Noah Batche
Caelum Swau
Jahnathan La
n
St - 85
Name
St - 85
Name
Qudus Waha
Zach Hicks
Ace Baldwin.
D'Marco Dun
Nick Kern
Puff Johnson
Jamel Risov
Leo O'Boyle
RayQuawndi
Fayour Aire
Dan Conlan
Andy Christo | aimo
aris-Smith
, Jr.
lor
mothe
b
Jr.
n
s Mitchell
s | F F F G G F F G G | Bry
Rec
Min
09:25
19:15
20:09
30:14
22:49
27:12
13:00
22:49
27:12
13:00
30:16
Rec
Min
30:02
15:19
30:10
15:19
30:10
15:19
30:10
15:19
30:10
15:19
30:10
15:19
30:10
15:19
30:10
15:19
30:10
15:19
30:10
15:19
30:10
15:19
30:10
15:19
30:10
15:19
15:19
30:10
15:19
15:19
15:19
15:19
15:19
15:19
15:19
15:19
15:19
15:19
15:19
15:19
15:19
15:19
15:19
15:19
15:19
15:19
15:19
15:19
10:19
10:19
10:19
10:19
10:19
10:19
10:19
10:19
10:19
10:19
10:19
10:19
10:19
10:19
10:19
10:19
10:19
10:19
10:19
10:19
10:19
10:19
10:19
10:19
10:19
10:19
10:19
10:19
10:19
10:19
10:19
10:19
10:19
10:19
10:19
10:19
10:19
10:19
10:19
10:19
10:19
10:19
10:19
10:19
10:19
10:19
10:19
10:19
10:19
10:19
10:19
10:19
10:19
10:19
10:19
10:19
10:19
10:19
10:19
10:19
10:19
10:19
10:19
10:19
10:19
10:19
10:19
10:19
10:19
10:19
10:19
10:19
10:19
10:19
10:19
10:19
10:19
10:19
10:19
10:19
10:19
10:19
10:19
10:19
10:19
10:19
10:19
10:19
10:19
10:19
10:19
10:19
10:19
10:19
10:19
10:19
10:19
10:19
10:19
10:19
10:19
10:19
10:19
10:19
10:19
10:19
10:19
10:19
10:19
10:19
10:19
10:19
10:19
10:19
10:19
10:19
10:19
10:19
10:19
10:19
10:19
10:19
10:19
10:19
10:19
10:19
10:19
10:19
10:19
10:19
10:19
10:19
10:19
10:19
10:19
10:19
10:19
10:19
10:19
10:19
10:19
10:19
10:19
10:19
10:19
10:19
10:19
10:19
10:19
10:19
10:19
10:19
10:19
10:19
10:19
10:19
10:19
10:19
10:19
10:19
10:19
10:19
10:19
10:19
10:19
10:19
10:19
10:19
10:19
10:19
10:19
10:19
10:19
10:19
10:19
10:19
10:19
10:19
10:19
10:19
10:19
10:19
10:19
10:19
10:19
10:19
10:19
10:19
10:19
10:19
10:19
10:19
10:19
10:19
10:19
10:19
10:19
10:19
10:19
10:19
10:19
10:19
10:19
10:19
10:19
10:19
10:19
10:19
10:19
10:19
10:19
10:19
10:19
10:19
10:19
10:19
10:19
10:19
10:19
10:19
10:19
10:19
10:19
10:19
10:19
10:19
10:19
10:19
10:19
10:19 | yCE
FG
M-A
1-1
0-4
-3.9
4-14
4-8
3-9
4-14
4-8
3-9
2-4
4-14
4-8
3-7
1-2
0-1
22-58
FG
FG
C
-1-2
0-1
22-58
-1-2
-1-2
-1-2
-1-2
-1-2
-1-2
-1-2
-1-2
-1-2
-1-2
-1-2
-1-2
-1-2
-1-2
-1-2
-1-2
-1-2
-1-2
-1-2
-1-2
-1-2
-1-2
-1-2
-1-2
-1-2
-1-2
-1-2
-1-2
-1-2
-1-2
-1-2
-1-2
-1-2
-1-2
-1-2
-1-2
-1-2
-1-2
-1-2
-1-2
-1-2
-1-2
-1-2
-1-2
-1-2
-1-2
-1-2
-1-2
-1-2
-1-2
-1-2
-1-2
-1-2
-1-2
-1-2
-1-2
-1-2
-1-2
-1-2
-1-2
-1-2
-1-2
-1-2
-1-2
-1-2
-1-2
-1-2
-1-2
-1-2
-1-2
-1-2
-1-2
-1-2
-1-2
-1-2
-1-2
-1-2
-1-2
-1-2
-1-2
-1-2
-1-2
-1-2
-1-2
-1-2
-1-2
-1-2
-1-2
-1-2
-1-2
-1-2
-1-2
-1-2
-1-2
-1-2
-1-2
-1-2
-1-2
-1-2
-1-2
-1-2
-1-2
-1-2
-1-2
-1-2
-1-2
-1-2
-1-2
-1-2
-1-2
-1-2
-1-2
-1-2
-1-2
-1-2
-1-2
-1-2
-1-2
-1-2
-1-2
-1-2
-1-2
-1-2
-1-2
-1-2
-1-2
-1-2
-1-2
-1-2
-1-2
-1-2
-1-2
-1-2
-1-2
-1-2
-1-2
-1-2
-1-2
-1-2
-1-2
-1-2
-1-2
-1-2
-1-2
-1-2
-1-2
-1-2
-1-2
-1-2
-1-2
-1-2
-1-2
-1-2
-1-2
-1-2
-1-2
-1-2
-1-2
-1-2
-1-2
-1-2
-1-2
-1-2
-1-2
-1-2
-1-2
-1-2
-1-2
-1-2
-1-2
-1-2
-1-2
-1-2
-1-2
-1-2
-1-2
-1-2
-1-2
-1-2
-1-2
-1-2
-1-2
-1-2
-1-2
-1-2
-1-2
-1-2
-1-2
-1-2
-1-2
-1-2
-1-2
-1-2
-1-2
-1-2
-1-2
-1-2
-1-2
-1-2
-1-2
-1-2
-1-2
-1-2
-1-2
-1-2
-1-2
-1-2
-1-2
-1-2
-1-2
-1-2
-1-2
-1-2
-1-2
-1-2
-1-2
-1-2
-1-2
-1-2
-1-2
-1-2
-1-2
-1-2
-1-2
-1-2
-1-2
-1-2
-1-2
-1-2
-1-2
-1-2
-1-2
-1-2
-1-2
-1-2
-1-2
-1-2
-1-2
-1-2
-1-2
-1-2
-1-2
-1-2
-1-2
-1-2
-1-2
-1-2
-1-2
-1-2
-1-2
-1-2
-1-2
-1-2
-1-2
-1-2
-1-2
-1-2
-1-2
-1-2
-1-2
-1-2
-1-2
-1-2
-1-2
-1-2
-1-2
-1-2
-1-2
-1-2
-1-2
-1-2
-1-2
-1-2
-1-2
-1-2
-1-2
-1-2
-1-2
-1-2
-1-2
-1-2
-1-2
-1-2
-1-2
-1-2
-1-2
-1-2
-1-2
-1-2
-1-2
-1-2
-1-2
-1-2
-1-2
-1-2
-1-2
-1-2
-1-2
-1-2
-1-2
-1-2
-1-2
-1-2
-1-2
-1-2
-1-2
-1-2
-1-2
-1-2
-1-2
-1-2
-1-2
-1-2
-1-2
-1-2
-1-2
-1-2
-1-2
-1-2
-1- | Jor
3P
M-A
0-0
0-1
1-2
1-2
1-2
1-2
1-2
1-2
1-2
1 | dan
13)
FT
M-A
0-0
0-2
1-1
8-9
0-2
2-2
4-5
0-0
0-2
1-1
8-9
0-2
1-1
8-9
0-2
1-1
1-1
8-9
0-2
1-1
1-1
8-9
0-2
1-1
1-1
8-9
0-2
1-1
1-1
8-9
0-2
1-1
1-1
8-9
1-1
1-1
8-9
1-1
1-1
8-9
1-1
1-1
8-9
1-1
1-1
8-9
1-1
1-1
8-9
1-1
1-1
8-9
1-1
1-1
8-9
1-1
1-1
8-9
1-1
1-1
8-9
1-1
1-1
8-9
1-1
1-1
8-9
1-1
1-1
8-9
1-1
1-1
8-9
1-1
1-1
8-9
1-1
1-1
8-9
1-1
1-1
8-9
1-1
1-1
8-9
1-1
1-1
8-9
1-1
1-1
8-9
1-1
1-1
8-9
1-1
1-1
8-9
1-1
1-1
8-9
1-1
1-1
8-9
1-1
1-1
8-9
1-1
1-1
8-9
1-1
1-1
8-9
1-1
1-1
8-9
1-1
1-1
8-9
1-1
1-1
8-9
1-1
1-1
8-9
1-1
1-1
8-9
1-1
1-1
8-9
1-1
1-1
8-9
1-1
1-1
8-9
1-1
1-1
1-1
1-1
1-1
1-1
1-1
1 | Reb
or 1
1
1
2
0
0
1
0
0
1
0
0
1
0
0
1
0
0
1
0
0
1
0
0
1
1
0
0
1
1
0
0
1
1
0
0
1
1
0
0
1
1
0
0
0
1
1
0
0
0
1
1
0
0
0
1
1
1
0
0
0
0
1
1
0
0
0
0
1
1
0
0
0
0
1
1
0
0
0
0
1
1
0
0
0
0
1
0
0
0
0
1
1
0
0
0
0
0
1
0
0
0
0
0
1
0
0
0
0
0
0
0
0
0
0
0
0
0
0
0
0
0
0
0
0 | OULDES
R TOT
1 2
2 2 2
2 4
2 2
2 4
3 3
2 2
2 4
4
3 3
0 0
1 1
2 2
2 2
2 4
3 3
0 1
1 1
2 2
2 2
2 4
3 3
0 1
1 1
2 2
2 2
2 2
4
3 3
3 1
1 1
0 0
2 3
0 0
1 1
1 2
2 2
2 2
2 4
3 3
3 1
1 1
0 1
5 3
3 3
3 3
3 4
4
4
4
4
4
4
4
4
4
4
4
4
4 | Fouls
FF FD
0 0 2
2 2
1 1
1 6
3 2
2 0 0
1 1
1 3
2 2 0
1 1
1 5
2 2
0 1
1 4
3 1
0 1
1 4
3 2
2 0
0
1 1
1 1
1 5
2 2
0 0
1 1
1 1
1 4
3 2
2 0
0
1
1 1
1 4
3 3
1 0
0 1
1 1
1 4
3 4
2 0
0
1
1 1
1 4
4 3
1 1
1 4
4 3
3 4
4 2
2 3
1 1
0 1
1 4
4 3
3 4
4 2
2 3
1 0
0 1
1 4
4 0
0 1
1 4
4 4
0 0
1 4
4 0
0 1
1 4
4 2
2 3
0 1
1 4
0 1
1 4
4 0
0 1
1 4
0 1
1 4
0 1
0 1
1 4
0 1
1 4
0 0
0 1
1 4
0 0
0 0
0 0
0 0
0 0
0 0
0 0
0 | TP 2
0 8
16 9
7 13
9 5
0 0
69
7
17 5
10 0
13 2
2 14
1 1
0 0 | AS
1
1
1
1
1
4
3
2
0
0
0
0
0
0
0
0
0
0
0
0
0 | TO 0 2 3 0 0 1 0 0 1 0 0 1 1 9 9 0 1 1 9 0 0 1 1 9 0 0 1 1 9 0 0 1 1 0 0 1 1 0 0 1 1 0 0 1 3 0 0 0 1 3 0 | ST 0 1 1 3 1 0 2 0 0 8 Call I 0 2 0 0 8 T 2 0 0 1 0 2 0 1 0 2 0 1 0 0 0 0 0 0 0 0 | Bloc
BS
0
0
1
0
0
1
0
0
0
0
0
0
0
0
0
0
0
0
0 | k,
baseline in the second sec | +/-
-9
-13
-8
-21
0
-1-
-9
-3
-5
0
116
0NE
+/-
20
8
17
4
1
12
9
-8
19
-1
-1
-1
-1
-1
-1
-1
-1
-1
-1
-1
-1
-1 | Shot
1 ⁸¹ FG9
3PT
2 nd FG9
3PT
FT9
GM FG9
3PT
5
PT
5
PT
5
PT
5
PT
5
PT
5
PT
5
PT | 6 %
6 6 2
%
6 8
%
6 8
%
6 8
%
6 8
%
6 8
%
6 8
% | 10-29
3-14
9-10
12-29
4-13
9-15
12-25
8-25
7-27
18-25
18-25
12-32
2-8
10-11
18-30
4-12
9-11
130-62
9-20
19-22 | 34.5%
21.4%
90%
41.4%
60%
33.9%
60%
37.9%
25.9%
72.0%
72.0%
72.0%
72.0%
81.0%
81.8%
81.8%
81.8%
81.8%
81.8%
81.8%
81.8%
81.8%
81.8%
81.8%
81.8%
81.8%
81.8%
81.8%
81.8%
81.8%
81.8%
81.8%
81.8%
81.8%
81.8%
81.8%
81.8%
81.8%
81.8%
81.8%
81.8%
81.8%
81.8%
81.8%
81.8%
81.8%
81.8%
81.8%
81.8%
81.8%
81.8%
81.8%
81.8%
81.8%
81.8%
81.8%
81.8%
81.8%
81.8%
81.8%
81.8%
81.8%
81.8%
81.8%
81.8%
81.8%
81.8%
81.8%
81.8%
81.8%
81.8%
81.8%
81.8%
81.8%
81.8%
81.8%
81.8%
81.8%
81.8%
81.8%
81.8%
81.8%
81.8%
81.8%
81.8%
81.8%
81.8%
81.8%
81.8%
81.8%
81.8%
81.8%
81.8%
81.8%
81.8%
81.8%
81.8%
81.8%
81.8%
81.8%
81.8%
81.8%
81.8%
81.8%
81.8%
81.8%
81.8%
81.8%
81.8%
81.8%
81.8%
81.8%
81.8%
81.8%
81.8%
81.8%
81.8%
81.8%
81.8%
81.8%
81.8%
81.8%
81.8%
81.8%
81.8%
81.8%
81.8%
81.8%
81.8%
81.8%
81.8%
81.8%
81.8%
81.8%
81.8%
81.8%
81.8%
81.8%
81.8%
81.8%
81.8%
81.8%
81.8%
81.8%
81.8%
81.8%
81.8%
81.8%
81.8%
81.8%
81.8%
81.8%
81.8%
81.8%
81.8%
81.8%
81.8%
81.8%
81.8%
81.8%
81.8%
81.8%
81.8%
81.8%
81.8%
81.8%
81.8%
81.8%
81.8%
81.8%
81.8%
81.8%
81.8%
81.8%
81.8%
81.8%
81.8%
81.8%
81.8%
81.8%
81.8%
81.8%
81.8%
81.8%
81.8%
81.8%
81.8%
81.8%
81.8%
81.8%
81.8%
81.8%
81.8%
81.8%
81.8%
81.8%
81.8%
81.8%
81.8%
81.8%
81.8%
81.8%
81.8%
81.8%
81.8%
81.8%
81.8%
81.8%
81.8%
81.8%
81.8%
81.8%
81.8%
81.8%
81.8%
81.8%
81.8%
81.8%
81.8%
81.8%
81.8%
81.8%
81.8%
81.8%
81.8%
81.8%
81.8%
81.8%
81.8%
81.8%
81.8%
81.8%
81.8%
81.8%
81.8%
81.8%
81.8%
81.8%
81.8%
81.8%
81.8%
81.8%
81.8%
81.8%
81.8%
81.8%
81.8%
81.8%
81.8%
81.8%
81.8%
81.8%
81.8%
81.8%
81.8%
81.8%
81.8%
81.8%
81.8%
81.8%
81.8%
81.8%
81.8%
81.8%
81.8%
81.8%
81.8%
81.8%
81.8%
81.8%
81.8%
81.8%
81.8%
81.8%
81.8%
81.8%
81.8%
81.8%
81.8%
81.8%
81.8%
81.8%
81.8%
81.8%
81.8%
81.8%
81.8%
81.8%
81.8%
81.8%
81.8%
81.8%
81.8%
81.8%
81.8%
81.8%
81.8%
81.8%
81.8%
81.8%
81.8%
81.8%
81.8%
81.8%
81.8%
81.8%
81.8%
81.8%
81.8%
81.8%
81.8%
81.8%
81.8%
81.8%
81.8%
81.8%
81.8%
81.8%
81.8%
81.8%
81.8%
81.8%
81.8%
81.8%
81.8%
81.8%
81.8%
81.8%
81.8%
81.8%
81.8%
81.8%
81.8%
81.8%
81.8%
81.8%
81.8%
81.8%
81.8%
81.8%
81.8%
81.8% |
| rch 10,
and - 69
Name
Mady Trace
Jordan Geror
Donta Scott
Jahmir Youn,
Donts Ascott
Jahari Anong
Jahara Long
Jahara Long
St. + 85
Name
Oudus Waha
Zach Hicks
Ace Baldwin
Nick Kerm
Puff Johnson
Jameel Brow
Leo O'Boyle
RayQuawndi
Favour Aire
Dan Conlan | aimo
aris-Smith
, Jr.
lor
mothe
b
Jr.
n
s Mitchell
s | F F F G G F F G G | Rec
Min
09:25
19:15
19:15
20:09
30:14
28:01
21:39
03:16
Rec
Min
30:16
Non
21:39
03:16
Non
21:39
03:16
Non
21:39
03:16
Non
21:39
03:16
Non
21:39
03:16
Non
21:39
03:16
Non
21:39
03:16
Non
21:39
03:16
Non
21:39
03:16
Non
21:39
03:16
Non
21:39
03:16
Non
21:39
03:16
Non
21:39
03:16
Non
21:39
03:16
Non
21:39
03:16
Non
21:39
03:16
Non
21:39
03:16
Non
21:39
03:16
Non
21:39
03:16
Non
21:39
03:16
Non
21:39
03:16
Non
21:39
03:16
Non
21:39
03:16
Non
21:39
03:16
Non
21:39
03:16
Non
21:39
03:16
Non
21:39
03:16
Non
21:39
03:16
Non
21:39
03:16
Non
21:39
03:16
Non
21:39
03:16
Non
21:39
03:16
Non
21:39
03:16
Non
21:39
03:16
Non
21:39
03:16
Non
21:39
03:16
Non
21:39
03:16
Non
21:39
03:16
Non
21:39
03:16
Non
21:59
03:16
Non
21:59
01:59
01:59
01:59
01:59
01:59
01:59
01:59
01:59
01:59
01:59
01:59
01:59
01:59
01:59
01:59
01:59
01:59
01:59
01:59
01:59
01:59
01:59
01:59
01:59
01:59
01:59
01:59
01:59
01:59
01:59
01:59
01:59
01:59
01:59
01:59
01:59
01:59
01:59
01:59
01:59
01:59
01:59
01:59
01:59
01:59
01:59
01:59
01:59
01:59
01:59
01:59
01:59
01:59
01:59
01:59
01:59
01:59
01:59
01:59
01:59
01:59
01:59
01:59
01:59
01:59
01:59
01:59
01:59
01:59
01:59
01:59
01:59
01:59
01:59
01:59
01:59
01:59
01:59
01:59
01:59
01:59
01:59
01:59
01:59
01:59
01:59
01:59
01:59
01:59
01:59
01:59
01:59
01:59
01:59
01:59
01:59
01:59
01:59
01:59
01:59
01:59
01:59
01:59
01:59
01:59
01:59
01:59
01:59
01:59
01:59
01:59
01:59
01:59
01:59
01:59
01:59
01:59
01:59
01:59
01:59
01:59
01:59
01:59
01:59
01:59
01:59
01:59
01:59
01:59
01:59
01:59
01:59
01:59
01:59
01:59
01:59
01:59
01:59
01:59
01:59
01:59
01:59
01:59
01:59
01:59
01:59
01:59
01:59
01:59
01:59
01:59
01:59
01:59
01:59
01:59
01:59
01:59
01:59
01:59
01:59
01:59
01:59
01:59
01:59
01:59
01:59
01:59
01:59
01:59
01:59
0 | yCE
FG
MA
1-1
0-4
1-1
0-4
4-8
3-9
4-14
4-8
3-9
4-14
4-8
3-7
1-2
22-58
0-1
22-58
FG
MA
1-2
5-8
4-7
5-8
4-7
1-6
6-13
2-7
5-8
4-7
1-6
1-6
1-6
1-6
1-6
1-6
1-6
1-6 | Jor
3P
MA
0-0
0-1
1-6
0-5
1-2
1-2
1-2
1-2
1-2
1-2
1-2
1-2
 | dan
13)
FT
MA
0-0
0-2
1-1
8-9
0-2
2-2
4-5
0-0
3-4
4-5
0-0
18-25
11)
FT
MA
8-9
0-2
1-1
8-9
0-2
2-2
4-5
0-0
1-1
8-9
0-2
1-1
8-9
0-2
1-1
8-9
0-2
1-1
8-9
0-2
1-1
8-9
0-2
1-1
8-9
0-2
1-1
8-9
0-2
1-1
8-9
0-2
1-1
8-9
0-2
1-1
8-9
0-2
1-1
8-9
0-2
1-1
8-9
0-2
1-1
8-9
0-2
1-1
8-9
0-2
1-1
8-9
0-2
1-1
8-9
0-2
1-1
8-9
0-2
1-1
8-9
0-2
1-1
8-9
0-2
1-1
8-9
0-2
1-1
8-9
0-0
1-1
8-9
0-0
1-1
8-9
0-0
1-1
8-9
0-0
1-1
8-9
0-0
1-1
8-9
0-0
1-1
8-9
0-0
1-1
8-9
0-0
1-1
8-9
0-0
1-1
8-9
0-0
1-1
8-9
0-0
1-1
8-9
0-0
1-1
8-9
0-0
1-1
8-9
0-0
0-0
1-1
8-2
1-1
8-2
1-1
8-2
1-1
8-2
1-1
8-2
1-1
8-2
1-1
8-2
1-1
8-2
1-1
8-2
1-1
8-2
1-1
8-2
1-1
1-1
8-2
1-1
1-1
8-2
1-1
1-1
1-1
1-1
1-1
1-1
1-1
1 | Ce
Reb
or 1
1
1
0
0
0
1
0
0
1
0
0
1
0
0
0
1
1
0
0
0
0
1
1
0
0
0
0
1
1
0
0
0
0
0
1
1
0
0
0
0
0
0
0
0
0
0
0
0
0 | ounds ounds R Tot 1 2 2 2 3 3 1 1 2 2 6 7 2 3 0 0 1 1 2 3 0 0 19 26 3 3 4 5 3 3 4 5 0 0 12 3 0 1 2 3 0 1 2 3 0 1 2 3 0 1 2 3 0 1 | Fouls
PF FD
0 0 0
2 2
0 1
1 1
1 6
3 2
0 1
1 4
3 1
0 1
4 3
1 0
5 2
0 0
1 1
1 5
2 0
0 1
1 1
4 3
1 0
5 2
2 0
0 1
1 1
1 4
3 1
0 1
1 4
0 0 0
0 0 0 0 0 0 0 0 0 0 0 0 0 0 0 0
 | TP 2
0 8
16
9 7
13 9
5 0
0
69
TP 2
17
5 10
13 2
2 11
1
3 2
2 11
1
10 | AS
1
1
1
1
0
4
3
2
0
0
0
0
0
0
0
0
0
0
0
0
0 | TO
0
2
2
3
0
0
0
1
9
CO
1
9
CO
1
9
CO
1
9
CO
1
9
CO
1
9
CO
1
9
CO
1
9
CO
1
9
CO
1
9
CO
1
9
CO
1
9
CO
1
9
CO
1
9
CO
1
9
CO
1
9
CO
1
9
CO
1
9
CO
1
9
CO
1
9
CO
1
9
CO
1
9
CO
1
9
CO
1
9
CO
1
9
CO
1
9
CO
1
9
CO
1
9
CO
1
9
CO
1
9
CO
1
9
CO
1
9
CO
1
9
CO
1
9
CO
1
9
CO
1
9
CO
1
0
0
0
1
0
0
0
1
0
0
0
0
1
0
0
0
0
0
0
0
0
0
0
0
0
0
 | st 0 0 1 1 3 0 2 0 0 8 cal f st 2 0 1 0 2 0 1 0 2 0 1 0 2 0 1 0 0 0 0 | Bloc
BB
0
0
1
0
0
1
0
0
0
0
0
0
0
0
0
0
0
0 | k,
ва
0
1
0
0
0
0
0
0
0
0
0
0
0
0
0 | +/-
-9
-13
-8
-21
0
-12
-9
-3
-5
0
-16
DNE
+/-
20
8
17
4
1
29
-8
19
-1
-1
-1
-1
-1
-12
-8
-13
-8
-12
-9
-3
-5
0
-112
-9
-3
-5
0
-112
-9
-3
-5
0
-112
-9
-3
-5
0
-112
-9
-3
-5
0
-112
-9
-3
-5
0
-112
-9
-3
-5
0
-112
-9
-3
-5
0
-112
-112
-112
-112
-112
-112
-112
-1 | Shot
1 ⁸¹ FG9
3PT
2 nd FG9
3PT
FT9
GM FG9
3PT
5
PT
5
PT
5
PT
5
PT
5
PT
5
PT
5
PT
 | 6 %
6 6 2
%
6 8
%
6 8
%
6 8
%
6 8
%
6 8
%
6 8
% | 10-29
3-14
9-10
12-29
4-13
9-15
12-25
8-25
7-27
18-25
18-25
12-32
2-8
10-11
18-30
4-12
9-11
130-62
9-20
19-22 |
34.5%
21.4%
90%
41.4%
60%
33.9%
60%
37.9%
25.9%
72.0%
72.0%
72.0%
72.0%
81.0%
81.8%
81.8%
81.8%
81.8%
81.8%
81.8%
81.8%
81.8%
81.8%
81.8%
81.8%
81.8%
81.8%
81.8%
81.8%
81.8%
81.8%
81.8%
81.8%
81.8%
81.8%
81.8%
81.8%
81.8%
81.8%
81.8%
81.8%
81.8%
81.8%
81.8%
81.8%
81.8%
81.8%
81.8%
81.8%
81.8%
81.8%
81.8%
81.8%
81.8%
81.8%
81.8%
81.8%
81.8%
81.8%
81.8%
81.8%
81.8%
81.8%
81.8%
81.8%
81.8%
81.8%
81.8%
81.8%
81.8%
81.8%
81.8%
81.8%
81.8%
81.8%
81.8%
81.8%
81.8%
81.8%
81.8%
81.8%
81.8%
81.8%
81.8%
81.8%
81.8%
81.8%
81.8%
81.8%
81.8%
81.8%
81.8%
81.8%
81.8%
81.8%
81.8%
81.8%
81.8%
81.8%
81.8%
81.8%
81.8%
81.8%
81.8%
81.8%
81.8%
81.8%
81.8%
81.8%
81.8%
81.8%
81.8%
81.8%
81.8%
81.8%
81.8%
81.8%
81.8%
81.8%
81.8%
81.8%
81.8%
81.8%
81.8%
81.8%
81.8%
81.8%
81.8%
81.8%
81.8%
81.8%
81.8%
81.8%
81.8%
81.8%
81.8%
81.8%
81.8%
81.8%
81.8%
81.8%
81.8%
81.8%
81.8%
81.8%
81.8%
81.8%
81.8%
81.8%
81.8%
81.8%
81.8%
81.8%
81.8%
81.8%
81.8%
81.8%
81.8%
81.8%
81.8%
81.8%
81.8%
81.8%
81.8%
81.8%
81.8%
81.8%
81.8%
81.8%
81.8%
81.8%
81.8%
81.8%
81.8%
81.8%
81.8%
81.8%
81.8%
81.8%
81.8%
81.8%
81.8%
81.8%
81.8%
81.8%
81.8%
81.8%
81.8%
81.8%
81.8%
81.8%
81.8%
81.8%
81.8%
81.8%
81.8%
81.8%
81.8%
81.8%
81.8%
81.8%
81.8%
81.8%
81.8%
81.8%
81.8%
81.8%
81.8%
81.8%
81.8%
81.8%
81.8%
81.8%
81.8%
81.8%
81.8%
81.8%
81.8%
81.8%
81.8%
81.8%
81.8%
81.8%
81.8%
81.8%
81.8%
81.8%
81.8%
81.8%
81.8%
81.8%
81.8%
81.8%
81.8%
81.8%
81.8%
81.8%
81.8%
81.8%
81.8%
81.8%
81.8%
81.8%
81.8%
81.8%
81.8%
81.8%
81.8%
81.8%
81.8%
81.8%
81.8%
81.8%
81.8%
81.8%
81.8%
81.8%
81.8%
81.8%
81.8%
81.8%
81.8%
81.8%
81.8%
81.8%
81.8%
81.8%
81.8%
81.8%
81.8%
81.8%
81.8%
81.8%
81.8%
81.8%
81.8%
81.8%
81.8%
81.8%
81.8%
81.8%
81.8%
81.8%
81.8%
81.8%
81.8%
81.8%
81.8%
81.8%
81.8%
81.8%
81.8%
81.8%
81.8%
81.8%
81.8%
81.8%
81.8%
81.8%
81.8%
81.8%
81.8%
81.8%
81.8%
81.8%
81.8%
81.8%
81.8%
81.8%
81.8%
81.8%
81.8%
81.8%
81.8%
81.8%
81.8%
81.8%
81.8%
81.8%
81.8%
81.8%
81.8%
81.8%
81.8%
81.8%
81.8%
81.8%
81.8%
81.8%
81.8%
81.8%
81.8%
81.8%
81.8%
81.8%
81.8%
81.8%
81.8%
81.8%
81.8%
81.8%
81.8% |
| rch 10,
and - 69
Mady Traore
Jordan Geror
Donta Scott
Jahmir Young
Doshawn Ha
Jahari Long
Jahani Kaiser
Noah Batche
Caelum Swau
Jahnathan La
n
Is
St 85
Name
Qudus Waha
Zach Hicks
Ace Baldwin
D'Marco Dun
Nick Kern
Puff Johnson
Jameel Browson
Leo O'Boyle
RayQuawndi
FayQuawndi
FayQuavn Aire
Dan Conlan
Andy Christo | aimo
aris-Smith
, Jr.
lor
mothe
b
Jr.
n
s Mitchell
s | F F F G G F F G G | Bry
Rec
Min
09:25
19:15
20:09
30:14
22:49
27:12
13:00
22:49
27:12
13:00
30:16
Rec
Min
30:02
15:19
30:10
15:19
30:10
15:19
30:10
15:19
30:10
15:19
30:10
15:19
30:10
15:19
30:10
15:19
30:10
15:19
30:10
15:19
30:10
15:19
30:10
15:19
30:10
15:19
15:19
30:10
15:19
15:19
15:19
15:19
15:19
15:19
15:19
15:19
15:19
15:19
15:19
15:19
15:19
15:19
15:19
15:19
15:19
15:19
15:19
15:19
10:19
10:19
10:19
10:19
10:19
10:19
10:19
10:19
10:19
10:19
10:19
10:19
10:19
10:19
10:19
10:19
10:19
10:19
10:19
10:19
10:19
10:19
10:19
10:19
10:19
10:19
10:19
10:19
10:19
10:19
10:19
10:19
10:19
10:19
10:19
10:19
10:19
10:19
10:19
10:19
10:19
10:19
10:19
10:19
10:19
10:19
10:19
10:19
10:19
10:19
10:19
10:19
10:19
10:19
10:19
10:19
10:19
10:19
10:19
10:19
10:19
10:19
10:19
10:19
10:19
10:19
10:19
10:19
10:19
10:19
10:19
10:19
10:19
10:19
10:19
10:19
10:19
10:19
10:19
10:19
10:19
10:19
10:19
10:19
10:19
10:19
10:19
10:19
10:19
10:19
10:19
10:19
10:19
10:19
10:19
10:19
10:19
10:19
10:19
10:19
10:19
10:19
10:19
10:19
10:19
10:19
10:19
10:19
10:19
10:19
10:19
10:19
10:19
10:19
10:19
10:19
10:19
10:19
10:19
10:19
10:19
10:19
10:19
10:19
10:19
10:19
10:19
10:19
10:19
10:19
10:19
10:19
10:19
10:19
10:19
10:19
10:19
10:19
10:19
10:19
10:19
10:19
10:19
10:19
10:19
10:19
10:19
10:19
10:19
10:19
10:19
10:19
10:19
10:19
10:19
10:19
10:19
10:19
10:19
10:19
10:19
10:19
10:19
10:19
10:19
10:19
10:19
10:19
10:19
10:19
10:19
10:19
10:19
10:19
10:19
10:19
10:19
10:19
10:19
10:19
10:19
10:19
10:19
10:19
10:19
10:19
10:19
10:19
10:19
10:19
10:19
10:19
10:19
10:19
10:19
10:19
10:19
10:19
10:19
10:19
10:19
10:19
10:19
10:19
10:19
10:19
10:19
10:19
10:19
10:19
10:19
10:19
10:19
10:19
10:19
10:19
10:19
10:19
10:19
10:19
10:19
10:19
10:19
10:19
10:19
10:19
10:19
10:19
10:19
10:19 | yCE
FG
M-A
1-1
0-4
-3.9
4-14
4-8
3-9
4-14
4-8
3-9
2-4
4-14
4-8
3-7
1-2
0-1
22-58
FG
FG
C
-1-2
0-1
22-58
-1-2
-1-2
-1-2
-1-2
-1-2
-1-2
-1-2
-1-2
-1-2
-1-2
-1-2
-1-2
-1-2
-1-2
-1-2
-1-2
-1-2
-1-2
-1-2
-1-2
-1-2
-1-2
-1-2
-1-2
-1-2
-1-2
-1-2
-1-2
-1-2
-1-2
-1-2
-1-2
-1-2
-1-2
-1-2
-1-2
-1-2
-1-2
-1-2
-1-2
-1-2
-1-2
-1-2
-1-2
-1-2
-1-2
-1-2
-1-2
-1-2
-1-2
-1-2
-1-2
-1-2
-1-2
-1-2
-1-2
-1-2
-1-2
-1-2
-1-2
-1-2
-1-2
-1-2
-1-2
-1-2
-1-2
-1-2
-1-2
-1-2
-1-2
-1-2
-1-2
-1-2
-1-2
-1-2
-1-2
-1-2
-1-2
-1-2
-1-2
-1-2
-1-2
-1-2
-1-2
-1-2
-1-2
-1-2
-1-2
-1-2
-1-2
-1-2
-1-2
-1-2
-1-2
-1-2
-1-2
-1-2
-1-2
-1-2
-1-2
-1-2
-1-2
-1-2
-1-2
-1-2
-1-2
-1-2
-1-2
-1-2
-1-2
-1-2
-1-2
-1-2
-1-2
-1-2
-1-2
-1-2
-1-2
-1-2
-1-2
-1-2
-1-2
-1-2
-1-2
-1-2
-1-2
-1-2
-1-2
-1-2
-1-2
-1-2
-1-2
-1-2
-1-2
-1-2
-1-2
-1-2
-1-2
-1-2
-1-2
-1-2
-1-2
-1-2
-1-2
-1-2
-1-2
-1-2
-1-2
-1-2
-1-2
-1-2
-1-2
-1-2
-1-2
-1-2
-1-2
-1-2
-1-2
-1-2
-1-2
-1-2
-1-2
-1-2
-1-2
-1-2
-1-2
-1-2
-1-2
-1-2
-1-2
-1-2
-1-2
-1-2
-1-2
-1-2
-1-2
-1-2
-1-2
-1-2
-1-2
-1-2
-1-2
-1-2
-1-2
-1-2
-1-2
-1-2
-1-2
-1-2
-1-2
-1-2
-1-2
-1-2
-1-2
-1-2
-1-2
-1-2
-1-2
-1-2
-1-2
-1-2
-1-2
-1-2
-1-2
-1-2
-1-2
-1-2
-1-2
-1-2
-1-2
-1-2
-1-2
-1-2
-1-2
-1-2
-1-2
-1-2
-1-2
-1-2
-1-2
-1-2
-1-2
-1-2
-1-2
-1-2
-1-2
-1-2
-1-2
-1-2
-1-2
-1-2
-1-2
-1-2
-1-2
-1-2
-1-2
-1-2
-1-2
-1-2
-1-2
-1-2
-1-2
-1-2
-1-2
-1-2
-1-2
-1-2
-1-2
-1-2
-1-2
-1-2
-1-2
-1-2
-1-2
-1-2
-1-2
-1-2
-1-2
-1-2
-1-2
-1-2
-1-2
-1-2
-1-2
-1-2
-1-2
-1-2
-1-2
-1-2
-1-2
-1-2
-1-2
-1-2
-1-2
-1-2
-1-2
-1-2
-1-2
-1-2
-1-2
-1-2
-1-2
-1-2
-1-2
-1-2
-1-2
-1-2
-1-2
-1-2
-1-2
-1-2
-1-2
-1-2
-1-2
-1-2
-1-2
-1-2
-1-2
-1-2
-1-2
-1-2
-1-2
-1-2
-1-2
-1-2
-1-2
-1-2
-1-2
-1-2
-1-2
-1-2
-1-2
-1-2
-1-2
-1-2
-1-2
-1-2
-1-2
-1-2
-1- | Jor
3P
MAA
0-0
0-1
1-6
0-5
1-2
1-3
3-7
0-1
1-2
1-3
3-7
0-1
7-27
3P
MAA
0-0
0-5
1-2
1-2
1-3
3-7
0-0
1-1
2-2
1-3
3-7
0-0
1-1
2-2
1-3
3-7
0-0
1-1
2-2
1-3
3-7
0-0
1-1
2-2
1-3
3-7
0-0
1-1
2-2
1-3
3-7
0-0
1-1
2-2
1-3
3-7
0-0
1-1
2-2
1-3
3-7
0-0
1-1
2-2
1-2
1-2
1-2
1-2
1-2
1-2 | dan
13)
FT
MA
0-0
0-2
1-1
8-9
0-2
1-2
2-2
4-5
0-0
3-4
0-0
18-25
11)
FT
MA
5-5
0-0
3-4
0-0
0-1
4-4
0-0
0-1
11)
18-25
10
0-1
11)
18-25
10
0-1
10
10
10
10
10
10
10
10
10
1 | Ce
Reb
OR 1
1
1
0
0
1
1
0
0
1
1
0
0
1
1
0
0
1
1
0
0
1
1
0
0
1
1
1
0
0
0
1
1
1
0
0
0
1
1
1
0
0
0
1
1
1
0
0
0
0
1
1
1
0
0
0
0
1
1
1
0
0
0
0
1
1
1
0
0
0
0
1
1
1
0
0
0
1
1
0
0
0
0
1
1
0
0
0
0
1
1
0
0
0
0
1
1
0
0
0
0
1
0
0
0
1
0
0
0
1
0
0
0
0
0
0
0
0
0
0
0
0
0 | ounds n Tor 2 3 2 2 2 3 2 2 2 3 3 3 0 0 0 1 19 26 20 3 3 3 4 5 3 3 4 5 3 3 4 5 3 3 4 5 3 3 4 5 3 3 4 5 0 0 0 1 2 3 4 5 5 3 4 5 0 0 0 2 2 2 3 2 4 5 5 3 | Fouls
FF FD
0 0 2
2 2
1 1
1 6
3 2
2 0 0
1 1
1 3
2 2 0
1 1
1 5
2 2
0 1
1 4
3 1
0 1
1 4
3 2
2 0
0
1 1
1 1
1 5
2 2
0 0
1 1
1 1
1 4
3 2
2 0
0
1
1 1
1 4
3 3
1 0
0 1
1 1
1 4
3 4
2 0
0
1
1 1
1 4
4 3
1 1
1 4
4 3
3 4
4 2
2 3
1 1
0 1
1 4
4 3
3 4
4 2
2 3
1 0
0 1
1 4
4 0
0 1
1 4
4 4
0 0
1 4
4 0
0 1
1 4
4 2
2 3
0 1
1 4
0 1
1 4
4 0
0 1
1 4
0 1
1 4
0 1
0 1
1 4
0 1
1 4
0 0
0 1
1 4
0 0
0 0
0 0
0 0
0 0
0 0
0 0
0 | TP 2 0 8 16 9 7 13 9 5 0 0 69 7 13 9 5 0 0 69 19 2 17 5 10 13 2 2 14 1 0 0 0 0 | AS
1
1
1
1
1
4
3
2
0
0
0
0
0
0
0
0
0
0
0
0
0 | TO 0 2 3 0 0 1 0 9 9 9 0 1 9 9 0 1 9 9 0 1 9 9 0 1 1 9 0 0 0 1 3 0 0 0 0 0 0 0 0 | ST 0 1 1 3 1 0 2 0 0 8 Call I 0 2 0 0 8 T 0 1 0 0 0 0 0 0 0 0 0 0 0 0 0 0 0 0 | Bloc
BS
0
0
1
0
0
1
0
0
0
0
0
0
0
0
0
0
0
0
0 | k,
baseline in the second sec | +/-
-9
-13
-8
-21
0
-1-
-9
-3
-5
0
116
0NE
+/-
20
8
17
4
1
12
9
-8
19
-1
-1
-1
-1
-1
-1
-1
-1
-1
-1
-1
-1
-1 | Shot
1 ⁸¹ FG9
3PT
2 nd FG9
3PT
FT9
GM FG9
3PT
5
PT
5
PT
5
PT
5
PT
5
PT
5
PT
5
PT | 6 %
6 6 2
%
6 8
%
6 8
%
6 8
%
6 8
%
6 8
%
6 8
% | 10-29
3-14
9-10
12-29
4-13
9-15
12-25
8-25
7-27
18-25
18-25
12-32
2-8
10-11
18-30
4-12
9-11
130-62
9-20
19-22 | 34.5%
21.4%
90%
41.4%
60%
33.9%
60%
37.9%
25.9%
72.0%
72.0%
72.0%
72.0%
81.0%
81.8%
81.8%
81.8%
81.8%
81.8%
81.8%
81.8%
81.8%
81.8%
81.8%
81.8%
81.8%
81.8%
81.8%
81.8%
81.8%
81.8%
81.8%
81.8%
81.8%
81.8%
81.8%
81.8%
81.8%
81.8%
81.8%
81.8%
81.8%
81.8%
81.8%
81.8%
81.8%
81.8%
81.8%
81.8%
81.8%
81.8%
81.8%
81.8%
81.8%
81.8%
81.8%
81.8%
81.8%
81.8%
81.8%
81.8%
81.8%
81.8%
81.8%
81.8%
81.8%
81.8%
81.8%
81.8%
81.8%
81.8%
81.8%
81.8%
81.8%
81.8%
81.8%
81.8%
81.8%
81.8%
81.8%
81.8%
81.8%
81.8%
81.8%
81.8%
81.8%
81.8%
81.8%
81.8%
81.8%
81.8%
81.8%
81.8%
81.8%
81.8%
81.8%
81.8%
81.8%
81.8%
81.8%
81.8%
81.8%
81.8%
81.8%
81.8%
81.8%
81.8%
81.8%
81.8%
81.8%
81.8%
81.8%
81.8%
81.8%
81.8%
81.8%
81.8%
81.8%
81.8%
81.8%
81.8%
81.8%
81.8%
81.8%
81.8%
81.8%
81.8%
81.8%
81.8%
81.8%
81.8%
81.8%
81.8%
81.8%
81.8%
81.8%
81.8%
81.8%
81.8%
81.8%
81.8%
81.8%
81.8%
81.8%
81.8%
81.8%
81.8%
81.8%
81.8%
81.8%
81.8%
81.8%
81.8%
81.8%
81.8%
81.8%
81.8%
81.8%
81.8%
81.8%
81.8%
81.8%
81.8%
81.8%
81.8%
81.8%
81.8%
81.8%
81.8%
81.8%
81.8%
81.8%
81.8%
81.8%
81.8%
81.8%
81.8%
81.8%
81.8%
81.8%
81.8%
81.8%
81.8%
81.8%
81.8%
81.8%
81.8%
81.8%
81.8%
81.8%
81.8%
81.8%
81.8%
81.8%
81.8%
81.8%
81.8%
81.8%
81.8%
81.8%
81.8%
81.8%
81.8%
81.8%
81.8%
81.8%
81.8%
81.8%
81.8%
81.8%
81.8%
81.8%
81.8%
81.8%
81.8%
81.8%
81.8%
81.8%
81.8%
81.8%
81.8%
81.8%
81.8%
81.8%
81.8%
81.8%
81.8%
81.8%
81.8%
81.8%
81.8%
81.8%
81.8%
81.8%
81.8%
81.8%
81.8%
81.8%
81.8%
81.8%
81.8%
81.8%
81.8%
81.8%
81.8%
81.8%
81.8%
81.8%
81.8%
81.8%
81.8%
81.8%
81.8%
81.8%
81.8%
81.8%
81.8%
81.8%
81.8%
81.8%
81.8%
81.8%
81.8%
81.8%
81.8%
81.8%
81.8%
81.8%
81.8%
81.8%
81.8%
81.8%
81.8%
81.8%
81.8%
81.8%
81.8%
81.8%
81.8%
81.8%
81.8%
81.8%
81.8%
81.8%
81.8%
81.8%
81.8%
81.8%
81.8%
81.8%
81.8%
81.8%
81.8%
81.8%
81.8%
81.8%
81.8%
81.8%
81.8%
81.8%
81.8%
81.8%
81.8%
81.8%
81.8%
81.8%
81.8%
81.8%
81.8%
81.8%
81.8%
81.8%
81.8%
81.8%
81.8%
81.8%
81.8%
81.8%
81.8%
81.8%
81.8%
81.8%
81.8%
81.8%
81.8%
81.8%
81.8%
81.8%
81.8%
81.8%
81.8%
81.8%
81.8%
81.8%
81.8%
81.8%
81.8%
81.8%
81.8%
81.8%
81.8%
81.8% |
| rch 10,
and - 69
Mady Traore
Jordan Geror
Donta Scott
Jahmir Young
Doshawn Ha
Jahari Long
Jahani Kaiser
Noah Batche
Caelum Swau
Jahnathan La
n
Is
St 85
Name
Qudus Waha
Zach Hicks
Ace Baldwin
D'Marco Dun
Nick Kern
Puff Johnson
Jameel Browson
Leo O'Boyle
RayQuawndi
FayQuawndi
FayQuavn Aire
Dan Conlan
Andy Christo | aimo
aris-Smith
, Jr.
lor
mothe
b
Jr.
n
s Mitchell
s | F F F G G F F G G | Bry
Rec
Min
09:25
19:15
20:09
30:14
22:49
27:12
13:00
22:49
27:12
13:00
30:16
Rec
Min
30:02
15:19
30:10
15:19
30:10
15:19
30:10
15:19
30:10
15:19
30:10
15:19
30:10
15:19
30:10
15:19
30:10
15:19
30:10
15:19
30:10
15:19
30:10
15:19
30:10
15:19
15:19
30:10
15:19
15:19
15:19
15:19
15:19
15:19
15:19
15:19
15:19
15:19
15:19
15:19
15:19
15:19
15:19
15:19
15:19
15:19
15:19
15:19
10:19
10:19
10:19
10:19
10:19
10:19
10:19
10:19
10:19
10:19
10:19
10:19
10:19
10:19
10:19
10:19
10:19
10:19
10:19
10:19
10:19
10:19
10:19
10:19
10:19
10:19
10:19
10:19
10:19
10:19
10:19
10:19
10:19
10:19
10:19
10:19
10:19
10:19
10:19
10:19
10:19
10:19
10:19
10:19
10:19
10:19
10:19
10:19
10:19
10:19
10:19
10:19
10:19
10:19
10:19
10:19
10:19
10:19
10:19
10:19
10:19
10:19
10:19
10:19
10:19
10:19
10:19
10:19
10:19
10:19
10:19
10:19
10:19
10:19
10:19
10:19
10:19
10:19
10:19
10:19
10:19
10:19
10:19
10:19
10:19
10:19
10:19
10:19
10:19
10:19
10:19
10:19
10:19
10:19
10:19
10:19
10:19
10:19
10:19
10:19
10:19
10:19
10:19
10:19
10:19
10:19
10:19
10:19
10:19
10:19
10:19
10:19
10:19
10:19
10:19
10:19
10:19
10:19
10:19
10:19
10:19
10:19
10:19
10:19
10:19
10:19
10:19
10:19
10:19
10:19
10:19
10:19
10:19
10:19
10:19
10:19
10:19
10:19
10:19
10:19
10:19
10:19
10:19
10:19
10:19
10:19
10:19
10:19
10:19
10:19
10:19
10:19
10:19
10:19
10:19
10:19
10:19
10:19
10:19
10:19
10:19
10:19
10:19
10:19
10:19
10:19
10:19
10:19
10:19
10:19
10:19
10:19
10:19
10:19
10:19
10:19
10:19
10:19
10:19
10:19
10:19
10:19
10:19
10:19
10:19
10:19
10:19
10:19
10:19
10:19
10:19
10:19
10:19
10:19
10:19
10:19
10:19
10:19
10:19
10:19
10:19
10:19
10:19
10:19
10:19
10:19
10:19
10:19
10:19
10:19
10:19
10:19
10:19
10:19
10:19
10:19
10:19
10:19
10:19
10:19
10:19
10:19
10:19
10:19
10:19
10:19
10:19
10:19
10:19
10:19 | yCE
FG
MA
1-1
0-4
3-9
4-14
4-8
2-4
4-8
2-4
4-8
2-4
4-8
2-4
4-8
2-4
4-8
2-4
4-8
2-4
4-8
2-4
4-8
2-4
4-8
2-4
4-8
2-4
4-8
2-4
4-8
2-4
4-8
2-4
4-8
2-4
4-8
2-4
4-8
2-4
4-8
2-4
4-8
2-4
4-8
2-4
4-8
2-4
4-8
2-4
4-8
2-4
4-8
2-4
4-8
2-4
4-8
2-4
4-8
2-4
4-8
2-4
4-8
2-4
4-8
2-7
1-2
2-58
8-7
7-10
6-63
2-7
1-10
4-12
2-7
1-2
2-7
8-8
1-1
1-2
2-7
1-2
1-1
1-2
1-2
1-2
1-2
1-2
1-2 | Jor
3P
MAA
0-0
0-1
1-6
0-5
1-2
1-3
3-7
0-1
1-2
1-3
3-7
0-1
7-27
3P
MAA
0-0
0-5
1-2
1-2
1-3
3-7
0-0
1-1
2-2
1-3
3-7
0-0
1-1
2-2
1-3
3-7
0-0
1-1
2-2
1-3
3-7
0-0
1-1
2-2
1-3
3-7
0-0
1-1
2-2
1-3
3-7
0-0
1-1
2-2
1-3
3-7
0-0
1-1
2-2
1-3
3-7
0-0
1-1
2-2
1-2
1-2
1-2
1-2
1-2
1-2
 | dan
13)
FT
MA
0-0
0-2
1-1
8-9
0-2
1-2
2-2
4-5
0-0
3-4
0-0
18-25
11)
FT
MA
5-5
0-0
3-4
0-0
0-1
4-4
0-0
0-1
11)
18-25
10
0-1
11)
18-25
10
0-1
10
10
10
10
10
10
10
10
10
1 | Reb
or 1
1
1
0
1
1
0
0
1
1
0
0
1
1
0
0
1
1
0
0
1
1
0
0
0
1
1
1
0
0
0
1
1
1
0
0
0
1
1
1
0
0
0
0
1
1
1
0
0
0
0
0
1
1
1
0
0
0
0
0
0
1
1
1
0
0
0
0
0
0
0
0
0
0
0
0
0 | OUTURE 100 100 100 100 100 100 100 100 100 10 | Fouls
PF FD
2 2
2 2
1 1
1 6
3 2
2 0
1 1
4 3
2 2
0 1
1 4
3 2
2 0
1 1
1 0
5 2
2 2
1 1
1 3
2 2
0 1
1 4
3 2
2 0
1 1
1 0
5 2
2 2
1 1
1 0
5 2
2 2
1 1
1 0
5 2
2 2
1 1
1 0
5 2
2 2
2 1
1 0
1 0
5 2
2 2
2 1
1 1
1 0
1 7
1 4
3 1
0 1
1 1
0 1
7
1 4
4 0
3 1
0 1
1 2
2 2
1 1
1 0
0 3
4 4
0 3
0 1
1 0
0 3
4 0
0 3
0 1
1 0
0 5
0 1
1 0
0 3
1 0
0 5
0 1
1 0
0 5
0 1
1 0
0 5
0 1
0 1
0 1
0 1
0 1
0 1
0 1
0 1
 | TP 2 0 8 16 9 7 13 9 5 0 0 69 7 13 9 5 0 0 69 19 2 17 5 10 13 2 2 14 1 0 0 0 0 | AS
1
1
1
0
4
3
2
0
0
0
0
0
0
0
0
0
0
0
0
0 | TO
0
2
3
0
0
0
1
9
0
0
1
9
0
0
1
9
0
0
0
1
9
0
0
0
0
1
0
0
0
0
1
0
0
0
0
0
0
0
0
0
0
0
0
0
 | st
st
0
1
1
3
1
0
2
0
0
0
0
0
0
0
0
0
0
0
0
0 | Bloc
BS
0
1
0
0
1
0
0
0
0
0
0
0
0
0
0
0
0
0
0 | k,
ks
BA
0
1
0
0
0
0
0
0
0
0
0
0
0
0
0
 | +/-
-9
13
-8
-21
0
-12
-9
-3
-5
0
116
DNE
+/-
20
8
17
4
1
12
-8
-9
-3
-5
0
116
DNE
+/-
13
-8
-11
-9
-8
-13
-8
-13
-8
-8
-13
-8
-8
-14
-9
-9
-3
-5
0
-116
-9
-17
-9
-17
-9
-17
-9
-17
-9
-17
-9
-17
-9
-17
-9
-17
-9
-17
-9
-17
-9
-17
-9
-17
-9
-17
-9
-17
-9
-17
-9
-17
-9
-17
-9
-17
-17
-17
-17
-17
-17
-17
-17 | Shot
1 ⁸¹ FG9
3PT
2 nd FG9
3PT
FT9
GM FG9
3PT
5
PT
5
PT
5
PT
5
PT
5
PT
5
PT
5
PT | 6 %
6 6 2
%
6 8
%
6 8
%
6 8
%
6 8
%
6 8
%
6 8
% | 10-29
3-14
9-10
12-29
4-13
9-15
12-25
8-25
7-27
18-25
18-25
12-32
2-8
10-11
18-30
4-12
9-11
130-62
9-20
19-22 |
34.5%
21.4%
90%
41.4%
60%
33.9%
60%
37.9%
25.9%
72.0%
72.0%
72.0%
72.0%
81.0%
81.8%
81.8%
81.8%
81.8%
81.8%
81.8%
81.8%
81.8%
81.8%
81.8%
81.8%
81.8%
81.8%
81.8%
81.8%
81.8%
81.8%
81.8%
81.8%
81.8%
81.8%
81.8%
81.8%
81.8%
81.8%
81.8%
81.8%
81.8%
81.8%
81.8%
81.8%
81.8%
81.8%
81.8%
81.8%
81.8%
81.8%
81.8%
81.8%
81.8%
81.8%
81.8%
81.8%
81.8%
81.8%
81.8%
81.8%
81.8%
81.8%
81.8%
81.8%
81.8%
81.8%
81.8%
81.8%
81.8%
81.8%
81.8%
81.8%
81.8%
81.8%
81.8%
81.8%
81.8%
81.8%
81.8%
81.8%
81.8%
81.8%
81.8%
81.8%
81.8%
81.8%
81.8%
81.8%
81.8%
81.8%
81.8%
81.8%
81.8%
81.8%
81.8%
81.8%
81.8%
81.8%
81.8%
81.8%
81.8%
81.8%
81.8%
81.8%
81.8%
81.8%
81.8%
81.8%
81.8%
81.8%
81.8%
81.8%
81.8%
81.8%
81.8%
81.8%
81.8%
81.8%
81.8%
81.8%
81.8%
81.8%
81.8%
81.8%
81.8%
81.8%
81.8%
81.8%
81.8%
81.8%
81.8%
81.8%
81.8%
81.8%
81.8%
81.8%
81.8%
81.8%
81.8%
81.8%
81.8%
81.8%
81.8%
81.8%
81.8%
81.8%
81.8%
81.8%
81.8%
81.8%
81.8%
81.8%
81.8%
81.8%
81.8%
81.8%
81.8%
81.8%
81.8%
81.8%
81.8%
81.8%
81.8%
81.8%
81.8%
81.8%
81.8%
81.8%
81.8%
81.8%
81.8%
81.8%
81.8%
81.8%
81.8%
81.8%
81.8%
81.8%
81.8%
81.8%
81.8%
81.8%
81.8%
81.8%
81.8%
81.8%
81.8%
81.8%
81.8%
81.8%
81.8%
81.8%
81.8%
81.8%
81.8%
81.8%
81.8%
81.8%
81.8%
81.8%
81.8%
81.8%
81.8%
81.8%
81.8%
81.8%
81.8%
81.8%
81.8%
81.8%
81.8%
81.8%
81.8%
81.8%
81.8%
81.8%
81.8%
81.8%
81.8%
81.8%
81.8%
81.8%
81.8%
81.8%
81.8%
81.8%
81.8%
81.8%
81.8%
81.8%
81.8%
81.8%
81.8%
81.8%
81.8%
81.8%
81.8%
81.8%
81.8%
81.8%
81.8%
81.8%
81.8%
81.8%
81.8%
81.8%
81.8%
81.8%
81.8%
81.8%
81.8%
81.8%
81.8%
81.8%
81.8%
81.8%
81.8%
81.8%
81.8%
81.8%
81.8%
81.8%
81.8%
81.8%
81.8%
81.8%
81.8%
81.8%
81.8%
81.8%
81.8%
81.8%
81.8%
81.8%
81.8%
81.8%
81.8%
81.8%
81.8%
81.8%
81.8%
81.8%
81.8%
81.8%
81.8%
81.8%
81.8%
81.8%
81.8%
81.8%
81.8%
81.8%
81.8%
81.8%
81.8%
81.8%
81.8%
81.8%
81.8%
81.8%
81.8%
81.8%
81.8%
81.8%
81.8%
81.8%
81.8%
81.8%
81.8%
81.8%
81.8%
81.8%
81.8%
81.8%
81.8%
81.8%
81.8%
81.8%
81.8%
81.8%
81.8%
81.8%
81.8%
81.8%
81.8%
81.8%
81.8%
81.8%
81.8%
81.8%
81.8%
81.8%
81.8%
81.8%
81.8%
81.8%
81.8%
81.8%
81.8%
81.8%
81.8% |
| rch 10,
and - 69
Mady Traore
Jordan Geroy
Donta Scott
Jahmir Youn,
Doshawn Ha
Jahari Long
Jahai Kaiser
Noah Batche
Caelum Swai
Jahnathan La
n
Is
St 85
Name
Qudus Waha
Zach Hicks
Ace Baldwin
D'Marco Dun
Nick Kern
Puff Johnson
Jahnet Kiser
Dan Conlan
Andy Christo
Bragi Qudmu
n
Is | aimo
arris-Smith
, Jr.
for
mothe
b
Jr.
n
s Mitchell
s Mitchell
s
ndsson | FFFGG
FFGGG | Bry
Min
90:12
19:15
19:15
19:15
19:15
19:15
19:15
19:15
19:15
19:15
19:15
19:15
19:15
10:22
19:00
10:15
10:15
10:15
10:15
10:15
10:15
10:15
10:15
10:15
10:15
10:15
10:15
10:15
10:15
10:15
10:15
10:15
10:15
10:15
10:15
10:15
10:15
10:15
10:15
10:15
10:15
10:15
10:15
10:15
10:15
10:15
10:15
10:15
10:15
10:15
10:15
10:15
10:15
10:15
10:15
10:15
10:15
10:15
10:15
10:15
10:15
10:15
10:15
10:15
10:15
10:15
10:15
10:15
10:15
10:15
10:15
10:15
10:15
10:15
10:15
10:15
10:15
10:15
10:15
10:15
10:15
10:15
10:15
10:15
10:15
10:15
10:15
10:15
10:15
10:15
10:15
10:15
10:15
10:15
10:15
10:15
10:15
10:15
10:15
10:15
10:15
10:15
10:15
10:15
10:15
10:15
10:15
10:15
10:15
10:15
10:15
10:15
10:15
10:15
10:15
10:15
10:15
10:15
10:15
10:15
10:15
10:15
10:15
10:15
10:15
10:15
10:15
10:15
10:15
10:15
10:15
10:15
10:15
10:15
10:15
10:15
10:15
10:15
10:15
10:15
10:15
10:15
10:15
10:15
10:15
10:15
10:15
10:15
10:15
10:15
10:15
10:15
10:15
10:15
10:15
10:15
10:15
10:15
10:15
10:15
10:15
10:15
10:15
10:15
10:15
10:15
10:15
10:15
10:15
10:15
10:15
10:15
10:15
10:15
10:15
10:15
10:15
10:15
10:15
10:15
10:15
10:15
10:15
10:15
10:15
10:15
10:15
10:15
10:15
10:15
10:15
10:15
10:15
10:15
10:15
10:15
10:15
10:15
10:15
10:15
10:15
10:15
10:15
10:15
10:15
10:15
10:15
10:15
10:15
10:15
10:15
10:15
10:15
10:15
10:15
10:15
10:15
10:15
10:15
10:15
10:15
10:15
10:15
10:15
10:15
10:15
10:15
10:15
10:15
10:15
10:15
10:15
10:15
10:15
10:15
10:15
10:15
10:15
10:15
10:15
10:15
10:15
10:15
10:15
10:15
10:15
10:15
10:15
10:15
10:15
10:15
10:15
10:15
10:15
10:15
10:15
10:15
10:15
10:15
10:15
10:15
10:15
10:15
10:15
10:15
10:15
10:15
10:15
10:15
10:15
10:15
10:15
10:15
10:15
10:15
10:15
10:15
10:15
10:15
10:15
10:15
10:15
10:15
10:15
10:15
10:15
10:15
10:15
10:15
10:15
10:15 | xce
x x x x x x x x x x x x x x x x x x x | JOP
3P
MA
0-0
0-1
1-6
0-5
1-2
1-2
1-3
7-27
0-0
0-1
7-27
5-16 (9-
7-27
5-16 (9-
7-27
5-17 (9-
7-27)
5-16 (9-
7-27
5-16 (9-
7-27)
5-17 (9-
7-27)
5-17 (9-
7-27)
5-17 (9-
7-27)
5-16 (9-
7-27)
5-16 (9-
7-27)
5-16 (9-
7-27)
5-17 (9-
7-27)
5-16 (9-
7-27) | dan
13)
FT
MA
0-0
0-2
1-1
1-1
8-9
0-2
2-2
2-2
2-2
2-2
2-2
2-2
2-2 | Reb
or 1
1
2
0
0
1
2
0
0
1
1
0
0
1
1
0
0
1
1
1
0
0
1
1
1
0
0
1
1
1
0
0
0
1
1
1
1
2
0
0
0
1
1
1
1 | ounds rot 1 2 2 3 2 2 2 3 2 2 2 3 2 4 3 1 1 1 2 2 3 1 1 1 0 0 0 0 1 1 1 1 2 3 3 3 4 5 3 3 4 5 3 4 5 0 0 1 2 2 0 0 2 2 3 4 4 3 4 3 4 3 4 3 4 3 | Fouls
PF FD
2 2
1 1
1 6
3 2
0 1
1 6
3 2
2 0
0 1
1 7
1 7
1 7
1 7
1 7
1 7
1 7
1 7
1 7
1 | TP 2 0 8 16 9 7 13 9 5 0 0 69 7 13 9 5 0 0 69 19 2 7 5 100 13 2 2 14 1 0 0 0 85 | AS
1
1
1
1
1
0
4
3
2
0
0
0
0
0
0
0
0
0
0
11
1
1
1
1
1
0
0
0
0
0
0
0
0
0
0
0
0
0 | TO
2
2
3
0
0
1
9
2
3
0
0
1
9
2
3
0
0
1
9
2
3
0
0
1
9
2
2
3
0
0
0
1
9
2
2
3
0
0
0
1
9
2
2
3
0
0
0
1
9
2
2
3
0
0
0
1
9
2
2
3
0
0
0
1
9
2
2
3
0
0
0
1
9
2
2
3
0
0
0
1
9
2
2
3
0
0
0
1
9
2
2
3
0
0
0
1
9
2
2
3
0
0
0
1
1
9
2
2
0
0
0
1
1
9
2
2
0
0
0
1
1
1
9
2
1
1
1
1
1
1
1
1
1
1
1
1
1 | st 0 0 1 1 3 1 0 0 0 8 0 6 0 6 0 6 0 | Bloc BBS 0
0
1
0
1
0
0
1
0
0
0
0
0
0
0
0
0
0
0
0
0 | k,
ks
BA
0
1
0
0
0
0
0
0
0
0
0
0
0
0
0 | +/-
-9
13
-8
-21
0
-12
-9
-3
-5
0
116
DNE
+/-
20
8
17
4
1
12
-8
-9
-3
-5
0
116
DNE
+/-
13
-8
-11
-9
-8
-13
-8
-13
-8
-8
-13
-8
-8
-14
-9
-9
-3
-5
0
-116
-9
-17
-9
-17
-9
-17
-9
-17
-9
-17
-9
-17
-9
-17
-9
-17
-9
-17
-9
-17
-9
-17
-9
-17
-9
-17
-9
-17
-9
-17
-9
-17
-9
-17
-9
-17
-17
-17
-17
-17
-17
-17
-17 | Shot
1 ⁸¹ FG9
3PT
2 nd FG9
3PT
FT9
GM FG9
3PT
5
PT
5
PT
5
PT
5
PT
5
PT
5
PT
5
PT | 6 %
6 6 2
%
6 8
%
6 8
%
6 8
%
6 8
%
6 8
%
6 8
% | 10-29
3-14
9-10
12-29
4-13
9-15
12-25
8-25
7-27
18-25
18-25
12-32
2-8
10-11
18-30
4-12
9-11
130-62
9-20
19-22 | 34.5%
21.4%
90%
41.4%
60%
33.9%
60%
37.9%
25.9%
72.0%
72.0%
72.0%
72.0%
81.0%
81.8%
81.8%
81.8%
81.8%
81.8%
81.8%
81.8%
81.8%
81.8%
81.8%
81.8%
81.8%
81.8%
81.8%
81.8%
81.8%
81.8%
81.8%
81.8%
81.8%
81.8%
81.8%
81.8%
81.8%
81.8%
81.8%
81.8%
81.8%
81.8%
81.8%
81.8%
81.8%
81.8%
81.8%
81.8%
81.8%
81.8%
81.8%
81.8%
81.8%
81.8%
81.8%
81.8%
81.8%
81.8%
81.8%
81.8%
81.8%
81.8%
81.8%
81.8%
81.8%
81.8%
81.8%
81.8%
81.8%
81.8%
81.8%
81.8%
81.8%
81.8%
81.8%
81.8%
81.8%
81.8%
81.8%
81.8%
81.8%
81.8%
81.8%
81.8%
81.8%
81.8%
81.8%
81.8%
81.8%
81.8%
81.8%
81.8%
81.8%
81.8%
81.8%
81.8%
81.8%
81.8%
81.8%
81.8%
81.8%
81.8%
81.8%
81.8%
81.8%
81.8%
81.8%
81.8%
81.8%
81.8%
81.8%
81.8%
81.8%
81.8%
81.8%
81.8%
81.8%
81.8%
81.8%
81.8%
81.8%
81.8%
81.8%
81.8%
81.8%
81.8%
81.8%
81.8%
81.8%
81.8%
81.8%
81.8%
81.8%
81.8%
81.8%
81.8%
81.8%
81.8%
81.8%
81.8%
81.8%
81.8%
81.8%
81.8%
81.8%
81.8%
81.8%
81.8%
81.8%
81.8%
81.8%
81.8%
81.8%
81.8%
81.8%
81.8%
81.8%
81.8%
81.8%
81.8%
81.8%
81.8%
81.8%
81.8%
81.8%
81.8%
81.8%
81.8%
81.8%
81.8%
81.8%
81.8%
81.8%
81.8%
81.8%
81.8%
81.8%
81.8%
81.8%
81.8%
81.8%
81.8%
81.8%
81.8%
81.8%
81.8%
81.8%
81.8%
81.8%
81.8%
81.8%
81.8%
81.8%
81.8%
81.8%
81.8%
81.8%
81.8%
81.8%
81.8%
81.8%
81.8%
81.8%
81.8%
81.8%
81.8%
81.8%
81.8%
81.8%
81.8%
81.8%
81.8%
81.8%
81.8%
81.8%
81.8%
81.8%
81.8%
81.8%
81.8%
81.8%
81.8%
81.8%
81.8%
81.8%
81.8%
81.8%
81.8%
81.8%
81.8%
81.8%
81.8%
81.8%
81.8%
81.8%
81.8%
81.8%
81.8%
81.8%
81.8%
81.8%
81.8%
81.8%
81.8%
81.8%
81.8%
81.8%
81.8%
81.8%
81.8%
81.8%
81.8%
81.8%
81.8%
81.8%
81.8%
81.8%
81.8%
81.8%
81.8%
81.8%
81.8%
81.8%
81.8%
81.8%
81.8%
81.8%
81.8%
81.8%
81.8%
81.8%
81.8%
81.8%
81.8%
81.8%
81.8%
81.8%
81.8%
81.8%
81.8%
81.8%
81.8%
81.8%
81.8%
81.8%
81.8%
81.8%
81.8%
81.8%
81.8%
81.8%
81.8%
81.8%
81.8%
81.8%
81.8%
81.8%
81.8%
81.8%
81.8%
81.8%
81.8%
81.8%
81.8%
81.8%
81.8%
81.8%
81.8%
81.8%
81.8%
81.8%
81.8%
81.8%
81.8%
81.8%
81.8%
81.8%
81.8%
81.8%
81.8%
81.8%
81.8%
81.8%
81.8%
81.8%
81.8%
81.8%
81.8%
81.8%
81.8%
81.8%
81.8%
81.8%
81.8%
81.8%
81.8%
81.8%
81.8%
81.8%
81.8%
81.8% |
| rch 10,
and - 69
Mady Traore
Jordan Gerot
Jordan Gerot
Jordan Gerot
Jordan Gerot
Jordan Gerot
Jahari Kaiser
Name Kaiser
Name Kaiser
Name Kaiser
St - 65
Name
Caclum Swaw
Jahnathan La
n
St - 65
Name
Oudus Waha
Zach Hicks
Ace Baldwin.
DMarco Dun
Nick Kern
Puff Johnson
Jameel Brow
Lao O'Boyle
RayQuawndi
Fayour Aire
Dan Conlan
Andy Christo
Bragi Gudmu
n
ss | a 2024 | FFFGG
FFFGGG | Bry
Rece
90:25
19:15
20:09
30:14
28:01
22:49
27:12
28:01
27:12
28:01
27:12
28:01
18:00
27:12
28:01
18:00
27:12
28:01
18:00
27:13
00:149
00:150
01:49
00:25
01:49
00:25
01:49
00:25
01:49
00:25
01:49
00:25
01:49
00:25
01:49
00:25
01:49
00:25
01:49
00:25
01:49
00:25
01:49
00:25
01:49
00:25
01:49
00:25
01:49
00:25
00:25
00:41
00:25
00:41
00:25
00:41
00:25
00:41
00:25
00:41
00:25
00:41
00:25
00:41
00:25
00:41
00:25
00:41
00:25
00:41
00:25
00:41
00:25
00:41
00:25
00:41
00:25
00:41
00:25
00:41
00:25
00:41
00:25
00:40
00:50
00:40
00:40
00:40
00:40
00:40
00:40
00:40
00:40
00:40
00:40
00:40
00:40
00:40
00:40
00:40
00:40
00:40
00:40
00:40
00:40
00:40
00:40
00:40
00:40
00:40
00:40
00:40
00:40
00:40
00:40
00:40
00:40
00:40
00:40
00:40
00:40
00:40
00:40
00:40
00:40
00:40
00:40
00:40
00:40
00:40
00:40
00:40
00:40
00:40
00:40
00:40
00:40
00:40
00:40
00:40
00:40
00:40
00:40
00:40
00:40
00:40
00:40
00:40
00:40
00:40
00:40
00:40
00:40
00:40
00:40
00:40
00:40
00:40
00:40
00:40
00:40
00:40
00:40
00:40
00:40
00:40
00:40
00:40
00:40
00:40
00:40
00:40
00:40
00:40
00:40
00:40
00:40
00:40
00:40
00:40
00:40
00:40
00:40
00:40
00:40
00:40
00:40
00:40
00:40
00:40
00:40
00:40
00:40
00:40
00:40
00:40
00:40
00:40
00:40
00:40
00:40
00:40
00:40
00:40
00:40
00:40
00:40
00:40
00:40
00:40
00:40
00:40
00:40
00:40
00:40
00:40
00:40
00:40
00:40
00:40
00:40
00:40
00:40
00:40
00:40
00:40
00:40
00:40
00:40
00:40
00:40
00:40
00:40
00:40
00:40
00:40
00:40
00:40
00:40
00:40
00:40
00:40
00:40
00:40
00:40
00:40
00:40
00:40
00:40
00:40
00:40
00:40
00:40
00:40
00:40
00:40
00:40
00:40
00:40
00:40
00:40
00:40
00:40
00:40
00:40
00:40
00:40
00:40
00:40
00:40
00:40
00:40
00:40
00:40
00:40
00:40
00:40
00:40
00:40
00:40
00:40
00:40
00:40
00:40
00:40
00:40
00:40
00:40
00:40
00:40
00: | yce
FG
MA
3-9
4-14
4-8
3-7
1-2
0-1
22-58
6-13
7-10
1-6
6-13
2-7
5-8
0-0
1-6
6-13
2-7
5-8
0-1
1-1
1-2
1-2
1-2
1-2
1-2
1-2
1 | Jor
3P
MAA
0-0
0-1
1-6
0-5
1-2
1-3
3-7
0-1
1-2
1-3
3-7
0-1
7-27
3P
MAA
0-0
0-5
1-2
1-2
1-3
3-7
0-0
1-1
2-2
1-3
3-7
0-0
1-1
2-2
1-3
3-7
0-0
1-1
2-2
1-3
3-7
0-0
1-1
2-2
1-3
3-7
0-0
1-1
2-2
1-3
3-7
0-0
1-1
2-2
1-3
3-7
0-0
1-1
2-2
1-3
3-7
0-0
1-1
2-2
1-2
1-2
1-2
1-2
1-2
1-2
 | dan
13)
FT
MA
0-2
1-1
1-1
8-9
0-2
1-2
2-2
2-2
2-2
2-2
2-2
1-1
1-1 | Ce
Reb
OR 1
1
1
2
0
0
1
2
0
0
1
1
1
0
0
1
1
1
1
2
0
0
1
1
1
1
2
0
0
1
1
1
1
2
0
0
1
1
1
1
2
0
0
1
1
1
1
1
2
0
0
1
1
1
1
2
0
0
1
1
1
1
1
2
0
0
1
1
1
1
1
2
0
0
1
1
1
1
1
1
1
1
1
1
1
1
1 | OUTURE 100 100 100 100 100 100 100 100 100 10 | Fouls PF FD 0 2 2 1 1 6 3 2 0 1 1 6 5 2 2 1 1 6 5 2 2 1 1 7 9 17 19 12 3 1 2 0 1 1 4 2 1 4 4 2 3 1 2 0 1 3 4 2 1 1 0 1 1 3 0 1 3 0 1 0 1 0 0 1 1 1 0 0 0 1 1
 1 1 1 1 1 | TP 2 0 8 16 9 7 13 9 5 0 0 69 7 13 9 5 0 0 69 19 2 17 5 10 13 2 2 14 1 0 0 0 0 | AS
1
1
1
1
1
0
4
3
2
0
0
0
0
0
0
0
0
0
0
11
1
1
1
1
1
0
0
0
0
0
0
0
0
0
0
0
0
0 | TO
0
2
2
3
0
0
1
0
0
1
2
0
0
1
1
9
9
9
9
9
9
1
0
0
1
9
9
9
9
1
0
0
1
9
9
9
9
9
1
0
0
0
1
0
0
1
9
9
9
1
0
0
0
1
1
9
9
1
1
1
1
1
1
1
1
1
1
1
1
1
 | y F
ST
0
1
1
3
1
0
2
0
0
0
0
0
0
0
0
0
0
0
0
0 | Bloc BBS 0
0
1
0
1
0
0
1
0
0
0
0
0
0
0
0
0
0
0
0
0 | k,
ks
BA
0
1
0
0
0
0
0
0
0
0
0
0
0
0
0
 | +/-
-9
13
-8
-21
0
-12
-9
-3
-5
0
116
DNE
+/-
20
8
17
4
1
12
-8
-9
-3
-5
0
116
DNE
+/-
13
-8
-11
-9
-8
-13
-8
-13
-8
-8
-13
-8
-8
-14
-9
-9
-3
-5
0
-116
-9
-17
-9
-17
-9
-17
-9
-17
-9
-17
-9
-17
-9
-17
-9
-17
-9
-17
-9
-17
-9
-17
-9
-17
-9
-17
-9
-17
-9
-17
-9
-17
-9
-17
-9
-17
-17
-17
-17
-17
-17
-17
-17 | Shot
1 ⁸¹ FG9
3PT
2 nd FG9
3PT
FT9
GM FG9
3PT
5
PT
5
PT
5
PT
5
PT
5
PT
5
PT
5
PT | 6 %
6 6 2
%
6 8
%
6 8
%
6 8
%
6 8
%
6 8
%
6 8
% | 10-29
3-14
9-10
12-29
4-13
9-15
12-25
8-25
7-27
18-25
18-25
12-32
2-8
10-11
18-30
4-12
9-11
130-62
9-20
19-22 |
34.5%
21.4%
90%
41.4%
60%
33.9%
60%
37.9%
25.9%
72.0%
72.0%
72.0%
72.0%
81.0%
81.8%
81.8%
81.8%
81.8%
81.8%
81.8%
81.8%
81.8%
81.8%
81.8%
81.8%
81.8%
81.8%
81.8%
81.8%
81.8%
81.8%
81.8%
81.8%
81.8%
81.8%
81.8%
81.8%
81.8%
81.8%
81.8%
81.8%
81.8%
81.8%
81.8%
81.8%
81.8%
81.8%
81.8%
81.8%
81.8%
81.8%
81.8%
81.8%
81.8%
81.8%
81.8%
81.8%
81.8%
81.8%
81.8%
81.8%
81.8%
81.8%
81.8%
81.8%
81.8%
81.8%
81.8%
81.8%
81.8%
81.8%
81.8%
81.8%
81.8%
81.8%
81.8%
81.8%
81.8%
81.8%
81.8%
81.8%
81.8%
81.8%
81.8%
81.8%
81.8%
81.8%
81.8%
81.8%
81.8%
81.8%
81.8%
81.8%
81.8%
81.8%
81.8%
81.8%
81.8%
81.8%
81.8%
81.8%
81.8%
81.8%
81.8%
81.8%
81.8%
81.8%
81.8%
81.8%
81.8%
81.8%
81.8%
81.8%
81.8%
81.8%
81.8%
81.8%
81.8%
81.8%
81.8%
81.8%
81.8%
81.8%
81.8%
81.8%
81.8%
81.8%
81.8%
81.8%
81.8%
81.8%
81.8%
81.8%
81.8%
81.8%
81.8%
81.8%
81.8%
81.8%
81.8%
81.8%
81.8%
81.8%
81.8%
81.8%
81.8%
81.8%
81.8%
81.8%
81.8%
81.8%
81.8%
81.8%
81.8%
81.8%
81.8%
81.8%
81.8%
81.8%
81.8%
81.8%
81.8%
81.8%
81.8%
81.8%
81.8%
81.8%
81.8%
81.8%
81.8%
81.8%
81.8%
81.8%
81.8%
81.8%
81.8%
81.8%
81.8%
81.8%
81.8%
81.8%
81.8%
81.8%
81.8%
81.8%
81.8%
81.8%
81.8%
81.8%
81.8%
81.8%
81.8%
81.8%
81.8%
81.8%
81.8%
81.8%
81.8%
81.8%
81.8%
81.8%
81.8%
81.8%
81.8%
81.8%
81.8%
81.8%
81.8%
81.8%
81.8%
81.8%
81.8%
81.8%
81.8%
81.8%
81.8%
81.8%
81.8%
81.8%
81.8%
81.8%
81.8%
81.8%
81.8%
81.8%
81.8%
81.8%
81.8%
81.8%
81.8%
81.8%
81.8%
81.8%
81.8%
81.8%
81.8%
81.8%
81.8%
81.8%
81.8%
81.8%
81.8%
81.8%
81.8%
81.8%
81.8%
81.8%
81.8%
81.8%
81.8%
81.8%
81.8%
81.8%
81.8%
81.8%
81.8%
81.8%
81.8%
81.8%
81.8%
81.8%
81.8%
81.8%
81.8%
81.8%
81.8%
81.8%
81.8%
81.8%
81.8%
81.8%
81.8%
81.8%
81.8%
81.8%
81.8%
81.8%
81.8%
81.8%
81.8%
81.8%
81.8%
81.8%
81.8%
81.8%
81.8%
81.8%
81.8%
81.8%
81.8%
81.8%
81.8%
81.8%
81.8%
81.8%
81.8%
81.8%
81.8%
81.8%
81.8%
81.8%
81.8%
81.8%
81.8%
81.8%
81.8%
81.8%
81.8%
81.8%
81.8%
81.8%
81.8%
81.8%
81.8%
81.8%
81.8%
81.8%
81.8%
81.8%
81.8%
81.8%
81.8%
81.8%
81.8%
81.8%
81.8%
81.8%
81.8%
81.8%
81.8%
81.8%
81.8%
81.8%
81.8%
81.8%
81.8%
81.8%
81.8%
81.8%
81.8%
81.8%
81.8% |
| rch 10,
and - 69
Mady Trace
Jordan Geror
Donta Scott
Jahmir Youn,
Donta Scott
Jahmir Kaise
Noah Batche
Caelum Swai
Jaharita Long
Jaharita Long
Jaharita Long
Jaharita Long
Jaharita Long
Jaharita Long
St 85
Name
Caelum Swai
Jaharita Long
Jaharita Long
St 85
Name
Oudus Waha
Zach Hicks
Ace Baldwin
D'Marco Dun
Nick Kerm
Puff Johnson
Jameel Brow
Leo O'Boyle
RayQuawndi
Fayour Aire
Dan Colan
Andy Christo
Bragi Gudmun
Is | a 2024 | FFFGG
FFFGGG | Bry
Min
90:12
19:15
19:15
19:15
19:15
19:15
19:15
19:15
19:15
19:15
19:15
19:15
19:15
10:22
19:00
10:15
10:15
10:15
10:15
10:15
10:15
10:15
10:15
10:15
10:15
10:15
10:15
10:15
10:15
10:15
10:15
10:15
10:15
10:15
10:15
10:15
10:15
10:15
10:15
10:15
10:15
10:15
10:15
10:15
10:15
10:15
10:15
10:15
10:15
10:15
10:15
10:15
10:15
10:15
10:15
10:15
10:15
10:15
10:15
10:15
10:15
10:15
10:15
10:15
10:15
10:15
10:15
10:15
10:15
10:15
10:15
10:15
10:15
10:15
10:15
10:15
10:15
10:15
10:15
10:15
10:15
10:15
10:15
10:15
10:15
10:15
10:15
10:15
10:15
10:15
10:15
10:15
10:15
10:15
10:15
10:15
10:15
10:15
10:15
10:15
10:15
10:15
10:15
10:15
10:15
10:15
10:15
10:15
10:15
10:15
10:15
10:15
10:15
10:15
10:15
10:15
10:15
10:15
10:15
10:15
10:15
10:15
10:15
10:15
10:15
10:15
10:15
10:15
10:15
10:15
10:15
10:15
10:15
10:15
10:15
10:15
10:15
10:15
10:15
10:15
10:15
10:15
10:15
10:15
10:15
10:15
10:15
10:15
10:15
10:15
10:15
10:15
10:15
10:15
10:15
10:15
10:15
10:15
10:15
10:15
10:15
10:15
10:15
10:15
10:15
10:15
10:15
10:15
10:15
10:15
10:15
10:15
10:15
10:15
10:15
10:15
10:15
10:15
10:15
10:15
10:15
10:15
10:15
10:15
10:15
10:15
10:15
10:15
10:15
10:15
10:15
10:15
10:15
10:15
10:15
10:15
10:15
10:15
10:15
10:15
10:15
10:15
10:15
10:15
10:15
10:15
10:15
10:15
10:15
10:15
10:15
10:15
10:15
10:15
10:15
10:15
10:15
10:15
10:15
10:15
10:15
10:15
10:15
10:15
10:15
10:15
10:15
10:15
10:15
10:15
10:15
10:15
10:15
10:15
10:15
10:15
10:15
10:15
10:15
10:15
10:15
10:15
10:15
10:15
10:15
10:15
10:15
10:15
10:15
10:15
10:15
10:15
10:15
10:15
10:15
10:15
10:15
10:15
10:15
10:15
10:15
10:15
10:15
10:15
10:15
10:15
10:15
10:15
10:15
10:15
10:15
10:15
10:15
10:15
10:15
10:15
10:15
10:15
10:15
10:15
10:15
10:15
10:15
10:15
10:15
10:15
10:15
10:15
10:15
10:15
10:15 | yce
FG
MA
3-9
4-14
4-8
3-7
1-1
0-4
4-14
4-8
3-7
1-2
22-58
MA
7-10
1-2
22-58
MA
7-10
1-1
7-1
1-2
22-58
MA
1-1
1-2
1-2
1-2
1-2
1-2
1-2
1-2 | Jorn

 | Ham Ham 13) FT MA 0.0 0.2 2.1 18.9 0.2 2.4 5.5 0.0 0.0 18.25 11 FT FT 5.5 0.0 3.4 0.0 0.0 | Reborn OR C 0 1 1 1 1 1 2 1 0 0 1 1 0 0 1 1 0 1 1 1 0 1 1 1 0 1 1 1 1 1 2 0 0 1 1 1 1 1 2 0 0 2 14 3 3 3 | ounds ounds x ror 2 2 2 2 2 2 2 2 2 3 3 4 0 0 0 1 1 0 0 0 1 19 26 3 3 3 4 0 0 2 3 3 4 0 0 2 2 0 0 2 3 3 4 0 0 2 0 0 2 0 0 2 3 3 4 0 0 2 2 0 0 2 2 3 4 3 4 1 | Fouls
PF FD
2 2
1 1
4 3
1 0
2 2
1 1
4 3
1 0
2 0
1 4
3 2
2 0
1 1
4 3
1 0
1 4
3 2
2 0
1 1
4 3
1 0
1 4
3 2
2 0
1 1
1 6
1 4
3 2
2 0
1 1
1 6
1 6
2 2
2 0
1 1
1 7
1 7
1 7
1 7
1 7
1 7
1 7
 | TP 2 0 8 16 9 7 13 9 5 0 0 69 7 19 2 17 5 10 13 2 2 14 1 0 0 0 0 85 riod | AS
1
1
1
0
4
3
2
0
0
0
0
0
0
0
0
11
1
1
1
1
1
1
1
1
1
1
1
1 | TO 0 2 2 3 0 0 1 0 0 1 1 0 0 1 1 0 0 1 1 9 9 9 0 0 1 1 9 9 0 0 0 1 1 1 0 0 0 1 <th1< th=""> 1 <th1< th=""> <th1< th=""></th1<></th1<></th1<>
 | ST 0 0 1 1 3 1 3 1 3 0 0 8 6 cal I 0 0 0 1 0 0 0 0 0 </td <td>Bloc BS 1
0
0
1
0
0
0
1
0
0
0
0
0
0
0
0
0
0
0
0</td> <td>k,
ks
BA
0
1
0
0
0
0
0
0
0
0
0
0
0
0
0</td> <td>+/-
-9
13
-8
-21
0
-12
-9
-3
-5
0
116
DNE
+/-
20
8
17
4
1
12
-8
-9
-3
-5
0
116
DNE
+/-
13
-8
-11
-9
-8
-13
-8
-13
-8
-8
-13
-8
-8
-14
-9
-9
-3
-5
0
-116
-9
-17
-9
-17
-9
-17
-9
-17
-9
-17
-9
-17
-9
-17
-9
-17
-9
-17
-9
-17
-9
-17
-9
-17
-9
-17
-9
-17
-9
-17
-9
-17
-9
-17
-9
-17
-17
-17
-17
-17
-17
-17
-17</td> <td>Shot
1⁸¹ FG9
3PT
2nd FG9
3PT
FT9
GM FG9
3PT
5
PT
5
PT
5
PT
5
PT
5
PT
5
PT
5
PT</td> <td>6 %
6 6 2
%
6 8
%
6 8
%
6 8
%
6 8
%
6 8
%
6 8
%</td> <td>10-29
3-14
9-10
12-29
4-13
9-15
12-25
8-25
7-27
18-25
18-25
12-32
2-8
10-11
18-30
4-12
9-11
130-62
9-20
19-22</td> <td>34.5%
21.4%
90%
41.4%
60%
33.8%
60%
37.9%
25.9%
72.0%
72.0%
72.0%
72.0%
81.0%
81.8%
81.8%
81.8%
81.8%
81.8%
81.8%
81.8%
81.8%
81.8%
81.8%
81.8%
81.8%
81.8%
81.8%
81.8%
81.8%
81.8%
81.8%
81.8%
81.8%
81.8%
81.8%
81.8%
81.8%
81.8%
81.8%
81.8%
81.8%
81.8%
81.8%
81.8%
81.8%
81.8%
81.8%
81.8%
81.8%
81.8%
81.8%
81.8%
81.8%
81.8%
81.8%
81.8%
81.8%
81.8%
81.8%
81.8%
81.8%
81.8%
81.8%
81.8%
81.8%
81.8%
81.8%
81.8%
81.8%
81.8%
81.8%
81.8%
81.8%
81.8%
81.8%
81.8%
81.8%
81.8%
81.8%
81.8%
81.8%
81.8%
81.8%
81.8%
81.8%
81.8%
81.8%
81.8%
81.8%
81.8%
81.8%
81.8%
81.8%
81.8%
81.8%
81.8%
81.8%
81.8%
81.8%
81.8%
81.8%
81.8%
81.8%
81.8%
81.8%
81.8%
81.8%
81.8%
81.8%
81.8%
81.8%
81.8%
81.8%
81.8%
81.8%
81.8%
81.8%
81.8%
81.8%
81.8%
81.8%
81.8%
81.8%
81.8%
81.8%
81.8%
81.8%
81.8%
81.8%
81.8%
81.8%
81.8%
81.8%
81.8%
81.8%
81.8%
81.8%
81.8%
81.8%
81.8%
81.8%
81.8%
81.8%
81.8%
81.8%
81.8%
81.8%
81.8%
81.8%
81.8%
81.8%
81.8%
81.8%
81.8%
81.8%
81.8%
81.8%
81.8%
81.8%
81.8%
81.8%
81.8%
81.8%
81.8%
81.8%
81.8%
81.8%
81.8%
81.8%
81.8%
81.8%
81.8%
81.8%
81.8%
81.8%
81.8%
81.8%
81.8%
81.8%
81.8%
81.8%
81.8%
81.8%
81.8%
81.8%
81.8%
81.8%
81.8%
81.8%
81.8%
81.8%
81.8%
81.8%
81.8%
81.8%
81.8%
81.8%
81.8%
81.8%
81.8%
81.8%
81.8%
81.8%
81.8%
81.8%
81.8%
81.8%
81.8%
81.8%
81.8%
81.8%
81.8%
81.8%
81.8%
81.8%
81.8%
81.8%
81.8%
81.8%
81.8%
81.8%
81.8%
81.8%
81.8%
81.8%
81.8%
81.8%
81.8%
81.8%
81.8%
81.8%
81.8%
81.8%
81.8%
81.8%
81.8%
81.8%
81.8%
81.8%
81.8%
81.8%
81.8%
81.8%
81.8%
81.8%
81.8%
81.8%
81.8%
81.8%
81.8%
81.8%
81.8%
81.8%
81.8%
81.8%
81.8%
81.8%
81.8%
81.8%
81.8%
81.8%
81.8%
81.8%
81.8%
81.8%
81.8%
81.8%
81.8%
81.8%
81.8%
81.8%
81.8%
81.8%
81.8%
81.8%
81.8%
81.8%
81.8%
81.8%
81.8%
81.8%
81.8%
81.8%
81.8%
81.8%
81.8%
81.8%
81.8%
81.8%
81.8%
81.8%
81.8%
81.8%
81.8%
81.8%
81.8%
81.8%
81.8%
81.8%
81.8%
81.8%
81.8%
81.8%
81.8%
81.8%
81.8%
81.8%
81.8%
81.8%
81.8%
81.8%
81.8%
81.8%
81.8%
81.8%
81.8%
81.8%
81.8%
81.8%
81.8%
81.8%
81.8%
81.8%
81.8%
81.8%
81.8%
81.8%
81.8%
81.8%
81.8%
81.8%
81.8%
81.8%
81.8%
81.8%
81.8%
81.8%
81.8%
81.8%
81.8%
81.8%</td> | Bloc BS 1
0
0
1
0
0
0
1
0
0
0
0
0
0
0
0
0
0
0
0 | k,
ks
BA
0
1
0
0
0
0
0
0
0
0
0
0
0
0
0
 | +/-
-9
13
-8
-21
0
-12
-9
-3
-5
0
116
DNE
+/-
20
8
17
4
1
12
-8
-9
-3
-5
0
116
DNE
+/-
13
-8
-11
-9
-8
-13
-8
-13
-8
-8
-13
-8
-8
-14
-9
-9
-3
-5
0
-116
-9
-17
-9
-17
-9
-17
-9
-17
-9
-17
-9
-17
-9
-17
-9
-17
-9
-17
-9
-17
-9
-17
-9
-17
-9
-17
-9
-17
-9
-17
-9
-17
-9
-17
-9
-17
-17
-17
-17
-17
-17
-17
-17 | Shot
1 ⁸¹ FG9
3PT
2 nd FG9
3PT
FT9
GM FG9
3PT
5
PT
5
PT
5
PT
5
PT
5
PT
5
PT
5
PT | 6 %
6 6 2
%
6 8
%
6 8
%
6 8
%
6 8
%
6 8
%
6 8
% | 10-29
3-14
9-10
12-29
4-13
9-15
12-25
8-25
7-27
18-25
18-25
12-32
2-8
10-11
18-30
4-12
9-11
130-62
9-20
19-22 |
34.5%
21.4%
90%
41.4%
60%
33.8%
60%
37.9%
25.9%
72.0%
72.0%
72.0%
72.0%
81.0%
81.8%
81.8%
81.8%
81.8%
81.8%
81.8%
81.8%
81.8%
81.8%
81.8%
81.8%
81.8%
81.8%
81.8%
81.8%
81.8%
81.8%
81.8%
81.8%
81.8%
81.8%
81.8%
81.8%
81.8%
81.8%
81.8%
81.8%
81.8%
81.8%
81.8%
81.8%
81.8%
81.8%
81.8%
81.8%
81.8%
81.8%
81.8%
81.8%
81.8%
81.8%
81.8%
81.8%
81.8%
81.8%
81.8%
81.8%
81.8%
81.8%
81.8%
81.8%
81.8%
81.8%
81.8%
81.8%
81.8%
81.8%
81.8%
81.8%
81.8%
81.8%
81.8%
81.8%
81.8%
81.8%
81.8%
81.8%
81.8%
81.8%
81.8%
81.8%
81.8%
81.8%
81.8%
81.8%
81.8%
81.8%
81.8%
81.8%
81.8%
81.8%
81.8%
81.8%
81.8%
81.8%
81.8%
81.8%
81.8%
81.8%
81.8%
81.8%
81.8%
81.8%
81.8%
81.8%
81.8%
81.8%
81.8%
81.8%
81.8%
81.8%
81.8%
81.8%
81.8%
81.8%
81.8%
81.8%
81.8%
81.8%
81.8%
81.8%
81.8%
81.8%
81.8%
81.8%
81.8%
81.8%
81.8%
81.8%
81.8%
81.8%
81.8%
81.8%
81.8%
81.8%
81.8%
81.8%
81.8%
81.8%
81.8%
81.8%
81.8%
81.8%
81.8%
81.8%
81.8%
81.8%
81.8%
81.8%
81.8%
81.8%
81.8%
81.8%
81.8%
81.8%
81.8%
81.8%
81.8%
81.8%
81.8%
81.8%
81.8%
81.8%
81.8%
81.8%
81.8%
81.8%
81.8%
81.8%
81.8%
81.8%
81.8%
81.8%
81.8%
81.8%
81.8%
81.8%
81.8%
81.8%
81.8%
81.8%
81.8%
81.8%
81.8%
81.8%
81.8%
81.8%
81.8%
81.8%
81.8%
81.8%
81.8%
81.8%
81.8%
81.8%
81.8%
81.8%
81.8%
81.8%
81.8%
81.8%
81.8%
81.8%
81.8%
81.8%
81.8%
81.8%
81.8%
81.8%
81.8%
81.8%
81.8%
81.8%
81.8%
81.8%
81.8%
81.8%
81.8%
81.8%
81.8%
81.8%
81.8%
81.8%
81.8%
81.8%
81.8%
81.8%
81.8%
81.8%
81.8%
81.8%
81.8%
81.8%
81.8%
81.8%
81.8%
81.8%
81.8%
81.8%
81.8%
81.8%
81.8%
81.8%
81.8%
81.8%
81.8%
81.8%
81.8%
81.8%
81.8%
81.8%
81.8%
81.8%
81.8%
81.8%
81.8%
81.8%
81.8%
81.8%
81.8%
81.8%
81.8%
81.8%
81.8%
81.8%
81.8%
81.8%
81.8%
81.8%
81.8%
81.8%
81.8%
81.8%
81.8%
81.8%
81.8%
81.8%
81.8%
81.8%
81.8%
81.8%
81.8%
81.8%
81.8%
81.8%
81.8%
81.8%
81.8%
81.8%
81.8%
81.8%
81.8%
81.8%
81.8%
81.8%
81.8%
81.8%
81.8%
81.8%
81.8%
81.8%
81.8%
81.8%
81.8%
81.8%
81.8%
81.8%
81.8%
81.8%
81.8%
81.8%
81.8%
81.8%
81.8%
81.8%
81.8%
81.8%
81.8%
81.8%
81.8%
81.8%
81.8%
81.8%
81.8%
81.8%
81.8%
81.8%
81.8%
81.8%
81.8%
81.8%
81.8%
81.8%
81.8%
81.8%
81.8%
81.8%
81.8% |
| rch 10,
and - 69
Mady Traore
Jordan Gerot
Jordan Gerot
Jordan Gerot
Jordan Gerot
Jordan Gerot
Jahari Kaiser
Name Kaiser
Name Kaiser
Name Kaiser
St - 65
Name
Caclum Swaw
Jahnathan La
n
St - 65
Name
Oudus Waha
Zach Hicks
Ace Baldwin.
DMarco Dun
Nick Kern
Puff Johnson
Jameel Brow
Lao O'Boyle
RayQuawndi
Fayour Aire
Dan Conlan
Andy Christo
Bragi Gudmu
n
ss | a 2024 | FFFGG
FFFGGG | Bry
Rece
90:25
19:15
20:09
30:14
28:01
27:12
28:01
27:12
28:30
27:12
28:31
18:00
27:12
28:31
18:00
27:39
03:16
Rec
Min
30:02
15:19
38:11
15:04
26:35
10:55
01:49
01:49
01:50
01:49
01:50
01:49
01:50
01:49
01:50
01:49
01:50
01:49
01:50
01:49
01:50
01:49
01:50
01:49
01:50
01:49
01:50
01:49
01:50
01:49
01:50
01:49
01:50
01:49
01:50
01:49
01:50
01:49
01:50
01:49
01:50
01:49
01:50
01:49
01:50
01:49
01:50
01:49
01:50
01:49
01:50
01:49
01:49
01:49
01:50
01:49
01:49
01:49
01:50
01:49
01:49
01:49
01:50
01:49
01:49
01:49
01:49
01:49
01:49
01:50
01:49
01:49
01:49
01:49
01:49
01:49
01:49
01:49
01:49
01:49
01:49
01:49
01:49
01:49
01:49
01:49
01:49
01:49
01:49
01:49
01:49
01:49
01:49
01:49
01:49
01:49
01:49
01:49
01:49
01:49
01:49
01:49
01:49
01:49
01:49
01:49
01:49
01:49
01:49
01:49
01:49
01:49
01:49
01:49
01:49
01:49
01:49
01:49
01:49
01:49
01:49
01:49
01:49
01:49
01:49
01:49
01:49
01:49
01:49
01:49
01:49
01:49
01:49
01:49
01:49
01:49
01:49
01:49
01:49
01:49
01:49
01:49
01:49
01:49
01:49
01:49
01:49
01:49
01:49
01:49
01:49
01:49
01:49
01:49
01:49
01:49
01:49
01:49
01:49
01:49
01:49
01:49
01:49
01:49
01:49
01:49
01:49
01:49
01:49
01:49
01:49
01:49
01:49
01:49
01:49
01:49
01:49
01:49
01:49
01:49
01:49
01:49
01:49
01:49
01:49
01:49
01:49
01:49
01:49
01:49
01:49
01:49
01:49
01:49
01:49
01:49
01:49
01:49
01:49
01:49
01:49
01:49
01:49
01:49
01:49
01:49
01:49
01:49
01:49
01:49
01:49
01:49
01:49
01:49
01:49
01:49
01:49
01:49
01:49
01:49
01:49
01:49
01:49
01:49
01:49
01:49
01:49
01:49
01:49
01:49
01:49
01:49
01:49
01:49
01:49
01:49
01:49
01:49
01:49
01:49
01:49
01:49
01:49
01:49
01:49
01:49
01:49
01:49
01:49
01:49
01:49
01:49
01:49
01:49
01:49
01:49
01:49
01:49
01:49
01:49
01:49
01:49
01:49
01:49
01:49
01:49
01:49
01:49
01:49
01:49
01:49
01:49
0 | yce
FG
MAA
FG
1-1
0-4
1-1
0-4
1-1
0-4
1-1
0-4
1-1
0-4
1-1
0-4
1-1
0-4
1-1
0-4
1-1
0-4
1-1
0-4
1-1
0-4
1-1
0-4
1-1
0-4
1-1
0-4
1-1
0-4
1-1
0-4
1-1
0-4
1-1
0-4
1-1
0-4
1-2
0-1
0-1
0-1
0-1
0-1
0-1
0-1
0-1 | Jorn

 | dan
13)
FT
M-A
0-0
0-2
1-1
8-9
0-2
2-2
4-5
0-0
3-4
0-0
1-1
18-25
10
FT
FT
5-5
0-0
3-4
0-0
18-25
11)
FT
4-4
0-0
18-25
11)
FT
4-4
0-0
18-25
11)
FT
4-5
0-0
1-1
18-25
11)
FT
4-5
0-0
1-1
18-25
1-1
19-22
1-1
19-22
1-1
19-22
1-1
19-22
1-1
19-22
19-22
19-22
19-22
19-22
19-22
19-22
19-22
19-22
19-22
19-22
19-22
19-22
19-22
19-22
19-22
19-22
19-22
19-22
19-22
19-22
19-22
19-22
19-22
19-22
19-22
19-22
19-22
19-22
19-22
19-22
19-22
19-22
19-22
19-22
19-22
19-22
19-22
19-22
19-22
19-22
19-22
19-22
19-22
19-22
19-22
19-22
19-22
19-22
19-22
19-22
19-22
19-22
19-22
19-22
19-22
19-22
19-22
19-22
19-22
19-22
19-22
19-22
19-22
19-22
19-22
19-22
19-22
19-22
19-22
19-22
19-22
19-22
19-22
19-22
19-22
19-22
19-22
19-22
19-22
19-22
19-22
19-22
19-22
19-22
19-22
19-22
19-22
19-22
19-22
19-22
19-22
19-22
19-22
19-22
19-22
19-22
19-22
19-22
19-22
19-22
19-22
19-22
19-22
19-22
19-22
19-22
19-22
19-22
19-22
19-22
19-22
19-22
19-22
19-22
19-22
19-22
19-22
19-22
19-22
19-22
19-22
19-22
19-22
19-22
19-22
19-22
19-22
19-22
19-22
19-22
19-22
19-22
19-22
19-22
19-22
19-22
19-22
19-22
19-22
19-22
19-22
19-22
19-22
19-22
19-22
19-22
19-22
19-22
19-22
19-22
19-22
19-22
19-22
19-22
19-22
19-22
19-22
19-22
19-22
19-22
19-22
19-22
19-22
19-22
19-22
19-22
19-22
19-22
19-22
19-22
19-22
19-22
19-22
19-22
19-22
19-22
19-22
19-22
19-22
19-22
19-22
19-22
19-22
19-22
19-22
19-22
19-22
19-22
19-22
19-22
19-22
19-22
19-22
19-22
19-22
19-22
19-22
19-22
19-22
19-22
19-22
19-22
19-22
19-22
19-22
19-22
19-22
19-22
19-22
19-22
19-22
19-22
19-22
19-22
19-22
19-22
19-22
19-22
19-22
19-22
19-22
19-22
19-22
19-22
19-22
19-22
19-22
19-22
19-22
19-22
19-22
19-22
19-22
19-22
19-22
19-22
19-22
19-22
19-22
19-22
19-22
19-22
19-22
19-22
19-22
19-22
19-22
19-22
19-22
19-22
19 | Reb ora t 1 1 2 0 1 0 0 1 0 1 0 1 0 1 0 1 1 0 1 1 1 1 1 1 1 1 1 1 1 1 1 1 1 1 1 1 1 2 0 0 14 14 | ounds ounds ounds ror 1 2 2 3 1 2 2 2 6 7 2 3 1 1 2 3 0 0 1 19 26 7 0 1 19 26 0 1 10 15 3 4 5 3 3 4 5 3 4 5 3 4 5 2 0 2 2 2 0 2 2 2 0 2 10 10 10 10 | Fouls PF FD 0 2 2 1 1 6 3 2 2 1 1 0 1 3 2 1 1 0 1 0 1 4 3 1 9 7 7 19 17 15 0 1 0 1 0 0 1 0 1 17 15 0 1 0 0 0 0 0 0 0 0 0 0 0 0 0 0 0 0 0 0 0 0 0 0 0 0 0 0 0
 0 0 <t< td=""><td>TP 2 0 8 16 9 7 13 9 5 0 0 69 7 13 9 5 0 0 69 19 2 7 5 100 13 2 2 14 1 0 0 0 85</td><td>AS
1
1
1
0
4
3
2
0
0
0
0
0
0
0
0
0
11
1
1
1
1
1
1
1
1
1
1
1
1</td><td>TO
0
2
2
3
0
0
1
0
0
1
9
9
9
1
0
0
1
9
9
9
9
1
0
0
1
9
9
9
9
1
0
0
1
9
9
9
1
0
0
0
1
9
9
9
1
0
0
0
1
0
0
1
9
9
1
1
1
1
1
1
1
1
1
1
1
1
1</td><td>ST 0 0 1 1 3 1 3 1 3 0 0 8 6 ccal I 0 0 0 1 0 0 0 0 0 <</td><td>Bloc BS 0
0 0
1 0
0 0
0 0
0 0
0 0
0 0
0 0
0 0
0</td><td>k,
ks
BA
0
1
0
0
0
0
0
0
0
0
0
0
0
0
0</td><td>+/-
-9
13
-8
-21
0
-12
-9
-3
-5
0
116
DNE
+/-
20
8
17
4
1
12
-8
-9
-3
-5
0
116
DNE
+/-
13
-8
-11
-9
-8
-13
-8
-13
-8
-8
-13
-8
-8
-13
-8
-8
-8
-15
-9
-8
-8
-8
-8
-8
-8
-8
-8
-8
-8</td><td>Shot
1⁸¹ FG9
3PT
2nd FG9
3PT
FT9
GM FG9
3PT
5
PT
5
PT
5
PT
5
PT
5
PT
5
PT
5
PT</td><td>6 %
6 6 2
%
6 8
%
6 8
%
6 8
%
6 8
%
6 8
%
6 8
%</td><td>10-29
3-14
9-10
12-29
4-13
9-15
12-25
8-25
7-27
18-25
18-25
12-32
2-8
10-11
18-30
4-12
9-11
130-62
9-20
19-22</td><td>34.5%
21.4%
90%
41.4%
60%
33.8%
60%
37.9%
25.9%
72.0%
72.0%
72.0%
72.0%
81.0%
81.8%
81.8%
81.8%
81.8%
81.8%
81.8%
81.8%
81.8%
81.8%
81.8%
81.8%
81.8%
81.8%
81.8%
81.8%
81.8%
81.8%
81.8%
81.8%
81.8%
81.8%
81.8%
81.8%
81.8%
81.8%
81.8%
81.8%
81.8%
81.8%
81.8%
81.8%
81.8%
81.8%
81.8%
81.8%
81.8%
81.8%
81.8%
81.8%
81.8%
81.8%
81.8%
81.8%
81.8%
81.8%
81.8%
81.8%
81.8%
81.8%
81.8%
81.8%
81.8%
81.8%
81.8%
81.8%
81.8%
81.8%
81.8%
81.8%
81.8%
81.8%
81.8%
81.8%
81.8%
81.8%
81.8%
81.8%
81.8%
81.8%
81.8%
81.8%
81.8%
81.8%
81.8%
81.8%
81.8%
81.8%
81.8%
81.8%
81.8%
81.8%
81.8%
81.8%
81.8%
81.8%
81.8%
81.8%
81.8%
81.8%
81.8%
81.8%
81.8%
81.8%
81.8%
81.8%
81.8%
81.8%
81.8%
81.8%
81.8%
81.8%
81.8%
81.8%
81.8%
81.8%
81.8%
81.8%
81.8%
81.8%
81.8%
81.8%
81.8%
81.8%
81.8%
81.8%
81.8%
81.8%
81.8%
81.8%
81.8%
81.8%
81.8%
81.8%
81.8%
81.8%
81.8%
81.8%
81.8%
81.8%
81.8%
81.8%
81.8%
81.8%
81.8%
81.8%
81.8%
81.8%
81.8%
81.8%
81.8%
81.8%
81.8%
81.8%
81.8%
81.8%
81.8%
81.8%
81.8%
81.8%
81.8%
81.8%
81.8%
81.8%
81.8%
81.8%
81.8%
81.8%
81.8%
81.8%
81.8%
81.8%
81.8%
81.8%
81.8%
81.8%
81.8%
81.8%
81.8%
81.8%
81.8%
81.8%
81.8%
81.8%
81.8%
81.8%
81.8%
81.8%
81.8%
81.8%
81.8%
81.8%
81.8%
81.8%
81.8%
81.8%
81.8%
81.8%
81.8%
81.8%
81.8%
81.8%
81.8%
81.8%
81.8%
81.8%
81.8%
81.8%
81.8%
81.8%
81.8%
81.8%
81.8%
81.8%
81.8%
81.8%
81.8%
81.8%
81.8%
81.8%
81.8%
81.8%
81.8%
81.8%
81.8%
81.8%
81.8%
81.8%
81.8%
81.8%
81.8%
81.8%
81.8%
81.8%
81.8%
81.8%
81.8%
81.8%
81.8%
81.8%
81.8%
81.8%
81.8%
81.8%
81.8%
81.8%
81.8%
81.8%
81.8%
81.8%
81.8%
81.8%
81.8%
81.8%
81.8%
81.8%
81.8%
81.8%
81.8%
81.8%
81.8%
81.8%
81.8%
81.8%
81.8%
81.8%
81.8%
81.8%
81.8%
81.8%
81.8%
81.8%
81.8%
81.8%
81.8%
81.8%
81.8%
81.8%
81.8%
81.8%
81.8%
81.8%
81.8%
81.8%
81.8%
81.8%
81.8%
81.8%
81.8%
81.8%
81.8%
81.8%
81.8%
81.8%
81.8%
81.8%
81.8%
81.8%
81.8%
81.8%
81.8%
81.8%
81.8%
81.8%
81.8%
81.8%
81.8%
81.8%
81.8%
81.8%
81.8%
81.8%
81.8%
81.8%
81.8%
81.8%
81.8%
81.8%
81.8%
81.8%
81.8%
81.8%
81.8%
81.8%
81.8%
81.8%
81.8%
81.8%
81.8%
81.8%
81.8%
81.8%
81.8%
81.8%
81.8%
81.8%
81.8%
81.8%
81.8%</td></t<> | TP 2 0 8 16 9 7 13 9 5 0 0 69 7 13 9 5 0 0 69 19 2 7 5 100 13 2 2 14 1 0 0 0 85 | AS
1
1
1
0
4
3
2
0
0
0
0
0
0
0
0
0
11
1
1
1
1
1
1
1
1
1
1
1
1 | TO
0
2
2
3
0
0
1
0
0
1
9
9
9
1
0
0
1
9
9
9
9
1
0
0
1
9
9
9
9
1
0
0
1
9
9
9
1
0
0
0
1
9
9
9
1
0
0
0
1
0
0
1
9
9
1
1
1
1
1
1
1
1
1
1
1
1
1
 | ST 0 0 1 1 3 1 3 1 3 0 0 8 6 ccal I 0 0 0 1 0 0 0 0 0 < | Bloc BS 0
0 0
1 0
0 0
0 0
0 0
0 0
0 0
0 0
0 0
0 | k,
ks
BA
0
1
0
0
0
0
0
0
0
0
0
0
0
0
0
 | +/-
-9
13
-8
-21
0
-12
-9
-3
-5
0
116
DNE
+/-
20
8
17
4
1
12
-8
-9
-3
-5
0
116
DNE
+/-
13
-8
-11
-9
-8
-13
-8
-13
-8
-8
-13
-8
-8
-13
-8
-8
-8
-15
-9
-8
-8
-8
-8
-8
-8
-8
-8
-8
-8 | Shot
1 ⁸¹ FG9
3PT
2 nd FG9
3PT
FT9
GM FG9
3PT
5
PT
5
PT
5
PT
5
PT
5
PT
5
PT
5
PT | 6 %
6 6 2
%
6 8
%
6 8
%
6 8
%
6 8
%
6 8
%
6 8
% | 10-29
3-14
9-10
12-29
4-13
9-15
12-25
8-25
7-27
18-25
18-25
12-32
2-8
10-11
18-30
4-12
9-11
130-62
9-20
19-22 |
34.5%
21.4%
90%
41.4%
60%
33.8%
60%
37.9%
25.9%
72.0%
72.0%
72.0%
72.0%
81.0%
81.8%
81.8%
81.8%
81.8%
81.8%
81.8%
81.8%
81.8%
81.8%
81.8%
81.8%
81.8%
81.8%
81.8%
81.8%
81.8%
81.8%
81.8%
81.8%
81.8%
81.8%
81.8%
81.8%
81.8%
81.8%
81.8%
81.8%
81.8%
81.8%
81.8%
81.8%
81.8%
81.8%
81.8%
81.8%
81.8%
81.8%
81.8%
81.8%
81.8%
81.8%
81.8%
81.8%
81.8%
81.8%
81.8%
81.8%
81.8%
81.8%
81.8%
81.8%
81.8%
81.8%
81.8%
81.8%
81.8%
81.8%
81.8%
81.8%
81.8%
81.8%
81.8%
81.8%
81.8%
81.8%
81.8%
81.8%
81.8%
81.8%
81.8%
81.8%
81.8%
81.8%
81.8%
81.8%
81.8%
81.8%
81.8%
81.8%
81.8%
81.8%
81.8%
81.8%
81.8%
81.8%
81.8%
81.8%
81.8%
81.8%
81.8%
81.8%
81.8%
81.8%
81.8%
81.8%
81.8%
81.8%
81.8%
81.8%
81.8%
81.8%
81.8%
81.8%
81.8%
81.8%
81.8%
81.8%
81.8%
81.8%
81.8%
81.8%
81.8%
81.8%
81.8%
81.8%
81.8%
81.8%
81.8%
81.8%
81.8%
81.8%
81.8%
81.8%
81.8%
81.8%
81.8%
81.8%
81.8%
81.8%
81.8%
81.8%
81.8%
81.8%
81.8%
81.8%
81.8%
81.8%
81.8%
81.8%
81.8%
81.8%
81.8%
81.8%
81.8%
81.8%
81.8%
81.8%
81.8%
81.8%
81.8%
81.8%
81.8%
81.8%
81.8%
81.8%
81.8%
81.8%
81.8%
81.8%
81.8%
81.8%
81.8%
81.8%
81.8%
81.8%
81.8%
81.8%
81.8%
81.8%
81.8%
81.8%
81.8%
81.8%
81.8%
81.8%
81.8%
81.8%
81.8%
81.8%
81.8%
81.8%
81.8%
81.8%
81.8%
81.8%
81.8%
81.8%
81.8%
81.8%
81.8%
81.8%
81.8%
81.8%
81.8%
81.8%
81.8%
81.8%
81.8%
81.8%
81.8%
81.8%
81.8%
81.8%
81.8%
81.8%
81.8%
81.8%
81.8%
81.8%
81.8%
81.8%
81.8%
81.8%
81.8%
81.8%
81.8%
81.8%
81.8%
81.8%
81.8%
81.8%
81.8%
81.8%
81.8%
81.8%
81.8%
81.8%
81.8%
81.8%
81.8%
81.8%
81.8%
81.8%
81.8%
81.8%
81.8%
81.8%
81.8%
81.8%
81.8%
81.8%
81.8%
81.8%
81.8%
81.8%
81.8%
81.8%
81.8%
81.8%
81.8%
81.8%
81.8%
81.8%
81.8%
81.8%
81.8%
81.8%
81.8%
81.8%
81.8%
81.8%
81.8%
81.8%
81.8%
81.8%
81.8%
81.8%
81.8%
81.8%
81.8%
81.8%
81.8%
81.8%
81.8%
81.8%
81.8%
81.8%
81.8%
81.8%
81.8%
81.8%
81.8%
81.8%
81.8%
81.8%
81.8%
81.8%
81.8%
81.8%
81.8%
81.8%
81.8%
81.8%
81.8%
81.8%
81.8%
81.8%
81.8%
81.8%
81.8%
81.8%
81.8%
81.8%
81.8%
81.8%
81.8%
81.8%
81.8%
81.8%
81.8%
81.8%
81.8%
81.8%
81.8%
81.8%
81.8%
81.8%
81.8%
81.8%
81.8%
81.8%
81.8%
81.8%
81.8%
81.8%
81.8%
81.8%
81.8% |

GAME 32: Penn State 66, Michigan 57

Big Ten Tournament - First Round March 13, 2024 - Target Center - Minneapolis, Minn.

MIChi	gan - 57		н	ecord: 8						-								_			
				FG	3P	FT			Inds	Fo		ΤР	AS	то	ST	-	cks	+/-		ing By Pe	
	Name		Min	M-A	M-A	M-A			тот		FD				-	BS	BA		1 st FG%	7-29	24.1
5	Terrance Willi		F 36:1		0-1	5-7	1	5	6	2	5	15	3	1	1	0	0	-13	3PT%	3-12	25.0
32	Tarris Reed J		F 27:4		0-0	2-3	4	4	8	5	6	12	1	0	0	1	0	-10	FT%	5-6	83.3
42	Will Tschetter		F 21:5		0-2	0-0	2	3	5	5	0	2	1	4	0	0	1	-9	2 nd FG%	13-29	44.8
0	Dug McDanie		G 34:3		1-7	0-0	1	2	3	3	0	7	6	4	1	0	2	-6	3PT%	1-6	16.7
4	Nimari Burnet		G 36:44		3-5	0-1	3	1	4	2	2	11	4	3	0	1	1	-17	FT%	8-12	66.7
2	Tray Jackson		08:3		0-0	0-0	0	2	2	1	1	0	0	0	0	0	0	-11	GM FG%	20-58	34.5
3	Jaelin Llewelly	yn	06:3		0-1	0-0	0	0	0	1	1	2	0	0	0	0	0	-7	3PT%	4-18	22.2
25	Jace Howard		22:2	0-5	0-2	2-3	2	5	7	3	2	2	0	2	0	1	0	-2	FT%	13-18	72.2
14	lan Burns		01:04		0-0	0-0	0	0	0	0	0	0	0	0	0	0	0	6	Dead	Ball Rebo	ounds:
31	Harrison Hoch		01:04		0-0	0-0	0	0	0	0	0	0	0	0	0	0	1	6			
34	Jackson Selv		01:04		0-0	0-0	0	0	0	0	0	2	0	0	1	0	0	6			
40	George Wash	nington III	01:04	4 0-0	0-0	4-4	0	1	1	0	2	4	0	0	0	0	0	6			
45	Cooper Smith		01:04	4 0-0	0-0	0-0	0	0	0	0	0	0	0	0	1	0	0	6			
Tear	n						3	3	6			0		1							
Tota	ls			20-58	4-18	13-18	16	26	42	22	19	57	15	15	4	3	5	-9			
													Te	echn	ical	Fou	Is::N	ONE			
Ponn	St 66			ecord: 1	6.16																
			1	FG	3P	FT	Re	hou	unds	Fo	uls	1			1	Blo	ocks		Shoot	ing By Pe	eriod
NO	Name		Min	M-A	M-A	M-A			тот	PF	FD	TP	AS	то	ST	BS	BA	+/-	1 st FG%	10-27	37.0
22	Qudus Wahat	n	F 29:13	3 3-8	0-0	7-11	2	6	8	3	6	13	0	2	1	1	1	12	3PT%	4-9	44.4
24	Zach Hicks		F 34:34		6-11	0-0	0	6	6	2	2	20	1	0	0	0	0	19	FT%	9-12	75
1	Ace Baldwin		G 38:5		1-4	6-8	1	4	5	1	5	17	6	2	3	1	1	15	2 nd FG%	8-20	40.0
2	D'Marco Duni		G 11:4		0-0	0-0	0	0	0	3	1	0	0	2	0	1	1	-8	2.00 T G 78	3-8	37.5
3	Nick Kern		G 27:0		0-0	4-4	1	1	2	2	2	6	2	2	1	0	0	10	FT%	14-17	82.4
14	Demetrius Lill		05:24		0-0	1-1	0	3	3	1	1	3	0	0	0	0	0	5	GM FG%	18-47	38.3
4	Puff Johnson	0)	24:5		0-1	5-5	0	2	2	4	4	7	0	0	0	1	0	11	3PT%	7-17	41.2
5	Jameel Brown	n	09:30	0-0	0-0	0-0	0	2	2	1	0	0	0	0	2	0	0	-9	FT%	23-29	79.3
21	RayQuawndis	Mitchell	09:0	5 0-0	0-0	0-0	0	1	1	0	0	0	0	1	0	0	0	2	Dood	Ball Rebo	_
11	Leo O'Boyle		07:14		0-0	0-0	0	0	0	1	1	0	1	0	0	0	0	1	Deau	Dall Hebt	Julius.
6	Bragi Gudmu	ndsson	01:04		0-0	0-0	0	0	0	1	0	0	0	1	0	0	0	-6			
15	Dan Conlan	1000011	00:4		0-1	0-0	0	0	0	0	0	0	0	0	0	1	0	-5			
33	Andy Christos		00:3		0-0	0-0	0	0	Ő	0	0	0	0	0	0	0	0	-2			
Tear	.,	-	100.0				2	1	3	Ť	-	0	-	0	Ť			1 =			
Tota				18-47	7-17	23-29	6	26	32	19	22	66	10	10	7	5	3	9			
				10 11		20 20	Ŭ	20	012	1.0		00			· ·			ONF			
		MIC	PS											senni	icai	i ou	0				
				-	Point	s from		MI	C PS	SU	Pe	riod	by F	Perio	od S	corir	ng				
	est lead	1 (1 st 18:08)	- \	~ ~ /	Turno			6	1	_			1st	21	nd	TO	r i				
	Scoring Run	()	10(1 st	2:16)	Paint			20			M	IIC	22		15	57					
Lead	Changes		2			nd Cha	nce	6	1					_			_				
Leac Time	I Changes es Tied e with Lead		2 36:	10		Breaks	nce	6	1	7	P	SU	33	3	3	66					

PAGE 40 | GAME 33 | PENN STATE VS. INDIANA - BIG TEN TOURNAMENT SECOND ROUND



2023-24 Penn St. Men's Basketball Season Schedule/Results & Leaders All games

Page 1/2 as of Mar 14, 2024

Game Records

Record	Overall	Home	Away	Neutral
ALL GAMES	16-16	13-4	2-8	1-4
CONFERENCE	9-11	7-3	2-8	0-0
NON-CONFERENCE	7-5	6-1	0-0	1-4

Team Results

Date	Opponent		Score	Att.	High Points	High Rebounds
11/06/2023	Delaware St.	W	79-45	7345	-	(13) WAHAB, Qudus
11/10/2023	Lehigh	W	74-65	10272		(18) WAHAB, Qudus
11/14/2023	Saint Francis (PA)	W	83-53	7546	· · ·	(6) WAHAB, Qudus
11/17/2023	Morehead St.	W	74-51	7558	· · ·	(12) WAHAB, Qudus
			1		(14) CLARY, Kanye	
11/23/2023	vs Texas A&M	L	77-89	3061	(19) CLARY, Kanye	(5) WAHAB, Qudus
11/24/2023	vs Butler	L	78-88	2194	· · ·	(8) HICKS, Zach
11/26/2023	vs VCU	L	74-86		(27) BALDWIN JR., Ace	(6) WAHAB, Qudus
						(6) HICKS, Zach
12/02/2023	Bucknell	L	67-76	8590	(18) WAHAB, Qudus	(8) WAHAB, Qudus
12/06/2023	at Maryland	Lot	75-81	15290		(9) WAHAB, Qudus
12/09/2023	Ohio St.	W	83-80	9732	-	(6) HICKS, Zach
12/16/2023	vs Georgia Tech	Lot	81-82	12720	(23) CLARY, Kanye	(10) WAHAB, Qudus
12/21/2023	Le Moyne	W	72-55	5023	(20) CLARY, Kanye	(9) WAHAB, Qudus
12/29/2023	Rider	W	90-63	6807	(29) CLARY, Kanye	(7) WAHAB, Qudus
01/04/2024	at Michigan St.	L	61-92	14797	(21) CLARY, Kanye	(8) WAHAB, Qudus
01/07/2024	Michigan	W	79-73	6200	(25) BALDWIN JR., Ace	(8) KERN, Nick
01/10/2024	Northwestern	L	72-76	7822	(25) CLARY, Kanye	(10) WAHAB, Qudus
01/13/2024	at Purdue	L	78-95	14876	(18) KERN, Nick	(4) KERN, Nick
	1				1	(4) LILLEY, Demetrius
01/16/2024	Wisconsin	W	87-83	8462	(27) CLARY, Kanye	(6) LILLEY, Demetrius
01/20/2024	at Ohio St.	L	67-79	15267	(13) JOHNSON, Puff	(10) WAHAB, Qudus
					(13) CLARY, Kanye	
01/27/2024	Minnesota	L	74-83	12336	(16) BALDWIN JR., Ace	(5) WAHAB, Qudus
01/31/2024	at Rutgers	W	61-46	8000	(15) BALDWIN JR., Ace	(11) WAHAB, Qudus
02/03/2024	at Indiana	W	85-71	17222	(22) BALDWIN JR., Ace	(7) WAHAB, Qudus
02/08/2024	lowa	W	89-79	8140	(22) BALDWIN JR., Ace	(7) WAHAB, Qudus
02/11/2024	at Northwestern	L	63-68	5541	(18) KERN, Nick	(7) KERN, Nick
02/14/2024	Michigan St.	L	72-80	8813	(15) BALDWIN JR., Ace	(4) WAHAB, Qudus
					(15) HICKS, Zach	(4) AIRE, Favour
02/17/2024	at Nebraska	L	49-68	15751	(13) HICKS, Zach	(6) HICKS, Zach
02/21/2024	Illinois	W	90-89	6150	(22) KERN, Nick	(8) HICKS, Zach
02/24/2024	Indiana	W	83-74	11578	(23) BALDWIN JR., Ace	(11) WAHAB, Qudus
02/27/2024	at Iowa	L	81-90	8502	(18) WAHAB, Qudus	(7) WAHAB, Qudus
						(7) HICKS, Zach
03/02/2024	at Minnesota	L	70-75	11318	(19) JOHNSON, Puff	(6) WAHAB, Qudus
		-				(6) BALDWIN JR., Ace
03/10/2024	Maryland	W	85-69	8796	(19) WAHAB, Qudus	(15) WAHAB, Qudus
03/13/2024	vs Michigan	W	66-57	12379	(20) HICKS, Zach	(8) WAHAB, Qudus



2023-24 Penn St. Men's Basketball Team Game-by-Game All games

Page 1/1 as of Mar 14, 2024

				Tota		3-Pointe	ers	Free th	rows		Reb	ounds								
Opponent	Date	Score		FG-FGA	РСТ	3FG-3FGA	РСТ	FT-FTA	РСТ	OFF	DEF	тот	AVG	PF	Α	то	BLK	STL	PTS	AVG
Delaware St.	11/06/2023	79-45	W	27-55	.491	12-32	.375	13-21	.619	10	31	41	41.0	14	13	21	7	11	79	79.0
Lehigh	11/10/2023	74-65	W	29-64	.453	7-23	.304	9-12	.750	8	30	38	39.5	15	9	15	7	11	74	76.5
Saint Francis (PA)	11/14/2023	83-53	W	29-66	.439	7-28	.250	18-23	.783	16	24	40	39.7	15	12	8	3	7	83	78.7
Morehead St.	11/17/2023	74-51	W	19-64	.297	6-25	.240	30-38	.789	14	24	38	39.3	20	10	8	3	14	74	77.5
vs Texas A&M	11/23/2023	77-89	L	28-53	.528	6-19	.316	15-22	.682	7	13	20	35.4	19	9	9	1	5	77	77.4
vs Butler	11/24/2023	78-88	L	31-71	.437	10-31	.323	6-8	.750	14	22	36	35.5	15	9	10	1	5	78	77.5
vs VCU	11/26/2023	74-86	L	23-52	.442	5-17	.294	23-35	.657	7	22	29	34.6	19	8	11	4	8	74	77.0
Bucknell	12/02/2023	67-76	L	23-49	.469	4-19	.211	17-22	.773	6	18	24	33.3	14	15	12	1	6	67	75.8
at Maryland	12/06/2023	75-81	Lot	24-62	.387	8-25	.320	19-21	.905	9	22	31	33.0	30	12	12	5	9	75	75.7
Ohio St.	12/09/2023	83-80	W	31-65	.477	10-24	.417	11-19	.579	12	19	31	32.8	18	11	8	1	10	83	76.4
vs Georgia Tech	12/16/2023	81-82	Lot	29-74	.392	12-33	.364	11-17	.647	14	18	32	32.7	18	15	6	3	13	81	76.8
Le Moyne	12/21/2023	72-55	W	25-63	.397	11-32	.344	11-16	.688	14	29	43	33.6	12	16	12	2	9	72	76.4
Rider	12/29/2023	90-63	W	30-55	.545	7-20	.350	23-28	.821	7	23	30	33.3	21	13	16	0	13	90	77.5
at Michigan St.	01/04/2024	61-92	L	20-62	.323	3-29	.103	18-22	.818	14	22	36	33.5	16	10	16	5	4	61	76.3
Michigan	01/07/2024	79-73	W	26-62	.419	7-23	.304	20-26	.769	10	21	31	33.3	19	11	7	5	11	79	76.5
Northwestern	01/10/2024	72-76	L	25-54	.463	3-17	.176	19-24	.792	9	21	30	33.1	15	11	13	1	14	72	76.2
at Purdue	01/13/2024	78-95	L	29-65	.446	9-28	.321	11-17	.647	6	18	24	32.6	22	19	9	0	9	78	76.3
Wisconsin	01/16/2024	87-83	W	32-60	.533	8-20	.400	15-20	.750	4	21	25	32.2	22	11	6	6	8	87	76.9
at Ohio St.	01/20/2024	67-79	L	26-70	.371	11-24	.458	4-5	.800	11	25	36	32.4	21	10	8	0	3	67	76.4
Minnesota	01/27/2024	74-83	L	28-62	.452	5-19	.263	13-18	.722	10	18	28	32.2	20	14	7	4	9	74	76.3
at Rutgers	01/31/2024	61-46	W	20-52	.385	5-23	.217	16-21	.762	11	29	40	32.5	19	12	16	4	13	61	75.5
at Indiana	02/03/2024	85-71	W	31-54	.574	12-22	.545	11-16	.688	7	15	22	32.0	19	17	6	0	7	85	76.0
lowa	02/08/2024	89-79	W	26-50	.520	12-23	.522	25-31	.806	8	18	26	31.8	14	18	13	1	11	89	76.5
at Northwestern	02/11/2024	63-68	L	21-48	.438	6-19	.316	15-20	.750	3	30	33	31.8	21	14	11	10	3	63	76.0
Michigan St.	02/14/2024	72-80	L	24-53	.453	12-23	.522	12-12	1.000	6	17	23	31.5	10	12	15	5	3	72	75.8
at Nebraska	02/17/2024	49-68	L	18-54	.333	5-23	.217	8-16	.500	8	23	31	31.5	13	6	14	7	10	49	74.8
Illinois	02/21/2024	90-89	W	35-65	.538	8-18	.444	12-20	.600	5	20	25	31.2	19	15	6	6	11	90	75.3
Indiana	02/24/2024	83-74	W	24-53	.453	9-21	.429	26-30	.867	9	23	32	31.3	21	14	11	1	6	83	75.6
at Iowa	02/27/2024	81-90	L	32-71	.451	4-17	.235	13-23	.565	15	26	41	31.6	23	14	12	1	8	81	75.8
at Minnesota	03/02/2024	70-75	L	25-56	.446	11-23	.478	9-11	.818	9	22	31	31.6	23	18	17	3	7	70	75.6
Maryland	03/10/2024	85-69	W	30-62	.484	6-20	.300	19-22	.864	14	33	47	32.1	17	18	11	3	6	85	75.9
vs Michigan	03/13/2024	66-57	W	18-47	.383	7-17	.412	23-29	.793	6	26	32	32.1	19	10	10	5	7	66	75.6
Total		2419		838-1893	.443	248-737	.336	495-665	.744	303	723	1026	32.1	583	406	356	105	271	2419	75.6
Opponents		2361		832-1832	.454	185-608	.304	512-668	.766	345	832	1177	36.8	562	471	472	98	190	2361	73.8

Penn St. Averages

Games Played	Points/ game	FG Pct	3FG Pct	FT Pct	Rebounds/ game	Assists/ game	Turnovers/ game	Assist/Turnover ratio	Steals/ game	Blocks/ game
32	75.6	44.3	33.6	74.4	32.1	12.7	11.1	1.1	8.5	3.3

PAGE 42 | GAME 33 | PENN STATE VS. INDIANA - BIG TEN TOURNAMENT SECOND ROUND



2023-24 Penn St. Men's Basketball Team High/Low Analysis All games

Page 1/4 as of Mar 14, 2024

Penn St Game Highs			
POINTS	90		Illinois (02/21/2024)
	90		Rider (12/29/2023)
	89		Iowa (02/08/2024)
	87		Wisconsin (01/16/2024)
	85		Maryland (03/10/2024)
	85		at Indiana (02/03/2024)
FIELD GOALS MADE	35		Illinois (02/21/2024)
	32		at Iowa (02/27/2024)
	32		Wisconsin (01/16/2024)
FIELD GOAL ATTEMPTS	74		vs Georgia Tech (N) (12/16/2023)
	71		at Iowa (02/27/2024)
	71		vs Butler (N) (11/24/2023)
FIELD GOAL PERCENTAGE	.574	(31-54)	at Indiana (02/03/2024)
	.545	(30-55)	Rider (12/29/2023)
3 PT FG MADE	12		Michigan St. (02/14/2024)
	12		lowa (02/08/2024)
	12		at Indiana (02/03/2024)
	12		vs Georgia Tech (N) (12/16/2023)
	12		Delaware St. (11/06/2023)
3 PT FG ATTEMPTS	33		vs Georgia Tech (N) (12/16/2023)
	32		Le Moyne (12/21/2023)
	32		Delaware St. (11/06/2023)
3 PT FG PERCENTAGE	.545	(12-22)	at Indiana (02/03/2024)
	.522	(12-23)	Michigan St. (02/14/2024)
	.522	(12-23)	lowa (02/08/2024)
FREE THROWS MADE	30		Morehead St. (11/17/2023)
	26		Indiana (02/24/2024)
FREE THROW ATTEMPTS	38		Morehead St. (11/17/2023)
	35		vs VCU (N) (11/26/2023)
FREE THROW PERCENTAGE	1.000	(12-12)	Michigan St. (02/14/2024)
	.905	(19-21)	at Maryland (12/06/2023)
REBOUNDS	47		Maryland (03/10/2024)
	43		Le Moyne (12/21/2023)
ASSISTS	19		at Purdue (01/13/2024)
	18		Maryland (03/10/2024)
	18		at Minnesota (03/02/2024)
	18		lowa (02/08/2024)
STEALS	14		Northwestern (01/10/2024)
	14		Morehead St. (11/17/2023)
BLOCKED SHOTS	10		at Northwestern (02/11/2024)
	7		at Nebraska (02/17/2024)
	7		Lehigh (11/10/2023)
	7		Delaware St. (11/06/2023)
TURNOVERS	21		Delaware St. (11/06/2023)
	17		at Minnesota (03/02/2024)
FOULS	30		at Maryland (12/06/2023)
	24		at Iowa (02/27/2024)



2023-24 Penn St. Men's Basketball Team High/Low Analysis All games

Page 2/4 as of Mar 14, 2024

Opponent - Game Highs			
POINTS	95		at Purdue (01/13/2024)
	92		at Michigan St. (01/04/2024)
	90		at lowa (02/27/2024)
	89		Illinois (02/21/2024)
	89		vs Texas A&M (N) (11/23/2023)
FIELD GOALS MADE	36		at Michigan St. (01/04/2024)
	34		vs Texas A&M (N) (11/23/2023)
FIELD GOAL ATTEMPTS	71		vs Georgia Tech (N) (12/16/2023)
	67		at Maryland (12/06/2023)
FIELD GOAL PERCENTAGE	.614	(27-44)	Northwestern (01/10/2024)
	.596	(34-57)	vs Texas A&M (N) (11/23/2023)
3 PT FG MADE	11		at Purdue (01/13/2024)
	11		Ohio St. (12/09/2023)
3 PT FG ATTEMPTS	28		vs Butler (N) (11/24/2023)
	27		Maryland (03/10/2024)
3 PT FG PERCENTAGE	.583	(7-12)	Northwestern (01/10/2024)
	.533	(8-15)	vs VCU (N) (11/26/2023)
FREE THROWS MADE	32		at Iowa (02/27/2024)
	30		at Maryland (12/06/2023)
FREE THROW ATTEMPTS	39		at Maryland (12/06/2023)
	37		at Iowa (02/27/2024)
FREE THROW PERCENTAGE	.909	(10-11)	at Nebraska (02/17/2024)
	.900	(9-10)	Iowa (02/08/2024)
REBOUNDS	54		vs Georgia Tech (N) (12/16/2023)
	53		at Maryland (12/06/2023)
ASSISTS	26		at Purdue (01/13/2024)
	25		at Michigan St. (01/04/2024)
	25		vs Georgia Tech (N) (12/16/2023)
STEALS	13		at Michigan St. (01/04/2024)
	11		at Minnesota (03/02/2024)
	11		Delaware St. (11/06/2023)
BLOCKED SHOTS	8		at Minnesota (03/02/2024)
	6		vs VCU (N) (11/26/2023)
TURNOVERS	29		Morehead St. (11/17/2023)
	23		Rider (12/29/2023)
	23		Delaware St. (11/06/2023)
FOULS	27		Morehead St. (11/17/2023)
	25		vs VCU (N) (11/26/2023)

PAGE 44 | GAME 33 | PENN STATE VS. INDIANA - BIG TEN TOURNAMENT SECOND ROUND



2023-24 Penn St. Men's Basketball Player Highs Analysis All games

Page 1/4 as of Mar 14, 2024

Penn St Individual Game Highs			
POINTS	29		Kanye Clary vs Rider (12/29/2023)
	28		Kanye Clary vs Butler (N) (11/24/2023)
	27		Kanye Clary vs Wisconsin (01/16/2024)
	27		Ace Baldwin Jr. vs VCU (N) (11/26/2023)
	25		Kanye Clary vs Northwestern (01/10/2024)
	25		Ace Baldwin Jr. vs Michigan (01/07/2024)
	25		Kanye Clary at Maryland (12/06/2023)
FIELD GOALS MADE	13		Kanye Clary vs Butler (N) (11/24/2023)
	12		Kanye Clary vs Rider (12/29/2023)
FIELD GOAL ATTEMPTS	22		Kanye Clary vs Butler (N) (11/24/2023)
	20		Kanye Clary vs Wisconsin (01/16/2024)
	20		Kanye Clary vs Michigan (01/07/2024)
FIELD GOAL PERCENTAGE (min 5 made)	1.000	(6-6)	RayQuawndis Mitchell at Iowa (02/27/2024)
	.875	(7-8)	Qudus Wahab at Indiana (02/03/2024)
	.875	(7-8)	Qudus Wahab vs Minnesota (01/27/2024)
	.875	(7-8)	Qudus Wahab vs Bucknell (12/02/2023)
3 PT FG MADE	6		Zach Hicks vs Michigan (N) (03/13/2024)
	6		Jameel Brown vs Delaware St. (11/06/2023)
3 PT FG ATTEMPTS	12		Puff Johnson vs Georgia Tech (N) (12/16/2023)
	11		Zach Hicks vs Michigan (N) (03/13/2024)
3 PT FG PERCENTAGE (min 2 made)	1.000	(3-3)	D'Marco Dunn vs VCU (N) (11/26/2023)
	1.000	(2-2)	Puff Johnson vs Michigan St. (02/14/2024)
	1.000	(2-2)	Nick Kern vs Michigan St. (02/14/2024)
	1.000	(2-2)	Jameel Brown vs Lehigh (11/10/2023)
FREE THROWS MADE	10		Kanye Clary vs Northwestern (01/10/2024)
	10		Kanye Clary at Michigan St. (01/04/2024)
	10		Qudus Wahab vs Morehead St. (11/17/2023)
FREE THROW ATTEMPTS	13		Ace Baldwin Jr. vs VCU (N) (11/26/2023)
	13		Qudus Wahab vs Morehead St. (11/17/2023)
FREE THROW PERCENTAGE (min 3 made)	1.000	(10-10)	Kanye Clary vs Northwestern (01/10/2024)
	1.000	(10-10)	Kanye Clary at Michigan St. (01/04/2024)
	1.000	(9-9)	Ace Baldwin Jr. vs Iowa (02/08/2024)
	1.000	(9-9)	Ace Baldwin Jr. at Maryland (12/06/2023)
	1.000	(8-8)	Ace Baldwin Jr. vs Indiana (02/24/2024)
	1.000	(8-8)	Ace Baldwin Jr. vs Michigan St. (02/14/2024)
	1.000	(7-7)	Kanye Clary at Maryland (12/06/2023)
	1.000	(7-7)	Ace Baldwin Jr. vs Bucknell (12/02/2023)
	1.000	(6-6)	RayQuawndis Mitchell vs Maryland (03/10/2024)
	1.000	(6-6)	Puff Johnson at Rutgers (01/31/2024)
	1.000	(5-5)	Puff Johnson vs Michigan (N) (03/13/2024)
	1.000	(5-5)	Qudus Wahab vs Maryland (03/10/2024)
	1.000	(5-5)	D'Marco Dunn vs Indiana (02/24/2024)
	1.000	(5-5)	Zach Hicks at Indiana (02/03/2024)
	1.000	(4-4) (4-4)	Nick Kern vs Michigan (N) (03/13/2024) Puff Johnson vs Maryland (03/10/2024)
	1.000	(4-4)	D'Marco Dunn at Iowa (02/27/2024)
	1.000 1.000	(4-4) (4-4)	Nick Kern at Northwestern (02/11/2024)
	1.000	(4-4) (4-4)	Nick Kern vs Iowa (02/08/2024)
	1.000		
DEBOUNDS		(4-4)	Puff Johnson vs Rider (12/29/2023)
REBOUNDS	18		Qudus Wahab vs Lehigh (11/10/2023)
ACCICTC	15		Qudus Wahab vs Maryland (03/10/2024)
ASSISTS	13		Ace Baldwin Jr. at Purdue (01/13/2024)
	12		Ace Baldwin Jr. vs Illinois (02/21/2024)



2023-24 Penn St. Men's Basketball Player Highs Analysis All games

Page 3/4 as of Mar 14, 2024

Opponent - Individual Game Highs			
POINTS	35		Terrence Shannon Jr. vs Illinois (02/21/2024)
	30		Zach Edey at Purdue (01/13/2024)
	29		Malik Hall vs Michigan St. (02/14/2024)
	28		Jahmir Young at Maryland (12/06/2023)
	27		Malik Reneau vs Indiana (02/24/2024)
FIELD GOALS MADE	10		Terrence Shannon Jr. vs Illinois (02/21/2024)
	10		Malik Hall vs Michigan St. (02/14/2024)
	10		Ben Krikke vs Iowa (02/08/2024)
	10		Zach Edey at Purdue (01/13/2024)
FIELD GOAL ATTEMPTS	19		Jahmir Young at Maryland (12/06/2023)
	18		Terrence Shannon Jr. vs Illinois (02/21/2024)
	18		Ben Krikke vs Iowa (02/08/2024)
	18		Zeb Jackson vs VCU (N) (11/26/2023)
FIELD GOAL PERCENTAGE (min 5 made)	.889	(8-9)	Alphonzo Billups III vs VCU (N) (11/26/2023)
	.833	(10-12)	Zach Edey at Purdue (01/13/2024)
	.833	(5-6)	Parker Fox at Minnesota (03/02/2024)
3 PT FG MADE	5		Jack Forrest vs Bucknell (12/02/2023)
	5		Alphonzo Billups III vs VCU (N) (11/26/2023)
	5		Pierre Brooks vs Butler (N) (11/24/2023)
3 PT FG ATTEMPTS	9		Jaden Akins vs Michigan St. (02/14/2024)
	9		Pierre Brooks vs Butler (N) (11/24/2023)
3 PT FG PERCENTAGE (min 2 made)	1.000	(2-2)	Max Klesmit vs Wisconsin (01/16/2024)
	1.000	(2-2)	Camden Heide at Purdue (01/13/2024)
	1.000	(2-2)	Malik Hall at Michigan St. (01/04/2024)
FREE THROWS MADE	18		Payton Sandfort at Iowa (02/27/2024)
	13		Terrence Shannon Jr. vs Illinois (02/21/2024)
FREE THROW ATTEMPTS	19		Payton Sandfort at Iowa (02/27/2024)
	19		Terrence Shannon Jr. vs Illinois (02/21/2024)
FREE THROW PERCENTAGE (min 3 made)	1.000	(12-12)	Jahmir Young at Maryland (12/06/2023)
	1.000	(10-10)	Max Shulga vs VCU (N) (11/26/2023)
	1.000	(8-8)	Cam Christie at Minnesota (03/02/2024)
	1.000	(8-8)	Malik Hall vs Michigan St. (02/14/2024)
	1.000	(8-8)	Kel'el Ware at Indiana (02/03/2024)
	1.000	(6-6)	Boo Buie at Northwestern (02/11/2024)
	1.000	(6-6)	Joshua Ola-Joseph vs Minnesota (01/27/2024)
	1.000	(6-6)	AJ Storr vs Wisconsin (01/16/2024)
	1.000	(5-5)	Terrance Williams II vs Michigan (01/07/2024)
	1.000	(4-4)	George Washington III vs Michigan (N) (03/13/2024)
	1.000	(4-4)	Dawson Garcia at Minnesota (03/02/2024)
	1.000	(4-4)	Pharrel Payne at Minnesota (03/02/2024)
	1.000	(4-4)	Tony Perkins at Iowa (02/27/2024)
	1.000	(4-4)	Carson Cooper vs Michigan St. (02/14/2024) Cam Christie vs Minnesota (01/27/2024)
	1.000	(4-4) (4-4)	Evan Mahaffey at Ohio St. (01/20/2024)
	1.000	(4-4) (4-4)	Roddy Gayle Jr. at Ohio St. (01/20/2024)
	1.000	(4-4) (4-4)	Allen Powell vs Rider (12/29/2023)
	1.000	(4-4) (4-4)	Jamie Kaiser, Jr. at Maryland (12/06/2023)
	1.000	(4-4) (4-4)	DJ Davis vs Butler (N) (11/24/2023)
		(+-+)	Zach Edey at Purdue (01/13/2024)
REROUNDS			
REBOUNDS	20		
	20 19		Baye Ndongo vs Georgia Tech (N) (12/16/2023)
REBOUNDS	20 19 11		Baye Ndongo vs Georgia Tech (N) (12/16/2023) Braden Smith at Purdue (01/13/2024)
	20 19 11 10		Baye Ndongo vs Georgia Tech (N) (12/16/2023)Braden Smith at Purdue (01/13/2024)Payton Sandfort at Iowa (02/27/2024)
	20 19 11		Baye Ndongo vs Georgia Tech (N) (12/16/2023) Braden Smith at Purdue (01/13/2024)

PAGE 46 | GAME 33 | PENN STATE VS. INDIANA - BIG TEN TOURNAMENT SECOND ROUND

NCAA								Men's Bas Inds-assis Imes					as of Ma	Page 1 r 14, 202
Opponent	Date	Score		0	1	2	3	4	5	6	11	12	14	15
Delaware St.	11/06/2023	79-45	W	22-7-1	5-2-5	3-2-2	4-5-3	DNP	BROWN, JAME 20-0-0	2-0-0	2-1-0	DNP	2-4-0	0-0-0
Lehigh	11/06/2023	79-45	W	22-7-1	16-1-2	9-1-1	4-5-5 6-4-1	DNP	8-2-0	DNP	0-2-0	DNP	2-4-0	DNP
-	1	83-53	W		1 1	7-3-0	1		1		1		1	
Saint Francis (PA)	11/14/2023			14-1-3	11-4-4		6-5-2	6-4-0	0-0-0	0-0-0	4-1-1	DNP	8-5-0	0-0-0
Morehead St.	11/17/2023	74-51	W	14-4-2	12-5-4	2-0-0	4-5-2	4-0-0	9-0-0	0-1-1	3-2-0	DNP	2-2-0	0-0-0
vs Texas A&M	11/23/2023	77-89	L	19-2-4	12-0-2	5-1-0	9-2-2	15-4-0	0-0-0	DNP	0-1-0	DNP	DNP	DNP
vs Butler	11/24/2023	78-88	L	28-5-3	15-1-1	2-4-0	12-5-1	4-2-0	0-0-0	DNP	3-1-0	DNP	DNP	DNP
vs VCU	11/26/2023	74-86	L	0-0-0	27-3-5	11-1-0	7-5-1	7-2-0	0-0-0	DNP	2-0-0	DNP	DNP	DNP
Bucknell	12/02/2023		L	4-0-6	17-1-3	0-1-0	4-3-1	7-3-0	DNP	DNP	0-1-0	DNP	DNP	DNP
at Maryland	12/06/2023	75-81	Lot	25-4-2	16-0-5	0-1-0	9-8-4	0-2-0	DNP	DNP	7-0-0	DNP	2-2-0	DNP
Ohio St.	12/09/2023		W	19-5-1	9-3-5	16-4-1	2-1-2	1-2-1	DNP	DNP	15-4-0	DNP	DNP	DNP
vs Georgia Tech	12/16/2023	81-82	Lot	23-7-3	18-1-7	17-3-3	2-0-0	15-4-0	DNP	DNP	0-1-0	DNP	0-1-0	DNP
Le Moyne	12/21/2023		W	20-5-6	9-1-6	10-2-0	4-8-1	8-8-1	DNP	DNP	1-2-0	DNP	2-2-0	DNP
Rider	12/29/2023	90-63	W	29-1-3	10-1-9	12-2-0	DNP	10-6-0	0-1-0	0-0-0	3-2-1	2-1-0	3-2-0	2-1-0
at Michigan St.	01/04/2024		L	21-2-5	2-2-3	4-2-1	10-4-0	5-5-0	0-0-0	4-1-0	2-1-0	0-0-0	0-2-1	0-1-0
Michigan	01/07/2024	79-73	W	18-5-2	25-2-4	13-2-0	4-8-1	5-3-0	0-0-0	DNP	0-1-2	DNP	0-0-0	DNP
Northwestern	01/10/2024	72-76	L	25-4-2	6-3-5	6-1-0	14-7-1	6-1-0	DNP	DNP	0-0-0	0-0-0	DNP	DNP
at Purdue	01/13/2024	78-95	L	16-1-1	7-2-13	5-1-2	18-4-1	3-0-0	13-3-0	DNP	2-0-0	0-0-0	4-4-1	DNP
Wisconsin	01/16/2024	87-83	W	27-4-3	20-3-5	5-0-1	15-1-0	0-1-0	0-2-1	DNP	3-1-0	DNP	4-6-0	DNP
at Ohio St.	01/20/2024	67-79	L	13-1-2	10-1-3	4-1-0	12-4-2	13-7-0	6-0-1	DNP	0-1-0	0-0-0	2-5-1	DNP
Minnesota	01/27/2024	74-83	L	11-4-5	16-2-6	2-0-0	11-3-2	4-1-0	0-0-0	DNP	0-2-0	DNP	8-3-0	DNP
at Rutgers	01/31/2024	61-46	W	DNP	15-5-10	14-7-1	5-2-1	8-2-0	0-1-0	DNP	0-0-0	DNP	4-2-0	DNP
at Indiana	02/03/2024	85-71	W	DNP	22-2-8	10-3-4	2-0-1	4-4-0	14-0-2	DNP	0-0-1	DNP	0-0-1	DNP
lowa	02/08/2024	89-79	W	8-0-3	22-2-6	12-2-0	6-3-4	DNP	9-1-0	DNP	0-1-0	DNP	4-4-0	DNP
at Northwestern	02/11/2024	63-68	L	0-0-1	17-5-8	4-4-0	18-7-3	DNP	3-1-0	DNP	1-0-0	2-2-0	DNP	DNP
Michigan St.	02/14/2024	72-80	L	8-2-5	15-2-7	3-1-0	14-2-0	8-3-0	3-0-0	DNP	0-0-0	2-4-0	DNP	DNP
at Nebraska	02/17/2024	49-68	L	DNP	10-3-2	9-3-1	7-5-1	0-2-0	7-2-0	DNP	0-0-0	0-3-0	DNP	DNP
Illinois	02/21/2024	90-89	W	DNP	10-2-12	7-1-1	22-4-2	7-0-0	11-2-0	DNP	3-1-0	0-0-0	DNP	DNP
Indiana	02/24/2024	83-74	W	DNP	23-4-9	13-1-1	11-5-1	8-1-0	0-1-2	DNP	0-0-0	0-0-0	DNP	DNP
at Iowa	02/27/2024	81-90	L	DNP	11-4-9	4-2-0	7-3-3	9-5-1	4-2-0	DNP	6-0-0	0-0-0	4-2-0	DNP
at Minnesota	03/02/2024	70-75	L	DNP	17-6-8	2-0-1	8-4-2	19-3-1	0-0-1	DNP	6-1-0	DNP	DNP	DNP
Maryland	03/10/2024	85-69	W	DNP	17-5-11	5-3-1	10-4-1	13-5-1	2-0-1	0-0-0	2-1-1	1-2-0	DNP	0-0-0
vs Michigan	03/13/2024	66-57	W	DNP	17-5-6	0-0-0	6-2-2	7-2-0	0-2-0	0-0-0	0-0-1	DNP	3-3-0	0-0-0
Opponent	Date	Score		21	22	24	33							
Delaware St.	11/06/2023	79-45	W	0-0-1	WAHAB,QUDL 7-13-0	12-4-1	0-0-0	A						
Lehigh		74-65	W	0-1-0	11-18-1	2-1-2	DNP							
Saint Francis (PA)		83-53	W	3-2-1	12-6-0	12-4-1	0-1-0							
Morehead St.		74-51	w	7-2-0	14-12-1	3-2-0	0-0-0							
vs Texas A&M	11/23/2023		L	3-1-0	9-5-1	5-2-0	DNP							
vs Butler	11/24/2023		L	DNP	3-7-1	11-8-3	DNP							
vs VCU	11/26/2023		L	3-4-1	14-6-0	3-6-1	DNP							
Bucknell	12/02/2023		L	4-0-0	18-8-3	13-7-2	DNP							
at Maryland	12/06/2023		Lot	1-3-0	6-9-0	9-1-1	DNP							
Ohio St.	12/09/2023		W	0-0-0	10-5-0	11-6-1	DNP							
vs Georgia Tech	12/16/2023		Lot	0-0-0	6-10-1	0-0-1	DNP							
Le Moyne		72-55	W	7-2-0	11-9-0	0-2-2	DNP							
Rider		90-63	W	5-2-0	8-7-0	6-1-0	0-0-0							
at Michigan St.	01/04/2024		L	0-0-0	8-8-0	5-4-0	DNP							
Michigan St.	01/04/2024	79-73	W	DNP	8-5-1	6-1-1	DNP							
Northwestern	01/07/2024		L	DNP	8-5-1 13-10-1	2-3-2	DNP							
at Purdue	01/10/2024		L	0-1-1	4-3-0	6-2-0	DNP							
	01/15/2024			DNP		9-2-1	DNP							
Wisconsin					4-2-0 4-10-0	1	1							
at Ohio St.	01/20/2024		L	DNP	4-10-0	3-3-1	DNP							
Minnesota	01/27/2024			DNP	15-5-0	7-1-1	DNP							
at Rutgers	01/31/2024		W	0-1-0	9-11-0	6-7-0	DNP							
at Indiana	02/03/2024			DNP	14-7-0	19-5-0	DNP							
owa	02/08/2024		W	DNP	14-7-3	14-6-2	DNP							
at Northwestern	02/11/2024			DNP	4-5-0	14-5-2	DNP							
	02/14/2024		L	DNP	4-4-0	15-2-0	DNP	1						
	00/07/005	10.00												
at Nebraska	02/17/2024			DNP	3-5-1	13-6-1	DNP							
Michigan St. at Nebraska Illinois Indiana	02/17/2024 02/21/2024 02/24/2024	90-89	W	DNP 4-1-0 0-0-0	3-5-1 13-4-0 11-11-0	13-6-1 13-8-0 17-7-1	DNP DNP DNP							

02/24/2024 83-74 W 02/27/2024 81-90 L

03/02/2024 70-75 L

03/10/2024 85-69 W 03/13/2024 66-57 W 0-0-0

16-5-0

1-1-3

14-3-0 0-1-0 11-11-0

18-7-0

11-6-1

19-15-2 13-8-0 17-7-1

2-7-1

6-3-1

2-3-0 20-6-1 DNP

DNP

DNP

0-2-0 0-0-0

Indiana

at Iowa

at Minnesota

Maryland vs Michigan



2023-24 Penn St. Men's Basketball Combined Team Statistics In Conference games

Page 1/1 as of Mar 11, 2024

Game Records				Score by Periods							
Record	Overall	Home	Away	Neutral	Team	1st	2nd	ОТ	тот		
ALL GAMES	9-11	7-3	2-8	0-0	Penn St.	674	826	4	1504		
CONFERENCE	9-11	7-3	2-8	0-0	Penn St.			4			
NON-CONFERENCE	0-0	0-0	0-0	0-0	Opponents	735	806	10	1551		

Tea	m Box Score																					
No	Player				Total		3-Poir	nt	F-Thre	ow		Rebo	ounds	5								
NO.	ridyei	GP-GS	MIN	AVG	FG-FGA	FG%	3FG-3FGA	3FG%	FT-FTA	FT%	OFF	DEF	тот	AVG	PF	DQ	Α	то	BLK	STL	PTS	AVG
0	CLARY, Kanye	12-9	358:32	29.9	62-154	.403	14-36	.389	53-65	.815	6	26	32	2.7	20	0	32	17	0	9	191	15.9
1	BALDWIN JR., Ace	20-20	747:00	37.4	91-223	.408	29-78	.372	79-90	.878	13	45	58	2.9	41	0	139	57	5	54	290	14.5
3	KERN, Nick	20-14	521:42	26.1	80-138	.580	4-11	.364	41-63	.651	22	57	79	4.0	58	2	32	39	8	18	205	10.3
22	WAHAB, Qudus	20-20	502:52	25.1	80-128	.625	0-0	.000	32-44	.727	45	94	139	7.0	51	2	9	24	32	19	192	9.6
24	HICKS, Zach	20-20	559:38	28.0	59-166	.355	41-120	.342	20-24	.833	16	66	82	4.1	41	0	16	15	6	14	179	9.0
2	DUNN, D'Marco	20-10	374:12	18.7	47-119	.395	18-51	.353	26-37	.703	7	32	39	2.0	38	1	15	13	4	13	138	6.9
4	JOHNSON, Puff	18-7	309:41	17.2	38-81	.469	15-34	.441	22-29	.759	10	37	47	2.6	37	1	4	3	2	8	113	6.3
5	BROWN, Jameel	17-0	189:01	11.1	24-82	.293	18-71	.254	6-12	.500	3	12	15	0.9	15	0	8	11	0	9	72	4.2
21	MITCHELL, RayQuawndis	10-0	76:31	7.7	11-22	.500	3-8	.375	11-18	.611	2	13	15	1.5	8	0	4	6	0	2	36	3.6
14	LILLEY, Demetrius	11-0	116:60	10.6	16-21	.762	0-0	.000	0-0	.000	14	16	30	2.7	22	1	4	5	3	4	32	2.9
11	O'BOYLE, Leo	20-0	208:21	10.4	15-36	.417	12-30	.400	5-7	.714	5	9	14	0.7	37	3	4	7	1	9	47	2.4
6	GUDMUNDSSON, Bragi	2-0	03:02	1.5	2-3	.667	0-1	.000	0-1	.000	1	0	1	0.5	1	0	0	0	1	0	4	2.0
12	AIRE, Favour	11-0	51:38	4.7	2-6	.333	0-0	.000	1-4	.250	4	7	11	1.0	13	0	0	5	6	3	5	0.5
15	CONLAN, Dan	2-0	04:01	2.0	0-1	.000	0-1	.000	0-0	.000	1	0	1	0.5	0	0	0	0	0	0	0	0.0
33	CHRISTOS, Andy	1-0	01:49	1.8	0-0	.000	0-0	.000	0-0	.000	0	2	2	2.0	0	0	0	0	0	0	0	0.0
Теа	m										31	27	58					16				
Tot	al	20	4025		527-1180	.447	154-441	.349	296-394	.751	180	443	623	31.2	382	10	267	218	68	162	1504	75.2
Орј	oonents	20	4025		536-1137	.471	123-385	.319	356-464	.767	208	519	727	36.4	339	5	316	270	62	122	1551	77.6

	PSU	OPP
Scoring	1504	1551
Points per game	75.2	77.6
Scoring margin	-2.4	-
Field goals-att	527-1180	536-1137
Field goal pct	.447	.471
3 point fg-att	154-441	123-385
3-point FG pct	.349	.319
3-pt FG made per game	7.7	6.2
Free throws-att	296-394	356-464
Free throw pct	.751	.767
F-Throws made per game	14.8	17.8
Rebounds	623	727
Rebounds per game	31.2	36.4
Rebounding margin	-5.2	-
Assists	267	316
Assists per game	13.4	15.8
Turnovers	218	270
Turnovers per game	10.9	13.5
Turnover margin	+2.6	-
Assist/turnover ratio	1.2	1.2
Steals	162	122
Steals per game	8.1	6.1
Blocks	68	62
Blocks per game	3.4	3.1
Winning streak	1	-
Home win streak	3	-
Attendance	88029	126564
Home games-Avg/Game	10-8803	10-12656
Neutral site-Avg/Game		0-0

Date	Opponent		Score	Att.
12/06/2023	at Maryland	Lot	75-81	15290
12/09/2023	Ohio St.	W	83-80	9732
01/04/2024	at Michigan St.	L	61-92	14797
01/07/2024	Michigan	w	79-73	6200
01/10/2024	Northwestern	L	72-76	7822
01/13/2024	at Purdue	L	78-95	14876
01/16/2024	Wisconsin	w	87-83	8462
01/20/2024	at Ohio St.	L	67-79	15267
01/27/2024	Minnesota	L	74-83	12336
01/31/2024	at Rutgers	w	61-46	8000
02/03/2024	at Indiana	W	85-71	17222
02/08/2024	lowa	W	89-79	8140
02/11/2024	at Northwestern	L	63-68	5541
02/14/2024	Michigan St.	L	72-80	8813
02/17/2024	at Nebraska	L	49-68	15751
02/21/2024	Illinois	W	90-89	6150
02/24/2024	Indiana	w	83-74	11578
02/27/2024	at Iowa	L	81-90	8502
03/02/2024	at Minnesota	L	70-75	11318
03/10/2024	Maryland	W	85-69	8796

PAGE 48 | GAME 33 | PENN STATE VS. INDIANA - BIG TEN TOURNAMENT SECOND ROUND



2023-24 Penn St. Men's Basketball Combined Team Statistics All games

Page 1/1 as of Mar 14, 2024

Game Records					Score by Periods				
Record	Overall	Home	Away	Neutral	Team	1st	2nd	ОТ	тот
ALL GAMES	16-16	13-4	2-8	1-4	Penn St.	1132	1274	13	2419
CONFERENCE	9-11	7-3	2-8	0-0		-		-	
NON-CONFERENCE	7-5	6-1	0-0	1-4	Opponents	1102	1239	20	2361

	Diawar				Tota		3-Poir	nt	F-Thr	ow		Reb	ounds									
NO.	Player	GP-GS	MIN	AVG	FG-FGA	FG%	3FG-3FGA	3FG%	FT-FTA	FT%	OFF	DEF	тот	AVG	PF	DQ	Α	то	BLK	STL	PTS	AVG
0	CLARY, Kanye	23-20	678:52	29.5	139-301	.462	29-77	.377	77-95	.811	9	57	66	2.9	36	0	65	43	1	23	384	16.7
1	BALDWIN JR., Ace	32-30	1145:08	35.8	143-360	.397	48-139	.345	125-151	.828	18	65	83	2.6	63	0	193	84	8	87	459	14.3
22	WAHAB, Qudus	32-32	810:05	25.3	123-199	.618	0-0	.000	72-102	.706	83	165	248	7.8	81	2	17	37	47	26	318	9.9
3	KERN, Nick	31-22	774:57	25.0	102-185	.551	4-17	.235	61-89	.685	33	90	123	4.0	82	2	48	63	15	31	269	8.7
24	HICKS, Zach	32-32	854:03	26.7	89-254	.350	64-189	.339	24-30	.800	25	100	125	3.9	61	0	30	27	8	21	266	8.3
4	JOHNSON, Puff	28-11	540:07	19.3	64-150	.427	24-69	.348	44-58	.759	27	55	82	2.9	61	1	5	3	5	18	196	7.0
2	DUNN, D'Marco	32-12	575:54	18.0	73-185	.395	29-80	.363	41-57	.719	13	46	59	1.8	53	1	21	24	5	19	216	6.8
5	BROWN, Jameel	26-0	269:04	10.3	37-106	.349	29-90	.322	6-12	.500	3	17	20	0.8	20	0	8	14	1	15	109	4.2
21	MITCHELL, RayQuawndis	21-0	188:48	9.0	17-40	.425	6-19	.316	28-43	.651	5	25	30	1.4	17	0	7	14	0	9	68	3.2
14	LILLEY, Demetrius	19-0	175:40	9.2	25-35	.714	0-1	.000	4-7	.571	20	30	50	2.6	29	1	4	8	3	5	54	2.8
11	O'BOYLE, Leo	32-1	351:15	11.0	20-61	.328	15-51	.294	10-13	.769	10	18	28	0.9	62	3	7	10	4	13	65	2.0
6	GUDMUNDSSON, Bragi	7-0	12:04	1.7	3-6	.500	0-2	.000	0-1	.000	2	0	2	0.3	3	0	1	3	1	0	6	0.9
12	AIRE, Favour	12-0	55:26	4.6	3-8	.375	0-0	.000	1-5	.200	5	7	12	1.0	14	0	0	5	6	4	7	0.6
15	CONLAN, Dan	7-0	10:32	1.5	0-3	.000	0-3	.000	2-2	1.000	1	1	2	0.3	0	0	0	0	1	0	2	0.3
33	CHRISTOS, Andy	6-0	08:05	1.3	0-0	.000	0-0	.000	0-0	.000	0	3	3	0.5	1	0	0	0	0	0	0	0.0
Теа	m										49	44	93					21				
Tot	al	32	6450		838-1893	.443	248-737	.336	495-665	.744	303	723	1026	32.1	583	10	406	356	105	271	2419	75.6
Ор	ponents	32	6450		832-1832	.454	185-608	.304	512-668	.766	345	832	1177	36.8	562	10	471	472	98	190	2361	73.8

	PSU	OPP	Date	Opponent		Score	Att
Scoring	2419	2361	11/06/2023	Delaware St.	W	79-45	7345
Points per game	75.6	73.8	11/10/2023	Lehigh	w	74-65	10272
Scoring margin	+1.8	-	11/14/2023	Saint Francis (PA)	w	83-53	7546
Field goals-att	838-1893	832-1832	11/17/2023	Morehead St.	w	74-51	7558
Field goal pct	.443	.454	11/23/2023	vs Texas A&M	L	77-89	3061
3 point fg-att	248-737	185-608	11/24/2023	vs Butler	L	78-88	2194
3-point FG pct	.336	.304	11/26/2023	vs VCU	L	74-86	2528
3-pt FG made per game	7.8	5.8	12/02/2023	Bucknell	L	67-76	8590
Free throws-att	495-665	512-668	12/06/2023	at Maryland	Lot	75-81	15290
Free throw pct	.744	.766	12/09/2023	Ohio St.	w	83-80	9732
F-Throws made per game	15.5	16.0	12/16/2023	vs Georgia Tech	Lot	81-82	12720
Rebounds	1026	1177	12/21/2023	Le Moyne	w	72-55	5023
Rebounds per game	32.1	36.8	12/29/2023	Rider	w	90-63	6807
Rebounding margin	-4.7	-	01/04/2024	at Michigan St.	L	61-92	14797
Assists	406	471	01/07/2024	Michigan	W	79-73	6200
Assists per game	12.7	14.7	01/10/2024	Northwestern	L	72-76	7822
Turnovers	356	472	01/13/2024	at Purdue	L	78-95	14876
Turnovers per game	11.1	14.8	01/16/2024	Wisconsin	W	87-83	8462
Turnover margin	+3.6		01/20/2024	at Ohio St.	L	67-79	15267
Assist/turnover ratio	1.1	1.0	01/27/2024	Minnesota	L	74-83	12336
Steals	271	190	01/31/2024	at Rutgers	W	61-46	8000
Steals per game	8.5	5.9	02/03/2024	at Indiana	W	85-71	17222
Blocks	105	98	02/08/2024	Iowa	W	89-79	8140
Blocks per game	3.3	3.1	02/11/2024	at Northwestern	L	63-68	5541
1 5		5.1	02/14/2024	Michigan St.	L	72-80	8813
Winning streak Home win streak	2	-	02/17/2024	at Nebraska	L	49-68	15751
	-	-	02/21/2024	Illinois	W	90-89	6150
Attendance	141170	126564	02/24/2024	Indiana	w	83-74	11578
Home games-Avg/Game	17-8304	10-12656	02/27/2024	at Iowa	L	81-90	8502
Neutral site-Avg/Game	-	5-6576	03/02/2024	at Minnesota	L	70-75	11318
			03/10/2024	Maryland	W	85-69	8796
			03/13/2024	vs Michigan	W	66-57	12379

2023-24 PENN STATE NITTANY LIONS



ACE BALDWIN JR. SR. | G | 6-1 | 190 BALTIMORE, MD.



D'MARCO DUNN JR. | G | 6-5 | 195 TUCSON, ARIZ.



NICK KERN JR. JR. | G | 6-6 | 200 ST. LOUIS, MO.



PUFF JOHNSON sr. | g/f | 6-8 | 205 moon township, pa.



JAMEEL BROWN SO. | G | 6-4 | 188 PHILADELPHIA, PA.



BRAGI GUÐMUNDSSON FR. | G | 6-5 | 175 GRINDAVIK, ICELAND



JAMAL BRUNT

ASSOCIATE HEAD COACH

PATRICK DORNEY

DIRECTOR OF OPERATIONS

LEO O'BOYLE GR. | F | 6-7 | 225 SCRANTON, PA.



FAVOUR AIRE SO. | F | 6-11 | 220 EKPOMA, NIGERIA



DEMETRIUS LILLEY SO. | F | 6-10 | 245 PHILADELPHIA, PA.



DAN CONLAN SR. | G | 6-4 | 186 SEWICKLEY, PA.



RAYQUAWNDIS MITCHELL GR. | G | 6-5 | 195 BLAINE, MINN.



QUDUS WAHAB GR. | F | 6-11 | 245 LAGOS, NIGERIA



ZACH HICKS JR. | F | 6-8 | 200 CAMDEN, N.J.



ANDY CHRISTOS SR. | G | 6-5 | 186 MADISON, N.J.



MIKE RHOADES Head coach



TIANA MYERS RICH CHEIF OF STAFF



ASSISTANT COACH

MEN'S BASKETBALL STAFF



CLAY CONNER DIRECTOR OF PLAYER DEVELOPMENT



JIMMY MARTELLI Assistant Coach



BRANDON ROZZELL DIRECTOR OF RECRUITING



JOE CRISPIN Assistant to the head coach



JAKE SZCZECINA VIDEO COORDINATOR