

2013 HUSKER FOOTBALL

Nebraska Media Relations + One Memorial Stadium + Lincoln, NE 68588-0123 + Phone: (402) 472-2263 + sportsinfo@huskers.com

2013 NEBRASKA SCHEDULE

Date	Opponent (TV)	<u>Time/Result</u>			
Aug. 31	Wyoming (BTN)	W, 37-34			
Sept. 7	Southern Miss (BTN)	W, 56-13			
Sept. 14	UCLA (ABC)	L, 21-41			
Sept. 21	South Dakota State (BTN)	W, 59-20			
Oct. 5	Illinois (ESPNU)	W, 39-19			
Oct. 12	at Purdue (BTN)	W, 44-7			
Oct. 26	at Minnesota (ESPN)	L, 23-34			
Nov. 2	Northwestern (BTN)	W, 27-24			
Nov. 9	at Michigan (ABC)	W, 17-13			
Nov. 16	Michigan State (ABC)	L, 28-41			
Nov. 23	at Penn State (BTN)	2:30 p.m.			
Nov. 29	Iowa (ABC)	11 a.m.			
All times Central					

TELEVISION BTN

Eric Collins, Play-by-Play Chuck Long, Analyst Jon Jansen, Sidelines

RADIO

Husker Sports Network Greg Sharpe, Play-by-Play Matt Davison, Analyst Lane Grindle, Sidelines

INTERNET

Huskers.com HSN free audio

Live stats, game-day information, photos and more

OTHER Satellite Radio Sirius Channel 108, XM 197



HUSKERS.COM

CONNECT WITH THE HUSKERS







HUSKERS

Record: 7-3, 4-2 Rankings: AP–RV; Coaches–RV; BCS–NR Last Game: lost to Michigan St., 41-28 Coach: Bo Pelini Career/NU Record: 56-23/6th year vs. Penn State: 2-0

GAME 11: NEBRASKA AT PENN STATE Nov. 23, 2013 | Beaver Stadium State College, Pa.| 2:30 p.m.

GAME INFORMATION

Television: BTN Radio: Husker Sports Network Capacity: 107,282 Surface: Natural Grass Series Record: Nebraska leads, 8-7 Last Meeting: Nebraska, 32-23, 2012 in Lincoln



NITTANY LIONS

Record: 6-4, 3-3 Rankings: not ranked Last Game: def. Purdue, 45-21 Coach: Bill O'Brien Career/PSU Record: 14-8/2nd year vs. Nebraska: 0-1

ТНЕ МАТСНИР

Nebraska makes its final road trip of the season on Saturday when the Huskers travel east to take on Penn State in a matchup of two of college football's traditional powers. Game time for the contest at Penn State's Beaver Stadium is set for 3:30 p.m. local time in State College (2:30 p.m. CT), with the game televised by BTN.

Nebraska enters the game at 7-3 overall and 4-2 in Big Ten Conference play following a 41-28 loss to Michigan State last Saturday in Lincoln. The Huskers battled the division-leading Spartans, but could not overcome five costly turnovers in the setback. The loss to the Spartans ended Nebraska's hopes of returning to Indianapolis for the Big Ten Conference Championship Game. With two remaining regular-season games and a bowl game, Nebraska will be looking for a victory that will move them closer to a sixth straight nine-win season.

Penn State comes into the contest with a 6-4 overall mark, including a 3-3 record in Big Ten Conference play. The Nittany Lions are coming off a 45-21 victory over Purdue on Saturday at Beaver Stadium, improving to 5-1 at home this season. Penn State has won each of its three Big Ten home games, including overtime wins over Michigan and Illinois.

The Nittany Lions feature a strong passing attack that averages better than 255 yards per game, helping Penn State average 434.6 yards per game in total offense.

THE SERIES

Nebraska has won the first two meetings between the schools as members of the Big Ten Conference and three straight overall in the series. The three-game win streak has given the Huskers an 8-7 edge in the overall series between the schools. Penn State holds a 5-2 series lead in State College.

THE COACHES

Nebraska: Bo Pelini (Ohio State, '90) owns a 56-23 record (.709) in his sixth season. Pelini has guided NU to nine or more wins in each of his first five seasons as head coach, joining Bob Devaney and Tom Osborne in accomplishing that feat at Nebraska. Pelini is one of five coaches in Nebraska history to win 50 games on the NU sideline, joining Dana Bible, Bob Devaney, Tom Osborne and Frank Solich.

Penn State: Bill O'Brien (Brown, '92) is in his second season as the head coach at Penn State and owns a 14-8 record with the Nittany Lions. O'Brien guided Penn State to eight victories last season. Before taking over at Penn State, O'Brien served for five seasons as an assistant with the New England Patriots. He had college assistant coaching stops at Duke, Maryland, Georgia Tech and Brown.

NEBRASKA FOOTBALL

Nebraska is 863-356-40 all-time, one of just eight schools with 800 all-time victories

Nebraska has won five national championships (1970, 1971, 1994, 1995, 1997).

The Cornhuskers have won 43 conference championships.

NU's 49 all-time bowl appearances rank third nationally.

Since 1970, NU has 429 wins, 25 more than any other school.

Nebraska's 106 football Academic All-Americans lead the nation.

The Huskers have 110 first-team All-Americans in school history.





NEBRASKA-MICHIGAN ST. STAT WRAP

Team Stats	MSU	NU
First Downs	18	19
Rushes-Yards	48-168	32-182
Passes	15-32-0	17-32-1
Passing Yards	193	210
Total Offense	361	392
3rd-Down Conversions	11-of-21	5-of-12
Turnovers	0	5
Penalties	6-60	3-30
Time of Possession	38:37	21:23

NU Rushing Leaders

Ameer Abdullah–22 carries, 123 yards Imani Cross–3 carries, 50 yards, TD **NU Passing Leaders** Tommy Armstrong Jr.–9-21-1, 143 yards, 2 TD **NU Receiving Leaders** Kenny Bell–7 receptions, 81 yards, TD

Sam Burtch–5 receptions, 81 yards, TD

NU Defensive Leaders

Ciante Evans–6 UT, 2 AT, 8 TT, 1-8 sacks, 2-9 TFL Randy Gregory–3 UT, 5 AT, 8 TT, 1-9 sacks, 4 QB hurries David Santos–5 UT, 3 AT, 8 TT, 2-4 TFL Jason Ankrah–3 UT, 1 AT, 4 TT, 1-5 TFL, 2 PBU, QB hurry

2013 BIG TEN STANDINGS

Legends Division

	Records		
Team	Big Ten	Overall	Next Game
Michigan St.	6-0	9-1	at Northwestern
Minnesota	4-2	8-2	Wisconsin
Nebraska	4-2	7-3	Michigan State
Michigan	3-3	7-3	at Iowa
lowa	3-3	6-4	Michigan
Northwestern	0-6	4-6	Michigan State

Leaders Division

	Records		
Team	Big Ten	Overall	Next Game
Ohio State	6-0	10-0	Indiana
Wisconsin	5-1	8-2	at Minnesota
Penn State	3-3	6-4	Nebraska
Indiana	2-4	4-6	at Ohio State
Illinois	0-6	3-7	at Purdue
Purdue	0-6	1-9	Illinois

2013 NON-CONFERENCE OPPONENTS

Team	Overall	Conf.	Next Game
Wyoming	4-6	2-4	Hawaii
Southern Miss	0-10	0-6	Middle Tennessee
UCLA	8-2	5-2	Arizona State
So. Dakota St.	7-4	4-3	at Youngstown St.

INSIDE THE CORNHUSKERS' 2013 SCHEDULE

Date Opponent Time/Result TVSeriesLast Meeting (Site)/Notes
Aug. 31 Wyoming
Sept. 7 Southern Miss W, 56-13 BTNNU, 4-1Blackshirts pick off four USM passes, returning two for TDs/NU rushes for 285 yards
Sept. 14 UCLA L, 21-41 ABCBruins overcome 18-point NU lead in 2nd quarter/Enunwa two receiving touchdowns
Sept. 21 South Dakota State W, 59-20 BTNNU, 3-0Nebraska tops 300 rushing and 300 passing yards for first time in school history
Oct. 5 Illinois (HC) W, 39-19 ESPNUNU, 8-2-1NU rushes for 335 yards, including career-high 225 by Abdullah/Bell, Enunwa receiving TDs
Oct. 12 at Purdue
Oct. 26 at Minnesota L, 23-34 ESPN UM, 30-22-2 Minnesota snaps NU 16-game win streak in series; Abdullah 19 carries for 165 yards
Nov. 2 Northwestern
Nov. 9 at Michigan
Nov. 16 Michigan State L, 28-41 ABCNU, 7-1Huskers rush for 182 yards, 392 total offense vs. No. 1 defense, but can't overcome 5 turnovers
Nov. 23 at Penn State
Nov. 29 lowa

NOTING GAME 10...MICHIGAN STATE 41, NEBRASKA 28

• Michigan State's victory over Nebraska marked the Spartans' first win in eight games in the series. The loss also ended Nebraska's streak of seven straight wins in the month of November.

• The loss ended a streak of seven straight wins in Big Ten home games for Nebraska and dropped the Huskers to 9-2 in Big Ten home games since joining the league in 2011.

• Nebraska lost its second straight home game against a ranked opponent (UCLA) after winning its four previous games at Memorial Stadium against ranked teams.

As a team, Nebraska rushed for 182 yards on 32 carries against the Spartans, becoming the first team to rush for more than 100 yards against Michigan State since NU ran for 313 yards on 40 carries last season in East Lansing. MSU was allowing just 43.4 rushing yards per game entering the contest. Nebraska had two of the three longest runs of the season against Michigan State, a 51-yard TD run by Imani Cross and a 29-yard run by Ameer Abdullah.

▶ Junior I-back **Ameer Abdullah** rushed 22 times for 123 yards, the most against Michigan State's top-ranked rush defense in 2013. Abdullah is the first runner to top the century mark against Michigan State since 2012 when Abdullah rushed for 110 yards against the Spartans, and quarterback Taylor Martinez had 205 yards rushing against the MSU defense.

• With his 123 rushing yards, Abdullah pushed his season rushing total to 1,336 good for ninth place on the NU single-season rushing list. Abdullah's rushing total is the sixth-most yards for a Nebraska player through 10 games.

▶ Abdullah rushed for 100 yards for the ninth time in 10 games in 2013 and the 15th time in his career. The nine 100-yard rushing games ties for the fourth-most in a season in Nebraska history, and the 15 career 100-yard rushing games are tied for fifth in school history. Abdullah's seven straight 100-yard rushing games are tied for the fifth-longest streak in school history.

▶ Abdullah increased his career rushing total to 2,623 and moved up two spots to 14th on the NU career rushing list, passing Correll Buckhalter (2,522) and Jammal Lord (2,573).

▶ Sophomore I-back Imani Cross had a 51-yard touchdown run in the third quarter to cut the Michigan State lead to 20-14. The 51-yard run was the longest of Cross' career, bettering a 44-yard run last season against Arkansas State. The TD run was Cross' team-leading 10th of the season and the 17th of his career.

▶ Nebraska senior defensive back **Ciante Evans** had an eight-yard sack in the second quarter, his 10th tackle for loss of the season. He added a TFL later in the game to give him 11 TFL on the season, the most ever by a Nebraska defensive back, suprassing the previous record of nine TFL by cornerback Al Larson in 1969. All 11 of Evans' TFL have come in Big Ten Conference play. Evans finished the game tied with four other Huskers for the team lead with eight tackles.

• Nebraska sophomore defensive end **Randy Gregory** recorded a nine-yard sack in the second quarter, pushing his season total to a Big Ten leading 8.5 sacks, with eight of those coming in Big Ten Conference games. Gregory finished the game with eight tackles and four quarterback hurries.

▶ Junior receiver **Kenny Bell** tied his season high with seven receptions for a season-high 81 yards, including a 38yard touchdown in the third quarter. With his 81 receiving yards, Bell increased his career receiving yardage total to 1,790 to move into third place on the Husker career receiving yardage list, passing Terrence Nunn (1,762 yards).

▶ Bell's 38-yard TD reception was his fourth in 2013 and the 15th of his Nebraska career. Bell's 15 career TD receptions are tied for fourth in NU history. Each of his last 13 touchdown receptions have covered at least 20 yards.

▶ Nebraska sophomore receiver **Sam Burtch** caught a career-high five passes for 86 yards, including a career-long 32-yard touchdown in the first quarter. Burtch had 58 yards receiving on the scoring drive, also adding a 26-yard catch. Burtch's previous career high for receiving yards was 26 yards (one catch, TD) against Southern Miss.

• Michigan State converted 11-of-21 first down attempts. The Huskers entered the game ranked third nationally in third-down defense at 27.1 percent.

NOTING PELINI

Born: Dec. 13, 1967 Hometown: Youngstown, Ohio Wife: Mary Pat Children: Patrick, Kate and Caralyn High School: Cardinal Mooney, 1986 College: Ohio State, 1990

Playing Experience 1987-90, Ohio State, free safety

Coaching Experience Nebraska, 2008-present Head Coach	N
LSU, 2005-07 defensive coordinator	Ô
Oklahoma, 2004 co-def. coordinator, defensive backs	Ð
Nebraska, 2003 defensive coordinator, interim head coach for Alamo Bowl	N
Green Bay Packers, 2000-02 linebackers	
New England Patriots, 1997-99 linebackers	
San Francisco 49ers, 1994-96 assistant secondary	Ş
Cardinal Mooney High School, 1993 quarterbacks	
lowa, 1991 graduate assistant	6 50

NEBRASKA UNDER PELINI

0

verall	56-23
vs. AP Ranked Teams	8-14
vs. AP Top 10 Teams	2-8
vs. Unranked Teams	48-9
vs. Big Ten Teams	17-7
Home	35-8
Road	18-9
Neutral	3-6
In August	
In September	19-4
In October	14-8
In November	18-5
In December	2-4
In January	
When Rushing for 200 or more yards	37-6
When Rushing for 300 or more yards	
When Passing for 200 or more yards	21-11
When Passing for 300 or more yards	11-1
When NU player rushes for 100 yards	40-8
When NU has two 100-yard rushers	
When NU player has 100 yards receiving	
When Opponent has 100 Yd. Rusher	
When Scoring 35 or More Points	
When Holding Opponent to 10 Pts. or less	
When forcing three or more turnovers	
When Nebraska scores first	
When Nebraska leads at halftime	
When Nebraska trails at halftime	11-17
When Nebraska is tied at halftime	
Games decided by 11 points or more	
Games decided by 10 or less	
Games decided by 7 or less	
Games decided by 3 or less	6-6
Overtime games	1-1



NEBRASKA HEAD COACH BO PELINI

Bo Pelini is in his sixth season as Nebraska's head coach and owns a 56-23 record with the Huskers. Pelini added a Big Ten Legends Division title in 2012 to three straight Big 12 North Division crowns from 2008 to 2010, when Pelini was the the first coach in the history of the Big 12 to win at least a share of a division title in each of his first three years.

HUSKERS.CON

He has guided Nebraska to at least nine wins each of his first five seasons in Lincoln, and three 10-win seasons. With the win over Wyoming in the opener, Pelini reached 50 career wins at Nebraska, making him just the fifth Husker coach to reach that milestone, joining Tom Osborne, Bob Devaney, Frank Solich and Dana X. Bible.

Pelini took charge of the Huskers after a highly successful five-year run as a collegiate defensive coordinator, including orchestrating NU's defensive efforts in 2003. Pelini picked up his first college head coaching victory as NU's interim coach in the 2003 Alamo Bowl against Michigan State.

Following his one season at Nebraska, Pelini served as the co-defensive coordinator at Oklahoma in 2004, helping the Sooners to the Big 12 title and BCS title game. He then followed with three seasons as the defensive coordinator at LSU. With the Tigers, Pelini led three consecutive defenses to No. 3 national rankings in total defense. He culminated his time in Baton Rouge by helping the Tigers to the 2007 national championship.

In addition to his five seasons as an assistant at the collegiate level, Pelini coached in the NFL for nine seasons, serving three years each with the San Francisco 49ers, New England Patriots and Green Bay Packers. Pelini was a team captain and four-year letterman as a safety at Ohio State from 1987 to 1990.

PELINI STACKS UP WELL WITH PEERS

In guiding Nebraska to a 56-23 record, Pelini has put himself in some impressive company.

- » Among schools currently in a BCS-AQ conference, Pelini was just the 11th head coach in college football history to win at least nine games in each of his first five seasons on the job at that school. The group includes three Nebraska coaches (Bob Devaney, Tom Osborne, Pelini).
- » When looking only at coaches in their first head coaching job at a BCS school, Pelini is one of only four to win nine games in each of their first five years, joining Osborne, Barry Switzer (Oklahoma) and Larry Coker (Miami).
- » Pelini was among a group of 18 FBS head coaches who were hired for their jobs beginning with the 2008 season. Pelini leads that group of 18 head coaches in victories over the past five-plus years with 55 wins. In fact, Pelini is one of only six coaches in the group of 18 still in the job they were hired for prior to the 2008 season.

Pelini Continues Defensive Accomplishments at Nebraska

At Nebraska, Pelini has continued his history of building championship defenses. In 2009, the Huskers led the nation in scoring defense and had the nation's best scoring defensive improvement (18.1 ppg). When combining statistics from the past four-plus seasons, NU ranks third in pass efficiency defense, third in passing defense, 16th in scoring defense and 15th in total defense.

With Pelini's previous track record, the success of his Nebraska defenses is no surprise.

▶ Pelini led the 2003 Blackshirts to a school-record 47 takeaways, including a Big 12-record 32 interceptions, and finished second nationally in scoring defense, first in pass efficiency defense and 11th in total defense.

> Pelini guided LSU defenses to No. 3 national finishes in total defense each of his three seasons in Baton Rouge. ▶ In 145 games as a collegiate coach, Pelini's defenses have posted 10 shutouts, held the opposition to seven points or less 41 times and to 20 points or less 91 times.

HUSKER STAFF RETURNS INTACT FOR 2013 SEASON

Nebraska's coaching staff has a familiar look in 2013, as all nine assistants returned to Coach Bo Pelini's staff. Nebraska's staff is one of 18 coaching staffs in the country to return intact this season.

Tim Beck is in his third season as offensive coordinator in 2013, after guiding Nebraska's offense to a top-10 national rushing effort last season. Seventh-year Nebraska assistant Barney Cotton adds the role of run game coordinator and will tutor the Nebraska tight ends this fall, in addition to his role with the offensive line. Ron Brown (running backs), Rich Fisher (wide receivers) and John Garrison (offensive line) also return to the offensive staff.

The defensive staff is under the direction of second-year coordinator John Papuchis. Last season, the Blackshirts ranked among the nation's top units in pass defense and pass efficiency defense. Returning to the defensive staff along with Papuchis are Ross Els (linebackers), Terry Joseph (secondary) and Rick Kaczenski (defensive line).

2013 NEBRASKA COACHING STAFF



Ron Brown

Running Backs 6th/23rd Year-Field



LB/Spec. Teams/RC

3rd Year-Press Box

John Papuchis Defensive Coordinator 6th Year-Field



Run Game Coord./OL/TE 6th/7th Year-Press Box



Secondary

2nd Year-Press Box

Rich Fisher

Wide Receivers

Rick Kaczenski

Defensive Line

2nd Year-Field










James Dobson Strength Coach 6th Year

GAME 11 AT PENN STATE

4

2013 NEBRASKA FOOTBALL



Penn State Nittany Lions

(6-4, 3-3 Big Ten)

SCOUTING PENN STATE

Penn State is coming off a 45-21 win over Purdue last weekend, and the Nittany Lions bring a 6-4 overall record into Saturday's game. PSU is 3-3 in Big Ten Conference play.

Nebraska and Penn State are similar teams on paper. Both teams have defeated Illinois, Michigan and Purdue this season and both teams have also lost at Minnesota. Statistically, Penn State averages 435 yards of total offense, just six yards fewer than Nebraska. Defensively, the Nittany Lions allow 376 yards per game, only two yards more than the Huskers. Both teams have also struggled with turnovers, as Penn State ranks 99th nationally with an average turnover margin per game of -0.6, while Nebraska is 106th at -0.8.

PENN STATE FACTS

Location: University Park, Pa. Nickname: Nittany Lions Enrollment: 42,294 Colors: Blue & White Conference: Big Ten Stadium: Beaver Stadium Capacity: 107,282 Series Record: Nebraska leads, 8-7 Head Coach: Bill O'Brien Alma Mater (Year): Brown (1992) Record at PSU: 14-8 (two years) Career Record: 14-8 (two years) Record vs. Nebraska: 0-1

PENN STATE SCHEDULE

8/31	vs. Syracuse	W, 23-17
9/7	Eastern Michigan	W, 45-7
9/14	UCF	L, 31-34
9/21	Kent State	W, 34-0
10/5	at Indiana	L, 24-44
10/12	Michigan	W, 43-40 (4OT)
10/26	at Ohio State	L, 14-63
11/2	Illinois	W, 24-17 (OT)
11/9	at Minnesota	L, 10-24
11/16	Purdue	W, 45-21
11/23	Nebraska	2:30 p.m.
11/30	at Wisconsin	TBA

While the teams match up statistically in yards gained and yards allowed, Penn State hasn't been as successful as Nebraska in scoring offense or scoring defense. The Nittany Lions average 29 points per game, six fewer than Nebraska. Defensively, Penn State is surrendering an average of 27 points per game, two more than Nebraska.

The PSU offense is led by freshman quarterback Christian Hackenberg, one of the nation's top recruits last year. The Big Ten's third-leading passer, Hackenberg has thrown for 2,399 yards this season, completing 59 percent of his passes for 14 touchdowns and nine interceptions. One of Hackenberg's favorite targets has been All-America candidate Allen Robinson, who leads the Big Ten with 81 catches and 1,204 receiving yards. He has caught 16 more passes than any other Big Ten receiver while averaging 120.4 receiving yards per contest. On the ground, the duo of Bill

Belton and Zach Zwinak have combined for 1,521 rushing yards this fall. Belton has rushed for 796 yards and five touchdowns on one more carry than Zwinak, while Zwinak has rushed for 725 yards and a team-high 12 touchdowns, one off the Big Ten lead.

Defensively, Penn State ranks in the top five in the conference and among the top 45 teams nationally in sacks and tackles for loss. Defensive tackle DaQuan Jones is tied for fourth in the league with 11.5 TFLs this fall, while defensive end C.J. Olaniyan leads PSU with 4.0 sacks. Penn State has also been a disciplined team this season. The Nittany Lions are penalized only 33 yards per game this season, the fewest of any Big Ten team and the ninth-fewest penalty yards of any team in the nation.

SERIES HISTORY

Nebraska leads the all-time series with Penn State, 8-7. The Huskers have won three straight in the series, including each of the two matchups as Big Ten Conference foes. The 19th-ranked Huskers upset No. 12 Penn State, 17-14, in State College in 2011. Last year in Lincoln, 18th-ranked Nebraska rallied from a 14-point halftime deficit to defeat Penn State, 32-23. Saturday's game will snap a streak of nine consecutive meetings dating back to 1979 where either Nebraska, Penn State or both teams were ranked at kickoff.

Neither team has won more than three straight games in the series, and Nebraska will be going for its fourth straight victory on Saturday. Penn State owns a 5-2 record in State College.

PENN STATE HEAD COACH BILL O'BRIEN

Bill O'Brien is in his second season at Penn State, his first head coaching job. He owns a 14-8 record at PSU, including an 0-1 mark against Nebraska. Despite facing NCAA sanctions that include reduced scholarships, O'Brien guided the Nittany Lions to an 8-4 record in 2012, although Penn State did not advance to a bowl game due to its NCAA sanctions. PSU is 6-4 in 2013, with three of its losses coming to top-25 opponents.

Before taking the Penn State job in January of 2012, O'Brien had spent five years in the NFL. He was with the New England Patriots from 2007 to 2011, ending his stint with the Patriots as offensive coordinator in 2011. Previously, he had coached both New England's quarterbacks and wide receivers.

O'Brien began his coaching career in the collegiate ranks at Brown, his alma mater, in 1993 and 1994. He coached at Georgia Tech from 1995 to 2002, before coaching at Maryland in 2003 and 2004 and Duke in 2005 and 2006.



(7-3, 4-2 Big Ten)

STATISTICAL COMPARISON

Category (per game)	NEB	PSU	Big Ten	Big Ten	Natl.	Natl.
Rushing Offense	240.3	179.2	3rd	9th	16th	57th
Passing Offense	200.3	255.4	8th	3rd	89th	45th
Total Offense	440.6	434.6	4th	5th	45th	50th
Scoring Offense	35.1	29.3	4th	9th	33rd	62nd
Rushing Defense	160.8	144.0	8th	6th	65th	34th
Pass Efficiency Defense	119.82	126.45	5th	8th	37th	65th
Pass Defense	212.7	231.7	4th	7th	32nd	66th
Total Defense	373.5	375.7	6th	7th	41st	45th
Scoring Defense	24.6	26.7	6th	9th	46th	67th
Net Punting	37.7	35.9	7th	10th	46th	89th
Punt Returns	3.6	8.2	12th	8th	111th	63rd
Kickoff Returns	22.1	20.0	7th	9th	49th	87th
Turnover Margin	-0.8	-0.6	11th	9th	106th	99th
Sacks	3.2	2.3	1st	5th	4th	41st
Tackles For Loss	7.8	6.3	1st	4th	11th	44th
Sacks Allowed	1.2	2.1	3rd	8th	19th	74th

PENN STATE STATISTICAL LEADERS

PENN STATE STAT	STICAL	LEADE	KS			
Rushing	G	Att.	Yards	YPC	TD	Avg./G
Bill Belton, RB	10	154	796	5.2	5	79.6
Zach Zwinak, RB	10	153	725	4.7	12	72.5
Akeel Lynch, RB	8	55	349	6.3	1	43.6
Passing	Comp.	Att.	Pct.	Int.	Yards	TD
Christian Hackenberg, QB	194	329	59.0	9	2,399	14
Tyler Ferguson, QB	10	15	66.7	0	155	1
Receiving	G	No.	Yards	Avg.	TD	Avg./G
Allen Robinson, WR	10	81	1,204	14.9	6	120.4
Brandon Felder, WR	10	27	293	10.9	3	29.3
Jesse James, TE	10	19	253	13.3	1	25.3
Kyle Carter, TE	10	15	194	12.9	1	19.4
Bill Belton, RB	10	14	153	10.9	2	15.3
Tackles	G	UT	AT	тт	TFL	Sacks
Glenn Carson, LB	10	37	38	75	4.0	1.0
Mike Hull, LB	8	35	27	62	4.5	0.5
Jordan Lucas, CB	10	36	17	53	4.5	1.0
DaQuan Jones, DT	10	31	18	49	11.5	3.0
Malcolm Willis, S	10	32	17	49	1.0	0.0
Punt Returns	No.	Yards	Avg.	TD	Long	
Jessie Della Valle, S	13	120	9.2	0	31	
Field Goals	Att.	Made	Pct.	Blkd.	Long	
Sam Ficken, PK	19	14	73.7	1	54	
Punts	No.	Yards	Avg.	Blkd.	Long	
Alex Butterworth, P	37	145	39.4	0	66	
Christian Hackenberg, QB	2	85	42.5	0	43	



Nebraska is one of eight programs with 800 all-time victories, and NU's 863 all-time victories are fourth nationally.

-		iun ji	
	1.	Michigan	910
	2.	Texas	874
	3.	Notre Dame	872
	4.	Nebraska	863
	5.	Ohio State	847
	6.	Oklahoma	839
	7.	Alabama	837
	8.	Tennessee	803
		In the second	

Nebraska is in its 124th season of college football, and owns an 863-356-40 all-time record in 1,259 games (.701).

Since the first season of Nebraska football in 1890, Husker teams have won 11 or more games 12 times, including seven times since 1993.

Nebraska has won 12 or more games seven times, including three seasons with 13 wins (1971, 1994, 1997).

NATION'S BEST SINCE '70

Nebraska ranks as the nation's winningest program since 1970. During the past four decades, the Huskers have compiled a 429-115-5 record, for a .786 winning percentage in 549 games. NU's 429 wins in that time period are 25 more than any other school.

1.	Nebraska	429
	i corasita	425

- 2. Oklahoma 404 394
- 3. Ohio State 393
- 4. Michigan

▶ Nebraska has 39 nine-win seasons and 24 10-win seasons since 1970. NU has posted five straight nine-win seasons for the first time since an NCAA-record 33 straight from 1969 to 2001.

MOST WINS AMONG 2008 HIRING CLASS

Coach	School	Wins
Bo Pelini	Nebraska	55
Paul Johnson	Georgia Tech	48
Ken Niumatalolo	Navy	44
Art Briles	Baylor	42
June Jones	SMU	35
David Cutcliffe	Duke	29
Note: The other 12 coa	ches in the 2008 hiring cl	lass are no lon

naeı with the school they were hired at in 2008.

5-YEAR WIN TOTAL AMONG

NEBRASKA HEAD COACHES

Coach	First 5 Years	Wins
Frank Solich	1998-2002	49
Bo Pelini	2008-12	48
Bob Devaney	1962-66	47
Tom Osborne	1973-77	46

MOST COACHING WINS LAST

FIVE+ SEASONS (2008-13)

Coach	School	Wins
Nick Saban	Alabama	71
Chris Peterson	Boise State	68
Bob Stoops	Oklahoma	60
Les Miles	LSU	58
Brian Kelly	Cin./Notre Dame	58
Gary Patterson	TCU	58
Mike Gundy	Oklahoma State	58
Frank Beamer	Virginia Tech	56
Urban Meyer	Ohio State	56
Bo Pelini	Nebraska	55
* Includes only active of	llaga coachas in 2012	

*-Includes only active college coaches in 2013

HUSKERS, NITTANY LIONS SQUARE OFF FOR FINAL TIME UNTIL 2017

Nebraska and Penn State have met each of the first three seasons the Huskers have been in the Big Ten. While the schools are in opposite divisions, they have been protected cross-over opponents. With the Big Ten realigning its divisions for next season, it will no longer have protected cross-over games. The next time the schools are scheduled to meet is in 2017 at Penn State. In fact, the 2017 meeting is the only matchup scheduled between the schools between 2014 and 2019.

HUSKERS LOOK FOR STRONG NOVEMBER FINISH

Nebraska opened the month of November with a pair of dramatic victories over Northwestern and Michigan. Despite a setback against Michigan State, Nebraska remains in position for another strong performance in November. The loss to the Spartans ended Nebraska's seven-game November win streak.

▶ Nebraska is 18-5 in the month of November in Bo Pelini's six seasons as head coach, including perfect records in the month of November in 2009 and 2012.

> Nebraska's streak of seven straight November wins that ended last week was NU's second-longest under Pelini. Nebraska won nine straight November games from 2008 to 2010.

• Nebraska has posted fourth-quarter comebacks in four of the seven wins in its current November streak.

▶ Nebraska is 8-3 in November since joining the Big Ten, including a pair of victories over Penn State.

NEBRASKA IN NOVEMBER UNDER PELINI

Year	Nov. Record
2008	3-1
2009	4-0
2010	3-1
2011	2-2
2012	4-0
2013	2-1
Totals	18-5

HUSKERS CONTINUE TO SHOW ABILITY TO RALLY; WIN CLOSE GAMES

Nebraska defeated Michigan 17-13 on Nov. 9, driving 75 yards in the fourth quarter for the game-winning points. The four-point win marked the second straight game Nebraska had won by seven or fewer points and improved Nebraska to 3-0 in that situation in 2013. Nebraska has won seven straight games in games decided by seven or fewer points, tying for the second-longest winning such streak in the country, behind Arkansas State's eight wins.

- ▶ Nebraska rallied from a 21-7 deficit for a win against Northwestern on Nov. 2. That game marked Nebraska's fifth win in Big Ten play over the last two seasons when trailing by double digits. Nebraska also rallied from doublefigure deficits for conference wins last season against Wisconsin (17 points), Northwestern (12 points), Michigan State (10 points) and Penn State (14 points).
- > Nebraska has won six Big Ten games in the past two seasons after trailing in the fourth quarter. In addition to the wins in back-to-back games this season, Nebraska also trailed Wisconsin, Northwestern, Michigan State and Penn State in the fourth quarter before winning last season.

NEBRASKA AMONG BIG TEN LEADERS IN WINS SINCE JOINING CONFERENCE

Nebraska stands at 4-2 in Big Ten play in 2013. Nebraska has won 16 of 22 regular-season Big Ten games since joining the conference in 2011. The 16 wins since the start of the 2011 season are tied for the second-most Big Ten victories in that time period.

Nebraska captured the Legends Division crown and made a trip to the Big Ten Conference Championship Game in 2012. The Huskers have won 10 of their last 12 regular-season Big Ten games heading into Saturday's matchup at Penn State.

BIG TEN RECORDS (2011-13) Conference Games Only (undated thru 11-16)

Conference Games Only (updated thru 11-16)					
Team	3-Year B1G Rec.	Division	Champ. Game	Overall B1G Wins	
Ohio State	17-5	12-2		17	
Wisconsin	15-7	10-4	2-0	17	
Nebraska	16-6	10-4	0-1	16	
Michigan St.	16-6	8-5	0-1	16	
Michigan	15-7	9-5		15	
Penn State	15-7	10-4		15	
lowa	9-13	6-7		9	
N'Western	8-14	5-9		8	
Minnesota	8-14	3-11		8	
Purdue	7-15	5-8		7	
Indiana	4-18	3-10		4	
Illinois	2-20	1-13		2	



BIG TEN CONFERENCE POW NOMINEES

			•••••		
Game	Offense	Defense	Sp. Teams	Frosh	
WYO			Foltz	Newby	
USM	Abdullah	JBaptiste	Foltz	Banderas	
UCLA					
SDSU	Abdullah			Armstrong	
ILL	Abdullah	Evans		Armstrong	
PUR	Kellogg	Gregory		Newby	
MINN					
NW	Abdullah	Evans		Westerkamp	
MICH	Abdullah	Gregory		Armstrong	
MSU	Abdullah	Gregory			
PSU					
IOWA					
Bold indicates winner					

HUSKER HONORS/WATCH LISTS

Ameer Abdullah, Junior, IB Doak Walker Award Semifinalist (1 of 10) Walter Camp Award Watch List Big Ten Co-Offensive Player of the Week (Oct. 5 vs. Illinois) Hornung Award Honor Roll (vs. Northwestern) Tommy Armstrong, Redshirt Freshman, QB Big Ten Freshman of the Week (vs. Michigan) Kenny Bell, Junior, WR Biletnikoff Award Watch List Ciante Evans, Senior, CB Jim Thorpe Award Watch List Sam Foltz, Redshirt Freshman, P Ray Guy Award Watch List Randy Gregory, Sophomore, DE Big Ten Co-Defensive Player of the Week (vs. Michigan) Ted Hendricks Award Watch List (1 of 18) Jake Long, Senior, TE Academic All-District 7 Spencer Long, Senior, OG **Outland Trophy Watch List** Lombardi Award Watch List National Football Foundation National Scholar-Athlete Academic All-District 7 Taylor Martinez, Senior, QB Walter Camp Award Watch List Davey O'Brien Award Watch List Manning Award Watch List Cole Pensick, Senior, C **Rimington Award Watch List** Jeremiah Sirles, Senior, OT Outland Trophy Watch List Lombardi Award Watch List Jamal Turner, Junior, WR Jet Award Watch List Jordan Westerkamp, Redshirt Freshman, WR Big Ten Freshman of the Week (vs. Northwestern) C.J. Zimmerer, Senior, FB AFCA Allstate Good Works Team Academic All-District 7

300-YARD RUSHING GAMES UNDER PELINI

Rk.	Game	Yards
1.	at Kansas State, 2010	451
2.	vs. Idaho State, 2012	385
3.	at Washington, 2010	383
4.	vs. Wyoming, 2013	375
5.	vs. Idaho, 2010	360
6.	vs. Arkansas State, 2012	347
7.	at Minnesota, 2011	346
8.	at Kansas State, 2008	340
9.	vs. South Dakota State, 2013	335
	vs. Illinois, 2013	335
11.	at Wyoming, 2011	333
12.	vs. New Mexico State, 2008	330
13.	vs. Missouri, 2010	328
14.	at Michigan State, 2012	313
15.	vs. Washington, 2011	309

NU SHOOTS FOR SIXTH STRAIGHT YEAR WITH NINE OR MORE WINS

Nebraska posted a 10-4 record in 2012, giving the Huskers nine or more victories in each of Bo Pelini's first five seasons as head coach. The streak of five straight nine-win seasons puts Nebraska in an elite class nationally. Nebraska sits at 7-3 overall with two regular-season games and a bowl game left on its 2013 slate. The Huskers will need to win two of three games to continue their nine-win streak.

- Nebraska is one of four schools that has won at least nine games each of the past five seasons. The others in that group include Alabama, Boise State and Oregon. Alabama and Oregon have secured nine-win seasons in 2013, while Boise State and Nebraska sit at seven wins each.
- ▶ Pelini has guided Nebraska to 10-win seasons in three of the last four years.
- The five straight years of at least nine wins marks the first time NU has accomplished that since its NCAA record streak of 33 straight nine-win seasons from 1969 to 2001.
- ▶ Nebraska has 47 nine-win seasons in school history, including 39 since 1969.

NU KEEPS RUNNING GAME IN HIGH GEAR IN 2013

Nebraska has featured one of the nation's top rushing attacks each of the past three seasons, and the Huskers are proving to be a dominant running team again in 2013.

The Husker running game came out of the gate fast in 2013, rushing for 375 yards in the season opener against Wyoming, with four players topping 75 yards on the ground. NU also eclipsed 300 yards on the ground against South Dakota State and Illinois, rushing for 335 yards in each of those games. Nebraska is averaging 240.3 rushing yards per game to rank third in the Big Ten and 16th nationally.

• Nebraska's 375 rushing yards vs. Wyoming were its most in a season opener since 2007. With back-to-back 300-yard games against South Dakota State and Illinois, Nebraska has topped 300 yards on the ground 15 times under Pelini, with six of those games coming since the start of the 2012 season. Nebraska is 15-0 in those games.

• Nebraska's 335 rushing yards against Illinois marked its second-highest total in a Big Ten Conference game and its most since rushing for 346 yards at Minnesota in 2011.

• Nebraska has reached at least 200 rushing yards in 17 of 24 games since the start of the 2012 season, including five times this season. Nebraska is 5-0 in 2013 when rushing for at least 200 yards.

▶ Despite not hitting the 200-yard rushing mark, Nebraska had one of its top games on the ground against Michigan State. The Huskers rushed for 182 yards on a Spartan defense that was allowing just 43.4 rushing yards per game. Nebraska was the first team to top 100 yards rushing against MSU since the Huskers ran for 313 yards last year in East Lansing.

▶ Through 10 games, Nebraska I-backs Ameer Abdullah (1,336 yards), Imani Cross (407) and Terrell Newby (293) have combined for 2,036 rushing yards and 19 rushing touchdowns. The group averages 6.1 yards per carry.

Addullah has reached 100 rushing yards in nine of 10 games, including each of the last seven games and all six Big Ten games. He rushed for a career-high 225 yards against Illinois. Addullah has 15 career 100-yard rushing games. Cross also topped the century mark against Wyoming, giving Nebraska 10 100-yard rushing games this season.

• Newby rushed 15 times for 76 yards in the season opener against Wyoming. Newby's rushing attempts and yards were the most by a true freshman in an opener since 2007. (Quentin Castille, 18-78)

• Cross scored two touchdowns each against Wyoming, South Dakota State and Purdue and has five career games

with two rushing touchdowns. Cross has 17 rushing touchdowns on 128 career carries, a touchdown every 7.5 carries.
 The four players reaching at least 75 yards rushing vs. Wyoming marked the first time NU has reached that group milestone since four Huskers topped the century mark on the ground at Baylor in 2001.

This year's rushing surge continues Nebraska's success on the ground. A year ago, NU averaged 253.4 rushing yards per game to lead the Big Ten and rank eighth nationally in rushing offense. The rushing average per game was the best by NU since the Huskers ran for 268.7 yards per game in 2002.

Nebraska has averaged better than 200 rushing yards per game for three straight seasons and ranked in the top 15 nationally in that category each year from 2010 to 2012. In 2010, Nebraska ranked first in the Big 12 and ninth nationally, and in 2011 NU rushed for 217.2 yards per game, good for third in the Big Ten and 15th nationally.

With Abdullah posting 1,336 rushing yards in 2013, Nebraska has had a 1,000-yard rusher each of the past five seasons. That is the longest stretch for NU since the Huskers had at least one 1,000-yard rusher from 1991 to 1995.

Nebraska posted a total of 15 individual 100-yard rushing games last season, and four games with a pair of 100-yard rushers. With Abdullah and Cross both surpassing 100 yards in the season opener, Nebraska now has 75 all-time games with two 100-yard rushers.

HUSKERS STRIVING FOR BALANCED ATTACK AGAIN IN 2013

While leading the Big Ten in rushing in 2012, Nebraska also averaged better than 200 yards passing per game. The Huskers were one of only 19 schools in the country to average better than 200 yards per game in both rushing and passing in 2012, and the only Big Ten school in the 200-200 club last season.

Nebraska is looking for similar balance this season, and is averaging 240.3 rushing yards per game, and 200.3 passing yards per contest. Nebraska is one of only 17 teams in the country averaging 200 yards per game both rushing and passing, also including Ohio State in the Big Ten.

2013 OFFENSE GAME-BY-GAME

Rushing					
Game	Att.	Yds.	TD	Long	
WYO	63	375	2	62	
USM	46	285	3	37	
UCLA	42	128	0	12	
SDSU	51	335	5	41	
ILL	50	335	3	43	
PUR	56	251	5	33	
MINN	30	189	1	35	
NW	50	195	1	26	
MICH	43	128	1	18	
MSU	32	182	1	51	

PASSING

Game	Passes	Yds.	TD	Long	Sacks
WYO	17-22-1	155	3	26	0-0
USM	15-23-0	170	3	26	0-0
UCLA	21-35-0	203	3	40	2-15
SDSU	21-26-0	310	2	33	0-0
ILL	11-20-0	186	2	37	0-0
PUR	16-31-3	184	1	35	1-9
MINN	16-30-1	139	1	42	4-27
NW	22-42-4	277	2	49	4-28
MICH	12-23-0	145	0	27	1-13
MSU	17-32-1	210	3	38	0-0

NU 100-YARD RUSHING GAMES IN 2013

Ameer Abdullah, 19 carries, 114 yards vs. Wyoming Imani Cross, 13 carries, 105 yards, 2 TD vs. Wyoming Ameer Abdullah, 17 carries, 114 yards, 2 TD vs. So. Miss Ameer Abdullah, 15 carries, 139 yards, TD vs. SDSU Ameer Abdullah, 20 carries, 225 yards, 2 TD vs. Illinois Ameer Abdullah, 20 carries, 126 yards, TD at Purdue Ameer Abdullah, 19 carries, 165 yards at Minnesota Ameer Abdullah, 24 carries, 127 yards vs. Northwestern Ameer Abdullah, 27 carries, 105 yards at Michigan Ameer Abdullah, 22 carries, 123 yards vs. Michigan State

ABDULLAH GAME-BY-GAME IN 2013

1.000		O'AITE	01 0/		
Game	Att.	Yards	Avg.	TD	Long
WYO	19	114	6.0	0	62
USM	17	114	6.7	2	37
UCLA	23	98	4.3	0	11
SDSU	15	139	9.3	1	41
ILL	20	225	11.2	2	43
PUR	20	126	6.3	1	33
MINN	19	165	8.7	0	22
NW	24	127	5.3	0	26
MICH	27	105	3.9	1	18
MSU	22	123	5.6	0	29
Totals	206	1,336	6.5	7	62

ABDULLAH 100-YARD RUSHING GAMES 2012

16 carries, 119 yards, 2 TD at UCLA 30 carries, 167 yards, 2 TD vs. Arkansas State 19 carries, 101 yards at Northwestern 24 carries, 101 yards, TD vs. Michigan 22 carries, 110 yards at Michigan State 31 carries, 116 yards vs. Penn State 2013 19 carries, 114 yards vs. Wyoming 17 carries, 114 yards, 2 TD vs. Southern Miss 15 carries, 139 yards, TD vs. South Dakota State 20 carries, 225 yards, 2 TD vs. Illinois 20 carries, 126 yards, TD at Purdue 19 carries, 165 yards at Minnesota 24 carries. 127 vards vs. Northwestern 27 carries, 105 yards at Michigan 22 carries, 123 yards vs. Michigan State

ABDULLAH RUNNING AT IMPRESSIVE PACE IN 2013

Junior I-back **Ameer Abdullah** has been one of the nation's top running backs in 2013. The Homewood, Ala., native

has emerged as a strong candidate for All-America honors and is one of 10 semifinalists for the Doak Walker Award. Abdullah has nine 100-yard rushing games, including a career-high 225 rushing yards against Illinois. Abdullah has rushed for 1,336 yards and seven touchdowns in 2013, while averaging an impressive 6.5 yards per carry. Abdullah's average of 133.6 rushing yards per game leads the Big Ten and ranks sixth nationally. In conference games only, Abdullah averages 145.2 yards per game to rank second in the league in rushing.

• With 1,336 rushing yards through 10 games, Abdullah's rushing total stacks up well in recent Husker history. His 10-game rushing total is the sixth-best for Nebraska players since World War II.

▶ Abdullah was the first Nebraska player to reach 1,000 rushing yards in eight or fewer games since Ahman Green in 1997.

▶ Abdullah is well on his way to one of the top rushing seasons in school history. He currently sits in ninth place on the single-season rushing list and needs 162 rushing yards in the season's final three games to reach the top five on that chart.

TOP 10-GAME NEBRASKA RUSHING TOTALS SINCE WWII

<u>Player, Year</u>		10-Gm. Rushing Total	Final Season Rushing Total (# Games)
1.	Mike Rozier, 1983	1,658	2,148 (12)
2.	Ahman Green, 1997	1,496	1,877 (12)
3.	Lawrence Phillips, 1994	1,489	1,722 (12)
4.	Mike Rozier, 1982	1,482	1,689 (12)
5.	Bobby Reynolds, 1950	1,342	1,342 (9)
6.	Ameer Abdullah, 2013	1,336	
7.	I.M. Hipp, 1977	1,268	1,301 (11)
8.	Keith Jones, 1987	1,232	1,232 (10)
9.	Derek Brown, 1991	1,215	1,313 (11)
10.	Dahrran Diedrick, 2001	1,205	1,299 (11)

ABDULLAH POSTS BACK-TO-BACK 1,000-YARD RUSHING SEASONS

Abdullah first emerged as one of the Big Ten's top running backs in 2012, as he posted a 1,000-yard rushing season. Abdullah carried a heavy load in the rushing game, teaming with quarterback **Taylor Martinez** to give Nebraska a pair of 1,000-yard rushers. Abdullah has repeated the feat in 2013,

with 1,336 rushing yards in 10 games.

Abdullah has rushed for more than 100 yards in nine of 10 games this season, while falling just short with 98 rushing yards against UCLA. Abdullah ran for 114 yards in the opener against Wyoming, including a career-long 62-yard run. Abdullah closed out non-conference play by rushing for 139 yards on 15 carries against South Dakota State. Abdullah carried the ball just once after halftime in the win over the Jackrabbits.

The non-conference season set the stage for a career day for Abdullah in the Big Ten opener against Illinois. Abdullah rushed 20 times for a career-high 225 yards and two touchdowns. He had three runs of better than 30 yards in the game, including a highlight-reel 43-yard TD run in the third quarter.

His 225 yards against Illinois were the most by a Husker since Roy Helu Jr. ran for a school-record 307 yards against Missouri in 2010. For his performance, Abdullah was named Big Ten Co-Offensive Player of the Week. It was the first time Abdullah had earned the offensive player-of-the-week honors, but his fourth Big Ten weekly honor. He previously earned the Special Teams Player of the Week twice, and was named Big Ten Freshman of the Week once in 2011.

Abdullah has backed up the Illinois performance by rushing for more than 100 yards in every Big Ten game. He ran for 126 yards and a touchdown on 20 carries at Purdue on Oct. 12. At Minnesota, Abdullah ran for 165 yards on 19 carries, an impressive 8.7 yards per carry. He added 127 rushing yards and 197 all-purpose yards against Northwestern.

At Michigan, Abdullah ran for 105 hard-fought yards, including a touchdown, while catching a game-winning five-yard touchdown pass in the final minutes. Against Michigan State, Abdullah became the first player to reach 100 rushing yards against the Spartans, running for 123 yards on 22 carries. He also caught a 12-yard touchdown pass. Abdullah leads the Big Ten and ranks sixth nationally in rushing yards per game at 133.6 per contest. In Big Ten games only, Abdullah averages 145.2 rushing yards per game to rank second in the league. Abdullah has 15 career 100-yard rushing efforts, including nine in 2013. His 15 100-yard rushing games tie for the fifth-most in Nebraska history and are sixth among active FBS players.

NO CAREER ROSTING TAR		
Rk. Player, Years	Yards	
1. Mike Rozier, 1981-83	4,780	
2. Ahman Green, 1995-97	3,880	
3. Eric Crouch, 1998-2001	3,434	
4. Roy Helu Jr., 2007-10	3,404	
5. Rex Burkhead, 2009-present	3,329	
6. Calvin Jones, 1991-93	3,153	
7. Ken Clark, 1987-89	3,037	
8. Taylor Martinez, 2010-present	2,975	
9. I.M. Hipp, 1977-79	2,814	
10. Lawrence Phillips, 1993-95	2,777	
11. Dahrran Diedrick, 1999-2002	2,745	
12. Cory Ross, 2002-05	2,743	
13. Derek Brown, 1990-92	2,699	
14. Ameer Abdullah, 2011-present	2,623	
15. Jammal Lord, 2000-03	2,573	
NU SEASON RUSHING YARDS		

NU CAREER RUSHING YARDS

Rk. Player, Year	Yards
1. Mike Rozier, 1983	2,148
2. Ahman Green, 1997	1,877
3. Lawrence Phillips, 1994	1,722
4. Mike Rozier, 1982	1,689
5. Ken Clark, 1988	1,497
6. Jammal Lord, 2002	1,412
7. Rex Burkhead, 2011	1,357
8. Bobby Reynolds, 1950	1,342
9. Ameer Abdullah, 2013	1,336
10. Derek Brown, 1991	1,313
11. I.M. Hipp, 1977	1,301
12. Dahrran Diedrick, 2001	1,299
13. Roy Helu Jr., 2010	1,245
14. Keith Jones, 1987	1,232
15. Calvin Jones, 1992	1,210
16. Ken Clark, 1989	1,196
17. Doug DuBose, 1985	1,161
18. Dan Alexander, 2000	1,154
19. Roy Helu Jr., 2009	1,147
20. Ameer Abdullah, 2012	1,137



HUSKERS WITH BACK-TO-BACK

1,000-YARD RUSHING SEASONS

Ameer Abdullah, 1,137 yards in 2012; 1,336 in 2013 Roy Helu Jr., 1,147 yards in 2009; 1,245 in 2010 Calvin Jones, 1,210 yards in 1992; 1,043 in 1993 Derek Brown, 1,313 yards in 1991; 1,011 in 1992 Ken Clark, 1,497 yards in 1988; 1,196 in 1989 Doug DuBose, 1,040 yards in 1984; 1,161 in 1985 Mike Rozier, 1,689 yards in 1982; 2,148 in 1983 Jarvis Redwine, 1,042 yards in 1979; 1,119 in 1980 Also two 1,000-yard rushing seasons (non-consecutive) Ahman Green, 1,877 yards in 1997; 1,086 in 1995

NCAA Active 100-Yard Rushing Games

<u>Rk</u> .	Player, School	100-Yard Games
1.	Antonio Andrews, W. Kentu	icky 19
	Jordan Lynch, No. Illinois	19
	Ka'Deem Carey, Arizona	19
4.	Branden Oliver, Buffalo	18
5.	James White, Wisconsin	16
6.	Ameer Abdullah, Nebraska	15
	Tim Cornett, UNLV	15
8.	James Sims, Kansas	14
9.	Taylor Martinez, Nebraska	13
	David Fluellen, Toledo	13
11.	Silas Redd, USC	12
12.	Braxton Miller, Ohio State	11
	Lyle McCombs, Connecticut	t 11
*со	urtesy Northern Illinois	

100-YARD RUSHING GAMES IN 2013

<u>Rk</u>	Player, School	100-Yard Games
1.	Ameer Abdullah, Nebraska	9
	Ka'Deem Carey, Arizona	9
	Antonio Andrews, Western	Kentucky 9
4.	Andrew Williams, Boston Co	ollege 8
5.	Mike Davis, South Carolina	7
	Tyler Gaffney, Stanford	7
	Melvin Gordon, Wisconsin	7
	James White, Wisconsin	7
	Bishop Sankey, Washington	7

NU CAREER 100-YARD GAMES

<u>Rk.</u>	Player, Years	100-Yd Games
1.	Mike Rozier, 1981-83	26
2.	Ahman Green, 1995-97	20
3.	Eric Crouch, 1998-2001	17
4.	Calvin Jones, 1991-93	16
5.	Ameer Abdullah, 2011-prese	ent 15
	Lawrence Phillips, 1993-95	15
7.	Doug DuBose, 1984-85	14
	Dan Alexander, 1997-2000	14
9.	Taylor Martinez, 2010-prese	ent 13
	Rex Burkhead, 2009-12	13

NU SEASON 100-YARD GAMES

Rk.	Player, Years	100-Yd Games
1.	Mike Rozier, 1983	11
	Ahman Green, 1997	11
	Lawrence Phillips, 1994	11
4.	Mike Rozier, 1982	9
	Ameer Abdullah, 2013	9
6.	Bobby Reynolds, 1950	8
	Doug DuBose, 1985	8

NU CAREER ALL-PURPOSE YARDS

<u>Rk.</u>	Player, Years	Yards
1.	Johnny Rodgers, 1970-72	5,586
1.	Mike Rozier, 1981-83	5,445
3.	Ameer Abdullah, 2011-present	4,481
4.	Ahman Green, 1995-97	4,280
5.	Marlon Lucky, 2005-08	4,214

- Abdullah's nine 100-yard rushing games this season tie for the most in the country in 2013. The total is also the fourth-most in a season in Nebraska history, and his seven straight 100-yard rushing games is also tied for the fourth-longest streak in a season in NU history.
- Abdullah has an opportunity to join Iowa's Shonn Greene (2008) as the only Big Ten running backs in the past decade to rush for 100 yards in every conference game.
- Abdullah is just the eighth player in school history to record back-to-back 1,000-yard rushing seasons. Abdullah ran for 1,137 yards last season.
- Abdullah has shown big-play rushing ability this season. He has seven rushes of 30 yards or more in 2013, including a career-long 62-yard run against Wyoming. He had three runs of 30 yards or more in his career effort against Illinois.
- Abdullah is the 28th player in Nebraska history to surpass 2,000 career rushing yards, and cracked the top 20 on the NU career rushing list against Northwestern.
- Abdullah moved up four spots on the career rushing list at Michigan, and two more places against Michigan State. With 2,623 career rushing yards, Abdullah is 14th in school history and is 156 yards from the career top 10.
- Abdullah was just the 12th player to reach the 2,000-yard mark before his senior season, and is one of only eight players to reach 2,500 yards before their senior season.
- In addition to his running skills, Abdullah is a receiving threat out of the backfield, with 22 receptions for 191 yards and two touchdowns this season. His 156.6 all-purpose yards per game lead the Big Ten and rank 13th nationally.
- Abdullah has 1,566 all-purpose yards this season and 4,346 in his career. His career all-purpose yardage total is third in school history, trailing only Heisman Trophy winners Johnny Rodgers (5,586 yards) and Mike Rozier (5,445 yards).
- Abdullah was one of the nation's top kickoff return threats in 2011 and 2012. He has just two kickoff returns this season but has been on the top kickoff return unit during Big Ten play.
- Abdullah is one of only three active players in the country with a rushing, receiving, punt return and kickoff return touchdown in their career.

Abdullah finished the 2012 season with 1,137 yards, while averaging 5.0 yards per rushing attempt. He earned second-team All-Big Ten honors from the league's coaches, while being an honorable-mention pick by the media. Abdullah and Martinez posted the 32nd and 33rd 1,000-yard rushing seasons in NU history, and Abdullah's 1,000-yard campaign was the eighth in school history by a sophomore. His 1,137 yards rank as the 20th-best single-season effort at Nebraska.

Abdullah had 1,884 all-purpose yards in 2012 to rank sixth on the NU single-season all-purpose yardage list. It was the most all-purpose yards for a Husker since 1997.

- Abdullah rushed for better than 100 yards in each of his first five career starts in 2012. He was the first Nebraska player to record 100-yard rushing games in each of his first five starts since Lawrence Phillips topped 100 yards in each of his first 11 starts in 1994.
- Abdullah was an explosive all-purpose threat for the Huskers in several areas in 2012. Abdullah averaged 13.1 yards per punt return, including an 81-yard return for a score against Idaho State. He also averaged 21.2 yards per kickoff return and had an 83-yard kickoff return against Wisconsin. Abdullah's 134.6 all-purpose yards per game were fourth in the Big Ten and 31st nationally.

ENUNWA PRODUCING MONSTER SENIOR SEASON

Nebraska's passing game in 2013 has been paced by the play of senior receiver **Quincy Enunwa**, one of four Nebraska captains.

The 6-2, 225-pound Enunwa has turned into the favorite red zone target for Nebraska's quarterbacks in 2013. Enunwa has caught eight touchdowns, including a pair of touchdowns against both Southern Miss and UCLA. Enunwa is second in the Big Ten and ranks 21st nationally in touchdown receptions.

Enunwa entered the 2013 season with three career touchdowns, but has more than doubled that total this season. If Enunwa were to add a third multiple-TD catch game in 2013, he would be the first Husker with three games with two or more TD catches in a season since Irving Fryar in 1983. With his eight touchdowns, Enunwa is already tied for fourth on the Nebraska single-season TD receptions list and is within striking distance of the school record of 11 touchdown catches by Johnny Rodgers in 1971.

Enunwa has team-leading totals of 41 receptions and 536 yards this fall. He set a career-high with seven catches for 69 yards at Michigan, bettering four previous games in his career with six catches. Enunwa had a season-high 80 receiving yards on four catches against Illinois.

• Enunwa continues to move up the Nebraska career receptions list. Enunwa has 105 career receptions, good for seventh place on the NU career receptions list.

▶ Enunwa eclipsed the 1,000-yard career receiving yardage mark against Illinois, becoming the 22nd Nebraska player to accomplish that feat. Against Michigan, Enunwa moved into the top 10 on the NU career receiving yardage list. His total of 1,309 career receiving yards is 10th in school history.

• Enunwa had a streak of 23 straight games with at least one catch end against Michigan State. The 23-game streak tied for the third-longest streak in school history.

▶ Enunwa caught 42 passes last season and has produced back-to-back 40-catch seasons with his 41 receptions in 2013. Enunwa is just the fourth player in Nebraska history to record two seasons with 40-plus receptions, joining Johnny Rodgers, Nate Swift and Terrence Nunn.

▶ Last season Enunwa and fellow wideout Kenny Bell became just the fifth Nebraska duo to top 40 catches in the same season. Bell needs one catch for the twosome to duplicate the feat in 2013.

NU CAREER RECEPTIONS

<u>Rk.</u>	Player, Years	Catches	
1.	Nate Swift, 2005-08	166	
2.	Johnny Rodgers, 1970-72	143	
3.	Terrence Nunn, 2004-07	136	
4.	Marlon Lucky, 2005-08	135	
5.	Kenny Bell, 2011-present	121	
6.	Todd Peterson, 2005-08	108	
7.	Quincy Enunwa, 2010-present	105	
8.	Niles Paul, 2007-10	103	
9.	Matt Davison, 1997-2000	93	
10.	Maurice Purify, 2006-07	91	

NU CAREER RECEIVING YARDS

<u>Rk</u> .	Player, Years	Yards
1.	Johnny Rodgers, 1970-72	2,479
2.	Nate Swift, 2005-08	2,476
3.	Kenny Bell, 2011-present	1,790
4.	Terrence Nunn, 2004-07	1,762
5.	Todd Peterson, 2005-08	1,602
6.	Niles Paul, 2007-10	1,532
7.	Matt Davison, 1997-2000	1,456
8.	Maurice Purify, 2006-07	1,444
9.	Marlon Lucky, 2005-08	1,379
10.	Quincy Enunwa, 2010-present	1,309

NU CAREER TD RECEPTIONS

<u>Rk.</u>	Player, Years	TD	
1.	Johnny Rodgers, 1970-72	25	
2.	Nate Swift, 2005-08	22	
3.	Maurice Purify, 2006-07	16	
4.	Kenny Bell, 2011-present	15	
	Jon Bostick, 1989-91	15	

NU SEASON TD RECEPTIONS

<u>Rk.</u>	Player, Year	TD
1.	Johnny Rodgers, 1971	11
2.	Nate Swift, 2008	10
3.	Maurice Purify, 2007	9
4.	Quincy Enunwa, 2013	8
	Kenny Bell, 2012	8
	Kyler Reed, 2010	8
	Irving Fryar, 1983	8
	Frosty Anderson, 1973	8
	Johnny Rodgers, 1972	8
10.	8 tied with	7

NU SEASON RECEPTIONS

KK.	Player, Year	Catches	
1.	Marlon Lucky, 2007	75	
2.	Nate Swift, 2008	63	
3.	Todd Peterson, 2008	62	
4.	Maurice Purify, 2007	57	
5.	Johnny Rodgers, 1972	55	
6.	Johnny Rodgers, 1971	53	
7.	Kenny Bell, 2012	50	
8.	Nate Swift, 2005	45	
9.	Terrence Nunn, 2005	43	
	Cory Ross, 2005	43	
	Quincy Enunwa, 2012	42	
	Quincy Enunwa, 2013	41	
	Kenny Bell, 2013	39	

CONSECUTIVE GAMES WITH A CATCH

<u>Rk.</u>	Player, Year	Games
1.	Johnny Rodgers, 1970-72	37
2.	Terrence Nunn, 2004-07	32
3.	Quincy Enunwa, 2010-13	23
	Kenny Bell, 2011-13	23

Junior receiver **Kenny Bell** has continued to be a big-play threat for the Huskers in 2013, while nearing the top of the Nebraska receiving charts. Bell has been slowed by nagging injuries in recent weeks, but remains one of the Big Ten's top receivers.

HUSKERS.COM

Bell has 39 catches for 466 yards and four touchdowns in 2013. Against Michigan State, Bell tied his season high with seven receptions good for a season-high 81 yards. His day included a 38-yard touchdown grab, for his fourth receivng score of the season. The seven catches tied his output in the opener against Wyoming and represent the second-highest receptions total of his career.

Following his seven-catch effort in the season opener, Bell added three catches, including a 21-yard touchdown grab against Southern Miss, then followed with six receptions for 68 yards, including a 22-yard TD grab against UCLA.

Bell had two catches against South Dakota State to push his career receptions total to 100, making him the seventh Husker player with 100 career receptions. He had four catches for 65 yards against Illinois, including a spectacular 37-yard touchdown catch in the third quarter. Bell had a clutch 26-yard grab on fourth down at Michigan to set up the Huskers' game-winning touchdown.

Bell moved into third place on the Nebraska career receiving yardage list against Michigan State with 1,790 career yards. Bell has 121 career receptions to rank fifth in school history, and he is well on his way to threatening the Nebraska career receptions record of 166 by Nate Swift from 2005 to 2008.

With four touchdown catches this season, Bell has pushed his career TD reception total to 15, good for a tie for fourth on the NU career TD reception list. He is one touchdown catch from moving into a tie for third on the career chart. Bell has a knack for the big play. Each of his last 13 touchdown receptions have covered at least 20 yards, including all four of his TD catches in 2013.

Bell has 39 receptions this season, and needs just one more catch to post his second season with more than 40 catches. Bell would be just the fifth player in school history to accomplish that feat, joining teammate Quincy Enunwa, Johnny Rodgers, Terrence Nunn and Nate Swift.

Bell was a second-team All-Big Ten selection as a sophomore, when he led Nebraska with 50 receptions for 863 yards and eight touchdowns. The 50 receptions marked just the seventh time in school history a Husker player had reached 50 catches, and the 863 receiving yards were the fourth-highest single-season total in NU history. The receiving yardage was the most ever by an NU sophomore, shattering the previous mark of 665 yards by Johnny Rodgers in 1970.

- Bell's 50 receptions in 2012 ranked seventh on the NU single-season list.
- Bell had career highs of nine receptions for 136 yards and two touchdowns against Minnesota last season. His 136 receiving yards were the most by a Husker in three seasons and bettered his career high of 133 yards at Ohio State.
- Bell's 17.3 yards per catch in 2012 ranked second in the Big Ten and eighth nationally among players in the top 100 in receiving yards per game. His average was the 10th-best in NU history among players with at least 30 catches.
- Bell had 16 receptions in 2012 that covered at least 20 yards, with all eight of his touchdown catches coming from 25 yards or more. Bell had a career-long 74-yard reception at Ohio State on Oct. 6. In 2013, Bell has six receptions of 20 yards or more, including each of his four touchdowns.
- ▶ Bell had a streak of 23 straight games with a catch end at Iowa in 2012, the third-longest streak in NU history.
- Bell reached the 1,000-yard career receiving mark in 20 games, making him the second-fastest Husker to reach that mark. Only Heisman Trophy winner Johnny Rodgers reached 1,000 career receiving yards in fewer games.

FASTEST HUSKERS REACHING 1,000 CAREER RECEIVING YARDS

Player	1,000 Yards	Career Receiving Total
Johnny Rodgers	16th career game	2,479
Kenny Bell	20th career game	1,790 in 36 career games
Maurice Purify	23rd career game	1,444
Nate Swift	26th career game	2,476

ARMSTRONG HANDLING REINS OF AILING HUSKER OFFENSE

Redshirt freshman **Tommy Armstrong Jr.** was thrust into the forefront of the Nebraska offense with the injuries to fifth-year senior Taylor Martinez. Armstrong has started six of the past seven games and along with senior **Ron Kellogg III** has guided a banged-up Nebraska offense.

Despite injuries to more than half of the Huskers' regular offensive starters, Armstrong has guided Nebraska to a 5-1 record as the starting quarterback. Armstrong won his first five starts, matching Martinez's 5-0 mark as a redshirt freshman to begin the 2010 season. The last Nebraska quarterback to win more consecutive games to begin his career as a starter than Armstrong's five wins was when senior Brook Berringer won all seven of his starts in 1994.

Under the direction of Armstrong and Kellogg, Nebraska has averaged 456.4 yards of total offense and 35.7 points per game.

Armstrong guided Nebraska to a touchdown on its opening possession in each of his first four starts this season. Against Michigan, Armstrong led scoring drives on the second and third drives of the afternoon.

▶ Nebraska did not punt in the first half against either South Dakota State or Illinois, the first two games that Armstrong started.

▶ Nebraska rushed for 335 yards against both South Dakota State and Illinois, and had 251 yards on the ground against Purdue. NU posted 277 passing yards in the win over Northwestern.

The injury to Martinez is only a small part of the injury story for the Nebraska offense. During the second half of the Northwestern game, Nebraska was without six of its regular offensive starters. Since then, Nebraska has suffered several additional injuries, forcing the Huskers to shuffle their offensive personnel, particularly on the offensive line.

NEBRASKA TOTAL OFFENSE STATS

	I O IAL OI I LIGE OIAIG
Year	Total Offense
2001	451.2
2002	373.1
2003	345.0
2004	363.2
2005	320.3
2006	414.6
2007	468.3
2008	450.8
2009	322.8
2010	398.1
2011	379.9
2012	460.8
2013	440.6
	2001 2002 2003 2004 2005 2006 2007 2008 2009 2010 2011 2012

NEBRASKA SCORING OFFENSE STATS

Year	Scoring Offense	
2001	37.4	
2002	27.4	
2003	24.8	
2004	25.0	
2005	24.7	
2006	30.6	
2007	33.4	
2008	35.4	
2009	25.1	
2010	30.9	
2011	29.2	
2012	34.8	
2013	35.1	

NEBRASKA RUSHING OFFENSE STATS

Year	Rushing Offense	
2001	314.7	
2002	268.7	
2003	235.6	
2004	176.3	
2005	96.0	
2006	170.5	
2007	144.4	
2008	169.8	
2009	147.1	
2010	247.6	
2011	217.2	
2012	253.4	
2013	240.3	

HUSKERS CONTINUE TO LIGHT THE

SCOREBOARD IN 2013

Nebraska is averaging 35.1 points per game to rank fourth in the Big Ten and xxth nationally in scoring. The Huskers topped 50 points against both Southern Miss and South Dakota State. The Huskers' 59 points against South Dakota State were the second-most Nebraska has scored in six seasons under Head Coach Bo Pelini, while the 56 points against Southern Miss tied for the third most. The two games give Nebraska eight 50-plus point outings under Pelini.

• Since the start of the 2012 season, Nebraska has scored at least 30 points in 15 of 24 games.

That group of injured players includes a pair of returning All-Big Ten players in Martinez and right guard **Spencer Long**, who was lost for the season with a knee injury at Purdue. Starting left guard **Jake Cotton** suffered a sprained knee against Northwestern causing Nebraska to shuffle its offensive line.

Starting senior tackle **Jeremiah Sirles** suffered a similar injury against Michigan, and was expected to miss the Michigan State game, but started and played the majority of the first half before sitting out the second half. In practice prior to the Michigan State game, offensive guard **Mike Moudy** who originally replaced Spencer Long in the starting lineup suffered a shoulder injury and missed the MSU contest.

Tight end Jake Long missed three straight games before returning to duty at Michigan. Receiver Jamal Turner was injured against Minnesota and has missed the past three games, while fellow receiver Kenny Bell played only a handful of snaps against Northwestern before leaving with an injury. Bell returned to play against Michigan. Receivers Jordan Westerkamp and Alonzo Moore have also been banged up in recent weeks.

HUSKER O-LINE CONTINUES MOVING FORWARD DESPITE INJURIES TO LONG, OTHERS

The veteran Nebraska offensive line lost its leader when senior guard **Spencer Long** suffered a knee injury against Purdue. Long underwent surgery and is lost for the season. The 6-4, 315-pound Long had started every game at right guard since the start of the 2011 season, a streak of 33 straight games. Long's play was a key factor in Nebraska fielding one of the nation's top rushing offenses each of the past three seasons.

The injury to Long was just the first in a series of setbacks for the Husker front line. The injury bug has also hit starting left guard Jake Cotton, starting tackle Jeremiah Sirles and guard Mike Moudy. Regular starters Andrew Rodriguez and Cole Pensick have been asked to move from tackle and center, respectively, to fill the depleted guard spots.

Long was the most decorated of the veteran line coming into 2013, after he was recognized for his efforts in 2012. The former walk-on earned first-team All-Big Ten honors from both the league media and coaches, and was a second-team All-America pick by the Associated Press and the Walter Camp Foundation. Long became the first NU offensive lineman since 2001 to be named a first- or second-team All-American. He is the first returning All-American on the offensive line since 1997. Long was on his way for similar honors this season, being named a third-team Mid-Season All-American by Phil Steele.

Long is still a candidate for honors off the field. He was named an Academic All-District VII selection last week, marking the third straight year he has been on that team. Long is a strong candidate for first-team academic All-America honors this year. Long has also been named as one of 16 recipients of the National Football Foundation/ College Hall of Fame National Scholar-Athlete Award.

Long's fellow offensive linemen are honoring him for the rest of the 2013 season, with one player wearing No. 61 each week. Center Mark Pelini is expected to wear the number at Penn State.

Long is far from the only veteran on the line. Sirles has started 38 games in his career, including 24 straight games the past two seasons. Fellow senior tackle Brent Qvale earned 13 starts at left tackle in 2012, and has started the past two games. He has played in 50 games in his Nebraska career.

They are joined on the line by fellow seniors Rodriguez and Pensick, who both had starting experience prior to this season. Pensick split time between guard and center in 2012, before starting the final two games at center, and each of the first 10 games this season. Rodriguez was the top reserve at tackle in 2012, and has 18 career starts, including every game this season, eight at tackle and two at guard.

▶ In addition to plowing the way for a dominant rushing attack, the offensive line has also done an outstanding job of protecting all three Nebraska quarterbacks. Nebraska has allowed 12 sacks in 10 games and ranks 19th in the nation in that category. NU did not allow a sack against Michigan State, the nation's top-ranked defense.

SENIOR OFFENSIVE LINEMAN CAREER STARTS

Player	Career Starts
Jeremiah Sirles	38
Spencer Long	33 (Out for Season, Injured Oct. 12 at Purdue)
Andrew Rodriguez	18
Brent Qvale	15
Cole Pensick	12
Totals	116

MARTINEZ UNLIKELY TO RETURN IN REGULAR SEASON

Nebraska senior quarterback Taylor Martinez has missed six of the past seven games with several injuries, and is unlikely to return in 2013. Martinez started 32 straight games at quarterback before being sidelined against South Dakota State. He returned to play at Minnesota on Oct. 26, but has not played in Nebraska's past three games.

Martinez became the first quarterback in school history to start four consecutive season openers against Wyoming. Only Tommie Frazier (1993-94-95) and Steve Taylor (1986-87-88) had previously started three season openers at quarterback in NU school history. Martinez was one of just seven quarterbacks in the FBS ranks who started their fourth consecutive season opener in 2013, and he is the only player in the group to post a 4-0 record in those games. Martinez has made 43 career starts, the most ever for an NU quarterback.

MARTINEZ'S SCHOOL RECORDS

Nebraska Career Records	
Total Offense Yards	10,233
Total Offense Attempts	. 1,545
Total Offense Yards Per Game Avg	232.6
Passing Yards	7,258
Passing Touchdowns	56
Pass Attempts	960
Completions	573
200-Yard Rushing Games by a Quarterback	2
200-Yard Passing/100-Yard Rushing Games	2
300-Yard Passing/100-Yard Rushing Games	1
1,000-Yard Rushing Seasons by a Quarterback.	1
Consecutive 100-Yd. Rushing Games by a QB	5

Nebraska Season Records

Total Offense Yards	
Total Offense Attempts	
Total Touchdowns	

Nebraska Game Records

Rushing Yards by a QB......241 at Kansas St. (10/7/10) Rushing TDs by a QB......4 at Kansas St. (10/7/10) Comp. Pct. (min. 10 att.) 91.9 vs. Ark. St. (9/15/12) Longest Run by a Quarterback 92 at UCLA (9/8/12)

Freshman Class Records (2010)

Game Total Offense 435 at Oklahoma St. (10/23/10)
Game Passing Yards 323 at Oklahoma St. (10/23/10)
Season Total Offense2,596
Season Passing Yards1,631
Season Passing Touchdowns10
Season Rushing Yards by a QB965
Season Rushing Touchdowns by a QB12
Consecutive 100-Yd. Rushing Games by a QB5
Longest Touchdown Run 80 (twice)

Sophomore Class Records (2011)

Game Total Offense	t. (9/10/11)
Season Total Offense	2,963
Season Passing Yards	2,089
Season Passing Touchdowns	13

Junior Class Records (2012)

Canada Tatal Offenses	2 000
Season Total Offense	
Season Passing Yards	2,871
Season Passing Touchdowns	23
Season Total Offense Attempts.	563
Season Total Touchdowns	

NCAA ACTIVE LEADERS TOTAL OFFENSE

<u>Rk.</u>	Player, School	Yards
1.	Aaron Murray, Georgia	13,348
2.	Corey Robinson, Troy	13,014
3.	Tajh Boyd, Clemson	12,015
4.	Derek Carr, Fresno State	11,332
5.	Kolton Browning, LaMonroe	11,307
6.	Keith Wenning, Ball State	11,071
7.	Garrett Gilbert, SMU	10,630
8.	Taylor Martinez, Nebraska	10,233
*-Includes only players who played entire career in FBS		

Includes only players who played entire career in FBS

MARTINEZ HOLDS PROMINENT PLACE IN NEBRASKA RECORD BOOK

Regardless of whether he returns to action in 2013, Martinez has made a huge mark in the Nebraska school record book with 37 school records. He also ranks statistically ranking among the top run-pass guarterbacks in college football history.

- The Corona, Calif., native has put up remarkable numbers, including:
- Martinez holds Nebraska's career total offense record with 10,233 yards. He set the Nebraska record midway through the 2012 season, surpassing the previous record of 7,915 yards by 2001 Heisman Trophy winner Eric Crouch.
- Martinez established a season total offense record in 2012, with 3,890 yards of total offense. He broke the previous record of 3,826 yards by Joe Ganz in 2008. Martinez has the top total offense seasons in school history for a freshman, sophomore and junior.
- Martinez threw for 2,871 yards in 2012, the third-best single-season total in Nebraska history. He has 7,258 career passing yards at Nebraska. The previous career record of 5,850 yards was set by Zac Taylor in 2005-06.
- > Martinez had 23 passing touchdowns in 2012, and has thrown for 10 touchdowns in 2013. Martinez has a schoolrecord 56 TD passes in his career, bettering Zac Taylor's career total of 45 passing touchdowns. Martinez opened the 2013 season with three passing touchdowns in each of the first three games and has six career games with three or more touchdown passes.
- Martinez accounted for a school-record 33 touchdowns in 2012 (23 pass, 10 rush), bettering the previous record of 32 by Gerry Gdowski in 1989. With 10 touchdowns in 2013, Martinez has accounted for 87 touchdowns in his career, three shy of the school record of 90 by Crouch.
- With 1,019 rushing yards in 2012, Martinez posted the fourth 1,000-yard rushing season in school history by a NU quarterback. Martinez has 2,975 career rushing yards, second among quarterbacks in school history, trailing only Crouch's 3,434 yards. Martinez is eighth on the NU career rushing list, just 25 yards shy of reaching 3,000 career rushing yards. He would become just the 16th quarterback in FBS history and third in Big Ten history to rush for 3,000 career yards if he were to hit that milestone.

MARTINEZ STATS STACK UP WELL ON NCAA ALL-TIME CHARTS

- Martinez's statistics compare favorably with a number of guarterbacks on the national level.
- Before being hit with injuries this season, Martinez was on pace to push for 9,000 career passing yards and 3,000 rushing yards. He would have joined Colin Kaepernick as the only players in FBS history to reach the 9,000/3,000 career mark.
- > Martinez is one of only four players to reach 6,000 passing yards and 2,500 rushing yards before the end of their junior season. He joined Kaepernick, Vince Young (Texas) and Brad Smith (Missouri) in that club. He is 25 rushing yards from becoming the fifth player in FBS history with 7,000 career passing yards and 3,000 career rushing yards. He would join Kaepernick, Smith, Josh Cribbs (Akron) and Antwaan Randle El (Indiana) in that category.
- Martinez's 10,233 yards of total offense are eighth among active players. Earlier this season, Martinez became just the ninth player in Big Ten history with 10,000 career total offense yards.

BLACKSHIRTS MAKING BIG IMPROVEMENTS IN BIG TEN PLAY;

POST DOMINANT EFFORT AT MICHIGAN

The Nebraska defense has made significant strides in recent weeks, ranking as one of the league's top defenses in conference play. The surge by the Blackshirts was highlighted by one of its most dominant defensive efforts in recent years in a 17-13 win at Michigan on Nov. 9. The Blackshirt defense allowed only 175 total yards, including -21 rushing yards, fueled by seven sacks and 16 tackles for loss.

The effort against the Wolverines was notable in several ways, including...

> The 175 yards of total offense for Michigan was the fewest by a Nebraska opponent since Kansas had just 87 yards of offense in 2010.

• Nebraska limited Michigan to less than 200 yards for the second consecutive season after the Wolverines had just 188 total yards last year in Lincoln.

> The -21 rushing yards for Michigan tied for the sixth-best rushing defense effort in school history by Nebraska. It was the best rush defense effort for the Blackshirts since NU allowed -25 rushing yards against Troy State in 2001. Michigan's longest run in the game was seven yards.

> Nebraska's seven sacks were a season-high and Nebraska's most since also having seven sacks against Idaho State last season in Lincoln.

> The Husker defense totaled 16 tackles for loss, the most since Nebraska had a school-record 18 tackles for loss against Maine in 2005.

The Blackshirts held up on short fields against Michigan. The Wolverines started three drives in Nebraska territory, including two following second-half turnovers. On those drives, Michigan gained a total of nine yards on 10 offensive snaps. The drives ended on downs, a punt and a Michigan field goal after taking over at the NU 26.

2013 GAME-BY-GAME

Rushii	NG DE	FENS	E				
Game	Att		Yds.	TD	L	ong	
WYO	30		219	1	4	7	
USM	27		62	0	2	1	
UCLA	53		210	2	3	8	
SDSU	38		227	2	4	0	
ILL	48		195	2	2	3	
PUR	25		32	0	1	8	
MINN	54		271	3	2	3	
NW	47		245	3	3	9	
MICH	36		-21	0	7		
MSU	48		168	4	3	7	
Passin							
Game	-	ises	Yds.	TD		ong	Sacks
WYO		44-2	383	4	4		<u>0-0</u>
USM		37-4	222	1	4		1-10
UCLA		25-1	222	3	3		3-6
		29-2		0	2		5-44
SDSU			238				
ILL		31-1	177	0	2		3-16
PUR		36-1	184	1	5		5-50
MINN		7-0	159	1	3		1-1
NW		1-1	81	0	2		4-38
MICH		27-0	196	1	2		7-43
MSU	15-	32-0	193	1	3	4	2-17
SACKS/	/TFL						
Game	Sac	ks	Yds.	TFL	Y	ards	
WYO	0		0	1	3		
USM	1		10	9	3	1	
UCLA	3		6	9	2	5	
SDSU	5		44	6	4	6	
ILL	3		16	10	3	2	
PUR	5		50	5	5	0	
MINN	1		1	5	9		
NW	5		41	9	5	4	
MICH	7		43	16	6	7	
MSU	2		17	8	2	9	
TURNO			IN				
	Turno	-		Takea	wavs		
Game	141110		Total	Fumb.			
WYO	Fumb	. INI	IULAI		INT	Total	+/-
W IO	<u>Fumb</u> 1	<u>. INT</u> 1	<u>Total</u> 2	0	<u>INT</u> 2	<u>Total</u> 2	<u>+/-</u>
		1		0			<u>+/-</u> +3
USM	1		2 1	0 0	2 4	2 4	
	1 1	1 0	2	0	2	2 4 1	 +3
USM UCLA	1 1 1	1 0 0	2 1 1	0 0 0	2 4 1	2 4	 +3
USM UCLA SDSU	1 1 1 2	1 0 0 0	2 1 1 2	0 0 0 1	2 4 1 2	2 4 1 3	 +3 +1
USM UCLA SDSU ILL	1 1 2 1	1 0 0 0	2 1 1 2 1	0 0 1 1	2 4 1 2 1	2 4 1 3 2	 +3 +1 +1
USM UCLA SDSU ILL PUR	1 1 2 1 0	1 0 0 0 3	2 1 1 2 1 3	0 0 1 1	2 4 1 2 1	2 4 1 3 2 2	 +3 +1 +1 -1
USM UCLA SDSU ILL PUR MINN	1 1 2 1 0 1	1 0 0 0 3 1	2 1 2 1 3 2	0 0 1 1 1 0	2 4 1 2 1 1 0	2 4 1 3 2 2 0	 +3 +1 +1 -1 -2
USM UCLA SDSU ILL PUR MINN NW	1 1 2 1 0 1 0	1 0 0 0 3 1 4	2 1 2 1 3 2 4	0 0 1 1 1 0 0	2 4 1 2 1 1 0 1	2 4 1 3 2 2 0 1	 +3 +1 +1 -1 -2 -3
USM UCLA SDSU ILL PUR MINN NW MICH MSU	1 1 2 1 0 1 0 2 4	1 0 0 0 3 1 4 0	2 1 2 1 3 2 4 2	0 0 1 1 0 0 0	2 4 1 2 1 1 0 1 0	2 4 1 3 2 2 0 1 0	 +3 +1 +1 -1 -2 -3 -2
USM UCLA SDSU ILL PUR MINN NW MICH	1 1 2 1 0 1 0 2 4 TIES	1 0 0 0 3 1 4 0 1	2 1 2 1 3 2 4 2	0 0 1 1 1 0 0 0	2 4 1 2 1 1 0 1 0 0	2 4 1 3 2 2 0 1 0	 +3 +1 +1 -1 -2 -3 -2
USM UCLA SDSU ILL PUR MINN NW MICH MSU PENAL	1 1 2 1 0 1 0 2 4 TIES NU	1 0 0 0 3 1 4 0 1	2 1 2 1 3 2 4 2 5	0 0 1 1 1 0 0 0 0	2 4 1 2 1 1 0 1 0 0	2 4 1 3 2 2 0 1 0 0	 +3 +1 +1 -1 -2 -3 -2
USM UCLA SDSU ILL PUR MINN NW MICH MSU PENAL	1 1 2 1 0 1 0 2 4 TIES NU Per	1 0 0 0 3 1 4 0 1	2 1 2 1 3 2 4 2 5 Yds.	0 0 1 1 1 0 0 0 0 0 0 0 0 0 0 0 0 0 0 0	2 4 1 2 1 0 1 0 0 0	2 4 1 3 2 2 0 1 0 0 0 0	 +3 +1 +1 -1 -2 -3 -2
USM UCLA SDSU ILL PUR MINN NW MICH MSU PENAL ^T Game WYO	1 1 2 1 0 1 0 2 4 TIES NU <u>Per</u> 9	1 0 0 0 3 1 4 0 1	2 1 2 1 3 2 4 2 5 Yds. 74	0 0 1 1 0 0 0 0 0 0 0 0 0 9	2 4 1 2 1 0 1 0 0 0 0 ment <u>Y</u> 8	2 4 1 2 2 0 1 0 0 0 0 0 0	 +3 +1 +1 -1 -2 -3 -2
USM UCLA SDSU ILL PUR MINN NW MICH MSU PENAL ^T Game WYO USM	1 1 2 1 0 1 0 2 4 TIES NU Per 9 6	1 0 0 0 3 1 4 0 1	2 1 2 1 3 2 4 2 5 5 Yds. 74 75	0 0 1 1 0 0 0 0 0 0 0 0 0 0 9 7	2 4 1 2 1 1 0 1 0 0 0 0 onent <u>Y</u> 8 5	2 4 1 2 2 0 1 0 0 0 0 0 0 0 0 0 0 0 0 0 0 0	 +3 +1 +1 -1 -2 -3 -2
USM UCLA SDSU ILL PUR MINN NW MICH MSU PENAL ^{**} Game WYO USM UCLA	1 1 2 1 0 1 0 2 4 TIES NU Per 9 6 8	1 0 0 0 3 1 4 0 1	2 1 2 3 2 4 2 5 Yds. 74 75 70	0 0 1 1 1 0 0 0 0 0 0 0 0 0 0 9 7 3	2 4 1 2 1 1 0 1 0 0 0 0 0 0 0 0 0 0 0 1 1 0 0 0 0 0 0 0 0 0 1 1 1 1 1 1 1 1 1 1	2 4 1 3 2 2 0 1 0 0 0 0 0 0 0 0 0 0 0 0 0 0	 +3 +1 +1 -1 -2 -3 -2
USM UCLA SDSU ILL PUR MINN NW MICH MSU PENAL ⁻ Game USM UCLA SDSU	1 1 2 1 0 1 0 2 4 TIES NU Per 9 6 8 4	1 0 0 0 3 1 4 0 1	2 1 2 1 3 2 4 2 5 Yds. Yds. 74 75 70 33	0 0 1 1 1 0 0 0 0 0 0 0 0 0 0 0 9 7 3 4	2 4 1 2 1 0 1 0 0 0 0 0 1 0 0 0 1 0 0 1 8 5 2 4	2 4 1 2 2 0 1 0 0 0 0 0 0 0 0 0 0 0 0 0 0 0	 +3 +1 +1 -1 -2 -3 -2
USM UCLA SDSU ILL PUR MINN NW MICH MSU PENAL ^T Game USM UCLA SDSU ILL	1 1 2 1 0 1 0 2 4 TIES NU Per 9 6 8 8	1 0 0 0 3 1 4 0 1	2 1 1 2 1 3 2 4 2 5 Yds. 74 75 70 33 71	0 0 1 1 1 0 0 0 0 0 0 0 0 0 0 0 0 0 0 0	2 4 1 2 1 1 0 0 0 0 0 0 Synent Y 8 5 2 2 4 3	2 4 1 3 2 2 0 1 0 0 0 0 0 0 0 0 0 0 0 0 0 0 0 0	 +3 +1 +1 -1 -2 -3 -2
USM UCLA SDSU ILL PUR MINN NW MICH MSU PENAL Game WYO USM UCLA SDSU ULL PUR	1 1 2 1 0 1 0 2 4 TIES NU Per 9 6 8 4 8 8	1 0 0 0 3 1 4 0 1	2 1 2 1 3 2 4 2 5 Yds. 74 75 70 33 71 75	0 0 1 1 1 0 0 0 0 0 0 0 0 0 0 0 0 0 0 0	2 4 1 2 1 0 0 0 0 0 0 0 8 8 5 2 2 4 3 5 5	2 4 1 3 2 2 0 1 0 0 0 0 0 0 0 0 0 0 0 0 0 0 0 0	 +3 +1 +1 -1 -2 -3 -2
USM UCLA SDSU ILL PUR MINN NW MICH MSU PENAL USM UCLA SDSU ULL PUR MINN	1 1 2 1 0 1 0 2 4 TIES NU Per 9 6 8 4 8 8 8 3	1 0 0 0 3 1 4 0 1	2 1 2 1 3 2 4 2 5 Yds. 74 75 70 33 71 75 21	0 0 1 1 1 0 0 0 0 0 0 0 0 0 0 0 0 0 0 0	2 4 1 2 1 0 0 0 0 0 0 0 0 0 0 0 0 0	2 4 1 3 2 2 0 1 0 0 0 0 ds. 4 5 1 5 8 3 5	 +3 +1 +1 -1 -2 -3 -2
USM UCLA SDSU ILL PUR MINN NW MICH MSU PENAL Game WYO USM UCLA SDSU ILL PUR MINN NW	1 1 2 1 0 1 0 2 4 TIES NU Per 9 6 8 4 8 8 8 3 4	1 0 0 0 3 1 4 0 1	2 1 2 1 3 2 4 2 5 Yds. Yds. 74 75 70 33 71 75 21 40	0 0 1 1 1 0 0 0 0 0 0 0 0 0 0 0 0 0 0 0	2 4 1 2 1 1 0 0 0 0 0 0 0 0 0 0 8 5 5 2 2 4 4 3 3 5 3 3 1	2 4 1 3 2 2 0 1 0 0 0 0 0 0 0 0 0 0 0 0 0 0 0 0	 +3 +1 +1 -1 -2 -3 -2
USM UCLA SDSU ILL PUR MINN NW MICH Game WYO USM UCLA SDSU ILL PUR MINN NW MICH	1 1 2 1 0 1 0 2 4 FIES NU Per 9 6 8 8 4 8 8 8 3 4 5	1 0 0 0 3 1 4 0 1	2 1 2 1 3 2 4 2 5 Yds. Yds. 74 75 70 33 71 75 21 40 31	0 0 1 1 1 0 0 0 0 0 0 0 0 0 0 0 0 0 0 0	2 4 1 2 1 1 0 0 0 0 0 0 0 0 0 0 0 0 0 8 8 5 5 2 2 4 4 3 5 5 3 3 1 1 1 1 1 1 0 0 0 0	2 4 1 3 2 2 0 1 0 0 0 0 0 0 0 0 0 0 0 0 0 0 0 0	 +3 +1 +1 -1 -2 -3 -2
USM UCLA SDSU ILL PUR MINN NW MICH MSU PENAL Game WYO USM UCLA SDSU ILL PUR MINN NW	1 1 2 1 0 1 0 2 4 TIES NU Per 9 6 8 4 8 8 8 3 4	1 0 0 0 3 1 4 0 1	2 1 2 1 3 2 4 2 5 Yds. Yds. 74 75 70 33 71 75 21 40	0 0 1 1 1 0 0 0 0 0 0 0 0 0 0 0 0 0 0 0	2 4 1 2 1 1 0 0 0 0 0 0 0 0 0 0 0 0 0 8 8 5 5 2 2 4 4 3 5 5 3 3 1 1 1 1 1 1 0 0 0 0	2 4 1 3 2 2 0 1 0 0 0 0 0 0 0 0 0 0 0 0 0 0 0 0	 +3 +1 +1 -1 -2 -3 -2

COMBINED DEFENSIVE NUMBERS (2009-CURRENT)

PASS EFFICIENCY DEFENSE UPDATE

	Numbers				
Team	%	INT	Yds	TD	Rating
Alabama	50.7	86	10,312	44	96.85
Florida	52.5	79	10,833	55	103.29
Nebraska	49.9	74	11,635	66	103.98

PASSING YARDS PER GAME

Team	GP	Yds.	YPG
Alabama	64	10,312	161.1
Florida	63	10,833	171.9
Nebraska	65	11,635	179.0

EFFORT AT MICHIGAN CONTINUES STRONG DEFENSIVE EFFORT IN BIG TEN PLAY

Nebraska's defensive numbers in Big Ten play stack up well with their Big Ten counterparts. In Big Ten games, the Nebraska defense is allowing 313.3 yards per game to rank third in the conference in defense in league contests. Nebraska's defense was particularly strong in back-to-back games against Northwestern and Michigan.

HUSKERS.COM

Since falling behind Northwestern 21-7 early in the second quarter, the Wildcats and Wolverines had a combined 25 drives. Nebraska allowed just one touchdown and three field goals on those 25 drives. Two of the field goals occurred after a Husker turnover deep in their own territory.

Michigan and Northwestern combined for just 318 yards on 108 plays in that stretch, an average of just 2.9 yards per play.

▶ Nebraska has been very tough against the pass in Big Ten play. Nebraska leads the conference, allowing just 165.0 passing yards per contest in six Big Ten games, 17 yards fewer than the next lowest average. Nebraska's six league foes have completed just 48.2 percent of their passes, the best mark in the conference. Wisconsin has the next-best opponent completion percentage at 52.0 percent in Big Ten games. Nebraska has allowed just four passing touchdowns in conference games.

For the season, Nebraska has allowed opponents to complete 54.8 percent, the fourth-best mark in the Big Ten.
 Success against the pass is nothing new for Nebraska defenses. When combining stats since the start of the 2009 season, Nebraska ranks third nationally in pass efficiency defense and third in passing yards allowed per game. Nebraska led the nation in opposing pass completion percentage in 2012.

NEBRASKA WINNING THIRD-DOWN BATTLE

Nebraska has had good success on both sides of the football on third down in 2013. The Nebraska offense is converting 44.4 percent (63-of-142) of its third-down attempts this season to rank fifth in the Big Ten and 37th nationally.

Meanwhile, the Nebraska defense has been among the nation's best on third downs. Nebraska has allowed opponents to convert just 43-of-139 third-down attempts (30.9 percent) into first downs. That total ranks third in the Big Ten and seventh nationally.

▶ The Husker defense was stout on third downs against Northwestern. After allowing the Wildcats to convert their first two third-down attempts of the day, Northwestern was 0-of-12 on third downs the rest of the contest. NU came back with another excellent effort at Michigan, holding the Wolverines to just 3-of-15 on third downs.

Nebraska's +13.5 percent differential in third-down conversions is fourth in the Big Ten Conference.
 In Nebraska's seven wins, the Huskers are converting 49.0 percent of its third downs, while allowing opponents to

convert just 22.2 percent (20-90). Nebraska is 7-0 when winning the third-down battle and 0-3 when the opponent wins in that category.

Third-Down Conversions

Game	NU Third Downs	Opponent Third Downs
Wyoming	9-17	1-8
Southern Miss	7-12	4-13
UCLA	3-14	7-15
South Dakota State	7-10	3-11
Illinois	6-12	4-15
Purdue	11-21	3-14
Minnesota	4-12	5-13
Northwestern	5-16	2-14
Michigan	6-16	3-15
Michigan State	5-12	11-21
Totals	63-142	43-139

BLACKSHIRTS SHOWING PLAY-MAKING ABILITY IN 2013

Nebraska's defense had one of its most explosive games in recent years early in the season against Southern Miss, and that game was an indication that the 2013 Blackshirts would have the ability to take the ball away from the opposition and make plays in the opposition's backfield.

Against Michigan, Nebraska had seven sacks for 43 yards, including three sacks by sophomore defensive end **Randy Gregory.** The Blackshirt defense also recorded 16 tackles for loss, the most by Nebraska since recording a schoolrecord 18 tackles for loss against Maine in 2005.

• The Blackshirts are among the nation's best at harrassing opposing passers. The Huskers are tied with Ohio State for the Big Ten lead with 32 sacks in 10 games, an average of 3.2 per contest. That figure ranks fourth nationally.

• Nebraska has surpassed last year's sack total of 31 sacks in 14 games. The Huskers last topped 40 sacks in 2009, when NU registered 44 sacks.

• Nebraska has had at least three sacks in six of the past eight games, including five sacks each against South Dakota State, Purdue and Northwestern and seven sacks against Michigan.

• Nebraska has had six games with at least eight tackles for loss, including each of the past three games. In addition to the Michigan contest, Nebraska reached double figures with 10 tackles for loss against Illinois, had nine each against UCLA, South Dakota State and Northwestern, and eight against Michigan State.

The Huskers were especially opportunistic early in the season and have shown the ability to make opponents pay for turnovers.

▶ Nebraska has turned its 15 takeaways this season into 76 points.

NEBRASKA FOOTBALL FACTS

ТЕАМ	
Season of Football	124th
National Championships	5
Back-to-Back National Championship Seasons	2
Undefeated Seasons	11
Perfect Seasons	9
Total Conference Championships	43
All-Time Games Played	
All-Time Record) (.701)
National Ranking in All-Time Wins	
All-Time Bowl Appearances	49
National Ranking in Bowl Appearances	3rd
All-Time Bowl Record	. 24-25
Home Games Played	
Home Games Record 522-141-20) (.779)
Memorial Stadium Games Played	
Memorial Stadium Record 397-118-13	3 (.764)
Consecutive Home Winning Seasons45 (includ	les '13)
Consecutive Home Sellouts	
Record in Sellout Streak	287-45
vs. Ranked Teams	
All-Time Record in August 12-0-0	(1.000)
All-Time Record in September 164-39-6	
All-Time Record in October 354-134-19) (.717)
All-Time Record in November 298-150-15	6 (.660)
All-Time Record in December 21-12-0) (.636)
All-Time Record in January 13-21-0) (.382)
All-Time Record in February 1-0-0	(1.000)
Since 1962	-133-5
Away341-	
Road (on campus)299-	167-17
Neutral Sites4	41-45-3
vs. Big Ten Teams97	
In Big Ten Action (beginning 2011)	16-7
Home	
Away	
Neutral	
When Scoring 35+ Points	
When Allowing 10 or Less Points2	247-7-1
In Overtime	
At Night	34-35-3
vs. Ranked Teams	
All-Time	
Home4	
Away	
Neutral2	
as No. 1 Team	.46-7-1

INDIVIDUAL

College Football Hall of Fame Players	15
College Football Hall of Fame Coaches	6
First-Team All-Americans	110
CoSIDA Academic All-Americans*	
NCAA Top Eight Award Winners*	9
Heisman Trophy Winners	
Walter Camp Award Winners	
Maxwell Trophy Winners	1
Outland Trophy Winners*	
Lombardi Trophy Winners	5
Butkus Award Winners	1
Johnny Unitas Golden Arm Award Winners	
Davey O'Brien Award Winners	1
Rimington Award Winners	1
Bednarik Award Winners	
Nagurski Trophy Winners	1
Retired Jerseys	
Retired Numbers	2
All-Conference Selections	508
*Total leads the nation	

NU STREAKS...THE HUSKERS HAVE...

• won 98 straight when rushing for 400 yards

- ▶ scored in 227 consecutive games
- scored in 297 straight home games
- shut out opponents 105 times

▶ The Huskers' 12 interceptions rank fourth in the Big Ten.

> Defensive end Avery Moss intercepted a pass against Northwestern and returned it 25 yards for a touchdown. The pick-six was the fourth by Nebraska this season, one shy of the school record of five in 1971 and 1995.

> Nebraska returned a pair of interceptions for touchdowns against Southern Miss, with Stanley Jean-Baptiste and Ciante Evans each finding the end zone. That marked the first two-TD game for the Blackshirts since 2010.

> The two interception returns for scores against Southern Miss were part of a four-INT day for the defense. The four interceptions were the most since a 2010 victory over Idaho when the Huskers had five picks.

Nebraska's four takeaways against Southern Miss marked the first time NU has had four takeaways since forcing six turnovers against Idaho in that 2010 game, a span of 41 games.

Jean-Baptiste had an interception in each of Nebraska's four games this season. His streak of four straight games with an interception tied the NU school record. He was the first player to accomplish that feat since All-American safety Josh Bullocks intercepted a pass in four straight games in 2003.

> Jean-Baptiste has 134 interception return yards, the most by a Husker since Daniel Bullocks had a school-record 187 interception return yards in 2004.

+ With four interceptions, Jean-Baptiste is first in the Big Ten and tied for 22nd nationally in interceptions at 0.4 per game. Evans has three interceptions to rank eighth in the Big Ten. Last season, Daimion Stafford led Nebraska with four interceptions, while the team leader in 2011 had just two picks.

> Evans had two interceptions against the Golden Eagles. The last time a Husker had picked off two or more opponent passes occurred in 2009 when safety Matt O'Hanlon had three interceptions against Oklahoma.

• Nebraska was even or positive in turnover margin in each of the first five games of the season. The Huskers are 2-0 when forcing three or more turnovers, and 17-2 under Pelini when the defense has at least three takeaways.

GREGORY A DOMINANT FORCE ON HUSKER DEFENSIVE FRONT

Sophomore defensive end Randy Gregory showed early in the season he was one of the Big Ten's top newcomers. In recent weeks, Gregory has reached another level, proving to be one of the conference's top defenders, and is a leading contender for All-Big Ten honors this season. Last week, Gregory was one of 18 defensive ends who were named to the mid-season watch list for the Hendricks Award, given to the nation's top defensive end.

Gregory was a dominant force at Michigan, keying a Blackshirt defense that recorded seven sacks and limited Michigan to -21 rushing yards. Gregory had three sacks for 14 yards in losses, including a key sack on the Wolverines' final offensive possession. He added a 10-yard tackle for loss in the second guarter. Gregory's play was recognized as he was the co-Big Ten Defensive Player of the Week.

The effort at Michigan highlighted a dominant season for Gregory. The 6-6, 255-pound Gregory leads the Big Ten with 8.5 sacks for 60 yards in losses. Gregory's 0.85 sacks per game rank 15th nationally. Gregory has been at his best in conference play with eight of his sacks coming in Big Ten action. Gregory's eight sacks in conference play are three more than any other Big Ten defender. In addition to his three sacks at Michigan, Gregory had 2.5 sacks against Purdue, with one of those resulting in a Husker safety. Gregory heads into the Penn State game with a sack in each of his past five games.

Gregory also has a team-leading 15 TFL for 96 yards in losses and has a team-high 15 quarterback hurries, including four against Michigan State. He added an interception return for a touchdown against South Dakota State and has also recovered a fumble and forced a fumble.

EVANS CONTINUES TO MAKE MARK ON NEBRASKA DEFENSE

Nebraska senior defensive back Ciante Evans has been a key player in the Nebraska defense each of the past three seasons. A standout cornerback, Evans regularly mans the important nickel spot in the Huskers' defensive scheme, and Evans excels in the role.

Evans has outstanding cover skills, shown by his three interceptions and five pass breakups. However, Evans also has an uncanny knack for finding his way into the opposing backfield to make plays.

▶ Evans has 11 tackles for loss this season, with all of those coming in Big Ten action. His TFL total in conference play leads all Big Ten defenders, just ahead of teammate Randy Gregory and Ohio State linebacker Ryan Shazier.

> The 11 TFL are the most ever by a Husker defensive back, bettering the previous record of nine by cornerback Al Larson in 1969.

• Evans had five tackles for loss against Northwestern, the most ever by a Nebraska defensive back. The previous position record was three tackles for loss in a game.

• Evans has three sacks this season, tying the season position record for defensive backs. Joe Walker (1999) and Toby Wright (1992) also had three sacks in a season from the defensive back position.

NATIONAL RANKINGS

Associated Press (Nov. 17)

ASSOCIATED PRESS (NOV. 17)							
No.	Team (1st)	Record	Points				
1.	Alabama (55)	10-0	1,495				
2.	Florida State (5)	10-0	1,445				
3.	Baylor	9-0	1,351				
4.	Ohio State	10-0	1,343				
5.	Oregon	9-1	1,210				
6.	Auburn	10-1	1,205				
7.	Clemson	9-1	1,115				
8.	Missouri	9-1	1,067				
9.	Texas A&M	8-2	956				
10.	Stanford	8-2	899				
11.	Oklahoma State	9-1	889				
12.	South Carolina	8-2	870				
13.	Michigan State	9-1	749				
14.	UCLA	8-2	710				
15.	Fresno State	9-0	572				
16.	Wisconsin	8-2	559				
17.	UCF	8-1	535				
18.	LSU	7-3	439				
19.	Arizona State	8-2	430				
20.	Northern Illinois	10-0	426				
21.	Louisville	9-1	412				
22.	Oklahoma	8-2	318				
23.	USC	8-3	187				
24.	Ole Miss	7-3	119				
25.	Duke	8-2	94				

USA TODAY COACHES (NOV. 17)

No.	Team (1st)	Record	Points
1.	Alabama (56)	10-0	1,544
2.	Florida State (6)	10-0	1,487
3.	Ohio State	10-0	1,404
4.	Baylor	9-0	1,386
5.	Oregon	9-1	1,231
6.	Clemson	9-1	1,217
7.	Auburn	10-1	1,145
8.	Missouri	9-1	1,129
9.	Oklahoma State	9-1	1,030
10.	Texas A&M	8-2	928
11.	South Carolina	8-2	882
12.	Stanford	8-2	865
13.	Michigan State	9-1	729
14.	UCLA	8-2	700
15.	Louisville	9-1	627
16.	Fresno State	9-0	622
17.	Wisconsin	8-2	511
18.	Oklahoma	8-2	502
19.	LSU	7-3	478
20.	UCF	8-1	446
21.	Northern Illinois	10-0	418
22.	Arizona State	8-2	352
23.	Minnesota	8-2	173
24.	Duke	8-2	131
25.	USC	8-3	115

HUSKERS IN THE 2013 POLLS

Date	AP	L	н	BC2	Results
Pre.	18	18	-	-	def. Wyoming, 37-34
9-3	22	19	-	-	def. Southern Miss, 56-13
9-8	23	15			lost to UCLA, 41-21
9-15	RV	RV			def. So. Dakota St., 59-20
9-22	RV	RV			idle
9-29	RV	25			def. Illinois, 39-19
10-6	RV	24			def Purdue, 44-7
10-13	RV	21	23		idle
10-20	25	21	23	24	lost to Minnesota, 34-23
10-27	NR	RV	RV		def. Northwestern, 27-24
11-3	NR	RV	RV		def. Michigan, 17-13
11-10	RV	RV	RV		lost to Michigan St., 41-28
11-17	RV	RV	RV		

HUSKERS NAME CAPTAINS FOR 2013 SEASON

Nebraska has named season-long team captains for the 2013 season, a first in the Bo Pelini era. Leading the Huskers as captains are senior quarterback **Taylor Martinez**, senior wide receiver **Quincy Enunwa**, senior offensive guard **Spencer Long** and senior cornerback **Ciante Evans**.

In each of the previous five seasons under Pelini, Nebraska has named captains on a game-by-game basis throughout the regular season, before electing season captains at the end of the year.

The four 2013 captains bring a great deal of experience to the Huskers. As a group, the four players have played in a total of 169 games with a combined 137 starts.

Player	GP	Starts
Quincy Enunwa	47	31
Ciante Evans	45	30
Taylor Martinez	44	43
Spencer Long	33	33
Totals	169	137

Martinez also holds the distinction of being one of just seven multi-year captains in school history. Four of those have come under Bo Pelini, including Martinez, Rex Burkhead, Brett Maher and Alex Henery. Prior to Henery in 2009 and 2010, the most recent two-time captain was Ed Weir in 1924-25, while the first two-time captains were James H. Johnson in 1891-92 and John Westover in 1901-02.

HUSKER YOUTH MAKING A BIG IMPACT IN 2013

Nebraska's freshmen have been a big part of the story for Nebraska in 2013. That was most evident in Nebraska's win over South Dakota State. A total of 24 true or redshirt freshmen saw the field against the Jackrabbits including offensive starters **Cethan Carter** (TE) and **Tommy Armstrong Jr.** (QB) and defensive starters **Vincent Valentine** (DT), **Nathan Gerry** (LB) and **Josh Banderas** (LB). The SDSU game is believed to be the first time in modern school history that NU has started five freshmen in the same game.

Overall, the Huskers have played seven true freshmen this fall, the most in Bo Pelini's six seasons as head coach. The group includes, Carter, Banderas, Gerry, I-back **Terrell Newby**, defensive tackle **Kevin Maurice**, defensive tackle **Maliek Collins** and long snapper **Gabriel Miller**.

➤ Against Southern Miss, UCLA and South Dakota State, Banderas and Gerry were both on the field as starters on defense. They marked the first true freshmen defenders to start since Ciante Evans started at Iowa State in 2011. It also marked the first time Nebraska started two true freshmen in a game since NU had two freshmen starters against Kansas State in 2007.

Nebraska also started two redshirt freshmen on defense against both Illinois (Afalava, M. Rose), Purdue (Moss, LeRoy Alexander) and Michigan (M. Rose, Moss). Those games marked the first time Nebraska had started two true freshmen on defense since Erwin Swiney and Joe Walker started against Texas Tech in 1997.

• Nebraska had three true freshmen in the starting lineup against UCLA and South Dakota State as Carter joined Gerry and Banderas in the starting lineup.

▶ Nebraska has a significant youth movement in the front seven of its defense. The Huskers feature 12 sophomores, redshirt freshmen or true freshmen in the two-deep of its front seven on defense.

▶ Nebraska is much more experienced on offense, but Newby and Carter have emerged as play-makers as true freshmen. Newby has 53 carries for 230 yards and two touchdowns, while Carter has been Nebraska's No. 1 tight end with Jake Long injured and has six receptions for 79 yards.

HUSKERS SECURE BOWL ELIGIBILITY

Nebraska stands at 7-3 and has secured bowl eligibility for the season, putting the Huskers in position to continue their long postseason tradition.

▶ A bowl trip this season would mark Nebraska's sixth straight bowl appearance under Bo Pelini, and give Nebraska 43 bowl appearances in the past 45 seasons dating back to 1969.

• Nebraska is 24-25 all-time in bowl games, and would make its 50th bowl appearance in 2013. Only Alabama (59) and Texas (51) have reached 50 bowl appearances, while Tennessee could also reach that milestone this season.

SEVEN HUSKERS PLACED ON SCHOLARSHIP FOR 2013 SEASON

Nebraska Head Coach Bo Pelini announced on Aug. 24 that seven Husker players who originally joined the program as walk-ons would be on scholarship for the 2013 season. The group includes three 2013 seniors who were on scholarship during the spring semester and will remain on scholarship for their final season as Huskers. That trio includes quarterback **Ron Kellogg III**, tight end **Jake Long** and safety **Wil Richards**.

Kellogg III served as Nebraska's No. 2 quarterback last season and is one of three quarterbacks who have played key roles in 2013. Long was part of Nebraska's regular rotation at tight end the past two seasons and is the starter at the position in 2013. Jake Long joins his twin brother, Spencer, as walk-ons who have gone on to earn a scholarship, as Spencer Long received the honor last fall. Richards has been a key member of the Nebraska special teams the past three years, before being lost for the season with an ankle injury against Northwestern.

Four additional Huskers have been placed on scholarship for the first time including senior defensive tackle **Brodrick Nickens**, senior linebacker **Colby Starkebaum**, junior center **Mark Pelini** and sophomore fullback **Andy Janovich**.

Nickens made the move from offensive line to defensive tackle in the spring, and add depth there this fall. Starkebaum is a second-generation Husker, following in the footsteps of his father, John, who lettered for NU from 1972-74. The younger Starkebaum has been a reserve linebacker and key scout team performer throughout his career, and is seeing action on special teams this fall.





FRAZIER SALUTED FOR COLLEGE

FOOTBALL HALL OF FAME INDUCTION

Former NU quarterback **Tommie Frazier** was honored at halftime of the UCLA game on Sept. 14. The National Football Foundation and College Hall of Fame honored Frazier with an NFF/College Hall of Fame On-Campus Salute. Frazier was one of 14 FBS players selected for the College Football Hall of Fame in May, and he will be officially inducted later this year in New York City.

Frazier will become the 16th NU player in the College Football Hall of Fame, along with six former Cornhusker coaches. Frazier earned induction into the College Hall of Fame in his third year on the ballot. He is the third Husker in the past five years to be named to the Hall, joining 2009 inductee Grant Wistrom and 2011 honoree Will Shields.

Frazier is the first NU quarterback to be selected for the College Football Hall of Fame. The Bradenton, Fla., native was a four-year starter at quarterback for the Huskers from 1992 to 1995, guiding Nebraska to three straight national title games in his final three seasons, including national championships in 1994 and 1995. Frazier posted a 33-3 record as a starting quarterback for the Huskers.

HUSKERS EXTEND WINNING NON-CONFERENCE STREAK

Nebraska's 59-20 victory over South Dakota State gave the Huskers a 3-1 non-conference record in 2013. The 3-1 record marks the 32nd consecutive season NU has had a winning non-conference season, dating back to a 2-2 nonleague mark in 1981, when NU lost to Iowa and Penn State, while posting victories over Florida State and Auburn.

SEASON-OPENING WIN STREAK CONTINUES

Nebraska extended a remarkable streak of success in season openers with a 37-34 win over Wyoming. The win was Nebraska's 28th straight win in a season opener, dating back to a 1985 loss to Florida State.

The streak leads the nation, bettering Florida's 24 straight season-opening wins. Nebraska has scored at least 37 points in each of its six season openers under Coach Bo Pelini, and has scored 40 or more points in 20 of the past 28 seasons. During the win streak, NU has limited opponents to 14 points or less 18 times.

HUSKERS HIT 300-300 MARK AGAINST SOUTH DAKOTA STATE

The Nebraska offense marked a first in school history in its 59-20 win over South Dakota State. Nebraska rolled to 335 rushing yards, while adding 310 yards passing, marking the first time in school history, the Huskers have eclipsed 300 yards in both rushing and passing.

▶ The 645 yards of total offense marked the most for Nebraska in Bo Pelini's six seasons as head coach and ranked as the 21st most total yards in NU history.

▶ Nebraska gained better than 300 yards on the ground for the second time this season, and for the 14th time in Pelini's tenure as head coach.

▶ In addition to the total offensive explosion, Nebraska also posted 59 points in the win. The game marked the second time in 2013 NU has topped 50 points and the eighth time in Pelini's six seasons as head coach. The 59 points were the second-most of the Pelini era, trailing a 73-point outburst against Idaho State in 2012.

► The Huskers' 34 first downs against South Dakota State were the most in the past six seasons under Pelini, and NU's most since posting 35 first downs against Kansas State in 2007. Pelini alternates at the center position after serving as the backup at the spot last season. He earned his first career start against Michigan State. Janovich played as a true freshman at fullback last season and shares playing time with the top unit in 2013. Janovich earned a scholarship in just his second season in the program, the quickest any player has moved from walk-on to scholarship under Pelini.

Overall, the group of new scholarship recipients includes four native Nebraskans in Kellogg, Long, Janovich and Nickens. Richards joined the NU program from Lee's Summit, Mo., Pelini is a Youngstown, Ohio native, while Starkebaum joined the NU program from Sterling, Colo.

The announcement continues a long Husker tradition of walk-ons earning scholarships during their career at Nebraska. Pelini has now placed 26 former walk-ons on scholarship during his six seasons as Nebraska's head coach.

NCAA RECORD SELLOUT STREAK CONTINUES IN 2013

One of the most remarkable streaks in collegiate sports passed its 50th anniversary last fall, and continues into the 2013 season. Nebraska has sold out every game at Memorial Stadium since Nov. 3, 1962, and the streak now sits at 332 games.

NU celebrated the 300th consecutive sellout at Memorial Stadium on Sept. 26, 2009, against Louisiana-Lafayette, with a then-stadium record crowd of 86,304. Notre Dame is second in all-time consecutive sellouts with 238, 94 fewer than the Huskers. Nebraska established a new stadium record for attendance against UCLA on Sept. 14 with a crowd of 91,471. The crowd ranks as the ninth-largest to see any Nebraska game.

HUSKERS LOOK TO CONTINUE DOMINANCE AT MEMORIAL STADIUM

Nebraska has rewarded the loyalty of its fans with incredible success at Memorial Stadium through the years.

- » Nebraska has won at least six home games in 22 of the past 27 seasons, and is 5-2 at home in 2013. Nebraska is 153-22 (.874) at home in the last 25 seasons (since 1989).
- » Nebraska finished 7-0 at home in 2012 and is 24-4 at home the past four season. Nebraska's perfect home season in 2012 was its first since 2001.
- » NU had a seven-game Big Ten home win streak snapped against Michigan State. The Huskers are 9-2 in Big Ten home contests since joining the league in 2011.
- » During Nebraska's run of success at home in the past three decades, NU has had three home winning streaks of 20 or more games, and overall has posted 41 unbeaten and untied home seasons.
- » The Huskers are 522-141-20 (.779, 683 games, 124 years) in Lincoln, and 397-118-13 (.764, 528 games, 90 years) in Memorial Stadium (since 1923).
- » The 2013 marks the 45th straight season Nebraska has had a winning season at Memorial Stadium.

MEMORIAL STADIUM CONSTRUCTION COMPLETE FOR 2013 SEASON

Fans coming to Memorial Stadium this fall are greeted by a new look to the East side of Memorial Stadium. The East Stadium expansion pushed average attendance beyond 90,000. While adding nearly 6,000 seats,

including a combination of club seats, suites and general public seating, the addition preserves the rich tradition and original architecture of Memorial Stadium.

The East Stadium addition also includes dedicated restrooms and concessions areas. A new grand lobby, expanded concourse and additional first-aid areas also were added. No East Stadium seats were removed during the expansion and no season ticket holders were required to relocate their seats as part of this project.

The addition includes dedicated areas on the ground floor for research, both for Athletics and UNL Research. The 50,000-square foot research area is a unique collaboration between Athletics and Academics. The Nebraska Athletic Performance Lab is housed on the north end of the facility, and is operated by the Athletic Department. The Center for Brain, Biology and Behavior is housed in the south half of the facility.

Along with the additions on the East Stadium, Nebraska also replaced the FieldTurf at Memorial Stadium this summer. The field features the "Tom Osborne Field" lettering for the first time since the 1998 season.

Hus	HUSKERS' TOP 10 HOME CROWDS							
No.	Attend.	Opponent	Date					
1.	91,471	UCLA (L, 41-21)	Sept. 14, 2013					
2.	91,185	Wyoming (W, 37-34)	Aug. 31, 2013					
3.	91,140	Northwestern (W, 27-24)Nov. 2, 2013					
4.	90,872	Michigan St. (L, 41-28)	Nov. 16, 2013					
5.	90,614	So. Dakota St. (2, 59-20)	Sept. 21, 2013					
6.	90,466	So. Miss (W, 56-13)	Sept. 7, 2013					
7.	90,458	Illinois (W, 39-19)	Oct. 5, 2013					
8.	86,304	LaLafayette (W, 55-0)	Sept. 26, 2009					
9.	86,160	Michigan (W, 23-9)	Oct. 27, 2012					
10.	86,115	Oklahoma (W, 10-3)	Nov. 7, 2009					

LARGEST CROWDS TO SEE NEBRASKA PLAY

No.	Opponent	Attend.
1.	at Michigan, Nov. 19, 2011	113,718
2.	at Michigan, Nov. 9, 2013	112,204
3.	at Penn State, Sept. 14, 2002	110,753
4.	at Penn State, Nov. 12, 2011	107,903
5.	at Ohio State, Oct. 6, 2012	106,102
6.	Miami (Rose Bowl), Jan. 3, 2002	93,781
7.	Stanford (Rose Bowl), Jan. 1, 1941	92,000
	at USC, Sept. 16, 2006	92,000
9.	vs. UCLA, Sept. 14, 2013	91,471
10.	vs. Wyoming, Aug. 31, 2013	91,185
hom	e games in bold	
	-	



NEBRASKA AMONG LEADERS IN

ASSOCIATED PRESS NATIONAL TITLES

Notre Dame and Alabama lead the nation by winning eight Associated Press national titles since 1936, with Oklahoma (7), Miami (5), USC (5), Nebraska (4) and Minnesota (4) next in line. While the Huskers were awarded the national title by the coaches in 1997, NU finished second to Michigan in the AP poll.

In 1970, Nebraska was awarded the AP national title, but not the coaches (Texas was first, Ohio State second and NU third) as the final poll was released before the bowl games were played. In the coaches poll (since 1950), NU is tied for fourth with Miami and Texas with four titles, behind Alabama (8), Oklahoma (6) and USC (5).

CONFERENCE CROWNS

Nebraska has won 43 football conference championships in school history and is looking for its first Big Ten Conference crown in in 2013. The Huskers won 13 conference titles under Tom Osborne and eight under Bob Devaney.

During its 15-year history in the Big 12 Conference, Nebraska won league titles in 1997 and 1999, and also appeared in the Big 12 Championship Game in 1996, 2006, 2009 and 2010. Nebraska was one of just three teams to capture two or more Big 12 titles in the first 15 years of the league, joining Oklahoma and Texas. Nebraska's six Big 12 title game appearances were second only to Oklahoma's eight. Nebraska made its first appearance in the Big Ten Championship Game in 2012.

NEBRASKA THIRD IN ALL-TIME

BOWL APPEARANCES

Nebraska played in its 49th all-time bowl game with its appearance in the 2013 Capital One Bowl. The Huskers have played in the postseason in 42 of the past 44 seasons, including an NCAA-record 35 straight bowl games from 1969 to 2003. NU is 2-3 in bowl games during Bo Pelini's five full seasons as head coach and owns a 24-25 all-time bowl record.

The Huskers' 49 all-time bowl appearances overall tie for third, trailing only Alabama (59) and Texas (51) and tying with Tennessee (49). Nebraska's 24 bowl victories rank seventh nationally.

Nebraska played the first of its 49 bowls in the Rose Bowl, when No. 7 Nebraska lost to No. 2 Stanford, 21-13, following the 1940 season. Nebraska's 35 consecutive bowls began with a 45-6 win over Georgia in the 1969 Sun Bowl, and ended following its appearance in the 2003 Alamo Bowl. The Huskers have been successful in recent years, winning 10 of their last 16 bowl games since the 1994 season.

ALL-TIME BOWL APPEARANCES

1.	Alabama	59
2.	Texas	51
3.	Nebraska	49
	Tennessee	49
ALL	TIME BOWL VICTORI	ES
1.	Alabama	34
2.	USC	31
3.	Oklahoma	27
4.	Georgia	27
5.	Texas	26
6.	Tennessee	25
7.	Nebraska	24

NEBRASKA UNVEILS STATUE OF BOB DEVANEY IN EAST STADIUM

The University of Nebraska unveiled a statue of Hall-of-Fame Football Coach and former Husker Athletic Director Bob Devaney the day before the 2013 season opener. The statue was installed in the new East Stadium Plaza which serves as the doorstep to a 52,000 square-foot research facility, 38 new suites, 6,000 new seats and a graphic-rich tribute to Nebraska football tradition inside the historic Gate 20 entrance.

The life-sized bronze statue of Devaney, sculpted by Omaha artist Joe Putjenter, was unveiled in a ceremony attended by Mike Devaney and Rob Devaney, Bob's respective son and grandson, Nebraska Director of Athletics Shawn Eichorst, Tom Osborne, Nebraska's former head coach and athletic director, and UNL Chancellor Harvey Perlman.

Nebraska had only three winning teams in the 21 seasons before Devaney arrived. Devaney's teams won backto-back national championships in 1970 and '71 and captured eight conference championships in his 11 years as head coach. His overall 101-20-2 record in 11 years at Nebraska included a 32-game unbeaten streak. His career head coaching record at both schools was 136-30-7 for winning percentage of .806. While he was head coach at Nebraska, Memorial Stadium attendance more than doubled to 72,700.

Devaney and Osborne became the third coaching duo to post back-to-back 100-win careers at the same institutions, but the first pair to accomplish that feat in just 22 years. Devaney served as Nebraska's Athletic Director for 26 years from 1967 to 1993.

2013 HUSKERS LOOK TO CONTINUE ACADEMIC SUCCESS; THREE EARN ALL-DISTRICT

Nebraska has a long history of academic success in its football program. In 2012, Nebraska had two academic All-Americans in first-team selection Rex Burkhead and second-teamer Sean Fisher. The two football academic All-Americans put Nebraska over the 300-mark in academic All-Americans in all sports and Nebraska has a nation-leading 106 football academic All-Americans.

The 2013 Huskers are hoping to continue Nebraska's outstanding academic tradition. Last week three Huskers were named to the Academic All-District VII team, earning them a spot on the national academic All-America ballot. Twin brothers Spencer and Jake Long and fellow Omaha native C.J. Zimmerer were each honored with all-district honors. Spencer Long was named to the team for the third straight year, while Jake Long made the squad for a second straight season.

Nebraska's three all-district picks were the most in District 7.

GRADS FILL 2013 HUSKER ROSTER

Coach Bo Pelini's Husker teams have an excellent tradition of excelling in the classroom and the 2013 team is no different. Among the 23 members of Nebraska's 2013 senior class, six players had earned their degrees by the end of the spring semester. Another three players finished in August, while place-kicker Pat Smith joined the NU program as a Western Illinois graduate. Nebraska's 10 graduate students during the 2013 season ranks sixth among all FBS schools.

Offensive lineman Cole Pensick and fullback C.J. Zimmerer graduated last December, while defensive end Jason Ankrah, cornerback Stanley Jean-Baptiste and offensive linemen Brent Qvale and Jeremiah Sirles finished their degree work in May. Andrew Green, Thad Randle and Mo Seisay joined the group as graduates in August.

SPENCER LONG NAMED NFF NATIONAL SCHOLAR-ATHLETE

Nebraska senior offensive guard Spencer Long has been selected as one of 16 recipients of the National Football Foundation National Scholar-Athlete Awards presented by Fidelity Investments.

The honor is one of the top awards a college football student-athlete can earn and the honorees also comprise the list of finalists for the 2013 William V. Campbell Trophy, which recognizes an individual as the best football scholar-athlete in the country.

Each member of the 2013 National Scholar-Athlete Class will travel to New York City to be honored Dec. 10 during the 56h NFF Annual Awards Dinner. Each of the honorees receive an \$18,000 postgraduate scholarship, and one member of the class will also be announced live at the event as the recipient of the 2013 Campbell Trophy. The winner of the Campbell Trophy will receive a \$7,000 increase in postgraduate funds for a total scholarship of \$25,000.

Long is the 22nd Husker football player to be honored as an NFF Scholar-Athlete, the most of any school in the country. This marks the second straight season Coach Bo Pelini's team has had an NFF honoree, after Rex Burkhead was one of 15 honorees in 2012.

A graduate of Elkhorn High School, Long is a model student-athlete. He carries a 3.792 cumulative grade-point average in biological sciences/pre-medicine and he is on track to graduate in December. Long plans to pursue a career in medicine following graduation.

Long is a two-time CoSIDA Academic All-District VII selection and a strong candidate for Academic All-America honors this season. He is also a two-time Academic All-Big Ten honoree.

On the field, Long has been a fixture on the Nebraska offensive line since 2011. He started 33 consecutive games at right guard before being injured at Purdue on Oct. 12. Originally a walk-on to the Husker program, Long was a second-team All-Big Ten choice as a sophomore in 2011. Last season, Long earned first-team All-Big Ten honors and was a second-team All-America selection.

Long has also been active in the community during his time at Nebraska. He was selected as a member of the 2013 Brook Berringer Citizenship Team for his outreach work, which has included volunteering his time with local school and hospital visits, as well as the NFL Fuel Up to Play 60 event.

Long is one of four Big Ten players honored as an NFF National Scholar-Athlete, joining Michigan State's Max Bullough, Iowa's James Morris and John Urschel of Penn State.

HUSKERS PROMINENT ON NFL ROSTERS

Nebraska has a long-standing tradition of placing large numbers of players in the NFL. As of Nov. 17, Nebraska had 24 players on active NFL rosters, and two additional players on practice squads. The 26 players represent 18 teams.



producing NFL-caliber players. Since 1997. Nebraska has had 78 players selected in the NFL Draft. including 50 defensive players. Nebraska has had at least two players selected in the draft each of the past 44 seasons.

HUSKERS IN THE NFL

Player	Team
Prince Amukamara, CB	NY Giants
Larry Asante, S	Indianapolis
Zack Bowman, CB	Chicago
Stewart Bradley, LB	Denver (IR)
Josh Brown, PK	NY Giants
Rex Burkhead, RB	Cincinnati
Adam Carriker, NT	Washington
Will Compton, LB	Washington (Practice)
Jared Crick, DE	Houston
Lavonte David, LB	Tampa Bay
Alfonzo Dennard, CB	New England
DeJon Gomes, S	Detroit
Roy Helu Jr., RB	Washington
Alex Henery, PK	Philadelphia
Ricky Henry, OL	Kansas City (IR)
Richie Incognito, OL	Miami
Marcel Jones, OL	New Orleans (Practice)
Sam Koch, P	Baltimore
Eric Martin, LB	Cleveland
Mike McNeill, TE	St. Louis
Carl Nicks, OG	Tampa Bay
Niles Paul, TE	Washington
Dominic Raiola, C	Detroit
Matt Slauson, OG	Chicago
Daimion Stafford, S	Tennessee
Ndamukong Suh, DT	Detroit

NEWEST HALL OF FAME MEMBERS RECOGNIZED

The 2013 Nebraska Football Hall of Fame Class was recognized before the start of the South Dakota State game after an induction ceremony and dinner the previous night. Four former Husker greats, including a trio of defensive backs, lead the 2013 class of inductees into the Nebraska Football Hall of Fame.

All-American cornerback Keyuo Craver and All-Big Eight safeties Reggie Cooper and Russell Gary anchor an awardwinning group of Blackshirts being inducted into the Hall of Fame. The trio of ball-hawking defenders is joined by All-Big Eight offensive lineman John Havekost, who helped his 1978 Husker team lead the nation in total offense.

Nebraska Wesleyan All-America wide receiver Tim Beebe joined the Huskers in this year's class. Beebe earned All-America honors at NWU in 1987. The Hall also recognized Ernie and Jan Thayer of Grand Island with its Clarence E. Swanson Meritorious Service Award. Tom and Mary Hansen of Papillion were honored with the Lyell Bremser Special Merit Award.

C.J. ZIMMERER NAMED TO AFCA GOOD WORKS TEAM

Fullback C.J. Zimmerer was honored for his efforts on and off the field on Sept. 17, as he was named to the 2013 Allstate AFCA Good Works Team®. Zimmerer's award was recognized on the field before the South Dakota State game.

Zimmerer, a senior fullback from Omaha, has been a mainstay on offense and special teams throughout his career. Zimmerer served as the inaugural president of the Uplifting Athletes chapter at Nebraska during the 2012-13 year, raising money and awareness for pediatric brain cancer. A two-time member of the Brook Berringer Citizenship team, Zimmerer has also volunteered his time with team hospital and school visits, including Madonna Rehabilitation Center, Cub Scouts, School is Cool Week, Husker Hotline, Husker Connect and the YWCA. In the classroom, he graduated in 3.5 years and is a candidate for CoSIDA Academic All-America honors.

The Allstate AFCA Good Works Team® recognizes college football players at all levels of the sport for inspiring acts of service and off-the-field achievements. This summer, the program received a record 150 nominations from colleges and universities across the country. From the nominations, a voting panel selected 11 players from the FBS Subdivision and 11 players from the FCS Subdivision, Divisions II, III and the NAIA to comprise the 22-player team.

Zimmerer is the 14th NU football player to earn the honor since its inception in 1992, a total which ties Georgia for the national lead. Last year, Rex Burkhead claimed the honor and was selected as the team captain based on fan voting.

OSBORNE NAMED TO COLLEGE FOOTBALL PLAYOFF COMMITTEE

Former Nebraska Head Coach and Athletic Director Tom Osborne was one of 13 individuals named to the committee that will select the four teams that will participate in the College Football Playoff.

Bill Hancock, executive director of the College Football Playoff, made the announcement on Oct. 16. The 13 members were unanimously chosen by the College Football Playoff Management Committee, the commissioners of the conferences overseeing the new playoff. The playoff will begin at the end of the 2014 season.

In aggregate, the selection committee members have roughly 230 years of experience in college football. The group includes 10 people who played college football, two former top-level university administrators, five current athletics directors, three members of the College Football Hall of Fame, three former college football head coaches, a former United States Secretary of State, a former member of Congress, and a retired three-star general.

Osborne served as Nebraska's head coach from 1973 to 1997. In his 25-year run as the Huskers' head coach Osborne compiled a 255-49-3 overall record and won three national championships in 1994, 1995 and 1997. Osborne's final five Husker teams compiled a remarkable 60-3 record. Osborne served as Nebraska's Athletic Director from October of 2007 until his retirement on Jan. 2, 2013.

HUSKERS, OREGON AGREE TO HOME-AND-HOME SERIES

Nebraska announced an addition of a home-and-home series with Oregon and adjustments to future series with Tennessee and Wyoming on Oct. 14. Nebraska and Tennessee officials agreed to change the dates of the future games between the schools to accommodate a requested schedule change from Tennessee. The games originally scheduled between the Huskers and Tennessee in 2016 and 2017 have been pushed back a decade. Nebraska and the Vols will now meet in the 2026 and 2027 seasons.

The Huskers will play host to Tennessee on Sept. 12, 2026, and travel to Knoxville and Neyland Stadium on Sept. 11, 2027. The games will be the first-ever regular-season matchups between the schools.

With the change in dates of the future matchups with Tennessee, Nebraska announced it has agreed to a homeand-home series in 2016 and 2017 with the University of Oregon. The Huskers and Ducks will square off in Lincoln on Sept. 17, 2016. Nebraska will travel to Oregon's Autzen Stadium for the second game in the series on Sept. 9, 2017.

The matchups will be the first between the schools since Oregon traveled to Lincoln in 1985 and 1986, with Nebraska winning both of those contests. The two schools have met six times overall, with NU holding a 5-1 advantage in the series.

Oregon has been one of the nation's top programs over the past decade. The Ducks have won at least 10 games each of the past five seasons, including 12 wins each season from 2010 to 2012. Oregon currently sits at 7-0 this season and is ranked No. 2 in both polls. The Ducks will be looking for a fifth straight BCS bowl appearance in 2013.

The final adjustment to the Huskers' future schedule is moving the date of a 2016 matchup with Wyoming. Nebraska and Wyoming will meet on Sept. 10, 2016, at Memorial Stadium, after originally being scheduled to play on Sept. 17, 2016. The matchup with Wyoming completes a three-game series with the Cowboys. NU defeated Wyoming in the season opener in Lincoln this fall, and traveled to Laramie, Wyo., in 2011.

2018 AND 2019 BIG TEN CONFERENCE SCHEDULES ANNOUNCED

The Big Ten Conference announced the conference football schedules for the 2018 and 2019 seasons on Oct. 15. In both years, Nebraska will face each of the other six members of the Big Ten's West Division as part of its conference slate, including Illinois, Iowa, Minnesota, Northwestern, Purdue and Wisconsin. In addition, the Huskers will take on three members of the East Division each season.

Nebraska will open the 2018 conference season on Sept. 22 with a game at Michigan, one of five Big Ten road games that season. The Huskers will also travel to Wisconsin (Oct. 6), Northwestern (Oct. 13), Ohio State (Nov. 3) and Iowa (Nov. 23). Nebraska will play host to Purdue (Sept. 29), Minnesota (Oct. 20), Illinois (Nov. 10) and Michigan State (Nov. 17) at Memorial Stadium in 2018.

The 2019 Big Ten schedule will feature five home conference games for the Huskers, beginning with a Sept. 28 visit from Ohio State. Nebraska will also welcome Northwestern (Oct. 12), Indiana (Oct. 26), Wisconsin (Nov. 16) and Iowa (Nov. 29) to Memorial Stadium during the 2019 campaign. The Huskers' 2019 conference road games include the league opener at Illinois (Sept. 21), as well at trips to Minnesota (Oct. 12), Purdue (Nov. 2) and Maryland (Nov. 23).

With the announcement, Nebraska's Big Ten schedules for 2014 through 2019 are finalized. The Big Ten announced the 2014 through 2017 schedules this past summer. Nebraska has just two remaining non-conference openings to fill in the same time period, with one game yet to be scheduled in both 2017 and 2018.



SPENCER LONG TO RECEIVE

JAKE YOUNG MEMORIAL SCHOLARSHIP

Nebraska senior offensive guard Spencer Long was honored with the Jake Young Memorial Endowed Scholarship before the start of the Michigan State game.

Long is one of Nebraska's most decorated players on and off the field. An All-Big Ten selection and second-team All-American in 2012, Long was on the Outland Trophy and Lombardi Award watch lists this season. His senior year has been cut short by a knee injury.

Long is also a standout off the field. This week he was named an academic all-district selection for the third straight year and is a strong contender for Academic All-America honors. He is also a two-time Academic All-Big Ten choice. Long was one of 16 football student-athletes named as a National Football Foundation Scholar-Athlete, an honor that carries an \$18,000 post-graduate scholarship.

The Jake Young Scholarship is presented to a football student-athlete who demonstrates a high level of athletic and academic achievement and effective leadership skills. The scholarship honors the former Nebraska All-America and Academic All-America center who was killed in a terrorist attack in Bali in 2002.

CROSS RECEIVES BERRINGER SCHOLARSHIP

Sophomore I-back Imani Cross was presented with the Brook Berringer Memorial Scholarship at the UCLA game. The scholarship was endowed in the memory of former Nebraska quarterback Brook Berringer, who died in a plane crash on April 18, 1996, just three months after helping Nebraska to a second straight national championship.

Cross, who has not declared a major, earned a spot on the Nebraska Scholar-Athlete Honor Roll last fall. He also earned a Nebraska Student-Athlete HERO Leadership award in 2013, in addition to being named to the Brook Berringer Citizenship Team, which is also named in honor of the late Husker quarterback. To be eligible for the Brook Berringer Memorial Scholarship, a football student-athlete must be involved in community service with high ideals, excellent character and integrity.

JAKE LONG RECEIVES SULLIVAN SCHOLARSHIP

Tight end Jake Long was presented with the George Sullivan Endowed Scholarship before the Southern Miss game on Sept. 7. The scholarship, presented by the Touchdown Club and friends, is named in honor of George Sullivan, who served as NU's head athletic trainer from 1977 to 1995 and as an assistant athletic trainer and head physical therapist from 1953 to 1977.

Long, a senior biological sciences/pre-medicine major, will earn his degree this December. He carries a cumulative grade-point average above 3.85 and is a strong candidate for CoSIDA Academic All-America honors this fall, after earning a spot on the all-district team in 2012. Long has also been a member of the honor roll every semester of his career.

The scholarship was fully endowed in Sullivan's honor in 2008 by the Touchdown Club of Nebraska, Inc., and many former Husker student-athletes graciously contributed to the fund. The scholarship is presented annually to a "Nebraska varsity football student-athlete who has demonstrated a high level of athletic and academic achievement, with a strong commitment to community, effective leadership skills, a high degree of integrity, and commitment to excellence in all endeavors." Preference is given to student-athletes who intend to pursue a career in a health-related field.

NEBRASKA POSSIBLE STARTERS AT A GLANCE

OFFENSE RETURNING STARTERS (*-LETTERS EARNED)

RETURNING STARTERS (*-LETTERS EARNED)							
Pos.–Player	Yr.	Ht/Wt	Notable				
WR-Kenny Bell**	Jr.	6-1/185	Ranks 3rd in career receiving yards, 5th in catches/14 career TD catches				
WR–Quincy Enunwa***	Sr.	6-2/225	Eight TD catches in 2013/Ranks 7th in NU history in receptions (105)				
WR–Jamal Turner**	Jr.	6-1/185	Limited by injuries in 2013/Missed past three games				
Jordan Westerkamp	RFr.	6-0/200	11 catches in past five games/team season-high 104 yards vs. NW				
TE–Jake Long**	Sr.	6-4/240	Missed three games with injury, but returned vs. Mich. and MSU				
Cethan Carter	Fr.	6-4/240	True freshmen has six receptions in first season with Huskers				
LT– Brent Qvale***	Sr.	6-7/315	Moved to starting role at LT with O-line injuries; 15 career starts				
LG-Cole Pensick***	Sr.	6-2/275	Started first nine games at C before moving to G due to injuries				
-or- Mike Moudy	Jr.	6-5/300	Started three games, two at RG, one at LG, before missing MSU with injury				
-or- Jake Cotton*	Jr.	6-6/305	Started first eight games before suffering sprained knee vs. Northwestern				
C-Mark Pelini*	Jr.	6-0/295	Former walk-on earned first career start vs. MSU with shuffled OL				
-or- Cole Pensick***	Sr.	6-2/275	Fifth-year senior moved to OG against Michigan State				
RG–Andrew Rodriguez***	Sr.	6-6/330	Started first eight games at RT before moving inside to guard				
RT–Jeremiah Sirles***	Sr.	6-6/310	Started vs. MSU despite sprained knee/38 career starts at tackle				
Zach Sterup*	So.	6-8/315	Has stepped in to replace Sirles in second half of last two games				
QB– Tommy Armstrong Jr.	RFr.	6-1/220	5-1 record as starter/NU has scored TD on opening drive in 4 of 6 starts				
Ron Kellogg III	Sr.	6-1/220	Completed 67.2 percent of passes for 529 yards and 4 TD in 2013				
FB–C.J. Zimmerer**	Sr.	6-0/230	Omaha native is one of 10 NU seniors playing 2013 as grad student				
-or- Andy Janovich*	So.	6-1/225	Earned scholarship faster than any other walk-on in Pelini's six seasons				
IB– Ameer Abdullah**	Jr.	5-9/190	Averaging 6.5 yards per rush in 2013; seven runs of 30-plus yards				
DEFENSE							
Pos.–Player	Yr.	Ht/Wt	Notable				
DE–Jason Ankrah***	Sr.	6-4/265	Third-year starter has 23 tackles, 6 TFL, 2 sacks/INT, 2 TFL vs. Illinois				
DT-Thad Randle***	Sr.	6-1/290	Best game at Mich. with sack, two TFL/Injured vs. Mich. State				
-or- Vincent Valentine	RFr.	6-3/325	Has 12 tackles and 2 TFL/Started first four games of the season				
DT–Aaron Curry	So.	6-1/280	Started past six games/18 tackles, 2 sacks, 3 TFL on season				
DE–Randy Gregory	So.	6-6/255	Leads Big Ten with 8.5 sacks, including eight in conference play				
-or- Avery Moss	RFr.	6-3/265	Has 30 tackles, including eight TFL and 4.5 sacks/INT for TD vs. NW				
, WILL–David Santos*	So.	6-0/225	Team leader with 68 tackles, including career-high 13 at Minn.				
-or- Zaire Anderson	Jr.	5-11/220	Made 11 tackles at Minnesota/42 tackles, 6 TFL on season				
MIKE– Michael Rose	RFr.	5-11/230	Four starts in Big Ten play/Team-high 11 tackles vs. Illinois				
BUCK- David Santos*	So.	6-0/225	Versatility to play all three linebacker positions in NU defense				
CB–Josh Mitchell**	Jr.	5-11/160	Has 26 tackles, including 4 TFL and 5 PBU in second year as starter				
CB-Stanley Jean-Baptiste**	Sr.	6-3/220	Four INT and team-high 9 PBU/2nd team mid-season AA by Phil Steele				
NICKEL-Ciante Evans***	Sr.	5-11/190	Captain has three INT/39 tackles, 5 PBU/NU DB record 11 TFL, 3 sacks				
S-Corey Cooper**	Jr.	6-1/210	Tied for team lead with 68 tackles/12 vs. UCLA and 10 vs. SDSU & III.				
S– Andrew Green**	Sr.	6-0/195	Made switch from corner in off-season/28 tackles in 2013				
		0 0/ 100					
SPECIAL TEAMS							
Pos.–Player	Yr.	Ht/Wt	Notable				
PK–Pat Smith	Sr.	5-11/185	Western Illinois transfer/7-8 on FG in 2013, including three at Minnesota				
P–Sam Foltz	RFr.	6-1/200	Averaging 41.7 yards per punt with 15 punts downed inside 20				
KO–Mauro Bondi*	So.	6-0/200	Has booted 42 of 63 kickoffs for touchbacks				
KOR–Kenny Bell**	Jr.	6-1/185	Averaging 25.2 yards per return				
Ameer Abdullah	Jr.	5-9/190	1,162 career kickoff return yards				
-or- Terrell Newby	Fr.	5-10/185	One of seven true frosh to play in 2013/293 rushing yards				
-or- Alonzo Moore	RFr.	6-2/185	Three returns for 71 yards at Minnesota/5-116 total on season				
PR– Jordan Westerkamp	RFr.	6-0/200	Team season-long 19-yard punt return at Minnesota				
LS–Gabriel Miller	Fr.	6-0/235	True freshman has made strong debut as snapper for PK and punts				
H–Sam Foltz	RFr.	6-1/200	Serving double duty along with punting role				
		,	J				

NEBRASKA DEPTH CHART-PENN STATE

OFFENSE

Pos.	No.	Name, Ht., Wt., Yr.
WR X	80	Kenny Bell, 6-1, 185, Jr.
	2	Alonzo Moore, 6-2, 185, RFr.
	87	Brandon Reilly, 6-1, 190, RFr.
LT	76	Brent Qvale, 6-7, 315, Sr.
	59	Matt Finnin, 6-7, 305, Jr.
LG	62	Cole Pensick, 6-2, 275, Sr.
	65	Ryne Reeves, 6-3, 295, So.
с	56	Mark Pelini, 6-0, 295, Jr OR-
	62	Cole Pensick, 6-2, 275, Sr.
	55	Paul Thurston, 6-5, 290, RFr.
RG	63	Andrew Rodriguez, 6-6, 330, Sr.
	78	Givens Price, 6-4, 295, So.
RT	71	Jeremiah Sirles, 6-6, 310, Sr.
	57	Zach Sterup, 6-8, 315, So.
TE	41	Jake Long, 6-4, 240, Sr.
	11	Cethan Carter, 6-4, 240, Fr.
	84	Sam Cotton, 6-4, 235, RFr.
	42	Trey Foster, 6-0, 240, RFr.
WR Z	18	Quincy Enunwa, 6-2, 225, Sr.
	2	Alonzo Moore, 6-2, 185, RFr.
	7	Taariq Allen, 6-3, 195, So.
WR A	1	Jordan Westerkamp, 6-0, 200, RFrOR-
	9	Sam Burtch, 6-3, 195, So.
QB	4	Tommy Armstrong Jr., 6-1, 220, RFrOR-
	12	Ron Kellogg III, 6-1, 220, Sr.
IB	8	Ameer Abdullah, 5-9, 190, Jr.
	32	Imani Cross, 6-1, 225, So.
	34	Terrell Newby, 5-10, 185, Fr.
	22	King Frazier, 6-0, 220, RFr.
FB	31	C.J. Zimmerer, 6-0, 230, SrOR-
	35	Andy Janovich, 6-1, 225, So.

INJURED-

DID NOT PLAY VS. MICHIGAN STATE

OG-Jake Cotton, 6-6, 305, Jr. OG-Spencer Long, 6-4, 315, Sr. (out for season) **OG**-Mike Moudy, 6-5, 300, Jr. WR-Jamal Turner, 6-1, 185, Jr. QB-Taylor Martinez, 6-1, 210, Sr.

DEFENSE

DEFER	ISE	
Pos.	No.	Name, Ht., Wt., Yr.
DE	9	Jason Ankrah, 6-4, 265, Sr.
	90	Greg McMullen, 6-3, 285, RFr.
DT	53	Thad Randle, 6-1, 290, Sr.
	7	Maliek Collins, 6-2, 300, Fr.
DT	96	Aaron Curry, 6-1, 280, So.
	98	Vincent Valentine, 6-3, 325, RFr.
	55	Kevin Maurice, 6-3, 280, Fr.
DE	44	Randy Gregory, 6-6, 255, SoOR-
	94	Avery Moss, 6-3, 265, RFr.
	91	Donovan Vestal, 6-5, 275, Jr.
BUCK	41	David Santos, 6-0, 225, SoOR-
	25	Nathan Gerry, 6-2, 210, Fr.
	33	Jared Afalava, 6-3, 230, RFr.
MIKE	15	Michael Rose, 5-11, 230, RFr
	52	Josh Banderas, 6-2, 225, Fr.
WILL	41	David Santos, 6-0, 225, SoOR-
	13	Zaire Anderson, 5-11, 220, Jr.
СВ	16	Stanley Jean-Baptiste, 6-3, 220, SrOR-
	5	Josh Mitchell, 5-11, 160, Jr.
s	6	Corey Cooper, 6-1, 210, Jr.
	18	LeRoy Alexander, 6-0, 190, RFr.
S	11	Andrew Green, 6-0, 195, Sr.
	1	Harvey Jackson, 6-2, 210, Jr.
	21	Charles Jackson, 5-11, 175, So.
СВ	17	Ciante Evans, 5-11, 190, Sr.
	4	Mohammed Seisay, 6-2, 200, Sr.
	14	Jonathan Rose, 6-1, 190, So.
NICKEL	17	Ciante Evans, 5-11, 185, Sr.

SPECIAL TEAMS

Pos.	No.	Name, Ht., Wt., Yr.
РК	94	Pat Smith, 5-11, 185, Sr.
	37	Mauro Bondi, 6-0, 200, So.
Р	27	Sam Foltz, 6-1, 200, RFr.
LS	91	Gabriel Miller, 6-0, 235, Fr.
	97	Joseph Rotherham, 6-0, 220, So.
HOLD	27	Sam Foltz, 6-1, 200, RFr.
ко	37	Mauro Bondi, 6-0, 200, So.
KOR 80 Kenny E		Kenny Bell, 6-1, 185, Jr.
	8	Ameer Abdullah, 5-9, 190, JrOR-
	34	Terrell Newby, 5-10, 185, Fr OR -
	2	Alonzo Moore, 6-2, 185, RFr.
PR	1	Jordan Westerkamp, 6-0, 200, RFr.
	34	Terrell Newby, 5-10, 185, Fr.

HUSKERS.COM



CAREER STARTS OFFENSE

OFFENSE
Taylor Martinez, QB43
Jeremiah Sirles, OT
Spencer Long, OG
Kenny Bell, WR
Quincy Enunwa, WR
Ameer Abdullah, IB18
Andrew Rodriguez, OT/OG 18
Brent Qvale, OT
Cole Pensick, C12
Jake Long, TE 11
Jake Cotton, OG8
C.J. Zimmerer, FB7
Cethan Carter, TE
Tommy Armstrong Jr., QB6
Jamal Turner, WR4
Mike Moudy, OG 3
Andy Janovich, FB2
Alonzo Moore, WR 2
Sam Cotton, TE 1
Mark Pelini, C1
Sam Burtch, WR1
DEFENSE
Ciante Evans, CB

SPECIALISTS

Pat Smith, PK	10
Sam Foltz, P	10
Gabe Miller, LS	10

PRONUNCIATION GUIDE

Jared Afalava	OFF-uh-LAH-vuh
Taariq Allen	TUH-reak
Jason Ankrah	AINK-ruh
Josh Banderas	BAN-dair-us
Jared Blum	BLOOM
Mauro Bondi	BOND-ee
Tyson Broekemeier	BROCK-meyer
Cethan Carter	SEE-thun
Brandon Chapek	CHAP-ick
Imani Cross	ih-MAHN-ee
Quincy Enunwa	uh-NOON-wuh
Ciante Evans	see-ON-tay
Joey Felici	feh-LEE-see
Nathan Gerry	Gary
Dustin Glaser	GLAZE-er
Sam Hahn	HAWN
Andy Janovich	JAN-oh-VITCH
Stanley Jean-Baptiste	GENE-bap-TEEST
Boaz Joseph	bow-AS
David Knevel	NEV-ull
Chongo Kondolo CHO	NG-go CON-DOUGH-low
Adam Kucera	COO-chair-UH
Murat Kuzu	murr-AT KOO-zoo
Mike Moudy	MOU-dee
Graham Nabity	
Terrell Newby TARE	-ull (rhymes with Darryl)
Tobi Okuyemi	oak-ooh-YEM-ee
Max Pirman	peer-man
Brent Qvale	KWAL-ee
Mohammed Seisay	SEE-say
Colby Starkebaum	STARK-uh-bomb
Zach Sterup	
Tyler Wullenwaber	
C.J. Zimmerer	ZIM-er-er

2013 NEBRASKA CORNHUSKERS ROSTER

*-Indicates Letters Earned

<u>No.</u>		Name	Pos.	Ht.	Wt.	Yr.	Hometown (High School/College)
8	**	Abdullah, Ameer	IB	5-9	190	Jr.	Homewood, Ala.
80		Ackerman, Jordan	DE	6-3	240	Fr.	Lincoln, Neb. (Southeast)
33		Afalava, Jared	LB	6-3	230	RFr.	South Jordan, Utah (Bingham)
18 7	*	Alexander, LeRoy	S	6-0	190	RFr.	Toledo, Ohio (Whitmer)
13		Allen, Taariq Anderson, Zaire	WR LB	6-3 5-11	195 220	So. Jr.	Weston, Mass. (The Rivers School) Philadelphia, Pa. (Frankford/Riverside CC)
9	***	Ankrah, Jason	DE	6-4	265	Sr.	Gaithersburg, Md. (Quince Orchard)
4		Armstrong Jr., Tommy	QB	6-1	220	RFr.	Cibolo, Texas (Steele)
33		Bailey, Christian	WR	5-11	195	Fr.	San Clemente, Calif.
21		Balke, Alex	WR	6-2	190	Fr.	Iowa City, Iowa (Regina)
52		Banderas, Josh	LB	6-2	225	Fr.	Lincoln, Neb. (Southwest)
80	**	Bell, Kenny	WR	6-1	185	Jr.	Boulder, Colo. (Fairview)
98		Bellar, Jordan	Р	6-0	165	Fr.	Norfolk, Neb. (Norfolk Catholic)
83		Blum, Jared	TE	6-4	240	RFr.	Gretna, Neb.
37	*	Bondi, Mauro	РК	6-0	205	So.	Boca Raton, Fla. (West Boca Raton)
9		Broekemeier, Tyson	QB	6-1	190	So.	Aurora, Neb.
9	*	Burtch, Sam	WR	6-3	195	So.	Murdock, Neb. (Elmwood-Murdock)
11		Carter, Cethan	TE	6-4	240	Fr.	Metairie, La. (Archbishop Rummel)
51 7		Chapek, Brandon Collins, Maliek	OL DT	6-5 6-2	305 300	Sr. Fr.	Wahoo, Neb. (Bishop Neumann) Kansas City, Mo. (Center)
6	**	Cooper, Corey	S	6-1	215	Jr.	Maywood, Ill. (Proviso East)
68	**	Cotton, Jake	OL	6-6	305	Jr.	Lincoln, Neb. (Southeast)
84		Cotton, Sam	TE	6-4	235	RFr.	Lincoln, Neb. (Southeast)
67		Criss, Scott	OL	6-3	275	Sr.	Omaha, Neb. (Creighton Prep/Wyoming)
32	*	Cross, Imani	IB	6-1	225	So.	Gainesville, Ga. (North Hall)
96		Curry, Aaron	DT	6-1	280	So.	Keller, Texas (Fossil Ridge)
23	*	Davie, Daniel	CB	6-1	185	So.	Beatrice, Neb.
88		Dzuris, Ross	DE	6-3	245	RFr.	Plattsmouth, Neb.
18	***	Enunwa, Quincy	WR	6-2	225	Sr.	Moreno Valley, Calif. (Rancho Verde)
17	***	Evans, Ciante	CB	5-11	190	Sr.	Arlington, Texas (Juan Seguin)
49		Evans, Erik	TE	6-3	220	Fr.	Waverly, Neb.
88	**	Evans, Tyler	WR	6-1	195	Jr.	Waverly, Neb.
31 59		Felici, Joey	CB	5-9	175	Jr.	Omaha, Neb. (Millard South)
27		Finnin, Matt Foltz, Sam	OL P	6-7 6-1	305 200	Jr. RFr.	Crete, III. (Monee/College of DuPage) Grand Island, Neb.
57		Fordon, Jack	LB	6-2	200	Fr.	Frankfort, Ill. (Providence Catholic)
30		Foster, Derek	CB	5-11	190	Jr.	Elm Creek, Neb.
42		Foster, Trey	TE	6-0	240	RFr.	Lincoln, Neb. (Southeast)
23		Frazier, King	IB	6-0	220	RFr.	Lee's Summit, Mo. (Lee's Summit)
17		Fyfe, Ryker	QB	6-2	190	RFr.	Grand Island, Neb.
95		Gangwish, Jack	DE	6-2	260	So.	Wood River, Neb.
25		Gerry, Nathan	LB	6-2	210	Fr.	Sioux Falls, S.D. (Washington)
81		Gladney, Kevin	WR	6-1	185	Fr.	Akron, Ohio (Firestone Senior)
52		Glaser, Dustin	OL	6-3	285	Fr.	Flower Mound, Texas
58	**	Graeber, Steve	DT	6-1	250	Fr.	Omaha, Neb. (Millard North)
11 44		Green, Andrew	DB	6-0	195 255	Sr.	San Antonio, Texas (James Madison) Fishers, Ind. (Hamilton Southeastern/Arizona Western CC)
44 99	*	Gregory, Randy Guy, Jay	DE DT	6-6 6-1	255 290	So. So.	Houston, Texas (Eisenhower)
73		Hahn, Sam	OL	6-6	295	RFr.	DeWitt, Neb. (Tri-County/North Dakota State)
72		Hannon, Zach	OL	6-5	295	Fr.	Kansas City, Mo. (Rockhurst)
85		Hart, Greg	TE	6-5	225	Fr.	Dayton, Ohio (Archbishop Alter)
45		Hovey, Lane	WR	6-4	205	RFr.	Adel, Iowa (Adel-Desoto-Minburn)
21	*	Jackson, Charles	S	5-11	175	So.	Spring, Texas (Klein Collins)
1	**	Jackson, Harvey	S	6-2	210	Jr.	Fresno, Texas (Hightower)
15		Jackson, Ishmail	WR	5-11	175	Fr.	Miami, Fla. (South Broward)
29	.4.	Jameson, Seth	S	6-1	205	Sr.	Southlake, Texas (Southlake Carroll)
35	*	Janovich, Andy	FB	6-1	225	So.	Gretna, Neb.
16	**	Jean-Baptiste, Stanley	CB	6-3	220	Sr.	Miami, Fla. (Miami Central/Fort Scott CC)
50 79		Johns, Garret Johnson Jr., Dwayne	DL OL	6-0 6-6	280 275	RFr. Fr.	Aurora, Neb. Houston, Texas (Bellaire)
79 38		Jordan, Harrison	FB	6-6 5-10	275	Fr.	Omaha, Neb. (Westside)
12		Joseph, Boaz	DB	6-1	230 190	Fr.	Weston, Fla. (Cypress Bay)
12	*	Kellogg III, Ron	QB	6-1	220	Sr.	Omaha, Neb. (Westside)
89		Ketter, Connor	TE	6-5	220	Fr.	Norfolk, Neb. (Norfolk Catholic)
77		Knevel, David	OL	6-9	305	Fr.	Brantford, Ontario, Canada (Pauline S. Johnson Collegiate)
70		Kondolo, Chongo	OL	6-4	290	Jr.	Carrollton, Texas (Creekview/Fresno City College)
53		Kucera, Adam	OL	6-6	315	So.	Litchfield, Neb.
24		Kuzu, Murat	IB	5-11	200	So.	Plano, Texas (Plano Senior High)
_							

HUSKERS.COM



NUMERICAL ROSTER No. Name......Pos.

1 **	Harvey JacksonS
1	•
	Jordan Westerkamp WR
2	Alonzo Moore WR
5	Taylor MartinezQB
3	Marcus Newby LB
4	Tommy Armstrong JrQB
4 *	Mohammed SeisayCB
5 **	Josh MitchellCB
5	Johnny StantonQB
6 **	Corey CooperS
° 7 *	Taarig Allen WR
7	Maliek CollinsDT
	Ameer AbdullahIB
0	
8	D.J. Singleton DB
9	Jason Ankrah DE
9 *	Sam Burtch WR
9	Tyson BroekemeierQB
10 **	Jamal Turner WR
11	Cethan CarterTE
11 **	Andrew GreenCB
12	Boaz JosephDB
12 *	Ron Kellogg IIIQB
12	Zaire AndersonLB
14	Jonathan RoseCB
15	Ishmail Jackson WR
15	Michael Rose LB
16 **	Stanley Jean-BaptisteCB
16	Evan WilliamsQB
17 ***	Ciante EvansCB
17	Ryker FyfeQB
18	LeRoy AlexanderS
18 ***	Quincy Enunwa WR
19 **	Wil RichardsS
21	Alex Balke WR
21 *	
	Charles JacksonS
22	Anthony RidderCB
23 *	Daniel DavieCB
23	King FrazierRB
24	Murat KuzuIB
24 *	Austin Williams LB
25	Nathan GerryLB
26	Zach Stovall DB
27	Sam FoltzP
28	Adam TaylorIB
29	Seth JamesonS
29	Graham NabityIB
20	
30	Derek FosterCB
30	Richard Wynne Jr WR
31	Joey FeliciCB
31 **	C.J. ZimmererFB
32 *	Imani CrossIB
33	Christian Bailey WR
33	Jared AfalavaLB
34	Terrell NewbyIB
35 *	Andy JanovichFB
36	Drake Martinez DB
30 37 *	Mauro BondiPK
38	Harrison JordanFB
39	Jordan Nelson WR
40	Max PirmanTE
41 **	Jake LongTE
41 *	David Santos LB
42	Trey FosterTE
43 **	Trevor Roach LB
44	Randy Gregory DE
44	
44	Mitch McCannFB
44 45	
	Mitch McCannFB Lane Hovey WR A.J. Natter DE



47	Grant Schumachar	DV	95		Lindsay, Spencer	PK	5-9	195	RFr.	Kearney, Neb.
47 48	Grant Schumacher Tobi Okuyemi		75		Long, Chris	OL	6-4	280	So.	Blair, Neb.
48 49	Erik Evans		41	**	Long, Jake	TE	6-4	240	Sr.	Elkhorn, Neb.
49	Chris Weber		61	**	Long, Spencer	OL	6-4	315	Sr.	Elkhorn, Neb.
50	Garret Johns		51		Love, Courtney	LB	6-1	230	Fr.	Youngstown, Ohio (Cardinal Mooney)
51	Brandon Chapek		36		Martinez, Drake	DB	6-2	200	Fr.	Laguna Beach, Calif.
51	Courtney Love		3	***	Martinez, Taylor	QB	6-1	210	Sr.	Corona, Calif. (Centennial)
52	Josh Banderas		55		Maurice, Kevin	DT	6-3	280	Fr.	Orlando, Fla. (Freedom)
52	Dustin Glaser		44		McCann, Mitch	FB	6-0	220	RFr.	Omaha, Neb. (Burke)
53	Adam Kucera		90		McMullen, Greg	DE	6-3	285	RFr.	Akron, Ohio (Hoban)
53 ***	Thad Randle		91		Miller, Gabe	LS	6-0	235	Fr.	Mishawaka, Ind. (Penn)
54	Robby Painter		5	**	Mitchell, Josh	CB	5-11	160	Jr.	Corona, Calif. (Eleanor Roosevelt)
55	Kevin Maurice	DT	2		Moore, Alonzo	WR	6-2	185	RFr.	Winnfield, La. (Winnfield Senior)
55	Paul Thurston	OL	94		Moss, Avery	DE	6-3	265	RFr.	Tempe, Ariz. (Corona Del Sol)
56 *	Mark Pelini	OL	74		Moudy, Mike	OL	6-5	300	Jr.	Castle Rock, Colo. (Douglas County)
56	Brad Simpson	LB	29		Nabity, Graham	IB	6-0	210	RFr.	Omaha, Neb. (Elkhorn)
57	Jack Fordon	LB	45		Natter, A.J.	DE	6-5	240	Fr.	Milton, Wis.
57 *	Zach Sterup	OL	39		Nelson, Jordan	WR	5-7	180	RFr.	Omaha, Neb. (Burke)
58	Steve Graeber		3		Newby, Marcus	LB	6-1	213	Fr.	North Potomac, Md. (Quince Orchard)
58	Corey Whitaker		34		Newby, Terrell	IB	5-10	185	Fr.	Los Angeles, Calif. (Chaminade)
59	Matt Finnin		69	*	Nickens, Brodrick	DT	6-5	305	Sr.	Alliance, Neb.
59	Colby Starkebaum		48		Okuyemi, Tobi	DT	6-2	280	Jr.	Maple Grove, Minn. (Wayzata)
61 **	Spencer Long		54		Painter, Robby	OL	6-4	275	RFr.	Centennial, Colo. (Grandview)
62 ***	Cole Pensick		56	*	Pelini, Mark	OL	6-0	295	Jr.	Youngstown, Ohio (Cardinal Mooney)
63 ***	Andrew Rodriguez		62	***	Pensick, Cole	OL	6-2	275	Sr.	Lincoln, Neb. (Northeast)
65 *	Ryne Reeves		40		Pirman, Max	TE	6-5	230	So.	Orrville, Ohio
66 67	Dylan Utter		78		Price, Givens	OL	6-4	295	So.	Houston, Texas (Alief Taylor)
68 **	Scott Criss Jake Cotton		76	***	Qvale, Brent	OL	6-7	315	Sr.	Williston, N.D.
69 *	Brodrick Nickens		53	***	Randle, Thad	DT	6-1	290	Sr.	Galena Park, Texas (North Shore)
70	Chongo Kondolo		97		Rath, Logan	DL	6-4	277	RFr.	Aurora, Neb. (Giltner/South Dakota State)
71 ***	Jeremiah Sirles		65	*	Reeves, Ryne	OL	6-3	295	So.	Crete, Neb.
72	Zach Hannon		87		Reilly, Brandon	WR	6-1	190	RFr.	Lincoln, Neb. (Southwest)
73	Sam Hahn		19	**	Richards, Wil	S	5-11	190	Sr.	Lee's Summit, Mo. (West)
74	Mike Moudy		22		Ridder, Anthony	CB	6-2	200	So.	West Point, Neb. (Central Catholic)
75	Chris Long		43	**	Roach, Trevor	LB	6-2	230	Jr.	Elkhorn, Neb.
76 ***	Brent Qvale		63	***	Rodriguez, Andrew	OL	6-6	330	Sr.	Aurora, Neb.
77	David Knevel		14		Rose, Jonathan	CB	6-1	190	So.	Leeds, Ala. (Leeds/Auburn)
78	Givens Price		15		Rose, Michael	LB	5-11	230	RFr.	Kansas City, Mo. (Rockhurst)
79	Dwayne Johnson Jr	OL	97		Rotherham, Joseph	LS	6-0	220	So.	Green Bay, Wis. (Notre Dame de la Baie Academy)
80 **	Kenny Bell	WR	41	*	Santos, David	LB	6-0	225	So.	Spring, Texas (Klein Collins)
80	Jordan Ackerman	DE	47		Schumacher, Grant	PK	5-9	155	Fr.	Lincoln, Neb. (Pius X)
81	Kevin Gladney	WR	4	*	Seisay, Mohammed	CB	6-2	200	Sr.	Springfield, Va. (Eastern Arizona CC/Memphis)
82	Tyler Wullenwaber		56		Simpson, Brad	LB	6-0	215	RFr.	Omaha, Neb. (Ralston)
83	Jared Blum	TE	8		Singleton, D.J.	DB	6-1	200	Fr.	Jersey City, N.J. (St. Peter's Prep)
84	Sam Cotton		71	***	Sirles, Jeremiah	OL	6-6	310	Sr.	Lakewood, Colo. (Bear Creek)
85	Greg Hart		94		Smith, Pat	PK	5-11	185	Sr.	Quincy, Ill. (Western Illinois)
86	David Sutton		5		Stanton, Johnny	QB	6-2	225	Fr.	Rancho Santa Margarita, Calif. (Santa Margarita Catholic)
87	Brandon Reilly		59		Starkebaum, Colby	LB	6-1	210	Sr.	Sterling, Colo.
88	Ross Dzuris		57	*	Sterup, Zach	OL	6-8	315	So.	Hastings, Neb. (Hastings St. Cecilia)
88 **	Tyler Evans		26		Stovall, Zach	DB	5-11	185	Fr.	Bellevue, Neb. (Bellevue East)
89	Connor Ketter		86		Sutton, David	TE	6-3	240	So.	Lincoln, Neb. (Southeast)
90	Greg McMullen		28		Taylor, Adam	IB	6-2	210	Fr.	Katy, Texas
91 91	Gabe Miller		55		Thurston, Paul	OL	6-5	290	RFr.	Arvada, Colo. (Arvada West)
91 92 *	Donovan Vestal		10	**	Turner, Jamal	WR	6-1	185	Jr.	Arlington, Texas (Sam Houston)
	Kevin Williams Avery Moss		66		Utter, Dylan	OL	6-1	275	RFr.	Papillion, Neb. (Papillion-LaVista)
94 94	Pat Smith		98		Valentine, Vincent	DT	6-3	325	RFr.	Edwardsville, III.
94 95	Jack Gangwish		91		Vestal, Donovan	DE	6-5	275	Jr.	Arlington, Texas (Bowie)
95 95	Spencer Lindsay		49		Weber, Chris	LB	6-3	200	Fr.	Elkhorn, Neb.
96	Aaron Curry		1		Westerkamp, Jordan	WR	6-0	200	RFr.	Lombard, III. (Montini Catholic)
90 97	Logan Rath		58		Whitaker, Corey	OL	6-4	275	RFr.	Murrieta, Calif. (Vista Murrita)
97	Joseph Rotherham		24	*	Williams, Austin	LB	6-0	205	Jr.	Omaha, Neb. (Burke)
98	Jordan Bellar		16		Williams, Evan	QB	5-11	175	RFr.	FosterCity, Calif. (Archbishop Rioradan/Tilton School)
98	Vincent Valentine		92	*	Williams, Kevin	DT	6-2	280	So.	Holland, Ohio (Springfield)
99 *	Jay Guy		82		Wullenwaber, Tyler	WR	6-1	195	So.	Utica, Neb. (Centennial)
	es letters earned		30		Wynne Jr., Richard	WR	5-9	180	So.	Omaha, Neb. (Creighton Prep)
			31	**	Zimmerer, C.J.	FB	6-0	230	Sr.	Omaha, Neb. (Gross)
					·					



HARVEY JACKSON

Safety Junior | 6-2 | 210 Fresno, Texas

SEASON HIGHS

Tackles - 7 vs. Southern Miss, SDSU; Sacks - None; Tackles for Loss - 1 vs. Southern Miss; QB Hurries - None; PBUs - None; Interceptions - None

CAREER STATISTICS

0/11/2 21		00			
Year	G/GS	TT	Sacks	TFL	PBU
2010	Redshi	rt			
2011	12/0	8	0.0-0	0-0	0
2012	13/1	13	0.0-0	0-0	1
2013	10/3	33	0.0-0	1-3	0
Totals	35/4	54	0.0-0	1-3	1

2013 GAME BY GAME

Wyoming: Started the season opener and tied his previous career high with four tackles. Southern Miss: Led the team with a career-best seven tackles... added his first career tackle for loss in the fourth quarter. UCLA: Posted five tackles, including four solo stops. SDSU: Tied his career high with seven tackles, including four solo stops. Illinois: Produced three tackles against the Illini... played his 30th career game at Nebraska. Purdue: Finished the game tied for second on the team with four tackles, including three solo stops. Minnesota: Came off the bench to make three tackles. Northwestern: Saw time off the bench, but didn't record any stats. Michigan: Played against the Wolverines, but didn't record any stats. Michigan State: Played in his 35th career game, but didn't record any stats.

JORDAN WESTERKAMP

Wide Receiver	
R. Freshman 6-0 200	
Lombard, Ill.	Ί

SEASON HIGHS

Catches - 4 vs. Northwestern; Receiving Yards - 104 vs. Northwestern; Receiving TDs - 1 vs. Northwestern; Long - 49 vs. Northwestern

CAREER RECEIVING STATISTICS

Year	G/G	5	No.	Ya	rds	TD		
2012	Re	dshirt						
2013	10/0		15	22	21	1		
Totals	10/0		15	22	21	1		
CAREE	CAREER RETURN STATISTICS							
Year	G/GS	KR	Yards		PR	Yards	TD	
<u>Year</u> 2012	G/GS Reds		Yards		PR	Yards	TD	
			Yards		PR	Yards	<u>TD</u>	
2012	Reds	hirt	Yards	TD			<u>TD</u> 0 0	

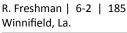
2013 GAME BY GAME

Wyoming: Saw time off the bench in the season opener, but didn't record a catch. Southern Miss: Caught a pair of passes for 15 yards against the Golden Eagles. UCLA: Came off the bench to catch one pass for four yards. SDSU: Caught one pass for 11 yards... also rushed once for seven yards and returned a punt for nine yards. Illinois: Didn't record a catch against the Illini... returned one punt for no yards. Purdue: Finished second on the team in receptions and yards, with a careerhigh three grabs for 53 yards... also returned four punts for seven yards and one kickoff for 15 yards. Minnesota: Caught a career-high three passes for the second-straight game also returned three punts for 17 yards... returned one punt 19 yards, the longest punt return by a Husker in 2013. Northwestern: Caught a 49-yard Hail Mary touchdown pass from Ron Kellogg III as time expired to propel Nebraska to a 27-24 win over the Wildcats... game-winning touchdown was the first of his career... capped a career-high 104-yard receiving day on a career-best four catches. Michigan: Caught one pass for 27 yards... also returned a pair of punts, including a season-long 17-yard return. Michigan State: Returned a pair of punts for negative four yards.

ALONZO MOORE



Wide Receiver



2

SEASON HIGHS

1

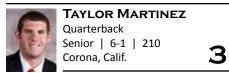
Catches – 4 vs. Northwestern; Receiving Yards – 43 vs. Northwestern; Receiving TDs - None; Long - 19 vs. SDSU

CAREER RECEIVING STATISTICS

Year	G/GS	No.	Yards	TD
2012	Redshi	rt		
2013	9/2	6	75	0
Totals	9/2	6	75	0

2013 GAME BY GAME

Wyoming: Saw time in the season opener, but didn't record any stats. Southern Miss: Played against the Golden Eagles, but didn't record any stats. UCLA: Did not play against the Bruins. SDSU: Made his first career catch, a 19-yard reception from Ron Kellogg III in the fourth quarter. Illinois: Made his first career start, as the Huskers opened in a three wide receiver set... didn't record a catch in the game. Purdue: Played against the Boilermakers, but didn't record a catch. Minnesota: Made his second career start... caught a pass on NU's first offensive play of the game for 13 yards. Northwestern: Caught four passes for 43 yards, setting career bests in both categories... returned a pair of kicks for 45 yards. Michigan: Saw time off the bench, but didn't record a catch. Michigan State: Saw time off the bench, but didn't record any stats.



SEASON HIGHS

Passing Attempts – 35 vs. UCLA; Completions – 21 vs. UCLA; Passing Yards - 203 vs. UCLA; Long Pass - 42 at Minnesota; Passing TDs - 3 vs. UCLA, Wyoming, Southern Miss

Rushes - 13 vs. Wyoming; Rushing Yards - 80 vs. Wyoming; Rushing TDs - None; Long Run - 35 at Minnesota

CAREER PASSING STATISTICS

Year	G/GS	CompAttInt.	Yards	TD			
2009	Redshir	t					
2010	13/12	116-196-7	1,631	10			
2011	13/13	162-288-8	2,089	13			
2012	14/14	228-368-12	2,871	23			
2013	4/4	69-120-2	667	10			
Totals	44/43	575-960-29	7,258	56			

CAREER RUSHING STATISTICS

Year	G/GS	Att.	Yards	TD
2009	Redshir			
2010	13/12	162	965	12
2011	13/13	188	874	9
2012	14/14	195	1,019	10
2013	4/4	40	117	0
Totals	44/43	585	2,975	31

2013 HONORS

Nebraska Team Captain (1-of-4) Walter Camp Award Watch List

Davey O'Brien Award Watch List Manning Award Watch List

2013 GAME BY GAME

Wyoming: Became the first Nebraska guarterback to start four consecutive season openers and made his 40th career start at guarterback... completed 17-of-22 passes for 155 yards and three touchdowns... also rushed 16 times for 80 yards. Southern Miss: Completed 15-of-23 passes for 170 yards and three touchdowns... fifth career game with three or more touchdown passes... rushed six times for 34 yards. UCLA: Completed 21-of-35 passes for 203 yards and three touchdowns... 203 passing yards increased his school-record

career passing total to 7,119 yards... three touchdown passes marked the sixth time in his career he has thrown for three or more touchdowns, including each of the first three games this season... accounted for 190 yards of total offense, pushing his school-record total to 10,078 yards... is just the ninth quarterback in Big Ten history with 10,000 career total offense yards. SDSU: Missed the game due to injury ... snapped streak of 32 consecutive games started... first missed start since at Colorado in 2010. Illinois: Missed his second straight game due to turf toe. Purdue: Missed his third straight game due to turf toe. Minnesota: Made his first start since Sept. 14 against UCLA... completed 16-of-30 passes for 139 yards with one touchdown ... rushed eight times for 16 yards, including a season-long 35-yard run in the third quarter... increased his career rushing total to 2,975 yards, moving him within 25 yards of becoming the 16th quarterback in FBS history to rush for 3,000 career yards and just the third guarterback in Big Ten history to achieve that milestone. Northwestern: Didn't play against the Wildcats due to injury. *Michigan:* Didn't play at Michigan due to injury. Michigan State: Didn't play due to injury.



TOMMY ARMSTRONG JR. Quarterback

4

R. Freshman | 6-1 | 220 Cibolo, Texas

SEASON HIGHS

Passing Attempts – 29 vs. Northwestern; Completions – 15 vs. Northwestern; Passing Yards - 173 vs. Northwestern; Long Pass - 38 vs. Michigan State; Passing TDs - 2 vs. Illinois, vs. Michigan State

Rushes - 17 vs. Northwestern; Rushing Yards - 69 vs. Northwestern; Rushing TDs - 1 vs. Northwestern, at Purdue; Long - 15 vs. Northwestern

CAREER PASSING STATISTICS

Year	G/GS	CompAttInt.	Yards	TD
2012	Redshi	rt		
2013	7/6	61-115-7	792	7
Totals	7/6	61-115-7	792	7

CAREER RUSHING STATISTICS

Year	G/GS	Att.	Yards	TD
2012	Redshi	rt		
2013	7/6	56	175	2
Totals	7/6	56	175	2

2013 GAME BY GAME

Wyoming: Didn't play in the season opener. Southern Miss: Saw action off the bench... didn't attempt a pass, but did run four times for 23 yards. UCLA: Did not play against the Bruins. SDSU: Made his first career start... completed 12-of-15 passes for 169 yards and one touchdown... also rushed five times for 38 yards... guided Nebraska to touchdowns on each of the first three drives he led, including a 66-yard TD drive on just four plays to open the game. Illinois: Started his second straight game for the injured Taylor Martinez... completed 8-of-13 passes for 135 yards and two touchdowns... also rushed for 18 yards... guided Nebraska to touchdowns on each of his first three drives. Purdue: Had a three-yard rushing touchdown in the first quarter, his first career rushing touchdown... was the first by a Nebraska quarterback this season... was 6-of-18 through the air for 43 yards... also threw three interceptions, his first interceptions of the season. Minnesota: Didn't play against the Gophers. Northwestern: Made his fourth career start... rushed 17 times for 69 yards, including a five-yard touchdown run to open the scoring ... rushing attempts and yardage were both career highs... completed 15-of-29 passes for 173 yards and one touchdown in the game, including completing nine of his first 10 pass attempts... his 173 passing yards were a career best, bettering his 169 passing yards against South Dakota State. Michigan: Led the Huskers to a 17-13 win at Michigan... snapped a 19-game home winning streak and was the first home loss in the Brady Hoke era... was 11-for-19 for 139 yards and one touchdown... also ran 12 times for 13 yards... was 5-for-7 for 59 yards passing and

added seven yards rushing on the game-winning drive... accounted for 66 total yards on the drive and threw the winning touchdown pass to Ameer Abdullah with 2:03 left. Michigan State: Lost his first game as Nebraska's starting quarterback after starting 5-0... was 9-of-21 for 143 yards and a season-high tying two touchdowns, including a 32-yard strike to Sam Burtch and a season-long 38-yard pass to Kenny Bell... also ran five times for nine yards.



JOSH MITCHELL Cornerback Junior | 5-11 | 160 Corona, Calif.

SEASON HIGHS

Tackles - 5 vs. Wyoming, Southern Miss; Sacks - None; Tackles for Loss - 3 vs. Southern Miss; QB Hurries - 1 vs. Wyoming, vs. Michigan State; PBUs - 1 at Michigan, vs. Northwestern, at Purdue, vs. Wyoming, SDSU; Interceptions - None

CAREER STATISTICS

	•					
Year	G/GS	TT	Sacks	TFL	PBU	INT
2010	Redsh	irt				
2011	8/1	5	0.0-0	0-0	1	0
2012	13/8	29	1.0-1	2-6	5	1
2013	10/6	25	0.0-0	1-7	5	0
Totals	31/15	59	1.0-1	3-13	11	1

2013 GAME BY GAME

Wyoming: Started the season opener, his 10th career start... tied Nathan Gerry for second on the team with five tackles... added a pass break-up and a quarterback hurry. Southern Miss: Finished second on the team for the second-straight week with five tackles... totaled a career-high three tackles for loss... had two career TFL's entering the game in his first 22 career games. UCLA: Started at cornerback... made four tackles, including three solo stops. SDSU: Played in his 25th game at Nebraska and made his 50th career tackle... finished the game with three tackles and one break-up. Illinois: Saw significant time at cornerback off the bench, but didn't record any stats. Purdue: Started at cornerback ... posted one tackle and one pass break-up. Minnesota: Made three tackles off the bench, including one TFL. Northwestern: Started the game, totaled one tackle and one pass break-up... helped limit the Wildcats to 81 yards passing. Michigan: Made a pair of tackles and produced one pass break-up in his 30th career game at Nebraska. Michigan State: Saw time off the bench ... made two tackles, both solo, and recorded a quarterback hurry.



COREY COOPER Safety Junior | 6-1 | 215

Maywood, III.

SEASON HIGHS

Tackles - 12 vs. UCLA; Sacks - 1 vs. Northwestern, vs. SDSU; Tackles for Loss - 1 vs. Michigan State, at Michigan, vs. Northwestern, vs. UCLA, SDSU; QB Hurries - None; PBUs - 1 vs. Wyoming; Interceptions - 1 vs. Southern Miss

CARFER STATISTICS

CARLER STATISTICS						
Year	G/GS	TT	Sacks	TFL	PBU	INT
2010	Redsł	nirt				
2011	11/1	9	0.0-0	0-0	0	0
2012	14/3	17	0.5-1	2-8	0	0
2013	10/10	68	2.0-16	5-19	1	1
Totals	35/14	94	2.5-17	7-27	1	1

2013 GAME BY GAME

Wyoming: Started the season opener, as NU opened with six defensive backs... tied a then-career high with four tackles and notched his first career pass break-up. Southern Miss: Tied a then-career high for the second-straight week with four tackles... produced his first career interception with a pick in the endzone in the fourth quarter... was NU's fourth interception of the night. UCLA: Shattered his previous best of four tackles with a team-high 12... notched his third career TFL. SDSU: Tied Zaire Anderson for the team lead with 10 tackles...

had seven solo stops... picked up his first sack of the season and his second TFL of the year. Illinois: Recorded double-digit tackles for the third straight game ... finished second on the team with 10 stops in his 30th career game. Purdue: Had a pair of tackles in his 10th career start. Minnesota: Finished third on the team with six tackles, including four solo stops. Northwestern: Finished second on the team with seven tackles, including his second sack of the season. MIchigan: Produced five tackles, all solo, including his fourth TEL of the season. Michigan State: Tied four other Huskers for the team lead in tackles with eight, including five solo stops... added his fifth TFL of the season in his 35th career game.

-	MALIEK COLLINS	
3.50	Defensive Tackle	
(書)	Freshman 6-2 300	7
	Kansas City, Mo.	

SFASON HIGHS

5

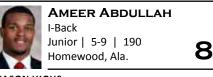
Tackles - 3 vs. Southern Miss; Sacks - 1 vs. Southern Miss; Tackles for Loss - 1 vs. Southern Miss, UCLA; QB Hurries - 1 at Purdue; PBUs - None; Interceptions - None

1.0-10

CAREER STATISTICS							
Year	G/GS	TT	Sacks	TFL			
2013	9/0	7	1.0-10	2-10			
Totals	9/0	7	1.0-10	2-10			

2013 GAME BY GAME

Wyoming: Saw time in the game, but didn't record any stats. Southern Miss: Produced NU's first sack of the season, a 10vard loss of USM guarterback Allan Bridgford... also forced a fumble on the sack that was recovered by the Golden Eagles... totaled three tackles in the win. UCLA: Came off the bench and recorded a TFL, his only tackle of the game. SDSU: Played against the Jackrabbits, but didn't record any stats. Illinois: Saw time at defensive tackle off the bench... finished the game with one tackle. Purdue: Saw time off the bench against the Boilermakers... recorded his first career OB hurry. Minnesota: Saw time off the bench against the Gophers, but didn't total any stats. Northwestern: Saw time off the bench, but didn't record any stats. Michigan: Didn't play at Michigan. Michigan State: Saw time off the bench and made a pair of tackles.



SEASON HIGHS

6

Rushes – 27 at Michigan; Rushing Yards – 225 vs. Illinois; Long Run - 62 vs. Wyoming; Rushing TDs – 2 vs. Southern Miss. vs. Illinois

Catches – 4 vs. Southern Miss; Receiving Yards – 50 vs. UCLA; Receiving TDs - 1 vs. Michigan State, at Michigan; Long – 40 vs. UCLA

CAREER RUSHING STATISTICS

Year	G/GS	Att.	Yards	TD			
2011	13/0	42	150	3			
2012	14/7	226	1,137	8			
2013	10/10	206	1,336	7			
Totals	37/17	474	2,623	18			
CAREER RECEIVING STATISTICS							
CAREE	R RECEIVIN	IG STATIS	TICS				
CAREEI <u>Year</u>	R RECEIVIN G/GS	IG STATIS No.	TICS Yards	TD			
				<u>TD</u> 0			
Year	G/GS	No.	Yards				
<u>Year</u> 2011	G/GS 13/0	No. 1	Yards 11	0			

Totals	37/17	47	380	4
2013	10/10	22	191	2
2012	14/7	24	178	2

CAREER RETURN STATISTICS

Year	G/GS	KR	Yards	TD	PR	Yards	TD
2011	13/0	26	763	1	15	107	0
2012	14/7	17	360	0	16	209	1
2013	10/10	2	39	0	0	0	0
Totals	37/17	45	1,162	1	31	316	1

SCHOOL RECORD

Most Single-Game Kickoff Return Yards - 211 vs. Fresno State

2013 HONORS

Doak Walker Award Watch List Walter Camp Award Watch List Big Ten Offensive Player of the Week (Oct. 7)

2013 GAME BY GAME

Wyoming: Led Nebraska's rushing attack with 114 yards on 19 carries to help the Huskers rack up 375 yards on the ground... had a career-long 62-yard run in the second quarter to set up a Nebraska touchdown... previous career long rush was 45 yards against Arkansas State last season. Southern Miss: Rushed 17 times for 114 yards, with a three-yard touchdown run in the second quarter and a 37-yard TD run in the third quarter... also caught four passes for 16 yards. UCLA: Started his 10th career game and played in his 30th... rushed 23 times for 98 yards... finished two yards short of picking up his ninth career 100-vard game... caught three passes for 50 vards to account for 148 all-purpose yards. SDSU: Rushed 15 times for a then-season-high 139 yards, including a one-yard TD run in the second quarter... also caught three passes for 46 yards to account for 185 all-purpose yards... Illinois: Rushed 20 times for a career-high 225 yards and two touchdowns... 200yard rushing game was the first by a Nebraska player since Taylor Martinez ran for 205 yards on 17 carries at Michigan State in 2012... 225 rushing yards were the most by an NU player since Roy Helu Jr. rushed for a school-record 307 yards against Missouri on Oct. 30, 2010... had a 30-yard run in the first quarter to set up the game's opening score... added a 43vard touchdown run in the third quarter, and an additional 33-yard run in the third quarter. Purdue: Rushed 20 times for 126 yards and one touchdown... surpassed 2,000 career rushing yards to became the 28th player in Nebraska history to rush for 2,000 career yards... is the 12th player to reach 2,000 yards before the end of his junior year... had a 33-yard run on the final play of the third quarter, marking his seventh run of at least 30 yards this season. Minnesota: Rushed 19 times for 165 yards, his sixth 100-yard rushing game of the season and 12th of his career. Northwestern: Rushed 24 times for 127 yards today to push his season rushing total to 1,108... became the first player to reach 1,000 yards in eight or fewer games since Ahman Green had 1,098 rushing yards through eight games in 1997... is the eighth player in Nebraska history to rush for 1,000 yards in back-to-back seasons... added three receptions for 31 yards - all on the game-winning drive - including a 16-yard catch and run to convert 4th-and-15... added two kick returns for 39 yards to finish with 197 allpurpose yards. Michigan: Rushed 27 times for 105 yards to push his season rushing total to 1,213... rushing total was the sixth-most yards for a Nebraska player through nine games... became only the eighth player in school history to reach 2,500 career rushing yards before the end of his junior season ... totaled 110 all-purpose yards and moved into third place on the Nebraska career all-purpose yardage list. Michigan State: Rushed 22 times for 123 yards... most rushing yards against Michigan State's top-ranked rush defense in 2013... first runner to top the century mark against Michigan State since 2012 when Abdullah rushed for 110 yards against the Spartans and guarterback Taylor Martinez had 205 yards rushing against the MSU defense... with his 123 rushing yards, pushed his season rushing total to 1,336 good for ninth place on the NU single-season rushing list ... rushing total is the sixth-most yards for a Nebraska player through 10 games... rushed for 100 yards for the ninth time in 10 games in 2013 and the 15th time in his career... nine 100-yard rushing games ties for the fourth-most in a season in Nebraska history ... the 15 career 100-yard rushing games are tied for fifth in school history... seven straight 100-yard rushing games is tied for the fifth-longest streak in school history... increased his career rushing total to 2,623 and moved up two spots to 14th on the NU career rushing list... passed Correll Buckhalter (2,522) and Jammal Lord (2,573)... moved within 154 yards of the top 10 on the Nebraska career rushing list.



JASON ANKRAH

Defensive End Senior | 6-4 | 265 Gaithersburg, Md.

SEASON HIGHS

Tackles - 4 vs. Michigan State; Sacks - 1 vs. Northwestern vs. Illinois; Tackles for Loss - 2 vs. Illinois; QB Hurries - 1 vs. Michigan State, vs. Wyoming; PBUs - 2 vs. Michigan State; Interceptions - 1 vs. Illinois

CAREER STATISTICS

Year	G/GS	TT	Sacks	TFL	INT
2009	Redshi	rt			
2010	10/0	2	0.0-0	0-0	0
2011	12/9	17	1.0-2	3-4	0
2012	14/9	26	2.0-13	6-21	0
<u>2013</u>	10/10	23	2.0-14	6-26	1
Totals	46/28	70	5.0-29	15-51	1

2013 GAME BY GAME

Wyoming: Started at defensive end in the season opener... contributed a pair of tackles in the 37-34 win. Southern Miss: Made his 20th career start against the Golden Eagles... brought his career tackle total to 50 with three tackles in the game, including his first TFL of the season. UCLA: Started at defensive end and made two tackles. SDSU: Played in his 40th career game at Nebraska... finished with one tackle. Illinois: Recorded his first career interception off a QB hurry from Ciante Evans... also added his first sack of the season and a pair of TFLs. Purdue: Broke up a pass and recorded one tackle in the 44-7 road win. Minnesota: Started against the Gophers and matched a then-season high with three tackles. Northwestern: Totaled three tackles on the day, including his second sack of the season, was a 10-yard sack of Kain Colter in the second quarter. Michigan: Made a pair of tackles in his 45th career game... produced a three-yard TFL and forced a fumble that was recovered by Michigan. Michigan State: Recorded a season-high four tackles... picked up his sixth TFL of the season, a five-yard loss... broke up a pair of passes and notched a guarterback hurry.



SAM BURTCH Wide Receiver Sophomore | 6-3 | 195

SEASON HIGHS

Catches - 5 vs. Michigan State; Receiving Yards - 86 vs. Michigan State; Receiving TDs - 1 vs. Michigan State, vs. Southern Miss, vs. SDSU; Long – 32 vs. Michigan State

CAREER RECEIVING STATISTICS

Year	G/GS	No.	Yards	TD
2011	Redshi	rt		
2012	4/0	0	0	0
2013	10/1	10	148	3
Totals	14/1	10	148	3

2013 GAME BY GAME

Wyoming: Played against the Cowboys, but did not record a reception. Southern Miss: Hauled in a touchdown on his first career reception... Caught a 26-yard pass from Taylor Martinez following an interception by Ciante Evans in the third quarter. UCLA: Saw time against the Bruins, but did not record a catch. SDSU: Caught one pass on the day, a 16-yard TD reception from Ron Kellogg III. Illinois: Did not record a catch against the Illini. Purdue: Played in his 10th career game, but didn't record a catch. Minnesota: Played againt the Gophers, but didn't record a reception. *Northwestern:* Caught three passes for 20 yards on the afternoon, including a pair of passes on the game-winning drive in the fourth quarter. Michigan: Was targeted off the bench, but didn't record a catch. Michigan State: Made the most of his first career start, hauling in five passes for 86 yards, both career highs... reeled in his third touchdown of the season in the first quarter on a career-long 32-yard reception.



Year

2011

2012

<u>2013</u>

Totals

2013 HONORS Jet Award Watch List 2013 GAME BY GAME

SEASON HIGHS

9

JAMAL TURNER

Wide Receiver Junior | 6-1 | 185 Arlington, Texas

Catches - 5 vs. UCLA; Receiving Yards - 43 vs. Wyoming;

Receiving TDs - 1 vs. Wyoming; Long - 17 vs. Wyoming

No.

15

32

13

60

Wyoming: Caught four passes for 43 yards, including a 17-

vard first quarter touchdown reception... finished second on

the team in both catches and yards to Kenny Bell (7 for 57).

Southern Miss: Caught one pass for nine yards. UCLA: Caught

a season-high five passes for 23 yards. SDSU: Appeared in

his 30th career game at Nebraska.. caught one pass for eight

yards. Illinois: Did not record a catch against the Illini. Purdue:

Played against the Boilermakers, but didn't record any stats.

Minnesota: Caught a pair of passes for 19 yards, including a

14-yard grab in the first quarter. Northwestern: Didn't play

against the Wildcats due to injury. Michigan: Didn't play due

CETHAN CARTER

Freshman | 6-4 | 240

Catches – 2 at Purdue, vs. SDSU; Receiving Yards – 43 vs.

No.

3

3

Wyoming: Saw time at tight end, but was not targeted for a

pass. Southern Miss: Hauled in his first career reception in the

third guarter, a 12-yard catch for a first down. UCLA: Made

his first career start, as NU started the game in a two-tight

end set... did not record a catch. SDSU: Started his second-

straight game, as Nebraska started in a two-tight end set... caught a pair of passes for 43 yards... hauled in a 26-yard reception from Ron Kellogg III in the second quarter. Illinois: Did not record a catch against the Illini. Purdue: Started at

tight end and hauled in a pair of passes for 15 yards, including

12-yard catch in the first quarter. Minnesota: Started against

the Gophers, but didn't record a catch. Northwestern: Started

at tight end, but didn't record a catch. Michigan: Started at

tight end... didn't record a catch. Michigan State: Came off

the bench and caught one pass for nine yards.

Yards

55

55

to injury. Michigan State: Didn't play due to injury.

Tight End

SEASON HIGHS

Year

2013

Totals

9

Metairie, La.

SDSU; Receiving TDs - None; Long - 26 vs. SDSU

CAREER RECEIVING STATISTICS

G/GS

10/6

10/6

2013 GAME BY GAME

CAREER RECEIVING STATISTICS

G/GS

12/0

14/4

7/0

33/4



TD

0

3

1

4

11

TD

0

0

Yards

243

417

72

732

ANDREW GREEN

Defensive Back Senior | 6-0 | 195 San Antonio, Texas

11

SEASON HIGHS

Tackles – 5 at Michigan, vs. Northwestern; Sacks – None; Tackles for Loss - 1 at Michigan; QB Hurries - 1 at Purdue; PBUs - 1 vs. UCLA; Interceptions - None

CAREER STATISTICS

	•••••••					
Year	G/GS	TT	Sacks	TFL	PBU	INT
2010	Redsh	irt				
2010	1/0	1	0.0-0	0-0	0	0
2011	13/10	48	0.0-0	2-3	8	1
2012	13/12	50	1.0-9	3-17	3	0
2013	10/7	28	0.0-0	1-2	1	0
Totals	37/29	127	1.0-9	6-22	12	1

2013 GAME BY GAME

Wyoming: Came off the bench and saw time in the defensive backfield... totaled three tackles. Southern Miss: Saw time off the bench at safety, but didn't record any stats. UCLA: Played in his 30th career game at Nebraska... made two solo tackles and registered his first break-up of the season. SDSU: Made his first start of the season at safety ... finished the game with a pair of tackles. Illinois: Started against the Illini and made four tackles, all solo stops. Purdue: Started at safety, his 25th career start... totaled four tackles, all solo stops, and one QB hurry. Minnesota: Started at safety and made one tackle. Northwestern: Started at safety in his 35th career game at Nebraska... posted a season-high five tackles, all solo stops. Michigan: Tied a season-high with five tackles for the second straight week, including his first TFL of the season. Michigan State: Started at safety and made a pair of tackles.



RON KELLOGG III Quarterback Junior | 6-1 | 210 Omaha, Neb.

SEASON HIGHS

Passing Attempts - 13 vs. Northwestern, at Purdue; Completions - 10 at Purdue; Passing Yards - 141 at Purdue; Long Pass – 49 vs. Northwestern; Passing TDs – 1 vs. Michigan State, vs. Northwestern, at Purdue, vs. SDSU

CAREER PASSING STATISTICS

Year	G/GS	CompAttInt.	Yards	TD
2009	Redshi	rt		
2010	0/0	0-0-0	0	0
2011	0/0	0-0-0	0	0
2012	4/0	4-9-1	22	1
2013	7/0	41-61-1	529	4
Totals	11/0	45-70-2	551	5

2013 GAME BY GAME

Wyoming: Did not play in the season opener. Southern Miss: Came off the bench in the second half ... was 4-of-5 through the air for 24 yards... also ran once for a career-high nine yards. SDSU: Completed 8-of-9 passes for 136 yards and one touchdown... also rushed twice for seven yards... guided NU to scores on 3-of-4 first-half drives. Illinois: Saw time at quarterback off the bench against the Illini... was 3-of-6 for 51 yards... his first pass of the game was a then-career-long 31-yard strike to Quincy Enunwa. Purdue: Had a career day off the bench, completing 10-of-13 passes for a career-high 141 yards... picked up his second TD pass of the season and third of his career in the fourth quarter with an eight-yard completion to Quincy Enunwa... completed a career-long 35-yard pass to Enunwa in the second guarter. Minnesota: Didn't play at Minnesota. Northwestern: Completed a 49yard Hail Mary touchdown pass to redshirt freshman Jordan Westerkamp at the end of regulation... is believed to be the first game-winning Hail Mary touchdown pass in Nebraska history ... finished the game 7-of-13 for 104 yards and one touchdown... was 6-of-8 on the game-winning drive for 83

yards. *Michigan:* Saw action off the bench... was 1-for-4 through the air for six yards... also ran once for five yards. *Michigan State:* Led Nebraska on its final drive of the game... went 8-for-11 for 67 yards, including a 12 touchdown pass to Ameer Abdullah.



ZAIRE ANDERSON Linebacker Junior | 5-11 | 220

SEASON HIGHS

Tackles – 11 at Minnesota; Sacks – 2 at Michigan; Tackles for Loss – 2 at Michigan, vs. Southern Miss; QB Hurries – 1 vs. Michigan State, vs. Southern Miss; PBUs – None; Interceptions – None

Philadelphia, Pa.

CAREER STATISTICS

Year	G/GS	TT	Sacks	TFL
2012*	3/1	4	0.0-0	0-0
2013	9/3	41	3.0-22	6-25
Totals	12/4	45	3.0-22	6-25
* - awarded	medical redshirt			

2013 GAME BY GAME

Wyoming: Saw time at linebacker, but did not record any stats. Southern Miss: Came off the bench to make three tackles, including a pair of TFL's. UCLA: Came off the bench to make three tackles, including one solo stop. SDSU: Came off the bench to tie Corey Cooper for the team lead in tackles with a then-career-high 10 ... entered the game with 10 total tackles in his previous six career games... produced his first career sack, a 7-vard loss on Austin Sumner in the fourth quarter. Illinois: Did not play against the Illini. Purdue: Came off the bench to make one tackle. Minnesota: Started at linebacker and finished second on the team with a career-high 11 tackles. Northwestern: Saw time off the bench, but didn't record any stats. Michigan: Finished second on the team in tackles with six, including five solo stops... notched a careerhigh 2.0 sacks for 15 yards, as the Huskers totaled 7.0 sacks on the day. Michigan State: Tied for other Huskers for the team lead in tackles with eight, including his sixth TFL of the season... also added a quarterback hurry.



MICHAEL ROSE Linebacker R. Freshman | 5-11 | 230 Kansas City, Mo.

SEASON HIGHS

Tackles – 11 vs. Illinois; Sacks – None; Tackles for Loss – 1 vs. UCLA, vs. Illinois; QB Hurries – None; PBUs – None; Interceptions – None

CAREER STATISTICS

Year	G/GS	TT	Sacks	TFL	PBU
2012	Redshii	rt			
2013	9/4	30	0.0-0	2-3	0
Totals	9/4	30	0.0-0	2-3	0

2013 GAME BY GAME

Wyoming: Did not play in the season opener. Southern Miss: Came off the bench and saw time at linebacker, but did not record any stats. UCLA: Totaled two tackles off the bench, his first tackles at Nebraska... produced a TFL that resulted in a two-yard loss. SDSU: Played against the Jackrabbits, but didn't record any stats. Illinois: Made his first career start and made the most of it by leading the team with a careerhigh 11 tackles... also added his second TFL of the season. Purdue: Saw time off the bench, but didn't record any stats. Minnesota: Came off the bench to make a pair of tackles. Northwestern: Made his second career start... produced a pair of solo tackles. Michigan: Started and led the Huskers in tackles with eight, including four solo stops. Michigan State: Produced seven tackles, including five solo stops, from his MIKE linebacker spot.



13

STANLEY JEAN-BAPTISTE

Cornerback Senior | 6-3 | 220

Miami, Fla.

SEASON HIGHS

Tackles – 6 vs. SDSU; Sacks – None; Tackles for Loss – 1 vs. Southern Miss, vs. Illinois; QB Hurries – None; PBUs – 2 vs. Michigan State, vs. Southern Miss; Interceptions – 1 vs. UCLA, Wyoming, Southern Miss, SDSU

CAREER STATISTICS

Year	G/GS	TT	Sacks	TFL	PBU	INT
2010	Redsh	irt				
2011	9/1	9	0.0-0	0-0	1	1
2012	14/5	24	0.0-0	0-0	9	2
2013	10/10	32	0.0-0	2-4	8	4
Totals	33/16	65	0.0-0	2-4	18	7

2013 GAME BY GAME

Wyoming: Had a first-quarter interception of a Brett Smith pass that he returned 42 yards... led to a Nebraska touchdown and a 10-7 lead... was the fourth interception of his career and ended a streak of 183 consecutive passes by Smith without an interception ... made two other key third-down stops to halt Wyoming drives, including a pass break-up and a tackle on a third-and-short play near midfield. Southern Miss: Returned a first-quarter interception 43 yards for a touchdown to give Nebraska a 7-0 lead... was his second of the season and fifth of his career... also marked his second career INT for a touchdown, adding to an interception return for a score against Minnesota in 2012... touchdown occurred with 13:47 left in the first quarter... was Nebraska's quickest score in any game since the Huskers scored a touchdown just 34 seconds into a 2011 win over Washington... was the quickest defensive touchdown in a game since Terrell Farley scored on a fumble return seven seconds into the game at Texas Tech in 1996... was also the quickest interception return for a touchdown in any game since Toby Wright had an interception return for a touchdown at the 14:03 mark of the first quarter against Colorado State in 1993. UCLA: Intercepted a first-quarter UCLA pass to set up a Nebraska touchdown for the opening points of the game ... was his third of the season and sixth of his career. SDSU: Intercepted a second-guarter pass to set up a Nebraska touchdown... marked his fourth-straight game with an interception... is the first Nebraska player to intercept a pass in four-straight games since Josh Bullocks had a pick in four-straight games in 2003 (Southern Miss, Troy State, Missouri, Texas A&M)... has six interceptions in the past 11 games, dating back to last season... produced a career-high six tackles, topping his previous best of four. Illinois: Made four tackles, including his second TFL of the year ... added a pass break-up, the 15th of his career... was his first game in 2013 without an interception. Purdue: Totaled one tackle in the 44-7 win. Minnesota: Played in his 30th career game at Nebraska... made a pair of tackles. Northwestern: Finished the game with five tackles, including three solo stops... notched one pass break-up to help limit the Wildcats to 81 yards passing. Michigan: Made four tackles, including three solo stops, from his cornerback spot. Michigan State: Produced two tackles and broke up a pair of passes for the second time this season.



16

CIANTE EVANS

Cornerback Senior | 5-11 | 190 Arlington, Texas

SEASON HIGHS

Tackles – 8 vs. Michigan State, vs. Northwestern; Sacks – 1 vs. Michigan State, vs. Northwestern, vs. Illinois; Tackles for Loss – 5 vs. Northwestern; QB Hurries – 1 vs. Illinois; PBUs – 1 at Michigan, vs. UCLA, Wyoming, Southern Miss, Illinois; Interceptions – 2 vs. Southern Miss

CAREER STATISTICS

CAREERSTATISTICS								
Year	G/GS	TT	Sacks	TFL	PBU	INT		
2010	8/1	9	0.0-0	0-0	2	0		
2011	13/7	33	0.0-0	1-3	3	0		
2012	14/12	56	2.0-18	3-20	8	1		
2013	10/10	39	3.0-28	11-49	5	3		
Totals	45/30	137	5.0-46	15-72	18	4		

2013 HONORS

Nebraska Team Captain (1-of-4) Jim Thorpe Award Watch List

2013 GAME BY GAME

Wyoming: Recorded his second career interception in the fourth guarter that ended a Wyoming drive in Nebraska territory... added three tackles to push his career total to 101. Southern Miss: Had a 22-yard interception return for a touchdown in the first guarter and added an interception in the third quarter of the game to set up an NU touchdown... two interceptions gave Evans three picks this year and four in his career... interception return for a touchdown was the second of Evans' career, as he also had an INT for a score against Idaho State in 2012... marked the first time a Nebraska player has had two interceptions in a game since Matt O'Hanlon had three interceptions against Oklahoma in 2009. UCLA: Produced five tackles after notching four total tackles through the first two games of the season... added a pass break-up, his third of the year. SDSU: Started against the Jackrabbits and finished with one solo tackle. Illinois: Played in his 40th career game and made his 25th career start... produced one sack for 11 yards, forced a fumble that was recovered, totaled two TFL's for 14 yards, had one pass break-up and one QB hurry that led to Jason Ankrah's thirdquarter interception. Purdue: Produced one tackle in the 44-7 road win... helped limit the Boilermakers to 184 vards passing. Minnesota: Made four tackles, including three solo stops. Northwestern: Produced a season-high eight tackles... recorded five TFLs for 23 yards, setting a career high... five TFLs were the most for a Husker in 2013 and the most by a Nebraska player since defensive end Eric Martin had five TFLs for 16 yards in 2012 against Idaho State. Michigan: Was all over the field against the Wolverines... produced four tackles, three solo, including a pair of TFLs for three yards... also added his fifth pass break-up of the season. Michigan State: Made his 30th career start in his 45th career at NU... tied four other Huskers for the team lead in tackles with eight... had an eightyard sack in the second quarter, his 10th tackle for loss of the season... added a TFL later in the game to give him 11 TFLs on the season, the most ever by a Nebraska defensive back, suprassing the previous record of nine TFLs by cornerback AI Larson in 1969... all 11 TFLs have come in Big Ten Conference play.



LEROY ALEXANDER Safety

R. Freshman | 6-0 | 190 18 Toledo, Ohio

SEASON HIGHS

Tackles - 5 vs. Michigan State, vs. Northwestern; Sacks - None; Tackles for Loss - None; QB Hurries - None; PBUs - 1 at Purdue; Interceptions - 1 at Purdue

CAREER STATISTICS

Year	G/GS	TT	Sacks	TFL	PBU	INT
2012	Redsl	nirt				
2013	9/1	20	0.0-0	0-0	1	1
Totals	9/1	20	0.0-0	0-0	1	1

2013 GAME BY GAME

Wyoming: Made his Husker debut against the Cowboys, but didn't record any stats. Southern Miss: Didn't play against the Golden Eagles. UCLA: Saw time off the bench, but didn't record any stats. SDSU: Made three tackles against the Jackrabbits, including two solo stops. Illinois: Made three tackles for the second straight game, including two solo stop. Purdue: Made his first career start in the 44-7 win... intercepted a first-quarter pass and returned it 12 yards, the first interception of his career. Minnesota: Saw time off the bench, but didn't record any stats. Northwestern: Produced a career-high five tackles off the bench, all solo stops. Michigan: Came off the bench to make three tackles in NU's 17-13 road win. Michigan State: Came off the bench to make five tackles, including three solo stops.



QUINCY ENUNWA Wide Receiver Senior | 6-2 | 225 Moreno Valley, Calif.

18

SEASON HIGHS

Catches - 7 at Michigan; Receiving Yards - 80 vs. Illinois; Receiving TDs - 2 vs. UCLA, Wyoming; Long - 35 at Purdue

CAREER RECEIVING STATISTICS

Year	G/GS	No.	Yards	TD		
2010	10/0	1	10	0		
2011	13/7	21	293	2		
2012	14/14	42	470	1		
2013	10/10	41	536	8		
Totals	47/31	105	1,309	11		

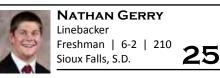
2013 HONORS

Nebraska Team Captain (1-of-4)

2013 GAME BY GAME

Wyoming: Caught touchdown passes of three and seven yards in the second half ... entered the game with three career touchdowns, including one TD reception last season... finished the game with three catches for 27 yards. Southern Miss: Caught a 16-yard touchdown pass in the first quarter for his third touchdown reception of the season... finished the night with a team-high five catches for a team-high 58 yards. UCLA: Caught touchdown passes of 11 and 14 yards in the first quarter... marked his second game this season with two touchdown receptions... finished the day with three catches for 39 yards. SDSU: Caught six passes for 78 yards. Illinois: Became the 22nd player in school history with 1,000 career receiving yards... eclipsed the 1,000-yard mark with a 26-vard reception in the first quarter. finished the day with four catches for a season-high 80 yards... caught a threeyard TD pass in the first quarter to give Nebraska a 14-0 lead. Purdue: Had four receptions for 72 vards, including an eight-yard TD reception in the fourth quarter... touchdown catch was his seventh of the season, tying him for ninth on the NU single-season TD receptions list. Minnesota: Had three receptions for 46 yards... also rushed the ball once for four yards. Northwestern: Tied a then-career high with six receptions for 67 yards, including a three-yard TD catch in

the second quarter... touchdown reception was his eighth of the season, tying him for fourth on the Nebraska singleseason TD receptions list. Michigan: Caught a career-high seven passes for 69 yards... moved his career receptions total to 105 and became the eighth Nebraska player with 100 career receptions... has a streak of 23 straight games with a reception, tying Kenny Bell for the third-longest streak in Nebraska history... 69 receiving yards increased his career receiving yardage total to 1,309, moving Enunwa up to 10th place on the Nebraska career receiving yardage list. Michigan State: Went without a catch for the first time in 2013.



SEASON HIGHS

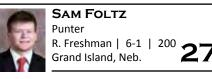
Tackles - 7 vs. UCLA; Sacks - None; Tackles for Loss - 1 vs. UCLA, at Minnesota; QB Hurries – 1 at Purdue, vs. Wyoming; PBUs – None; Interceptions - None

CAREER STATISTICS

Year	G/GS	TT	Sacks	TFL	PBU	INT
2013	10/3	29	0.0-0	2-3	0	0
Totals	10/3	29	0.0-0	2-3	0	0

2013 GAME BY GAME

Wyoming: Tied Josh Mitchell for second on the team with five tackles in his first career game ... notched three solo stops ... added a QB hurry. Southern Miss: Made his first career start at linebacker alongside fellow true freshman Josh Banderas... first true freshmen to start on defense since Ciante Evans in 2010... made three tackles on the night. UCLA: Made a season-high seven tackles after producing eight through the first two games... produced his first career TFL. SDSU: Started against the Jackrabbits and finished with three tackles. Illinois: Made a pair of tackles off the bench. Purdue: Came off the bench to tie for second on the team with four tackles, all solo stops. Minnesota: Saw time off the bench... made four tackles, including his second TFL of the season. Northwestern: Saw time off the bench, but didn't record any stats. Michigan: Came off the bench to make one tackle in NU's 17-13 win. Michigan State: Saw time off the bench, but didn't record any stats.



SEASON HIGHS

Punts - 8 vs. UCLA; Punting Avg. - 47.0 vs. SDSU; Long Punt - 64 at Michigan, at Purdue; Inside 20 - 3 vs. Northwestern at Purdue

CAREER PUNTING STATISTICS

Year	G/GS	Punts	Yards	Avg	120
2012	Redsh	nirt			
2013	10/10	49	2,045	41.7	15
Totals	10/10	49	2,045	41.7	15

2013 GAME BY GAME

Wyoming: Took over the punting duties following the departure of All-Big Ten performer Brett Maher... pinned the Cowboys inside their own 20 twice on the night... averaged 45.6 yards per punt on five attempts. Southern Miss: Booted four punts on the night for 184 yards, including a then-careerlong 60-yarder... final punt of the game pinned the Golden Eagles on their own 3. UCLA: Punted a season-high eight times for 302 yards... also added his first career tackle. SDSU: Was called upon to punt just once against the Jackrabbits... pinned SDSU at its own 4 with a 47-yard punt in the fourth quarter. Illinois: Only had to punt once... a 40-yard punt midway through the third quarter. Purtue: Punted six times for 263 yards, including a career-long 64 punt late in the third quarter... pinned the Boilermakers inside their own 20-yard

line three times on the afternoon. Minnesota: Punted five times for 213 yards... pinned the Gophers inside their own 20 twice on the afternoon. Northwestern: Was called upon to punt seven times against the Wildcats... pinned them inside their own 20 three times on the afternoon, compared to one touchback. Michigan: Tied a season high with seven punts for 301 yards... also tied a season-high with a 64-yard punt. Michigan State: Punted five times for 216 yards, an average of 43.2 vards per punt.

C.J. ZIMMERER Fullback



Senior | 6-0 | 230

31

SEASON HIGHS

Rushes - None; Rushing Yards - None; Long Run - None; Rushing TDs - None

Catches – 1 vs. UCLA; Receiving Yards – 2 vs. UCLA; Receiving TDs - None; Long - 2 vs. UCLA

CAREER RUSHING STATISTICS							
Year	G/GS	Att.	Yards	TD			
2009	Redshi	rt					
2010	3/0	0	0	0			
2011	11/0	0	0	0			
2012	14/1	4	18	0			
2013	10/5	0	0	0			
Totals	38/6	4	18	0			
CAREEF	RECEIVI	NG STATIS	TICS				

G/GS No. Yards TD Year 2009 -- Redshirt --2010 3/0 0 0 0 2011 11/0 0 0 0 2012 14/11 6 0 2013 10/5 0 Totals 38/6 2 0 8

2013 GAME BY GAME

Wyoming: Made his second career start at Nebraska in the season opener... didn't record a carry or a catch, but did help the Huskers rush for 375 yards on the night. Southern Miss: Played in his 30th career game ... helped eight rushers total 285 yards on the night. UCLA: Caught his second career pass, a two-yard reception. SDSU: Came off the bench to help Nebraska rush for 335 yards on the ground... returned a short kickoff five yards following SDSU's first score of the game. Illinois: Started against the Illini and helped Ameer Abdullah rush for a career-high 225 yards on 20 carries. Purdue: Helped the Huskers rush for 251 yards and five TDs. Minnesota: Made his fifth career start in his 35th career game. Northwestern: Started his sixth game of the year... helped Ameer Abdullah top 1,000 yards for the second straight season. Michigan: Helped Ameer Abdullah rush for over 100 yards for the eighth time this season. Michigan State: Helped Ameer Abdullah crack 100 yards on the day with 123 yards on 22 carries... first player to rush for over 100 yards against Michigan State in 2013.



IMANI CROSS

I-Back Sophomore | 6-1 | 225 **32** Gainesville, Ga.

SEASON HIGHS

Rushes - 16 at Purdue; Rushing Yards - 105 vs. Wyoming; Long Run - 31 vs. Wyoming; Rushing TDs - 2 at Purdue, vs. Wyoming, vs. SDSU

Catches – 1 vs. Wyoming; Receiving Yards – -1 vs. Wyoming; Receiving TDs - None; Long - None

CAREER RUSHING STATISTICS

Year	G/GS	Att.	Yards	TD
2012	14/0	55	324	7
2013	10/0	73	407	10
Totals	24/0	128	731	17
	, -			
		NG STATIS	TICS	
		NG STATIS No.	TICS Yards	TD
CAREE	R RECEIVIN			TD 0

1

-1

0

24/0 2013 GAME BY GAME

Totals

Wyoming: Scored a one-yard second-quarter touchdown, and ran 31 yards for a touchdown in the third quarter... finished the game with 13 carries for a career-high 105 yards, topping his 100-yard effort against Idaho State in 2012. Southern Miss: Carried the ball four times for 17 yards... scored a touchdown on a one-yard run in the fourth quarter... third touchdown of the year and 10th of his career. UCLA: Carried the ball three times for 19 vards. SDSU: Scored two TDs on the ground ... finished the day with 60 yards on 10 carries. Illinois: Rushed a then-career-high 15 times for 76 yards and one touchdown. Purdue: Rushed a career-high 16 times for 56 yards and two touchdowns, marking his third game this season with two rushing touchdowns and the fifth time in his career he has had a pair of rushing touchdowns... his 56 yards marked his third straight game with 50 or more rushing yards. Minnesota: Rushed just twice on the day for four yards, but did pick up his team-high ninth rushing touchdown of the year and the 16th of his career. Northwestern: Came off the bench to carry the ball five times for 15 yards. Michigan: Carried the ball twice for eight yards. Michigan State: Had a 51-yard touchdown run in the third quarter to cut the Michigan State lead to 20-14... was the longest run of his career, bettering a 44-yard run in 2012 against Arkansas State... was his team-leading 10th touchdown run of the season and the 17th of his career.



JARED AFALAVA Linebacker R. Freshman | 6-3 | 230 **BB** South Jordan, Utah

SEASON HIGHS

Tackles - 8 vs. Illinois; Sacks - 1 vs. Illinois; Tackles for Loss - 2 vs. Illinois; QB Hurries - None; PBUs - None; Interceptions - None

CAREER STATISTICS

Year	G/GS	TT	Sacks	TFL	PBU
2012	Redshi	rt			
2013	4/2	12	1.0-1	2-5	0
Totals	4/2	12	1.0-1	2-5	0

2013 GAME BY GAME

Wyoming: Didn't play in the season opener. Southern Miss: Didn't play against the Golden Eagles. UCLA: Didn't play against the Bruins. SDSU: Made his Husker debut against the Jackrabbits, but didn't record any stats. Illinois: Made his first career start in his second career game... finished the game with eight tackles, including five solo stops... notched his first career sack on his way to recording a pair of TFLs. Purdue: Saw time off the bench, but didn't record any stats. Minnesota: Made his second start of the season and finished with four tackles. Northwestern: Didn't play against the Wildcats. Michigan: Didn't play at Michigan. Michigan State: Didn't play against the Spartans.

TERRELL NEWBY I-Back



Freshman | 5-10 | 185 Los Angeles, Calif.



34

SEASON HIGHS

Rushes – 15 vs. Wyoming; Rushing Yards – 76 vs. Wyoming; Long Run - 23 at Purdue; Rushing TDs - 2 vs.

Catches - 1 at Purdue, vs. UCLA, vs. Southern Miss; Receiving Yards - 9 vs. UCLA; Receiving TDs - None; Long - None

Kickoff Return Yards - 23 at Minnesota; Longest Return -23 at Minnesota

Punt Return Yards - 10 at Michigan; Longest Return - 10 at Michigan

CAREER RUSHING STATISTICS

Year	G/GS	Att.	Yards	TD			
2013	10/0	53	293	2			
Totals	10/0	53	293	2			
CAREER RECEIVING STATISTICS							

CAREER RECEIVING STATISTICS						
Year	G/GS	No.	Yards	TD		
2013	10/0	3	1	0		
Totals	10/0	3	1	0		

CAREER RETURN STATISTICS

Year	G/GS	KR	Yards	TD	PR	Yards	TD
2013	10/0	2	37	0	1	10	0
Totals	10/0	2	37	0	1	10	0

2013 GAME BY GAME

Wyoming: Came off the bench in his first game at Nebraska to carry the ball 15 times for 76 yards... all 15 carries came in the second half, including nine carries for 40 yards in the fourth quarter. Southern Miss: Saw significant time in the second half in the 56-13 victory... carried the ball eight times for 60 yards, including a season-long 20-yard carry. UCLA: Carried the ball five times for 22 yards... added a nine-yard catch and a 14-yard kick return. SDSU: Ran eight times for 52 yards and a pair of TD's, including a 10-yard run in the third quarter and a five-yard run in the fourth quarter... first TDs of his career. Illinois: Carried the ball four times for 19 yards off the bench. Purdue: Carried the ball 10 times for 61 yards, including a season-high 23-yard carry in the fourth quarter. Minnesota: Didn't carry the ball, but did return one kick for a season-high 23 yards. Northwestern: Carried the ball once against the Wildcats for three yards. Michigan: Came off the bench for one carry... returned his first career punt for 10 yards. Michigan State: Recorded one carry for three yards.



SEASON HIGHS

Field Goals Made - 1 vs. SDSU; Long Field Goal - 22 vs. SDSU; PATs Made - 3 vs. SDSU

CAREER KICKING STATISTICS

Year	G/GS	PAT	FG	Long
2011	4/0	1-1	0-0	0
2012	Redshir	t		
2013	10/10	6-7	1-1	22
Totals	14/10	7-8	1-1	22

2013 GAMF BY GAMF

Wyoming: Handled kickoffs, averaging 64.4 yards per kickoff... posted four touchbacks on seven attempts. Southern Miss: Booted nine kickoffs for 520 yards, including six touchbacks... also was 2-for-2 on PAT attempts. UCLA: Kicked off four times in the game for 257 yards, including three touchbacks. SDSU: Kicked off nine times, producing seven touchbacks... was a perfect 3-for-3 on PATs and converted his first career field goal... was a 22-yard attempt that gave Nebraska a 38-17 lead

into halftime. Illinois: Blasted five touchbacks on the day on nine kickoffs... was 1-of-2 on PATs. Purdue: Plaved in his 10th career game... booted six kickoffs for 390 yards... produced three touchbacks. Minnesota: Averaged 60.8 yards on six kickoffs, with five resulting in touchbacks. Northwestern: Kicked off four times on the day for an average of 65.0 yards... produced three touchbacks. *Michiaan:* Produced three touchbacks on four kickoffs... totaled 244 yards on four kicks. Michigan State: Kicked off five times for 315 yards, including three touchbacks.



JAKE LONG Tight End Senior | 6-4 | 240 Elkhorn, Neb.

Δ1

SFASON HIGHS

Catches - 1 vs. UCLA, Wyoming, Southern Miss; Receiving Yards - 26 vs. Wyoming; Receiving TDs - None; Long - 26 vs. Wyoming

CAREER STATISTICS

Year	G/GS	No.	Yards	TD
2009	Redshir	t		
2010	3/0	1	17	0
2011	13/2	0	0	0
2012	14/2	6	55	1
2013	7/6	5	78	0
Totals	37/10	12	150	1

2013 GAME BY GAME

Wyoming: Had a career-long 26-yard reception in the first quarter, bettering his previous long of 24 yards against Southern Miss in the 2012 season opener. Southern Miss: Hauled in one pass for 18 yards late in the first quarter. UCLA: Made his 10th career catch against the Bruins, an eight-yard reception. SDSU: Hauled in a 17-yard catch in the second quarter that set up an Ameer Abdullah TD run two plays later. Illinois: Made his 35th career appearance in a Husker uniform... caught one pass for nine yards. Purdue: Didn't play due to injury. Minnesota: Didn't play due to injury. Northwestern: Didn't play due to injury. Michigan: Returned to the field after missing the past three games with an injury... started at tight end, but didn't record a catch. Michigan State: Started at tight end, but didn't record a catch.



DAVID SANTOS Linebacker

Sophomore | 6-0 | 225 Spring, Texas

41

SEASON HIGHS

Tackles - 13 at Minnesota; Sacks - 1 vs. SDSU; Tackles for Loss - 2 vs. Michigan State, at Michigan; QB Hurries - 1 vs. Illinois; PBUs - 1 vs. Northwestern; Interceptions - None

CAREER STATISTICS

C/ III LI					
Year	G/GS	TT	Sacks	TFL	PBU
2011	Redshii	rt			
2012	13/1	24	0.0-0	0-0	0
2013	10/7	68	1.0-8	6-15	1
Totals	23/8	92	1.0-8	6-15	1

2013 GAME BY GAME

Wyoming: Led the Huskers with a then-career-high 12 tackles in his second career start... topped his previous best of 10 against Michigan last season ... was the only Husker with more than five tackles on the night. Southern Miss: Came off the bench to make four tackles, including one solo stop. UCLA: Came off the bench against the Bruins, but didn't record any stats. SDSU: Finished the game tied for fourth on the team with six tackles... including his first career sack, an eight-yard loss of Austin Sumner in the first guarter. Illinois: Finished third on the team with nine tackles, including five solo stops... added a QB hurry. Purdue: Led the Huskers in tackles with five, including four solo stops. Minnesota: Led the Huskers with a career-high 13 tackles, topping his 12 tackle performance in the season opener... finished the game with

seven solo stops. **Northwestern:** Finished third on the team with six tackles... produced his second TFL of the year and his first career pass break-up. **Michigan:** Started at linebacker and made five tackles, including four solo stops... helped limit the Wolverines to -21 yards rushing with a pair of TFLs. **Michigan State:** Tied four other Huskers for the team lead in tackles with eight, including five solo stops... recorded a pair of TFLs for the second straight game.



RANDY GREGORY

Defensive End Sophomore | 6-6 | 225 Fishers, Ind.

SEASON HIGHS

Tackles – 8 vs. Michigan State, vs. UCLA, Illinois; Sacks – 3 at Michigan; Tackles for Loss – 3 at Michigan; QB Hurries – 4 vs. Michigan State, vs. Southern Miss; PBUs – 1 vs. Southern Miss; Interceptions – 1 vs. SDSU

CAREER STATISTICS

Year	G/GS	TT	Sacks	TFL	PBU	INT
2013	10/7	47	8.5-59	14-75	1	1
Totals	10/7	47	8.5-59	14-75	1	1

2013 GAME BY GAME

Wyoming: Totaled two tackles in his first career game at Nebraska... nearly added the first sack of the season, but was flagged for roughing the passer on a play where a pass wasn't attempted. Southern Miss: Made his first career start... chased USM quarterback Allan Bridgford throughout the night... notched four of NU's seven QB hurries... produced two tackles on the night, including his first career TFL, and added his first career pass break-up. UCLA: Made a seasonhigh eight tackles, including two TFLs for 12 yards... added a forced fumble. SDSU: Intercepted a third-quarter pass and returned it 33 yards for a touchdown... was the first of his career and the first by a Nebraska defensive lineman since Terrence Moore at Michigan in 2011... his interception for a touchdown was the first by a Nebraska defensive lineman since Ndamukong Suh had an INT for a touchdown against Colorado in 2008... interception for a touchdown was Nebraska's third as a team this season, with Jean-Baptiste and Ciante Evans returning interceptions for touchdowns against Southern Miss... finished the game with five tackles, including two TFLs... combined with Avery Moss for an 11-yard sack in the first guarter. Illinois: Tied a season high with eight tackles... had five solo stops... notched his sixth TFL of the season and added a pair of QB hurries. Purdue: Posted just two tackles on the day, but made the most of them as they were both sacks... notched a safety in the third quarter on a 17-yard sack... was the first by Nebraska since the 2012 season against Penn State (Cameron Meredith sack)... also added a fumble recovery in the second quarter. Minnesota: Finished the game with four tackles, including three solo stops... picked up NU's lone sack of the day on Minnesota's first possession of the game. Northwestern: Registred his 10th TFL of the season with a sack on a 3rd-and-goal play by Northwestern on its final drive of the game that forced the Wildcats to kick a field goal... also notched a pair of QB hurries. Michigan: Produced 3.0 of Nebraska's 7.0 sacks on the day... increased his season sack total to 7.5 for 50 yards... now has 13 TFLs on the year. Michigan State: Tied four other Huskers for the team lead in tackles with eight, matching his season high ... recorded a nine-yard sack in the second quarter, pushing his season total to a Big Ten-leading 8.5 sacks, with eight of those coming in Big Ten Conference games... also added four quarterback hurries.



Josh Banderas

Linebacker Freshman | 6-2 | 225 Lincoln, Neb.



Tackles – 11 vs. UCLA; Sacks – 1 at Purdue, vs. UCLA; Tackles for Loss – 2 vs. UCLA; QB Hurries – 1 vs. Wyoming; PBUs – 1 vs. Southern Miss; Interceptions – None

CAREER STATISTICS

Year	G/GS	TT	Sacks	TFL	PBU
2013	9/3	22	2.0-8	3-10	1
Totals	9/3	22	2.0-8	3-10	1

2013 GAME BY GAME

Wyoming: Notched a pair of tackles off the bench in his first career game... added a QB hurry. Southern Miss: Made his first career start... alongside fellow true freshman linebacker Nathan Gerry, were the first true freshman linebacker Nathan Gerry, were the first true freshmen to start on defense since Ciante Evans in 2010... ended the game with three tackles and a pass break-up. UCLA: Ranked second on the team with 11 tackles, his first career double-digit tackle performance... produced his first career sack... was one of his two TFLs. SDSU: Started and finished the game with three tackles. Illinois: Made one tackle off the bench. Purdue: Came off the bench and recorded a seven-yard sack in the fourth quarter. Minnesota: Came off the bench to make one tackle. Morthwestern: Came off the bench, but didn't record any stats. Michigan State: Didn't play against the Spartans.

THAD RANDLE Defensive Tackle Senior | 6-1 | 290 Galena Park, Texas

SEASON HIGHS

Tackles – 3 vs. Northwestern, vs. UCLA, at Minnesota, vs. Wyoming; Sacks – 1 at Michigan; Tackles for Loss – 2 at Michigan; QB Hurries – 1 vs. Illinois; PBUs – None; Interceptions – None

CAREER STATISTICS

Year	G/GS	TT	Sacks	TFL
2009	Redshir	t		
2010	12/0	7	0.0-0	0-0
2011	6/0	8	1.0-3	1-3
2012	13/6	21	0.0-0	1-1
2013	10/10	23	1.0-11	3-14
Totals	41/16	59	2.0-14	5-18

2013 GAME BY GAME

Wvomina: Started at defensive tackle in the season opener and produced three tackles. Southern Miss: Made one tackle on the night... helped limit USM to 62 yards rushing. UCLA: Started at defensive tackle and produced three tackles. SDSU: Played in his 35th career game and made his 10th career start... ended the game with two tackles. Illinois: Finished the game with a pair of tackles, while adding his first QB hurry of the season. Purdue: Recorded a pair of tackles, including one solo stop. Minnesota: Tied a season high with three tackles, including his first TFL of the season. Northwestern: Produced three tackles for the fourth time this season. Michigan: Had a career day in his 40th career game ... notched his first sack of the year, an 11-yard loss of Devin Gardner in the first guarter... produced a career-high two TFLs for 12 yards. Michigan State: Made a pair of tackles before being forced to leave the game in the first half due to injury.

MARK PELINI

Offensive Line Junior | 6-0 | 295 Youngstown, Ohio



CAREER

Games Played: 17 (7 in 2012; 10 in 2013) Games Started: 1 (1 in 2013)

2013 GAME BY GAME

Wyoming: Saw time off the bench at center... helped the Huskers total 375 yards on the ground. Southern Miss: Came off the bench to help Nebraska roll up 479 yards of total offense. UCLA: Saw time off the bench in the loss to the Bruins. SDSU: Came off the bench to help pave the way for NU to rush for 335 yards and five TDs. Illinois: Helped Ameer Abdullah rush for a career-high 225 yards. Purdue: Came off the bench to help the Huskers roll up 251 yards on the ground and five rushing touchdowns. Minnesota: Helped Ameer Abdullah rush for 165 yards on 19 carries. Northwestern: Helped Ameer Abdullah rush for 127 yards, hish seventh 100vard rushing performance of the season. Michigan: Helped Ameer Abdullah pick up his eighth 100-yard game of the season. Michigan State: Made his first career start... directed an offensive line that helped produce 182 yards rushing, the first 100-yard rushing performance against Michigan State in 2013.



53

COLE PENSICK Offensive Line Senior | 6-2 | 275 Lincoln, Neb.

CAREER

Games Played: 33 (5 in 2010; 4 in 2011; 14 in 2012; 10 in 2013)

Games Started: 12 (2 in 2012; 10 in 2013)

2013 HONORS

Rimington Award Watch List

2013 GAME BY GAME

Wyoming: Earned the start at center in the season opener ... his third career start. Southern Miss: Paved the way for eight rushers to total 285 vards and three touchdowns on the ground. UCLA: Directed an offensive line that helped score 21 points in the first half against the Bruins. SDSU: Directed an offensive line that helped Nebraska total over 300 yards rushing and passing in the same game for the first time in school history. Illinois: Directed an offensive line that helped NU rush for 335 yards... the third 300-yard rushing game of 2013. Purdue: Directed an offensive line that helped the Huskers total 251 yards on the ground and five rushing touchdowns. Minnesota: Played in his 30th career game ... helped Ameer Abdullah rush for 165 yards on the afternoon. Northwestern: Helped Ameer Abdullah become the eighth player in school history to post consecutive 1,000-yard seasons. Michigan: Led an offensive line that helped Ameer Abdullah pick up his eighth 100-yard game of the season. Michigan State: Started his 10th game of the season, but started at guard after starting at center the previous nine games.



ANDREW RODRIGUEZ Offensive Line Senior | 6-6 | 330 Aurora, Neb.

CAREER

Games Played: 37 (5 in 2010; 8 in 2011; 14 in 2012; 10 in 2013)

Games Started: 18 (7 in 2011; 1 in 2012; 10 in 2013)

2013 GAME BY GAME

Wyoming: Started at right tackle in the season-opening win over Wyoming... helped protect Taylor Martinez, who threw

for 155 yards and three touchdowns. Southern Miss: Started the game at right tackle, his 10th career start. UCLA: Played in his 30th career game at Nebraska against the Bruins. SDSU: Helped protect Tommy Armstrong Jr. and Ron Kellogg III, who were a combined 20-for-24 for 305 yards and two TDs. Illinois: Helped protect Tommy Armstrong Jr. and Ron Kellogg III, who were not sacked against the Illini. Purdue: Protected Tommy Armstrong Jr. and Ron Kellogg III, who combined to throw for 184 yards and one touchdown. Minnesota: Helped Imani Cross picked up his team-high ninth rushing touchdown of the season. Northwestern: Played in his 35th career game in the 27-24 come from behind win over the Wildcats. Michigan: Moved to guard following an injury to Jake Cotton last week after starting the first eight games of the season at tackle. Michigan State: Continued to play guard in place of the injured Jake Cotton... helped Ameer Abdullah rush for 123 vards.



JAKE COTTON Offensive Line Junior | 6-6 | 305 Lincoln, Neb.

CARFFR Games Played: 16 (3 in 2011; 5 in 2012; 8 in 2013) Games Started: 8 (8 in 2013)

2013 GAME BY GAME

Wyoming: Earned his first career start in the season opener, as he was Nebraska's starter at left guard ... paved the way for both Ameer Abdullah (114) and Imani Cross (105) to rush for over 100 yards. Southern Miss: Paved the way for Ameer Abdullah to pick up his eighth 100-yard game with 114 yards on 17 carries. UCLA: Helped protect Taylor Martinez, who threw three touchdown passes for the third time this season. SDSU: Paved the way for Nebraska to rush for 335 yards on the ground. Illinois: Helped the Huskers rush for 300 yards or more for the 15th time under Head Coach Bo Pelini. Purdue: Helped Nebraska rush for 251 yards, the 17th time since the start of the 2012 season that the Huskers have rushed for 250 vards or more. Minnesota: Helped Ameer Abdullah pick up his sixth 100-yard rushing game of the season with 165 yards on 19 carries. Northwestern: Helped the Huskers produce 472 yards of total offense... wore No. 61 in honor of injured o-lineman Spencer Long... suffered a knee sprain in the second half and didn't return. Michigan: Didn't play against the Wolverines due to a knee injury. Michigan State: Didn't play due to a knee injury.



JEREMIAH SIRLES Offensive Line Senior | 6-6 | 310 71

Lakewood, Colo.

CAREER Games Played: 50 (14 in 2010; 12 in 2011; 14 in 2012; 10 in 2013)

Games Started: 38 (14 in 2010; 14 in 2012; 10 in 2013)

2013 HONORS

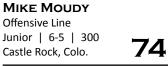
Outland Trophy Watch List Lombardi Award Watch List

2013 GAME BY GAME

Wyoming: Was Nebraska's starting left tackle in the seasonopening win over Wyoming... helped Nebraska rush for 375 yards, the most by Nebraska in a season opener since rushing for 413 yards in the season opener against Nevada in 2007. Southern Miss: Made his 30th career start in his 42nd career game at Nebraska in the 56-13 win. UCLA: Helped protect Taylor Martinez, who threw three touchdown passes for the third time this season. **SDSU:** Cleared the way for both Imani Cross and Terrell Newby to rush for two TDs, while Nebraska totaled five TDs on the ground in the 59-20 win. Illinois: Played in his 45th career game at Nebraska... protected Tommy Armstrong Jr., who threw for 135 yards

and two touchdowns. Purdue: Protected Tommy Armstrong Jr. and Ron Kellogg III, who combined to throw for 184 yards and one touchdown. Minnesota: Made his 35th career start at Nebraska. Northwestern: Helped Ameer Abdullah become the eighth player in school history to post consecutive 1,000yard seasons. Michigan: Started against the Wolverines, but left the game late in the second half due to a knee injury. Michigan State: Returned to the field and started after leaving the previous game at Michigan with a knee injury ... was his 50th career game at Nebraska.

> MIKE MOUDY **Offensive Line** Castle Rock, Colo.



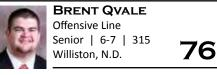
CARFER

68

Games Played: 12 (3 in 2012; 9 in 2013) Games Started: 3 (3 in 2013)

2013 GAME BY GAME

Wyoming: Came off the bench to help pave the way for both Ameer Abdullah (114) and Imani Cross (105) to rush for over 100 vards. Southern Miss: Came off the bench to pave the way for Ameer Abdullah to pick up his eighth 100-yard game with 114 yards on 17 carries. UCLA: Helped protect Taylor Martinez, who threw three touchdown passes for the third time this season. SDSU: Paved the way for Nebraska to rush for 335 vards on the ground. *Illinois:* Helped the Huskers rush for 300 yards or more for the 15th time under Head Coach Bo Pelini. Purdue: Came off the bench and replaced All-American Spencer Long, who didn't return to the game after a seasonending knee injury. Minnesota: Made his first career start. Northwestern: Helped protect Tommy Armstong Jr. and Ron Kellogg III, who combined to throw for 277 yards and two touchdowns. Michigan: Helped limit the Wolverines to one sack in Nebraska's 17-13 road win. Michigan State: Didn't play due to injury.



CAREER

Games Played: 50 (14 in 2010; 12 in 2011; 14 in 2012; 10 in 2013)

Games Started: 15 (13 in 2012; 2 in 2013)

2013 GAME BY GAME

Wyoming: Saw time off the bench in Nebraska's 37-34 win over Wyoming... aided in NU rushing for 375 yards on the night. Southern Miss: Came off the bench to help Nebraska roll up 479 yards of total offense. UCLA: Saw time off the bench in the loss to the Bruins. SDSU: Came off the bench to help pave the way for NU to rush for 335 yards and five TDs. Illinois: Played in his 45th career game at Nebraska... helped Ameer Abdullah rush for a career-high 225 yards. Purdue: Came off the bench to help the Huskers roll up 251 yards on the ground and five rushing touchdowns. Minnesota: Helped Ameer Abdullah rush for 165 yards on 19 carries. Northwestern: Helped Ameer Abdullah rush for 127 yards, hish seventh 100-yard rushing performance of the season. Michigan: Made his first start of the season following a knee injury to Jake Cotton against Northwestern. Michigan State: Played in his 50th career game ... helped the Huskers total 392 yards of total offense, the first time Michigan State had allowed more than 300 yards of offense in 2013.

KENNY BELL

Wide Receiver Junior | 6-1 | 185 Boulder, Colo.



SEASON HIGHS

Catches - 7 vs. Michigan State, vs. Wyoming; Receiving Yards – 81 vs. Michigan State; Receiving TDs – 1 vs. Michigan State, vs. Illinois, UCLA, Southern Miss; Long -42 at Minnesota

Kickoff Return Yards - 89 vs. Southern Miss; Longest Kickoff Return - 63 vs. Southern Miss

CAREER RECEIVING STATISTICS

Year	G/GS	No.	Yards	TD
2010	Redshir	t		
2011	13/11	32	461	3
2012	14/14	50	863	8
2013	10/9	39	471	4
Totals	37/34	121	1,795	15

CAREER RETURN STATISTICS

Year	G/GS	KR	Yards	TD	PR	Yards	TD
2010	Reds	hirt					
2011	13/11	6	152	0	0	0	0
2012	14/14	14	325	0	1	0	0
2013	10/9	16	403	0	0	0	0
Totals	37/34	36	880	0	1	0	0

2013 HONORS

Biletnikoff Award Watch List

2013 GAME BY GAME

Wyoming: Caught seven passes for 57 yards... seven grabs were only topped by his nine-catch performance against Minnesota in 2012... added a pair of kick returns for 72 yards, including a 37-yard return that set up a field goal and a 35-yard return to open the second half that led to a touchdown. Southern Miss: Caught three passes for 45 yards, including a 21-yard touchdown in the second quarter... nearly took a kickoff back for a touchdown, but had to settle for a career-long 63-yard return... topped his 47-yard return at UCLA last season. UCLA: Caught six passes for 68 yards, pushing his career receptions total to 98, moving him past Matt Davison into seventh place on the NU career receptions list ... marked the fifth time in his career that he has had at least six receptions in a game... caught a 22-yard touchdown pass in the second quarter... was his second TD catch of the season and the 13th of his career. SDSU: Caught two passes for 20 yards... the two receptions pushed his career receptions total to 100, making him the seventh Husker with 100 career receptions, became the sixth Nebraska player with more than 1,500 career receiving yards... also returned a pair of kicks for 63 yards, including a 34-yard return to start the game. Illinois: Caught four passes for 65 yards, including a 37-yard touchdown catch in the third quarter... last 12 touchdown catches have all covered at least 20 yards. Purdue: Caught two passes for 29 yards. Minnesota: Caught three passes for 45 yards, including a season-long 42-yard reception on the Huskers' scoring drive to open the game. Northwestern: Started the game, but left early due to an injury... caught a pair of passes for 12 yards. Michigan: Finished the game with three catches for 44 yards... produced two catches for 38 yards on the game-winning drive, including Nebraska's second-longest pass play of the day - a 26-yard catch from Tommy Armstrong Jr. Michigan State: Caught seven passes for 81 yards, including a 38-yard touchdown in the third quarter... increased his career receiving yardage total to 1.795 to move into third place on the Husker career receiving yardage list... passed Terrence Nunn's total of 1,762 yards... 38-yard TD reception was his fourth of the season and the 15th of his Nebraska career... 15 career TD receptions are tied for fourth in Nebraska history ... each of his last 13 touchdown receptions have covered at least 20 yards.

Tackles – 8 vs. UCLA; Sacks – 2 vs. UCLA; Tackles for Loss – 3 vs.

UCLA; QB Hurries - 2 vs. Wyoming; PBUs - None; Interceptions

Sacks

0.0-0

4.5-24

4.5-24

TFL

0-0

8-28

8-28

94

Long

45

45

TT

4

30

34

Wyoming: Posted a career-high three tackles in his first career

start... added a team-high two QB hurries. Southern Miss:

Recorded a QB hurry on the night to bring his season total

to three. UCLA: Had a stellar days against the Bruins, totaling

three TFLs, including a pair of sacks... finished the day tied for

third on the team with eight tackles. SDSU: Produced three

tackles on the day... teamed with Randy Gregory for an 11-yard

sack. Illinois: Produced two tackles. both TFLs for three vards.

Purdue: Started against the Boilermakers and made three

tackles. *Minnesota*: Came off the bench to make four tackles.

including three solo stops. Northwestern: Intercepted a third-

quarter pass and returned it 25 yards for a touchdown to tie

the score at 21... was the first pick of his career and the third

by a Nebraska defensive end in 2013... interception return for

a touchdown marked Nebraska's fourth pick for a touchdown

this season... also notched a 10-yard sack. *Michigan:* Started against the Wolverines and made two tackles, including a sack

for three yards. Michigan State: Came off the bench to record

Senior | 5-11 | 185

Field Goals Made – 3 at Minnesota; Long Field Goal – 45 at Minnesota; PATs Made – 6 at Purdue, vs. Wyoming

FG

7-8

7-8

PAT

37-39

37-39

PAT SMITH

Place Kicker

Quincy, Ill.

CAREER KICKING STATISTICS

G/GS

10/10

10/10

SFASON HIGHS

Year

2013

Totals

4-for-4 on PATs.

one tackle and one guarterback hurry.



SAM COTTON

Tight End R. Freshman | 6-4 | 235 Lincoln, Neb.

SEASON HIGHS

Catches – 1 vs. Illinois, at Purdue, at Minnesota; Receiving Yards – 17 vs. Illinois; Receiving TDs – 1 at Minnesota; Long – 17 vs. Illinois

CAREER RECEIVING STATISTICS

Year	G/GS	No.	Yards	TD
2012	Redshi	rt		
2013	8/2	3	22	1
Totals	8/2	3	22	1

2013 GAME BY GAME

Wyoming: Didn't play in the season opener. Southern Miss: Didn't play against the Golden Eagles. UCLA: Made his Husker debut against the Bruins, but didn't record a reception. SDSU: Saw time off the bench against the Jackrabbits. Illinois: Recorded his first career catch against the Illini, a 17-yard catch. Purdue: Made his first career start in the 44-7 win... caught one pass for two yards. Minnesota: Caught a threeyard pass in the third quarter for his first career touchdown. Northwestern: Saw time off the bench, but didn't record a catch. Michigan State: Saw time off the bench, but didn't record a catch.



GREG MCMULLEN Defensive End R. Freshman | 6-3 | 285 Akron, Ohio

SEASON HIGHS

Tackles – 4 vs. Southern Miss; Sacks – 1 at Purdue; Tackles for Loss – 2 vs. Southern Miss; QB Hurries – 1 vs. Wyoming; PBUs – None; Interceptions – None

CAREER STATISTICS

Year	G/GS	TT	Sacks	TFL
2012	Redshi	rt		
2013	9/0	15	1.0-10	4-15
Totals	9/0	15	1.0-10	4-15

2013 GAME BY GAME

Wyoming: Saw action off the bench following a redshirt season in 2012... totaled a pair of tackles and a QB hurry. Southern Miss: Tied for third on the team with four tackles, including three solo stops... notched a pair of TFL's and forced a fumble. UCLA: Came off the bench to make a pair of stops. SDSU: Saw time off the bench... finished the game with one tackle. Illinois: Saw time at defensive end off the bench... finished the game with one tackle. Purdue: Came off the bench to record one of NU's five sacks, a 10-yard loss in the third quarter. Minnesota: Saw time off the bench, but didn't record any stats. Northwestern: Didn't play against the Wildcats. Michigan: Saw time off the bench and made two tackles while helping hold Michigan to -21 yards rushing. Michigan State: Came off the bench to make a pair of tackles, including his fourth TFL of the season.



SEASON HIGHS

-1 vs. Northwestern

Year

2012*

2013

Totals

CAREER STATISTICS

G/GS

4/0

10/3

14/3

2013 GAME BY GAME

- awarded medical redshirt

84

AVERY MOSS

Defensive End R. Freshman | 6-3 | 265 **9** Tempe, Ariz.



AARON CURRY

Defensive Tackle Sophomore | 6-1 | 280 Keller, Texas

SEASON HIGHS

Tackles – 5 vs. Michigan State; Sacks – 1 at Purdue, vs. SDSU; Tackles for Loss – 1 at Purude, vs. SDSU, at Minnesota; QB Hurries – 1 vs. Illinois; PBUs – None; Interceptions – None

CAREER STATISTICS

Year	G/GS	TT	Sacks	TFL
2012	4/0	3	0.0-0	0-0
2013	10/5	19	2.0-16	3-18
Totals	14/5	22	2.0-16	3-18

2013 GAME BY GAME

Wyoming: Saw time at defensive tackle off the bench ... notched a pair of assisted tackles. Southern Miss: Came off the bench to make a pair of tackles in the 56-13 win. UCLA: Did not play against the Bruins. SDSU: Made the most of his one tackle on the day... notched an 11-yard sack in the fourth quarter, his first career sack. Illinois: Started at defensive tackle, his first career start... finished the game with one tackle and one QB hurry. Purdue: Finished the game with two tackles, including a five-yard sack on the first play of the game. Minnesota: Came off the bench to make a thencareer-high four tackles, doubling his previous high ... added his third TFL of the season. Northwestern: Made this third start of the season, but didn't record any stats. Michiaan: Started at defensive tackle and helped hold Michigan to -21 yards rushing. Michigan State: Started at defensive tackle and made a career-high five tackles.



VINCENT VALENTINE Defensive Tackle

R. Freshman | 6-3 | 325**98** Edwardsville, Ill.

SEASON HIGHS

Tackles – 4 vs. Wyoming; Sacks – None; Tackles for Loss – 1 vs. UCLA, Illinois; QB Hurries – None; PBUs – None

CAREE	R STATISTI	cs		
Year	G/GS	TT	Sacks	TFL
2012	Redshii	rt		
2013	10/4	11	0.0-0	2-2
Totals	10/4	11	0.0-0	2-2

2013 GAME BY GAME

Wyoming: Started the season opener following a redshirt season in 2012... debuted with four tackles, tying him for fourth on the team. Southern Miss: Made one solo tackle on the night... helped limit the Golden Eagles to 62 yards rushing. UCLA: Made a pair of tackles on the day, including his first career TFL. SDSU: Finished the game with one tackle. Illinois: Came off the bench to make one tackle, a TFL in third quarter. Purdue: Recorded one tackle in the 44-7 road win. Minnesota: Saw time off the bench, but didn't record any stats. Northwestern: Came off the bench to make one tackle. Michigan: Came off the bench to make one tackle. Michigan State: Saw time off the bench, but didn't record any stats.

2013 GAME BY GAME Wyoming: Scored Nebraska's first points of the year on a 24yard field goal in the first quarter... converted 4-of-5 PAT tries in the 37-34 win. Southern Miss: Was a perfect 6-for-6 on PAT tries. UCLA: Converted all three PAT tries on the day. SDSU: Perfect 5-for-5 on PATs. Illinois: Was 2-of-3 on PATs... knocked home a pair of field goals, including a season-long 32-yard attempt. Purdue: Was a perfect 6-6 on PATs in the 44-7 win. Minnesota: Connected on a season-long 45-yard field goal in the first quarter... career-long kick is a 46-yard field goal in 2012, while he was playing at Western Illinois... added a 42vard field goal in the second quarter and a 37-vard field goal in the fourth quarter. Northwestern: Was 3-for-3 on PATs... missed his first field goal of the season, a 48-yard try in the second guarter. Michigan: Opened the scoring with a 21-yard field goal... was 2-for-2 on PATs. Michigan State: Was a perfect



2013 Nebraska Schedule and Results

Aug. 31 Wyoming W 37-34 1-0 0-0 3:33 91,185 Sept. 7 Southern Miss W 56-13 2-0 0-0 3:12 90,466 Sept. 7 Southern Miss L 21-41 2-1 0-0 3:21 91,471 Sept. 7 South Dakota State W 59-20 3-1 0-0 3:21 91,471 Sept. 21 South Dakota State W 59-20 3-1 0-0 3:24 90,614 Oct. 5 Illinois* W 39-19 4-1 1-0 3:24 90,458 Oct. 12 at Purdue* W 44-7 5-1 2-0 3:24 47,203 Oct. 26 at Minnesota* L 23-34 5-2 2-1 3:28 49,995 Nov. 2 Northwestern * W 27-24 6-2 3-1 3:39 91,140 Nov. 9 at Michigan * W 17-13 7-2 4-1 3:04 112,204 <th>ATTEND</th> <th>TIME</th> <th>CONFERENCE</th> <th>RECORD</th> <th>SCORE</th> <th>RESULT</th> <th>OPPONENT</th> <th>DATE</th>	ATTEND	TIME	CONFERENCE	RECORD	SCORE	RESULT	OPPONENT	DATE
Sept. 14 #16 UCLA L 21-41 2-1 0-0 3:21 91,471 Sept. 21 South Dakota State W 59-20 3-1 0-0 3:11 90,614 Oct. 5 Illinois* W 39-19 4-1 1-0 3:24 90,458 Oct. 12 at Purdue* W 44-7 5-1 2-0 3:24 47,203 Oct. 26 at Minnesota* L 23-34 5-2 2-1 3:28 49,995 Nov. 2 Northwestern * W 27-24 6-2 3-1 3:39 91,140 Nov. 9 at Michigan* W 17-13 7-2 4-1 3:04 112,204 Nov. 16 #14 Michigan State L 28-41 7-3 4-2 3:36 90,872	91,185	3:33	0-0	1-0	37-34	W	Wyoming	Aug. 31
Sept. 21 South Dakota State W 59-20 3-1 0-0 3:11 90,614 Oct. 5 Illinois* W 39-19 4-1 1-0 3:24 90,458 Oct. 12 at Purdue* W 44-7 5-1 2-0 3:24 47,203 Oct. 26 at Minnesota* L 23-34 5-2 2-1 3:28 49,995 Nov. 2 Northwestern * W 27-24 6-2 3-1 3:39 91,140 Nov. 9 at Michigan* W 17-13 7-2 4-1 3:04 112,204 Nov. 16 #14 Michigan State L 28-41 7-3 4-2 3:36 90,872	 90,466	3:12	0-0	2-0	56-13	W	Southern Miss	Sept. 7
Oct. 5 Illinois* W 39-19 4-1 1-0 3:24 90,458 Oct. 12 at Purdue* W 44-7 5-1 2-0 3:24 47,203 Oct. 26 at Minnesota* L 23-34 5-2 2-1 3:28 49,995 Nov. 2 Northwestern * W 27-24 6-2 3-1 3:39 91,140 Nov. 9 at Michigan* W 17-13 7-2 4-1 3:04 112,204 Nov. 16 #14 Michigan State L 28-41 7-3 4-2 3:36 90,872	 91,471	3:21	0-0	2-1	21-41	L	#16 UCLA	Sept. 14
Oct. 12 at Purdue* W 44-7 5-1 2-0 3:24 47,203 Oct. 26 at Minnesota* L 23-34 5-2 2-1 3:28 49,995 Nov. 2 Northwestern* W 27-24 6-2 3-1 3:39 91,140 Nov. 9 at Michigan* W 17-13 7-2 4-1 3:04 112,204 Nov. 16 #14 Michigan State L 28-41 7-3 4-2 3:36 90,872	 90,614	3:11	0-0	3-1	59-20	W	South Dakota State	Sept. 21
Oct. 26 at Minnesota* L 23-34 5-2 2-1 3:28 49,995 Nov. 2 Northwestern * W 27-24 6-2 3-1 3:39 91,140 Nov. 9 at Michigan * W 17-13 7-2 4-1 3:04 112,204 Nov. 16 #14 Michigan State L 28-41 7-3 4-2 3:36 90,872	 90,458	3:24	1-0	4-1	39-19	W	Illinois*	Oct. 5
Nov. 2 Northwestern * W 27-24 6-2 3-1 3:39 91,140 Nov. 9 at Michigan* W 17-13 7-2 4-1 3:04 112,204 Nov. 16 #14 Michigan State L 28-41 7-3 4-2 3:36 90,872	 47,203	3:24	2-0	5-1	44-7	W	at Purdue*	Oct. 12
Nov. 9 at Michigan* W 17-13 7-2 4-1 3:04 112,204 Nov. 16 #14 Michigan State L 28-41 7-3 4-2 3:36 90,872	 49,995	3:28	2-1	5-2	23-34	L	at Minnesota*	Oct. 26
Nov. 16 #14 Michigan State L 28-41 7-3 4-2 3:36 90,872	 91,140	3:39	3-1	6-2	27-24	W	Northwestern *	Nov. 2
· · · · · ·	 112,204	3:04	4-1	7-2	17-13	W	at Michigan*	Nov. 9
* Die Ten sonfarenza some	 90,872	3:36	4-2	7-3	28-41	L	#14 Michigan State	Nov. 16
big fen conterence game							ame	* Big Ten conference gar

Team Statistics

Icalli Statistics							
TEAM STATISTICS	NU	OPP					
SCORING	351	246					
Points Per Game	35.1	24.6					
FIRST DOWNS	236	207					
Rushing	122	86					
Passing	101	102					
Penalty	13	19					
RUSHING YARDAGE	2403	1608					
Yards gained rushing	2630	1964					
Yards lost rushing	227	356					
Rushing Attempts	463	406					
Average Per Rush	5.2	4.0					
Average Per Game	240.3	160.8					
TDs Rushing	240.5	17					
	2003	2127					
PASSING YARDAGE	172-289-10						
Comp-Att-Int		164-299-12					
Average Per Pass	6.9	7.1					
Average Per Catch	11.6	13.0					
Average Per Game	200.3	212.7					
TDs Passing	21	12					
TOTAL OFFENSE	4406	3735					
Total Plays	752	705					
Average Per Play	5.9	5.3					
Average Per Game	440.6	373.5					
KICK RETURNS: #-Yards	29-642	20-355					
PUNT RETURNS: #-Yards	18-65	11-97					
INT RETURNS: #-Yards	12-253	10-84					
KICK RETURN AVERAGE	22.1	17.8					
PUNT RETURN AVERAGE	3.6	8.8					
INT RETURN AVERAGE	21.1	8.4					
FUMBLES-LOST	25-13	12-3					
PENALTIES-Yards	58-520	47-424					
Average Per Game	52.0	42.4					
PUNTS-Yards	49-2045	57-2342					
Average Per Punt	41.7	41.1					
	37.7	38.9					
Net punt average							
KICKOFFS-Yards	64-3996	52-3141					
Average Per Kick	62.4	60.4					
Net kick average	44.5	38.4					
TIME OF POSSESSION/Game	29:39	30:21					
3RD-DOWN Conversions	63/142	43/139					
3rd-Down Pct	44%	31%					
4TH-DOWN Conversions	9/12	6/16					
4th-Down Pct	75%	38%					
SACKS BY-Yards	32-227	12-92					
MISC YARDS	0	0					
TOUCHDOWNS SCORED	47	29					
FIELD GOALS-ATTEMPTS	8-9	14-19					
ON-SIDE KICKS	0-0	0-2					
RED-ZONE SCORES	(37-41) 90%	(28-30) 93%					
RED-ZONE TOUCHDOWNS	(30-41) 73%	(19-30) 63%					
PAT-ATTEMPTS	(43-46) 93%	(28-28) 100%					
ATTENDANCE	636206	209402					
Games/Avg Per Game	7/90887	3/69801					
Neutral Site Games	1,50001	0/0					
· · · · · · · · · · · · · · · · · · ·		-, -					
SCORE BY QUARTERS	1ST	2ND	3RD	4TH	ОТ	TOTAL	
Nebraska	121	78	92	60		351	
Opponents	61	52	73	60		246	

2013 Nebraska Individual Statistics

2013 Ne	ebr	ask	a Ind	divid	laut	Sta	tisti	CS	
RUSHING	GP/			LOSS	NET	AVG	TD	LONG	AVG/G
Abdullah, Ameer	10/	10 20	5 1364	28	1336	6.5	7	62	133.6
Cross, Imani	10/	0 73	417	10	407	5.6	10	51	40.7
Newby, Terrell	10/	0 53	297	4	293	5.5	2	23	29.3
Armstrong, Tommy	7/6	56	237	62	175	3.1	2	15	25.0
Martinez, Taylor	4/4	40	195	78	117	2.9	0	35	29.2
Frazier, King	9/0	12	53	9	44	3.7	1	11	4.9
Nabity, Graham	2/0	5	24	0	24	4.8	0	6	12.0
Westerkamp, Jorda	n 10/	0 1	7	0	7	7.0	0	7	0.7
Enunwa, Quincy	10/	10 1	4	0	4	4.0	0	4	0.4
Fyfe, Ryker	1/0	1	3	0	3	3.0	0	3	3.0
Nickens, Brodrick	4/0	1	2	0	2	2.0	0	2	0.5
Bell, Kenny	10/	91	1	0	1	1.0	0	1	0.1
Kellogg III, Ron	7/0	9	26	26	0	0.0	0	9	0.0
TEAM	10/		0	10	-10	-2.5	0	0	-1.0
Total	10	46	3 2630	227	2403	5.2	22	62	240.3
Opponents	10	40	5 1964	356	1608	4.0	17	47	160.8
PASSING	G/S	EFFIC	CNAD A	TT-INT	РСТ	YDS	TD	LNG	AVG/G
		119.54	61-115-		53.0	802	7	38	114.6
Armstrong, Tommy Martinez, Taylor	7/6	140.03	69-110-		62.7	667	10	30 42	114.0
Kellogg III, Ron	7/0	158.42	41-61-1		67.2	529	4	42	75.6
		158.42					4		5.0
Fyfe, Ryker TEAM	1/0 10/0	0.00	<u>1-1-0</u> 0-1-0		100.0 0.0	5	0	5	
	10/0					0	0	0	0.0
Abdullah, Ameer Total	10/10	0.00	0-1-0 172-289	10	0.0 59.5	2003	21	49	0.0 200.3
Opponents	10	134.79	164-299		59.5 54.8	2003	12	49 55	200.3
		- 1							
RECEIVING		G/GS	NO.	YDS	AVG	TD	LONG	AVG/G	
Enunwa, Quincy				536				53.6	
Bell, Kenny Abdullah, Ameer		10/10	41		13.1	8	35		
		10/9	39	466	11.9	4	42	46.6	
		10/9 10/10	39 22	466 191	11.9 8.7	4 2	42 40	46.6 19.1	
Westerkamp, Jorda	n	10/9 10/10 10/0	39 22 15	466 191 221	11.9 8.7 14.7	4 2 1	42 40 49	46.6 19.1 22.1	
Westerkamp, Jorda Turner, Jamal	n	10/9 10/10 10/0 7/0	39 22 15 13	466 191 221 102	11.9 8.7 14.7 7.8	4 2 1 1	42 40 49 17	46.6 19.1 22.1 14.6	
Westerkamp, Jorda Turner, Jamal Burtch, Sam	n	10/9 10/10 10/0 7/0 10/0	39 22 15 13 10	466 191 221 102 148	11.9 8.7 14.7 7.8 14.8	4 2 1 1 3	42 40 49 17 32	46.6 19.1 22.1 14.6 14.8	
Westerkamp, Jordan Turner, Jamal Burtch, Sam Carter, Cethan	n	10/9 10/10 10/0 7/0 10/0 10/6	39 22 15 13 10 6	466 191 221 102 148 79	11.9 8.7 14.7 7.8 14.8 13.2	4 2 1 1 3 0	42 40 49 17 32 26	46.6 19.1 22.1 14.6 14.8 7.9	
Westerkamp, Jorda Turner, Jamal Burtch, Sam Carter, Cethan Moore, Alonzo	n	10/9 10/10 10/0 7/0 10/0 10/6 9/2	39 22 15 13 10 6 6	466 191 221 102 148 79 75	11.9 8.7 14.7 7.8 14.8 13.2 12.5	4 2 1 1 3 0 0	42 40 49 17 32 26 19	46.6 19.1 22.1 14.6 14.8 7.9 8.3	
Westerkamp, Jorda Turner, Jamal Burtch, Sam Carter, Cethan Moore, Alonzo Long, Jake	n	10/9 10/10 10/0 7/0 10/0 10/6 9/2 7/6	39 22 15 13 10 6 6 5	466 191 221 102 148 79 75 75 78	11.9 8.7 14.7 7.8 14.8 13.2 12.5 15.6	4 2 1 1 3 0 0 0 0	42 40 49 17 32 26 19 26	46.6 19.1 22.1 14.6 14.8 7.9 8.3 11.1	
Westerkamp, Jorda Turner, Jamal Burtch, Sam Carter, Cethan Moore, Alonzo Long, Jake Allen, Taariq	n	10/9 10/10 10/0 7/0 10/0 10/6 9/2 7/6 7/0	39 22 15 13 10 6 5 3	466 191 221 102 148 79 75 78 22	11.9 8.7 14.7 7.8 14.8 13.2 12.5 15.6 7.3	4 2 1 3 0 0 0 0 0	42 40 49 17 32 26 19 26 8	46.6 19.1 22.1 14.6 14.8 7.9 8.3 11.1 3.1	
Westerkamp, Jorda Turner, Jamal Burtch, Sam Carter, Cethan Moore, Alonzo Long, Jake Allen, Taariq Cotton, Sam	n	10/9 10/10 10/0 7/0 10/0 10/6 9/2 7/6 7/0 8/0	39 22 15 13 10 6 5 3	466 191 221 102 148 79 75 75 78 22 22	11.9 8.7 14.7 7.8 14.8 13.2 12.5 15.6 7.3	4 2 1 3 0 0 0 0 0 1	42 40 49 17 32 26 19 26 8 8 17	46.6 19.1 22.1 14.6 14.8 7.9 8.3 11.1 3.1 2.8	
Westerkamp, Jorda Turner, Jamal Burtch, Sam Carter, Cethan Moore, Alonzo Long, Jake Allen, Taariq Cotton, Sam Newby, Terrell	n	10/9 10/10 10/0 7/0 10/0 10/6 9/2 7/6 7/0 8/0 10/0	39 22 15 13 10 6 5 3 3	466 191 221 102 148 79 75 78 22 22 22 1	11.9 8.7 14.7 7.8 14.8 13.2 12.5 15.6 7.3 0.3	4 2 1 3 0 0 0 0 0 0 1 0	42 40 49 17 32 26 19 26 8 8 17 9	46.6 19.1 22.1 14.6 14.8 7.9 8.3 11.1 3.1 2.8 0.1	
Westerkamp, Jorda Turner, Jamal Burtch, Sam Carter, Cethan Moore, Alonzo Long, Jake Allen, Taariq Cotton, Sam Newby, Terrell Wullenwaber, Tyler	n	10/9 10/10 10/0 10/0 10/0 9/2 7/6 7/0 8/0 10/0 4/0	39 22 15 13 0 6 5 3 3 2	466 191 221 102 148 79 75 78 22 22 22 1 47	11.9 8.7 14.7 7.8 14.8 13.2 12.5 15.6 7.3 0.3 23.5	4 2 1 1 3 0 0 0 0 0 1 0 1	42 40 49 17 32 26 19 26 8 17 9 24	46.6 19.1 22.1 14.6 14.8 7.9 8.3 11.1 3.1 2.8 0.1 11.8	
Westerkamp, Jorda Turner, Jamal Burtch, Sam Carter, Cethan Moore, Alonzo Long, Jake Allen, Taariq Cotton, Sam Newby, Terrell Wullenwaber, Tyler Foster, Trey	n	10/9 10/10 10/0 7/0 10/0 9/2 7/6 7/0 8/0 10/0 4/0 6/0	39 22 15 13 10 6 5 3 3 2 1	466 191 221 102 148 79 75 78 22 22 22 1 47 9	11.9 8.7 14.7 7.8 14.8 13.2 12.5 15.6 7.3 0.3 23.5 9.0	4 2 1 3 0 0 0 0 1 0 1 0 1 0 1 0 1 0 1 0 1 0	42 40 49 17 32 26 19 26 8 8 17 9 24 9	46.6 19.1 22.1 14.6 14.8 7.9 8.3 11.1 3.1 2.8 0.1 11.8 1.5	
Westerkamp, Jorda Turner, Jamal Burtch, Sam Carter, Cethan Moore, Alonzo Long, Jake Allen, Taariq Cotton, Sam Newby, Terrell Wullenwaber, Tyler Foster, Trey Reilly, Brandon	n	10/9 10/10 10/0 7/0 10/0 9/2 7/6 7/0 8/0 10/0 4/0 6/0 7/0	39 22 15 13 10 6 5 3 3 2 1	466 191 221 102 148 79 75 78 22 22 22 1 47 9 5	11.9 8.7 14.7 7.8 14.8 13.2 12.5 15.6 7.3 0.3 23.5 9.0 5.0	4 2 1 3 0 0 0 0 0 1 0 0 1 0 0 0	42 40 49 17 32 26 19 26 8 8 17 9 24 9 5	46.6 19.1 22.1 14.6 14.8 7.9 8.3 11.1 3.1 2.8 0.1 11.8 1.5 0.7	
Westerkamp, Jorda Turner, Jamal Burtch, Sam Carter, Cethan Moore, Alonzo Long, Jake Allen, Taariq Cotton, Sam Newby, Terrell Wullenwaber, Tyler Foster, Trey Reilly, Brandon Zimmerer, C.J.	n	10/9 10/10 10/0 7/0 10/0 9/2 7/6 7/0 8/0 10/0 4/0 6/0 7/0 10/5	39 22 15 13 10 6 5 3 2 1 1	466 191 221 102 148 79 75 78 22 22 1 47 9 5 2	11.9 8.7 14.7 7.8 14.8 13.2 15.6 7.3 0.3 23.5 9.0 5.0 2.0	4 2 1 3 0 0 0 0 0 1 0 0 1 0 0 0 0 0	42 40 49 17 32 26 19 26 8 8 17 9 24 9 9 5 2	46.6 19.1 22.1 14.6 14.8 7.9 8.3 11.1 3.1 2.8 0.1 11.8 1.5 0.7 0.2	
Westerkamp, Jorda Turner, Jamal Burtch, Sam Carter, Cethan Moore, Alonzo Long, Jake Allen, Taariq Cotton, Sam Newby, Terrell Wullenwaber, Tyler Foster, Trey Reilly, Brandon Zimmerer, C.J. Cross, Imani	n	10/9 10/10 10/0 7/0 10/0 10/6 9/2 7/6 7/0 8/0 10/0 4/0 6/0 7/0 10/5 10/0	39 22 15 13 10 6 5 3 3 2 1 1	466 191 221 102 148 79 75 78 22 22 1 47 9 5 2 2 -1	11.9 8.7 14.7 7.8 13.2 12.5 15.6 7.3 0.3 23.5 9.0 5.0 2.0 -1.0	4 2 1 3 0 0 0 0 0 1 1 0 1 0 0 0 0 0 0 0	42 40 49 17 32 26 19 26 8 8 17 9 24 9 5 5 2 2 0	46.6 19.1 22.1 14.6 14.8 7.9 8.3 11.1 2.8 0.1 11.8 1.5 0.7 0.2 -0.1	
Westerkamp, Jorda Turner, Jamal Burtch, Sam Carter, Cethan Moore, Alonzo Long, Jake Allen, Taariq Cotton, Sam Newby, Terrell Wullenwaber, Tyler Foster, Trey Reilly, Brandon Zimmerer, C.J.	n	10/9 10/10 10/0 7/0 10/0 9/2 7/6 7/0 8/0 10/0 4/0 6/0 7/0 10/5	39 22 15 13 10 6 5 3 2 1 1	466 191 221 102 148 79 75 78 22 22 1 47 9 5 2	11.9 8.7 14.7 7.8 14.8 13.2 15.6 7.3 0.3 23.5 9.0 5.0 2.0	4 2 1 3 0 0 0 0 0 1 0 0 1 0 0 0 0 0	42 40 49 17 32 26 19 26 8 8 17 9 24 9 9 5 2	46.6 19.1 22.1 14.6 14.8 7.9 8.3 11.1 3.1 2.8 0.1 11.8 1.5 0.7 0.2	
Westerkamp, Jorda Turner, Jamal Burtch, Sam Carter, Cethan Moore, Alonzo Long, Jake Allen, Taariq Cotton, Sam Newby, Terrell Wullenwaber, Tyler Foster, Trey Reilly, Brandon Zimmerer, C.J. Cross, Imani Total Opponents	n	10/9 10/10 10/0 7/0 10/0 9/2 7/6 7/0 8/0 10/0 4/0 6/0 7/0 10/5 10/0 10 10 10	39 22 15 13 10 6 5 3 3 2 1 1 1 172 164	466 191 221 102 148 79 75 78 22 22 22 1 47 9 5 2 1 47 9 5 2 -1 2003 2127	11.9 8.7 14.7 7.8 14.8 13.2 12.5 15.6 7.3 7.3 0.3 23.5 9.0 5.0 2.0 0 10.0 11.6 13.0	4 2 1 3 0 0 0 0 1 0 1 0 0 0 0 0 21 12	42 40 49 17 32 26 8 8 17 9 24 9 24 5 5 2 0 0 49	46.6 19.1 22.1 14.6 14.8 7.9 8.3 11.1 3.1 2.8 0.1 11.8 1.5 0.7 0.2 -0.1 200.3	
Westerkamp, Jorda Turner, Jamal Burtch, Sam Carter, Cethan Moore, Alonzo Long, Jake Allen, Taariq Cotton, Sam Newby, Terrell Wullenwaber, Tyler Foster, Trey Reilly, Brandon Zimmerer, C.J. Cross, Imani Total Opponents PUNT RETURNS	n	10/9 10/10 10/0 7/0 10/0 9/2 7/6 7/0 8/0 10/0 4/0 6/0 7/0 10/5 10/0 10 10 10 10	39 22 15 13 10 6 6 5 3 3 3 2 1 1 1 1 1 1 1 1 1 2 1 1 1 2 1 1 1 2 1 5 3 3 2 2 1 1 1 2 2 1 5 5 3 3 2 2 1 5 5 1 3 1 3 1 3 1 3 1 3 1 3 1 3 1 3 1	466 191 221 102 148 79 75 78 22 22 2 1 47 9 5 2 1 47 9 5 2 -1 2003 2127 AVG	11.9 8.7 14.7 7.8 14.8 13.2 12.5 15.6 7.3 7.3 0.3 23.5 9.0 5.0 2.0 -1.0 11.6 13.0 TD	4 2 1 3 0 0 0 0 0 1 1 0 0 0 0 0 0 0 2 1 12 LONG	42 40 49 17 32 26 8 8 17 9 24 9 24 5 5 2 0 0 49	46.6 19.1 22.1 14.6 14.8 7.9 8.3 11.1 3.1 2.8 0.1 11.8 1.5 0.7 0.2 -0.1 200.3	
Westerkamp, Jorda Turner, Jamal Burtch, Sam Carter, Cethan Moore, Alonzo Long, Jake Allen, Taariq Cotton, Sam Newby, Terrell Wullenwaber, Tyler Foster, Trey Reilly, Brandon Zimmerer, C.J. Cross, Imani Total Opponents PUNT RETURNS Westerkamp, Jordal	n	10/9 10/10 10/0 7/0 10/0 10/6 9/2 7/6 7/0 8/0 10/0 4/0 6/0 7/0 10/5 10/0 10 10 10 10 10 10 10	39 22 15 13 10 6 5 3 3 3 3 2 1 1 1 1 1 1 1 1 72 164 YDS 49	466 191 221 102 148 79 75 78 22 22 1 47 9 5 2 2 -1 2003 2127 2003 2127 AVG 3.3	11.9 8.7 14.7 7.8 13.2 12.5 15.6 7.3 7.3 0.3 23.5 9.0 5.0 2.0 -1.0 11.6 13.0 TD 0	4 2 1 3 0 0 0 0 0 1 0 0 1 0 0 0 0 21 12 2 1 19	42 40 49 17 32 26 8 8 17 9 24 9 24 5 5 2 0 0 49	46.6 19.1 22.1 14.6 14.8 7.9 8.3 11.1 3.1 2.8 0.1 11.8 1.5 0.7 0.2 -0.1 200.3	
Westerkamp, Jorda Turner, Jamal Burtch, Sam Carter, Cethan Moore, Alonzo Long, Jake Allen, Taariq Cotton, Sam Newby, Terrell Wullenwaber, Tyler Foster, Trey Reilly, Brandon Zimmerer, C.J. Cross, Imani Total Opponents PUNT RETURNS	n	10/9 10/10 10/0 7/0 10/0 9/2 7/6 7/0 8/0 10/0 4/0 6/0 7/0 10/5 10/0 10 10 10 10	39 22 15 13 10 6 6 5 3 3 3 2 1 1 1 1 1 1 1 1 1 2 1 1 1 2 1 1 1 2 1 5 3 3 2 2 1 1 1 2 2 1 5 5 3 3 2 2 1 5 5 1 3 1 3 1 3 1 3 1 3 1 3 1 3 1 3 1	466 191 221 102 148 79 75 78 22 22 2 1 47 9 5 2 1 47 9 5 2 -1 2003 2127 AVG	11.9 8.7 14.7 7.8 14.8 13.2 12.5 15.6 7.3 7.3 0.3 23.5 9.0 5.0 2.0 -1.0 11.6 13.0 TD	4 2 1 3 0 0 0 0 0 1 1 0 0 0 0 0 0 0 2 1 12 LONG	42 40 49 17 32 26 8 8 17 9 24 9 24 9 5 5 2 0 0 49	46.6 19.1 22.1 14.6 14.8 7.9 8.3 11.1 3.1 2.8 0.1 11.8 1.5 0.7 0.2 -0.1 200.3	

Westerkamp, Jordan	15	49	3.3	0	19	
Turner, Jamal	2	6	3.0	0	3	
Newby, Terrell	1	10	10.0	0	10	
Total	18	65	3.6	0	19	
Opponents	11	97	8.8	0	26	
INTERCEPTIONS	NO	VDC	41/0	TD	LONG	

NO.	YDS	AVG	TD	LONG
4	134	33.5	1	43
3	27	9.0	1	22
1	6	6.0	0	6
1	33	33.0	1	33
1	25	25.0	1	25
1	16	16.0	0	16
1	12	12.0	0	12
12	253	21.1	4	43
10	84	8.4	0	33
	4 3 1 1 1 1 1 1 1 2	4 134 3 27 1 6 1 33 1 25 1 16 1 12 12 253	3 27 9.0 1 6 6.0 1 33 33.0 1 25 25.0 1 16 16.0 1 12 12.0 12 253 21.1	4 134 33.5 1 3 27 9.0 1 1 6 6.0 0 1 33 33.0 1 1 25 25.0 1 1 16 16.0 0 1 12 12.0 0 12 253 21.1 4

KICK RETURNS	NO.	YDS	AVG	TD	LONG
Bell, Kenny	16	403	25.2	0	63
Moore, Alonzo	5	116	23.2	0	28
Zimmerer, C.J.	2	15	7.5	0	10
Abdullah, Ameer	2	39	19.5	0	24
Newby, Terrell	2	37	18.5	0	23
Westerkamp, Jordan	1	15	15.0	0	15
Enunwa, Quincy	1	17	17.0	0	17
Total	29	642	22.1	0	63
Opponents	20	355	17.8	0	32
FUMBLE RETURNS	NO.	YDS	AVG	TD	LONG
Gregory, Randy	1	5	5.0	0	5
Alexander, LeRoy	1	0	0.0	0	0
Total	2	5	2.5	0	5
Opponents	0	0	0.0	0	0

FIELD GOALS	FGM-FGA	PCT	01-19	20-29	30-39	40-49	50-99	LG	BLK
Smith, Pat	7-8	87.5	0-0	3-3	2-2	2-3	0-0	45	0
Bondi, Mauro	1-1	100.0	0-0	1-1	0-0	0-0	0-0	22	0
Total	8-9	88.9	0-0	4-4	2-2	2-3	0-0	45	0
Opponents	14-19	73.7	0-0	6-6	2-3	6-7	0-3	48	0

FG SEQUENCE	NEBRASKA	OPPONENTS
Wyoming	(24)	50
Southern Miss	-	(32),(45)
UCLA	-	(44),46,55,(24)
South Dakota State	(22)	(48),32,(29)
Illinois	(27),(32)	(38)
Purdue	-	-
Minnesota	(45),(42),(37)	(26),(45)
Northwestern	48	(21)
Michigan	(21)	(27),52,(40)
Michigan State	-	(45),(25)
Numbers in (parenthese	es) indicate field goal w	vas made.

PUNTING NO. YDS AVG LONG TB FC 120 BLKD Foltz, Sam 49 2045 41.7 64 15 5 12 0 Total 49 2045 41.7 12 15 64 5 0 14 Opponents 57 2342 41.1 69 3 20 0 KICKOFFS NO. YDS ОВ RETN NET YDLN AVG ΤВ Bondi, Mauro 63 3960 62.9 42 1 Smith, Pat 1 36 36.0 0 0 64 42 355 40.5 24 Total 3996 62.4 1 Opponents 52 3141 60.4 20 0 642 38.4 26



PATS												
SCORING	TD	FGS	KICK	RUSH	RCV	PASS	DXP	SAF	PTS			
Cross, Imani	10	0-0	0-0	0-0	0	0-0	0	0	60			
Smith, Pat	0	7-8	36-38	0-0	0	0-0	0	0	57			
Abdullah, Ameer	9	0-0	0-0	0-0	0	0-0	0	0	54			
Enunwa, Quincy	8	0-0	0-0	0-0	0	0-0	0	0	48			
Bell, Kenny	4	0-0	0-0	0-0	0	0-0	0	0	24			
Burtch, Sam	3	0-0	0-0	0-0	0	0-0	0	0	18			
Armstrong, Tommy	2	0-0	0-0	0-0	0	0-0	0	0	12			
Newby, Terrell	2	0-0	0-0	0-0	0	0-0	0	0	12			
Bondi, Mauro	0	1-1	7-8	0-0	0	0-0	0	0	10			
Cotton, Sam	1	0-0	0-0	0-0	0	0-0	0	0	6			
Westerkamp, Jordan	1	0-0	0-0	0-0	0	0-0	0	0	6			
Evans, Ciante	1	0-0	0-0	0-0	0	0-0	0	0	6			
Jean-Baptiste, Stanley	1	0-0	0-0	0-0	0	0-0	0	0	6			
Frazier, King	1	0-0	0-0	0-0	0	0-0	0	0	6			
Wullenwaber, Tyler	1	0-0	0-0	0-0	0	0-0	0	0	6			
Moss, Avery	1	0-0	0-0	0-0	0	0-0	0	0	6			
Turner, Jamal	1	0-0	0-0	0-0	0	0-0	0	0	6			
Gregory, Randy	1	0-0	0-0	0-0	0	0-0	0	0	6			
TEAM	0	0-0	0-0	0-0	0	0-0	0	1	2			
Total	47	8-9	43-46	0-0	0	0-0	0	1	351			
Opponents	29	14-19	28-28	0-0	0	0-1	0	1	246			

TOTAL OFFENSE	G	PLAYS	RUSH	PASS	TOTAL	AVG/G
Abdullah, Ameer	10	207	1336	0	1336	133.6
Armstrong, Tommy	7	171	175	802	977	139.6
Martinez, Taylor	4	150	117	667	784	196.0
Kellogg III, Ron	7	70	0	529	529	75.6
Cross, Imani	10	73	407	0	407	40.7
Newby, Terrell	10	53	293	0	293	29.3
Frazier, King	9	12	44	0	44	4.9
Nabity, Graham	2	5	24	0	24	12.0
Fyfe, Ryker	1	2	3	5	8	8.0
Westerkamp, Jordan	10	1	7	0	7	0.7
Enunwa, Quincy	10	1	4	0	4	0.4
Nickens, Brodrick	4	1	2	0	2	0.5
Bell, Kenny	10	1	1	0	1	0.1
TEAM	8	5	-10	0	-10	-1.2
Total	10	752	2403	2003	4406	440.6
Opponents	10	705	1608	2127	3735	373.5

ALL PURPOSE	G	RUSH	REC	PR	KOR	IR	тот	AVG/G
Abdullah, Ameer	10	1336	191	0	39	0	1566	156.6
Bell, Kenny	10	1	466	0	403	0	870	87.0
Enunwa, Quincy	10	4	536	0	17	0	557	55.7
Cross, Imani	10	407	-1	0	0	0	406	40.6
Newby, Terrell	10	293	1	10	37	0	341	34.1
Westerkamp, Jordan	10	7	221	49	15	0	292	29.2
Moore, Alonzo	9	0	75	0	116	0	191	21.2
Armstrong, Tommy	7	175	0	0	0	0	175	25.0
Burtch, Sam	10	0	148	0	0	0	148	14.8
Jean-Baptiste, Stanley	10	0	0	0	0	134	134	13.4
Martinez, Taylor	4	117	0	0	0	0	117	29.2
Turner, Jamal	7	0	102	6	0	0	108	15.4
Carter, Cethan	10	0	79	0	0	0	79	7.9
Long, Jake	7	0	78	0	0	0	78	11.1
Wullenwaber, Tyler	4	0	47	0	0	0	47	11.8
Frazier, King	9	44	0	0	0	0	44	4.9
Gregory, Randy	10	0	0	0	0	33	33	3.3
Evans, Ciante	10	0	0	0	0	27	27	2.7
Moss, Avery	10	0	0	0	0	25	25	2.5
Nabity, Graham	2	24	0	0	0	0	24	12.0
Cotton, Sam	8	0	22	0	0	0	22	2.8
Allen, Taariq	7	0	22	0	0	0	22	3.1
Zimmerer, C.J.	10	0	2	0	15	0	17	1.7
Cooper, Corey	10	0	0	0	0	16	16	1.6
Alexander, LeRoy	10	0	0	0	0	12	12	1.2
Foster, Trey	6	0	9	0	0	0	9	1.5
Ankrah, Jason	10	0	0	0	0	6	6	0.6
Reilly, Brandon	7	0	5	0	0	0	5	0.7
Fyfe, Ryker	1	3	0	0	0	0	3	3.0
Nickens, Brodrick	4	2	0	0	0	0	2	0.5
TEAM	8	-10	0	0	0	0	-10	-1.2
Total	10	2403	2003	65	642	253	5366	536.6
Opponents	10	1608	2127	97	355	84	4271	427.1





Defensive St												[
Defensive Sta	atistics	T	ACKLES			-SACKS-	PASS I	DEF		-FUMB	LES-	BLKD	
NAME	GP-GS	SOLO	AST	TOTAL	TFL-YDS	NO-YARDS	INT-YDS	BRUP	QBH	RCV-YD	S FF	КІСК	SAF
6 Cooper, Corey	10-10	34	34	68	5-19	2.0-16	1-16	1	1				
41 Santos, David	10-7	36	32	68	6-15	1.0-8		1	2				
44 Gregory, Randy	10-7	28	20	48	15-86	8.5-59	1-33	1	15	1-5	1		
13 Anderson, Zaire	9-3	24	18	42	6-25	3.0-22			2				· .
17 Evans, Ciante	10-10	27	12	39	11-49	3.0-28	3-27	5	1		1		
1 Jackson, Harvey	10-3	20	13	33	1-3								
16 Jean-Baptiste, Stanley	10-10	20	12	32	2-4		4-134	9					
15 Rose, Michael	9-4	19	13	32	2-3					-			
9C Moss, Avery	10-3	14	16	30	8-28	4.5-24	1-25		4				
25 Gerry, Nathan	10-3	17	12	29	2-3				1				· .
11 Green, Andrew	10-7	24	4	28	1-2			1					
5 Mitchell, Josh	10-6	19	7	26	4-7			5	2				
52 Banderas, Josh	9-3	12	13	25	3-9	2.0-8	•	1	1				· ·
53 Randle, Thad	10-10	11	12	23	3-14	1.0-11		-	1		•	•	
9 Ankrah. Jason	10-10	14	9	23	6-26	2.0-14	1-6	3	2		1		
1C Alexander, LeRoy	10-10	16	4	20	0 20	2.0 14	1-12	1	2	1-0	1	•	· ·
96 Curry, Aaron	10-6	7	11	18	3-18	2.0-16			2			•	· · ·
90 McMullen, Greg	9-0	8	7	15	4-15	1.0-10	•	•	1	•	. 1	•	·
98 Valentine. Vincent	10-4	5	7	12	2-2	1.0 10	•	•	1	•	1	•	· ·
33 Afalava, Jared	4-2	7	5	12	2-5	. 1.0-1		•		•	•	•	· ·
4A Seisay, Mohammed	9-1	8	1	9	1-3	-		. 1	. 1	•	•	•	
21 Jackson, Charles	10-0	3	4	7		· ·		_			1		
5E Starkebaum, Colby	10-0	3	3	6				•					•
7A Collins, Maliek	9-0	2	4	6	. 2-10		•	•	•	•	. 1	•	•
19 Richards, Wil	7-0	3	2	5	-		•	•	•	•		•	•
55 Maurice, Kevin	6-0	1	2	3		•	•	•	•		•	•	•
80 Bell, Kenny	10-9	1	1	2	•	•	•	•	•	•	•	•	•
18 Enunwa, Quincy	10-9	2		2			•	•	•	•	•	•	•
76 Qvale, Brent	10-10	1	•	1	•		•	•	•	•	•	•	•
			•		•	•	•	•	•	•	•	•	•
27 Foltz, Sam	10-0	1		1	•	•	•	•	•	•	•	•	•
91 Miller, Gabe	10-0		1	1	•		•	•	•	•	•	•	•
61 Long, Spencer	6-6	1	•	1			•	•			•	•	·
23 Davie, Daniel	10-0	1		1	•	•	•				•	•	<u> </u>
9A Burtch, Sam	10-1		1	1	•	•	•	•			•	•	·
68 Cotton, Jake	8-8	1		1		•							·
71 Sirles, Jeremiah	10-10	1	•	1	•	•	•	•	•		•	•	·
14 Rose, Jonathan	7-0	•	•	•	•	•	•	•	•	1-0	•	•	•
TM TEAM	10-0						•						1
Total	10-0	391	280	671	89-346	32-227	12-253	29	36	3-5	6	•	1
Opponents	10-0	418	358	776	64-222	12-92	10-84	20	13	13-0	18	•	1

SPECIAL TEAMS TACKLES	S-A/TOT	WYO	USM	UCLA	SDSU	ILL	PUR	MINN	NW	MICH	MSU	PSU	IOWA	B1G	BOW
Jackson, Charles	2-4/6	0-3/3	-	-	1-0/1	-	-	0-1/1	-	1-0/1	-				
Richards, Wil	3-2/5	0-1/1	0-1/1	1-0/1	-	1-0/1	1-0/1	-	-	-	-				
Starkebaum, Colby	3-2/5	0-1/1	-	-	-	1-0/1	2-0/2	-	-	-	0-1/1				
Alexander, LeRoy	3-1/4	-	-	-	0-1/1	-	-	1-0/1	1-0/1	-	1-0/1				
Jackson, Harvey	1-2/3	-	1-0/1	-	0-1/1	0-1/1	-	-	-	-	-				
Gerry, Nathan	1-2/3	0-1/1	-	-	0-1/1	-	-	-	-	1-0/1	-				
Bell, Kenny	0-2/2	0-1/1	0-1/1	-	-	-	-	-	-	-	-				
Foltz, Sam	1-0/1	-	-	1-0/1	-	-	-	-	-	-	-				
Burtch, Sam	0-1/1	-	-	-	-	0-1/1	-	-	-	-	-				
Davie, Daniel	1-0/1	-	-	-	-	-	1-0/1	-	-	-	-				
Miller, Gabe	1-0/1	-	-	-	-	-	-	1-0/1	-	-	-				
Banderas, Josh	1-0/1	-	-	-	-	-	-	0-1/1	-	-	-				
Seisay, Mohammed	1-0/1	-	-	-	-	-	-	-	-	1-0/1	-				
Curry, Aaron	1-0/1	-	-	-	-	-	-	-	-	-	1-0/1				
Anderson, Zaire	0-1/1	-	-	-	-	-	-	-	-	-	0-1/1				

Individual Game By Game

RUSHING Abdullah, Ameer RB	ALC 1/2 - /											-				
ADDUIIIAN AMEER RB	NO-YDS/TD	WYO	USM	UCLA	SDSU	ILL 20.225/2	PUR	MINN 10.105/0	NW	MICH	MSU	PSU	MINN	IOW	A B1G	BOWL
	206-1336/7		0 17-114/2		15-139/1	20-225/2	,	,	24-127/0	27-105/1	22-123/0					
Cross, Imani RB	73-407/10	13-105/2		3-19/0	10-60/2	15-76/1	16-56/2	2-4/1	5-15/0	2-8/0	3-50/1					
	53-293/2		8-60/0	5-22/0	8-52/2	4-19/0	10-61/0	-	1-3/0	13/0	1-3/0					
	56-175/2	DNP	4-23/0	DNP	5-38/0	9-18/0	4-5/1	DNP	17-69/1	12-13/0	5-9/0					
1artinez, Taylor QB	40-117/0	16-80/0		1013/0	DNP	DNP	DNP	8-16/0	DNP	DNP	DNP					
razier, King RB	12-44/1	-	4-21/0	-	5-14/0	-	3-9/1	-	DNP	-	-					
abity, Graham RB	5-24/0	DNP	2-10/0	DNP	3-14/0	DNP	DNP	DNP	DNP	DNP	DNP					
/esterkamp, Jordan WR	1-7/0	-	-	-	1-7/0	-	-	-	-	-	-					
nunwa, Quincy WR	1-4/0	-	-	-	-	-	-	1-4/0	-	-	-					
	1-3/0	DNP	DNP	DNP	1-3/0	DNP	DNP	DNP	DNP	DNP	DNP					
	1-2/0	-		1-2/0	-	DNP	DNP	DNP	DNP	DNP	DNP					
			-				DINP	DINP	DNP	DINP						
	1-1/0	-	-	-	1-1/0	-	-	-	-	-	-					
ellogg III, Ron QB	9-0/0	DNP	1-9/0	DNP	2-7/0	11/0	24/0	DNP	216/0	1-5/0	-					
EAM	410/0	-	-	-	-	12/0	12/0	DNP	13/0	DNP	13/0					
ECEIVING	NO-YDS/TD	WYO	USM	UCLA	SDSU	ILL	PUR	MINN	NW	MICH	MSU	PSU	MINN	IOW	A B1G	BOWL
nunwa, Quincy WR	41-536/8	3-27/2	5-58/1	3-39/2	6-78/0	4-80/1	4-72/1	3-46/0	6-67/1	7-69/0	-					
ell, Kenny WR	39-466/4	7-57/0	3-45/1	6-68/1	2-20/0	4-65/1	2-29/0	3-45/0	2-12/0	3-44/0	7-81/1					
	15-221/1	-	2-15/0	1-4/0	1-11/0	-	3-53/0	3-7/0	4-104/1	1-27/0	-					
bdullah, Ameer RB	22-191/2	1-3/0	4-16/0	3-50/0	3-46/0	1-15/0	2-7/0	3-6/0	3-31/0	1-5/1	1-12/1					
	10-148/3	-	1-26/1	-	1-16/1	-	-	-	3-20/0	-	5-86/1					
irner, Jamal WR	13-102/1	4-43/1	1-9/0	5-23/0	1-8/0	-	-	2-19/0	DNP	DNP	DNP					
arter, Cethan TE	6-79/0	-	1-12/0	-	2-43/0	-	2-15/0	-	-	-	1-9/0					
	5-78/0	1-26/0	1-18/0	1-8/0	1-17/0	1-9/0	DNP	DNP	DNP	-	-					
oore, Alonzo WR	6-75/0	-	-	DNP	1-19/0	-	-	1-13/0	4-43/0	-	-					
ullenwaber, Tyler WR	2-47/1	-	-	-	2-47/1	DNP	DNP	DNP	DNP	DNP	DNP					
		- DNP	- DNP	-	-	1-17/0			-		-					
	3-22/1						1-2/0	1-3/1		-						
	3-22/0	DNP	-	DNP	DNP	-	-	-	-	-	3-22/0					
	1-9/0	-	-	DNP	-	-	1-9/0	DNP	DNP	-	DNP					
	1-5/0	DNP	-	DNP	1-5/0	-	-	DNP	-	-	-					
	1-2/0	-	-	1-2/0	-	-	-	-	-	-	-					
ewby, Terrell RB	3-1/0	-	15/0	1-9/0	-	-	13/0	-	-	-	-					
	11/0	11/0	-	-	-	-	-	-	-	-						
033, IIIIaIII ND	TT/O	11/0	-	•		-	•	-								
ASSING																
3 Martinez, Taylor			Int	Pct	Yards	TD		ong	Sack	Yds	Effic					
/yoming	22	17	1	77.3	155	3	2	6	0	0	172.4					
outhern Miss	23	15	0	65.2	170	3	2	6	0	0	170.3					
CLA			0	60.0	203	3	4		2	15	137.0					
linnesota			1	53.3	139	1	4		4	27	96.6					
OTALS	110	69	2	62.7	667	10	4	2	6	42	140.0					
											- 44					
12 Kellogg III, Ron	Att	Comp	Int	Pct	Yards	TD	L	ong	Sack	Yds	Effic					
outhern Miss	5	4	0	80.0	24	0	1	2	0	0	120.3					
outh Dakota State	9	8	0	88.9	136	1	2	6	0	0	252.5					
inois	6	3	0	50.0	51	0	3	1	0	0	121.4					
				5010				*								
				76.0	1/1	1	2	c								
urdue	13	10	0	76.9	141	1	3		1	9	193.4					
urdue orthwestern	13 13	10 7	0 1	53.8	104	1	4	9	2	16	131.0					
urdue	13 13 4	10 7 1	0 1 0	53.8 25.0	104 6	1 0	4	9	2 0	16 0	131.0 37.6					
urdue orthwestern	13 13 4	10 7 1	0 1	53.8	104	1	4	9	2	16	131.0					
urdue orthwestern lichigan lichigan State	13 13 4 11	10 7 1 8	0 1 0	53.8 25.0	104 6	1 0	4	9	2 0	16 0	131.0 37.6 153.9					
urdue orthwestern lichigan lichigan State	13 13 4 11	10 7 1 8	0 1 0 0	53.8 25.0 72.7	104 6 67	1 0 1	4 6 1	9	2 0 0	16 0 0	131.0 37.6					
urdue orthwestern lichigan lichigan State DTALS	13 13 4 11 61	10 7 1 8 41	0 1 0 0 1	53.8 25.0 72.7 67.2	104 6 67 529	1 0 1 4	4 6 1 4	9 5 9	2 0 0 3	16 0 0 25	131.0 37.6 153.9 158.4					
urdue orthwestern lichigan State DTALS 4 Armstrong Jr., Tommy	13 13 4 11 61 Att	10 7 1 8 41 Comp	0 1 0 0 1 Int	53.8 25.0 72.7 67.2 Pct	104 6 67 529 Yards	1 0 1 4 TD	4 6 1 4	9 5 9 ong	2 0 0 3 Sack	16 0 0 25 Yds	131.0 37.6 153.9 158.4 Effic					
urdue orthwestern ichigan ichigan State DTALS I Armstrong Jr., Tommy outhern Miss	13 13 4 11 61 Att 0	10 7 1 8 41 Comp 0	0 1 0 0 1 Int 0	53.8 25.0 72.7 67.2 Pct 00.0	104 6 67 529 Yards 0	1 0 1 4 TD 0	4 6 1 4 Lu	9 5 9 ong	2 0 0 3 Sack 0	16 0 25 Yds 0	131.0 37.6 153.9 158.4 Effic 0.0					
irdue orthwestern ichigan State DTALS Armstrong Jr., Tommy buthern Miss outh Dakota State	13 13 4 11 61 Att 0 15	10 7 1 8 41 Comp 0 12	0 1 0 0 1 Int 0 0 0 0	53.8 25.0 72.7 67.2 Pct 00.0 80.0	104 6 67 529 Yards 0 169	1 0 1 4 TD 0 1	4 6 1 4 	9 5 9 ong 3	2 0 3 3 Sack 0 0	16 0 25 Yds 0 0	131.0 37.6 153.9 158.4 Effic 0.0 196.6					
irdue orthwestern ichigan State DTALS 4 Armstrong Jr., Tommy buthern Miss buthern Miss buth Dakota State inois	13 13 4 11 61 Att 0 15 13	10 7 1 8 41 Comp 0 12 8	0 1 0 0 1 Int 0 0 0 0 0 0 0 0	53.8 25.0 72.7 67.2 Pct 00.0 80.0 61.5	104 6 67 529 Yards 0 169 135	1 0 1 4 TD 0	4 6 1 4 L 0 3 3 3	9 5 9 0ng 3 7	2 0 0 3 3 Sack 0 0 0 0	16 0 25 Yds 0	131.0 37.6 153.9 158.4 Effic 0.0 196.6 199.5					
urdue orthwestern ichigan State JTALS 4 Armstrong Jr., Tommy buthern Miss Juth Dakota State inois	13 13 4 11 61 Att 0 15 13	10 7 1 8 41 Comp 0 12 8	0 1 0 0 1 Int 0 0 0 0	53.8 25.0 72.7 67.2 Pct 00.0 80.0	104 6 67 529 Yards 0 169	1 0 1 4 TD 0 1	4 6 1 4 	9 5 9 0ng 3 7	2 0 3 3 Sack 0 0	16 0 25 Yds 0 0	131.0 37.6 153.9 158.4 Effic 0.0 196.6					
urdue orthwestern lichigan State DTALS 4 Armstrong Jr., Tommy Juthern Miss Duth Dakota State inois urdue	13 13 4 11 61 Matt 0 15 13 13 18	10 7 1 8 41 Comp 0 12 8 6	0 1 0 0 1 Int 0 0 0 0 0 0 0 0	53.8 25.0 72.7 67.2 Pct 00.0 80.0 61.5 33.3	104 6 67 529 Yards 0 169 135	1 0 1 4 TD 0 1 2	4 6 1 4 0 3 3 3 2	9 5 9 0ng 3 7 1	2 0 0 3 3 Sack 0 0 0 0	16 0 25 Yds 0 0 0	131.0 37.6 153.9 158.4 Effic 0.0 196.6 199.5 20.1					
urdue orthwestern lichigan state DTALS 4 Armstrong Jr., Tommy puthern Miss puth Dakota State inois urdue orthwestern	13 13 4 11 61 Att 0 15 13 18 29	10 7 1 8 41 0 12 8 6 15	0 1 0 0 1 Int 0 0 0 0 3 3	53.8 25.0 72.7 67.2 Pct 00.0 80.0 61.5 33.3 51.7	104 6 5 29 Yards 0 169 135 43 173	1 0 1 4 TD 0 1 2 0 1	4 6 1 4 0 3 3 3 2 2 2	9 5 9 9 3 7 1 5	2 0 3 3 5ack 0 0 0 0 0 2	16 0 25 Yds 0 0 0 0 0 12	131.0 37.6 153.9 158.4 Effic 0.0 196.6 199.5 20.1 92.5					
urdue orthwestern ichigan State DTALS Armstrong Jr., Tommy outhern Miss outh Dakota State inois urdue orthwestern ichigan	13 13 4 11 61 Att 0 15 13 18 29 19	10 7 1 8 41 0 12 8 6 15 11	0 1 0 0 1 1 0 0 0 0 3 3 0	53.8 25.0 72.7 67.2 Pct 00.0 80.0 61.5 33.3 51.7 57.9	104 6 67 529 Yards 0 169 135 43 173 139	1 0 1 4 0 1 2 0 1 1 2 0	4 6 1 4 0 3 3 3 2 2 2 2 2	9 5 9 0 ng 3 7 1 5 7	2 0 3 Sack 0 0 0 0 2 1	16 0 25 Yds 0 0 0 0 0 12 13	131.0 37.6 153.9 158.4 Effic 0.0 196.6 199.5 20.1 92.5 136.7					
urdue orthwestern ichigan State DTALS & Armstrong Jr., Tommy buthern Miss buthern Miss buth Dakota State inois urdue orthwestern ichigan ichigan State	13 13 4 11 61 7 15 13 18 29 19 21	10 7 1 8 41 Comp 0 12 8 6 6 15 11 9	0 1 0 0 1 Int 0 0 0 0 3 3 0 1	53.8 25.0 72.7 67.2 Pct 00.0 80.0 61.5 33.3 51.7 57.9 42.9	104 6 67 529 Yards 0 169 135 43 173 139 143	1 0 1 4 0 1 2 0 1 1 1 2 0	4 6 1 4 0 3 3 2 2 2 2 2 2 3	9 5 9 0ng 3 7 1 5 5 7 8	2 0 3 Sack 0 0 0 0 2 1 0	16 0 25 Yds 0 0 0 0 0 12 13 0	131.0 37.6 153.9 158.4 Effic 0.0 196.6 199.5 20.1 92.5 136.7 122.0					
urdue orthwestern lichigan State DTALS 4 Armstrong Jr., Tommy buthern Miss buth Dakota State inois urdue orthwestern lichigan lichigan State	13 13 4 11 61 7 15 13 18 29 19 21	10 7 1 8 41 Comp 0 12 8 6 6 15 11 9	0 1 0 0 1 1 0 0 0 0 3 3 0	53.8 25.0 72.7 67.2 Pct 00.0 80.0 61.5 33.3 51.7 57.9	104 6 67 529 Yards 0 169 135 43 173 139	1 0 1 4 0 1 2 0 1 1 2 0	4 6 1 4 0 3 3 3 2 2 2 2 2	9 5 9 0ng 3 7 1 5 5 7 8	2 0 3 Sack 0 0 0 0 2 1	16 0 25 Yds 0 0 0 0 0 12 13	131.0 37.6 153.9 158.4 Effic 0.0 196.6 199.5 20.1 92.5 136.7					
urdue orthwestern lichigan State DTALS 4 Armstrong Jr., Tommy Juthern Miss bouth Dakota State inois urdue orthwestern lichigan lichigan State DTALS	13 13 4 11 61 Att 0 15 13 18 29 19 21 115	10 7 1 8 41 Comp 0 12 8 6 6 15 11 9	0 1 0 0 1 Int 0 0 0 0 3 3 0 1	53.8 25.0 72.7 67.2 Pct 00.0 80.0 61.5 33.3 51.7 57.9 42.9 53.0	104 6 67 529 Yards 0 169 135 43 173 139 143	1 0 1 4 0 1 2 0 1 1 1 2 0	4 6 1 4 0 3 3 2 2 2 2 2 2 3	9 5 9 0ng 3 7 1 5 5 7 8	2 0 3 3 5 3 6 0 0 0 0 2 1 0 3 3	16 0 25 Yds 0 0 0 0 12 13 0 25	131.0 37.6 153.9 158.4 Effic 0.0 196.6 199.5 20.1 92.5 136.7 122.0 119.5					
urdue orthwestern lichigan State DTALS 4 Armstrong Jr., Tommy buthern Miss bouth Dakota State inois urdue orthwestern lichigan State DTALS	13 13 4 11 61 0 15 13 18 29 19 21 115	10 7 1 8 41 Comp 0 12 8 6 15 11 9 6 6	0 1 0 0 1 Int 0 0 0 0 3 3 0 1	53.8 25.0 72.7 67.2 Pct 00.0 80.0 61.5 33.3 51.7 57.9 42.9	104 6 67 529 Yards 0 169 135 43 173 139 143	1 0 1 4 0 1 2 0 1 1 2 0 1 1 2	4 6 1 4 4 0 0 3 3 3 2 2 2 2 2 3 3 3 3	9 5 9 0ng 3 7 1 5 5 7 8	2 0 3 Sack 0 0 0 0 2 1 0	16 0 25 Yds 0 0 0 0 0 12 13 0	131.0 37.6 153.9 158.4 Effic 0.0 196.6 199.5 20.1 92.5 136.7 122.0					
urdue orthwestern lichigan State OTALS 4 Armstrong Jr., Tommy puthern Miss buth Dakota State inois urdue orthwestern lichigan lichigan State OTALS 17 Fyfe, Ryker	13 13 4 11 61 Att 0 15 13 18 29 19 21 115	10 7 1 8 8 41 Comp 0 12 8 6 6 15 11 9 9 61 Comp	0 1 0 0 1 Int 0 0 0 0 3 3 0 1 7	53.8 25.0 72.7 67.2 Pct 00.0 80.0 61.5 33.3 51.7 57.9 42.9 53.0	104 6 67 529 Yards 0 169 135 43 173 139 143 802	1 0 1 4 7 0 1 2 0 1 1 2 7 7	4 6 1 4 4 0 0 3 3 3 2 2 2 2 2 3 3 3 3	9 5 9 9 3 7 7 1 5 7 8 8 8 8 9	2 0 3 3 5 3 6 0 0 0 0 2 1 0 3 3	16 0 25 Yds 0 0 0 0 12 13 0 25	131.0 37.6 153.9 158.4 Effic 0.0 196.6 199.5 20.1 92.5 136.7 122.0 119.5					
urdue orthwestern lichigan State DTALS 4 Armstrong Jr., Tommy buthern Miss buth Dakota State inois urdue orthwestern lichigan Lichigan State DTALS 17 Fyfe, Ryker buth Dakota State	13 13 4 11 61 0 15 13 18 29 19 21 115 Att 1	10 7 1 8 41 0 12 8 6 6 5 15 11 9 61 6 7 6 1 7 7 7 7 7 7 7 7 7 7 7 7 7 7	0 1 0 0 1 1 1 1 0 0 0 0 0 3 3 0 1 7 1 1 1 1 1 1 1 1 1 1 1 1 1	53.8 25.0 72.7 67.2 Pct 00.0 80.0 61.5 33.3 51.7 57.9 42.9 53.0 Pct 100.0	104 6 67 529 7 7 43 169 169 135 43 173 139 143 802 7 7 47 85	1 0 1 4 0 0 1 2 0 0 1 1 2 7 7 7 0 0	4 6 1 4 0 0 3 3 3 2 2 2 2 2 2 2 3 3 3 3 5 5	9 5 9 9 3 7 1 5 5 7 8 8 8 9 9 9 9 9 9 9 9 9 9 9 9 9 9 9 9	2 0 0 3 3 5 ack 0 0 0 2 2 1 0 3 3 5 ack 0 0 2 2 1 0 0 3 3	16 0 0 25 Yds 0 0 0 12 13 0 25 Yds 0 0 0 0 0 0 0 0 0 0 0 0 0	131.0 37.6 153.9 158.4 Effic 0.0 196.6 199.5 20.1 92.5 136.7 122.0 119.5 Effic 142.0					
urdue orthwestern lichigan State DTALS 4 Armstrong Jr., Tommy buthern Miss buth Dakota State inois urdue orthwestern lichigan State DTALS 17 Fyfe, Ryker	13 13 4 11 61 0 15 13 18 29 19 21 115 Att 1	10 7 1 8 41 0 12 8 6 6 5 15 11 9 61 6 0 0 25 7 1 1 9 61 0 7 0 7 7 0 7 1 2 8 8 41 1 2 8 8 41 1 2 8 8 41 1 2 8 8 8 41 1 2 8 8 8 8 8 8 8 8 8 8 8 8 8 8 8 8 8	0 1 0 0 1 Int 0 0 0 3 3 0 1 7 Int	53.8 25.0 72.7 67.2 Pct 00.0 80.0 61.5 33.3 51.7 57.9 42.9 53.0 Pct	104 6 67 529 7 43 135 43 173 139 143 802 7 43	1 0 1 4 0 1 2 0 1 1 2 7 7 TD	4 6 1 4 0 0 3 3 3 3 2 2 2 2 2 2 2 2 2 3 3 3 4 8	9 5 9 9 3 7 1 5 5 7 8 8 8 9 9 9 9 9 9 9 9 9 9 9 9 9 9 9 9	2 0 0 3 3 Sack 0 0 0 0 2 1 0 0 3 3 Sack	16 0 25 Yds 0 0 0 0 0 12 13 0 25 Yds	131.0 37.6 153.9 158.4 Effic 0.0 196.6 199.5 20.1 92.5 136.7 122.0 119.5 Effic					
urdue orthwestern lichigan State OTTALS Armstrong Jr., Tommy Duthern Miss Duthern Miss Duthern Miss Duth Dakota State inois Jardue Orthwestern lichigan State OTTALS ICH Fyfe, Ryker Duth Dakota State OTTALS DUTA State OTTALS	13 13 4 11 61 0 15 13 18 29 19 21 115 Att 1 1 1 1 1	10 7 1 8 41 0 0 12 8 6 15 11 9 61 Comp 1 1 1	0 1 0 1 1 1 1 0 0 0 0 3 3 0 1 7 1 1 0 0 0 0 0 0 0 0 0 0 0 0 0	53.8 25.0 72.7 67.2 Pct 00.0 80.0 61.5 33.3 51.7 57.9 42.9 53.0 Pct 100.0 100.0	104 6 67 529 Yards 0 169 135 43 173 135 43 173 139 143 802 Yards 5 5 5 5	1 0 1 7 0 1 2 0 1 1 2 7 7 7 7 7 0 0 0 0 0	4 6 1 4 0 3 3 3 2 2 2 2 2 2 2 2 2 2 2 2 2 2 2 2	9 5 9 0ng 3 7 1 5 7 8 8 8 9 0ng	2 0 0 3 3 Sack 0 0 0 2 1 0 2 1 0 3 3 Sack 0 0 0 0 0 0 0 0 0 0 0 0 0 0 0 0 0 0 0	16 0 25 Yds 0 0 0 0 0 12 13 0 25 Yds 0 0 0 0 0 0 0 0 0 0	131.0 37.6 153.9 158.4 Effic 0.0 199.5 20.1 92.5 136.7 122.0 119.5 Effic 142.0 142.0					
urdue orthwestern lichigan State DTALS 4 Armstrong Jr., Tommy outhern Miss bouth Dakota State inois urdue orthwestern lichigan State DTALS 8 Abdullah, Ameer	13 13 4 11 61 7 Att 0 15 13 18 29 19 21 115 Att 1 1 1 1 Att	10 7 1 8 41 Comp 0 12 8 6 6 15 11 9 6 6 1 5 11 1 2 8 6 1 5 11 1 2 8 6 1 5 11 12 8 7 6 1 5 11 12 8 8 6 13 12 12 8 8 12 12 12 12 12 12 12 12 12 12 12 12 12	0 1 0 0 1 1 1 1 0 0 0 3 3 0 1 7 7 Int 0 0 0 1 1 1 1 1 1 1 1 1 1 1 1 1	53.8 25.0 72.7 67.2 Pct 00.0 80.0 61.5 33.3 51.7 57.9 42.9 53.0 Pct 100.0 100.0 Pct	104 6 67 529 7 43 135 43 173 139 143 802 7 43 802 7 43 5 5 5 5 5 7 7 43 802 7 43 802 7 43 802 7 802 7 802 802 802 802 802 802 802 802 802 802	1 0 1 4 0 1 2 0 1 1 1 2 7 7 7 7 0 0 0 0 1 1 1 0 7 7 7 7 0 0 0	4 6 1 4 0 3 3 2 2 2 2 2 2 2 2 2 2 2 2 2 2 2 2 2	9 5 9 9 5 9 9 5 9 9 3 7 1 5 7 8 8 8 5 5 5 5 5 5 5 5 5 5 5 5 5 5	2 0 0 3 3 Sack 0 0 0 2 1 0 3 3 Sack 0 0 5 3 C 8 5 2 5 5 5 5 5 5 5 5 5 5 5 5 5 5 5 5 5	16 0 0 25 Yds 0 0 0 12 13 0 25 Yds 0 0 0 12 13 0 25 Yds 0 0 Yds	131.0 37.6 153.9 158.4 Effic 0.0 196.6 199.5 20.1 92.5 136.7 122.0 119.5 Effic 142.0 142.0 Effic Effic					
irdue irdue irdue ichigan ichigan State TTALS 4 Armstrong Jr., Tommy wuthern Miss wuth Dakota State inois orthwestern ichigan ichigan State TTALS 7 Fyfe, Ryker wuth Dakota State DTALS 6 Abdullah, Ameer inois	13 13 4 11 61 No 15 13 18 29 19 21 115 Att 1 1 1 1 1 1 1	10 7 1 8 41 0 12 8 6 15 11 9 61 15 11 9 61 2 0 0 1 1 1 2 0 0 0 0 0 0 0 0 0 0 0 0	0 1 0 0 1 1 1 1 0 0 0 0 3 3 0 0 1 7 7 0 0 0 1 1 1 1 1 1 1 1 1 1 1 1 1	53.8 25.0 72.7 67.2 Pct 00.0 80.0 61.5 33.3 51.7 57.9 42.9 53.0 Pct 100.0 100.0 Pct 0.0	104 6 67 529 0 169 135 43 173 139 143 802 Yards 5 5 5 7 Yards 0	1 0 1 4 0 1 2 0 1 1 2 0 1 1 2 7 7 7 0 0 0 0 0 0 0 0	4 6 1 4 0 0 3 3 2 2 2 2 2 2 2 2 2 2 3 3 3 2 2 2 2	9 5 9 9 3 7 1 5 5 7 8 8 8 9 0 0 9 9 9 9 9 9 9 9 9 9 9 9 9 9	2 0 0 3 3 5ack 0 0 0 2 1 0 0 2 1 0 0 3 3 5ack 0 0 0 5ack 0 0 5 8 6 0 0 0 5 8 6 6 7 7 7 7 7 7 7 7 7 7 7 7 7 7 7 7 7	16 0 0 25 Yds 0 0 12 13 0 25 Yds 0 0 7ds 0 0 7ds 0 0 0 0 0 0 0 0 0	131.0 37.6 153.9 158.4 Effic 0.0 196.6 199.5 20.1 92.5 136.7 122.0 119.5 Effic 142.0 Effic 0.0					
irdue irdue irdue ichigan ichigan State TTALS 4 Armstrong Jr., Tommy wuthern Miss wuth Dakota State inois orthwestern ichigan ichigan State TTALS 7 Fyfe, Ryker wuth Dakota State DTALS 6 Abdullah, Ameer inois	13 13 4 11 61 No 15 13 18 29 19 21 115 Att 1 1 1 1 1 1 1	10 7 1 8 41 0 12 8 6 15 11 9 61 15 11 9 61 2 0 0 1 1 1 2 0 0 0 0 0 0 0 0 0 0 0 0	0 1 0 0 1 1 1 1 0 0 0 3 3 0 1 7 7 Int 0 0 0 1 1 1 1 1 1 1 1 1 1 1 1 1	53.8 25.0 72.7 67.2 Pct 00.0 80.0 61.5 33.3 51.7 57.9 42.9 53.0 Pct 100.0 100.0 Pct	104 6 67 529 7 43 135 43 173 139 143 802 7 43 802 7 43 5 5 5 5 5 7 7 43 802 7 43 802 7 43 802 7 802 7 802 802 802 802 802 802 802 802 802 802	1 0 1 4 0 1 2 0 1 1 1 2 7 7 7 7 0 0 0 0 1 1 1 0 7 7 7 7 0 0 0	4 6 1 4 0 3 3 2 2 2 2 2 2 2 2 2 2 2 2 2 2 2 2 2	9 5 9 9 3 7 1 5 5 7 8 8 8 9 0 0 9 9 9 9 9 9 9 9 9 9 9 9 9 9	2 0 0 3 3 Sack 0 0 0 2 1 0 3 3 Sack 0 0 5 3 C 8 5 2 5 5 5 5 5 5 5 5 5 5 5 5 5 5 5 5 5	16 0 0 25 Yds 0 0 0 12 13 0 25 Yds 0 0 0 12 13 0 25 Yds 0 0 Yds	131.0 37.6 153.9 158.4 Effic 0.0 196.6 199.5 20.1 92.5 136.7 122.0 119.5 Effic 142.0 142.0 Effic Effic					
urdue orthwestern ichigan State DTALS I Armstrong Jr., Tommy outhern Miss outh Dakota State inois outh Dakota State orthwestern ichigan State DTALS IV Fyfe, Ryker outh Dakota State DTALS S Abdullah, Ameer inois	13 13 4 11 61 No 15 13 18 29 19 21 115 Att 1 1 1 1 1 1 1	10 7 1 8 41 0 12 8 6 15 11 9 61 15 11 9 61 2 0 0 1 1 1 2 0 0 0 0 0 0 0 0 0 0 0 0	0 1 0 0 1 1 1 1 0 0 0 0 3 3 0 0 1 7 7 0 0 0 1 1 1 1 1 1 1 1 1 1 1 1 1	53.8 25.0 72.7 67.2 Pct 00.0 80.0 61.5 33.3 51.7 57.9 42.9 53.0 Pct 100.0 100.0 Pct 0.0	104 6 67 529 0 169 135 43 173 139 143 802 Yards 5 5 5 7 Yards 0	1 0 1 4 0 1 2 0 1 1 2 0 1 1 1 2 7 7 7 0 0 0 0 0 0 0 0	4 6 1 4 0 0 3 3 2 2 2 2 2 2 2 2 2 2 3 3 3 2 2 2 2	9 5 9 9 3 7 1 5 5 7 8 8 8 9 0 0 9 9 9 9 9 9 9 9 9 9 9 9 9 9	2 0 0 3 3 5ack 0 0 0 2 1 0 0 2 1 0 0 3 3 5ack 0 0 0 5ack 0 0 5 8 6 0 0 0 5 8 6 6 7 7 7 7 7 7 7 7 7 7 7 7 7 7 7 7 7	16 0 0 25 Yds 0 0 12 13 0 25 Yds 0 0 7ds 0 0 7ds 0 0 0 0 0 0 0 0 0	131.0 37.6 153.9 158.4 Effic 0.0 196.6 199.5 20.1 92.5 136.7 122.0 119.5 Effic 142.0 Effic 0.0					
urdue orthwestern ichigan State orTALS of the state orthwestern ichigan State orthogen of the state orthogen of the state orthwestern orthwestern orthwestern orthus orthus of the state orthwestern orthogen State orthwestern orthogen State orthwestern orthogen State orthogen State orthogen of the state orthogen	13 13 4 11 61 0 15 13 18 29 19 21 115 Att 1 1 1 1 1 1 1 1 1 1 1 1	10 7 1 8 41 0 12 8 6 15 11 9 61 Comp 0 1 1 1 2 Comp 0 0 0	0 1 0 0 1 1 1 0 0 0 0 3 3 0 1 7 Int 0 0 0 0 1 1 0 0 0 0 0 0 0 0 0 0 0 0 0	53.8 25.0 72.7 67.2 Pct 00.0 80.0 61.5 33.3 51.7 57.9 53.0 Pct 100.0 100.0 Pct 0.0 0.0	104 6 7 529 Yards 0 169 135 43 173 139 143 802 Yards 5 5 Yards 0 0 0 0	1 0 1 7 0 1 2 0 1 1 2 7 7 7 7 7 7 7 0 0 0 0 0	4 6 1 4 0 3 3 2 2 2 2 2 2 2 2 3 3 3 3 3 3 5 5 5 5	9 5 9 9 3 7 1 5 5 7 8 8 8 8 9 00g	2 0 0 3 3 Sack 0 0 0 2 2 1 0 3 3 Sack 0 0 0 5 3 0 0 0 0 0 0 0 0 0 0 0 0 0 0 0	16 0 0 25 Yds 0 0 0 13 0 25 Yds 0 0 25 Yds 0 0 0 0 0 0 0 0 0 0 0	131.0 37.6 153.9 158.4 Effic 0.0 196.6 199.5 20.1 92.5 136.7 122.0 119.5 Effic 142.0 142.0 Effic 0.0 0.0 0.0	PSU	MINN	IOWA	B1G	BOWL
urdue orthwestern ichigan State orthwestern ichigan State orthwestern Miss orther Miss orther Miss orther Miss orthwestern ichigan State orthwestern ichigan State orthwestern ichigan State orthe Sta	13 13 4 11 61 Att 0 15 13 18 29 19 21 115 Att 1 1 1 1 NO-YDS/TD	10 7 7 8 41 6 12 8 8 6 15 11 9 61 61 61 7 0 0 0 0 0 0 0 0 0 0 0 0 0 0 0	0 1 0 1 1 1 0 0 0 0 3 3 0 1 7 1 1 7 1 0 0 0 0 0 0 0 0 0 0 0 0 0	53.8 25.0 72.7 67.2 Pct 00.0 80.0 61.5 33.3 51.7 57.9 42.9 53.0 Pct 100.0 100.0 100.0 0.0 0.0 UCLA	104 6 67 529 7 43 135 43 173 139 143 802 7 43 802 7 43 5 5 5 5 5 5 5 5 5 5 5 5 5 5 5 5 5 5	1 0 1 4 0 1 2 0 1 1 2 0 0 1 1 1 2 7 7 7 7 7 7 0 0 0 0 0 1 1 1 2 1 2 0 1 1 1 2 0 1 1 2 1 2	4 6 1 4 0 3 3 2 2 2 2 2 2 2 2 2 2 2 2 2 2 2 2 2	9 5 9 9 5 9 9 7 1 5 7 8 8 8 0 ng 0 ng 0 mg 0 mg 0 mg 0 mg 0 mg 0 mg	2 0 0 3 3 Sack 0 0 0 2 1 0 0 3 3 Sack 0 0 0 0 0 0 0 0 0 0 0 0 0 0 0 0 0 0 0	16 0 25 7ds 0 0 0 0 0 12 13 0 25 7ds 0 0 7 ds 0 0 7 ds 0 0 0 1 2 13 0 7 1 2 13 0 0 1 2 5 1 2 5 1 2 5 1 2 5 1 2 5	131.0 37.6 153.9 158.4 Effic 0.0 199.5 20.1 92.5 136.7 122.0 119.5 Effic 142.0 119.5 Effic 0.0 0.0 0.0 MSU	PSU	MINN	IOWA	B1G	BOWL
urdue orthwestern ichigan State DTALS Armstrong Jr., Tommy Juthern Miss buth Dakota State inois urdue orthwestern ichigan State DTALS Abdullah, Ameer inois B Abdullah, Ameer inois DTALS B Abdullah, Ameer inois	13 13 4 11 61 Att 0 15 13 18 29 19 21 115 Att 1 1 1 1 1 1 1 15-49	10 7 7 41 8 41 0 12 8 6 6 15 11 9 6 6 1 5 11 9 6 6 1 1 1 2 8 6 0 0 0 0 0 0	0 1 0 0 1 1 1 0 0 0 3 3 0 0 1 7 7 1 1 0 0 0 0 1 1 0 0 0 0 0 1 1 0 0 0 0 0 0 0 0 0 0 0 0 0	53.8 25.0 72.7 67.2 Pct 00.0 80.0 61.5 33.3 51.7 57.9 42.9 53.0 53.0 7 Ct 100.0 100.0 100.0 100.0 100.0 UCLA	104 6 67 529 7 43 135 43 173 139 143 802 7 43 802 7 43 802 7 43 802 7 43 802 9 7 43 802 802 9 802 9 802 9 802 9 802 9 802 802 802 802 802 802 802 802 802 802	1 0 1 4 0 0 1 2 0 0 1 1 1 2 7 7 0 0 0 0 0 0 0 0 0 0 0 0 0 0 0 0 0	4 6 1 4 0 3 3 2 2 2 2 2 2 2 2 2 2 2 2 2 2 2 2 5 5 5 5 5 5 5 5 9 0 0 0 9 UR 4-12	9 5 9 9 3 7 1 5 5 7 8 8 8 8 8 0 ng 0 ng 0 ng 0 ng 0 1 7 7 7 7 7 7 8 8 8 8 8 9 9 9 9 9 9 9 9 9	2 0 0 3 3 Sack 0 0 0 2 1 0 0 2 1 0 0 3 3 Sack 0 0 0 0 0 0 0 0 0 0 0 0 0 0 0 0 0 0 0	16 0 0 25 Yds 0 0 0 12 13 0 25 Yds 0 0 0 Yds 0 0 0 Yds 0 0 0 MICH 2-15	131.0 37.6 153.9 158.4 Effic 0.0 199.5 20.1 92.5 136.7 122.0 119.5 136.7 122.0 119.5 Effic 142.0 142.0 t42.0 t42.0 MSU 24	PSU	MINN	IOWA	B1G	BOWL
ardue orthwestern ichigan State orthwestern ichigan State orthwestern Just Pakota State inois orthwestern ichigan State or	13 13 4 11 61 7 15 13 18 29 19 21 115 Att 1 Att 1 15 15 16 17 NO-YDS/TD 15-49 1-10	10 7 7 1 8 41 7 0 12 8 6 6 15 11 9 61 6 1 1 1 1 Comp 0 6 1 1 1 Comp 0 0 0 Comp 0 6 1 5 11 1 5 11 1 5 11 1 2 8 8 4 1 2 8 8 8 4 1 9 9 9 6 15 15 15 15 15 15 15 15 15 15 15 15 15	0 1 0 1 1 1 1 0 0 0 3 3 0 1 7 7 1 1 0 0 0 1 7 7 1 1 0 0 0 0 0 0 0 0 0 0 0 0 0	53.8 25.0 72.7 67.2 Pct 00.0 80.0 61.5 33.3 51.7 57.9 42.9 53.0 Pct 100.0 100.0 100.0 100.0 UCLA - -	104 6 67 529 7 43 135 43 173 139 143 802 7 443 802 7 443 802 7 443 802 7 8 7 8 9 9 9 9 9 9 9 9 9 9 9 9 9 9 9 9	1 0 1 4 0 0 1 1 2 0 0 1 1 1 2 7 7 7 7 7 7 7 0 0 0 0 0 0 1 1 1 1 0 0 0 0	4 6 1 4 0 3 3 2 2 2 2 2 2 2 2 2 2 2 2 2 2 2 2 5 5 5 5 5 5 5 5 5 5 5 7 7 8 7 8 7 8 7 8	9 5 9 9 9 3 7 1 5 7 8 8 8 5 7 7 8 8 5 7 7 8 8 8 5 7 7 7 8 8 8 5 7 7 7 7 7 7 7 7 7 7 7 7 7	2 0 0 3 3 Sack 0 0 0 2 1 0 0 3 3 Sack 0 0 0 Sack 0 0 0 Sack 0 0 0 Sack 2 1 0 0 3 3 Sack 0 0 0 0 0 0 0 0 0 0 0 0 0 0 0 0 0 0 0	16 0 0 25 Yds 0 0 12 13 0 25 Yds 0 0 7ds 0	131.0 37.6 153.9 158.4 Effic 0.0 196.6 199.5 20.1 92.5 136.7 122.0 119.5 Effic 142.0 142.0 142.0 142.0 0.0 0.0 0.0 WSU 24	PSU	MINN	IOWA	B1G	BOWL
urdue orthwestern lichigan State OTALS 4 Armstrong Jr., Tommy outhern Miss outh Dakota State inois urdue orthwestern lichigan State OTALS 17 Fyfe, Ryker outh Dakota State OTALS 8 Abdullah, Ameer linois OTALS UNT RETURNS lesterkamp, Jordan ewby, Terrell	13 13 4 11 61 Att 0 15 13 18 29 19 21 115 Att 1 1 1 1 1 1 15 NO-YDS/TD 15-49	10 7 7 41 8 41 0 12 8 6 6 15 11 9 6 6 1 5 11 9 6 6 1 1 1 2 8 6 0 0 0 0 0 0	0 1 0 0 1 1 1 0 0 0 3 3 0 0 1 7 7 1 1 0 0 0 0 1 1 0 0 0 0 0 1 1 0 0 0 0 0 0 0 0 0 0 0 0 0	53.8 25.0 72.7 67.2 Pct 00.0 80.0 61.5 33.3 51.7 57.9 42.9 53.0 53.0 7 Ct 100.0 100.0 100.0 100.0 100.0 UCLA	104 6 67 529 7 43 135 43 173 139 143 802 7 43 802 7 43 802 7 43 802 7 43 802 9 7 43 802 802 9 802 9 802 9 802 9 802 9 802 802 802 802 802 802 802 802 802 802	1 0 1 4 0 0 1 2 0 0 1 1 1 2 7 7 0 0 0 0 0 0 0 0 0 0 0 0 0 0 0 0 0	4 6 1 4 0 3 3 2 2 2 2 2 2 2 2 2 2 2 2 2 2 2 2 5 5 5 5 5 5 5 5 9 0 0 0 9 UR 4-12	9 5 9 9 3 7 1 5 5 7 8 8 8 8 8 0 ng 0 ng 0 ng 0 ng 0 1 7 7 7 7 7 7 8 8 8 8 8 9 9 9 9 9 9 9 9 9	2 0 0 3 3 Sack 0 0 0 2 1 0 0 2 1 0 0 3 3 Sack 0 0 0 0 0 0 0 0 0 0 0 0 0 0 0 0 0 0 0	16 0 0 25 Yds 0 0 12 13 0 25 Yds 0 0 7/ds 0 110	131.0 37.6 153.9 158.4 Effic 0.0 199.5 20.1 92.5 136.7 122.0 119.5 136.7 122.0 119.5 Effic 142.0 142.0 t42.0 t42.0 MSU 24	PSU	MINN	IOWA	B1G	BOWL
urdue orthwestern lichigan State DTALS 4 Armstrong Jr., Tommy buthern Miss buth Dakota State inois urdue orthwestern lichigan lichigan State DTALS 17 Fyfe, Ryker DTALS 8 Abdullah, Ameer inois DTALS 8 Abdullah, Ameer inois DTALS UNT RETURNS /esterkamp, Jordan ewby, Terrell	13 13 4 11 61 7 15 13 18 29 19 21 115 Att 1 Att 1 15 15 16 17 NO-YDS/TD 15-49 1-10	10 7 7 1 8 41 7 0 12 8 6 6 15 11 9 61 6 1 1 1 1 Comp 0 6 1 1 1 Comp 0 0 0 Comp 0 6 1 5 11 1 5 11 1 5 11 1 2 8 8 4 1 2 8 8 8 4 1 9 9 9 6 15 15 15 15 15 15 15 15 15 15 15 15 15	0 1 0 1 1 1 1 0 0 0 3 3 0 1 7 7 1 1 0 0 0 1 7 7 1 1 0 0 0 0 0 0 0 0 0 0 0 0 0	53.8 25.0 72.7 67.2 Pct 00.0 80.0 61.5 33.3 51.7 57.9 42.9 53.0 Pct 100.0 100.0 100.0 100.0 UCLA - -	104 6 67 529 7 43 135 43 173 139 143 802 7 443 802 7 443 802 7 443 802 7 8 7 8 9 9 9 9 9 9 9 9 9 9 9 9 9 9 9 9	1 0 1 4 0 0 1 1 2 0 0 1 1 1 2 7 7 7 7 7 7 7 0 0 0 0 0 0 1 1 1 1 0 0 0 0	4 6 1 4 0 3 3 2 2 2 2 2 2 2 2 2 2 2 2 2 2 2 2 5 5 5 5 5 5 5 5 5 5 5 7 7 8 7 8 7 8 7 8	9 5 9 9 9 3 7 1 5 7 8 8 8 5 7 7 8 8 5 7 7 8 8 8 5 7 7 7 8 8 8 5 7 7 7 7 7 7 7 7 7 7 7 7 7	2 0 0 3 3 Sack 0 0 0 2 1 0 0 3 3 Sack 0 0 0 Sack 0 0 0 Sack 0 0 0 Sack 2 1 0 0 3 3 Sack 0 0 0 0 0 0 0 0 0 0 0 0 0 0 0 0 0 0 0	16 0 0 25 Yds 0 0 12 13 0 25 Yds 0 0 7/ds 0 110	131.0 37.6 153.9 158.4 Effic 0.0 196.6 199.5 20.1 92.5 136.7 122.0 119.5 Effic 142.0 142.0 142.0 142.0 0.0 0.0 0.0 WSU 24	PSU	MINN	IOWA	B1G	BOWL
ardue orthwestern ichigan State orthwestern ichigan State orthwestern Just Pakota State inois orthwestern ichigan State or	13 13 4 11 61 7 15 13 18 29 19 21 115 Att 1 Att 1 15 15 16 17 NO-YDS/TD 15-49 1-10	10 7 7 1 8 41 7 0 12 8 6 6 15 11 9 61 6 1 1 1 1 Comp 0 6 1 1 1 Comp 0 0 0 Comp 0 0 12 8 8 0 15 11 1 5 11 1 2 8 8 4 1 2 8 8 8 4 1 9 9 9 6 15 15 15 15 15 15 15 15 15 15 15 15 15	0 1 0 1 1 1 1 0 0 0 3 3 0 1 7 7 1 1 0 0 0 1 7 7 1 1 0 0 0 0 0 0 0 0 0 0 0 0 0	53.8 25.0 72.7 67.2 Pct 00.0 80.0 61.5 33.3 51.7 57.9 42.9 53.0 Pct 100.0 100.0 100.0 100.0 UCLA - -	104 6 67 529 7 43 135 43 173 139 143 802 7 443 802 7 443 802 7 443 802 7 8 7 8 9 9 9 9 9 9 9 9 9 9 9 9 9 9 9 9	1 0 1 4 0 0 1 1 2 0 0 1 1 1 2 7 7 7 7 7 7 7 0 0 0 0 0 0 1 1 1 1 0 0 0 0	4 6 1 4 0 3 3 2 2 2 2 2 2 2 2 2 2 2 2 2 2 2 2 5 5 5 5 5 5 5 5 5 5 5 7 7 8 7 8 7 8 7 8	9 5 9 9 9 3 7 1 5 7 8 8 8 5 7 7 8 8 5 7 7 8 8 8 5 7 7 7 8 8 8 5 7 7 7 7 7 7 7 7 7 7 7 7 7	2 0 0 3 3 Sack 0 0 0 2 1 0 0 3 3 Sack 0 0 0 Sack 0 0 0 Sack 0 0 0 Sack 2 1 0 0 3 3 Sack 0 0 0 0 0 0 0 0 0 0 0 0 0 0 0 0 0 0 0	16 0 0 25 Yds 0 0 12 13 0 25 Yds 0 0 7/ds 0 110	131.0 37.6 153.9 158.4 Effic 0.0 196.6 199.5 20.1 92.5 136.7 122.0 119.5 Effic 142.0 142.0 142.0 142.0 0.0 0.0 0.0 WSU 24	PSU	MINN	IOWA	BIG	BOWL
urdue orthwestern ichigan State orthwestern ichigan State orthwestern State orthogan State orthus such a state orthus such a state orthwestern orthwestern orthwestern orthwestern orthus a state orthwestern orthus of the state orthus o	13 13 4 11 61 7 15 13 18 29 19 21 115 Att 1 Att 1 15 15 16 17 NO-YDS/TD 15-49 1-10	10 7 7 1 8 41 7 0 12 8 6 6 15 11 9 61 6 1 1 1 1 Comp 0 6 1 1 1 Comp 0 0 0 Comp 0 0 12 8 8 0 15 11 1 5 11 1 2 8 8 4 1 2 8 8 8 4 1 9 9 9 6 15 15 15 15 15 15 15 15 15 15 15 15 15	0 1 0 1 1 1 1 0 0 0 3 3 0 1 7 7 1 1 0 0 0 1 7 7 1 1 0 0 0 0 0 0 0 0 0 0 0 0 0	53.8 25.0 72.7 67.2 Pct 00.0 80.0 61.5 33.3 51.7 57.9 42.9 53.0 Pct 100.0 100.0 100.0 100.0 UCLA - -	104 6 67 529 7 43 135 43 173 139 143 802 7 443 802 7 443 802 7 443 802 7 8 7 8 9 9 9 9 9 9 9 9 9 9 9 9 9 9 9 9	1 0 1 4 0 0 1 1 2 0 0 1 1 1 2 7 7 7 7 7 7 7 0 0 0 0 0 0 1 1 1 1 0 0 0 0	4 6 1 4 0 3 3 2 2 2 2 2 2 2 2 2 2 2 2 2 2 2 2 5 5 5 5 5 5 5 5 5 5 5 7 7 8 7 8 7 8 7 8	9 5 9 9 9 3 7 1 5 7 8 8 8 5 7 7 8 8 5 7 7 8 8 8 5 7 7 7 8 8 8 5 7 7 7 7 7 7 7 7 7 7 7 7 7	2 0 0 3 3 Sack 0 0 0 2 1 0 0 3 3 Sack 0 0 0 Sack 0 0 0 Sack 0 0 0 Sack 2 1 0 0 3 3 Sack 0 0 0 0 0 0 0 0 0 0 0 0 0 0 0 0 0 0 0	16 0 0 25 Yds 0 0 12 13 0 25 Yds 0	131.0 37.6 153.9 158.4 Effic 0.0 199.5 20.1 92.5 136.7 122.0 119.5 136.7 122.0 143.0 142.0 140.0 142.0		MINN	IOWA	B1G	BOWL
irdue irdue irdue irdue ichigan ichigan State TTALS I Armstrong Jr., Tommy wuthern Miss wuth Dakota State inois orthwestern ichigan State OTALS I/ Fyfe, Ryker wuth Dakota State DTALS I/ State	13 13 13 4 11 61 0 15 13 18 29 19 21 115 Att 1 Att 1 15-49 1-10 2-6	10 7 7 1 8 41 7 0 12 8 6 6 15 11 9 61 6 1 5 11 9 6 1 5 11 9 6 1 5 11 1 9 6 1 5 11 1 9 6 1 5 11 1 9 6 1 5 11 1 2 8 8 8 4 1 2 8 8 8 12 8 8 8 8 12 8 8 8 12 8 8 8 12 8 8 12 8 8 12 8 8 12 12 8 8 12 12 8 8 12 12 8 15 11 12 8 15 11 12 8 15 11 12 8 15 11 12 8 15 11 12 8 15 11 11 9 6 6 15 11 11 11 11 11 11 11 11 11 11 11 11	0 1 1 0 0 1 1 1 0 0 0 3 3 0 0 1 7 7 1 1 0 0 0 1 1 1 0 0 0 0 0 1 1 1 0 0 0 0 0 0 0 0 0 0 0 0 0	53.8 25.0 72.7 67.2 Pct 00.0 80.0 61.5 33.3 51.7 57.9 42.9 53.0 70.0 100.0 Pct 100.0 0.0 0.0 UCLA - - - UCLA	104 6 67 529 7 43 135 43 173 139 143 802 7 43 802 7 43 802 7 43 802 7 43 802 7 43 802 7 802 7 802 8 9 8 9 8 9 8 9 8 9 8 9 8 9 8 9 8 9 8	1 0 1 4 0 0 1 1 2 0 0 1 1 1 2 7 7 7 0 0 0 0 0 0 1 1 1 0 0 0 0 0 0 1 1 1 1	4 6 1 4 0 3 3 2 2 2 2 2 2 2 2 2 2 2 2 2 2 2 2 2	9 5 9 9 5 9 9 5 9 9 0 0 9 1 5 7 1 5 7 8 8 8 0 0 0 9 0 0 0 0 0 0 0 0 0 0 0 0 0	2 0 0 3 3 Sack 0 0 0 2 1 0 0 3 3 Sack 0 0 0 0 0 0 0 0 0 0 0 0 0 0 0 0 0 0 0	16 0 0 25 Yds 0 0 0 12 13 0 25 Yds 0 0 0 Yds 0 0 0 Yds 0 0 0 MICH 2-15 1-10 DNP	131.0 37.6 153.9 158.4 Effic 0.0 199.5 20.1 92.5 136.7 122.0 119.5 136.7 122.0 143.0 142.0 140.0 142.0					
irdue irdue irdue irdue irdue irdigan ichigan State DTALS 4 Armstrong Jr., Tommy wuthern Miss wuth Dakota State inois irdue orthwestern ichigan State DTALS 7 Fyfe, Ryker wuth Dakota State DTALS 8 Abdullah, Ameer inois 9 JNT RETURNS esterkamp, Jordan ewby, Terrell irrner, Jamal CK RETURNS ell, Kenny	13 13 4 11 61 7 15 13 18 29 19 21 115 7 Att 1 1 NO-YDS/TD 15-49 1-10 2-6 NO-YDS/TD 12-325	10 7 7 1 8 4 4 1 2 8 6 12 8 6 15 11 9 6 1 5 11 9 6 1 7 7 0 0 0 0 0 0 0 0 0 0 0 0 0 0 0 0 0	0 1 0 1 1 1 1 0 0 0 3 3 0 1 7 7 1 1 0 0 0 1 1 7 1 1 0 0 0 0 1 1 0 0 0 0 0 0 0 0 0 0 0 0 0	53.8 25.0 72.7 67.2 67.2 9 ct 0.0 0.0 80.0 61.5 33.3 51.7 57.9 53.0 9 ct 100.0 100.0 100.0 100.0 100.0 9 ct 0.0 0.0 UCLA 2-21	104 6 67 529 Vards 0 169 135 43 173 139 143 802 Vards 5 5 5 Vards 0 0 0 SDSU 2-63	1 0 1 1 2 0 1 2 0 1 1 2 7 7 7 7 7 7 0 0 0 0 0 0 0 0 0 1 1 1 2 2 0 7 1 1 1 2 2 0 1 1 1 2 2 0 1 1 1 2 1 0 1 1 2 1 2	4 6 1 4 0 3 3 3 2 2 2 2 3 3 3 3 3 3 3 3 3 3 3 3	9 5 9 9 9 3 7 1 5 7 8 8 8 8 9 7 1 5 7 8 8 8 8 9 7 1 5 7 7 8 8 8 8 8 9 9 7 1 5 7 7 8 8 8 8 8 8 8 8 8 8 8 8 8	2 0 0 3 3 Sack 0 0 0 2 2 1 0 0 3 Sack 0 0 0 Sack 0 0 0 Sack 0 0 0 Sack 0 0 0 Sack 3 Sack 0 0 Sack 2 2 Sack 0 Sac S Sack 0 S Sack 0 Sack 0 Sack 0 S Sack 0 Sack 0 Sack 0 Sack 0 Sack 0 S Sack 0 S Sack Sack 0 S Sack 1 S Sack 3 S Sack 0 S Sack 0 S S S S S S S S S S S S S S S S S S	16 0 0 25 Yds 0 0 0 12 13 0 25 Yds 0 0 25 Yds 0 0 0 Yds 0 0 1:10 DNP 0 MICH 1:15	131.0 37.6 153.9 158.4 Effic 0.0 196.6 199.5 20.1 92.5 136.7 122.0 119.5 Effic 142.0 142.0 142.0 142.0 0.0 0.0 WSU 24 - DNP					
irdue irdue irdue irdue irdue irdigan ichigan State DTALS irdue inois irdue ir	13 13 4 11 61 11 61 15 13 18 29 19 21 115 12 115 1 1 1 1 1 1 NO-YDS/TD 15-49 1-10 2-6 NO-YDS/TD 12-325 16-403	10 7 7 1 8 41 7 7 8 6 12 8 6 12 8 6 15 11 9 61 7 61 7 7 7 7 7 7 7 7 7 7 7 7 7 7 7 7	0 1 0 1 1 1 1 0 0 0 3 3 3 0 1 7 1 1 7 1 1 0 0 0 USM - 2-6 2-89 2-89 2-89	53.8 25.0 72.7 67.2 Pct 00.0 80.0 61.5 33.3 51.7 57.9 42.9 53.0 Pct 0.0 0.0 0.0 0.0 UCLA - - - - - UCLA 2-21 2-21 2-21	104 6 67 529 7ards 0 169 135 43 173 139 143 802 7ards 5 5 5 5 5 5 7 7ards 0 0 0 0 0 5 5 5 5 5 5 5 5 5 7 7 7 7 8 0 8 0 8 9 7 8 9 9 8 9 8	1 0 1 1 2 0 0 1 1 2 0 0 1 1 2 7 7 7 7 7 7 0 0 0 0 0 0 0 1 1 1 2 2 7 7 7 7 7 7 7 7 7 7 7 7 7 7 7	4 6 1 4 0 3 3 2 2 2 2 2 2 2 2 2 3 3 3 3 3 3 3 3	9 5 9 9 3 7 1 5 5 7 8 8 8 8 8 9 0 0 9 7 1 5 7 8 8 8 8 9 7 1 5 7 8 8 8 8 8 8 9 7 1 1 5 7 7 8 8 8 8 8 8 8 8 9 7 7 1 1 5 7 7 7 1 1 5 7 7 7 7 7 7 7 7 7	2 0 0 3 3 Sack 0 0 0 2 1 0 3 3 Sack 0 0 0 8 ack 0 0 0 8 3 8 2 0 0 0 0 8 8 2 0 0 0 9 8 8 8 8 9 8 9 9 9 9 9 9 9 9 9 9	16 0 0 25 Yds 0 0 0 12 13 0 25 Yds 0 0 0 25 13 0 0 25 14 0 0 0	131.0 37.6 153.9 158.4 Effic 0.0 196.6 199.5 20.1 92.5 136.7 122.0 119.5 136.7 122.0 119.5 Effic 142.0 142.0 Effic 0.0 0.0 0.0 0.0 SU 2-4 - DNP MSU 4-78					
urdue orthwestern lichigan State OTALS of Armstrong Jr., Tommy Duthern Miss Duthern Miss Duthern Miss Duthern Miss Duth Dakota State Dirotals of the state State State State State Dirotals State DTALS State DTAL	13 13 4 11 61 61 7 7 7 7 7 7 7 7 7 7 7 7 7	10 7 7 1 8 41 Comp 0 12 8 8 6 15 11 9 61 Comp 0 61 Comp 0 0 0 WYO 2-72 2-72 2-72 -	0 1 0 1 1 1 0 0 0 0 3 3 0 0 3 3 0 1 7 1 7 1 1 7 1 1 0 0 0 0 1 3 3 0 1 1 0 0 0 0 0 0 0 0 0 0 0 0 0	53.8 25.0 72.7 67.2 Pct 00.0 80.0 61.5 33.3 51.7 57.9 42.9 53.0 Pct 100.0 100.0 9 Ct 0.0 0.0 0.0 UCLA - - - UCLA 2-21 2-21 2-21 DNP	104 6 67 529 135 43 173 139 143 802 Yards 5 5 5 5 5 5 5 5 5 5 5 5 5 5 5 5 5 5 5	1 0 1 4 0 0 1 2 0 0 1 1 2 7 7 7 7 7 7 7 0 0 0 0 0 0 0 1 1 1 2 2 7 7 7 7 7 7 7 7 7 7 7 7 7 7 7	4 6 1 4 0 3 3 3 2 2 2 2 2 2 2 2 2 2 2 2 2 2 2 2	9 5 9 9 3 7 1 5 5 7 8 8 8 8 8 9 9 7 1 5 7 8 8 8 8 9 7 7 8 8 8 8 9 7 7 1 5 7 7 8 8 8 8 8 9 7 7 1 7 7 7 7 7 7 8 8 8 8 8 8 8 9 9 7 7 7 7 7	2 0 0 3 3 Sack 0 0 2 1 0 2 1 0 3 3 Sack 0 0 0 Sack 0 0 0 Sack 0 0 0 Sack 0 0 0 Sack 2 2 1 1 0 2 2 1 1 0 0 2 2 1 1 0 0 2 2 1 1 8 0 0 2 2 1 1 9 0 0 0 0 2 2 1 1 9 0 0 0 0 0 0 0 0 0 0 0 0 0 0 0 0 0	16 0 0 25 7 4 5 0 0 0 25 25 7 4 5 0 0 25 7 4 5 0 0 0 0 0 0 0 0 0 0 0 0 0 0 0 0 0 0	131.0 37.6 153.9 158.4 Effic 0.0 199.5 20.1 92.5 136.7 122.0 119.5 Effic 142.0 119.5 Effic 0.0 0.0 0.0 MSU 24 - NP 4-78 -					
urdue orthwestern lichigan State DTALS 4 Armstrong Jr., Tommy outhern Miss outh Dakota State inois urdue orthwestern lichigan lichigan State DTALS 17 Fyfe, Ryker outh Dakota State DTALS 8 Abdullah, Ameer inois DTALS UNT RETURNS /esterkamp, Jordan ewby, Terrell urner, Jamal ICK RETURNS ell, Kenny ell, Kenny loore, Alonzo bdullah, Ameer	13 13 13 4 11 61 15 13 18 29 19 21 115 Att 1 1 1 1 15-49 1-10 2-6 NO-YDS/TD 12-325 16-403 5-116 2-39	10 7 7 1 8 41 7 7 8 6 12 8 6 12 8 6 15 11 9 61 7 61 7 7 7 7 7 7 7 7 7 7 7 7 7 7 7 7	0 1 0 1 1 1 1 0 0 0 3 3 3 0 1 7 1 1 7 1 1 0 0 0 USM - 2-6 2-89 2-89 2-89	53.8 25.0 72.7 67.2 Pct 00.0 80.0 61.5 33.3 51.7 57.9 42.9 53.0 Pct 100.0 100.0 Pct 0.0 0.0 UCLA - - - UCLA 2-21 2-21 DNP - -	104 6 67 529 7ards 0 169 135 43 173 139 143 802 7ards 5 5 5 5 5 5 7 7ards 0 0 0 0 0 5 5 5 5 5 5 5 5 5 7 7 7 7 8 0 8 0 8 9 7 8 9 9 8 9 8	1 0 1 1 2 0 0 1 1 2 2 7 7 7 7 7 7 0 0 0 0 0 0 0 1 1 1 2 2 7 7 7 7 7 7 7 7 7 7 7 7 7 7 7	4 6 1 4 0 3 3 2 2 2 2 2 2 2 2 3 3 3 3 3 3 3 3 3	9 5 9 9 9 7 1 5 7 8 8 8 8 8 0 0 9 - - - - - - - - - - - - -	2 0 0 3 3 Sack 0 0 0 2 1 0 3 3 Sack 0 0 0 8 ack 0 0 0 8 3 8 2 0 0 0 0 8 8 2 0 0 0 9 8 8 8 8 9 8 9 9 9 9 9 9 9 9 9 9	16 0 0 25 7 4 5 0 0 0 25 25 7 4 5 0 0 25 7 4 5 0 0 0 0 0 0 0 0 0 0 0 0 0 0 0 0 0 0	131.0 37.6 153.9 158.4 Effic 0.0 196.6 199.5 20.1 92.5 136.7 122.0 119.5 136.7 122.0 119.5 Effic 142.0 142.0 Effic 0.0 0.0 0.0 0.0 SU 2-4 - DNP MSU 4-78					
urdue orthwestern lichigan State OTALS over the second state over the second state over the second state ov	13 13 4 11 61 61 7 7 7 7 7 7 7 7 7 7 7 7 7	10 7 7 1 8 41 Comp 0 12 8 8 6 15 11 9 61 Comp 0 61 Comp 0 0 0 WYO 2-72 2-72 2-72 -	0 1 0 1 1 1 0 0 0 0 3 3 0 0 3 3 0 1 7 1 7 1 1 7 1 0 0 0 0 1 7 1 1 0 0 0 0 0 0 0 0 0 0 0 0 0	53.8 25.0 72.7 67.2 Pct 00.0 80.0 61.5 33.3 51.7 57.9 42.9 53.0 Pct 100.0 100.0 9 Ct 0.0 0.0 0.0 UCLA - - - UCLA 2-21 2-21 2-21 DNP	104 6 67 529 135 43 173 139 143 802 Yards 5 5 5 5 5 5 5 5 5 5 5 5 5 5 5 5 5 5 5	1 0 1 4 0 0 1 2 0 0 1 1 2 7 7 7 7 7 7 7 0 0 0 0 0 0 0 1 1 1 2 2 7 7 7 7 7 7 7 7 7 7 7 7 7 7 7	4 6 1 4 0 3 3 3 2 2 2 2 2 2 2 2 2 2 2 2 2 2 2 2	9 5 9 9 3 7 1 5 5 7 8 8 8 8 8 9 9 7 1 5 7 8 8 8 8 9 7 7 8 8 8 8 9 7 7 1 5 7 7 8 8 8 8 8 9 7 7 1 7 7 7 7 7 7 8 8 8 8 8 8 8 9 9 7 7 7 7 7	2 0 0 3 3 Sack 0 0 2 1 0 2 1 0 3 3 Sack 0 0 0 Sack 0 0 0 Sack 0 0 0 Sack 0 0 0 Sack 2 2 1 1 0 2 2 1 1 0 0 2 2 1 1 0 0 2 2 1 1 8 0 0 2 2 1 1 9 0 0 0 0 2 2 1 1 9 0 0 0 0 0 0 0 0 0 0 0 0 0 0 0 0 0	16 0 0 25 Yds 0 0 0 12 13 0 25 Yds 0 0 0 Yds 0 0 0 Yds 0 0	131.0 37.6 153.9 158.4 Effic 0.0 199.5 20.1 92.5 136.7 122.0 119.5 Effic 142.0 119.5 Effic 0.0 0.0 0.0 MSU 24 - NP 4-78 -					
urdue orthwestern lichigan State OTALS of Armstrong Jr., Tommy Duthern Miss Duthern Miss Duthern Miss Duthern Miss Duth Dakota State Dirotals of the state State State State State Dirotals State DTALS State DTAL	13 13 13 4 11 61 15 13 18 29 19 21 115 Att 1 1 1 1 1 1 1 1-10 2-6 NO-YDS/TD 12-325 16-403 5-116 2-39	10 7 7 1 8 8 41 0 12 8 6 6 15 11 9 61 1 9 61 61 6 1 1 0 0 0 0 0 0 0 0 0 0 0 0 0 0	0 1 0 1 1 1 1 0 0 0 0 3 3 0 0 1 7 1 7 1 7 1 1 0 0 0 0 1 7 1 1 0 0 0 0 0 0 0 0 0 0 0 0 0	53.8 25.0 72.7 67.2 Pct 00.0 80.0 61.5 33.3 51.7 57.9 42.9 53.0 Pct 100.0 100.0 Pct 0.0 0.0 UCLA - - - UCLA 2-21 2-21 DNP - -	104 6 67 529 135 43 135 43 173 139 143 802 Yards 5 5 5 5 5 5 5 5 5 5 5 5 5 5 5 5 5 5 5	1 0 1 2 0 1 1 2 0 0 1 1 1 2 7 7 7 7 7 7 0 0 0 0 0 1 1 1 2 0 0 0 1 1 1 2 2 7 7 7 7 7 7 7 7 7 7 7 7 7 7 7	4 6 1 4 0 3 3 3 2 2 2 2 2 2 2 2 2 2 2 2 2 2 2 2	9 5 9 9 9 7 1 5 7 8 8 8 8 8 0 0 9 - - - - - - - - - - - - -	2 0 0 3 3 Sack 0 0 2 1 0 2 1 0 3 3 Sack 0 0 0 Sack 0 0 0 Sack 0 0 0 Sack 0 0 0 Sack 2 2 1 1 0 2 2 1 1 0 0 2 2 1 1 0 0 2 2 1 1 8 0 0 2 2 1 1 9 0 0 0 0 2 2 1 1 9 0 0 0 0 0 0 0 0 0 0 0 0 0 0 0 0 0	16 0 0 25 7 4 5 0 0 0 12 13 0 25 7 4 5 0 0 0 0 7 4 5 0 0 0 0 8 7 4 5 0 0 0 0 8 7 4 5 0 0 0 0 0 0 0 0 0 0 0 0 0 0 0 0 0 0	131.0 37.6 153.9 158.4 Effic 0.0 199.5 20.1 92.5 136.7 122.0 119.5 Effic 142.0 119.5 Effic 0.0 0.0 MSU 24 - DNP MSU 4-78 - -					

Defense Game By Game

TOTAL TACKLES	UA-A	TOT	WYO	USM	UCLA	SDSU	ILL	PUR	MINN	NW	MICH	MSU	PSU	IOWA	B1G	BOWL
Santos, David LB	36-32	68	6-6	1-3	-	2-4	5-4	4-1	7-6	2-4	4-1	5-3				
Cooper, Corey DB	34-34	68	1-3	2-2	2-10	7-3	2-8	1-1	4-2	5-2	5-0	5-3				
Gregory, Randy DE	28-20	48	1-1	1-1	5-3	1-4	5-3	2-0	3-1	3-1	4-1	3-5				
Anderson, Zaire LB	24-18	42	-	2-1	1-2	6-4	DNP	1-0	6-5	-	5-1	3-5				
Evans, Ciante CB	27-12	39	2-1	0-1	3-2	1-0	4-0	1-0	3-1	4-4	3-1	6-2				
Jackson, Harvey DB	20-13	33	2-2	4-3	4-1	4-3	2-1	3-1	1-2	-	-	-				
Rose, Michael LB	19-13	32	DNP	-	2-0	-	5-6	-	1-1	2-0	4-4	5-2				
Jean-Baptiste, Stanley CB	20-12	32	2-2	2-1	0-1	4-2	2-2	1-0	1-1	3-2	3-1	2-0				
Moss, Avery DE	14-16	30	1-2	-	3-5	1-2	1-1	1-2	3-1	2-2	2-0	0-1				
Gerry, Nathan DB	17-12	29	3-2	2-1	3-4	1-2	1-1	4-0	2-2	-	1-0	-				
Green, Andrew CB	24-4	28	2-1	-	2-0	1-1	4-0	4-0	1-0	5-0	4-1	1-1				
Mitchell, Josh CB	19-7	26	3-2	2-3	3-1	2-1	-	1-0	3-0	1-0	2-0	2-0				
Banderas, Josh LB	12-13	25	0-2	3-0	4-7	2-1	1-0	1-0	0-1	1-2	-	DNP				
Ankrah, Jason DE	14-9	23	1-1	2-1	0-2	0-1	1-1	1-0	2-1	3-0	1-1	3-1				
Randle, Thad DL	11-12	23	1-2	1-0	0-3	0-2	0-2	1-1	3-0	2-1	2-0	1-1				
Alexander, LeRoy DB	16-4	20	-	-	-	2-1	2-1	1-0	-	5-0	3-0	3-2				
Curry, Aaron DL	7-11	18	0-2	0-2	-	1-0	0-1	2-0	2-2	-	0-1	2-3				
McMullen, Greg DE	8-7	15	1-1	3-1	0-2	0-1	1-0	1-0	-	DNP	2-0	0-2				
Afalava, Jared LB	7-5	12	DNP	DNP	DNP	-	5-3	-	2-2	DNP	DNP	DNP				
Valentine, Vincent DL	5-7	12	1-3	1-0	0-2	0-1	0-1	1-0	-	1-0	1-0	-				
Seisay, Mohammed CB	8-1	9	3-0	3-0	DNP	-	1-1	-	-	-	1-0	-				
Jackson, Charles DB	3-4	7	0-3	-	-	2-0	-	-	0-1	-	1-0	-				
Collins, Maliek DL	2-4	6	-	2-1	0-1	-	-	-	-	-	DNP	0-2				
Starkebaum, Colby LB	3-3	6	0-1	0-1	-	-	1-0	2-0	-	-	-	0-1				
Richards, Wil DB	3-2	5	0-1	0-1	1-0	-	1-0	1-0	DNP	-	DNP	DNP				
Maurice, Kevin DL	1-2	3	1-0	-	-	0-1	0-1	-	DNP	DNP	DNP	DNP				
Bell, Kenny WR	1-1	2	1-0	0-1	-	-	-	-	-	-	-	-				
Enunwa, Quincy WR	2-0	2	-	-	-	-	-	-	1-0	1-0	-	-				-
Foltz, Sam P	1-0	1	-	-	1-0	-	-	-	-	-	-	-				
Qvale, Brent OT	1-0	1	-	-	-	-	-	-	-	-	-	1-0				
Sirles, Jeremiah OT	1-0	1	-	-	-	-	-	-	-	1-0	-	-				
Cotton, Jake OG	1-0	1	-	-	-	-	-	-	1-0	-	DNP	DNP				
Long, Spencer OG	1-0	1	1-0	-	-	-	-	-	DNP	DNP	DNP	DNP				
Burtch, Sam WR	0-1	1	-	-	-	-	0-1	-	-	-	-	-				
Miller, Gabe LS	0-1	1	-	-	-	-	-	-	0-1	-	-	-				
Davie, Daniel DB	1-0	1	-	-	-	-	-	1-0	-	-	-	-				





Defense Game By Game

TACKLES FOR LOSS	UA-A	тот	WYO	USM	UCLA	SDSU	ILL	PUR	MINN	NW	MICH	MSU	PSU	IOWA	B1G	BOWL
Gregory, Randy DE	12-3	15	-	1-1	2-12	2-7	1-2	2-28	1-1	1-2	4-24	1-9				
Evans, Ciante CB	10-1	11	-	-	-	-	2-14	-	-	5-23	2-3	2-9				
Moss, Avery DE	5-3	8	-	-	3-6	1-6	2-3	-	-	1-10	1-3	-				
Anderson, Zaire LB	5-1	6	-	2-2	-	1-7	DNP	-	-	-	2-15	1-1				
Santos, David LB	5-1	6	-	-	-	1-8	-	-	-	1-0	2-3	2-4				
Ankrah, Jason DE	4-2	6	-	1-3	-	-	2-5	-	-	1-10	1-3	1-5				
Cooper, Corey DB	3-2	5	-	-	1-1	1-7	-	-	-	1-9	1-2	1-0				
Mitchell, Josh CB	2-2	4	-	3-5	-	-	-	-	1-2	-	-	-				
McMullen, Greg DE	2-2	4	-	2-4	-	-	-	1-10	-	DNP	-	1-1				
Curry, Aaron DL	3-0	3	-	-	-	1-11	-	1-5	1-2	-	-	-				
Randle, Thad DL	3-0	3	-	-	-	-	-	-	1-2	-	2-12	-				
Banderas, Josh LB	2-1	3	-	-	2-2	-	-	1-7	-	-	-	DNP				
Rose, Michael LB	2-0	2	DNP	-	1-2	-	1-1	-	-	-	-	-				
Gerry, Nathan DB	2-0	2	-	-	1-1	-	-	-	1-2	-	-	-				
Collins, Maliek DL	1-1	2	-	1-10	1-0	-	-	-	-	-	DNP	-				
Valentine, Vincent DL	0-2	2	-	-	1-1	-	1-1	-	-	-	-	-				
Afalava, Jared LB	2-0	2	DNP	DNP	DNP	-	2-5	-	-	DNP	DNP	DNP				
Jean-Baptiste, Stanley CB	1-1	2	-	1-3	-	-	1-1	-	-	-	-	-				
Seisay, Mohammed CB	1-0	1	1-3	-	DNP	-	-	-	-	-	-	-				
Jackson, Harvey DB	1-0	1	-	1-3	-	-	-	-	-	-	-	-				
Green, Andrew CB	1-0	1	-	-	-	-	-	-	-	-	1-2	-				-

SACKS	UA-A	тот	WYO	USM	UCLA	SDSU	ILL	PUR	MINN	NW	MICH	MSU	PSU	IOWA	B1G	BOWL
Gregory, Randy DE	8-1	8.5	-	-	-	0.5-5	-	2.0-28	1.0-1	1.0-2	3.0-14	1.0-9				
Moss, Avery DE	4-1	4.5	-	-	2.0-5	0.5-6	-	-	-	1.0-10	1.0-3	-				
Anderson, Zaire LB	3-0	3.0	-	-	-	1.0-7	DNP	-	-	-	2.0-15	-				
Evans, Ciante CB	3-0	3.0	-	-	-	-	1.0-11	-	-	1.0-9	-	1.0-8				
Banderas, Josh LB	2-0	2.0	-	-	1.0-1	-	-	1.0-7	-	-	-	DNP				
Curry, Aaron DL	2-0	2.0	-	-	-	1.0-11	-	1.0-5	-	-	-	-				
Cooper, Corey DB	2-0	2.0	-	-	-	1.0-7	-	-	-	1.0-9	-	-				
Ankrah, Jason DE	2-0	2.0	-	-	-	-	1.0-4	-	-	1.0-10	-	-				
McMullen, Greg DE	1-0	1.0	-	-	-	-	-	1.0-10	-	DNP	-	-				
Collins, Maliek DL	1-0	1.0	-	1.0-10	-	-	-	-	-	-	DNP	-				
Santos, David LB	1-0	1.0	-	-	-	1.0-8	-	-	-	-	-	-				
Afalava, Jared LB	1-0	1.0	DNP	DNP	DNP	-	1.0-1	-	-	DNP	DNP	DNP				
Randle, Thad DL	1-0	1.0	-	-	-	-	-	-	-	-	1.0-11	-				

INT RETURNS	NO-YDS	WYO	USM	UCLA	SDSU	ILL	PUR	MINN	NW	MICH	MSU	PSU	IOWA	B1G	BOWL
Jean-Baptiste, Stanley	4-134	1-42	1-43	1-34	1-15	-	-	-	-	-	-				
Evans, Ciante	3-27	1-0	2-27	-	-	-	-	-	-	-	-				
Cooper, Corey	1-16	-	1-16	-	-	-	-	-	-	-	-				
Ankrah, Jason	1-6	-	-	-	-	1-6	-	-	-	-	-				
Moss, Avery	1-25	-	-	-	-	-	-	-	1-25	-	-				
Gregory, Randy	1-33	-	-	-	1-33	-	-	-	-	-	-				
Alexander, LeRoy	1-12	-	-	-	-	-	1-12	-	-	-	-				
FUMBLES RECOVERED	NO-YDS	WYO	USM	UCLA	SDSU	ILL	PUR	MINN	NW	MICH	MSU	PSU	IOWA	B1G	BOWL
Gregory, Randy	1	-	-	-	-	-	1	-	-	-	-				
Alexander, LeRoy	1	-	-	-	-	1	-	-	-	-	-				
Rose, Jonathan	1	DNP	-	DNP	1	-	-	DNP	-	-	-				

FORCED FUMBLES	NO	WYO	USM	UCLA	SDSU	ILL	PUR	MINN	NW	MICH	MSU	PSU	IOWA	B1G	BOWL
Ankrah, Jason	1	-	-	-	-	-	-	-	-	1	-				
Evans, Ciante	1	-	-	-	-	1	-	-	-	-	-				
Gregory, Randy	1	-	-	1	-	-	-	-	-	-	-				
Collins, Maliek	1	-	1	-	-	-	-	-	-	DNP	-				
McMullen, Greg	1	-	1	-	-	-	-	-	DNP	-	-				
Jackson, Charles	1	-	-	-	1	-	-	-	-	-	-				

FUMBLE RETURNS	NO-YDS	WYO	USM	UCLA	SDSU	ILL	PUR	MINN	NW	MICH	MSU	PSU	IOWA	B1G	BOWL
Gregory, Randy	1-5	-	-	-	-	-	1-5	-	-	-	-				
Alexander, LeRoy	1-0	-	-	-	-	1-0	-	-	-	-	-				

Nebraska Team Game By Game

INCHIA				CL	y v	Jaille																
		R	USHING-		-	R	ECEIVIN	G		PASSING				KI	CK RET-	-1		PL	JNT RE	r		TOTAL
DATE	OPPONENT	NO.	YDS	TD	LG	NO.	YDS	TD	LG	CMP-ATT-INT	YDS	TD	LG	ŇO	YDS	TD	LG	ŇO	YDS	TD	LG	OFF.
Aug. 31, 2013	Wyoming	63	375	2	62	17	155	3	26	17-22-1	155	3	26	3	82	0	37	0	0	0	0	530
Sept. 7, 2013	Southern Miss	46	285	3	37	19	194	3	26	19-28-0	194	3	26	2	89	0	63	2	6	0	3	479
Sept. 14, 2013	UCLA	42	128	0	12	21	203	3	40	21-35-0	203	3	40	3	35	0	16	0	0	0	0	331
Sept. 21, 2013	South Dakota State	51	335	5	41	21	310	2	33	21-26-0	310	2	33	3	68	0	34	1	9	0	9	645
Oct. 5, 2013	Illinois	50	335	3	43	11	186	2	37	11-20-0	186	2	37	1	26	0	26	1	0	0	0	521
Oct. 12, 2013	at Purdue	56	251	5	33	16	184	1	35	16-31-3	184	1	35	1	15	0	15	4	12	0	7	435
Oct. 26, 2013	at Minnesota	30	189	1	35	16	139	1	42	16-30-1	139	1	42	6	133	0	31	3	17	0	19	328
Nov. 2, 2013	Northwestern	50	195	1	26	22	277	2	49	22-42-4	277	2	49	5	101	0	24	2	0	0	1	472
Nov. 9, 2013	at Michigan	43	128	1	18	12	145	1	27	12-23-0	145	1	27	1	15	0	15	3	25	0	17	273
Nov. 16, 2013	Michigan State	32	182	1	51	17	210	3	38	17-32-1	210	3	38	4	78	0	24	2	-4	0	0	392
	Totals	463	2403	22	62	172	2003	21	49	172-289-10	2003	21	49	29	642	0	63	18	65	0	19	4406
	Opponent	406	1608	17	47	164	2127	12	55	164-299-12	2127	12	55	20	355	0	32	11	97	0	26	3735

			TACI	LES		-SACKS-	-FU	IMBLE-			PASS	BLKD	-KICKS	-XPTS-			
DATE	OPPONENT	SOLO	AST	TOTAL	TFL-YDS	NO-YDS	F F	FR-YDS	INT-YDS	QBH	BRK	KICK	ATT-MAD	RUN	RCV	SAF	PTS
Aug. 31, 2013	Wyoming	33	38	71	1.0-3	0.0-0	0	0-0	2-42	9	4	0	5-4	0	0	0	37
Sept. 7, 2013	Southern Miss	31	24	55	9.0-31	1.0-10	2	0-0	4-86	7	5	0	8-8	0	0	0	56
Sept. 14, 2013	UCLA	34	46	80	9.0-25	3.0-6	1	0-0	1-34	0	3	0	3-3	0	0	0	21
Sept. 21, 2013	South Dakota State	37	34	71	6.0-46	5.0-44	1	1-0	2-48	0	2	0	8-8	0	0	0	59
Oct. 5, 2013	Illinois	44	38	82	10.0-32	3.0-16	1	1-0	1-6	6	2	0	5-3	0	0	0	39
Oct. 12, 2013	at Purdue	35	6	41	5-50	5.0-50	0	1-5	1-12	0	4	0	6-6	0	0	1	44
Oct. 26, 2013	at Minnesota	46	30	76	5.0-9	1.0-1	0	0-0	0-0	0	0	0	2-2	0	0	0	23
Nov. 2, 2013	Northwestern	41	18	59	9.0-54	5.0-40	0	0-0	1-25	2	3	0	3-3	0	0	0	27
Nov. 9, 2013	at Michigan	47	12	59	15.0-57	7.0-43	1	0-0	0-0	1	2	0	2-2	0	0	0	17
Nov. 16, 2013	Michigan State	42	34	76	8.0-29	2.0-17	0	0-0	0-0	8	4	0	4-4	0	0	0	28
	Totals	391	280	671	78.0-346	32.0-227	6	3-5	12-253	36	29	0	46-43	0	0	1	351
	Opponent	/112	328	776	54 0-222	12 0.02	12	12-0	10-84	12	20	0	28-28 0		0	1	246

				PUN	TING						FIELD G	OALS			KICKOFFS	5		
DATE	OPPONENT	ŇO	YDS	AVG	LONG	BLKD	TB	FC	50+	120	ATT-MAD	E LG	BLKD	NO	YDS	AVG	TB	OB
Aug. 31, 2013	Wyoming	5	228	45.6	56	0	0	2	2	2	1-1	24	0	7	451	64.4	4	0
Sept. 7, 2013	Southern Miss	4	184	46.0	60	0	0	1	1	1	0-0	0	0	9	520	57.8	6	0
Sept. 14, 2013	UCLA	8	302	37.8	54	0	0	4	1	1	0-0	0	0	4	257	64.2	3	1
Sept. 21, 2013	South Dakota State	1	47	47.0	47	0	0	0	0	1	1-1	22	0	9	575	63.9	7	0
Oct. 5, 2013	Illinois	1	40	40.0	40	0	0	1	0	0	2-2	32	0	9	583	64.8	5	0
Oct. 12, 2013	at Purdue	6	263	43.8	64	0	1	1	2	3	0-0	0	0	7	426	60.9	3	0
Oct. 26, 2013	at Minnesota	5	213	42.6	55	0	1	1	2	2	3-3	45	0	6	365	60.8	5	0
Nov. 2, 2013	Northwestern	7	251	35.9	49	0	1	1	0	3	1-0	0	0	4	260	65.0	3	0
Nov. 9, 2013	at Michigan	7	301	43.0	64	0	2	0	2	1	1-1	21	0	4	244	61.0	3	0
Nov. 16, 2013	Michigan State	5	216	43.2	59	0	0	1	1	1	0-0	0	0	5	315	63.0	3	0
	Totals	49	2045	41.7	64	0	5	12	11	15	9-8	45	0	64	3996	62.4	42	1
	Opponent	57	2342	41.1	69	0	3	14	10	20	19-14	48	0	52	3141	60.4	20	0

Opponent Team Game By Game

		RU	JSHING-			RE	CEIVING	i1		PASSING				KI	CK RET-	-1		PL	JNT RE	Т		TOTAL
DATE	OPPONENT	NO.	YDS	TD	LG	NO.	YDS	TD	LG	CMP-ATT-INT	YDS	TD	LG	ŇО	YDS	TD	LG	ŇO	YDS	TD	LG	OFF.
Aug. 31, 2013	Wyoming	30	219	1	47	29	383	4	47	29-44-2	383	4	47	3	53	0	18	2	13	0	11	602
Sept. 7, 2013	Southern Miss	27	62	0	21	21	222	1	41	21-37-4	222	1	41	2	22	0	20	1	5	0	5	284
Sept. 14, 2013	UCLA	53	210	2	38	16	294	3	39	16-25-1	294	3	39	0	0	0	0	2	28	0	26	504
Sept. 21, 2013	South Dakota State	38	227	2	40	19	238	0	25	19-29-2	238	0	25	2	41	0	24	1	1	0	1	465
Oct. 5, 2013	Illinois	48	195	2	23	16	177	0	27	16-31-1	177	0	27	4	96	0	32	0	0	0	0	372
Oct. 12, 2013	at Purdue	25	32	0	18	14	184	1	55	14-36-1	184	1	55	4	67	0	20	0	0	0	0	216
Oct. 26, 2013	at Minnesota	54	271	3	23	8	159	1	33	8-17-0	159	1	33	1	15	0	15	2	9	0	11	430
Nov. 2, 2013	Northwestern	47	245	3	39	8	81	0	28	8-21-1	81	0	28	1	18	0	18	0	0	0	0	326
Nov. 9, 2013	at Michigan	36	-21	0	7	18	196	1	25	18-27-0	196	1	25	1	8	0	8	2	15	0	16	175
Nov. 16, 2013	Michigan State	48	168	4	37	15	193	1	34	15-32-0	193	1	34	2	35	0	18	1	26	0	26	361
	Opponent totals	406	1608	17	47	164	2127	12	55	164-299-12	2127	12	55	20	355	0	32	11	97	0	26	3735
	Nebraska	463	2403	22	62	172	2003	21	49	172-289-10	2003	21	49	29	642	0	63	18	65	0	19	4406

			TACI	<pre><les< pre=""></les<></pre>		-SACKS-	-FL	JMBLE-			PASS	BLKD	-KICKS	-XPTS-			
DATE	OPPONENT	SOLO	AST	TOTAL	TFL-YDS	NO-YDS	F F	FR-YDS	INT-YDS	QBH	BRK	KICK	ATT-MAD	RUN	RCV	SAF	PTS
Aug. 31, 2013	Wyoming	46	56	102	6.0-13	0.0-0	2	1-0	1-33	0	2	0	4-4	0	0	0	34
Sept. 7, 2013	Southern Miss	32	62	94	3.0-11	0.0-0	1	1-0	0-0	2	4	0	1-1	0	0	0	13
Sept. 14, 2013	UCLA	36	48	84	6.0-41	2.0-15	4	1-0	0-0	1	1	0	5-5	0	0	0	41
Sept. 21, 2013	South Dakota State	46	42	88	2-7	0.0-0	3	2-0	0-0	0	2	0	2-2	0	0	0	20
Oct. 5, 2013	Illinois	36	36	72	9.0-22	0.0-0	2	1-0	0-0	1	1	0	2-2	0	0	1	19
Oct. 12, 2013	at Purdue	60	14	74	4-15	1.0-9	1	0-0	3-0	0	0	0	1-1	0	0	0	7
Oct. 26, 2013	at Minnesota	43	16	59	6.0-36	4.0-27	2	1-0	1-8	0	3	0	4-4	0	0	0	34
Nov. 2, 2013	Northwestern	49	38	87	8.0-39	4.0-28	0	0-0	4-43	3	5	0	3-3	0	0	0	24
Nov. 9, 2013	at Michigan	42	22	64	7.0-29	1.0-13	1	2-0	0-0	2	0	0	1-1	0	0	0	13
Nov. 16, 2013	Michigan State	28	24	52	3.0-9	0.0-0	2	4-0	1-0	4	2	0	5-5	0	0	0	41
	Opponent totals	418	358	776	54.0-222	12.0-92	18	13-0	10-84	13	20	0	28-28	0	0	1	246
-	Nebraska	391	280	671	78.0-346	32.0-227	6	3-5	12-253	36	29	0	46-43	0	0	1	351

				PUN	TING						FIELD	GOALS	1		KIC	KOFFS				
DATE	OPPONENT	ŇO	YDS	AVG	LONG	BLKD	TB	FC	50+	120	ATT-MA	DE LG	BLKD	N	0 1	YDS	AVG	TB	OB	
Aug. 31, 2013	Wyoming	4	209	52.2	61	0	2	0	2	2	1-0	0	0	5	2	271	54.2	1	0	
Sept. 7, 2013	Southern Miss	5	226	45.2	60	0	0	0	2	3	2-2	45	0	4	Ĩ	254	63.5	2	0	
Sept. 14, 2013	UCLA	3	136	45.3	67	0	0	2	1	2	4-2	44	0	8		514	64.2	5	0	
Sept. 21, 2013	South Dakota State	3	120	40.0	50	0	1	0	1	0	3-2	48	0	5	2	283	56.6	2	0	
Oct. 5, 2013	Illinois	5	200	40.0	49	0	0	0	0	2	1-1	38	0	4	2	238	59.5	2	0	
Oct. 12, 2013	at Purdue	8	306	38.2	58	0	0	3	1	1	0-0	0	0	2	8	85	42.5	0	0	
Oct. 26, 2013	at Minnesota	5	175	35.0	43	0	0	2	0	2	2-2	45	0	7	4	423	60.4	1	0	
Nov. 2, 2013	Northwestern	11	393	35.7	45	0	0	6	0	3	1-1	21	0	5	3	312	62.4	0	0	
Nov. 9, 2013	at Michigan	6	293	48.8	69	0	0	0	2	1	3-2	40	0	4	2	249	62.2	3	0	
Nov. 16, 2013	Michigan State	7	284	40.6	56	0	0	1	1	4	2-2	45	0	8	5	512	64.0	4	0	
	Opponent totals	57	2342	41.1	69	0	3	14	10	20	19-14	48	0	52	2 3	3141	60.4	20	0	
	Nebraska	49	2045	41.7	64	0	5	12	11	15	9-8	45	0	64	4 3	3996	62.4	42	1	

Team Comparison

OPPONENT	SCORE	1ST DNS (RUN/PASS/PEN.)	RUSHING	PASSING	PASS YDS	TOTAL OFFENSE	RET YDS	T/O
Wyoming	37-34	27/34 (17/9, 8/20, 2/5)	63-375/30-219	17-22-1/29-44-2	155/383	85-530/74-602	124/99	2/2
Southern Miss	56-13	30/16 (16/4, 13/10, 1/2)	46-285/27-62	19-28-0/21-37-4	194/222	74-479/64-284	181/27	1/4
UCLA	21-41	21/27 (8/11, 11/13, 2/3)	42-128/53-210	21-35-0/16-25-1	203/294	77-331/78-504	69/28	1/1
South Dakota State	59-20	34/25 (17/10, 15/12, 2/3)	51-335/38-227	21-26-0/19-29-2	310/238	77-645/67-465	125/42	2/3
Illinois	39-19	24/24 (14/11, 8/11, 2/2)	50-335/48-195	11-20-0/16-31-1	186/177	70-521/79-372	32/96	1/2
Purdue	44-7	21/11 (12/4, 9/5, 0/2)	56-251/25-32	16-31-3/14-36-1	184/184	87-435/61-216	44/67	3/2
Minnesota	23-34	17/23 (10/16, 5/7, 2/0)	30-189/54-271	16-30-1/8-17-0	139/159	60-328/71-430	150/32	2/0
Northwestern	27-24	28/16 (13/12, 15/4, 0/0)	50-195/47-245	22-42-4/8-21-1	277/81	92-472/68-326	126/61	4/1
Michigan	17-13	15/13 (8/0, 6/12, 1/1)	43-128/3621	12-23-0/18-27-0	145/196	66-273/63-175	40/23	2/0
Michigan State	28-41	19/18 (7/9, 11/8, 1/1)	32-182/48-168	17-32-1/15-32-0	210/193	64-392/80-361	74/61	5/0
Totals	351-246	236/207 (122/86, 101/102, 13/19)	463-2403/406-1608	172-289-10/164-299-12	2003/2127	752-4406/705-3735	965/536	23/15

Note: Game totals are displayed in the format TEAM/OPPONENT for each category

OPPONENT	3RD DOWN	4TH DOWN	TIME POSS	MARGIN	YDS/RUSH	YDS/PASS	YDS/PLAY	PUNTING	PENLTIES
Wyoming	9-17/1-8	0-1/1-1	35:58/24:02	11:56	6.0/7.3	7.0/8.7	6.2/8.1	5-45.6/4-52.2	9-74/9-84
Southern Miss	7-12/4-13	1-1/0-1	31:55/28:05	3:50	6.2/2.3	6.9/6.0	6.5/4.4	4-46.0/5-45.2	6-75/7-55
UCLA	3-14/7-15	2-3/0-1	30:20/29:40	0:40	3.0/4.0	5.8/11.8	4.3/6.5	8-37.8/3-45.3	8-70/3-21
South Dakota State	7-10/3-11	1-1/0-1	29:11/30:49	-1:38	6.6/6.0	11.9/8.2	8.4/6.9	1-47.0/3-40.0	4-33/4-45
Illinois	6-12/4-15	0-1/2-4	27:06/32:54	-5:48	6.7/4.1	9.3/5.7	7.4/4.7	1-40.0/5-40.0	8-71/3-38
Purdue	11-21/3-14	2-2/0-3	37:16/22:44	14:32	4.5/1.3	5.9/5.1	5.0/3.5	6-43.8/8-38.2	8-75/7-53
Minnesota	4-12/5-13	0-0/1-1	24:23/35:37	-11:14	6.3/5.0	4.6/9.4	5.5/6.1	5-42.6/5-35.0	3-21/3-35
Northwestern	5-16/2-14	1-1/0-0	31:39/28:21	3:18	3.9/5.2	6.6/3.9	5.1/4.8	7-35.9/11-35.7	4-40/3-15
Michigan	6-16/3-15	1-1/1-3	27:16/32:44	-5:28	3.0/-0.6	6.3/7.3	4.1/2.8	7-43.0/6-48.8	5-31/2-18
Michigan State	5-12/11-21	1-1/1-1	21:23/38:37	-17:14	5.7/3.5	6.6/6.0	6.1/4.5	5-43.2/7-40.6	3-30/6-60
Totals	63-142/43-139	9-12/6-16	296:27/303:33	-7:06	5.2/4.0	6.9/7.1	5.9/5.3	49-41.7/57-41.1	50/424

Nebraska Red Zone Chart

NFRRASKA	INSIDE	OPPONENTS	RED-ZONE

NEDRASK	A INSIDE OPPONEN	13 KED-20101													
			TIMES	TIMES		TOTAL	RUSH	PASS	FGS	F	AILED TO S	SCOR	RE INSIDE	RZ	
DATE	OPPONENT	SCORE	IN RZ	SCORED	PTS	TDS	TDS	TDS	MADE	FGA	DOWNS	INT	FUMB	HALF	GAME
Aug. 31	Wyoming	W, 37-34	5	5	30	4	1	3	1	0	0	0	0	0	0
Sept. 7	Southern Miss	W, 56-13	3	3	21	3	2	1	0	0	0	0	0	0	0
Sept. 14	UCLA	L, 21-41	3	2	14	2	0	2	0	0	0	0	1	0	0
Sept. 21	South Dakota State	W, 59-20	9	7	45	6	5	1	1	0	0	0	1	1	0
*Oct. 5	Illinois	W, 39-19	6	5	26	3	2	1	2	0	1	0	0	0	0
*Oct. 12	at Purdue	W, 44-7	5	5	35	5	4	1	0	0	0	0	0	0	0
*Oct. 26	at Minnesota	L, 23-34	4	4	20	2	1	1	2	0	0	0	0	0	0
*Nov. 2	Northwestern	W, 27-24	2	2	14	2	1	1	0	0	0	0	0	0	0
*Nov. 9	at Michigan	W, 17-13	3	3	17	2	1	1	1	0	0	0	0	0	0
*Nov. 16	Michigan State	L 28-41	1	1	7	1	0	1	0	0	0	0	0	0	0
	Totals		41	37	229	30	17	13	7	0	1	0	2	1	0
	37 of 41 (90.2%)														

OPPONENT INSIDE NEBRASKA RED-ZONE

			TIMES	TIMES		TOTAL	RUSH	PASS	FGS	F	AILED TO	SCOR	E INSIDE	RZ	
DATE	OPPONENT	SCORE	IN RZ	SCORED	PTS	TDS	TDS	TDS	MADE	FGA	DOWNS	INT	FUMB	HALF	GAME
Aug. 31	Wyoming	W, 37-34	2	2	14	2	1	1	0	0	0	0	0	0	0
Sept. 7	Southern Miss	W, 56-13	2	1	3	0	0	0	1	0	0	1	0	0	0
Sept. 14	UCLA	L, 21-41	5	5	31	4	2	2	1	0	0	0	0	0	0
Sept. 21	South Dakota State	W, 59-20	4	3	13	1	1	0	2	1	0	0	0	0	0
*Oct. 5	Illinois	W, 39-19	3	3	17	2	2	0	1	0	0	0	0	0	0
*Oct. 12	at Purdue	W, 44-7	0	0	0	0	0	0	0	0	0	0	0	0	0
*Oct. 26	at Minnesota	L, 23-34	4	4	24	3	3	0	1	0	0	0	0	0	0
*Nov. 2	Northwestern	W, 27-24	4	4	24	3	3	0	1	0	0	0	0	0	0
*Nov. 9	at Michigan	W, 17-13	2	2	10	1	0	1	1	0	0	0	0	0	0
*Nov. 16	Michigan State	L 28-41	4	4	24	3	3	0	1	0	0	0	0	0	0
	Totals		30	28	160	19	15	4	9	1	0	1	0	0	0
	28 of 30 (93.3%)														

Miscellaneous Numbers

	HUSKEI	R LONG F	PLAYS		OPPON	ENT LON	G PLAYS	
	RUSH	PASS	RET.	TOTAL	RUSH	PASS	RET.	TOTAL
Wyoming	2	1	2	5	2	6	1	9
Southern Miss	2	2	4	8	1	2	1	4
UCLA	0	2	1	3	1	6	1	8
South Dakota State	2	5	3	10	3	4	1	8
Illinois	5	3	1	9	2	2	3	7
at Purdue	4	4	0	8	0	4	1	5
at Minnesota	3	2	4	9	2	5	0	7
Northwestern	1	4	4	9	1	1	1	3
at Michigan	0	3	0	3	0	2	0	2
Michigan State	2	3	2	7	1	3	1	5
at Penn Stare								
lowa								
B1G								
Totals								
DRIVE SUPERLAT	IVES							
	Neb	raska			Opponent			
Most Yards (Result)		s. UCLA (89 vs. UCL			
Most Plays (Result)	17 \	s. UCLA (TD)		17 vs. Mic			
Most Time (Result)	6:34	vs. UCLA	(TD)		7:10 vs. M	ichigan St	ate (FG)	

NEBRASKA LONG PLAYS (71; 21 RUNS; 29 PASSES; 21 RETURNS)

YARDS	OPPONENT	PLAY	RESULT
63	Southern Miss	KOR (Bell)	1st-10
62	Wyoming	Run (Abdullah)	1st-10
51	Michigan State	Run (Cross)	Touchdown
49	Northwestern	Pass (Kellogg-Westerkamp)	Touchdown
43	Southern Miss	IR (Jean-Baptiste)	Touchdown
43	Illinois	Run (Abdullah)	Touchdown
42	Minnesota	Pass (Martinez-Bell)	1st-Goal
42 41	Wyoming SDSU	IR (Jean-Baptiste) Run (Abdullah)	1st-10 1st-10
41	UCLA	Pass (Martinez-Abdullah)	1st-10
38	Michigan State	Pass (Armstrong-Bell)	Touchdown
37	Wyoming	KOR (Bell)	1st-10
37	Southern Miss	Run (Abdullah)	Touchdown
37	Illinois	Pass (Armstrong-Bell)	Touchdown
35	Purdue	Pass (Kellogg-Enunwa)	1st-10
35	Minnesota	Run (Martinez)	1st-10
34	UCLA	IR (Jean-Baptiste)	1st-10
34 33	SDSU SDSU	KOR (Bell)	1st-10 1st-10
33	SDSU	Pass (Armstrong-Enunwa) IR (Gregory)	Touchdown
33	Illinois	Run (Abdullah)	1st-10
33	Purdue	Run (Abdullah)	1st-10
32	Minnesota	Pass (Martinez-Enunwa)	1st-10
32	Michigan State	Pass (Armstrong-Burtch)	Touchdown
31	Minnesota	KOR (Bell)	1st-10
31	Wyoming	Run (Cross)	Touchdown
31	Illinois	Pass (Kellogg-Enunwa)	1st-10
30	Illinois	Run (Abdullah)	1st-10
29 29	SDSU Michigan State	KOR (Bell) Run (Abdullah)	1st-10 1st-10
28	SDSU	Pass (Armstrong-Abdullah)	1st-10
28	Illinois	Run (Cross)	1st-10
28	Purdue	Run (Abdullah)	Touchdown
28	Minnesota	KOR (Moore)	1st-10
27	Minnesota	KOR (Moore)	1st-10
27	Michigan	Pass (Armstrong-Westerkamp)	1st-10
26	Michigan	Pass (Armstrong-Bell)	1st-10
26	Michigan State	Pass (Armstrong-Burtch)	1st-10
26 26	Wyoming Southern Miss	Pass (Martinez-J. Long) KOR (Bell)	1st-10 1st-10
26	Southern Miss	Pass (Martinez-Burtch)	Touchdown
26	SDSU	Pass (Kellogg-Carter)	1st-10
26	Illinois	Pass (Armstrong-Enunwa)	1st-10
26	Illinois	KOR (Bell)	1ST-10
26	Northwestern	Run (Abdullah)	1st-10
25	Purdue	Pass (Kellogg-Enunwa)	1st-10
25	Northwestern	IR (Moss)	Touchdown
25 24	Northwestern	Pass (Armstrong-Westerkamp)	1st-10
24	Northwestern Northwestern	KOR (Abdullah) Pass (Armstrong-Enunwa)	1st-10 1st-10
24	Northwestern	KOR (Moore)	1st-10
24	SDSU	Run (Abdullah)	1st-10
24	SDSU	Pass (Kellogg-Wullenwaber)	1st-10
23	Michigan	Pass (Armstrong-Enunwa)	1st-10
23	SDSU	Pass (Kellogg-Wullenwaber)	Touchdown
23	Purdue	Pass (Kellogg-Westerkamp)	1st-10
23	Purdue	Run (Newby)	1st-10
23 23	Minnesota Northwestern	KOR (Newby)	1st-10 1st-10
23	Minnesota	Pass (Armstrong-Enunwa) Run (Abdullah)	1st-10 1st-10
22	Minnesota	Run (Abdullah)	1st-10
22	UCLA	Pass (Martinez-Bell)	Touchdown
22	Illinois	Run (Abdullah)	1st-10
22	Southern Miss	IR (Evans)	Touchdown
21	Northwestern	KOR (Moore)	1st-10
21	Southern Miss	Pass (Martinez-Bell)	Touchdown
21	Purdue	Pass (Armstrong-Westerkamp)	1st-10
21	Purdue	Run (Cross)	1st-10
21	Michigan State Southern Miss	KOR (Bell)	1st-10
20	Southern MISS	Run (Newby)	1st-10

OPPON	ENT LONG PLAYS	(58; 13 RUNS; 35 PASSES; 10 RETUR	RNS)
YARDS	OPPONENT	PLAY	RESULT
55	Purdue	Pass (Etling-Yancey)	Touchdown
47	Wyoming	Run (Smith)	1st-10
47	Wyoming	Pass (Smith-Herron)	Touchdown
41	Southern Miss	Pass (Bridgford-Bradley)	Touchdown
40	SDSU	Run (Zenner)	Touchdown
39	Northwestern	Run (Green)	1st-10
30		Pass (Hundley-Mazzone)	1ct-10

		(58; 13 RUNS; 35 PASSES; 10 RETU	(RNS)
YARDS	OPPONENT	PLAY	RESULT
55	Purdue	Pass (Etling-Yancey)	Touchdown
47	Wyoming	Run (Smith)	1st-10
47	Wyoming	Pass (Smith-Herron)	Touchdown
41	Southern Miss	Pass (Bridgford-Bradley)	Touchdown
40	SDSU	Run (Zenner)	Touchdown
39	Northwestern	Run (Green)	1st-10
39	UCLA	Pass (Hundley-Mazzone)	1st-10
38	UCLA	Run (Jordan)	1st-10
37	Wyoming	Run (Wick)	1st-Goal
37	Michigan State	Run (Langford)	Touchdown
36	UCLA	Pass (Hundley-Evans)	1st-10
36	Purdue	Pass (Etling-Yancey)	1st-10
35 34	SDSU	Run (Zenner)	1st-10
	Southern Miss	Pass (Bridford-Holmes)	1st-10
34 33	Michigan State UCLA	Pass (Cook-Lippett)	1st-10 1st-10
33	Wyoming	Pass (Hundley-Evans) IR (Burns)	1st-10
33	Minnesota	Pass (Nelson-Engel)	Touchdown
32	UCLA	Pass (Hundley-Fuller)	1st-10
32	Illinois	KOR (Miles)	1st-10
31	Minnesota	Pass (Nelson-Goodger)	1st-10
29	Wyoming	Pass (Smith-Claiborne)	Touchdown
29	Northwestern	IR (Scott)	1st-10
28	Northwestern	Pass (Siemian-Vitale)	1st-Goal
28	UCLA	Pass (Hundley-Evans)	Touchdown
27	Wyoming	Pass (Smith-Rufran)	1st-10
27	SDSU	Run (Rodriguez)	Turnover
27	Illinois	Pass (O'Toole-Ferguson)	1st-10
27	Michigan State	Pass (Cook-Mumphery)	Touchdown
26	Michigan State	PR (Kings)	1st-10
26	Illinois	KOR (Bentley)	1st-10
26	UCLA	PR (Evans)	1st-10
26	Purdue	Pass (Etling-Yancey)	1st-10
25	Michigan	Pass (Gardner-Toussaint)	1st-10
25	SDSU	Pass (Sumner-Tiefenthaler)	1st-10
25	SDSU	Pass (Sumner-Jones)	1st-10
24 24	SDSU Purdue	KOR (Wright)	1st-10 1st-10
24	Michigan	Pass (Etling-Yancey) Pass (Gardner-Funchess)	1st-10
23	Minnesota	Run (Nelson)	1st-10
23	SDSU	Pass (Sumner-Hubert)	1st-10
23	Wyoming	Pass (Smith-Herron)	1st-10
23	Illinois	Run (Ferguson)	1st-10
23	Wyoming	Pass (Smith-Claiborne)	1st-10
22	Wyoming	Pass (Smith-Miller)	Touchdown
22	Illinois	KOR (Bentley)	1st-10
21	Illinois	Run (Young)	Turnover
21	Southern Miss	Run (Richard)	1st-10
21	SDSU	Pass (Sumner-Zenner)	1st-10
21	Minnesota	Pass (Nelson-Goodger)	1st-10
20	Minnesota	Pass (Nelson-Henry)	1st-10
20	Minnesota	Run (Jones)	1st-10
20	Minnesota	Pass (Nelson-Williams)	1st-Goal
20	Southern Miss	KOR (Sims)	1st-10
20	UCLA	Pass (Hundley-Perkins)	1st-10
20	Illinois	Pass (Scheelhaase-LaCosse)	1st-10
20	Purdue	KOR (Hunt)	1st-10
20	Michigan State	Pass (Cook-Lippett)	1st-10

GAME-OPENING DRIVES [----- Nebraska -----] [----- Opponent -----] Opponent Pts. 1st Dwn Yds Pts. 1st Dwn Yds Wyoming Southern Miss UCLA South Dakota State Illinois Purdue Minnesota Northwestern Michigan Michigan State

	[Nebraska	-]	[(Opponent]
Opponent	Pts.	1st Dwn	Yds	Pts.	1st Dwn	Yds
Wyoming	7	3	65	0	3	45
Southern Miss	0	0	5	7	3	66
UCLA	0	3	43	7	4	89
South Dakota State	0	2	63	0	1	20
llinois	7	3	75	7	5	75
Purdue	0	0	6	0	1	33
Minnesota	0	0	7	0	0	4
Northwestern	0	2	25	0	0	4
/lichigan	0	2	11	7	4	75
Aichigan State	7	2	63	0	1	0

SCORING DRIVES

	Scoring	[Time	:]	[Play	/s]		
Game	Drives	Total	Avg.	Total	Avg.	5 or less	1 or 0
Wyoming	6	16:16	2:42	52	8.67	2	0
Southern Miss	8	16:21	2:02	46	5.75	0	4
UCLA	3	8:42	2:54	23	7.67	0	2
South Dakota St.	9	20:16	2:15	61	6.78	3	1
Illinois	7	18:56	2:42	50	7.14	2	0
Purdue	6	20:08	3:21	49	8.17	1	1
Minnesota	5	15:00	3:00	41	8.20	0	0
Northwestern	4	8:28	2:07	28	7.00	0	1
Michigan	3	12:21	4:07	31	10.33	0	0
Michigan State	4	9:20	2:20	34	8.50	1	0
Penn State							
lowa							
B1G							
Totals	55	145:48	2:45	415	7.55	9	9
Opponents	44	120:10	2:34	284	6.45	16	4

NEBRASKA SCORING DRIVES [-----Drive-----]

	[Dr	ive]			
Opponent	Plays	Yds	Time	Score	Qtr./Time	Play
Wyoming	10	55	3:41	3-7	1st/5:00	Smith 24-yd, FG
Wyoming	6	68	2:08	10-7	1st/1:20	Turner 17-yd. pass from Martinez
Wyoming	3	80	0:52	17-14	2nd/5:59	Cross 1-yd. run
Wyoming	5	65	1:32	24-14	3rd/13:22	Cross 31-yd. run
Wyoming	15	67	6:22	31-14	3rd/4:08	Enunwa 3-yd. pass from Martinez
Wyoming	13	82	5:22	37-21	4th/11:38	Enunwa 7-yd. pass from Martinez
Southern Miss	0	0	0:00	7-0	1st/13:47	Jean-Baptiste43yd.interceptionreturn
Southern Miss	10	68	4:11	14-3	1st/1:24	Enunwa 16-yd. pass from Martinez
Southern Miss	0	0	0:00	21-3	1st/1:17	Evans 22 yd. interception return
Southern Miss	14	79	4:49	28-3	2nd/7:01	Abdullah 3-yd. run
Southern Miss	11	75	2:59	35-6	2nd/0:12	Bell 21-yd. pass from Martinez
Southern Miss	1	37	0:09	42-13	3rd/11:25	Abdullah 37-yd. run
Southern Miss	1	26	0:07	49-13	3rd/10:32	Burtch 26-yd. pass from Martinez
Southern Miss	9	20 64	14:38	56-13	4th/14:38	Cross 1-yd. run
UCLA	4	28	14.56	7-0	4th/14.58 1st/9:45	Enunwa 11-yd. pass from Martinez
					,	, ,
UCLA	17	92	6:34	14-3	1st/0:31	Enunwa 14-yd. pass from Martinez
UCLA	2	26	0:38	21-3	2nd/7:12	Bell 20-yd pass from Martinez
SDSU	4	66	1:31	7-0	1st/13:29	Cross 5 yd. run
SDSU	9	66	3:38	14-7	1st/8:29	Cross 2 yd. run
SDSU	8	75	2:35	21-17	12:30/2nd	Abdullah 1 yd. run
SDSU	11	80	3:22	28-17	7:10/2nd	Burtch 16 yd. pass from Armstrong
SDSU	2	32	0:35	35-17	4:16/2nd	Wullenwaber 23 pass from Kellogg II
SDSU	9	79	1:29	38-17	0:00/2nd	Bondi 22 yd. FG
SDSU	9	80	3:23	45-17	4:15/3rd	Newby 10-yd run
SDSU	0	0	0:00	52-17	2:47/3rd	Gregory 33-yd interception return
SDSU	9	75	3:43	59-20	9:15/4th	Newby 5-yd run
Illinois	7	57	2:16	7-0	1st/11:06	Abdullah 2-yd. run
Illinois	10	69	3:30	14-0	1st/5:53	Enunwa 4-yd pass from Armstrong
Illinois	8	62	2:36	17-0	2nd/13:04	Smith 27-yd. FG
Illinois	10	71	3:26	23-3	2nd/4:18	Cross 2-yd. run
Illinois	4	75	2:02	30-5	3rd/12:58	Abdullah 43-yd. run
Illinois	3	39	0:38	36-12	3rd/2:44	Bell 37 vd. touchdown from Armstrong
Illinois	8	53	4:27	39-12	4th/5:16	Smith 32-yd. FG
Purdue	11	66	4:07	7-0	1st/9:38	Armstrong 3-yd. run
Purdue	12	51	5:11	14-0	1st/0:00	Cross 1-yd. run
Purdue	1	18	0:07	21-0	2nd/7:12	Abdullah 28-yd. run
Purdue	10	46	3:49	28-0	3rd/8:31	Cross. 2-yd. run
Purdue	7	40 68	2:18	28-0 37-0	4th/12:47	Enunwa 8-yd. pass from Kellogg
Purdue	8	53	4:36	44-0	4th/0:50	Frazier 3-yd. run
	6			7-0	,	
Minnesota		69	2:34		1at/12:26	Cross 2-yd. run
Minnesota	8	19	3:18	10-0	1at/7:06	Smith 45-yd. FG
Minnesota	10	48	2:58	13-17	2nd/0:03	Smith 42-yd. FG
Minnesota	8	72	2:19	20-27	3rd/0:14	Cotton 3-yd. pass from Martinez
Minnesota	9	66	3:51	23-27	4th/9:26	Smith 37-yd. FG
Northwestern	8	76	2:51	7-0	1st/12:09	Armstrong 5-yd. run
Northwestern	11	77	4:23	14-21	2nd/6:37	Enunwa 3-yd. pass from Armstrong
Northwestern	0	0	0:00	21-21	3rd/7:10	Moss 25-yd. interception return
Northwestern	9	83	1:14	27-24	4th/0:00	Westerkamp 49-yd. pass from Kellogg
Michigan	9	44	3:16	3-0	1st/8:09	Smith 21-yd. FG
Michigan	8	56	3:00	10-0	1st/2:50	Abdullah 8-yd. run
Michigan	14	75	6:05	17-13	4th/2:03	Abdullah 5-yd. pass from Armstrong
Michigan State	5	75	2:13	7-10	1st/2:44	Burtch 32-yd. pass from Armstrong
Michigan State	3	63	1:10	14-20	3rd/11:25	Cross 51-yd. run
Michigan State	11	79	4:09	21-27	3rd/1:12	Bell 38-yd. pass from Armstrong
Michigan State	12	75	1:48	28-41	4th/0:10	Abdullah 12-yd. pass from Kellogg
					, 5120	,

OPPONENT SCORING DRIVES

	[Dri	ve]				
Opponent	Plays	Yds	Time	Score	Qtr./Time	Play
Wyoming	6	64	1:57	7-0	1st/8:48	Claiborne 6-yd. pass from Smith
Wyoming	5	76	1:27	14-10	2nd/11:38	Wick 6-yd. run
Wyoming	8	83	1:57	21-31	3rd/2:04	Miller 22-yd. pass from Smith
Wyoming	2	52	0:24	27-37	4th/6:02	Claiborne 29-yd. pass from Smith
Wyoming	3	62	0:29	34-37	4th/1:34	Herron 47-yd. pass from Smith
Southern Miss	8	49	2:34	3-7	1st/5:42	Acosta 32-yd. FG
Southern Miss	9	25	3:47	6-28	2nd/3:11	Acosta 45-yd. FG
Southern Miss	4	66	1:11	13-35	3rd/11:43	Bradley 41-yd. from Bridgford
UCLA	8	49	2:32	3-7	1st/7:13	Fairbairn 44-yd. FG
UCLA	6	59	1:27	10-21	2nd/0:57	Perkins 10-yd. run
UCLA	10	89	3:31	17-21	3rd/8:31	James 3-yd. run
UCLA	4	57	1:01	24-21	3rd/6:02	Evans 28-yd. pass from Hundley
UCLA	5	53	1:48	31-21	3rd/3:39	Ruhl 12-yd. pass from Hundley
UCLA	3	44	0:45	38-21	3rd/0:26	lese 3-yd. pass from Hundley
UCLA	11	65	6:33	41-21	4th/1:53	Fairbairn 24-yd FG
SDSU	4	75	1:19	7-7	12:10/1st	Zenner 40-yd. run
SDSU	5	71	1:39	14-14	6:45/1st	Zenner 3-yd. run
SDSU	11	24	6:02	17-14	0:05/1st	Syrovatka 48-yd. field goal
SDSU	11	63	4:49	20-52	12:58/4th	Syrovatka 29-yd. field goal
Illinois	14	72	5:09	17-3	2nd/7:50	Zalewski 38-yd. FG
Illinois	14	75	7:04	30-12	3rd/5:53	Young 1-yd run
Illnois	12	75	4:19	39-19	4th/0:57	Ferguson 1-yd. run
Purdue	1	55	0:11	44-7	4th/0:39	Yancey 55-yd. pass from Etling
Minnesota	13	75	6:48	10-7	1st/0:18	Leidner 1-yd. run
Minnesota	7	88	2:20	10-14	2nd/6:21	Engel 33-yd. pass from Nelson
Minnesota	6	38	3:06	10-17	2nd/3:01	Hawthorne 26-yd. FG
Minnesota	5	38	2:20	13-24	3rd/9:01	Nelson 1-yd. run
Minnesota	11	60	5:20	13-27	3rd/2:33	Hawthorne 45-yd. FG
Minnesota	8	34	3:43	23-34	4th/0:48	Nelson 1-yd. run
Northwestern	12	75	5:13	7-7	1st/6:56	Green 1-yd. run
Northwestern	6	75	2:10	7-14	1st/2:35	Green 4-yd. run
Northwestern	2	38	0:19	7-21	2nd/6:37	Green 10-yd. run
Northwestern	4	3	1:05	21-24	4th/1:20	Budzien 21-yd. FG
Michigan	13	66	6:03	10-3	2nd/11:47	Gibbons 27-yd. FG
Michigan	10	75	5:04	10-10	3rd/9:56	Funchess 5-yd. pass from Gardner
Michigan	4	3	1:55	10-13	4th/8:08	Gibbons 40-yd. FG
Michigan State	7	12	1:47	0-3	1st/12:23	Geiger 45-yd FG
Michigan State	2	8	0:46	0-10	1st/4:57	Shelton 5-yd. run
Michigan State	17	74	7:10	7-13	2nd/10:28	Geiger 25-yd. FG
Michigan State	3	22	0:39	7-20	2nd/0:21	Langford 6 yd. run
Michigan State	1	3	0:04	14-27	3rd/5:26	Langford 3-yd. run
Michigan State	10	75	5:46	21-34	4th/7:56	Mumphrey 27-yd. pass from Cook
Michigan State	8	67	5:06	21-41	4th/1:58	Langford 37-yd. run
-						

NEBRASKA POINTS OFF TURNOVERS

NEBRASKA POIN	TS OFF TURNOVERS				
Game	TOs Gained	TDs	FG-FGA	Pts.	(NU Fumbles/Lost, INT)
Wyoming	2 (2/0 F/L, 2 INT)	1	0-0	7	2 (3/1, F/L, 1 INT)
Southern Miss	4 (1/0 F/L, 4 INT)	3	0-0	21	1 (1/1 F/L, 0 INT)
UCLA	1 (3/0 F/L, 1 INT)	1	0-0	7	1 (4/1 F/L, 0 INT)
South Dakota State	3 (1/1 F/L, 2 INT)	2	0-0	14	2 (3/2 F/L, 0 INT)
Illinois	2 (1/1 F/L, 1 INT)	2	0-0	13	1 (3/1 F/L, 0 INT)
Purdue	2 (1/1 F/L, 1 INT)	1	0-0	7	3 (1/0 F/L, 3 INT)
Minnesota	0 (0/0 F/L, 0 INT)	0	0-0	0	2 (2/1 F/L, 1 INT)
Northwestern	1 (0/0, F/L, 1 INT)	7	0-0	7	4 (0/0, F/L, 4 INT)
Michigan	0 (2/0, F/L, 0 INT)	0	0-0	0	2 (2/2, F/L, 0 INT)
Michigan State	0 (0/0 F/L, 0 INT)	0	0-0	0	5 (6/4 F/L, 1 INT)
Penn State					
lowa					
Totals	15 (11/3 F/L, 12 INT)	11	0-0	76	23 (25/13 F/L, 10 INT)
Opponents	23 (25/13 F/L, 10 INT)	6	5-6	57	15 (11/3 F/L, 12 INT)
STARTING FIELD	POSITION*				
	NU Avg. Start	οo	p. Avg. Sta	art	NU lead
	(yards/drives/in 20/past 50)	•	ds/drives/in 2		
Wyoming	27.6 (359/13/3/1)		3 (354/14		2.3
Southern Miss	28.8 (317/11/4/2)		7 (388/14		1.1
UCLA	26.9 (403/15/5/2)		(462/14/2		-6.1
South Dakota State	34.2 (410/12/1/2)		8 (285/12		10.4
Illinois	29.8 (387/13/3/2)		2 (290/12		5.6
Purdue	41.8 (669/16/1/3)		5 (360/16		19.3
Minnesota	26.4 (317/12/2/1)		8 (453/12		-11.3
Northwestern	26.9 (431/16/4/0)		9 (495/16		-4.0
Michigan	30.2 (362/12/1/1)	30	5 (397/13	/1/2)	-0.3
Michigan State	20.8 (312/15/5/0)	53	5 (642/15	/1/5)	-32.7
Penn State					
lowa					
Totals	29.4 (3967/135/29/14)	29	9 (4126/1	38/24/14)	-0.5
*does not include drives wit	h time of 0:00 (ie, defensive and special	teams touc	hdowns, end a	f half turnovers,	overtime, etc.)
PENALTY NUMB	ERS NU PenYds.		0	p. PenYds	
Wyoming	9-74		Οp	9-84	
Southern Miss	6-75			7-55	
UCLA	8-70			3-21	
South Dakota State	4-33			4-45	
Illinois	8-71			3-38	
Purdue	8-75			5-58	
Minnesota Northwestern	3-21 4-40			3-35 3-15	
Michigan State	5-31			2-18	
Michigan State	3-30			6-60	
Penn State					
lowa					
Totals (Avg/Penalty	58-520 (9.0)			45-424 (0 /)
Avg/G	5.8-52.0			45-424 (
A 6/ 9	5.0-52.0			7.3-92.4	



Individual Career/Season Superlatives

203 vs. UCLA

173 vs. Northwestern

136 vs. South Dakota State

5 vs. South Dakota State

SEASON AND CAREER, MOST PASSING YARDS 2013

Player
Tommy Armstrong Jr.
Ron Kellogg III
Taylor Martinez
Ryker Fife

Ameer Abdullah

Taarig Allen

Kenny Bell

Sam Burtch

Cethan Carter

Sam Cotton

Imani Cross

Tyler Evans Quincy Enunwa

Trev Foster

Jake Long

Andy Janovich

Alonzo Moore

Terrell Newby

Brandon Reilly

Jordan Westercamp

Tyler Wullenwaber

Indicates touchdown scored

Jamal Turner

C.J. Zimmerer

Ameer Abdullah

Kenny Bell

Imani Cross

King Frazier

Rvker Fvfe

Ron Kellogg III

Andy Janovich

Taylor Martinez

Graham Nabity

Jordan Westerkamp

*Indicates touchdown scor

Terrell Newby

Jamal Turner C.J. Zimmerer

Quincy Enunwa

Tommy Armstrong Jr.

Player

Stanley Jean-Baptiste

Ryker Fife *-Indicates touchdown pass

SEASON AND CAREER, MOST RECEIVING YARDS Player

2013 50 vs. UCLA 22 vs. Michigan State 81 vs. Michigan State 86 vs. Michigan State 43 vs. South Dakota State 17 vs. Illinois -1 vs. Wvoming 81 vs. Illinois 9 at Purdue

26 vs. Wyoming 43 vs. Northwestern 9 vs. UCLA 5 vs. South Dakota State 43 vs. Wyoming 104 vs. Northwestern

47 vs. South Dakota State 2 vs. UCLA SEASON AND CAREER, MOST RUSHING YARDS 2013 225 vs. Illinois

69 vs. Northwestern 1 vs. South Dakota State 105 vs. Wyoming 4 at Minnesota 21 vs. Southern Miss 3 vs. South Dakota State 9 vs. Southern Miss 80 vs. Wyoming 14 vs. South Dakota State 76 vs. Wyoming

7 vs. South Dakota State

Same

SEASON AND CAREER, MOST TACKLES, TFLS AND SACKS Tackles (2013) Career

8 vs. Illinois

None

None

Plaver Jared Afalava LeRoy Alexander Zaire Anderson Jason Ankrah Josh Banderas Maliek Collins Corev Cooper Aaron Curry , Daniel Davie Ciante Evans Nathan Gerry Andrew Green Randy Gregory Charles Jackson Harvey Jackson Stanley Jean-Baptiste Greg McMullen Josh Mitchell Avery Moss . Kevin Maurice Thaddeus Randle Wil Richards Trevor Roach Michael Rose Ionathan Rose David Santos Mohammed Seisay Colby Starkebaum Kevin Williams Vincent Valentine

5 vs. Northwestern; vs. Mich. St. Same 11 at Minnesota Same 4 vs. Michigan State 5 vs. lowa, 2011 11 vs. UCLA same 3 vs. Southern Miss 12 vs. UCLA same same 5 vs. Michigan State same 1 at Purdue 2 vs. Idaho State, 2012 8 vs. Northwestern; Mich. St. 10 vs. Penn State, 2012 7 vs. UCLA same 5 vs. Northwestern; at Michigan 10 vs. Penn State, 2011 8 vs. UCLA; vs. Illinois; Mich St. same 3 vs. Wyoming 7 vs. Southern Miss; vs. SDSU same Same 6 vs. SDSU Same 4 vs. Southern Miss same 5 vs. Wyoming; vs. USM 8 vs. Wisconsin, 2012 8 vs. UCLA same 1 vs. Wyoming; vs. SDSU same 3 vs. Wyo.; vs. UCLA; vs. NW 1 5x last at Purdue 5 at Wyoming, 2011 1 6x, last at Purdue, 2013 7 vs. Chattanooga, 2011 11 vs. Illinois same 1 vs SDSU same 13 at Minnesota same 3 vs. Wyoming; vs. USM same 2 at Purdue same 2 vs. Idaho State, 2012 4 vs. Wyoming same

Career Same Same 354 vs. Southern Miss, 2012 Same

Career

Same 8 at Northwestern, 2012 136 vs. Minnesota, 2012 Same Same Same Same 26 vs. Southern Miss, 2012 110 at Northwestern, 2012 9 at Purdue 8 vs. Idaho State, 2012 7 vs. Chattanooga, 2011 41 vs. Southern Miss, 2012 Same Same Same 84 at Wisconsin, 2011 Same Same 6 vs. Michigan, 2012

Career Same Same 82 at Minnesota. 2011 Same Same Same Same Same 6 vs. Idaho State, 2012 241 at Kansas State, 2010 Same Same 6 at UCLA, 2012 14 vs. Idaho State, 2012 Same

TFL (2013)

2 vs. Illinois

2 vs. Illinois

2 vs. UCLA

1 vs. Southern Miss

5 vs. Northwestern

1 vs. Southern Miss

2 vs. Southern Miss

3 vs. Southern Miss

3 vs. UCLA

2 at Michigan

1 vs. Illinois

2 at Michigan

1 vs. Wyoming

None

None

None

None

None

None 1 vs. UCLA

2 vs. Southern Miss; at Mich.

1 5x. last vs Michigan State

1 vs. SDSU; at Purdue; at Minn.

1 vs. Southern Miss; vs. Illinois

None

None

None

1 vs. UCLA

1 at Michigan

3 at Michigan

SEASON AND CAREER, LONGEST PASS

2013	Career
38* vs. Illinois (Bell)	Same
49* vs. Northwestern (Westerkamp)	Same
42 at Minnesota (Bell)	79* at Kansas State, 2010 (Reed)
5 vs. South Dakota State (Reilly)	Same

Career

Same

Same

Same

Same

Same

SEASON AND CAREER, LONGEST CATCH

2013 40 vs. UCLA (Martinez) 8 vs. Michigan State (Kellogg) 42 at Minnesota (Martinez) 32* vs. Michigan State (Armstrong) 26 vs. South Dakota St. (Kellogg) 17 vs. Illinois (Armstrong) -1 vs. Wyoming (Martinez)

35 vs. South Dakota St. (Kellogg) 9 at Purdue (Kellogg)

26 vs. Wyoming (Martinez) 19 vs. South Dakota State (Kellogg) 9 vs. UCLA (Martinez) 5 vs. South Dakota State (Fyfe) 17 vs. Wyoming (Martinez) 49* vs. Northwestern (Kellogg) 24 vs. South Dakota State (Kellogg) 2 vs. UCLA (Zimmerer)

SEASON AND CAREER, LONGEST RUN

2013 62 vs. Wyoming 15 vs. Northwestern 1 vs. South Dakota State 51* vs. Michigan State 4 at Minnesota 11 vs. Southern Miss 3 vs. South Dakota State 9 vs. Southern Miss 25 at Minnesota

6 vs. Southern Miss; vs. SDSU 21 at Purdue

7 vs. South Dakota State

Career

same

1 7x. last vs. Michigan State.

2 vs. Michigan State, 2011

2 vs. Chattanooga, 2011

1 vs. Idaho State, 2012

8 vs. Idaho State, 2012 (Kellogg III) 7 vs. Chattanooga, 2011 (Martinez) Same Same Same Same 43 vs. Fresno State, 2011 (Martinez) Same 8 vs. Southern Miss, 2012 (Martinez) 6 vs. Michigan, 2012 (Martinez) Caree Same Same 82* at Minnesota. 2011 Same Same

8* at Northwestern, 2012 (Martinez)

26 vs. Southern Miss, 2012 (Martinez)

36* vs. Ohio State, 2011 (Martinez)

74 at Ohio State, 2012 (Martinez)

Same Same Same 3 vs. Idaho State, 2012 92* at UCLA, 2012 Same Same 6 at UCLA. 2012 6 vs. Idaho State, 2012 Same

Sacks (2013)	Career
1 vs. Illinois	same
None	same
2 at Michigan	same
1 vs. Illinois; vs. Northwestern	1.0 6x last vs. Northwestern
1 vs. UCLA: at Purdue	same
1 vs. Southern Miss	same
1 vs. SDSU; vs. Northwestern	Same
1 vs. SDSU; at Purdue	same
None	same
1 three times, last vs. Mich. St.	1 five times, last vs. Michigan St
None	same
None	1.0 at UCLA, 2012
3.0 at Michigan	same
None	same
None	same
None	same
1 at Purdue	same
None	1 vs. Southern Miss, 2012
2 vs. UCLA	same
None	same
1 at Michigan	1.0 at Wyoming, 2011
None	same
None	0.5 vs. Idaho State, 2012
None	same
None	same
1 vs. SDSU	same
None	same



Nebraska Statistical Highs and Lows

NEBRASKA TOTALS	HIGHS	LOWS
Points Scored	56 vs. Southern Miss	17 at Michigan
First Downs	30 vs. Southern Miss	15 at Michigan
Rushing Attempts	63 vs. Wyoming	30 at Minnesota
Rushing Yards	375 vs. Wyoming	128 vs. UCLA; at Michigan
Passes Attempted	42 vs. Northwestern	20 vs. Illinois
Passes Completed	22 vs. Northwestern	11 vs. Illinois
Had Intercepted	4 vs. Northwestern	0 vs. Southern Miss; UCLA; vs. SDSU, vs. Illinois; at Michigan
Passing Yards	277 vs. Northwestern	139 at Minnesota
Total Plays	92 vs. Northwestern	60 at Minnesota
Total Yards	530 vs. Wyoming	273 at Michigan
Possession Time	37:16 at Purdue	21:23 vs. Michigan State
Fumbles	6 vs. Michigan State	0 vs. Northwestern
Fumbles Lost	4 vs. Michigan State	0 at Purdue; vs. Northwestern
Turnovers	5 vs. Michigan State	1 vs. Southern Miss; vs. UCLA; vs. Illinois
Turnover Margin	+3 vs. Southern Miss	-5 vs. Michigan State
Penalties	9 vs. Southern Wiss	3 at Minnesota; vs. Michigan State
Yards Penalized	75 vs. Southern Miss; at Purdue	21 at Minnesota
Sacks By-Yards Lost	7-43 at Michigan	0-0 vs. Wyoming
Team Tackles for Loss-Yards	15-57 at Michigan	1-3 vs. Wyoming
	•	
OPPONENT TOTALS	HIGHS	LOWS
Points Scored	41 vs. UCLA; vs. Michigan State	7 at Purdue
First Downs	34 vs. Wyoming	11 at Purdue
Rushing Attempts	54 at Minnesota	25 at Purdue
Rushing Yards	271 at Minnesota	-17 at Michigan
Passes Attempted	44 vs. Wyoming	17 at Minnesota
Passes Completed	29 vs. Wyoming	8 vs. Northwestern
Had Intercepted	4 vs. Southern Miss	0 at Minnesota; at Michigan; vs. Michigan State
Passing Yards	383 vs. Wyoming	81 vs. Northwestern
Total Plays	80 vs. Michigan State	63 at Michigan
Total Yards	602 vs. Wyoming	175 at Michigan
Possession Time	38:37 vs. Michigan State	22:44 at Purdue
Fumbles	3 vs. UCLA	0 at Minnesota; vs. Northwestern; vs. Michigan State
Fumbles Lost	1 at Purdue	0 seven times, last vs. Michigan State
Turnovers	4 vs. Southern Miss	0 at Minnesota; at Michigan
Turnover Margin	+5 vs. Michigan State	-3 vs. Southern Miss
Penalties	9 vs. Wyoming	2 at Michigan
Yards Penalized	84 vs. Wyoming	18 at Michigan
Sacks By-Yards Lost	4-27 at Minnesota; 4-38 vs. Northwestern	0-0 vs. Wyoming; vs. Southern Miss; vs. SDSU; vs. Illinois; vs. Michigan State
	4-27 dt Willinesold, 4-36 vs. Northwestern	
	11-22 vs. Illinois	
Team Tackles for Loss-Yards	11-22 vs. Illinois	3-11 vs. Southern Miss
Team Tackles for Loss-Yards NEBRASKA INDIVIDUAL HIGHS		
Team Tackles for Loss-Yards NEBRASKA INDIVIDUAL HIGHS Most Rushing Attempts	27; Ameer Abdullah at Michigan	
Team Tackles for Loss-Yards NEBRASKA INDIVIDUAL HIGHS Most Rushing Attempts Most Net Rushing Yards	27; Ameer Abdullah at Michigan 225; Ameer Abdullah vs. Illinois	3-11 vs. Southern Miss
Team Tackles for Loss-Yards NEBRASKA INDIVIDUAL HIGHS Most Rushing Attempts Most Net Rushing Yards Most Rushing TDs		3-11 vs. Southern Miss
Team Tackles for Loss-Yards NEBRASKA INDIVIDUAL HIGHS Most Rushing Attempts. Most Net Rushing Yards Most Rushing TDs Longest TD Run.		3-11 vs. Southern Miss
Team Tackles for Loss-Yards NEBRASKA INDIVIDUAL HIGHS Most Rushing Attempts Most Net Rushing Yards Most Rushing TDs Longest TD Run. Longest Run, No TD		3-11 vs. Southern Miss
Team Tackles for Loss-Yards NEBRASKA INDIVIDUAL HIGHS Most Rushing Attempts Most Rushing TDS Longest TD Run Longest Run, No TD Most Pass Attempts		3-11 vs. Southern Miss
Team Tackles for Loss-Yards NEBRASKA INDIVIDUAL HIGHS Most Rushing Attempts Most Rushing TDs Longest TD Run Longest Run, No TD Most Pass Attempts Most Completed Passes	27; Ameer Abdullah at Michigan 225; Ameer Abdullah vs. Illinois 225; Imani Cross vs. Wyoming, vs. Purdue; Ameer Abdullah vs. So 51; Imani Cross vs. Michigan State 62; Ameer Abdullah vs. Wyoming 35; Taylor Martinez vs. UCLA 21; Taylor Martinez vs. UCLA	3-11 vs. Southern Miss
Team Tackles for Loss-Yards NEBRASKA INDIVIDUAL HIGHS Most Rushing Attempts Most Rushing TDs Longest TD Run Longest Run, No TD Most Pass Attempts Most Completed Passes Most Passing Yards.	27; Ameer Abdullah at Michigan 225; Ameer Abdullah vs. Illinois 225; Imani Cross vs. Wyoming, vs. Purdue; Ameer Abdullah vs. So 51; Imani Cross vs. Michigan State 62; Ameer Abdullah vs. Wyoming 35; Taylor Martinez vs. UCLA 203; Taylor Martinez vs. UCLA	3-11 vs. Southern Miss
Team Tackles for Loss-Yards NEBRASKA INDIVIDUAL HIGHS Most Rushing Attempts Most Rushing TDs Longest TD Run Longest Run, No TD Most Pass Attempts Most Completed Passes Most Passing Yards Most Passing TDs	 27; Ameer Abdullah at Michigan 225; Ameer Abdullah vs. Illinois 2; Imani Cross vs. Wyoming, vs. Purdue; Ameer Abdullah vs. So 51; Imani Cross vs. Michigan State 62; Ameer Abdullah vs. Wyoming 35; Taylor Martinez vs. UCLA 203; Taylor Martinez vs. UCLA 3; Taylor Martinez vs. UCLA 3; Taylor Martinez vs. Wyoming, vs. Southern Miss, vs. UCLA 	3-11 vs. Southern Miss
Team Tackles for Loss-Yards NEBRASKA INDIVIDUAL HIGHS Most Rushing Attempts	 	3-11 vs. Southern Miss
Team Tackles for Loss-Yards NEBRASKA INDIVIDUAL HIGHS Most Rushing Attempts	 27; Ameer Abdullah at Michigan 225; Ameer Abdullah vs. Illinois 2; Imani Cross vs. Wyoming, vs. Purdue; Ameer Abdullah vs. So 51; Imani Cross vs. Michigan State 62; Ameer Abdullah vs. Wyoming 35; Taylor Martinez vs. UCLA 21; Taylor Martinez vs. UCLA 203; Taylor Martinez vs. UCLA 3; Taylor Martinez vs. Wyoming, vs. Southern Miss, vs. UCLA 49; Ron Kellogg to Jordan Westerkamp vs. Northwestern 42; Taylor Martinez to Kenny Bell at Minnesota 	3-11 vs. Southern Miss uthern Miss, vs. Illinois
Team Tackles for Loss-Yards NEBRASKA INDIVIDUAL HIGHS Most Rushing Attempts	 	3-11 vs. Southern Miss uthern Miss, vs. Illinois
Team Tackles for Loss-Yards NEBRASKA INDIVIDUAL HIGHS Most Rushing Attempts	 27; Ameer Abdullah at Michigan 225; Ameer Abdullah vs. Illinois 2; Imani Cross vs. Wyoming, vs. Purdue; Ameer Abdullah vs. So 51; Imani Cross vs. Michigan State 62; Ameer Abdullah vs. Wyoming 35; Taylor Martinez vs. UCLA 203; Taylor Martinez vs. UCLA 3; Taylor Martinez vs. UCLA 3; Taylor Martinez vs. Wyoming, vs. Southern Miss, vs. UCLA 49; Ron Kellogg to Jordan Westerkamp vs. Northwestern 42; Taylor Martinez to Kenny Bell at Minnesota 7; Kenny Bell vs. Wyoming; vs. Michigan State; Quincy Enunwa 104; Jordan Westerkamp vs. Northwestern 	3-11 vs. Southern Miss uthern Miss, vs. Illinois
Team Tackles for Loss-Yards NEBRASKA INDIVIDUAL HIGHS Most Rushing Attempts	 27; Ameer Abdullah at Michigan 225; Ameer Abdullah vs. Illinois 2; Imani Cross vs. Wyoming, vs. Purdue; Ameer Abdullah vs. So 51; Imani Cross vs. Michigan State 62; Ameer Abdullah vs. Wyoming 35; Taylor Martinez vs. UCLA 203; Taylor Martinez vs. UCLA 3; Taylor Martinez vs. UCLA 3; Taylor Martinez vs. Wyoming, vs. Southern Miss, vs. UCLA 49; Ron Kellogg to Jordan Westerkamp vs. Northwestern 42; Taylor Martinez to Kenny Bell at Minnesota 7; Kenny Bell vs. Wyoming; vs. Michigan State; Quincy Enunwa 104; Jordan Westerkamp vs. Northwestern 	3-11 vs. Southern Miss uthern Miss, vs. Illinois
Team Tackles for Loss-Yards NEBRASKA INDIVIDUAL HIGHS Most Rushing Attempts	 27; Ameer Abdullah at Michigan 225; Ameer Abdullah vs. Illinois 2; Imani Cross vs. Wyoming, vs. Purdue; Ameer Abdullah vs. So 51; Imani Cross vs. Michigan State 62; Ameer Abdullah vs. Wyoming 35; Taylor Martinez vs. UCLA 21; Taylor Martinez vs. UCLA 23; Taylor Martinez vs. UCLA 3; Taylor Martinez vs. UCLA 7; Kenny Bell vs. Uyoming, vs. Southern Miss, vs. UCLA 42; Taylor Martinez vs. Wyoming, vs. Northwestern 42; Taylor Martinez to Kenny Bell at Minnesota 7; Kenny Bell vs. Wyoming; vs. Michigan State; Quincy Enunwa 104; Jordan Westerkamp vs. Northwestern 2; Quincy Enunwa vs. Wyoming; vs. UCLA 48; Taylor Martinez vs. UCLA 	3-11 vs. Southern Miss uthern Miss, vs. Illinois
Team Tackles for Loss-Yards NEBRASKA INDIVIDUAL HIGHS Most Rushing Attempts	 27; Ameer Abdullah at Michigan 225; Ameer Abdullah vs. Illinois 2; Imani Cross vs. Wyoming, vs. Purdue; Ameer Abdullah vs. So 51; Imani Cross vs. Michigan State 62; Ameer Abdullah vs. Wyoming 35; Taylor Martinez vs. UCLA 203; Taylor Martinez vs. UCLA 203; Taylor Martinez vs. UCLA 3; Taylor Martinez vs. UCLA 49; Ron Kellogg to Jordan Westerkamp vs. Northwestern 42; Taylor Martinez to Kenny Bell at Minnesota 7; Kenny Bell vs. Wyoming; vs. Michigan State; Quincy Enunwa 104; Jordan Westerkamp vs. Northwestern 2; Quincy Enunwa vs. Wyoming; vs. UCLA 48; Taylor Martinez vs. UCLA 	3-11 vs. Southern Miss uthern Miss, vs. Illinois at Michigan
Team Tackles for Loss-Yards NEBRASKA INDIVIDUAL HIGHS Most Rushing Attempts	 27; Ameer Abdullah at Michigan 225; Ameer Abdullah vs. Illinois 2; Imani Cross vs. Wyoming, vs. Purdue; Ameer Abdullah vs. So 51; Imani Cross vs. Michigan State 62; Ameer Abdullah vs. Wyoming 35; Taylor Martinez vs. UCLA 21; Taylor Martinez vs. UCLA 203; Taylor Martinez vs. UCLA 3; Taylor Martinez vs. UCLA 49; Ron Kellogg to Jordan Westerkamp vs. Northwestern 42; Taylor Martinez to Kenny Bell at Minnesota 7; Kenny Bell vs. Wyoming; vs. Michigan State; Quincy Enunwa 104; Jordan Westerkamp vs. Northwestern 2; Quincy Enunwa vs. Wyoming; vs. UCLA 35; Taylor Martinez vs. UCLA 235; Taylor Martinez vs. Wyoming; vs. UCLA 235; Taylor Martinez vs. Wyoming; vs. UCLA 235; Taylor Martinez vs. Wyoming; vs. UCLA 235; Taylor Martinez vs. Wyoming (80 rushing, 155 receiving) 29; Ameer Abdullah vs. Northwestern (24 rushes, 3 catches, 2 r 	3-11 vs. Southern Miss uthern Miss, vs. Illinois at Michigan
Team Tackles for Loss-Yards NEBRASKA INDIVIDUAL HIGHS Most Rushing Attempts	 27; Ameer Abdullah at Michigan 225; Ameer Abdullah vs. Illinois 2; Imani Cross vs. Wyoming, vs. Purdue; Ameer Abdullah vs. So 51; Imani Cross vs. Michigan State 62; Ameer Abdullah vs. Wyoming 35; Taylor Martinez vs. UCLA 21; Taylor Martinez vs. UCLA 3; Taylor Martinez vs. UCLA 3; Taylor Martinez vs. UCLA 49; Ron Kellogg to Jordan Westerkamp vs. Northwestern 42; Taylor Martinez to Kenny Bell at Minnesota 7; Kenny Bell vs. Wyoming; vs. Nichigan State; Quincy Enunwa 104; Jordan Westerkamp vs. Northwestern 2; Quincy Enunwa vs. Wyoming; vs. UCLA 48; Taylor Martinez vs. UCLA 235; Taylor Martinez vs. UCLA 240; Ameer Abdullah vs. Northwestern (24 rushes, 3 catches, 2 r 240; Ameer Abdullah vs. Illinois 	3-11 vs. Southern Miss uthern Miss, vs. Illinois at Michigan
Team Tackles for Loss-Yards NEBRASKA INDIVIDUAL HIGHS Most Rushing Attempts	 27; Ameer Abdullah at Michigan 225; Ameer Abdullah vs. Illinois 2; Imani Cross vs. Wyoming, vs. Purdue; Ameer Abdullah vs. So 51; Imani Cross vs. Michigan State 62; Ameer Abdullah vs. Wyoming 35; Taylor Martinez vs. UCLA 21; Taylor Martinez vs. UCLA 203; Taylor Martinez vs. UCLA 3; Taylor Martinez vs. UCLA 49; Ron Kellogg to Jordan Westerkamp vs. Northwestern 42; Taylor Martinez to Kenny Bell at Minnesota 7; Kenny Bell vs. Wyoming; vs. Michigan State; Quincy Enunwa 104; Jordan Westerkamp vs. Northwestern 2; Quincy Enunwa vs. Wyoming; vs. UCLA 35; Taylor Martinez vs. UCLA 235; Taylor Martinez vs. Wyoming; vs. UCLA 235; Taylor Martinez vs. Wyoming; vs. UCLA 235; Taylor Martinez vs. Wyoming; vs. UCLA 235; Taylor Martinez vs. Wyoming (80 rushing, 155 receiving) 29; Ameer Abdullah vs. Northwestern (24 rushes, 3 catches, 2 r 	3-11 vs. Southern Miss uthern Miss, vs. Illinois at Michigan
Team Tackles for Loss-Yards NEBRASKA INDIVIDUAL HIGHS Most Rushing Attempts	 27; Ameer Abdullah at Michigan 225; Ameer Abdullah vs. Illinois 2; Imani Cross vs. Wyoming, vs. Purdue; Ameer Abdullah vs. So 51; Imani Cross vs. Michigan State 62; Ameer Abdullah vs. UCLA 21; Taylor Martinez vs. UCLA 203; Taylor Martinez vs. UCLA 3; Taylor Martinez vs. UCLA 49; Ron Kellogg to Jordan Westerkamp vs. Northwestern 42; Taylor Martinez to Kenny Bell at Minnesota 7; Kenny Bell vs. Wyoming; vs. Michigan State; Quincy Enunwa 104; Jordan Westerkamp vs. NOrthwestern 2; Quincy Enunwa vs. UCLA 48; Taylor Martinez vs. UCLA 49; Ron Kellogs to Jordan Westerkamp vs. Northwestern 2; Quincy Enunwa vs. Wyoming; vs. UCLA 48; Taylor Martinez vs. UCLA 235; Taylor Martinez vs. UCLA 24; Taylor Martinez vs. UCLA 25; Caylor Martinez vs. UCLA 24; Taylor Martinez vs. UCLA 25; Caylor Martinez vs. UCLA 26; Ameer Abdullah vs. Northwestern (24 rushes, 3 catches, 2 r 240; Ameer Abdullah vs. Illinois 2; Quincy Enunwa vs. Wyoming, vs. UCLA; Imani Cross vs. Wyor 	3-11 vs. Southern Miss uthern Miss, vs. Illinois at Michigan
Team Tackles for Loss-Yards NEBRASKA INDIVIDUAL HIGHS Most Rushing Attempts	 27; Ameer Abdullah at Michigan 225; Ameer Abdullah vs. Illinois 2; Imani Cross vs. Wyoming, vs. Purdue; Ameer Abdullah vs. So 51; Imani Cross vs. Michigan State 62; Ameer Abdullah vs. Wyoming 35; Taylor Martinez vs. UCLA 203; Taylor Martinez vs. UCLA 203; Taylor Martinez vs. UCLA 3; Taylor Martinez vs. UCLA 49; Ron Kellogg to Jordan Westerkamp vs. Northwestern 42; Taylor Martinez to Kenny Bell at Minnesota 7; Kenny Bell vs. Wyoming; vs. Michigan State; Quincy Enunwa 104; Jordan Westerkamp vs. Northwestern 2; Quincy Enunwa vs. Wyoming; vs. UCLA 48; Taylor Martinez vs. UCLA 235; Taylor Martinez vs. Wyoming (80 rushing, 155 receiving) 29; Ameer Abdullah vs. Illinois 2; Quincy Enunwa vs. Wyoming, vs. UCLA; Imani Cross vs. Wyor 3; Pat Smith at Minnesota 	3-11 vs. Southern Miss uthern Miss, vs. Illinois at Michigan
Team Tackles for Loss-Yards NEBRASKA INDIVIDUAL HIGHS Most Rushing Attempts	 27; Ameer Abdullah at Michigan 225; Ameer Abdullah vs. Illinois 2; Imani Cross vs. Wyoming, vs. Purdue; Ameer Abdullah vs. So 51; Imani Cross vs. Michigan State 62; Ameer Abdullah vs. Wyoming 35; Taylor Martinez vs. UCLA 21; Taylor Martinez vs. UCLA 23; Taylor Martinez vs. UCLA 3; Taylor Martinez vs. UCLA 49; Ron Kellogg to Jordan Westerkamp vs. Northwestern 42; Taylor Martinez to Kenny Bell at Minnesota 7; Kenny Bell vs. Wyoming; vs. Michigan State; Quincy Enunwa 104; Jordan Westerkamp vs. Northwestern 2; Quincy Enunwa vs. Wyoming; vs. UCLA 48; Taylor Martinez vs. UCLA 235; Taylor Martinez vs. Wyoming; vs. UCLA 240; Ameer Abdullah vs. Northwestern (24 rushes, 3 catches, 2 r 240; Ameer Abdullah vs. Illinois 2; Quincy Enunwa vs. Wyoming, vs. UCLA; Imani Cross vs. Wyor 3; Pat Smith at Minnesota 	3-11 vs. Southern Miss uthern Miss, vs. Illinois at Michigan
Team Tackles for Loss-Yards NEBRASKA INDIVIDUAL HIGHS Most Rushing Attempts	 27; Ameer Abdullah at Michigan 225; Ameer Abdullah vs. Illinois 2; Imani Cross vs. Wyoming, vs. Purdue; Ameer Abdullah vs. So 51; Imani Cross vs. Michigan State 62; Ameer Abdullah vs. Wyoming 35; Taylor Martinez vs. UCLA 203; Taylor Martinez vs. UCLA 3; Taylor Martinez vs. UCLA 3; Taylor Martinez vs. UCLA 49; Ron Kellogg to Jordan Westerkamp vs. Northwestern 42; Taylor Martinez to Kenny Bell at Minnesota 7; Kenny Bell vs. Wyoming; vs. Suthern Miss, vs. UCLA 21; Taylor Martinez vs. Wyoming; vs. UCLA 2; Taylor Martinez vs. Wyoming; vs. UCLA 3; Taylor Martinez vs. Wyoming; vs. UCLA 49; Ron Kellogg to Jordan Westerkamp vs. Northwestern 42; Taylor Martinez vs. Wyoming; vs. UCLA 2; Quincy Enunwa vs. Wyoming; vs. UCLA 235; Taylor Martinez vs. UCLA 235; Taylor Martinez vs. UCLA 240; Ameer Abdullah vs. Northwestern (24 rushes, 3 catches, 2 r 240; Ameer Abdullah vs. Illinois 2; Quincy Enunwa vs. Wyoming, vs. UCLA; Imani Cross vs. Wyor 3; Pat Smith at Minnesota 45; Pat Smith at Minnesota 	3-11 vs. Southern Miss uthern Miss, vs. Illinois at Michigan
Team Tackles for Loss-Yards NEBRASKA INDIVIDUAL HIGHS Most Rushing Attempts	 27; Ameer Abdullah at Michigan 225; Ameer Abdullah vs. Illinois 2; Imani Cross vs. Wyoming, vs. Purdue; Ameer Abdullah vs. So 51; Imani Cross vs. Michigan State 62; Ameer Abdullah vs. Wyoming 35; Taylor Martinez vs. UCLA 21; Taylor Martinez vs. UCLA 3; Taylor Martinez vs. UCLA 3; Taylor Martinez vs. UCLA 49; Ron Kellogg to Jordan Westerkamp vs. Northwestern 42; Taylor Martinez to Kenny Bell at Minnesota 7; Kenny Bell vs. Wyoming; vs. Southern Miss, vs. UCLA 49; Ron Kellogg to Jordan Westerkamp vs. Northwestern 42; Taylor Martinez to Kenny Bell at Minnesota 7; Kenny Bell vs. Wyoming; vs. UCLA 48; Taylor Martinez vs. UCLA 235; Taylor Martinez vs. UCLA 240; Ameer Abdullah vs. Northwestern (24 rushes, 3 catches, 2 r 240; Ameer Abdullah vs. Illinois 2; Quincy Enunwa vs. Wyoming, vs. UCLA; Imani Cross vs. Wyor 3; Pat Smith at Minnesota 45; Pat Smith at Minnesota 45; Pat Smith at Minnesota 	3-11 vs. Southern Miss uthern Miss, vs. Illinois at Michigan
Team Tackles for Loss-Yards NEBRASKA INDIVIDUAL HIGHS Most Rushing Attempts	 27; Ameer Abdullah at Michigan 225; Ameer Abdullah vs. Illinois 2; Imani Cross vs. Wyoming, vs. Purdue; Ameer Abdullah vs. So 51; Imani Cross vs. Michigan State 62; Ameer Abdullah vs. Wyoming 35; Taylor Martinez vs. UCLA 21; Taylor Martinez vs. UCLA 203; Taylor Martinez vs. UCLA 3; Taylor Martinez vs. UCLA 49; Ron Kellogg to Jordan Westerkamp vs. Northwestern 42; Taylor Martinez to Kenny Bell at Minnesota 7; Kenny Bell vs. Wyoming; vs. Michigan State; Quincy Enunwa 104; Jordan Westerkamp vs. Northwestern 2; Quincy Enunwa vs. Wyoming; vs. UCLA 235; Taylor Martinez vs. UCLA 32; Quincy Enunwa vs. Wyoming; vs. UCLA 240; Ameer Abdullah vs. Northwestern (24 rushes, 3 catches, 2 r 240; Ameer Abdullah vs. Illinois 2; Quincy Enunwa vs. Wyoming, vs. UCLA; Imani Cross vs. Wyor 3; Pat Smith at Minnesota 45; Pat Smith to Minnesota 48; Pat Smith to Northwestern 2; Ciante Evans vs. Southern Miss 	3-11 vs. Southern Miss uthern Miss, vs. Illinois at Michigan
Team Tackles for Loss-Yards NEBRASKA INDIVIDUAL HIGHS Most Rushing Attempts	 27; Ameer Abdullah at Michigan 225; Ameer Abdullah vs. Illinois 2; Imani Cross vs. Wyoming, vs. Purdue; Ameer Abdullah vs. So 51; Imani Cross vs. Michigan State 62; Ameer Abdullah vs. Wyoming 35; Taylor Martinez vs. UCLA 203; Taylor Martinez vs. UCLA 203; Taylor Martinez vs. UCLA 3; Taylor Martinez vs. UCLA 49; Ron Kellogg to Jordan Westerkamp vs. Northwestern 42; Taylor Martinez to Kenny Bell at Minnesota 7; Kenny Bell vs. Wyoming; vs. Michigan State; Quincy Enunwa 104; Jordan Westerkamp vs. Northwestern 2; Quincy Enunwa vs. Wyoming; vs. UCLA 48; Taylor Martinez vs. UCLA 235; Taylor Martinez vs. UCLA 48; Taylor Martinez vs. Wyoming; vs. UCLA 48; Taylor Martinez vs. Wyoming (80 rushing, 155 receiving) 29; Ameer Abdullah vs. Illinois 2; Quincy Enunwa vs. Wyoming, vs. UCLA; Imani Cross vs. Wyor 3; Pat Smith at Minnesota 45; Pat Smith at Minnesota 45; Pat Smith at Minnesota 47; Ciante Evans vs. Southern Miss 43: Stanley Jean-Baptiste vs. Southern Miss 	3-11 vs. Southern Miss uthern Miss, vs. Illinois at Michigan
Team Tackles for Loss-Yards NEBRASKA INDIVIDUAL HIGHS Most Rushing Attempts	 27; Ameer Abdullah at Michigan 225; Ameer Abdullah vs. Illinois 2; Imani Cross vs. Wyoming, vs. Purdue; Ameer Abdullah vs. So 51; Imani Cross vs. Michigan State 62; Ameer Abdullah vs. Wyoming 35; Taylor Martinez vs. UCLA 203; Taylor Martinez vs. UCLA 21; Taylor Martinez vs. UCLA 3; Taylor Martinez vs. UCLA 49; Ron Kellogg to Jordan Westerkamp vs. Northwestern 42; Taylor Martinez to Kenny Bell at Minnesota 7; Kenny Bell vs. Wyoming; vs. Michigan State; Quincy Enunwa 104; Jordan Westerkamp vs. Northwestern 2; Quincy Enunwa vs. Wyoming; vs. UCLA 48; Taylor Martinez vs. UCLA 235; Taylor Martinez vs. UCLA 240; Ameer Abdullah vs. Northwestern 2; Quincy Enunwa vs. Wyoming; vs. UCLA 35; Taylor Martinez vs. UCLA 325; Taylor Martinez vs. UCLA 33; Taylor Martinez vs. Wyoming; vs. UCLA 48; Taylor Martinez vs. Wyoming, vs. UCLA 48; Taylor Martinez vs. Wyoming, vs. UCLA 35; Taylor Martinez vs. Wyoming, vs. UCLA; Imani Cross vs. Wyor 3; Pat Smith at Minnesota 3; Pat Smith at Minnesota 45; Pat Smith at Minnesota 45; Pat Smith at Minnesota 45; Pat Smith at Minnesota 43; Stanley Jean-Baptiste vs. Southern Miss 42; Stanley Jean-Baptiste vs. Wyoming 	3-11 vs. Southern Miss uthern Miss, vs. Illinois at Michigan
Team Tackles for Loss-Yards NEBRASKA INDIVIDUAL HIGHS Most Rushing Attempts	 27; Ameer Abdullah at Michigan 225; Ameer Abdullah vs. Illinois 2; Imani Cross vs. Wyoming, vs. Purdue; Ameer Abdullah vs. So 51; Imani Cross vs. Michigan State 62; Ameer Abdullah vs. Wyoming 35; Taylor Martinez vs. UCLA 203; Taylor Martinez vs. UCLA 3; Taylor Martinez vs. UCLA 49; Ron Kellogg to Jordan Westerkamp vs. Northwestern 42; Taylor Martinez to Kenny Bell at Minnesota 7; Kenny Bell vs. Wyoming; vs. Sutchan State; Quincy Enunwa 104; Jordan Westerkamp vs. Northwestern 2; Quincy Enunwa vs. Wyoming; vs. UCLA 48; Taylor Martinez vs. UCLA 235; Taylor Martinez vs. UCLA 235; Taylor Martinez vs. Wyoming; vs. UCLA 48; Taylor Martinez vs. UCLA 235; Taylor Martinez vs. UCLA 3; Taylor Martinez vs. Wyoming; vs. UCLA 48; Taylor Martinez vs. Wyoming; vs. UCLA 240; Ameer Abdullah vs. Northwestern (24 rushes, 3 catches, 2 r 240; Ameer Abdullah vs. Illinois 2; Quincy Enunwa vs. Wyoming, vs. UCLA; Imani Cross vs. Wyor 3; Pat Smith at Minnesota 45; Pat Smith at Minnesota 45; Pat Smith at Minnesota 45; Pat Smith at Minnesota 46; Pat Smith ys. Northwestern 2; Ciante Evans vs. Southern Miss 43; Stanley Jean-Baptiste vs. Southern Miss 42; Stanley Jean-Baptiste vs. Wyoming 	3-11 vs. Southern Miss uthern Miss, vs. Illinois at Michigan
Team Tackles for Loss-Yards NEBRASKA INDIVIDUAL HIGHS Most Rushing Attempts	 27; Ameer Abdullah at Michigan 225; Ameer Abdullah vs. Illinois 2; Imani Cross vs. Wyoming, vs. Purdue; Ameer Abdullah vs. So 51; Imani Cross vs. Michigan State 62; Ameer Abdullah vs. Wyoming 35; Taylor Martinez vs. UCLA 21; Taylor Martinez vs. UCLA 3; Taylor Martinez vs. UCLA 3; Taylor Martinez vs. UCLA 49; Ron Kellogg to Jordan Westerkamp vs. Northwestern 42; Taylor Martinez to Kenny Bell at Minnesota 7; Kenny Bell vs. Wyoming; vs. Michigan State; Quincy Enunwa 104; Jordan Westerkamp vs. Northwestern 2; Quincy Enunwa vs. Wyoming; vs. UCLA 235; Taylor Martinez vs. UCLA 235; Taylor Martinez vs. UCLA 235; Taylor Martinez vs. UCLA 236; Taylor Martinez vs. UCLA 237 240; Ameer Abdullah vs. Northwestern (24 rushes, 3 catches, 2 r 240; Ameer Abdullah vs. Illinois 2; Quincy Enunwa vs. Wyoming, vs. UCLA; Imani Cross vs. Wyor 3; Pat Smith at Minnesota 45; Pat Smith at Minnesota 45; Pat Smith at Minnesota 45; Pat Smith vs. Northwestern 2; Ciante Evans vs. Southern Miss 43: Stanley Jean-Baptiste vs. Southern Miss 42; Stanley Jean-Baptiste vs. Wyoming 	3-11 vs. Southern Miss uthern Miss, vs. Illinois at Michigan
Team Tackles for Loss-Yards NEBRASKA INDIVIDUAL HIGHS Most Rushing Attempts	 27; Ameer Abdullah at Michigan 225; Ameer Abdullah vs. Illinois 2; Imani Cross vs. Wyoming, vs. Purdue; Ameer Abdullah vs. So 51; Imani Cross vs. Michigan State 62; Ameer Abdullah vs. Wyoming 35; Taylor Martinez vs. UCLA 203; Taylor Martinez vs. UCLA 21; Taylor Martinez vs. UCLA 3; Taylor Martinez vs. UCLA 49; Ron Kellogg to Jordan Westerkamp vs. Northwestern 42; Taylor Martinez to Kenny Bell at Minnesota 7; Kenny Bell vs. Wyoming; vs. Michigan State; Quincy Enunwa 104; Jordan Westerkamp vs. Northwestern 2; Quincy Enunwa vs. Wyoming; vs. UCLA 235; Taylor Martinez vs. Wyoming; vs. UCLA 235; Taylor Martinez vs. Wyoming, vs. UCLA 235; Taylor Martinez vs. Wyoming, vs. UCLA 235; Taylor Martinez vs. Wyoming, vs. UCLA; Imani Cross vs. Wyor 3; Pat Smith at Minnesota 4; Pat Smith at Minnesota 4; Pat Smith ta Minnesota 4; Pat Smith ta Northwestern 2; Clante Evans vs. Southern Miss 43: Stanley Jean-Baptiste vs. Southern Miss 42; Stanley Jean-Baptiste vs. Wyoming None 	3-11 vs. Southern Miss uthern Miss, vs. Illinois at Michigan
Team Tackles for Loss-Yards NEBRASKA INDIVIDUAL HIGHS Most Rushing Attempts	 27; Ameer Abdullah at Michigan 225; Ameer Abdullah vs. Illinois 2; Imani Cross vs. Wyoming, vs. Purdue; Ameer Abdullah vs. So 51; Imani Cross vs. Michigan State 62; Ameer Abdullah vs. Wyoming 35; Taylor Martinez vs. UCLA 203; Taylor Martinez vs. UCLA 203; Taylor Martinez vs. UCLA 3; Taylor Martinez vs. UCLA 49; Ron Kellogg to Jordan Westerkamp vs. Northwestern 42; Taylor Martinez to Kenny Bell at Minnesota 7; Kenny Bell vs. Wyoming; vs. Nichigan State; Quincy Enunwa 104; Jordan Westerkamp vs. Northwestern 2; Quincy Enunwa vs. Wyoming; vs. UCLA 48; Taylor Martinez vs. UCLA 235; Taylor Martinez vs. UCLA 48; Taylor Martinez vs. UCLA 235; Taylor Martinez vs. UCLA 48; Taylor Martinez vs. Wyoming; vs. UCLA 48; Taylor Martinez vs. Wyoming; vs. UCLA 235; Taylor Martinez vs. Wyoming (80 rushing, 155 receiving) 29; Ameer Abdullah vs. Illinois 2; Quincy Enunwa vs. Wyoming, vs. UCLA; Imani Cross vs. Wyor 3; Pat Smith at Minnesota 45; Tayl Smith at Minnesota 43; Stanley Jean-Baptiste vs. Southern Miss 42; Stanley Jean-Baptiste vs. Wyoming None 5; Randy Gregory at Purdue None 19; Jordan Westerkamp at Minnesota 	3-11 vs. Southern Miss uthern Miss, vs. Illinois at Michigan
Team Tackles for Loss-Yards NEBRASKA INDIVIDUAL HIGHS Most Rushing Attempts	 27; Ameer Abdullah at Michigan 225; Ameer Abdullah vs. Illinois 2; Imani Cross vs. Wyoming, vs. Purdue; Ameer Abdullah vs. So 51; Imani Cross vs. Michigan State 62; Ameer Abdullah vs. Wyoming 35; Taylor Martinez vs. UCLA 203; Taylor Martinez vs. UCLA 21; Taylor Martinez vs. UCLA 3; Taylor Martinez vs. UCLA 49; Ron Kellogg to Jordan Westerkamp vs. Northwestern 42; Taylor Martinez vs. Wyoming; vs. Southern Miss, vs. UCLA 49; Ron Kellogg to Jordan Westerkamp vs. Northwestern 42; Taylor Martinez vs. Wyoming; vs. Michigan State; Quincy Enunwa 104; Jordan Westerkamp vs. Northwestern 2; Quincy Enunwa vs. Wyoming; vs. UCLA 48; Taylor Martinez vs. UCLA 235; Taylor Martinez vs. UCLA 235; Taylor Martinez vs. Wyoming; vs. UCLA 48; Taylor Martinez vs. UCLA 235; Taylor Martinez vs. Wyoming; vs. UCLA 48; Taylor Martinez vs. Wyoming; vs. UCLA 235; Taylor Martinez vs. Wyoming (80 rushing, 155 receiving) 29; Ameer Abdullah vs. Illinois 2; Quincy Enunwa vs. Wyoming, vs. UCLA; Imani Cross vs. Wyori 3; Pat Smith at Minnesota 45; Pat Smith at Minnesota 45; Pat Smith at Minnesota 45; Pat Smith at Minnesota 42; Stanley Jean-Baptiste vs. Southern Miss 42; Stanley Jean-Baptiste vs. Southern Miss 42; Stanley Jean-Baptiste vs. Wyoming None 5; Randy Gregory at Purdue None 17; Jordan Westerkamp at Minnesota (3 returns) 	3-11 vs. Southern Miss uthern Miss, vs. Illinois at Michigan
Team Tackles for Loss-Yards NEBRASKA INDIVIDUAL HIGHS Most Rushing Attempts	 27; Ameer Abdullah at Michigan 225; Ameer Abdullah vs. Illinois 2; Imani Cross vs. Wyoming, vs. Purdue; Ameer Abdullah vs. So 51; Imani Cross vs. Michigan State 62; Ameer Abdullah vs. Wyoming 35; Taylor Martinez vs. UCLA 203; Taylor Martinez vs. UCLA 3; Taylor Martinez vs. UCLA 3; Taylor Martinez vs. UCLA 49; Ron Kellogg to Jordan Westerkamp vs. Northwestern 42; Taylor Martinez vs. Wyoming; vs. Southern Miss, vs. UCLA 3; Taylor Martinez vs. Wyoming; vs. Northwestern 42; Taylor Martinez vs. Wyoming; vs. Nichigan State; Quincy Enunwa 104; Jordan Westerkamp vs. Northwestern 2; Quincy Enunwa vs. Wyoming; vs. UCLA 48; Taylor Martinez vs. UCLA 235; Taylor Martinez vs. UCLA 235; Taylor Martinez vs. Wyoming; vs. UCLA 48; Taylor Martinez vs. UCLA 235; Taylor Martinez vs. Wyoming; vs. UCLA 48; Taylor Martinez vs. Wyoming; vs. UCLA 325; Taylor Martinez vs. Wyoming, vs. UCLA; Imani Cross vs. Wyor 3; Pat Smith at Minnesota 45; Pat Smith at Minnesota 42; Stanley Jean-Baptiste vs. Southern Miss 42; Stanley Jean-Baptiste vs. Wyoming None 5; Randy Gregory at Purdue None 19; Jordan Westerkamp at Minnesota (3 returns) None 	3-11 vs. Southern Miss uthern Miss, vs. Illinois at Michigan
Team Tackles for Loss-Yards NEBRASKA INDIVIDUAL HIGHS Most Rushing Attempts	 27; Ameer Abdullah at Michigan 225; Ameer Abdullah vs. Illinois 2; Imani Cross vs. Wyoming, vs. Purdue; Ameer Abdullah vs. So 51; Imani Cross vs. Michigan State 62; Ameer Abdullah vs. Wyoming 35; Taylor Martinez vs. UCLA 21; Taylor Martinez vs. UCLA 23; Taylor Martinez vs. UCLA 3; Taylor Martinez vs. UCLA 49; Ron Kellogg to Jordan Westerkamp vs. Northwestern 42; Taylor Martinez vs. Wyoming; vs. Southern Miss, vs. UCLA 49; Ron Kellogg to Jordan Westerkamp vs. Northwestern 42; Taylor Martinez vs. UCLA 235; Taylor Martinez vs. Wyoming; vs. Michigan State; Quincy Enunwa 104; Jordan Westerkamp vs. Northwestern 2; Quincy Enunwa vs. Wyoming; vs. UCLA 48; Taylor Martinez vs. UCLA 235; Taylor Martinez vs. UCLA 235; Taylor Martinez vs. UCLA 235; Taylor Martinez vs. UCLA 240; Ameer Abdullah vs. Northwestern (24 rushes, 3 catches, 2 r 240; Ameer Abdullah vs. Northwestern (24 rushes, 3 catches, 2 r 240; Ameer Abdullah vs. Illinois 2; Quincy Enunwa vs. Wyoming, vs. UCLA; Imani Cross vs. Wyor 3; Pat Smith at Minnesota 45; Pat Smith at Minnesota 47; Pat Smith to. Northwestern 2; Ciante Evans vs. Southern Miss 43; Stanley Jean-Baptiste vs. Southern Miss 42; Stanley Jean-Baptiste vs. Southern Miss 42; Stanley Jean-Baptiste vs. Wyoming None 19; Jordan Westerkamp at Minnesota 17; Jordan Westerkamp at Minnesota 17; Jordan Westerkamp at Minnesota 36; Kenny Bell vs. Southern Miss 	3-11 vs. Southern Miss uthern Miss, vs. Illinois at Michigan
Team Tackles for Loss-Yards NEBRASKA INDIVIDUAL HIGHS Most Rushing Attempts	 27; Ameer Abdullah at Michigan 225; Ameer Abdullah vs. Illinois 2; Imani Cross vs. Wyoming, vs. Purdue; Ameer Abdullah vs. So 51; Imani Cross vs. Michigan State 62; Ameer Abdullah vs. Wyoming 35; Taylor Martinez vs. UCLA 203; Taylor Martinez vs. UCLA 203; Taylor Martinez vs. UCLA 3; Taylor Martinez vs. UCLA 49; Ron Kellogg to Jordan Westerkamp vs. Northwestern 42; Taylor Martinez vs. Wyoming; vs. Southern Miss, vs. UCLA 49; Ron Kellogg to Jordan Westerkamp vs. Northwestern 42; Taylor Martinez vs. UCLA 235; Taylor Martinez vs. Wyoming; vs. Michigan State; Quincy Enunwa 104; Jordan Westerkamp vs. Northwestern 2; Quincy Enunwa vs. Wyoming; vs. UCLA 48; Taylor Martinez vs. UCLA 235; Taylor Martinez vs. Wyoming (80 rushing, 155 receiving) 29; Ameer Abdullah vs. Northwestern (24 rushes, 3 catches, 2 r 240; Ameer Abdullah vs. Illinois 2; Quincy Enunwa vs. Wyoming, vs. UCLA; Imani Cross vs. Wyor 3; Pat Smith at Minnesota 45; Pat Smith at Minnesota 45; Pat Smith at Minnesota 45; Stanley Jean-Baptiste vs. Southern Miss 42; Stanley Jean-Baptiste vs. Southern Miss 42; Stanley Jean-Baptiste vs. Wyoming None 19; Jordan Westerkamp at Minnesota (3 returns) None 63; Kenny Bell vs. Southern Miss 89; Kenny Bell vs. Southern Miss 	3-11 vs. Southern Miss uthern Miss, vs. Illinois at Michigan
Team Tackles for Loss-Yards NEBRASKA INDIVIDUAL HIGHS Most Rushing Attempts	 27; Ameer Abdullah at Michigan 225; Ameer Abdullah vs. Illinois 2; Imani Cross vs. Wyoming, vs. Purdue; Ameer Abdullah vs. So 51; Imani Cross vs. Michigan State 62; Ameer Abdullah vs. Wyoming 35; Taylor Martinez vs. UCLA 203; Taylor Martinez vs. UCLA 21; Taylor Martinez vs. UCLA 3; Taylor Martinez vs. UCLA 49; Ron Kellogg to Jordan Westerkamp vs. Northwestern 42; Taylor Martinez vs. Wyoming; vs. Southern Miss, vs. UCLA 49; Ron Kellogg to Jordan Westerkamp vs. Northwestern 2; Taylor Martinez vs. Wyoming; vs. Michigan State; Quincy Enunwa 104; Jordan Westerkamp vs. Northwestern 2; Quincy Enunwa vs. Wyoming; vs. UCLA 48; Taylor Martinez vs. UCLA 235; Taylor Martinez vs. Wyoming; vs. UCLA 48; Taylor Martinez vs. Wyoming; vs. UCLA 235; Taylor Martinez vs. Wyoming; vs. UCLA 235; Taylor Martinez vs. Wyoming (80 rushing, 155 receiving) 29; Ameer Abdullah vs. Illinois 2; Quincy Enunwa vs. Wyoming, vs. UCLA; Imani Cross vs. Wyor 3; Pat Smith at Minnesota 45; Pat Smith at Minnesota 42; Stanley Jean-Baptiste vs. Southern Miss 42; Stanley Jean-Baptiste vs. Southern Miss 42; Stanley Jean-Baptiste vs. Wyoming None 5; Randy Gregory at Purdue None 19; Jordan Westerkamp at Minnesota (3 returns) None 63; Kenny Bell vs. Wyoming (2 returns) 8; Sam Foltz vs. UCLA (37.8 avg.) 	3-11 vs. Southern Miss uthern Miss, vs. Illinois at Michigan
Team Tackles for Loss-Yards NEBRASKA INDIVIDUAL HIGHS Most Rushing Attempts	 27; Ameer Abdullah at Michigan 225; Ameer Abdullah vs. Illinois 2; Imani Cross vs. Wyoming, vs. Purdue; Ameer Abdullah vs. So 51; Imani Cross vs. Michigan State 62; Ameer Abdullah vs. Wyoming 35; Taylor Martinez vs. UCLA 203; Taylor Martinez vs. UCLA 3; Taylor Martinez vs. UCLA 3; Taylor Martinez vs. UCLA 49; Ron Kellogg to Jordan Westerkamp vs. Northwestern 42; Taylor Martinez vs. Wyoming, vs. Southern Miss, vs. UCLA 3; Taylor Martinez vs. Wyoming, vs. Southern Miss, vs. UCLA 49; Ron Kellogg to Jordan Westerkamp vs. Northwestern 42; Taylor Martinez vs. Wyoming, vs. Southern Miss, vs. UCLA 49; Ron Kellogg to Jordan Westerkamp vs. Northwestern 2; Taylor Martinez vs. Wyoming, vs. UCLA 48; Taylor Martinez vs. UCLA 235; Taylor Martinez vs. UCLA 235; Taylor Martinez vs. UCLA 235; Taylor Martinez vs. Wyoming (80 rushing, 155 receiving) 29; Ameer Abdullah vs. Northwestern (24 rushes, 3 catches, 2 r 240; Ameer Abdullah vs. Illinois 2; Quincy Enunwa vs. Wyoming, vs. UCLA; Imani Cross vs. Wyor 3; Pat Smith at Minnesota 45; Stanley Jean-Baptiste vs. Southern Miss 42; Stanley Jean-Baptiste vs. Southern Miss 42; Stanley Jean-Baptiste vs. Wyoming None 5; Randy Gregory at Purdue None 63; Kenny Bell vs. Southern Miss 89; Kenny	3-11 vs. Southern Miss uthern Miss, vs. Illinois at Michigan

Nebraska Statistical Highs and Lows

	0
NEBRASKA INDIVIDUAL HIGHS(CO	NTINUED)
Most Total Tackles	13; David Santos at Minnesota (7 solo, 6 asst.)
Most Solo Tackles	7; David Santos at Minnesota
Most Tackles for Loss	5; Ciante Evans vs. Northwestern (23 yards)
Most Yards Lost	
Most Quarterback Sacks	
Most Yards Lost	28; Randy Gregory at Purdue (2 sacks)
Most Pass Breakups	
Most Blocked Field Goals	None;
Most Blocked Punts	None;
Most Blocked PAT	None;
OPPONENT INDIVIDUAL HIGHS	
Most Yards Rushing	
Most Rushing Attempts	
Most Yards Passing	
Most Passing Attempts	43; Brett Smith (Wyoming)
Most Pass Completions	
Most Pass Receptions	11; Dominic Rufran (Wyoming)
Most Yards Receiving	155; David Yancey (Purdue)
OPPONENT INDIVIDUAL LONGEST PL	
Rush	
Pass	55*; David Yancey from Danny Etling (Purdue)
Field Goal	
Punt Return	
Kickoff Return	
Fumble Return	
Interception Return	
Punt	

Nebraska Starting Lineups

HUSKER OFFEN			-			•	10			10	50	84
Opponent	WR	WR	TE	RT	RG	С	LG	LT	QB	IB	FB	РК
Wyoming	Bell	Enunwa	J. Long	Sirles	J. Cotton	Pensick	S. Long	Rodriguez	Martinez	Abdullah	Zimmerer	Smith
Southern Miss	Bell	Enunwa	J. Long	Sirles	J. Cotton	Pensick	S. Long	Rodriguez	Martinez	Abdullah	Zimmerer	Smith
UCLA	Bell	Enunwa	J. Long	Sirles	J. Cotton	Pensick	S. Long	Rodriguez	Martinez	Abdullah	Carter^	Smith
South Dakota State	Bell	Enunwa	J. Long	Sirles	J. Cotton	Pensick	S. Long	Rodriguez	Armstrong	Abdullah	Carter^	Smith
Illinois	Bell	Enunwa	A. Moore#	Sirles	J. Cotton	Pensick	S. Long	Rodriguez	Armstrong	Abdullah	Zimmerer	Smith
at Purdue	Bell	Enunwa	S. Cotton	Sirles	J. Cotton	Pensick	S. Long	Rodriguez	Armstrong	Abdullah	Carter^	Smith
at Minnesota	Moore	Enunwa	Carter	Sirles	J. Cotton	Pensick	Moudy	Rodriguez	Martinez	Abdullah	Zimmerer	Smith
Northwestern	Bell	Enunwa	Carter	Sirles	J. Cotton	Pensick	Moudy	Rodriguez	Armstrong	Abdullah	Zimmerer	Smith
at Michigan	Bell	Enunwa	J. Long	Sirles	Rodriguez	Pensick	Moudy	Qvale	Armstrong	Abdullah	Carter^	Smith
Michigan State	Bell	Enunwa	J. Long	Sirles	Rodriguez	Pelini	Pensick	Qvale	Armstrong	Abdullah	Burtch#	Smith
at Penn State												
lowa												
B1G												

Bowl

#-opened in three wide receiver formation; %-NU opened in a four-receiver set (three receivers and a tight end); ^-NU opened in two tight end set

HUSKER DEFENSIVE STARTERS GAME-BY-GAME

Opponent	DE	DT	DT	DE	BUCK	MIKE	WILL	LCB	FS	SS	RCB	Р
Wyoming	Ankrah	Randle	Valentine	Moss	Seisay#	Santos	Evans#	Mitchell	H. Jackson	Cooper	Jean-Baptiste	Foltz
Southern Miss	Ankrah	Randle	Valentine	Gregory	Geary*	Banderas	Evans*	Mitchell	H. Jackson	Cooper	Jean-Baptiste	Foltz
UCLA	Ankrah	Randle	Valentine	Gregory	Geary*	Banderas	Evans*	Mitchell	H. Jackson	Cooper	Jean-Baptiste	Foltz
South Dakota State	Ankrah	Randle	Valentine	Gregory	Geary*	Banderas	Evans*	Mitchell	Green	Cooper	Jean-Baptiste	Foltz
Illinois	Ankrah	Randle	Curry	Gregory	Afalava	Santos	M. Rose	Evans	Green	Cooper	Jean-Baptiste	Foltz
at Purdue	Ankrah	Randle	Curry	Moss	L. Alexander#	Santos	Evans#	Mitchell	Green	Cooper	Jean-Baptiste	Foltz
at Minnesota	Ankrah	Randle	Curry	Gregory	Afalava	Santos	Z. Anderson	Evans	Green	Cooper	Jean-Baptiste	Foltz
Northwestern	Ankrah	Randle	Curry	Gregory	Santos	Rose	Evans*	Mitchell	Green	Cooper	Jean-Baptiste	Foltz
at Michigan	Ankrah	Randle	Curry	Moss	Santos	Rose	Anderson	Evans	Green	Cooper	Jean-Baptiste	Foltz
Michigan State	Ankrah	Randle	Curry	Gregory	Santos	Rose	Anderson	Evans	Green	Cooper	Jean-Baptiste	Foltz
at Penn State												
lowa												
B1G												

* - NU opened with nickel package # - NU opened with dime packages; %-NU opened with five defensive linemer; @-NU opened with three safties; !-NU opened with 3 defensive ends

Overall Participation

PLAYER (GAMES):

Bowl

Abdullah, Ameer (10/10); Afalava, Jared (4/2); Alexander, LeRoy (10/1); Allen, Taariq (6/-); Anderson, Zaire (9/3); Ankrah, Jason (10/10); Armstrong Jr., Tommy (7/6); Banderas, Josh (9/3); Bell, Kenny (10/9); Bondi, Mauro (10/-); Burtch, Sam (10/1); Carter, Cethan (10/6); Chapek, Brandon (2/-); Collins, Maliek (9/-); Cooper, Corey (10/10); Cotton, Jake (8/8); Cotton, Sam (8/1); Criss, Scott (1/-); Cross, Imani (10/-); Curry, Aaron (10/6); Davie, Daniel (10/-); Enunwa, Quincy (10/10); Evans, Ciante (10/10); Evans, Tyler (3/-); Finnin, Matt (4/-); Foltz, Sam (10/-); Foster, Trey (6/-); Frazier, King (9/-); Fyfe, Ryker (1/-); Gerry, Nathan (10/3); Green, Andrew (10/7); Gregory, Randy (10/7); Hovey, Lane (2/-); Jackson, Charles (10/-); Jackson, Harvey (10/3); Janovich, Andy (10/-); Jean-Baptiste, Stanley (10/10); Kellogg III, Ron (8/-); Long, Jake (7/6); Long, Spencer (6/6); Martinez, Taylor (4/4); Maurice, Kevin (6/-); McMullen, Greg (9/-); Miller, Gabe (10/-); Mitchell, Josh (10/6); Moore, Alonzo (9/2); Moss, Avery (10/3); Moudy, Mike (9/3); Nabiy, Graham (2/-); Newby, Terrell (10/-); Nickens, Brodrick (4/-); Pelini, Mark (10/1); Pensick, Cole (10/10); Pirman, Max (1/-); Price, Givens (5/-): Qvale, Brent (10/2); Randle, Thad (10/10); Reeves, Ryne (7/-); Reithards, Wiil (7/-); Rodriguez, Andrew (10/10); Rose, Jonathan (7/-); Rose, Michael (9/4); Santos, David (10/7); Seisay, Mohammed (9/1); Simpson, Brad (3/-); Sirles, Jeremina (10/10); Sinth, Pat (10/-); Starkebaum, Colby (10/-); Sterup, Zach (7/-); Sutton, David (3/-); Turner, Jamal (7/-); Valentine, Vincent (10/4); Vestal, Donovan (2/-); Westerkamp, Jordan (10/-); Williams, Austin (7/-); Wullenwaber, Tyler (4/-); Zimmerer, C.J. (10/5).

Game 1 | No. 18 Nebraska 37, Wyoming 34

					U
SCORE BY QUARTERS	1	2	3	4	FINAL
Wyoming	7	7	7	13	34
Nebraska	10	7	14	6	37

Lincoln (Aug. 31) --- No. 18 Nebraska rushed for 375 yards and amassed 530 total yards on its way to a 37-34 victory over Wyoming for the Huskers' 28th consecutive season-opening win.

Playing in front of a school-record 91,185 fans at Memorial Stadium, Nebraska rolled up 375 yards on 63 rushes, including 114 yards from junior I-back Ameer Abdullah and 105 yards and a pair of touchdowns for sophomore I-back Imani Cross. Senior quarterback Taylor Martinez also completed 17-of-22 passes for 155 yards and three touchdowns, including a pair of scoring strikes to Quincy Enunwa.

Despite the impressive offensive totals for the Huskers, a pair of late NU turnovers allowed the visiting Cowboys to put a scare into the Big Red.

NU led 37-21 with the ball on the Wyoming 25 with just under seven minutes left in the game, but a Martinez pass was intercepted by Wyoming's Blair Burns and returned to the Wyoming 48. It took quarterback Brett Smith and the Cowboys just two plays and 24 seconds to find paydirt, as Smith hit receiver Jalen Claiborne to trim U's lead to 37-27, after Wyoming's two-point conversion

attempt was smothered by Husker defensive back Josh Mitchell. After another turnover, Smith struck quickly again, hitting receiver Robert Herron on a 47-yard touchdown pass just 29 seconds later to pull Wyoming within 37-34.

On NU's ensuing drive, Wyoming forced a three-and-out by the Huskers, who got a clutch 31-yard punt from Sam Foltz that was caught by NU's Kenny Bell at the Wyoming 6. Smith got a chance at the upset, but the Husker defense held Wyoming without a shot at the end zone to escape with the victory. Smith completed 29-of-43 passes for 383 yards with four touchdowns in a losing effort, although Ciante Evans and Stanley Jean-Baptiste each pulled down interceptions for the Huskers.

Overall, the two teams combined for 1,132 yards of total offense, as Wyoming finished with 602 total yards, including 219 yards on the ground. The Cowboys' total yards marked the eighth-highest mark against the Big Red in school history.

SCORING SUMMARY								
1st	08:48	WYO	Claiborne 6 yd pass from Smith (Williams kick)					
1st	05:00	NEB	Smith 24 yd field goal					
1st	01:20	NEB	Turner 17 yd pass from Martinez (Smith kick)					
2nd	11:38	WYO	Wick 6 yd run (Williams kick)					
2nd	05:59	NEB	Cross 1 yd run (Smith kick)					
3rd	13:22	NEB	Cross 31 yd run (Smith kick)					
3rd	04:08	NEB	Enunwa 3 yd pass from Martinez (Smith kick)					
3rd	02:04	WYO	Miller 22 yd pass from Smith (Williams kick)					
4th	11:38	NEB	Enunwa 7 yd pass from Martinez (Smith kick failed)					
4th	06:02	WYO	Claiborne 29 yd pass from Smith (pass failed)					
4th	01:32	WYO	Herron 47 yd pass from Smith (Williams kick)					

TEAM STATISTICS	WYO	NEB
FIRST DOWNS	34	27
RUSHES-YARDS (NET)	30-219	63-375
PASSING YDS (NET)	383	155
Passes Att-Comp-Int	44-29-2	22-17-1
TOTAL OFFENSE PLAYS-YARDS Fumble Returns-Yards	74-602	85-530 0-0
Punt Returns-Yards	2-13	0-0
Kickoff Returns-Yards	3-53	3-82
Interception Returns-Yards	1-33	2-42
Punts (Number-Avg)	4-52.2	5-45.6
Fumbles-Lost	2-0	3-1
Penalties-Yards	9-84	9-74
Possession Time	24:02	35:58
Third-Down Conversions	1 of 8	9 of 17
Fourth-Down Conversions	1 of 1	0 of 1
Red-Zone Scores-Chances	2-2	5-5
Sacks By: Number-Yards	0-0	0-0

RUSHING: WYO-Wick, Shaun 12-101; Smith, Brett 8-92; Miller, Brandon 9-27; TEAM 1-minus-1. Nebraska-Abdullah, Ameer 19-114; Cross, Imani 13-105; Martinez, Taylor 16-80; Newby, Terrell 15-76. PASSING: WYO-Smith, Brett 29-43-1-383; Norman, Trey O-1-1-0. Nebraska- Martinez, Taylor 17-22-1-155 RECEIVING: WYO-Rufran, Dominic 11-120; Claiborne, Jalen 7-88; Miller, Brandon 5-63; Herron, Robert 4-91; Gentry, Tanner 2-21. Nebraska-Bell, Kenny 7-57; Turner, Jamal 4-43; Enunwa, Quincy 3-27; Long, Jake 1-26; Abdullah, Ameer 1-3; Cross, Imani 1-minus-1

INTERCEPTIONS: WYO-Burns, Blair 1-33. Nebraska-Jean-Baptiste, Stanley 1-42; Evans, Ciante, 1-0

FUMBLES: WYO-Smith, Brett 2-0. Nebraska-Martinez, Taylor 1-1; Cross, Imani 1-0; TEAM 1-0.

SACKS (Sacks-Yds): WYO- None Nebraska- None

TACKLE LEADER (UA-A): WYO-Huff, Marqueston 8-10, Yarbrough, Eddie 6-7. Nebraska-Santos, David, 6-6; Gerry, Nathan 3-2; Mitchell, Josh, 3-2.

Game 2 No. 22 Nebraska 56, Southern Miss 13

			/			
SCORE BY QUARTERS	1	2	3	4	FINAL	
Southern Miss	3	3	7	0	13	
Nebraska	21	14	14	7	56	

Lincoln (Sept. 7) --- No. 22 Nebraska's Blackshirt defense hauled in four interceptions, including two for scores, while Taylor Martinez threw three touchdown passes in a 56-13 win over Southern Miss.

Nebraska's opportunistic defense was the story, as Stanley Jean-Baptiste and Ciante Evans both returned passes for TDs, as the Huskers jumped out to a 21-3 first-quarter lead and never looked back. Nebraska turned four USM turnovers into 21 points in picking up its 10th straight home victory.

Nebraska finished the night with 479 total yards, including 285 rushing and 194 passing. I-back Ameer Abdullah led NU's ground game with 17 carries for 114 yards and touchdown runs of 3 and 37 yards. Martinez went 15-for-23 through the air for 170 yards and three scores in just over two and a half quarters of action.

While the offense enjoyed substituting freely and spreading the ball around with the lopsided win, the Blackshirts celebrated a strong effort. Nebraska's defense intercepted four passes, including a pair by senior Ciante Evans. Jean-Baptiste set the tone early, returning Allan Bridgford's pass 43 yards for a score on USM's first offensive series.

The Blackshirts held Southern Miss to 284 total yards,

Fourth-Down Conversions

Red-Zone Scores-Chances

Sacks By: Number-Yards

including 62 on the ground. In fact, USM had just four rushing yards until midway through the fourth quarter. In addition to the three combined interceptions by Evans (2) and Jean-Baptiste, Corey Cooper grabbed the first interception of his career for Nebraska.

The Blackshirts also notched nine tackles for loss on the day. Harvey Jackson led the Huskers with seven tackles, including a tackle for loss that helped thwart a late USM scoring threat.

SCORING SUMMARY Jean-Baptiste 43 yd interception return (Smith kick) 1st 13:47 NFR 1st 05:42 USM Acosta 32 yd field goal 1st 01:24 NEB Enunwa 16 yd pass from Martinez (Bondi kick) 01:17 Evans 22 yd interception return (Smith kick) 1st NEB 2nd 07:01 NEB Abdullah 3 yd run (Smith kick) 2nd 03:11 USM Acosta 45 yd field goal 00:12 NEB Bell 21 vd pass from Martinez (Smith kick) 2nd 3rd 11:43 USM Bradley 41 vd pass from Bridgford (Acosta kick) 3rd 11:25 NEB Abdullah 37 yd run (Smith kick) 3rd 10:32 NEB Burtch 26 yd pass from Martinez (Smith kick) 4th 14:38 NEB Cross 1 yd run (Bondi kick) TEAM STATISTICS USM NEB FIRST DOWNS 16 30 RUSHES-YARDS (NET) 27-62 46-285 PASSING YDS (NET) 222 194 Passes Att-Comp-Int 37-21-4 28-19-0 TOTAL OFFENSE PLAYS-YARDS 64-284 74-479 Fumble Returns-Yards 0-0 0-0 Punt Returns-Yards 1-5 2-6 Kickoff Returns-Yards 2-22 2-89 Interception Returns-Yards 0-0 4-86 Punts (Number-Avg) 5-45 2 4-46.0 Fumbles-Lost 2-0 1-1 Penalties-Yards 7-55 6-75 28:05 31:55 Possession Time 4 of 13 7 of 12 Third-Down Conversions

RUSHING: USM-Hardy, Kendrick 10-35; Richard, Jalen 4-24; Bracken, Tyre 7-9; Hester, Jeremy 3-5; Team 1-minus-2; Bridgford, Allan 2-minus-9. Nebraska-Abdullah, Ameer 17-114; Newby, Terrell 8-60; Martinez, Taylor 6-34; Armstrong Jr., Tommy 4-23; Frazier, King 4-21; Cross, Imani 4-14; Nabity, Graham 2-10; Kellogg III, Ron 1-9.

1 of 1

3-3

1-10

0 of 1

1-2

0-0

PASSING: USM-Bridgford, Allan 21-35-3-222; Mullens, Nick 0-2-1-0. Nebraska- Martinez, Taylor 15-23-0-170; Kellogg III, Ron 4-5-0-24.

RECEIVING: USM-Holmes Tyre'oune 8-65; Bradley, Rickey 3-57; Bracken, Tyre 2-34; Richard, Jalen 2-14; Revies, JaMarcus 2-12; Triplett, Markese 1-15; Sims, Justin 1-13; Cox, James 1-7; Sullivan, Dominique 1-5. Nebraska-Enunwa, Quincy 5-58; Abdullah, Ameer 4-16; Bell, Kenny 3-45; Westerkamp, Jordan 2-15; Burtch, Sam 1-26; Long, Jake 1-18; Carter, Cethan 1-12; Turner, Jamal 1-9; Newby, Terrell 1-minus-5 INTERCEPTIONS: USM-None. Nebraska-Jean-Baptiste, Stanley 1-43; Evans, Ciante, 2-27; Cooper, Corey 1-16.

FUMBLES: USM-Hester, Jeremy 1-0; Bridgford, Allan 1-. Nebraska-Newby, Terrell 1-1 SACKS (Sacks-Yds): USM- None Nebraska-Collins, Maliek 1-10

TACKLE LEADER (UA-A): USM-Miller, DeBarriaus 9-5. Nebraska-Jackson, Harvey 4-3





Game 3 No. 16 UCLA 41, No. 23 Nebraska 21 Game 4 Nebraska 59, South Dakota State 20

SCORE BY QUARTERS	1	2	3	4	FINAL	
No. 16 UCLA	3	7	28	3	41	
No. 23 Nebraska	14	7	0	0	21	

Lincoln (Sept. 14) -- In a tale of two halves, No. 23 Nebraska bolted to a 21-3 lead, but No. 16 UCLA closed with 38 unanswered points in the final two-and-half quarters to leave Memorial Stadium with a 41-21 victory over the Huskers.

Playing in front of the NCAA-record 328th consecutive sellout and the largest crowd (91,471) in Memorial Stadium history, the Huskers had their 14-game home non-conference winning streak snapped, along with their streak of 10-straight home wins.

Nebraska used defense and special teams to bolt to an early lead against the Bruins. On UCLA's second possession, Stanley Jean-Baptiste picked off a Brett Hundley pass and returned it 34 yards to give NU great field position. Moments later, Martinez found Quincy Enunwa for an 11yard scoring strike.

Leading 7-3, NU went on a 17-play, 92-yard drive capped by another Martinez to Enunwa touchown play, this time from 18 yards. In the second quarter, NU took advantage of

a botched punt snap, as Randy Gregory tackled UCLA punter Sean Covington at the UCLA 26. Two plays later, Martinez found Kenny Bell on a 22-yard TD pass to push the Husker lead to 21-3

The Bruins' high-powered finally found the end zone against the Blackshirts with 57 seconds left in the first half to trim the NU margin to 11 points.

The Huskers went to halftime with a 21-10 edge, but the second half belonged to Hundley and the Bruins, as UCLA scored touchdowns on all four of its third-quarter possessions to take control of the game. The sophomore quarterback finished 16-of-24 for 294 yards and three second-half touchdown passes. He also ran 19 times for 61 yards. James Jordan led the UCLA ground game with 105 yards and a touchdown on 22 carries. Overall, UCLA amassed 504 total yards, including 210 on the ground and 294 through the air. The Bruins rolled up 157 rushing yards in the second half.

Nebraska managed 326 total yards for the game, but just 130 in the second half, including just 43 yards on the ground after halftime. Martinez completed 21-of-35 passes for 203 yards and three touchdowns in the game. Abdullah led the NU ground game with 98 yards on 23 carries, while adding three receptions for 50 vards. But Martinez was thrown for minus-13 vards rushing on 10 attempts. No other Husker back managed 20 yards. Enunwa had three catches for 39 yards and two scores, while Bell led the Husker receivers with six catches for 68 yards.

SCOR	RING SUMMARY		
1st	09:45	NEB	Enunwa 11 yd pass from Martinez (Smith kick)
1st	07:13	UCLA	Fairbairn 44 yd field goal
1st	00:31	NEB	Enunwa 14 yd pass from Martinez (Bondi kick)
2nd	07:12	NEB	Bell 22 yd pass from Martinez (Smith kick)
2nd	00:57	UCLA	Perkins 10 yd run (Fairbairn kick)
3rd	08:31	UCLA	James 3 yd run (Fairbairn kick)
3rd	06:02	UCLA	Evans 28 yd pass from Hundley (Fairbairn kick)
3rd	03:39	UCLA	Ruhl 12 yd pass from Hundley (Fairbairn kick)
3rd	00:26	UCLA	lese 3 yd pass from Hundley (Fairbairn kick)
4th	01:53	UCLA	Fairbairn 24 yd field goal

TEAM STATISTICS	UCLA	NFB
FIRST DOWNS	27	21
RUSHES-YARDS (NET)	53-210	42-128
PASSING YDS (NET)	294	203
Passes Att-Comp-Int	25-16-1	35-21-0
TOTAL OFFENSE PLAYS-YARDS	78-504	77-331
Fumble Returns-Yards	0-0	0-0
Punt Returns-Yards	2-28	0-0
Kickoff Returns-Yards	0-0	3-35
Interception Returns-Yards	0-0	1-34
Punts (Number-Avg)	3-45.3	8-37.8
Fumbles-Lost	3-0	4-1
Penalties-Yards	3-21	8-70
Possession Time	29:40	30:20
Third-Down Conversions	7 of 15	3 of 14
Fourth-Down Conversions	0 of 1	2 of 3
Red-Zone Scores-Chances	5-5	2-3
Sacks By: Number-Yards	2-15	3-6

RUSHING: UCLA-James, Jordon 22-105; Hundley, Brett 19-61; Jones, Malcolm 4-24; Perkins, Paul 5-22; Manfro, Steven 2-10; Covington, Sean 1-minus-12. Nebraska- Abdullah, Ameer 23-98; Newby, Terrell 5-22: Cross. Imani 3-19: Nickens. Brodrick 1-2: Martinez. Taylor 10-minus-13

PASSING: UCLA--Hundley, Brett 16-24-1-294; TEAM-0-1-0-0. Nebraska-Martinez, Taylor 21-35-0-203 RECEIVING: UCLA-Fuller, Devin 4-48; Evans, Shaquell 3-97; Bell, Darius 2-35; Payton, Jordan 2-28; Mazzone, Grayson 1-39; Perkins, Paul 1-20; Duarte, Thomas 1-12; Ruhl, Phillip 1-12; lese, Nate 1-3. Nebraska-Bell, Kenny 6-68; Turner, Jamal 5-23; Abdullah, Ameer 3-50; Enunwa, Quincy 3-39; Newby, Terrell 1-9; Long, Jake 1-8; Westerkamp, Jordan 1-4; Zimmerer, C.J. 1-2.

INTERCEPTIONS: UCLA-None. Nebraska-Jean-Baptiste, Stanley 1-34.

FUMBLES: UCLA-Hundley, Brett 2-0; Covington, Sean 1-0 Nebraska-Martinez, Taylor 2-0; Enunwa, Quincy 1-0; Abdullah, Ameer 1-1

SACKS (Sacks-Yds): UCLA-Epenesa Seali' 1-6; Graham, Keenan 1-9. Nebraska-Moss, Avery 2-5; Bandares, Josh, 1-1

TACKLE LEADER (UA-A): UCLA-Barr, Anthony 7-4. Nebraska-Cooper, Corey 2-10.

SCORE BY QUARTERS	1	2	3	4	FINAL
South Dakota State	17	0	0	3	20
Nebraska	14	24	14	7	59

Lincoln (Sept. 21) -- Tommy Armstrong Jr. and Ron Kellogg III led Nebraska in place of injured starting quarterback Taylor Martinez, and the Husker offense produced the biggest total offense day under Bo Pelini in a 59-20 victory over South Dakota State

Armstrong Jr. earned the first start of his career and helped the Huskers amass 645 yards of total offense with the first 300-yard rushing/300-yard passing day as a team in school history. Armstrong Jr. completed 12-of-15 passes for 169 yards and a touchdown pass, while Kellogg III was equally productive, completing 8-of-9 passes for 136 yards and a touchdown strike of his own. Armstrong Jr. and Kellogg III engineered scoring drives on eight of their 10 offensive possessions.

NU finished with 310 passing yards and 335 rushing yards, led by Ameer Abdullah's 139 yards and a touchdown on 15 carries. Imani Cross added 60 yards and two scores



on just 10 carries, while freshman Terrell Newby contributed 52 yards and two touchdowns on eight carries. Armstrong Jr. pitched in 38 yards on five totes. Senior Quincy Enunwa led the Husker receivers with six catches for 78 yards. Abdullah contributed three receptions for 46 yards, while Tyler Wullenwaber added a pair of receptions for 47 yards, including his first career touchdown.

While the offense was firing on all cylinders, the defense also made some significant contributions. The Blackshirts forced a trio of Jackrabbit turnovers, including defensive end Randy Gregory's first career interception and touchdown, which came after a 33-yard return early in the fourth quarter. Gregory finished with five tackles, including two for loss and a half sack.

Stanley Jean-Baptiste added his fourth interception of the season and a 15-yard return, giving him an interception in each of NU's first four games of the year. Jonathan Rose added a fourth-quarter fumble recovery for the Huskers, who held a high-powered SDSU offense to just three points in the final three guarters.

SCORING SUMMARY

SCORING S	UIVIIVIART		
1st	13:29	NEB	Cross 5 yd run (Smith kick)
1st	12:10	SDSU	Zenner 40 yd run (Syrovatka kick)
1st	08:29	NEB	Cross 2 yd run (Bondi kick)
1st	06:45	SDSU	Zenner 3 yd run (Syrovatka kick)
1st	00:05	SDSU	Syrovatka 48 yd field goal
2nd	12:30	NEB	Abdullah 1 yd run (Smith kick)
2nd	07:10	NEB	Burtch 16 yd pass from Armstrong (Bondi kick)
2nd	04:16	NEB	Wullenwaber 23 yd pass from Kellogg III (Smith kick)
2nd	00:00	NEB	Bondi 22 yd field goal
3rd	04:15	NEB	Newby 10 yd run (Smith kick)
3rd	02:47	NEB	Gregory 33 yd interception return (Bondi kick)
4th	12:58	SDSU	Syrovatka 29 yd field goal
4th	09:15	NEB	Newby 5 yd run (Smith kick)

TEAM STATISTICS	SDSU	NEB
Score	20	59
FIRST DOWNS	25	34
RUSHES-YARDS (NET)	38-227	51-335
PASSING YDS (NET)	238	310
Passes Att-Comp-Int	29-19-2	26-21-0
TOTAL OFFENSE PLAYS-YARDS	67-465	77-645
Fumble Returns-Yards	0-0	0-0
Punt Returns-Yards	1-1	1-9
Kickoff Returns-Yards	2-41	3-68
Interception Returns-Yards	0-0	2-48
Punts (Number-Avg)	3-40.0	1-47.0
Fumbles-Lost	1-1	3-2
Penalties-Yards	4-45	4-33
Possession Time	30:49	29:11
Third-Down Conversions	3 of 11	7 of 10
Fourth-Down Conversions	0 of 1	1 of 1
Red-Zone Scores-Chances	3-4	7-9
Sacks By: Number-Yards	0-0	5-44

RUSHING: SDSU-Zenner, Zach 21-202: Gandy, Reggie 8-38: Rodriguez, Isaac 2-32: Sumner, Austin 7-minus-45. Nebraska- Abdullah, Ameer 15-139; Cross, Imani 10-60; Newby, Terrell 8-52; Armstrong Jr., Tommy 5-38; Frazier, King 5-14; Nabity, Graham 3-14; Kellogg III, Ron 2-7; Westerkamp, Jordan 1-7; Fyfe, Ryker 1-3; Bell, Kenny 1-1.

PASSING: SDSU-Sumner, Austin 19-29-2-238 Nebraska-Armstrong Jr., Tommy 12-15-0-169; Kellogg III, Ron 8-9-0-136; Fyfe, Ryker 1-1-0-5; TEAM 0-1-0-0.

RECEIVING: SDSU-Jones, Cam 6-68; Schneider, Jason 5-48; Gandy, Reggie 3-29; Hubert, Brandon 2-36; Tiefenthaler, Trevor 1-25; Zenner, Zach 1-21; Wesley, Trevor 1-11. Nebraska-Enunwa, Quincy 6-78; Abdullah, Ameer 3-46; Wullenwaber, Tyler 2-47; Carter, Cethan 2-43; Bell, Kenny 2-20; Moore, Alonzo 1-19; Long, Jake 1-17; Burtch, Sam 1-16; Westerkamp, Jordan 1-11; Turner, Jamal 1-8; Reilly, Brandon 1-5. INTERCEPTIONS: SDSU-None. Nebraska-Jean-Baptiste, Stanley 1-15; Gregory, Randy 1-33

FUMBLES: SDSU-Isaac Rodriguez 1-1 Nebraska-Armstrong Jr., Tommy 1-0; Abdullah, Ameer 1-1; Bell, K<u>enny 1-1.</u>

SACKS (Sacks-Yds): SDSU-None. Nebraska-Curry, Aaron 1-11; Cooper, Corey 1-7; Anderson, Zaire 1-7; Santos, David 1-8; Gregory, Randy 0.5-5; Avery Moss 0.5-6.

TACKLE LEADER (UA-A): SDSU-Kilgore, R.C. 8-7. Nebraska-Cooper, Corey 7-3; Anderson, Zaire 6-4



Game 5 | Nebraska 39, Illinois 19

		·			
SCORE BY QUARTERS	1	2	3	4	FINAL
Illinois	0	5	7	7	19
Nebraska	14	9	13	3	39

Lincoln, Neb. (Oct. 5) -- Ameer Abdullah rushed for a careerhigh 225 yards and two touchdowns to lead Nebraska to a 39-19 Big Ten-opening win over Illinois on Homecoming at Memorial Stadium.

Abdullah carried the load throughout the day for the Huskers, powering a Nebraska rushing attack that amassed 335 yards on the ground. Abdullah carried 20 times, including a highlight reel 43-yard touchdown run on NU's opening drive of the second half to put the Huskers up 30-5. He also opened the scoring for the Big Red with a two-yard run on the Huskers' first drive of the game, to help spark a quick 17-0 NU lead.

Nebraska rolled up 521 yards of total offense against the Illini. Imani Cross added 76 yards and a touchdown run on 15 carries, while Terrell Newby pitched in 19 yards on four carries.

Quarterback Tommy Armstrong Jr. had another solid performance in his second career start, completing 8-of-13 passes for 135 yards and two scores. His four-yard pass to senior wide receiver Quincy Enunwa midway through the first quarter

put the Huskers up 14-0. He added a spectacular 37-yard connection with junior wide receiver Kenny Bell in the third quarter to give the Huskers a 36-12 lead at the end of three quarters.

Enunwa finished the day with four catches for 80 yards, while crossing the 1,000-yard receiving mark for his career. Bell added four catches for 65 yards. Redshirt freshman tight end Sam Cotton added the first catch of his career, while fellow tight end Jake Long pitched in one catch for nine yards.

The Blackshirts provided a solid defensive presence, holding the Fighting Illini to just 10 offensive points until the final minute of the game. Illinois finished with 372 total yards, including 195 on the ground and 177 through the air. The Blackshirts held quarterback Nathan Scheelhaase to just 13-of-26 passing for 135 yards, while limiting Scheelhaase to just 11 yards on nine carries. Josh Ferguson carried 19 times for 114 yards and a score to lead the Illini, while adding eight receptions for 82 yards out of the backfield.

Redshirt freshman linebacker Michael Rose led the Husker defense with 11 tackles, while junior safety Corey Cooper added 10 stops with a TFL. Sophomore Randy Gregory wreaked havoc from his defensive end spot throughout the day with eight tackles, including a TFL and a quarterback hurry. Defensive back Ciante Evans also made plays all over the field, including forcing a fumble on the Illini's first drive that helped the Huskers jump to a 14-0 lead. Evans, who finished with four tackles, notched a sack among his two tackles for loss while adding a pass breakup and a quarterback hurry. Jason Ankrah added two tackles for loss and a sack, while pulling down an interception on pass hurried by Evans in the second half.

SCORING SUMMARY

SCORING S	UNINARY		
1st	11:06	NEB	Abdullah 2 yd run (Smith kick)
1st	05:53	NEB	Enunwa 4 yd pass from Armstrong (Smith kick)
2nd	13:04	NEB	Smith 27 yd field goal
2nd	07:50	ILL	Zalewski 38 yd field goal
2nd	04:18	NEB	Cross 2 yd run (kick failed)
2nd	01:44	ILL	TEAM safety
3rd	12:58	NEB	Abdullah 43 yd run (Bondi kick)
3rd	05:54	ILL	Young 1 yd run (Zalewski kick)
3rd	02:44	NEB	Bell 37 yd pass from Armstrong (Bondi kick failed)
4th	05:16	NEB	Smith 32 yd field goal
4th	00:57	ILL	Ferguson 1 yd run (Zalewski kick)

TEAM STATISTICS	ILL	NEB
FIRST DOWNS	24	24
RUSHES-YARDS (NET)	48-195	50-335
PASSING YDS (NET)	177	186
Passes Att-Comp-Int	31-16-1	20-11-0
TOTAL OFFENSE PLAYS-YARDS	79-372	70-521
Fumble Returns-Yards	0-0	1-0
Punt Returns-Yards	0-0	1-0
Kickoff Returns-Yards	4-96	1-26
Interception Returns-Yards	0-0	1-6
Punts (Number-Avg)	5-40.0	1-40.0
Fumbles-Lost	1-1	3-1
Penalties-Yards	3-38	8-71
Possession Time	32:54	27:06
Third-Down Conversions	4 of 15	6 of 12
Fourth-Down Conversions	2 of 4	0 of 1
Red-Zone Scores-Chances	3-3	5-6
Sacks By: Number-Yards	0-0	3-16

RUSHING: Illinois-Ferguson, Josh 19-114; Young, Donovonn 15-61; Scheelhaase, Nathan 9-11; O'Toole, Reilly 3-8; Bailey, Aaron 2-1. Nebraska-Abdullah, Ameer 20-225; Cross, Imani 15-76; Newby, Terrell 4-19; Armstrong Jr., Tommy 9-18; Kellogg III, Ron 1-minus-1; TEAM 1-minus-2

PASSING: Illinois-Scheelhaase, Nathan 13-26-1-135; O'Toole, Reilly 3-5-0-42. Nebraska - Armstrong Jr., Tommy 8-13-0-135; Kellogg III, Ron 3-6-0-51; Abdullah, Ameer 0-1-0-0

RECEIVING: Illinois-Ferguson, Josh 8-82; Barr, Martize 4-30; Davis, Jon 3-45; LaCosse, Matt 1-20. Nebraska-Enunwa, Quincy 4-80; Bell, Kenny 4-65; Cotton, Sam 1-17; Abdullah, Ameer 1-15; Long, Jake 1-9.

INTERCEPTIONS: Illinois-None. Nebraska-Ankrah, Jason 1-6

FUMBLES (No.-Lost): Illinois-Young, Donovonn 1-1. Nebraska-Cross, Imani 2-1; Newby, Terrell 1-0. SACKS (Sacks-Yds): Illinois-None. Nebraska-Afalava, Jared 1-1; Evans, Ciante 1-11; Ankrah, Jason 1-4 TACKLE LEADER (UA-A): Illinois-Brown, Jonathan 5-8. Nebraska-Rose, Michael 5-6

Game 6 | Nebraska 44, Purdue 7

SCORE BY QUARTERS	1	2	3	4	FINAL
Nebraska	14	7	9	14	44
Purdue	0	0	0	7	7

West Lafayette, Ind. (Oct. 12) --- Nebraska's Blackshirt defense just missed its first shutout since 2009, as the Big Red rolled to a 44-7 victory at Purdue. Nebraska's defense was dynamic from start to finish, holding Purdue to just 216 yards of total offense, while recording five sacks and forcing a pair of turnovers.

Defensive end Randy Gregory led the Huskers with two tackles for loss - both sacks for a total of 28 yards lost. His second sack of Danny Etling went for 17 yards and a hird-quarter safety that put NU up 30-0. Gregory added a second-quarter fumble recovery that Ameer Abdullah and the Husker offense converted into a 28-yard touchdown run on the game's next play. Abdullah powered the NU offense with his fifth 100-yard rushing game of the season. The junior I-back finished with 126 yards on 20 carries.

Nebraska amassed 435 yards of total offense,

including 251 yards on the ground and 184 through the air. Tommy Armstrong completed just 6-of-18 passes for 43 yards on the day and managed just five rushing yards on four carries. However, he did score the game's first touchdown by leading the Huskers to paydirt on their first possession. Armstrong's three-yard touchdown run gave Nebraska a 7-0 lead just over five minutes into the game. It was the first of five rushing touchdowns on the day, including a pair of short blasts by sophomore I-back Imani Cross. His first plunge was a one-yard dive on fourth down to end the first quarter and give the Huskers a 14-0 lead. His second touchdown came from two yards out to put NU up 28-0 midway through the third quarter. Cross finished with 56 yards on 16 carries

Senior Ron Kellogg III produced a solid afternoon in Nebraska's two-quarterback rotation. Kellogg completed 10-of-13 passes for 141 yards, including a short touchdown pass to senior wide receiver Quincy Enunwa early in the fourth quarter. Enunwa led the Husker receiving corps with four catches for 72 yards, while redshirt freshman Jordan Westerkamp added career highs of three catches for 53 yards. Kenny Bell, Cethan Carter and Abdullah each added a pair of receptions for the Huskers, as NU finished 15-of-31 for 184 yards in the passing department.

In addition to Abdullah's 126 rushing yards, freshman Terrell Newby helped the Husker ground game with 10 carries for 61 yards, while King Frazier contributed three carries for nine yards and Nebraska's final touchdown on a two-yard blast with 50 seconds left.

SCORIN	G SUMMAR	Y						
1st	09:38	NEB	Armstrong	3 yd run (Smith kick)				
1st	00:00	NEB	Cross 1 yd	run (Smith kick)				
2nd	07:12	NEB	Abdullah 2	8 yd run (Smith kick)				
3rd	08:31	NEB	Cross 2 yd	Cross 2 yd run (Smith kick)				
3rd	03:53	NEB	TEAM safe	TEAM safety				
4th	12:47	NEB	Enunwa 8	Enunwa 8 yd pass from Kellogg III (Smith kick)				
4th	00:50	NEB	Frazier 3 yo	d run (Smith kick)				
4th	00:39	PUR	Yancey 55	yd pass from Etling (Griggs kick)				
TEVW C	TATISTICS		NEB	PUR				
FIRST DOWNS			21	11				
RUSHES-YARDS (NET)		56-251	25-32					
PASSING Y	. ,		184	184				
	-Comp-Int		31-16-3	36-14-1				
	FENSE PLAYS-Y	ARDS	87-435	61-216				
Fumble Re	eturns-Yards		1-5	0-0				
Punt Retu	rns-Yards		4-12	0-0				
Kickoff Re	turns-Yards		1-15	4-67				
Intercepti	on Returns-Yar	ds	1-12	3-0				
Punts (Nu	mber-Avg)		6-43.8	8-38.2				
Fumbles-L	.ost		1-0	1-1				
Penalties-	Yards		8-75	7-53				
Possessio	n Time		37:16	22:44				
Third-Down Conversions		11 of 21	3 of 14					
Fourth-Do	wn Conversio	ns	2 of 2	0 of 3				
Red-Zone	Scores-Chance	es	5-5	0-0				
			5-50	1-0				

RUSHING: Purdue-Hunt, Akeem 10-57; Cottom, Brandon 2-14; Mostert, Raheem 3-7; Dawkins, Dalyn 3-4; Etling, Danny 7-minus-50. Nebraska-Abdullah, Ameer 20-126; Newby, Terrell 10-61; Cross, Imani 16-56; Frazier, King 3-9; Armstrong Jr., Tommy 4-5; TEAM 1-minus-2; Kellogg III, Ron 2-minus-4

PASSING: Purdue-Etling, Danny 14-35-1-184; Henry, Rob 0-1-0-0. Nebraska-Armstrong Jr., Tommy 6-18-3-43; Kellogg III, Ron 10-13-0-141

RECEIVING: Purdue-Yancey, DeAngelo 5-146; Mikesky, Shane 3-17; Sinz, Justin 2-10; Hunt, Akeem 2-5; Posey, Cameron 1-5; Dawkins, Dalyn 1-1. Nebraska-Enunwa, Quincy 4-72; Westerkamp, Jordan 3-53; Bell, Kenny 2-29; Carter, Cethan 2-15; Abdullah, Ameer 2-7; Foster, Trey 1-9; Cotton, Sam 1-2; Newby, Terrell 1-minus-3

INTERCEPTIONS: Purdue-Logan, Austin 1-0; Williams, Frankie 1-0; Garcia, Andy 1-0. Nebraska-Alexander, LeRoy 1-12

FUMBLES: Purdue-Dawkins, Dalyn 1-1. Nebraska-Westerkamp, Jordan 1-0

SACKS (Sacks-Yds): Purdue- Gason, Bruce 1-9. Nebraska-Gregory, Randy 2-28; Curry, Aaron 1-5; McMullen 1-10; Bandaras, Josh 1-7.

TACKLE LEADER (UA-A): Purdue-Brown, Anthony (8-1). Nebraska- Santos, David (4-1)



Game 7 | Minnesota 34, No. 25 Nebraska 23

SCORE BY QUARTERS	1	2	3	4	FINAL	
Nebraska	10	3	7	3	23	
Minnesota	7	10	10	7	34	

Minneapolis, Minn (Oct. 27) -- Nebraska's 16-game winning streak against Minnesota came to an end with a 34-23 loss to the Golden Gophers. The Huskers, who had not lost to Minnesota since 1960, slipped to 5-2 overall and 2-1 in the Big Ten. Minnesota improved to 6-2 overall and 2-2 in the Big Ten.

Taylor Martinez returned to the field for the first time since the UCLA game in mid-September and led Nebraska to scores on its first two drives. Martinez staked the Huskers to a 10-0 lead in the first quarter, but Minnesota slowed down the Husker offense for the next two quarters, surrendering just a 42-yard Pat Smith field goal with three seconds left in the first half.

During the same stretch, the Golden Gopher offense produced 27 points to take a 27-13 lead late in the third quarter. With their backs against the wall, Martinez and the Huskers responded with an eight-play, 72-yard drive capped by Martinez's three-yard touchdown pass to Sam Cotton to pull within seven. Nebraska continued to rally, as Martinez moved the Huskers 66 yards in nine plays before stalling, and Smith booted his third field goal of the day- this time a 37-yarder - to trim Minnesota's margin to 27-23 with 9:26 left.

The Nebraska defense got another stop on the next drive, and the Huskers got the ball back with just under six minutes left at their own 9. NU was unable to move the ball and a shanked punt gave the Gophers possession inside the Husker 35 with 4:32 left. Minnesota capitalized with 48 seconds left, as Philip Nelson side-stepped around the left side of the line on 3rd-and-goal into the end zone to give the Gophers the 34-23 final margin. Minnesota outgained Nebraska 430-328 in total offense on the day, including 271-189 on the ground.

Ameer Abdullah led the Husker ground game with 165 yards on 19 carries for his sixth 100-yard rushing game of the season. Martinez was the only other Husker to rush for more than five yards, managing 16 yards on eight carries, including a 35-yard run on Nebraska's third-quarter scoring drive. But Martinez, who completed 16-of-30 passes for 139 yards, was also sacked four times on the afternoon.

Nelson led the Golden Gophers by completing 7-of-15 passes for 152 yards and one touchdown - a 33yard connection with Derrick Engel on 4th-and-10 in the second quarter to give Minnesota the lead. Nelson added 55 rushing yards on eight carries and two more scores to produce 207 yards of total offense. David Cobb led the Minnesota ground game with 138 yards on 31 carries, while Drew Goodger led the Gopher air attack with 68 yards on three receptions.

-								
5	SCORING SUMMARY							
1	Lst	12:26	NEB	Cross 2 yd run (Smith kick)				
1	Lst	07:06	NEB	Smith 45 yd field goal				
1	Lst	00:18	MINN	Leidner 1 yd run (Hawthorne kick)				
2	2nd	06:21	MINN	Engel 33 yd pass from Nelson (Hawthorne kick)				
2	2nd	03:01	MINN	Hawthorne 26 yd field goal				
2	2nd	00:03	NEB	Smith 42 yd field goal				
З	Brd	09:01	MINN	Nelson 1 yd run (Hawthorne kick)				
Э	Brd	02:33	MINN	Hawthorne 45 yd field goal				
З	Brd	00:14	NEB	Cotton 3 yd pass from Martinez (Smith kick)				
4	4th	09:26	NEB	Smith 37 yd field goal				
4	1th	00:48	MINN	Nelson 1 yd run (Hawthorne kick)				

TEANA CTATICTICS	NED	
TEAM STATISTICS	NEB	MINN
FIRST DOWNS	17	23
RUSHES-YARDS (NET)	30-189	54-271
PASSING YDS (NET)	139	159
Passes Att-Comp-Int	30-16-1	17-8-0
TOTAL OFFENSE PLAYS-YARDS	60-328	71-430
Fumble Returns-Yards	0-0	0-0
Punt Returns-Yards	3-17	2-9
Kickoff Returns-Yards	6-133	1-15
Interception Returns-Yards	0-0	1-8
Punts (Number-Avg)	5-42.6	5-35.0
Fumbles-Lost	2-1	0-0
Penalties-Yards	3-21	3-35
Possession Time	24:23	35:37
Third-Down Conversions	4 of 12	5 of 13
Fourth-Down Conversions	0 of 0	1 of 1
Red-Zone Scores-Chances	4-4	4-4
Sacks By: Number-Yards	1-1	4-27

RUSHING: Minnesota-Cobb, David 31-138; Nelson, Philip 8-55; Jones, Donovahn 4-42; Fruechte, Isaac 2-13; Kirkwood, Donnell 3-12; Engel, Derrick 1-11; Leidner, Mitch 4-2; Team 1-minus-2. Nebraska-

Abdullah, Ameer 19-165; Martinez, Taylor 8-16; Cross, Imani 2-4; Enunwa, Quincy 1-4 **PASSING: Minnesota-**Nelson, Philip 7-15-0-152-1; Leidner, Mitch 1-2-0-7-0. **Nebraska-**Martinez, Taylor 16-30-1-139-1

RECEIVING: Minnesota-Goodger, Drew 3-68; Engel, Derrick 2-40; Williams, Maxx 1-20; Henry, Mike 1-20; Cobb, David 1-11. Nebraska-Enunwa, Quincy 3-46; Bell, Kenny 3-45; Westerkamp, Jordan 3-7 Abdullah, Ameer 3-6; Turner, Jamal 2-19; Moore, Alonzo 1-13; Cotton, Sam 1-3.

INTERCEPTIONS: Minnesota-Baltazar, Jeremy 1-8. Nebraska-None

FUMBLES (total-lost): Minnesota-None Nebraska-Abdullah, Ameer 1-1; Martinez, Taylor 1-0

SACKS (Sacks-Yds): Minnesota-Cockran, Theiren 1.5-12; Hageman, Ra'Shede 1-8; Keith, Alex 1-5; Shabazz, Martez 0.5-2. Nebraska-Gregory, Randy 1-1

TACKLE LEADER (UA-A): Minnesota-Thompson, Cedric 4-2 Nebraska-Santos, David 7-6

34 Not invester Nebraska Lincoln (Nov. 2) --Je catch on a Hail Mary h a 27-24 walk-off win Memorial Stadium his In a game ruled fo defenses, Kellogg led capped by his heroic Westerkamp hauled in

Westerkamp career touch Nebraska and marked the s a 14-point de Nebraska an eight-pla Northwesterr three consect

Game 8 Nebraska 27, Northwestern 24

SCORE BY QUARTERS	1	2	3	4	FINAL
Northwestern	14	7	0	3	24
Nebraska	7	7	7	6	27

Lincoln (Nov. 2) --Jordan Westerkamp's 49-yard touchdown catch on a Hail Mary heave from Ron Kellogg III gave Nebraska a 27-24 walk-off win in one of the most dramatic games in Memorial Stadium history.

In a game ruled for the final two-and-half quarters by the defenses, Kellogg led the Huskers 83 yards in the final 1:14, capped by his heroic toss to Westerkamp as time expired. Westerkamp hauled in his career-high fourth catch for his first career touchdown after the ball was deflected in a group of Nebraska and Northwestern players in the end zone. It also marked the second straight season that Nebraska rallied from a 14-point deficit to beat the Wildcats.

Nebraska took a 7-0 lead, as Tommy Armstrong Jr. capped an eight-play, 76-yard drive with a five-yard scoring run. Northwestern took control of the game, as Treyvon Green scored three consecutive touchdowns over the next 16 minutes, as Northwestern took a 21-7 lead.



Armstrong rallied the Huskers midway through the second quarter, engineering an 11-play, 77-yard drive capped by a three-yard touchdown pass to Quincy Enunwa.

Northwestern took a 21-14 lead into the halftime locker room, and neither offense could get untracked in the third quarter. Nebraska's Blackshirts made the biggest play of the third quarter, as defensive end Avery Moss picked off a pass and rumbled 25 yards for a pick-six touchdown to tie the score at 21. The defenses continued to dominate in the fourth, until Northwestern's Tyler Scott intercepted an Armstrong pass and returned 29 yards to the Nebraska 7 with 2:25 left. After Northwestern's Kain Colter gained six yards on the first play of the ensuing drive, the Blackshirt defense stiffened, throwing Wildcats for losses on the next two plays to force a 21-yard Jeff Budzien field goal with 1:20 left.

Kellogg, who was unsuccessful in leading the Huskers to points on his previous drives in the game, opened the final drive with back-to-back completions to Ameer Abdullah. But an incompletion and a sack left the Huskers with 4th-and-15 from their own 24. After scrambling, Kellogg found Abdullah again, who made a few moves and finished the catch by lunging for a first down to convert.

Abdullah finished with three catches for 31 yards, all on the game's final drive. He also led the Huskers with 127 rushing yards on 24 carries for his seventh 100-yard rushing game of the season, pushing his season total over the 1,000-yard mark for the second straight year.

Nebraska's Blackshirts notched four sacks on the day among their 10 tackles for 54 yards lost. Ciante Evans led the Huskers with a career-high five tackles for 23 yards lost, including a sack, among his team-leading eight tackles on the afternoon. Corey Cooper added seven tackles, including a sack, while linebacker David Santos contributed six stops, as NU allowed only three points on Northwestern's final 11 drives.

1st	12:09	NEB	Armstrong	5 yd run (Smith kick)
1st	06:56	NU		l run (Budzien kick)
1st	02:35	NU		l run (Budzien kick)
2nd	11:07	NU		/d run (Budzien kick)
2nd	06:37	NEB	,	yd pass from Armstrong (Smith kick)
3rd	07:10	NEB		d interception return (Smith kick)
4th	01:20	NU	Budzien 21	Lyd field goal
4th	00:00	NEB	Westerkan	np 49 yd pass from Kellogg
TFAM	STATISTICS		NW	NEB
FIRST DO			16	28
RUSHES-YARDS (NET)		47-245	50-195	
PASSING YDS (NET)		81	277	
Passes Att-Comp-Int TOTAL OFFENSE PLAYS-YARDS Fumble Returns-Yards Punt Returns-Yards Kickoff Returns-Yards			21-8-1	42-22-4
			68-326	92-472
			0-0	0-0
			0-0	2-0
			1-18	5-101
Intercept	ion Returns-Yar	ds	4-43	1-25
Punts (N	umber-Avg)		11-35.7	7-35.9
Fumbles-	-Lost		0-0	0-0
Penalties	-Yards		3-15	4-40
Possessio	on Time		28:21	31:39
Third-Do	wn Conversions	;	2 of 14	5 of 16
Fourth-D	own Conversio	ns	0 of 0	1 of 1
Red-Zone	e Scores-Chance	es	4-4	2-2
Sacks By:	Number-Yards		4-28	5-40

RUSHING: Northwestern-Green, Treyvon 19-149; Colter, Kain 23-86; Buckley, Stephen 2-7; Siemian, Trevor 3-3. Nebraska- Abdullah, Ameer 24-127; Armstrong Jr., Tommy 17-69; Cross, Imani 5-15; Newby, Terrell 1-3; TEAM 1-minus-3; Kellogg III, Ron 2-minus-16

PASSING: Northwestern-Siemian, Trevor 4-13-1-36; Colter, Kain 4-8-0-45 Nebraska-Armstrong Jr., Tommy 15-29-3-173; Kellogg III, Ron 7-13-1-104

RECEIVING: Northwestern-Green, Treyvon 2-13; Jones, Christian 2-8; Vitale, Dan 1-28; Buckley, Stephen 1-17; Lawrence, Rashad 1-11; Dickerson, Cameron 1-4. Nebraska-Enunwa, Quincy 6-67; Westerkamp, Jordan 4-104; Moore, Alonzo 4-43; Abdullah, Ameer 3-31; Burtch, Sam 3-20; Bell, Kenny 2-12.

INTERCEPTIONS: Northwestern-Ariguzo, C.C. 1-14; Ellis, Collin 1-0; Scott, Tyler 1-29; White, Dwight 1-0. Nebraska-Moss, Avery 1-25

FUMBLES: Northwestern-None Nebraska-None

SACKS (Sacks-Yds): Northwestern-Carter, Chance 2-12; Chapman, Max 1-8, Odenigbo, Ifeadi 1-8. Nebraska-Evans, Ciante 1-9; Cooper, Corey 1-9; Moss, Avery 1-10; Ankrah, Jason 1-10; Gregory, Randy 1-2. TACKLE LEADER (UA-A): Northwestern-Proby, Damien 6-4. Nebraska-Evans, Ciante 4-4

Game 9 | Nebraska 17, Michigan 13

SCORE BY QUARTERS	1	2	3	4	FINAL
Nebraska	10	0	0	7	17
Michigan	0	3	7	3	13

Ann Arbor, Mich. (Nov. 9)--- In a game dominated by the defenses, it was late heroics by Ameer Abdullah and Tommy Armstrong Jr. that propelled the Huskers to a come-from-behind fourth-quarter win in a 17-13 victory at Michigan.

With the victory, Nebraska improved to 7-2 overall and 4-1 in the Big Ten. The Huskers snapped Michigan's 19-game home winning streak and stayed within striking distance of Big Ten Legends Division leader Michigan State.

Abdullah's five-yard touchdown plunge off a forward

option pitch from Armstrong capped a clutch 75-yard drive that took more than six minutes. Abdullah's second touchdown of the day gave the Huskers a 17-13 lead, and the Blackshirts made it hold up.

Abdullah's gutsy run after the catch capped NU's comeback and was his only reception of the day. The junior I-back was brilliant on the ground again, cutting his way to 105 yards on 27 carries for his eighth 100-yard rushing performance of the season.

Armstrong, who finished the day 11-for-19 for 139 yards through the air, was brilliant on the winning drive, going 5-for-7 for 59 yards. He hooked up twice with Kenny Bell for 38 yards on the 14-play march.

On Michigan's final drive, defensive end Randy Gregory made a key third-down tackle of Devin Gardner in the Michigan backfield, before defensive back Josh Mitchell helped break up Gardner's fourth-down pass with a minute left to give the Big Red another big win.

Gregory and the Blackshirts wreaked havoc on Gardner and the Michigan offense all day long, notching 15 tackles for loss and a season-high seven sacks. Nebraska's 15 TFLs went for 57 yards in losses, while the seven sacks threw Gardner back 43 yards, as Michigan was held to -21 yards rushing.

Gregory did the most damage for the Blackshirts, posting a career-high three sacks for 14 yards lost on Gardner. Zaire Anderson added a pair of sacks for 15 yards lost, while Thad Randle and Avery Moss also had one apiece.

While the Blackshirts made Michigan completely one dimensional in limiting the Wolverines to 175 yards of total offense, Abdullah powered the NU rushing attack. The Huskers finished with 128 yards on the ground, including 105

from Abdullah, while adding 145 passing, including 139 from Armstrong, who improved to 5-0 as the Big Red starter. Senior Quincy Enunwa led the Big Red receivers with a career-high seven receptions for 69 yards, while Bell added three catches for 44 yards.

Nebraska jumped to a quick 10-0 lead at the end of the first quarter, before being shut out by the Wolverine defense for three full quarters until the game-winning score.

Michigan mustered a second-quarter field goal, before scoring on the opening drive of the second half to tie the score at 10. The Wolverines took a 13-10 lead on Brendan Gibbons' 40-yard field goal that hit the right upright and bounced through with 8:08 left in the game, but Nebraska marched down the field for the go-ahead score.

SCORING SUMMARY

	1st	08:09	NEB	Smith 21 yd field goal					
	1st	02:50	NEB	Abdullah 8 yd run (Smith kick)					
	2nd	11:47	MICH	Gibbons 27 yd field goal					
	3rd	09:56	MICH	Funchess 5 yd pass from Gardner (Gibbons kick)					
	4th	08:08	MICH	Gibbons 40 yd field goal					
	4th	02:03	NEB	Abdullah 5 yd pass from Armstrong (Smith kick)					
	TEAM STAT	LISTICS		NEB	MICH				
FIRST DOWNS				15	13				
RUSHES-YARDS (NET)				43-128	3621				
PASSING YDS (NFT)				145	196				

PASSING YDS (NET)	145	196
Passes Att-Comp-Int	23-12-0	27-18-0
TOTAL OFFENSE PLAYS-YARDS	66-273	63-175
Fumble Returns-Yards	0-0	0-0
Punt Returns-Yards	3-25	2-15
Kickoff Returns-Yards	1-15	1-8
Interception Returns-Yards	0-0	0-0
Punts (Number-Avg)	7-43.0	6-48.8
Fumbles-Lost	2-2	2-0
Penalties-Yards	5-31	2-18
Possession Time	27:16	32:44
Third-Down Conversions	6 of 16	3 of 15
Fourth-Down Conversions	1 of 1	1 of 3
Red-Zone Scores-Chances	3-3	2-2
Sacks By: Number-Yards	7-43	1-13

RUSHING: Michigan-Green, Derrick 8-11; Toussaint, Fitz 9-6; Funchess, Devin 1-5; TEAM 2-minus--11; Gardner, Devin 16-minus-32. Nebraska-Abdullah, Ameer 27-105; Armstrong Jr., Tommy 12-13; Cross, Imani 2-8: Kellogg III. Ron 1-5: Newby. Terrell 1-minus-3.

PASSING: Michigan-Gardner, Devin 18-27-0-196-1. Nebraska-Armstrong Jr., Tommy 11-19-0-139-1; Kellogg III, Ron 1-4-0-6-0.

RECEIVING: Michigan-Funchess, Devin 6-66; Gallon, Jeremy 5-49; Toussaint, Fitz 2-33; Butt, Jake 2-30; Kerridge, Joe 2-9; Chesson, Jehu 1-9. Nebraska-Enunwa, Quincy 7-69; Bell, Kenny 3-44; Westerkamp, Jordan 1-27; Abdullah, Ameer 1-5.

INTERCEPTIONS: Michigan-None. Nebraska-None

FUMBLES (total-lost): Michigan-Gardner, Devin 1-0; TEAM 1-0. Nebraska-Westerkamp, Jordan 1-1; Enunwa, Quincy 1-1

SACKS (Sacks-Yds): Michigan-Gordon, Cameron 1-13. Nebraska-Gregory, Randy 3-14; Anderson, Zaire 2-15; Randle, Thad 1-11; Moss, Avery 1-3

TACKLE LEADER (UA-A): Michigan-Ross III, James 6-2; Gordon, Cameron 6-2. Nebraska-Rose, Michael 4-4

Game 10 Michigan State 41, Nebraska 28

SCORE BY QUARTERS	1	2	3	4	FINAL
No. 14 Michigan State	10	10	7	14	41
Nebraska	7	0	14	7	28

Lincoln, Neb. (Nov. 16)— Nebraska was unable to overcome five turnovers, all in its own territory, as No. 14 Michigan State clinched a share of the Big Ten Legends Division title with a 41-28 victory.

The Huskers rolled up 392 yards against the nation's best defense, but the five turnovers led to 24 Michigan State points, as the Spartans held the ball for 38:37 against the Huskers.

Ameer Abdullah and the Nebraska rushing attack pounded out 182 yards on 32 carries, including 123 yards from Abdullah. The Spartans, who allowed 43.4 yards rushing per game, were spliced by Abdullah, who became the first MSU opponent in 2013 to rush for 100 yards.

Jeremy Langford led MSU's offense with a career-high 151 yards on the ground and tied a career-high with three touchdowns. Quarterback Connor Cook was 15-for-31 for 193 yards and one score, while leading a Spartan offense that was 11-of-21 on third down.

The Husker defense did all it could, but ran out of steam after being on the field for nearly two-thirds of the game. Ciante Evans and David Santos each produced a pair of TFLs, as NU totaled eight on the day. Evans and Randy Gregory each came through with one sack, including Gregory's eighth sack during league play.

Michigan State took advantage of three first-quarter turnovers to jump out to a 10-0 lead before the Huskers regrouped. The Husker offense responded with a five-play, 75-yard touchdown drive. After Abdullah picked up a first down on a pair of runs, Armstrong connected with Sam Burtch for 26 yards, then ran for five yards and again found Burtch wide open for a 32-yard score. Burtch had career bests in both catches (5) and yards (86). Trailing 13-7, Nebraska's fourth turnover of the half was costly, as MSU drove 22 yards after an Armstrong

fumble to extend the lead to 20-7.

Nebraska fought back, as the Huskers pulled to within 20-14 after Imani Cross' 51-yard score on NU's first third-quarter drive. After another turnover led to a Spartan touchdown, Armstrong led the Huskers on an 11-play drive, capped by a Kenny Bell's 38-yard touchdown grab to make it 27-21.

Nebraska had more chances to take the lead with a touchdown before Michigan State put the game out of reach. With 13:42 left on the clock, the Spartans put together a 10-play scoring drive that was extended on a fake field goal on 4th-and-1 from the Nebraska 27. Four plays later, Cook connected with Keith Mumphery for a 27-yard touchdown on 3rd-and-13.

SCORING SUMMARY

	SCORING S	UMMARY						
	1st	12:23	MSU	Geiger 45 yd	field goal			
	1st	04:57	MSU	Shelton 5 yd run (Geiger kick)				
	1st 02:44 NEB		NEB	Burtch 32 yd pass from Armstrong (Smith kick)				
	2nd	10:29	MSU	Geiger 25 yd field goal				
	2nd	00:21	MSU	Langford 6 yd	run (Geiger kick)			
	3rd	11:25	NEB	Cross 51 yd ru	ın (Smith kick)			
	3rd	05:26	MSU	Langford 3 yd	run (Geiger kick)			
	3rd	01:12	NEB	Bell 38 yd pas	s from Armstrong (Smith kick)			
	4th	07:56	MSU	Mumphery 27	7 yd pass from Cook (Geiger kick)			
	4th	01:58	MSU	Langford 37 y	d run (Geiger kick)			
	4th	00:10	NEB	Abdullah 12 y	d pass from Kellogg (Smith kick)			
	TEAM STATISTICS		MSU	NEB				
	FIRST DOWNS			18	19			
	RUSHES-YARDS (NET)			48-168	32-182			
	PASSING YDS (NET) Passes Att-Comp-Int TOTAL OFFENSE PLAYS-YARDS Fumble Returns-Yards Punt Returns-Yards			193	210			
				32-15-0	32-17-1			
				80-361	64-392			
				0-0	0-0			
				1-26	24			
	Kickoff Return	ns-Yards		2-35	4-78			
	Interception	Returns-Yards		1-0	0-0			
	Punts (Numb	er-Avg)		7-40.6	5-43.2			
	Fumbles-Lost			0-0	6-4			
	Penalties-Yards			6-60	3-30			
	Possession Ti	me		38:37	21:23			
	Third-Down (Conversions		11 of 21	5 of 12			
	Fourth-Down	Conversions		1 of 1	1 of 1			
	Red-Zone Sco	ores-Chances		4-4	1-1			
	Sacks By: Nur	nber-Yards		0-0	2-17			

RUSHING: Michigan State-Langford, Jeremy 32-151; Williams, Delton 3-8; Shelton, R.J. 3-6; Fowler, Bennie 1-4; Sadler, Mike 1-3; Cook, Connor 6-minus-1; Kings, Macgarrett 1-minus-1; TEAM 1-minus-2. Nebraska-Abdullah, Ameer 22-123; Cross, Imani 3-50; Armstrong Jr., Tommy 5-9; Newby, Terrell 1-3; TEAM 1-minus-3

PASSING: Michigan State-Cook, Connor 15-31-0-193-1; Lippett, Tony 0-1-0-0-0. Nebraska-Armstrong Jr., Tommy 9-21-1-143-2; Kellogg III, Ron 8-11-0-67-1

RECEIVING: Michigan State-Lippett, Tony 4-67; Langford, Jeremy 4-23; Kings, Macgarrett 3-37; Fowler, Bennie 2-29; Mumphery, Keith 1-27; Hill, Nick 1-10. Nebraska-Bell, Kenny 7-81; Burtch, Sam 5-86; Allen, Taariq 3-22; Abdullah, Ameer 1-12; Carter, Cethan 1-9.

INTERCEPTIONS: Michigan State-Drummond, Keith 1-0. Nebraska-None

FUMBLES (total-lost): Michigan State-None. Nebraska-Armstrong Jr., Tommy 3-2; Westerkamp, Jordan 2-1; Newby, Terrell 1-1.

SACKS (Sacks-Yds): Michigan State-None. Nebraska-Gregory, Randy 1-9; Evans, Ciante 1-8 TACKLE LEADER (UA-A): Michigan State-Drummond, Keith 4-6. Nebraska-Evans, Ciante 6-2; Santos, David, 5-3; Cooper, Corey 5-3; Gregory, Randy 3-5.



