

Communications Contact: John Hanna (jrh486@psu.edu) 💟 @GoPSUJHanna • C: (814) 441-3218

-4-3 6

#19 PENN STATE NITTANY LIONS

LINDENWOOD LIONS

November 24-25, 2023 • 4 p.m. • Pegula Ice Arena • University Park, Pa.

GAME DAY INFORMATION

VENUE (CAPACITY) ΤV TALENT STREAMING VIDEO RADIO • STREAMING AUDIO TALENT SERIES RECORD LAST MEETING

| N |
|--|
| Pegula Ice Arena (5,704) |
| N/A |
| N/A |
| B1G+ |
| Legends 104.3 • Penn State Sports Network • LionVision |
| Brian Tripp (pxp), Eric Ohlson (analysis) |
| First Meeting |
| First Meeting |
| |

PENN STATE VS. LINDENWOOD COMPARISON

| TEAM STATS | | | SKATERS | | |
|------------------------|-------|-------|-----------|-------------------|-----------------|
| Overall record | 6-4-3 | 3-7-2 | Points | Fink (15) | Southgate (10) |
| Conference record | 1-2-3 | N/A | Goals | Fink (7) | 2-Tied (5) |
| Goals scored | 45 | 29 | Assists | Fink, Bouquot (8) | Dunn (6) |
| Goals scored per game | 3.46 | 2.42 | PPG | Lugris, Fink (3) | 3-Tied (1) |
| Goals allowed | 42 | 52 | SHG | Laubach (1) | Southgate (2) |
| Goals allowed per game | 3.23 | 4.33 | GWG | 6-Tied (1) | 3-Tied (1) |
| First period goals | 11 | 8 | Penalties | Lamppa (7) | Allard (8) |
| Second period goals | 20 | 10 | PIM | Dowd (15) | Allard (27) |
| Third period goals | 14 | 10 | SOG | Kirwan (62) | Gagnon (43) |
| Overtime goals | 0 | 1 | +/- | Palocsik (+7) | 2-Tied (+2) |
| Shots | 523 | 317 | | | |
| Shots per game | 40.2 | 26.4 | GOALIES | | N |
| Shot pct. | .086 | .091 | Games | Souliere (9) | Burnham (12) |
| Assists | 77 | 48 | Starts | Souliere (9) | Burnham (12) |
| Penalties per game | 3.5 | 5.8 | Wins | Souliere (5) | Burnham (3) |
| Power-plays | 10-45 | 3-33 | Saves | Souliere (174) | Burnham (426) |
| Power-play pct. | .222 | .091 | Save Pct. | Grannan (.908) | Burnham (.906) |
| Penalty kills | 28-36 | 45-57 | GAA | Grannan (2.86) | Burnham (3.91) |
| Penalty-kill pct. | .778 | .789 | Records | Souliere (5-2-1) | Burnham (3-7-2) |
| Saves | 302 | 452 | | Grannan (1-2-2) | |
| Shutouts | 0 | 1 | Shutouts | N/A | Burnham (1) |
| | | | | | - () |

25% of goalie time played to qualify

TABLE OF CONTENTS

| Opponent Preview |
|--|
| Penn State Broadcast Schedule |
| 2023-24 Big Ten Standings |
| Nittany Lions' Record When |
| Honors & Awards |
| The Last Time Penn State |
| National Rankings |
| Scoring Breakdown & Shootout Results |
| Lineup Breakdown |
| Point Streaks & Multi-Point Games |
| 2023-24 Nittany Lion Roster |
| Penn State Head Coach Guy Gadowsky 10-13 |

| rlayer Fages |
|-------------------------|
| eam Statistics |
| ndividual Statistics |
| ndividual game-by-game |
| 2023-24 Goaltending |
| eam game-by-game |
| Game-by-game comparison |
| Season/Career Stats |
| 2023-24 box scores |
| Record Book |
| Radio/TV Roster45 |
| |

| Date | | Opponent | Result/Time |
|---------|---|-------------------|-------------------------|
| Oct 7 | | at LIU | W, 3-2 |
| Oct. 13 | | at Clarkson | W, 4-2 |
| Oct. 14 | | at St. Lawrence | W, 4-1 |
| Oct. 20 | | AIC | W, 3-2 |
| Oct. 21 | | AIC | L, 4-6 |
| Oct. 26 | | ALASKA ANCHORAGE | W, 2-1 |
| Oct. 27 | | ALASKA ANCHORAGE | L, 5-6 |
| Nov. 4 | * | NOTRE DAME | T, 3-3 (SOL |
| Nov. 5 | * | | T, 2-2 (SOV |
| Nov. 10 | * | at Michigan State | T, 3-3 (SOV |
| Nov. 11 | * | at Michigan State | L, 3-5 |
| Nov. 17 | * | at Michigan | L, 4-6 |
| Nov. 18 | * | at Michigan | W, 5-3 |
| Nov. 24 | | LINDENWOOD | 4 p.m. |
| Nov. 25 | | LINDENWOOD | 4 p.m. |
| Dec. 1 | * | MINNESOTA | 7 p.m. |
| Dec. 2 | * | | G p.m. |
| Dec. 8 | * | | 9 p.m. |
| Dec. 9 | * | at Wisconsin | 8 p.m. |
| Jan. 6 | | ARMY WEST POINT | 6 p.m. |
| Jan. 12 | * | MICHIGAN STATE | 7 p.m. |
| Jan. 13 | * | | 4:30 p.m. |
| Jan. 19 | * | at Notre Dame | 7:30 p.m. |
| Jan. 20 | * | at Notre Dame | 6 p.m. |
| Jan. 26 | * | OHIO STATE | 7 p.m. |
| Jan. 27 | * | OHIO STATE | 6 p.m. |
| Feb. 9 | * | at Minnesota 🛛 🔁 | 7 p.m. |
| Feb. 10 | * | at Minnesota B | G 4 p.m. |
| Feb. 16 | * | MICHIGAN | ^{иогк.} 7 р.т. |
| Feb. 17 | * | | 1 G 7 p.m. |
| Feb. 23 | * | WISCONSIN | ^{иовк.} 7 р.т. |
| Feb. 24 | * | WISCONSIN | 5 p.m. |
| Mar. 1 | * | | 6 p.m. |
| Mar. 2 | * | at Ohio State | _{work.} 5 р.т. |

2023-24 SCHEDULE

| | 2024 BIG TEN TOURNAMENT | |
|----------|----------------------------------|-----|
| March 8 | B1G Quarterfinals | TBA |
| March 9 | B1G Quarterfinals | TBA |
| March 10 | B1G Quarterfinals (If Necessary) | TBA |
| March 16 | B1G Semifinals | TBA |
| March 23 | B1G Championship | TBA |
| | | |

| 2024 NCAA REGIONALS | | | | |
|--------------------------------|--|-----------|--|--|
| March 28-32 | ТВА | TBA | | |
| | 2024 NCAA FROZEN FOUR | | | |
| April 11-13 | Minneapolis, Minn. | TBA | | |
| 0 | n BOLD CAPS at Pegula Ice Aren oference game | a | | |
| All Times Easte | rn and subject to change | | | |
| Schedule sub for up-to-date | eject to change, visit GoPSUsp e information | oorts.com | | |

Rankings based on USA Today/USA Hockey & USCHO polls

GAMES 14-15

@PennStateMHKY

PennStateMensHockey



THIS WEEK'S MATCHUP

• This weekend marks the first-ever meeting between Penn State and Lindenwood as the Lions become the 40th different NCAA Division I team the Nittany Lions have faced.

• This marks just the second season in NCAA Division I for Lindenwood after going 7-22-1 in its inaugural season in 2022-23. The Lions do not have a conference affiliation and are currently one of six schools competing as an independent for the 2023-24 season.

• Lindenwood is 0-9-1 all-time against Big Ten opponents being outscored 54-19 in those contests with the lone tie coming earlier this season against Ohio State. Big Ten teams are averaging 5.4 goals per game against the Lions while they have only managed 1.9 per contest.

MILESTONE MOMENTS

• Last Saturday's victory over No. 12 Michigan marked the 200th win in program history and head coach Guy Gadowsky has accounted for all of them along with longtime assistant now associate head coach Keith Fisher.

• The win was also the first for Penn State at Yost Ice Arena since December 2019 and just the fourth victory all-time in Ann Arbor.

• Senior goaltender Liam Souliere secured career win No. 32 with the victory moving him into a tie with Matt Skoff '16 for second on the Penn State all-time wins list.

FRESHMEN PHENOMS

• In last weekend's split at No. 12 Michigan the freshmen class really took a giant leap in their development combining for seven of the nine goals the Nittany Lions scored in the two games.

• The "Kid Line" consisting of Aiden Fink, Reese Laubach and Matt DiMarsico finished with a stat line of six goals and eight assists for 14 of Penn State's 25 total points last weekend (56 percent).

• Dane Dowiak also tallied his first career goal last Friday while Reese Laubach added the game-winner on Saturday night.

• While there may only be five members of the freshman class, they have combined for 28 percent of Penn State's total offense and 31 percent of goal scoring through 13 games this season. However, they have really found their stride ever since conference play began as those numbers have increased to 36 percent of total offense and 50 percent of goal scoring as they pace the Nittany Lions with 10 goals and 11 assists for 21 points in six Big Ten games this season.

B1G STARS, B1G LEADERS

• Freshmen classmates Aiden Fink and Matt DiMarsico were named Big Ten Hockey's Second and Third Star of the Week, respectively, following their output in a weekend split at No. 12 Michigan.

• Fink led all Big Ten players over the weekend with four goals and six points in the split against the Wolverines as he tallied back-toback multi-point efforts. The rookie potted one goal with one assist on Friday night before netting the 11th hat-trick in Penn State history while adding one assist for a career-best four points in a 5-3 victory on Saturday.

• The hat-trick was the first for a Nittany Lion since Kevin Wall '23 tipped the hat against Niagara on October 22, 2021. It was also just the second away from Hockey Valley in program history joining Liam Folkes '20 who scored three times at Merrimack back on November 29, 2019.

• Fink's hat-trick is also just the fourth for a Nittany Lion against a Big Ten opponent, first-ever on the road, and first since Evan Barratt back on November 17, 2018.

• Fink's 15 points lead the team and are tied for the third-most nationally among freshmen while his seven goals also pace the Nittany Lions and are tied for fourth in the nation among rookies.

• Fink has now scored in four of his last five games including three-straight, a new career-long goal streak, and with points in threestraight games he has tied his career-best point streak. In six Big Ten games this season, the Calgary, Alberta native leads the conference with his six goals while his eight points are tied for second.

• DiMarsico also had back-to-back multi-point efforts against Michigan, the first two of his career, as he matched Fink with six points on the weekend with one goal and five assists. Four of the five assists were primary helpers including on each of Fink's three goals on Saturday night.

• DiMarsico set a new career-high with four points on Saturday while tying the Nittany Lion single-game record for assists with four. DiMarsico is the first player to hit that mark since Connor McMenamin '23 had four assists against Wisconsin on January 22, 2021.

• DiMarsico is tied for fourth on the team with 10 points on three goals and seven assists, however, eight of those points have come in Big Ten play as he is tied with Fink for second in the conference for points while his six assists in league play are tied for the Big Ten best.

SCOUTING LINDENWOOD



• The Lions enter the weekend 3-7-2 overall but are winners of two of their last three games against Augustana and LIU after a winless stretch of seven (0-5-2). Lindenwood's other victory came in the second game during opening weekend, a 4-3 decision at Air Force.

• Lindenwood is without the services of three of its top five scorers from a season ago but the Lions do return David Gagnon who paced the team with 30 points on 13 goals and 17 assists. Gagnon has had a slow start this season only contributing two goals and two assists in 12 games. Gagnon tied for the team lead last season with 13 goals along with Hunter Johannes who has since transferred to North Dakota.

• Freshman Jake Southgate leads Lindenwood with 10 points on five goals and five assists and is currently riding a career-long four-game point streak. Southgate has scored in two of his last three games and leads the Lions with five goals in 12 games.

• Junior Kyle Jeffers is currently riding a three-game goal scoring streak and is tied with Southgate for the team lead with five goals. He has added four assists for nine points, one behind Southgate for the team lead.

• Between the pipes the Lions return Trent Burnham who started half of Lindenwood's 32 games last season posting a 5-10-1 record with a .901 save percentage and a 4.25 goalsagainst average. So far this season Burnham has started all 12 games for Lindenwood posting a 3-7-2 record with a .900 save percentage and a 4.18 goals-against average.

• The Lions are scoring just 2.4 goals per game to rank tied for 48th nationally and have the sixth worst powerplay in the nation converting just 3-of-33 chances (9.1 percent) including an 0-for-6 showing last week against LIU. Two of their three powerplay goals game in a 5-3 win against Augustana two weeks ago.

• Lindenwood's PK numbers can be deceiving ranking 40th in the nation at 78.9 percent (45-for-57), however, six of those goals came in one game, a 10-1 loss at Michigan which saw the Wolverines go 6-for-9 in the game.

PennStateMensHockey

4

@PennStateMHKY

PENN STATE GAME NOTES



GAMES

14-15

ISN'T THAT SPECIAL

• Special teams were a key contributor in Penn State's split last weekend against No. 12 Michigan as the Nittany Lions went 3-for-7 on the man-advantage with at least one powerplay goal in each game.

 Penn State was also 8-for-9 on the penalty kill including a perfect 5-for-5 in Saturday's victory against the top powerplay team in the nation entering the weekend. This also included killing off the entirety of a five-minute major penalty on Friday.

• The Nittany Lions have been assessed two major penalties over the past two weekends, but have not allowed a goal during each of the ensuing opponent powerplays.

BONUS HOCKEY

 For just the fifth time in Penn State history and third time in Big Ten play, the Nittany Lions had a series where both games went to overtime three weeks ago against Notre Dame and it marked the first time in program history that both games advanced to a shootout.

. The Nittany Lions kept with the trend in their opening game two weeks ago in East Lansing coming back from three goals down to force overtime and eventually a shootout marking three-straight games with a shootout for the first time in program history.

• Prior to the past couple weekends, Penn State had just one game advance all the way to a shootout over the past three seasons. The Nittany Lions have competed in multiple shootouts in a season for just the third time in program history and first since the 2019-20 season. Penn State advanced to a program-record five shootouts during the 2017-18 season.

• Penn State is now 7-10 all-time in shootouts and have multiple shootout victories in a season for just the second time in program history (2017-18).

BIG JIM

· Senior defenseman Jimmy Dowd Jr. tallied one assist last weekend against Michigan giving him 44 assists and 53 points in his Nittany Lion career.

• Dowd has now surpassed Vince Pedrie for seventh on the Nittany Lion scoring list for defensemen with his 53 points while his 44 assists are now good for fifth.



• Penn State remains home and resumes Big Ten play as No. 8 Minnesota comes to Hockey Valley for a Friday-Saturday series next weekend.

| | 1 | 2023-24 PENN | STATE I | BROAL | CAST SCH | EDULE | |
|---------|---|-------------------|-----------|-------|----------------|------------|-------|
| Date | | Opponent | Time | τv | Stream | Audio | Radio |
| Oct. 7 | | at LIU | 7 p.m. | - | B1G+ | LionVision | PSSN |
| Oct. 13 | | at Clarkson | 7 p.m. | - | B1G+ | LionVision | PSSN |
| Oct. 14 | | at St. Lawrence | 7 p.m. | - | B1G+ | LionVision | PSSN |
| Oct. 20 | | AIC | 7 p.m. | - | B1G+ | LionVision | PSSN |
| Oct. 21 | | AIC | TBA | - | B1G+ | LionVision | PSSN |
| Oct. 26 | | ALASKA ANCHORAGE | 7 p.m. | - | B1G+ | LionVision | PSSN |
| Oct. 27 | | ALASKA ANCHORAGE | 7 p.m. | - | B1G+ | LionVision | PSSN |
| Nov. 4 | * | NOTRE DAME | 7:30 p.m. | - | B1G+ | LionVision | PSSN |
| Nov. 5 | * | NOTRE DAME | 4:30 p.m. | B1G | Fox Sports App | LionVision | PSSN |
| Nov. 10 | * | at Michigan State | TBA | - | B1G+ | LionVision | PSSN |
| Nov. 11 | * | at Michigan State | TBA | - | B1G+ | LionVision | PSSN |
| Nov. 17 | * | at Michigan | 7 p.m. | - | B1G+ | LionVision | PSSN |
| Nov. 18 | * | at Michigan | 7 p.m. | - | B1G+ | LionVision | PSSN |
| Nov. 24 | | LINDENWOOD | 4 p.m. | - | B1G+ | LionVision | PSSN |
| Nov. 25 | | LINDENWOOD | 4 p.m. | - | B1G+ | LionVision | PSSN |
| Dec. 1 | * | MINNESOTA | TBA | - | B1G+ | LionVision | PSSN |
| Dec. 2 | * | MINNESOTA | 6 p.m. | B1G | Fox Sports App | LionVision | PSSN |
| Dec. 8 | * | at Wisconsin | 9 p.m. | B1G | Fox Sports App | LionVision | PSSN |
| Dec. 9 | * | at Wisconsin | 8 p.m. | - | B1G+ | LionVision | PSSN |
| Jan. 6 | | ARMY WEST POINT | 6 p.m. | - | B1G+ | LionVision | PSSN |
| Jan. 12 | * | MICHIGAN STATE | TBA | - | B1G+ | LionVision | PSSN |
| Jan. 13 | * | MICHIGAN STATE | 4:30 p.m. | B1G | Fox Sports App | | PSSN |
| Jan. 19 | * | at Notre Dame | TBA | - | Peacock | LionVision | PSSN |
| Jan. 20 | * | at Notre Dame | TBA | - | Peacock | LionVision | PSSN |
| Jan. 26 | * | OHIO STATE | TBA | - | B1G+ | LionVision | PSSN |
| Jan. 27 | * | OHIO STATE | TBA | - | B1G+ | LionVision | PSSN |
| Feb. 9 | * | at Minnesota | 7 p.m. | FS1 | Fox Sports App | LionVision | PSSN |
| Feb. 10 | * | at Minnesota | 4 p.m. | B1G | Fox Sports App | LionVision | PSSN |
| Feb. 16 | * | MICHIGAN | TBA | - | B1G+ | LionVision | PSSN |
| Feb. 17 | * | MICHIGAN | 7 p.m. | B1G | Fox Sports App | | PSSN |
| Feb. 23 | * | WISCONSIN | TBA | - | B1G+ | LionVision | PSSN |
| Feb. 24 | * | WISCONSIN | TBA | - | B1G+ | LionVision | PSSN |
| Mar. 1 | * | at Ohio State | 6 p.m. | B1G | Fox Sports App | LionVision | PSSN |
| Mar. 2 | * | at Ohio State | TBA | - | B1G+ | LionVision | PSSN |

All Times Eastern and subject to change Home games in BOLD CAPS at Pegula Ice Arena * Bia Ten Conference aame

Rankings based on USA Today/USA Hockey & USCHO polls

2023-24 BIG TEN CONFERENCE STANDINGS BIG (as of November 23, 2023) B1G GP Pts GF GA Overall GF GA Michigan State 6 5-0-1-0-0-0 10-3-1 61 44 16 27 14 Wisconsin 6 4-2-0-0-0-0 19 9-3-0 39 25 12 16 Notre Dame 7-4-2 30 6 12 3-1-2-0-0-1 17 12 36 8 9 2-4-2-0-0-1 28 25 6-6-2 64 43 Michigan Penn State 6 1-2-3-0-0-2 20 22 6-4-3 45 42 8 16 18 38 29 Minnesota 6 2-3-1-0-0-0 6-4-2 Ohio State 2 0-5-1-0-0-1 8 37 6 28 3-5-3 24

Three points for a win, two for a OT/shootout win, one for a OT/shootout loss

THIS WEEK'S SCHEDULE

November 24 PENN STATE vs. Lindenwood, 4 p.m. Notre Dame vs. Boston College, 4 p.m. Ohio State vs. Princeton, 5 p.m. St. Cloud State vs. Michigan, 7:30 p.m. Wisconsin vs. Alaska-Anchorage, 8 p.m. Minnesota vs. Michigan State, 8 p.m.

November 25 PENN STATE vs. Lindenwood, 4 p.m. Ohio State vs. Princeton, 5 p.m. St. Cloud State vs. Michigan, 6 p.m. Wisconsin vs. Alaska-Anchorage, 7 p.m.

November 26 Minnesota vs. Michigan State, 2 p.m.

NEXT WEEK'S SCHEDULE

December 1 PENN STATE vs. Minnesota, 7 p.m. Notre Dame vs. Michigan, 7:30 p.m. Wisconsin vs. Ohio State, 8 p.m.

December 2 PENN STATE vs. Minnesota, 6 p.m. Notre Dame vs. Michigan, 6 p.m. Wisconsin vs. Ohio State, 9 p.m.

^{*}All times Eastern



PENN STATE'S RECORD IS...

| TEAM STATE STREEGING IS |
|---|
| 110-63-16 all-time at Pegula Ice Arena |
| 2-2-2at home |
| 4-2-1 on the road |
| 0-0-0on neutral ice |
| 3-2-0 after a win |
| 2-1-1after a loss |
| 0-1-2 after a tie |
| 4-1-0when scoring first |
| 2-3-3 when opponent scores first |
| 3-1-0 when leading after the 1st period |
| 1-3-1 when trailing after the 1st period |
| 2-0-2when tied after the 1st period |
| 4-0-1 when leading after the 2nd period |
| 1-3-2 when trailing after the 2nd period |
| 1-1-0 when tied after the 2nd period |
| 0-0-3 in overtime games |
| 2-1-0in shootouts |
| 6-3-3when out-shooting opponent |
| 0-1-0 |
| 2-2-0 |
| 4-2-3 when losing more faceoffs |
| 1-1-1 when taking more penalties |
| 4-2-2 when taking fewer penalties |
| 1-1-0 when taking the same # of penalties |
| 6-2-1 |
| 0-2-2when not scoring a power play goal |
| 2-3-1 when allowing a power play goal |
| 4-1-2 when not allowing a power play goal |
| 0-0-0 |
| 0-0-0 |
| 1-0-1 |
| 3-1-2 when scoring 3 goals |
| 2-2-0 |
| 1-1-0 |
| 101-2-2all-time when scoring 5+ goals |
| 0-0-0 when allowing 0 goals |
| 2-0-0 when allowing 1 goal |
| 3-0-1 when allowing 2 goals |
| 1-0-2 when allowing 3 goals |
| 0-0-0 when allowing 4 goals |
| 0-4-0 |
| 5-2-0 in October |
| 1-2-3 in November |
| 0-0-0 in December |
| 0-0-0 in January |
| 0-0-0in February |
| 0-0-0in March |
| 0-0-0 Monday |
| 0-0-0 on Tuesday |
| 0-0-0on Wednesday |
| 1-0-0on Thursday |
| 2-2-1 on Friday |
| 3-2-1 on Saturday |
| 0-0-1 on Sunday |
| 0-2-1 during the day |
| 6-3-3at night |
| 1-2-3vs. Big Ten |
| 103-129-19all-time vs. Big Ten |
| 1-2-1vs. USCHO.com ranked opponents |
| 1-2-1 vs. USA Hockey ranked opponents |
| 62-97-11 all-time vs. ranked opponents |
| 5-2-2 vs. unranked opponents |
| 3-4-2 when a freshman scores |
| 3-1-3 games decided by a goal or less |
| |

OFFENSIVE OPPORTUNITY

• A year after returning each of its top-12 scorers, Penn State enters the 2023-24 season without the services of six of its top-12 scorers including each of its top-4 from last season leaving opportunity for new faces to step up offensively.

• The Nittany Lions lost 45 percent of its scoring from last season's NCAA Tournament team including 54 percent of their goal scoring (70 goals).

DIMINUTIVE DANNY

• Standing just 5 foot 4 inches tall, junior Danny Dzhaniyev has the distinction as shortest player in college hockey for the second consecutive season. Dzhaniyev, who wears No. 13, is a full 16 inches shorter than the last player to don No. 13 for the Blue & White, Nikita Pavlychev, who at 6 foot 8 inches tall spent many years as the tallest player in college hockey.

THE B1G GADOWSKY

• In his 12th season behind the Nittany Lion bench, head coach Guy Gadowsky enters the week with 200 victories at Penn State. Under his guidance PSU has posted five 20+ win seasons and reached the NCAA Tournament on three occasions with a pair of Big Ten Championships mixed in.

• With 373 total wins in his 24-year coaching career, Gadowsky ranks 35th among Division I coaches all-time just two shy of long-time Minnesota-Duluth head man Mike Sertich for 34th. He is also tied for 11th among active NCAA Division I coaches with Bemidji State bench boss Tom Serratore.

O CAPTAIN! MY CAPTAIN!

• Senior Christian Berger was named the 10th captain in Penn State Hockey history following in his brother Chase Berger's '19 footsteps. Chase donned the 'C' during his senior year in 2018-19. Senior classmates Christian Sarlo and Xander Lamppa will serve as alternate captains this season.

2023-24 HONORS

Ryan Kirwan Big Ten Third Star of the Week - 10/17/23 Aiden Fink

Aiden Fink Big Ten Second Star of the Week - 11/21/23 Matt DiMarsico

Big Ten Third Star of the Week - 11/21/23

2022-23 HONORS

Ryan Kirwan Big Ten Third Star of the Week - 10/11/22

Ben Schoen Big Ten First Star of the Week - 10/18/22

Liam Souliere Big Ten Second Star of the Week - 11/1/22

Kevin Wall Big Ten First Star of the Week - 1/4/23

Liam Souliere Big Ten Second Star of the Week - 1/4/23

2021-22 HONORS

Jimmy Dowd Jr. Big Ten Third Star of the Week - 11/23/21

Ryan Kirwan Big Ten Second Star of the Week - 1/26/22

Connor MacEachern Big Ten Third Star of the Week - 11/2/21

Tyler Paquette Big Ten Second Star of the Week - 12/1/21

Clayton Phillips Big Ten First Star of the Week - 11/2/21 Kevin Wall

Big Ten First Star of the Week - 10/26/21

🕄 💙 🕲 @PennStateMHKY 🕴 PennStateMensHockey

GOPSUSPORTS.COM

PENN STATE GAME NOTES



GAMES

14-15

2022-23 RECAP

• Penn State was an overtime goal away from its first-ever Frozen Four appearance finishing the season 22-16-1. the 22 victories last year marked the fifth time in the 11-year history of the program and the first since 2019-20 that the Nittany Lions hit the 20-win mark.

• The Nittany Lions set an NCAA Tournament record in Allentown with an 8-0 shutout over Michigan Tech in the opening round, the largest shutout in tournament history.

• Kevin Wall paced the team with career-highs in each offensive category leading the team with 31 points and 17 goals earning Big Ten Honorable Mention accolades.

• Senior goaltender Liam Souliere had a breakthrough season as a junior in 2022-23 setting program records with a 2.43 goals-against average and three shutouts while rankingsecond all-time with 19 wins and third with a .917 save percentage. Souliere also set a single-game record with 55 saves in a 2-1 OT victory over Ohio State in the B1G Quarterfinals.

• Senior Christian Berger is Penn State's leading scorer returning in 2023-24 after finishing fifth on the team last year with 20 points on five goals and 15 assists, each career-high marks. Berger was named to the 2023 Allentown Regional All-Tournament Team.

NHL HOPEFULS

Three Nittany Lions are NHL draft picks:

- Chase McLane (2020, Nashville)
- Reese Laubach (2022, San Jose)
- Aiden Fink (2023, Nashville)

THE LAST Scored six goals Scored eight goals Scored nine goals Scored nine goals Scored 10 goals Scored 11 goals Scored five goals in a period Allowed seven goals Allowed give goals in a period Had a shutout Had a shutout at home Had a shutout on the road Had a shutout on the road Had a shutout in the Big Ten Had back-to-back shutouts Was shut out at home Was shut out on the road Was shut out on the road Was shut out on the to Big Ten Scored six goals Was shut out at home Was shut out on the road Was shut out on neutral ice Was shut out in the Big Ten Was ranked in USCHO Top 20 Was ranked in USCHO Top 10 Was ranked in USCHO Top 5 Was ranked in USA Hockey Top 20 Was ranked in USA Hockey Top 5 Beat a ranked opponent Beat a top-10 ranked opponent Beat a top-10 ranked opponent Beat a top-5 ranked opponent Beat a cop-10 ranked opponent Beat a top-5 ranked opponent Won an OT game on the road Lost a game in OT on neutral ice Won back-to-back shootouts Lost a shootout Player scored a hat trick Lost a shootout Player scored a hat trick Player scored a hat trick Player scored a hat trick Player scored four goals in a game Opponent player had four goals Attempted less than 20 shots Had 50-59 shots Had 60+ shots Allowed 50+ shots Held opponent without a shot in a perioc Scored 3 power play goals Scored 4 power play goals Scored 5 power play goals Scored 4 power play goals Scored 5 power play goals Scored a 5-on-3 PPG Scored two 5-on-3 goals Allowed two 5-on-3 goals Scored a 5-on-3 PPG Allowed two 5-on-3 PPG in back-to-back games Scored a 5-on-3 PPG in back-to-back games Allowed a 5-on-3 PPG in back-to-back games Scored two short-handed goal Scored two short-handed goals Same player scored SHG in back-to-back gms. Allowed a short-handed goal in back-to-back games Scored & short-handed goal in back-to-back games Scored & allowed a short-handed goal in Scored an empty-net goal Allowed an empty-net goal Allowed two empty-net goals Allowed two empty-net goals Allowed two empty-net goals Attempted a penalty shot Scored an extra attacker goals Allowed nextra attacker goals Allowed an extra attacker goals Had 9 different goal scorers Committed zero penalties Opponent committed zero penalties

| • | TIME PENN STATE |
|----------|--|
| | 3/24/23 vs. No. 13 Michigan Tech (W. 8-0) |
| | 3/24/23 vs. No. 13 Michigan Tech (W. 8-0) |
| | 12/3/20 vs. No. 7 Michigan (W, 9-5) 11/10/18 at Robert Morris (W, 11-6) 11/10/18 et Robert Morris (W, 11-6) |
| | TZ/5/ZU SECOLO, VS. NO. / IVICHIOAL IVV. 9-51 |
| | 2/17/23 vs. No. 2 Minnesota (L, 7-2) 12/1/18 at Wisconsin (L, 8-5) 2/17/23 Second vs. No. 2 Minnesota (L, 7-2) |
| | 2/17/23 Second vs. No. 2 Minnesota (L, 7-2) 3/24/23 vs. No. 13 Michigan Tech (W, 8-0) |
| | 11/4/22 vs. No. 1 Michigan (W, 3-0) 10/29/22 at Wisconsin (W 4-0) |
| | 3/24/23 vs. No. 13 Michigan Tech (W, 8-0) 11/4/22 vs. No. 1 Michigan (W, 3-0) 10/29/22, 11/4/22 at Wisconsin (4-0), vs. Michigan (3-0) 1/29/22 vs. Notre Dame (L, 6-0) |
| | 10/29/22, 11/4/22 at Wisconsin (4-0), vs. Michigan (3-0) |
| | 1/29/22 VS. Notre Dame (L. 6-0) |
| | 2/5/22 at No. 13 Notre Dame (L, 3-0) 12/28/12 vs. Robert Morris (L, 6-0) ct Na d Oberto Dame (L, 6-0) |
| | 12/28/12 vs. Robert Morris (L, 6-0) 2/5/22 at No. 13 Notre Dame (L, 3-0) 11/20/23 No. 19 |
| | 4/10/23 No. 8 1/9/23 No. 5 |
| | 11/20/23 No. 19 4/10/23 No. 8 |
| | 1/0/23 No 5 |
| | 1/1/18/23 at No. 12 Michigan (W, 5-3) 11/18/23 at No. 12 Michigan (W, 5-3) 3/4/23 at No. 9 Ohio State (W, 2-1) 11/10/22 at No. 9 Ohio State (W, 2-1) |
| | |
| | 3/4/23 at Ohio State (2-1 - GWG: Wall) |
| | 3/4/23 at Ohio State (2-1 - GWG: Wall) |
| | 10/21/22 vs. st. finomas (3-2 - GWG: Michienamin) 3/4/23 at Ohio State (2-1 - GWG: Wall) 3/18/17 vs. No. 18 Wisconsin (2-1, 20T: GWG: Folkes) 12/11-13/20 vs. No. 20 Arizona State |
| | 11/10/23 at No. 11 Michigan State (T. 3-3) 11/5/23 vs. Notre Dame (T. 2-2) 11/4-5/23 vs. Notre Dame (T. 3-3) |
| | 11/4-5/23 vs. Notre Dame (I, 3-3 2-2)* 11/4-10/23 vs. ND (3-3) vs. ND (2-2) at MSU (3-3)* |
| | 11/10/23 at No. 11 Micrigan State (1, 3-3) 11/5/23 vs. Notre Dame (T, 2-2) 11/4-5/23 vs. Notre Dame (T, 3-3 2-2)* 11/4-10/23 vs. ND (3-3) vs. ND (2-2) at MSU (3-3)* 3/24/23 vs. No. 2 Michigan (L, 1-2 OT) 2/18/23 vs. No. 2 Michigan State (L, 2-3 OT) 1/13/23 at No. 17 Michigan State (L, 2-3 OT) 3/24/23 vs. No. 2 Michigan (L, 1-2 OT) |
| | 1/13/23 at No. 17 Michigan State (L, 2-3 OT) 3/24/23 vs. No. 2 Michigan (L, 1-2 OT) |
| | 11/10/23 at No. 11 MSU (T, 3-3 OT; W, 2-1 in 4 rounds) 11/5-10/23 vs. ND (1-0, 3 rounds) at MSU (2-1, 3 rounds) |
| | 1/13/23 at No. 17 Michigan Istale (L, 2-3 01) 3/24/23 vs. No. 2 Michigan (L, 1-2 0T) 11/10/23 at No. 11 MSU (T, 3-3 OT; W, 2-1 in 4 rounds) 11/5-10/23 vs. No. 3 rounds) 11/4/23 vs. No. 13 rounds) 11/4/23 vs. Notre Dame (T, 3-3; L, 1-0 in 3 rounds) 11/18/23 vs. Notre Dame (T, 3-3; L, 1-0 in 3 rounds) |
| | 1/28/23 Luke Hughes, at No. 7 Michigan (L, 4-5) |
| | never 1/28/23 Luke Hughes, at No. 7 Michigan (L, 4-5) 3/13/15 18 at No. 15 Minnesota (L, 5-0) 11/5/23 50 vs. Notre Dame ([, 2-2) |
| | 11/5/23 50 vs. Noter Dame (T, 2-2) 10/19/18 63 vs. Niagara (W, 8-2) |
| | 3/4/23 56 at No. 9 Ohio State (W, 2-1, OT) |
| C | never 10/30/21 vs. No. 6 North Dakota (W, 6-4) 12/3/20 vs. No. 7 Michigan (W, 9-5, 4-for-6 PPG) 11/13/15 vs. Sacred Heart (W, 8-2, 5-for-7 PPG) |
| | Intervent vs. No. 6 North Dakota (W, 6-4) 12/3/20 vs. No. 7 Michigan (W, 9-5, 4-for-6 PPG) 11/13/15 vs. Sacred Heart (W, 8-2, 5-for-7 PPG)* 1/13/15 vs. Ohio State (L, 6-4, 4-for-10 PPG)* 1/13/23 Ture Linden at Michigan State (L, 2-3) 1/14/23 Jarod Crespo & Ture Linden at MSU (L, 2-3) 1/14/23 Maddox Fleming vs. Notre Dame (T, 3-3) |
| | 1/19/19 vs. Ohio State (L, 6-4, 4-for-10 PPG)* 1/13/23 Ture Linden at Michigan State (L, 2-3) |
| | 1/13/23 Ture Linden at Michigan State (L, 2-3) 1/13/23 Jarod Crespo & Ture Linden at MSU (L, 2-3) 11/4/23 Maddox Fleming vs. Notre Dame (T, 3-3) |
| | 1/21-22/22 vs. Wisconsin |
| | 1/18-19/19 vs. Ohio State 10/27/23 Reese Laubach vs. Alaska-Anchorage (L. 5-6) |
| | 1/19/19 12/28-29/15 Scheid vs. RMU (L, 6-4) & Clarkson (W, 5-1) 1/17/23 Garrett Schifsky at No. 12 Michigan (L, 4-6) 1/9/16 H. Fasching (2), J. Kloos, Minnesota (L, 7-1) |
| | 1/1/17/23 Garrett Schifsky at No. 12 Michigan (L, 4-6) 1/9/16 H. Fasching (2) J. Kloos Minnesota (L, 7-1) |
| es in | |
| | 11/18/23 October 9, 2021 vs. Canisius (W, 5-2) 11/18/23 Aiden Fink at No. 12 Michigan (W, 5-3) 11/17/23 Garrett Schifsky at No. 12 Michigan (L, 4-6) 12/9/22 D. Gratton, P. DeNaples at Notre Dame(W, 5-2)* 12/27/23 A. Fantilli, L. Hughes at No. 7 Michigan (L, 3-7)* 10/22/21 Kevin Wall vs. Niagara (Make) |
| | 12/9/22 D. Gratton, P. DeNaples at Notre Dame(W, 5-2)* 1/27/23 A. Fantilli, L. Hughes at No. 7 Michigan (L, 3-7)* 10/22/21 |
| | 10/22/21 A. Partilli, L. Hughes at No. 7 Michigan (L. S-7) Kevin Wall vs. Niagara (Make) |
| | |
| | 1/20/18 L. Folkes & K. Myllari at Michigan (L. 3-2)* |
|)- | ack games 1/18/2020 - 1/24/2020 3/4/23 Joe Dunlap at Ohio State (W, 2-1 (OT)) |
| | 11/2/18 J. Maniscalco, J. Walker, vs. Arizona State (W, 6-5)* 3/24/23 Paguette, Crespo, Calder, Berger, Wall, McLane, |
| | McMenamin, Kirwan vs. Michigan Tech (W, 8-0) 11/10/18 Hults, Myllari, Limoges, Sauve, Pavlvchev, Folkes. |
| | Joe Dunlap at Ohio State (W, 2-1 (OT)) Joe Dunlap at Ohio State (W, 2-1) |
| | 2/19/22 vs. No. 5 Minnesota (L, 6-4) 2/21/20 vs. No. 18 Minnesota (T, 3-3) |
| | * school record |
| | |

Teams combined for zero penalties



2023-24 MEN'S HOCKEY POLLS

USCHO.com Poll - November 20, 2023

| | | | | Last |
|------------|-----------------------|--------|--------|------|
| <u>Ran</u> | k School (FPV) | Record | Points | Poll |
| 1 | North Dakota (33) | 9-2-1 | 965 | 2 |
| 2 | Boston College (6) | 9-2-1 | 913 | 4 |
| 3 | Quinnipiac (8) | 9-3-1 | 846 | 7 |
| 4 | Denver (2) | 8-3-1 | 841 | 3 |
| 5 | Boston University (1) | 8-3-1 | 778 | 8 |
| 6 | Wisconsin | 9-3-0 | 751 | 1 |
| 7 | Michigan State | 10-3-1 | 714 | 11 |
| 8 | Minnesota | 6-4-2 | 615 | 6 |
| 9 | Providence | 8-3-2 | 609 | 5 |
| 10 | Maine | 6-3-1 | 487 | 9 |
| 11 | Massachusetts | 8-3-1 | 477 | 15 |
| 12 | New Hampshire | 6-2-1 | 446 | 13 |
| 13 | Arizona State | 9-2-1 | 363 | 14 |
| 14 | Michigan | 6-6-2 | 358 | 12 |
| 15 | Western Michigan | 6-3-1 | 298 | 16 |
| 16 | Cornell | 4-3-1 | 257 | 10 |
| 17 | St. Cloud | 8-4-0 | 251 | 19 |
| 18 | Notre Dame | 7-4-2 | 219 | 17 |
| 19 | Penn State | 6-4-3 | 131 | 18 |
| 20 | RIT | 7-3-0 | 54 | 20 |

Other Receiving Votes: Omaha 45, Harvard 20, Dartmouth 18, Ohio State 8, AIC 7, Minnesota State 6, Colorado College 5, Holy Cross 5, Alaska 4, Michigan Tech 3, St. Thomas 3, Augustana 1, Bentley 1, UMass Lowell 1.

| USA | USA Hockey/The Rink Live Poll - November 20, 2023 | | | | | | |
|-----|---|--------|------|--------|--|--|--|
| | | | Last | | | | |
| Ran | nk School (FPV) | Points | Poll | Record | | | |
| 1 | North Dakota (15) | 641 | 4 | 9-2-1 | | | |
| 1 | Boston College (11) | 641 | 3 | 9-2-1 | | | |
| 3 | Quinnipiac (8) | 584 | 7 | 9-3-1 | | | |
| 4 | Denver | 557 | 2 | 8-3-1 | | | |
| 5 | Boston University | 546 | 8 | 8-3-1 | | | |
| 6 | Wisconsin | 527 | 1 | 9-3-0 | | | |
| 7 | Michigan State | 498 | 11 | 10-3-1 | | | |
| 8 | Minnesota | 438 | 6 | 6-4-2 | | | |
| 9 | Providence | 378 | 5 | 8-3-2 | | | |
| 10 | New Hampshire | 330 | 13 | 6-2-1 | | | |
| 11 | Massachusetts | 321 | 15 | 8-3-1 | | | |
| 12 | Maine | 315 | 9 | 6-3-1 | | | |
| 13 | Arizona State | 261 | 14 | 9-2-1 | | | |
| 14 | Michigan | 241 | 12 | 6-6-2 | | | |
| 15 | Western Michigan | 186 | 16 | 6-3-1 | | | |
| 16 | St Cloud State | 172 | 17 | 8-4-0 | | | |
| 17 | Cornell | 166 | 10 | 4-3-1 | | | |
| 18 | Notre Dame | 132 | 18 | 7-4-2 | | | |
| 19 | Penn State | 123 | 19 | 6-4-3 | | | |
| 20 | Harvard | 38 | 20 | 1-1-3 | | | |
| | | | | | | | |

Others receiving votes: Rochester Institute of Technology 26, University of Nebraska Omaha 10, Michigan Tech University 4, American International College 3, Clarkson University 1, Princeton University 1.

PA PUCK

• Nine Nittany Lions live in the Keystone State.

• A pair of forwards reside in the greater Philadelphia region as senior **Tyler Paquette** hails from Collegeville and sophomore **Dylan Gratton** calls Pottstown home.

• Seven call the Pittsburgh area home: senior **Doug Dorr** (Pittsburgh), graduate transfer **Tanner Palocsik** (Aliquippa), sophomore classmates **Carter Schade** (Mars), and **Alex Servagno** (Gibsonia) and three of the five incoming freshmen in **Casey Aman** (Johnstown), **Matt DiMarsico** (Wexford) and **Dane Dowiak** (Pittsburgh).

CANADIAN INFLUENCE

• Four Nittany Lions call Canada home.

• A pair each from Ontario and Alberta as senior **Liam Souliere** (Brampton), and junior **Simon Mack** (Brockville) hail from the East while junior **Carson Dyck** (Lethbridge) and freshman **Aiden Fink** (Calgary) call Western Canada home.

PACKING THE PEG

• Penn State once again played in front of the highest capacity crowds in the nation in 2022-23 with a 106.4 percent capacity. Pegula Ice Arena was sold out for 17 of the 20 regular season home games last year and has been filled for 176 of its 195 games hosted all-time, excluding the 2020-21 season when fans were prohibited from attending games due to the COVID-19 pandemic.

• Penn State had a streak of 104-consecutive regular-season sell-outs from March 14, 2014 through November 22, 2019.

• More than 6,000 fans have filed into the arena on 123 occasions including 15 games in 2022-23. Seven games in 2022-23 cracked the top-10 all-time for attendance including the current topthree.

• The attendance record for Pegula lce Arena occured against Notre Dame on January 21, 2023 where a crowd of 6,566 fans attended breaking the record set the previous night when 6,558 fans entered the building.

• Penn State celebrated its 1,000,000th fan at Pegula Ice Arena on January 20, 2023 against Notre Dame.

• Penn State saw a single-season record 133,422 fans come through the gates during the 2018-19 season.

WELCOME HOME

• Penn State opened the 5,704-seat Pegula lce Arena with a 4-1 win against Army Oct. 11, 2013.

• The arena was brought to fruition through an initial \$88 million donation—the largest in University history—in September 2010 from Penn State alumnus Terry Pegula and his wife, Kim. The Pegulas added to that figure to bring their total donation to \$102, supplying \$90 million for the facility.

• The \$90 million facility broke ground in early February 2012 and was turned over to Penn State in September 2013.

THIS IS BIG TEN HOCKEY

• The Big Ten is in its 11th season entering 2023-24. In league action, each Big Ten team will play 24 league games, including 12 home contests.

• The Big Ten is comprised of seven total universities with the University of Notre Dame becoming an official affiliate member at the start of the 2017-18 season.

• Big Ten teams are awarded three points for a regulation victory, two points for a 3-on-3 overtime or shootout win and one point for a 3-on-3 overtime or shootout loss.

• The 2018-19 season was the first season the Big Ten instituted a 3-on-3 overtime period joining the NCHC and WCHA. Continuing in 2022-23, regulation games that end in a tie will go straight to a 3-on-3 overtime where the winner is awarded the extra conference point.

• Big Ten schools have won a combined 23 national championships, more than any other league.

• The Big Ten Hockey Conference is the only Power 5 conference to sponsor men's hockey.

GOPSUSPORTS.COM

2023-24 MISCELLANEOUS STATISTICS POWER PLAY SCORING

PENN STATE GAME NOTES

Player

Danny Dzhaniyev 10

Jacques Bouquot 11

Reese Laubach 12

Chase McLane

Xander Lamppa

SCORING BY CLASS

| Class | G | Α | Points |
|------------|----|----|--------|
| Freshmen | 14 | 20 | 34 |
| Sophomores | 2 | 4 | 6 |
| Juniors | 16 | 19 | 35 |
| Seniors | 13 | 34 | 47 |
| Totals | 45 | 77 | 122 |

SCORING BY POSITION

| Position | G | Α | Points |
|-------------|----|----|--------|
| Forwards | 40 | 59 | 99 |
| Defensemen | 5 | 18 | 23 |
| Goaltenders | 0 | 0 | 0 |
| Totals | 45 | 77 | 122 |

SITUATIONAL SCORING

| Situation | GF | GA | GD |
|--------------|----|----|----|
| 6-on-5 | 1 | 1 | 0 |
| 6-on-4 | 2 | 0 | +2 |
| 6-on-3 | 0 | 0 | 0 |
| 5-on-6 | 3 | 0 | +3 |
| 5-on-5 | 30 | 31 | -1 |
| 5-on-4 | 8 | 1 | +7 |
| 5-on-3 | 0 | 0 | 0 |
| 4-on-6 | 0 | 1 | -1 |
| 4-on-5 | 1 | 6 | -5 |
| 4-on-4 | 0 | 0 | 0 |
| 4-on-3 | 0 | 0 | 0 |
| 3-on-6 | 0 | 0 | 0 |
| 3-on-5 | 0 | 1 | -1 |
| 3-on-4 | 0 | 0 | 0 |
| 3-on-3 | 0 | 0 | 0 |
| Penalty Shot | 0 | 1 | -1 |
| Totals | 45 | 42 | +3 |

| Player | G | Α | Points |
|-----------------|----|----|--------|
| Jacques Bouquot | 1 | 3 | 4 |
| Jarod Crespo | 1 | 0 | 1 |
| Matt DiMarsico | 0 | 3 | 3 |
| Danny Dzhaniyev | 0 | 2 | 2 |
| Aiden Fink | 3 | 1 | 4 |
| Dylan Gratton | 0 | 1 | 1 |
| Ryan Kirwan | 1 | 1 | 2 |
| Xander Lamppa | 0 | 3 | 3 |
| Dylan Lugris | 3 | 1 | 4 |
| Simon Mack | 0 | 1 | 1 |
| Tanner Palocsik | 0 | 3 | 3 |
| Christian Sarlo | 1 | 1 | 2 |
| Totals | 10 | 20 | 30 |

SHORT-HANDED SCORING

| Player | G | Α | Points |
|---------------|---|---|--------|
| Reese Laubach | 1 | 0 | 1 |
| Totals | 0 | 0 | 0 |

SPECIAL TEAMS

| Power Play | G | Att. | Pct. |
|---|------------------------------------|------------------------------------|---|
| Home | 4 | 21 | .190 |
| Away | 6 | 24 | .250 |
| Neutral | 0 | 0 | .000 |
| Non-Conference | 6 | 26 | .231 |
| Big Ten Reg. Season | 4 | 19 | .211 |
| Big Ten Tournament | 0 | 0 | .000 |
| Totals | 10 | 45 | .222 |
| lotais | 10 | 40 | .222 |
| | ills | 45 Att. | Pct. |
| | | | |
| Penalty Kill K Home | ills | Att. | Pct. |
| Penalty Kill K Home | ills 10 | Att. 14 | Pct. .714 |
| Penalty Kill K Home Away | ills 10 18 | Att. 14 22 | Pct. .714 .818 |
| Penalty Kill K Home Away Neutral | ills 10 18 0 | Att. 14 22 0 | Pct. .714 .818 .000 |
| Penalty Kill K Home Away Neutral Non-Conference | ills 10 18 0 11 | Att. 14 22 0 14 | Pct. .714 .818 .000 .786 |

2023-24 SHOOTOUT RESULTS

| Opponent | Result | Rounds | Goalie |
|----------------|----------------------------------|--|--|
| vs. Notre Dame | L, 1-0 | 3 | Noah Grannan |
| vs. Notre Dame | W, 1-0 | 3 | Liam Souliere |
| at No. 11 MSU | W, 2-1 | 4 | Noah Grannan |
| | | | |
| | | | |
| | | | |
| | vs. Notre Dame vs. Notre Dame | vs. Notre Dame L, 1-0 vs. Notre Dame W, 1-0 | vs. Notre Dame L, 1-0 3 vs. Notre Dame W, 1-0 3 |

| Shooters | Goals | Opp. | Pct. | Last Attempt |
|-----------------|-------|------|-------|------------------|
| Matt DiMarsico | 0 | 1 | .000 | at MSU - Nov. 10 |
| Jimmy Dowd Jr. | 0 | 1 | .000 | vs. ND - Nov. 5 |
| Danny Dzhaniyev | 0 | 1 | .000 | vs. ND - Nov. 4 |
| Aiden Fink | 0 | 1 | .000 | vs. ND - Nov. 5 |
| Dylan Gratton | 0 | 1 | .000 | at MSU - Nov. 10 |
| Ryan Kirwan | 1 | 2 | .500 | at MSU - Nov. 10 |
| Xander Lamppa | 2 | 2 | 1.000 | at MSU - Nov. 10 |
| Dylan Lugris | 0 | 1 | .000 | vs. ND - Nov. 4 |
| Team | 3 | 10 | .300 | |
| Opponents | 2 | 10 | .200 | |
| Goaltenders | Saves | Opp. | Pct. | |
| Liam Souliere | 3 | 3 | 1.000 | |
| Noah Grannan | 5 | 7 | .714 | |
| Team | 8 | 10 | .800 | |
| Opponents | 7 | 10 | .700 | |

FACEOFFS

w

31

112

135

42

42

GP

13

13

| Tyler Paquette | 4 | 1 | 0 | 1.000 |
|----------------|----|-----|-----|-------|
| Alex Servagno | 9 | 2 | 0 | 1.000 |
| Dylan Lugris | 13 | 1 | 1 | .500 |
| Carson Dyck | 13 | 30 | 37 | .448 |
| Dane Dowiak | 12 | 8 | 10 | .444 |
| Aiden Fink | 13 | 8 | 20 | .286 |
| Totals | 13 | 412 | 436 | .486 |

Must average 6 faceoffs per game for category lead

HOCKET

Pct.

.554

.533

.525

.433

.382

L

25

98

122

55

68

GAMES

14-15



2023-24 LINEUP BREAKDOWNS

| | | FORWAR | D LIN | ES | | |
|------------|-----------|-----------|-------|--------|---------|-----|
| LW | С | RW | GP | Record | Points | +/- |
| Sarlo | Lamppa | Servagno | 1 | 1-0-0 | 0-0-0 | EV |
| Kirwan | Dzhaniyev | Fink | 5 | 4-1-0 | 6-11-17 | +7 |
| Bouguot | Laubach | Lugris | 1 | 1-0-0 | 1-0-1 | -4 |
| DiMarsico | McLane | Dyck | 6 | 5-1-0 | 2-3-5 | -7 |
| Sarlo | Lamppa | Lúgris | 2 | 2-0-0 | 1-4-5 | +1 |
| Bouquot | Laubach | Servagno | 1 | 1-0-0 | 0-1-1 | +1 |
| Dowiak | Bouquot | Servagno | 1 | 1-0-0 | 2-2-4 | +3 |
| Servagno | Bouquot | Lugris | 1 | 1-0-0 | 0-1-1 | +3 |
| Sarlo | Lamppa | Laubach | 1 | 1-0-0 | 0-3-3 | +2 |
| Dowiak | McLane | Dyck | 1 | 0-1-0 | 1-2-3 | +1 |
| DiMarsico | Lamppa | Sarlo | 1 | 0-1-0 | 0-1-1 | -6 |
| Servagno | Laubach | Bouquot | 1 | 0-1-0 | 1-1-2 | EV |
| Kirwan | Lamppa | Dzhaniyev | 5 | 1-1-3 | 5-7-12 | +7 |
| Sarlo | Bouquot | Fink | 2 | 1-1-0 | 2-4-6 | +2 |
| Dowiak | Laubach | Lugris | 2 | 1-1-0 | 2-0-2 | EV |
| *DiMarsico | Laubach | Fink | 6 | 1-2-3 | 9-11-20 | +2 |
| Dowiak | McLane | Lugris | 2 | 0-0-2 | 2-0-2 | -5 |
| Servagno | Dyck | Aman | 2 | 0-0-2 | 0-0-0 | EV |
| Dowiak | Dyck | Lugris | 1 | 0-0-1 | 0-0-0 | -4 |
| Dowiak | Dyck | Aman | 3 | 1-2-0 | 1-0-1 | EV |
| Kirwan | Lamppa | Lugris | 3 | 1-2-0 | 1-2-3 | EV |
| Bouquot | McLane | Paquette | 4 | 1-2-1 | 4-6-10 | -5 |
| | | | | | | |

| 2023-24 POINT STREAKS | | | | | | |
|-----------------------|--------|-----------------------------|----------|--|--|--|
| Name | Games | Start | Last | | | |
| Jacques Bouquot | 4 5 | 10/13/23 10/27/23 | 10/21/23 | | | |

| Jacques Bouquot | 4 | 10/13/23 | 10/21/23 | 1-4-5 |
|-----------------|-----------------------------|----------|----------|-------|
| Jacques Bouquot | 5 | 10/27/23 | | 2-4-6 |
| Matt DiMarsico | 2* | 11/5/23 | 11/10/23 | 1-1-2 |
| Matt DiMarsico | 2* | 11/17/23 | | 1-5-6 |
| Jimmy Dowd Jr. | 3* | 11/10/23 | 11/17/23 | 0-3-3 |
| Danný Dzhaniyev | 3 | 10/7/23 | 10/14/23 | 0-4-4 |
| Danny Dzhaniyev | 5** | 10/21/23 | 11/5/23 | 4-3-7 |
| Aiden Fink | 3* | 10/14/23 | 10/21/23 | 1-3-4 |
| Aiden Fink | 3* | 11/11/23 | | 5-2-7 |
| Dylan Gratton | 2 | 10/21/23 | 10/26/23 | 0-3-3 |
| Ryan Kirwan | 2 5 3 2 2 3* | 10/7/23 | 10/21/23 | 4-3-7 |
| Ryan Kirwan | 3 | 11/5/23 | 11/11/23 | 0-3-3 |
| Xander Lamppa | 3 | 10/14/23 | 10/21/23 | 0-4-4 |
| Xander Lamppa | 2 | 11/10/23 | 11/11/23 | 1-1-2 |
| Dylan Lugris | 2 | 10/7/23 | 10/13/23 | 1-2-3 |
| Dylan Lugris | 3* | 10/27/23 | 11/5/23 | 3-0-3 |
| Simon Mack | 2* | 11/17/23 | | 0-2-2 |
| Chase McLane | 2* | 10/7/23 | 10/13/23 | 1-1-2 |
| Chase McLane | 2* | 11/10/23 | 11/11/23 | 1-1-2 |
| Tanner Palocsik | | 10/27/23 | 11/4/23 | 0-3-3 |
| Tyler Paquette | 2 2 3 | 11/10/23 | 11/11/23 | 1-1-2 |
| Christian Sarlo | 3 | 10/13/23 | 10/20/23 | 1-2-3 |
| Christian Sarlo | 2 | 10/26/23 | | 1-2-3 |

Points

BOLD indicates current streak Streaks continue through missed games; * ties career best; ** career best

BOLD indicates most recent pairings * Members on the line have played in multiple positions

| DEFENSIVE PAIRS | | | | | | | |
|-----------------|----------|----|----------------|------------------|--|--|--|
| ts - | Points | ìΡ | D | D | | | |
| -8 | 2-6-8 | 13 | Mack | Gratton | | | |
| -1 | 1-0-1 | 3 | Crespo | Berger | | | |
| -0 | 0-0-0 | 1 | Dowd Jr. | Schade | | | |
| -0 | 0-0-0 | 2 | Palocsik | Schade | | | |
| 0 | 2-8-10 | 10 | Palocsik | Berger | | | |
| -0 | 0-0-0 | 4 | Crespo | Schade | | | |
| -0 | 0-0-0 | 1 | Aman | Schade | | | |
| -3 | 0-3-3 | 5 | Crespo | *Dowd Jr. | | | |
| 0-0- | 0- 0- | 4 | Crespo Aman | Schade Schade | | | |

BOLD indicates most recent pairings

*Pairing stats remain even if sides switch

| 2023-24 MULTI-POINT GAMES | | | | | | | | |
|--|--|--|---|--|--|--|--|--|
| Name | Games | Last | Season High | | | | | |
| Jacques Bouquot Matt DiMarsico Danny Dzhaniyev Aiden Fink Dylan Gratton Ryan Kirwan Xander Lamppa Reese Laubach Dylan Lugris Tanner Palocsik Christian Sarlo | 2 2 3 4 1 2 2 1 1 1 | 11/17/23 11/18/23 11/4/23 10/21/23 10/13/23 11/4/23 11/18/23 10/13/23 11/4/23 11/4/23 10/27/23 | 1-1-2 0-4-4 (CH) 0-2-2 3-1-4 (CH) 0-2-2 (t-CH) 1-1-2 1-2-3 (CH) 1-1-2 (CH) 0-2-2 (CH) 0-2-2 (CH) 0-2-2 0-2-2 | | | | | |

(CH) career high; (t-CH) ties career high

WELCOME TO HOCKEY VALLEY



GAMES

14-15

PENN STATE GAME NOTES

GOPSUSPORTS.COM

2023-24 PENN STATE ROSTER

| No. | Name | Yr. | Pos. | S/C | Ht. | Wt. | Hometown / Last Team (League) |
|-----|------------------|-----|------|-----|------|-----|--|
| 2 | Carter Schade | So. | D | L | 5-11 | 185 | Mars, Pa. / Lincoln Stars (USHL) |
| 3 | Casey Aman | Fr. | D | R | 6-0 | 185 | Johnstown, Pa. / Powell River Kings (BCHL) |
| 4 | Simon Mack | Jr. | D | R | 5-10 | 180 | Brockville, Ontario / Des Moines Buccaneers (USHL) |
| 5 | Christian Berger | Sr. | D | L | 6-0 | 182 | St. Louis, Mo. / Omaha Lancers (USHL) |
| 6 | Jimmy Dowd Jr. | Sr. | D | R | 5-9 | 161 | Point Pleasant Beach, N.J. / Chicago Steel (USHL) |
| 7 | Carson Dyck | Jr. | F | R | 6-0 | 180 | Lethbridge, Alberta / Okotoks Oilers (AJHL) |
| 8 | Alex Servagno | So. | F | L | 5-9 | 170 | Gibsonia, Pa. / Green Bay Gamblers (USHL) |
| 9 | Xander Lamppa | Sr. | F | L | 6-1 | 205 | Rochester, Minn. / Waterloo Blackhawks (USHL) |
| 11 | Ryan Kirwan | Jr. | F | L | 6-2 | 195 | DeWitt, N.Y. / Green Bay Gamblers (USHL) |
| 12 | Ben Schoen | Jr. | F | R | 5-8 | 150 | Maumee, Ohio / Youngstown Phantoms (USHL) |
| 13 | Danny Dzhaniyev | Jr. | F | L | 5-5 | 150 | Brooklyn, N.Y. / Dubuque Fighting Saints (USHL) |
| 14 | Matt DiMarsico | Fr. | F | L | 6-0 | 180 | Wexford, Pa. / Lincoln Stars (USHL) |
| 15 | Christian Sarlo | Sr. | F | L | 6-0 | 188 | Lynbrook, N.Y. / Lincoln Stars (USHL) |
| 16 | Dylan Lugris | Jr. | F | R | 6-2 | 185 | Buffalo, N.Y. / Jersey Hitmen (NCDC) |
| 17 | Chase McLane | Sr. | F | R | 6-2 | 183 | Trenton, Mich. / Tri-City Storm (USHL) |
| 18 | Aiden Fink | Fr. | F | R | 5-10 | 160 | Calgary, Alberta / Brooks Bandits (AJHL) |
| 19 | Dane Dowiak | Fr. | F | L | 5-10 | 180 | Pittsburgh, Pa. / Tri-City Storm (USHL) |
| 22 | Tanner Palocsik | Gr. | D | R | 5-11 | 190 | Aliquippa, Pa. / Dartmouth (ECAC) |
| 23 | Tyler Paquette | Sr. | F | R | 6-3 | 215 | Collegeville, Pa. / Green Bay Gamblers (USHL) |
| 24 | Jarod Crespo | So. | D | R | 6-0 | 190 | Eastampton, N.J. / Green Bay Gamblers (USHL) |
| 25 | Dylan Gratton | So. | D | L | 6-0 | 180 | Pottstown, Pa. / Sioux City Musketeers (USHL) |
| 27 | Jacques Bouquot | Gr. | F | L | 6-2 | 185 | South Windsor, Conn. / Vermont (Hockey East) |
| 29 | Reese Laubach | Fr. | F | R | 6-0 | 170 | San Jose, Calif. / Omaha Lancers (USHL) |
| 30 | Doug Dorr | Sr. | G | R | 6-4 | 200 | Pittsburgh, Pa. / Youngstown Phantoms (USHL) |
| 31 | Liam Souliere | Sr. | G | L | 5-11 | 180 | Brampton, Ontario / Victoria Grizzlies (BCHL) |
| 33 | Noah Grannan | So. | G | L | 6-2 | 190 | Germantown, Wis. / Sioux Falls Stampede (USHL) |

CAPTAIN: Christian Berger ALTERNATE CAPTAINS: Xander Lamppa, Christian Sarlo

HEAD COACH: Guy Gadowsky (Colorado College '89, 12th season) ASSOCIATE HEAD COACH: Keith Fisher (St. Cloud State '00, 12th season) ASSOCIATE HEAD COACH: Juliano Pagliero (Niagara '09, Third season) ASSISTANT COACH: Andrew Sturtz (Penn State '20, First season)

ALPHABETICAL ROSTER PRONUNCIATION GUIDE

| No. | Name |
|--------------|------------------|
| 3 | Casey Aman |
| 3 5 27 | Christian Berger |
| 27 | Jacques Bouquot |
| 24 | Jarod Crespo |
| 14 | Matt DiMarsico |
| 30 | Doug Dorr |
| 6 | Jimmy Dowd Jr. |
| 19 | Dane Dowiak. |
| 7 | Carson Dyck |
| 13 | Danny Dzhaniyev |
| 18 | Aidan Fink |
| 33 | Noah Grannan |
| 25 | Dylan Gratton |
| 11 | Ryan Kirwan |
| 9 | Xander Lamppa |
| 29 | Reese Laubach |
| 16 | Dylan Lugris |
| 4 | Simon Mack |
| 17 | Chase McLane |
| 23 | Tyler Paquette |
| 22 | Tanner Palocsik |
| 10 | Christian Sarlo |
| | Carter Schade |
| 2 12 | Ben Schoen |
| 8 | |
| | Alex Servagno |
| 31 | Liam Soulière |
| | |

Aman Ah-man Berger Burr-gur (Burger) Jacques Bouquot Jock Boo-co Dowiak Dough-ee-ack Dick Dyck Juh-NEE-yev Gah-DOW-skee Dzhaniyev Gadowsky Kirwan Ker-win Laubach Law-back LOO-Gris Lugris Palocsik Pal-a-sick Paquette Puh-ket Shh-OWN (Shown) Sir-Vag-No Schoen Servagno SUUL-ee-air Soulière.

LIONS BY ELIGIBILITY

Seniors (10): Berger, Bouquot, Dorr, Dowd, Lamppa, McLane, Palocsik, Paquette, Sarlo, Souliere

Juniors (6): Dzhaniyev, Dyck, Kirwan, Lugris, Mack, Schoen

Sophomores (5): Crespo, Grannan, Gratton, Schade, Servagno

Freshmen (5): Aman, DiMarsico, Dowiak, Fink, Laubach

LIONS BY LOCATION

Alberta (2): Dyck, Fink

California (1): Laubach Connecticut (1): Bouquot

Michigan (1): McLane

Minnesota (1): Lamppa,

Missouri (1): Berger

New Jersey (2): Crespo, Dowd

New York (4): Dzhaniyev, Kirwan, Lugris, Sarlo

Ohio (1): Schoen

Pennsylvania (9): Aman, DiMarsico, Dorr, Dowiak, D. Gratton, Palocsik, Paquette, Schade, Servagno

Ontario (2): Mack, Soulière

Wisconsin (1): Grannan

LIONS BY POSITION

Forwards (15): Bouquot, DiMarsico, Dowiak, Dyck, Dzhaniyev, Fink, Kirwan, Lamppa, Laubach, Lugris, McLane, Paquette, Sarlo, Schoen, Servagno,

Defensemen (8): Aman, Crespo, Berger, Dowd, D. Gratton, Mack, Palocsik, Schade

Goalies (3): Dorr, Grannan, Soulière

PENN STATE vs. Lindenwood





MEET COACH GADOWSKY

Guy Gadowsky guides the Nittany Lions in his 24th collegiate season at the helm of an NCAA Division I program and his 12th at Penn State in 2023-24.

AT PENN STATE

This past season, Gadowsky led the Nittany Lions to their third NCAA Tournament appearance over the past six that have been played (The 2020 postseason was canceled due to the COVID-19 pandemic with Penn State sitting No. 7 in the Pair-Wise). Penn State advanced to the Allentown Regional Final following an 8-0 victory over Michigan Tech, the largest shutout in NCAA Tournament history. The Nittany Lions finished the year 22-16-1 registering the second-most wins in a single-season in program history and it was also the fifth



GUY GADOWSKY

Head Coach · 12th Season · Colorado College '89

- · Enters his 24th season as an NCAA Division I Head Coach
- **Overall Record:** 373-370-65 (.502)
- Penn State Record: 200-172-28 (.538)
- Led Penn State back to the NCAA Tournament in 2023
- Back-to-Back NCAA Tournament Appearances in 2017 and 2018
- 2017 Big Ten Tournament Champion | 2019-20 Big Ten Regular Season Champion
- 2014-15 Big Ten Coach of the Year
- Inducted into the Alaska Nanook Hall of Fame in September 2014
- 2007-08 ECAC Hockey Coach of the Year (Princeton)
- 2001-02 CCHA Coach of the Year (Alaska Fairbanks)

20+-win season over the past eight years for Penn State under Gadowsky.

Led by goaltender Liam Souliere, Penn State improved drastically on the defensive side of the puck lowering its goals-against average by nearly a half goal per game from the 2021-22 campaign. Souliere had one of the best seasons in program history between the pipes as his 2.43 goalsagainst average set a new Penn State single-season record while his 19 wins are the second-most all time and his .917 save percentage is the third best mark.

Penn State climbed to as high as No. 5 during the 2022-23 season and became the first team in NCAA history to defeat separate No. 1 ranked teams in back-toback weeks when they defeated No. 1 Michigan and No. 1 Minnesota on consecutive weekends in November. The Nittany Lions finished the year with a No. 8 final ranking in both national polls to tie their highest finish all-time.

In 2021-22, Gadowsky led the Nittany Lions back to the Big Ten semifinals for the seventh-straight season and the eighth time overall in the nine-year history of the conference. Both marks tie for the most all-time.

Penn State became the first road team in league history to win a best-of-three quarterfinal series defeating No. 12 Ohio State in back-to-back games after starting in a one-game hole following an opening game loss.

Throughout the 2021-22 season, Penn State had marquee wins against No. 6 North Dakota in the first-ever meeting between the two schools. The Nittany Lions defeated the Fighting Hawks, 6-4, in front of a sold-out crowd at Bridgestone Arena in Nashville, Tennessee during the 2021 US Hockey Hall of Fame Game. The Nittany Lions also defeated No. 7 Minnesota on the road for just the sixth time in program history. Gadowsky also saw former captain Brandon Biro '20 make his NHL debut as he suited up for the Buffalo Sabres back in February becoming the third former Nittany Lion to lace 'em up in the show.

HC

In a season unlike any other in 2020-21, Gadowsky led Penn State back to the Big Ten semifinals for the sixth consecutive season and the seventh time overall as he became the winningest coach in the history of the tournament after securing his 11th victory in B1G tournament play.

The Bench Boss registered his 150th career victory at Penn State in his 300th game as Nittany Lion head coach on January 9, 2021 at Ohio State.

Penn State captain Alex Limoges went on to sign an AHL contract with the San Diego Gulls and in just 23 games scored 11 goals while adding 10 assists for 21 points.

Following the season Aarne Talvitie inked his entry-level, NHL contract with the New Jersey Devils while earlier in the season former Nittany Lion Peyton Jones also put pen to paper on an NHL contract giving Penn State six NHL signees in the past two seasons and 10 overall.

Near the conclusion of the 2020-21 NHL season former Penn State forward Brett Murray (2017-18) made his NHL debut with the Buffalo Sabres becoming the second Nittany Lions to skate in an NHL contest.

Gadowsky led Penn State to its first-ever Big Ten regular-season championship during the 2019-20 season with a single-season program record 12 conference victories and 41 points. The Penn State bench boss was named a finalist for the Big Ten Coach of the Year award while leading the Nittany Lions to the Big Ten Tournament semifinals for the sixth time in the seven-year history of the conference. Penn State earned a first-round bye straight to the semifinals.

Gadowsky secured his seventh career 20-

WELCOME TO HOCKEY VALLEY



win season and his fourth in the past five years at Penn State in 2019-20 becoming one of just two Big Ten programs to have four 20-win seasons over the past five years. He also had the Nittany Lions in line for their third NCAA Tournament appearance before the postseason was canceled due to the Covid-19 pandemic with Penn State finishing the season No. 7 in the final PairWise rankings marking the highest finish in program history.

Gadowsky registered his 300th career victory in October against Sacred Heart.

In 2019-20 he coached Penn State's first-ever CCM/AHCA All-Americans as both Cole Hults and Nate Sucese landed on the Second-Team West while also being named First-Team All-Big Ten. Hults earned Penn State's first-ever Big Ten Player of the Year honors while also garnering Big Ten Defensive Player of the Year while Sucese took over as the program's all-time leader in goals (61) and points (140) during the 2019-20 season.

At the conclusion of the season the Nittany Lions saw four players sign NHL entry-level contracts while three others signed AHL deals.

In 2018-19, Gadowsky led Penn State to its second-highest win total in program history with 22, and became the winningest coach in Big Ten Tournament history, compiling a 10-6 record over six seasons. The Nittany Lions returned to the Big Ten Championship game for the second time in the past three seasons, but dropped a tough 3-2 decision at Notre Dame.

Penn State secured its most Big Ten wins in program history with 11 while its 35 points were also the most in a single season. The Nittany Lions once again led the nation in goals per game with a new single-season record of 4.54 while also setting single-season records for goals (177), assists (301) and points (478), each of which were also tops in the nation.

Gadowsky saw sophomore Alex Limoges become the first Nittany Lion ever to lead the nation in points as he set a single-season program record with 50 while his 23 goals were also a new program standard and ranked tied for second in the nation.

Sophomore Evan Barratt became just the fourth player in program history and third in the last three seasons to earn first-team All-Big Ten honors. Barratt, along with teammate Aarne Talvitie, also became the first Nittany Lions ever to represent their countries at the IIHF World Junior Championship. Talvitie captained Finland to the gold medal while Barratt helped Team USA take home the silver.

Despite the win total and records the Nittany Lions fell one spot short of the NCAA Tournament, finishing the season at No. 16 in the PairWise rankings.

Gadowsky led his Nittany Lions to their

second-straight NCAA Tournament in 2017-18. Penn State was able to take the short drive down to Allentown, Pennsylvania, as it served as host for the Midwest Regional. The Nittany Lions' season was cut short at the hands of the Denver Pioneers, 5-1, in the NCAA Midwest Regional semifinal.

Earlier in the 2017-18 season, Gadowsky secured his 100th career victory at Penn State, also the 100th victory for the program, a 5-1 win over Minnesota on February 23, 2018. That victory was the start of the Nittany Lions first-ever sweep of the Golden Gophers, which secured home ice for Penn State in the Big Ten Tournament quarterfinals. Penn State went on to sweep Minnesota in two games, clinching the series and its fourth B1G Semifinal appearance in five years.

Junior Andrew Sturtz became just the second member of the 100-point club at Penn State in 2017-18 and the all-time leading goal scorer in program history. Sturtz graduated early and signed an NHL deal with the Ottawa Senators.

Gadowsky also coached Trevor Hamilton to a Big Ten Defensive Player of the Year award, the first major conference honor awarded to a Nittany Lion. To that point, Hamilton joined Casey Bailey and Vince Pedrie as the only first-team All-Conference members in program history.

In 2016-17, Gadowsky led Penn State to its most successful season ever, compiling a record of 25-12-2. Penn State won the 2017 Big Ten Tournament and earned its first-ever NCAA Tournament appearance, falling one game shy of the Frozen Four. The Nittany Lions defeated Union 10-3, tying the record for most goals in a team's tournament debut, before bowing out to eventual national champion Denver, 6-3, in the Midwest Regional final.

Penn State opened the 2016-17 season 13-1-1 using a program-best 11-game winning streak. The Nittany Lions also earned their first-ever uscho.com No. 1 national ranking on Jan. 17, 2017, with a 16-2-1 record. Penn State finished the season as the highest-scoring team in the country, averaging 4.10 goals per game.

The 2016-17 Nittany Lions also set numerous single-season team records on offense, including most goals (160), assists (265), points (425), shots (1,719), goals/gm (4.10) and shots/gm (44.1) to go along with the program-best 25 victories.

Penn State had its first 20-win season under Gadowsky in 2015-16, finishing third in the Big Ten with a 21-13-4-1 overall record.

Penn State rose as high as 14th in the uscho.com National Poll in the 2015-16 campaign. On February 6, the Nittany Lions earned their first-ever victory at Minnesota's Mariucci Arena as they defeated the Gophers 5-3.

PSU secured a 5-2 triumph over Wisconsin

in the Big Ten quarterfinals before a loss to eventual champion Michigan in the semifinals.

Of Gadowsky's 24 players on the 2015-16 roster, eight signed professional contracts in the off-season ranging from the ECHL, AHL, NHL and Europe.

His 2014-15 Nittany Lions exceeded expectations all season, with a winning record in overall action (18-15-4) and Big Ten play (10-9-1-0), while earning the program's first national ranking. Despite being picked sixth in the preseason, Gadowsky's team was in the hunt for a Big Ten title until the final weekend of the season.

Under Gadowsky's tutelage, junior Casey Bailey led the Big Ten in scoring and parlayed his outstanding season into a twoyear contract with the Toronto Maple Leafs. Bailey was an All-Big Ten first-team honoree, while six other Nittany Lions earned honorable-mention recognition from the league coaches.

The 2014-15 season also saw Gadowsky reach the 200-win plateau in historic fashion when his Lions knocked off No. 4 UMass Lowell, 4-1 on Nov. 15, 2014. The program's rise from its first year in the Big Ten to its sophomore campaign saw gains of 10 wins overall and seven wins in conference play.

Penn State earned wins over every Big Ten team in 2014-15 including a season sweep of perennial power Wisconsin and a first win over Big Ten champion Minnesota on THON Night.

During the 2013-14 campaign, the bench boss guided the Nittany Lions in its first season of Big Ten Conference play. Penn State faced seven NCAA tournament teams and three Frozen Four participants, and capped its season with a 2-1 double-overtime victory against Michigan in the Big Ten quarterfinals.





ble-digit wins (13-14-0) during their inaugu- professional contracts, with Kevin Westgarth ral NCAA Division I season in 2012-13, with playing for the Stanley Cup champion Los The Edmonton, Alberta, native played colseveral marquee victories, including wins Angeles Kings in 2011-12. Gadowsky also legiately at Colorado College from 1985-against three future Big Ten opponents coached two ECAC and Ivy League Players 89, serving as team captain as a senior, (Michigan State, Ohio State, Wisconsin). of the Year as Lee Jubinville (2008) and Zane while also earning the team's Rodman Penn State also topped Vermont at Well's Kalemba (2009) each won the award in their Award, given for outstanding leadership Fargo Arena in front of the largest crowd junior seasons. to watch a college hockey game in an NHL barn (19,529).

Gadowsky steered Penn State's final season AT ALASKA in the ACHA in 2011-12, while recruiting for Gadowsky spent five seasons as head coach on a seven-year professional career that the future. That team went 29-5-0. of Alaska (1999-2004), where he took a team included stops with the ECHL's Richmond

AT PRINCETON

2023-24 PENN STATE HOCKEY

Before arriving in Happy Valley, Gadowsky served as Princeton's bench boss for seven seasons. In his first five years as head coach, the Tigers improved their win total in each season. In 2008-09, Princeton captured a program-record 22 victories and earned its second-straight NCAA Tournament appearance.

Gadowsky took a program that had a won a combined eight games in the two seasons prior to his arrival and guided it to both the crowns in 2007-08. The team earned its first NCAA Tournament berth since 1998, and Gadowsky garnered ECAC Hockey Coach of the Year honors and was a finalist for the Spencer Penrose Award, presented Before joining the collegiate ranks, Gadowsto Division I hockey's top coach. He was ky spent three seasons (1996-99) as head also named Inside College Hockey National coach and director of hockey operations Coach of the Year.

Gadowsky led the Nittany Lions to dou- More than 20 Tiger players went on to sign PLAYING CAREER

that had not won more than 14 games in any Renegades, the IHL's San Diego Gulls of the previous five seasons since joining and the AHL's St. John's Maple Leafs and the then-Central Collegiate Hockey Association. After two rebuilding seasons, the 2002 saved his best season for last as he totaled CCHA Coach of the Year led the Nanooks, 52 goals and 29 assists for the Fresno Falranked 11th nationally at the end of the sea- cons in 1995-96. He earned league MVP son, to their only 20-win campaign since and first-team all-star recognition. joining the conference. He followed that up Gadowsky also competed with the Canadiwith 15 wins in 2002-03 and 16 victories his an National Team and played professionally last season.

Alaska twice hosted the first round of the during the 1993-94 season. CCHA playoffs in a three-year span, a feat never accomplished prior to Gadowsky's arrival. During his tenure with the Nanooks, PERSONAL LIFE his teams set school records for team grade-

BEFORE COLLEGE COACHING

for the Fresno Falcons of the West Coast Hockey League. He led the squad to the playoffs in each season and left the team as the winningest coach in franchise history. In his first season, Gadowsky posted a 38-win campaign and garnered WCHL Coach of the Year accolades.

and sportsmanship. A three-time WCHA All-Academic team member, he collected 46 points in 134 career games.

Upon graduation, Gadowsky embarked Prince Edward Island Senators. Gadowsky

in Austria, the Netherlands and Sweden

Gadowsky and his wife, Melissa, have two sons, Mac and Magnus, and a daughter, Mia

Finish

6th

4th

Postseason

Big Ten Semifinals

Big Ten Quarters

GADOWSKY CAREER COLLEGE COACHING RECORD

| At Alaska | | Pct. | Conference | Pct. | Finish | Postseason | At Penn S | State | Pct. | Conference |
|------------|------------|------|------------|------|------------|------------------|--------------------|---------------------|--------------|-----------------------|
| 1999-2000 | 6-25-3 | .221 | 4-22-2 | .200 | 12th | - | 2012-13 | 13-14-0 | .481 | - |
| 2000-01 | 9-19-8 | .361 | 7-14-7 | .375 | T-9th | | 2013-14 | 8-26-2 | .250 | 3-16-1-0 |
| 2001-02 | 22-12-3 | .635 | 15-10-3 | .589 | 4th | CCHA Semifinals | 2014-15 | 18-15-4 | .541 | 10-9-1 |
| 2002-03 | 15-14-7 | .514 | 10-11-7 | .482 | T-8th | CCHA First Round | 2015-16 | 21-13-4 | .605 | 10-9-1-1 |
| 2003-04 | 16-19-1 | .458 | 14-13-1 | .518 | 6th | CCHA First Round | 2016-17 2017-18 | 25-12-2 18-15-5 | .676 .539 | 10-9-1-0 9-10-5-2 |
| At UAF | 68-89-22 | .441 | 50-70-20 | .462 | | 3 CCHA Tourneys | 2017-18 | 22-15-2 | .605 | 9-10-5-2 11-12-1-1 |
| | | | | | | | 2019-20 | 20-10-4 | .647 | 12-8-4-1 |
| At Princet | on | Pct. | Conference | Pct. | Finish | Postseason | 2020-21 | 10-12-0 | .455 | 7-11-0-2-1 |
| 2004-05 | 8-20-3 | .306 | 6-14-2 | .318 | 10th | ECAC First Round | 2021-22 | 17-20-1 | .474 | 6-17-1-1-1 |
| 2005-06 | 10-18-3 | .371 | 7-12-3 | .386 | T-9th | ECAC First Round | 2022-23 | 22-16-1 | .595 | 10-13-1-0-3 |
| 2006-07 | 15-16-3 | .485 | 10-10-2 | .500 | T-6th | ECAC Quarters | 2023-24 At PSU | 6-4-3 200-172-28 | .577 | 1-2-3-0-0-2 |
| 2007-08 | 21-14-0 | .600 | 14-8-0 | .636 | 2nd* | NCAA First Round | Career | 373-370-65 | | |
| 2008-09 | 22-12-1 | .643 | 14-8-0 | .636 | 2nd | NCAA First Round | Galeel | 373-370-03 | .502 | 200-200-30-9 |
| 2009-10 | 12-16-3 | .435 | 8-12-2 | .409 | 8th | ECAC First Round | | M | ILE | STONE |
| 2010-11 | 17-13-2 | .562 | 11-9-2 | .545 | T-4th | ECAC First Round | 1 | C | ct. 9, | 1999 |
| at PU | 105-109-15 | .491 | 70-73-11 | .490 | | 2 NCAA Tourneys | 50 | J F | eb. 23 | 3, 2003 |
| | | | | * | Won ECAC 1 | Fournament title | 10 | D N | 1arch | 3, 2007 |

.525 3rd Big Ten Semifinals NCAA Regional Final .525 4th .479 4th NCAA Regional Semis .479 4th **Big Ten Final** .583 Canceled - COVID 1st .389 -0 5th **Big Ten Semifinals** .292 -1 5th Big Ten Semifinals 3-0.458 6th NCAA Regional Final 5-3.434 -5-3.446

ce Pct.

.175

.525

E VICTORIES

| 1_ | Oct. 9, 1999 |
|------------|---------------|
| 50 | Feb. 23, 2003 |
| 100 | March 3, 2007 |
| <u>150</u> | Jan. 4, 2010 |
| 200 | Nov. 15, 2014 |
| 250 | Feb. 10, 2017 |
| 300 | Oct. 12, 2019 |
| 350 | Oct. 20, 2022 |
| | |

Ĩ

5-1 vs. Ohio State 2-1 vs. Miami 2-1 (OT) vs. Brown 4-3 (OT) vs. #12 Quinnipiac 4-1 at #4 UMass Lowell 6-3 at #17 Wisconsin 5-4 vs. Sacred Heart 6-2 vs. St. Thomas

WELCOME TO HOCKEY VALLEY

GOPSUSPORTS.COM

GOPSUSPORTS.COM

GADOWSKY NOTES

PENN STATE (2011-present)

Named Nittany Lion bench boss April 2011

Back-to-Back NCAA Tournaments, 2017
 & 2018

• Four 20-win seasons, 2015-16, 2016-17, 2018-19 & 2019-20

• 2014-15 B1G Coach of the Year

• 2019-20 B1G Coach of the Year Finalist 33 Big Ten Distinguished Scholars, including a Big Ten best six in 2019-20 and seven in 2021-22

6 First-Team All-Big Ten honorees

31 All-Big Ten honorees

25 wins in 2016-17, a school record **143** Academic All-Big Ten members, including leading totals in 2013-14 (15), 2014-15 (18) and 2015-16 (16)

1 CoSIDA Academic All-District honoree

1 Big Ten Tournament Championship in 20171 B1G regular-season Championship in 2019-20

1 NCAA Victory in 2017

PRINCETON (2004-11)

• Served as Princeton's head coach for 7 years

• 2007-08 ECAC Hockey Coach of the Year

• Coached Rhodes Scholar Landis Stankievech, Hockey Humanitarian Award winner Eric Leroux and Stanley Cup champion Kevin Westgarth

• Left Princeton with highest winning percentage among all Tiger head coaches since 1934

• Guided Princeton to two of its three NCAA tournaments since 1947-48

1 ECAC Hockey Championship (2008)

1 Outright Ivy League Championship (2007-08)

First in Princeton hockey history

2 NCAA Tournament Appearances2 Hobey Baker Memorial Award finalists

4 All-Americans

21 Wins in 2007-08, a school record

22 Wins in 2008-09, another school record

65 ECAC Hockey All-Academic Team honors

ALASKA (1999-2004)

• Led Alaska to its only 20-win season in 2001-02 since joining the then-CCHA in 1994-95

• 2001-02 CCHA Coach of the Year and Spencer Penrose Award finalist

• Set school records for team GPA, wins and attendance

PENN STATE GAME NOTES HEAD COACH GUY GADOWSKY



14-15





CASEY AMAN

Freshman • D • 6-0 • 185 • Johnstown, Pa. • Powell River Kings (BCHL)

CAREER STATS

3

5

| Year | GP | G | Α | PTS | +/- | P-PIM | PP | SH | GW |
|---------|----|---|---|-----|-----|-------|----|----|----|
| 2023-24 | | | 0 | 0 | -1 | 0-0 | 0 | 0 | 0 |
| Total | 8 | 0 | 0 | 0 | -1 | 0-0 | 0 | 0 | 0 |

NHL: FREE AGENT

| <u>Career Stats vs. Big Ten Teams</u> | | | | | | | | |
|---------------------------------------|-------|-------|---------|--------|--|--|--|--|
| Team | Games | Goals | Assists | Points | | | | |
| Minnesota | 0 | 0 | 0 | 0 | | | | |
| Ohio State | 0 | 0 | 0 | 0 | | | | |
| Michigan | 2 | 0 | 0 | 0 | | | | |
| Michigan State | 2 | 0 | 0 | 0 | | | | |
| Wisconsin | 0 | 0 | 0 | 0 | | | | |
| Notre Dame | 2 | 0 | 0 | 0 | | | | |
| Totals | 4 | 0 | 0 | 0 | | | | |

| <u>Career Highs</u> | |
|---------------------|---|
| Points N// | 4 |
| GoalsN/A | |
| AssistsN/A | 4 |
| Point StreakN// | 4 |
| Goal StreakN/A | 4 |
| Assist Streak N/A | 4 |
| | |

<u>Miscellaneous</u>

| Multi-Point Games | N/A |
|-------------------|-----|
| Multi-Goal Games | N/A |
| First Point | N/A |
| First Goal | N/A |
| First Assist | N/A |
| Last Point | N/A |
| Last Goal | N/A |
| Last Assist | N/A |
| | |

| | C |
|-----|--------------------|
| 301 | Sei |
| | |
| | Y 2 2 |

| | STI | | ЕD | | |
|--|-----|---------|----|-------|--|
| | | T T T N | | 7 1 7 | |
| | | | | | |

Senior • D • 6-0 • 182 • St. Louis, Mo. • Omaha Lancers (USHL)

CAREER STATS

| Year | GP | G | Α | PTS | +/- | P-PIM | PP | SH | GW |
|---------|-----|---|----|-----|-----|-------|----|----|----|
| 2020-21 | 22 | 0 | 1 | 1 | -10 | 5-21 | 0 | 0 | 0 |
| 2021-22 | 38 | 2 | 13 | 15 | -2 | 3-6 | 1 | 0 | 0 |
| 2022-23 | 39 | 5 | 15 | 20 | +8 | 8-16 | 1 | 0 | 0 |
| 2023-24 | 13 | 1 | 3 | 4 | +2 | 1-2 | 0 | 0 | 0 |
| Total | 112 | 8 | 32 | 40 | -2 | 17-45 | 2 | 0 | 0 |
| | | | | | | | | | |

NHL: FREE AGENT

| Career Stats vs. Big Ten Teams | | | | | | | | |
|--------------------------------|-------|-------|---------|--------|--|--|--|--|
| Team | Games | Goals | Assists | Points | | | | |
| Minnesota | 11 | 0 | 2 | 2 | | | | |
| Ohio State | 16 | 0 | 3 | 3 | | | | |
| Michigan | 13 | 0 | 6 | 6 | | | | |
| Michigan State | 14 | 2 | 5 | 7 | | | | |
| Wisconsin | 13 | 0 | 4 | 4 | | | | |
| Notre Dame | 15 | 0 | 3 | 3 | | | | |
| Totals | 82 | 2 | 23 | 25 | | | | |

<u>Career Highs</u>

| Points | 2 (6x, Last vs. MTU - 3/24/23) |
|---------------|--------------------------------|
| Goals 2 (v | vs. Michigan State - 11/18/22) |
| Assists 2 (3 | x, Last at Michigan - 1/28/23) |
| Point Streak | 3 (2x, Last 10/7/22 -10/13/22) |
| Goal Streak | |
| Assist Streak | |

<u>Miscellaneous</u>

| Multi-Point Games 0/6 (Last, 3/24/23) |
|---|
| Multi-Goal Games 0/1 (Last, 11/18/22) |
| First Pointvs. Michigan State (1/16/21) |
| First Goal vs. LIU (10/4/21) |
| First Assistvs. Michigan State (1/16/21) |
| Last Pointat Michigan (11/18/23) |
| Last Goal vs. Alaska-Anchorage (10/27/23) |
| Last Assistat Michigan (11/18/23) |



PENN STATE GAME NOTES

GAMES

14-15



NHL: FREE AGENT

| JACQUES E | |
|--------------------|--|
| ╔┛┚┿╲╘╹╲╘╏╘╏╍┼╼╶╗╺ | |
| | |

Graduate Student • F • 6-2 • 190 • South Windsor, Conn. • Vermont (Hockey East)

CAREER STATS GP G PTS +/-P-PIM PP SH GW Year Α 2019-20 0 14 -4 33 З 11 6-12 1 0 2020-21' 12 2 З 5 2 1-2 0 0 0 2021-22* 6 9 -2 6-12 0 35 15 0 1 2022-23* 29 6 10 16 -4 2-4 5 0 1 2023-24 11 3 8 +2 1-2 0 0 11 1 Total 120 20 41 61 -6 16-32 7 1 1

*at Vermont

| <u>Career Stats vs. Big Ten Teams</u> | | | | | | | | | |
|---------------------------------------|-------|-------|---------|--------|--|--|--|--|--|
| Team | Games | Goals | Assists | Points | | | | | |
| Minnesota | 0 | 0 | 0 | 0 | | | | | |
| Ohio State | 0 | 0 | 0 | 0 | | | | | |
| Michigan | 2 | 1 | 2 | 3 | | | | | |
| Michigan State | 2 | 0 | 2 | 2 | | | | | |
| Wisconsin | 0 | 0 | 0 | 0 | | | | | |
| Notre Dame | 0 | 0 | 0 | 0 | | | | | |
| Totals | 4 | 1 | 4 | 5 | | | | | |

Career Highs

Points2 (10x, Last at Michigan - 11/17/23) Goals 1 (20x, Last at Michigan - 11/17//23) Assists2 (4x, Last vs. Holy Cross - 10/22/22) Point Streak 5 (2x, Last 10/27/23 - current) Assist Streak....4 (2x, Last 11/10/23 - current)

Miscellaneous

| Multi-Point Games | 2/10 (Last, 11/17/23) |
|-------------------|-----------------------|
| First Point at | Clarkson (10/18/19) |
| First Goal | at UConn (12/7/19) |
| First Assist at | Clarkson (10/18/19) |
| Last Pointat | Michigan (11/18/23) |
| Last Goalat | Michigan (11/17/23) |
| Last Assistat | Michigan (11/18/23) |
| | |

| JAR | | 511 | 75 | ۲U | | | 24 | | |
|--------------|-------------|----------|--------|-----------|---------|------------|------|----|----|
| Sophomore | • D • 6-0 • | 190 • Se | ven La | kes, N.C. | • Greer | n Bay G (U | SHL) | | |
| CAREER STATS | | | | | | | | | |
| Year | GP | G | Α | PTS | +/- | P-PIM | PP | SH | GW |
| 2022-23 | 33 | 2 | 8 | 10 | -1 | 6-15 | 1 | 0 | 0 |
| 2023-24 | 12 | 1 | 0 | 1 | -5 | 6-12 | 1 | 0 | 1 |

11

-6

12-27

2

0

1

NHL: FREE AGENT

Total

| <u>Career Stats vs. Big Ten Teams</u> | | | | | | | | |
|---------------------------------------|-------|-------|---------|--------|--|--|--|--|
| Team | Games | Goals | Assists | Points | | | | |
| Minnesota | 4 | 0 | 0 | 0 | | | | |
| Ohio State | 6 | 0 | 1 | 1 | | | | |
| Michigan | 6 | 0 | 0 | 0 | | | | |
| Michigan State | 6 | 1 | 2 | 3 | | | | |
| Wisconsin | 4 | 0 | 3 | 3 | | | | |
| Notre Dame | 4 | 0 | 1 | 1 | | | | |
| Totals | 30 | 1 | 7 | 8 | | | | |

45

3

8

Career Highs

Points2 (2x, Last vs. MTU - 3/24/23) Goals1 (3x, Last vs. SLU - 10/14/23) Assists2 (vs. Wisconsin - 2/24/23) Goal Streak.....N/A Assist Streak...... 2 (11/18/22 - 11/19/22)

Miscellaneous

| Multi-Point Games 0/2 (Last, 3/24/23) |
|--|
| First Pointat Wisconsin (10/28/22) |
| First Goal N/A |
| First Assistat Wisconsin (10/28/22) |
| Last Point at St. Lawrence (10/14/23) |
| Last Goal at St. Lawrence (10/14/23) |
| Last Assistvs. Michigan Tech (3/24/23) |
| |



14

30

MATT DIMARSICO

Freshman • F • 6-0 • 180 • Wexford, Pa. • Green Bay Gamblers (USHL)

CAREER STATS

| Year | GP | G | Α | PTS | +/- | P-PIM | PP | SH | GW |
|---------|----|---|---|-----|-----|-------|----|----|----|
| 2023-24 | 13 | 3 | 7 | 10 | -2 | 3-6 | 0 | 0 | 0 |
| Total | 13 | 3 | 7 | 10 | -2 | 3-6 | 0 | 0 | 0 |

NHL: FREE AGENT

| <u>Career Stats vs. Big Ten Teams</u> | | | | | | | | | | |
|---------------------------------------|-------|-------|---------|--------|--|--|--|--|--|--|
| Team | Games | Goals | Assists | Points | | | | | | |
| Minnesota | 0 | 0 | 0 | 0 | | | | | | |
| Ohio State | 0 | 0 | 0 | 0 | | | | | | |
| Michigan | 2 | 1 | 5 | 6 | | | | | | |
| Michigan State | 2 | 1 | 0 | 1 | | | | | | |
| Wisconsin | 0 | 0 | 0 | 0 | | | | | | |
| Notre Dame | 2 | 0 | 1 | 1 | | | | | | |
| Totals | 6 | 2 | 6 | 8 | | | | | | |

<u>Career Highs</u>

| | Points 4 (at Michigan - 11/18/23) |
|---|---|
| ŀ | Goals 1 (3x, Last at Michigan - 11/17/23) |
| ļ | Assists 4 (at Michigan - 11/18/23) |
| | Point Streak2 (2x, Last 11/17/23 - current) |
| ŀ | Goal Streak N/A |
| ŀ | Assist Streak2 (11/17/23 - current) |

<u>Miscellaneous</u>

| Multi-Point Games 2/2 (Last, 11/18/23) |
|---|
| Multi-Goal Games N/A |
| First Pointat LIU (10/7/23) |
| First Goalat LIU (10/7/23) |
| First Assist. vs. Alaska-Anchorage (10/26/23) |
| _ast Pointat Michigan (11/18/23) |
| _ast Goalat Michigan (11/17/23) |
| _ast Assistat Michigan (11/18/23) |
| |

| D | OŬ | G I | DOF | R | |
|---|----|-----|-----|---|--|
| | | | | | |

Senior \cdot G \cdot 6-4 \cdot 200 \cdot Pittsburgh, Pa. \cdot Youngstown Phantoms (USHL)

CAREER STATS

| Year | GP-GS | MIN | GA | SV | GAA | SV% | W-L-T | SO |
|---------|-------|-------|----|----|------|-------|-------|----|
| 2021-22 | 1-0 | 05:19 | 0 | 1 | 0.00 | 1.000 | 0-0-0 | 0 |
| 2022-23 | 0-0 | 0:00 | 0 | 0 | 0.00 | 0.00 | 0-0-0 | 0 |
| 2023-24 | 0-0 | 0:00 | 0 | 0 | 0.00 | 0.00 | 0-0-0 | 0 |
| Total | 1-0 | 05:19 | 0 | 1 | 0.00 | 1.000 | 0-0-0 | 0 |

NHL: FREE AGENT

| | Career | Stats | VS. | Big | Ten | Tear | ns | |
|---------------|--------|-------|-----|-----|------|-------|-------|----|
| Year | GP-GS | MIN | GA | sv | GAA | SV% | W-L-T | SO |
| Minnesota | 0-0 | 00:00 | 0 | 0 | 0.00 | .000 | 0-0-0 | 0 |
| Ohio State | 1-0 | 5:19 | 0 | 1 | 0.00 | 1.000 | 0-0-0 | 0 |
| Michigan | 0-0 | 00:00 | 0 | 0 | 0.00 | .000 | 0-0-0 | 0 |
| Michigan Stat | e 0-0 | 00:00 | 0 | 0 | 0.00 | .000 | 0-0-0 | 0 |
| Wisconsin | 0-0 | 00:00 | 0 | 0 | 0.00 | .000 | 0-0-0 | 0 |
| Notre Dame | 0-0 | 00:00 | 0 | 0 | 0.00 | .000 | 0-0-0 | 0 |
| Total | 1-0 | 5:19 | 0 | 1 | 0.00 | 1.000 | 0-0-0 | 0 |

<u>Career Highs</u>

| | 1 (vs. Ohio State - 1/29/22) |
|-----------|------------------------------|
| Saves/Per | 1 (vs. Ohio State - 1/29/22) |
| Shutouts | n/a |
| Assists | n/a |

<u>Miscellaneous</u>

| Starting Streak | n/a |
|-------------------|-----|
| Appearance Streak | n/a |

PENN STATE GAME NOTES



GAMES

14-15



| JIMMY DOWD | |
|------------|-------|
| | J 1 1 |

6

19

Senior • D • 5-9 • 161 • Point Pleasant Beach. N.J. • Chicago Steel (USHL)

CAREER STATS

| | Year | GP | G | Α | PTS | +/- | P-PIM | PP | SH | GW |
|---|---------|-----|---|----|-----|-----|-------|----|----|----|
| | 2020-21 | 20 | 2 | 8 | 10 | +7 | 2-4 | 1 | 0 | 0 |
| | 2021-22 | 37 | 3 | 18 | 21 | -10 | 12-32 | 1 | 0 | 0 |
| 1 | 2022-23 | 38 | 4 | 15 | 19 | +10 | 11-36 | 0 | 0 | 2 |
| | 2023-24 | 7 | 0 | 3 | 3 | -2 | 2-15 | 0 | 0 | 0 |
| | Total | 102 | 9 | 44 | 53 | +5 | 27-87 | 2 | 0 | 2 |
| | | | | | | | | | | |

NHL: FREE AGENT

| Car | eer Stat | s vs. Big | Ten Tea | <u>ns</u> |
|----------------|----------|-----------|---------|-----------|
| Team | Games | Goals | Assists | Points |
| Minnesota | 9 | 1 | 4 | 5 |
| Ohio State | 16 | 3 | 8 | 11 |
| Michigan | 13 | 1 | 4 | 5 |
| Michigan State | 14 | 1 | 8 | 9 |
| Wisconsin | 13 | 0 | 6 | 6 |
| Notre Dame | 15 | 2 | 1 | 3 |
| Totals | 80 | 8 | 31 | 39 |

<u>Career Highs</u>

| Points3 (2x, last vs. Wisconsin, 1/22/22) | |
|--|--|
| Goals 2 (vs. Notre Dame, 1/8/22) | |
| Assists | |
| Point Streak3 (4x, Last 11/10/23 - 11/17/23) | |
| Goal Streakn/a | |
| Assist Streak.3 (3x, Last 11/10/23 - 11/17/23) | |

Miscellaneous

| Multi-Point Games 0/13 (Last, 3/24/23) |
|--|
| Multi-Goal Games 0/1 (Last, 1/8/22) |
| First Pointat Wisconsin (11/24/20) |
| First Goalvs. Michigan (12/3/20) |
| First Assistat Wisconsin (11/24/20) |
| Last Pointat Michigan (11/17/23) |
| Last Goal at Ohio State (2/4/23) |
| Last Assistat Michigan (11/17/23) |
| |

DANE DOWIAK

Freshman • F • 5-10 • 180 • Pittsburgh, Pa. • Tri-City Storm (USHL)

CAREER STATS

| Year | | | | | | P-PIM | | | GW |
|---------|----|---|---|---|----|-------|---|---|----|
| 2023-24 | 12 | 1 | 2 | 3 | -4 | 1-2 | 0 | 0 | 0 |
| Total | 12 | 1 | 2 | 3 | -4 | 1-2 | 0 | 0 | 0 |

NHL: FREE AGENT

| | - | <u>s vs. Big</u> | · | |
|----------------|-------|------------------|---------|--------|
| Team | Games | Goals | Assists | Points |
| Minnesota | 0 | 0 | 0 | 0 |
| Ohio State | 0 | 0 | 0 | 0 |
| Michigan | 2 | 1 | 0 | 1 |
| Michigan State | 2 | 0 | 0 | 0 |
| Wisconsin | 0 | 0 | 0 | 0 |
| Notre Dame | 2 | 0 | 0 | 0 |
| Totals | 6 | 1 | 0 | 1 |

| Career Highs | |
|----------------------------------|-----------|
| Points 1 (3x, Last at Michigan - | 11/17/23) |
| Goals1 (at Michigan - | 11/17/23) |
| Assists1 (2x, Last vs. AIC - | 10/21/23) |
| Point Streak | N/A |
| Goal Streak | N/A |
| Assist Streak | N/A |

Miscellaneous

| Multi-Point Games N/A |
|--|
| Multi-Goal Games N/A |
| First Pointat St. Lawrence (10/14/23) |
| First Goalat Michigan (11/17/23) |
| First Assistat St. Lawrence (10/14/23) |
| Last Pointat Michigan (11/17/23) |
| Last Goalat Michigan (11/17/23) |
| Last Assistvs. AIC (10/21/23) |
| |



CARSON DYCK



Junior • F • 6-0 • 180 • Lethbridge, Alberta • Okotoks Oilers (AJHL)

CAREER STATS

| | Year | GP | G | Α | PTS | +/- | P-PIM | PP | SH | GW |
|---|---------|----|---|----|-----|-----|-------|----|----|----|
| 7 | 2021-22 | 29 | 1 | 10 | 11 | -1 | 8-16 | 0 | 0 | 0 |
| | 2022-23 | 2 | 0 | 0 | 0 | -1 | 0-0 | 0 | 0 | 0 |
| | 2023-24 | 13 | 0 | 2 | 2 | -2 | 3-6 | 0 | 0 | 0 |
| | Total | 44 | 1 | 12 | 13 | -4 | 11-22 | 0 | 0 | 0 |

NHL: FREE AGENT

| <u>Career Stats vs. Big Ten Teams</u> | | | | | |
|---------------------------------------|-------|-------|---------|--------|--|
| Team | Games | Goals | Assists | Points | |
| Minnesota | 3 | 0 | 2 | 2 | |
| Ohio State | 5 | 0 | 1 | 1 | |
| Michigan | 6 | 0 | 0 | 0 | |
| Michigan State | 6 | 1 | 0 | 1 | |
| Wisconsin | 3 | 0 | 1 | 1 | |
| Notre Dame | 4 | 0 | 0 | 0 | |
| Totals | 27 | 1 | 4 | 5 | |

<u>Career Highs</u>

| Points2 (2x, Last at St. Thomas - 11/23/21) |
|--|
| Goals 1 (vs. Michigan State 12/4/21) |
| Assists2 (2x, Last at St. Thomas - 11/23/21) |
| Point Streak2 (2x, Last 2/18/22 - 2/19/22) |
| Goal Streakn/a |
| Assist Streak 2 (2/18/22 - 2/19/22) |
| |

Miscellaneous

| Multi-Point Games 0/2 (Last, 11/23/21) |
|--|
| Multi-Goal Gamesn/a |
| First Pointvs. Canisius (10/9/21) |
| First Goalvs. Michigan State (12/4/21) |
| First Assistvs. Canisius (10/9/21) |
| Last Pointvs. AIC (10/21/23) |
| Last Goalvs. Michigan State (12/4/21) |
| Last Assistvs. AIC (10/21/23) |
| |

F PennStateMensHockey

PennStateMHKY

DANNY DZHANIYEV 13

Junior • F • 5-4 • 145 • Brooklyn, N.Y. • Dubuque Fighting Saints (USHL)

CAREER STATS

| | Year | GP | G | Α | PTS | +/- | P-PIM | PP | SH | GW |
|----|---------|----|----|----|-----|-----|-------|----|----|----|
| | 2021-22 | 36 | 6 | 12 | 18 | -3 | 3-6 | 0 | 0 | 0 |
| | 2022-23 | 37 | 7 | 8 | 15 | -2 | 6-12 | 1 | 0 | 0 |
| | 2023-24 | 10 | 4 | 7 | 11 | +6 | 1-2 | 0 | 0 | 1 |
| | Total | 83 | 17 | 27 | 44 | +1 | 10-20 | 1 | 0 | 1 |
| 17 | | | | | | | | | | |

NHL: FREE AGENT

| <u>Career Stats vs. Big Ten Teams</u> | | | | | |
|---------------------------------------|-------|-------|---------|--------|--|
| Team | Games | Goals | Assists | Points | |
| Minnesota | 8 | 2 | 0 | 2 | |
| Ohio State | 14 | 2 | 1 | 3 | |
| Michigan | 8 | 1 | 1 | 2 | |
| Michigan State | 9 | 1 | 4 | 5 | |
| Wisconsin | 8 | 3 | 4 | 7 | |
| Notre Dame | 9 | 2 | 2 | 4 | |
| Totals | 56 | 11 | 12 | 23 | |

Career Highs

| Points |
|--|
| Goals . 1 (17x, Last vs. Notre Dame - 11/4/23) |
| Assists 2 (4x, Last at LIU - 10/7/23) |
| Point Streak 5 (10/21/23 - current) |
| Goal Streak 4 (10/21/23 - 11/4/23) |
| Assist Streak 3 (2x, Last 10/27-23 - current) |
| |

Miscellaneous

| Multi-Point Games | 3/11 (Last, 11/4/23) |
|-------------------|----------------------|
| Multi-Goal Games | n/a |
| First Point | vs. LIU (10/3/21) |
| First Goal | vs. LIU (10/4/21) |
| First Assist | vs. LIU (10/3/21) |
| Last Point vs. I | Notre Dame (11/5/23) |
| Last Goal vs. 1 | Notre Dame (11/4/23) |
| Last Assist vs. 1 | Notre Dame (11/5/23) |
| | |



PENN STATE GAME NOTES 🍥



GAMES 14-15



NHL: T

| | AID | EN I | FIN | K | | | | 18 | |
|--------------|----------|--------------|----------|-----------------|-----------|-------|-----------|--------|----|
| l | Freshman | • F • 5-10 • | 160 • Ca | lgary, <i>I</i> | Alberta • | Brook | s Bandits | (AJHL) | |
| CAREER STATS | | | | | | | | | |
| | Year | GP | G | Α | PTS | +/- | P-PIM | PP | SH |

| Year | GP | G | Α | PTS | +/- | P-PIM | PP | SH | GW |
|---------|----|---|---|-----|-----|-------|----|----|----|
| 2023-24 | 13 | 7 | 8 | 15 | +4 | 2-12 | 3 | 0 | 0 |
| Total | 13 | 7 | 8 | 15 | +4 | 2-12 | 3 | 0 | 0 |
| | | | | | | | | | |

CAREER STATS

SV

131

128

30 259

GA

17

13

MIN

299:48

272:52

572:40

| <u>Career Stats vs. Big Ten Teams</u> | | | | | | | | |
|---------------------------------------|-------|-------|---------|--------|--|--|--|--|
| Team | Games | Goals | Assists | Points | | | | |
| Minnesota | 0 | 0 | 0 | 0 | | | | |
| Ohio State | 0 | 0 | 0 | 0 | | | | |
| Michigan | 2 | 4 | 2 | 6 | | | | |
| Michigan State | 2 | 1 | 0 | 1 | | | | |
| Wisconsin | 0 | 0 | 0 | 0 | | | | |
| Notre Dame | 2 | 1 | 0 | 1 | | | | |
| Totals | 6 | 6 | 2 | 8 | | | | |

| | | Career | Highs | |
|--|--|--------|--------------|--|
|--|--|--------|--------------|--|

| Points | 4 (at Michigan - 11/18/23) |
|---------------|---------------------------------|
| Goals | 3 (at Michigan - 11/18/23) |
| Assists 2 | (2x, Last vs. UAA - 10/27/23) |
| Point Streak | 3 (2x, Last 11/11/23 - current) |
| Goal Streak | |
| Assist Streak | |
| | |

| <u>Miscellaneous</u> |
|----------------------|
|----------------------|

| Multi-Point Games | 4/4 (Last, 11/18/23) |
|-------------------|-------------------------|
| Multi-Goal Games | 1/1 (Last, 11/18/23) |
| First Point | at LIU (10/7/23) |
| First Goal | vs. AIC (10/20/23) |
| First Assist | at LIU (10/7/23) |
| Last Point | .at Michigan (11/18/23) |
| | .at Michigan (11/18/23) |
| Last Assist | .at Michigan (11/18/23) |
| | |



NOAH GRANNAN

GP-GS

6-3

5-4

11-7

Year

Total

2022-23

2023-24

| |
|------|
| |
| |
| |
| |
| |
| |
| |
| |
| |

W-L-T

3-1-0

1-2-2

4-3-2

SO

0

0

0

GAA SV%

.885

908

.896

3.40

2.86

3.14

| Career Highs |
|---------------------------------------|
| Saves/Gm |
| Saves/Per 15 (at Michigan - 11/17/23) |
| Shutoutsn/a |
| Assists |

....

Miscellaneous

| Starting Streak | n/a |
|-------------------|-----|
| Appearance Streak | n/a |

NHL: FREE AGENT

| (| Career | Stats | vs. | Big | Ten ' | Tear | ns | |
|----------------|--------|--------|-----|-----|-------|------|-------|----|
| Year | GP-GS | MIN | GA | sv | GAA | SV% | W-L-T | SO |
| Minnesota | 1-0 | 37:00 | 3 | 13 | 4.86 | .813 | 0-0-0 | 0 |
| Ohio State | 1-1 | 59:55 | 3 | 32 | 3.00 | .914 | 1-0-0 | 0 |
| Michigan | 2-1 | 85:49 | 6 | 48 | 4.19 | .889 | 0-1-0 | 0 |
| Michigan State | e 2-1 | 115:06 | 6 | 53 | 3.13 | .898 | 0-1-1 | 0 |
| Wisconsin | 0-0 | 00:00 | 0 | 0 | 0.00 | .000 | 0-0-0 | 0 |
| Notre Dame | 1-1 | 65:00 | 3 | 26 | 2.77 | .897 | 0-0-1 | 0 |
| Total | 7-4 | 362:50 | 21 | 172 | 3.47 | .891 | 1-2-2 | 0 |



DYLAN GRATTON

25

11

Sophomore • D • 6-0 • 180 • Pottstown, Pa. • Sioux City Musketeers (USHL)

CAREER STATS

| | Year | GP | G | А | PTS | +/- | P-PIM | PP | SH | GW |
|---|---------|----|---|----|-----|-----|-------|----|----|----|
| | 2022-23 | 33 | 2 | 9 | 11 | +15 | 1-2 | 0 | 0 | 1 |
| | 2023-24 | 13 | 0 | 4 | 4 | +5 | 0-0 | 0 | 0 | 0 |
| 1 | Total | 46 | 2 | 13 | 15 | +20 | 1-2 | 0 | 0 | 1 |

NHL: FREE AGENT

| <u>Career Stats vs. Big Ten Teams</u> | | | | | |
|---------------------------------------|-------|-------|---------|--------|--|
| Team | Games | Goals | Assists | Points | |
| Minnesota | 4 | 0 | 0 | 0 | |
| Ohio State | 6 | 0 | 3 | 3 | |
| Michigan | 7 | 0 | 2 | 2 | |
| Michigan State | 5 | 0 | 1 | 1 | |
| Wisconsin | 3 | 0 | 1 | 1 | |
| Notre Dame | 6 | 1 | 0 | 1 | |
| Totals | 31 | 1 | 7 | 8 | |

Career Highs

| Points | 3) |
|--|----|
| Goals1 (2x, Last at Notre Dame - 12/9/22 | |
| Assists 2 (vs. AIC - 10/21/23 | Ś) |
| Point Streak2 (2x, Last 3/4/23 - 3/5/23 | |
| Goal Streakn/ | a |
| Assist Streak2 (2x, Last 3/4/23 - 3/5/23 | 3) |
| | |

<u>Miscellaneous</u>

| Multi-Point Games | 1/2 (Last, 10/21/23) |
|-------------------|-----------------------|
| Multi-Goal Games | n/a |
| First Pointvs. M | Mercyhurst (10/13/22) |
| First Goalvs. M | Mercyhurst (10/13/22) |
| First Assistvs. M | Mercyhurst (10/13/22) |
| Last Pointa | t Michigan (11/18/23) |
| Last Goalat I | Notre Dame (12/9/22) |
| Last Assista | t Michigan (11/18/23) |

| RYAN | KT | RΜ | IAN |
|------|----|----|------|
| | | | 111) |

Junior • F • 6-2 • 195 • Dewitt, N.Y. • Green Bay Gamblers (USHL)

CAREER STATS

| | Year | GP | G | А | PTS | +/- | P-PIM | PP | SH | GW |
|-----|---------|----|----|----|-----|-----|-------|----|----|----|
| | 2021-22 | 36 | 13 | 13 | 26 | +4 | 4-8 | 2 | 0 | 3 |
| | 2022-23 | 28 | 8 | 9 | 17 | +21 | 2-4 | 2 | 0 | 0 |
| | 2023-24 | 13 | 4 | 6 | 10 | +5 | 1-2 | 1 | 0 | 1 |
| ENT | Total | 77 | 25 | 28 | 53 | +30 | 7-14 | 5 | 0 | 4 |

NHL: FREE AGENT

| <u>Career Stats vs. Big Ten Teams</u> | | | | | |
|---------------------------------------|-------|-------|---------|--------|--|
| Team | Games | Goals | Assists | Points | |
| Minnesota | 8 | 3 | 1 | 4 | |
| Ohio State | 12 | 3 | 3 | 6 | |
| Michigan | 9 | 0 | 4 | 4 | |
| Michigan State | 7 | 1 | 2 | 3 | |
| Wisconsin | 8 | 4 | 2 | 6 | |
| Notre Dame | 6 | 0 | 3 | 3 | |
| Totals | 50 | 11 | 15 | 26 | |

<u>Career Highs</u>

Miscellaneous

| Multi-Point Games 2/11 (Last, 10/13/23) |
|--|
| Multi-Goal Games 0/3 (Last, 10/8/22) |
| First Point vs. LIU (10/3/21) |
| First Goal vs. LIU (10/3/21) |
| First Assistvs. LIU (10/3/21) |
| Last Point at Michigan State (11/11/23) |
| Last Goalvs. AIC (10/20/23) |
| Last Assist at Michigan State (11/11/23) |
| |

f PennStateMensHockey

WELCOME TO HOCKEY VALLEY

PENN STATE GAME NOTES 🍥



GAMES

14-15



| X ANNE I | ER LAMPPA | |
|----------|-----------|--|
| | | |

Senior • F • 6-1 • 205 • Rochester, Minn. • Waterloo Blackhawks (USHL)

CAREER STATS

9

| Year | GP | G | Α | PTS | +/- | P-PIM | PP | SH | GW |
|---------|----|----|----|-----|-----|-------|----|----|----|
| 2020-21 | 13 | 1 | 1 | 2 | -4 | 5-10 | 0 | 0 | 0 |
| 2021-22 | 29 | 2 | 6 | 8 | -9 | 1-2 | 0 | 0 | 0 |
| 2022-23 | 37 | 6 | 13 | 19 | +5 | 10-20 | 1 | 0 | 0 |
| 2023-24 | 13 | 2 | 7 | 9 | -1 | 7-14 | 0 | 0 | 0 |
| Total | 92 | 11 | 27 | 38 | -9 | 23-46 | 1 | 0 | 0 |
| | | | | | | | | | |

NHL: FREE AGENT

| Care | eer Stat | s vs. Big | Ten Teal | ms |
|----------------|----------|-----------|----------|--------|
| Team | Games | Goals | Assists | Points |
| Minnesota | 6 | 1 | 2 | 3 |
| Ohio State | 15 | 0 | 2 | 2 |
| Michigan | 12 | 5 | 3 | 8 |
| Michigan State | 12 | 0 | 3 | 3 |
| Wisconsin | 9 | 2 | 4 | 6 |
| Notre Dame | 10 | 1 | 4 | 5 |
| Totals | 66 | 9 | 18 | 27 |

Career Highs

| Points | 3 (vs. Notre Dame - 11/4/23) |
|--------------------|------------------------------|
| Goals | |
| Assists . 2 (2x, L | ast vs. Notre Dame - 11/4/23 |
| Point Streak | |
| Goal Streak | |
| Assist Streak | |
| | I |

| | | 11 | | |
|-----|-------|-----|------|--|
| IV. | lisce | пап | eous | |

| Multi-Point Games 2/6 (Last, 11/4/23) |
|--|
| Multi-Goal Games 0/1 (Last, 1/27/23) |
| First Pointat Wisconsin (11/24/20) |
| First Goalat Wisconsin (11/24/20) |
| First Assistvs. Michigan (12/3/20) |
| Last Point at Michigan State (11/11/23) |
| Last Goal at Michigan State (11/10/23) |
| Last Assist at Michigan State (11/11/23) |
| |

29 **REESE LAUBACH** Freshman • F • 6-0 • 170 • San Jose, Calif. • Omaha Lancers (USHL) **CAREER STATS**

| Year | GP | G | А | PTS | +/- | P-PIM | PP | SH | GW |
|---------|----|---|---|-----|-----|-------|----|----|----|
| 2023-24 | 12 | 3 | 3 | 6 | +1 | 5-10 | 0 | 1 | 1 |
| Total | 12 | 3 | 3 | 6 | +1 | 5-10 | 0 | 1 | 1 |



| <u>Career Stats vs. Big Ten Teams</u> | | | | | | | | | |
|---------------------------------------|-------|-------|---------|--------|--|--|--|--|--|
| Team | Games | Goals | Assists | Points | | | | | |
| Minnesota | 0 | 0 | 0 | 0 | | | | | |
| Ohio State | 0 | 0 | 0 | 0 | | | | | |
| Michigan | 2 | 1 | 1 | 2 | | | | | |
| Michigan State | 2 | 0 | 1 | 1 | | | | | |
| Wisconsin | 0 | 0 | 0 | 0 | | | | | |
| Notre Dame | 2 | 0 | 1 | 1 | | | | | |
| Totals | 6 | 1 | 3 | 4 | | | | | |

Career Highs

| Points 2 (at Michigan - 11/18/23) |
|---|
| Goals 1 (3x, Last at Michigan - 11/18/23) |
| Assists 1 (3x, Last at Michigan - 11/18/23) |
| Point Streak 2 (11/5/23 - 11/10/23) |
| Goal StreakN/A |
| Assist Streak 2 (11/5/23 - 11/10/23) |
| |

Miscellaneous

| Multi-Point Games 1/1 (Last, 11/18/23) |
|--|
| Multi-Goal Games N/A |
| First Pointvs. AIC (10/21/23) |
| First Goalvs. AIC (10/21/23) |
| First Assist vs. Notre Dame (11/5/23) |
| Last Pointat Michigan (11/18/23) |
| Last Goalat Michigan (11/18/23) |
| Last Assistat Michigan (11/18/23) |
| |



16

Д

DYLAN LUGRIS



Junior • F • 6-2 • 185 • Buffalo, N.Y. • Jersey Hitmen (NCDC)

CAREER STATS

| No. au | 0.0 | ~ | • | DTO | . / | | | | 0.14 |
|---------|-----|---|---|-----|-----|-------|----|----|------|
| Year | GP | G | Α | PTS | +/- | P-PIM | PP | SH | GW |
| 2021-22 | 17 | 4 | 1 | 5 | 0 | 2-4 | 1 | 0 | 1 |
| 2022-23 | 8 | 0 | 2 | 2 | 0 | 0-0 | 0 | 0 | 0 |
| 2023-24 | 13 | 5 | 2 | 7 | -2 | 0-0 | 3 | 0 | 1 |
| Total | 38 | 9 | 5 | 14 | -2 | 2-4 | 4 | 0 | 2 |
| | | | | | | | | | |

NHL: FREE AGENT

| <u>Career Stats vs. Big Ten Teams</u> | | | | | | | | | |
|---------------------------------------|-------|-------|---------|--------|--|--|--|--|--|
| Team | Games | Goals | Assists | Points | | | | | |
| Minnesota | 3 | 1 | 1 | 2 | | | | | |
| Ohio State | 7 | 2 | 0 | 2 | | | | | |
| Michigan | 3 | 0 | 0 | 0 | | | | | |
| Michigan State | 5 | 1 | 0 | 1 | | | | | |
| Wisconsin | 2 | 0 | 0 | 0 | | | | | |
| Notre Dame | 7 | 2 | 1 | 3 | | | | | |
| Totals | 27 | 6 | 2 | 8 | | | | | |

Career Highs

| Points 2 (at Clarkson - 10/13/23) |
|--|
| Goals1 (9x, Last at MSU - 11/11/23) |
| Assists 2 (at Clarkson - 10/13/23) |
| Point Streak 3 (2x, Last 10/27/23 - 11/5/23) |
| Goal Streak3 (2x, Last 10/27/23 - 11/5/23) |
| Assist Streak N/A |
| |

Miscellaneous

| Multi-Point Games 1/1 (Last, 10/13/23) |
|--|
| Multi-Goal Games 0/0 |
| First Pointat Army (1/1/22) |
| First Goalat Army (1/1/22) |
| First Assistvs. Minnesota (2/19/22) |
| ast Point at Michigan State (11/11/23) |
| ast Goal at Michigan State (11/11/23) |
| ast Assistat Clarkson (10/13/23) |
| |

f PennStateMensHockey

PennStateMHKY

| ┝╼┇┇╽╵╽┇┛╽ | N MACK |
|------------|--------|
| | |

Junior • D • 5-10 • 180 • Brockville, Ontario • Des Moines Buccaneers (USHL)

CAREER STATS

| | Year | GP | G | Α | PTS | +/- | P-PIM | PP | SH | GW |
|----|---------|----|---|----|-----|-----|-------|----|----|----|
| | 2021-22 | 37 | 0 | 7 | 7 | 0 | 7-14 | 0 | 0 | 0 |
| | 2022-23 | 36 | 4 | 8 | 12 | +14 | 1-2 | 0 | 0 | 0 |
| | 2023-24 | 13 | 2 | 2 | 4 | +3 | 0-0 | 0 | 0 | 0 |
| | Total | 86 | 6 | 17 | 23 | +17 | 8-16 | 0 | 0 | 0 |
| AT | | | | | | | | | | |

NHL: FREE AGENT

| <u>Career Stats vs. Big Ten Teams</u> | | | | | | | | | |
|---------------------------------------|-------|-------|---------|--------|--|--|--|--|--|
| Team | Games | Goals | Assists | Points | | | | | |
| Minnesota | 9 | 0 | 1 | 1 | | | | | |
| Ohio State | 14 | 0 | 3 | 3 | | | | | |
| Michigan | 11 | 0 | 4 | 4 | | | | | |
| Michigan State | 9 | 1 | 0 | 1 | | | | | |
| Wisconsin | 8 | 1 | 2 | 3 | | | | | |
| Notre Dame | 9 | 1 | 0 | 1 | | | | | |
| Totals | 60 | 3 | 10 | 13 | | | | | |

Career Highs

| Points | 2 (vs. Michigan Tech - 3/24/23) |
|--------------|---------------------------------|
| Goals | 1 (6x, Last vs. AIC - 10/21/23) |
| Assists | 2 (vs. Michigan Tech - 3/24/23) |
| Point Streak | 2 (2x, Last 11/17/23 - current) |
| Goal Streak | n/a |
| Assist Strea | k 2 (11/17/23 - current) |

Miscellaneous



GOPSUSPORTS.COM

NHL:

NHL: FREE AGENT



<u>Career Highs</u>

| Points 2 (2x, la | st vs. Notre Dame - 3/14/21) |
|------------------|------------------------------|
| Goals | 2 (vs. Notre Dame - 3/14/21) |
| Assists 1 (1 | 7x, Last at MSU - 11/10/23) |
| Point Streak 2 (| 5x; Last 11/10/23- 11/11/23) |
| Goal Streak | n/a |
| Assist Streak | |

Miscellaneous

| Multi-Point Games 0/2 (last, 3/14/21) |
|--|
| Multi-Goal Games 0/0 |
| First Pointvs. Michigan (12/3/20) |
| First Goalvs. Michigan (12/3/20) |
| First Assistvs. Michigan (12/3/20) |
| Last Point at Michigan State (11/11/23) |
| Last Goal at Michigan State (11/11/23) |
| Last Assist at Michigan State (11/10/23) |
| |

| Senior • F • 6-2 • 183 • Trenton, Mich. • Tri-City Storm (USHL) |
|---|
| CAREER STATS |

| | Year | GP | G | Α | PTS | +/- | P-PIM | PP | SH | GW |
|---|---------|----|----|----|-----|-----|-------|----|----|----|
| | 2020-21 | 19 | 3 | 2 | 5 | -8 | 2-4 | 1 | 0 | 0 |
| | 2021-22 | 30 | 3 | 10 | 13 | -1 | 11-22 | 0 | 0 | 1 |
| ٦ | 2022-23 | 21 | 2 | 3 | 5 | +2 | 5-18 | 0 | 0 | 0 |
| | 2023-24 | 13 | 3 | 2 | 5 | -9 | 4-11 | 0 | 0 | 0 |
| | Total | 83 | 11 | 17 | 28 | -16 | 22-55 | 1 | 0 | 1 |

| Car | eer Stat | s vs. Big | Ten Teal | <u>ns</u> |
|----------------|----------|-----------|----------|-----------|
| Team | Games | Goals | Assists | Points |
| Minnesota | 6 | 1 | 0 | 0 |
| Ohio State | 12 | 0 | 2 | 2 |
| Michigan | 10 | 1 | 2 | 3 |
| Michigan State | 12 | 2 | 3 | 5 |
| Wisconsin | 7 | 0 | 1 | 1 |
| Notre Dame | 13 | 2 | 3 | 5 |
| Totals | 60 | 6 | 11 | 17 |

TANNER PALOCSIK 22

Graduate Student • D • 5-11 • 190 • Aliquippa, Pa. • Dartmouth (ECAC)

CAREER STATS

| | Year | GP | G | Α | PTS | +/- | P-PIM | PP | SH | GW |
|---|----------|-----|------|---------|------------|----------|------------|----|----|----|
| / | 2019-20* | 31 | 5 | 19 | 24 | 2 | 6-12 | 1 | 0 | 2 |
| | 2020-21* | | **Iv | y Leagu | ie did not | play - C | Covid-19** | | | |
| ٦ | 2021-22* | 32 | 4 | 16 | 20 | -18 | 5-10 | 1 | 0 | 0 |
| | 2022-23* | 30 | 4 | 18 | 22 | -13 | 11-22 | 0 | 0 | 0 |
| | 2023-24 | 13 | 1 | 6 | 7 | +7 | 2-4 | 0 | 0 | 1 |
| | Total | 106 | 14 | 59 | 73 | -22 | 24-48 | 2 | 0 | 3 |
| | | | | | | | | | | |

*at Dartmouth

| Car | eer Stat | s vs. Big | (Ten Tea) | ms |
|----------------|----------|-----------|------------|--------|
| Team | Games | Goals | Assists | Points |
| Minnesota | 0 | 0 | 0 | 0 |
| Ohio State | 0 | 0 | 0 | 0 |
| Michigan | 2 | 0 | 1 | 1 |
| Michigan State | 2 | 0 | 1 | 1 |
| Wisconsin | 0 | 0 | 0 | 0 |
| Notre Dame | 2 | 0 | 2 | 2 |
| Totals | 6 | 0 | 4 | 4 |

<u>Career Highs</u>

| Points | |
|---------------|-------------------------------|
| Goals | |
| Assists | |
| Point Streak | |
| Goal Streak | N/A |
| Assist Streak | 6 (2x, Last 1/14/23 - 2/3/23) |
| | |

<u>Miscellaneous</u>

| Multi-Point Games | 1/16 (Last, 11/4/23) |
|-------------------|------------------------|
| Multi-Goal Games | 0/1 (Last, 3/7/20) |
| First Point | at UNH (11/2/19) |
| First Goal | at Cornell (1/24/20) |
| First Assist | at UNH (11/2/19) |
| Last Point | at Michigan (11/17/23) |
| Last Goal | vs. AIC (10/20/23) |
| Last Assist | at Michigan (11/17/23) |

GAMES 14-15



TYLER PAQUETTE

Senior • F • 6-3 • 200 • Collegeville, Pa. • Green Bay Gamblers (USHL)

CAREER STATS

23

| | Year | GP | G | Α | PTS | +/- | P-PIM | PP | SH | GW |
|----|---------|----|----|----|-----|-----|-------|----|----|----|
| 57 | 2020-21 | 6 | 0 | 1 | 1 | -3 | 0-0 | 0 | 0 | 0 |
| | 2021-22 | 36 | 11 | 4 | 14 | +1 | 3-6 | 0 | 1 | 2 |
| | 2022-23 | 36 | 7 | 8 | 15 | -2 | 4-8 | 1 | 0 | 3 |
| | 2023-24 | 4 | 2 | 1 | 3 | -2 | 1-2 | 0 | 0 | 0 |
| Т | Total | 82 | 20 | 14 | 34 | -6 | 8-16 | 1 | 1 | 5 |

NHL: FREE AGENT

| Car | eer Stat | s vs. Big | Ten Teal | <u>ms</u> |
|----------------|----------|-----------|----------|-----------|
| Team | Games | Goals | Assists | Points |
| Minnesota | 10 | 2 | 1 | 3 |
| Ohio State | 12 | 1 | 0 | 1 |
| Michigan | 11 | 3 | 2 | 5 |
| Michigan State | 10 | 2 | 4 | 6 |
| Wisconsin | 9 | 1 | 1 | 2 |
| Notre Dame | 9 | 1 | 4 | 5 |
| Totals | 61 | 10 | 12 | 22 |

Career Highs

| Points2 (5x, Last vs. Alaska - 11/22/22) |
|--|
| Goals2 (2x, Last at St. Thomas - 11/23/21) |
| Assists1 (14x, Last at MSU - 11/11/23) |
| Point Streak4 (2x, Last 1/1/22 - 1/14/22) |
| Goal Streak2 (2x, Last 1/1/22 - 1/7/22) |
| Assist Streak 2 (12/3/21 - 12/4/21) |

<u>Miscellaneous</u>

| Multi-Point Games 0/5 (Last, 11/22/22) |
|--|
| Multi-Goal Games 0/2 (Last, 11/23/21) |
| First Point vs. Notre Dame (1/29/21) |
| First Goal vs. Niagara (10/22/21) |
| First Assist vs. Notre Dame (1/29/21) |
| Last Pointat Michigan (11/18/23) |
| Last Goalat Michigan (11/18/23) |
| Last Assist at Michigan State (11/11/23) |
| |

Senior · F · 6-0 · 188 · Lyn

CHRISTIAN SARLO 15

Senior • F • 6-0 • 188 • Lynnbrook, N.Y. • Lincoln Stars (USHL)

CAREER STATS

| | Year | GP | G | Α | PTS | +/- | P-PIM | PP | SH | GW |
|-----|---------|-----|----|----|-----|-----|-------|----|----|----|
| | 2020-21 | 21 | 5 | 6 | 11 | -1 | 1-2 | 0 | 0 | 0 |
| | 2021-22 | 38 | 5 | 7 | 12 | -4 | 8-16 | 1 | 0 | 3 |
| | 2022-23 | 38 | 7 | 10 | 17 | +9 | 9-29 | 1 | 1 | 2 |
| | 2023-24 | 7 | 2 | 4 | 6 | -1 | 1-2 | 1 | 0 | 0 |
| ENT | Total | 104 | 19 | 27 | 46 | +3 | 19-49 | 3 | 1 | 5 |

NHL: FREE AGENT

| Car | eer Stat | s vs. Big | Ten Tea | ms |
|----------------|----------|-----------|---------|--------|
| Team | Games | Goals | Assists | Points |
| Minnesota | 11 | 5 | 3 | 8 |
| Ohio State | 16 | 0 | 3 | 3 |
| Michigan | 11 | 1 | 4 | 5 |
| Michigan State | 12 | 3 | 2 | 5 |
| Wisconsin | 10 | 0 | 5 | 5 |
| Notre Dame | 13 | 4 | 0 | 4 |
| Totals | 73 | 13 | 17 | 30 |

<u>Career Highs</u>

| Points | |
|---|---|
| Goals 1 (19x, Last vs. UAA - 10/26/23) | l |
| Assists | l |
| Point Streak 4 (11/4/22 - 11/11/22) | l |
| Goal Streak2 (2x, Last 11/19/22 - 11/22/22) | l |
| Assist Streak | l |
| | L |

Miscellaneous

| Multi-Point Games 1/6 (Last, 10/27/23) |
|---|
| Multi-Goal Gamesn/a |
| First Pointat Minnesota (11/20/20) |
| First Goalat Minnesota (11/20/20) |
| First Assistvs. Michigan (12/3/20) |
| Last Point vs. Alaska-Anchorage (10/27/23) |
| Last Goal vs. Alaska-Anchorage (10/26/23) |
| Last Assist.vs. Alaska-Anchorage (10/27/23) |
| |



2

12



GAMES

14-15

GOPSUSPORTS.COM

CARTER SCHADE

Sophomore • D • 5-11 • 185• Mars, Pa. • Lincoln Stars (USHL) CAREER STATS

| | Year | GP | G | Α | PTS | +/- | P-PIM | PP | SH | GW |
|---|---------|----|---|---|-----|-----|-------|----|----|----|
| | 2022-23 | 36 | 0 | 9 | 9 | -3 | 9-18 | 0 | 0 | 0 |
| | 2023-24 | 8 | 0 | 0 | 0 | 0 | 2-4 | 0 | 0 | 0 |
| 1 | Total | 44 | 0 | 9 | 9 | -3 | 11-22 | 0 | 0 | 0 |

NHL: FREE AGENT

| Car | eer Stat | s vs. Big | Ten Tea | <u>ms</u> |
|----------------|----------|-----------|---------|-----------|
| Team | Games | Goals | Assists | Points |
| Minnesota | 4 | 0 | 1 | 1 |
| Ohio State | 7 | 0 | 1 | 1 |
| Michigan | 5 | 0 | 1 | 1 |
| Michigan State | 4 | 0 | 3 | 3 |
| Wisconsin | 3 | 0 | 0 | 0 |
| Notre Dame | 5 | 0 | 0 | 0 |
| Totals | 28 | 0 | 6 | 6 |

| <u>Career Highs</u> | l |
|---|---|
| Points2 (vs. Michigan Tech - 3/24/23) | l |
| Goalsn/a | l |
| Assists | l |
| Point Streak2 (2x, Last 1/13/23 - 1/14/23) | |
| Goal Streakn/a | |
| Assist Streak2 (2x, Last 1/13/23 - 1/14/23) | l |

Miscellaneous

| Multi-Point Games 0/1 (Last, 3/24/23) |
|---|
| Multi-Goal Gamesn/a |
| First Pointvs. Mercyhurst (10/13/22) |
| First Goaln/a |
| First Assistvs. Mercyhurst (10/13/22) |
| Last Point vs. Michigan Tech (3/24/23) |
| Last Goaln/a |
| Last Assist vs. Michigan Tech (3/24/23) |
| |

......2 (ⁱ jx; Last v Miscel iames ames

PENN STATE vs. Lindenwood

BEN SCHOEN

Junior • F • 5-8 • 150 • Maumee, Ohio • Youngstown Phantoms (USHL)

CAREER STATS

| | Year | GP | G | Α | PTS | +/- | P-PIM | PP | SH | GW |
|---|---------|----|---|----|-----|-----|-------|----|----|----|
| 7 | 2021-22 | 37 | 6 | 16 | 22 | +8 | 14-39 | 1 | 0 | 0 |
| | 2022-23 | 24 | 3 | 12 | 15 | +5 | 8-16 | 1 | 0 | 1 |
| ٦ | 2023-24 | 0 | 0 | 0 | 0 | 0 | 0-0 | 0 | 0 | 0 |
| | Total | 61 | 9 | 28 | 37 | +13 | 22-55 | 2 | 0 | 1 |
| | | | | | | | | | | |

NHL: FREE AGENT

| Car | eer Stat | s vs. Big | <mark>Ten Tea</mark> | <u>ms</u> |
|----------------|----------|-----------|----------------------|-----------|
| Team | Games | Goals | Assists | Points |
| Minnesota | 6 | 0 | 4 | 4 |
| Ohio State | 9 | 1 | 6 | 7 |
| Michigan | 7 | 0 | 0 | 0 |
| Michigan State | 6 | 0 | 5 | 5 |
| Wisconsin | 6 | 3 | 3 | 6 |
| Notre Dame | 7 | 0 | 2 | 2 |
| Totals | 41 | 4 | 20 | 24 |

Career Highs

| Mercyhurst - 10/13/22) |
|-------------------------|
| s. Wisconsin - 1/22/22) |
| . Ohio State - 12/3/22) |
| 8 (3/5/22 - 10/20/22) |
| 2 (1/22/22 - 1/28/22) |
| 8 (3/5/22 - 10/20/22) |
| |

Miscellaneous

| Multi-Point Games | 0/9 (Last - 12/3/22) |
|-------------------|-----------------------|
| Multi-Goal Games | 0/1 (1/22/22) |
| First Pointv | s. Canisius (10/9/21) |
| First Goal ve | s. Niagara (10/21/21) |
| First Assistv | |
| Last Pointat No | otre Dame (12/10/22) |
| Last Goal | /s. Alaska (11/23/22) |
| Last Assistat No | otre Dame (12/10/22) |
| | |



8

31

ALEX SERVAGNO

Sophomore • F • 5-9 • 170 • Gibsonia, Pa. • Green Bay Gamblers (USHL)

CAREER STATS

| | Year | GP | G | Α | PTS | +/- | P-PIM | PP | SH | GW |
|---|---------|----|---|---|-----|-----|-------|----|----|----|
| | 2022-23 | 19 | 2 | 2 | 4 | 0 | 3-6 | 0 | 0 | 1 |
| | 2023-24 | 9 | 1 | 0 | 1 | +2 | 1-2 | 0 | 0 | 0 |
| ٦ | Total | 28 | 3 | 2 | 5 | +2 | 4-8 | 0 | 0 | 1 |

NHL: FREE AGENT

| Car | eer Stat | s vs. Big | <mark>Ten Tea</mark> l | <u>ms</u> |
|----------------|----------|-----------|------------------------|-----------|
| Team | Games | Goals | Assists | Points |
| Minnesota | 3 | 0 | 0 | 0 |
| Ohio State | 3 | 0 | 0 | 0 |
| Michigan | 3 | 1 | 0 | 1 |
| Michigan State | 1 | 0 | 0 | 0 |
| Wisconsin | 3 | 0 | 1 | 1 |
| Notre Dame | 3 | 0 | 0 | 0 |
| Totals | 16 | 1 | 1 | 2 |

<u>Career Highs</u>

<u>Miscellaneous</u>

| Multi-Point Gar | mes N/A |
|-----------------|----------------------------|
| First Point | vs. St. Thomas (10/20/22) |
| First Goal | vs. RIT (12/31/22) |
| First Assist | vs. St. Thomas (10/20/22) |
| Last Point | at St. Lawrence (10/14/23) |
| Last Goal | at St. Lawrence (10/14/23) |
| Last Assist | at Wisconsin (10/29/22) |

LIAM SOULIÉRE

Senior • G • 5-11 • 180 • Brampton, Ontario. • Victoria Grizzlies (BCHL)

CAREER STATS

| / | Year | GP-GS | MIN | GA | SV | GAA | SV% | W-L-T | SO |
|-----|---------|-------|---------|-----|------|------|------|---------|----|
| | 2020-21 | 5-4 | 247:52 | 19 | 103 | 4.60 | .844 | 1-3-0 | 0 |
| | 2021-22 | 15-15 | 896:59 | 43 | 409 | 2.88 | .905 | 7-7-1 | 0 |
| _ | 2022-23 | 36-36 | 2047:52 | 83 | 918 | 2.43 | .917 | 19-15-1 | 3 |
| | 2023-24 | 9-9 | 512:31 | 26 | 174 | 3.04 | .870 | 5-2-1 | 0 |
| ÊAT | Total | 65-64 | 3705:14 | 171 | 1604 | 2.77 | .904 | 32-27-3 | 3 |
| | | | | | | | | | |

NHL: FREE AGENT

| | Career | Stats | VS. | Big | Ten ' | Tear | ns | |
|---------------|--------|---------|-----|------|-------|------|---------|----|
| Year | GP-GS | MIN | GA | sv | GAA | SV% | W-L-T | SO |
| Minnesota | 7-7 | 377:31 | 20 | 169 | 3.17 | .894 | 1-6-0 | 0 |
| Ohio State | 11-11 | 668:21 | 30 | 332 | 2.69 | .917 | 4-6-1 | 0 |
| Michigan | 7-7 | 383:11 | 24 | 160 | 3.76 | .870 | 2-5-0 | 1 |
| Michigan Stat | e 8-8 | 429:29 | 26 | 178 | 3.63 | .873 | 2-4-1 | 0 |
| Wisconsin | 6-6 | 355:53 | 11 | 167 | 1.85 | .938 | 4-2-0 | 1 |
| Notre Dame | 7-6 | 373:13 | 21 | 156 | 3.38 | .881 | 2-3-1 | 0 |
| Total | 46-45 | 2587:38 | 131 | 1162 | 3.04 | .899 | 15-26-3 | 2 |

Career Highs

<u>Miscellaneous</u>

| Starting Str | eak22 | (10/28/22 - 1/28/23) |
|--------------|------------|----------------------|
| Appearance | e Streak22 | (10/28/22 - 1/28/23) |
| Point Strea | k | n/a |

PENN STATE GAME NOTES 🍥



GAMES 14-15

2023-24 COMBINED STATISTICS



| 2023-24 Penn St. Men's Ice Hockey |
|-----------------------------------|
| Combined Team Statistics |
| All games |

Page 1/1 as of Nov 19, 2023

| Team Results | | | | | | | |
|---------------|---------------------------------------|-----------|-------|------|-------|-------|--|
| Date | Opponent | | | Sc | ore | Att. | |
| 10/07/2023 | at LIU | | W | 3 | 3-2 | 1862 | |
| 10/13/2023 | at Clarkson | | W | 4 | 1-2 | 3177 | |
| 10/14/2023 | at St. Lawren | ce | W | 4 | 1-1 | 1223 | |
| 10/20/2023 | American Int | I | w | 3 | 3-2 | 6170 | |
| 10/21/2023 | American Int | L | L | 4 | 1-6 | 6318 | |
| 10/26/2023 | Alas. Anchora | ae | w | 2 | 2-1 | 6127 | |
| 10/27/2023 | | | L | 5 | 5-6 | 6365 | |
| * 11/04/2023 | | | Tot | - | 3-3 | 6499 | |
| * 11/05/2023 | | | Tot | | 2-2 | 6262 | |
| * 11/10/2023 | | t. | Tot | - | 3-3 | 6200 | |
| * 11/11/2023 | | | L | - | 3-5 | 6288 | |
| * 11/17/2023 | | | L | - | 1-6 | 5800 | |
| * 11/18/2023 | at Michigan | | w | | 5-3 | 5800 | |
| Team Statisti | , , , , , , , , , , , , , , , , , , , | | | | -5 | 3000 | |
| Team Statisti | cs. | | P | 5U | | OPP | |
| SHOT STATIST | ICS | | | - | | 011 | |
| Goals-Shot | | | 45-52 | 23 | 4 | 2-344 | |
| Shot pct. | accempts | | 30. | | - 1 | .122 | |
| Goals/Game | | | 3.4 | | | 3.23 | |
| Shots/Game | | | 40.2 | | 26.46 | | |
| POWER PLAYS | | | 40.2 | 2.5 | | 20.40 | |
| Goals-Powe | | | 10-4 | 15 | | 8-36 | |
| | , | | .22 | | | | |
| Conversion | | | .2. | .222 | | | |
| Shot Attemp | ots | | 54 | | | | |
| Shot pct. | - | | .09 | 99 | | .148 | |
| SHORT-HANDE | | | | | | | |
| Goals-Shot | attempts | | | -8 | | 2-9 | |
| Shot pct. | | | .12 | 25 | | .222 | |
| GOAL BREAKD | OWN | | | | | | |
| Power Play | | | | 10 | | 8 | |
| Short-hande | ed | | | 1 | | 2 | |
| Empty net | | | | 3 | | 3 | |
| Penalty | | | | 0 | | 1 | |
| Unassisted | | | | 4 | | 1 | |
| Overtime | | | | 0 | | 0 | |
| Delayed Per | | | | 0 | | 0 | |
| Game winni | ng | | | 6 | | 4 | |
| First Goal | | | | 5 | | 8 | |
| Game Tying | Goal | | | 2 | | 1 | |
| Extra Attack | ker | | | 3 | | 0 | |
| BLOCKS | | | | | | | |
| Blocks | | 156 238 | | | | | |
| Blocks/Gam | e | 12.00 18. | | | | | |
| PENALTIES | | | | | | 53 | |
| Number | | 45 | | | | | |
| Minutes | | | | 12 | | 142 | |
| Penalties/Ga | | | | | | 4.08 | |
| Pen minutes | | | | | | 10.92 | |
| FACEOFFS (W- | | 4 | 12-43 | - | 43 | 6-412 | |
| Faceoff W-L | | | .48 | | | .514 | |
| SHOOTOUTS (| Made-Att) | | 3-3 | 10 | | 2-10 | |

| Reco | ord | | | | | 0 | erall | | Hor | ne | | Awa | ıy | | Neutra |
|--|--|----|--------|----|-----------------------|--|-------|--|------|--|------------------------|----------|---|------------------|---|
| | GAMES | | | | | | 5-4-3 | | 2-2 | | | 4-2- | | | 0-0- |
| | FERENCE | | | | | | L-2-3 | | 0-0 | _ | | 1-2- | - | | 0-0- |
| NON | -CONFERENCE | | | | | | 5-2-0 | | 2-2 | -0 | | 3-0- | 0 | | 0-0- |
| | | | | | Shot | s | | Penalt | ties | Go | als | Blocks | F | aceo | ffs |
| # | Player | GP | G | A | PTS | SH | SH% | PEN-N | 1IN | PP | SH | BLK | FOW | FOL | FO% |
| 18 | Fink, Aiden | 13 | 7 | 8 | 15 | 37 | .189 | 2-12 | 2 | 3 | 0 | 2 | 8 | 20 | .286 |
| 13 | Dzhaniyev, Danny | 10 | 4 | 7 | 11 | 31 | .129 | 1-2 | | 0 | 0 | 1 | 31 | 25 | .554 |
| 27 | Bouquot, Jacques | 11 | 3 | 8 | 11 | 20 | .150 | 1-2 | | 1 | 0 | 5 | 42 | 55 | .433 |
| 11 | Kirwan, Ryan | 13 | 4 | 6 | 10 | 62 | .065 | 1-2 | | 1 | 0 | 1 | 0 | 0 | .000 |
| 14 | DiMarsico, Matt | 13 | 3 | 7 | 10 | 39 | .077 | 3-6 | | 0 | 0 | 2 | 0 | 0 | .000 |
| 9 | Lamppa, Xander | 13 | 2 | 7 | 9 | 46 | .043 | 7-14 | 1 | 0 | 0 | 7 | 135 | 122 | .525 |
| 16 | Lugris, Dylan | 13 | 5 | 2 | 7 | 27 | .185 | 0-0 | | 3 | 0 | 4 | 1 | 1 | .500 |
| 22 | Palocsik, Tanner | 13 | 1 | 6 | 7 | 22 | .045 | 2-4 | | 0 | 0 | 8 | 0 | 0 | .000 |
| 29 | Laubach, Reese | 12 | 3 | 3 | 6 | 24 | .125 | 5-10 |) | 0 | 1 | 10 | 42 | 68 | .382 |
| 15 | Sarlo, Christian | 7 | 2 | 4 | 6 | 17 | .118 | 1-2 | | 1 | 0 | 2 | 0 | 0 | .000 |
| 17 | McLane, Chase | 13 | 3 | 2 | 5 | 19 | .158 | 4-13 | 1 | 0 | 0 | 5 | 112 | 98 | .533 |
| 4 | Mack, Simon | 13 | 2 | 2 | 4 | 21 | .095 | 0-0 | | 0 | 0 | 16 | 0 | 0 | .000 |
| 5 | Berger, Christian | 13 | 1 | 3 | 4 | 16 | .063 | 1-2 | | 0 | 0 | 13 | 0 | 0 | .000 |
| 25 | Gratton, Dylan | 13 | 0 | 4 | 4 | 20 | .000 | 0-0 | | 0 | 0 | 19 | 0 | 0 | .00 |
| 23 | Paquette, Tyler | 4 | 2 | 1 | 3 | 14 | .143 | 1-2 | | 0 | 0 | 3 | 1 | 0 | 1.000 |
| 19 | | 12 | 1 | 2 | 3 | 25 | .040 | 1-2 | | 0 | 0 | 4 | 8 | 10 | .444 |
| 6 | Dowd, Jr., Jimmy | 7 | 0 | 3 | 3 | 15 | .000 | 2-1 | 5 | 0 | 0 | 9 | 0 | 0 | .000 |
| 7 | Dyck, Carson | 13 | 0 | 2 | 2 | 15 | .000 | 3-6 | | 0 | 0 | 4 | 30 | 37 | .448 |
| 24 | Crespo, Jarod | 12 | 1 | 0 | 1 | 19 | .053 | 6-12 | 2 | 1 | 0 | 19 | 0 | 0 | .000 |
| 8 | Servagno, Alex | 9 | 1 | 0 | 1 | 14 | .071 | 1-2 | | 0 | 0 | 6 | 2 | 0 | 1.00 |
| 2 | Schade, Carter | 8 | 0 | 0 | 0 | 14 | .000 | 2-4 | | 0 | 0 | 5 | 0 | 0 | .00 |
| 3 | Aman, Casey | 8 | 0 | 0 | 0 | 6 | .000 | 0-0 | | 0 | 0 | 11 | 0 | 0 | .000 |
| 33 | Grannan, Noah | 5 | 0 | 0 | 0 | 0 | .000 | 0-0 | _ | 0 | 0 | 0 | 0 | 0 | .000 |
| 31 | Souliere, Liam | 9 | 0 | 0 | 0 | 0 | .000 | 0-0 | | 0 | 0 | 0 | 0 | 0 | .000 |
| ГМ | TEAM | 13 | 0 | 0 | 0 | 0 | .000 | 1-2 | _ | 0 | 0 | 0 | 0 | 0 | .000 |
| Tot | als | 13 | 45 | 77 | 122 | 523 | .086 | 45-1 | 12 | 10 | 1 | 156 | 412 | 436 | .486 |
| Dp | ponents | 13 | 42 | 72 | 114 | 344 | .122 | 53-14 | 42 | 8 | 2 | 238 | 436 | 412 | .514 |
| | | | | | | | | | _ | | - | | | | |
| | # Player | | GP | | MI | - | - | AAVG | S/ | AVE: | - | SAVES | | | T-SHO |
| 3 | | | 5 9 | | 272:52 | - | | 2.86 | | 128 | | .90 | | | -2-2-0 |
| - | 1 Souliere, Liam 4 EMPTY NET | | 9 | | 512:31 | | | 3.04 | | 1/4 | | .87 | | | 5-2-1-0 |
| - 11 | | | 13 | _ | 09:37 | | 3 | 18.72 | | _ | _ | .00 | _ | |)-0-0-(|
| | | | | | 95:00 |) 4 | - | 3.17 | | 302 | - | .87 | | | -4-3-0 |
| | | | | | | 1 4 | | 3 40 | | | | Q 1 | | | |
| | ais ponents | | 13 | | 95:00 |) 4 | 5 | 3.40 | | 478 | 5 | .91 | .4 | 4 | -6-3-(|
| Op | | | | | |) 4 | 5 | 3.40 | | | | .91 | | | |
| Op | ponents endance Summary | | | | |) 4 | 5 | 3.40 | 3 | PSI | J | .91 | | | onent |
| Op atte | ponents endance Summary al | | | | |) 4 | 5 | 3.40 | | PSI 7741 | J | .91 | | Орро | onent 30350 |
| Op Atte | ponents endance Summary al es/Avg Per Date | | | | |) 4 | | 3.40 | 6/6 | PSI 7741 5290 | | .91 | | Орро | onent 30350 |
| Op atte | ponents endance Summary al | | | | |) 4 | | 3.40 | 6/6 | PSI 7741 | | .91 | | Орро | onent 30350 |
| Opp Atte Tota Dat Neu Goa | ponents endance Summary al es/Avg Per Date utral Site #/Avg Is by Periods | | | | | | | | 6/6 | PSI 7741 5290 0 / 0 | | | | Oppo 7 | onent 30350 / 4336 |
| Dp tte Tota Dat Neu ioa | endance Summary al es/Avg Per Date utral Site #/Avg Is by Periods m | | | | | 1st | | 2nd | 6/6 | PSI 7741 5290 0 / 0 3 | rd | 0 | T | Oppo 7 | onent 30350 / 4330 TOTA |
| Op Atte Tota Dat Neu Goa Fea | endance Summary al es/Avg Per Date itral Site #/Avg Is by Periods m | | | | | 1st 11 | | 2nd 20 | 6/6 | PSI 7741 5290 0 / 0 3 | rd | 0 | T | Oppo 7 | onent 30350 / 4336 TOTA 45 |
| Dp Itte Tota Dat Neu Coa PSU Dpp | endance Summary al es/Avg Per Date utral Site #/Avg Is by Periods m openents | | | | | 1st | | 2nd | 6/6 | PSI 7741 5290 0 / 0 3 | rd | 0 | T | Oppo 7 | onent 30350 / 4336 TOTA 45 |
| Opp tte Tota Dat Neu Tea PSU Opp ho | endance Summary al es/Avg Per Date utral Site #/Avg Is by Periods m Joonents ts by Periods | | | | /95:00 | 1st 11 14 | | 2nd 20 20 | 6/6 | PSI 7741 5290 0 / 0 3 | rd .4 8 | 0 | T D D | Оррс 7 | Dnent 30350 / 4330 TOTA 41 42 |
| Opp Atte Tota Dat Dat Cea Opp Cea | endance Summary al es/Avg Per Date utral Site #/Avg Is by Periods m ponents ts by Periods m | | | | 795:00 | 1st 11 14 1st | | 2nd 20 20 2nd | 6/6 | PSU 7741 5290 0 / 0 3 1 | rd 8 | 0 | T D D | Оррс 7 | 00000000000000000000000000000000000000 |
| Opp Atte Tota Dat Neu Goa PSU Opp Fea PSU | endance Summary al es/Avg Per Date itral Site #/Avg Is by Periods m ponents ts by Periods m | | | | 1 | 1st 11 14 1st 81 | | 2nd 20 20 2nd 161 | 6/6 | PSU 7741 5290 0 / 0 3 3 3 1 7 | rd 4 8 | 0 | T 0 0 7 | Оррс 7 | 00000000000000000000000000000000000000 |
| Opp Atte Tota Dat Dat Neu Gop Sho Copp Sho Opp Sho Opp | endance Summary al es/Avg Per Date utral Site #/Avg Is by Periods m openents ts by Periods m ts by Periods m openents | | | | 1 | 1st 11 14 1st | | 2nd 20 20 2nd | 6/6 | PSU 7741 5290 0 / 0 3 3 3 1 7 | rd 8 | 0 | T 0 0 7 | Оррс 7 | 00000000000000000000000000000000000000 |
| Opp Itte Tota Dat Dat Cea PSU Opp PSU Opp Cea | endance Summary al es/Avg Per Date utral Site #/Avg Is by Periods m joonents ts by Periods m joonents es by Periods | | | | 295:00 1 1 | 1st 11 14 1st 81 13 | | 2nd 20 20 2nd 161 130 | 6/6 | PSU 7741 5290 0 / 0 3 1 3 1 7 9 | rd 4 8 | 0 | T D D D T 7 D | Opp 7 | 5000000000000000000000000000000000000 |
| Opp Atte Tota Dat Neu Goa PSU Opp Fea Opp Fea | endance Summary al es/Avg Per Date utral Site #/Avg Is by Periods m bonents ts by Periods m bonents es by Periods m | | | | 295:00 1 1 1 | 1st 11 14 13 13 | | 2nd 20 20 2nd 161 130 2nd | 6/6 | PSU 7741 5290 0 / 0 3 1 3 17 9 31 | rd 4 4 4 1 | | T D D T 7 D | Opp 7 | -6-3-(onent 3035(70TA 433(433) 433(433) 433(433) 433(433) 433(433) 433(433) 433(523) 344 523 344 |
| Atte Tota Dat Dat Cea PSU Opp Fea PSU Opp Fea PSU | endance Summary al es/Avg Per Date utral Site #/Avg Is by Periods m bonents ts by Periods m bonents es by Periods m | | | | 295:00 1 1 | 1st 11 14 1st 81 13 | | 2nd 20 20 2nd 161 130 | 6/6 | PSU 7741 5290 0 / 0 3 1 3 17 9 31 | rd 4 4 1 1 | 0 | T D D T T T T D T D T D | Opp 7 | 5000000000000000000000000000000000000 |

170

141

160

7

478



Opponents



2023-24 TEAM STATISTICS



Team statistics

2023-24 Penn St. Men's Ice Hockey Overall Team Statistics All games

Page 1/2 as of Nov 19, 2023

OT NOV 19, 2

| | PSU | OPI |
|----------------------|---------|---------|
| SHOT STATISTICS | | |
| Goals-Shot attempts | 45-523 | 42-344 |
| Shot pct. | .086 | .122 |
| Goals/Game | 3.46 | 3.23 |
| Shots/Game | 40.23 | 26.46 |
| Assists | 77 | 72 |
| POWER PLAYS | | |
| Goals-Power Plays | 10-45 | 8-36 |
| Conversion Percent | .222 | .222 |
| Shot Attempts | 101 | 54 |
| Shot Percent | .099 | .148 |
| SHORT-HANDED | | |
| Goals-Shot attempts | 1-8 | 2-9 |
| Shot Percent | .125 | .222 |
| GOAL BREAKDOWN | | |
| Total Goals | 45 | 42 |
| Power Play | 10 | 8 |
| Short-handed | 1 | 2 |
| Empty net | 3 | 3 |
| Penalty | 0 | 1 |
| Unassisted | 4 | 1 |
| Overtime | 0 | 0 |
| Delayed Penalty | 0 | C |
| Game winning | 6 | 4 |
| First Goal | 5 | 8 |
| Game Tying Goal | 2 | 1 |
| Extra Attacker | 3 | C |
| BLOCKS | | |
| Blocks | 156 | 238 |
| Blocks/Game | 12.00 | 18.31 |
| PENALTIES | | |
| Number | 45 | 53 |
| Minutes | 112 | 142 |
| Penalties/Game | 3.46 | 4.08 |
| Penalty minutes/Game | 8.62 | 10.92 |
| Minor | 41 | 46 |
| Major | 2 | 4 |
| 10-minute Misconduct | 1 | C |
| Game Misconduct | 1 | 3 |
| Gross Misconduct | 0 | C |
| Match | 0 | 0 |
| FACEOFFS (W-L) | 412-436 | 436-412 |
| Faceoff W-L pct. | .486 | .514 |
| SHOOTOUTS (Made-Att) | 3-10 | 2-10 |
| ATTENDANCE | 5310 | 2-10 |
| Total | 37741 | 30350 |
| | 6/6290 | 7/4336 |
| Dates/Avg Per Date | | 7/4530 |
| Neutral Site #/Avg | 0/0 | |

Goals by Periods

| Team | 1st | 2nd | 3rd | ОТ | TOTAL |
|-----------|-----|-----|-----|----|-------|
| PSU | 11 | 20 | 14 | 0 | 45 |
| Opponents | 14 | 20 | 8 | 0 | 42 |

Shots by Periods

| Shots by I chlous | | | | | |
|-------------------|-----|-----|-----|----|-------|
| Team | 1st | 2nd | 3rd | ОТ | TOTAL |
| PSU | 181 | 161 | 174 | 7 | 523 |
| Opponents | 113 | 130 | 91 | 10 | 344 |

Saves by Periods

| Team | 1st | 2nd | 3rd | ОТ | TOTAL |
|-----------|-----|-----|-----|----|-------|
| PSU | 99 | 110 | 83 | 10 | 302 |
| Opponents | 170 | 141 | 160 | 7 | 478 |

° O

Conforance



2023-24 INDIVIDUAL STATISTICS



GOPSUSPORTS.COM

2023-24 Penn St. Men's Ice Hockey Overall Individual Statistics All games

Homo

Awaw

Page 1/2 as of Nov 19, 2023

Noutral

Game Records

| | Overall Conference | | | | | | Home | | | | Away | | | | | | | Ne | utra | I | | |
|-----|--------------------|----|----|----|-----------|-----|------|-----|-----------|-------|------|-----|-----|-------|----|----|-----|----|------|-------|----|-----|
| | 6 - 4 - 3 | | | | 1 - 2 - 3 | 3 | | | 2 - 2 - 2 | 2 | | | 4 - | 2 - 1 | | | | | 0 - | 0 - 0 |) | |
| | | | | | | | | | _ | | | | | | | | | | | | | |
| | | | | | Sho | | | | | nalti | | | | | | | oal | - | | | | |
| # | Player | GP | G | A | PTS | SH | SH% | +/- | PEN-MIN | MIN | MAJ | отн | PP | SH | FG | GW | GT | ОТ | ΗТ | PN | UA | BLK |
| 18 | Fink, Aiden | 13 | 7 | 8 | 15 | 37 | .189 | +4 | 2-12 | 1 | 0 | 1 | 3 | 0 | 0 | 0 | 0 | 0 | 1 | 0 | 0 | 2 |
| 13 | Dzhaniyev, Danny | 10 | 4 | 7 | 11 | 31 | .129 | +6 | 1-2 | 1 | 0 | 0 | 0 | 0 | 0 | 1 | 0 | 0 | 0 | 0 | 2 | 1 |
| 27 | Bouquot, Jacques | 11 | 3 | 8 | 11 | 20 | .150 | +2 | 1-2 | 1 | 0 | 0 | 1 | 0 | 1 | 0 | 0 | 0 | 0 | 0 | 0 | 5 |
| 11 | Kirwan, Ryan | 13 | 4 | 6 | 10 | 62 | .065 | +5 | 1-2 | 1 | 0 | 0 | 1 | 0 | 1 | 1 | 0 | 0 | 0 | 0 | 0 | 1 |
| 14 | DiMarsico, Matt | 13 | 3 | 7 | 10 | 39 | .077 | -2 | 3-6 | 3 | 0 | 0 | 0 | 0 | 1 | 0 | 1 | 0 | 0 | 0 | 0 | 2 |
| 9 | Lamppa, Xander | 13 | 2 | 7 | 9 | 46 | .043 | -1 | 7-14 | 7 | 0 | 0 | 0 | 0 | 0 | 0 | 0 | 0 | 0 | 0 | 0 | 7 |
| 16 | Lugris, Dylan | 13 | 5 | 2 | 7 | 27 | .185 | -2 | 0-0 | 0 | 0 | 0 | 3 | 0 | 0 | 1 | 1 | 0 | 0 | 0 | 0 | 4 |
| 22 | Palocsik, Tanner | 13 | 1 | 6 | 7 | 22 | .045 | +7 | 2-4 | 2 | 0 | 0 | 0 | 0 | 0 | 1 | 0 | 0 | 0 | 0 | 0 | 8 |
| 29 | Laubach, Reese | 12 | 3 | 3 | 6 | 24 | .125 | +1 | 5-10 | 5 | 0 | 0 | 0 | 1 | 0 | 1 | 0 | 0 | 0 | 0 | 1 | 10 |
| 15 | Sarlo, Christian | 7 | 2 | 4 | 6 | 17 | .118 | -1 | 1-2 | 1 | 0 | 0 | 1 | 0 | 1 | 0 | 0 | 0 | 0 | 0 | 0 | 2 |
| 17 | McLane, Chase | 13 | 3 | 2 | 5 | 19 | .158 | -9 | 4-11 | 3 | 1 | 0 | 0 | 0 | 0 | 0 | 0 | 0 | 0 | 0 | 1 | 5 |
| 4 | Mack, Simon | 13 | 2 | 2 | 4 | 21 | .095 | +3 | 0-0 | 0 | 0 | 0 | 0 | 0 | 1 | 0 | 0 | 0 | 0 | 0 | 0 | 16 |
| 5 | Berger, Christian | 13 | 1 | 3 | 4 | 16 | .063 | +2 | 1-2 | 1 | 0 | 0 | 0 | 0 | 0 | 0 | 0 | 0 | 0 | 0 | 0 | 13 |
| 25 | Gratton, Dylan | 13 | 0 | 4 | 4 | 20 | .000 | +5 | 0-0 | 0 | 0 | 0 | 0 | 0 | 0 | 0 | 0 | 0 | 0 | 0 | 0 | 19 |
| 23 | Paquette, Tyler | 4 | 2 | 1 | 3 | 14 | .143 | -2 | 1-2 | 1 | 0 | 0 | 0 | 0 | 0 | 0 | 0 | 0 | 0 | 0 | 0 | 3 |
| 19 | Dowiak, Dane | 12 | 1 | 2 | 3 | 25 | .040 | -4 | 1-2 | 1 | 0 | 0 | 0 | 0 | 0 | 0 | 0 | 0 | 0 | 0 | 0 | 4 |
| 6 | Dowd, Jr., Jimmy | 7 | 0 | 3 | 3 | 15 | .000 | -2 | 2-15 | 0 | 1 | 1 | 0 | 0 | 0 | 0 | 0 | 0 | 0 | 0 | 0 | 9 |
| 7 | Dyck, Carson | 13 | 0 | 2 | 2 | 15 | .000 | -2 | 3-6 | 3 | 0 | 0 | 0 | 0 | 0 | 0 | 0 | 0 | 0 | 0 | 0 | 4 |
| 24 | Crespo, Jarod | 12 | 1 | 0 | 1 | 19 | .053 | -5 | 6-12 | 6 | 0 | 0 | 1 | 0 | 0 | 1 | 0 | 0 | 0 | 0 | 0 | 19 |
| 8 | Servagno, Alex | 9 | 1 | 0 | 1 | 14 | .071 | +2 | 1-2 | 1 | 0 | 0 | 0 | 0 | 0 | 0 | 0 | 0 | 0 | 0 | 0 | 6 |
| 2 | Schade, Carter | 8 | 0 | 0 | 0 | 14 | .000 | 0 | 2-4 | 2 | 0 | 0 | 0 | 0 | 0 | 0 | 0 | 0 | 0 | 0 | 0 | 5 |
| 3 | Aman, Casey | 8 | 0 | 0 | 0 | 6 | .000 | -1 | 0-0 | 0 | 0 | 0 | 0 | 0 | 0 | 0 | 0 | 0 | 0 | 0 | 0 | 11 |
| 33 | Grannan, Noah | 5 | 0 | 0 | 0 | 0 | .000 | 0 | 0-0 | 0 | 0 | 0 | 0 | 0 | 0 | 0 | 0 | 0 | 0 | 0 | 0 | 0 |
| 31 | Souliere, Liam | 9 | 0 | 0 | 0 | 0 | .000 | 0 | 0-0 | 0 | 0 | 0 | 0 | 0 | 0 | 0 | 0 | 0 | 0 | 0 | 0 | 0 |
| ΤМ | TEAM | 13 | 0 | 0 | 0 | 0 | .000 | 0 | 1-2 | 0 | 0 | 0 | 0 | 0 | 0 | 0 | 0 | 0 | 0 | 0 | 0 | 0 |
| Tot | als | 13 | 45 | 77 | 122 | 523 | .086 | +6 | 45-112 | 41 | 2 | 2 | 10 | 1 | 5 | 6 | 2 | 0 | 1 | 0 | 4 | 156 |
| Op | ponents | 13 | 42 | 72 | 114 | 344 | .122 | -15 | 53-142 | 46 | 4 | 3 | 8 | 2 | 8 | 4 | 1 | 0 | 0 | 1 | 1 | 238 |

| | | | Goal A | Sav | es | | Re | cor | d | | Goa | ls Al | lowed | I | | |
|------|----------------|-------|---------|-----|-------|-------|------|-----|---|---|-----|-------|-------|----|-----|-----|
| # | Player | GP-GS | MINUTES | GA | AVG | SAVES | РСТ | W | L | Т | SHO | PP | SH | EN | PEN | SOG |
| 33 | Grannan, Noah | 5-4 | 272:52 | 13 | 2.86 | 128 | .908 | 1 | 2 | 2 | 0 | 3 | 1 | 2 | 1 | 2 |
| 31 | Souliere, Liam | 9-9 | 512:31 | 26 | 3.04 | 174 | .870 | 5 | 2 | 1 | 0 | 4 | 0 | 1 | 0 | 0 |
| ТМ | EMPTY NET | - | 09:37 | 3 | 18.72 | 0 | .000 | 0 | 0 | 0 | 0 | 1 | 1 | 0 | 0 | 0 |
| Tota | ls | 13 | 795:00 | 42 | 3.17 | 302 | .878 | 6 | 4 | 3 | 0 | 8 | 2 | 3 | 1 | 2 |
| Opp | onents | 13 | 795:00 | 45 | 3.40 | 478 | .914 | 4 | 6 | 3 | 0 | 10 | 1 | 3 | 0 | 3 |



GAMES 14-15



2023-24 INDIVIDUAL OVERALL/CONFERENCE STATISTICS



2023-24 Penn St. Men's Ice Hockey Team Overall/Conference Statistics All games

Page 1/1 as of Nov 19, 2023

| | Overall | | | | Con | ference | • | | | - 1 | Home | | | | | Away | / | | 1 | Neu | ıtral | | |
|-----|---------------------|----|-----|------|-----|---------|------|---------|------|-----|---------|-----|-----|-------|------|---------|-----|------|--------|-------|-------|-----|-----|
| | 6 - 4 - 3 | | | | 1 | - 2 - 3 | | | | 2 | - 2 - 2 | 2 | | | | 4 - 2 - | 1 | | | 0 - 0 | 0 - 0 | | |
| Dve | rall | | | | | | | | | | | | Con | fere | ence | | | | | | | | |
| # | Player | GP | G | A | PTS | SH | +/- | PEN-MIN | PP | SH | GW | BLK | GP | G | A | PTS | SH | +/- | PEN-MI | N PP | SH | GW | BL |
| 18 | Fink, Aiden | 13 | 7 | 8 | 15 | 37 | +4 | 2-12 | 3 | 0 | 0 | 2 | 6 | 6 | 2 | 8 | 18 | +1 | 2-12 | 2 | 0 | 0 | 1 |
| 13 | Dzhaniyev, Danny | 10 | 4 | 7 | 11 | 31 | +6 | 1-2 | 0 | 0 | 1 | 1 | 3 | 1 | 2 | 3 | 9 | +3 | 0-0 | 0 | 0 | 0 | 1 |
| 27 | Bouquot, Jacques | 11 | 3 | 8 | 11 | 20 | +2 | 1-2 | 1 | 0 | 0 | 5 | 4 | 1 | 4 | 5 | 6 | 0 | 1-2 | 1 | 0 | 0 | 2 |
| 11 | Kirwan, Ryan | 13 | 4 | 6 | 10 | 62 | +5 | 1-2 | 1 | 0 | 1 | 1 | 6 | 0 | 3 | 3 | 25 | +2 | 0-0 | 0 | 0 | 0 | 0 |
| 14 | DiMarsico, Matt | 13 | 3 | 7 | 10 | 39 | -2 | 3-6 | 0 | 0 | 0 | 2 | 6 | 2 | 6 | 8 | 19 | +1 | 2-4 | 0 | 0 | 0 | 2 |
| 9 | Lamppa, Xander | 13 | 2 | 7 | 9 | 46 | -1 | 7-14 | 0 | 0 | 0 | 7 | 6 | 2 | 3 | 5 | 26 | +2 | 5-10 | 0 | 0 | 0 | 5 |
| 16 | Lugris, Dylan | 13 | 5 | 2 | 7 | 27 | -2 | 0-0 | 3 | 0 | 1 | 4 | 6 | 3 | 0 | 3 | 9 | -2 | 0-0 | 1 | 0 | 0 | 2 |
| 22 | Palocsik, Tanner | 13 | 1 | 6 | 7 | 22 | +7 | 2-4 | 0 | 0 | 1 | 8 | 6 | 0 | 4 | 4 | 13 | +6 | 1-2 | 0 | 0 | 0 | 5 |
| 29 | Laubach, Reese | 12 | 3 | 3 | 6 | 24 | +1 | 5-10 | 0 | 1 | 1 | 10 | 6 | 1 | 3 | 4 | 10 | 0 | 4-8 | 0 | 0 | 1 | 5 |
| 15 | Sarlo, Christian | 7 | 2 | 4 | 6 | 17 | -1 | 1-2 | 1 | 0 | 0 | 2 | 0 | 0 | 0 | 0 | 0 | 0 | 0-0 | 0 | 0 | 0 | 0 |
| 17 | McLane, Chase | 13 | 3 | 2 | 5 | 19 | -9 | 4-11 | 0 | 0 | 0 | 5 | 6 | 1 | 1 | 2 | 6 | -5 | 3-9 | 0 | 0 | 0 | 3 |
| 4 | Mack, Simon | 13 | 2 | 2 | 4 | 21 | +3 | 0-0 | 0 | 0 | 0 | 16 | 6 | 0 | 2 | 2 | 4 | -2 | 0-0 | 0 | 0 | 0 | 6 |
| 5 | Berger, Christian | 13 | 1 | 3 | 4 | 16 | +2 | 1-2 | 0 | 0 | 0 | 13 | 6 | 0 | 2 | 2 | 9 | +4 | 1-2 | 0 | 0 | 0 | 6 |
| 25 | Gratton, Dylan | 13 | 0 | 4 | 4 | 20 | +5 | 0-0 | 0 | 0 | 0 | 19 | 6 | 0 | 1 | 1 | 10 | -2 | 0-0 | 0 | 0 | 0 | 14 |
| 23 | Paquette, Tyler | 4 | 2 | 1 | 3 | 14 | -2 | 1-2 | 0 | 0 | 0 | 3 | 4 | 2 | 1 | 3 | 14 | -2 | 1-2 | 0 | 0 | 0 | 3 |
| 19 | Dowiak, Dane | 12 | 1 | 2 | 3 | 25 | -4 | 1-2 | 0 | 0 | 0 | 4 | 6 | 1 | 0 | 1 | 13 | -3 | 1-2 | 0 | 0 | 0 | 3 |
| 6 | Dowd, Jr., Jimmy | 7 | 0 | 3 | 3 | 15 | -2 | 2-15 | 0 | 0 | 0 | 9 | 6 | 0 | 3 | 3 | 13 | -1 | 2-15 | 0 | 0 | 0 | 7 |
| 7 | Dyck, Carson | 13 | 0 | 2 | 2 | 15 | -2 | 3-6 | 0 | 0 | 0 | 4 | 6 | 0 | 0 | 0 | 3 | -1 | 2-4 | 0 | 0 | 0 | 2 |
| 24 | Crespo, Jarod | 12 | 1 | 0 | 1 | 19 | -5 | 6-12 | 1 | 0 | 1 | 19 | 6 | 0 | 0 | 0 | 10 | -2 | 5-10 | 0 | 0 | 0 | 8 |
| 8 | Servagno, Alex | 9 | 1 | 0 | 1 | 14 | +2 | 1-2 | 0 | 0 | 0 | 6 | 2 | 0 | 0 | 0 | 3 | 0 | 0-0 | 0 | 0 | 0 | 1 |
| 2 | Schade, Carter | 8 | 0 | 0 | 0 | 14 | 0 | 2-4 | 0 | 0 | 0 | 5 | 1 | 0 | 0 | 0 | 0 | 0 | 1-2 | 0 | 0 | 0 | 0 |
| 3 | Aman, Casey | 8 | 0 | 0 | 0 | 6 | -1 | 0-0 | 0 | 0 | 0 | 11 | 6 | 0 | 0 | 0 | 6 | 0 | 0-0 | 0 | 0 | 0 | 5 |
| 33 | Grannan, Noah | 5 | 0 | 0 | 0 | 0 | 0 | 0-0 | 0 | 0 | 0 | 0 | 3 | 0 | 0 | 0 | 0 | 0 | 0-0 | 0 | 0 | 0 | 0 |
| 31 | Souliere, Liam | 9 | 0 | 0 | 0 | 0 | 0 | 0-0 | 0 | 0 | 0 | 0 | 3 | 0 | 0 | 0 | 0 | 0 | 0-0 | 0 | 0 | 0 | 0 |
| ΤМ | TEAM | 13 | 0 | 0 | 0 | 0 | 0 | 1-2 | 0 | 0 | 0 | 0 | 6 | 0 | 0 | 0 | 0 | 0 | 0-0 | 0 | 0 | 0 | 0 |
| Tot | als | 13 | 45 | 77 | 122 | 523 | +6 | 45-112 | 10 | 1 | 6 | 156 | 6 | 20 | 37 | 57 | 226 | -1 | 31-84 | 4 | 0 | 1 | 81 |
| QD | ponents | 13 | 42 | 72 | 114 | 344 | -15 | 53-142 | 8 | 2 | 4 | 238 | 6 | 22 | 36 | 58 | 192 | -3 | 28-75 | 5 | 2 | 2 | 90 |
| | | | | | | | | | | | ·· | | | | | | | | | | | | 1 |
| Dve | rall | | | | | | | | | | | | Cor | nfere | ence | | | | | | | | |
| # | ^t Player | GP | 1 | MIN. | GA | GAA\ | /G S | AVES P | CT \ | N | LT | SHO | GP | 1 | MIN. | GA | GAA | /G S | SAVES | РСТ | W | LT | SHC |
| 33 | Grannan, Noah | 5 | 27 | 2:52 | 13 | 2.8 | 36 | 128 .9 | 08 | 1 2 | 22 | 0 | 3 | 18 | 7:42 | 11 | 3. | 52 | 96. | 897 | 0 1 | . 2 | 0 |
| 31 | Souliere, Liam | 9 | 51 | 2:31 | 26 | 3.0 |)4 | 174 .8 | 70 | 52 | 2 1 | 0 | 3 | 183 | 3:07 | 9 | 2. | 95 | 74. | 892 | 1 1 | . 1 | 0 |
| ТΜ | EMPTY NET | - | 0 | 9:37 | 3 | 18.7 | 2 | 0.0 | 00 | 0 0 | 0 (| 0 | - | 04 | 4:11 | 3 | 28. | 69 | 0. | 000 | 0 0 | 0 (| 0 |
| Tot | als | 13 | 795 | 5:00 | 42 | 3.1 | .7 | 302 .8 | 78 | 64 | I 3 | 0 | 6 | 375 | :00 | 22 | 3.5 | 52 | 170 . | 885 | 1 2 | 2 3 | 0 |

| Shots on Goal | | | | Shots on Goal | | | |
|---------------|-------|-------|-------|---------------|-------|--------|-------|
| | SHOTS | AVG/G | SHOT% | | SHOTS | AVG/G | SHOT% |
| PSU | 523 | 40.23 | .086 | PSU | 226 | 37.67 | .088 |
| Opponents | 344 | 26.46 | .122 | Opponents | 192 | 32.00 | .115 |
| Power Plays | | | | Power Plays | | | |
| - | GOALS | CHANC | E PP% | | GOALS | CHANCE | PP% |
| PSU | 10 | 4 | 5.222 | PSU | 4 | 19 | .211 |
| Opponents | 8 | 3 | 6.222 | Opponents | 5 | 22 | .227 |

0 6 375:00 20

478 .914 4 6 3

Goals by Periods Goals by Periods TOTAL 1st 2nd 3rd от 1st 2nd 3rd OT TOTAL Team Team PSU 11 20 14 0 45 PSU 5 9 6 0 20 14 20 0 22 Opponents 8 42 Opponents 6 12 4 0



Opponents

13 795:00 45

3.40

3.20

206 .912 2 1 3

0





2023-24 INDIVIDUAL GAME-BY-GAME

2023-24 Penn State Men's Hockey Penn St. Game-by-Game Goals-Assists-Points (as of Nov 19, 2023) All games

| | | | | 2 | 3 | 4 | 5 | 6 | 7 | 8 | 9 | 11 | 13 | 14 |
|-------------|--------|-------|---|------------|--------------|------------|------------|--------------|--------------|------------|-------------|-------------|-------------|-------------|
| Opponent | Date | Score | | SCHADE,CAR | AMAN,CASEY | MACK,SIMON | BERGER,CHR | DOWD, JR, JI | DYCK,CARSO | SERVAGNO,A | LAMPPA,XAN | KIRWAN,RYA | DZHANIYEV,D | DIMARSICO,M |
| at LIU | Oct 07 | 3-2 | W | 0 - 0 - 0 | DNP | 0 - 0 - 0 | 0 - 0 - 0 | 0 - 0 - 0 | 0 - 0 - 0 | 0 - 0 - 0 | 0 - 0 - 0 | 1 - 1 - 2 | 0 - 2 - 2 | 1-0-1 |
| at CLARKSON | Oct 13 | 4-2 | W | 0 - 0 - 0 | DNP | 1 - 0 - 1 | 0 - 0 - 0 | DNP | 0 - 0 - 0 | 0 - 0 - 0 | 0 - 0 - 0 | 1 - 1 - 2 | 0 - 1 - 1 | 0 - 0 - 0 |
| at SLU | Oct 14 | 4-1 | W | 0 - 0 - 0 | 0 - 0 - 0 | 0 - 0 - 0 | 0 - 0 - 0 | DNP | 0 - 1 - 1 | 1 - 0 - 1 | 0 - 1 - 1 | 1 - 0 - 1 | 0 - 1 - 1 | 0 - 0 - 0 |
| AIC | Oct 20 | 3-2 | W | 0 - 0 - 0 | DNP | 0 - 0 - 0 | 0 - 1 - 1 | DNP | 0 - 0 - 0 | 0 - 0 - 0 | 0 - 2 - 2 | 1 - 0 - 1 | 0 - 0 - 0 | 0 - 0 - 0 |
| AIC | Oct 21 | 4-6 | L | 0 - 0 - 0 | 0 - 0 - 0 | 1 - 0 - 1 | 0 - 0 - 0 | DNP | 0 - 1 - 1 | 0 - 0 - 0 | 0 - 1 - 1 | 0 - 1 - 1 | 1 - 0 - 1 | 0 - 0 - 0 |
| UAA | Oct 26 | 2-1 | W | 0 - 0 - 0 | DNP | 0 - 0 - 0 | 0 - 0 - 0 | DNP | 0 - 0 - 0 | 0 - 0 - 0 | 0 - 0 - 0 | 0 - 0 - 0 | 1-0-1 | 0 - 1 - 1 |
| UAA | Oct 27 | 5-6 | L | 0 - 0 - 0 | DNP | 0 - 0 - 0 | 1 - 0 - 1 | DNP | 0 - 0 - 0 | 0 - 0 - 0 | 0 - 0 - 0 | 0 - 0 - 0 | 1 - 1 - 2 | 0 - 0 - 0 |
| ND | Nov 04 | 3-3 | t | 0 - 0 - 0 | 0 - 0 - 0 | 0 - 0 - 0 | 0 - 0 - 0 | 0 - 0 - 0 | 0 - 0 - 0 | 0 - 0 - 0 | 1 - 2 - 3 | 0 - 0 - 0 | 1 - 1 - 2 | 0 - 0 - 0 |
| ND | Nov 05 | 2-2 | t | DNP | 0 - 0 - 0 | 0 - 0 - 0 | 0 - 0 - 0 | 0 - 0 - 0 | 0 - 0 - 0 | 0 - 0 - 0 | 0 - 0 - 0 | 0 - 1 - 1 | 0 - 1 - 1 | 0 - 1 - 1 |
| at MSU | Nov 10 | 3-3 | t | DNP | 0 - 0 - 0 | 0 - 0 - 0 | 0 - 0 - 0 | 0 - 1 - 1 | 0 - 0 - 0 | DNP | 1 - 0 - 1 | 0 - 1 - 1 | 0 - 0 - 0 | 1 - 0 - 1 |
| at MSU | Nov 11 | 3-5 | L | DNP | 0 - 0 - 0 | 0 - 0 - 0 | 0 - 1 - 1 | 0 - 1 - 1 | 0 - 0 - 0 | DNP | 0 - 1 - 1 | 0 - 1 - 1 | DNP | 0 - 0 - 0 |
| at MICH | Nov 17 | 4-6 | L | DNP | 0 - 0 - 0 | 0 - 1 - 1 | 0 - 0 - 0 | 0 - 1 - 1 | 0 - 0 - 0 | DNP | 0 - 0 - 0 | 0 - 0 - 0 | DNP | 1 - 1 - 2 |
| at MICH | Nov 18 | 5-3 | W | DNP | 0 - 0 - 0 | 0 - 1 - 1 | 0 - 1 - 1 | 0 - 0 - 0 | 0 - 0 - 0 | DNP | 0 - 0 - 0 | 0 - 0 - 0 | DNP | 0 - 4 - 4 |
| | | | | 15 | 16 | 17 | 18 | 19 | 22 | 23 | 24 | 25 | 27 | 29 |
| Opponent | Date | Score | | SARLO,CHRI | LUGRIS, DYLA | MCLANE,CHA | FINK,AIDEN | DOWIAK,DAN | PALOCSIK, TA | PAQUETTE,T | CRESPO, JAR | GRATTON, DY | BOUQUOT, JA | LAUBACH,RE |
| at LIU | Oct 07 | 3-2 | W | 0-0-0 | 1-0-1 | 0-1-1 | 0-1-1 | DNP | 0 - 1 - 1 | DNP | 0-0-0 | 0 - 0 - 0 | 0 - 0 - 0 | 0 - 0 - 0 |

| at LIU | Oct 07 | 3-2 W | 0 - 0 - 0 | 1 - 0 - 1 | 0 - 1 - 1 | 0 - 1 - 1 | DNP | 0 - 1 - 1 | DNP | 0 - 0 - 0 | 0 - 0 - 0 | 0 - 0 - 0 | 0 - 0 - 0 |
|-------------|--------|-------|-----------|-----------|-----------|-----------|-----------|-----------|-----------|-----------|-----------|-----------|-----------|
| at CLARKSON | Oct 13 | 4-2 W | 1 - 0 - 1 | 0 - 2 - 2 | 1 - 0 - 1 | 0 - 0 - 0 | 0 - 0 - 0 | 0 - 0 - 0 | DNP | 0 - 0 - 0 | 0 - 0 - 0 | 0 - 1 - 1 | 0 - 0 - 0 |
| at SLU | Oct 14 | 4-1 W | 0 - 1 - 1 | 0 - 0 - 0 | 0 - 0 - 0 | 0 - 2 - 2 | 0 - 1 - 1 | 0 - 0 - 0 | DNP | 1 - 0 - 1 | 0 - 0 - 0 | 1 - 1 - 2 | DNP |
| AIC | Oct 20 | 3-2 W | 0 - 1 - 1 | 0 - 0 - 0 | 0 - 0 - 0 | 1 - 0 - 1 | 0 - 0 - 0 | 1 - 0 - 1 | DNP | 0 - 0 - 0 | 0 - 0 - 0 | 0 - 1 - 1 | 0 - 0 - 0 |
| AIC | Oct 21 | 4-6 L | 0 - 0 - 0 | 0 - 0 - 0 | 1 - 0 - 1 | 0 - 1 - 1 | 0 - 1 - 1 | 0 - 0 - 0 | DNP | DNP | 0 - 2 - 2 | 0 - 1 - 1 | 1 - 0 - 1 |
| UAA | Oct 26 | 2-1 W | 1 - 0 - 1 | 0 - 0 - 0 | 0 - 0 - 0 | 0 - 0 - 0 | 0 - 0 - 0 | 0 - 0 - 0 | DNP | 0 - 0 - 0 | 0 - 1 - 1 | 0 - 0 - 0 | 0 - 0 - 0 |
| UAA | Oct 27 | 5-6 L | 0 - 2 - 2 | 1 - 0 - 1 | 0 - 0 - 0 | 0 - 2 - 2 | 0 - 0 - 0 | 0 - 1 - 1 | DNP | 0 - 0 - 0 | 0 - 0 - 0 | 1 - 0 - 1 | 1 - 0 - 1 |
| ND | Nov 04 | 3-3 t | DNP | 1 - 0 - 1 | 0 - 0 - 0 | 0 - 0 - 0 | 0 - 0 - 0 | 0 - 2 - 2 | DNP | 0 - 0 - 0 | 0 - 0 - 0 | DNP | 0 - 0 - 0 |
| ND | Nov 05 | 2-2 t | DNP | 1 - 0 - 1 | 0 - 0 - 0 | 1 - 0 - 1 | 0 - 0 - 0 | 0 - 0 - 0 | DNP | 0 - 0 - 0 | 0 - 0 - 0 | DNP | 0 - 1 - 1 |
| at MSU | Nov 10 | 3-3 t | DNP | 0 - 0 - 0 | 0 - 1 - 1 | 0 - 0 - 0 | 0 - 0 - 0 | 0 - 1 - 1 | 1 - 0 - 1 | 0 - 0 - 0 | 0 - 0 - 0 | 0 - 1 - 1 | 0 - 1 - 1 |
| at MSU | Nov 11 | 3-5 L | DNP | 1 - 0 - 1 | 1 - 0 - 1 | 1 - 0 - 1 | 0 - 0 - 0 | 0 - 0 - 0 | 0 - 1 - 1 | 0 - 0 - 0 | 0 - 0 - 0 | 0 - 1 - 1 | 0 - 0 - 0 |
| at MICH | Nov 17 | 4-6 L | DNP | 0 - 0 - 0 | 0 - 0 - 0 | 1 - 1 - 2 | 1 - 0 - 1 | 0 - 1 - 1 | 0 - 0 - 0 | 0 - 0 - 0 | 0 - 0 - 0 | 1 - 1 - 2 | 0 - 0 - 0 |
| at MICH | Nov 18 | 5-3 W | DNP | 0 - 0 - 0 | 0 - 0 - 0 | 3 - 1 - 4 | 0 - 0 - 0 | 0 - 0 - 0 | 1-0-1 | 0 - 0 - 0 | 0 - 1 - 1 | 0 - 1 - 1 | 1-1-2 |

GAMES 14-15

2023-24 GOALTENDING

LIAM SOULIERE #31

| Date | Opponent | Score | Minutes | GA | GAAvg | Saves | Save% | W | L | Т | PP | SH | EN | PN | SO |
|--------------|------------------|-------|---------|----|-------|-------|-------|---|---|---|----|----|----|----|----|
| Oct 07, 2023 | at LIU | 3-2 | 60:00 | 2 | 2.00 | 16 | .889 | 1 | 0 | 0 | 0 | 0 | 0 | 0 | 0 |
| Oct 13, 2023 | at Clarkson | 4-2 | 59:48 | 2 | 2.00 | 21 | .902 | 2 | 0 | 0 | 1 | 0 | 0 | 0 | 0 |
| Oct 14, 2023 | at St. Lawrence | 4-1 | 59:53 | 1 | 1.67 | 24 | .924 | 3 | 0 | 0 | 0 | 0 | 0 | 0 | 0 |
| Oct 20, 2023 | AMERICAN INT'L | 3-2 | 60:00 | 2 | 1.75 | 10 | .910 | 4 | 0 | 0 | 1 | 0 | 0 | 0 | 0 |
| Oct 21, 2023 | AMERICAN INT'L | 4-6 | 32:55 | 4 | 2.42 | 11 | .882 | 4 | 0 | 0 | 1 | 0 | 0 | 0 | 0 |
| Oct 27, 2023 | ALASKA-ANCHORAGE | 5-6 | 56:48 | 6 | 3.10 | 18 | .855 | 4 | 1 | 0 | 0 | 0 | 0 | 0 | 0 |
| Nov 05, 2023 | NOTRE DAME | 2-2 | 63:50 | 2 | 2.90 | 29 | .872 | 4 | 1 | 1 | 0 | 0 | 0 | 0 | 0 |
| Nov 11, 2023 | at Michigan St. | 3-5 | 59:17 | 4 | 3.05 | 23 | .869 | 4 | 2 | 1 | 1 | 0 | 0 | 0 | 0 |
| Nov 18, 2023 | at Michigan | 5-3 | 60:00 | 3 | 3.04 | 22 | .870 | 5 | 2 | 1 | 0 | 0 | 0 | 0 | 0 |
| Totals | | | 512:31 | 26 | 3.04 | 174 | .870 | 5 | 2 | 1 | 4 | 0 | 0 | 0 | 0 |

NOAH GRANNAN #33

| Date | Opponent | Score | Minutes | GA | GAAvg | Saves | Save% | w | L | т | PP | SH | EN | PN | SO |
|--------------|------------------|-------|---------|----|-------|-------|-------|---|---|---|----|----|----|----|----|
| Oct 21, 2023 | AMERICAN INT'L | 4-6 | 25:24 | 1 | 2.36 | 7 | .875 | 0 | 1 | 0 | 0 | 0 | 0 | 0 | 0 |
| Oct 26, 2023 | ALASKA-ANCHORAGE | 2-1 | 59:46 | 1 | 1.41 | 25 | .941 | 1 | 1 | 0 | 0 | 0 | 0 | 0 | 0 |
| Nov 04, 2023 | NOTRE DAME | 3-3 | 65:00 | 3 | 2.00 | 26 | .921 | 1 | 1 | 1 | 1 | 0 | 0 | 0 | 0 |
| Nov 10, 2023 | at Michigan St. | 3-3 | 65:00 | 3 | 2.23 | 32 | .918 | 1 | 1 | 2 | 0 | 1 | 0 | 0 | 0 |
| Nov 17, 2023 | at Michigan | 4-6 | 57:42 | 5 | 2.86 | 38 | .908 | 1 | 2 | 2 | 1 | 0 | 0 | 1 | 0 |
| Totals | | | 272:52 | 13 | 2.86 | 128 | .908 | 1 | 2 | 2 | 2 | 1 | 0 | 1 | 0 |

PENN STATE GAME NOTES 💮



GAMES 14-15

2023-24 TEAM GAME-BY-GAME

| NCAA | | | 20 | | | nn St. M n Game All gar | -by-Ga | | ockey | | | | as | of | Nov | | ge 1/1 2023 |
|------------|-----------------|-------|----|----|-----|-------------------------------|--------|-----|---------|----|----|----|----|----|-----|----|-----------------------|
| Date | Opponent | Score | G | A | PTS | SHOTS | SH% | +/- | PEN-MIN | PP | SH | EN | GW | GT | HAT | UA | BLK |
| 10/07/2023 | at LIU | 3-2 | 3 | 6 | 9 | 32 | .094 | -1 | 3-6 | 1 | 0 | 0 | 1 | 0 | 0 | 0 | 6 |
| 10/13/2023 | at Clarkson | 4-2 | 4 | 5 | 9 | 43 | .093 | +10 | 4-8 | 1 | 0 | 1 | 1 | 0 | 0 | 1 | 16 |
| 10/14/2023 | at St. Lawrence | 4-1 | 4 | 8 | 12 | 39 | .103 | +10 | 2-4 | 1 | 0 | 1 | 1 | 0 | 0 | 0 | 9 |
| 10/20/2023 | American Int'l | 3-2 | 3 | 5 | 8 | 45 | .067 | +5 | 1-2 | 1 | 0 | 0 | 1 | 0 | 0 | 0 | 12 |
| 10/21/2023 | American Int'l | 4-6 | 4 | 8 | 12 | 40 | .100 | -6 | 2-4 | 0 | 0 | 0 | 0 | 0 | 0 | 0 | 13 |
| 10/26/2023 | Alas. Anchorage | 2-1 | 2 | 2 | 4 | 54 | .037 | 0 | 0-0 | 1 | 0 | 0 | 1 | 0 | 0 | 1 | 10 |
| 10/27/2023 | Alas. Anchorage | 5-6 | 5 | 6 | 11 | 44 | .114 | -11 | 2-4 | 1 | 1 | 0 | 0 | 0 | 0 | 2 | 9 |
| 11/04/2023 | Notre Dame | 3-3 | 3 | 5 | 8 | 31 | .097 | +5 | 9-26 | 1 | 0 | 0 | 0 | 0 | 0 | 0 | 10 |
| 11/05/2023 | Notre Dame | 2-2 | 2 | 4 | 6 | 50 | .040 | +1 | 2-4 | 0 | 0 | 0 | 0 | 1 | 0 | 0 | 10 |
| 11/10/2023 | at Michigan St. | 3-3 | 3 | 6 | 9 | 40 | .075 | 0 | 2-4 | 0 | 0 | 0 | 0 | 1 | 0 | 0 | 16 |
| 11/11/2023 | at Michigan St. | 3-5 | 3 | 6 | 9 | 37 | .081 | 0 | 5-21 | 0 | 0 | 0 | 0 | 0 | 0 | 0 | 13 |
| 11/17/2023 | at Michigan | 4-6 | 4 | 6 | 10 | 37 | .108 | -11 | 6-15 | 2 | 0 | 0 | 0 | 0 | 0 | 0 | 13 |
| 11/18/2023 | at Michigan | 5-3 | 5 | 10 | 15 | 31 | .161 | +4 | 7-14 | 1 | 0 | 1 | 1 | 0 | 1 | 0 | 19 |
| PSU | | | 45 | 77 | 122 | 523 | .086 | +6 | 45-112 | 10 | 1 | 3 | 6 | 2 | 1 | 4 | 156 |
| Opponents | 5 | | 42 | 72 | 114 | 344 | .122 | -15 | 53-142 | 8 | 2 | 3 | 4 | 1 | 0 | 1 | 238 |

TEAM PER-GAME

| [| Games played | Shots per game | Goals per game | Assists per game | Points per game |
|---|--------------|----------------|----------------|------------------|-----------------|
| | 13 | 40.23 | 3.46 | 5.92 | 9.38 |

| Date | Opponent | Score | MINUTES | GA | GAAVG | SAVES | SAVES% | W | L | Т | PP | SH | EN | PN | SO |
|------------|-----------------|-------|---------|----|-------|-------|--------|---|---|---|----|----|----|----|----|
| 10/07/2023 | at LIU | 3-2 | 60:00 | 2 | 2.00 | 16 | .889 | 1 | 0 | 0 | 0 | 0 | 0 | 0 | 0 |
| 10/13/2023 | at Clarkson | 4-2 | 60:00 | 2 | 2.00 | 21 | .902 | 1 | 0 | 0 | 1 | 0 | 0 | 0 | 0 |
| 10/14/2023 | at St. Lawrence | 4-1 | 60:00 | 1 | 1.67 | 24 | .924 | 1 | 0 | 0 | 0 | 0 | 0 | 0 | 0 |
| 10/20/2023 | American Int'l | 3-2 | 60:00 | 2 | 1.75 | 10 | .910 | 1 | 0 | 0 | 1 | 0 | 0 | 0 | 0 |
| 10/21/2023 | American Int'l | 4-6 | 60:00 | 6 | 2.60 | 18 | .873 | 0 | 1 | 0 | 1 | 0 | 1 | 0 | 0 |
| 10/26/2023 | Alas. Anchorage | 2-1 | 60:00 | 1 | 2.33 | 25 | .891 | 1 | 0 | 0 | 0 | 0 | 0 | 0 | 0 |
| 10/27/2023 | Alas. Anchorage | 5-6 | 60:00 | 6 | 2.86 | 18 | .868 | 0 | 1 | 0 | 0 | 0 | 0 | 0 | 0 |
| 11/04/2023 | Notre Dame | 3-3 | 65:00 | 3 | 2.85 | 26 | .873 | 0 | 0 | 1 | 2 | 0 | 0 | 0 | 1 |
| 11/05/2023 | Notre Dame | 2-2 | 65:00 | 2 | 2.73 | 29 | .882 | 0 | 0 | 1 | 0 | 0 | 0 | 0 | 0 |
| 11/10/2023 | at Michigan St. | 3-3 | 65:00 | 3 | 2.73 | 32 | .887 | 0 | 0 | 1 | 0 | 1 | 0 | 0 | 1 |
| 11/11/2023 | at Michigan St. | 3-5 | 60:00 | 5 | 2.93 | 23 | .880 | 0 | 1 | 0 | 2 | 0 | 1 | 0 | 0 |
| 11/17/2023 | at Michigan | 4-6 | 60:00 | 6 | 3.18 | 38 | .878 | 0 | 1 | 0 | 1 | 1 | 1 | 1 | 0 |
| 11/18/2023 | at Michigan | 5-3 | 60:00 | 3 | 3.17 | 22 | .878 | 1 | 0 | 0 | 0 | 0 | 0 | 0 | 0 |
| PSU | | | 795:00 | 42 | 3.17 | 302 | .878 | 6 | 4 | 3 | 8 | 2 | 3 | 1 | 2 |
| Opponents | | | 795:00 | 45 | 3.40 | 478 | .914 | 4 | 6 | 3 | 10 | 1 | 3 | 0 | 3 |







2023-24 TEAM COMPARISON

2023-24 Penn State Men's Hockey Penn St. Team Game-by-Game Comparison (as of Nov 19, 2023) All games

| | | | | Shots | | Per | nalt | ties | Pow | /er P | lays |
|--------|------------------|-------|---------|---------|-----------|---------|------|---------|-------|-------|------|
| Date | Opponent | Score | Goals | Assists | Shots | Pen-Min | | Pen-Min | G-Ch | | G-Ch |
| Oct 07 | at LIU | 3-2 | 3/2 | 6/4 | 32 / 18 | 3-6 | 1 | 4-19 | 1-4 | 1 | 0-3 |
| Oct 13 | at Clarkson | 4-2 | 4/2 | 5/4 | 43 / 23 | 4-8 | 1 | 4-8 | 1-4 | 1 | 1-4 |
| Oct 14 | at St. Lawrence | 4-1 | 4 / 1 | 8/2 | 39 / 25 | 2-4 | 1 | 5-10 | 1-5 | 1 | 0-2 |
| Oct 20 | AMERICAN INT'L | 3-2 | 3/2 | 5/4 | 45 / 12 | 1-2 | 1 | 4-8 | 1-4 | 1 | 1-1 |
| Oct 21 | AMERICAN INT'L | 4-6 | 4/6 | 8/7 | 40 / 24 | 2-4 | 1 | 2-7 | 0-2 | 1 | 1-2 |
| Oct 26 | ALASKA-ANCHORAGE | 2-1 | 2/1 | 2/2 | 54 / 26 | 0-0 | 1 | 2-4 | 1-2 | 1 | 0-0 |
| Oct 27 | ALASKA-ANCHORAGE | 5-6 | 5/6 | 6/11 | 44 / 24 | 2-4 | 1 | 4-11 | 1-5 | 1 | 0-2 |
| Nov 04 | NOTRE DAME | 3-3 | 3/3 | 5/6 | 31 / 29 | 9-26 | 1 | 4-8 | 1-4 | 1 | 1-8 |
| Nov 05 | NOTRE DAME | 2-2 | 2/2 | 4 / 4 | 50 / 31 | 2-4 | 1 | 5-10 | 0-4 | 1 | 0-2 |
| Nov 10 | at Michigan St. | 3-3 | 3/3 | 6/4 | 40 / 35 | 2-4 | 1 | 3-6 | 0-2 | 1 | 0-1 |
| Nov 11 | at Michigan St. | 3-5 | 3/5 | 6 / 10 | 37 / 28 | 5-21 | 1 | 3-6 | 0-2 | 1 | 2-3 |
| Nov 17 | at Michigan | 4-6 | 4/6 | 6/6 | 37 / 44 | 6-15 | 1 | 8-35 | 2-4 | 1 | 1-4 |
| Nov 18 | at Michigan | 5-3 | 5/3 | 10 / 6 | 31 / 25 | 7-14 | 1 | 5-10 | 1-4 | 1 | 0-5 |
| | | 45-42 | 45 / 42 | 77 / 70 | 523 / 344 | 45-112 | 1 | 53-142 | 10-46 | 1 | 7-37 |

Note: Game totals are displayed in the format TEAM/OPPONENT for each category



SEASON/CAREER STATISTICS

| NCAR | | | | | | | | All games | | | | | | | | | | | | | | | | | | | | |
|---------------------|-------|----------|-------|--------|----------|---------|-------------|-----------|--------|------|-------|-------|-------|-----|--------|-------|---------|--------|--------|--------|-------------|---------|------|--------|-----|-----|-------|------------|
| Season | | | | | | | | | | | | | | | Career | | | | | | | | | | | | | |
| # Player | 9 | U | A PTS | | SH SH% | | +/- PEN-MIN | 4 | SH FG | MD D | 5 | OT HT | L UA | BLK | | U | A PTS | HS S | H SH% | | +/- PEN-MIN | PP N | E | FG GW | 5 | ち | HT UA | BLK |
| 2 Schade, Carter | ∞ | 0 | 0 | | 14 .00 | 000 | | 0 | 0 | 0 | 0 | 0 | 0 | ŝ | 44 | 0 | 6 | 9 81 | 000. 1 | ۳ 0 | 11-22 | 0 | • | 0 | 0 | 0 | 0 | 43 |
| 3 Aman, Casey | ∞ | 0 | 0 | 0 | 90. | 000 -1 | 0-0 | 0 | 0 | 0 | 0 | 0 | 0 | 11 | 80 | | | 0 | 000. 8 | 0 -1 | 0-0 | 0 | 0 | 0 | 0 | 0 | 0 | - |
| 4 Mack, Simon | 13 | 2 | 2 | | 21 .09 | 095 +3 | | 0 | 0 | 0 | 0 | 0 | 0 | 16 | 86 | 6 1 | 17 23 | 3 132 | 2 .045 | 5 +18 | 8-16 | 0 | 0 | - | 0 | 0 | 0 | 87 |
| 5 Berger, Christian | 13 | 1 | m | | 16 .06 | .063 +2 | 2-1-2 | 0 | 0 | 0 | 0 | 0 | 0 | 13 | 112 | 8 | 2 4 | 0 170 | 0.047 | 7 -2 | 17-45 | 5 | • | 2 | 0 | 0 | 0 | 17 |
| 6 Dowd, Jr., Jimmy | 7 | 0 | m | m | 15 .00 | .000 -2 | | 0 | 0 | 0 | 0 | 0 | 0 | 6 | 102 | 9 | 44 5 | 53 179 | 020. | 0 +5 | 27-87 | 7 2 | • | 2 | 2 | 0 | 0 | 81 |
| 7 Dyck, Carson | 13 | 0 | 2 | | 15 .00 | .000 -2 | | 0 | 0 | 0 | 0 | 0 | 0 | 4 | 44 | 1 1 | 2 13 | 3 41 | | 4 -5 | 11-22 | 0 | 0 | 0 | 0 | 0 | 0 | ~ |
| 8 Servagno, Alex | 6 | 1 | 0 | | 14 .07 | .071 +2 | | 0 | 0 | 0 | 0 | 0 | 0 | 9 | 28 | m | 2 | 5 42 | 2 .071 | 1 +2 | 4-8 | 0 | 0 | 0 | 0 | 0 | 0 | - |
| 9 Lamppa, Xander | 13 | 2 | 7 | | 46 .04 | .043 -1 | 1-14 | 0 | 0 | 0 | 0 | 0 | 0 | 7 | _ | 11 27 | | 38 191 | 1 .058 | 89 | 23-46 | 1 | 0 | 0 | 0 | 0 | 0 | ~ |
| 11 Kirwan, Ryan | 13 | 4 | 6 1 | | | | | ٦ | 0 | | 0 | 0 | 0 | 1 | 77 2 | 25 28 | 8 53 | 3 324 | 4 .077 | 7 +29 | | ŝ | • | - | 4 | 0 | 0 | ~ |
| 13 Dzhaniyev, Danny | / 10 | 4 | 7 1 | | | | 1-2 | 0 | 0 | 1 | 0 | 0 | 2 | ٦ | _ | 17 27 | 7 44 | 4 245 | 690. 3 | 9 +2 | 10-20 | 1 | 0 | 5 | 0 | 0 | 0 | - |
| 14 DiMarsico, Matt | 13 | m | 7 1. | | | | | 0 | 0 | 0 | - | 0 | 0 | 2 | | m | 7 10 | 0 39 | | 7 -2 | з-6 | 0 | • | - | 1 | 0 | 0 | |
| 15 Sarlo, Christian | 2 | 2 | 4 | | | | | ч | 0 | • | 0 | 0 | 0 | 2 | _ | 19 27 | 7 4 | 6 203 | | 4 +2 | 19-49 | e e | Ч | 5 | 0 | 0 | 0 | ~ |
| 16 Lugris, Dylan | 13 | ŝ | 2 | 2 | | .185 -2 | | m | 0 | - | - | 0 | • | 4 | 38 | 6 | 5 14 | 4 47 | 7 .191 | 1 -2 | 2-4 | 4 | • | - | 2 1 | 0 | 0 | |
| 17 McLane, Chase | 13 | m | 2 | | | .158 -9 | 4-11 | 0 | 0 | 0 | 0 | 0 | - | ŝ | _ | 11 1. | 7 28 | 8 128 | 3 .086 | 6 -14 | 22-55 | 1 | 0 | | 0 | 0 | 0 | 4 |
| 18 Fink, Aiden | 13 | 2 | 8 | | | .189 +4 | | m | 0 | 0 | 0 | 0 | 0 | 2 | 13 | 2 | 8 | 15 37 | 7 .189 | 9 +4 | 2-12 | m | 0 | 0 | 0 | 0 | 1 | |
| 19 Dowiak, Dane | 12 | - | 2 | | | .040 -4 | | 0 | 0 | 0 | 0 | 0 | 0 | 4 | | - | 2 | 3 25 | 5 .040 | 0 -4 | 1-2 | 0 | 0 | 0 | 0 | 0 | 0 | |
| 22 Palocsik, Tanner | 13 | - | 9 | | | .045 +7 | | 0 | 0 | - | 0 | 0 | • | 80 | | 14 59 | | 73 244 | | 7 -22 | 24-4 | 2 | 0 | 4 | 0 | 0 | 0 | 6 |
| 23 Paquette, Tyler | 4 | 2 | - | | | | | 0 | 0 | 0 | 0 | 0 | 0 | m | | 20 14 | | 34 180 | | 1 -7 | 8-16 | - | ч | m | 0 | 0 | 0 | ~ |
| 24 Crespo, Jarod | 12 | - | 0 | | | .053 -5 | • | - | 0 | - | 0 | 0 | 0 | 19 | | m | 8 11 | | 9 .034 | 4 -6 | 12-27 | 7 2 | 0 | | 0 | 0 | 0 | 65 |
| 25 Gratton, Dylan | 13 | 0 | 4 | 4 | | .000 +5 | | 0 | 0 | 0 | 0 | 0 | 0 | 19 | _ | 2 1 | 3 15 | | 2 .032 | 2 +20 | | 0 | 0 | 0 | 0 | 0 | 0 | ŝ |
| 27 Bouquot, Jacques | | m | 8 | | | | | - | 0 | • | 0 | 0 | 0 | ŝ | 120 2 | 20 41 | 1 6 | 1 222 | | 0 | 16-32 | ~ | Ч | 4 | - 1 | 0 | 0 | ŝ |
| 29 Laubach, Reese | 12 | m | m | 9 | | .125 +1 | _, | 0 | 1 | | 0 | 0 | - | 10 | 12 | m | m | 6 24 | 1.125 | 5 +1 | 5-10 | 0 | Ч | 0 | 0 | 0 | 0 | - |
| 31 Souliere, Liam | 6 | 0 | 0 | 0 | | | | 0 | 0 0 | 0 | 0 | 0 | • | 0 | 65 | 0 | | - | 000.0 | m 0 | 8 | 0 | • | 0 | 0 | 0 | 0 | • |
| 33 Grannan, Noah | 2 | 0 | 0 | | | 000 | 0-0 | 0 | 0 | 0 | 0 | 0 | 0 | 0 | 11 | 0 | 1 | 1 | 000.0 | 0 | 0-0 | 0 | 0 | 0 | 0 | 0 | 0 | 0 |
| Totals | 13 | 13 45 77 | 7 122 | | 523 .086 | 36 +6 | 6 45-112 | 9 | 15 | 9 | 7 | 0 | 4 | 156 | | | | | | | | | | | | | | |
| Opponents | 13 | 42 72 | 2 114 | | 344 .122 | 22 -15 | 53-142 | 8 | 2 | 4 | - | 0 | - | 238 | | | | | | | | | | | | | | |
| # Plaver | GP-GS | S | MINU | INUTES | GA | GAAVG | G SAVES | PCT | N | - | T SHO | | PP SH | EN | GP-GS | | MINUTES | ES | GA | GAAVG | SAVES | S PCT | N | L V | F | SHO | dd | SH EN |
| 31 Souliere, Liam | 6-6 | - | 512 | 512:31 | | 3.04 | | | | 2 | | | | | 65-64 | | 3705:14 | | | 2.77 | | 4 .904 | 4 32 | 2 | m | | | |
| 33 Grannan, Noah | 5-4 | | 272 | 272:52 | 13 | 2.86 | 5 128 | .908 | - | 2 2 | | 0 | 3 | 1 2 | 11-7 | | 572:40 | | 30 | 3.14 | 259 | 968. 6 | 6 4 | m t | 2 | 0 | 6 | 1 |
| Totals | 13-0 | 0 | 785 | 785:23 | 42 | 3.17 | 7 302 | .878 | 9 | 4 3 | | 0 | 8 | m | | | | | | | | | | | | | | |
| Opponents | 13-0 | 0 | 783 | 783:55 | 45 | 3.40 | 0 478 | .914 | 4 | 6 3 | | 0 10 | 0 | m | | | | | | | | | | | | | | |


Individual Season/Career Statistics 2023-24 Penn St. Men's Ice Hockey



PENN STATE vs. Lindenwood



2023-24 BOX SCORES



4 **#18 PENN STATE**

Hockey Game Box Score (Final) Penn St. vs St. Lawrence (Oct 14, 2023 at Canton, New York)

ST. LAWRENCE

Penn St. (3-0-0) vs. St. Lawrence (1-2-0) Date: Oct 14, 2023 • Location: Canton, New York • Arena: Appleton Arena

| | Prd Time Te | eam | | Scor | ed | by | | | As | sis | sts | 1 | /is. o | n ie | ce | Hom | e or | ici | e Goa | ls b | y Pe | erio | 4 | | |
|--------|--------------------------------|------|----------|----------|-----------|---------------|---------------|--------|------|--------|----------------------------|--------|---------------|------|----------------|---------|--------|-----------|------------------------|-------|------|------------|----------------|------|----|
| 1. | 1st 11:11 SL | .U | EV | Gava | ars, | Felil | css/2 | | | | r, Josh/1 | | 7,5,24 | ,17 | ,19 | 25,9,21 | 3,34,1 | ŝ | Tean | | | | Tot | | |
| | | | | | | | | | | | c, Jan/2 | | | | | | | | PSU | | 0 2 | 2 2 | 4 | | |
| 2. | 2nd 04:41 PS | SU | EV | Boud | uot, | Jao | ques | 5/1 | | | , Carson/1 , Christian/ | | 7,25,24 | 7,1 | 5 | 18,3 | 22,9 | 1,25 | SLU | | 1 (| 0 0 | 1 | | |
| 3. | 2nd 10:10 PS | SU | PP | Cres | ро, З | Jaro | d/1 | | | | opa, Xander | /1 : | 4,9,18, | 5,1 | 5 | 22,2 | 8,9,1 | .6 | Sho | ts b | v Pr | erio | d | | |
| | | | | | | | | | | | Aiden/2 | | | | | | | | Tear | | | | Tot | | |
| 4. | 3rd 15:06 PS | SU | EV | Kirw | an, I | Ryai | n/3 | | | | niyev, Danr Aiden/3 | 1y/4 | 1,13,18 | ,4,2 | 5 | 22,2 | 8,17 | ,7,4 | PSU | 1 | 3 1: | l 15 | 39 | | |
| 5. | 3rd 17:40 PS | 5U | EN | Serv | agni | , A | lex/1 | | Bo | uģ | uot, Jacque | s/2 i | 3,27,1 | 9,4 | ,25 | 22,25, | 34,9,1 | 8,16 | SLU | 1 | 3 4 | 1 8 | 25 | | |
| | | | | | | | | | Do | wi | ak, Dane/1 | | | | | | | | Bou | | | 6. | als-/ | | |
| | | | | | | т | EAM | SUN | 1114 | RY | , | | | | | | | | Prd | | . P | SU | | SĹ | .u |
| | | | _ | | | | | | | | | | | | | | | | 1st | | | (7) | | 0-0 | |
| # 2 | Penn St. | | G | <u>A</u> | <u>Pi</u> | <u>Sh</u> | +/- | 1 | | | St. Lawrence | | <u>G</u> | A | <u>Pi</u> 2 | Sh · | +/- | <u>BI</u> | 2nd 3rd | | | (2) (0) | | 0-1 | |
| 23 | Schade, Carte | | 0 | 0 | 0 | 0 | 0 | 2 | | 3 4 | Erickson, L | | 0 | 0 | 0 | 0 | -1 | 2 | Tota | d. | | 5 (9) | | 0-1 | |
| 3 4 | Aman, Casey Mack, Simon | | 0 | 0 | 0 | 2 | +2 | 2 | - 5 | | Waite, Mas Salem, Luc | | 0 | 0 | 0 | 1 | -1 | 4 | 1012 | | 1 | J (J | | 0-2 | v |
| 5 | | | 0 | 0 | 0 | 1 | -1 | 0 | | | Chapleau. | | 0 | 0 | 0 | 0 | -1 | 1 | Pen | altie | s-N | tinu | tes l | bv P | 'n |
| 5 | Dyck, Carson | | 0 | 1 | 0 | 1 | -1 | 0 | | | Mazura, To | | 0 | 0 | 0 | 3 | -1 | 1 | Prd | | P | SU | | SL | .ι |
| 8 | Servagno, Ale | | 1 | 0 | 0 | 2 | +1 | 0 | | | Arquiett, W | | 0 | 0 | 0 | 0 | 0 | 0 | 1st | | | -0 | | 2- | |
| 9 | Lamppa, Xano | | 0 | 1 | 0 | 2 | 0 | 0 | | | Paul, Justin | | 0 | 0 | 0 | 6 | 0 | 1 | 2nd | | | -2 | | 3- | |
| | Kirwan, Ryan | | 1 | 0 | 0 | | +1 | 0 | | | Mitchell, Ev | | 0 | 0 | 0 | 0 | 0 | 0 | 3rd | | | -2 | | 0- | |
| | Dzhaniyev, Da | | Ô | 1 | ő | 2 | +1 | ő | | | Burgin, Dr | | 0 | 0 | 2 | 1 | 0 | 0 | Tota | el 👘 | 2 | -4 | | 5-1 | 10 |
| | DiMarsico, Ma | | 0 | Ô | 2 | 2 | 0 | 0 | | | Moran, Rei | | 0 | ő | 2 | Ô | -1 | 0 | Thre | | | | | | |
| | Sarlo, Christia | | õ | 1 | 2 | 1 | +1 | 1 | | | Cristall, Ty | | õ | õ | 0 | 2 | -2 | 1 | 1. N | | ars: | | | | |
| | Lugris, Dylan | | Ő | 0 | 0 | 3 | 0 | 0 | | | Dorrington | | 0 | 0 | 2 | 1 | 0 | 2 | 2. N | | | | | | |
| 17 | McLane, Chas | ie i | 0 | 0 | 0 | 1 | -1 | 0 | | 22 | Naavkens, | Tv | 0 | 0 | 2 | 2 | -3 | 0 | 3. N | | | | | | |
| 18 | Fink, Aiden | | 0 | 2 | 0 | 3 | +1 | 0 | | 24 | McIntosh, | Tucke | 0 | 0 | 0 | 0 | 0 | 1 | | | | | | | |
| 19 | Dowiak, Dane | 2 | 0 | 1 | 0 | 4 | 0 | 0 | | 25 | Gavars, Fe | likss | 1 | 0 | 0 | 4 | -1 | 0 | Offic | | | | | | |
| | Palocsik, Tanr | | 0 | 0 | 0 | 1 | 0 | 0 | | | Ritchie, Lo | | 0 | 0 | 0 | 2 | 0 | 1 | Refe | | | | | | |
| | Crespo, Jarod | | 1 | 0 | 0 | 2 | 0 | 3 | | | Boyer, Jos | | 0 | 1 | 0 | 2 | 0 | 2 | | | | | Grab | | |
| | Gratton, Dyla | | 0 | 0 | 0 | 1 | +3 | 0 | | | Thoreson, | Gunn | 0 | 0 | 0 | 0 | 0 | 0 | | | | | Woo | | |
| | Bouquot, Jacq | | 1 | 1 | 0 | 2 | +2 | 0 | | | Lasak, Jan | | 0 | 1 | 0 | 1 | 0 | 1 | Guai | Juu | ye: | 100 1 | citterio | 211 | |
| 33 | Grannan, Noa | h | - 1 | | | | | _ | 1 | 35 | Adams, Gr | ant | 1 | | | | | _ | | | | | | | |
| | Totals | | 4 | 8 | 4 | 39 | +1 | 9 | | | Totals | | 1 | 2 | 10 | 25 | -11 | 17 | | | | | | | |
| | | | | | | | | | | | GOAL | TEN | DERS | | | | | | | | | | | | |
| | Penn St. | | | Dec W | | lin | GA | 1 | 2 | 3 | Saves 24 | | St. La | | | | | Dec | | GA | | | | Sa | |
| 21 | Souliere, Lia | Im | | vv | 59: | | 0 | 12 | 0 | 0 | 24 | 33 | Kraw FMP | | | | | L | 56:45 | 3 | 13 | | 913 | | 3 |
| | EMPITINE | | | | 0: | 07 | U | U | U | U | 0 | | EMP | T | NEI | | | | 3:15 | 1 | | | 0 | | |
| | | | | | | | | | | | PENALT | Y SU | ммағ | Y | | | | | | | | | | | |
| | Player | | | eam | | | | | | | ime | | Play | | | | | | MiOffens | | | | Time | | _ |
| Ist | Burgin, Drake | | | LU | | Knee | ing feren | ~~ | | | 3:33 PP 9:26 PP | | Mora | | | | SLU | | 2.Roughi 2.Interfe | | | | 06:49 09:09 | | |
| Ist | Naaykens, Ty Erickson, Luke | | | LU | | Inter Boar | | ce | | | 9:26 PP 1:46 PP | | Dorri DiMa | | | | PSU | | 2.Interfe 2.Slashir | | : | | 09:09 00:34 | | |
| | Sarlo, Christiar | | | SU | | | aing feren | ce | | | 2:23 PP | 310 | LAMA | 210 | э, ма | | -51 | · | 2.3(851) | 9 | | | 30.34 | PP | |
| | | | | | | | | | | | | 、 、 | | | | | | | | | | | | | |
| ŧ۷I | n-Souliere, | ∟а⊓ | 11 () | 1-U- | υ). | - LC | 122- | r i dV | v5, | ъe | (0-1-0 | | | | | | | | | | | | | | |

#12 PENN STATE 3

Hockey Game Box Score (Final) American Int'l vs Penn St. (Oct 20, 2023 at University Park, Pen)

2

AIC

American Int'l (0-4-0) vs. Penn St. (4-0-0) Date: Oct 20, 2023 • Location: University Park, Pen • Arena: Pegula Ice Arena

| | Prd Time Te | | | Scor | | | | | | ssis | | | Vis. c | | | Ноп | | | Goa | | y Pe | | | |
|-----|-----------------------------------|-------|----|-------|-----|--------|---------------|------|-----|------|--------------------|---------|----------|----------|-------|--------|--------|------|-------------|------|-----------|------|------|---------------|
| | 2nd 02:50 PS | | | Kirwa | | | | | | | ipa, Xand | | 22,44,1 | | | 11,9 | | | Tear | | 12 | | Tot | |
| 2. | 2nd 04:27 AI | C I | EV | Biro, | Jor | dan, | /1 | | | | , Dustin/ | | 19,7, | 5,10 | ,6 | 24,1 | 7,7, | 14,2 | AIC | | 0 2 | 0 | 2 | |
| | | | | | | | | | | | anen, Tor | | | | | | | | PSU | | 0 1 | 2 | 3 | |
| 3. | 2nd 05:38 AI | C I | PP | Barn | es, | Josh | 1/2 | | | | , Dustin/ | | 27,7, | 10,3 | ,37 | 8,5,2 | 22,2 | 9 | | | | | | |
| | | | | | | | | | | | vine, Log | | | | | | | | Sho | ts b | y Pe | riod | | |
| ŧ. | 3rd 03:19 PS | UI | PP | Fink, | AIC | ien/ | 1 | | | | , Christia | | 61,37 | ,4,1 | 0 | 18,25, | 24,9,1 | 15 | Tear | n | i 2 | 3 | Tot | |
| - | | | | 0.1 | | τ. | | | | | ipa, Xand | | | | | 22.5 | 0.4 | < 27 | AIC | | 56 | | | |
| 5. | 3rd 15:45 PS | UI | EV | Paloo | SIK | , i ai | nner, | 1 | | | er, Christ | | 51,37,1 | 9,4,10 | | 22,5 | ,8,1 | 6,27 | PSU | 1 | 2 20 | 13 | 45 | |
| | | | | | | | | | в | ouq | uot, Jacq | ues/3 | | | | | | | | | | | | |
| | | | | | | т | EAM | I SU | мм. | ARY | , | | | | | | | | | | | | ls-A | tt (Sh |
| # | American Int'l | | G | Α. | Pi | Sh | +/- | BI | | # | Penn St. | | G | Α | Pi | Sh | +/- | ві | Prd 1st | | A1 0-0 | | _ | PSU 0-0 (0 |
| | Somerville, Nie | | 0 | 0 | 0 | 0 | ., | 2 | | 2 | Schade, | Carter | 0 | 0 | 0 | 1 | -1 | 1 | 2nd | | 1-1 | | | D-1 (3 |
| | Jenuwine, Log | | õ | 1 | ō | ō | Ő | 2 | | 4 | Mack, Si | | Ő | Ō | Ő | | +1 | 1 | 3rd | | 0-0 | | | 1-3 (5 |
| | Callahan, Bret | | 0 | 0 | 0 | 2 | -2 | 1 | | 5 | Berger, | | n 0 | 1 | 0 | 0 | +1 | 1 | Tota | al | 1-1 | (1) | | 1-4 (8 |
| | Leppanen, Tor | | 0 | 1 | 0 | 0 | +1 | 3 | | 7 | Dyck, Ca | | 0 | 0 | 0 | 5 | -1 | 0 | | | | | | |
| | Rickard, Matt | | 0 | 0 | 0 | 1 | +1 | 1 | | 8 | Servagn | | 0 | 0 | 0 | 2 | +1 | 0 | | | | | es b | y Prd |
| | Kramer, Brian | | 0 | 0 | 2 | 0 | +1 | 1 | | 9 | Lamppa, | | - 0 | 2 | 0 | 6 | +1 | 0 | Pro | | A1 0- | | | 0-0 |
| 10 | Manz, Dustin | | 0 | 2 | 0 | 1 | 0 | 1 | | | Kirwan, | | 1 | 0 | 0 | 1 | +1 | 1 | 1st 2nd | | 2- | | | 1-2 |
| 11 | Janhonen, Juli | us | 0 | 0 | 0 | 2 | -1 | | | 13 | Dzhaniye | ev, Dan | n 0 | 0 | 0 | 2 | 0 | 0 | 211u 3rd | | 2. | | | 0-0 |
| 16 | Amousse, And | ire | 0 | 0 | 0 | 0 | 0 | 0 | | 14 | DiMarsic | o, Matt | 0 | 0 | 0 | 4 | -1 | 0 | Tota | | 4 | | | 1-2 |
| | Biro, Jordan | | 1 | 0 | 0 | 4 | 0 | 0 | | | Sarlo, Cl | | 0 | 1 | 0 | 2 | 0 | | 100 | | | • | | |
| | Khokhlachev, | Ti | 0 | 0 | 2 | 0 | -1 | 0 | | | Lugris, D | | 0 | 0 | 0 | 3 | +1 | 1 | Thre | e st | ars: | | | |
| | Wells, Blake | | 0 | 0 | 0 | 0 | 0 | 0 | | | McLane, | | 0 | 0 | 0 | 2 | -1 | 1 | 1. P | aloc | sik, T | ann | er | |
| | Malinowski, Al | ex | 0 | 0 | 4 | 1 | 0 | 1 | | | Fink, Aid | | 1 | 0 | 0 | 3 | 0 | 0 | | | pa, X | | er | |
| | Barnes, Josh | | 1 | 0 | 0 | 1 | 0 | 1 | | | Dowiak, | | 0 | 0 | 0 | 3 | 0 | | 3. F | ink, | Aider | 1 | | |
| | Lakoduk, Darv | vin | 0 | 0 | 0 | 0 | 0 | 1 | | | Palocsik, | | | 0 | 0 | 1 | | 0 | | | | | | |
| | Stella, Evan | | 0 | 0 | 0 | 0 | -2 | | | | Crespo, | | 0 | 0 | 2 | | -1 | 5 | Offic | | Brett | . D | -0 | |
| 44 | Long, Austen | | 0 | 0 | 0 | 0 | -1 | 1 | | | Gratton, | | 0 | 0 | 0 | | +1 | 1 | | | n:Tor | | | |
| | Rylance, Brett | | 0 | 0 | 0 | 0 | 0 | 0 | | | Bouquot | | e 0 0 | 1 | 0 | | +1 | | | | | | | orge |
| | McDonald, Cas | | 0 | 0 | U | 0 | -1 | U | | | Laubach | | | U | U | 3 | +1 | 0 | | | qe:Jo | | | |
| | Aslanidis, Alex | an | | | | | | | | | Dorr, Do | | | | | | | | | | | | | |
| 30 | Hudson, Cole Totals | | 2 | np | 8 | 12 | - 5 | 17 | | 33 | Grannan Totals | , Noan | - 3 | inp 5 | 2 | 45 | +5 | 12 | | | | | | |
| | TOLDIS | | 2 | 4 | • | 12 | -5 | 1/ | | | TOLAIS | | 2 | 5 | 2 | 40 | +0 | 12 | | | | | | |
| | | | | | | | | | | | GO/ | LTEN | DERS | 5 | | | | | | | | | | |
| | American Int'l | | | Dec | | 1in | GA | 1 | 2 | 3 | Saves | ## | Penn | St. | | | | Dec | Min | GA | 1 | 2 | 3 | Save |
| | Wallstrom, N | lils | | L | 58 | 29 | 3 | 12 | 19 | 11 | 42 | 31 | Sou | liere | 2, Li | am | | W | 60:00 | 2 | 5 | 4 | 1 | 10 |
| | EMPTY NET | | | | 1 | 31 | 0 | 0 | 0 | 0 | 0 | | | | | | | | | | | | | |
| | | | | | | | | | | | | | | | | | | | | | | | | |
| | | | | | | | | | | | PENA | LTY SU | мма | RY | | | | | | | | | | |
| | Player | | | 'eam | | | | | | | me | | Play | | | | | | MiOffen | | | | ime | |
| 2nd | | | | SU | | Tripp | | | | | 1:27 PP | | | | | lexand | | | 2.Trippir | | | | 1:46 | |
| | Malinowski, Alex Kramer, Brian | xande | | UC UC | | Tripp | oing ferer | C.A. | | 10 | 9:40 PP 9:03 PP | 3rd | KNO | mac | nev, | Timof | ei Ali | L. | 2.Trippir | ıg | | 0 | 9:38 | PP |
| | n-Souliere, I | | | | | | | | | | | | | | | | | | | | | | | |
| | | | | | | | | | | | | | | | | | | | | | | | | |

WELCOME TO HOCKEY VALLEY

2023-24 PENN STATE HOCKEY

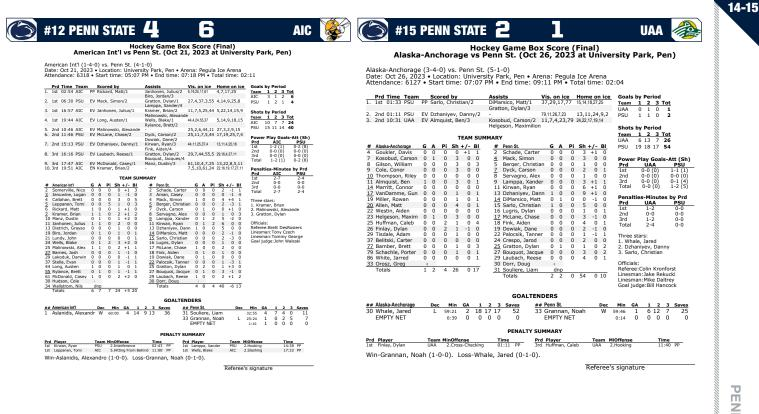
PennStateMensHockey



GAMES

GOPSUSPORTS.COM

2023-24 BOX SCORES





Alaska-Anchorage (4-4-0) vs. Penn St. (5-2-0)

Hockey Game Box Score (Final) Alaska-Anchorage vs Penn St. (Oct 27, 2023 at University Park, Pen)

| Prd Time | Team | | Sco | red | bv | | | Assi | sts | | Vis. | on i | ce | Hom | e or | ı ice | Goal | s bv | Perio | d | |
|---------------------------------------|--------|-----|-------|-------|--------|-------|---|----------------|----------|---------------------|-------|-------------------|--------|--------|---------|-------|-------------|-------|------------------|-------|---------|
| . 1st 01:23 | PSU | EV | Bou | quol | t, Jac | que | s/2 | | Aiden | | 7,29 | ,22,8 | 86,4 | 27,18; | 22,2,1 | 5 | Team | í | 2 | 3 To | t |
| | | | | | | | | | | tian/3 | | | | | | | UAA | - 4 | | 1 6 | |
| 1st 04:01 | UAA | EV | Helo | leso | n, M | axim | ilion | | uist, E | orter/3 | 23,71 | ,79,11, | ,17 | 2,7,9 | 1,24, | 1/ | PSU | 2 | 2 | 1 5 | 5 |
| 1st 08:31 | DS11 | EV/ | Dzh | aniu | av I | Jann | w/3 | Autilia | uist, E | en/J | 25.1 | 3.0.3 | 74.7 | 13,2 | 5 1 1 | 4.9 | | | | | |
| 1st 10:17 | | | Tisd | | | | ,,,,,,,,,,,,,,,,,,,,,,,,,,,,,,,,,,,,,,, | Whit | e, Jarr | ed/2 | | 77.22 | | 14,7 | 22.1 | 17.5 | | | Perio | | |
| | | | | | | | | | in, Aid | | | | | | _ | | Team UAA | | 2 | | |
| . 1st 14:06 | UAA | EV | Tisd | ale, | Ada | m/2 | | | in, Aid | | 29,8, | 5,86,2 | 2 | 4,15,1 | 3,27,2 | 5 | PSU | | 14 2 | | |
| | | - | | | | | | | n, Will | | | | | | | | 1.50 | 10 | 14 2 | | |
| . 1st 19:55 2nd 01:27 | | | Aller | | | | | | Aiden | Riley/2 | | 77,79, | | 11,1 | | | Pow | r Pl | av Gr | als- | Att (Sh |
| . 2nd 01:27 | P50 | EV | berg | aer, | Chri | stian | /1 | | , Chris | | 22,0 | 0,8,2 | 29,7 | 0,22,1 | 5,17,1 | 0 | Prd | | ÚAA | | PŚU |
| 2nd 04:39 | PSU | SH | Laut | bach | Re | | 2 | - | , | renarity 4 | 29.19 | 23.11. | 8 | 29,5 | 19.3 | 22 | 1st | | 0-0 (0 | | 0-1 (1) |
| 2nd 14:13 | | | Man | | | | | Thon | npson. | Rilev/3 | | 10.8.2 | | 17,7 | | | 2nd 3rd | | D-1 (2 D-1 (0 |) | 0-1 (3) |
| | | | | | | | | | , Matty | | | | | | | | Total | | 0-2 (2 | 3 | 1-5 (12 |
| 0.3rd 01:14 | UAA | EV | Wes | tin, | Aide | n/2 | | | e, Jarr | | 22,26 | 7,86,2 | 9 | 11,9 | 4,25 | 5,22 | | | | | |
| | 0.011 | 05 | | | | . /2 | | | ile, Ad | | | | | 10.15 | | | | Ities | | utes | by Prd |
| 1.3rd 19:48 | rsu | ρp | LUGI | ns, I | Jylai | 1/2 | | | | anner/2 Danny/5 | | 1,17 | ,14 | 16,13, | 19,11, | 22,9 | Prd 1st | | UAA 1-2 | | 0-0 |
| | | | | | | | | 02/18 | yev, | Samiy/: | · | | | | | | 2nd | | 1-2 | | 2-4 |
| | | | | | т | EAM | I SUI | MMAR | (| | | | | | | | 3rd | | 2-7 | | 0-0 |
| # Alaska-Ancho | - | G | А | Pi | Sh | +/- | RI | | Penn S | | | A A | Pi | Sh. | +/- | RI | Total | | 4-11 | | 2-4 |
| Goukler, D | | 0 | 0 | 2 | 0 | -1 | 8 | 7 | | ie. Carte | | 0 0 | | 1 | - 10 | 0 | Three | | - g- | | |
| Kosobud, C | Carson | 0 | Ö | 2 | Ö | -2 | 3 | 4 | Mack, | Simon | | 0 0 | Ő | 2 | -2 | 3 | | | . Adar | n | |
| Gilson, Wil | | 0 | 1 | 0 | 0 | +1 | 4 | 5 | | er, Christ | | L 0 | 0 | 1 | $^{+1}$ | 0 | 2. We | stin, | Aider | 1 | |
| Cole, Cono | | 0 | 0 | 0 | 1 | -1 | 0 | 7 | | Carson | | 0 0 | 0 | 1 | -3 | 0 | 3. Fir | k, A | iden | | |
| 0 Thompson | | 0 | 1 | 0 | 1 | +2 | 1 | | | igno, Ale | | 0 0 | 2 | 1 | -3 | | Offici | ales. | | | |
| <u>1</u> Almquist, E 4 Marritt. Co | | 1 | 0 | 0 | 3 | +1 | 4 | <u>9</u> 11 | | pa, Xand n, Ryan | | 0 0 | ő | 2 | -1 | 0 | | | olin K | ronfo | rst |
| 7 VanDamm | | | õ | 2 | | +2 | 4 | | | nivey. Da | | | ŏ | 2 | Ô | ő | | | Jake | | |
| 9 Miller, Row | | ō | õ | 0 | 0 | -1 | 0 | 14 | | sico. Ma | | 0 0 | õ | 3 | -1 | õ | | | Mike | | |
| 0 Allen, Matt | | 1 | 1 | 0 | | +2 | 0 | | | , Christia | | 2 | 0 | 1 | $^{+1}$ | 1 | Goal | lngð | e:Bill | Hano | DCK |
| 2 Westin, Aid | | 1 | 2 | 5 | 1 | +1 | 1 | | | s, Dylan | | L 0 | 0 | 3 | 0 | 0 | | | | | |
| Helgeson, Huffman, C | Maxim | 1 | 0 | 0 | 2 | -1 | 0 | | | ne, Chase | | 0 | 0 | 1 | -2 | 0 | | | | | |
| 15 Huffman, C 6 Finlay, Dyl. | | 0 | 0 | 0 | 2 | +1 +1 | 1 | | Fink, | Aiden ak. Dane | | 0 0 | 0 | 3 | +1 | 1 | | | | | |
| 9 Tisdale, Ad | | 2 | 1 | 0 | 3 | -1 | 1 | | | sik. Tann | | 1 | 2 | 2 | +1 | ô | | | | | |
| 4 Gomez, Ak | | Ô | 0 | 0 | 1 | -1 | Ô | | | o, Jarod | | o o | ô | Ô | -2 | 1 | | | | | |
| 7 Bamber, B | rett | 0 | 0 | 0 | 1 | +3 | 4 | 25 | Gratt | on, Dylar | 1 | 0 0 | 0 | 1 | -2 | 1 | | | | | |
| 9 Schachle, I | | | 1 | 0 | | +2 | 0 | | | uot, Jacq | | L 0 | 0 | - 4 | 0 | 0 | | | | | |
| 6 White, Jarr | | 0 | 2 | 0 | 1 | +1 | 0 | | | ch, Rees | ie. | L 0 | 0 | 3 | +1 | 1 | | | | | |
| 0 Whale, Jan Totals | ea | 6 | 11 | 11 | 24 | +1 | 20 | | Dorr, | Doug an, Noai | | ' dnp | | | | | | | | | |
| lotais | | 0 | 11 | 11 | 24 | +1 | 28 | 22 | Total | | | <u>anp</u> 5 6 | 4 | 44 | -11 | 9 | | | | | |
| | | | | | | | | | . = tur. | - | | | - | | | 2 | | | | | |
| | | | | | | | | | G | OALTE | NDE | ٤S | | | | | | | | | |
| # Alaska-Anch | | | Dec | | Min | GA | 1 | 2 3 | | | # Per | | | | | Dec | | GA | | 2 3 | |
| 3 Orosz, Gr | eg 🗌 | | W | 60 | :00 | 5 | 8 | 12 19 | 3 | 9 3 | 1 So | | | am | | L | 56:48 | 6 | | 8 3 | |
| | | | | | | | | | | | E١ | PTY | NET | | | | 3:12 | 0 | 0 | 0 0 | 0 |
| | | | | | | | | | PE | NALTY S | имм | ARY | | | | | | | | | |
| rd Player | | | Team | Mir | Offe | nse | | т | ime | P | rd Pl | wer | | | Tes | am b | liOffense | | | Time | |
| st Goukler, Da | | | JAA | 2 | .Hook | ding | | 0 | 1:23 | P 2 | nd Pa | ocsik, | , Tanı | ler | PSI | J 3 | 2.Boardin | 2 | | 19:14 | 1 PP |
| nd Lamppa, Xa | inder | | SU | | Slas | | | | 3:40 | PP 3 | rd Ko | sobud | I, Car | son | UA | A 3 | .Hooking | | | 02:25 | 9 PP |
| nd VanDamme | | | JAA | | Hold. | | | | 0:00 F | | rd W | | | | UA | | 5.Contact | | | | |

Referee's signature

3 **#17 PENN STATE**

Hockey Game Box Score (Final) Notre Dame vs Penn St. (Nov 04, 2023 at University Park, Pa.)

3

Notre Dame (4-3-1, 0-0-1) vs. Penn St. (5-2-1, 0-0-1) Date: Nov 04, 2023 • Location: University Park, Pa. • Arena: Pegula Ice Arena

| | Prd Time Tear | n | s | cored | by | | | Ass | ist | s | , | Vis. c | n i | ce | Hon | ne on | ice | Goa | ls | by | Pe | riod | d | | | |
|------------|----------------------------------|------|-----|----------|--------|---------|--------|-------|------------|--------------------------|------|----------|-------|----------|-------|-----------|-------|--------|------|-------|------|------|-----|------|----------|----|
| 1. | 1st 01:35 ND | E | VA | li, Brei | nnan, | 2 | | Mas | tro | domenico,, | /1 : | 13,2,4 | \$,9, | 10 | 17,16 | 19,2,24 | | Tean | n | 1 | 2 | 3 | от | 02 | т | ot |
| | | | | | | | | Silia | ano | ff, Grant/4 | | | | | | | | ND | | 1 | 1 | 1 | |) (| | 3 |
| 2. | 1st 17:50 PSU | E | VE | zhaniy | rev, E | Danr | ny/4 | | | k, Tanner/ | | 26,11,2, | 18,1 | 9 | 13,9 | ,11,5 | 22 | PSU | | 1 | 2 | 0 | 0 | i d | | 3 |
| | | | | | | | | | | a, Xander/ | | | | | | | | | | | | | | | | |
| 3. | 2nd 06:37 ND | PI | РJ | anicke | , Trev | or/ | 2 | | | , Hunter/2 | | 27,8,2 | 2,22 | 2,10 | 4,25 | ,7,9 | | Sho | ts | hv | Pe | rio | d | | | |
| | | | | | | | | | | n, Ryan/5 | | | | | | | | Tean | | | | | | 02 | т | ot |
| 4. | 2nd 13:00 PSU | PI | ΡL | uqris, | Dylar | 1/3 | | | | k, Tanner/ | | 2,19,2 | 22,2 | 26 | 16,22 | 13,9,11 | | ND | | 11 | | | | | | |
| | | | | | | | | | | a, Xander/ | | | | | | | | PSU | | 12 | 10 | 9 | , c | 1 | 3 | 11 |
| | 2nd 16:50 PSU | | | amppa | | | | | | yev, Dann | | | | | | ,13,1 | 1,2 | | | | | | | | | - |
| 6. | 3rd 10:58 ND | P | PF | leming | , Mad | (obt | ¢/1 | | | , Drew/4 | | 14,11,2 | 1,18, | 19 | 25,4 | ,19 | | Pow | /el | Pla | av | Goa | als | -Atl | (5 | h) |
| | | | | | | | | Nels | son | , Danny/3 | | | | | | | | Prd | | | -'n | | | | ŝ | |
| | | | | | - | | | IMAR | ~ | | | | | | | | | 1st | | (|)-1 | (1) | | 0- | 1 (| 1) |
| | | | | | | EAP | 1 500 | IMAR | | | | | | | | | | 2nd | | 1 | L-3 | (3) | | 1- | 3 (| 5) |
| # | Notre Dame | G | . / | A PI | Sh · | +/- | BI | # | P | enn St. | | G | Α | Pi | Sh | +/- | BI | 3rd | | 1 | 1-3 | (1) | | | 0(| |
| | Siedem, Ryan | (| | | 1 | 0 | 2 | 2 | | chade, Ca | | 0 | 0 | 2 | 0 | 0 | 0 | OT | | | | (2) | | | 0(| |
| | Mastrodomenico | | | 12 | 0 | $^{+1}$ | | 3 | | man, Case | | 0 | 0 | 0 | 0 | | 0 | 02 | | 9 |)-0 | (0) | | | <u> </u> | |
| | Janicke, Justin | | | 0 0 | 1 | 0 | 0 | 4 | | lack, Simo | | 0 | 0 | 0 | 0 | 0 | 1 | Tota | 31 | | 2-8 | (7) |) | 1- | 4 (| 5) |
| | Silianoff, Grant | |) | | 1 | 0 | 1 | 5 | | erger, Chr | | | 0 | 0 | 0 | | 0 | Pen | - | loc | | | *** | | ь. | a. |
| | Strand, Hunter | 0 | | 1 0 | 2 | 0 | 0 | 6 | | lowd, Jr., J | | | 0 | 0 | 5 | 0 | 3 | Prd | | ues | N | | ues | | si | |
| | Nelson, Danny | 0 | | 1 0 | 3 | | 1 | 7 | | yck, Carso | | 0 | 0 | 0 | 0 | | 0 | 1st | - | _ | 1 | | | | 1-2 | |
| | Nelson, Henry | 0 | | 0 0 | 2 | 0 | 0 | 8 | | ervagno, / | | 0 | 0 | 0 | 2 | 0 | 0 | 2nd | | | 3. | | | | 3-6 | |
| | Ali, Brennan | | | 0 0 | 1 | 0 | 1 | 9 | | amppa, Xa | | | 2 | 6 | 2 | | 0 | 3rd | | | 0 | | | | 3-6 | |
| | Fleming, Maddo: | | | 0 0 | 3 | 0 | 0 | | | irwan, Rya | | 0 | 0 | 0 | 3 | +2 | | OT | | | 0 | | | | -12 | |
| | Fischer, Paul | 0 | | 2 | 1 | -1 | | | | zhaniyev, | | | 1 | 0 | 1 | | 0 | 02 | | | 0 | | | | 0-0 | |
| | Helliwell, Ryan | 0 | | 0 0 | 0 | 0 | 0 | | | Marsico, M | | 0 | 0 | 0 | | 0 | | Tota | al | | 4 | -8 | | 9 | -26 | ذ |
| | Moynihan, Patric | | | 2 | 1 | -1 | 0 | | | ugris, Dyla | | 1 | 0 | 0 | 3 | -1 | 1 | Thre | | | | | | | | |
| | Slaggert, Landor Knuble, Cole | 1 0 | | 0 0 | 2 | -1 | | | | IcLane, Ch ink. Aiden | ase | 0 | 0 | 12 | 1 | | 1 | 1. La | | | | - | tor | | | |
| | Bavaro, Drew | 0 | | 1 0 | 6 | | 0 | | | lowiak, Da | | 0 | 0 | 0 | 0 | -1 | | 2. B | | | | | iei | | | |
| | Slaggert, Carter | | | 0 0 | 0 | 0 | | | | alocsik, Ta | | | 2 | 0 | 2 | | | 3. D | | | | | ann | v | | |
| | Plucinski, Zach | č | | 5 0 | 1 | | 4 | | | respo. Jan | | 0 | 0 | 0 | 2 | | 1 | | | | | | | · | | |
| | Janicke, Trevor | | | 2 | 3 | | 0 | | | iratton, Dy | | Ő | 0 | ő | 2 | Ő | | Offic | | | | | | | | |
| | Carpenter, Tyler | | | í î | 0 | ŏ | | | | aubach. Re | | | 0 | 4 | õ | ő | | Refe | re | e:A | ndr | ew | Bru | igge | ema | ın |
| | Williams, Jack | | | | - | - | - | | | orr. Doug | | | | | - | - | - | Line | | | | | | | t | |
| | Graziano, Josh | | dn | 0 | | | | | | ouliere, Lia | am | | Inp | | | | | Line | | | | | | | | |
| | Totals | - 3 | 3 1 | 5 8 | 29 | -5 | 13 | | | otals | | 3 | 5 | 26 | 31 | +5 | 10 | Goal | i ju | luge | : | JUIU | We | lies | a | |
| | | | | | | | | | | | | | | | | | | | | | | | | | | |
| | | | | | | | | | | GOALT | ENE | DERS | | | | | | | | | | | | | | |
| | Notre Dame | | De | : Mir | 1 GA | | 1 2 | | | 2 Saves | | Penn \$ | 24 | | | De | | n G | | 1 | | | | то | | |
| | Bischel, Rvan | | T | 70:0 | | | 1 2 | | | 0 28 | | Gran | | No | ab | T | 70:0 | | 3 | 10 | | | | 3 | | av |
| | oracinen, Kydir | | | 20.0 | | | ± 0 | | ~ | 5 20 | 22 | Gran | | ., | | | ,0.0 | · · | - | 10 | | | | | - | |
| | | | | | | | | | | PENALTY | SI | мма | DV | | | | | | | | | | | | | |
| | | | | | | | | | | | | | | | | | | | | | | | | | | |
| | Player Fischer, Paul | | Te | am Mir | | | eckina | | Tim 08: | | | I Play | | x | | Tea ND | m MiC | ontac | | | | | Tim | | pp. | |
| 1st 1st | Lamppa, Xander | | PS | | .Cross | | | | 08: | | | Fink. | | | or | PSU | | ontac | | 0 11 | ie F | | | 22 1 | | |
| | Mastrodomenico. | Mich | | | Inter | | | | 04: | | | Laub | | | se | PSU | | ross-4 | | eckir | na | | | 19 1 | | |
| | Lamppa, Xander | | PS | | .Slash | | | | 04: | | | McLa | | | | PSU | | ace-O | | | | | | 19 1 | | |

| | Player | Team | MinOffense | Time | | Prd | Player | Team | MiOffense | Time | |
|-----|----------------------|------|----------------------|-------|----|-----|-----------------|------|----------------------|-------|----|
| 1st | Fischer, Paul | ND | 2.Cross-Checking | 08:34 | | 2nd | Janicke, Trevor | ND | 2.Contact To The Hea | 17:34 | PP |
| 1st | Lamppa, Xander | PSU | 2.Interference | 12:56 | PP | 3rd | Fink, Aiden | PSU | 2.Tripping | 07:22 | PP |
| 2nd | Mastrodomenico, Mich | ND | 2.Interference | 04:10 | | 3rd | Laubach, Reese | PSU | 2.Cross-Checking | 10:19 | |
| 2nd | Lamppa, Xander | PSU | 2.Slashing | 04:28 | PP | 3rd | McLane, Chase | PSU | 2.Face-Off Violation | 10:19 | PP |
| 2nd | Schade, Carter | PSU | 2.Tripping | 05:33 | PP | OT | Lamppa, Xander | PSU | 2.Boarding | 03:14 | PP |
| 2nd | Laubach, Reese | PSU | 2.Face-Off Violation | 10:11 | | OT | Fink, Aiden | PSU | 10.Delay Of Game | 03:14 | |
| 2nd | Moynihan, Patrick | ND | 2.Tripping | 12:54 | PP | | | | | | |

Notre Dame-Bischel, Ryan (4-3-1). Penn St.-Grannan, Noah (1-1-1).


Referee's signature

IN

NOTRE DAME



2023-24 BOX SCORES



| - · · | Lansing) | Penn St. vs Michi | gan (Nov 17, 2023 at Ànn Aŕbo | r, Michigan) |
|---|--|---|---|---|
| St. (8-3-1, 3-0-1) Lansing • Arena: Munn Ice Arena 0 PM • End time: 06:19 PM • Total time: 02 | 2:19 | Date: Nov 17, 2023 • Location: Ann A | rbor, Michigan • Arena: Yost Ice Arena | 2:29 |
| M?nnist?, Tommi/3 17,27,23,5,22 26,2,9,10,13 | Team 1 2 3 Tot | Prd Time Team Scored by 1. 1st 02:02 MICH EV Lapointe, Philippe/1 2. tot 02:01 MICH EV Lapointe, Philippe/1 | Assists Vis. on ice Home on ice Draper, Kienan/2 29,7,18,25,4 23,15,77,33,22 | Goals by Period Team 1 2 3 Tot PSU 1 2 1 4 |
| Bouquot, Jacques/6 18,29,14,5,22 4,5,20,22,28 | MSU 1 2 2 5 | 1st 16:09 PSU EV DiMarsico, Matt/3 | Fink, Aiden/7 14,6,18,24,16 23,91,15,77,22 | MICH 2 3 1 6 |
| Berger, Christia/2 17,27,23,5,22 4,5,22,20,28 | Shots by Period | | Casey, Seamus/14 | Shots by Period |
| Levshunov, Artyo/7 11,24,23,27,17 19,2,23,4,5 | PSU 17 6 14 37 | | Moldenhauer, Nick/5 | Team 1 2 3 Tot PSU 15 10 12 37 |
| Savage, Red/9 29,14,18,4,25 29,21,26,5,9 | MSU 7 11 10 28 | 2nd 12:14 PSU EV Dowlak, Dane/1 2nd 15:48 PSU PP Bouquot, Jacques/3 | DiMarsico, Matt/3 27,14,22,17,19 26,5,33,6 | MICH 16 18 10 44 |
| Kirwan, Ryan/6 16,11,9,5,22 2,9,26,13,10 | Power Play Goals-Att (Sh) Prd PSU MSU | 8. 2nd 17:19 MICH EV Duke, Dylan/6 | Warren, Marshall/8 29,24,6,14,18 25,77,15,91,17 | Power Play Goals-Att (Sh Prd PSU MICH |
| Howard, Isaac/11 7,19,5,4 29,22,20,28,9 | 1st 0-1 (4) 0-1 (1) | | Mack, Simon/1 | 1st 0-0 (0) 0-1 (4 2nd 1-2 (6) 1-2 (7 |
| /4 Davidson, Jeremy/5 11,9,22,25,16 5,11,21,4,23 | 3rd 0-1 (4) 2-2 (2) Total 0-2 (8) 2-3 (3) | | | 3rd 1-2 (5) 0-1 (3 Total 2-4 (11) 1-4 (14 |
| | Penalties-Minutes by Prd | | | Penalties-Minutes by Pro |
| | 1st 2-15 1-2 | 3 Aman, Casey 0 0 0 2 +1 1 | 2 McGroarty, Rutg 0 0 0 7 0 1 | Prd PSU MICH 1st 2-4 0-0 |
| 3 2 Geary, Patrick 0 0 2 1 +1 0 | 3rd 3-6 2-4 | 5 Berger, Christian 0 0 0 4 0 0 | 5 Duke, Tyler 0 0 14 3 0 0 | 2nd 2-4 2-4 3rd 2-7 6-31 |
| 4 Nienhuis, Nash 0 1 2 0 -1 0 | Total 5-21 3-6 | 7 Dyck, Carson 0 0 0 1 0 2 | 9 Moldenhauer, Ni 0 1 0 1 0 2 | Total 6-15 8-35 |
| 0 5 Levshunov, Arty 1 1 0 2 0 0 6 Oravetz, Austin 0 0 0 1 0 1 | Three stars: 1. O'Connell, Gavin | 9 Lamppa, Xander 0 0 0 3 -1 2 | 13 Hughes, T.J. 0 0 0 6 0 1 | Three stars: 1. Nazar III. Frank |
| 9 Basgall, Matt 0 0 0 0 +1 3 | 2. Dorwart, Karsen | 14 DiMarsico, Matt 1 1 2 1 -1 0 | 17 Schifsky, Garrett 1 1 0 2 +2 1 | Schifsky, Garrett |
| 11 Davidson, Jerem 0 1 0 0 0 0 | | 16 Lugris, Dylan 0 0 0 0 0 0 17 McLane, Chase 0 0 5 0 -2 2 | 20 Rowe, Tanner 0 0 0 0 0 1 22 Lapointe, Philipp 1 0 2 1 0 0 | 3. DiMarsico, Matt |
| 16 Baker, Owen 0 0 0 0 0 0 | Referee:Brett Desrosiers | 18 Fink, Aiden 1 1 0 4 -1 0 19 Dowiak Dane 1 0 0 3 +1 1 | 23 Pletzke, Chase 0 0 0 0 0 1 24 Holtz Steven 0 0 0 0 0 1 | Officials: Referee:Jake Rekucki |
| 18 Larson, Joey 0 0 0 2 0 0 | Linesman: Jake Davis | 22 Palocsik, Tanner 0 1 2 3 0 0 | 25 Duke, Dylan 1 0 0 4 +1 1 | Linesman: Andy Thackaberry Linesman: Pat Richardson |
| 20 Russell, Daniel 0 0 2 1 -2 0 | Goal judge:Christopher Libbett | 24 Crespo, Jarod 0 0 4 2 +1 0 | 33 Draper, Kienan 0 1 0 2 +1 2 | Goal judge:Logan Bellgraph |
| 2 22 Howard, Isaac 0 1 0 1 -2 0 | | | | |
| 23 Lebster, Reed 0 0 0 4 +1 0 26 Kelly, Tanner 1 1 0 5 +1 0 | | 29 Laubach, Reese 0 0 0 2 -2 1 | 91 Nazar III, Frank 1 1 0 4 0 2 | |
| 28 Dorwart, Karsen 0 1 0 1 -2 0 | | Totals 4 6 15 37 -11 13 | 31 West, Noah | |
| 3 30 Mor, Jon (| | | | |
| Totals 5 10 6 28 0 5 | | an Dava Da an an an an an | | Min GA 1 2 3 Save |
| GOALTENDERS | | 33 Grannan, Noah L 57:42 5 14 | 15 9 38 30 Barczewski, Jake W | Min GA 1 2 3 Save |
| | | EMPTY NET 2:18 1 0 | 0 0 0 | |
| 0 0 0 0 1 Augustine, Trey W | 60:00 3 15 5 14 34 | | PENALTY SUMMARY | |
| PENALTY SUMMARY | | 1st Bouquot, Jacques PSU 2.Tripping | 04:31 PP 3rd Eemisse Josh MICH | 5.Contact To The Hea 17:51 PP |
| Time Prd Player Team M | | 2nd Truscott, Jacob MICH 2.Interference | 02:06 PP 3rd Palocsik, Tanner PSU | 0.Game Misconduct 17:51 2.Roughing 17:51 |
| | LHolding 09:43 PP Roughing 18:44 PP | 2nd Crespo, Jarod PSU 2.Holding 2nd DiMarsico, Matt PSU 2.Hooking | 08:32 PP 3rd Duke Tyler MICH | 2.Roughing 17:51 2.Roughing 20:00 |
| | Roughing Atw 20:00 | 2nd Lapointe, Philippe MICH 2.Cross-Checkin 3rd McLane, Chase PSU 5.Contact To Th | g 14:01 PP 3rd Duke, Tyler MICH Head 08:03 PP 3rd Duke, Tyler MICH 1 | 2.Roughing 20:00 0.Game Misconduct 20:00 |
| nduct 11:41 3rd Paquette, Tyler PSU 2 | Roughing Atw 20:00 | | | |
| nduct 11:41 3rd Paquette, Tyler PSU 2 | Roughing Atw 20:00 | Win-Barczewski, Jake (5-4-2). Loss- | Grannan, Noah (1-2-2). | |
| | chigán St. (Nov 11, 2023 at East St. (8-3, 3-0-1) Linning - Arena: Kimn Toc Arena DYM - End time: 05:19 PM - Focal time: 02 DYM - End time: 05:19 PM - Focal time: 02 PM - End time: 05:19 PM - Focal time: 02 Marcia - Arena Minital, Tommya 12/1322 Deval, T. Jammya Benedic, Marcia - Marcia Benedic, Marcia Deval, T. Jammya Benedic, Marcia Deval, T. Jammya Benedic, Marcia Benedico, Marci Benedico, M | $ \begin{array}{rrrrrrrrrrrrrrrrrrrrrrrrrrrrrrrrrrrr$ | Chigan St. (Nov 11, 2023 at East Lansing) Penn St. vs Michigan St. (8-1, 3-0-1) Lammang 4-renz lumm toc Arena OPM + thol time: 06:1970 + Tocal time: 02:19 Penn St. (5-4-3, 0,2-3) vs. Michigan Date: Nov 17, 2023 + Localiton: Ann A Attendance: 5800 - Start time: 07:19 Markati, Tommy 2 Vis. out come on toc Minital, Tommy 2 Golds by Period Table 2, 2, 2, 3 Penn St. (5-4-3, 0,2-3) vs. Michigan Date: Nov 17, 2023 + Localiton: Ann A Attendance: 5800 - Start time: 07:19 Markati, Tommy 2 Vis. out come on toc Minital, Tommy 2 Golds by Period Table 2, 2, 2 Period Table 2, 2, 2 Period Table 2, 2, 2 Devel, J., Jimmy 2 Base 3, 2, 2, 2, 2, 2, 2, 2, 2, 2, 2, 2, 2, 2, | Chigan St. (Nov 11, 2023 at East Lansing) Penn St. (8-1, 3-0-1) Denn St. (8-3, 1, 3-0-1) Denn St. (8-3, 1, 3-0-1) Jimming + nerm: 00:19 PM + Total time: 02:19 A rests Vis. nic D monon ins Signa - 1, 3 - 01 Signa - 1, 3 - 01 |

4 6 **#12 MICHIGAN**

| | Prd Time | | | | ored | | | | As | sist | s | | Vis. d | | | Hom | | | e Goa | ls b | y Per | iod | | |
|-------------|----------------------------|-------|------|-------|---------------|--------|--------|-------|------|------|-------------------------|--------|-----------|--------|-------|-------------|-----------------|----------|--------------------|--------|------------|-------|------|-------|
| | 1st 02:02 | | | | | | | e/1 | | | r, Kienan/ | /2 : | 29,7, | 18,2 | 5,4 | 23,15, | 77,33,3 | 12 | Tear | | 12 | | | |
| | 1st 07:48 | | | | | | | | | | TY SHOT | | | | | | | | PSU | | 12 | 1 | -4 | |
| | 1st 16:09 | | | | | | fatt/: | | | | Viden/7 | | 14,6,18 | | | 23,91, | | | MIC | н | 23 | 1 | 6 | |
| ٩ | 2nd 01:39 | MICH | EV | Naz | ar II | II, Fi | rank/ | 7 | | | ky, Garre | | 23,14,4 | ,17,2 | 5 | 91,17, | 26,25,5 | i . | | | | | | |
| | | | | - | | | | | | | Seamus | | | | - | | | | Sho | ts b | y Per | riod | | |
| ٥. | 2nd 10:17 | MICH | PP | Iru | scott | t, Jai | COD/1 | | | | III, Frank | | 23,24 | ,1/, | 5 | 15,22, | 17,9,9 | | Tear | n : | i 2 | 31 | Γot | |
| | | | | - | | - | | | | | nhauer, N | | | | | | | | PSU | 1 | 5 10 | 12 | 37 | |
| | 2nd 12:14 | | | | viak, | | | | | | Jr., Jimn | | | | | 17,25, | | | MIC | н 1 | 6 18 | 10 | 44 | |
| <i>'</i> . | 2nd 15:48 | P50 | PP | BOU | duoi | с, ја | cque | 5/3 | | | sico, Matt ik, Tanne | | 27,14,2 | 2,17, | 19 | 26,5 | , , , , , , , , | | | | | | | |
| | 2nd 17:19 | MICH | EV/ | Duil | | udon | 16 | | | | n. Marsha | | 29.24.6 | 14.11 | | 25.77. | 15.01 - | 7 | Pov | ver F | Play (| Goal | s-A | tt (: |
| | 3rd 18:12 | | | | k, Aid | | | | | | ot, Jacqu | | | | | 15,7 | | | Prd | ÷ | Ý S | U | ÷ 1 | MIC |
| | JIU 10.12 | F30 | LA | 1.000 | с, <i>н</i> а | ueny | 4 | | | | Simon/1 | es// | 10,25,2 | 6.002 | 4, 14 | 13,7 | /,**,- | 2 | 1st | | 0-0 | | |)-1 (|
| 10 | 3rd 19:42 | MICH | EN | Sch | ifela | / Ga | arnatt | /6 | 1-10 | ш, | 3111011/1 | | 5.9.11.2 | 13 16 | 17 | 17,4 | 15.7 | 7 | 2nd | | 1-2 | | | L-2 (|
| | 510 15.42 | Pach | 1.14 | Jun | | , 00 | men | ,0 | | | | | ,,,,,,,,, | .0,10, | | 11,14 | ,13,1 | <i>.</i> | 3rd | | 1-2 | | |)-1 (|
| | | | | | | | EAN | 1 511 | мма | v | | | | | | | | | Tota | 31 | 2-4 (| (11) | 1 | -4 (|
| | Penn St. | | G | А | Pi | | +/- | | | | Aichigan | | G | А | Pi | C 1- | +/- | | Pen | altie | es-Mi | inute | s b | v P |
| 3 | Aman. Cas | | 0 | 0 | 0 | 2 | +/- | 1 | | | AlcGroarty | . Dute | | 0 | 0 | 7 | +/- | 1 | Prd | | PS | | | MIG |
| 4 | Mack, Simo | | 0 | 1 | 0 | 0 | -2 | 0 | 4 | | Brindley, 9 | | 1 | 0 | 0 | 2 | +1 | 0 | 1st | | 2- | | | 0- |
| 5 | Berger, Ch | | ŏ | Ô | ŏ | 4 | -2 | ŏ | 5 | | Duke, Tyle | | ô | 0 | 14 | 3 | - 0 | 0 | 2nd | | 2- | | | 2-4 |
| | Dowd, Jr., | | 0 | 1 | Ő | 4 | Ő | 0 | 6 | | Eernisse, | | ŏ | 0 | 15 | ő | 0 | ő | 3rd | | 2- | | | 6-3 |
| 7 | Dvck. Cars | | 0 | ô | 0 | 1 | ő | 2 | 2 | | foldenha | | | 1 | 0 | 1 | ő | 2 | Tota | اف | 6-1 | .5 | | 8-3 |
| | Lamppa, X | | ō | ŏ | 0 | 3 | -1 | 2 | | | lughes. T | | ŏ | Ô | 0 | 6 | ő | î | 71 | e st | | | | |
| | Kirwan, Ry | | ŏ | ŏ | ŏ | ž | -1 | ô | | | ruscott. | | 1 | ŏ | ž | 5 | +2 | ô | | | III. F | Frank | | |
| | DiMarsico. | | 1 | 1 | 2 | 1 | -1 | | | | Schifsky, | | | 1 | 0 | 2 | +2 | 1 | | | ky, G | | | |
| | Luaris, Dyl | | ō | 0 | 0 | 0 | 0 | ō | | | Rowe, Tar | | 0 | 0 | õ | 0 | 0 | 1 | | | sico. | | | |
| | McLane, Ch | | ō | Ö | 5 | Ő | -2 | ž | | | apointe, | | | Ö | ž | 1 | Ő | Ō | | | , | | | |
| | Fink, Aiden | | 1 | 1 | 0 | 4 | -1 | 0 | | | letzke. C | | 0 | 0 | 0 | 0 | 0 | 1 | Offic | ials: | | | | |
| 19 | Dowiak, Da | ane | 1 | 0 | 0 | 3 | +1 | 1 | 2 | 4 F | loltz, Ste | ven | 0 | 0 | 0 | 0 | 0 | 1 | | | Jake | | | |
| | Palocsik, Ta | | 0 | 1 | 2 | 3 | 0 | 0 | | | Duke, Dyl | | 1 | 0 | 0 | - 4 | +1 | 1 | | | n:Anc | | | |
| 23 | Paquette, 1 | Fyler | 0 | 0 | 0 | 3 | -2 | 2 | 2 | 6 0 | Casey, Se | amus | 0 | 1 | 2 | 5 | 0 | 1 | | | n:Pat | | | |
| | Crespo, Jan | | 0 | 0 | - 4 | 2 | +1 | 0 | | | Draper, K | | 0 | 1 | 0 | 2 | +1 | 2 | G0a | Jua | ge:Lo | gan | Dell | gra |
| 25 | Gratton, D | | 0 | 0 | 0 | 0 | -2 | | 6 | | antilli, Lu | | 0 | 0 | 0 | 1 | 0 | 2 | | | | | | |
| 27 | Bouquot, Ja | | 1 | 1 | 2 | 3 | 0 | 0 | | | Narren, M | | | 1 | 0 | 1 | +2 | 3 | | | | | | |
| | Laubach, R | | 0 | 0 | 0 | 2 | -2 | 1 | | | Vazar III, | | | 1 | 0 | - 4 | 0 | 2 | | | | | | |
| 31 | Souliere, Li | iam | | Inp | | | | _ | | | Estapa, M | | 0 | 0 | 0 | 0 | 0 | 0 | | | | | | |
| | Totals | | -4 | 6 | 15 | 37 | -11 | 13 | 3 | | Nest, Noa | ah | | _ | | | | | | | | | | |
| | | | | | | | | | | | Totals | | 6 | 6 | 35 | 44 | +9 | 19 | | | | | | |
| | | | | | | | | | | | GOAI | LTENI | DER | 5 | | | | | | | | | | |
| | Penn St. | | | Dec | | Min | GA | 1 | 2 | 3 | Saves | ## | Mich | igan | | | | Dec | Min | GA | 1 | 2 | 3 | Sa |
| 33 | Grannan, | Noah | | L | 57 | :42 | 5 | 14 | 15 | 9 | 38 | 30 | Baro | zev | vski, | , Jak | e | W | 60:00 | 4 | 14 | 8 : | 11 | |
| | EMPTY NE | т | | | 2 | :18 | 1 | 0 | 0 | 0 | 0 | | | | | | | | | | | | | |
| | | | | | | | | | | | PENAL | | | | | | | | | | | | | |
| | Player | | | | n Mir | | | | | Tin | | | Piay | | | | T | _ | MiOffen | | | Tir | | |
| Lst | Bouquot, Ja | cours | | SU | | .Trip | | _ | _ | 04: | | | Eern | | losh | | MIC | | 5.Contac | | The H | | | PP |
| lst | Crespo, Jaro | od | 5 | SU | 2 | .Hold | ling | | | 07: | 48 | 3rd | Eern | isse, | Josh | | MIC | н | 10.Game | Misco | | 17 | :51 | |
| ۲nd | Truscott, Ja | | | 4ICH | | | rferen | ce | | 02: | | 3rd | Palo | csik, | Tann | er | PSL | | 2.Rough | | | | :51 | |
| | Crespo, Jaro | | | SU | | .Hold | | | | | 21 PP | | Case | | | IS | MIC | | 2.Rough | | | | :51 | |
| 2nd | | | | SU | | .Hool | | | | 08: | | | Duk | | | | MIC | | 2.Rough | | | | :00 | |
| 2nd 3rd | Lapointe, Ph McLane, Ch | | | 4ICH | | | s-Che | | Head | 14: | | | Duk | | | | MIC | | 2.Rough 10.Game | | educt | | :00 | |
| <i>*</i> •u | n-Barczev | | | | | | | | | | | | | ., iy | | | 2410 | | ro.odine | rnatit | | 20 | | |

PENN STATE GAME NOTES 🥯

2023-24 BOX SCORES







GOPSUSPORTS.COM

CAREER SCORING RECORDS

2017-21

2012-15

2015-19

2016-20

2017-20

2016-20

POWER-PLAY GOALS

Alex Limoges

Casey Bailey

Chase Berger

Evan Barratt

6 Nikita Pavlychev

Denis Smirnov

1

PENN STATE GAME NOTES

13

13

13

13

13

12

11

10

9

9

5

4

4 З

2

2

2 2

1

| POI 1 2 3 4 5 6 7 8 9 10 | NTS Nate Sucese David Goodwin Alex Limoges Chase Berger Brandon Biro Denis Smirnov Andrew Sturtz Liam Folkes Evan Barratt Kevin Wall | 2016-20 2013-17 2017-21 2015-19 2016-20 2016-20 2015-18 2016-20 2017-20 2019-23 | 140 128 125 118 116 115 104 103 95 86 |
|---|---|--|---|
| POI 1 2 3 4 5 6 7 8 9 10 | NTS PER GAME (M Alex Limoges (128) Evan Barratt (98) Nate Sucese (147) Andrew Sturtz (111) David Goodwin (147) Brandon Biro (138) Denis Smirnov (137) Casey Bailey (96) Tim Doherty (22) Chase Berger (154) | inimum 20 ga 2017-21 2017-20 2016-20 2015-18 2013-17 2016-20 2016-20 2012-15 2020-21 2015-19 | ames) 0.98 0.97 0.95 0.94 0.87 0.84 0.84 0.83 0.82 0.77 |
| GO 1 2 3 5 6 7 8 9 10 | ALS Nate Sucese Andrew Sturtz Alex Limoges Chase Berger Denis Smirnov Liam Folkes Casey Bailey David Goodwin Kevin Wall Brandon Biro | 2016-20 2015-18 2017-21 2015-19 2016-20 2016-20 2012-15 2013-17 2019-23 2016-20 | 61 54 51 50 48 45 44 43 41 |
| AS 1 2 3 4 5 6 7 8 9 10 | SISTS David Goodwin Nate Sucese Brandon Biro Alex Limoges Chase Berger Denis Smirnov Cole Hults Evan Barratt Liam Folkes Andrew Sturtz Erik Autio | 2013-17 2016-20 2016-20 2017-21 2015-19 2016-20 2017-20 2017-20 2016-20 2015-18 2014-18 | 84 79 75 74 67 65 61 56 55 50 50 |
| GA | ME-WINNING GOAI | LS | |
| 1 2 6 | Denis Smirnov Connor McMenamin Evan Barratt Andrew Sturtz Alex Limoges Liam Folkes Toomwy Olozyk | 2016-20 2019-23 2017-20 2015-18 2017-21 2016-20 2012-16 | 10 8 8 8 7 7 |

| 8 9 10 | David Goodwin Kevin Wall Brandon Biro | 2013-17 2019-23 2016-20 |
|--------------|---|-------------------------------|
| AS | SISTS | |
| 1 | David Goodwin | 2013-17 |
| 2 | Nate Sucese | 2016-20 |
| 3 | Brandon Biro | 2016-20 |
| 4 | Alex Limoges | 2017-21 |
| 5 | Chase Berger | 2015-19 |
| 6 | Denis Smirnov | 2016-20 |
| 7 | Cole Hults | 2017-20 |
| 8 | Evan Barratt | 2017-20 |
| 9 | Liam Folkes | 2016-20 |
| 10 | Andrew Sturtz | 2015-18 |
| | Erik Autio | 2014-18 |
| ~ ~ | | • |
| ЪA | ME-WINNING GOAL | |
| 1 | Denis Smirnov | 2016-20 |
| 2 | Connor McMenamin | 2019-23 |

| Alex Limoges | 2017-21 |
|-------------------|--|
| Liam Folkes | 2016-20 |
| Tommy Olczyk | 2012-16 |
| David Goodwin | 2013-17 |
| Connor MacEachern | 2019-23 |
| Ricky DeRosa | 2013-17 |
| Dylan Richard | 2013-17 |
| Brandon Biro | 2016-20 |
| Sam Sternschein | 2017-21 |
| | Liam Folkes Tommy Olczyk David Goodwin Connor MacEachern Ricky DeRosa Dylan Richard Brandon Biro |

| 7 | Dylan Richard | 2013-17 |
|----|-------------------|----------|
| | David Goodwin | 2013-17 |
| 9 | Luke Juha | 2012-16 |
| | Andrew Sturtz | 2015-18 |
| | Brandon Biro | 2016-20 |
| | Nate Sucese | 2016-20 |
| | Connor MacEachern | 2019-23 |
| _ | | _ |
| SH | ORT-HANDED GOAL | .S |
| 1 | Andrew Sturtz | 2015-18 |
| 2 | Nate Sucese | 2016-20 |
| З | Tommy Olczyk | 2012-16 |
| | Eric Scheid | 2013-16. |
| 5 | Dylan Richard | 2013-17 |
| 6 | Nikita Pavlychev | 2016-20 |
| | Alex Limoges | 2017-21 |
| | Taylor Holstrom | 2012-15 |
| | David Glen | 2012-16 |
| 9 | 14 others tied | |
| | | |

SHOTS

| 1 | Chase Berger | 2015-19 | 477 |
|----|---------------|---------|-----|
| 2 | Nate Sucese | 2016-20 | 470 |
| З | Casey Bailey | 2012-15 | 454 |
| 4 | Kevin Wall | 2019-23 | 447 |
| 5 | Andrew Sturtz | 2015-18 | 402 |
| 6 | David Goodwin | 2013-17 | 397 |
| 7 | Denis Smirnov | 2016-20 | 394 |
| 8 | Liam Folkes | 2016-20 | 376 |
| 9 | Brandon Biro | 2016-20 | 359 |
| 10 | David Glen | 2012-16 | 356 |
| | | | |

POINTS BY A DEFENSEMAN

| 1 | Cole Hults | 2017-20 | 78 |
|----|------------------|------------|----|
| 2 | Kris Myllari | 2016-20 | 62 |
| 3 | Luke Juha | 2012-16 | 60 |
| 4 | Erik Autio | 2014-18 | 58 |
| 5 | Kevin Kerr | 2015-19 | 57 |
| 6 | Trevor Hamilton | 2016-18 | 55 |
| 7 | Jimmy Dowd Jr. | 2020-pres. | 53 |
| 8 | Vince Pedrie | 2015-17 | 52 |
| 9 | Paul DeNaples | 2018-23 | 44 |
| 10 | Christian Berger | 2020-pres. | 40 |

GOALS BY A DEFENSEMAN

| 1 | Kris Myllari | 2016-20 | 19 |
|---|------------------|------------|----|
| 2 | Cole Hults | 2017-20 | 17 |
| З | Vince Pedrie | 2015-17 | 16 |
| 4 | Luke Juha | 2012-16 | 15 |
| 5 | Trevor Hamilton | 2016-18 | 12 |
| 6 | Clayton Phillips | 2019-22 | 10 |
| | Paul DeNaples | 2018-23 | 10 |
| 7 | Jimmy Dowd Jr. | 2020-pres. | 9 |
| 8 | Christian Berger | 2020-pres. | 8 |
| | Connor Varley | 2012-16 | 8 |
| | Erik Autio | 2014-18 | 8 |
| | Kevin Kerr | 2015-19 | 8 |
| | | | |

| 1 | Cole Hults | 2017-20 | 61 |
|----------------------------|--|---|---|
| 2 | Erik Autio | 2014-18 | 50 |
| 3 | Kevin Kerr | 2015-19 | 49 |
| 4 | Luke Juha | 2012-16 | 45 |
| 5 | Jimmy Dowd Jr. | 2020-pres. | 44 |
| 6 | Trevor Hamilton | 2016-18 | 43 |
| | Kris Myllari | 2016-20 | 43 |
| 8 | Vince Pedrie | 2015-17 | 36 |
| 9 | Paul DeNaples | 2018-23 | 34 |
| 10 | Christian Berger | 2020-pres. | 32 |
| | | | |
| DI | NOVED CUNTO | | |
| | DCKED SHOTS | | |
| 1 | Kris Myllari | 2016-20 | 320 |
| 1 2 | | 2016-20 2018-23 | 320 269 |
| 1 | Kris Myllari | | |
| 1 2 | Kris Myllari Paul DeNaples | 2018-23 | 269 |
| 1 2 3 | Kris Myllari Paul DeNaples Trevor Hamilton | 2018-23 2016-18 | 269 216 |
| 1 2 3 4 | Kris Myllari Paul DeNaples Trevor Hamilton Luke Juha | 2018-23 2016-18 2012-16 | 269 216 181 |
| 1 2 3 4 5 | Kris Myllari Paul DeNaples Trevor Hamilton Luke Juha Cole Hults | 2018-23 2016-18 2012-16 2017-20 | 269 216 181 178 |
| 1 2 3 4 5 6 | Kris Myllari Paul DeNaples Trevor Hamilton Luke Juha Cole Hults Erik Autio | 2018-23 2016-18 2012-16 2017-20 2014-18 | 269 216 181 178 172 |
| 1 2 3 4 5 6 | Kris Myllari Paul DeNaples Trevor Hamilton Luke Juha Cole Hults Erik Autio Christian Berger | 2018-23 2016-18 2012-16 2017-20 2014-18 202-pres. | 269 216 181 178 172 171 |

ASSISTS BY A DEFENSEMAN

Bold indicates current Nittany Lion

All records represent NCAA Division I era only



NATE SUCESE

GAMES

14-15



PENN STATE HOCKEY

| Ε | | | CARE | ER M | ISC | ELLANEOUS & | & GOALTE | NDING | |
|--------------------------|----|---------------------|-------------|------|------|----------------|-----------|---------|---|
| 023-24 PENN STATE HOCKEY | GA | MES PLAYED BY S | KATERS | | GA | MES PLAYED BY | GOALIES | | |
| Ĭ | 1 | Paul DeNaples | 2018-23 | 172 | 1 | Peyton Jones | 2016-20 | 133 | |
| ш | 2 | Chase Berger | 2015-19 | 154 | 2 | Matthew Skoff | 2012-16 | 77 | |
| | 3 | Kris Myllari | 2016-20 | 149 | 3 | Liam Souliere | 2020-pres | . 65 | |
| È | 4 | David Goodwin | 2013-17 | 147 | 4 | Oskar Autio | 2018-22 | 49 | |
| | | Nate Sucese | 2016-20 | 147 | 5 | Eamon McAdam | 2013-16 | 45 | |
| Z | 6 | Ricky DeRosa | 2013-17 | 139 | 6 | PJ Musico | 2012-15 | 30 | |
| | 7 | Erik Autio | 2014-18 | 138 | 7 | Chris Funkey | 2015-19 | 21 | |
| 2023-24 PENN | | Brandon Biro | 2016-20 | 138 | | - | | | |
| 4 | 9 | Denis Smirnov | 2016-20 | 137 | GA | MES STARTED BY | Y GOALIES | | |
| | | Nikita Pavlychev | 2016-20 | 137 | 1 | Peyton Jones | 2016-20 | 133 | |
| 33 | | Liam Folkes | 2016-20 | 137 | 2 | Matthew Skoff | 2012-16 | 73 | |
| 2 | | | | | З | Liam Souliere | 2020-pres | . 64 | |
| | PL | US-MINUS (Minimum | n 30 games) | | 4 | Oskar Autio | 2018-22 | 46 | |
| | 1 | Paul DeNaples (172) | 2018-23 | +58 | 5 | Eamon McAdam | 2013-16 | 43 | |
| | 2 | Andrew Sturtz (111) | 2015-18 | +50 | 6 | PJ Musico | 2012-15 | 21 | |
| | 3 | Cole Hults (111) | 2017-20 | +48 | | | | | |
| | 4 | Nate Sucese (147) | 2016-20 | +47 | MII | NUTES PLAYED B | Y GOALIES | | |
| | 5 | Chase Berger (154) | 2015-19 | +45 | 1 | Peyton Jones | 2016-20 | 7866:20 | |
| | 6 | Liam Folkes (137) | 2016-20 | +36 | 2 | Matthew Skoff | 2012-16 | 4420:36 | |
| | 7 | Denis Smirnov (137) | 2016-20 | +34 | 3 | Liam Souliere | 2020- 3 | 3705:14 | |
| | 8 | Vince Pedrie (71) | 2015-17 | +31 | 4 | Oskar Autio | 2018-22 | 2818:41 | |
| | | Evan Barratt (98) | 2017-20 | +31 | 5 | Eamon McAdam | 2013-16 | 2420:08 | |
| | 10 | Alex Limoges (128) | 2017-21 | +27 | 6 | PJ Musico | 2012-15 | 1415:02 | |
| ennStateMensHockey | | | | | 7 | Chris Funkey | 2015-19 | 889:10 | |
| | | NALTIES | | | | TODIEO | | | |
| | 1 | Nikita Pavlychev | 2016-20 | 79 | - | TORIES | | | |
| | 2 | David Glen | 2012-16 | 68 | 1 | Peyton Jones | 2016-20 | 76 | |
| | 3 | Zach Saar | 2013-17 | 57 | 2 | Liam Souliere | 2020-pres | | |
| | 4 | Evan Barratt | 2017-20 | 53 | 3 | Matthew Skoff | 2012-16 | 32 | |
| | 5 | Casey Bailey | 2012-15 | 44 | 4 | Oskar Autio | 2018-22 | 21 | |
| | 6 | Alec Marsh | 2015-19 | 43 | 5 | Eamon McAdam | 2013-16 | 18 | |
| | 7 | Connor Varley | 2012-16 | 41 | 6 | PJ Musico | 2012-15 | 10 | |
| | 8 | Andrew Sturtz | 2015-18 | 40 | 7 | Chris Funkey | 2015-19 | 7 | |
| | 9 | Kenny Brooks | 2012-16 | 39 | C A1 | | | | |
| | 10 | Cole Hults | 2017-20 | 37 | | VES | 0010.00 | 0.005 | |
| S ∥ | рг | NALTY MINUTES | | | 1 | Peyton Jones | 2016-20 | 3,685 | |
| - Ke | | | 0010.00 | 100 | 2 | Matthew Skoff | 2012-16 | 2,114 | |
| PennStateMensHockey | 1 | Nikita Pavlychev | 2016-20 | 183 | 3 | Liam Souliere | 2020-pres | | |
| nst- | 2 | David Glen | 2012-16 | 169 | 4 | Eamon McAdam | 2013-16 | 1,256 | |
| Ver | 3 | Zach Saar | 2013-17 | 141 | 5 | Oskar Autio | 2018-22 | 1,230 | |
| tel | 4 | Evan Barratt | 2017-20 | 117 | 6 | PJ Musico | 2012-15 | 695 | |
| Sta | 5 | Kenny Brooks | 2012-16 | 111 | 7 | Chris Funkey | 2015-19 | 366 | ł |
| Suc | 6 | Andrew Sturtz | 2015-18 | 105 | CH | UTOUTC | | | |
| Per | 7 | Connor Varley | 2012-16 | 104 | | UTOUTS | 0010 00 | | |
| œ | 8 | Casey Bailey | 2012-15 | 91 | 1 | Peyton Jones | 2016-20 | 4 | |
| | 9 | Alec Marsh | 2015-19 | 86 | ~ | Oskar Autio | 2018-22 | 4 | |
| | 10 | Cole Hults | 2017-20 | 85 | 3 | Liam Souliere | 2020-pres | s. 3 | |

| Matthew Skoff Liam Souliere Oskar Autio Eamon McAdam PJ Musico Chris Funkey | 2016-20 2012-16 2020-pre 2018-22 2013-16 2012-15 2015-19 | 133 77 65 49 45 30 21 |
|---|--|---|
| MES STARTED BY Peyton Jones Matthew Skoff Liam Souliere Oskar Autio Eamon McAdam PJ Musico | 2016-20 2012-16 2020-pre 2018-22 2013-16 2012-15 | 133 73 es. 64 46 43 21 |
| IUTES PLAYED BY Peyton Jones Matthew Skoff Liam Souliere Oskar Autio Eamon McAdam PJ Musico Chris Funkey | GOALIES 2016-20 2012-16 2020- 2018-22 2013-16 2012-15 2015-19 | 7866:20 4420:36 3705:14 2818:41 2420:08 1415:02 889:10 |
| TORIES Peyton Jones Liam Souliere Matthew Skoff Oskar Autio Eamon McAdam PJ Musico Chris Funkey | 2016-20 2020-pre 2012-16 2018-22 2013-16 2012-15 2015-19 | 76 32 32 21 18 10 7 |
| VES Peyton Jones Matthew Skoff Liam Souliere Eamon McAdam Oskar Autio PJ Musico Chris Funkey | 2016-20 2012-16 2020-pre 2013-16 2018-22 2012-15 2015-19 | 3,685 2,114 es. 1,604 1,256 1,230 695 366 |
| JTOUTS Peyton Jones Oskar Autio Liam Souliere Matthew Skoff Chris Funkey PJ Musico Eamon McAdam | 2016-20 2018-22 2020-pre 2012-16 2015-19 2012-15 2013-16 | 4 4 3 3 2 1 1 |

| ECORDS | | |
|-------------------------------|---|--|
| ALC ACAINCT AV | | |
| | | 0 mins) 2.77 |
| | | 2.77 |
| · · · · · · | | 2.88 |
| | | 2.88 |
| | | 3.02 |
| | | 3.27 |
| PJ Musico | 2012-15 | 3.31 |
| VE PERCENTAGE | (Minimum 500 mini | ites) |
| | | .909 |
| | 2016-20 | .907 |
| Eamon McAdam | 2013-16 | .905 |
| Liam Souliere | 2020-pres. | .904 |
| PJ Musico | 2012-15 | .899 |
| Chris Funkey | 2015-19 | .899 |
| Oskar Autio | 2018-pres. | .897 |
| CORD | | |
| Peyton Jones | 2016-20 | .622 |
| | | 44-11) |
| Chris Funkey | | .577 (7-5-1) |
| Liam Souliere | 2020-pres. | .552 |
| Matthew Skoff | | -27-3) .500 |
| Matthew Oton | | -32-7) |
| Famon McAdam | | .463 |
| | | -21-2) |
| Oskar Autio | | .456 |
| | | -25-1) |
| PJ Musico | 2012-15 | .404 |
| | (10 |)-15-1) |
| INTS BY GOALIES | 5 | |
| Peyton Jones | 2016-20 | 8 |
| Eamon McAdam | 2013-16 | 4 |
| Oskar Autio | 2018-pres. | 4 |
| Chris Funkey | 2015-19 | 1 |
| | | |
| Liam Souliere Noah Grannan | 2020-pres. 2022-pres. | 1 |
| | Liam Souliere Chris Funkey Matthew Skoff Peyton Jones Oskar Autio Eamon McAdam PJ Musico VE PERCENTAGE Matthew Skoff Peyton Jones Eamon McAdam Liam Souliere PJ Musico Chris Funkey Oskar Autio CORD Peyton Jones Chris Funkey Liam Souliere Matthew Skoff Eamon McAdam Oskar Autio PJ Musico | ALS-AGAINST AVERAGE (Min. 50 Liam Souliere Chris Funkey 2020-pres. Chris Funkey 2015-19 Matthew Skoff 2012-16 Peyton Jones 2018-22 Eamon McAdam 2013-16 PJ Musico 2012-15 VE PERCENTAGE (Minimum 500 minu Matthew Skoff 2012-16 Peyton Jones 2016-20 Eamon McAdam 2013-16 Liam Souliere 2020-pres. PJ Musico 2012-15 Chris Funkey 2015-19 Oskar Autio 2018-pres. CORD 2016-20 Peyton Jones 2016-20 Chris Funkey 2015-19 Oskar Autio 2018-pres. CORD 2015-19 Peyton Jones 2016-20 (Termin Souliere 2020-pres. (Matthew Skoff 2012-16 Liam Souliere 2020-pres. (Matthew Skoff 2012-16 (Samon McAdam 2013-16 Oskar Autio 2018-22 PJ Musico |

ASSISTS BY GOALIES

| | Noah Grannan | 2022-pres. | 1 |
|---|---------------|------------|---|
| | Liam Souliere | 2020-pres. | 1 |
| 3 | Chris Funkey | 2015-19 | 1 |
| | Oskar Autio | 2018-pres. | 4 |
| 2 | Eamon McAdam | 2013-16 | 4 |
| 1 | Peyton Jones | 2016-20 | 8 |
| | | | |

Bold indicates current Nittany Lion.



PEYTON JONES

Ĩ

PJ

WELCOME TO HOCKEY VALLEY

GOPSUSPORTS.COM

SINGLE-SEASON SCORING RECORDS

З

З 3

2 2

| DO | NTC | | |
|------------------------------|--|--|--|
| 1 2 3 4 5 | Alex Limoges Denis Smirnov Evan Barratt Liam Folkes Andrew Sturtz Casey Bailey Brandon Biro David Goodwin David Goodwin Nate Sucese | 2018-19 2016-17 2018-19 2018-19 2017-18 2014-15 2018-19 2015-16 2016-17 2019-20 | 50 47 43 42 40 40 40 38 38 38 |
| | Nale Sucese | 2019-20 | 50 |
| P01 2 3 4 5 6 | INTS PER GAME (M Evan Barratt (32) Alex Limoges (39) Denis Smirnov (39) Nate Sucese (34) Taylor Holstrom (30) Casey Bailey (37) | 2018-19 2018-19 2016-17 2019-20 2014-15 2014-15 | 1.34 1.28 1.21 1.12 1.10 1.08 |
| 9 10 | Brandon Biro (37) Andrew Sturtz (37) Liam Folkes (39) Alex Limoges (30) | 2018-19 2017-18 2018-19 2019-20 | 1.08 1.08 1.08 1.07 |
| GO | ALS | | |
| 1 2 4 6 8 10 | Alex Limoges Casey Bailey Andrew Sturtz Denis Smirnov Nate Sucese Andrew Sturtz Liam Folkes Nate Sucese Kevin Wall David Glen Evan Barratt Brandon Biro Kevin Wall | 2018-19 2014-15 2016-17 2018-19 2015-16 2018-19 2016-17 2022-23 2012-13 2018-19 2018-19 2021-22 | 23 22 29 19 19 18 18 17 17 16 16 16 |
| AS | SISTS | | |
| 1 2 7 9 | Denis Smirnov Nate Sucese David Goodwin David Goodwin Alex Limoges Evan Barratt Taylor Holstrom Andrew Sturtz Liam Folkes Brandon Biro | 2016-17 2019-20 2015-16 2016-17 2018-19 2018-19 2014-15 2017-18 2018-19 2018-19 | 28 27 27 27 27 27 26 26 26 24 24 |
| 0.4 | | | |
| GA 1 7 | ME-WINNING GOA Evan Barratt David Goodwin Ricky DeRosa Denis Smirnov Brandon Biro Alex Limoges 19 others tied | 2019-20 2014-15 2015-16 2016-17 2018-19 2018-19 | 4 4 4 4 4 3 |

| POWER-PLAY GOALS 1 Chase Berger 2016-17 David Goodwin 2017-18 Evan Barratt 2017-18 Evan Barratt 2017-18 Connor MacEachern 2021-22 5 Andrew Sturtz 2016-17 Casey Bailey 2014-15 Dylan Richard 2015-16 Nikita Pavlychev 2018-19 10 11 others tied SHORT-HANDED GOALS 1 Eric Scheid 2015-16 Andrew Sturtz 2016-17 Nate Sucese 2018-19 5 Alex Limoges 2018-19 7 30 players with 2016-17 8 Kevin Wall 2021-22 4 Ryan Kirwan 2021-22 5 Andrew Sturtz 2016-17 3 Kevin Wall 2021-22 4 Ryan Kirwan 2021-22 5 Andrew Sturtz | GL | E-SEASON SCO | DRING RE |
|--|----------------------------|---|--|
| 1 Chase Berger 2016-17 David Goodwin 2015-16 Denis Smirnov 2017-18 Evan Barratt 2017-18 Connor MacEachern 2021-22 5 Andrew Sturtz 2016-17 Casey Bailey 2014-15 Dylan Richard 2015-16 Nikita Pavlychev 2018-19 10 11 others tied SHORT-HANDED GOALS 1 Eric Scheid 2015-16 Andrew Sturtz 2016-17 Nate Sucese 2018-19 Nikita Pavlychev 2016-17 7 30 players with Shorts 2016-17 Kevin Wall 2021-22 4 Ryan Kirwan 2021-22 5 Andrew Sturtz 2016-17 Nate Sucese 2018-19 7< | PN | WFR-PLAY GOALS | |
| Casey Bailey Dylan Richard 2014-15 2015-16 Nikita Pavlychev 2018-19 Alex Limoges 2018-19 1 1 others tied SHORT-HANDED GOALS 1 Eric Scheid 2015-16 Andrew Sturtz 2015-16 Andrew Sturtz 2016-17 7 30 players with SHOTS 1 1 Casey Bailey 2014-15 2 Vince Pedrie 2016-17 3 Kevin Wall 2021-22 4 Ryan Kirwan 2021-22 5 Andrew Sturtz 2016-17 8 Casey Bailey 2013-14 10 Connor MacEachern 2021-22 POINTS BY A DEFENSEMAN 1 Cole Hults 2018-19 9 Trevor Hamilton 2016-17 3 <t< th=""><th>1</th><th>Chase Berger David Goodwin Denis Smirnov Evan Barratt Connor MacEachern</th><th>2015-16 2017-18 2017-18 2021-22</th></t<> | 1 | Chase Berger David Goodwin Denis Smirnov Evan Barratt Connor MacEachern | 2015-16 2017-18 2017-18 2021-22 |
| 1 Eric Scheid 2015-16 Andrew Sturtz 2016-17 Andrew Sturtz 2016-17 Andrew Sturtz 2017-18 Nate Sucese 2018-19 5 Alex Limoges 2018-19 7 30 players with 5 SHOTS 1 Casey Bailey 2014-15 2 Vince Pedrie 2016-17 3 Kevin Wall 2021-22 4 Ryan Kirwan 2021-22 5 Andrew Sturtz 2016-17 8 Kevin Wall 2021-22 4 Ryan Kirwan 2021-22 5 Andrew Sturtz 2016-17 8 Andrew Sturtz 2017-18 9 Casey Bailey 2013-14 10 Connor MacEachern 2021-22 POINTS BY A DEFENSEMAN 1 Cole Hults 2019-20 Vince Pedrie 2016-17 3 Trevor Hamilton 2017-18 4 Cole Hults | | Casey Bailey Dylan Richard Nikita Pavlychev Alex Limoges | 2014-15 2015-16 2018-19 |
| 1 Eric Scheid 2015-16 Andrew Sturtz 2016-17 Andrew Sturtz 2016-17 Andrew Sturtz 2017-18 Nate Sucese 2018-19 5 Alex Limoges 2018-19 7 30 players with 5 SHOTS 1 Casey Bailey 2014-15 2 Vince Pedrie 2016-17 3 Kevin Wall 2021-22 4 Ryan Kirwan 2021-22 5 Andrew Sturtz 2016-17 8 Kevin Wall 2021-22 4 Ryan Kirwan 2021-22 5 Andrew Sturtz 2016-17 8 Andrew Sturtz 2017-18 9 Casey Bailey 2013-14 10 Connor MacEachern 2021-22 POINTS BY A DEFENSEMAN 1 Cole Hults 2019-20 Vince Pedrie 2016-17 3 Trevor Hamilton 2017-18 4 Cole Hults | SH | ORT-HANDED GOAL | s |
| 1 Casey Bailey 2014-15 2 Vince Pedrie 2016-17 3 Kevin Wall 2021-22 4 Ryan Kirwan 2021-22 5 Andrew Sturtz 2016-17 Nate Sucese 2018-19 7 7 Chase Berger 2016-17 8 Andrew Sturtz 2017-18 9 Casey Bailey 2013-14 10 Connor MacEachern 2021-22 POINTS BY A DEFENSEMAN 1 Cole Hults 2019-20 Vince Pedrie 2016-17 3 Trevor Hamilton 2017-18 4 Cole Hults 2018-19 5 Trevor Hamilton 2016-17 6 Luke Juha 2015-16 7 Vince Pedrie 2015-16 8 Kris Myllari 2017-18 9 Cole Hults 2017-18 1 Cole Hults 2017-18 10 Cole Hults 2015-16 9 Kris Myllari 2016-17 10 Cole Hults 2015-16 | 1 5 7 | Eric Scheid Andrew Sturtz Andrew Sturtz Andrew Sturtz Nate Sucese Alex Limoges Nikita Pavlychev 30 players with | 2015-16 2015-16 2016-17 2017-18 2018-19 2018-19 |
| 2 Vince Pedrie 2016-17 3 Kevin Wall 2021-22 4 Ryan Kirwan 2021-22 5 Andrew Sturtz 2016-17 Nate Sucese 2018-19 7 Chase Berger 2016-17 8 Andrew Sturtz 2017-18 9 Casey Bailey 2013-14 10 Connor MacEachern 2021-22 POINTS BY A DEFENSEMAN 1 Cole Hults 2019-20 Vince Pedrie 2016-17 3 Trevor Hamilton 2017-18 4 Cole Hults 2018-19 5 Trevor Hamilton 2016-17 6 Luke Juha 2015-16 7 Vince Pedrie 2015-16 8 Kris Myllari 2017-18 9 Cole Hults 2017-18 1 Cole Hults 2017-18 10 Cole Hults 2017-18 10 Cole Hults 2019-20 11 Cole Hults | | | 0014.15 |
| 8 Andrew Sturtz 2017-18 9 Casey Bailey 2013-14 10 Connor MacEachern 2021-22 POINTS BY A DEFENSEMAN 1 Cole Hults 2019-20 Vince Pedrie 2016-17 3 Trevor Hamilton 2017-18 4 Cole Hults 2018-19 5 Trevor Hamilton 2016-17 6 Luke Juha 2015-16 7 Vince Pedrie 2015-16 8 Kris Myllari 2017-18 Jimmy Dowd Jr. 2021-22 10 Cole Hults 2017-18 Christian Berger 2022-23 COALS BY A DEFENSEMAN 1 Cole Hults 2019-20 Vince Pedrie 2015-16 Vince Pedrie 2015-16 Vince Pedrie 2015-16 Vince Pedrie 2015-16 Vince Pedrie 2016-17 Luke Juha 2015-16 Vince Pedrie 2016-17 Luke Juha 2016-17 Kris Myllari 2016-17 | 2 3 4 5 | Vince Pedrie Kevin Wall Ryan Kirwan Andrew Sturtz Nate Sucese | 2016-17 2021-22 2021-22 2016-17 2018-19 |
| 1 Cole Hults 2019-20 Vince Pedrie 2016-17 3 Trevor Hamilton 2017-18 4 Cole Hults 2018-19 5 Trevor Hamilton 2016-17 6 Luke Juha 2015-16 7 Vince Pedrie 2015-16 8 Kris Myllari 2018-19 Jimmy Dowd Jr. 2021-22 10 Cole Hults 2017-18 Christian Berger 2022-23 COALS BY A DEFENSEMAN 1 Cole Hults 2019-20 Vince Pedrie 2015-16 Vince Pedrie 2015-16 Vince Pedrie 2015-16 Vince Pedrie 2015-16 Vince Pedrie 2016-17 Luke Juha 2016-17 Luke Juha 2016-17 Trevor Hamilton 2016-17 Trevor Hamilton 2016-17 Trevor Hamilton 2017-18 Cole Hults 2018-19 9 Kris Myllari 2017-18 | 8 9 10 | Andrew Sturtz Casey Bailey Connor MacEachern | 2017-18 2013-14 2021-22 |
| Vince Pedrie 2016-17 3 Trevor Hamilton 2017-18 4 Cole Hults 2018-19 5 Trevor Hamilton 2016-17 6 Luke Juha 2015-16 7 Vince Pedrie 2015-16 8 Kris Myllari 2018-19 Jimmy Dowd Jr. 2021-22 10 Cole Hults 2017-18 Christian Berger 2022-23 COALS BY A DEFENSEMAN 1 Cole Hults 2019-20 Vince Pedrie 2015-16 Vince Pedrie 2015-16 Vince Pedrie 2015-16 Vince Pedrie 2015-16 Vince Pedrie 2016-17 Luke Juha 2015-16 Kris Myllari 2016-17 Trevor Hamilton 2016-17 Trevor Hamilton 2017-18 Cole Hults 2018-19 9 Kris Myllari 2017-18 Clayton Phillips 2021-22 | | | |
| 1 Cole Hults 2019-20 Vince Pedrie 2015-16 Vince Pedrie 2016-17 Luke Juha 2015-16 Kris Myllari 2016-17 6 Trevor Hamilton 2016-17 Trevor Hamilton 2017-18 Cole Hults 2018-19 9 Kris Myllari 2017-18 Clayton Phillips 2021-22 | 3 4 5 6 7 8 | Vince Pedrie Trevor Hamilton Cole Hults Trevor Hamilton Luke Juha Vince Pedrie Kris Myllari Jimmy Dowd Jr. Cole Hults | 2016-17 2017-18 2018-19 2016-17 2015-16 2015-16 2018-19 2021-22 2017-18 |
| 1 Cole Hults 2019-20 Vince Pedrie 2015-16 Vince Pedrie 2016-17 Luke Juha 2015-16 Kris Myllari 2016-17 6 Trevor Hamilton 2016-17 Trevor Hamilton 2017-18 Cole Hults 2018-19 9 Kris Myllari 2017-18 Clayton Phillips 2021-22 | CU) | AIS RY A DEFENSE | ΜΔΝ |
| | 1 | Cole Hults Vince Pedrie Luke Juha Kris Myllari Trevor Hamilton Trevor Hamilton Cole Hults Kris Myllari Clayton Phillips | 2019-20 2015-16 2016-17 2015-16 2016-17 2016-17 2017-18 2018-19 2017-18 2021-22 |

| DS | | | | |
|--|--|---|--|--------------------------|
| AS | SISTS BY A DEF | ENSEMAN | | GAMES |
| 1 2 | Trevor Hamilton Cole Hults Vince Pedrie Cole Hults | 2017-18 2019-20 2016-17 2018-19 | 23 22 22 22 | 14-15 |
| 5 6 7 | Trevor Hamilton Jimmy Dowd Jr. Cole Hults | 2016-17 2021-22 2017-18 | 22 20 18 17 | |
| 9 10 | Kris Myllari Luke Juha Erik Autio Christian Berger Jimmy Dowd Jr. | 2018-19 2015-16 2015-16 2022-23 2022-23 | 17 16 15 15 15 | |
| BL | OCKED SHOTS | | | |
| 1 2 | Trevor Hamilton Trevor Hamilton Kris Myllari Kris Myllari Patrick Koudys Paul DeNaples Christian Berger Luke Juha Cole Hults | 2017-18 2016-17 2018-19 2017-18 2016-17 2013-14 2018-19 2022-23 2015-16 2018-19 | 109 107 90 82 82 79 79 79 70 68 68 | PENN STATE vs. Lindenwoo |
| DA | INTS BY A FRES | | 00 | |
| 1 2 3 | Denis Smirnov Nate Sucese Casey Bailey Andrew Sturtz | 2016-17 2016-17 2012-13 2012-16 | 47 36 27 27 | |
| 5 | Scott Conway Chase Berger Ryan Kirwan | 2014-15 2015-16 2021-22 | 26 26 26 | PENN |
| 8 9 | David Glen Vince Pedrie Ben Schoen | 2012-13 2015-16 2021-22 | 25 22 22 | STAT |
| 10 | Alec Marsh Alex Limoges | 2015-16 2017-18 | 21 21 | Ēvs. l |
| | ALS BY A FRESH | | | Lind |
| 1 2 3 4 5 6 8 9 10 | Denis Smirnov Andrew Sturtz Nate Sucese David Glen Casey Bailey Chase Berger Ryan Kirwan Evan Barratt Scott Conway Vince Pedrie Kris Myllari | 2016-17 2015-16 2016-17 2012-13 2012-13 2015-16 2021-22 2017-18 2014-15 2015-16 2015-16 | 19 18 17 16 14 13 13 11 10 8 8 | Lindenwood |
| A 5 | SISTS BY A FRE Denis Smirnov | 2016-17 | 28 | |
| 2 3 4 6 | Nate Sucese Cole Hults Scott Conway Ben Schoen Brandon Biro Alec Marsh Vince Pedrie Kevin Kerr | 2016-17 2017-18 2014-15 2021-22 2016-17 2015-16 2015-16 2015-16 | 19 17 16 16 14 14 14 14 | |
| | Alex Limoges | 2017-18 | 14 | |







2023-24 PENN STATE HOCKEY SINGLE-SEASON MISCELLANEOUS & GOALTENDING RECORDS **GAMES PLAYED BY SKATERS** VICTORIES SAVE PERCENTAGE Pevton Jones 2016-17 23 Matthew Skoff 22 players tied with ... 39 2012-13 1 2 19 Liam Souliere 2022-23 2 Peyton Jones 2019-20 PLUS-MINUS (Min. 50 pct. of team games) З Peyton Jones 2019-20 18 3 Liam Souliere 2022-23 Peyton Jones 2018-19 18 Eamon McAdam Erik Autio 2016-17 +33 4 2015-16 5 Peyton Jones 2017-18 17 5 Eamon McAdam 2014-15 2 Paul DeNaples 2018-19 +31Eamon McAdam 6 2015-16 13 6 PJ Musico 2014-15 3 Vince Pedrie 2016-17 +27 Oskar Autio 2021-22 10 7 7 Matthew Skoff 2014-15 4 Andrew Sturtz 2016-17 +26 8 Oskar Autio 2020-21 9 8 Matthew Skoff 2013-14 5 Denis Smirnov 2016-17 +24 Matthew Skoff 2012-13 9 9 Peyton Jones 2017-18 6 Cole Hults 2019-20 +23 8 10 Matthew Skoff 2013-14 Liam Souliere 2021-22 Alex Limoges 2018-19 +23 Matthew Skoff 2015-16 8 2022-23 +21 8 Ryan Kirwan RECORD Liam Folkes 9 2018-19 +20 SAVES 2016-17 Kevin Wall 2022-23 +20 Peyton Jones Peyton Jones 2017-18 983 2 Peyton Jones 2018-19 942 PENALTIES 2 Eamon McAdam 2015-16 З Liam Souliere 2022-23 918 David Glen 2012-13 23 4 Pevton Jones 2016-17 884 2018-19 5 Peyton Jones 3 Peyton Jones 2019-20 876 Nikita Pavlychev 2016-17 23 6 Matthew Skoff 2013-14 656 23 Nikita Pavlychev 2018-19 Eamon McAdam 2015-16 631 Matthew Skoff 2015-16 7 4 4 Evan Barratt 2018-19 22 8 Oskar Autio 2021-22 591 James Robinson 2017-18 21 5 9 Matthew Skof 560 2015-16 Peyton Jones 2017-18 5 6 David Glen 2013-14 20 10 Matthew Skoff 2012-13 513 Zach Saar 2013-14 20 Liam Souliere 2022-23 2017-18 Andrew Sturtz 20 **ASSISTS BY A GOALIE** Kenny Brooks 2015-16 9 18 Peyton Jones 2017-18 4 7 Eamon McAdam 2014-15 1 Nikita Pavlychev 2017-18 18 Oskar Autio 4 2021-22 З 2 Eamon McAdam 2015-16 8 PJ Musico 2014-15 PENALTY MINUTES 3 Peyton Jones 2016-17 2 David Glen 2013-14 62 1 2 4 Peyton Jones 2019-20 9 Liam Souliere 2021-22 2017-18 62 Andrew Sturtz 5 Eamon McAdam 2014-15 1 3 David Glen 2012-13 57 Chris Funkey 2017-18 1 Nikita Pavlychev 57 2018-19 Liam Souliere 2020-21 1 All records represent NCAA Division I era only 5 Evan Barratt 2018-19 55 Noah Granna 2022-23 1 6 James Robinson 2017-18 53 7 Scott Conway 2014-15 51 SHUTOUTS 8 Mark Yanis 2013-14 49 Liam Souliere 2022-23 З g Kenny Brooks 2015-16 47 2 2 Peyton Jones 2016-17 10 Nikita Pavlychev 2016-17 46 2 Matthew Skoff 2012-13 Kenny Johnson 2021-22 46 2 PennStateMensHockey Oskar Autio 2019-20 5 2012-13 PJ Musico 1 GAMES PLAYED BY GOALIES Matthew Skoff 2013-14 1 Peyton Jones 2016-17 36 Eamon McAdam 2015-16 1 2 Peyton Jones 2017-18 35 Chris Funkey 2016-17 1 З 32 Peyton Jones 2018-19 Chris Funkev 2017-18 1 4 30 Peyton Jones 2019-20 Peyton Jones 2017-18 1 5 Matthew Skoff 2013-14 23 Oskar Autio 2020-21 1 Oskar Autio 2021-22 23 Oskar Autio 2021-22 1 7 Eamon McAdam 2015-16 22 œ 8 Oskar Autio 18 2020-21 **GOALS-AGAINST AVERAGE** Matthew Skoff 2012-13 18 Liam Souliere 2022-23 2.43 Matthew Skoff 2014-15 18 C @ PennStateMHKY 2 2012-13 2.48 Matthew Skoff Matthew Skoff 2015-16 18 3 Peyton Jones 2016-17 2.60 **GAMES STARTED BY GOALIES** Pevton Jones 2019-20 2.60 5 Matthew Skoff 2014-15 2.81 Peyton Jones 2016-17 36 6 Liam Souliere 2021-22 2.88 2022-23 36 Liam Souliere 7 Matthew Skoff 2013-14 2.95 3 Peyton Jones 2017-18 35 4 Peyton Jones 2018-19 32 8 Chris Funkey 2017-18 2.96 5 Peyton Jones 2019-20 30 9 Eamon McAdam 2015-16 2.98 6 23 Matthew Skoff 2013-14 10 Peyton Jones 2017-18 3.03 23 Oskar Autio 2021-22 8 22 Eamon McAdam 2015-16 q Oskar Autio 2020-21 18 Matthew Skoff 2015-16 18

44

.921

.919

.917

.913

.910

.909

.907

.906

.905

.905

.686

.614

.594

.594

.559

.559

.550

.542

.500

(5-4-1)

(6-5-1)

(7-7-1)

(8-5-3)

(17-13-4)

(19-15-1)

(23 - 10 - 2)

(13 - 8 - 1)

(18 - 12 - 2)



ANNUAL SCORING LEADERS

| Year | Goals | | Assists | | Points | | PPG | | GWG | |
|---------|-------------------|--------|------------------|----|---------------|----|--------------------|------|------------------|---|
| 2012-13 | David Glen | 16 | Max Gardiner | 19 | Casey Bailey | 27 | Casey Bailey | 4 | Taylor Holstrom | 3 |
| 2013-14 | Eric Scheid | 11 | Goodwin, Juha | 11 | Eric Scheid | 20 | Bailey, Juha, Sche | id 4 | Zach Saar | 2 |
| 2014-15 | Casey Bailey | 22 | Taylor Holstrom | 26 | Casey Bailey | 40 | Casey Bailey | 5 | David Goodwin | 4 |
| 2015-16 | Andrew Sturtz | 18 | David Goodwin | 27 | David Goodwin | 38 | David Goodwin | 6 | Ricky DeRosa | 4 |
| 2016-17 | Andrew Sturtz | 21 | Denis Smirnov | 28 | Denis Smirnov | 45 | Chase Berger | 6 | Denis Smirnov | 4 |
| 2017-18 | Denis Smirnov | 15 | Andrew Sturtz | 26 | Andrew Sturtz | 40 | Smirnov, Barratt | 6 | Smirnov, Barratt | 3 |
| 2018-19 | Alex Limoges | 23 | Limoges, Barratt | 27 | Alex Limoges | 50 | Limoges, Pavlyche | ev 5 | Limoges, Biro | 4 |
| 2019-20 | Barratt, Sternsch | nein12 | Nate Sucese | 27 | Nate Sucese | 38 | Sucese, Sternsche | ein4 | Evan Barratt | 4 |
| 2020-21 | Alex Limoges | 10 | Alex Limoges | 12 | Alex Limoges | 22 | Alex Limoges | 4 | 3-Tied | 3 |
| 2021-22 | Kevin Wall | 16 | Jimmy Dowd Jr. | 18 | Kevin Wall | 29 | Connor MacEache | ern6 | 3-Tied | 3 |
| 2022-23 | Kevin Wall | 17 | Ture Linden | 18 | Kevin Wall | 31 | Linden, Calder | 3 | 3-Tied | 3 |

ANNUAL GOALTENDING LEADERS

| Year | GAA | | Save Percentag | je | Saves | | Shutouts | | Victories | |
|---------|---------------|------|----------------|------|---------------|-----|---------------|---|---------------|----|
| 2012-13 | Matthew Skoff | 2.48 | Matthew Skoff | .921 | Matthew Skoff | 513 | Matthew Skoff | 2 | Matthew Skoff | 9 |
| 2013-14 | Matthew Skoff | 2.95 | Matthew Skoff | .906 | Matthew Skoff | 656 | Matthew Skoff | 1 | Matthew Skoff | 8 |
| 2014-15 | Matthew Skoff | 2.81 | Eamon McAdam | .910 | Matthew Skoff | 440 | n/a | | Matthew Skoff | 7 |
| 2015-16 | Eamon McAdam | 2.98 | Eamon McAdam | .913 | Eamon McAdam | 631 | Eamon McAdam | 1 | Eamon McAdam | 13 |
| 2016-17 | Peyton Jones | 2.60 | Peyton Jones | .904 | Peyton Jones | 884 | Peyton Jones | 2 | Peyton Jones | 23 |
| 2017-18 | Peyton Jones | 3.03 | Peyton Jones | .905 | Peyton Jones | 983 | Jones, Funkey | 1 | Peyton Jones | 17 |
| 2018-19 | Peyton Jones | 3.32 | Peyton Jones | .901 | Peyton Jones | 942 | N/A | | Peyton Jones | 18 |
| 2019-20 | Peyton Jones | 2.60 | Peyton Jones | .919 | Peyton Jones | 876 | Oskar Autio | 2 | Peyton Jones | 18 |
| 2020-21 | Oskar Autio | 3.13 | Oskar Autio | .894 | Oskar Autio | 474 | Oskar Autio | 1 | Oskar Autio | 9 |
| 2021-22 | Liam Souliere | 2.88 | Liam Souliere | .905 | Oskar Autio | 591 | Oskar Autio | 1 | Oskar Autio | 10 |
| 2022-23 | Liam Souliere | 2.43 | Liam Souliere | .917 | Liam Souliere | 918 | Liam Souliere | 3 | Liam Souliere | 19 |

GAMES 14-15



SINGLE-SEASON RECORDS

| Points | 478 | 2018-19 |
|---|----------------|--------------------|
| Goals Scored | 177 | 2018-19 |
| Goals Scored/Gm. | 4.54 | 2018-19 |
| Fewest Goals Allowed | 80 | 2012-13 |
| Fewest Goals Allowed/G | n. 2.56 | 2019-20 |
| Power-Play Goals | 35 | 2016-17 |
| Short-Handed Goals | 12 | 2015-16 |
| Assists | 301 | 2018-19 |
| Shots | 1,719 | 2016-17 |
| Shots/Gm. | 44.1 | 2016-17 |
| Penalties | 191 | 2013-14 |
| Penalty Minutes | 443 | 2013-14 |
| Wins | 25 | 2016-17 |
| Home Wins | 15 | 2018-19 |
| Road Wins | 9 | 2019-20 |
| Neutral Ice Wins | 4 | 2016-17 |
| Losses | 26 | 2013-14 |
| Home Losses | 12 | 2013-14 |
| Road Losses | 11 | 2013-14 |
| | | 2021-22 |
| Neutral Ice Losses | 4 | 2014-15 |
| Overtime Games | 7 | 2015-16 |
| | | 2017-18 |
| | | 2022-23 |
| Overtime Wins | 4 | 2020-21 |
| Overtime Losses | 4 .667 | 2022-23 2016-17 |
| Best Winning Pct. Worst Winning Pct. | .007 | 2018-17 |
| Ties | .200 | 2013-14 |
| Saves | 1,164 | 2017-16 |
| Games Played | 39 | 2015-10 |
| Games Flayeu | 09 | 2018-17 |
| | | 2018-19 |
| Shutouts | 3 | 2022-23 |
| onatouto | 0 | 2012-13 |
| | | 2010-17 |
| | | 2010 20 |

| TEAM CA | 2018-19 | 177 |
|------------|---------|-----------------|
| TEAM GA | 2018-19 | 4.54 |
| Unbeaten | 2012-13 | 80 |
| | 2019-20 | im. 2.56 |
| Home Unb | 2016-17 | 35 |
| | 2015-16 | 12 |
| Road Unb | 2018-19 | 301 |
| | 2016-17 | 1,719 |
| | 2016-17 | 44.1 |
| | 2013-14 | 191 |
| Winning S | 2013-14 | 443 |
| Winning C | 2016-17 | 25 |
| Home Win | 2018-19 | 15 |
| Home win | 2019-20 | 9 |
| - | 2016-17 | 4 |
| Road Winr | 2013-14 | 26 |
| | 2013-14 | 12 |
| Losing Str | 2013-14 | 11 |
| | 2021-22 | |
| Home Los | 2014-15 | 4 |
| | 2015-16 | 7 |
| Road Losi | 2017-18 | |
| | 2022-23 | |
| | 2020-21 | 4 |
| Consecuti | 2022-23 | 4 |
| | 2016-17 | .667 |
| Shutout St | 2013-14 | .250 |
| | 2017-18 | 5 |
| | 2015-16 | 1,164 |
| INDIVIDU | 2016-17 | 39 |
| Consecuti | 2018-19 | |
| | 2022-23 | |
| 11 Evan E | 2012-13 | 3 |
| • | 2016-17 | |
| Consecuti | 2019-20 | |
| 5 Evan F | | |

2022-23

SINGLE-GAME TEAM RECORDS

| Goals | |
|-------------|---|
| | 1/10/18 at Robert Morris (W, 11-6) |
| Assists | |
| Deinte | 11/10/18 vs. Robert Morris |
| Points | |
| Shots | |
| | 11/13/15 vs. Sacred Heart |
| Fewest Sho | ts |
| | 3/13/15 at Minnesota |
| MOST Shots | Allowed |
| Fewest Sho | ts Allowed |
| | 10/20/23 vs. AIC |
| Power-Play | Goals |
| | 11/13/15 vs. Sacred Heart |
| Short-Hand | ed Goals |
| Penalties | 1/19/19 vs. Ohio State (L, 6-4) |
| | 10/18/12 at Buffalo State |
| Penalty Min | utes |
| | 10/18/12 at Buffalo State |
| Largest Ma | rgin of Victory |
| | 11/19/16 vs. Arizona State, 8-0 3/24/23 vs. Michigan Tech, 8-0 |
| Saves | |
| | 4/23 at Ohio State (Liam Souliere) |

TEAM RECORDS

Fewest Saves 2/15/14 vs. Michigan State

ME STREAKS

| Unbeaten Streak | .13 (12-0-1) |
|----------------------|--------------|
| 10/14/16 | 12/2/16 |
| Home Unbeaten Streak | .13 (12-0-1) |
| 10/28/16 | 1/20/17 |
| Road Unbeaten Streak | |
| 10/10/15 | 1/22/16 |
| | 5 (4-0-1) |
| | 12/8/17 |
| Winning Streak | |
| 10/22/16 | |
| Home Winning Streak | |
| | 1/14/17 |
| Road Winning Streak | |
| | 2/25/17 |
| Losing Streak | |
| 12/28/13 | |
| Home Losing Streak | 2/7/14 |
| Road Losing Streak | |
| | 2/1/14 |
| 2/13/15 | |
| Consecutive Goals | |
| | 12/2/16 |
| Shutout Streak | |
| | 12/4/15 |

AL STREAKS

ive Games with a Point Barratt 10/12/18 11/23/18

ive Games with Multiple-Points 5 Evan Barratt 11/9/18 11/23/18 Alex Limoges 11/2/18 11/16/18

Consecutive Games with a Goal 7 Evan Barratt 11/2/18 11/23/18

Consecutive Games with an Assist

- 8 Trevor Hamilton 10/6/16 11/3/16 8
 - Ben Schoen 3/5/22 10/20/22

Consecutive Games with a Point (D)

| 8 | Trevor Hamilton | 10/6/16 | 11/3/16 |
|---|-----------------|----------|---------|
| | Cole Hults | 10/13/17 | 11/4/17 |

Consecutive Games with a Penalty

10/25/13 6 Zach Saar 12/1/13

Shutout Streak (in Minutes)

184:55 Liam Souliere 10/28/22 11/5/22

All records represent NCAA Division I era only.



EVAN BARRATT



DAVID GOODWIN

46

F PennStateMensHockey

C C PennStateMHKY

WELCOME TO HOCKEY VALLEY



GAMES

14-15

PENN STATE GAME NOTES

GOPSUSPORTS.COM

TEAM RECORDS

NDIVIDUAL GAME RECORDS

MISCELLANEOUS GAME RECORDS

Fastest Back-to-Back Goals.......0:06 T. Gratton, Lamppa (1/28/23 at MICH, 1st)

Fastest Back-to-Back Goals (Road) . 0:06 T. Gratton, Lamppa (1/28/23 at MICH, 1st)

Fastest Back-to-Back Goals (Home) . 0:09 Richard, Berger (1/14/17 vs. MSU, 3rd)

Fastest Back-to-Back Goals (Player) . . 1:09 Casey Bailey (1/9/15 vs. Ohio State, 3rd)

Fastest Goal to Start a Period 0:06 Sam Sternschein (11/17/18 vs. Michigan, OT)

Fastest Goal to Start a Game 0:07 Ture Linden (10/13/22 vs. Mercyhurst, 1st)

Fastest Goal to Start a Playoff Game . . 0:16 Trevor Hamilton (3/3/18 vs. Minnesota, 1st)

Fastest Goal to Start an NCAA Game . . 2:12 Tyler Paquette (3/24/23 vs. Michigan Tech, 1st)

TEAM PERIOD RECORDS

Goals ...5 (Five) 10/11/14 vs. UConn, 2nd 10/26/14 vs. Holy Cross, 3rd 11/19/16 vs. Arizona State, 1st 3/25/17 vs. Union, 3rd 11/10/18 at RMU, 2nd 10/11/19 vs. Sacred Heart, 3rd 12/3/20 vs. No. 7 Michigan, 2nd 11/10/18 at RMU, 2nd 12/3/20 vs. No. 7 Michigan, 2nd 11/10/18 at RMU. 2nd 12/3/20 vs. No. 7 Michigan, 2nd 10/28/16 vs. Canisius, 1st 2/24/13 at Wisconsin, 3rd 11/13/15 vs. Sacred Heart, 1st (E. McAdam) 1/26/19 vs. Michigan, 1st (P. Jones) 10/25/13 vs. RIT, 1st 10/25/13 vs. RIT, 1st 11/19/16 vs. Arizona State, 1st (5-0) 3/25/17 vs. Union, 3rd (5-0) 3/11/16 at Michigan, 3rd 12/14/19 at Notre Dame, 3rd 10/20/23 vs. AIC, 3rd **INDIVIDUAL PERIOD RECORDS**

2023-24 PENN STATE HOCKEY

THE FIRST VARSITY ERA

Penn State sponsored varsity hockey for five seasons (1940-44, 1946-47) before dissolving due to limited facilities.

> **1940-41** (6-3-1) **Head Coach:** Arthur Davis **Captain:** George Wolbert

| GOAL LEADERS | |
|----------------|----|
| John Dufford | 14 |
| Penny Gates | 7 |
| Earl Johnson | 5 |
| George Wolbert | 2 |
| Mike Fedock | 1 |

1941-42 (5-3-0) **Head Coach:** Arthur Davis **Captain:** Larry Lightbody

GOAL LEADERS

| John Dufford | 14 |
|---------------|----|
| Ted Cauffman | 6 |
| Earl Johnson | 6 |
| Art Gladstone | 3 |
| Mike Fedock | 1 |
| Bert Anthony | 1 |
| T.J. Goodwin | 1 |
| | |

1942-43 (2-2-0) Head Coach: Arthur Davis Captain: Ted Cauffman

GOAL LEADERS

| Ted Cauffman | 4 |
|---------------|---|
| Fred Bernbaum | 2 |
| Don Steva | 1 |
| Bill LOW | 1 |

1943-44 (0-2-0) **Head Coach:** Arthur Davis **Captain:** Art Gladstone

GOAL LEADERS

| Art Gladstone | 1 |
|---------------|---|
| F. Rainear | 1 |
| C. Bair | 1 |
| R. Nelson | 1 |

1946-47 (0-3-0) Head Coach: James O'Hara Captains: Fred Bernbaum, Art Gladstone

GOAL LEADERS

| Fred Bernbaum | 3 |
|---------------|---|
| J. Egan | 2 |
| Ted Cauffman | 1 |
| R. Nelson | 1 |
| | |

EARLY VARSITY GOAL LEADERS

| 2 | Earl Johnson | 1940-42 | 11 |
|---|---------------|---------|----|
| | Ted Cauffman | 1941-47 | 11 |
| 3 | Penny Gates | 1940-41 | 7 |
| 4 | Fred Bernbaum | 1942-47 | 5 |
| 5 | Art Gladstone | 1941-47 | 4 |
| | | | |

PENN STATE vs. Lindenwood





CARTER SCHADE

So. • D • 5-11 • 185 Mars, Pa.



Fr. • D • 6-0 • 185 Johnstown, Pa.



Jr. • D • 5-10 • 180 Brockville, Ontario



Sr. • D • 6-0 • 182 St. Louis, Mo.



Sr. • D • 5-9 • 161 Point Pleasant Beach, N.J.




Jr. • F • 6-0 • 180 Lethbridge, Alberta



So. • F • 5-9 • 170 Gibsonia, Pa





TYLER PAQUETTE Sr. • F • 6-3 • 200 Collegeville, Pa



LIAM SOULIERE Sr. • G • 5-11 • 180 Brampton, Ontario



XANDER LAMPPA sr. • F • 6-1 • 205 Rochester, Minn



DYLAN LUGRIS Jr. • F • 6-2 • 185 Buffalo, N.Y.



JAROD CRESPO So. • D • 6-0 • 190 Seven Lakes, N.C.




NOAH GRANNAN So. • G • 6-2 • 190 Germantown, Wis.



Jr. • F • 6-2 • 195 Dewitt, N.Y.



CHASE MCLANE Sr. • F • 6-2 • 183 Trenton, Mich




So. • D • 6-0 • 180 Pottstown, Pa.



12th Season Colorado College '89



BEN SCHOEN Jr. • F • 5-8 • 150 Maumee, Ohio



JACQUES BOUQUOT

Gr. • F • 6-2 • 190

South Windsor, Conn

KEITH FISHER

12th Season

St. Cloud State '00



DANE DOWIAK Fr. • F • 5-10 • 180 Pittsburgh, Pa.



REESE LAUBACH Fr. • F • 6-0 • 170 San Jose, Calif.



JULIANO PAGLIERO Third Season Niagara '09

WELCOME TO HOCKEY VALLEY



MATT DIMARSICO Fr. • F • 6-0 • 180 Wexford, Pa



TANNER PALOCSIK Gr. • D • 5-11 • 190 Aliquippa, Pa



DOUG DORR Sr. • G • 6-4 • 200 Pittsburgh, Pa



ANDREW STURTZ First Season Penn State '20

F PennStateMensHockey

O
 O
 O
 PennStateMHKY

