2023-24 PENN STATE **MEN'S BASKETBALL** ) × 🛩 × 🗉 G PENN STATE AT BIG TEN TOURNAMENT | MARCH 13, 2024 | TARGET CENTER - MINNEAPOLIS GAME DAY INFORMATION **2023-24 SCHEDULE** PENN STATE NITTANY LIONS **NOVEMBER** 15-16 | 9-11 Big Ten **DELAWARE STATE** W. 79-45 6 W. 74-65 VS. 10 LEHIGH 14 ST. FRANCIS (PA.) W. 83-53 **MICHIGAN WOLVERINES** MOREHEAD STATE W, 74-51 17 23 vs. #12 Texas A&M % L, 77-89 8-23 | 3-17 Big Ten 24 vs. Butler % L, 78-88 MICHIGAN WOLVERINES PENN STATE NITTANY LIONS 26 vs. VCU % L, 74-86 .....Juwan Howard (5th) Michigan Record: 80-51 Head Coach .... .... Mike Rhoades (1st) Head Coach ..... DECEMBER Penn State Record: 15-16 Career Record: 80-51 L, 67-76 Career Record: 388-205 2 BUCKNELL NET Ranking. 132 NET Ranking... .89 6 at Maryland\* L, 75-81 (OT) KenPom Ranking... 127 KenPom Ranking..... .77 9 **OHIO STATE\*** W, 83-80 Current Streak. .. L8 Current Streak..... .W1 16 vs. Georgia Tech ^ L, 81-82 (OT) 21 LE MOYNE W, 72-55 **GAME COVERAGE** TV | Peacock - Noah Eagle (pxp), Robbie Hummel (analyst) & Zora Stephenson (sideline) 29 RIDER W, 90-63 RADIO | Penn State Sports Network - 103.7 FM & 1450 AM - Steve Jones & Dick Jerardi NATIONAL RADIO | Sirius XM Ch. 84 & SXM App Ch. 84 JANUARY 4 at Michigan State\* L, 61-92 **OPENING TIPS** MICHIGAN\* & W, 79-73 7 The 2024 postseason begins Wednesday when the 11th-seeded Nittany Lions take on 14th-10 NORTHWESTERN\* L, 72-76 seeded Michigan in the opening round of the Big Ten Tournament. at #1 Purdue\* L, 78-95 13 Penn State finished the regular season at 9-11 in conference play. Penn State's nine 16 #11 WISCONSIN\* W, 87-83 conference wins marks just the eighth time in the Nittany Lions' 32-year history in the 20 at Ohio State\* L, 67-79 conference that Penn State has collected nine or more regular-season Big Ten wins. MINNESOTA\* L, 74-83 27 Big Ten Defensive Player of the Year Ace Baldwin Jr. leads the Nittany Lions with 14.3 points, a 31 at Rutgers\* W. 61-46 team-best 6.0 assists and a Big Ten-best 2.71 steals per game. FEBRUARY **IF PENN STATE BEATS MICHIGAN** W, 85-71 З at Indiana\* Penn State would advance to the second round of the Big Ten Tournament to face sixth-8 IOWA\* W, 89-79 seeded Indiana Thursday night at approximately 9 p.m. ET/8 p.m. CT. at Northwestern\* L, 63-68 11 The Nittany Lions would win a Big Ten Tournament game for the fourth-straight year. 14 MICHIGAN STATE\* L, 72-80 LAST GAME STARTING LINEUP 17 at Nebraska\* L. 49-68 21 #12 ILLINOIS\* ! W, 90-89 RPG **#1 ACE BALDWIN JR.** PPG APG MPG INDIANA\* W, 83-74 24 Sr. | G | 6-1 | 190 14.3 2.5 6.0 35.7 27 at Iowa\* L, 81-90 #2 D'MARCO DUNN DDC RPG APG MPG MARCH at Minnesota\* L, 70-75 2 Jr. | G | 6-5 | 195 7.0 1.9 0.7 18.2 10 MARYLAND\* W. 85-69 PPG RPG APG <u>Big Ten Tournament - Target Center - Minneapolis</u> **#3 NICK KERN JR.** MPG vs. Michigan 9 PM 13 Jr. | G | 6-6 | 200 8.8 4.0 1.5 24.9 14 Second Round 9 PM 15 Quarterfinals 9 PM APG PPG RPG **#22 QUDUS WAHAB** MPG Semifinals 3:30 PM 16 Gr. | F | 6-11 | 245 9.8 7.7 0.5 25.2 17 Championship 3:30 PM **#24 ZACH HICKS** PPG RPG APG MPG % - ESPN Events Invitational (Kissimmee, Fla.) 26.4 Jr. | F | 6-8 | 200 7.9 3.8 0.9 ^ - Madison Square Garden (New York, N.Y.) & - The Palestra (Philadelphia, Pa.) **NITTANY LION RESERVES** ! - Rec Hall (University Park, Pa.) Pos. Ht./Wt. PPG APG MPG Name Elia. RPG No \* Big Ten Opponent 4 Puff Johnson G/F 6-8/205 Sr. 7.0 3.8 0.2 19.1 HOME GAMES IN CAPS All times Eastern Standard Time 5 Jameel Brown G 6-4/188 So. ЦЦ 0.7 0.3 10.4 <u>6</u> Bragi Guðmundsson G 6-5/175 Fr. 1.0 0.3 0.2 1.8 11 Leo O'Boyle F 6-7/225 Gr. 2.1 0.9 0.2 11.1

#### STRATEGIC COMMUNICATIONS

12

<u>14</u>

15

21

33

Favour Aire

Dan Conlan

**Demetrius Lilley** 

Andy Christos

RayQuawndis Mitchell G

F

F

G

G

6-11/220 So.

6-10/245 So.

6-4/186 Sr.

6-5/195 Gr.

6-5/186 Sr.

0.6

2.8

0.3

3.4

0.0

1.0

2.6

0.3

1.5

0.6

0.0

0.2

0.0

0.4

0.0

4.6

9.5

1.6

9.0

1.5

Cell Phone	Chelsea Vielhauer 
Email	cpv5026@psu.edu

## PAGE 2 | GAME 32 | PENN STATE VS. MICHIGAN - BIG TEN TOURNAMENT FIRST ROUND

## PENN STATE QUICK FACTS

#### UNIVERSITY INFORMATION

Location	University Park, Pa.
Founded	
Enrollment	48,535 (UP Overall)
Nickname	Nittany Lions
School Colors	Blue and White
Conference	Big Ten
President	Dr. Neeli Bendapudi
VP For Intercollegiate Athletics	Dr. Patrick Kraft
Deputy AD (MBB Administrator)	Adam Miller
Facility (Capacity)Bryce Jor	dan Center (15,261)
All-Time Record at BJC290	)-163 (28th season)

#### **MEN'S BASKETBALL STAFF**

	_	
Head CoachMike	e Rhoades (Lebanon Valley College '95)	
	Penn State Record: 15-16 (1st season)	
C	Career Record: 388-205 (20th season)	
Assoc. Head Coach	nJamal Brunt (Randolph-Macon '03)	
Assistant Coach	Brent Scott (Rice '03)	
Assistant Coach	Jimmy Martelli (Dickinson '05)	
Assistant to Head	Coach Joe Crispin (Penn State 'O1)	
Chief of Staff	Tiana Myers Rich (George Wash. '12)	
Dir. of Player Dev	Clay Conner (Shippinsburg '18)	
Dir. of Operations	Pat Dorney (Lebanon Valley Coll. '93)	
Dir. of Recruiting	Brandon Rozzell (VCU '11)	
Video Coord	Jake Szczecina (Misericordia '18)	
Grad. Assistant	Cedric Blossom (Morgan State '16)	
Grad. Assistant	David Duda (East Stroudsburg '23)	
Grad. Assistant	Justin Pisapia (West Virginia '23)	
Strength & ConditioningGreg Goldin (Canisius '11)		
Athletic Trainer	Justin Pomar (Iowa State '14)	

#### **PROGRAM HISTORY**

First Year of Men's Basketball	
No. of Seasons	127 (128th in 2023-24)
All-Time Record	1,560-1,258
All-Time Big Ten Record	
NCAA Tournament App./Last	10/2023
NCAA Tournament Record	
NIT App./Last	11/2018 - champs
NIT Record	
CBI App./Last	
CBI Record	1-1

#### **TEAM INFORMATION**

23-14
Home - 13-4
Away - 4-7
Neutral - 6-3
Home - 6-4
Away - 4-6
0/5
Championship Game
Tournament Second Round

#### **#WEARE**

Men's Basketball Twitter	@PennStateMBB
Men's Basketball Instagram	pennstateMBB
Men's Basketball Facebook	Penn State Basketball
Penn State Athletics Twitter	@GoPSUSports
Penn State Athletics Website	gopsusports.com
Hashtags	#WeAre

#### CONTACT

Ticket Office Phone	1-800-NITTANY
Bryce Jordan Center Press Row	814-863-3294
Strategic Communications Office	814-865-1757

#### TOURNEY TIME

Ten Tournament Wednesday night against Michigan.

Penn State finished tied for ninth in the Big FIRST-YEAR OFFENSE Ten standings, but will play as the No. 11 seed Penn State enters the Big Ten Tournament in the conference tournament per tiebreakers. A win on Wednesday would advance Penn State to Thursday's second round where the Nittany Lions would face sixth-seeded Indiana at approximately 9 p.m. ET/8 p.m. CT. The winner of Thursday's second round game advances to Friday's quarterfinals to face No. 3 seed Nebraska at approximately 9 p.m. ET/8 p.m. CT.

Penn State looks to win a game at the Big Ten Tournament for the sixth time in the last seven completed tournaments (not including 2020 which was canceled due to the Covid-19 pandemic). The Nittany Lions advanced all the 01 PSU team's 75.4 points per Big Ten game. way to the Big Ten Tournament championship game a season ago as the No. 10 seed. Penn BIG DPOY State has never won a Big Ten Tournament championship.

Michigan and Penn State have met three times in Big Ten Tournament history, with Penn State owning a 2-1 advantage. The two teams last met in the conference tournament in 2013.

#### **ON THE RIGHT RHOADES**

First-year head coach Mike Rhoades inherited a Penn State team that returned just 5.0% of its scoring production from a 2022-23 season that saw the Nittany Lions advance to the second round of the NCAA Tournament. Notable accomplishments so far in Rhoades' first year at the helm include:

Nine Big Ten wins are the second-most by a first-year head coach in program history.

Owns two wins over top-15 ranked teams (#12 Illinois & #11 Wisconsin). Win over #11 Wisconsin is the highest-ranked win under a first-year head coach in program history.

Earned regular-season sweep of Indiana for just the second time in program history and the first time since 2009. Defeated Indiana at Assembly Hall for the first time under a firstyear head coach in program history and the first time overall since 2014.

Won consecutive Big Ten road games (at Rutgers & at Indiana) by 12-plus points for the first time in program history.

On track to have the highest-scoring offense Ten teams: 1.78 TO under a first-year head coach at Penn State since 1954-55.

Signed top-40 recruiting class in the country.

#### 80+

March is here and Penn State opens up Penn State has scored 80 or more points 11 postseason play in the first round of the Big times this season, eight of which come in Big Ten play. Penn State's eight 80+ point efforts in Big Ten play are the most in school history.

averaging 75.9 points per game in Mike Rhoades' debut season. That mark is on track to be Penn State's best offensive output since the 2000-01 team averaged 76.8 points per game en route to a Sweet 16 appearance.

It is also on pace to be Penn State's best offensive output under a first-vear head coach since 1954-55 when the Nittany Lions put up 78.7 ppg under John Egli.

Penn State's 75.2 points per Big Ten game is the second-highest in Penn State's 32 seasons in the Big Ten, behind only the 2000-

Naismith Defensive Player of the Year Watchlist honoree Ace Baldwin Jr. was named the Big Ten Defensive Player of the Year Tuesday:

Leads the Big Ten and ranks fourth in the country in steals (84) and fifth in the country in steals per game (2.71). His 2.71 steals per game rank second amongst Power Six conference players.

His 2.71 steals per game overall tracks to be the most by a Big Ten player in a single season in the last 31 years (since 1993 - Pat Baldwin (Northwestern) 2.96 steals per game).

His 2.70 steals per Big Ten game are the most by a Big Ten player in a single season in the last 10 years (since 2014 - Aaron Craft (Ohio State) 2.72 steals per Big Ten game).

Leader of a Penn State defense that leads the Big Ten in steals and ranks second in turnovers forced per game and turnover margin.

One of 15 players in the country named to the Naismith Defensive Player of the Year Watchlist in February.

#### **Statistical Matchup Comparisons**

Points Per Game Comparison:

Baldwin Jr. primary matchup vs. PSU: 12.05 ppg Baldwin Jr. primary matchup vs. all other Big Ten teams: 14.53 ppg

Turnovers Per Game Comparison:

Baldwin Jr. primary matchup vs. PSU: 2.7 TO Baldwin Jr. primary matchup vs. all other Big

Primary Defensive Matchups: Simpson (Rutgers), Hawkins (Minnesota), Cunns (Indiana), Perkins (Iowa), Walker (MSU), McDaniel (Michigan), Klesmit (Wisc.), Thornton (OSU), Smith (Purdue), Buie (NW), Domask (Illinois), Tominaga (Neb.), Young (Maryland)

#### **TURN UP THE PRESSURE**

Penn State finished the regular season leading the Big Ten with 8.5 steals per game. The Nittany Lions have forced their opponents into 14.74 turnovers per game, a mark that ranks second in the conference and 29th in the country. Penn State's +3.6 turnover margin ranks 18th in the country and second in the Big Ten.

#### COMEBACK CATS

Four of the Nittany Lions' nine conference victories have seen Penn State erase a double-digit deficit to come back and win.

<u>Opponent</u>	<u> Deficit - Time Left</u>	<u>Final Score</u>
#12 Illinois (2/21)	14 - 13:57 2H	90-89
at Indiana (2/3)	11 - 5:15 1H	85-71
Michigan (1/7)	14 - 3:15 1H	79-73
Ohio State (12/9)	18 - 15:31 2H	83-80

#### **DEFENDING THE ARC**

Penn State leads the Big Ten and ranks 26th in the country in 3-point percentage defense as the Nittany Lions have allowed their opponents to shoot just 30.7 percent from downtown. Penn State's 3-point percentage defense has been a key factor in the Nittany Lions' success:

	<u> 15 Wins</u>	<u> 16 Losses</u>
3-Point % Defense	26.0%	35.1%

#### **GOT AN ACE UP OUR SLEEVE**

Ace Baldwin Jr. is averaging 14.3 points per game, a team-best 6.0 assists per contest and a Big Ten-best 2.71 steals per game.

Should he finish the season averaging 14.0+ points per game, 6+ assists per game and 2+ steals per game, Baldwin Jr. would be one of just four Big Ten players to do so since 1992-93 (31 years) and the first since former Nittany Lion standout Tim Frazier did so in 2011-12:

#### 2023-24: Ace Baldwin Jr. (PSU) - 14.3/6.0/2.71

2011-12: Tim Frazier (PSU) - 18.8/6.2/2.4 1997-98: Mateen Cleaves (MSU) - 16.1/7.2/2.4 1992-93: Tracy Webster (WIS) - 14.1/6.4/2.4

Baldwin Jr. is the ONLY active Division I player with 1,000+ career points (1,271), 600+ career assists (606) and 250+ career steals (267). His 267 career steals rank second amongst active Division I players, while his 606 assists rank 17th.

#### **BIG Q**

Honorable mention All-Big Ten (coaches) selection Qudus Wahab is having the most efficient season of his five-year collegiate career, shooting a career-best 62.8 percent (120-191) from the field.

He owns career marks of 1,335 points and 977 rebounds. His 977 rebounds rank 17th amongst active Division I players and he is one of just 31 active Division I players with upwards of 1,000 career points and 900 career rebounds.

### **HICKS HEATING UP**

Honorable mention All-Big Ten (coaches) honoree Zach Hicks has turned it up a notch as of late, scoring in double figures in seven of the last 10 games.

Zach Hicks	Last 10	First 21
Points per game	11.5	6.2
3FG%	38.7%	29.3%

#### **EFFICIENCY UP**

Honorable mention All-Big Ten (coaches) selection Nick Kern Jr. was one of Penn State's most productive players in conference play, averaging 10.3 points per Big Ten game while shooting 58.0 percent from the field.

#### THE OPPOSITION

#### **SCOUTING MICHIGAN**

- The Wolverines enter the Big Ten Tournament having lost their last eight games. Michigan finished the regular season at 8-23 overall and 3-17 in conference play.
- Dug McDaniel leads Michigan with 16.6 points per game. Olivier Nkamhoua follows with 14.8 points and 7.1 rebounds per game, while Terrance Williams II chips in 12.3 points per contest.

#### AGAINST THE WOLVERINES

- Penn State and Michigan meet in the Big Ten Tournament for the first time since 2013. The Nittany Lions are 2-1 all-time vs. the Wolverines in the conference tournament. Michigan won the most recent tournament matchup in 2013 (83-66), but Penn State claimed the first two in 2001 (82-80) and 2000 (76-66).
- The Nittany Lions and Wolverines met just once this season, a 79-73 Nittany Lion win on Jan. 7 at The Palestra in Philadelphia. Michigan led by as much as 14 with 3:15 left to play in the first half, but Penn State used a 19-5 second-half run to erase the Wolverine lead. Junior D'Marco Dunn sparked the streak with eight-straight points, and his triple with 11:36 to play gave Penn State its first lead of the game, a lead the Nittany Lions wouldn't relinquish. Ace Baldwin Jr. paced the Nittany Lions with 25 points on eight-for-13 shooting, four assists, two rebounds, three steals, and a block.

## **BY THE NUMBERS**

STATISTIC	PENN STATE	MICHIGAN
Scoring Offense	75.9	73.5
Scoring Defense	74.3	79.4
Scoring Margin	+1.6	-6.0
Field Goal Pct.	44.4	44.7
Field Goal Pct. Defense	45.8	46.8
Free Throw Pct.	74.2	70.2
<u>3FG Made Per Game</u>	7.8	8.1
<u>3FG Pct.</u>	33.5	36.3
<u>3FG Pct. Defense</u>	30.7	35.9
Rebounding	32.1	35.2
Rebounding Allowed	36.6	35.0
Rebounding Margin	-4.5	+0.2
Assists	12.8	12.4
<u>Steals</u>	8.5	4.2
Turnovers	11.2	12.9

### **INSIDE THE SERIES**

Overall: Last Meeting:	Michigan leads, 39-16 Jan. 7, 2024 - Penn State, 79-73		
Current Streak:		Penn State, 2	
Against Michigan at Home: 1		10-14	
Against Michigan on the Road:		3-23	
Big Ten Tournament vs	. Michigan:	2-1	
Last Five Meetings:			
Jan. 7, 2024 (Home - Pa	ilestra)	Penn State 79-73	
Jan. 29, 2023 (Home)		Penn State 83-61	
Jan. 4, 2023 (Away)		Michigan 79-69	

Feb. 8, 2022 (Home)

Dec. 13, 2020 (Away)

Michigan 58-57

Michigan 62-58

## PAGE 4 | GAME 32 | PENN STATE VS. MICHIGAN - BIG TEN TOURNAMENT FIRST ROUND

#### TWO TOP-15 DUBS

The Nittany Lions own a pair of top-15 wins this season, with the most recent being Penn State's epic comeback victory over #12 Illinois (90-89) on Feb. 21 inside Rec Hall. Penn State also took down then-#11 Wisconsin (87-83) on Jan. 16 inside the Bryce Jordan Center.

#### ALL RHOADES LEAD TO HAPPY VALLEY

Mike Rhoades was announced as the 15th men's basketball head coach in Penn State history on March 29, 2023.

Rhoades came to Penn State following a sixyear stint as the head coach at VCU in which he guided the Rams to three NCAA Tournament appearances, a 129-60 overall record and 72-32 Atlantic 10 Conference record. In his 19 seasons as a collegiate head coach prior to arrival at Penn State, Rhoades, a Mahanov City, Pennsylvania native, produced a 373-189 record, a winning percentage of .664, seven NCAA Tournament appearances and nine national postseason appearances.

#### **ALLOW US TO REINTRODUCE** OURSELVES

Mike Rhoades and his Nittany Lion coaching staff signed 10 players in a matter of 59 days upon arrival to Happy Valley this spring to build the 2023-24 Penn State roster.

Rhoades and his staff signed nine transfers and one freshman in a span of 59 days from April to June, listed in order from first to last signing below:

Ace Baldwin Jr. - VCU Nick Kern Jr. - VCU Zach Hicks - Temple Puff Johnson - North Carolina Qudus Wahab - Georgetown Leo O'Boyle - Lafayette RayQuawndis Mitchell - Kansas City Bragi Guðmundsson - Freshman Favour Aire - Miami (Fla.) D'Marco Dunn - North Carolina

#### LIONS IN THE LEAGUE

Penn State is well-represented on 2023-24 NBA rosters.

Lamar Stevens '20 Memphis Grizzlies - Fourth season in NBA Spent first three NBA seasons with Cleveland

Jalen Pickett '23 Denver Nuggets - Rookie season Drafted as No. 32 overall pick by Nuggets in 2023 NBA Draft

#### Seth Lundy '23

Atlanta Hawks - Rookie season Drafted as No. 46 overall pick by Hawks in 2023 NBA Draft

#### Andrew Funk M'23

Chicago Bulls - First season Undrafted; Signed two-way with Bulls in Feb. 2024 after five months in G-League

#### Calvin Booth '98

General Manager - Denver Nuggets Front office mastermind behind Denver's first title run in franchise history in 2023

#### Andrew Jones '11

Assistant Coach - Toronto Raptors First season with Raptors after previous stops with Pistons, 76ers

#### **CAREER MILESTONE WATCH**

1.400 Points Oudus Wahab

1.300 Points Ace Baldwin Jr.

1.100 Points Leo O'Boyle

1.000 Rebounds Qudus Wahab

650 Assists Ace Baldwin Jr.

**300 Steals** Ace Baldwin Jr.

200 3-Pointers Zach Hicks

**Current Mark** 1.335 **Current Mark** 

Current Mark 977

**Current Mark** 606

**Current Mark** 

267

**Current Mark** 199

## MEDIA INFORMATION

#### **RHOADES AVAILABILITY**

Penn State head coach Mike Rhoades will be available for weekly media sessions during the regular season. Interview requests outside of these availabilities should be arranged through Chelsea Vielhauer in the Strategic Communications office.

#### **PLAYER INTERVIEWS**

All student-athlete interviews must be arranged through Chelsea Vielhauer at least 72 hours in advance. Interviews will not be granted on game day prior to tip-off. Player phone numbers will not be released. Following games, requested Penn State student-athletes will be made available. The Penn State locker room is closed.

#### CREDENTIALS

Press credentials are issued to accredited members of the working media only. Requests for credentials should be directed to Chelsea Vielhauer at least one week in advance of each game. Press credentials can be picked up at the media entrance to the Bryce Iordan Center

#### PHOTOGRAPHERS

A photo pass must be issued to gain access courtside in the Bryce Jordan Center. Please contact Chelsea Vielhauer one week in advance for photo passes. Courtside photographers must follow NCAA guidelines.

#### **RADIO NETWORKS**

The Penn State Sports Network originates from the first row of Booth C23 in the press area. Visiting radio stations are located on the first row of Booth C22 in the press area. Visiting radio is provided Ethernet, POTS and ISDN connections.

#### PRESS ROW SEATING

The press seating area is located atop section 122 and 123 of the Bryce Jordan Center. Please allow several minutes when taking the elevator to the press room or media seating areas.

#### **GAME NOTES**

Game notes will be provided at least 24 hours in advance of each game. Penn State, Big Ten and opposing team game notes will be available online. If you would like to receive game notes via email, please contact Chelsea Vielhauer in the Strategic Communications office.

	MEDIA SCHEDULE: MARCH 11-1/										
MONDAY	TUESDAY	WEDNESDAY	THURSDAY	FRIDAY	SATURDAY	SUNDAY					
Pre-B1G Tourney Availability		Big Ten Tournament First Round	Big Ten Tournament Second Round	Big Ten Tournament Quarterfinals	Big Ten Tournament Semifinals	Big Ten Tournament Championship					
1:15 PM: Mike Rhoades 1:35 PM: Players		11-seed Penn State vs. 14-seed Michigan									
BJC Green Room		Minneapolis	Minneapolis	Minneapolis	Minneapolis	Minneapolis					

## 1.271 **Current Mark** 1.092

## Ace Baldwin Jr. Named Big Ten Defensive Player of the Year, Five Nittany Lions Earn Big Ten Awards

Ace Baldwin Jr. - Big Ten Defensive Player of the Year, Third Team All-Big Ten (coaches & media), All-Defensive Team Baldwin Jr. becomes the third Penn State player to win Big Ten Defensive Player of the Year, following Josh Reaves in 2019 and Calvin Booth in 1998. The point guard was also a third team All-Big Ten selection (coaches & media) and earned a spot on the Big Ten All-Defensive Team.

Baldwin Jr. wrapped up the regular season leading the Big Ten and ranking fourth in the country in steals (84) and fifth in the country in steals per game (2.71). His 2.71 steals per game rank second amongst Power Six conference players.

His 2.71 steals per game overall tracks to be the most by a Big Ten player in a single season in the last 31 years (since 1993 - Pat Baldwin (Northwestern) 2.96 steals per game). His 2.70 steals per Big Ten game are the most by a Big Ten player in a single season in the last 10 years (since 2014 - Aaron Craft (Ohio State) 2.72 steals per Big Ten game).

The Baltimore, Md. native is the leader of a Penn State defense that leads the Big Ten in steals and ranks second in turnovers forced per game and turnover margin. He was one of 15 players in the country named to the Naismith National Defensive Player of the Year Watchlist in February.

Baldwin Jr. is averaging 14.3 points per game, a team-best 6.0 assists per contest and 2.71 steals per game overall, with marks of 14.5 points, 7.0 assists and 2.7 steals per Big Ten game. Should he finish the season averaging 14.0+ points per game, 6+ assists per game and 2+ steals per game, Baldwin Jr. would be one of just four Big Ten players to do so since 1992-93 (31 years) and the first since former Nittany Lion standout Tim Frazier did so in 2011-12.

Baldwin Jr. is the only active Division I player with 1,000+ career points (1,271), 600+ career assists (606) and 250+ career steals (267). His 267 career steals rank second amongst active Division I players, while his 606 assists rank 17th. He earned Atlantic 10 Defensive Player of the Year honors a season ago while playing at VCU and is now the Big Ten Defensive Player of the Year in his first season at Penn State.

#### Qudus Wahab - Honorable Mention All-Big Ten (coaches)

Wahab picks up honorable mention All-Big Ten honors from the conference coaches after putting together a strong season as Penn State's go-to big man. He finished the regular season averaging 9.8 points and 7.7 rebounds per game while shooting a career-best 62.8 percent (120-191) from the field.

Wahab finished the season as Penn State's leader in rebounds (240), blocks (46) and field goal percentage (62.8%). He has tallied five doubledoubles, 14 double-digit scoring efforts and nine double-digit rebounding games this season. He led Penn State in rebounding in 23 contests. He is coming off a monster double-double in his most recent game as his 19 points and 15 rebounds led the Nittany Lions to a dominant Senior Night win over Maryland.

Wahab owns career marks of 1,335 points and 977 rebounds. His 977 rebounds rank 17th amongst active Division I players and he is one of just 31 active Division I players with upwards of 1,000 career points and 900 career rebounds.

#### Nick Kern Jr. - Honorable Mention All-Big Ten (coaches)

Kern Jr. earned honorable mention All-Big Ten honors from the Big Ten coaches after putting together a highly efficient and productive conference season.

The St. Louis native averaged 10.3 points and 4.0 rebounds while shooting 58.0 percent (80-138) from the field in Big Ten games, and is averaging 8.8 points, 4.0 rebounds and 55.5 FG% overall this season.

Kern Jr. tallied 12 double-digit scoring efforts in his first season at Penn State, including a career-best 22 points in Penn State's Feb. 21 upset of #12 Illinois inside Rec Hall. Eleven of his 12 double figure scoring performances came in Big Ten play. Other noticeable performances include 18 points behind 7-for-9 shooting in a road game at then-No. 1 Purdue on Jan. 13, and an 18-point, seven-rebound performance on the road at Northwestern on Feb. 11.

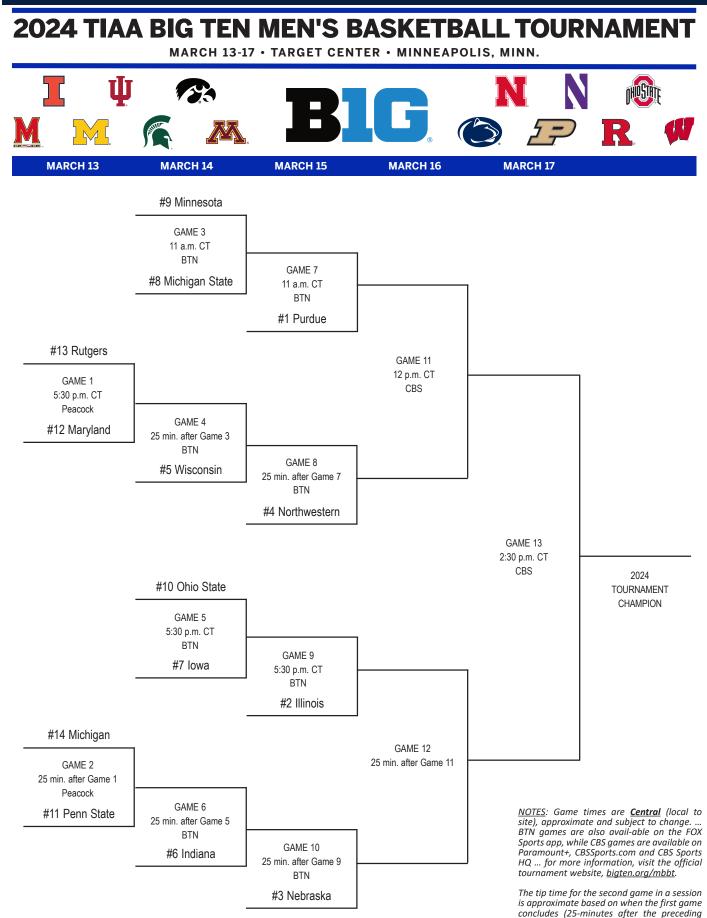
#### Zach Hicks - Honorable Mention All-Big Ten (coaches)

Hicks collects honorable mention All-Big Ten honors from the conference coaches following a strong Big Ten season in which he averaged 9.0 points and 4.1 rebounds per game while leading the Nittany Lions with 41 3-pointers in conference play. Hicks saved his best for last and has averaged 11.5 points per game while shooting 38.7 percent from 3-point range over the final 10 games of the season.

The Camden, N.J. native started all 31 games for the Nittany Lions in his first season in the Blue & White and finished the regular-season with 12 double-digit scoring performances. Notable games include his 19-point, five-rebound effort in Penn State's Feb. 3 win road win at Indiana, the Nittany Lions' first win in Assembly Hall in 10 years, and 17 points and seven rebounds in Penn State's home win over the Hoosiers on Feb. 24.

#### Puff Johnson - Big Ten Sportsmanship Award

Johnson was named Penn State's recipient of the Big Ten Sportsmanship Award. The sportsmanship award is given to student-athletes from each Big Ten school who have distinguished themselves through sportsmanship and ethical behavior. All recipients must also be in good academic standing and have demonstrated good citizenship outside of the sports-competition setting. A team co-captain in his first season in the Blue & White, Johnson has been a key culture driver and consummate teammate for the Nittany Lions. He finished the regular season averaging 7.0 points and 3.0 rebounds per game. The Moon Township, Pa. native has tallied six double-digit scoring games this season, including each of the last two games of the season with 19 points at Minnesota and 13 in Penn State's Senior Night win over Maryland.



game).

6 | 2023-24 PENN STATE MEN'S BASKETBALL - #WeAre - @PennStateMBB

## PENN STATE B1G TOURNAMENT HISTORY

		PEN	N	5
DATE	OPPONENT (LOCATION)	W/L	S	CORE
1998	UNITED CENTER, CHIC			
3/5/98	<b>#7 Penn State vs. #10 Wiscon</b> Leading PSU scorer: Pete Lisic		L	52-51
1999	UNITED CENTER, CHIC			
3/4/99	<b>#9 Penn State vs. #8 Northwo</b> Leading PSU scorer: Joe Crispin		L	54-44
2000	UNITED CENTER, CHICAGO - 9			
3/9/00	<b>#9 Penn State vs. #8 Michiga</b> Leading PSU scorer: Joe Crispin		W	76-66
3/10/00	<b>#9 Penn State vs. #1 Ohio Sta</b> Leading PSU scorer: Jarrett Sta			71-66
3/11/00	<b>#9 Penn State vs. #4 Illinois</b> Leading PSU scorer: Jarrett Sto	ephens, i	-	94-84
2001	UNITED CENTER, CHICAGO - 9			
3/8/01	<b>#7 Penn State vs. #10 Michig</b> Leading PSU scorer: Gyasi Cline			82-80
3/8/01	<b>#7 Penn State vs. #2 Michiga</b> Leading PSU scorer: Joe Crispin		W	65-63
3/10/01	<b>#7 Penn State vs. #6 Iowa</b> Leading PSU scorer: Gyasi Cline	e-Heard,	-	94-74
2002	CONSECO FIELDHOUSE, IND	IANAPOL	IS	
3/7/02	#11 Penn State vs. #6 Minnes Leading PSU scorer: Sharif Cha			84-60
2003	UNITED CENTER, CHIC			
3/13/03	#11 Penn State vs. #6 Indiana Leading PSU scorer: Brandon V		L	77-49
000//	-			_
2004 3/11/04	CONSECO FIELDHOUSE, IND #11 Penn State vs. #6 Northw			57-52
	ing PSU scorers: Aaron Johnson 14,			
2005	UNITED CENTER, CHIC	AGO		
3/10/05	<b>#11 Penn State vs. #6 Ohio St</b> Leading PSU scorer: Travis Parl		L	72-69
2006	CONSECO FIELDHOUSE, INDI	IANAPOL	IS	
3/9/06	<b>#8 Penn State vs. #9 Northwo</b> Leading PSU scorer: Geary Clay	estern		60-42
3/10/06	#8 Penn State vs. #1 Ohio Sta			63-56
	Leading PSU scorer: Jamelle Co	<u>,</u>	3	
2007 3/8/07	UNITED CENTER, CHIC	AGO		66-60
	#11 Penn State vs. #6 Illinois Leading PSU scorer: Mike Walk			00-00
2008	CONSECO FIELDHOUSE, IND #7 Penn State vs. #10 Illinois			64-63
3/13/00	Leading PSU scorer: Talor Batt		L	04-03
2009	CONSECO FIELDHOUSE, INDI	IANAPOL	IS	
	<b>#6 Penn State vs. #11 Indiana</b> Leading PSU scorer: Jamelle Co	3	W	66-51
3/13/09	<b>#6 Penn State vs. #3 Purdue</b> Leading PSU scorer: Jamelle Co	ornley, 20		79-65
2010	CONSECO FIELDHOUSE, INDI	IANAPOL	IS	
	<b>#11 Penn State vs. #6 Minnes</b> ing PSU scorer: Battle, Babb, Ja		L	<b>76-55</b>
2011	CONSECO FIELDHOUSE, INDI			5, 10
3/10/11	FINAL #6 Penn State vs. #11 Indiana	3	W	61-55
3/11/11	Leading PSU scorer: Jeff Brook #6 Penn State vs. #3 Wiscons	sin	W	36-33
3/12/11	Leading PSU scorer: Talor Batt #6 Penn State vs. #7 Mich. St	ate	W	61-48
	Leading PSU scorer:Talor Battle			
3/13/11	BIG TEN CHAMPIONSHIF #6 Penn State vs. #1 Ohio Sta Leading PSU scorer:Talor Battl	ite	L	71-60

DATE	OPPONENT (LOCATION) W/L SCORE
2012	CONSECO FIELDHOUSE, INDIANAPOLIS
3/8/12	#12 Penn State vs. #5 Indiana       L 75-58         Leading PSU scorer: Tim Frazier, 26
2013	UNITED CENTER, CHICAGO
3/4/13	#12 Penn State vs. #5 Michigan       L 83-66         Leading PSU scorer: D.J. Newbill, 20
2014	CONSECO FIELDHOUSE, INDIANAPOLIS
3/9/14	#10 Penn State vs. #7 Minnesota       L 63-56         Leading PSU scorer: D.J. Newbill, 16
2015	UNITED CENTER, CHICAGO - QUARTERFINAL
3/11/15	#13 Penn State vs. #12 NebraskaW 68-65Leading PSU scorer: D.J. Newbill, 26
3/12/15	#13 Penn State vs. #5 Iowa W 67-58
3/13/15	Leading PSU scorer: D.J. Newbill, 18 #13 Penn State vs. #4 Purdue L 64-59 Leading PSU scorer: D.J. Newbill, 19
0010	-
<b>2016</b> 3/10/16	BANKERS LIFE FIELDHOUSE, INDIANAPOLIS           #10 Penn State vs. #7 Ohio State         L         79-75           Leading PSU scorer: Shep Garner, 25
2017	VERIZON CENTER, WASHINGTON
3/8/17	<b>#13 Penn State vs. #12 Nebraska WOT 76-67</b> Leading PSU scorer: Mike Watkins, 18
3/9/17	#13 Penn State vs. #5 Michigan St. L 51-78
Lead	ing PSU scorer: Tony Carr, 16; Lamar Stevens, 16
2018	MADISON SQUARE GARDEN, NEW YORK
3/1/18	#7 Penn State vs. #12 NorthwesternW65-57Leading PSU scorer: Tony Carr, 25
3/2/18	#7 Penn State vs. #2 Ohio StateW 69-68Leading PSU scorer: Tony Carr, 25
3/3/18	#7 Penn State vs. #3 PurdueL70-78Leading PSU scorer: Shep Garner, 33
2019	UNITED CENTER, CHICAGO
3/14/19	<b>#10 Penn State vs. #7 Minnesota Lot 72-77</b> Leading PSU scorer: Lamar Stevens, 24
2020	BANKERS LIFE FIELDHOUSE, INDIANAPOLIS
3/12/20	#6 Penn State vs. #11 Indiana canceled
Ren	nainder of tournament canceled on March 12 due to COVID-19 pandemic.
2021	LUCAS OIL STADIUM, INDIANAPOLIS
3/10/21	#11 Penn State vs. #14 Nebraska W 72-66
o /22 /02	Leading PSU scorer: Jamari Wheeler, 19
3/11/21	<b>#11 Penn State vs. #6 Wisconsin L 74-75</b> Leading PSU scorer: Sam Sessoms, 18
2022	GAINBRIDGE FIELDHOUSE, INDIANAPOLIS
3/9/22	#11 Penn State vs. #14 MinnesotaW60-51Leading PSU scorer: Jalen Pickett, 22
3/10/22	#11 Penn State vs. #6 Ohio St.W71-68Leading PSU scorer: Sam Sessoms, 18
3/11/22	#11 Penn State vs. #3 Purdue         L         61-69           Leading PSU scorer: Jalen Pickett, 16
2023	UNITED CENTER, CHICAGO FINAL
3/9/23	#10 Penn State vs. #7 Illinois W 79-76 Leading PSU scorer: Andrew Funk, 20
3/10/23	<b>#10 Penn State vs. #2 NWestern W 67-65 (DT)</b> Leading PSU scorer: Seth Lundy, 16
3/11/23	<b>#10 Penn State vs. #3 Indiana W 77-73</b> Leading PSU scorer: Jalen Pickett, 28
3/12/23	BIG TEN CHAMPIONSHIP GAME #10 Penn State vs. #1 Purdue L 65-67 Leading PSU scorer: Seth Lundy, 19

۱E	DATE	OPPONENT (LOCATION)	W/L	SCORE
	2024	TARGET CENTER, MINNE	APOLIS	
58	3/13/24	#11 Penn State vs. #14 Michig	gan	

#### MISCELLANEOUS

Tournaments: 26 Record: 20-25 Final: 2 (0-2): (2023, 2011) Semis: 5 (2-3); (2023, 2018, 2011, 2001, 2000) Overtime: 3 (2-1); (W-2017, L-2019, W-2023) **5-Point or less games:** 10-8, Last: 3/12/2023 vs. Purdue, (L, 65-67)

#### MOST POINTS

PSU: L, 94-84 vs. Illinois (2000) OPP: L, 94-84 vs. Illinois (2000) L, 94-74 vs. Iowa (2001)

#### LARGEST MARGIN OF VICTORY

PSU: 18; 60-42 vs. Northwestern (2006) OPP: 28; 77-49 vs. Indiana (2003)

**CONSECUTIVE WINS:** 3 (2023, 2011) Last 10: 6-4 Last 5: 3-2

#### ALL-TOURNAMENT TEAM

2023: Seth Lundy, G/F; Jalen Pickett, G 2018: Tony Carr, G 2015: D.J. Newbill, G 2011: Talor Battle, G 2001: Joe Crispin, G 2000: Jarrett Stephens, F; Joe Crispin, G

#### PENN STATE SEEDS

1998:7	2012: 12
1999:9	2013:12
2000:9	2014:10
2001:7	2015:13
2002:11	2016:10
2003:11	2017:13
2004:11	2018:7
2005:11	2019:10
2006:8	2020: # 6
2007:11	2021:11
2008:7	202211
2009:6	202310
2010:11	202411
2011:6	

RECOF	RD BY ROUND	
First Round:		
Second Round	:*# 4-4	
Quarterfinals:		
Semifinals:		
Final:	0-2	
	من المصالحات المحدين عن المصالحات الم	2015

## \*additional round added in 2015

RECORD BY SEED						
No. 6	# 4-2					
No. 7	4-4					
No. 8	1-1					
No. 9	2-2					
No. 10						
No. 11	3-8					
No. 12	0-2					
No. 13	3-2					
# Did not compete in 2020 after	r remainder of					

tournament canceled

## PAGE 8 | GAME 32 | PENN STATE VS. MICHIGAN - BIG TEN TOURNAMENT FIRST ROUND

## PENN STATE VS. OPPONENTS IN BIG TEN TOURNAMENT

Illinois - 1-3		Nebraska - 3	3-0
3/11/2000	#4 Illinois 94, #9 Penn State 84	3/11/2015	#13 Penn State 68, #12 Nebraska 65
3/8/2007	#6 Illinois 66, #11 Penn State 60	3/8/2017	#13 Penn State 76, #12 Nebraska 67 (ot)
3/13/2008	#10 Illinois 64, #7 Penn State 63	3/10/2021	#11 Penn State 72, #14 Nebraska 66
3/9/2023	#10 Penn State 79, #7 Illinois 76		
		Northweste	
Indiana - 3-		3/4/1999	#8 Northwestern 54, #9 Penn State 44
3/13/2003	#6 Indiana 77, #11 Penn State 49	3/11/2004	#6 Northwestern 57, #11 Penn State 52
3/12/2009	#6 Penn State 66, #11 Indiana 51	3/9/2006	#8 Penn State 60, #9 Northwestern 42
3/10/2011	#6 Penn State 61, #11 Indiana 55	3/1/2018	# 7 Penn State 65, #12 Northwestern 57
3/8/2012	#5 Indiana 75, #12 Penn State 58	3/10/2023	#10 Penn State 67, #2 Northwestern 65
3/11/2023	#10 Penn State 77, #3 Indiana 73		
		Ohio State 3	
Iowa - 1-1		3/10/2000	#9 Penn State71, #1 Ohio State 66
3/10/2001	#6 Iowa 94, #7 Penn State 74	3/10/2005	#6 Ohio State 72, #11 Penn State 69
3/12/2015	#13 Penn State 67, #5 Iowa 58	3/10/2006	#1 Ohio State 63, #8 Penn State 56
		3/13/2011	#1 Ohio State 71, #6 Penn State 60
Michigan - i			#7 Ohio State 79, #10 Penn State 75
3/9/2000	#9 Penn State 76, #8 Michigan 66		#7 Penn State 69, # 2 Ohio State 68
3/8/2001	#7 Penn State 82, #10 Michigan 80	3/10/2022	#11 Penn State 71, #6 Ohio State 68
3/14/2013	#5 Michigan 83, #12 Penn State 66		_
Michigan St	tate - 2-1	Purdue - 0-5	
3/9/2001	#7 Penn State 65, #2 Michigan State 63	3/13/2009	#3 Purdue 79, #6 Penn State 65
3/12/2011	#6 Penn State 61, #7 Michigan State 48	3/13/2015	#4 Purdue 64, #13 Penn State 59
3/9/2017	#5 Michigan State 78, #13 Penn State 51	3/3/2018	#3 Purdue 78, #7 Penn State 70
3/9/2011	#3 Michigan State 76, #15 Penn State 31	3/11/2022	#3 Purdue 69, #11 Penn State 61
Minnesota ·	- 1-4	3/12/2023	#1 Purdue 67, #10 Penn State 65
3/7/2002	#6 Minnesota 84, #11 Penn State 60	18/2 2	10
3/11/2010	#6 Minnesota 76, #11 Penn State 55	Wisconsin -	
3/13/2014	#7 Minnesota 63, #10 Penn State 56		#10 Wisconsin 52, #7 Penn State 51
3/14/2019	#7 Minnesota 77, #10 Penn State 72 (ot)		#6 Penn State 36, #3 Wisconsin 33
3/10/2022	#11 Penn State 60, #14 Minnesota 51	3/11/2021	#6 Wisconsin 75, #11 Penn State 74

Maryland & Rutgers - no meetings

## **CURRENT PENN STATE PLAYERS BIG TEN TOURNAMENT CAREER STATS**

## #22 QUDUS WAHAB (as Maryland player in 2021-22)

•			-																	
			TOTAL		3-POII	T			F	REBOUI	NDS									
YEAR	GP-GS	MIN/AVG	FG-FGA	PCT	FG-FGA	PCT	FT-FTA	PCT	OFF	DEF	TOT	AVG	PF	FO	Α	TO	BLK	STL	PTS	AVG
3/10/22-Michigan St.	1-1	16/11.0	0-1	.000	0-0	.000	0-2	.000	0	2	2	2.0	0	0	0	1	0	0	0	0.0
Total	1-1	16/11.0	0-1	.000	0-0	.000	0-2	.000	0	2	2	2.0	0	0	0	1	0	0	0	0.0

## **#33 ANDY CHRISTOS**

			TOTAL		3-POI	NT			F	REBOUI	NDS									
YEAR	GP-GS	MIN/AVG	FG-FGA	PCT	FG-FGA	PCT	FT-FTA	PCT	OFF	DEF	TOT	AVG	PF	FO	Α	TO	BLK	STL	PTS	AVG
3/9/22-Minnesota	1-0	1/1.0	0-0	.000	0-0	.000	0-0	.000	0	0	0	0.0	0	0	0	0	0	0	0	0.0
Total	1-0	1/1.0	0-0	.000	0-0	.000	0-0	.000	0	0	0	0.0	0	0	0	0	0	0	0	0.0

## PENN STATE BIG TEN TOURNAMENT RECORDS

#### **TEAM - GAME INDIVIDUAL - GAME** ▶ Points: 84, vs. Illinois, 3/11/00 Points: 33, Shep Garner, vs. Purdue, 3/3/18 ▶ Points/fewest: 36 (won), vs. Wisconsin, 3/11/11 ▶ **Rebounds:** 14, John Harrar, vs. Nebraska, 3/10/21 Points/in a half: 49 (2nd), vs. Nebraska, 3/10/21 ▶ Offensive Rebounds: 6; John Harrar, vs. Purdue, 3/11/22, Jeff Brooks, vs. Illinois, 3/8/08 ▶ Rebounds: 45, vs. Nebraska (OT), 3/8/17 Defensive Rebounds: 10, John Harrar, vs. Nebraska, 3/10/21 regulation: 43, vs. Nebraska, 3/10/21 ► Assists: 11, Joe Crispin, vs. Illinois, 3/11/00 ▶ Offensive Rebounds: 18, vs. Illinois, 3/13/08 ▶ Blocks: \*\*8, Mike Watkins, vs. Nebraska, 3/8/17 Defensive Rebounds: 34, vs. Nebraska (OT), 3/8/17 Steals: 5, Tim Frazier, vs. Indiana, 3/8/12 regulation: 30, vs. Minnesota, 3/10/22; 30, vs. Michigan State, 3/12/11 ▶ Field Goals: 10, D.J. Newbill, vs. Michigan, 3/4/13; Assists: 22, vs. Michigan, 3/9/00 Jarrett Stephens, vs. Ohio State, 3/10/00 ▶ Blocks: 16\*\*, vs. Nebraska, 3/11/15 ▶ Field Goal Attempts: 25, Lamar Stevens vs. Minnesota (OT), 3/4/19; 24, Tim Frazier, vs. ▶ Steals: 15, vs. Illinois, 3/11/02 Indiana, 3/8/12 ▶ Fouls: 29, vs. lowa, 3/10/01 ▶ 3-Pt Field Goals: 7 \*\*, Mike Walker, vs. Illinois, 3/8/07 Turnovers/most: 26, vs. Northwestern, 3/11/04 ▶ 3-Pt Field Goal Att: 14\*\*, Joe Crispin, vs. Northwestern, 3/4/99 Turnovers/fewest: 5, vs. Northwestern, 3/1/18; ▶ Free Throws: 12, Gyasi Cline-Heard, vs. Iowa, 3/10/01 vs. Wisconsin, 3/11/11 ▶ Free Throw Attempts: 14, Gyasi Cline-Heard, vs. Iowa, 3/10/01 ▶ Field Goals: 30, vs. Minnesota (OT), 3/14/19 \*\* Big Ten Tournament Record regulation: 29, vs. Illinois, 3/9/23, vs. Michigan, 3/4/13 **INDIVIDUAL - CAREER** ▶ Field Goal Attempts: 71, vs. Minnesota (OT), 3/14/19 regulation: 64, vs. Ohio State, 3/10/06 ► Games Played: 10, Myles Dread (2019-23) Field Goal %: .519, vs. Ohio State, 3/10/00 ▶ Points: 135, Shep Garner, 9 games (2015-18) ▶ 3-Pt Field Goals: 13, vs. Northwestern, 3/1/18 ▶ Rebounds: 72, John Harrar, 9 games (2018-22) ▶ 3-Pt Field Goal Attempts: 29, vs. Northwestern, 3/1/18 Offensive Rebounds: 29, John Harrar, 9 games (2018-22) ▶ 3-Pt Field Goal Pct: .474, (9-19) vs. Ohio State, 3/2/18 ▶ Defensive Rebounds: 43, Jalen Pickett, 7 games (2022-23); John Harrar, 9 games (2018-22) ▶ Free Throws: 26, vs. lowa, 3/10/01 ► Assists: 40, Joe Crispin, 8 games (1998-2001) Free Throw Attempts: 30, vs. lowa, 3/10/01 ▶ Blocks: 11, Mike Watkins, 3 games, 2017 & 2019 ▶ Free Throw %: .933 (14-15), vs. Purdue, 3/12/23 (10 blocks in 2017, 1 block in 2019)

\*\* Big Ten Tournament Record

#### **TEAM - TOURNAMENT**

- Points: 288, 2023 (4 games)
- ▶ Rebounds: 144, 2023 (4 games)
- ▶ Offensive Rebounds: 48, 2011 (4 games)
- ▶ Defensive Rebounds: 113, 2023 (4 games)
- ► Assists: 58, 2000 (3 games)
- ▶ Blocks: 20, 2015 (3 games)
- ▶ Steals: 32, 2000 (3 games)
- ▶ Fouls: 75, 2023 (4 games)
- ► Turnovers/most: 43, 2023 (4 games)
- ▶ Turnovers/fewest: (Min. 2 games): 18, 2006 (Min. 3 games): 22, 2018
- ▶ Field Goals: 95, 2023 (4 games)
- ▶ Field Goal Attempts: 215, 2023 (4 games)
- ▶ Field Goal %: (Min. 2 games): .479, 2000
- ▶ 3-Pt Field Goals: 30, 2023 (4 games); 2018 (3 games)
- ▶ 3-Pt Field Goal Attempts: 87, 2023 (4 games)
- > 3-Pt Field Goal %: (Min. 2 games): .429, 2018 (3 games)
- ▶ Free Throws: 68, 2023 (4 games)
- ▶ Free Throw Attempts: 92, 2023 (4 games)
- ▶ Free Throw Percentage: (min. 2 games): .826, 2001

- ▶ Field Goal Attempts: 107, Talor Battle, 8 games (2008-11)
- ▶ 3-Pt Field Goals: 29, Shep Garner, 9 games (2015-18)
- ▶ 3-Pt Field Goal Attempts: 70, Shep Garner, 9 games (2015-18)
- ► Free Throws: 32, Gyasi Cline-Heard, 8 games (1998-2001)
- ► Free Throw Attempts: 48, Gyasi Cline-Heard, 8 games (1998-2001)





- ▶ Steals: 16, Titus Ivory, 8 games
- ▶ Field Goals: 42, Jalen Pickett, 7 games (2022-23)

## PAGE 10 | GAME 32 | PENN STATE VS. MICHIGAN - BIG TEN TOURNAMENT FIRST ROUND

## PENN STATE BIG TEN TOURNAMENT RECORDS

#### ► CAREER SCORING

1			
١.	135	Shep Garner	2015, 16, 17, 18
2.	127	Joe Crispin	1998, 99, 2000, 01
3.	120	Jalen Pickett	2022, 23
4.	116	Talor Battle	2008, 09, 10, 11
5.	103	Seth Lundy	2021, 22, 23
6.	99	D.J. Newbill	2013, 14, 15
7.	96	Gyasi Cline-Heard	1998, 99, 2000, 01
8.	93	Lamar Stevens	2017, 18, 19
	93	Titus Ivory	1998, 99, 2000, 01
10.	89	Tony Carr	2017, 18
► TC	URNA	MENT SCORING	
1.	71	Talor Battle	2011
1. 2.	71 68	Talor Battle Seth Lundy	2011 2023
	•••••		
2.	68	Seth Lundy	2023
2. 3.	68 66	Seth Lundy Jalen Pickett	2023 2023
2. 3. 4.	68 66 63	Seth Lundy Jalen Pickett D.J. Newbill	2023 2023 2015
2. 3. 4. 5.	68 66 63 62	Seth Lundy Jalen Pickett D.J. Newbill Tony Carr	2023 2023 2015 2018
2. 3. 4. 5. 6.	68 66 63 62 61	Seth Lundy Jalen Pickett D.J. Newbill Tony Carr Jeff Brooks	2023 2023 2015 2018 2011
2. 3. 4. 5. 6. 7.	68 66 63 62 61 60	Seth Lundy Jalen Pickett D.J. Newbill Tony Carr Jeff Brooks Gyasi Cline-Heard	2023 2023 2015 2018 2011 2001
2. 3. 4. 5. 6. 7. 8.	68 66 63 62 61 60 58	Seth Lundy Jalen Pickett D.J. Newbill Tony Carr Jeff Brooks Gyasi Cline-Heard Shep Garner	2023 2023 2015 2018 2011 2001 2018

1.	33	Shep Garner	vs. Purdue, 3/3/18
2.	28	Jalen Pickett	vs. Indiana, 3/11/23
3.	26	D.J. Newbill	vs. Nebraska, 3/11/15
	26	Tim Frazier	vs. Indiana, 3/8/12
	26	Gyasi Cline-Heard	vs. Iowa, 3/10/01
6.	25	Tony Carr	vs. Ohio State, 3/2/18
	25	Tony Carr	vs. Northwestern, 3/1/18
	25	Shep Garner	vs. Ohio State, 3/10/16
	25	Talor Battle	vs. Michigan St., 3/12/11
10.	24	Lamar Stevens	vs. Minnesota (OT), 3/14/19
_	24	Talor Battle	vs. Ohio State, 3/13/11
	24	Gyasi Cline-Heard	vs. Michigan, 3/8/01
	24	Jarrett Stephens	vs. Illinois, 3/11/00

#### ► CAREER 3-PT FIELD GOALS

1. 20	Joe Crispin (8 gms)	1998, 99, 2000, 01
2. 19	Talor Battle	2008, 09, 10, 11
3. 16	Seth Lundy	2021, 22, 23
4. 13	Myles Dread	2019, 21, 22, 23
13	Shep Garner	2015, 16, 17, 18
13	Titus Ivory	1998, 99, 2000, 01

#### ► TOURNAMENT 3-PT FIELD GOALS

1.	14	Talor Battle	2011
2.	13	Shep Garner	2018
3.	11	Andrew Funk	2023
	11	Tony Carr	2018
5.	9	Seth Lundy	2023

#### ► GAME 3-PT FIELD GOALS

1.	7	Mike Walker	vs. Illinois, 3/8/07
2.	6	Andrew Funk	vs. Illinois, 3/9/23
	6	Shep Garner	vs. Purdue, 3/3/18
	6	Tony Carr	vs. Northwestern, 3/1/18
	6	Talor Battle	vs. Michigan St., 3/12/11
	_6	Joe Crispin	vs. Northwestern, 3/4/99

10 | 2023-24 PENN STATE MEN'S BASKETBALL - #WeAre - @PennStateMBB

#### ► CAREER REBOUNDING

1.	72	John Harrar	2018, 2019, 2021, 2022
2.	53	Seth Lundy	2021, 22, 23
3.	51	Jeff Brooks	2008, 09, 10, 11
4.	50	Jalen Pickett	2022, 23
5.	44	Geary Claxton	2005, 06, 07

#### ► TOURNAMENT REBOUNDING

1.	33	John Harrar	2022
2.	32	Jeff Brooks	2011
3.	31	Seth Lundy	2023
	31	Jalen Pickett	2023
5.	26	Jarrett Stephens	2000

#### ► GAME REBOUNDING

1.	14	John Harrar	vs. Nebraska, 3/10/21
2.	13	Geary Claxton	vs. Ohio State, 3/10/05
	13	Aaron Johnson	vs. Northwestern, 3/11/04
4.	12	John Harrar	vs. Purdue, 3/11/22
	12	John Harrar	vs. Minnesota, 3/10/22
	12	Geary Claxton	vs. Ohio State, 3/10/06
	12	Jarrett Stephens	vs. Ohio State, 3/10/00
	12	Calvin Booth	vs. Northwestern, 3/4/99
8.	11	Mike Watkins	vs. Nebraska (OT), 3/8/17
	11	Ross Travis	vs. Michigan, 3/4/13
	11	Jan Jagla	vs. Northwestern, 3/1104
11.	10	Seth Lundy	vs. Illinois, 3/9/23
	10	John Harrar	vs. Wisconsin, 3/11/21
	10	Geary Claxton	vs Northwestern, 3/9/06
	10	G. Cline-Heard	vs. Ohio State, 3/10/00

#### ► CAREER ASSISTS

1.	40	Joe Crispin	1998, 99, 2000, 01
2.	33	Jalen Pickett	2022, 23
3.	27	Talor Battle	2008, 09, 10, 11
4.	22	Tony Carr	2017, 18

#### ► TOURNAMENT ASSISTS

1.	27	Joe Crispin	2000

#### ► GAME ASSISTS

1.	11	Joe Crispin	vs. Illinois, 3/11/00
2.	10	Jarrett Stephens	vs. Michigan, 3/9/00
3.	9	Ben Luber	vs. Ohio State, 3/10/06
	9	Joe Crispin	vs. Michigan, 3/9/00
5.	8	Jalen Pickett	vs. Illinois, 3/9/23
	8	Titus Ivory	vs. Michigan, 3/8/01
7.	7	Jermaine Marshall	vs. Michigan, 3/4/13
	7	Joe Crispin	vs. Ohio State, 3/10/00
9.	6	Jalen Pickett	vs. Purdue, 3/11/22
	6	Tony Carr	vs. Nebraska (OT), 3/8/17
	6	Tim Frazier	vs. Michigan State, 3/12/11
	6	Talor Battle	vs. Indiana, 3/12/09
	6	Ben Luber	vs. Ohio State, 3/10/05
	6	Ben Luber	vs. Northwestern, 3/11/04

#### **OPPONENT GAME RECORDS**

Scoring:	30, Reggie Evans, Iowa, 2001
Rebounding:	18, Reggie Evans, Iowa, 2001
Assists:	10, Rich McBride, Illinois, 2007

#### **NATIONAL POLLS**

#### APTOP25

	API	OP Za	9	
<u>Rank</u>	Team	Record	Pts.	Prev.
1.	Houston (52)	28-3	1540	1
2.	UConn (6)	28-3	1471	2
<u>3.</u>	Purdue (4)	28-3	1453	3
4.	North Carolina	25-6	1361	7
5.	Tennessee	24-7	1291	4
<u>6.</u>	Arizona	24-7	1125	5
7.	Iowa State	24-7	1120	6
8.	Creighton	23-8	1094	10
<u>9.</u>	Kentucky	23-8	1018	15
<u>10.</u>	Marquette	23-8	1011	8
11.	Duke	24-7	976	9
<u>12.</u>	Auburn	24-7	914	13
<u>13.</u>	Illinois	23-8	802	12
<u>14.</u>	Baylor	22-9	786	11
<u>15.</u>	South Carolina	25-6	567	17
<u>16.</u>	Kansas	22-9	558	14
17.	Gonzaga	24-6	511	19
<u>18.</u>	Utah State	26-5	486	22
<u>19.</u>	Alabama	21-10	432	16
20.	BYU	22-9	381	20
21.	Saint Mary's	24-7	306	23
<u>22.</u>	Washington Stat	e 23-8	239	18
23.	Nevada	26-6	223	RV
24.	Dayton	24-6	155	25
25.	Texas Tech	22-9	149	RV
Othore	receiving votes: P	nico Stato /	IG Couth	Elorido 27

**Others receiving votes:** Boise State 46, South Florida 27, San Diego State 21, Drake 16, James Madison 14, Texas 14, Florida Atlantic 11, Florida 8, Princeton 7, **Nebraska 6**, New Mexico 4, McNeese 2, Colorado 2, Indiana State 1, Wake Forest 1, Colorado State 1

#### **COACHES POLL**

<u>Rank</u>	Team	Record	Pts.	Prev.
1.	Houston (29)	28-3	772	1
2.	UConn	28-3	732	2
<u>3.</u>	Purdue (2)	28-3	728	3
4.	North Carolina	25-6	671	7
5.	Tennessee	24-7	653	4
<u>6.</u>	Creighton	23-8	569	10
7.	Arizona	24-7	566	5
8.	Iowa State	24-7	546	6
<u>9.</u>	Kentucky	23-8	513	13
<u>10.</u>	Marquette	23-8	487	9
11.	Duke	24-7	481	8
<u>12.</u>	Auburn	24-7	423	14
<u>13.</u>	Baylor	22-9	387	11
<u>14.</u>	Illinois	23-8	385	12
<u>15.</u>	Gonzaga	24-6	274	18
<u>16.</u>	South Carolina	25-6	273	16
17.	Kansas	22-9	256	15
<u>18.</u>	Utah State	26-5	249	22
<u>19.</u>	Alabama	21-10	217	17
20.	Saint Mary's	24-7	193	21
21.	BYU	22-9	166	23
22.	Nevada	26-6	109	RV
23.	Texas Tech	22-9	104	RV
<u>24.</u>	Dayton	24-6	103	RV
<u>25.</u>	Washington Sta	ite 23-8	82	20
	receiving votes: B	Boise State 3	30, James	Madison

19, San Diego State 19, Florida 17, Drake 15, South Florida 11, **Nebraska 7**, Florida Atlantic 6, Oklahoma 6, Colorado 3, Indiana State 1, Princeton 1, **Northwestern 1** 

Bold denotes 2023-24 opponent

	S	STAR'	TING LI	INEUP	S	
OPP.	G	G	G	G/F	F	Rec
at RMU (Exh.)	Baldwin Jr.	Clary	Kern Jr.	Hicks	Wahab	
Delaware State	Baldwin Jr.	Clary	Kern Jr.	Hicks	Wahab	1-0
Lehigh	Clary	Dunn	Kern Jr.	Hicks	Wahab	1-0
St. Francis (Pa.)	Baldwin Jr.	Clary	Kern Jr.	Hicks	Wahab	2-0
Morehead State	Baldwin Jr.	Clary	Kern Jr.	Hicks	Wahab	3-0
vs. #12 Texas A&M	Baldwin Jr.	Clary	Kern Jr.	Hicks	Wahab	3-1
vs. Butler	Baldwin Jr.	Clary	Kern Jr.	Hicks	Wahab	3-2
vs. VCU	Baldwin Jr.	Clary	Kern Jr.	Hicks	Wahab	3-3
Bucknell	Clary	Hicks	Johnson	O'Boyle	Wahab	0-1
at Maryland	Baldwin Jr.	Clary	Johnson	Hicks	Wahab	0-1
Ohio State	Baldwin Jr.	Clary	Johnson	Hicks	Wahab	1-1
vs. Georgia Tech	Baldwin Jr.	Clary	Johnson	Hicks	Wahab	1-2
Le Moyne	Baldwin Jr.	Clary	Johnson	Hicks	Wahab	2-2 3-2 3-3
Rider	Baldwin Jr.	Clarv	Johnson	Hicks	Wahab	3-2
at Michigan St.	Baldwin Jr.	Clary	Johnson	Hicks	Wahab	3-3
Michigan	Baldwin Jr.	Clary	Johnson	Hicks	Wahab	4-3
Northwestern	Baldwin Jr.	Clary	Johnson	Hicks	Wahab	4-4
at #1 Purdue	Baldwin Jr.	Clary	Johnson	Hicks	Wahab	4-5
#11/8 Wisconsin	Baldwin Jr.	Clary	Kern Jr.	Hicks	Wahab	4-3
at Ohio State	Baldwin Jr.	Clary	Kern Jr.	Hicks	Wahab	4-4
Minnesota	Baldwin Jr.	Clary	Kern Jr.	Hicks	Wahab	4-5
at Rutgers	Baldwin Jr.	Dunn	Kern Jr.	Hicks	Wahab	1-0
at Indiana	Baldwin Jr.	Dunn	Kern Jr.	Hicks	Wahab	2-0
Iowa	Baldwin Jr.	Dunn	Kern Jr.	Hicks	Wahab	3-0
at Northwestern	Baldwin Jr.	Dunn	Kern Jr.	Hicks	Wahab	3-1 3-2
Michigan State	Baldwin Jr.	Dunn	Kern Jr.	Hicks	Wahab	3-2
at Nebraska	Baldwin Jr.	Dunn	Kern Jr.	Hicks	Wahab	3-3
#12 Illinois	Baldwin Jr.	Dunn	Kern Jr.	Hicks	Wahab	4-3
Indiana	Baldwin Jr.	Dunn	Kern Jr.	Hicks	Wahab	5-3
at Iowa	Baldwin Jr.	Dunn	Kern Jr.	Hicks	Wahab	5-4
at Minnesota	Baldwin Jr.	Kern Jr.	Johnson	Hicks	Wahab	0-1
Maryland	Baldwin Jr.	Dunn	Kern Jr.	Hicks	Wahab	6-4

## **MISCELLANEOUS STATISTICS**

Games Led Penn State in Scoring*	
Clary	
Baldwin Jr	9
Wahab	
Hicks	
Johnson	
Kern Jr.	

#### Games Led Penn State in Rebounds\*

Wahab	
Hicks	
Kern Jr	-
Lillev	
Aire	,
Baldwin Jr	

#### Games Led Penn State in Assists\*

Baldwin Jr	26
Clary	6
Hicks	2

#### Games Double-Figure Scoring

Baldwin Jr	26
Clary	17
Wahab	14
Hicks	12
Kern Jr	12
Dunn	10
Johnson	6
Brown	4
Mitchell	2
0'Boyle	1

#### Games With 20 or more Points

Clary	10
Baldwin Jr	6
Brown	1
Kern Jr	1

#### Games With 10 or more Rebounds Wahab

#### 

2023-24 PENN STATE MEN'S BASKETBALL - #WeAre - @PennStateMBB | 11

.9

## PAGE 12 | GAME 32 | PENN STATE VS. MICHIGAN - BIG TEN TOURNAMENT FIRST ROUND

## PENN STATE WHEN...

<b>NITTANY</b> I	LIONS
------------------	-------

Played at home (BJC)	11-4
Played at home (Rec Hall)	1-0
Played on the road	2-8
Played at a neutral location	1-4
vs. Top 10 teams	0-1
vs. Top 25 teams	2-2
Games decided by 3 points or less	2-1
Games decided by 4-10 points	5-9
Games decided by 11-19 points	4-5
Games decided by 20 points or more	4-1
Led at the half	10-5
Trailed at the half	4-11
Was tied at the half	1-0
Went to overtime	0-2
Went to double overtime	0-0
Scored 90 or more points	2-0
Scored 80-89 points	7-3
Scored 70-79 points	5-8
Scored 60-69 points	1-4
Scored 50-59 points	0-0
Scored fewer than 50 points	0-1
Allowed 90 or more points	0-3
Allowed 80-89	3-6
Allowed 70-79	4-5
Allowed 60-69	3-2
Allowed 50-59	3-0
Allowed fewer than 50 points	2-0
Shot 50% or more	5-1
Shot 40-49%	7-9
Shot 30-39%	2-5
Shot under 30%	1-0
Allowed 50% or more	3-8
Allowed 40-49%	4-6
Allowed 30-39%	7-2
Allowed under 30%	1-0
Shot better from the field	11-1
Shot same/worse from the field	4-14
Shot better from the FT line	7-5
Shot same/worse from the FT line	8-11
Outrebounded opponents	5-5
Was outrebounded	9-11
Tied opponent in rebounding	1-0
Committed fewer turnovers	13-8
Committed more turnovers	2-7
Turnovers are even	0-1
Committed 15 or more turnovers	4-3
Committed 14 or less turnovers	11-13
Records 7 or more steals	13-9
Records 6 or less steals	2-7
PSU wins the tip	5-5
Opponent wins the tip	10-11

1-4 1-0 2-8 1-4	<b>By Time</b> Day Game (before 5 p.m. local) Night Game	4-10 11-6
D-1 2-2 2-1 5-9 4-5	<b>By Month</b> November December January February March	4-3 3-3 3-5 4-4 1-1
4-1 )-5 -11 L-0	<b>By Day</b> Sunday Monday Tuesday	2-2 1-0 2-1
2-0 2-2 2-0	Wednesday Thursday Friday Saturday	2-3 2-2 3-1 3-7
7-3 5-8 1-4 )-0 D-1	<b>By Uniform Color</b> Wearing white Wearing blue Wearing gray	13-5 2-10 0-1
)-3 }-6 }-5 }-2 }-0 2-0	Vs. The Conferences ACC Atlantic 10 BIG EAST Big Ten MAAC MEAC NEC Ohio Valley	0-1 0-1 9-11 1-0 1-0 2-0 1-0
7-9 2-5 1-0 3-8 1-6 7-2	Patriot League SEC	1-1 0-1
1-0 1-1 -14		
7-5 -11		
5-5 -11 L-0		
3-8 2-7 D-1 4-3 -13		
3-9 2-7		
5-5 -11		

## **BIG TEN STANDINGS**

	Big Ten		Overall	
	W-L	Pct.	W-L	Pct.
Purdue	17-3	.850	28-3	.903
Illinois	14-6	.700	23-8	.742
Nebraska	12-8	.600	22-9	.710
Northwestern	12-8	.600	21-10	.677
Wisconsin	11-9	.550	19-12	.613
Indiana	10-10	.500	18-13	.581
Iowa	10-10	.500	18-13	.581
Michigan St.	10-10	.500	18-13	.581
Minnesota	9-11	.450	18-13	.581
Ohio State	9-11	.450	19-12	.613
Penn State	9-11	.450	15-16	.484
Maryland	7-13	.350	15-16	.484
Rutgers	7-13	.350	15-16	.484
Michigan	3-17	.150	8-23	.258



#### This Week Around the B1G

2024 Big Ten Men's Basketball Tournament March 13-17 Target Center - Minneapolis

#### **B1G Media Services**

1010 ext. 146.

 Big Ten Weekly Release/Statistics

 The Big Ten Conference men's basketball release,

 with standings and statistics, is available at www.

 bigten.org.

 Big Ten Player of the Week

 The Big Ten Conference announces Players of the

 Week every Monday during the regular season.

 Big Ten Tournament

 The 2024 Big Ten Men's Basketball Tournament

 is scheduled for March 13-17 at the Target Center

 in Minneapolis. For media credential information,

 contact the Big Ten Conference office at (847) 696 

## THE LAST TIME...

TEAM SHOOTING PERCENTAGES
---------------------------

PLAYED TOP 25 TEAM	2/21/24 vs. No. 12 Illinois (90-89)	Sł
BEAT TOP 25 TEAM	2/21/24 vs. No. 12 Illinois (90-89)	SI
BEAT TOP 25 TEAM ROAD	12/10/22 at No. 17 Illinois (74-59)	SI
BEAT TOP 10 TEAM	2/12/19 vs. No. 6 Michigan (75-69)	SI
BEAT TOP 5 TEAM	12/10/19 vs. No. 4 Maryland (76-69)	SI
BEAT A BIG TEN TEAM BY 20+	1/29/23 vs. Michigan (83-61)	SI
WON IN OVERTIME	3/10/23 vs. Northwestern (67-65 (ot))	SI
LOST IN OVERTIME	12/16/23 vs. Georgia Tech (L, 82-81 (ot))	SI
PLAYED DOUBLE OVERTIME	11/29/22 at Clemson (L, 101-94 (2ot))	SI
PLAYED TRIPLE OVERTIME	2/1/17 at Indiana (L, 110-102 (3ot))	SI
NEVER TRAILED	12/29/23 vs. Rider (90-63)	SI
CAME FROM 20+ DOWN TO WIN	3/15/95 (NIT) vs Miami (62-56) (-20)	SI
CAME FROM 15+ DOWN TO WIN	12/9/23 vs. Ohio State (55-37, 15:31 2H) (-18)	SI
CAME FROM 10-14 DOWN TO WIN	2/21/24 vs. No. 12 Illinois (47-61) (-14)	SI
WON BIG TEN ROAD	2/3/24 at Indiana (85-71)	0
WON BIG TEN NEUTRAL	3/11/23 vs. No. 19 Indiana (77-73)	0
WON TOP 25 BIG TEN ROAD	12/10/22 at No. 17 Illinois (74-59)	0
WON NON-CONFERENCE ROAD	12/8/20 at No. 15 Virginia Tech (75-55)	
WON NON-CONFERENCE NEUTRAL	3/16/23 vs. No. 17 Texas A&M, NCAAT (76-59)	
LOST BIG TEN AT HOME	2/14/24 vs. Michigan State (72-80)	50
LOST NON-CONFERENCE AT BJC	12/2/23 vs. Bucknell (67-76)	15
LOST NON-CONFERENCE AT BJC LOST NON-CONFERENCE AT REC HALL	L 12/14/13 vs. Princeton (71-69 (ot))	50 45 20

**TEAM WON / LOSS** 

TEAN	ISCORING
SCORED 100+	2/1/17 at Indiana (102 (3ot))
ALLOWED 100+	11/29/22 at Clemson, (101 (2ot))
BOTH TEAMS SCORED 100+	2/1/17 at Indiana (L, 110-102 (3ot))
SCORED 90+	2/21/24 vs. No. 12 Illinois (90)
ALLOWED 90+	1/13/24 at No. 1 Purdue (95)
SCORED 80+	3/10/24 vs. Maryland (85)
CONSECUTIVE GAMES SCORING 80+	
3: 2/21/24 vs. #12 Illinois (90)	, 2/24/24 vs. Indiana (83) & 2/27/24 at Iowa (81)
4: 11/5/19 vs. Maryla	and Eastern Shore (84), 11/9/19 vs. Wagner (91)
11/14/19 :	at Georgetown (81) & 11/19/19 vs. Bucknell (98)
SCORED UNDER 50	2/17/24 at Nebraska (49)
SCORED UNDER 40	2/21/15 at Northwestern (39)
SCORED 60+ IN A HALF	12/19/09 vs. Gardner-Webb (60 2nd)
SCORED 50+ IN FIRST HALF	2/14/23 vs. Illinois (53)
SCORED 50+ IN SECOND HALF	1/7/24 vs. Michigan (52)
SCORED 45+ IN FIRST HALF	11/27/23 vs. Minnesota (45)
BENCH Scored 50+	12/7/05 vs. UMKC (50)
OPP SCORED 45 OR LESS	11/6/23 vs. Delaware State (45)
CONSECUTIVE OPP BELOW 45	2009 at Temple (45) & UMBC (42)
OPP SCORED 40 OR LESS	3/6/14 at Northwestern (32)
CONSECUTIVE OPP BELOW 40	2007 vs. Princeton (38) & Denver (39)
OPP SCORED 10 OR LESS IN HALF	12/15/07 Denver (10)
OPP SCORED 15 OR LESS IN HALF	2/7/15 Nebraska (13)

INDIVIDUAL SCORING	÷
--------------------	---

PLAYER 40+ POINTS	Jalen Pickett (41) vs. Illinois, 2/14/23
PLAYER 35+ POINTS	Jalen Pickett (41) vs. Illinois, 2/14/23
PLAYER 30-34 POINTS	Jalen Pickett (32) at Minnesota, 2/18/23
3 PLAYERS 20+ POINTS	Wynter, Lundy & Pickett at Clemson, 11/29/22 (2ot)
2 PLAYERS 20+ POINTS	Kanye Clary (27) & Ace Baldwin Jr. (20)
	vs. No. 11 Wisconsin, 1/16/24
6+ PLAYERS 10+ POINTS	12/6/20 vs. Seton Hall (6)
5+ PLAYERS 10+ POINTS	3/10/24 vs. Maryland (5)
2+ PLAYERS DOUBLE-DOUBLES	3/10/24 vs. Maryland
Qudus Wahab	(19 pts/15 reb) & Ace Baldwin Jr. (17 pts/11 assists)
NITTANY LION TRIPLE DOUBLE	11/14/22 by Jalen Pickett vs. Butler
	(15 points, 10 rebounds, 11 assists)

SHOT 60%+ FG	11/10/10 vg. Ruckpoll (60.0%)
	11/19/19 vs. Bucknell (60.0%)
SHOT 60%+ FG IN BIG TEN	1/3/06 vs Northwestern (64.0%)
SHOT 50%+ FG IN BIG TEN	2/21/24 vs. No. 12 Illinois (53.8%)
SHOT 70% IN HALF	11/10/22 vs. Loyola Maryland (19-27, 70.4%)
SHOT 60% IN HALF	3/10/24 vs. Maryland (18-30, 60.0%)
SHOT UNDER 30%	11/17/23 vs. Morehead State (19-64, 29.7%)
SHOT 70%+ FROM 3PT	PSU record - 1/25/18 at 13/13 Ohio State, (11-14, 78.6%)
SHOT 60%+ FROM 3PT	11/28/10 vs. Furman (12-19, 63.2%)
SHOT 50%+ FROM 3PT	2/14/24 vs. Michigan State (12-23, 52.2%)
SHOT 95%+ FROM FT	2/14/24 vs. Michigan State (12-12, 100%)
SHOT 90%+ FROM FT	2/14/24 vs. Michigan State (12-12, 100%)
SHOT 85% FROM FT	3/10/24 vs. Maryland (19-22, 86.4%)
SHOT 40% OR LESS FT	2/5/23 at Nebraska (1-4, 25.0%)
SHOT 0.0% FT	1/3/12 at Wisconsin (0-1, 0.0%)
OPP SHOT 60%+ FG	1/10/24 vs. Northwestern (61.4%)
OPP SHOT BELOW 30% FG	11/6/23 vs. Delaware State (19-66, 28.8%)
OPP SHOT 0.0% 3FG	12/17/17 at George Mason (0-14)
	TEAM REBOUNDING

1/31/22 vs. Iowa (53, 2OT)
3/10/24 vs. Maryland (47)
1/17/21 at Purdue (23)
11/23/23 vs. No. 12 Texas A&M (20)
2/11/17 at Illinois (20)

TEAM STEALS, ASSISTS	6, TURNOVERS & BLOCKS
15+ STEALS	11/28/20 vs VMI (18)
10+ STEALS	2/21/24 vs. No. 12 Illinois (11)
30+ASSISTS	12/30/06 vs. VMI (36)
20+ ASSISTS	1/29/23 vs. Michigan (20)
CONSEC. GAMES/ 20+ ASSISTS:	
11/10/22 vs. Loy	ola Maryland (21), 11/7/22 vs. Winthrop (24)
5 OR FEWER TURNOVERS	1/16/24 vs. No. 11 Wisconsin (5)
CONSEC. GAMES/ 5 OR FEWER TURNO	VERS:
12/18/22	vs. Canisius (3), 12/22/22 vs. Quinnipiac (3)
20 + TURNOVERS	11/6/23 vs. Delaware State (21)
OPP 25+ TURNOVERS	11/17/23 Morehead State (29)
10+ BLOCKS	2/11/24 at Northwestern (10)
10 PLAYERS 10+ MINUTES	11/17/23 vs. Morehead State (10)
NITTANY LION TRIPLE DOUBLE	11/14/22 by Jalen Pickett vs. Butler
	(15 points, 10 rebounds, 11 assists)

#### MISCELLANEOUS INDIVIDUAL STATS

PLAYER 20+ REBOUNDS	John Harrar (20) vs. Northwestern, 2/25/22
PLAYER 15+ REBOUNDS	Qudus Wahab (15) vs. Maryland, 3/10/24
PLAYER 10+ ASSISTS	Ace Baldwin Jr. (11) vs. Maryland, 3/10/24
PLAYER 5+ STEALS	Ace Baldwin Jr. (5) at Nebraska, 2/17/24
PLAYER 5+ BLOCKS	Qudus Wahab (5) at Northwestern, 2/11/24
PLAYER 5+ BLOCKS, Consec. Games	Mike Watkins (5) vs. Albany, 11/11/16;
	Duquesne, 11/13/16
PLAYER 6+ THREES	Jameel Brown (6) vs. Delaware State, 11/6/23

MISCELLANEOUS TEAM INFORMATION
--------------------------------

PENN STATE RANKED ASSOCIATED PRESS	3/2/2020, No. 20
PENN STATE RANKED ASSOCIATED PRESS TOP 10	2/17/2020, No. 9

## PAGE 14 | GAME 32 | PENN STATE VS. MICHIGAN - BIG TEN TOURNAMENT FIRST ROUND

				NUN	1ERI	ICAL ROSTER	2
#	NAME	POS	CL	НТ	WT	HOMETOWN	HIGH SCHOOL / LAST SCHOOL
_1	Ace Baldwin Jr.	G	Sr.	6-1	190	Baltimore, Md.	St. Frances Academy/VCU
2	D'Marco Dunn	G	Jr.	6-5	195	Tucson, Ariz.	Westover (N.C.)/North Carolina
3	Nick Kern Jr.	G	Jr.	6-6	200	St. Louis, Mo.	Vashon/VCU
4	Puff Johnson	G/F	Sr.	6-8	205	Moon Township, Pa.	Hillcrest Prep (Az.)/North Carolina
5	Jameel Brown	G	So.	6-4	188	Philadelphia, Pa.	Westtown School
6	Bragi Guðmundsson	G	Fr.	6-5	175	Grindavik, Iceland	Sudurnes Comprehensive
11	Leo O'Boyle	F	Gr.	6-7	225	Scranton, Pa.	Scraton Prep/Lafayette
12	Favour Aire	F	So.	6-11	550	Ekpoma, Nigeria	Bishop McNamara (Md.)/Miami
14	Demetrius Lilley	F	So.	6-10	245	Philadelphia, Pa.	Lower Merion
15	Dan Conlan	G	Sr.	6-4	186	Sewickley, Pa.	Quaker Valley/Dickinson
21	RayQuawndis Mitche	ell G	Gr.	6-5	195	Blaine, Minn.	Blaine/Kansas City/UIC/Otero/Idaho
22	Qudus Wahab	F	Gr.	6-11	245	Lagos, Nigeria	Flint Hill (Va.)/Georgetown/Maryland
24	Zach Hicks	F	Jr.	6-8	200	Camden, N.J.	Camden Catholic/Temple
33	Andy Christos	G	Sr.	6-5	186	Madison, N.J.	Madison/Vermont Academy

			AL	.PH	ABE	TICAL ROSTE	IR
#	NAME	POS	CL	HT	WT	HOMETOWN	HIGH SCHOOL / LAST SCHOOL
12	Favour Aire	F	So.	6-11	220	Ekpoma, Nigeria	Bishop McNamara (Md.)/Miami
1	Ace Baldwin Jr.	G	Sr.	6-1	190	Baltimore, Md.	St. Frances Academy/VCU
5	Jameel Brown	G	So.	6-4	188	Philadelphia, Pa.	Westtown School
33	Andy Christos	G	Sr.	6-5	186	Madison, N.J.	Madison/Vermont Academy
15	Dan Conlan	G	Sr.	6-4	186	Sewickley, Pa.	Quaker Valley/Dickinson
2	D'Marco Dunn	G	Jr.	6-5	195	Tucson, Ariz.	Westover (N.C.)/North Carolina
6	Bragi Guðmundsson	G	Fr.	6-5	175	Grindavik, Iceland	Sudurnes Comprehensive
24	Zach Hicks	F	Jr.	6-8	200	Camden, N.J.	Camden Catholic/Temple
4	Puff Johnson	G/F	Sr.	6-8	205	Moon Township, Pa.	Hillcrest Prep (Az.)/North Carolina
З	Nick Kern Jr.	G	Jr.	6-6	200	St. Louis, Mo.	Vashon/VCU
14	Demetrius Lilley	F	So.	6-10	245	Philadelphia, Pa.	Lower Merion
21	RayQuawndis Mitche	ell G	Gr.	6-5	195	Blaine, Minn.	Blaine/Kansas City/UIC/Otero/Idaho
11	Leo O'Boyle	F	Gr.	6-7	225	Scranton, Pa.	Scraton Prep/Lafayette
22	Qudus Wahab	F	Gr.	6-11	245	Lagos, Nigeria	Flint Hill (Va.)/Georgetown/Maryland

## **COACHING STAFF**

Peter and Ann Tombros Endowed Head Coach: Mike Rhoades (Lebanon Valley College '95) Associate Head Coach: Jamal Brunt (Randolph-Macon '03) Assistant Coach: Brent Scott (Rice '03) Assistant Coach: Jimmy Martelli (Dickinson '05) Assistant to the Head Coach: Joe Crispin (Penn State '01) Chief of Staff: Tiana Myers Rich (George Washington '12) Director of Player Development: Clay Conner (Shippensburg '18) Director of Operations: Patrick Dorney (Lebanon Valley College '93) Director of Recruiting: Brandon Rozzell (VCU '11) Video Coordinator: Jake Szczecina (Misericordia '18) Graduate Assistant: Cedric Blossom (Morgan State '16) Graduate Assistant: David Duda (East Stroudsburg '23) Graduate Assistant: Justin Pisapia (West Virginia '23) Strength & Conditioning Coach: Greg Goldin (Canisius '11) Athletic Trainer: Justin Pomar (Iowa State '14)

## PRONUNCIATIONS

#6 Bragi Guðmundsson: BRAH-gee (hard g)
#12 Favour Aire: FAY-vurr EYE-ray
#21 RayQuawndis Mitchell: Ray-KWAN-dis
#22 Qudus Wahab: KW00-dis Wah-hob

#### **BY ELIGIBILITY**

### GRADUATE (3)

11	Leo O'Boyle	F
21	RayQuawndis Mitchell	G
22	Qudus Wahab	F
SENIO	R (4)	
SENIO	R (4) Ace Baldwin Jr.	G

15 Dan Conlan G

## 33 Andy Christos G

JUNIO	R (3)	
2	D'Marco Dunn	G
3	Nick Kern Jr.	G
24	Zach Hicks	F

## SOPHOMORE (3)

5	Jameel Brown	G
12	Favour Aire	F
14	Demetrius Lilley	F

#### FRESHMAN (1)

6	Bragi	Guðmundsson	G

## BY STATE/COUNTRY

ARIZO	DNA (1)	
2	D'Marco Dunn	G
ICELA	ND (1)	
6	Bragi Guðmundsson	G
MARY	'LAND (1)	
1	Ace Baldwin Jr.	G
MINN	ESOTA (1)	
21	RayQuawndis Mitche	II G
MISS	OURI (1)	
3	Nick Kern Jr.	G
NEW J	ERSEY (2)	
24	Zach Hicks	F
33	Andy Christos	G
NIGEF	RIA (2)	
12	Favour Aire	F
	Qudus Wahab	
PENNS	SYLVANIA (5)	
4	Puff Johnson	G/F
5	Jameel Brown	G
11	Leo O'Boyle	F
14	Demetrius Lilley	F
	Dan Conlan	г

## PETER AND ANN TOMBROS ENDOWED HEAD COACH

MIKE RHOADES

Mike Rhoades was announced as the 15th men's basketball head coach in Penn State history on March 29, 2023, and enters his first season in Happy Valley in 2023-24. In 19 seasons as a collegiate head coach, Rhoades, a Mahanoy City, Pennsylvania native, has produced a 373-189 record, a winning percentage of .664, seven NCAA Tournament appearances and nine national postseason appearances.

Rhoades comes to Penn State following a six-year stint as the head coach at VCU in which he guided the Rams to three NCAA Tournament appearances, a 129-60 overall record and 72-32 Atlantic 10 Conference record. He is the fourth-winningest coach in VCU history. Rhoades developed a pair of Atlantic 10 Players of the Year and 13 all-conference selections throughout his six years in Richmond. On the recruiting trail, Rhoades has signed the Atlantic 10's top-ranked recruiting class in three of the past four years. In his time as an assistant and head coach at VCU, he was responsible for signing eight of the top nine all-time Ram recruits per 247Sports.

The Rams won both the Atlantic 10 regular-season and tournament championships during the 2022-23 season, making their third NCAA Tournament appearance under Rhoades and finishing 27-8 overall. The Rams' 27 wins were the most under Rhoades and the most for VCU since the 2012-13 season. Rhoades mentored VCU junior point guard Ace Baldwin Jr. to Atlantic 10 Player of the Year and Defensive Player of the Year honors in the 2022-23 season.

In just his second season in 2018-19, Rhoades led the Rams back to the NCAA Tournament, as well as their first Atlantic 10 Conference outright regularseason championship. VCU's 25 total wins, including 16 conference victories, tied program regular-season marks. For his efforts, he was named Atlantic 10 Coach of the Year and was a finalist for the Jim Phelan National Coach of the Year award. Rhoades led the Rams back to the NCAA Tournament in 2020-21 following a 19-7 campaign in which the Black and Gold reached the A-10 Championship Game.

Under Rhoades tutelage, VCU saw players selected in back-to-back NBA Drafts, when Nah'Shon "Bones" Hyland was selected 26th overall by the Denver Nuggets in 2021, and Vince Williams Jr. was picked 47th overall by the Memphis Grizzlies in 2022. Justin Tillman also spent time with the Atlanta Hawks active roster during the 2021-22 season. Additionally, former VCU players Larry Sanders, Troy Daniels, Briante Weber and Treveon Graham, who each played for Rhoades during his days as an assistant coach at VCU from 2009-14, all spent time in the NBA. Mo Alie-Cox played basketball for Rhoades at VCU and has gone on to be a tight end for the NFL's Indianapolis Colts.

Prior to his six years in the head chair at VCU, Rhoades engineered a stunning turnaround at Rice as head coach of the Owls from 2014-17. Rhoades led Rice to its first 20-win campaign since 2003-04 and the program's first postseason appearance since 2011-12. Rice's 23-12 mark in 2016-17 was an 11-win improvement over the 2015-16 season and the 23 wins were the second-most in Owls' history. Rhoades assumed the reins at Rice in 2014-15 and led the school to an immediate five-win improvement. The Owls were a combined 12-49 in the two seasons prior to his arrival.

Rhoades spent 2009-14 as an assistant coach and associate head coach at VCU prior to taking the head coaching job at Rice. VCU reached the NCAA Tournament four times and appeared in the postseason all five years of that stretch. The Rams were 137-46 during that period and won the 2012 CAA Championship. He was integral in recruiting and developing the players that would lead the Rams to a historic Final Four appearance in 2010-11. In 2012, after VCU toppled Wichita State in the First Round of the NCAA Tournament, Rhoades was named one of the top 10 assistant coaches under 40 in the country by ESPN.com.

Prior to his VCU tenure, Rhoades enjoyed a wildly successful run at Division III Randolph-Macon in Ashland, Virginia. In 10 seasons as head coach of the Yellow Jackets, Rhoades compiled a 197-76 record (.722 win percentage) and led RMC to four NCAA Tournament appearances, including trips to the Sweet 16 in 2002 and 2003. Rhoades' teams won six Old Dominion Athletic Conference (ODAC) championships and earned national No. 1 rankings in two seasons. He was named ODAC Coach of the Year in three-straight seasons from 2001-O3, coached three ODAC Players of the Year, five ODAC Freshmen of the Year, as well as 17 All-ODAC selections. In 2003, he was named NABC South District Coach of the Year and State Coach of the Year by the Richmond Times-Dispatch.

He began his coaching career at age 23 as an assistant at Randolph-Macon in 1996 under long-time head coach Hal Nunnally. The Yellow Jackets posted winning records in all three seasons with Rhoades on staff before he was elevated to head coach in 1999 at age 25.

Rhoades played collegiately under coaches Pat Flannery and Brad McAlester at Lebanon Valley College in his home state of Pennsylvania. Rhoades guided the Flying Dutchmen to the 1994 NCAA Division III National Championship with a 66-59 overtime win over NYU. He was named the tournament's Co-Outstanding Player. The entire team was inducted into the school's Athletic Hall of Fame in October 2014, the 20th anniversary of the title. The guard was the USA Today Division III National Plaver of the Year in 1995, two-time NABC All-American, threetime NABC All-Region and three-time Middle Atlantic Conference Player of the Year. He was the school's alltime scoring leader (2,050) until 1999, but still holds Lebanon Valley records in free-throw percentage (.845), assists (668) and steals (212). His No. 5 jersey is one of five basketball jerseys retired by LVC.

Rhoades is a member of the Mahanoy Area High School Hall of Fame, Lebanon Valley College Hall of Fame (team and individual), Middle Atlantic Conference (MAC) Hall of Fame, Central Chapter Pennsylvania Sports Hall of Fame, Eastern Chapter Pennsylvania Sports Hall of Fame and Jerry Wolman, Northern Anthracite Chapter of the Pennsylvania Sports Hall of Fame.

Rhoades graduated from Lebanon Valley with a degree in history in 1995 and earned his masters from VCU's Center for Sport Leadership in 2002.

The Mahanoy City, Pennsylvania native and his wife, Jodie, have two sons, Logan and Chase, and one daughter, Porter.



RECORD Penn State: 15-16 (first season) Career: 388-205 (20th season)

> SEASON First

ALMA MATER Lebanon Valley College '95 (B.A.) VCU '02 (M.S.)

> HOMETOWN Mahanoy City, Pa.

inanianoj orej, r

FAMILY Wife: Jodie Children: Logan, Porter and Chase

#### **COACHING EXPERIENCE**

2023-PRESENT Penn State Head Coach 15-16

2017-23

VCU Head Coach 129-61; .679

2014-17

Rice Head Coach 47-52; .475

#### 2009-14 VCU

Associate Head Coach - 2011-14 Assistant Coach - 2009-11

#### 1999-2009

Randolph-Macon College Head Coach 197-76; .722

1996-1999

Randolph-Macon College Assistant Coach

#### PLAYING EXPERIENCE

1991-95

Lebanon Valley College 1995 Division III National Player of the Year 1994 National Championship team Two-time NABC All-American

## E BALDWIN JR.

Sr. • Guard • 6-1 • 190 lbs. Baltimore, Md./St. Frances Academy

## VCU

Major: Criminology

## 2023-24 AWARDS

- Big Ten Defensive Player of the Year
- Third Team All-Big Ten (coaches & media); Big Ten All-Defensive Team
- Naismith Defensive Player of the Year Watchlist

## **CAREER STATS**

				Field Go	als	3-Poir	nt	F-Thro	ws		Rebo	unds							Scoring	
SEASON	TEAM	GP-GS	MIN/AVG	FG-FGA	FG%	3FG-3FGA	3FG%	FT-FTA	FT%	OFF	DEF	тот	AVG	PF-FO	Α	то	BLK	STL	PTS	AVG
2020-21	VCU	26-26	777/29.9	61-164	.372	13-50	.260	40-52	.769	23	61	84	3.2	53-0	114	63	1	55	175	6.7
2021-22	VCU	24-24	803/33.4	95-228	.417	31-75	.413	52-70	.743	15	70	85	3.5	59-2	132	78	5	61	273	11.4
2022-23	VCU	30-30	1046/34.9	125-297	.421	38-111	.342	93-117	.795	18	69	87	2.9	66-1	173	80	4	67	381	12.7
2023-24	PSU	31-29	1106/35.7	138-348	.397	47-135	.348	119-143	.832	17	61	78	2.5	62-0	187	82	7	84	442	14.3
TOTAL FO	OR PSU	31-29	1106/35.7	138-348	.397	47-135	.348	119-143	.832	17	61	78	2.5	62-0	187	82	7	84	442	14.3
TOTA	AL	111-109	3732/33.6	419-1037	.404	129-371	.348	304-382	.796	73	261	334	3.0	240-3	606	303	17	267	1271	11.5

## 2023-24 GAME-BY-GAME STATS

	-			Tota	l I	3-Point	ers	Free th	rows		Rebo	unds	5							
Opponent	Date	GS	MIN	FG-FGA	РСТ	3FG-3FGA	РСТ	FT-FTA	РСТ	OFF	DEF	тот	AVG	PF	Α	то	BLK	STL	PTS	AVG
Delaware St.	11/06/2023	*	26:04	1-8	.125	0-4	.000	3-4	.750	0	2	2	2.0	1	5	2	1	4	5	5.0
Lehigh	11/10/2023		33:53	6-14	.429	2-5	.400	2-2	1.000	0	1	1	1.5	3	2	3	0	3	16	10.5
Saint Francis (PA)	11/14/2023	*	24:09	4-9	.444	1-4	.250	2-2	1.000	1	3	4	2.3	2	4	1	0	3	11	10.7
Morehead St.	11/17/2023	*	31:28	4-13	.308	1-5	.200	3-5	.600	1	4	5	3.0	1	4	2	0	2	12	11.0
vs Texas A&M	11/23/2023	*	35:20	4-10	.400	3-6	.500	1-2	.500	0	0	0	2.4	2	2	1	0	1	12	11.2
vs Butler	11/24/2023	*	31:43	4-12	.333	3-8	.375	4-4	1.000	0	1	1	2.2	3	1	2	0	0	15	11.8
vs VCU	11/26/2023	*	40:00	8-19	.421	2-7	.286	9-13	.692	1	2	3	2.3	1	5	3	1	2	27	14.0
Bucknell	12/02/2023		33:04	5-10	.500	0-3	.000	7-7	1.000	0	1	1	2.1	0	3	3	0	4	17	14.4
at Maryland	12/06/2023	*	37:51	3-13	.231	1-5	.200	9-9	1.000	0	0	0	1.9	4	5	4	0	2	16	14.6
Ohio St.	12/09/2023	*	34:59	4-11	.364	1-5	.200	0-0	.000	2	1	3	2.0	4	5	0	0	3	9	14.0
vs Georgia Tech	12/16/2023	*	43:27	7-16	.438	4-8	.500	0-2	.000	1	0	1	1.9	2	7	2	0	4	18	14.4
Le Moyne	12/21/2023	*	27:53	2-6	.333	2-4	.500	3-4	.750	0	1	1	1.8	3	6	3	0	4	9	13.9
Rider	12/29/2023	*	32:15	2-8	.250	0-3	.000	6-8	.750	0	1	1	1.8	3	9	3	0	3	10	13.6
at Michigan St.	01/04/2024	*	24:12	0-7	.000	0-2	.000	2-2	1.000	0	2	2	1.8	1	3	2	1	0	2	12.8
Michigan	01/07/2024	*	37:20	8-13	.615	0-2	.000	9-10	.900	1	1	2	1.8	1	4	2	1	3	25	13.6
Northwestern	01/10/2024	*	37:28	2-9	.222	0-3	.000	2-2	1.000	0	3	3	1.9	2	5	3	0	8	6	13.1
at Purdue	01/13/2024	*	34:48	2-8	.250	0-3	.000	3-4	.750	0	2	2	1.9	2	13	3	0	5	7	12.8
Wisconsin	01/16/2024	*	35:06	7-11	.636	4-5	.800	2-2	1.000	0	3	3	1.9	4	5	0	0	2	20	13.2
at Ohio St.	01/20/2024	*	34:49	4-11	.364	2-4	.500	0-0	.000	0	1	1	1.9	2	3	1	0	1	10	13.0
Minnesota	01/27/2024	*	39:44	6-10	.600	3-5	.600	1-2	.500	0	2	2	1.9	1	6	3	0	1	16	13.2
at Rutgers	01/31/2024	*	40:00	5-11	.455	1-3	.333	4-6	.667	1	4	5	2.0	2	10	2	1	5	15	13.2
at Indiana	02/03/2024	*	40:00	8-14	.571	3-5	.600	3-4	.750	1	1	2	2.0	1	8	3	0	2	22	13.6
lowa	02/08/2024	*	36:46	5-7	.714	3-4	.750	9-9	1.000	0	2	2	2.0	3	6	5	0	4	22	14.0
at Northwestern	02/11/2024	*	38:41	4-13	.308	1-5	.200	8-9	.889	0	5	5	2.2	2	8	3	0	2	17	14.1
Michigan St.	02/14/2024	*	40:00	3-11	.273	1-4	.250	8-8	1.000	0	2	2	2.2	0	7	2	0	0	15	14.2
at Nebraska	02/17/2024	*	37:05	4-11	.364	2-5	.400	0-0	.000	1	2	3	2.2	2	2	3	0	5	10	14.0
Illinois	02/21/2024	*	40:00	3-12	.250	1-4	.250	3-4	.750	1	1	2	2.2	1	12	4	1	2	10	13.9
Indiana	02/24/2024	*	40:00	7-12	.583	1-3	.333	8-8	1.000	2	2	4	2.3	2	9	4	1	4	23	14.2
at Iowa	02/27/2024	*	40:00	5-15	.333	0-2	.000	1-2	.500	1	3	4	2.3	3	9	4	0	2	11	14.1
at Minnesota	03/02/2024	*	40:00	5-11	.455	3-5	.600	4-5	.800	2	4	6	2.4	1	8	5	0	2	17	14.2
Maryland	03/10/2024	*	38:11	6-13	.462	2-4	.500	3-4	.750	1	4	5	2.5	3	11	4	0	1	17	14.3
Totals		29	1106:16	138-348	.397	47-135	.348	119-143	.832	17	61	78	2.5	62	187	82	7	84	442	14.3

## 2023-24 NOTES

Had third double-double of the season with 17 points and 11 rebounds in Senior Night win over Maryland (3/10).

- Went off for 23 points, nine assists, four steals and four rebounds in win over Indiana (2/24). Registered second double-double in a Penn State uniform with 10 points and a game-high 12 assists in comeback win over #12 Illinois (2/21).
- Scored 13 of team-best 22 points in game's final 3:48 to lead Penn State to win over Iowa (2/8) while adding six assists, four steals and two rebounds.
- Tallied team-best marks of 22 points and eight assists to go along with two steals in dominant road win at Indiana (2/3).
- Led the Nittany Lions to road win at Rutgers (1/31) with first double-double as a Nittany Lion, finishing with 15 points. 10 assists, five rebounds and five steals (1/31).
- Drilled four 3-pointers en route to 20 points, five assists and three rebounds in win over #11/8 Wisconsin (1/16). Dished a career-high 13 assists at #1 Purdue (1/13) to go along with seven points and five steals.
- Tied single-game program record and set Bryce Jordan Center facility record with eight steals against Northwestern (1/10).
- Went off for 25 points on 8-of-13 shooting and 9-for-10 showing from free throw line in come-from-behind win over Michigan (1/7).
- Scored 1,000th career point with a free throw with 19.7 seconds remaining in the first half of win over Rider (12/29)...Finished with 10 points and season-high nine assists.
- Nailed game-tying basket and go-ahead triple in final minutes of comeback win against Ohio State (12/9)... Finished with nine points, three rebounds, five assists and three steals.
- Finished with 16 points behind a perfect 9-for-9 showing from the free throw line and added five assists and two steals in Big Ten opener at Maryland (12/6).
- Tallied season-high 27 points while adding team-best five assists, three rebounds, two steals and a block against VCU (11/26).



#### SEASON/CAREER HIGHS Points

Season 27 vs. VCU (11/26/23) 25 vs. Michigan (1/7/24) Big Ten Career 37 at Saint Louis (2/3/23)

#### Rebounds

<u>Season</u>	6 at Minnesota (3/2/24)
Big Ten	6 at Minnesota (3/2/24)
<u>Career</u>	9 vs. GMU (1/25/23)

#### Assists

Season	13 at Purdue (1/13/24)
Big Ten	13 at Purdue (1/13/24)
Career	13 at Purdue (1/13/24)

#### Steals

Geason	8 vs. NWestern (1/10/24)
Big Ten	8 vs. NWestern (1/10/24)
Career	8 vs. NWestern (1/10/24)

#### Blocks

<u>Season</u>	1, 7 times (last: 2/24/24)
<u>Big Ten</u>	1, 5 times (last: 2/24/24)
Career	2 vs. Richmond (2/24/23)

#### FG Made

8, 3 times (last: 2/3/24) Season Big Ten 8, 2 times (last: 2/3/24) Career 12 at Saint Louis (2/3/23)

#### FG Attempted

19 vs. VCU (11/26/23) Season 15 at Iowa (2/27/24) Bia Ten Career 21 vs. Dayton (2/7/23)

#### **3FG Made**

Season 4, 2 times (last: 1/16/24) Big Ten 4 vs. Wisconsin (1/16/24) Career 5 vs. La Salle (12/31/22)

#### **3FG** Attempted

Season 8, 2 times (last: 12/16/23) Big Ten 5, 7 times (last: 3/2/24) Career 8, 3 times (last: 12/16/23)

#### FT Made

Season 9, 4 times (last: 2/8/24) Big Ten 9, 3 times (last: 2/8/24) Career 10 vs. Vanderbilt (11/30/22)

#### FT Attempted

Geason	13 vs. VCU (11/26/23)
Big Ten	10 vs. Michigan (1/7/24)
Career	13 vs. VCU (11/26/23)

#### Minutes

B

С

Season 43 vs. GA Tech (12/16/23) Big Ten 40, 7 times (last: 3/2/24) Career 43 vs. GA Tech (12/16/23)

## 2 D'MARCO DUNN Jr. • Guard • 6-5 • 195 lbs.

Tucson, Ariz./Westover (N.C.)

North Carolina

## **Maior: African American Studies**

## **CAREER STATS**

				Field G		3-Point		F-Throws		Rebounds									Scoring	
SEASON	TEAM	GP-GS	MIN/AVG	FG-FGA	FG%	3FG-3FGA	3FG%	FT-FTA	FT%	OFF	DEF	тот	AVG	PF-FO	Α	то	BLK	STL	PTS	AVG
2021-22	UNC	23-0	94/4.1	9-31	.290	3-15	.200	1-3	.333	1	6	7	0.3	8-0	7	6	0	1	22	1.0
2022-23	UNC	27-0	276/10.2	28-66	.424	12-37	.324	6-10	.600	7	13	20	0.7	31-0	6	6	6	7	74	2.7
2023-24	PSU	31-11	564/18.2	73-184	.397	29-80	.363	41-57	.719	13	46	59	1.9	50-1	21	22	4	19	216	7.0
TOTAL FO	R PSU	31-11	564/18.2	73-184	.397	29-80	.363	41-57	.719	13	46	59	1.9	50-1	21	22	4	19	216	7.0
тоти	AL	81-11	935/11.5	110-281	.391	44-132	.333	48-70	.686	21	65	86	1.1	89-1	34	34	10	27	312	3.9

## 2023-24 GAME-BY-GAME STATS

				Tot	al	3-Point	ers	Free t	nrows	Rebounds										
Opponent	Date	GS	MIN	FG-FGA	РСТ	3FG-3FGA	РСТ	FT-FTA	РСТ	OFF	DEF	тот	AVG	PF	Α	то	BLK	STL	PTS	AVG
Delaware St.	11/06/2023		15:50	1-4	.250	1-3	.333	0-0	.000	1	1	2	2.0	1	2	1	0	1	3	3.0
Lehigh	11/10/2023	*	19:18	4-7	.571	1-2	.500	0-0	.000	0	1	1	1.5	0	1	0	0	0	9	6.0
Saint Francis (PA)	11/14/2023		17:25	3-7	.429	0-1	.000	1-2	.500	1	2	3	2.0	3	0	0	0	0	7	6.3
Morehead St.	11/17/2023		13:33	1-4	.250	0-2	.000	0-0	.000	0	0	0	1.5	0	0	0	0	0	2	5.3
vs Texas A&M	11/23/2023		07:45	2-2	1.000	1-1	1.000	0-0	.000	0	1	1	1.4	2	0	0	0	0	5	5.2
vs Butler	11/24/2023		14:57	1-7	.143	0-3	.000	0-0	.000	2	2	4	1.8	0	0	0	0	1	2	4.7
vs VCU	11/26/2023		16:12	4-7	.571	3-3	1.000	0-0	.000	0	1	1	1.7	3	0	3	0	0	11	5.6
Bucknell	12/02/2023		10:26	0-2	.000	0-1	.000	0-0	.000	0	1	1	1.6	2	0	1	0	0	0	4.9
at Maryland	12/06/2023		00:40	0-0	.000	0-0	.000	0-0	.000	0	1	1	1.6	0	0	1	0	0	0	4.3
Ohio St.	12/09/2023		19:51	7-11	.636	2-4	.500	0-3	.000	2	2	4	1.8	1	1	1	0	3	16	5.5
vs Georgia Tech	12/16/2023		29:32	5-12	.417	3-7	.429	4-6	.667	2	1	3	1.9	0	3	1	0	2	17	6.5
Le Moyne	12/21/2023		25:29	3-9	.333	1-4	.250	3-4	.750	0	2	2	1.9	0	0	1	0	1	10	6.8
Rider	12/29/2023		19:30	2-4	.500	1-2	.500	7-8	.875	0	2	2	1.9	1	0	2	0	1	12	7.2
at Michigan St.	01/04/2024		18:56	2-7	.286	0-5	.000	0-0	.000	1	1	2	1.9	0	1	1	0	0	4	7.0
Michigan	01/07/2024		17:43	4-7	.571	2-4	.500	3-5	.600	0	2	2	1.9	1	0	1	0	2	13	7.4
Northwestern	01/10/2024		23:07	2-5	.400	2-3	.667	0-0	.000	0	1	1	1.9	1	0	2	0	0	6	7.3
at Purdue	01/13/2024		15:08	2-7	.286	0-4	.000	1-1	1.000	0	1	1	1.8	2	2	0	0	0	5	7.2
Wisconsin	01/16/2024		12:11	2-3	.667	0-0	.000	1-2	.500	0	0	0	1.7	3	1	0	0	0	5	7.1
at Ohio St.	01/20/2024		22:15	1-7	.143	0-2	.000	2-2	1.000	0	1	1	1.7	3	0	0	0	0	4	6.9
Minnesota	01/27/2024		08:31	0-2	.000	0-2	.000	2-4	.500	0	0	0	1.6	3	0	0	1	0	2	6.7
at Rutgers	01/31/2024	*	22:29	6-10	.600	2-4	.500	0-0	.000	2	5	7	1.9	3	1	1	1	3	14	7.0
at Indiana	02/03/2024	*	27:42	4-9	.444	1-3	.333	1-2	.500	1	2	3	1.9	1	4	0	0	0	10	7.1
lowa	02/08/2024	*	30:31	4-8	.500	2-3	.667	2-2	1.000	0	2	2	1.9	1	0	0	0	2	12	7.3
at Northwestern	02/11/2024	*	28:58	1-5	.200	1-3	.333	1-2	.500	0	4	4	2.0	3	0	2	2	0	4	7.2
Michigan St.	02/14/2024	*	14:45	1-3	.333	1-3	.333	0-0	.000	0	1	1	2.0	0	0	1	0	0	3	7.0
at Nebraska	02/17/2024	*	25:55	3-11	.273	1-5	.200	2-3	.667	0	3	3	2.0	2	1	1	0	1	9	7.1
Illinois	02/21/2024	*	20:20	3-5	.600	1-1	1.000	0-0	.000	0	1	1	2.0	2	1	0	0	0	7	7.1
Indiana	02/24/2024	*	22:42	3-6	.500	2-3	.667	5-5	1.000	0	1	1	1.9	4	1	0	0	1	13	7.3
at Iowa	02/27/2024	*	15:21	0-3	.000	0-0	.000	4-4	1.000	1	1	2	1.9	5	0	0	0	0	4	7.2
at Minnesota	03/02/2024		12:03	0-3	.000	0-1	.000	2-2	1.000	0	0	0	1.9	1	1	2	0	1	2	7.0
Maryland	03/10/2024	*	15:04	2-7	.286	1-1	1.000	0-0	.000	0	3	3	1.9	2	1	0	0	0	5	7.0
Totals		11	564:09	73-184	.397	29-80	.363	41-57	.719	13	46	59	1.9	50	21	22	4	19	216	7.0

## 2023-24 NOTES

- Registered 13 points in win over Indiana (2/24).
- Tallied 12 points, two steals and two rebounds in win over Iowa (2/8).
- Had 10 points, four assists and three rebounds in dominant road win at Indiana (2/3).
- Finished with 14 points, a career-best seven rebounds and three steals in road win at Rutgers (1/31). Had a personal 8-0 run that helped complete Penn State's 14-point rally in win over Michigan at the
- Palestra (1/7)...Scored go-ahead 3-pointer in second half as part of 13-point performance. Had fourth-straight double-digit scoring game with 12 points behind a 7-for-8 showing from the charity stripe in win over Rider (12/29).
- Registered third-straight double-digit scoring effort with 10 points in win over Le Moyne (12/21).
- Had second-straight career-best effort with 17 points in one-point overtime loss to Georgia Tech (12/16).
- Scored career-best 16 points behind 7-for-11 shooting in comeback win over Ohio State (12/9)...Added four rebounds, an assist and career-high three steals.
- Was 3-for-3 from beyond the arc to finish with season-high 11 points against VCU (11/26).
- Tallied seven points and three rebounds in 17 minutes in win over St. Francis (Pa.) (11/14).
- Started first collegiate game against Lehigh (11/10) and finished with nine points and a rebound in 19 minutes of action.
- Enters his first season at Penn State after playing first two collegiate seasons at North Carolina where he saw action in 50 career games...Played in 27 games during sophomore season at UNC, averaging 2.7 points per game in 2022-23...Played in 23 games during Tarheels' 2021-22 run to the National Championship game. Was the No. 68 recruit in his class coming out of high school per the 247Sports composite rankings.



#### **SEASON/CAREER HIGHS** Points

Season 17 vs. GA Tech (12/16/23) Big Ten 16 vs. Ohio St. (12/9/23) Career 17 vs. GA Tech (12/16/23)

#### Rebounds

<u>Season</u>	7 at Rutgers (1/31/24)
Big Ten	7 at Rutgers (1/31/24)
<u>Career</u>	7 at Rutgers (1/31/24)

#### Assists

Season	4 at Indiana (2/3/24)
Big Ten	4 at Indiana (2/3/24)
Career	4 at Indiana (2/3/24)

#### Steals

Season	<u>3, 2 times (last: 1/31/24)</u>
Big Ten	3, 2 times (last: 1/31/24)
Career	<u>3, 2 times (last: 1/31/24)</u>

#### Rlocke

Season	2 at NWestern (2/11/24)
Big Ten	2 at NWestern (2/11/24)
Career	2 at NWestern (2/11/24)

#### FG Made

Season 7 vs. Ohio St. (12/9/23) Big Ten 7 vs. Ohio St. (12/9/23) Career 7 vs. Ohio St. (12/9/23)

#### FG Attempted

Season 12 vs. GA Tech (12/6/23) Big Ten 11, 2 times (last: 2/17/24) Career 12 vs. GA Tech (12/6/23)

#### 3FG Made

Season 3, 2 times (last: 12/16/23) Big Ten 2, 6 times (last: 2/24/24) Career 3, 2 times (last: 12/16/23)

#### 3FG Attempted

Season	7 vs. GA Tech (12/16/23)
Big Ten	5, 2 times (last: 2/17/24)
Career	7 vs. GA Tech (12/16/23)

#### FT Made

<u>Season</u>	7 vs. Rider (12/29/23)
Big Ten	5 vs. Indiana (2/24/24)
Career	7 vs. Rider (12/29/23)

#### FT Attempted

Season	<u>8 vs. Rider (12/29/23)</u>
Big Ten	5, 2 times (last: 2/24/24)
Career	8 vs. Rider (12/29/23)

## Minutes

Season	30 vs. Iowa (2/8/24)
Big Ten	30 vs. Iowa (2/8/24)
Career	<u>30 vs. Iowa (2/8/24)</u>

# **3 NICK KERN JR.**

Jr. • Guard • 6-6 • 200 lbs.

St. Louis, Mo./Vashon

VCU

## **Major: Rehabilitation Human Services**

## 2023-24 AWARDS

Honorable Mention All-Big Ten (coaches)

## CAREER STATS

				Field G	oals	3-Point F-Throws			Rebounds									Scoring		
SEASON	TEAM	GP-GS	MIN/AVG	FG-FGA	FG%	3FG-3FGA	3FG%	FT-FTA	FT%	OFF	DEF	тот	AVG	PF-FO	A	то	BLK	STL	PTS	AVG
2021-22	VCU	31-0	314/10.1	24-62	.387	0-7	.000	13-16	.813	13	29	42	1.4	30-0	9	17	3	12	61	2.0
2022-23	VCU	35-19	617/17.6	80-129	.620	2-8	.250	23-38	.605	26	68	94	2.7	64-0	29	32	9	24	185	5.3
2023-24	PSU	30-21	748/24.9	101-182	.555	4-17	.235	57-85	.671	32	89	121	4.0	80-2	46	61	15	30	263	8.8
TOTAL FO	OR PSU	30-21	748/24.9	101-182	.555	4-17	.235	57-85	.671	32	89	121	4.0	80-2	46	61	15	30	263	8.8
тот	AL	96-40	1679/17.5	205-373	.550	6-32	.188	93-139	.669	71	186	257	2.7	174-2	84	110	27	66	509	5.3

## 2023-24 GAME-BY-GAME STATS

				Tota	I	3-Point	ers	Free th	hrows		Rebo	ounds	5							
Opponent	Date	GS	MIN	FG-FGA	РСТ	3FG-3FGA	РСТ	FT-FTA	РСТ	OFF	DEF	тот	AVG	PF	Α	то	BLK	STL	PTS	AVG
Delaware St.	11/06/2023	*	22:40	1-2	.500	0-1	.000	2-4	.500	2	3	5	5.0	2	3	4	3	1	4	4.0
Lehigh	11/10/2023	*	27:32	2-4	.500	0-1	.000	2-2	1.000	0	4	4	4.5	3	1	2	2	1	6	5.0
Saint Francis (PA)	11/14/2023	*	22:45	2-6	.333	0-1	.000	2-2	1.000	1	4	5	4.7	1	2	1	1	1	6	5.3
Morehead St.	11/17/2023	*	22:35	2-6	.333	0-0	.000	0-0	.000	1	4	5	4.8	1	2	1	0	2	4	5.0
vs Texas A&M	11/23/2023	*	24:19	3-5	.600	0-1	.000	3-5	.600	0	2	2	4.2	3	2	1	0	1	9	5.8
vs Butler	11/24/2023	*	25:39	6-9	.667	0-0	.000	0-0	.000	2	3	5	4.3	3	1	4	0	1	12	6.8
vs VCU	11/26/2023	*	24:43	2-5	.400	0-1	.000	3-4	.750	1	4	5	4.4	4	1	2	1	1	7	6.9
Bucknell	12/02/2023		21:40	2-4	.500	0-1	.000	0-1	.000	0	3	3	4.3	1	1	4	0	0	4	6.5
at Maryland	12/06/2023		32:40	4-7	.571	0-0	.000	1-2	.500	3	5	8	4.7	1	4	0	2	0	9	6.8
Ohio St.	12/09/2023		14:37	1-2	.500	0-0	.000	0-0	.000	0	1	1	4.3	4	2	3	0	1	2	6.3
vs Georgia Tech	12/16/2023		11:26	0-0	.000	0-0	.000	2-2	1.000	0	0	0	3.9	3	0	1	0	3	2	5.9
Le Moyne	12/21/2023		22:50	1-3	.333	0-0	.000	2-2	1.000	3	5	8	4.3	1	1	2	0	1	4	5.8
at Michigan St.	01/04/2024		22:02	4-6	.667	0-0	.000	2-3	.667	1	3	4	4.2	2	0	3	1	2	10	6.1
Michigan	01/07/2024		24:12	1-2	.500	0-0	.000	2-3	.667	2	6	8	4.5	4	1	1	1	0	4	5.9
Northwestern	01/10/2024		24:01	6-9	.667	0-1	.000	2-4	.500	3	4	7	4.7	4	1	3	0	0	14	6.5
at Purdue	01/13/2024		26:49	7-9	.778	1-2	.500	3-4	.750	0	4	4	4.6	1	1	3	0	0	18	7.2
Wisconsin	01/16/2024	*	25:05	4-7	.571	0-0	.000	7-9	.778	0	1	1	4.4	5	0	0	0	2	15	7.6
at Ohio St.	01/20/2024	*	26:44	5-10	.500	0-1	.000	2-3	.667	1	3	4	4.4	3	2	1	0	0	12	7.9
Minnesota	01/27/2024	*	27:52	4-10	.400	1-2	.500	2-2	1.000	1	2	3	4.3	1	2	3	0	4	11	8.1
at Rutgers	01/31/2024	*	23:33	2-4	.500	0-1	.000	1-2	.500	2	0	2	4.2	4	1	3	0	1	5	7.9
at Indiana	02/03/2024	*	24:11	1-4	.250	0-0	.000	0-0	.000	0	0	0	4.0	4	1	0	0	0	2	7.6
lowa	02/08/2024	*	22:08	1-3	.333	0-0	.000	4-4	1.000	1	2	3	4.0	1	4	1	0	1	6	7.5
at Northwestern	02/11/2024	*	27:43	7-9	.778	0-0	.000	4-4	1.000	2	5	7	4.1	5	3	2	1	1	18	8.0
Michigan St.	02/14/2024	*	23:01	6-7	.857	2-2	1.000	0-0	.000	0	2	2	4.0	4	0	5	0	0	14	8.3
at Nebraska	02/17/2024	*	33:21	3-6	.500	0-1	.000	1-4	.250	0	5	5	4.0	1	1	2	1	1	7	8.2
Illinois	02/21/2024	*	33:05	10-17	.588	0-0	.000	2-6	.333	1	3	4	4.0	2	2	0	1	2	22	8.7
Indiana	02/24/2024	*	33:34	2-4	.500	0-0	.000	7-9	.778	2	3	5	4.1	3	1	3	0	0	11	8.8
at lowa	02/27/2024	*	26:49	3-8	.375	0-1	.000	1-3	.333	1	2	3	4.0	3	3	2	1	1	7	8.8
at Minnesota	03/02/2024	*	23:38	4-6	.667	0-0	.000	0-0	.000	1	3	4	4.0	3	2	4	0	0	8	8.7
Maryland	03/10/2024	*	26:38	5-8	.625	0-0	.000	0-1	.000	1	3	4	4.0	3	1	0	0	2	10	8.8
Totals		21	747:52	101-182	.555	4-17	.235	57-85	.671	32	89	121	4.0	80	46	61	15	30	263	8.8

## 2023-24 NOTES

- Had 11 points and five rebounds with the help of a 7-for-9 effort from the charity stripe in win over Indiana (2/24).
- Scored a career-best 22 points, including 13-straight Penn State points in the second half, while adding four rebounds, two steals and a block to lead Penn State to comeback win over #12 Illinois.
- Finished with 14 points behind a 6-for-7 showing from the floor against Michigan State (2/14).
- Shot 7-for-9 from the floor and added four free throws in 18-point, seven-rebound performance at Northwestern (2/11).
- Had 15 points with the help of a 7-for-9 showing from the free throw line in win over #11/8 Wisconsin (1/16).
- Was 7-for-9 from the field for a career-best 18 points at #1 Purdue (1/13)...Added four rebounds and an assist.
- Had 10 points, four rebounds, two steals and a block at Michigan State (1/4).
- Stuffed the stat sheet with nine points, eight rebounds, four assists and two blocks at Maryland (12/6).
- Contributed 12 points on 6-of-9 shooting and five rebounds against Butler (11/24).
- Registered nine points, two rebounds, two assists and a steal against #12 Texas A&M (11/23).
- · Had six points, five rebounds, two assists, a block and a steal in win over St. Francis (Pa.) (11/14).
- Registered six points, four rebounds, two blocks and a steal against Lehigh (11/10).
- Tallied four points, five rebounds, three assists and three blocks in Penn State debut against Delaware State (11/6)



## SEASON/CAREER HIGHS

Season 22 vs. Illinois (2/21/24)

 Big Ten
 22 vs. Illinois (2/21/24)

 Career
 22 vs. Illinois (2/21/24)

#### Rebounds

Season	8, 3 times (last: 1/7/24)
Big Ten	8, 2 times (last: 1/7/24)
Career	9 vs. Davidson (3/9/23)

#### Assists

Season	4, 2 times (last: 2/8/24)
Big Ten	4, 2 times (last: 2/8/24)
Career	4, 3 times (last: 2/8/24)

#### Steals

 Season
 4 vs. Minnesota (1/27/24)

 Big Ten
 4 vs. Minnesota (1/27/24)

 Career
 4 vs. Minnesota (1/27/24)

#### Blocks

 Season
 3 vs. Del. St. (11/6/23)

 Big Ten
 2 at Maryland (12/6/23)

 Career
 3 vs. Del. St. (11/6/23)

#### FG Made

 Season
 10 vs. Illinois (2/21/24)

 Big Ten
 10 vs. Illinois (2/21/24)

 Career
 10 vs. Illinois (2/21/24)

#### FG Attempted

 Season
 17 vs. Illinois (2/21/24)

 Big Ten
 17 vs. Illinois (2/21/24)

 Career
 17 vs. Illinois (2/21/24)

#### 3FG Made

 Season
 2 vs. Mich. St. (2/14/24)

 Big Ten
 2 vs. Mich. St. (2/14/24)

 Career
 2 vs. Mich. St. (2/14/24)

#### 3FG Attempted

 Season
 2,3 times (last: 2/14/24)

 Big Ten
 2,3 times (last: 2/14/24)

 Career
 2,3 times (last: 2/14/24)

#### FT Made

 Season
 7, 2 times (last: 2/24/24)

 Big Ten
 7, 2 times (last: 2/24/24)

 Career
 7, 2 times (last: 2/24/24)

#### FT Attempted

 Season
 9.2 times (last: 2/24/24)

 Big Ten
 9.2 times (last: 2/24/24)

 Career
 9.2 times (last: 2/24/24)

#### Minutes

 Season
 33 vs. Indiana (2/24/24)

 Big Ten
 33 vs. Indiana (2/24/24)

 Career
 33 vs. Indiana (2/24/24)

# **4 PUFF JOHNSON**

#### Sr. • Guard/Forward • 6-8 • 205 lbs. Moon Township, Pa./Hillcrest Prep (Ariz.)/Moon Area High School **North Carolina**

## **Major: African American Studies**

## 2023-24 AWARDS

**Big Ten Sportsmanship Award** 

## **CAREER STATS**

				Field G	oals	3-Poir	nt	F-Thr	ows		Rebo	ounds	;						Sco	ring
SEASON	TEAM	GP-GS	MIN/AVG	FG-FGA	FG%	3FG-3FGA	3FG%	FT-FTA	FT%	OFF	DEF	тот	AVG	PF-FO	Α	то	BLK	STL	PTS	AVG
2020-21	UNC	14-0	59/4.2	6-14	.429	1-9	.111	2-2	1.000	1	6	7	0.5	5-0	1	2	1	1	15	1.1
2021-22	UNC	24-0	251/10.4	28-61	.459	6-26	.231	13-18	.722	18	29	47	2.0	26-0	11	3	4	7	75	3.1
2022-23	UNC	27-2	432/16.0	36-93	.387	13-46	.283	25-38	.658	29	43	72	2.7	55-0	10	9	1	16	110	4.1
2023-24	PSU	27-11	515/19.1	63-144	.438	24-68	.353	39-53	.736	27	53	80	3.0	57-1	5	3	4	18	189	7.0
TOTAL F	OR PSU	27-11	515/19.1	63-144	.438	24-68	.353	39-53	.736	27	53	80	3.0	57-1	5	3	4	18	189	7.0
тот	AL	92-13	1257/13.7	133-312	.426	44-149	.295	79-111	.712	75	131	206	2.2	143-1	27	17	10	42	389	4.2

## 2023-24 GAME-BY-GAME STATS

_				Tota	h I	3-Point	ers	Free t	hrows		Rebo	unds	5							
Opponent	Date	GS	MIN	FG-FGA	РСТ	3FG-3FGA	PCT	FT-FTA	РСТ	OFF	DEF	тот	AVG	PF	A	тο і	BLK	STL	PTS	AVG
Saint Francis (PA)	11/14/2023		15:40	2-4	.500	1-2	.500	1-3	.333	3	1	4	4.0	1	0	0	0	0	6	6.0
Morehead St.	11/17/2023		16:12	1-4	.250	0-2	.000	2-2	1.000	0	0	0	2.0	4	0	0	1	1	4	5.0
vs Texas A&M	11/23/2023		29:42	5-8	.625	1-2	.500	4-5	.800	4	0	4	2.7	3	0	0	0	0	15	8.3
vs Butler	11/24/2023		21:05	1-5	.200	1-2	.500	1-2	.500	1	1	2	2.5	2	0	0	0	0	4	7.3
vs VCU	11/26/2023		21:51	2-4	.500	0-1	.000	3-4	.750	1	1	2	2.4	0	0	0	0	2	7	7.2
Bucknell	12/02/2023	*	22:36	2-7	.286	1-4	.250	2-4	.500	2	1	3	2.5	1	0	0	0	1	7	7.2
at Maryland	12/06/2023	*	13:39	0-4	.000	0-2	.000	0-0	.000	1	1	2	2.4	1	0	0	0	1	0	6.1
Ohio St.	12/09/2023	*	18:40	0-5	.000	0-2	.000	1-3	.333	0	2	2	2.4	2	1	0	0	0	1	5.5
vs Georgia Tech	12/16/2023	*	33:24	6-16	.375	3-12	.250	0-0	.000	1	3	4	2.6	4	0	0	0	2	15	6.6
Le Moyne	12/21/2023	*	20:07	3-7	.429	2-5	.400	0-0	.000	4	4	8	3.1	2	1	0	1	0	8	6.7
Rider	12/29/2023	*	24:56	3-8	.375	0-4	.000	4-4	1.000	1	5	6	3.4	3	0	0	0	4	10	7.0
at Michigan St.	01/04/2024	*	19:28	1-7	.143	1-3	.333	2-2	1.000	2	3	5	3.5	4	0	1	0	0	5	6.8
Michigan	01/07/2024	*	20:22	2-6	.333	1-4	.250	0-0	.000	1	2	3	3.5	4	0	0	1	1	5	6.7
Northwestern	01/10/2024	*	17:02	3-5	.600	0-2	.000	0-2	.000	0	1	1	3.3	3	0	0	0	1	6	6.6
at Purdue	01/13/2024	*	15:04	1-3	.333	0-1	.000	1-2	.500	0	0	0	3.1	1	0	0	0	1	3	6.4
Wisconsin	01/16/2024		08:02	0-1	.000	0-0	.000	0-0	.000	0	1	1	2.9	1	0	1	0	0	0	6.0
at Ohio St.	01/20/2024		19:52	5-6	.833	3-4	.750	0-0	.000	1	6	7	3.2	2	0	0	0	0	13	6.4
Minnesota	01/27/2024		10:12	1-3	.333	0-0	.000	2-2	1.000	1	0	1	3.1	1	0	0	0	0	4	6.3
at Rutgers	01/31/2024		11:27	1-2	.500	0-1	.000	6-6	1.000	0	2	2	3.0	1	0	1	0	0	8	6.4
at Indiana	02/03/2024		17:49	2-3	.667	0-0	.000	0-2	.000	1	3	4	3.1	2	0	0	0	0	4	6.3
Michigan St.	02/14/2024		19:09	2-5	.400	2-2	1.000	2-2	1.000	1	2	3	3.0	1	0	0	0	0	8	6.3
at Nebraska	02/17/2024		08:54	0-1	.000	0-0	.000	0-0	.000	0	2	2	3.0	2	0	0	0	0	0	6.0
Illinois	02/21/2024		10:58	2-3	.667	0-1	.000	3-3	1.000	0	0	0	2.9	2	0	0	0	1	7	6.1
Indiana	02/24/2024		20:17	3-4	.750	2-3	.667	0-0	.000	0	1	1	2.8	0	0	0	0	1	8	6.2
at lowa	02/27/2024		18:44	4-6	.667	1-1	1.000	0-0	.000	0	5	5	2.9	3	1	0	0	2	9	6.3
at Minnesota	03/02/2024	*	33:27	7-10	.700	4-5	.800	1-1	1.000	1	2	3	2.9	5	1	0	0	0	19	6.8
Maryland	03/10/2024		26:35	4-7	.571	1-3	.333	4-4	1.000	1	4	5	3.0	2	1	0	1	0	13	7.0
Totals		11	515:14	63-144	.438	24-68	.353	39-53	.736	27	53	80	3.0	57	5	3	4	18	189	7.0

## 2023-24 NOTES

- Had 13 points, five rebounds, an assist and a block in Senior Night win over Maryland (3/10).
- Went off for a career-high 19 points behind 7-of-10 shooting and 4-for-5 showing from 3-point range at Minnesota (3/2).
- Scored nine points behind 4-for-6 shooting and added five rebounds and two steals at Iowa (2/27).
- Was 3-for-4 from the floor for eight points in win over Indiana (2/24).
- Had clutch layup in final 30 seconds to highlight seven-point performance in comeback win over #12 Illinois (2/21).
- Tallied eight points and two rebounds in road win at Rutgers (1/31), with all eight points coming in the final 5:37 to seal the road victory.
- Registered 13 points on 5-of-6 shooting to go along with seven rebounds at Ohio State (1/20).
- Had 10 points, six rebounds and career-high four steals in win over Rider (12/29).
- Pulled down career-best eight rebounds to go along with eight points against Le Moyne (12/21).
- Had season high-tying 15 points, four rebounds and two steals in overtime loss to Georgia Tech (12/16).
- Started first game in the Blue & White against Bucknell (12/2).
- Tallied 15 points on 5-of-8 shooting and added four rebounds against #12 Texas A&M (11/23).
- Made Penn State debut in win over St. Francis (Pa.) (11/14), finishing with six points and four rebounds in 15 minutes of action.
- Enters his first season at Penn State after appearing in 68 games through the first three seasons of his collegiate career at North Carolina...Helped Tarheels to 2022 National Championship game, tallying 11 points and six rebounds in title contest.
- A top 100 recruit in the 2020 class and the 2019 Pennsylvania Class 5A Player of the Year.



## **SEASON/CAREER HIGHS**

#### Points

Season 19 at Minnesota (3/2/24) Big Ten 19 at Minnesota (3/2/24) Career 19 at Minnesota (3/2/24)

#### Rebounds

Season 8 vs. Le Moyne (12/21/23) Big Ten 7 at Ohio St. (1/20/24) Career 8 vs. Le Moyne (12/21/23)

#### Assists

Season	1, 5 times (last: 3/10/24)
Big Ten	1, 4 times (last: 3/10/24)
Career	2, 3 times (last: 2/11/23)

#### Steals

S Bi <u>Ca</u>

eason	4 vs. Rider (12/29/23)
ig Ten	2 at Iowa (2/27/24)
areer	4 vs. Rider (12/29/23)

#### Blocks

Season	1, 4 times (last: 3/10/24)
Big Ten	1, 2 times (last: 3/10/24)
Career	<u>1, 9 times (last: 3/10/24)</u>

#### FG Made

7 at Minnesota (3/2/24) Season Big Ten 7 at Minnesota (3/2/24) Career 7 at Minnesota (3/2/24)

#### FG Attempted

Season 12 vs. GA Tech (12/16/23) Big Ten 10 at Minnesota (3/2/24) Career 12, 2 times (last: 12/16/23)

#### 3FG Made

Season	4 at Minnesota (3/2/24)
Big Ten	4 at Minnesota (3/2/24)
Career	4 at Minnesota (3/2/24)

#### **3FG** Attempted

Season	12 vs. GA Tech (12/16/23)
	5 at Minnesota (3/2/24)
	12 vs. GA Tech (12/16/23)

#### FT Made

Season	6 at Rutgers (1/31/24)
Big Ten	6 at Rutgers (1/31/24)
Career	6, 3 times (last: 1/31/24)

#### FT Attempted

<u>6 at Rutgers (1/31/24)</u> Season Big Ten 6 at Rutgers (1/31/24) Career 7, 2 times (last: 11/30/22)

#### Minutes

Season	33 at Minnesota (3/2/24)
<u>Big Ten</u>	33 at Minnesota (3/2/24)
Career	48 vs. Alabama (11/27/22)

5 JAMEEL BROWN So. • Guard • 6-4 • 188 lbs.

Philadelphia, Pa./Westtown School Major: Rehabilitation Human Services

## **CAREER STATS**

	-			Field G	oals	3-Poir	F-Thr	l	Rebo	unds	5		Scoring							
SEASON	TEAM	GP-GS	MIN/AVG	FG-FGA	FG%	3FG-3FGA	3FG%	FT-FTA	FT%	OFF	DEF	тот	AVG	PF-FO	Α	то	BLK	STL	PTS	AVG
2022-23	PSU	14-0	64/4.6	3-16	.188	2-14	.143	4-5	.800	0	14	14	1.0	5-0	3	2	1	2	12	0.9
2023-24	PSU	25-0	260/10.4	37-106	.349	29-90	.322	6-12	.500	3	15	18	0.7	19-0	8	14	1	13	109	4.4
тоти	AL	39-0	324/8.3	40-122	.328	31-104	.298	10-17	.588	3	29	32	0.8	24-0	11	16	2	15	121	3.1

## 2023-24 GAME-BY-GAME STATS

				Tota	al	3-Point	ers	Free th	nrows	I	Rebo	unds	5							
Opponent	Date	GS	MIN	FG-FGA	РСТ	3FG-3FGA	РСТ	FT-FTA	РСТ	OFF	DEF	тот	AVG	PF	A	то	BLK	STL	PTS	AVG
Delaware St.	11/06/2023		17:28	7-9	.778	6-8	.750	0-0	.000	0	0	0	0.0	0	0	1	1	1	20	20.0
Lehigh	11/10/2023		14:38	3-4	.750	2-2	1.000	0-0	.000	0	2	2	1.0	1	0	0	0	1	8	14.0
Saint Francis (PA)	11/14/2023		06:11	0-0	.000	0-0	.000	0-0	.000	0	0	0	0.7	0	0	0	0	0	0	9.3
Morehead St.	11/17/2023		11:09	3-7	.429	3-6	.500	0-0	.000	0	0	0	0.5	2	0	0	0	2	9	9.3
vs Texas A&M	11/23/2023		05:21	0-1	.000	0-1	.000	0-0	.000	0	0	0	0.4	0	0	0	0	0	0	7.4
vs Butler	11/24/2023		06:43	0-2	.000	0-1	.000	0-0	.000	0	0	0	0.3	0	0	0	0	0	0	6.2
vs VCU	11/26/2023		06:06	0-0	.000	0-0	.000	0-0	.000	0	0	0	0.3	0	0	1	0	0	0	5.3
Rider	12/29/2023		02:56	0-1	.000	0-1	.000	0-0	.000	0	1	1	0.4	1	0	1	0	0	0	4.6
at Michigan St.	01/04/2024		07:15	0-7	.000	0-7	.000	0-0	.000	0	0	0	0.3	0	0	0	0	0	0	4.1
Michigan	01/07/2024		02:22	0-1	.000	0-1	.000	0-0	.000	0	0	0	0.3	2	0	0	0	0	0	3.7
at Purdue	01/13/2024		16:54	5-9	.556	3-7	.429	0-1	.000	0	3	3	0.5	1	0	0	0	1	13	4.5
Wisconsin	01/16/2024		05:30	0-2	.000	0-2	.000	0-0	.000	1	1	2	0.7	0	1	0	0	0	0	4.2
at Ohio St.	01/20/2024		07:13	2-4	.500	2-4	.500	0-0	.000	0	0	0	0.6	0	1	0	0	0	6	4.3
Minnesota	01/27/2024		02:27	0-1	.000	0-1	.000	0-0	.000	0	0	0	0.6	0	0	0	0	0	0	4.0
at Rutgers	01/31/2024		14:29	0-6	.000	0-6	.000	0-1	.000	0	1	1	0.6	1	0	2	0	1	0	3.7
at Indiana	02/03/2024		16:50	4-5	.800	4-5	.800	2-3	.667	0	0	0	0.6	2	2	0	0	1	14	4.4
lowa	02/08/2024		14:12	3-8	.375	3-8	.375	0-2	.000	0	1	1	0.6	2	0	1	0	1	9	4.6
at Northwestern	02/11/2024		11:30	1-3	.333	1-3	.333	0-0	.000	0	1	1	0.6	1	0	2	0	0	3	4.6
Michigan St.	02/14/2024		12:04	1-5	.200	1-4	.250	0-0	.000	0	0	0	0.6	0	0	1	0	0	3	4.5
at Nebraska	02/17/2024		21:09	2-7	.286	1-5	.200	2-3	.667	0	2	2	0.7	1	0	2	0	1	7	4.6
Illinois	02/21/2024		17:49	4-8	.500	3-7	.429	0-0	.000	0	2	2	0.7	2	0	1	0	3	11	4.9
Indiana	02/24/2024		13:31	0-5	.000	0-4	.000	0-0	.000	1	0	1	0.7	1	2	1	0	0	0	4.7
at Iowa	02/27/2024		10:57	1-6	.167	0-4	.000	2-2	1.000	1	1	2	0.8	2	0	1	0	1	4	4.7
at Minnesota	03/02/2024		03:57	0-1	.000	0-1	.000	0-0	.000	0	0	0	0.8	0	1	0	0	0	0	4.5
Maryland	03/10/2024		10:52	1-4	.250	0-2	.000	0-0	.000	0	0	0	0.7	0	1	0	0	0	2	4.4
Totals		0	259:34	37-106	.349	29-90	.322	6-12	.500	3	15	18	0.7	19	8	14	1	13	109	4.4

## 2023-24 NOTES

- Registered 11 points, including a clutch 3-pointer in the final 35 seconds, and three steals in comeback win over #12 Illinois (2/21).
- Finished with seven points, two rebounds and a steal in a career-high 21 minutes at Nebraska (2/17).
- Had nine points behind three first-half triples in win over Iowa (2/8).
- Was 4-for-5 from deep to finish with 14 points in dominant road win at Indiana (2/3).
- Went 5-for-9 from the field with three 3-pointers for 13 points and three rebounds at #1 Purdue (1/13).
- Drilled three 3-pointers and added two steals in win over Morehead State (11/17).
- Was 2-for-2 from downtown en route to eight points against Lehigh (11/10).
- Went off for career-high 20 points behind a 6-for-8 showing from 3-point range in season opener against Delaware State (11/6).
- Returns to Penn State after playing in 14 games in true freshman season, tallying 12 points and 14 rebounds in 64 minutes of playing time.
- Former ESPN 4-star prospect and the No. 24 shooting guard in his class...Helped lead Team Final to 2021 Nike EYBL Peach Jam Championship in summer 2021.



## SEASON/CAREER HIGHS

 Season
 20 vs. Del. St. (11/6/23)

 Big Ten
 14 at Indiana (2/3/24)

 Career
 20 vs. Del. St. (11/6/23)

#### Rebounds

Season	<u> 3 at Purdue (1/13/24)</u>
Big Ten	3 at Purdue (1/13/24)
<u>Career</u>	3, 3 times (last: 1/13/24)

#### Assists

Season	2, 2 times (last: 2/24/24)
Big Ten	2, 2 times (last: 2/24/24)
Career	2, 2 times (last: 2/24/24)

#### Steals

 Season
 3 vs. Illinois (2/21/24)

 Big Ten
 3 vs. Illinois (2/21/24)

 Career
 3 vs. Illinois (2/21/24)

#### Blocks

 Season
 1 vs. Del. St. (11/6/23)

 Big Ten
 - 

 Career
 1, 2 times (last: 11/6/23)

#### FG Made

 Season
 7 vs. Del. St. (11/6/23)

 Big Ten
 5 at Purdue (1/13/24)

 Career
 7 vs. Del. St. (11/6/23)

#### FG Attempted

 Season
 9.2 times (last: 1/13/24)

 Big Ten
 9 at Purdue (1/13/24)

 Career
 9.2 times (last: 1/13/24)

#### 3FG Made

 Season
 6 vs. Del. St. (11/6/23)

 Big Ten
 4 at Indiana (2/3/24)

 Career
 6 vs. Del. St. (11/6/23)

#### 3FG Attempted

Season	8, 2 times (last: 2/8/24)
Big Ten	8 vs. Iowa (2/8/24)
Career	

#### FT Made

 Season
 2.3 times (last: 2/27/24)

 Big Ten
 2.3 times (last: 2/27/24)

 Career
 2.5 times (last: 2/27/24)

#### FT Attempted

 Season
 3.2 times (last: 2/17/24)

 Big Ten
 3.3 times (last: 2/17/24)

 Career
 3.3 times (last: 2/17/24)

#### Minutes

 Season
 21 at Nebraska (2/17/24)

 Big Ten
 21 at Nebraska (2/17/24)

 Career
 21 at Nebraska (2/17/24)

## **6 BRAGI GUÐMUNDSSON**

Fr. • Guard • 6-5 • 175 lbs.

Grindavik, Iceland/Sudurnes Comprehensive Major: Division of Undergraduate Studies

## **CAREER STATS**

				Field G	ioals	3-Poir	nt	F-Thr	ows	I	Rebo	und	5						Sco	ring
SEASON	TEAM	GP-GS	MIN/AVG	FG-FGA	FG%	3FG-3FGA	3FG%	FT-FTA	FT%	OFF	DEF	тот	AVG	PF-FO	A	то	BLK	STL	PTS	AVG
2023-24	PSU	6-0	11/1.8	3-6	.500	0-2	.000	0-1	.000	2	0	2	0.3	2-0	1	2	1	0	6	1.0
TOTA	L	6-0	11/1.8	3-6	.500	0-2	.000	0-1	.000	2	0	2	0.3	2-0	1	2	1	0	6	1.0

## 2023-24 GAME-BY-GAME STATS

				Tot	al	3-Pointers		Free th	Rebounds											
Opponent	Date	GS	MIN	FG-FGA	PCT	3FG-3FGA	РСТ	FT-FTA	РСТ	OFF	DEF	тот	AVG	PF	Α '	то	BLK	STL	PTS	AVG
Delaware St.	11/06/2023		02:01	1-1	1.000	0-0	.000	0-0	.000	0	0	0	0.0	0	0	0	0	0	2	2.0
Saint Francis (PA)	11/14/2023		02:45	0-2	.000	0-1	.000	0-0	.000	0	0	0	0.0	0	0	1	0	0	0	1.0
Morehead St.	11/17/2023		01:51	0-0	.000	0-0	.000	0-0	.000	1	0	1	0.3	0	1	0	0	0	0	0.7
Rider	12/29/2023		01:21	0-0	.000	0-0	.000	0-0	.000	0	0	0	0.3	1	0	1	0	0	0	0.5
at Michigan St.	01/04/2024		02:12	2-3	.667	0-1	.000	0-1	.000	1	0	1	0.4	0	0	0	1	0	4	1.2
Maryland	03/10/2024		00:50	0-0	.000	0-0	.000	0-0	.000	0	0	0	0.3	1	0	0	0	0	0	1.0
Totals		0	10:60	3-6	.500	0-2	.000	0-1	.000	2	0	2	0.3	2	1	2	1	0	6	1.0

## 2023-24 NOTES

- Tallied four points, a rebound and a block in two minutes of action at Michigan State (1/4).
- Had a rebound and an assist in win over Morehead State (11/17).
- Scored first collegiate points in season opener against Delaware State (11/6).
- Played for U.M.F. Grindavik in the Iceland-Subway League, the top professional league and highest level of competition in Iceland...Averaged 10.0 points, 4.0 rebounds and 1.8 assists over 25 games during the most recent regular season...Tallied 34 points, eight assists and seven rebounds per game while playing with the U23 Grindavik team before moving up to the top level of competition...Has played for the U16 and U18 Icelandic National Team and was invited to compete with the U20 National Team in the summer of 2023.



#### **SEASON/CAREER HIGHS** Points Season 4 at Mich. St. (1/4/24) 4 at Mich. St. (1/4/24) <u>Big Ten</u> 4 at Mich. St. (1/4/24) Career Rehounds Season 1, 2 times (last: 1/4/24) 1 at Mich. St. (1/4/24) Bia Ten <u>Career</u> <u>1, 2 times (last: 1/4/24)</u> Assists Season 1 vs. Morehead (11/17/23) <u>Big Ten</u> 1 vs. Morehead (11/17/23) Career Steals Season Big Ten Career Blocks <u>Season</u> 1 at Mich. St. (1/4/24) Big Ten 1 at Mich. St. (1/4/24) Career 1 at Mich. St. (1/4/24) FG Made <u>Season</u> 2 at Mich. St. (1/4/24) Big Ten 2 at Mich. St. (1/4/24) 2 at Mich. St. (1/4/24) Career FG Attempted 3 at Mich. St. (1/4/24) Season <u>Big Ten</u> 3 at Mich. St. (1/4/24) Career 3 at Mich. St. (1/4/24) 3FG Made Season Bia Ten Career **3FG** Attempted Season 1, 2 times (last: 1/4/24) 1 at Mich. St. (1/4/24) Big Ten <u>Career</u> 1, 2 times (last: 1/4/24) FT Made Season <u>Big Ten</u> Career FT Attempted <u>Season</u> 1 at Mich. St. (1/4/24) Bia Ten 1 at Mich. St. (1/4/24) 1 at Mich. St. (1/4/24) Career

#### Minutes

 Season
 2 vs. St. Francis (11/14/23)

 Big Ten
 2 at Mich. St. (1/4/24)

 Career
 2 vs. St. Francis (11/14/23)

# **11 LEO O'BOYLE**

Gr. • Forward • 6-7 • 225 lbs.

Scranton, Pa./Scranton Prep

#### Lafayette

## **Graduate Certificate: Counterterrorism**

## CAREER STATS

				Field G	oals	3-Poir	nt	F-Thro	ws		Rebo	unds					Scor	ring		
SEASON	TEAM	GP-GS	MIN/AVG	FG-FGA	FG%	3FG-3FGA	3FG%	FT-FTA	FT%	OFF	DEF	тот	AVG	PF-FO	Α	то	BLK	STL	PTS	AVG
2019-20	Laf	31-12	512/16.5	68-173	.393	40-113	.354	43-55	.782	22	43	65	2.1	44-0	30	17	3	10	219	7.1
2020-21	Laf	15-14	371/24.7	39-111	.351	26-70	.371	23-27	.852	10	35	45	3.0	36-1	22	14	3	9	127	8.5
2021-22	Laf	30-30	843/28.1	97-255	.380	56-157	.357	47-63	.746	19	61	80	2.7	84-2	42	35	4	21	297	9.9
2022-23	Laf	33-32	1030/31.2	120-283	.424	74-182	.407	70-81	.864	34	85	119	3.6	79-0	53	34	10	31	384	11.6
2023-24	PSU	31-1	344/11.1	20-61	.328	15-51	.294	10-13	.769	10	18	28	0.9	61-3	6	10	4	13	65	2.1
TOTAL FO	R PSU	31-1	344/11.1	20-61	.328	15-51	.294	10-13	.769	10	18	28	0.9	61-3	6	10	4	13	65	2.1
тоти	AL	140-89	3099/22.1	344-883	.390	211-573	.368	193-239	.808	95	242	337	2.4	304-6	153	110	24	84	1092	7.8

## 2023-24 GAME-BY-GAME STATS

				Tot	al	3-Point	ers	Free t												
Opponent	Date	GS	MIN	FG-FGA	РСТ	3FG-3FGA	PCT	FT-FTA	РСТ	OFF	DEF	тот	AVG	PF	A	то	BLK	STL	PTS	AVG
Delaware St.	11/06/2023		13:08	1-5	.200	0-4	.000	0-0	.000	0	1	1	1.0	4	0	0	0	1	2	2.0
Lehigh	11/10/2023		12:52	0-2	.000	0-2	.000	0-0	.000	0	2	2	1.5	1	0	1	1	0	0	1.0
Saint Francis (PA)	11/14/2023		15:15	1-5	.200	0-3	.000	2-2	1.000	1	0	1	1.3	2	1	0	0	0	4	2.0
Morehead St.	11/17/2023		12:21	1-1	1.000	1-1	1.000	0-0	.000	1	1	2	1.5	2	0	2	1	2	3	2.3
vs Texas A&M	11/23/2023		08:07	0-0	.000	0-0	.000	0-0	.000	0	1	1	1.4	2	0	0	0	0	0	1.8
vs Butler	11/24/2023		14:09	1-4	.250	1-4	.250	0-0	.000	0	1	1	1.3	3	0	0	0	0	3	2.0
vs VCU	11/26/2023		08:06	0-0	.000	0-0	.000	2-2	1.000	0	0	0	1.1	1	0	0	0	0	2	2.0
Bucknell	12/02/2023	*	07:13	0-1	.000	0-1	.000	0-0	.000	0	1	1	1.1	3	0	0	0	0	0	1.8
at Maryland	12/06/2023		18:47	2-4	.500	2-4	.500	1-1	1.000	0	0	0	1.0	5	0	0	0	1	7	2.3
Ohio St.	12/09/2023		24:60	4-5	.800	4-5	.800	3-3	1.000	1	3	4	1.3	2	0	0	0	1	15	3.6
vs Georgia Tech	12/16/2023		13:04	0-1	.000	0-1	.000	0-0	.000	1	0	1	1.3	4	0	0	1	0	0	3.3
Le Moyne	12/21/2023		13:20	0-4	.000	0-3	.000	1-2	.500	1	1	2	1.3	1	0	0	0	1	1	3.1
Rider	12/29/2023		18:06	1-2	.500	1-2	.500	0-0	.000	1	1	2	1.4	1	1	0	0	0	3	3.1
at Michigan St.	01/04/2024		12:50	1-4	.250	0-2	.000	0-0	.000	0	1	1	1.4	1	0	1	0	1	2	3.0
Michigan	01/07/2024		10:50	0-0	.000	0-0	.000	0-0	.000	1	0	1	1.3	1	2	0	0	1	0	2.8
Northwestern	01/10/2024		12:20	0-0	.000	0-0	.000	0-0	.000	0	0	0	1.3	2	0	0	0	1	0	2.6
at Purdue	01/13/2024		05:44	1-2	.500	0-1	.000	0-0	.000	0	0	0	1.2	3	0	0	0	0	2	2.6
Wisconsin	01/16/2024		13:22	1-4	.250	1-4	.250	0-0	.000	0	1	1	1.2	1	0	0	1	1	3	2.6
at Ohio St.	01/20/2024		07:42	0-0	.000	0-0	.000	0-0	.000	0	1	1	1.2	2	0	1	0	0	0	2.5
Minnesota	01/27/2024		16:24	0-2	.000	0-1	.000	0-0	.000	1	1	2	1.2	5	0	0	0	0	0	2.4
at Rutgers	01/31/2024		10:29	0-1	.000	0-1	.000	0-0	.000	0	0	0	1.1	1	0	2	0	1	0	2.2
at Indiana	02/03/2024		05:11	0-1	.000	0-1	.000	0-0	.000	0	0	0	1.1	2	1	0	0	0	0	2.1
Iowa	02/08/2024		05:18	0-1	.000	0-1	.000	0-0	.000	0	1	1	1.1	0	0	0	0	0	0	2.0
at Northwestern	02/11/2024		05:03	0-0	.000	0-0	.000	1-3	.333	0	0	0	1.0	1	0	0	0	0	1	2.0
Michigan St.	02/14/2024		07:05	0-1	.000	0-1	.000	0-0	.000	0	0	0	1.0	1	0	0	0	0	0	1.9
at Nebraska	02/17/2024		04:34	0-0	.000	0-0	.000	0-0	.000	0	0	0	1.0	0	0	1	0	0	0	1.8
Illinois	02/21/2024		09:16	1-1	1.000	1-1	1.000	0-0	.000	1	0	1	1.0	3	0	0	0	0	3	1.9
Indiana	02/24/2024		02:27	0-1	.000	0-0	.000	0-0	.000	0	0	0	0.9	2	0	1	0	0	0	1.8
at Iowa	02/27/2024		09:37	2-3	.667	2-3	.667	0-0	.000	0	0	0	0.9	0	0	0	0	0	6	2.0
at Minnesota	03/02/2024		17:11	2-5	.400	2-5	.400	0-0	.000	0	1	1	0.9	5	0	0	0	1	6	2.1
Maryland	03/10/2024		09:10	1-1	1.000	0-0	.000	0-0	.000	1	0	1	0.9	0	1	1	0	1	2	2.1
Totals		1	344:02	20-61	.328	15-51	.294	10-13	.769	10	18	28	0.9	61	6	10	4	13	65	2.1

## 2023-24 NOTES

- Drilled two triples for six points in nine minutes at Iowa (2/27).
- Went off for a 4-for-5 showing from beyond the arc to finish with 15 points and four rebounds in comeback win over Ohio State (12/9).
- Contributed seven points behind a pair of 3-pointers in Big Ten opener at Maryland (12/6).
- Started first game in a Penn State uniform against Bucknell (12/2).
- Made first 3-pointer in the Blue & White and added two rebounds and two steals against Morehead State (11/17).
- Scored four points and added a rebound and an assist in win over St. Francis (Pa.) (11/14/23).
- Enters his first season at Penn State after tallying 1,027 career points, 309 career rebounds and 196 career 3-pointers through strong four-year career at Lafayette...Played in 109 games while making 88 starts.



## SEASON/CAREER HIGHS

Points

 Season
 15 vs. Ohio St. (12/9/23)

 Big Ten
 15 vs. Ohio St. (12/9/23)

 Career
 24 vs. Bucknell (1/8/23)

#### Rebounds

Geason	4 vs. Ohio St. (12/9/23)
Big Ten	4 vs. Ohio St. (12/9/23)
Career	9, 2 times (last: 3/2/23)

#### Assists

<u>Season</u>	2 vs. Michigan (1/7/24)
Big Ten	2 vs. Michigan (1/7/24)
Career	4, 6 times (last: 12/4/22)

#### Steals

 Season
 2 vs. Morehead (11/17/23)

 Big Ten
 1.9 times (last: 3/10/24)

 Career
 3.6 times (last: 1/25/23)

#### Blocks

 Season
 1,4 times (last: 1/16/24)

 Big Ten
 1 vs. Wisconsin (1/16/24)

 Career
 3 at Quinnipiac (12/10/22)

#### FG Made

 Season
 4 vs. Ohio St. (12/9/23)

 Big Ten
 4 vs. Ohio St. (12/9/23)

 Career
 8, 3 times (last: 1/8/23)

#### FG Attempted

 Season
 5.4 times (last: 3/2/24)

 Big Ten
 5.2 times (last: 3/2/24)

 Career
 17 at UMBC (11/18/22)

#### 3FG Made

 Season
 4 vs. Ohio St. (12/9/23)

 Big Ten
 4 vs. Ohio St. (12/9/23)

 Career
 6 vs. American (3/5/23)

#### 3FG Attempted

Season	5, 2 times (last: 3/2/24)
Big Ten	5, 2 times (last: 3/2/24)
	10, 5 times (last: 12/2/21)

#### FT Made

<u>Se</u> Bi

Са

eason	3 vs. Ohio St. (12/9/23)
g Ten	3 vs. Ohio St. (12/9/23)
areer	3 vs. Ohio St. (12/9/23) 3 vs. Ohio St. (12/9/23) 8 at Rutgers (11/22/21)

#### FT Attempted

 Season
 3. 2 times (last: 2/11/24)

 Big Ten
 3. 2 times (last: 2/11/24)

 Career
 9 at Rutgers (11/22/21)

#### Minutes

 Season
 24 vs. Ohio St. (12/9/23)

 Big Ten
 24 vs. Ohio St. (12/9/23)

 Career
 44 vs. American (3/5/23)

# **12 FAVOUR AIRE**

So. • Forward • 6-11 • 220 lbs. Ekpoma, Nigeria/Bishop McNamara (Md.) Miami (Fla.)

## **Major: Telecommunications**

## **CAREER STATS**

				Field Goals 3-Point F-Throws Rebounds						5		Scoring								
SEASON	TEAM	GP-GS	MIN/AVG	FG-FGA	FG%	3FG-3FGA	3FG%	FT-FTA	FT%	OFF	DEF	тот	AVG	PF-FO	A	то	BLK	STL	PTS	AVG
2022-23	UM	14-0	38/2.7	3-7	.429	0-0	.000	3-7	.429	4	4	8	0.6	13-0	0	3	2	2	9	0.6
2023-24	PSU	12-0	55/4.6	3-8	.375	0-0	.000	1-5	.200	5	7	12	1.0	14-0	0	5	6	4	7	0.6
TOTAL FO	R PSU	12-0	55/4.6	3-8	.375	0-0	.000	1-5	.200	5	7	12	1.0	14-0	0	5	6	4	7	0.6
тот	4L	26-0	93/3.6	6-15	.400	0-0	.000	4-12	.333	9	11	20	0.8	27-0	0	8	8	6	16	0.6

## 2023-24 GAME-BY-GAME STATS

				Tot	Total		ers	Free throws		Rebounds										
Opponent	Date	GS	MIN	FG-FGA	РСТ	3FG-3FGA	РСТ	FT-FTA	РСТ	OFF	DEF	тот	AVG	PF	A	то	BLK	STL	PTS	AVG
Rider	12/29/2023		03:48	1-2	.500	0-0	.000	0-1	.000	1	0	1	1.0	1	0	0	0	1	2	2.0
at Michigan St.	01/04/2024		00:31	0-0	.000	0-0	.000	0-0	.000	0	0	0	0.5	0	0	0	0	0	0	1.0
Northwestern	01/10/2024		02:25	0-0	.000	0-0	.000	0-0	.000	0	0	0	0.3	1	0	0	0	0	0	0.7
at Purdue	01/13/2024		01:22	0-0	.000	0-0	.000	0-0	.000	0	0	0	0.3	1	0	0	0	0	0	0.5
at Ohio St.	01/20/2024		01:37	0-0	.000	0-0	.000	0-0	.000	0	0	0	0.2	3	0	0	0	0	0	0.4
at Northwestern	02/11/2024		10:54	1-2	.500	0-0	.000	0-0	.000	0	2	2	0.5	2	0	0	1	0	2	0.7
Michigan St.	02/14/2024		18:46	1-1	1.000	0-0	.000	0-0	.000	1	3	4	1.0	2	0	0	2	1	2	0.9
at Nebraska	02/17/2024		08:46	0-1	.000	0-0	.000	0-2	.000	1	2	3	1.3	1	0	4	3	2	0	0.8
Illinois	02/21/2024		01:58	0-0	.000	0-0	.000	0-0	.000	0	0	0	1.1	1	0	1	0	0	0	0.7
Indiana	02/24/2024		02:17	0-1	.000	0-0	.000	0-0	.000	0	0	0	1.0	2	0	0	0	0	0	0.6
at Iowa	02/27/2024		01:13	0-1	.000	0-0	.000	0-0	.000	0	0	0	0.9	0	0	0	0	0	0	0.5
Maryland	03/10/2024		01:49	0-0	.000	0-0	.000	1-2	.500	2	0	2	1.0	0	0	0	0	0	1	0.6
Totals		0	55:26	3-8	.375	0-0	.000	1-5	.200	5	7	12	1.0	14	0	5	6	4	7	0.6

## 2023-24 NOTES

- Finished with three block, three rebounds and two steals in eight minutes of action at Nebraska (2/17).
- Tallied two points and career-best marks of four rebounds and two blocks in career-high 18
  minutes of action vs. Michigan State (2/14).
- Scored first field goal of conference play and added two rebounds and a block at Northwestern (2/11).
- Returned from injury to make season debut against Rider (12/29), finishing with two points, a rebound and a steal in three minutes of action.
- Begins first season at Penn State after playing freshman year at Miami (Fla.)... Saw action in 14 games in Hurricanes' 2022-23 run to the Final Four...Registered a total of nine points, eight rebounds, two blocks and two steals in 38 minutes.
- Former four-star prospect who was ranked as the No. 61 recruit in his class by Rivals.



## SEASON/CAREER HIGHS

 Season
 2. 3 times (last: 2/14/24)

 Big Ten
 2. 2 times (last: 2/14/24)

 Career
 6 at Louisville (12/4/22)

#### Rebounds

Season	4 vs. Mich. St. (2/14/24)
Big Ten	4 vs. Mich. St. (2/14/24)
Career	4 vs. Mich. St. (2/14/24)

## Assists

Season	
Big Ten	
Career	

#### Steals

2 at Nebraska (2/17/24)
2 at Nebraska (2/17/24)
2 at Nebraska (2/17/24)

#### Blocks

Season	3 at Nebraska	(2/17/24)
Big Ten	3 at Nebraska	(2/17/24)
Career	3 at Nebraska	(2/17/24)

#### FG Made

 Season
 1, 3 times (last: 2/14/24)

 Big Ten
 1, 2 times (last: 2/14/24)

 Career
 2 at Louisville (12/4/22)

#### FG Attempted

	•
Season	2, 2 times (last: 2/11/24)
Big Ten	2 at NWestern (2/11/24)
Career	3 at Louisville (12/4/22)

#### 3FG Made

C

E

Season	
Big Ten	
Career	

## 3FG Attempted

Season	
Big Ten	
Career	

#### FT Made

Geason	1 vs. Maryland (3/10/24)
Big Ten	1 vs. Maryland (3/10/24)
Career	2 at Louisville (12/4/22)

#### FT Attempted

Season	2, 2 times (last: 3/10/24)
Big Ten	2, 2 times (last: 3/10/24)
Career	3 at Louisville (12/4/22)

## Minutes

 Season
 18 vs. Mich. St. (2/14/24)

 Big Ten
 18 vs. Mich. St. (2/14/24)

 Career
 18 vs. Mich. St. (2/14/24)

**4 DEMETRIUS LILLEY** 

So. • Forward • 6-10 • 245 lbs. Philadelphia, Pa./Lower Merion **Major: Rehabilitation Human Services** 

## **CAREER STATS**

Fie			Field G	ioals	3-Point		F-Throws		Rebounds						Scoring					
SEASON	TEAM	GP-GS	MIN/AVG	FG-FGA	FG%	3FG-3FGA	3FG%	FT-FTA	FT%	OFF	DEF	тот	AVG	PF-FO	Α	то	BLK	STL	PTS	AVG
2022-23	PSU	5-0	14/2.9	2-3	.667	0-0	.000	0-3	.000	0	2	2	0.4	4-0	0	2	1	0	4	0.8
2023-24	PSU	18-0	170/9.5	24-33	.727	0-1	.000	3-6	.500	20	27	47	2.6	28-1	4	8	3	5	51	2.8
тоти	AL	23-0	185/8.0	26-36	.722	0-1	.000	3-9	.333	20	29	49	2.1	32-1	4	10	4	5	55	2.4

## 2023-24 GAME-BY-GAME STATS

				Tot	al	3-Pointe	Free th	F	5											
Opponent	Date	GS	MIN	FG-FGA	РСТ	3FG-3FGA	РСТ	FT-FTA	РСТ	OFF	DEF	тот	AVG	PF	A	то і	BLK S	STL	PTS	AVG
Delaware St.	11/06/2023		09:47	1-1	1.000	0-0	.000	0-0	.000	0	4	4	4.0	1	0	2	0	0	2	2.0
Lehigh	11/10/2023		04:50	1-1	1.000	0-0	.000	0-1	.000	1	0	1	2.5	0	0	0	0	0	2	2.0
Saint Francis (PA)	11/14/2023		10:44	3-3	1.000	0-0	.000	2-3	.667	4	1	5	3.3	0	0	0	0	1	8	4.0
Morehead St.	11/17/2023		05:34	1-2	.500	0-1	.000	0-0	.000	0	2	2	3.0	1	0	0	0	0	2	3.5
at Maryland	12/06/2023		07:53	1-1	1.000	0-0	.000	0-0	.000	2	0	2	2.8	5	0	0	0	0	2	3.2
vs Georgia Tech	12/16/2023		05:59	0-2	.000	0-0	.000	0-0	.000	1	0	1	2.5	1	0	0	0	0	0	2.7
Le Moyne	12/21/2023		07:58	1-1	1.000	0-0	.000	0-0	.000	0	2	2	2.4	0	0	1	0	0	2	2.6
Rider	12/29/2023		08:24	1-2	.500	0-0	.000	1-2	.500	0	2	2	2.4	3	0	0	0	0	3	2.6
at Michigan St.	01/04/2024		09:39	0-1	.000	0-0	.000	0-0	.000	0	2	2	2.3	1	1	1	1	0	0	2.3
Michigan	01/07/2024		01:32	0-0	.000	0-0	.000	0-0	.000	0	0	0	2.1	0	0	0	0	0	0	2.1
at Purdue	01/13/2024		14:19	2-2	1.000	0-0	.000	0-0	.000	2	2	4	2.3	3	1	0	0	0	4	2.3
Wisconsin	01/16/2024		18:34	2-2	1.000	0-0	.000	0-0	.000	2	4	6	2.6	0	0	0	1	2	4	2.4
at Ohio St.	01/20/2024		14:08	1-3	.333	0-0	.000	0-0	.000	2	3	5	2.8	2	1	2	0	1	2	2.4
Minnesota	01/27/2024		12:56	4-6	.667	0-0	.000	0-0	.000	3	0	3	2.8	3	0	1	1	1	8	2.8
at Rutgers	01/31/2024		08:52	2-2	1.000	0-0	.000	0-0	.000	0	2	2	2.7	3	0	0	0	0	4	2.9
at Indiana	02/03/2024		07:13	0-0	.000	0-0	.000	0-0	.000	0	0	0	2.6	1	1	0	0	0	0	2.7
Iowa	02/08/2024		13:42	2-2	1.000	0-0	.000	0-0	.000	2	2	4	2.6	4	0	1	0	0	4	2.8
at Iowa	02/27/2024		08:11	2-2	1.000	0-0	.000	0-0	.000	1	1	2	2.6	0	0	0	0	0	4	2.8
Totals		0	170:16	24-33	.727	0-1	.000	3-6	.500	20	27	47	2.6	28	4	8	3	5	51	2.8

## 2023-24 NOTES

- Registered a Big Ten career-best eight points to go along with three rebounds, a block and a steal against Minnesota (1/27).
- Had career-high six rebounds and two steals to go along with four points in win over #11/8 Wisconsin (1/16).
- Contributed four points, four rebounds and an assist at #1 Purdue (1/13).
- Tallied three points and two rebounds in eight minutes of action against Rider (12/29).
- Had two points and two rebounds in Big Ten opener at Maryland (12/6).
- Had career-best marks in points (8) and rebounds (5) in win over St. Francis (Pa.) (11/14).
- Tallied four rebounds and two points in nine minutes of action in season opener vs. Delaware State (11/6).
- Returns to Penn State after playing in five games in true freshman season.
- Former three-star prospect out of Lower Merion High School where he led the Aces to backto-back PIAA District 1 6A championships as a junior and senior... First Lower Merion player to average a double-double in three consecutive seasons since Kobe Bryant.

#### **SEASON/CAREER HIGHS** Points

Season 8, 2 times (last: 1/27/24) Big Ten 8 vs. Minnesota (1/27/24) Career 8, 2 times (last: 1/27/24)

#### Rebounds

Season	6 vs. Wisconsin (1/16/24)
Big Ten	6 vs. Wisconsin (1/16/24)
Career	6 vs. Wisconsin (1/16/24)

#### Assists

Season	<u>1, 4 times (last: 2/3/24)</u>
Big Ten	<u>1, 4 times (last: 2/3/24)</u>
Career	1, 4 times (last: 2/3/24)

#### Steals

Season 2 vs. Wisconsin (1/16/24) Big Ten 2 vs. Wisconsin (1/16/24) Career 2 vs. Wisconsin (1/16/24)

#### Blocks

Season 1, 3 times (last: 1/27/24) Big Ten 1, 3 times (last: 1/27/24) Career 1, 4 times (last: 1/27/24)

#### FG Made

Season 4 vs. Minnesota (1/27/24) Big Ten 4 vs. Minnesota (1/27/24) Career 4 vs. Minnesota (1/27/24)

#### FG Attempted

Season 6 vs. Minnesota (1/27/24) Big Ten 6 vs. Minnesota (1/27/24) Career 6 vs. Minnesota (1/27/24)

#### **3FG Made**

Season	
Big Ten	-
Career	-

#### **3FG** Attempted

<u>Season</u>	<u>1 vs. Morehead (11/17/23)</u>
Big Ten	_
Career	1 vs. Morehead, 11/17/23

#### FT Made

Season 2 vs. St. Francis (11/14/23) Bia Ten Career 2 vs. St. Francis (11/14/23)

#### FT Attempted

Season 3 vs. St. Francis (11/14/23) Big Ten

Career 3 vs. St. Francis (11/14/23)

## Minutes

Season 18 vs. Wisconsin (1/16/24) Big Ten 18 vs. Wisconsin (1/16/24) Career 18 vs. Wisconsin (1/16/24)

## **15 DAN CONLAN** Sr. • Guard • 6-4 • 186 lbs.

Sewickley, Pa./Quaker Valley Dickinson Masters Program: Real Estate

## **CAREER STATS**

				Field G	ioals	3-Poi	nt	F-Th	rows	I	Rebo	und	5						Sco	ring
SEASON	TEAM	GP-GS	MIN/AVG	FG-FGA	FG%	3FG-3FGA	3FG%	FT-FTA	FT%	OFF	DEF	тот	AVG	PF-FO	Α	то	BLK	STL	PTS	AVG
2019-20	DC	21-4	376/17.9	40-107	.374	24-69	.348	21-37	.568	5	35	40	1.9	27-0	12	20	7	7	125	6.0
2021-22	PSU	3-0	5/1.6	0-0	.000	0-0	.000	0-0	.000	0	0	0	0.0	0-0	0	0	0	0	0	0.0
2022-23	PSU	6-0	13/2.1	0-3	.000	0-0	.000	0-0	.000	0	1	1	0.2	1-0	0	0	0	1	0	0.0
2023-24	PSU	6-0	10/1.6	0-2	.000	0-2	.000	2-2	1.000	1	1	2	0.3	0-0	0	0	0	0	2	0.3
TOTAL FO	R PSU	15-0	27/1.8	0-5	.000	0-2	.000	2-2	1.000	1	2	3	0.2	1-0	0	0	0	1	2	0.1
тоти	AL	36-4	403/11.2	40-112	.357	24-71	.338	23-39	.590	6	37	43	1.2	28-0	12	20	7	8	127	3.5

## 2023-24 GAME-BY-GAME STATS

				Tota	al	3-Point	ers	Free t	hrows	I	Rebo	unds	5							
Opponent	Date	GS	MIN	FG-FGA	РСТ	3FG-3FGA	РСТ	FT-FTA	PCT	OFF	DEF	тот	AVG	PF	<b>A</b> 1	то в	LK S	TL F	νTS	AVG
Delaware St.	11/06/2023		00:33	0-0	.000	0-0	.000	0-0	.000	0	0	0	0.0	0	0	0	0	0	0	0.0
Saint Francis (PA)	11/14/2023		01:58	0-0	.000	0-0	.000	0-0	.000	0	0	0	0.0	0	0	0	0	0	0	0.0
Morehead St.	11/17/2023		01:51	0-1	.000	0-1	.000	0-0	.000	0	0	0	0.0	0	0	0	0	0	0	0.0
Rider	12/29/2023		01:21	0-0	.000	0-0	.000	2-2	1.000	0	1	1	0.3	0	0	0	0	0	2	0.5
at Michigan St.	01/04/2024		02:12	0-0	.000	0-0	.000	0-0	.000	1	0	1	0.4	0	0	0	0	0	0	0.4
Maryland	03/10/2024		01:49	0-1	.000	0-1	.000	0-0	.000	0	0	0	0.3	0	0	0	0	0	0	0.3
Totals		0	09:45	0-2	.000	0-2	.000	2-2	1.000	1	1	2	0.3	0	0	0	0	0	2	0.3

## 2023-24 NOTES

- Scored first points as a Nittany Lion with a pair of free throws in win over Rider (12/29).
- Third season as a walk-on at Penn State...Has seen action in 15 games in the Blue & White... Two-time Big Ten Distinguished Scholar and two-time Academic All-Big Ten selection.
- Played one season at Dickinson in 2019-20...Son of Shane Conlan, who won two national championships as an All-American linebacker on the Penn State football team in 1982 and 1986 before going on to have an illustrious NFL career and being inducted into the College Football Hall of Fame in 2014.



and the second second
SEASON/CAREER HIGHS
-
Points           Season         2 vs. Rider (12/29/23)
Big Ten -
Career 16, 2 times (last: 2/22/20)
Rebounds
Season 1, 2 times (last 1/4/24)
Big Ten1 at Mich. St. (1/4/24)Career 7 vs. Johns Hopkins (1/9/20)
Assists
Season
Big Ten
Career 2, 3 times (last: 2/15/20)
Steals
Season
Big Ten            Career         2 vs. Ursinus (2/8/20)
<u>Career</u> 2 vs. Ursinus (2/8/20)
Blocks
Season
Big Ten
Career 1, 7 times (last: 2/19/20)
FG Made
Season Big Ten
Career 6 at Wash. Col. (2/22/20)
FG Attempted
Season 1, 2 times (last: 3/10/24)
Big Ten 1 vs. Maryland (3/10/24)
Career10 at Mt. Aloysius (11/23/19)
3FG Made
Season
<u>Season</u> Big Ten
Career 4 at Wash. Col. (2/22/20)
<b>3FG Attempted</b> Season 1, 2 times (last: 3/10/24)
Big Ten 1 vs. Maryland (3/10/24)
<u>Career</u> 7 at Wash. Col. (2/22/20)
FT Made
Season 2 vs. Rider (12/29/23)
Big Ten
Career 5 at Swarthmore (2/15/20)
FT Attempted
Season 2 vs. Rider (12/29/23)
Big Ten
Lareer 7 at Johns Hopkins (1/9/20)
Minutes
Season 2 at Mich. St. (1/4/24)
Big Ten         3 vs. Minnesota (2/17/22)           Career         36 at Wash. Col. (2/22/20)
Jaicel Julat Wash, CUI. (C/CC/CU)

## 21 RAYQUAWNDIS MITCHELL

Gr. • Guard • 6-5 • 195 lbs. **Blaine**, Minn./Blaine Kansas City/UIC/Otero JC/Idaho **Graduate Certificate: Business Architechure** 

## **CAREER STATS**

				Field G	oals	3-Poir	nt	F-Thro	ws		Rebo	unds							Sco	ring
SEASON	TEAM	GP-GS	MIN/AVG	FG-FGA	FG%	3FG-3FGA	3FG%	FT-FTA	FT%	OFF	DEF	тот	AVG	PF-FO	Α	то	BLK	STL	PTS	AVG
2018-19	UI	31-10	564/18.2	39-113	.345	27-80	.338	31-38	.816	5	50	55	1.8	31-0	37	31	0	6	136	4.4
2020-21	UIC	16-8	459/28.7	41-122	.336	29-95	.305	22-27	.815	7	39	46	2.9	30-1	15	17	1	5	133	8.3
2022-23	KC	32-32	1135/35.5	161-467	.345	79-259	.305	152-182	.835	29	91	120	3.8	67-2	52	98	2	26	553	17.3
2023-24	PSU	20-0	180/9.0	17-40	.425	6-19	.316	28-43	.651	5	24	29	1.5	17-0	7	13	0	9	68	3.4
TOTAL FO	R PSU	20-0	180/9.0	17-40	.425	6-19	.316	28-43	.651	5	24	29	1.5	17-0	7	13	0	9	68	3.4
тоти	AL	99-50	2338/23.6	258-742	.348	141-453	.311	233-290	.803	46	204	250	2.5	145-3	111	159	3	46	890	9.0

## 2023-24 GAME-BY-GAME STATS

	-			Tot	al	3-Point	ers	Free t	hrows		Rebo	unds	;							
Opponent	Date	GS	MIN	FG-FGA	РСТ	3FG-3FGA	РСТ	FT-FTA	РСТ	OFF	DEF	тот	AVG	PF	A	то	BLK	STL	PTS	AVG
Delaware St.	11/06/2023		13:24	0-2	.000	0-1	.000	0-2	.000	0	0	0	0.0	0	1	0	0	1	0	0.0
Lehigh	11/10/2023		05:00	0-0	.000	0-0	.000	0-0	.000	0	1	1	0.5	1	0	1	0	0	0	0.0
Saint Francis (PA)	11/14/2023		13:56	0-3	.000	0-2	.000	3-4	.750	0	2	2	1.0	0	1	2	0	1	3	1.0
Morehead St.	11/17/2023		10:28	0-1	.000	0-1	.000	7-9	.778	1	1	2	1.3	2	0	0	0	3	7	2.5
vs Texas A&M	11/23/2023		06:12	0-0	.000	0-0	.000	3-4	.750	0	1	1	1.2	0	0	1	0	0	3	2.6
vs VCU	11/26/2023		18:52	1-2	.500	0-0	.000	1-2	.500	1	3	4	1.7	3	1	0	0	0	3	2.7
Bucknell	12/02/2023		07:45	1-3	.333	0-1	.000	2-2	1.000	0	0	0	1.4	2	0	0	0	0	4	2.9
at Maryland	12/06/2023		10:52	0-1	.000	0-0	.000	1-2	.500	0	3	3	1.6	3	0	0	0	1	1	2.6
Ohio St.	12/09/2023		03:09	0-2	.000	0-1	.000	0-0	.000	0	0	0	1.4	0	0	0	0	0	0	2.3
vs Georgia Tech	12/16/2023		01:37	0-1	.000	0-1	.000	0-0	.000	0	0	0	1.3	0	0	0	0	0	0	2.1
Le Moyne	12/21/2023		12:08	2-4	.500	2-4	.500	1-2	.500	1	1	2	1.4	0	0	1	0	0	7	2.5
Rider	12/29/2023		13:50	2-2	1.000	1-1	1.000	0-0	.000	0	2	2	1.4	1	0	2	0	2	5	2.8
at Michigan St.	01/04/2024		05:18	0-1	.000	0-1	.000	0-1	.000	0	0	0	1.3	1	0	0	0	0	0	2.5
at Purdue	01/13/2024		01:49	0-1	.000	0-1	.000	0-0	.000	0	1	1	1.3	0	1	0	0	0	0	2.4
at Rutgers	01/31/2024		03:49	0-2	.000	0-0	.000	0-0	.000	0	1	1	1.3	0	0	0	0	0	0	2.2
Illinois	02/21/2024		05:15	2-2	1.000	0-0	.000	0-2	.000	0	1	1	1.3	1	0	0	0	0	4	2.3
Indiana	02/24/2024		01:49	0-0	.000	0-0	.000	0-0	.000	0	0	0	1.2	0	0	0	0	0	0	2.2
at Iowa	02/27/2024	-	14:12	6-6	1.000	1-1	1.000	3-5	.600	1	4	5	1.4	1	0	2	0	1	16	2.9
at Minnesota	03/02/2024		08:26	0-2	.000	0-0	.000	1-2	.500	0	1	1	1.4	1	3	1	0	0	1	2.8
Maryland	03/10/2024	-	21:52	3-5	.600	2-4	.500	6-6	1.000	1	2	3	1.5	1	0	3	0	0	14	3.4
Totals		0	179:42	17-40	.425	6-19	.316	28-43	.651	5	24	29	1.5	17	7	13	0	9	68	3.4

## 2023-24 NOTES

- Had 14 points and three rebounds in Senior Night win over Maryland (3/10).
- Was a perfect 6-for-6 from the field en route to a season-best 16 points and five rebounds at Iowa (2/27).
- Had four points and a rebound in five minutes of action in comeback win over #12 Illinois (2/21).
- Drilled two 3-pointers to finish with seven points in win over Le Moyne (12/21).
- Tallied seven points behind a 7-for-9 effort from the free throw line in win over Morehead State (11/17).
- Scored first points as a Nittany Lion with a 3-for-4 showing from the free throw line to finish with three points, two rebounds and an assist against St. Francis (Pa.) (11/14).
- Enters his first season at Penn State after strong senior season at Kansas City... Led the Roos with 17.3 points per game in addition to his 3.8 rebounds and 1.6 assists per contest to earn second-team All-Summit League honors as well as a spot on the Summit League All-Newcomer team. Made previous stops at UIC (2020-21), Otero Junior College (2019-20) and Idaho (2018-19).



#### **SEASON/CAREER HIGHS** Points Season 16 at Iowa (2/27/24) Big Ten 16 at Iowa (2/27/24) 35 vs. Toledo (11/21/22) Career

#### Rebounds

Season	5 at Iowa (2/27/24)
Big Ten	5 at Iowa (2/27/24)
Career	7, 3 times (last: 12/3/22)

#### Assists

Season	3 at Minnesota (3/2/24)
Big Ten	3 at Minnesota (3/2/24)
Career	6 at Denver (12/29/22)

#### Steals

Season	<u>3 vs. Morehead (11/17/23)</u>
	1, 2 times (last: 2/27/24)
Career	3, 3 times (last: 11/17/23)

#### Blocks

Season Bia Ten Career 1, 3 times (last: 11/26/22)

#### FG Made

6 at Iowa (2/27/24) Season Bia Ten 6 at Iowa (2/27/24) Career 9, 2 times (last: 11/23/22)

#### FG Attempted

Season 6 at Iowa (2/27/24) Big Ten <u>6 at Iowa (2/27/24)</u> Career 26 vs Western III. (1/14/23)

#### 3FG Made

Season 2, 2 times (last: 3/10/24) Big Ten 2 vs. Maryland (3/10/24) Career 6, 2 times (last: 12/31/22)

#### **3FG** Attempted

Season 4, 2 times (last: 3/10/24) Big Ten 4 vs. Maryland (3/10/24) Career 17 vs. Western III. (1/14/23)

#### FT Made

Season 7 vs. Morehead (11/17/23) Big Ten 6 vs. Maryland (3/10/24) 18 vs. Toledo (11/21/22) Career

#### FT Attempted

Season 9 vs. Morehead (11/17/23) Big Ten 6 vs. Maryland (3/10/24) Career 20 vs. Toledo (11/21/22)

#### Minutes

Season 21 vs. Maryland (3/10/24) Big Ten 21 vs. Maryland (3/10/24) Career 40, 7 times (last: 2/16/23)

## 22 QUDUS WAHAB

## Gr. • Forward • 6-11 • 245 lbs. Lagos, Nigeria/Flint Hill (Va.) Georgetown/Maryland **Masters Program: International Affairs**

#### 2023-24 AWARDS

Honorable Mention All-Big Ten (coaches)

## **CAREER STATS**


				Field Goals 3-Point F-Throws Rebounds								Scoring								
SEASON	TEAM	GP-GS	MIN/AVG	FG-FGA	FG%	3FG-3FGA	3FG%	FT-FTA	FT%	OFF	DEF	тот	AVG	PF-FO	Α	то	BLK	STL	PTS	AVG
2019-20	GTown	32-7	469/14.7	70-120	.583	0-0	.000	36-57	.632	46	92	138	4.3	76-1	11	26	30	8	176	5.5
2020-21	GTown	26-25	722/27.8	127-215	.591	0-0	.000	76-113	.673	67	146	213	8.2	81-2	5	51	41	10	330	12.7
2021-22	MD	32-31	618/19.3	95-170	.559	0-2	.000	56-84	.667	54	126	180	5.6	62-1	12	41	24	7	246	7.7
2022-23	GTown	29-25	680/23.5	97-190	.511	0-1	.000	84-118	.712	81	125	206	7.1	71-3	13	36	21	17	278	9.6
2023-24	PSU	31-31	781/25.2	120-191	.628	0-0	.000	65-91	.714	81	159	240	7.7	78-2	17	35	46	25	305	9.8
TOTAL F	OR PSU	31-31	781/25.2	120-191	.628	0-0	.000	65-91	.714	81	159	240	7.7	78-2	17	35	46	25	305	9.8
тот	AL	150-119	3270/21.8	509-886	.574	0-3	.000	317-463	.685	329	648	977	6.5	368-9	58	189	162	67	1335	8.9

#### 2023-24 GAME-BY-GAME STATS

	-			Tota	al	3-Point	ers	Free t	hrows	ows Rebounds										
Opponent	Date	GS	MIN	FG-FGA	PCT	3FG-3FGA	РСТ	FT-FTA	PCT	OFF	DEF	тот	AVG	PF	Α	то	BLK	STL	PTS	AVG
Delaware St.	11/06/2023	*	25:37	3-3	1.000	0-0	.000	1-2	.500	4	9	13	13.0	3	0	4	2	0	7	7.0
Lehigh	11/10/2023	*	25:27	4-7	.571	0-0	.000	3-3	1.000	4	14	18	15.5	2	1	1	2	1	11	9.0
Saint Francis (PA)	11/14/2023	*	18:35	4-5	.800	0-0	.000	4-4	1.000	2	4	6	12.3	3	0	0	2	0	12	10.0
Morehead St.	11/17/2023	*	23:35	2-5	.400	0-0	.000	10-13	.769	6	6	12	12.3	3	1	0	1	0	14	11.0
vs Texas A&M	11/23/2023	*	23:40	4-5	.800	0-0	.000	1-2	.500	2	3	5	10.8	4	1	1	1	2	9	10.6
vs Butler	11/24/2023	*	22:04	1-3	.333	0-0	.000	1-2	.500	5	2	7	10.2	2	1	0	1	1	3	9.3
vs VCU	11/26/2023	*	26:48	5-7	.714	0-0	.000	4-7	.571	2	4	6	9.6	3	0	1	2	0	14	10.0
Bucknell	12/02/2023	*	31:35	7-8	.875	0-0	.000	4-6	.667	2	6	8	9.4	2	3	2	0	0	18	11.0
at Maryland	12/06/2023	*	27:46	3-5	.600	0-0	.000	0-0	.000	1	8	9	9.3	5	0	3	3	1	6	10.4
Ohio St.	12/09/2023	*	21:41	4-5	.800	0-0	.000	2-2	1.000	3	2	5	8.9	2	0	1	1	1	10	10.4
vs Georgia Tech	12/16/2023	*	34:22	1-6	.167	0-0	.000	4-6	.667	3	7	10	9.0	2	1	0	2	1	6	10.0
Le Moyne	12/21/2023	*	24:13	5-9	.556	0-0	.000	1-2	.500	3	6	9	9.0	1	0	0	1	1	11	10.1
Rider	12/29/2023	*	22:04	4-5	.800	0-0	.000	0-0	.000	3	4	7	8.8	2	0	2	0	0	8	9.9
at Michigan St.	01/04/2024	*	22:55	3-3	1.000	0-0	.000	2-3	.667	4	4	8	8.8	3	0	1	1	0	8	9.8
Michigan	01/07/2024	*	29:43	4-6	.667	0-0	.000	0-0	.000	1	4	5	8.5	2	1	2	2	2	8	9.7
Northwestern	01/10/2024	*	24:39	4-5	.800	0-0	.000	5-6	.833	3	7	10	8.6	0	1	2	1	1	13	9.9
at Purdue	01/13/2024	*	22:15	1-3	.333	0-0	.000	2-2	1.000	1	2	3	8.3	4	0	1	0	1	4	9.5
Wisconsin	01/16/2024	*	12:15	2-3	.667	0-0	.000	0-0	.000	0	2	2	7.9	4	0	1	4	0	4	9.2
at Ohio St.	01/20/2024	*	16:32	2-7	.286	0-0	.000	0-0	.000	5	5	10	8.1	1	0	1	0	1	4	8.9
Minnesota	01/27/2024	*	27:04	7-8	.875	0-0	.000	1-2	.500	0	5	5	7.9	2	0	0	2	2	15	9.3
at Rutgers	01/31/2024	*	30:42	2-7	.286	0-0	.000	5-6	.833	3	8	11	8.0	2	0	1	2	1	9	9.2
at Indiana	02/03/2024	*	30:48	7-8	.875	0-0	.000	0-0	.000	2	5	7	8.0	4	0	2	0	2	14	9.5
lowa	02/08/2024	*	25:46	6-8	.750	0-0	.000	2-2	1.000	4	3	7	8.0	2	3	1	0	0	14	9.7
at Northwestern	02/11/2024	*	27:42	2-2	1.000	0-0	.000	0-0	.000	0	5	5	7.8	2	0	1	5	0	4	9.4
Michigan St.	02/14/2024	*	14:05	2-6	.333	0-0	.000	0-0	.000	3	1	4	7.7	0	0	0	3	0	4	9.2
at Nebraska	02/17/2024	*	25:12	1-3	.333	0-0	.000	1-1	1.000	4	1	5	7.6	1	1	1	2	0	3	9.0
Illinois	02/21/2024	*	26:16	6-10	.600	0-0	.000	1-2	.500	2	2	4	7.4	4	0	0	2	1	13	9.1
Indiana	02/24/2024	*	30:58	4-9	.444	0-0	.000	3-5	.600	2	9	11	7.6	3	0	1	0	0	11	9.2
at lowa	02/27/2024	*	27:31	8-11	.727	0-0	.000	2-7	.286	2	5	7	7.6	4	0	1	0	1	18	9.5
at Minnesota	03/02/2024	*	29:01	5-9	.556	0-0	.000	1-1	1.000	0	6	6	7.5	5	1	2	2	3	11	9.5
Maryland	03/10/2024	*	30:02	7-10	.700	0-0	.000	5-5	1.000	5	10	15	7.7	1	2	2	2	2	19	9.8
Totals		31	780:52	120-191	.628	0-0	.000	65-91	.714	81	159	240	7.7	78	17	35	46	25	305	9.8

## 2023-24 NOTES

- Had a monster double-double with season-high 19 points and game-high 15 rebounds in Senior Night win over Maryland (3/10).
- Had Big Ten career-best 18 points behind 8-of-11 shooting to go along with seven rebounds at iowa (2/27).
- Registered a double-double with 11 points and 11 rebounds in win over Indiana (2/24).
- Finished with 13 points, four rebounds, two blocks and a steal in comeback win over #12 Illinois (2/21).
- Was 6-for-8 from the field for 14 points, seven rebounds and three assists in win over Iowa (2/8).
- Tallied 14 points on 7-of-8 shooting, seven rebounds and two steals in road win at Indiana (2/3).
- Had nine points, game-high 11 rebounds and two blocks in road win at Rutgers (1/31).
- Was 7-for-8 from the field for a Big Ten career-best 15 points against Minnesota (1/27).
- Had first double-double of conference play against Northwestern (1/10), finishing with 13 points and 10 rebounds.
- Finished with 10 points, five rebounds, a block and a steal in comeback win over Ohio State (12/9).
- Had season-best 18 points while adding eight rebounds and a career-best three assists against Bucknell (12/2)
- Notched second double-double of the season 14 points and 12 rebounds against Morehead State (11/17)... Made a career-best 10 free throws on a 10-for-13 effort from the charity stripe.
- Registered first double-double at Penn State with 11 points and career-best 18 rebounds against Lehigh (11/10).



#### **SEASON/CAREER HIGHS** Points

Season 19 vs. Maryland (3/10/24) Big Ten 19 vs. Maryland (3/10/24) Career 23 vs. La Salle (11/20/22)

#### Rebounds

Season	18 vs. Lehigh (11/10/23)
Big Ten	15 vs. Maryland (3/10/24)
Career	18 vs. Lehigh (11/10/23)

#### Assists

<u>Season</u>	<u>3, 2 times (last: 2/8/24)</u>
Big Ten	3 vs. Iowa (2/8/24)
Career	<u>3, 2 times (last: 2/8/24)</u>

#### Steals

Season	3 at Minnesota (3/2/24)
Big Ten	3 at Minnesota (3/2/24)
Career	4 vs. American (11/23/22)

#### Blocks

Season 5 at NWestern (2/11/24) Big Ten 5 at NWestern (2/11/24) Career 9 vs. St. John's (12/13/20)

#### FG Made

Season 8 at Iowa (2/27/24) 8 at Iowa (2/27/24) Big Ten Career 8, 4 times (last: 2/27/24)

#### FG Attempted

11 at Iowa (2/27/24) <u>Season</u> Rig Ten 11 at Iowa (2/27/24) Career 14, 2 times (last: 11/20/22)

#### 3FG Made

В

eason	_
ig Ten	
areer	
	_

#### 3FG Attempted

<u>Season</u>	
<u>Big Ten</u>	1, 2 times (last: 3/2/22)
Career	<u>1, 3 times (last: 12/20/22)</u>

#### FT Made

Season 10 vs. Morehead (11/17/23) Big Ten 5, 3 times (last: 3/10/24) Career 10 vs. Morehead (11/17/23)

#### FT Attempted

Season 13 vs. Morehead (11/17/23) Big Ten 8 vs. NWestern (12/5/21) Career 13 vs. Morehead (11/17/23)

#### Minutes

Season 34 vs. GA Tech (12/16/23) Big Ten 30 vs. Indiana (2/24/24) Career 38 vs. St. John's (12/13/20)

# **24 ZACH HICKS**

Jr. • Forward • 6-8 • 200 lbs. Camden, N.J./Camden Catholic Temple

## Major: Labor and Human Resources

#### 2023-24 AWARDS

Honorable Mention All-Big Ten (coaches)

## CAREER STATS


					oals	3-Poi	nt	F-Thr	ows		Rebo	ounds	5						Sco	ring
SEASON	TEAM	GP-GS	MIN/AVG	FG-FGA	FG%	3FG-3FGA	3FG%	FT-FTA	FT%	OFF	DEF	тот	AVG	PF-FO	Α	то	BLK	STL	PTS	AVG
2021-22	Temple	28-0	599/21.4	77-207	.372	61-163	.374	16-26	.615	14	101	115	4.1	30-0	17	14	10	19	231	8.3
2022-23	Temple	32-32	1033/32.3	102-293	.348	80-225	.356	22-32	.688	22	142	164	5.1	54-0	51	45	20	22	306	9.6
2023-24	PSU	31-31	819/26.4	82-240	.342	58-178	.326	24-30	.800	25	94	119	3.8	59-0	29	27	8	21	246	7.9
TOTAL F	OR PSU	31-31	819/26.4	82-240	.342	58-178	.326	24-30	.800	25	94	119	3.8	59-0	29	27	8	21	246	7.9
TOTAL 91-63		2452/26.9	261-740	.353	199-566	.352	62-88	.705	61	337	398	4.4	143-0	97	86	38	62	783	8.6	

## 2023-24 GAME-BY-GAME STATS

				Total 3-Poi			ers	Free throws Rebounds				5								
Opponent	Date	GS	MIN	FG-FGA	РСТ	3FG-3FGA	РСТ	FT-FTA	РСТ	OFF	DEF	тот	AVG	PF	Α	то	BLK	STL	PTS	AVG
Delaware St.	11/06/2023	*	24:58	4-9	.444	4-9	.444	0-0	.000	1	3	4	4.0	0	1	3	0	1	12	12.0
Lehigh	11/10/2023	*	28:41	1-11	.091	0-7	.000	0-0	.000	0	1	1	2.5	2	2	0	1	2	2	7.0
Saint Francis (PA)	11/14/2023	*	20:32	4-10	.400	3-8	.375	1-1	1.000	2	2	4	3.0	2	1	1	0	0	12	8.7
Morehead St.	11/17/2023	*	21:00	1-6	.167	1-4	.250	0-0	.000	1	1	2	2.8	4	0	1	0	0	3	7.3
vs Texas A&M	11/23/2023	*	26:49	2-8	.250	1-6	.167	0-0	.000	1	1	2	2.6	2	0	1	0	0	5	6.8
vs Butler	11/24/2023	*	28:48	4-7	.571	3-5	.600	0-0	.000	2	6	8	3.5	1	3	2	0	0	11	7.5
vs VCU	11/26/2023	*	28:02	1-7	.143	0-5	.000	1-3	.333	0	6	6	3.9	3	1	0	0	3	3	6.9
Bucknell	12/02/2023	*	36:29	4-6	.667	3-5	.600	2-2	1.000	2	5	7	4.3	0	2	1	1	0	13	7.6
at Maryland	12/06/2023	*	34:15	3-10	.300	3-9	.333	0-0	.000	0	1	1	3.9	4	1	0	0	2	9	7.8
Ohio St.	12/09/2023	*	29:20	4-7	.571	2-4	.500	1-2	.500	2	4	6	4.1	1	1	2	0	0	11	8.1
vs Georgia Tech	12/16/2023	*	14:03	0-1	.000	0-1	.000	0-0	.000	0	0	0	3.7	1	1	0	0	0	0	7.4
Le Moyne	12/21/2023	*	11:20	0-4	.000	0-4	.000	0-0	.000	0	2	2	3.6	1	2	0	0	0	0	6.8
Rider	12/29/2023	*	19:09	2-5	.400	2-4	.500	0-0	.000	0	1	1	3.4	2	0	3	0	1	6	6.7
at Michigan St.	01/04/2024	*	19:13	2-6	.333	1-5	.200	0-0	.000	1	3	4	3.4	1	0	2	0	0	5	6.6
Michigan	01/07/2024	*	21:18	2-7	.286	2-6	.333	0-0	.000	0	1	1	3.3	2	1	0	0	1	6	6.5
Northwestern	01/10/2024	*	25:11	1-8	.125	0-6	.000	0-0	.000	1	2	3	3.3	1	2	1	0	2	2	6.3
at Purdue	01/13/2024	*	18:22	2-5	.400	2-4	.500	0-0	.000	1	1	2	3.2	3	0	0	0	1	6	6.2
Wisconsin	01/16/2024	*	31:30	3-7	.429	3-6	.500	0-0	.000	0	2	2	3.1	1	1	1	0	0	9	6.4
at Ohio St.	01/20/2024	*	19:22	1-6	.167	1-5	.200	0-0	.000	1	2	3	3.1	1	1	0	0	0	3	6.2
Minnesota	01/27/2024	*	22:28	3-8	.375	1-6	.167	0-0	.000	0	1	1	3.0	2	1	0	0	1	7	6.3
at Rutgers	01/31/2024	*	34:10	2-7	.286	2-7	.286	0-0	.000	2	5	7	3.2	2	0	1	0	1	6	6.2
at Indiana	02/03/2024	*	30:16	5-10	.500	4-8	.500	5-5	1.000	2	3	5	3.3	2	0	1	0	2	19	6.8
lowa	02/08/2024	*	32:53	3-9	.333	3-6	.500	5-6	.833	1	5	6	3.4	0	2	2	1	2	14	7.1
at Northwestern	02/11/2024	*	35:51	5-11	.455	3-7	.429	1-2	.500	0	5	5	3.5	4	2	1	1	0	14	7.4
Michigan St.	02/14/2024	*	27:55	5-8	.625	5-6	.833	0-0	.000	0	2	2	3.4	1	0	1	0	0	15	7.7
at Nebraska	02/17/2024	*	35:04	5-14	.357	1-7	.143	2-3	.667	1	5	6	3.5	3	1	0	1	0	13	7.9
Illinois	02/21/2024	*	35:03	4-7	.571	2-4	.500	3-3	1.000	0	8	8	3.7	1	0	0	2	2	13	8.1
Indiana	02/24/2024	*	32:25	5-11	.455	4-8	.500	3-3	1.000	1	6	7	3.8	4	1	0	0	0	17	8.4
at Iowa	02/27/2024	*	27:25	1-10	.100	0-5	.000	0-0	.000	3	4	7	3.9	2	1	0	0	0	2	8.2
at Minnesota	03/02/2024	*	32:18	2-9	.222	2-6	.333	0-0	.000	0	3	3	3.9	2	1	3	1	0	6	8.1
Maryland	03/10/2024	*	15:19	1-6	.167	0-5	.000	0-0	.000	0	3	3	3.8	4	0	0	0	0	2	7.9
Totals		31	819:29	82-240	.342	58-178	.326	24-30	.800	25	94	119	3.8	59	29	27	8	21	246	7.9

## 2023-24 NOTES

- Completed a dagger of a four-point play in the final minutes to seal Penn State's 83-74 win over Indiana (2/24) and highlight 17-point, seven-rebound performance.
- Nailed three go-ahead free throws in final seconds to highlight 13-point, eight-rebound performance in comeback win over #12 Illinois (2/21).
- Has scored in double figures in each of the last five games while shooting 47.1% from 3-point range (16-34).
- Was 5-for-6 from deep for 15 points against Michigan State (2/14).
- Tallied second-straight double-digit scoring game with 14 points and six rebounds in win over Iowa (2/8).
- Went off for season-best 19 points with the help of four 3-pointers while adding five rebounds and two steals in road win at Indiana (2/3).
- Pulled down a Big Ten-career best seven rebounds to go along with six points in road win at Rutgers (1/31).
- Made three 3-pointers to finish with nine points and two rebounds in win over #11/8 Wisconsin (1/18).
- Finished with 11 points and six rebounds in comeback victory over Ohio State (12/9).
- Had 11 points, a team-high eight rebounds and three assists against Butler (11/24).
- Tallied 12 points, four rebounds and an assist vs. St. Francis (Pa.) (11/14).
- Scored 12 points behind four 3-pointers in season opener vs. Delaware State (11/6).
- Begins first season at Penn State after playing in 60 games throughout freshman and sophomore seasons at Temple...Led the Owls in 3-point field goals in both years, drilling 141 triples at a 36.3 percent clip during his freshman and sophomore campaigns.



## SEASON/CAREER HIGHS

Points

 Season
 19 at Indiana (2/3/24)

 Big Ten
 19 at Indiana (2/3/24)

 Career
 35 vs. Del. St. (12/22/21)

#### Rebounds

 Season
 8, 2 times (last: 2/21/24)

 Big Ten
 8 vs. Illinois (2/21/24)

 Career
 11 at SMU (2/8/23)

#### Assists

 Season
 3 vs. Butler (11/24/23)

 Big Ten
 2, 3 times (last: 2/11/24)

 Career
 5 vs. St. John's (11/21/22)

#### Steals

 Season
 3 vs. VCU (11/26/23)

 Big Ten
 2.5 times (last: 2/21/24)

 Career
 4.2 times (last: 11/11/22)

#### Blocks

 Season
 2 vs. Illinois (2/21/24)

 Big Ten
 2 vs. Illinois (2/21/24)

 Career
 2, 7 times (last: 2/21/24)

#### FG Made

 Season
 5, 5 times (last: 2/24/24)

 Big Ten
 5, 5 times (last: 2/24/24)

 Career
 12 vs. Del. St. (12/22/21)

#### FG Attempted

 Season
 14 at Nebraska (2/17/24)

 Big Ten
 14 at Nebraska (2/17/24)

 Career
 18 vs. Del. St. (12/22/21)

#### 3FG Made

 Season
 5 vs. Mich. St. (2/14/24)

 Big Ten
 5 vs. Mich. St. (2/14/24)

 Career
 10 vs. Del. St. (12/22/21)

#### 3FG Attempted

Geason	9, 2 times (last: 12/6/23)
	9 at Maryland (12/6/23)
	16 vs. Del. St. (12/22/21)

#### FT Made

Se

Bi

Ca

eason	5, 2 times (last: 2/8/24)
g Ten	5, 2 times (last: 2/8/24)
areer	5, 3 times (last: 2/8/24)

#### FT Attempted

 Season
 6 vs. Iowa (2/8/24)

 Big Ten
 6 vs. Iowa (2/8/24)

 Career
 6, 2 times (last: 2/8/24)

### Minutes

 Season
 36 vs. Bucknell (12/2/23)

 Big Ten
 35 at NWestern (2/11/24)

 Career
 43 at Cincinnati (2/22/23)

# **33 ANDY CHRISTOS**

Sr. • Guard • 6-5 • 186 lbs. Madison, N.J./Vermont Academy/Madison Major: Marketing

## **CAREER STATS**

				Field G	ioals	3-Poir	nt	F-Thr	ows	F	Rebo	ound	5						Sco	Scoring	
SEASON	TEAM	GP-GS	MIN/AVG	FG-FGA	FG%	3FG-3FGA	3FG%	FT-FTA	FT%	OFF	DEF	тот	AVG	PF-FO	A	то	BLK	STL	PTS	AVG	
2021-22	PSU	4-0	9/2.3	0-1	.000	0-1	.000	0-0	.000	0	1	1	0.3	1-0	0	0	0	0	0	0.0	
2022-23	PSU	2-0	3/1.7	0-1	.000	0-1	.000	0-0	.000	0	0	0	0.0	0-0	0	0	0	0	0	0.0	
2023-24	PSU	5-0	8/1.5	0-0	.000	0-0	.000	0-0	.000	0	3	3	0.6	1-0	0	0	0	0	0	0.0	
тоти	AL	11-0	20/1.8	0-2	.000	0-2	.000	0-0	.000	0	4	4	0.4	2-0	0	0	0	0	0	0.0	

## 2023-24 GAME-BY-GAME STATS

			Tota	al	3-Point	ers	Free th	rows	I	Rebo	unds	5								
Opponent	Date	GS	MIN	FG-FGA	РСТ	3FG-3FGA	РСТ	FT-FTA	PCT	OFF	DEF	тот	AVG	PF	A	то	BLK	STL	PTS	AVG
Delaware St.	11/06/2023		00:33	0-0	.000	0-0	.000	0-0	.000	0	0	0	0.0	0	0	0	0	0	0	0.0
Saint Francis (PA)	11/14/2023		01:58	0-0	.000	0-0	.000	0-0	.000	0	1	1	0.5	1	0	0	0	0	0	0.0
Morehead St.	11/17/2023		01:51	0-0	.000	0-0	.000	0-0	.000	0	0	0	0.3	0	0	0	0	0	0	0.0
Rider	12/29/2023		01:21	0-0	.000	0-0	.000	0-0	.000	0	0	0	0.3	0	0	0	0	0	0	0.0
Maryland	03/10/2024		01:49	0-0	.000	0-0	.000	0-0	.000	0	2	2	0.6	0	0	0	0	0	0	0.0
Totals	Totals 0 07:3				.000	0-0	.000	0-0	.000	0	3	3	0.6	1	0	0	0	0	0	0.0

## 2023-24 NOTES

- Pulled down career-best two rebounds in Senior Night win over Maryland (3/10).
- Enters fourth season as a walk-on with Penn State...Has seen action in 11 career games...Twotime Academic All-Big Ten selection.



SEASON/CAREER HIGHS
Points
Season –
Big Ten –
Career -
Rebounds
Season 2 vs. Maryland (3/10/24)
Big Ten 2 vs. Maryland (3/10/24)
Career 2 vs. Maryland (3/10/24)
Assists
Season –
Big Ten –
<u>Career</u> –
Steals
Season –
Big Ten -
Career –
Blocks
Season –
Big Ten –
Career -
FG Made
Season –
Big Ten -
Career –
FG Attempted
Season
Big Ten – Career 1, 2 times (last: 12/18/22)
3FG Made
Season –
Big Ten –
Career –
3FG Attempted
Season -
Big Ten
<u>Career 1, 2 times (last: 12/18/22)</u>
FT Made
Season –
Big Ten –
Career
FT Attempted
Season –
Big Ten
Career –
Minutes
Season 1 vs. St. Francis (11/14/23)
Big Ten 3 vs. Nebraska (2/27/22)
Career 3 vs. Nebraska (2/27/22)

## PAGE 30 | GAME 32 | PENN STATE VS. MICHIGAN - BIG TEN TOURNAMENT FIRST ROUND

## EXHIBITION: Penn State 68, Robert Morris 58

Oct. 27, 2023 - UPMC Events Center - Moon Township, Pa.

## GAME 1: Penn State 79, Delaware State 45

Nov. 6, 2023 - Bryce Jordan Center - University Park, Pa.

6 19-66 1-16 6-7 17 22 39 16 14 45 7 23 11 3 7 -34

TP AS TO ST Blocks

 I
 I
 I
 I
 I
 I
 O
 P20

 1
 1
 1
 0
 0
 -20
 -19

 5
 0
 0
 0
 -22
 3
 1
 -21

 8
 3
 0
 1
 -20
 1
 -20
 -20
 -20
 -20
 -20
 -4
 1
 1
 0
 1
 -31
 1
 0
 1
 -31
 1
 0
 1
 -31
 -1
 1
 -1
 -1
 -1
 -1
 -1
 -1
 -1
 -1
 -1
 -1
 -1
 -1
 -1
 -1
 -1
 -1
 -1
 -1
 -1
 -1
 -1
 -1
 -1
 -1
 -1
 -1
 -1
 -1
 -1
 -1
 -1
 -1
 -1
 -1
 -1
 -1
 -1
 -1
 -1
 -1
 -1
 -1
 -1
 -1
 -1
 -1
 -1
 -1
 -1
 -1</td

Technical Fouls::NONE

0

45

AS TO ST BIOCKS BS BA

0

Period by Period Scoring 1st 2nd TOT

DSU 18 27

**PSU** 39 40 79

16 79 13 21 11 7 3 34 Technical Fouls::NON

**19 By P** 8-27 1-7 1-1

g By F 13-29

44.8

35.3%

87.5% 53.8% 40.0% 46.2%

49.1% 37.5% 61.9%

FG%

GM FG% 3PT% FT%

 \*\*
 FG%
 13-29

 3PT%
 6-17

 FT%
 7-8

 and FG%
 14-26

 3PT%
 6-15

 FT%
 6-13

 IM FG%
 27-55

 3PT%
 12-32

 FT%
 13-21

29.6

14.3% 100%

28.2% 0.0% 83.3% 28.8% 6.3% 85.7% 19-66 1-16 M FG% 3PT% FT% 6-7

FG% 3PT% FT%

nd FG% 11-39 3PT% 0-9 FT% 5-6

Penn St 68 Record: 0-0	Delaware St 45 Record: 0-1
No. Name         No. Name	FO. Name         FG         3P         FT         Rebounds         FOUL         TT         Ass         TAG         TT         Ass         TC         TT         Ass         TT         Ass         TT         Ass         TT         Ass         TT         Ass         TC         TT         Ass         TC         TT         Ass         TC         TT         Ass         TC         TC         Ass
Boot Morris - 58         Record: 0-0           NO. Name         FG         FG         Rebounds         Four         No.         ST         Blocks         H           7         Alvaro Folgueiras         F1         950         0.5         0.2         0.0         0.5	Pen St. 79         Record: 1-0         Fit         Rebounds         Four         Part A         Rebounds         Four         Part A         Rebounds         Four         Part A         Rebounds         Four         Part A         Sounds         Four         Four
	Time with Lead         00:00         38:23         Bench         19         29         PSU         39
Nov. 10, 2023 - Bryce Jordan Center - University Park, Pa.           weigh - 65         Record: 0-2           No. Name         Min         Ma         Max         Max         Record: 0-2           32         Bube Momah         F         23:07         27         0.0         44:0         0.2         2         3         2         1         0.0         0.0         0.1         0.0	GAME 3: Penn State 83, St. Fran Nov. 14, 2023 - Bryce Jordan Center - Universit           Saint Francis (PA) - 53         Record: 0-4           Mo. Name         Min         Fd         3P         FT         Rebounds         Fouls         TP         As         TG           3 Miles Webb         F         0722         0-0         0-0         0         1         1         1         0         0         0         0         0         1         1         2         0         0         0         0         1         1         2         4         0         0         0         0         0         1         1         2         3         3         3         3         3         3         3         3         3         3         3         3         3         3         4         4         4         2         2         2         1         1         0         4         2         2         2         2         0         1         1         2         1         4         4         4         4         4         4         4         4         4         4         4         4         4         4         2         2<
No. Name	Nov. 14, 2023 -         Bryce Jordan Center - University           Saint Francis (PA) - 53         Record: 0-4           No. Name         Min         FG         PA         FT         Rebounds         Fer bit         TP         As         TO           3         Miles Webb         F         0722         0-0         0-0         0         1         1         1         0         0         0           21         Gestin Liberis         F         1822         2-6         0-0         0-0         1         1         1         0         0         2         0         4         0         2         0         0         0         1         1         1         0         0         0         1         1         1         0         0         0         1         1         1         0         0         0         1         1         1         0         0         0         1         1         1         0         0         0         1         1         1         0         0         0         1         1         1         0         0         0         1         1         1         0         0         0 <t< td=""></t<>

## Penn State 83, St. Francis (Pa.) 53

3 - Bryce Jordan Center - University Park, Pa.

		Francis (PA) - 5		Т	Ties	FG	3P	FT	Rel	oour	ehr	Fou	le					Blo	cks		Г	Shootir	ng By Pe	riod
	NO.	Name			Min	M-A	M-A	M-A		DR		PF		TP	AS	то	ST	BS	BA	+/-	1 <sup>5</sup>	FG%	7-25	28.09
	3	Miles Webb	F	F١	07:22	0-0	0-0	0-0	0	1	1	1	1	0	0	0	0	0	0	-7	Ľ	3PT%	1-10	10.09
	21	Gestin Liberis	: F	F	18:22	2-6	0-0	0-0	1	1	2	2	0	4	0	2	0	0	1	-20		FT%	3-4	75%
	0	Cam Gregory	, C	3 i	27:23	2-10	2-4	0-0	1	4	5	2	1	6	0	2	0	1	0	-30	2 <sup>n</sup>	d FG%	14-35	40.09
	11	Chris Moncrie	ef C	3 i	24:22	0-4	0-1	3-4	1	2	3	0	3	3	3	2	0	1	1	-25		3PT%	4-9	44.49
	23	Wisler Sanon		G i	23:51	2-7	0-2	0-0	1	5	6		4	4	4	6	0	0	0	-24		FT%	3-4	75%
	4		, Jr.		13:48	2-5		0-0	1	1	2		0	4	2	2	0	0	0	-16	GI	I FG%	21-60	35.0%
	5				23:40	3-8		0-0	3	3	6	-	1	6	2	0	0	0	0	-10		3PT%	5-19	26.39
		Aidan Harris			10:06	2-3		0-0	0	1	1		1	4	0	1	0	0	1	-10		FT%	6-8	75.0%
		Aaron Talbert			17:40	0-4		0-0	2	1	3		2	0	1	1	0	1	0	-7		Dead	Ball Rebo	unds: 1,
		Bobby Rosen	berger		18:44	7-10		2-2	5	3	8			19	1	0	1	0	0	1				
	1	Braylen Blue			06:17	0-1	0-1	0-0	0	0	0		0	0	0	0	0	0	0	-2				
		Aaron Humph	nries, Jr.	(	08:25	1-2	0-1	1-2	0	0	0	1	1	3	0	1	0	0	0	0				
	Tear								1	2	3			0		3								
	Tota	lls				21-6	5-19	6-8	16	24	40	20	15	53	13	20	1	3	3	-30				
															T	echr	nical	Fou	Is::N	ONE				
	Penn	St 83			Rec	cord: 3	-0																	
L						FG	3P	FT	R	ebo	unds	Fo	uls	тр	AS	-	ST	Ble	ocks			Shootin	ng By Pe	riod
	NO.	Name			Min	M-A	M-A	M-A	OF	DR	то	r PF	FD	IP	AS	10	si	BS	BA	+/-	18	FG%	17-31	54.8%
	22	Qudus Wahat	o F	F 1	18:35	4-5	0-0	4-4	2	4	6	3	2	12	0	0	0	2	0	17		3PT%	5-13	38.5%
	24	Zach Hicks	F	F 2	20:32	4-10	3-8	1-1	2	2	4	2	2	12	1	1	0	0	0	25		FT%	7-10	70%
	0	Kanye Clary	G	3 2	28:07	6-12	2-6	0-0	0	1	1	0	1	14	3	2	1	0	0	28	2 <sup>n</sup>	d FG%	12-35	34.3%
	1				24:09	4-9	1-4	2-2	1	3	4	2	1	11	4	1	3	0	0	23		3PT%	2-15	13.3%
		Nick Kern	G	3 2	22:45	2-6	0-1	2-2			5	1	3	6	2	1	1	1	1	16		FT%	11-13	84.6%
	4	Puff Johnson			15:40	2-4	1-2	1-3	3		4	1	2	6	0	0	0	0	0	19	GI	IFG%	29-66	43.9%
	2	D'Marco Duni	n	1	17:25	3-7	0-1	1-2	1	2	3	3	1	7	0	0	0	0	1	4		3PT%	7-28	25.0%
	11	Leo O'Boyle		11	15:15	1-5	0-3	2-2	1	0	1	2	3	4	1	0	0	0	0	2		FT%	18-23	78.3%
	5	Jameel Brown		0	06:11	0-0	0-0	0-0	0	0	0	0	0	0	0	0	0	0	0	11		Dead	Ball Rebo	unds: 2,
	21	Jameel Brown RayQuawndis	Mitchell	1	06:11 13:56	0-3	0-0 0-2	3-4	0	0	2	0 0	0 3	0 3	0 1	2	1	0	1	16		Dead	Ball Rebo	unds: 2,
	21 14	Jameel Brown RayQuawndis Demetrius Lill	s Mitchell ey	1	06:11 13:56 10:44	0-3 3-3	0-0 0-2 0-0	3-4 2-3	0 0 4	0 2 1	2	0 0 0	0 3 2	0 3 8	0 1 0	2 0	1	0	1 0	16 7		Dead	Ball Rebo	unds: 2,
	21 14 6	Jameel Brown RayQuawndis Demetrius Lill Bragi Gudmun	s Mitchell ey	11	06:11 13:56 10:44 02:45	0-3 3-3 0-2	0-0 0-2 0-0 0-1	3-4 2-3 0-0	0 0 4 0	0 2 1 0	2 5 0	0 0 0	0 3 2 0	0 3 8 0	0 1 0 0	2 0 1	1 1 0	0 0 0	1 0 0	16 7 -6		Dead	Ball Rebo	unds: 2,
	21 14 6 15	Jameel Brown RayQuawndis Demetrius Lill Bragi Gudmun Dan Conlan	s Mitchell ey ndsson	( 1 1 0 0	06:11 13:56 10:44 02:45 01:58	0-3 3-3 0-2 0-0	0-0 0-2 0-0 0-1 0-0	3-4 2-3 0-0 0-0	0 0 4 0 0	0 2 1 0 0	2 5 0 0	0 0 0 0	0 3 2 0	0 3 8 0 0	0 1 0 0	2 0 1 0	1 1 0 0	000000000000000000000000000000000000000	1 0 0	16 7 -6		Dead	Ball Rebo	unds: 2,
	21 14 6 15 33	Jameel Brown RayQuawndis Demetrius Lill Bragi Gudmun Dan Conlan Andy Christos	s Mitchell ey ndsson	1 1 0 0	06:11 13:56 10:44 02:45	0-3 3-3 0-2	0-0 0-2 0-0 0-1	3-4 2-3 0-0	0 0 4 0 0 0	0 2 1 0 0	2 5 0 0	0 0 0	0 3 2 0	0 3 8 0 0 0	0 1 0 0	2 0 1 0 0	1 1 0	0 0 0	1 0 0	16 7 -6		Dead	Ball Rebo	unds: 2,
	21 14 6 15 33 Tear	Jameel Brown RayQuawndis Demetrius Lill Bragi Gudmun Dan Conlan Andy Christos n	s Mitchell ey ndsson	1 1 0 0	06:11 13:56 10:44 02:45 01:58	0-3 3-3 0-2 0-0 0-0	0-0 0-2 0-0 0-1 0-0 0-0	3-4 2-3 0-0 0-0 0-0	0 4 0 0 0	0 2 1 0 0 1 3	2 5 0 0 1 4	0 0 0 0 1	0 3 2 0 0 0	0 3 8 0 0 0 0	0 1 0 0 0 0	2 0 1 0 0 0	1 1 0 0 0	0 0 0 0 0 0	1 0 0 0	16 7 -6 -6 -6		Dead	Ball Rebo	unds: 2,
	21 14 6 15 33	Jameel Brown RayQuawndis Demetrius Lill Bragi Gudmun Dan Conlan Andy Christos n	s Mitchell ey ndsson	1 1 0 0	06:11 13:56 10:44 02:45 01:58	0-3 3-3 0-2 0-0	0-0 0-2 0-0 0-1 0-0 0-0	3-4 2-3 0-0 0-0	0 4 0 0 0	0 2 1 0 0	2 5 0 0 1 4	0 0 0 0 1	0 3 2 0	0 3 8 0 0 0	0 1 0 0	2 0 1 0 0	1 1 0 0	000000000000000000000000000000000000000	1 0 0	16 7 -6		Dead	Ball Rebo	unds: 2,
	21 14 6 15 33 Tear	Jameel Brown RayQuawndis Demetrius Lill Bragi Gudmun Dan Conlan Andy Christos n	s Mitchell ey ndsson	1 1 0 0	06:11 13:56 10:44 02:45 01:58	0-3 3-3 0-2 0-0 0-0	0-0 0-2 0-0 0-1 0-0 0-0	3-4 2-3 0-0 0-0 0-0	0 4 0 0 0	0 2 1 0 0 1 3	2 5 0 0 1 4	0 0 0 0 1	0 3 2 0 0 0	0 3 8 0 0 0 0	0 1 0 0 0 0 0	2 0 1 0 0 0 8	1 1 0 0 0 7	0 0 0 0 0 3	1 0 0 0 0 3	16 7 -6 -6 -6		Dead	Ball Rebo	unds: 2,
	21 14 6 15 33 Tear	Jameel Brown RayQuawndis Demetrius Lill Bragi Gudmun Dan Conlan Andy Christos n	s Mitchell ey ndsson	1 1 0 0	06:11 13:56 10:44 02:45 01:58	0-3 3-3 0-2 0-0 0-0 29-66	0-0 0-2 0-0 0-1 0-0 0-0 7-28	3-4 2-3 0-0 0-0 0-0	0 4 0 0 0 1 3 16	0 2 1 0 0 1 3 3 24	2 5 0 1 4 40	0 0 0 1 15	0 3 2 0 0 0 20	0 3 8 0 0 0 0 83	0 1 0 0 0 12 T	2 0 1 0 0 0 8 echr	1 1 0 0 0 7	0 0 0 0 0 7 0	1 0 0 0 3	16 7 -6 -6 -6 30		Dead	Ball Rebo	unds: 2,
	21 14 6 15 33 Tear <b>Tota</b>	Jameel Brown RayQuawndis Demetrius Lill Bragi Gudmun Dan Conlan Andy Christos n Is	s Mitchell ey ndsson s SFU		06:11 13:56 10:44 02:45 01:58 01:58 01:58	0-3 3-3 0-2 0-0 0-0 29-66	0-0 0-2 0-0 0-1 0-0 0-0 5 7-28	3-4 2-3 0-0 0-0 0-0 18-2	0 4 0 0 0 1 3 16	0 2 1 0 1 3 3 24	2 5 0 1 4 40	0 0 0 1 15	0 3 2 0 0 0 20	0 3 8 0 0 0 0 83	0 1 0 0 0 12 T	2 0 1 0 0 8 echr	1 1 0 0 7 7 nical	0 0 0 0 3 Fou	1 0 0 0 3	16 7 -6 -6 -6 30		Dead	Ball Rebo	unds: 2,
	21 14 6 15 33 Tear Tota	Jameel Brown RayQuawndis Demetrius Lill Bragi Gudmuu Dan Conlan Andy Christos m Is	s Mitchell ey ndsson s SFU 0 (1 <sup>st</sup> 20:00)	( 1 1 ( ( ( ( ) ( ) ( ) ( ) ( ) ( ) ( )	06:11 13:56 10:44 02:45 01:58 01:58 01:58	0-3 3-3 0-2 0-0 0-0 29-66	0-0 0-2 0-0 0-1 0-0 0-0 0-0 5 7-28 Points Turno	3-4 2-3 0-0 0-0 0-0 18-2	0 4 0 0 0 1 3 16	0 2 1 0 1 3 6 24 SF 8	2 5 0 1 4 40	0 0 0 1 15 <b>SU</b> 28	0 3 2 0 0 0 20	0 3 8 0 0 0 0 83	0 1 0 0 0 12 T	2 0 1 0 0 8 echr	1 1 0 0 0 7	0 0 0 0 0 7 0	1 0 0 0 3	16 7 -6 -6 -6 30		Dead	Ball Rebo	unds: 2,
	21 14 6 15 33 Tear Tota Bigg	Jameel Brown RayQuawndis Demetrius Lill Bragi Gudmuu Dan Conlan Andy Christos m Is gest lead t Scoring Run	S         Mitchell           ey         Indesson           s         Image: S           0 (1 <sup>st</sup> 20:00)         Image: Total S           7(2 <sup>nd</sup> 0:21)         Image: Total S	( 1 1 ( ( ( ( ) ( ) ( ) ( ) ( ) ( ) ( )	06:11 13:56 10:44 02:45 01:58 01:58 01:58	0-3 3-3 0-2 0-0 0-0 29-66	0-0 0-2 0-0 0-1 0-0 0-0 7-28 Points Turno Paint	3-4 2-3 0-0 0-0 18-2 18-2	0 4 0 0 1 3 16	0 2 1 0 0 1 3 3 24 SF 8 8 26	2 5 0 1 4 40	0 0 0 1 15 <b>SU</b> 28 38	0 3 2 0 0 0 0 20	0 3 8 0 0 0 83	0 1 0 0 0 12 T 5 5 9	2 0 1 0 0 8 echr Peric t 2	1 1 0 0 7 7 nical	0 0 0 0 3 Fou	1 0 0 0 3 0 1 1 5 ::N	16 7 -6 -6 -6 30		Dead	Ball Rebo	unds: 2,
	21 14 6 15 33 Tear Tota Bigg Best	Jameel Brown RayQuawndis Demetrius Lill Bragi Gudmuu Dan Conlan Andy Christos m Is gest lead I Scoring Run I Changes	s Mitchell           ey           ndsson           s           0 (1 <sup>st</sup> 20:00)           7(2 <sup>nd</sup> 0:21)	() 1 1 () () () () () () () () () () () () ()	06:11 13:56 10:44 02:45 01:58 01:58 01:58	0-3 3-3 0-2 0-0 0-0 29-66	0-0 0-2 0-0 0-1 0-0 0-0 7-28 <b>Points</b> <b>Turno</b> <b>Paint</b> Secon	3-4 2-3 0-0 0-0 18-2 18-2 s from vers	0 0 4 0 0 0 0 1 1 3 16	0 2 1 0 0 1 3 3 24 <b>SF</b> 8 8 26 8 8	2 5 0 0 1 4 4 40	0 0 0 1 15 <b>SU</b> 28 38 22	0 3 2 0 0 0 0 20	0 3 8 0 0 0 0 83	0 1 0 0 0 12 T	2 0 1 0 0 8 echr Peric t 2	1 1 0 0 7 7 nical	0 0 0 0 3 Fou	1 0 0 0 3 0 1 1 5 ::N	16 7 -6 -6 -6 30		Dead	Ball Rebo	unds: 2,
	21 14 6 15 33 Tear Tota Bigg Best Leac	Jameel Brown RayQuawndis Demetrius Lill Bragi Gudmuu Dan Conlan Andy Christos m Is gest lead t Scoring Run	S         Mitchell           ey         Indesson           s         Image: S           0 (1 <sup>st</sup> 20:00)         Image: Total S           7(2 <sup>nd</sup> 0:21)         Image: Total S	() 1 1 () () () () () () () () () () () () ()	06:11 13:56 10:44 02:45 01:58 01:58 01:58	0-3 3-3 0-2 0-0 0-0 29-66	0-0 0-2 0-0 0-1 0-0 0-0 7-28 Points Turno Paint	3-4 2-3 0-0 0-0 18-2 18-2 s from vers	0 0 4 0 0 0 0 1 1 3 16	0 2 1 0 0 1 3 3 24 SF 8 8 26	2 5 0 0 1 4 40	0 0 0 1 15 <b>SU</b> 28 38	0 3 2 0 0 0 0 20 <b>Pe</b>	0 3 8 0 0 0 83	0 1 0 0 0 12 T 5 5 9	2 0 1 0 0 8 echr Peric t 2	1 1 0 0 7 7 nical	0 0 0 0 3 Fou TO	1 0 0 0 3 Ils::N	16 7 -6 -6 -6 30		Dead	Ball Rebo	unds: 2,

GAME 4: Penn State 74, Morehead State 51 Nov. 17, 2023 - Bryce Jordan Center - University Park, Pa.

#### GAME 5: #12 Texas A&M 89, Penn State 77 Nov. 23, 2023 - State Farm Field House - Kissimmee, Fla. ESPN Events Invitational

Iorehead St 51		Record: 2													P
NO. Name	Mi	FG M-A	3P M-A	FT M-A	Rebound OR DR T		IS FD TP	AS TO	о ст	Block BS B		Shoot 1 <sup>st</sup> FG%	ting By P 11-23	eriod 47.8%	
22 Riley Minix	F 22:5		0-3	1-2			4 7	1 3	0	1 1		1 <sup>54</sup> FG% 3PT%		47.8%	1
23 Dieonte Miles	F 24:4		0-0	0-0			0 4	0 2		2 (		FT%	1-4	25%	
2 Jordan Lathon	G 08:5		0-1	0-0			0 0	1 1		0 0		2 <sup>nd</sup> FG%	5-19	26.3%	
3 Drew Thelwell	G 33:5		1-5	2-2			2 7	3 4		0 0		3PT%	1-7	14.3%	
15 Kalil Thomas	G 36:0		3-6	1-2			2 14	0 3		0 1		FT%	14-20	70%	
4 Eddie Ricks III	28:		0-2	8-10			7 10	1 4		0 0		GM FG%	16-42	38.1%	
11 Trent Scott 5 Zach lyeyemi	20:5		0-1	1-4 2-4			3 5 2 2	0 7		1 1		3PT% FT%	4-18 15-24	22.2% 62.5%	
1 Jerone Morton	06:0		0-0	0-0			0 0	1 0		0 0				02.5% ounds: 5, 0	
12 George Marshall	12:2		0-0	0-0			0 2	0 2		0 0		Deat	a ball nebi	ounus: 5, 0	
leam 🛛					4 0	4	0	2							
Fotals		16-42	4-18	15-24	6 36 4	42 27 3	20 51	7 29 Tech		4 3 Fouls:	3 -23 :NONE				
enn St 74		Record: 4	-0 3P	FT	Reboun	ds Fou	ulo.			Block		Shool	ting By P	oriod	2
NO. Name	Mi		M-A	M-A			FD TP	AS TO	D ST	BS E	- +/-	1 <sup>st</sup> FG%	10-33	30.3%	
22 Qudus Wahab	F 23:		0-0	10-13		12 3	7 14	1 0			0 23	3PT%	1-9	11.1%	
24 Zach Hicks	F 21:0		1-4	0-0		2 4	0 3	0 1			1 25	FT%	16-19	84.2%	
0 Kanye Clary	G 26:		0-2	8-9		4 0	7 14	2 2			1 32	2 <sup>nd</sup> FG%	9-31	29.0%	
1 Ace Baldwin Jr. 3 Nick Kern	G 31:2		1-5	3-5 0-0		5 1 5 1	4 12 0 4	4 2		0	1 17 1 20	3PT%	5-16	31.3%	
2 D'Marco Dunn	13:3		0-0	0-0		0 0	0 2	0 0			0 1	FT% GM FG%	14-19 19-64	73.7% 29.7%	
11 Leo O'Boyle	12:2		1-1	0-0		2 2	1 3	0 2			0 0	GM FG% 3PT%		29.7%	
4 Puff Johnson	16:1		0-2	2-2		0 4	2 4	0 0			0 -2	FT%	30-38	78.9%	
5 Jameel Brown	11:0	09 3-7	3-6	0-0		0 2	0 9	0 0	) 2		0 -3	Dear	d Ball Reb	ounds: 3, 0	
21 RayQuawndis Mitc			0-1	7-9		2 2	6 7	0 0			0 7				
14 Demetrius Lilley	05:3		0-1	0-0		2 1	0 2	0 0			0 4				
<ol> <li>Bragi Gudmundsso</li> <li>Dan Conlan</li> </ol>	on 01:5 01:5		0-0 0-1	0-0 0-0		1 0 0 0	0 0	1 0			0 -3 0 -3				
33 Andy Christos	01:		0-1	0-0		0 0	0 0	0 0			0 -3				
Feam	01.	0.0	0.0	0-0		3	0	0 0		0	5 -5				
Fotals		19-64	6-25	30-38	14 24 3	38 20	27 74	10 8 Tech		3 · Fouls:	4 23 :NONE				
N	ISU F	PSU	Point	ts from	n MSU	JPSU	Derit				_				
Biggest lead 4 (1s	<sup>#</sup> 11:16) 27 (2	<sup>nd</sup> 2:29)		overs	2	32	Perio	d by Pe		TOT	1				
		<sup>id</sup> 16:52)	Paint		22	20		151	2nd	101	-				
ead Changes	2	10.0L)		nd Ch		20	MSU	<b>J</b> 26	25	51					
Times Tied	3			Break		14					1				
	3:04 3	3:50	Benc		19		PSU	37	37	74	1				
SAME 6: I	Butle	er 8	8,	Pe	enn S	Sta	ite	78	8						
lov. 24, 202:	3 - Sta	te Fa	<b>8,</b>	<b>Pe</b> Fiel	e <b>nn</b> ( d Hou	Sta	<b>ite</b> Kis:	<b>78</b> simr	nee	e, Fli	a.				Ν
lov. 24, 2023 SPN Events 1	3 - Sta Invitati	te Fa onal	arm	<b>Pe</b> Fiel	e <b>nn</b> ( d Hou	Sta	<b>ite</b> Kis:	<b>78</b> simr	nee	e, Fl	a.				
lov. 24, 2023 SPN Events 3 enn St 78	3 - Sta Invitati	te Fa onal Record: 4	-2 3P	Fiel	d Hou Rebound	ISC -	Kis:	78 simr	nee	Blocks	3 +/-		ing By Pe		N E
OV. 24, 2023 SPN Events I enn St 78 NO. Name	3 - Sta Invitati	te Fa onal Record: 4 FG n M-A	arm -2	Fiel	d Hou	ISE -	Kis:	simr	nee		₿ +/-	Shoot 1 <sup>st</sup> FG% 3PT%	16-35	45.7%	ľ E
ov. 24, 2023 SPN Events I enn St 78 NO. Name 22 Qudus Wahab	3 - Sta Invitati	te Fa onal Record: 4 FG M M-A 04 1-3	-2 -2 M-A	Fiel	Rebound	ISE -	Kis	Simr	nee st	Blocks	<sup>8</sup> +/- −6	1 <sup>st</sup> FG%			l E
ov. 24, 2023 SPN Events enn St 78 NO. Name 22 Oudus Wahab 24 Zach Hicks 0 Kanye Clary	3 - Sta Invitati Mii F 22: F 28: G 34:	te Fa onal Record: 4 FG M-A 04 1-3 18 4-7 52 13-22	-2 -2 M-A 0-0 3-5	Fiel	<b>Rebound</b> or DR TO 5 2 7 2 6 8 1 4 5	ISE -	Kis <b>b</b> <b>TP</b> 2 3 11 2 28	AS TO 1 0 3 2 3 2	ST 1	Blocks BS BA	-6 -4	1 <sup>st</sup> FG% 3PT%	16-35 4-12	45.7% 33.3%	l E
ov. 24, 2023 SPN Events enn St 78 NO. Name 22 Oudus Wahab 24 Zach Hicks 0 Kanye Clary 1 Ace Baldwin Jr.	3 - Sta Invitati Mii F 22: F 28: G 34: G 31: G 31:	te Fa onal Record: 4 FG M-A 1-3 18 4-7 52 13-22 13 4-12		Fiel	Rebound or DR TO 5 2 7 2 6 8 1 4 5 0 1 1	ISE -	Kis <b>b</b> <b>TP</b> 2 3 0 11 2 28 2 15	AS TO 1 0 3 2 3 2 1 2	<b>ST</b> 1 2 0	Blocks BS BA 1 0 0 0 0 0 0 0	-6 -6 -4 -5 -16	1 <sup>st</sup> FG% 3PT% FT% 2 <sup>nd</sup> FG% 3PT%	16-35 4-12 3-4 15-36 6-19	45.7% 33.3% 75% 41.7% 31.6%	l E
ov. 24, 2023           SPN Events           enn SL - 78           No. Name           22 Oudus Wahab           24 Zach Hicks           0 Kanye Clary           1 Ace Baldwin Jr.           3 Nick Kern	3 - Sta Invitati F 22: G 34: G 31: G 25:	te Fa onal Record: 4 FG M 44 1-3 18 4-7 13-22 13 4-12 19 6-9		Fiel M-A 1-2 0-0 0-0 4-4 0-0	Rebound         Rebound           or         DR         TO           5         2         7           2         6         8           1         4         5           0         1         1           2         3         5	ISE -	Kis <b>s</b> <b>p</b> <b>TP</b> 2 3 0 11 2 28 2 15 2 12	AS TO 1 0 3 2 3 2 1 2 1 4	<b>ST</b> 1 0 2 0 1	Blocks BS BA 1 0 0 0 0 0 0 0 0 1	<b>3</b> +/- -6 -4 -5 -16 -19	1 <sup>st</sup> FG% 3PT% FT% 2 <sup>nd</sup> FG% 3PT% FT%	16-35 4-12 3-4 15-36 6-19 3-4	45.7% 33.3% 75% 41.7% 31.6% 75%	l E
No.         24,2023           SPN Events         3           em St 78         3           NO.         Name           22         Qudus Wahab           24         Zach Hicks           0         Kachy Eclary           1         Ace Baldwin Jr.           3         Nick Kern           4         Puff Johnson	3 - Sta Invitati F 22:0 F 28:0 G 31:2 G 31:2 G 25:0 21:0	te Fa onal Record: 4 FG n M-A 04 1-3 18 4-7 52 13-22 13 4-12 19 6-9 15 1-5	-2 3P M-A 0-0 3-5 2 2-8 3-8 0-0 1-2	Fiel	<b>Rebound</b> <b>Rebound</b> <b>DR DR TO</b> <b>5</b> 2 7 2 6 8 1 4 5 0 1 1 2 3 5 1 1 2	ISE -	Kiss <b>b</b> <b>b</b> <b>c</b> <b>c</b> <b>c</b> <b>c</b> <b>c</b> <b>c</b> <b>c</b> <b>c</b>	AS TO 1 0 3 2 3 2 1 2 1 4 0 0	<b>ST</b> 1 0 2 0 1 0	Blocks BS BA 1 0 0 0 0 0 0 0 0 1 0 1	<b>*</b> +/- -6 -4 -5 -16 -19 -12	1 <sup>st</sup> FG% 3PT% FT% 2 <sup>nd</sup> FG% 3PT% FT% GM FG%	16-35 4-12 3-4 15-36 6-19 3-4 31-71	45.7% 33.3% 75% 41.7% 31.6% 75% 43.7%	l E
ov. 24, 2023           SPN Events           senn st 78           VO. Name           22           22           Jothus Wahab           24           Zach Hicks           0           Araye Clary           1           Ace Baldwin J.r.           3           Nick Kern           4           Pulf Johnson           1           Leo OBoyle	3 - Sta Invitati F 22:0 F 28:0 G 34:5 G 31:2 G 25:3 21:0 14:0	te Fa onal Record: 4 FG n M-A 04 1-3 18 4-7 52 13-22 13 4-12 39 6-9 15 1-5 19 1-4	-2 -2 -2 -2 -2 -2 -2 -2 -2 -2 -2 -2 -2 -	Fiel	<b>Rebound</b> <b>Rebound</b> <b>DR DR TO</b> <b>5</b> 2 7 2 6 8 1 4 5 0 1 1 2 3 5 1 1 2 0 1 1	ISE - IS Foul DT PF F 7 2 2 3 1 0 5 1 2 1 3 2 2 2 1 1 3 0	Kiss <b>b</b> <b>b</b> <b>c</b> <b>c</b> <b>c</b> <b>c</b> <b>c</b> <b>c</b> <b>c</b> <b>c</b>	AS TO 1 0 3 2 3 2 1 2 1 4 0 0 0 0	<b>ST</b> 1 0 2 0 1 0 0 0	Blocks BS BA 1 0 0 0 0 0 0 0 0 1 0 1 0 0	* +/- -6 -4 -5 -16 -19 -12 -1	1 <sup>st</sup> FG% 3PT% FT% 2 <sup>nd</sup> FG% 3PT% GM FG% 3PT%	16-35 4-12 3-4 15-36 6-19 3-4 31-71 10-31	45.7% 33.3% 75% 41.7% 31.6% 75% 43.7% 32.3%	l E
No.         24,2023           SPN Events         3           enn St 78         3           VO.         Name           22         Oudus Wahab           24         Zach Hicks           0         Kanye Clary           1         Ace Baldwin Jr.           3         Nick Kern           4         Puff Johnson           11         Leo O'Boyle           2         D'Marco Dunn	3 - Sta Invitati F 22:0 F 28:0 G 34:3 G 31:4 G 25:3 21:0 14:0 14:0	<b>Record: 4</b> <b>FG</b> <b>N</b> <b>MA</b> 04 1-3 18 4-722 13 4-12 19 6-9 15 1-5 19 1-4 57 1-7	-2 3P M-A 0-0 3-5 2-8 3-8 0-0 1-2 1-4 0-3	Fiel FT M-A 1-2 0-0 0-0 4-4 0-0 1-2 0-0 0-0 0-0	Rebound           OR         DR         TC           5         2         7           2         6         8           1         4         5           0         1         1           2         3         5           1         1         2           0         1         1           2         3         5           1         1         2           0         1         1           2         2         4	ISE - IS Foul DT PF F 7 2 2 3 1 0 5 1 2 1 3 2 2 2 1 1 3 0 4 0 1	Kiss <b>b</b> <b>b</b> <b>c</b> <b>c</b> <b>c</b> <b>c</b> <b>c</b> <b>c</b> <b>c</b> <b>c</b>	AS TO 1 0 3 2 3 2 1 2 1 4 0 0 0 0 0 0	<b>ST</b> 1 0 2 0 1 0 1 0 1 0 1 0 1	Blocks BS BA 1 0 0 0 0 0 0 1 0 1 0 0 0 1 0 1	* +/- -6 -4 -5 -16 -19 -12 -1 5	1 <sup>st</sup> FG% 3PT% FT% 2 <sup>nd</sup> FG% 3PT% FT% GM FG% 3PT% FT%	16-35 4-12 3-4 15-36 6-19 3-4 31-71 10-31 6-8	45.7% 33.3% 75% 41.7% 31.6% 75% 43.7% 32.3% 75.0%	l E
No.         24,2023           SPN Events         3           em St 78         3           NO.         Name           22         Qudus Wahab           24         Zach Hicks           0         Kanye Clary           1         Ace Baldwin J.r.           3         Nick Kern           4         Puff Johnson           11         Leo O'Boyle           2         D'Marco Dunn           5         Jameel Brown	3 - Sta Invitati F 22:0 F 28:0 G 34:5 G 31:2 G 25:3 21:0 14:0	<b>Record: 4</b> <b>FG</b> <b>N</b> <b>MA</b> 04 1-3 18 4-722 13 4-12 19 6-9 15 1-5 19 1-4 57 1-7	-2 -2 -2 -2 -2 -2 -2 -2 -2 -2 -2 -2 -2 -	Fiel	Rebound           or DR DR TO           5         2           7         2           1         4           0         1           2         3           1         4           0         1           2         3           0         1           1         2           0         1           2         2           4         5           0         1           2         2           0         1           2         2	ISE -	Kiss <b>5</b> <b>7</b> <b>7</b> <b>7</b> <b>7</b> <b>7</b> <b>7</b> <b>7</b> <b>7</b>	AS TO 1 0 3 2 1 2 1 4 0 0 0 0 0 0 0 0	<b>ST</b> 1 0 2 0 1 0 0 0	Blocks BS BA 1 0 0 0 0 0 0 0 0 1 0 1 0 0	* +/- -6 -4 -5 -16 -19 -12 -1	1 <sup>st</sup> FG% 3PT% FT% 2 <sup>nd</sup> FG% 3PT% FT% GM FG% 3PT% FT%	16-35 4-12 3-4 15-36 6-19 3-4 31-71 10-31	45.7% 33.3% 75% 41.7% 31.6% 75% 43.7% 32.3% 75.0%	
No.         24,2023           SPN Events         3           enn St 78         3           No.         Name           22         Oudus Wahab           24         Zach Hicks           0         Kanye Clary           1         Ace Baldwin Jr.           3         Nick Kern           4         Puff Johnson           11         Leo O'Bayle           2         D'Marco Dunn           5         Jameel Brown           ream         1	3 - Sta Invitati F 22:0 F 28:0 G 34:3 G 31:4 G 25:3 21:0 14:0 14:0	<b>Record: 4</b> <b>FG</b> <b>N</b> <b>MA</b> 04 1-3 18 4-722 13 4-12 19 6-9 15 1-5 19 1-4 57 1-7	-2 3P M-A 0-0 2-2 2-2 3P M-A 0-0 3-5 2-2-8 3-6 0-0 1-2 1-4 0-3 0-1	Fiel	Rebound           OR         DR         TC           5         2         7           2         6         8           1         4         5           0         1         1           2         3         5           1         1         2           0         1         1           2         3         5           1         1         2           0         1         1           2         2         4	ISE - ISE Foul PF F 7 2 2 8 1 0 5 3 2 2 2 1 1 3 0 4 0 1 0 0 0 3	Kiss <b>b</b> <b>TP</b> 2 3 0 11 2 28 2 15 2 12 1 4 0 3 1 2 0 0 0	AS TO 1 0 3 2 3 2 1 2 1 4 0 0 0 0 0 0	<b>ST</b> 1 0 2 0 1 0 1 0 1 0 1 0 1	Blocks BS BA 1 0 0 0 0 0 0 1 0 1 0 0 0 1 0 1	* +/- -6 -4 -5 -16 -19 -12 -1 5	1 <sup>st</sup> FG% 3PT% FT% 2 <sup>nd</sup> FG% 3PT% FT% GM FG% 3PT% FT%	16-35 4-12 3-4 15-36 6-19 3-4 31-71 10-31 6-8	45.7% 33.3% 75% 41.7% 31.6% 75% 43.7% 32.3% 75.0%	
ov. 24, 2023 SPN Events 1 enn St 78 NO. Name 22 Qudus Wahab 24 Zach Hicks 0 Kanyo Clary 1 Ace Baldwin Jr. 3 Nick Kern 1 Ace Baldwin Jr. 3 Nick Kern 1 Ace Baldwin Jr. 3 Nick Kern 1 Leo C'Boyle 2 D'Marco Dunn 5 Jameel Brown Teatas	3 - Sta Invitati Invitati Invitati Second F 22: F 22: F 22: G 34: G 31: G 34: G 31: G 34: C 31: C 31:	te Fa onal Record: 4 FG n M-A 1-3 18 4-7 22 13-22	-2 3P M-A 0-0 3-5 2-8 3-8 0-0 1-2 1-4 0-3 0-1 10-31	Fiel	Rebound           OR         DR         TC           5         2         7           2         6         8           0         1         1           2         3         5           1         4         5           1         1         2           2         2         4           0         1         1           2         2         4           0         0         0           1         2         2           0         0         0           1         2         3	ISE - ISE Foul TPE F 7 2 2 3 1 0 5 3 2 2 2 1 1 3 0 4 0 1 0 0 0 3	Kiss <b>b</b> <b>TP</b> 2 3 0 11 2 28 2 15 2 12 1 4 0 3 1 2 0 0 0	AS TO 1 0 3 2 3 2 1 2 1 4 0 0 0 0 0 0 0 0 9 10	<b>ST</b> 1 0 1 0 1 0 1 0 1 0 1 0 5	Blocks BS BA 1 0 0 0 0 0 0 0 0 1 0 1 0 0 0 1 0 0 1 3	* +/- -6 -4 -5 -16 -19 -12 -1 5	1 <sup>st</sup> FG% 3PT% FT% 2 <sup>nd</sup> FG% 3PT% FT% GM FG% 3PT% FT%	16-35 4-12 3-4 15-36 6-19 3-4 31-71 10-31 6-8	45.7% 33.3% 75% 41.7% 31.6% 75% 43.7% 32.3% 75.0%	
enn St 78           NO. Name           22 Qudus Wahab           24 Zach Hicks           0 Kanye Clary           1 Ace Baldwin Jr.           3 Nick Kern           11 Leo O'Boyle           2 Dimarco Dunn           5 Jameel Brown           Teata           Totals           vature - 88	3 - Sta Invitati F 227 G 344 G 344 G 344 C 253 210 1445 145 145 145 145 145 145 145 145 14	te Fa onal Record: 4 FG MA 44 1-37 18 4-12 13-22	-2 3P M-A 0-0 3-5 2-5 3-8 0-0 1-2 1-4 0-3 0-1 10-31 -2 3P	Fiel FT MA 1-2 0-0 0-0 4-4 0-0 0-0 0-0 0-0 0-0	Rebound           OR DR TC           5         2           7         2           1         4           0         1           2         3           1         1           2         2           0         1           2         2           1         2           1         2           1         2           1         2           1         2           1         2           2         2           4         0           1         2           3         5           1         2           2         2           4         0           1         2           3         4           2         3	ISC - ISC - IS	Kis: <b>b</b> <b>b</b> <b>c</b> <b>c</b> <b>c</b> <b>c</b> <b>c</b> <b>c</b> <b>c</b> <b>c</b>	AS TO 1 0 3 2 3 2 1 2 1 4 0 0 0 0 0 0 0 0 9 10	<b>ST</b> 1 1 0 2 0 1 0 0 1 0 0 1 0 0 1 0 5 5 nical I	Blocks BS B# 1 0 0 0 0 0 0 0 0 0 1 0 1 0 0 1 3 Fouls:: Block	* +/- -6 -4 -5 -16 -19 -12 -1 5 8 -10 NONE * //-	1 <sup>st</sup> FG% 3PT% FT% 2 <sup>nd</sup> FG% 3PT% FT% GM FG% 3PT% FT% Dead	16-35 4-12 3-4 15-36 6-19 3-4 31-71 10-31 6-8 Ball Rebo	45.7% 33.3% 75% 41.7% 31.6% 75% 43.7% 32.3% 75.0% vunds: 2, 0	
even St 78           NO. Name           22 Qudus Wahab           24 Zach Hicks           0 Kanye Clary           1 Ace Baldwin Jr.           3 Nick Kern           4 Puff Johnson           11 Leo O'Boyle           2 Di Marco Dunn           5 Jameel Brown           ream           Totals           watter - 88           NO. Name	3 - Sta Invitati F 220 F 284 G 314 G 316 G	te Fa n M-A FG n M-A FG N M-	-2 3P M-A 0-0 3-5 2-2-8 3-8 3-8 3-8 0-0 1-2 1-4 0-3 0-1 10-31 -2 -2 -2 -2 -2 -2 -2 -2 -2 -2	Fiel MA 1-2 0-0 0-0 4-4 0-0 0-0 1-2 0-0 0-0 0-0 0-0 1-2 6-8 FT M-A	Rebound           OR         DR         TO           5         2         7           2         6         8           1         4         5           0         1         1           2         2         4           0         1         1           2         2         4           0         0         0           14         22         34           0         0         0           14         22         34           0         0         0           14         22         34	ISE - ISE Foul ISE Foul	s         TP           2         3           0         11           2         28           2         15           2         15           2         12           1         4           0         3           1         2           0         0           0         0           FD         TP	AS         TO           1         0           3         2           1         2           3         2           1         2           1         2           3         2           1         2           0         0           0         0           0         0           9         10           Tech           AS         TC	ST         1           1         0           2         0           1         0           0         1           0         1           0         5           nical I         5           0         ST	Blocks BS BA 1 0 0 0 0 0 0 1 0 1 0 0 1 3 Fouls:: Block BS B	* +/- -6 -4 -5 -16 -19 -12 -1 5 8 -10 NONE * +/-	1 <sup>st</sup> FG% 3PT% FT% 2 <sup>nd</sup> FG% 3PT% FT% GM FG% 3PT% FT% Dead	16-35 4-12 3-4 15-36 6-19 3-4 31-71 10-31 6-31 Ball Rebo	45.7% 33.3% 75% 41.7% 31.6% 75% 43.7% 32.3% 75.0% wunds:2,0	
ov. 24, 2023           SPN Events           sen SL - 78           NO. Name           22 Qudus Wahab           24 Zach Hicks           0 Kanye Clary           1 Ace Baldwin Jr.           3 Nick Kern           4 Puff Johnson           11 Leo O'Boyle           2 D'Marce Dunn           5 Jameel Brown           rotals           uutter - 88           NO. Name           1 Jalen Thomas	3 - Sta Invitati F 224 G 344 G 314 G 354 C 314 C	te Fa <b>Record: 4</b> <b>FG</b> <b>M</b> <b>M</b> <b>M</b> <b>M</b> <b>M</b> <b>M</b> <b>M</b> <b>M</b>	2-2 3P M-A 0-0 3-5 2-2-8 3-8 0-0 1-2 1-4 0-3 0-1 10-31 -2 3P M-A 0-0 0-0 0-0 0-0 0-0 0-0 0-0 0	Fiel FT MAA 1-2 0-0 0-0 0-0 0-0 0-0 0-0 0-0 0	Rebound           OR         DR         TC           5         2         7           2         6         8           1         4         5           0         1         1           2         3         5           1         1         2           0         0         0           1         2         3           14         22         3           Rebound         0         0           0         0         0           14         22         3	Ise         Foul           DT         PF         F           7         2         2           3         1         0           5         1         2           4         0         1           0         0         0           6         15         1           6         15         1	Kis: <b>b</b> TP 2 3 0 111 2 28 2 12 2 12 2 12 2 12 2 12 2 12 1 4 0 3 1 2 0 0 0 78 <b>ks</b> <b>rp</b> 2 3 7 7 7 8 7 9 0 0 0 0 7 8 7 8 7 9 0 0 0 0 0 0 7 8 7 8 7 9 0 0 0 0 0 0 0 0 0 0 0 0 0 0 0	AS         TO           1         0           3         2           1         2           1         2           1         2           1         2           1         2           1         2           1         2           1         2           1         2           1         2           1         4           0         0           0         0           0         0           0         0           0         1           Tech         As	ST         1           1         0           2         0           1         0           0         1           0         1           0         5           nnical         0           0         ST           0         ST	Blocks BS BA 1 0 0 0 0 0 0 1 0 1 0 0 1 3 Fouls:: Block BS B 1 (	<ul> <li>s +/-</li> <li>-6</li> <li>-4</li> <li>-5</li> <li>-16</li> <li>-19</li> <li>-12</li> <li>-1</li> <li>5</li> <li>8</li> <li>-10</li> <li>NONE</li> <li>s +/-</li> <li>2</li> </ul>	1 <sup>st</sup> FG% 3PT% FT% 2 <sup>nd</sup> FG% 3PT% FT% GM FG% 3PT% FT% Dead	16-35 4-12 3-4 15-36 6-19 3-4 31-71 10-31 6-8 Ball Rebo	45.7% 33.3% 75% 41.7% 31.6% 75% 43.7% 32.3% 75.0% vunds: 2, 0	
ov. 24, 2023           SPN Events           sen SL - 78           NO. Name           22 Qudus Wahab           24 Zach Hicks           0 Kanye Clary           1 Ace Baldwin Jr.           3 Nick Kern           4 Puff Johnson           11 Leo O'Boyle           2 D'Marce Dunn           5 Jameel Brown           rotals           uutter - 88           NO. Name           1 Jalen Thomas	3 - Sta Invitati F 220 F 284 G 314 G 316 G	te Fa n MA 1-3 1-5 1-5 1-5 1-5 1-5 1-5 1-5 1-5	-2 3P M-A 0-0 3-5 2-2-8 3-8 3-8 3-8 0-0 1-2 1-4 0-3 0-1 10-31 -2 -2 -2 -2 -2 -2 -2 -2 -2 -2	Fiel MA 1-2 0-0 0-0 4-4 0-0 0-0 1-2 0-0 0-0 0-0 0-0 1-2 6-8 FT M-A	Rebound           OR         DR         TO           5         2         7           2         6         7           1         4         5           0         1         1           2         3         5           1         1         2         3           0         1         1         2         3           14         22         3         3         3           14         22         3         3         3           14         22         3         3         3           0         0         0         0         0         1           0         0         0         0         0         1           0         4         0         7         7	Is         Foul           DT         PF         F           7         2         2           3         1         0           5         3         2           2         2         3           5         3         2           2         2         1           0         0         0           4         0         1           0         0         0           6         15         1           ds         Four           rot         PF           4         7         3	s         TP           2         3           0         11           2         28           2         15           2         15           2         12           1         4           0         3           1         2           0         0           0         0           FD         TP	AS         TO           1         0           3         2           1         2           3         2           1         2           1         2           3         2           1         2           0         0           0         0           0         0           9         10           Tech           AS         TC	ST         1           1         0           2         0           1         0           0         1           0         5           nnical I         0           0         ST           0         1           0         1           0         1           0         5           0         ST           0         1	Blocks BS BA 1 0 0 0 0 0 0 1 0 1 0 0 1 3 Fouls:: Block BS B	\$         +/-           -6         -4           -5         -16           -19         -12           -1         5           8         -10           NONE         \$           \$         +/-           0         2           0         14	1 <sup>st</sup> FG% 3PT% FT% 2 <sup>nd</sup> FG% 3PT% FT% GM FG% 3PT% Dead 1 <sup>st</sup> FG% 3PT%	16-35 4-12 3-4 15-36 6-19 3-4 31-71 10-31 6-8 Ball Rebo 16-32 3-13 7-8	45.7% 33.3% 75% 41.7% 31.6% 75% 43.7% 32.3% 75.0% vunds:2,0 50.0% 23.1% 87.5%	ľ
em SL - 78           NO. Name           22 Qudus Wahab           24 Zach Hicks           0 Kanye Clary           1 Ace Baldwin Jr.           3 Nick Kern           4 Puff Johnson           1 Leo O'Boyle           2 D'Marco Dunn           5 Jameel Brown           Team           Totals           Water - 88           NO. Name           1 Jalen Thomas           4 Dul Davis	3 - Sta Invitati F 22: F 28: G 34: G 31: G 4: G 4: G 4: G 4: G 4: G 4: G 4: G 4	te Fa Record: 4 FG MA 44 1-3 18 4-1-2 13 22 13-22 13 4-12 13 1-7 1-7 1-7 1-7 1-7 1-7 1-7 1-7	arm           -2           3P           M-A           0-0           3-2           2-8           3-8           0-0           1-2           1-4           0-3           0-1           1-2           1-4           10-31	Fiel FT M-A 1-2 0-0 0-0 0-0 0-0 0-0 0-0 0-0 0	Rebound           OR         DR         TC           5         2         7           2         6         8           1         4         5           0         1         1           2         3         5           1         1         2           0         1         1           2         2         4           0         0         0           14         22         34           OR         DR         T           0         4         0           0         7         0	ISE         Foul           VT         PF         P           7         2         2         1           6         1         2         2           3         1         0         2           5         3         2         2           1         3         0         1           3         0         0         0           3         0         0         0           4         2         7         4           4         2         7         1           4         1         4         4	Kiss <b>b</b> TP 2 3 2 2 3 2 28 2 15 2 12 1 4 3 2 2 15 2 12 1 4 3 2 0 0 0 0 78 14 15 16 17 10 6 10 10 10 10 10 10 10 10 10 10	AS         TO           1         0           3         2           3         2           1         2           3         2           1         2           1         2           1         2           1         2           1         2           1         2           0         0           0         0           9         10           Tech           AS         TC           0         1           3         0	ST         1           1         0           2         0           1         0           0         1           0         0           1         0           5         0           nical         0           0         ST           0         1           0         1           0         1           0         1           0         ST           0         1           0         1	Blocks BS BA 1 0 0 0 0 0 0 1 0 1 0 0 1 3 Fouls:: Block BS B 1 (0 0 0	<b>s</b> +/- -6 -4 -5 -16 -19 -12 -1 5 8 -10 NONE <b>s</b> +/- 0 2 0 14 8	1 <sup>st</sup> FG% 3PT% FT% 2 <sup>nd</sup> FG% 3PT% FT% GM FG% 3PT% Dead 1 <sup>st</sup> FG% 3PT% FT%	16-35 4-12 3-4 15-36 6-19 3-4 31-71 10-31 6-8 Ball Rebo	45.7% 33.3% 75% 41.7% 31.6% 75% 43.7% 32.3% 75.0% 23.0% 50.0% 23.1%	ľ
ov. 24, 2023           SPN Events           enn SL - 78           NO. Name           22 Qudus Wahab           24 Zach Hicks           0 Kanye Clary           1 Ace Baldwin Jr.           3 Nick Kern           11 Leo O'Boyle           2 D'Marco Dunn           5 Jameel Brown           Caam           Totals           utter - 88           NO. Name           1 Jalen Thomas           4 DJ Davis           5 Posh Alexander           11 Jahmyl Telfort           21 Pierre Brooks	3 - Sta Invitati F 227 F 238 G 342 G	te Fa Gonal Record: 4 4 FG M MA FG 13:22 13:	3/F         3/F           -2         3/F	Fiel FT MA 1-2 0-0 0-0 4-4 0-0 0-0 0-0 0-0 0-0	Rebound         DR         TC           07         DR         TC         7           5         2         7         2         6         8           1         4         5         0         1         1         2           1         2         3         5         1         1         2         4           0         0         1         1         2         3         5           1         2         2         4         0         0         1           2         2         4         0         0         1         2         3           1         2         2         4         0         0         1         1         2         3           1         2         2         4         0         0         1         1         1         1         1         1         1         1         1         1         2         3         1         1         1         1         1         1         2         3         1         1         1         1         1         1         1         1         1         1         1 <t< td=""><td>ISE - ISE Foul TPFF7 2 2 2 3 2 2 2 1 3 3 2 2 2 1 3 2 3 2 2 2 1 3 3 2 2 2 1 3 2 3 2 2 2 1 3 3 2 2 2 1 3 3 4 0 0 0 0 3 3 4 0 0 1 7 3 1 1 4 0 0 1 7 3 1 1 4 0 0 1 7 3 1 1 4 0 0 1 7 3 1 1 4 0 0 1 7 3 1 1 1 1 1 1 1 1 1 1 1 1 1 1 1</td><td>Kiss <b>b TP</b> 2 3 0 11 2 28 2 12 2 12 2 12 1 4 0 3 1 2 2 12 1 4 0 0 0 0 0 0 0 0 0 6 3 14 0 4 18 18 19 10 14 10 14 10 14 10 14 10 10 11 10 10 10 10 10 10 10</td><td>AS         TO           1         0         3         2           3         2         3         2           1         1         2         3         2           1         2         1         2         1         4           0</td><td>ST         1           1         0           2         0           1         0           0         1           0         1           0         5           nical         0           1         0           0         1           0         1           0         1           0         1           1         0           1         0           1         2</td><td>Blocks BS BA 0 0 0 0 0 0 0 0 0 0 1 0 0 1 3 Fouls: Block BS B 1 0 0 0 0 0 0 0 0 1 0 0 0 0 0 0</td><td>8         +/-           -6         -4           -5         -16           -19         -12           -1         5           8         -10           NONE         -10           8         +/-           0         2           0         14           9         14</td><td>1<sup>st</sup> FG% 3PT% FT% 2<sup>nd</sup> FG% 3PT% FT% GM FG% 3PT% FT% Dead</td><td>16-35 4-12 3-4 15-36 6-19 3-4 31-71 10-31 6-8 Ball Rebo 16-32 3-13 7-8 15-30</td><td>45.7% 33.3% 75% 41.7% 31.6% 75% 43.7% 32.3% 32.3% 32.3% 95.0% wunds:2,0</td><td>ľ</td></t<>	ISE - ISE Foul TPFF7 2 2 2 3 2 2 2 1 3 3 2 2 2 1 3 2 3 2 2 2 1 3 3 2 2 2 1 3 2 3 2 2 2 1 3 3 2 2 2 1 3 3 4 0 0 0 0 3 3 4 0 0 1 7 3 1 1 4 0 0 1 7 3 1 1 4 0 0 1 7 3 1 1 4 0 0 1 7 3 1 1 4 0 0 1 7 3 1 1 1 1 1 1 1 1 1 1 1 1 1 1 1	Kiss <b>b TP</b> 2 3 0 11 2 28 2 12 2 12 2 12 1 4 0 3 1 2 2 12 1 4 0 0 0 0 0 0 0 0 0 6 3 14 0 4 18 18 19 10 14 10 14 10 14 10 14 10 10 11 10 10 10 10 10 10 10	AS         TO           1         0         3         2           3         2         3         2           1         1         2         3         2           1         2         1         2         1         4           0	ST         1           1         0           2         0           1         0           0         1           0         1           0         5           nical         0           1         0           0         1           0         1           0         1           0         1           1         0           1         0           1         2	Blocks BS BA 0 0 0 0 0 0 0 0 0 0 1 0 0 1 3 Fouls: Block BS B 1 0 0 0 0 0 0 0 0 1 0 0 0 0 0 0	8         +/-           -6         -4           -5         -16           -19         -12           -1         5           8         -10           NONE         -10           8         +/-           0         2           0         14           9         14	1 <sup>st</sup> FG% 3PT% FT% 2 <sup>nd</sup> FG% 3PT% FT% GM FG% 3PT% FT% Dead	16-35 4-12 3-4 15-36 6-19 3-4 31-71 10-31 6-8 Ball Rebo 16-32 3-13 7-8 15-30	45.7% 33.3% 75% 41.7% 31.6% 75% 43.7% 32.3% 32.3% 32.3% 95.0% wunds:2,0	ľ
evn         24, 2023           SPN Events         3           enn St 78         3           NO. Name         22           22 Judus Wahab         24           Zach Hicks         0           Kanye Clary         1           Ace Baldwin Jr.         3           Nick Kern         4           Puff Johnson         1           Leo C'Boyle         2           D'Marco Dunn         5           Janes Bellown         Foram           rotals         Julen Thomas           J Jalen Thomas         5           4 Du Davis         5           5 Posh Alexander         1           Jahmyl Telfort         21           Parre Brooks         1	3 - Sta Invitati F 22: F 28: G 34: G	te Fa 	-2 -2 -2 -2 -2 -2 -2 -2 -2 -2	Fiel FT MA 1-2 0-0 0-0 0-0 0-0 0-0 0-0 0-0 0	Rebound         Rebound           OR DR TC         5           5         2           1         4           0         1           2         3           1         1           2         2           0         1           1         2           14         22           0         4           0         7           0         4           0         7           0         1           1         7           0         1           1         7           0         1           0         1	ISC         Foul           IT         PF         P           7         2         2           8         1         2           1         3         2           1         3         2           1         3         2           4         0         1           0         1         3           4         0         1           4         2         7           1         4         2           1         4         3           1         4         3           1         1         4	s         TP           2         3           0         11           2         28           2         12           1         4           0         0           0         78           11         0           11         0           11         0           11         0           11         0           11         0           11         0	AS         TO           1         0         3         2           1         2         1         2         1           2         1         2         1         2         1           2         1         1         0	ST         1           1         0         2           0         1         0           1         0         1           0         1         0           5         Initial I         0           0         ST         0           1         0         1           0         ST         0           1         1         2           0         1         2           0         1         2           0         1         2	Blocks BS BJ 1 0 0 0 0 0 0 0 0 1 0 0 1 3 Fouls: Block BS B 1 0 0 0 0 1 0 0 0 1 0 0 0 0 0 0	8         +/-           -6         -4           -5         -16           -19         -12           -1         5           8         +/-           0         -10           NONE         8           8         +/-           0         14           0         8           9         0           0         14           0         4	1 <sup>st</sup> FG% 3PT% FT% 2 <sup>nd</sup> FG% 3PT% FT% GM FG% 3PT% FT% Dead 1 <sup>st</sup> FG% 3PT% FT% 2 <sup>nd</sup> FG% 3PT% FT% GM FG%	16-35 4-12 3-4 15-36 6-19 3-4 31-71 10-31 6-8 Ball Rebo 16-32 3-13 7-8 15-30 6-15 10-11 31-62	45.7% 33.3% 75% 41.7% 31.6% 75% 43.7% 32.3% 75.0% wunds:2,0 *riod 50.0% 50.0% 50.0%	ľ
em St 78           NO. Name           22 Qudus Wahab           24 Zach Hicks           0 Kanye Clary           1 Ace Baldwin Jr.           3 Nick Kern           4 Puff Johnson           11 Leo O'Boyle           2 Di Marco Dunn           5 Jameel Brown           ream           Totals           water - 88           NO. Name           1 Jalen Thomas           4 DJ Davis           5 Posh Alexander           11 Jahmy Tefort           21 Pierre Brooks           22 Connor turbull	3 - Sta Invitati F 22. F 224 G 344 G 314 G 316 G	te Fa onal Record: 4 4 FG M MA FG M MA 13 4-12 13 2-13-22 13-22	-2 3P M-A 0-0 3-5 2-2 2-8 3-8 0-0 1-2 1-4 0-0 2-7 3P M-A 0-0 2-7 3P M-A 0-0 0-0 2-7 1-4 5-9 0-3 3-2 1-2	Fiel FT M-A 1-2 0-0 0-0 0-0 4-4 0-0 0-0 0-0 0-0	Rebound         Intervention           GR DB TC         7           5         2         7           6         B TC         7           0         1         1           2         3         0           0         1         1         2           0         1         1         2           0         0         0         0           0         1         2         3	ISE         Foul           DT         PF         F           T         2         1           G         1         2           Z         1         2           Z         2         1           G         0         0           G         6         15           G         FOOL         7           A         2         7           A         2         7           A         2         7           A         2         3           G         FOOL         7           A         2         3           G         8         0           A         2         3           G         8         0           A         3         0           1         1         0           0         0         0	Kiss <b>b TP</b> 2 3 0 11 2 28 2 15 2 12 1 4 0 3 2 2 1 4 0 3 2 2 0 0 0 0 78 <b>b TP</b> 0 6 6 3 14 4 4 1 8 3 26 0 4 4 4 1 8 3 26 0 0 4 0 0 0 0 0 0 0 0 0 0 0 0	AS         TO           1         0         3         2           1         2         2         1         2           1         2         1         2         1           2         1         2         1         2           1         2         1         2         1           0         0         0         0         0           0         0         0         0         0           9         10         0         0         0           2         0         1         2         0         0           2         1         2         1         2         1           2         1         2         1         2         2           3         2         1         2         2         3         2         2         3         3         3         0         0         0         0         1	ST         1           0         2           0         1           0         1           0         1           0         5           nical         0           1         0           0         1           0         1           0         1           0         1           0         0           1         0           0         0	Blocks B B B B B B B 0 0 0 0 0 0 0 1 0 1 0 0 1 3 Fouls: Block B B 0 0 0 0 0 1 0 0 0 1 0 0 0 1 0 0 0 0	\$         +/-           -6         -4           -10         -112           -11         5           8         -110           -10         -10           NONE         -10           8         +/-           0         2           0         2           0         2           0         4           0         4           0         4           0         -3	1 <sup>st</sup> FG% 3PT% FT% 2 <sup>nd</sup> FG% 3PT% FT% GM FG% 3PT% FT% 2 <sup>nd</sup> FG% 3PT% FT% GM FG% 3PT%	16-35 4-12 3-4 15-36 6-19 3-4 31-71 10-31 6-8 Ball Rebo 16-32 3-13 7-8 15-30 6-15 10-11 31-62 9-28	45.7% 33.3% 75% 41.7% 31.6% 75% 43.7% 32.3% 75.0% 50.0% 23.1% 87.5% 50.0% 90.9% 50.0% 90.9% 50.0%	ľ
enn St 78           NO. Name           22 Qudus Wahab           24 Zach Hicks           0 Kanye Clary           1 Ace Baldwin Jr.           3 Nick Kern           4 Puff Johnson           11 Leo O'Boyle           2 O'Marco Dunn           5 Jameel Brown           Totals           Work Marco Bunn           Jalen Thomas           Juler - 88           NO. Name           1 Jalen Thomas           5 Posh Alexander           1 Jahmyl Telfort           21 Pierre Brooks           14 Landon Moore           22 Andre Screen	3 - Sta Invitati F 22: F 22: G 34: G 34: G 34: G 34: G 25: 21: 21: 63: 21: 64: 05: 05: 05: 05: 05: 05: 05: 05: 05: 05	te Fa G n MA Record: 4 FG M M A 4 4 4 4 4 4 4 4 4 4 4 4 4	-2 -2 -2 -2 -2 -2 -2 -2 -2 -2	FT HA 1-2 0-0 0-0 0-0 0-0 0-0 0-0 0-0 0	Rebound         Hou           Rebound         0         1           2         6         2           0         1         1           2         3         5           0         1         1           2         3         5           1         4         5           0         1         1           2         3         5           14         22         3           12         2         3           12         2         3           14         22         3           0         1         1           0         0         1           1         7         0           0         1         2           0         1         7           0         1         2           0         1         2           0         1         2           0         1         2           0         1         2	Is         Foul           DT         PF         F           7         2         2         1           5         3         1         0           5         3         2         2         1           6         15         1         0         0           6         15         1         4         2           7         1         4         3         0           1         1         4         2         7           1         1         1         4         3           1         1         1         4         8         0           1         1         1         0         0         1           8         0         0         1         1         0	Kiss <b>s</b> <b>t</b> <b>p</b> <b>t</b> <b>t</b> <b>t</b> <b>t</b> <b>t</b> <b>t</b> <b>t</b> <b>t</b>	AS         TO           1         0         2           2         1         2           1         2         1           2         1         2           1         2         0           0         0         0           0         0         0           0         0         0           0         0         0           2         0         1           2         2         2           3         2         1           2         2         2           3         2         1           2         2         2           3         2         1           2         2         2           3         2         0           0         1         1	ST         1         0         2         0         1         0         2         0         1         0         1         0         1         0         1         0         1         0         1         0         1         0         1         0         1         0         1         1         2         0         1         1         2         0         1         1         2         0         0         1         1         2         0	Blocks BS B/ 1 0 0 0 0 0 0 1 0 1 0 1 0 0 1 3 Fouls: BS B 1 0 0 0 0 1 0 0 0 1 0 0 0 1 0 0 0 0	*         +/-           -6         -4           -5         -16           -19         -12           -15         8           -10         -10           NONE         -10           -10         2           0         14           0         4           9         0           0         -10           0         -2	1 <sup>st</sup> FG% 3PT% FT% 2 <sup>nd</sup> FG% 3PT% FT% GM FG% 3PT% FT% 2 <sup>nd</sup> FG% 3PT% FT% GM FG% 3PT% FT%	16-35 4-12 3-4 15-36 6-19 3-4 10-31 6-8 Ball Rebo 16-32 3-13 7-8 16-32 3-13 7-8 16-32 3-13 7-8 15-30 6-15 10-11 31-62 9-28 17-19	45.7% 33.3% 75% 41.7% 31.6% 75% 43.7% 32.3% 75.0% 50.0% 23.1% 87.5% 50.0% 40.0% 50.0% 50.0% 50.0% 50.0% 52.1%	ľ
by.         24, 2023           SPN Events         3           em St 78         3           No. Name         22           22 Jach Hicks         3           4 Zach Hicks         6           3 Kick Kern         4           4 Puff Johnson         1           1 Leo Obsol         5           3 Jameel Brown         7           Feam         7           ottals         7           1 Jalen Thomas         4           4 DJ Davis         5           5 Posh Alexander         11 Jahmyi Telfort           11 Jahmyi Telfort         22 Connor Turribuil           23 Andre Screen         13           13 Finley Bizack         7	3 - Sta Invitati F 22: F 22: G 34: G 31: G	Tech         FG           Record: 4         FG           Record: 4         FG           1         FG           13         0-2           31-71         71-7           33         0-2           31-71         31-71           77         1.7           73         0-2           31-71         31-71	-2 -2 -3P 	Fiel FT 1-2 0-0 0-0 0-0 1-2 0-0 0-0 1-2 0-0 0-0 0-0 0-0 0-0 0-0 0-0 0	Rebound         Resound           GR         DR         TC           5         2         7           6         BR         TC           0         1         1         2           1         1         2         1           0         1         1         2           0         0         C         C           0         0         C         C           0         0         C         C           0         7         0         1         7           1         2         1         0         1           0         1         7         0         1           0         1         7         1         2           0         1         7         1         2           0         1         7         1         2	is         Foul           DT         PF         F           T         2         2           S         1         2           S         2         2           I         3         2           Z         2         1           I         3         0           G         6         15           Max         0         0           Corr         7         3           H         4         2           7         3         1           Max         0         0           Corr         1         1           O         0         0	Kiss s TP 2 3 0 11 2 3 0 11 2 15 2 12 1 4 3 2 0 0 0 78 1 2 0 0 0 78 1 2 0 0 0 78 1 4 4 18 1 6 0 3 4 0 0 0 0 0 0 0 0 0 0 0 0 0 0 0	AS         TO           1         0           3         2           3         2           1         2           2         1           2         1           2         1           1         2           0         0           0         0           0         0           0         0           0         0           0         0           0         0           2         2           2         2           2         2           3         2           0         0           2         1           2         2           3         2           0         0           0         1	ST         1           1         0         2           0         1         0           0         1         0           0         1         0           0         5         nical           0         5         0           1         0         0           0         0         1           0         0         1           0         0         1           0         0         0           0         0         0	Blocks BS B/ 1 0 0 0 0 0 0 1 0 1 0 1 0 1 0 1	*         +/-           -6         -4           -5         -16           -19         -12           -1         5           8         +/-           0         14           0         8           0         14           0         4           0         -10           0         14           0         -10           0         14           0         -10<	1 <sup>st</sup> FG% 3PT% FT% 2 <sup>nd</sup> FG% 3PT% FT% GM FG% 3PT% FT% 2 <sup>nd</sup> FG% 3PT% FT% GM FG% 3PT% FT%	16-35 4-12 3-4 15-36 6-19 3-4 31-71 10-31 6-8 Ball Rebo 16-32 3-13 7-8 15-30 6-15 10-11 31-62 9-28	45.7% 33.3% 75% 41.7% 31.6% 75% 43.7% 32.3% 75.0% 50.0% 23.1% 87.5% 50.0% 40.0% 50.0% 50.0% 50.0% 50.0% 52.1%	
enn SL - 78           NO. Name           22 Qudus Wahab           24 Zach Hicks           0 Kanye Clary           1           24 Zach Hicks           0 Kanye Clary           1           1           20 Wids Wahab           24 Zach Hicks           0 Kanye Clary           1           1           2           7           1           1           1           2           7           7           1           1           1           1           1           1           2           7           7           7           7           7           7           7           7           7           8           1           1           1           1           1           1           1           1           1           1           1	3 - Sta Invitati F 22: F 28: G 34: G	Tech         FG           Record: 4         FG           Record: 4         FG           1         FG           13         0-2           31-71         71-7           33         0-2           31-71         31-71           77         1.7           73         0-2           31-71         31-71	-2 -2 -2 -2 -2 -2 -2 -2 -2 -2	FT HA 1-2 0-0 0-0 0-0 0-0 0-0 0-0 0-0 0	Rebound         I </td <td>Is         Foul           101         PF         F           2         3         1         0           5         3         2         2           3         1         2         3           4         0         1         0           6         15         1         4           6         15         1         4           7         3         0         1           1         4         4         8           0         0         0         0           1         1         1         0           1         1         0         0           1         1         1         0</td> <td>Kiss <b>s</b> <b>p</b> <b>p</b> <b>p</b> <b>p</b> <b>p</b> <b>p</b> <b>p</b> <b>p</b></td> <td>AS         TO           1         0           3         2           3         2           3         2           1         2           1         2           1         2           1         2           0         0           0         0           0         0           0         0           0         0           0         0           0         0           2         1           2         2           3         2           2         1           2         2           3         0           2         1           2         2           3         2           2         2           3         2           2         2           3         2           2         2           3         2           3         2           3         2           3         2           3         2           3         2</td> <td>ST         1           0         2           0         1           0         0           1         0           0         5           nical         0           0         1           0         0           1         0           0         0           1         0           0         0           0         0           0         0           0         0           0         0           0         0           0         0</td> <td>Blocks BS B/ 1 0 0 0 0 0 0 1 0 1 0 1 0 0 1 3 Fouls: BS B 1 0 0 0 0 1 0 0 0 1 0 0 0 1 0 0 0 0</td> <td>*         +/-           -6         -4           -5         -16           -19         -12           -1         5           8         +/-           0         14           0         8           0         14           0         4           0         -10           0         14           0         -10           0         14           0         -10&lt;</td> <td>1<sup>st</sup> FG% 3PT% FT% 2<sup>nd</sup> FG% 3PT% FT% GM FG% 3PT% FT% 2<sup>nd</sup> FG% 3PT% FT% GM FG% 3PT% FT%</td> <td>16-35 4-12 3-4 15-36 6-19 3-4 10-31 6-8 Ball Rebo 16-32 3-13 7-8 16-32 3-13 7-8 16-32 3-13 7-8 15-30 6-15 10-11 31-62 9-28 17-19</td> <td>45.7% 33.3% 75% 41.7% 31.6% 75% 43.7% 32.3% 75.0% 50.0% 23.1% 87.5% 50.0% 40.0% 50.0% 50.0% 50.0% 50.0% 52.1%</td> <td>1</td>	Is         Foul           101         PF         F           2         3         1         0           5         3         2         2           3         1         2         3           4         0         1         0           6         15         1         4           6         15         1         4           7         3         0         1           1         4         4         8           0         0         0         0           1         1         1         0           1         1         0         0           1         1         1         0	Kiss <b>s</b> <b>p</b> <b>p</b> <b>p</b> <b>p</b> <b>p</b> <b>p</b> <b>p</b> <b>p</b>	AS         TO           1         0           3         2           3         2           3         2           1         2           1         2           1         2           1         2           0         0           0         0           0         0           0         0           0         0           0         0           0         0           2         1           2         2           3         2           2         1           2         2           3         0           2         1           2         2           3         2           2         2           3         2           2         2           3         2           2         2           3         2           3         2           3         2           3         2           3         2           3         2	ST         1           0         2           0         1           0         0           1         0           0         5           nical         0           0         1           0         0           1         0           0         0           1         0           0         0           0         0           0         0           0         0           0         0           0         0           0         0	Blocks BS B/ 1 0 0 0 0 0 0 1 0 1 0 1 0 0 1 3 Fouls: BS B 1 0 0 0 0 1 0 0 0 1 0 0 0 1 0 0 0 0	*         +/-           -6         -4           -5         -16           -19         -12           -1         5           8         +/-           0         14           0         8           0         14           0         4           0         -10           0         14           0         -10           0         14           0         -10<	1 <sup>st</sup> FG% 3PT% FT% 2 <sup>nd</sup> FG% 3PT% FT% GM FG% 3PT% FT% 2 <sup>nd</sup> FG% 3PT% FT% GM FG% 3PT% FT%	16-35 4-12 3-4 15-36 6-19 3-4 10-31 6-8 Ball Rebo 16-32 3-13 7-8 16-32 3-13 7-8 16-32 3-13 7-8 15-30 6-15 10-11 31-62 9-28 17-19	45.7% 33.3% 75% 41.7% 31.6% 75% 43.7% 32.3% 75.0% 50.0% 23.1% 87.5% 50.0% 40.0% 50.0% 50.0% 50.0% 50.0% 52.1%	1
em         SEPN Events           em         SEPN Events           sen         SEPN Events           win St 78           No. Name           22 Qudus Wahab           24 Zach Hicks           0 Kanye Clary           1 Ace Baldwin Jr.           3 Nick Kern           4 Puff Johnson           4 Puff Johnson           5 Jameel Brown           Feat           Vitter 88           No. Name           1 Jalen Thomas           4 OJ Davis           5 Posh Alexander           11 Jahmy Telfort           23 Andre Screen           23 Andre Screen           23 Boden Kapke           Ream	3 - Sta Invitati F 22: F 22: G 34: G 31: G	te Fa <b>FG</b> <b>FG</b> <b>FG</b> <b>FG</b> <b>FG</b> <b>FG</b> <b>FG</b> <b>FG</b> <b>FG</b> <b>FG</b> <b>FG</b> <b>FG</b> <b>FG</b> <b>FG</b> <b>FG</b> <b>FG</b> <b>FG</b> <b>FG</b> <b>FG</b> <b>FG</b> <b>FG</b> <b>FG</b> <b>FG</b> <b>FG</b> <b>FG</b> <b>FG</b> <b>FG</b> <b>FG</b> <b>FG</b> <b>FG</b> <b>FG</b> <b>FG</b> <b>FG</b> <b>FG</b> <b>FG</b> <b>FG</b> <b>FG</b> <b>FG</b> <b>FG</b> <b>FG</b> <b>FG</b> <b>FG</b> <b>FG</b> <b>FG</b> <b>FG</b> <b>FG</b> <b>FG</b> <b>FG</b> <b>FG</b> <b>FG</b> <b>FG</b> <b>FG</b> <b>FG</b> <b>FG</b> <b>FG</b> <b>FG</b> <b>FG</b> <b>FG</b> <b>FG</b> <b>FG</b> <b>FG</b> <b>FG</b> <b>FG</b> <b>FG</b> <b>FG</b> <b>FG</b> <b>FG</b> <b>FG</b> <b>FG</b> <b>FG</b> <b>FG</b> <b>FG</b> <b>FG</b> <b>FG</b> <b>FG</b> <b>FG</b> <b>FG</b> <b>FG</b> <b>FG</b> <b>FG</b> <b>FG</b> <b>FG</b> <b>FG</b> <b>FG</b> <b>FG</b> <b>FG</b> <b>FG</b> <b>FG</b> <b>FG</b> <b>FG</b> <b>FG</b> <b>FG</b> <b>FG</b> <b>FG</b> <b>FG</b> <b>FG</b> <b>FG</b> <b>FG</b> <b>FG</b> <b>FG</b> <b>FG</b> <b>FG</b> <b>FG</b> <b>FG</b> <b>FG</b> <b>FG</b> <b>FG</b> <b>FG</b> <b>FG</b> <b>FG</b> <b>FG</b> <b>FG</b> <b>FG</b> <b>FG</b> <b>FG</b> <b>FG</b> <b>FG</b> <b>FG</b> <b>FG</b> <b>FG</b> <b>FG</b> <b>FG</b> <b>FG</b> <b>FG</b> <b>FG</b> <b>FG</b> <b>FG</b> <b>FG</b> <b>FG</b> <b>FG</b> <b>FG</b> <b>FG</b> <b>FG</b> <b>FG</b> <b>FG</b> <b>FG</b> <b>FG</b> <b>FG</b> <b>FG</b> <b>FG</b> <b>FG</b> <b>FG</b> <b>FG</b> <b>FG</b> <b>FG</b> <b>FG</b> <b>FG</b> <b>FG</b> <b>FG</b> <b>FG</b> <b>FG</b> <b>FG</b> <b>FG</b> <b>FG</b> <b>FG</b> <b>FG</b> <b>FG</b> <b>FG</b> <b>FG</b> <b>FG</b> <b>FG</b> <b>FG</b> <b>FG</b> <b>FG</b> <b>FG</b> <b>FG</b> <b>FG</b> <b>FG</b> <b>FG</b> <b>FG</b> <b>FG</b> <b>FG</b> <b>FG</b> <b>FG</b> <b>FG</b> <b>FG</b> <b>FG</b> <b>FG</b> <b>FG</b> <b>FG</b> <b>FG</b> <b>FG</b> <b>FG</b> <b>FG</b> <b>FG</b> <b>FG</b> <b>FG</b> <b>FG</b> <b>FG</b> <b>FG</b> <b>FG</b> <b>FG</b> <b>FG</b> <b>FG</b> <b>FG</b> <b>FG</b> <b>FG</b> <b>FG</b> <b>FG</b> <b>FG</b> <b>FG</b> <b>FG</b> <b>FG</b> <b>FG</b> <b>FG</b> <b>FG</b> <b>FG</b> <b>FG</b> <b>FG</b> <b>FG</b> <b>FG</b> <b>FG</b> <b>FG</b> <b>FG</b> <b>FG</b> <b>FG</b> <b>FG</b> <b>FG</b> <b>FG</b> <b>FG</b> <b>FG</b> <b>FG</b> <b>FG</b> <b>FG</b> <b>FG</b> <b>FG</b> <b>FG</b> <b>FG</b> <b>FG</b> <b>FG</b> <b>FG</b> <b>FG</b> <b>FG</b> <b>FG</b> <b>FG</b> <b>FG</b> <b>FG</b> <b>FG</b> <b>FG</b> <b>FG</b> <b>FG</b> <b>FG</b> <b>FG</b> <b>FG</b> <b>FG</b> <b>FG</b> <b>FG</b> <b>FG</b> <b>FG</b> <b>FG</b> <b>FG</b> <b>FG</b> <b>FG</b> <b>FG</b> <b>FG</b> <b>FG</b> <b>FG</b> <b>FG</b> <b>FG</b> <b>FG</b> <b>FG</b> <b>FG</b> <b>FG</b> <b>FG</b> <b>FG</b> <b>FG</b> <b>FG</b> <b>FG</b> <b>FG</b> <b>FG</b> <b>FG</b> <b>FG</b> <b>FG</b> <b>FG</b> <b>FG</b> <b>FG</b> <b>FG</b> <b>FG</b> <b>FG</b> <b>FG</b> <b>FG</b> <b>FG</b> <b>FG</b> <b>FG</b> <b>FG</b> <b>FG</b> <b>FG</b> <b>FG</b> <b>FG</b> <b>FG</b> <b>FG</b> <b>FG</b> <b>FG</b> <b>FG</b> <b>FG</b> <b>FG</b> <b>FG</b> <b>FG</b> <b>FG</b> <b>FG</b> <b>FG</b> <b>FG</b> <b>FG</b> <b>FG</b> <b>FG</b> <b>FG</b> <b>FG</b> <b>FG</b> <b>FG</b> <b>FG</b> <b>FG</b> <b>FG</b> <b>FG</b> <b>FG</b> <b>FG</b> <b>FG</b> <b>FG</b> <b>FG</b> <b>FG</b> <b>FG</b> <b>FG</b> <b>FG</b> <b>FG</b> <b>FG</b> <b>FG</b> <b>FG</b> <b>FG</b> <b>FG</b> <b>FG</b> <b>FG</b> <b>FG</b> <b>FG</b> <b>FG</b> <b>FG</b> <b>FG</b> <b>FG</b> <b>FG</b> <b>FG</b> <b>FG</b> <b>FG</b>	-2 -2 -2 -2 -2 -2 -2 -2 -2 -2	FT MA 1-2 0-0 0-0 4-4 0-0 0-0 0-0 0-0 0-0 0-0 0-0	Rebound         n </td <td>IS         Foul           IS         For         FF         F</td> <td>Kiss s TP 2 3 0 11 2 3 0 11 2 15 2 12 1 4 3 2 0 0 0 78 1 2 0 0 0 78 1 2 0 0 0 78 1 4 4 18 1 6 0 3 4 0 0 0 0 0 0 0 0 0 0 0 0 0 0 0</td> <td>AS         TO           1         0           3         2           3         2           1         2           2         1           2         1           2         1           1         2           0         0           0         0           0         0           0         0           0         0           0         0           0         0           2         2           2         2           2         2           3         2           0         0           2         1           2         2           3         2           0         0           0         1</td> <td>ST         1           1         0           2         0           1         0           2         0           1         0           5         5           nical         0           0         1           0         1           0         1           0         1           0         1           0         0           0         0           0         0           0         0           0         0           0         0           0         0</td> <td>Blocks BS B/ 1 0 0 0 0 0 0 1 0 1 0 1 0 1 0 1</td> <td>↓         -6           -75         -16           -19         -1           5         8           -10         -10           NONE         -10           0         2           0         14           0         2           0         14           0         2           0         4           0         2           0         6</td> <td>1<sup>st</sup> FG% 3PT% FT% 2<sup>nd</sup> FG% 3PT% FT% GM FG% 3PT% FT% 2<sup>nd</sup> FG% 3PT% FT% GM FG% 3PT% FT%</td> <td>16-35 4-12 3-4 15-36 6-19 3-4 10-31 6-8 Ball Rebo 16-32 3-13 7-8 16-32 3-13 7-8 16-32 3-13 7-8 15-30 6-15 10-11 31-62 9-28 17-19</td> <td>45.7% 33.3% 75% 41.7% 31.6% 75% 43.7% 32.3% 75.0% 50.0% 23.1% 87.5% 50.0% 40.0% 50.0% 50.0% 50.0% 50.0% 52.1%</td> <td></td>	IS         Foul           IS         For         FF         F	Kiss s TP 2 3 0 11 2 3 0 11 2 15 2 12 1 4 3 2 0 0 0 78 1 2 0 0 0 78 1 2 0 0 0 78 1 4 4 18 1 6 0 3 4 0 0 0 0 0 0 0 0 0 0 0 0 0 0 0	AS         TO           1         0           3         2           3         2           1         2           2         1           2         1           2         1           1         2           0         0           0         0           0         0           0         0           0         0           0         0           0         0           2         2           2         2           2         2           3         2           0         0           2         1           2         2           3         2           0         0           0         1	ST         1           1         0           2         0           1         0           2         0           1         0           5         5           nical         0           0         1           0         1           0         1           0         1           0         1           0         0           0         0           0         0           0         0           0         0           0         0           0         0	Blocks BS B/ 1 0 0 0 0 0 0 1 0 1 0 1 0 1 0 1	↓         -6           -75         -16           -19         -1           5         8           -10         -10           NONE         -10           0         2           0         14           0         2           0         14           0         2           0         4           0         2           0         6	1 <sup>st</sup> FG% 3PT% FT% 2 <sup>nd</sup> FG% 3PT% FT% GM FG% 3PT% FT% 2 <sup>nd</sup> FG% 3PT% FT% GM FG% 3PT% FT%	16-35 4-12 3-4 15-36 6-19 3-4 10-31 6-8 Ball Rebo 16-32 3-13 7-8 16-32 3-13 7-8 16-32 3-13 7-8 15-30 6-15 10-11 31-62 9-28 17-19	45.7% 33.3% 75% 41.7% 31.6% 75% 43.7% 32.3% 75.0% 50.0% 23.1% 87.5% 50.0% 40.0% 50.0% 50.0% 50.0% 50.0% 52.1%	
enn SL - 78           NO. Name           22 Qudus Wahab           24 Zach Hicks           0 Kanye Clary           1           24 Zach Hicks           0 Kanye Clary           1           1           20 Wids Wahab           24 Zach Hicks           0 Kanye Clary           1           1           2           7           1           1           1           2           7           7           1           1           1           1           1           1           2           7           7           7           7           7           7           7           7           7           8           1           1           1           1           1           1           1           1           1           1           1	3 - Sta Invitati F 22: F 22: G 34: G 31: G	Tech         FG           Record: 4         FG           Record: 4         FG           1         FG           13         0-2           31-71         71-7           33         0-2           31-71         31-71           77         1.7           73         0-2           31-71         31-71	-2 -2 -2 -2 -2 -2 -2 -2 -2 -2	Fiel FT 1-2 0-0 0-0 0-0 1-2 0-0 0-0 1-2 0-0 0-0 0-0 0-0 0-0 0-0 0-0 0	Rebound         n </td <td>Is         Foul           101         PF         F           2         3         1         0           5         3         2         2           3         1         2         3           4         0         1         0           6         15         1         4           6         15         1         4           7         3         0         1           1         4         4         8           0         0         0         0           1         1         1         0           1         1         0         0           1         1         1         0</td> <td>s         TP           0         0           2         3           2         11           2         28           2         12           2         12           2         12           2         12           1         4           0         0           0         0           0         0           0         0           0         0           0         0           0         14           3         266           1         6           3         4           9         0           0         0           0         0</td> <td>AS         TOO           1         0         3         2           3         2         3         2           1         1         2         3         2           1         2         1         2         1         4           0         0         0         0         0         0           9         10         0         0         0         0         0           0         0         0         0         0         0         0         2         1         2         3         2         0         0         0         1         1         1<td>ST         1           1         0           2         0           1         0           0         1           0         1           0         1           0         1           0         1           0         1           0         1           0         1           0         0           0         0           0         0           0         0           0         0           0         0           0         0           0         0           0         0           0         0           0         0           0         0</td><td>Blocks BS BZ 1 0 0 0 0 0 0 0 0 1 0 1 0 0 1 3 Fouls:: Blocks Blocks Blocks Blocks 0 0 0 1 0 0 0 0 0 0 0 0 0 0 0 0</td><td>*         +/-           -6         -5           -16         -19           -1         5           8         -1           -10         0           0         2           0         14           0         2           0         14           0         2           0         6</td><td>1<sup>st</sup> FG% 3PT% FT% 2<sup>nd</sup> FG% 3PT% FT% GM FG% 3PT% FT% 2<sup>nd</sup> FG% 3PT% FT% GM FG% 3PT% FT%</td><td>16-35 4-12 3-4 15-36 6-19 3-4 10-31 6-8 Ball Rebo 16-32 3-13 7-8 16-32 3-13 7-8 16-32 3-13 7-8 15-30 6-15 10-11 31-62 9-28 17-19</td><td>45.7% 33.3% 75% 41.7% 31.6% 75% 43.7% 32.3% 75.0% 50.0% 23.1% 87.5% 50.0% 40.0% 50.0% 50.0% 50.0% 50.0% 52.1%</td><td></td></td>	Is         Foul           101         PF         F           2         3         1         0           5         3         2         2           3         1         2         3           4         0         1         0           6         15         1         4           6         15         1         4           7         3         0         1           1         4         4         8           0         0         0         0           1         1         1         0           1         1         0         0           1         1         1         0	s         TP           0         0           2         3           2         11           2         28           2         12           2         12           2         12           2         12           1         4           0         0           0         0           0         0           0         0           0         0           0         0           0         14           3         266           1         6           3         4           9         0           0         0           0         0	AS         TOO           1         0         3         2           3         2         3         2           1         1         2         3         2           1         2         1         2         1         4           0         0         0         0         0         0           9         10         0         0         0         0         0           0         0         0         0         0         0         0         2         1         2         3         2         0         0         0         1         1         1 <td>ST         1           1         0           2         0           1         0           0         1           0         1           0         1           0         1           0         1           0         1           0         1           0         1           0         0           0         0           0         0           0         0           0         0           0         0           0         0           0         0           0         0           0         0           0         0           0         0</td> <td>Blocks BS BZ 1 0 0 0 0 0 0 0 0 1 0 1 0 0 1 3 Fouls:: Blocks Blocks Blocks Blocks 0 0 0 1 0 0 0 0 0 0 0 0 0 0 0 0</td> <td>*         +/-           -6         -5           -16         -19           -1         5           8         -1           -10         0           0         2           0         14           0         2           0         14           0         2           0         6</td> <td>1<sup>st</sup> FG% 3PT% FT% 2<sup>nd</sup> FG% 3PT% FT% GM FG% 3PT% FT% 2<sup>nd</sup> FG% 3PT% FT% GM FG% 3PT% FT%</td> <td>16-35 4-12 3-4 15-36 6-19 3-4 10-31 6-8 Ball Rebo 16-32 3-13 7-8 16-32 3-13 7-8 16-32 3-13 7-8 15-30 6-15 10-11 31-62 9-28 17-19</td> <td>45.7% 33.3% 75% 41.7% 31.6% 75% 43.7% 32.3% 75.0% 50.0% 23.1% 87.5% 50.0% 40.0% 50.0% 50.0% 50.0% 50.0% 52.1%</td> <td></td>	ST         1           1         0           2         0           1         0           0         1           0         1           0         1           0         1           0         1           0         1           0         1           0         1           0         0           0         0           0         0           0         0           0         0           0         0           0         0           0         0           0         0           0         0           0         0           0         0	Blocks BS BZ 1 0 0 0 0 0 0 0 0 1 0 1 0 0 1 3 Fouls:: Blocks Blocks Blocks Blocks 0 0 0 1 0 0 0 0 0 0 0 0 0 0 0 0	*         +/-           -6         -5           -16         -19           -1         5           8         -1           -10         0           0         2           0         14           0         2           0         14           0         2           0         6	1 <sup>st</sup> FG% 3PT% FT% 2 <sup>nd</sup> FG% 3PT% FT% GM FG% 3PT% FT% 2 <sup>nd</sup> FG% 3PT% FT% GM FG% 3PT% FT%	16-35 4-12 3-4 15-36 6-19 3-4 10-31 6-8 Ball Rebo 16-32 3-13 7-8 16-32 3-13 7-8 16-32 3-13 7-8 15-30 6-15 10-11 31-62 9-28 17-19	45.7% 33.3% 75% 41.7% 31.6% 75% 43.7% 32.3% 75.0% 50.0% 23.1% 87.5% 50.0% 40.0% 50.0% 50.0% 50.0% 50.0% 52.1%	
enn St 78           NO. Name           22 Qudus Wahab           24 Zach Hicks           0 Kanye Clary           1 Ace Baldwin Jr.           3 Nick Kern           4 Puff Johnson           4 Puff Johnson           5 Jameel Brown           Totals           vutter - 88           No. Name           1 Jalen Thomas           4 DJ Davis           5 Posh Alexander           11 Jahon Thomas           4 DJ Davis           5 Posh Alexander           23 Andre Screen           23 Boden Kapke           Feam           Totals	3 - Sta Invitati F 22: F 22: F 22: G 34: G 34: G 25: 21: 44: 06: 21: 44: 06: 21: 44: 06: 21: 44: 06: 21: 44: 06: 21: 14: 06: 21: 14: 06: 21: 14: 06: 21: 14: 06: 21: 14: 06: 21: 14: 14: 06: 21: 14: 14: 06: 21: 14: 14: 06: 21: 14: 14: 06: 21: 14: 14: 06: 21: 14: 14: 14: 14: 14: 14: 14: 1	te Fa onal Record: 4 4 n MA 1 136 1-52 1-5	-2 -2 -2 -2 -2 -2 -2 -2 -2 -2	FT MA 1-2 0-0 0-0 1-2 0-0 0-0 0-0 0-0 0-0 0-0 0-0 0-0 0-0 0	Rebound         Rebound           0R         0R         0R           2         0         1           5         2         2           1         4         5           1         1         2           1         1         2           2         3         5           1         1         2           2         3         5           1         1         2           0         0         0           1         2         2           Rebound         0         0           0         4         4           0         0         1           1         2         0           1         1         2           0         1         1           1         2         0           1         2         0           1         2         0           1         2         0           1         2         0           2         0         0           1         0         0           1         0         0	ISE - 1 S Fould T PF F 7 2 2 3 1 0 1 2 2 3 1 0 1 2 2 2 2 1 3 2 2 1 3 0 0 0 6 15 1 3 0 6 15 1 4 2 7 3 4 8 0 1 1 1 4 8 0 0 0 0 0 1 1 1 1 1 1 1 1 1 1 1	s         TP           0         0           11         2           2         3           2         11           2         28           11         28           2         12           2         14           0         3           1         4           0         78           1         6           3         14           0         4           3         26           1         6           3         24           9         0           0         0           1         6           3         26           1         6           3         26           1         6           0         0           2         0           1         6           3         20           1         16           3         20           1         3           2         0           2         0           3         16           3	AS         TO           1         0         3         2           3         2         3         2           1         1         2         3         2           1         2         1         2         1           2         1         2         1         2           0         0         0         0         0           9         10         2         0         2         1           2         2         1         2         0         2         1         2           0         0         1         1         2         0         2         1         2         2         1         2         0         0         1	ST         1           1         0           2         0           1         0           2         0           1         0           5         5           nical         0           1         0           2         0           1         0           0         1           2         0           1         0           0         0           0         0           0         0           0         0           0         0           0         0           0         0           0         0           0         0           0         0	Blocks BS BJ 1 0 0 0 0 0 0 0 1 3 Fouls:: Block BS B 1 0 0 0 0 1 0 0 0 1 0 0 0 0 1 3 1 - 0 0 0 0 0 0 0 0 0 0 0 0 0 0 0	s         +/-           -6         -4           -5         -16           -19         -12           -1         5           -10         -10           -10         -10           -10         -10           -10         -10           -10         -10           -10         -10           -10         -10           -10         -10           -10         -10           -10         -10           -10         -10	1 <sup>st</sup> FG% 3PT% FT% 2 <sup>nd</sup> FG% 3PT% FT% GM FG% 3PT% FT% 2 <sup>nd</sup> FG% 3PT% FT% GM FG% 3PT% FT%	16-35 4-12 3-4 15-36 6-19 3-4 10-31 6-8 Ball Rebo 16-32 3-13 7-8 16-32 3-13 7-8 16-32 3-13 7-8 15-30 6-15 10-11 31-62 9-28 17-19	45.7% 33.3% 75% 41.7% 31.6% 75% 43.7% 32.3% 75.0% 50.0% 23.1% 87.5% 50.0% 40.0% 50.0% 50.0% 50.0% 50.0% 52.1%	ľ
Intervention         24, 2023           SPN Events         3           enn SL - 78         2           NO. Name         22           22 Zach Hicks         0           23 Xanye Clary         1           14 Ce Baldwin Jr.         3           3 Nick Kern         2           11 Leo O'Boyle         2           2 D'Marco Dunn         5           5 Jameel Brown         7           Feam         7           Otals         1           VII Jaden Thomas         1           4 DJ Davis         5           5 Posh Alexander         11           13 Finley Bizack         33           33 Boden Kapke         12           Feam         13           701als         14           20 Onor Ournbuil         23 Andrés Screen           13 Finley Bizack         33           33 Boden Kapke         14           Feam         15           Feam         15           20 Onor Ournbuil         23 Andrés Screen           33 Boden Kapke         14           Feam         14           6atals         14	3 - Sta Invitati F 22: F 28: G 34: G 25: 21: 14: G 25: 21: 14: 66:	te Fa n MA N MA 132 13-22 13 4-12 13 4-12 13 4-12 13 4-12 13 4-12 13 4-12 13 4-12 13 4-12 14 2-5 15 1-5 15 4-5 15 4-5 1	-2 3P M-A 0-0 3-5 2-2-8 3-8 3-8 3-8 0-0 1-2 10-31 10-31 -2 3P MA 0-0 0-1 0-2 1-2 10-3 1-2 10-31 -2 -2 -3 -2 -2 -2 -2 -2 -2 -2 -2 -2 -2	FT MA 1-2 0-0 0-0 4-4 0-0 0-0 1-2 0-0 0-0 0-0 0-0 0-0 0-0 0-0 0	Rebound         Rebound           0R         0R         0R           2         0         1           5         2         2           1         4         5           1         1         2           1         1         2           2         3         5           1         1         2           2         3         5           1         1         2           0         0         0           1         2         2           Rebound         0         0           0         4         4           0         0         1           1         2         0           1         1         2           0         1         1           1         2         0           1         2         0           1         2         0           1         2         0           1         2         0           2         0         0           1         0         0           1         0         0	ISE - 1 S Fould T PF F 7 2 2 3 1 0 1 2 2 3 1 0 1 2 2 2 2 1 3 2 2 1 3 0 0 0 6 15 1 3 0 6 15 1 4 2 7 3 4 8 0 1 1 1 4 8 0 0 0 0 0 1 1 1 1 1 1 1 1 1 1 1	s         TP           0         11           2         3           0         11           2         2           1         2           2         12           1         2           0         0           1         2           0         0           0         78           Image: Straight of the	AS         TO           1         0         3         2           1         2         2         1         2           1         2         2         1         2           1         2         1         2         1           2         1         2         1         4           0         0         0         0         0           0         0         0         0         0           0         0         0         0         2           2         1         2         2         2         2           3         2         1         1         1         1           2	ST         1           1         0           2         0           1         0           2         0           1         0           0         1           0         1           0         1           0         1           0         0           0         1           0         0	Blocks BS BJ 1 0 0 0 0 0 0 0 1 3 Fouls:: Block BS B 1 0 0 0 0 1 0 0 0 1 0 0 0 0 1 3 1 - 0 0 0 0 0 0 0 0 0 0 0 0 0 0 0	s         +/-           -6         -4           -5         -16           -19         -12           -1         5           -10         -10           -10         -10           -10         -10           -10         -10           -10         -10           -10         -10           -10         -10           -10         -10           -10         -10           -10         -10           -10         -10	1 <sup>st</sup> FG% 3PT% FT% 2 <sup>nd</sup> FG% 3PT% FT% GM FG% 3PT% FT% 2 <sup>nd</sup> FG% 3PT% FT% GM FG% 3PT% FT%	16-35 4-12 3-4 15-36 6-19 3-4 10-31 6-8 Ball Rebo 16-32 3-13 7-8 16-32 3-13 7-8 16-32 3-13 7-8 15-30 6-15 10-11 31-62 9-28 17-19	45.7% 33.3% 75% 41.7% 31.6% 75% 43.7% 32.3% 75.0% 50.0% 23.1% 87.5% 50.0% 40.0% 50.0% 50.0% 50.0% 50.0% 52.1%	ľ
Intervention         Sevents           enn SL - 78           NO. Name           22 Qudus Wahab           24 Zach Hicks           0 Kanye Clary           1 Ace Baldwin Jr.           3 Nick Kern           4 Puff Johnson           11 Leo O'Boyle           2 D'Marco Dunn           5 Jameel Brown           Totals           witter - 88           NO. Name           1 Jalen Thomas           5 Posh Alexander           11 Jalen Thomas           22 Ornor Turrbuil           23 André Storeen           23 Boden Kapke           Feam           Feam           Sameden Kapke           Feam           Samden Kapke	3 - Sta Invitati F 22: F 22: F 22: G 34: G 34: G 25: 21: 44: 06: 21: 44: 06: 21: 44: 06: 21: 44: 06: 21: 44: 06: 21: 14: 06: 21: 14: 06: 21: 14: 06: 21: 14: 06: 21: 14: 06: 21: 14: 14: 06: 21: 14: 14: 06: 21: 14: 14: 06: 21: 14: 14: 06: 21: 14: 14: 06: 21: 14: 14: 14: 14: 14: 14: 14: 1	T         FG           0.101         31-62           31-62         9-63           31-71         9-69           31-71         9-69           31-71         3-62           31-71         3-17           31-71         9-69           31-71         9-69           31-71         9-69           31-71         9-69           31-71         9-69           31-71         9-69           31-71         9-69           31-71         9-69           31-71         9-69           31-71         9-69           31-71         9-69           31-71         9-69           31-71         9-69           31-71         9-69           31-71         9-69           31-71         9-7           31-71         9-7           31-71         9-7           31-71         9-7           31-62         9-7           31-62         9-7           31-62         9-7           31-62         9-7           31-62         9-7	arm           -2           3P           M-A           0.3           2-5           3-8           0-0           3-5           2-8           3-8           0-0           1-4           0-3           1-4           0-3           -2           3P           MA           0-0           1-2           3P           0-0           2-7           3P           0-0           0-0           0-0           0-0           0-0           0-0           0-0           0-0           0-0           0-0           0-0           0-0           0-0           0-0	FT MA 1-2 0-0 0-0 0-0 0-0 0-0 0-0 0-0 0	Rebound on DR         DC           5         2         7           1         4         5           2         3         6           1         4         5           0         1         1           2         3         6           1         4         2           0         1         1           1         2         3           Rebound         0         0           0         0         0           1         7         1           1         7         1           0         1         0           0         1         0           1         7         1           1         7         1           1         1         0           1         0         1           0         1         0           1         0         1           1         1         0           2         0         1           1         0         2           1         1         0           2         2         0	ISE         Foul           is         Foul           pr         pr           7         2           6         1           1         2           2         1           2         2           3         2           4         2           6         15           1         4           8         0           1         1           4         2           5         10           2         2           3         2           4         3           1         4           8         0           1         1           2         10           2         10           2         10           2         10           2         10           35         10           12         4           42         1	S         TP           0         11           2         3           0         11           2         2           2         15           2         12           1         2           2         12           1         2           1         2           1         2           1         2           0         0           0         0           0         0           0         0           0         3           4         18           0         3           4         9           0         0           0         2           15         88	AS         TO           1         0         3         2           1         2         2         1         2           1         2         1         2         1           2         1         2         1         2           1         2         1         2         1           0         0         0         0         0           0         0         0         0         0           0         1         2         1         2           2         1         2         2         2         2           3         0         2         1         1         1           2         1         2         3         1         1         1         1	ST         1           1         0           2         0           1         0           2         0           1         0           5         0           1         0           5         0           1         0           0         0           1         0           0         0           1         0           0         0           1         0           0         0	Biocks BS BA 0 0 0 0 0 0 0 1 0 1 0 1 0 1 0 0 1 3 Fouls:: Block BS B 1 (0 0 (0)))) ()))) ())) ())) ()))) ()))) ()))) (	s         +/-           -6         -4           -5         -16           -19         -12           -1         5           -10         -10           -10         -10           -10         -10           -10         -10           -10         -10           -10         -10           -10         -10           -10         -10           -10         -10           -10         -10           -10         -10	1 <sup>st</sup> FG% 3PT% FT% 2 <sup>nd</sup> FG% 3PT% FT% GM FG% 3PT% FT% 2 <sup>nd</sup> FG% 3PT% FT% GM FG% 3PT% FT%	16-35 4-12 3-4 15-36 6-19 3-4 10-31 6-8 Ball Rebo 16-32 3-13 7-8 16-32 3-13 7-8 16-32 3-13 7-8 15-30 6-15 10-11 31-62 9-28 17-19	45.7% 33.3% 75% 41.7% 31.6% 75% 43.7% 32.3% 75.0% 50.0% 23.1% 87.5% 50.0% 40.0% 50.0% 50.0% 50.0% 50.0% 52.1%	ľ
Image: Second	3 - Sta Invitati F 22: F 28: G 34: G 34: G 25: 21: 44: 06: 21: 44: 06: 21: 44: 06: 21: 44: 06: 21: 44: 06: 21: 44: 06: 21: 44: 06: 21: 44: 06: 21: 44: 06: 21: 44: 06: 21: 44: 06: 21: 44: 06: 21: 44: 06: 21: 44: 06: 21: 14: 14: 06: 21: 14: 14: 06: 21: 14: 14: 14: 14: 14: 14: 14: 1	Tel         FG           N         A           N         M           A         N           A         N           A         N           A         N           A         N           A         13           A         12           A         13           A         12           B         6-9           B         A-11           A         13           A         13           A         13           B         FG           M         M           A         14           A         16           A         16           A         14           A         14           B         4-11           B         7-14           B         7-14           B         1-1           A         16           A         1-1           A         1-1           A         1-1           A         1-1	2-2 3P MA 0-0 3-5 2-8 3-8 0-0 3-5 2-8 3-8 0-0 1-2 1-4 0-3 0-1 10-31 -2 3P MA 0-1 0-0 0-1 0-0 0-1 0-0 0-1 0-0 0-1 1-2 3-7 3-7 3-7 3-7 3-7 3-7 3-7 3-7	FT MA 1-2 0-0 0-0 1-2 0-0 0-0 0-0 0-0 0-0 0-0 0-0 0	Rebound         n </td <td>ISE         Foul           by         PFF         F           7         2         2         3           1         1         2         2           1         2         2         1           1         3         2         2         1           1         3         2         2         1           1         0         0         1         1           0         0         0         1         4           2         7         3         0         1           4         2         7         3         0         1           4         8         0         1         1         0         0           0         1         1         1         0         0         0         0         2         10         1           235         10         2         10         1         1         1         1           12         42         1         1         1         1         1  </td> <td>S         TP           0         11           2         3           0         11           2         2           2         15           2         12           1         2           2         12           1         2           1         2           1         2           1         2           0         0           0         0           0         0           0         0           0         3           4         18           0         3           4         9           0         0           0         2           15         88</td> <td>AS         TO           1         0         3         2           1         2         2         1         2           1         2         2         1         2           1         2         1         2         1           2         1         2         1         4           0         0         0         0         0           0         0         0         0         0           0         0         0         0         2           2         1         2         2         2         2           3         2         1         1         1         1           2</td> <td>ST         1           1         0           2         0           1         0           2         0           1         0           5         0           1         0           5         0           1         0           0         0           1         0           0         0           1         0           0         0           1         0           0         0</td> <td>Biocks BS BA 1 0 0 0 0 0 0 1 0 1 0 1 0 1 0 1</td> <td>s         +/-           -6         -4           -5         -16           -19         -12           -1         5           -10         -10           -10         -10           -10         -10           -10         -10           -10         -10           -10         -10           -10         -10           -10         -10           -10         -10           -10         -10           -10         -10</td> <td>1<sup>st</sup> FG% 3PT% FT% 2<sup>nd</sup> FG% 3PT% FT% GM FG% 3PT% FT% 2<sup>nd</sup> FG% 3PT% FT% GM FG% 3PT% FT%</td> <td>16-35 4-12 3-4 15-36 6-19 3-4 10-31 6-8 Ball Rebo 16-32 3-13 7-8 16-32 3-13 7-8 16-32 3-13 7-8 15-30 6-15 10-11 31-62 9-28 17-19</td> <td>45.7% 33.3% 75% 41.7% 31.6% 75% 43.7% 32.3% 75.0% 50.0% 23.1% 87.5% 50.0% 40.0% 50.0% 50.0% 50.0% 50.0% 52.1%</td> <td>ľ E</td>	ISE         Foul           by         PFF         F           7         2         2         3           1         1         2         2           1         2         2         1           1         3         2         2         1           1         3         2         2         1           1         0         0         1         1           0         0         0         1         4           2         7         3         0         1           4         2         7         3         0         1           4         8         0         1         1         0         0           0         1         1         1         0         0         0         0         2         10         1           235         10         2         10         1         1         1         1           12         42         1         1         1         1         1	S         TP           0         11           2         3           0         11           2         2           2         15           2         12           1         2           2         12           1         2           1         2           1         2           1         2           0         0           0         0           0         0           0         0           0         3           4         18           0         3           4         9           0         0           0         2           15         88	AS         TO           1         0         3         2           1         2         2         1         2           1         2         2         1         2           1         2         1         2         1           2         1         2         1         4           0         0         0         0         0           0         0         0         0         0           0         0         0         0         2           2         1         2         2         2         2           3         2         1         1         1         1           2	ST         1           1         0           2         0           1         0           2         0           1         0           5         0           1         0           5         0           1         0           0         0           1         0           0         0           1         0           0         0           1         0           0         0	Biocks BS BA 1 0 0 0 0 0 0 1 0 1 0 1 0 1 0 1	s         +/-           -6         -4           -5         -16           -19         -12           -1         5           -10         -10           -10         -10           -10         -10           -10         -10           -10         -10           -10         -10           -10         -10           -10         -10           -10         -10           -10         -10           -10         -10	1 <sup>st</sup> FG% 3PT% FT% 2 <sup>nd</sup> FG% 3PT% FT% GM FG% 3PT% FT% 2 <sup>nd</sup> FG% 3PT% FT% GM FG% 3PT% FT%	16-35 4-12 3-4 15-36 6-19 3-4 10-31 6-8 Ball Rebo 16-32 3-13 7-8 16-32 3-13 7-8 16-32 3-13 7-8 15-30 6-15 10-11 31-62 9-28 17-19	45.7% 33.3% 75% 41.7% 31.6% 75% 43.7% 32.3% 75.0% 50.0% 23.1% 87.5% 50.0% 40.0% 50.0% 50.0% 50.0% 50.0% 52.1%	ľ E
Intervention         24, 2023           SPN Events         3           enn SL - 78         2           NO. Name         2           22 Zach Hicks         0           23 Xarye Clary         1           24 Zach Hicks         0           0 Karye Clary         1           1 Ace Baldwin Jr.         3           3 Nick Kern         4           4 Puff Johnson         11           11 Leo O'Boyle         2           2 Diffaco Dunn         5           5 Jameel Brown         1           ream         1           outler - 88         1           NO. Name         1           11 Jalen Thomas         2           2 Onnor Tumbull         23           3 Boden Kagke         1           22 Connor Tumbull         23           3 Boden Kagke         1           Teatas         1           3 Boden Kagke         1           Teatas         2           3 Boden Kagke         1           3 Rest Scoring Run         8(1 <sup>st</sup> )	3 - Sta Invitati F 22: F 28: G 34: G 34: G 25: 2: 14: 14: 06:	te Fa n FG FG FG FG FG FG FG FG FG FG	arm           -2           3P           M-A           0.3           2-5           3-8           0-0           3-5           2-8           3-8           0-0           1-4           0-3           1-4           0-3           -2           3P           MA           0-0           1-2           3P           0-0           2-7           3P           0-0           0-0           0-0           0-0           0-0           0-0           0-0           0-0           0-0           0-0           0-0           0-0           0-0           0-0	FT MA 1-2 0-0 0-0 1-2 0-0 0-0 0-0 0-0 0-0 0-0 0-0 0	Rebound         On DR TC           5         2         7           1         4         5         2           1         4         5         2         7           1         1         2         3         1         1           2         3         1         1         2         3         1         1         2         3         1         1         2         3         1         1         2         3         1         1         2         3         1         1         2         2         3         1         1         2         2         3         1         1         2         2         3         1         1         2         2         3         1	ISE         Foul           IN         PFF         F         2         2         1         3         2         2         1         3         2         2         1         3         2         2         1         3         2         2         1         3         2         2         1         3         2         2         1         4         3         0         1         0         1         1         4         8         0         1         1         4         8         0         1         1         1         0         2         2         1         1         1         1         0         3         3         3         3         3         3         3         1	S         TP           0         11           2         3           0         11           2         2           2         15           2         12           1         2           2         12           1         2           1         2           1         2           1         2           0         0           0         0           0         0           0         0           0         3           4         18           0         3           4         9           0         0           0         2           15         88	AS         TO           1         0         3         2           1         2         2         1         2           1         2         1         2         1           2         1         2         1         2           1         2         1         2         1           0         0         0         0         0           0         0         0         0         0           0         1         2         1         2           2         1         2         2         2         2           3         0         2         1         1         1           2         1         2         3         1         1         1         1	ST         1           1         0           2         0           1         0           2         0           1         0           5         5           nical         0           0         1           0         0           1         0           0         0           1         0           0         0 <td>Biocks BS BA 0 0 0 0 0 0 0 1 0 1 0 1 0 1 0 0 1 3 Fouls:: Block BS B 1 (0 0 (0)))) ()))) ())) ())) ()))) ()))) ()))) (</td> <td>s         +/-           -6         -4           -5         -16           -19         -12           -1         5           -10         -10           -10         -10           -10         -10           -10         -10           -10         -10           -10         -10           -10         -10           -10         -10           -10         -10           -10         -10           -10         -10</td> <td>1<sup>st</sup> FG% 3PT% FT% 2<sup>nd</sup> FG% 3PT% FT% GM FG% 3PT% FT% 2<sup>nd</sup> FG% 3PT% FT% GM FG% 3PT% FT%</td> <td>16-35 4-12 3-4 15-36 6-19 3-4 10-31 6-8 Ball Rebo 16-32 3-13 7-8 16-32 3-13 7-8 16-32 3-13 7-8 15-30 6-15 10-11 31-62 9-28 17-19</td> <td>45.7% 33.3% 75% 41.7% 31.6% 75% 43.7% 32.3% 75.0% 50.0% 23.1% 87.5% 50.0% 40.0% 50.0% 50.0% 50.0% 50.0% 52.1%</td> <td>P</td>	Biocks BS BA 0 0 0 0 0 0 0 1 0 1 0 1 0 1 0 0 1 3 Fouls:: Block BS B 1 (0 0 (0)))) ()))) ())) ())) ()))) ()))) ()))) (	s         +/-           -6         -4           -5         -16           -19         -12           -1         5           -10         -10           -10         -10           -10         -10           -10         -10           -10         -10           -10         -10           -10         -10           -10         -10           -10         -10           -10         -10           -10         -10	1 <sup>st</sup> FG% 3PT% FT% 2 <sup>nd</sup> FG% 3PT% FT% GM FG% 3PT% FT% 2 <sup>nd</sup> FG% 3PT% FT% GM FG% 3PT% FT%	16-35 4-12 3-4 15-36 6-19 3-4 10-31 6-8 Ball Rebo 16-32 3-13 7-8 16-32 3-13 7-8 16-32 3-13 7-8 15-30 6-15 10-11 31-62 9-28 17-19	45.7% 33.3% 75% 41.7% 31.6% 75% 43.7% 32.3% 75.0% 50.0% 23.1% 87.5% 50.0% 40.0% 50.0% 50.0% 50.0% 50.0% 52.1%	P

|   | D  
  |  
   |  |  |   | |
   |  |  |   
   |  |  |  |   |  
   |   |   |   |  |  |
---
---|--
--|--|---
---
--|--
---|--|--|--|---
--|---|---|---|--|--|
| g By Period   | Penn St 77   
  | He   
   | cord: 4<br>FG  | 3P   | FT  | Rebo  
   | ounds  | Fou  | IIS T   
   |  | -  | ST   | Bloc  | ks   
   |   | Sho   | oting By  | Period   |  |
| 11-23 47.8%   | NO. Name<br>22 Oudus Wahab   
  | Min<br>E 23:40   
   | M-A  | M-A  | M-A   |   
   | R TOT  | PF<br>4  | FD  
   |  |  |  | BS I  | BA .   
   | +/-   | 1 <sup>st</sup> FG%   |   |  |  |
| 3-11 27.3%<br>1-4 25%   | 22 Qudus Wahab<br>24 Zach Hicks  
  | F 23:40<br>F 26:49   
   | 4-5<br>2-8   | 0-0<br>1-6   | 1-2<br>0-0  | 2 3   
   |  |  | 2 9<br>1 5  
   |  | 1  | 2<br>0   |   |  
   | 15<br>-1  | 3PT<br>FT%  |   |  | 3%<br>5%   |
| 5-19 26.3%  | 0 Kanye Clary  
  | G 32:45  
   | 8-14   | 0-2  | 3-4   | 0 2   
   |  |  | 4 19  
   |  | 3  | 1  |   |  
   | 13  | 2 <sup>nd</sup> FG%   |   |  |  |
| 1-7 14.3%<br>14-20 70%  | 1 Ace Baldwin Jr.<br>3 Nick Kern   
  | G 35:20<br>G 24:19   
   | 4-10<br>3-5  | 3-6<br>0-1   | 1-2<br>3-5  | 0 0 2   
   |  |  | 1 12<br>3 9   
   |  | 1  | 1  |   |  
   | 14<br>4   | 3PT<br>FT%  |   |  |  |
| 16-42 38.1%   | 4 Puff Johnson   
  | 29:42  
   | 5-8  | 1-2  | 4-5   | 4 0   
   | 4  | 3  | 4 15  
   | 5 0  | 0  | 0  |   | 0 -  
   | -6  | GM FG%  | 28-5  |  |  |
| 4-18 22.2%<br>15-24 62.5%   | 11 Leo O'Boyle<br>2 D'Marco Dunn   
  | 08:07<br>07:45   
   | 0-0<br>2-2   | 0-0  | 0-0   | 0 1   
   |  |  | 0 0 0   
   |  | 0  | 0  |   |  
   | 1<br>-3   | 3PT%  |   |  |  |
| all Rebounds: 5, 0  | 5 Jameel Brown   
  | 05:21  
   | 0-1  | 0-1  | 0-0   | 0 0   
   |  |  | 0 0   
   |  | 0  | 0  |   |  
   | -7  |   |   | ebounds:   |  |
|   | 21 RayQuawndis Mitchell  
  | 06:12  
   | 0-0  | 0-0  | 3-4   | 0 1   
   | 1  |  | 2 3   
   |  | 1  | 0  |   |  
   | -6  |   |   |  |  |
|   | Team<br>Totals   
  |  
   | 28-53  | 6-19   | 15-22   | 0 2   
   | 2 2 3 20   | 19   | 0<br>17 77  
   |  | 1  | 5  | 1   | 1 -  
   | 12  |   |   |  |  |
|   |  
  |  
   |  |  |   |   
   |  |  |   
   |  |  |  |   | ::NO   
   | _   |   |   |  |  |
|   | Texas A&M - 89   
  | Re   
   | cord: 5  |  |   | | |
   |  | -  |   
   | -  | -  | _  |   |  
   | _   |   |   |  | _  |
| g By Period<br>10-33 30.3%  | NO. Name   
  | Min  
   | FG<br>M-A  | 3P<br>M-A  | FT<br>M-A   |   
   | ounds<br>в тот   | PF   |   
   | PAS  | то   | ST   | Bloc  | BA 1   
   | +/-   | 1 <sup>st</sup> FG%   |   | Period<br>5 56.0   | 0%   |
| 1-9 11.1%   | 10 Wildens Leveque   
  | F 05:55  
   | 0-0  | 0-0  | 2-2   | 1 0   
   | ) 1  | 0  | 1 2   
   |  | 0  | 0  | 1   | 0  
   | 2   | 3PT   | % 2-8   | 25.0   | 0%   |
| 16-19 84.2%   | 15 Henry Coleman III   
  | F 32:19<br>G 15:24   
   | 8-11<br>2-3  | 0-0  | 8-10<br>0-0   | 2 4   
   |  | 1  | 8 24  
   |  | 0  | 1  | 0   |  
   | 16<br>3   | FT%<br>2nd FG%  |   |  |  |
| 9-31 29.0%<br>5-16 31.3%  | 2 Hayden Hefner<br>4 Wade Taylor IV  
  | G 15:24<br>G 31:30   
   | 8-13   | 2-5  | 5-7   | 0 6   
   |  | 3  | | | |
   |  | 6  | 1  | 0   |  
   | 14  | 210 PG %  |   |  |  |
| 14-19 73.7%   | 23 Tyrece Radford  
  | G 33:34  
   | 7-12   | 0-2  | 0-0   | 2 4   
   |  |  | 1 1   
   |  | 0  | 0  | 0   |  
   | 10  | FT%   | 7-1   | 0 70   | 0%   |
| 19-64 29.7%<br>6-25 24.0%   | 11 Andersson Garcia<br>0 Jace Carter   
  | 28:14<br>23:22   
   | 1-1<br>2-9   | 0-0  | 0-0<br>1-2  | 4 1   
   |  | 2  | 0 2   
   |  | 0  | 1  | 0   |  
   | 4<br>9  | GM FG%<br>3PT   |   |  |  |
| 30-38 78.9%   | 5 Eli Lawrence   
  | 07:45  
   | 1-2  | 1-2  | 0-0   | 0 1   
   | 1  |  | 1 3   
   |  | 0  | 0  | 0   |  
   | -3  | FT%   |   |  |  |
| all Rebounds: 3, 0  | 13 Solomon Washington<br>35 Manny Obaseki  
  | 14:46<br>07:11   
   | 3-3<br>2-3   | 0-0  | 0-0   | 2 1<br>0 0  
   |  | 3  | 1 6<br>0 4  
   |  | 0  | 0  | 0   |  
   | 2   | De  | ad Ball R   | ebounds:   | 3,0  |
|   | Team   
  | 07.11  
   | 2-0  | 0-0  | 0.0   | 0 1   
   |  |  | 0 4   
   | -  | 0  | 0  | 0   | 0  
   | 5   |   |   |  |  |
|   | Totals   
  |  
   | 34-57  | 5-14   | 16-21   | 12 2  
   | 1 33   | 17   | 19 8  
   |  |  |  | 1   |  
   | 12  |   |   |  |  |
|   |  
  |  
   |  |  |   |   
   |  |  |   
   | т  | echr   | nical I  | Fouls   | ::NO   
   | NE  |   |   |  |  |
|   | PSU<br>Biggest lead 4 (1 <sup>st</sup> 11:36   
  | TAN<br>1.0 (ond  
   | 0.070  |  | s from  |   
   |  | ١M   | Perio   
   | d by   | Peric  | od Sc  | oring   |  
   |   |   |   |  |  |
|   | Best Scoring Run 7(1st 15:32   
  |  
   |  | Turno<br>Paint   | vers  | | |
   | -  | 6  |   
   | 1s   | t 21   | nd   | тот   |  
   |   |   |   |  |  |
|   | Lead Changes   
  | 8  
   |  |  | nd Cha  |   
   |  | 23   | PSU   
   | J 32   | 2 4  | 15   | 77  |  
   |   |   |   |  |  |
|   | Times Tied   
  | 4  
   |  |  | Breaks  |   
   |  | 2  | TAM   
   | 1 39   | 9 5  | 50   | 89  |  
   |   |   |   |  |  |
|   | Time with Lead 06:48   
  | 31:4   
   | 8  | Bench  | 1   | 2   
   | 23 2   | 21   |   
   |  |  |  |   | _  
   |   |   |   |  |  |
|   |  
  |  
   |  |  |   | | |
   |  |  |   
   |  |  |  |   |  
   |   |   |   |  |  |
|   |  
  |  
   |  |  |   | | |
   |  |  |   
   |  |  |  |   |  
   |   |   |   |  |  |
|   |  
  |  
   |  |  |   | | |
   |  |  |   
   |  |  |  |   |  
   |   |   |   |  |  |
|   |  
  |  
   |  |  |   | | |
   |  |  |   
   |  |  |  |   |  
   |   |   |   |  |  |
|   | GAME 7: VC   
  | 118  
   | 6.   | Pe   | n   | S   
   | ta   | te   | 7   
   | 4  |  |  |   |  
   |   |   |   |  |  |
|   | GAME 7: VC   
  |  
   |  |  |   |   
   |  |  |   
   |  |  |  |   | la   
   |   |   |   |  |  |
|   | Nov. 26, 2023 -  
  | Stat   
   | e Fa   |  |   |   
   |  |  |   
   |  | mn   | nee  | e, F  | la.  
   |   |   |   |  |  |
|   |  
  | Stat   
   | e Fa   |  |   |   
   |  |  |   
   |  | mn   | nee  | e, F  | la.  
   |   |   |   |  |  |
|   | Nov. 26, 2023 -  
  | Stat<br>itatic   
   | e Fa<br>mal  | ırm<br>₃   | Fiel  | d H   
   | ous  | ie -   | Kis   
   | ssir   |  |  | -   |  
   | _   | Sho   |   | Pariod   |  |
|   | Nov. 26, 2023 -<br>ESPN Events Inv<br>Penn St 74<br>NO. Name   
  | Stat<br>itatic   
   | e Fa<br>Inal   | ırm  |   | d H   
   |  |  | Kis   
   | ssir   |  |  | Bloc  | ks   
   | +/-   | Shot<br>1 <sup>st</sup> FG%   | oting By<br>12-2  |  | 196  |
| 16-35 45.7%<br>4-12 33.3%   | Nov. 26, 2023 -<br>ESPN Events Inv<br>Penn St - 74<br>NO. Name<br>22 Qudus Wahab   
  | Stat<br>itatic<br>Re<br>Min<br>F 26:48   
   | e Fa   | 3<br>3P<br>M-A<br>0-0  | Fiel<br>FT<br>M-A<br>4-7  | Rebo<br>or Dr<br>2 4  
   | OUS  | Fou<br>PF  | Kis<br>IIs<br>FD<br>5 14  
   | <b>P AS</b><br>4 0   | <b>TO</b>  | <b>ST</b>  | Bloc<br>BS  | <b>ks</b><br>BA +<br>0 - 1   
   | 14  | 1 <sup>st</sup> FG%<br>3PT%   | 12-2<br>% 3-7   | 5 48.0<br>42.9   | 9%   |
| 16-35 45.7%<br>4-12 33.3%<br>3-4 75%  | Nov. 26, 2023 -           ESPN Events Inv           Penn SL - 74           NO. Name           22 Oudus Wahab           24 Zach Hicks   
  | Stat<br>itatic<br>Re<br>Min<br>F 26:48<br>F 28:02  
   | cord: 4<br>FG<br>M-A<br>5-7<br>1-7   | 3<br>3P<br>M-A<br>0-0<br>0-5   | Fiel<br>FT<br>M-A<br>4-7<br>1-3   | <b>Rebo</b><br>0R DR<br>2 4<br>0 6  
   | OUS  | Fou<br>PF<br>3<br>3  | Kis<br>11s<br>FD<br>5<br>12<br>2<br>3   
   | P AS<br>4 0<br>1   | <b>TO</b>  | <b>ST</b><br>0<br>3  | Bloc<br>BS<br>2<br>0  | ks<br>BA<br>0 -1<br>1 -1   
   | 14<br>10  | 1 <sup>st</sup> FG%<br>3PT%<br>FT%  | 12-2<br>6 3-7<br>13-1   | 5 48.0<br>42.9<br>8 72.2   | 9%<br>2%   |
| 16-35 45.7%<br>4-12 33.3%<br>3-4 75%<br>15-36 41.7%   | Nov. 26, 2023 -           ESPN Events Inv           Penn St 74           No. Name           22 Oudus Wahab           24 Zach Hicks           0 Kanye Clary           1 Ace Baldwin Jr.   
  | Stat<br>itatic<br>F 26:48<br>F 28:02<br>G 09:20<br>G 40:00   
   | e Fa<br>mal<br>FG<br>M-A<br>5-7<br>1-7<br>0-1<br>8-19  | 3<br>3P<br>M-A<br>0-0<br>0-5<br>0-0<br>2-7   | FT<br>M-A<br>4-7<br>1-3<br>0-0<br>9-13  | Rebo<br>0 R D<br>2 4<br>0 6<br>0 0<br>1 2   
   | OUS<br>nunds<br>n tot<br>6<br>6<br>6<br>0<br>0<br>2<br>3   | Fou<br>PF<br>3<br>3<br>1<br>1  | Kis<br>FD TF<br>5 14<br>2 3<br>0 0<br>7 27  
   | P AS<br>4 0<br>5 1<br>7 5  | <b>TO</b><br>1<br>0<br>3   | <b>ST</b><br>0<br>3<br>0<br>2  | Bloc<br>BS 1<br>2<br>0<br>0<br>1  | ks<br>BA<br>0 -1<br>1 -1<br>3 -1   
   | 14<br>10<br>11<br>12  | 1 <sup>st</sup> FG%<br>3PT%<br>FT%<br>2 <sup>nd</sup> FG%<br>3PT%   | 12-2<br>6 3-7<br>13-1<br>11-2<br>6 2-1(   | 5 48.0<br>42.9<br>8 72.2<br>7 40.7<br>0 20.0   | 9%<br>2%<br>7%<br>9%   |
| 16-35         45.7%           4-12         33.3%           3-4         75%           15-36         41.7%           6-19         31.6%           3-4         75%   | Nov. 26, 2023 -           ESPN Events Inv           Penn St 74           No. Name           22 Oudus Wahab           24 Zach Hicks           0 Kanye Clary           1 Ace Baldwin Jr.           3 Nick Kem  
  | Stat<br>itatic<br>Min<br>F 26:48<br>F 28:02<br>G 09:20<br>G 40:00<br>G 24:43   
   | e Fa<br>mal<br>FG<br>M-A<br>5-7<br>1-7<br>0-1<br>8-19<br>2-5   | 3<br>3P<br>M-A<br>0-0<br>0-5<br>0-0<br>2-7<br>0-1  | Fiel<br><b>FT</b><br><b>M-A</b><br>4-7<br>1-3<br>0-0<br>9-13<br>3-4   | Rebo<br>OR DR<br>2 4<br>0 6<br>0 0<br>1 2<br>1 4  
   | OUS<br>nunds<br>r tot<br>6<br>6<br>6<br>6<br>0<br>0<br>2<br>3<br>5   | Fou<br>PF<br>3<br>3<br>1<br>1<br>4   | Kis<br>115<br>FD<br>5<br>112<br>2<br>3<br>0<br>0<br>7<br>27<br>2<br>7                                 
   | P AS<br>4 0<br>5 1<br>0 7 5<br>7 1   | TO<br>1<br>0<br>3<br>2   | <b>ST</b><br>0<br>3<br>0<br>2<br>1   | Bloc<br>BS 1<br>2<br>0<br>0<br>1  | ks<br>BA<br>0 -1<br>1 -1<br>0 -1<br>3 -1<br>0 -1   
   | 14<br>10<br>11<br>12<br>11  | 1 <sup>st</sup> FG%<br>3PT%<br>FT%<br>2 <sup>nd</sup> FG%<br>3PT%<br>FT%  | 12-2<br>3-7<br>13-1<br>11-2<br>3-1<br>11-2<br>10-1  | 5 48.0<br>42.9<br>8 72.2<br>7 40.7<br>0 20.0<br>7 58.8   | 9%<br>2%<br>7%<br>9%   |
| 16-35         45.7%           4-12         33.3%           3-4         75%           15-36         41.7%           6-19         31.6%           3-4         75%           31-71         43.7%   | Nov. 26, 2023 -           ESPN Events Inv           Penn St 74           No. Name           22 Oudus Wahab           24 Zach Hicks           0 Kanye Clary           1 Ace Baldwin Jr.   
  | Stat<br>itatic<br>F 26:48<br>F 28:02<br>G 09:20<br>G 40:00   
   | e Fa<br>mal<br>FG<br>M-A<br>5-7<br>1-7<br>0-1<br>8-19<br>2-5<br>4-7<br>2-4   | 3<br>3P<br>M-A<br>0-0<br>0-5<br>0-0<br>2-7   | FT<br>M-A<br>4-7<br>1-3<br>0-0<br>9-13  | Rebo<br>0 R D<br>2 4<br>0 6<br>0 0<br>1 2   
   | OUS<br>n TOT<br>6<br>6<br>6<br>0<br>0<br>2<br>3<br>5<br>1  | Fou<br>PF<br>3<br>3<br>1<br>1<br>4<br>3  | Kis<br>FD TF<br>5 14<br>2 3<br>0 0<br>7 27  
   | P AS<br>4 0<br>4 1<br>0 0<br>7 5<br>1 1<br>1 0   | <b>TO</b><br>1<br>0<br>3   | <b>ST</b><br>0<br>3<br>0<br>2  | Bloc<br>BS 1<br>2<br>0<br>1<br>1<br>0   | ks<br>BA<br>0 -1<br>1 -1<br>0 -1<br>3 -1<br>0 -1<br>2 ;  
   | 14<br>10<br>11<br>12  | 1 <sup>st</sup> FG%<br>3PT%<br>FT%<br>2 <sup>nd</sup> FG%<br>3PT%   | 12-2<br>13-7<br>13-1<br>11-2<br>2-10<br>10-1<br>23-5  | 5 48.0<br>42.9<br>8 72.2<br>7 40.7<br>0 20.0<br>7 58.8<br>2 44.2   | 9%<br>2%<br>9%<br>9%<br>8%   |
| 16-35         45.7%           4-12         33.3%           3-4         75%           15-36         41.7%           6-19         31.6%           3-4         75%           31-71         43.7%           10-31         32.3%           6-8         75.0%   | Nov. 26, 2023 -<br>ESPN Events Inv<br>Penn SL - 74<br>22 Oudus Wahab<br>24 Zach Hicks<br>0 Kanye Clary<br>1 Ace Baldwin Jr.<br>3 Nick Kem<br>2 D'Marco Dunn<br>4 Pulf Johnson<br>11 Leo Ofsyle   
  | Stat<br>itatic<br>F 2648<br>F 2648<br>G 0920<br>G 40:00<br>G 24:43<br>16:12<br>21:51<br>08:06  
   | e Fa<br>mal<br><u>60001:44</u><br>FG<br>M-A<br>5-7<br>1-7<br>0-1<br>8-19<br>2-5<br>4-7<br>2-4<br>0-0   | 3<br>3P<br>M-A<br>0-0<br>0-5<br>0-0<br>2-7<br>0-1<br>3-3<br>0-1<br>0-0   | Fiel<br>M-A<br>4-7<br>1-3<br>0-0<br>9-13<br>3-4<br>0-0<br>3-4<br>2-2  | <b>Rebo</b><br><b>OR D</b><br><b>2</b> 4<br>0 6<br>0 0<br>1 2<br>1 4<br>0 1<br>1 1<br>0 0   
   | OUS<br>R TOT<br>6<br>6<br>6<br>0<br>0<br>2<br>3<br>5<br>1<br>2<br>0<br>0   | Fou<br>PF<br>3<br>3<br>1<br>1<br>4<br>3<br>0<br>1  | Kis<br>FD TF<br>5 14<br>2 3<br>0 0<br>7 27<br>2 7<br>1 11<br>2 7<br>1 2                               
   | P AS<br>4 0<br>5 1<br>0 0<br>7 5<br>1 0<br>7 0<br>2 0  | TO<br>1<br>0<br>3<br>2<br>3<br>0<br>0<br>0   | ST<br>0<br>3<br>0<br>2<br>1<br>0<br>2<br>0   | Bloc<br>BS 1<br>2<br>0<br>1<br>1<br>0<br>0<br>0<br>0<br>0<br>0<br>0   | ks<br>BA<br>1 -1<br>0 -1<br>3 -1<br>3 -1<br>0 -1<br>2 :<br>0 -1<br>2 :<br>0 -1<br>2 :<br>0 -1<br>0 -1  
   | 14<br>10<br>11<br>12<br>11<br>3<br>-3<br>1  | 1 <sup>st</sup> FG%<br>3PT%<br>FT%<br>2 <sup>nd</sup> FG%<br>3PT%<br>FT%<br>GM FG%<br>3PT%<br>FT%   | 12-2<br>13-1<br>13-1<br>11-2<br>2-10<br>10-1<br>23-5<br>5-17<br>23-3  | 5 48.0<br>42.9<br>8 72.2<br>7 40.7<br>0 20.0<br>7 58.8<br>2 44.2<br>7 29.4<br>5 65.7   | 9%<br>2%<br>7%<br>3%<br>2%<br>4%<br>7%                             |
| 16-35         45.7%           4-12         33.3%           3-4         75%           15-36         41.7%           6-19         31.6%           3-4         75%           31-71         43.7%           10-31         32.3%           6-8         75.0%   | Nov. 26, 2023 -<br>ESPN Events Inv<br>Penn St - 74<br>No. Name<br>22 Oudus Wahab<br>24 Zach Hicks<br>0 Kanye Clary<br>1 Ace Baldwin Jr.<br>3 Nick Kem<br>2 D'Marco Dunn<br>4 Puti Johnson<br>11 Leo O'Boyle<br>21 RayQuawnds Mitchell  
  | Stat<br>itatic<br>F 26:48<br>F 28:02<br>G 09:20<br>G 40:00<br>G 24:43<br>16:12<br>21:51<br>08:06<br>18:52  
   | e Fa<br>mal<br>FG<br>M-A<br>5-7<br>1-7<br>0-1<br>8-19<br>2-5<br>4-7<br>2-4   | 3<br>3P<br>M-A<br>0-0<br>0-5<br>0-0<br>2-7<br>0-1<br>3-3<br>0-1  | FT<br>M-A<br>4-7<br>1-3<br>0-0<br>9-13<br>3-4<br>0-0<br>3-4   | Rebo<br>OR DI<br>2 4<br>0 6<br>0 0<br>1 2<br>1 4<br>0 1<br>1 1<br>0 0<br>1 3  
   | DUS<br>n TOT<br>6<br>6<br>6<br>0<br>0<br>2<br>3<br>5<br>1<br>2<br>0<br>4<br>4  | Fou<br>PF<br>3<br>3<br>1<br>1<br>4<br>3<br>0<br>1<br>3<br>1<br>3   | Kis<br>FD TF<br>5 14<br>2 3<br>0 0<br>7 27<br>2 7<br>1 11<br>2 7<br>1 2<br>2 3                        
   | P AS<br>4 0<br>5 1<br>0 0<br>7 5<br>1 1<br>0 0<br>2 0<br>3 1   | TO<br>1<br>0<br>3<br>2<br>3<br>0   | ST<br>0<br>3<br>0<br>2<br>1<br>0<br>2<br>0<br>0  | Bloc<br>BS 1<br>2<br>0<br>1<br>1<br>1<br>0<br>0<br>0<br>0<br>0<br>0   | ks<br>BA<br>0 -1<br>1 -1<br>0 -1<br>3 -1<br>0 -1<br>2 ;<br>0 -1<br>2 ;<br>0 -1<br>0 -1<br>2 ;<br>0 -1<br>0 -1<br>2 ;<br>0 -1<br>0 -1<br>1<br>2 ;<br>0 -1<br>0 -1<br>1<br>2 ;<br>0 -1<br>1<br>2 ;<br>0 -1<br>1<br>2 ;<br>0 -1<br>1<br>2 ;<br>1<br>2 ;<br>1<br>2<br>;<br>1<br>2 ;<br>1<br>2<br>;<br>1<br>2<br>;<br>1<br>2 ;<br>1<br>2 ;<br>1<br>2<br>;<br>1<br>2 ;<br>1<br>2<br>;<br>1<br>2<br>;<br>1<br>2<br>;<br>1<br>2<br>;<br>1<br>2<br>;<br>1<br>2<br>;<br>1<br>2<br>;<br>1<br>2<br>;<br>1<br>2<br>;<br>1<br>2<br>;<br>1<br>2<br>;<br>1<br>2<br>;<br>1<br>2<br>;<br>1<br>2<br>;<br>1<br>2<br>;<br>1<br>2<br>;<br>1<br>2<br>;<br>1<br>2<br>;<br>1<br>2<br>;<br>1<br>2<br>;<br>1<br>2<br>;<br>1<br>2<br>;<br>1<br>2<br>;<br>1<br>2<br>;<br>1<br>2<br>;<br>1<br>2<br>;<br>1<br>2<br>;<br>1<br>2<br>;<br>1<br>2<br>;<br>1<br>2<br>;<br>2<br>; | 14<br>10<br>11<br>12<br>11<br>3<br>-3<br>1<br>1   | 1 <sup>st</sup> FG%<br>3PT%<br>FT%<br>2 <sup>nd</sup> FG%<br>3PT%<br>FT%<br>GM FG%<br>3PT%<br>FT%   | 12-2<br>13-1<br>13-1<br>11-2<br>2-10<br>10-1<br>23-5<br>5-17<br>23-3  
   | 5 48.0<br>42.9<br>8 72.2<br>7 40.7<br>0 20.0<br>7 58.8<br>2 44.2<br>7 29.4   | 9%<br>2%<br>7%<br>3%<br>2%<br>4%<br>7%                             |
| 16-35         45.7%           4-12         33.3%           3-4         75%           15-36         41.7%           6-19         31.6%           3-4         75%           31-71         43.7%           10-31         32.3%           6-8         75.0%   | Nov. 26, 2023 -<br>ESPN Events Inv<br>Penn St - 74<br>No. Name<br>22 Oudus Wahab<br>24 Zach Hicks<br>0 Kanye Clary<br>1 Ace Bakimi, Ar.<br>3 Nick Kerri<br>2 DMarco Dunn<br>4 Putf Johnson<br>11 Leo OBoyle<br>21 RayQuardis Mitchell<br>5 Jameel Brown<br>Tearn   
  | Stat<br>itatic<br>F 2648<br>F 2648<br>G 0920<br>G 40:00<br>G 24:43<br>16:12<br>21:51<br>08:06  
   | e Fa<br>mal<br>5-7<br>1-7<br>0-1<br>8-19<br>2-5<br>4-7<br>2-4<br>0-0<br>1-2<br>0-0   | 3<br>3P<br>M-A<br>0-0<br>0-5<br>0-0<br>2-7<br>0-1<br>3-3<br>0-1<br>0-0<br>0-0<br>0-0<br>0-0<br>0-0   | FT<br>M-A<br>4-7<br>1-3<br>0-0<br>9-13<br>3-4<br>0-0<br>3-4<br>2-2<br>1-2<br>0-0  | Rebo<br>or DI<br>2 4<br>0 6<br>0 0<br>1 2<br>1 4<br>0 1<br>1 1<br>0 0<br>1 3<br>0 0<br>1 1  
   | OUS<br>R TOT<br>6<br>6<br>6<br>0<br>2<br>3<br>5<br>1<br>2<br>0<br>4<br>0<br>2<br>1<br>2<br>0<br>4<br>0<br>2<br>2   | Fou<br>PF<br>3<br>3<br>3<br>1<br>1<br>4<br>3<br>0<br>1<br>3<br>0   | Kis<br>115 TF<br>5 14<br>2 3<br>0 0<br>7 27<br>7 2<br>7 1<br>1 11<br>2 7<br>1 2<br>2 3<br>0
0<br>0<br>0<br>0<br>0<br>0<br>0<br>0<br>0<br>0<br>0<br>0<br>0<br>0  | P         AS           0         1           0         0           7         5           7         1           0         0           0         0   | TO<br>1<br>0<br>3<br>2<br>3<br>0<br>0<br>0<br>0<br>1<br>1  | ST<br>0<br>3<br>0<br>2<br>1<br>0<br>2<br>0<br>0<br>0<br>0  | Bloc<br>BS 2<br>0<br>0<br>1<br>1<br>0<br>0<br>0<br>0<br>0<br>0<br>0   | ks<br>BA<br>1 -1<br>0 -1<br>3 -1<br>0 -1<br>2 :<br>0 -1<br>2 :<br>0 -1<br>0 -1<br>0 -1<br>0 -1<br>0 -1<br>0 -1<br>0 -1<br>0 -1  
  | 14<br>10<br>11<br>12<br>11<br>3<br>-3<br>1<br>1<br>4  | 1 <sup>st</sup> FG%<br>3PT%<br>FT%<br>2 <sup>nd</sup> FG%<br>3PT%<br>FT%<br>GM FG%<br>3PT%<br>FT%   | 12-2<br>13-1<br>13-1<br>11-2<br>2-10<br>10-1<br>23-5<br>5-17<br>23-3  | 5 48.0<br>42.9<br>8 72.2<br>7 40.7<br>0 20.0<br>7 58.8<br>2 44.2<br>7 29.4<br>5 65.7   | 9%<br>2%<br>7%<br>3%<br>2%<br>4%<br>7%                             |
| 16-35         45.7%           4-12         33.3%           3-4         75%           15-36         41.7%           6-19         31.6%           3-4         75%           31-71         43.7%           10-31         32.3%           6-8         75.0%   | Nov. 26, 2023 -<br>ESPN Events Inv<br>Pen St-74<br>No. Name<br>22 Oudus Wahab<br>24 Zach Hicks<br>0 Karye Clary<br>1 Ace Baldwin Jr.<br>3 Nick Kem<br>2 DMarco Dunn<br>4 Puff Johnson<br>11 Leo O'Boyle<br>21 RayOuawndis Mitchell<br>5 Jameel Brown   
  | Stat<br>itatic<br>F 26:48<br>F 28:02<br>G 09:20<br>G 40:00<br>G 24:43<br>16:12<br>21:51<br>08:06<br>18:52  
   | e Fa<br>mal<br>5-7<br>1-7<br>0-1<br>8-19<br>2-5<br>4-7<br>2-4<br>0-0<br>1-2  | 3<br>3P<br>M-A<br>0-0<br>0-5<br>0-0<br>2-7<br>0-1<br>3-3<br>0-1<br>0-0<br>0-0<br>0-0<br>0-0<br>0-0   | Fiel<br>M-A<br>4-7<br>1-3<br>0-0<br>9-13<br>3-4<br>0-0<br>3-4<br>2-2<br>1-2   | Rebo           OR         DI           2         4           0         6           0         0           1         2           1         4           0         1           1         1           0         0           1         3           0         0           1         1           7         2  
   | OUS<br>R TOT<br>6 6<br>6 6<br>0 0<br>2 3<br>4 5<br>1<br>2<br>0 0<br>3 4<br>0<br>0<br>2<br>2<br>2<br>2<br>9   | Fou<br>PF<br>3<br>3<br>1<br>1<br>4<br>3<br>0<br>1<br>20<br>20<br>20  | Kis<br>FD 7<br>5 14<br>2 3<br>0 0<br>7 27<br>7 1<br>1 2<br>2 3<br>0 0<br>0<br>0<br>0<br>22 7<br>7     
   | P AS<br>4 0<br>4 1<br>7 5<br>7 1<br>1 0<br>7 0<br>2 0<br>4 1<br>0<br>1<br>0<br>1<br>0<br>4 8   | TO<br>1<br>0<br>3<br>2<br>3<br>0<br>0<br>0<br>1<br>1<br>11   | ST<br>0<br>3<br>0<br>2<br>1<br>0<br>2<br>0<br>0<br>0<br>0<br>0<br>8  | Bloc<br>BS 1<br>2<br>0<br>0<br>1<br>1<br>0<br>0<br>0<br>0<br>0<br>0<br>0<br>0<br>0<br>0<br>4                      | ks         +           BA         -           0         -1           1         -1           0         -1           3         -1           0         -1           2         1           0         -1  
   | 14<br>10<br>11<br>12<br>11<br>3<br>-3<br>1<br>1<br>-4<br>12   | 1 <sup>st</sup> FG%<br>3PT%<br>FT%<br>2 <sup>nd</sup> FG%<br>3PT%<br>FT%<br>GM FG%<br>3PT%<br>FT%   | 12-2<br>13-1<br>13-1<br>11-2<br>2-10<br>10-1<br>23-5<br>5-17<br>23-3  | 5 48.0<br>42.9<br>8 72.2<br>7 40.7<br>0 20.0<br>7 58.8<br>2 44.2<br>7 29.4<br>5 65.7   | 9%<br>2%<br>7%<br>3%<br>2%<br>4%<br>7%                             |
| 16-35 45.7%<br>4-12 33.3%<br>15-36 41.7%<br>6-19 31.6%<br>3-4 75%<br>31-71 43.7%<br>10.31 32.3%<br>6-8 75.0%<br>ill Rebounds: 2, 0  | Nov. 26, 2023 -<br>ESPN Events Inv<br>Penn St - 74<br>No. Name<br>22 Oudus Wahab<br>24 Zach Hicks<br>0 Kanye Clary<br>1 Ace Bakimi, Ar.<br>3 Nick Kerri<br>2 DMarco Dunn<br>4 Putf Johnson<br>11 Leo OBoyle<br>21 RayQuardis Mitchell<br>5 Jameel Brown<br>Tearn   
  | Stat<br>itatic<br>F 26:48<br>F 28:02<br>G 09:20<br>G 40:00<br>G 24:43<br>16:12<br>21:51<br>08:06<br>18:52  
   | e Fa<br>mal<br>5-7<br>1-7<br>0-1<br>8-19<br>2-5<br>4-7<br>2-4<br>0-0<br>1-2<br>0-0   | 3<br>3P<br>M-A<br>0-0<br>0-5<br>0-0<br>2-7<br>0-1<br>3-3<br>0-1<br>0-0<br>0-0<br>0-0<br>0-0<br>0-0   | FT<br>M-A<br>4-7<br>1-3<br>0-0<br>9-13<br>3-4<br>0-0<br>3-4<br>2-2<br>1-2<br>0-0  | Rebo           OR         DI           2         4           0         6           0         0           1         2           1         4           0         1           1         1           0         0           1         3           0         0           1         1           7         2  
   | OUS<br>R TOT<br>6<br>6<br>6<br>0<br>2<br>3<br>5<br>1<br>2<br>0<br>4<br>0<br>2<br>1<br>2<br>0<br>4<br>0<br>2<br>2   | Fou<br>PF<br>3<br>3<br>1<br>1<br>4<br>3<br>0<br>1<br>20<br>20<br>20  | Kis<br>FD 7<br>5 14<br>2 3<br>0 0<br>7 27<br>7 1<br>1 2<br>2 3<br>0 0<br>0<br>0<br>0<br>22 7<br>7     
   | P AS<br>4 0<br>4 1<br>7 5<br>7 1<br>1 0<br>7 0<br>2 0<br>4 1<br>0<br>1<br>0<br>1<br>0<br>4 8   | TO<br>1<br>0<br>3<br>2<br>3<br>0<br>0<br>0<br>1<br>1<br>11   | ST<br>0<br>3<br>0<br>2<br>1<br>0<br>2<br>0<br>0<br>0<br>0<br>0<br>8  | Bloc<br>BS 1<br>2<br>0<br>0<br>1<br>1<br>0<br>0<br>0<br>0<br>0<br>0<br>0<br>0<br>0<br>0<br>4                      | ks         +           BA         -           0         -1           1         -1           0         -1           3         -1           0         -1           2         1           0         -1  
   | 14<br>10<br>11<br>12<br>11<br>3<br>-3<br>1<br>1<br>-4<br>12   | 1 <sup>st</sup> FG%<br>3PT%<br>FT%<br>2 <sup>nd</sup> FG%<br>3PT%<br>FT%<br>GM FG%<br>3PT%<br>FT%   | 12-2<br>13-1<br>13-1<br>11-2<br>2-10<br>10-1<br>23-5<br>5-17<br>23-3  | 5 48.0<br>42.9<br>8 72.2<br>7 40.7<br>0 20.0<br>7 58.8<br>2 44.2<br>7 29.4<br>5 65.7   | 9%<br>2%<br>7%<br>3%<br>2%<br>4%<br>7%                             |
| 16-35 45.7%<br>4-12 33.3%<br>5-34 75%<br>15-36 41.7%<br>6-19 31.6%<br>6-19 31.6%<br>6-34 75%<br>31.71 43.7%<br>6-8 75.0%<br>41 Rebounds: 2, 0   | Nov. 26, 2023 -<br>ESPN Events Inv<br>Penn St - 74<br>No. Name<br>22 Oudus Wahab<br>24 Zach Hicks<br>0 Kanye Clary<br>1 Ace Bakimi, Ar.<br>3 Nick Kerri<br>2 DMarco Dunn<br>4 Putf Johnson<br>11 Leo OBoyle<br>21 RayQuardis Mitchell<br>5 Jameel Brown<br>Tearn   
  | Stat<br>itatic<br>F 26:48<br>F 28:02<br>G 09:20<br>G 40:00<br>G 24:43<br>16:12<br>21:51<br>08:06<br>18:52  
   | e Fa<br>mal<br>5-7<br>1-7<br>0-1<br>8-19<br>2-5<br>4-7<br>2-4<br>0-0<br>1-2<br>0-0   | 3<br>3P<br>M-A<br>0-0<br>0-5<br>0-0<br>2-7<br>0-1<br>3-3<br>0-1<br>0-0<br>0-0<br>0-0<br>0-0<br>0-0   | FT<br>M-A<br>4-7<br>1-3<br>0-0<br>9-13<br>3-4<br>0-0<br>3-4<br>2-2<br>1-2<br>0-0  | Rebc           or         or           2         4           0         6           0         0           1         1           0         0           1         1           0         0           1         3           0         0           1         1           7         2           T         T  
   | OUS<br>R TOT<br>6 6<br>6 6<br>0 0<br>2 3<br>4 5<br>1<br>2<br>0 0<br>3 4<br>0<br>0<br>2<br>2<br>2<br>2<br>9   | Fou<br>PF<br>3<br>3<br>3<br>1<br>1<br>4<br>3<br>0<br>1<br>3<br>0<br>1<br>3<br>0<br>20<br>5<br>ccal Fe  | Kis<br>5 14<br>2 3<br>0 0<br>7 27<br>2 7<br>1 11<br>2 7<br>1 2<br>2 3<br>0
0<br>0<br>0<br>0<br>0<br>0<br>0<br>0<br>0<br>0<br>0<br>0<br>0<br>0   | P AS<br>4 0<br>5 1<br>0 0<br>7 5<br>7 1<br>1 0<br>7 0<br>9 0<br>1 0<br>1 0<br>1 0<br>1 0<br>1 0<br>1 0<br>1 0<br>1   | TO<br>1<br>0<br>3<br>2<br>3<br>0<br>0<br>0<br>1<br>1<br>11<br>111<br>1 <sup>st</sup> 13  | ST<br>0<br>3<br>0<br>2<br>1<br>0<br>2<br>0<br>0<br>0<br>0<br>0<br>0<br>8<br>8  | Bloc<br>BS 1<br>2<br>0<br>0<br>1<br>1<br>0<br>0<br>0<br>0<br>0<br>0<br>0<br>4<br>Bloc                             | ks         +           0            1            0            3            0            0            0            0            0            0            0            0            6            0            6            0            6            6            0   
   | 14<br>10<br>11<br>12<br>11<br>3<br>3<br>1<br>1<br>4<br>4<br>12<br>::58  | 1 <sup>st</sup> FG%<br>3PT9<br>FT%<br>2 <sup>nd</sup> FG%<br>3PT9<br>FT%<br>GM FG%<br>3PT9<br>FT%<br>Dec  | , 12-2<br>% 3-7<br>13-1<br>, 11-2<br>% 2-10<br>10-1<br>, 23-5<br>% 5-17<br>23-3<br>ad Ball R  | 5 48.0<br>42.9<br>8 72.2<br>7 40.7<br>0 20.0<br>7 58.8<br>2 44.2<br>7 29.4<br>5 65.7   | 9%<br>2%<br>7%<br>3%<br>2%<br>4%<br>7%                             |
| 16-35 45.7%<br>4-12 3.3%<br>15-36 41.7%<br>6-19 31.6%<br>6-19 31.6%<br>6-19 31.6%<br>6-19 31.6%<br>6-19 31.6%<br>6-19 31.6%<br>6-19 5%<br>11.6%<br>6-2 5%<br>10.0%<br>6-31 23.1%  | Nov. 26, 2023 -           ESPN Events Inv           Pen SL - 74           No. Name           22 Qudus Wahab           24 Zach Hicks           0 Karye Clary           1 Ace Baldwin Jr.           3 Nick Kem           2 DMarco Dunn           4 PutJohnson           11 Leo O'Boyle           21 RayQuawndis Mitchell           5 Jameel Brown           Team           Totals           VCU- 86           NO. Name   
  | Stat<br>itatic<br>F 26:48<br>F 28:02<br>G 09:20<br>G 24:43<br>16:12<br>21:51<br>08:06<br>18:52<br>06:06  
   | e Fa<br>mai<br>FG<br>MA<br>5-7<br>1-7<br>0-1<br>8-19<br>2-5<br>4-7<br>2-4<br>0-0<br>1-2<br>0-0<br>23-52<br>4-7<br>2-4<br>FG<br>MA<br>5-7<br>2-4<br>0-0<br>1-2<br>0-0<br>23-52<br>4-7<br>1-2<br>0-0<br>1-2<br>1-2<br>1-2<br>1-2<br>1-2<br>1-2<br>1-2<br>1-2   | 3<br>3P<br>M·A<br>0-0<br>0-5<br>0-0<br>2-7<br>0-1<br>3-3<br>0-1<br>0-0<br>0-0<br>0-0<br>0-0<br>0-0<br>0-0<br>0-0   | FT<br>M-A<br>4-7<br>1-3<br>0-0<br>3-4<br>2-2<br>1-2<br>0-0<br>23-35<br>FT<br>M-A  | Rebor           0R         00           2         4           0         6           0         0           1         2           1         1           0         0           1         1           0         0           1         1           7         22           T         Rebo           0R         0  
   | OUS<br>R TOT<br>6 6<br>6 0<br>2 3<br>4 5<br>1 2<br>0 0<br>3 4<br>5 1<br>2 2<br>2 29<br>Technic<br>Dunds<br>R TOT   | Fou<br>PF<br>3<br>3<br>3<br>1<br>1<br>4<br>3<br>0<br>1<br>3<br>0<br>1<br>3<br>0<br>20<br>5<br>ccal Fou   | Kis<br><sup>IIS</sup> TF<br><sup>FD</sup> 7<br><sup>5</sup> 14<br><sup>2</sup> 3<br><sup>0</sup>
0<br><sup>7</sup> 27<br><sup>7</sup> 2<br><sup>7</sup> 7<br><sup>1</sup> 11<br><sup>1</sup> 2<br><sup>2</sup> 7<br><sup>7</sup> 1<br><sup>1</sup> 1<br><sup>2</sup> 2<br><sup>7</sup> 7<br><sup>1</sup> 1<br><sup>1</sup> 2<br><sup>2</sup> 3<br><sup>0</sup> 0<br><sup>0</sup> 0<br><sup>7</sup> 27<br><sup>7</sup> 2<br><sup>7</sup> 7<br><sup>1</sup> 1<br><sup>1</sup> 2<br><sup>2</sup> 7<br><sup>1</sup> 1<br><sup>1</sup> 2<br><sup>2</sup> 3<br><sup>0</sup> 0<br><sup>0</sup> 0<br><sup>7</sup> 27<br><sup>7</sup> 2<br><sup>7</sup> 7<br><sup>1</sup> 1<br><sup>1</sup> 2<br><sup>2</sup> 7<br><sup>1</sup> 2<br><sup>1</sup> 2<br><sup>2</sup> 3<br><sup>0</sup> 0<br><sup>0</sup> 0<br><sup>1</sup> 1<br><sup>1</sup> 1<br><sup>1</sup> 2<br><sup>1</sup> 7<br><sup>1</sup> 1<br><sup>1</sup> 7<br><sup>1</sup>          | P AS<br>4 0<br>4 1<br>7 5<br>7 1<br>1 0<br>7 5<br>7 1<br>1 0<br>7 0<br>8 1<br>0 0<br>4 8<br>7 0<br>9 0<br>9 0<br>9 0<br>9 0<br>9 0<br>9 0<br>9 0<br>9  | TO<br>1<br>0<br>3<br>2<br>3<br>0<br>0<br>0<br>1<br>1<br>1<br>1<br>1<br>1<br>1<br>1<br>1<br>1<br>1<br>1<br>0<br>3<br>2<br>3<br>0<br>0<br>0<br>1<br>1<br>1<br>1<br>1<br>1<br>1<br>1<br>1<br>1<br>1<br>1<br>1 | ST<br>0<br>3<br>0<br>2<br>1<br>0<br>2<br>0<br>0<br>0<br>0<br>0<br>0<br>0<br>0<br>1<br>0<br>0<br>0<br>0<br>0<br>5<br>T<br>8<br>8<br>T   | Bloc<br>BS 1<br>2<br>0<br>0<br>1<br>1<br>0<br>0<br>0<br>0<br>0<br>0<br>0<br>0<br>0<br>0<br>4<br>Bloc<br>BS        | ks     +       0     -1       1     -1       0 <th>14<br/>10<br/>11<br/>12<br/>11<br/>3<br/>3<br/>1<br/>1<br/>1<br/>4<br/>12<br/>:58</th> <th>1<sup>st</sup> FG%<br/>3PT%<br/>FT%<br/>2<sup>nd</sup> FG%<br/>3PT%<br/>FT%<br/>GM FG%<br/>3PT%<br/>FT%<br/>Dec<br/>Shoo</th> <th><ul> <li>12-2</li> <li>3-7</li> <li>13-1</li> <li>11-2</li> <li>2-10</li> <li>10-1</li> <li>23-5</li> <li>5-17</li> <li>23-3</li> <li>ad Ball R</li> </ul></th> <th>5 48.0<br/>42.9<br/>8 72.2<br/>7 40.7<br/>0 20.0<br/>7 58.6<br/>2 44.2<br/>2 44.2<br/>7 29.4<br/>5 65.7<br/>ebounds:<br/>•<br/>Period<br/>6 61.5</th> <th>996<br/>296<br/>796<br/>396<br/>296<br/>196<br/>796<br/>44, 0</th>  | 14<br>10<br>11<br>12<br>11<br>3<br>3<br>1<br>1<br>1<br>4<br>12<br>:58   | 1 <sup>st</sup> FG%<br>3PT%<br>FT%<br>2 <sup>nd</sup> FG%<br>3PT%<br>FT%<br>GM FG%<br>3PT%<br>FT%<br>Dec<br>Shoo  | <ul> <li>12-2</li> <li>3-7</li> <li>13-1</li> <li>11-2</li> <li>2-10</li> <li>10-1</li> <li>23-5</li> <li>5-17</li> <li>23-3</li> <li>ad Ball R</li> </ul>  | 5 48.0<br>42.9<br>8 72.2<br>7 40.7<br>0 20.0<br>7 58.6<br>2 44.2<br>2 44.2<br>7 29.4<br>5 65.7<br>ebounds:<br>•<br>Period<br>6 61.5   
  | 996<br>296<br>796<br>396<br>296<br>196<br>796<br>44, 0             |
| <ul> <li>16:35 45.7%</li> <li>45.7%</li> <li>4-12 33.3%</li> <li>5-36 41.7%</li> <li>15:36 41.7%</li> <li>34 75%</li> <li>35.37 41.7%</li> <li>34 75%</li> <li>10:31 32.3%</li> <li>6-8 75.0%</li> <li>10:31 32.3%</li> <li>6-8 75.0%</li> <li>10:80 40.000</li> <li>11:74 43.7%</li> <li>16:32 50.0%</li> <li>16:32 50.0%</li> <li>3-13 23.1%</li> <li>7-8 87.5%</li> </ul>  | Nov. 26, 2023 -<br>ESPN Events Inv<br>Penn St - 74<br>No. Name<br>22 Oudus Wahab<br>24 Zach Hicks<br>0 Kanye Clary<br>1 Ace Baldwin Jr.<br>3 Nick Kern<br>2 D'Marco Dunn<br>4 Putl Johnson<br>11 Leo C'Boyle<br>21 RayQuawnds Mitchell<br>5 Jameel Brown<br>Team<br>Team<br>VCU - 86<br>No. Name<br>8 Michael Belle  
  | Stat<br>itatic<br>Re<br>F 28:02<br>G 09:20<br>G 40:00<br>G 24:43<br>16:12<br>21:51<br>08:06<br>18:52<br>06:06  
   | e Fa<br>mal<br>cord: 4<br>FG<br>M-A<br>5-7<br>1-7<br>0-1<br>8-19<br>2-5<br>4-7<br>2-4<br>0-0<br>1-2<br>0-0<br>1-2<br>0-0<br>23-52<br>cord: 4<br>FG<br>M-A<br>1-7<br>1-7<br>1-7<br>1-7<br>1-7<br>1-7<br>1-7<br>1-7  | 3<br>3P<br>M-A<br>0-0<br>0-5<br>0-0<br>0-0<br>2-7<br>0-1<br>3-3<br>0-1<br>0-0<br>0-0<br>0-0<br>0-0<br>0-0<br>0-0<br>0-0  | FT<br>MA<br>4-7<br>1-3<br>0-0<br>9-13<br>3-4<br>0-0<br>3-4<br>2-2<br>1-2<br>0-0<br>23-35<br>FT  | Rebo           0R         DI           2         4           0         6           0         0           1         2           1         1           0         1           1         1           0         0           1         1           7         22           T         T   
   | OUS<br>a tot<br>a tot<br>b 6<br>b 6<br>b 0<br>c 3<br>c 4<br>b 0<br>c 2<br>c 2<br>c 2<br>c 2<br>c 2<br>c 2<br>c 2<br>c 2  | Fou<br>PF<br>3<br>3<br>1<br>1<br>4<br>3<br>0<br>1<br>3<br>0<br>20<br>Cal Fou<br>PF<br>2  | Kis<br><sup>118</sup> TF<br><sup>5</sup> 14<br>2 3<br>0 7 22<br>7 21<br>1 11<br>2 7<br>1 2<br>2 3<br>0
0<br>0<br>0<br>0<br>22 74<br>0<br>0<br>0<br>0<br>0<br>0<br>0<br>0<br>0<br>0<br>0<br>0<br>0   | P AS<br>4 0<br>4 0<br>5 1<br>7 1<br>1 0<br>7 5<br>7 1<br>1 0<br>7 0<br>8 1<br>0 0<br>1 0<br>1 0<br>7 5<br>7 1<br>1 0<br>7 0<br>8 1<br>0 0<br>1 0<br>7 5<br>7 1<br>1 0<br>7 7<br>7 7<br>7 7<br>7 7<br>7 7<br>7 7<br>7 7<br>7  | TO<br>1<br>0<br>3<br>2<br>3<br>0<br>0<br>0<br>1<br>1<br>1<br>1<br>1<br>1<br>1<br>1<br>1<br>1<br>1<br>1<br>1  | ST<br>0<br>3<br>0<br>2<br>1<br>0<br>2<br>0<br>0<br>0<br>0<br>0<br>0<br>0<br>0<br>0<br>0<br>0<br>0<br>0<br>1<br>0<br>0<br>0<br>0  | Bloc<br>BS 1<br>2<br>0<br>0<br>1<br>1<br>0<br>0<br>0<br>0<br>0<br>0<br>0<br>0<br>0<br>0<br>4<br>Bloc<br>BS 1<br>1 | ks         +           0        1           1         -1           0         -1           3         -1           0         -1           2         :           0         -1           2         :           0         -1           0         -1           0         -1           0         -1           0         -1           0         -1           0         -1           0         -1           0         -1           0         -1           0         -1           0         -1           0         -1           0         -1           0         -1           0         -1           0         -1           0         -1           0         -1  
   | 14<br>10<br>11<br>12<br>11<br>3<br>3<br>1<br>1<br>4<br>4<br>12<br>::58  | 1 <sup>st</sup> FG%<br>3PT%<br>FT%<br>2 <sup>nd</sup> FG%<br>3PT%<br>FT%<br>GM FG%<br>3PT%<br>FT%<br>Dec  | <ul> <li>12-2</li> <li>3-7</li> <li>13-1</li> <li>11-2</li> <li>2-10</li> <li>10-1</li> <li>23-5</li> <li>5-17</li> <li>23-3</li> <li>ad Ball R</li> </ul>  | 5 48.0<br>42.9<br>8 72.2<br>7 40.7<br>0 20.0<br>7 58.8<br>2 44.2<br>7 29.4<br>5 65.7<br>ebounds:<br>Period<br>6 61.5<br>2 20.0   | 996<br>296<br>196<br>396<br>296<br>196<br>4,0                      |
| 16-35 45.7%<br>4-12 33.3%<br>4-12 33.3%<br>15-36 41.7%<br>15-36 41.7%<br>6-19 31.6%<br>3-4 75%<br>16-19 31.6%<br>3-4 75%<br>16-19 31.6%<br>6-8 75.0%<br>10.31 32.3%<br>6-8 75.0%<br>16-32 50.0%<br>15-30 50.0%<br>15-30 50.0%<br>15-30 50.0%<br>15-30 50.0%<br>15-30 50.0%<br>15-30 50.0%<br>15-30 45.7%<br>15-30 50.0%<br>15-30 45.7%<br>15-30 50.0%<br>15-30 45.7%<br>15-30 50.0%<br>15-30 45.7%<br>15-30 50.0%<br>15-30 45.7%<br>15-30 50.0%<br>15-30 45.7%<br>15-30 45.7% 15-30 45.7%<br>15-30 45.7%<br>15-30 45.7% 15-30 45.7%<br>15-30 45.7%<br>15-30 45.7% 15-30 45.7% 15-30 45.7%<br>15-30 45.7% 15-30 45.7% 15-30 45.7% 15-30 45.7% 15-30  | Nov. 26, 2023 -<br>ESPN Events Inv<br>Penn St - 74<br>22 Oudus Wahab<br>24 Zach Hicks<br>0 Kanye Clary<br>1 Ace Baldwin Jr.<br>3 Nick Kem<br>2 D'Marco Dunn<br>4 Pufl Johnson<br>11 Leo O'Boyle<br>21 RayQuawnds Mitchell<br>5 Jameel Brown<br>Team<br>Teatas<br>VCU - 86<br>No. Name<br>8 Michael Belle<br>13 Kuany Kuany<br>21 Christan Fermin  | Stat<br>itatic<br>Re<br>Min<br>F 26:48<br>F 28:02<br>G 09:20<br>G 09:20<br>G 24:43<br>16:12<br>21:51<br>08:06<br>18:52<br>06:06<br>18:52<br>06:06<br>Re<br>Re<br>F 13:27<br>C 17:23<br>C 17:23   | е Fa<br>mai<br>FG<br>MA<br>5-7<br>1-7<br>0-1<br>8-19<br>2-5<br>4-7<br>2-4<br>0-0<br>1-2<br>0-0<br>23-52<br>0-0<br>23-52<br>Соста: 4<br>FG<br>MA<br>2-5<br>5-7<br>1-7<br>0-1<br>8-19<br>2-5<br>4-7<br>0-0<br>1-2<br>0-0<br>23-52<br>0-0<br>1-2<br>0-0<br>1-2<br>0-0<br>1-2<br>0-0<br>1-2<br>0-0<br>1-2<br>0-0<br>1-2<br>0-0<br>1-2<br>0-0<br>1-2<br>0-0<br>1-2<br>0-0<br>1-2<br>0-0<br>1-2<br>0-0<br>1-2<br>0-0<br>1-2<br>0-0<br>1-2<br>0-0<br>1-2<br>1-2<br>0-0<br>1-2<br>1-2<br>0-0<br>1-2<br>1-2<br>0-0<br>1-2<br>1-2<br>1-2<br>1-2<br>1-2<br>1-2<br>1-2<br>1-2  | 3<br>3P<br>M-A<br>0-0<br>0-5<br>0-0<br>0-2<br>7<br>0-1<br>3-3<br>0-1<br>0-0<br>0-0<br>0-0<br>0-0<br>0-0<br>0-0<br>0-0  | Fiel<br>FT<br>MA<br>4-7<br>1-3<br>0-0<br>9-13<br>3-4<br>0-0<br>9-13<br>3-4<br>2-2<br>1-2<br>0-0<br>23-35<br>FT<br>MA<br>3-4<br>0-0<br>9-13<br>3-4<br>0-0<br>9-13<br>3-4<br>0-0<br>9-13<br>3-4<br>0-0<br>9-13<br>3-4<br>0-0<br>9-13<br>3-4<br>0-0<br>9-13<br>3-4<br>0-0<br>9-13<br>3-4<br>0-0<br>9-13<br>3-4<br>0-0<br>9-13<br>3-4<br>0-0<br>9-13<br>3-4<br>0-0<br>9-13<br>3-4<br>0-0<br>9-13<br>3-4<br>0-0<br>9-13<br>3-4<br>0-0<br>9-13<br>3-4<br>0-0<br>9-13<br>3-4<br>0-0<br>9-13<br>3-4<br>0-0<br>9-13<br>3-4<br>0-0<br>9-13<br>3-4<br>0-0<br>9-13<br>3-4<br>0-0<br>9-13<br>1-2<br>1-2<br>0-0<br>0-0<br>9-13<br>1-2<br>1-2<br>0-0<br>0-0<br>9-13<br>1-2<br>1-2<br>0-0<br>0-0<br>1-2<br>1-2<br>0-0<br>0-0<br>1-2<br>1-2<br>0-0<br>0-0<br>1-2<br>1-2<br>1-2<br>0-0<br>0-0<br>1-2<br>1-2<br>1-2<br>1-2<br>1-2<br>1-2<br>1-2<br>1-2 | Rebc           OR         DI           2         4           0         6           1         2           1         4           0         1           1         1           0         0           1         1           0         0           1         1           7         22           7         7           8         0           3         6           0         3           2         1   | OUS<br>R TOT<br>6<br>6<br>6<br>7<br>7<br>8<br>7<br>7<br>8<br>9<br>0<br>0<br>2<br>2<br>2<br>9<br>0<br>0<br>0<br>2<br>2<br>2<br>9<br>0<br>0<br>0<br>2<br>2<br>2<br>9<br>0<br>0<br>0<br>2<br>2<br>2<br>9<br>0<br>0<br>0<br>0<br>2<br>2<br>2<br>9<br>0<br>0<br>0<br>0<br>0<br>0<br>2<br>2<br>9<br>0<br>0<br>0<br>0<br>0<br>0<br>0<br>0<br>0<br>0<br>0<br>0<br>0  | Fou<br>PF<br>3<br>3<br>1<br>1<br>4<br>3<br>0<br>1<br>3<br>0<br>1<br>1<br>4<br>3<br>0<br>1<br>1<br>4<br>3<br>0<br>0<br>1<br>2<br>0<br>5   | Kis<br><sup>IIS</sup> TF<br><sup>FD</sup> 7<br><sup>5</sup> 14<br><sup>2</sup> 3<br><sup>0</sup> 0<br><sup>7</sup> 27<br><sup>2</sup> 7<br><sup>1</sup> 2<br><sup>7</sup> 7<br><sup>1</sup> 2<br><sup>2</sup> 7<br><sup>2</sup> 7<br><sup>1</sup> 2<br><sup>2</sup> 7<br><sup>2</sup> 7           | P AS<br>4 0<br>5 1<br>0 0<br>7 5<br>7 1<br>1 0<br>7 0<br>2 0<br>5 1<br>0 0<br>7 2<br>0<br>4 8<br>7 2<br>2 0<br>0 1   | TO<br>1<br>0<br>3<br>2<br>3<br>0<br>0<br>1<br>1<br>1<br>1<br>1<br>1<br>1<br>1<br>1<br>1<br>1<br>1<br>1   | ST<br>0<br>3<br>0<br>2<br>1<br>0<br>2<br>0<br>0<br>0<br>0<br>0<br>0<br>0<br>8<br>8<br>10Cc<br>ST<br>1<br>0<br>1  | Bloc<br>BS 1<br>2<br>0<br>0<br>1<br>1<br>0<br>0<br>0<br>0<br>0<br>0<br>0<br>0<br>0<br>0<br>0<br>0<br>0            | ks         +           BA         -           0         -           1         -1           0         -1           3         -1           2         :           0         -           0         -           0         -           0         -           0         -           0         -           0         -           0         -           1         1           0         -           1         1   | 14<br>10<br>11<br>12<br>11<br>3<br>3<br>1<br>1<br>4<br>12<br>:58<br>*/-<br>9<br>4<br>10                               | 1 <sup>st</sup> FG%<br>3PT%<br>FT%<br>2 <sup>nd</sup> FG%<br>3PT%<br>FT%<br>GM FG%<br>3PT%<br>FT%<br>Dec<br>1 <sup>st</sup> FG%<br>3PT%<br>FT%<br>2 <sup>nd</sup> FG%                           | 12-2<br>3-7<br>13-1<br>13-1<br>11-2<br>3-7<br>13-1<br>10-1<br>23-5<br>3-7<br>23-3<br>ad Ball R<br>5-17<br>23-3<br>ad Ball R<br>5-17<br>23-3<br>4-16<br>5-17<br>23-3<br>4-16<br>5-17<br>23-3<br>4-16<br>5-17<br>23-3<br>4-16<br>5-17<br>23-3<br>4-16<br>5-17<br>23-3<br>4-16<br>5-17<br>23-3<br>4-16<br>5-17<br>23-3<br>4-16<br>5-17<br>23-3<br>4-16<br>5-17<br>23-3<br>4-16<br>5-17<br>23-3<br>4-16<br>5-17<br>23-3<br>4-16<br>5-17<br>23-3<br>4-16<br>5-17<br>23-3<br>4-16<br>5-17<br>23-3<br>4-16<br>5-17<br>23-3<br>4-16<br>5-17<br>23-3<br>4-16<br>5-17<br>23-3<br>4-16<br>5-17<br>23-3<br>4-16<br>5-17<br>23-3<br>4-16<br>5-17<br>23-3<br>4-16<br>5-17<br>23-3<br>4-16<br>5-17<br>23-3<br>4-16<br>5-17<br>23-3<br>4-16<br>5-17<br>23-3<br>4-16<br>5-17<br>23-3<br>4-16<br>5-17<br>23-3<br>4-16<br>5-17<br>23-3<br>4-16<br>5-17<br>23-3<br>4-16<br>5-17<br>23-3<br>4-16<br>5-17<br>23-3<br>4-16<br>5-17<br>23-3<br>4-16<br>5-17<br>23-3<br>4-16<br>5-17<br>1-2<br>1-2<br>1-2<br>1-2<br>1-2<br>1-2<br>1-2<br>1-2   | 5 48.0<br>42.9<br>8 72.2<br>7 40.7<br>0 20.0<br>7 58.8<br>2 44.2<br>7 29.4<br>5 65.7<br>ebounds:<br>Period<br>6 61.5<br>25.0<br>7 76.5<br>6 46.2   | 996<br>296<br>196<br>396<br>296<br>496<br>44, 0<br>396<br>396      |
| 16-35 45.7%,<br>412 33.3%,<br>34 75%,<br>15-36 41.7%,<br>6-19 31.6%,<br>34 75%,<br>10-31 32.3%,<br>6-8 75.0%,<br>11 Rebounds: 2,0<br>19 Period<br>16-32 50.0%,<br>3-13 23.1%,<br>7-8 87.5%,<br>15-30 50.0%,<br>6-15 40.0%   | Nov. 26, 2023 -           ESPN Events Inv           Penn St74           22           Wo. Name           24           24           24           24           24           25           26           27           28           29           29           24           21           22           24           25           26           27           28           29           29           24           24           24           24           24  
  | Stat<br>itatic<br>R<br>Min<br>F<br>26:44<br>09:20<br>G<br>09:20<br>G<br>09:20<br>G<br>09:20<br>G<br>09:20<br>G<br>09:20<br>G<br>09:20<br>G<br>09:20<br>G<br>09:20<br>G<br>09:20<br>G<br>09:20<br>G<br>09:20<br>G<br>09:20<br>G<br>09:20<br>G<br>09:20<br>G<br>09:20<br>G<br>09:20<br>G<br>09:20<br>G<br>09:20<br>G<br>09:20<br>G<br>09:20<br>G<br>09:20<br>G<br>09:20<br>G<br>09:20<br>G<br>09:20<br>G<br>09:20<br>G<br>09:20<br>09:20<br>09:20<br>09:20<br>09:20<br>09:20<br>09:20<br>09:20<br>09:20<br>09:20<br>09:20<br>09:20<br>09:20<br>09:20<br>09:20<br>09:20<br>09:20<br>09:20<br>09:20<br>09:20<br>09:20<br>09:20<br>09:20<br>09:20<br>09:20<br>09:20<br>09:20<br>09:20<br>09:20<br>09:20<br>09:20<br>09:20<br>09:20<br>09:20<br>09:20<br>09:20<br>09:20<br>09:20<br>09:20<br>09:20<br>09:20<br>09:20<br>09:20<br>09:20<br>09:20<br>09:20<br>09:20<br>09:20<br>09:20<br>09:20<br>09:20<br>09:20<br>09:20<br>09:20<br>09:20<br>09:20<br>09:20<br>09:20<br>09:20<br>09:20<br>09:20<br>09:20<br>09:20<br>09:20<br>09:20<br>09:20<br>09:20<br>09:20<br>09:20<br>09:20<br>09:20<br>09:20<br>09:20<br>09:20<br>09:20<br>09:20<br>09:20<br>09:20<br>09:20<br>09:20<br>09:20<br>09:20<br>09:20<br>09:20<br>09:20<br>09:20<br>09:20<br>09:20<br>09:20<br>09:20<br>09:20<br>09:20<br>09:20<br>09:20<br>09:20<br>09:20<br>09:20<br>09:20<br>09:20<br>09:20<br>09:20<br>09:20<br>09:20<br>09:20<br>09:20<br>09:20<br>09:20<br>09:20<br>09:20<br>09:20<br>09:20<br>09:20<br>09:20<br>09:20<br>09:20<br>09:20<br>09:20<br>09:20<br>09:20<br>09:20<br>09:20<br>09:20<br>09:20<br>09:20<br>09:20<br>09:20<br>09:20<br>09:20<br>09:20<br>09:20<br>09:20<br>09:20<br>09:20<br>09:20<br>09:20<br>09:20<br>09:20<br>09:20<br>09:20<br>09:20<br>09:20<br>09:20<br>09:20<br>09:20<br>09:20<br>09:20<br>09:20<br>09:20<br>09:20<br>09:20<br>09:20<br>09:20<br>09:20<br>09:20<br>09:20<br>09:20<br>09:20<br>09:20<br>09:20<br>09:20<br>09:20<br>09:20<br>09:20<br>09:20<br>09:20<br>09:20<br>09:20<br>09:20<br>09:20<br>09:20<br>09:20<br>09:20<br>09:20<br>09:20<br>09:20<br>09:20<br>09:20<br>09:20<br>0<br>0<br>0<br>0<br>0<br>0<br>0<br>0<br>0<br>0<br>0<br>0<br>0  
   | e Fa<br>onal<br>cord: 4<br>FG<br>M-A<br>5-7<br>1-7<br>2-4<br>-7<br>2-5<br>4-7<br>2-5<br>4-7<br>2-5<br>4-7<br>2-5<br>4-7<br>2-5<br>4-7<br>2-5<br>4-7<br>2-5<br>4-7<br>2-5<br>4-7<br>2-5<br>4-7<br>2-5<br>4-7<br>2-5<br>4-7<br>2-5<br>4-7<br>2-5<br>4-7<br>2-5<br>4-7<br>2-5<br>4-7<br>2-5<br>4-7<br>2-5<br>4-7<br>2-5<br>4-7<br>2-5<br>4-7<br>2-5<br>4-7<br>2-5<br>4-7<br>2-5<br>4-7<br>2-5<br>4-7<br>2-5<br>4-7<br>2-5<br>4-7<br>2-5<br>4-7<br>2-5<br>4-7<br>2-5<br>4-7<br>2-5<br>4-7<br>2-5<br>4-7<br>2-5<br>4-7<br>2-5<br>4-7<br>2-5<br>4-7<br>2-5<br>4-7<br>2-5<br>4-7<br>2-5<br>4-7<br>2-5<br>4-7<br>2-5<br>4-7<br>2-5<br>1-2<br>2-5<br>4-7<br>2-5<br>4-7<br>2-5<br>1-2<br>2-5<br>1-2<br>2-5<br>1-2<br>2-5<br>1-2<br>2-5<br>1-2<br>2-5<br>1-2<br>2-5<br>1-2<br>2-5<br>1-2<br>2-5<br>1-2<br>2-5<br>1-2<br>2-5<br>1-2<br>2-5<br>1-2<br>2-5<br>1-2<br>2-5<br>1-2<br>1-2<br>2-5<br>1-2<br>1-2<br>1-2<br>1-2<br>1-2<br>1-2<br>1-2<br>1-2  | 3<br>3P<br>MA<br>0-0<br>0-5<br>0-0<br>2-7<br>0-1<br>3-3<br>0-1<br>0-0<br>0-0<br>0-0<br>0-0<br>0-0<br>0-0<br>0-0  | Fiel<br>MA<br>4-7<br>1-3<br>3-4<br>0-0<br>9-13<br>3-4<br>2-2<br>1-2<br>0-0<br>23-35<br>FT<br>MA<br>3-4<br>0-0<br>0-0<br>0-0<br>0-4-7  | Rebor           or         bit           2         4           0         6           1         1           0         0           1         1           0         0           1         1           7         22           0         0           1         1           7         22           0         0           0         1           1         1           0         0           0         1           0         0           1         1           0         0           0         1           0         0           0         2           1         1           0         2           1         1  
   | OUS<br>R TOT<br>C C C C C C C C C C C C C C C C C C C  | Four           9F           3           1           4           3           1           4           3           0           20           ccal Fe           9           3           5           3   | Kis<br>FD T<br>FD T<br>5 14<br>2 3<br>0 0 0<br>2 7<br>2 7<br>2 3<br>0<br>0 22<br>7<br>2
3<br>0<br>0<br>0<br>0<br>0<br>0<br>0<br>0<br>0<br>0<br>0<br>0<br>0  | P         AS           4         0           5         1           7         5           1         0           2         0           4         8           7         2           2         0           2         0           2         0           2         0   | TO<br>1<br>0<br>3<br>2<br>3<br>0<br>0<br>0<br>1<br>1<br>1<br>1<br>1<br>1<br>1<br>1<br>1<br>1<br>1<br>1<br>1  | ST<br>0<br>3<br>0<br>2<br>1<br>0<br>2<br>0<br>0<br>0<br>0<br>0<br>0<br>8<br>8<br>10Cc<br>ST<br>1<br>0  | Bloc<br>BS 1<br>2<br>0<br>0<br>1<br>1<br>0<br>0<br>0<br>0<br>0<br>0<br>0<br>0<br>0<br>0<br>0<br>0<br>0            | ks         +           BA         -           0            1         -1           0         -1           3            2         :           0            0            0            0            0            0            0            0            0            1         1           2         1  
  | 14<br>10<br>11<br>12<br>11<br>3<br>3<br>1<br>1<br>4<br>12<br>::58<br>+/-<br>9<br>4<br>10<br>13                        | 1 <sup>st</sup> FG%<br>3PT*<br>FT%<br>3PT*<br>FT%<br>GM FG%<br>3PT*<br>Dec<br>Shoo<br>1 <sup>st</sup> FG%<br>3PT*<br>FT%<br>2 <sup>nd</sup> FG%<br>3PT*   | <ul> <li>12-2-</li> <li>3-7</li> <li>13-1</li> <li>11-2-</li> <li>3-7</li> <li>13-1</li> <li>11-2-</li> <li>24-5</li> <li>5-17</li> <li>23-3</li> <li>ad Ball R</li> <li>bting By</li> <li>16-2</li> <li>13-1</li> <li>12-2-</li> <li>6 7-1</li> </ul>  | 5 48.0<br>42.9<br>8 72.2<br>7 40.7<br>0 20.0<br>7 58.8<br>2 44.2<br>7 29.4<br>5 65.7<br>8<br>8<br>8<br>9<br>9<br>9<br>9<br>9<br>6<br>6 61.5<br>2<br>2.5<br>6<br>5<br>6<br>6<br>6<br>6<br>6<br>6<br>6<br>6<br>6<br>6<br>6<br>8<br>7<br>7 6.5<br>8   | 996<br>296<br>996<br>996<br>996<br>996<br>4,0<br>996<br>996<br>996 |
| 4-12 3.3%<br>3-4 75%<br>5-36 41.7%<br>6-19 31.6%<br>6-19 31.6%<br>3-4 75%<br>31-71 43.7%<br>10.31 32.3%<br>6-8 75.0%<br>all Rebounds: 2,0<br><b>By Period</b><br>16-32 50.0%<br>15-30 50.0%<br>15-30 50.0%<br>6-55 40.0%  | Nov. 26, 2023 -<br>ESPN Events Inv<br>Penn St - 74<br>22 Oudus Wahab<br>24 Zach Hicks<br>0 Kanye Clary<br>1 Ace Baldwin Jr.<br>3 Nick Kem<br>2 D'Marco Dunn<br>4 Pufl Johnson<br>11 Leo O'Boyle<br>21 RayQuawnds Mitchell<br>5 Jameel Brown<br>Team<br>Teatas<br>VCU - 86<br>No. Name<br>8 Michael Belle<br>13 Kuany Kuany<br>21 Christan Fermin  | Stat<br>itatic<br>Re<br>Min<br>F 26:48<br>F 28:02<br>G 09:20<br>G 09:20<br>G 24:43<br>16:12<br>21:51<br>08:06<br>18:52<br>06:06<br>18:52<br>06:06<br>Re<br>Re<br>F 13:27<br>C 17:23<br>C 17:23   | e Fa<br>mal<br>cord: 4<br>FG<br>M-A<br>2-5<br>4-7<br>2-4<br>0-0<br>23-52<br>cord: 4-7<br>2-4<br>0-0<br>23-52<br>Cord: 4-7<br>2-5<br>1-2<br>0-0<br>23-52<br>Cord: 4-7<br>1-2<br>0-0<br>Cord: 4-7<br>Cord: | 3<br>3P<br>M-A<br>0-0<br>0-5<br>0-0<br>0-5<br>0-0<br>2-7<br>0-1<br>3-3<br>0-1<br>0-0<br>0-0<br>0-0<br>0-0<br>0-0<br>0-0<br>0-0   | Fiel<br>FT<br>MA<br>4-7<br>1-3<br>0-0<br>9-13<br>3-4<br>0-0<br>9-13<br>3-4<br>2-2<br>1-2<br>0-0<br>23-35<br>FT<br>MA<br>3-4<br>0-0<br>9-13<br>3-4<br>0-0<br>9-13<br>3-4<br>0-0<br>9-13<br>3-4<br>0-0<br>9-13<br>3-4<br>0-0<br>9-13<br>3-4<br>0-0<br>9-13<br>3-4<br>0-0<br>9-13<br>3-4<br>0-0<br>9-13<br>3-4<br>0-0<br>9-13<br>3-4<br>0-0<br>9-13<br>3-4<br>0-0<br>9-13<br>3-4<br>0-0<br>9-13<br>3-4<br>0-0<br>9-13<br>3-4<br>0-0<br>9-13<br>3-4<br>0-0<br>9-13<br>3-4<br>0-0<br>9-13<br>3-4<br>0-0<br>9-13<br>3-4<br>0-0<br>9-13<br>3-4<br>0-0<br>9-13<br>3-4<br>0-0<br>9-13<br>1-2<br>1-2<br>0-0<br>0-0<br>9-13<br>1-2<br>1-2<br>0-0<br>0-0<br>9-13<br>1-2<br>1-2<br>0-0<br>0-0<br>1-2<br>1-2<br>0-0<br>0-0<br>1-2<br>1-2<br>0-0<br>0-0<br>1-2<br>1-2<br>1-2<br>0-0<br>0-0<br>1-2<br>1-2<br>1-2<br>1-2<br>1-2<br>1-2<br>1-2<br>1-2 | Rebc           OR         DI           2         4           0         6           1         2           1         4           0         1           1         1           0         0           1         1           0         0           1         1           7         22           7         7           8         0           3         6           0         3           2         1   | OUIS           R         TOT           4         6           5         6           6         6           2         3           4         0           2         29           0         0           2         29           0         0           2         29           0         0           0         0           2         29           0         0           0         0           0         0           0         0           1         3           3         3           1         3           3         3           1         3           3         6   | Four           9F           3           3           1           4           3           1           4           3           0           1           3           0           20           cal Fe           PF           2           3           5           3           1   | Kis<br><sup>IIS</sup> TF<br><sup>FD</sup> 7<br><sup>5</sup> 14<br><sup>2</sup> 3<br><sup>0</sup> 0<br><sup>7</sup> 27<br><sup>2</sup> 7<br><sup>1</sup> 2<br><sup>7</sup> 7<br><sup>1</sup> 2<br><sup>2</sup> 7<br><sup>2</sup> 7<br><sup>1</sup> 2<br><sup>2</sup> 7<br><sup>2</sup> 7           | P         AS           4         0           5         1           0         0           7         1           1         0           2         0           1         0           7         2           2         0           1         2           1         1   | TO<br>1<br>0<br>3<br>2<br>3<br>0<br>0<br>1<br>1<br>1<br>1<br>1<br>1<br>1<br>1<br>1<br>1<br>1<br>1<br>1   | ST<br>0<br>3<br>0<br>2<br>1<br>0<br>2<br>0<br>0<br>0<br>0<br>0<br>0<br>0<br>0<br>0<br>0<br>0<br>1<br>10<br>C<br>C<br>ST<br>1<br>0<br>1<br>1<br>0<br>1<br>1<br>0<br>1<br>1<br>0<br>1<br>1<br>0<br>1<br>1<br>1<br>1<br>1<br>1<br>1<br>1<br>1<br>1<br>1<br>1<br>1   | Bloc<br>BS 1<br>2<br>0<br>0<br>1<br>1<br>1<br>0<br>0<br>0<br>0<br>0<br>0<br>0<br>0<br>0<br>0<br>0<br>0<br>0       | ks     +       0     -1       1     -1       0     -1       3     -1       0     -1       0     -1       0     -1       0     -1       0     -1       1     1       2     1       1     1       2     1       0     1       1     1       0     1  | 14<br>10<br>11<br>12<br>11<br>3<br>3<br>1<br>1<br>4<br>12<br>:58<br>*/-<br>9<br>4<br>10                               | 1 <sup>st</sup> FG%<br>3PT%<br>FT%<br>2 <sup>nd</sup> FG%<br>3PT%<br>FT%<br>GM FG%<br>3PT%<br>FT%<br>Dec<br>1 <sup>st</sup> FG%<br>3PT%<br>FT%<br>2 <sup>nd</sup> FG%                           | <ul> <li>12-2-3</li> <li>3-7</li> <li>13-1</li> <li>11-2</li> <li>23-5</li> <li>5-17</li> <li>23-3</li> <li>23-5</li> <li>5-17</li> <li>23-3</li> <li>23-3</li> <li>23-5</li> <li>45-2</li> <l< th=""><th>5 48.0<br/>42.9<br/>8 72.2<br/>7 29.4<br/>7 58.8<br/>2 44.2<br/>7 29.4<br/>5 65.7<br/>ebounds:<br/>Period<br/>6 61.5<br/>25.0<br/>7 76.5<br/>6 46.2<br/>1 63.6<br/>1 81.8</th><th>9%<br/>6%<br/>9%<br/>9%<br/>9%<br/>9%<br/>4, 0</th></l<></ul>   | 5 48.0<br>42.9<br>8 72.2<br>7 29.4<br>7 58.8<br>2 44.2<br>7 29.4<br>5 65.7<br>ebounds:<br>Period<br>6 61.5<br>25.0<br>7 76.5<br>6 46.2<br>1 63.6<br>1 81.8   | 9%<br>6%<br>9%<br>9%<br>9%<br>9%<br>4, 0                           |
| 18-35 45.7%<br>4-12 33.3%<br>3-4 75%<br>15-36 41.7%<br>6-19 31.6%<br>3-4 75%<br>3-4 75%<br>1.6%<br>3-1 41.7%<br>1.6%<br>8-8 75.0%<br>1.1%<br>1.6%<br>1.7%<br>1.6%<br>1.7%<br>1.6%<br>1.7%<br>1.6%<br>1.7%<br>1.6%<br>1.7%<br>1.6%<br>1.7%<br>1.6%<br>1.7%<br>1.6%<br>1.7%<br>1.6%<br>1.7%<br>1.6%<br>1.6%<br>1.7%<br>1.6%<br>1.6%<br>1.6%<br>1.6%<br>1.6%<br>1.6%<br>1.6%<br>1.6%<br>1.6%<br>1.6%<br>1.6%<br>1.6%<br>1.6%<br>1.6%<br>1.6%<br>1.6%<br>1.6%<br>1.6%<br>1.6%<br>1.6%<br>1.6%<br>1.6%<br>1.6%<br>1.6%<br>1.6%<br>1.6%<br>1.6%<br>1.6%<br>1.6%<br>1.6%<br>1.6%<br>1.6%<br>1.6%<br>1.6%<br>1.6%<br>1.6%<br>1.6%<br>1.6%<br>1.6%<br>1.6%<br>1.6%<br>1.6%<br>1.6%<br>1.6%<br>1.6%<br>1.6%<br>1.6%<br>1.6%<br>1.6%<br>1.6%<br>1.6%<br>1.6%<br>1.6%<br>1.6%<br>1.6%<br>1.6%<br>1.6%<br>1.6%<br>1.6%<br>1.6%<br>1.6%<br>1.6%<br>1.6%<br>1.6%<br>1.6%<br>1.6%<br>1.6%<br>1.6%<br>1.6%<br>1.6%<br>1.6%<br>1.6%<br>1.6%<br>1.6%<br>1.6%<br>1.6%<br>1.6%<br>1.6%<br>1.6%<br>1.6%<br>1.6%<br>1.6%<br>1.6%<br>1.6%<br>1.6%<br>1.6%<br>1.6%<br>1.6%<br>1.6%<br>1.6%<br>1.6%<br>1.6%<br>1.6%<br>1.6%<br>1.6%<br>1.6%<br>1.6%<br>1.6%<br>1.6%<br>1.6%<br>1.6%<br>1.6%<br>1.6%<br>1.6%<br>1.6%<br>1.6%<br>1.6%<br>1.6%<br>1.6%<br>1.6%<br>1.6%<br>1.6%<br>1.6%<br>1.6%<br>1.6%<br>1.6%<br>1.6%<br>1.6%<br>1.6%<br>1.6%<br>1.6%<br>1.6%<br>1.6%<br>1.6%<br>1.6%<br>1.6%<br>1.6%<br>1.6%<br>1.6%<br>1.6%<br>1.6%<br>1.6%<br>1.6%<br>1.6%<br>1.6%<br>1.6%<br>1.6%<br>1.6%<br>1.6%<br>1.6%<br>1.6%<br>1.6%<br>1.6%<br>1.6%<br>1.6%<br>1.6%<br>1.6%<br>1.6%<br>1.6%<br>1.6%<br>1.6%<br>1.6%<br>1.6%<br>1.6%<br>1.6%<br>1.6%<br>1.6%<br>1.6%<br>1.6%<br>1.6%<br>1.6%<br>1.6%<br>1.6%<br>1.6%<br>1.6%<br>1.6%<br>1.6%<br>1.6%<br>1.6%<br>1.6%<br>1.6%<br>1.6%<br>1.6%<br>1.6%<br>1.6%<br>1.6%<br>1.6%<br>1.6%<br>1.6%<br>1.6%<br>1.6%<br>1.6%<br>1.6%<br>1.6%<br>1.6%<br>1.6%<br>1.6%<br>1.6%<br>1.6%<br>1.6%<br>1.6%<br>1.6%<br>1.6%<br>1.6%<br>1.6%<br>1.6%<br>1.6%<br>1.6%<br>1.6%<br>1.6%<br>1.6%<br>1.6%<br>1.6%<br>1.6%<br>1.6%<br>1.6%<br>1.6%<br>1.6%<br>1.6%<br>1.6%<br>1.6%<br>1.6%<br>1.6%<br>1.6%<br>1.6%<br>1.6%<br>1.6%<br>1.6%<br>1.6%<br>1.6%<br>1.6%<br>1.6%<br>1.6%<br>1.6%<br>1.6%<br>1.6%<br>1.6%<br>1.6%<br>1.6%<br>1.6%<br>1.6%<br>1.6%<br>1.6%<br>1.6%<br>1.6%<br>1.6%<br>1.6%<br>1.6%<br>1.6%<br>1.6%<br>1.6%<br>1.6%<br>1.6%<br>1.6%<br>1.6%<br>1.6%<br>1.6%<br>1.6%<br>1.6%<br>1.6%<br>1.6%<br>1.6%<br>1.6%<br>1.6%<br>1.6%<br>1.6%<br>1.6%<br>1.6%<br>1.6%<br>1.6%<br>1.6%<br>1.6%<br>1.6%<br>1.6%<br>1.6%<br>1.6%<br>1.6%<br>1.6%<br>1.6%<br>1.6%<br>1.6%<br>1.6%<br>1.6%<br>1.6%<br>1.6%<br>1.6%<br>1.6%<br>1.6%<br>1.6%<br>1.6%<br>1.6%<br>1.6%<br>1.6%<br>1.6%<br>1.6%<br>1.6%<br>1.6%<br>1.6%<br>1.6%<br>1.6%<br>1.6%<br>1.6%<br>1.6%<br>1.6%<br>1.6%<br>1.6%<br>1.6%<br>1.6%<br>1.6%<br>1.6%<br>1. | Nov. 26, 2023 -           ESPN Events Inv           Penn St - 74           22 Oudus Wahab           24 Zach Hicks           0 Kanye Clary           1 Ace BaldwinJr.           3 Nick Kem           2 D'Marco Dunn           4 Pul Johnson           11 Leo O'Boyle           21 RayQuamdis Mitchell           5 Jameel Brown           Totals           VCU - 86           Michael Bele           13 Kuray Kuany           21 Christian Fermin           2 Zob Jackson           11 Mar Shulga III           10 Tobio Lawal   
  | Stat<br>itatic<br>r<br>F 26:44<br>G 09220<br>G 09220<br>G 09220<br>G 09220<br>G 24:43<br>16:12<br>21:51<br>18:52<br>08:06<br>8<br>08:06<br>7<br>7<br>7<br>7<br>7<br>7<br>7<br>7<br>24:55<br>13:27<br>C
17:23<br>7<br>7<br>27:23<br>24:55<br>24:55<br>27:23<br>24:55<br>27:22<br>24:55<br>27:22<br>24:55<br>27:22<br>24:55<br>27:22<br>24:55<br>27:22<br>24:55<br>27:22<br>24:55<br>27:22<br>27:23<br>27:23<br>27:23<br>27:23<br>27:23<br>27:23<br>27:23<br>27:23<br>27:23<br>27:23<br>27:23<br>27:23<br>27:23<br>27:23<br>27:23<br>27:23<br>27:23<br>27:23<br>27:23<br>27:23<br>27:23<br>27:23<br>27:23<br>27:23<br>27:23<br>27:23<br>27:23<br>27:23<br>27:23<br>27:23<br>27:23<br>27:23<br>27:23<br>27:23<br>27:23<br>27:23<br>27:23<br>27:23<br>27:23<br>27:23<br>27:23<br>27:23<br>27:23<br>27:23<br>27:23<br>27:23<br>27:23<br>27:23<br>27:23<br>27:23<br>27:23<br>27:23<br>27:23<br>27:23<br>27:23<br>27:23<br>27:23<br>27:23<br>27:23<br>27:23<br>27:23<br>27:23<br>27:23<br>27:23<br>27:23<br>27:23<br>27:23<br>27:23<br>27:23<br>27:23<br>27:23<br>27:23<br>27:23<br>27:23<br>27:23<br>27:23<br>27:23<br>27:23<br>27:23<br>27:23<br>27:23<br>27:23<br>27:23<br>27:23<br>27:23<br>27:23<br>27:23<br>27:23<br>27:23<br>27:23<br>27:23<br>27:23<br>27:23<br>27:23<br>27:23<br>27:23<br>27:23<br>27:23<br>27:23<br>27:23<br>27:23<br>27:23<br>27:23<br>27:23<br>27:23<br>27:23<br>27:23<br>27:23<br>27:23<br>27:23<br>27:23<br>27:23<br>27:23<br>27:23<br>27:23<br>27:23<br>27:23<br>27:23<br>27:23<br>27:23<br>27:23<br>27:23<br>27:23<br>27:23<br>27:23<br>27:23<br>27:23<br>27:23<br>27:23<br>27:23<br>27:23<br>27:23<br>27:23<br>27:23<br>27:23<br>27:23<br>27:23<br>27:23<br>27:23<br>27:23<br>27:23<br>27:23<br>27:23<br>27:23<br>27:23<br>27:23<br>27:23<br>27:23<br>27:23<br>27:23<br>27:23<br>27:23<br>27:23<br>27:23<br>27:23<br>27:23<br>27:23<br>27:23<br>27:23<br>27:23<br>27:23<br>27:23<br>27:23<br>27:23<br>27:23<br>27:23<br>27:23<br>27:23<br>27:23<br>27:23<br>27:23<br>27:23<br>27:23<br>27:23<br>27:23<br>27:23<br>27:23<br>27:23<br>27:23<br>27:23<br>27:23<br>27:23<br>27:23<br>27:23<br>27:23<br>27:23<br>27:23<br>27:23<br>27:23<br>27:23<br>27:23<br>27:23<br>27:23<br>27:23<br>27:23<br>27:23<br>27:23<br>27:23<br>27:23<br>27:23<br>27:23<br>27:23<br>27:23<br>27:23<br>27:23<br>27:23<br>27:23<br>27:23<br>27:23<br>27:23<br>27:23<br>27:23<br>27:23<br>27:23<br>27:23<br>27:23<br>27:23<br>27:23<br>27:23<br>27:23<br>27:23<br>27:23<br>27:23<br>27:23<br>27:23<br>27:23<br>27:23<br>27:23<br>27:23<br>27:23<br>27:23<br>27:23<br>27:23<br>27:23<br>27:23<br>27:23<br>27:23<br>27:23<br>27:23<br>27:23<br>27:25<br>27:25<br>27:27<br>27:27<br>27:27<br>27:27<br>27:27<br>27:27<br>27:27<br>27:27<br>27:27<br>27:27<br>27:27<br>27:27<br>27:27<br>27:27<br>27:27<br>27:27<br>27:27<br>27:27<br>27:27<br>27:27<br>27:27<br>27:27<br>27:27<br>27:27<br>27:27<br>27:27<br>27:27<br>27:27<br>27:27<br>27:27<br>27:27<br>27:27<br>27:27<br>27:27<br>27:27<br>27:27<br>27:27<br>27:27<br>27:27<br>27:27<br>27:27<br>27:27<br>27:27<br>27:27<br>27:27<br>27:27<br>27:27<br>27:27<br>27:27<br>27:27<br>27:27<br>27:27<br>27:27<br>27:27<br>27:27<br>27:27<br>27:27<br>27:27<br>27:2 | e Fa<br>mail<br>FG<br>M-A<br>5-7<br>1-7<br>0-1<br>8-19<br>2-5<br>4-7<br>2-4<br>0-0<br>23-52<br>0-0<br>23-52<br>0-0<br>23-52<br>0-0<br>23-52<br>0-0<br>0-0<br>23-52<br>0-0<br>0-0<br>0-0<br>0-0<br>0-0<br>0-0<br>0-0<br>0-  | 3<br>3<br>3<br>3<br>0-0<br>0-5<br>0-0<br>2-7<br>0-1<br>3-3<br>0-0<br>0-0<br>0-0<br>0-0<br>0-0<br>0-0<br>0-0  | FT<br>M-A<br>4-7<br>1-3<br>0-0<br>3-4<br>0-0<br>3-4<br>2-2<br>0-0<br>23-35<br>FT<br>M-A<br>3-4<br>0-0<br>23-35<br>FT<br>M-A<br>3-4<br>0-0<br>23-35<br>3-4<br>0-0<br>3-4<br>3-4<br>0-0<br>3-4<br>3-4<br>0-0<br>3-4<br>3-4<br>1-2<br>0-0<br>3-4<br>1-2<br>0-0<br>3-4<br>1-2<br>0-0<br>3-4<br>1-2<br>0-0<br>3-4<br>1-2<br>0-0<br>3-4<br>1-2<br>0-0<br>3-4<br>1-2<br>0-0<br>3-4<br>1-2<br>0-0<br>3-4<br>1-2<br>0-0<br>3-4<br>1-2<br>0-0<br>3-4<br>1-2<br>0-0<br>3-4<br>1-2<br>0-0<br>3-4<br>1-2<br>0-0<br>3-4<br>1-2<br>0-0<br>3-4<br>1-2<br>0-0<br>3-4<br>1-2<br>0-0<br>3-4<br>1-2<br>0-0<br>3-4<br>1-2<br>0-0<br>3-4<br>1-2<br>1-2<br>0-0<br>3-4<br>3-4<br>1-2<br>1-2<br>0-0<br>3-4<br>3-4<br>1-2<br>1-2<br>0-0<br>3-4<br>3-4<br>1-2<br>3-4<br>1-2<br>1-2<br>1-2<br>1-2<br>1-2<br>1-2<br>1-2<br>1-2                                   | Rebo           or         or           0         0           2         4           0         0           1         2           1         1           0         0           1         1           0         1           1         1           0         1           1         1           7         22           8         0           3         6           0         3           1         1           1         6           0         2           1         6           0         2           1         6           0         2  
  | OUS<br>R TOT<br>F 6<br>F 0<br>F 0<br>F 1<br>F 6<br>F 0<br>F 1<br>F 6<br>F 0<br>F 1<br>F 0<br>F 1<br>F 1<br>F 1<br>F 1<br>F 1<br>F 1<br>F 1<br>F 1  | E -<br>Fou<br>PF<br>3<br>3<br>1<br>1<br>4<br>3<br>0<br>1<br>4<br>3<br>0<br>1<br>3<br>0<br>20<br>Fou<br>PF<br>2<br>3<br>5<br>3<br>1<br>1<br>4<br>3<br>0<br>1<br>20<br>5<br>3<br>3<br>1<br>1<br>4<br>3<br>0<br>1<br>1<br>4<br>3<br>0<br>1<br>1<br>3<br>1<br>1<br>4<br>3<br>0<br>1<br>1<br>3<br>1<br>1<br>4<br>3<br>0<br>1<br>1<br>3<br>1<br>1<br>4<br>3<br>1<br>1<br>1<br>4<br>3<br>0<br>1<br>1<br>1<br>3<br>1<br>1<br>1<br>4<br>3<br>0<br>1<br>1<br>1<br>1<br>1<br>1<br>1<br>1<br>1<br>1<br>1<br>1<br>1  
  | Kis<br><sup>IIS</sup> T<br><sup>FD</sup> T<br><sup>5</sup> 14<br><sup>5</sup> 14<br><sup>5</sup> 14<br><sup>2</sup> 7<br><sup>7</sup> 22<br><sup>7</sup> 22<br><sup></sup>   | P         AS           4         0           3         1           0         7           7         1           1         0           7         1           1         0           4         8           1         0           4         8           7         2           0         1           2         0           1         2           2         0           1         2           2         3           3         0           1         0   | <b>TO</b><br>1<br>0<br>3<br>2<br>3<br>0<br>0<br>0<br>1<br>1<br>1<br>1<br>1<br>1<br>1<br>1<br>1<br>1<br>1<br>1<br>1   | ST<br>0<br>3<br>0<br>2<br>1<br>0<br>2<br>0<br>0<br>0<br>0<br>0<br>0<br>0<br>0<br>0<br>0<br>0<br>0<br>0   | Bloc<br>BS 1<br>2<br>0<br>0<br>1<br>1<br>0<br>0<br>0<br>0<br>0<br>0<br>0<br>0<br>0<br>0<br>0<br>0<br>0<br>0       | ks         +           BA         -           0         -           1         -           0         -           0         -           2         :           0         -           2         :           0         -           0         -           0         -           0         -           0         -           0         -           0         -           1         1           0         1           1         2           1         0           1         1           0         1           0         1           0         1           0         1           0         1           0         1           0         1           0         1  | 14<br>14<br>10<br>11<br>12<br>13<br>3<br>1<br>1<br>4<br>12<br>::58<br>+/-<br>9<br>4<br>10<br>13<br>10<br>12<br>2      | 1 <sup>st</sup> FG%<br>3PT3<br>FT%<br>2 <sup>nd</sup> FG%<br>3PT3<br>FT%<br>GM FG%<br>3PT3<br>FT%<br>2 <sup>nd</sup> FG%<br>3PT3<br>FT%<br>2 <sup>nd</sup> FG%<br>3PT3<br>FT%<br>GM FG%<br>3PT3 | 12-2-3<br>5 3-7<br>13-1<br>11-2<br>23-3<br>5 -17<br>23-3<br>4 -10-1<br>-<br>23-5<br>5 -17<br>23-3<br>4 -10-1<br>-<br>23-3<br>4 -10-1<br>-<br>23-5<br>5 -17<br>23-3<br>4 -10-2<br>-<br>23-3<br>4 -10-2<br>-<br>23-3<br>-<br>3 -10-2<br>-<br>23-5<br>-<br>5 -17<br>-<br>23-5<br>-<br>5 -17<br>-<br>23-5<br>-<br>5 -17<br>-<br>23-5<br>-<br>5 -17<br>-<br>23-5<br>-<br>5 -17<br>-<br>23-5<br>-<br>-<br>-<br>-<br>-<br>-<br>-<br>-<br>-<br>-<br>-<br>-<br>-   
   | 5         48.42.4           42.2         42.4           42.2         42.4           42.2         44.4           7         58.2           44.2         29.4           5         58.8           6         6.1           6         6.1           7         76.8           6         46.2           1         63.8           1         81.8           81.8         53.3  | 9% 9% 9% 9% 9% 9% 9% 9% 9% 9% 9% 9% 9% 9                           | | | | | | | | | | | | | | | | | | |
| 16-35 45.7%,<br>412 33.3%,<br>34 75%,<br>15-36 41.7%,<br>6-19 31.6%,<br>34 75%,<br>34 75%,<br>34 75%,<br>10-31 32.3%,<br>6-8 75.0%,<br>41 Rebounds: 2,0<br>11 Rebounds: 2,0<br>16 92 50.0%,<br>6-15 40.0%,<br>6-15 40.0%,<br>6-15 40.0%,<br>6-15 50.0%,<br>6-15 50.0%,<br>9-28 32.1%,   | Nov. 26, 2023 -           ESPN Events Inv           Penn 8t-74           22 Oudus Wahab           24 Zach Hicks           0 Kanye Clary           1 Ace Baldwin Jr.           3 Nick Kem           2 DMarco Dunn           4 Puf Johnson           11 Lao OBoyle           21 RayQuamdis Mitchell           5 Jameel Brown           Team           Totals           VCU - 86           No. Name           8 Michael Belle           13 Kuary Kuany           21 Christian Fermin           2 Zab Jackson           11 Mar Shulga III   | Stat<br>itatic<br>Pre-<br>Pre-<br>28:02<br>G 0:920<br>G 24:43<br>16:12<br>21:51<br>08:06<br>18:526<br>08:06<br>18:526<br>08:06<br>18:526<br>08:06<br>18:526<br>08:06<br>18:526<br>08:06<br>19:3742<br>19:3742<br>19:3742<br>19:3742<br>19:3742<br>19:3742<br>19:3742<br>19:3742<br>19:3742<br>19:3742<br>19:3742<br>19:3742<br>19:3742<br>19:3742<br>19:3742<br>19:3742<br>19:3742<br>19:3742<br>19:3742<br>19:3742<br>19:3742<br>19:3742<br>19:3742<br>19:3742<br>19:3742<br>19:3742<br>19:3742<br>19:3742<br>19:3742<br>19:3742<br>19:3742<br>19:3742<br>19:3742<br>19:3742<br>19:3742<br>19:3742<br>19:3742<br>19:3742<br>19:3742<br>19:3742<br>19:3742<br>19:3742<br>19:3742<br>19:3742<br>19:3742<br>19:3742<br>19:3742<br>19:3742<br>19:3742<br>19:3742<br>19:3742<br>19:3742<br>19:3742<br>19:3742<br>19:3742<br>19:3742<br>19:3742<br>19:3742<br>19:3742<br>19:3742<br>19:3742<br>19:3742<br>19:3742<br>19:3742<br>19:3742<br>19:3742<br>19:3742<br>19:3742<br>19:3742<br>19:3742<br>19:3742<br>19:3742<br>19:3742<br>19:3742<br>19:3742<br>19:3742<br>19:3742<br>19:3742<br>19:3742<br>19:3742<br>19:3742<br>19:3742<br>19:3742<br>19:3742<br>19:3742<br>19:3742<br>19:3742<br>19:3742<br>19:3742<br>19:3742<br>19:3742<br>19:3742<br>19:3742<br>19:3742<br>19:3742<br>19:3742<br>19:3742<br>19:3742<br>19:3742<br>19:3742<br>19:3742<br>19:3742<br>19:3742<br>19:3742<br>19:3742<br>19:3742<br>19:3742<br>19:3742<br>19:3742<br>19:3742<br>19:3742<br>19:3742<br>19:3742<br>19:3742<br>19:3742<br>19:3742<br>19:3742<br>19:3742<br>19:3742<br>19:3742<br>19:3742<br>19:3742<br>19:3742<br>19:3742<br>19:3742<br>19:3742<br>19:3742<br>19:3742<br>19:3742<br>19:3742<br>19:3742<br>19:3742<br>19:3742<br>19:3742<br>19:3742<br>19:3742<br>19:3742<br>19:3742<br>19:3742<br>19:3742<br>19:3742<br>19:3742<br>19:3742<br>19:3742<br>19:3742<br>19:3742<br>19:3742<br>19:3742<br>19:3742<br>19:3742<br>19:3742<br>19:3742<br>19:3742<br>19:3742<br>19:3742<br>19:3742<br>19:3742<br>19:3742<br>19:3742<br>19:3742<br>19:3742<br>19:3742<br>19:3742<br>19:3742<br>19:3742<br>19:3742<br>19:3742<br>19:3742<br>19:3742<br>19:3742<br>19:3742<br>19:3742<br>19:3742<br>19:3742<br>19:3742<br>19:374<br>19:3742<br>19:3742<br>19:3742<br>19:3742<br>19:3742<br>19:3742<br>19:3742<br>19:3742<br>19:3742<br>19:3742<br>19:3742<br>19:3742<br>19:3742<br>19:3742<br>19:3742<br>19:3742<br>19:3742<br>19:3742<br>19:3742<br>19:3742<br>19:3742<br>19:3742<br>19:3742<br>19:3742<br>19:3742<br>19:3742<br>19:3742<br>19:3742<br>19:3742<br>19:3742<br>19:3742<br>19:3742<br>19:3742<br>19:3742<br>19:3742<br>19:3742<br>19:3742<br>19:3742<br>19:3742<br>19:3742<br>19:3742<br>19:3742<br>19:3742<br>19:3742<br>19:3742<br>19:3742<br>19:3742<br>19:3742<br>19:3742<br>19:3742<br>19:3742<br>19:3742<br>19:3742<br>19:3742<br>19:3742<br>19:3744<br>19:3747<br>19:3747<br>19:3747<br>19:3747<br>19:3747<br>19:37475<br>19:3747<br>19:3747  | е Fa<br>mail<br>FG<br>M-A<br>5-7<br>1-7<br>0-1<br>8-19<br>2-5<br>4-7<br>2-4<br>-7<br>2-4<br>4-7<br>2-5<br>4-7<br>2-5<br>4-7<br>2-5<br>4-7<br>2-5<br>4-7<br>2-5<br>4-7<br>2-5<br>4-7<br>2-5<br>4-7<br>2-5<br>4-7<br>2-5<br>4-7<br>2-5<br>4-7<br>2-5<br>4-7<br>2-5<br>4-7<br>2-5<br>4-7<br>2-5<br>4-7<br>2-5<br>4-7<br>2-5<br>4-7<br>2-5<br>4-7<br>2-5<br>4-7<br>2-5<br>4-7<br>2-5<br>4-7<br>2-5<br>4-7<br>2-5<br>4-7<br>2-5<br>4-7<br>2-5<br>4-7<br>2-5<br>4-7<br>2-5<br>4-7<br>2-5<br>4-7<br>2-5<br>4-7<br>2-5<br>4-7<br>2-5<br>4-7<br>2-5<br>4-7<br>2-5<br>4-7<br>2-5<br>4-7<br>2-5<br>4-7<br>2-5<br>4-7<br>2-5<br>4-7<br>2-5<br>4-7<br>2-5<br>4-7<br>2-5<br>4-7<br>2-5<br>4-7<br>2-5<br>4-7<br>2-5<br>4-7<br>2-5<br>4-7<br>2-5<br>4-7<br>2-5<br>4-7<br>2-5<br>4-7<br>2-5<br>4-7<br>2-5<br>4-7<br>2-5<br>4-7<br>2-5<br>4-7<br>2-5<br>4-7<br>2-5<br>4-7<br>2-5<br>4-7<br>2-5<br>4-7<br>2-5<br>4-7<br>2-5<br>4-7<br>2-5<br>4-7<br>2-5<br>4-7<br>2-5<br>4-7<br>2-5<br>4-7<br>2-5<br>4-7<br>2-5<br>4-7<br>2-5<br>4-7<br>2-5<br>4-7<br>2-5<br>4-7<br>4-7<br>2-5<br>2-5<br>4-7<br>4-7<br>2-5<br>4-7<br>4-7<br>4-7<br>4-7<br>4-7<br>4-7<br>4-7<br>4-7  | 3<br>3<br>3<br>3<br>0-0<br>0-5<br>0-0<br>2-7<br>0-1<br>3-3<br>0-1<br>0-0<br>0-0<br>0-0<br>0-0<br>0-0<br>0-0<br>0-0   | FT<br>MA<br>4-7<br>1-3<br>0-0<br>3-4<br>0-0<br>3-4<br>0-0<br>23-35<br>FT<br>MA<br>3-4<br>0-0<br>23-35<br>FT<br>MA<br>0-0<br>0-0<br>23-35<br>FT<br>MA  | Rebox           OR         DI           2         4           0         6           0         0           1         1           0         0           1         1           1         1           0         0           1         1           0         0           1         3           0         0           0         2           1         1           0         0           0         2           1         1           7         2           0         2           1         1           0         0           0         2           1         1           1         1           1         1           1         1           1         1           1         1           0         2           1         1           0         2           0         2           0         1           0         2      <  | OUS<br>R TOT<br>A 6<br>6 6<br>0 0<br>2 3<br>1 2<br>2 29<br>0 0<br>2 29<br>2 29<br>0 0<br>2 29<br>1 3<br>3 7<br>6 6<br>3 7<br>6 9<br>3 3<br>3 7<br>6 6<br>0 0<br>2 2<br>2 9<br>1 3<br>3 7<br>7<br>6 6<br>0 0<br>2 2<br>2 9<br>9 0<br>0 0<br>0 0<br>2 2<br>2 9<br>9 0<br>0 0<br>0 0<br>0 0<br>0 0<br>0 0<br>0 0<br>0   | E -<br>Fou<br>PF<br>3<br>3<br>1<br>1<br>4<br>3<br>0<br>1<br>4<br>3<br>0<br>1<br>3<br>0<br>20<br>Fou<br>PF<br>2<br>3<br>5<br>3<br>1<br>1<br>4<br>3<br>0<br>1<br>20<br>5<br>3<br>3<br>1<br>1<br>4<br>3<br>0<br>1<br>1<br>4<br>3<br>0<br>1<br>1<br>3<br>1<br>1<br>4<br>3<br>0<br>1<br>1<br>3<br>1<br>1<br>4<br>3<br>0<br>1<br>1<br>3<br>1<br>1<br>4<br>3<br>1<br>1<br>1<br>4<br>3<br>0<br>1<br>1<br>1<br>3<br>1<br>1<br>1<br>4<br>3<br>0<br>1<br>1<br>1<br>1<br>1<br>1<br>1<br>1<br>1<br>1<br>1<br>1<br>1   | Kis<br><sup>IIS</sup> T<br><sup>FD</sup> T<br><sup>5</sup> 1 <sup>4</sup><br><sup>2</sup> 0<br><sup>3</sup> 2<br><sup>7</sup> 2<br><sup>7</sup> 2<br><sup>7</sup> 2<br><sup>7</sup> 1<br><sup>2</sup> 7<br><sup>7</sup> 1<br><sup>2</sup> 7<br><sup>7</sup> 1<br><sup>2</sup> 7<br><sup>7</sup> 1<br><sup>2</sup> 7<br><sup>7</sup> 1<br><sup>2</sup> 7<br><sup>7</sup> 1<br><sup>2</sup> 7<br><sup>7</sup> 7 | P         AS           4         0           5         1           0         7           7         5           7         1           1         0           7         0           8         1           0         0           4         8           7         2           0         1           2         6           9         2           3         0           2         0   | TO<br>1<br>1<br>0<br>0<br>3<br>2<br>3<br>0<br>0<br>0<br>1<br>1<br>1<br>1<br>1<br>1<br>1<br>1<br>1<br>1<br>1<br>1<br>1  | ST<br>0<br>3<br>0<br>2<br>1<br>0<br>2<br>0<br>0<br>0<br>0<br>0<br>0<br>8<br>1<br>10<br>0<br>0<br>0<br>0<br>1<br>1<br>0<br>2<br>0<br>0<br>0<br>0<br>0<br>1<br>1<br>0<br>2<br>1<br>1<br>0<br>2<br>0<br>0<br>0<br>0<br>0<br>1<br>1<br>0<br>2<br>0<br>0<br>0<br>0<br>0<br>0<br>0<br>0<br>0<br>0<br>0<br>0<br>0 | Bloc<br>BS 1<br>2<br>0<br>0<br>1<br>1<br>1<br>0<br>0<br>0<br>0<br>0<br>0<br>0<br>0<br>0<br>0<br>0<br>0<br>0       | ks         +           BA         -           0         -           1         -           0         -           0         -           2         :           0         -           2         :           0         -           0         -           0         -           0         -           0         -           0         -           0         -           1         1           0         1           1         2           1         0           1         1           0         1           0         1           0         1           0         1           0         1           0         1           0         1           0         1  | 14<br>14<br>10<br>11<br>12<br>11<br>3<br>3<br>1<br>1<br>1<br>4<br>12<br>::58<br>+/-<br>9<br>4<br>10<br>13<br>10<br>12 | 1 <sup>st</sup> FG%<br>3PT'<br>2 <sup>rd</sup> FG%<br>2 <sup>rd</sup> FG%<br>3PT'<br>FT%<br>0er<br>0<br>sPT'<br>FT%<br>3PT'<br>FT%<br>3PT'<br>FT%<br>3PT'<br>FT%                                | 12-2-3<br>3-7<br>13-1<br>11-2<br>23-5<br>5-15<br>23-3<br>ad Ball R<br>bting By<br>16-2<br>5-15<br>13-1<br>12-2<br>3-3<br>ad Ball R<br>13-1<br>12-2<br>5-5<br>15-2<br>13-2<br>13-5<br>13-2<br>13-5<br>13-5<br>13-5<br>13-5<br>13-5<br>13-5<br>13-5<br>13-5<br>13-5<br>13-5<br>13-5<br>13-5<br>13-5<br>13-5<br>13-5<br>13-5<br>13-5<br>13-5<br>13-5<br>13-5<br>13-5<br>13-5<br>13-5<br>13-5<br>13-5<br>13-5<br>13-5<br>13-5<br>13-5<br>13-5<br>13-5<br>13-5<br>13-5<br>13-5<br>13-5<br>13-5<br>13-5<br>13-5<br>13-5<br>13-5<br>13-5<br>13-5<br>13-5<br>13-5<br>13-5<br>13-5<br>13-5<br>13-5<br>13-5<br>13-5<br>13-5<br>13-5<br>13-5<br>13-5<br>13-5<br>13-5<br>13-5<br>13-5<br>13-5<br>13-5<br>13-5<br>13-5<br>13-5<br>13-5<br>13-5<br>13-5<br>13-5<br>13-5<br>13-5<br>13-5<br>13-5<br>13-5<br>13-5<br>13-5<br>13-5<br>13-5<br>13-5<br>13-5<br>13-5<br>13-5<br>13-5<br>13-5<br>13-5<br>13-5<br>13-5<br>13-5<br>13-5<br>13-5<br>13-5<br>13-5<br>13-5<br>13-5<br>13-5<br>13-5<br>13-5<br>13-5<br>13-5<br>13-5<br>13-5<br>13-5<br>13-5<br>13-5<br>13-5<br>13-5<br>13-5<br>13-5<br>13-5<br>13-5<br>13-5<br>13-5<br>13-5<br>13-5<br>13-5<br>13-5<br>13-5<br>13-5<br>13-5<br>13-5<br>13-5<br>13-5<br>13-5<br>13-5<br>13-5<br>13-5<br>13-5<br>13-5<br>13-5<br>13-5<br>13-5<br>13-5<br>13-5<br>13-5<br>13-5<br>13-5<br>13-5<br>13-5<br>13-5<br>13-5<br>13-5<br>13-5<br>13-5<br>13-5<br>13-5<br>13-5<br>13-5<br>13-5<br>13-5<br>13-5<br>13-5<br>13-5<br>13-5<br>13-5<br>13-5<br>13-5<br>13-5<br>13-5<br>13-5<br>13-5<br>13-5<br>13-5<br>13-5<br>13-5<br>13-5<br>13-5<br>13-5<br>13-5<br>13-5<br>13-5<br>13-5<br>13-5<br>13-5<br>13-5<br>13-5<br>13-5<br>13-5<br>13-5<br>13-5<br>13-5<br>13-5<br>13-5<br>13-5<br>13-5<br>13-5<br>13-5<br>13-5<br>13-5<br>13-5<br>13-5<br>13-5<br>13-5<br>13-5<br>13-5<br>13-5<br>13-5<br>13-5<br>13-5<br>13-5<br>13-5<br>13-5<br>13-5<br>13-5<br>13-5<br>13-5<br>13-5<br>13-5<br>13-5<br>13-5<br>13-5<br>13-5<br>13-5<br>13-5<br>13-5<br>13-5<br>13-5<br>13-5<br>13-5<br>13-5<br>13-5<br>13-5<br>13-5<br>13-5<br>13-5<br>13-5<br>13-5<br>13-5<br>13-5<br>13-5<br>13-5<br>13-5<br>13-5<br>13-5<br>13-5<br>13-5<br>13-5<br>13-5<br>13-5<br>13-5<br>13-5<br>13-5<br>13-5<br>13-5<br>13-5<br>13-5<br>13-5<br>13-5<br>13-5<br>13-5<br>13-5<br>13-5<br>13-5<br>13-5<br>13-5<br>13-5<br>13-5<br>13-5<br>13-5<br>13-5<br>13-5<br>13-5<br>13-5<br>13-5<br>13-5<br>13-5<br>13-5<br>13-5<br>13-5<br>13-5<br>13-5<br>13-5<br>13-5<br>13-5<br>13-5<br>13-5<br>13-5<br>13-5<br>13-5<br>13-5<br>13-5<br>13-5<br>13-5<br>13-5<br>13-5<br>13-5<br>13-5<br>13-5<br>13-5<br>13-5<br>13-5<br>13-5<br>13-5<br>13-5<br>13-5<br>13-5<br>13-5<br>13-5<br>13-5<br>13-5<br>13-5<br>13-5<br>13-5<br>13-5<br>13-5<br>13-5<br>13-5<br>13-5<br>13-5<br>13-5<br>13-5<br>13-5<br>13-5<br>13-5<br>13-5<br>13-5<br>13-5<br>13-5<br>13-5<br>13-5 | <ul> <li>48.6</li> <li>48.7</li> <li>48.7</li> <li>49.7</li> <li>40.0</li> <li< th=""><th>9% 9% 9% 9% 9% 9% 9% 9% 9% 9% 9% 9% 9% 9</th></li<></ul> | 9% 9% 9% 9% 9% 9% 9% 9% 9% 9% 9% 9% 9% 9                           |
| 18-35 45.7%<br>4-12 33.3%<br>3-4 75%<br>15-36 41.7%<br>6-19 31.6%<br>3-4 75%<br>3-4 75%<br>1.6%<br>3-1 41.7%<br>1.6%<br>8-8 75.0%<br>1.1%<br>1.6%<br>1.7%<br>1.6%<br>1.7%<br>1.6%<br>1.7%<br>1.6%<br>1.7%<br>1.6%<br>1.7%<br>1.6%<br>1.7%<br>1.6%<br>1.7%<br>1.6%<br>1.7%<br>1.6%<br>1.7%<br>1.6%<br>1.6%<br>1.7%<br>1.6%<br>1.6%<br>1.6%<br>1.6%<br>1.6%<br>1.6%<br>1.6%<br>1.6%<br>1.6%<br>1.6%<br>1.6%<br>1.6%<br>1.6%<br>1.6%<br>1.6%<br>1.6%<br>1.6%<br>1.6%<br>1.6%<br>1.6%<br>1.6%<br>1.6%<br>1.6%<br>1.6%<br>1.6%<br>1.6%<br>1.6%<br>1.6%<br>1.6%<br>1.6%<br>1.6%<br>1.6%<br>1.6%<br>1.6%<br>1.6%<br>1.6%<br>1.6%<br>1.6%<br>1.6%<br>1.6%<br>1.6%<br>1.6%<br>1.6%<br>1.6%<br>1.6%<br>1.6%<br>1.6%<br>1.6%<br>1.6%<br>1.6%<br>1.6%<br>1.6%<br>1.6%<br>1.6%<br>1.6%<br>1.6%<br>1.6%<br>1.6%<br>1.6%<br>1.6%<br>1.6%<br>1.6%<br>1.6%<br>1.6%<br>1.6%<br>1.6%<br>1.6%<br>1.6%<br>1.6%<br>1.6%<br>1.6%<br>1.6%<br>1.6%<br>1.6%<br>1.6%<br>1.6%<br>1.6%<br>1.6%<br>1.6%<br>1.6%<br>1.6%<br>1.6%<br>1.6%<br>1.6%<br>1.6%<br>1.6%<br>1.6%<br>1.6%<br>1.6%<br>1.6%<br>1.6%<br>1.6%<br>1.6%<br>1.6%<br>1.6%<br>1.6%<br>1.6%<br>1.6%<br>1.6%<br>1.6%<br>1.6%<br>1.6%<br>1.6%<br>1.6%<br>1.6%<br>1.6%<br>1.6%<br>1.6%<br>1.6%<br>1.6%<br>1.6%<br>1.6%<br>1.6%<br>1.6%<br>1.6%<br>1.6%<br>1.6%<br>1.6%<br>1.6%<br>1.6%<br>1.6%<br>1.6%<br>1.6%<br>1.6%<br>1.6%<br>1.6%<br>1.6%<br>1.6%<br>1.6%<br>1.6%<br>1.6%<br>1.6%<br>1.6%<br>1.6%<br>1.6%<br>1.6%<br>1.6%<br>1.6%<br>1.6%<br>1.6%<br>1.6%<br>1.6%<br>1.6%<br>1.6%<br>1.6%<br>1.6%<br>1.6%<br>1.6%<br>1.6%<br>1.6%<br>1.6%<br>1.6%<br>1.6%<br>1.6%<br>1.6%<br>1.6%<br>1.6%<br>1.6%<br>1.6%<br>1.6%<br>1.6%<br>1.6%<br>1.6%<br>1.6%<br>1.6%<br>1.6%<br>1.6%<br>1.6%<br>1.6%<br>1.6%<br>1.6%<br>1.6%<br>1.6%<br>1.6%<br>1.6%<br>1.6%<br>1.6%<br>1.6%<br>1.6%<br>1.6%<br>1.6%<br>1.6%<br>1.6%<br>1.6%<br>1.6%<br>1.6%<br>1.6%<br>1.6%<br>1.6%<br>1.6%<br>1.6%<br>1.6%<br>1.6%<br>1.6%<br>1.6%<br>1.6%<br>1.6%<br>1.6%<br>1.6%<br>1.6%<br>1.6%<br>1.6%<br>1.6%<br>1.6%<br>1.6%<br>1.6%<br>1.6%<br>1.6%<br>1.6%<br>1.6%<br>1.6%<br>1.6%<br>1.6%<br>1.6%<br>1.6%<br>1.6%<br>1.6%<br>1.6%<br>1.6%<br>1.6%<br>1.6%<br>1.6%<br>1.6%<br>1.6%<br>1.6%<br>1.6%<br>1.6%<br>1.6%<br>1.6%<br>1.6%<br>1.6%<br>1.6%<br>1.6%<br>1.6%<br>1.6%<br>1.6%<br>1.6%<br>1.6%<br>1.6%<br>1.6%<br>1.6%<br>1.6%<br>1.6%<br>1.6%<br>1.6%<br>1.6%<br>1.6%<br>1.6%<br>1.6%<br>1.6%<br>1.6%<br>1.6%<br>1.6%<br>1.6%<br>1.6%<br>1.6%<br>1.6%<br>1.6%<br>1.6%<br>1.6%<br>1.6%<br>1.6%<br>1.6%<br>1.6%<br>1.6%<br>1.6%<br>1.6%<br>1.6%<br>1.6%<br>1.6%<br>1.6%<br>1.6%<br>1.6%<br>1.6%<br>1.6%<br>1.6%<br>1.6%<br>1.6%<br>1.6%<br>1.6%<br>1.6%<br>1.6%<br>1.6%<br>1.6%<br>1.6%<br>1.6%<br>1.6%<br>1.6%<br>1.6%<br>1.6%<br>1.6%<br>1.6%<br>1.6%<br>1.6%<br>1.6%<br>1.6%<br>1.6%<br>1.6%<br>1.6%<br>1.6%<br>1. | Nov. 26, 2023 -           ESPN Events Inv           Pern 8t - 74           22           Wo. Name           24           24           1           Ace Baldwin Jr.           3           3           Ke Kern           2           DMarco Dunn           4           4           1           4           20Marco Dunn           4           21           21           21           22.advam/ds Mitchell           5           3           VcU-86           No. Name           8           3           VcU-86           No. Name           3           3           2           2           3           3           3           4           4           2           3           4           4           4           4           4           10           4 <tr< th=""><th>Stat<br/>itatic<br/>r<br/>F 26:44<br/>G 09220<br/>G 09220<br/>G 09220<br/>G 09220<br/>G 24:43<br/>16:12<br/>21:51<br/>18:52<br/>08:06<br/>8<br/>08:06<br/>7<br/>7<br/>7<br/>7<br/>7<br/>7<br/>7<br/>7<br/>24:55<br/>13:27<br/>C 17:23<br/>7<br/>7<br/>27:23<br/>24:55<br/>24:55<br/>27:23<br/>24:55<br/>27:22<br/>24:55<br/>27:22<br/>24:55<br/>27:22<br/>24:55<br/>27:22<br/>24:55<br/>27:22<br/>24:55<br/>27:22<br/>24:55<br/>27:22<br/>27:23<br/>27:23<br/>27:23<br/>27:23<br/>27:23<br/>27:23<br/>27:23<br/>27:23<br/>27:23<br/>27:23<br/>27:23<br/>27:23<br/>27:23<br/>27:23<br/>27:23<br/>27:23<br/>27:23<br/>27:23<br/>27:23<br/>27:23<br/>27:23<br/>27:23<br/>27:23<br/>27:23<br/>27:23<br/>27:23<br/>27:23<br/>27:23<br/>27:23<br/>27:23<br/>27:23<br/>27:23<br/>27:23<br/>27:23<br/>27:23<br/>27:23<br/>27:23<br/>27:23<br/>27:23<br/>27:23<br/>27:23<br/>27:23<br/>27:23<br/>27:23<br/>27:23<br/>27:23<br/>27:23<br/>27:23<br/>27:23<br/>27:23<br/>27:23<br/>27:23<br/>27:23<br/>27:23<br/>27:23<br/>27:23<br/>27:23<br/>27:23<br/>27:23<br/>27:23<br/>27:23<br/>27:23<br/>27:23<br/>27:23<br/>27:23<br/>27:23<br/>27:23<br/>27:23<br/>27:23<br/>27:23<br/>27:23<br/>27:23<br/>27:23<br/>27:23<br/>27:23<br/>27:23<br/>27:23<br/>27:23<br/>27:23<br/>27:23<br/>27:23<br/>27:23<br/>27:23<br/>27:23<br/>27:23<br/>27:23<br/>27:23<br/>27:23<br/>27:23<br/>27:23<br/>27:23<br/>27:23<br/>27:23<br/>27:23<br/>27:23<br/>27:23<br/>27:23<br/>27:23<br/>27:23<br/>27:23<br/>27:23<br/>27:23<br/>27:23<br/>27:23<br/>27:23<br/>27:23<br/>27:23<br/>27:23<br/>27:23<br/>27:23<br/>27:23<br/>27:23<br/>27:23<br/>27:23<br/>27:23<br/>27:23<br/>27:23<br/>27:23<br/>27:23<br/>27:23<br/>27:23<br/>27:23<br/>27:23<br/>27:23<br/>27:23<br/>27:23<br/>27:23<br/>27:23<br/>27:23<br/>27:23<br/>27:23<br/>27:23<br/>27:23<br/>27:23<br/>27:23<br/>27:23<br/>27:23<br/>27:23<br/>27:23<br/>27:23<br/>27:23<br/>27:23<br/>27:23<br/>27:23<br/>27:23<br/>27:23<br/>27:23<br/>27:23<br/>27:23<br/>27:23<br/>27:23<br/>27:23<br/>27:23<br/>27:23<br/>27:23<br/>27:23<br/>27:23<br/>27:23<br/>27:23<br/>27:23<br/>27:23<br/>27:23<br/>27:23<br/>27:23<br/>27:23<br/>27:23<br/>27:23<br/>27:23<br/>27:23<br/>27:23<br/>27:23<br/>27:23<br/>27:23<br/>27:23<br/>27:23<br/>27:23<br/>27:23<br/>27:23<br/>27:23<br/>27:23<br/>27:23<br/>27:23<br/>27:23<br/>27:23<br/>27:23<br/>27:23<br/>27:23<br/>27:23<br/>27:23<br/>27:23<br/>27:23<br/>27:23<br/>27:23<br/>27:23<br/>27:23<br/>27:23<br/>27:23<br/>27:23<br/>27:23<br/>27:23<br/>27:23<br/>27:23<br/>27:23<br/>27:23<br/>27:23<br/>27:23<br/>27:23<br/>27:23<br/>27:23<br/>27:23<br/>27:23<br/>27:23<br/>27:23<br/>27:23<br/>27:23<br/>27:23<br/>27:23<br/>27:23<br/>27:23<br/>27:23<br/>27:23<br/>27:23<br/>27:23<br/>27:23<br/>27:23<br/>27:23<br/>27:23<br/>27:23<br/>27:23<br/>27:23<br/>27:23<br/>27:23<br/>27:23<br/>27:23<br/>27:23<br/>27:23<br/>27:23<br/>27:23<br/>27:23<br/>27:23<br/>27:25<br/>27:25<br/>27:27<br/>27:27<br/>27:27<br/>27:27<br/>27:27<br/>27:27<br/>27:27<br/>27:27<br/>27:27<br/>27:27<br/>27:27<br/>27:27<br/>27:27<br/>27:27<br/>27:27<br/>27:27<br/>27:27<br/>27:27<br/>27:27<br/>27:27<br/>27:27<br/>27:27<br/>27:27<br/>27:27<br/>27:27<br/>27:27<br/>27:27<br/>27:27<br/>27:27<br/>27:27<br/>27:27<br/>27:27<br/>27:27<br/>27:27<br/>27:27<br/>27:27<br/>27:27<br/>27:27<br/>27:27<br/>27:27<br/>27:27<br/>27:27<br/>27:27<br/>27:27<br/>27:27<br/>27:27<br/>27:27<br/>27:27<br/>27:27<br/>27:27<br/>27:27<br/>27:27<br/>27:27<br/>27:27<br/>27:27<br/>27:27<br/>27:27<br/>27:27<br/>27:2</th><th>e Fa<br/>mail<br/>FG<br/>M-A<br/>5-7<br/>1-7<br/>0-1<br/>8-19<br/>2-5<br/>4-7<br/>2-4<br/>0-0<br/>23-52<br/>0-0<br/>23-52<br/>0-0<br/>23-52<br/>0-0<br/>23-52<br/>0-0<br/>0-0<br/>23-52<br/>0-0<br/>0-0<br/>0-0<br/>0-0<br/>0-0<br/>0-0<br/>0-0<br/>0-</th><th>3<br/>3P<br/>0-0<br/>0-5<br/>0-0<br/>2-7<br/>0-1<br/>3-3<br/>0-1<br/>3-3<br/>0-1<br/>3-3<br/>0-1<br/>3-3<br/>0-0<br/>0-0<br/>0-0<br/>0-0<br/>0-0<br/>0-0<br/>0-0</th><th>Fiel<br/>FT<br/>MA<br/>4-7<br/>1-3<br/>0-0<br/>9-13<br/>3-4<br/>2-2<br/>1-2<br/>1-2<br/>0-0<br/>23-35<br/>FT<br/>MA<br/>4<br/>0-0<br/>0-0<br/>2-3<br/>3-4<br/>0-0<br/>0-0<br/>0-0<br/>2-3<br/>3-4<br/>0-0<br/>0-0<br/>0-0<br/>0-0<br/>0-13<br/>3-4<br/>0-0<br/>0-0<br/>0-13<br/>3-4<br/>2-2<br/>2-2<br/>2-2<br/>2-2<br/>2-2<br/>2-2<br/>2-2<br/>2</th><th>Rebc           or         or           or         or     <th>OUS<br/>R TOT<br/>A TO</th><th>Fou<br/>PF<br/>3<br/>3<br/>1<br/>1<br/>4<br/>3<br/>0<br/>1<br/>1<br/>4<br/>3<br/>0<br/>20<br/>20<br/>20<br/>20<br/>3<br/>5<br/>3<br/>1<br/>2<br/>4<br/>4<br/>2<br/>3<br/>5<br/>3<br/>1<br/>2<br/>4<br/>4<br/>2<br/>5<br/>3<br/>1<br/>2<br/>4<br/>2<br/>3<br/>5<br/>5<br/>5<br/>5<br/>5<br/>5<br/>5<br/>5<br/>5<br/>5<br/>5<br/>5<br/>5</th><th>Kis<br/>IIIIIIIIIIIIIIIIIIIIIIIIIIIIIIIIIIII</th><th>P         AS           4         0           5         1           7         5           7         5           8         0           9         2           0         1           0         1           0         1           0         1           0         1           0         1           0         1           0         1           0         1           0         1           0         1           0         1           0         1</th><th><b>TO</b><br/>1<br/>0<br/>3<br/>2<br/>3<br/>0<br/>0<br/>0<br/>1<br/>1<br/>1<br/>1<br/>1<br/>1<br/>1<br/>1<br/>1<br/>1<br/>1<br/>1<br/>1</th><th>ST<br/>0<br/>3<br/>0<br/>2<br/>1<br/>0<br/>2<br/>0<br/>0<br/>0<br/>0<br/>0<br/>0<br/>0<br/>8<br/>1<br/>10<br/>0<br/>0<br/>0<br/>1<br/>1<br/>2<br/>1<br/>0<br/>0<br/>0<br/>0<br/>0<br/>0<br/>0<br/>0<br/>0<br/>0</th><th>Bloc<br/>BS<br/>2<br/>0<br/>1<br/>1<br/>0<br/>0<br/>0<br/>0<br/>0<br/>0<br/>0<br/>0<br/>0<br/>0<br/>0<br/>0<br/>0</th><th>ks         +           0         -1           0         -1           0         -1           3         -1           0         -1           3         -1           0         -1           0         -1           0         -1           0         1           1         1           0         1           1         1           0         1           1         1           0         1           0         1           0         1           0         1           0         1           0         1           0         1           0         1           0         1           0         1           0         1           0         1           0         1           0         1           0         1           0         1           0         1           0         1</th><th>14<br/>10<br/>11<br/>11<br/>12<br/>11<br/>3<br/>3<br/>1<br/>1<br/>1<br/>1<br/>1<br/>1<br/>1<br/>1<br/>1<br/>1<br/>1<br/>1<br/>1</th><th>1<sup>st</sup> FG%<br/>3PT'<br/>2<sup>rd</sup> FG%<br/>2<sup>rd</sup> FG%<br/>3PT'<br/>FT%<br/>0er<br/>0<br/>sPT'<br/>FT%<br/>3PT'<br/>FT%<br/>3PT'<br/>FT%<br/>3PT'<br/>FT%</th><th>12-2-3<br/>3-7<br/>13-1<br/>11-2<br/>23-5<br/>5-15<br/>23-3<br/>ad Ball R<br/>bting By<br/>16-2<br/>5-15<br/>13-1<br/>12-2<br/>3-3<br/>ad Ball R<br/>13-1<br/>12-2<br/>5-5<br/>15-2<br/>13-2<br/>13-5<br/>13-2<br/>13-5<br/>13-5<br/>13-5<br/>13-5<br/>13-5<br/>13-5<br/>13-5<br/>13-5<br/>13-5<br/>13-5<br/>13-5<br/>13-5<br/>13-5<br/>13-5<br/>13-5<br/>13-5<br/>13-5<br/>13-5<br/>13-5<br/>13-5<br/>13-5<br/>13-5<br/>13-5<br/>13-5<br/>13-5<br/>13-5<br/>13-5<br/>13-5<br/>13-5<br/>13-5<br/>13-5<br/>13-5<br/>13-5<br/>13-5<br/>13-5<br/>13-5<br/>13-5<br/>13-5<br/>13-5<br/>13-5<br/>13-5<br/>13-5<br/>13-5<br/>13-5<br/>13-5<br/>13-5<br/>13-5<br/>13-5<br/>13-5<br/>13-5<br/>13-5<br/>13-5<br/>13-5<br/>13-5<br/>13-5<br/>13-5<br/>13-5<br/>13-5<br/>13-5<br/>13-5<br/>13-5<br/>13-5<br/>13-5<br/>13-5<br/>13-5<br/>13-5<br/>13-5<br/>13-5<br/>13-5<br/>13-5<br/>13-5<br/>13-5<br/>13-5<br/>13-5<br/>13-5<br/>13-5<br/>13-5<br/>13-5<br/>13-5<br/>13-5<br/>13-5<br/>13-5<br/>13-5<br/>13-5<br/>13-5<br/>13-5<br/>13-5<br/>13-5<br/>13-5<br/>13-5<br/>13-5<br/>13-5<br/>13-5<br/>13-5<br/>13-5<br/>13-5<br/>13-5<br/>13-5<br/>13-5<br/>13-5<br/>13-5<br/>13-5<br/>13-5<br/>13-5<br/>13-5<br/>13-5<br/>13-5<br/>13-5<br/>13-5<br/>13-5<br/>13-5<br/>13-5<br/>13-5<br/>13-5<br/>13-5<br/>13-5<br/>13-5<br/>13-5<br/>13-5<br/>13-5<br/>13-5<br/>13-5<br/>13-5<br/>13-5<br/>13-5<br/>13-5<br/>13-5<br/>13-5<br/>13-5<br/>13-5<br/>13-5<br/>13-5<br/>13-5<br/>13-5<br/>13-5<br/>13-5<br/>13-5<br/>13-5<br/>13-5<br/>13-5<br/>13-5<br/>13-5<br/>13-5<br/>13-5<br/>13-5<br/>13-5<br/>13-5<br/>13-5<br/>13-5<br/>13-5<br/>13-5<br/>13-5<br/>13-5<br/>13-5<br/>13-5<br/>13-5<br/>13-5<br/>13-5<br/>13-5<br/>13-5<br/>13-5<br/>13-5<br/>13-5<br/>13-5<br/>13-5<br/>13-5<br/>13-5<br/>13-5<br/>13-5<br/>13-5<br/>13-5<br/>13-5<br/>13-5<br/>13-5<br/>13-5<br/>13-5<br/>13-5<br/>13-5<br/>13-5<br/>13-5<br/>13-5<br/>13-5<br/>13-5<br/>13-5<br/>13-5<br/>13-5<br/>13-5<br/>13-5<br/>13-5<br/>13-5<br/>13-5<br/>13-5<br/>13-5<br/>13-5<br/>13-5<br/>13-5<br/>13-5<br/>13-5<br/>13-5<br/>13-5<br/>13-5<br/>13-5<br/>13-5<br/>13-5<br/>13-5<br/>13-5<br/>13-5<br/>13-5<br/>13-5<br/>13-5<br/>13-5<br/>13-5<br/>13-5<br/>13-5<br/>13-5<br/>13-5<br/>13-5<br/>13-5<br/>13-5<br/>13-5<br/>13-5<br/>13-5<br/>13-5<br/>13-5<br/>13-5<br/>13-5<br/>13-5<br/>13-5<br/>13-5<br/>13-5<br/>13-5<br/>13-5<br/>13-5<br/>13-5<br/>13-5<br/>13-5<br/>13-5<br/>13-5<br/>13-5<br/>13-5<br/>13-5<br/>13-5<br/>13-5<br/>13-5<br/>13-5<br/>13-5<br/>13-5<br/>13-5<br/>13-5<br/>13-5<br/>13-5<br/>13-5<br/>13-5<br/>13-5<br/>13-5<br/>13-5<br/>13-5<br/>13-5<br/>13-5<br/>13-5<br/>13-5<br/>13-5<br/>13-5<br/>13-5<br/>13-5<br/>13-5<br/>13-5<br/>13-5<br/>13-5<br/>13-5<br/>13-5<br/>13-5<br/>13-5<br/>13-5<br/>13-5<br/>13-5<br/>13-5<br/>13-5<br/>13-5<br/>13-5<br/>13-5<br/>13-5<br/>13-5<br/>13-5<br/>13-5<br/>13-5<br/>13-5<br/>13-5<br/>13-5<br/>13-5<br/>13-5<br/>13-5<br/>13-5<br/>13-5<br/>13-5<br/>13-5<br/>13-5<br/>13-5<br/>13-5<br/>13-5<br/>13-5<br/>13-5<br/>13-5<br/>13-5<br/>13-5<br/>13-5<br/>13-5<br/>13-5<br/>13-5<br/>13-5<br/>13-5<br/>13-5<br/>13-5<br/>13-5<br/>13-5<br/>13-5<br/>13-5</th><th>5         48.42.4           42.2         42.4           42.2         42.4           42.2         44.4           7         58.2           44.2         29.4           5         58.8           6         6.1           6         6.1           7         76.8           6         46.2           1         63.8           1         81.8           81.8         53.3</th><th>9% 9% 9% 9% 9% 9% 9% 9% 9% 9% 9% 9% 9% 9</th></th></tr<> | Stat<br>itatic<br>r<br>F 26:44<br>G 09220<br>G 09220<br>G 09220<br>G 09220<br>G 24:43<br>16:12<br>21:51<br>18:52<br>08:06<br>8<br>08:06<br>7<br>7<br>7<br>7<br>7<br>7<br>7<br>7<br>24:55<br>13:27<br>C 17:23<br>7<br>7<br>27:23<br>24:55<br>24:55<br>27:23<br>24:55<br>27:22<br>24:55<br>27:22<br>24:55<br>27:22<br>24:55<br>27:22<br>24:55<br>27:22<br>24:55<br>27:22<br>24:55<br>27:22<br>27:23<br>27:23<br>27:23<br>27:23<br>27:23<br>27:23<br>27:23<br>27:23<br>27:23<br>27:23<br>27:23<br>27:23<br>27:23<br>27:23<br>27:23<br>27:23<br>27:23<br>27:23<br>27:23<br>27:23<br>27:23<br>27:23<br>27:23<br>27:23<br>27:23<br>27:23<br>27:23<br>27:23<br>27:23<br>27:23<br>27:23<br>27:23<br>27:23<br>27:23<br>27:23<br>27:23<br>27:23<br>27:23<br>27:23<br>27:23<br>27:23<br>27:23<br>27:23<br>27:23<br>27:23<br>27:23<br>27:23<br>27:23<br>27:23<br>27:23<br>27:23<br>27:23<br>27:23<br>27:23<br>27:23<br>27:23<br>27:23<br>27:23<br>27:23<br>27:23<br>27:23<br>27:23<br>27:23<br>27:23<br>27:23<br>27:23<br>27:23<br>27:23<br>27:23<br>27:23<br>27:23<br>27:23<br>27:23<br>27:23<br>27:23<br>27:23<br>27:23<br>27:23<br>27:23<br>27:23<br>27:23<br>27:23<br>27:23<br>27:23<br>27:23<br>27:23<br>27:23<br>27:23<br>27:23<br>27:23<br>27:23<br>27:23<br>27:23<br>27:23<br>27:23<br>27:23<br>27:23<br>27:23<br>27:23<br>27:23<br>27:23<br>27:23<br>27:23<br>27:23<br>27:23<br>27:23<br>27:23<br>27:23<br>27:23<br>27:23<br>27:23<br>27:23<br>27:23<br>27:23<br>27:23<br>27:23<br>27:23<br>27:23<br>27:23<br>27:23<br>27:23<br>27:23<br>27:23<br>27:23<br>27:23<br>27:23<br>27:23<br>27:23<br>27:23<br>27:23<br>27:23<br>27:23<br>27:23<br>27:23<br>27:23<br>27:23<br>27:23<br>27:23<br>27:23<br>27:23<br>27:23<br>27:23<br>27:23<br>27:23<br>27:23<br>27:23<br>27:23<br>27:23<br>27:23<br>27:23<br>27:23<br>27:23<br>27:23<br>27:23<br>27:23<br>27:23<br>27:23<br>27:23<br>27:23<br>27:23<br>27:23<br>27:23<br>27:23<br>27:23<br>27:23<br>27:23<br>27:23<br>27:23<br>27:23<br>27:23<br>27:23<br>27:23<br>27:23<br>27:23<br>27:23<br>27:23<br>27:23<br>27:23<br>27:23<br>27:23<br>27:23<br>27:23<br>27:23<br>27:23<br>27:23<br>27:23<br>27:23<br>27:23<br>27:23<br>27:23<br>27:23<br>27:23<br>27:23<br>27:23<br>27:23<br>27:23<br>27:23<br>27:23<br>27:23<br>27:23<br>27:23<br>27:23<br>27:23<br>27:23<br>27:23<br>27:23<br>27:23<br>27:23<br>27:23<br>27:23<br>27:23<br>27:23<br>27:23<br>27:23<br>27:23<br>27:23<br>27:23<br>27:23<br>27:23<br>27:23<br>27:23<br>27:23<br>27:23<br>27:23<br>27:23<br>27:23<br>27:23<br>27:23<br>27:23<br>27:23<br>27:23<br>27:23<br>27:23<br>27:23<br>27:23<br>27:23<br>27:23<br>27:23<br>27:23<br>27:23<br>27:25<br>27:25<br>27:27<br>27:27<br>27:27<br>27:27<br>27:27<br>27:27<br>27:27<br>27:27<br>27:27<br>27:27<br>27:27<br>27:27<br>27:27<br>27:27<br>27:27<br>27:27<br>27:27<br>27:27<br>27:27<br>27:27<br>27:27<br>27:27<br>27:27<br>27:27<br>27:27<br>27:27<br>27:27<br>27:27<br>27:27<br>27:27<br>27:27<br>27:27<br>27:27<br>27:27<br>27:27<br>27:27<br>27:27<br>27:27<br>27:27<br>27:27<br>27:27<br>27:27<br>27:27<br>27:27<br>27:27<br>27:27<br>27:27<br>27:27<br>27:27<br>27:27<br>27:27<br>27:27<br>27:27<br>27:27<br>27:27<br>27:27<br>27:27<br>27:27<br>27:2 | e Fa<br>mail<br>FG<br>M-A<br>5-7<br>1-7<br>0-1<br>8-19<br>2-5<br>4-7<br>2-4<br>0-0<br>23-52<br>0-0<br>23-52<br>0-0<br>23-52<br>0-0<br>23-52<br>0-0<br>0-0<br>23-52<br>0-0<br>0-0<br>0-0<br>0-0<br>0-0<br>0-0<br>0-0<br>0-  | 3<br>3P<br>0-0<br>0-5<br>0-0<br>2-7<br>0-1<br>3-3<br>0-1<br>3-3<br>0-1<br>3-3<br>0-1<br>3-3<br>0-0<br>0-0<br>0-0<br>0-0<br>0-0<br>0-0<br>0-0   | Fiel<br>FT<br>MA<br>4-7<br>1-3<br>0-0<br>9-13<br>3-4<br>2-2<br>1-2<br>1-2<br>0-0<br>23-35<br>FT<br>MA<br>4<br>0-0<br>0-0<br>2-3<br>3-4<br>0-0<br>0-0<br>0-0<br>2-3<br>3-4<br>0-0<br>0-0<br>0-0<br>0-0<br>0-13<br>3-4<br>0-0<br>0-0<br>0-13<br>3-4<br>2-2<br>2-2<br>2-2<br>2-2<br>2-2<br>2-2<br>2-2<br>2   | Rebc           or         or           or         or <th>OUS<br/>R TOT<br/>A TO</th> <th>Fou<br/>PF<br/>3<br/>3<br/>1<br/>1<br/>4<br/>3<br/>0<br/>1<br/>1<br/>4<br/>3<br/>0<br/>20<br/>20<br/>20<br/>20<br/>3<br/>5<br/>3<br/>1<br/>2<br/>4<br/>4<br/>2<br/>3<br/>5<br/>3<br/>1<br/>2<br/>4<br/>4<br/>2<br/>5<br/>3<br/>1<br/>2<br/>4<br/>2<br/>3<br/>5<br/>5<br/>5<br/>5<br/>5<br/>5<br/>5<br/>5<br/>5<br/>5<br/>5<br/>5<br/>5</th> <th>Kis<br/>IIIIIIIIIIIIIIIIIIIIIIIIIIIIIIIIIIII</th> <th>P         AS           4         0           5         1           7         5           7         5           8         0           9         2           0         1           0         1           0         1           0         1           0         1           0         1           0         1           0         1           0         1           0         1           0         1           0         1           0         1</th> <th><b>TO</b><br/>1<br/>0<br/>3<br/>2<br/>3<br/>0<br/>0<br/>0<br/>1<br/>1<br/>1<br/>1<br/>1<br/>1<br/>1<br/>1<br/>1<br/>1<br/>1<br/>1<br/>1</th> <th>ST<br/>0<br/>3<br/>0<br/>2<br/>1<br/>0<br/>2<br/>0<br/>0<br/>0<br/>0<br/>0<br/>0<br/>0<br/>8<br/>1<br/>10<br/>0<br/>0<br/>0<br/>1<br/>1<br/>2<br/>1<br/>0<br/>0<br/>0<br/>0<br/>0<br/>0<br/>0<br/>0<br/>0<br/>0</th> <th>Bloc<br/>BS<br/>2<br/>0<br/>1<br/>1<br/>0<br/>0<br/>0<br/>0<br/>0<br/>0<br/>0<br/>0<br/>0<br/>0<br/>0<br/>0<br/>0</th> <th>ks         +           0         -1           0         -1           0         -1           3         -1           0         -1           3         -1           0         -1           0         -1           0         -1           0         1           1         1           0         1           1         1           0         1           1         1           0         1           0         1           0         1           0         1           0         1           0         1           0         1           0         1           0         1           0         1           0         1           0         1           0         1           0         1           0         1           0         1           0         1           0         1</th> <th>14<br/>10<br/>11<br/>11<br/>12<br/>11<br/>3<br/>3<br/>1<br/>1<br/>1<br/>1<br/>1<br/>1<br/>1<br/>1<br/>1<br/>1<br/>1<br/>1<br/>1</th> <th>1<sup>st</sup> FG%<br/>3PT'<br/>2<sup>rd</sup> FG%<br/>2<sup>rd</sup> FG%<br/>3PT'<br/>FT%<br/>0er<br/>0<br/>sPT'<br/>FT%<br/>3PT'<br/>FT%<br/>3PT'<br/>FT%<br/>3PT'<br/>FT%</th> <th>12-2-3<br/>3-7<br/>13-1<br/>11-2<br/>23-5<br/>5-15<br/>23-3<br/>ad Ball R<br/>bting By<br/>16-2<br/>5-15<br/>13-1<br/>12-2<br/>3-3<br/>ad Ball R<br/>13-1<br/>12-2<br/>5-5<br/>15-2<br/>13-2<br/>13-5<br/>13-2<br/>13-5<br/>13-5<br/>13-5<br/>13-5<br/>13-5<br/>13-5<br/>13-5<br/>13-5<br/>13-5<br/>13-5<br/>13-5<br/>13-5<br/>13-5<br/>13-5<br/>13-5<br/>13-5<br/>13-5<br/>13-5<br/>13-5<br/>13-5<br/>13-5<br/>13-5<br/>13-5<br/>13-5<br/>13-5<br/>13-5<br/>13-5<br/>13-5<br/>13-5<br/>13-5<br/>13-5<br/>13-5<br/>13-5<br/>13-5<br/>13-5<br/>13-5<br/>13-5<br/>13-5<br/>13-5<br/>13-5<br/>13-5<br/>13-5<br/>13-5<br/>13-5<br/>13-5<br/>13-5<br/>13-5<br/>13-5<br/>13-5<br/>13-5<br/>13-5<br/>13-5<br/>13-5<br/>13-5<br/>13-5<br/>13-5<br/>13-5<br/>13-5<br/>13-5<br/>13-5<br/>13-5<br/>13-5<br/>13-5<br/>13-5<br/>13-5<br/>13-5<br/>13-5<br/>13-5<br/>13-5<br/>13-5<br/>13-5<br/>13-5<br/>13-5<br/>13-5<br/>13-5<br/>13-5<br/>13-5<br/>13-5<br/>13-5<br/>13-5<br/>13-5<br/>13-5<br/>13-5<br/>13-5<br/>13-5<br/>13-5<br/>13-5<br/>13-5<br/>13-5<br/>13-5<br/>13-5<br/>13-5<br/>13-5<br/>13-5<br/>13-5<br/>13-5<br/>13-5<br/>13-5<br/>13-5<br/>13-5<br/>13-5<br/>13-5<br/>13-5<br/>13-5<br/>13-5<br/>13-5<br/>13-5<br/>13-5<br/>13-5<br/>13-5<br/>13-5<br/>13-5<br/>13-5<br/>13-5<br/>13-5<br/>13-5<br/>13-5<br/>13-5<br/>13-5<br/>13-5<br/>13-5<br/>13-5<br/>13-5<br/>13-5<br/>13-5<br/>13-5<br/>13-5<br/>13-5<br/>13-5<br/>13-5<br/>13-5<br/>13-5<br/>13-5<br/>13-5<br/>13-5<br/>13-5<br/>13-5<br/>13-5<br/>13-5<br/>13-5<br/>13-5<br/>13-5<br/>13-5<br/>13-5<br/>13-5<br/>13-5<br/>13-5<br/>13-5<br/>13-5<br/>13-5<br/>13-5<br/>13-5<br/>13-5<br/>13-5<br/>13-5<br/>13-5<br/>13-5<br/>13-5<br/>13-5<br/>13-5<br/>13-5<br/>13-5<br/>13-5<br/>13-5<br/>13-5<br/>13-5<br/>13-5<br/>13-5<br/>13-5<br/>13-5<br/>13-5<br/>13-5<br/>13-5<br/>13-5<br/>13-5<br/>13-5<br/>13-5<br/>13-5<br/>13-5<br/>13-5<br/>13-5<br/>13-5<br/>13-5<br/>13-5<br/>13-5<br/>13-5<br/>13-5<br/>13-5<br/>13-5<br/>13-5<br/>13-5<br/>13-5<br/>13-5<br/>13-5<br/>13-5<br/>13-5<br/>13-5<br/>13-5<br/>13-5<br/>13-5<br/>13-5<br/>13-5<br/>13-5<br/>13-5<br/>13-5<br/>13-5<br/>13-5<br/>13-5<br/>13-5<br/>13-5<br/>13-5<br/>13-5<br/>13-5<br/>13-5<br/>13-5<br/>13-5<br/>13-5<br/>13-5<br/>13-5<br/>13-5<br/>13-5<br/>13-5<br/>13-5<br/>13-5<br/>13-5<br/>13-5<br/>13-5<br/>13-5<br/>13-5<br/>13-5<br/>13-5<br/>13-5<br/>13-5<br/>13-5<br/>13-5<br/>13-5<br/>13-5<br/>13-5<br/>13-5<br/>13-5<br/>13-5<br/>13-5<br/>13-5<br/>13-5<br/>13-5<br/>13-5<br/>13-5<br/>13-5<br/>13-5<br/>13-5<br/>13-5<br/>13-5<br/>13-5<br/>13-5<br/>13-5<br/>13-5<br/>13-5<br/>13-5<br/>13-5<br/>13-5<br/>13-5<br/>13-5<br/>13-5<br/>13-5<br/>13-5<br/>13-5<br/>13-5<br/>13-5<br/>13-5<br/>13-5<br/>13-5<br/>13-5<br/>13-5<br/>13-5<br/>13-5<br/>13-5<br/>13-5<br/>13-5<br/>13-5<br/>13-5<br/>13-5<br/>13-5<br/>13-5<br/>13-5<br/>13-5<br/>13-5<br/>13-5<br/>13-5<br/>13-5<br/>13-5<br/>13-5<br/>13-5<br/>13-5<br/>13-5<br/>13-5<br/>13-5<br/>13-5<br/>13-5<br/>13-5<br/>13-5<br/>13-5<br/>13-5<br/>13-5<br/>13-5<br/>13-5<br/>13-5<br/>13-5<br/>13-5<br/>13-5<br/>13-5<br/>13-5<br/>13-5<br/>13-5<br/>13-5<br/>13-5<br/>13-5<br/>13-5</th> <th>5         48.42.4           42.2         42.4           42.2         42.4           42.2         44.4           7         58.2           44.2         29.4           5         58.8           6         6.1           6         6.1           7         76.8           6         46.2           1         63.8           1         81.8           81.8         53.3</th> <th>9% 9% 9% 9% 9% 9% 9% 9% 9% 9% 9% 9% 9% 9</th>   | OUS<br>R TOT<br>A TO | Fou<br>PF<br>3<br>3<br>1<br>1<br>4<br>3<br>0<br>1<br>1<br>4<br>3<br>0<br>20<br>20<br>20<br>20<br>3<br>5<br>3<br>1<br>2<br>4<br>4<br>2<br>3<br>5<br>3<br>1<br>2<br>4<br>4<br>2<br>5<br>3<br>1<br>2<br>4<br>2<br>3<br>5<br>5<br>5<br>5<br>5<br>5<br>5<br>5<br>5<br>5<br>5<br>5<br>5  | Kis<br>IIIIIIIIIIIIIIIIIIIIIIIIIIIIIIIIIIII   | P         AS           4         0           5         1           7         5           7         5           8         0           9         2           0         1           0         1           0         1           0         1           0         1           0         1           0         1           0         1           0         1           0         1           0         1           0         1           0         1   | <b>TO</b><br>1<br>0<br>3<br>2<br>3<br>0<br>0<br>0<br>1<br>1<br>1<br>1<br>1<br>1<br>1<br>1<br>1<br>1<br>1<br>1<br>1   | ST<br>0<br>3<br>0<br>2<br>1<br>0<br>2<br>0<br>0<br>0<br>0<br>0<br>0<br>0<br>8<br>1<br>10<br>0<br>0<br>0<br>1<br>1<br>2<br>1<br>0<br>0<br>0<br>0<br>0<br>0<br>0<br>0<br>0<br>0  | Bloc<br>BS<br>2<br>0<br>1<br>1<br>0<br>0<br>0<br>0<br>0<br>0<br>0<br>0<br>0<br>0<br>0<br>0<br>0                   | ks         +           0         -1           0         -1           0         -1           3         -1           0         -1           3         -1           0         -1           0         -1           0         -1           0         1           1         1           0         1           1         1           0         1           1         1           0         1           0         1           0         1           0         1           0         1           0         1           0         1           0         1           0         1           0         1           0         1           0         1           0         1           0         1           0         1           0         1           0         1           0         1  | 14<br>10<br>11<br>11<br>12<br>11<br>3<br>3<br>1<br>1<br>1<br>1<br>1<br>1<br>1<br>1<br>1<br>1<br>1<br>1<br>1           | 1 <sup>st</sup> FG%<br>3PT'<br>2 <sup>rd</sup> FG%<br>2 <sup>rd</sup> FG%<br>3PT'<br>FT%<br>0er<br>0<br>sPT'<br>FT%<br>3PT'<br>FT%<br>3PT'<br>FT%<br>3PT'<br>FT%                                | 12-2-3<br>3-7<br>13-1<br>11-2<br>23-5<br>5-15<br>23-3<br>ad Ball R<br>bting By<br>16-2<br>5-15<br>13-1<br>12-2<br>3-3<br>ad Ball R<br>13-1<br>12-2<br>5-5<br>15-2<br>13-2<br>13-5<br>13-2<br>13-5<br>13-5<br>13-5<br>13-5<br>13-5<br>13-5<br>13-5<br>13-5<br>13-5<br>13-5<br>13-5<br>13-5<br>13-5<br>13-5<br>13-5<br>13-5<br>13-5<br>13-5<br>13-5<br>13-5<br>13-5<br>13-5<br>13-5<br>13-5<br>13-5<br>13-5<br>13-5<br>13-5<br>13-5<br>13-5<br>13-5<br>13-5<br>13-5<br>13-5<br>13-5<br>13-5<br>13-5<br>13-5<br>13-5<br>13-5<br>13-5<br>13-5<br>13-5<br>13-5<br>13-5<br>13-5<br>13-5<br>13-5<br>13-5<br>13-5<br>13-5<br>13-5<br>13-5<br>13-5<br>13-5<br>13-5<br>13-5<br>13-5<br>13-5<br>13-5<br>13-5<br>13-5<br>13-5<br>13-5<br>13-5<br>13-5<br>13-5<br>13-5<br>13-5<br>13-5<br>13-5<br>13-5<br>13-5<br>13-5<br>13-5<br>13-5<br>13-5<br>13-5<br>13-5<br>13-5<br>13-5<br>13-5<br>13-5<br>13-5<br>13-5<br>13-5<br>13-5<br>13-5<br>13-5<br>13-5<br>13-5<br>13-5<br>13-5<br>13-5<br>13-5<br>13-5<br>13-5<br>13-5<br>13-5<br>13-5<br>13-5<br>13-5<br>13-5<br>13-5<br>13-5<br>13-5<br>13-5<br>13-5<br>13-5<br>13-5<br>13-5<br>13-5<br>13-5<br>13-5<br>13-5<br>13-5<br>13-5<br>13-5<br>13-5<br>13-5<br>13-5<br>13-5<br>13-5<br>13-5<br>13-5<br>13-5<br>13-5<br>13-5<br>13-5<br>13-5<br>13-5<br>13-5<br>13-5<br>13-5<br>13-5<br>13-5<br>13-5<br>13-5<br>13-5<br>13-5<br>13-5<br>13-5<br>13-5<br>13-5<br>13-5<br>13-5<br>13-5<br>13-5<br>13-5<br>13-5<br>13-5<br>13-5<br>13-5<br>13-5<br>13-5<br>13-5<br>13-5<br>13-5<br>13-5<br>13-5<br>13-5<br>13-5<br>13-5<br>13-5<br>13-5<br>13-5<br>13-5<br>13-5<br>13-5<br>13-5<br>13-5<br>13-5<br>13-5<br>13-5<br>13-5<br>13-5<br>13-5<br>13-5<br>13-5<br>13-5<br>13-5<br>13-5<br>13-5<br>13-5<br>13-5<br>13-5<br>13-5<br>13-5<br>13-5<br>13-5<br>13-5<br>13-5<br>13-5<br>13-5<br>13-5<br>13-5<br>13-5<br>13-5<br>13-5<br>13-5<br>13-5<br>13-5<br>13-5<br>13-5<br>13-5<br>13-5<br>13-5<br>13-5<br>13-5<br>13-5<br>13-5<br>13-5<br>13-5<br>13-5<br>13-5<br>13-5<br>13-5<br>13-5<br>13-5<br>13-5<br>13-5<br>13-5<br>13-5<br>13-5<br>13-5<br>13-5<br>13-5<br>13-5<br>13-5<br>13-5<br>13-5<br>13-5<br>13-5<br>13-5<br>13-5<br>13-5<br>13-5<br>13-5<br>13-5<br>13-5<br>13-5<br>13-5<br>13-5<br>13-5<br>13-5<br>13-5<br>13-5<br>13-5<br>13-5<br>13-5<br>13-5<br>13-5<br>13-5<br>13-5<br>13-5<br>13-5<br>13-5<br>13-5<br>13-5<br>13-5<br>13-5<br>13-5<br>13-5<br>13-5<br>13-5<br>13-5<br>13-5<br>13-5<br>13-5<br>13-5<br>13-5<br>13-5<br>13-5<br>13-5<br>13-5<br>13-5<br>13-5<br>13-5<br>13-5<br>13-5<br>13-5<br>13-5<br>13-5<br>13-5<br>13-5<br>13-5<br>13-5<br>13-5<br>13-5<br>13-5<br>13-5<br>13-5<br>13-5<br>13-5<br>13-5<br>13-5<br>13-5<br>13-5<br>13-5<br>13-5<br>13-5<br>13-5<br>13-5<br>13-5<br>13-5<br>13-5<br>13-5<br>13-5<br>13-5<br>13-5<br>13-5<br>13-5<br>13-5<br>13-5<br>13-5<br>13-5<br>13-5 | 5         48.42.4           42.2         42.4           42.2         42.4           42.2         44.4           7         58.2           44.2         29.4           5         58.8           6         6.1           6         6.1           7         76.8           6         46.2           1         63.8           1         81.8           81.8         53.3  | 9% 9% 9% 9% 9% 9% 9% 9% 9% 9% 9% 9% 9% 9                           |
| 18-35 45.7%<br>4-12 33.3%<br>3-4 75%<br>15-36 41.7%<br>6-19 31.6%<br>3-4 75%<br>3-4 75%<br>1.6%<br>3-1 41.7%<br>1.6%<br>8-8 75.0%<br>1.1%<br>1.6%<br>1.7%<br>1.6%<br>1.7%<br>1.6%<br>1.7%<br>1.6%<br>1.7%<br>1.6%<br>1.7%<br>1.6%<br>1.7%<br>1.6%<br>1.7%<br>1.6%<br>1.7%<br>1.6%<br>1.7%<br>1.6%<br>1.6%<br>1.7%<br>1.6%<br>1.6%<br>1.6%<br>1.6%<br>1.6%<br>1.6%<br>1.6%<br>1.6%<br>1.6%<br>1.6%<br>1.6%<br>1.6%<br>1.6%<br>1.6%<br>1.6%<br>1.6%<br>1.6%<br>1.6%<br>1.6%<br>1.6%<br>1.6%<br>1.6%<br>1.6%<br>1.6%<br>1.6%<br>1.6%<br>1.6%<br>1.6%<br>1.6%<br>1.6%<br>1.6%<br>1.6%<br>1.6%<br>1.6%<br>1.6%<br>1.6%<br>1.6%<br>1.6%<br>1.6%<br>1.6%<br>1.6%<br>1.6%<br>1.6%<br>1.6%<br>1.6%<br>1.6%<br>1.6%<br>1.6%<br>1.6%<br>1.6%<br>1.6%<br>1.6%<br>1.6%<br>1.6%<br>1.6%<br>1.6%<br>1.6%<br>1.6%<br>1.6%<br>1.6%<br>1.6%<br>1.6%<br>1.6%<br>1.6%<br>1.6%<br>1.6%<br>1.6%<br>1.6%<br>1.6%<br>1.6%<br>1.6%<br>1.6%<br>1.6%<br>1.6%<br>1.6%<br>1.6%<br>1.6%<br>1.6%<br>1.6%<br>1.6%<br>1.6%<br>1.6%<br>1.6%<br>1.6%<br>1.6%<br>1.6%<br>1.6%<br>1.6%<br>1.6%<br>1.6%<br>1.6%<br>1.6%<br>1.6%<br>1.6%<br>1.6%<br>1.6%<br>1.6%<br>1.6%<br>1.6%<br>1.6%<br>1.6%<br>1.6%<br>1.6%<br>1.6%<br>1.6%<br>1.6%<br>1.6%<br>1.6%<br>1.6%<br>1.6%<br>1.6%<br>1.6%<br>1.6%<br>1.6%<br>1.6%<br>1.6%<br>1.6%<br>1.6%<br>1.6%<br>1.6%<br>1.6%<br>1.6%<br>1.6%<br>1.6%<br>1.6%<br>1.6%<br>1.6%<br>1.6%<br>1.6%<br>1.6%<br>1.6%<br>1.6%<br>1.6%<br>1.6%<br>1.6%<br>1.6%<br>1.6%<br>1.6%<br>1.6%<br>1.6%<br>1.6%<br>1.6%<br>1.6%<br>1.6%<br>1.6%<br>1.6%<br>1.6%<br>1.6%<br>1.6%<br>1.6%<br>1.6%<br>1.6%<br>1.6%<br>1.6%<br>1.6%<br>1.6%<br>1.6%<br>1.6%<br>1.6%<br>1.6%<br>1.6%<br>1.6%<br>1.6%<br>1.6%<br>1.6%<br>1.6%<br>1.6%<br>1.6%<br>1.6%<br>1.6%<br>1.6%<br>1.6%<br>1.6%<br>1.6%<br>1.6%<br>1.6%<br>1.6%<br>1.6%<br>1.6%<br>1.6%<br>1.6%<br>1.6%<br>1.6%<br>1.6%<br>1.6%<br>1.6%<br>1.6%<br>1.6%<br>1.6%<br>1.6%<br>1.6%<br>1.6%<br>1.6%<br>1.6%<br>1.6%<br>1.6%<br>1.6%<br>1.6%<br>1.6%<br>1.6%<br>1.6%<br>1.6%<br>1.6%<br>1.6%<br>1.6%<br>1.6%<br>1.6%<br>1.6%<br>1.6%<br>1.6%<br>1.6%<br>1.6%<br>1.6%<br>1.6%<br>1.6%<br>1.6%<br>1.6%<br>1.6%<br>1.6%<br>1.6%<br>1.6%<br>1.6%<br>1.6%<br>1.6%<br>1.6%<br>1.6%<br>1.6%<br>1.6%<br>1.6%<br>1.6%<br>1.6%<br>1.6%<br>1.6%<br>1.6%<br>1.6%<br>1.6%<br>1.6%<br>1.6%<br>1.6%<br>1.6%<br>1.6%<br>1.6%<br>1.6%<br>1.6%<br>1.6%<br>1.6%<br>1.6%<br>1.6%<br>1.6%<br>1.6%<br>1.6%<br>1.6%<br>1.6%<br>1.6%<br>1.6%<br>1.6%<br>1.6%<br>1.6%<br>1.6%<br>1.6%<br>1.6%<br>1.6%<br>1.6%<br>1.6%<br>1.6%<br>1.6%<br>1.6%<br>1.6%<br>1.6%<br>1.6%<br>1.6%<br>1.6%<br>1.6%<br>1.6%<br>1.6%<br>1.6%<br>1.6%<br>1.6%<br>1.6%<br>1.6%<br>1.6%<br>1.6%<br>1.6%<br>1.6%<br>1.6%<br>1.6%<br>1.6%<br>1.6%<br>1.6%<br>1.6%<br>1.6%<br>1.6%<br>1.6%<br>1.6%<br>1.6%<br>1.6%<br>1.6%<br>1.6%<br>1.6%<br>1.6%<br>1. | Nov. 26, 2023 -<br>ESPN Events Inv<br>Pern 8t - 74<br>20 Outus Wahab<br>24 Zach Hicks<br>0 Kanye Clary<br>1 Ace Baldwin Jr.<br>3 Nick Kern<br>2 D'Marco Dunn<br>4 Putl Johnson<br>11 Lao ('Boyle<br>21 RayQuawnds Mitchell<br>5 Jameel Brown<br>Team<br>Totals<br>VCU-86<br>No. Name<br>8 Michael Belle<br>13 Kuany Kuany<br>21 Christan Fermin<br>2 Zeb Jackson<br>11 Max Shulga<br>5 Alphonzo Billups III<br>10 Tobu Lawal<br>4 Rocevetl Wheeler<br>Team  | Stat<br>itatic<br>R F 26.48<br>F 26.48<br>G 0920<br>G 40.00<br>G 24.43<br>16:12<br>21.55<br>06:06<br>08:06<br>18:52<br>06:06<br>F 37424<br>F 3742<br>F 1322<br>C 17.23<br>G 36.47<br>2723<br>24.55<br>06:17  | e Fa<br>mal<br>FG<br>MA<br>5-7<br>1-7<br>2-4<br>0-0<br>1-2<br>0-0<br>23-52<br>23-52<br>2-5<br>1-2<br>0-3<br>8-18<br>4-10<br>2-5<br>1-2<br>0-3<br>8-18<br>4-10<br>2-5<br>1-2<br>2-5<br>1-2<br>2-5<br>2-2<br>2-3<br>8-18<br>8-19<br>2-5<br>2-5<br>2<br>2-5<br>2<br>2-5<br>2<br>2-5<br>2<br>2-5<br>2<br>2-5<br>2<br>2-5<br>2<br>2-5<br>2<br>2-5<br>2<br>2-5<br>2<br>2-5<br>2<br>2-5<br>2<br>2-5<br>2<br>2-5<br>2<br>2-5<br>2<br>2-5<br>2<br>2-5<br>2<br>2-5<br>2<br>2-5<br>2<br>2-5<br>2<br>2-5<br>2<br>2-5<br>2<br>2-5<br>2<br>2-5<br>2<br>2-5<br>2<br>2-5<br>2<br>2-5<br>2<br>2-5<br>2<br>2-5<br>2<br>2-5<br>2<br>2-5<br>2<br>2-5<br>2<br>2-5<br>2<br>2-5<br>2<br>2-5<br>2<br>2-5<br>2<br>2-5<br>2<br>2-5<br>2<br>2-5<br>2<br>2-5<br>2<br>2-5<br>2<br>2-5<br>2<br>2-5<br>2<br>2-5<br>2<br>2-5<br>2<br>2-5<br>2<br>2-5<br>2<br>2-5<br>2<br>2-5<br>2<br>2-5<br>2<br>2-5<br>2<br>2-5<br>2<br>2-5<br>2<br>2-5<br>2<br>2-5<br>2<br>2-5<br>2<br>2-5<br>2<br>2-5<br>2<br>2-5<br>2<br>2-5<br>2<br>2-5<br>2<br>2-5<br>2<br>2-5<br>2<br>2-5<br>2<br>2-5<br>2<br>2-5<br>2<br>2-5<br>2<br>2-5<br>2<br>2-5<br>2<br>2-5<br>2<br>2-5<br>2<br>2-5<br>2<br>2-5<br>2<br>2-5<br>2<br>2-5<br>2<br>2-5<br>2<br>2-5<br>2<br>2-5<br>2<br>2-5<br>2<br>2-5<br>2<br>2-5<br>2<br>2-5<br>2<br>2-5<br>2<br>2-5<br>2<br>2-5<br>2<br>2-5<br>2<br>2-5<br>2<br>2-5<br>2<br>2-5<br>2<br>2-5<br>2<br>2-5<br>2<br>2-5<br>2<br>2-5<br>2<br>2-5<br>2<br>2-5<br>2<br>2-5<br>2<br>2-5<br>2<br>2-5<br>2<br>2-5<br>2<br>2-5<br>2<br>2-5<br>2<br>2-5<br>2<br>2-5<br>2<br>2-5<br>2<br>2-5<br>2<br>2-5<br>2<br>2-5<br>2<br>2<br>2-5<br>2<br>2-5<br>2<br>2-5<br>2<br>2-5<br>2<br>2-5<br>2<br>2-5<br>2<br>2-5<br>2<br>2-5<br>2<br>2<br>2-5<br>2<br>2-5<br>2<br>2-5<br>2<br>2-5<br>2<br>2-5<br>2<br>2-5<br>2<br>2<br>2-5<br>2<br>2-5<br>2<br>2-5<br>2<br>2-5<br>2<br>2-5<br>2<br>2-5<br>2<br>2-5<br>2<br>2-5<br>2<br>2-5<br>2<br>2-5<br>2<br>2-5<br>2<br>2-5<br>2<br>2-5<br>2<br>2-5<br>2<br>2-5<br>2<br>2-5<br>2<br>2-5<br>2<br>2-5<br>2<br>2-5<br>2<br>2-5<br>2<br>2-5<br>2<br>2-5<br>2<br>2-5<br>2<br>2-5<br>2<br>2-5<br>2<br>2-5<br>2<br>2-5<br>2<br>2-5<br>2<br>2-5<br>2<br>2<br>2-5<br>2<br>2<br>2-5<br>2<br>2-5<br>2<br>2-5<br>2<br>2<br>2-5<br>2<br>2<br>2-5<br>2<br>2<br>2-5<br>2<br>2<br>2<br>2   | 3<br>3P<br>0-0<br>0-5<br>0-0<br>2-7<br>0-1<br>3-3<br>0-1<br>3-3<br>0-1<br>3-3<br>0-1<br>3-3<br>0-0<br>0-0<br>0-0<br>0-0<br>0-0<br>0-0<br>0-0   | Fiel<br>FT<br>4-7<br>1-3<br>0-0<br>9-13<br>3-4<br>0-0<br>3-4<br>2-2<br>1-2<br>0-0<br>23-35<br>FT<br>M-A<br>3-4<br>0-0<br>23-35<br>FT<br>M-A<br>3-4<br>0-0<br>23-35<br>FT<br>M-A<br>1-2<br>0-0<br>23-35<br>FT<br>M-A<br>1-2<br>0-0<br>1-2<br>0-0<br>1-2<br>1-2<br>0-0<br>1-2<br>1-2<br>1-2<br>0-0<br>1-2<br>1-2<br>1-2<br>0-0<br>1-2<br>1-2<br>1-2<br>1-2<br>1-2<br>1-2<br>1-2<br>1-2  | Rebc           or         or           or         or <th>OUS<br/>R TOT<br/>A TO</th> <th>Fou<br/>PF<br/>3<br/>3<br/>1<br/>1<br/>4<br/>3<br/>0<br/>1<br/>1<br/>4<br/>3<br/>0<br/>20<br/>20<br/>20<br/>20<br/>3<br/>5<br/>3<br/>1<br/>2<br/>4<br/>4<br/>2<br/>3<br/>5<br/>3<br/>1<br/>2<br/>4<br/>4<br/>2<br/>5<br/>3<br/>1<br/>2<br/>4<br/>2<br/>3<br/>5<br/>5<br/>5<br/>5<br/>5<br/>5<br/>5<br/>5<br/>5<br/>5<br/>5<br/>5<br/>5</th> <th>Kis<br/>IIIIIIIIIIIIIIIIIIIIIIIIIIIIIIIIIIII</th> <th>P         AS           4         0           5         1           7         5           7         5           8         0           9         2           0         1           0         1           0         1           0         1           0         1           0         1           0         1           0         1           0         1           0         1           0         1           0         1           0         1</th> <th><b>TO</b><br/>1<br/>0<br/>3<br/>2<br/>3<br/>0<br/>0<br/>0<br/>1<br/>1<br/>1<br/>1<br/>1<br/>1<br/>1<br/>1<br/>1<br/>1<br/>1<br/>1<br/>1</th> <th>ST<br/>0<br/>3<br/>0<br/>2<br/>1<br/>0<br/>2<br/>0<br/>0<br/>0<br/>0<br/>0<br/>0<br/>0<br/>8<br/>1<br/>10<br/>0<br/>0<br/>0<br/>1<br/>1<br/>2<br/>1<br/>0<br/>0<br/>0<br/>0<br/>0<br/>0<br/>0<br/>0<br/>0<br/>0</th> <th>Bloc<br/>BS<br/>2<br/>0<br/>1<br/>1<br/>0<br/>0<br/>0<br/>0<br/>0<br/>0<br/>0<br/>0<br/>0<br/>0<br/>0<br/>0<br/>0</th> <th>ks         +           0         -1           0         -1           0         -1           3         -1           0         -1           3         -1           0         -1           0         -1           0         -1           0         1           1         1           0         1           1         1           0         1           1         1           0         1           0         1           0         1           0         1           0         1           0         1           0         1           0         1           0         1           0         1           0         1           0         1           0         1           0         1           0         1           0         1           0         1           0         1</th> <th>14<br/>10<br/>11<br/>11<br/>12<br/>11<br/>3<br/>3<br/>1<br/>1<br/>1<br/>1<br/>1<br/>1<br/>1<br/>1<br/>1<br/>1<br/>1<br/>1<br/>1</th> <th>1<sup>st</sup> FG%<br/>3PT'<br/>2<sup>rd</sup> FG%<br/>2<sup>rd</sup> FG%<br/>3PT'<br/>FT%<br/>0er<br/>0<br/>sPT'<br/>FT%<br/>3PT'<br/>FT%<br/>3PT'<br/>FT%<br/>3PT'<br/>FT%</th> <th><ul> <li>12-2-3</li> <li>3-7</li> <li>13-1</li> <li>11-2</li> <li>2-1(1</li> <li>10-1</li> <li>23-5</li> <li>5-17</li> <li>23-3</li> <li>ad Ball R</li> <li>ad Ball R</li> <li>bting By</li> <li>16-2</li> <li>4-3</li> <li>13-1</li> <li>12-2-3</li> <li>4-4</li> <li>4-4</li> <li>13-1</li> <li>12-2-3</li> <li>4-5</li> <li>4-6</li> <li>7-1</li> <li>9-11</li> <li>24-3</li> <li>4-6</li> <li>8-12</li> <li>22-2</li> <li>22-2</li> </ul></th> <th><ul> <li>48.6</li> <li>48.7</li> <li>48.7</li> <li>49.7</li> <li>40.0</li> <li< th=""><th>9% 9% 9% 9% 9% 9% 9% 9% 9% 9% 9% 9% 9% 9</th></li<></ul></th>  | OUS<br>R TOT<br>A TO | Fou<br>PF<br>3<br>3<br>1<br>1<br>4<br>3<br>0<br>1<br>1<br>4<br>3<br>0<br>20<br>20<br>20<br>20<br>3<br>5<br>3<br>1<br>2<br>4<br>4<br>2<br>3<br>5<br>3<br>1<br>2<br>4<br>4<br>2<br>5<br>3<br>1<br>2<br>4<br>2<br>3<br>5<br>5<br>5<br>5<br>5<br>5<br>5<br>5<br>5<br>5<br>5<br>5<br>5  | Kis<br>IIIIIIIIIIIIIIIIIIIIIIIIIIIIIIIIIIII   | P         AS           4         0           5         1           7         5           7         5           8         0           9         2           0         1           0         1           0         1           0         1           0         1           0         1           0         1           0         1           0         1           0         1           0         1           0         1           0         1   | <b>TO</b><br>1<br>0<br>3<br>2<br>3<br>0<br>0<br>0<br>1<br>1<br>1<br>1<br>1<br>1<br>1<br>1<br>1<br>1<br>1<br>1<br>1   | ST<br>0<br>3<br>0<br>2<br>1<br>0<br>2<br>0<br>0<br>0<br>0<br>0<br>0<br>0<br>8<br>1<br>10<br>0<br>0<br>0<br>1<br>1<br>2<br>1<br>0<br>0<br>0<br>0<br>0<br>0<br>0<br>0<br>0<br>0  | Bloc<br>BS<br>2<br>0<br>1<br>1<br>0<br>0<br>0<br>0<br>0<br>0<br>0<br>0<br>0<br>0<br>0<br>0<br>0                   | ks         +           0         -1           0         -1           0         -1           3         -1           0         -1           3         -1           0         -1           0         -1           0         -1           0         1           1         1           0         1           1         1           0         1           1         1           0         1           0         1           0         1           0         1           0         1           0         1           0         1           0         1           0         1           0         1           0         1           0         1           0         1           0         1           0         1           0         1           0         1           0         1  | 14<br>10<br>11<br>11<br>12<br>11<br>3<br>3<br>1<br>1<br>1<br>1<br>1<br>1<br>1<br>1<br>1<br>1<br>1<br>1<br>1           | 1 <sup>st</sup> FG%<br>3PT'<br>2 <sup>rd</sup> FG%<br>2 <sup>rd</sup> FG%<br>3PT'<br>FT%<br>0er<br>0<br>sPT'<br>FT%<br>3PT'<br>FT%<br>3PT'<br>FT%<br>3PT'<br>FT%                                | <ul> <li>12-2-3</li> <li>3-7</li> <li>13-1</li> <li>11-2</li> <li>2-1(1</li> <li>10-1</li> <li>23-5</li> <li>5-17</li> <li>23-3</li> <li>ad Ball R</li> <li>ad Ball R</li> <li>bting By</li> <li>16-2</li> <li>4-3</li> <li>13-1</li> <li>12-2-3</li> <li>4-4</li> <li>4-4</li> <li>13-1</li> <li>12-2-3</li> <li>4-5</li> <li>4-6</li> <li>7-1</li> <li>9-11</li> <li>24-3</li> <li>4-6</li> <li>8-12</li> <li>22-2</li> <li>22-2</li> </ul>   | <ul> <li>48.6</li> <li>48.7</li> <li>48.7</li> <li>49.7</li> <li>40.0</li> <li< th=""><th>9% 9% 9% 9% 9% 9% 9% 9% 9% 9% 9% 9% 9% 9</th></li<></ul> | 9% 9% 9% 9% 9% 9% 9% 9% 9% 9% 9% 9% 9% 9                           |
| 18-35 45.7%<br>4-12 33.3%<br>3-4 75%<br>15-36 41.7%<br>6-19 31.6%<br>3-4 75%<br>3-4 75%<br>3-4 75%<br>1.6%<br>3-4 75%<br>6-8 75.0%<br>1.71 43.7%<br>1.6%<br>6-8 75.0%<br>6-8 75.0%<br>6-8 75.0%<br>6-15 30.0%<br>6-15 40.0%<br>6-15 40.0%<br>6-15 40.0%<br>9-28 32.1%<br>1.6%<br>9-28 32.1%<br>1.6%<br>9-28 32.1%<br>1.6%<br>9-28 32.1%<br>1.6%<br>9-28 32.1%<br>1.6%<br>9-28 32.1%<br>1.6%<br>1.6%<br>1.6%<br>1.6%<br>1.6%<br>1.6%<br>1.6%<br>1.6%<br>1.6%<br>1.6%<br>1.6%<br>1.6%<br>1.6%<br>1.6%<br>1.6%<br>1.6%<br>1.6%<br>1.6%<br>1.6%<br>1.6%<br>1.6%<br>1.6%<br>1.6%<br>1.6%<br>1.6%<br>1.6%<br>1.6%<br>1.6%<br>1.6%<br>1.6%<br>1.6%<br>1.6%<br>1.6%<br>1.6%<br>1.6%<br>1.6%<br>1.6%<br>1.6%<br>1.6%<br>1.6%<br>1.6%<br>1.6%<br>1.6%<br>1.6%<br>1.6%<br>1.6%<br>1.6%<br>1.6%<br>1.6%<br>1.6%<br>1.6%<br>1.6%<br>1.6%<br>1.6%<br>1.6%<br>1.6%<br>1.6%<br>1.6%<br>1.6%<br>1.6%<br>1.6%<br>1.6%<br>1.6%<br>1.6%<br>1.6%<br>1.6%<br>1.6%<br>1.6%<br>1.6%<br>1.6%<br>1.6%<br>1.6%<br>1.6%<br>1.6%<br>1.6%<br>1.6%<br>1.6%<br>1.6%<br>1.6%<br>1.6%<br>1.6%<br>1.6%<br>1.6%<br>1.6%<br>1.6%<br>1.6%<br>1.6%<br>1.6%<br>1.6%<br>1.6%<br>1.6%<br>1.6%<br>1.6%<br>1.6%<br>1.6%<br>1.6%<br>1.6%<br>1.6%<br>1.6%<br>1.6%<br>1.6%<br>1.6%<br>1.6%<br>1.6%<br>1.6%<br>1.6%<br>1.6%<br>1.6%<br>1.6%<br>1.6%<br>1.6%<br>1.6%<br>1.6%<br>1.6%<br>1.6%<br>1.6%<br>1.6%<br>1.6%<br>1.6%<br>1.6%<br>1.6%<br>1.6%<br>1.6%<br>1.6%<br>1.6%<br>1.6%<br>1.6%<br>1.6%<br>1.6%<br>1.6%<br>1.6%<br>1.6%<br>1.6%<br>1.6%<br>1.6%<br>1.6%<br>1.6%<br>1.6%<br>1.6%<br>1.6%<br>1.6%<br>1.6%<br>1.6%<br>1.6%<br>1.6%<br>1.6%<br>1.6%<br>1.6%<br>1.6%<br>1.6%<br>1.6%<br>1.6%<br>1.6%<br>1.6%<br>1.6%<br>1.6%<br>1.6%<br>1.6%<br>1.6%<br>1.6%<br>1.6%<br>1.6%<br>1.6%<br>1.6%<br>1.6%<br>1.6%<br>1.6%<br>1.6%<br>1.6%<br>1.6%<br>1.6%<br>1.6%<br>1.6%<br>1.6%<br>1.6%<br>1.6%<br>1.6%<br>1.6%<br>1.6%<br>1.6%<br>1.6%<br>1.6%<br>1.6%<br>1.6%<br>1.6%<br>1.6%<br>1.6%<br>1.6%<br>1.6%<br>1.6%<br>1.6%<br>1.6%<br>1.6%<br>1.6%<br>1.6%<br>1.6%<br>1.6%<br>1.6%<br>1.6%<br>1.6%<br>1.6%<br>1.6%<br>1.6%<br>1.6%<br>1.6%<br>1.6%<br>1.6%<br>1.6%<br>1.6%<br>1.6%<br>1.6%<br>1.6%<br>1.6%<br>1.6%<br>1.6%<br>1.6%<br>1.6%<br>1.6%<br>1.6%<br>1.6%<br>1.6%<br>1.6%<br>1.6%<br>1.6%<br>1.6%<br>1.6%<br>1.6%<br>1.6%<br>1.6%<br>1.6%<br>1.6%<br>1.6%<br>1.6%<br>1.6%<br>1.6%<br>1.6%<br>1.6%<br>1.6%<br>1.6%<br>1.6%<br>1.6%<br>1.6%<br>1.6%<br>1.6%<br>1.6%<br>1.6%<br>1.6%<br>1.6%<br>1.6%<br>1.6%<br>1.6%<br>1.6%<br>1.6%<br>1.6%<br>1.6%<br>1.6%<br>1.6%<br>1.6%<br>1.6%<br>1.6%<br>1.6%<br>1.6%<br>1.6%<br>1.6%<br>1.6%<br>1.6%<br>1.6%<br>1.6%<br>1.6%<br>1.6%<br>1.6%<br>1.6%<br>1.6%<br>1.6%<br>1.6%<br>1.6%<br>1.6%<br>1.6%<br>1.6%<br>1.6%<br>1.6%<br>1.6%<br>1.6%<br>1.6%<br>1.6%<br>1.6%<br>1.6%<br>1.6%<br>1.6%                             | Nov. 26, 2023 -<br>ESPN Events Inv<br>Penn St - 74<br>22 Oudus Wahab<br>24 Zach Hicks<br>0 Kanye Clary<br>1 Ace Baldwin Jr.<br>3 Nick Kern<br>2 DMarco Dunn<br>4 Puff Johnson<br>11 Leo Osyle<br>21 RayQuawndis Mitchell<br>5 Jameel Brown<br>Team<br>Totals<br>VCU - 86<br>NO. Name<br>8 Michael Belle<br>13 Kuary Kuany<br>21 Christian Fermin<br>12 Christian Fermin<br>2 Sch Jackson<br>11 Max Shuga<br>5 Alphoros Billuge III<br>10 Toibu Lawal<br>10 Toibu Lawal<br>14 Roosevelt Wheeler<br>Team   
  | Stat<br>itatic<br>R<br>P<br>28:02<br>G<br>09:20<br>G<br>09:20<br>G<br>09:20<br>G<br>09:20<br>G<br>09:20<br>G<br>09:20<br>G<br>09:20<br>G<br>09:20<br>G<br>09:20<br>G<br>09:20<br>G<br>09:20<br>C<br>18:52<br>06:06<br>06:06<br>18:52<br>06:06<br>06:06<br>06:06<br>06:06<br>06:06<br>06:06<br>06:06<br>06:06<br>06:06<br>06:06<br>06:06<br>06:06<br>06:06<br>06:06<br>06:06<br>06:06<br>06:06<br>06:06<br>06:06<br>06:06<br>06:06<br>06:06<br>06:06<br>06:06<br>06:06<br>06:06<br>06:06<br>06:06<br>06:06<br>06:06<br>06:06<br>06:06<br>06:06<br>06:06<br>06:06<br>06:06<br>06:06<br>06:06<br>06:06<br>06:06<br>06:06<br>06:06<br>06:06<br>06:06<br>06:06<br>06:06<br>06:06<br>06:06<br>06:06<br>06:06<br>06:06<br>06:06<br>06:06<br>06:06<br>06:06<br>06:06<br>06:06<br>06:06<br>06:06<br>06:06<br>06:06<br>06:06<br>06:06<br>06:06<br>06:06<br>06:06<br>06:06<br>06:06<br>06:06<br>06:06<br>06:06<br>06:06<br>06:06<br>06:06<br>06:06<br>06:06<br>06:06<br>06:06<br>06:06<br>06:06<br>06:06<br>06:06<br>06:06<br>06:06<br>06:06<br>06:06<br>06:06<br>06:06<br>06:06<br>06:06<br>06:06<br>06:06<br>06:06<br>06:06<br>06:06<br>06:06<br>06:06<br>06:06<br>06:06<br>06:06<br>06:06<br>06:06<br>06:06<br>06:06<br>06:06<br>06:06<br>06:06<br>06:06<br>06:06<br>06:06<br>06:06<br>06:06<br>06:06<br>06:06<br>06:06<br>06:06<br>06:06<br>06:06<br>06:06<br>06:06<br>06:06<br>06:06<br>06:07<br>05:07<br>05:07<br>05:07<br>05:07<br>05:07<br>05:07<br>05:07<br>05:07<br>05:07<br>05:07<br>05:07<br>05:07<br>05:07<br>05:07<br>05:07<br>05:07<br>05:07<br>05:07<br>05:07<br>05:07<br>05:07<br>05:07<br>05:07<br>05:07<br>05:07<br>05:07<br>05:07<br>05:07<br>05:07<br>05:07<br>05:07<br>05:07<br>05:07<br>05:07<br>05:07<br>05:07<br>05:07<br>05:07<br>05:07<br>05:07<br>05:07<br>05:07<br>05:07<br>05:07<br>05:07<br>05:07<br>05:07<br>05:07<br>05:07<br>05:07<br>05:07<br>05:07<br>05:07<br>05:07<br>05:07<br>05:07<br>05:07<br>05:07<br>05:07<br>05:07<br>05:07<br>05:07<br>05:07<br>05:07<br>05:07<br>05:07<br>05:07<br>05:07<br>05:07<br>05:07<br>05:07<br>05:07<br>05:07<br>05:07<br>05:07<br>05:07<br>05:07<br>05:07<br>05:07<br>05:07<br>05:07<br>05:07<br>05:07<br>05:07<br>05:07<br>05:07<br>05:07<br>05:07<br>05:07<br>05:07<br>05:07<br>05:07<br>05:07<br>05:07<br>05:07<br>05:07<br>05:07<br>05:07<br>05:07<br>05:07<br>05:07<br>05:07<br>05:07<br>05:07<br>05:07<br>05:07<br>05:07<br>05:07<br>05:07<br>05:07<br>05:07<br>05:07<br>05:07<br>05:07<br>05:07<br>05:07<br>05:07<br>05:07<br>05:07<br>05:07<br>05:07<br>05:07<br>05:07<br>05:07<br>05:07<br>05:07<br>05:07<br>05:07<br>05:07<br>05:07<br>05:07<br>05:07<br>05:07<br>05:07<br>05:07<br>05:07<br>05:07<br>05:07<br>05:07<br>05:07<br>05:07<br>05:07<br>05:07<br>05:07<br>05:07<br>0  
   | Cord: 4<br>FG<br>MAA<br>5-7<br>0-1<br>2-5<br>4-7<br>2-4<br>0-0<br>1-2<br>0-0<br>1-2<br>0-0<br>1-2<br>0-0<br>1-2<br>0-0<br>1-2<br>0-0<br>1-2<br>0-0<br>1-2<br>0-0<br>1-2<br>0-0<br>1-2<br>0-0<br>1-2<br>0-0<br>1-2<br>0-0<br>1-2<br>0-0<br>1-2<br>0-0<br>1-2<br>0-0<br>1-2<br>0-0<br>1-2<br>0-0<br>1-2<br>0-0<br>1-2<br>0-0<br>1-2<br>2-5<br>5-5<br>7<br>0-1<br>1-2<br>0-0<br>1-2<br>5-5<br>1-2<br>0-0<br>1-2<br>2-5<br>1-2<br>0-0<br>1-2<br>2-5<br>1-2<br>0-0<br>1-2<br>2-5<br>1-2<br>0-0<br>1-2<br>2-5<br>1-2<br>0-0<br>1-2<br>2-5<br>1-2<br>0-0<br>1-2<br>2-5<br>1-2<br>0-0<br>1-2<br>2-5<br>1-2<br>1-2<br>0-0<br>1-2<br>2-5<br>1-2<br>1-2<br>1-2<br>0-0<br>1-2<br>2-5<br>1-2<br>1-2<br>1-2<br>1-2<br>1-2<br>1-2<br>1-2<br>1-2<br>1-2<br>1-2   | 3<br>3P<br>M-A<br>0-0<br>0-5<br>0-0<br>0-0<br>2-7<br>0-1<br>3-3<br>0-0<br>0-0<br>0-0<br>0-0<br>0-0<br>0-0<br>0-0   | Fiel<br>FT<br>MA<br>4-7<br>1-3<br>0-0<br>9-13<br>3-4<br>2-2<br>1-2<br>1-2<br>0-0<br>23-35<br>FT<br>MA<br>4<br>0-0<br>0-0<br>2-3<br>3-4<br>0-0<br>0-0<br>0-0<br>2-3<br>3-4<br>0-0<br>0-0<br>0-0<br>0-0<br>0-13<br>3-4<br>0-0<br>0-0<br>0-13<br>3-4<br>2-2<br>2-2<br>2-2<br>2-2<br>2-2<br>2-2<br>2-2<br>2   | Rebo           0R         00           2         4           0         6           1         2           1         2           1         1           0         0           1         1           0         0           1         1           0         0           1         1           7         2           7         2           7         2           0         0           1         6           0         0           1         6           0         0           1         6           0         0           1         6           0         1           1         6           0         1           1         2           1         4           7         2  
   | OUS<br>R TOT<br>6 6<br>6 6<br>7 3<br>6 6<br>7 3<br>6 6<br>7 3<br>7 4<br>6 7<br>7 0<br>7 1<br>7 2<br>9 3<br>6 0<br>0 0<br>2 2<br>2 29<br>7 0<br>7 0<br>7 0<br>7 0<br>7 0<br>7 0<br>7 0<br>7 0   | Fou<br>PF<br>3<br>3<br>1<br>1<br>4<br>3<br>0<br>1<br>1<br>4<br>3<br>0<br>20<br>20<br>20<br>20<br>3<br>5<br>3<br>1<br>2<br>4<br>4<br>2<br>3<br>5<br>3<br>1<br>2<br>4<br>4<br>2<br>5<br>3<br>1<br>2<br>4<br>2<br>3<br>5<br>5<br>5<br>5<br>5<br>5<br>5<br>5<br>5<br>5<br>5<br>5<br>5  | Kis<br>118 T<br>FD T<br>5 14<br>2 30<br>0 7 27<br>2 7 7<br>2 7 7<br>1 2 7<br>1 2 7<br>1 2 7<br>1 2
7<br>1 2 7<br>1 2 7<br>0 0<br>0 0<br>22 7<br>7<br>0 2<br>0 0<br>0 22<br>7<br>7<br>0 2<br>0 0<br>0 0<br>22 7<br>7<br>1 2<br>1 2<br>1 2<br>0 0<br>0 0<br>0 22<br>7<br>2<br>1 2<br>1 2<br>1 2<br>1 2<br>1 2<br>2 3<br>0 0<br>0 0<br>0 22<br>7<br>2<br>7<br>2<br>7<br>2<br>7<br>2<br>7<br>2<br>7<br>2<br>7<br>2<br>7<br>2<br>7<br>2<br>7<br>2<br>7<br>2<br>7<br>2<br>7<br>2<br>7<br>2<br>7<br>2<br>7<br>2<br>7<br>2<br>7<br>2<br>7<br>2<br>7<br>2<br>7<br>2<br>7<br>2<br>7<br>2<br>7<br>2<br>7<br>2<br>7<br>2<br>7<br>2<br>7<br>2<br>7<br>2<br>7<br>2<br>7<br>2<br>7<br>2<br>7<br>2<br>7<br>2<br>7<br>2<br>7<br>2<br>7<br>2<br>7<br>2<br>7<br>2<br>7<br>2<br>7<br>2<br>7<br>2<br>7<br>2<br>7<br>2<br>7<br>2<br>7<br>2<br>7<br>2<br>7<br>2<br>7<br>2<br>7<br>2<br>7<br>2<br>7<br>2<br>7<br>2<br>7<br>2<br>7<br>2<br>7<br>2<br>7<br>2<br>7<br>2<br>7<br>2<br>7<br>2<br>7<br>2<br>7<br>2<br>7<br>2<br>7<br>2<br>7<br>2<br>7<br>2<br>7<br>2<br>7<br>2<br>7<br>2<br>7<br>2<br>7<br>2<br>7<br>2<br>7<br>2<br>7<br>2<br>7<br>2<br>1<br>1<br>8<br>8<br>8<br>8<br>8<br>8<br>8<br>8<br>8<br>8<br>8<br>8<br>8   | P         AS           4         0           5         1           7         5           7         5           8         0           9         2           0         1           0         1           0         1           0         1           0         1           0         1           0         1           0         1           0         1           0         1           0         1           0         1           0         1   | <b>TO</b><br>1<br>0<br>3<br>2<br>3<br>0<br>0<br>0<br>1<br>1<br>1<br>1<br>1<br>1<br>1<br>1<br>1<br>1<br>1<br>1<br>1   | <b>ST</b><br>0<br>3<br>0<br>2<br>1<br>0<br>2<br>0<br>0<br>0<br>0<br>0<br>0<br>1<br>0<br>2<br>0<br>0<br>0<br>0<br>0<br>0<br>0<br>0<br>0<br>0<br>0<br>0<br>0   | Bloc<br>BS<br>0<br>0<br>1<br>1<br>0<br>0<br>0<br>0<br>0<br>0<br>0<br>0<br>0<br>0<br>0<br>0<br>0<br>0<br>0         | ks         +           0            1            0            2            0            2            0            0            0            0            6            0            0            1         1           2         1           0         1           1         2           0         1           1         0           1         0           1         0           1         0           1         0           1         0           1         0           1         0           1         1           0         1           0         1           0         1           0         1           0         1           1         1           0         1           0  
   | 14<br>10<br>11<br>11<br>12<br>11<br>3<br>3<br>1<br>1<br>1<br>1<br>1<br>1<br>1<br>1<br>1<br>1<br>1<br>1<br>1           | 1 <sup>st</sup> FG%<br>3PT'<br>2 <sup>rd</sup> FG%<br>2 <sup>rd</sup> FG%<br>3PT'<br>FT%<br>0er<br>0<br>sPT'<br>FT%<br>3PT'<br>FT%<br>3PT'<br>FT%<br>3PT'<br>FT%                                | <ul> <li>12-2-3</li> <li>3-7</li> <li>13-1</li> <li>11-2</li> <li>2-1(1</li> <li>10-1</li> <li>23-5</li> <li>5-17</li> <li>23-3</li> <li>ad Ball R</li> <li>ad Ball R</li> <li>bting By</li> <li>16-2</li> <li>4-3</li> <li>13-1</li> <li>12-2-3</li> <li>4-4</li> <li>4-4</li> <li>13-1</li> <li>12-2-3</li> <li>4-5</li> <li>4-6</li> <li>7-1</li> <li>9-11</li> <li>24-3</li> <li>4-6</li> <li>8-12</li> <li>22-2</li> <li>22-2</li> </ul>   | <ul> <li>48.6</li> <li>48.7</li> <li>48.7</li> <li>49.7</li> <li>40.0</li> <li< th=""><th>9% 9% 9% 9% 9% 9% 9% 9% 9% 9% 9% 9% 9% 9</th></li<></ul> | 9% 9% 9% 9% 9% 9% 9% 9% 9% 9% 9% 9% 9% 9                           |
| 18-35 45.7%<br>4-12 33.3%<br>3-4 75%<br>15-36 41.7%<br>6-19 31.6%<br>3-4 75%<br>3-4 75%<br>3-4 75%<br>1.6%<br>3-4 75%<br>6-8 75.0%<br>1.71 43.7%<br>1.6%<br>6-8 75.0%<br>6-8 75.0%<br>6-8 75.0%<br>6-15 30.0%<br>6-15 40.0%<br>6-15 40.0%<br>6-15 40.0%<br>9-28 32.1%<br>1.6%<br>9-28 32.1%<br>1.6%<br>9-28 32.1%<br>1.6%<br>9-28 32.1%<br>1.6%<br>9-28 32.1%<br>1.6%<br>9-28 32.1%<br>1.6%<br>1.6%<br>1.6%<br>1.6%<br>1.6%<br>1.6%<br>1.6%<br>1.6%<br>1.6%<br>1.6%<br>1.6%<br>1.6%<br>1.6%<br>1.6%<br>1.6%<br>1.6%<br>1.6%<br>1.6%<br>1.6%<br>1.6%<br>1.6%<br>1.6%<br>1.6%<br>1.6%<br>1.6%<br>1.6%<br>1.6%<br>1.6%<br>1.6%<br>1.6%<br>1.6%<br>1.6%<br>1.6%<br>1.6%<br>1.6%<br>1.6%<br>1.6%<br>1.6%<br>1.6%<br>1.6%<br>1.6%<br>1.6%<br>1.6%<br>1.6%<br>1.6%<br>1.6%<br>1.6%<br>1.6%<br>1.6%<br>1.6%<br>1.6%<br>1.6%<br>1.6%<br>1.6%<br>1.6%<br>1.6%<br>1.6%<br>1.6%<br>1.6%<br>1.6%<br>1.6%<br>1.6%<br>1.6%<br>1.6%<br>1.6%<br>1.6%<br>1.6%<br>1.6%<br>1.6%<br>1.6%<br>1.6%<br>1.6%<br>1.6%<br>1.6%<br>1.6%<br>1.6%<br>1.6%<br>1.6%<br>1.6%<br>1.6%<br>1.6%<br>1.6%<br>1.6%<br>1.6%<br>1.6%<br>1.6%<br>1.6%<br>1.6%<br>1.6%<br>1.6%<br>1.6%<br>1.6%<br>1.6%<br>1.6%<br>1.6%<br>1.6%<br>1.6%<br>1.6%<br>1.6%<br>1.6%<br>1.6%<br>1.6%<br>1.6%<br>1.6%<br>1.6%<br>1.6%<br>1.6%<br>1.6%<br>1.6%<br>1.6%<br>1.6%<br>1.6%<br>1.6%<br>1.6%<br>1.6%<br>1.6%<br>1.6%<br>1.6%<br>1.6%<br>1.6%<br>1.6%<br>1.6%<br>1.6%<br>1.6%<br>1.6%<br>1.6%<br>1.6%<br>1.6%<br>1.6%<br>1.6%<br>1.6%<br>1.6%<br>1.6%<br>1.6%<br>1.6%<br>1.6%<br>1.6%<br>1.6%<br>1.6%<br>1.6%<br>1.6%<br>1.6%<br>1.6%<br>1.6%<br>1.6%<br>1.6%<br>1.6%<br>1.6%<br>1.6%<br>1.6%<br>1.6%<br>1.6%<br>1.6%<br>1.6%<br>1.6%<br>1.6%<br>1.6%<br>1.6%<br>1.6%<br>1.6%<br>1.6%<br>1.6%<br>1.6%<br>1.6%<br>1.6%<br>1.6%<br>1.6%<br>1.6%<br>1.6%<br>1.6%<br>1.6%<br>1.6%<br>1.6%<br>1.6%<br>1.6%<br>1.6%<br>1.6%<br>1.6%<br>1.6%<br>1.6%<br>1.6%<br>1.6%<br>1.6%<br>1.6%<br>1.6%<br>1.6%<br>1.6%<br>1.6%<br>1.6%<br>1.6%<br>1.6%<br>1.6%<br>1.6%<br>1.6%<br>1.6%<br>1.6%<br>1.6%<br>1.6%<br>1.6%<br>1.6%<br>1.6%<br>1.6%<br>1.6%<br>1.6%<br>1.6%<br>1.6%<br>1.6%<br>1.6%<br>1.6%<br>1.6%<br>1.6%<br>1.6%<br>1.6%<br>1.6%<br>1.6%<br>1.6%<br>1.6%<br>1.6%<br>1.6%<br>1.6%<br>1.6%<br>1.6%<br>1.6%<br>1.6%<br>1.6%<br>1.6%<br>1.6%<br>1.6%<br>1.6%<br>1.6%<br>1.6%<br>1.6%<br>1.6%<br>1.6%<br>1.6%<br>1.6%<br>1.6%<br>1.6%<br>1.6%<br>1.6%<br>1.6%<br>1.6%<br>1.6%<br>1.6%<br>1.6%<br>1.6%<br>1.6%<br>1.6%<br>1.6%<br>1.6%<br>1.6%<br>1.6%<br>1.6%<br>1.6%<br>1.6%<br>1.6%<br>1.6%<br>1.6%<br>1.6%<br>1.6%<br>1.6%<br>1.6%<br>1.6%<br>1.6%<br>1.6%<br>1.6%<br>1.6%<br>1.6%<br>1.6%<br>1.6%<br>1.6%<br>1.6%<br>1.6%<br>1.6%<br>1.6%<br>1.6%<br>1.6%<br>1.6%<br>1.6%<br>1.6%<br>1.6%<br>1.6%<br>1.6%<br>1.6%<br>1.6%<br>1.6%<br>1.6%<br>1.6%<br>1.6%                             | Nov. 26, 2023 -<br>ESPN Events Inv           Penn St - 74           22 Oudus Wahab           24 Zach Hicks           0 Kanye Clary           1 Ace BaldwinJr.           3 Nick Kem           2 D'Marco Dunn           4 Puil Johnson           11 Leo O'Boyle           21 RayQuarnds Mitchell           5 Jameel Brown           Team           Totals           VCU - 86           Mchael Bele           8 Michael Bele           13 Kuary Kuany           21 Christan Fermin           22 Zeb Jackson           11 Max Shulga           5 Aphonzo Billugs III           10 Tobu Lawal           4 Roozevelt Wheeler           Team           Totals   
  | Stat<br>itatic<br>r<br>F 2648<br>G 0920<br>G 4000<br>8050<br>8050<br>8050<br>8050<br>8050<br>8050<br>8050  
   | e Fa<br>mal<br>5-7<br>0-1<br>8-19<br>2-5<br>4-7<br>2-4<br>0-0<br>1-2<br>0-0<br>1-2<br>0-0<br>1-2<br>0-0<br>1-2<br>0-0<br>1-2<br>0-0<br>1-2<br>0-0<br>1-2<br>0-0<br>1-2<br>0-0<br>1-2<br>0-0<br>1-2<br>0-0<br>1-2<br>0-0<br>1-2<br>0-0<br>1-2<br>2-552<br>0-0<br>1-2<br>0-0<br>1-2<br>0-0<br>1-2<br>0-0<br>1-2<br>2-552<br>0-0<br>1-2<br>2-552<br>0-0<br>1-2<br>2-552<br>0-0<br>1-2<br>2-552<br>0-0<br>1-2<br>2-552<br>0-0<br>1-2<br>2-55<br>0-0<br>1-2<br>2-55<br>0-0<br>1-2<br>2-55<br>0-0<br>1-2<br>2-55<br>0-0<br>1-2<br>2-55<br>0-0<br>1-2<br>2-55<br>0-0<br>1-2<br>2-55<br>0-0<br>1-2<br>2-55<br>0-0<br>1-2<br>2-55<br>0-0<br>1-2<br>2-55<br>0-0<br>1-2<br>2-55<br>0-0<br>1-2<br>2-55<br>0-0<br>1-2<br>2-55<br>0-0<br>1-2<br>2-55<br>0-0<br>1-2<br>2-55<br>0-0<br>1-2<br>2-55<br>0-0<br>1-2<br>2-55<br>0-0<br>1-2<br>2-55<br>0-0<br>1-2<br>2-55<br>0-0<br>1-2<br>2-55<br>0-0<br>1-2<br>2-55<br>0-0<br>1-2<br>2-55<br>0-0<br>1-2<br>2-55<br>0-0<br>1-2<br>2-55<br>0-0<br>1-2<br>2-55<br>0-0<br>1-2<br>2-55<br>0-0<br>1-2<br>2-55<br>0-0<br>1-2<br>2-55<br>0-0<br>1-2<br>1-2<br>0-0<br>0-0<br>1-2<br>1-2<br>0-0<br>1-2<br>1-2<br>0-0<br>1-2<br>1-2<br>0-0<br>1-2<br>1-2<br>0-0<br>1-2<br>1-2<br>0-0<br>1-2<br>1-2<br>0-0<br>1-2<br>1-2<br>0-0<br>1-2<br>1-2<br>0-0<br>1-2<br>1-2<br>0-0<br>1-2<br>1-2<br>0-0<br>1-2<br>1-2<br>0-0<br>1-2<br>1-2<br>0-0<br>1-2<br>1-2<br>0-0<br>1-2<br>1-2<br>0-0<br>1-2<br>1-2<br>0-0<br>1-2<br>1-2<br>0-0<br>1-2<br>1-2<br>0-0<br>1-2<br>1-2<br>0<br>1-2<br>1-2<br>0<br>1-2<br>1-2<br>0<br>1-2<br>1-2<br>0<br>1-2<br>1-2<br>0<br>1-2<br>1-2<br>1-2<br>1-2<br>1-2<br>1-2<br>1-2<br>1-2<br>1-2<br>1-2  | 3<br>3P<br>M-A<br>0-0<br>0-5<br>2-7<br>0-1<br>0-0<br>2-7<br>0-1<br>3-3<br>0-1<br>0-0<br>0-0<br>0-0<br>5-17<br>3-3<br>0-1<br>0-0<br>0-0<br>0-5<br>5-17<br>3-3<br>3-1<br>0-0<br>0-0<br>0-5<br>5-17<br>3-3<br>3-1<br>0-0<br>0-0<br>0-5<br>5-17<br>3-3<br>3-1<br>0-0<br>0-0<br>0-5<br>5-17<br>3-3<br>3-1<br>0-0<br>0-0<br>0-0<br>0-5<br>5-17<br>3-3<br>3-1<br>0-0<br>0-0<br>0-0<br>0-0<br>0-0<br>0-0<br>0-0<br>0 | FT<br>MA<br>4-7<br>1-3<br>0-0<br>9-13<br>3-4<br>0-0<br>2-2<br>2-2<br>3-4<br>0-0<br>23-35<br>FT<br>MA<br>3-4<br>0-0<br>23-35<br>FT<br>MA<br>3-4<br>0-0<br>23-35<br>FT<br>MA<br>3-4<br>0-0<br>23-35<br>FT<br>MA<br>3-4<br>0-0<br>23-35<br>FT<br>MA<br>3-4<br>0-0<br>22-22<br>8 incluber (Stream)<br>1-2<br>0-0<br>22-22<br>8 incluber (Stream)<br>1-2<br>0-0<br>0-1<br>22-22<br>1-2<br>0-0<br>0-1<br>1-2<br>0-0<br>0-1<br>1-2<br>0-0<br>0-1<br>1-2<br>0-0<br>0-1<br>1-2<br>0-0<br>0-1<br>1-2<br>1-2<br>0-0<br>0-1<br>1-2<br>1-2<br>0-0<br>0-1<br>1-2<br>1-2<br>1-2<br>1-2<br>1-2<br>1-2<br>1-2<br>1   | Reborn         Difference           0 R         Difference         Difference           2 4         0         0         Difference           1 4         0         0         Difference         Difference           1 4         0         0         1         1         Difference         Difference           1 1         1         0         0         Difference   
   | OUS<br>R TOT<br>6<br>6<br>6<br>6<br>7<br>7<br>7<br>7<br>7<br>7<br>7<br>7<br>7<br>7<br>7<br>7<br>7  | Fou<br>PF<br>3<br>3<br>1<br>1<br>4<br>3<br>0<br>1<br>3<br>0<br>1<br>4<br>3<br>0<br>1<br>3<br>0<br>2<br>0<br>5<br>5<br>3<br>1<br>2<br>4<br>4<br>4<br>2<br>5<br>3<br>1<br>1<br>2<br>4<br>4<br>4<br>2<br>5<br>1<br>3<br>1<br>2<br>4<br>4<br>2<br>5<br>1<br>3<br>1<br>2<br>1<br>1<br>2<br>1<br>2<br>1<br>1<br>2<br>1<br>2<br>1<br>2<br>1<br>2<br>1<br>1<br>2<br>1<br>2<br>1<br>2<br>1<br>2<br>1<br>2<br>1<br>2<br>1<br>2<br>1<br>2<br>1<br>2<br>1<br>2<br>1<br>2<br>1<br>2<br>1<br>2<br>1<br>2<br>1<br>2<br>1<br>2<br>1<br>2<br>1<br>2<br>1<br>2<br>1<br>2<br>1<br>2<br>1<br>2<br>1<br>2<br>1<br>2<br>1<br>2<br>1<br>2<br>1<br>2<br>1<br>2<br>1<br>2<br>1<br>2<br>1<br>2<br>1<br>2<br>1<br>2<br>1<br>2<br>1<br>2<br>1<br>2<br>1<br>2<br>1<br>2<br>1<br>2<br>1<br>2<br>1<br>2<br>1<br>2<br>1<br>2<br>1<br>2<br>1<br>2<br>1<br>2<br>1<br>2<br>1<br>2<br>1<br>2<br>1<br>2<br>1<br>2<br>1<br>2<br>1<br>2<br>1<br>2<br>1<br>2<br>1<br>2<br>1<br>2<br>1<br>2<br>1<br>2<br>1<br>2<br>1<br>2<br>1<br>2<br>1<br>2<br>1<br>2<br>1<br>2<br>1<br>2<br>1<br>2<br>1<br>2<br>1<br>2<br>1<br>2<br>1<br>2<br>1<br>2<br>1<br>2<br>1<br>2<br>1<br>2<br>1<br>2<br>1<br>2<br>1<br>2<br>1<br>2<br>1<br>2<br>1<br>2<br>1<br>2<br>1<br>2<br>1<br>2<br>1<br>2<br>1<br>2<br>1<br>2<br>1<br>2<br>1<br>2<br>1<br>2<br>1<br>2<br>1<br>2<br>1<br>2<br>1<br>2<br>1<br>2<br>1<br>2<br>1<br>2<br>1<br>2<br>1<br>2<br>1<br>2<br>1<br>2<br>1<br>2<br>1<br>2<br>1<br>2<br>1<br>2<br>1<br>2<br>1<br>2<br>1<br>2<br>1<br>2<br>1<br>2<br>1<br>2<br>1<br>2<br>1<br>2<br>1<br>2<br>1<br>2<br>1<br>2<br>1<br>2<br>1<br>2<br>1<br>2<br>1<br>2<br>1<br>2<br>1<br>2<br>1<br>2<br>1<br>2<br>1<br>2<br>1<br>2<br>1<br>2<br>1<br>2<br>1<br>2<br>1<br>2<br>1<br>2<br>1<br>2<br>1<br>2<br>1<br>2<br>1<br>2<br>1<br>2<br>1<br>2<br>1<br>2<br>1<br>2<br>1<br>2<br>1<br>2<br>1<br>2<br>1<br>2<br>1<br>2<br>1<br>2<br>1<br>2<br>1<br>2<br>1<br>2<br>1<br>2<br>1<br>2<br>1<br>2<br>1<br>2<br>1<br>2<br>1<br>2<br>1<br>2<br>1<br>2<br>1<br>2<br>1<br>2<br>1<br>2<br>1<br>2<br>1<br>2<br>1<br>2<br>1<br>2<br>1<br>2<br>1<br>2<br>1<br>2<br>1<br>2<br>1<br>2<br>1<br>2<br>1<br>2<br>1<br>2<br>1<br>2<br>1<br>2<br>1<br>2<br>1<br>2<br>1<br>2<br>1<br>2<br>1<br>2<br>1<br>2<br>1<br>2<br>1<br>2<br>1<br>2<br>1<br>2<br>1<br>1<br>2<br>1<br>2<br>1<br>2<br>1<br>2<br>1<br>2<br>1<br>2<br>1<br>2<br>1<br>2<br>1<br>2<br>1<br>2<br>1<br>2<br>1<br>2<br>1<br>2<br>1<br>2<br>1<br>2<br>1<br>2<br>1<br>2<br>1<br>2<br>1<br>2<br>1<br>2<br>1<br>2<br>1<br>2<br>1<br>2<br>1<br>2<br>1<br>2<br>1<br>2<br>1<br>2<br>1<br>2<br>1<br>2<br>1<br>2<br>1<br>2<br>1<br>2<br>1<br>2<br>1<br>2<br>1<br>2<br>1<br>2<br>1<br>2<br>1<br>2<br>1<br>2<br>1<br>2<br>1<br>2<br>1<br>2<br>1<br>2<br>1<br>2<br>1<br>2<br>1<br>2<br>1<br>2<br>1<br>2<br>1<br>2<br>1<br>2<br>1<br>2<br>1<br>2<br>1<br>2<br>1<br>2<br>1<br>2<br>1<br>2<br>1<br>2<br>1<br>2<br>1<br>2<br>1<br>2<br>1<br>2<br>1<br>2<br>1<br>1<br>2<br>1<br>2<br>1<br>2<br>1<br>2<br>1<br>2<br>1<br>2<br>2<br>1<br>2<br>1<br>2<br>1<br>2<br>2<br>1<br>2<br>1<br>2<br>2<br>1<br>2<br>1<br>2<br>2<br>1<br>2<br>2<br>2<br>1<br>2<br>1<br>2<br>2<br>1<br>2<br>1<br>2<br>1<br>2<br>1<br>2<br>1<br>1<br>1<br>1<br>2<br>1<br>1<br>2<br>1<br>2<br>1<br>1<br>1<br>2<br>1<br>1<br>2<br>1<br>1<br>2<br>1<br>1<br>2<br>1<br>1<br>1<br>1<br>1<br>1<br>1<br>1<br>1<br>1<br>1<br>1<br>1<br>1<br>1<br>1<br>1<br>1<br>1<br>1 | Kis<br>118 T<br>FD T<br>5 14<br>2 30<br>0 7 27<br>2 7 7<br>2 7 7<br>1 2 7<br>1 2 7<br>1 2 7<br>1 2 7<br>1 2 7<br>1 2 7<br>0 0<br>0 0<br>22 7<br>7<br>0 2<br>0 0<br>0 22<br>7<br>7<br>0 2<br>0 0<br>0 0<br>22 7<br>7<br>1 2<br>1 2<br>1 2<br>0 0<br>0 0<br>0 22<br>7<br>2<br>1 2<br>1 2<br>1 2<br>1 2<br>1 2<br>2 3<br>0 0<br>0 0<br>0
22<br>7<br>2<br>7<br>2<br>7<br>2<br>7<br>2<br>7<br>2<br>7<br>2<br>7<br>2<br>7<br>2<br>7<br>2<br>7<br>2<br>7<br>2<br>7<br>2<br>7<br>2<br>7<br>2<br>7<br>2<br>7<br>2<br>7<br>2<br>7<br>2<br>7<br>2<br>7<br>2<br>7<br>2<br>7<br>2<br>7<br>2<br>7<br>2<br>7<br>2<br>7<br>2<br>7<br>2<br>7<br>2<br>7<br>2<br>7<br>2<br>7<br>2<br>7<br>2<br>7<br>2<br>7<br>2<br>7<br>2<br>7<br>2<br>7<br>2<br>7<br>2<br>7<br>2<br>7<br>2<br>7<br>2<br>7<br>2<br>7<br>2<br>7<br>2<br>7<br>2<br>7<br>2<br>7<br>2<br>7<br>2<br>7<br>2<br>7<br>2<br>7<br>2<br>7<br>2<br>7<br>2<br>7<br>2<br>7<br>2<br>7<br>2<br>7<br>2<br>7<br>2<br>7<br>2<br>7<br>2<br>7<br>2<br>7<br>2<br>7<br>2<br>7<br>2<br>7<br>2<br>7<br>2<br>7<br>2<br>7<br>2<br>7<br>2<br>7<br>2<br>7<br>2<br>7<br>2<br>7<br>2<br>7<br>2<br>7<br>2<br>1<br>1<br>8<br>8<br>8<br>8<br>8<br>8<br>8<br>8<br>8<br>8<br>8<br>8<br>8   | P         AS           4         0           5         1           7         5           7         1           0         0           4         8           1         0           2         0           4         8           7         2           0         1           4         8           7         2           0         1           2         0           1         2           2         0           2         0           2         0           2         0           2         0           2         0           2         0           2         0           2         0           2         0           2         0           2         0           2         0           2         0           2         0           2         0           3         0           2         0           0         1 | TO<br>1<br>0<br>3<br>2<br>3<br>0<br>0<br>0<br>1<br>1<br>1<br>1<br>1<br>1<br>1<br>1<br>1<br>1<br>1<br>1<br>1  | ST<br>0<br>3<br>0<br>2<br>1<br>0<br>2<br>0<br>0<br>0<br>0<br>0<br>8<br>8<br>10Cc<br>1<br>1<br>0<br>1<br>1<br>2<br>1<br>0<br>0<br>0<br>0<br>0<br>0<br>0<br>0<br>0<br>0<br>0<br>0<br>0   | Bloc<br>BS<br>0<br>0<br>1<br>1<br>0<br>0<br>0<br>0<br>0<br>0<br>0<br>0<br>0<br>0<br>0<br>0<br>0<br>0<br>0         | ks         +           BA         -           0            1            0            2         :           0            2         :           0            0            0            0            0            6         -1           1         1           2         1           0         1           1         1           0         1           0         1           0         1           0         1           0         1           0         1           0         1           0         1           0         1           0         1           0         1           0         1           0         1           0         1           0         1           0         1           0         1           0         <   
  | 14<br>10<br>11<br>11<br>12<br>11<br>3<br>3<br>1<br>1<br>1<br>1<br>1<br>1<br>1<br>1<br>1<br>1<br>1<br>1<br>1           | 1 <sup>st</sup> FG%<br>3PT'<br>2 <sup>rd</sup> FG%<br>2 <sup>rd</sup> FG%<br>3PT'<br>FT%<br>0er<br>0<br>sPT'<br>FT%<br>3PT'<br>FT%<br>3PT'<br>FT%<br>3PT'<br>FT%                                | <ul> <li>12-2-3</li> <li>3-7</li> <li>13-1</li> <li>11-2</li> <li>2-1(1</li> <li>10-1</li> <li>23-5</li> <li>5-17</li> <li>23-3</li> <li>ad Ball R</li> <li>ad Ball R</li> <li>bting By</li> <li>16-2</li> <li>4-3</li> <li>13-1</li> <li>12-2-3</li> <li>4-4</li> <li>4-4</li> <li>13-1</li> <li>12-2-3</li> <li>4-5</li> <li>4-6</li> <li>7-1</li> <li>9-11</li> <li>24-3</li> <li>4-6</li> <li>8-12</li> <li>22-2</li> <li>22-2</li> </ul>   | <ul> <li>48.6</li> <li>48.7</li> <li>48.7</li> <li>49.7</li> <li>40.0</li> <li< th=""><th>9% 9% 9% 9% 9% 9% 9% 9% 9% 9% 9% 9% 9% 9</th></li<></ul> | 9% 9% 9% 9% 9% 9% 9% 9% 9% 9% 9% 9% 9% 9                           |
| 16-35 45.7%<br>4-12 33.3%<br>3-4 75%<br>5-36 41.7%<br>5-36 41.7%<br>5-36 41.7%<br>6-19 31.6%<br>3-4 75%<br>3-4 75%<br>6-8 75.0%<br>6-8 75.0%<br>6-8 75.0%<br>6-8 75.0%<br>6-8 75.0%<br>6-32 50.0%<br>6-32 50.0%<br>6-33 12.31%<br>7-8 87.5%<br>5-30 50.0%<br>6-15 40.0%<br>6-15 40.0%<br>6-15 40.0%<br>9-28 32.1%<br>7-19 89.5%   | Nov. 26, 2023 -<br>ESPN Events Inv           Pern 8t - 74           22 Oudus Wahab           24 Zach Hicks           0 Karye Clary           1 Ace Baldwin Jr.           3 Nick Kern           2 DMarco Dunn           4 Put Johnson           11 Lao CBoyle           21 RayQuarvids Mitchell           5 Jameel Brown           Team           7 Otburso Billinge III           10 Tobu Lawal           4 Roce Wheeler           Team           Totals           PU Orbus Billingest Lead           3 Igord 123   | Stat<br>itatic<br>R<br>Min<br>F 26:49<br>G 0920<br>G 4000<br>G 24:43<br>16:12<br>15:5<br>08:06<br>06:06<br>R<br>Min<br>F 37:42<br>F 13:22<br>06:06<br>C 1723<br>G 36:47<br>C 1723<br>G 36:47<br>C 1723<br>G 36:47<br>C 1723<br>G 36:47<br>C 1723<br>G 36:47<br>C 1723<br>C 172   | e Fa<br>mal<br>5-7<br>0-1<br>8-19<br>2-5<br>4-7<br>2-4<br>0-0<br>1-2<br>0-0<br>1-2<br>0-0<br>1-2<br>0-0<br>1-2<br>0-0<br>1-2<br>0-0<br>1-2<br>0-0<br>1-2<br>0-0<br>1-2<br>0-0<br>1-2<br>0-0<br>1-2<br>0-0<br>1-2<br>0-0<br>1-2<br>0-0<br>1-2<br>2-552<br>0-0<br>1-2<br>0-0<br>1-2<br>0-0<br>1-2<br>0-0<br>1-2<br>2-552<br>0-0<br>1-2<br>2-552<br>0-0<br>1-2<br>2-552<br>0-0<br>1-2<br>2-552<br>0-0<br>1-2<br>2-552<br>0-0<br>1-2<br>2-55<br>0-0<br>1-2<br>2-55<br>0-0<br>1-2<br>2-55<br>0-0<br>1-2<br>2-55<br>0-0<br>1-2<br>2-55<br>0-0<br>1-2<br>2-55<br>0-0<br>1-2<br>2-55<br>0-0<br>1-2<br>2-55<br>0-0<br>1-2<br>2-55<br>0-0<br>1-2<br>2-55<br>0-0<br>1-2<br>2-55<br>0-0<br>1-2<br>2-55<br>0-0<br>1-2<br>2-55<br>0-0<br>1-2<br>2-55<br>0-0<br>1-2<br>2-55<br>0-0<br>1-2<br>2-55<br>0-0<br>1-2<br>2-55<br>0-0<br>1-2<br>2-55<br>0-0<br>1-2<br>2-55<br>0-0<br>1-2<br>2-55<br>0-0<br>1-2<br>2-55<br>0-0<br>1-2<br>2-55<br>0-0<br>1-2<br>2-55<br>0-0<br>1-2<br>2-55<br>0-0<br>1-2<br>2-55<br>0-0<br>1-2<br>2-55<br>0-0<br>1-2<br>2-55<br>0-0<br>1-2<br>2-55<br>0-0<br>1-2<br>1-2<br>0-0<br>0-0<br>1-2<br>1-2<br>0-0<br>1-2<br>1-2<br>0-0<br>1-2<br>1-2<br>0-0<br>1-2<br>1-2<br>0-0<br>1-2<br>1-2<br>0-0<br>1-2<br>1-2<br>0-0<br>1-2<br>1-2<br>0-0<br>1-2<br>1-2<br>0-0<br>1-2<br>1-2<br>0-0<br>1-2<br>1-2<br>0-0<br>1-2<br>1-2<br>0-0<br>1-2<br>1-2<br>0-0<br>1-2<br>1-2<br>0-0<br>1-2<br>1-2<br>0-0<br>1-2<br>1-2<br>0-0<br>1-2<br>1-2<br>0-0<br>1-2<br>1-2<br>0-0<br>1-2<br>1-2<br>0<br>1-2<br>1-2<br>0<br>1-2<br>1-2<br>0<br>1-2<br>1-2<br>0<br>1-2<br>1-2<br>0<br>1-2<br>1-2<br>1-2<br>1-2<br>1-2<br>1-2<br>1-2<br>1-2<br>1-2<br>1-2  | 3<br>3P<br>M-A<br>0-0<br>0-5<br>2-7<br>0-1<br>3-3<br>0-1<br>0-0<br>0-0<br>0-0<br>0-0<br>0-0<br>0-0<br>0-0  | FT<br>MA<br>4-7<br>1-3<br>0-0<br>9-13<br>3-4<br>0-0<br>3-4<br>0-0<br>3-4<br>0-0<br>23-35<br>FT<br>M-A<br>3-4<br>0-0<br>23-35<br>FT<br>M-A<br>3-4<br>0-0<br>0-0<br>23-35<br>FT<br>M-A<br>1-2<br>0-0<br>23-35<br>FT<br>M-A<br>1-2<br>0-0<br>23-35<br>FT<br>M-A<br>1-2<br>0-0<br>0-0<br>2-2-28<br>R<br>1-2<br>0-0<br>0-0<br>1-2<br>1-2<br>0-0<br>0-0<br>1-2<br>1-2<br>0-0<br>0-0<br>1-2<br>1-2<br>0-0<br>0-0<br>1-2<br>1-2<br>1-2<br>0-0<br>0-0<br>1-2<br>1-2<br>1-2<br>1-2<br>1-2<br>1-2<br>1-2<br>1-2  | Rebo         or         Dir           0         6         0         0           1         1         0         6           0         0         1         1           1         1         1         1           1         1         1         1           7         2         2         1           1         1         1         1         1           7         2         2         1         1           1         6         0         2         1           1         6         0         2         2         1           1         1         1         1         1         2         1           1         0         0         0         2         1         1         1         0         0         0         2         1         1         1         0         0         0         2         1 </th <th>OUS<br/>R TOT<br/>6 6<br/>0 0<br/>2 3<br/>1 2<br/>2 29<br/>0 0<br/>2 3<br/>3 3<br/>3 3<br/>3 3<br/>3 5<br/>7 6<br/>6 6<br/>0 0<br/>2 29<br/>0 0<br/>2 29<br/>0 0<br/>0 2<br/>2 39<br/>0 0<br/>0 0<br/>2 3<br/>3 3<br/>3 3<br/>3 3<br/>3 3<br/>0 0<br/>0 0<br/>0 0<br/>0</th> <th>Fou<br/>PF<br/>3<br/>3<br/>1<br/>1<br/>4<br/>3<br/>0<br/>1<br/>4<br/>3<br/>0<br/>20<br/>5<br/>3<br/>1<br/>20<br/>5<br/>3<br/>1<br/>20<br/>5<br/>3<br/>1<br/>20<br/>5<br/>3<br/>1<br/>20<br/>5<br/>3<br/>1<br/>20<br/>5<br/>3<br/>1<br/>20<br/>5<br/>3<br/>1<br/>20<br/>5<br/>3<br/>1<br/>20<br/>5<br/>3<br/>1<br/>20<br/>5<br/>3<br/>1<br/>20<br/>5<br/>3<br/>1<br/>20<br/>5<br/>3<br/>1<br/>20<br/>5<br/>3<br/>1<br/>20<br/>5<br/>3<br/>1<br/>20<br/>5<br/>3<br/>1<br/>20<br/>5<br/>3<br/>1<br/>20<br/>5<br/>3<br/>1<br/>20<br/>5<br/>3<br/>1<br/>20<br/>5<br/>3<br/>1<br/>20<br/>5<br/>3<br/>1<br/>20<br/>5<br/>3<br/>1<br/>20<br/>5<br/>3<br/>1<br/>20<br/>5<br/>3<br/>1<br/>20<br/>5<br/>3<br/>1<br/>20<br/>5<br/>3<br/>1<br/>20<br/>5<br/>3<br/>1<br/>20<br/>5<br/>3<br/>1<br/>20<br/>5<br/>3<br/>1<br/>20<br/>5<br/>3<br/>1<br/>20<br/>5<br/>3<br/>1<br/>2<br/>2<br/>5<br/>3<br/>1<br/>2<br/>2<br/>5<br/>3<br/>1<br/>2<br/>2<br/>5<br/>3<br/>1<br/>2<br/>2<br/>5<br/>3<br/>1<br/>2<br/>2<br/>5<br/>3<br/>1<br/>2<br/>2<br/>5<br/>3<br/>1<br/>2<br/>2<br/>5<br/>3<br/>1<br/>2<br/>2<br/>5<br/>3<br/>1<br/>2<br/>2<br/>5<br/>3<br/>1<br/>2<br/>2<br/>5<br/>3<br/>1<br/>2<br/>2<br/>5<br/>3<br/>1<br/>2<br/>2<br/>5<br/>3<br/>1<br/>2<br/>2<br/>5<br/>3<br/>1<br/>2<br/>2<br/>5<br/>3<br/>1<br/>2<br/>2<br/>5<br/>3<br/>1<br/>2<br/>2<br/>5<br/>3<br/>1<br/>2<br/>2<br/>5<br/>3<br/>1<br/>2<br/>2<br/>5<br/>3<br/>1<br/>2<br/>2<br/>5<br/>3<br/>1<br/>2<br/>2<br/>5<br/>3<br/>1<br/>2<br/>2<br/>5<br/>3<br/>1<br/>2<br/>2<br/>5<br/>3<br/>1<br/>2<br/>2<br/>5<br/>3<br/>1<br/>2<br/>2<br/>5<br/>3<br/>1<br/>2<br/>2<br/>5<br/>3<br/>1<br/>2<br/>2<br/>5<br/>3<br/>1<br/>2<br/>2<br/>5<br/>3<br/>1<br/>2<br/>2<br/>5<br/>3<br/>1<br/>2<br/>2<br/>5<br/>3<br/>1<br/>2<br/>2<br/>5<br/>3<br/>1<br/>2<br/>2<br/>5<br/>3<br/>2<br/>2<br/>5<br/>3<br/>2<br/>5<br/>5<br/>5<br/>5<br/>5<br/>5<br/>5<br/>5<br/>5<br/>5<br/>5<br/>5<br/>5</th> <th>Kis<br/>118 T<br/>FD T<br/>5 14<br/>2 30<br/>0 7 27<br/>2 7 7<br/>2 7 7<br/>1 2 7<br/>1 2 7<br/>1 2 7<br/>1 2 7<br/>1 2 7<br/>1 2 7<br/>0 0<br/>0 0<br/>22 7<br/>7<br/>0 2<br/>0 0<br/>0 22<br/>7<br/>7<br/>0 2<br/>0 0<br/>0 0<br/>22 7<br/>7<br/>1 2<br/>1 2<br/>1 2<br/>1 2<br/>7<br/>1 2<br/>1 2<br/>7<br/>1 2<br/>1 2<br/>7<br/>1 2<br/>1 2<br/>7<br/>1 2<br/>7<br/>1 2<br/>7<br/>7<br/>2 7<br/>7<br/>2 7<br/>7<br/>2 7<br/>7<br/>2 7<br/>7<br/>2 7<br/>7<br/>2 7<br/>7<br/>2 7<br/>7<br/>2 7<br/>7<br/>2 7<br/>7<br/>2 7<br/>7<br/>7<br/>2 7<br/>7<br/>2 7<br/>0 0<br/>2 2<br/>7<br/>2<br/>7<br/>0<br/>0 2<br/>2 7<br/>2<br/>7<br/>0<br/>0 2<br/>2 7<br/>2<br/>1 1<br/>0<br/>2<br/>1 1<br/>0<br/>2<br/>1<br/>0<br/>2<br/>1<br/>0<br/>2<br/>1<br/>0<br/>2<br/>1<br/>0<br/>2<br/>1<br/>0<br/>2<br/>1<br/>0<br/>2<br/>1<br/>0<br/>2<br/>1<br/>0<br/>2<br/>1<br/>0<br/>0<br/>2<br/>1<br/>0<br/>2<br/>1<br/>0<br/>0<br/>2<br/>1<br/>0<br/>0<br/>2<br/>1<br/>0<br/>0<br/>2<br/>1<br/>0<br/>0<br/>2<br/>1<br/>0<br/>0<br/>2<br/>1<br/>0<br/>0<br/>2<br/>1<br/>0<br/>0<br/>2<br/>1<br/>0<br/>0<br/>2<br/>1<br/>0<br/>0<br/>2<br/>1<br/>0<br/>0<br/>2<br/>1<br/>0<br/>0<br/>2<br/>1<br/>0<br/>0<br/>0<br/>0<br/>0<br/>0<br/>0<br/>0<br/>0<br/>0<br/>0<br/>0<br/>0</th> <th>P         AS           4         0           5         1           7         5           7         1           0         0           2         0           4         8           7         2           0         1</th> <th>TO<br/>1<br/>0<br/>0<br/>0<br/>0<br/>1<br/>1<br/>1<br/>1<br/>1<br/>1<br/>1<br/>1<br/>1<br/>1<br/>1<br/>2<br/>3<br/>1<br/>1<br/>2<br/>3<br/>1<br/>1<br/>2<br/>3<br/>1<br/>1<br/>1<br/>1<br/>1<br/>1<br/>1<br/>1<br/>1<br/>1<br/>1<br/>1<br/>1</th> <th>ST<br/>0<br/>3<br/>0<br/>2<br/>1<br/>0<br/>2<br/>0<br/>0<br/>0<br/>0<br/>0<br/>8<br/>8<br/>10Cc<br/>1<br/>1<br/>0<br/>1<br/>1<br/>2<br/>1<br/>0<br/>0<br/>0<br/>0<br/>0<br/>0<br/>0<br/>0<br/>0<br/>0<br/>0<br/>0<br/>0</th> <th>Bloc<br/>BBS<br/>2<br/>0<br/>0<br/>1<br/>1<br/>0<br/>0<br/>0<br/>0<br/>0<br/>0<br/>0<br/>0<br/>0<br/>0<br/>0<br/>0<br/>0<br/>0<br/>0</th> <th>ks         +           BA         -           0            1            0            2         :           0            2         :           0            0            0            0            0            6         -1           1         1           2         1           0         1           1         1           0         1           0         1           0         1           0         1           0         1           0         1           0         1           0         1           0         1           0         1           0         1           0         1           0         1           0         1           0         1           0         1           0         1           0         &lt;</th> <th>14<br/>10<br/>11<br/>11<br/>12<br/>11<br/>3<br/>3<br/>1<br/>1<br/>1<br/>1<br/>1<br/>1<br/>1<br/>1<br/>1<br/>1<br/>1<br/>1<br/>1</th> <th>1<sup>st</sup> FG%<br/>3PT'<br/>2<sup>rd</sup> FG%<br/>2<sup>rd</sup> FG%<br/>3PT'<br/>FT%<br/>0er<br/>0<br/>sPT'<br/>FT%<br/>3PT'<br/>FT%<br/>3PT'<br/>FT%<br/>3PT'<br/>FT%</th> <th><ul> <li>12-2-3</li> <li>3-7</li> <li>13-1</li> <li>11-2</li> <li>2-1(1</li> <li>10-1</li> <li>23-5</li> <li>5-17</li> <li>23-3</li> <li>ad Ball R</li> <li>ad Ball R</li> <li>bting By</li> <li>16-2</li> <li>4-3</li> <li>13-1</li> <li>12-2-3</li> <li>4-4</li> <li>4-4</li> <li>13-1</li> <li>12-2-3</li> <li>4-5</li> <li>4-6</li> <li>7-1</li> <li>9-11</li> <li>24-3</li> <li>4-6</li> <li>8-12</li> <li>22-2</li> <li>22-2</li> </ul></th> <th><ul> <li>48.6</li> <li>48.7</li> <li>48.7</li> <li>49.7</li> <li>40.0</li> <li< th=""><th>9% 9% 9% 9% 9% 9% 9% 9% 9% 9% 9% 9% 9% 9</th></li<></ul></th> | OUS<br>R TOT<br>6 6<br>0 0<br>2 3<br>1 2<br>2 29<br>0 0<br>2 3<br>3 3<br>3 3<br>3 3<br>3 5<br>7 6<br>6 6<br>0 0<br>2 29<br>0 0<br>2 29<br>0 0<br>0 2<br>2 39<br>0 0<br>0 0<br>2 3<br>3 3<br>3 3<br>3 3<br>3 3<br>0 0<br>0 0<br>0 0<br>0   | Fou<br>PF<br>3<br>3<br>1<br>1<br>4<br>3<br>0<br>1<br>4<br>3<br>0<br>20<br>5<br>3<br>1<br>20<br>5<br>3<br>1<br>20<br>5<br>3<br>1<br>20<br>5<br>3<br>1<br>20<br>5<br>3<br>1<br>20<br>5<br>3<br>1<br>20<br>5<br>3<br>1<br>20<br>5<br>3<br>1<br>20<br>5<br>3<br>1<br>20<br>5<br>3<br>1<br>20<br>5<br>3<br>1<br>20<br>5<br>3<br>1<br>20<br>5<br>3<br>1<br>20<br>5<br>3<br>1<br>20<br>5<br>3<br>1<br>20<br>5<br>3<br>1<br>20<br>5<br>3<br>1<br>20<br>5<br>3<br>1<br>20<br>5<br>3<br>1<br>20<br>5<br>3<br>1<br>20<br>5<br>3<br>1<br>20<br>5<br>3<br>1<br>20<br>5<br>3<br>1<br>20<br>5<br>3<br>1<br>20<br>5<br>3<br>1<br>20<br>5<br>3<br>1<br>20<br>5<br>3<br>1<br>20<br>5<br>3<br>1<br>20<br>5<br>3<br>1<br>20<br>5<br>3<br>1<br>2<br>2<br>5<br>3<br>1<br>2<br>2<br>5<br>3<br>1<br>2<br>2<br>5<br>3<br>1<br>2<br>2<br>5<br>3<br>1<br>2<br>2<br>5<br>3<br>1<br>2<br>2<br>5<br>3<br>1<br>2<br>2<br>5<br>3<br>1<br>2<br>2<br>5<br>3<br>1<br>2<br>2<br>5<br>3<br>1<br>2<br>2<br>5<br>3<br>1<br>2<br>2<br>5<br>3<br>1<br>2<br>2<br>5<br>3<br>1<br>2<br>2<br>5<br>3<br>1<br>2<br>2<br>5<br>3<br>1<br>2<br>2<br>5<br>3<br>1<br>2<br>2<br>5<br>3<br>1<br>2<br>2<br>5<br>3<br>1<br>2<br>2<br>5<br>3<br>1<br>2<br>2<br>5<br>3<br>1<br>2<br>2<br>5<br>3<br>1<br>2<br>2<br>5<br>3<br>1<br>2<br>2<br>5<br>3<br>1<br>2<br>2<br>5<br>3<br>1<br>2<br>2<br>5<br>3<br>1<br>2<br>2<br>5<br>3<br>1<br>2<br>2<br>5<br>3<br>1<br>2<br>2<br>5<br>3<br>1<br>2<br>2<br>5<br>3<br>1<br>2<br>2<br>5<br>3<br>1<br>2<br>2<br>5<br>3<br>1<br>2<br>2<br>5<br>3<br>2<br>2<br>5<br>3<br>2<br>5<br>5<br>5<br>5<br>5<br>5<br>5<br>5<br>5<br>5<br>5<br>5<br>5   | Kis<br>118 T<br>FD T<br>5 14<br>2 30<br>0 7 27<br>2 7 7<br>2 7 7<br>1 2 7<br>1 2 7<br>1 2 7<br>1 2 7<br>1 2 7<br>1 2 7<br>0 0<br>0 0<br>22 7<br>7<br>0 2<br>0 0<br>0 22<br>7<br>7<br>0 2<br>0 0<br>0 0<br>22 7<br>7<br>1 2<br>1 2<br>1 2<br>1 2<br>7<br>1 2<br>1 2<br>7<br>1 2<br>1 2<br>7<br>1 2<br>1 2<br>7<br>1 2<br>7<br>1 2<br>7<br>7<br>2 7<br>7<br>2 7<br>7<br>2 7<br>7<br>2 7<br>7<br>2 7<br>7<br>2 7<br>7<br>2 7<br>7<br>2 7<br>7<br>2 7<br>7<br>2 7<br>7<br>7<br>2 7<br>7<br>2 7<br>0 0<br>2 2<br>7<br>2<br>7<br>0<br>0 2<br>2 7<br>2<br>7<br>0<br>0 2<br>2 7<br>2<br>1 1<br>0<br>2<br>1 1<br>0<br>2<br>1<br>0<br>2<br>1<br>0<br>2<br>1<br>0<br>2<br>1<br>0<br>2<br>1<br>0<br>2<br>1<br>0<br>2<br>1<br>0<br>2<br>1<br>0<br>2<br>1<br>0<br>0<br>2<br>1<br>0<br>2<br>1<br>0<br>0<br>2<br>1<br>0<br>0<br>2<br>1<br>0<br>0<br>2<br>1<br>0<br>0<br>2<br>1<br>0<br>0<br>2<br>1<br>0<br>0<br>2<br>1<br>0<br>0<br>2<br>1<br>0<br>0<br>2<br>1<br>0<br>0<br>2<br>1<br>0<br>0<br>2<br>1<br>0<br>0<br>2<br>1<br>0<br>0<br>0<br>0<br>0<br>0<br>0<br>0<br>0<br>0<br>0<br>0<br>0   | P         AS           4         0           5         1           7         5           7         1           0         0           2         0           4         8           7         2           0         1 | TO<br>1<br>0<br>0<br>0<br>0<br>1<br>1<br>1<br>1<br>1<br>1<br>1<br>1<br>1<br>1<br>1<br>2<br>3<br>1<br>1<br>2<br>3<br>1<br>1<br>2<br>3<br>1<br>1<br>1<br>1<br>1<br>1<br>1<br>1<br>1<br>1<br>1<br>1<br>1      | ST<br>0<br>3<br>0<br>2<br>1<br>0<br>2<br>0<br>0<br>0<br>0<br>0<br>8<br>8<br>10Cc<br>1<br>1<br>0<br>1<br>1<br>2<br>1<br>0<br>0<br>0<br>0<br>0<br>0<br>0<br>0<br>0<br>0<br>0<br>0<br>0   | Bloc<br>BBS<br>2<br>0<br>0<br>1<br>1<br>0<br>0<br>0<br>0<br>0<br>0<br>0<br>0<br>0<br>0<br>0<br>0<br>0<br>0<br>0   | ks         +           BA         -           0            1            0            2         :           0            2         :           0            0            0            0            0            6         -1           1         1           2         1           0         1           1         1           0         1           0         1           0         1           0         1           0         1           0         1           0         1           0         1           0         1           0         1           0         1           0         1           0         1           0         1           0         1           0         1           0         1           0         <  | 14<br>10<br>11<br>11<br>12<br>11<br>3<br>3<br>1<br>1<br>1<br>1<br>1<br>1<br>1<br>1<br>1<br>1<br>1<br>1<br>1           | 1 <sup>st</sup> FG%<br>3PT'<br>2 <sup>rd</sup> FG%<br>2 <sup>rd</sup> FG%<br>3PT'<br>FT%<br>0er<br>0<br>sPT'<br>FT%<br>3PT'<br>FT%<br>3PT'<br>FT%<br>3PT'<br>FT%                                | <ul> <li>12-2-3</li> <li>3-7</li> <li>13-1</li> <li>11-2</li> <li>2-1(1</li> <li>10-1</li> <li>23-5</li> <li>5-17</li> <li>23-3</li> <li>ad Ball R</li> <li>ad Ball R</li> <li>bting By</li> <li>16-2</li> <li>4-3</li> <li>13-1</li> <li>12-2-3</li> <li>4-4</li> <li>4-4</li> <li>13-1</li> <li>12-2-3</li> <li>4-5</li> <li>4-6</li> <li>7-1</li> <li>9-11</li> <li>24-3</li> <li>4-6</li> <li>8-12</li> <li>22-2</li> <li>22-2</li> </ul>   | <ul> <li>48.6</li> <li>48.7</li> <li>48.7</li> <li>49.7</li> <li>40.0</li> <li< th=""><th>9% 9% 9% 9% 9% 9% 9% 9% 9% 9% 9% 9% 9% 9</th></li<></ul> | 9% 9% 9% 9% 9% 9% 9% 9% 9% 9% 9% 9% 9% 9                           |
| 16-35 45.7%<br>4-12 33.3%<br>3-4 75%<br>5-36 41.7%<br>5-36 41.7%<br>5-36 41.7%<br>6-19 31.6%<br>3-4 75%<br>3-4 75%<br>6-8 75.0%<br>6-8 75.0%<br>6-8 75.0%<br>6-8 75.0%<br>6-8 75.0%<br>6-32 50.0%<br>6-32 50.0%<br>6-33 12.31%<br>7-8 87.5%<br>5-30 50.0%<br>6-15 40.0%<br>6-15 40.0%<br>6-15 40.0%<br>9-28 32.1%<br>7-19 89.5%   | Nov. 26, 2023 -<br>ESPN Events Inv           Penn St - 74           22 Oudus Wahab           24 Zach Hicks           0 Kanye Clary           1 Ace Baldwin Jr.           3 Nick Kem           2 DMarco Dum           4 Put Johnson           11 Leo O'Boyle           21 RayQuawnds Mitchell           5 Jameel Brown           Team           7 Otdisawnds Mitchell           3 Nick Kem           2 Urbus words Mitchell           5 Jameel Brown           12 Christan Fermin           2 CbJackson           11 Max Shulga           5 Alphonzo Billups III           10 Tobia Lawal           4 Rossevelt Wheeler           Team           Totais           2 Biggest lead         3 (2 <sup>rd</sup> 132)           Best Scoring Rum g(1 <sup>st</sup> 131)           Lead Changes           Times Tied  
  | Stat           R         26.49           Min         F         26.42           F         26.44         3           G         0.20         G         4000           G         0.20         G         4000           G         0.20         G         4000           G         0.20         G         4000           F         13.72         21.51         10           R         Min         F         13.72           G         36.06         3.647         24.35           O         3.64         1.72         2.455           O         6.17         24.55         0.61.7           V         VCC         1.14 (2 <sup>ex</sup> 24.55           0.61.7         1.0         9.         8.274  
   | e F6<br>mA<br>5-7<br>1-7<br>0-1<br>1-7<br>0-1<br>1-7<br>0-1<br>1-7<br>0-2<br>-5<br>4-7<br>2-4<br>4-7<br>2-4<br>0-0<br>23-52<br>0-0<br>23-52<br>0-0<br>23-52<br>0-0<br>8-19<br>2-4<br>1-2<br>0-0<br>23-52<br>0-0<br>8-19<br>2-5<br>2-4<br>1-2<br>0-0<br>2-5<br>2-4<br>1-2<br>0-0<br>2-5<br>2-4<br>1-2<br>0-0<br>2-5<br>2-4<br>1-2<br>0-0<br>2-5<br>2-4<br>1-2<br>0-0<br>2-5<br>2-4<br>1-2<br>0-0<br>2-5<br>2-4<br>1-2<br>0-0<br>2-5<br>2-4<br>1-2<br>0-0<br>2-5<br>2-4<br>1-2<br>0-0<br>2-5<br>2-4<br>1-2<br>0-0<br>2-5<br>2-4<br>1-2<br>0-0<br>2-5<br>2-4<br>1-2<br>1-2<br>0-0<br>2-5<br>2-4<br>1-2<br>1-2<br>0-0<br>2-5<br>2-4<br>1-2<br>1-2<br>1-2<br>1-2<br>1-2<br>1-2<br>1-2<br>1-2  | 3<br>3P<br>M-A<br>0-0<br>0-5<br>0-0<br>2-7<br>0-0<br>0-5<br>0-0<br>2-7<br>1-3<br>3-3<br>0-1<br>0-0<br>0-0<br>0-0<br>0-0<br>0-0<br>0-0<br>0-0   | FT<br>MA<br>4-7<br>1-3<br>0-0<br>9-13<br>3-4<br>0-0<br>2-2<br>2-2<br>3-4<br>0-0<br>23-35<br>FT<br>MA<br>3-4<br>0-0<br>23-35<br>FT<br>MA<br>3-4<br>0-0<br>23-35<br>FT<br>MA<br>3-4<br>0-0<br>23-35<br>FT<br>MA<br>3-4<br>0-0<br>23-35<br>FT<br>MA<br>3-4<br>0-0<br>22-22<br>8 incluber (Stream)<br>1-2<br>0-0<br>22-22<br>8 incluber (Stream)<br>1-2<br>0-0<br>0-1<br>22-22<br>1-2<br>0-0<br>0-1<br>1-2<br>0-0<br>0-1<br>1-2<br>0-0<br>0-1<br>1-2<br>0-0<br>0-1<br>1-2<br>0-0<br>0-1<br>1-2<br>1-2<br>0-0<br>0-1<br>1-2<br>1-2<br>0-0<br>0-1<br>1-2<br>1-2<br>1-2<br>1-2<br>1-2<br>1-2<br>1-2<br>1   | Rebcon           or         DI           0         6           0         6           0         6           0         1           1         1           1         1           1         1           1         1           0         0           1         1           7         22           0         1           1         1           0         0           0         1           7         22           0         1           1         1           0         0           3         0           3         0           3         0           3         0           3         0           3         0           1         1           0         2           1         1           0         2           1         1           0         2           0         2           1         4           0         2  
   | OUIS           ounds           R           Tot           6           0           0           2           2           2           2           2           2           3           4           5           6           0           2           2           3           3           3           3           3           3           3           3           3           3           4           12  | Fou           PF           3           1           4           3           0           1           4           3           0           20           cal For           PF           3           1           20           5           3           1           20           5           3           1           20           5           3           1           20           1           20           3           1           20           3           21           22           31           22           31           225           32           4           22           32           4           225           32           6           20   | Kis<br>IIS TF<br>5 14<br>2 3 0<br>0 0<br>7 22<br>7 2<br>2 7<br>1 12<br>7 2<br>7 2<br>7 2<br>7 1<br>2
7<br>1 2<br>7 2<br>7 2<br>7 2<br>7 2<br>7 2<br>7 2<br>7 2<br>7   | P         AS           4         0           5         1           7         5           7         1           0         0           7         5           1         0           7         5           1         0           9         2           0         1 | TO<br>1<br>0<br>3<br>2<br>3<br>0<br>0<br>1<br>1<br>1<br>1<br>1<br>1<br>1<br>1<br>1<br>1<br>1<br>1<br>1   | ST<br>0<br>3<br>0<br>2<br>1<br>0<br>2<br>0<br>0<br>0<br>0<br>0<br>1<br>1<br>0<br>1<br>1<br>0<br>1<br>1<br>0<br>1<br>1<br>0<br>0<br>0<br>0<br>0<br>0<br>0<br>0<br>0<br>0<br>0<br>0<br>0   | Bloc<br>BS<br>2<br>0<br>1<br>1<br>0<br>0<br>0<br>0<br>0<br>0<br>0<br>0<br>0<br>0<br>0<br>0<br>0                   | ks         +           BA         -           0            1            0            2         :           0            2         :           0            0            0            0            0            6         -1           1         1           2         1           0         1           1         1           0         1           0         1           0         1           0         1           0         1           0         1           0         1           0         1           0         1           0         1           0         1           0         1           0         1           0         1           0         1           0         1           0         1           0         <  
   | 14<br>10<br>11<br>11<br>12<br>11<br>3<br>3<br>1<br>1<br>1<br>1<br>1<br>1<br>1<br>1<br>1<br>1<br>1<br>1<br>1           | 1 <sup>st</sup> FG%<br>3PT'<br>2 <sup>rd</sup> FG%<br>2 <sup>rd</sup> FG%<br>3PT'<br>FT%<br>0er<br>0<br>sPT'<br>FT%<br>3PT'<br>FT%<br>3PT'<br>FT%<br>3PT'<br>FT%                                | <ul> <li>12-2-3</li> <li>3-7</li> <li>13-1</li> <li>11-2</li> <li>2-1(1</li> <li>10-1</li> <li>23-5</li> <li>5-17</li> <li>23-3</li> <li>ad Ball R</li> <li>ad Ball R</li> <li>bting By</li> <li>16-2</li> <li>4-3</li> <li>13-1</li> <li>12-2-3</li> <li>4-4</li> <li>4-4</li> <li>13-1</li> <li>12-2-3</li> <li>4-5</li> <li>4-6</li> <li>7-1</li> <li>9-11</li> <li>24-3</li> <li>4-6</li> <li>8-12</li> <li>22-2</li> <li>22-2</li> </ul>   | <ul> <li>48.6</li> <li>48.7</li> <li>48.7</li> <li>49.7</li> <li>40.0</li> <li< th=""><th>9% 9% 9% 9% 9% 9% 9% 9% 9% 9% 9% 9% 9% 9</th></li<></ul> | 9% 9% 9% 9% 9% 9% 9% 9% 9% 9% 9% 9% 9% 9                           |
| 16-35 45.7%<br>4-12 33.3%<br>3-4 75%<br>5-36 41.7%<br>5-36 41.7%<br>5-36 41.7%<br>6-19 31.6%<br>3-4 75%<br>3-4 75%<br>6-8 75.0%<br>6-8 75.0%<br>6-8 75.0%<br>6-8 75.0%<br>6-8 75.0%<br>6-32 50.0%<br>6-32 50.0%<br>6-33 12.31%<br>7-8 87.5%<br>5-30 50.0%<br>6-15 40.0%<br>6-15 40.0%<br>6-15 40.0%<br>9-28 32.1%<br>7-19 89.5%   | Nov. 26, 2023 -<br>ESPN Events Inv           Penn St - 74           No. Name           22 Oudus Wahab           24 Zach Hicks           0 Kanye Clary           1 Ace Baldwin Jr.           3 Nick Kerri           2 DMarco Dunn           4 Puff Johnson           11 Leo OBoyle           21 RayQuarnds Mitchell           5 Jameel Brown           Tearn           Totals           VCU - 86           No. Name           8 Michael Belle           13 Kuakna Kalup           14 Ace Baleskson           15 Japhonzo Billups III           10 Tobo Lawal           4 Roosevelt Wheeler           Tearn           Totals           2 Zeb Jackston           11 Max Shulga           5 Alphonzo Billups III           10 Tobo Lawal           4 Roosevelt Wheeler           Tearn           Totals           Best Scoring Run 8 (14** 12.1)           Lead Changes  
  | Stat<br>itatic<br>R<br>Min<br>F 26.42<br>G 09-20<br>G 04.000<br>G 24.43<br>16.12<br>21.51<br>08.06<br>G 40.00<br>G 24.43<br>16.12<br>21.51<br>18.52<br>06.06<br>R<br>R<br>Min<br>F 37.42<br>G 09-20<br>G   | e F6<br>mA<br>5-7<br>1-7<br>0-1<br>1-7<br>0-1<br>1-7<br>0-1<br>1-7<br>0-2<br>-5<br>4-7<br>2-4<br>4-7<br>2-4<br>0-0<br>23-52<br>0-0<br>23-52<br>0-0<br>23-52<br>0-0<br>8-19<br>2-4<br>1-2<br>0-0<br>23-52<br>0-0<br>8-19<br>2-5<br>2-4<br>1-2<br>0-0<br>2-5<br>2-4<br>1-2<br>0-0<br>2-5<br>2-4<br>1-2<br>0-0<br>2-5<br>2-4<br>1-2<br>0-0<br>2-5<br>2-4<br>1-2<br>0-0<br>2-5<br>2-4<br>1-2<br>0-0<br>2-5<br>2-4<br>1-2<br>0-0<br>2-5<br>2-4<br>1-2<br>0-0<br>2-5<br>2-4<br>1-2<br>0-0<br>2-5<br>2-4<br>1-2<br>0-0<br>2-5<br>2-4<br>1-2<br>0-0<br>2-5<br>2-4<br>1-2<br>1-2<br>0-0<br>2-5<br>2-4<br>1-2<br>1-2<br>0-0<br>2-5<br>2-4<br>1-2<br>1-2<br>1-2<br>1-2<br>1-2<br>1-2<br>1-2<br>1-2   
  | 3<br>3P<br>M-A<br>0-0<br>0-5<br>0-0<br>2-7<br>0-0<br>0-5<br>0-0<br>2-7<br>1-3<br>3-3<br>0-1<br>0-0<br>0-0<br>0-0<br>0-0<br>0-0<br>0-0<br>0-0   | FT<br>MA<br>4-7<br>1-3<br>0-0<br>9-13<br>3-4<br>1-3<br>0-0<br>23-35<br>FT<br>MA<br>3-4<br>2-22<br>23-35<br>FT<br>MA<br>3-4<br>0-0<br>0-0<br>23-35<br>FT<br>MA<br>2-2-28<br>In-0<br>0-0<br>0-0<br>22-28<br>In-0<br>0-0<br>0-0<br>0-0<br>1-2<br>0-0<br>1-2<br>1-2<br>0-0<br>0-0<br>1-2<br>1-2<br>1-2<br>1-2<br>1-2<br>1-2<br>1-2<br>1-2   | Rebcon           or         DI           0         6           0         6           0         6           0         1           1         1           1         1           1         1           1         1           0         0           1         1           7         22           0         1           1         1           0         0           0         1           7         22           0         1           1         1           0         0           3         0           3         0           3         0           3         0           3         0           3         0           1         1           0         2           1         1           0         2           1         1           0         2           0         2           1         4           0         2  
   | OUIS           ounds           R           Tot           6           0           0           2           2           2           2           2           2           3           4           5           6           0           2           2           3           3           3           3           3           3           3           3           3           3           4           12  | Fou<br>PF<br>3<br>3<br>3<br>1<br>1<br>4<br>3<br>3<br>1<br>1<br>4<br>3<br>0<br>1<br>2<br>0<br>2<br>1<br>3<br>3<br>0<br>2<br>0<br>2<br>3<br>5<br>3<br>1<br>2<br>2<br>3<br>5<br>3<br>1<br>1<br>2<br>2<br>3<br>3<br>1<br>1<br>2<br>2<br>3<br>3<br>1<br>1<br>2<br>2<br>3<br>3<br>5<br>5<br>3<br>1<br>1<br>2<br>2<br>5<br>3<br>1<br>2<br>5<br>5<br>5<br>1<br>2<br>5<br>5<br>5<br>5<br>1<br>1<br>2<br>5<br>5<br>5<br>5<br>5<br>5  | Kis<br>IIIS TF<br>FD T<br>5 14<br>2 3<br>7 25<br>7 27<br>7 2<br>7 7<br>7 7  
   | P         AS           4         0           5         1           7         5           7         1           0         0           7         5           1         0           7         5           1         0           9         2           0         1 | TO<br>1<br>0<br>3<br>2<br>3<br>0<br>0<br>1<br>1<br>1<br>1<br>1<br>1<br>1<br>1<br>1<br>1<br>1<br>1<br>1   | ST<br>0<br>3<br>0<br>2<br>1<br>0<br>2<br>0<br>0<br>0<br>0<br>0<br>0<br>0<br>0<br>0<br>0<br>0<br>0<br>0<br>0<br>0   | Bloc<br>BBS<br>2<br>0<br>0<br>1<br>1<br>0<br>0<br>0<br>0<br>0<br>0<br>0<br>0<br>0<br>0<br>0<br>0<br>0<br>0<br>0   | ks         +           BA         -           0            1            0            2         :           0            2         :           0            0            0            0            0            6         -1           1         1           2         1           0         1           1         1           0         1           0         1           0         1           0         1           0         1           0         1           0         1           0         1           0         1           0         1           0         1           0         1           0         1           0         1           0         1           0         1           0         1           0         <  | 14<br>10<br>11<br>11<br>12<br>11<br>3<br>3<br>1<br>1<br>1<br>1<br>1<br>1<br>1<br>1<br>1<br>1<br>1<br>1<br>1           | 1 <sup>st</sup> FG%<br>3PT'<br>2 <sup>rd</sup> FG%<br>2 <sup>rd</sup> FG%<br>3PT'<br>FT%<br>0er<br>0<br>sPT'<br>FT%<br>3PT'<br>FT%<br>3PT'<br>FT%<br>3PT'<br>FT%                                | <ul> <li>12-2-3</li> <li>3-7</li> <li>13-1</li> <li>11-2</li> <li>2-1(1</li> <li>10-1</li> <li>23-5</li> <li>5-17</li> <li>23-3</li> <li>ad Ball R</li> <li>ad Ball R</li> <li>bting By</li> <li>16-2</li> <li>4-3</li> <li>13-1</li> <li>12-2-3</li> <li>4-4</li> <li>4-4</li> <li>13-1</li> <li>12-2-3</li> <li>4-5</li> <li>4-6</li> <li>7-1</li> <li>9-11</li> <li>24-3</li> <li>4-6</li> <li>8-12</li> <li>22-2</li> <li>22-2</li> </ul>   
   | <ul> <li>48.6</li> <li>48.7</li> <li>48.7</li> <li>49.7</li> <li>40.0</li> <li< th=""><th>9% 9% 9% 9% 9% 9% 9% 9% 9% 9% 9% 9% 9% 9</th></li<></ul> | 9% 9% 9% 9% 9% 9% 9% 9% 9% 9% 9% 9% 9% 9                           |

## PAGE 32 | GAME 32 | PENN STATE VS. MICHIGAN - BIG TEN TOURNAMENT FIRST ROUND

## GAME 8: Bucknell 76, Penn State 67

Dec. 2, 2023 - Bryce Jordan Center - University Park, Pa.

### GAME 9: Maryland 81, Penn State 75 (OT) Dec. 6, 2023 - XFinity Center - College Park, Md.

Becord: 3-7           No. Name         Min         FG         3P         FT         Rebounds         Fo         TP         AS         TO         ST         Blocks         +         +         Fo         ST         Blocks         +         Fo         ST         Blocks         Fo         ST         Blocks         St         ST	Penn SL - 75         Record: 4-5 (0-1)           No. Name         Min         FG         BP         FT         Rebounds         Fu         Rebounds         Fu
Bick Kern       21: Ag/Quawndis Mitchell       0: 1       0: 1       0: 3       1       1       4       0       0       0       1: 7:22       7:3% bit         Team       0: 0: 0       0: 0       0       0: 0       0       0: 0       0       1: 7:22       7:3% bit       Team	11       Noah Batchelor       01.55       0.0       0.0       0.0       0<
CAME 10, Down State 02, Ohio State 00	CAME 11, Coorgia Took 92, Donn State 91 (OT)
$\begin{array}{c c} \textbf{GAME LO: Penn State 83, Ohio State 80} \\ Game 10: 10: 10: 10: 10: 10: 10: 10: 10: 10:$	Game is 3           No. Madison Square Garden - New York, N.Y.           Secord: 63           No. Madison Square Garden - New York, N.Y.           Secord: 63           No. Madison Square Garden - New York, N.Y.           Secord: 63           No. Madison Square Garden - New York, N.Y.           Secord: 63           No. Madison Square Garden - New York, N.Y.           Secord: 63           No. Madison Square Garden - New York, N.Y.           Secord: 63           Nation George G33:15 46 00 00 0         1 1 1 0 0 1 1 0 0         1           Nation George G33:15 46 00 00 0         1 4 1 5 0 5 1 0 0 0 1 0           Nation George G33:15 2 15 1 5 4 6 1 0 2 2 1 0 1 1 1 1 0 0 1 1 0 10           Nation George G33:15 2 15 1 5 4 6 1 0 2 2 1 0 1 1 0 1 0 1 0 1 0 10           No Madison Sequeres Garden - New York, N.Y.           Satist 2 4 1 3 0 0 2 2 1 3 2 5 3 2 0 1 1 0 1 1 0 1 1 0 1 1           Nation Garge G31:52 5 1 1 5 4 6 1 0 2 2 1 0 2 1 1 0 1 1 1 1 1 2           No. Satist 2 5 1 3 2 0 0 1 0 0 1 0 1 1 0 1 1 0 1 1           Satist 2 4 1 3 0 0 2 2 1 0 2 1 0 2 1 1 0 1 1 1 1 1 2           2 Anmare Alaram (G3:5
Dec. 9, 2023 - Bryce Jordan Center - University Park, Pa.           Mo.         Record: 8-2 (t-1)           Mo.         Max         Max         No.         Pr.         Rebounds         Puls         To         ST         Blocks         V           10 Jamison Battle         F         333         510         38         0.0         2         2         3         1         0         0         3         1         0         0         3         1         0         0         3         1         0         0         3         1         0         0         3         1         0         0         1         1         0         0         1         1         0         0         1         1         0         0         1         1         0         0         1         1         0         0         1         1         0         0         1         1         0         0         1         0         0         1         1         0         0         1         1         0         0         1         0         0         0         1         0         0         0         0         0         0         0 <td< th=""><th>Becord: 6-3           No. Name         Min         F6         Record: 6-3           No. Name         Min         F6         Record: 6-3           No. Name         Min         MA         MA         Record: 6-3           No. Name         Min         MA         MA         Record: 6-3           II Baye Ndongo         F 3458         F0         OC         State         State&lt;</th></td<>	Becord: 6-3           No. Name         Min         F6         Record: 6-3           No. Name         Min         F6         Record: 6-3           No. Name         Min         MA         MA         Record: 6-3           No. Name         Min         MA         MA         Record: 6-3           II Baye Ndongo         F 3458         F0         OC         State         State<

### GAME 12: Penn State 72, Le Moyne 55

Dec. 21, 2023 - Bryce Jordan Center - University Park, Pa.

#### GAME 13: Penn State 90, Rider 63

Dec. 29, 2023 - Bryce Jordan Center - University Park, Pa.

Le Moyne - 55 Record: 5-8 FG 3P FT Rebounds Fouls TP AS TO ST Blocks +-/ Shooting By Period NO. Name Min M-A M-A M-A OR DR TOT PF FD TP AS TO ST BIS BA +-/ 1 <sup>41</sup> F0% 10.31 32.3%		
22         Luke Sutherland         F 33:18         2-12         0-5         0         0         5         2         1         4         3         0         0         0         2-2         3         2         1         0         0         0         2-3         2         2         1         3         3         1         1         0         0         2-3         2         PT%         7-9         77.8%           24         Corpher Ovens         F         350.35         5-12         1.4         2.2         1         5         6         3         3         1         1         0         0         6         3         3         1         1         0         0         0         6         3         3         1         1         0	No.         Marce         No.         No. </th	
NO. Name         Min         Max         Ma	Totals         22-56         21-6         17-19         13         20         20         63         10         23         8         2         0         27           Gendaria         Gendaria         Colspan=10          Colspan=10         Colspan=10         Colspan=10         Colspan=10         Colspan=10         Colspan=10         Colspan=10         Colspan=10         Colspan=10         Colspan=10 <th colspan<="" th=""></th>	
<b>GAME 14: Michigan State 92, Penn State 61</b> Jan. 4, 2024 - Breslin Center - East Lansing, Mich.	Bigsgest lead       (0.1 <sup>eg</sup> 20:00) (30 (2 <sup>eg</sup> 1:21))         Timovers       11       17         Best Scoring Run       (11 (2 <sup>eg</sup> 1:21))         Lead Changes       0         Scoring Run       (11 (2 <sup>eg</sup> 1:21))         Times Tied       1         Times Tied       1         Times With Lead       0         Scoring Run       (11 (2 <sup>eg</sup> 1:21))         Times Tied       1         Time with Lead       00:000       38:30         Bench       17 (2 <sup>eg</sup> )         PSU       44       46       90         Scoring Run       Scoring Run       Scoring Run         Time with Lead       00:00:00       38:30         Bench       17 (2 <sup>eg</sup> )         SCoring Run       Scoring Run       PSU 44       46       90         GAME 15: Penn State 79, Michigan 73       Jan. 7, 2024 - The Palestra - Philadelphia, Pa.	
Penn St 61 Record: 7-7 (1-2)	Michigan - 73 Record: 6-9 (1-3)	
Pens St 61         Record: 7.7 (1-2)           No. Name         Ni         G         P         F         Rebounds         Fouls         Fouls         TO         ST         Bis Cas         +//         +//         Shooting By Period           22         Qudus Wahab         F         22:55         3.3         0.0         2.3         4         4         8         3         1         0         0         0         1         0         1         0         0         0         1         0         0         0         1         1         0         0         0         1         1         0         0         0         1         1         0         1         0         0         0         1         1         0         0         0         1         1         0         0         0         1         1         0         0         0         1         1         0         0         0         0         1         1         2         2         2         2         2         2         1         1         0         0         0         1         1         0         0         0         1         1         1 </th <td>Michigan -73         Record: 6-9 (1-3)           NO. Name         Min         K-A         M-A         M-A         No. No no no rot pr roi         No. No roi</td>	Michigan -73         Record: 6-9 (1-3)           NO. Name         Min         K-A         M-A         M-A         No. No no no rot pr roi         No. No roi	

## PAGE 34 | GAME 32 | PENN STATE VS. MICHIGAN - BIG TEN TOURNAMENT FIRST ROUND

## GAME 16: Northwestern 76, Penn State 72

Jan. 10, 2024 - Bryce Jordan Center - University Park, Pa.

## GAME 17: #1 Purdue 95, Penn State 78

Jan. 13, 2024 - Mackey Arena - West Lafayette, Ind.

13-32 6-15 4-8 FG% 3PT% FT%

> 11-17 64.7%

g By F 18-30 FG%

60.0

<sup>1</sup>FG% 3PT% FT% 16-33 3-13 7-9 48.5% 23.1% 77.8%

M FG% 3PT% FT% 29-65 9-28 44.6% 32.1%

3PT% FT% 8-16 12-15 50.0% 80%

FG% 3PT% FT% 14-25 3-8 8-14 32-55 11-24 56.0% 37.5% 57.1% 58.2% 45.8% 69.0%

I FG% 3PT% FT% 20-29

Shooting By Pe riod

 3PT%
 6-11

 FT%
 4-5

 M FG%
 26-70

 3PT%
 11-24

 FT%
 4-5

ng By

0-8 7-8 14-31

3-10 15-17 27-59 3-18 3PT% FT%

22-25 Dead Bal

38.5%

50.0%

54.5% 80%

37.1% 45.8% 80.0%

0.09

87.5% 45.2%

30.0% 88.2%

45.8% 16.7%

09

FG% 7-32 21.9

3PT% FT% <sup>d</sup> FG% 5-13 0-0 19-38

GM FG% 3PT% FT%

FG% 13-28 46.4

3PT%

FT% FG%

AFG% 3PT% FT%

40.6% 40.0% 50%

Northwestern - 76         Record: 12-3 (3-1)           No. Name         Min         Ma         Ma         Na         No. No         N	Penn St 78         Record: 8-9 (2-4)           NO. Name         Nin         KA         KA         NA         NA
	Time with Lead         00:50         36:28         Bench         42         20         FUN         30         35         35           GAAME Load         OU:50         36:28         Pended         35         0           GAAME LOAD         Colspan="4">Colspan="4">Colspan="4">State -67         Record: 9-10 (55         To a

## GAME 20: Minnesota 83, Penn State 74

Jan. 27, 2024 - Bryce Jordan Center - University Park, Pa.

#### GAME 21: Penn State 61, Rutgers 46

Jan. 31, 2024 - Jersey Mike's Arena - Piscataway, N.J.

Record: 10-11 (4-6)

|  
   | linnesota - 83  | Record:   
   | 13-7 (4-5)   |  
   |   
   |   |   |   |   
   | Penn St 61  |
|---
---|---
--
---|--
--
---
---|---|---|---
---|
| 1 Johnson Dissegn F         Fissel 47, 01 es 1         2 3 5 1         1 4 14 0 1         0 0 0 1         1         0 0 0 0 1         1         0 0 0 0 1         1         0 0 0 0 1         1         0 0 0 0 1         1         0 0 0 0 1         1         0 0 0 0 1         1         0 0 0 0 1         1         0 0 0 0 1         1         0 0 0 0 1         1         0 0 0 0 1         1         0 0 0 0 1         1         0 0 0 0 1         1         0 0 0 0 1         1         0 0 0 0 1         1         0 0 0 0 1         0 0 0 0 0         0 0 0 0 0         0 0 0 0 0         0 0 0 0 0         0 0 0 0 0         0 0 0 0 0         0 0 0 0 0         0 0 0 0 0         0 0 0 0 0         0 0 0 0 0 0         0 0 0 0 0 0         0 0 0 0 0 0         0 0 0 0 0 0         0 0 0 0 0 0         0 0 0 0 0 0         0 0 0 0 0 0         0 0 0 0 0 0         0 0 0 0 0 0         0 0 0 0 0 0 0         0 0 0 0 0 0 0         0 0 0 0 0 0 0         0 0 0 0 0 0 0 0         0 0 0 0 0 0 0 0 0         0 0 0 0 0 0 0 0 0 0 0         0 0 0 0 0 0 0 0 0 0 0 0 0 0 0 0 0 0 0  
   |   |   
   |  |  
   |   
   |   |   |   |   
   |   |
|  
   |   |   
   |  |  
   | PFFD  
   | BS B  | Α   |   |   
   | 22 Qudu   |
|  
   |   |   
   |  |  
   |   
   |   |   |   |   
   | 24 Zach   |
|  
   |   |   
   |  |  
   |   
   |   |   |   |   
   |   |
| 4 Brance Carrington       1131       0 <td></td> <td>G 38:16 4-7</td> <td>7 0-1 3-4</td> <td>0 3 3</td> <td>3 2 11 4</td> <td>4 3 0 0 0</td> <td></td> <td></td> <td></td> <td>2 D'Ma</td>   
   |   | G 38:16 4-7   
   | 7 0-1 3-4  | 0 3 3  
   | 3 2 11 4  
   | 4 3 0 0 0   |   |   |   
   | 2 D'Ma  |
| 20       Parting for   
   |   |   
   |  |  
   |   
   |   |   |   |   
   |   |
|  
   |   |   
   |  |  
   |   
   |   |   |   |   
   |   |
| 15 Kds/Method       010          
   |   |   
   |  |  
   |   
   |   |   |   |   
   | 1 1 011 0   |
| 33. Jake Weeke         Uester         1         0  
   |   |   
   |  |  
   |   
   |   |   |   |   
   |   |
| Total         Total <th< td=""><td></td><td></td><td></td><td></td><td></td><td></td><td></td><td>Dead Bai</td><td>I Rebounds: 0, 0</td><td></td></th<>  |   |   
   
   |  |  
   |   
   |   |   | Dead Bai  | I Rebounds: 0, 0  
   |   |
| Complexity         Recent Sh 1 (20)         Technical Foulds: NONE           No. Name         Min         Fo.         St. 7         Record Sh 1 (20)         The Normal State         The Norma   |   | 02.10  
   
  |  |   
  |  
  |   |   |   |  
  |   |
| Base 1.7         Reads         Fill (1)           NO. Name         F (20)         A         A         T         Bioch         B  | lotals  
   | 28-5  
   | 52 4-14 23-26  | 6 8 25 33  
   |   
   |   |   |   |   
   | Totals  |
| No. Name         Min         No.         No.         No.         No.         No.         No.         No.         No.           20. Odda White         F         200.41         No.         1   | enn St 74       
   |   
   |  |  
   |   
   |   |   |   |   
   | Rutgers - 46  |
| 282       Zach Holas       6       2228       38       14       00       0       1       1       0       1       0   
   |   | Min M-A   
   |  |  
   |   
   |   |   |   |   
   | NO. Name  |
| 0       Norward Cary       0       222       12       0       6       1       1       6       0  
   |   |   
   |  |  
   |   
   |   |   |   |   
   |   |
| 3) Abs Balancia, (a)   
   |   |   
   |  |  
   |   
   |   |   |   |   
   |   |
| 3         No. Korm         0         2226         4         0         1         2         1         1         1         1         0         1         1         1         0         1 <th< td=""><td></td><td>OLLE OI</td><td></td><td></td><td></td><td></td><td></td><td></td><td></td><td></td></th<>   
   |   | OLLE OI   
   |  |  
   |   
   |   |   |   |   
   |   |
| 10       Define the larger of th   |   |   
   |   
  |  
   |   
   |   |   |   |   |   
   |
| 2 DMace Dum       0031       02       02       4       0       0       1       1       1       0       1       1       1       0       1       1       1       0       0       1       1       1       0   
   |   |   
   |  |  
   |   
   |   |   |   |   
   |   |
| 4       Put Jubonson<br>11 Lao CBoyo<br>Sum       1012<br>120 CBoyo<br>Sum       103 0<br>120 0<br>100 0  |   |   |  |  |   |   |   |   |   |   |
| 11       Loc OBy/e       11       12       2       2       0 <t< td=""><td>4 Puff Johnson</td><td></td><td></td><td></td><td></td><td>0 0 0 0</td><td></td><td></td><td></td><td></td></t<>  
   | 4 Puff Johnson  |   
   |  |  
   |   
   | 0 0 0 0   |   |   |   
   |   |
| Biggen         Biggen<  |   |  
   
  |  |   
  |  
  |   |   | Dead Bal  | I Rebounds: 4, 1   
  |   |
| Totals         29:42         5:19         13:48         10         18         20         10         24         4         4         1         1         1         Tothical Fouls: NONE           Higgest lead<br>(9 (2 <sup>///</sup> 0, 16) (5 (2 <sup>///</sup> 10:39))<br>(2 <sup>////</sup> 10, 16) (5 (2 <sup>///</sup> 10:39))<br>(2 <sup>////</sup> 10, 16) (5 (2 <sup>////</sup> 10:39))<br>(2 <sup>////////////////////////////////////</sup>  
   |   | 02:27 0-1   
   | 0-1 0-0  |  
   |   
   |   | -5  |   |   
   |   |
| MINN         PSU         Points from         MINN         PSU         Period Scoring         Minn         Period Scoring         Minn  |   
   |   
   |  |  
   | -   
   | -   |   |   |   
   |   |
| iggest lead         0 (2 <sup>ord</sup> 0:0)         6 (2 <sup>ord</sup> 1920)         Turn over 11         Feld By Period Scoring           est Storing Run 122( <sup>ord</sup> 1744)         15( <sup>ord</sup> 200)         Second Change         10         11  
   | otals   | 28-6  
   | 52 5-19 13-18  | 10 18 28 2   
   |   
   |   |   |   |   
   | Totals  |
| Agends and<br>Based Changes         Operation         Operation<   |   |   
   
   | Points fr  | om MINN I  
   | PSU Period  
   | l by Period Scorir  | ng  |   |   
   | Dispect la  |
| effst Scoring Ruft (122 <sup>108</sup> 17.04) 15(1 <sup>10</sup> 2.102, 00)       Paint 3 4 40, 100, 100, 100, 100, 100, 100, 100  
   |   |   
   | / Turnover   |  
   | 16  
   |   |   |   |   
   | Biggest le  |
| add Uninges       10       psecond Chances       13       12       13       12       13       12       13       12       13       12       13       12       13       12       13       12       13       12       13       12       13       12       13       12       13       12       13       12       13       12       13       12       13       12       13       12       13       12       13       13       12       13       13       12       13       13       12       13       13       14       13       14       13       14       13       14       13       14       13       14   
   | • IE(E 17.8   |   
   |  | -  
   |   
   |   |   |   |   
   | Best Scori  |
| Inne with Lead       23:19       14:27       Bench       11       14       PSU       45       25       7       4       15       16       16       17       16       25       17       11       14       PSU       45       25       7       4       17       16       17       16       17       16       17       16       17       16       17       16       17       16       17       16       17       16       17       16       17       16       17       16       17       16       22       16       17       16       17       16       17       16       17       16       17       16       17       16       17       16       17       16       17       16       17       16       17       16       17       16       17       16       17       16       17       16       17       16       16       16       16       17       16 <t< td=""><td></td><td></td><td></td><td></td><td>12</td><td></td><td>4</td><td></td><td></td><td>Lead Char</td></t<>  
   |   |   
   |  |  
   | 12  
   |   | 4   |   |   
   | Lead Char   |
| Ame with Load       23.19       14.27       Bendin       11       14       14       14 </td <td></td> <td></td> <td></td> <td></td> <td></td> <td>45 29 74</td> <td></td> <td></td> <td></td> <td>Times Tie</td>  
   |   |   
   |  |  
   |   
   | 45 29 74  |   |   |   
   | Times Tie   |
| ab. 3, 2024 - Assembly Hall - Bloomington, Ind.         ansatz - 5         Record: 11-11 (5-6)         No. Name         Mark Mark Mark Mark Mark Mark Mark Mark  
   | ime with Lead 23:19   | 14:27   
   | Bench  | 11   
   | 14  
   |   |   |   |   
   | Time with   |
| eb. 3, 2024 - Assembly Hall - Bloomington, Ind.         en. 31 - 65         Record: 11-11 (5-6)         No. Name       Min       Ma       Ma       Ma       No. Name       Fooling Py period       Fooling Py period       Proving Py Pirod       P   |  
      |  
  |  |   
  |  
  |   |   |   |  
  |   |
| No. Name         Mi         As         PA         As         To Isrue         Blocks         H         Storting By Period         Pa         As         To ST         Blocks         H         As         No. Name         Storting By Period         Pa         As         To ST         Blocks         H         As         No. Name         Storting By Period         Pa         As         To ST         Blocks         H         Assorting By Period         Pa         Assorting By   |   
   |   
   |  |  
   |   
   |   |   |   |   
   |   |
| NO. Name         Min         u.a         u.a         u.a         or         or         pr         PA         TO         ST         B         a.a         A         U.A         or         or         pr         PA         ST         ST         B         a.a         A         PA         CO         ST         B         a.a         A         PT         A         TO         ST         B   |   
   |   
   |  |  
   |   
   |   |   |   |   
   | <b>GAM</b><br>Feb. 8,   |
| 24 Zach Hicks       F 30:16       5-10       4-8       5.5       2       3       5       2       2       19       0       1       2       0       0       1       12       0       0       1       12       0       0       1       12       0       0       1       12       0       0       1       12       0       0       1       12       0       0       1       12       0       0       1       12       0       0       1       12       0       0       1       12       0       0       1       12       0       0       1       12       1       0       0       0       1       12       1       0       0       0       1       12       1       0       0       0       1       12       1       12       0       1       12       1       12       12       1       12       12       13       12       10       0       0       1       12       14       10       0       0       0       0       1       11       12       12       10       0       0       0       0       1       12       12   
   | eb. 3, 2024 - 🖌   | Assembl   
   | y Hall - I   |  
   |   
   |   |   |   |   
   |   |
| 1 Ace Baldwin Jr.       G 4000       9.14       3-5       3.4       1       1       2       1       6       2       8       3       2       0       1       12       2       2       0       1       12       2       2       0       1       12       2       2       0       1       12       2       2       1  
   | eb. 3, 2024 - A   | Assembl   
   | y Hall - I<br>11-11 (5-6)<br>3P FT   | Bloomin  
   | gton, Ir  
   | nd.   | - +/-   |   |   
   | Feb. 8  |
| 2       DMarco Dunn       G       G7/42       4.9       1.3       1.2       1       2       1       0       0       0       1       1       2       1       0       0       0       1       1       0       0       0       1       1       0  
   | eb. 3, 2024 - <i>A</i><br>enn St 85<br>NO. Name<br>22 Qudus Wahab   | Record:<br>Record:<br>F 30:48 7-8   
   | 11-11 (5-6)<br>3P FT<br>M-A M-A<br>0-0 0-0   | Rebounds<br>or DR TOT<br>2 5 7   
   | Fouls<br>PF FD<br>4 1 14  
   | nd.<br><b>Is to st Block</b><br>BS B.<br>0 2 2 0 0  | A +/-   | 1 <sup>st</sup> FG% 15<br>3PT% 6  | 5-29 51.7%<br>-12 50.0%   
   | Feb. 8  |
| 3 Nick Kern       G       G2411       14       00          
   | eb. 3, 2024 - 4<br>enn St 85<br>10. Name<br>22 Oudus Wahab<br>24 Zach Hicks   | Record:<br>Record:<br>F 30:48<br>F 30:48<br>F 30:16<br>F 30:16<br>F 30:16   
   | <b>11-11 (5-6)</b><br><b>3P FT</b><br><b>M-A M-A</b><br><b>3</b> 0-0 0-0<br>0 4-8 5-5  | Rebounds<br>OR DR TOT<br>0 2 5 7<br>5 2 3 5  
   | Fouls         TP         A           PF         FD         1         4         1           4         1         1.4         1         1         1           2         2         1.9         1         1         1         1  
   | Image: Non-State         State         Block  | A +/-<br>14<br>12   | 1 <sup>st</sup> FG% 15<br>3PT% 6<br>FT% 1   | 5-29 51.7%<br>-12 50.0%<br>1-2 50%  
   | Feb. 8<br>10wa - 79<br>NO. Name<br>23 Ben K<br>32 Owen  |
| 4       Putf Johnson       17.49       2.3       0.0       0.2       1       3       4       2       1       4       0 <td>eb. 3, 2024 - <i>A</i><br/>ann St 85<br/><b>10. Name</b><br/>22 Qudus Wahab<br/>24 Zach Hicks<br/>1 Ace Baldwin Jr.</td> <td>Record:<br/>F 30:48<br/>F 30:48<br/>F 30:48<br/>F 30:16<br/>S-11<br/>G 40:00<br/>8-13</td> <td><b>11-11 (5-6)</b><br/><b>3P</b> FT<br/><b>M-A M-A</b><br/>3 0-0 0-0<br/>0 4-8 5-5<br/>4 3-5 3-4</td> <td>Rebounds           OR DR TOT           0 2 5 7           5 2 3 5           4 1 1 2</td> <td>Fouls         TP         A           PF         FD         TP         A           4         1         14         1           2         2         19         1           1         6         22         1</td> <td>Image: Non-Stress         Stress         Block         Block<td>A +/-<br/>14<br/>12<br/>14</td><td>1<sup>st</sup> FG% 15<br/>3PT% 6<br/>FT% 1<br/>2<sup>nd</sup> FG% 16</td><td>5-29 51.7%<br/>-12 50.0%<br/>1-2 50%<br/>5-25 64.0%</td><td>NO. Name           33 Ben K           32 Ower           4 Josh</td></td>  | eb. 3, 2024 - <i>A</i><br>ann St 85<br><b>10. Name</b><br>22 Qudus Wahab<br>24 Zach Hicks<br>1 Ace Baldwin Jr.  | Record:<br>F 30:48<br>F 30:48<br>F
30:48<br>F 30:16<br>S-11<br>G 40:00<br>8-13  
   | <b>11-11 (5-6)</b><br><b>3P</b> FT<br><b>M-A M-A</b><br>3 0-0 0-0<br>0 4-8 5-5<br>4 3-5 3-4  | Rebounds           OR DR TOT           0 2 5 7           5 2 3 5           4 1 1 2   
   | Fouls         TP         A           PF         FD         TP         A           4         1         14         1           2         2         19         1           1         6         22         1  
   | Image: Non-Stress         Stress         Block         Block <td>A +/-<br/>14<br/>12<br/>14</td> <td>1<sup>st</sup> FG% 15<br/>3PT% 6<br/>FT% 1<br/>2<sup>nd</sup> FG% 16</td> <td>5-29 51.7%<br/>-12 50.0%<br/>1-2 50%<br/>5-25 64.0%</td> <td>NO. Name           33 Ben K           32 Ower           4 Josh</td>   | A +/-<br>14<br>12<br>14   | 1 <sup>st</sup> FG% 15<br>3PT% 6<br>FT% 1<br>2 <sup>nd</sup> FG% 16   | 5-29 51.7%<br>-12 50.0%<br>1-2 50%<br>5-25 64.0%  | NO. Name           33 Ben K           32 Ower           4 Josh  
   |
| 5       Jameel Brown       16:50       4:5       4:5       4:5       4:5       0:0       0:0       0:1       1:0       0:0   
   | eb. 3, 2024 - <i>A</i><br>ann St85<br><u>40. Name</u><br>22 Oudus Wahab<br>24 Zach Hicks<br>1 Ace Baldwin Jr.<br>2 DMarco Dunn  | Assembl<br>Record:<br>F 30:46 5-1<br>G 40:00 8-1<br>G 27:42 4-5   
   | <b>11-11 (5-6)</b><br><b>39 FT</b><br><b>N-A M-4</b><br><b>0 4-8 5-5</b><br>4 3-5 3-4<br>9 1-3 1-2   | Rebounds           or DR TOT           2         5           5         2           4         1           2         1           2         1   
   | Fouls         TP         A           PF         FD         TP         A           4         1         14         4           2         2         19         1           1         6         22         1           1         2         10         -   
   | string         string         Block           0         2         2         0         0           0         1         2         0         0         0           8         3         2         0         1         1         1         0         1         1           4         0         0         0         1   | A +/-<br>14<br>12<br>14<br>12   | 1 <sup>st</sup> FG% 15<br>3PT% 6<br>FT% 1<br>2 <sup>nd</sup> FG% 16<br>3PT% 6   | 5-29 51.7%<br>-12 50.0%<br>1-2 50%<br>6-25 64.0%<br>-10 60.0%   
   | No.         Name           23         Ben K           32         Owen           4         Josh           11         Tony  |
| 14 Denertius Lilley       07.13       0.0       0.0       0       0       1       0  
   | Beb. 3, 2024 - 4           ann St 85           KO. Name           22           24           Zach Hicks           1           Ace Baddwin Jr.           2           Marco Dunn           3           Nick Kern   | Record:<br>Record:<br>F 30:48 7-8<br>F 30:16 5-11<br>G 40:00 8-11<br>G 27:42 4-5<br>G 24:11 1-4   
   | <b>11-11 (5-6)</b><br><b>3P</b> FT<br><b>M-A M-A</b><br><b>0</b> -0 0-0<br><b>0</b> 4-8 5-5<br>4 3-5 3-4<br><b>0</b> 1-3 1-2<br><b>0</b> 0-0 0-0   | Rebounds           OR DR TOT           0         2         5           4         1         2           2         1         2           3         0         0   
   | Fouls         TP         A           PF         FD         TP         A           4         1         14         4           2         2         19         1           1         2         10         4           4         0         2         10   
   | Image: Non-State         To         ST         Block<br>BS         Block<br>BS <th< td=""><td>A +/-<br/>1 14<br/>1 12<br/>14<br/>12<br/>14<br/>12<br/>15</td><td>1<sup>st</sup> FG% 15<br/>3PT% 6<br/>FT% 1<br/>2<sup>nd</sup> FG% 16<br/>3PT% 6<br/>FT% 10</td><td>5-29 51.7%<br/>-12 50.0%<br/>1-2 50%<br/>5-25 64.0%<br/>-10 60.0%<br/>0-14 71.4%</td><td>NO. Name           23         Ben K           32         Owen           4         Josh           11         Tony           20         Payto</td></th<>   | A +/-<br>1 14<br>1 12<br>14<br>12<br>14<br>12<br>15   | 1 <sup>st</sup> FG% 15<br>3PT% 6<br>FT% 1<br>2 <sup>nd</sup> FG% 16<br>3PT% 6<br>FT% 10   | 5-29 51.7%<br>-12 50.0%<br>1-2 50%<br>5-25 64.0%<br>-10 60.0%<br>0-14 71.4%   
   | NO. Name           23         Ben K           32         Owen           4         Josh           11         Tony           20         Payto   |
| 11       Loc O'Boyle       05:11       0-1       0-1       0-0       0 <td>Beb. 3, 2024 - 4           ann St 85           IO. Name           22 Oudus Wahab           24 Zach Hicks           1 Ace Badwindr.           2 DMarco Dunn           3 Nick Kern           4 Puff Johnson</td> <td>Records<br/>Records<br/>Records<br/>Records<br/>Records<br/>Records<br/>Records<br/>Records<br/>Records<br/>Records<br/>Records<br/>Records<br/>Records<br/>Records<br/>Records<br/>Records<br/>Records<br/>Records<br/>Records<br/>Records<br/>Records<br/>Records<br/>Records<br/>Records<br/>Records<br/>Records<br/>Records<br/>Records<br/>Records<br/>Records<br/>Records<br/>Records<br/>Records<br/>Records<br/>Records<br/>Records<br/>Records<br/>Records<br/>Records<br/>Records<br/>Records<br/>Records<br/>Records<br/>Records<br/>Records<br/>Records<br/>Records<br/>Records<br/>Records<br/>Records<br/>Records<br/>Records<br/>Records<br/>Records<br/>Records<br/>Records<br/>Records<br/>Records<br/>Records<br/>Records<br/>Records<br/>Records<br/>Records<br/>Records<br/>Records<br/>Records<br/>Records<br/>Records<br/>Records<br/>Records<br/>Records<br/>Records<br/>Records<br/>Records<br/>Records<br/>Records<br/>Records<br/>Records<br/>Records<br/>Records<br/>Records<br/>Records<br/>Records<br/>Records<br/>Records<br/>Records<br/>Records<br/>Records<br/>Records<br/>Records<br/>Records<br/>Records<br/>Records<br/>Records<br/>Records<br/>Records<br/>Records<br/>Records<br/>Records<br/>Records<br/>Records<br/>Records<br/>Records<br/>Records<br/>Records<br/>Records<br/>Records<br/>Records<br/>Records<br/>Records<br/>Records<br/>Records<br/>Records<br/>Records<br/>Records<br/>Records<br/>Records<br/>Records<br/>Records<br/>Records<br/>Records<br/>Records<br/>Records<br/>Records<br/>Records<br/>Records<br/>Records<br/>Records<br/>Records<br/>Records<br/>Records<br/>Records<br/>Records<br/>Records<br/>Records<br/>Records<br/>Records<br/>Records<br/>Records<br/>Records<br/>Records<br/>Records<br/>Records<br/>Records<br/>Records<br/>Records<br/>Records<br/>Records<br/>Records<br/>Records<br/>Records<br/>Records<br/>Records<br/>Records<br/>Records<br/>Records<br/>Records<br/>Records<br/>Records<br/>Records<br/>Records<br/>Records<br/>Records<br/>Records<br/>Records<br/>Records<br/>Records<br/>Records<br/>Records<br/>Records<br/>Records<br/>Records<br/>Records<br/>Records<br/>Records<br/>Records<br/>Records<br/>Records<br/>Records<br/>Records<br/>Records<br/>Records<br/>Records<br/>Records<br/>Records<br/>Records<br/>Records<br/>Records<br/>Records<br/>Records<br/>Records<br/>Records<br/>Records<br/>Records<br/>Records<br/>Records<br/>Records<br/>Records<br/>Records<br/>Records<br/>Records<br/>Records<br/>Records<br/>Records<br/>Records<br/>Records<br/>Records<br/>Records<br/>Records<br/>Records<br/>Records<br/>Records<br/>Records<br/>Records<br/>Records<br/>Records<br/>Records<br/>Records<br/>Records<br/>Records<br/>Records<br/>Records<br/>Records<br/>Records<br/>Records<br/>Records<br/>Records<br/>Rec</td> <td>11-11 (5-6)           3P         FT           3         0</td> <td>Rebounds           OR DR TOT           5         2         5           4         1         2           2         3         5           4         1         2           0         0         0           2         1         2           1         1         2           1         1         2           1         1         3</td> <td>Fouls         TP         A           PF         FD         TP         A           4         1         14         1           2         2         19         1           1         2         10         1           4         0         2         10           2         1         4         0         2           2         1         4         0         2</td> <td>Image: Non-Stress of the stress of</td> <td>A +/-<br/>1 14<br/>12<br/>14<br/>12<br/>14<br/>12<br/>5<br/>6</td> <td>1<sup>st</sup> FG% 15<br/>3PT% 6<br/>FT% 1<br/>2<sup>nd</sup> FG% 16<br/>3PT% 6<br/>FT% 10<br/>GM FG% 31</td> <td>5-29 51.7%<br/>-12 50.0%<br/>1-2 50%<br/>5-25 64.0%<br/>-10 60.0%<br/>0-14 71.4%<br/>1-54 57.4%</td> <td>No.         Name           23         Ben K           32         Ower           4         Josh           11         Tony           20         Payto           5         Dasor</td>  | Beb. 3, 2024 - 4           ann St 85           IO. Name           22 Oudus Wahab           24 Zach Hicks           1 Ace Badwindr.           2 DMarco Dunn           3 Nick Kern           4 Puff Johnson   | Records<br>Records<br>Records<br>Records<br>Records<br>Records<br>Records<br>Records<br>Records<br>Records<br>Records<br>Records<br>Records<br>Records<br>Records<br>Records<br>Records<br>Records<br>Records<br>Records<br>Records<br>Records<br>Records<br>Records<br>Records<br>Records<br>Records<br>Records<br>Records<br>Records<br>Records<br>Records<br>Records<br>Records<br>Records<br>Records<br>Records<br>Records<br>Records<br>Records<br>Records<br>Records<br>Records<br>Records<br>Records<br>Records<br>Records<br>Records<br>Records<br>Records<br>Records<br>Records<br>Records<br>Records<br>Records<br>Records<br>Records<br>Records<br>Records<br>Records<br>Records<br>Records<br>Records<br>Records<br>Records<br>Records<br>Records<br>Records<br>Records<br>Records<br>Records<br>Records<br>Records<br>Records<br>Records<br>Records<br>Records<br>Records<br>Records<br>Records<br>Records<br>Records<br>Records<br>Records<br>Records<br>Records<br>Records<br>Records<br>Records<br>Records<br>Records<br>Records<br>Records<br>Records<br>Records<br>Records<br>Records<br>Records<br>Records<br>Records<br>Records<br>Records<br>Records<br>Records<br>Records<br>Records<br>Records<br>Records<br>Records<br>Records<br>Records<br>Records<br>Records<br>Records<br>Records<br>Records<br>Records<br>Records<br>Records<br>Records<br>Records<br>Records<br>Records<br>Records<br>Records<br>Records<br>Records<br>Records<br>Records<br>Records<br>Records<br>Records<br>Records<br>Records<br>Records<br>Records<br>Records<br>Records<br>Records<br>Records<br>Records<br>Records<br>Records<br>Records<br>Records<br>Records<br>Records<br>Records<br>Records<br>Records<br>Records<br>Records<br>Records<br>Records<br>Records<br>Records<br>Records<br>Records<br>Records<br>Records<br>Records<br>Records<br>Records<br>Records<br>Records<br>Records<br>Records<br>Records<br>Records<br>Records<br>Records<br>Records<br>Records<br>Records<br>Records<br>Records<br>Records<br>Records<br>Records<br>Records<br>Records<br>Records<br>Records<br>Records<br>Records<br>Records<br>Records<br>Records<br>Records<br>Records<br>Records<br>Records<br>Records<br>Records<br>Records<br>Records<br>Records<br>Records<br>Records<br>Records<br>Records<br>Records<br>Records<br>Records<br>Records<br>Records<br>Records<br>Records<br>Records<br>Records<br>Records<br>Records<br>Records<br>Records<br>Records<br>Records<br>Records<br>Records<br>Records<br>Records<br>Records<br>Records<br>Records<br>Records<br>Records<br>Records<br>Records<br>Rec  | 11-11 (5-6)           3P         FT           3         0  | Rebounds           OR DR TOT           5         2         5           4         1         2           2         3         5           4         1         2           0         0         0           2         1         2           1         1         2           1         1         2           1         1         3   | Fouls         TP         A           PF         FD         TP         A           4         1         14         1           2         2         19         1           1         2         10         1           4         0         2         10           2         1         4         0         2           2         1         4         0         2   | Image: Non-Stress of the stress of  | A +/-<br>1 14<br>12<br>14<br>12<br>14<br>12<br>5<br>6   | 1 <sup>st</sup> FG% 15<br>3PT% 6<br>FT% 1<br>2 <sup>nd</sup> FG% 16<br>3PT% 6<br>FT% 10<br>GM FG% 31  | 5-29 51.7%<br>-12 50.0%<br>1-2 50%<br>5-25 64.0%<br>-10 60.0%<br>0-14 71.4%<br>1-54 57.4%   | No.         Name           23         Ben K           32         Ower           4         Josh           11         Tony           20         Payto           5         Dasor   |
| Otals         31-54         12-22         11-16         7         15         22         19         13         65         17         6         7         0         2         14           Gala         31-54         12-22         11-16         7         15         22         19         13         65         17         6         7         0         2         14           Gala         Technical Fouls: NONE           Totals           Colspan="4">Technical Fouls         Totals           Totals           Colspan="4">Technical Fouls         Technical Fouls: NONE           Totals           Colspan="4">Technical Fouls         Totals           Colspan="4">Totals           Totals           Colspan="4">Totals           Colspan="4">Totals           Totals           Colspan="4">Totals           Totals           Colspan="4">State Social for total   
  | Beb. 3, 2024 - 4           ann St 85           KO. Name           22           Qudus Wahab           24           Zach Hicks           1           Ace Baldwin Jr.           2           JMarco Dunn           3           Nick Kern           4           Full Johnson           5           Jameel Brown  | Record:<br>Record:<br>Record:<br>Record:<br>Record:<br>Record:<br>Record:<br>Record:<br>Record:<br>Record:<br>Record:<br>Record:<br>Record:<br>Record:<br>Record:<br>Record:<br>Record:<br>Record:<br>Record:<br>Record:<br>Record:<br>Record:<br>Record:<br>Record:<br>Record:<br>Record:<br>Record:<br>Record:<br>Record:<br>Record:<br>Record:<br>Record:<br>Record:<br>Record:<br>Record:<br>Record:<br>Record:<br>Record:<br>Record:<br>Record:<br>Record:<br>Record:<br>Record:<br>Record:<br>Record:<br>Record:<br>Record:<br>Record:<br>Record:<br>Record:<br>Record:<br>Record:<br>Record:<br>Record:<br>Record:<br>Record:<br>Record:<br>Record:<br>Record:<br>Record:<br>Record:<br>Record:<br>Record:<br>Record:<br>Record:<br>Record:<br>Record:<br>Record:<br>Record:<br>Record:<br>Record:<br>Record:<br>Record:<br>Record:<br>Record:<br>Record:<br>Record:<br>Record:<br>Record:<br>Record:<br>Record:<br>Record:<br>Record:<br>Record:<br>Record:<br>Record:<br>Record:<br>Record:<br>Record:<br>Record:<br>Record:<br>Record:<br>Record:<br>Record:<br>Record:<br>Record:<br>Record:<br>Record:<br>Record:<br>Record:<br>Record:<br>Record:<br>Record:<br>Record:<br>Record:<br>Record:<br>Record:<br>Record:<br>Record:<br>Record:<br>Record:<br>Record:<br>Record:<br>Record:<br>Record:<br>Record:<br>Record:<br>Record:<br>Record:<br>Record:<br>Record:<br>Record:<br>Record:<br>Record:<br>Record:<br>Record:<br>Record:<br>Record:<br>Record:<br>Record:<br>Record:<br>Record:<br>Record:<br>Record:<br>Record:<br>Record:<br>Record:<br>Record:<br>Record:<br>Record:<br>Record:<br>Record:<br>Record:<br>Record:<br>Record:<br>Record:<br>Record:<br>Record:<br>Record:<br>Record:<br>Record:<br>Record:<br>Record:<br>Record:<br>Record:<br>Record:<br>Record:<br>Record:<br>Record:<br>Record:<br>Record:<br>Record:<br>Record:<br>Record:<br>Record:<br>Record:<br>Record:<br>Record:<br>Record:<br>Record:<br>Record:<br>Record:<br>Record:<br>Record:<br>Record:<br>Record:<br>Record:<br>Record:<br>Record:<br>Record:<br>Record:<br>Record:<br>Record:<br>Record:<br>Record:<br>Record:<br>Record:<br>Record:<br>Record:<br>Record:<br>Record:<br>Record:<br>Record:<br>Record:<br>Record:<br>Record:<br>Record:<br>Record:<br>Record:<br>Record:<br>Record:<br>Record:<br>Record:<br>Record:<br>Record:<br>Record:<br>Record:<br>Record:<br>Record:<br>Record:<br>Record:<br>Record:<br>Record:<br>Record:<br>Record:<br>Record:<br>Record:<br>Record:<br>Record:<br>Record:<br>Record:<br>Record:<br>Record:<br>Record:<br>Record:<br>Record:<br>Record:<br>Rec   
  | <b>11-11 (5-6)</b><br><b>3P</b> FT<br><b>MAA</b> MAA<br><b>0</b> 4-8 5-5<br>4 3-5 3-4<br>0 1-3 1-2<br>4 0-0 0-0<br>6 0-0 0-2<br>5 4-5 2-3  | Rebounds           OR         DR         TOT           2         2         5         7           4         1         2         3         5           4         1         2         3         5           4         1         2         3         5           4         1         2         3         5           4         1         2         3         5           0         0         0         0         0           1         3         4         0         0         0  
  | Fouls         TP         A           PF         FD         TP         A           4         1         14         1           2         2         19         1           1         6         22         1           1         2         10         -           4         0         2         -           2         2         14         -           2         1         4         0         -           2         1         4         0         -           2         1         14         -         -  
  | Is         TO         ST         Block           0         2         2         0         0           0         1         2         0         0           1         0         0         1         1           0         0         0         0         1           1         0         0         0         0           2         0         1         0         0         0           2         0         1         0         0         0  | A +/-<br>14<br>12<br>14<br>12<br>14<br>12<br>5<br>6<br>8  | 1 <sup>st</sup> FG% 15<br>3PT% 6<br>FT% 1<br>2 <sup>nd</sup> FG% 16<br>3PT% 6<br>FT% 10<br>GM FG% 31<br>3PT% 12   | 5-29         51.7%           -12         50.0%           1-2         50%           3-25         64.0%           -10         60.0%           0-14         71.4%           1-54         57.4%           2-22         54.5%   
  | Iowa - 79           NO. Name           23 Ben K           32 Owen           4 Josh I           11 Tony           20 Payto           5 Dassor           23 Patric           13 Ladji I <sup>I</sup>  |
| Technical Fouls:NONE           State For propertical State   | Beb. 3, 2024 - 4           ann St 85           IO. Name           22 Qudus Wahab           24 Zach Hicks           1 Ace Baldwin Jr.           2 DMarco Dunn           3 Nick Kem           4 Puff Johnson           5 Jameel Brown           1 Demetrix Lilley   | Record:           F         30:48         7-6           F         30:16         5-11           G         40:00         8-11           G         22:42         4-9           G         24:11         1-44           17:49         2-3           16:50         07:13         0-00   
   | III-II (5-6)           3P         FI           3O         0-0         0-0           0         4-8         5-5           4         3-5         3-4           0       
 0-1-3         1-2           0         0-3         0-0           0         1-3         0-2           0         0-0         0-2           0         0-0         0-2           0         0-0         0-2           0         0-0         0-2           0         0-0         0-2  | Rebounds<br>on DR ToT<br>0         70           0         2         5         7           2         3         5         1         1         2           2         1         2         3         5         1         2         1         2           0  
   | Fouls         TP         A           PF         FD         14         1           2         2         19         1           1         2         2         19           1         6         22         19           1         2         10         2           2         1         1.4         0           2         1         4         0           2         1         4         0           2         1         4         0           2         1         4         0           2         1         4         0           2         1         4         0           2         1         4         0           2         0         0         0  
   | St         To         ST         Block           0         2         2         0         0           1         2         0         0         0           1         2         0         0         1           1         0         0         0         0         0           2         0         1         0         0         0         0           1         0         0         0         0         0         0         0           2         0         1         0<   | A +/-<br>14<br>12<br>14<br>12<br>5<br>6<br>8<br>0<br>0  | 1 <sup>st</sup> FG% 15<br>3PT% 6<br>FT% 1<br>2 <sup>nd</sup> FG% 16<br>3PT% 6<br>FT% 10<br>GM FG% 31<br>3PT% 12<br>FT% 11   | 5-29         51.7%           -12         50.0%           1-2         50%           64.0%         60.0%           -10         60.0%           0-14         71.4%           1-54         57.4%           2-22         54.5%           1-16         68.8%  
   | NO.         Name           23         Ben H           23         Owen           4         Josh           11         Tony           20         Partic           13         Lagini           14         Josh           15         Dasso           22         Patrici           13         Lagini           2         Brock  |
| diana - 71         Record: 139 (5-6)         FT         Rebounds         Fouls         TP         As         TO         ST         Blocks         H         H         Min         Ka         Max         Max         No.         TP         As         TO         ST         Blocks         H         A         On         Da         TO         PF ro         TP         As         TO         ST         Blocks         H         A         On         Da         TO         PF ro         TP         As         TO         ST         Blocks         H         A         TO         ST         Blocks         H         A         Statis   | Beb. 3, 2024 - 4           ann St 85           Ko. Name           22         Oudus Wahab           24         Zach Hicks           1         Ace Baldwin Jr. 
         2         DMarco Dunn           3         Nick Kern           4         Jula Polsnom           5         Jula Polsnom           14         Demetrius Lilley           11         Leo O'Boyle           eam         Marco Dana  | Assembl<br>Record:<br>F 30:48 7-8<br>F 30:48 7-8<br>F 30:16 5-1<br>G 40:00 8-1<br>G 27:42 4-9<br>G 24:11 1-4<br>17:49 2-3<br>16:50 4-5<br>07:13 0-0<br>05:11 0-0   
  | II-11 (5-6)           3P         FT           3         0-0         0-0           4         3-5         3-4           5         0-0         0-0           6         4-3-5         3-4           9         1-3         1-2           6         0-0         0-2           6         0-0         0-2           6         4-5         2-3           0         0-1         0-0  | Rebounds           OR DR TOT           0         2           5         7           2         5           1         1           2         1           1         2           1         3           0         0           1         3           0         0           1         3           0         0           0         0           0         0           0         0           0         0           0         0           0         0  
  | Fouls         TP         A           PF         FD         TP         A           4         1         14         4           2         19         1         4           1         2         10         4           2         1         4         0         2           2         1         4         0         2         1           2         1         14         2         1         4         0           2         1         14         2         1         4         0         0         2           1         0         0         0         0         0         0         0         0   
  | NS         TO         ST         Block           05         2         2         0         0           0         1         2         0         0           8         3         2         0         1           1         0         0         0         1           0         0         0         0         1           0         0         0         0         1           0         0         0         0         1           0         0         0         0         0           1         0         0         0         0         1           1         0         0         0         0         1           0         0         0         0         0         0           1         0         0         0         0         0           0         0         0         0         0         0   | A +/-<br>14<br>12<br>14<br>12<br>5<br>6<br>8<br>0<br>0<br>-1  | 1 <sup>st</sup> FG% 15<br>3PT% 6<br>FT% 1<br>2 <sup>nd</sup> FG% 16<br>3PT% 6<br>FT% 10<br>GM FG% 31<br>3PT% 12<br>FT% 11   | 5-29         51.7%           -12         50.0%           1-2         50%           64.0%         60.0%           -10         60.0%           0-14         71.4%           1-54         57.4%           2-22         54.5%           1-16         68.8%   
  | No.         Name           23         Ben K           32         Over           4         Josh           11         Tony           20         Payto           4         Josh           11         Tony           20         Payto           13         Ladji I           2         Patrici           13         Ladji I           2         Brock           0         Even  |
| No. Name         Min         Ma  | Beb. 3, 2024 - 4           ann St 85           Ko. Name           22         Oudus Wahab           24         Zach Hicks           1         Ace Baldwin Jr.           2         DMarco Dunn           3         Nick Kern           4         Jula Holmsrow           5         Jula Holmsrow           14         Demetrius Lilley           11         Leo O'Boyle           eam   
   | Assembl<br>Record:<br>F 30:48 7-8<br>F 30:48 7-8<br>F 30:16 5-1<br>G 40:00 8-1<br>G 27:42 4-9<br>G 24:11 1-4<br>17:49 2-3<br>16:50 4-5<br>07:13 0-0<br>05:11 0-0  
   | II-11 (5-6)           3P         FT           3         0-0         0-0           4         3-5         3-4           5         0-0         0-0           6         4-3-5         3-4           9         1-3         1-2           6         0-0         0-2           6         0-0         0-2           6         4-5         2-3           0         0-1         0-0  | Rebounds           OR DR TOT           0         2           5         7           2         5           1         1           2         1           1         2           1         3           0         0           1         3           0         0           1         3           0         0           0         0           0         0           0         0           0         0           0         0           0         0   
   | Fouls         P         A           PF         FO         A           4         1         14         1           2         2         1         1         4           1         1         2         2         1           1         2         2         1         4         2           2         1         4         0         2         2           2         1         14         2         2         1         14         2           2         1         1         4         0         0         2         0         0           0         1         1         3         85         1         1   
   | AS         TO         ST         Biock           0         2         2         0         0           0         2         2         0         0           0         1         2         0         0           4         0         0         1         1           0         0         0         0         0           2         0         1         0         0         0           1         0         0         0         0         0           1         0         0         0         0         0           0         0         0         0         0         0           1         0         0         0         0         0           0         0         0         0         0         0           1         0         0         0         0         0           1         0         0         0         0         0           1         0         0         0         0         0  | A +/-<br>1 14<br>1 12<br>14<br>12<br>14<br>12<br>5<br>6<br>8<br>0<br>0<br>-1<br>-1  | 1 <sup>st</sup> FG% 15<br>3PT% 6<br>FT% 1<br>2 <sup>nd</sup> FG% 16<br>3PT% 6<br>FT% 10<br>GM FG% 31<br>3PT% 12<br>FT% 11   | 5-29         51.7%           -12         50.0%           1-2         50%           64.0%         60.0%           -10         60.0%           0-14         71.4%           1-54         57.4%           2-22         54.5%           1-16         68.8%  
   | Iowa - 79           NO. Name           23 Ben k           32 Ower           4 Josh           11 Tony           20 Payto           5 Dasoi           22 Patric           13 Ladiji           2 Brock           2 Brock           2 Even           2 Brock           2 Even           24 Pryce  |
| 5       Malk Reneau       F       3236       6-10       0-1       4-5       3       2       5       8       16       3       3       0       0       0       24         21       Mackenzie Mgbako       F       3159       4-10       2-6       3+1       4       5       2       3       13       0       0       0       24       2       377%       3-9       33%       FT%       6-7       65.7%       8       7       7       15       5       5       8       16       3       3       0       0       0       24       2       7       1       1       5       3       1       0       0       0       0       0       0       0       0       0       0       0       1       1       1       1       0       1       0       0       0       1       0       0       0       0       0       0       0       0       0       0       0  
   | eb. 3, 2024 - 4   | Record:<br>P 0448 7 F 0  | 11-11 (5-6)           3P         FT           8-0         0-0           0         4-8         5-6           1-3         1-3         1-3           0         1-3         1-3           0         0-0         0-0         0-2           0         1-3         1-3         1-3           0         0-0         0-0         0-2           0         0-1         0-0         0-0           0         0-1         0-0         0-1           0         0-1         0-0         0-1           4         12-22         11-1         13-9 (5-6)  
   | Rebounds           0<   
  | Fouls         TP         A           PF         F0         TP         A           1         1         1         2         1           1         6         22         1         4           1         6         22         1         4           2         1         4         2         2         1           1         6         22         1         4         2           2         1         4         1         4         2           1         0         0         0         0         0           19         13         85         1         1  
  | NS         TO         ST         Block           0         2         2         0         0           0         1         2         0         0           0         1         2         0         0           0         1         2         0         0           0         0         0         0         0           0         0         0         0         0           1         0         0         0         0           1         0         0         0         0           1         0         0         0         0           1         0         0         0         0           1         0         0         0         0           1         0         0         0         0         0           1         0         0         0         0         0         0           1         0         0         0         0         0         0         0           1         0         0         0         0         0         0         0         0         0         0         0<   | A +/-<br>14<br>12<br>14<br>12<br>14<br>12<br>5<br>6<br>8<br>0<br>0<br>-1<br>2<br>14<br>NONE   | 1 <sup>st</sup> FG% 15<br>3PT% 6<br>FT% 1<br>2 <sup>nd</sup> FG% 16<br>3PT% 6<br>FT% 10<br>GM FG% 31<br>3PT% 12<br>FT% 11<br>Dead Ball  | 5-29 51.7%<br>-12 50.0%<br>1-2 50%<br>1-2 50%<br>1-2 50%<br>1-2 50%<br>1-2 50%<br>1-4 71.4%<br>1-54 57.4%<br>1-54 57.4%<br>1-16 68.8%<br>I Rebounds: 3, 1   | Iowa - 79           NO. Namu           23 Ben I           32 Ower           4 Josh           11 Tony           20 Payto           22 Patric  
        13 Ladiji           2 Ber I           2 Over           11 Tony           20 Payto           2 Josh           13 Ladiji           2 Brock           0 Even           24 Prycc           Team   |
| 21       Mackmize MgDako       F [31:59       4:10       2.6       3.4       1       4       5       2       3       13       2       1       0       1       0       4       0       7       8.5       7       8.6       4       1       4       5       2       3       13       2       1       0       1       0       4       0       7       8.6       4       1       4       5       2       3       13       2       1       0       1       0       4       0       9       92       632.49       1.2       0.6       0       1       0  
   | ann St - 85           O. Name           22 Qudus Wahab           24 Zach Hicks           1 Ace Baldwin Jr.           2 DMarco Dunn           3 Nick Kern           4 Duf Johnson           5 Jameel Barown           14 Demetrius Lilley           11 Leo O'Boyle           eam           otals   | Record:           Min         FG           F         30:48         7-6           G         27:42         4-5           G         27:42         4-5           G         27:42         4-5           G         24:11         14-1           G         27:42         4-5           G         24:11         16-50           17:49         25         05:11           05:11         0-11         31-5           Record:         31-5   
   | 11-11 (5-6)           3P         FT           1         3P         FT           1         3P         FT           1         3P         FT           1         3-5         3-4           0         0-8         55           4         3-5         3-4           0         0-48         55           0         0-0         0-2           0         0-0         0-2           0         0-0         0-2           0         0-0         0-0           0-1         0-0         0-2           0         1-3         12-22           112-22         11-1         13-9 (5-6)           i         3P         FT  | Rebounds           0         0.0 <td>Fouls         TP         A           PF         FO         TP         A           1         6       
 2         19           1         6         22         19           1         2         10         4           2         1         14         1           2         2         19         1           2         1         4         0           2         1         4         0           2         1         4         0           2         1         4         0           1         0         0         0           19         13         85         1           Fouls         Tp         A         1</td> <td>NS         TO         ST         Block           0         2         2         0           0         1         2         0           0         1         2         0           8         3         2         0           1         0         0         0           2         0         0         0           2         0         1         0           0         0         0         0           1         0         0         0           1         0         0         0           1         0         0         0           1         0         0         0           1         0         0         0           1         0         0         0           1         0         0         0           1         0         0         0         0           1         0         0         0         0           1         0         0         0         0           1         0         0         0         0           1         0         0&lt;</td> <td>A +/-<br/>0 14<br/>12<br/>14<br/>12<br/>0 5<br/>0 6<br/>0 0<br/>0 -1<br/>2 14<br/>NONE</td> <td>1<sup>st</sup>         FG%         15           3P1%         6           FT%         10           2<sup>nd</sup>         FG%         11           3PT%         6           FT%         10           GM         FG%         31           3PT%         11           Dead Ball</td> <td>5-29 51.7%<br/>-12 50.0%<br/>-12 50.%<br/>-3-25 64.0%<br/>-10 60.0%<br/>-114 71.4%<br/>-154 57.4%<br/>-222 54.5%<br/>I-16 68.8%<br/>IRebounds:3, 1<br/>By Period</td> <td>Iowa - 79           NO. Name           23 Ben +           23 Der +           4 Josh           11 Tony           20 Payte           5 Dass           22 Patrici           13 Ladij           2 Brock           0 Even           2 Brock           Team           Totals</td>   | Fouls         TP         A           PF         FO         TP         A           1         6         2         19           1         6         22         19           1         2         10         4           2         1         14         1           2         2         19         1           2         1         4         0           2         1         4         0           2         1         4         0           2         1         4         0           1         0         0         0           19         13         85         1           Fouls         Tp         A         1   
   | NS         TO         ST         Block           0         2         2         0           0         1         2         0           0         1         2         0           8         3         2         0           1         0         0         0           2         0         0         0           2         0         1         0           0         0         0         0           1         0         0         0           1         0         0         0           1         0         0         0           1         0         0         0           1         0         0         0           1         0         0         0           1         0         0         0           1         0         0         0         0           1         0         0         0         0           1         0         0         0         0           1         0         0         0         0           1         0         0<   | A +/-<br>0 14<br>12<br>14<br>12<br>0 5<br>0 6<br>0 0<br>0 -1<br>2 14<br>NONE  | 1 <sup>st</sup> FG%         15           3P1%         6           FT%         10           2 <sup>nd</sup> FG%         11           3PT%         6           FT%         10           GM         FG%         31           3PT%         11           Dead Ball   | 5-29 51.7%<br>-12 50.0%<br>-12 50.%<br>-3-25 64.0%<br>-10 60.0%<br>-114 71.4%<br>-154 57.4%<br>-222 54.5%<br>I-16 68.8%<br>IRebounds:3, 1<br>By Period  
   | Iowa - 79           NO. Name           23 Ben +           23 Der +           4 Josh           11 Tony           20 Payte           5 Dass           22 Patrici           13 Ladij           2 Brock           0 Even           2 Brock           Team           Totals  |
| 1       Kelel Ware       C       G724       8-12       1.2       8-8       4       7       11       1       5       25       0       1       0       1       1       0       0       1       0       0       0       1       0       0       0       1       0       0       0       1       0 <td>ann St 85           OL Name           22 Oudus Wahab           24 Zach Hicks           21 Ace Baldwin Jr.           2 DMarco Dunn           3 Nick Kern           4 Jatholnsrom           4 Jatholnsrom           4 Dametrius Lilley           11 Leo O'Boyle           eam           otals           diana - 71           40. Name</td> <td>Record:           Im         FO           Im         FO</td> <td>Interface         SP         FT           Image: Image state         Image state         Image state         Image state           Image state         Image state         Image state         Image state         Image state           Image state         Image state         Image state         Image state         Image state         Image state           Image state</td> <td>Rebounds         0           0&lt;</td> <td>Fouls         TP         A           PF         FO         P         A           1         4         1         14         1           2         2         1         14         2         2           1         0         2         2         1         4         0         2           2         1         14         1         0         0         2         1           2         1         14         1         0         0         2         1         14         1         1         0         0         1         13         85         1           Fouls         P         0         0         1         13         85         1</td> <td>AS         TO         ST         Block           0         2         2         0         0           0         2         2         0         0           0         2         2         0         0           0         2         2         0         1           4         0         0         0         0           0         0         0         0         0           1         0         0         0         0           0         0         0         0         0           1         0         0         0         0           0         0         0         0         0           0         0         0         0         0           0         0         0         0         0           0         0         0         0         0           0         0         0         0         0           0         0         0         0         0           0         0         0         0         0           0         0         0         0         0</td> <td>A +/-<br/>0 14<br/>12<br/>14<br/>12<br/>0 5<br/>0 6<br/>0 0<br/>0 -1<br/>2 14<br/>NONE<br/>8 +/-</td> <td>141         FG%         15           3PT%         6         6           767%         16         75%           3PT%         6         6           3PT%         6         6           3PT%         10         75%           3PT%         10         75%           3PT%         10         75%           3PT%         12         77%           3PT%         12         75%           Shooting         14         FG%</td> <td>5-29 51.7%<br/>-12 50.0%<br/>-12 50.0%<br/>-12 50%<br/>-12 50%<br/>-10 60.0%<br/>-11 60.0%<br/>-14 71.4%<br/>-22 54.5%<br/>-16 68.8%<br/>I Rebounds: 3, 1<br/>By Period<br/>-3-28 57.1%</td> <td>Iowa - 79           NO. Name           23 Ben +           23 Der +           4 Josh           11 Tony           20 Payte           5 Dass           22 Patrici           13 Ladij           2 Brock           0 Even           2 Brock           Team           Totals</td>  
   | ann St 85           OL Name           22 Oudus Wahab           24 Zach Hicks           21 Ace Baldwin Jr.           2 DMarco Dunn           3 Nick Kern           4 Jatholnsrom           4 Jatholnsrom           4 Dametrius Lilley           11 Leo O'Boyle           eam           otals           diana - 71           40. Name   | Record:           Im         FO   
   | Interface         SP         FT           Image: Image state         Image state         Image state         Image state           Image state         Image state         Image state         Image state         Image state           Image state         Image state         Image state         Image state         Image state         Image state           Image state   | Rebounds         0           0<  
   | Fouls         TP         A           PF         FO         P         A           1         4         1         14         1           2         2         1         14         2         2           1         0         2         2         1         4         0         2           2         1         14         1         0         0         2         1           2         1         14         1         0         0         2         1         14         1         1         0         0         1         13         85         1           Fouls         P         0         0         1         13         85         1   
   | AS         TO         ST         Block           0         2         2         0         0           0         2         2         0         0           0         2         2         0         0           0         2         2         0         1           4         0         0         0         0           0         0         0         0         0           1         0         0         0         0           0         0         0         0         0           1         0         0         0         0           0         0         0         0         0           0         0         0         0         0           0         0         0         0         0           0         0         0         0         0           0         0         0         0         0           0         0         0         0         0           0         0         0         0         0           0         0         0         0         0  | A +/-<br>0 14<br>12<br>14<br>12<br>0 5<br>0 6<br>0 0<br>0 -1<br>2 14<br>NONE<br>8 +/-   | 141         FG%         15           3PT%         6         6           767%         16         75%           3PT%         6         6           3PT%         6         6           3PT%         10         75%           3PT%         10         75%           3PT%         10         75%           3PT%         12         77%           3PT%         12         75%           Shooting         14         FG%   | 5-29 51.7%<br>-12 50.0%<br>-12 50.0%<br>-12 50%<br>-12 50%<br>-10 60.0%<br>-11 60.0%<br>-14 71.4%<br>-22 54.5%<br>-16 68.8%<br>I Rebounds: 3, 1<br>By Period<br>-3-28 57.1%   
   | Iowa - 79           NO. Name           23 Ben +           23 Der +           4 Josh           11 Tony           20 Payte           5 Dass           22 Patrici           13 Ladij           2 Brock           0 Even           2 Brock           Team           Totals  |
| 22       Tery Galoway       G 35:41       5-12       2.7       0.0       1       0       1       1       1       2       6       1       2       0       0       1       1       2       6       1       2       0       0       1       1       1       2       6       1       1       1       2       6       1       1       0   
   | ann St 85           40. Name           22 Oudus Wahab           24 Zach Hicks           1 Ace Baldwin Jr.           2 D'Marco Dunn           3 Nick Kern           4 Puff Johnson           5 Jameel Brown           14 Demetrixs Lilley           11 Leo O'Boyle           eam           otals           diana - 71           60. Name           5 Malk Reneau   | Record:         F           Min         F           30:48         7.6           64:00         8-1           62:400         8-1           17:49         2:5           17:49         2:5           16:57         45           07:13         0:0           77:13         0:1           Record:           Record:           Min           F           22:36         6:1   
   | 11-11 (5-6)           13-11 (5-6)           13-9           14           15           14           15           15           14           15           14           15           14           15           16           17           17           16           17           17           17           17           17           17 </td <td>Rebounds           on on ror           0         2           5         2           1         1           2         1           3         0           0         0           0         0           1         1           2         1           3         0           0         0           0         0           0         0           0         0           0         1           1         1           2         1           3         0           0         0           0         0           0         0           0         1           1         2           1         2           1         3           0         0           0         0           0         1           1         1           1         1           2         1           2         1           2         1           3         1</td> <td>Prous         TP         A           For is         TP         A           1         1         1         1           2         2         1         4         1           1         2         1         1         2         2           1         2         1         4         2         2         1         4         2         2         1         4         2         2         1         4         2         2         1         4         2         2         1         4         0         2         0         0         0         1         <t< td=""><td>AS         TO         ST         Biock           0         2         2         0         0           0         2         2         0         0           0         2         0         1         2         0           0         0         0         0         0         0           0         0         0         0         0         0           0         0         0         0         0         0           1         0         0         0         0         0           0         0         0         0         0         0           0         0         0         0         0         0           0         0         0         0         0         0           0         0         0         0         0         0           0         0         0         0         0         0           0         0         0         0         0         0           0         0         0         0         0         0           0         0         0         0         0         0&lt;</td><td>A         +/-           14         12           14         12           14         12           14         12           14         12           14         12           14         12           14         12           14         12           14         12           14         12           1         14           12         14           14         14           NONE         14           NONE         14</td><td>1<sup>st</sup> FG%         15           3PT%         6           12<sup>nd</sup> FG%         1           2<sup>nd</sup> FG%         1           3PT%         6           FT%         10           GM FG%         31           SPT%         1           FT%         10           Dead Ball         11           Dead Ball         31           Shooting         11           3PT%         1           3PT%         1           3PT%         1           3PT%         1           3PT%         1           3PT%         1</td><td>5-29 51.7%<br/>1-12 50.0%<br/>1-2 50%<br/>3-25 64.0%<br/>1-0 60.0%<br/>1-54 57.4%<br/>2-22 54.5%<br/>1-16 68.8%<br/>Rebounds:3,1<br/>By Period<br/>3-28 57.1%<br/>3-9 33.3%</td><td>Iowa - 79           NO. Name           23 Ben /           23 Der /           24 Josh           25 Dass           26 Partici           21 Berch           2 Brock           3 Bern           3</td></t<></td>   | Rebounds           on on ror           0         2           5         2           1         1           2         1           3         0           0         0           0         0           1         1           2         1           3         0           0         0           0         0           0         0           0         0           0         1           1         1           2         1           3         0           0         0           0         0           0         0           0         1           1         2           1         2           1         3           0         0           0         0           0         1           1         1           1         1           2         1           2         1           2         1           3         1   
   | Prous         TP         A           For is         TP         A           1         1         1         1           2         2         1         4         1           1         2         1         1         2         2           1         2         1         4         2         2         1         4         2         2         1         4         2         2         1         4         2         2         1         4         2         2         1         4         0         2         0         0         0         1 <t< td=""><td>AS         TO         ST         Biock           0         2         2         0         0           0         2         2         0         0           0         2         0         1         2         0           0         0         0         0         0         0           0         0         0         0         0         0           0         0         0         0         0         0           1         0         0         0         0         0           0         0         0         0         0         0           0         0         0         0         0         0           0         0         0         0         0         0           0         0         0         0         0         0           0         0         0         0         0         0           0         0         0         0         0         0           0         0         0         0         0         0           0         0         0         0         0         0&lt;</td><td>A         +/-           14         12           14         12           14         12           14         12           14         12           14         12           14         12           14         12           14         12           14         12           14         12           1         14           12         14           14         14           NONE         14           NONE         14</td><td>1<sup>st</sup> FG%         15           3PT%         6           12<sup>nd</sup> FG%         1           2<sup>nd</sup> FG%         1           3PT%         6           FT%         10           GM FG%         31           SPT%         1           FT%         10           Dead Ball         11           Dead Ball         31           Shooting         11           3PT%         1           3PT%         1           3PT%         1           3PT%         1           3PT%         1           3PT%         1</td><td>5-29 51.7%<br/>1-12 50.0%<br/>1-2 50%<br/>3-25 64.0%<br/>1-0 60.0%<br/>1-54 57.4%<br/>2-22 54.5%<br/>1-16 68.8%<br/>Rebounds:3,1<br/>By Period<br/>3-28 57.1%<br/>3-9 33.3%</td><td>Iowa - 79           NO. Name           23 Ben /           23 Der /           24 Josh           25 Dass           26 Partici           21 Berch           2 Brock           3 Bern           3</td></t<>  
   | AS         TO         ST         Biock           0         2         2         0         0           0         2         2         0         0           0         2         0         1         2         0           0         0         0         0         0         0           0         0         0         0         0         0           0         0         0         0         0         0           1         0         0         0         0         0           0         0         0         0         0         0           0         0         0         0         0         0           0         0         0         0         0         0           0         0         0         0         0         0           0         0         0         0         0         0           0         0         0         0         0         0           0         0         0         0         0         0           0         0         0         0         0         0<   | A         +/-           14         12           14         12           14         12           14         12           14         12           14         12           14         12           14         12           14         12           14         12           14         12           1         14           12         14           14         14           NONE         14           NONE         14                            | 1 <sup>st</sup> FG%         15           3PT%         6           12 <sup>nd</sup> FG%         1           2 <sup>nd</sup> FG%         1           3PT%         6           FT%         10           GM FG%         31           SPT%         1           FT%         10           Dead Ball         11           Dead Ball         31           Shooting         11           3PT%         1           3PT%         1           3PT%         1           3PT%         1           3PT%         1           3PT%         1  | 5-29 51.7%<br>1-12 50.0%<br>1-2 50%<br>3-25 64.0%<br>1-0 60.0%<br>1-54 57.4%<br>2-22 54.5%<br>1-16 68.8%<br>Rebounds:3,1<br>By Period<br>3-28 57.1%<br>3-9 33.3%  
   | Iowa - 79           NO. Name           23 Ben /           23 Der /           24 Josh           25 Dass           26 Partici           21 Berch           2 Brock           3 Bern           3 |
| 4       Anthony Waker       05:16       0-1       0-0          
   | ann St 85           Ann St 85           CO. Name           22         Oudus Wahab           24         Zach Hicks           1         Ace Baldwin Jr.           2         DMarco Dunn           3         Nick Kem           4         Puff Johnson           5         Jarneel Brown           4         Demetrius Lilley           11         Leo O'Boyle           eam         otals           otals         Malk Reneau           5         Malk Reneau           21< Mackerzie Mgbako  | Record:           Im         F           30:48         7-E           G         4000           G         4000           G         24:11           17:49         25           16:50         42           07:13         00:           77:13         00:           F         32:36           F         32:36           G         37:42  
   | Hall - I           11-11 (5-6)           39           13-11 (5-6)           4           14           15           30           0-0           0-0           0-1           0-0           0-0           0-0           0-0           0-1   | Rebounds         A           0 or or Tot         0         2         5         7           1         2         5         2         3         5           2         1         2         3         5         2         3         5           2         1         3         4         0   
   | Fouls         TP         A           4         1         14         1           2         2         1         1         1           1         6         22         1         1         2           1         1         10         6         22         1         4         2           2         1         1         2         1         1         2         1         1         2         1         1         2         1         1         4         2         1         1         4         1         2         1         1         4         1         1         4         1         1         4         1         1         4         1         1         4         1         1         4         1         1         4         1         1         4         1  
   | AS         TO         ST         Biock           0         2         2         0         0           0         2         2         0         0           0         2         2         0         0           0         2         0         1         0           0         0         0         0         0           0         0         0         0         0           1         0         0         0         0           1         0         0         0         0           0         0         0         0         0         0           1         0         0         0         0         0           1         0         0         0         0         0           1         0         0         0         0         0           1         0         0         0         0         0           1         0         0         0         0         0           2         3         0         0         0         0           3         0         1         0         1<   | A     +/-       14     12       14     12       14     12       14     12       14     12       14     12       14     12       14     12       14     12       14     12       14     12       14     12       14     12       15     6       0     6       0     -1       2     14       NONE     -1  | 141         FG%         15           3PT%         6         6           FT%         1         1           2nd FG%         16         7           3PT%         6         7           GMA FG%         11         1           Dead Ball         1         1           Shootling           141         FG%         1           3PT%         2         7           FT%         11         1  | 5-29 51.7%<br>1-12 50.0%<br>1-2 50%<br>3-25 64.0%<br>1-10 60.0%<br>1-54 71.4%<br>1-54 57.4%<br>1-16 68.8%<br>I Rebounds: 3, 1<br>By Period<br>5-28 57.1%<br>3-9 33.3%<br>3-7 85.7%  
   | Iowa - 79           NO. Name           23 Ben K           32 Ower           4 Josh           10 Paylow           20 Paylow           13 Ladj           2 Brock           0 Even           24 Pryce           Totals           Penn St 86           NO. Name           22 Odub   |
| 3 Anthony Leal       13.44       0-2       0-2       0-0       0       1       1       0       0       1       2       0 </td <td>eb. 3, 2024 - 4           enn St 85           VO. Name           22         Oudus Wahab           24         Zach Hicks           1         Ace Baldwin Jr.           2         Zach Hicks           1         Ace Baldwin Jr.           2         DMarco Dunn           3         Nick Kern           4         Pufl Johnson           5         Jameel Brown           14         Demetrius Lilleg           11         Leo O'Boyle           ream        </td> <td>Record:           Im         F0           Im         F0           F         90:48         7.6           F         90:48         7.6           G         4200         8.1           G         24:11         1.4           16:59         4.6         0.7:13           0.511         0.4         0.6           0.511         0.4         1.6           F         32:36         6.41           F         31:59         4.1           F         31:59         6.41           G         37:24         8.1           G         32:49         6.1           G         32:49         6.1           G         32:49</td> <td>11-11 (5-6)           39         FT           4         MA         MA           5         0-0         0-0           0         4.85         5-6           4         3.5         3-12           1.3         1-2.3         1-2.3           6         0-0         0-0         0-0           6         0-0         0-0         0-0         0-0           6         0-0         0-0         0-0         0-0         0-0           12-22         11-1         12-22         11-1         12-22         11-1           13-9 (5-6)         3.9         FT         M. M</td> <td>Rebounds           on         <t< td=""><td>Fouls         PP         PO         A           PP         PO         A         1         4         1         4         2         1         4         2         2         1         4         2         2         1         4         2         2         1         4         0         2         1         4         0         2         1         4         0         2         1         4         0         2         1         4         0         2         1         4         0         2         1         4         0         2         1         4         0         2         1         4         0         2         1         4         0         2         1         4         0         2         1         4         0         2         1         4         0         2         1         4         0         2         0         0         0         0         1         1         0         0         0         1         3         3         2         3         1         2         3         1         3         2         3         1         3         1         1         2</td><td>NS         TO         ST         Block           0         2         2         0         0           0         1         2         0         0           0         1         2         0         0           0         1         2         0         0           0         0         0         0         0           0         0         0         0         0           0         0         0         0         0           1         0         0         0         0           0         -         0         0         0           0         0         0         0         0           0         0         0         0         0           0         0         0         0         0           0         0         0         0         0           0         0         0         0         0           1         0         0         0         0           1         1         0         0         0</td><td>A         +/-           )         14           )         12           12         12           12         5           )         6           )         8           +/-         -14           2         14           12         5           )         6           )         8           +/-         -20           -4         -9           -16         -16</td><td>141         FG%         15           3PT%         6         6           FT%         1         2<sup>nd</sup> FG%         16           2<sup>nd</sup> FG%         16         3         17%           FT%         1         3         3         17%           GM FG%         31         3         3         17%         12           Dead Ball         0         0         0         0         0           Shooting         14         FG%         16         3         0</td></t<><td>5-29 51,7%,<br/>-12 50,0%,<br/>-12 50,0%,<br/>-12 6,00%,<br/>-10 60,0%,<br/>-14 71,4%,<br/>-14 71,4%,<br/>-14</td><td>Iowa - 79           No. Name           23 Ben M           23 Ben M           32 Ower           4 Josh           11 Tony           20 Payto           20 Payto           21 Josh           20 Payto           20 Payto           20 Payto           20 Payto           21 Josh           22 Patric           23 Ladji           24 Paytoe           24 Zach           No. Name           22 Qudu           24 Zach</td></td> | eb. 3, 2024 - 4           enn St 85           VO. Name           22         Oudus Wahab           24         Zach Hicks           1         Ace Baldwin Jr.           2         Zach Hicks           1         Ace Baldwin Jr.           2         DMarco Dunn           3         Nick Kern           4         Pufl Johnson           5         Jameel Brown           14         Demetrius Lilleg           11         Leo O'Boyle           ream  | Record:           Im         F0           Im         F0           F         90:48         7.6           F         90:48         7.6           G         4200         8.1           G         24:11         1.4           16:59         4.6         0.7:13           0.511         0.4         0.6           0.511         0.4         1.6           F         32:36         6.41           F         31:59         4.1           F         31:59         6.41           G         37:24         8.1           G         32:49         6.1           G         32:49         6.1           G         32:49  | 11-11 (5-6)           39         FT           4         MA         MA           5         0-0         0-0           0         4.85         5-6           4         3.5         3-12           1.3         1-2.3         1-2.3           6         0-0         0-0         0-0           6         0-0         0-0         0-0         0-0           6         0-0         0-0         0-0         0-0         0-0           12-22         11-1         12-22         11-1         12-22         11-1           13-9 (5-6)         3.9         FT         M. M  | Rebounds           on         on <t< td=""><td>Fouls         PP         PO         A           PP         PO         A         1         4         1         4         2         1         4         2         2         1         4         2         2         1         4         2         2         1         4         0         2         1         4         0         2         1         4         0         2         1         4         0         2         1         4         0         2         1         4         0         2         1         4         0         2         1         4         0         2         1         4         0         2         1         4         0         2         1         4         0         2         1         4         0         2         1         4         0         2         1         4         0         2         0         0         0         0         1         1         0         0         0         1         3         3         2         3         1         2         3         1         3         2         3         1         3         1         1         2</td><td>NS         TO         ST         Block           0         2         2         0         0           0         1         2         0         0           0         1         2         0         0           0         1         2         0         0           0         0         0         0         0           0         0         0         0         0           0         0         0         0         0           1         0         0         0         0           0         -         0         0         0           0         0         0         0         0           0         0         0         0         0           0         0         0         0         0           0         0         0         0         0           0         0         0         0         0           1         0         0         0         0           1         1         0         0         0</td><td>A         +/-           )         14           )         12           12         12           12         5           )         6           )         8           +/-         -14           2         14           12         5           )         6           )         8           +/-         -20           -4         -9           -16         -16</td><td>141         FG%         15           3PT%         6         6           FT%         1         2<sup>nd</sup> FG%         16           2<sup>nd</sup> FG%         16         3         17%           FT%         1         3         3         17%           GM FG%         31         3         3         17%         12           Dead Ball         0         0         0         0         0           Shooting         14         FG%         16         3         0</td></t<> <td>5-29 51,7%,<br/>-12 50,0%,<br/>-12 50,0%,<br/>-12 6,00%,<br/>-10 60,0%,<br/>-14 71,4%,<br/>-14 71,4%,<br/>-14</td> <td>Iowa - 79           No. Name           23 Ben M           23 Ben M           32 Ower           4 Josh           11 Tony           20 Payto           20 Payto           21 Josh           20 Payto           20 Payto           20 Payto           20 Payto           21 Josh           22 Patric           23 Ladji           24 Paytoe           24 Zach           No. Name           22 Qudu           24 Zach</td> | Fouls         PP         PO         A           PP         PO         A         1         4         1         4         2         1         4         2         2         1         4         2         2         1         4         2         2         1         4         0         2         1         4         0         2         1         4         0         2         1         4         0         2         1         4         0         2         1         4         0         2         1         4         0         2         1         4         0         2         1         4         0         2         1         4         0         2         1         4         0         2         1         4         0         2         1         4         0         2         1         4         0         2         0         0         0         0         1         1         0         0         0         1         3         3         2         3         1         2         3         1         3         2         3         1         3         1         1         2   | NS         TO         ST         Block           0         2         2         0         0           0         1         2         0         0           0         1         2         0         0           0         1         2         0         0           0         0         0         0         0           0         0         0         0         0           0         0         0         0         0           1         0         0         0         0           0         -         0         0         0           0         0         0         0         0           0         0         0         0         0           0         0         0         0         0           0         0         0         0         0           0         0         0         0         0           1         0         0         0         0           1         1         0         0         0  | A         +/-           )         14           )         12           12         12           12         5           )         6           )         8           +/-         -14           2         14           12         5           )         6           )         8           +/-         -20           -4         -9           -16         -16  | 141         FG%         15           3PT%         6         6           FT%         1         2 <sup>nd</sup> FG%         16           2 <sup>nd</sup> FG%         16         3         17%           FT%         1         3         3         17%           GM FG%         31         3         3         17%         12           Dead Ball         0         0         0         0         0           Shooting         14         FG%         16         3         0 | 5-29 51,7%,<br>-12 50,0%,<br>-12 50,0%,<br>-12 6,00%,<br>-10 60,0%,<br>-14 71,4%,<br>-14  | Iowa - 79           No. Name           23 Ben M           23 Ben M           32 Ower           4 Josh           11 Tony           20 Payto           20 Payto           21 Josh           20 Payto           20 Payto           20 Payto           20 Payto           21 Josh           22 Patric           23 Ladji           24 Paytoe           24 Zach           No. Name           22 Qudu           24 Zach   |
| 11 CJ Gunn       10:31       1-3       0-1       1-1       1       2       1       1       3       1       0       0       0       0       1       FT%       16-19       64.2%       Dead Ball Rebounds: 3.1       Dead Ball Rebounds: 3.1       0       0       0       0       1       FT%       16-19       0       5       J       0       0       0       0       1       Dead Ball Rebounds: 3.1       T       1   
   | enn St 85           VO. Name           22         Oudus Wahab           24         Zach Hicks           1         Ace Badwin Jr.           2         DMarco Dunn           3         Nick Kern           4         Pul Johnson           5         Jarneel Brown           14         Demetrius Lilley           11         Leo O'Boyle           eam         Totals           otals         Static Reneau           1         Mackenzie Mgbako           1         Kelei Ware           2         Gabe Cupps           2         Trey Galloway   | Record:           F         30:48         7-E           F         30:48         7-E           F         30:48         7-E           G         40:00         8-1           G         27:42         4-S           G         27:42         4-S           G         27:44         4-S           G         27:44         4-S           O7:13         0-C         05:11           J         17:59         4-S           F         32:36         6-1           F         37:24         8-1           C         37:24         8-1           G         2:411         1-44           2:53         6-1           F         3:253         6-1           F         3:254         6-1           G         3:249         1-2           G         3:541         541           G         3:541         541   
   | Hall - I           11-11 (5-6)           is         is   | Rebounds         Rebounds           0 or or or or         0           2         2         5           4         1         1           2         1         2           2         1         1           2         1         2           3         0         0           0         0         0           0         0         0           0         0         0           0         0         1           0         0         1           0         0         1           3         2         5           1         4         7           3         2         5           1         4         7           1         0         2  
   | Fouls         TP         A           FF         FO         A         1         14         1           4         1         1         4         1   
   | AS         TO         ST         Block           0         2         2         0         0           0         2         2         0         0           0         2         2         0         0           0         2         2         0         1           0         0         0         0         0           1         0         0         0         0           1         0         0         0         0           1         0         0         0         0           1         0         0         0         0         0           1         0         0         0         0         0           1         0         0         0         0         0           2         1         0         0         0         0           2         1         0         1         0         0           2         1         0         0         0         0           2         1         0         0         0         0  | A         +/-           A         +/-           A         12           14         12           15         6           0         6           0         0           -11         -11           2         14           12         -11           2         14           -11         -11           -20         -4           -9         -16           -13         -13  | 141         FG%         15           3PT%         6         5           FT%         1         5           2nd FG%         16         5           FT%         1         5           GM FG%         3         3           FT%         1         1           Dead Ball         5         5           FT%         1         1           Dead Ball         5         5           FT%         1         1           Dead Ball         5         5           FT%         1         5           FT%         1         5           GM FG%         1         5           FT%         1         6           Qnd FG%         9         3           Strip FT%         2         5           FT%         1         5  | 529         51.7%           -12         50.0%           -12         50.0%           525         64.0%           0         0.07%           542         57.4%           222         54.5%           14         71.4%           1-16         68.9%           Rebounds: 3.1           By Period           42         37.5%           -24         37.5%           -10         20.0%           -12         83.3%           -13         12           83.112         83.3%  
   | Iowa - 79           NO. Name           23 Benk K           32 Owen           4 Joshi 11           11 Torry           20 Party           20 Party           21 Benk           20 Party           20 Party           21 Benk           0 Even           24 Pryce           Team           20 Oudur           22 Oudur           24 Zachi           1 Aceb B   |
| Peam         1         0         1         0         2         -         Dead Ball Rebounds: 3, 1         14         D           fotals         25-52         5-19         16-19         11         72         8         13         13         2         0         14         D         11         L         0         2         0         14         D         13         13         2         2         0         14         D         11         L         3         13         2         2         0         14         D         11         L         3         13         13         2         2         0         14         D         11         L         3         13         13         2         2         0         14         D         11         L         3         13         13         2         2         0         14         11         L         3         13         13         13         2         2         0         14         11         L         3         11         L         Tott         3         14         13         13         13         13         13         13         13         13 <t< td=""><td>em St 85           NO. Name           22 Oudus Wahab           24 Zach Hicks           1 Ace Baldwin Jr.           2 D'Marco Dunn           3 Nick Kern           4 Pull Johnson           5 Jameel Brown           14 Demetrius Lilleg           11 Leo O'Boyle           Feat           Soname           5 Mailk Reneau           21 Mackenzie Mgbako           1 Kele Ware           2 Gabe Cupps           32 Trey Galloway           4 Anthony Walker</td><td>Record:           F0         F0           F1         9048         7.6           F3         9076         5.71           G         4000         8-1           G         27.42         4.56           G         27.41         1.44           17.49         2.5         1.650           G         27.13         0.0           0.51.11         0.0         5.11           F         93.65         5.11           F         31.55         4.1           F         31.59         4.1           G         32.49         1.51           G         32.49         1.51           G         32.44         1.51           G         32.44         1.51           G         32.44         1.51           G         35.41         5.1           G         35.41         5.1           G         35.41         5.1           G         35.41         5.1           G         35.41         5.1</td><td>11-11 (5-6)           39         FT           MA         MA           MA         MA         MA         MA           MA         MA         MA         MA         MA           MA         MA         MA         MA         MA           MA         MA         MA         MA         MA         MA           MA         M</td><td>Rebounds           on on on ror           5         2           7         7           8         0           9         2           1         1           2         1           2         1           2         1           0         0           0         0           0         0           0         1           1         6           7         1           0         0           0         0           0         1           1         6           7         1           3         2           1         4           7         1           0         2           1         4           7         1           0         2           1         1           0         2           1         0           1         1           0         0</td><td>Fouls         TP         A           PF         PO         PO         A           4         1         1         4           2         1         1         4           1         6         220         1           1         2         2         1         4           1         0         2         1         4           2         1         4         0         2           1         2         0         0         0           1         1         0         0         0           19         13         85         1         4           2         2         0         0         0           19         13         85         1           5         8         16         25         0           2         1         2         0         1         1           2         1         2         1         2         1           2         1         0         0         1         1         1           1         1         0         0         0         1         1</td><td>No         ST         Block           0         2         2         0           0         1         2         0         0           0         1         2         0         0           0         1         2         0         0           8         3         2         0         1           0         0         0         0         0           0         0         0         0         0           1         0         0         0         0           0         0         0         0         0           0         0         0         0         0           0         0         0         0         0           0         0         0         0         0           0         0         0         0         0           1         0         0         0         0           1         0         0         0         0           1         0         0         0         0</td><td>A         +/-           14         12           14         12           14         12           14         12           14         12           14         12           14         12           14         12           14         12           14         12           12         14           12         14           NONE         -1           +/-         -20           -4         -9           -16         -13           -1         -1</td><td>141         FG%         11           3PT%         6           FT%         1           2nd FG%         16           3PT%         2           FT%         11           Dead Ball         3PT%           Shooting         14           FT%         11           Dead Ball         3PT%           Shooting         14           FT%         17           Ger G%         9           3PT%         2           FT%         17           Ger G%         9           3PT%         2           FT%         6           Ger G%         9           3PT%         2           FT%         10           Ger G%         9           3PT%         2           Ger G%         9           GOM FG%         22</td><td><ul> <li>S29 51.7%,<br/>-12 50.0%,<br/>-12 50.0%,<br/>-12 50.0%,<br/>-12 60.0%,<br/>-12 60.0%,<br/>-14 71.4%,<br/>-15 67.4%,<br/>-22 54.5%,<br/>-16 68.8%,<br/>IRebounds: 3, 1</li> <li>Bebounds: 4, 1</li> <li>Bebound</li></ul></td><td>Iowa - 79           Iowa - 79           23           Ben K           23           32           32           32           32           33           34           30           31           31           32           20           32           34           34           30           20           20           32           33           34</td></t<>   | em St 85           NO. Name           22 Oudus Wahab           24 Zach Hicks           1 Ace Baldwin Jr.           2 D'Marco Dunn           3 Nick Kern           4 Pull Johnson           5 Jameel Brown           14 Demetrius Lilleg           11 Leo O'Boyle           Feat           Soname           5 Mailk Reneau           21 Mackenzie Mgbako           1 Kele Ware           2 Gabe Cupps           32 Trey Galloway           4 Anthony Walker  | Record:           F0         F0           F1         9048         7.6           F3         9076         5.71           G         4000         8-1           G         27.42         4.56           G         27.41         1.44           17.49         2.5         1.650           G         27.13         0.0           0.51.11         0.0         5.11           F         93.65         5.11           F         31.55         4.1           F         31.59         4.1           G         32.49         1.51           G         32.49         1.51           G         32.44         1.51           G         32.44         1.51           G         32.44         1.51           G         35.41         5.1  | 11-11 (5-6)           39         FT           MA         MA           MA         MA         MA         MA           MA         MA         MA         MA         MA           MA         MA         MA         MA         MA           MA         MA         MA         MA         MA         MA           MA         M  | Rebounds           on on on ror           5         2           7         7           8         0           9         2           1         1           2         1           2         1           2         1           0         0           0         0           0         0           0         1           1         6           7         1           0         0           0         0           0         1           1         6           7         1           3         2           1         4           7         1           0         2           1         4           7         1           0         2           1         1           0         2           1         0           1         1           0         0  | Fouls         TP         A           PF         PO         PO         A           4         1         1         4           2         1         1         4           1         6         220         1           1         2         2         1         4           1         0         2         1         4           2         1         4         0         2           1         2         0         0         0           1         1         0         0         0           19         13         85         1         4           2         2         0         0         0           19         13         85         1           5         8         16         25         0           2         1         2         0         1         1           2         1         2         1         2         1           2         1         0         0         1         1         1           1         1         0         0         0         1         1   | No         ST         Block           0         2         2         0           0         1         2         0         0           0         1         2         0         0           0         1         2         0         0           8         3         2         0         1           0         0         0         0         0           0         0         0         0         0           1         0         0         0         0           0         0         0         0         0           0         0         0         0         0           0         0         0         0         0           0         0         0         0         0           0         0         0         0         0           1         0         0         0         0           1         0         0         0         0           1         0         0         0         0   | A         +/-           14         12           14         12           14         12           14         12           14         12           14         12           14         12           14         12           14         12           14         12           12         14           12         14           NONE         -1           +/-         -20           -4         -9           -16         -13           -1         -1 | 141         FG%         11           3PT%         6           FT%         1           2nd FG%         16           3PT%         2           FT%         11           Dead Ball         3PT%           Shooting         14           FT%         11           Dead Ball         3PT%           Shooting         14           FT%         17           Ger G%         9           3PT%         2           FT%         17           Ger G%         9           3PT%         2           FT%         6           Ger G%         9           3PT%         2           FT%         10           Ger G%         9           3PT%         2           Ger G%         9           GOM FG%         22  | <ul> <li>S29 51.7%,<br/>-12 50.0%,<br/>-12 50.0%,<br/>-12 50.0%,<br/>-12 60.0%,<br/>-12 60.0%,<br/>-14 71.4%,<br/>-15 67.4%,<br/>-22 54.5%,<br/>-16 68.8%,<br/>IRebounds: 3, 1</li> <li>Bebounds: 4, 1</li> <li>Bebound</li></ul>   | Iowa - 79           Iowa - 79           23           Ben K           23           32           32           32           32           33           34           30           31           31           32           20           32           34           34           30           20           20           32           33           34  |
| PSU         IND         Points from         PSU         IND         Points from         PSU         IND         Technical Fouls::NONE         Technical Fouls::NONE           Biggest lead         18 (2 <sup>nd</sup> 3:08) 11 (1 <sup>ed</sup> 5:15)         Points from         PSU         IND         Train 3         1   
   | em St 85           YO. Name           22         Qudus Wahab           24         Zach Hicks           1         Ace Baldwin Jr.           2         Diffusco Dunn           3         Nick Kern           4         Pudi Johnson           5         Jarfiel Brown           14         Demetrius Lilley           11         Leo O'Boyle           eam         Totals           odiana - 71         No. Name           5         Maik Reneau           21         Macker Mgbako           14         Keil Ware           2         Gabe Cupps           2         Trey Galloway           4         Anthony Walker  | Record:           F         30:48         7-E           F         30:48         7-E           F         30:48         7-E           F         30:48         7-E           G         27:42         4-E           G         27:42         4-E           G         27:44         4-E           G         27:44         4-E           O:511         0-1         0-1           F         32:36         6-1           F         31:54         1-1           C         37:24         8-1           G         35:41         1-1           O         1-1         1-3           O         1-1         1-1   
   | Hall - I           11-11 (5-6)           is         39           is         0.0           is         0.0           0.0         0.0           0.0         0.0           0.0         0.0           0.0         0.0           0.0         0.0           0.1         0.0           0.0         0.0           0.0         0.0           0.0         0.0           0.0         0.0           0.0         0.0           41 12:22 11:11           13-9 (5-6)           IMA MAA           0.0         0.1           0.0         0.1           0.0         0.1           0.0         0.1           0.0         0.1           0.0         0.1           0.0         0.1           2         0.0           0.0         0.0           0.0         0.0           0.0         0.0           0.0         0.0           0.0         0.0   | Rebounds         Rebounds           0 or or or or         0           2         5           3         2           1         1           2         1           2         3           4         1           2         3           4         1           0         0           0         0           0         0           0         0           0         0           0         0           0         0           0         0           0         0           0         0           0         0           0         0           0         0           1         4           7         1           0         0           1         0           1         0           1         0  
   | Fouls         TP         A           FF         FO         TP         A           4         1         14         1           2         1         4         2           1         6         22         1           1         2         1         1         6           2         1         4         2         2           1         0         0         0         0           2         1         4         2         1           1         0         0         0         0           10         13         85         1           5         8         16         3         2           1         5         25         0         2           1         1         12         2         0           1         1         1         2         0           1         0         0         0         0   
   | AS         TO         ST         Block           0         2         2         0         0           0         2         2         0         0           0         2         2         0         1           0         2         2         0         1           0         0         0         0         0           0         0         0         0         0           1         0         0         0         0           1         0         0         0         0           0         0         0         0         0           1         0         0         0         0           1         0         0         0         0           1         0         0         0         0           1         0         0         0         0           1         0         0         0         0           1         0         0         0         0           1         0         0         0         0           2         0         0         0         0 <td>A     +/-       )     14       )     14       )     14       )     14       )     14       )     14       )     14       )     14       )     14       )     14       )     14       )     14       )     14       )     5       )     6       )     -10       -13     -6</td> <td>141         FG%         12           3PT%         6         5           FT%         1         6           3PT%         6         6           FT%         1         7           GM FG%         33         77%           FT%         1         1           Dead Ball         97%         1           PT%         11         1           Dead Ball         97%         2           FT%         10         2           FT%         10         2           FT%         10         2           GM FG%         9         3           SPT%         2         FT%           GM FG%         2         3           SPT%         2         5</td> <td>S29         51.7%,<br/>12         50.0%,<br/>50.7%,<br/>525         64.0%,<br/>64.0%,<br/>10         60.0%,<br/>64.0%,<br/>514         7.4%,<br/>64.0%,<br/>64.0%,<br/>64.0%,<br/>64.0%,<br/>64.0%,<br/>64.0%,<br/>64.0%,<br/>64.0%,<br/>64.0%,<br/>64.0%,<br/>64.0%,<br/>64.0%,<br/>64.0%,<br/>64.0%,<br/>64.0%,<br/>64.0%,<br/>64.0%,<br/>64.0%,<br/>64.0%,<br/>64.0%,<br/>64.0%,<br/>64.0%,<br/>64.0%,<br/>64.0%,<br/>64.0%,<br/>64.0%,<br/>64.0%,<br/>64.0%,<br/>64.0%,<br/>64.0%,<br/>64.0%,<br/>64.0%,<br/>64.0%,<br/>64.0%,<br/>64.0%,<br/>64.0%,<br/>64.0%,<br/>64.0%,<br/>64.0%,<br/>64.0%,<br/>64.0%,<br/>64.0%,<br/>64.0%,<br/>64.0%,<br/>64.0%,<br/>64.0%,<br/>64.0%,<br/>64.0%,<br/>64.0%,<br/>64.0%,<br/>64.0%,<br/>64.0%,<br/>64.0%,<br/>64.0%,<br/>64.0%,<br/>64.0%,<br/>64.0%,<br/>64.0%,<br/>64.0%,<br/>64.0%,<br/>64.0%,<br/>64.0%,<br/>64.0%,<br/>64.0%,<br/>64.0%,<br/>64.0%,<br/>64.0%,<br/>64.0%,<br/>64.0%,<br/>64.0%,<br/>64.0%,<br/>64.0%,<br/>64.0%,<br/>64.0%,<br/>64.0%,<br/>64.0%,<br/>64.0%,<br/>64.0%,<br/>64.0%,<br/>64.0%,<br/>64.0%,<br/>64.0%,<br/>64.0%,<br/>64.0%,<br/>64.0%,<br/>64.0%,<br/>64.0%,<br/>64.0%,<br/>64.0%,<br/>64.0%,<br/>64.0%,<br/>64.0%,<br/>64.0%,<br/>64.0%,<br/>64.0%,<br/>64.0%,<br/>64.0%,<br/>64.0%,<br/>64.0%,<br/>64.0%,<br/>64.0%,<br/>64.0%,<br/>64.0%,<br/>64.0%,<br/>64.0%,<br/>64.0%,<br/>64.0%,<br/>64.0%,<br/>64.0%,<br/>64.0%,<br/>64.0%,<br/>64.0%,<br/>64.0%,<br/>64.0%,<br/>64.0%,<br/>64.0%,<br/>64.0%,<br/>64.0%,<br/>64.0%,<br/>64.0%,<br/>64.0%,<br/>64.0%,<br/>64.0%,<br/>64.0%,<br/>64.0%,<br/>64.0%,<br/>64.0%,<br/>64.0%,<br/>64.0%,<br/>64.0%,<br/>64.0%,<br/>64.0%,<br/>64.0%,<br/>64.0%,<br/>64.0%,<br/>64.0%,<br/>64.0%,<br/>64.0%,<br/>64.0%,<br/>64.0%,<br/>64.0%,<br/>64.0%,<br/>64.0%,<br/>64.0%,<br/>64.0%,<br/>64.0%,<br/>64.0%,<br/>64.0%,<br/>64.0%,<br/>64.0%,<br/>64.0%,<br/>64.0%,<br/>64.0%,<br/>64.0%,<br/>64.0%,<br/>64.0%,<br/>64.0%,<br/>64.0%,<br/>64.0%,<br/>64.0%,<br/>64.0%,<br/>64.0%,<br/>64.0%,<br/>64.0%,<br/>64.0%,<br/>64.0%,<br/>64.0%,<br/>64.0%,<br/>64.0%,<br/>64.0%,<br/>64.0%,<br/>64.0%,<br/>64.0%,<br/>64.0%,<br/>64.0%,<br/>64.0%,<br/>64.0%,<br/>64.0%,<br/>64.0%,<br/>64.0%,<br/>64.0%,<br/>64.0%,<br/>64.0%,<br/>64.0%,<br/>64.0%,<br/>64.0%,<br/>64.0%,<br/>64.0%,<br/>64.0%,<br/>64.0%,<br/>64.0%,<br/>64.0%,<br/>64.0%,<br/>64.0%,<br/>64.0%,<br/>64.0%,<br/>64.0%,<br/>64.0%,<br/>64.0%,<br/>64.0%,<br/>64.0%,<br/>64.0%,<br/>64.0%,<br/>64.0%,<br/>64.0%,<br/>64.0%,<br/>64.0%,<br/>64.0%,<br/>64.0%,<br/>64.0%,<br/>64.0%,<br/>64.0%,<br/>64.0%,<br/>64.0%,<br/>64.0%,<br/>64.0%,<br/>64.0%,<br/>64.0%,<br/>64.0%,<br/>64.0%,<br/>64.0%,<br/>64.0%,<br/>64.0%,<br/>64.0%,<br/>64.0%,<br/>64.0%,<br/>64.0%,<br/>64.0%,<br/>64.0%,<br/>64.0%,<br/>64.0%,<br/>64.0%,<br/>64.0%,<br/>64.0%,<br/>64.0%,<br/>64.0%,<br/>64.0%,<br/>64.0%,<br/>64.0%,<br/>64.0%,<br/>64.0%,<br/>64.0%,<br/>64.0%,<br/>64.0%,<br/>64.0%,<br/>64.0%,<br/>64.0%,<br/>64.0%,<br/>64.0%,<br/>64.0%,<br/>64.0%,<br/>64.0%,<br/>64.0%,<br/>64.0%,<br/>64.0%,<br/>64.0%,<br/>64.0%,<br/>64.0%,<br/>64.0%,<br/>64.0%,<br/>64.0%,<br/>64.0%,<br/>64.0%,<br/>64.0%,<br/>64.0%,<br/>64.0%,<br/>64</td> <td>Iowa - 79           NO. Name           23 Berk           32 Berk           32 Owen           4 Josh I           11 Toryi           20 Paylor           21 Dasor           22 Patricit           Totals           Penn St 68           20 Cudud           24 Zach I           1 Aceb B           2 DMar           3 Nick K</td> | A     +/-       )     14       )     14       )     14       )     14       )     14       )     14       )     14       )     14       )     14       )     14       )     14       )     14       )     14       )     5       )     6       )     -10       -13     -6   | 141         FG%         12           3PT%         6         5           FT%         1         6           3PT%         6         6           FT%         1         7           GM FG%         33         77%           FT%         1         1           Dead Ball         97%         1           PT%         11         1           Dead Ball         97%         2           FT%         10         2           FT%         10         2           FT%         10         2           GM FG%         9         3           SPT%         2         FT%           GM FG%         2         3           SPT%         2         5  | S29         51.7%,<br>12         50.0%,<br>50.7%,<br>525         64.0%,<br>64.0%,<br>10         60.0%,<br>64.0%,<br>514        
7.4%,<br>64.0%,<br>64.0%,<br>64.0%,<br>64.0%,<br>64.0%,<br>64.0%,<br>64.0%,<br>64.0%,<br>64.0%,<br>64.0%,<br>64.0%,<br>64.0%,<br>64.0%,<br>64.0%,<br>64.0%,<br>64.0%,<br>64.0%,<br>64.0%,<br>64.0%,<br>64.0%,<br>64.0%,<br>64.0%,<br>64.0%,<br>64.0%,<br>64.0%,<br>64.0%,<br>64.0%,<br>64.0%,<br>64.0%,<br>64.0%,<br>64.0%,<br>64.0%,<br>64.0%,<br>64.0%,<br>64.0%,<br>64.0%,<br>64.0%,<br>64.0%,<br>64.0%,<br>64.0%,<br>64.0%,<br>64.0%,<br>64.0%,<br>64.0%,<br>64.0%,<br>64.0%,<br>64.0%,<br>64.0%,<br>64.0%,<br>64.0%,<br>64.0%,<br>64.0%,<br>64.0%,<br>64.0%,<br>64.0%,<br>64.0%,<br>64.0%,<br>64.0%,<br>64.0%,<br>64.0%,<br>64.0%,<br>64.0%,<br>64.0%,<br>64.0%,<br>64.0%,<br>64.0%,<br>64.0%,<br>64.0%,<br>64.0%,<br>64.0%,<br>64.0%,<br>64.0%,<br>64.0%,<br>64.0%,<br>64.0%,<br>64.0%,<br>64.0%,<br>64.0%,<br>64.0%,<br>64.0%,<br>64.0%,<br>64.0%,<br>64.0%,<br>64.0%,<br>64.0%,<br>64.0%,<br>64.0%,<br>64.0%,<br>64.0%,<br>64.0%,<br>64.0%,<br>64.0%,<br>64.0%,<br>64.0%,<br>64.0%,<br>64.0%,<br>64.0%,<br>64.0%,<br>64.0%,<br>64.0%,<br>64.0%,<br>64.0%,<br>64.0%,<br>64.0%,<br>64.0%,<br>64.0%,<br>64.0%,<br>64.0%,<br>64.0%,<br>64.0%,<br>64.0%,<br>64.0%,<br>64.0%,<br>64.0%,<br>64.0%,<br>64.0%,<br>64.0%,<br>64.0%,<br>64.0%,<br>64.0%,<br>64.0%,<br>64.0%,<br>64.0%,<br>64.0%,<br>64.0%,<br>64.0%,<br>64.0%,<br>64.0%,<br>64.0%,<br>64.0%,<br>64.0%,<br>64.0%,<br>64.0%,<br>64.0%,<br>64.0%,<br>64.0%,<br>64.0%,<br>64.0%,<br>64.0%,<br>64.0%,<br>64.0%,<br>64.0%,<br>64.0%,<br>64.0%,<br>64.0%,<br>64.0%,<br>64.0%,<br>64.0%,<br>64.0%,<br>64.0%,<br>64.0%,<br>64.0%,<br>64.0%,<br>64.0%,<br>64.0%,<br>64.0%,<br>64.0%,<br>64.0%,<br>64.0%,<br>64.0%,<br>64.0%,<br>64.0%,<br>64.0%,<br>64.0%,<br>64.0%,<br>64.0%,<br>64.0%,<br>64.0%,<br>64.0%,<br>64.0%,<br>64.0%,<br>64.0%,<br>64.0%,<br>64.0%,<br>64.0%,<br>64.0%,<br>64.0%,<br>64.0%,<br>64.0%,<br>64.0%,<br>64.0%,<br>64.0%,<br>64.0%,<br>64.0%,<br>64.0%,<br>64.0%,<br>64.0%,<br>64.0%,<br>64.0%,<br>64.0%,<br>64.0%,<br>64.0%,<br>64.0%,<br>64.0%,<br>64.0%,<br>64.0%,<br>64.0%,<br>64.0%,<br>64.0%,<br>64.0%,<br>64.0%,<br>64.0%,<br>64.0%,<br>64.0%,<br>64.0%,<br>64.0%,<br>64.0%,<br>64.0%,<br>64.0%,<br>64.0%,<br>64.0%,<br>64.0%,<br>64.0%,<br>64.0%,<br>64.0%,<br>64.0%,<br>64.0%,<br>64.0%,<br>64.0%,<br>64.0%,<br>64.0%,<br>64.0%,<br>64.0%,<br>64.0%,<br>64.0%,<br>64.0%,<br>64.0%,<br>64.0%,<br>64.0%,<br>64.0%,<br>64.0%,<br>64.0%,<br>64.0%,<br>64.0%,<br>64.0%,<br>64.0%,<br>64.0%,<br>64.0%,<br>64.0%,<br>64.0%,<br>64.0%,<br>64.0%,<br>64.0%,<br>64.0%,<br>64.0%,<br>64.0%,<br>64.0%,<br>64.0%,<br>64.0%,<br>64.0%,<br>64.0%,<br>64.0%,<br>64.0%,<br>64.0%,<br>64.0%,<br>64.0%,<br>64.0%,<br>64.0%,<br>64.0%,<br>64.0%,<br>64.0%,<br>64.0%,<br>64.0%,<br>64.0%,<br>64.0%,<br>64.0%,<br>64 | Iowa - 79           NO. Name           23 Berk           32 Berk           32 Owen           4 Josh I           11 Toryi           20 Paylor           21 Dasor           22 Patricit           Totals           Penn St 68           20 Cudud           24 Zach I           1 Aceb B           2 DMar           3 Nick K   |
PSU         IND         PSU         IND         PSU         IND         Int         Technical Fouls::NONE         Tit         Team           Biggest lead         18 (2 <sup>nd</sup> 3.06)         11 (1 <sup>sd</sup> 5.15)         Points from         PSU         IND         Ist         2nd         Totals         Totals           Baset Scoring Run (10(2 <sup>nd</sup> 14.23)         8(1 <sup>st</sup> 13.06)         1         Paint         34         40         Psuint         34         85         Biggest	em 8t - 85           NO. Name           22 Oudus Wahab           24 Zach Hicks           1 Ace Baldwin Jr.           2 Difface Dunn           3 Nick Kein           4 Purt Johnson           5 Jameel Brown           14 Demetrius Lilleg           11 Leo O'Boyle           Feam           Totals           Makenzie Mgbako           1 Keife Ware           2 Gabe Cupps           22 Trey Galloway           4 Anthory Walker           3 Anthory Leal           11 CJ Qunn	Record:           F         30:48         7-E           F         30:48         7-E           F         30:48         7-E           F         30:48         7-E           G         27:42         4-E           G         27:42         4-E           G         27:44         4-E           G         27:44         4-E           O:511         0-1         0-1           F         32:36         6-1           F         31:54         1-1           C         37:24         8-1           G         35:41         1-1           O         1-1         1-3           O         1-1         1-1	Hall - I           11-11 (5-6)           is         39           is         0.0           is         0.0           0.0         0.0           0.0         0.0           0.0         0.0           0.0         0.0           0.0         0.0           0.1         0.0           0.0         0.0           0.0         0.0           0.0         0.0           0.0         0.0           0.0         0.0           41 12:22 11:11           13-9 (5-6)           IMA MAA           0.0         0.1           0.0         0.1           0.0         0.1           0.0         0.1           0.0         0.1           0.0         0.1           0.0         0.1           2         0.0           0.0         0.0           0.0         0.0           0.0         0.0           0.0         0.0           0.0         0.0	Rebounds         Rebounds           0 no pr tor         0           2         2         7           2         2         7           4         1         2           2         1         2           2         1         2           2         1         2           0         0         0           0         0         0           0         0         0           0         0         0           0         0         0           0         0         0           0         0         0           0         0         0           0         0         0           0         0         0           0         0         0           0         0         0           0         2         2           1         0         2           1         0         1	Fouls         TP         A           PF         FO         A           4         1         14           2         19         1         6           2         19         1         6         22           1         2         10         4         1           1         2         10         4         1         1           2         1         4         2         1         1         1           1         2         1	No.         ST         Block           0         2         2         0           0         1         2         0         0           0         1         2         0         0           0         1         2         0         0           0         1         2         0         0           0         0         0         0         0           0         0         0         0         0           0         0         0         0         0           1         0         0         0         0           1         0         0         0         0           1         0         0         0         0           1         0         0         0         0           1         0         0         0         0           1         0         1         0         0         0           1         0         0         0         0         0           1         0         0         0         0         0           1         0         0         0         0<	A     +/-       )     14       )     14       )     14       )     14       )     14       )     14       )     14       )     14       )     14       )     14       )     14       )     14       )     14       )     5       )     6       )     -10       -13     -6	141         FG%         11           3PT%         6           FT%         11           2 <sup>nd</sup> FG%         16           SPT%         5           SPT%         11           Dead Ball         3PT%           SPT%         12           FT%         11           Dead Ball         3PT%           2nd FG%         16           2nd FG%         16           SPT%         2           SPT%         2           SPT%         2           SPT%         2           SPT%         5           SPT%         5           FT%         10           GM FG%         23           3PT%         2           FT%         17	2-29 51.7%, 1-2 50.0%, 1-2 50%, 1-2 50%, 1-3 50%, 1-4 7.14%, 1-54 57.4%, 1-54 57.4%, 1-54 57.4%, 1-6 68.8%, 1-16 68.8%, 1-16 58.8%, 1-10 20.0%, 1-12 83.3%, 1-12 83.3%, 1-19 84.2%, 1-19 84.2%, 1-10 84.2\%, 1-10 84.2\%, 1-10 84.2\%, 1-10 84.2\%, 1-10 84.2\%, 1-10 84.2\%, 1-10 84.2\%, 1-10 84.2\%, 1-10 84.2\%, 1-10 84.2\%, 1-1	Iowa - 79           Iowa - 79           NO. Name           23 Ben K           23 Ben K           23 Ben K           24 Josh I           11 Torry           20 Paylo           20 Paylo           20 Paylo           20 Paylo           21 Dasos           22 Patric           13 Ladji           2 Brock           2 Partic           7 Team           Totals           Penn SL - 88           20 Charlon           24 Zachi           1 Ace B           2 DMAR           2 DMAR           3 Nick K
PSU         IND         Points from         PSU         IND         Period by Period Scoring         Team         Team           Biggest lead         16 (2 <sup>nd</sup> 3.06) (11 (1 <sup>d</sup> 5.15))         Turnovers         77         13         10         Totals         Totals           Best Scoring Run (0(2 <sup>nd</sup> 14.23) 8(1 <sup>st</sup> 13.08)         Paint         34         40         PSU         37         48         85           Imme STed         0         Fast Breeks         2         9         IND         41         30         71	em St 85           VO. Name           22 Oudus Wahab           24 Zach Hicks           1 Ace Baldwin Jr.           2 DMarco Dunn           3 Nick Kern           4 Pufl Johnson           5 Jameel Brown           14 Demetrius Lilley           11 Leo O'Boyle           Feam           Totals           Vol. Name           5 Maik Reneau           21 Mackenzie Mgbako           1 Kefel Ware           2 Gabe Cupps           32 Trey Galloway           4 Anthony Valker           3 Anthony Leal           11 GJ Gunn           Feam	Record:           F         6048         7.6           G         7.6         9.048         7.6           G         7.048         7.6         9.016           G         2.742         4.5         6           G         2.742         4.5         6           G         2.742         4.5         6           G         2.742         4.5         6           0.713         0.6         0.511         0.1           0.511         0.41         1.749         2.3           F         3.253         6.1         F           G         3.154         5.1         0.2           G         3.249         4.1         0.2           G         3.241         5.1         0.2           G         3.241         5.1         0.516           0.516         0.516         0.4         0.516           1.344         0.516         0.2         1.031         1.2	Symbol         Symbol<	Rebounds         Rebounds           0 rd par tor         0 rd           2         2         5           2         2         5           2         2         5           2         1         1           2         1         2           2         1         1           2         1         3           4         7         15           0         0         0           0         0         0           0         0         0           0         0         0           0         0         0           0         0         0           0         0         0           0         0         0           0         0         0           0         0         0           0         2         2           1         0         1           0         0         0           0         0         0           0         0         1           1         1         1	Fouls         TP         A           PF         FO         TP         A           4         1         14         1           2         1         4         2           1         6         22         1           1         2         2         1         4           2         1         4         2         2           1         0         0         2         1         4           2         1         4         2         1         4           2         1         0         0         2         1         4           2         1         4         2         2         1         4         2           2         1         4         2         1         4         2         1         4         2         1         1         3         1 <td< td=""><td>NS         TO         ST         Block           0         2         2         0         0           0         1         2         0         0           0         1         2         0         0           0         1         2         0         0           0         0         0         0         0           0         0         0         0         0           1         0         0         0         0           1         0         0         0         0           1         0         0         0         0         0           5         TO         ST         Blocks         8         3           3         1         0         0         0         0         0           3         0         1         0         0         0         0         0           3         1         0         0         0         0         0         0         0           1         2         0         0         0         0         0         0         0           2         0</td><td>A         +/-           A         +/-           A         +/-           A         14           D         6           B         -0           -1         -1           -6         -1</td><td>141         FG%         11           3PT%         6           FT%         11           2<sup>nd</sup> FG%         16           SPT%         5           SPT%         11           Dead Ball         3PT%           SPT%         12           FT%         11           Dead Ball         3PT%           2nd FG%         16           2nd FG%         16           SPT%         2           SPT%         2           SPT%         2           SPT%         2           SPT%         5           SPT%         5           FT%         10           GM FG%         23           3PT%         2           FT%         17</td><td>2-29 51.7%, 1-2 50.0%, 1-2 50%, 1-2 50%, 1-3 50%, 1-4 7.14%, 1-54 57.4%, 1-54 57.4%, 1-54 57.4%, 1-6 68.8%, 1-16 68.8%, 1-16 58.8%, 1-10 20.0%, 1-12 83.3%, 1-12 83.3%, 1-19 84.2%, 1-19 84.2%, 1-10 84.2\%, 1-10 84.2\%, 1-10 84.2\%, 1-10 84.2\%, 1-10 84.2\%, 1-10 84.2\%, 1-10 84.2\%, 1-10 84.2\%, 1-10 84.2\%, 1-10 84.2\%, 1-1</td><td>Feb. 8,           Iowa - 79           NO. Name           23 Ber K           32 Owen           4 Josh I           11 Toryi           20 Paylo           21 Jacki II           13 Ladji II           24 Pryce           Team           Totals           Pen SL - 60           20 Owld           22 Owld           23 Nick K           3 Nick K           40 Deme           20 Owld           3 Nick K           40 Deme           20 Diff           3 Nick K</td></td<>	NS         TO         ST         Block           0         2         2         0         0           0         1         2         0         0           0         1         2         0         0           0         1         2         0         0           0         0         0         0         0           0         0         0         0         0           1         0         0         0         0           1         0         0         0         0           1         0         0         0         0         0           5         TO         ST         Blocks         8         3           3         1         0         0         0         0         0           3         0         1         0         0         0         0         0           3         1         0         0         0         0         0         0         0           1         2         0         0         0         0         0         0         0           2         0	A         +/-           A         +/-           A         +/-           A         14           D         6           B         -0           -1         -1           -6         -1	141         FG%         11           3PT%         6           FT%         11           2 <sup>nd</sup> FG%         16           SPT%         5           SPT%         11           Dead Ball         3PT%           SPT%         12           FT%         11           Dead Ball         3PT%           2nd FG%         16           2nd FG%         16           SPT%         2           SPT%         2           SPT%         2           SPT%         2           SPT%         5           SPT%         5           FT%         10           GM FG%         23           3PT%         2           FT%         17	2-29 51.7%, 1-2 50.0%, 1-2 50%, 1-2 50%, 1-3 50%, 1-4 7.14%, 1-54 57.4%, 1-54 57.4%, 1-54 57.4%, 1-6 68.8%, 1-16 68.8%, 1-16 58.8%, 1-10 20.0%, 1-12 83.3%, 1-12 83.3%, 1-19 84.2%, 1-19 84.2%, 1-10 84.2\%, 1-10 84.2\%, 1-10 84.2\%, 1-10 84.2\%, 1-10 84.2\%, 1-10 84.2\%, 1-10 84.2\%, 1-10 84.2\%, 1-10 84.2\%, 1-10 84.2\%, 1-1	Feb. 8,           Iowa - 79           NO. Name           23 Ber K           32 Owen           4 Josh I           11 Toryi           20 Paylo           21 Jacki II           13 Ladji II           24 Pryce           Team           Totals           Pen SL - 60           20 Owld           22 Owld           23 Nick K           3 Nick K           40 Deme           20 Owld           3 Nick K           40 Deme           20 Diff           3 Nick K
Biggest lead         118 (2 <sup>nd</sup> 3.06) [11 (1 <sup>d</sup> 5.15)]         Turnovers         17         13         1st         2nd         TOT           Best Scoring Run (10(2 <sup>nd</sup> 1.423))         8(1 <sup>st</sup> 1.50)         Turnovers         14         40         PSU         37         48         85           Immes Tied         0         Fast Breaks         2         9         IND         41         30         71           Bench         18         3         Honch         15         37         41         30         71	em St 85           VO. Name           22 Oudus Wahab           24 Zach Hicks           1 Ace Baldwin Jr.           2 DMarco Dunn           3 Nick Kern           4 Pufl Johnson           5 Jameel Brown           14 Demetrius Lilley           11 Leo O'Boyle           Feam           Totals           Vol. Name           5 Maik Reneau           21 Mackenzie Mgbako           1 Kefel Ware           2 Gabe Cupps           32 Trey Galloway           4 Anthony Valker           3 Anthony Leal           11 GJ Gunn           Feam	Record:           F         6048         7.6           G         7.6         9.048         7.6           G         7.048         7.6         9.016           G         2.742         4.5         6           G         2.742         4.5         6           G         2.742         4.5         6           G         2.742         4.5         6           0.713         0.6         0.511         0.1           0.511         0.41         1.749         2.3           F         3.253         6.1         F           G         3.154         5.1         0.2           G         3.249         4.1         0.2           G         3.241         5.1         0.2           G         3.241         5.1         0.516           0.516         0.516         0.4         0.516           1.344         0.516         0.2         1.031         1.2	Symbol         Symbol<	Rebounds         Rebounds           0 rd par tor         0 rd           2         2         5           2         2         5           2         2         5           2         1         1           2         1         2           2         1         1           2         1         3           4         7         15           0         0         0           0         0         0           0         0         0           0         0         0           0         0         0           0         0         0           0         0         0           0         0         0           0         0         0           0         0         0           0         2         2           1         0         1           0         0         0           0         0         0           0         0         1           1         1         1	Fouls         TP         A           FF         FO         A           4         1         14         1           2         1         14         1           1         2         19         1           1         2         19         1           1         2         10         4           4         0         2         1           2         1         4         0           2         1         4         0           2         1         4         0           2         1         4         0           2         1         4         0           2         1         4         0           1         0         0         0           0         2         0         1           1         1         1         1         1           1         1         1         1         1           1         1         1         1         1           1         1         1         1         1           1         1         1         1         <	AS         TO         ST         Block           0         2         2         0         0           0         2         2         0         0           0         2         2         0         0           0         2         2         0         1           0         0         0         0         0           1         0         0         0         0           1         0         0         0         0           1         0         0         0         0           2         1         0         0         0           2         1         0         1         0           2         1         0         0         0           3         1         0         0         0           2         0         0         0         0           2         0         0         0         0           2         0         0         0         0           2         0         0         0         0           2         0         0         0         0	A         +/-           A         14           12         14           12         5           6         8           0         -1           -1         -1           -20         -1           -14         -20           -16         -1           -1         -6           -13         -1           -6         -1	141         FG%         11           3PT%         6           FT%         11           2 <sup>nd</sup> FG%         16           SPT%         5           SPT%         11           Dead Ball         3PT%           SPT%         12           FT%         11           Dead Ball         3PT%           2nd FG%         16           2nd FG%         16           SPT%         2           SPT%         2           SPT%         5           SPT%         5           SPT%         5           SPT%         5           FT%         10	2-29 51.7%, 1-2 50.0%, 1-2 50%, 1-2 50%, 1-3 50%, 1-4 7.14%, 1-54 57.4%, 1-54 57.4%, 1-54 57.4%, 1-6 68.8%, 1-16 68.8%, 1-16 58.8%, 1-10 20.0%, 1-12 83.3%, 1-12 83.3%, 1-19 84.2%, 1-19 84.2%, 1-10 84.2\%, 1-10 84.2\%, 1-10 84.2\%, 1-10 84.2\%, 1-10 84.2\%, 1-10 84.2\%, 1-10 84.2\%, 1-10 84.2\%, 1-10 84.2\%, 1-10 84.2\%, 1-1	Iowa - 79           NO. Name           23 Ben K           32 Owen           4 Joshi           11 Tony           20 Paylo           20 Paylo           21 Joshi           13 Jadji           2 Proto           2 Parkov           Totals           Penn SL - 80           NO. Name           22 Oudu           24 Zachi           1 Acce B           2 Okding           2 John           14 Deme           3 Nick H           14 Deme           14 Deme           11 Leo O
Bast Scoring Run         10(2 <sup>2d</sup> 14:23)         8(1 <sup>st</sup> 13:08)         Paint         24         40           Paint         34         40         PSU         37         48         85           imes Tied         0         Fast Breaks         2         9         100         11         100           imes Tied         0         Bench         18         3         7         48         85           Imes Tied         0         Bench         18         3         71         100         100	em St 85           NO. Name           22 Qudus Wahab           24 Zach Hicks           1 Ace Baldwin Jr.           2 D'Marco Dunn           3 Nick Kern           4 Pufl Johnson           5 Jameel Brown           14 Demetrius Lilleg           11 Leo O'Boyle           Feam           Fotals           Makenzie Mgbako           1 Kefe Reneau           21 Mackenzie Mgbako           1 Kelel Ware           2 Gabe Cupps           32 Trey Galloway           4 Anthony Valer           3 Anthony Leal           11 CJ Gun           Fean           Fean	Record:           Reg         FG           Min         #           F         90:48         7.8           F         90:48         7.8           F         90:46         5.7           G         27:42         4.5           G         27:42         4.5           Q         27:42         4.5           Q         27:42         4.5           Q         27:41         1.4           17:49         2.5         1.5           Q         31:5         31:5           F         32:36         1.5           Q         32:49         1.4           G         32:43         1.5           Q         32:43         1.5           Q         32:44         1.5           Q         32:43         1.5           Q         32:44         1.5           Q         32:44         1.5           Q         32:44         1.5           Q         32:44         1.5           Q         35:41         5.1           Q         35:41         5.1           Q         35:41	Hall - I           11-11 (5-6)           13-7           13-8           14           15           14           15           14           15           14           15           13-13           13           13           14           15           14           12-22           11-1           13-9 (5-6)           14           12-22           11-2           13-9 (5-6)           2           12-2           13-9 (5-6)           12-2           12-2           13-9 (5-6)           2           12-2           12-2           12-2           12-2           12-2           12-2           12-2           12-2           13-2           12-3           12-3           13-3           12-3           12-3           12-3           12-3           12-3           12-4	Rebounds on on rot         Rebounds on on rot           2         5         7           2         2         5         7           3         1         1         2         2           1         1         2         3         5           3         3         4         3         0         0         0           0         0         0         0         0         0         1         1           0         0         0         0         0         1	Fouls         TP         A           FF         FO         A           4         1         14         1           2         1         14         1           1         2         19         1           1         2         19         1           1         2         14         2           2         1         4         2           2         1         4         2           2         1         4         2           2         1         4         2           2         1         4         2           1         0         0         0           2         1         4         2           2         1         4         2           2         1         4         2           2         1         1         0           0         0         0         0           1         1         1         1           1         1         1         1           1         1         1         1           1         1         1	AS         TO         ST         Block Bs         Bs         <	A         +/-           A         14           12         14           12         5           6         8           0         -1           -1         -1           -20         -1           -14         -20           -16         -1           -1         -6           -13         -1           -6         -1	141         FG%         11           3PT%         6           FT%         11           2 <sup>nd</sup> FG%         16           SPT%         5           SPT%         11           Dead Ball         3PT%           SPT%         12           FT%         11           Dead Ball         3PT%           2nd FG%         16           2nd FG%         16           SPT%         2           SPT%         2           SPT%         5           SPT%         5           SPT%         5           SPT%         5           FT%         10	2-29 51.7%, 1-2 50.0%, 1-2 50%, 1-2 50%, 1-3 50%, 1-4 7.14%, 1-54 57.4%, 1-54 57.4%, 1-54 57.4%, 1-6 68.8%, 1-16 68.8%, 1-16 58.8%, 1-10 20.0%, 1-12 83.3%, 1-12 83.3%, 1-19 84.2%, 1-19 84.2%, 1-10 84.2\%, 1-10 84.2\%, 1-10 84.2\%, 1-10 84.2\%, 1-10 84.2\%, 1-10 84.2\%, 1-10 84.2\%, 1-10 84.2\%, 1-10 84.2\%, 1-10 84.2\%, 1-1	Feb. 8,           Iowa - 79           NO. Name           23 Benk K.           4 Josh I.           11 Tony I.           20 Partoic           13 Ladji E.           29 Partoic           13 Ladji E.           29 Partoic           13 Ladji E.           29 Partoic           13 Ladji E.           24 Pryce           Team           Nick K.           20 Varia           20 Oudus           24 Zach I.           1 Ace B.           2 DMara           3 Nick K.           10 Peremente           11 Ace D.           12 Partoine           13 Ladji E.
Lead Changes         1         Second Chance         13         14         PSU         37         48         85           Filmes Tied         0         Fast Breaks         2         9         IND         41         30         71           Bigger         Bench         18         3         IND         41         30         71	em St 85           VO. Name           22 Oudus Wahab           24 Zach Hicks           1         Ace Baddwin Jr.           2         Dudus Wahab           24 Zach Hicks           1         Ace Baddwin Jr.           2         Dudus Wahab           24 Zach Hicks           1         Ace Baddwin Jr.           2         DMarco Dunn           3< Nick Kern	Record:           F         9048         7.6           9048         7.6         9048         7.6           90216         5.11         6.10         8.14           17.59         2.6         2.74         1.4           0.749         2.6         0.713         0.6           0.511         0.713         0.6         0.511         0.1           F         3.236         6.1         F         3.152           F         3.236         6.1         F         3.152           C         3.724         8.1         6.3         5.15         5.15           G         3.241         5.1         5.15	y Hall - I           11-11 (5-6)           3P           FT           MA	Rebounds           on on on ror           5         2           7         5           8         1           2         7           1         2           2         1           2         1           2         1           0         0           0         0           0         0           0         0           0         0           0         0           0         0           0         0           0         1           1         4           7         14           5         1           4         7           1         0           1         1           1         1           1         1           1         1           1         1           1         1           1         1           1         1           1         1           1         1	Fouls         TP         A           PF         P0         P         A           4         1         1         4           2         1         1         4           1         6         22         1           1         6         22         1           1         2         1         4           2         1         2         1           1         0         0         2           2         1         14         1           1         0         0         1           1         1         1         1           0         0         1         1           2         3         13         1           1         1         0         0         1           1         1         1         1         1           0         0         1         1         1           1         1         1         1         1           1         1         1         1         1           1         1         1         1         1           1 <t< td=""><td>No.         ST         Block           0         2         2         0           0         1         2         0         0           0         1         2         0         0           0         1         2         0         0           8         3         2         0         1           0         0         0         0         0           0         0         0         0         0           1         0         0         0         0           1         0         0         0         0           1         0         0         0         0           2         1         0         0         0           2         1         0         1         0           1         0         0         0         0           1         1         0         0         0           2         0         0         0         0           2         0         0         0         0           2         0         0         0         0           2         0&lt;</td><td>A         +/-           A         14           12         14           12         5           6         8           0         -1           -1         -1           -20         -1           -14         -20           -16         -1           -1         -6           -13         -1           -6         -1</td><td>141         FG%         11           3PT%         6           FT%         11           2<sup>nd</sup> FG%         16           SPT%         5           SPT%         11           Dead Ball         3PT%           SPT%         12           FT%         11           Dead Ball         3PT%           2nd FG%         16           2nd FG%         16           SPT%         2           SPT%         2           SPT%         5           SPT%         5           SPT%         5           SPT%         5           FT%         10</td><td>2-29 51.7%, 1-2 50.0%, 1-2 50%, 1-2 50%, 1-3 50%, 1-4 7.14%, 1-54 57.4%, 1-54 57.4%, 1-54 57.4%, 1-6 68.8%, 1-16 68.8%, 1-16 58.8%, 1-10 20.0%, 1-12 83.3%, 1-12 83.3%, 1-19 84.2%, 1-19 84.2%, 1-10 84.2\%, 1-10 84.2\%, 1-10 84.2\%, 1-10 84.2\%, 1-10 84.2\%, 1-10 84.2\%, 1-10 84.2\%, 1-10 84.2\%, 1-10 84.2\%, 1-10 84.2\%, 1-1</td><td>Feb. 8,           Iowa - 79           NO. Name           23 Ben K           32 Owen           4 Josh I           11 Tonyi           20 Paylo           20 Paylo           21 Josh I           11 Tonyi           20 Paylo           21 Josh I           12 Paylo           22 Patrici           23 Ben K           24 Zach I           1 Acc B           20 Cadus           24 Zach I           1 Acc B           20 Karayo           14 Deme           5 Jameet           11 Leo O</td></t<>	No.         ST         Block           0         2         2         0           0         1         2         0         0           0         1         2         0         0           0         1         2         0         0           8         3         2         0         1           0         0         0         0         0           0         0         0         0         0           1         0         0         0         0           1         0         0         0         0           1         0         0         0         0           2         1         0         0         0           2         1         0         1         0           1         0         0         0         0           1         1         0         0         0           2         0         0         0         0           2         0         0         0         0           2         0         0         0         0           2         0<	A         +/-           A         14           12         14           12         5           6         8           0         -1           -1         -1           -20         -1           -14         -20           -16         -1           -1         -6           -13         -1           -6         -1	141         FG%         11           3PT%         6           FT%         11           2 <sup>nd</sup> FG%         16           SPT%         5           SPT%         11           Dead Ball         3PT%           SPT%         12           FT%         11           Dead Ball         3PT%           2nd FG%         16           2nd FG%         16           SPT%         2           SPT%         2           SPT%         5           SPT%         5           SPT%         5           SPT%         5           FT%         10	2-29 51.7%, 1-2 50.0%, 1-2 50%, 1-2 50%, 1-3 50%, 1-4 7.14%, 1-54 57.4%, 1-54 57.4%, 1-54 57.4%, 1-6 68.8%, 1-16 68.8%, 1-16 58.8%, 1-10 20.0%, 1-12 83.3%, 1-12 83.3%, 1-19 84.2%, 1-19 84.2%, 1-10 84.2\%, 1-10 84.2\%, 1-10 84.2\%, 1-10 84.2\%, 1-10 84.2\%, 1-10 84.2\%, 1-10 84.2\%, 1-10 84.2\%, 1-10 84.2\%, 1-10 84.2\%, 1-1	Feb. 8,           Iowa - 79           NO. Name           23 Ben K           32 Owen           4 Josh I           11 Tonyi           20 Paylo           20 Paylo           21 Josh I           11 Tonyi           20 Paylo           21 Josh I           12 Paylo           22 Patrici           23 Ben K           24 Zach I           1 Acc B           20 Cadus           24 Zach I           1 Acc B           20 Karayo           14 Deme           5 Jameet           11 Leo O
Fines Tied         0         Fast Breaks         2         9         IND         41         30         71           Fine with Lead         16:50         21:14         Bench         18         3         IND         41         30         71         Best S	enn St 85           NO. Name           22         Oudus Wahab           24         Zach Hicks           25         Jameel Brown           34         Demetrius Lilley           11         Loc O'Boyle           Geam         Totals           State Brown         1           14         Marke Reneau           21         Mackenzie Mgbako           1         Kelei Ware           2         Gabe Cupps           23         Trey Galloway           4         Anthony Valker           3         Anthony Leal           11< GJ Gunn	Record:           F         30:48         7-E           F         30:48         7-E           F         30:48         7-E           F         30:48         7-E           G         27:42         4-S           G         27:42         4-S           G         27:44         4-S           G         27:44         4-S           G         24:11         1-49           T-540         4-S         6-17           F         32:36         6-17           F         32:36         6-17           F         32:36         6-17           F         32:36         6-17           G         32:49         1-2           G </td <td>y Hall - I 11-11 (5-6) → 3P FT → MA Ab 7 → 10 00 000 0 4-8 5-5 → 00 000 0 4-8 5-5 → 00 000 0 4-8 5-5 → 00 000 0 4-8 5-5 → 00 000 0 4-0 000 0 4-1 1-1 0 4-1 000 0 4-1 1-1 0 4-1 0 4-1 1-1 0 4-1 1-1 0 4-1 0 4-1</td> <td>Rebounds         Rebounds           0 ro         0 ro           2         5           5         2           7         2           8         1           2         1           2         3           4         1           2         1           2         1           2         1           2         1           2         1           0         0           0         0           0         0           0         0           0         0           0         0           0         0           0         0           1         1           1         1           1         1           1         1           1         1           1         1           1         1           1         1           1         1           1         1           1         1           1         1           1         1           1</td> <td>Per         Por         P         A           4         1         14         1         12         19         1           4         1         16         22         1         4         2         2         1         4         2         2         1         4         0         2         1         1         0         0         1         1         1         1         0         0         1</td> <td>No.         ST         Block           0         2         2         0           0         1         2         0         0           0         1         2         0         0           0         1         2         0         0           8         3         2         0         1           0         0         0         0         0           0         0         0         0         0           1         0         0         0         0           1         0         0         0         0           1         0         0         0         0           2         1         0         0         0           2         1         0         1         0           1         0         0         0         0           1         1         0         0         0           2         0         0         0         0           2         0         0         0         0           2         0         0         0         0           2         0&lt;</td> <td>A         +/-           A         14           12         14           12         5           6         8           0         -1           -1         -1           -20         -1           -14         -20           -16         -1           -1         -6           -13         -1           -6         -1</td> <td>141         FG%         11           3PT%         6           FT%         11           2<sup>nd</sup> FG%         16           SPT%         5           SPT%         11           Dead Ball         3PT%           SPT%         12           FT%         11           Dead Ball         3PT%           2nd FG%         16           2nd FG%         16           SPT%         2           SPT%         2           SPT%         5           SPT%         5           SPT%         5           SPT%         5           FT%         10</td> <td>2-29 51.7%, 1-2 50.0%, 1-2 50%, 1-2 50%, 1-3 50%, 1-4 7.14%, 1-54 57.4%, 1-54 57.4%, 1-54 57.4%, 1-6 68.8%, 1-16 68.8%, 1-16 58.8%, 1-10 20.0%, 1-12 83.3%, 1-12 83.3%, 1-19 84.2%, 1-19 84.2%, 1-10 84.2\%, 1-10 84.2\%, 1-10 84.2\%, 1-10 84.2\%, 1-10 84.2\%, 1-10 84.2\%, 1-10 84.2\%, 1-10 84.2\%, 1-1</td> <td>Feb. 8,           Iowa - 79           NO. Name           23 Benk K           4 Josh H           11 Toryi           20 Paytor           20 Paytor           20 Paytor           20 Paytor           20 Paytor           21 Staff           22 Patrici           23 Benk A           24 Pryce           Team           Nick K           1 Aceb B           2 DMar           3 Nick K           4 Oememe 5 Jamee           1 Leo 0</td>	y Hall - I 11-11 (5-6) → 3P FT → MA Ab 7 → 10 00 000 0 4-8 5-5 → 00 000 0 4-8 5-5 → 00 000 0 4-8 5-5 → 00 000 0 4-8 5-5 → 00 000 0 4-0 000 0 4-1 1-1 0 4-1 000 0 4-1 1-1 0 4-1 0 4-1 1-1 0 4-1 1-1 0 4-1 0 4-1	Rebounds         Rebounds           0 ro         0 ro           2         5           5         2           7         2           8         1           2         1           2         3           4         1           2         1           2         1           2         1           2         1           2         1           0         0           0         0           0         0           0         0           0         0           0         0           0         0           0         0           1         1           1         1           1         1           1         1           1         1           1         1           1         1           1         1           1         1           1         1           1         1           1         1           1         1           1	Per         Por         P         A           4         1         14         1         12         19         1           4         1         16         22         1         4         2         2         1         4         2         2         1         4         0         2         1         1         0         0         1         1         1         1         0         0         1	No.         ST         Block           0         2         2         0           0         1         2         0         0           0         1         2         0         0           0         1         2         0         0           8         3         2         0         1           0         0         0         0         0           0         0         0         0         0           1         0         0         0         0           1         0         0         0         0           1         0         0         0         0           2         1         0         0         0           2         1         0         1         0           1         0         0         0         0           1         1         0         0         0           2         0         0         0         0           2         0         0         0         0           2         0         0         0         0           2         0<	A         +/-           A         14           12         14           12         5           6         8           0         -1           -1         -1           -20         -1           -14         -20           -16         -1           -1         -6           -13         -1           -6         -1	141         FG%         11           3PT%         6           FT%         11           2 <sup>nd</sup> FG%         16           SPT%         5           SPT%         11           Dead Ball         3PT%           SPT%         12           FT%         11           Dead Ball         3PT%           2nd FG%         16           2nd FG%         16           SPT%         2           SPT%         2           SPT%         5           SPT%         5           SPT%         5           SPT%         5           FT%         10	2-29 51.7%, 1-2 50.0%, 1-2 50%, 1-2 50%, 1-3 50%, 1-4 7.14%, 1-54 57.4%, 1-54 57.4%, 1-54 57.4%, 1-6 68.8%, 1-16 68.8%, 1-16 58.8%, 1-10 20.0%, 1-12 83.3%, 1-12 83.3%, 1-19 84.2%, 1-19 84.2%, 1-10 84.2\%, 1-10 84.2\%, 1-10 84.2\%, 1-10 84.2\%, 1-10 84.2\%, 1-10 84.2\%, 1-10 84.2\%, 1-10 84.2\%, 1-1	Feb. 8,           Iowa - 79           NO. Name           23 Benk K           4 Josh H           11 Toryi           20 Paytor           20 Paytor           20 Paytor           20 Paytor           20 Paytor           21 Staff           22 Patrici           23 Benk A           24 Pryce           Team           Nick K           1 Aceb B           2 DMar           3 Nick K           4 Oememe 5 Jamee           1 Leo 0
Time with Lead 16:50 21:14 Bench 18 3 IND 41 30 71 Best S	enn St 85           NO. Name           22         Qudus Wahab           24         Zach Hicks           1         Ace Baldwin Jr.           2         DMarco Dunn           3         Nick Kern           4         Puff Johnson           14         Demetrius Lilleg           11         Leo O'Boyle           Fean         Fotals           Makenzie Mgbako         1           1         Kafel Ware           2         Gabe Cupps           32         Trey Galloway           4         Anthony Walker           3         Anthony Walker           3         Anthony Walker           3         Fean           Fotals         State Scoring Run	Record:           R         FG           Min         #           F         90:48         7.5           F         90:48         7.6           F         90:46         7.4           G         27:42         4.4           G         27:42         4.4           G         27:42         4.4           O7:33         0.5         0.5           J1:65:0         4.7         7.8           C         27:41         1.4           F         91:59         4.7           C         37:24         1.5           G         35:41         5.1           G         35:41 <t< td=""><td>11-11 (5-6)           38           11-11 (5-6)           38           11-11 (5-6)           38           11-11 (5-6)           11-11 (5-6)           11-11 (5-6)           11-11 (5-6)           11-11 (5-6)           11-11 (5-6)           11-11 (5-6)           11-11 (5-6)           11-11 (5-6)           11-11 (5-6)           11-11 (5-6)           11-11 (5-6)           11-11 (5-6)           11-11 (5-6)           11-11 (5-6)           11-11 (5-6)           11-11 (5-6)           11-11 (5-6)           11-11 (5-6)           11-11 (5-7)           11-11 (5-7)           11-11 (5-7)           11-11 (5-7)           11-11 (5-7)           11-11 (5-7)           11-11 (5-7)           11-11 (5-7)           11-11 (5-7)           11-11 (5-7)           11-11 (5-7)           11-11 (5-7)           11-11 (5-7)           11-11 (5-7)           11-11 (5-7)           11-11 (5-7)           11-11 (5-7)           11-11 (5-7)      <tr< td=""><td>Rebounds         Rebounds           0 no prototion         0 to prototion           1 2 3         3 5 7           1 1 2         3 7           2 1 2 3         7           2 1 2 3         0 0 0 0           0 0 0 0         0           0 0 0 0         0           0 0 0 0         0           0 0 0 0         0           0 0 0 0         0           0 0 0 0         0           0 0 0 0         0           0 0 1 1         1           0 2 2         1           1 0 0 1         1           1 1 0 1         1           1 1 1 7 28           n         PSU INING           134         34</td><td>Fouls         TP         A           PF         PO         PO         A           4         1         14         1           2         1         14         1           1         6         22         1           1         1         20         0           1         2         1         1           1         0         0         2           2         1         14         1           1         0         0         0           2         1         14         1           1         0         0         0           2         1         14         1           1         0         0         0           2         1         1         13           1         1         0         0           1         1         0         1           1         0         1         1           1         1         0         1           1         1         1         1           1         1         1         1           1         1</td><td>NS         TO         ST         Block           0         2         2         0         0           0         1         2         0         0           0         1         2         0         0           0         1         2         0         0           0         0         0         0         0           0         0         0         0         0           1         0         0         0         0           0         0         0         0         0           1         0         0         0         0           1         0         0         0         0           1         0         0         0         0           3         1         0         0         0           3         1         0         0         0           2         0         0         0         0           2         0         0         0         0           2         0         0         0         0           2         0         0         0         0</td><td>A         +/-           A         14           12         14           12         5           6         8           0         -1           -1         -1           -20         -1           -14         -20           -16         -1           -1         -6           -13         -1           -6         -1</td><td>141         FG%         11           3PT%         6           FT%         11           2<sup>nd</sup> FG%         16           SPT%         5           SPT%         11           Dead Ball         3PT%           SPT%         12           FT%         11           Dead Ball         3PT%           2nd FG%         16           2nd FG%         16           SPT%         2           SPT%         2           SPT%         5           SPT%         5           SPT%         5           SPT%         5           FT%         10</td><td>2-29 51.7%, 1-2 50.0%, 1-2 50%, 1-2 50%, 1-3 50%, 1-4 7.14%, 1-54 57.4%, 1-54 57.4%, 1-54 57.4%, 1-6 68.8%, 1-16 68.8%, 1-16 58.8%, 1-10 20.0%, 1-12 83.3%, 1-12 83.3%, 1-19 84.2%, 1-19 84.2%, 1-10 84.2\%, 1-10 84.2\%, 1-10 84.2\%, 1-10 84.2\%, 1-10 84.2\%, 1-10 84.2\%, 1-10 84.2\%, 1-10 84.2\%, 1-1</td><td>Feb. 8,           Iowa - 79           NO. Name           23 Benk K           4 Josh H           11 Toryi           20 Paytor           20 Paytor           13 Ladji F           2 Benck           0 Even II           14 Josh H           15 Basor           24 Patrici           13 Ladji F           2 Brock           0 Even II           24 Pryce           Team           Nick K           10 Acem           2 Oudus           2 Oudus           2 Oudus           2 Oudus           2 Oudus           2 Oudus           3 Nick K           0 Even II           1 Acee           1 Deme           1 Deme           5 Jamee           5 Jamee           7 Totals</td></tr<></td></t<>	11-11 (5-6)           38           11-11 (5-6)           38           11-11 (5-6)           38           11-11 (5-6)           11-11 (5-6)           11-11 (5-6)           11-11 (5-6)           11-11 (5-6)           11-11 (5-6)           11-11 (5-6)           11-11 (5-6)           11-11 (5-6)           11-11 (5-6)           11-11 (5-6)           11-11 (5-6)           11-11 (5-6)           11-11 (5-6)           11-11 (5-6)           11-11 (5-6)           11-11 (5-6)           11-11 (5-6)           11-11 (5-6)           11-11 (5-7)           11-11 (5-7)           11-11 (5-7)           11-11 (5-7)           11-11 (5-7)           11-11 (5-7)           11-11 (5-7)           11-11 (5-7)           11-11 (5-7)           11-11 (5-7)           11-11 (5-7)           11-11 (5-7)           11-11 (5-7)           11-11 (5-7)           11-11 (5-7)           11-11 (5-7)           11-11 (5-7)           11-11 (5-7) <tr< td=""><td>Rebounds         Rebounds           0 no prototion         0 to prototion           1 2 3         3 5 7           1 1 2         3 7           2 1 2 3         7           2 1 2 3         0 0 0 0           0 0 0 0         0           0 0 0 0         0           0 0 0 0         0           0 0 0 0         0           0 0 0 0         0           0 0 0 0         0           0 0 0 0         0           0 0 1 1         1           0 2 2         1           1 0 0 1         1           1 1 0 1         1           1 1 1 7 28           n         PSU INING           134         34</td><td>Fouls         TP         A           PF         PO         PO         A           4         1         14         1           2         1         14         1           1         6         22         1           1         1         20         0           1         2         1         1           1         0         0         2           2         1         14         1           1         0         0         0           2         1         14         1           1         0         0         0           2         1         14         1           1         0         0         0           2         1         1         13           1         1         0         0           1         1         0         1           1         0         1         1           1         1         0         1           1         1         1         1           1         1         1         1           1         1</td><td>NS         TO         ST         Block           0         2         2         0         0           0         1         2         0         0           0         1         2         0         0           0         1         2         0         0           0         0         0         0         0           0         0         0         0         0           1         0         0         0         0           0         0         0         0         0           1         0         0         0         0           1         0         0         0         0           1         0         0         0         0           3         1         0         0         0           3         1         0         0         0           2         0         0         0         0           2         0         0         0         0           2         0         0         0         0           2         0         0         0         0</td><td>A         +/-           A         14           12         14           12         5           6         8           0         -1           -1         -1           -20         -1           -14         -20           -16         -1           -1         -6           -13         -1           -6         -1</td><td>141         FG%         11           3PT%         6           FT%         11           2<sup>nd</sup> FG%         16           SPT%         5           SPT%         11           Dead Ball         3PT%           SPT%         12           FT%         11           Dead Ball         3PT%           2nd FG%         16           2nd FG%         16           SPT%         2           SPT%         2           SPT%         5           SPT%         5           SPT%         5           SPT%         5           FT%         10</td><td>2-29 51.7%, 1-2 50.0%, 1-2 50%, 1-2 50%, 1-3 50%, 1-4 7.14%, 1-54 57.4%, 1-54 57.4%, 1-54 57.4%, 1-6 68.8%, 1-16 68.8%, 1-16 58.8%, 1-10 20.0%, 1-12 83.3%, 1-12 83.3%, 1-19 84.2%, 1-19 84.2%, 1-10 84.2\%, 1-10 84.2\%, 1-10 84.2\%, 1-10 84.2\%, 1-10 84.2\%, 1-10 84.2\%, 1-10 84.2\%, 1-10 84.2\%, 1-1</td><td>Feb. 8,           Iowa - 79           NO. Name           23 Benk K           4 Josh H           11 Toryi           20 Paytor           20 Paytor           13 Ladji F           2 Benck           0 Even II           14 Josh H           15 Basor           24 Patrici           13 Ladji F           2 Brock           0 Even II           24 Pryce           Team           Nick K           10 Acem           2 Oudus           2 Oudus           2 Oudus           2 Oudus           2 Oudus           2 Oudus           3 Nick K           0 Even II           1 Acee           1 Deme           1 Deme           5 Jamee           5 Jamee           7 Totals</td></tr<>	Rebounds         Rebounds           0 no prototion         0 to prototion           1 2 3         3 5 7           1 1 2         3 7           2 1 2 3         7           2 1 2 3         0 0 0 0           0 0 0 0         0           0 0 0 0         0           0 0 0 0         0           0 0 0 0         0           0 0 0 0         0           0 0 0 0         0           0 0 0 0         0           0 0 1 1         1           0 2 2         1           1 0 0 1         1           1 1 0 1         1           1 1 1 7 28           n         PSU INING           134         34	Fouls         TP         A           PF         PO         PO         A           4         1         14         1           2         1         14         1           1         6         22         1           1         1         20         0           1         2         1         1           1         0         0         2           2         1         14         1           1         0         0         0           2         1         14         1           1         0         0         0           2         1         14         1           1         0         0         0           2         1         1         13           1         1         0         0           1         1         0         1           1         0         1         1           1         1         0         1           1         1         1         1           1         1         1         1           1         1	NS         TO         ST         Block           0         2         2         0         0           0         1         2         0         0           0         1         2         0         0           0         1         2         0         0           0         0         0         0         0           0         0         0         0         0           1         0         0         0         0           0         0         0         0         0           1         0         0         0         0           1         0         0         0         0           1         0         0         0         0           3         1         0         0         0           3         1         0         0         0           2         0         0         0         0           2         0         0         0         0           2         0         0         0         0           2         0         0         0         0	A         +/-           A         14           12         14           12         5           6         8           0         -1           -1         -1           -20         -1           -14         -20           -16         -1           -1         -6           -13         -1           -6         -1	141         FG%         11           3PT%         6           FT%         11           2 <sup>nd</sup> FG%         16           SPT%         5           SPT%         11           Dead Ball         3PT%           SPT%         12           FT%         11           Dead Ball         3PT%           2nd FG%         16           2nd FG%         16           SPT%         2           SPT%         2           SPT%         5           SPT%         5           SPT%         5           SPT%         5           FT%         10	2-29 51.7%, 1-2 50.0%, 1-2 50%, 1-2 50%, 1-3 50%, 1-4 7.14%, 1-54 57.4%, 1-54 57.4%, 1-54 57.4%, 1-6 68.8%, 1-16 68.8%, 1-16 58.8%, 1-10 20.0%, 1-12 83.3%, 1-12 83.3%, 1-19 84.2%, 1-19 84.2%, 1-10 84.2\%, 1-10 84.2\%, 1-10 84.2\%, 1-10 84.2\%, 1-10 84.2\%, 1-10 84.2\%, 1-10 84.2\%, 1-10 84.2\%, 1-1	Feb. 8,           Iowa - 79           NO. Name           23 Benk K           4 Josh H           11 Toryi           20 Paytor           20 Paytor           13 Ladji F           2 Benck           0 Even II           14 Josh H           15 Basor           24 Patrici           13 Ladji F           2 Brock           0 Even II           24 Pryce           Team           Nick K           10 Acem           2 Oudus           2 Oudus           2 Oudus           2 Oudus           2 Oudus           2 Oudus           3 Nick K           0 Even II           1 Acee           1 Deme           1 Deme           5 Jamee           5 Jamee           7 Totals
	em St 85           VO. Name           22 Oudus Wahab           24 Zach Hicks           1 Ace Baldwin Jr.           2 DMarco Dunn           3 Nick Kern           4 Puf Johnson           5 Jameel Brown           14 Demetrius Lilley           11 Leo O'Boyle           ream           Totals           Vol. Name           5 Maik Reneau           21 Mackenzie Mgbako           1 Kefel Ware           2 Gabe Cupps           32 Trey Galloway           4 Anthory Walker           3 Anthory Leal           11 CJ Gunn           ream           Totals           Siggest lead         18 (2rd <sup>3</sup> 33 Sest Scoring Run 10(2rd <sup>1</sup> 14::	Record:           Im         F0	y Hall - I 11-11 (5-6) 3 <b>P</b> FT 4 <b>S</b> 7 4 <b>S</b> 7 5 <b>S</b> 7 4 <b>S</b> 7 5 <b>S</b> 7 6 <b>S</b> 7 6 <b>S</b> 7 6 <b>S</b> 7 7 7 7 7 7 7 7 7 7 7 7 7 7	Rebounds         Rebounds           0 ror         0 ror         0 ror           0 2         2         5         7           1         1         2         3         5           2         1         1         2         3         5           2         1         1         2         3         0         1         1         1         1         1         1         1         1         1         1	Fouls         TP         A           PF         PO         A         1         14           2         1         14         14         22         1           1         6         22         1         44         2         21         1         44         2         2         1         44         2         2         1         44         2         2         1         44         2         2         1         44         2         2         1         44         2         2         1         44         2         2         1         44         2         2         1         44         2         2         1         44         2         2         1         44         2         2         1         44         2         2         1         45         1	No.         ST         Block           0         2         2         0           0         1         2         0         0           0         1         2         0         0           0         1         2         0         0           0         1         2         0         1           0         0         0         0         0           0         0         0         0         0           0         0         0         0         0           1         0         0         0         0           1         0         0         0         0           2         1         0         0         0           2         1         0         0         0           1         1         0         0         0           3         1         2         0         0           2         0         0         0         0           2         0         0         0         0           3         13         2         2         0           3         1	A         +/-           A         14           12         14           12         5           6         8           0         -1           -1         -1           -20         -1           -14         -20           -16         -1           -1         -6           -13         -1           -6         -1	141         FG%         11           3PT%         6           FT%         11           2 <sup>nd</sup> FG%         16           SPT%         5           SPT%         11           Dead Ball         3PT%           SPT%         12           FT%         11           Dead Ball         3PT%           2nd FG%         16           2nd FG%         16           SPT%         2           SPT%         2           SPT%         5           SPT%         5           SPT%         5           SPT%         5           FT%         10	2-29 51.7%, 1-2 50.0%, 1-2 50%, 1-2 50%, 1-3 50%, 1-4 7.14%, 1-54 57.4%, 1-54 57.4%, 1-54 57.4%, 1-6 68.8%, 1-16 68.8%, 1-16 58.8%, 1-10 20.0%, 1-12 83.3%, 1-12 83.3%, 1-19 84.2%, 1-19 84.2%, 1-10 84.2\%, 1-10 84.2\%, 1-10 84.2\%, 1-10 84.2\%, 1-10 84.2\%, 1-10 84.2\%, 1-10 84.2\%, 1-10 84.2\%, 1-1	Feb. 8,           towa - 79           NO. Name           23 Ben K           32 Owen           4 Josh I           11 Torry           20 Payto           20 Payto           21 Ben K           20 Payto           20 Payto           21 Ben K           20 Payto           21 Ben K           22 Patric           23 Ben K           24 Zach I           1 Ace B           2 DMAR           24 Zach I           1 Ace B           2 DMAR           3 Nick K           0 Kanye           1 Leo O           Totals           Biggest last

			FG	3P	FT	Re	bour	nds	For	uls	тр	46	то	ST	Blo	cks		Shootii	ng By Pe	riod
NO.	Name	Min	M-A	M-A	M-A	OR	DR	тот		FD	TP	AS	то	51	BS	BA	+/-	1 <sup>st</sup> FG%	10-29	34.5%
	Qudus Wahab F	30:42	2-7	0-0	5-6	3	8	11	2	3	9	0	1	1	2	1	11	3PT%	2-12	16.7%
24	Zach Hicks F	34:10	2-7	2-7	0-0	2	5	7	2	0	6	0	1	1	0	0	10	FT%	4-7	57.1%
1	Ace Baldwin Jr. G	40:00	5-11	1-3	4-6	1	4	5	2	5	15	10	2	5	1	1	15	2 <sup>nd</sup> FG%	10-23	43.5%
2	D'Marco Dunn G	22:29	6-10	2-4	0-0	2	5	7	3	0	14	1	1	3	1	1	9	3PT%	3-11	27.3%
3	Nick Kern G	23:33	2-4	0-1	1-2	2	0	2	4	2	5	1	3	1	0	0	17	FT%	12-14	85.7%
14	Demetrius Lilley	08:52	2-2	0-0	0-0	0	2	2	3	1	4	0	0	0	0	0	5	GM FG%	20-52	38.5%
4	Puff Johnson	11:27	1-2	0-1	6-6	0	2	2	1	4	8	0	1	0	0	0	8	3PT%	5-23	21.7%
5	Jameel Brown	14:29	0-6	0-6	0-1	0	1	1	1	1	0	0	2	1	0	0	-7	FT%	16-21	76.2%
21	RayQuawndis Mitchell	03:49	0-2	0-0	0-0	0	1	1	0	0	0	0	0	0	0	1	-4	Dead	Ball Rebo	unds:5,
11	Leo O'Boyle	10:29	0-1	0-1	0-0	0	0	0	1	1	0	0	2	1	0	0	11			
ean	1					1	1	2			0		3							
ota	ls		20-52	5-23	16-21	11	29	40	19	17	61	12	16	13	4	4	15			
												Te	chn	ical I	Foul	s::N	ONE			
utge	rs - 46	Re	cord: 10			_			_					_						
5	Name	Min	FG M-A	3P M-A	FT M-A		boun DR 1		FOL	JIS FD	ΤР	AS	то	ST	Bloo	BA	+/-	1 <sup>st</sup> FG%	ng By Pe 8-24	33.3%
3	Mawot Mag F	14:55	0-3	0-1	0-0	0	1	1	2	0	0	0	2	1	0	0	-11	3PT%	0-24	0.0%
3	Aundre Hyatt F		1-4	0-1	3-5	1		1	2	2	5	0	0	1	0	0	-11	3P1% FT%	0-7 8-13	0.0%
5 11	Clifford Omoruyi C		1-4 3-5	0-2	3-5 2-3	1	1	2	2	2	5	0	4	1	3	0	-13 -15			
0	Derek Simpson G		3-5	0-0	2-3	1		8	3	5	8	3	4	2	0	0	-15	2 <sup>nd</sup> FG%	9-26	34.69
	Austin Williams G		1-7	0-4	5-7 1-5	3	5 1	2	1	5 4	3	0	2	2	0	2	-14	3PT% FT%	1-10 3-9	10.0%
24	Jamichael Davis	19:14	1-3 5-12	0-1	1-5	1	3	2	1	4	3	2	2	2	1	2	-14			
1	Jamichael Davis Noah Fernandes	22:39	5-12 0-4	0-3	0-2	1	3	4	1	2	10	2	1	2	1	1	-2	GM FG% 3PT%	17-50 1-17	34.0%
	Gavin Griffiths	22:12	0-4 5-9	1-3	0-0		2	3	3	1	11	3	2	0	0	1	-6	3PT% FT%	1-17 11-22	5.9%
			5-9 1-2	1-3	0-0	1		3	3	1		1	3	1	0	0	-ь 0			50.0%
	Antwone Woolfolk	10:19									2							Dead	Ball Rebo	unds:4,
9	Oskar Palmquist	11:33	0-1	0-1	0-0	0	2	1	1	0	0	0	1	2	0	0	-4			
ear													1	- 1						
ota	IS		17-50	1-17	11-22	11	21	32	17	19	46	9	20	9	4	4	-15			
	( )	RU 7 (1 <sup>st</sup> 12 6(1 <sup>st</sup> 17	2:38)	Points Turno Paint			PSU 16 28	1	1	Per	iod	by P 1st	erio 2n		orin TOT					
est ead	est lead         15 (2 <sup>nd</sup> 3:07)           Scoring Run         7(1 <sup>st</sup> 6:35)           Changes         1           s Tied         1	7 (1 <sup>st</sup> 12 6(1 <sup>st</sup> 17	2:38) 7:54)	Turno Paint Secon Fast B	vers d Chai reaks	nce	16 28 9 11	1 20 10 8	1 6 0	PS				i <b>d</b> 5		g				
Best Lead	est lead 15 (2 <sup>nd</sup> 3:07) Scoring Run 7(1 <sup>st</sup> 6:35) Changes 1	7 (1 <sup>st</sup> 12	2:38) 7:54)	Turno Paint Secon	vers d Chai reaks	nce	16 28 9	1 20 10	1 6 0	PS	50	1st 26	2n 3!	i <b>d</b> 5	тот 61	g				
Best ead	est lead         15 (2 <sup>nd</sup> 3:07)           Scoring Run         7(1 <sup>st</sup> 6:35)           Changes         1           s Tied         1	7 (1 <sup>st</sup> 12 6(1 <sup>st</sup> 17	2:38) 7:54)	Turno Paint Secon Fast B	vers d Chai reaks	nce	16 28 9 11	1 20 10 8	1 6 0	PS	50	1st 26	2n 3!	i <b>d</b> 5	тот 61	g				
	est lead 15 (2 <sup>nd</sup> 3.07) Scoring Run 7(1 <sup>st</sup> 6.35) Changes 1 s Tied 1 with Lead 25:43 ME 23: Pe . 8, 2024 - Bry	7 (1 <sup>st</sup> 1 <u>2</u> 6(1 <sup>st</sup> 17 13:0	2:38) 5:54) 4 Jord	Turno Paint Secon Fast B Bench	vers d Char reaks Cen	B	16 28 9 11 12 9 9 11 12 9 9 7 7 9 9 7	1 22 10 8 23	1 6 0 3 3	Pt R	ະບ ບ a	1st 26 24	2n 3: 2: 9	<sup>d</sup> 2 2	101 61 46	a.				_
	est lead 15 (2 <sup>nd</sup> 3.07) Scoring Run 7(1 <sup>st</sup> 6.35) Changes 1 s Tied 1 with Lead 25:43 ME 23: Pe . 8, 2024 - Bry	7 (1 <sup>st</sup> 1 <u>2</u> 6(1 <sup>st</sup> 17 13:0	2:38) 5:54) 4	Turno Paint Secon Fast B Bench	d Chai reaks	B	16 28 9 11 12 9 9 11 12 9 9 , 11 12 9 9 , 8 , 8 , 8 , 9 9 , 9 9 , 9 9 , 11 12 9 9 , 9 9 , 11 12 9 9 , 11 12 9 9 9 9 11 12 9 9 9 11 12 9 9 9 11 12 9 9 9 11 12 9 9 9 11 12 9 9 9 11 12 9 9 9 11 12 9 9 9 11 12 9 9 9 11 12 9 9 9 11 12 9 9 9 11 12 9 9 9 11 11 12 9 9 9 11 11 12 9 9 9 11 11 12 9 9 9 9	11 20 10 8 2 2 1 Ur	1 6 0 3 3 3	P: R VV	υ υ a	1st 26 24 7	2n 33 21 9 Pa	rk	101 61 46 , P	a.			g By Per	iod
	est lead 15 (2 <sup>nd</sup> 3.07) Scoring Run 7(1 <sup>st</sup> 6.35) Changes 1 s Tied 1 with Lead 25:43 ME 23: Pe . 8, 2024 - Bry	7 (1 <sup>st</sup> 1 <u>2</u> 6(1 <sup>st</sup> 17 13:0	2:38) 5:54) 4 Jord	Turno Paint Secon Fast B Bench	d Chai reaks	B	16 28 9 11 12 9 9 11 12 9 9 , 11 12 9 9 , 8 , 8 , 8 , 9 9 , 9 9 , 9 9 , 11 12 9 9 , 9 9 , 11 12 9 9 , 11 12 9 9 9 9 11 12 9 9 9 11 12 9 9 9 11 12 9 9 9 11 12 9 9 9 11 12 9 9 9 11 12 9 9 9 11 12 9 9 9 11 12 9 9 9 11 12 9 9 9 11 12 9 9 9 11 12 9 9 9 11 11 12 9 9 9 11 11 12 9 9 9 11 11 12 9 9 9 9	11 20 10 8 2 2 1 Ur	1 6 0 3 3	P: R VV	υ υ a	1st 26 24 7	2n 33 21 9 Pa	rk	101 61 46 , P	a.	+/-	Shotin 1 <sup>st</sup> FG%	i <b>g By Per</b>	iod 46.7%
	est lead 15 (2 <sup>nd</sup> 3.07) Scoring Run 7(1 <sup>st</sup> 6.35) Changes 1 s Tied 1 s Tied 25:43 with Lead 25:43 MEE 23: Pe . 8, 2024 - Bry 79 Name Ben Krikke F	7 (1 <sup>st</sup> 12 6(1 <sup>st</sup> 17 13:0 13:0 9 9 9 9 9 9 9 9 8 8 8 8 8 8 8 8	2:38) :54) 4 Jord Sord: 13 FG	Turno Paint Secon Fast B Bench	te Treaks Cen	B te	16 28 9 11 12 12 <b>9</b> 11 12 2 <b>5</b> <b>7</b>	I 11 20 10 8 22 23	1 6 0 8 3 3 7			1st 26 24 24	2n 33 22 9 Pa	d 5 2 2 1	10T 61 46 <b>, P</b>	a.	+/- -7	1 <sup>st</sup> FG% 3PT%	14-30 2-8	46.7% 25.0%
	est lead 15 (2 <sup>nd</sup> 3.07) Scoring Run 7(1 <sup>st</sup> 6.35) Changes 1 s Tied 1 with Lead 25.43 I with Lead 25.43	7 (1 <sup>st</sup> 12 6(1 <sup>st</sup> 17 13:0 13:0 9000 9000 9000 9000 9000 9000 9000 9	2:38) :54) 4 Jord Jord FG M-A	Turno Paint Secon Fast B Bench Bench	te Cen FT 2-3 1-1	B te	16 28 9 11 12 12 9 9 11 12 8 9 9 7 7 7 9 9 9 9 11 12 12	I 11 20 10 10 8 20 10 10 10 10 10 10 10 10 10 10 10 10 10	1 6 0 8 3 3 <b>O</b> 1 0 1 7 7 7 7 7 7 7 7 7 7 7 7 7 7 7 7 7			1st 26 24 24	2n 33 22 9 Pa	d 5 2 2 1 2 1 2	тот 61 46 8 Восс 8 8 5 0 1	g a.		1 <sup>st</sup> FG%	14-30	46.7%

	_				Iowa	- 79		HE	ecora: 1	3-10 (5-	()													
cks	Sh	ootin	g By Pe	riod					FG	3P	FT	Reb	ounds	Fou	ıls ,			os	- Bl	ocks	,	Shooti	ng By Pe	riod
BA +/	1 <sup>st</sup> FG	%	15-29	51.7%	NO.	Name		Min	M-A	M-A	M-A	OR	DR TOT	PF	FD	PA	NS T	ola	BS	BA	+/-	1 <sup>st</sup> FG%	14-30	46.7%
0 1		т%	6-12	50.0%		Ben Krikke			10-18	0-0	2-3	3	2 5	4	3 2	22	0 4	1 ·	1 0	0	-7	3PT%	2-8	25.0%
0 12			1-2	50%		Owen Freema		25:43		0-0	1-1		5 5	2					2 1	Ő	1	FT%	4-4	100%
1 14			16-25	64.0%	4	Josh Dix			3-5	0-0	3-3	1							1 0	1	-4	2 <sup>nd</sup> FG%	19-29	65.5%
1 12		7% T%					0			1-2	0-0	3						5		0	0			
0 5			6-10 10-14	60.0%						2-7	0-0		3 3	1						0	-7	3PT%	2-7	28.6%
0 6	FT			71.4%	5	Dasonte Bow		07:56		0-2	0-0	0				0			0 0	0	-11	FT%	5-6	83.3%
0 8	GM FC		31-54	57.4%		Patrick McCa		21:48		0-2	1-1		2 2						1 0	0	-18	GM FG%	33-59	55.9%
			12-22	54.5%		Ladji Dembele				0-1			22	1	_	_				0		3PT%	4-15	26.7%
0 0	FT		11-16	68.8%	13	Brock Harding		10:56		0-1	0-0 2-2		23	1		0 : 4					-9 3	FT%	9-10	90.0%
0 -1		ead E	all Rebo	unds: 3, 1			1													0		Dead	Ball Rebo	unds: 0, 0
	_				0	Even Brauns		02:46		0-0	0-0	0		1					0 0	0	-1			
2 14	ł					Pryce Sandfo	t	08:17	2-3	1-2	0-0		1 2	2		-			0 0	0	3			
::NON	E				Tear								1 1			0								
					Tota	ls			33-59	4-15	9-10	9	19 28	22	14	79 1	15 1	8 9	9 1	1	-10			
ks .	Sh	ootin	g By Pe	riod													Tec	hnic	al Fo	uls::N	IONE			
ва +/	1 <sup>st</sup> FC		16-28	57.1%	Penn	St 89		Re	cord: 1	2-11 (6-	6)													
0 -2		т%	3-9	33.3%				1	FG	3P	FT	B	ebound	ds Fo	ouls				В	locks		Shooti	ng By Pe	riod
0 -4			6-7	85.7%	NO.	Name		Min	M-A	M-A	M-A		DRT		FD	ΤР	AS	то	ST B		+/-	1 <sup>st</sup> FG%	13-25	52.0%
0 -9	2nd FC		9-24	37.5%		Qudus Wahat				0-0	2-2	4			2	14	3	1	0 0		13	3PT%	6-13	46.2%
0 -1	-	7% T%	2-10	20.0%		Zach Hicks		32:53		3-6	5-6	1		6 0		14	2		2 1		6	FT%	10-14	71.4%
0 -1			10-12	20.0%	1	Ace Baldwin J	r. 0			3-4	9-9	0			7	22	6	5	4 0		16	2 <sup>nd</sup> FG%	13-25	52.0%
0 -1						D'Marco Dunr			4-8	2-3	2-2	0		2 1		12	0		2 0		11			
0 -6	GM FC		25-52	48.1%		Nick Kern				0-0	4-4	1		3 1	2	6	4	1	1 0		17	3PT%	6-10	60.0%
		Т%	5-19	26.3%		Kanye Clary	e			1-1				0 1		8	3	2	1 0		-5	FT%	15-17	88.2%
0 -1	FT		16-19	84.2%	0	Demetrius Lille		18:44		0-0	3-6	0		0 1 4 4		8	3	2	0 0		-5	GM FG%	26-50	52.0%
_		ead E	all Rebo	unds: 3, 1								2										3PT%	12-23	52.2%
0 -1-	1					Jameel Brown	1	14:12		3-8	0-2	0		1 2		9	0	1	1 0		-4	FT%	25-31	80.6%
::NON	E					Leo O'Boyle		05:18	0-1	0-1	0-0	0		1 0	1	0	0	0	0 0	0	2	Dead	Ball Rebo	unds: 3, 0
					Tear							0	-	0		0		0			-			
g					Tota	ıls			26-50	12-23	25-3	1 8	18 2	26 14	22	89	18	13	11 1	1	10			
																	Tec	hnic	al Fo	uls::N	IONE			
							IOWA	PSI	J															
1					Bigg	est lead	7 (1 <sup>st</sup> 14:25)			Points			IOWA		Pe	riod			d Sco					
										Turno	vers		15	14	.   _		1s	: 2r	nd T	OT				
						Scoring Run	0(= 0.0.)	11(1 <sup>st</sup> 6	5:21)	Paint			46	26	10	wa	34	4	с ·	79				
-						d Changes	6			Secon			13	14		WA	34	4	5	9				
					Time	es Tied	5	,		Fast B	reaks	Τ	10	З		su	42	4	7 0	39				
					Time	e with Lead	08:28	27:4	5	Bench	1		20	21		50	42	4	1 8	59				

## PAGE 36 | GAME 32 | PENN STATE VS. MICHIGAN - BIG TEN TOURNAMENT FIRST ROUND

## GAME 24: Northwestern 68, Penn State 63

Feb. 12, 2024 - Welsh-Ryan Arena - Evanston, Ill.

#### GAME 25: Michigan State 80, Penn State 72 Feb. 14, 2024 - Bryce Jordan Center - University Park, Pa.

Record: 16-9 (8-6)

		FG	3P	FT		ounds		buls	TP AS	то		Bloc	ks	+/-		Shooti	ing By F	Peric	bd		
NO. Name	Min	M-A	M-A	M-A		R TOT	r PF	FD			51	BS	BA		1 <sup>st</sup>	FG%	9-20	4	45.0%		NO. Name
	F 27:42 F 35:51	2-2 5-11	0-0 3-7	0-0	0 5		2	1	4 0 14 2	1	0	5 1		-11 2		3PT% FT%	2-8 7-9		25.0% 77.8%		25 Malik 22 Mady
	G 38:41	4-13	3-7 1-5	8-9	0 5		2		17 8		2	0		-5		FG%	12-28		42.9%		22 Iviady 2 Tysor
2 D'Marco Dunn	G 28:58	1-5	1-3	1-2	0 4	4	3	1	4 0	2		2	1	2	-	3PT%	4-11		36.4%		3 Jader
	G 27:43	7-9	0-0	4-4	2 5		5	-	18 3	2	1	1		11		FT%	8-11	7	72.7%		11 A.J. H
0 Kanye Clary	13:38	0-3	0-1	0-0	0 0		1	0	0 1	0		0		-15	-	FG%	21-48		43.8%		5 Tre H
11 Leo O'Boyle 5 Jameel Brown	05:03	0-0 1-3	0-0 1-3	1-3 0-0	0 0		1	1	1 0 3 0	0	0	0		-6 -8		3PT% FT%	6-19 15-20		31.6% 75.0%		15 Carso 55 Coen
12 Favour Aire	10:54	1-2	0-0	0-0	0 2	2 2	2	1	2 0	0	0	1	0	5	L		Ball Ret				0 Jaxor
eam					1 3				0	0									.,-		34 Xavie
otals		21-48		15-20	3 3	0 33	21	16	63 14	11 Techn		10 Fouls	2 s::NC	-5 DNE							Team Totals
orthwestern - 68		FG	3P	FT		ounds		ouls	TP A	s то	ST	Blo		+/-			ing By F				Penn St 72
IO. Name	Min	M-A	M-A	M-A	-	R TO	_	FD					BA			FG%	8-28		28.6%		NO. Name
2 Nick Martinelli 34 Matthew Nicholson	F 36:21 C 27:57	5-13 4-7	0-2	1-2 3-3		48 58	1	2	11 2 11 3		1	0	3	0 -2		3PT% FT%	3-6 10-11		50.0% 90.9%		22 Qudu:
	G 38:21	4-14	1-4	6-6	0		2	6	15 6		0	0	0	7		FG%	12-35		34.3%		24 Zach
5 Ryan Langborg	G 32:28	3-11	3-5	5-6	1	12	2	4	14 1	0	1	0	1	-2	_	3PT%	3-10	3	30.0%		1 Ace B
	G 40:00	3-15	1-3	7-10	1 3		3		14 2		4	2	3	5		FT%	12-16		75%		2 D'Mar
11 Jordan Clayton 33 Luke Hunger	11:30	0-0 1-3	0-0	0-0	0		4	0	0 0 3 0	-	0	0	0	13 7		FG%	20-63		31.7%		3 Nick F 4 Puff J
33 Luke Hunger 43 Blake Smith	01:50	1-3	1-2 0-0	0-0		11 00			3 0		0	0	0	-3		3PT% FT%	6-16 22-27		37.5% 81.5%		4 Putt J 12 Favou
eam	01.00	00	0.0	0.0	5		1	3	0 0	0		3	~	2	L		Ball Ret				0 Kanye
otals		20-63	6-16	22-27	13 2		16	5 21	68 14		7	2	10	5					.,=		5 Jame
										Techn	ical F	Fouls	s::NC	NE							11 Leo C
PSU	NU	5	Pointe	from	P	suli	NU	P-	ind b	Doric	4.0-	or!-									Team Totals
iggest lead 5 (1st 17:12)	8 (2 <sup>nd</sup> 11		Turno				7	Per	iod by			TOT	1								
est Scoring Run 6(1st 8:52)	7(2 <sup>nd</sup> 0:	39)	Paint			24	26	-			-		1								
and a second sec	9			d Cha		3	18	PS	SU 2	7 3	ю	63									Biggest lea
mes Tied	9			reaks			10	N	U 2	9 3	9	68	1								Best Scori
me with Lead 07:42	24:59		Bench	1		6	3	Ľ	1											Í.	Lead Chan
																					Times Tiec
																					Time with
																				ļ	
	ohr	26	ka	F	8	Dr	ar	n	C+	-st	6	(1	a								GAN
					-							4	9								GAM
					-							4	9								<b>GAM</b> Feb. 2
					-							4	9								
eb. 17, 2024 - F	Pinna	cle	Bar	ık A	-							4	9								Feb. 2
eb. 17, 2024 - F	Pinna	cle	Bar	1k A (6-9)	ren	a - I	Lin	100	ln, l	Veb	).				•	hostin	or By P	eric	đ		
enn St 49	Pinna	cle ecord: FG	Bar 12-14 ( 3P	1k A (6-9) (FT	Rebo	a -	Lin	uls .	ln, l		). ST <sup>E</sup>	Bloc	ks	<del>+/-</del>			ng By Pi 8-26				Feb. 2
2 <b>b. 17, 2024 -</b> F <sup>Jenn St 49</sup> NO. Name	Pinna R Min	ecord: FG M-A	12-14 ( 3P M-A	6-9) FT M-A	Rebo	a -	Fo	UIS.	In, I	Veb	). St [	Bloc BS I	ks BA		1 <sup>st</sup> F	ihootin FG% 3PT%		30	d 0.8% 5.7%		Feb. 2
eb. 17, 2024 - F renn St 49 NO. Name 22 Qudus Wahab	Pinna R Min F 25:12	ecord: FG M-A 1-3	12-14 3P M-A 0-0	6-9) FT M-A 1-1	Rebo OR DF 4 1	a -	Fo PF	uls . FD 3	In, I	Neb	). ST <mark>E</mark> 0 :	Bloc BS 1	ks BA	-8	1 <sup>st</sup> I	F <b>G</b> %	8-26	30 16	0.8%		Feb. 2
2 <b>b. 17, 2024 -</b> F <sup>Jenn St 49</sup> NO. Name	Pinna R Min F 25:12 F 35:04	ecord: FG M-A	12-14 3P M-A 0-0 1-7	6-9) FT M-A	Rebo	a -	Fo PF 1 3	uls FD 3 1	In, I TP AS 3 1 13 1	TO :	). ST 0 :	Bloc BS 1 2 1	ks BA 0 -		1 <sup>st</sup> I	FG% 3PT% FT%	8-26 2-12	30 16 57	0.8% 6.7%		Hilinois - 89
eb. 17, 2024 - F Penn St 49 NO. Name 22 Qudus Wahab 24 Zach Hicks	Pinna R Min F 25:12 F 35:04	ecord: FG M-A 1-3 5-14 4-11	12-14 3P M-A 0-0	6-9) FT M-A 1-1 2-3	Rebo OR DF 4 1 1 5	a -	Fo PF	uls FD 3 1 3	In, I TP AS 3 1 13 1	TO 1	). ST 0 5	<b>Bloc</b> <b>BS</b> 1 2 1 0	ks BA 0 - 0 -	-8 14	1 <sup>st</sup>   1 2 <sup>nd</sup>   3	FG% 3PT% FT% FG% 3PT%	8-26 2-12 4-7 10-28 3-11	30 16 57 35 27	0.8% 6.7% 7.1% 5.7% 7.3%		Hilinois - 89 NO. Name 3 Marcu 33 Colen 0 Terrer
enn St 49 NO. Name 22 Qudus Wahab 24 Zach Hekas 1 Ace Baldwin Jr. 2 D'Marco Dunn 3 Nick Kern	R R F 25:12 F 35:04 G 37:05 G 25:55 G 33:21	ecord: FG M-A 1-3 5-14 4-11 3-11 3-6	12-14 3P M-A 0-0 1-7 2-5 1-5 0-1	6-9) FT M-A 1-1 2-3 0-0 2-3 1-4	<b>Rebo</b> OR DF 4 1 1 5 1 2 0 3 0 5	a -	Fo PF 1 3 2 2 1	uls . FD 3 1 3 3 2	<b>IP AS</b> 3 1 13 1 10 2 9 1 7 1	<b>TO</b> : 1 0 3 1 2	). ST E E 0 : 5 : 1	Bloc BS 1 2 1 0 0	ks BA 0 - 0 - 0 - 0 - 0 -	-8 14 17 14 15	1 <sup>st</sup>   3 2 <sup>nd</sup>   3 	FG% 3PT% FT% FG% 3PT% FT%	8-26 2-12 4-7 10-28 3-11 4-9	30 16 57 35 27 44	0.8% 6.7% 7.1% 5.7% 7.3% 4.4%		NO. Name 3 Marca 3 Colen 0 Terrer 20 Ty Ro
eth. 17, 2024 - F tenn St 49 NO. Name 22 Qudus Wahab 24 Zach Hicks 1 Ace Baldwin Jr. 2 D'Marco Dunn 3 Nick Kern 12 Favour Aire	Pinna R Min F 25:12 F 35:04 G 37:05 G 25:55 G 33:21 08:46	Ecord: FG M-A 1-3 5-14 4-11 3-11 3-6 0-1	<b>12-14</b> <b>3P</b> <b>M-A</b> 0-0 1-7 2-5 1-5 0-1 0-0	6-9) FT M-A 1-1 2-3 0-0 2-3 1-4 0-2	<b>Rebo</b> OR DF 4 1 1 5 1 2 0 3 0 5 1 2	a -	Fo PF 1 3 2 2 1 1	uls FD 3 1 3 3 2 1	<b>IP</b> AS 3 1 13 1 10 2 9 1 7 1 0 0	<b>TO</b> : 1 0 3 1 2 4	). ST E E 0 : 5 : 1 2 :	Bloc BS 1 2 1 0 1 3	ks BA 0 - 0 - 0 - 0 - 0 -	-8 14 17 14 15 -5	1 <sup>st</sup>     2 <sup>nd</sup>           	FG% 3PT% FT% FG% 3PT% FT% FG%	8-26 2-12 4-7 10-28 3-11 4-9 18-54	30 16 57 35 27 44 33	0.8% 6.7% 7.1% 5.7% 7.3% 4.4% 3.3%		Illinois - 89 NO. Name 3 Marci 3 Ocien 0 Terrer 20 Ty Ro 4 Justin
eth. 17, 2024 - F enn St 49 NO. Name 22 Oudus Wahab 24 Zach Hicks 1 Ace Baldwin Jr. 2 D'Marco Dunn 3 Nick Kern 12 Favour Aire 5 Jameel Brown	Pinna R Min F 25:12 F 35:04 G 37:05 G 25:55 G 33:21 08:46 21:09	ECIE FG M-A 1-3 5-14 4-11 3-11 3-6 0-1 2-7	Bar 12-14 3P M-A 0-0 1-7 2-5 1-5 0-1 0-0 1-5	6-9) FT M-A 1-1 2-3 0-0 2-3 1-4 0-2 2-3	<b>Rebo</b> OR DF 4 1 1 5 1 2 0 3 0 5 1 2 0 2	<b>a</b> -	Fo PF 1 3 2 2 1 1 1	uls FD 3 1 3 2 1 1 1	<b>TP</b> AS 3 1 13 1 10 2 9 1 7 1 0 0 7 0	<b>TO</b> : 1 0 3 1 2 4 2	0 : 0 : 1 : 1 : 1 :	Bloc BS 1 2 1 0 0 1 3 0	<b>ks</b> <b>BA</b> 0 - 0 - 0 - 0 - 0 - 0 - 0 - 0 -	-8 14 17 14 15 -5 -9	1 <sup>st</sup>     2 <sup>nd</sup>             	FG% 3PT% FT% FG% 3PT% FT%	8-26 2-12 4-7 10-28 3-11 4-9	30 16 57 35 27 44 33 21	0.8% 6.7% 7.1% 5.7% 7.3% 4.4%		Illinois - 89 NO. Name 3 Marci 13 Quino 33 Colen 0 Terrei 20 Ty Ro 4 Justir 42 Dain I
Partner         St. 17, 2024 - F           term St 49         St. 18, 19, 19, 19, 19, 19, 19, 19, 19, 19, 19	Pinna R Min F 25:12 F 35:04 G 37:05 G 37:05 G 33:21 08:46 21:09 08:54	Cle FG M-A 1-3 5-14 4-11 3-11 3-6 0-1 2-7 0-1	<b>12-14</b> <b>3P</b> <b>M-A</b> 0-0 1-7 2-5 1-5 0-1 0-0 1-5 0-0	6-9) FT M-A 1-1 2-3 0-0 2-3 1-4 0-2 2-3 0-0	<b>Rebo</b> <b>OR DF</b> 4 1 1 5 1 2 0 3 0 5 1 2 0 2 0 2 0 2	a -	Fo PF 1 3 2 1 1 1 1 1 2	uls FD 3 1 3 3 2 1 1 1 1	<b>IP</b> AS 3 1 13 1 10 2 9 1 7 1 0 0 7 0 0 0	<b>TO</b> : 1 0 3 1 2 4 2 0	). ST E 0 : 0 : 5 : 1 : 2 : 1 : 2 : 1 : 0 :	Bloc BS 1 2 1 0 0 1 3 0 0 0	ks BA 0 - 0 - 0 - 0 - 0 - 0 - 0 - 0 - 0 - 0 -	-8 14 17 14 15 -5 -9 10	1 <sup>st</sup>   2 <sup>nd</sup>   GM   5	FG% 3PT% FT% FG% 3PT% FG% 3PT% FT%	8-26 2-12 4-7 10-28 3-11 4-9 18-54 5-23	30 16 57 35 27 44 33 21 50	0.8% 6.7% 5.7% 5.7% 4.4% 3.3% 1.7% 0.0%		Illinois - 89 NO. Name 3 Marci 3 Quinc 3 Colen 0 Terrer 20 Ty Rc 4 Justir 42 Dain I 2 Dra G 35 Amar
ten St 49           NO. Name           22         Oudus Wahab           24         Zach Hicks           1         Ace Baldwin Jr.           2         DiMarco Dunn           3         Nick Kern           12         Favora Dimenel Brown           4         Puff Johnson           11         Leo O'Boyle	Pinna R Min F 25:12 F 35:04 G 37:05 G 25:55 G 33:21 08:46 21:09	ECIE FG M-A 1-3 5-14 4-11 3-11 3-6 0-1 2-7	Bar 12-14 3P M-A 0-0 1-7 2-5 1-5 0-1 0-0 1-5	6-9) FT M-A 1-1 2-3 0-0 2-3 1-4 0-2 2-3	<b>Rebo</b> OR DF 4 1 1 5 1 2 0 3 0 5 1 2 0 2	<b>a</b> -	Fo PF 1 3 2 2 1 1 1	ULS 1 FD 3 1 3 3 2 1 1 1 1 0	<b>IP AS</b> 3 1 13 1 10 2 9 1 7 1 0 0 7 0 0 0 0 0 0 0	<b>TO</b> : 1 0 3 1 2 4 2 0 1	). ST E 0 : 0 : 5 : 1 : 2 : 1 : 2 : 1 : 0 :	Bloc BS 1 2 1 0 0 1 3 0 0 0	ks BA 0 - 0 - 0 - 0 - 0 - 0 - 0 - 0 - 0 - 0 -	-8 14 17 14 15 -5 -9	1 <sup>st</sup>   2 <sup>nd</sup>   GM   5	FG% 3PT% FT% FG% 3PT% FG% 3PT% FT%	8-26 2-12 4-7 10-28 3-11 4-9 18-54 5-23 8-16	30 16 57 35 27 44 33 21 50	0.8% 6.7% 5.7% 5.7% 4.4% 3.3% 1.7% 0.0%		NO.         Name           3         Marcu           13         Quinc           33         Colen           0         Terrer           20         Ty RK           4         Justifier           42         Dain I           2         Dra G           35         Amar           10         Luke
Beb. 17, 2024 - F           enn St 49           YO. Name           22 Qudus Wahab           24 Zach Hicks           1 Ace Baldwin Jr.           2 D'Marco Dunn           3 Nick Kern           12 Favoure Aire           5 Avoure Aire           14 Leo O'Boyle           Feam	Pinna R Min F 25:12 F 35:04 G 37:05 G 37:05 G 33:21 08:46 21:09 08:54	Cle FG M-A 1-3 5-14 4-11 3-11 3-6 0-1 2-7 0-1	12-14 3P M-A 0-0 1-7 2-5 1-5 0-1 0-0 1-5 0-0 1-5 0-0 0-0	6-9) FT M-A 1-1 2-3 0-0 2-3 1-4 0-2 2-3 0-0	<b>Rebo</b> <b>OR DF</b> 4 1 1 5 1 2 0 3 0 5 1 2 0 2 0 2 0 0 0 0	a -	Fo PF 1 3 2 1 1 1 1 1 2	ULS . FD 3 1 3 2 1 1 1 1 0	In, I       3     1       13     1       10     2       9     1       7     1       0     0       7     0       0     0       0     0       0     0	<b>TO</b> 3 1 2 4 2 0 1 0	). ST E E E E E E E E E E E E E	Bloc BS 1 2 1 0 0 1 3 0 0 0 0	ks BA 0 - 0 - 0 - 0 - 0 - 0 - 0 - 0 - 0 - 0 -	-8 14 17 14 15 -5 -9 10	1 <sup>st</sup>   2 <sup>nd</sup>   GM   5	FG% 3PT% FT% FG% 3PT% FG% 3PT% FT%	8-26 2-12 4-7 10-28 3-11 4-9 18-54 5-23 8-16	30 16 57 35 27 44 33 21 50	0.8% 6.7% 5.7% 5.7% 4.4% 3.3% 1.7% 0.0%		Illinois - 89 No. Name 3 Marci 13 Quinc 33 Colen 0 Terrei 20 Ty Rc 4 Justin 4 Justin 2 Dra G 35 Amar 10 Luke Team
B. 17, 2024 - F           enn St 49           No. Name           22 Oudus Wahab           24 Zach Hicks           1         Ace Baldwin Jr.           2         D'Marco Dunn           3         Nick Kern           15         Faweel Brown           4         Puff Johnson           11         Leo O'Boyle           earm         Totals	Pinna R Min F 25:12 F 35:04 G 37:05 G 37:05 G 37:05 G 33:21 08:46 21:09 08:54 04:34	Cle FG M-A 1-3 5-14 4-11 3-11 3-6 0-1 2-7 0-1 0-0 18-54	Bar 12-14 3P M-A 0-0 1-7 2-5 0-1 0-0 0-0 0-0 0-0 0-0 0-0 0-0	6-9) FT M-A 1-1 2-3 0-0 2-3 1-4 0-2 2-3 0-0 0-0 0-0 8-16	<b>Rebo</b> <b>OR DF</b> 4 1 1 5 1 2 0 3 0 5 1 2 0 2 0 2 0 0 1 1	a -	Fo PF 1 3 2 2 1 1 1 1 2 0 0	ICO IIIIIIIIIIIIIIIIIIIIIIIIIIIIIIIIIII	In, I       3     1       13     1       10     2       9     1       7     1       0     0       7     0       0     0       0     0       0     0	<b>TO</b> = 1 1 0 3 1 2 4 2 0 1 0 1 1 0 1 1	<b>ST</b> 0 1 1 1 0 1 1 1 1 1 1 1 1 1 1 1 1 1	Bloc BS 1 2 1 0 0 1 3 0 0 0 0 7	ks BA BA 0 - 0 - 0 - 0 - 0 - 0 - 0 - 0 - 0 - 0 -	-8 14 17 14 15 -5 -9 10 -3 19	1 <sup>st</sup>   2 <sup>nd</sup>   GM   5	FG% 3PT% FT% FG% 3PT% FG% 3PT% FT%	8-26 2-12 4-7 10-28 3-11 4-9 18-54 5-23 8-16	30 16 57 35 27 44 33 21 50	0.8% 6.7% 5.7% 5.7% 4.4% 3.3% 1.7% 0.0%		Illinois - 89 NO. Name 3 Marci 13 Quinc 33 Colen 0 Terrer 20 Ty Rc 4 Justin 42 Dain I 22 Dra G 35 Amar 10 Luke Team Totals
Beb. 17, 2024 - F           enn St 49           NO. Name           22         Quidus Wahab           24         Zach Hicks           1         Ace Baldwin Jr.           2         Difdarco Dunn           3         Nick Kern           12         Favour Aire           5         Jameel Brown           4         Puff Johnson           11         Leo O'Boyle           Feam         Fotals           ebraska - 68	R R F 25:12 F 35:04 G 37:05 G 25:55 G 37:05 G 25:55 G 33:21 08:46 21:09 08:54 04:34 V 4:34 V 8:54 V 4:34 V 8:54 V 8:54 V 8:55 V 8 V 8:55 V 8:55 V 8 V 8:55 V 8 V 8 V 8 V 8 V 8 V 8 V 8 V 8 V 8 V	Cle FG M-A 1-3 5-14 4-11 3-51 4-11 3-51 4-11 3-51 4-11 3-6 0-1 0-0 18-54 18-54 FG FG FG FG FG FG	<b>12-14</b> <b>3P</b> <b>M-A</b> 0-0 1-7 2-5 1-5 0-1 0-0 1-5 0-0 0-0 <b>15-23</b> <b>18-8 (8</b> <b>3P</b>	6-9) FT M-A 1-1 2-3 0-0 2-3 1-4 0-2 2-3 1-4 0-2 2-3 0-0 0-0 8-16 FT FT	Rebc           OR         DF           4         1           5         1           2         0           3         0           5         1           2         0           0         2           0         0           1         1           8         20	a - unds tor 5 6 3 3 5 5 3 2 2 0 2 2 3 31	Foo PF 1 1 2 2 1 1 1 2 2 1 1 1 2 0 Teo S Foo	uls . FD 3 1 3 2 1 1 1 0 15 	In, I       FP     AS       3     1       13     1       10     2       9     1       7     1       0     0       7     0       0     0       0     0       0     0       0     0       0     0       0     0	TO : 1 0 3 1 2 4 2 0 1 2 4 2 0 1 1 0 14 Is: Bala	ST         E           0         :           0         :           0         :           1         :           1         :           0         :           1         :           1         :           1         :           1         :           1         :           1         :           1         :           1         :           1         :           1         :           1         :           1         :           1         :           1         :           :         :           :         :           :         :           :         :           :         :           :         :           :         :           :         :           :         :           :         :           :         :           :         :           :         :           : <td:< td="">           :         :</td:<>	Bloc BS 1 2 1 0 0 1 3 0 0 0 0 7 7 Bloc	ks 1 0 - 0 - 0 - 0 - 0 - 0 - 0 - 0 - 0 - 0 -	-8 14 17 14 15 -5 -9 10 -3 19	1st I 2nd F GMI 5 I S	FG% 3PT% FT% FG% 3PT% FG% 3PT% FT% Dead Bi	8-26 2-12 4-7 10-28 3-11 4-9 18-54 5-23 8-16 all Rebo	30 16 57 35 27 44 33 21 50 0 0 0 0 0 0 0 0 0 0 0 0 0 0 0 0 0 0	0.8% 6.7% 7.1% 5.7% 4.4% 3.3% 1.7% 0.0% s: 5,0		NO. Name           3         Marci           13         Quino           33         Colen           0         Terrei           20         Ty RC           4         Justin           42         Dain I           2         Dra G           35         Amar           10         Luke           Team         Totals           Penn St 90
enn St 49  VO. Name 22 Qudus Wahab 24 Zach Hicks 1 Ace Baldwin Jr. 2 DVNarco Dunn 3 Nick Kern 15 Javoure Airev 15 Favoure Airev 15 Favoure Airev 16 Johnson 11 Leo O'Boyle feam Totals ebraska - 68  VO. Name	Pinna R Min F 25:12 F 35:04 G 25:55 G 33:21 08:46 21:09 08:54 04:34 R Min	Cle FG M-A 1-3 5-14 4-11 3-51 4-11 3-51 4-11 3-51 4-11 3-51 4-11 3-6 0-1 0-0 0-1 0-0 0-1 18-54 FG M-A	<b>12-14</b> <b>3P</b> <b>M-A</b> 0-0 1-7 2-5 1-5 1-5 0-0 0-0 1-5 0-0 0-0 <b>1-5</b> <b>3P</b> <b>1-5</b> <b>3P</b> <b>1-5</b> <b>1-5</b> <b>1-5</b> <b>1-5</b> <b>1-5</b> <b>1-5</b> <b>1-5</b> <b>1-5</b> <b>1-5</b> <b>1-5</b> <b>1-5</b> <b>1-5</b> <b>1-5</b> <b>1-5</b> <b>1-5</b> <b>1-5</b> <b>1-5</b> <b>1-5</b> <b>1-5</b> <b>1-5</b> <b>1-5</b> <b>1-5</b> <b>1-5</b> <b>1-5</b> <b>1-5</b> <b>1-5</b> <b>1-5</b> <b>1-5</b> <b>1-5</b> <b>1-5</b> <b>1-5</b> <b>1-5</b> <b>1-5</b> <b>1-5</b> <b>1-5</b> <b>1-5</b> <b>1-5</b> <b>1-5</b> <b>1-5</b> <b>1-5</b> <b>1-5</b> <b>1-5</b> <b>1-5</b> <b>1-5</b> <b>1-5</b> <b>1-5</b> <b>1-5</b> <b>1-5</b> <b>1-5</b> <b>1-5</b> <b>1-5</b> <b>1-5</b> <b>1-5</b> <b>1-5</b> <b>1-5</b> <b>1-5</b> <b>1-5</b> <b>1-5</b> <b>1-5</b> <b>1-5</b> <b>1-5</b> <b>1-5</b> <b>1-5</b> <b>1-5</b> <b>1-5</b> <b>1-5</b> <b>1-5</b> <b>1-5</b> <b>1-5</b> <b>1-5</b> <b>1-5</b> <b>1-5</b> <b>1-5</b> <b>1-5</b> <b>1-5</b> <b>1-5</b> <b>1-5</b> <b>1-5</b> <b>1-5</b> <b>1-5</b> <b>1-5</b> <b>1-5</b> <b>1-5</b> <b>1-5</b> <b>1-5</b> <b>1-5</b> <b>1-5</b> <b>1-5</b> <b>1-5</b> <b>1-5</b> <b>1-5</b> <b>1-5</b> <b>1-5</b> <b>1-5</b> <b>1-5</b> <b>1-5</b> <b>1-5</b> <b>1-5</b> <b>1-5</b> <b>1-5</b> <b>1-5</b> <b>1-5</b> <b>1-5</b> <b>1-5</b> <b>1-5</b> <b>1-5</b> <b>1-5</b> <b>1-5</b> <b>1-5</b> <b>1-5</b> <b>1-5</b> <b>1-5</b> <b>1-5</b> <b>1-5</b> <b>1-5</b> <b>1-5</b> <b>1-5</b> <b>1-5</b> <b>1-5</b> <b>1-5</b> <b>1-5</b> <b>1-5</b> <b>1-5</b> <b>1-5</b> <b>1-5</b> <b>1-5</b> <b>1-5</b> <b>1-5</b> <b>1-5</b> <b>1-5</b> <b>1-5</b> <b>1-5</b> <b>1-5</b> <b>1-5</b> <b>1-5</b> <b>1-5</b> <b>1-5</b> <b>1-5</b> <b>1-5</b> <b>1-5</b> <b>1-5</b> <b>1-5</b> <b>1-5</b> <b>1-5</b> <b>1-5</b> <b>1-5</b> <b>1-5</b> <b>1-5</b> <b>1-5</b> <b>1-5</b> <b>1-5</b> <b>1-5</b> <b>1-5</b> <b>1-5</b> <b>1-5</b> <b>1-5</b> <b>1-5</b> <b>1-5</b> <b>1-5</b> <b>1-5</b> <b>1-5</b> <b>1-5</b> <b>1-5</b> <b>1-5</b> <b>1-5</b> <b>1-5</b> <b>1-5</b> <b>1-5</b> <b>1-5</b> <b>1-5</b> <b>1-5</b> <b>1-5</b> <b>1-5</b> <b>1-5</b> <b>1-5</b> <b>1-5</b> <b>1-5</b> <b>1-5</b> <b>1-5</b> <b>1-5</b> <b>1-5</b> <b>1-5</b> <b>1-5</b> <b>1-5</b> <b>1-5</b> <b>1-5</b> <b>1-5</b> <b>1-5</b> <b>1-5</b> <b>1-5</b> <b>1-5</b> <b>1-5</b> <b>1-5</b> <b>1-5</b> <b>1-5</b> <b>1-5</b> <b>1-5</b> <b>1-5</b> <b>1-5</b> <b>1-5</b> <b>1-5</b> <b>1-5</b> <b>1-5</b> <b>1-5</b> <b>1-5</b> <b>1-5</b> <b>1-5</b> <b>1-5</b> <b>1-5</b> <b>1-5</b> <b>1-5</b> <b>1-5</b> <b>1-5</b> <b>1-5</b> <b>1-5</b> <b>1-5</b> <b>1-5</b> <b>1-5</b> <b>1-5</b> <b>1-5</b> <b>1-5</b> <b>1-5</b> <b>1-5</b> <b>1-5</b> <b>1-5</b> <b>1-5</b> <b>1-5</b> <b>1-5</b> <b>1-5</b> <b>1-5</b> <b>1-5</b> <b>1-5</b> <b>1-5</b> <b>1-5</b> <b>1-5</b> <b>1-5</b> <b>1-5</b> <b>1-5</b> <b>1-5</b> <b>1-5</b> <b>1-5</b> <b>1-5</b> <b>1-5</b> <b>1-5</b> <b>1-5</b> <b>1-5</b> <b>1-5</b> <b>1-5</b> <b>1-5</b> <b>1-5</b> <b>1-5</b> <b>1-5</b> <b>1-5</b> <b>1-5</b> <b>1-5</b> <b>1-5</b> <b>1-5</b> <b>1-5</b> <b>1-5</b> <b>1-5</b> <b>1-5</b> <b>1-5</b> <b>1-5</b> <b>1-5</b> <b>1-5</b> <b>1-5</b> <b>1-5</b> <b>1-5</b> <b>1-5</b> <b>1-5</b> <b>1-5</b> <b>1-5</b> <b>1-5</b> <b>1-5</b> <b>1-5</b> <b>1-5</b> <b>1-5</b> <b>1-5</b> <b>1</b>	6-9) FT M-A 1-1 2-3 0-0 2-3 1-4 0-2 2-3 1-4 0-2 -7) FT M-A	Rebo           OR         DF           4         1           5         1           2         0           3         5           1         2           0         2           0         3           1         1           2         0           1         1           8         2	a - unds tor 5 6 3 3 5 5 6 3 3 5 5 3 2 2 0 2 2 3 31 0 0 0 8 31	For PF 1 3 2 2 1 1 1 2 0 7 7 7 8 7 7 9 7	ULS . FD 3 1 3 2 1 1 1 1 0 1 5 - FD - - - - - - - - - - - - - -	IP         AS           3         1           13         1           10         2           9         1           7         1           0         0           0         0           0         0           49         6           49         6           41         Four           42         6           43         6	TO = 1 1 0 3 1 2 4 2 0 1 0 14 Is: Bal	ST         F	Bloc BS 1 2 1 0 0 1 3 0 0 0 7 7 Bloc BS	ks BA 0 - 0 - 0 - 0 - 0 - 0 - 0 - 0 -	-8 14 17 14 15 -5 -9 10 -3 19 ::55	1st I 2 <sup>nd</sup> I GMI 3 I I 1 <sup>st</sup> I	FG% 3PT% FT% FG% 3PT% FG% 3PT% FT% Dead Bi	8-26 2-12 4-7 10-28 3-11 4-9 18-54 5-23 8-16 all Rebo	30 16 57 35 27 44 33 21 50 50 50 50 50 50 50 50 50 50 50 50 50	0.8% 6.7% 7.1% 5.7% 4.4% 3.3% 1.7% 0.0% s: 5,0		No.         Name           3         Marci           33         Color           33         Color           34         Color           35         Amar           20         Ty Rc           4         Justin           2         Dra G           35         Amar           10         Luke           Team         Totals           Penn St 90         NO. Name
en St 49	Pinna R Min F 25:12 F 35:04 G 37:05 G 37:05 G 37:05 G 37:05 G 37:05 G 33:21 08:46 21:09 08:54 04:34 F 30:49 F 30:49	Cle FG M-A 1-3 5-14 4-11 3-11 3-11 3-11 3-11 2-7 0-1 0-1 18-54 FG M-A 5-9	<b>12-14</b> <b>3P</b> <b>M-A</b> 0-0 1-7 2-5 1-5 1-5 0-0 0-0 1-5 0-0 0-0 <b>1-5</b> <b>5-23</b> <b>18-8</b> (8 <b>3P</b> <b>M-A</b> <b>0-0</b> <b>0-0</b> <b>1-7</b> <b>1-5</b> <b>0-0</b> <b>0-0</b> <b>1-7</b> <b>1-5</b> <b>0-0</b> <b>0-1</b> <b>1-5</b> <b>0-0</b> <b>0-1</b> <b>1-5</b> <b>0-0</b> <b>0-1</b> <b>1-5</b> <b>0-0</b> <b>0-1</b> <b>1-5</b> <b>0-0</b> <b>0-1</b> <b>1-5</b> <b>0-0</b> <b>0-1</b> <b>1-5</b> <b>0-0</b> <b>0-1</b> <b>1-5</b> <b>0-0</b> <b>0-1</b> <b>1-5</b> <b>0-1</b> <b>0-0</b> <b>0-1</b> <b>1-5</b> <b>0-0</b> <b>0-1</b> <b>1-5</b> <b>0-1</b> <b>0-1</b> <b>1-5</b> <b>0-1</b> <b>1-5</b> <b>1-5</b> <b>1-5</b> <b>1-5</b> <b>1-5</b> <b>1-5</b> <b>1-5</b> <b>1-5</b> <b>1-5</b> <b>1-5</b> <b>1-5</b> <b>1-5</b> <b>1-5</b> <b>1-5</b> <b>1-5</b> <b>1-5</b> <b>1-5</b> <b>1-5</b> <b>1-5</b> <b>1-5</b> <b>1-5</b> <b>1-5</b> <b>1-5</b> <b>1-5</b> <b>1-5</b> <b>1-5</b> <b>1-5</b> <b>1-5</b> <b>1-5</b> <b>1-5</b> <b>1-5</b> <b>1-5</b> <b>1-5</b> <b>1-5</b> <b>1-5</b> <b>1-5</b> <b>1-5</b> <b>1-5</b> <b>1-5</b> <b>1-5</b> <b>1-5</b> <b>1-5</b> <b>1-5</b> <b>1-5</b> <b>1-5</b> <b>1-5</b> <b>1-5</b> <b>1-5</b> <b>1-5</b> <b>1-5</b> <b>1-5</b> <b>1-5</b> <b>1-5</b> <b>1-5</b> <b>1-5</b> <b>1-5</b> <b>1-5</b> <b>1-5</b> <b>1-5</b> <b>1-5</b> <b>1-5</b> <b>1-5</b> <b>1-5</b> <b>1-5</b> <b>1-5</b> <b>1-5</b> <b>1-5</b> <b>1-5</b> <b>1-5</b> <b>1-5</b> <b>1-5</b> <b>1-5</b> <b>1-5</b> <b>1-5</b> <b>1-5</b> <b>1-5</b> <b>1-5</b> <b>1-5</b> <b>1-5</b> <b>1-5</b> <b>1-5</b> <b>1-5</b> <b>1-5</b> <b>1-5</b> <b>1-5</b> <b>1-5</b> <b>1-5</b> <b>1-5</b> <b>1-5</b> <b>1-5</b> <b>1-5</b> <b>1-5</b> <b>1-5</b> <b>1-5</b> <b>1-5</b> <b>1-5</b> <b>1-5</b> <b>1-5</b> <b>1-5</b> <b>1-5</b> <b>1-5</b> <b>1-5</b> <b>1-5</b> <b>1-5</b> <b>1-5</b> <b>1-5</b> <b>1-5</b> <b>1-5</b> <b>1-5</b> <b>1-5</b> <b>1-5</b> <b>1-5</b> <b>1-5</b> <b>1-5</b> <b>1-5</b> <b>1-5</b> <b>1-5</b> <b>1-5</b> <b>1-5</b> <b>1-5</b> <b>1-5</b> <b>1-5</b> <b>1-5</b> <b>1-5</b> <b>1-5</b> <b>1-5</b> <b>1-5</b> <b>1-5</b> <b>1-5</b> <b>1-5</b> <b>1-5</b> <b>1-5</b> <b>1-5</b> <b>1-5</b> <b>1-5</b> <b>1-5</b> <b>1-5</b> <b>1-5</b> <b>1-5</b> <b>1-5</b> <b>1-5</b> <b>1-5</b> <b>1-5</b> <b>1-5</b> <b>1-5</b> <b>1-5</b> <b>1-5</b> <b>1-5</b> <b>1-5</b> <b>1-5</b> <b>1-5</b> <b>1-5</b> <b>1-5</b> <b>1-5</b> <b>1-5</b> <b>1-5</b> <b>1-5</b> <b>1-5</b> <b>1-5</b> <b>1-5</b> <b>1-5</b> <b>1-5</b> <b>1-5</b> <b>1-5</b> <b>1-5</b> <b>1-5</b> <b>1-5</b> <b>1-5</b> <b>1-5</b> <b>1-5</b> <b>1-5</b> <b>1-5</b> <b>1-5</b> <b>1-5</b> <b>1-5</b> <b>1-5</b> <b>1-5</b> <b>1-5</b> <b>1-5</b> <b>1-5</b> <b>1-5</b> <b>1-5</b> <b>1-5</b> <b>1-5</b> <b>1-5</b> <b>1-5</b> <b>1-5</b> <b>1-5</b> <b>1-5</b> <b>1-5</b> <b>1-5</b> <b>1-5</b> <b>1-5</b> <b>1-5</b> <b>1-5</b> <b>1-5</b> <b>1-5</b> <b>1-5</b> <b>1-5</b> <b>1-5</b> <b>1-5</b> <b>1-5</b> <b>1-5</b> <b>1-5</b> <b>1-5</b> <b>1-5</b> <b>1-5</b> <b>1-5</b> <b>1-5</b> <b>1-5</b> <b>1-5</b> <b>1-5</b> <b>1-5</b> <b>1-5</b> <b>1-5</b> <b>1-5</b> <b>1-5</b> <b>1-5</b> <b>1-5</b> <b>1-5</b> <b>1-5</b> <b>1-5</b> <b>1-5</b> <b>1-5</b> <b>1-5</b> <b>1-5</b> <b>1-5</b> <b>1-5</b> <b>1-5</b> <b>1-5</b> <b>1-5</b> <b>1-5</b> <b>1-5</b> <b>1</b>	6-9) FT M-A 1-1 2-3 0-0 2-3 1-4 0-2 2-3 1-4 0-2 2-3 1-4 0-0 2-3 1-4 0-0 8-16 FT M-A 3-3	Rebor         OR         DF           OR         DF         DF         DF           1         1         5         1         2           0         3         0         5         1         2           0         2         0         2         0         0         0         1         1         8         23           0         1         1         8         23         0         0         0         1         1         8         23           0         1         1         8         23         0         1         1         3         0         1         1         3         0         1         1         1         0         1	a ror 5 6 3 3 5 3 2 2 0 2 3 1 0 0 2 3 1 0 0 2 3 3 0 2 3 3 1 0 0 2 3 3 1 0 0 2 3 3 1 0 0 2 3 3 1 0 0 1 0 1 0 1 0 1 0 1 0 1 0 1 0 1	Fo PF 1 3 2 2 1 1 1 2 0 Tec s Fc 1 1 1 1 1 1 1 1 1 1 1 1 1	uls . FD 3 3 1 3 2 1 1 1 1 0 15 4 chnic	In, I           rp         As           3         1           13         1           10         2           9         1           7         1           0         0           7         0           0         0           49         6           49         6           49         6           13         0           TP         As	<b>TO</b> : 1 0 3 1 2 4 2 0 1 0 14 <b>IS</b> : Ball	ST         E           0         5           1         2           1         2           1         0           0         1           1         2           1         1	Bloc BS 1 2 1 0 0 1 3 0 0 0 7 5 Bloc Bloc Bloc Bloc Bloc	ks BA 0 - 0 - 0 - 0 - 0 - 0 - 0 - 0 -	-8 14 17 14 15 -5 -9 10 -3 19 ::55	1st   2nd   3 6M   3 F 1st   3 1st   3	FG% 3PT% FT% FG% 3PT% FG% 3PT% FT% Dead Bi	8-26 2-12 4-7 10-28 3-11 4-9 18-54 5-23 8-16 all Rebo	30 16 57 35 27 44 33 21 50 0 0 0 0 0 0 0 0 0 0 0 0 0 0 0 0 0 0	0.8% 6.7% 7.1% 5.7% 4.4% 3.3% 1.7% 0.0% s: 5,0		NO. Name           3         Marci           3         Marci           3         Colen           4         Justin           2         Dra G           10         Luke           Team         Totals           Penn St 90         No. Name           22         Qudu
enn St 49           NO. Name           22         Oudus Wahab           24         Zach Hicks           1         Ace Baldwin Jr.           2         D'Marco Dunn           3         Nick Kern           12         Favour Arte           5         Jameel Brown           4         Puff Johnson           11         Leo O'Boyle           Team         Totals           abraska - 68         NO. Name           4         Juwan Gary           5         Nen Kast	Pinna R Min F 25:12 F 35:04 G 25:55 G 33:21 08:46 21:09 08:54 04:34 R Min	Cle FG M-A 1-3 5-14 4-11 3-11 3-11 3-11 3-11 2-7 0-1 0-1 18-54 FG M-A 5-9	<b>12-14</b> <b>3P</b> <b>M-A</b> 0-0 1-7 2-5 1-5 1-5 0-0 0-0 1-5 0-0 0-0 <b>1-5</b> <b>3P</b> <b>1-5</b> <b>3P</b> <b>1-5</b> <b>1-5</b> <b>1-5</b> <b>1-5</b> <b>1-5</b> <b>1-5</b> <b>1-5</b> <b>1-5</b> <b>1-5</b> <b>1-5</b> <b>1-5</b> <b>1-5</b> <b>1-5</b> <b>1-5</b> <b>1-5</b> <b>1-5</b> <b>1-5</b> <b>1-5</b> <b>1-5</b> <b>1-5</b> <b>1-5</b> <b>1-5</b> <b>1-5</b> <b>1-5</b> <b>1-5</b> <b>1-5</b> <b>1-5</b> <b>1-5</b> <b>1-5</b> <b>1-5</b> <b>1-5</b> <b>1-5</b> <b>1-5</b> <b>1-5</b> <b>1-5</b> <b>1-5</b> <b>1-5</b> <b>1-5</b> <b>1-5</b> <b>1-5</b> <b>1-5</b> <b>1-5</b> <b>1-5</b> <b>1-5</b> <b>1-5</b> <b>1-5</b> <b>1-5</b> <b>1-5</b> <b>1-5</b> <b>1-5</b> <b>1-5</b> <b>1-5</b> <b>1-5</b> <b>1-5</b> <b>1-5</b> <b>1-5</b> <b>1-5</b> <b>1-5</b> <b>1-5</b> <b>1-5</b> <b>1-5</b> <b>1-5</b> <b>1-5</b> <b>1-5</b> <b>1-5</b> <b>1-5</b> <b>1-5</b> <b>1-5</b> <b>1-5</b> <b>1-5</b> <b>1-5</b> <b>1-5</b> <b>1-5</b> <b>1-5</b> <b>1-5</b> <b>1-5</b> <b>1-5</b> <b>1-5</b> <b>1-5</b> <b>1-5</b> <b>1-5</b> <b>1-5</b> <b>1-5</b> <b>1-5</b> <b>1-5</b> <b>1-5</b> <b>1-5</b> <b>1-5</b> <b>1-5</b> <b>1-5</b> <b>1-5</b> <b>1-5</b> <b>1-5</b> <b>1-5</b> <b>1-5</b> <b>1-5</b> <b>1-5</b> <b>1-5</b> <b>1-5</b> <b>1-5</b> <b>1-5</b> <b>1-5</b> <b>1-5</b> <b>1-5</b> <b>1-5</b> <b>1-5</b> <b>1-5</b> <b>1-5</b> <b>1-5</b> <b>1-5</b> <b>1-5</b> <b>1-5</b> <b>1-5</b> <b>1-5</b> <b>1-5</b> <b>1-5</b> <b>1-5</b> <b>1-5</b> <b>1-5</b> <b>1-5</b> <b>1-5</b> <b>1-5</b> <b>1-5</b> <b>1-5</b> <b>1-5</b> <b>1-5</b> <b>1-5</b> <b>1-5</b> <b>1-5</b> <b>1-5</b> <b>1-5</b> <b>1-5</b> <b>1-5</b> <b>1-5</b> <b>1-5</b> <b>1-5</b> <b>1-5</b> <b>1-5</b> <b>1-5</b> <b>1-5</b> <b>1-5</b> <b>1-5</b> <b>1-5</b> <b>1-5</b> <b>1-5</b> <b>1-5</b> <b>1-5</b> <b>1-5</b> <b>1-5</b> <b>1-5</b> <b>1-5</b> <b>1-5</b> <b>1-5</b> <b>1-5</b> <b>1-5</b> <b>1-5</b> <b>1-5</b> <b>1-5</b> <b>1-5</b> <b>1-5</b> <b>1-5</b> <b>1-5</b> <b>1-5</b> <b>1-5</b> <b>1-5</b> <b>1-5</b> <b>1-5</b> <b>1-5</b> <b>1-5</b> <b>1-5</b> <b>1-5</b> <b>1-5</b> <b>1-5</b> <b>1-5</b> <b>1-5</b> <b>1-5</b> <b>1-5</b> <b>1-5</b> <b>1-5</b> <b>1-5</b> <b>1-5</b> <b>1-5</b> <b>1-5</b> <b>1-5</b> <b>1-5</b> <b>1-5</b> <b>1-5</b> <b>1-5</b> <b>1-5</b> <b>1-5</b> <b>1-5</b> <b>1-5</b> <b>1-5</b> <b>1-5</b> <b>1-5</b> <b>1-5</b> <b>1-5</b> <b>1-5</b> <b>1-5</b> <b>1-5</b> <b>1-5</b> <b>1-5</b> <b>1-5</b> <b>1-5</b> <b>1-5</b> <b>1-5</b> <b>1-5</b> <b>1-5</b> <b>1-5</b> <b>1-5</b> <b>1-5</b> <b>1-5</b> <b>1-5</b> <b>1-5</b> <b>1-5</b> <b>1-5</b> <b>1-5</b> <b>1-5</b> <b>1-5</b> <b>1-5</b> <b>1-5</b> <b>1-5</b> <b>1-5</b> <b>1-5</b> <b>1-5</b> <b>1-5</b> <b>1-5</b> <b>1-5</b> <b>1-5</b> <b>1-5</b> <b>1-5</b> <b>1-5</b> <b>1-5</b> <b>1-5</b> <b>1-5</b> <b>1-5</b> <b>1-5</b> <b>1-5</b> <b>1-5</b> <b>1-5</b> <b>1-5</b> <b>1-5</b> <b>1-5</b> <b>1-5</b> <b>1-5</b> <b>1-5</b> <b>1-5</b> <b>1-5</b> <b>1-5</b> <b>1-5</b> <b>1-5</b> <b>1-5</b> <b>1-5</b> <b>1-5</b> <b>1-5</b> <b>1-5</b> <b>1-5</b> <b>1-5</b> <b>1-5</b> <b>1-5</b> <b>1-5</b> <b>1-5</b> <b>1-5</b> <b>1-5</b> <b>1-5</b> <b>1-5</b> <b>1-5</b> <b>1-5</b> <b>1-5</b> <b>1-5</b> <b>1-5</b> <b>1-5</b> <b>1-5</b> <b>1-5</b> <b>1-5</b> <b>1-5</b> <b>1-5</b> <b>1-5</b> <b>1</b>	6-9) FT M-A 1-1 2-3 0-0 2-3 1-4 0-2 2-3 1-4 0-2 -7) FT M-A	Rebor         OR         DF           OR         DF         DF         DF           1         1         5         1         2           0         3         0         5         1         2           0         2         0         2         0         0         0         1         1         8         23           0         1         1         8         23         0         0         0         1         1         8         23           0         1         1         8         23         0         1         1         3         0         1         1         3         0         1         1         1         0         1	a TOT 5 6 3 3 5 3 3 5 3 2 2 0 2 3 1 0 2 3 1 0 2 3 1 0 2 7 9	Lin Fo PF 1 3 2 2 1 1 1 1 2 2 1 1 1 1 2 2 1 1 1 1	uls FD 3 1 3 2 1 1 1 0 15 FD 3 1 1 1 0 15 FD 2 1 1 1 1 1 1 1 1 1 1 1 1 1	IP         AS           3         1           13         1           10         2           9         1           7         1           0         0           0         0           0         0           49         6           49         6           41         Four           42         6           43         6	TO         1           1         0         3           1         2         4           2         0         1           0         1         14           Is: Ball         0         2           0         2         0	ST     E       0     :       0     :       1     2       1     2       1     0       0     :       10     :       10     :       10     :       10     :       10     :       2     :       0     :	Bloc BS 1 2 1 0 0 1 3 0 0 0 7 7 Bloc BS	ks     1       BA     1       0     -       0     -       0     -       0     -       0     -       0     -       0     -       0     -       0     -       0     -       0     -       2     -       BA     -       1     2       0     -	-8 14 17 14 15 -5 -9 10 -3 19 ::55	1st   2nd   2nd   3   6 M   3   5   1 1 1 1 1 1 1 1 1 1 1 1 1 1 1 1 1	FG% 3PT% FT% FG% 3PT% FG% 3PT% Dead B 5hootin FG% 3PT%	8-26 2-12 4-7 10-28 3-11 4-9 18-54 5-23 8-16 all Rebo	30 16 57 35 27 44 33 21 50 000005 9 000005 9 000005 9 000005 9 000005 9 000005 9 000005 9 000000 9 00005 9 00000 9 00000 9 00000 9 000000 9 000000	0.8% 5.7% 7.1% 5.7% 1.4% 3.3% 1.7% 0.0% s: 5,0 d 3.7% 3.2%		No. Name           3 Marci           9 Marci
enn St 49           NO. Name           22         Oudus Wahab           24         Zach Hicks           1         Ace Baldwin Jr.           2         D'Marco Dunn           3         Nick Kern           12         Favour Arte           5         Jameel Brown           4         Puff Johnson           11         Leo O'Boyle           Team         Totals           abraska - 68         NO. Name           4         Juwan Gary           5         Nen Kast	Pinna R F 25:12 F 35:04 G 25:55 G 33:21 08:46 21:09 08:44 04:34 04:34 F 30:49 F 30:49 F 26:25	Cle FG M-A 1-3 5-14 4-11 3-6 0-1 2-7 0-1 0-0 18-54 FG M-A 5-9 5-7 3-5	Bar 12-14 ( 3P M-A 0-0 1-7 2-5 1-5 0-1 0-0 1-5 0-0 0-0 1-5 5-23 18-8 (8 3P M-A 0-1 1-2	6-9) FT M-A 1-1 2-3 0-0 2-3 0-0 2-3 0-0 0-0 8-16 FT FT M-A 3-3 1-2	Rebc           OR         OF           4         1           5         1           2         0           3         0           5         1           2         0           0         2           0         2           0         1           1         8           2         0           1         1           8         2	a - unds tror 5 6 3 3 5 3 2 2 0 2 3 3 5 3 3 2 2 0 2 3 3 5 3 3 5 3 3 2 2 0 2 3 3 5 3 3 5 3 3 5 5 5 6 6 3 3 5 5 5 6 6 3 3 5 5 5 6 6 7 7 7 7 7 7 7 7 7 7 7 7 7	Lin Fo PF 1 3 2 1 1 1 2 2 1 1 1 2 0 Tec S Fc PF 1 3 2 2 1 1 1 2 2 1 1 2 2 1 1 2 2 1 1 2 2 1 1 2 2 1 1 2 2 1 1 2 2 1 1 2 1 1 2 1 1 1 2 1 2 1 1 1 2 1 1 1 1 1 1 1 1 1 1 1 1 1	uls FD 3 1 3 3 2 1 1 1 1 1 0 15 7 1 1 1 1 1 1 1 1 1 1 1 1 1	In, I           3         1           13         1           10         2           9         1           7         1           0         0           7         1           0         0           49         6           49         6           13         1           14         6           13         0           13         0           12         1	TO 1 0 1 0 1 0 1 4 2 0 1 0 14 S Ball 5 TO 2 1 0 1 1 0 1 0 1 0 1 1 1 0 1 1 0 1 1 1 1 1 1 1 1 1 1 1 1 1	ST         F	Bloc BS 1 2 1 0 0 1 3 0 0 0 0 7 7 7 Bloc BS 0 0	ks         -1           0         -           0         -           0         -           0         -           0         -           0         -           0         -           0         -           0         -           0         -           0         -           2         -           8         -           1         -           0         -           1         -	-8 14 17 14 15 -5 -9 10 -3 19 ::55 +/- 24 11	1st   2nd   2nd   3 1st   1st   2nd   2nd   2nd   2nd   3	FG% BPT% FT% FG% BPT% FG% BPT% FT% Dead Bi Shootin FG% BPT% FT% FG% BPT%	8-26 2-12 4-7 10-28 3-11 4-9 18-54 5-23 8-16 all Rebo ng <b>By P</b> 1 12-31 2-11 2-3 15-30 2-10	30 16 57 35 27 44 33 21 50 50 50 50 50 50 20	0.8% 5.7% 7.1% 5.7% 7.3% 4.4% 3.3% 1.7% 0.0% 5.7% 5.7% 5.7% 0.0% 0.0%		NO. Name           3         Marci           3         Marci           3         Colen           4         Justin           2         Dra G           10         Luke           Team         Totals           Penn St 90         No. Name           22         Qudu
enn St49           NO. Name           22 Oudus Wahab           24 Zach Hicks           1 Ace Baldwin Jr.           2 Diffaco Dunn           3 Nick Kern           12 Favour Aire           5 Javour Aire           Totals           Totals           kebraska - 68           NO. Name           4 Juwan Gary           51 Rienk Mast           53 Joslah Allick           3 Brice Williams           30 Keisel Toreiminaga	Min           F         25:12           G         37:52           G         35:24           G         35:24           G         35:24           Q         35:24           Q         35:24           Q         8:54           Q         8:24           Q         8:34	Cle FG M-A 1-3 5-14 4-11 3-11 3-6 0-1 2-7 0-1 0-0 18-54 18-54 18-54 5-9 5-7 3-55 5-7 3-55 5-7 3-55 1-6 6-14	Bar 12-14 3P M-A 0-0 1-7 2-5 1-5 0-1 0-0 0-0 1-5 -2-3 1-5 -2-3 1-5 -2-3 1-5 -2-3 -1-5	6-9) FT M-A 1-1 2-3 0-0 2-3 1-4 0-2 2-3 1-4 0-2 2-3 1-4 0-0 0-0 0-0 8-16 FT M-A 3-3 1-2 0-0 0-0 0-0 2-3 1-4 0-0 0-0 0-0 2-3 1-4 0-0 0-0 0-0 0-0 1-4 0-0 0-0 0-0 0-0 0-0 0-0 0-0 0	Rebcore         OR         DF           0	a Tor 5 6 3 3 5 5 6 3 3 2 2 2 0 2 2 3 1 0 0 2 3 6 7 5 5 5 5 5 5 5 5 5 5 5 7 2 2 2 2 0 2 2 2 0 2 2 2 2 2 2 2 0 2	Lin Fo PF 1 1 2 2 1 1 2 2 1 1 2 2 1 1 2 2 1 1 2 2 1 1 1 2 1 1 2 1 1 1 2 1 1 2 1 1 2 1 1 2 1 1 2 1 1 2 1 1 2 1 1 2 1 1 2 1 1 2 1 2 1 1 2 1 2 1 1 2 1 2 1 1 2 1 2 1 1 2 1 2 1 2 1 1 2 1 1 2 1 2 1 2 1 2 1 2 1 2 1 2 1 2 1 2 1 2 1 1 1 2 1 1 1 2 1 1 1 1 1 1 1 1 1 1 1 1 1	Uls FD 3 1 3 2 1 1 1 1 0 15 FD 2 1 1 1 1 2 1 1 1 1 1 1 1 1 1 1 1 1 1	In, I           rp         AS           3         1           10         2           9         1           10         2           9         1           0         0           0         0           0         0           0         0           0         0           13         0           12         1           6         1           2         2           17         2	TO : 1 0 3 1 2 4 2 0 1 0 1 1 0 1 5 TO 2 1 0 2 1 1 0 1 2 4 2 0 1 0 1 2 4 2 0 1 1 2 4 2 0 1 1 2 4 2 0 1 1 2 4 2 0 1 1 2 4 2 0 1 1 2 4 2 0 1 1 2 4 2 0 1 1 2 4 2 0 1 1 2 4 2 0 1 1 2 4 2 0 1 1 0 1 1 2 4 2 0 1 1 1 2 4 2 0 1 1 1 2 4 2 0 1 1 1 2 4 2 0 1 1 1 2 4 2 0 1 1 1 2 4 2 0 1 1 1 2 1 1 1 2 1 1 1 2 1 1 1 1 1 1 1 2 1 1 1 1 1 1 1 1 1 1 1 1 1	ST         E           0         :           0         :           0         :           1         :           1         :           0         :           1         :           0         :           1         :           0         :           0         :           0         :           0         :           0         :           0         :           0         :           0         :           0         :           0         :           0         :           0         :           0         :           1         :           0         :	Bloc BS 1 2 1 0 0 1 3 0 0 0 0 7 7 7 7 0 0 0 0 0 0 0 0 0 0 0	ks	-8 14 17 14 15 -5 -9 10 -3 19 ::55 +/- 24 11 17 9 5	1st   2nd   3 1 3 1 5 1 1 5 1 1 1 1 1 1 1 1 1 1 1 1	FG% 3PT% FT% FG% 3PT% FG% 3PT% FG% 3PT% Dead B: ihootin FG% 3PT% FG% 3PT% FG% 3PT% FT%	8-26 2-12 4-7 10-28 3-11 4-9 18-54 5-23 8-16 2-31 2-31 2-31 2-31 2-3 15-30 2-10 8-8	30 16 57 35 27 44 33 21 50 0 0 0 0 0 0 0 0 0 0 0 0 0 0 0 0 0 0	0.8% 3.7% 7.1% 5.7% 7.3% 4.4% 3.3% 1.7% 3.3% 1.7% 3.0% 5.5,0 <b>d</b> 3.7% 3.2% 3.2% 3.2% 3.2% 0.0%		NO.         Name           3         Marci           13         Quinci           3         Garci           3         Colemo           20         Ty Rc           4         Justin           2         Dra G           35         Amarci           10         Luke           Team         Totals           Penn SL - 92         Qudu           24         Zachh           1         Acce E           2         Difficial           3         Nick H
term St 49           NO. Name           22 Qudus Wahab           24 Zach Hecks           1 Ace Baldwin Jr.           2 DiMarco Dunn           3 Nick Kern           12 Favour Aire           5 Jameel Brown           4 Puff Johnson           11 Leo O'Boyle           Team           Totals           No. Name           4 Juwan Gary           51 Rienk Mast           53 Josiah Alick           3 Brice Williams           0 Keisel Torninaga           0 C.J. Wilcher	R R Min F 25:12 G 37:05 G 25:55 G 33:21 08:46 21:09 08:54 04:34 04:34 F 30:04 08:54 04:34 F 30:04 C 21:09 08:54 08:54 08:54 C 21:09 C 22:55 C 23:55 C 2	Cle FG MA 1-3 5-14 4-11 3-11 3-514 4-11 3-514 4-11 2-7 0-1 0-0 0-0 18-54 FG MA 5-9 5-7 3-5 5-7 3-5 5-7 3-5 5-7 1-6 6-14 1-6	Bar 12-14 M-A 0-0 1-7 2-5 1-5 1-5 1-5 0-1 0-0 0-0 1-5 0-0 0-0 1-5 0-0 0-0 1-5 0-0 0-0 1-5 0-0 0-0 0-0 0-0 1-5 0-0 0-0 0-0 0-0 0-0 0-0 0-0 0	6-9) FT M-A 1-1 2-3 0-0 2-3 1-4 0-2 2-3 0-0 0-0 8-16 FT M-A 3-3 1-2 0-0 0-0 0-0 2-2 2-2	Rebcor         OR         DF           0         0         0         0           1         1         5         1         2           0         3         0         2         0         0         1         1           8         20         0         0         1         1         8         2           0         1	a ror 5 6 3 3 5 3 2 2 2 0 2 3 1 0 0 2 3 1 0 0 2 3 1 0 0 0 2 3 1 0 0 0 2 3 1 0 0 2 2 0 0 2 3 1 0 0 0 2 3 1 0 0 0 0 0 0 0 0 0 0 0 0 0 0 0 0 0 0	Lin Fo PF 1 1 2 2 1 1 2 1 2 1 1 2 1 2 1 1 2 2 1 1 1 2 2 1 1 1 2 2 1 1 2 1 2 1 1 2 2 1 1 2 2 1 1 2 2 1 1 2 2 1 1 2 2 1 1 2 2 1 1 2 2 1 1 2 2 1 1 2 2 1 1 2 2 1 1 2 2 1 1 2 2 2 1 1 2 2 2 1 2 2 1 2 2 2 1 1 2 2 2 1 2 2 2 1 2 2 2 1 2 2 2 1 2 2 2 1 2 2 2 1 2 2 2 2 2 2 2 2 2 2 2 2 2	Uls FD 3 1 3 3 2 1 1 1 0 15 - - - - - - - - - - - - -	In, I           TP         AS           3         1           10         2           9         1           10         2           9         1           7         1           0         0           49         6           113         0           12         1           6         1           12         1           6         1           17         2           4         0	TO : 1 0 3 1 2 4 2 0 1 1 0 14 IS: Bal 5 TO 0 2 1 1 2 1 2 1 2 1 2 1 2 1 2 1 2	ST         E           0         :           0         :           0         :           1         :           1         :           0         :           0         :           1         :           1         :           0         :           10         :           10         :           10         :           2         :           0         :           1         :           0         :           1         :           0         :	Bloc BS 1 2 1 0 0 1 3 0 0 0 0 0 0 0 0 0 0 0 0 0 0 0	ks         I           0         -           0         -           0         -           0         -           0         -           0         -           0         -           0         -           0         -           0         -           0         -           0         -           0         -           1         -           2         -           1         -           0         -	-8 14 17 14 15 -5 -9 10 -3 19 ::55 +/- 24 11 7 9 5 16	1st   2nd   3 1st   3 1st   2nd   2nd   3 2nd   3 1st   3 1 1 1 1 1 1 1 1 1 1 1 1 1 1 1 1 1 1	FG% 3PT% FT% FG% 3PT% FG% 3PT% FG% 3PT% Dead B: ihootin FG% 3PT% FG% 3PT% FG% 3PT% FT%	8-26 2-12 4-7 10-28 3-11 4-9 18-54 5-23 8-16 all Rebo ng <b>By P</b> 1 12-31 2-11 2-3 15-30 2-10	30 16 57 35 27 44 33 21 50 0 0 0 0 0 0 0 0 0 0 0 0 0 0 0 0 0 0	0.8% 3.7% 7.1% 3.7% 4.4% 3.3% 1.7% 0.0% 3.7% 3.2% 3.7% 3.2% 0.0% 0.0% 0.0% 0.0% 0.0%		Illinois - 89           NO. Name           3 Marci           13 Quinci           33 Colen           013 Colen           02 Ty R           20 Ty R           20 Ty R           20 Ty R           20 Ty R           35 Amar           10 Luke           Totals           Penn St 90           22 QMar           1 Acce E           2 DMar           3 Nick I           12 Favoro
Beb. 17, 2024 - F           venn St49           NO. Name           22 Qudus Wahab           24 Zach Hicks           1 Ace Baldwin Jr.           2 DiMarco Dunn           3 Nick Kern           12 Favour Aire           5 Javour Aire           Total S           I Leo O'Boyle           Team           Totals           Volt Name           4 Juwan Gary           51 Rienk Mast           53 Josiah Allick           3 Brice Williams           30 Keisel Torminaga           0 Jamarques Lawrence	Min           F         25:12           G         37:05           G         35:24           G         37:05           G         35:25           G         35:25           G         35:25           G         35:25           G         35:25           G         35:25           G         25:26           G         26:22           G         26:22           G         26:22           G         28:02	Cle FG MA 1-3 5-14 4-11 3-514 4-11 3-514 4-11 3-514 4-11 3-60 18-54 1-0-0 18-54 FG MA 5-9 5-7 3-5 5-7 3-5 5-7 3-5 5-1-6 6-14 1-6 3-8	Bar 12-14 3P M-A 0-0 1-7 2-5 0-1 1-5 0-0 1-5 0-0 1-5 0-0 1-5 0-0 1-5 0-0 1-5 0-0 1-5 0-0 1-5 0-0 1-5 0-0 1-5 0-0 1-5 0-0 1-5 0-0 1-5 0-0 1-5 0-0 1-5 0-0 1-5 0-0 0-0 0-0 1-5 0-0 0-0 0-0 0-0 1-5 0-0 0-0 0-0 0-0 0-0 0-0 0-0 0	6-9) FT M-A 1-1 2-3 0-0 2-3 1-4 0-2 2-3 0-0 0-0 8-16 FT M-A 3-3 3-3 1-2 0-0 0-0 0-0 2-2 2-2 2-2	Rebc           OR         DF           4         1           1         5           1         2           0         3           0         2           0         0           1         1           0         2           0         2           0         2           0         2           0         2           0         2           0         2           0         2           0         0           0         0	a         -           a         ror           5         6           3         5           3         5           3         2           2         2           0         2           3         6           7         9           5         5           5         7           2         2           1         1	Lin Fo PF 1 3 2 2 1 1 1 2 2 1 1 1 2 0 Tec S Fc 1 2 2 2 2 2 1 1 1 2 2 2 2 1 1 1 2 2 2 2 1 1 1 2 2 2 2 1 1 1 2 2 2 1 1 1 2 2 2 1 1 1 2 2 2 1 1 1 2 2 2 1 1 1 2 2 2 1 1 1 2 2 2 1 1 1 2 2 2 1 1 1 2 2 2 1 1 1 2 2 2 1 1 1 2 2 2 1 1 1 2 2 2 1 1 1 2 2 2 1 1 1 2 2 2 1 1 1 2 2 2 1 1 1 2 2 2 1 1 1 2 2 2 1 1 2 2 2 1 1 2 2 2 2 1 1 2 2 2 2 1 1 2 2 2 2 2 1 1 2 2 2 2 2 2 2 2 2 2 2 2 2	uls FD 3 1 3 3 2 1 1 1 0 15 FD 2 1 1 1 1 2 1 1 1 2 1 1 1 2 1 1 1 2 1 1 1 2 1 1 1 2 1 1 1 2 1 1 1 2 1 1 1 2 1 1 1 2 1 1 1 2 1 1 1 2 1 1 1 1 1 2 1 1 1 1 1 2 1 1 1 1 1 2 1 1 1 1 1 1 1 1 1 1 1 1 1	In, I           rp         AS           3         1           13         1           10         2           9         1           7         1           0         0           0         0           0         0           0         0           12         1           6         1           12         1           6         1           2         2           17         2           8         2	TO : 1 1 0 3 1 2 4 2 0 1 1 0 14 IS: Ball S TO 2 1 2 1 0 14 IS: Ball S TO 2 1 2 2 4 2 0 1 1 0 1 2 4 2 0 1 1 0 1 1 2 4 2 0 1 1 0 1 1 2 4 2 0 1 1 0 1 1 2 4 2 0 1 1 0 1 1 0 1 1 0 1 1 0 1 1 0 1 1 0 1 1 0 1 1 0 1 1 0 1 1 1 0 1 1 1 0 1 1 1 1 1 1 1 1 1 1 1 1 1	ST         E           0         -           0         -           0         -           1         -           2         -           10         -           10         -           10         -           10         -           10         -           10         -           10         -           10         -           10         -           0         -           11         -           0         -           1         -           0         -           1         -           0         -           0         -           1         -           0         -           1         -           0         -           1         -           0         -           1         -	Bloc BS 1 2 1 0 0 1 3 0 0 0 0 0 0 0 0 0 0 0 0 0	ks         I           0         -           0         -           0         -           0         -           0         -           0         -           0         -           0         -           0         -           0         -           0         -           0         -           0         -           1         -           2         -           1         -           2         -	-8 14 17 14 15 -5 -9 10 -3 19 ::55 +/- 24 11 17 9 5 16 8	1st   2nd   3 1st   3 1st   2nd   3 1st   3 1 1st   3 1 1 1 1 1 1 1 1 1 1 1 1 1 1 1 1 1 1	FG% 3PT% FT% FG% 3PT% FT% FG% 3PT% FT% Cead B: 5000000000000000000000000000000000000	8-26 2-12 4-7 10-28 3-11 4-9 18-54 5-23 8-16 18-54 5-23 8-16 18-54 5-23 8-16 18-54 5-23 8-16 12-31 2-31 2-31 2-31 2-31 2-31 2-31 2-3	30 16 57 35 27 44 33 21 50 50 50 20 10 10 44 19	0.8% 3.7% 7.1% 5.7% 7.3% 4.4% 3.3% 1.7% 3.3% 1.7% 3.0% 5.5,0 <b>d</b> 3.7% 3.2% 3.2% 3.2% 3.2% 0.0%		Tellinois - 89           No. Name           3         Marci           13         Quino           33         Colen           0         Torrere           20         Ty RA           35         Amar           10         Luke           10         Luke           12         Zoudu           24         Zach           13         Nick I           12         Favot           33         Nick I           12         Favot           13         Nick I
term St 49           NO. Name           22         Qudus Wahab           24         Zach Hicks           1         Ace Baldwin Jr.           2         D'Marco Dunn           3         Nick Kern           12         Favour Aire           5         Jameel Brown           4         Puff Johnson           11         Leo O'Boyle           Team         Totals           More Name         Juwan Gary           51         Rienk Mast           23         Joska Hick           3         Brice Williams           30         Keiser Emmaga           0         C.J. Wilcher           10         Jamarques Lawrence           1         Sam Hoberg	R R F 5:10 G 37:05 G 2:555 G 2:555 G 2:555 G 3:321 08:64 04:34 04 04:34 04 04:34 04 04 04:34 04 04 04 04 04 04 04 04 04 04 04 04 04	Cle FG M-A 1-3 5-14 4-11 3-13 5-14 4-11 3-6 0-1 2-7 0-1 0-0 0-0 18-54 5-9 5-7 3-5 5-9 5-7 3-5 5-16 6-14 1-6 8-8 8-8 2-5	<b>12-14</b> <b>3P</b> <b>M-A</b> 0-0 1-7 2-5 1-5 0-1 1-7 2-5 1-5 0-0 0-0 0-0 <b>1-7</b> <b>5-23</b> <b>1-8</b> <b>6</b> <b>0</b> -1 1-5 <b>0</b> -0 0-0 <b>0</b> -0 <b>0</b> -0 <b>0</b> -0 <b>1</b> -7 <b>1</b> -7	6-9) FT M-A 1-1 2-3 0-0 2-3 1-4 0-2 2-3 0-0 0-0 8-16 FT M-A 3-3 1-2 0-0 0-0 2-2 2-2 0-0	Rebc           OR         DF           0         1         5           1         5         1         2           0         3         0         5           1         5         1         2           0         2         0         0           1         1         1         2           0         2         0         0           1         1         1         1           0         2         0         0           1         1         1         1           2         0         0         0           1         1         2         0         0           2         0         0         0         0           2         0         0         0         0           2         0         0         0         0           2         0         0         0         0           2         0         0         0         0	a         -           a         Tor           5         6           3         5           3         5           3         2           2         2           2         2           3         6           7         9           5         5           5         7           2         2           1         1           4         6	Lin Fo PF 1 3 2 2 2 1 1 1 2 2 1 1 1 2 0 Tec S Fc 1 2 2 2 2 2 2 2 2 2 2 2 2 2	ULS FD 3 3 1 3 3 2 1 1 3 3 2 1 1 1 0 15 2 1 1 1 1 0 5 5 7 0 1 1 1 1 1 1 1 1 2 2 1 1 1 1 1 2 2 1 1 1 1 2 2 1 1 1 1 2 2 1 1 1 1 2 2 1 1 1 1 2 2 1	In, I           rp         As           3         1           13         1           10         2           9         1           0         0           0         0           0         0           0         0           0         0           0         0           13         0           12         1           2         2           17         2           2         17           2         2           4         0           4         1	TO         I           1         0           3         1           2         4           2         0           1         0           1         0           1         0           1         0           1         0           1         0           1         0           1         0           2         1           2         2           1         2           2         2	ST         E	Bloc BS 1 2 1 0 0 1 3 0 0 0 0 0 0 0 0 0 0 0 0 0 0 0	ks         -           BA         -           0         -           0         -           0         -           0         -           0         -           0         -           0         -           0         -           0         -           0         -           0         -           0         -           0         -           0         -           1         -           1         -           2         0	-8 14 17 14 15 -5 -9 10 -3 19 ::55 +/- 24 11 17 9 5 16 8 6	1st   2nd   3 1st   3 1st   2nd   3 1st   3 1 1 1 1 1 1 1 1 1 1 1 1 1 1 1 1 1 1	FG% 3PT% FG% 9PT% FG% 3PT% FG% 3PT% FG% 3PT% FG% 3PT% FG% 3PT% FG% 3PT% FG% 3PT% FG% 3PT% FG%	8-26 2-12 4-7 10-28 3-11 4-9 18-54 5-23 8-16 18-54 5-23 8-16 all Rebo 99 Pr 12-311 12-31 1	30 16 57 35 27 44 33 21 50 50 50 50 20 10 44 19 90	0.8% 3.7% 7.1% 5.7% 7.3% 4.4% 3.3% 1.7% 3.3% 5.5,0 0.0% 0.0% 0.0% 0.0% 0.0% 0.0% 0.0%		Total         Total           13         Guinci           33         Colen           33         Colen           04         Justini           20         Ty Rr.           20         Ty Rr.           20         Ty Rr.           70         Luke'           Totals         Totals           Penn St 90         Non. Name           22         DrMark           14         Lace           12         Favoritics           12         Favoritics           12         Favoritics           12         Favoritics           12         Favoritics           13         Favoritics
beb. 17, 2024 - F           Venn St49           NO. Name           22 Qudus Wahab           24 Zach Hecks           1 Ace Baldwin Jr.           2 DiMarco Dunn           3 Nick Kern           12 Favour Aire           3 Nick Kern           12 Favour Aire           4 Puff Johnson           11 Leo O'Boyle           Team           Totals           Vouran Gary           51 Rienk Mast           53 Josiah Allick           3 Brice Williams           0 C.J. Wilcher           1 Jamarques Lawrence           1 Sam Hoiberg           1 Cale Jacobsen	Min           F         25:12           G         37:05           G         35:24           G         37:05           G         35:25           G         35:25           G         35:25           G         35:25           G         35:25           G         35:25           G         25:26           G         26:22           G         26:22           G         26:22           G         28:02	Cle FG M-A 1-3 5-14 4-11 3-6 0-1 2-7 0-1 0-0 18-54 FG M-A 5-9 5-7 3-55 7-7 3-55 1-6 6-14 1-6 3-8 2-55 1-1	Bar 12-14 ( 3P M-A 0-0 1-7 2-5 1-5 0-1 1-5 0-0 0-0 1-5 -23 1-5 0-0 0-0 1-5 2-5 0-1 1-5 0-0 0-0 0-0 1-5 0-0 0-0 0-0 0-0 0-0 0-0 0-0 0	6-9) FT M-A 1-1 2-3 0-0 2-3 0-0 2-3 1-4 0-2 2-3 0-0 0-0 8-16 FT M-A 3-3 1-2 0-0 0-0 2-2 2-2 2-2 2-2 2-2 2	Rebc           OR         DF           4         1           1         5           20         3           0         5           1         20           0         3           0         5           1         20           0         2           0         0           1         1           8         23           0         2           0         2           0         2           0         2           0         2           0         2           0         2           0         2           0         2           0         2           0         2           0         2           0         2	a - aunds tor 5 6 3 3 5 5 6 3 3 2 2 0 2 2 0 2 3 3 1 0 0 2 2 3 3 1 0 0 2 2 2 0 2 2 2 2 2 2 2 2 2 2 2 2 2	Lin Foo PF 1 3 2 2 1 1 1 2 2 1 1 1 2 0 1 3 Tec S Foo FF FF FF FF FF FF FF FF F	ULS FD 3 1 3 3 2 1 1 3 3 2 1 1 1 1 0 1 5 FD 2 1 1 1 1 1 1 1 1 1 1 1 2 2 1 1 1 1 2 0 0 0 0	In, I           rp         AS           3         1           13         1           10         2           9         1           7         1           0         0           0         0           0         0           0         0           12         1           6         1           12         1           6         1           2         2           17         2           8         2	TO         I           1         0           3         1           2         0           1         0           3         1           2         0           1         0           3         1           2         0           1         0           1         0           1         0           1         0           2         1           2         2           0         2           0         2           0         0	ST         E           0         -           0         -           1         -           1         -           1         -           1         -           1         -           1         -           0         -           1         -           0         -           1         -           0         -           1         -           0         -           1         -           0         -           1         -           0         -           1         -           0         -           0         -           0         -           0         -           0         -           0         -           0         -	Bloc BS 1 2 1 0 0 1 3 0 0 0 0 0 0 0 0 0 0 0 0 0	ks         -           BA         -           0         -           0         -           0         -           0         -           0         -           0         -           0         -           0         -           0         -           0         -           0         -           0         -           0         -           0         -           1         -           0         -           1         -           2         -           0         -           2         0           0         -	-8 14 17 14 15 -5 -9 10 -3 19 ::55 +/- 24 11 17 9 5 16 8 6 0	1st   2nd   3 1st   3 1st   2nd   3 1st   3 1 1 1 1 1 1 1 1 1 1 1 1 1 1 1 1 1 1	FG% 3PT% FG% 9PT% FG% 3PT% FG% 3PT% FG% 3PT% FG% 3PT% FG% 3PT% FG% 3PT% FG% 3PT% FG% 3PT% FG%	8-26 2-12 4-7 10-28 3-11 4-9 18-54 5-23 8-16 all Rebo 2-10 8-8 27-61 8-21 2-31 2-31 2-31 2-31 2-31 2-32 3-35 2-30 2-30 2-40 8-8 8-7 8-7 8-7 8-7 8-7 8-7 8-7 8-7 8-7	30 16 57 35 27 44 33 21 50 50 50 50 20 10 44 19 90	0.8% 3.7% 7.1% 5.7% 7.3% 4.4% 3.3% 1.7% 3.3% 5.5,0 0.0% 0.0% 0.0% 0.0% 0.0% 0.0% 0.0%		Tellinois - 89           No. Name           3         Marci           13         Quino           33         Colen           0         Torrere           20         Ty RA           35         Amar           10         Luke           10         Luke           12         Zoudu           24         Zach           13         Nick I           12         Favot           33         Nick I
Appendix         Appendix         Appendix         Appendix           Appendix         Appendix         App	R           Min           F           25:12           63:7:05           63:25:55           63:32:1           08:56           08:54           04:34           F           26:25:55           63:21:09           08:54           04:34           F           26:22           26:26           28:22           21:09           08:54           04:34	Cle FG MA 1-3 5-14 4-11 3-514 4-11 3-6 0-1 2-7 0-1 0-0 18-54 FG MA 5-9 5-7 3-5 5-7 3-5 1-6 6-14 1-6 3-8 2-5 1-1 0-0	<b>12-14</b> <b>3P</b> <b>M-A</b> 0-0 1-7 2-5 1-5 0-1 1-7 2-5 1-5 0-0 0-0 0-0 <b>1-7</b> <b>5-23</b> <b>1-8</b> <b>6</b> <b>0</b> -1 1-5 <b>0</b> -0 0-0 <b>0</b> -0 <b>0</b> -0 <b>0</b> -0 <b>1</b> -7 <b>1</b> -7	6-9) FT M-A 1-1 2-3 0-0 2-3 1-4 0-2 2-3 0-0 0-0 8-16 FT M-A 3-3 1-2 0-0 0-0 2-2 2-2 0-0	Rebo           OR         DF           4         1           5         1           2         0           0         3           0         2           0         2           0         2           0         2           0         2           0         2           0         2           0         2           0         2           0         2           0         0           0         2           0         0           0         0	a - aunds tor 5 6 3 3 5 5 6 3 3 2 2 0 2 2 0 2 3 3 1 0 0 2 2 3 3 1 0 0 2 2 2 0 2 2 2 2 2 2 2 2 2 2 2 2 2	For PF 1 3 2 2 2 1 1 1 1 2 2 0 1 3 1 2 2 1 1 1 2 2 3 1 1 2 2 2 1 1 1 1	ULS . FD 3 3 1 3 3 2 1 1 1 1 1 0 1 5 FD 2 1 1 1 1 1 1 1 0 1 1 1 1 0 1 1 1 1 0 0 1 1 1 1 1 0 0 0 0 0 0 0 0 0 0 0 0 0	In, I           3         1           13         1           10         2           9         1           7         0           0         0           49         6           12         1           6         1           12         1           6         2           2         2           17         2           17         2           17         2           17         2           17         2           17         2           17         2           17         2           17         2           17         2           17         2           17         2           17         2           17         2           10         3           11         1           12         1           13         1           14         1	TO         1           1         0         3           1         2         4           2         0         1           1         0         1           1         0         1           1         0         2           1         1         0           1         0         2           1         1         2           2         1         2           2         1         2           2         0         1	ST         E           0         1           1         2           0         1           1         2           0         1           10         1           10         1           10         1           10         1           10         1           10         1           11         0           12         0           0         1           1         0           0         1           1         0           0         0           1         0           0         0           1         0           0         0	Bloc BS 1 2 1 0 0 1 3 0 0 0 0 0 0 0 0 0 0 0 0 0 0 0	ks         -           BA         -           0         -           0         -           0         -           0         -           0         -           0         -           0         -           0         -           0         -           0         -           0         -           0         -           0         -           1         -           2         -           0         -           2         0           0         -	-8 14 17 14 15 -5 -9 10 -3 19 ::55 +/- 24 11 17 9 5 16 8 6	1st   2nd   3 1st   3 1st   2nd   3 1st   3 1 1 1 1 1 1 1 1 1 1 1 1 1 1 1 1 1 1	FG% 3PT% FG% 9PT% FG% 3PT% FG% 3PT% FG% 3PT% FG% 3PT% FG% 3PT% FG% 3PT% FG% 3PT% FG% 3PT% FG%	8-26 2-12 4-7 10-28 3-11 4-9 18-54 5-23 8-16 all Rebo 2-10 8-8 27-61 8-21 2-31 2-31 2-31 2-31 2-31 2-32 3-32 2-32 2	30 16 57 35 27 44 33 21 50 50 50 50 20 10 44 19 90	0.8% 3.7% 7.1% 5.7% 7.3% 4.4% 3.3% 1.7% 3.3% 5.5,0 0.0% 0.0% 0.0% 0.0% 0.0% 0.0% 0.0%		Tellinois - 89           NO. Name           3         Marcri           13         Quing           33         Colen           13         Quing           20         Ty Rc           20         Ty Rc           20         Ty Rc           35         Amar           10         Luke:           Team         Tacel           22         Quidu           24         Zach           12         Favot           23         Nick I.           12         Favot           25         Jame           11         Leo C           14         Puff J
American St 49           NO. Name           22         Qudus Wahab           24         Zach Hicks           1         Ace Baldwin Jr.           2         Didus Kern           1         Ace Baldwin Jr.           2         Differo Dunn           3         Nick Kern           12         Favour Aire           4         Puff Johnson           11         Leo O'Boyle           Team         Totals           kebraska - 68         Sosiah Allick           3         Brick Williams           30         Keisel Tominaga           0         J. Wilcher           10         Jamarques Lawrence           13         Tice aobasen           24         Jeff Grace           35         Henry Burt           Team         Team	Min           Pirac           Min           F 25:12           F 35:04           G 37:05           G 28:05           G 28:05           G 28:02           G 28:02 </td <td>Cle FG MAA 1-3 5-14 4-11 3-61 0-1 0-0 0-0 18-54 FG MAA 5-9 7 3-5 5-7 3-5 5-7 3-5 5-7 3-5 5-7 3-5 1-6 6-14 1-6 3-8 2-5 1-1 0-0 0-0</td> <td><b>Bar</b> <b>12-14</b> <b>3P</b> <b>M-A</b> 0-0 1-7 2-5 1-5 1-5 0-0 1-7 2-5 1-5 0-0 0-0 1-7 2-5 1-5 0-0 0-0 0-0 0-0 0-0 0-0 0-0 0</td> <td>FT           0-0           1-1           2-3           1-4           0-2           8-16           FT           M-A           1-4           0-0           8-16           FT           M-A           3-3           1-2           0-0</td> <td>Rebox         OR         DF           OR         D         D         D           1         1         5         1         2           0         3         2         0         0         0           1&lt;</td> <td>a         -           a         TOT           5         6           3         5           3         2           2         0           2         2           0         2           3         6           5         5           5         7           9         5           5         7           9         5           5         7           2         2           1         1           4         6           0         0           0         0           0         0           0         0</td> <td>Lin Foo PF 1 3 2 2 1 1 1 1 2 2 1 1 1 2 1 3 1 3 1 3</td> <td>ICO           IUIS           FD           3           1           3           2           1           1           0           15           FD           2           1           1           0           0           15           FD           2           1           1           2           1           2           1           4           1           2           0           0           0           0           0           0</td> <td>In, I           3         1           13         1           13         1           17         0           0         0           0         0           0         0           0         0           12         1           12         1           12         1           2         2           17         2           17         2           17         2           17         2           17         2           17         2           17         2           17         2           17         2           17         2           17         2           17         2           17         2           17         2           10         0           0         0           0         0           0         0</td> <td>TO         1           1         0         3           1         2         4           2         4         2           0         14         1           0         14         1           0         14         1           15:         Ball         0           2         1         2           1         2         2           0         1         1           2         2         1           0         0         0</td> <td>ST         E           0         :           0         :           1         :           1         :           2         :           10         :           10         :           10         :           11         :           10         :           11         :           10         :           11         :           0         :           11         :           0         :           11         :           0         :           0         :           0         :           0         :           0         :           0         :</td> <td>Bloc BS 1 2 1 0 0 1 3 0 0 0 0 0 0 0 0 0 0 0 0 0 0 0</td> <td>ks         I           0         -           0         -           0         -           0         -           0         -           0         -           0         -           0         -           0         -           0         -           0         -           0         -           0         -           0         -           0         -           1         1           2         0           0         -           0         -           0         -           0         -           0         0           0         0           0         0</td> <td>-8 -8 14 17 14 15 -5 -9 10 -3 19 ::55 +/- 24 117 9 5 16 8 6 0 -1 0</td> <td>1st   2nd   3 1st   3 1st   2nd   3 1st   3 1 1 1 1 1 1 1 1 1 1 1 1 1 1 1 1 1 1</td> <td>FG% 3PT% FG% 9PT% FG% 3PT% FG% 3PT% FG% 3PT% FG% 3PT% FG% 3PT% FG% 3PT% FG% 3PT% FG% 3PT% FG%</td> <td>8-26 2-12 4-7 10-28 3-11 4-9 18-54 5-23 8-16 all Rebo 2-10 8-8 27-61 8-21 2-31 2-31 2-31 2-31 2-31 2-32 3-32 2-32 2</td> <td>30 16 57 35 27 44 33 21 50 50 50 50 20 10 44 19 90</td> <td>0.8% 3.7% 7.1% 5.7% 7.3% 4.4% 3.3% 1.7% 3.3% 5.5,0 0.0% 0.0% 0.0% 0.0% 0.0% 0.0% 0.0%</td> <td></td> <td>Tellinois - 89           No. Name           3         Marce           13         Quinc           33         Colen           0         Terrer           20         Ty R           20         Ty R           20         Ty R           35         Aman           10         Luke           Teams         Totals           Penn St 90         Non. Name           22         Quid           24         Zach           1         Acce           2         DiMai           3         Nick K           1         Acce           2         DiMai           3         Nick K</td>	Cle FG MAA 1-3 5-14 4-11 3-61 0-1 0-0 0-0 18-54 FG MAA 5-9 7 3-5 5-7 3-5 5-7 3-5 5-7 3-5 5-7 3-5 1-6 6-14 1-6 3-8 2-5 1-1 0-0 0-0	<b>Bar</b> <b>12-14</b> <b>3P</b> <b>M-A</b> 0-0 1-7 2-5 1-5 1-5 0-0 1-7 2-5 1-5 0-0 0-0 1-7 2-5 1-5 0-0 0-0 0-0 0-0 0-0 0-0 0-0 0	FT           0-0           1-1           2-3           1-4           0-2           8-16           FT           M-A           1-4           0-0           8-16           FT           M-A           3-3           1-2           0-0	Rebox         OR         DF           OR         D         D         D           1         1         5         1         2           0         3         2         0         0         0           1<	a         -           a         TOT           5         6           3         5           3         2           2         0           2         2           0         2           3         6           5         5           5         7           9         5           5         7           9         5           5         7           2         2           1         1           4         6           0         0           0         0           0         0           0         0	Lin Foo PF 1 3 2 2 1 1 1 1 2 2 1 1 1 2 1 3 1 3 1 3	ICO           IUIS           FD           3           1           3           2           1           1           0           15           FD           2           1           1           0           0           15           FD           2           1           1           2           1           2           1           4           1           2           0           0           0           0           0           0	In, I           3         1           13         1           13         1           17         0           0         0           0         0           0         0           0         0           12         1           12         1           12         1           2         2           17         2           17         2           17         2           17         2           17         2           17         2           17         2           17         2           17         2           17         2           17         2           17         2           17         2           17         2           10         0           0         0           0         0           0         0	TO         1           1         0         3           1         2         4           2         4         2           0         14         1           0         14         1           0         14         1           15:         Ball         0           2         1         2           1         2         2           0         1         1           2         2         1           0         0         0	ST         E           0         :           0         :           1         :           1         :           2         :           10         :           10         :           10         :           11         :           10         :           11         :           10         :           11         :           0         :           11         :           0         :           11         :           0         :           0         :           0         :           0         :           0         :           0         :	Bloc BS 1 2 1 0 0 1 3 0 0 0 0 0 0 0 0 0 0 0 0 0 0 0	ks         I           0         -           0         -           0         -           0         -           0         -           0         -           0         -           0         -           0         -           0         -           0         -           0         -           0         -           0         -           0         -           1         1           2         0           0         -           0         -           0         -           0         -           0         0           0         0           0         0	-8 -8 14 17 14 15 -5 -9 10 -3 19 ::55 +/- 24 117 9 5 16 8 6 0 -1 0	1st   2nd   3 1st   3 1st   2nd   3 1st   3 1 1 1 1 1 1 1 1 1 1 1 1 1 1 1 1 1 1	FG% 3PT% FG% 9PT% FG% 3PT% FG% 3PT% FG% 3PT% FG% 3PT% FG% 3PT% FG% 3PT% FG% 3PT% FG% 3PT% FG%	8-26 2-12 4-7 10-28 3-11 4-9 18-54 5-23 8-16 all Rebo 2-10 8-8 27-61 8-21 2-31 2-31 2-31 2-31 2-31 2-32 3-32 2-32 2	30 16 57 35 27 44 33 21 50 50 50 50 20 10 44 19 90	0.8% 3.7% 7.1% 5.7% 7.3% 4.4% 3.3% 1.7% 3.3% 5.5,0 0.0% 0.0% 0.0% 0.0% 0.0% 0.0% 0.0%		Tellinois - 89           No. Name           3         Marce           13         Quinc           33         Colen           0         Terrer           20         Ty R           20         Ty R           20         Ty R           35         Aman           10         Luke           Teams         Totals           Penn St 90         Non. Name           22         Quid           24         Zach           1         Acce           2         DiMai           3         Nick K           1         Acce           2         DiMai           3         Nick K
American St 49           NO. Name           22         Oudus Wahab           24         Zach Hicks           1         Ace Baldwin Jr.           2         Diducis Wahab           24         Zach Hicks           1         Ace Baldwin Jr.           2         Difwarco Dunn           3         Nick Kern           12         Favour Aire           4         Puff Johnson           11         Leo O'Boyle           Team         Totals           Volt Name         53           4         Jurán Gary           51         Rierk Mwat           53         Josiah Allick           3         Brice Williams           30         Keise Tominaga           0         Jam Hoiberg           11         Cia Josaber           21         Jeff Grace           35         Henry Burt	Min           Pirac           Min           F 25:12           F 35:04           G 37:05           G 28:05           G 28:05           G 28:02           G 28:02 </td <td>Cle FG MAA 1-3 5-14 4-11 3-61 0-1 0-0 0-0 18-54 FG MAA 5-9 7 3-5 5-7 3-5 5-7 3-5 5-7 3-5 5-7 3-5 1-6 6-14 1-6 3-8 2-5 1-1 0-0 0-0</td> <td><b>12-14</b> <b>3P</b> <b>M-A</b> 0-0 1-7 2-5 1-5 0-1 1-5 0-0 0-0 1-5 <b>3P</b> <b>M</b>-A <b>M</b>-A 0-0 0-0 1-5 <b>3P</b> <b>M</b>-A 0-0 0-0 0-0 0-0 0-0 0-0 0-0 0</td> <td>FT           0-0           1-1           2-3           1-4           0-2           8-16           FT           M-A           1-4           0-0           8-16           7)           FT           M-A           3-3           1-2           0-0           0-0           2-2           2-3           0-0           0-0           0-0</td> <td>Rebox         OR         DF           OR         D         D         D           1         1         5         1         2           0         3         2         0         0         0           1&lt;</td> <td>a         -           a         TOT           5         6           3         5           3         2           2         0           2         2           0         2           3         6           5         5           5         7           9         5           5         7           9         5           5         7           2         2           1         1           4         6           0         0           0         0           0         0           0         0</td> <td>Lin Foo PF 1 3 2 2 1 1 1 1 2 2 1 1 1 2 1 3 1 3 1 3</td> <td>ULS . FD 3 3 1 3 3 2 1 1 1 1 1 0 1 5 FD 2 1 1 1 1 1 1 1 0 1 1 1 1 0 1 1 1 1 0 0 1 1 1 1 1 0 0 0 0 0 0 0 0 0 0 0 0 0</td> <td>In, I           rp         AS           3         1           13         1           29         1           7         1           0         0           7         1           7         1           7         1           7         1           0         0           0         0           13         0           13         1           13         1           12         2           13         0           12         2           13         0           14         1           13         0           14         0           0         0           0         0           0         0           0         0</td> <td>TO         1           1         0         3           1         2         4           2         4         2           0         14         1           0         14         1           0         14         1           15:         Ball         0           2         1         2           1         2         2           0         1         1           2         2         1           0         0         0</td> <td>ST         E           0         :           0         :           1         :           2         :           10         :           10         :           10         :           11         :           12         :           10         :           11         :           12         :           0         :           1         :           0         :           0         :           0         :           1         :           2         :           0         :           0         :           0         :           0         :           0         :           0         :           0         :</td> <td>Bloc BS 2 1 0 1 3 0 0 0 0 0 0 0 0 0 0 0 0 0</td> <td>ks         1           BAA         0           0         -           0         -           0         -           0         -           0         -           0         -           0         -           0         -           0         -           0         -           0         -           0         -           0         -           0         -           1         -           2         0           0         0           0         -           7         -</td> <td>-8 -8 14 17 14 15 -5 -9 10 -3 19 ::55 +/- 24 117 9 5 16 8 6 0 -1 0 19 ::55</td> <td>1st   2nd   3 1st   3 1st   2nd   3 1st   3 1 1 1 1 1 1 1 1 1 1 1 1 1 1 1 1 1 1</td> <td>FG% 3PT% FG% 9PT% FG% 3PT% FG% 3PT% FG% 3PT% FG% 3PT% FG% 3PT% FG% 3PT% FG% 3PT% FG% 3PT% FG%</td> <td>8-26 2-12 4-7 10-28 3-11 4-9 18-54 5-23 8-16 all Rebo 2-10 8-8 27-61 8-21 2-31 2-31 2-31 2-31 2-31 2-32 3-32 2-32 2</td> <td>30 16 57 35 27 44 33 21 50 50 50 50 20 10 44 19 90</td> <td>0.8% 3.7% 7.1% 5.7% 7.3% 4.4% 3.3% 1.7% 3.3% 5.5,0 0.0% 0.0% 0.0% 0.0% 0.0% 0.0% 0.0%</td> <td></td> <td>No.         Name           3         Marci           33         Colen           33         Colen           33         Colen           20         Ty R           70         Like'           Team         Totals           Penn SL - 90         Pk           22         Otdu           24         Zach           1         Lace E           2         DMax           12         Favor           11         Loc C           4         Puff J           21         RayO           Team         Team</td>	Cle FG MAA 1-3 5-14 4-11 3-61 0-1 0-0 0-0 18-54 FG MAA 5-9 7 3-5 5-7 3-5 5-7 3-5 5-7 3-5 5-7 3-5 1-6 6-14 1-6 3-8 2-5 1-1 0-0 0-0	<b>12-14</b> <b>3P</b> <b>M-A</b> 0-0 1-7 2-5 1-5 0-1 1-5 0-0 0-0 1-5 <b>3P</b> <b>M</b> -A <b>M</b> -A 0-0 0-0 1-5 <b>3P</b> <b>M</b> -A 0-0 0-0 0-0 0-0 0-0 0-0 0-0 0	FT           0-0           1-1           2-3           1-4           0-2           8-16           FT           M-A           1-4           0-0           8-16           7)           FT           M-A           3-3           1-2           0-0           0-0           2-2           2-3           0-0           0-0           0-0	Rebox         OR         DF           OR         D         D         D           1         1         5         1         2           0         3         2         0         0         0           1<	a         -           a         TOT           5         6           3         5           3         2           2         0           2         2           0         2           3         6           5         5           5         7           9         5           5         7           9         5           5         7           2         2           1         1           4         6           0         0           0         0           0         0           0         0	Lin Foo PF 1 3 2 2 1 1 1 1 2 2 1 1 1 2 1 3 1 3 1 3	ULS . FD 3 3 1 3 3 2 1 1 1 1 1 0 1 5 FD 2 1 1 1 1 1 1 1 0 1 1 1 1 0 1 1 1 1 0 0 1 1 1 1 1 0 0 0 0 0 0 0 0 0 0 0 0 0	In, I           rp         AS           3         1           13         1           29         1           7         1           0         0           7         1           7         1           7         1           7         1           0         0           0         0           13         0           13         1           13         1           12         2           13         0           12         2           13         0           14         1           13         0           14         0           0         0           0         0           0         0           0         0	TO         1           1         0         3           1         2         4           2         4         2           0         14         1           0         14         1           0         14         1           15:         Ball         0           2         1         2           1         2         2           0         1         1           2         2         1           0         0         0	ST         E           0         :           0         :           1         :           2         :           10         :           10         :           10         :           11         :           12         :           10         :           11         :           12         :           0         :           1         :           0         :           0         :           0         :           1         :           2         :           0         :           0         :           0         :           0         :           0         :           0         :           0         :	Bloc BS 2 1 0 1 3 0 0 0 0 0 0 0 0 0 0 0 0 0	ks         1           BAA         0           0         -           0         -           0         -           0         -           0         -           0         -           0         -           0         -           0         -           0         -           0         -           0         -           0         -           0         -           1         -           2         0           0         0           0         -           7         -	-8 -8 14 17 14 15 -5 -9 10 -3 19 ::55 +/- 24 117 9 5 16 8 6 0 -1 0 19 ::55	1st   2nd   3 1st   3 1st   2nd   3 1st   3 1 1 1 1 1 1 1 1 1 1 1 1 1 1 1 1 1 1	FG% 3PT% FG% 9PT% FG% 3PT% FG% 3PT% FG% 3PT% FG% 3PT% FG% 3PT% FG% 3PT% FG% 3PT% FG% 3PT% FG%	8-26 2-12 4-7 10-28 3-11 4-9 18-54 5-23 8-16 all Rebo 2-10 8-8 27-61 8-21 2-31 2-31 2-31 2-31 2-31 2-32 3-32 2-32 2	30 16 57 35 27 44 33 21 50 50 50 50 20 10 44 19 90	0.8% 3.7% 7.1% 5.7% 7.3% 4.4% 3.3% 1.7% 3.3% 5.5,0 0.0% 0.0% 0.0% 0.0% 0.0% 0.0% 0.0%		No.         Name           3         Marci           33         Colen           33         Colen           33         Colen           20         Ty R           70         Like'           Team         Totals           Penn SL - 90         Pk           22         Otdu           24         Zach           1         Lace E           2         DMax           12         Favor           11         Loc C           4         Puff J           21         RayO           Team         Team
Beb. 17, 2024 - F           Penn SL - 49           NO. Name           22 Oudus Wahab           24 Zach Hicks           1           24 Zach Hicks           1           25 Oudus Wahab           24 Zach Hicks           1           20 Divarco Dunn           3 Nick Kern           12 Jawar Aire           3 Nick Kern           15 Jawar Aire           4 Puff Johnson           11 Leo O'Boyle           Team           Totals           53 Josiah Allick           3 Brice Williams           30 Keisel Tominaga           0 C.J. Wilcher           10 Jamarques Lawrence           13 Tale Jacoben           24 Jeff Grace           35 Henry Burt           Team           Totals	Min           F         35:04           G         37:05           G         37:05           G         32:10           08:46         04:34           F         30:43           F         30:43           F         30:42           G         22:52           22:22         22:20           00:23         00:29           00:29         00:29	Cle model FG M-A 1-3 5-14 4-11 3-51 4-11 3-51 4-11 3-51 4-11 3-51 3-55 3-57 3-57 1-6 6-14 1-1 3-8 2-5 1-1 1-2 3-7 1-2 1-2 1-2 1-2 1-2 1-2 1-2 1-2	Bar 12-14/ 3P M-A 0-0 1-5 0-0 0-0 1-5 0-0 0-0 1-5 0-0 0-0 0-0 1-5 0-0 0-0 0-0 1-5 0-0 0-0 0-0 0-0 0-0 0-0 0-0 0	6-9) FT M-A 1-1 2-3 0-0 2-3 1-2 0-0 0-0 0-0 8-16 FT M-A 3-3 1-2 0-0 0-0 0-0 0-0 0-0 0-0 0-0 0	Rebo           OR         DF           0         2           0         3           0         2           0         2           0         2           0         2           0         2           0         2           0         2           0         2           0         2           0         2           0         2           0         2           111         3           from         1	a         -           a         TOT           5         6           3         5           3         2           2         2           3         6           7         9           5         5           5         7           2         2           2         2           2         2           2         2           2         2           2         2           2         2           2         2           2         2           2         2           2         2           2         2           4         6           0         0           0         0           2         4           1         4	Lin Fo PF 1 3 2 2 1 1 1 2 2 1 1 1 2 2 1 1 1 2 2 1 1 1 2 2 1 1 1 2 2 1 1 1 2 2 2 1 1 1 2 2 2 1 1 1 2 2 2 1 1 1 2 2 2 1 1 1 2 2 2 1 1 1 2 2 2 1 1 1 2 2 2 1 1 1 2 2 2 1 1 1 2 2 2 1 1 1 2 2 2 1 1 1 2 2 2 1 1 1 2 2 2 2 2 2 2 2 2 2 2 2 2	ICO           IUIS           FD           3           1           3           2           1           1           0           15           FD           2           1           1           0           0           15           FD           2           1           1           2           1           2           1           4           1           2           0           0           0           0           0           0	In, I           rp         AS           3         1           13         1           29         1           7         1           7         0           0         0           49         6           132         0           0         0           49         6           133         0           6         1           133         0           6         1           133         0           6         1           2         2           4         0           0         0           0         0           0         0           0         0           0         0           0         0	TO         1           1         0           3         1           2         4           2         0           1         0           1         0           1         1           2         4           2         0           1         0           1         0           1         0           2         1           2         2           0         1           2         2           0         1           0         0           1         0           1         1           2         2           0         1           0         0           1         0           0         0	ST         F	Bloc BS 1 2 1 0 1 3 0 0 1 3 0 0 0 0 0 0 0 0 0 0 0 0 0	ks         -           BA         -           0         -           0         -           0         -           0         -           0         -           0         -           0         -           0         -           0         -           0         -           0         -           0         -           0         -           0         -           1         -           2         -           1         -           2         -           0         -           0         -           0         -           0         -           0         -           0         -           0         -           0         -           0         -           0         -           0         -           0         -           0         -           0         -           0         -           0         -	-8 14 17 15 -5 -9 10 -3 19 ::55 +/- 24 117 9 5 16 8 6 0 -1 0 19 NE	1st   2nd   3 1st   3 1st   2nd   3 1st   3 1 1 1 1 1 1 1 1 1 1 1 1 1 1 1 1 1 1	FG% 3PT% FG% 9PT% FG% 3PT% FG% 3PT% FG% 3PT% FG% 3PT% FG% 3PT% FG% 3PT% FG% 3PT% FG% 3PT% FG%	8-26 2-12 4-7 10-28 3-11 4-9 18-54 5-23 8-16 all Rebo 2-10 8-8 27-61 8-21 2-31 2-31 2-31 2-31 2-31 2-32 3-32 2-32 2	30 16 57 35 27 44 33 21 50 50 50 50 20 10 44 19 90	0.8% 3.7% 7.1% 5.7% 7.3% 4.4% 3.3% 1.7% 3.3% 5.5,0 0.0% 0.0% 0.0% 0.0% 0.0% 0.0% 0.0%		Tellinois - 89           No. Name           3 Marci           13 Quino           33 Colen           0 Torrer           20 Ty R, G           20 Ty R, G           35 Amar           12 Dara G           35 Amar           10 Luke           Team           12 Could           22 Quidu           24 Zach           1 Acce E           2 DMar           3 Nick I           1 Acce E           2 DMar           3 Nick I           1 Acce E           1 Acce E           3 Nick I           1 Acce E           1 Puff J           21 RayC           Totals           Biggest lea
Ben St 49           NO. Name           22 Qudus Wahab           24 Zach Hicks           1           2           24 Zach Hicks           1           2           24 Zach Hicks           2           24 Zach Hicks           2           2           2           2           2           2           3           2           2           2           2           2           3           4           2           4           2           4           2           2           2           4           2           4           2           4           2           4           4           4           4           4           4           4           5           5           6           5           6           5	Min           F         25.12           G         37.05           G         25.52           G         28.52           G         28.52           G         28.52           G         28.02           G         28.52           G         28.02	Cle FG M-A 1-3 5-14 4-11 3-11 3-11 3-61 0-1 2-7 6 18-54 5-9 5-7 5-5 7-5 5-5 7-5 1-6 6-14 1-6 3-8 8-2-5 1-10 0-0 0-0 27-61 N-A N-A N-A N-A N-A N-A N-A N-A	Bar 12-144 3P 12-144 3P 12-144 3P 12-144 1-5 0-0 0-0 1-5 0-0 0-0 0-0 1-5 0-0 0-0 0-0 1-5 0-0 0-0 0-0 0-0 0-0 0-0 0-0 0	6-9) FT M-A 1-1 2-3 0-0 2-3 1-4 0-2 2-3 0-0 0-0 8-16 FT M-A 3-3 3-3 1-2 0-0 0-0 0-0 0-0 0-0 0-0 0-0 0	Rebo           OR         DF           0         2           0         3           0         2           0         2           0         2           0         2           0         2           0         2           0         2           0         2           0         2           0         2           0         2           0         2           111         3           from         1	a - a	Lin Fo PF 1 3 2 2 2 1 1 3 2 2 2 1 1 1 2 0 1 3 1 3 1 2 2 2 2 1 1 1 2 2 2 2 2 2 2 2 1 1 1 2 2 2 2 2 2 2 2 2 2 2 2 2	UIS - FD - 3 3 3 3 2 1 1 3 3 2 1 1 1 1 0 - - - - - - - - - - - - - -	In, I           rp         AS           3         1           13         1           29         1           7         1           7         0           0         0           49         6           132         0           0         0           49         6           133         0           6         1           133         0           6         1           133         0           6         1           2         2           4         0           0         0           0         0           0         0           0         0           0         0           0         0	TO         I           1         0         3           1         2         0           1         0         14           2         0         14           Is: Balt         TO         2           2         1         2           2         1         2           2         2         0           1         2         2           0         1         0           0         13         eechnir	ST         E           0         5           1         2           1         2           1         1           0         0           1         1           10         1           10         1           10         1           11         0           12         0           11         0           12         0           1         0	Bloc BS 1 2 1 0 1 3 0 0 1 3 0 0 0 0 0 0 0 0 0 0 0 0 0	ks	-8 14 17 15 -5 -9 10 -3 19 ::55 +/- 24 117 9 5 16 8 6 0 -1 0 19 NE	1st   2nd   3 1st   3 1st   2nd   3 1st   3 1 1 1 1 1 1 1 1 1 1 1 1 1 1 1 1 1 1	FG% 3PT% FG% 9PT% FG% 3PT% FG% 3PT% FG% 3PT% FG% 3PT% FG% 3PT% FG% 3PT% FG% 3PT% FG% 3PT% FG%	8-26 2-12 4-7 10-28 3-11 4-9 18-54 5-23 8-16 all Rebo 2-10 8-8 27-61 8-21 2-31 2-31 2-31 2-31 2-31 2-32 3-32 2-32 2	30 16 57 35 27 44 33 21 50 50 50 50 20 10 44 19 90	0.8% 3.7% 7.1% 5.7% 7.3% 4.4% 3.3% 1.7% 3.3% 5.5,0 0.0% 0.0% 0.0% 0.0% 0.0% 0.0% 0.0%		Tellinois - 89           No. Name           3         Marce           13         Quinc           33         Colem           20         Ty R           20         Ty R           20         Ty R           20         Ty R           35         Aman           10         Luke           Team         Totals           Penn St 90         No. Name           22         Quid           24         Zach           1         Acce           22         DMak           23         Nick K           24         Zach           1         Acce           20         Ty Ray           3         Nick K           22         Quid           24         Zach           1         Acce           2         Dimak           3         Nick K           4         Puff J           21         RayO           21         RayO           3         Sick K           8         Beggest lete           Best Scorti         Scort
Beb. 17, 2024 - F           Penn St 49           NO. Name           22 Qudus Wahab           24 Zach Hicks           1 Ace Baldwin Jr.           2 DiMarco Dunn           3 Nick Kern           12 Favour Aire           5 Jameel Brown           4 Puff Johnson           11 Leo O'Boyle           Team           Totals           Webraska - 68           NO. Name           4 Juwan Gary           51 Rienk Mast           53 Josiah Alick           3 Brice Williams           30 Keisei Tominaga           0 C. J. Wilcher           10 Jamarques Lawrence           13 Sam Hoiberg           31 Cale Jacobsen           24 Jeff Grace           35 Henry Burt           Team           Totals           Biggest lead         4 (1 <sup>81</sup> 17:           Biggest lead         4 (1 <sup>81</sup> 17)	Min           F         25.12           G         37.05           G         25.52           G         28.52           G         28.52           G         28.52           G         28.02           G         28.52           G         28.02	Cle model FG M-A 1-3 5-14 4-11 3-51 4-11 3-51 4-11 3-51 4-11 3-51 3-55 3-57 3-57 1-6 6-14 1-1 3-8 2-5 1-1 1-2 3-7 1-2 1-2 1-2 1-2 1-2 1-2 1-2 1-2	Bar 12-14(1) 3P M-A 0-0 1-5 1-5 0-0 1-5 0-0 1-5 0-0 0-0 1-5 0-0 0-0 1-5 0-0 0-0 0-0 1-5 0-0 0-0 0-0 0-0 1-5 0-0 0-0 0-0 0-0 0-0 0-0 0-0 0	6-9) FT M-A 1-1 2-3 0-0 2-3 0-0 2-3 1-4 0-2 2-3 0-0 0-0 8-16 FT FT M-A 3-3 1-2 2-3 0-0 0-0 0-0 8-16 7 0-0 0-0 0-0 1-4 0-2 2-3 0-0 0-0 0-0 0-0 0-0 1-4 0-0 0-0 0-0 0-0 0-0 0-0 0-0 0	Rebc         OR         DF           OR         DF         DF         DF           4         1         1         1         2           0         3         0         5         0         2           0         2         0         2         0         1         1         8         2         0         1         1         3         2         0         1         1         8         2         0         1         1         3         2         0         2         0         1         1         3         2         0         2         0         0         0         0         0         2         0         1         1         1         1         1         1         1         1         1         1         1         1         1         1	a - unds tor 5 6 3 3 2 2 0 2 2 3 3 2 2 0 2 3 3 2 2 0 2 3 3 2 2 0 2 3 3 2 2 0 2 3 3 1 1 1 1 1 1 1 1 1 1 1 1 1	Lin Fo PF 1 3 2 2 1 1 1 2 2 1 1 1 2 2 1 1 1 2 2 1 1 1 2 2 2 1 1 1 2 2 2 1 1 1 2 2 2 1 1 1 2 2 2 1 1 1 2 2 2 1 1 1 2 2 2 1 1 1 2 2 2 1 1 1 2 2 2 1 1 1 2 2 2 1 1 1 2 2 2 1 1 1 2 2 2 1 1 1 2 2 2 1 1 1 2 2 2 2 1 1 2 2 2 2 2 2 2 2 2 2 2 2 2	uls         .           PD         3           1         3           2         1           1         1           0         0           FD         2           1         1           1         1           1         1           1         1           2         1           1         1           2         1           1         1           2         0           0         0           5         12           NEE         15           36         36	In, I           rp         As           3         1           10         2           9         1           10         2           9         1           0         0           0         0           0         0           0         0           13         0           12         1           2         2           13         0           0         0           0         0           0         0           0         0           0         0           0         0           0         0           0         0           0         0	TO         I           1         0           3         1           2         0           1         0           14         2           0         14           5         TO           2         1           2         2           1         2           2         1           2         2           1         0           1         2           2         1           2         1           2         1           1         0           1         0           1         1           2         1           2         1           1         0           0         1           0         1           0         1	ST         F	Bloc BS 1 2 1 0 0 1 3 0 0 0 0 0 0 0 0 0 0 0 0 0 0 0	ks	-8 14 17 15 -5 -9 10 -3 19 :::::::::::::::::::::::::::::::::::	1st   2nd   3 1st   3 1st   2nd   3 1st   3 1 1 1 1 1 1 1 1 1 1 1 1 1 1 1 1 1 1	FG% 3PT% FG% 9PT% FG% 3PT% FG% 3PT% FG% 3PT% FG% 3PT% FG% 3PT% FG% 3PT% FG% 3PT% FG% 3PT% FG%	8-26 2-12 4-7 10-28 3-11 4-9 18-54 5-23 8-16 all Rebo 2-10 8-8 27-61 8-21 2-31 2-31 2-31 2-31 2-31 2-32 3-32 2-32 2	30 16 57 35 27 44 33 21 50 50 50 50 20 10 44 19 90	0.8% 3.7% 7.1% 5.7% 7.3% 4.4% 3.3% 1.7% 3.3% 5.5,0 0.0% 0.0% 0.0% 0.0% 0.0% 0.0% 0.0%		NO.         Name           3         Marci           3         Gain           3         Colen           3         Colen           3         Colen           3         Colen           3         Colen           20         Ty RK           20         Ty RK           20         Ty RK           Totals         Totals           Penn St 90         Same           22         Otdu/24           24         Zach           1         Lace E           2         Diffusion           3         Nick I           12         Favor           5         Jame           11         Lace C           21         Rayo           Team         Totals           Biggest let         Best Scori           Lead Chan         Lead Chan
22         Qudus Wahab           24         Zach Hicks           1         Ace Baldwin Jr.           2         DMarco Dunn           3         Nick Kern           12         Favour Aire           5         Jamcel Brown           4         Puff Johnson           11         Leo O'Boyle           Team         Totals           Vebraska - 68         Nor. Name           4         Juwan Gary           51         Rice K Mast           53         Josiah Allick           3         Brice Williams           30         Keisei Tominaga           0         C.J. Wilcher           10         Jamarques Lawrence           13         Teal acobsen           24         Jeff Grace           35         Henry Burt           Team         Totals           Bilggest lead         H (1 <sup>81</sup> 47.           Best Scoring Run (Led Changes         (2 rd 7.)	Min           F         35:10           G         37:05           G         35:21           08:46         32:10           08:45         6           04:34         04:34           F         30:42           09:44         15:55           F         22:26           01:33         00:29           01:33         00:29           00:38         2 (2 (2 (2 (2 (2 (2 (2 (2 (2 (2 (2 (2 (2	Cle FG M-A 1-3 5-14 4-11 3-11 3-11 3-61 0-1 2-7 6 18-54 5-9 5-7 5-5 7-5 5-5 7-5 1-6 6-14 1-6 3-8 8-2-5 1-10 0-0 0-0 27-61 N-A N-A N-A N-A N-A N-A N-A N-A	Bar 12-144 3P M-A 0-0 1-7 2-5 1-5 1-5 1-5 1-5 1-5 1-5 1-5 0-0 0-0 0-0 1-7 2-5 5-23 8 M-A 0-1 1-7 1-7 1-7 1-7 1-7 1-7 1-7 1	FT         MA           1-1         2-3           2-3         1-4           0-2         2-3           1-4         0-2           0-0         0-0           8-16	Rebc         OR         DF           OR         D         1         5           1         1         2         0         3           2         0         0         1         1           3         2         0         0         1           3         2         0         0         0           0         1         1         2         0           0         2         0         0         0           2         0         0         0         0           2         0         0         0         0           2         0         111         3         1           7         0         2         0         0           1         11         3         1         1           0         0         0         0         0         1           1         11         3         1         1         1           1         11         3         1         1         1           1         11         3         1         1         1	a - - - - - - - - - - - - - -	Lin For PF 1 3 2 2 1 1 1 2 2 1 1 1 2 2 1 1 1 2 2 2 1 1 1 2 2 2 1 1 1 2 2 2 1 1 1 2 2 2 1 1 1 2 2 2 1 1 1 2 2 2 1 1 1 2 2 2 1 1 1 2 2 2 1 1 1 2 2 2 1 1 1 2 2 2 1 1 1 2 2 2 1 1 1 2 2 2 1 1 1 2 2 2 1 1 1 2 2 2 1 1 2 2 2 2 1 1 2 2 2 2 1 1 2 2 2 2 2 2 2 2 2 2 2 2 2	uls         .           PD         3           1         3           2         1           1         0           0         -           15         -           -         - <td>In, I           rp         As           3         1           10         2           9         1           10         0           0         0           0         0           0         0           0         0           110         2           12         1           12         1           2         2           13         0           0         0           0         0           0         0           0         0           0         0           0         0           0         0           0         0           0         0           0         0           0         0           0         0           0         0</td> <td>TO         I           1         0           3         1           2         0           1         0           14         2           0         14           5         TO           2         1           2         2           1         2           2         1           2         2           1         0           1         2           2         1           2         2           1         0           1         0           1         1           2         2           1         1           2         2           1         1           2         1           2         1           1         0           1         1           1         1           2         1           1         1           1         1           1         1           1         1           1         1           1         1<td>ST         E         E           0         5         1           1         2         1           1         0         0           1         1         0           10         1         1           10         1         1           10         1         2           0         1         2           0         1         2           0         1         2           0         0         0           7         cal F</td><td>Bloc 1 2 1 0 0 1 3 0 0 0 0 0 0 0 0 0 0 0 0 0</td><td>ks        </td><td>-8 14 17 15 -5 -9 10 -3 19 :55 +/- 24 117 9 5 16 8 6 0 -1 0 19 NE ring</td><td>1st   2nd   3 1st   3 1st   2nd   3 1st   3 1 1 1 1 1 1 1 1 1 1 1 1 1 1 1 1 1 1</td><td>FG% 3PT% FG% 9PT% FG% 3PT% FG% 3PT% FG% 3PT% FG% 3PT% FG% 3PT% FG% 3PT% FG% 3PT% FG% 3PT% FG%</td><td>8-26 2-12 4-7 10-28 3-11 4-9 18-54 5-23 8-16 all Rebo 2-10 8-8 27-61 8-21 2-31 2-31 2-31 2-31 2-31 2-32 3-32 2-32 2</td><td>30 16 57 35 27 44 33 21 50 50 50 50 20 10 44 19 90</td><td>0.8% 3.7% 7.1% 5.7% 7.3% 4.4% 3.3% 1.7% 3.3% 5.5,0 0.0% 0.0% 0.0% 0.0% 0.0% 0.0% 0.0%</td><td></td><td>Tellinois - 89           No. Name           3 Marci           13 Quinc           33 Colen           20 Ty R, A           21 RayO           21 RayO           21 RayO           22 Totals           Biggest let           Biggest let           Biggest let</td></td>	In, I           rp         As           3         1           10         2           9         1           10         0           0         0           0         0           0         0           0         0           110         2           12         1           12         1           2         2           13         0           0         0           0         0           0         0           0         0           0         0           0         0           0         0           0         0           0         0           0         0           0         0           0         0           0         0	TO         I           1         0           3         1           2         0           1         0           14         2           0         14           5         TO           2         1           2         2           1         2           2         1           2         2           1         0           1         2           2         1           2         2           1         0           1         0           1         1           2         2           1         1           2         2           1         1           2         1           2         1           1         0           1         1           1         1           2         1           1         1           1         1           1         1           1         1           1         1           1         1 <td>ST         E         E           0         5         1           1         2         1           1         0         0           1         1         0           10         1         1           10         1         1           10         1         2           0         1         2           0         1         2           0         1         2           0         0         0           7         cal F</td> <td>Bloc 1 2 1 0 0 1 3 0 0 0 0 0 0 0 0 0 0 0 0 0</td> <td>ks        </td> <td>-8 14 17 15 -5 -9 10 -3 19 :55 +/- 24 117 9 5 16 8 6 0 -1 0 19 NE ring</td> <td>1st   2nd   3 1st   3 1st   2nd   3 1st   3 1 1 1 1 1 1 1 1 1 1 1 1 1 1 1 1 1 1</td> <td>FG% 3PT% FG% 9PT% FG% 3PT% FG% 3PT% FG% 3PT% FG% 3PT% FG% 3PT% FG% 3PT% FG% 3PT% FG% 3PT% FG%</td> <td>8-26 2-12 4-7 10-28 3-11 4-9 18-54 5-23 8-16 all Rebo 2-10 8-8 27-61 8-21 2-31 2-31 2-31 2-31 2-31 2-32 3-32 2-32 2</td> <td>30 16 57 35 27 44 33 21 50 50 50 50 20 10 44 19 90</td> <td>0.8% 3.7% 7.1% 5.7% 7.3% 4.4% 3.3% 1.7% 3.3% 5.5,0 0.0% 0.0% 0.0% 0.0% 0.0% 0.0% 0.0%</td> <td></td> <td>Tellinois - 89           No. Name           3 Marci           13 Quinc           33 Colen           20 Ty R, A           21 RayO           21 RayO           21 RayO           22 Totals           Biggest let           Biggest let           Biggest let</td>	ST         E         E           0         5         1           1         2         1           1         0         0           1         1         0           10         1         1           10         1         1           10         1         2           0         1         2           0         1         2           0         1         2           0         0         0           7         cal F	Bloc 1 2 1 0 0 1 3 0 0 0 0 0 0 0 0 0 0 0 0 0	ks	-8 14 17 15 -5 -9 10 -3 19 :55 +/- 24 117 9 5 16 8 6 0 -1 0 19 NE ring	1st   2nd   3 1st   3 1st   2nd   3 1st   3 1 1 1 1 1 1 1 1 1 1 1 1 1 1 1 1 1 1	FG% 3PT% FG% 9PT% FG% 3PT% FG% 3PT% FG% 3PT% FG% 3PT% FG% 3PT% FG% 3PT% FG% 3PT% FG% 3PT% FG%	8-26 2-12 4-7 10-28 3-11 4-9 18-54 5-23 8-16 all Rebo 2-10 8-8 27-61 8-21 2-31 2-31 2-31 2-31 2-31 2-32 3-32 2-32 2	30 16 57 35 27 44 33 21 50 50 50 50 20 10 44 19 90	0.8% 3.7% 7.1% 5.7% 7.3% 4.4% 3.3% 1.7% 3.3% 5.5,0 0.0% 0.0% 0.0% 0.0% 0.0% 0.0% 0.0%		Tellinois - 89           No. Name           3 Marci           13 Quinc           33 Colen           20 Ty R, A           21 RayO           21 RayO           21 RayO           22 Totals           Biggest let           Biggest let           Biggest let
Beb. 17, 2024 - F           Penn St 49           NO. Name           22 Qudus Wahab           24 Zach Hicks           1 Ace Baldwin Jr.           2 DiMarco Dunn           3 Nick Kern           12 Favour Aire           5 Jameel Brown           4 Puff Johnson           11 Leo O'Boyle           Team           Totals           Webraska - 68           NO. Name           4 Juwan Gary           51 Rienk Mast           53 Josiah Alick           3 Brice Williams           30 Keisei Tominaga           0 C. J. Wilcher           10 Jamarques Lawrence           13 Sam Hoiberg           31 Cale Jacobsen           24 Jeff Grace           35 Henry Burt           Team           Totals           Biggest lead         4 (1 <sup>81</sup> 17:           Biggest lead         4 (1 <sup>81</sup> 17)	Min           F         25:12           G         37:05           G         25:52           G         25:52           G         25:52           G         25:52           G         25:52           G         20:52           G         20:52           G         20:52           G         28:34           15:52         20:52           00:29         00:29           00:29         00:29           00:29         00:29           00:21         1           10         22 (2           000)         8 (2 '1           1         3	Cle FG M-A 1-3 5-14 4-11 3-11 3-11 3-61 0-1 2-7 6 18-54 5-9 5-7 5-5 7-5 5-5 7-5 1-6 6-14 1-6 3-8 8-2-5 1-10 0-0 0-0 27-61 N-A N-A N-A N-A N-A N-A N-A N-A	Bar 12-14) 3P M-A 0-0 0-1-7 2-5 1-5 0-0 1-7 2-5 1-5 0-0 0-0 1-7 2-5 1-5 0-0 0-0 0-0 0-0 0-0 1-7 3P M-A 4-21 F F F F F F F F F F F F F	6-9) FT M-A 1-1 2-3 0-0 2-3 0-0 2-3 1-4 0-2 2-3 0-0 0-0 8-16 FT FT M-A 3-3 1-2 2-3 0-0 0-0 0-0 8-16 7 0-0 0-0 0-0 1-4 0-2 2-3 0-0 0-0 0-0 0-0 0-0 1-4 0-0 0-0 0-0 0-0 0-0 0-0 0-0 0	Rebc         OR         DF           OR         D         1         5           1         1         2         0         3           2         0         0         1         1           3         2         0         0         1           3         2         0         0         0           0         1         1         2         0           0         2         0         0         0           2         0         0         0         0           2         0         0         0         0           2         0         111         3         1           7         0         2         0         0           1         11         3         1         1           0         0         0         0         0         1           1         11         3         1         1         1           1         11         3         1         1         1           1         11         3         1         1         1	a - - - - - - - - - - - - - -	Lin Fo PF 1 3 2 2 1 1 1 2 2 1 1 1 2 2 1 1 1 2 2 1 1 1 2 2 2 1 1 1 2 2 2 1 1 1 2 2 2 1 1 1 2 2 2 1 1 1 2 2 2 1 1 1 2 2 2 1 1 1 2 2 2 1 1 1 2 2 2 1 1 1 2 2 2 1 1 1 2 2 2 1 1 1 2 2 2 1 1 1 2 2 2 1 1 1 2 2 2 2 1 1 2 2 2 2 2 2 2 2 2 2 2 2 2	uls         .           PD         3           1         3           2         1           1         1           0         0           FD         2           1         1           1         1           1         1           1         1           2         1           1         1           2         1           1         1           2         0           0         0           5         12           NEE         15           36         36	In, I           TP         AS           3         1           10         2           7         1           10         2           7         1           7         1           7         1           7         1           7         1           7         1           7         1           7         1           7         1           7         1           7         1           12         1           12         1           12         1           12         1           12         1           12         1           12         1           12         1           0         0           0         0           0         0           0         0           0         0           0         0           0         0           0         0           0         0           0         0           0         0     <	TO         :           1         0           3         1           2         4           0         1           2         4           0         14           1         0           1         0           1         0           1         0           1         0           1         2           1         2           2         2           0         1           2         2           0         1           0         13           subscience         1           5         SU	ST         F	Bloc BS 1 2 1 0 0 1 3 0 0 0 0 0 0 0 0 0 0 0 0 0 0 0	ks         -           0         -           0         -           0         -           0         -           0         -           0         -           0         -           0         -           0         -           0         -           0         -           0         -           0         -           0         -           1         1           2         -           0         0           0         0           0         0           0         0           0         0           0         0           0         0           0         0           0         0           0         0           0         0           0         0           0         0           0         0           0         0           0         0           0         0           0         0           0         0	-8 14 17 15 -5 -9 10 -3 19 :::::::::::::::::::::::::::::::::::	1st   2nd   3 1st   3 1st   2nd   3 1st   3 1 1 1 1 1 1 1 1 1 1 1 1 1 1 1 1 1 1	FG% 3PT% FG% 9PT% FG% 3PT% FG% 3PT% FG% 3PT% FG% 3PT% FG% 3PT% FG% 3PT% FG% 3PT% FG% 3PT% FG%	8-26 2-12 4-7 10-28 3-11 4-9 18-54 5-23 8-16 all Rebo 2-10 8-8 27-61 8-21 2-31 2-31 2-31 2-31 2-31 2-32 3-32 2-32 2	30 16 57 35 27 44 33 21 50 50 50 50 20 10 44 19 90	0.8% 3.7% 7.1% 5.7% 7.3% 4.4% 3.3% 1.7% 3.3% 5.5,0 0.0% 0.0% 0.0% 0.0% 0.0% 0.0% 0.0%		NO.         Name           3         Marci           3         Gain           3         Colen           3         Colen           3         Colen           3         Colen           3         Colen           20         Ty RK           20         Ty RK           20         Ty RK           Totals         Totals           Penn St 90         Same           22         Otdu/24           24         Zach           1         Lace E           2         Diffusion           3         Nick I           12         Favor           5         Jame           11         Lace C           21         Rayo           Team         Totals           Biggest let         Best Scori           Lead Chan         Lead Chan

	gan St 80				6-9 (8-6)		_	_		_		_	_	_	_		_					
				FG	3P	FT		bour			uls	ΤР	AS	то	sт	Blo		+/-			ng By P	
	Name		Min	M-A	M-A	M-A		DR			FD			-	~	BS	BA		1 <sup>st</sup>	FG%	18-32	56.3%
25	Malik Hall	F		10-13		8-8	3	7	10	2	4	29	3	1	0	0	0	7		3PT%	5-9	55.6%
22	Mady Sissoko				0-0	1-2	1	0	1	1	1	з	0	0	0	0	0	-11		FT%	4-5	809
2	Tyson Walker			3-8	0-2	0-0	1	5	6	1	2	6	1	3	1	0	1	7	2 <sup>nd</sup>	FG%	12-27	44.4%
3	Jaden Akins	G		8-17	4-9	0-0	0	3	3	0	0	20	1	0	2	0	1	11		ЗРТ%	1-6	16.79
11	A.J. Hoggard	G	25:25		0-2	0-0	0	1	1	4	0	4	5	1	3	1	1	3		FT%	10-11	90.99
5	Tre Holloman		22:16	0-1	0-0	1-2	1	2	3	1	1	1	4	2	0	0	0	13	GM	FG%	30-59	50.89
15	Carson Coope	er	18:17	3-4	0-0	4-4	2	2	4	0	2	10	1	2	0	1	1	17		3PT%	6-15	40.09
55	Coen Carr		06:29	1-1	0-0	0-0	0	0	0	1	0	2	0	1	0	0	0	-10		FT%	14-16	87.5%
0	Jaxon Kohler		06:01	0-2	0-0	0-0	0	2	2	1	0	0	0	0	0	1	1	3		Dead	Ball Reb	ounds: 3,
34	Xavier Booker		04:53	2-2	1-1	0-0	0	0	0	0	0	5	0	0	0	0	0	0				
Tear	n						3	0	3			0		1								
Tota	ls			30-59	6-15	14-16	11	22	33	11	10	80	15	11	6	3	5	8				
													Te	echn	ical	Fou	ls::N	ONE				
Penn	St 72		Be	cord: 1	2-13 (6-1	B)																
			1	FG	3P	FT	R	ebou	ehn	Fo	ouls		1			Blo	rks			Shooti	ng By P	eriod
NO.	Name		Min	M-A	M-A	M-A		DR			FD	ΤР	AS	то	ST	BS	BA	+/-	1st	FG%	11-29	37.99
22	Qudus Wahab	) F	14:05	2-6	0-0	0-0	3	1	4	0	0	4	0	0	0	3	1	-11	Ľ	3PT%	6-14	42.99
	Zach Hicks	F		5-8	5-6	0-0	0	2	2	1	0	15	0	1	0	0	0	1		FT%	3-3	1009
1	Ace Baldwin J			3-11	1-4	8-8	0	2	2	0	6	15	7	2	0	0	1	-8	ond	FG%	13-24	54.29
2	D'Marco Dunn		14:45	1-3	1-3	0-0	0	1	1	0	0	3	0	1	0	0	0	1	2	3PT%	6-9	66.7%
3	Nick Kern	G	23.01	-	-				2				-			-						
3	Nick Kern Puff Johnson	G		6-7	2-2	0-0	0	2	2	4	1	14	0	5	0	0	0	-6	GM	FT%	9-9	1009
4	Puff Johnson	G	19:09	6-7 2-5	2-2 2-2	0-0 2-2	0	2 2	3	4	1	14 8	0	5 0	0	0	0	-6 -11	GM	FT% FG%	9-9 24-53	100% 45.3%
4 12	Puff Johnson Favour Aire	G	19:09 18:46	6-7 2-5 1-1	2-2 2-2 0-0	0-0 2-2 0-0	0 1 1	2 2 3	3 4	4 1 2	1 1 0	14 8 2	0 0 0	5 0 0	0 0 1	0 0 2	0 1 0	-6 -11 5	GM	FT% FG% 3PT%	9-9 24-53 12-23	1009 45.39 52.29
4 12 0	Puff Johnson Favour Aire Kanye Clary		19:09 18:46 23:10	6-7 2-5 1-1 3-6	2-2 2-2 0-0 0-1	0-0 2-2 0-0 2-2	0 1 1 0	2 2 3 2	3 4 2	4 1 2 1	1 1 0 3	14 8 2 8	0 0 0 5	5 0 0 3	0 0 1 2	0 0 2 0	0 1 0	-6 -11 5 -1	GM	FT% FG% 3PT% FT%	9-9 24-53 12-23 12-12	1009 45.39 52.29 100.09
4 12 0 5	Puff Johnson Favour Aire Kanye Clary Jameel Brown		19:09 18:46 23:10 12:04	6-7 2-5 1-1 3-6 1-5	2-2 2-2 0-0 0-1 1-4	0-0 2-2 0-0 2-2 0-0	0 1 1 0 0	2 2 3 2 0	3 4 2 0	4 1 2 1 0	1 1 0 3 0	14 8 2 8 3	0 0 0 5 0	5 0 3 1	0 0 1 2 0	0 0 2 0	0 1 0 0	-6 -11 5 -1 -8	GM	FT% FG% 3PT% FT%	9-9 24-53 12-23 12-12	100% 45.3% 52.2% 100.0%
4 12 0 5 11	Puff Johnson Favour Aire Kanye Clary Jameel Brown Leo O'Boyle		19:09 18:46 23:10	6-7 2-5 1-1 3-6	2-2 2-2 0-0 0-1	0-0 2-2 0-0 2-2	0 1 1 0 0 0	2 2 3 2 0	3 4 2 0	4 1 2 1	1 1 0 3	14 8 2 8 3 0	0 0 0 5	5 0 3 1	0 0 1 2	0 0 2 0	0 1 0	-6 -11 5 -1	GM	FT% FG% 3PT% FT%	9-9 24-53 12-23 12-12	1009 45.39 52.29 100.09
4 12 0 5 11 Tear	Puff Johnson Favour Aire Kanye Clary Jameel Brown Leo O'Boyle n		19:09 18:46 23:10 12:04	6-7 2-5 1-1 3-6 1-5 0-1	2-2 2-2 0-0 0-1 1-4 0-1	0-0 2-2 0-0 2-2 0-0 0-0 0-0	0 1 1 0 0 0 1	2 2 3 2 0 0 2	3 4 2 0 0 3	4 1 2 1 0 1	1 1 0 3 0 0	14 8 2 8 3 0 0	0 0 5 0 0	5 0 3 1 0 2	0 0 1 2 0 0	0 0 2 0 0 0	0 1 0 0 0	-6 -11 5 -1 -8 -2	GM	FT% FG% 3PT% FT%	9-9 24-53 12-23 12-12	100% 45.3% 52.2% 100.0%
4 12 0 5 11	Puff Johnson Favour Aire Kanye Clary Jameel Brown Leo O'Boyle n		19:09 18:46 23:10 12:04	6-7 2-5 1-1 3-6 1-5	2-2 2-2 0-0 0-1 1-4 0-1	0-0 2-2 0-0 2-2 0-0 0-0 0-0	0 1 1 0 0 0 1	2 2 3 2 0	3 4 2 0	4 1 2 1 0 1	1 1 0 3 0	14 8 2 8 3 0	0 0 5 0 0 0	5 0 3 1 0 2 15	0 0 1 2 0 0 0	0 0 2 0 0 0 5	0 1 0 0 0 0 3	-6 -11 5 -1 -8 -2 -8	GM	FT% FG% 3PT% FT%	9-9 24-53 12-23 12-12	100% 45.3% 52.2% 100.0%
4 12 0 5 11 Tear	Puff Johnson Favour Aire Kanye Clary Jameel Brown Leo O'Boyle n	1	19:09 18:46 23:10 12:04 07:05	6-7 2-5 1-1 3-6 1-5 0-1 24-53	2-2 2-2 0-0 0-1 1-4 0-1	0-0 2-2 0-0 2-2 0-0 0-0 0-0	0 1 1 0 0 0 1	2 2 3 2 0 0 2	3 4 2 0 0 3	4 1 2 1 0 1	1 1 0 3 0 0	14 8 2 8 3 0 0	0 0 5 0 0 0	5 0 3 1 0 2 15	0 0 1 2 0 0 0	0 0 2 0 0 0 5	0 1 0 0 0 0 3	-6 -11 5 -1 -8 -2	GM	FT% FG% 3PT% FT%	9-9 24-53 12-23 12-12	100% 45.3% 52.2% 100.0%
4 12 0 5 11 Tear	Puff Johnson Favour Aire Kanye Clary Jameel Brown Leo O'Boyle n		19:09 18:46 23:10 12:04	6-7 2-5 1-1 3-6 1-5 0-1 24-53	2-2 2-2 0-0 0-1 1-4 0-1 12-23	0-0 2-2 0-0 2-2 0-0 0-0 12-12	0 1 1 0 0 0 1 6	2 2 3 2 0 0 2 17	3 4 2 0 0 3 23	4 1 2 1 0 1	1 1 3 0 0	14 8 2 8 3 0 0 72	0 0 5 0 0 12 Te	5 0 3 1 0 2 15	0 0 1 2 0 0 3 ical	0 2 0 0 0 5 <b>Fou</b>	0 1 0 0 0 3	-6 -11 5 -1 -8 -2 -8	GM	FT% FG% 3PT% FT%	9-9 24-53 12-23 12-12	1009 45.39 52.29 100.09
4 12 0 5 11 Tear <b>Tota</b>	Puff Johnson Favour Aire Kanye Clary Jameel Brown Leo O'Boyle n Is	1	19:09 18:46 23:10 12:04 07:05	6-7 2-5 1-1 3-6 1-5 0-1 24-53	2-2 2-2 0-0 0-1 1-4 0-1 12-23 Points	0-0 2-2 0-0 2-2 0-0 0-0 12-12	0 1 1 0 0 0 1 6	2 2 3 2 0 2 17	3 4 2 0 3 23 <b>PS</b>	4 1 2 1 0 1 10	1 1 3 0 0	14 8 2 8 3 0 0 72	0 0 5 0 0 12 Te	5 0 3 1 0 2 15 echn	0 1 2 0 0 3 ical	0 2 0 0 5 Fou	0 1 0 0 0 3 s::N	-6 -11 5 -1 -8 -2 -8	GM	FT% FG% 3PT% FT%	9-9 24-53 12-23 12-12	100% 45.3% 52.2% 100.0%
4 12 0 5 11 Tear Tota	Puff Johnson Favour Aire Kanye Clary Jameel Brown Leo O'Boyle n Is	MSU 17 (1 <sup>st</sup> 2:29) 5	19:09 18:46 23:10 12:04 07:05 PSL	6-7 2-5 1-1 3-6 1-5 0-1 24-53	2-2 2-2 0-0 0-1 1-4 0-1 12-23 Points Turnov	0-0 2-2 0-0 2-2 0-0 0-0 12-12	0 1 1 0 0 0 1 6	2 2 3 0 0 2 17 <b>VISU</b> 20	3 4 2 0 3 23 <b>PS</b> 11	4 1 2 1 0 1 10	1 1 3 0 0	14 8 2 8 3 0 0 72	0 0 5 0 0 12 Te	5 0 3 1 0 2 15 echn	0 1 2 0 0 3 ical	0 2 0 0 0 5 <b>Fou</b>	0 1 0 0 0 3 s::N	-6 -11 5 -1 -8 -2 -8	GM	FT% FG% 3PT% FT%	9-9 24-53 12-23 12-12	1009 45.39 52.29 100.09
4 12 0 5 11 Tear Tota Bigg	Puff Johnson Favour Aire Kanye Clary Jameel Brown Leo O'Boyle n Is Is Is Scoring Run	MSU 17 (1 <sup>st</sup> 2:29) 5	19:09 18:46 23:10 12:04 07:05	6-7 2-5 1-1 3-6 1-5 0-1 24-53 24-53	2-2 2-2 0-0 0-1 1-4 0-1 12-23 Points Turnov Paint	0-0 2-2 0-0 2-2 0-0 0-0 12-12 from vers	0 1 1 0 0 0 0 1 1 6	2 2 3 2 0 0 2 17 17 40	3 4 2 0 3 23 <b>PS</b> 11 22	4 1 2 1 0 1 10	1 1 0 3 0 0 11	14 8 2 8 3 0 0 72	0 0 5 0 0 12 Te	5 0 3 1 0 2 15 echn	0 0 1 2 0 0 3 iical d Sc d	0 2 0 0 5 Fou	0 1 0 0 0 3 s::N	-6 -11 5 -1 -8 -2 -8	GM	FT% FG% 3PT% FT%	9-9 24-53 12-23 12-12	100% 45.3% 52.2% 100.0%
4 12 0 5 11 Tear Tota Bigg Best Lead	Puff Johnson Favour Aire Kanye Clary Jameel Brown Leo O'Boyle n Is Is Is Eest lead Scoring Run I Changes	MSU 17 (1 <sup>st</sup> 2:29) 5 10(1 <sup>st</sup> 6:07) 7 1	19:09 18:46 23:10 12:04 07:05 PSL	6-7 2-5 1-1 3-6 1-5 0-1 24-53 3:59) 3:59)	2-2 2-2 0-0 0-1 1-4 0-1 12-23 Points Turnov Paint Second	0-0 2-2 0-0 2-2 0-0 0-0 12-12 12-12 from vers	0 1 1 0 0 0 0 1 1 6	2 2 3 2 0 0 2 17 17 20 40 15	3 4 2 0 0 3 23 23 <b>PSI</b> 11 22 8	4 1 2 1 0 1 10	1 1 0 3 0 0 11 <b>Per</b>	14 8 2 8 3 0 0 72 72	0 0 5 0 12 Te by P 1st	5 0 3 1 0 2 15 echn erio	0 0 1 2 0 0 3 iical d Sc d	0 2 0 0 0 5 Fou	0 1 0 0 0 3 s::N	-6 -11 5 -1 -8 -2 -8	GM	FT% FG% 3PT% FT%	9-9 24-53 12-23 12-12	100% 45.3% 52.2% 100.0%
4 12 0 5 11 Tear Tota Bigg Best Leac Time	Puff Johnson Favour Aire Kanye Clary Jameel Brown Leo O'Boyle n Is Is Is Scoring Run	MSU 17 (1 <sup>st</sup> 2:29) 5 10(1 <sup>st</sup> 6:07) 7	19:09 18:46 23:10 12:04 07:05 PSL	6-7 2-5 1-1 3-6 1-5 0-1 24-53	2-2 2-2 0-0 0-1 1-4 0-1 12-23 Points Turnov Paint	0-0 2-2 0-0 2-2 0-0 0-0 12-12 from vers d Chan reaks	0 1 1 0 0 0 0 1 1 6	2 2 3 2 0 0 2 17 17 40	3 4 2 0 3 23 <b>PS</b> 11 22	4 1 2 1 0 1 1 10	1 1 0 3 0 0 11 <b>Per</b>	14 8 2 8 3 0 0 72	0 0 5 0 12 Te by P 1st	5 0 3 1 0 2 15 echn erio	0 0 1 2 0 0 0 3 iical 5	0 2 0 0 0 5 Fou	0 1 0 0 0 3 s::N	-6 -11 5 -1 -8 -2 -8	GM	FT% FG% 3PT% FT%	9-9 24-53 12-23 12-12	100% 45.3% 52.2% 100.0% punds: 1,

## 27: Penn State 90, #12 Illinois 89

2024 - Rec Hall - University Park, Pa.

NO. Name         Min         Ma					FG	3P	FT	Re	bou	nds	Fo	uls	ΤР		то	ст	Blo	cks	+/-	Shooti	ng By Pe	eriod
13       Quincy Guerrier       F       14:42       2:3       1:4       0:1       1       3       4       3       2       5       1       1       0       0       0       7       7       2       1       4       5       1       2       1       1       5       1       2       9       1       5       1       1       0       0       0       0       1       3       3       2       5       1       1       0       0       0       1       3       3       0       0       0       1	NO.	Name		Min	M-A	M-A	M-A	OR	DR	тот	PF	FD	IP	AS	10	51	BS	BA	+/-	1 <sup>st</sup> FG%	19-36	52.8
33       Coleman Hawkins       F       33:14       3-11       3-7       0-2       1       4       5       1       2       9       1       5       1       1       1       3       2       2       7       10       1       2       1       15       1       1       1       1       2       3       11       3       1       3       1       3       1       <	3	Marcus Domask	F	37:48	6-13	0-2	3-3	1	2	3	1	2	15	6	4	0	0	1	1	3PT%	5-14	35.7
0         Terrence Shannon Jr.         G         37:50         10-18         2.7         13-19         2         9         11         2         11         35         0         4         1         1         2         1         35         0         4         1         1         2         1         37:50         10-18         2.7         13-19         2         9         11         2         11         1         1         1         1         1         1         2         1         2         1         1         1         1         2         1         1         1         1         2         1         1         1         1         1         2         1         1         1         1         2         1         1	13	Quincy Guerrier	F	14:42	2-3	1-1	0-1	1	3	4	3	2	5	1	1	0	0	0	-3	FT%	5-8	62.5
20         Ty Rodgers         G         1605         33         0         00         5         2         7         4         0         6         3         1         1         0         0         0         2         4         1         1         0         0         0         2         4         1         1         0         0         0         2         2         7         4         0         6         3         1         1         0         0         0         2         4         1         1         0         0         0         2         4         1         1         0         0         0         2         4         1         1         0         0         0         2         4         1         1         0         0         0         2         4         1         1         0         0         0         1         1         0         1         1         0         1         0         0         1         4         1         1         0         0         0         1         1         1         0         0         0         1         1         1         1	33	Coleman Hawkins	F	33:14	3-11	3-7	0-2	1	4	5	1	2	9	1	5	1	1	1	з	2 <sup>nd</sup> FG%	12-28	42.9
4       Justin Harmon       24:47       1-4       0-0       0-0       2       2       4       1       1       0       2       4       1       1       0       2       4       1       1       0       2       4       1       1       0       2       4       1       1       0       2       4       1       1       0       2       4       1       1       0       2       4       1       1       0       2       4       1       1       0       2       4       1       1       0       2       4       1       1       0       2       4       1       1       0       2       4       1       1       0       2       4       3       1       1       0       2       4       3       1       1       0       0       0       0       1       4       0       0       0       0       1 <td>0</td> <td>Terrence Shannon Jr.</td> <td>G</td> <td>37:50</td> <td>10-18</td> <td>2-7</td> <td>13-19</td> <td>2</td> <td>9</td> <td>11</td> <td>2</td> <td>11</td> <td>35</td> <td>0</td> <td>4</td> <td>1</td> <td>1</td> <td>2</td> <td>1</td> <td>3PT%</td> <td>4-10</td> <td>40.0</td>	0	Terrence Shannon Jr.	G	37:50	10-18	2-7	13-19	2	9	11	2	11	35	0	4	1	1	2	1	3PT%	4-10	40.0
42     Dain Dainja     01:50     0-1     0-2     2.2     0     0     1     2     0     1     0     0     0     1     3       2     Dra Gbbc-Lawhorn     05:39     1.3     0-2     0-2     0     1     1     1     0     0     0     0     1     FT%     9.24     37.5       35     Amani Hansberry     06:00     2.3     0-0     0-2     1     3     2     1     4     0     0     0     0     1       10     Luke Goode     22:05     3     3-5     0-0     1     4     5     0     0     0     0     0     1       Ream	20	Ty Rodgers	G	16:05	3-3	0-0	0-0	5	2	7	4	0	6	3	1	1	0	0	0	FT%	13-19	68.4
2         Dra Gibbs-Lawhorn         05.39         1.3         0.2         0.0         1         1         1         0         2         0         0         0         0         0         4         FT%         18.27         68.77           35         Amani Hansberry         06:00         2.3         0.0         0.0         2         1         3         2         1         4         0         0         0         0         0         1.4         1         0         0         0         0         0         1.4         1         0         0         0         0         0         1.4         1         0         0         0         0         1.4         1         1.4         0         0         0         0         1.4         1         0         0         0         0         1.4         1         0         0         0         0         1         1         0         0         0         0         1         1         0         0         0         1         1         0         0         0         1         1         0         0         1         1         0         0         1         1	4	Justin Harmon		24:47	1-4	0-0	0-0	2	2	4	1	0	2	4	1	1	0	2	-4	GM FG%	31-64	48.4
35         Amai Hansberry         06:00         2:3         0:0         0:0         2         1         3         2         1         4         0         0         0         0         0         -1           10         Luke Goode         22:05         3:5         3:5         0:0         1         4         5         2         0         9         0         1         0         0         0         0         -1           Ream         4         2         6         0         0         0         0         0         0         0         -1         Dead Ball Rebounds::	42	Dain Dainja		01:50	0-1	0-0	2-2	0	0	0	0	1	2	0	1	0	0	0	-5	3PT%	9-24	37.5
10 Luke Goode 22:05 3:5 3:5 0:0 1 4 5 2 0 9 0 1 0 0 0 1 Team 4 2 6 0 0 0	2	Dra Gibbs-Lawhorn		05:39	1-3	0-2	0-0	0	1	1	1	0	2	0	0	0	0	0	4	FT%	18-27	66.7
Team 4 2 6 0 0	35	Amani Hansberry		06:00	2-3	0-0	0-0	2	1	3	2	1	4	0	0	0	0	0	-1	Dead	Ball Rebo	ounds: 3
	10	Luke Goode		22:05	3-5	3-5	0-0	1	4	5	2	0	9	0	1	0	0	0	-1			
Totals 31-64 9-24 18-27 19 30 49 17 19 89 15 18 4 2 6 -1	Tean	n						4	2	6			0		0							
	Tota	ls			31-64	9-24	18-27	19	30	49	17	19	89	15	18	4	2	6	-1			

Penn	St 90		Re	cord: 13	-14 (7-	9)															
				FG	3P	FT	Re	bou	nds	Fo	uls	тп	AS	то	ст	Blo	cks	+/-	Shooti	ing By Pe	eriod
NO.	Name		Min	M-A	M-A	M-A	OR	DR	тот	PF	FD	IP	AS	10	SI	BS	ва	+/-	1 <sup>st</sup> FG%	17-32	53.1%
22	Qudus Wahab	F	26:16	6-10	0-0	1-2	2	2	4	4	2	13	0	0	1	2	0	-10	3PT%	3-7	42.9%
24	Zach Hicks	F	35:03	4-7	2-4	3-3	0	8	8	1	2	13	0	0	2	2	0	-1	FT%	4-7	57.1%
1	Ace Baldwin Jr.	G	40:00	3-12	1-4	3-4	1	1	2	1	2	10	12	4	2	1	0	1	2nd FG%	18-33	54.5%
2	D'Marco Dunn	G	20:20	3-5	1-1	0-0	0	1	1	2	1	7	1	0	0	0	0	-7	3PT%	5-11	45.5%
3	Nick Kern	G	33:05	10-17	0-0	2-6	1	3	4	2	5	22	2	0	2	1	2	2	FT%	8-13	61.5%
12	Favour Aire		01:58	0-0	0-0	0-0	0	0	0	1	0	0	0	1	0	0	0	-5	GM FG%	35-65	53.8%
5	Jameel Brown		17:49	4-8	3-7	0-0	0	2	2	2	1	11	0	1	3	0	0	16	3PT%	8-18	44.4%
11	Leo O'Boyle		09:16	1-1	1-1	0-0	1	0	1	3	0	3	0	0	0	0	0	5	FT%	12-20	60.0%
4	Puff Johnson		10:58	2-3	0-1	3-3	0	0	0	2	3	7	0	0	1	0	0	13	Dead	Ball Rebo	ounds: 3,
21	RayQuawndis Mitchell		05:15	2-2	0-0	0-2	0	1	1	1	1	4	0	0	0	0	0	-9			
Tean	1						0	2	2			0		0							
Tota	ls			35-65	8-18	12-20	5	20	25	19	17	90	15	6	11	6	2	1			
													Te	echn	ical	Fou	ls::N	ONE			

	ILL	PSU							
D'anna dha d			Points from	ILL	PSU	Period	by P	eriod S	coring
Biggest lead	14 (2 <sup>nd</sup> 15:59)	9 (1 <sup>st</sup> 16:08)	Turnovers	10	15		1st	2nd	TOT
Best Scoring Run	7(1st 13:56)	9(1st 17:06)	Paint	44	48				
Lead Changes	5		Second Chance	19	3	ILL	48	41	89
Times Tied	3		Fast Breaks	22	20	PSU	41	49	90
Time with Lead	23:27	14:27	Bench	19	25	P50	41	49	90

#### GAME 28: Penn State 83, Indiana 74

Feb. 24, 2024 - Bryce Jordan Center - University Park, Pa.

#### GAME 29: Iowa 90, Penn State 81

Feb. 27, 2024 - Carver-Hawkeye Arena - Iowa City, Iowa

Indiana - 74	Record: 14-13 (6-10)	Penn St 81 Record: 14-15 (8-10)		
NO. Name	FG         3P         FT         Rebounds         Fouls         TP         AS         TO         ST         Blocks         +/-         Shooting By Period           Min         M-A         M-A         M-A         OR DR TOT         PF FD         TP         AS         TO         ST         Blocks         +/-         1st         FG%         12-27         4	FG         3P         FT         Rebounds           1.4%         NO. Name         Min         M-A         M-A         M-A         OR DR TOT		
5 Malik Reneau 21 Mackenzie Mgbako		22         Qudus Wahab         F         27:31         8-11         0-0         2-7         2         5         7           75%         24         Zach Hicks         F         27:25         1-10         0-5         0-0         3         4         7		
1 Kel'el Ware	C 22:23 7-11 0-1 2-3 3 5 8 4 2 16 0 0 0 2 0 -4 2nd FG% 17-30 5	1 Ace Baldwin Jr. G 40:00 5-15 0-2 1-2 1 3 4		
2 Gabe Cupps 32 Trey Galloway		2         D'Marco Dunn         G         15:21         0-3         0-0         4-4         1         1         2           1.5%         3         Nick Kern         G         26:49         3-8         0-1         1-3         1         2         3		
11 CJ Gunn	19:13 2-7 1-3 0-0 2 1 3 3 0 5 1 1 1 0 0 -11 GM FG% 29-57 5	19% 5 Jameel Brown 10:57 1-6 0-4 2-2 1 1 2		
4 Anthony Walker 3 Anthony Leal		4         Puff Johnson         18:44         4-6         1-1         0-0         0         5         5           3:0%         14         Demetrius Lilley         08:11         2-2         0-0         0-0         1         1         2		
24 Payton Sparks	03:30 0-0 0-0 0-0 0 0 0 0 0 0 1 0 0 0 -1 Dead Ball Rebound	8: 6, 0 21 RayQuawndis Mitchell 14:12 6-6 1-1 3-5 1 4 5		
Team Totals	2         0         0         0           29-57         2-15         14-25         10         21         31         23         21         74         14         12         5         3         1         -9	11         Leo O'Boyle         09:37         2-3         2-3         0-0         0         0           12         Favour Aire         01:13         0-1         0-0         0         0         0		
	Technical Fouls::NONE	Team 4 0 4		
Penn St 83	Record: 14-14 (8-9) FG 3P FT Rebounds Fouls TO AC TO ST Blocks // Shooting By Perior	Totais 32-71 4-17 13-23 15 26 41 Technical F		
NO. Name	Min M-A M-A M-A OR DR TOT PF FD P FD BS BA +/- 1 <sup>st</sup> FG% 12-25 4	.0% Iowa - 90 Record: 17-12 (9-9)		
22 Qudus Wahab 24 Zach Hicks		1.0% FG 3P FT Rebounds 1.6% NO. Name Min M-A M-A M-A OR DR TOT		
1 Ace Baldwin Jr.	G 40:00 7-12 1-3 8-8 2 2 4 2 8 23 9 4 4 1 0 9 2nd FG% 12-28 4	23 Ben Krikke F 22:39 1-5 0-0 5-6 1 1 2		
2 D'Marco Dunn 3 Nick Kern		i.4%         32         Owen Freeman         F         25:46         5-9         0-0         1-4         2         6         8           1.8%         4         Josh Dix         G         34:08         8-10         2-3         2-2         0         0         0		
5 Jameel Brown	13:31 0-5 0-4 0-0 1 0 1 1 0 0 2 1 0 0 0 -4 GM FG% 24-53 4	.3% 11 Tony Perkins G 27:33 3-4 0-1 4-4 0 5 5		
12 Favour Aire 4 Puff Johnson		20         Payton Sandfort         G         37:24         3-11         2-7         18-19         0         10         10           7.7%         22         Patrick McCaffery         20:53         1-6         1-2         2-2         0         2         2		
21 RayQuawndis Mitchell	01:49 0-0 0-0 0-0 0 0 0 0 0 0 0 0 0 0 0 0 0	8: 3, 0 2 Brock Harding 16:57 1-4 1-1 0-0 0 1 1		
11 Leo O'Boyle Team	02:27 0-1 0-0 0-0 0 0 0 2 0 0 1 0 0 0 -7	13         Ladji Dembele         08:54         2-3         1-1         0-0         1         2         3           24         Pryce Sandfort         05:46         1-1         1-1         0-0         0         0		
Totals	24-53 9-21 26-30 9 23 32 21 23 83 14 11 6 1 3 9	Team 0 3 3		
IND	Technical Fouls::NONE	Totals 25-53 8-16 32-37 4 30 34		
Biggest lead 4 (1 <sup>st</sup> 9:59	Points from IND PSU Period by Period Scoring	PSU IOWA DUILO		
Best Scoring Run 6(2 <sup>nd</sup> 12:0	08) 8(1 <sup>st</sup> 0:25) Paint 50 28	Biggest lead         2 (1 <sup>st</sup> 18:59)         17 (1 <sup>st</sup> 9:43)         Points from         PSU IC           Turnovers         13		
Lead Changes	6 Second Chance 8 10 IND 33 41 74	Best Scoring Run 8(1 <sup>st</sup> 7:45) 10(2 <sup>nd</sup> 10:49) Paint 56		
Times Tied Time with Lead 08:50	6 Fast Breaks 7 6 27:16 Bench 11 8 PSU 40 43 83	Lead Changes         1         Second Chance         20           Times Tied         1         Fast Breaks         16		
· · · · ·		Time with Lead 00:22 38:10 Bench 39		
CAME 20. 1	Minnacata 75, Bann Stata 70	GAME 31: Donn State 85 A		
	Minnesota 75, Penn State 70			
	<b>Minnesota 75, Penn State 70</b> - Williams Arena - Minneapolis, Minn.			
	- Williams Arena - Minneapolis, Minn.	March 10, 2024 - Bryce Jordan Center		
March 2, 2024	<ul> <li>Williams Arena - Minneapolis, Minn.</li> <li>Record: 14-16 (9-1)</li> <li>FG 3P FT Rebounds   Fouls   TP   AS   TO   ST   Blocks   4/.</li> <li>Shooting By Period</li> </ul>	March 10, 2024 - Bryce Jordan Center		
Penn St 70 NO. Name 22 Oudus Wahab	Becord: 14-15 (β-11)         Form         Form<	March 10, 2024 - Bryce Jordan Center           Marland - 69         Record: 15-16 (7-13)           Marland - 69         Record: 15-16 (7-13)           Mon. Name         Min         Max		
March 2, 2024	Becord: 14-16 (8-11)         Foundation         <	March 10, 2024 - Bryce Jordan Center           Mayland - 69         Record: 15-16 (7-13)           Mayland - 69         Record: 15-16 (7-13)           No. Name         Min         FG         3P         FT         Rebounds           19%         22         Jordan Center         F         0.025         1-1         0-0         0-0         1         1         2           14         Mady Traore         F         0.925         1-1         0-0         0-0         1         1         2         2         Jordan Scott         F         10:03         9-1         1-1         0-2         1         2         3           9%         24         Donta Scott         F         20:09         39-1         1         0         2         3		
Narch 2, 2024           Penn St 70           No. Name           22 Oudus Wahab           24 Zach Hicks           1 Acc Baldwin Jr.           3 Nick Kern	Number of the second:         14-16 (6-11)         Second:         14-16 (6-11)         Second:         14-16 (6-11)         Second:         14-16 (6-11)         Second:         14-17 (6-11)         Second:	Maryland - 69         Record: 15-16 (7-13)           Mo. Name         Min         HA MAD         MR No         N		
Narch 2, 2024           Penn SL - 70           No. Name           22 Oudus Wahab           24 Zach Hicks           1 Ace Baldwin Jr.           3 Nick Kern           4 Puff Johnson           2 DMarco Dunn	Min         FG         3P         FT         Rebounds         Fouls         TP         As         TO         ST         Blocks         +/-         Shooting By Perio           Min         Max         Max         Or         Dr         TO         FF         Blocks         +/-	Maryland - 69         Record: 15-16 (7-13)           No. Name         Min         #A         #A         MA         one not           149%         No. Name         FG         3P         FT         Rebounds           144         Mayland - 69         Record: 15-16 (7-13)         No. Name		
No. Name         22         Outs Wahab         24         Zach Hicks         1         Ace Baldwin Jr.         3         Nick Kern         4         Puth Johnson         2         DiMarco Dunn         5         Jameel Brown         5         Jameel Brown         3         Jameel Brown	Becord: 14-16 (6-11)           Becord:         FC         Becord:         FOULS         TO         ST         Blocks         +/-         Shooting By Perio           Min         MA         MA         AA         AF         Rebounds         Fouls         TP         AS         TO         ST         Blocks         +/-         Shooting By Perio           F 28011         59         0-0         1.1         0         6         5         2         1         1         3         0         1         2         3         2         0         9           F 28011         59         0-0         1         0         6         5         2         1         1         3         0         1         2         3         7         N         STO         ST         Blocks         +/-         STO         ST         Blocks         +/-         STO         ST         No         ST         STO	March 10, 2024 - Bryce Jordan Center           Mayland - 69         Record: 15-16 (7-13)           No.         Min         FG         39         FT         Rebounds           14         Mady Taroe         F         0.925         1-1         0-0         0-0         1         1         2           14         Mady Taroe         F         10.925         1-1         0-0         0-0         1         2         2           1         Jahmir Young         G         3014         4-14         0-5         8-9         1.6         1-1         0         2         2         4           1         Jahmir Young         G         3014         4-14         0-5         8-9         1.6         1-1         0         2         2         4           4.6%         2         Jahmir Young         G         3014         4-14         0-5         8-9         1.6         1-1         0         2         2         4         4         1-2         2         0         3         3         2         2         4         3         2         2         3         3         3         3         3         3         3         3 <td< td=""></td<>		
March 2, 2024 Penn St 70 No. Name 22 Qudus Wahab 24 Zach Hicks 1 Acce Baldwin Jr. 3 Nick Kern 4 Puff Johnson 5 Jameel Brown 11 Leo O'Boyle 21 RayQuawnids Mitcheil	Becord: 14-16 (B-11)           Becord:         14-16 (B-11)         FC         Becord:         FOULS         TO         ST         Blocks         +/-         Shooting By Perio           F         2801         5-9         0-0         1-1         0         6         5         2         11         1         2         3         0         9         9T%         913         6         1         1         2         3         2         9         9T%         913         6         1         3         1         1         3         1         1         3         1         1         3         1         1         3         1<	March 10, 2024 - Bryce Jordan Center           Mayland - 69         Record: 15-16 (7-13)           No.         Min         FG         39         FT         Rebounds           14         Mady Taroe         F         0.925         1.1         0.0         0.0         1         1         2           7.956         24         Jordan Geronimor         F         19:15         0.4         1.0         0.0         1         1         2         2         1.3         1.6         1.6         1.0         0.2         2         2.4         4         1.2         2.2         4         2.2         3.3         3		
March 2, 2024 Penn St 70 22 Qudus Wahab 24 Zach Hicks 1 Ace Badwin Jr. 3 Nick Kern 4 Puff Johnson 2 DMarco Dunn 5 Jamero Buron 11 Leo O'Boyle 21 RayQuawndis Mitchell Team	Shooting By Period           Shooting By Period           Shooting By Period           Minim Ash Ma Ma Ash	March 10, 2024 - Bryce Jordan Center           Mayland - 69         Record: 15-16 (7-13)           Mon.         FG         3P         FT         Rebounds           1.9%         2.0%         1.1         0.0         0.1         1.2           1.4%         MA         MA         MA         0.0         0.0         1.1         1.2           1.4%         Jorda Scott         F         0.09         9.1         1.0         0.2         1.2         3           1.9%         22 Jordan Geronimo         F         190:5         0.9         1.0         1.0         2.2         3           0.0%         5         DeShawn Harris-Smith         G.200:1         4.8         1.2         2.2         2.0         3.3           1.2         Jahnir Kuiser, Jr.         22:49         2.4         1.2         2.2         3.3           1.2         Jahnie Kaiser, Jr.         1.12         4.9         1.3         4.5         0.1         1           1.1         Noah Batchelor         18:00         3.7         3.7         0.0         0.0         0.0		
March 2, 2024 Penn St 70 No. Name 22 Qudus Wahab 24 Zach Hicks 1 Acce Baldwin Jr. 3 Nick Kern 4 Puff Johnson 5 Jameel Brown 11 Leo O'Boyle 21 RayQuawnids Mitcheil	Becord: 14-16 (B-11)           Becord:         14-16 (B-11)         FC         Becord:         FOULS         TO         ST         Blocks         +/-         Shooting By Perio           F         2801         5-9         0-0         1-1         0         6         5         2         11         1         2         3         0         9         9T%         913         6         1         1         2         3         2         9         9T%         913         6         1         3         1         1         3         1         1         3         1         1         3         1         1         3         1<	March 10, 2024 - Bryce Jordan Center           Mayland - 69         Record: 15-16 (7-13)           Monome         Min         FG         39         FT         Rebounds           19-05         14         Mady Trace         F         09-25         1-1         0-0         0-0         1         1         2         2         Jordan Scott         F         2009         39         1-6         1         0-2         1         2         3           176         2         Jordan Scott         F         20:09         39         1-6         1         0-2         2         2         4         1         0-2         2         2         1         1         0-2         2         2         1         1         0-2         2         2         4         1         0         2         2         2         3         3         1         1         0         2         2         2         3		
March 2, 2024 Penn St 70 22 Qudus Wahab 24 Zach Hicks 1 Ace Badwin Jr. 3 Nick Kern 4 Puff Johnson 2 DMarco Dunn 5 Jamero Buron 11 Leo O'Boyle 21 RayQuawndis Mitchell Team	Fecord:         14-16         0-10         1         2         5         2         1         1         2         3         2         0         1         2         3         2         0         1         2         3         2         1         3         1         2         3         2         0         1         3         2         1         1         3         2         0         1         2         3         2         0         1         2         3         2         0         1         2         3         2         0         1         2         3         2         0         1         2         3         2         1         1         3         1         2         3         2         0         1         2         3         2         1         0         1         2         3         2         1         0         1         2         3         1         3         2         1         1         3         1         3         2         1         1         1         3         3         3         3         1         3         2         1         1         1	March 10, 2024 - Bryce Jordan Center           Image: Second Seco		
March 2, 2024 Penn SL - 70 Penn SL - 70 Qudus Wahab 24 Zach Hicks 1 Ace Baldwin Jr. 3 Nick Kern 4 Puff Johnson 2 Dunn 5 Jamerel Brown 11 Leo O'Boyle 21 RayOuawndis Mitchell Tearn Totals Minnesota - 75 NO. Name	Fecord:         14-16 (6-11)         Shooting By Period           min         FG         38         FT         Rebounds         Fouls         TP         AS         TO         ST         Blocks         +/           F         2201         59         0.0         1.1         0         6         5         2         11         1         2         3         2         0         9           F         3221         5         1         1         2         3         2         0         9           G         2338         46         0.0         0         1         2         1         1         2         1         0         0         2         0         1         2         4         1         1         0         0         2         1         1         2         1         2         1         1         2         3         2         1         0         0         2         1         1         2         3         1         2         1         0         0         2         5         7         7         3         5         7         7         3         4         3         1	Maryland - 69         Record: 15-16 (7-13)           Maryland - 69         Record: 15-16 (7-13)           Monome         Min         FA         MA Bool           14.         Macyland - 69         Record: 15-16 (7-13)           Monome         Min         FG         39         FT         Rebounds           14.         Macyland - 69         Record: 15-16 (7-13)         T         No		
March 2, 2024           Penn St 70           No. Name           22 Oudus Wahab           24 Zach Hicks           1 Ace Baldwin Jr.           3 Nick Kern           4 Puff Johnson           2 DMarco Dunn           5 Jameel Brown           11 Leo OBoyle           21 RayOuawndis Mitcheill           Team           Totals           Minnesola - 75           No. Name           3 Dawson Garcia	How with the second:         Here and the second:         Here and the second:         Found to	March 10, 2024 - Bryce Jordan Center           Mayland -69         Record: 15-16 (7-13)           No. Name         Min         F6         39         F1         Rebounds           1.4%, 19%, 22         Jordan Scott         F1 000         0.0         1         1         2           22         Jordan Scott         F1 000         0.0         1         1         2         2           1.4%, 22         Jordan Scott         F1 2005         0.9         1.6         1         0.2         1         2         3           0.0%, 00%, 44         Jahami Young         G 30:14         4.14         0.5         8.9         1.6         7           3         Debawn Harris-Smith         G 2801         4.8         1.2         2.2         2         4           45, 2         Jahari Long         2.2.71         1.8         1.3         4.5         0         1         1         1           1.3         Jahari Long         2.2.9         3.3         1.2         1.3         1         1         1         1         1         1         1         1         1         1         1         1         1         1         1         1         1 <td< td=""></td<>		
March 2, 2024           Penn St 70           22 Oudus Wahab           24 Zach Hicks           1 Ace Baldwin Jr.           3 Nick Kern           4 Puff Johnson           2 DMarco Dunn           5 Jameel Brown           11 Leo Golyle           21 RayOuawndis Mitchell           Team           Totals           Minnesota - 75           No. Name           3 Dawson Garcia           23 Parker Fox           0 Eijan Hawkins	How williams Arena - Minneapolis, Minn.           Beord: 14-16 (6-11)         Shooling By Period           Min         Max         No no no nor         Period         T         As no no         Shooling By Period           F 2201         5-9         0-0         1-1         0         6         5         2         1         1         2         3         2         0           F 32218         2-9         2-6         0-0         0         3         2         1         1         2         3         2         0         1         3         5         7         8         2         0         1         2         3         2         0         1         2         3         2         1         1         1         2         3         2         0         1         2         3         2         1         1         2         3         2         1         1         0         0         2         3         3         1         8         2         0         0         1         3         3         1         8         2         0         0         1         3         1         0         0         0         0<	March 10, 2024 - Bryce Jordan Center           Mayland - 69         Record: 15-16 (7-13)           No. Name         Min         FG         3P         FT         Rebounds           1.4%         MA         MA         MA         MA         MA         MA         MA         MA         NO.		
No. Name         22           22         Oudus Wahab         24           24         Zach Hicks         1           25         Zach Hicks         1           26         Back Michael         2           27         Zach Hicks         1           28         Back Michael         2           29         Jamere Brown         1           10         Degyle         21         RayOuawndis Mitchell           Tearn         Totals         1         1           Minnesota - 75         No. Name         3         Dawson Garcia           23<	Feard:         14-16 (8-11)         Shooting By Period           min         mA	March 10, 2024 - Bryce Jordan Center           Maryland - 69         Record: 15-16 (7-13)           No.		
March 2, 2024           Penn St 70           22         Oudus Wahab           24         Zach Hicks           1         Ace Baldwin Jr.           3         Nick Kern           4         Puff Johnson           2         DiMarco Dunn           5         Jameel Brown           11         Leo OBoyle           21         RayQuawndis Mitchell           Team         Totals           Mon. Name         3           3         Dawson García           23         Parker Fox           4         Eijäh Hawkins           2         Markenlei Jr.           24         Car Christie           21         Pararel Payree	Figure         Figure<	March 10, 2024 - Bryce Jordan Center           Mayland - 69         Record: 15-16 (7-13)           No.		
March 2, 2024           Penn St 70           22 Qudus Wahab           24 Zach Hicks           1 Ace Badwin Jr.           3 Nick Kern           4 Puff Johnson           2 O'Marco Dunn           5 Jameel Brown           11 Leo O'Boyle           21 RayQuawndis Mitcheill           Team           Totals           3 Dawson Garcia           29 Arriker Fox           0 Eigin Hawkins           2 Mike Mitcheil Jr.           24 Can Christie	Fecord:         11-16 (B-11)         Shooting By Period           Image: State Stat	March 10, 2024 - Bryce Jordan Center           Mardian - 69         Record: 15-16 (7-13)           No.		
March 2, 2024 Penn SL - 70 Penn SL - 70 Qudus Wahab 24 Zach Hicks 1 Ace Badwin Jr. 3 Nick Kern 4 Puff Johnson 2 DMarco Dunn 5 Jamel Brown 11 Leo O'Boyle 21 RayQuawndis Mitchell Team Totals Minnesola - 75 No. Name 3 Dawson Garcia 23 Parker Fox 0 Elijäh Hawkins 2 Mike Mitchell Jr. 24 Cam Christie 21 Piarel Payne 1 Joshua Ola-Joseph 5 Isalah Ihnen Team	Feord:         14-16         0         0         3         2         1         1         2         3         2         0         1         3         4         3         1         8         2         0         1         2         3         2         1         1         1         2         3         2         0         1         3         0         0         1         2         3         2         0         1         3         0         0         1         2         3         2         0         1         3         0         1         2         3         2         0         1         3         0         1         2         3         2         0         1         2         3         2         1         1         3         2         1         1         3         2         1         0         0         2         3         2         1         1         1         2         1         1         1         1         1         1         1         1         1         1         1         1         1         1         1         1         1         1         1	March 10, 2024 - Bryce Jordan Center           Marland - 69         Record: 15-16 (7-13)           Monome         Min         FG         38         FT         Rebounds           14         Mady Traore         F         0025         1-1         0-0         0-0         1         1         2         2           14         Mady Traore         F         0025         1-1         0-0         0-0         1         1         2         3           22         Jordan Scott         F         2003         39         1-6         1         0-2         1         2         3           24         Dahan Karis Smith         G         2014         4-14         0-5         8-9         1         6         7           5         DeShawn Harris Smith         G         22:49         2.4         1-2         2.2         0         3         3           1.81.0         D         Destawn Harris Smith         G         28:10         3-7         0-0         0         0         0         0         0         0         0         0         0         0         0         0         0         0         0         0         0         0		
March 2, 2024 Penn St 70 P. Cudus Wahab 24 Zach Hicks 1 Ace Baldwin Jr. 3 Nick Kern 4 Puti Johnson 2 DMarco Dunn 5 Jamed Brown 11 Leo O'Boyle 21 RayQuawnds Mitchell Team Totas Minnesola - 75 No. Name 3 Dawson Garcia 23 Parker Fox 4 Eight Parkkins 2 Mike Mitchell Jr. 24 Cam Christie 21 Pharcel Payne 1 Joshua Ole-Joseph 5 Isaiah Innen	Formation         Formation         Founds         F	March 10, 2024 - Bryce Jordan Center           Mayland - 69         Record: 15-16 (7-13)           Monume         Min         Ka         Mayland - 69           Mayland - 69         Record: 15-16 (7-13)           Min         Ka         Mayland - 69         Record: 15-16 (7-13)           Min         Mayland - 61         Mayland - 60         Record: 15-16 (7-13)           Min         Mayland - 41         Mayland - 67         Mayland - 67           Min         Mayland - 41         Mayland - 67         Mayland - 67           Min         Mayland - 48         12         22         0         3           Min         Mayland - 48         12         22         0         3           Min         Mayland - 48         12         2		
March 2, 2024 Penn SL - 70 Ponn SL - 75 Ponn Ponn Ponn Ponn Ponn Ponn Ponn Ponn	Shooting By Perior         Shooting By Perior         Shooting By Perior         F 22:01       59       0.0       1       1       Shooting By Perior         F 23:01       59       0.0       1       1       2       Shooting By Perior         F 23:01       59       0.0       0       1       1       2       3       2       1       1       2       3       2       1 <th 2"2"2"2"2"2"2"2"2"2"2"2"2"2"2"2"2"2<="" colspan="2" td=""><td>March 10, 2024 - Bryce Jordan Center           Maryland - 69         Record: 15-16 (7-13)           Mon Maryland - 69         Record: 15-16 (7-13)           Min         Ka         Ma         Ma         Na         Na         Na         No         Na         No         Na         Na</td></th>	<td>March 10, 2024 - Bryce Jordan Center           Maryland - 69         Record: 15-16 (7-13)           Mon Maryland - 69         Record: 15-16 (7-13)           Min         Ka         Ma         Ma         Na         Na         Na         No         Na         No         Na         Na</td>		March 10, 2024 - Bryce Jordan Center           Maryland - 69         Record: 15-16 (7-13)           Mon Maryland - 69         Record: 15-16 (7-13)           Min         Ka         Ma         Ma         Na         Na         Na         No         Na         No         Na         Na
March 2, 2024           Penn St 70           22         Qudus Wahab           24         Zach Hicks           1         Ace Badwin Jr.           3         Nick Kern           4         Puff Johnson           2         DMarco Dunn           5         Jameel Brown           11         Leo O'Boyle           21         RayQuawndis Mitchell           Tearn         Totals           Minnesota - 75         No. Name           20         Parker Fox           0         Elijah Hawkins           24         Carn Christie           21         Jaca Ola-Joseph           5         Isaiah Ihnen           Tearn         Totals	F       Secord: 14-16 (6-11)       Shooting By Perio         Image: Secord: 14-16 (6-11)       Image: Secord: 14-16 (6-11)       Image: Secord:	March 10, 2024 - Bryce Jordan Center           Marland - 69         Record: 15-16 (7-13)           Marland - 69         Record: 15-16 (7-13)           No. Name         Min         F0         38         FT         Rebounds           14         Mady Trace         F         0925         1-1         0-0         0-0         1         1         2           22         Jordan Scott         F         0093         1-6         1         0         2         3           14         Mady Trace         F         0925         1-1         0-0         0.0         1         1         2         3           14         Mady Trace         F         093-16         1-6         1         0         2         3           1         Jahmir Young         G         30:14         4-14         0-5         8-9         1         6         7           2         Jahari Long         22-49         24         1-2         2         0         3         3           11         Noah Batchelor         18:00         3-7         3-7         0-0         0         0         0         0         0         0         0         3         3		
March 2, 2024           Penn St 70           22 Oudus Wahab           24 Zach Hicks           1 Ace Baldwin Jr.           3 Nick Kern           4 Puf Johnson           2 DMarco Dunn           5 James Brown           11 Leo OBcyle           21 RayQuawnds Mitchell           Team           Totals           Min. Name           3 Dawson Garcia           23 Marker Fox           0 Eijgh Hawkins           2 Mike Mitchell Jr.           24 Cach Tristie           21 Pharel Payne           1 Joshua Ola-Joseph 5           5 Isaiah Ihnen           Team           Totals           Biggest lead         23 (1**5C           Best Scoring Rum 12(1*#5C	Shooting By Period Sectors       Shooting By Period Sectors	March 10, 2024 - Bryce Jordan Center           Maryland - 69         Record: 15-16 (7-13)           Mon Maryland - 69         Record: 15-16 (7-13)           Min         Ka         Ma         Ma         Na         Na         Na         No         Na         No         Na		
March 2, 2024           Penn St 70           22 Oudus Wahab           24 Zach Hicks           1 Ace Baldwin Jr.           3 Nick Kern           2 DMarco Dunn           2 DMarco Dunn           3 Nick Kern           1 Lao O'Boyle           21 RayQuawnds Mitchell           Team           Totals           Minnesota - 75           NO. Name           3 Dawson Garcia           29 Parker Fox           21 RayQuawnds Mitchell Team           24 Can Christie           21 Pharrel Payne           1 Joshua Ola-Joseph           5 Isaiah Ihnen           Team           Totals           Biggest lead         223 (1 <sup>st</sup> 55           Best Scoring Run 12(1 <sup>st</sup> 8.2           Lad Changes           Times Tied	Shooting By Period         Shooting By Period         Shooting By Period         F 2201 5-9       OO 1-1-1       OO 0       Shooting By Period         F 2201 5-9       OO 1-1-1       OO 0       Shooting By Period         F 2201 5-9       OO 1-1-1       OO 0       Shooting By Period         F 2201 5-9       OO 1-1-1       OO 0       Shooting By Period         Shooting By Period         Colspan="2">Shooting By Period         Shooting By Period <th colsp<="" td=""><td>Inst.         Inst.         <thinst.< th="">         Inst.         <thi< td=""></thi<></thinst.<></td></th>	<td>Inst.         Inst.         <thinst.< th="">         Inst.         <thi< td=""></thi<></thinst.<></td>	Inst.         Inst. <thinst.< th="">         Inst.         <thi< td=""></thi<></thinst.<>	
March 2, 2024           Penn SL - 70           22           Vach Hicks           1           24           25           24           25           26           21           21           21           22           23           23           26           27           20           21           21           23           23           26           27           28           28           24           24           24           25           26           27 <td>Shooting By Period         Shooting By Period         Shooting By Period         F 2201 5-9       OO 1-1-1       OO 0       Shooting By Period         F 2201 5-9       OO 1-1-1       OO 0       Shooting By Period         F 2201 5-9       OO 1-1-1       OO 0       Shooting By Period         F 2201 5-9       OO 1-1-1       OO 0       Shooting By Period         Shooting By Period         Colspan="2"&gt;Shooting By Period         Shooting By Period         <th colsp<="" td=""><td>March 10, 2024 - Bryce Jordan Center           Mayland - 69         Record: 15-16 (7-13)           No.         No.</td></th></td>	Shooting By Period         Shooting By Period         Shooting By Period         F 2201 5-9       OO 1-1-1       OO 0       Shooting By Period         F 2201 5-9       OO 1-1-1       OO 0       Shooting By Period         F 2201 5-9       OO 1-1-1       OO 0       Shooting By Period         F 2201 5-9       OO 1-1-1       OO 0       Shooting By Period         Shooting By Period         Colspan="2">Shooting By Period         Shooting By Period <th colsp<="" td=""><td>March 10, 2024 - Bryce Jordan Center           Mayland - 69         Record: 15-16 (7-13)           No.         No.</td></th>	<td>March 10, 2024 - Bryce Jordan Center           Mayland - 69         Record: 15-16 (7-13)           No.         No.</td>	March 10, 2024 - Bryce Jordan Center           Mayland - 69         Record: 15-16 (7-13)           No.	
March 2, 2024           Penn St 70           22 Oudus Wahab           24 Zach Hicks           1 Ace Baldwin Jr.           3 Nick Kern           2 DMarco Dunn           2 DMarco Dunn           3 Nick Kern           1 Lao O'Boyle           21 RayQuawnds Mitchell           Team           Totals           Minnesota - 75           NO. Name           3 Dawson Garcia           29 Parker Fox           21 RayQuawnds Mitchell Team           24 Can Christie           21 Pharrel Payne           1 Joshua Ola-Joseph           5 Isaiah Ihnen           Team           Totals           Biggest lead         223 (1 <sup>st</sup> 55           Best Scoring Run 12(1 <sup>st</sup> 8.2           Lad Changes           Times Tied	Shooting By Period         Shooting By Period         Shooting By Period         F 2201 5-9       OO 1-1-1       OO 0       Shooting By Period         F 2201 5-9       OO 1-1-1       OO 0       Shooting By Period         F 2201 5-9       OO 1-1-1       OO 0       Shooting By Period         F 2201 5-9       OO 1-1-1       OO 0       Shooting By Period         Shooting By Period         Colspan="2">Shooting By Period         Shooting By Period <th colsp<="" td=""><td>March 10, 2024 - Bryce Jordan Center           Maryland - 69         Record: 15-16 (7-13)           Mon Maryland - 69         Record: 15-16 (7-13)           24 Donta Scott         F 10925 1-11 (0-0) (0-0)         1 1 2           1 Jahmir Young         G 2001 4-14 (0-1)         0-2         2 2           2 Jahari Long         22-49 (2-4)         1-2         2 2         0         3           1 Jahmir Young         C 271 (1-8         1-3         4-44         0         0         0           1 Joah Batchelor         15:00 3-7         1-2         2-2         0         3         3           1 Abat Batchelor         15:00 1-1         1-0         0         0         0           22 Cudus Wahab         F 15:00 7-10         0-0         5-5         10         17           24 Zach Hicks         F 15:19</td></th>	<td>March 10, 2024 - Bryce Jordan Center           Maryland - 69         Record: 15-16 (7-13)           Mon Maryland - 69         Record: 15-16 (7-13)           24 Donta Scott         F 10925 1-11 (0-0) (0-0)         1 1 2           1 Jahmir Young         G 2001 4-14 (0-1)         0-2         2 2           2 Jahari Long         22-49 (2-4)         1-2         2 2         0         3           1 Jahmir Young         C 271 (1-8         1-3         4-44         0         0         0           1 Joah Batchelor         15:00 3-7         1-2         2-2         0         3         3           1 Abat Batchelor         15:00 1-1         1-0         0         0         0           22 Cudus Wahab         F 15:00 7-10         0-0         5-5         10         17           24 Zach Hicks         F 15:19</td>	March 10, 2024 - Bryce Jordan Center           Maryland - 69         Record: 15-16 (7-13)           Mon Maryland - 69         Record: 15-16 (7-13)           24 Donta Scott         F 10925 1-11 (0-0) (0-0)         1 1 2           1 Jahmir Young         G 2001 4-14 (0-1)         0-2         2 2           2 Jahari Long         22-49 (2-4)         1-2         2 2         0         3           1 Jahmir Young         C 271 (1-8         1-3         4-44         0         0         0           1 Joah Batchelor         15:00 3-7         1-2         2-2         0         3         3           1 Abat Batchelor         15:00 1-1         1-0         0         0         0           22 Cudus Wahab         F 15:00 7-10         0-0         5-5         10         17           24 Zach Hicks         F 15:19	
March 2, 2024           Penn St 70           22 Oudus Wahab           24 Zach Hicks           1 Ace Baldwin Jr.           3 Nick Kern           2 DMarco Dunn           2 DMarco Dunn           3 Nick Kern           1 Lao O'Boyle           21 RayQuawnds Mitchell           Team           Totals           Minnesota - 75           NO. Name           3 Dawson Garcia           29 Parker Fox           21 RayQuawnds Mitchell Team           24 Can Christie           21 Pharrel Payne           1 Joshua Ola-Joseph           5 Isaiah Ihnen           Team           Totals           Biggest lead         223 (1 <sup>st</sup> 55           Best Scoring Run 12(1 <sup>st</sup> 8.2           Lad Changes           Times Tied	Shooting By Period         Shooting By Period         Shooting By Period         F 2201 5-9       OO 1-1-1       OO 0       Shooting By Period         F 2201 5-9       OO 1-1-1       OO 0       Shooting By Period         F 2201 5-9       OO 1-1-1       OO 0       Shooting By Period         F 2201 5-9       OO 1-1-1       OO 0       Shooting By Period         Shooting By Period         Colspan="2">Shooting By Period         Shooting By Period <th colsp<="" td=""><td>March 10, 2024 - Bryce Jordan Center           Maryland - 69         Record: 15-16 (7-13)           Mon Maryland - 69         Record: 15-16 (7-13)           Violation Genomic F (1915)         Galaxyland Genomic F (1915)           24 Dorta Scott F (2009)         39         1-6         1-1         0         2         2           1 Jahmir Young         224.9         24         1-2         2.2         0         3           1 Dath Scott F (2009)         39         1-6         1-1         0         2         2           1 Jahmir Young         224.9         24         1-2         2.2         0         3           1 Jahmir Kaser, Jr.         27:12         4-8         1-2         0         0         0           1 A dat Bachelor         18:00         3.7         0&lt;0</td></th> 0         0         0           20 Jahanthan Lamothe         03:16	<td>March 10, 2024 - Bryce Jordan Center           Maryland - 69         Record: 15-16 (7-13)           Mon Maryland - 69         Record: 15-16 (7-13)           Violation Genomic F (1915)         Galaxyland Genomic F (1915)           24 Dorta Scott F (2009)         39         1-6         1-1         0         2         2           1 Jahmir Young         224.9         24         1-2         2.2         0         3           1 Dath Scott F (2009)         39         1-6         1-1         0         2         2           1 Jahmir Young         224.9         24         1-2         2.2         0         3           1 Jahmir Kaser, Jr.         27:12         4-8         1-2         0         0         0           1 A dat Bachelor         18:00         3.7         0&lt;0</td>	March 10, 2024 - Bryce Jordan Center           Maryland - 69         Record: 15-16 (7-13)           Mon Maryland - 69         Record: 15-16 (7-13)           Violation Genomic F (1915)         Galaxyland Genomic F (1915)           24 Dorta Scott F (2009)         39         1-6         1-1         0         2         2           1 Jahmir Young         224.9         24         1-2         2.2         0         3           1 Dath Scott F (2009)         39         1-6         1-1         0         2         2           1 Jahmir Young         224.9         24         1-2         2.2         0         3           1 Jahmir Kaser, Jr.         27:12         4-8         1-2         0         0         0           1 A dat Bachelor         18:00         3.7         0<0	
March 2, 2024           Penn St 70           22 Oudus Wahab           24 Zach Hicks           1 Ace Baldwin Jr.           3 Nick Kern           2 DMarco Dunn           2 DMarco Dunn           3 Nick Kern           1 Lao O'Boyle           21 RayQuawnds Mitchell           Team           Totals           Minnesota - 75           NO. Name           3 Dawson Garcia           29 Parker Fox           21 RayQuawnds Mitchell Team           24 Can Christie           21 Pharrel Payne           1 Joshua Ola-Joseph           5 Isaiah Ihnen           Team           Totals           Biggest lead         223 (1 <sup>st</sup> 55           Best Scoring Run 12(1 <sup>st</sup> 8.2           Lad Changes           Times Tied	Shooting By Period         Shooting By Period         Shooting By Period         F 2201 5-9       OO 1-1-1       OO 0       Shooting By Period         F 2201 5-9       OO 1-1-1       OO 0       Shooting By Period         F 2201 5-9       OO 1-1-1       OO 0       Shooting By Period         F 2201 5-9       OO 1-1-1       OO 0       Shooting By Period         Shooting By Period         Colspan="2">Shooting By Period         Shooting By Period <th colsp<="" td=""><td>March 10, 2024 - Bryce Jordan Center           Mayland - 69         Record: 15-16 (7-13)           No.         Man         Min         Ka         Mayland         Min         Mayland         Min         Ka         Mayland         Min         Ka         Mayland         Min         Ka         Mayland         Min         Mayland         Mayland</td></th>	<td>March 10, 2024 - Bryce Jordan Center           Mayland - 69         Record: 15-16 (7-13)           No.         Man         Min         Ka         Mayland         Min         Mayland         Min         Ka         Mayland         Min         Ka         Mayland         Min         Ka         Mayland         Min         Mayland         Mayland</td>	March 10, 2024 - Bryce Jordan Center           Mayland - 69         Record: 15-16 (7-13)           No.         Man         Min         Ka         Mayland         Min         Mayland         Min         Ka         Mayland         Min         Ka         Mayland         Min         Ka         Mayland         Min         Mayland         Mayland	
March 2, 2024           Penn St 70           22 Oudus Wahab           24 Zach Hicks           1 Ace Baldwin Jr.           3 Nick Kern           2 DMarco Dunn           2 DMarco Dunn           3 Nick Kern           1 Lao O'Boyle           21 RayQuawnds Mitchell           Team           Totals           Minnesota - 75           NO. Name           3 Dawson Garcia           29 Parker Fox           21 RayQuawnds Mitchell Team           24 Can Christie           21 Pharrel Payne           1 Joshua Ola-Joseph           5 Isaiah Ihnen           Team           Totals           Biggest lead         223 (1 <sup>st</sup> 55           Best Scoring Run 12(1 <sup>st</sup> 8.2           Lad Changes           Times Tied	Shooting By Period         Shooting By Period         Shooting By Period         F 2201 5-9       OO 1-1-1       OO 0       Shooting By Period         F 2201 5-9       OO 1-1-1       OO 0       Shooting By Period         F 2201 5-9       OO 1-1-1       OO 0       Shooting By Period         F 2201 5-9       OO 1-1-1       OO 0       Shooting By Period         Shooting By Period         Colspan="2">Shooting By Period         Shooting By Period <th colsp<="" td=""><td>March 10, 2024 - Bryce Jordan Center           Mayland - 69         Record: 15-16 (7-13)           No.         Name         Min         Ka         Mayland         Fi         Rebounds           22,0         Gada Geronimo         F (9225)         1-1         0-0         0-0         1         2           22,0rdan Geronimo         F (9225)         1-1         0-0         2         1         2           24,0rda Geronimo         F (925)         1-1         0-2         3         3         3         4         1-2         2         2         3</td></th>	<td>March 10, 2024 - Bryce Jordan Center           Mayland - 69         Record: 15-16 (7-13)           No.         Name         Min         Ka         Mayland         Fi         Rebounds           22,0         Gada Geronimo         F (9225)         1-1         0-0         0-0         1         2           22,0rdan Geronimo         F (9225)         1-1         0-0         2         1         2           24,0rda Geronimo         F (925)         1-1         0-2         3         3         3         4         1-2         2         2         3</td>	March 10, 2024 - Bryce Jordan Center           Mayland - 69         Record: 15-16 (7-13)           No.         Name         Min         Ka         Mayland         Fi         Rebounds           22,0         Gada Geronimo         F (9225)         1-1         0-0         0-0         1         2           22,0rdan Geronimo         F (9225)         1-1         0-0         2         1         2           24,0rda Geronimo         F (925)         1-1         0-2         3         3         3         4         1-2         2         2         3	
March 2, 2024           Penn St 70           22 Oudus Wahab           24 Zach Hicks           1 Ace Baldwin Jr.           3 Nick Kern           2 DMarco Dunn           2 DMarco Dunn           3 Nick Kern           1 Lao O'Boyle           21 RayQuawnds Mitchell           Team           Totals           Minnesota - 75           NO. Name           3 Dawson Garcia           29 Parker Fox           21 RayQuawnds Mitchell Team           24 Can Christie           21 Pharrel Payne           1 Joshua Ola-Joseph           5 Isaiah Ihnen           Team           Totals           Biggest lead         223 (1 <sup>st</sup> 55           Best Scoring Run 12(1 <sup>st</sup> 8.2           Lad Changes           Times Tied	Shooting By Period         Shooting By Period         Shooting By Period         F 2201 5-9       OO 1-1-1       OO 0       Shooting By Period         F 2201 5-9       OO 1-1-1       OO 0       Shooting By Period         F 2201 5-9       OO 1-1-1       OO 0       Shooting By Period         F 2201 5-9       OO 1-1-1       OO 0       Shooting By Period         Shooting By Period         Colspan="2">Shooting By Period         Shooting By Period <th colsp<="" td=""><td>March 10, 2024 - Bryce Jordan Center           Mayland - 69         Record: 15-16 (7-13)           Monume         Min         Ka         May         FT         Rebounds           14         Mady Traore         F         0025         1-1         00         0-0         1         2           22         Jordan Scott         F         0029         9-1         1-1         1         2         3           24         Doral Scott         F         00209         9-1         1-1         1         2         3           24         Doral Scott         F         2009         39-1         1-1         1         2         2         2         1         3 ahmir Young         6         30:14         4-14         0-5         8-9         1         6-7           5         Doshawn Harris-Smith         G         22:49         2.4         1-2         2.0         3         3           14         Name Kaiser, Jr.         27:12         4-8         1-3         4-7         0         0         0         0         0         0         0         0         0         0         0         0         0         0         0         0         <t< td=""></t<></td></th>	<td>March 10, 2024 - Bryce Jordan Center           Mayland - 69         Record: 15-16 (7-13)           Monume         Min         Ka         May         FT         Rebounds           14         Mady Traore         F         0025         1-1         00         0-0         1         2           22         Jordan Scott         F         0029         9-1         1-1         1         2         3           24         Doral Scott         F         00209         9-1         1-1         1         2         3           24         Doral Scott         F         2009         39-1         1-1         1         2         2         2         1         3 ahmir Young         6         30:14         4-14         0-5         8-9         1         6-7           5         Doshawn Harris-Smith         G         22:49         2.4         1-2         2.0         3         3           14         Name Kaiser, Jr.         27:12         4-8         1-3         4-7         0         0         0         0         0         0         0         0         0         0         0         0         0         0         0         0         <t< td=""></t<></td>	March 10, 2024 - Bryce Jordan Center           Mayland - 69         Record: 15-16 (7-13)           Monume         Min         Ka         May         FT         Rebounds           14         Mady Traore         F         0025         1-1         00         0-0         1         2           22         Jordan Scott         F         0029         9-1         1-1         1         2         3           24         Doral Scott         F         00209         9-1         1-1         1         2         3           24         Doral Scott         F         2009         39-1         1-1         1         2         2         2         1         3 ahmir Young         6         30:14         4-14         0-5         8-9         1         6-7           5         Doshawn Harris-Smith         G         22:49         2.4         1-2         2.0         3         3           14         Name Kaiser, Jr.         27:12         4-8         1-3         4-7         0         0         0         0         0         0         0         0         0         0         0         0         0         0         0         0 <t< td=""></t<>	
March 2, 2024           Penn St 70           22 Oudus Wahab           24 Zach Hicks           1 Ace Baldwin Jr.           3 Nick Kern           2 DMarco Dunn           2 DMarco Dunn           3 Nick Kern           1 Lao O'Boyle           21 RayQuawnds Mitchell           Team           Totals           Minnesota - 75           NO. Name           3 Dawson Garcia           29 Parker Fox           21 RayQuawnds Mitchell Team           24 Can Christie           21 Pharrel Payne           1 Joshua Ola-Joseph           5 Isaiah Ihnen           Team           Totals           Biggest lead         223 (1 <sup>st</sup> 55           Best Scoring Run 12(1 <sup>st</sup> 8.2           Lad Changes           Times Tied	Shooting By Period         Shooting By Period         Shooting By Period         F 2201 5-9       OO 1-1-1       OO 0       Shooting By Period         F 2201 5-9       OO 1-1-1       OO 0       Shooting By Period         F 2201 5-9       OO 1-1-1       OO 0       Shooting By Period         F 2201 5-9       OO 1-1-1       OO 0       Shooting By Period         Shooting By Period         Colspan="2">Shooting By Period         Shooting By Period <th colsp<="" td=""><td>March 10, 2024 - Bryce Jordan Center           Mayland - 69         Record: 15-16 (7-13)           Monume         Min         Ka         May         FT         Rebounds           14         Mady Traore         F         0025         1-1         00         0-0         1         2           22         Jordan Scott         F         0029         9-1         1-1         1         2         3           24         Doral Scott         F         00209         9-1         1-1         1         2         3           24         Doral Scott         F         2009         39-1         1-1         1         2         2         2         1         3 ahmir Young         6         30:14         4-14         0-5         8-9         1         6-7           5         Doshawn Harris-Smith         G         22:49         2.4         1-2         2.0         3         3           14         Name Kaiser, Jr.         27:12         4-8         1-3         4-7         0         0         0         0         0         0         0         0         0         0         0         0         0         0         0         0         <t< td=""></t<></td></th>	<td>March 10, 2024 - Bryce Jordan Center           Mayland - 69         Record: 15-16 (7-13)           Monume         Min         Ka         May         FT         Rebounds           14         Mady Traore         F         0025         1-1         00         0-0         1         2           22         Jordan Scott         F         0029         9-1         1-1         1         2         3           24         Doral Scott         F         00209         9-1         1-1         1         2         3           24         Doral Scott         F         2009         39-1         1-1         1         2         2         2         1         3 ahmir Young         6         30:14         4-14         0-5         8-9         1         6-7           5         Doshawn Harris-Smith         G         22:49         2.4         1-2         2.0         3         3           14         Name Kaiser, Jr.         27:12         4-8         1-3         4-7         0         0         0         0         0         0         0         0         0         0         0         0         0         0         0         0         <t< td=""></t<></td>	March 10, 2024 - Bryce Jordan Center           Mayland - 69         Record: 15-16 (7-13)           Monume         Min         Ka         May         FT         Rebounds           14         Mady Traore         F         0025         1-1         00         0-0         1         2           22         Jordan Scott         F         0029         9-1         1-1         1         2         3           24         Doral Scott         F         00209         9-1         1-1         1         2         3           24         Doral Scott         F         2009         39-1         1-1         1         2         2         2         1         3 ahmir Young         6         30:14         4-14         0-5         8-9         1         6-7           5         Doshawn Harris-Smith         G         22:49         2.4         1-2         2.0         3         3           14         Name Kaiser, Jr.         27:12         4-8         1-3         4-7         0         0         0         0         0         0         0         0         0         0         0         0         0         0         0         0 <t< td=""></t<>	
March 2, 2024           Penn St 70           22 Oudus Wahab           24 Zach Hicks           1 Ace Baldwin Jr.           3 Nick Kern           2 DMarco Dunn           2 DMarco Dunn           3 Nick Kern           1 Lao O'Boyle           21 RayQuawnds Mitchell           Team           Totals           Minnesota - 75           NO. Name           3 Dawson Garcia           29 Parker Fox           21 RayQuawnds Mitchell Team           24 Can Christie           21 Pharrel Payne           1 Joshua Ola-Joseph           5 Isaiah Ihnen           Team           Totals           Biggest lead         223 (1 <sup>st</sup> 55           Best Scoring Run 12(1 <sup>st</sup> 8.2           Lad Changes           Times Tied	Shooting By Period         Shooting By Period         Shooting By Period         F 2201 5-9       OO 1-1-1       OO 0       Shooting By Period         F 2201 5-9       OO 1-1-1       OO 0       Shooting By Period         F 2201 5-9       OO 1-1-1       OO 0       Shooting By Period         F 2201 5-9       OO 1-1-1       OO 0       Shooting By Period         Shooting By Period         Colspan="2">Shooting By Period         Shooting By Period <th colsp<="" td=""><td>March 10, 2024 - Bryce Jordan Center           Mayland - 69         Record: 15-16 (7-13)           No.         Man         Min         Ka         Mayland         Min         Mayland         Min         Ka         Mayland         Min         Ka         Mayland         Min         Ka         Mayland         Min         Mayland         Mayland</td></th>	<td>March 10, 2024 - Bryce Jordan Center           Mayland - 69         Record: 15-16 (7-13)           No.         Man         Min         Ka         Mayland         Min         Mayland         Min         Ka         Mayland         Min         Ka         Mayland         Min         Ka         Mayland         Min         Mayland         Mayland</td>	March 10, 2024 - Bryce Jordan Center           Mayland - 69         Record: 15-16 (7-13)           No.         Man         Min         Ka         Mayland         Min         Mayland         Min         Ka         Mayland         Min         Ka         Mayland         Min         Ka         Mayland         Min         Mayland         Mayland	

	St 81			FG	3P	FT	Ro	hou	nds	Fo	ule					Blo	cke			Shooti	na By Pe	ariod
NO	Name		Min	M-A	M-A	M-A	OR		TOT		FD	TP	AS	то	ST	BS	RA	+/-	151	FG%	15-38	39.5%
22	Qudus Wahab	F	27:31	8-11	0-0	2-7	2	5	7	4	4	18	0	1	1	0	0	-10		3PT%	1-9	11.1%
24	Zach Hicks	F		1-10	0-5	0-0	3	4	7	2	0	2	1	0	0	0	1	1		FT%	8-12	66.7%
1	Ace Baldwin Jr.	G	40:00	5-15	0-2	1-2	1	3	4	3	4	11	9	4	2	0	2	-9	200	FG%	17-33	51.5%
2	D'Marco Dunn	G	15:21	0-3	0-0	4-4	1	1	2	5	4	4	0	0	0	0	1	-7	-	3PT%	3-8	37.5%
3	Nick Kern	G	26:49	3-8	0-1	1-3	1	2	3	3	3	7	3	2	1	1	1	-17		FT%	5-11	45.5%
5	Jameel Brown		10:57	1-6	0-4	2-2	1	1	2	2	1	4	0	1	1	0	0	-3	GN	FG%	32-71	45.1%
4	Puff Johnson		18:44	4-6	1-1	0-0	0	5	5	3	1	9	1	0	2	0	0	-3		3PT%	4-17	23.5%
14	Demetrius Lilley		08:11	2-2	0-0	0-0	1	1	2	0	0	4	0	0	0	0	0	4		FT%	13-23	56.5%
21	RayQuawndis Mitche	ell	14:12	6-6	1-1	3-5	1	4	5	1	3	16	0	2	1	0	0	6	_	Dead	Ball Rebo	unds: 4.
11	Leo O'Boyle		09:37	2-3	2-3	0-0	0	0	0	0	0	6	0	0	0	0	0	-7				
12	Favour Aire		01:13	0-1	0-0	0-0	0	0	0	0	0	0	0	0	0	0	0	0				
Tear	ı						4	0	4			0		2								
Tota	ls			32-71	4-17	13-23	15	26	41	24	20	81	14	12	8	1	5	-9				
wa	90		Re	cord: 17	-12 (9 3P	-9) FT			cal F			1			1			1		Shooti	na By Pe	eriod
				FG	3P	FT	Re	bou	inds	Fo	uls	TP	1 <sup>st</sup> 9:	43Ba	1	Blo	cks	+/-			ng By Pe	
NO.	Name	-	Min	FG M-A	3P M-A	FT M-A	Re	bou DR	Inds TOT	Fo	uls FD	TP	AS	то	ST	Blo	CKS BA	+/-		FG%	16-32	50.0%
NO. 23	Name Ben Krikke	F	Min 22:39	FG M-A 1-5	3P M-A 0-0	FT M-A 5-6	Re or	bou DR 1	Inds TOT 2	Fo PF 2	uls FD 4	<b>TP</b> 7	<b>AS</b> 0	<b>TO</b>	<b>ST</b>	Blc BS 0	BA 0	+/-		FG% 3PT%	16-32 5-9	50.0% 55.6%
NO. 23 32	Name Ben Krikke Owen Freeman	F	Min 22:39 25:46	FG M-A 1-5 5-9	3P M-A 0-0 0-0	FT M-A 5-6 1-4	Re OR 1 2	DR 1 6	Inds TOT 2 8	Fo PF 2 3	uls FD 4 3	<b>TP</b> 7 11	<b>AS</b> 0 0	<b>TO</b> 1	<b>ST</b> 1	Blc BS 0 1	BA 0	+/- 1 7	1 <sup>st</sup>	FG% 3PT% FT%	16-32 5-9 10-12	50.0% 55.6% 83.3%
NO. 23 32 4	Name Ben Krikke Owen Freeman Josh Dix		Min 22:39 25:46 34:08	FG M-A 1-5	3P M-A 0-0	FT M-A 5-6 1-4 2-2	Re or	bou DR 1	Inds TOT 2	Fo PF 2 3 2	uls FD 4 3 2	<b>TP</b> 7 11 20	AS 0 0 1	<b>TO</b>	<b>ST</b> 1 1	Blc BS 0	BA 0	+/- 1 7 0	1 <sup>st</sup>	FG% 3PT% FT% FG%	16-32 5-9 10-12 9-21	50.0% 55.6% 83.3% 42.9%
NO. 23 32 4 11	Name Ben Krikke Owen Freeman Josh Dix Tony Perkins	F	Min 22:39 25:46 34:08 27:33	FG M-A 1-5 5-9 8-10	3P M-A 0-0 0-0 2-3	FT M-A 5-6 1-4 2-2 4-4	Re 0R 1 2 0	<b>bou</b> DR 1 6 0	<b>inds</b> тот 2 8 0	Fo PF 2 3 2 3	uls FD 4 3 2 3	<b>TP</b> 7 11 20 10	AS 0 0 1 5	<b>TO</b> 1 1 2 4	<b>ST</b> 1	Blc BS 0 1 0 1	BA 0 0 0	+/- 1 7 0 13	1 <sup>st</sup>	FG% 3PT% FT% FG% 3PT%	16-32 5-9 10-12 9-21 3-7	50.0% 55.6% 83.3% 42.9% 42.9%
NO. 23 32 4	Name Ben Krikke Owen Freeman Josh Dix	F G G	Min 22:39 25:46 34:08 27:33	FG M-A 1-5 5-9 8-10 3-4	3P M-A 0-0 0-0 2-3 0-1	FT M-A 5-6 1-4 2-2	Re 0R 1 2 0 0	<b>bol</b> DR 1 6 0 5	<b>Inds</b> TOT 2 8 0 5	Fo PF 2 3 2	uls FD 4 3 2	<b>TP</b> 7 11 20	AS 0 0 1	<b>TO</b> 1 1 2	<b>ST</b> 1 1 1 2	Blc BS 0 1 0	0 0 0 0 0 0	+/- 1 7 0	1 <sup>st</sup> 2 <sup>nc</sup>	FG% 3PT% FT% FG% 3PT% FT%	16-32 5-9 10-12 9-21 3-7 22-25	50.0% 55.6% 83.3% 42.9% 42.9% 88%
NO. 23 32 4 11 20	Name Ben Krikke Owen Freeman Josh Dix Tony Perkins Payton Sandfort	F G G	Min 22:39 25:46 34:08 27:33 37:24	FG M-A 1-5 5-9 8-10 3-4 3-11	3P M-A 0-0 2-3 0-1 2-7	FT M-A 5-6 1-4 2-2 4-4 18-19	Re or 1 2 0 0 0	<b>bou</b> DR 1 6 0 5 10	<b>Inds</b> TOT 2 8 0 5 10	Fo PF 2 3 2 3 2 2	uls FD 4 3 2 3 8	<b>TP</b> 7 11 20 10 26	AS 0 0 1 5 10	TO 1 2 4 3	<b>ST</b> 1 1 2 1	Blc BS 0 1 0 1 3	0 0 0 0 0 0 1	+/- 1 7 0 13 16	1 <sup>st</sup> 2 <sup>nc</sup>	FG% 3PT% FT% FG% 3PT%	16-32 5-9 10-12 9-21 3-7	50.0% 55.6% 83.3% 42.9% 42.9% 88% 47.2%
NO. 23 32 4 11 20 22	Name Ben Krikke Owen Freeman Josh Dix Tony Perkins Payton Sandfort Patrick McCaffery	F G G	Min 22:39 25:46 34:08 27:33 37:24 20:53	FG M-A 1-5 5-9 8-10 3-4 3-11 1-6	3P M-A 0-0 2-3 0-1 2-7 1-2	FT M-A 5-6 1-4 2-2 4-4 18-19 2-2	Re 0R 1 2 0 0 0 0 0	<b>bol</b> DR 1 6 0 5 10 2	<b>Inds</b> TOT 2 8 0 5 10 2	Fo PF 2 3 2 3 2 1	uls FD 4 3 2 3 8 2	<b>TP</b> 7 11 20 10 26 5	AS 0 1 5 10 0	TO 1 2 4 3 0	<b>ST</b> 1 1 1 2 1 0	Blc BS 0 1 0 1 3 0	0 0 0 0 0 1 0	+/- 1 7 0 13 16 4	1 <sup>st</sup> 2 <sup>nc</sup>	FG% 3PT% FT% FG% 3PT% FT% FT%	16-32 5-9 10-12 9-21 3-7 22-25 25-53	50.0% 55.6% 83.3% 42.9% 42.9% 88% 47.2% 50.0%
NO. 23 32 4 11 20 22 2	Name Ben Krikke Owen Freeman Josh Dix Tony Perkins Payton Sandfort Patrick McCaffery Brock Harding	F G G	Min 22:39 25:46 34:08 27:33 37:24 20:53 16:57	FG M-A 1-5 5-9 8-10 3-4 3-11 1-6 1-4	3P M-A 0-0 2-3 0-1 2-7 1-2 1-1	FT M-A 5-6 1-4 2-2 4-4 18-19 2-2 0-0	Re or 1 2 0 0 0 0 0 0 0	bol DR 1 6 0 5 10 2 1	<b>Inds</b> TOT 2 8 0 5 10 2 1	Fo PF 2 3 2 3 2 1 1	uls FD 4 3 2 3 8 2 0	<b>TP</b> 7 11 20 10 26 5 3	AS 0 1 5 10 0 4	TO 1 1 2 4 3 0 1	<b>ST</b> 1 1 2 1 0 0	Blc BS 0 1 0 1 3 0 0 0	0 0 0 0 0 1 0 0	+/- 1 7 0 13 16 4 -6	1 <sup>st</sup> 2 <sup>nc</sup>	FG% 3PT% FT% 3PT% FT% FG% 3PT% 5PT%	16-32 5-9 10-12 9-21 3-7 22-25 25-53 8-16	50.0% 55.6% 83.3% 42.9% 42.9% 88% 47.2% 50.0%
NO. 23 32 4 11 20 22 2 13	Name Ben Krikke Owen Freeman Josh Dix Tony Perkins Payton Sandfort Patrick McCaffery Brock Harding Ladji Dembele Pryce Sandfort	F G G	Min 22:39 25:46 34:08 27:33 37:24 20:53 16:57 08:54	FG M-A 1-5 5-9 8-10 3-4 3-11 1-6 1-4 2-3	3P M-A 0-0 2-3 0-1 2-7 1-2 1-1 1-1 1-1	FT M-A 5-6 1-4 2-2 4-4 18-19 2-2 0-0 0-0 0-0 0-0	Re OR 1 2 0 0 0 0 0 1 1	DR 1 6 0 5 10 2 1 2	<b>Inds</b> TOT 2 8 0 5 10 2 1 3	Fo PF 2 3 2 3 2 1 1 4	uls FD 4 3 2 3 8 2 0 0	TP 7 11 20 10 26 5 3 5 5	AS 0 1 5 10 0 4 1	TO 1 2 4 3 0 1 0	<b>ST</b> 1 1 1 2 1 0 0 0	Bic BS 0 1 0 1 3 0 0 0 0	0 0 0 0 0 1 0 0 0 0 0	+/- 1 7 0 13 16 4 -6 2	1 <sup>st</sup> 2 <sup>nc</sup>	FG% 3PT% FT% 3PT% FT% FG% 3PT% 5PT%	16-32 5-9 10-12 9-21 3-7 22-25 25-53 8-16 32-37	50.0% 55.6% 83.3% 42.9% 42.9% 88% 47.2% 50.0% 86.5%
NO. 23 32 4 11 20 22 2 13 24	Name Ben Krikke Owen Freeman Josh Dix Tony Perkins Payton Sandfort Patrick McCaffery Brock Harding Ladji Dembele Pryce Sandfort	F G G	Min 22:39 25:46 34:08 27:33 37:24 20:53 16:57 08:54	FG M-A 1-5 5-9 8-10 3-4 3-11 1-6 1-4 2-3	3P M-A 0-0 2-3 0-1 2-7 1-2 1-1 1-1 1-1	FT M-A 5-6 1-4 2-2 4-4 18-19 2-2 0-0 0-0 0-0	Re OR 1 2 0 0 0 0 0 0 1 0 1 0	<b>DR</b> 1 6 0 5 10 2 1 2 0	<b>Inds</b> TOT 2 8 0 5 10 2 1 3 0	Fo PF 2 3 2 3 2 1 1 4 2	uls FD 4 3 2 3 8 2 0 0	TP 7 11 20 10 26 5 3 5 3 5 3	AS 0 1 5 10 0 4 1	TO 1 1 2 4 3 0 1 0 0	<b>ST</b> 1 1 1 2 1 0 0 0	Bic BS 0 1 0 1 3 0 0 0 0	0 0 0 0 0 1 0 0 0 0 0	+/- 1 7 0 13 16 4 -6 2	1 <sup>st</sup> 2 <sup>nc</sup>	FG% 3PT% FT% 3PT% FT% FG% 3PT% 5PT%	16-32 5-9 10-12 9-21 3-7 22-25 25-53 8-16 32-37	50.0% 55.6% 83.3% 42.9% 42.9% 88% 47.2% 50.0% 86.5%
NO. 23 32 4 11 20 22 2 13 24 Tear	Name Ben Krikke Owen Freeman Josh Dix Tony Perkins Payton Sandfort Patrick McCaffery Brock Harding Ladji Dembele Pryce Sandfort	F G G	Min 22:39 25:46 34:08 27:33 37:24 20:53 16:57 08:54	FG M-A 1-5 5-9 8-10 3-4 3-11 1-6 1-4 2-3 1-1	3P M-A 0-0 2-3 0-1 2-7 1-2 1-1 1-1 1-1	FT M-A 5-6 1-4 2-2 4-4 18-19 2-2 0-0 0-0 0-0 0-0	Re OR 1 2 0 0 0 0 0 0 1 0 0 0 0 0 0 0 0 0 0 0 0 0	bol DR 1 6 0 5 10 2 1 2 1 2 0 3	<b>Inds</b> TOT 2 8 0 5 10 2 1 3 0 3	Fo PF 2 3 2 3 2 1 1 4 2	uls FD 4 3 2 3 8 2 0 0 0 0	TP 7 11 20 10 26 5 3 5 3 0	AS 0 0 1 5 10 0 4 1 1 22	TO 1 1 2 4 3 0 1 0 0 0 12	ST 1 1 1 1 2 1 0 0 0 0 0 0 0 0 0	Blc BS 0 1 0 1 3 0 0 0 0 0 0 5	BA 0 0 0 0 1 0 0 0 0 0 0 0	+/- 1 7 0 13 16 4 -6 2 8	1 <sup>st</sup> 2 <sup>nc</sup> GN	FG% 3PT% FT% 3PT% FT% FG% 3PT% 5PT%	16-32 5-9 10-12 9-21 3-7 22-25 25-53 8-16 32-37	50.0% 55.6% 83.3% 42.9% 42.9% 88% 47.2% 50.0% 86.5%
NO. 23 32 4 11 20 22 2 13 24 Tear	Name Ben Krikke Owen Freeman Josh Dix Tony Perkins Payton Sandfort Patrick McCaffery Brock Harding Ladji Dembele Pryce Sandfort	G G G	Min 22:39 25:46 34:08 27:33 37:24 20:53 16:57 08:54	FG M-A 1-5 5-9 8-10 3-4 3-11 1-6 1-4 2-3 1-1 25-53	3P M-A 0-0 2-3 0-1 2-7 1-2 1-1 1-1 1-1 8-16	FT M-A 5-6 1-4 2-2 4-4 18-19 2-2 0-0 0-0 0-0 0-0 32-37	Re OR 1 2 0 0 0 0 0 0 1 0 0 0 0 0 0 0 0 0 0 0 0 0	<b>DR</b> 1 6 0 5 10 2 1 2 0 3 30	<b>Inds</b> <b>TOT</b> 2 8 0 5 10 2 1 3 0 3 34	Fo PF 2 3 2 3 2 1 1 4 2 20	uls FD 4 3 2 3 8 2 0 0 0 0 22	TP 7 11 20 10 26 5 3 5 3 0 90	AS 0 0 1 5 10 0 4 1 1 22 Te	TO 1 1 2 4 3 0 1 0 0 0 12 echn	ST 1 1 1 2 1 0 0 0 0 0 0 6 ical	Blc BS 0 1 0 1 3 0 0 0 0 0 5 Foul	BA 0 0 0 0 0 1 0 0 0 0 0 1 1 8::N	+/- 1 7 0 13 16 4 -6 2 8 9	1 <sup>st</sup> 2 <sup>nc</sup> GN	FG% 3PT% FT% 3PT% FT% FG% 3PT% 5PT%	16-32 5-9 10-12 9-21 3-7 22-25 25-53 8-16 32-37	50.0% 55.6% 83.3% 42.9% 42.9% 88% 47.2% 50.0% 86.5%
NO. 23 32 4 11 20 22 2 13 24 Tear Tota	Name Ben Krikke Owen Freeman Josh Dix Tony Perkins Payton Sandfort Partick McCaffery Brock Harding Ladj Dembele Pryce Sandfort 1 Is PS	F G G G	Min 22:39 25:46 34:08 27:33 37:24 20:53 16:57 08:54 05:46	FG M-A 1-5 5-9 8-10 3-4 3-11 1-6 1-4 2-3 1-1 25-53 <b>A</b>	3P M-A 0-0 2-3 0-1 2-7 1-2 1-1 1-1 1-1 1-1 8-16 Point	FT M-A 5-6 1-4 2-2 4-4 18-19 2-2 0-0 0-0 0-0 0-0 32-37 ts from	Re OR 1 2 0 0 0 0 0 0 1 0 0 0 0 0 0 0 0 0 0 0 0 0	DR 1 1 0 5 10 2 1 2 0 3 30 PS	Inds TOT 2 8 0 5 10 2 1 3 0 3 3 4 U IO	Fo PF 2 3 2 3 2 1 1 4 2 20 WA	uls FD 4 3 2 3 8 2 0 0 0 0 22	TP 7 11 20 10 26 5 3 5 3 0 90	AS 0 0 1 5 10 0 4 1 1 22 Te	TO 1 1 2 4 3 0 1 0 0 1 2 4 3 0 1 1 0 0 1 2 4 3 0 1 1 0 0 1 2 4 3 0 1 0 0 1 P P P P P P P P P P P P P	ST 1 1 1 2 1 0 0 0 0 0 0 0 0 0 0 0 0 0	Blc BS 0 1 0 1 3 0 0 0 0 5 Foul	BA 0 0 0 0 1 0 0 0 0 0 0 1 1 0 0 0 1	+/- 1 7 0 13 16 4 -6 2 8 9	1 <sup>st</sup> 2 <sup>nc</sup> GN	FG% 3PT% FT% 3PT% FT% FG% 3PT% 5PT%	16-32 5-9 10-12 9-21 3-7 22-25 25-53 8-16 32-37	50.0% 55.6% 83.3% 42.9% 42.9% 88% 47.2% 50.0%
23 32 4 11 20 22 2 13 24 Tear Tota Bigg	Name Ben Krikke Owen Freeman Josh Dix Tony Perkins Payton Sandfort Partick McCaffery Brock Harding Ladij Dembele Pryce Sandfort Is S	F G G G 8:59)	Min 22:39 25:46 34:08 27:33 37:24 20:53 16:57 08:54 05:46	FG M-A 1-5 5-9 8-10 3-4 3-11 1-6 1-4 2-3 1-1 25-53 A 25-53	3P M-A 0-0 2-3 0-1 2-7 1-2 1-1 1-1 1-1 1-1 8-16 Point	FT M-A 5-6 1-4 2-2 4-4 18-19 2-2 0-0 0-0 0-0 0-0 0-0 0-0 0-0 0-0 0-0	Re OR 1 2 0 0 0 0 0 0 1 0 0 0 0 0 0 0 0 0 0 0 0 0	<b>DR</b> 1 6 0 5 10 2 1 2 0 3 30	Inds TOT 2 8 0 5 10 2 1 3 0 3 3 4 U IO 3 1 1 1 1 1 1 1 1 1 1 1 1 1	Fo PF 2 3 2 3 2 1 1 4 2 20	uls FD 4 3 2 3 8 2 0 0 0 0 22	TP 7 11 20 10 26 5 3 5 3 0 90	AS 0 0 1 5 10 0 4 1 1 22 Te	TO 1 1 2 4 3 0 1 0 0 1 2 4 3 0 1 1 0 0 1 2 4 3 0 1 1 0 0 1 2 4 3 0 1 0 0 1 P P P P P P P P P P P P P	ST 1 1 1 2 1 0 0 0 0 0 0 6 ical	Blc BS 0 1 0 1 3 0 0 0 0 0 5 Foul	BA 0 0 0 0 1 0 0 0 0 0 0 1 1 0 0 0 1	+/- 1 7 0 13 16 4 -6 2 8 9	1 <sup>st</sup> 2 <sup>nc</sup> GN	FG% 3PT% FT% 3PT% FT% FG% 3PT% 5PT%	16-32 5-9 10-12 9-21 3-7 22-25 25-53 8-16 32-37	50.0% 55.6% 83.3% 42.9% 42.9% 88% 47.2% 50.0% 86.5%

13 16 IOWA 47 43 90

### State 85, Maryland 69

ce Jordan Center - University Park, Pa.

Maryl	and - 69		Re	cord: 15	i-16 (7-	13)																
				FG	3P	FT	Re	bou	nds	Fo	uls	ΤР	AS	то	ст	Blo	cks		Sh	ootii	ng By Pe	riod
NO.	Name		Min	M-A	M-A	M-A	OR	DR	тот	PF	FD	IP	AS	10	51	BS	BA	+/-	1 <sup>st</sup> FG	i%	10-29	34.5%
14	Mady Traore	F	09:25	1-1	0-0	0-0	1	1	2	0	0	2	1	0	0	0	0	-9	3P	Т%	3-14	21.4%
22	Jordan Geronimo	F	19:15	0-4	0-1	0-2	1	2	3	2	2	0	1	2	1	0	1	-13	FT	%	9-10	90%
24	Donta Scott	F	20:09	3-9	1-6	1-1	0	2	2	1	1	8	0	2	1	1	0	-8	2 <sup>nd</sup> FG	i%	12-29	41.49
1	Jahmir Young	G	30:14	4-14	0-5	8-9	1	6	7	1	6	16	4	3	3	0	2	-21	3P	т%	4-13	30.8%
5	DeShawn Harris-Smith	G	28:01	4-8	1-2	0-2	2	2	4	3	2	9	з	0	1	0	0	0	FT	%	9-15	60%
2	Jahari Long		22:49	2-4	1-2	2-2	0	3	3	0	1	7	2	0	0	1	0	-12	GM FG	i%	22-58	37.9%
12	Jamie Kaiser, Jr.		27:12	4-8	1-3	4-5	0	1	1	4	3	13	0	0	2	0	0	-9	3P	Т%	7-27	25.9%
11	Noah Batchelor		18:00	3-7	3-7	0-0	0	0	0	1	0	9	0	1	0	0	0	-3	FT	%	18-25	72.0%
35	Caelum Swanton-Rodger		21:39	1-2	0-0	3-4	1	2	3	5	2	5	0	0	0	0	0	-5	D	ead	Ball Rebo	unds: 3,
0	Jahnathan Lamothe		03:16	0-1	0-1	0-0	0	0	0	2	0	0	0	0	0	0	0	0				
Tean	n						1	0	1			0		1								

2-58 7-27 18-25 7 19 26 19 17 69 11 9 8 2 3 -16 Technical Fouls::NON

				FG	3P	FT	Re	bou	nds	Fo	uls					Blo	cks		Shoo	ting By F	eriod
NO.	Name		Min	M-A	M-A	M-A	OR	DR	тот	PF	FD	TP	AS	10	ST	BS	ва	+/-	1 <sup>st</sup> FG%	12-32	37.5%
22	Qudus Wahab	F	30:02	7-10	0-0	5-5	5	10	15	1	4	19	2	2	2	2	0	20	3PT	6 2-8	25.0%
24	Zach Hicks	F	15:19	1-6	0-5	0-0	0	3	3	4	0	2	0	0	0	0	0	8	FT%	10-11	90.9%
1	Ace Baldwin Jr.	G	38:11	6-13	2-4	3-4	1	4	5	3	4	17	11	4	1	0	0	17	2 <sup>nd</sup> FG%	18-30	60.0%
2	D'Marco Dunn	G	15:04	2-7	1-1	0-0	0	3	3	2	2	5	1	0	0	0	1	4	3PT9	6 4-12	33.3%
3	Nick Kern	G	26:38	5-8	0-0	0-1	1	3	4	3	1	10	1	0	2	0	0	1	FT%	9-11	81.89
4	Puff Johnson		26:35	4-7	1-3	4-4	1	4	5	2	3	13	1	0	0	1	0	12	GM FG%	30-62	48.49
5	Jameel Brown		10:52	1-4	0-2	0-0	0	0	0	0	1	2	1	0	0	0	1	9	3PT	6-20	30.0%
11	Leo O'Boyle		09:10	1-1	0-0	0-0	1	0	1	0	0	2	1	1	1	0	0	-8	FT%	19-22	86.4%
21	RayQuawndis Mitchell		21:52	3-5	2-4	6-6	1	2	3	1	3	14	0	3	0	0	0	19	Dea	d Ball Reb	ounds: 2,
12	Favour Aire		01:49	0-0	0-0	1-2	2	0	2	0	1	1	0	0	0	0	0	-1			
15	Dan Conlan		01:49	0-1	0-1	0-0	0	0	0	0	0	0	0	0	0	0	0	-1			
33	Andy Christos		01:49	0-0	0-0	0-0	0	2	2	0	0	0	0	0	0	0	0	-1			
6	Bragi Gudmundsson		00:50	0-0	0-0	0-0	0	0	0	1	0	0	0	0	0	0	0	1			
Tean	n						2	2	4			0		1							
Tota	ls			30-62	6-20	19-22	14	33	47	17	19	85	18	11	6	3	2	16			
													Te	chn	ical I	Foul	s::N	ONE			

	UMD	PSU		-	_				
Discouting	ot		Points from	UMD	PSU	Period	by Pe	eriod S	coring
	- ()	17 (2 <sup>nd</sup> 3:57)	Turnovers	11	10		1st	2nd	TOT
Best Scoring Run	8(1 <sup>st</sup> 5:19)	10(2 <sup>nd</sup> 13:36)	Paint	28	42			07	
Lead Changes		4	Second Chance	6	16	UMD	32	37	69
Times Tied		3	Fast Breaks	14	9	PSU	36	49	85
Time with Lead	03:46	35:04	Bench	34	32	P50	30	49	65

## PAGE 38 | GAME 32 | PENN STATE VS. MICHIGAN - BIG TEN TOURNAMENT FIRST ROUND



2023-24 Penn St. Men's Basketball Season Schedule/Results & Leaders All games

Page 1/2 as of Mar 11, 2024

#### **Game Records**

Record	Overall	Home	Away	Neutral
ALL GAMES	15-16	13-4	2-8	0-4
CONFERENCE	9-11	7-3	2-8	0-0
NON-CONFERENCE	6-5	6-1	0-0	0-4

#### **Team Results**

Date	Opponent		Score	Att.	High Points	High Rebounds
11/06/2023	Delaware St.	W	79-45	7345	(22) CLARY, Kanye	(13) WAHAB, Qudus
11/10/2023	Lehigh	W	74-65	10272	(20) CLARY, Kanye	(18) WAHAB, Qudus
11/14/2023	Saint Francis (PA)	W	83-53	7546	(14) CLARY, Kanye	(6) WAHAB, Qudus
11/17/2023	Morehead St.	W	74-51	7558	(14) WAHAB, Qudus	(12) WAHAB, Qudus
					(14) CLARY, Kanye	
11/23/2023	vs Texas A&M	L	77-89	3061	(19) CLARY, Kanye	(5) WAHAB, Qudus
11/24/2023	vs Butler	L	78-88	2194	(28) CLARY, Kanye	(8) HICKS, Zach
11/26/2023	vs VCU	L	74-86	2528	(27) BALDWIN JR., Ace	(6) WAHAB, Qudus
						(6) HICKS, Zach
12/02/2023	Bucknell	L	67-76	8590	(18) WAHAB, Qudus	(8) WAHAB, Qudus
12/06/2023	at Maryland	Lot	75-81	15290	(25) CLARY, Kanye	(9) WAHAB, Qudus
12/09/2023	Ohio St.	W	83-80	9732	(19) CLARY, Kanye	(6) HICKS, Zach
12/16/2023	vs Georgia Tech	Lot	81-82	12720	(23) CLARY, Kanye	(10) WAHAB, Qudus
12/21/2023	Le Moyne	W	72-55	5023	(20) CLARY, Kanye	(9) WAHAB, Qudus
12/29/2023	Rider	W	90-63	6807	(29) CLARY, Kanye	(7) WAHAB, Qudus
01/04/2024	at Michigan St.	L	61-92	14797	(21) CLARY, Kanye	(8) WAHAB, Qudus
01/07/2024	Michigan	W	79-73	6200	(25) BALDWIN JR., Ace	(8) KERN, Nick
01/10/2024	Northwestern	L	72-76	7822	(25) CLARY, Kanye	(10) WAHAB, Qudus
01/13/2024	at Purdue	L	78-95	14876	(18) KERN, Nick	(4) KERN, Nick
						(4) LILLEY, Demetrius
01/16/2024	Wisconsin	W	87-83	8462	(27) CLARY, Kanye	(6) LILLEY, Demetrius
01/20/2024	at Ohio St.	L	67-79	15267	(13) JOHNSON, Puff	(10) WAHAB, Qudus
					(13) CLARY, Kanye	
01/27/2024	Minnesota	L	74-83	12336	(16) BALDWIN JR., Ace	(5) WAHAB, Qudus
01/31/2024	at Rutgers	w	61-46	8000	(15) BALDWIN JR., Ace	(11) WAHAB, Qudus
02/03/2024	at Indiana	w	85-71	17222	(22) BALDWIN JR., Ace	(7) WAHAB, Qudus
02/08/2024	lowa	W	89-79	8140	(22) BALDWIN JR., Ace	(7) WAHAB, Qudus
02/11/2024	at Northwestern	L	63-68	5541	(18) KERN, Nick	(7) KERN, Nick
02/14/2024	Michigan St.	L	72-80	8813	(15) BALDWIN JR., Ace	(4) WAHAB, Qudus
					(15) HICKS, Zach	(4) AIRE, Favour
02/17/2024	at Nebraska	L	49-68	15751	(13) HICKS, Zach	(6) HICKS, Zach
02/21/2024	Illinois	W	90-89	6150		(8) HICKS, Zach
02/24/2024	Indiana	W	83-74	11578		(11) WAHAB, Qudus
02/27/2024	at lowa	L	81-90	8502	(18) WAHAB, Qudus	(7) WAHAB, Qudus
						(7) HICKS, Zach
03/02/2024	at Minnesota	L	70-75	11318	(19) JOHNSON, Puff	(6) WAHAB, Qudus
						(6) BALDWIN JR., Ace
03/10/2024	Maryland	W	85-69	8796	(19) WAHAB, Qudus	(15) WAHAB, Qudus



#### 2023-24 Penn St. Men's Basketball Team Game-by-Game All games

Page 1/1 as of Mar 11, 2024

				Tota		3-Pointe	ers	Free th	rows		Reb	ounds								
Opponent	Date	Score		FG-FGA	РСТ	3FG-3FGA	РСТ	FT-FTA	РСТ	OFF	DEF	тот	AVG	PF	Α	то	BLK	STL	PTS	AVG
Delaware St.	11/06/2023	79-45	W	27-55	.491	12-32	.375	13-21	.619	10	31	41	41.0	14	13	21	7	11	79	79.0
Lehigh	11/10/2023	74-65	W	29-64	.453	7-23	.304	9-12	.750	8	30	38	39.5	15	9	15	7	11	74	76.5
Saint Francis (PA)	11/14/2023	83-53	W	29-66	.439	7-28	.250	18-23	.783	16	24	40	39.7	15	12	8	3	7	83	78.7
Morehead St.	11/17/2023	74-51	W	19-64	.297	6-25	.240	30-38	.789	14	24	38	39.3	20	10	8	3	14	74	77.5
vs Texas A&M	11/23/2023	77-89	L	28-53	.528	6-19	.316	15-22	.682	7	13	20	35.4	19	9	9	1	5	77	77.4
vs Butler	11/24/2023	78-88	L	31-71	.437	10-31	.323	6-8	.750	14	22	36	35.5	15	9	10	1	5	78	77.5
vs VCU	11/26/2023	74-86	L	23-52	.442	5-17	.294	23-35	.657	7	22	29	34.6	19	8	11	4	8	74	77.0
Bucknell	12/02/2023	67-76	L	23-49	.469	4-19	.211	17-22	.773	6	18	24	33.3	14	15	12	1	6	67	75.8
at Maryland	12/06/2023	75-81	Lot	24-62	.387	8-25	.320	19-21	.905	9	22	31	33.0	30	12	12	5	9	75	75.7
Ohio St.	12/09/2023	83-80	W	31-65	.477	10-24	.417	11-19	.579	12	19	31	32.8	18	11	8	1	10	83	76.4
vs Georgia Tech	12/16/2023	81-82	Lot	29-74	.392	12-33	.364	11-17	.647	14	18	32	32.7	18	15	6	3	13	81	76.8
Le Moyne	12/21/2023	72-55	W	25-63	.397	11-32	.344	11-16	.688	14	29	43	33.6	12	16	12	2	9	72	76.4
Rider	12/29/2023	90-63	W	30-55	.545	7-20	.350	23-28	.821	7	23	30	33.3	21	13	16	0	13	90	77.5
at Michigan St.	01/04/2024	61-92	L	20-62	.323	3-29	.103	18-22	.818	14	22	36	33.5	16	10	16	5	4	61	76.3
Michigan	01/07/2024	79-73	W	26-62	.419	7-23	.304	20-26	.769	10	21	31	33.3	19	11	7	5	11	79	76.5
Northwestern	01/10/2024	72-76	L	25-54	.463	3-17	.176	19-24	.792	9	21	30	33.1	15	11	13	1	14	72	76.2
at Purdue	01/13/2024	78-95	L	29-65	.446	9-28	.321	11-17	.647	6	18	24	32.6	22	19	9	0	9	78	76.3
Wisconsin	01/16/2024	87-83	W	32-60	.533	8-20	.400	15-20	.750	4	21	25	32.2	22	11	6	6	8	87	76.9
at Ohio St.	01/20/2024	67-79	L	26-70	.371	11-24	.458	4-5	.800	11	25	36	32.4	21	10	8	0	3	67	76.4
Minnesota	01/27/2024	74-83	L	28-62	.452	5-19	.263	13-18	.722	10	18	28	32.2	20	14	7	4	9	74	76.3
at Rutgers	01/31/2024	61-46	W	20-52	.385	5-23	.217	16-21	.762	11	29	40	32.5	19	12	16	4	13	61	75.5
at Indiana	02/03/2024	85-71	W	31-54	.574	12-22	.545	11-16	.688	7	15	22	32.0	19	17	6	0	7	85	76.0
lowa	02/08/2024	89-79	W	26-50	.520	12-23	.522	25-31	.806	8	18	26	31.8	14	18	13	1	11	89	76.5
at Northwestern	02/11/2024	63-68	L	21-48	.438	6-19	.316	15-20	.750	3	30	33	31.8	21	14	11	10	3	63	76.0
Michigan St.	02/14/2024	72-80	L	24-53	.453	12-23	.522	12-12	1.000	6	17	23	31.5	10	12	15	5	3	72	75.8
at Nebraska	02/17/2024	49-68	L	18-54	.333	5-23	.217	8-16	.500	8	23	31	31.5	13	6	14	7	10	49	74.8
Illinois	02/21/2024	90-89	W	35-65	.538	8-18	.444	12-20	.600	5	20	25	31.2	19	15	6	6	11	90	75.3
Indiana	02/24/2024	83-74	W	24-53	.453	9-21	.429	26-30	.867	9	23	32	31.3	21	14	11	1	6	83	75.6
at lowa	02/27/2024	81-90	L	32-71	.451	4-17	.235	13-23	.565	15	26	41	31.6	23	14	12	1	8	81	75.8
at Minnesota	03/02/2024	70-75	L	25-56	.446	11-23	.478	9-11	.818	9	22	31	31.6	23	18	17	3	7	70	75.6
Maryland	03/10/2024	85-69	W	30-62	.484	6-20	.300	19-22	.864	14	33	47	32.1	17	18	11	3	6	85	75.9
Total		2353		820-1846	.444	241-720	.335	472-636	.742	297	697	994	32.1	564	396	346	100	264	2353	75.9
Opponents		2304		812-1774	.458	181-590	.307	499-650	.768	329	806	1135	36.6	540	456	457	95	186	2304	74.3

#### Penn St. Averages

Games Played	Points/ game	FG Pct	3FG Pct	FT Pct	Rebounds/ game	Assists/ game	Turnovers/ game	Assist/Turnover ratio	Steals/ game	Blocks/ game
31	75.9	44.4	33.5	74.2	32.1	12.8	11.2	1.1	8.5	3.2

## PAGE 40 | GAME 32 | PENN STATE VS. MICHIGAN - BIG TEN TOURNAMENT FIRST ROUND



#### 2023-24 Penn St. Men's Basketball Team High/Low Analysis All games

Page 1/4 as of Mar 11, 2024

Penn St Game Highs			
POINTS	90		Illinois (02/21/2024)
	90		Rider (12/29/2023)
	89		Iowa (02/08/2024)
	87		Wisconsin (01/16/2024)
	85		Maryland (03/10/2024)
	85		at Indiana (02/03/2024)
FIELD GOALS MADE	35		Illinois (02/21/2024)
	32		at Iowa (02/27/2024)
	32		Wisconsin (01/16/2024)
FIELD GOAL ATTEMPTS	74		vs Georgia Tech (N) (12/16/2023)
	71		at lowa (02/27/2024)
	71		vs Butler (N) (11/24/2023)
FIELD GOAL PERCENTAGE	.574	(31-54)	at Indiana (02/03/2024)
	.545	(30-55)	Rider (12/29/2023)
3 PT FG MADE	12		Michigan St. (02/14/2024)
	12		lowa (02/08/2024)
	12		at Indiana (02/03/2024)
	12		vs Georgia Tech (N) (12/16/2023)
	12		Delaware St. (11/06/2023)
3 PT FG ATTEMPTS	33		vs Georgia Tech (N) (12/16/2023)
	32		Le Moyne (12/21/2023)
	32		Delaware St. (11/06/2023)
3 PT FG PERCENTAGE	.545	(12-22)	at Indiana (02/03/2024)
	.522	(12-23)	Michigan St. (02/14/2024)
	.522	(12-23)	Iowa (02/08/2024)
FREE THROWS MADE	30		Morehead St. (11/17/2023)
	26		Indiana (02/24/2024)
FREE THROW ATTEMPTS	38		Morehead St. (11/17/2023)
	35		vs VCU (N) (11/26/2023)
FREE THROW PERCENTAGE	1.000	(12-12)	Michigan St. (02/14/2024)
	.905	(19-21)	at Maryland (12/06/2023)
REBOUNDS	47		Maryland (03/10/2024)
	43		Le Moyne (12/21/2023)
ASSISTS	19		at Purdue (01/13/2024)
	18		Maryland (03/10/2024)
	18		at Minnesota (03/02/2024)
	18		Iowa (02/08/2024)
STEALS	14		Northwestern (01/10/2024)
	14		Morehead St. (11/17/2023)
BLOCKED SHOTS	10		at Northwestern (02/11/2024)
	7		at Nebraska (02/17/2024)
	7		Lehigh (11/10/2023)
	7		Delaware St. (11/06/2023)
TURNOVERS	21		Delaware St. (11/06/2023)
	17		at Minnesota (03/02/2024)
FOULS	30		at Maryland (12/06/2023)
	24		at Iowa (02/27/2024)



#### 2023-24 Penn St. Men's Basketball Team High/Low Analysis All games

Page 2/4 as of Mar 11, 2024

Opponent - Game Highs			
POINTS	95		at Purdue (01/13/2024)
	92		at Michigan St. (01/04/2024)
	90		at Iowa (02/27/2024)
	89		Illinois (02/21/2024)
	89		vs Texas A&M (N) (11/23/2023)
FIELD GOALS MADE	36		at Michigan St. (01/04/2024)
	34		vs Texas A&M (N) (11/23/2023)
FIELD GOAL ATTEMPTS	71		vs Georgia Tech (N) (12/16/2023)
	67		at Maryland (12/06/2023)
FIELD GOAL PERCENTAGE	.614	(27-44)	Northwestern (01/10/2024)
	.596	(34-57)	vs Texas A&M (N) (11/23/2023)
3 PT FG MADE	11		at Purdue (01/13/2024)
	11		Ohio St. (12/09/2023)
3 PT FG ATTEMPTS	28		vs Butler (N) (11/24/2023)
	27		Maryland (03/10/2024)
3 PT FG PERCENTAGE	.583	(7-12)	Northwestern (01/10/2024)
	.533	(8-15)	vs VCU (N) (11/26/2023)
FREE THROWS MADE	32		at Iowa (02/27/2024)
	30		at Maryland (12/06/2023)
FREE THROW ATTEMPTS	39		at Maryland (12/06/2023)
	37		at Iowa (02/27/2024)
FREE THROW PERCENTAGE	.909	(10-11)	at Nebraska (02/17/2024)
	.900	(9-10)	Iowa (02/08/2024)
REBOUNDS	54		vs Georgia Tech (N) (12/16/2023)
	53		at Maryland (12/06/2023)
ASSISTS	26		at Purdue (01/13/2024)
	25		at Michigan St. (01/04/2024)
	25		vs Georgia Tech (N) (12/16/2023)
STEALS	13		at Michigan St. (01/04/2024)
	11		at Minnesota (03/02/2024)
	11		Delaware St. (11/06/2023)
BLOCKED SHOTS	8		at Minnesota (03/02/2024)
	6		vs VCU (N) (11/26/2023)
TURNOVERS	29		Morehead St. (11/17/2023)
	23		Rider (12/29/2023)
	23		Delaware St. (11/06/2023)
FOULS	27		Morehead St. (11/17/2023)
	25		vs VCU (N) (11/26/2023)

## PAGE 42 | GAME 32 | PENN STATE VS. MICHIGAN - BIG TEN TOURNAMENT FIRST ROUND



#### 2023-24 Penn St. Men's Basketball Player Highs Analysis All games

Page 1/4 as of Mar 11, 2024

Penn St Individual Game Highs			
POINTS	29		Kanye Clary vs Rider (12/29/2023)
	28		Kanye Clary vs Butler (N) (11/24/2023)
	27		Kanye Clary vs Wisconsin (01/16/2024)
	27		Ace Baldwin Jr. vs VCU (N) (11/26/2023)
	25		Kanye Clary vs Northwestern (01/10/2024)
	25		Ace Baldwin Jr. vs Michigan (01/07/2024)
	25		Kanye Clary at Maryland (12/06/2023)
FIELD GOALS MADE	13		Kanye Clary vs Butler (N) (11/24/2023)
	12		Kanye Clary vs Rider (12/29/2023)
FIELD GOAL ATTEMPTS	22		Kanye Clary vs Butler (N) (11/24/2023)
	20		Kanye Clary vs Wisconsin (01/16/2024)
	20		Kanye Clary vs Michigan (01/07/2024)
FIELD GOAL PERCENTAGE (min 5 made)	1.000	(6-6)	RayQuawndis Mitchell at Iowa (02/27/2024)
	.875	(7-8)	Qudus Wahab at Indiana (02/03/2024)
	.875	(7-8)	Qudus Wahab vs Minnesota (01/27/2024)
	.875	(7-8)	Qudus Wahab vs Bucknell (12/02/2023)
3 PT FG MADE	6		Jameel Brown vs Delaware St. (11/06/2023)
	5		Zach Hicks vs Michigan St. (02/14/2024)
3 PT FG ATTEMPTS	12		Puff Johnson vs Georgia Tech (N) (12/16/2023)
	9		Zach Hicks at Maryland (12/06/2023)
	9		Zach Hicks vs Delaware St. (11/06/2023)
3 PT FG PERCENTAGE (min 2 made)	1.000	(3-3)	D'Marco Dunn vs VCU (N) (11/26/2023)
	1.000	(2-2)	Puff Johnson vs Michigan St. (02/14/2024)
	1.000	(2-2)	Nick Kern vs Michigan St. (02/14/2024)
	1.000	(2-2)	Jameel Brown vs Lehigh (11/10/2023)
FREE THROWS MADE	10		Kanye Clary vs Northwestern (01/10/2024)
	10		Kanye Clary at Michigan St. (01/04/2024)
	10		Qudus Wahab vs Morehead St. (11/17/2023)
FREE THROW ATTEMPTS	13		Ace Baldwin Jr. vs VCU (N) (11/26/2023)
	13		Qudus Wahab vs Morehead St. (11/17/2023)
FREE THROW PERCENTAGE (min 3 made)	1.000	(10-10)	Kanye Clary vs Northwestern (01/10/2024)
	1.000	(10-10)	Kanye Clary at Michigan St. (01/04/2024)
	1.000	(9-9)	Ace Baldwin Jr. vs Iowa (02/08/2024)
	1.000	(9-9)	Ace Baldwin Jr. at Maryland (12/06/2023)
	1.000	(8-8)	Ace Baldwin Jr. vs Indiana (02/24/2024)
	1.000	(8-8)	Ace Baldwin Jr. vs Michigan St. (02/14/2024)
	1.000	(7-7)	Kanye Clary at Maryland (12/06/2023)
	1.000	(7-7)	Ace Baldwin Jr. vs Bucknell (12/02/2023)
	1.000	(6-6)	RayQuawndis Mitchell vs Maryland (03/10/2024)
	1.000	(6-6)	Puff Johnson at Rutgers (01/31/2024)
	1.000	(5-5)	Qudus Wahab vs Maryland (03/10/2024)
	1.000	(5-5)	D'Marco Dunn vs Indiana (02/24/2024)
	1.000	(5-5)	Zach Hicks at Indiana (02/03/2024)
	1.000	(4-4)	Puff Johnson vs Maryland (03/10/2024)
	1.000	(4-4)	D'Marco Dunn at Iowa (02/27/2024)
	1.000	(4-4)	Nick Kern at Northwestern (02/11/2024)
	1.000	(4-4)	Nick Kern vs Iowa (02/08/2024)
	1.000	(4-4)	Puff Johnson vs Rider (12/29/2023)
	1.000	(4-4)	Ace Baldwin Jr. vs Butler (N) (11/24/2023)
DEDOUNDS	1.000	(4-4)	Qudus Wahab vs Saint Francis (PA) (11/14/2023)
REBOUNDS	18		Qudus Wahab vs Lehigh (11/10/2023)
	15		Qudus Wahab vs Maryland (03/10/2024)
ASSISTS	13		Ace Baldwin Jr. at Purdue (01/13/2024)
	12		Ace Baldwin Jr. vs Illinois (02/21/2024)

## Penn St. - Individual Game Highs



## 2023-24 Penn St. Men's Basketball Player Highs Analysis All games

Page 3/4 as of Mar 11, 2024

Opponent - Individual Game Highs			
POINTS	35		Terrence Shannon Jr. vs Illinois (02/21/2024)
	30		Zach Edey at Purdue (01/13/2024)
	29		Malik Hall vs Michigan St. (02/14/2024)
	28		Jahmir Young at Maryland (12/06/2023)
	27		Malik Reneau vs Indiana (02/24/2024)
FIELD GOALS MADE	10		Terrence Shannon Jr. vs Illinois (02/21/2024)
	10		Malik Hall vs Michigan St. (02/14/2024)
	10		Ben Krikke vs Iowa (02/08/2024)
	10		Zach Edey at Purdue (01/13/2024)
FIELD GOAL ATTEMPTS	19		Jahmir Young at Maryland (12/06/2023)
	18		Terrence Shannon Jr. vs Illinois (02/21/2024)
	18		Ben Krikke vs Iowa (02/08/2024)
	18		Zeb Jackson vs VCU (N) (11/26/2023)
FIELD GOAL PERCENTAGE (min 5 made)	.889	(8-9)	Alphonzo Billups III vs VCU (N) (11/26/2023)
	.833	(10-12)	Zach Edey at Purdue (01/13/2024)
	.833	(5-6)	Parker Fox at Minnesota (03/02/2024)
3 PT FG MADE	5		Jack Forrest vs Bucknell (12/02/2023)
	5		Alphonzo Billups III vs VCU (N) (11/26/2023)
	5		Pierre Brooks vs Butler (N) (11/24/2023)
3 PT FG ATTEMPTS	9		Jaden Akins vs Michigan St. (02/14/2024)
	9		Pierre Brooks vs Butler (N) (11/24/2023)
3 PT FG PERCENTAGE (min 2 made)	1.000	(2-2)	Max Klesmit vs Wisconsin (01/16/2024)
	1.000	(2-2)	Camden Heide at Purdue (01/13/2024)
	1.000	(2-2)	Malik Hall at Michigan St. (01/04/2024)
FREE THROWS MADE	18		Payton Sandfort at Iowa (02/27/2024)
	13		Terrence Shannon Jr. vs Illinois (02/21/2024)
FREE THROW ATTEMPTS	19		Payton Sandfort at Iowa (02/27/2024)
	19		Terrence Shannon Jr. vs Illinois (02/21/2024)
FREE THROW PERCENTAGE (min 3 made)	1.000	(12-12)	Jahmir Young at Maryland (12/06/2023)
	1.000	(10-10)	Max Shulga vs VCU (N) (11/26/2023)
	1.000	(8-8)	Cam Christie at Minnesota (03/02/2024)
	1.000	(8-8)	Malik Hall vs Michigan St. (02/14/2024)
	1.000	(8-8)	Kel'el Ware at Indiana (02/03/2024)
	1.000	(6-6)	Boo Buie at Northwestern (02/11/2024)
	1.000	(6-6)	Joshua Ola-Joseph vs Minnesota (01/27/2024)
	1.000	(6-6)	AJ Storr vs Wisconsin (01/16/2024)
	1.000	(5-5)	Terrance Williams II vs Michigan (01/07/2024)
	1.000	(4-4)	Dawson Garcia at Minnesota (03/02/2024)
	1.000	(4-4)	Pharrel Payne at Minnesota (03/02/2024)
	1.000	(4-4)	Tony Perkins at Iowa (02/27/2024)
	1.000	(4-4)	Carson Cooper vs Michigan St. (02/14/2024)
	1.000	(4-4)	Cam Christie vs Minnesota (01/27/2024)
	1.000	(4-4)	Evan Mahaffey at Ohio St. (01/20/2024)
	1.000	(4-4)	Roddy Gayle Jr. at Ohio St. (01/20/2024)
	1.000	(4-4)	Allen Powell vs Rider (12/29/2023)
	1.000	(4-4)	Jamie Kaiser, Jr. at Maryland (12/06/2023)
	1.000	(4-4)	DJ Davis vs Butler (N) (11/24/2023)
DEDOUNDC	1.000	(4-4)	JT Tan vs Lehigh (11/10/2023)
REBOUNDS	20		Zach Edey at Purdue (01/13/2024)
ACCIETE	19		Baye Ndongo vs Georgia Tech (N) (12/16/2023)
ASSISTS	11		Braden Smith at Purdue (01/13/2024)
	10		Payton Sandfort at Iowa (02/27/2024)
CTEALC	10		Josh Bascoe vs Bucknell (12/02/2023)
STEALS	6		Tyson Walker at Michigan St. (01/04/2024)
	5		Mike Mitchell Jr. at Minnesota (03/02/2024)

## PAGE 44 | GAME 32 | PENN STATE VS. MICHIGAN - BIG TEN TOURNAMENT FIRST ROUND

NCAA	2023-24 Penn St. Men's Basketball Points-rebounds-assists All games													Page 1/2 as of Mar 11, 2024						
Opponent	Date	Score		0 CLARY.KANY	1 BALDWIN IR	2 DUNN.D'MAR	3 KERN.NICK	4 IOHNSON.PU	5 BROWN.IAME	6 GUDMUNDSSO	11 O'BOYLE.LI	12 AIRE.FAVOL	14 J LILLEY.DEN	15 I CONLAN.DAN						
Delaware St.	11/06/2023	79-45	W	22-7-1	5-2-5	3-2-2	4-5-3	DNP	20-0-0	2-0-0	2-1-0	DNP	2-4-0	0-0-0						
Lehigh	11/10/2023	74-65	W	20-2-2	16-1-2	9-1-1	6-4-1	DNP	8-2-0	DNP	0-2-0	DNP	2-1-0	DNP						
Saint Francis (PA)	11/14/2023	1	W	14-1-3	11-4-4	7-3-0	6-5-2	6-4-0	0-0-0	0-0-0	4-1-1	DNP	8-5-0	0-0-0						
Morehead St.	11/17/2023			14-4-2	12-5-4	2-0-0	4-5-2	4-0-0	9-0-0	0-1-1	3-2-0	DNP	2-2-0	0-0-0						
vs Texas A&M	11/23/2023		L	19-2-4	12-0-2	5-1-0	9-2-2	15-4-0	0-0-0	DNP	0-1-0	DNP	DNP	DNP						
vs Butler	11/24/2023		L	28-5-3	15-1-1	2-4-0	12-5-1	4-2-0	0-0-0	DNP	3-1-0	DNP	DNP	DNP						
vs VCU	11/26/2023		L	0-0-0	27-3-5	11-1-0	7-5-1	7-2-0	0-0-0	DNP	2-0-0	DNP	DNP	DNP						
Bucknell	12/02/2023		L	4-0-6	17-1-3	0-1-0	4-3-1	7-3-0	DNP	DNP	0-1-0	DNP	DNP	DNP						
at Maryland	12/06/2023	1	Lot	25-4-2	16-0-5	0-1-0	9-8-4	0-2-0	DNP	DNP	7-0-0	DNP	2-2-0	DNP						
Ohio St.	12/09/2023		W	19-5-1	9-3-5	16-4-1	2-1-2	1-2-1	DNP	DNP	15-4-0	DNP	DNP	DNP						
vs Georgia Tech	12/16/2023		Lot	23-7-3	18-1-7	17-3-3	2-0-0	15-4-0	DNP	DNP	0-1-0	DNP	0-1-0	DNP						
Le Moyne	12/21/2023		W	20-5-6	9-1-6	10-2-0	4-8-1	8-8-1	DNP	DNP	1-2-0	DNP	2-2-0	DNP						
Rider	12/29/2023	1	w	29-1-3	10-1-9	12-2-0	DNP	10-6-0	0-1-0	0-0-0	3-2-1	2-1-0	3-2-0	2-1-0						
at Michigan St.	01/04/2024	61-92	L	21-2-5	2-2-3	4-2-1	10-4-0	5-5-0	0-0-0	4-1-0	2-1-0	0-0-0	0-2-1	0-1-0						
Michigan	01/07/2024	79-73	w	18-5-2	25-2-4	13-2-0	4-8-1	5-3-0	0-0-0	DNP	0-1-2	DNP	0-0-0	DNP						
Northwestern	01/10/2024	72-76	L	25-4-2	6-3-5	6-1-0	14-7-1	6-1-0	DNP	DNP	0-0-0	0-0-0	DNP	DNP						
at Purdue	01/13/2024	78-95	L	16-1-1	7-2-13	5-1-2	18-4-1	3-0-0	13-3-0	DNP	2-0-0	0-0-0	4-4-1	DNP						
Wisconsin	01/16/2024	87-83	w	27-4-3	20-3-5	5-0-1	15-1-0	0-1-0	0-2-1	DNP	3-1-0	DNP	4-6-0	DNP						
at Ohio St.	01/20/2024	67-79	L	13-1-2	10-1-3	4-1-0	12-4-2	13-7-0	6-0-1	DNP	0-1-0	0-0-0	2-5-1	DNP						
Minnesota	01/27/2024	74-83	L	11-4-5	16-2-6	2-0-0	11-3-2	4-1-0	0-0-0	DNP	0-2-0	DNP	8-3-0	DNP						
at Rutgers	01/31/2024	61-46	w	DNP	15-5-10	14-7-1	5-2-1	8-2-0	0-1-0	DNP	0-0-0	DNP	4-2-0	DNP						
at Indiana	02/03/2024	85-71	W	DNP	22-2-8	10-3-4	2-0-1	4-4-0	14-0-2	DNP	0-0-1	DNP	0-0-1	DNP						
lowa	02/08/2024	1	w	8-0-3	22-2-6	12-2-0	6-3-4	DNP	9-1-0	DNP	0-1-0	DNP	4-4-0	DNP						
at Northwestern	02/11/2024	63-68	L	0-0-1	17-5-8	4-4-0	18-7-3	DNP	3-1-0	DNP	1-0-0	2-2-0	DNP	DNP						
Michigan St.	02/14/2024		L	8-2-5	15-2-7	3-1-0	14-2-0	8-3-0	3-0-0	DNP	0-0-0	2-4-0	DNP	DNP						
at Nebraska	02/17/2024	49-68	L	DNP	10-3-2	9-3-1	7-5-1	0-2-0	7-2-0	DNP	0-0-0	0-3-0	DNP	DNP						
Illinois	02/21/2024		w	DNP	10-2-12	7-1-1	22-4-2	7-0-0	11-2-0	DNP	3-1-0	0-0-0	DNP	DNP						
Indiana	02/24/2024		W	DNP	23-4-9	13-1-1	11-5-1	8-1-0	0-1-2	DNP	0-0-0	0-0-0	DNP	DNP						
at Iowa	02/27/2024	1	L	DNP	11-4-9	4-2-0	7-3-3	9-5-1	4-2-0	DNP	6-0-0	0-0-0	4-2-0	DNP						
at Minnesota	03/02/2024		L	DNP	17-6-8	2-0-1	8-4-2	19-3-1	0-0-1	DNP	6-1-0	DNP	DNP	DNP						
Maryland	03/10/2024		w	DNP	17-5-11	5-3-1	10-4-1	13-5-1	2-0-1	0-0-0	2-1-1	1-2-0	DNP	0-0-0						

Opponent	Date	Score		21	22	24	33
opponent	Dute	Score		MITCHELL,R	WAHAB,QUDU	HICKS,ZACH	CHRISTOS,A
Delaware St.	11/06/2023	79-45	W	0-0-1	7-13-0	12-4-1	0-0-0
Lehigh	11/10/2023	74-65	W	0-1-0	11-18-1	2-1-2	DNP
Saint Francis (PA)	11/14/2023	83-53	W	3-2-1	12-6-0	12-4-1	0-1-0
Morehead St.	11/17/2023	74-51	W	7-2-0	14-12-1	3-2-0	0-0-0
vs Texas A&M	11/23/2023	77-89	L	3-1-0	9-5-1	5-2-0	DNP
vs Butler	11/24/2023	78-88	L	DNP	3-7-1	11-8-3	DNP
vs VCU	11/26/2023	74-86	L	3-4-1	14-6-0	3-6-1	DNP
Bucknell	12/02/2023	67-76	L	4-0-0	18-8-3	13-7-2	DNP
at Maryland	12/06/2023	75-81	Lot	1-3-0	6-9-0	9-1-1	DNP
Ohio St.	12/09/2023	83-80	W	0-0-0	10-5-0	11-6-1	DNP
vs Georgia Tech	12/16/2023	81-82	Lot	0-0-0	6-10-1	0-0-1	DNP
Le Moyne	12/21/2023	72-55	W	7-2-0	11-9-0	0-2-2	DNP
Rider	12/29/2023	90-63	W	5-2-0	8-7-0	6-1-0	0-0-0
at Michigan St.	01/04/2024	61-92	L	0-0-0	8-8-0	5-4-0	DNP
Michigan	01/07/2024	79-73	W	DNP	8-5-1	6-1-1	DNP
Northwestern	01/10/2024	72-76	L	DNP	13-10-1	2-3-2	DNP
at Purdue	01/13/2024	78-95	L	0-1-1	4-3-0	6-2-0	DNP
Wisconsin	01/16/2024	87-83	W	DNP	4-2-0	9-2-1	DNP
at Ohio St.	01/20/2024	67-79	L	DNP	4-10-0	3-3-1	DNP
Minnesota	01/27/2024	74-83	L	DNP	15-5-0	7-1-1	DNP
at Rutgers	01/31/2024	61-46	W	0-1-0	9-11-0	6-7-0	DNP
at Indiana	02/03/2024	85-71	W	DNP	14-7-0	19-5-0	DNP
lowa	02/08/2024	89-79	W	DNP	14-7-3	14-6-2	DNP
at Northwestern	02/11/2024	63-68	L	DNP	4-5-0	14-5-2	DNP
Michigan St.	02/14/2024	72-80	L	DNP	4-4-0	15-2-0	DNP
at Nebraska	02/17/2024	49-68	L	DNP	3-5-1	13-6-1	DNP
Illinois	02/21/2024	90-89	W	4-1-0	13-4-0	13-8-0	DNP
Indiana	02/24/2024	83-74	W	0-0-0	11-11-0	17-7-1	DNP
at Iowa	02/27/2024	81-90	L	16-5-0	18-7-0	2-7-1	DNP
at Minnesota	03/02/2024	70-75	L	1-1-3	11-6-1	6-3-1	DNP
Maryland	03/10/2024	85-69	W	14-3-0	19-15-2	2-3-0	0-2-0



#### 2023-24 Penn St. Men's Basketball Combined Team Statistics In Conference games

Page 1/1 as of Mar 11, 2024

Game Records					_ Score by Periods							
Record	Overall	Home	Away	Neutral	Team	1st	2nd	ОТ	тот			
ALL GAMES	9-11	7-3	2-8	0-0	Penn St.	674	826	4	1504			
CONFERENCE	9-11	7-3	2-8	0-0	Penn St.			4				
NON-CONFERENCE	0-0	0-0	0-0	0-0	Opponents	735	806	10	1551			

Tea	n Box Score																					
No	Player				Total		3-Poir	nt	F-Thre	ow		Rebo	ounds	6								
NO.	ridyei	GP-GS	MIN	AVG	FG-FGA	FG%	3FG-3FGA	3FG%	FT-FTA	FT%	OFF	DEF	тот	AVG	PF	DQ	Α	то	BLK	STL	PTS	AVG
0	CLARY, Kanye	12-9	358:32	29.9	62-154	.403	14-36	.389	53-65	.815	6	26	32	2.7	20	0	32	17	0	9	191	15.9
1	BALDWIN JR., Ace	20-20	747:00	37.4	91-223	.408	29-78	.372	79-90	.878	13	45	58	2.9	41	0	139	57	5	54	290	14.5
3	KERN, Nick	20-14	521:42	26.1	80-138	.580	4-11	.364	41-63	.651	22	57	79	4.0	58	2	32	39	8	18	205	10.3
22	WAHAB, Qudus	20-20	502:52	25.1	80-128	.625	0-0	.000	32-44	.727	45	94	139	7.0	51	2	9	24	32	19	192	9.6
24	HICKS, Zach	20-20	559:38	28.0	59-166	.355	41-120	.342	20-24	.833	16	66	82	4.1	41	0	16	15	6	14	179	9.0
2	DUNN, D'Marco	20-10	374:12	18.7	47-119	.395	18-51	.353	26-37	.703	7	32	39	2.0	38	1	15	13	4	13	138	6.9
4	JOHNSON, Puff	18-7	309:41	17.2	38-81	.469	15-34	.441	22-29	.759	10	37	47	2.6	37	1	4	3	2	8	113	6.3
5	BROWN, Jameel	17-0	189:01	11.1	24-82	.293	18-71	.254	6-12	.500	3	12	15	0.9	15	0	8	11	0	9	72	4.2
21	MITCHELL, RayQuawndis	10-0	76:31	7.7	11-22	.500	3-8	.375	11-18	.611	2	13	15	1.5	8	0	4	6	0	2	36	3.6
14	LILLEY, Demetrius	11-0	116:60	10.6	16-21	.762	0-0	.000	0-0	.000	14	16	30	2.7	22	1	4	5	3	4	32	2.9
11	O'BOYLE, Leo	20-0	208:21	10.4	15-36	.417	12-30	.400	5-7	.714	5	9	14	0.7	37	3	4	7	1	9	47	2.4
6	GUDMUNDSSON, Bragi	2-0	03:02	1.5	2-3	.667	0-1	.000	0-1	.000	1	0	1	0.5	1	0	0	0	1	0	4	2.0
12	AIRE, Favour	11-0	51:38	4.7	2-6	.333	0-0	.000	1-4	.250	4	7	11	1.0	13	0	0	5	6	3	5	0.5
15	CONLAN, Dan	2-0	04:01	2.0	0-1	.000	0-1	.000	0-0	.000	1	0	1	0.5	0	0	0	0	0	0	0	0.0
33	CHRISTOS, Andy	1-0	01:49	1.8	0-0	.000	0-0	.000	0-0	.000	0	2	2	2.0	0	0	0	0	0	0	0	0.0
Теа	m										31	27	58					16		-		
Tot	al	20	4025		527-1180	.447	154-441	.349	296-394	.751	180	443	623	31.2	382	10	267	218	68	162	1504	75.2
Op	oonents	20	4025		536-1137	.471	123-385	.319	356-464	.767	208	519	727	36.4	339	5	316	270	62	122	1551	77.6

	PSU	OP
Scoring	1504	1551
Points per game	75.2	77.6
Scoring margin	-2.4	
Field goals-att	527-1180	536-1137
Field goal pct	.447	.471
3 point fg-att	154-441	123-385
3-point FG pct	.349	.319
3-pt FG made per game	7.7	6.2
Free throws-att	296-394	356-464
Free throw pct	.751	.767
F-Throws made per game	14.8	17.8
Rebounds	623	727
Rebounds per game	31.2	36.4
Rebounding margin	-5.2	
Assists	267	316
Assists per game	13.4	15.8
Turnovers	218	270
Turnovers per game	10.9	13.5
Turnover margin	+2.6	
Assist/turnover ratio	1.2	1.2
Steals	162	122
Steals per game	8.1	6.1
Blocks	68	62
Blocks per game	3.4	3.1
Winning streak	1	
Home win streak	3	
Attendance	88029	126564
Home games-Avg/Game	10-8803	10-12656
Neutral site-Avg/Game	-	0-0

Date	Opponent		Score	Att.
12/06/2023	at Maryland	Lot	75-81	15290
12/09/2023	Ohio St.	W	83-80	9732
01/04/2024	at Michigan St.	L	61-92	14797
01/07/2024	Michigan	w	79-73	6200
01/10/2024	Northwestern	L	72-76	7822
01/13/2024	at Purdue	L	78-95	14876
01/16/2024	Wisconsin	w	87-83	8462
01/20/2024	at Ohio St.	L	67-79	15267
01/27/2024	Minnesota	L	74-83	12336
01/31/2024	at Rutgers	w	61-46	8000
02/03/2024	at Indiana	W	85-71	17222
02/08/2024	lowa	W	89-79	8140
02/11/2024	at Northwestern	L	63-68	5541
02/14/2024	Michigan St.	L	72-80	8813
02/17/2024	at Nebraska	L	49-68	15751
02/21/2024	Illinois	W	90-89	6150
02/24/2024	Indiana	w	83-74	11578
02/27/2024	at Iowa	L	81-90	8502
03/02/2024	at Minnesota	L	70-75	11318
03/10/2024	Maryland	W	85-69	8796

## PAGE 46 | GAME 32 | PENN STATE VS. MICHIGAN - BIG TEN TOURNAMENT FIRST ROUND



#### 2023-24 Penn St. Men's Basketball Combined Team Statistics All games

Page 1/1 as of Mar 11, 2024

Game Records	Score by Periods								
Record	Overall	Home	Away	Neutral	Team	1st	2nd	от	тот
ALL GAMES	15-16	13-4	2-8	0-4	Penn St.	1099	1241	13	2353
CONFERENCE	9-11	7-3	2-8	0-0				-	
NON-CONFERENCE	6-5	6-1	0-0	0-4	Opponents	1080	1204	20	2304

No. Player				Total		3-Point		F-Throw		Rebounds												
	Player	GP-GS	MIN	AVG	FG-FGA	FG%	3FG-3FGA	3FG%	FT-FTA	FT%	OFF	DEF	тот	AVG	PF	DQ	Α	то	BLK	STL	PTS	AVG
0	CLARY, Kanye	23-20	678:52	29.5	139-301	.462	29-77	.377	77-95	.811	9	57	66	2.9	36	0	65	43	1	23	384	16.7
1	BALDWIN JR., Ace	31-29	1106:16	35.7	138-348	.397	47-135	.348	119-143	.832	17	61	78	2.5	62	0	187	82	7	84	442	14.3
22	WAHAB, Qudus	31-31	780:52	25.2	120-191	.628	0-0	.000	65-91	.714	81	159	240	7.7	78	2	17	35	46	25	305	9.8
3	KERN, Nick	30-21	747:52	24.9	101-182	.555	4-17	.235	57-85	.671	32	89	121	4.0	80	2	46	61	15	30	263	8.8
24	HICKS, Zach	31-31	819:29	26.4	82-240	.342	58-178	.326	24-30	.800	25	94	119	3.8	59	0	29	27	8	21	246	7.9
4	JOHNSON, Puff	27-11	515:14	19.1	63-144	.438	24-68	.353	39-53	.736	27	53	80	3.0	57	1	5	3	4	18	189	7.0
2	DUNN, D'Marco	31-11	564:09	18.2	73-184	.397	29-80	.363	41-57	.719	13	46	59	1.9	50	1	21	22	4	19	216	7.0
5	BROWN, Jameel	25-0	259:34	10.4	37-106	.349	29-90	.322	6-12	.500	3	15	18	0.7	19	0	8	14	1	13	109	4.4
21	MITCHELL, RayQuawndis	20-0	179:42	9.0	17-40	.425	6-19	.316	28-43	.651	5	24	29	1.5	17	0	7	13	0	9	68	3.4
14	LILLEY, Demetrius	18-0	170:16	9.5	24-33	.727	0-1	.000	3-6	.500	20	27	47	2.6	28	1	4	8	3	5	51	2.8
11	O'BOYLE, Leo	31-1	344:02	11.1	20-61	.328	15-51	.294	10-13	.769	10	18	28	0.9	61	3	6	10	4	13	65	2.1
6	GUDMUNDSSON, Bragi	6-0	10:60	1.8	3-6	.500	0-2	.000	0-1	.000	2	0	2	0.3	2	0	1	2	1	0	6	1.0
12	AIRE, Favour	12-0	55:26	4.6	3-8	.375	0-0	.000	1-5	.200	5	7	12	1.0	14	0	0	5	6	4	7	0.6
15	CONLAN, Dan	6-0	09:45	1.6	0-2	.000	0-2	.000	2-2	1.000	1	1	2	0.3	0	0	0	0	0	0	2	0.3
33	CHRISTOS, Andy	5-0	07:33	1.5	0-0	.000	0-0	.000	0-0	.000	0	3	3	0.6	1	0	0	0	0	0	0	0.0
Теа	im										47	43	90					21				
Tot	al	31	6250		820-1846	.444	241-720	.335	472-636	.742	297	697	994	32.1	564	10	396	346	100	264	2353	75.9
Op	ponents	31	6250		812-1774	.458	181-590	.307	499-650	.768	329	806	1135	36.6	540	8	456	457	95	186	2304	74.3

	PSU	OPP	Date	Opponent	Score	Att		
Scoring	2353	2304	11/06/2023	Delaware St.	W	79-45	7345	
Points per game	75.9	74.3	11/10/2023	Lehigh	W	74-65	10272	
Scoring margin	+1.6	-	11/14/2023	Saint Francis (PA)	W	83-53	7546	
Field goals-att	820-1846	812-1774	11/17/2023	Morehead St.	W	74-51	7558	
Field goal pct	.444	.458	11/23/2023	vs Texas A&M	L	77-89	3061	
3 point fg-att	241-720	181-590	11/24/2023	vs Butler	L	78-88	2194	
3-point FG pct	.335	.307	11/26/2023	vs VCU	L	74-86	2528	
3-pt FG made per game	7.8	5.8	12/02/2023	Bucknell	L	67-76	8590	
Free throws-att	472-636	499-650	12/06/2023	at Maryland	Lot	75-81	15290	
Free throw pct	.742	.768	12/09/2023	Ohio St.	W	83-80	9732	
F-Throws made per game	15.2	16.1	12/16/2023	vs Georgia Tech	Lot	81-82	12720	
Rebounds	994	1135	12/21/2023	Le Moyne	W	72-55	5023	
Rebounds per game	32.1	36.6	12/29/2023	Rider	W	90-63	6807	
Rebounding margin	-4.5	-	01/04/2024	at Michigan St.	L	61-92	14797	
Assists	396	456	01/07/2024	Michigan	W	79-73	6200	
Assists per game	12.8	14.7	01/10/2024	Northwestern	L	72-76	7822	
Turnovers	346	457	01/13/2024	at Purdue	L	78-95	14876	
Turnovers per game	11.2	14.7	01/16/2024	Wisconsin	W	87-83	8462	
Turnover margin	+3.6		01/20/2024	at Ohio St.	L	67-79	15267	
Assist/turnover ratio	1.1	1.0	01/27/2024	Minnesota	L	74-83	12336	
Steals	264	186	01/31/2024	at Rutgers	W	61-46	8000	
Steals per game	8.5	6.0	02/03/2024	at Indiana	W	85-71	17222	
Blocks	100	95	02/08/2024	Iowa	W	89-79	8140	
Blocks per game	3.2	3.1	02/11/2024	at Northwestern	L	63-68	5541	
1.5		5.1	02/14/2024	Michigan St.	L	72-80	8813	
Winning streak	1	-	02/17/2024	at Nebraska	L	49-68	15751	
Home win streak	3	-	02/21/2024	Illinois	W	90-89	6150	
Attendance	141170	126564	02/24/2024	Indiana	W	83-74	11578	
Home games-Avg/Game	17-8304	10-12656	02/27/2024	at Iowa	L	81-90	8502	
Neutral site-Avg/Game	-	4-5126	03/02/2024	at Minnesota	L	70-75	11318	
			03/10/2024	Maryland	W	85-69	8796	

## 2023-24 PENN STATE NITTANY LIONS



ACE BALDWIN JR. SR. | G | 6-1 | 190 BALTIMORE, MD.



D'MARCO DUNN Jr. | G | 6-5 | 195 TUCSON, ARIZ.



NICK KERN JR. JR. | G | 6-6 | 200 ST. LOUIS, MO.



**PUFF JOHNSON** sr. | g/f | 6-8 | 205 moon township, pa.



JAMEEL BROWN SO. | G | 6-4 | 188 PHILADELPHIA, PA.



FR. | G | 6-5 | 175 GRINDAVIK, ICELAND



LEO O'BOYLE GR. | F | 6-7 | 225 SCRANTON, PA.



FAVOUR AIRE SO. | F | 6-11 | 220 EKPOMA, NIGERIA



DEMETRIUS LILLEY SO. | F | 6-10 | 245 PHILADELPHIA, PA.



DAN CONLAN SR. | G | 6-4 | 186 SEWICKLEY, PA.




RAYQUAWNDIS MITCHELL GR. | G | 6-5 | 195 BLAINE, MINN.

JAMAL BRUNT

ASSOCIATE HEAD COACH

PATRICK DORNEY

DIRECTOR OF OPERATIONS



**QUDUS WAHAB** GR. | F | 6-11 | 245 LAGOS, NIGERIA



ZACH HICKS JR. | F | 6-8 | 200 CAMDEN, N.J.



ANDY CHRISTOS SR. | G | 6-5 | 186 MADISON, N.J.



MIKE RHOADES Head coach



TIANA MYERS RICH CHEIF OF STAFF



**MEN'S BASKETBALL STAFF** 

ASSISTANT COACH



CLAY CONNER DIRECTOR OF PLAYER DEVELOPMENT



JIMMY MARTELLI Assistant Coach



BRANDON ROZZELL DIRECTOR OF RECRUITING



JOE CRISPIN Assistant to the head coach



JAKE SZCZECINA VIDEO COORDINATOR