


Penn State Athletic Communications: 101D Bryce Jordan Center, University Park, PA 16802 Office: 814-865-1757 Fax: 814-863-3165 Women's Basketball Contact: Kristina Petersen Twitter: @ladylionsid Website: www.GoPSUSports.com Email: kap18@psu.edu Cell: 814-883-4581 Office: 814-865-1757

SCHEDULE/RESULTS

| OCTOBER | | | | | |
|--------------------------------------------------------------------------------------------|-----------------------------------------------|-----------------------------------------|--|--|--|
| Sun. | 27 | LOCK HAVEN (ex.) W, 102-51 | | | |
| | | NOVEMBER | | | |
| Fri. | 8 | ST. FRANCIS (PA.) W, 117-77 | | | |
| Sun. | 10 | FORDHAM | | | |
| Sun. | 17 | #1/1 CONNECTICUT (BTN) L, 52-71 | | | |
| Wed. | 20 | BUCKNELL (BTDN) W, 92-49 | | | |
| Ju | nka | noo Jam (Grand Island, Bahamas) | | | |
| Fri. | 29 | vs. Oregon State W, 61-56 | | | |
| Sat. | 30 | vs. Illinois StateW, 72-60 | | | |
| | | DECEMBER | | | |
| | | Big Ten/ACC Challenge | | | |
| Wed. | 4 | #5/4 NOTRE DAME (BTN) L, 67-77 | | | |
| Sun. | 8 | at Georgetown W, 77-68 | | | |
| Wed. | 11 | at South Dakota State L, 79-83 | | | |
| Sun. | 15 | #20/24 TEXAS A&M (BTDN) W, 66-58 | | | |
| Sun. | 22 | ALCORN STATE11 a.m. | | | |
| Sun. | 29 | HARTFORD (BTDN) 2 p.m. | | | |
| | | JANUARY | | | |
| Sun. | 5 | at lowa *3 p.m. | | | |
| Thurs. | 9 | at Illinois * (BTN)9 p.m. | | | |
| Sun. | 12 | PURDUE * (ESPN2) 2 p.m. | | | |
| Thurs. | 16 | OHIO STATE * (BTN)7 p.m. | | | |
| Sun. | 19 | at Michigan State * (ESPN2)5 p.m. | | | |
| Wed. | 22 | INDIANA * (BTDN)7 p.m. | | | |
| Sun. | 26 | MINNESOTA * (CBS)1 p.m. | | | |
| Thurs. | 30 | at Purdue * (BTN)6 p.m. | | | |
| | | FEBRUARY | | | |
| Sun. | 2 | at Northwestern * (BTDN)2 p.m. | | | |
| Thurs. | 6 | IOWA * (BTN) 6 p.m. | | | |
| Sun. | 9 | at Ohio State * (ESPN2)2 p.m. | | | |
| Thurs. | 13 | at Indiana * (BTDN)7 p.m. | | | |
| | - | h Annual Pink Zone at Penn State | | | |
| Sun. | 16 | WISCONSIN * (ESPN2)1 p.m. | | | |
| Thurs. | 20 | NORTHWESTERN * (BTN) 7 p.m. | | | |
| Mon. | 24 | at Nebraska * (ESPN2)7 p.m. | | | |
| 0.1 | _ | MARCH | | | |
| Sat. | 1 | MICHIGAN * (BTN) | | | |
| | | Big Ten Tournament (Indianapolis, Ind.) | | | |
| SaIu. | 22- | 25 NCAA Tournament 1st & 2nd Round | | | |
| <u> </u> | 00 | (University Park, Pa.) | | | |
| SaTu. | 29- | Apr. 1NCAA Tournament Regionals | | | |
| 0/T | 0.10 | APRIL | | | |
| | Su./Tu. 6/8NCAA Final Four (Nashville, Tenn.) | | | | |
| BOLD CAPS indicates home game. | | | | | |
| * - indicates Big Ten game. | | | | | |
| All times are Eastern Time. | | | | | |
| BTN - Big Ten Network | | | | | |
| BTDN - BigTenNetwork.com | | | | | |
| Schedule subject to change. Please visit www. GoPSUsports.com for up-to-date tip times. | | | | | |



Penn State Lady Lions

Record: 7-3, 0-0 Big Ten Last Game: PSU 66, Texas A&M 58 (12/15) Head Coach: Coquese Washington Career Record: 125-76 (7th yr.) Record at PSU: 125-76 (7th yr.) Statistical Leaders

Points Maggie Lucas (21.6) Rebounds Talia East (6.7) Assists Dara Taylor (4.8)



Game #11: Alcorn State at #18/17 Penn State

Alcorn State Lady Braves

Record: 1-8, 0-0 SWAC Last Game: La.-Lafayette 63, ASU 50 (12/19) Head Coach: Tonya Edwards Career Record: 43-115 (6th yr.) Record at ASU: 43-115 (6th yr.)

Statistical Leaders Points Tierro Frost (15.4) Rebounds A. Wilson-Reid (6.2) Assists Tierro Frost (1.0)

Streak: n/a Television: none Radio: The game is on the Penn State Sports Network and WRSC 1390 locally

SETTING THE SCENE The Alcorn State Game

Series: First Meeting Last Meeting: n/a

with Jerry Fisher and Julia Trogele calling the action. The audio feed is available at www.GoPSUsports.com.

Webstream: none

Live Stats: GoPSUsports.com

GAME DAY INFORMATION

SCOUTING ALCORN STATE

The Lady Braves are 1-8 on the season with their lone win coming against Nebraska-Omaha. Tierro Frost paces the Alcorn State offense with a 15.4 scoring average, which is fifth in the SWAC. She also pulls in 4.9 rebounds per game and has 13 steals. Ashtin McNichols has played in the Lady Braves' last three games, averaging 9.0 points per game.

ALL-TIME VERSUS THE LADY BRAVES

This will be the first-ever meeting between the Lady Lions and the Lady Braves. Penn State is 4-0 all-time against current SWAC members. The Lady Lions are 2-0 against Prairie View A&M and 1-0 against Alabama A&M and Jackson State.

WASHINGTON & EDWARDS MEET AGAIN

Lady Lion head coach Coquese Washington and Alcorn State head coach Tonya Edwards are both natives of Flint, Mich. The pair played against each other in high school as Washington attended Flint Central, while Edwards went to Flint Northwestern. Washington and Edwards also faced off during their collegiate careers, as well as in the professional ranks in both the ABL and WNBA.

STORYLINES

- Senior guard Maggie Lucas moved into third place in Penn State history and 14th place in Big Ten history in scoring with 2,054 career points.
 - With a 66-58 win over #20/24 Texas A&M on Dec. 15, the Lady Lions posted their fifth-straight season with a win over a ranked foe.
- Coquese Washington won her 125th career game against Texas A&M on Dec. 15.
- Penn State has won its last 18 games after a loss, dating back to the 2011 season.

UP NEXT

Seniors Ariel Edwards (24) and Dara Taylor (19) each had career-high scoring performances at South Dakota State.

- Junior Tori Waldner has blocked a shot in each of the last nine games. She is tied for 18th in school history in blocks.
- Lucas is among players named to the "Wade Watch" list for the State Farm® Wade Trophy, the Wooden Award Top 30 and the Naismith Early Season Watch List.

The Lady Lions take a break for the holidays before hosting Hartford on Sunday, Dec. 29 at 2 p.m. for First Responders' Day. It is also going to be Social Media Day, fans that like the Lady Lions on Facebook or follow the Lady Lions on Twitter will get to print out a Social Media Dollar Day coupon (\$1 ticket, free parking, \$1 soda).



Penn State Lady Lion Basketball Game #11: Alcorn State at #18/17 Penn State + Sun., Dec. 22, 2013

2013-14 ROSTERS

PENN STATE LADY LIONS

| No. | Name | Pos. | CI./Elg. | Ht. | Hometown/High School/Previous School) |
|-----|-------------------|------|----------|------|---------------------------------------------|
| 1 | Candice Agee * | С | So./So. | 6-6 | Victorville, Calif./Silverado |
| 2 | Dara Taylor * | G | 5th/Sr. | 5-8 | Wilmington, Del./Caravel Academy (Maryland) |
| 5 | Talia East *** | F/C | Sr./Sr. | 6-3 | Philadelphia, Pa./Friends' Central School |
| 10 | Keke Sevillian | G | Fr./Fr. | 5-7 | Goodrich, Mich./Goodrich |
| 11 | Alex Harris | F | Fr./Fr. | 6-3 | Lorain, Ohio/Lorain |
| 12 | Lindsey Spann | G | Fr./Fr. | 5-6 | Laurel, Md./Good Counsel |
| 15 | Kaliyah Mitchell | G/F | Fr./Fr. | 6-2 | Stone Mountain, Ga./Stephenson |
| 20 | Infiniti Alston | С | Fr./Fr. | 6-6 | Baltimore, Md./Digital Harbor |
| 23 | Ariel Edwards *** | G/F | Sr./Sr. | 6-3 | Elmont, N.Y./Christ the King |
| 25 | Peyton Whitted | G/F | Fr./Fr. | 6-3 | Suwanee, Ga./North Gwinnett |
| 33 | Maggie Lucas *** | G | Sr./Sr. | 5-10 | Narberth, Pa./Germantown Academy |
| 35 | Sierra Moore | G | So./^ | 5-11 | Hanover, Pa./Delone Catholic (Duke) |
| 41 | Jenny DeGraaf | G/F | Fr./Fr. | 6-1 | Springboro, Ohio/Springboro |
| 44 | Tori Waldner ** | F | Jr./Jr. | 6-5 | Milton, Ga./Milton |

Head Coach: Coquese Washington/Notre Dame '92) Assistant Coaches: Fred Chmiel, Kia Damon, Maren Walseth Captains: Talia East, Ariel Edwards, Maggie Lucas, Dara Taylor

* Indicates letters earned

| | ALCORN STATE LADY BRAVES | | | | | |
|-----|--------------------------|------|-----|------|----------------------------------------------|--|
| No. | Name | Pos. | CI. | Ht. | Hometown/High School (Previous School) | |
| 3 | Henrietta Wells | F | Fr. | 6-2 | Memphis, Tenn./Memphis Catholic | |
| 10 | Lindsay Littlejohn | G | So. | 5-10 | | |
| 11 | Jasmine Cunningham | G | Fr. | 5-8 | Memphis, Tenn./Hillcrest | |
| 12 | Cortini Cooper | G | Jr. | 5-5 | Vicksburg, Miss./Vicksburg | |
| 14 | Ariel Walker | F | Fr. | 5-9 | Detroit, Mich./Cass Tech | |
| 15 | Ather Cep | F | So. | 6-3 | Grand Prairie, Texas/Mansfield Timberview | |
| 20 | Bobbi Britt | G | Jr. | 5-8 | Anchorage, Alaska/ (Washington C.C.) | |
| 21 | Ashtin McNichols | G | Jr. | 5-6 | Newton, Miss./ (Meridian C.C.) | |
| 22 | Kierro Frost | G | Jr. | 5-8 | Waynseboro, Miss./ (Jones C.C.) | |
| 23 | Anastasia Tuset | G | Sr. | 5-8 | Raleigh, N.C./Christian Faith Center Academy | |
| 24 | Tierro Frost | G | Sr. | 5-8 | Waynesboro, Miss./ (Jones C.C.) | |
| 30 | Shekinah Smith | G | So. | 5-6 | Madison, Miss./Madison Central | |
| 32 | Angelica Wilson-Reid | F | Fr. | 6-0 | San Diego, Calif./Morse | |
| 42 | | F | Fr. | 6-3 | Carrollton, Texas./Creekview | |
| 44 | Misha Jones | F | Jr. | 6-4 | Memphis, Tenn./ (Wabash Valley C.C.) | |

Head Coach: Tanya Edwards

Assistant Coaches: Joezon Darby, Cleo Foster

Graduate Assistant: Renelle Richmond

| TE | <u>EAM COMPARIS</u> | DN | SERIE | S HISTORY |
|----------------------------|---------------------|---------------------------------|----------|---------------|
| PENN STATE Lucas (21.6) | Scoring Leader | ALCORN STATE T. Frost (15.4) | Overall: | First Meeting |
| East (6.7) | Rebounding Leader | Wilson-Reid (6.2) | | |
| Taylor (4.8) | Assist Leader | T. Frost (1.0) | | |
| Taylor (2.8) | Steals Leader | T. Frost (1.4) | | |
| Waldner (1.6) | Blocks Leader | Wells (1.0) | | |
| 76.1 | Scoring Offense | 41.8 | | |
| 66.0 | Scoring Defense | 78.2 | | |
| +10.1 | Scoring Margin | -36.4 | | |
| 45.1 | Rebounds Per Game | 29.2 | | |
| +3.4 | Rebound Margin | -11.7 | | |
| 13.3 | Assists Per Game | 4.9 | | |
| 9.6 | Steals Per Game | 6.7 | | |
| .411 | Field Goal Pct. | .273 | | |
| .338 | FG Defense Pct. | .458 | | |
| .278 | 3-pt. FG Pct. | .169 | | |
| .308 | 3-pt. FG Pct. Def. | .373 | | |
| .789 | Free Throw Pct. | .640 | | |
| 0.7 | Assist/Turnover | 0.2 | | |
| Won 1 | W/L Streak | Lost 7 | | |

QUICK FACTS

THE UNIVERSITY

Location: University Park, Pa. Founded: 1855 Enrollment: 42,294 Colors: Blue & White Nickname: Lady Lions Conference: Big Ten President: Dr. Rodney Erickson Director of Athletics: Dr. David Joyner Senior Woman Administrator: Charmelle Green Facility (cap.): Bryce Jordan Center (15,104) All-Time Record at BJC: 205-51 (19 seasons)

ATHLETIC COMMUNICATIONS

WBB Contact: Kristina Petersen Phone/Fax: (814) 865-1757/(814) 863-3165 E-mail: kap18@psu.edu Press Row Phone: 814-863-3294 Website: www.GoPSUsports.com Twitter: @ladylionsid

TEAM INFORMATION

2013-14 Record: 7-3 Home: 4-2 Away: 1-1 Neutral: 2-0 Big Ten Record (finish): 0-0 Home: 0-0 Away: 0-0 Letterwinners Returning/Lost: 6/5 Starters Returning/Lost: 2/3 Big Ten Tournament: Semifinals Postseason: NCAA Second Round

THE HISTORY

First Year of Women's Basketball: 1965 All-Time Record: 864-389 (50 seasons) All-Time Big Ten Rec.: 231-119 (22 seasons) NCAA Tournament Appearances: 24 NCAA Tournament Record: 30-24

WOMEN'S BASKETBALL

Head Coach: Coquese Washington Alma Mater: Notre Dame '92 Overall Record: 125-76 (seventh season) School Record: 125-76 (seventh season) Twitter: @coquesewashing Best Time To Reach Coach: Through SID Assistant Coaches (Alma Mater): Fred Chmiel (Excelsior College) Kia Damon (Millersville '97) Maren Walseth (Penn State '02) Twitter: @pennstatewbb Facebook: facebook.com/pennstateladylions YouTube: YouTube.com/pennstateladylions Instagram: pennstatewbb

| PROM | NUNCIATIONS |
|---------------|-------------------|
| Coquese | ko-KWEES |
| Chmiel | shuh-MEAL |
| Maren Walseth | MARR-en WALL-seth |
| Talia | tah-LEE-uh |
| Ariel | AIR-e-I |
| Dara | DAR-uh |
| Agee | AYE-gee |
| Kaliyah | kah-LEE-uh |
| Sevillian | civilian |
| Whitted | WIT-tid |
| | |

| Σ | ß | 3 |
|---|---|----|
| | | TM |

STANDINGS (as of 12/19)

| | E | Sig 1 | ſen | (| Overall | | |
|----------------|---|-------|------|----|---------|-------|--|
| Team | W | L | Pct. | W | L | Pct. | |
| Indiana | 0 | 0 | .000 | 11 | 0 | 1.000 | |
| lowa | 0 | 0 | .000 | 10 | 2 | .833 | |
| Minnesota | 0 | 0 | .000 | 9 | 2 | .818 | |
| Nebraska | 0 | 0 | .000 | 8 | 2 | .800 | |
| Northwestern | 0 | 0 | .000 | 8 | 2 | .800 | |
| Purdue | 0 | 0 | .000 | 7 | 2 | .778 | |
| PENN STATE | 0 | 0 | .000 | 7 | 3 | .700 | |
| Michigan | 0 | 0 | .000 | 7 | 4 | .636 | |
| Wisconsin | 0 | 0 | .000 | 6 | 4 | .600 | |
| Ohio State | 0 | 0 | .000 | 8 | 6 | .571 | |
| Illinois | 0 | 0 | .000 | 6 | 5 | .545 | |
| Michigan State | 0 | 0 | .000 | 6 | 5 | .545 | |

BIG TEN SCHEDULE

DECEMBER 16

at Northwestern 74, Oral Roberts 54

DECEMBER 17

at Ohio State 82, Tennessee-Martin 60

DECEMBER 18

| Purdue at Green Bay | |
|---------------------|--|
|---------------------|--|

DECEMBER 19

Oklahoma State 63, vs. Michigan State 57

DECEMBER 20

| Southern at Michigan | 7 p.m. |
|---------------------------------|-----------|
| Georgetown vs. Michigan State | 3:30 p.m. |
| UCLA at Minnesota | 1 p.m. |
| Appalachian State at Ohio State | 7 p.m. |
| | |

DECEMBER 21

| Tennessee-Martin at Illinois | 3 p.m. |
|------------------------------|-----------|
| Indiana at Cleveland State | 2 p.m. |
| Drake at Iowa | 5 p.m. |
| South Dakota at Nebraska | 3:30 p.m. |
| IUPUI at Northwestern | 1 p.m. |
| UIC at Wisconsin | 6 p.m. |
| | |

DECEMBER 22

| Auburn at Minnesota | |
|----------------------------|--|
| Alcorn State at Penn State | |
| Bowling Green at Purdue | |

All times are Eastern

| 2 DARA TAYLOR G Sr., 5-8, Wilmington, Del. 11.0 ppg, 4.8 apg, 2.8 spg, .788 FT% | Notes: Notched a career-high 19 pts. with 5 assts. at SDSU (12/11) Tallied 12 pts. & 6 assts. at Georgetown (12/8) Had 14 pts. & 6 assts. vs. Notre Dame (12/4) Named to Junkanoo Jam All-Tournament team. |
|------------------------------------------------------------------------------------------------|-------------------------------------------------------------------------------------------------------------------------------------------------------------------------------------------------------------------------|
| 5 TALIA EAST F/C Sr., 6-3, Philadelphia, Pa. 6.7 ppg, 6.7 rpg, .519 FG%, .929 FT% | Notes: Tallied 8 pts., 6 rebs. & 3 blocks vs. #20 Texas A&M (12/15) Had 10 pts. and five rebs. at Georgetown (12/8) Notched a career-high 12 pts. with 8 rebs. vs. Notre Dame (12/4). |
| 23 ARIEL EDWARDS G/F Sr., 6-3, Elmont, N.Y. 14.0 ppg, 4.7 rpg, .495 FG%, .861 FT% | Notes: Notched 14 points with 5 rebs. & 4 assts. vs. #20 Texas A&M (12/15) Tied her career high with 24 pts. for 3rd career 20-pt. game at SDSU (12/11) Had 12 pts. & 6 rebs. at Georgetown (12/8). |
| 33 MAGGIE LUCAS G Sr., 5-10, Narberth, Pa. 21.6 ppg, 3.5 rpg, .359 3FG%, .968 FT% | Notes: Had 54th career 20-pt. game with 26 vs. Texas A&M (12/15) 5th player at PSU & 18th in Big Ten with 2,000 points 4rd on PSU's career scoring list (2,054) 2nd in PSU & Big Ten history in 3s (314). |
| 44 TORI WALDNER F/C Jr., 6-5, Milton, Ga. 5.2 ppg, 6.2 rpg, 1.6 bpg | Notes: Pulled in career-best 11 rebs. vs. Texas A&M (12/15) Had 8 pts., 9 rebs. & 2 blks. at SDSU (12/11) Tied her career high with 10 rebs. at Georgetown (12/8) Ranks 18th on PSU's all-time blocks list (66). |

PROJECTED STARTERS

LAST TIME OUT

7 p.m.

3 p.m.

11 a.m.

Noon

- Maggie Lucas scored 17 of her game-high 26 points in the second half to power the #12/12 Lady Lions to a 66-58 win over #20/24 Texas A&M on Dec. 15.
- · Lucas was 10-for-20 from the field en route to her seventh 20-point performance of the season for the senior and the 52nd of her sensational Lady Lion career.
- · Ariel Edwards also reached double figures on the afternoon with 14 points, shooting a perfect 4-for-4 from the free throw line. She completed her performance with five boards and four assists.
- Talia East did a little bit of everything, scoring eight points and adding six rebounds, three blocks, an assist and a steal.
- Tori Waldner's afternoon was highlighted by a career-high 11 boards, while the junior netted four points, blocked three shots and swiped two steals.

SCOUTING ALCORN STATE

- The Lady Braves are 1-8 on the season with their lone win coming against Nebraska-Omaha.
- · Tierro Frost paces the Alcorn State offense with a 15.4 scoring average, which is fifth in the SWAC. She also pulls in 4.9 rebounds per game and has 13 steals.
- · Ashtin McNichols has played in the Lady Braves' last three games, averaging 9.0 points per game.
- · Angelic Wilson-Reid has a team-best 6.2 rebounding average to go along with 5.6 points per game.

ALL-TIME VERSUS THE LADY BRAVES

- This will be the first-ever meeting between the Lady Lions and the Lady Braves.
- · Penn State is 4-0 all-time against current SWAC members.
- The Lady Lions are 2-0 against Prairie View A&M and 1-0 against Alabama A&M and Jackson State.
- PSU last faced a SWAC team when it hosted Prairie View A&M on Nov. 21, 2008 and won, 80-49.

WASHINGTON & EDWARDS MEET AGAIN

- Lady Lion head coach Coguese Washington and Alcorn State head coach Tonya Edwards are both natives of Flint. Mich.
- · The pair played against each other in high school as Washington attended Flint Central, while Edwards went to Flint Northwestern.
- · Washington and Edwards also faced off during their collegiate careers as Washington's Irish dropped a decision to Edwards' top-ranked Tennessee Lady
 - Vols during Washington's freshman year (1989-90). They would meet again in the professional ranks in A Penn State Win Would: both the ABL and WNBA.

WHAT'S AT STAKE

Make PSU 8-3 on the season.

- Make the Lady Lions 1-0 all-time against Alcorn State.
- · Improve Penn State to 5-0 all-time against current SWAC members.



PRESS CONFERENCE SCHEDULE

Coquese Washington will hold a weekly press conference and the Lady Lions will have media availability on a weekly basis throughout the season. All press conferences will begin at 2:30 p.m. (unless otherwise noted) and go for approximately 15-20 minutes, followed by a 15-minute open media session prior to practice. Press conference will be held in the Media Room at the Bryce Jordan Center (unless otherwise noted).

Press Conference Dates

| Wednesday, Jan. 1 (Time TBD) | Wednesday, Feb. 12 |
|------------------------------|------------------------------------|
| Wednesday, Jan. 8 (Time TBD) | Wednesday, Feb. 19 |
| Wednesday, Jan. 15 | Wednesday, Feb. 26 |
| Tuesday, Jan. 21 | Tuesday, March 4 or Wednesday, |
| Wednesday, Jan. 29 | March 5 (pending BTT travel plans) |
| Wednesday, Feb. 5 | , |

TOPPING A RANKED FOE

- With the 66-58 win over #20/24 Texas A&M on Dec. 15, the Lady Lions extended their streak of consecutive seasons with a win over a ranked opponent to five.
- · Entering this year, Penn State has won at least two games against ranked opponents each of the last four seasons.
- · Additionally, the Lady Lions have at least one win over a ranked foe in 24 of the last 25 seasons.
- · The Lady Lions are 115-162 all-time against ranked opponents, but are 68-36 in home games against ranked foes.
- · Penn State is 1-2 against ranked opponents this season with losses to then-#1/1 Connecticut and then-#4/5 Notre Dame.

BIG D

- · The Lady Lions have been stellar on defense thus far, holding opponents to a paltry .338 shooting percentage.
- · That .338 mark is on pace to shatter the school record for lowest opponent field goal percentage in a season, which is currently .358 set during the 2011-12 season.
- Should the Lady Lions set the school record for lowest opponent field goal percentage this season, it will be the third time in four years, which coincides with the addition of defensive coordinator Fred Chmiel to the staff, to breaks the mark
- Among the Lady Lions' success on defense is the fact that no team has shot better than 45% this season and the only team to shoot better PENN
- than 40% is top-ranked UConn. which connected on 43.9% of

LADY LIONS GET SOCIAL: The Lady Lions are on several social media sites, including Twitter, Instagram and Facebook. Follow the Lady Lions and assistant coaches (@pennstatewbb), head coach Coquese Washington (@ coquesewashing) and sports information contact Kris Petersen (@ladylionsid) on Twitter to get the inside scoop. The Lady Lions are also on Instagram (@ pennstatewbb) and Facebook at www.facebook.com/pennstateladylions.







MAGGIE MARCHING UP CAREER SCORING LIST

- · Senior guard Maggie Lucas moved into third place on Penn State's all-time scoring chart with her 26-point afternoon against Texas A&M on Dec. 15.
- With 2,054 points, Lucas moved past Tyra Grant (2,044; 2007-10) for third place.
- · Lucas needs 199 points to tie Susan Robinson (2,253; 1989-92) for second spot.
- · With 30 tallies at Georgetown on Dec. 8, Lucas moved into a tie for second place with Herbert on Penn State's all-time 30-point games chart with her sixth career contest with 30 or more tallies.

DUO BLOCKING THE LANE

- · Senior center Talia East and junior center Tori Waldner have made it tough for opponents to find success in the lane as the pair have moved into the Top 20 in school history in blocks.
- · East moved into 15th place in program history with three rejections versus Texas A&M on Dec. 15 to bring her career total to 70.
- With her performance against A&M, East passed Janessa Wolff (67; 2008-10) for the 17th spot and Kelly Mazzante (68; 2001-04) for 16th place.
- East needs five rejections to move into a tie for 14th place with Tyra Grant (75; 2007-10).
- With three blocks against Texas A&M on Dec. 15, Waldner moved into a tie for 18th place on the Penn State chart with Adrie DeVries (66; 1987-90).
- Waldner needs one block to tie Janessa Wolff (67; 2008-10) for 17th place and two rejections to tie Kelly Mazzante (68; 2001-04) for 16th spot.
- Waldner has blocked a shot in each of the last nine games.

OVERALL/BIG TEN YEAR-BY-YEAR REVIEW

| than 40% is top-rained oconin, which connected on 45.9% of | | | | | | | | |
|--------------------------------------------------------------------|--------------|--------------|-------------|--------|---------|------|---------|---------|
| its shots. | Year | Overall | Big Ten | Home | BT Home | Road | BT Road | Neutral |
| | 1992-93 | 22-6 | 14-4 | 12-2 | 9-0 | 9-4 | 5-4 | 0-0 |
| BOUNCEBACK-ABILITY | 1993-94 | 28-3 | 16-2 | 14-0 | 9-0 | 11-2 | 7-2 | 3-1 |
| • Penn State has shown that it is resilient after a loss. The Lady | 1994-95 | 26-5 | 13-3 | 14-2 | 8-0 | 9-3 | 5-3 | 3-0 |
| Lions have won their last 18 games following a loss, dating back | 1995-96* | 27-7 | 13-3 | 14-2 | 8-0 | 8-4 | 5-3 | 5-1 |
| to the 2010-11 season. | 1996-97 | 15-12 | 8-8 | 9-3 | 5-3 | 5-6 | 3-5 | 1-3 |
| • The Lady Lions last lost consecutive games on Feb. 17 and | 1997-98 | 21-13 | 8-8 | 10-5 | 4-4 | 6-6 | 4-4 | 5-2 |
| Feb. 24, 2011, which is the only time this season class has lost | 1998-99 | 22-8 | 12-4 | 9-2 | 6-2 | 9-4 | 6-2 | 4-2 |
| consecutive games in their career. | 1999-00 | 30-5 | 15-1 | 14-0 | 8-0 | 9-2 | 7-1 | 7-3 |
| PSU is 3-0 in games after a loss this season. | 2000-01 | 19-10 | 11-5 | 11-2 | 7-1 | 6-5 | 4-4 | 2-3 |
| | 2001-02 | 23-12 | 11-5 | 10-4 | 6-2 | 9-5 | 5-3 | 4-3 |
| LUCAS EARNING SPOT ON BIG TEN SCORING LIST | 2002-03 | 26-9 | 13-3 | 16-0 | 8-0 | 7-7 | 5-3 | 2-2 |
| • Maggie Lucas became the 18th player in Big Ten history to | 2003-04 | 28-6 | 15-1 | 12-1 | 8-0 | 9-3 | 7-1 | 6-2 |
| reach 2,000 points at Georgetown on Dec. 8. | 2004-05 | 19-11 | 13-3 | 12-0 | 8-0 | 6-9 | 5-3 | 1-2 |
| • With 26 tallies versus #20/24 Texas A&M on Dec. 15, Lucas | 2005-06 | 13-16 | 6-10 | 8-6 | 5-3 | 3-8 | 1-7 | 2-2 |
| moved into 14th place on the Big Ten's career scoring list with | 2006-07 | 15-16 | 7-9 | 12-1 | 7-1 | 2-12 | 0-7 | 1-3 |
| 2,054 points. | 2007-08 | 13-18 | 4-14 | 10-6 | 3-6 | 3-11 | 1-8 | 0-1 |
| • Lucas passed Minnesota's Laura Coenen (2,044; 1982-85) and | 2008-09 | 11-18 | 6-12 | 8-6 | 4-5 | 2-9 | 2-7 | 1-3 |
| fellow Penn Stater Tyra Grant (2,044; 2007-10) for the 14th slot | 2009-10 | 17-14 | 8-10 | 9-6 | 5-4 | 5-7 | 3-6 | 3-1 |
| in conference history. | 2010-11 | 25-10 | 11-5 | 14-4 | 6-2 | 7-4 | 5-3 | 4-2 |
| • Lucas needs 35 points to tie Illinois' Ashley Berggren (2,089; | 2011-12 | 26-7 | 13-3 | 12-2 | 6-2 | 11-3 | 7-1 | 3-2 |
| 1995-98) for 13th place. | 2012-13 | 26-6 | 14-2 | 14-0 | 8-0 | 9-5 | 6-2 | 3-1 |
| | 2013-14 | 7-3 | 0-0 | 4-2 | 0-0 | 1-1 | 0-0 | 2-0 |
| | * First seas | son at the B | ryce Jordan | Center | | | | |
| | | | , | | | | | |



Penn State Lady Lion Basketball

Game #11: Alcorn State at #18/17 Penn State + Sun., Dec. 22, 2013

NCAA STATS

| TFAM | | | | | | |
|-------------------------------|--------------|--|--|--|--|--|
| | | | | | | |
| Scoring Offense | 59th (76.1) | | | | | |
| Scoring Margin | 66th (+10.1) | | | | | |
| Field Goal Percentage Defense | 24th (.338) | | | | | |
| Free Throw Percentage | 7th (.789) | | | | | |
| Win-Loss Percentage | 76th (.700) | | | | | |
| Blocked Shots | 11th (6.0) | | | | | |
| Steals | 78th (9.6) | | | | | |
| Attendance | 15th (5,027) | | | | | |
| | | | | | | |
| INDIVIDUAL | | | | | | |

| Scoring | 25th - Maggie Lucas (21.6) |
|---------------|-----------------------------|
| FT Percentage | 1st - Maggie Lucas (.968) |
| | 81st - Ariel Edwards (.861) |
| 3FG Made | 98th - Maggie Lucas (2.30) |
| Steals | |
| Assists | |
| Blocks | |
| | |

SINGLE GAME Points......T-10th - 117 (vs. St. Francis (Pa.)) FT Pct.. T-1st - Maggie Lucas (16-16 vs. St. Francis)

| ACTIVE CAREER LEADERS (all div./DI) | | | | | | |
|-------------------------------------|---------------------------------|--|--|--|--|--|
| Points | 4th/4th - Maggie Lucas (2,054) | | | | | |
| Scoring Average | 13th/6th - Maggie Lucas (18.7) | | | | | |
| 3FG Made | 2nd/2nd - Maggie Lucas (315) | | | | | |
| 3FG Per Game | 2nd/2nd - Maggie Lucas (2.86) | | | | | |
| 3FG Percentage | 6th/3rd - Maggie Lucas (.426) | | | | | |
| FT Percentage | 1st/1st - Maggie Lucas (.898) | | | | | |
| FG Made | 10th/10th - Maggie Lucas (658) | | | | | |
| FG Attempts | 9th/9th - Maggie Lucas (1,534) | | | | | |
| 3FG Attempts | 5th/5th - Maggie Lucas (739) | | | | | |
| FT Made | 16th/11th - Maggie Lucas (423) | | | | | |
| FT Attempts | .42nd/23rd - Maggie Lucas (471) | | | | | |

NCAA Statistics as of 12/16

POLLING AROUND

- The Lady Lions are 18th in the Dec. 17 USA Today Sports Coaches' Poll.
- · Penn State dropped five spots in the Dec. 10 Associated Press Poll to 17th in the country.
- This is the third-straight season that the Lady Lions have started the season ranked.

FEELING CHARITABLE

- Senior guard **Maggie Lucas** had her string of 30 consecutive free throws made snapped with a miss against Georgetown on Dec. 8.
- She is hitting on 96.8% of her shots from the free throw line, which is leads NCAA Division I.
- Lucas has made 70 of her last 72 attempts from the charity stripe.
- She is also the NCAA's active career free throw percentage leader for all divisions with an .898 mark.
- Lucas tied the school record for free throw percentage in a game (min. 15 attempts) with a perfect 16-for-16 mark from the line against St. Francis (Pa.) in the home opener Nov. 8.
- She equaled the mark also held by Jess Strom (15-15; Minnesota, 1/30/05) and Brianne O'Rourke (15-15; Duke, 12/2/07).
- Lucas' 16 freebies are a Bryce Jordan Center record, breaking the record of 15 held by Strom and O'Rourke.
- Lucas made her first 21 free throws of the season and had an overall streak of 30 consecutive freebies made before missing her first free throw against UConn.

OF NOTE

- Lady Lion head coach Coquese Washington claimed her 125th career win against then-#20/24 Texas A&M on Dec. 15.
- Senior guard **Dara Taylor** surpassed the 300-point mark fro her Penn State career with 12 tallies at Georgetown on Dec. 8.
- Senior forward/center **Talia East** was 4-for-5 from the field a perfect 4-for-4 from the free throw line en route to a career-high 12 points against #5/4 Notre Dame on Dec. 4. She passes her previous career mark of 11 set against Fairleigh Dickinson on Dec. 2, 2012.
- Sophomore **Candice Agee** doubled her career high with 16 points in the win over Bucknell Nov. 20. She surpassed her previous career mark of eight, which she accomplished four times in her career.
- The Lady Lions had five players with double figures (17, Maggie Lucas; 16, Candice Agee; 14, Ariel Edwards; 14, Kaliyah Mitchell; 10, Tori Waldner) against Bucknell Nov. 20 for the first time since the win over Fairleigh Dickinson on Dec. 2, 2012 when Lucas (24), Edwards (18), Dara Taylor (15), Talia East (11) and Nikki Greene (10) each scored more than 10 points.
- The Lady Lions have started the season 2-0 for each of the last eight seasons.
- Penn State is 7-0 in season openers under head coach Coquese Washington.
- Junior forward/center **Tori Waldner** had a career-high 11 points on 4-of-7 shooting against #1 UConn Nov. 17, surpassing her previous career mark of seven points set against Fairleigh Dickinson on Dec. 2, 2012.
- Agee and Waldner made their first career starts in the season opener against St. Francis (Pa.) on Nov. 8.
- The Lady Lions found themselves at the free throw line frequently against the Red Flash (11/8). PSU was 37-for-43 from the line, marking the first time since Nov. 11, 2007 against Pitt that the Lady Lions have made 30 or more free throws and attempted 40 or more freebies in a game.
- Penn State's 117 points scored against St. Francis (Pa.) (11/8) were the most points scored in a Division I game on opening night (123 games).

PENN STATE'S RECORD WHEN... 4-2 Playing at home Plaving on the road 1-1 Playing at a neutral site 2-0 vs. Top 10 teams 0-2 1-2 vs. Top 25 teams Games decided by 3 points or less 0-0 Games decided by 4-10 points 3-2 Games decided by 11-19 points 2-1 Games decided by 20 points or more 2-0 Leading at the half 6-0 Tied at the half 0-0 Trailing at the half 1-3 7-0 Leading with 5:00 remaining Trailing with 5:00 remaining 0-3 Tied with 5:00 remaining 0-0 In overtime 0-0 PSU scores 40-49 points 0-0 PSU scores 50-59 points 0-1 PSU scores 60-69 points 2-1 PSU scores 70-79 points 3-1 PSU scores 80 points or more 2-0 3-0 PSU shoots 45% or better PSU shoots less than 45% 4-3 PSU shoots better than opponent 7-2 Opponent shoots better than PSU or tied 0-1 Opponent scores less than 39 points 0-0 Opponent scores 40-49 points 1-0 Opponent scores 50-59 points 1-0 Opponent scores 60-69 points 4-0 Opponent scores more than 70 points 1-3 Opponent shoots better than 45% 0-0 Opponent shoots less than 45% 7-3 PSU outrebounds opponent 6-0 Opponent outrebounds PSU or tied 1-3

PSU commits 14 or less turnovers

PSU commits 15 or more turnovers

PSU makes at least 5 3-pointers

Wearing white and pink uniforms

Playing during the day (before 5 p.m.)

Recording 7 or more steals

Recording 6 or less steals

Wearing white uniforms

Wearing blue uniforms

Penn State wins the tip

Penn State loses the tip

Penn State scores first

Opponent scores first

Playing at night

On Wednesday

On Monday

On Tuesday

On Thursday

On Saturday

On Sunday

In November

In December

In January

In February

In March

On Friday

PSU makes four 3-pointers or less

1-1

6-2

2-1

5-2

6-3

1-0

6-2

1-1

0-0

5-2

2-1

5-3

2-0

5-1

2-2

0-0

0-0

1-2

0-0

2-0

1-0

3-1

5-1

2-2

0-0

0-0

0-0



LIONS IN THE BIG TEN STATS

A breakdown of where Penn State ranks in the Big Ten's overall statistical categories. Through games of Dec. 19.

Edwards also had personal bests in blocks (4) and steals (4). Her previous career mark in blocks was two, which has occurred three times. Edwards' previous career high in steals was three against St. Francis (Pa.) this season and Texas Tech in 2011. TEAM Taylor tallied a career-best 19 points on 8-of-14 shooting to surpass her previous high of 18 points set at Scoring Offense...... 4th (76.1) Michigan State on Jan. 6, 2013. The senior guard trio of Edwards, Taylor and Maggie Lucas led the Lady Lion comeback at SDSU as the Scoring Margin 6th (+10.1) trio combined for 39 of Penn State's 44 second-half points. Free Throw Percentage...... 1st (.789) FG Percentage 11th (.411) **NEWEST 2,000-POINT CLUBBER** FG Percentage Defense.....2nd (.338) · Senior Maggie Lucas became the fifth player in Penn State history to score 2,000 career points with a 3-point FG Percentage 12th (.278) 30-point performance at Georgetown on Dec. 8. 3-point FG Pct. Defense8th (.308) • Lucas joins Kelly Mazzante (2,919; 2001-04), Susan Robinson (2,253; 1989-92), Tyra Grant (2,044; 2007-10) and Kahadeejah Herbert (2,025; 1982-85) in the program's 2,000-point club. Rebounding Offense.....1st (45.1) • The Narberth, Pa. native is the second 2,000-point scorer in Penn State history to play under Coquese Rebounding Defense...... 10th (41.7) Washington (Grant). Rebounding Margin6th (+3.4) Offensive Rebounds 2nd (14.0) SOLID ON THE BOARDS IN DC • The Lady lions were solid on the glass in the win at Georgetown on Dec. 8, outrebounding the Hoyas, 46-41. Junior forward/center Tori Waldner tied her career high with 10 rebounds, matching her previous personal best set against Wagner as a freshman on Dec. 18, 2011. Turnover Margin5th (+1.2) • All five starters had at least five rebounds against the Hoyas, marking the first time since Nov. 18, 2012 Assist to Turnover Ratio 12th (0.7) against Lafayette that Penn State has accomplished that feat. INDIVIDUAL LIONS CLAIM TOURNEY TITLE Scoring2nd - Maggie Lucas (21.6) • The Lady Lions won the Freeport Division of the Junkanoo Jam with wins over Oregon State (61-56) and Illinois State (72-60). · It is the second Junkanoo Jam title for the Lady Lions with the first coming in 2003. Rebounding 14th - Talia East (6.7) · Maggie Lucas was selected as the Tournament MVP and Dara Taylor was named to the All-Tournament team. · Lucas had 17 points and five rebounds against the Beavers and 25 points, three assists and two steals FG Percentage 15th - Ariel Edwards (.495) against the Redbirds. • Taylor accounted for 10 points, six assists and three steals versus OSU and followed that up with 12 Assists6th - Dara Taylor (4.8) points, three assists and three steals against ISU. FT Percentage.....1st - Maggie Lucas (.968) LUCAS LOOKING FOR LONG RANGE RECORD · Senior guard Maggie Lucas ranks second in Big Ten and Penn State history in three-point field goals Steals..... 1st - Dara Taylor (2.8) made. Lucas has 315 triples in her collegiate career, trailing only Kelly Mazzante's Big Ten and Penn State record of 357 three-pointers.T-14th - Ariel Edwards (1.5) Lucas is just the second player in Big Ten history and 45th player in NCAA Division I history with 300 career three-pointers. 3FG Made...... 5th - Maggie Lucas (2.3) · With four triples against Fordham on Nov. 10, Lucas passed Michigan State's Lindsey Bowen (294) for second place on the Big Ten's career chart. Blocked Shots.....6th - Tori Waldner (1.6) · Last season, Lucas tied the NCAA record for consecutive games with a made three-pointer in a season 10th - Talia East (1.3) with 32. • Lucas has made a triple in each of her last 42 contests, which is a school record. Assist-to-TO Ratio 12th - Dara Taylor (1.3) · For her career, Lucas has connected on 42.6% of her shots from downtown, which ranks second in school history overall and first among Lady Lions with 75 or more career attempts. Off. Reb.5th - Talia East (2.8) **DEFENSE SOLID VS. #1** Def. Reb. 11th - Tori Waldner (5.1) The Lady Lion defense had a solid showing against top-ranked UConn on Nov. 17.

SENIOR DUO HAS CAREER NIGHT

Seniors Ariel Edwards and Dara Taylor each turned in career nights at South Dakota State on Dec. 11.
Edwards tied her career mark with 24 points on 9-for-12 shooting against the Jacks. She also had 24 points

against Detroit on Nov. 23, 2012 in the Cal State Northridge Tournament.

- Penn State held the Huskies to their second-lowest post total of the season (71) and forced a season-high 17 UConn turnovers.
- Additionally, the 11 steals by the Lady Lions totaled more steals than UConn opponents had combined in the first three games of the season (8 Hartford, 2; Stanford, 2; Maryland, 4).



THE LAST TIME PENN STATE...

SCORING

Player scored 20 points: vs. Texas A&M (26, Maggie Lucas), 12/15/13

Player scored 25 points: vs. Texas A&M (26, Maggie Lucas), 12/15/13

Player scored 30 points: vs. lecas Adm (20, maggie Lucas), 12/13/13 Player scored 35 points: vs. Georgetown (39, Maggie Lucas), 12/8/13 Player scored 40 points: vs. Minnesota (49, Kelly Mazzante), 12/28/01 Two players scored 20 points: at South Dakota State (24, Ariel Edwards; 20, Maggie Lucas), 12/11/13 Three players scored 20 pts.: at Nevada (26, Maggie Lucas; 23, Alex Bentley; 21, Zhaque Gray), 11/26/11 Two players scored 25 points: at Boston College (28, Alex Bentley; 28, Maggie Lucas), 12/2/10

Player scored 25 points/3 consecutive games: Kelly Mazzante (31, vs. Baylor, 12/9/03; 31, vs. Pittsburgh, 12/14/03; 29, Louisiana Tech, 12/21/03) Fitve in double figures: vs. Bucknell (17, Maggie Lucas; 16, Candice Agee; 14, Ariel Edwards; 14, Kaliyah Mitchell; 10, Tori Waldner), 11/20/13

Kallyan Mitchein, 10, 101 Waldmein, 1120/13 Six in double figures: at Oakland (15, Alex Bentley; 16, Ariel Edwards; 16, Zhaque Gray; 13, Maggie Lucas; 10, Mia Nickson; 10, Gizelle Studevent; 10, Julia Trogele), 11/18/10 Seven in double figures: at Oakland (15, Alex Bentley; 16, Ariel Edwards; 16, Zhaque Gray; 13, Maggie Lucas; 10, Mia Nickson; 10, Gizelle Studevent; 10, Julia Trogele), 11/18/10

Lucas; 10, Mia Nickson; 10, Gizelle Studevent; 10, Julia Trogele), 11/18/10 PSU scored 50 points in a half: vs. Bucknell (53, first half), 11/20/13 PSU scored 50 points in both halves: vs. St. Francis (Pa.) (55, first half; 62, second half), 11/8/13 PSU scored 55 points in a half: vs. St. Francis (Pa.) (55, first half; 62, second half), 11/8/13 PSU scored 60 points in a half: vs. St. Francis (Pa.) (55, first half; 62, second half), 11/8/13 PSU scored 100 points: vs. St. Francis (Pa.) (62, second half), 11/8/13 PSU scored 100 points: vs. St. Francis (Pa.) (W, 117-77), 11/8/13 PSU scored 100 points in Big Ten game: vs. Illinois (W, 101-80), 2/15/01 PSU scored fewer than 15 points in a half: vs. Wisconsin (13, first half), 2/25/10 PSU scored fewer than 20 points in a game: vs. Wisconsin (L, 39-71), 2/25/10 PSU scored fewer than 50 points in a game: vs. Michigan State (19, first half), 3/9/13 PSU scored fewer than 50 points in a game: vs. Michigan State (L, 46-54), 3/9/13 PSU scored fewer than 50 points in a Big Ten game: vs. Purdue (L, 49-60), 2/24/11

PSU scored fewer than 30 points in a Big Ten game: vs. Michigan State (L, 40-34), 31/3 PSU scored 50 points in a half: at South Dakota State (55, first half), 12/11/13 OPP scored 100 points: at Boston College (Lot, 113-104), 12/2/10 OPP scored fewer than 20 points in a game: at Dickinson (W, 57-16), 3/6/71

OPP scored fewer than 30 points in a game: vs. Virginia Tech (W, 66-28), 12/6/11

OPP scored fewer than 40 points in a game: vs. Wisconsin (W, 84-40), 1/17/13 OPP scored fewer than 50 points in a game: vs. Bucknell (W, 92-49), 11/20/13 OPP scored fewer than 50 points in a Big Ten game: at Michigan (W, 59-49), 1/21/13

FIELD GOAL SHOOTING

Player made every shot from the field (min. 7): vs. Michigan St. (Amanda Brown, 8-8), 1/25/07 PSU shot 55% in a game: vs. Illinois (.611), 2/20/13 PSU shot 55% in consecutive games: vs. Northwestern (.682), 3/2/96; vs. Ohio St. (.585), 3/3/96 PSU shot 60% in a game: vs. Illinois (.611), 2/20/13 PSU shot below 25% in a game: vs. Michigan State (.224), 3/9/13 PSU shot below 30% in a game: vs. Michigan State (.224), 3/9/13 PSU shot below 30% in a game: vs. Michigan State (.224), 3/9/13 PSU shot below 30% in a game and won: vs. Texas A&M (.344), 12/15/13 PSU shot below 30% in a game and won: vs. Northwestern (.299), 1/3/13 PSU shot 55% in a half: at Georgetown (.680, second half), 12/8/13 PSU shot 60% in a half: at Georgetown (.680, second half), 12/8/13 PSU shot 60% in a half: at Georgetown (.600, second half), 12/8/13 PSU shot 70% in a half: vs. Virginia Tech (.714, second half), 12/8/13 PSU shot 70% in a half: vs. Virginia Tech (.714, second half), 12/6/11 PSU shot 55% in both halves: vs. Illinois (.586, first half; .640, second half), 2/20/13 PSU shot 20% or below in a half: vs. Michigan State (.200, first half), 3/9/13 PSU shot below 25% in a half: at Georgetown (.206, first half), 12/8/13

THREE-POINT SHOOTING

Player made every shot from the field (min. 4): at Bucknell (4-4, Maggie Lucas), 12/21/11 Player made 4 three-pointers in a half: vs. Connecticut (4 in the second, Maggie Lucas), 11/17/13 Player made 5 three-pointers in a half: vs. Michigan State (5 in the second, Maggie Lucas), 3/9/13 Player made 6 three-pointers in a half: vs. Michigan State (5 in the second, Maggie Lucas), 3/9/13 Player made 5 three-pointers in a game: at Georgetown (5, Maggie Lucas), 12/8/13 Player made 6 three-pointers in a game: s. Michigan State (7, Maggie Lucas), 3/9/13 Player made 7 three-pointers in a game: vs. Michigan State (7, Maggie Lucas), 3/9/13 Player made 8 three-pointers in a game: at Nebraska (8, Maggie Lucas), 3/3/13 Player attempted 10 three-pointers in a game: at Georgetown (12, Maggie Lucas), 12/8/13 PSU made 10 three-pointers in a game: at GeorgetoWh (12, 1 PSU made 10 three-pointers: vs. North Carolina (14), 11/30/11 PSU did not make a three-pointer: at South Carolina (0-6), 11/20/11 PSU attempted 20 three-pointers: vs. Connecticut (21), 11/17/13 PSU shot 60% 3FG (min. 5 att.): vs. Illinois (.667; 6-9), 2/20/13

FREE THROW SHOOTING

Player made every shot from FT line (min. 10): vs. St. Francis (Pa.) (16-16, Maggie Lucas), 11/8/13 PSU shot 90% (min. 10 att.): vs. Notre Dame (20-22, .909), 12/4/13 PSU shot below 50% (min. 10 att.): vs. Holy Cross (9-20, .450), 11/28/09 PSU made 30 free throws: vs. St. Francis (Pa.) (37), 11/8/13 PSU made fewer than five FTs: at Michigan (3), 2/3/11 PSU attempted 40 free throws: vs. St. Francis (Pa.) (43), 11/8/13 PSU attempted fewer than five FTs: at Michigan (4), 2/3/11

REBOUNDS

Player had 15 rebounds: at LSU (16, Nikki Greene), 3/26/13 Player had 20 rebounds: at Cal State Northridge (20, Nikki Greene), 11/24/12 Two players with double-digit rebs.: vs. Illinois State (11, Alex Harris; 11, Talia East), 11/30/13 Three players had double-digit rebounds: vs. Ohio State (15, Nikki Greene; 15, Mia Nickson; 10, Maggie Lucas), 2/20/12 PSU had 60 rebounds: vs. Ohio State (60), 2/20/12 PSU had 50 rebounds: vs. Ohio State (60), 2/20/12 PSU had 50 rebounds: vs. Bucknell (56), 11/20/13 PSU had 20 or fewer rebounds: vs. Michigan State (20), 1/19/03 OPP had 20 or fewer rebounds: at Indiana (20), 2/13/11

PSU had 20 offensive rebounds: vs. Fordham (21), 11/10/13

PSU had 25 offensive rebounds: vs. Ohio State (29), 2/20/12

Player had 10 assists: vs. North Carolina (15, Alex Bentley), 11/30/11 Player had 10 assists/consecutive games: Helen Darling (12 at LaSalle, 12/8/99; 11 vs. Auburn, 12/11/99; 10 vs. Clemson, 12/19/99) Player had 15 assists: vs. North Carolina (15, Alex Bentley), 11/30/11 PSU had 30 assists: vs. St. Francis (Pa.) (32), 12/2/99 PSU had fewer than 10 assists: vs. Notre Dame (9), 12/4/13 PSU had fewer than 5 assists: at Michigan State (4), 2/4/10

BLOCKED SHOTS

Player blocked 5 shots: vs. Minnesota (5, Tori Waldner), 1/24/13 Player blocked 6 shots: at South Carolina (7, Talia East), 11/20/11 PSU blocked 10 shots: at South Dakota State (10), 12/11/13 PSU blocked 0 shots: vs. Purdue. 2/19/09

Player had 7 steals: vs. Northwestern (7, Dara Taylor), 1/3/13 Player had 8 steals: vs. NJIT (8, Alex Bentley), 12/23/12 PSU had 20 steals: vs. Bucknell (21), 12/28/10

TURNOVERS

PSU committed 25 or more: vs. St. Francis (Pa.) (27), 11/8/13

PSU committed 25 or more and won: vs. St. Francis (Pa.) (27), 11/8/13 PSU committed 10 or fewer: vs. Michigan State (8), 3/9/13

PSU committed 10 or fewer in consecutive games: vs. Minnesota (9), 1/22/04; at Ohio St. (9), 1/25/04 OPP committed 25 or more: vs. Oregon State (26), 11/30/13

DOUBLE-DOUBLES

Points & rebounds: at LSU (Nikki Greene, 16 pts., 16 rebs), 3/26/13 Points & rebounds/consecutive games: Nikki Greene (12 points, 10 rebounds vs. Ohio State, 1/30/11; 16 points, 14 rebounds at Illinois, 1/27/11)

Points, rebounds/3 consecutive games: Amanda Brown (19 pts., 17 rebs. at Northwestern, 2/11/07; 14 pts., 10 rebs. vs. Minnesota, 2/15/07; 14 pts., 11 rebs. at Iowa, 2/18/07) Points & rebounds/4 consecutive games: Angie Potthoff (vs. Northwestern, 1/31/97; at Illinois, 2/2/97; vs. Michigan, 2/7/97; vs. Indiana, 2/9/97; vs. Iowa, 2/16/97; vs. Michigan State, 2/21/97)

Weinigan, 21/97, vs. Indiana, 219/97, vs. Iowa, 21/097, vs. Indiagan State, 21/97)
 Points & rebounds/5 consecutive games: Angie Potthoff (vs. Northwestern, 1/31/97, at Illinois, 2/2/97; vs. Michigan, 217/97); vs. Indiana, 2/9/97; vs. vs. 21/6/97; vs. Michigan State, 2/21/97)
 Points & assists: vs. North Carolina (Alex Bentley; 15 points, 15 assists), 11/30/11
 Points & assists/consecutive games: Helen Darling (12 pts., 12 assts. at La Salle, 12/8/99; 10 pts., 11

assts. vs. Auburn, 12/11/99)

Two players had double-doubles: vs. Ohio State (Nikki Greene, 25 pts., 15 rebs.; Mia Nickson, 18 pts., 15 rebs.; Maggie Lucas, 12 pts., 10 rebs.), 2/20/12
 Three players had double-doubles: vs. Ohio State (Nikki Greene, 25 pts., 15 rebs.; Mia Nickson, 18 pts., 15 rebs.; Maggie Lucas, 12 pts., 10 rebs.), 2/20/12
 Ts points & 15 rebounds: at LSU (Nikki Greene, 16 pts., 16 rebs), 3/26/13

20 points and 10 rebounds: vs. Wisconsin (Nikki Greene, 23 pts., 14 rebs.), 1/17/13

MARGIN OF VICTORY

PSU won by 20-30 points: vs. Bucknell (43), 11/20/13 PSU won by 20-30 points in a Big Ten game: vs. Illinois (33), 2/20/13 PSU won consecutive Big Ten games by 20+ pts.: vs. Wisconsin (44), 1/17/13; vs. Nebraska (22), 1/13/13; at Michigan St. (21), 1/6/13 PSU won by 31-40 points: vs. Bucknell (43), 11/20/13 PSU won by 41-50 points: vs. Bucknell (43), 11/20/13 PSU won by \$1-\$ op bints: vs. Buckheid (43), 11/2/13 PSU won by \$1+\$ points: vs. Fairleigh Dickinson (57), 12/2/12 PSU lost by 20-30 points: at Ohio State (22), 2/17/11 PSU lost by 20-30 points in a Big Ten game: at Ohio State (22), 2/17/11 PSU lost by 31+ points: vs. Wisconsin (32), 2/25/10

MISCELLANEOUS

Histochard and the second seco Player played more than 40 min.: at Dayton (Alex Bentley, 46; Zhaque Gray, 44; Mia Nickson, 41), 11/12/10 Committed 10 or fewer fouls: vs. Virginia Tech (9), 12/6/11 Committed 30 or more fouls: vs. lowa State (32), 11/25/11 PSU rallied from a 10-pt. deficit to win: at Ohio State (down by 11 at 19:10 in 2nd half, won 155-73), 1/27/13 PSU railed from a 15-pt. deficit to win: at CS-Northridge (down by 17 at 5:10 in 210 nain, won 155-73), 1/2/1/3 PSU railed from a 15-pt. deficit to win: at CS-Northridge (down by 17 at 5:52 in 1st half, won 85-73), 11/24/12 PSU had a 5-game winning streak: 6 games, 2/4/13 - 2/24/13 PSU had a 10-game winning streak: 11 games, 12/9/12 - 1/27/13 PSU had a 5-game losing streak: 6 games, 1/28/10 - 2/14/10 PSU went undefeated at home: 2012-13 season

PSU sold out the BJC: Purdue, 2/29/04

OVERTIME

PSU played an OT game: at Boston College (L, 113-104), 12/2/10 PSU won an OT game: at Oakland (96-89), 11/18/10 PSU lost an OT game: at Boston College (L, 113-104), 12/2/10 PSU played two or more OT games in a season: 2010-11 season (three) PSU won two or more OT games in a season: 2010-11 season (two)

RANKINGS

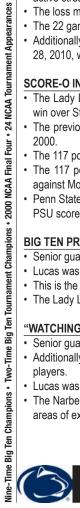
Played the No. 1 team in the AP poll: vs. Connecticut (L, 71-52), 11/17/13 Played the No. 1 team in the Coaches poll: vs. Connecticut (L, 71-52), 11/17/13 Defeated the No. 1 team in the AP poll: at Virginia (73-71), 1/3/91 Defeated Top 10 opponent: vs. #8/11 Ohio State (84-66), 2/20/12 Defeated Top 10 opponent: vs. #8/11 Ohio State (84-66), 2/20/12 Defeated Top 10 opponent on the road: at #7 Purdue (47-42), 1/2/04 Defeated Top 10 opponent by double digits: vs. #8/11 Ohio State (84-66), 2/20/12 Played consecutive Top 10 teams: at #2/3 Texas 11/14/04, at #6/6 Duke 11/19/04 Defeated Top 25 opponent: vs. #20/24 Texas A&M (66-58), 12/15/13 Defeated Top 25 opponent on the road: at #20/25 Nebraska (82-67), 3/3/13 Defeated Top 25 opponent by double digits: at #20/25 Nebraska (82-67), 3/3/13

Penn State Lady Lion Basketball

Game #11: Alcorn State at #18/17 Penn State + Sun., Dec. 22, 2013

| ate | 2013-14 GAN Opponent | Pt Guard | Guard | Guard | Forward | Center | | Milesters Wetch | |
|----------|-------------------------------------------|----------------|---------------|------------------|---------------------|-----------------|---------------------|-------------------------------|----------------|
| /27 | LOCK HAVEN (exhib.) | | | Edwards | Waldner | | Milestere | Milestone Watch | C |
| /8 | ST. FRANCIS (PA.) | • | Lucas | Edwards | Waldner | Agee | Milestone | Player | Current |
| /0 | FORDHAM | Taylor | Lucas | | | Agee | 2,100 points | Maggie Lucas | |
| /10 | | Taylor | Lucas | Edwards | Waldner | Agee | 700 points | Ariel Edwards | |
| | CONNECTICUT | Taylor | Lucas | Edwards | Waldner | Agee | 500 points | Dara Taylor (career) | |
| 20 | BUCKNELL | Taylor | Lucas | Edwards | Waldner | East | 400 points | Dara Taylor (PSU) | |
| 29 30 | vs. Oregon State | Taylor | Lucas | Edwards | Waldner Waldner | East | 300 points | Talia East | |
| U | vs. Illinois State | Taylor | Lucas | Edwards | | East | 200 points | Tori Waldner | |
| | NOTRE DAME | Taylor | Lucas | Edwards | Waldner | East | FOO as how also | Candice Agee | |
| } 1 | at Georgetown | Taylor | Lucas | Edwards | Waldner | East | 500 rebounds | Maggie Lucas | |
| | at South Dakota State | Taylor | Lucas | Edwards | Waldner | East | 400 rebounds | Talia East | |
| 5 | TEXAS A&M | Taylor | Lucas | Edwards | Waldner | East | 200 m h a un da | Ariel Edwards | |
| S | LOADING UP THE RE | CORD BOOK | S | | | | 300 rebounds | Dara Taylor (career) | |
| dd | ition to her scoring and f | hree-point pro | owess, senio | or guard Mago | jie Lucas ha | s also etched | | Tori Waldner | |
| | me on several other ca | | | | | | 100 rebounds | Candice Agee | |
| Ν | arberth, Pa. native sits a | atop the caree | er free throw | percentage li | ist with an .89 | 98 mark. | 400 assists | Dara Taylor (career) | |
| as | is also seventh in prog | ram history i | n free throw | s made with | 423 shots m | ade from the | 250 assists | Maggie Lucas | |
| rity | v stripe. | | | | | | 200 assists | Dara Taylor (PSU) | |
| e n | eeds 16 makes from th | ne free throw | line to tie 7 | anisha Wrigh | t (439; 2002 | -05) for sixth | 100 assists | Ariel Edwards | |
| ce | all-time. | | | | | | 200 steals | Maggie Lucas | |
| as | has also moved up the | e career steal | ls list. With | one steal aga | inst Bucknel | on Nov. 20, | 450 1 1 | Dara Taylor (career) | |
| as | moved into a tie for 16 | th place with | Brianne O' | Rourke (196; | 2006-09) wit | h 196 career | 150 steals | Dara Taylor (PSU) | |
| fts. | | | | | | | 100 steals | Ariel Edwards | |
| e n | eeds four thefts to beco | me the 16th p | layer in pro | gram history v | vith 200 steal | S. | 75 blocks | Talia East | |
| e a | lso needs 19 steals to i | nove into a ti | e for 15th r | nove into a tie | e for 16th wit | h Sue Martin | 250.0 | Tori Waldner | |
| 5; | 1976-80). | | | | | | 350 3-pointers | Maggie Lucas | |
| | | | | | | | 50 3-pointers | Ariel Edwards | |
| - | REAK SNAPPED | | | | | | | | |
| | ady Lions had their 22 | | | | | | | Milestone Reached | |
| | ecticut on Nov. 17. At the | | | | | third-longest | Milestone | Player | Rea |
| ve | streak in NCAA Division | n I, behind Ba | ylor and Ter | nessee-Chat | tanooga. | | 100 points | Candice Agee | |
| | ss marked Penn State's | | | | | | 200 rebounds | Tori Waldner | |
| | 2 game home court win | | | | | | 2,000 points | Maggie Lucas | |
| | onally, Penn State had v | | | | | back to Dec. | 300 points | Dara Taylor (PSU) | |
| 20 | 10, which was tied for the | ne second-lor | ngest string | in program his | story. | | 100 steals | Dara Taylor (PSU) | |
| | | | | | | | 50 steals | Ariel Edwards | |
| | O IN THE SEASON OF | | | | | | 600 points | Ariel Edwards | |
| | ady Lions broke the Bry | | enter scorin | g record in th | e season-op | ening 117-77 | 500 points | Dara Taylor (career) | |
| ٥v | er St. Francis (Pa.) Nov | . 8. | | | | | 300 rebounds | Ariel Edwards | |
| эp | revious BJC record was | s 114 points b | by the Lady | Lions against | t Northwester | rn on Jan. 2, | 1,900 points | Maggie Lucas | |
|)0. | | | | | | | 300 rebounds | Talia East | |
| e 1' | 17 points are the fourth- | highest point | total in scho | ol history (118 | 3, three times | s). | 300 3-pointers | Maggie Lucas | |
| e 1 | 17 points scored are th | e most for a | Lady Lion | team since Pe | enn State ha | d 118 points | 200 points | Talia East | |
| ains | t Morgan State (Dec. 2 | 9, 1991). | | | | | | | |
| nn | State scored 62 points i | n the second | half, markin | g the first time | e since Jan. 2 | 2, 2000 that th | e Lady Lions have s | scored 60 or more points in a | a half. In tha |
| Us | cored 65 points in the fi | rst half again | st Northwes | tern. | | | | | |
| | N PRESEASON HONO | RS | | | | | | | |
| E | | | | | Discuss of the | X I I I | 41 1 | | |
| | r quard Maggie Lucas v | vas selected | as the Bio T | en Preseason | Player of the | e Year by both | the leadue s coach | es and media. | |
| nio | guard Maggie Lucas was a unanimous select | | | | | | | es and media. | |

- "WATCHING" LUCAS
 Senior guard Maggie Lucas is among the 25 players that have been named to the preseason WBCA's Wade Watch list for National Player of the Year.
- Additionally, Lucas is among the honorees on the John R. Wooden Award preseason Top 30 list and the Naismith Award Early Season List, which consists of 50 players.
- Lucas was a finalist for both the WBCA's Wade Trophy and the John R. Wooden Award as a junior.
- The Narberth, Pa. native is also among the 30 candidates for the Senior CLASS Award, which recognizes student-athletes that have notable achievements in four areas of excellence - community, classroom, character and competition.



RECORD BOOK CAREER 3-POINT FGS ATTEMPTED

Kelly Mazzante, 2001-04

Maggie Lucas, 2011-pres.

1.

2. 739

1.019

CADEED SCODING

| | CAREER SCORING | | | | | | | |
|-----|----------------|-----------------------------|--|--|--|--|--|--|
| 1. | 2,919 | Kelly Mazzante, 2001-04 | | | | | | |
| 2. | 2,253 | Susan Robinson, 1989-92 | | | | | | |
| 3. | 2,054 | Maggie Lucas, 2011-pres. | | | | | | |
| 4. | 2,044 | Tyra Grant, 2007-10 | | | | | | |
| 5. | 2,025 | Kahadeejah Herbert, 1982-85 | | | | | | |
| 6. | 1,995 | Tanisha Wright, 2002-05 | | | | | | |
| 7. | 1,897 | Suzie McConnell, 1985-88 | | | | | | |
| 8. | 1,786 | Alex Bentley, 2010-13 | | | | | | |
| 9. | 1,725 | Angie Potthoff, 1993-97 | | | | | | |
| 10. | 1,663 | Lisa Shepherd, 1998-01 | | | | | | |
| 11. | 1,619 | Andrea Garner, 1997-00 | | | | | | |
| 12. | 1,538 | Tanya Garner, 1988-91 | | | | | | |
| 13. | 1,514 | Vicki Link, 1984-87 | | | | | | |
| 14. | 1,466 | Jess Strom, 2002-05 | | | | | | |
| 15. | 1,463 | Katina Mack, 1992-96 | | | | | | |
| 16. | 1,428 | Jen Bednarek, 1977-80 | | | | | | |
| 17. | 1,328 | Maren Walseth, 1998-01 | | | | | | |
| 18. | 1,320 | Cheryl Ellison, 1980-83 | | | | | | |
| 19. | 1,295 | Kathy Phillips, 1989-92 | | | | | | |
| 20. | 1,294 | Helen Darling, 1997-00 | | | | | | |
| 21. | 1,288 | Carol Walderman, 1981-83 | | | | | | |
| 22. | 1,280 | Louise Leimkuhler, 1980-82 | | | | | | |
| 23. | 1,240 | Tina Nicholson, 1993-96 | | | | | | |
| 24. | 1,238 | Kam Gissendanner, 2006-08 | | | | | | |
| 25. | 1,233 | Amanda Brown, 2004-07 | | | | | | |
| 26. | 1,186 | Bethany Collins, 1985-88 | | | | | | |
| 27. | 1,162 | Lisa Faloon, 1984-87 | | | | | | |
| 28. | 1,142 | Jess Brungo, 2001-04 | | | | | | |
| 29. | 1,135 | Sue Martin, 1976-80 | | | | | | |
| 30. | 1,132 | Nikki Greene, 2010-13 | | | | | | |
| 31. | 1,106 | Missy Masley, 1992-95 | | | | | | |
| 32. | 1,084 | Brianne O'Rourke, 2005-09 | | | | | | |
| 33. | 1,061 | Nancy Kuhl, 1975-79 | | | | | | |
| 34. | 1,024 | Rashana Barnes, 1999-02 | | | | | | |
| 35. | 1,022 | Helen Holloway, 1991-94 | | | | | | |
| | | | | | | | | |
| | | R 3-POINT FIELD GOALS MADE | | | | | | |
| 1. | 357 | Kelly Mazzante, 2001-04 | | | | | | |
| 2. | 315 | Maggie Lucas, 2011-pres. | | | | | | |

| Ζ. | 139 | wayyie Lucas, 2011-pies. |
|-----|---------|-----------------------------|
| 3. | 583 | Lisa Shepherd, 1998-01 |
| 4. | 531 | Tyra Grant, 2007-10 |
| 5. | 525 | Jess Strom, 2002-05 |
| | | |
| | | CAREER BLOCKS |
| 1. | 268 | Kim Calhoun, 1993-96 |
| 2. | 215 | Nikki Greene, 2010-13 |
| 3. | 192 | Mary Donovan, 1977-81 |
| 4. | 189 | Rashana Barnes, 1999-02 |
| 5. | 185 | Andrea Garner, 1997-00 |
| 6. | 172 | Amanda Brown, 2004-07 |
| 7. | 140 | Tina Henry, 1990-93 |
| 8. | 94 | Jess Brungo, 2001-04 |
| 9. | 92 | Bethany Collins, 1985-88 |
| 10. | 89 | Kathy Phillips, 1989-92 |
| 11. | 87 | Reicina Russell, 2003-04 |
| | 87 | Vicki Link, 1984-87 |
| 13. | 81 | Kahadeejah Herbert, 1982-85 |
| 14. | 75 | Tyra Grant, 2007-10 |
| 15. | 70 | Talia East, 2011-pres. |
| 16. | 68 | Kelly Mazzante, 2001-04 |
| 17. | 67 | Janessa Wolff, 2008-10 |
| 18. | 66 | Tori Waldner, 2012-pres. |
| | 66 | Adrie DeVries, 1987-90 |
| 20. | 61 | Tanisha Wright, 2002-05 |
| | | |
| | CARE | ER FIELD GOALS ATTEMPTED |
| 1. | 2,430 | Kelly Mazzante, 2001-04 |
| 2. | 1,755 | Tyra Grant, 2007-10 |
| 3. | 1,685 | Alex Bentley, 2010-13 |
| 4. | 1,672 | Susan Robinson, 1989-92 |
| 5. | 1,667 | Tanisha Wright, 2002-05 |
| 6. | 1,534 | Maggie Lucas, 2011-pres. |
| 7. | 1,526 | Suzie McConnell, 1985-88 |
| 8. | 1,365 | Andrea Garner, 1997-00 |
| 9. | 1,347 | Kahadeejah Herbert, 1982-85 |
| 4.0 | 4 0 0 0 | L D L 1077.00 |

1. 512 Kahadeejah Herbert, 1982-85 2. 491 Tyra Grant, 2007-10 3. 487 Susan Robinson, 1989-92 4. 478 Helen Darling, 1997-00 5. 460 Kelly Mazzante, 2001-04 6. 439 Tanisha Wright, 2002-05 423 Maggie Lucas, 2011-pres. 7. 8. 387 Jess Strom, 2002-05 387 Lisa Shepherd, 1998-01 371 10. Suzie McConnell, 1985-88 **CAREER STEALS** 1. 507 Suzie McConnell, 1985-88 2. 325 Alex Bentley, 2010-13 3. 314 Helen Darling, 1997-00 4. 310 Jess Strom, 2002-05 5. 293 Tina Nicholson, 1993-96 289 6. Kelly Mazzante, 2001-04 7. 267 Tanisha Wright, 2002-05 8. 257 Nancy Kuhl, 1975-79 9. 247 Corinne Gulas, 1980-81 10. 224 Kahadeejah Herbert, 1982-85 11. 223 Tanya Garner, 1978-91 12. 217 Carol Walderman, 1981-83 13. 215 Sue Martin, 1976-80 14. 196 Maggie Lucas, 2011-pres. 196 Brianne O'Rourke, 2006-09 16. 187 Annie Troyan, 1981-83 17. 182 Dana Eikenberg, 1989-92 182 Vanessa Paynter, 1984-87

Susan Robinson, 1989-92

Angie Potthoff, 1993-97

CAREER FREE THROWS MADE

as of Dec. 15, 2013

19. 180

20. 174

230 3. Lisa Shepherd, 1998-01 191 Jess Strom, 2002-05 4. 5. 179 Tyra Grant, 2007-10

BIG TEN CAREER RECORDS

10. 1,329 Jen Bednarek, 1977-80

| | SCORING - CAREER | | THREE-POINT FIELD GOALS - CAREER | | | | | |
|-----|--------------------------------|------------|----------------------------------|------|-----------------------|------------|--|--|
| 1. | 2,919 Kelly Mazzante, PSU | 2001-04 | 1. | 357 | Kelly Mazzante, PSU | 2001-04 | | |
| 2. | 2,818 Jantel Lavender, OSU | 2008-11 | 2. | 315 | MAGGIE LUCAS, PSU | 2011-pres. | | |
| 3. | 2,578 Katie Smith, OSU | 1993-96 | 3. | 294 | Lindsay Bowen, MSU | 2003-06 | | |
| 4. | 2,405 MaChelle Joseph, PUR | 1989-92 | 4. | 270 | Caity Matter, OSU | 2001-05 | | |
| 5. | 2,312 Jolene Anderson, WIS | 2005-08 | 5. | 261 | Lindsey Meder, IOWA | 1999-02 | | |
| 6. | 2,307 Anucha Browne, NU | 1982-85 | | | | | | |
| 7. | 2,303 Jessica Davenport, OSU | 2004-07 | | | | | | |
| 8. | 2,285 Lindsay Whalen, MINN | 2001-04 | 3-1 | | FIELD GOAL PERCENTAG | | | |
| 9. | 2,251 Shereka Wright, PUR | 2001-04 | 1. | .428 | Brittany Johnson, OSU | 2008-11 | | |
| ••• | | | 2 | .426 | MAGGIE LUCAS, PSU | 2011-pres. | | |
| 10. | 2,182 Stephanie White, PUR | 1996-99 | 3. | .425 | Jodi Howell. PUR | 2006-10 | | |
| 11. | 2,160 Jenna Smith, ILL | 2007-10 | | | | | | |
| 12. | 2.097 Carol Ann Shudlick. MINN | 1991-94 | 4. | .411 | Caity Matter, OSU | 2001-05 | | |
| 13. | 2,089 Ashley Berggren, ILL | 1995-98 | 5. | .407 | Wendy Ausdemore, IOWA | 2006-09 | | |
| | , , , | | | | Kristi Smith, IOWA | 2006-09 | | |
| 14. | 2,054 Maggie Lucas, PSU | 2011-pres. | | | | 2000 00 | | |
| 15. | 2,044 Laura Coenen, MINN | 1982-85 | | | | | | |
| | 2,044 Tyra Grant, PSU | 2007-10 | | | | | | |

| | FREE | THROW PERCENTAGE - C | AREER |
|----|------|-----------------------|------------|
| 1. | .900 | Courtney Moses, PUR | 2011-pres. |
| 2. | .898 | MAGGIE LUCAS, PSU | 2011-pres. |
| 3. | .892 | Wendy Ausdemore, IOWA | 2006-09 |
| 4. | .890 | Jamie Printy, IOWA | 2010-13 |
| 5. | .881 | Cyndi Valentin, IND | 2003-06 |
| | | | |

| - | -P | | |
|---|----|---|----|
| | - | - | |
| | | | P. |
| | - | - | 6 |

Nine-Time Big Ten Champions + Two-Time Big Ten Tournament Champions + 2000 NCAA Final Four + 24 NCAA Tournament Appearances

NATIONAL POLLS

| No. | ASSOCIATED P Team (1st) | RESS (I Rec. | DEC. 16) Pts. | LW |
|-----|------------------------------------------------|-----------------|------------------|----|
| 1. | Connecticut (36) | 10-0 | 900 | 1 |
| 2. | Duke | 10-0 | 864 | 2 |
| 3. | Tennessee | 9-0 | 804 | 3 |
| 4. | Notre Dame | 9-0 | 778 | 4 |
| 5. | Kentucky | 11-0 | 764 | 5 |
| 6. | Stanford | 8-1 | 728 | 6 |
| 7. | Louisville | 10-1 | 674 | 7 |
| 8. | Maryland | 10-1 | 650 | 8 |
| 9. | Baylor | 8-1 | 630 | 9 |
| 10. | South Carolina | 9-0 | 530 | 10 |
| 11. | Colorado | 9-0 | 517 | 11 |
| 12. | LSU | 8-1 | 464 | 13 |
| 13. | Oklahoma State | 8-0 | 421 | 14 |
| 14. | North Carolina | 8-2 | 387 | 15 |
| 15. | Iowa State | 9-0 | 370 | 17 |
| 16. | Georgia | 10-0 | 342 | 16 |
| 17. | PENN STATE | 7-3 | 332 | 12 |
| 18. | Purdue | 7-2 | 267 | 18 |
| 19. | Nebraska | 8-2 | 245 | 19 |
| 20. | Oklahoma | 7-3 | 231 | 20 |
| 21. | California | 7-2 | 198 | 22 |
| 22. | lowa | 10-2 | 133 | 21 |
| 23. | Syracuse | 8-1 | 120 | 25 |
| 24. | Florida State | 8-1 | 97 | NR |
| 25. | Gonzaga | 8-2 | 73 | 23 |
| ~ | D · · · · · · · · · · · · · · · · · · · | | 0.04.54 | |

Others Receiving Votes: Texas A&M 51, Arizona State 50, Arkansas 29, Texas 15, San Diego 9, West Virginia 8, UTEP 7, Indiana 4, Georgia Tech 4, Middle Tennessee State 2, BYU 1, St. Joseph's 1.

USA TODAY COACHES' TOP 25 (DEC. 17)

| I | USA | TODAT COACHE | 3 IUF | ZJ (DEC. | 17) |
|---|-----|------------------|-------|----------|-----|
| | No. | Team (1st) | Rec. | Pts. | LW |
| | 1. | Connecticut (32) | 10-0 | 800 | 1 |
| | 2. | Duke | 10-0 | 763 | 2 |
| | 3. | Tennessee | 9-0 | 717 | 3 |
| | 4. | Notre Dame | 9-0 | 685 | 4t |
| | 5. | Stanford | 9-1 | 684 | 4t |
| | 6. | Kentucky | 11-0 | 662 | 6 |
| | 7. | Louisville | 10-1 | 610 | 7 |
| | 8. | Maryland | 10-1 | 577 | 8 |
| | 9. | Baylor | 8-1 | 520 | 9 |
| | 10. | South Carolina | 9-0 | 494 | 10 |
| | 11. | Iowa State | 9-0 | 461 | 11 |
| | 12. | LSU | 8-1 | 417 | 13 |
| | 13. | North Carolina | 9-2 | 392 | 14 |
| | 14. | Colorado | 9-0 | 374 | 15 |
| | 15. | Georgia | 10-0 | 315 | 17 |
| | 16. | Oklahoma State | 8-0 | 304 | 18 |
| | 17. | Nebraska | 8-2 | 301 | 16 |
| | 18. | PENN STATE | 7-3 | 290 | 12 |
| | 19. | Oklahoma | 7-3 | 244 | 19 |
| | 20. | California | 7-2 | 167 | 21 |
| | 21. | Purdue | 7-2 | 142 | 23 |
| | 22. | Gonzaga | 9-2 | 101 | 22 |
| | 23. | Florida State | 9-1 | 92 | 25 |
| | 24. | Texas A&M | 6-3 | 83 | 20 |
| | 25. | lowa | 10-2 | 61 | 24 |
| | | | | | |

Others Receiving Votes: Syracuse 52, Arizona State 14, UTEP 13, Arkansas 12, Vanderbilt 10, San Diego 10, Brigham Young 9, Bowling Green 7, Texas 6, Missouri 4, Georgia Tech 3, Florida 2, Dayton 2.

* Bold type indicates 2013-14 Penn State opponent

LADY LIONS ON TV

- The Lady Lions will make at least 14 appearances on national television this season.
- The Lady Lions will appear on CBS once, ESPN2 five times and the Big Ten Network eight times during the 2013-14 slate.
- The 14 regular-season national TV appearances are the most in program history.
- Penn State's first TV game of the season will air on the Big Ten Network when the Lady Lions host defending National Champion UConn on Sun., Nov. 17 at noon.
- The Lady Lions will have a game on CBS for the second time in three years when they host Minnesota on Jan. 26 at 1 p.m.
- Additionally, the Eighth Annual Pink Zone at Penn State will air on ESPN2 when the Lady Lions host Wisconsin on Sun., Feb. 16 at 1 p.m.

PRESEASON HONORS

- The Lady Lions are ranked in several preseason publications heading into the 2013-14 campaign.
- Penn State is 14th in the Lindy's preview, 16th by USA Today Sports, 18th by the Sporting News and 21st by Athlon Sports.
- Senior guard **Maggie Lucas** was selected to the All-America first team in the Lindy's, Athlon Sports and Sporting News publications (USA Today Sports did not have an All-America team).
- For the second-straight season, Lucas was among the players receiving votes for the five-player Associated Press Preseason All-America team.

FOUR McDONALD'S ALL-AMERICANS

- The Lady Lions tout four McDonald's High School All-Americans on their roster this season in Maggie Lucas, Dara Taylor, Candice Agee and Sierra Moore.
- Taylor played in the 2009 game, Lucas was in the 2010 contest and Agee and Moore were in the 2012 game.
- · Lucas won the Powerade Three-Point Shootout as part of the McDonald's All-America celebration in 2010.
- Prior to **Coquese Washington** taking over the reigns, the Lady Lions only had one McDonald's High School All-American in program history.

HOOPIN' FOR THE USA


- Head coach Coquese Washington and sophomore center Candice Agee spent their summers winning gold medals with USA Basketball.
- Washington was an assistant coach on the USA Basketball Women's World University Games Team, serving under head coach Sherri Coale of Oklahoma.
- The United States took home the gold medal at the World University Games, which took place in Kazan, Russia July 8-15.
- Agee claimed her second gold medal as a member of USA Basketball, earning it at the FIBA U19 World Championship. She previously won a gold medal at the U18 FIBA Americas in the summer of 2012.

THE NCAA TOURNEY RETURNS TO THE BJC

- Penn State has been selected as one of 16 universities to host the 2014 NCAA Women's Basketball Championship First and Second Round games.
- The First Round will take place on Sunday, March 23 at 12:30 and 3 p.m., while the Second Round game will be played on Tuesday, March 25 at 7 p.m.
- This will be Penn State's 15th time hosting the NCAA First and Second Rounds.
- Penn State last hosted the First and Second Rounds in 2011 when the Lady Lions, DePaul, Dayton and Navy competed in the Bryce Jordan Center.
- The Lady Lions have won nine of its last 10 home NCAA Tournament games, posting a 17-5 overall record.

2014 PINK ZONE AT PENN STATE

- The Eighth Annual Pink Zone at Penn State will be held Sunday, Feb. 16 in the Bryce Jordan Center at 1 p.m. when the Lady Lions take on Wisconsin.
- Last year, the Lady Lions donated a record \$260,000 to breast cancer causes.
- All totalled, the Lady Lions have donated more than \$825,300 for breast cancer research and awareness in the first seven years.
- This year's fundraising efforts will benefit the Mount Nittany Medical Center, Penn State Hershey Cancer Institute, Pennsylvania Breast Cancer Coalition, the Kay Yow Cancer Fund, J.C. Blair Memorial Hospital and Lewistown Hospital.
- For more information on the Pink Zone at Penn State, visit the official Pink Zone website at www.pennsylvaniapinkzone.org.





10

2013-14 SINGLE GAME HIGHS & LOWS

Team Superlatives

| Penn State High | Penn State Low | Category | Opponent High |
|------------------------------------|-----------------------------------|-----------------------|----------------------------------|
| 117, vs. St. Francis (Pa.) (11/8) | 52, vs. Connecticut (11/17) | Points/Game | 83, South Dakota State (12/11) |
| 62, vs. St. Francis (Pa.) (11/8) | 22, vs. Connecticut (11/17) | Points/Half | 55, South Dakota State (12/11) |
| 39, vs. St. Francis (Pa.) (11/8) | 18, vs. Connecticut (11/17) | Field Goals Made | 27, Notre Dame (12/4) |
| 73, vs. St. Francis (Pa.) (11/8) | 54, vs. Notre Dame (12/4) | Field Goal Attempts | 75, St. Francis (Pa.) (11/8) |
| .534, vs. St. Francis (Pa.) (11/8) | .300, vs. Connecticut (11/17) | FG Percentage | .439, Connecticut (11/17) |
| 8, vs. Fordham (11/10) | 1, Texas A&M (12/15) | 3-pt. FG Made | 10, St. Francis (Pa.) (11/8) |
| 21, vs. Connecticut (11/17) | 6, vs. Oregon State (11/29) | 3-pt. FG Attempts | 42, St. Francis (Pa.) (11/8) |
| .500, vs. Fordham (11/10) | .111, vs. Bucknell (11/20) | 3-pt. FG Percentage | .429, Illinois State (11/30) |
| 37, vs. St. Francis (Pa.) (11/8) | 10, vs. Connecticut (11/17) | Free Throws Made | 22, South Dakota State (12/11) |
| 43, vs. St. Francis (Pa.) (11/8) | 13, vs. Connecticut (11/17) | Free Throw Attempts | 33, South Dakota State (12/11) |
| .909, vs. Notre Dame (12/4) | .692, vs. Illinois State (11/30) | Free Throw Percentage | .864, Notre Dame (12/4) |
| 57, vs. St. Francis (Pa.) (11/8) | 36, vs. Notre Dame (12/4) | Rebounds | 53, South Dakota State (12/11) |
| 20, vs. Bucknell (11/20) | 8, at South Dakota State (12/11) | Assists | 17, twice (MR: Notre Dame, 12/4) |
| 19, vs. St. Francis (Pa.) (11/8) | 6, vs. Fordham (11/10) | Steals | 13, Connecticut (11/17) |
| 10, at South Dakota State (12/11) | 2, vs. Oregon State (11/29) | Blocked Shots | 8, Connecticut (11/17) |
| 27, vs. St. Francis (Pa.) (11/8) | 11, at South Dakota State (12/11) | Turnovers | 30, St. Francis (Pa.) (11/8) |
| 26, vs. Bucknell (11/20) | 18, vs. Oregon State (11/29) | Fouls | 32, St. Francis (Pa.) (11/8) |
| | | | |

Opponent Low

49, Bucknell (11/20) 25, Georgetown (12/8) 14, Bucknell (11/20) 55, Bucknell (11/20) .255, Bucknell (11/20) 4, twice (MR: Notre Dame, 12/4) 11, Notre Dame (12/4) .182, Bucknell (11/20) 12, Connecticut (11/17) 18, Fordham (11/10) .542, Illinois State (11/30) 32, Bucknell (11/20) 10, twice (MR: Texas A&M, 12/15) 6, twice (MR: Texas A&M, 12/15) 1, Illinois State (11/30) 14, South Dakota St. (12/11) 13, Connecticut (11/17)

Individual Superlatives

| | Penn State | Opponent |
|-------------------------------------|--------------------------------------------------------------|----------------------------|
| Points | 33, Maggie Lucas vs. St. Francis (Pa.) (11/8) | 29, Bria Hartley, Connec |
| Field Goals Made | 10, twice (MR: Maggie Lucas vs. Texas A&M, 12/15) | 10, Bria Hartley, Connec |
| Field Goal Attempts | 21, twice (MR: Maggie Lucas at South Dakota State, 12/11) | 22, Alexis Foley, Illinois |
| Field Goal Pct. (min. 5 made) | .833, Tori Waldner vs. Bucknell (11/20) | .833, Samiah Bethel, St. |
| 3-pt. Field Goals Made | 5, Maggie Lucas at Georgetown (12/8) | 6, twice (MR: Alexis Fole |
| 3-pt. Field Goal Attempts | 12, Maggie Lucas at Georgetown (12/8) | 13, Katie McCormick, Ge |
| 3-pt. Field Goal Pct. (min. 2 made) | .667, Maggie Lucas vs. Fordham (11/10) | 1.000, Bridget Murphy, S |
| Free Throws Made | 16, Maggie Lucas vs. St. Francis (Pa.) (11/8) | 8, Erin Rooney, Fordhan |
| Free Throw Attempts | 16, Maggie Lucas vs. St. Francis (Pa.) (11/8) | 11,twice (MR: Mariah Cla |
| Free Throw Percentage (min. 3 made) | 1.000, 19x (MR: Edwards/Lucas/Mitchell vs. Texas A&M, 12/15) | 1.000, 8x (MR: Walker/K |
| Rebounds | 11, 4x (MR: Tori Waldner vs. Texas A&M, 12/15) | 12, Audrey Dotson, Buck |
| Assists | 7, Dara Taylor vs. Bucknell (11/20) | 7, twice (MR: Curtyce Kr |
| Steals | 6, Dara Taylor vs. Bucknell (11/20) | 7, Andrea White, George |
| Blocked Shots | 4, twice (MR: Ariel Edwards at South Dakota State, 12/11) | 5, Breanna Stewart, Cor |
| Turnovers | 6, Talia East vs. Texas A&M (12/15) | 8, Erin Blaine, St. Franci |
| | | |

ecticut (11/17) ecticut (11/17) s State (11/30) St. Francis (Pa.) (11/8) oley, Illinois State, 11/30) Georgetown (12/8) St. Francis (Pa.) (11/8) am (11/10) Clarin, South Dakota St., 12/11) /Knox, Texas A&M, 12/15) ucknell (11/20) Knox, Texas A&M, 12/15) getown (12/8) onnecticut (11/17) cis (Pa.) (11/8)

MISCELLANEOUS STATS

| LEADING SCORER | |
|----------------|--|
| Maggie Lucas | |
| Ariel Edwards | |

8

2

LEADING REBOUNDER

| Alex Harris | 3 |
|---------------|---|
| Talia East | 3 |
| Tori Waldner | 3 |
| Candice Agee | 1 |
| Ariel Edwards | 1 |
| | |

LEADER IN ASSISTS

| Dara Taylor | 7 |
|---------------|---|
| Ariel Edwards | 2 |
| Tori Waldner | 1 |

LEADER IN STEALS

| Dara Taylor | 5 |
|---------------|---|
| Maggie Lucas | 4 |
| Ariel Edwards | 2 |
| Tori Waldner | 1 |

LEADER IN BLOCKS

| Talia East | 5 | |
|----------------|---|---|
| Tori Waldner | 5 | ! |
| Alex Harris | 4 | 1 |
| Candice Agee | 2 | 4 |
| Dara Taylor | 1 | |
| Peyton Whitted | 1 | - |
| Ariel Edwards | 1 | 4 |
| | | ļ |
| | | |

GAMES STARTED ·

| Ariel Edwards | 10 |
|---------------|----|
| Maggie Lucas | 10 |
| Dara Taylor | 10 |
| Tori Waldner | 10 |
| Talia East | 7 |
| Candice Agee | 3 |

| Penn State | 9 |
|--------------------------|----|
| Opponents | |
| Maggie Lucas | 7 |
| Ariel Edwards | |
| | |
| 30-POINT SCORING GAMES | |
| Penn State | 2 |
| Opponents | 0 |
| Maggie Lucas | 2 |
| TECHNICAL FOULS | |
| Penn State | 0 |
| Opponents | 0 |
| FOUR-POINT PLAYS | |
| Penn State | 0 |
| Opponents | 0 |
| THREE-POINT PLAYS | |
| Penn State | 19 |
| Opponents | 16 |
| Maggie Lucas | 6 |
| Dara Taylor | |
| Ariel Edwards | 4 |
| Candice Agee | 1 |
| Talia East | 1 |
| Alex Harris | 1 |
| Kaliyah Mitchell | |
| PSU'S FIRST SUBSTITUTION | |

20-POINT SCORING GAMES

BENCH POINTS Penn State 181 (18.1 ppg) **Opponents** 188 (18.8 ppg)

| JUMP BALLS CONTROLLED | |
|-----------------------|---|
| Penn State | 7 |
| Opponents | 3 |

| FIRST SCORE | |
|---------------|---|
| Penn State | 8 |
| Opponents | 2 |
| Dara Taylor | 3 |
| Maggie Lucas | 2 |
| Ariel Edwards | 2 |
| Tori Waldner | 1 |

RUNS OF 10-0 OR BETTER

| Penn State | 4 |
|------------------|---|
| Opponents | 2 |

LARGEST HALFTIME LEAD 30, vs. Bucknell (53-23) (11/20)

LARGEST HALFTIME DEFICIT 20, at South Dakota St. (55-35) (12/11)

LARGEST LEAD

44, Bucknell (11/20)

LARGEST DEFICIT 23, twice (MR: at at S. Dakota St., 12/11)

LARGEST DEFICIT OVERCOME TO WIN 9, vs. Oregon State (8:04 in 1st half)

(11/29)

St. Francis (Pa.)

Fordham

Bucknell

Connecticut

Oregon State

Illinois State

Notre Dame

Georgetown

Texas A&M

South Dakota St.

SPECIALITY STATS (PSU/OPP)

Paint

66/24

22/16

20/24

48/20

26/16

34/18

28/38

28/20

40/30

30/18

Off TO

31/21

17/13

6/19

25/4

18/20

17/18

17/13

19/19

22/12

19/16

2nd

19/8

13/9

15/5

25/4

11/10

12/7

12/20

13/14

10/21

6/6

LARGEST LEAD GIVEN UP IN LOSS 6, vs. Notre Dame (14:09 in 1st half) (12/4)

LARGEST WIN

43, vs. Bucknell (92-49) (11/20)

LARGEST DEFEAT

<u>19, vs. Connecticut (71-52) (11/17)</u>

MOST CONSECUTIVE POINTS

13, vs. Bucknell (15:02 to 11:59) (11/20)

MOST CONSECUTIVE POINTS BY OPP

12, vs. UConn (12:40 to 8:23) (11/17)

LONGEST WINNING STREAK 3, twice (MR: 11/20-11/30)

LONGEST LOSING STREAK 1, 3x (MR: 12/11)

CLUTCH FREE THROWS (FINAL 5 MIN. & OT)

| 4-4 | 1.000 |
|-------|---------------------------------------------------|
| 2-2 | 1.000 |
| 11-13 | .846 |
| 6-7 | .857 |
| 6-7 | .857 |
| 13-17 | .765 |
| 3-4 | .750 |
| 1-4 | .250 |
| 1-4 | .250 |
| | 2-2 11-13 6-7 6-7 13-17 3-4 1-4 |

NOTE: Totals may not add up to games played due to ties.

FastBr

24/12

11/4

5/10

16/2

6/2

8/2

8/10

14/2

24/4

8/6

Bench

37/30

16/15

12/18

45/15

12/25

25/0

9/21

9/18

8/23

8/23

14TH-RANKED RECRUITING CLASS JOINS LIONS

- · The Lady Lions welcome eight newcomers to the fold this season in freshmen Infiniti Alston, Jenny DeGraaf, Alex Harris, Kaliyah Mitchell, Keke Sevillian, Lindsey Spann and Peyton Whitted and as well as Duke transfer Sierra Moore.
- The recruiting class was ranked 14th by ESPN/HoopGurlz.
- Spann was the highest ranked player in the class as she was the 22nd-rated recruit by Collegiate Girls Basketball.
- Harris was also in the Top 50, ranking 49th by both Collegiate Girls Basketball and All-Star Girls Report.
- Moore will have to sit out the 2013-14 season due to NCAA Transfer Rules, while Spann will likely miss the 2013-14 campaign after tearing her right ACL during a summer practice.

FANTASTIC NON-CONFERENCE SLATE

 The Lady Lions have put together arguably one of the best non-conference schedules in Bryce Jordan Center history with previous National Champions Connecticut, Notre Dame and Texas A&M slated to visit Happy Valley this season.

Penn State's non-conference opponents have a combined 109 NCAA Tournament appearances, 20 Final Four appearances and 10 National Championships.

Δ

- Every PSU non-conference foe has made at least one NCAA Tournament appearance in their program history.
- Entering 2013-14, the Lady Lions are 33-11 all-time against their 2013 non-conference opponents for a 75% winning percentage.



Four + 24 NCAA Tournament Appearances NCAA Final Champions + 2000 Two-Time Big Ten Tournament Champions • Ter Big

Candice Agee

| oundidorigoo | <u> </u> |
|------------------|----------|
| Kaliyah Mitchell | 4 |
| Talia East | 3 |
| Keke Sevillian | 1 |
| Jenny DeGraaf | 1 |
| - | |

#5 TALIA EAST

CAREER HIGHS

| OAREER INGINO |
|-----------------------------------------------|
| Points 12 vs. Notre Dame (12/4/13) |
| Rebs15 at South Carolina (11/20/11) |
| Assists |
| last at Georgetown (12/8/13) |
| Steals2 (7x) last vs. Connecticut (11/17/13) |
| Blocks7 at South Carolina (11/20/11) |
| Minutes 29 (3x) last vs. Notre Dame (12/4/13) |
| FGM 4 (6x) |
| last at Georgetown (12/8/13) |
| FGA 10 vs. Fairleigh Dickinson (12/2/12) |
| FG% 1.000 (12x) |
| last at Nebraska (1-1) (3/3/13) |
| 3FGMn/a |
| 3FGA n/a |
| 3PT %n/a |
| FTM5 vs. Purdue (2/4/13) |
| FTA7 vs. Purdue (2/4/13) |
| FT % 1.000 (13x) |
| last at Georgetown (2-2) (12/8/13) |
| Career Double-Doublesn/a |
| Career 20-point gamesn/a |
| |

SEASON HIGHS

| OLAGON HIGHO | |
|----------------------------------------|--|
| Points 12 vs. Notre Dame (12/4/13) | |
| Rebs11 vs. Illinois State (11/30/13) | |
| Assists2 at Georgetown (12/8/13) | |
| | |
| Steals2 vs. Connecticut (11/17/13) | |
| Blocks4 vs. Connecticut (11/17/13) | |
| Minutes | |
| | |
| FGM4 (3x) last at Georgetown (12/8/13) | |
| FGA8 at Georgetown (12/8/13) | |
| FG%800 (4-5) vs. Notre Dame (12/4/13) | |
| 3FGMn/a | |
| 3FGA n/a | |
| 3PT%n/a | |
| FTM 4 vs. Notre Dame (12/4/13) | |
| FTA 4 vs. Notre Dame (12/4/13) | |
| FT%1.000 (6x) | |
| last at Georgetown (2-2) (12/8/13) | |
| Double-Doublesn/a | |
| 20-point gamesn/a | |
| | |

| | FERENCE CAREER HIGHS |
|----------------|-----------------------------------|
| Points | 9 vs. Purdue (2/4/13) |
| | |
| | 10 at Northwestern (2/12/12) |
| | 2 vs. Minnesota (2/26/12) |
| | 2 (3x) last at Indiana (2/7/13) |
| Blocks | 3 at Nebraska (1/15/12) |
| Minutes | |
| | |
| FGA | 7 vs. Indiana (2/2/12) |
| FG% 1.000 (| 11x) at Nebraska (1-1) (3/3/13) |
| 3FGM | n/a |
| 3FGA | n/a |
| 3PT% | n/a |
| FTM | 5 vs. Purdue (2/4/13) |
| FTA | 7 vs. Purdue (2/4/13) |
| FT% 1.000 | (3x) last at lowa (2-2) (2/14/13) |
| Double-Doubles | |
| | n/a |

#2 DARA TAYLOR

| CAREER HIGHS |
|---------------------------------------------------|
| Points |
| Rebs |
| Assists 11 at American (12/20/09) |
| 11 at Virginia (1/11/10) |
| Steals |
| Blocks1 (8x) last vs. Fordham (11/10/13) |
| Minutes |
| |
| FGM8 at South Dakota State (12/11/13) |
| FGA |
| FG%1.000 (3x) last vs. N.C. State (2-2) (2/6/11) |
| |
| 3FGM |
| |
| 3FGA6 at Virginia Tech (12/12/12) |
| 3PT %1.000 (8x) last vs. Cal Poly (1-1) (3/24/13) |
| FTM7 at Wake Forest (2/11/10) |
| FTA 10 at Wake Forest (2/11/10) |
| |
| FT % 1.000 (16x) |
| last vs. Texas A&M (2-2) (12/15/13) |
| Career Double-Doubles1 |
| Career 20-point gamesn/a |
| |
| SEASON HIGHS |

SEASON HIGHS

| | SEASON RIGRS |
|----------|------------------------------------------|
| | 19 at South Dakota State (12/11/13) |
| Rebs | 5 at Georgetown (12/8/13) |
| Assists | 7 vs. Bucknell (11/20/13) |
| Steals | 6 vs. Bucknell (11/20/13) |
| Blocks | 1 vs. Fordham (11/10/13) |
| | 1 vs. St. Francis (Pa.) (11/8/13) |
| | |
| | 8 at South Dakota State (12/11/13) |
| | |
| FG%5 | 71 (8-14) at South Dakota St. (Ì2/11/13) |
| | 2 vs. Fordham (11/10/13) |
| | |
| | 4 vs. Fordham (11/10/13) |
| 3PT% | 500 (1-2) vs. Notre Dame`(12/4/13) |
| | 50) (2-4) vs. Fordham (11/10/13) |
| | 6 at Georgetown (12/8/13) |
| | 6 vs. St. Francis (Pa.) (11/8/13) |
| FTA | 8 vs. St. Francis (Pa.) (11/8/13) |
| FT% | |
| | last vs. Texas A&M (2-2) (12/15/13) |
| Double-D | |
| | jamesn/a |
| | |

BIG TEN CONFERENCE CAREER HIGHS

| | N CONFERENCE CAREER HIGHS |
|--------------|-------------------------------------------|
| | |
| Rebs | |
| | 7 vs. Wisconsin (1/17/13) |
| Assists | 8 vs. Nebraska (1/13/13) |
| Steals | |
| | 1 vs. Minnesota (1/24/13) |
| | 1 vs. Nebraska (1/13/13) |
| Minutes | |
| | |
| | |
| FG% | 700 (7-10) at Michigan State (1/6/13) |
| 3FGM | |
| 3FGA | 4 at Michiğan State (1/6/13) |
| 3PT% | . 1.000 (4x) last at Iowa (1-1) (2/14/13) |
| | |
| | 2 vs. Purdue (2/4/13) |
| FTA | |
| |) (3x) last at Ohio State (1-1) (1/27/13) |
| | iblesn/a |
| | mesn/a |
| Lo point gui | 100-11/u |

#1 CANDICE AGEE

| CAREER HIGHS | | |
|--------------|-----------------------------------------|--|
| | | |
| | 9 vs. Fairleigh Dickinson (12/2/12) | |
| | 1 (5x) last vs. Oregon State (11/29/13) | |
| | | |
| Blocks | | |
| Minutes | | |
| FGM | | |
| FGA | | |
| FG% | 1.000 (1-1) at Ohio State (1/27/13) | |
| | 1.000 (1-1) at Miami (11/29/12) | |
| 3FGM | n/a | |
| 3FGA | n/a | |
| | n/a | |
| FTM | | |
| FTA | | |
| FT % | | |
| | last vs. Oregon State (2-2) (11/29/13) | |
| Career Do | puble-Doublesn/a | |
| Career 20- | -point gamesn/a | |
| | | |

SEASON HIGHS

| | OE/ CONTINUITO | | |
|---------------|-----------------------------------------|--|--|
| | | | |
| Rebs | | | |
| Assists1 (| 3x) last vs. Oregon State (11/29/13) | | |
| Steals | 1 vs. St. Francis (Pa.) (11/8/13) | | |
| Blocks2 | (3x) last vs. Illinois State (11/30/13) | | |
| Minutes | | | |
| FGM | | | |
| FGA | | | |
| FG% | 700 (7-10) vs. Bucknell (11/20/13) | | |
| 3FGM | | | |
| 3FGA | n/a | | |
| 3PT% | n/a | | |
| FTM | 3 vs. Texas A&M (12/15/13) | | |
| FTA | | | |
| | | | |
| la | st vs. Oregon State (2-2) (11/29/13) | | |
| Double-Doubl | e () () | | |
| 20-point game | esn/a | | |
| | | | |

BIG TEN CONFERENCE CAREER HIGHS

| Points | 8 vs. Illinois (2/20/13) |
|---------|-------------------------------------|
| Rebs | |
| Assists | n/a |
| Steals | n/a |
| Blocks | 3 vs. Illinois (2/20/13) |
| Minutes | |
| FGM | |
| FGA | |
| FG% | 1.000 (1-1) at Ohio State (1/27/13) |
| 3FGM | |
| 3FGA | n/a |
| 3PT% | n/a |
| FTM | 4 vs. Illinois (2/20/13) |
| FTA | 8 vs. Illinois (2/20/13) |
| FT% | |
| | |
| | esn/a |
| | esn/a |
| 1 | |

#10 KEKE SEVILLIAN

SEASON HIGHS

| SLASON HIGHS |
|--------------------------------------------------|
| Points8 vs. St. Francis (Pa.) (11/8/13) |
| Rebs |
| Assists1 (4x) last vs. Illinois State (11/30/13) |
| Steals |
| Blocksn/a |
| Minutes |
| FGM 2 vs. Illinois State (11/30/13) |
| |
| FGA6 vs. St. Francis (Pa.) (11/8/13) |
| FG% 1.000 (2-2) at Georgetown (10/8/13) |
| 3FGM1 (3x) last vs. Illinois State (11/30/13) |
| 3FGA |
| |
| 3PT%1.000 (1-1) vs. Illinois State (11/30/13) |
| FTM |
| FTA |
| FT% |
| last vs. Notre Dame (2-2) (12/4/13) |
| Double-Doublesn/a |
| 20-point gamesn/a |
| |

BIG TEN CONFERENCE CAREER HIGHS

| Pointsn/a |
|---------------------|
| Rebs |
| Assists |
| Stealsn/a |
| Blocksn/a |
| Minutesn/a |
| FGMn/a |
| FGAn/a |
| FG% n/a |
| 3FGMn/a |
| 3FGA |
| 3PT%n/a |
| FTM |
| FTAn/a |
| FT% |
| Double-Doublesn/a |
| 20-point gamesn/a |
| 20-point games 11/a |

#11 ALEX HARRIS

CAREER HIGHS

| Points8 vs. Bucknell (11/20/13) |
|-----------------------------------------------|
| Rebs11 vs. Illinois State (11/30/13) |
| 11 vs. Bucknell (11/20/13) |
| Assists 2 vs. Illinois State (11/30/13) |
| Steals1 (4x) last vs. Texas A&M (12/15/13) |
| Blocks |
| Minutes |
| FGM 3 vs. Bucknell (11/20/13) |
| FGA 5 vs. Oregon State (11/29/13) |
| FG%1.000 (2-2) at South Dakota St. (12/11/13) |
| 1.000 (3-3) vs. Bucknell (11/20/13) |
| 3FGMn/a |
| 3FGA n/a |
| 3PT%n/a |
| FTM |
| FTA5 vs. Bucknell (11/20/13) |
| FT%1.000 (3x) |
| last vs. Notre Dame (2-2) (12/4/13) |
| Double-Doublesn/a |
| 20-point gamesn/a |
| |

SEASON HIGHS

| Points |
|-----------------------------------------------|
| Rebs |
| 11 vs. Bucknell (11/20/13) |
| Assists 2 vs. Illinois State (11/30/13) |
| Steals1 (4x) last vs. Texas A&M (12/15/13) |
| Blocks |
| Minutes |
| FGM 3 vs. Bucknell (11/20/13) |
| FGA 5 vs. Oregon State (11/29/13) |
| FG%1.000 (2-2) at South Dakota St. (12/11/13) |
| 1.000 (3-3) vs. Bucknell (11/20/13) |
| 3FGMn/a |
| 3FGAn/a |
| 3PT%n/a |
| FTM |
| FTA |
| FT% |
| last vs. Notre Dame (2-2) (12/4/13) |
| Double-Doublesn/a |
| 20-point gamesn/a |
| |

BIG TEN CONFERENCE CAREER HIGHS

| Points | n/a |
|----------------|-----|
| Rebs. | n/a |
| Assists | n/a |
| Steals | n/a |
| Blocks | n/a |
| Minutes | n/a |
| FGM | n/a |
| FGA | |
| FG% | n/a |
| 3FGM | |
| 3FGA | |
| 3PT% | |
| FTM | |
| БТА | |
| FT% | |
| Double-Doubles | |
| 20-point games | |
| | |

#15 KALIYAH MITCHELL

CAREER HIGHS

| Points14 vs. Bucknell (11/20/13) |
|--------------------------------------------------|
| Rebs |
| Assists1 (5x) last vs. Illinois State (11/30/13) |
| Steals |
| Blocks1 vs. St. Francis (Pa.) (11/8/13) |
| Minutes |
| FGM5 vs. St. Francis (Pa.) (11/8/13) |
| FGA8 vs. St. Francis (Pa.) (11/8/13) |
| FG%1.000 (2-2) vs. Illinois State (11/30/13) |
| 3FGM 1 vs. Illinois State (11/30/13) |
| 3FGA 1 vs. Illinois State (11/30/13) |
| 3PT%1.000 (1-1) vs. Illinois State (11/30/13) |
| FTM |
| FTA7 vs. Bucknell (11/20/13) |
| FT% 1.000 (3x) |
| last vs. Texas A&M (4-4) (12/15/13) |
| Double-Doublesn/a |
| 20-point gamesn/a |

SEASON HIGHS

| Points | |
|-------------|-------------------------------------------|
| Rebs | |
| Assists | 1 (5x) last vs. Illinois State (11/30/13) |
| Steals | |
| Blocks | |
| Minutes | |
| FGM | |
| FGA | |
| FG% | 1.000 (2-2) vs. Illinois State (11/30/13) |
| | |
| 3FGA | |
| 3PT% | 1.000 (1-1) vs. Illinois State (11/30/13) |
| FTM | |
| FTA | |
| | |
| | last vs. Texas A&M (4-4) (12/15/13) |
| Double-Do | publesn/a |
| 20-point ga | amesn/a |
| . 0 | |

BIG TEN CONFERENCE CAREER HIGHS

| Points | n/a |
|----------------|-----|
| Rebs | n/a |
| Assists | n/a |
| Steals | n/a |
| Blocks | n/a |
| Minutes | n/a |
| FGM | n/a |
| FGA | n/a |
| FG% | n/a |
| 3FGM | n/a |
| 3FGA | n/a |
| 3PT% | n/a |
| FTM | n/a |
| FTA | n/a |
| FT% | n/a |
| Double-Doubles | |
| 20-point games | |
| 1 0 | |



#20 INFINITI ALSTON

CAREER HIGHS

| 0/11(2) | |
|----------------|---------------------------|
| Points | n/a |
| Rebs. | n/a |
| Assists | n/a |
| Steals | n/a |
| Blocks | n/a |
| Minutes | 4 vs. Bucknell (11/20/13) |
| FGM | n/a |
| FGA | 1 at Georgetown (12/8/13) |
| FG% | n/a |
| 3FGM | n/a |
| 3FGA | n/a |
| 3PT% | n/a |
| FTM | n/a |
| FTA | n/a |
| FT% | n/a |
| Double-Doubles | n/a |
| 20-point games | n/a |

SEASON HIGHS

| | n/a |
|----------------|---------------------------|
| Rebs. | n/a |
| Assists | n/a |
| Steals | n/a |
| Blocks | n/a |
| | 4 vs. Bucknell (11/20/13) |
| FGM | |
| FGA | 1 at Georgetown (12/8/13) |
| FG% | n/a |
| 3FGM | n/a |
| 3FGA | n/a |
| 3PT% | n/a |
| | n/a |
| FTA | n/a |
| FT% | n/a |
| | n/a |
| | |
| 20 point gamoo | |

BIG TEN CONFERENCE CAREER HIGHS

| Pointsn/a |
|-------------------|
| Rebs n/a |
| Assists n/a |
| Stealsn/a |
| Blocksn/a |
| Minutesn/a |
| FGMn/a |
| FGA n/a |
| FG% n/a |
| 3FGMn/a |
| 3FGA n/a |
| 3PT%n/a |
| FTM n/a |
| FTAn/a |
| FT%n/a |
| Double-Doublesn/a |
| 20-point gamesn/a |
| |

#23 ARIEL EDWARDS

| CAREER HIGHS |
|--------------|
|--------------|

| | of the little into the |
|------------|--------------------------------------------|
| | 24 at South Dakota State (12/11/13) |
| | |
| Rebs | |
| Assists | |
| Steals | 4 at South Dakota State (12/11/13) |
| Blocks | 4 at South Dakota State (12/11/13) |
| Minutes | |
| FGM | |
| FGA | |
| FG% | 1.000 (3x) last DePaul (1-1) (3/21/11) |
| 3FGM | 2 (3x) last at Michigan State (1/6/13) |
| 3FGA | |
| | |
| 3PT % | |
| | last vs. St. Francis (Pa.) (1-1) (11/8/13) |
| | |
| FTA | |
| | |
| | last vs. Texas A&M (4-4) (12/15/13) |
| | uble-Doubles1 |
| Career 20- | point games3 |
| | |

SEASON HIGHS

| OLAOON IIIOIIO | |
|------------------------|-----------------------------|
| Points24 at South | |
| Rebs 8 vs. | |
| Assists | 5 vs. Bucknell (11/20/13) |
| Steals 4 at South | Dakota State (12/11/13) |
| Blocks 4 at South | Dakota State (12/11/13) |
| Minutes 37 at South | Dakota State (12/11/13) |
| FGM9 at South | Dakota State (12/11/13) |
| 9 vs. S | St. Francis (Pa.) (11/8/13) |
| FGA13 v | s. Texas A&M (12/15/13) |
| 13 vs | s. Connecticut (11/17/13) |
| FG%818 (9-11) vs. S | t. Francis (Pa.) (11/8/13) |
| 3FGM 1 (3x) last v | s. Notre Dame (12/4/13) |
| 3FGA 3 vs | s. Connecticut (11/17/13) |
| 3PT% 1.000 (1-1) vs. S | t. Francis (Pa.) (11/8/13) |
| FTM 6 at South | Dakota State (12/11/13) |
| FTA 6 at South | |
| FT% | 1.000 (6x) |
| | xas A&M (4-4) (12/15/13) |
| Double-Doubles | n/a |
| 20-point games | 2 |
| | |

BIG TEN CONFERENCE CAREER HIGHS

| Points17 \ | /s. lowa (1/22/12) | |
|----------------------------------|--------------------|--|
| Rebs 11 v | /s. lowa (1/22/12) | |
| Assists4 at V | Visconsin (1/2/12) | |
| Steals 2 vs. Ne | braska (12/30/11) | |
| 2 vs. | | |
| Blocks2 vs. No | | |
| Minutes | | |
| FGM6 vs. No | | |
| 6 vs. V | Visconsin (2/9/12) | |
| FGA 11 vs. Nort | hwestern (1/3/13) | |
| FG% 1.000 (5x) last vs. Michiga | | |
| 3FGM2 vs. N | | |
| 2 at Michig | gan Štate (1/6/13) | |
| 3FGA 3 vs. V | Visconsin (2/9/12) | |
| 3PT%.1.000 (5x) last vs. Michiga | | |
| FTM9 v | | |
| FTA10 v | | |
| FT%1.000 (9x) last at Minneso | | |
| Double-Doubles | | |
| 20-point games | | |
| 1 0 | | |

#25 PEYTON WHITTED

CAREER HIGHS

| CARLER HIGHS | | |
|----------------------------------------------|--|--|
| Points 4 vs. St. Francis (Pa.) (11/8/13) | | |
| Rebs 4 vs. Bucknell (11/20/13) | | |
| Assists1 vs. Texas A&M (12/15/13) | | |
| 1 vs. Connecticut (11/17/13) | | |
| Steals 1 at South Dakota State (12/11/13) | | |
| 1 vs. Bucknell (11/20/13) | | |
| Blocks | | |
| Minutes | | |
| FGM2 vs. St. Francis (Pa.) (11/8/13) | | |
| FGA | | |
| last at South Dakota State (12/11/13) | | |
| FG%667 (2-3) vs. St. Francis (Pa.) (11/8/13) | | |
| 3FGMn/a | | |
| 3FGA | | |
| 3PT% | | |
| FTM 3 vs. Fordham (11/10/13) | | |
| FTA 4 vs. Fordham (11/10/13) | | |
| FT% 1.000 (2-2) at Georgetown (12/8/13) | | |
| Double-Doublesn/a | | |
| 20-point gamesn/a | | |
| | | |

SEASON HIGHS

| | 4 vs. St. Francis (Pa.) (11/8/13) |
|-------------------------------|--------------------------------------------|
| | |
| Assists | 1 vs. Texas A&M (12/15/13) |
| | 1 vs. Connecticut (11/17/13) |
| Steals | 1 at South Dakota State (12/11/13) |
| | 1 vs. Bucknell (11/20/13) |
| Blocks | 3 at South Dakota State (12/11/13) |
| Minutes | |
| FGM | |
| FGA | |
| | last at South Dakota State (12/11/13) |
| FG% | .667 (2-3) vs. St. Francis (Pa.) (11/8/13) |
| 3FGM | n/a |
| 3FGA | |
| 2070/ | |
| JF I 70 | n/a |
| | |
| FTM | |
| FTM FTA | |
| FTM FTA FT% | |
| FTM FTA FT% Double-D | |

BIG TEN CONFERENCE CAREER HIGHS

| Pointsn/a |
|-------------------|
| Rebs |
| Assists n/a |
| Stealsn/a |
| Blocksn/a |
| Minutes |
| FGMn/a |
| FGAn/a |
| FG% n/a |
| 3FGMn/a |
| 3FGAn/a |
| 3PT%n/a |
| FTMn/a |
| FTAn/a |
| FT%n/a |
| Double-Doublesn/a |
| 20-point gamesn/a |
| |

Penn State Lady Lion Basketball

Game #11: Alcorn State at #18/17 Penn State + Sun., Dec. 22, 2013

#33 MAGGIE LUCAS

| CAREER HIGHS | | |
|------------------------------------------------------------------------------------------------------------------------------------------------------------------------------------------------------------------------------------------------------------------------------------------------------------------------------------------------------------------------------------------------------------------------------------------------------------------------------------------------------------------------------------------------------------------------------------------------------------------------------------------------------------------------------------------------------------------------------------------------------------------------------------------------------------------------------------------------------------------------------------------------------------------------------------------------------------------------------------------------------------------------------------------------------------------------------------------------------------------------------------------------------------------------------------------------------------------------------------------------------------------------------------------------------------------------------------------------------------------------------------------------------------------------------------------------------------------------------------------------------------------------------------------------------------------------------------------------------------------------------------------------------------------------------------------------------------------------------------------------------------------------------------------------------------------------------------------------------------------------------------------------------------------------------------------------------------------------------------------------------------------------------------------------------------------------------------------------------------------------------------------------------------------------------------------------------------------------------------------------------------------------------------------------------------------------------------------------------------------------------------------------------------------------------------------------------------------------------------------------------------------------------------------------------------------------------------------------------------------------------------------------------------------------------------------------------------------------------------------------------------------------------------------------------------------------------------------------------------------------------------------------------------------------------------------------------------|--|--|
| Points | | |
| Rebs 10 vs. Ohio State (2/20/12) | | |
| Assists8 vs. Minnesota (2/26/12) | | |
| Steals6 vs. Georgetown (12/9/12) | | |
| Blocks // vs. South Dakota St. (12/16/12) | | |
| Minutes $40.(5x)$ last at LSU (3/26/13) | | |
| FGM 11 at Nebraska (3/3/13) | | |
| 11 vs. Georgetown (12/0/12) | | |
| Minutes 40 500 th Disk at LSU (3/26/13) FGM 11 at Nebraska (3/3/13) TGA 11 vs. Georgetown (12/9/12) FGA 24 at Minnesota (2/28/13) FG% 778 (7-9) at Virginia Tech (12/12/12) | | |
| FGA | | |
| PG % | | |
| 3FGM | | |
| 3FGA | | |
| | | |
| 3PT % 1.000 (3-3) vs. Michigan St. (2/10/13 | | |
| | | |
| FTM | | |
| FIA16 vs. St. Francis (Pa.) (11/8/13 | | |
| FT % 1.000 (60x last vs. Texas A&M (4-4) (12/15/13 | | |
| last vs. Texas A&M (4-4) (12/15/13) | | |
| Career Double-Doubles | | |
| Career 20-point games 54 | | |
| Career 30-point games6 | | |
| SEASON HIGHS | | |
| Points | | |
| $\begin{array}{c} 1 \text{ Only} \\ 1 \text{ Only} $ | | |
| Rebs8 vs. St. Francis (Pa.) (11/8/13) Assists5 vs. St. Francis (Pa.) (11/8/13) | | |
| Steals | | |
| 5 vo. St. Eronoio (Do.) (11/9/12) | | |
| 5 vs. St. Francis (Pa.) (11/8/13) Blocks1 vs. Notre Dame (12/4/13) | | |
| Minutes | | |
| FGM | | |
| | | |
| | | |
| FGA | | |
| | | |
| FG% | | |
| | | |

| SEASON HIGHS | | |
|----------------------------------|--------------------------------------|--|
| Points | | |
| Rebs | 8 vs. St. Francis (Pa.) (11/8/13) | |
| Assists | 5 vs. St. Francis (Pa.) (11/8/13) | |
| Steals5 vs. Connecticut (11/17/1 | | |
| | | |
| Blocks | 1 vs. Notre Damé (12/4/13) | |
| Minutes | | |
| | | |
| | | |
| | 21 at South Dakota State (12/11/13) | |
| | | |
| FG% | 500 (10-20) vs. Texas A&M (12/15/13) | |
| | | |
| | | |
| | | |
| | | |
| | | |
| FTA | | |
| FT% | | |
| / | last vs. Texas A&M (4-4) (12/15/13 | |
| | oubles | |
| | ames | |
| | ames | |
| oo point ge | | |

| | | (1/0/10 |
|--------------------|------------------------|---------|
| Minutes | 40 at Nebraska | (3/3/13 |
| 4 | 0 at Michigan State (1 | /29/12 |
| FGM | 11 at Nebraska (| (3/3/13 |
| | 24 at Minnesota (2 | |
| FG%769 | | |
| 3FGM | | |
| | 13 at Nebraska | |
| | 3 vs. Michigan State | |
| | vs. Michigan State (2 | |
| | 9 vs. Northwestern | |
| | 12 vs. Northwestern | |
| FT% 1.000 (20x) la | | |
| Double-Doubles | | |
| 20-point games | | |
| | | |
| point games | | 4 |

#41 JENNY DeGRAAF

| CAREER | HIGHS |
|--------|-------|
| | |

| Delinte | 0 Dueles all (44/00/40) |
|----------------|------------------------------------|
| | |
| Rebs | |
| | 2 vs. St. Francis (Pa.) (11/8/13) |
| Assists | |
| | 2 vs. St. Francis (Pa.) (11/8/13) |
| Steals | n/a |
| Blocks | n/a |
| Minutes | 11 vs. Bucknell (11/20/13) |
| FGM | |
| FGA | |
| FG% | .333 (1-3) vs. Bucknell (11/20/13) |
| 3FGM | n/a |
| 3FGA | |
| 3PT% | n/a |
| FTM | n/a |
| | n/a |
| | n/a |
| Double-Doubles | n/a |
| | n/a |
| | |

SEASON HIGHS

| Points | |
|-----------------|-----------------------------------|
| Rebs | |
| | 2 vs. St. Francis (Pa.) (11/8/13) |
| Assists | |
| | 2 vs. St. Francis (Pa.) (11/8/13) |
| | n/a |
| Blocks | n/a |
| Minutes | 11 vs. Bucknell (11/20/13) |
| FGM | |
| FGA | |
| FG% | 333 (1-3) vs. Bucknell (11/20/13) |
| 3FGM | n/a |
| 3FGA | |
| 3PT% | n/a |
| FTM | n/a |
| FTA | n/a |
| FT% | n/a |
| Double-Doubles | n/a |
| 20-point games. | n/a |
| | |

BIG TEN CONFERENCE CAREER HIGHS

| Points | |
|----------------|-----|
| Rebs | n/a |
| Assists | n/a |
| Steals | n/a |
| Blocks | n/a |
| Minutes | n/a |
| FGM | n/a |
| FGA | n/a |
| FG% | n/a |
| 3FGM | n/a |
| 3FGA | n/a |
| 3PT% | n/a |
| FTM | n/a |
| FTA | n/a |
| FT% | n/a |
| Double-Doubles | n/a |
| 20-point games | n/a |
| | |

#44 TORI WALDNER

CAREER HIGHS

| O/ III E EII III OIII O |
|---------------------------------------------|
| Points11 vs. Connecticut (11/17/13) |
| Rebs |
| ssists 5 vs. Illinois State (11/30/13) |
| steals3 vs. Michigan State (2/10/13) |
| Blocks5 vs. Minnesota (1/24/13) |
| linutes |
| GM5 vs. Bucknell (11/20/13) |
| GA 10 vs. Lafayette (11/18/12) |
| G% 1.000 (8x) |
| last vs. Michigan State (1-1) (3/9/13) |
| FGM1 vs. Connecticut (11/17/13) |
| FGA2 vs. Connecticut (11/17/13) |
| PT % |
| TM6 vs. Howard (11/11/12) |
| TA6 vs. Howard (11/11/12) |
| T % 1.000 (5x) |
| last at South Dakota State (2-2) (12/11/13) |
| areer Double-Doublesn/a |
| Career 20-point gamesn/a |

SEASON HIGHS

| Points11 vs. Connecticut (11/17/13 | |
|----------------------------------------------|----|
| Rebs 11 vs. Texas A&M (12/15/13 | 3) |
| Assists 5 vs. Illinois State (11/30/13 |) |
| Steals | 5) |
| Blocks |) |
| 3 at Georgetown (12/8/13 |) |
| Minutes | |
| FGM5 vs. Bucknell (11/20/13 | 5) |
| FGA 8 at South Dakota State (12/11/13 | 5) |
| FG% | 5) |
| 3FGM1 vs. Connecticut (11/17/13 | 5) |
| 3FGA2 vs. Connecticut (11/17/13 |) |
| 3PT% |) |
| FTM2 vs. Texas A&M (12/15/13 | 5) |
| 2 vs. Connecticut (11/17/13 | 5) |
| FTA5 vs. Texas A&M (12/15/13 | 5) |
| FT%1.000 (2-2) at South Dakota St. (12/11/13 | 5) |
| Double-Doublesn/ | а |
| 20-point gamesn/ | а |
| | |

BIG TEN CONFERENCE CAREER HIGHS

| BIGTENCO | JNFERENCE CAREER HIGHS |
|----------------|----------------------------------------|
| | 6 (3x) last at Minnesota (2/5/12) |
| Rebs | 8 vs. Illinois (2/20/13) |
| | |
| Steals | 3 vs. Michigan State (2/10/13) |
| Blocks | |
| Minutes | |
| | |
| | |
| FGA | |
| | |
| FG%1.000 | (6x) last vs. Purdue (1-1) (2/4/13) |
| 3FGM | n/a |
| 3FGA | |
| | n/a |
| FTM | 2 (3x) last vs. Illinois (2/20/13) |
| FTA | |
| | (3x) last vs. Illinois (2-2) (2/20/13) |
| Double-Doubles | sn/a |
| 20-point games | n/a |
| | |





COQUESE WASHINGTON

Head Coach 7th Season

PENN STATE LADY LION BASKETBALL

Coquese Washington was introduced as the fifth head coach of the Penn State women's basketball program on April 23, 2007. Washington is the first female African-American head coach in Penn State history.

The Lady Lions continued their return to the national spotlight in 2012-13 as they collected their second-straight Big Ten regular-season title and seventh overall with a 26-6 overall record and 14-2 mark in conference play. In each of Washington's first six years, Penn State has improved their Big Ten win total. The Lady Lions posted their third consecutive 25-win season, joining the 1993-94, 1994-95 and 1995-96 squads as the only teams in program history to accomplish the feat. Penn State also advanced to the second round of the NCAA Tournament with a win over Cal Poly. The Lady Lions were consistently ranked in the Top 10 for most of the season and finished eighth in the Associated Press Top 25 and 12th in the USA Today Sports Coaches' Poll

With another stellar campaign, the accolades continued to roll in for the Lady Lions. Washington was selected as

| Washington's | Coaching | Record vs. Oppo | nents |
|-----------------|----------|-------------------|-------|
| Arizona | 1-0 | Michigan | 9-3 |
| Army | | Michigan State | |
| Boston College | 0-1 | Middle Tennessee | 1-0 |
| Bucknell | 6-0 | Minnesota | 6-7 |
| Buffalo | 1-0 | Mississippi | 1-0 |
| Cal Poly | | Monmouth | 1-0 |
| CS-Northridge | 1-0 | Nebraska | 3-1 |
| Charlotte | | Nevada | 1-0 |
| Connecticut | 0-4 | NJIT | 2-0 |
| Coppin State | 1-0 | North Carolina | 1-0 |
| Dayton | 2-1 | Notre Dame | |
| Delaware | 1-1 | Northwestern | |
| DePaul | 0-1 | Oakland | 2-0 |
| Detroit | | Ohio State | |
| Drexel | | Old Dominion | 0-1 |
| Duke | 1-0 | Oregon State | 1-0 |
| Fair. Dickinson | | Pittsburgh | 2-1 |
| Fordham | | Prairie View A&M. | |
| Florida State | 0-1 | Purdue | 3-8 |
| Georgetown | 3-0 | Rider | 1-0 |
| Georgia Tech | 0-1 | St. Francis (Pa.) | |
| Hartford | 1-0 | South Carolina | 4-1 |
| Hofstra | 0-1 | South Dakota St | 1-1 |
| Holy Cross | | Stony Brook | |
| Howard | | Syracuse | 0-1 |
| Illinois | | Texas A&M | |
| Illinois State | 1-0 | UTEP | |
| Indiana | 5-4 | Texas Tech | |
| lowa | | Utah | |
| Iowa State | 1-0 | Virginia Tech | |
| Lafayette | 1-0 | Wagner | |
| LSU | | Washington State. | |
| Maine | | Wisconsin | |
| UMES | | UW-Green Bay | |
| Miami (Fla.) | 0-1 | Xavier | |

the Big Ten Coach of the Year by the media for the secondstraight season and became just the fifth mentor in Big Ten history to win back-to-back Coach of the Year accolades. She was also the WBCA Region 6 Coach of the Year and a finalist for WBCA National Coach of the Year for the secondstraight season. The awards also piled up for Penn State's dynamic backcourt of Maggie Lucas and Alex Bentley. Lucas was selected as the Big Ten Player of the Year, was a Wade Trophy Finalist and was an All-America choice by four outlets, including the WBCA (honorable mention), Associated Press (second team), USBWA (first team) and Full Court (second team). She is just the third Lady Lion in program history to win Big Ten Player of the Year honors, joining Helen Darling and Kelly Mazzante. Bentley earned her third-straight first team All-Big Ten award and honorable mention All-America bids from the WBCA and Associated Press. She was also selected as the 2013 recipient of the Frances Pomeroy Naismith Award, which is presented to the nation's outstanding female collegian 5-8 and under. Bentley is the third Lady Lion to win the honor, joining Darling and Suzie McConnell. Nikki Greene also capped a stellar career for the Lady Lions with third team All-Big Ten accolades. She also became the first player in school history to accumulate 1,000 points, 900 rebounds and 200 blocks.

Both Bentley and Greene heard their names called on WNBA Draft night. Bentley was selected with the 13th overall pick by the Atlanta Dream to become the highest draft pick for the Lady Lions since Tanisha Wright (12th) in 2005. Greene was the 26th overall selection by the Phoenix Mercury to give Penn State two draft picks for the first time since 2004 (Mazzante, Jess Brungo).

With five graduating seniors in 2012-13, Penn State was stout on the recruiting trail, bringing in a seven-member class that was ranked 14th by ESPN/HoopGurlz. The Lady Lions also added transfer Sierra Moore from Duke to complete the eight-player class. The addition of Moore gives the Lady Lions four McDonald's All-Americans on the roster heading into the 2013-14 campaign, joining Dara Taylor (2009), Lucas (2010) and Candice Agee (2012).

Washington returned the Lady Lions to Big Ten prominence in her fifth season as she guided Penn State to the Big Ten regular-season title with a 13-3 record in conference play. Additionally, the Lady Lions advanced to the NCAA Tournament Sweet Sixteen with wins over UTEP and LSU en route to a 26-7 overall record. The Lady Lions posted back-to-back 20-win seasons for the first time since 2002-03 and 2003-04. It was also the first Big Ten crown and Sweet Sixteen berth for the Lady Lions since 2003-04. The Lady Lions were ranked throughout the season and finished ninth in the ESPN/USA Today Coaches' Poll and 11th in the Associated Press Top 25.

For her efforts in rebuilding the Penn State program, Washington was honored as the Big Ten Coach of the Year and the WBCA Region 6 Coach of the Year, making her a finalist for WBCA National Coach of the Year. The accolades were not just limited to Washington; all five Lady Lion starters

THE WASHINGTON FILE

COACHING RESUME

2007-pres. - Head Coach, Penn State 2013 - Asst. Coach, USA Basketball World U. Games 2013-pres. - Vice President/President-Elect. WBCA 2012-pres. - Kay Yow Cancer Fund Board of Directors 2011-pres. - NCAA WBB Issues Committee 2010-13 - Treasurer, WBCA Executive Committee 2008-pres. - WBCA Board of Directors 2009-12 - USA Basketball Women's Jr. National Committee 2005-07 - Associate Head Coach, Notre Dame 1999-05 - Assistant Coach. Notre Dame

PLAYING EXPERIENCE

2002-03 - WNBA's Indiana Fever 2000-02 - WNBA's Houston Comets 1998-99 - WNBA's New York Liberty 1997-98 - ABL's Portland Power

- 1989-93 University of Notre Dame

EDUCATION

Notre Dame '92, B.A. History Notre Dame Law School '97, Juris Doctorate

AWARDS

- ✤ 2012, 2013 Big Ten Coach of the Year
- 2012, 2013 WBCA Region 6 Coach of the Year
- 2012, 2013 WBCA National Coach of the Year Finalist
- ••• 2011, 2013 BCA Female Coach of the Year
- ••• 2009 Greater Flint Hall of Fame Inductee
- 2008 WBCA "Rising Star" Award Winner

FAMILY

Husband: Raynell Brown Children: Quenton (8), Rhaiyna (4)

earned All-Big Ten recognition, including first team bids for Bentley and Lucas. Both Bentley and Lucas also garnered honorable mention All-America honors from the WBCA and Associated Press, respectively. Bentley became the 33rd player in school history to reach the 1,000-point plateau and just the 15th junior to reach the milestone. Lucas also joined the 1,000-point club in 2011-12, becoming just the third sophomore in program history to accomplish the feat.

On the recruiting trail, the Lady Lions' 2012 class earned a Top 20 class from Dan Olson's Collegiate Girls Basketball Report. The class included transfer Taylor, who sat out the 2011-12 season due to NCAA transfer rules, and McDonald's High School All-American Agee from California. Additionally, Agee earned a gold medal with the USA Basketball U18 National Team Trials at the 2012 FIBA Americas Championship in August.

Washington came to Happy Valley after eight seasons as an associate head coach and assistant coach under Muffet McGraw at Notre Dame, her alma mater. During Washington's eight years on the bench, Notre Dame amassed a 188-69 record with eight NCAA Tournament appearances, including four Sweet Sixteen runs and a National Championship in 2001.

Washington was a four-year starting point guard for Notre Dame under McGraw and was the team captain on Notre Dame's first-ever NCAA Tournament team. She was a twotime All-Midwestern Collegiate Conference (MCC) selection and led Notre Dame to three MCC Tournament titles.

The epitome of a student-athlete, Washington graduated from Notre Dame in 1992, a full year ahead of schedule, with a bachelor's degree in history. She went on to attain "Double Domer" status in 1997 after earning her Juris Doctorate from the Notre Dame Law School.

A native of Flint, Mich., Washington and her husband, Raynell Brown, have a son, Quenton (8), and a daughter, Rhaiyna (4). They reside in Port Matilda, Pa.



#1 Candice Agee So. * F/C * 6-6 * Victorville, Calif./Silverado

2013-14 Season Highlights:

 Made her first career start in the season-opener against St. Francis (Pa.) (11/8).

2013-14 Season Notes:

- Recorded six points, four rebounds and two blocks in the Junkanoo Jam title game win over Illinois State (11/30).
- Notched six points and five rebounds in 16 minutes against Oregon State (11/29).
- Registered a career-high 16 points to go along with six rebounds and two blocks versus Bucknell (11/20).
- Tallied two points, two rebounds and two blocks against top-ranked Connecticut (11/17).
- Had eight points to go along with seven rebounds in 15 minutes against Fordham (11/10).
- Was 3-for-5 from the field en route to seven points and three rebounds in the season-opening win over St. Francis (Pa.) (11/8).
- · Posted six points and eight rebounds in the exhibition win over Lock Haven (10/27).

| 25 | ANT REAL | 26.2 | 23 | 100 | | C. C. | 244 | 10 | 285 | 1 | 2 | 10 |
|----|------------------|-------|------|-----|-----|-------|-----|----|-----|---|---|-----|
| | 13-14 GAME | -BY-0 | GAM | E | | | | | | | | |
| | OPPONENT | Min. | FG | 3FG | FT | O-D-R | PF | Α | то | В | S | Pts |
| ; | ST. FRANCIS | 11 | 3-5 | 0-0 | 1-1 | 2-1-3 | 3 | 1 | 3 | 0 | 1 | 7 |
| | FORDHAM | 15 | 3-5 | 0-0 | 2-6 | 2-5-7 | 2 | 0 | 2 | 0 | 0 | 8 |
| | UCONN | 16 | 1-4 | 0-0 | 0-0 | 1-1-2 | 3 | 0 | 0 | 2 | 0 | 2 |
| | BUCKNELL | 21 | 7-10 | 0-0 | 2-2 | 5-1-6 | 2 | 1 | 1 | 2 | 0 | 16 |
| | vs. Oregon St. | 16 | 2-8 | 0-0 | 2-2 | 3-2-5 | 4 | 1 | 0 | 1 | 0 | 6 |
| ; | vs. Illinois St. | 16 | 2-3 | 0-0 | 2-5 | 0-4-4 | 3 | 0 | 3 | 2 | 0 | 6 |
| | NOTRE DAME | 6 | 0-2 | 0-0 | 0-0 | 0-0-0 | 0 | 0 | 0 | 0 | 1 | 0 |
| | at Georgetown | 14 | 0-4 | 0-0 | 2-4 | 2-1-3 | 4 | 0 | 1 | 1 | 0 | 2 |
| | at S. Dakota St. | .3 | 0-1 | 0-0 | 0-0 | 0-0-0 | 0 | 0 | 0 | 0 | 0 | 0 |
| I | TEXAS A&M | 13 | 0-4 | 0-0 | 3-4 | 2-1-3 | 4 | 0 | 2 | 0 | 0 | 3 |
| | ALCORN ST. | | | | | | | | | | | |
| | HARTFORD | | | | | | | | | | | |
| | at Iowa | | | | | | | | | | | |
| | at Illinois | | | | | | | | | | | |
| 1 | PURDUE | | | | | | | | | | | |
| | OHIO ST. | | | | | | | | | | | |
| | at Michigan St. | | | | | | | | | | | |
| | INDIANA | | | | | | | | | | | |
| | MINNESOTA | | | | | | | | | | | |
| | at Purdue | | | | | | | | | | | |
| | at Northwestern | 1 | | | | | | | | | | |
| | IOWA | | | | | | | | | | | |
| | at Ohio State | | | | | | | | | | | |
| | at Indiana | | | | | | | | | | | |
| | WISCONSIN | | | | | | | | | | | |
| | NORTHWESTE | RN | | | | | | | | | | |
| | at Nebraska | | | | | | | | | | | |

MICHIGAN

Sr. * G * 5-

#2 Dara Taylor Sr. * G * 5-8 * Wilmington, Del./Caravel Academy (Maryland)

2013-14 Season Highlights:

- Reached the 300 point milestone for her Lady Lion career (333) against Georgetown (12/8).
- Named to Junkanoo Jam All-Tournament team after averaging 11.0 points, 4.5 assists and 3.0 steals in two wins for the Lady Lions.

2013-14 Season Notes:

- Poured in a career-high 19 points on 8-of-14 shooting from the field and added five assists, two steals and two rebounds at South Dakota State (12/11).
- Scored 12 points and added six assists, five rebounds and a steal in the win over Georgetown (12/8).
- Posted 14 points, six assists, three rebounds and three steals against #4/5 Notre Dame (12/4).
- Registered 12 points with three assists and three steals in the Junkanoo Jam final against Illinois State (11/30).
- Recorded 10 points, six assists and three steals in the comeback win over Oregon State (11/29).
- Dished out seven assists and nabbed six steals against Bucknell (11/20).
- Tallied 12 points with two assists and two steals in the win over Fordham (11/10).
- Started the season in style with 14 points, six assists and three steals in the season opener against St. Francis (Pa.) (11/8).
- Dished six assists to go along with nine points, six rebounds and two steals in the exhibition win over Lock Haven (10/27).

13-14 GAME-BY-GAME FT O-D-R PF A TO B S Pts OPPONENT Min. FG 3FG ST. FRANCIS 22 4-8 0-1 6-8 0-1-1 2 6 3 1 3 14 FORDHAM 1 2 12 22 5-14 2-4 0-0 0-2-2 5 2 2 UCONN 35 3-10 1-4 0-0 1-2-3 4 5 0 4 7 BUCKNELL 2-9 0-2 25 0-1 0-1-1 1 7 Δ 0 6 4 vs. Oregon St. 29 4-10 0-0 2-2 0-1-1 3 6 5 0 3 10 4-9 0-3 vs. Illinois St. 31 4-7 0-1-1 3 3 4 0 3 12 NOTRE DAME 38 5-15 1-2 3-3 3-0-3 2 0 3 6 5 14 at Georgetown 33 3-8 0-1 6-6 1-4-5 0 6 5 0 1 12 at S. Dakota St. 37 8-14 0-2 1-1-2 3-4 2 5 1 0 2 19 TEXAS A&M 2 34 2-12 0-0 2-2 2-2-4 3 2 0 1 6 ALCORN ST. HARTFORD at Iowa at Illinois PURDUE OHIO ST. at Michigan St INDIANA MINNESOTA at Purdue at Northwestern IOWA at Ohio State at Indiana WISCONSIN NORTHWESTERN at Nebraska MICHIGAN





#5 Talia East Sr. * F/C * 6-3 * Philadelphia, Pa./Friends' Central School

2013-14 Highlights:

Ranks 15th in Penn State history in blocked shots (70).

2013-14 Season Notes:

- Went 4-for-8 from the field, scoring eight points while adding six rebounds, three blocks, a steal and an assist in the win over #20/24 Texas A&M (12/15).
- Posted 10 points, five rebounds, two assists and a steal in the road victory against Georgetown (12/8).
- Scored a career-high 12 points and hauled in eight rebounds, while adding a trio of blocks and a steal against #4/5 Notre Dame (12/4).
- Pulled in 11 rebounds to go along with four points and two blocks in versus Illinois State (11/30).
- Was 4-for-6 from the field en route to nine points and six rebounds against Oregon State (11/29).
- Made her second career start against Bucknell (11/20).
- Had a solid outing with eight points, 10 rebounds, four blocks and two steals against #1 Connecticut (11/17).
- Accounted for six points and two assists against Fordham (11/10).
- Pitched in eight points and eight rebounds off of the bench in the win over St. Francis (Pa.) (11/8).
 Was 3-for-4 from the field en route to seven points in 13 minutes in the exhibition win over Lock Haven (10/27).

| 13-14 GAME-BY-GAME | | | | | | | | | | | |
|--------------------|------|-----|-----|-----|--------|----|---|----|---|---|-----|
| OPPONENT | Min. | FG | 3FG | FT | O-D-R | PF | Α | то | В | S | Pts |
| ST. FRANCIS | 17 | 3-6 | 0-0 | 2-2 | 2-6-8 | 4 | 0 | 1 | 0 | 1 | 8 |
| FORDHAM | 17 | 2-3 | 0-0 | 2-2 | 2-0-2 | 2 | 2 | 1 | 0 | 0 | 6 |
| UCONN | 29 | 3-5 | 0-0 | 2-2 | 7-3-10 | 3 | 1 | 3 | 4 | 2 | 8 |
| BUCKNELL | 10 | 1-3 | 0-0 | 0-0 | 2-2-4 | 5 | 1 | 3 | 0 | 0 | 2 |
| vs. Oregon St. | 24 | 4-6 | 0-0 | 1-1 | 3-3-6 | 1 | 1 | 2 | 0 | 0 | 9 |
| vs. Illinois St. | 28 | 2-4 | 0-0 | 0-1 | 4-7-11 | 3 | 1 | 4 | 2 | 1 | 4 |
| NOTRE DAME | 29 | 4-5 | 0-0 | 4-4 | 3-5-8 | 4 | 0 | 4 | 3 | 1 | 12 |
| at Georgetown | 19 | 4-8 | 0-0 | 2-2 | 2-3-5 | 4 | 2 | 1 | 0 | 1 | 10 |
| at S. Dakota St | . 12 | 0-4 | 0-0 | 0-0 | 1-6-7 | 1 | 1 | 3 | 1 | 0 | 0 |
| TEXAS A&M | 24 | 4-8 | 0-0 | 0-0 | 2-4-6 | 4 | 1 | 6 | 3 | 1 | 8 |
| AL CODU OT | | | | | | | | | | | |

ALCORN ST. HARTFORD

at Iowa at Illinois

PURDUE

OHIO ST. at Michigan St

INDIANĂ

MINNESOTA at Purdue

at Northwestern

IOWA at Ohio State

at Indiana

WISCONSIN NORTHWESTERN

at Nebraska

MICHIGAN



#10 Keke Sevillian

Fr. * G * 5-7 * Goodrich, Mich./Goodrich

- Went 2-for-2 from the free throw line for two points and grabbed a rebound against #4/5 Notre Dame (12/4).
- Tallied five points, one assist and one steal in the win over Illinois State (11/30) to claim the Junkanoo Jam title.
- Knocked down a three-pointer and made both of her free throw attempts en route to five points against Bucknell (11/20).
- · Had three points, two rebounds and an assist in the win over Fordham (11/10).
- Provided a defensive spark with four steals with eight points and three rebounds in her first career game against St. Francis (Pa.) (11/8).
- Had four points and two assists against Lock Haven (10/27).

| 40.44.04.05 | DV/ | | - | 1999 | ALC: N | 100 | 26.0 | 25.40 | 10.11 | | 100.24 | | |
|------------------|--------------------|--------|-----|------|--------|-----|------|-------|-------|---|--------|--|--|
| | 13-14 GAME-BY-GAME | | | | | | | | | | | | |
| OPPONENT | Min. | | 3FG | FT | O-D-R | PF | | TO | - | S | Pts | | |
| ST. FRANCIS | 18 | 2-6 | 0-2 | 4-4 | 0-3-3 | 3 | 1 | 4 | 0 | 4 | 8 | | |
| FORDHAM | 17 | 1-4 | 1-3 | 0-0 | 0-2-2 | 3 | 1 | 2 | 0 | 0 | 3 | | |
| UCONN | Did No | ot Pla | y | | | | | | | | | | |
| BUCKNELL | 9 | 1-3 | 1-3 | 2-2 | 0-1-1 | 1 | 1 | 0 | 0 | 0 | 5 | | |
| vs. Oregon St. | 0+ | 0-0 | 0-0 | 0-0 | 0-0-0 | 0 | 0 | 0 | 0 | 0 | 0 | | |
| vs. Illinois St. | 10 | 2-4 | 1-1 | 0-0 | 0-1-1 | 1 | 1 | 1 | 0 | 1 | 5 | | |
| NOTRE DAME | 4 | 0-0 | 0-0 | 2-2 | 0-1-1 | 0 | 0 | 0 | 0 | 0 | 2 | | |
| at Georgetown | 5 | 1-1 | 0-0 | 0-0 | 0-0-0 | 0 | 0 | 2 | 0 | 0 | 2 | | |
| at S. Dakota St. | 13 | 0-3 | 0-0 | 0-0 | 0-0-0 | 4 | 0 | 0 | 0 | 1 | 0 | | |
| TEXAS A&M | Did N | ot Pla | y | | | | | | | | | | |
| ALCORN ST. | | | | | | | | | | | | | |
| HARTFORD | | | | | | | | | | | | | |
| at Iowa | | | | | | | | | | | | | |
| at Illinois | | | | | | | | | | | | | |
| PURDUE | | | | | | | | | | | | | |
| OHIO ST. | | | | | | | | | | | | | |
| at Michigan St. | | | | | | | | | | | | | |
| INDIANĂ | | | | | | | | | | | | | |
| MINNESOTA | | | | | | | | | | | | | |
| at Purdue | | | | | | | | | | | | | |
| at Northwestern | 1 | | | | | | | | | | | | |
| IOWA | | | | | | | | | | | | | |
| at Ohio State | | | | | | | | | | | | | |
| at Indiana | | | | | | | | | | | | | |
| WISCONSIN | | | | | | | | | | | | | |
| NORTHWESTE | RN | | | | | | | | | | | | |
| at Nebraska | | | | | | | | | | | | | |
| MICHIGAN | | | | | | | | | | | | | |
| | | | | | | | | | | | | | |
| | | | | | | | | | | | | | |



#11 Alex Harris Fr. * F * 6-3 * Lorain, Ohio/Lorain

#12 Lindsey Spann

Fr. * G * 5-6 * Laurel, Md./Good Counsel

2013-14 Season Notes:

- Scored five points on a perfect 2-for-2 shooting performance from the field and grabbed three rebounds at South Dakota State (12/11).
- Hauled in five rebounds, while adding a blocked shot and two made free throws against #4/5 Notre Dame (12/4).
- Tallied six points, a game-high 11 rebounds and two blocked shots in the win over Illinois State (11/30) to win the Junkanoo Jam.
- Was a perfect 3-for-3 from the field and finished with eight points, 11 rebounds and two blocks in the win over Bucknell (11/20).
- Grabbed six rebounds and blocked a shot in the win over Fordham (11/10).
- Snagged 10 rebounds to go along with six points and three blocked shots in her first collegiate game against St. Francis (Pa.) (11/8).
- Pulled in seven rebounds and blocked two shots in the exhibition game against Lock Haven (10/27).

| all a second | 26.2 | 28 | 200 | | ALL POR | 20 | 10 | 235 | i. | | Na | | |
|---------------------------|------|-----|-----|-----|---------|----|----|-----|----|---|-----|--|--|
| 13-14 GAME-BY-GAME | | | | | | | | | | | | | |
| OPPONENT | Min. | | 3FG | FT | O-D-R | PF | А | то | В | S | Pts | | |
| ST. FRANCIS | 17 | 2-4 | 0-0 | 2-4 | 5-5-10 | 4 | 0 | 3 | 3 | 1 | 6 | | |
| FORDHAM | 22 | 0-2 | 0-0 | 0-0 | 0-6-6 | 1 | 1 | 2 | 1 | 1 | 0 | | |
| UCONN | 8 | 0-2 | 0-0 | 2-2 | 2-0-2 | 1 | 0 | 1 | 0 | 0 | 2 | | |
| BUCKNELL | 20 | 3-3 | 0-0 | | 3-8-11 | 3 | 0 | 1 | 2 | 0 | 8 | | |
| vs. Oregon St. | | 1-5 | 0-0 | 0-4 | 2-4-6 | 1 | 0 | 2 | 0 | 1 | 2 | | |
| vs. Illinois St. | | 2-4 | 0-0 | 2-2 | 5-6-11 | 3 | 2 | 1 | 2 | 0 | 6 | | |
| NOTRE DAME | | 0-2 | 0-0 | 2-2 | 1-4-5 | 2 | 0 | 3 | 1 | 0 | 2 | | |
| at Georgetown | | 0-1 | 0-0 | | 1-2-3 | 1 | 0 | 0 | 0 | 0 | 1 | | |
| at S. Dakota St. | | 2-2 | 0-0 | 1-2 | 0-3-3 | 2 | 0 | 0 | 0 | 0 | 5 | | |
| TEXAS A&M | 7 | 0-0 | 0-0 | 0-0 | 0-1-1 | 1 | 0 | 1 | 0 | 1 | 0 | | |
| ALCORN ST. | | | | | | | | | | | | | |
| HARTFORD | | | | | | | | | | | | | |
| at Iowa | | | | | | | | | | | | | |
| at Illinois | | | | | | | | | | | | | |
| PURDUE | | | | | | | | | | | | | |
| OHIO ST. | | | | | | | | | | | | | |
| at Michigan St. | | | | | | | | | | | | | |
| INDIANA | | | | | | | | | | | | | |
| MINNESOTA | | | | | | | | | | | | | |
| at Purdue | | | | | | | | | | | | | |
| at Northwestern | 1 | | | | | | | | | | | | |
| IOWA | | | | | | | | | | | | | |
| at Ohio State | | | | | | | | | | | | | |
| at Indiana | | | | | | | | | | | | | |
| WISCONSIN | | | | | | | | | | | | | |
| NORTHWESTE at Nebraska | | | | | | | | | | | | | |
| | | | | | | | | | | | | | |
| MICHIGAN | | | | | | | | | | | | | |



2013-14 Season Notes:

Will miss 2013-14 campaign after tearing her right ACL in a practice during the summer.





#15 Kaliyah Mitchell Fr. * G/F * 6-2 * Stone Mountain, Ga./Stephenson

2013-14 Season Notes:

- Scored five points to go along with five rebounds and a career-high three steals against #4/5 Notre Dame (12/4).
- Was perfect from the field (2-for-2) and finished with six points in the victory over Illinois State (11/30).
- Grabbed six rebounds to compliment four points and an assists against Oregon State (11/29).
- Tallied 14 points to go along with eight rebounds and a steal in the win over Bucknell (11/20).
- ٠ Accounted for four points and six rebounds, including five on the offensive glass, versus Fordham (11/10).
- Connected of five of her eight shots from the field on the way to 11 points with six rebounds and a ٠ steal in the win over St. Francis (Pa.) (11/8).
- Nearly posted a double-double with nine points and 10 rebounds in the exhibition win over Lock ٠ Haven (10/27).

| 2 | A CONTRACTOR OF A CONTRACT | 1000 | 2012 | | | CSUCH | 1.1 | 263 | 200 | 10.5 | 190 | 1.10 |
|-----|----------------------------|---------------|------|----------|-----|-------|-----|-----|-----|------|-----|------|
| | 13-14 GAME OPPONENT | -BY-(Min. | | E 3FG | FT | O-D-R | PF | А | то | в | s | Pts |
| ۱ ا | ST. FRANCIS | 17 | 5-8 | 0-0 | 1-2 | 1-5-6 | 1 | 1 | 1 | 1 | 1 | 11 |
| | FORDHAM | 21 | 1-4 | 0-0 | 2-4 | 5-1-6 | 0 | 1 | 1 | 0 | 0 | 4 |
| | UCONN | 9 | 0-1 | 0-1 | 2-2 | 0-3-3 | 2 | 0 | 1 | 0 | 0 | 2 |
| ; | BUCKNELL | 20 | 4-7 | 0-1 | 6-7 | 3-5-8 | 2 | 1 | 1 | 0 | 1 | 14 |
| | vs. Oregon St. | 17 | 0-6 | 0-0 | 4-4 | 3-3-6 | 3 | 1 | 3 | 0 | 0 | 4 |
| | vs. Illinois St. | 12 | 2-2 | 1-1 | 1-2 | 0-1-1 | 1 | 1 | 0 | 0 | 0 | 6 |
| | NOTRE DAME | 20 | 2-4 | 0-1 | 1-2 | 1-4-5 | 3 | 0 | 1 | 0 | 3 | 5 |
| , | at Georgetown | 16 | 1-2 | 0-1 | 0-0 | 0-3-3 | 1 | 0 | 1 | 0 | 1 | 2 |
| ' | at S. Dakota St. | .20 | 1-3 | 0-0 | 1-2 | 1-2-3 | 5 | 0 | 1 | 0 | 0 | 3 |
| | TEXAS A&M | 15 | 0-1 | 0-1 | 4-4 | 0-1-1 | 1 | 0 | 0 | 0 | 1 | 4 |
| 1 | ALCORN ST. | | | | | | | | | | | |
| | HARTFORD | | | | | | | | | | | |
| (| at Iowa | | | | | | | | | | | |
| | at Illinois | | | | | | | | | | | |
| | PURDUE | | | | | | | | | | | |
| | OHIO ST. | | | | | | | | | | | |
| | at Michigan St. | | | | | | | | | | | |
| | INDIANA | | | | | | | | | | | |
| | MINNESOTA | | | | | | | | | | | |
| | at Purdue | | | | | | | | | | | |
| | at Northwestern | ۱ | | | | | | | | | | |
| | IOWA | | | | | | | | | | | |
| | at Ohio State | | | | | | | | | | | |
| | at Indiana | | | | | | | | | | | |
| | WISCONSIN | | | | | | | | | | | |
| | NORTHWESTE | RN | | | | | | | | | | |
| | at Nebraska | | | | | | | | | | | |
| | MICHIGAN | | | | | | | | | | | |
| | | | | | | | | | | | | |



#20 Infiniti Alston Fr. * F/C * 6-6 * Baltimore, Md./Digital Harbor

- Saw her first action of her collegiate career, playing three minutes against Fordham (11/10).
- Had four points, three rebounds and two blocks in seven minutes against Lock Haven (10/27).

| ENTER STREET | 100 | 20 | 22.24 | | | COULT I | | 26 | 200 | 665 | 1.96 | 100 |
|------------------|-------|----|--------|-----|-----|---------|----|----|-----|-----|------|-----|
| 13-14 GAME | . – . | | | | | | | | | | | |
| OPPONENT | | | | 3FG | FT | O-D-R | PF | Α | то | В | S | Pts |
| ST. FRANCIS | Did | No | ot Pla | ay | | | | | | | | |
| FORDHAM | 3 | | 0-0 | ••• | 0-0 | 0-0-0 | 1 | 0 | 1 | 0 | 0 | 0 |
| UCONN | | No | ot Pla | , | | | | | | | | |
| BUCKNELL | 4 | | 0-0 | | 0-0 | 0-0-0 | 0 | 0 | 1 | 0 | 0 | 0 |
| vs. Oregon St. | | No | ot Pla | ay | | | | | | | | |
| vs. Illinois St. | | | ot Pla | | | | | | | | | |
| NOTRE DAME | Did | No | ot Pla | ay | | | | | | | | |
| at Georgetown | | | 0-1 | | 0-0 | 0-0-0 | 2 | 0 | 0 | 0 | 0 | 0 |
| at S. Dakota St | . Did | No | ot Pla | ay | | | | | | | | |
| TEXAS A&M | Did | No | ot Pla | iy | | | | | | | | |
| ALCORN ST. | | | | | | | | | | | | |
| HARTFORD | | | | | | | | | | | | |
| at Iowa | | | | | | | | | | | | |
| at Illinois | | | | | | | | | | | | |
| PURDUE | | | | | | | | | | | | |
| OHIO ST. | | | | | | | | | | | | |
| at Michigan St. | | | | | | | | | | | | |
| INDIANA | | | | | | | | | | | | |
| MINNESOTA | | | | | | | | | | | | |
| at Purdue | | | | | | | | | | | | |
| at Northwesterr | 1 | | | | | | | | | | | |
| IOWA | | | | | | | | | | | | |
| at Ohio State | | | | | | | | | | | | |
| at Indiana | | | | | | | | | | | | |
| WISCONSIN | | | | | | | | | | | | |
| NORTHWESTE | RN | | | | | | | | | | | |
| at Nebraska | | | | | | | | | | | | |
| MICHIGAN | | | | | | | | | | | | |
| | | | | | | | | | | | | |





#23 Ariel Edwards Sr. * G/F * 6-3 * Elmont, N.Y./Christ the King

2013-14 Season Notes:

- Posted 14 points, shooting a perfect 4-for-4 from the free throw line and totaled five boards and four assists in the victory over #20/24 Texas A&M (12/15).
- Matched a career-high with 24 points and set personal bests in blocks (4) and steals (4), while grabbing seven boards and dishing out two assists at South Dakota State (12/11).
- Reached double digits in scoring for the sixth time in eight games with 12 points and completed her performance with six rebounds, four assists and a steal in the win at Georgetown (12/8).
- Led the team with in scoring with 18 points on 7-of-12 shooting and chipped in three boards, two steals, an assist and a block against #4/5 Notre Dame (12/4).
- Nearly earned a double-double with 10 points and eight rebounds against Oregon State (11/29) in the Bahamas.
- Had 14 points to compliment seven rebounds and a career-high five assists in 21 minutes against Bucknell (11/20).
- Was 7-for-12 from the field en route to 17 points with four rebounds, four assists and two steals in the win over Fordham (11/10).
- Matched her uniform number with 23 points on 9-of-11 shooting from the field and added three steals and two assists in the season opener against St. Francis (Pa.) (11/8).
- Drained 7-of-10 shots from the field and was a perfect 7-for-7 from the free throw line en route to a ٠ game-high 21 points in the exhibition win over Lock Haven (10/27).

| | 13-14 GAME | DV (| 2 A M | E | | 10000 | manor | | 10.10 | 10.11 | | 1000 |
|---|------------------|------|-------|----------|-----|-------|-------|---|-------|-------|---|------|
| | OPPONENT | Min. | | ⊆ 3FG | FT | O-D-R | PF | Α | то | в | s | Pts |
| ł | ST. FRANCIS | 29 | 9-11 | 1-1 | 4-4 | 0-3-3 | 1 | 2 | 3 | 1 | 3 | 23 |
| S | FORDHAM | 22 | 7-12 | 1-2 | 2-2 | 3-1-4 | 2 | 4 | 1 | 0 | 2 | 17 |
| 5 | UCONN | 30 | 1-13 | 0-3 | 0-0 | 0-2-2 | 4 | 2 | 2 | 0 | 0 | 2 |
| | BUCKNELL | 21 | 5-7 | 0-0 | 4-4 | 3-4-7 | 1 | 5 | 1 | 0 | 1 | 14 |
| 9 | vs. Oregon St. | 36 | 4-12 | 0-0 | 2-4 | 2-6-8 | 2 | 2 | 3 | 0 | 1 | 10 |
| | vs. Illinois St. | 25 | 3-9 | 0-0 | 0-0 | 0-2-2 | 1 | 1 | 1 | 0 | 1 | 6 |
| ł | NOTRE DAME | 36 | 7-12 | 1-4 | 3-3 | 0-3-3 | 2 | 1 | 1 | 1 | 2 | 18 |
| | at Georgetown | 30 | 3-3 | 0-2 | 6-9 | 4-2-6 | 2 | 4 | 2 | 0 | 1 | 12 |
| 5 | at S. Dakota St. | .37 | 9-12 | 0-1 | 6-6 | 1-6-7 | 1 | 2 | 1 | 4 | 4 | 24 |
| , | TEXAS A&M | 32 | 5-13 | 0-1 | 4-4 | 0-5-5 | 4 | 4 | 1 | 0 | 0 | 14 |
| | ALCORN ST. | | | | | | | | | | | |
| ۱ | HARTFORD | | | | | | | | | | | |
| | at Iowa | | | | | | | | | | | |
| t | at Illinois | | | | | | | | | | | |
| | PURDUE | | | | | | | | | | | |
| | OHIO ST. | | | | | | | | | | | |
| ۱ | at Michigan St. | | | | | | | | | | | |
| | INDIANA | | | | | | | | | | | |
|) | MINNESOTA | | | | | | | | | | | |
| | at Purdue | | | | | | | | | | | |
| 3 | at Northwestern | 1 | | | | | | | | | | |
| ^ | IOWA | | | | | | | | | | | |
| | at Ohio State | | | | | | | | | | | |
| | at Indiana | | | | | | | | | | | |
| | WISCONSIN | | | | | | | | | | | |
| | NORTHWESTE | RN | | | | | | | | | | |
| | at Nebraska | | | | | | | | | | | |
| | MICHIGAN | | | | | | | | | | | |



#25 Peyton Whitted

Fr. * G/F * 6-3 * Suwanee, Ga./North Gwinnett

- Swatted a career-high three shots, hauled in three rebounds and added a steal at South Dakota State (12/11).
- Went 2-for-2 from the free throw line for two points and grabbed a defensive rebound in the win over Georgetown (12/8).
- Scored two points on an offensive rebound and reverse layup against Illinois State (11/30).
- Had three points and three rebounds against Fordham (11/10).
- Chipped in four points and three rebounds in the win over St. Francis (Pa.) (11/8).
- Connected on 4-of-7 shots from the field en route to 11 points in exhibition action against Lock Haven (10/27).

| | | 5.7. | 1 | 2943 | CARLINE C | 10 C 1 | 20 | 200 | 105 | 18 | 1.1.2.2 |
|------------------------|--------------|--------|----------|------|-----------|--------|----|-----|-----|----|---------|
| 13-14 GAME OPPONENT | BY-0 Min. | | E 3FG | FT | O-D-R | PF | Α | то | в | s | Pts |
| ST. FRANCIS | 12 | 2-3 | 0-1 | 0-0 | 1-2-3 | 1 | 0 | 1 | 0 | 0 | 4 |
| FORDHAM | 10 | 0-2 | 0-1 | 3-4 | 2-1-3 | 3 | 0 | 0 | 1 | 0 | 3 |
| UCONN | 7 | 0-1 | 0-1 | 0-0 | 0-0-0 | 0 | 1 | 2 | 0 | 0 | 0 |
| BUCKNELL | 13 | 0-3 | 0-3 | 0-0 | 0-4-4 | 2 | 0 | 0 | 0 | 1 | 0 |
| vs. Oregon St. | Did N | ot Pla | y | | | | | | | | |
| vs. Illinois St. | 9 | 1-2 | 0-1 | 0-0 | 1-0-1 | 2 | 0 | 1 | 0 | 0 | 2 |
| NOTRE DAME | 4 | 0-0 | 0-0 | 0-0 | 0-0-0 | 1 | 0 | 1 | 0 | 0 | 0 |
| at Georgetown | 5 | 0-1 | 0-1 | 2-2 | 0-1-1 | 0 | 0 | 0 | 0 | 0 | 2 |
| at S. Dakota St. | . 11 | 0-3 | 0-1 | 0-0 | 1-2-3 | 3 | 0 | 0 | 3 | 1 | 0 |
| TEXAS A&M | 6 | 0-0 | 0-0 | 1-2 | 0-2-2 | 2 | 1 | 1 | 0 | 0 | 1 |
| ALCORN ST. | | | | | | | | | | | |
| HARTFORD | | | | | | | | | | | |
| at Iowa | | | | | | | | | | | |
| at Illinois | | | | | | | | | | | |
| PURDUE | | | | | | | | | | | |
| OHIO ST. | | | | | | | | | | | |
| at Michigan St. | | | | | | | | | | | |
| INDIANA | | | | | | | | | | | |
| MINNESOTA | | | | | | | | | | | |
| at Purdue | | | | | | | | | | | |
| at Northwestern | ۱ | | | | | | | | | | |
| IOWA | | | | | | | | | | | _ |
| at Ohio State | | | | | | | | | | | |
| at Indiana | | | | | | | | | | | _ |
| WISCONSIN | | | | | | | | | | | |
| NORTHWESTE | RN | | | | | | | | | | |
| at Nebraska | | | | | | | | | | | |
| MICHIGAN | | | | | | | | | | | |





#33 Maggie Lucas * G * 5-10 * Narberth, Pa./Germantown Academy

2013-14 Highlights:

- 2013 Big Ten Preseason Player of the Year.
- On the Wade Trophy, Wooden Award and Naismith Trophy Watch Lists.
- Named to Big Ten Weekly Honor Roll (Nov. 12).
- Named preseason All-America second team by the Associated Press and espnW.
- Is the fifth player in Penn State history to score 2,000 career points, joining Kelly Mazzante, Susan Robinson, Tyra Grant and Kahadeejah Herberth on the elite list.
- Is the 18th player in Big Ten history to reach the 2,000-point milestone.
- Third in school history and 14th in Big Ten history in scoring (2,054).
- Second in Big Ten and Penn State history in three-point field goals made (315).
- Just the second player in Big Ten history and 45th player in NCAA Division I history with 300 career three-pointers.
- Tied for 14th in program history with Brianne O'Rourke (2006-09) in steals (196).
- Has hit a three-pointer in 45 consecutive game, which is a school record.
- Tied the school record for free throw percentage (min. 15 att.) in a game with a 16-for-16 night at the charity stripe against St. Francis (Pa.) (11/8). Ties the mark set by Jess Strom (15-15; Minnesota, 1/30/05) and Brianne O'Rourke (15-15; Duke, 12/2/07). It is the most attempts in school history by someone with a perfect percentage from the free throw line.
- Named Junkanoo Jam MVP after averaging 21.0 points, 1.5 assists and 1.5 steals in two wins. ٠

- Led the Lady Lions in scoring with 26 points on 10-of-20 shooting from the field and a perfect 5-of-5 display from the free throw line and added four rebounds, two steals and an assist in the win over MICHIGAN #20/24 Texas A&M (12/15).
- Scored 20 points and grabbed two rebounds at South Dakota State (12/11).
- Scored a game-high 30 points, hauled in five rebounds, dished out four assists and had three steals in the road victory over Georgetown (12/8).
- Chipped in a game-high 25 points to go along with three assists in the win over Illinois State (11/30).
- Tallied 18 points, including 14 in the second half, with five steals against top-ranked UConn (11/17).
- Hit four three-pointers and finished with 23 points with five rebounds against Fordham (11/10).
- Connected on all 16 of her free throws en route to a game-high 33 points in the win over St. Francis (Pa.) (11/8). Also had eight rebounds, five assists and five steals in 31 minutes of action.
- Had 19 points, four assists and three steals in the exhibition win over Lock Haven (10/27).

| R. S. C. S. Mark | 1000 | (Sa. 2-) | 2322 | 200.00 | 02/21/2 | 12.5 | 203 | 2.00 | 16.5 | C 62 | 198 |
|------------------|--------------|----------|----------|--------|---------|------|-----|------|------|------|-----|
| 13-14 GAME | -BY- Min. | | E 3FG | FT | O-D-R | DE | • | то | в | s | Pts |
| ST. FRANCIS | 31 | 8-18 | 1-2 | 16-16 | 1-7-8 | 2 | 5 | 3 | 0 | 5 | 33 |
| FORDHAM | 29 | 7-14 | 4-6 | 5-5 | 1-4-5 | 2 | 1 | 1 | 0 | 1 | 23 |
| UCONN | 38 | 6-17 | | 2-3 | 0-0-0 | 2 | 1 | 4 | 0 | 5 | 18 |
| BUCKNELL | 25 | 6-17 | - | 4-4 | 1-3-4 | 1 | 1 | 2 | 0 | 1 | 17 |
| vs. Oregon St. | | 4-13 | | 7-7 | 0-5-5 | 0 | 0 | 5 | 0 | 1 | 17 |
| vs. Illinois St. | 29 | 7-15 | | 9-9 | 0-1-1 | 3 | 3 | 4 | 0 | 2 | 25 |
| NOTRE DAME | | 1-8 | 1-2 | 4-4 | 0-1-1 | 5 | 1 | 4 | 1 | 0 | 29 |
| at Georgetown | | | | | 1-4-5 | 2 | 4 | 4 | 0 | 3 | 30 |
| at S. Dakota St. | | 7-21 | 2-7 | 4-4 | 0-2-2 | 3 | 0 | 3 | 0 | 0 | 20 |
| TEXAS A&M | . 02 | 121 | 21 | | 022 | 0 | 0 | 0 | 0 | 0 | 20 |
| ALCORN ST. | | | | | | | | | | | |
| HARTFORD | | | | | | | | | | | |
| at Iowa | | | | | | | | | | | |
| at Illinois | | | | | | | | | | | |
| PURDUE | | | | | | | | | | | |
| OHIO ST. | | | | | | | | | | | |
| at Michigan St. | | | | | | | | | | | |
| INDIANA | | | | | | | | | | | |
| MINNESOTA | | | | | | | | | | | |
| at Purdue | | | | | | | | | | | |
| at Northwestern | า | | | | | | | | | | |
| IOWA | | | | | | | | | | | |
| at Ohio State | | | | | | | | | | | |
| at Indiana | | | | | | | | | | | |
| WISCONSIN | | | | | | | | | | | |
| NORTHWESTE | RN | | | | | | | | | | |
| at Nebraska | | | | | | | | | | | |
| MICLUCAN | | | | | | | | | | | |





#35 Sierra Moore RS-So. * G * 5-11 * Hanover, Pa./Delone Catholic (Duke)

2013-14 Season Notes:

• Will sit out the 2013-14 season due to NCAA transfer rules after transferring from Duke.

2012-13 Season (at Duke):

- Played in 25 games in her rookie campaign and averaged 2.5 points and 1.0 rebounds per game for the Blue Devils.
- Tallied 12 assists and 11 blocks in 2012-13 .. Shot 44.8% (26-58) from the field.
- Chipped in five points, two rebounds and an assists against Clemson (1/10).
- Notched four points and a rebound in her first career ACC game against Boston College (1/6).
- Had eight points and two assists versus Monmouth (12/30).
- Posted a 10-point, three-assist effort against Cal State-Bakersfield (12/21).
- Made all three of her shots from the field en route to six points with a block versus Xavier (11/25).
- Scored six points and had two rebounds in the win over Valparaiso (11/23).
- Tallied seven points and five rebounds against Iona (11/18).
- Accounted for six points, three rebounds and a pair of steals in her first collegiate game against Presbyterian (11/17).

High School:

٠

- Was the 21st-rated player by Blue Star Report, 26th by Peach State Hoops and 49th by ESPN HoopGurlz as a senior in high school.
- · Garnered Gatorade Player of the Year and Associated Press Class AA Player of the Year honors in the state of Pennsylvania as a high school senior year.
- Was a McDonald's High School All-American in 2011-12.
- Took home Parade Magazine All-America honors as a senior.
- Four-time Gettysburg Times All-Area Player of the Year.
- Was first team All-State in 2011 and 2010 and was a third team honoree in 2009.
- + Holds the York-Adams Interscholastic Athletic Association (YAIAA) scoring record with 2,595 points at Delone Catholic.
- Accounted for 1,031 rebounds, 432 assists, 360 steals and 150 blocks for the Squirettes.
- As a senior, averaged 24.7 points, 3.9 assists, 9.4 rebounds, 2.6 steals and 1.2 blocks to lead Delone Catholic to a 23-6 record and an appearance in the PIAA state quarterfinals.
- Was also a track standout, finishing in the Top 10 in the State Championships in the 200-meters (7th in 2009 and 2010) and 4x100 relay (4th in 2009).

Personal:

Tournament Appearances

- Full name is Sierra Grace Moore.
- Born January 23, 1994 in Ellicott City, Maryland.
- Parents are Edwin and Jillda Moore.
- Has one brother, Devon (16).
- Father, Edwin, played basketball at Millersville (Pa.) from 1984-87.
- Mother, Jillda, coached the Delone Catholic High School girls' basketball team from 2003-05.
- Aunt, Jodi, attended Penn State.





#41 Jenny DeGraaf Fr. * G/F * 6-1 * Springboro, Ohio/Springboro

2013-14 Season Notes:

- Scored her first collegiate points on a jumper from the corner against Bucknell (11/20).
- Also had two assists against the Bison.
- Pulled in two rebounds against Fordham (11/10).
- Had two rebounds against St. Francis (Pa.) (11/8).
- Scored four points and had two blocks in the exhibition game against Lock Haven (10/27).

| | 13-14 GAME | -BY- | GAN | IE | | | | | | | | |
|---|------------------|-------|---------|-----|-----|-------|---|---|----|---|---|---|
| | OPPONENT | | | | FT | O-D-R | | | то | _ | - | |
| t | ST. FRANCIS | - | | 0-1 | | 1-1-2 | | - | 0 | • | 0 | - |
| | FORDHAM | 9 | 0-1 | | 0-0 | 0-2-2 | 0 | 0 | 0 | 0 | 0 | 0 |
| | UCONN | Did N | lot Pla | ay | | | | | | | | |
| | DOOLUIEEE | 11 | | 0-2 | 0-0 | 0-1-1 | 2 | 2 | 1 | 0 | 0 | 2 |
| | vs. Oregon St. | | | | | | | | | | | |
| | vs. Illinois St. | | | 0-0 | 0-0 | 0-0-0 | 1 | 0 | 1 | 0 | 0 | 0 |
| | NOTRE DAME | | | , | | | | | | | | |
| | at Georgetown | | | | | | | | | | | |
| | at S. Dakota St | | | , | | | | | | | | |
| | TEXAS A&M | Did N | lot Pla | ay | | | | | | | | |
| | ALCORN ST. | | | | | | | | | | | |
| | HARTFORD | | | | | | | | | | | |
| | at Iowa | | | | | | | | | | | |
| | at Illinois | | | | | | | | | | | |
| | PURDUE | | | | | | | | | | | |
| | OHIO ST. | | | | | | | | | | | |
| | at Michigan St. | | | | | | | | | | | |
| | INDIANA | | | | | | | | | | | |
| | MINNESOTA | | | | | | | | | | | |
| | at Purdue | | | | | | | | | | | |
| | at Northwesterr | ו | | | | | | | | | | |
| | IOWA | | | | | | | | | | | |
| | at Ohio State | | | | | | | | | | | |
| | at Indiana | | | | | | | | | | | |
| | WISCONSIN | | | | | | | | | | | |
| | NORTHWESTE | RN | | | | | | | | | | |
| | at Nebraska | | | | | | | | | | | |
| | MICHIGAN | | | | | | | | | | | |



#44 Tori Waldner Jr. * F * 6-5 * Milton, Ga./Milton

2013-14 Highlights:

- Tied for 18th in program history with Adrie DeVries (1987-90) in blocked shots (66).
- Has an active streak of nine-straight games with at least one block.
- Reached the 200-rebound milestone for her career at South Dakota State (12/11).
- Made her first career start in the season-opener against St. Francis (Pa.) (11/8).

- Hauled in a career-high 11 boards, pacing the Lady Lions in rebounds for the third-straight game, and recorded four points, three blocks and a steal in the victory over #20/24 Texas A&M (12/15).
- Led the team in rebounding with nine boards and added eight points, two blocks and a steal at South Dakota State (12/11).
- Grabbed a then season-high 10 rebounds, leading the team in the category for the first time this season. Added four points, three blocks and an assist in the win over Georgetown (12/8).
- Tallied seven points, three rebounds, an assist, a block and a steal against Notre Dame (12/4).
- Dished out a career-high five assists against Illinois State (11/30).
- Was 5-for-7 from the field and finished with 10 points for her second career and second-straight double-digit scoring performance in the win over Bucknell (11/20).
- Had a career-high 11 points to go along with seven rebounds and two blocked shots in a personalbest 28 minutes against #1 Connecticut (11/17).
- Tallied two points, three rebounds and a block versus Fordham (11/10).
- Notched three points and three rebounds in the season-opening win over St. Francis (Pa.) (11/8).
- Had six points and six boards against Lock Haven in exhibition action (10/27).

| A CONTRACTOR OF THE | 1000 | 5. 7. | 1000 | 2943 | 1940/241 | 53 S | 20 | 200 | 165 | C 62 | 100 |
|------------------------|---------------|-------|----------|------|----------|----------------|----|-----|-----|------|-----|
| 13-14 GAME OPPONENT | -BY-(Min. | | E 3FG | FT | O-D-R | PF | • | то | в | s | Pts |
| | | 1-2 | •. • | | • | РГ 3 | | 3 | - | - | 3 |
| ST. FRANCIS | 18 | . – | 0-0 | 1-2 | 1-2-3 | - | 0 | - | 0 | 0 | - |
| FORDHAM | 13 | 1-6 | 0-0 | 0-0 | 1-2-3 | 0 | 0 | 0 | 1 | 0 | 2 |
| UCONN | 28 | 4-7 | 1-2 | 2-4 | 2-5-7 | 3 | 1 | 1 | 2 | 0 | 11 |
| BUCKNELL | 21 | 5-7 | 0-0 | 0-0 | 0-6-6 | 2 | 1 | 1 | 2 | 0 | 10 |
| vs. Oregon St. | 25 | 1-4 | 0-0 | 1-2 | 1-3-4 | 2 | 1 | 0 | 1 | 1 | 3 |
| vs. Illinois St. | 18 | 0-2 | 0-0 | 0-0 | 1-5-6 | 1 | 5 | 1 | 1 | 0 | 0 |
| NOTRE DAME | | 3-6 | 0-0 | 1-2 | 0-3-3 | 4 | 1 | 1 | 1 | 1 | 7 |
| at Georgetown | | 2-6 | 0-0 | 0-1 | 1-9-10 | 3 | 1 | 2 | 3 | 0 | 4 |
| at S. Dakota St. | | 3-8 | 0-0 | 2-2 | 2-7-9 | 3 | 0 | 2 | 2 | 1 | 8 |
| TEXAS A&M | 33 | 1-6 | 0-0 | 2-5 | 2-9-11 | 2 | 0 | 0 | 3 | 2 | 4 |
| ALCORN ST. | | | | | | | | | | | |
| HARTFORD | | | | | | | | | | | |
| at Iowa | | | | | | | | | | | |
| at Illinois | | | | | | | | | | | |
| PURDUE | | | | | | | | | | | |
| OHIO ST. | | | | | | | | | | | |
| at Michigan St. | | | | | | | | | | | |
| INDIANĂ | | | | | | | | | | | |
| MINNESOTA | | | | | | | | | | | |
| at Purdue | | | | | | | | | | | |
| at Northwesterr | า | | | | | | | | | | |
| IOWA | | | | | | | | | | | |
| at Ohio State | | | | | | | | | | | |
| at Indiana | | | | | | | | | | | |
| WISCONSIN | | | | | | | | | | | |
| NORTHWESTE | RN | | | | | | | | | | |
| at Nebraska | | | | | | | | | | | |
| MICHIGAN | | | | | | | | | | | |
| | | | | | | | | | | | |



#15/13 Penn State 102, Lock Haven 51 Exhibition Game * Oct. 27, 2013 * University Park, Pa.

| Lock Haven 51 • 0-0 Total 3-Ptr Rebounds ## Player FG-FGA FT-FTA Off Def Tot PF TP A TO 1 TO 1 T PF TP A T T T T T T T T T T T T T T T T T T C T C T C T C T C T C T C T C C C C C C C C <th c<="" th=""><th>0 1 34 0 0 29 0 0 37 1 0 19 0 0 26 0 0 37 1 0 19 0 0 26 0 0 3 0 0 4 0 0 2 0 0 15 0 0 14 0 0 4 1 1 2000 Readball Rebound 8</th></th> | <th>0 1 34 0 0 29 0 0 37 1 0 19 0 0 26 0 0 37 1 0 19 0 0 26 0 0 3 0 0 4 0 0 2 0 0 15 0 0 14 0 0 4 1 1 2000 Readball Rebound 8</th> | 0 1 34 0 0 29 0 0 37 1 0 19 0 0 26 0 0 37 1 0 19 0 0 26 0 0 3 0 0 4 0 0 2 0 0 15 0 0 14 0 0 4 1 1 2000 Readball Rebound 8 |
|------------------------------------------------------------------------------------------------------------------------------------------------------------------------------------------------------------------------------------------------------------------------------------------------------------------------------------------------------------------------------------------------------------------------------------------------------------------------------------------------------------------------------------------------------------------------------------------------------------------------------------------------------------------------------------------------------------------------------------------------------------------------------------------------------------------------------------------------------------------------------------------------------------------------------------------------------------------------------------------------------------------------------------------------------------------------------------------------------------------------------------------------------------------------------------------------------------------------------------------------------------------------------------------------------------------------------------------------------------------------------------------------------------------------------------------------------------------------------------------------------------------------------------------------------------------------------------------------------------------------------------------------------------------------------------------------------------------------------------------------------------------------------------------------------------------------------------------------------------------------------------------------------------------------------------------------------------------------------------------------------------------------------------------------------------------------------------------------------------------------|----------------------------------------------------------------------------------------------------------------------------------------------------------------------------------------------------------------------------------------------------------------------------------------------------------------------------------------------------------------------------------------------------------------------------------------------------------------------------------------------------------------------------------------------------------------------------------------------------------------------------------------------------------------------------------------------------------------------------------------------------------------------------------------------------------------------------------------------------------------------------------------------------------------------------------------------------------------------------------------------------------------------------------------------------------------------------------------------------------------------------------------------------------------------------------------------------------------------------------------------------------------------------------------------------------------------------------------------------------------------------------------------------------------------------------------------------------------------------------------------------------------------------------------------------------------------------------------------------------------------------------------------------------------------------------------------------------------------------------------------------------------------------------------------------------------------------------------------------------------------------------------------------------------------------------------------------------------------------------------------------------------------------------------------------------------------------------------------------------------------------------------------------------------------------------------------------------------------------------------------------------------------------------------------------------------------------------------------------------------------------------------------------------------------------------------------------------------------------------------------------------------------------------------------------------------------------------------------------------------------------------------------------------------------|------------------------------------------------------------------------------------------------------------------------------------------------------------------------------|
| $ \begin{array}{c c c c c c c c c c c c c c c c c c c $ | 0 1 34 0 0 34 0 0 37 1 0 19 0 0 26 0 0 3 0 0 4 0 0 2 0 0 14 0 0 4 1 1 200 Blk Stl Min 1 0 17 0 2 27 0 2 27 0 2 27 1 3 21 1 0 116 2 0 13 1 3 21 1 0 12 2 7 0 2 23 1 3 21 1 0 12 0 13 0 14 0 4 1 200 1 4 1 200 1 5 1 20 1 5 2 7 0 2 2 1 3 1 3 21 1 0 12 1 5 2 0 7 0 2 19 1 5 1 5 1 5 1 5 1 5 1 5 1 5 1 5 | |
| 21 MCDANIEL, Syvae * 1-2 0-0 1-2 5 2 7 3 3 1 0 24 MOYER, Marrysa * 5-14 2-4 5-10 1 6 7 3 3 1 0 24 MOYER, Marrysa * 5-14 2-4 5-10 1 6 7 3 3 1 0 0 1 2 7 0 4 32 GILDEA, Hannah * 1-6 0-1 0-1 0 0 0 1 0 0 0 1 0 0 0 1 0 0 0 1 0 0 0 1 0 0 0 1 0 0 0 1 0 0 0 0 1 0 0 0 0 0 0 1 1 0 0 0 1 0 0 0 1 0 0 0 0 0 0 0 0 1 0 0< | 0 0 29 0 0 37 1 0 19 0 0 26 0 0 3 0 0 4 0 0 22 0 0 15 0 0 14 0 0 24 0 15 0 0 4 1 1 200 1 1 200 1 1 200 Blk Stl Min 1 0 17 0 2 23 1 3 21 1 0 12 0 0 13 0 14 Babband 8 8 8 8 8 8 8 8 8 8 8 8 8 | |
| $\begin{array}{c c c c c c c c c c c c c c c c c c c $ | 1 0 19 0 0 26 0 0 3 0 0 4 0 0 2 0 0 15 0 0 15 0 0 13 0 0 4 1 1 2000 Bik Stil Min 1 0 12 0 2 23 1 0 17 0 2 23 1 0 17 0 2 23 1 0 12 0 0 13 0 1 16 2 0 17 0 2 15 0 0 17 0 2 15 0 7 15 0 7 15 0 <t< td=""></t<> | |
| $\begin{array}{c ccccccccccccccccccccccccccccccccccc$ | 0 0 266 0 0 3 0 0 4 0 0 2 0 0 15 0 0 14 0 0 15 0 0 14 0 0 4 1 1 200 Deadbail Rebail 8 Bik Stl Min 1 0 17 0 2 23 1 3 21 1 0 12 0 0 17 0 2 23 1 3 21 1 0 0 12 0 0 17 0 2 23 1 3 21 1 0 0 12 0 0 17 0 2 23 1 3 21 1 0 0 12 0 0 17 0 2 23 1 3 21 1 0 0 12 0 0 17 0 2 23 1 3 21 1 0 0 12 0 0 17 0 2 23 0 1 5 0 0 17 0 2 23 0 1 5 0 0 17 0 2 23 0 1 5 0 0 17 0 17 0 2 23 0 1 5 0 0 17 0 2 23 0 1 5 0 0 17 0 0 17 0 2 23 1 3 21 1 1 0 17 0 0 17 0 0 12 0 0 17 0 0 12 0 0 17 0 0 17 0 2 23 0 0 15 0 0 17 0 0 12 0 0 0 17 0 0 12 0 0 0 17 0 0 12 0 0 0 17 0 0 12 0 0 17 0 0 17 0 0 17 0 0 17 0 0 12 0 0 17 0 0 17 0 0 17 0 0 12 0 0 17 0 17 0 0 12 0 0 17 0 0 17 0 0 12 0 0 17 0 0 12 0 0 17 0 7 0 2 19 0 0 17 0 0 17 | |
| Dependence Symplemetry O-O O O O O O O O O O O O O O O O O O O O O O O O O O O O O O O O O O O O O O O O O O O O O O O O O O O O O O O O O O O O O O O O O O O O O O O O O O O O O O O O O O O O O O O O O O O O | 0 0 4 0 0 2 0 0 15 0 0 14 0 0 13 0 0 4 1 1 200 Deadball Blk Stl Min 1 0 17 0 2 23 1 3 21 1 0 12 0 0 13 2 15 2 0 7 0 2 19 | |
| $\begin{array}{c c c c c c c c c c c c c c c c c c c $ | 0 0 2 0 0 14 0 0 14 0 0 4 1 1 200 Bik Sti Min 1 0 17 8 Bik Sti Min 1 0 17 0 2 27 0 2 23 1 3 21 1 0 12 0 0 13 1 3 21 1 0 12 0 0 15 2 0 7 0 2 19 | |
| $ \begin{array}{c c c c c c c c c c c c c c c c c c c $ | 0 0 15 0 0 14 0 0 14 1 1 2000 Blk Stl Min 1 0 0 7 0 2 27 0 2 27 0 2 27 0 2 27 0 2 17 0 17 0 2 12 0 0 17 0 12 0 0 17 0 2 12 1 0 0 17 0 2 23 1 3 21 1 0 0 12 0 0 14 1 2 00 1 3 0 1 1 0 0 1 1 0 0 0 17 0 0 12 0 0 0 1 1 0 0 0 17 0 0 12 0 0 0 1 1 0 0 0 17 0 0 12 0 0 0 1 1 0 0 17 0 0 12 0 0 0 1 1 0 0 17 0 0 12 0 0 0 1 1 0 0 17 0 0 12 0 0 17 0 0 12 0 0 17 0 0 12 0 0 17 0 0 12 0 0 17 0 2 15 2 0 7 0 2 19 1 0 0 2 1 9 | |
| 10 MORSE, Sydney 0-2 0-0 0-2 0 0-2 1 1 1 0 0 0 1 1 1 0 0 0 1 1 1 0 0 0 1 1 1 0 0 0 0 1 1 1 0 0 0 0 0 0 0 0 0 0 0 0 0 0 0 0 0 0 0 0 0 0 0 0 0 0 0 0 0 0 0 0 0 0 0 0 0 0 0 0 0 0 0 0 0 0 0 0 0 0 0 0 0 0 0 0 0 0 0 0 0 0 0 0 0 0 0 0 0 0 0 | 0 0 13 0 0 4 1 1 200 Deschall Rebound 8 8 8 8 8 8 8 8 8 8 8 8 8 | |
| Image: Participant of the part of | 0 0 4 1 1 200 Deadball Rebuild Rebu | |
| $\begin{tabular}{ c c c c c c c c c c c c c c c c c c c$ | Bik Sti Min 1 0 17 0 2 27 0 2 27 0 2 27 0 2 23 1 3 21 1 0 12 0 0 13 0 1 16 2 0 17 2 0 17 0 12 12 0 12 12 0 1 16 2 0 17 0 2 15 0 0 19 | |
| FG % 1st Half: 7-27 25.9% 2nd half: 7-33 21.2% Game: 14-60 23.3% Game: 4-17 23.5% FG % 1st Half: 11-19 57.9% Znd half: 4-15 26.7% Game: 4-17 23.5% Penn State 102 • 0-0 Total 3-Ptr Rebounds FG-FGA FGA FGA FGA FGA FGA FGA FGA FGA FGA | Bik Sti Min 1 0 17 0 2 23 1 3 21 1 0 12 0 0 13 0 1 16 2 0 1 2 0 17 1 2 15 2 0 7 1 2 15 2 0 7 0 2 19 | |
| 3FG % Ist Half: 0.2 0.0% $2nd$ half: $4-15$ $22.5.\%$ FT % Ist Half: 11.19 57.9% $2nd$ half: $8-12$ 66.7% $Game:$ $4-17$ $22.5.\%$ Penn State 102 • 0-0 Total $3-Ptr$ Rebounds Rebounds 7.5% 7.5% 7.5% 11 Agee, Candice * $3-9$ $0-0$ $0-0$ 6 2 8 2 6 0 3.2 11 Agee, Candice * $3-9$ $0-0$ $0-0$ 6 2 8 2 6 0 3 6 2 9 6 1 3 6 2 2 6 0 3 2 6 0 3 2 6 0 3 2 6 0 3 2 6 0 3 2 6 0 3 2 6 0 3 2 6 0 3 6 2 2 2 1 1 1 | Rebound 8 Blk Stl Min 1 0 17 0 2 27 0 2 23 1 3 21 1 0 12 0 0 13 0 1 16 2 0 17 1 2 15 2 0 7 0 2 19 | |
| FT % 1st Half: 11-19 57.9% 2nd half: 8-12 66.7% Game: 19-31 61.3% Pens State 102 • 0-0 Total 3-Ptr Rebounds Rebounds F3 Player FG-FGA FG-FGA FT-FTA Off Def Tot PF TP A TO 10 Agee, Candice * 3-9 0-0 0-0 6 2 8 2 6 0 3 12 Taylor, Dara * 4-10 0-2 1-1 3 8 2 9 6 1 13 Locas, Maggie * 4-11 3-8 8-8 0 4 4 19 4 1 19 4 1 13 Locas, Maggie * 4-11 3-8 8-8 0 4 4 19 1 1 10 5 16 3 6 2 9 6 1 1 1 1 1 0 1 12 1 1 1 1 1 1 1 1 1 1 1 1 1 1 | Bik Sti Min 1 0 17 0 2 27 0 2 23 1 3 21 1 0 13 0 1 16 2 0 1 4 1 12 5 0 17 1 2 15 2 0 7 0 2 19 | |
| $ \begin{array}{c c c c c c c c c c c c c c c c c c c $ | | |
| $\begin{array}{c c c c c c c c c c c c c c c c c c c $ | | |
| 22 Taylor, Dara * 4-10 0-2 1-1 3 3 6 2 9 6 1 32 Edwards, Ariel * 7-10 0-0 7-7 1 4 50 0.21 2 1 33 Lucas, Maggie * 4-11 3-8 8-8 0 4 4 0 19 4 1 44 Valdner, Tori * 2-4 0-0 2-2 5 1 6 3 6 0 2 50 East, Talia 3-4 0-0 1-2 1 2 3 1 7 0 1 10 Sevillian, Keke 1-6 0-1 2-2 0 0 0 3 4 2 1 11 Harris, Alex 0-1 0-0 2-3 1 6 7 2 2 1 1 3 0 1 3 3 6 0 2 1 1 1 0 0 1 3 1 1 | $\begin{array}{cccccccccccccccccccccccccccccccccccc$ | |
| $ \begin{array}{c c c c c c c c c c c c c c c c c c c $ | | |
| $ \begin{array}{c ccccccccccccccccccccccccccccccccccc$ | $\begin{array}{ccccc} 1 & 0 & 12 \\ 0 & 0 & 13 \\ 0 & 1 & 16 \\ 2 & 0 & 17 \\ 1 & 2 & 15 \\ 2 & 0 & 7 \\ 0 & 2 & 19 \end{array}$ | |
| s East, Taila 3-4 0-0 1-2 1 2 3 1 7 0 1 0 5 evilian, Keke 1-6 0-1 2-2 0 0 0 3 4 2 1 1 4 arris, Alex 0-1 0-0 2-3 1 6 7 2 2 1 1 1 4 arris, Alex 0-1 0-0 1-2-3 1 6 7 2 2 1 1 1 5 Mitchell, Kaliyah 3-5 0-1 3-6 3 7 10 4 9 1 3 0 Alston, Infiniti 2-2 0-0 0-1 2 1 3 2 4 0 1 1 0 1 DeGraaf, Jenny 2-6 0-0 0-1 2 1 3 2 1 1 1 1 0 1 DeGraaf, Jenny 2-6 0-0 0-0 2 1 3 3 1 4 0 0 Team Totals 75 4-175 28-34 25 34 59 21 102 17 15 FG % 1st Half: 17-43 39.5% 2nd half: 18-32 56.3% Game: 35-75 46.7% FT % 1st Half: 16-17 94.1% 2nd half: 18-32 56.3% Game: 28-34 82.4% FT % 1st Half: 16-17 94.1% 2nd half: 12-17 70.6% Game: 28-34 82.4% FT % DeGraaf, Senton 575 46.7% 575 46.7% FT % DeGraaf, Senton 57 | $\begin{array}{cccccccccccccccccccccccccccccccccccc$ | |
| $ 0 \; Sevillian, Keke 1-6 0-1 2-2 0 0 0 0 3 3 4 2 1 1 Harris, Alex 0-1 0-0 2-3 1 6 7 2 2 1 1 1 5 Mitchell, Kaliyah 3-5 0-1 3-6 3 7 10 4 9 1 3 0 Alston, Infiniti 2-2 0-0 0-1 2 1 3 2 4 0 1 3 0 Alston, Infiniti 2-2 0-0 0-1 2 1 3 2 4 0 1 1 0 1 DEGraaf, Jenny 2-6 0-0 0-0 0 2 2 1 1 1 2 1 1 1 0 0 Team 35-75 4-75 4-15 28-34 25 34 59 21 102 17 15 FG % 1st Half: 12-13 20.0% Game: 28-37 55-75 6-7% FG % 1st Half: 12-13 20.0% Game: 28-37 82.4% FT % 1st Half: 16-17 94.1% 2 nt half: 12-17 70.6% Game: 28-34 82.4% FT % 1st Half: 16-17 94.1% 2 nt half: 12-17 70.6% Game: 28-34 82.4% FT % 1st Half: McGanel, Shannon Feck, Kathy Ridlia$ | $\begin{array}{cccc} 2 & 0 & 17 \\ 1 & 2 & 15 \\ 2 & 0 & 7 \\ 0 & 2 & 19 \end{array}$ | |
| $ \begin{array}{c c c c c c c c c c c c c c c c c c c $ | 1 2 15 2 0 7 0 2 19 | |
| | 2 0 7 0 2 19 | |
| In DeGraaf, Jenny 2-6 0-0 0-0 0 2 2 1 4 0 0 Team 35-75 4-15 28-34 25 34 59 21 102 17 15 FG % 1st Half: 31-30 200% 200 half: 18-32 56.3% Game: 35-75 46.7% FF % 1st Half: 16-17 94.1% 200 half: 12-17 70.6% Game: 28-34 82.4% Mflicials: Michael McConnell, Shannon Feck, Kathy Ridlla Auth Ridlla 200% Game: 28-34 82.4% | | |
| Team 2 1 3 - Totals 35-75 4-15 28-34 25 34 59 21 102 17 FG % 1st Half: 17-43 39.5% 2nd half: 18-32 56.3% Game: 35-75 46.7% FG % 1st Half: 30.0% 2nd half: 1-5 20.0% Game: 35-75 46.7% FG % 1st Half: 16-17 94.1% 2nd half: 12-17 70.6% Game: 28-34 82.4% Michael McConnell, Shannon Feck, Kathy Ridilla Kathy Ridilla 56 59 1 102 17 15 | 2 0 15 | |
| Totals 35-75 4-15 28-34 25 34 59 21 102 17 15 FG % 1st Half: 17-43 39.5% 2nd half: 18-32 56.3% Game: 35-75 46.7% FG % 1st Half: 30.0% 2nd half: 1-5 20.0% Game: 4-15 26.7% FT % 1st Half: 16-17 94.1% 2nd half: 12-17 0.6% Game: 28-34 82.4% fficials: Michael McConnell, Shannon Feck, Kathy Ridlila 42.4% 42.4% 42.4% 42.4% | | |
| IFG % Jst Half: 3-10 30.0% 2nd half: 1-5 20.0% Game: 4-15 26.7% FT % Jst Half: 16-17 94.1% 2nd half: 12-17 70.6% Game: 28-34 82.4% fficials: Michael McConnell, Shannon Feck, Kathy Ridilla | 10 12 200 | |
| fficials: Michael McConnell, Shannon Feck, Kathy Ridilla | Deadball Rebound | |
| echnical fouls: Lock Haven-McDANIEL Svvae Penn State-None | 1 | |
| ttendance: 3443 | | |
| Notable | | |
| Senior guard/forward Ariel Edwards registered 21 points to pace the Lady Lions. She | scored 14 of | |
| | scored 14 of | |
| her game-best 21 points in the first half. | | |
| Freshman Peyton Whitted also reached double figures with 11 points on 4-for-7 show | oting. | |
| Fellow freshman Kaliyah Mitchell nearly tallied a double-double with nine points and | 10 boards in | |
| 15 minutes of action. | | |
| | | |
| #15/12 Donn State 79 Eardham 61 | | |
| #15/13 Penn State 78, Fordham 61 | | |
| Game #2 * Nov. 10, 2013 * University Park, | Pa | |
| | i u. | |
| Fordham 61 • 1-1 Total 3-Ptr Rebounds | | |
| ## Player FG-FGA FG-FGA FT-FTA Off Def Tot PF TP A TO E 1 Rooney,Erin * 5-14 2-4 8-10 1 5 6 4 20 3 4 | Blk Stl Min 0 1 40 | |
| In Rooney,Erin * 5-14 2-4 8-10 1 5 6 4 20 3 4 .1 Tapio,Emily * 2-3 0-0 2-2 0 2 2 3 6 0 2 | 0 0 15 | |
| 4 Clark,Samantha * 4-10 2-4 0-0 1 2 3 4 10 3 0 5 Missry,Hannah * 2-8 2-8 0-0 1 3 4 2 6 1 0 | 2 0 22 0 0 19 | |
| 5 Missry,Hannah * 2-8 2-8 0-0 1 3 4 2 6 1 0 2 Corning,Abigail * 2-9 0-2 0-0 4 6 10 5 4 7 7 | 0 0 19 0 2 37 | |
| 3 Gjerkes,Alina 1-4 0-1 3-4 1 1 2 0 5 0 1 | 0 1 15 | |
| 2 Nwachukwu,Mary 2-3 0-0 2-2 1 1 2 1 6 0 1 4 Padovano,Danielle 2-4 0-1 0-0 0 1 1 0 4 0 1 | 0 0 16 0 1 18 | |
| 2 Burns,Danielle 0-4 0-0 0-0 1 1 2 3 0 0 0 | 0 2 16 | |
| 3 Gibson,Khadijah 0-0 0-0 0-0 0 0 0 0 0 0 0 0 0 0 0 0 0 | 0 0 2 | |
| Totals 20-59 6-20 15-18 13 24 37 22 61 14 16 | 2 7 200 | |
| FG % 1st Half: 9-27 33.3% 2nd half: 11-32 34.4% Game: 20-59 33.9% FG % 1st Half: 3-11 27.3% 2nd half: 3-9 33.3% Game: 6-20 30.0% | Deadball Rebounds | |
| FT % 1st Half: 7-8 87.5% 2nd half: 8-10 80.0% Game: 15-18 83.3% | 2 | |
| Penn State 78 • 2-0 Total 3-Ptr Rebounds | | |
| # Player FG-FGA FG-FGA FT-FTA Off Def Tot PF TP A TO E | | |
| 1 Agee, Candice * 3-5 0-0 2-6 2 5 7 2 8 0 2 2 Taylor, Dara * 5-14 2-4 0-0 0 2 2 5 12 2 2 | 0 0 15 | |
| 3 Edwards, Ariel * 7-12 1-2 2-2 3 1 4 2 17 4 1 | 0 2 22 | |
| 3 Lucas, Maggie * 7-14 4-6 5-5 1 4 5 2 23 1 1 | 0 1 29 1 0 13 | |
| 5 East, Talia 2-3 0-0 2-2 2 0 2 2 6 2 1 | 1 0 13 0 0 17 | |
| o Sevillian, Keke 1-4 1-3 0-0 0 2 2 3 3 1 2 | 0 0 17 | |
| 1 Harris, Alex 0-2 0-0 0-0 0 6 1 0 1 2 5 Mitchell, Kaliyah 1-4 0-0 2-4 5 1 6 0 4 1 1 | 1 1 22 0 0 21 | |
| o Alston, Infiniti 0-0 0-0 0-0 0 0 1 0 0 1 | 0 0 3 | |
| - Whitted Deuten | 1 0 10 0 0 9 | |
| 5 Whitted, Peyton 0-2 0-1 3-4 2 1 3 3 3 0 0 | 4 6 200 | |
| s Whitted, Peyton 0-2 0-1 3-4 2 1 3 3 3 0 0 1 DeGraaf, Jenny 0-1 0-0 0 2 2 0 0 0 0 Team | -+ 01200 | |
| S Whitted, Peyton 0-2 0-1 3-4 2 1 3 3 0 0 DeGraaf, Jenny 0-1 0-0 0 2 2 0 0 0 0 0 0 0 0 0 0 0 0 0 0 0 0 0 0 0 0 0 0 0 0 0 0 0 0 0 0 0 0 0 0 0 0 0 0 0 0 0 0 0 0 0 0 0 0 0 0 0 0 0 0 0 0 0 0 0 0 0 0 0 0 0 0 0 0 0 0 0 0 0 0 0 0 0 0 0 0 0 0 0 0 0 0 0 | Deadball | |
| 5 Whitted, Peyton 0-2 0-1 3-4 2 1 3 3 0 0 1 DeGraaf, Jenny 0-1 0-0 0 2 2 0 0 0 0 0 0 0 0 0 0 0 0 0 0 0 0 0 0 0 0 0 0 0 0 0 0 0 0 0 0 0 0 0 0 0 0 0 0 0 0 0 0 0 0 0 0 0 0 0 0 0 0 0 0 0 0 0 0 0 0 0 0 0 0 0 0 0 0 0 0 0 0 0 0 0 0 0 0 0 0 0 0 0 0 0 0 | | |
| | Deadball | |
| | Deadball | |
| 5 Whitted, Peyton 0-2 0-1 3-4 2 1 3 3 0 0 Team 0-1 0-0 0 2 2 0 0 0 Totals 27-67 8-16 16-23 21 27 78 12 14 FG % List Half: 14-32 43.8% 2nd half: 13-35 37.1% Game: 27-67 78 12 14 FG % List Half: 15-10 50.0% 2nd half: 13-35 37.1% Game: 27-67 40.3% Game: 27-67 40.3% Game: 27-67 40.3% Game: 27-67 40.3% Game: 16-52 59.6% Mithight Stat Half: 5-6 83.3% 2nd half: 11-7 64.7% Game: 16-52 69.6% Mithight Stat Half: 5-7 50.9% Simit Stat Half: 5-7 5 | Fast | |
| | Fast Break Bench 4 15 | |
| 5 Whitted, Peyton 0-2 0-1 3-4 2 1 3 3 0 0 Team 0-1 0-0 0 0 0 0 0 0 0 0 0 0 0 0 0 0 0 0 0 0 0 0 0 0 0 0 0 0 0 0 0 0 0 0 0 0 0 0 0 0 0 0 0 0 0 0 0 0 0 0 0 0 0 0 0 0 0 0 0 0 0 0 0 0 0 0 0 0 0 0 0 0 0 0 0 0 0 0 0 0 0 0 0 0 0 0 0 0 0 0 0 0 0 | Fast Break Bench | |
| | Fast Break Bench 4 15 11 16 | |
| $\begin{array}{c c c c c c c c c c c c c c c c c c c $ | Fast Break Bench 4 15 11 16 | |
| $\begin{array}{c c c c c c c c c c c c c c c c c c c $ | Fast Break Bench 11 16 mes. | |
| 1: DeGrad J, Jenny 0-1 0-0 0 2 2 1 3 3 3 0 0 1: DeGrad J, Jenny 0-1 0-0 0 0 5 1 6 0 0 1 Totals 27-67 8-16 16-23 21 21 78 12 14 FG % 1st Half: 15-15 50.0% 20 8-16 16-23 21 78 12 14 FG % 1st Half: 5-10 50.0% 20 6ame: 27-67 48 21 78 12 14 FG % 1st Half: 5-10 50.0% 20 6ame: 27-67 40.3% 78 12 14 FG % 1st Half: 5-10 50.0% 20 6ame: 16-23 69.6% 56 50.0% 50.0% 50.0% 50.0% 50.0% 50.0% 50.0% 50.0% 50.0% 50.0% 50.0% 50.0% 50.0% 50.0% 50.0% 50.0% 50.0% 50.0% 50.0% 50.0% 50.0% 50.0% 50.0% 50.0% | Fast Break Bench 11 16 mes. | |
| 5 Whitted, Peyton 0-2 0-1 3-4 2 1 3 3 0 0 Team 0-1 0-0 0-0 5 1 6 0 0 1 Totals 2 767 8-16 16-23 21 78 12 14 FG % 1st Half: 5-10 50.0% 2nd half: 3-6 50.0% Game: 2-16 50.0% Game: 8-16 50.0% FG % 1st Half: 5-6 3.5% 2nd half: 3-6 50.0% Game: 8-16 50.0% Ffe 3 st Half: 5-6 3.6% 2nd half: 3-6 50.0% Game: 8-16 50.0% ficials: Brance 2nd half: 3-6 50.0% Game: 8-16 50.0% ficials: Brance And Total Game: 8-16 50.0% Game: 8-16 50.0% Game: 8-16 50.0% Game: 8-16 50.0% Game:< | Fast Break Bench 11 16 mes. | |
| 5 Whitted, Peyton 0-2 0-1 3-4 2 1 3 3 0 0 Team 0-1 0-0 0-0 5 1 6 0 0 0 0 0 0 0 0 0 0 0 0 0 0 0 0 0 0 0 0 0 0 0 0 0 0 0 0 0 0 0 0 0 0 0 0 0 0 0 0 0 0 0 0 0 0 0 0 0 0 0 0 0 0 0 0 0 0 0 0 0 0 0 0 0 0 0 0 0 0 0 0 0 0 0 0 0 0 0 0 0 0 0 0 0 0 <td< td=""><td>Fast Break Bench 11 16 mes.</td></td<> | Fast Break Bench 11 16 mes. | |
| 5 Whitted, Peyton 0-2 0-1 3-4 2 1 3 3 0 0 Team 0-1 0-0 0-0 5 1 6 0 0 1 Totals 2 7 8 16 16-23 21 2 0 0 0 0 1 Totals 27-67 8-16 16-23 21 74 21 78 12 14 FG % 1st Half: 14-32 43.8% 2nd half: 13-35 37.1% Game: 27-67 40.3% Game: 8-16 50.0% Game: 8-16 <td>Past Break Bench 11 16 mes.</td> | Past Break Bench 11 16 mes. | |

#15/13 Penn State 117, St. Francis (Pa.) 77 Game #1 * Nov. 8, 2013 * University Park, Pa.

| St. | Francis (Pa.) 77 • 0 | -1 | | | | | | | | | | | | | |
|-------|-----------------------------------------------------------------|---------|-------------|----------|--------|-------|------|-----|-----|-----|----|----|-----|-----|----------|
| | | | Total | 3-Ptr | | Reb | ooun | ds | | | | | | | |
| ## | Player | | FG-FGA | FG-FGA | FT-FTA | Off | Def | Tot | PF | TP | Α | то | Blk | Stl | Min |
| 10 | TAYLOR, Brooklyn | * | 1-11 | 1-11 | 1-2 | 0 | 5 | 5 | 4 | 4 | 3 | 2 | 0 | 0 | 25 |
| 12 | BROCK, Aisha | * | 3-9 | 0-4 | 3-3 | 1 | 1 | 2 | 3 | 9 | 5 | 3 | ŏ | ŏ | 22 |
| 22 | HAYWARD, Alexa | * | 7-14 | 6-12 | 0-0 | 1 | 1 | 2 | 4 | 20 | 1 | 1 | ő | 1 | 18 |
| 40 | WILLIAMS, Alli | * | 3-16 | 1-6 | 7-11 | 2 | 3 | 5 | 2 | 14 | 0 | 2 | 0 | 4 | 32 |
| 40 | PHILLIPS, Hope | * | 0-2 | 0-2 | 0-2 | 1 | 2 | 3 | 4 | 0 | 0 | 1 | 1 | 0 | 16 |
| 45 | BLAINE, Erin | | 3-4 | 0-2 | 4-6 | 0 | 0 | 0 | - 4 | 10 | 0 | 8 | 0 | 2 | 17 |
| 11 | STOKES, Shaqeia | | 0-5 | 0-1 | 0-0 | 0 | 1 | 1 | 4 | 0 | 0 | 1 | 0 | 2 | 16 |
| 14 | ALLISON, Taylor | | 0-2 | 0-2 | 0-0 | 0 | 0 | 0 | - 4 | 0 | 0 | 0 | 0 | 0 | 2 |
| | | | | | | - | | | | | | | | | |
| 20 | MURPHY, Bridget | | 2-4 | 2-2 | 0-0 | 0 | 1 | 1 | 2 | 6 | 1 | 6 | 0 | 1 | 16 |
| 24 | THOMPSON, Allison | | 0-1 | 0-0 | 0-0 | 0 | 0 | 0 | 1 | 0 | 0 | 0 | 0 | 0 | 4 |
| 31 | KEEGAN, Rebecca | | 1-1 | 0-0 | 0-0 | 1 | 3 | 4 | 1 | 2 | 0 | 0 | 0 | 0 | 13 |
| 50 | BETHEL, Samiah | | 5-6 | 0-1 | 2-5 | 2 | 1 | 3 | 3 | 12 | 2 | 6 | 1 | 1 | 19 |
| | Team | | | | | 6 | 1 | 7 | | | | | | | |
| | Totals | | 25-75 | 10-42 | 17-29 | 14 | 19 | 33 | 32 | 77 | 12 | 30 | 2 | 10 | 200 |
| FG | 6 % 1st Half: 12-35 34.3% | 200 | i half: 13 | -40 32 5 | 5% Gar | ne: 2 | 5-75 | 33 | 3% | | | | | | Deadball |
| | % 1st Half: 4-20 20.0% | | | 22 27.3 | | ne: 1 | | | | | | | | | ebounds |
| | % 1st Half: 10-18 55.6% | | half: 7 | | | ne: 1 | | | | | | | | | 8 |
| | | | | | | | | | | | | | | | |
| Pe | nn State 117 • 1-0 | | | | | | | | | | | | | | |
| | | | Total | 3-Ptr | | Reb | ooun | ds | | | | | | | |
| ## | Player | | FG-FGA | FG-FGA | FT-FTA | Off | Def | Tot | PF | TP | А | то | Blk | Sti | Min |
| 01 | Agee, Candice | * | 3-5 | 0-0 | 1-1 | 2 | 1 | 3 | 3 | 7 | 1 | 3 | 0 | 1 | 11 |
| 02 | Taylor, Dara | * | 4-8 | 0-1 | 6-8 | ō | 1 | 1 | 2 | 14 | 6 | 3 | 1 | 3 | 22 |
| 23 | Edwards, Ariel | * | 9-11 | 1-1 | 4-4 | Ő | 3 | 3 | 1 | 23 | 2 | 3 | 1 | 3 | 29 |
| 33 | Lucas, Maggie | * | 8-18 | 1-2 | 16-16 | 1 | 7 | 8 | 2 | 33 | 5 | 3 | Ō | 5 | 31 |
| 44 | Waldner, Tori | * | 1-2 | 0-0 | 1-2 | 1 | 2 | 3 | 3 | 3 | ő | 3 | ŏ | ō | 18 |
| 05 | East, Talia | | 3-6 | 0-0 | 2-2 | 2 | 6 | 8 | 4 | 8 | 0 | 1 | 0 | 1 | 17 |
| | Sevillian, Keke | | 2-6 | 0-2 | 4-4 | | 3 | 3 | 3 | 8 | 1 | 4 | 0 | 4 | 18 |
| 10 | | | | | 2-4 | | 5 | | 4 | 6 | | | 3 | 4 | |
| 11 | Harris, Alex | | 2-4 | 0-0 | | 5 | | 10 | | | 0 | 3 | | | 17 |
| 15 | Mitchell, Kaliyah | | 5-8 | 0-0 | 1-2 | 1 | 5 | 6 | 1 | 11 | 1 | 1 | 1 | 1 | 17 |
| 25 | Whitted, Peyton | | 2-3 | 0-1 | 0-0 | 1 | 2 | 3 | 1 | 4 | 0 | 1 | 0 | 0 | 12 |
| 41 | DeGraaf, Jenny | | 0-2 | 0-1 | 0-0 | 1 | 1 | 2 | 1 | 0 | 2 | 0 | 0 | 0 | 8 |
| _ | Team | | | | | 3 | 4 | 7 | | | | 2 | _ | | |
| | Totals | | 39-73 | 2-8 | 37-43 | 17 | 40 | 57 | 25 | 117 | 18 | 27 | 6 | 19 | 200 |
| FC | 6 % 1st Half: 18-36 50.0% | 200 | i half: 21 | -37 56 8 | % Gar | ne: 3 | 9-73 | 53 | .4% | | | | | r | Deadball |
| | 5 % 1st Half: 2-7 28.6% | | | -1 0.0 | | | 2-8 | | .0% | | | | | | ebounds |
| FT | % 1st Half: 17-18 94.4% | 2nd | half: 20 | -25 80.0 | 0% Gar | ne: 3 | 7-43 | 86 | .0% | | | | | | 4 |
| ~ ~ ~ | | | | ~ | | | | | | | | | | | |
| | cials: Michael McConnell, Ma nnical fouls: St. Francis (Pa.) | | | | | | | | | | | | | | |
| | ndance: 3908 | ,-ivone | . rem St | are-wone | • | | | | | | | | | | |
| ,e | indunce: 5566 | | | | | | | | | | | | | | |
| Sco | re by periods | 1st | 2nd Te | otal | | | | | | | | | | | |
| | Francis (Pa.) | 38 | 39 7 | 77 | | | | | | | | | | | |
| | n State | 55 | 62 1 | 17 | | | | | | | | | | | |
| | | | | | | | | | | | | | | | |
| | Notable | | | | | | | | | | | | | | |

Notable

· Penn State's 117 points break scoring record at Bryce Jordan Center, surpassing the previous record of 114 vs. Northwestern (Jan. 2, 2000). It is also the fourth-highest point total in school history. Maggie Lucas tied the school record for free throw percentage in a game (min. 15 attempts) with a

perfect 16-16 mark from the line.

Penn State is now 7-0 in season openers under head coach Coquese Washington.

#1/1 Connecticut 71, #15/13 Penn State 52 Game #3 * Nov. 17, 2013 * University Park, Pa.

| Co | nnecticut 71 • 4-0 | | | | | | | | | | | | | | |
|--------------|---------------------------------------------------------------------------------------------------------------|----------------|-----------|-----------------------------------|--------|-------------------------|------------|-----|----------|-------|-------|-----------------|-----|---------|---------------------------|
| | | | Total | 3-Ptr | | Ret | oun | ds | | | | | | | |
| ## | Player | | FG-FGA | FG-FGA | FT-FTA | Off | Def | Tot | PF | TP | A | то | Blk | Stl | Min |
| 04 | JEFFERSON, Moriah | * | 2-3 | 0-1 | 2-2 | 1 | 1 | 2 | 4 | 6 | 2 | 3 | 0 | 3 | 30 |
| 14 | HARTLEY, Bria | * | 10-20 | 5-10 | 4-7 | 3 | 3 | 6 | 2 | 29 | 4 | 4 | 0 | 4 | 39 |
| 30 | STEWART, Breanna | * | 6-16 | 1-4 | 1-2 | 1 | 4 | 5 | 3 | 14 | 1 | 3 | 5 | 2 | 30 |
| 31 | DOISON, Stefanie | * | 1-4 | 0-1 | 1-3 | 3 | 8 | 11 | 3 | 3 | 6 | 4 | 1 | 2 | 37 |
| 41 | STOKES, Kiah | * | 0-1 | 0-0 | 1-2 | 3 | 3 | 6 | 0 | 1 | 0 | 2 | 2 | 1 | 19 |
| 12 | CHONG, Saniya | | 5-8 | 3-6 | 3-4 | 0 | 6 | 6 | 0 | 16 | 2 | 1 | 0 | 1 | 27 |
| 13 | BANKS, Brianna | | 1-5 | 0-1 | 0-0 | 0 | 1 | 1 | 1 | 2 | 2 | 0 | 0 | 0 | 18 |
| | Team | | | | | 3 | 2 | 5 | | | | | | | |
| | Totals | | 25-57 | 9-23 | 12-20 | 14 | 28 | 42 | 13 | 71 | 17 | 17 | 8 | 13 | 200 |
| 3FG FT | 5 % 1st Half: 13-29 44.8% 5 % 1st Half: 3-9 33.3% 7 % 1st Half: 8-14 57.1% nn State 52 ● 2-1 | 6 2nd | half: 6 | 2-28 42.9 -14 42.9 1-6 66.7 | 9% Gan | ne: 2 ne: 1 ne: 1 | 9-23 | 39 | .1% | | | | | | Deadball Rebounds 4 |
| | | | Total | 3-Ptr | | Ret | oun | ds | | | | | | | |
| ## | Player | | FG-FGA | FG-FGA | FT-FTA | Off | Def | Tot | PF | TP | A | то | Blk | Stl | Min |
| 01 | Agee, Candice | * | 1-4 | 0-0 | 0-0 | 1 | 1 | 2 | 3 | 2 | 0 | 0 | 2 | 0 | 16 |
| 02 | Taylor, Dara | * | 3-10 | 1-4 | 0-0 | 1 | 2 | 3 | 4 | 7 | 4 | 5 | 0 | 4 | 35 |
| 23 | Edwards, Ariel | * | 1-13 | 0-3 | 0-0 | Ô | 2 | 2 | 4 | 2 | 2 | 2 | Ő | 0 | 30 |
| 33 | Lucas, Maggie | * | 6-17 | 4-10 | 2-3 | Ō | 0 | 0 | 2 | 18 | 1 | 4 | 0 | 5 | 38 |
| 44 | Waldner, Tori | * | 4-7 | 1-2 | 2-4 | 2 | 5 | 7 | 3 | 11 | 1 | 1 | 2 | 0 | 28 |
| 05 | East, Talia | | 3-5 | 0-0 | 2-2 | 7 | 3 | 10 | 3 | 8 | 1 | 3 | 4 | 2 | 29 |
| 11 | Harris, Alex | | 0-2 | 0-0 | 2-2 | 2 | 0 | 2 | 1 | 2 | 0 | 1 | 0 | 0 | 8 |
| 15 | Mitchell, Kaliyah | | 0-1 | 0-1 | 2-2 | 0 | 3 | 3 | 2 | 2 | 0 | 1 | 0 | 0 | 9 |
| 25 | Whitted, Peyton | | 0-1 | 0-1 | 0-0 | 0 | 0 | 0 | 0 | 0 | 1 | 2 | 0 | 0 | 7 |
| | Team | | | | | 2 | 6 | 8 | | | | 1 | | | |
| | Totals | | 18-60 | 6-21 | 10-13 | 15 | 22 | 37 | 22 | 52 | 10 | 20 | 8 | 11 | 200 |
| 3FG FT | 5 % 1st Half: 7-31 22.69 5 % 1st Half: 0-8 0.09 7 % 1st Half: 8-9 88.99 cials: Barb Smith, Sue Blauc | 6 2nd 6 2nd | | -13 46.2 2-4 50.0 | 2% Gan | ne: 1 ne: 1 ne: 1 | 5-21 | 28 | .6% | | | | | | Deadball Rebounds 2 |
| Tech Atte | nnical fouls: Connecticut-No ndance: 8194 rre by periods | | nn State- | | | | | | In | 0 | ff | 2nd | F | ist | |
| | necticut | 37 | | 71 | | | Poin | | Paint | т/ | | hanc | | | Bench |
| | n State | 22 | | 52 | | | UCO PSU | NN | 24 20 | 1 | | 5 15 | | .0 5 | 18 12 |
| | FG - UCONN 2nd-00:23, PSU 2 est lead - UCONN by 23 2nd-1: | | | st-19:41. | | | | | S | ore t | ied - | 5 time d - 3 | 25. | - | |

Notable • The loss snaps Penn State's 22-game overall home court winning streak and 15-game nonconference home court winning streak.

· Senior guard Maggie Lucas moved into sixth place on Penn State's career scoring list (1,912), passing Suzie McConnell (1,898) for the spot.

• Tori Waldner had a career-high 11 points, surpassing her previous career high of seven.



line-Time Big Ten Champions + Two-Time Big Ten Tournament Champions + 2000 NCAA Final Four + 24 NCAA Tournament Appearances

•

#15/14 Penn State 92, Bucknell 49 Game #4 * Nov. 20, 2013 * University Park, Pa.

| | NOV. 20, | | | | |
|--------------------------------------------------------------------------------------------------------------------------------------------------------------------------------------------------------------------------------------------------------------------------------------------------------------------------------------------------------------------------------------------------------------------------------------------------------------------------------------------------------------------------------------------------------------------------------------------------------------------------------------------------------------------------------------------------------------------------------------------------------------------------------------------------------------------------------------------------------------------------------------------------------------------------------------------------------------------------------------------------------------------------------------------------------------------------------------------------------------------------------------------------------------------------------------------------------------------------------------------------------------------------------------------------------------------------------------------------------------------------------------------------------------------------------------------------------------------------------------------------------------------------------------------------------------------------------------------------------------------------------------------------------------------------------------------------------------------------------------------------------------------------------------------------------------------------------------------------------------------------------------------------------------------------------------------------------------------------------------------------------------------------------------------------------------------------------------------------------------------------------------------------------------------------------------------------------------------------------------------------------------------------------------------------------------------------------------------------------------------------------------------------------------------------------------------------------------------------------------------------------------------------------|-------------------------------------------------------------------------------------------------------------------------------------------------------------------------------------------------------------------------------------------------------------------------------------------------------------------------------------------------------------------------------------------------------------------------------------------------------------------------------------------------------------------------------------------------------------------------------------------------------------------------------------------------------------------------------------------------------------------------------------------------------------------------------------------------------------------------------------------------------------------------------------------------------------------------------------------------------------------------------------------------------------------------------------------------------------------------------------------------------------------------------------------------------------------------------------------------------------------------------------------------------------------------------------------------------------------------------------------------------------------------------------------------------------------------------------------------------------------------------------------------------------------------------------------------------------------------------------------------------------------------------------------------------------------------------------------------------------------------------------------------------------------------------------------------------------------------------------------------------------------------------------------------------------------------------------------------------------------------------------------------------------------------------------------------------------------------------------------------------------------------------------------------------------------------------------------------------------------------------------------------------------------------------------------------------------------------------------------------------------------------------------------------------------------------------------------------------------------------------------------------------------------------------------------------------------------------------------------------------------------------------------------------------------------------------------------------------------------------------------------------------------------------------------------------------------------------------------------------------------------------------------------------------------------------------------------------------------------------------------------------------------------------------------------------------------------------------------------------------------------------------------------------------------------------------------------------------------------------------------------------------------------------------------------------------------------------------------------------------------------------------------------------------------------------------------------------------------------------------------------------------------------------------------------------------------------------------------------------------------------------------------------------------------------------------------------------------------------------------------------------------------------------------------------------------------------------------------------------------------------------------------------------------------------------------------------------------------------------------------------------------------------------------------------------------------------------------------------------------------------------------------------------------------------------------------------------------------------------------------------------------------------------------------------------------------------------------------------------------------------------------------------------------------------------------------------------------------------------------------------------------------------------------------------------------------------------------------------------------------------------------------------------------------------------------------------------------------------------------------------------------------------------------------------------------------------------------------------------------------------------------------------------------------------------------------------------------------------------------------------------------------------------------------------------------------------------------------------------------------------------------------------------------------------------------------------------------------------------------------------------------------------------------------------------------------------------------------------------------------------------------------------------------------------------------------------------------------------------------------------------------------------------------------------------------------------------------------------------------------------------------------------------------------------------------------------------------------------------------------------------------------------------------------------------------------------------------------------------------------------------------------------------------------------------------------------------------------------------------------------------------------------------------------------------------------------------------------------------------------------------------------------------------------------------------------------------------------------------------------------------------------------------------------------------------------------------------------------------------------------------------------------------------------------------------------------------------------------------------------------------------------------------------------------------------------------------------------------------------------------------------------------------------------------------------------------------------------------------------------------------------------------------------------------------------------------------------------------------------------------------------------------------------------------------------------------------------------------------------------------------------------------------------------------------------------------------------------------------------------------------------------------------------------------------------------------------------------------------------------------------------------------------------------------------------------------------------------------------------------------------------------------------------------------------------------------------------------------------------------------------------------------------------------------------------------------------------------------------------------------------------------------------------------------------------------------------------------------------------------------------------------------------------------------------------------------------------------------------------------------------------------------------------------------------------------------------------------------------------------------------------------------------------------------------------------------------|------------------------------------------------------------------------------------------------------------------------------------------------------------------------------------------------------------------------------------------------------------------------------------------------------------------------------------------------------------------------------------------------------------------------------------------------------------------------------------------------------------------------------------------------------------------------------------------------------------------------------------------------------------------------------------------------------------------------------------------------------------------------------------------------------------------------------------------------------------------------------------------------------------------------------------------------------------------------------------------------------------------------------------------------------------------------------------------------------------------------------------------------------------------------------------------------------------------------------------------------------------------------------------------------------------------------------------------------------------------------------------------------------------------------------------------------------------------------------------------------------------------------------------------------------------------------------------------------------------------------------------------------------------------------------------------------------------------------------------------------------------------------------------------------------------------------------------------------------------------------------------------------------------------------------------------------------------------------------------------------------------------------------------------------------------------------------------------------------------------------------------------------------------------------------------------------------------------------------------------------------------------------------------------------------------------------------------------------------------------------------------------------------------------------------------------------------------------------------------------------------------------------------------------------------------------------------------------------------------------------------------------------------------------------------------------------------------------------------------------------------------------------------------------------------------------------------------------------------------------------------------------------------------------------------------------------------------------------------------------------------------------------------------------------------------------------------------------------------------------------------------------------------------------------------------------------------------------------------------------------------------------------------------------------------------------------------------------------------------------------------------------------------------------------------------------------------------------------------------------------------------------------------------------------------------------------------------------------------------------------------------------------------------------------------------------------------------------------------------------------------------------------------------------------------------------------------------------------------------------------------------------------------------------------------------------------------------------------------------------------------------------------------------------------------------------------------------------------------------------------------------------------------------------------------------------------------------------------------------------------------------------------------------------------------------------------------------------------------------------------------------------------------------------------------------------------------------------------------------------------------------------------------------------------------------------------------------------------------------------------------------------------------------------------------------------------------------------------------------------------------------------------------------------------------------------------------------------------------------------------------------------------------------------------------------------------------------------------------------------------------------------------------------------------------------------------------------------|------------------------------------------------------------------------------------------------------------------------------------------------------------------------------------------------------------------------------------------------------------------------------------------------------------------------------------------------------------------------------------------------------------------------------------------------------------------------------------------------------------------------------------------------------------------------------------------------------------------------------------------------------------------------------------------------------------------------------------------------------------------------------------------------------------------------------------------------------------------------------------------------------------------------------------------------------------------------------------------------------------------------------------------------------------------------|-------------------------------------------------------------------------------------------------------------------------------------------------------------------------------------------------------------------------------------------------------------------------------------------------------------------------------------------------------------------------------------------------------------------------------------------------------------------------------------------------------------------------------------------------------------------------------------------------------------------------------------------------------------------------------------------------------------------------------------------------------------------------------------------------------------------------------------------------------------------------------------------------------------------------------------------------------------------------------------------------------------------------------------------------------------------------------------------------------------------------------------------------------------------------------------------------------------------------------------------------------------------------------------------------------------------------------------------------------------------------------------------------------------------------------------------------------------------------------------------------------------------------------------------------------------------------------------------------------------------------------------------------------------------------------------------------------------------------------------------------------------------------------------------------------------------------------------------------------------------------------------------------------------------------------------------------------------------------------------------------------------------------------------------------------------------------------------------------------------------------------------------------------------------------------------------------------------------------------------------------------------------------------------------------------------------------------------------------------------------------------------------------------------------------------------------------------------------------------------------------------------------------------------------------------------------------------------------------------------------------------------------------------------------------------------|------------------------------------------------------------------------------------------------------------------------------------------------------------------------------------------------------------------------------------------------------------------------------------------------------------------------------------|
| Bucknell 49 • 1-3 | | -Ptr | Rebounds | | |
| ## Player 1 McGurk,Megan | | -FGA FT-FTA 2-7 3-4 | Off Def Tot PF | | Min 27 |
| 2 DeBoer, Claire | * 1-4 (| 0-0 2-4 | 0 2 2 3 | 4 1 0 1 1 | 31 31 |
| 4 Jones,Sheaira | * 1-3 0 | 0-1 0-0 | 0 0 0 3 | 2 2 0 0 2 | 15 |
| 4 Dotson,Audrey 4 O'Bryan,Claire Maree | 0-3 0 | 1-4 6-6 0-1 1-3 | 6 6 12 4 0 3 3 5 | 1 0 3 1 1 | 35 14 |
| 0 Henning,Alex 3 Sneed,Jorden | | 1-2 0-1 0-0 0-0 | 1 1 2 1 0 0 0 0 | | 22 1 |
| 3 Wilk,Tara Harris,Katherine | | D-0 0-0 D-1 0-0 | 0 0 0 1 | | 2 9 |
| 5 Impellizeri,Micki 1 Swart,Sune | | 0-0 2-4 0-0 3-6 | 0 0 0 0 0 0 0 1 1 2 | | 8 3 |
| 0 Purnell,Stephanie | | 0-1 0-0 | | | 2 |
| Team Totals | 14-55 4 | -22 17-28 | 11 21 32 24 | 49 10 20 2 9 | 200 |
| FG % 1st Half: 5-25 20.0% FG % 1st Half: 1-7 14.3% | 6 2nd half: 3-15 | 30.0% Gam 20.0% Gam | | De De | eadball bounds |
| FT % 1st Half: 12-15 80.0% | 6 2nd half: 5-13 | | ne: 17-28 60.7% | | 3 |
| Penn State 92 • 3-1 | | -Ptr | Rebounds | | |
| 2 Taylor, Dara | * 2-9 (| -FGA FT-FTA 0-2 0-1 | 0 1 1 1 | 4 7 4 0 6 | Min 25 |
| 5 East, Talia 23 Edwards, Ariel | | 0-0 0-0 0-0 4-4 | 2 2 4 5 3 4 7 1 | 2 1 3 0 0 14 5 1 0 1 | 10 21 |
| 3 Lucas, Maggie 4 Waldner, Tori | | 1-7 4-4 0-0 0-0 | 1 3 4 1 0 6 6 5 | 17 1 2 0 1 | 25 21 |
| 1 Agee, Candice 0 Sevillian, Keke | 7-10 0 | 0-0 2-2 1-3 2-2 | 5 1 6 2 0 1 1 1 | 16 1 1 2 0 | 21 |
| Harris, Alex | 3-3 (| 0-0 2-5 | 3 8 11 3 | 8 0 1 2 0 | 20 |
| 5 Mitchell, Kaliyah 0 Alston, Infiniti | 0-0 0 | D-1 6-7 D-0 0-0 | 3 5 8 2 0 0 0 1 | 0 0 0 0 0 | 20 4 |
| 5 Whitted, Peyton 1 DeGraaf, Jenny | | 0-3 0-0 0-2 0-0 | 0 4 4 2 | | 13 11 |
| Team Totals | 35-71 2 | -18 20-25 | 1 2 3 18 38 56 26 | | 200 |
| FG % 1st Half: 22-39 56.4% FG % 1st Half: 1-8 12.5% | 6 2nd half: 13-32 6 2nd half: 1-10 | 40.6% Gam 10.0% Gam | ne: 35-71 49.3% ne: 2-18 11.1% | De De | eadball |
| FT % 1st Half: 8-11 72.7% | 6 2nd half: 12-14 | 85.7% Gam | ne: 20-25 80.0% | | 2 |
| fficials: John Whitson, Jennifer echnical fouls: Bucknell-None. ttendance: 3646 | | tel | | | |
| core by periods | 1st 2nd Total | | Ir | n Off 2nd Fast | |
| ucknell enn State | 23 26 49 53 39 92 | | Points Pai BUCKNE 20 PSU 4 | 0 4 4 2 | 15 45 |
| st FG - BUCKNELL 2nd-03:10, PS | U 2nd-00:55. | | P30 4 | Score tied - 1 time. | 45 |
| rgest lead - BUCKNELL None, PSI | J by 44 2nd-00:55. | | | Lead changed - 0 times. | |
| The 43-point margin of v | ictory is the large | est since defe | ating Wisconsir | by 44 on Jan 17 2013 | 3 |
| The 43-point margin of v #14/13 | | | - | - | 3. |
| #14/13 | 3 Penn St | ate 72, | Illinois S | State 60 | 3. |
| #14/13 Game #6 * | 3 Penn St | ate 72, | Illinois S | - | 3. |
| #14/13 Game #6 * | 3 Penn St * Nov. 30, Total 3 | ate 72, 2013 * | Illinois S Freepor | State 60 t, Bahamas | |
| #14/13 Game #6 ⁹ Illinois State 60 • 1-4 # Player | 3 Penn St * Nov. 30, Total 3 FG-FGA FG | ate 72, 2013 * | Illinois S Freepor | State 60 t, Bahamas | Min |
| #14/13 Game #6 * Illinois State 60 • 1-4 # Player 3 CRUMP, Octavia 4 NELSON, Chioe | 3 Penn St * Nov. 30, FG-FGA FG * 4-9 * 2-13 1 | -Ptr -FGA FT-FTA -0-0 5-8 -6 5-8 | Rebounds GFF Def Tot 4 5 9 4 0 1 1 4 | State 60 t, Bahamas 13 2 3 0 3 10 5 5 0 2 | Min 26 38 |
| #14/13 Game #6 * Ilinois State 60 • 1-4 # Player 3 CRUMP, Octavia 4 NELSON, Chioe 1 HALL, Stekara | 3 Penn St * Nov. 30, FG-FGA FG * 4-9 * 2-13 * 2-8 * 2-8 | -Ptr -FGA FT-FTA -FGA FT-FTA -6 5-8 2-3 0-4 | Rebounds Off Def Tot PF 4 5 9 4 0 1 1 4 1 2 3 5 | State 60 t, Bahamas 13 2 3 0 3 10 5 5 0 2 6 1 4 0 0 | Min 26 38 27 |
| #14/13 Game #6 ⁵ Ulinois State 60 • 1-4 # Player 3 CRUMP, Octavia 4 NELSON, Chiloe 1 HALL, Stekara 4 FOLEY, Alexis 5 PUNI, Brianna | B Penn St * Nov. 30, * ^{Total} 3 FG-FGA FG * 4-9 * 2-13 * 2-8 * 9-22 * 9-22 * 9-22 * 2-5 * 2-5 | -Ptr -FGA FT-FTA -0 5-8 1-6 5-8 2-3 0-4 -12 0-0 -0 3-4 | Rebounds Off Def Tot 0 1 1 2 1 3 4 5 1 3 4 5 | State 60 t, Bahamas 13 2 3 0 3 10 5 5 0 2 6 1 4 0 0 24 1 3 1 1 7 0 1 0 1 | Min 26 38 27 37 33 |
| #14/13 Game #6 ⁵ Ilinois State 60 • 1-4 # Player 3 CRUMP, Octavia 4 NELSON, Chioe 1 HALL, Stekara 4 FOLEY, Alexis 5 PUNI, Brianna 1 BESS, Zenobia | B Penn St * Nov. 30, FG-FGAFG * 4-9 * 2-13 * 2-8 * 2-28 * 9-22 * 9-22 * 0-1 (0-1) | ate 72, 2013 * -Ptr -FGA FT-FTA -0 5-8 1-6 5-8 2-3 0-4 -12 0-0 -0 3-4 -0 0-0 | Rebounds Off Def Tot PF 4 5 9 4 0 1 1 4 1 2 3 4 5 6 11 4 5 6 11 4 | TP A TO BIK Stil 13 2 3 0 3 10 5 0 2 6 1 4 0 0 24 1 1 1 1 1 1 1 1 1 1 1 1 1 1 1 1 1 1 1 1 1 1 1 1 1 1 1 1 1 1 1 1 1 1 1 1 1 1 1 1 1 1 1 1 1 1 1 1 1 1 1 1 1 1 1 1 1 1 1 1 1 1 1 1 1 1 1 1 1 1 1 1 1 1 1 1 1 1 1 1 1 1 1 1 1 1 | Min 26 38 27 37 33 14 |
| #14/13 Game #6 ⁵ Ilinois State 60 • 1-4 # Player 3 CRUMP, Octavia 4 NELSON, Chloe 1 HALL, Stekara 4 FOLEY, Alexis 5 PUNI, Brianna 1 BESS, Zenobia 2 SEBERGER, Alison 2 STEWART, Taylor | 3 Penn St * Nov. 30, * G-FGAFG * 2-13 * 2-23 * 2-25 * 2-5 * 2-5 * 0-0 0-0 0-4 | Petr -FGA FT-FTA -0 5-8 1-6 5-8 2-3 0-4 -12 0-0 0-0 3-4 0-0 0-0 0-0 0-0 | Rebounds Off Def Tot 9 1 2 3 4 5 6 1 2 3 4 5 6 2 3 4 5 0 0 0 0 0 2 1 2 1 0 0 0 0 2 | TP A TO BIK Stil 13 2 3 0 3 10 5 5 0 2 6 1 4 0 2 24 1 1 1 1 7 0 1 0 1 0 1 2 0 1 0 0 0 0 0 0 | Min 26 38 27 37 33 14 3 3 18 |
| #14/13 Game #6 * Ilinois State 60 • 1-4 * Player 3 CRUMP, Octavia 4 NELSON, Chloe 1 HALL, Stekara 4 FOLEY, Alexis 5 PUINI, Brianna 1 BESS, Zenobia 2 SEBERGER, Alison 2 SEBERGER, Alison 2 SEBERGER, Alison 2 GEBHARDT, Kalyn | 3 Penn St * Nov. 30, * G-FGAFG * 2-13 * 2-23 * 2-25 * 2-5 * 2-5 * 0-0 0-0 0-4 | -Ptr -Ptr -FGA FT-FTA 0-0 5-8 1-6 5-8 2-3 0-4 -12 0-0 0-0 3-4 -0 0-0 0-0 0-0 | Rebounds Off Def Tot PF 4 5 9 4 0 1 1 2 3 5 6 11 4 2 3 6 2 1 3 0 0 0 0 0 0 0 0 0 0 0 0 0 0 0 0 0 0 0 0 0 0 0 0 0 0 0 0 1 1 0 0 1 1 0 0 1 1 0 0 1 1 0 0 1 1 0 0 1 0 0 1 0 0 1 1 0 0 1 0 0 1 1 0 0 0 0 0 0 0 0 0 1 1 0 0 0 0 0 | TP A TO BIK Still 13 23 61 4 7 0 13 10 5 5 6 1 4 1 7 0 0 1 0 1 0 0 0 1 0 0 0 3 0 0 | Min 26 38 27 37 33 14 3 |
| #14/13 Game #6 ^{\$} Ilinois State 60 • 1-4 <u>* Player</u> 3 CRUMP, Octavia 4 NELSON, Chioe 1 HALL, Stekara 4 FOLEY, Alexis 5 PUNI, Brianna 1 BESS, Zenobia 2 BESR, Senobia 2 SEBERGER, Alison 2 STEWART, Taylor | 3 Penn St * Nov. 30, * G-FGAFG * 2-13 * 2-23 * 2-25 * 2-5 * 2-5 * 0-0 0-0 0-4 | Ptr -FGA FT-FTA 0-0 5-8 2-0 5-8 12 0-0 0-0 3-4 0-0 0-0 0-0 0-0 0-0 0-0 0-0 0-0 0-0 0-0 0-0 0-0 0-0 0-0 0-0 0-0 0-0 0-0 | Rebounds Off Def Tot P 4 5 9 1 1 4 2 3 5 1 3 4 5 6 11 2 1 3 0 0 0 0 0 0 0 0 0 2 1 3 0 2 2 1 0 1 1 0 0 2 2 1 0 1 1 0 0 2 3 8 | TP A TO BIK Still 13 23 13 5 13 5 14 1 15 1 16 5 17 1 18 1 19 1 10 1 11 1 12 1 13 1 13 1 13 1 13 1 13 1 13 1 13 1 13 1 13 1 13 1 13 1 1 1 1 1 1 1 1 1 1 1 1 1 1 1 1 1 1 1 1 1 1 1 | Min 26 38 27 37 33 14 3 18 |
| #14/13 Game #6 * Ilinois State 60 • 1-4 * Player • CRUMP, Octavia • CRUMP, Octavia • CRLMP, Octavia • CRLMP, Octavia • CRLMP, Alexis • CRUMP, Alexis • CRUMP, Alexis • CRUMP, Alexis • CRUMP, Cotavia • CRUMP, Cot | 3 Penn St * Nov. 30, Total 3 rG-FGA/FG * 2-13 1 * 2-8 2 * 2-5 0 0-1 0 0-0 0 0-4 0 19-62 9 * 2-16 1 * 2-18 1 * 2-8 2 * 2-5 0 0-1 0 0-1 0 0-4 0 19-62 9 * 2-18 1 * 2 -18 1 * | Ptr FGA FT-FTA 2-0 5-8 2-3 0-4 2-0 3-4 2-0 0-0 2-0 0-0 2-0 0-0 2-0 0-0 2-0 0-0 2-0 0-0 2-0 0-0 2-0 0-0 2-0 0-0 2-0 0-0 2-0 0-0 2-1 13-24 25.8% Gam | Rebounds Off Def Tot PF 4 5 9 4 0 1 1 2 3 1 2 3 5 1 4 2 1 3 6 1 4 2 1 3 6 1 4 2 1 3 6 1 4 0 0 0 0 0 0 0 0 0 0 0 0 0 0 0 1 1 2 1 3 0 0 0 0 0 0 0 0 0 0 0 1 1 2 1 3 0 1 1 1 1 1 1 1 1 1 1 1 1 1 1 1 1 1 1 1 1 1 1 1 1 1 | TP A TO BIK Stil 13 2 3 0 3 10 5 0 2 6 1 4 0 2 4 1 1 1 1 1 1 1 1 1 1 1 1 1 1 1 1 1 1 1 1 1 1 1 1 1 1 1 1 1 1 1 1 1 1 1 1 1 1 1 1 1 1 1 1 1 1 1 1 1 1 1 1 1 1 1 1 1 1 1 1 1 1 1 1 1 1 1 1 1 1 1 1 1 1 1 1 1 1 1 1 1 1 1 1 1 1 1 | Min 26 38 27 37 33 14 3 18 4 |
| #14/13 Game #6 * Ilinois State 60 • 1-4 * Player • RELSON, Chloe • HALL, Stekara • FOLEY, Alexis • PUNI, Brianna • FOLEY, Alexis • PUNI, Brianna • BESS, Zenobia • BESS, Zenobia • BESS, Zenobia • BESS, Zenobia • BESS, Zenobia • STEWART, Taylor • STEWART, S3.88 • FT % 1st Half: 11-31 35.55 | 3 Penn St * Nov. 30, * Correst as a second | Ptr -FGA FT-FTA -0 5-8 -16 5-8 -23 0-4 -12 0-0 -0 0-0 -0 0-0 -0 0-0 -0 0-0 -0 0-0 -0 0-0 -0 0-0 -0 0-0 -0 0-0 -0 0-0 -0 0-0 -0 0-0 -0 0-0 -0 0-0 -0 0-0 -0 0-0 -0 0-0 -0 0-0 -0 0-0 -0 0-0 -113-24 25.8% Gam | Rebounds Off Def Tot PF 4 5 9 4 0 1 1 2 3 1 2 3 5 1 4 2 1 3 6 1 4 2 1 3 6 1 4 2 1 3 6 1 4 0 0 0 0 0 0 0 0 0 0 0 0 0 0 0 1 1 2 1 3 0 0 0 0 0 0 0 0 0 0 0 1 1 2 1 3 0 1 1 1 1 1 1 1 1 1 1 1 1 1 1 1 1 1 1 1 1 1 1 1 1 1 | TP A TO Blk Still 13 2 3 0 3 10 5 5 0 2 6 1 4 0 0 24 1 1 1 1 1 0 1 0 1 0 1 0 0 0 0 0 0 0 0 0 0 0 0 0 1 0 1 0 0 0 1 1 0 1 0 0 1 1 0 1 0 0 1 1 0 0 0 0 1 1 0 0 0 0 1 2 1 8 8 | Min 26 38 27 37 33 14 3 18 4 200 |
| #14/13 Game #6 * Ilinois State 60 • 1-4 * Player • RELSON, Chloe • HALL, Stekara • FOLEY, Alexis • PUNI, Brianna • FOLEY, Alexis • PUNI, Brianna • BESS, Zenobia • BESS, Zenobia • BESS, Zenobia • BESS, Zenobia • BESS, Zenobia • STEWART, Taylor • STEWART, S3.88 • FT % 1st Half: 11-31 35.55 | 3 Penn St * Nov. 30, * Correst for the second secon | Ptr -FGA FT-FTA -0 5-8 -16 5-8 -23 0-4 -12 0-0 -0 0-0 -0 0-0 -0 0-0 -0 0-0 -0 0-0 -0 0-0 -0 0-0 -0 0-0 -0 0-0 -0 0-0 -0 0-0 -0 0-0 -0 0-0 -0 0-0 -0 0-0 -0 0-0 -0 0-0 -0 0-0 -0 0-0 -0 0-0 -113-24 25.8% Gam | Rebounds Off Def Tot PF 4 5 9 4 0 1 1 4 1 2 3 5 1 3 4 5 6 1 2 3 5 1 4 5 6 11 4 2 1 3 6 11 0 0 0 0 0 0 0 2 1 3 6 1 0 1 1 0 2 1 0 2 1 3 6 5 3 8 1 3 18 24 42 22 22 18 24 42 22 22 19 2 4 42 22 10 1 1 6 1 10 1 1 6 | TP A TO Blk Still 13 2 3 0 3 10 5 5 0 2 6 1 4 0 0 24 1 1 1 1 1 0 1 0 1 0 1 0 0 0 0 0 0 0 0 0 0 0 0 0 1 0 1 0 0 0 1 1 0 1 0 0 1 1 0 1 0 0 1 1 0 0 0 0 1 1 0 0 0 0 1 2 1 8 8 | Min 26 38 27 37 33 14 3 18 4 200 eadball |
| #14/13 Game #6 * Ilinois State 60 • 1-4 * Player 3 CRUMP, Octavia • NELSON, Chloe 1 HALL, Stekara • FOLEY, Alexis 5 PUNT, Brianna • FOLEY, Alexis 5 PUNT, Brianna • SEBERGER, Alison 2 S | 3 Penn St * Nov. 30, Total 3 rG-FGA FG * 4-9 (* 2-13 1 * 2-8 2 * 2-25 (0-1 (0-0 (0-0 (0-0 (0-0 (0-0 (0-0 (0-1 (0-2 (0-1 (0-2 (| Ptr -FGA FT-FTA >-0 5-8 1-6 5-8 2-3 0-4 1-6 5-8 2-3 0-4 1-0 0-0 0-0 0-0 0-0 0-0 0-0 0-0 0-0 0-0 0-0 0-0 25.8% Garr 44.4% Garr -Ptr -FGA -FGA FT-FTA | Rebounds Off Def Tot PF 4 5 9 4 0 1 1 2 3 1 2 3 5 1 4 4 2 3 5 1 3 4 5 6 11 4 2 1 3 6 0 0 0 0 0 0 0 0 0 0 1 1 0 5 3 8 1 1 1 1 1 1 1 1 1 1 1 1 1 1 1 1 1 1 1 1 1 1 1 1 1 1 1 1 1 1 1 1 1 1 1 1 1 1 1 1 1 1 1 1 1 1 1 1 1 1 1 | TP A TO Blk Sti 13 2 3 0 3 10 5 5 0 2 6 1 4 0 0 24 1 1 1 1 7 0 1 0 1 0 1 2 0 1 0 1 2 0 1 0 1 0 0 0 0 3 1 0 0 0 1 2 1 8 0 1 0 0 0 1 0 0 1 0 0 0 0 1 2 0 1 8 0 1 2 1 8 0 1 2 1 8 0 1 2 1 8 0 | Min 26 38 27 37 33 14 3 18 4 200 eadball bounds 5 |
| #14/13 Game #6 * Ilinois State 60 • 1-4 * Player • CRUMP, Octavia • CRUMP, Octavia • CRUMP, Octavia • CRUMP, Octavia • CRUMP, Octavia • FOLEY, Alexis • PULY, Brianna • FOLEY, Alexis • PULY, Brianna • FOLEY, Alexis • PULY, Brianna • FOLEY, Alexis • FUNJ, Brianna • FOLEY, Alexis • FOLEY, | B Penn St * Nov. 30, * 6-FGAFG * 4-9 | Ptr -FGA FT-FTA -0 5-8 -6 5-8 -12 0-0 -0 0-3-4 -12 0-0 -0 0-0 -0 0-0 -0 0-0 -0 0-0 -0 0-0 -0 0-0 -0 0-0 -21 13-24 25.9% Gam 44.4% Gam | Rebounds Off Def Tot PF 4 5 9 4 0 1 1 4 1 2 3 5 1 3 4 4 5 6 11 4 2 1 3 6 1 3 4 1 3 0 0 0 0 0 0 0 2 1 0 2 1 0 1 1 0 5 3 8 18 24 42 22 22 1 1 1 0 5 3 8 18 24 42 22 22 1 1 1 0 1 1 0 5 3 8 18 3 4 42 22 22 1 3 4 42 22 24 42 94 42 | TP A TO BIK Stil 13 2 3 0 3 10 5 0 2 6 1 4 0 2 4 1 1 1 7 0 1 0 1 0 1 0 1 0 1 0 1 0 1 0 1 0 1 0 1 0 0 0 0 0 0 0 0 0 0 0 0 0 0 1 0 0 0 0 1 0 0 0 1 0 0 0 1 0 0 0 1 0 0 0 1 0 0 0 1 0 1 0 0 0 1 0 1 0 1 0 1 0 1 0 1 0 1 0 1 0 1 1 | Min 26 38 27 37 33 18 4 200 eadball 5 |
| #14/13 Game #6 * Ilinois State 60 • 1-4 * Player • NELSON, Chloe • NELSON, Chloe • HALL, Stekara • FOLEY, Alexis • PUNI, Brianna • STEWART, Taylor • STEWART, Taylor • SEEWART, Taylor • SEEWART | B Penn St * Nov. 30, * 6-r6a F6 * 2-13 * 2-3 * 2-3 * 2-3 * 2-3 * 2-3 * 2-3 * 2-3 * 2-5 0-0 0-0 0-0 19-62 * 2nd haff: 8-31 * 2nd haff: 8-32 * FG-FGA FG * 2nd haff: 8-34 * 7 or 1 * 2-4 * 2-4 * 2-4 * 3-9 | Ptr -FGA FT-FTA 0-0 5-8 2-2 0-4 2-3 0-4 12 0-0 0-0 0-8 2-3 0-4 12 0-0 0-0 0-0 0-0 0-0 0-0 0-0 0-0 0-0 0-0 0-0 0-0 0-0 25.0% Gam 44.4% Gam -Ptr -FGA FT-GA FT-FTA 0-3 4-7 0-0 0-0 | Rebounds 0ff Def Tot PF 4 5 9 1 1 4 0 1 1 1 2 3 5 6 11 4 5 6 1 3 4 5 6 11 4 1 3 0 0 0 0 2 1 0 1 1 0 2 1 18 24 42 19-62 30 6% 96f Def Tot PF 91 1 3 7 1 3 4 7 1 0 2 1 | TP A TO BIK Still 13 2 13 5 10 5 5 0 6 1 7 1 10 5 5 0 6 1 7 0 0 0 0 0 0 1 0 0 0 1 0 1 0 1 0 1 0 1 0 1 0 1 0 1 0 1 0 1 0 1 0 1 0 1 0 1 1 1 1 1 1 1 1 1 | Min 26 38 27 33 14 3 18 4 200 eadball bounds 5 Min 31 28 25 |
| #14/13 Game #6 * Ilinois State 60 • 1-4 * Player 3 CRUMP, Octavia 4 NELSON, Chioe 1 HALL, Stekara 4 FOLEY, Alexis 5 PUNI, Brianna 1 BESS, Zenobia 2 SEEWART, Taylor 4 GEBHARDT, Kalyn Tetals FG % 1st Half: 11-31 35.55 FG % 1st Half: 7-13 35.38 FG % 1st H | B Penn St * Nov. 30, * FG-FGA FG * 4-9 (* 2-13 1 * 2-8 2 * 2-8 2 * 2-8 2 * 2-8 2 * 2-8 2 * 2-8 2 * 2-8 2 * 2-7 0 • 2-7 0 • 2-7 0 • 0-0 (• 0-0 (• 0-0 (• 0-0 (• 0-0 (• 0-0 (• 0-0 (• 0-0 (• 0-0 (• 0-0 (• 0-0 (• 0-0 (• 0-0 (• 0-0 (• 0-0 (• 0-0 (• 0-0 (• 0-0 (• 0-0 (• 0-0 (• 0-0 (• 0-0 (• 0-0 (• 0 (• 0 (• 0 (• 0 (• 0 (• 0 (• 0 (• 0 (• 0 (</td <td>Ptr -Ptr -FGA FT-FTA >-0 5-8 1-6 5-8 2-3 0-4 -12 0-0 0-0 0-0 0-0 0-0 0-0 0-0 0-1 13-24 25.8% Gam 25.9% Gam -21 13-24 25.8% Gam -9-0 -0 -0 0-0 -1 -2 -6 -7 -7 -7 -8% Gam -94.4% Gam -90 0-1</td> <td>Rebounds Off Def Tot PF 4 5 9 4 0 1 1 3 4 1 2 3 5 1 4 5 6 11 4 1 2 3 5 1 4 5 6 11 4 2 1 3 0 0 0 0 2 2 1 1 0 0 0 0 0 0 0 0 1 1 0 1 1 0 1 1 0 1 1 0 1 1 0 1 1 0 1 1 1 1 1 1 1 1 1 1 1 1 1 1 1 1 1 1 1 1 1 1 1 1 1 1 1 1</td> <td>TP A TO Blk Sti 13 2 3 0 3 10 5 0 2 6 1 4 0 24 1 1 1 7 0 1 0 1 0 0 0 0 0 0 0 1 0 1 0 1 0 1 2 1 1 1 0 1 0 1 0 0 0 1 1 0 1 0 0 1 1 0 1 0 0 1 1 0 1 0 0 1 3 4 0 1 12 3 4 0 3 1 12 3 4 0 3 1 12 3 4 <</td> <td>Min 26 38 27 37 37 37 37 37 37 37 37 37 37 37 37 37</td> | Ptr -Ptr -FGA FT-FTA >-0 5-8 1-6 5-8 2-3 0-4 -12 0-0 0-0 0-0 0-0 0-0 0-0 0-0 0-1 13-24 25.8% Gam 25.9% Gam -21 13-24 25.8% Gam -9-0 -0 -0 0-0 -1 -2 -6 -7 -7 -7 -8% Gam -94.4% Gam -90 0-1 | Rebounds Off Def Tot PF 4 5 9 4 0 1 1 3 4 1 2 3 5 1 4 5 6 11 4 1 2 3 5 1 4 5 6 11 4 2 1 3 0 0 0 0 2 2 1 1 0 0 0 0 0 0 0 0 1 1 0 1 1 0 1 1 0 1 1 0 1 1 0 1 1 0 1 1 1 1 1 1 1 1 1 1 1 1 1 1 1 1 1 1 1 1 1 1 1 1 1 1 1 1 | TP A TO Blk Sti 13 2 3 0 3 10 5 0 2 6 1 4 0 24 1 1 1 7 0 1 0 1 0 0 0 0 0 0 0 1 0 1 0 1 0 1 2 1 1 1 0 1 0 1 0 0 0 1 1 0 1 0 0 1 1 0 1 0 0 1 1 0 1 0 0 1 3 4 0 1 12 3 4 0 3 1 12 3 4 0 3 1 12 3 4 < | Min 26 38 27 37 37 37 37 37 37 37 37 37 37 37 37 37 |
| #14/13 Game #6 * Ilinois State 60 • 1-4 * Player 3 CRUMP, Octavia 4 NELSON, Chloe 1 HALL, Stekara 4 FOLEY, Alexis 5 PUNJ, Brianna 1 BESS, Zenobia 2 SEEWART, Taylor 4 GEBHARDT, Kalyn Tetals FG % 1st Half: 11-31 35.55 FG % 1st Half: 7-13 35.38 FG % 1st Half: 7-6 83.39 Penn State 72 • 5-1 * Player 2 Taylor, Dara 5 East, Talia 3 Edwards, Ariel 3 Lucas, Maggie 4 Waldner, Tori 1 Agee, Candice | B Penn St * Nov. 30, * FG-FGA FG * 4-9 (* 2-13 1 * 2-8 2 * 2-13 1 * 2-8 2 * 2-75 (0 -0 (0 -0 (0 -0 (0 -0 (0 -0 (0 -0 (0 -0 (0 -0 (0 -0 (0 -0 (0 -0 (0 -0 (0 -0 (0 -0 (2 -10 -10 (0 -2 (* 2 -4 (* 3 -9 (* 7 -15 2 * 0 -2 (0 -2 (| Petr -FGA FT-FTA -0 5-8 1-6 5-8 2-3 0-4 1-6 5-8 2-3 0-4 1-0 0-3 0-0 0-0 0-0 0-0 0-0 0-0 0-0 0-0 0-0 0-0 0-0 0-0 0-1 0-0 0-21 13-24 25.8% Gam 44.4% Gam -Ptr -FGA -FGA FT-FTA 0-0 0-1 0-0 0-1 0-0 0-1 0-0 0-1 0-0 0-1 0-1 0-0 2-7 9-9 0-0 0-0 0-0 0-0 | Rebounds Off Def Tot PF 4 5 9 4 0 1 1 4 1 2 3 5 1 3 4 1 2 1 3 4 1 2 3 1 3 4 1 2 1 3 0 1 1 0 0 0 0 0 0 0 0 0 0 0 0 0 0 0 0 0 0 0 0 0 0 0 0 0 0 0 0 0 0 0 0 0 0 0 0 0 0 0 0 0 0 0 0 0 0 0 0 0 0 0 0 0 1 1 0 1 1 0 1 1 0 | TP A TO Bik Sti 13 2 3 0 3 10 5 0 2 6 1 4 0 2 6 1 4 0 2 4 7 0 1 0 1 0 1 0 0 0 0 0 0 0 0 1 0 1 0 0 0 6 13 20 1 8 P 7 P A TO Bik Sti 6 13 20 1 8 P 7 P A TO Bik Sti 1 12 3 4 2 1 6 1 0 1 12 3 4 2 1 6 1 0 1 20 5 1 </td <td>Min 26 38 27 37 37 33 14 3 31 18 4 200 eadball 5 Min 28 25 29 18 16</td> | Min 26 38 27 37 37 33 14 3 31 18 4 200 eadball 5 Min 28 25 29 18 16 |
| #14/13 Game #6 * Ilinois State 60 • 1-4 * Player 3 CRUMP, Octavia 4 NELSON, Chloe 1 HALL, Stekara 4 FOLEY, Alexis 5 PUNJ, Brianna 1 BESS, Zenobia 2 SEEBERGER, Alison 2 STEWART, Taylor 4 GEBHARDT, Kalyn Team Totals FG % 1st Half: 7-13 53.89 FG % 1st Half: 7-13 53.89 FG % 1st Half: 7-13 53.89 FG % 1st Half: 7-13 53.89 FT % 1st Half: 5-6 83.39 Penn State 72 • 5-1 * Player 2 Taylor, Dara 5 East, Talia 3 Edwards, Ariel 3 Edwards, Ariel 3 Lucas, Maggle 4 Waldner, Tori 1 Agee, Candice 0 Sevillian, Keke | B Penn St * Nov. 30, * 6-9, 56 * 2-13 * 2-13 * 2-13 * 2-13 * 2-13 * 2-13 * 2-13 * 2-13 * 2-13 * 2-13 * 2-13 * 2-13 * 2-13 * 2-13 * 2-13 * 2-13 * 2-25 0-0 0-0 0-0 0-0 0-0 0-0 0-0 0-0 0-0 19-62 2-0 19-62 2-0 19-62 2-0 19-62 2-0 19-62 2-0 19-62 2-0 19-62 2-0 19-62 2-10 19-62 2-10 19-70 2-10 | $\begin{array}{c} \begin{array}{c} \text{cate 72,} \\ \text{2013} \\ \text{-}\\ \begin{array}{c} \text{-}\\ \begin{array}{c} \text{-}\\ \begin{array}{c} \text{-}\\ \begin{array}{c} \text{-}\\ \text{-}\\ \text{-}\\ \text{-}\\ \text{-}\\ \text{-}\\ \begin{array}{c} \text{-}\\ \text{-}\\ \text{-}\\ \text{-}\\ \text{-}\\ \text{-}\\ \begin{array}{c} \text{-}\\ \text{-}\\ \text{-}\\ \text{-}\\ \text{-}\\ \begin{array}{c} \text{-}\\ \text{-}\\ \text{-}\\ \text{-}\\ \begin{array}{c} \text{-}\\ \text{-}\\ \text{-}\\ \text{-}\\ \begin{array}{c} \text{-}\\ \begin{array}{c} \text{-}\\ \text{-}\\ \begin{array}{c} \text{-}\\ \begin{array}{c} \text{-}\\ \text{-}\\ \begin{array}{c} \text{-}\\ \begin{array}{c} \text{-}\\ \begin{array}{c} \text{-}\\ \text{-}\\ \begin{array}{c} \text{-}\\ \end{array}{-}\\ \begin{array}{c} \text{-}\\ \begin{array}{c} \text{-}\\ \begin{array}{c} \text{-}\\ \text{-}\\ \end{array}{-}\\ \begin{array}{c} \text{-}\\ \begin{array}{c} \text{-}\\ \end{array}{-}\\ \begin{array}{c} \text{-}\\ \begin{array}{c} \text{-}\\ \end{array}{-}\\ \begin{array}{c} \text{-}\\ \begin{array}{c} \text{-}\\ \begin{array}{c} \text{-}\\ \end{array}{-}\\ \begin{array}{c} \text{-}\\ \begin{array}{c} \text{-}\\ \end{array}{-}\\ \begin{array}{c} \text{-}\\ \end{array}{-}\\ \begin{array}{c} \text{-}\\ \begin{array}{c} \text{-}\\ \end{array}{-}\\ \begin{array}{c} \text{-}\\ \begin{array}{c} \text{-}\\ \text{-}\\ \end{array}{-}\\ \begin{array}{c} \text{-}\\ \begin{array}{c} \text{-}\\ \end{array}{-}\\ \begin{array}{c} \text{-}\\ \begin{array}{c} \text{-}\\ \end{array}{-}\\ \begin{array}{c} \text{-}\\ \end{array}{-}\\ \begin{array}{c} \text{-}\\ \end{array}{-}\\ \begin{array}{c} \text{-}\\ \begin{array}{c} \text{-}\\ \begin{array}{c} \text{-}\\ \end{array}{-}\\ \begin{array}{c} \text{-}\\ \begin{array}{c} \text{-}\\ \end{array}{-}\\ \end{array}{-}\\ \begin{array}{c} \text{-}\\ \end{array}{-}\\ \begin{array}{c} \text{-}\\ \end{array}{-}\\ \end{array}{-}\\ \begin{array}{c} \text{-}\\ \end{array}{-}\\ \begin{array}{c} \text{-}\\ \end{array}{-}\\$ | Rebounds Off Def Tot PF 4 5 9 4 5 9 4 5 9 4 1 1 1 2 3 1 3 4 5 6 11 4 5 6 1 3 4 2 1 3 0 0 0 0 0 0 0 2 1 0 1 1 0 2 2 1 1 1 0 2 2 1 1 1 0 1 1 0 1 1 0 1 3 0 1 1 13 5 6 14 3 1 15 6 1 3 | TP A TO Blk Still 13 2 3 0 3 10 5 0 2 6 1 4 0 2 6 1 4 0 1 2 0 1 1 1 7 0 1 0 1 0 0 0 0 0 0 1 0 1 0 0 1 0 1 0 0 1 0 1 0 0 1 1 0 1 0 1 0 0 0 1 1 0 1 0 6 1 2 1 8 7 7 1 1 1 12 3 4 0 1 2 5 1 1 0 | Min 26 38 27 33 14 37 37 37 37 37 37 37 37 37 37 37 37 37 |
| #14/13 Game #6 * Ilinois State 60 • 1-4 * Player 3 CRUMP, Octavia 4 NELSON, Chioe 1 HALL, Stekara 4 FOLEY, Alexis 5 PUNI, Brianna 9 ESS, Zenobia 9 ESS, Talia 9 ESS, Talia 9 ESS, Talia 9 ESS, Talia 9 ESS, Talia 9 Edwards, Ariel 9 Edw | 3 Penn St * Nov. 30, * G-FGA FG * 2-13 * 2-13 * 2-13 * 9-22 * 9-22 * 2-5 0 -0 0 -0 0 -0 0 -0 0 -0 0 -0 0 -0 0 -0 0 -0 0 -0 0 -0 0 -0 0 -0 0 -0 0 -0 0 -0 19-62 2 -0 * 2-13 - 10 * 2-5 0 -0 * 2-5 0 -0 19-62 2 -0 * 2-13 19-62 2 -0 * 2-13 0 -0 * 2-14 2 -15 0 -2 2 -2 2 -4 2 -4 2 -4 | Ptr -FGA FT-FTA 0-0 5-8 2-0 5-8 0-0 5-8 2-3 0-4 -12 0-0 0-0 5-8 25.0% Garr 25.0% Garr 25.0% Garr -4.44% Garr -70 0-1 0-0 0-0 -21 13-24 -3 4-7 0-3 4-7 0-3 4-7 0-3 4-7 0-3 4-7 0-6 0-1 0-7 9-9 0-0 0-5 0-1 0-0 0-2 2-5 -1 0-0 0-0 2-5 -1 1-0 0-0 2-5 -1 1-1 | Rebounds Off Def Tot P 4 5 9 4 1 2 3 1 3 4 4 2 1 3 4 2 1 3 0 2 1 3 0 0 0 0 0 0 0 2 1 3 0 0 2 1 3 0 0 2 1 3 0 0 2 1 3 0 0 2 1 3 0 0 1 1 3 0 0 1 1 3 0 0 1 1 3 0 0 1 1 3 0 0 1 1 3 0 0 1 1 3 0 | $\begin{array}{c} \mbox{TP} & \mbox{A TO Blk Stl} \\ \hline \mbox{TP} & A TO $ | Min 26 38 27 37 37 37 31 4 4 200 eadball bbounds 5 Min 31 28 25 29 18 8 16 10 18 12 |
| #14/13 Game #6 * Minois State 60 • 1-4 * Player • RELSON, Chloe • NELSON, Chloe • HALL, Stekara • FOLEY, Alexis • PUNI, Brainna • BESS, Zenobia • STEWART, Taylor • GEBHARDT, Kalyn Team • Totals FG % 1st Half: 11-31 35.5% FG % 1st Half: 11-31 35.5% FG % 1st Half: 5-6 83.8% renn State 72 • 5-1 * Player • Taylor, Dara • East, Talia • Steudards, Ariel • Sevillan, Keke • Mitchel, Kaliyah • Whitted, Peyton | B Penn St FG-FGA FG * 4-9 * 2-13 * 2-13 * 2-13 * 2-25 6 * 2-25 0-0 0-0 0-0 0-0 0-0 0-0 0-0 0-0 0-0 0-0 0-0 0-0 0-0 0-0 0-0 19-62 9 20 19-62 0 2-0 19-62 0 2-10-1017 3 FG-FGA/FG 0 2-2 0 2-3 0 2-4 2-2 0 2-2 0 2-3 0 2-4 2-2 2-2 <t< td=""><td>$\begin{array}{c} \begin{array}{c} \text{cate 72,} \\ \text{2013} \\ \text{-}\\ \begin{array}{c} \text{-}\\ \begin{array}{c} \text{-}\\ \begin{array}{c} \text{-}\\ \begin{array}{c} \text{-}\\ \text{-}\\ \text{-}\\ \text{-}\\ \text{-}\\ \text{-}\\ \begin{array}{c} \text{-}\\ \text{-}\\ \text{-}\\ \text{-}\\ \text{-}\\ \text{-}\\ \begin{array}{c} \text{-}\\ \text{-}\\ \text{-}\\ \text{-}\\ \text{-}\\ \begin{array}{c} \text{-}\\ \text{-}\\ \text{-}\\ \text{-}\\ \begin{array}{c} \text{-}\\ \text{-}\\ \text{-}\\ \text{-}\\ \begin{array}{c} \text{-}\\ \begin{array}{c} \text{-}\\ \text{-}\\ \begin{array}{c} \text{-}\\ \begin{array}{c} \text{-}\\ \text{-}\\ \begin{array}{c} \text{-}\\ \begin{array}{c} \text{-}\\ \begin{array}{c} \text{-}\\ \text{-}\\ \begin{array}{c} \text{-}\\ \end{array}{-}\\ \begin{array}{c} \text{-}\\ \begin{array}{c} \text{-}\\ \begin{array}{c} \text{-}\\ \text{-}\\ \end{array}{-}\\ \begin{array}{c} \text{-}\\ \begin{array}{c} \text{-}\\ \end{array}{-}\\ \begin{array}{c} \text{-}\\ \begin{array}{c} \text{-}\\ \end{array}{-}\\ \begin{array}{c} \text{-}\\ \begin{array}{c} \text{-}\\ \begin{array}{c} \text{-}\\ \end{array}{-}\\ \begin{array}{c} \text{-}\\ \begin{array}{c} \text{-}\\ \end{array}{-}\\ \begin{array}{c} \text{-}\\ \end{array}{-}\\ \begin{array}{c} \text{-}\\ \begin{array}{c} \text{-}\\ \end{array}{-}\\ \begin{array}{c} \text{-}\\ \begin{array}{c} \text{-}\\ \text{-}\\ \end{array}{-}\\ \begin{array}{c} \text{-}\\ \begin{array}{c} \text{-}\\ \end{array}{-}\\ \begin{array}{c} \text{-}\\ \begin{array}{c} \text{-}\\ \end{array}{-}\\ \begin{array}{c} \text{-}\\ \end{array}{-}\\ \begin{array}{c} \text{-}\\ \end{array}{-}\\ \begin{array}{c} \text{-}\\ \begin{array}{c} \text{-}\\ \begin{array}{c} \text{-}\\ \end{array}{-}\\ \begin{array}{c} \text{-}\\ \begin{array}{c} \text{-}\\ \end{array}{-}\\ \end{array}{-}\\ \begin{array}{c} \text{-}\\ \end{array}{-}\\ \begin{array}{c} \text{-}\\ \end{array}{-}\\ \end{array}{-}\\ \begin{array}{c} \text{-}\\ \end{array}{-}\\ \begin{array}{c} \text{-}\\ \end{array}{-}\\$</td><td>Rebounds Off Def Tot P 4 5 9 4 1 2 5 6 11 4 5 6 11 4 5 6 11 4 5 6 11 4 5 6 11 4 0 0 0 0 0 0 0 0 0 0 0 2 1 3 0 0 2 1 3 0 0 2 1 3 0 0 1 1 3 0 0 1 1 3 0 0 1 1 3 0 0 1 1 3 0 0 1 1 3 0 0 1 1 3 0 0 1</td><td>TP A TO BIK Stil 13 2 3 0 3 10 5 0 2 3 0 3 10 5 0 2 3 0 3 10 5 0 2 3 1 3 1 10 5 0 2 1 1 1 1 1 1 1 1 1 1 1 1 1 1 1 1 1 1 1 1 1 1 1 1 1 1 1 1 1 1 1 1 1 1 1 1 1 1 1 1 1 1 1 1 1 1 1 1 1 1 1 1 1 1 1 1 1 1 1 1 1 1 1 1 1 1 1 1</td><td>Min 26 38 27 33 14 37 37 37 37 37 37 37 37 37 37 37 37 37</td></t<> | $\begin{array}{c} \begin{array}{c} \text{cate 72,} \\ \text{2013} \\ \text{-}\\ \begin{array}{c} \text{-}\\ \begin{array}{c} \text{-}\\ \begin{array}{c} \text{-}\\ \begin{array}{c} \text{-}\\ \text{-}\\ \text{-}\\ \text{-}\\ \text{-}\\ \text{-}\\ \begin{array}{c} \text{-}\\ \text{-}\\ \text{-}\\ \text{-}\\ \text{-}\\ \text{-}\\ \begin{array}{c} \text{-}\\ \text{-}\\ \text{-}\\ \text{-}\\ \text{-}\\ \begin{array}{c} \text{-}\\ \text{-}\\ \text{-}\\ \text{-}\\ \begin{array}{c} \text{-}\\ \text{-}\\ \text{-}\\ \text{-}\\ \begin{array}{c} \text{-}\\ \begin{array}{c} \text{-}\\ \text{-}\\ \begin{array}{c} \text{-}\\ \begin{array}{c} \text{-}\\ \text{-}\\ \begin{array}{c} \text{-}\\ \begin{array}{c} \text{-}\\ \begin{array}{c} \text{-}\\ \text{-}\\ \begin{array}{c} \text{-}\\ \end{array}{-}\\ \begin{array}{c} \text{-}\\ \begin{array}{c} \text{-}\\ \begin{array}{c} \text{-}\\ \text{-}\\ \end{array}{-}\\ \begin{array}{c} \text{-}\\ \begin{array}{c} \text{-}\\ \end{array}{-}\\ \begin{array}{c} \text{-}\\ \begin{array}{c} \text{-}\\ \end{array}{-}\\ \begin{array}{c} \text{-}\\ \begin{array}{c} \text{-}\\ \begin{array}{c} \text{-}\\ \end{array}{-}\\ \begin{array}{c} \text{-}\\ \begin{array}{c} \text{-}\\ \end{array}{-}\\ \begin{array}{c} \text{-}\\ \end{array}{-}\\ \begin{array}{c} \text{-}\\ \begin{array}{c} \text{-}\\ \end{array}{-}\\ \begin{array}{c} \text{-}\\ \begin{array}{c} \text{-}\\ \text{-}\\ \end{array}{-}\\ \begin{array}{c} \text{-}\\ \begin{array}{c} \text{-}\\ \end{array}{-}\\ \begin{array}{c} \text{-}\\ \begin{array}{c} \text{-}\\ \end{array}{-}\\ \begin{array}{c} \text{-}\\ \end{array}{-}\\ \begin{array}{c} \text{-}\\ \end{array}{-}\\ \begin{array}{c} \text{-}\\ \begin{array}{c} \text{-}\\ \begin{array}{c} \text{-}\\ \end{array}{-}\\ \begin{array}{c} \text{-}\\ \begin{array}{c} \text{-}\\ \end{array}{-}\\ \end{array}{-}\\ \begin{array}{c} \text{-}\\ \end{array}{-}\\ \begin{array}{c} \text{-}\\ \end{array}{-}\\ \end{array}{-}\\ \begin{array}{c} \text{-}\\ \end{array}{-}\\ \begin{array}{c} \text{-}\\ \end{array}{-}\\$ | Rebounds Off Def Tot P 4 5 9 4 1 2 5 6 11 4 5 6 11 4 5 6 11 4 5 6 11 4 5 6 11 4 0 0 0 0 0 0 0 0 0 0 0 2 1 3 0 0 2 1 3 0 0 2 1 3 0 0 1 1 3 0 0 1 1 3 0 0 1 1 3 0 0 1 1 3 0 0 1 1 3 0 0 1 1 3 0 0 1 | TP A TO BIK Stil 13 2 3 0 3 10 5 0 2 3 0 3 10 5 0 2 3 0 3 10 5 0 2 3 1 3 1 10 5 0 2 1 1 1 1 1 1 1 1 1 1 1 1 1 1 1 1 1 1 1 1 1 1 1 1 1 1 1 1 1 1 1 1 1 1 1 1 1 1 1 1 1 1 1 1 1 1 1 1 1 1 1 1 1 1 1 1 1 1 1 1 1 1 1 1 1 1 1 1 | Min 26 38 27 33 14 37 37 37 37 37 37 37 37 37 37 37 37 37 |
| #14/13 Game #6 Game #6 * Binois State 60 • 1-4 * * * * * * * * * * * * * * * * * * * * * * * * * * * * * * * * * * * * * * * * * * * * * * * * | B Penn St FG-FGA FG * 4-9 (* 2-13) * 2-8 2 * 2-13 * 2-8 2 * 2-13 * 2-25 (* 0-0) 0-0 0-0 0-0 0-0 0-0 0-0 0-0 0-0 0-0 0-0 0 19-62 9 20 19-62 0 2-0 19-62 0 2-0 19-62 0 2-0 19-62 0 2-10 19-62 0 7-7-15 2-3 0 2-4 2-2 1-2 0-1 | Ptr -FGA FT-FTA -0 5-8 -6 5-8 -3 0-4 -0 0-0 -0 0-0 -0 0-0 -0 0-0 -0 0-0 -0 0-0 -0 0-0 -0 0-0 -0 0-0 -0 0-0 -0 0-0 -0 0-0 -21 13-24 25.9% Gam -25.9% Gam -25.9% Gam -25.9% Gam -3 4-7 -3 4-7 -0 0-1 -0 0-1 -0 0-0 -0 0-0 -0 0-0 -0 0-0 -0 0-0 -0 0-0 -0 0-0 -0 0-0 | Rebounds Off Def Tot PF 4 5 9 4 5 9 4 1 1 1 1 4 2 3 5 1 3 4 5 6 11 4 5 6 11 4 0 0 0 0 0 0 2 1 0 0 0 0 2 1 1 0 0 0 0 0 2 2 1 0 0 0 0 0 0 0 0 0 0 0 0 0 0 0 0 0 0 0 0 0 0 0 0 0 0 0 0 0 0 0 0 0 0 0 0 0 0 0 0 0 | TP A TO BIK Stil 13 2 3 0 3 10 5 0 2 3 0 3 10 5 0 2 3 0 3 10 5 0 2 3 1 3 1 7 0 1 0 1 0 1 0 1 0 0 0 0 0 0 0 0 0 0 0 1 0 0 0 0 0 0 0 0 6 1 2 0 1 0 0 0 0 0 0 0 0 0 0 0 0 0 0 0 0 0 0 0 0 0 0 0 0 0 0 0 0 0 0 0 0 0 0 0 | Min 26 38 27 37 31 4 3 18 4 200 eadball 5 Min 31 8 25 29 18 16 10 18 12 9 4 |
| #14/13 Game #6 * Minois State 60 • 1-4 * Player 0 CRUMP, Octavia 4 NELSON, Chioe 1 HALL, Stekara 4 OELYA, Alexis 5 PUDI, Brianna 1 BESS, Zenobia 2 SEEWART, Taylor 4 BESS, Zenobia 2 SEEWART, Taylor 3 EESA, Zenobia 2 SEEWART, Taylor 4 GEBHARDT, Kalyn Team Totals 70 % 1at Helf: 11-31 25.58 76 % 1at Helf: 7-13 25.89 76 % 1at Helf: 12-31 75.69 5 Mitchell, Kaliyah 5 M | B Penn St * Nov. 30, * 6-FGA FG * 2-13 * 2-13 * 2-13 * 2-13 * 9-22 6 * 2-5 (* 2-13 * 9-22 6 * 2-5 (* 0-0 0-0 0-0 0-0 0-0 19-62 2-25 6 2-24 * 2-24 * 2-3 * 0-2 * 7-15 * 0-2 * 7-15 * 0-2 * 0-2 * 0-2 * 0-2 * 0-2 * 0-2 * 0-2 0-1 0-1 * 0-1 * 0-1 0-1 * 0-1 * 0-1 * 0-1 | Ptr FGA FT-FTA 00 5-8 00 5-8 12 0-4 -0 0-4 -0 0-4 -0 0-4 -0 0-4 -0 0-0 -0 0-4 -0 0-0 -0 0-0 -0 0-0 -0 0-0 -0 0-0 -0 0-0 -21 13-24 -25.0% Garr -74 -3 -77 9-9 -0 0-1 -0 0-0 -0 2-5 -1 0-0 -0 0-2 -1 0-0 -0 0-2 -1 0-0 -0 0-0 -1 1 0-0 0-0 -1 0-0 0-0 0-0 | Rebounds Off Def Tot PF 4 5 9 1 2 3 3 4 4 1 2 3 1 3 4 5 6 11 4 2 1 3 4 5 6 11 4 0 0 0 0 0 0 1 1 0 2 1 0 1 1 0 2 2 0 0 2 2 2 2 9 0 1 1 3 0 1 1 3 2 2 1 0 1 1 3 1 1 1 3 1 1 1 1 1 1 3 1 1 1 1 1 1 1 1 1 1 1 1 | TP A TO BIK Still 13 23 13 5 10 5 11 5 12 1 11 1 11 2 11 1 11 2 11 1 11 1 11 1 11 1 11 1 11 1 11 1 11 1 11 1 11 1 11 1 11 1 12 1 12 3 14 1 12 3 4 1 25 1 0 1 12 3 14 1 1 1 25 1 0 1 1 1 < | Min 26 38 27 37 37 14 4 200 eadball 28 25 5 Min 12 29 18 16 10 18 12 29 4 4 200 eadball |
| #14/13 Game #6 * linois State 60 • 1-4 * Player 3 CRUMP, Octavia 4 NELSON, Chloe 1 HALL, Stekara 4 FOLEY, Alexis 5 PUNI, Brianna 1 BESS, Zenobia 2 SEBERGER, Allson 2 SEBERGER, Allson 3 SEBHARDT, Kalyn Team Totals 6 % 1st Half: 11-31 3 Edwards, Ariel 3 Lucas, Maggie 4 Waldner, Tori 1 Agee, Candice 5 East, Talia 3 Edwards, Ariel 3 Lucas, Maggie 4 Waldner, Tori 1 Agee, Candice 5 East, Talia 3 Edwards, Ariel 3 Lucas, Maggie 4 Waldner, Tori 1 Agee, Candice 5 Witchell, Kaliyah 5 Witchell, Kaliyah 5 Witchell, Kaliyah 5 Witchell, Fara, Jenny Team Totals FG % 1st Half: 19-33 57.65 6 % 1st Half: 12-7 28.69 | B Penn St * Nov. 30, * rotal * F6-F6A * 2-13 * 2-25 * 9-22 * 0-1 0 0-1 0-0 0-1 0-0 0-1 0-0 0-1 0-2 19-62 9 * 2nd half: -2nd half: -2nd half: -2 0-10 * 2-nd half: -3-9 * * * * * * * * * * * * * * * * * * * * * * * * | Ptr FGA FT-FTA -0 5-8 -6 5-8 2-3 0-4 -12 0-0 -0 0-0 -0 0-0 -0 0-0 -0 0-0 -0 0-0 -0 0-0 -0 0-0 -0 0-0 -21 13-24 25.8% Gam -25.0% Gam -25.0% Gam -25.0% O -3 4-7 -3 4-7 -4.4% Gam -7 9-9 -0 0-1 -0 0-1 -0 0-2 -7 9-9 -0 0-2 -1 1-0 -2 1 -1 1-2 -1 1-2 -1 1-2 -13 18-26 | Rebounds Off Def Tot PF 4 5 9 1 2 3 3 4 4 1 2 3 1 3 4 5 6 11 4 2 1 3 4 5 6 11 4 0 0 0 0 0 0 1 1 0 2 1 0 1 1 0 2 2 0 0 2 2 2 2 9 0 1 1 3 0 1 1 3 2 2 1 0 1 1 3 1 1 1 3 1 1 1 1 1 1 3 1 1 1 1 1 1 1 1 1 1 1 1 | TP A TO Blk Sti 13 2 3 0 3 10 5 0 2 6 1 4 0 2 6 1 4 0 2 6 1 4 0 1 2 1 1 1 1 7 0 1 0 1 0 0 0 0 0 0 1 0 0 0 6 13 20 1 8 7 7 4 0 2 6 13 20 1 8 7 1 4 2 1 6 1 0 1 0 7 1 1 1 1 6 1 0 1 0 6 1 1 0 1 | Min 26 38 27 37 31 4 3 18 4 200 eadball 5 327 33 31 4 31 8 4 200 8 200 8 200 8 200 8 200 12 20 33 31 20 20 33 31 20 20 33 31 20 20 20 20 20 20 20 20 20 20 20 20 20 |
| #14/13 Game #6 Binois State 60 • 1-4 # Player 3 CRUMP, Octavia 4 NELSON, Chloe 1 HALL, Stekara 4 NELSON, Chloe 1 HALL, Stekara 4 NELSON, Chloe 1 HALL, Stekara 5 PUNI, Brianna 1 BESS, Zenobia 2 SEBERGER, Alison 2 STEWART, Taylor 4 GEBHARDT, Kalyn Team Totals FG % 1st Half: 7-13 S3.89 5 Witchel, Kalyah 4 Waldner, Tori 1 Agee, Candice 0 Sevillan, Keke 1 Harris, Alex 5 Mitchel, Kaliyah 5 Whitted, Peyton 1 DeGraaf, Jenny Team Totals FG % 1st Half: 19-33 S7.69 FG % 1st Half: 2-9 28.60 | B Penn St * Nov. 30, * FG-FGA FG * 2-13 * 2-13 * 2-13 * 2-13 * 2-13 * 2-13 * 2-13 * 2-2-5 6 * 2-2-5 0-0 0-0 0-0 0-0 0-0 0-0 0-0 0-0 0-0 0-0 0-0 0-0 0-0 0-0 0 0-10-0 0 19-62 0 0-0 0-0 0-0 19-62 0 2-10-117 0 176-76A 0 2-24 0 2-2-3 0 2-2-4 2-2-4 2-2-4 2-2-4 1-2< | Ptr -FGA FT-FTA -0 5-8 -6 5-8 -3 0-4 -0 0-0 -0 0-0 -0 0-0 -0 0-0 -0 0-0 -0 0-0 -0 0-0 -0 0-0 -0 0-0 -0 0-0 -0 0-0 -0 0-0 -21 13-24 25.8% Gam -25.8% Gam -90 0-1 -3 4-7 -0 0-1 -3 4-7 -0 0-0 -0 0-0 -0 0-0 -0 0-0 -0 0-0 -0 0-0 -0 0-0 -0 0-0 -0 0-0 -0 0-0 | Rebounds Off Def Tot PF 4 5 9 4 7 9 4 5 9 4 1 2 3 4 1 1 3 4 5 6 11 4 2 1 3 4 2 1 3 4 2 1 3 0 0 0 0 0 0 0 0 0 2 1 1 0 1 1 0 1 1 0 1 1 0 18 24 42 22 1 0 1 1 0 18 24 42 22 1 0 1 1 3 0 1 1 3 0 1 1 3 0 1 1 3 | TP A TO Blk Sti 13 2 3 0 3 10 5 0 2 6 1 4 0 2 6 1 4 0 2 6 1 4 0 1 2 1 1 1 1 7 0 1 0 1 0 0 0 0 0 0 1 0 0 0 6 13 20 1 8 7 7 4 0 2 6 13 20 1 8 7 1 4 2 1 6 1 0 1 0 7 1 1 1 1 6 1 0 1 0 6 1 1 0 1 | Min 26 38 27 37 37 14 4 200 eadball 28 25 5 Min 12 29 18 16 10 18 12 29 4 4 200 eadball |
| #14/13 Game #6 State 60 • 1-4 # Player 3 CRUMP, Octavia * NELSON, Chloe 1 HALL, Stekara 4 NELSON, Chloe 1 HALL, Stekara 4 NELSON, Chloe 1 HALL, Stekara 4 FOLEY, Alexis 5 PUNI, Brianna 1 BESS, Zenobia 2 SEBERGER, Alison 2 STEWART, Taylor 4 GEBHARDT, Kalyn Team Totals FG % 1st Half: 7-13 S.38 5 Witchel, Kaliyah 4 Waldner, Tori 1 Agee, Candice 0 Sevillan, Keke 1 Harris, Alex 5 Mitchel, Kaliyah 5 Whitted, Peyton 1 DeGraaf, Jenny Team Totals FG % 1st Half: 19-33 S7.69 FG % 1st Hal | B Penn St * Nov. 30, * FG-FGA FG * 2-13 * 2-13 * 2-13 * 2-13 * 2-13 * 2-13 * 2-13 * 2-2-5 6 * 2-2-5 0-0 0-0 0-0 0-0 0-0 0-0 0-0 0-0 0-0 0-0 0-0 0-0 0-0 0-0 0 0-10-0 0 19-62 0 0-0 0-0 0-0 19-62 0 2-10-117 0 176-76A 0 2-24 0 2-2-3 0 2-2-4 2-2-4 2-2-4 2-2-4 1-2< | Ptr FGA FT-FTA 0 5-8 0 5-8 2013 * * | Rebounds Off Def Tot PF 4 5 9 4 7 9 4 5 9 4 1 2 3 4 1 1 3 4 5 6 11 4 2 1 3 4 2 1 3 4 2 1 3 0 0 0 0 0 0 0 0 0 2 1 1 0 1 1 0 1 1 0 1 1 0 18 24 42 22 1 0 1 1 0 18 24 42 22 1 0 1 1 3 0 1 1 3 0 1 1 3 0 1 1 3 | State 60 t, Bahamas TP A TO BIK StI 13 2 3 0 3 10 5 5 0 2 6 1 4 0 1 7 0 1 0 1 0 1 2 0 1 0 0 0 0 0 0 0 3 1 0 0 0 0 1 0 0 0 0 1 0 0 0 0 1 8 8 TP A TO BIK StI 12 3 4 0 3 4 1 4 2 1 6 2 1 2 0 1 0 0 0 1 0 0 0 0 1 2 0 1 0 0 0 0 0 0 0 0 1 0 0 1 0 0 0 0 0 1 0 | Min 26 38 27 37 37 14 4 200 eadball 28 25 5 Min 12 29 18 16 10 18 12 29 4 4 200 eadball |
| #14/13 Game #6 * Clinois State 60 • 1-4 ** Player 10 Notice 1 + 10 + 10 + 10 + 10 + 10 + 10 + 10 + | B Penn St * Nov. 30, * FG-FGA FG * 2-13 * 2-13 * 2-13 * 2-13 * 2-13 * 2-13 * 2-13 * 2-13 * 2-13 * 2-13 * 2-22 0-1 0-0 0-0 0-1 0-0 0-1 0-0 19-62 9 * 2nd half: * 3-9 6 * 19-62 * 2nd half: * 3-9 6 * 3-9 6 2-7 1-2 0-2 2-3 0-2 2-4 0-1 2-73 1-2 0-1 2-3 6 2-3 6 2-4 1-2 6 | Ptr -FGA FT-FTA 0-0 5-8 2-3 0-4 -0 0-3 -12 0-0 0-0 3-4 -0 0-0 -0 0-4 -12 0-0 0-0 0-0 0-0 0-0 0-0 0-0 -0 0-0 -0 0-0 -0 0-0 -0 0-0 -11 13-24 -25.8% Garr -44.4% Garr -70 0-1 0-0 0-0 0-0 0-0 0-0 0-0 0-0 0-0 0-0 0-0 -11 1-2 -12 1 0-0 0-0 -11 0-0 0-0 0-0 -13 18-26 -13 18-26 -14 - | Rebounds Off Def Tot P 4 5 9 4 1 2 3 1 3 4 4 2 1 3 4 5 6 11 4 2 1 3 4 5 6 11 4 0 0 0 0 0 0 0 0 0 0 0 0 2 1 3 0 2 1 0 0 0 0 0 0 0 2 1 0 1 1 3 0 1 1 3 0 1 1 3 2 2 1 3 0 1 1 3 2 2 1 3 1 1 1 3 1 1 1 3 1 1 | State 60 t, Bahamas TP A TO BIK StI 13 2 3 k 3 k 13 10 5 5 0 2 6 1 4 0 1 5 5 0 2 6 1 4 0 1 7 0 1 0 1 0 1 2 0 1 0 1 2 0 1 0 0 0 0 0 0 0 0 1 0 0 0 0 1 0 0 0 0 1 0 0 0 0 1 8 k TP A TO BIK StI 1 2 0 1 0 0 0 0 1 8 k B B B B B B B B B B B B B B B B B B B | Min 26 38 27 37 31 14 31 8 4 200 8 addall 28 29 29 18 16 10 18 22 5 29 9 4 22 200 8 2 2 9 4 200 8 2 8 20 5 3 3 3 3 3 3 3 3 3 3 3 3 3 3 3 3 3 3 |

• Tori Waldner dished out a career-high five assists.

Game #11: Alcor

- 11 against
- nst Iowa on

| | | | _ |
|---|----|---|---|
| - | -0 | | |
| | P | - | |
| | | | D |
| (| - | _ | 1 |

| | Oregon State 56 • 4-0 Total 3-Ptr Rebounds |
|---------------------------------------------------------------------------------------------------------------------------------------------------------------------------------------------------------------------------------------------------------------------------------------------------------------------------------------------------------------------------------------------------------------------------------------------------------------------------------------------------------------------------------------------------------------------------------------------------------------------------------------------------------------------------------------------------------------------------------------------------------------------------------------------------------------------------------------------------------------------------------------------------------------------------------------------------------------------------|------------------------------------------------------------------------------------------------------------------------------------------------------------------------------------------------------------------------------------------------------------------------------------------------------------------------------------------------------------------------------------------------------------------------------------------------------------------------------------------------------------------------------------------------------------------------------------------------------------------------------------------------------------------------------------------------------------------------------------------------------------------------------------------------------------------------------------------------------------------------------------------------------------------------------------------------------------------------------------------------------------------------------------------------------------------------------------------------------------------------------------------------------------------------------------------------------------------------------------------------------------------------------------------------------------------------------------------------------------------------------------------------------------------------------------------------------------------------------------------------------------------------------------------------------------------------------------------|
| A TO Bik Stl Min 2 4 0 0 271 1 0 1 31 3 6 0 2 31 2 0 0 31 15 2 0 0 3 15 2 0 0 3 14 0 1 0 1 14 0 0 0 1 1 0 0 0 1 2 0 0 0 1 2 0 0 0 1 2 0 0 0 1 2 0 0 0 1 3 0 1 0 0 2 0 1 0 0 2 1 1 1 3 3 1 1 0 1 2 < | ## Player FG-FGA FG-FGA FT-FA Off Def Tot PF TP A TO Bit Still Min 14 Gibson,Ali * 2-6 0-2 4-6 1 1 2 5 8 0 5 0 2 25 15 Weiser,Jamie * 4-16 3-7 3-3 5 10 4 14 1 3 0 1 29 21 Wiese,Sydney * 1-6 1-5 1-2 0 1 1 3 4 6 3 0 2 34 21 Wiese,Sydney * 1-6 1-7 1 4 5 5 0 0 2 0 1 14 4 4 3 0 2 34 0 2 34 0 0 2 0 0 1 0 2 0 1 1 0 |
| Rebounds 3 | 3FG % 1st Half: 4-14 28.6% 2nd half: 3-9 33.3% Game: 7-23 30.4% Rebounds FT % 1st Half: 5-7 71.4% 2nd half: 8-15 53.3% Game: 13-22 59.1% 2,3 |
| A TO Bik Stil Min 7 4 0 6 25 1 3 0 1 10 5 1 0 1 21 1 2 0 1 21 1 1 2 0 21 1 1 2 0 21 1 1 2 0 21 1 1 0 0 29 0 1 1 20 1 30 2 1 0 0 4 30 30 2 1 0 0 1 13 30 10 20 16 6 10 200 200 11 Rebounds | Penn State 61 e 3-1Total3-PtrReboundsTotal3-PtrReboundsTotalFG-FGAFT-FTAOff DefTotPFTPAATOBitsState02Taylor, Dara*4-100-02-201141065032905East, Talia*4-60-01-136191<2 |
| 2nd Fast Chance Break Bench 4 2 15 | Score by periods 1st 2nd Total In Off 2nd Fast Oregon State 27 29 56 Points Paint T/O Chance Break Bench |
| 25 16 45 d - 1 time. nged - 0 times. | Penn State 26 35 61 ORCOVE 16 22 11 23 12 Last FG - OREGONST 2nd-02:01, PSU 2nd-02:19, Largest Iad - OREGONST 91 site.08:04, PSU by 10 2nd-16:54. Score tied - 3 times. Score tied |
| ner previous personal 013 against Fairleigh on Jan. 17, 2013. | Notable Penn State used a 22-3 run at the end of the first half and beginning of the second half to erase a nine-point deficit. Maggie Lucas celebrated her 22nd birthday with a game-high 17 points, five rebounds and a steal. The Lady Lions shot below 35% in a game an won for the first time since defeating Northwestern (1/3/13). |
| e 60 | #5/4 Notre Dame 77, #11/10 Penn State 67 |
| hamas | Game #7 * Dec. 4, 2013 * University Park, Pa. |
| A TO Bik Stil Min 2 3 0 3 26 5 5 0 2 38 1 4 0 0 27 1 1 1 37 0 1 0 1 33 1 2 0 1 14 0 0 0 3 3 0 18 0 1 0 0 4 13 200 1 8 200 | Notre Dame 77 + 7-0 ## Player FG-FGA FG-FGA FT-FTA Off Def Tot P TP A TO Bik Sti Min 11 Natalie Achonwa * 8-15 0-0 5-7 4 6 10 2 21 1 3 2 0 35 15 Lindsay Allen * 0-1 0-0 2-2 1 1 2 2 3 10 0 29 21 Kayla McBride * 4-4 1 4 5 2 13 2 2 3 0 2 2 33 22 Jewell Loyd * 6-19 1-2 4-4 5 3 3 5 0 0 2 17 17 3 2 2 3 3 2 2 3 3 2 3 3 2 3 3 2 3 |
| $ \begin{array}{c ccccccccccccccccccccccccccccccccccc$ | Penn State 67 • 5-2 Total 3-Ptr Rebounds ## Player FG-FGA FG-FGA FFTA Off Def Tot PF TP A TO Bik Stl Min 02 Taylor, Dara * 5-15 1-2 3-3 3 0 3 2 14 6 5 3 38 05 East, Talia 4 4-5 0-0 4-4 3 5 8 4 12 0 4 3 12 18 1 1 2 36 31 Lucas, Maggie * 1-8 1-2 4-4 0 1 1 1 1 2 36 31 Lucas, Maggie * 1-8 1-2 4-4 0 1 5 7 1 4 1 2 36 32 Dage, Candice 0-2 0-0 0 0 0 0 0 |
| 2nd Fast Chance Break Bench 7 2 0 12 8 25 d - 1 time. nged - 1 time. | In Off 2nd Fast Score by periods 1st 2nd Total Notre Dame 42 35 77 Penn State 28 39 67 Last FG - ND 2nd-03:40, PSU 2nd-00:56. Largest lead - ND by 19 1st-01:23, PSU by 6 1st-14:09. Score tid - 4 times. |
| oming in 2003. oints, 1.5 assists and | Notable • Talia East scored a career-high 12 points, surpassing her previous career high of 11 against Fairleigh Dickinson on Dec. 2, 2012. • Maggie Lucas was held to her lowest scoring output since netting seven points against lowa on Jan. 22, 2012. • East moved into a tie for 17th place on the Lady Lions' career blocks chart. |
| Penn State Lady I rn State at #18/17 | ion Basketball Penn State + Sun., Dec. 22, 2013 |

#14/13 Penn State 61, Oregon State 56 Game #5 * Nov. 29, 2013 * Freeport, Bahamas

#11/10 Penn State 77, Georgetown 68 Game #8 * Dec. 8, 2013 * Washington, D.C.

Penn State 77 • 6-2

| Total 3-Ptr Rebounds | | | | | | | | | | | | | | | |
|---------------------------------------------------------------------------------------------------------------------------------------------------------------------------------------------------------------------------------------------------------------------------------------------------------|-----------------------------------------------------------------------------------------------------------------|-----------------|------------|------------|---------|-------|------|-----|-------------|----------|------|-------|-------|-----|----------|
| ## | Player | | FG-FGA | FG-FGA | FT-FTA | Off | Def | Tot | PF | TP | Α | то | Blk | Stl | Min |
| 02 | Taylor, Dara | * | 3-8 | 0-1 | 6-6 | 1 | 4 | 5 | 0 | 12 | 6 | 5 | 0 | 1 | 33 |
| 05 | East, Talia | * | 4-8 | 0-0 | 2-2 | 2 | 3 | 5 | 4 | 10 | 2 | 1 | 0 | 1 | 19 |
| 23 | Edwards, Ariel | * | 3-6 | 0-2 | 6-9 | 4 | 2 | 6 | 2 | 12 | 4 | 2 | 0 | 1 | 30 |
| 33 | Lucas, Maggie | * | 10-21 | 5-12 | 5-6 | 1 | 4 | 5 | 2 | 30 | 4 | 4 | 0 | 3 | 37 |
| 44 | Waldner, Tori | * | 2-6 | 0-0 | 0-1 | 1 | 9 | 10 | 3 | 4 | 1 | 2 | 3 | 0 | 30 |
| 01 | Agee, Candice | | 0-4 | 0-0 | 2-4 | 2 | 1 | 3 | 4 | 2 | 0 | 1 | 1 | 0 | 14 |
| 10 | Sevillian, Keke | | 1-1 | 0-0 | 0-0 | 0 | 0 | 0 | 0 | 2 | 0 | 2 | 0 | 0 | 5 |
| 11 | Harris, Alex | | 0-1 | 0-0 | 1-2 | 1 | 2 | 3 | 1 | 1 | 0 | 0 | 0 | 0 | 9 |
| 15 | Mitchell, Kaliyah | | 1-2 | 0-1 | 0-0 | 0 | 3 | 3 | 1 | 2 | 0 | 1 | 0 | 1 | 16 |
| 20 | Alston, Infiniti | | 0-1 | 0-0 | 0-0 | 0 | 0 | 0 | 2 | 0 | 0 | 0 | 0 | 0 | 2 |
| 25 | Whitted, Peyton | | 0-1 | 0-1 | 2-2 | 0 | 1 | 1 | 0 | 2 | 0 | 0 | 0 | 0 | 5 |
| _ | Team | | 24.50 | 5.45 | 24.22 | 0 | 5 | 5 | 10 | | | 1 | | - | 200 |
| | Totals | | 24-59 | 5-17 | 24-32 | 12 | 34 | 46 | 19 | 77 | 17 | 19 | 4 | 7 | 200 |
| FG % 1st Half: 7-34 20.6% 2nd half: 17-25 68.0% Game: 24-59 40.7% Deadball | | | | | | | | | | | | | | | |
| 3FG % 1st Half: 3-14 21.4% 2nd half: 2-3 66.7% Game: 5-17 29.4% Rebounds FT % 1st Half: 11-15 73.3% 2nd half: 13-17 76.5% Game: 24-32 75.0% 6 | | | | | | | | | | | | | | | |
| FT % 1st Half: 11-15 73.3% 2nd half: 13-17 76.5% Game: 24-32 75.0% 6 | | | | | | | | | | | | | | | |
| Georgetown 68 • 5-3 | | | | | | | | | | | | | | | |
| Georgetown 68 • 5-3 Total 3-Ptr Rebounds | | | | | | | | | | | | | | | |
| ## | Player | | | FG-FGA | FT-FTA | | Def | | PF | тр | А | то | Blk | Stl | Min |
| 01 | MCCORMICK, Katie | * | 6-20 | 5-13 | 0-0 | 1 | | 3 | 3 | 17 | 2 | 2 | 0 | 2 | 36 |
| 11 | WHITE, Andrea | * | 3-11 | 0-0 | 1-4 | 5 | 2 | 8 | 5 | 7 | 5 | 3 | Ő | 7 | 33 |
| 23 | POWELL, Samisha | * | 1-5 | 0-3 | 2-2 | 1 | 2 | 3 | 3 | 4 | 1 | 1 | õ | Ó | 25 |
| 24 | WOODARD, Faith | * | 3-13 | 0-2 | 4-6 | 3 | 2 | 5 | 4 | 10 | 3 | 1 | 2 | 0 | 33 |
| 51 | BUTLER, Natalie | * | 4-8 | 0-0 | 4-7 | ō | 9 | 9 | 4 | 12 | 1 | 6 | 0 | 0 | 33 |
| 03 | KING, Tyshell | | 1-4 | 1-2 | 2-2 | 2 | 1 | 3 | 1 | 5 | 1 | 3 | 0 | Ó | 18 |
| 12 | FREEDMAN, Kelyn | | 1-2 | 0-0 | 0-0 | 0 | 0 | 0 | 1 | 2 | 0 | 0 | 0 | 0 | 2 |
| 13 | MARTIN, Jade | | 2-3 | 2-3 | 0-0 | 1 | 2 | 3 | 2 | 6 | 1 | 1 | 0 | 0 | 8 |
| 35 | VITALIS, Dominique | | 2-3 | 0-0 | 1-1 | 2 | 1 | 3 | 1 | 5 | 1 | 1 | 0 | 0 | 12 |
| | Team | | | | | 1 | 3 | 4 | | | | | | | |
| | Totals | | 23-69 | 8-23 | 14-22 | 16 | 25 | 41 | 24 | 68 | 15 | 18 | 2 | 9 | 200 |
| EG | % 1st Half: 7-30 23.3% | . 201 | i half: 16 | -39 41.0 | 104 Can | ne: 2 | 3-60 | | 3.3% | | | | | | Deadball |
| | % 1st Half: 2-6 33.3% | | | 17 35.3 | | ne: | | | .8% | | | | | | ebounds |
| FT | % 1st Half: 9-15 60.0% | 2nd | i half: 5 | -7 71.4 | % Gan | ne: 1 | 4-22 | 63 | 8.6% | | | | | | 4 |
| Offic | ials: Dee Kantner, Angela L | ourie . | Tiono Cruc | | | | | | | | | | | | |
| Tech | nical fouls: Penn State-Non | ewis, e. Geo | proetown- | None. | | | | | | | | | | | |
| | ndance: 529 | | | | | | | | | | | | | | |
| | the second se | | a 1 T. | | | | | | | of | ~ | 2nd | | | |
| | re by periods | 1st 28 | | otal 77 | | | Poin | ts | In Paint | 01 T/ | | | e Bre | eak | Bench |
| | rgetown | 25 | | 58 | | | PSU | | 28 | 19 | 9 | 13 | 1 | 4 | 9 |
| Geo | getown | 25 | | | | | GU | | 20 | 19 | ð | 14 | - | 2 | 18 |
| Last | FG - PSU 2nd-01:55, GU 2nd-0 | 0:18. | | | | | | | | ore ti | | | | | |
| Large | st lead - PSU by 19 2nd-10:54 | , GU E | y 1 1st-12 | :10. | | | | | Le | ad ch | ange | d - 2 | times | | |

Notable

· Maggie Lucas became the fifth player in Penn State history to score 2,000 career points, joining Kelly Mazzante, Susan Robinson, Tyra Grant and Kahadeejah Herbert on the elite list.

· Lucas is also the 17th player in Big Ten history to reach 2,000 points.

• Tori Waldner pulled in 10 rebounds for the second double-digit rebounding game of her career. · Lucas passed Tanisha Wright for fifth place on Penn State's career scoring list.

#12/12 Penn State 66, #20/24 Texas A&M 58 Game #10 * Dec. 15, 2013 * University Park, Pa.

Texas A&M 58 • 6-3 Total 3-Pt Rebounds
 ##
 Player

 01
 Courtney Williams

 24
 Jordan Jones

 33
 Courtney Walker

 34
 Karla Gilbert

 55
 Achie Ade

 FG-FGA
 FG-FGA

 4-10
 0-2

 0-4
 0-3

 7-20
 2-4

 1-5
 0-0

 FT-FTA
 Off Def Tot

 3-6
 3
 6
 9

 0-0
 0
 1
 1

 4-4
 1
 3
 4

 0-2
 3
 7
 10

 TO
 Blk

 6
 0

 3
 0

 5
 1

 4
 2

 3
 0

 0
 1

 0
 0

 0
 0

 0
 0

 0
 0

 0
 0

 0
 0

 1
 1
 PF Min 34 25 37 22 19 21 Stl 2 2 0 1 0 0 0 0 0 0 0 1 3-6 0-0 4-4 0-2 0-0 4-4 0-0 11 20 2 2 4 0 0 14 5 0 3 0 0 7 0 0 0 0 0 0 0 2 4 3 4 1 2 0 0 3 2 5 7 4 4 0 1 0 0 1 1 0 1 2 3 1-5 0-3 0-0 0-0 0-2 0-0 Achiri Ade Curtyce Knox 35 11 2 0 2 1 5 12 Jada Terry 1 0 0 1 Chelsea Jennings Kristen Grant Tori Scott 0-0 0-0 0-0 3-4 13 0-1 0-0 0-0 0-0 15 6-12 2-6 0-0 23 11 Rachel Mitchell 23 1-4 Team Totals 4 4 8 14-20 16 33 49 26 4-17 6 200 20-64 58 10 24 5 FG % 1st Half: 10-35 28.6% 2nd half: 3FG % 1st Half: 2-13 15.4% 2nd half: FT % 1st Half: 6-9 66.7% 2nd half: 10-29 34.5% 2-4 50.0% 8-11 72.7% Game: Game: Game: 20-64 4-17 14-20 31.3% 23.5% 70.0% Deadball Rebounds Penn State 66 • 7-3 3-Pti Total
 ##
 Player

 02
 Taylor, Dara

 05
 East, Talia

 23
 Edwards, Ariel

 33
 Lucas, Maggie

 44
 Waldner, Tori

 01
 Agee, Candice

 11
 Harris, Alex

 15
 Mitchell, Kaliyah

 16
 Whitted, Peyton Team

 TO Blk
 Stl
 Min

 2
 0
 1
 34

 6
 3
 1
 24

 1
 0
 0
 32

 3
 0
 2
 36

 0
 3
 2
 33

 2
 0
 0
 133

 1
 0
 1
 77
 FG-FGA FG-FGA 2-12 0-0 4-8 0-0
 FT-FTA
 Off
 Def
 Tot

 2-2
 2
 2
 4

 0-0
 2
 4
 6
 PF ΤР <u>А</u> З 6 8 14 26 4 3 0 4 1 1 0 2 0 1 1 0 4-8 5-13 10-20 1-6 0-4 0-0 0-1 0-0 4 5 3 9 1 4 1 0 0 0 0 1 0-0 4-4 5-5 2-5 3-4 0-0 4-4 1-2 6 5 4 11 3 1 1 2 4 3 2 4 1 2 6 1 3 0 2 1 0 1 0-1 1-5 0-0 0-0 0-0 0-1 0-1 0 1 2 0 0 0 1 1 1 2 15 6 Team 2 2 21-26 11 30 22-64 1-7 41 23 10 16 6 8 200 66 Totals
 FG % 1st Half:
 11-30
 36.7%
 2nd half:
 11-34
 32.4%

 3FG % 1st Half:
 0-3
 0.0%
 2nd half:
 1-4
 25.0%

 FT % 1st Half:
 8-11
 72.7%
 2nd half:
 13-15
 86.7%
 Game: 22-64 34.4% Game: 1-7 14.3% Game: 21-26 80.8% Deadball Rebounds Officials: Tina Napier, Michael McConnell, Kevin Pethtel Technical fouls: Texas A&M-None. Penn State-None. Attendance: 4777
 1st
 2nd
 Total

 28
 30
 58

 30
 36
 66
 Score by periods
 Off
 2nd
 Fast

 T/O
 Chance
 Break

 16
 6
 6

 19
 6
 8
 Paint 18 30 Points TAMU PSU Bench 23 Texas A&M Penn State Last FG - TAMU 2nd-00:24, PSU 2nd-01:48. Largest lead - TAMU by 8 1st-02:53, PSU by 12 1st-11:10 Score tied - 3 times. Lead changed - 2 times Notable · The win marked the fifth consecutive season with a win over a ranked opponent for the Lady Lions. • The victory was the 125th of Coquese Washington's career. · Maggie Lucas moved third place in Penn State history and 14th place in Big Ten history in scoring with 2,054 career points • Talia East moved into 15th place on Penn State's career blocks chart with her 70th career rejection.

South Dakota State 83, #12/12 Penn State 79 Game #9 * Dec. 11, 2013 * Brookings, S.D.

| | Discourse | | Total | 3-Ptr | | | oun | | | - | | - | | - | |
|------------------------------------|-----------------------------------------------------------------------------------------------------------------------------------------------------------------------------------------------------------------------------------------------------------------------------------------------------------------------------------------------|----------------------------|----------------------------------------|-------------------------------------------|--------------------------|-------------------------|--------------|----------|-----------|-----|----|------|-------|-----|---------------------|
| ## | Player | | | FG-FGA | | | Def | | PF | TP | | | Blk | | |
| 02 | Taylor, Dara | * | 8-14 | 0-2 | 3-4 | 1 | 1 | 2 | 2 | 19 | 5 | 1 | 0 | 2 | 37 |
| 05 | East, Talia | * | 0-4 | 0-0 | 0-0 | 1 | 6 | 7 | 1 | 0 | 1 | 3 | 1 | 0 | 12 |
| 23 | Edwards, Ariel | * | 9-12 | 0-1 | 6-6 | 1 | 6 | 7 | 1 | 24 | 2 | 1 | 4 | 4 | 37 |
| 33 | Lucas, Maggie | * | 7-21 | 2-7 | 4-4 | 0 | 2 | 2 | 3 | 20 | 0 | 3 | 0 | 0 | 32 |
| 44 | Waldner, Tori | * | 3-8 | 0-0 | 2-2 | 2 | 7 | 9 | 3 | 8 | 0 | 2 | 2 | 1 | - 28 |
| 01 | Agee, Candice | | 0-1 | 0-0 | 0-0 | 0 | 0 | 0 | 0 | 0 | 0 | 0 | 0 | 0 | 3 |
| 10 | Sevillian, Keke | | 0-3 | 0-0 | 0-0 | 0 | 0 | 0 | 4 | 0 | 0 | 0 | 0 | 1 | 13 |
| 11 | Harris, Alex | | 2-2 | 0-0 | 1-2 | 0 | 3 | 3 | 2 | 5 | 0 | 0 | 0 | 0 | 7 |
| 15 | Mitchell, Kaliyah | | 1-3 | 0-0 | 1-2 | 1 | 2 | 3 | 5 | 3 | 0 | 1 | 0 | 0 | 20 |
| 25 | Whitted, Peyton | | 0-3 | 0-1 | 0-0 | 1 | 2 | 3 | 3 | 0 | 0 | 0 | 3 | 1 | 11 |
| | Team | | | | | 2 | 4 | 6 | | | | | | | |
| | Totals | | 30-71 | 2-11 | 17-20 | 9 | 33 | 42 | 24 | 79 | 8 | 11 | 10 | 9 | 200 |
| 3FG F1 | 6 % 1st Half: 12-33 36.4% 6 % 1st Half: 0-4 0.0% 7 % 1st Half: 11-12 91.7% uth Dakota State 83 ● | 2nc 2nc | i half: 2 i half: 6 4 | -38 47.4 -7 28.6 -8 75.0 | 5% Gan | ne: 3 ne: 3 ne: 1 | 2-11 7-20 | 18 85 | .2% | | | | | | Deadb ebour 1 |
| | | | Total | 3-Ptr | | | oun | ds | | | | | | | |
| ## | Player | | FG-FGA | FG-FGA | FT-FTA | Off | Def | Tot | PF | TP | А | то | Blk | Stl | Mir |
| 14 | STROP, Hannah | f | 1-5 | 0-4 | 2-2 | 0 | 7 | 7 | 1 | 4 | 3 | 1 | 0 | 0 | 32 |
| 24 | WAYTASHEK, Megan | f | 5-14 | 4-9 | 4-5 | 2 | 6 | 8 | 3 | 18 | 2 | 2 | Ō | 1 | 31 |
| 04 | BOEVER, Gabby | g | 2-5 | 1-1 | 2-2 | 1 | 1 | 2 | 1 | 7 | 4 | 2 | 1 | 3 | 20 |
| 15 | PALUCH, Steph | q | 5-12 | 2-3 | 6-6 | Ō | 2 | 2 | 1 | 18 | 2 | 2 | 0 | õ | 32 |
| 40 | CLARIN, Mariah | a | 4-8 | 0-0 | 5-11 | 4 | 4 | 8 | 4 | 13 | 0 | 2 | 1 | õ | 20 |
| 00 | STEVENS, Chynna | 9 | 0-0 | 0-0 | 0-1 | 0 | 1 | 1 | o | 0 | õ | õ | Ō | ŏ | 1 |
| 03 | STUART, Megan | | 0-1 | 0-0 | 0-0 | ŏ | ō | Ō | 1 | ŏ | õ | ŏ | ŏ | õ | 2 |
| 10 | | | 3-6 | 0-1 | 0-0 | Ő | Ő | Ő | 2 | 6 | 1 | 2 | Ő | 2 | 11 |
| 12 | HEISER, Tara | | 2-7 | 0-2 | 3-6 | 5 | 2 | 7 | 2 | ž | 1 | 2 | ŏ | õ | 20 |
| 21 | OBER, Clarissa | | 3-10 | 2-4 | 0-0 | 3 | 5 | 8 | 1 | 8 | 1 | ō | 2 | ŏ | 18 |
| 21 | CORNEMANN, Chloe | | 0-0 | 0-0 | 0-0 | 0 | 0 | ő | 1 | ő | 0 | 1 | 0 | ö | 10 |
| 22 | WALTERS, Rachel | | 1-2 | 0-1 | 0-0 | 0 | 0 | 0 | 0 | 2 | 0 | 0 | 0 | 0 | 2 |
| 23 | Team | | 1-2 | 0-1 | 0-0 | 4 | | 10 | 0 | 2 | U | 0 | 0 | 0 | 2 |
| | Totals | | 26-70 | 9-25 | 22-33 | 19 | 34 | 53 | 17 | 83 | 14 | 14 | 4 | 6 | 200 |
| 3FG FT Offic Tech Atte | 6 % 1st Half: 19-37 51.4% 6 % 1st Half: 8-16 50.0% 7 % 1st Half: 9-12 75.0% ials: Amy Bonner, Missy Broonical fouls: Penn State-None. nical fouls: Penn State-None. None. ndance: 1713 1713 | 2nd 2nd ks, I Sou | i half: 13 Katie Luka ith Dakota | -9 11.1 -21 61.9 anich a State-N | 1% Gan 9% Gan one. | ne: 2 ne: 9 ne: 2 | 9-25 2-33 | 36 | .0% | · | | | | | Deadb ebour 3 |
| Pen | U's first win over a ranked op n State entered game ranked ore by periods | | 2 - highe | | | | | s bea | ten In | Off | | 2nd | Fa | ast | |
| | | 35 | | 79 | | | Point | s | Paint | T/O | | hanc | e Bre | eak | Bench |
| | | | | | | | PSU | | 40 | 22 | | 10 | | 4 | 8 |
| Pen | th Dakota State | 55 l | 28 8 | 33 | | | SDSU | | 30 | 12 | | 21 | | 4 | 23 |

Notable

· Senior guard Maggie Lucas moved up to 16th place on the Big Ten all-time career scoring list by netting 20 points, moving her career total to 2,028.

• Ariel Edwards tied her career high with 24 points and also had personal bests in steals (4) and blocks (5)

Dara Taylor scored a career-high 19 points in the game.

Penn State Lady Lion Basketball Game #11: Alcorn State at #18/17 Penn State + Sun., Dec. 22, 2013

28

2013-14 RADIO/TV CHART



Candice Agee 6-6 * So./So. * F/C Victorville, Calif. Silverado



Dara Taylor 5-8 * 5th-Sr./Sr. * G Wilmington, Del. Caravel Academy (Maryland)



Talia East 6-3 * Sr./Sr.* F/C Philadelphia, Pa. Friends' Central School



Keke Sevillian 5-7 * Fr./Fr. * G Goodrich, Mich. Goodrich



Alex Harris 6-3 * Fr./Fr. * F Lorain, Ohio Lorain Southview



Lindsey Spann 5-6 * Fr./Fr. * G Laurel, Md. Good Counsel



Kaliyah Mitchell 6-2 * Fr./Fr. * G/F Stone Mountain, Ga. Stephenson



Infiniti Alston 6-6 * Fr./Fr. * C Baltimore, Md. Digital Harbor



Ariel Edwards 6-3 * Sr./Sr. * G/F Elmont, N.Y. Christ the King



Peyton Whitted 6-3 * Fr./Fr. * G/F Suwanee, Ga. North Gwinnett



Maggie Lucas 5-9 * Sr./Sr. * G Narberth, Pa. Germantown Academy



Sierra Moore 5-11 * So./-- * G Hanover, Pa. Delone Catholic Duke



Jenny DeGraaf 6-1 * Fr./Fr. * G/F Springboro, Ohio Spring Boro



Tori Waldner 6-5 * Jr./Jr. * F/C Milton, Ga. Milton



Coquese Washington Head Coach Notre Dame '92 Seventh Season



Fred Chmiel Assistant Coach Excelsior College Fourth Season



Kia Damon Assistant Coach Millersville '97 Seventh Season



Maren Walseth Assistant Coach Penn State '02 Seventh Season





2013-14 Penn State Women's Basketball Penn State Combined Team Statistics (as of Dec 12, 2013) All games



| RECORD: | OVERALL | HOME | AWAY | NEUTRAL |
|----------------|---------|------|------|---------|
| ALL GAMES | 6-3 | 3-2 | 1-1 | 2-0 |
| CONFERENCE | 0-0 | 0-0 | 0-0 | 0-0 |
| NON-CONFERENCE | 6-3 | 3-2 | 1-1 | 2-0 |

| | | | | | Total | | 3-Poi | nt | F-Thro | w | l | Rebou | inds | | | | | | | | | |
|----|-------------------|-------|------|------|---------|------|---------|------|---------|-------|-----|-------|------|------|-----|----|-----|-----|-----|-----|-----|------|
| ## | Player | gp-gs | min | avg | fg-fga | fg% | 3fg-fga | 3fg% | ft-fta | ft% | off | def | tot | avg | pf | dq | а | to | blk | stl | pts | avg |
| 33 | Lucas, Maggie | 9-9 | 285 | 31.7 | 56-144 | .389 | 22-59 | .373 | 56-58 | .966 | 4 | 27 | 31 | 3.4 | 20 | 1 | 16 | 30 | 1 | 18 | 190 | 21.1 |
| 23 | Edwards, Ariel | 9-9 | 266 | 29.6 | 48-94 | .511 | 3-13 | .231 | 27-32 | .844 | 13 | 29 | 42 | 4.7 | 16 | 0 | 23 | 15 | 6 | 15 | 126 | 14.0 |
| 02 | Taylor, Dara | 9-9 | 272 | 30.2 | 38-97 | .392 | 4-19 | .211 | 24-31 | .774 | 6 | 13 | 19 | 2.1 | 23 | 1 | 45 | 34 | 2 | 27 | 104 | 11.6 |
| 05 | East, Talia | 9-6 | 185 | 20.6 | 23-44 | .523 | 0-0 | .000 | 13-14 | .929 | 26 | 35 | 61 | 6.8 | 27 | 1 | 9 | 22 | 10 | 6 | 59 | 6.6 |
| 15 | Mitchell, Kaliyah | 9-0 | 152 | 16.9 | 16-37 | .432 | 1-5 | .200 | 18-25 | .720 | 14 | 27 | 41 | 4.6 | 18 | 1 | 5 | 10 | 1 | 6 | 51 | 5.7 |
| 44 | Waldner, Tori | 9-9 | 202 | 22.4 | 20-47 | .426 | 1-2 | .500 | 7-13 | .538 | 9 | 42 | 51 | 5.7 | 25 | 1 | 10 | 12 | 13 | 3 | 48 | 5.3 |
| 01 | Agee, Candice | 9-3 | 118 | 13.1 | 18-42 | .429 | 0-0 | .000 | 11-20 | .550 | 15 | 15 | 30 | 3.3 | 21 | 0 | 3 | 10 | 8 | 2 | 47 | 5.2 |
| 11 | Harris, Alex | 9-0 | 132 | 14.7 | 10-25 | .400 | 0-0 | .000 | 12-23 | .522 | 19 | 38 | 57 | 6.3 | 18 | 0 | 3 | 13 | 9 | 3 | 32 | 3.6 |
| 10 | Sevillian, Keke | 8-0 | 76 | 9.5 | 7-21 | .333 | 3-9 | .333 | 8-8 | 1.000 | 0 | 8 | 8 | 1.0 | 12 | 0 | 4 | 9 | 0 | 6 | 25 | 3.1 |
| 25 | Whitted, Peyton | 8-0 | 71 | 8.9 | 3-15 | .200 | 0-9 | .000 | 5-6 | .833 | 5 | 10 | 15 | 1.9 | 12 | 0 | 1 | 5 | 4 | 2 | 11 | 1.4 |
| 41 | DeGraaf, Jenny | 4-0 | 32 | 8.0 | 1-7 | .143 | 0-3 | .000 | 0-0 | .000 | 1 | 4 | 5 | 1.3 | 4 | 0 | 4 | 2 | 0 | 0 | 2 | 0.5 |
| 20 | Alston, Infiniti | 3-0 | 9 | 3.0 | 0-1 | .000 | 0-0 | .000 | 0-0 | .000 | 0 | 0 | 0 | 0.0 | 4 | 0 | 0 | 1 | 0 | 0 | 0 | 0.0 |
| | Team | | | | | | | | | | 17 | 33 | 50 | | | | | 9 | | | | |
| | Total | 9 | 1800 | | 240-574 | .418 | 34-119 | .286 | 181-230 | .787 | 129 | 281 | 410 | 45.6 | 200 | 5 | 123 | 172 | 54 | 88 | 695 | 77.2 |
| | Opponents | 9 | 1800 | | 197-578 | .341 | 66-210 | .314 | 142-218 | .651 | 140 | 228 | 368 | 40.9 | 198 | 6 | 125 | 176 | 30 | 83 | 602 | 66.9 |

| TEAM STATISTICS | | | PSU | OPP |
|-----------------------|-----|-----|---------|---------|
| SCORING | | | 695 | 602 |
| Points per game | | | 77.2 | 66.9 |
| Scoring margin | | | +10.3 | - |
| FIELD GOALS-ATT | | | 240-574 | 197-578 |
| Field goal pct | | | .418 | .341 |
| 3 POINT FG-ATT | | | 34-119 | 66-210 |
| 3-point FG pct | | | .286 | .314 |
| 3-pt FG made per game | 9 | | 3.8 | 7.3 |
| FREE THROWS-ATT | | | 181-230 | 142-218 |
| Free throw pct | | | .787 | .651 |
| F-Throws made per gar | ne | | 20.1 | 15.8 |
| REBOUNDS | | | 410 | 368 |
| Rebounds per game | | | 45.6 | 40.9 |
| Rebounding margin | | | +4.7 | - |
| ASSISTS | | | 123 | 125 |
| Assists per game | | | 13.7 | 13.9 |
| TURNOVERS | | | 172 | 176 |
| Turnovers per game | | | 19.1 | 19.6 |
| Turnover margin | | | +0.4 | - |
| Assist/turnover ratio | | | 0.7 | 0.7 |
| STEALS | | | 88 | 83 |
| Steals per game | | | 9.8 | 9.2 |
| BLOCKS | | | 54 | 30 |
| Blocks per game | | | 6.0 | 3.3 |
| ATTENDANCE | | | 25387 | 2478 |
| Home games-Avg/Gam | е | | 5-5077 | 2-1121 |
| Neutral site-Avg/Game | | | - | 2-118 |
| Score by Periods | 1st | 2nd | Totals | |
| Penn State | 329 | 366 | 695 | |
| Opponents | 309 | 293 | 602 | |

| Date | Opponent | | Score | Att. |
|----------|-----------------------|---|--------|------|
| 11/8/13 | ST. FRANCIS (PA.) | W | 117-77 | 3908 |
| 11/10/13 | FORDHAM | W | 78-61 | 3834 |
| 11/17/13 | CONNECTICUT | L | 52-71 | 8194 |
| 11/20/13 | BUCKNELL | W | 92-49 | 3646 |
| 11-29-13 | vs Oregon State | W | 61-56 | 0 |
| 11-30-13 | vs Illinois State | W | 72-60 | 236 |
| 12/4/13 | NOTRE DAME | L | 67-77 | 5805 |
| 12/08/13 | at Georgetown | W | 77-68 | 529 |
| 12/11/13 | at South Dakota State | L | 79-83 | 1713 |

* - Conference game



2013-14 Penn State Women's Basketball Penn State Category Leaders (as of Dec 12, 2013) All games



| Points | G | Pts | Pts/G |
|--------------------|-----|-----|-------|
| Lucas, Maggie | 9 | 190 | 21.1 |
| Edwards, Ariel | 9 | 126 | 14.0 |
| Taylor, Dara | 9 | 104 | 11.6 |
| East, Talia | 9 | 59 | 6.6 |
| Mitchell, Kaliyah | 9 | 51 | 5.7 |
| Waldner, Tori | 9 | 48 | 5.3 |
| Agee, Candice | 9 | 47 | 5.2 |
| Harris, Alex | 9 | 32 | 3.6 |
| Sevillian, Keke | 8 | 25 | 3.1 |
| Whitted, Peyton | 8 | 11 | 1.4 |
| DeGraaf, Jenny | 4 | 2 | 0.5 |
| | | | |
| FG Percentage | FG | Att | Pct |
| East, Talia | 23 | 44 | .523 |
| Edwards, Ariel | 48 | 94 | .511 |
| Mitchell, Kaliyah | 16 | 37 | .432 |
| Agee, Candice | 18 | 42 | .429 |
| Waldner, Tori | 20 | 47 | .426 |
| Harris, Alex | 10 | 25 | .400 |
| Taylor, Dara | 38 | 97 | .392 |
| Lucas, Maggie | 56 | 144 | .389 |
| Sevillian, Keke | 7 | 21 | .333 |
| Whitted, Peyton | 3 | 15 | .200 |
| DeGraaf, Jenny | 1 | 7 | .143 |
| Alston, Infiniti | 0 | 1 | .000 |
| 3-Point Percentage | 3FG | Att | Pct |
| Waldner, Tori | 1 | 2 | .500 |
| Lucas, Maggie | 22 | 59 | .373 |
| Sevillian, Keke | 3 | 9 | .333 |
| Edwards, Ariel | 3 | 13 | .231 |
| Taylor, Dara | 4 | 19 | .211 |
| Mitchell, Kaliyah | 1 | 5 | .200 |
| DeGraaf, Jenny | 0 | 3 | .000 |
| Whitted, Peyton | 0 | 9 | .000 |
| | | | |

| Free Throw Percent | FG | Att | Pct |
|--------------------|----|-----|-------|
| Sevillian, Keke | 8 | 8 | 1.000 |
| Lucas, Maggie | 56 | 58 | .966 |
| East, Talia | 13 | 14 | .929 |
| Edwards, Ariel | 27 | 32 | .844 |
| Whitted, Peyton | 5 | 6 | .833 |
| Taylor, Dara | 24 | 31 | .774 |
| Mitchell, Kaliyah | 18 | 25 | .720 |
| Agee, Candice | 11 | 20 | .550 |
| Waldner, Tori | 7 | 13 | .538 |
| Harris, Alex | 12 | 23 | .522 |

| Scoring Average | G | Pts | Avg/G |
|---------------------------------------------------------------------------------------------------------------------------------------------------------------------------------------------------------------------------------------------------------------------------------------------------------------------------------------------------------------------------------------------------------------------------------|--------------------------------------------------------------------------------------------------|-------------------------------------------------------------------------------------------------------------------------------------------------------------------------------------------------------------------|--------------------------------------------------------------------------------------------------------------------------------------------------------------------------------------------|
| Lucas, Maggie | 9 | 190 | 21.1 |
| | | | |
| Edwards, Ariel | 9 | 126 | 14.0 |
| Taylor, Dara | 9 | 104 | 11.6 |
| East, Talia | 9 | 59 | 6.6 |
| Mitchell, Kaliyah | 9 | 51 | 5.7 |
| Waldner, Tori | 9 | 48 | 5.3 |
| Agee, Candice | 9 | 47 | 5.2 |
| Harris, Alex | 9 | 32 | 3.6 |
| Sevillian, Keke | 8 | 25 | 3.1 |
| Whitted, Peyton | 8 | 11 | 1.4 |
| DeGraaf, Jenny | 4 | 2 | 0.5 |
| Alston, Infiniti | 3 | 0 | 0.0 |
| Aiston, minint | 5 | 0 | 0.0 |
| Field Goal Attempts | G | Att | Att/G |
| Lucas, Maggie | 9 | 144 | 16.0 |
| Taylor, Dara | 9 | 97 | 10.8 |
| Edwards, Ariel | 9 | 94 | 10.4 |
| Waldner, Tori | 9 | 47 | 5.2 |
| East, Talia | 9 | 44 | 4.9 |
| | 5 | •• | |
| Field Goals Made | G | | Made/G |
| Lucas, Maggie | 9 | 56 | 6.2 |
| Edwards, Ariel | 9 | 48 | 5.3 |
| Taylor, Dara | 9 | 38 | 4.2 |
| East, Talia | 9 | 23 | 2.6 |
| Waldner, Tori | 9 | 20 | 2.2 |
| | | | |
| 3-Point FG Attempts | G | Att | Att/G |
| <u>3-Point FG Attempts</u> Lucas, Maggie | | Att 59 | Att/G 6.6 |
| Lucas, Maggie | 9 | 59 | 6.6 |
| Lucas, Maggie Taylor, Dara | 9 9 | 59 19 | 6.6 2.1 |
| Lucas, Maggie Taylor, Dara Edwards, Ariel | 9 9 9 | 59 19 13 | 6.6 2.1 1.4 |
| Lucas, Maggie Taylor, Dara Edwards, Ariel Sevillian, Keke | 9 9 9 8 | 59 19 13 9 | 6.6 2.1 1.4 1.1 |
| Lucas, Maggie Taylor, Dara Edwards, Ariel | 9 9 9 | 59 19 13 | 6.6 2.1 1.4 |
| Lucas, Maggie Taylor, Dara Edwards, Ariel Sevillian, Keke Whitted, Peyton 3-Point FG Made | 9 9 8 8 G | 59 19 13 9 9 Made | 6.6 2.1 1.4 1.1 1.1 Made/G |
| Lucas, Maggie Taylor, Dara Edwards, Ariel Sevillian, Keke Whitted, Peyton 3-Point FG Made Lucas, Maggie | 9 9 8 8 G 9 | 59 19 13 9 9 9 Made 22 | 6.6 2.1 1.4 1.1 1.1 Made/G 2.4 |
| Lucas, Maggie Taylor, Dara Edwards, Ariel Sevillian, Keke Whitted, Peyton 3-Point FG Made | 9 9 8 8 8 G 9 9 | 59 19 13 9 9 9 Made 22 4 | 6.6 2.1 1.4 1.1 1.1 Made/G 2.4 0.4 |
| Lucas, Maggie Taylor, Dara Edwards, Ariel Sevillian, Keke Whitted, Peyton 3-Point FG Made Lucas, Maggie | 9 9 8 8 G 9 | 59 19 13 9 9 9 Made 22 | 6.6 2.1 1.4 1.1 1.1 Made/G 2.4 |
| Lucas, Maggie Taylor, Dara Edwards, Ariel Sevillian, Keke Whitted, Peyton 3-Point FG Made Lucas, Maggie Taylor, Dara | 9 9 8 8 8 G 9 9 | 59 19 13 9 9 9 Made 22 4 | 6.6 2.1 1.4 1.1 1.1 Made/G 2.4 0.4 |
| Lucas, Maggie Taylor, Dara Edwards, Ariel Sevillian, Keke Whitted, Peyton 3-Point FG Made Lucas, Maggie Taylor, Dara Edwards, Ariel | 9 9 8 8 8 G 9 9 | 59 19 13 9 9 9 Made 22 4 3 | 6.6 2.1 1.4 1.1 1.1 Made/G 2.4 0.4 0.3 |
| Lucas, Maggie Taylor, Dara Edwards, Ariel Sevillian, Keke Whitted, Peyton 3-Point FG Made Lucas, Maggie Taylor, Dara Edwards, Ariel Sevillian, Keke | 9 9 8 8 G 9 9 9 9 8 | 59 19 13 9 9 Made 22 4 3 3 | 6.6 2.1 1.4 1.1 1.1 Made/G 2.4 0.4 0.3 0.4 |
| Lucas, Maggie Taylor, Dara Edwards, Ariel Sevillian, Keke Whitted, Peyton 3-Point FG Made Lucas, Maggie Taylor, Dara Edwards, Ariel Sevillian, Keke Mitchell, Kaliyah Waldner, Tori | 9 9 8 8 9 9 9 9 9 9 9 | 59 19 13 9 9 Made 22 4 3 3 1 1 | 6.6 2.1 1.4 1.1 1.1 Made/G 2.4 0.4 0.3 0.4 0.1 0.1 |
| Lucas, Maggie Taylor, Dara Edwards, Ariel Sevillian, Keke Whitted, Peyton 3-Point FG Made Lucas, Maggie Taylor, Dara Edwards, Ariel Sevillian, Keke Mitchell, Kaliyah Waldner, Tori Free Throw Attempts | 9 9 8 8 9 9 9 9 9 9 9 9 9 | 59 19 13 9 9 Made 22 4 3 3 1 1 1 | 6.6 2.1 1.4 1.1 1.1 Made/G 2.4 0.4 0.4 0.3 0.4 0.1 0.1 Att/G |
| Lucas, Maggie Taylor, Dara Edwards, Ariel Sevillian, Keke Whitted, Peyton 3-Point FG Made Lucas, Maggie Taylor, Dara Edwards, Ariel Sevillian, Keke Mitchell, Kaliyah Waldner, Tori Free Throw Attempts Lucas, Maggie | 9 9 8 8 9 9 9 9 8 9 9 9 9 9 9 9 | 59 19 13 9 9 Made 22 4 3 3 1 1 1 58 | 6.6 2.1 1.4 1.1 1.1 Made/G 2.4 0.4 0.4 0.3 0.4 0.1 0.1 0.1 Att/G 6.4 |
| Lucas, Maggie Taylor, Dara Edwards, Ariel Sevillian, Keke Whitted, Peyton 3-Point FG Made Lucas, Maggie Taylor, Dara Edwards, Ariel Sevillian, Keke Mitchell, Kaliyah Waldner, Tori Free Throw Attempts Lucas, Maggie Edwards, Ariel | 9 9 8 8 9 9 9 9 9 9 9 9 9 9 9 | 59 19 13 9 9 Made 22 4 3 3 1 1 1 58 32 | 6.6 2.1 1.4 1.1 1.1 Made/G 2.4 0.4 0.3 0.4 0.3 0.4 0.1 0.1 0.1 Att/G 6.4 3.6 |
| Lucas, Maggie Taylor, Dara Edwards, Ariel Sevillian, Keke Whitted, Peyton 3-Point FG Made Lucas, Maggie Taylor, Dara Edwards, Ariel Sevillian, Keke Mitchell, Kaliyah Waldner, Tori Free Throw Attempts Lucas, Maggie Edwards, Ariel Taylor, Dara | 9 9 8 8 9 9 9 9 9 9 9 9 9 9 9 | 59 19 13 9 9 Made 22 4 3 3 1 1 1 58 32 31 | 6.6 2.1 1.4 1.1 1.1 Made/G 2.4 0.4 0.3 0.4 0.3 0.4 0.1 0.1 0.1 Att/G 6.4 3.6 3.4 |
| Lucas, Maggie Taylor, Dara Edwards, Ariel Sevillian, Keke Whitted, Peyton 3-Point FG Made Lucas, Maggie Taylor, Dara Edwards, Ariel Sevillian, Keke Mitchell, Kaliyah Waldner, Tori Free Throw Attempts Lucas, Maggie Edwards, Ariel Taylor, Dara Mitchell, Kaliyah | 9 9 8 8 9 9 9 9 9 9 9 9 9 9 9 9 9 9 | 59 19 13 9 9 Made 22 4 3 1 1 1 1 58 32 31 25 | 6.6 2.1 1.4 1.1 1.1 Made/G 2.4 0.4 0.3 0.4 0.3 0.4 0.1 0.1 0.1 Att/G 6.4 3.6 3.4 2.8 |
| Lucas, Maggie Taylor, Dara Edwards, Ariel Sevillian, Keke Whitted, Peyton 3-Point FG Made Lucas, Maggie Taylor, Dara Edwards, Ariel Sevillian, Keke Mitchell, Kaliyah Waldner, Tori Free Throw Attempts Lucas, Maggie Edwards, Ariel Taylor, Dara | 9 9 8 8 9 9 9 9 9 9 9 9 9 9 9 | 59 19 13 9 9 Made 22 4 3 3 1 1 1 58 32 31 | 6.6 2.1 1.4 1.1 1.1 Made/G 2.4 0.4 0.3 0.4 0.3 0.4 0.1 0.1 0.1 Att/G 6.4 3.6 3.4 |
| Lucas, Maggie Taylor, Dara Edwards, Ariel Sevillian, Keke Whitted, Peyton 3-Point FG Made Lucas, Maggie Taylor, Dara Edwards, Ariel Sevillian, Keke Mitchell, Kaliyah Waldner, Tori Free Throw Attempts Lucas, Maggie Edwards, Ariel Taylor, Dara Mitchell, Kaliyah | 9 9 8 8 9 9 9 9 9 9 9 9 9 9 9 9 9 9 | 59 19 13 9 9 Made 22 4 3 1 1 1 58 32 31 25 23 | 6.6 2.1 1.4 1.1 1.1 Made/G 2.4 0.4 0.3 0.4 0.1 0.1 0.1 Att/G 6.4 3.6 3.4 2.8 |
| Lucas, Maggie Taylor, Dara Edwards, Ariel Sevillian, Keke Whitted, Peyton 3-Point FG Made Lucas, Maggie Taylor, Dara Edwards, Ariel Sevillian, Keke Mitchell, Kaliyah Waldner, Tori Free Throw Attempts Lucas, Maggie Edwards, Ariel Taylor, Dara Mitchell, Kaliyah Harris, Alex Free Throws Made | 9 9 8 8 9 9 9 9 9 9 9 9 9 9 9 9 9 9 9 9 | 59 19 13 9 9 Made 22 4 3 1 1 1 58 32 31 25 23 | 6.6 2.1 1.4 1.1 1.1 Made/G 2.4 0.4 0.3 0.4 0.3 0.4 0.1 0.1 0.1 0.1 Att/G 6.4 3.6 3.4 2.8 2.6 Made/G |
| Lucas, Maggie Taylor, Dara Edwards, Ariel Sevillian, Keke Whitted, Peyton 3-Point FG Made Lucas, Maggie Taylor, Dara Edwards, Ariel Sevillian, Keke Mitchell, Kaliyah Waldner, Tori Free Throw Attempts Lucas, Maggie Edwards, Ariel Taylor, Dara Mitchell, Kaliyah Harris, Alex Free Throws Made Lucas, Maggie | 9 9 8 8 9 9 9 9 9 9 9 9 9 9 9 9 9 9 9 9 | 59 19 3 9 9 Made 22 4 3 3 1 1 1 5 8 32 31 25 23 31 25 23 Made 56 | 6.6 2.1 1.4 1.1 1.1 Made/G 2.4 0.4 0.3 0.4 0.3 0.4 0.1 0.1 0.1 Att/G 6.4 3.6 3.4 2.8 2.6 Made/G 6.2 |
| Lucas, Maggie Taylor, Dara Edwards, Ariel Sevillian, Keke Whitted, Peyton 3-Point FG Made Lucas, Maggie Taylor, Dara Edwards, Ariel Sevillian, Keke Mitchell, Kaliyah Waldner, Tori Free Throw Attempts Lucas, Maggie Edwards, Ariel Taylor, Dara Mitchell, Kaliyah Harris, Alex Free Throws Made Lucas, Maggie Edwards, Ariel | 9 9 8 8 9 9 9 9 9 9 9 9 9 9 9 9 9 9 9 9 | 59 19 3 9 9 Made 22 4 3 3 1 1 1 1 58 32 31 25 23 31 25 23 Made 56 27 | 6.6 2.1 1.4 1.1 1.1 Made/G 2.4 0.4 0.3 0.4 0.1 0.1 0.1 Att/G 6.4 3.6 3.4 2.8 2.6 Made/G 6.2 3.0 |
| Lucas, Maggie Taylor, Dara Edwards, Ariel Sevillian, Keke Whitted, Peyton 3-Point FG Made Lucas, Maggie Taylor, Dara Edwards, Ariel Sevillian, Keke Mitchell, Kaliyah Waldner, Tori Free Throw Attempts Lucas, Maggie Edwards, Ariel Taylor, Dara Mitchell, Kaliyah Harris, Alex Free Throws Made Lucas, Maggie Edwards, Ariel Taylor, Dara | 9 9 8 8 9 9 9 9 9 9 9 9 9 9 9 9 9 9 9 9 | 59 19 13 9 9 Made 22 4 3 1 1 1 1 1 58 32 31 25 23 31 25 23 31 25 23 31 25 23 9 4 4 58 32 31 25 23 | 6.6 2.1 1.4 1.1 1.1 Made/G 2.4 0.4 0.3 0.4 0.1 0.1 0.1 Att/G 6.4 3.6 3.4 2.8 2.6 Made/G 6.2 3.0 2.7 |
| Lucas, Maggie Taylor, Dara Edwards, Ariel Sevillian, Keke Whitted, Peyton 3-Point FG Made Lucas, Maggie Taylor, Dara Edwards, Ariel Sevillian, Keke Mitchell, Kaliyah Waldner, Tori Free Throw Attempts Lucas, Maggie Edwards, Ariel Taylor, Dara Mitchell, Kaliyah Harris, Alex Free Throws Made Lucas, Maggie Edwards, Ariel | 9 9 8 8 9 9 9 9 9 9 9 9 9 9 9 9 9 9 9 9 | 59 19 3 9 9 Made 22 4 3 3 1 1 1 1 58 32 31 25 23 31 25 23 Made 56 27 | 6.6 2.1 1.4 1.1 1.1 Made/G 2.4 0.4 0.3 0.4 0.1 0.1 0.1 Att/G 6.4 3.6 3.4 2.8 2.6 Made/G 6.2 3.0 |



2013-14 Penn State Women's Basketball Penn State Category Leaders (as of Dec 12, 2013) All games



| Rebounds | G | Reb | Reb/G |
|--------------------------------------------------------------------------------------------------------------------------------------------------------------------------------------------------------------------------------------------|-----------------------------------------------------------------------------------|-------------------------------------------------------------------------------------------------------|-----------------------------------------------------------------------------|
| East, Talia | 9 | 61 | 6.8 |
| Harris, Alex | 9 | 57 | 6.3 |
| Waldner, Tori | 9 | 51 | 5.7 |
| Edwards, Ariel | 9 | 42 | 4.7 |
| Mitchell, Kaliyah | 9 | 41 | 4.6 |
| Daharand | • | D . I. | |
| Rebound Average | <u> </u> | Reb | Avg/G |
| East, Talia | 9 | 61 | 6.8 |
| Harris, Alex | 9 | 57 | 6.3 |
| Waldner, Tori | 9 | 51 | 5.7 |
| Edwards, Ariel | 9 | 42 | 4.7 |
| Mitchell, Kaliyah | 9 | 41 | 4.6 |
| Offensive Rebounds | G | No. | Avg/G |
| East, Talia | 9 | 26 | 2.9 |
| Harris, Alex | 9 | 19 | 2.1 |
| Agee, Candice | 9 | 15 | 1.7 |
| Mitchell, Kaliyah | 9 | 14 | 1.6 |
| Edwards, Ariel | 9 | 13 | 1.4 |
| | - | | |
| | | | |
| Defensive Rebounds | G | No. | Avg/G |
| Waldner, Tori | 9 | 42 | 4.7 |
| Waldner, Tori Harris, Alex | 9 9 | 42 38 | 4.7 4.2 |
| Waldner, Tori Harris, Alex East, Talia | 9 9 9 | 42 38 35 | 4.7 4.2 3.9 |
| Waldner, Tori Harris, Alex East, Talia Edwards, Ariel | 9 9 9 9 | 42 38 35 29 | 4.7 4.2 3.9 3.2 |
| Waldner, Tori Harris, Alex East, Talia Edwards, Ariel Mitchell, Kaliyah | 9 9 9 9 9 | 42 38 35 29 27 | 4.7 4.2 3.9 3.2 3.0 |
| Waldner, Tori Harris, Alex East, Talia Edwards, Ariel | 9 9 9 9 | 42 38 35 29 | 4.7 4.2 3.9 3.2 |
| Waldner, Tori Harris, Alex East, Talia Edwards, Ariel Mitchell, Kaliyah | 9 9 9 9 9 | 42 38 35 29 27 | 4.7 4.2 3.9 3.2 3.0 |
| Waldner, Tori Harris, Alex East, Talia Edwards, Ariel Mitchell, Kaliyah Lucas, Maggie | 9 9 9 9 9 9 | 42 38 35 29 27 27 | 4.7 4.2 3.9 3.2 3.0 3.0 |
| Waldner, Tori Harris, Alex East, Talia Edwards, Ariel Mitchell, Kaliyah Lucas, Maggie Fouls | 9 9 9 9 9 9 | 42 38 35 29 27 27 No. | 4.7 4.2 3.9 3.2 3.0 3.0 Per/G |
| Waldner, Tori Harris, Alex East, Talia Edwards, Ariel Mitchell, Kaliyah Lucas, Maggie Fouls East, Talia | 9 9 9 9 9 9 G | 42 38 35 29 27 27 No. 27 | 4.7 4.2 3.9 3.2 3.0 3.0 Per/G 3.0 |
| Waldner, Tori Harris, Alex East, Talia Edwards, Ariel Mitchell, Kaliyah Lucas, Maggie Fouls East, Talia Waldner, Tori | 9 9 9 9 9 9 G 9 | 42 38 35 29 27 27 27 No. 27 25 | 4.7 4.2 3.9 3.2 3.0 3.0 Per/G 3.0 2.8 |
| Waldner, Tori Harris, Alex East, Talia Edwards, Ariel Mitchell, Kaliyah Lucas, Maggie Fouls East, Talia Waldner, Tori Taylor, Dara | 9 9 9 9 9 9 G 9 9 | 42 38 35 29 27 27 27 No. 27 25 23 | 4.7 4.2 3.9 3.2 3.0 3.0 Per/G 3.0 2.8 2.6 |
| Waldner, Tori Harris, Alex East, Talia Edwards, Ariel Mitchell, Kaliyah Lucas, Maggie Fouls East, Talia Waldner, Tori Taylor, Dara Agee, Candice | 9 9 9 9 9 9 9 9 9 9 | 42 38 35 29 27 27 27 No. 27 25 23 21 | 4.7 4.2 3.9 3.2 3.0 3.0 Per/G 2.8 2.6 2.3 |
| Waldner, Tori Harris, Alex East, Talia Edwards, Ariel Mitchell, Kaliyah Lucas, Maggie Fouls East, Talia Waldner, Tori Taylor, Dara Agee, Candice Lucas, Maggie | 9 9 9 9 9 9 9 9 9 9 | 42 38 35 29 27 27 27 27 25 23 21 20 | 4.7 4.2 3.9 3.2 3.0 3.0 Per/G 2.8 2.6 2.3 |
| Waldner, Tori Harris, Alex East, Talia Edwards, Ariel Mitchell, Kaliyah Lucas, Maggie Fouls East, Talia Waldner, Tori Taylor, Dara Agee, Candice Lucas, Maggie Foulouts | 9 9 9 9 9 9 9 9 9 9 9 9 | 42 38 35 29 27 27 27 No. 27 25 23 21 20 No. | 4.7 4.2 3.9 3.2 3.0 3.0 Per/G 2.8 2.6 2.3 |
| Waldner, Tori Harris, Alex East, Talia Edwards, Ariel Mitchell, Kaliyah Lucas, Maggie Fouls East, Talia Waldner, Tori Taylor, Dara Agee, Candice Lucas, Maggie Foulouts Taylor, Dara | 9 9 9 9 9 9 9 9 9 9 9 9 9 9 | 42 38 35 29 27 27 27 No. 27 25 23 21 20 No. 1 | 4.7 4.2 3.9 3.2 3.0 3.0 Per/G 2.8 2.6 2.3 |
| Waldner, Tori Harris, Alex East, Talia Edwards, Ariel Mitchell, Kaliyah Lucas, Maggie Fouls East, Talia Waldner, Tori Taylor, Dara Agee, Candice Lucas, Maggie Foulouts Taylor, Dara East, Talia | 9 9 9 9 9 9 9 9 9 9 9 9 9 9 9 9 9 | 42 38 35 29 27 27 27 25 23 21 20 No. 1 1 | 4.7 4.2 3.9 3.2 3.0 3.0 Per/G 2.8 2.6 2.3 |

| Assists | G | No. | Ast/G |
|-------------------|---|-----|-------|
| Taylor, Dara | 9 | 45 | 5.0 |
| Edwards, Ariel | 9 | 23 | 2.6 |
| Lucas, Maggie | 9 | 16 | 1.8 |
| Waldner, Tori | 9 | 10 | 1.1 |
| East, Talia | 9 | 9 | 1.0 |
| Steals | G | No. | Stl/G |
| Taylor, Dara | 9 | 27 | 3.0 |
| Lucas, Maggie | 9 | 18 | 2.0 |
| Edwards, Ariel | 9 | 15 | 1.7 |
| Mitchell, Kaliyah | 9 | 6 | 0.7 |
| East, Talia | 9 | 6 | 0.7 |
| Sevillian, Keke | 8 | 6 | 0.8 |
| | | | |
| Blocked Shots | G | No. | Blk/G |
| Waldner, Tori | 9 | 13 | 1.4 |
| East, Talia | 9 | 10 | 1.1 |
| Harris, Alex | 9 | 9 | 1.0 |
| Agee, Candice | 9 | 8 | 0.9 |
| Edwards, Ariel | 9 | 6 | 0.7 |
| Minutes | G | No. | Min/G |
| Lucas, Maggie | 9 | 285 | 31.7 |
| Taylor, Dara | 9 | 272 | 30.2 |
| Edwards, Ariel | 9 | 266 | 29.6 |
| Waldner, Tori | 9 | 202 | 22.4 |
| East, Talia | 9 | 185 | 20.6 |
| | | | |
| Turnovers | G | No. | TO/G |
| Taylor, Dara | 9 | 34 | 3.8 |
| Lucas, Maggie | 9 | 30 | 3.3 |
| East, Talia | 9 | 22 | 2.4 |
| Edwards, Ariel | 9 | 15 | 1.7 |
| Harris, Alex | 9 | 13 | 1.4 |



2013-14 Penn State Women's Basketball Penn State Team Game-by-Game Comparison (as of Dec 12, 2013) All games



| Opponent | 1st | 2nd | Score | Mar | Total FG | FG Pct | 3-Pointers | 3FG Pct | Free Throws | FT Pct | Rebo | unds | Assist | T/Over | Block | Steal | Fouls |
|--------------------|-------|-------|--------|------|-------------|-----------|------------|-----------|-------------|-----------|-------|------|--------|--------|-------|-------|-------|
| ST. FRANCIS (PA.) | 55/38 | 62/39 | 117-77 | +40 | 39-73/25-75 | .534/.333 | 2-8/10-42 | .250/.238 | 37-43/17-29 | .860/.586 | 57/33 | +24 | 18/12 | 27/30 | 6/2 | 19/10 | 25/32 |
| FORDHAM | 38/28 | 40/33 | 78-61 | +17 | 27-67/20-59 | .403/.339 | 8-16/6-20 | .500/.300 | 16-23/15-18 | .696/.833 | 48/37 | +11 | 12/14 | 14/16 | 4/2 | 6/7 | 21/22 |
| CONNECTICUT | 22/37 | 30/34 | 52-71 | (19) | 18-60/25-57 | .300/.439 | 6-21/9-23 | .286/.391 | 10-13/12-20 | .769/.600 | 37/42 | (5) | 10/17 | 20/17 | 8/8 | 11/13 | 22/13 |
| BUCKNELL | 53/23 | 39/26 | 92-49 | +43 | 35-71/14-55 | .493/.255 | 2-18/4-22 | .111/.182 | 20-25/17-28 | .800/.607 | 56/32 | +24 | 20/10 | 16/20 | 6/2 | 10/9 | 26/24 |
| Oregon State | 26/27 | 35/29 | 61-56 | +5 | 20-64/18-58 | .313/.310 | 2-6/7-23 | .333/.304 | 19-26/13-22 | .731/.591 | 45/44 | +1 | 12/13 | 21/26 | 2/6 | 7/10 | 18/23 |
| Illinois State | 44/34 | 28/26 | 72-60 | +12 | 25-55/19-62 | .455/.306 | 4-13/9-21 | .308/.429 | 18-26/13-24 | .692/.542 | 43/42 | +1 | 17/13 | 22/20 | 7/1 | 8/8 | 22/22 |
| NOTRE DAME | 28/42 | 39/35 | 67-77 | (10) | 22-54/27-73 | .407/.370 | 3-9/4-11 | .333/.364 | 20-22/19-22 | .909/.864 | 36/44 | (8) | 9/17 | 22/15 | 7/3 | 11/11 | 23/21 |
| Georgetown | 28/25 | 49/43 | 77-68 | +9 | 24-59/23-69 | .407/.333 | 5-17/8-23 | .294/.348 | 24-32/14-22 | .750/.636 | 46/41 | +5 | 17/15 | 19/18 | 4/2 | 7/9 | 19/24 |
| South Dakota State | 35/55 | 44/28 | 79-83 | (4) | 30-71/26-70 | .423/.371 | 2-11/9-25 | .182/.360 | 17-20/22-33 | .850/.667 | 42/53 | (11) | 8/14 | 11/14 | 10/4 | 9/6 | 24/17 |

Note: Game totals are displayed in the format TEAM/OPPONENT for each category