

ILLINOIS

FIGHTING ILLINI

FIGHTINGILLINI.COM

Career Record 175-125 / Ninth Season Record @ Illinois 90-69 / Fifth Season Rebounds Leader Leron Black (6.7) Assists Jaylon Tate (65 /3.3) Blocks Maverick Morgan (17 / 0.8)

..... 13-8, 3-5 Big Ten

IN THESE NOTES

SEASON/B1G STATS 8-9

. 2

3

4-7

..10

11

.12

.13

14-24

26-33

. 25

. 34

Roster & Info

The Last Time

Charting PSU.....

PSU in BIG/NCAA.

Highs / Lows

Player Pages

Patrick Chambers ...

Radio/TV Roster ...

Recaps / Box Scores...

Gameday Info.....

Notes.

.....W, 76-64 vs. lowa (2/25/17)

MATCHUP

2016-17 Record:

Last Game



STATE	
Y LIONS	SATU

7
Ł

	GOPSUSPORTS.COM	BRYCE JORD UNIVERSITY
	11-1	
Last Game	L, 82-55 at No. 15 Wisco	nsin (1/24/17)
	Pat	
Career Record	125-129/	Eighth Season
Record @ Penn Sta	te 83-101	/ Sixth Season
Points Leader	Shep	Garner (12.1)
Rebounds Leader	Mike	Watkins (7.9)
Assists Leader	Tony	Carr (76 / 3.6)
Blocks Leader	Mike Wa	tkins (56 /2.7)

PENN

NITTAN

• Penn State returns to the Bryce Jordan Center for three of its next four games, beginning at 4:30 p.m. Saturday against Illinois. It is both Coaches vs. Cancer Day and Alumni Day for the Nittany Lion program.

- The Nittany Lions are coming off a Tuesday loss at No. 15 Wisconsin and have lost each of their last three games. Illinois ended its own three-game losing streak with a win over lowa Wednesday in Champaign. · Games played Tuesday vs. Wisconsin and Saturday vs. Illinois are part of Coaches vs. Cancer Suits and Sneak-
- ers Awareness Week. The annual event raises awareness about the importance of nutrition and physical activity in reducing cancer risk. Penn State also will wear gold laces in each game. [MORE: Page 3]
- Penn State leads the Big Ten, overall and in league play, in forced turnovers. PSU opponents average 15.2 turnovers on the season and 14.4 since the start of Big Ten play.
- Four players are averaging in double figures for Penn State this season, led by junior captains Shep Garner (12.1 ppg) and Payton Banks (11.7). Three freshmen are among the top five scorers and are each of top three rebounders. Tony Carr is the team's leading scorer in Big Ten action with 11.6 ppg.

u	liee lebouliders. Jolly call is the t	call s leading scorer in big	j len action with 11.0 ppg.
			AT A GLANCE
	#10 TONY CAI Fr. G 6-3 19 11.4 ppg 5.0 rpg	08 GP/GS: 21 / 21	 Has three 20-plus point games, last with career-high 24 vs. Indiana (1/18) Tied for third on team in scoring (11.4 ppg); Leads team in assists (3.6 apg) First career double-double vs. Morgan State (12/21) with 11 points, 10 rebounds Won back-to-back PIAA AAAA state titles at Roman Catholic
IERS	#33 SHEP GAI Jr. G 6-2 18 12.1 ppg 2.4 rpg	7 GP/GS: 21 / 19	 Leads team in scoring (12.4 ppg); Second in assists (2.8) and steals (1.4) Passed 1,000 career points vs. Michigan State; now has 1,032 (No. 27 all-time) Has 13 career games with 20+ points; last with 21 against St. John's (12/18) g Second on team with 49 3-pointers, averaging 2.3 per game
F GAME STARTERS	#23 JOSH REA So. G 6-4 21 8.3 ppg 4.7 rpg	VES 70 GP/GS:16 / 11 2.4 spg 26.9 mpg	 Leads Big Ten in total steals (39), despite only playing in 16 games Averaging 9.5 ppg in Big Ten play with 19 assists and 18 steals Had career day vs. Northwestern (12/27) w/ 22 points, 4 assists, 3 steals, 2 blocks Missed first five games of season with left knee injury; team is 9-7 since return
LAST	#11 LAMAR S Fr. F 6-7 21 11.4 ppg 5.6 rpg		 Tied for third on team in scoring (11.4 ppg); Second in rebounding (5.6) Has led the team in scoring in five games this season; two Big Ten games Two 20-plus point performances, last vs. Morgan State (12/21) Leads team in free-throw percentage (83.0) and is fourth in Big Ten
	#44 JULIAN N Jr C 6-10 2. 2.7 ppg 3.1 rpg	IOORE 35 GP/GS: 20 / 6 17 blcks 14.9 mpg	 Has started six of last seven games; Has made 19 career starts Averaging 3.7 ppg in six games as a starter Has scored 12 out of 24 points in B1G play off dunks Had season-high 10 points, seven rebounds, two blocks vs. Morgan St. (12/21)
#			ISC MPG NOTES
0	Payton Banks (6-6, 223, F, Jr.) 2	0-11 11.7 2.4 523	
1	Davis Zemgulis (6-6, 220, F, So.)	10-0 1.4 0.9 2 st	
4	Nazeer Bostick (6-4, 187, G, Fr.)	10-0 1.4 0.9 3-3	FTs 7.0 Has played in last 4 games; Had 7 pts, 3 rbds in debut vs. Grand Canyon (11/15)
5	······	20-1 4.2 2.6 1.7	A. A
20	Alex Zhao (6-6, 220, F, So.)		FGA 1.7 Saw first career action vs. Wright St.(12/3); Joined team as walk-on in fall 2015
21	Isaiah Washington (6-2, 163, G, So.)	10-0 0.4 0.2 1-2	FTs 3.8 Adds spark off the bench, especially on defensive end

2016-17 SCHEDULI

OVERAL	OVERALL RECORD: 11-10					
BIG TEN		HOME				
NON-CON	FERENCE 8-5	AWAY	3-3			
		NEUTRAL	1-3			
DATE	OPPONENT	τν τι	ME/RESULT			
N 4	LOCK HAVEN (exh)	BTN Plus	W, 91-65			
N 11	ALBANY 1	ESPN3	L, 87-81			
N 13	DUQUESNE	BTN	W, 82-74			
N 15	GRAND CANYON 1	ESPN3	W, 85-76			
N 19	vs. No. 1/1 Duke ²	ESPN3	L, 78-68			
N 20	vs. No. 24/25 Cincinnati	² ESPN2	L, 71-50			
N 23	COLGATE	BTN	W, 72-59			
N 26	at George Washington		W, 74-68			
N 29	GEORGIA TECH 3	ESPNU	W, 67-60			
D 3	WRIGHT STATE	BTN+	W, 72-50			
D 7	GEORGE MASON	BTN	L, 85-66			
D 10	vs. Pittsburgh ⁴	CBSSN	L, 81-73			
D 18	vs. St. JOHN'S 5	FS1	W, 92-76			
D 21	MORGAN STATE	BTN+	W, 96-55			
D 27	NORTHWESTERN	ESPN2	L, 87-77			
J1	at Rutgers	ESPNU	W, 60-47			
J 4	at Michigan	BTN	L, 72-69			
J7	vs. MICHIGAN STATE 6	ESPN	W, 72-63			
J 14	No. 24/24 MINNESOTA	ESPNU	W, 52-50			
J 18	INDIANA	BTN	L, 78-75			
J 21	at No. 21/22 Purdue	BTN	L, 77-52			
J 24	at No. 15/15 Wisconsin	BTN	L, 82-55			
J 28	ILLINOIS	BTN	4:30 PM			
F 1	at Indiana	BTN	6:30 PM			
F 4	RUTGERS	ESPNU	1 PM			
F 7	MARYLAND	BTN	6 PM			
F 11	at Illinois	BTN	2 PM			
F 14	at Nebraska	BTN	9 PM			
F 21	PURDUE	BTN	6 PM			
F 25/26	at Minnesota	TBA	TBA			
F 28	OHIO STATE	BTN	8:30 PM			
M 5	at lowa	BTN	1 PM			

1 - Hall of Fame Tip-Off Classic (University Park, Pa.)

2 - Hall of Fame Tip-Off Classic (Uncasville, Conn.)

3 - B1G/ACC Challenge (University Park, Pa.)

4 - Never Forget Tribute Classic (Newark, N.J.)

5 - Holiday Hoops Festival (New York; MSG)

6 - Philadelphia, Pa. (The Palestra)

HOW TO FOLLOW



SID: Alissa Clendenen | Alissa C@psu.edu | 814-777-5126 @PennStateMBB | @GoPSUAlissaC

						has seered 12 out of 21 points in 51 a pia) on addis	
	2.7 ppg 3.1 rp	g 17	7 blcks	14.9	9 mpg • Had season-high 10 points, seven rebounds, two blocks vs. Morgan St. (12/2		eason-high 10 points, seven rebounds, two blocks vs. Morgan St. (12/21)
#	PLAYER	GP-GS	PPG	RPG	MISC	MPG	NOTES
0	Payton Banks (6-6, 223, F, Jr.)	20-11	11.7	2.4	52 3FGs	26.1	Second on team in scoring; One of top 3-point scoring threats in B1G
1	Davis Zemgulis (6-6, 220, F, So.)	10-0	1.4	0.9	2 steals	7.9	Has battled injuries (ankle spain, concussion) throughout season
4	Nazeer Bostick (6-4, 187, G, Fr.)	10-0	1.4	0.9	3-3 FTs	7.0	Has played in last 4 games; Had 7 pts, 3 rbds in debut vs. Grand Canyon (11/15)
5	Terrence Samuel (6-3, 208, G, Jr.)	20-1	4.2	2.6	1.7 apg	17.8	Career-high 16 vs. Colgate w/ 1st 3FG; Had team-high 7 assts vs. GCU (11/15)
20	Alex Zhao (6-6, 220, F, So.)	3-0	0.0	0.3	2 FGA	1.7	Saw first career action vs. Wright St.(12/3); Joined team as walk-on in fall 2015
21	Isaiah Washington (6-2, 163, G, So	.) 10-0	0.4	0.2	1-2 FTs	3.8	Adds spark off the bench, especially on defensive end
22	Grant Hazle (6-5, 192, F, Fr.)	3-0	0.7	0.0	1-1 FGs	0.7	First career points vs. Morgan State (12/21) ; Walk-on from Kingwood, Texas
24	Mike Watkins (6-9, 246, F/C, R-Fr.)	21-15	9.3	7.9	2.7 bpg	22.4	Top blocking frosh in NCAA, Second in the league in total/blocks per game
32	Satchel Pierce (7-0, 258, C, Jr.)						Transfer from Va. Tech; Will sit out 2016-17 w/ two years of eligibility

ROSTER & MEDIA INFO

					ROSTE	R	
#	NAME	POS.	ELG.	HGT.	WGT.	HOMETOWN	HIGH SCHOOL / LAST SCHOO
0	Payton Banks	F	Jr.	6-6	223	Orange, Calif.	Lutheran
1	Deividas "Davis" Zemgulis	F	So.	6-6	213	Kaunas, Lithuania	St. Mary Ryken (Md.)
4	Nazeer Bostick	G	Fr.	6-4	187	Philadelphia, Pa.	Roman Catholic
5	Terrence Samuel	G	Jr.	6-3	208	Brooklyn, N.Y.	Victory Collegiate / UConn
10	Tony Carr	G	Fr.	6-3	198	Philadelphia, Pa.	Roman Catholic
11	Lamar Stevens	F	Fr.	6-7	218	North Wales, Pa.	Roman Catholic
20	Alex Zhao	F	So.	6-6	220	Shenyang, China	Bishop O'Dowd (Calif.)
21	Isaiah Washington	G	So.	6-2	163	Williamsport, Pa.	Williamsport
22	Grant Hazle	G	Fr.	6-5	192	Kingwood, Texas	Westbury Christian School
23	Josh Reaves	G	So.	6-4	210	Fairfax, Va.	Oak Hill Academy (Va.)
24	Mike Watkins	F	R-Fr.	6-9	246	Philadelphia, Pa.	Phelps School
32	Satchel Pierce #	F	Jr.	7-0	258	Baberton, Ohio	Kiski School (Pa.) / Virginia Tech
33	Shep Garner	G	Jr.	6-2	187	Chester, Pa.	Roman Catholic
44	Julian Moore	F	Jr.	6-10	235	Philadelphia, Pa.	Germantown Academy
	OACHING STAFF d Coach: Patrick Chambers (P	hiladelpl	nia Univer	sity '94)		► PRONUNCIATIONS Davis Zemgulis	Zem-Goo-Liss

Will sit out the 2016-17 season to satisfy NCAA transfer rules and have two years of eligibility remaining beginning in 2017-18

► BY MAJOR		► BY HEIGHT		► BY ELIGIBILITY	► BY STATE/COUN	TRY
Payton Banks:	Integrative Arts	Satchel Pierce:	7-0	JUNIORS (5)	CALIFORNIA (1)	0
Nazeer Bostick:	Undecided	Julian Moore:	6-10	Payton Banks	Payton Banks	Sa
Tony Carr: Recrea	tion, Park & Tourism Man.	Mike Watkins	6-9	Shep Garner Julian Moore	DENNGVINANIA (7)	TE
Shep Garner:	English	Lamar Stevens:	6-7	Satchel Pierce	PENNSYLVANIA (7)	Gra
Grant Hazle:	Biology	Payton Banks:	6-6	Terrence Samuel	Nazeer Bostick	
Julian Moore:	Info. Systems Technology	Davis Zemgulis:	6-6	SOPHOMORES (4)	Tony Carr	VI
Satchel Pierce:	International Politics	Alex Zhao:	6-6	Josh Reaves	Shep Garner	Jos
Josh Reaves:	Criminology	Grant Hazle:	6-5	Isaiah Washington	Julian Moore	
Terrence Samuel:	Sociology	Josh Reaves:	6-4	Davis Zemgulis	Lamar Stevens	CH
	Business Management	Nazeer Bostick:	6-4	Alex Zhao	Isaiah Washington	Ale
Isaiah Washingtor	n: Health Policy Admin.	Tony Carr:	6-3	FRESHMEN (5)	Mike Watkins	l LI
Mike Watkins	Criminology	Terrence Samuel:	6-3	Nazeer Bostick	NEW YORK (1)	Da
Davis Zemgulis:	Food Science	Shep Garner:	6-2	Tony Carr Grant Hazle	Terrence Samuel	
Alex Zhao:	Accounting	Isaiah Washingtor		Lamar Stevens		•
	<i></i>		••••••	A4:1-+ 14/-+1-:		

Director of Basketball Operations: David Caporaletti (Philadelphia '93)

Director of Player Development: Ryan Devlin (Pittsburgh '05) Director of On-Campus Recruiting: Nicholas Colella (Penn State '13)

BY ELIGIBILITY	BY STATE/COUNTRY				
JUNIORS (5)	CALIFORNIA (1)	OHIO (1)			
Payton Banks Shep Garner	Payton Banks	Satchel Pierce			
Julian Moore Satchel Pierce	PENNSYLVANIA (7)	TEXAS (1) Grant Hazle			
Terrence Samuel	Nazeer Bostick	Grant Hazie			
SOPHOMORES (4) Josh Reaves Isaiah Washington	Tony Carr Shep Garner Julian Moore	VIRGINIA (1) Josh Reaves			
Davis Zemgulis	Lamar Stevens	CHINA (1)			
Alex Zhao	Isaiah Washington	Alex Zhao			
FRESHMEN (5) Nazeer Bostick	Mike Watkins	LITHUANIA (1) Davis Zemqulis			
Tony Carr	Terrence Samuel	Davis Zeniguns			
Grant Hazle Lamar Stevens					
Mike Watkins					

CHAMBERS AVAILABILITY

Coach Chambers will hold weekly press conferences and teleconferences during the season (schedule at right). All additional interview requests should be directed to Alissa Clendenen in the Strategic Communications office.

Associate Head Coach: Keith Urgo (Fairfield '02)

Athletic Trainer: Jon Salazer (Penn State '93)

Assistant Coach: Dwayne Anderson (Villanova '09) Assistant Coach: Ross Condon (Villanova '07)

PLAYER INTERVIEWS

All player interviews must be arranged through Alissa Clendenen at least two days in advance. Players will generally be available on a weekly basis throughout the season, in conjunction with head coach Patrick Chambers' weekly press conference. Interviews will not be granted on game day prior to tip-off. Player phone numbers will not be released. Following games, requested Penn State players will be brought to the postgame media interview room. The Penn State locker room is closed.

CREDENTIALS

Single game and season press credentials are issued to accredited members of the working media only. Requests for credentials should be directed to Alissa Clendenen at least one week in advance of each game. Press credentials can be picked up at Media Will Call, which is located at the Media/Team entrance, on the south side of the Bryce Jordan Center.

MEDIA INFORMATION

PHOTOGRAPHERS

A photo pass must be issued to gain access courtside in the Bryce Jordan Center. Please contact Alissa Clendenen one week in advance for photo passes. Courtside photographers must follow NCAA guidelines, which prohibit entry to the bench areas and the stands, and must remain seated at all times.

RADIO NETWORKS

The Penn State Sports Network originates from the first row of Booth C23 in the press area. Visiting radio stations are located on the first row of Booth C22 in the press area. Visiting radio is provided one phone line and one ISDN line. PRESS ROW SEATING To access the press seating area, turn left out of the media

room, walk down the hallway and take the elevator to the Concourse level. Please allow several minutes when taking the elevator to the press room or the media room. When leaving the elevator, turn right. The press area is at Portal 23.

WEEKLY RADIO SHOW

"The Penn State Coaches Show – Featuring Pat Chambers and Presented by Pepsi" with Steve Jones and Roger Corey, airs live from Lettermans Sports Grill in State College Thursday nights from 6:05-7:00 pm beginning Dec. 1, 2015 and ending in early March.

GAMEDAY vs. Illinois 4:30 p.m. | Bryce Jordan Center | BTN Monday, Jan. 30

Saturday, Jan. 28

Weekly Media Availability 2 p.m. | BJC Green Room

Wednesday, Feb. 1 GAMEDAY at Indiana 6: 30 p.m. | Assembly Hall | BTN

Thursday, Feb. 2 Penn State Coaches Show 6 p.m. | Lettermans

Friday, Feb. 3 Media Teleconference 11 a.m. | Contact Alissa for Details

Saturday, Feb. 4 GAMEDAY vs. Rutgers 1 p.m. | Bryce Jordan Center | ESPN

► THE UNIVERSITY	
Name	The Pennsylvania State University
Location	University Park, Pa. 16802
Founded	1855
Enrollment	46,848
Nickname	Nittany Lions
Colors	Blue & White
Conference	Big Ten Conference
Division	NCAA Division I
Home Court (capacity)	Bryce Jordan Center (15,261 / 8,046 lower)
President	Dr. Eric Barron
Athletic Director	Sandy Barbour
Deputy Athletic Director	/COO Phil Esten
Sport Administrator	Lynn Holleran
Ticket Office Phone	1-800-NITTANY

► BASKETBALL HISTORY	
First Year of Basketball:	1897
No. of Seasons	121st
All-Time Record	1,433 - 1,147
Record In BJC	209-131 (21st Season)
Big Ten Record	195-364 (25th Season)
NCAA Tourney Years (Record)	9 (9-11); Last: 2011
NIT Years (Record)	10 (22-9); Last: 2009 Champs
CBI Years (Record)	1 (1-1); Last: 2014

► COACHING STAFF

Head Coach	Patrick Chambers (Philadelphia '94)
Overall Record (yrs)	125-129 (8th year)
Record at Penn State	83-101 (6th year)
Basketball Office	814-865-5494
Contact	814-863-3163 (SID)
Associate Head Coach	Keith Urgo (Fairfield '02)
Assistant Coach	Dwayne Anderson (Villanova '09)
Assistant Coach	Ross Condon (Villanova '07)
Dir. of Operations	David Caporaletti (Philadelphia '93)
Director of Player Development	Ryan Devlin
Director of On-Campus Recruitir	ng Nicholas Colella
Athletic Trainer	Jon Salazer
Strength & Conditioning Coach	Greg Miskinis

▶ 2016-17 TEAM

/ 2010 17 ILAM	
Letterwinners Returning/Lo	ost 6/5
Starters Returning/Lost	3/2
Newcomers	5
2015-16	16-16 (H: 11-4; A: 4-9; N: 1-3)
2016 Big Ten Finish	7-11, 10th
2016 Big Ten Tournament	Second Round; L, 75-70 vs. Ohio State

► STRATEGIC COMMUNICATIONS

Associate Director Strategic Communications/				
MBB Contact:	Alissa Clendenen			
E-Mail	AlissaC@psu.edu			
Office / Cell	814-863-3163 / 814-777-5126			
Twitter:	@PennStateMBB & @GoPSUAlissaC			

Assistant Director Strategic Communications/

MBB Secondary Contact	Steven Sommer
E-Mail	sfs34@psu.edu
Cell	814-321-6478

Strategic	Communications Office	814-865-1757
Bryce Joro	lan Center Press Row	814-863-3294
Website		GoPSUsports.com
Address	101 D Bryce Jordan Center, Univ	ersity Park, PA 16802-7101

Davis ZEMGULIS Zem-Goo-Liss Alex ZHAO low

THE SERIES WITH ILLINOIS

	Previous 10	Meeti	ings (3	B-7)	
All-Time Series	1/12/2010	Α	53	54	L
14-28	1/27/2010	Н	67	77	L
	1/11/2011	Н	57	55	W
First Meeting	2/1/2011	Α	51	68	L
March 21, 1942	1/19/2012	Н	54	52	W
W, 41-34 (NCAA)	2/21/2013	Α	59	6	L
Home	1/4/2014	Α	55	75	L
Away 5-14	2/9/2014	Н	55	60	L
Neutral 1-3	1/31/2015	Α	58	60	L
iteaciai	3/6/2016	Н	76	69	W-2ot

SETTING THE SCENE

 More than 4,000 basketball coaches will forego their dress shoes in favor of sneakers to go with their suits during the annual Coaches vs. Cancer Suits And Sneakers Awareness Week, January 23-29. The event raises awareness about the importance of nutrition and physical activity in reducing cancer risk.



- It also is Coaches vs. Cancer Day for the Penn State chapter, celebrating 21 years in 2017. It is one of the top grossing school chapter in the nation, passing the \$2.5 million raised mark.
- The Nittany Lion coaches and staff also will be wearing gold laces through Princess Lacey's Laces, in memory of 8-year-old Lacey Holsworth, who passed away in 2014 after a two-year battle with Stage IV Neuroblastoma cancer. She was an avid Michigan State basketball fan and captured hearts around the Big Ten and across the country.
- Nearly 50 Penn State basketball alumni are expected back this weekend for Alumni Weekend festivities.

SCOUTING ILLINOIS

- The Illini snapped a three-game losing streak with a 76-64 win over lowa Wednesday night in Champaign. They are 13-8 on the season and 3-5 in the Big Ten. Ilinois is 0-4 in true road games on the year.
- Malcolm Hill averages 17.4 ppg overall and 15.9 in Big Ten play. He has nine outings of 20+ points and two 30-plus point performances on the season.
- Freshman point guard Te'Jon Lucas made his first career start in the win over the Gophers, finishing with six points and six assists. Michael Finke scored 17 points off the bench and led Illinois

SERIES HISTORY

- Illinois holds a 28-14 advantage in the all-time series and an 11-8 advantage in University Park. Penn State has won three of the last four matchups in the BJC, including last season.
- Eleven of the last 15 meetings between the teams have been decided by five or fewer points.
- The season series concludes Feb. 11 in Champaign.

CURRENT ROSTER VS. ILLINOIS

Five current players have taken on the Illini, led by Shep Garner's 18.0 ppg through two career meetings. He had 22 in the overtime win last season, which also had Josh Reaves tallying a then-career high 13 points.

GAMEDAY INFO

PSU	STAT	ILL
71.0	Points Per Game	75.9
70.3	Opponent Points Per Game	72.2
40.8	Field-Goal Percentage	46.5
41.9	Opponent Field-Goal Percentage	44.3
7.1	3-Pointers Per Game	7.3
35.1	3-Point Field Goal Percentage	37.2
35.0	Opponent 3-point Field Goal %	33.9

Player	GP-GS	PPG	RPG	SERIES HIGH
S. Garner	2-2	18.0	3.5	22, vs ILL (3/6/16)
J. Reaves	1-1	13.0	7.0	13, vs ILL (3/6/16)
J. Moore	2-0	5.0	2.0	10, at ILL (1/31/15)
P. Banks	2-1	4.0	1.0	8, vs ILL (3/6/16)
I. Washington	1-0	6.0	4.0	6, vs ILL (3/6/16)

LAST TIME AGAINST THE ILLINI

UNIVERSITY PARK, Pa. (March 6, 2016) - Shep Garner scored 22 points and Penn State hung on through two overtime periods to beat Illinois 86-79. Brandon Taylor added 21 points and 11 rebounds for the Nittany Lions, who secured a first-round bye in the Big Ten tournament for the first time in program history. The win snapped a two-game losing streak and marked Penn State's most conference wins under head coach Patrick Chambers. Malcolm Hill scored 24 of his 39 points in the second half and added 13 rebounds for the Fighting Illini (13-18, 5-13), who faced a 10-point deficit with just over 12 minutes to play. Khalid Lewis added 10 points for the Illini who outscored Penn State 22-12 over the final 8:49 of regulation. But Penn State mounted a 19-9 run that included 9-of-10 shooting from the line to close out the game.

MEMORABLE MATCHUPS

Jan. 11, 2011 (PSU, 57-55): Andrew Jones grabbed Talor Battle's last second lay-up attempt in traffic and slammed it home to give Penn State a 57-55 victory over No. 16 ranked Illinois. With the win, Penn State defeated ranked teams in back-to-back games for the second time in program history and the first since 1954.

Feb. 18, 2009 (PSU, 38-33): In a game that may have set the game of basketball back decades, Penn State gutted out a 38-33 win over No. 18 Illinois at Assembly Hall. With 11 points, Talor Battle was the lone player for either team in double-digits.

Feb. 4, 2006 (PSU, 66-65): Travis Parker scored 21 points including the game-winner with 8.5 seconds to play, and Geary Claxton added 20 as Penn State defeated No. 6 Illinois 66-65 in a sold-out Assembly Hall for the biggest road upset in program history.

UP NEXT

Penn State has three of its next four games in the Bryce Jordan Center, beginning Saturday vs. Illinois. Following a mid-week road trip to Indana for a Wednesday tilt, the Lions return home for matchups with Rutgers (Feb. 4) and Maryland (Feb. 7).

STANDINGS	B1G	PCT.	PF	PA	OVER.	PCT.	PF	PA	Н	Α	Ν	L 10	STRK
Maryland	6-1	.857	73.4	65.0	18-2	.900	75.3	65.2	11-2	4-0	3-0	9-1	W5
Wisconsin	6-1	.857	74.1	63.9	17-3	.850	76.7	60.9	12-0	3-2	2-1	9-1	W4
Purdue	6-2	.750	80.4	70.5	17-4	.810	82.8	66.0	11-2	2-2	4-0	8-2	W3
Northwestern	5-2	.714	73.0	65.7	16-4	.800	75.5	64.3	10-1	4-2	2-1	8-2	W4
Indiana	4-3	.571	79.3	74.9	14-6	.700	84.2	69.7	12-2	1-2	1-2	6-4	W3
Michigan State	4-4	.500	71.5	68.5	12-9	.571	72.2	68.5	9-2	1-3	2-4	5-5	L3
Michigan	3-4	.429	73.6	75.3	13-7	.650	74.3	65.9	11-2	0-5	2-0	6-4	W1
Nebraska	3-4	.429	75.4	76.4	9-10	.474	71.5	70.9	6-4	2-4	1-2	4-6	L4
Minnesota	3-5	.375	69.8	70.5	15-6	.714	74.3	66.9	12-2	2-4	1-0	5-5	L4
Illinois	3-5	.375	69.5	75.3	13-8	.619	75.9	72.2	10-2	0-4	3-2	5-5	W1
Ohio State	3-5	.375	71.0	74.6	13-8	.619	73.5	67.5	11-3	2-4	0-1	5-5	W1
lowa	3-5	.375	73.5	81.8	11-10	.524	80.4	78.2	10-3	0-5	1-2	5-5	L3
PENN STATE	3-5	.375	64.0	69.5	11-10	.524	71.0	70.3	7-4	3-3	1-3	5-5	L3
Rutgers	1-7	.125	57.9	71.1	12-9	.571	67.5	65.3	9-2	2-7	1-0	2-8	L1

TALE OF THE TAPE

STAT	ILL
Free-Throw Percentage	70.8
Rebounds Per Game	35.8
Opponent Rebounds Per Game	32.6
Assists Per Game	13.4
Turnovers Per Game	13.0
Steals Per Game	4.9
Blocks Per Game	2.5
	Free-Throw Percentage Rebounds Per Game Opponent Rebounds Per Game Assists Per Game Turnovers Per Game Steals Per Game

PENN STATE WINS OVER RANKED OPPONENTS

TEAM	DATE	RK	TEAM	DATE
Minnesota	1/14/2017	17	at Purdue	2/20/1999
lowa	2/17/2016	10	Temple	12/1/1998
Indiana	2/6/2016	5	Purdue	2/21/1998
Ohio State	2/27/2014	16	lowa	1/28/1998
at Ohio State	1/29/2014	16	at lowa	2/3/1996
Michigan	2/27/2013	19	Purdue	1/24/1996
Illinois	1/19/2012	7	Purdue	1/27/1994
Wisconsin	3/11/2011	18	Minnesota	1/15/1994
Wisconsin	1/29/2011	16	UCLA - NCAA	3/7/1991
Illinois	1/11/2011	25	Wake Forest	12/30/1989
Michigan State	1/8/2011	23	Temple	12/9/1989
Illinois	3/5/2009	13	West Virginia-A10	3/6/1989
at Illinois	2/18/2009	6	Syracuse	1/29/1975
Michigan State	2/1/2009	7	Pittsburgh	2/23/1974
Purdue	1/6/2009	14	Syracuse	1/31/1973
Indiana	3/9/2008	6	Virginia	2/16/1972
Michigan State	2/2/2008	16	Syracuse	2/28/1966
at Illinois	2/4/2006	7	Syracuse	12/5/1964
UNC-NCAA	3/18/2001	7	at West Virginia	12/12/1956
vs. Mich. StBTT	3/9/2001	19	at West Virginia	2/2/1955
Illinois	1/31/2001	11	S. Carolina-NCAA	3/20/1954
Temple	12/9/2000	6	Notre Dame-NCAA	3/13/1954
at Kentucky	11/25/2000	14	LSU - NCAA	3/12/1954
vs. OSU-BTT	3/10/2000	9	West Virginia	2/2/1952
Illinois	1/31/2000	5	West Virginia	1/14/1948
Ohio State	2/27/1999			
	Minnesota lowa Indiana Ohio State at Ohio State Michigan Illinois Wisconsin Wisconsin Wisconsin Michigan State Illinois at Illinois Michigan State Indiana Michigan State at Illinois UNC-NCAA vs. Mich. StBIT Illinois Temple at Kentucky vs. OSU-BIT Illinois	Minnesota 1/14/2017 Iowa 2/17/2016 Indiana 2/6/2016 Ohio State 2/27/2014 at Ohio State 1/29/2014 Michigan 2/27/2013 Illinois 1/19/2012 Wisconsin 3/11/2011 Wisconsin 1/19/2011 Wisconsin 1/12/2011 Michigan State 1/8/2011 Illinois 3/5/2009 at Illinois 2/18/2009 Michigan State 2/18/2009 Purdue 1/6/2009 Indiana 3/9/2008 Michigan State 2/2/2008 at Illinois 2/4/2006 UNC-NCAA 3/18/2001 vs. Mich. StBTT 3/9/2001 Illinois 1/31/2001 Temple 12/9/2000 at Kentucky 11/25/2000 vs. SU-BTT 3/10/2000 Illinois 1/31/2001	Minnesota 1/14/2017 17 Iowa 2/17/2016 10 Indiana 2/6/2016 5 Ohio State 2/27/2014 16 at Ohio State 1/29/2014 16 Michigan 2/27/2013 19 Illinois 1/19/2011 18 Wisconsin 3/11/2011 18 Wisconsin 1/11/2011 23 Illinois 1/12/2011 16 Illinois 1/11/2011 23 Illinois 1/12/2011 16 Illinois 1/12/2011 16 Illinois 1/12/2011 23 Illinois 2/18/2009 13 at Illinois 2/18/2009 6 Michigan State 2/2/2008 16 at Illinois 2/4/2006 7 UNC-NCAA 3/18/2001 7 vs. Mich. StBIT 3/9/2000 11 Temple 12/9/2000 6 at Kentucky 1/12/5/2000 14	Minnesota 1/14/2017 T at Purdue Iowa 2/17/2016 10 Temple Indiana 2/6/2016 5 Purdue Ohio State 2/27/2014 16 Iowa at Ohio State 2/27/2014 16 at Ohio State Michigan 2/27/2013 19 Purdue Illinois 1/11/2011 18 Minnesota Wisconsin 1/11/2011 16 UCL - NCAA Illinois 1/1/2011 13 West Virginia-A10 Michigan State 2/1/2009 14 Syracuse Michigan State 2/1/2009 14 Syracuse Illinois 2/4/2006 Virginia 16 UNC-NCAA 3/18/2001 7 Syracuse Illinois 1/31/2001 11 S. Carolina-NCAA at Kentucky 11/25/2000 6 Nicrginia 11 S. Carolina-NCAA 14 LSU-NCAA 3/10/2000 14 SWest Virginia 11

* USA Today Coaches Poll Full results vs. ranked opponents: page 138 in media quide

► AROUND THE BIG TEN

Tuesday, Jan. 24

Tuesday, Jan. 24		
Rutgers at Maryland	BTN	MD, 67-55
Purdue at Michigan State	ESPN	PUR, 84-73
Penn State at Wisconsin	BTN	WIS, 82-55
Wednesday, Jan. 25		
Minnesota at Ohio State	BTN	0SU, 78-72
lowa at Illinois	BTN	ILL, 76-64
Thursday, Jan. 26		
Nebraska at Northwestern	BTN	8:00 PM
Indiana at Michigan	ESPN2	9:00 PM
2		
Saturday, Jan. 27		
Wisconsin at Rutgers	BTN	Noon
Maryland at Minnesota	BTN	2:15 PM
Illinois at Penn State	BTN	4:30 PM
Ohio State at Iowa	ESPN2	8:00 PM
Sunday, Jan. 248		
Michigan at Michigan State	CBS Sports	1:00 PM
Purdue at Nebraska	•	
Indiana at Northwestern		

All times ET

PLAYER ACCOMPLISHMENTS

SCORING 10+	16-17	CAREER
Shep Garner	14	50
Payton Banks	15	29
Tony Carr	15	15
Lamar Stevens	12	12
Josh Reaves	5	11
Mike Watkins	9	9
Julian Moore	1	5
Terrence Samuel	1	1
Davis Zemgulis	-	1
10+ REBOUNDS	16-17	CAREER
Mike Watkins	5	5
Tony Carr	2	2
Julian Moore	-	1
DOUBLE-DOUBLES	16-17	CAREER
Mike Watkins	4	4
Tony Carr	1	1
20-POINT GAMES	16-17	CAREER
Shep Garner	3	14
Payton Banks	3	5
Tony Carr	3	3
Lamar Stevens	2	2
Mike Watkins	1	1

30-POINT GAMES 16-17 CARFFR Shep Garner 1

LED TEAM: SCORING	16-17	CAREER
Shep Garner	5	16
Lamar Stevens	5	5
Payton Banks	4	6
Mike Watkins	3	3
Tony Carr	3	3
Josh Reaves	2	2
Julian Moore	-	1

LED TEAM: REBOUNDING	16-17	CAREER
Mike Watkins	12	12
Julian Moore	2	7
Lamar Stevens	6	6
Tony Carr	6	6
Payton Banks	-	6
Josh Reaves	2	4
Shep Garner	-	3
Terrence Samuel	1	1
Davis Zemgulis	-	1

LED TEAM: ASSISTS	16-17	CAREER
Shep Garner	6	40
Josh Reaves	4	13
Tony Carr	11	11
Payton Banks	-	4
Terrence Samuel	2	2
Lamar Stevens	2	2
Julian Moore	-	2

LED TEAM: BLOCKS	16-17	CAREER
Mike Watkins	15	15
Julian Moore	3	13
Josh Reaves	2	8
Lamar Stevens	3	3
Isaiah Washington	-	2

LED TEAM: STEALS	16-17	CAREER
Shep Garner	6	28
Josh Reaves	11	20
Payton Banks	3	8
Terrence Samuel	5	5
Tony Carr	3	3
Lamar Stevens	2	2
Julian Moore	-	2
Mike Watkins	1	1
aame-hy-aame leaders: naae 11		

THIS & THAT

	ESPN	NCAA	RealTime	KenPom
PSU RPI	65	70	70	89
PSU SOS	18	22	24	26
B1G SOS	2			
D C		1.4		

Penn State has played the second-toughest league schedule of any conference team, behind only Illinois. The Nittany Lions' overall schedule is the 18th in the country, according to ESPN.

STARTER SHUFFLE

- Head coach Patrick Chambers has used five different starting lineup combinations this season with eight different players seeing at least one start.
- Freshmen Tony Carr and Lamar Stevens are the only players to start in all 21 games to date.

B1G START

- At 3-3, Penn State had its best Big Ten start under Patrick Chambers and overall since 2010-11.
- The Nittany Lions used a 14-point comeback for its third league win vs. Minnesota (1/14). It was the third-biggest comeback under Patrick Chambers and largest since coming back from a 17-point deficit against Drexel (12/19/15). [MORE: Page 6]

KEEP THEM UNDER 70

• Penn State is 8-0 when keeping its opponents below 70 points. The opposition averages 61.6 points in the 11 games won by the Nittany Lions with a +13.3 PSU scoring margin.

UNDER 40 PERCENT

- The Nittany Lions are 7-0 this season when holding opponents under 40 percent shooting from the field.
- Penn State holds a 53-17 record under head coach Patrick Chambers when limiting opponents to a sub-40 percent field-goal percentage.
- Penn State limited Rutgers (1/1) to 28.6 percent shooting, the lowest field-goal percentage by a Big Ten opponent since March 6, 2014 when Northwestern shot 23.3 percent in Evanston.

MAN OF STEAL

- Josh Reaves leads the Big Ten in total steals (39), despite only playing in 16 games. He averages 2.4 per game, which stands as first in the league and 10th in the NCAA.
- Reaves is the only Big Ten player averaging more than 2.0 spg.
- He had a career-high five steals at St. John's in MSG (12/18) and again against vs. Minnesota (1/14).

TOPS IN TURNOVERS

- Penn State leads the Big Ten, overall and in league play, in forced turnovers. PSU opponents average 15.2 turnovers on the season and 14.4 since the start of Big Ten play.
- The Nittany Lions are fourth in the Big Ten in turnover margin (+1.6)

MICHAEL SWAT-KINS

- Mike Watkins has the second-most blocks (52) of any player in the Big Ten and the 11th-most of any Division I player (first among freshmen).
- He is second in the league and 13th (first among freshmen) in the NCAA with 2.7 blocks per game.
- Watkins is ranked eighth all-time in single-season blocks at the Penn State with 56. He is one of just three PSU players to tally 54 or more blocks in a season, joining Calvin Booth and John Amaechi.
- Penn State has now had at least one player with 50 or more blocks in each of the last four seasons, a feat not achieved by the program since Calvin Booth in 1996-99.
- Watkins had eight blocks vs. Wright State (12/3), which is tied for the sixth-most all-time by a Penn State player and are the most since 1999.

• He is one of just 13 Division I players to tally eight-plus blocks in a game this season, and the only player besides Calvin Booth to tally at least eight blocks in a game in Penn State history.

1.000-POINT CLUB

- With a made jumper at the 12:19 mark in the first half against Michigan State (1/7), Shep Garner became the 33rd Penn State player all-time to eclipse 1,000 career points.
- He now has 1,041 career points with a scoring average of 12.0 points per game over the last three seasons. He is ranked 27th alltime in Penn State career scoring. [Scoring chart: Page 6]

WATKINS NAMED FRESHMEN OF THE WEEK X 2

- Mike Watkins earned his second Big Ten FOW honor Jan.16 after producing a double-double (15 pts, 15 rbds) in the comeback win over Minnesota (1/14). It was his fourth double-double of the season, breaking the PSU freshman record.
- He shot 67 percent (6-9) from the field with three dunks, marking sixth game this season with three or more slam dunks. Watkins is among the league leaders in field-goal percentage, converting on nearly 58 percent of shots over the last five games.
- Watkins previously earned FOW honors after producing 15 points, 13 rebounds, four assists and three blocks in the Nittany Lions' win over St. John's (12/18) in Madison Square Garden.
- The first award was the first freshman of the week honor for the Nittany Lions since the rookie recognition began in 2010-11.

BOARD GAMES

- Penn State is 7-1 on the season when outrebounding its opponent.
- Penn State has a +3.6 rebound margin in 11 games won, compared to a -7.0 spread in games lost.
- Mike Watkins leads Penn State with 7.9 rebounds per game on the season and 7.1 in Big Ten play, seventh among all league players in conference games (second among freshmen).

PHILLY PRODUCTION IN PALESTRA

• In the win over Michigan State (1/7), Penn State's six Philadelphia natives showed out in front of the home crowd, providing 76 percent of the teams scoring. Three of the Philadelphians (Stevens, Carr and Moore) finished in double figures scoring.

MONEY IN THE BANKS

- Payton Banks is in the Top 4 in the Big Ten in total 3-pointers (56), 3-point percentage (38.9) and 3-pointers per game (2.7).
- Over 70 percent of Banks' field goals this season (56-79) are from behind the arc.
- He has had four or more 3-pointers in six games this season.

HOT FROM CHARITY STRIPE

• Penn State has hit 75.2 percent (309-411) of its free throws attempts this season, including a season-high 91.7 percent effort (11-12) against Cincinnati (12/20). The season percentage is ranked 31st in Division I and third in the Big Ten.

► LAST FIVE GAMES (2-3)

PLAYER	GP-GS	PPG	RPG	ASSTS	BLKS	STLS
T. Carr	5-5	11.6	3.8	14	2	2
P. Banks	5-0	10.4	2.0	4	1	4
S. Garner	5-5	8.8	1.6	12	0	4
L. Stevens	5-5	8.2	4.6	6	2	2
J. Reaves	5-5	7.8	5.0	13	4	14
M. Watkins	5-1	7.4	6.4	4	7	3
T. Samuel	5-0	3.2	2.6	8	0	4
J. Moore	5-4	3.2	3.2	1	5	0
D. Zemgulis	2-0	1.5	1.0	0	0	0
N. Bostick	4-0	0.0	0.8	1	1	2
I. Washington	1-0	0.0	0.0	0	0	0

THIS & THAT

- Four players are shooting 80 percent or higher from the FT line.
- Lamar Stevens is fourth in the league at 83.0 percent (73-88), scoring on the ninth-most free throws of all Big Ten players. He is the eighth-ranked freshman in Division I in free-throw percentage.
- **Tony Carr** is second on the team and sixth in the league with an 81.5 percent (66-81) showing. No two free throws have been more important than the game-winning shots from the charity stripe vs. Minnesota (1/14).

SHARE THE LOVE

- Seven players have led the team in scoring at least once this season.
- After posting a career-high 22 points vs. Northwestern, Josh Reaves
- became the sixth player to tally 20 or more points this season.
 According to research done by Memphis, Penn State, UMass and Memphis are the only three schools with six players to tally at least 20 points this season.

DROPPING DIMES

- More than 57 percent of the team's field goals are assisted so far this season (287/516), compared to just 44 percent a year ago.
- This ratio increases to 64 percent in games won.
- The Nittany Lions have tallied 20 or more assists in four games this season, including 23 against St. John's and Morgan State.
- In the back-to-back wins over St. John's (12/18) and Morgan State (Morgan State), nearly 70 percent of all made field goals were assisted.
- Prior to this season, the last time Penn State secured 20 assists in back-to-back contests was in three-consecutive games in the 2006-07 season (vs. Maine, VMI and Northwestern).
- Freshman **Tony Carr** leads the team in assists (3.6 apg) with a season-high eight against Morgan State (12/21). Six players have 25 or more assists on the season.

HIGH-SCORING OFFENSE

- The Nittany Lions are averaging 65.3 points per game in Big Ten play, a mark that ranks eighth all-time among league scoring averages (at the end of the season) and the higheset since 2000-01.
- Penn State averaged 75.2 ppg in non-conference play, compared to 67.3 prior to league play last season.
- Penn State posted 90-plus points in consecutive games (at St. John's, vs. Morgan State) for the first time since opening the 1995-96 season.

DOUBLE-DOUBLES

- Mike Watkins and Tony Carr are the lone members of the squad with a double-double and have four and one on the season, respectively.
- Watkins' four double-doubles are sixth in the league and were secured against Georgia Tech, Pitt, St. John's and Minnesota. [MORE: Page 23].
- Carr produced his first vs. Morgan State (12/21) with 11 points, 10 rebounds and nearly earned a triple-double with eight assists.

YOUTH MOVEMENT

- According to *KenPom*, Penn State is ranked No. 333 out of 351 Division I programs in terms of experience, with players averaging just 1.03 years.
- This average is second-lowest among Big Ten programs, trailing lowa, and the sixth-lowest among all 'Power 5' conference schools.

DUNKS ON DUNKS ON DUNKS

- Penn State has 71 dunks through 21 games this season, passing last year's mark (58) after 17 games. The Lions are averaging 3.4 dunks per game with opponents throwing down just 1.4.
- Last season, Penn State did not have more than four dunks in a single game, averaging 1.8 per outing.
- The Lions have had five or more dunks in six games, with a season-high eight against Morgan State, and six or more in three league games.
- The Lions have had at least one dunk in all but one game.
- Comparatively, only one opponent has had more than three dunks vs. Penn State this season. Grand Canyon posted four in a Nov. 15 loss to the Nittany Lions.
- Mike Watkins leads the way with 34 total dunks and an average of 1.7 per game. His season-high four came in the win over St. John's, 92-76, on Dec. 18 in Madison Square Garden.
- Relatedly, the Nittany Lions average 9.0 fast-break points per game after producing just 4.0 points off the break last season.
 Opponents are scoring 6.5 points per game in transition this season.

DUNK TRACKER

OPPONENT	PSU DUNKS	OPP DUNKS	BOSTICK	MOORE	REAVES	STEVENS	WATKINS
11/ 11 - Albany	3	0					3
11/13 - Duquesne	3	1		1		1	1
11/15 - Grand Canyon	5	4		2			3
11/19 - vs. Duke	1	2				1	
11/20 - vs. Cincinnati	1	0					1
11/23 - Colgate	1	0		1			
11/26 - at George Washington	4	3				1	3
11/29 - Georgia Tech	4	2		1	1	2	
12/3 - Wright State	3	0			1	1	1
12/7 - George Mason	2	1				1	1
12/10 - vs. Pittsburgh	2	1					2
12/18 - at St. John's	5	2			1		4
12/21 - Morgan State	8	0	1	1	1	2	3
12/27 - Northwestern	4	2		1	1		2
1/1 - at Rutgers	6	1		2		2	2
1/4 - at Michigan	1	3			1		
1/7 - vs. Michigan State	6	0		1	3		2
1/14 - Minnesota	7	2		2	1	1	3
1/18 - Indiana	3	3			1	1	1
1/21 - at Purdue	2	2					2
1/24 - at Wisconsin	0	1					
1/28 - Illinois							
2/1 - at Indiana							
2/4 - Rutgers							
2/7 - Maryland							
2/11 - at Illinois							
2/14 - at Nebraska							
2/21 - Purdue							
2/25 or 26 - at Minnesota							
2/28 - Ohio State							
3/5 - Iowa							
TOTAL	71	30	1	12	11	13	34
AVERAGE	3.4	1.4	0.08	0.6	0.7	0.6	1.6
Games Played	21	21	12	21	16	21	21

RECORDS WATCH

INDIVIDUAL

CAREER SCORING (1,000-plus)

	PTS	FGM	FTM	
1.	2,213	722	452	Talor Battle, 2008-11
2.	2,138	738	662	Jesse Arnelle, 1952-55
3.	1,986	615	448	Joe Crispin, 1998-2001
4.	*1,812	627	431	D.J. Newbill, 2013-15
5.	1,605	525	223	Pete Lisicky, 1995-98
6.	1,579	644	269	Jamelle Cornley, 2006-09
7.	1,570	661	229	DeRon Hayes, 1990-93
8.	1,543	508	453	Tim Frazier, 2010-14
9.	1,542	545	378	Geary Claxton, 2005-08
10.	1,459	532	223	Tom Hovasse, 1986-89
11.	1,372	539	288	Jarrett Stephens, 1996-2000
12.	1,369	413	337	Titus Ivory, 1997-2001
13.	1,342	367	447	Freddie Barnes, 1989-92
14.	1,329	489	351	Ed Fogell, 1986-90
15.	1,310	406	477	John Amaechi, 1993-95
16.	1,289	463	183	Brandon Taylor, 2013-16
17.	1,288	500	287	Calvin Booth, 1995-99
18.	1,256	389	284	Dan Earl, 1993-99
19.	1,244	442	262	Monroe Brown, 1989-92
20.	1,184	521	142	Ron Brown, 1972-74
21.	1,165	485	185	Carver Clinton, 1964-66
22.	1,139	431	277	Mark DuMars, 1959-61
23.	1,091	430	231	Bob Weiss, 1963-65
24.	1,090	419	252	Jeff Persson, 1966-68
25.	1,058	377	303	Gyasi Cline-Heard, 1998-01
26.	1,057	429	199	Steve Kuhn, 1977-80
27.	1,041	339	182	Shep Garner, 2015-pres.
28.	1,025	357	309	James Barnes, 1987-91
29.	1,020	345	230	Tony Ward, 1985-88
30.	1,019	429	161	Mike Edelman, 1979-82
31.	1,018	420	178	Gene Harris, 1960-62
32.	1,014	381	252	Mike Lang, 1980-83
33.	1,008	431	146	Jeff Miller, 1975-78
*3-у	ear player r	ecord		

SEASON BLOCKS

	BLK	BPG	
1.	140	4.4	Calvin Booth, 1997-98
2.	101	3.6	Calvin Booth, 1995-96
3.	95	3.5	Calvin Booth, 1998-99
4.	92	3.4	Calvin Booth, 1996-97
5.	68	2.1	John Amaechi, 1994-95
6.	65	2.4	John Amaechi, 1992-93
7.	58	2.3	John Amaechi, 1993-94
8.	56	2.7	Mike Watkins, 2016-17
9.	53	1.6	Jordan Dickerson, 2012-15
	53	1.6	Donovon Jack, 2013-14
10.	51	1.6	Jordan Dickerson, 2015-16
	51	1.5	Gyasi Cline-Heard, 2000-01

GAME BLOCKS

	REK	
1.	10	Calvin Booth, Dayton, 1998
	10	Calvin Booth, Geo. Mason, 1998
3.	9	Calvin Booth, BYU, 1998
	9	Calvin Booth, Lehigh, 1998
	9	Calvin Booth, Bucknell, 1996
6.	8	Mike Watkins, Morgan State, 2016-17
	8	Calvin Booth, Morgan St., 1996
	8	Calvin Booth, UT-Chattanooga,1996
	8	Calvin Booth, N'western, 1998
	8	Calvin Booth, Indiana, 1999

TEAM

FRE	<u>e throw</u>	%
1.	76.5	2000-01
2.	75.9	1990-91
3.	75.2	2016-17
4.	74.6	1998-99
5.	74.2	1975-76
6.	74.1	2013-14
7.	74.0	1997-98
	74.0	1984-85
9.	73.6	2002-03
10.	73.5	1983-84

OPPONENT FG %

011	ONLINE	u /u
1.	39.0	1968-69
2.	39.1	1964-65
3.	39.9	2014-15
	40.5	1994-95
5.	40.6	1973-74
6.	40.8	2016-17
6. 7.	40.8 40.9	2016-17 1980-81
	40.9	1980-81
7.	40.9 40.9	1980-81 1966-67

OPPONENT FG% - B1G

1.	43.0	1994-95
2.	43.1	2014-15
	43.1	1995-96
4.	43.5	2016-17
4.	44.7	1998-99
5.	44.1	2015-16
6.	45.1	2008-09
7.	45.2	2009-10
8.	45.7	2010-11
9.	46.4	2011-12
10.	46.4	1996-97
		1993-94
-		1007.09
1.	180	1997-98
2.	143	1995-96
2.	143	1995-96
2. 3. 4.	143 141 138	1995-96 2015-16 2014-15
2. 3. 4.	143 141 138	1995-96 2015-16 2014-15
2. 3. 4. 5.	143 141 138 131	1995-96 2015-16 2014-15 1998-99
2. 3. 4. 5. 7.	143 141 138 131 131 131 118	1995-96 2015-16 2014-15 1998-99 1996-97 2012-13
2. 3. 4. 5. 7.	143 141 138 131 131 131 118	1995-96 2015-16 2014-15 1998-99 1996-97 2012-13
2. 3. 4. 5. 7. 8.	143 141 138 131 131 131 118 117	1995-96 2015-16 2014-15 1998-99 1996-97
2. 3. 4. 5. 7. 8. 9.	143 141 138 131 131 118 117 113	1995-96 2015-16 2014-15 1998-99 1996-97 2012-13 2000-01

FRESHMAN FOCUS

- Four of the freshmen on the Penn State roster hail from Philadelphia. True freshmen Nazeer Bostick, Tony Carr and Lamar Stevens all attended Roman Catholic and captured each of the last two PIAA AAAA state titles. Redshirt freshmen Mike Watkins is a graduate of The Phelps School. In all, the Nittany Lions have six Philly-area players on the roster.
- Mike Watkins and Tony Carr are the lone members of the squad with a double-double and have four and one on the season, respectively.
- Lamar Stevens, Tony Carr and Mike Watkins are third, fourth and fith on the team in scoring. A rookie has led the team in scoring in 11 games this season.
- Mike Watkins is one of just three players to producer 54 or more blocks in a season, joining John Amaechi and Calvin Booth. Watkins' 56 blocks are ranked eighth all-time.
- With eight blocks vs. Wright State (12/3), Mike Watkins had the most in a PSU game since 1999 and the tied for the sixth-most all-time. He is second in the Big Ten and is the top blocking freshman in DI (13th overall) with 2.8 per game.
- The freshmen are also making impressive showings on the boards. Mike Watkins (7.9 rpg), Lamar Stevens (5.6) and Tony Carr (5.0) are the team's top-three rebounders. Watkins' 15 rebounds against MInnesota (1/14) and Pitt (12/10) are the first multiple showings with 15+ boards by a PSU player since 2004-05.
- **Tony Carr** is leading the team in assists with 76/3.7 apg. He had eight of Penn State's 23 against Morgan State (12/21).
- The freshmen trio of Tony Carr, Lamar Stevens and Mike Watkins accounted for 72 percent (58 points) of Penn State's total scoring in the Lions' 82-74 win over Duquesne Nov. 13.
- Against Duquesne (11/13), Lamar Stevens (24 points) and Tony Carr (20) became the first rookie duo since 1989 to produce 20 or more points apiece in a game. Freddie Barnes (24) and Monroe Brown (32) last pulled off the feat against Murray State in the opening round of the NIT March 15, 1989.

CAREER STARTS											
PLAYER	14-15	15-16	16-17	TOTAL	STRK	GAMES					
Shep Garner	33	32	19	84	5	87					
Payton Banks	0	31	11	42		82					
Josh Reaves		20	11	31	11	42					
Julian Moore	1	12	6	19	1	92					
Terrence Samuel	8*		1	9		86 (21 PSU)					
Tony Carr			21	21	21	21					
Lamar Stevens			21	21	21	21					
Mike Watkins			15	15		21					
Davis Zemgulis		1	0	1		37					
* at UConn											

► COMEBACK WINS (SINCE 2000-01)

OPPONENT	DEFICIT	TIME	FINAL
at Drexel, 12/19/15	15-32	5:53 (1st)	63-57
at Illinois, 2/4/06	20-36	3:58 (1st)	66-65
vs. Michigan, 2/27/13	51-64	10:39 (2nd)	84-78
vs. Seton Hall, 12/8/07	35-50	1:34 (1st)	89-86
vs. UMKC, 12/7/05	0-15	12:26 (1st)	75-71
vs. Northeastern, 12/4/02	6-21	8:58 (1st)	79-67
	at Drexel, 12/19/15 at Illinois, 2/4/06 vs. Michigan, 2/27/13 vs. Seton Hall, 12/8/07 vs. UMKC, 12/7/05	at Drexel, 12/19/15 15-32 at Illinois, 2/4/06 20-36 vs. Michigan, 2/27/13 51-64 vs. Seton Hall, 12/8/07 35-50 vs. UMKC, 12/7/05 0-15	at Drexel, 12/19/15 15-32 5:53 (1st) at Illinois, 2/4/06 20-36 3:58 (1st) vs. Michigan, 2/27/13 51-64 10:39 (2nd) vs. Seton Hall, 12/8/07 35-50 1:34 (1st) vs. UMKC, 12/7/05 0-15 12:26 (1st)

-	OPPONENT	DEFICIT	TIME	FINAL
14	vs. Minnesota, 1/14/17	18-32	1:43 (1st)	52-50
14	vs. Akron, 11/25/14	18-32	6:30 (1st)	78-72
14	vs. Iowa, 1/24/09	33-47	12:35 (2nd)	63-59
14	vs. Buffalo, 1/4/03	24-38	1:52 (1st)	68-60
14	vs. Northwestern, 1/13/01	33-47	16:31 (2nd)	73-66

BOLD under head coach Patrick Chambers

SEASON NOTES

GRADUATION SUCCESS RATE

- The Nittany Lions have once again earned a Graduation Success Rate (GSR) of 100 percent, according to statistical information released by the NCAA in mid-November.
- The program had a 100 percent success rate for the fourth-consecutive year and is the only Big Ten men's basketball team with a perfect score in the 2016 NCAA Graduation Rates report.
- For the 12th-consecutive year, every year the GSR data has been released, PSU basketball earned four-year Graduation Success Rates at least three points higher than the national average for its sport.
- The men's basketball graduation figure was 24 points higher than the Division I average in the 2016 NCAA report and 20 points above the Big Ten sport average.

BACK IN BLACK (AND PINK)

- Penn State wore its black and pink throwback uniforms against Georgia Tech in the ACC/Big Ten Challenge Nov. 29. The uniforms honor the original school colors from 1887.
- The Lions are 4-0 in the unis since debuting them in 2014.
- The color pairing lasted just 2.5 years. Problems arose when the pink faded to white after several weeks of exposure to the sun.
- The students then opted for blue, rather than black, and white. The official announcement of the new choice was made on March 18, 1890.

SEASON OPENERS

With the loss to Albany Nov. 11, Penn State dropped its first season opener since 2004. It had won its last 11 season openers dating to 2005, including the previous five under Patrick Chambers. The Lions are 89-31 overall in season openers and 79-11 in home season openers.

• Openers Under Coach Chambers

11/11/2016	vs. Albany	L, 87-81
11/14/2015	vs. VMI	W, 62-50
11/14/2014	vs. Morgan State	W, 61-48
11/9/2013	vs. Wagner	W, 74-62
11/9/2012	vs. St. Francis (Pa.)	W, 65-58
11/12/2011	vs. Hartford	W, 70-55

EARLY-SEASON TOURNEYS

After the losses to Duke and Cincinnati, Penn State is 77-91 in early-season tournaments. The Lions have participated in at least one each season since 1981 and have captured 10 tourney championships, 12 second-place and 27 third-place finishes.

IN THE ACC/B1G CHALLENGE

After defeating Georgia Tech, 67-60, Nov. 29, Penn State has won each of its last three and seven of its last 10 Big Ten/ACC Challenge games and holds an 8-8 record in 15 challenge appearances. Big Ten men's basketball teams lost the Commissioner's Cup for the first time since 2008, falling to the ACC 8-5 in this year's challenge.

CHAMBERS TAKES ON YEAR SIX

The 2016-17 season marks the sixth year at the helm of the Nittany Lions for head coach Patrick Chambers. The Philly native is coming off one of his best coaching performances in University Park after leading the team to seven Big Ten wins, the most of his career, and 16 overall victories for the third year in a row. The Nittany Lions had not previously reached reached 16 wins in three-consecutive seasons since joining the Big Ten Conference.

#UNLOCKED

The Nittany Lions offered an unprecedented look into their program through a web series called #UNLOCKED, available through the team's social media accounts, as well as GoPSUsports.com / GoPSUnow (search men's basketball). In conjunction with WPSU, the videos feature never before seen access into the Nittany Lion players, coaches, staff and program.

SCORING THREATS

Penn State returns three of its top four scorers from a year ago: Shep Garner (14.8 ppg), Payton Banks (9.4 ppg) and Josh Reaves (6.4 ppg).

STARTER EXPERIENCE

Five of Penn State's returning letterwinners made at least one appearance in the starting lineup last season, including three who started more than 60 percent of the team's games: Shep Garner (32 starts), Payton Banks (31) and Josh Reaves (20).

TOUGH SLATE

Patrick Chambers and his staff have assembled one of the toughest non-conference slates in program history. The Nittany Lions will face Duke (11/19), Cincinnati or Rhode Island (11/20), George Washington (11/26), Georgia Tech (11/29), Pittsburgh (12/10) and St. John's (12/18).

PHILLY TOUGH

Six players hail from the Philadelphia area on this year's Penn State roster, including four from Roman Catholic High School. Freshmen Nazeer Bostick, Tony Carr and Lamar Stevens joined Shep Garner as PSU players from Roman. Mike Watkins (The Phelps School) and Julian Moore (Germantown Academy) round out the group.

ROMAN CATHOLIC x 4

The four players from Roman Catholic High School in Philadelphia - Shep Garner, Nazeer Bostick, Tony Carr and Lamar Stevens - are believed the only group of four players from the same high school on an active Division I men's basktball roster.

PALESTRA AS HOME COURT

Penn State is taking Big Ten basketball to the City of Brotherly Love, hosting Michigan State in a league matchup Saturday, Jan. 7, 2017 in Philadelphia's historic Palestra. It will count as a home game for the Nittany Lions, who boast six players from the Philly area on this year's roster, in addition to Chambers, a Delaware County native. The game sold out to the public in September.

OFFSEASON TRAINING

Penn State enlisted the SEAL Team Physical Training program for assistance in offseason workouts. The team was put through two days of physical and mental challenges designed to enhance physical and mental toughness. Check out the two-part video series on the workouts, as well as numerous other videos from the offseason on the team's Facebook page (/pennstatebasketball/ videos).

NEW FACES

In addition to the members of the freshman recruiting class, the Nittany Lions welcomed rookie walk-on Grant Hazle from Houston, Texas this fall. Satchel Pierce, a 7-footer from Virginia Tech, transferred to Happy Valley in the offseason and will sit out the upcoming campaign. Terrence Samuel, a backup guard on UConn's 2014 National Championship team, is coming off his year of sitting out and will be primed for action in 2016-17, joining red-shirted freshman Mike Watkins, who was not eligible to compete last season.

NO SENIORS HERE

There is not a single senior on the Nittany Lions' 2016-17 roster. Juniors Shep Garner and Payton Banks are the veterans of the squad, along with UConn transfer Terrence Samuel. Virginia Tech transfer Satchel Pierce also is a junior and will have two years of eligibility remaining beginning next year. Ten of 14 players on the roster have freshman or sophomore year eligibility, including Pierce.

FREQUENT TRAVELERS

Head coach Patrick Chambers has not shied away from taking his squads away from home in the non-conference. The Lions have five road or neutral games before league play this year, following up six such contests a year ago.

Penn State's trips this season include stops in metro area hotbeds: New York (St. John's/MSG), Newark (Pitt/Prudential Center), Washington (GW/Smith Center), in addition to the Palestra stop to face Michigan State.

LIONS IN THE PROS

Tim Frazier signed a two-year, \$4.1-million contract with the NBA's New Orleans Pelicans in July following a stint with them late last season. He is Penn State's first NBA player since Calvin Booth finished a 10-year NBA career in 2009.

All four members of 2016 senior class are currently playing professionally overseas. Jordan Dickerson (Serbia), Devin Foster (Georgia), Donovon Jack (England) and Brandon Taylor (Greece) are all on teams to start the season. They join Nittany Lion legend D.J. Newbill (Belgium) and Sasa Borovnjak (Serbia) as PSU alums in Europe. All of Penn State's seven players currently playing pro earned their undergraduate degrees.

POSEY ENTERED NAISMITH HOF

Cumberland "Cum" Posey, Jr., recognized as the first African-American student-athlete in Penn State history, was inducted to the Naismith Memorial Basketball Hall of Fame Friday in Springfield, Massachusetts this summer. Posey enrolled at Penn State in 1909 and played forward on the freshman basketball team (1909-10) and the varsity basketball team (1910-11), while also playing on the freshman baseball team (1910). Although he did not play in enough games to earn a varsity letter as a Nittany Lion, Posey's impact and influence at Penn State goes well beyond the bound of official records.

121ST SEASON PENN STATE BASKETBALL

The Nittany Lions embark on the 121st season of basketball at Penn State and their 26th as a member of the Big Ten in 2016-17. The Lions began play in 1897 with a pair of contests vs. Bucknell. Penn State has made 13 postseason appearances in the last 28 years (4 NCAA, 8 NIT, 1 CBI) and a total of 20 (9 NCAA, 10 NIT, 1 CBI) overall.

2016-17 STATISTICS

HOME (BJC) Assists Leader Assists Le
NON-CONFERENCE 8-5 HOME (BJC) 7-4 AWAY 3-3
AWAY
P DIOCKS LEGUEL

INDIVIDUAL STATS

					Total		3-Poir	nt	F-Thro	w		Rebou	inds									
##	Player	gp-gs	min	avg	fg-fga	fg%	3fg-fga	3fg%	ft-fta	ft%	off	def	tot	avg	pf	dq	а	to	blk	stl	pts	avg
33	Garner, Shep	21-19	672	32.0	85-219	.388	49-138	.355	35-45	.778	7	44	51	2.4	36	1	58	43	1	27	254	12.1
00	Banks, Payton	21-11	541	25.8	79-204	.387	56-144	.389	31-39	.795	5	42	47	2.2	47	1	25	23	6	11	245	11.7
10	Carr, Tony	21-21	659	31.4	75-212	.354	24-64	.375	66-81	.815	14	91	105	5.0	46	0	76	55	4	15	240	11.4
11	Stevens, Lamar	21-21	528	25.1	83-190	.437	0-4	.000	73-88	.830	36	82	118	5.6	57	2	36	40	14	13	239	11.4
24	Watkins, Mike	21-15	471	22.4	77-141	.546	0-0	.000	42-66	.636	51	115	166	7.9	51	0	13	30	56	14	196	9.3
23	Reaves, Josh	16-11	430	26.9	50-121	.413	11-37	.297	22-34	.647	26	49	75	4.7	44	0	39	33	11	39	133	8.3
05	Samuel, Terrence	21-1	377	18.0	31-76	.408	5-16	.313	25-34	.735	10	42	52	2.5	27	0	37	19	1	17	92	4.4
44	Moore, Julian	21-6	313	14.9	23-53	.434	0-0	.000	10-17	.588	28	37	65	3.1	39	0	7	22	17	3	56	2.7
01	Zemgulis, Davis	11-0	84	7.6	5-18	.278	3-11	.273	1-2	.500	2	8	10	0.9	13	0	1	5	1	2	14	1.3
04	Bostick, Nazeer	12-0	80	6.7	6-21	.286	0-5	.000	3-3	1.000	1	9	10	0.8	11	0	5	7	2	4	15	1.3
22	Hazle, Grant	3-0	2	0.7	1-1	1.000	0-0	.000	0-0	.000	0	0	0	0.0	0	0	0	0	0	0	2	0.7
21	Washington, Isaiah	10-0	38	3.8	1-6	.167	1-5	.200	1-2	.500	0	2	2	0.2	8	0	1	3	0	1	4	0.4
20	Zhao, Alex	3-0	5	1.7	0-2	.000	0-1	.000	0-0	.000	1	0	1	0.3	0	0	0	0	0	0	0	0.0
	Team										42	25	67					7				
	Total	21	4200		516-1264	.408	149-425	.351	309-411	.752	223	546	769	36.6	379	4	298	287	113	146	1490	71.0
	Opponents	21	4200		526-1256	.419	149-426	.350	275-377	.729	230	569	799	38.0	383	7	264	320	89	138	1476	70.3

TEAM STATS

PSU	OPP
1490	1476
71.0	70.3
+0.7	-
516-1264	526-1256
.408	.419
149-425	149-426
.351	.350
7.1	7.1
309-411	275-377
.752	.729
14.7	13.1
769	799
36.6	38.0
-1.4	-
298	264
14.2	12.6
287	320
13.7	15.2
+1.6	-
1.0	0.8
146	138
7.0	6.6
113	89
5.4	4.2
70226	103328
11-6384	6-10022
-	4-10799
2nd Totals	
814 1490	
761 1476	
	1490 71.0 +0.7 516-1264 .408 149-425 .351 7.1 309-411 .752 14.7 769 36.6 -1.4 298 14.2 287 13.7 +1.6 1.0 146 7.0 113 5.4 70226 11-6384 - 2nd Totals 814

SCHEDULE & RESULTS

Date	Opponent		Score	Att.
11/11/16	ALBANY	L	81-87	6230
11/13/16	DUQUESNE	W	82-74	5856
11/15/16	GRAND CANYON	W	85-76	5678
11/19/16	vs Duke	L	68-78	9189
11/20/16	vs Cincinnati	L	50-71	9119
11/23/16	COLGATE	W	72-59	5112
11/26/16	at George Washington	W	74-68	2378
11/29/16	GEORGIA TECH	W	67-60	6032
12/03/16	WRIGHT STATE	W	72-50	6227
12/07/16	GEORGE MASON	L	66-85	5694
12/10/16	vs Pittsburgh	L	73-81	16165
12/18/16	at St. John's	W	92-76	8200
12/21/16	MORGAN STATE	W	96-55	4009
12/27/16	NORTHWESTERN	L	77-87	5811
01/01/17	at Rutgers	W	60-47	6079
01/04/17	at Michigan	L	69-72	11385
01/07/17	vs Michigan State	W	72-63	8722
01/14/17	MINNESOTA	W	52-50	11759
01/18/17	INDIANA	L	75-78	7818
01/21/17	at Purdue	L	52-77	14804
01/24/17	at Wisconsin	L	55-82	17287

* - Conference game

* * * * *

2016-17 BIG TEN STATISTICS

	INDIVIDUAL STATS																					
					Total		3-Poi	nt	F-Thro	w		Rebou	inds									
##	Player	gp-gs	min	avg	fg-fga	fg%	3fg-fga	3fg%	ft-fta	ft%	off	def	tot	avg	pf	dq	а	to	blk	stl	pts	avg
10	Carr, Tony	8-8	250	31.3	28-79	.354	9-23	.391	28-38	.737	5	33	38	4.8	19	0	23	22	2	2	93	11.6
00	Banks, Payton	8-2	210	26.3	26-77	.338	19-53	.358	17-21	.810	1	16	17	2.1	19	1	5	8	2	5	88	11.0
11	Stevens, Lamar	8-8	193	24.1	28-72	.389	0-0	.000	21-28	.750	9	35	44	5.5	23	1	10	18	2	4	77	9.6
23	Reaves, Josh	8-8	231	28.9	26-69	.377	9-25	.360	15-25	.600	13	22	35	4.4	23	0	19	20	8	18	76	9.5
33	Garner, Shep	8-6	252	31.5	21-62	.339	12-41	.293	10-16	.625	2	13	15	1.9	6	0	18	15	0	8	64	8.0
24	Watkins, Mike	8-2	163	20.4	23-43	.535	0-0	.000	13-25	.520	18	39	57	7.1	23	0	5	8	13	4	59	7.4
05	Samuel, Terrence	8-0	133	16.6	10-23	.435	1-5	.200	7-8	.875	5	17	22	2.8	6	0	12	9	0	7	28	3.5
44	Moore, Julian	8-6	133	16.6	11-18	.611	0-0	.000	2-3	.667	13	9	22	2.8	20	0	2	6	8	0	24	3.0
01	Zemgulis, Davis	2-0	9	4.5	1-3	.333	1-1	1.000	0-0	.000	1	1	2	1.0	1	0	0	0	0	0	3	1.5
20	Zhao, Alex	1-0	1	1.0	0-0	.000	0-0	.000	0-0	.000	0	0	0	0.0	0	0	0	0	0	0	0	0.0
04	Bostick, Nazeer	5-0	20	4.0	0-3	.000	0-0	.000	0-0	.000	1	2	3	0.6	0	0	1	3	1	2	0	0.0
22	Hazle, Grant	1-0	1	1.0	0-0	.000	0-0	.000	0-0	.000	0	0	0	0.0	0	0	0	0	0	0	0	0.0
21	Washington, Isaiah	3-0	4	1.3	0-1	.000	0-0	.000	0-0	.000	0	0	0	0.0	1	0	0	0	0	0	0	0.0
	Team										18	8	26					3				
	Total	8	1600		174-450	.387	51-148	.345	113-164	.689	86	195	281	35.1	141	2	95	112	36	50	512	64.0
	Opponents	8	1600		200-460	.435	55-165	.333	101-144	.701	79	210	289	36.1	149	3	103	115	34	53	556	69.5

TEAM STATS										
TEAM STATISTICS			PSU	OPP						
SCORING			512	556						
Points per game			64.0	69.5						
Scoring margin			-5.5	-						
FIELD GOALS-ATT			174-450	200-460						
Field goal pct			.387	.435						
3 POINT FG-ATT			51-148	55-165						
3-point FG pct			.345	.333						
3-pt FG made per game	Э		6.4	6.9						
FREE THROWS-ATT			113-164	101-144						
Free throw pct			.689	.701						
F-Throws made per ga	me		14.1	12.6						
REBOUNDS			281	289						
Rebounds per game			35.1	36.1						
Rebounding margin			-1.0	-						
ASSISTS			95	103						
Assists per game			11.9	12.9						
TURNOVERS			112	115						
Turnovers per game			14.0	14.4						
Turnover margin			+0.4	-						
Assist/turnover ratio			0.8	0.9						
STEALS			50	53						
Steals per game			6.3	6.6						
BLOCKS			36	34						
Blocks per game			4.5	4.3						
ATTENDANCE			25388	58277						
Home games-Avg/Gam	ie		3-8463	4-12389						
Neutral site-Avg/Game			-	1-8722						
Score by Periods	1st	2nd	Totals							
Penn State	254	258	512							
Opponents	288	268	556							

SCHEDULE & RESULTS

Date	Opponent		Score	Att.
12/27/16	NORTHWESTERN	L	77-87	5811
01/01/17	at Rutgers	W	60-47	6079
01/04/17	at Michigan	L	69-72	11385
01/07/17	vs Michigan State	W	72-63	8722
01/14/17	MINNESOTA	W	52-50	11759
01/18/17	INDIANA	L	75-78	7818
01/21/17	at Purdue	L	52-77	14804
01/24/17	at Wisconsin	L	55-82	17287

* - Conference game

*

THE LAST TIME

TEAM WON / LOSS

BEAT TOP 25 TEAM	1/14/17 vs. No. 24 Minnesota (52-50)
BEAT TOP 25 TEAM ROAD	1/29/14 at No. 24 Ohio State (71-70(ot))
BEAT TOP 10 TEAM	2/17/16 vs. No. 4/6 Iowa (79-75)
BEAT TOP 5 TEAM	2/17/16 vs. No. 4/6 Iowa (79-75)
BEAT A BIG TEN TEAM BY 20+	1/24/15 vs. Rutgers (28, 79-51)
WON IN OVERTIME	3/6/16 vs. Illinois (86-79 (2ot))
LOST IN OVERTIME	2/28/15 vs. lowa (81-77 (ot))
PLAYED DOUBLE OVERTIME	3/6/16 vs. Illinois (86-79 (2ot))
CAME FROM 20+ DOWN TO WIN	3/15/95 (NIT) vs Miami (62-56) (-20)
CAME FROM 15+ DOWN TO WIN	12/19/15 at Drexel (63-57) (-17)
CAME FROM 10-14 DOWN TO WIN	1/14/17 vs. No. 24 Minnesota (52-50) (-14)
WON BIG TEN ROAD	1/1/17 at Rutgers (60-47)
WON BIG TEN NEUTRAL	1/7/17 vs. Michigan State (The Palestra) (72-63)
WON TOP 25 BIG TEN ROAD	1/29/14 at No. 24 Ohio State (71-70(ot))
WON NON-CONFERENCE ROAD	11/26/16 at George Washington (74-68)
WON NON-CONFERENCE NEUTRAL	12/18/16 vs. St. John's
LOST BIG TEN AT HOME	1/18/17 vs. Indiana (1/18/17)
LOST NON-CONFERENCE AT BJC	12/7/16 vs. George Mason (12/8/16)
LOST NON-CONFERENCE AT REC HALL	12/14/13 vs. Princeton (71-69 (ot)) - at Rec Hall

TEAM SCORING

SCORED 100+	12/19/09 vs. Gardner-Webb (104)
ALLOWED 100+	11/20/14 vs. Charlotte (106)
SCORED 90+	12/18/16 vs. St. John's (92); 12/21/16 vs. Morgan State (96)
ALLOWED 90+	1/10/16 vs. Michigan State (92)
SCORED 80-89	11/15/16 vs. Grand Canyon (85)
SCORED 80+ IN BIG TEN	3/6/16 vs. Illinois (86) (2ot))
CONSECUTIVE GAMES SCORING 80+	
3; 11/11/16 vs. Albany (81), 11/13/16 vs. Duquesne (82), 11/15/16 vs. Grand Canyon (85)
SCORED UNDER 50	1/25/16 at Ohio State (46)
SCORED UNDER 40	2/21/15 at Northwestern (39)
SCORED 60+ IN A HALF	12/19/09 vs. Gardner-Webb (60 2nd)
SCORED 50+ IN FIRST HALF	12/18/16 vs. St. John's (52)
SCORED 50+ IN SECOND HALF	12/10/16 vs. Pitt (51)
SCORED 45+ IN FIRST HALF	11/15/16 vs. Grand Canyon (48)
BENCH SCORED 50+	12/7/05 vs. UMKC (50)
OPP SCORED 45 OR LESS	2/7/15 vs. Nebraska (43)
CONSECUTIVE OPP BELOW 45	2009 at Temple (45) & UMBC (42)
OPP SCORED 40 OR LESS	3/6/14 at Northwestern (32)
CONSECUTIVE OPP BELOW 40	2007 vs. Princeton (38) & Denver (39)
OPP SCORED 10 OR LESS IN HALF	12/15/07 Denver (10)
OPP SCORED 15 OR LESS IN HALF	2/7/15 Nebraska (13)

TEAM SHOOTING

-	
SHOT 60%+ FG	11/25/09 vs. Sacred Heart (63.8%)
SHOT 60%+ FG IN BIG TEN	1/3/06 vs Northwestern (64.0%)
SHOT 50%+ FG IN BIG TEN	1/24/15 vs. Rutgers (29-57, 50.9%)
SHOT 70% IN HALF	12/30/06 vs. VMI (26-37, 70.3%)
SHOT 60% IN HALF	1/7/17 vs. Michigan State (First, 18-30, 60.0%)
SHOT UNDER 30%	11/20/15 at Duquesne (19-64, 29.7%)
SHOT 70%+ FROM 3PT	12/28/05 vs. St. Francis (9-12, 75.0%)
SHOT 60%+ FROM 3PT	11/28/10 vs. Furman (12-19, 63.2%)
SHOT 50%+ FROM 3PT	1/24/17 at Wisconsin (9-18, 50.0%)
SHOT 95%+ FROM FT	3/13/11 vs Ohio State (9-9, 100%)
SHOT 85%+ FROM FT	12/21/16 vs Morgan State (21-24, 87.5%)
SHOT 40% OR LESS FT	1/25/16 at Ohio State (2-5, 40%)
SHOT 0.0% FT	1/3/12 at Wisconsin (0-1, 0.0%)
OPP SHOT 60%+ FG	12/31/14 at Wisconsin (63.8%)
OPP SHOT BELOW 30% FG	1/1/17 at Rutgers (18-63, 28.6%)
OPP SHOT 0.0% 3FG	12/14/14 vs. George Washington (0-8)

TEAM REBOUNDING

50+ REBOUNDS	12/29/12 vs. Duquesne (50)
45+ REBOUNDS	12/21/16 vs. Morgan State (49)
20+ OFFENSIVE REBS	12/7/11 vs. Lafayette (20)
20 OR LESS REBOUNDS	2/29/12 at Purdue (17)
OPP LESS THAN 20 REBS	1/19/11 vs. Purdue (19)

TEAM STEALS, ASSISTS, TURNOVERS, BLOCKS

10+ STEALS 12/21/16 vs. Morgan State (11) 30+ ASSISTS 12/30/06 vs. VMI (36) 20+ ASSISTS 12/21/16 vs. Morgan State (23) CONSECUTIVE GAMES/ 20+ ASSISTS 12/18/16 vs. St. John's (23), 12/2116 vs Morgan State (23) 11/13/16 vs. Duquesne (20), 11/15/16 vs. Grand Canyon (20) 15-19 ASSISTS 5 OR FEWER TURNOVERS 11/24/15 vs. Radford (5) 20 + TURNOVERS 12/18/16 vs. St. John's (21) OPP 25+ TURNOVERS 11/12/11 vs. Hartford (26) 10+ BLOCKS 11/13/16 vs. Duquesne (10)	15+ STEALS	11/12/11 vs. Hartford (15)
20+ ASSISTS 12/21/16 vs. Morgan State (23) CONSECUTIVE GAMES/ 20+ ASSISTS 12/18/16 vs. St. John's (23), 12/2116 vs Morgan State (23) 11/13/16 vs. Duquesne (20), 11/15/16 vs. Grand Canyon (20) 15-19 ASSISTS 5 OR FEWER TURNOVERS 3/3/16 vs. Northwestern (3/3/16) 20 + TURNOVERS 11/24/15 vs. Radford (5) 20 + TURNOVERS 12/18/16 vs. St. John's (21) OPP 25 + TURNOVERS 11/12/11 vs. Hartford (26) 10 + BLOCKS 11/13/16 vs. Duquesne (10)		12/21/16 vs. Morgan State (11)
CONSECUTIVE GAMES/ 20+ ASSISTS 12/18/16 vs. St. John's (23), 12/2116 vs Morgan State (23) 11/13/16 vs. Duquesne (20), 11/15/16 vs. Grand Canyon (20) 15-19 ASSISTS 3/3/16 vs. Northwestern (3/3/16) 5 OR FEWER TURNOVERS 11/24/15 vs. Radford (5) 20 + TURNOVERS 12/18/16 vs. St. John's (21) OPP 25+ TURNOVERS 11/12/11 vs. Hartford (26) 10+ BLOCKS 11/13/16 vs. Duquesne (10)	30+ ASSISTS	12/30/06 vs. VMI (36)
11/13/16 vs. Duquesne (20), 11/15/16 vs. Grand Canyon (20) 15-19 ASSISTS 3/3/16 vs. Northwestern (3/3/16) 5 OR FEWER TURNOVERS 11/24/15 vs. Radford (5) 20 + TURNOVERS 12/18/16 vs. St. John's (21) OPP 25 + TURNOVERS 11/12/11 vs. Hartford (26) 10 + BLOCKS 11/13/16 vs. Duquesne (10)	20+ ASSISTS	12/21/16 vs. Morgan State (23)
15-19 ASSISTS 3/3/16 vs. Northwestern (3/3/16) 5 OR FEWER TURNOVERS 11/24/15 vs. Radford (5) 20 + TURNOVERS 12/18/16 vs. St. John's (21) OPP 25 + TURNOVERS 11/12/11 vs. Hartford (26) 10 + BLOCKS 11/13/16 vs. Duquesne (10)	CONSECUTIVE GAMES/ 20+ ASSISTS	12/18/16 vs. St. John's (23), 12/2116 vs Morgan State (23)
5 OR FEWER TURNOVERS 11/24/15 vs. Radford (5) 20 + TURNOVERS 12/18/16 vs. St. John's (21) OPP 25 + TURNOVERS 11/12/11 vs. Hartford (26) 10 + BLOCKS 11/13/16 vs. Duquesne (10)		11/13/16 vs. Duquesne (20), 11/15/16 vs. Grand Canyon (20)
20 + TURNOVERS 12/18/16 vs. St. John's (21) OPP 25 + TURNOVERS 11/12/11 vs. Hartford (26) 10 + BLOCKS 11/13/16 vs. Duquesne (10)		3/3/16 vs. Northwestern (3/3/16)
OPP 25+ TURNOVERS 11/12/11 vs. Hartford (26) 10+ BLOCKS 11/13/16 vs. Duquesne (10)	5 OR FEWER TURNOVERS	11/24/15 vs. Radford (5)
10+ BLOCKS 11/13/16 vs. Duquesne (10)	20 + TURNOVERS	12/18/16 vs. St. John's (21)
2	OPP 25+ TURNOVERS	11/12/11 vs. Hartford (26)
		11/13/16 vs. Duquesne (10)
10 PLAYERS 10+ MINUTES 12/19/09 vs. Gardner-Webb (10)	10 PLAYERS 10+ MINUTES	12/19/09 vs. Gardner-Webb (10)

INDIVIDUAL SCORING

PLAYER 40+ POINTS	Jesse Arnelle (40) vs. Temple, 1/29/1955
PLAYER 35+ POINTS	D.J. Newbill (37) vs. Purdue, 1/17/2015 (BJC Record)
PLAYER 30-34 POINTS	Shep Garner (31) at Boston College, 12/2/2015
3 PLAYERS 20+ POINTS	Claxton, Cornley, Hassell vs. VMI, 12/30/2006
2 PLAYERS 20+ POINTS	Lamar Stevens (24) and Tony Carr (20) vs. Duquesne, 11/13/2016
6+ PLAYERS 10+ POINTS	12/21/2016 vs. Morgan State (6)
5+ PLAYERS 10+ POINTS	12/18/2016 vs. St. John's (5)

	MISC. INDIVIDUAL
PLAYER 20+ REBOUNDS	Aaron Johnson (20) vs. Sacred Heart, 11/27/04
PLAYER 15+ REBOUNDS	Mike Watkins (15) vs. Minnesota, 1/14/17
	Mike Watkins (15) vs. Pitt, 12/10/16
PLAYER 10+ ASSISTS	Tim Frazier (13) at Duquesne, 12/11/13
PLAYER 5+ STEALS	Josh Reaves (5) vs. St. John's , 12/18/16
PLAYER 5+ BLOCKS	Mike Watkins (8) vs. Wright State, 12/3/16
PLAYER 5+ BLOCKS, Consec. Games	Mike Watkins (5) vs. Albany, 11/11/16; Duquesne, 11/13/16
PLAYER 6+ THREES	Shep Garner (6) vs. St. John's, 12/18/16
	Shep Garner (8) at Boston College, 12/2/15

CHARTING PSU

GAME-BY-GAME STARTERS

		u <i>n</i>		INL STA	IN I LING		
	OPP.	G	G	G/F	F	F/C	RECORD
11/11	ALBANY	CARR	GARNER	SAMUEL	STEVENS	WATKINS	0-1
11/13	DUQUESNE	CARR	GARNER	BANKS	STEVENS	WATKINS	1-0
11/15	GRAND CANYON	Carr	Garner	Banks	Stevens	Watkins	2-0
11/19	vs. Duke	Carr	Garner	Banks	Stevens	Watkins	2-1
11/20	vs. Cincinnati	Carr	Garner	Banks	Stevens	Watkins	2-2
11/23	COLGATE	Carr	Garner	Banks	Stevens	Watkins	3-2
11/26	@ Geo. Wash.	Carr	Garner	Banks	Stevens	Watkins	4-2
11/29	GA. TECH	Carr	Garner	Banks	Stevens	Watkins	5-2
12/3	WRIGHT ST.	Carr	Garner	Banks	Stevens	Watkins	6-2
12/7	GEO. MASON	Carr	Garner	Banks	Stevens	Watkins	6-3
12/10	vs. Pitt	CARR	GARNER	REAVES	STEVENS	WATKINS	0-1
12/18	@ St. John's	Carr	Garner	Reaves	Stevens	Watkins	1-1
12/23	MORGAN ST.	Carr	Garner	Reaves	Stevens	Watkins	2-1
12/27	N'WESTERN	Carr	Garner	Reaves	Stevens	Watkins	2-2
1/1	@ Rutgers	CARR	REAVES	BANKS	STEVENS	MOORE	1-0
1/4	@ Michigan	Carr	Reaves	Banks	Stevens	Moore	1-1
1/7	vs. Michigan St.	CARR	GARNER	REAVES	STEVENS	MOORE	1-0
1/14	MINNESOTA	Carr	Garner	Reaves	Stevens	Moore	2-0
1/18	INDIANA	Carr	Garner	Reaves	Stevens	Moore	2-1
1/21	@ Purdue	Carr	Garner	Reaves	Stevens	Watkins	2-3
1/24	@ Wisconsin	Carr	Garner	Reaves	Stevens	Moore	2-2
1/28	ILLINOIS						
2/1	@ Indiana						
2/4	RUTGERS						
2/7	MARYLAND						
2/11	at Illinois						
2/14	at Nebraska						
2/21	PURDUE						
2/25	at Minnesota						
2/28	OHIO STATE						
3/5	at lowa						

		G	AME-BY-G	AME LEADEF	RS	
	OPP.	RESULT	POINTS	REBOUNDS	ASSISTS	BLOCKS
11/11	ALBANY	L, 87-81	Garner (25)	Watkins (7)	Carr/Garner (4)	Watkins (5)
11/13	DUQUESNE	W, 82-74	Stevens (24)	Carr (7)	Stevens/Garner (5)	Watkins (5)
11/15	GRAND CANYON	W, 85-76	Stevens (19)	Moore (9)	Samuel (7)	Watkins (5)
11/19	vs. Duke	L, 78-68	Carr (20)	Four w/ 6	Carr/Garner (3)	Stevens (3)
11/20	vs. Cincinnati	L, 71-50	Garner (20)	Watkins (11)	Carr (4)	Watkins (2)
11/23	COLGATE	W, 72-59	Banks (20)	Watkins/Carr (7)	Garner (4)	Moore (2)
11/26	@ Geo. Wash.	W, 74-68	Watkins (20)	Watkins/Reaves (8)	Carr (5)	Watkins (4)
11/29	GA. TECH	W, 67-60	Garner (17)	Watkins (12)	Garner (4)	Watkins (5)
12/3	WRIGHT ST.	W, 72-50	Garner (17)	Carr (12)	Carr (5)	Watkins (8)
12/7	GEO. MASON	L, 85-66	Banks (21)	Stevens (8)	Samuel (5)	Stevens/Watkins (2)
12/10	vs. Pitt	L, 81-73	Watkins (17)	Watkins (15)	Stevens (4)	Watkins (2)
12/18	@ St. John's	W, 92-76	Garner (21)	Watkins (13)	Carr (6)	Watkins (3)
12/23	MORGAN ST.	W, 96-55	Stevens (20)	Carr (10)	Carr (8)	Watkins (3)
12/27	N'WESTERN	L, 87-77	Reaves (23)	Watkins (8)	Reaves (4)	Watkins (3)
1/1	@ Rutgers	W, 60-47	Banks (20)	Stevens/Watkins (8)	Carr/Garner (3)	Moore (2)
1/4	@ Michigan	L, 72-69	Stevens (16)	Stevens/Watkins (9)	Carr (3)	Reaves/Watkins (2)
1/7	vs. Michigan St.	W, 72-63	Stevens (18)	Watkins (9)	Reaves (6)	Reaves/Moore (2)
1/14	MINNESOTA	W, 52-50	Watkins (15)	Watkins (15)	Reaves (3)	Stevens (2)
1/18	INDIANA	L, 78-75	Carr (24)	Stevens (6)	Reaves (3)	Five w/ 1
1/21	@ Purdue	L, 77-52	Reaves (12)	Carr (6)	Carr (4)	Watkins (3)
1/24	@ Wisconsin	L, 82-55	Carr/Banks (12)	Reaves/Stevens(6)	Carr (4)	Watkins (2)
1/28	ILLINOIS					
2/1	@ Indiana					
2/4	RUTGERS					
2/7	MARYLAND					
2/11	at Illinois					
2/14	at Nebraska					
2/21	PURDUE					
2/25	at Minnesota					
2/28	OHIO STATE					
3/5	at lowa					

PENN STATE'S RECORD WHEN At home 7-4 On road 3-2 Neutral 1-3 vs. Top 25 teams 1-3 9-2 Leading at the half Trailing at the half 2-7 Tied at halftime --Lead w/ 5:00 to play 10-1 Trail w/ 5:00 to play 1-8 Tied w/ 5:00 to play --FG% over 40% 8-5 FG% less than 40% 3-4 Opp. FG% over 40% 5-8 7-0 Opp. FG% less than 40% PSU outshoots opp. 7-2 4-7 Opp. outshoots PSU Teams same FG% --PSU outrebounds opp. 7-1 Opp. outrebounds PSU 4-8 Rebounds are equal --PSU has more turnovers 0-3 Opp. has more turnovers 9-4 Turnovers are equal 2-2 Game decided by 1-5pts 1-2 Game decided by 6-10pts 5-4 Game decided by 11-15pts 2-0 Game decided by 16+ pts 3-3 1-2 PSU scores less than 60pts PSU scores 60-69pts 2-3 PSU scores 70-79pts 4-3 PSU scores 80-89 2-1 PSU scores 90+ points 2-0 5-0 Opp. scores less than 60pts Opp. scores 60-69pts 3-0 Opp. scores 70-79pts 3-5 Opp. scores 80+pts 0-4 In overtime(s) ---1 PSU player scores 10+ 0-1 2 PSU players score 10+ 2-1 3 PSU players score 10+ 2-3 4 PSU players score 10+ 5-3 5 PSU players score 10+ 1-1 6 PSU players score 10+ 1-0 Wears white 5-5 Wears gray 2-0 Wears blue 3-4 Wears pink and black 1-0 In November 5-3 In December 3-3 In January 3-3 ---In February In March --On Sunday 3-1 On Monday ---On Tuesday 2-1 On Wednesday 2-3 On Thursday ---

0-1

4-3

► POINT DIFF	ERENTIAL	
MARGIN	W	L
2	1	0
3	0	2
6	1	1
7	1	0
8	1	1
9	2	0
10	0	2
13	2	0
16	1	0
19	0	1
21	0	1
22	1	0
25	0	1
27	0	1
41	1	0

, DEN	CH POINTS TEAM	PSU	OPP
11/11			
11/11	ALBANY	18	30
11/13	DUQUESNE GRAND CANYON	8	27
11/15		18	16 Г
11/19	vs. Duke	19 Г	5
11/20	vs. Cincinnati	5	17
11/23	COLGATE	24	32
11/26	@ Geo. Wash.	11	26
11/29	GA. TECH	20	16
12/3	WRIGHT ST.	17	10
12/7	GEO. MASON	8	13
12/10	vs. Pitt	15	9
12/18	@ St. John's	21	18
12/23	MORGAN ST.	39	12
12/27	N'WESTERN	12	24
1/1	@ Rutgers	7	19
1/4	@ Michigan	27	13
1/7	vs. Michigan St.	22	25
1/14	MINNESOTA	27	13
1/18	INDIANA	14	18
1/21	@ Purdue	18	22
1/24	@ Wisconsin	21	16
1/28	ILLINOIS		
2/1	@ Indiana		
2/4	RUTGERS		
2/7	MARYLAND		
2/11	at Illinois		
2/14	at Nebraska		
2/21	PURDUE		
2/25	at Minnesota		
2/28	OHIO STATE		
3/5	at lowa		
	nch Advantage: 6-	2	

On Friday

On Saturday

IN THE BIG/NCAA

thru 1/25 games

TEAM STATS									
Statistic	National Rank	Conference Rank	Value						
3-pt Field Goal Attempts (345 ranked)	170	9	425						
Assist Turnover Ratio (347 ranked)	170	9	1.04						
Assists Per Game (347 ranked)	136	8	14.2						
Blocked Shots Per Game (347 ranked)	22	4	5.4						
Defensive Rebounds per Game (347 ranked)	145	11	26.00						
Fewest Fouls (347 ranked)	160	10	379						
Fewest Turnovers (347 ranked)	254	10	287						
Field-Goal Percentage (347 ranked)	315	14	40.8						
Field-Goal Percentage Defense (347 ranked)	104	10	41.9						
Free Throw Attempts (347 ranked)	187	9	411						
Free Throws Made (347 ranked)	120	6	309						
Free-Throw Percentage (347 ranked)	37	4	75.2						
Offensive Rebounds Per Game (347 ranked)	182	9	10.62						
Personal Fouls Per Game (347 ranked)	101	8	18.0						
Rebound Margin (347 ranked)	250	14	-1.4						
Scoring Defense (347 ranked)	130	11	70.3						
Scoring Margin (347 ranked)	202	13	0.7						
Scoring Offense (347 ranked)	242	13	71.0						
Steals Per Game (347 ranked)	99	3	7.0						
Three Pt FG Defense (347 ranked)	194	9	35.0						
Three-Point Field Goals Per Game (347 ranked)	200	10	7.1						
Three-Point Field-Goal Percentage (347 ranked)	184	9	35.1						
Total 3-point FGM (347 ranked)	174	10	149						
Total Assists (347 ranked)	112	8	298						
Total Blocks (347 ranked)	17	4	113						
Total Rebounds (347 ranked)	107	8	769						
Total Rebounds Per Game (347 ranked)	164	12	36.62						
Total Steals (347 ranked)	81	1	146						
Turnover Margin (343 ranked)	88	4	1.6						
Turnovers Forced (347 ranked)	52	1	15.24						
Turnovers Per Game (347 ranked)	203	9	13.7						
Won-Lost Percentage (347 ranked)	172	12	52.4						

INDIVIDUAL STATS										
Statistic	Player	National Rank	Conference Rank	Value						
3-pt Field Goal Attempts (247 ranked)	Payton Banks Shep Garner	60 83	3 4	144 138						
Assist Turnover Ratio (250 ranked)										
Assists Per Game (250 ranked)	Tony Carr	221	9	3.6						
Blocked Shots Per Game (248 ranked)	Mike Watkins	13	2	2.67						
Defensive Rebounds per Game (250 ranked)	Mike Watkins	123	5	5.48						
Double Doubles (183 ranked)	Mike Watkins	125	6	4						
Field-Goal Percentage (250 ranked)										
Free Throw Attempts (249 ranked)										
Free Throws Made (246 ranked)	Lamar Stevens	191	9	73						
Free-Throw Percentage (250 ranked)	Lamar Stevens Tony Carr	103 141	4 6	83.0 81.5						
Minutes Per Game (248 ranked)										
Offensive Rebounds Per Game (249 ranked)	Mike Watkins	164	7	2.43						
Points Per Game (250 ranked)										
Rebounds Per Game (250 ranked)	Mike Watkins	107	5	7.9						
Steals Per Game (244 ranked)	Josh Reaves	10	1	2.44						
Three-Point Field Goals Per Game (249 ranked)	Payton Banks Shep Garner	74 156	4 7	2.67 2.33						
Three-Point Field-Goal Percentage (109 ranked)	Payton Banks	69	3	38.9						
Total 3-point FGM (245 ranked)	Payton Banks Shep Garner	57 115	4 5	56 49						
Total Assists (249 ranked)	Tony Carr	181	8	76						
Total Blocks (227 ranked)	Mike Watkins	11	2	56						
Total Field Goal Attempts (249 ranked)										
Total Field Goals Made (245 ranked)										
Total Minutes (248 ranked)	Shep Garner Tony Carr	192 242	5 11	672:00 659:00						
Total Points (249 ranked)										
Total Rebounds (249 ranked)	Mike Watkins	83	5	166						
Total Steals (220 ranked)	Josh Reaves	38	1	39						
Triple Doubles (1 ranked)										

HIGHS & LOWS

PENN STATE TOTALS

HIGHS		
POINTS	96	MORGAN STATE (12/21/16)
FGs MADE	34	MORGAN STATE (12/21/16)
FG ATTEMPTS	73	MORGAN STATE (12/21/16)
FG %	50.0 (32-64)	vs. St. John's (12/18/16)
3FGs MADE	13	vs. St. John's (12/18/16)
3 FG ATTEMPTS	28	GEORGE MASON (12/7/16)
3 FG %	56.5 (13-23)	vs. St. John's (12/18/16)
FTs MADE	23	NORTHWESTERN (12/27/16)
FT ATTEMPTS	34	NORTHWESTERN (12/27/16)
FT %	91.7 (11-12)	vs. Cincinnati (11/20/16)
REBOUNDS	49	MORGAN STATE (12/21/16)
ASSISTS	23	MORGAN STATE (12/21/16)
	23	vs. St. John's (12/18/16)
STEALS	11	MORGAN STATE (12/21/16)
	11	vs. St. John's (12/18/16)
	11	GEORGIA TECH (11/29/16)
BLOCKS	10	WRIGHT STATE (12/3/16)
	10	DUQUESNE (11/13/16)
TURNOVERS	21	vs. St. John's (12/18/16)
FOULS	23	vs. Duke (11/19/16)
	23	ALBANY (11/11/16)

LOWS		
POINTS	50	vs. Cincinnati (11/20/16)
FGs MADE	17	MINNESOTA (1/14/17)
	17	vs. Cincinnati (11/20/16)
FG ATTEMPTS	49	at Wisconsin (1/24/17)
	49	vs. Cincinnati (11/20/16)
FG %	30.4 (17-56)	MINNESOTA (1/14/17)
3 FGs MADE	2	MINNESOTA (1/14/17)
3 FG ATTEMPTS	13	at George Washington (11/26/16)
3 FG %	14.3 (2-14)	MINNESOTA (1/14/17)
FTs MADE	4	at Purdue (1/21/17)
FT ATTEMPTS	6	at Purdue (1/21/17)
FT %	54.5 (6-11)	vs. Duke (11/19/16)
REBOUNDS	26	vs. Cincinnati (11/20/16)
	26	ALBANY (11/11/16)
ASSISTS	8	MINNESOTA (1/14/17)
	8	vs. Cincinnati (11/20/16)
STEALS	2	at Michigan (1/4/17)
BLOCKS	2	vs. Cincinnati (11/20/16)
TURNOVERS	8	MORGAN STATE (12/21/16)
FOULS	11	MINNESOTA (1/14/17)
	11	GEORGIA TECH (11/29/16

Points	25	Garner, Shep vs Albany (11/11/16)
FGs Made	8	Stevens, Lamar vs Morgan State (12/21/16)
	8	Carr, Tony vs Duke (11/19/16)
	8	Garner, Shep vs Albany (11/11/16)
FG Att.	19	Carr, Tony vs Duke (11/19/16)
	19	Garner, Shep vs Albany (11/11/16)
FG % (min 5)	85.7 (6-7)	Watkins, Mike vs Duquesne (11/13/16)
	72.7 (8-11)	Stevens, Lamar vs Morgan State (12/21/16)
3 FG Made	6	Garner, Shep vs St. John's (12/18/16)
3 FG Att.	9	Banks, Payton vs St. John's (12/18/16)
	9	Garner, Shep vs St. John's (12/18/16)
	9	Banks, Payton vs Duquesne (11/13/16)
3 FG% (min 3)	66.7 (6-9)	Garner, Shep vs St. John's (12/18/16)
FTs Made	12	Stevens, Lamar vs Duquesne (11/13/16)
FT Att.	13	Stevens, Lamar vs Duquesne (11/13/16)
FT % (min 5)	1.000 (6-6)	Stevens, Lamar vs. Pitt (12/10/16)
	1.000 (6-6)	Watkins, Mike vs. Wright State (12/3/16)
	1.000 (6-6)	Garner, Shep vs Albany (11/11/16)
	1.000 (5-5)	Stevens, Lamar vs Grand Canyon (11/15/16)
Rebounds	15	Watkins, Mike vs. Minnesota (1/14/17)
	15	Watkins, Mike vs. Pitt (12/10/16)
Assists	8	Carr, Tony vs Morgan State (12/21/16)
Steals	5	Reaves, Josh vs Minnesota (1/14/17)
	5	Reaves, Josh vs St. John's (12/18/16)
Blocked Shots	8	Watkins, Mike vs. Wright State (12/3/16)
Minutes	38	Garner, Shep vs MInnesota (1/14/17)
	38	Garner, Shep vs Albany (11/11/16)

OPPONENT TOTALS


87	NORTHWESTERN (12/27/16)
87	ALBANY (11/11/16)
32	GEORGE MASON (12/7/16)
67	vs St. John's (12/18/16)
67	GRAND CANYON (11/15/16)
56.6 (30-53)	at Purdue (1/21/17)
11	NORTHWESTERN (12/27/16)
26	NORTHWESTERN (12/27/16)
50.0 (7-14)	ALBANY (11/11/16)
20	NORTHWESTERN (12/27/16)
20	ALBANY (11/11/16)
26	NORTHWESTERN (12/27/16)
82.4 (14-17)	MORGAN STATE (12/21/16)
44	GEORGE MASON (12/7/16)
44	GRAND CANYON (11/15/16)
23	at Purdue (1/21/17)
12	vs St. John's (12/18/16)
7	at George Washington (11/26/16)
21	vs St. John's (12/18/16)
27	NORTHWESTERN (12/27/16)
	87 32 67 67 56.6 (30-53) 11 26 50.0 (7-14) 20 20 26 82.4 (14-17) 44 44 23 12 7 21

POINTS	47	at Rutgers (1/1/17)
FGs MADE	16	WRIGHT STATE (12/3/16)
FG ATTEMPTS	51	COLGATE (11/23/16)
FG %	24.2 (16-66)	WRIGHT STATE (12/3/16)
3 FGs MADE	2	MINNESOTA (1/14/17)
3 FG ATTEMPTS	7	MINNESOTA (1/14/17)
3 FG %	15.0 (3-20)	at Rutgers (1/1/17)
FTs MADE	5	GEORGIA TECH (11/29/16
	5	vs Cincinnati (11/20/16)
FT ATTEMPTS	7	GEORGIA TECH (11/29/16
FT %	73.7 (14-19)	DUQUESNE (11/13/16)
REBOUNDS	27	at Michigan (1/4/17)
ASSISTS	6	at Rutgers (1/1/17)
STEALS	3	vs. Duke (11/19/16)
BLOCKED SHOTS	1	at Wisconsin (1/24/17)
	1	WRIGHT STATE (12/3/16)
	1	DUQUESNE (11/13/16)
TURNOVERS	12	NORTHWESTERN (12/27/16)
	12	vs. Pitt (12/10/16)
FOULS	14	at Michigan (1/4/17)

PLAYER HIGHS

PLAYEK HIG	15
Points	31 Lindsey, Scottie vs Northwestern (12/27/16)
FGs Made	10 Rayman, Will vs Colgate (11/23/16)
FG Att.	21 Okogie, Josh vs. Georgia Tech (11/29/16)
FG % (min 5)	83.3 (5-6) Scott, Tre vs. Cincinnati (11/20/16)
	83.3 (5-6) Lewis, Darius vs Duquesne (11/13/16)
3FG Made	5 Lindsey, Scottie vs Northwestern (12/27/16)
	5 Rayman, Will vs Colgate (11/23/16)
	5 Braun, Joshua vs Grand Canyon (11/15/16)
3FG Att.	10 Williams, Mike at Rutgers (1/1/17)
	10 Thomas, Kyle vs Morgan State (12/21/16)
	10 Braun, Joshua vs Grand Canyon (11/15/16)
3FG % (min 2)	1.000 (2-2) Mike, Isiaha vs Duquesne (11/13/16)
	1.000 (2-2) Grayson, Marqueese vs Albany (11/11/16)
FTs Made	11 Young, Michael vs. Pitt (12/10/16)
FT Att.	14 Young, Michael vs. Pitt (12/10/16)
FT % (min 5)	1.000 (7-7) Alstork, Mark vs. Wright State (12/3/16)
	1.000 (6-6) Cavenaugh, Tyler vs GW (11/26/16)
Rebounds	14 Clark, Darion vs Grand Canyon (11/15/16)
Assists	8 McIntosh, Bryant vs Northwestern (12/27/16)
Steals	4 Ponds, Shamorie vs St. John's (12/18/16)
Blocked Shots	5 Ward, Nick vs Michigan State (1/7/17)
	5 Jeter, Sheldon vs. Pitt (12/10/16)
Turnovers	8 Artis, Jamel vs. Pitt (12/10/16)
Fouls	5 Ellis III, Alvin vs Michigan State (1/7/17)
	5 Law, Vic vs Northwestern (12/27/16)
	5 Owens, Tariq vs St. John's (12/18/16)
	5 Johnson, Cameron vs. Pitt (12/10/16)
	5 Lammers, Ben vs Georgia Tech (11/19/16)
	5 Rowley, Mike vs Albany (11/11/16)





JUNIOR | FORWARD 6-6 | 223 ORANGĖ, CALIF. **LUTHERAN HS**

Major: Integrative Arts

POINTS	
S	21, vs. George Mason (12/7/16)
C	24, vs. Minnesota (1/5/16)
REBOUND	S
S	4, 6x, last vs. Minnesota (1/14/17)
C	
ASSISTS	
S	3, 4x, last vs. Morgan State (12/21/16)
C	3, 8x, last vs. Morgan State (12/21/16)
BLOCKS	
ç	2 vs Duquesne (11/13/16)

S 2, vs. Duquesne, (11/13/16) С.

SEASON/CAREER HIGHS

STEALS

S 2, 2x,	last vs. Wright State (12/3/16)
C 3,	4x, last vs. Nebraska (2/25/16)
MINUTES	
S	33, vs. Duquesne, (11/13/16)
C	38, vs. Nebraska (2/25/16)
FIELD GOALS - MAI	DE
S	. 7, vs. George Mason (12/7/16)
C	
FIELD GOALS - ATT	EMPTED
S	12, vs. Colgate (11/23/16)
C	
· · · · · · · · · · · · · · · · · · ·	

3-POINT FIELD GOALS - MADE S
C5, 3x, last at Rutgers (1/1/7) 3-POINT FIELD GOALS - ATTEMPTED S12, vs. George Mason (12/7/16)
3-POINT FIELD GOALS - ATTEMPTED S 12, vs. George Mason (12/7/16)
S 12, vs. George Mason (12/7/16)
12 via Casara Masar (12/7/10)
C 12, vs. George Mason (12/7/16)
FREE THROWS - MADE
S 4, 2x, last vs. Northwestern (12/27/16)
C 6, vs. Minnesota (1/5/16)
FREE THROWS - ATTEMPTED
S 5, vs. Colgate (11/23/16)
C

GAME-BY-GAME

				Total		3-Point	ers	Free th	rows		Rebou	nds								
Opponent	Date	gs	min	fg-fga	pct	3fg-fga	pct	ft-fta	pct	off	def	tot	avg	pf	а	t/o	blk	stl	pts	avg
ALBANY	11/11/16		22	5-11	.455	4-8	.500	0-0	.000	0	3	3	3.0	3	1	2	0	0	14	14.0
DUQUESNE	11/13/16	*	33	3-10	.300	3-9	.333	0-0	.000	1	3	4	3.5	2	1	1	2	0	9	11.5
GRAND CANYON	11/15/16	*	18	5-7	.714	3-5	.600	2-2	1.000	0	4	4	3.7	4	1	1	0	1	15	12.7
vs Duke	11/19/16	*	32	4-11	.364	3-8	.375	2-3	.667	0	2	2	3.3	1	2	1	0	0	13	12.8
vs Cincinnati	11/20/16	*	27	1-7	.143	0-5	.000	0-0	.000	0	0	0	2.6	3	1	0	0	0	2	10.6
COLGATE	11/23/16	*	28	6-12	.500	4-9	.444	4-5	.800	0	2	2	2.5	0	0	0	0	2	20	12.2
at George Washington	11/26/16	*	18	1-4	.250	1-3	.333	0-0	.000	0	0	0	2.1	4	2	2	1	0	3	10.9
GEORGIA TECH	11/29/16	*	22	2-6	.333	0-3	.000	0-0	.000	0	1	1	2.0	1	3	1	0	0	4	10.0
WRIGHT STATE	12/03/16	*	24	5-10	.500	3-6	.500	2-4	.500	1	2	3	2.1	1	0	1	0	2	15	10.6
GEORGE MASON	12/07/16	*	29	7-17	.412	5-12	.417	2-2	1.000	0	0	0	1.9	1	0	1	0	0	21	11.6
vs Pittsburgh	12/10/16		25	4-8	.500	3-6	.500	2-2	1.000	2	2	4	2.1	3	3	2	0	0	13	11.7
at St. John's	12/18/16		30	6-13	.462	5-9	.556	0-0	.000	0	3	3	2.2	3	3	2	0	0	17	12.2
MORGAN STATE	12/21/16		23	4-11	.364	3-8	.375	0-0	.000	0	4	4	2.3	2	3	1	1	1	11	12.1
NORTHWESTERN	12/27/16		21	1-3	.333	0-1	.000	4-4	1.000	0	1	1	2.2	4	0	1	0	0	6	11.6
at Rutgers	01/01/17	*	31	6-15	.400	5-10	.500	3-4	.750	0	2	2	2.2	2	0	3	0	1	20	12.2
at Michigan	01/04/17	*	32	3-12	.250	2-7	.286	2-2	1.000	0	4	4	2.3	1	1	0	1	0	10	12.1
vs Michigan State	01/07/17		27	3-6	.500	2-5	.400	3-4	.750	0	3	3	2.4	1	1	0	1	1	11	12.0
MINNESOTA	01/14/17		29	3-8	.375	2-7	.286	2-3	.667	1	3	4	2.4	0	1	0	0	1	10	11.9
INDIANA	01/18/17		26	3-12	.250	2-8	.250	2-2	1.000	0	2	2	2.4	4	1	1	0	1	10	11.8
at Purdue	01/21/17		24	3-9	.333	2-6	.333	1-2	.500	0	1	1	2.4	5	0	2	0	1	9	11.7
at Wisconsin	01/24/17		20	4-12	.333	4-9	.444	0-0	.000	0	0	0	2.2	2	1	1	0	0	12	11.7
Totals		11	541	79-204	.387	56-144	.389	31-39	.795	5	42	47	2.2	47	25	23	6	11	245	11.7
Games played: 21							Pe	bounde/	game: 22	,										

Games played: 21 Minutes/game: 25.8 Points/game: 11.7 FG Pct: 38.7 3FG Pct: 38.9 FT Pct: 79.5

Rebounds/game: 2.2 Assists/game: 1.2 Turnovers/game: 1.1 Assist/turnover ratio: 1.1 Steals/game: 0.5 Blocks/game: 0.3

PAYTON BANKS

			Total		3-Point		F-Throw	s		Rebo	ounds								Scori	ng
Season	gp-gs	min/avg	fg-fga	pct	fg-fga	pct	ft-fta	pct	off	def	tot	avg	pf	fo	ast	to	blk	stl	pts	avg
2014-15	29-0	252/8.7	15-53	.283	11-39	.282	8-16	.500	6	32	38	1.3	24	0	2	12	2	7	49	1.7
2015-16	32-31	921/28.8	108-283	.382	40-123	.325	45-61	.738	36	102	138	4.3	73	2	37	45	3	26	301	9.4
2016-17	21-11	541/25.8	79-204	.387	56-144	.389	31-39	.795	5	42	47	2.2	47	1	25	23	6	11	245	11.7
TOTAL	82-42	1714/20.9	202-540	.374	107-306	.350	84-116	.724	47	176	223	2.7	144	3	64	80	11	44	595	7.3

CAREER

BIG TEN

			Total		3-Point		F-Throw	s		Rebo	unds								Scori	ng
Season	gp-gs	min/avg	fg-fga	pct	fg-fga	pct	ft-fta	pct	off	def	tot	avg	pf	fo	ast	to	blk	stl	pts	avg
2014-15	17-0	185/10.9	11-39	.282	8-28	.286	2-6	.333	4	23	27	1.6	17	0	1	10	1	4	32	1.9
2015-16	18-17	515/28.6	50-147	.340	26-72	.361	18-24	.750	18	49	67	3.7	40	2	20	23	2	16	144	8.0
2016-17	8-2	210/26.3	26-77	.338	19-53	.358	17-21	.810	1	16	17	2.1	19	1	5	8	2	5	88	11.0
TOTAL	43-19	910/21.2	87-263	.331	53-153	.346	37-51	.725	23	88	111	2.6	76	3	26	41	5	25	264	6.1





FRESHMAN | GUARD 6-4 | 187 PHILADELPHIA, PA. **ROMAN CATHOLIC HS**

Major: Undecided

POINTS	
S	
REBOUNDS	·
S	
ASSISTS	
S	
BLOCKS	
S	1, 2x, last vs. Indiana (1/18/17)
STEALS	
S	1, 4x, last at Wisconsin (1/24/17)

SEASON/CAREER HIGHS

MINUTES S . 19, vs. Cincinnati (11/20/16) FIELD GOALS - MADE **S** 3, vs. Grand Canyon (11/15/16) FIELD GOALS - ATTEMPTED **S** 5, 2x, last vs.Cincinnati (11/20/16) 3-POINT FIELD GOALS - MADE S ...

3-POINT FIELD GOALS - ATTEMPTED

S 1, 4x, last vs. Pitt (12/10/16)

FREE THROWS - MADE 2, vs. Morgan State (12/21/16) S

FREE THROWS - ATTEMPTED S 2, vs. Morgan State (12/21/16)

				Total		3-Point	ers	Free th	rows		Rebou	ıds								
Opponent	Date	gs	min	fg-fga	pct	3fg-fga	pct	ft-fta	pct	off	def	tot	avg	pf	а	t/o	blk	stl	pts	av
ALBANY	11/11/16		dnp	-	-	-	-	-	-	-	-	-	-	-	-	-	-	-	-	
DUQUESNE	11/13/16		dnp	-	-	-	-	-	-	-	-	-	-	-	-	-	-	-	-	
GRAND CANYON	11/15/16		17	3-5	.600	0-1	.000	1-1	1.000	0	2	2	2.0	3	1	0	0	1	7	7.0
vs Duke	11/19/16		4	0-0	.000	0-0	.000	0-0	.000	0	0	0	1.0	0	0	0	0	1	0	3.
vs Cincinnati	11/20/16		19	1-5	.200	0-1	.000	0-0	.000	0	3	3	1.7	3	2	3	0	0	2	3.0
COLGATE	11/23/16		dnp	-	-	-	-	-	-	-	-	-	-	-	-	-	-	-	-	
at George Washington	11/26/16		dnp	-	-	-	-	-	-	-	-	-	-	-	-	-	-	-	-	
GEORGIA TECH	11/29/16		dnp	-	-	-	-	-	-	-	-	-	-	-	-	-	-	-	-	
WRIGHT STATE	12/03/16		6	0-2	.000	0-1	.000	0-0	.000	0	1	1	1.5	1	1	1	0	0	0	2.3
GEORGE MASON	12/07/16		1	0-0	.000	0-0	.000	0-0	.000	0	0	0	1.2	0	0	0	0	0	0	1.8
vs Pittsburgh	12/10/16		6	1-3	.333	0-1	.000	0-0	.000	0	0	0	1.0	1	0	0	1	0	2	1.8
at St. John's	12/18/16		dnp	-	-	-	-	-	-	-	-	-	-	-	-	-	-	-	-	
MORGAN STATE	12/21/16		7	1-3	.333	0-1	.000	2-2	1.000	0	1	1	1.0	3	0	0	0	0	4	2.
NORTHWESTERN	12/27/16		dnp	-	-	-	-	-	-	-	-	-	-	-	-	-	-	-	-	
at Rutgers	01/01/17		dnp	-	-	-	-	-	-	-	-	-	-	-	-	-	-	-	-	
at Michigan	01/04/17		1	0-0	.000	0-0	.000	0-0	.000	0	0	0	0.9	0	0	0	0	0	0	1.9
vs Michigan State	01/07/17		dnp	-	-	-	-	-	-	-	-	-	-	-	-	-	-	-	-	
MINNESOTA	01/14/17		5	0-0	.000	0-0	.000	0-0	.000	0	1	1	0.9	0	1	1	0	0	0	1.
INDIANA	01/18/17		7	0-1	.000	0-0	.000	0-0	.000	1	1	2	1.0	0	0	1	1	0	0	1.
at Purdue	01/21/17		4	0-1	.000	0-0	.000	0-0	.000	0	0	0	0.9	0	0	0	0	1	0	1.4
at Wisconsin	01/24/17		3	0-1	.000	0-0	.000	0-0	.000	0	0	0	0.8	0	0	1	0	1	0	1.3
Totals		0	80	6-21	.286	0-5	.000	3-3	1.000	1	9	10	0.8	11	5	7	2	4	15	1.3

Games played: 12 Minutes/game: 6.7 Points/game: 1.3 FG Pct: 28.6

Rebounds/game: 0.8 Assists/game: 0.4 Turnovers/game: 0.6 Assist/turnover ratio: 0.7

VAZEER BOSTICK

			Total		3-Point		F-Throw	/s		Rebo	unds								Scori	ng
Season	gp-gs	min/avg	fg-fga	pct	fg-fga	pct	ft-fta	pct	off	def	tot	avg	pf	fo	ast	to	blk	stl	pts	avg
2016-17	12-0	80/6.7	6-21	.286	0-5	.000	3-3	1.000	1	9	10	0.8	11	0	5	7	2	4	15	1.3
TOTAL	12-0	80/6.7	6-21	.286	0-5	.000	3-3	1.000	1	9	10	0.8	11	0	5	7	2	4	15	1.3

CAREER

							BIG	TEN												
			Total		3-Point		F-Throw	s		Rebo	unds								Scori	ng
Season	gp-gs	min/avg	fg-fga	pct	fg-fga	pct	ft-fta	pct	off	def	tot	avg	pf	fo	ast	to	blk	stl	pts	avg
2016-17	5-0	20/4.0	0-3	.000	0-0	.000	0-0	.000	1	2	3	0.6	0	0	1	3	1	2	0	0.0
TOTAL	5-0	20/4.0	0-3	.000	0-0	.000	0-0	.000	1	2	3	0.6	0	0	1	3	1	2	0	0.0

10 TONY CARR



FRESHMAN | GUARD 6-3 | 198 Philadelphia, Pa. Roman Catholic HS

Major: Recreation, Park & Tourism Management

POINTS	
S	
REBOUNDS	
s	12, vs. Wright State (12/3/16)
ASSISTS	
S	6, 2x, last vs. St. John's (12/18/16)
BLOCKS	
S	
STEALS	
s	

SEASON/CAREER HIGHS

MINUTES	
S	36, 3x, last vs. St. John's (12/18/16)
FIELD GOALS -	MADE
S	8, vs. Duke (11/19/16)
FIELD GOALS -	ATTEMPTED
S	19, vs. Duke (11/19/16)
3-POINT FIELD	GOALS - MADE
S	2, 10x, last at Wisconsin (1/24/17)
3-POINT FIELD	GOALS - ATTEMPTED
S	

FREE THROWS - MADE

S	10, vs. Indiana (1/18/17)
FREE THROWS -	ATTEMPTED
S	11, vs. Indiana (1/18/17)

DOUBLE-DOUBLES

12/21/16 .. 11 Points/10 Rebounds vs. Morgan St.

GAME-BY-GAME

0	Dete			Total		3-Poin		Free th			Rebou					4.	L.II.	- 41		
Opponent	Date	gs *	min	fg-fga	pct	3fg-fga	pct	ft-fta	pct	off	def	tot	avg	pf	a	t/o	blk	stl	pts	avg
ALBANY	11/11/16		33	5-15	.333	2-6	.333	2-2	1.000	0	1	1	1.0	0	4	2	0	1	14	14.0
DUQUESNE	11/13/16	*	35	7-12	.583	2-3	.667	4-4	1.000	1	6	7	4.0	3	4	2	1	0	20	17.0
GRAND CANYON	11/15/16	*	36	3-9	.333	2-3	.667	2-2	1.000	0	3	3	3.7	2	6	2	1	2	10	14.7
vs Duke	11/19/16	*	36	8-19	.421	2-6	.333	2-2	1.000	1	5	6	4.3	2	3	3	0	0	20	16.0
vs Cincinnati	11/20/16	*	33	3-9	.333	0-2	.000	4-4	1.000	1	1	2	3.8	4	4	1	0	1	10	14.8
COLGATE	11/23/16	*	28	4-9	.444	2-2	1.000	4-5	.800	1	6	7	4.3	1	2	3	0	1	14	14.7
at George Washington	11/26/16	*	35	3-8	.375	1-1	1.000	5-6	.833	0	6	6	4.6	2	5	2	0	2	12	14.3
GEORGIA TECH	11/29/16	*	30	1-9	.111	0-1	.000	2-2	1.000	1	2	3	4.4	1	3	2	0	2	4	13.0
WRIGHT STATE	12/03/16	*	27	1-5	.200	0-3	.000	1-2	.500	1	11	12	5.2	3	5	4	0	1	3	11.9
GEORGE MASON	12/07/16	*	15	1-5	.200	1-3	.333	0-0	.000	1	1	2	4.9	4	1	3	0	0	3	11.0
vs Pittsburgh	12/10/16	*	31	4-14	.286	0-4	.000	5-6	.833	1	3	4	4.8	3	2	2	0	1	13	11.2
at St. John's	12/18/16	*	36	4-10	.400	2-3	.667	3-4	.750	1	3	4	4.8	0	6	4	0	0	13	11.3
MORGAN STATE	12/21/16	*	34	3-9	.333	1-4	.250	4-4	1.000	0	10	10	5.2	2	8	3	0	2	11	11.3
NORTHWESTERN	12/27/16	*	35	5-13	.385	1-4	.250	4-5	.800	0	7	7	5.3	4	3	3	0	0	15	11.6
at Rutgers	01/01/17	*	30	4-10	.400	2-4	.500	5-7	.714	1	6	7	5.4	2	3	1	0	0	15	11.8
at Michigan	01/04/17	*	33	2-9	.222	0-3	.000	1-3	.333	0	5	5	5.4	2	3	3	0	0	5	11.4
vs Michigan State	01/07/17	*	33	5-10	.500	2-5	.400	2-4	.500	1	5	6	5.4	2	3	2	0	0	14	11.5
MINNESOTA	01/14/17	*	21	0-6	.000	0-1	.000	2-2	1.000	0	1	1	5.2	2	1	6	0	0	2	11.0
INDIANA	01/18/17	*	36	6-13	.462	2-2	1.000	10-11	.909	1	3	4	5.1	4	2	2	1	0	24	11.7
at Purdue	01/21/17	*	30	2-11	.182	0-2	.000	2-2	1.000	1	5	6	5.2	1	4	2	0	0	6	11.4
at Wisconsin	01/24/17	*	32	4-7	.571	2-2	1.000	2-4	.500	1	1	2	5.0	2	4	3	1	2	12	11.4
Totals		21	659	75-212	.354	24-64	.375	66-81	.815	14	91	105	5.0	46	76	55	4	15	240	11.4


Games played: 21 Minutes/game: 31.4 Points/game: 11.4 FG Pct: 35.4 3FG Pct: 37.5 FT Pct: 81.5

Rebounds/game: 5.0 Assists/game: 3.6 Turnovers/game: 2.6 Assist/turnover ratio: 1.4 Steals/game: 0.7 Blocks/game: 0.2

TONY CA	RR						CAR	EER												
			Total	1	3-Point		F-Throw	s		Rebo	unds								Scoring	I
Season	gp-gs	min/avg	fg-fga	pct	fg-fga	pct	ft-fta	pct	off	def	tot	avg	pf	fo	ast	to	blk	stl	pts a	avg
2016-17 TOTAL	21-21 21-21	659/31.4 659/31.4	75-212 75-212	.354 .354	24-64 24-64	.375 .375	66-81 66-81	.815 .815	14 14	91 91	105 105	5.0 5.0	46 46	0 0	76 76	55 55	4 4	15 15	240 1 240 1	

							BIG 1	EN												
			Total		3-Point		F-Throw	s		Rebo	unds								Scorir	ng
Season	gp-gs	min/avg	fg-fga	pct	fg-fga	pct	ft-fta	pct	off	def	tot	avg	pf	fo	ast	to	blk	stl	pts	avg
2016-17	8-8	250/31.3	28-79	.354	9-23	.391	28-38	.737	5	33	38	4.8	19	0	23	22	2	2	93	11.6
TOTAL	8-8	250/31.3	28-79	.354	9-23	.391	28-38	.737	5	33	38	4.8	19	0	23	22	2	2	93	11.6





JUNIOR | GUARD 6-2 | 187 CHESTER, PA. Roman Catholic HS

Major: English

Shep garner

POINTS	
S	
C	
REBOUNDS	
S	5, vs. Grand Canyon (11/15/16)
C	6, 8x, last at Nebraska (2/13/16)
ASSISTS	
S	5, vs. Duquesne, (11/13/16)
C	
BLOCKS	
S	

C

Points/game: 12.1

FG Pct: 38.8

3FG Pct: 35.5

FT Pct: 77.8

SEASON/CAREER HIGHS

STEALS	
S	
c	4, 2x, last vs. St. John's (12/18/16)
MINUTES	
S	
C	
FIELD GOALS -	MADE
S	
c	
FIELD GOALS -	ATTEMPTED
S	19, vs. Albany (11/11/16)
C	

3-POINT FIELD	GOALS - MADE
S	6, vs. St. John's (12/18/16)
C	
3-POINT FIELD	GOALS - ATTEMPTED
S	11, vs.Cincinnati (11/20/16)
C	12, 2x, last vs. Michigan (1/30/16)
FREE THROWS	- MADE
S	6, vs. Albany (11/11/16)
C	8, 2x, last vs. Colorado (12/22/15)
FREE THROWS	- ATTEMPTED
S	6, vs. Albany (11/11/16)
c	

GAME-BY-GAME

				Total		3-Point	ers	Free th	rows		Rebou	nds	1							
Opponent	Date	gs	min	fg-fga	pct	3fg-fga	pct	ft-fta	pct	off	def	tot	avg	pf	а	t/o	blk	stl	pts	avg
ALBANY	11/11/16	*	38	8-19	.421	3-8	.375	6-6	1.000	0	3	3	3.0	4	4	1	0	0	25	25.0
DUQUESNE	11/13/16	*	33	2-7	.286	2-5	.400	0-0	.000	0	2	2	2.5	3	5	3	0	0	6	15.5
GRAND CANYON	11/15/16	*	36	5-13	.385	3-8	.375	1-2	.500	0	5	5	3.3	0	3	2	0	2	14	15.0
vs Duke	11/19/16	*	35	7-14	.500	1-5	.200	0-0	.000	2	1	3	3.3	3	3	2	0	0	15	15.0
vs Cincinnati	11/20/16	*	35	7-16	.438	4-11	.364	2-2	1.000	0	3	3	3.2	3	1	3	0	2	20	16.0
COLGATE	11/23/16	*	35	3-9	.333	3-7	.429	1-2	.500	1	3	4	3.3	1	4	1	0	0	10	15.0
at George Washington	11/26/16	*	36	2-8	.250	2-5	.400	4-4	1.000	1	0	1	3.0	0	2	3	0	1	10	14.3
GEORGIA TECH	11/29/16	*	31	6-14	.429	3-8	.375	2-2	1.000	0	2	2	2.9	1	4	2	1	2	17	14.6
WRIGHT STATE	12/03/16	*	29	7-12	.583	3-7	.429	0-0	.000	0	2	2	2.8	2	3	3	0	2	17	14.9
GEORGE MASON	12/07/16	*	34	4-14	.286	2-9	.222	3-4	.750	0	3	3	2.8	3	3	1	0	2	13	14.7
vs Pittsburgh	12/10/16	*	32	3-10	.300	3-9	.333	3-4	.750	0	2	2	2.7	4	2	2	0	2	12	14.5
at St. John's	12/18/16	*	23	7-12	.583	6-9	.667	1-1	1.000	1	3	4	2.8	5	3	5	0	4	21	15.0
MORGAN STATE	12/21/16	*	23	3-9	.333	2-6	.333	2-2	1.000	0	2	2	2.8	1	3	0	0	2	10	14.6
NORTHWESTERN	12/27/16	*	35	2-9	.222	0-3	.000	4-8	.500	1	3	4	2.9	0	1	1	0	1	8	14.1
at Rutgers	01/01/17		24	0-6	.000	0-6	.000	0-0	.000	0	2	2	2.8	0	3	2	0	2	0	13.2
at Michigan	01/04/17		32	4-6	.667	4-6	.667	0-0	.000	0	1	1	2.7	1	2	3	0	1	12	13.1
vs Michigan State	01/07/17	*	31	2-8	.250	1-6	.167	3-4	.750	0	1	1	2.6	1	4	1	0	0	8	12.8
MINNESOTA	01/14/17	*	38	2-7	.286	0-3	.000	2-2	1.000	0	0	0	2.4	1	1	2	0	2	6	12.4
INDIANA	01/18/17	*	33	5-10	.500	4-7	.571	1-2	.500	1	2	3	2.5	0	2	2	0	2	15	12.6
at Purdue	01/21/17	*	32	3-9	.333	0-5	.000	0-0	.000	0	3	3	2.5	1	3	0	0	0	6	12.3
at Wisconsin	01/24/17	*	27	3-7	.429	3-5	.600	0-0	.000	0	1	1	2.4	2	2	4	0	0	9	12.1
Totals		19	672	85-219	.388	49-138	.355	35-45	.778	7	44	51	2.4	36	58	43	1	27	254	12.1
Games played: 21 Minutes/game: 32.0								ebounds/ sists/gar	game: 2.4 ne: 2.8	1										

Assists/game: 2.4 Assists/game: 2.8 Turnovers/game: 2.0 Assist/turnover ratio: 1.3 Steals/game: 1.3 Blocks/game: 0.0

			Total		3-Point		F-Throw	s		Rebo	unds								Scori	ng
Season	gp-gs	min/avg	fg-fga	pct	fg-fga	pct	ft-fta	pct	off	def	tot	avg	pf	fo	ast	to	blk	stl	pts	avg
2014-15	34-33	979/28.8	104-286	.364	59-175	.337	46-58	.793	17	75	92	2.7	69	2	77	48	2	33	313	9.2
2015-16	32-32	1127/35.2	149-390	.382	75-205	.366	101-129	.783	9	94	103	3.2	59	1	109	65	7	42	474	14.8
2016-17	21-19	672/32.0	85-219	.388	49-138	.355	35-45	.778	7	44	51	2.4	36	1	58	43	1	27	254	12.1
TOTAL	87-84	2778/31.9	338-895	.378	183-518	.353	182-232	.784	33	213	246	2.8	164	4	244	156	10	102	1041	12.0

CAREER

BIG TEN Total 3-Point F-Throws Scoring Rebounds Season gp-gs min/avg fg-fga fg-fga ft-fta pct off def tot avg pf fo ast to blk stl pts avg pct pct 2 19 2014-15 18-17 540/30.0 54-165 .327 28-97 .289 21-29 .724 11 44 55 3.1 45 43 25 0 157 8.7 637/35.4 80-222 .360 .333 .781 6 63 3.5 34 69 41 21 2015-16 18-18 41-123 57-73 57 1 5 258 14.3 .339 2 1.9 6 2016-17 8-6 252/31.5 21-62 12-41 .293 10-16 .625 13 15 0 18 15 0 8 64 8.0 TOTAL 44-41 1429/32.5 155-449 .345 81-261 .310 88-118 .746 19 114 133 3.0 85 3 130 81 5 48 479 10.9





JUNIOR | FORWARD 6-10 | 235 PHILADELPHIA, PA. **GERMANTOWN ACADEMY**

Major: Information **Systems Technology**

POINTS S 10, vs. Morgan State (12/21/16) 16, vs. Radford (11/24/15) **C** ... REBOUNDS S9, vs. Grand Canyon (11/15/16) ..10, vs. Wisconsin (1/21/16) **C** ... ASSISTS 2, vs. Wright State (12/3/16) S C2, 2x, last vs. Wright State (12/3/16) BLOCKS S 2, 4x, last vs. Michigan State (1/7/14)4, vs. Kent State (12/23/15) C ..

SEASON/CAREER HIGHS

1, vs. Wright State (12/3/16)
ast vs. Wright State (12/3/16)
25, vs. Indiana (1/18/17)
34, vs. Wisconsin (1/21/16)
3, 3x, last at Rutgers (1/1/17)
7, vs. Radford (11/24/15)
MPTED
t vs. Morgan State (12/21/16)
11, vs. Radford (11/24/15)

3-POINT FIELD GOALS - MADE

S	
C	1, vs. Wisconsin (2/18/15)
3-POINT FIEL	D GOALS - ATTEMPTED
S	
C	
FREE THROW	S - MADE
S	
C	6, vs. Canisius (12/10/15)
FREE THROW	S - ATTEMPTED
S 4	, 2x, last vs. Morgan State (12/21/16)
C	

GAME-BY-GAME

				Tota	al	3-Point	ers	Free th	rows	1	Reboui	nds	1							
Opponent	Date	gs	min	fg-fga	pct	3fg-fga	pct	ft-fta	pct	off	def	tot	avg	pf	а	t/o	blk	stl	pts	avg
ALBANY	11/11/16		15	0-2	.000	0-0	.000	3-4	.750	0	0	0	0.0	2	0	1	1	0	3	3.0
DUQUESNE	11/13/16		7	1-1	1.000	0-0	.000	0-2	.000	0	1	1	0.5	4	0	1	0	0	2	2.5
GRAND CANYON	11/15/16		20	3-5	.600	0-0	.000	0-0	.000	4	5	9	3.3	1	1	2	2	0	6	3.7
vs Duke	11/19/16		24	1-2	.500	0-0	.000	0-3	.000	2	4	6	4.0	2	1	2	0	0	2	3.3
vs Cincinnati	11/20/16		11	0-2	.000	0-0	.000	0-0	.000	0	2	2	3.6	0	0	2	0	0	0	2.6
COLGATE	11/23/16		18	0-2	.000	0-0	.000	0-0	.000	3	2	5	3.8	0	1	2	2	0	0	2.2
at George Washington	11/26/16		8	2-5	.400	0-0	.000	0-0	.000	2	2	4	3.9	3	0	0	0	0	4	2.4
GEORGIA TECH	11/29/16		14	2-3	.667	0-0	.000	1-1	1.000	1	1	2	3.6	1	0	0	0	0	5	2.8
WRIGHT STATE	12/03/16		18	0-1	.000	0-0	.000	0-0	.000	0	3	3	3.6	3	2	3	1	1	0	2.4
GEORGE MASON	12/07/16		17	0-4	.000	0-0	.000	0-0	.000	2	1	3	3.5	2	0	2	1	0	0	2.2
vs Pittsburgh	12/10/16		7	0-1	.000	0-0	.000	0-0	.000	0	0	0	3.2	1	0	1	0	0	0	2.0
at St. John's	12/18/16		3	0-2	.000	0-0	.000	0-0	.000	0	1	1	3.0	0	0	0	0	1	0	1.8
MORGAN STATE	12/21/16		18	3-5	.600	0-0	.000	4-4	1.000	1	6	7	3.3	0	0	0	2	1	10	2.5
NORTHWESTERN	12/27/16		9	1-1	1.000	0-0	.000	0-0	.000	1	0	1	3.1	2	0	1	0	0	2	2.4
at Rutgers	01/01/17	*	21	3-4	.750	0-0	.000	0-1	.000	0	3	3	3.1	1	0	1	2	0	6	2.7
at Michigan	01/04/17	*	17	0-0	.000	0-0	.000	0-0	.000	0	2	2	3.1	3	1	0	1	0	0	2.5
vs Michigan State	01/07/17	*	14	2-6	.333	0-0	.000	0-0	.000	2	2	4	3.1	4	0	1	2	0	4	2.6
MINNESOTA	01/14/17	*	16	2-3	.667	0-0	.000	0-0	.000	2	1	3	3.1	0	0	2	1	0	4	2.7
INDIANA	01/18/17	*	25	3-3	1.000	0-0	.000	2-2	1.000	4	0	4	3.2	2	1	0	1	0	8	2.9
at Purdue	01/21/17		18	0-1	.000	0-0	.000	0-0	.000	3	1	4	3.2	4	0	1	0	0	0	2.8
at Wisconsin	01/24/17	*	13	0-0	.000	0-0	.000	0-0	.000	1	0	1	3.1	4	0	0	1	0	0	2.7
Totals		6	313	23-53	.434	0-0	.000	10-17	.588	28	37	65	3.1	39	7	22	17	3	56	2.7

Games played: 21 Minutes/game: 14.9 Points/game: 2.7 FG Pct: 43.4 FT Pct: 58.8

Rebounds/game: 3.1 Assists/game: 0.3 Turnovers/game: 1.0 Assist/turnover ratio: 0.3 Steals/game: 0.1 Blocks/game: 0.8

TULIAN MOORE

, .																				
6			Total		3-Point		F-Throw		.#		ounds			£.,		4-	L .U.	-4	Scorir	•
Season	gp-gs	min/avg	fg-fga	pct	fg-fga	pct	ft-fta	pct	off	def	tot	avg	pf	fo	ast	to	blk	stl	pts	avg
2013-14	7-0	68/9.7	2-6	.333	0-0	.000	4-4	1.000	1	10	11	1.6	12	1	1	0	3	2	8	1.1
2014-15	33-1	250/7.6	21-40	.525	1-1	1.000	7-18	.389	18	36	54	1.6	34	0	1	17	12	3	50	1.5
2015-16	31-12	480/15.5	41-92	.446	0-2	.000	37-55	.673	30	72	102	3.3	53	0	7	19	17	8	119	3.8
2016-17	21-6	313/14.9	23-53	.434	0-0	.000	10-17	.588	28	37	65	3.1	39	0	7	22	17	3	56	2.7
TOTAL	92-19	1111/12.1	87-191	.455	1-3	.333	58-94	.617	77	155	232	2.5	138	1	16	58	49	16	233	2.5
							BIG	TEN												
			Total		3-Point	:	F-Throv	/s		Rebo	ounds								Scori	ing
Season	gp-gs	min/avg	fg-fga	pct	fg-fga	pct	ft-fta	pct	off	def	tot	avg	pf	fo	ast	to	blk	stl	pts	avg
2014-15	17-1	157/9.2	15-29	.517	1-1	1.000	5-12	.417	14	21	35	2.1	22	0	0	12	6	2	36	2.1
2015-16	17-7	264/15.5	14-37	.378	0-0	.000	21-31	.677	8	41	49	2.9	30	0	2	13	8	5	49	2.9
2016-17	8-6	133/16.6	11-18	.611	0-0	.000	2-3	.667	13	9	22	2.8	20	0	2	6	8	0	24	3.0
TOTAL	42-14	554/13.2	40-84	.476	1-1	1.000	28-46	.609	35	71	106	2.5	72	0	4	31	22	7	109	2.6

CAREER





SOPHOMORE | GUARD 6-4 | 210 FAIRFAX, VA. OAK HILL ACADEMY (VA.)

Major: Criminology

POINTS	
S	22, vs. Northwestern (12/27/16)
C	22, vs. Northwestern (12/27/16)
REBOUNDS	
	8, at George Washington (11/26/16)
SSISTS	
	6, vs. Morgan State (12/21/16)
LOCKS	
5	

SEASON/CAREER HIGHS

STEALS S

S	5, vs. St. John's (12/18/16)
C	4, 2x, last vs. Georgia Tech (11/29/16)
MINUTES	5
S	
C	37, 2x, last vs. Northwestern (12/27/16)
FIELD GO	ALS - MADE
S	
C	
FIELD GO	ALS - ATTEMPTED
S	

.. 16, vs. Northwestern (12/27/16) ... 16, vs. Northwestern (12/27/16)

GAME-BY-GAME

3-POINT FI	ELD GOALS - MADE
S	
C	4, at Purdue (1/21/17)
3-POINT FI	ELD GOALS - ATTEMPTED
S	6, 2x, last at Purdue (1/21/17)
C	6, 2x, last at Purdue (1/21/17)
FREE THRO	WS - MADE
S	. 5,2x, last vs. Northwestern (12/27/16)
C	5, 2x, last vs. Northwestern (12/27/16)
FREE THRO	WS - ATTEMPTED
S	
C	

missed first five games with left knee injury

FT Pct: 64.7

				Total		3-Poin	ters	Free th	rows		Rebou	nds								
Opponent	Date	gs	min	fg-fga	pct	3fg-fga	pct	ft-fta	pct	off	def	tot	avg	pf	а	t/o	blk	stl	pts	avg
ALBANY	11/11/16		dnp	-	-	-	-	-	-	-	-	-	-	-	-	-	-	-	-	
DUQUESNE	11/13/16		dnp	-	-	-	-	-	-	-	-	-	-	-	-	-	-	-	-	
GRAND CANYON	11/15/16		dnp	-	-	-	-	-	-	-	-	-	-	-	-	-	-	-	-	
vs Duke	11/19/16		dnp	-	-	-	-	-	-	-	-	-	-	-	-	-	-	-	-	
vs Cincinnati	11/20/16		dnp	-	-	-	-	-	-	-	-	-	-	-	-	-	-	-	-	
COLGATE	11/23/16		17	2-7	.286	0-2	.000	1-1	1.000	4	0	4	4.0	2	1	2	0	1	5	5.0
at George Washington	11/26/16		23	1-4	.250	0-0	.000	0-1	.000	1	7	8	6.0	3	2	0	0	2	2	3.5
GEORGIA TECH	11/29/16		25	4-7	.571	1-3	.333	0-0	.000	1	4	5	5.7	3	1	2	1	4	9	5.3
WRIGHT STATE	12/03/16		25	3-6	.500	1-1	1.000	5-6	.833	2	2	4	5.3	1	1	2	0	2	12	7.0
GEORGE MASON	12/07/16		24	1-5	.200	0-2	.000	0-0	.000	1	2	3	4.8	2	1	1	1	0	2	6.0
vs Pittsburgh	12/10/16	*	28	4-8	.500	0-2	.000	0-0	.000	2	4	6	5.0	4	3	2	0	3	8	6.3
at St. John's	12/18/16	*	36	6-9	.667	0-2	.000	1-1	1.000	1	5	6	5.1	3	5	3	0	5	13	7.3
MORGAN STATE	12/21/16	*	21	3-6	.500	0-0	.000	0-0	.000	1	3	4	5.0	3	6	1	1	4	6	7.1
NORTHWESTERN	12/27/16	*	37	7-16	.438	3-6	.500	5-7	.714	2	2	4	4.9	3	4	2	2	3	22	8.8
at Rutgers	01/01/17	*	30	2-7	.286	0-2	.000	0-0	.000	1	3	4	4.8	4	2	4	0	1	4	8.3
at Michigan	01/04/17	*	22	3-5	.600	2-3	.667	3-4	.750	1	1	2	4.5	4	0	0	2	0	11	8.5
vs Michigan State	01/07/17	*	30	3-5	.600	0-2	.000	0-0	.000	1	3	4	4.5	1	6	2	2	2	6	8.3
MINNESOTA	01/14/17	*	31	2-11	.182	0-2	.000	5-8	.625	2	6	8	4.8	3	3	2	1	5	9	8.4
INDIANA	01/18/17	*	29	2-8	.250	0-2	.000	2-6	.333	1	3	4	4.7	4	3	3	1	4	6	8.2
at Purdue	01/21/17	*	26	4-11	.364	4-6	.667	0-0	.000	2	1	3	4.6	0	1	2	0	2	12	8.5
at Wisconsin	01/24/17		26	3-6	.500	0-2	.000	0-0	.000	3	3	6	4.7	4	0	5	0	1	6	8.3
Totals		11	430	50-121	.413	11-37	.297	22-34	.647	26	49	75	4.7	44	39	33	11	39	133	8.3
Games played: 16 Minutes/game: 26.9 Points/game: 8.3 FG Pct: 41.3 3FG Pct: 29.7	Rebounds/game: 4.7 Assists/game: 2.4 Turnovers/game: 2.1 Assist/turnover ratio: 1.2 Steals/game: 2.4																			

Blocks/game: 0.7

<i>TOSH</i> R	EAVES						CAR	EER												
			Total		3-Point		F-Throw	s		Rebo	unds								Scorii	ng
Season	gp-gs	min/avg	fg-fga	pct	fg-fga	pct	ft-fta	pct	off	def	tot	avg	pf	fo	ast	to	blk	stl	pts	avg
2015-16 2016-17 TOTAL	26-20 16-11 42-31	620/23.8 430/26.9 1050/25.0	66-176 50-121 116-297	.375 .413 .391	3-39 11-37 14-76	.077 .297 .184	31-41 22-34 53-75	.756 .647 .707	34 26 60	62 49 111	96 75 171	3.7 4.7 4.1	68 44 112	2 0 2	50 39 89	36 33 69	23 11 34	36 39 75	166 133 299	6.4 8.3 7 1

							ыл													
			Total		3-Point		F-Throw	s		Rebo	unds								Scori	ng
Season	gp-gs	min/avg	fg-fga	pct	fg-fga	pct	ft-fta	pct	off	def	tot	avg	pf	fo	ast	to	blk	stl	pts	avg
2015-16	12-9	254/21.2	26-65	.400	0-11	.000	18-24	.750	15	25	40	3.3	34	1	24	18	9	16	70	5.8
2016-17	8-8	231/28.9	26-69	.377	9-25	.360	15-25	.600	13	22	35	4.4	23	0	19	20	8	18	76	9.5
TOTAL	20-17	485/24.3	52-134	.388	9-36	.250	33-49	.673	28	47	75	3.8	57	1	43	38	17	34	146	7.3

BIG TFN





JUNIOR | GUARD 6-3 | 208 BROOKLYN, N.Y. **VICTORY COLLEGIATE HS** UCONN

Major: Sociology

POINTS	
S	16, vs. Colgate (11/23/16)
C	16, vs. Colgate (11/23/16)
REBOUNDS	
S	6, vs. Duke (11/19/16)
C	
ASSISTS	
S	
C	
BLOCKS	·
S	
c	1, vs. Duke (12/18/14)*

SEASON/CAREER HIGHS

STEALS	
S	3, vs. Duquesne, (11/13/16)
C	3, 4x*, last vs. Duquesne, (11/13/16)
MINUTES	
S	
C	
FIELD GOAL	S - MADE
S	4, vs. Colgate (11/23/16)
C	4, 5x*, last vs. Colgate (11/23/16)
FIELD GOAL	S - ATTEMPTED
S	7, vs. Colgate (11/23/16)
C	

GAME-BY-GAME

3-POINT FIELD GOALS - MADE
S 2, vs. George Mason (12/7/16)
C 2, vs. George Mason (12/7/16)
3-POINT FIELD GOALS - ATTEMPTED
S 2, 2x, last vs. George Mason (12/7/16)
C 2, 3x*. last vs. Colgate (11/23/16)
FREE THROWS - MADE
S 7, vs. Colgate (11/23/16)
C7, 2x*, last vs. Colgate (11/23/16)
FREE THROWS - ATTEMPTED
S 8, vs. Colgate (11/23/16)
C 8, 2x*, last vs. Colgate (11/23/16)

3-Pointers Rebounds Total Free throws Opponent ALBANY Date <u>min</u> 22 fg-fga pct 3fg-fga ft-fta pct .000 off def tot avg 11/11/16 2-5 2-6 400 0-1 .000 0-0 3 3.0 3 0 0 0 2 4 4.0 DUQUESNE 11/13/16 20 333 0-1 .000 0-0 .000 3.0 0 0 3 4 4.0 2 3 4 1 GRAND CANYON 7 11/15/16 0-0 1-2 2.3 2 5 4.3 26 2-5 400 .000 .500 0 3 2 0 1 vs Duke 11/19/16 .200 1-1 1.000 3 4.0 20 1-5 0-1 .000 5 6 3.3 3 2 2 0 0 1 vs Cincinnati 11/20/16 0-0 0 3.2 12 0-0 .000 0-0 .000 .000 0 0 0 2.6 0 0 2 0 0 COLGATE 11/23/16 23 4-7 .571 1-2 .500 7-8 .875 5 3.0 0 0 0 16 5.3 at George Washington 11/26/16 14 1-3 .333 0-1 .000 0-0 .000 0 2 2 2.9 0 0 0 0 2 4.9 GEORGIA TECH 11/29/16 20 1-4 .250 0-0 .000 4-6 .667 2 2 2.8 6 5.0 0 0 0 WRIGHT STATE 12/03/16 17 2-5 .400 0-1 .000 1-2 0-1 0-0 2-4 2-2 2-2 .500 0 0 0 2.4 3 0 0 5 5.0 GEORGE MASON 12/07/16 24 2-3 .667 2-2 1.000 .000 0 3 3 2.5 6 5.1 5 0 2.4 4.6 vs Pittsburgh 12/10/16 9 0-2 .000 0-0 .000 .000 0 1 0 0 1 0 0 0 4.6 4.9 at St. John's MORGAN STATE 12/18/16 1-3 .000 21 .333 0-0 .500 0 2 2 2.3 2 0 0 0 4 12/21/16 3-5 1-2 .500 1.000 2 2.3 9 16 .600 0 2 2 2 0 0 0 NORTHWESTERN 0-1 4 12/27/16 11 1-4 .000. 1.000 2 2.3 4.9 250 0 0 1 1 0 0 1 01/01/17 0-0 at Rutgers at Michigan 1.000 .000 4.7 1-1 0-0 .000 2.3 2 15 0 3 3 3 2 1 0 01/04/17 2-2 2.4 6 21 2-3 0-0 .000 1.000 4.8 .667 0 4 0 0 vs Michigan State 01/07/17 0-1 .000 .000 0-0 .000 2.5 0 4.5 0-1 3 3 0 15 0 2 0 MINNESOTA 01/14/17 14 1-3 0-1 .000 0-0 .000 0 2.4 0 0 0 2 4.3 .333 0 0 INDIANA 01/18/17 11 0-2 .000 0-1 .000 0-0 .000 2.5 0 2 0 0 4.1 3 5 at Purdue 01/21/17 24 2-6 .333 1-1 1.000 1-2 .500 2 3 2.6 3 0 2 6 4.2 at Wisconsin 01/24/17 22 3-3 1.000 0-0 .000 2-2 1.000 0 25 2 2 0 1 8 4.4 Totals 377 31-76 .408 5-16 .313 25-34 .735 10 42 52 2.5 27 37 19 17 92 44

Games played: 21 Minutes/game: 18.0 Points/game: 4.4 FG Pct: 40.8 3FG Pct: 31.3 FT Pct: 73.5

Rebounds/game: 2.5 Assists/game: 1.8 Turnovers/game: 0.9 Assist/turnover ratio: 1.9 Steals/game: 0.8 Blocks/game: 0.0

TERRE,	NCES	SAMUEL					CAR	EER													
			Total		3-Point		F-Throw	s		Rebo	unds							- 1	Scorii	ng	
Season	gp-gs	min/avg	fg-fga	pct	fg-fga	pct	ft-fta	pct	off	def	tot	avg	pf	fo	ast	to	blk	stl	pts	avg	
2013-14*	30-0	270/9.0	24-43	.558	0-1	.000	24-34	.706	3	24	27	0.9	14	0	24	18	0	12	72	2.4	
2014-15*	26-7	556/21.4	35-88	.398	0-12	.000	30-39	.769	16	52	68	2.6	30	0	42	39	1	14	100	3.8	
2016-17	21-1	377/18.0	31-76	.408	5-16	.313	25-34	.735	10	42	52	2.5	27	0	37	19	1	17	92	4.4	
TOTAL	21-1	377/18.0	31-76	.408	5-16	.313	25-34	.735	10	42	52	2.5	27	0	37	19	1	17	92	4.4	
All*	77-8	1203/15.6	90-207	.435	5-29	.172	79-107	.738	29	118	147	1.9	71	0	103	76	2	43	264	3.4	
* at UConn																					

							BIG T	EN												
			Total		3-Point		F-Throw	s		Rebo	unds								Scori	ng
Season	gp-gs	min/avg	fg-fga	pct	fg-fga	pct	ft-fta	pct	off	def	tot	avg	pf	fo	ast	to	blk	stl	pts	avg
2016-17	8-0	133/16.6	10-23	.435	1-5	.200	7-8	.875	5	17	22	2.8	6	0	12	9	0	7	28	3.5
TOTAL	8-0	133/16.6	10-23	.435	1-5	.200	7-8	.875	5	17	22	2.8	6	0	12	9	0	7	28	3.5





FRESHMAN | FORWARD 6-7 | 218 North Wales, PA. Roman Catholic HS

Major: Undecided

POINTS	
S	
REBOUNDS	·
S	
ASSISTS	
S	5, vs. Duquesne, (11/13/16)
BLOCKS	· · · · ·
s	

SEASON/CAREER HIGHS

STEALS	
S	2, 2x, last vs. George Mason (12/7/16)
MINUTES	
S	31, vs. Duke (11/19/16)
FIELD GOAL	S - MADE
S	
FIELD GOAL	S - ATTEMPTED
S	16, vs. Grand Canyon (11/15/16)

3-POINT FIELD GOALS - MADE

<u>ې</u>	
3-POINT FIELD GOAL	S - ATTEMPTED
S 2,	, vs. Grand Canyon (11/15/16)
FREE THROWS - MAD)E
S	12, vs. Duquesne, (11/13/16)
FREE THROWS - ATTE	EMPTED
S	13, vs. Duquesne, (11/13/16)

GAME-BY-GAME

				Tota	. 1	3-Point	oro	Free th			Rebou	ndo	1							
Opponent	Date	as	min	fg-fga	pct	3fg-fga	pct	ft-fta	pct	off	def	tot	ava	pf	а	t/o	blk	stl	pts	avg
ALBANY	11/11/16	*	25	2-2	1.000	0-0	.000	6-7	.857	0	4	4	4.0	3	Ũ	1	1	1	10	10.0
DUQUESNE	11/13/16	*	30	6-12	.500	0-1	.000	12-13	.923	1	5	6	5.0	3	5	2	2	1	24	17.0
GRAND CANYON	11/15/16	*	25	7-16	.438	0-2	.000	5-5	1.000	3	2	5	5.0	4	1	1	0	1	19	17.7
vs Duke	11/19/16	*	31	5-9	.556	0-1	.000	1-2	.500	3	3	6	5.3	5	1	2	3	1	11	16.0
vs Cincinnati	11/20/16	*	20	2-5	.400	0-0	.000	4-4	1.000	0	2	2	4.6	2	0	3	0	1	8	14.4
COLGATE	11/23/16	*	12	0-6	.000	0-0	.000	0-0	.000	1	1	2	4.2	3	0	1	0	0	0	12.0
at George Washington	11/26/16	*	27	7-11	.636	0-0	.000	4-4	1.000	1	6	7	4.6	3	3	4	2	0	18	12.9
GEORGIA TECH	11/29/16	*	32	5-10	.500	0-0	.000	0-0	.000	3	6	9	5.1	1	3	1	0	2	10	12.5
WRIGHT STATE	12/03/16	*	28	6-14	.429	0-0	.000	0-0	.000	1	7	8	5.4	0	2	0	1	0	12	12.4
GEORGE MASON	12/07/16	*	33	4-7	.571	0-0	.000	5-6	.833	2	6	8	5.7	1	4	2	2	2	13	12.5
vs Pittsburgh	12/10/16	*	32	1-10	.100	0-0	.000	6-6	1.000	3	2	5	5.6	3	4	1	1	0	8	12.1
at St. John's	12/18/16	*	17	2-5	.400	0-0	.000	5-8	.625	3	1	4	5.5	4	2	3	0	0	9	11.8
MORGAN STATE	12/21/16	*	23	8-11	.727	0-0	.000	4-5	.800	6	2	8	5.7	2	1	1	0	0	20	12.5
NORTHWESTERN	12/27/16	*	27	5-10	.500	0-0	.000	2-2	1.000	1	3	4	5.6	1	1	2	0	0	12	12.4
at Rutgers	01/01/17	*	30	2-6	.333	0-0	.000	4-4	1.000	0	8	8	5.7	4	2	2	0	2	8	12.1
at Michigan	01/04/17	*	19	6-9	.667	0-0	.000	4-6	.667	3	6	9	5.9	5	1	5	0	0	16	12.4
vs Michigan State	01/07/17	*	29	7-12	.583	0-0	.000	4-6	.667	1	5	6	5.9	4	2	3	0	0	18	12.7
MINNESOTA	01/14/17	*	22	1-9	.111	0-0	.000	2-2	1.000	2	2	4	5.8	2	0	2	2	0	4	12.2
INDIANA	01/18/17	*	20	3-9	.333	0-0	.000	2-4	.500	1	5	6	5.8	2	0	1	0	2	8	12.0
at Purdue	01/21/17	*	17	2-7	.286	0-0	.000	0-0	.000	0	1	1	5.6	2	1	3	0	0	4	11.6
at Wisconsin	01/24/17	*	29	2-10	.200	0-0	.000	3-4	.750	1	5	6	5.6	3	3	0	0	0	7	11.4
Totals		21	528	83-190	.437	0-4	.000	73-88	.830	36	82	118	5.6	57	36	40	14	13	239	11.4

Games played: 21 Minutes/game: 25.1 Points/game: 11.4 FG Pct: 43.7 3FG Pct: 0.0 FT Pct: 83.0

Rebounds/game: 5.6 Assists/game: 1.7 Turnovers/game: 1.9 Assist/turnover ratio: 0.9 Steals/game: 0.6 Riocks/game: 0.7

LAMAR		CARI	ER																	
			Total		3-Point		F-Throw	s		Rebo	unds							1	Scori	ng
Season	gp-gs	min/avg	fg-fga	pct	fg-fga	pct	ft-fta	pct	off	def	tot	avg	pf	fo	ast	to	blk	stl	pts	avg
2016-17	21-21	528/25.1	83-190	.437	0-4	.000	73-88	.830	36	82	118	5.6	57	2	36	40	14	13	239	11.4
TOTAL	21-21	528/25.1	83-190	.437	0-4	.000	73-88	.830	36	82	118	5.6	57	2	36	40	14	13	239	11.4

							BIG 1	EN												
			Total		3-Point		F-Throw	rs		Rebo	unds								Scori	ng
Season	gp-gs	min/avg	fg-fga	pct	fg-fga	pct	ft-fta	pct	off	def	tot	avg	pf	fo	ast	to	blk	stl	pts	avg
2016-17	8-8	193/24.1	28-72	.389	0-0	.000	21-28	.750	9	35	44	5.5	23	1	10	18	2	4	77	9.6
TOTAL	8-8	193/24.1	28-72	.389	0-0	.000	21-28	.750	9	35	44	5.5	23	1	10	18	2	4	77	9.6





SOPHOMORE | GUARD 6-2 | 163 Williamsport, Pa. Williamsport

Major: Health Policy Administration

ISAIAH WASHINGTON

POINTS	
S	
C	
REBOUNDS	
s	1, 2x, last vs. Morgan State (12/21/16)
C	
ASSISTS	
s	1, vs. Duquesne, (11/13/16)
C	2, vs. lowa (2/17/16)
BLOCKS	
S	
C	

SEASON/CAREER HIGHS

STEALS	
S	1, vs. Albany (11/11/16)
C	2, vs. Iowa (2/17/16)
MINUTES	
S	
C	
FIELD GOALS -	MADE
S	1, vs.Cincinnati (11/20/16)
C	
FIELD GOALS -	ATTEMPTED
S	1, 2x, last vs.Cincinnati (11/20/16)
C	

1	
3-POINT FIEL	D GOALS - MADE
S	1, vs.Cincinnati (11/20/16)
C	2, 3x, last vs. Illinois (3/6/16)
3-POINT FIEL	D GOALS - ATTEMPTED
S	
C	
FREE THROWS	5 - MADE
S	1, vs. Morgan State (12/21/16)
C	6, vs. Iowa (2/17/16)
FREE THROWS	5 - ATTEMPTED
S	
C	6, vs. Iowa (2/17/16)

GAME-BY-GAME

				Tota	1	3-Point	ers	Free th	ows	I	Rebour	nds	1							
Opponent Date	•	gs	min	fg-fga	pct	3fg-fga	pct	ft-fta	pct	off	def	tot	avg	pf	а	t/o	blk	stl	pts	avg
ALBANY 11/1	1/16		8	0-0	.000	0-0	.000	0-0	.000	0	0	0	0.0	4	0	1	0	1	0	0.0
DUQUESNE 11/1	3/16		5	0-1	.000	0-1	.000	0-0	.000	0	0	0	0.0	0	1	0	0	0	0	0.0
GRAND CANYON 11/1	5/16		dnp	-	-	-	-	-	-	-	-	-	-	-	-	-	-	-	-	-
vs Duke 11/1	9/16		dnp	-	-	-	-	-	-	-	-	-	-	-	-	-	-	-	-	-
vs Cincinnati 11/2	20/16		6	1-1	1.000	1-1	1.000	0-0	.000	0	1	1	0.3	0	0	2	0	0	3	1.0
COLGATE 11/2	23/16		dnp	-	-	-	-	-	-	-	-	-	-	-	-	-	-	-	-	-
at George Washington 11/2	26/16		dnp	-	-	-	-	-	-	-	-	-	-	-	-	-	-	-	-	-
GEORGIA TECH 11/2	29/16		dnp	-	-	-	-	-	-	-	-	-	-	-	-	-	-	-	-	-
WRIGHT STATE 12/0)3/16		4	0-0	.000	0-0	.000	0-0	.000	0	0	0	0.3	1	0	0	0	0	0	0.8
)7/16		1	0-0	.000	0-0	.000	0-0	.000	0	0	0	0.2	0	0	0	0	0	0	0.6
vs Pittsburgh 12/1	0/16		dnp	-	-	-	-	-	-	-	-	-	-	-	-	-	-	-	-	-
	8/16		2	0-0	.000	0-0	.000	0-0	.000	0	0	0	0.2	1	0	0	0	0	0	0.5
	21/16		8	0-3	.000	0-3	.000	1-2	.500	0	1	1	0.3	1	0	0	0	0	1	0.6
	27/16		1	0-0	.000	0-0	.000	0-0	.000	0	0	0	0.3	1	0	0	0	0	0	0.5
)1/17		1	0-0	.000	0-0	.000	0-0	.000	0	0	0	0.2	0	0	0	0	0	0	0.4
)4/17		dnp	-	-	-	-	-	-	-	-	-	-	-	-	-	-	-	-	-
)7/17		dnp	-	-	-	-	-	-	-	-	-	-	-	-	-	-	-	-	-
	4/17		dnp	-	-	-	-	-	-	-	-	-	-	-	-	-	-	-	-	-
	8/17		dnp	-	-	-	-	-	-	-	-	-	-	-	-	-	-	-	-	-
	21/17		2	0-1	.000	0-0	.000	0-0	.000	0	0	0	0.2	0	0	0	0	0	0	0.4
	24/17		dnp	-	-	-	-	-	-	-	-	-	-	-	-	-	-	-	-	-
Totals		0	38	1-6	.167	1-5	.200	1-2	.500	0	2	2	0.2	8	1	3	0	1	4	0.4

Games played: 10 Minutes/game: 3.8 Points/game: 0.4 FG Pct: 16.7 3FG Pct: 20.0 FT Pct: 50.0

Rebounds/game: 0.2 Assists/game: 0.1 Turnovers/game: 0.3 Assist/turnover ratio: 0.3 Steals/game: 0.1

			Total		3-Point		F-Throw	s	Rebounds							Scoring				
Season	gp-gs	min/avg	fg-fga	pct	fg-fga	pct	ft-fta	pct	off	def	tot	avg	pf	fo	ast	to	blk	stl	pts	avg
2014-15	1-0	3/3.0	0-0	.000	0-0	.000	1-2	.500	0	0	0	0.0	0	0	0	0	0	0	1	1.0
2015-16	27-0	339/12.6	19-81	.235	11-56	.196	24-35	.686	13	36	49	1.8	38	1	7	19	4	7	73	2.7
2016-17	10-0	38/3.8	1-6	.167	1-5	.200	1-2	.500	0	2	2	0.2	8	0	1	3	0	1	4	0.4
TOTAL	38-0	380/10.0	20-87	.230	12-61	.197	26-39	.667	13	38	51	1.3	46	1	8	22	4	8	78	2.1

CAREER

BIG TEN

			Total		3-Point		F-Throw	s	Rebounds						Scoring					
Season	gp-gs	min/avg	fg-fga	pct	fg-fga	pct	ft-fta	pct	off	def	tot	avg	pf	fo	ast	to	blk	stl	pts	avg
2015-16	16-0	240/15.0	15-56	.268	10-38	.263	19-26	.731	8	30	38	2.4	20	0	6	12	3	6	59	3.7
2016-17	3-0	4/1.3	0-1	.000	0-0	.000	0-0	.000	0	0	0	0.0	1	0	0	0	0	0	0	0.0
TOTAL	19-0	244/12.8	15-57	.263	10-38	.263	19-26	.731	8	30	38	2.0	21	0	6	12	3	6	59	3.1





REDSHIRT - FRESHMAN FORWARD 6-9 | 246 PHILADELPHIA, PA. THE PHELPS SCHOOL

Major: Criminology

-

	BIG TEN FRESHMAN OF THE WEEK: 12/19/2016	1/16/201
--	--	----------

- With 15 points and 15 rebounds against Minnesota (1/14/17), Mike Watkins posted his fourth double-double of the season and first in Big Ten play. The four double-doubles are a record for a PSU freshman.
- Watkins' 15 rebounds against Pitt (12/10/16) marked the first time that a Penn State player has had 15 or more rebounds since Geary Claxton did so against Purdue on Feb. 18, 2006.
- The two 15-rebound performances are a first since Aaron Johnson in 2004-05.

SEASON/CAREER HIGHS

7

POINTS	
s	20, at George Washington (11/26/16)
REBOUNDS	
s	15, 2x, last vs. Minnesota (1/14/17)
ASSISTS	
S	4, vs. St. John's (12/18/16)
BLOCKS	
S	
STEALS	Ŧ
S	

MINUTES	
S	
FIELD GOALS	- MADE
S	
FIELD GOALS	- ATTEMPTED
S	14, at George Washington (11/26/16)
3-POINT FIEL	LD GOALS - MADE
S	

FREE THROWS - MADE

S 6, 2x, last vs. Wright State (12/3/16) **FREE THROWS - ATTEMPTED**

S 7, at George Washington (11/26/16)

DOUBLE-DOUBLES

Rebounds

def tot

5

11/29/16..... 12 Points/12 Rebounds vs. Ga. Tech 12/10/16.....17 points/15 rebounds vs. Pitt 12/18/16.....15 points/13 rebounds vs. St. John's 1/14/17 15 points/15 rebounds vs. Minnesota

> t/o blk 5

4

10

10.0

15 12.5

2

0

4 0 3

7.0 3

6 6.5

	2, Albany	ı (11,	/11/16)	3-P(S	DINT FIE	ELD GOA	LS - ATT	EMPTE	D 	
						GAM	E-BY-G	AME		
				Tota	al	3-Point	ters	Free th	rows	
	Date	gs	min	fg-fga	pct	3fg-fga	pct	ft-fta	pct	off
	11/11/16	*	25	5-7	.714	0-0	.000	0-1	.000	2
	11/13/16	*	27	6-7	.857	0-0	.000	3-4	.750	1
DN	11/15/16	*	22	4-9	.444	0-0	.000	1-2	.500	4
	11/19/16	*	10	2-4	.500	0-0	.000	0-0	.000	0
	11/20/16	*	20	2.2	1 000	0.0	000	1.2	500	2

DOGOLONIL	11/10/10			• •		•••		• •			•	•	0.0		•	•	•	•		
GRAND CANYON	11/15/16	*	22	4-9	.444	0-0	.000	1-2	.500	4	2	6	6.3	3	0	1	3	0	9	11.3
vs Duke	11/19/16	*	10	2-4	.500	0-0	.000	0-0	.000	0	3	3	5.5	3	0	0	0	1	4	9.5
vs Cincinnati	11/20/16	*	29	2-2	1.000	0-0	.000	1-2	.500	2	9	11	6.6	0	0	2	2	1	5	8.6
COLGATE	11/23/16	*	21	2-8	.250	0-0	.000	0-0	.000	3	4	7	6.7	1	3	0	1	1	4	7.8
at George Washington	11/26/16	*	31	7-14	.500	0-0	.000	6-7	.857	3	5	8	6.9	0	1	1	4	1	20	9.6
GEORGIA TECH	11/29/16	*	26	5-8	.625	0-0	.000	2-4	.500	4	8	12	7.5	2	0	3	5	0	12	9.9
WRIGHT STATE	12/03/16	*	20	1-3	.333	0-0	.000	6-6	1.000	3	6	9	7.7	4	0	2	8	1	8	9.7
GEORGE MASON	12/07/16	*	18	3-6	.500	0-0	.000	2-3	.667	1	3	4	7.3	3	0	2	2	0	8	9.5
vs Pittsburgh	12/10/16	*	28	7-11	.636	0-0	.000	3-4	.750	3	12	15	8.0	2	0	1	2	0	17	10.2
at St. John's	12/18/16	*	32	6-10	.600	0-0	.000	3-5	.600	4	9	13	8.4	2	4	2	3	1	15	10.6
MORGAN STATE	12/21/16	*	19	4-9	.444	0-0	.000	2-3	.667	3	5	8	8.4	1	0	1	3	1	10	10.5
NORTHWESTERN	12/27/16	*	24	3-4	.750	0-0	.000	2-6	.333	2	6	8	8.4	4	1	1	3	1	8	10.4
at Rutgers	01/01/17		18	2-6	.333	0-0	.000	1-2	.500	3	5	8	8.3	1	0	0	1	0	5	10.0
at Michigan	01/04/17		23	4-6	.667	0-0	.000	1-2	.500	3	6	9	8.4	1	0	0	2	0	9	9.9
vs Michigan State	01/07/17		21	4-8	.500	0-0	.000	3-6	.500	3	6	9	8.4	4	1	2	0	1	11	10.0
MINNESOTA	01/14/17		24	6-9	.667	0-0	.000	3-3	1.000	5	10	15	8.8	3	1	2	1	1	15	10.3
INDIANA	01/18/17		13	1-2	.500	0-0	.000	2-4	.500	0	0	0	8.3	3	0	0	1	0	4	9.9
at Purdue	01/21/17	*	17	3-5	.600	0-0	.000	0-0	.000	1	2	3	8.1	3	1	2	3	1	6	9.8
at Wisconsin	01/24/17		23	0-3	.000	0-0	.000	1-2	.500	1	4	5	7.9	4	1	1	2	0	1	9.3
Totals		15	471	77-141	.546	0-0	.000	42-66	.636	51	115	166	7.9	51	13	30	56	14	196	9.3

Games played: 21 Minutes/game: 22.4 Points/game: 9.3 FG Pct: 54.6 FT Pct: 63.6

Opponent ALBANY

DUQUESNE

Rebounds/game: 7.9 Assists/game: 0.6 Turnovers/game: 1.4 Assist/turnover ratio: 0.4 Steals/game: 0.7 Blocks/game: 2.7

MIKE WI	AIKINS					GAKI	:EK														
			Total		3-Point		F-Throw	s		Rebo	unds								Scorii	ng	
Season	gp-gs	min/avg	fg-fga	pct	fg-fga	pct	ft-fta	pct	off	def	tot	avg	pf	fo	ast	to	blk	stl	pts	avg	
2016-17	21-15	471/22.4	77-141	.546	0-0	.000	42-66	.636	51	115	166	7.9	51	0	13	30	56	14	196	9.3	
TOTAL	21-15	471/22.4	77-141	.546	0-0	.000	42-66	.636	51	115	166	7.9	51	0	13	30	56	14	196	9.3	
·								•				•									
							RIG 1	FN													

O A D F F F

							Dia													
			Total		3-Point	:	F-Throw	s		Rebo	unds								Scori	ng
Season	gp-gs	min/avg	fg-fga	pct	fg-fga	pct	ft-fta	pct	off	def	tot	avg	pf	fo	ast	to	blk	stl	pts	avg
2016-17	8-2	163/20.4	23-43	.535	0-0	.000	13-25	.520	18	39	57	7.1	23	0	5	8	13	4	59	7.4
TOTAL	8-2	163/20.4	23-43	.535	0-0	.000	13-25	.520	18	39	57	7.1	23	0	5	8	13	4	59	7.4





SOPHOMORE | FORWARD 6-6 | 220 Kaunas, Lithuania St. Mary Ryken (Md.)

Major: Food Science

DAVIS ZEMGULIS

POINTS	
S	
C	11, vs. Kent State (12/23/15)
REBOUNDS	
S	3, vs. Colgate (11/23/16)
C	5, at Purdue (1/15/16)
ASSISTS	
S	1, at George Washington (11/26/16)
C	
BLOCKS	
S	1, vs. Albany (11/11/16)
C	1, vs. Albany (11/11/16)

SEASON/CAREER HIGHS

TEALS
1, 2x, last vs. Colgate (11/23/16)
1, 5x, last vs. Duquesne, (11/13/16)
AINUTES
18, vs. Colgate (11/23/16)
IELD GOALS - MADE
1, 5x, last at Purdue (1/21/17)
4, vs. Kent State (12/23/15)
IELD GOALS - ATTEMPTED
5, vs. Colgate (11/23/16)

3-POINT FIELD GO	ALS - MADE
S	. 1, 3x, last at Purdue (1/21/17)
C	1, 13x, last at Purdue (1/21/17)
3-POINT FIELD GO	ALS - ATTEMPTED
C	4, vs. Colgate (11/23/16)
FREE THROWS - M	ADE
S	1, vs. Albany (11/11/16)
C	4, vs. Minnesota (1/5/16)
FREE THROWS - AT	TEMPTED
S	
<u>c</u>	4, vs. Minnesota (1/5/16)

GAME-BY-GAME

a <i>i</i>	.		.	Tota		3-Poin		Free th			Rebou		- 1							
Opponent	Date	gs	min	fg-fga	pct	3fg-fga	pct	ft-fta	pct	off	def	tot	avg	pf	a	t/o	blk		pts	avg
ALBANY	11/11/16		12	0-2	.000	0-2	.000	1-2	.500	0	1	1	1.0	1	0	0	1	0	1	1.0
DUQUESNE	11/13/16		10	1-2	.500	0-1	.000	0-0	.000	0	1	1	1.0	1	0	0	0	1	2	1.5
GRAND CANYON	11/15/16		dnp	-	-	-	-	-	-	-	-	-	-	-	-	-	-	-	-	-
vs Duke	11/19/16		8	0-0	.000	0-0	.000	0-0	.000	0	1	1	1.0	4	0	2	0	0	0	1.0
vs Cincinnati	11/20/16		8	0-2	.000	0-0	.000	0-0	.000	0	0	0	0.8	0	0	1	0	0	0	0.8
COLGATE	11/23/16		18	1-5	.200	1-4	.250	0-0	.000	0	3	3	1.2	2	0	0	0	1	3	1.2
at George Washington	11/26/16		8	1-3	.333	1-3	.333	0-0	.000	0	1	1	1.2	1	1	2	0	0	3	1.5
GEORGIA TECH	11/29/16		dnp	-	-	-	-	-	-	-	-	-	-	-	-	-	-	-	-	-
WRIGHT STATE	12/03/16		dnp	-	-	-	-	-	-	-	-	-	-	-	-	-	-	-	-	-
GEORGE MASON	12/07/16		4	0-0	.000	0-0	.000	0-0	.000	0	0	0	1.0	0	0	0	0	0	0	1.3
vs Pittsburgh	12/10/16		2	0-0	.000	0-0	.000	0-0	.000	0	0	0	0.9	1	0	0	0	0	0	1.1
at St. John's	12/18/16		dnp	-	-	-	-	-	-	-	-	-	-	-	-	-	-	-	-	-
MORGAN STATE	12/21/16		5	1-1	1.000	0-0	.000	0-0	.000	1	0	1	0.9	2	0	0	0	0	2	1.2
NORTHWESTERN	12/27/16		dnp	-	-	-	-	-	-	-	-	-	-	-	-	-	-	-	-	-
at Rutgers	01/01/17		dnp	-	-	-	-	-	-	-	-	-	-	-	-	-	-	-	-	-
at Michigan	01/04/17		dnp	-	-	-	-	-	-	-	-	-	-	-	-	-	-	-	-	-
vs Michigan State	01/07/17		dnp	-	-	-	-	-	-	-	-	-	-	-	-	-	-	-	-	-
MINNESOTA	01/14/17		dnp	-	-	-	-	-	-	-	-	-	-	-	-	-	-	-	-	-
INDIANA	01/18/17		dnp	-	-	-	-	-	-	-	-	-	-	-	-	-	-	-	-	-
at Purdue	01/21/17		4	1-3	.333	1-1	1.000	0-0	.000	1	0	1	0.9	1	0	0	0	0	3	1.4
at Wisconsin	01/24/17		5	0-0	.000	0-0	.000	0-0	.000	0	1	1	0.9	0	0	0	0	0	0	1.3
Totals		0	84	5-18	.278	3-11	.273	1-2	.500	2	8	10	0.9	13	1	5	1	2	14	1.3

Games played: 11 Minutes/game: 7.6 Points/game: 1.3 FG Pct: 27.8 3FG Pct: 27.3 FT Pct: 50.0 Rebounds/game: 0.9 Assists/game: 0.1 Turnovers/game: 0.5 Assist/turnover ratio: 0.2 Steals/game: 0.2 Blocks/game: 0.1

CAREER

			Total		3-Point		F-Throw	s		Rebo	unds								Scori	ng
Season	gp-gs	min/avg	fg-fga	pct	fg-fga	pct	ft-fta	pct	off	def	tot	avg	pf	fo	ast	to	blk	stl	pts	avg
2015-16	26-1	318/12.2	26-68	.382	10-40	.250	13-19	.684	20	24	44	1.7	20	0	8	13	0	4	75	2.9
2016-17	11-0	84/7.6	5-18	.278	3-11	.273	1-2	.500	2	8	10	0.9	13	0	1	5	1	2	14	1.3
TOTAL	37-1	402/10.9	31-86	.360	13-51	.255	14-21	.667	22	32	54	1.5	33	0	9	18	1	6	89	2.4

							BIG 1	EN												
			Total		3-Poin	t	F-Throw	s		Rebo	unds								Scori	ng
Season	gp-gs	min/avg	fg-fga	pct	fg-fga	pct	ft-fta	pct	off	def	tot	avg	pf	fo	ast	to	blk	stl	pts	avg
2015-16	16-1	225/14.1	15-47	.319	6-27	.222	9-14	.643	13	15	28	1.8	13	0	8	7	0	3	45	2.8
2016-17	2-0	9/4.5	1-3	.333	1-1	1.000	0-0	.000	1	1	2	1.0	1	0	0	0	0	0	3	1.5
TOTAL	18-1	234/13.0	16-50	.320	7-28	.250	9-14	.643	14	16	30	1.7	14	0	8	7	0	3	48	2.7

TRICK CHAMBERS

HEAD COACH

MBERS



SIXTH SEASON PHILADELPHIA '94

Career Record: 125-129 **PSU Record:** 83-101

▶ Hometown: Newtown Square, Pa.

► Family: Wife: Courtney Children: Grace, Caitlin, Ryan and Patrick Jr.

► Coaching Experience:

2011-pres.	Penn State (HC)
2009-11	Boston Univ. (HC)
2008-09	Villanova (Assoc. HC)
2005-08	Villanova (Asst.)
2004-05	Villanova (Dir. of Ops)

▶ Playing Experience:

1990-94 Philadelphia all-time assists leader

▶ Postseason Experience: NCAA (1), CBI (2)

MILESTONE VICTORIES

1	Indiana (71-67)	11/20/2009
25	Cornell (66-61)	11/27/2010
43*	Hartford (70-55)	11/12/20011
50	Cornell (74-67)	12/21/2011
75	#23 Ohio State (71-70(o	t)) 1/29/2014
100	DePaul (68-62)	11/17/2015
125	#24 Minnesota (52-50)	1/14/2017
*first v	vin at Penn State	

Over the last five-plus seasons, PATRICK CHAMBERS has reinvigorated Penn State basketball. Since being named the 12th head coach in program history June 6, 2011, the Philly native quickly energized his players and staff, as well as the Penn State fan base with his passion, enthusiasm and his team's all-out style of play.

The 2015-16 freshman class - the first Top 30 recruiting class in PSU history - clearly illustrates the progress Chambers and his staff have made during their time in Happy Valley. The future continues to be bright as Penn State will welcome a four-member consensus Top 15 class (at the time of signing) to begin their Nittany Lion careers in 2016-17.

Chambers has sent players into the professional ranks in each of the last two years with Tim Frazier (2010-14) spending time with the New Orleans Pelicans, Portland Trail Blazers and Philadelphia 76ers, and with D.J. Newbill (2013-15) playing professionally in Europe in Turkey. The 2014-15 senior class produced a Euroleague player (Newbill), a Kansas City Chiefs practice player (Ross Travis), a Ford engineer (Alan Wisniewski) and a Penn State graduate student in accounting with eight-consecutive semesters of a 4.0 GPA (Kevin Montminy), proving all venues of success are available.

Penn State has had 16 or more wins in a season six times since 2000-01, including each of the last three seasons under the direction of Chambers. The Nittany Lions had not previously reached 16 wins in three-consecutive seasons since joining the Big Ten Conference. These wins include five over Top 25-ranked teams in his tenure with two coming last season alone vs. Indiana and lowa.

In both victory and defeat, however, the Philly native's teams are heralded for their work ethic, perseverance and relentless attitude.

During his time with the Nittany Lions, Chambers has guided five players to a combined seven All-Big Ten honors, including Tim Frazier's first-team nod in 2011 and most recently with Brandon Taylor's third-team selection in 2016. Frazier ended his career as the all-time leader in assists at Penn State - a record Chambers also holds to this date at his alma mater Philadelphia. When D.J. Newbill's PSU career ended, he was the fourth-ranked scorer in Nittany Lion history, after just three seasons, and Ross Travis has the third-most rebounds of any player to ever don the Blue and White.

To Penn State students, Chambers is known around campus for his infectious energy. He ordered up a pair of golf carts and began making spur-of-the-moment trips around the University Park campus distributing t-shirts. In his first few years, he visited amusement parks, pep rallies, student groups, and classes and threw out first pitches. Chambers even went as far as to go behind the counter to serve free Big Macs to students at State College's downtown McDonald's and donned a Penn State football jersey and helmet to fire up the famed "Nittanyville" student campout.

COACHING HISTORY

BOSTON	UNIVERSIT	Y				
					Season	
Year	Record	Pct.	Conf.	Pct.	Finish	Postseason
2009-10	21-14	60.0	11-5	68.84th		CBI Semifinals
2010-11	21-14	60.0	12-4	75.0	2nd	NCAA 2nd Round
TOTALS	42-28	60.0	23-9	71.9		
7	0 Games	3	2 Games			
PENN ST	ATE					
Year	Record	Pct.	Conf.	Pct.	Finish	Postseason
2011-12	12-20	37.5	4-14	22.2	t-11th	
2012-13	10-21	32.2	2-16	11.1	12th	
2013-14	16-18	47.0	6-12	33.3	t-10th	CBI Quarterfinals
2014-15	18-16	52.9	4-14	22.2	13th	
2015-16	16-16	50.0	7-11	38.9	10th	
2016-17	11-7	58.8	3-2	50.0		
TOTALS	83-101	45.1	26-72	26.5		
18	4 Games	9	8 Games			
TOTALS						
8th Year	125-129	49.2	49-81	37.7	1 title	1 NCAA, 2 CBI
25	4 Games	13	0 Games			

RECORDS VS. OPPONENTS

NLU NLU	UNDS VS. ULI UNLI	110
Akron 1-1	Illinois 2-4	Northeastern1-1
Albany4-1	Indiana3-8	Northwestern3-6
Army 1-0	lona0-1	Ohio State 2-6
Binghampton4-0	lowa3-6	Oregon State 1-0
Boston College 2-1	Kansas0-1	Penn2-0
Bucknell 4-2	Kansas State0-1	Pittsburgh0-2
Canisius2-0	Kent State 1-0	Princeton0-1
Charlotte 0-1	Kentucky 0-2	Providence 1-0
Cincinnati0-1	Lafayette 0-1	Purdue 2-7
Colgate1-0	La Salle1-2	Quinnipiac0-1
Colorado0-1	LIU1-0	Radford 1-1
Connecticut 0-1	LaMonroe 1-0	Rutgers 3-1
Cornell3-0	Longwood 1-0	Saint Francis 1-0
Dartmouth 1-0	Maine2-2	St. John's 2-0
Dayton0-1	Marist 2-0	Saint Joseph's1-1
Delaware 1-0	Marshall 2-0	Siena 0-1
Delaware State 1-0	Maryland0-3	USC 1-0
DePaul 1-0	Massachusetts0-1	South Florida1-0
Drexel2-0	Michigan 1-9	Stony Brook 4-2
Duke0-1	Michigan State 1-7	UMBC3-1
Duquesne4-2	Minnesota3-5	VCU 0-1
Eastern Michigan 1-0	Mississippi0-2	Vermont 2-3
Fordham 1-0	Monmouth 1-0	Villanova0-1
George Mason 0-1	Morehead State 1-0	VMI 1-0
Geo. Washington 3-2	Morgan State 2-0	Virginia Tech1-0
Georgia Tech 1-1	Mount St. Mary's 3-0	Wagner 1-0
Grand Canyon1-0	Nebraska 5-5	Wisconsin0-9
Hampton1-1	Nevada1-0	Wright State 1-0
Hartford 6-1	New Hampshire 5-1	Youngstown State 1-0
Harvard0-2	N.C. State 0-1	

DYK PATRICK CHAMBERS

- Has three of his former student-athletes on staff: Dwayne Anderson (asst. coach), Ross Condon (asst. coach) and Nick Collela (on-campus recruting coord.).
- Has been on coaching staffs that have made six NCAA Tournament appearances (17 games) in his 10 seasons in collegiate coaching.
- Is the youngest of 12 children
- · Has 3 of 11 siblings who graduated from Penn State.
- Spent 10 years as a highly-successful salesman and part owner of his family's printing business in Philadelphia.
- · Was in collegiate coaching just five years before earning his first head coaching position at Boston University.

- Played in college for 2011 Naismith Hall of Fame inductee Herb Magee, also known as "The Shot Doctor."
- · Helped lead Villanova to five straight NCAA Tournament appearances and the 2009 Final Four.
- · Was instrumental in recruiting the No. 3 ranked recruiting class in the nation according to ESPN.com to Villanova in 2009.
- Has an older brother, Tim, who was the 1984 Ivy League Player of the Year in football and led Penn to three-straight lvy League titles. He is now a writer, producer and director and released the film "Mighy Macs" about the Immaculata women's 1972 NCAA championship team.
- Has an older brother, Paul, who was a three-year starter at point guard for the Penn Quakers.

	V	/INS OVER T	OP 25 TEAMS
RK.	TEAM	SCORE	DATE
4	Michigan	84-78	2/27/2013
6	lowa	79-75	2/17/2016
22	Indiana	68-63	2/6/2016
22	Ohio State	65-63	2/27/2014
22	Illinois	54-52	1/19/2012
23	@Ohio State	71-70 (OT)	1/29/2014
24	Minnesota	52-50	1/14/2017

▶ EXH: PENN STATE 91, LOCK HAVEN 65 NOV. 4, 2016 | BRYCE JORDAN CENTER

Loc	:k Haven 65 • 0-0												
		Total	3-Ptr		Reb	ound	s .						
s s	Player	FG-FG	FG-FGA	FT-FTA	Off	Def T	ot P	= TP	A	TO	Blk	Stl	Min
21	JACKSON, Brahieme f	2-9	0-0	4-5	1	3		38	1	2	0	1	31
23	HUNT, Ra'eese f	3-11	0-2	0-0	0	3		1 6	0	1	0	1	23
03	RENNINGER, Cole g	2-7	0-0	0-0	1	1		1 4	1	0	0	1	25
13	BARNES, Jihad g	1-2	0-1	1-2	1	4		1 3	0	3		0	22
22	HINTON, Amir g	10-20	3-7	9-10	1	3		1 32	4	2		0	37
01	CAMPBELL, Khaleeq	0-1	0-1	0-0	0	1	1 1) ()	2	5	0	0	12
02	OXNER, Keinan	0-1	0-0	0-0	0	0		L 0	0	0	0	0	4
04	SLADE, Craig	3-4	0-0	3-4	0	5		2 9	0	1	1	0	19
10	SAINTILIUS, Alsmith	0-3	0-2	0-0	0	1) 0	0	0	0	0	3
11	MCQUEEN, Jakwon	0-0	0-0	0-0	0	0	0 1) ()	0	0	0	0	3
12	JACKSON, Fateem	1-1	0-0	1-2	1	0	1	1 3	0	0	0	1	3
20	BRAKE, Tarojae	0-2	0-0	0-0	0	1		0 0	1	3	0	0	15
32	BROWN, Scott	0-2	0-0	0-0	0	1		L 0	0	0	0	0	3
	Team				2	3	5						
	Totals	22-63	3-13	18-23	7	26	33 24	1 65	9	17	1	4	200
3FG	% 1st Half: 3-8 37.5% 2nd	I half:	1-34 32.4 0-5 0.0	0% Gar	ne: 2 ne: 3	3-13	34.99 23.19	6					Deadba leboun 3.2
	% 1st Half: 3-4 75.0% 2nd	i half: 1	5-19 78.9	9% Gar	ne: 1	8-23	78.39	6					3,2
Pel	nn State 91 • 0-0												
		Total	3-Ptr			bound							
55	Player	FG-FG	FG-FGA	FT-FTA	Off	Def T	ot P	= TP	A	TO	Blk	Stl	Min
11	Stevens, Lamar f	5-12	0-0	4-7	5			L 14	0	0	0	0	22
44	Moore, Julian f	2-4	0-0	2-2	3	2	5	L 6	2	1	2	0	19
10	Carr, Tony g	5-11	0-2	5-7	0	3) 15	2	0		2	30
23	Reaves, Josh g	7-9	0-1	1-2	0	3		2 15	1	3		3	21
33	Garner, Shep g	4-10	3-8	2-2	0	5		1 13	3	2	0	0	25
01	Zemgulis, Davis	1-4	0-3	0-0	1	1		52	1	0	1	3	15
04	Bostick, Nazeer	2-5	0-1	3-5	1	3		37	1	5	0	0	9
05	Samuel, Terrence	1-6	0-1	1-1	2	2		3 3	2	0	1	2	23
20	Zhao, Alex	0-0	0-0	0-0	0	1	1 1) ()	0	0	0	0	2
21	Washington, Isaiah	0-2	0-2	1-2	0	0	0	L 1	0	0	0	1	12
22	Hazle, Grant	0-0	0-0	0-0	0	0) 0	1	0	0	0	2
24	Watkins, Mike	7-11	0-0	1-2	4	5		2 15	2	0	0	1	20
	Team				1	4	5						
	Totals	34-74	3-18	20-30	17	36 !	53 1	9 91	15	11	6	12	200
EG	% 1st Half: 15-38 39.5% 20	I half: 1	9-36 52.8	8% Gar	ne: 3	4.74	45.99						Deadh
			3-9 33.3		ne:		16.79						lebour
			3-17 76.5			0-30							5
Uffic	ials: Donnie Eppley, Scott Siville, nical fouls: Lock Haven-None, Pe	Brandor	Cruz										
	nical fouls: Lock naven-ivone. Pe ndance: 4388	in state	-IEAM.										
	re by periods 1st		fotal			Points			ff O (2nd	E Te Br	ast	Bench
	Haven 28	37	65			LHU		6 1	0	6		eak 4	12
Pen	n State 37	54	91			PSU	5		1	20		19	28
	FG - LHU 2nd-00:06, PSU 2nd-00:36							Score t					
.arge	est lead - LHU by 2 1st-16:11, PSU b led for 01:09, PSU led for 37:06, Gar	/ 28 2nd-	00:36.					Lead cl	hange	ed - 2	times	÷.	
.nd	ieu iui 01.09. PSO led for 37:06. Gar	e wast	eu ior 01:43	.									

UNIVERSITY PARK, Pa. - Penn State downed Lock Haven, 91-65, in preseason exhibtion action last Friday in the Bryce Jordan Center. Five players finished in double figures, including three freshmen, and all 10 scholarship players to see action scored at least one point.

Redshirt freshman forward Mike Watkins (Philadelphia, Pa.), freshman guard Tony Carr (Philadelphia, Pa.) and sophomore guard Josh Reaves (Fairfax, Va.) each finished with 15 points, with Watkins adding nine rebounds. Freshman forward Lamar Stevens (Jenkintown, Pa.) had a double-double with 14 points and a game-high 12 rebounds.

Shep Garner scored 11 of his 13 points in the second half, finishing with a trio of 3-pointers after the Nittany Lions went 0-9 from behind the arc in the first half.

Penn State shot 45.9 percent from the field, and sunk 66.7 percent of their attempts from the free throw line. Penn State capitalized on 17 turnovers, turning them into a collective 21 points and outscored Lock Haven 58-26 in the paint. Penn State also dominated the Eagles in fast break points, 19-4.

Entering halftime with an 11-point lead, the Nittany Lions outscored the Lock Haven Bald Eagles 54-37 in the second half. This pushed their lead to 26 points and captured the win in a 91-65 display by the final buzzer.

RECAPS / BOX SCORES

▶ GAME 1: ALBANY 87, PENN STATE 81 NOV. 11, 2016 | BRYCE JORDAN CENTER

	oany 87 • 1-0														
			Total	3-Ptr			oour								
	Player		FG-FGA	FG-FGA	FT-FTA	Off	Def	Tot	PF	TP	Α	то	Blk	Stl	Mi
10	ROWLEY, Mike	f	2-5	0-0	0-0	0	4	4	5	4	2	1	0	0	1
43	STIRE, Greig	f	2-4	0-0	0-0	2	3	5	3	4	0	0	1	1	2
03			8-14	1-3	5-6	3	7	10	0	22	5	5	0	2	3
11	GRAYSON, Marqueese	9	2-3	2-2	2-2	0	3	3	4	8	2	0	0	0	2
13	NICHOLS, David		7-15	0-1	5-6	1	3	4	3	19	4	6	0	0	3
02	ANDREWS, Jamir	1	0-3	0-2	0-0	0	0	0	0	0	1	0	0	0	
23	LANDS, Jaraan		1-4	0-0	2-4	2	5	7	1	4	1	2	0	0	2
24	ENNEMA, Dallas		6-8	4-6	4-5	0	4	4	3	20	1	0	1	1	2
30	CHARLES, Travis		2-5	0-0	2-2	2	1	3	3	6	0	0	1	0	1
	Team					2	1	3				1			
	Totals		30-61	7-14	20-25	12	31	43	22	87	16	15	3	4	20
3FC F1	5 % 1st Half: 5-9 55.6% 2 F % 1st Half: 6-8 75.0% 2	nd	half: 15 half: 2 half: 14	-5 40.0	% Gan	ne: 3 ne: ne: 2	7-14	50	.0%						Dead lebou 3,1
Pe	nn State 81 • 0-1			3-Ptr											
			Total		FT-FTA		Dour		PF				Blk		
	Player									TP					Mi
\$\$															
11	Stevens, Lamar	f	2-2	0-0	6-7	0	4	4	3	10	0	1	1	1	2
11 24	Stevens, Lamar Watkins, Mike		2-2 5-7	0-0 0-0	6-7 0-1	02	4 5	4	3 3	10 10	0	1	1	1	2
11 24 05	Stevens, Lamar Watkins, Mike Samuel, Terrence	f f q	2-2 5-7 2-5	0-0 0-0 0-1	6-7 0-1 0-0	021	4 5 2	4 7 3	3 3 3	10 10 4	000000000000000000000000000000000000000	1 4 0	1 5 0	1 2 2	2
11 24 05 10	Stevens, Lamar Watkins, Mike Samuel, Terrence Carr, Tony	f f g	2-2 5-7 2-5 5-15	0-0 0-0 0-1 2-6	6-7 0-1 0-0 2-2	0 2 1 0	4 5 2 1	4 7 3	3 3 3 0	10 10 4 14	0 0 0 4	1 4 0 2	1 5 0	1 2 2 1	2 2 2 3
11 24 05 10 33	Stevens, Lamar Watkins, Mike Samuel, Terrence Carr, Tony Garner, Shep	f f q	2-2 5-7 2-5 5-15 8-19	0-0 0-0 0-1 2-6 3-8	6-7 0-1 0-0 2-2 6-6	0 2 1 0 0	4 5 2 1 3	4 7 3	3 3 3 0 4	10 10 4 14 25	0 0 0 4 4	1 4 0 2 1	1 5 0 0	1 2 2 1	2
11 24 05 10 33 00	Stevens, Lamar Watkins, Mike Samuel, Terrence Carr, Tony Garner, Shep Banks, Payton	f f g	2-2 5-7 2-5 5-15 8-19 5-11	0-0 0-0 0-1 2-6 3-8 4-8	6-7 0-1 0-0 2-2 6-6 0-0	0 2 1 0 0 0	4 5 2 1 3 3	4 7 3 1 3	3 3 0 4 3	10 10 4 14 25 14	0 0 4 4 1	1 4 0 2 1 2	1 5 0 0 0 0	1 2 1 0	2 2 3 3 2
11 24 05 10 33 00 01	Stevens, Lamar Watkins, Mike Samuel, Terrence Carr, Tony Garner, Shep Banks, Payton Zemgulis, Davis	f f g	2-2 5-7 2-5 5-15 8-19 5-11 0-2	0-0 0-0 0-1 2-6 3-8 4-8 0-2	6-7 0-1 0-0 2-2 6-6 0-0 1-2	0 2 1 0 0 0 0	4 5 2 1 3 3 1	4 7 3 1 3 3 1	3 3 0 4 3	10 10 4 14 25 14 1	0 0 4 4 1	1 4 0 2 1 2 0	1 5 0 0 0 0	1 2 1 0 0	2 2 3 3 2 1
11 24 05 10 33 00 01 21	Stevens, Lamar Watkins, Mike Samuel, Terrence Carr, Tony Garner, Shep Banks, Payton Zemgulis, Davis Washington, Isaiah	f f g	2-2 5-7 2-5 5-15 8-19 5-11 0-2 0-0	0-0 0-0 0-1 2-6 3-8 4-8 0-2 0-0	6-7 0-1 0-0 2-2 6-6 0-0 1-2 0-0	0 2 1 0 0 0 0 0	4 5 2 1 3 3 1 0	4 7 3 1 3 1 3 1 0	3 3 0 4 3 1 4	10 10 4 14 25 14 1 0	0 0 4 4 1 0 0	1 4 0 2 1 2 0 1	1 5 0 0 0 0 1	1 2 1 0 0 0	2 2 3 3 2 1
11 24 05 10 33 00 01 21	Stevens, Lamar Watkins, Mike Samuel, Terrence Carr, Tony Garner, Shep Banks, Payton Zemgulis, Davis Washington, Isaiah Moore, Julian	f f g	2-2 5-7 2-5 5-15 8-19 5-11 0-2	0-0 0-0 0-1 2-6 3-8 4-8 0-2	6-7 0-1 0-0 2-2 6-6 0-0 1-2	0 2 1 0 0 0 0 0 0 0	4 5 2 1 3 3 1 0 0	4 7 3 1 3 1 0 0	3 3 0 4 3	10 10 4 14 25 14 1	0 0 4 4 1	1 4 0 2 1 2 0	1 5 0 0 0 0	1 2 1 0 0	2 2 3 3 2 1
11 24 05 10 33 00 01 21	Stevens, Lamar Watkins, Mike Samuel, Terrence Carr, Tony Garner, Shep Banks, Payton Zemgulis, Davis Washington, Isaiah Moore, Julian Team	f f g	2-2 5-7 2-5 5-15 8-19 5-11 0-2 0-0 0-2	0-0 0-1 2-6 3-8 4-8 0-2 0-0 0-0	6-7 0-1 0-0 2-2 6-6 0-0 1-2 0-0 3-4	0 2 1 0 0 0 0 0 0 0 3	4 5 2 1 3 1 0 0 0	4 7 3 1 3 1 0 0 4	3 3 0 4 3 1 4 2	10 10 4 14 25 14 1 0 3	0 0 4 4 1 0 0 0	1 4 0 2 1 2 0 1 1	1 5 0 0 0 1 0 1	1 2 1 0 0 0 1	2 2 3 3 2 1 1
11 24 05 10 33 00 01 21 44	Stevens, Lamar Watkins, Mike Samuel, Terrence Carr, Tony Garner, Shep Banks, Payton Zemgulis, Davis Washington, Isaiah Moore, Julian Team Totals	f f g q	2-2 5-7 2-5 5-15 8-19 5-11 0-2 0-0 0-2 27-63	0-0 0-1 2-6 3-8 4-8 0-2 0-0 0-0 9-25	6-7 0-1 0-0 2-2 6-6 0-0 1-2 0-0 3-4 18-22	0 2 1 0 0 0 0 0 0 3 6	4 5 1 3 1 0 0 1 20	4 7 3 1 3 1 0 0 4 26	3 3 0 4 3 1 4 2 23	10 10 4 14 25 14 1 0	0 0 4 4 1 0 0	1 4 0 2 1 2 0 1	1 5 0 0 0 0 1	1 2 1 0 0 0	2 2 3 3 2 1
11 24 05 10 33 00 01 21 44	Stevens, Lamar Watkins, Mike Samuel, Terrence Carr, Tony Garner, Shep Banks, Payton Zemgulis, Davis Washington, Isaiah Moore, Julian Tealm Totals % Lst Hai: 9-27 33.3% 2	f g g a	2-2 5-7 2-5 5-15 8-19 5-11 0-2 0-0 0-2 27-63 half: 18	0-0 0-1 2-6 3-8 4-8 0-2 0-0 0-0 9-25 -36 50.0	6-7 0-1 0-0 2-2 6-6 0-0 1-2 0-0 3-4 18-22	0 2 1 0 0 0 0 0 0 3 6	4 5 2 1 3 1 0 0 1 20 27-6	4 7 3 1 3 1 3 1 0 0 4 26 42	3 3 0 4 3 1 4 2 23 .9%	10 10 4 14 25 14 1 0 3	0 0 4 4 1 0 0 0	1 4 0 2 1 2 0 1 1	1 5 0 0 0 1 0 1	1 2 1 0 0 1 0 7	2 2 3 2 1 1 20 20
11 24 05 10 33 00 01 21 44 FG 3FG	Stevens, Lamar Watkins, Mike Samuel, Terrence Carr, Tony Banks, Payton Zemgulis, Davis Washington, Isaiah Moore, Julian <u>Team</u> Totals % 1st Hait: 9-27 33.3% 2 % 1st Hait: 9-27 86.6% 2	f g g q	2-2 5-7 2-5 5-15 8-19 5-11 0-2 0-0 0-2 27-63	0-0 0-1 2-6 3-8 4-8 0-2 0-0 0-0 9-25 -36 50.0 18 38.9	6-7 0-1 0-0 2-2 6-6 0-0 1-2 0-0 3-4 18-22 % Gar	0 2 1 0 0 0 0 0 0 3 6	4 5 2 1 3 1 0 0 1 20 27-63 9-25	4 7 3 1 3 1 0 0 4 26 3 42 36	3 3 0 4 3 1 4 2 23 .9%	10 10 4 14 25 14 1 0 3	0 0 4 4 1 0 0 0	1 4 0 2 1 2 0 1 1	1 5 0 0 0 1 0 1	1 2 1 0 0 1 0 7	2 2 3 3 2 1 1 20 20 20 20
11 24 05 10 33 00 01 21 44 FG 3FG FT	Stevens, Lamar Watkins, Mike Samuel, Terrence Carr, Tony Garner, Shep Banks, Payton Zemgulis, Davis Washington, Isalah Moore, Julian Team Totals % ist Hair: 9-27 33.3% 2 % ist Hair: 9-27 24.6% 2 % ist Hair: 9-7 71.4% 2	f g g q	2-2 5-7 2-5 5-15 8-19 5-11 0-2 0-0 0-2 0-2 0-2 0-2 0-2 27-63 half: 18 half: 7- half: 13	0-0 0-1 2-6 3-8 4-8 0-2 0-0 0-0 9-25 -36 50.0 18 38.9 -15 86.7	6-7 0-1 0-0 2-2 6-6 0-0 1-2 0-0 3-4 18-22 % Gar	0 2 1 0 0 0 0 0 0 0 3 6 ne: 2	4 5 2 1 3 1 0 0 1 20 27-63 9-25	4 7 3 1 3 1 0 0 4 26 3 42 36	3 3 0 4 3 1 4 2 23 .9%	10 10 4 14 25 14 1 0 3	0 0 4 4 1 0 0 0	1 4 0 2 1 2 0 1 1	1 5 0 0 0 1 0 1	1 2 1 0 0 1 0 7	2 2 3 3 2 1 1 20 Dead
11 24 05 10 33 00 01 21 44 FC 3FC FT	Stevens, Lamar Watkins, Mike Samuel, Terrence Carr, Tony Garner, Shep Banks, Payton Zengulis, Davis Washington, Isaiah Moore, Julian Team Totals % ist Hair: 9-27 33.3% 2 % ist Hair: 9-27 28.6% 2 % ist Hair: 5-7 21.4% 2 38: Gens Eteratore, Lewis Gar	f g g q ind	2-2 5-7 2-5 5-15 8-19 5-11 0-2 0-0 0-2 27-63 half: 18 half: 13 on, Terry	0-0 0-1 2-6 3-8 4-8 0-2 0-0 0-0 0-0 0-0 9-25 -36 50.0 18 38.9 -15 86.7 Oqlesby	6-7 0-1 0-0 2-2 6-6 0-0 1-2 0-0 3-4 18-22 % Gar	0 2 1 0 0 0 0 0 0 0 3 6 ne: 2	4 5 2 1 3 1 0 0 1 20 27-63 9-25	4 7 3 1 3 1 0 0 4 26 3 42 36	3 3 0 4 3 1 4 2 23 .9%	10 10 4 14 25 14 1 0 3	0 0 4 4 1 0 0 0	1 4 0 2 1 2 0 1 1	1 5 0 0 0 1 0 1	1 2 1 0 0 1 0 7	2 2 3 3 2 1 1 20 Dead
11 24 05 10 33 00 01 21 44 FC 3FC FT Offic Tech	Stevens, Lamar Watkins, Mike Samuel, Terrence Carr, Tony Garner, Shep Banks, Payton Zemgulis, Davis Washington, Isalah Moore, Julian Team Totals % ist Hair: 9-27 33.3% 2 % ist Hair: 9-27 24.6% 2 % ist Hair: 9-7 71.4% 2	f g g q ind	2-2 5-7 2-5 5-15 8-19 5-11 0-2 0-0 0-2 27-63 half: 18 half: 13 on, Terry	0-0 0-1 2-6 3-8 4-8 0-2 0-0 0-0 0-0 0-0 9-25 -36 50.0 18 38.9 -15 86.7 Oqlesby	6-7 0-1 0-0 2-2 6-6 0-0 1-2 0-0 3-4 18-22 % Gar	0 2 1 0 0 0 0 0 0 0 3 6 ne: 2	4 5 2 1 3 1 0 0 1 20 27-63 9-25	4 7 3 1 3 1 0 0 4 26 3 42 36	3 3 0 4 3 1 4 2 23 .9%	10 10 4 14 25 14 1 0 3	0 0 4 4 1 0 0 0	1 4 0 2 1 2 0 1 1	1 5 0 0 0 1 0 1	1 2 1 0 0 1 0 7	2 2 3 3 2 1 1 20 Dead
111 24 05 10 33 00 01 21 44 FC 3FC FT Offic Tech Atte	Stevens, Lamar Watkins, Mike Samuel, Terrence Carr, Tony Banks, Nepalas Banks, Nepalas Banks, Nepalas Banks, Nepalas Washington, Isaiah Moore, Julian Team Yashington, Saiah Matti S-7, 71, 4%, 2 % Ist Haft, 5-7,	f g g q nd nd st	2-2 5-7 2-5 5-15 8-19 5-11 0-2 0-0 0-2 27-63 half: 18 half: 7- half: 13 on, Terry ate-None	0-0 0-1 2-6 3-8 4-8 0-2 0-0 0-0 0-0 0-0 9-25 -36 50.0 18 38.9 -15 86.7 Oqlesby	6-7 0-1 0-0 2-2 6-6 0-0 1-2 0-0 3-4 18-22 % Gar	0 2 1 0 0 0 0 0 0 0 3 6 ne: 2	4 5 2 1 3 1 0 0 1 20 27-63 9-25	4 7 3 1 3 1 0 0 4 26 3 42 36	3 3 0 4 3 1 4 2 23 .9%	10 10 4 14 25 14 1 0 3	0 0 4 4 1 0 0 0	1 4 0 2 1 2 0 1 1	1 5 0 0 0 1 0 1	1 2 1 0 0 1 0 7	2 2 3 3 2 1 1 1 20 20 Deadt
111 24 05 10 33 00 01 21 44 FC 3FC FT Offic Tech Atte	Stevens, Lamar Watkins, Mike Samuel, Terrence Garr, Tony Banks, Payton Banks, Payton Banks, Payton Team Moore, Julian Team Valat Intel, 5-7 Val	f g g q ind ind st	2-2 5-7 2-5 5-15 8-19 5-11 0-2 0-0 0-2 0-0 0-2 27-63 half: 18 half: 7- half: 13 oon, Terry ate-None	0-0 0-1 2-6 3-8 4-8 0-2 0-0 0-0 9-25 -36 50.0 18 38.9 -15 86.7 Oglesby	6-7 0-1 0-0 2-2 6-6 0-0 1-2 0-0 3-4 18-22 % Gar	0 2 1 0 0 0 0 0 0 0 3 6 ne: 2	4 5 2 1 3 1 0 0 1 20 27-63 9-25	4 7 3 1 3 1 0 0 4 26 3 42 36	3 3 0 4 3 1 4 2 23 .9%	10 10 4 14 25 14 1 0 3	0 0 4 4 1 0 0 0	1 4 0 2 1 2 0 1 1	1 5 0 0 0 1 0 1	1 2 1 0 0 1 0 7	2: 2: 2: 3: 3:

UNIVERSITY PARK, Pa. - Joe Cremo scored 22 points, Dallas Ennema had 20 points and David Nichols added 19 to lead Albany over Penn State 87-81 in the Hall of Fame Tip-Off tournament on Friday night.

Shep Garner made three free throws with 17 seconds left to pull Penn State to 82-79 but Cremo, Ennema and Marqueese Grayson combined to hit five free throws to ice the season opener for both teams.

The Great Danes dominated the first half, leading 41-25 at halftime. They fended off Penn State's late rally by controlling the glass and playing opportunistic offense.

Albany pulled down 43 rebounds to Penn State's 26 and scored 20 points off of fast breaks.

Garner scored 17 of Penn State's final 19 points and finished with 20.

POSTGAME NOTES

- · Penn State lost its season opener for the first time in the last 12 seasons, and its first under head coach Patrick Chambers who is now 5-1 in season lid-lifters. The Nittany Lions move to 89-31 all-time in season openers and 79-11 in home season openers
- Three players with freshman eligibility started Friday night vs. Albany: Tony Carr, Lamar Stevens and Mike Watkins. It is the first time in program history three rookies have started in the season opener, and the first time at least three freshmen have started in any game since the final three games of the 2007-08 season.
- This is the third straight season opener featuring at least one true freshman in the starting lineup with Josh Reaves starting last season and Shep Garner in 2014-15.
- · Four players made their Penn State debut: freshmen Tony Carr, Lamar Stevens and Mike Watkins, along with junior transfer Terrence Samuel.
- Penn State cut the deficit down to 3 (79-82) with 0:17 left in the game but Albany went 5-6 in free throws in those final 17 seconds to close the game out.
- The Lions were outscored 25-41 in the first half, but posted an impressive 56 points in the second half and outscored Albany by 10 in an attempt to comeback. It was the first time Penn State scored at least 50 points in a half since scoring 55 on Dec. 22, 2013 vs Mount St. Mary's.
- · Five Nittany Lions finished with double-digit points for the first time since Nov. 24, 2015 vs Radford (5).

▶ GAME 2: PENN STATE 82, DUQUESNE 74 NOV. 13, 2016 | BRYCE JORDAN CENTER

Du	quesne 74 • 1-1														
			Total	3-Ptr			oun								
==	Player		FG-FGA	FG-FGA	FT-FTA	Off	Def	Tot	PF	TP	A	то	Blk	Stl	Min
45	MIKE, Isiaha	f	3-4	2-2	0-0	1	4	5	2	8	0	0	1	0	26
00	LEWIS, Darius	с	5-6	0-0	2-2	3	1	4	4	12	1	1	0	0	24
01	LEWIS II, Mike	q	6-13	3-8	4-5	0	2	2	4	19	2	3		1	35
03	SMITH, Tarin	9	3-15	0-3	2-2	1	5	6	0	8	4	3		1	33
05	BLACKMAN, Emile	g	0-5	0-1	0-0	0	1	1	3	0	2	2	0	1	16
02	JAMES, Eric		2-5	1-2	0-0	2	2	4	1	5	0	3	0	1	13
04	CASTRO, Rene		1-2	0-1	0-0	1	1	2	2	2	0	3	0	0	10
20	SANDERS, Nakye		2-4	0-0	2-5	1	3	4	3	6	0	0	0	1	16
25	LITTLESON, Spencer		2-6	2-5	2-3	1	1	2	2	8	1	1	0	1	21
55	ROBINSON, Jordan		2-3	0-0	2-2	1	1	2	1	6	0	0	0	0	6
	Team					3	2	5				2			
	Totals		26-63	8-22	14-19	14	23	37	22	74	10	18	1	6	200
EG	% 1st Half: 11-28 39.3%	. 20	I half- 1	5-35 42.9	0% Gar	ne: 2	6.67	41	306						Deadball
	% 1st Half: 3-11 27.39			5-11 45.5		ne: 1			.4%						tebound:
FT	% 1st Half: 4-7 57.19	5 2ni	1 half: 1	0-12 83.3	3% Gar	ne: 1	4-19	73	.7%						4,1
_	nn State 82 • 1-1														
Pe	nn State 82 • 1-1														
			Total	3-Ptr	i i		oun								
22	Player			FG-FGA						TP			Blk		
11	Stevens, Lamar	f	6-12	0-1	12-13	1	5	6	3	24	5	2	2	1	30
24	Watkins, Mike	f	6-7	0-0	3-4	1	5	6	4	15	0	3		1	27
00	Banks, Payton	g	3-10	3-9	0-0	1	3	4	2	9	1	1		0	33
10	Carr, Tony	g	7-12	2-3	4-4	1	6	7	3	20	4	2		0	
33	Garner, Shep	9	2-7	2-5	0-0	0	2	2	3	6	5	3		0	33
01	Zemgulis, Davis		1-2	0-1	0-0	0	1	1	1	2	0	0		1	
05	Samuel, Terrence		2-6	0-1	0-0	2	1	3	0	4	4	1		3	20
21	Washington, Isaiah		0-1	0-1	0-0	0	0	0	0	0	1	0	0	0	
44	Moore, Julian		1-1	0-0	0-2	0	1	1	4	2	0	1	0	0	7
_	Team					2	0	2							
	Totals		28-58	7-21	19-23	8	24	32	20	82	20	13	10	6	200
EG	% 1st Half: 13-31 41.99	5 2ni	1 balf: 1	5-27 55 6	5% Gar	ne: 7	8-58	48	396						Deadball
	% 1st Half: 1-12 8.39			6-9 66.7		ne:			.3%					F	tebound
FI	% 1st Half: 6-7 85.7%	5 2ni	d half: 1	3-16 81.3	3% Gar	ne: 1	9-23	82	.6%						2
Offic	ials: Terry Wymer, Mike Ea	des. E	dwin You	ina											
	inical fouls: Duquesne-None														
Atte	ndance: 5856														
6.00	re hu nesiede	1	2	letel											
	re by periods			otal											
Duq	re by periods uesne n State	1st 29 33	45	otal 74 82											

UNIVERSITY PARK, Pa. - Lamar Stevens scored 24 points, Tony Carr added 20, Mike Watkins netted 15 and Penn State beat Duquesne 82-74 on Sunday.

Mike Lewis II led Duquesne (0-2) with 19 points and Darius Lewis scored 12 for the Dukes who have lost 12 of their last 14 dating to Feb. 6.

An unremarkable first half that ended with Penn State up 33-29 gave way to a back-and-forth second. The teams swapped the lead six times before Penn State (1-1) went ahead for good on a Julian Moore slam dunk that made it 54-53 with 10:57 left.

The Nittany Lions made 48 percent of their field goals, hit 6 of 7 from long range in the second half and closed out the game with a 28-21 run. Carr led the team with seven rebounds.

- Penn State started Payton Banks, Tony Carr, Shep Garner, Lamar Stevens and Mike Watkins against Duquesne on Sunday evening. It was the first time in the 2016-17 season the Nittany Lions used said lineup.
- The freshmen trio Tony Carr, Lamar Stevens and Mike Watkins accounted for the majority of Penn State's scoring, ultimately responsible for 58 of Penn State's 82 total points. The freshman class was responsible for 72% of the team's total offensive output.
- Penn State saw two players in Lamar Stevens (24) and Tony Carr (20) score 20 or more points in a game for the first time since March 6 of last year, when Shep Garner (22) and Brandon Taylor (21) did so against Illinois.
- With Stevens' and Carr's 20-plus points, it marked the first time since March 15, 1989 that two Penn State freshmen posted 20 or more points in the same game, when Freddie Barnes (24) and Monroe Brown (32) pulled off the feat against Murray State in the opening round of the NIT.
- The three freshman also posted impressive numbers on the boards, with Carr grabbing a team-high seven boards and Stevens and Watkins tallying six apiece. The 18 total made up 59% of PSU's rebounding efforts.
- The Nittany Lions' passing game exceeded that of Duquesne's, as PSU had 20 assists to the Dukes' 10.
- Penn State took control shooting in the second half, firing at a 55.6% clip from the field while going 66.7% from the threepoint line. Junior Payton Banks led the team behind the arc with three 3-pointers.
- The Nittany Lions forced Duguesne to commit 18 turnovers, including 13 in the first half of action.

► GAME 3: PENN STATE 85, GRAND CANYON 76

NOV. 15, 2016 | BRYCE JORDAN CENTER Grand Canyon 76 • 0-2 Player Clark, Darion Braun, Joshua Frayer, Oscar Carr, Shaq Martin, Gerard Aidoo, Fiifi Smith, Kerwin Vernon, Keonta Team 23 02 04 5-9 6-15 5-15 4-12 0-0 5-10 0-6 2-3 0-3 0-1 0-0 0-0 3 12 2 25 3 13 3 10 2 0 0 1 30 40 31 36 27 4 2-2 8-10 3-3 0-0 11 1 4 3 3 1 3 2 14 2 7 5 3 0 3 7 2 0 5 1 2 0 0 1 0 0 1 0 1 0 0 0 0 4-12 0-3 0-1 2-4 4-8 0-0 0-0 1-2 0-0 3-4 2 3 1 2 0 0 2 1 3 4 1 2 1 0 8 24 21 24 0 4 3 11 0 0 1 2 Team 26-67 7-23 17-21 18 26 3 44 16 76 12 16 4 200 FG % 1st Half: 14-31 45.2% 2nd half: 12-36 33.3% Game: 26-67 38.8% 3FG % 1st Half: 4-11 36.4% 2nd half: 3-12 25.0% Game: 7-23 30.4% FT % 1st Half: 9-10 90.0% 2nd half: 8-11 72.7% Game: 17-21 81.0% Penn State 85 • 2-1 Player Stevens, Lamai Watkins, Mike Banks, Payton Carr, Tony Garner, Shep Bostick, Nazeer Samuel, Terren Moore, Julian Team Off Def Tot 3 2 5 4 2 6 0 4 4 0 3 3 0 5 5 0 2 2 0 1 1 4 5 9 2 1 2 G-FGA 7-16 4-9 5-7 3-9 5-13 3-5 2-5 3-5 Min 25 22 18 36 36 17 26 20 0-2 0-0 3-5 2-3 3-8 0-1 0-0 0-0 4 3 4 2 0 3 3 1 19 9 15 10 14 7 5 6 5-5 1-2 2-2 1-2 1-1 1-2 0-0 1 0 1 3 1 2 2 1 2 0 1 6 2 1 3 2 0 1 0 0 7 2 0 1 2 2 Team Totals 2 1 3 32-69 8-19 13-16 13 25 38 20 85 20 11 9 200 FG % 1st Half: 18-38 47.4% 2nd half: 14-31 45.2% Game: 32-69 46.4% 3FG % 1st Half: 6-14 42.9% 2nd half: 2-5 40.0% Game: 8-19 42.1% FT % 1st Half: 6-8 7.50% 2nd half: 7-8 57.5% Game: 13-16 81.3% Deadball Officials: Lamont Simpson, Pat Driscoll, Rob Kueneman Technical fouls: Grand Canyon-None. Penn State-None. Attendance: 5678 Score by periods 1st 2nd Total 41 35 76 48 37 85

UNIVERSITY PARK, Pa. - Lamar Stevens scored 19 points, Payton Banks added 15 and Shep Garner chipped in 14 points to lead Penn State to an 85-76 victory over Grand Canyon in the Hall of Fame Tip-Off Tournament on Tuesday night.

Penn State used a 28-18 run to build a 48-41 halftime lead. That evaporated within the first 5 minutes of the second half. In that span, the Nittany Lions went 0-for-9 from the field as Grand Canyon jumped back in front.

The Nittany Lions (2-1) put together an impressive 13-7 run in which Banks and Stevens combined for all 13 points. Stevens tipped in a rebound with 6:06 left to put Penn State up 75-63 for its biggest lead of the game.

Joshua Braun made 5 of 10 3-pointers and led Grand Canyon (0-2) with 25 points. Oscar Frayer, Darion Clark, Keonta Vernon and Shaq Carr also finished in double figures for the Antelopes with 13, 12, 11 and 10 points, respectively.

► POSTGAME NOTES

- Penn State started Tony Carr, Shep Garner, Payton Banks, Lamar Stevens and Mike Watkins for the second-consecutive game Tuesday night. The lineup is 2-0 on the season.
- Penn State scored 85 points total, a season-high for the 2016-17 season.
- This is the third-consecutive game that the Nittany Lions scored 80+ points. The last time the Nittany Lions scored 80+ points in three-consecutive games was in the 2013-14 season (vs. Longwood, Monmouth and St. John's).
- The Nittany Lions scored 48 points in the first-half. This is the most first-half points since scoring 49 in the first half vs. Penn on Nov. 25, 2008.
- The Nittany Lions' passing game exceeded that of Grand Canyon's, as PSU had 20 assists to the Lopes' 12. This is the second-consecutive game to achieve 20+ assists.
- The last time Penn State secured 20 assists in back-to-back contests was in three-consecutive games in the 2006-07 season (vs. Maine, VMI and Northwestern).
- Payton Banks, Tony Carr, Lamar Stevens, and Shep Garner all scored in the double-digits. Stevens posted the team-high of 19 points.
- The Nittany Lions forced Duquesne to commit 16 turnovers, including 9 in the first half of action. They converted the miscues for 20 points.
- Penn State shot a season-high of 42.1 percent from the 3-point line, with Payton Banks and Shep Garner leading the team scoring 75 percent of the 3-pointers.

► GAME 4: NO. 1 DUKE 78, PENN STATE 68 NOV. 19, 2016 | MOHEGAN SUN ARENA

RECAPS / BOX SCORES

NOV. 19, 2010 | MOTEGAN 30

Pe	nn State 68 • 2-2														
			Total	3-Ptr			oound								
	Player		FG-FGA	FG-FGA	FT-FTA	Off	Def 1	ot	PF	TP	A	то	Blk	Stl	Mi
00	Banks, Payton	f	4-11	3-8	2-3	0	2	2	1	13	2	1	0	0	3
11	Stevens, Lamar	f	5-9	0-1	1-2	3	3	6	5	11	1	2	3	1	3
24	Watkins, Mike	c	2-4	0-0	0-0	0	3	3	3	4	0	0		1	1
10	Carr, Tony	g	8-19	2-6	2-2	1	5	6	2	20	3	3	0	0	3
33	Garner, Shep	9	7-14	1-5	0-0	2	1	3	3	15	3	2		0	3
01	Zemgulis, Davis		0-0	0-0	0-0	0	1	1	4	0	0	2	0	0	
04	Bostick, Nazeer		0-0	0-0	0-0	0	0	0	0	0	0	0		1	
05	Samuel, Terrence		1-5	0-1	1-1	1	5	6	3	3	2	2	0	0	2
44	Moore, Julian		1-2	0-0	0-3	2	4	6	2	2	1	2	0	0	2
	Team					3	1	4							
	Totals		28-64	6-21	6-11	12	25	37	23	68	12	14	3	3	20
EC	5 % 1st Half: 9-30 30.09	× 201	half- 10	-34 55.9	% Gar		8-64	43	8%						lead
	5 % 1st Half: 3-13 23.19			-8 37.5		ne:			.6%						ebou
FT	T % 1st Half: 3-5 60.09	% 2ni	d half: 3	-6 50.0	0% Gan	ne:	6-11	54	.5%						1
-															
Du	ike 78 • 3-1			3-Ptr											
			Total		i .		pound								
\$\$				FG-FGA						TP			Blk		
21	Amile Jefferson	f	6-9	0-0	4-10		10		4	16	0	1	4	0	3
	Chase Jeter	с		0-0	1-2	0		0	0	1	1	0	0	0	
03	Grayson Allen	q	4-10	1-6	3-3	0	8	8	0	12	4	3	0	2	3
05	Luke Kennard	9	5-16	3-8	2-2	1		4	1	15				1	4
13	Matt Jones	q	6-8	3-4	0-0	0	1	1	4	15	1	3		0	3
12	Javin DeLaurier		0-0	0-0	0-0	0	0	0	2	0	0	0		0	
15	Frank Jackson		6-14	2-6	3-4	2	2	4	2	17	3	2		0	3
30	Antonio Vrankovic		0-0	0-0	2-2	1	2	3	3	2	0	1	0	0	1
	Team					1	2	3				1			
	Totals		27-57	9-24	15-23	10	28	38	16	78	12	13	4	3	20
				-29 51.7			7-57	47	4%						head
EC	5 % 1st Half: 12-28 42.99														
3FG	5 % 1st Half: 6-14 42.9	% 2n	1 half: 3	-10 30.0	0% Gan	ne:	9-24	37	.5%					R	
3FG		% 2n		-10 30.0	0% Gan	ne:		37						R	ebou 3
3FC FT	5 % 1st Half: 6-14 42.9 T % 1st Half: 6-11 54.5	% 2ni % 2ni	d half: 3 d half: 9	-10 30.0 -12 75.0	0% Gan	ne:	9-24	37						R	
3FC FT Offic	5 % 1st Half: 6-14 42.9	% 2n % 2n stenser	d half: 3 d half: 9 h, Larry Si	-10 30.0 -12 75.0	0% Gan	ne:	9-24	37						R	
3FG F1 Offic Tech	5 % 1st Half: 6-14 42.9 7 % 1st Half: 6-11 54.5 cials: Ron Tyburski, DJ Cars	% 2n % 2n stenser	d half: 3 d half: 9 h, Larry Si	-10 30.0 -12 75.0	0% Gan	ne:	9-24	37						R	
3FG FT Offic Tech Atte	5 % 1st Half: 6-14 42.9 7 % 1st Half: 6-11 54.5 cials: Ron Tyburski, DJ Cars hnical fouls: Penn State-No endance:	% 2n % 2n stenser ne. Du	d half: 3 d half: 9 h, Larry Si ke-None.	-10 30.0 -12 75.0 cirotto	0% Gan	ne:	9-24	37						R	
3FC F1 Offic Tech Atte	5 % 1st Half: 6-14 42.94 T % 1st Half: 6-11 54.54 cials: Ron Tyburski, DJ Cars hnical fouls: Penn State-No indance: pre by periods	% 2ni % 2ni stenser ne. Du 1st	1 half: 3 1 half: 9 h, Larry Si ke-None. 2nd T	-10 30.0 -12 75.0 cirotto	0% Gan	ne:	9-24	37						R	
3FC F1 Offic Tech Atte	5 % 1st Half: 6-14 42.9 7 % 1st Half: 6-11 54.5 cials: Ron Tyburski, DJ Cars- hindance: bit periods in State	% 2n % 2n stenser ne. Du	d half: 3 d half: 9 h, Larry Si ke-None. 2nd Tr 44 (-10 30.0 -12 75.0 cirotto	0% Gan	ne:	9-24	37						R	abou 3

UNCASVILLE, Conn. - Freshman Frank Jackson led five players in double figures with 17 points and top-ranked Duke defeated Penn State 78-68 Saturday in the Hall of Fame Tip-Off tournament.

Amile Jefferson added 16 points and 16 rebounds for the Blue Devils (3-1), who lost forward Chase Jeter to injury early in the game. The 6-foot-10 sophomore rolled his left ankle in the first half and didn't return.

Tony Carr had 20 points and Shep Garner added 15 to lead Penn State (2-2).

Grayson Allen finished with 12 points. He needs just three more to become the 65th Duke player with 1,000 points for his career.

Matt Jones and Luke Kennard added 15 points each for Duke.

► POSTGAME NOTES

- Penn State is now 2-2 on the season after falling to No. 1/1 Duke, 78-68.
- The Nittany Lions started the lineup or Tony Carr, Shep Garner, Payton Banks, Lamar Stevens and Mike Watkins for the third time in 2016 against the Blue Devils. PSU is now 2-1 with said lineup starting.
- Penn State took the lead at the 17:01 mark of the first half, as a
 jumper from Payton Banks made the score 6-5. PSU held the lead
 for 1:38 before a layup from Duke's Amile Jefferson gave the Blue
 Devils the lead. Penn State would not take the lead again.
- After trailing by as much as 17 at 47-30 with 17:25 left on the clock, Penn State made continued to chip away at the defense with a 36-17 run over 16 minutes to tighten the gap to just eight points (68-74) with 0:36 remaining.
- Freshman guard Tony Carr led all scorers in the game with 20 points. The scoring output matched Carr's season best, set against Duquesne (11/13).
- The Nittany Lions had four players who ended the game scoring in double-figures: Stevens (20), junior guard Shep Garner (15), junior forward Payton Banks (13) and freshman Forward Lamar Stevens (11).
- Penn State was aggressive on the boards, tying the country's top team in rebounding, with both sides grabbing 39 each. The Nittany Lions held an edge grabbing 14 offensive rebounds to Duke's 11 – the 14 offensive boards matched a season high as a team.
- Penn State now has a 0-14 record all-time against teams ranked No. 1 in the USA Today Coaches Poll.

► GAME 5: NO. 24 CINCINNATI 71, PENN STATE 50 NOV. 20, 2016 | MOHEGAN SUN ARENA

	ncinnati 71 • 3-1														
			Total	3-Ptr		Ret	ooun	ds							
s s	Player		FG-FGA	FG-FGA	FT-FTA	Off	Def	Tot	PF	TP	А	то	Blk	Stl	Min
11	CLARK, Garv	f	4-4	1-1	0-0	2	4	6	4	9	2	1	2	3	20
24	WASHINGTON, Kyle	f	7-16	0-0	2-2	3	14	17	3	16	2	4	1	0	34
01	EVANS, Jacob	g	5-7	2-4	2-2	2	3	5	2	14	0	3	0	2	29
10	CAUPAIN, Troy	9	5-13	1-5	1-2	0	3	3	1	12	4	1	0	0	29
25	JOHNSON, Kevin	g	1-4	1-3	0-2	0	1	1	1	3	1	1	0	2	25
00	MOORE, Quadri		1-1	0-0	0-0	0	0	0	1	2	0	0	0	0	6
03	JENIFER, Justin		1-4	1-2	0-1	0	1	1	1	3	1	1	0	0	23
13	SCOTT, Tre		5-6	0-0	0-0	2	1	3	1	10	1	0	1	0	18
33	BROOKS, Nysier		0-2	0-0	0-0	0	1	1	2	0	0	1	0	1	4
34	CUMBERLAND, Jarron		1-3	0-2	0-1	0	1	1	0	2	3	0	0	1	12
	Team					1	1	2				2			
	Totals		30-60	6-17	5-10	10	30	40	16	71	14	14	4	9	200
FC	5 % 1st Half: 16-27 59.3%	20	half: 14	-33 47 4	ING Car	ne: 3	20.60	50	0.96						Deadball
	5 % 1st Half: 2-7 28.6%			-10 40.0		ne: I			.3%						ebound:
F	T % 1st Half: 0-4 0.0%	2ni	I half: 5	-6 83.3	% Gar	ne: !	5-10	50	.0%						2
_															
Pe	nn State 50 • 2-3														
			Total	3-Ptr			ooun								
12	Player			FG-FGA						TP			Blk		Min
00	Banks, Payton	f	1-7	0-5	0-0	0	0	0	3	2	1	0	0	0	27
1	Stevens, Lamar	f	2-5	0-0	4-4	0	2	2	2	8	0	3	0	1	20
24	Watkins, Mike	f	2-2	0-0	1-2	2	9	11	0	5	0	2	2	1	29
10	Carr, Tony	9	3-9	0-2	4-4	1	1	2	4	10	4	1		1	33
33	Garner, Shep	9	7-16	4-11	2-2	0	3	3	3	20	1	3	0	2	35
1	Zemgulis, Davis		0-2	0-0	0-0	0	0	0	0	0	0	1	0	0	8
34	Bostick, Nazeer		1-5	0-1	0-0	0	3	3	3	2	2	3	0	0	19
15	Samuel, Terrence		0-0	0-0	0-0	0				0					12
										0		2	0		
21	Washington, Isaiah		1-1	1-1	0-0	0	1	1	Ō	3	0	2	0	0	6
21	Moore, Julian		1-1 0-2	1-1 0-0	0-0 0-0	0	1	1		3					
21	Moore, Julian Team		0-2	0-0	0-0	0 0 0	1 2 2	1 2 2	0	3	0	2	0	0	6 11
21	Moore, Julian	_				0	1	1	Ō	3	0	2	0	0	6
21 44	Moore, Julian Team Totals	20	0-2 17-49	0-0 5-20	0-0	0 0 0 3	1 2 2 23	1 2 2	0 0 15	3	0	2	0	0	6 11 200
21 44 FC 3FC	Moore, Julian <u>Team</u> Totals 5 % 1st Half: 6-21 28.6% 5 % 1st Half: 2-10 20.0%	2ni	0-2 17-49 half: 11 half: 3	0-0 5-20 -28 39.3 -10 30.0	0-0 11-12 % Gar % Gar	0 0 3 ne: 1 ne: 1	1 2 23 17-49 5-20	1 2 26 34 25	0 0 15 .7%	3	0	2	0	0	6 11 200 Deadbal
21 44 FC 3FC	Moore, Julian Team Totals 5 % 1st Half: 6-21 28.6%	2ni	0-2 17-49 half: 11 half: 3	0-0 5-20 -28 39.3	0-0 11-12 % Gar % Gar	0 0 0 3	1 2 23 17-49 5-20	1 2 26 34 25	0 0 15 .7%	3	0	2	0	0	6 11 200 Deadbal
21 44 FC 3FC	Moore, Julian Team Totals 5% 1st Half: 5% 1st Half: 20.0% 7% 1st Half: 5% 1st Half:	2ni 2ni	0-2 17-49 half: 11 half: 3 half: 6	0-0 5-20 -28 39.3 -10 30.0 -6 100	0-0 11-12 % Gar % Gar	0 0 3 ne: 1 ne: 1	1 2 23 17-49 5-20	1 2 26 34 25	0 0 15 .7%	3	0	2	0	0	6 11 200 Deadball
21 44 FC 3FC FT	Moore, Julian <u>Team</u> Totals 5 % 1st Half: 6-21 28.6% 5 % 1st Half: 2-10 20.0%	2ni 2ni rski,	0-2 17-49 half: 11 half: 3- half: 6 Larry Sci	0-0 5-20 -28 39.3 -10 30.0 -6 100 rotto	0-0 11-12 % Gar % Gar	0 0 3 ne: 1 ne: 1	1 2 23 17-49 5-20	1 2 26 34 25	0 0 15 .7%	3	0	2	0	0	6 11 200 Deadbal
FC 3FC FT Dffic Tecl	Moore, Julian Team Totals 5 % 1st Half: 6-21 28.6% % 1st Half: 2-10 20.0% 7 % 1st Half: 5-6 83.3% cials: Brian Dorsey, Ron Tybu	2ni 2ni rski,	0-2 17-49 half: 11 half: 3- half: 6 Larry Sci	0-0 5-20 -28 39.3 -10 30.0 -6 100 rotto	0-0 11-12 % Gar % Gar	0 0 3 ne: 1 ne: 1	1 2 23 17-49 5-20	1 2 26 34 25	0 0 15 .7%	3	0	2	0	0	6 11 200 Deadbal
FC 3FC FT Dffin Tecl Atte	Moore, Julian Team Totals 3% 1st Half: 5-21 28% 1st Half: 5-20 5% 1st Half: 5-6 8% 1st Half: 5-7 1st Half: 5-8 1st Half: 5-6 8% 1st Half: 5-7 1st Half: 5-8 1st Half: 5-8 1st Half: 5-7 1st Half: 5-8 1st Half: 5-7 1st Half: 5-8 1st Half:	2n 2n rski, Pen	0-2 17-49 half: 11 half: 3 half: 6 Larry Scin State-No	0+0 5-20 -28 39.3 -10 30.0 -6 100 rotto one.	0-0 11-12 % Gar % Gar	0 0 3 ne: 1 ne: 1	1 2 23 17-49 5-20	1 2 26 34 25	0 0 15 .7%	3	0	2	0	0	6 11 200 Deadball
21 44 FC 3FC FI Dffit Tecl Atte	Moore, Julian Team Totals 5 % 1st Half: 6 % 1st Half: 7 % 1st Half: 1 % 1st Half:	2n: 2n: rski, Pen: Lst	0-2 17-49 1 half: 11 1 half: 3- 1 half: 6 Larry Scin 1 State-No 2nd Te	0-0 5-20 -28 39.3 -10 30.0 -6 100 rotto one.	0-0 11-12 % Gar % Gar	0 0 3 ne: 1 ne: 1	1 2 23 17-49 5-20	1 2 26 34 25	0 0 15 .7%	3	0	2	0	0	6 11 200 Deadball ebounds
21 44 FC 3FC FT Dffie Cin	Moore, Julian Team Totals 3% 1st Half: 6-21 28.6% 5% 1st Half: 5-21 20.0% 5% 1st Half: 5-6 83.3% cials: Brian Dorsey, Ron Tybu hnical fouls: Cincinnati-None. ndance: ore by periods cinnati	2n 2n rski, Pen	0-2 17-49 half: 11 half: 3- half: 6 Larry Scin State-No 2nd Te 37	0+0 5-20 -28 39.3 -10 30.0 -6 100 rotto one.	0-0 11-12 % Gar % Gar	0 0 3 ne: 1 ne: 1	1 2 23 17-49 5-20	1 2 26 34 25	0 0 15 .7%	3	0	2	0	0	6 11 200 Deadball ebounds

UNCASVILLE, Conn. - Kyle Washington had 16 points and 17 rebounds and No. 24 Cincinnati beat Penn State 71-50 on Sunday in the consolation game of the Hall of Fame Tip-Off. Jacob Evans added 14 points for the Bearcats (3-1). They bounced back from a loss to No. 21 Rhode Island on Saturday by dominating the Nittany Lions.

Shep Garner had 20 points to lead Penn State (2-3), after scoring 15 in the team's 10-point loss Saturday to top-ranked Duke.

This one wasn't as competitive. The Bearcats put the game away early, using an 18-1 run to build a 32-10 advantage. Washington had 10 of his points and seven rebounds in the first half and Bearcats shot 59 percent from the field, getting inside almost at will. They went into halftime leading 34-19.

- Penn State is now 2-3 on the season after the setback against No. 24/25 Cincinnati, 71-50.
- The Nittany Lions started the lineup or Tony Carr, Shep Garner, Payton Banks, Lamar Stevens and Mike Watkins for the fourth time in 2016 against the Bearcats. PSU is now 2-2 while starting the lineup.
- Garner led Penn State's scoring efforts, netting 20 points in the game on 7-of-16 shooting from the field. Freshman guard Tony Carr joined Garner in double figure scoring with 10 points on 3-of-9 shooting and a perfect 4-of-4 from the free throw line.
- Freshman Mike Watkins set a new single-game high for rebounding, posting 11 boards in the game against Cincinnati.
- Penn State posted its best showing from the free throw line this season, going 11-of-12 (91.7%) from the charity stripe.
- After a scoring drought spanning just over six minutes, Penn State closed out the final 2:36 of the first half on a 9-2 run, highlighted by a three-pointer from junior Garner. Garner led Penn State's scoring efforts through the first half with eight points in the first 20 minutes.
- Penn State now sits at 1-7 all-time against teams ranked No. 25 in the USA Today Coaches Poll.

▶ GAME 6: PENN STATE 72, COLGATE 59

NOV. 23, 2016 | BRYCE JORDAN CENTER

	gate 59 • 1-3		Total	3-Ptr		Ret	nun	ds							
	Plaver			FG-FGA	FT-FTA				PF	TP	А	то	Blk	Sti	Min
14	Rivard.Tom	f	2-5	2-3	0-0	1	2	3	3	6	1	1	0	0	23
15	Swopshire, Jordan	f	3-8	2-4	0-0	1	2	3	1	8	2	ō	1	ō	25
05	Regisford, Malcolm	c	0-2	0-0	0-2	1	8	9	3	0	1	6	0	0	18
00	O'Brien, Sean	a	3-6	1-2	2-2	Ō	Ő	Ő	3	9	4	4		1	38
25	Robertson.Jordan	a	2-7	0-2	0-0	0	5	5	3	4	0	1	2	0	27
02	Harries, Nathan		0-1	0-0	0-0	ō	1	1	Ő	Ó	1	ō	0	ō	5
10	Rayman, Will		10-16	5-8	3-4	0	2	2	3	28	1	2	0	1	31
12	Batt.Dana		1-2	0-0	0-0	0	2	2	2	2	0	0	1	1	14
30	Amiel, Francisco		0-4	0-2	2-2	0	2	2	1	2	1	2	0	3	19
	Team					1	3	4				1			
-	Totals		21-51	10-21	7-10	4	27	31	19	59	11	17	4	6	200
BFG	% 1st Half: 5-9 55.6%	2nc	I half: 5-	-28 46.4 12 41.7 -8 62.5	% Gan	ne: 2 ne: 1 ne: 3	0-21	47	.6%						Deadba leboun 2
	nn State 72 • 3-3		Total	3-Ptr FG-FGA			oun			тр		***	Blk		Min
	Player		FG-FGA	FG-FGA	FI-FIA	UT	Der	100	PF	IP	- A	10	BIK		MID
_															
00	Banks, Payton	f	6-12	4-9	4-5	0	2	2	0	20	0	0	0	2	
00	Stevens, Lamar	f	0-6	0-0	0-0	1	1	2	3	0	ō	1	Ō	0	
00 11 24	Stevens, Lamar Watkins, Mike	f	0-6 2-8	0-0	0-0	1	1	2	3 1	0	0	1	0	0	12
00 11 24	Stevens, Lamar Watkins, Mike Carr, Tony	f f g	0-6 2-8 4-9	0-0 0-0 2-2	0-0 0-0 4-5	1 3 1	1 4 6	2 7 7	3 1 1	0 4 14	032	1 0 3	0 1 0	0 1 1	12 21 28
00 11 24 10 33	Stevens, Lamar Watkins, Mike Carr, Tony Garner, Shep	f	0-6 2-8 4-9 3-9	0-0 0-0 2-2 3-7	0-0 0-0 4-5 1-2	1 3 1	1 4 6 3	2 7 7 4	3 1 1 1	0 4 14 10	0324	1 0 3 1	0 1 0 0 0 0	0 1 1 0	12 21 28 35
00 11 24 10 33 01	Stevens, Lamar Watkins, Mike Carr, Tony Garner, Shep Zemgulis, Davis	f f g	0-6 2-8 4-9 3-9 1-5	0-0 0-0 2-2 3-7 1-4	0-0 0-0 4-5 1-2 0-0	1 3 1 1 0	1 4 6 3 3	2 7 7 4 3	3 1 1 1 2	0 4 14 10 3	0 3 2 4 0	1 0 3 1 0	0 1 0 0 0 0 0	0 1 1 0 1	12 21 28 35 18
00 11 24 10 33 01 05	Stevens, Lamar Watkins, Mike Carr, Tony Garner, Shep Zemgulis, Davis Samuel, Terrence	f f g	0-6 2-8 4-9 3-9 1-5 4-7	0-0 0-0 2-2 3-7 1-4 1-2	0-0 0-0 4-5 1-2 0-0 7-8	1 3 1 1 0	1 4 6 3 3 4	2 7 4 3 5	3 1 1 1 2 3	0 4 14 10 3 16	032403	1 0 3 1 0 0	0 1 0 0 0 0 0 0 0	0 1 0 1 0	12 21 28 35 18 23
00 11 24 10 33 01 05 23	Stevens, Lamar Watkins, Mike Carr, Tony Garner, Shep Zemgulis, Davis Samuel, Terrence Reaves, Josh	f f g	0-6 2-8 4-9 3-9 1-5 4-7 2-7	0-0 0-0 2-2 3-7 1-4 1-2 0-2	0-0 0-0 4-5 1-2 0-0 7-8 1-1	1 3 1 1 0 1 4	1 6 3 4 0	2 7 4 3 5 4	3 1 1 2 3 2	0 4 14 10 3 16 5	0 3 2 4 0 3 1	1 0 3 1 0 0 2	0 1 0 0 0 0 0 0 0 0	0 1 1 0 1 0 1	12 21 28 35 18 23 17
10 14 13 13 15 13	Stevens, Lamar Watkins, Mike Carr, Tony Garner, Shep Zemgulis, Davis Samuel, Terrence Reaves, Josh Moore, Julian	f f g	0-6 2-8 4-9 3-9 1-5 4-7	0-0 0-0 2-2 3-7 1-4 1-2	0-0 0-0 4-5 1-2 0-0 7-8	1 3 1 1 0 1 4 3	1 6 3 4 0 2	2 7 4 3 5 4 5	3 1 1 1 2 3	0 4 14 10 3 16	032403	1 0 3 1 0 0	0 1 0 0 0 0 0 0 0	0 1 0 1 0	12 21 28 35 18 23
00 11 24 10 33 01 05 23	Stevens, Lamar Watkins, Mike Carr, Tony Garner, Shep Zemgulis, Davis Samuel, Terrence Reaves, Josh Moore, Julian Team	f f g	0-6 2-8 4-9 3-9 1-5 4-7 2-7 0-2	0-0 0-0 2-2 3-7 1-4 1-2 0-2 0-0	0-0 0-0 4-5 1-2 0-0 7-8 1-1 0-0	1 3 1 1 0 1 4 3 2	1 6 3 4 0 2 2	2 7 4 3 5 4 5 4	3 1 1 2 3 2 0	0 4 14 10 3 16 5 0	0 3 2 4 0 3 1 1	1 0 3 1 0 0 2 2	0 1 0 0 0 0 0 2	0 1 0 1 0 1 0	12 21 28 35 18 23 17 18
01 05 23 44 FG 3FG FT	Stevens, Lamar Watkins, Mike Carr, Tony Garner, Shep Zemgulis, Davis Samuel, Terrence Reaves, Josh Moore, Julian Team Totals % 1st Haif: 10-36 27.8% % 1st Haif: 6-15 40.0% % 1st Haif: 4-5 80.0% iais: Gene Steratore, Steve M	f f g g g	0-6 2-8 4-9 3-9 1-5 4-7 0-2 22-65 half: 12 half: 13 hkins, Kell	0-0 0-0 2-2 3-7 1-4 1-2 0-2 0-0 11-26 -29 41.4 5 16 81.3 y Pfeifer	0-0 0-0 4-5 1-2 0-0 7-8 1-1 0-0 17-21 % Gan	1 3 1 1 0 1 4 3	1 6 3 4 0 2 2 27 2-65 1-26	2 7 4 3 5 4 5 4 5 4 3 4 3 42	3 1 1 2 3 2 0 13 .8% .3%	0 4 14 10 3 16 5	0 3 2 4 0 3 1 1	1 0 3 1 0 0 2	0 1 0 0 0 0 0 0 0 0	0 1 1 0 1 0 1 0 6	12 21 28 35 18 23 17 18 200 Deadb
00 11 24 10 33 01 05 23 44 FG 3FG FT Offic Fech Atte	Stevens, Lamar Watkins, Nike Carr, Tony Garner, Shep Zemgulis, Davis Samuel, Terrence Reaves, Josh Moore, Julian Team Totals "4 ist Haft: 10-36 27.8% % ist haft: 6-15 40.0% % ist haft: 6-15 40.0% % ist haft: 6-15 40.0% % ist haft: 6-15 40.0% % ist haft: 6-15 40.0%	f f g g 2nc 2nc 2nc 2nc 2nc 2nc	0-6 2-8 4-9 3-9 1-5 4-7 2-7 0-2 22-65 half: 12 half: 5 half: 13 half: 13 half: 13	0-0 0-0 2-2 3-7 1-4 1-2 0-2 0-0 11-26 -29 41.4 1 45.5 -16 81.3 y Pfeifer	0-0 0-0 4-5 1-2 0-0 7-8 1-1 0-0 17-21 % Gan	1 3 1 1 0 1 4 3 2 16 ne: 2 ne: 1	1 6 3 4 0 2 2 27 2-65 1-26	2 7 4 3 5 4 5 4 5 4 3 4 3 42	3 1 1 2 3 2 0 13 .8% .3%	0 4 14 10 3 16 5 0	0 3 2 4 0 3 1 1	1 0 3 1 0 0 2 2	0 1 0 0 0 0 0 2	0 1 1 0 1 0 1 0 6	12 21 28 35 18 23 17 18 200 Deadba
00 11 24 10 33 01 05 23 44 FG 3FG FT Offic Fech Atte	Stevens, Lamar Watkins, Mike Carr, Tony Garner, Shep Zemgulis, Davis Beawes, Josh Beawes, Josh Beawes, Josh Beawes, Josh Beawes, Josh Moore, Julian Totals Waite Haff. 6-15 40.0% Ni ta Haff. 6-15 40.0%Ni ta	f f g g 2nc 2nc 2nc 2nc 2nc 2nc	0-6 2-8 4-9 3-9 1-5 4-7 2-7 0-2 22-65 Half: 12 Half: 13 Half: 13 Half: 13 Half: 3 Half: 13 Half: 13	0-0 0-0 2-2 3-7 1-4 1-2 0-2 0-0 11-26 -29 41.4 5 16 81.3 y Pfeifer	0-0 0-0 4-5 1-2 0-0 7-8 1-1 0-0 17-21 % Gan	1 3 1 1 0 1 4 3 2 16 ne: 2 ne: 1	1 6 3 4 0 2 2 27 2-65 1-26	2 7 4 3 5 4 5 4 5 4 3 4 3 42	3 1 1 2 3 2 0 13 .8% .3%	0 4 14 10 3 16 5 0	0 3 2 4 0 3 1 1	1 0 3 1 0 0 2 2	0 1 0 0 0 0 0 2	0 1 1 0 1 0 1 0 6	12 21 28 35 18 23 17 18 200 Deadba

UNIVERSITY PARK, Pa. - Payton Banks scored 20 points, Terrence Samuel added 16, Tony Carr 14 and Penn State beat Colgate 72-59 on Wednesday.

The win snapped a two-game skid for the Nittany Lions (3-3).

Will Rayman led Colgate with 28 points. He made 10-of-16 field goals and drained five 3-pointers as the two teams combined for 21 3s in a game Penn State controlled most of the way.

The Nittany Lions led 30-23 at halftime thanks to timely 3-point shooting.

Banks drained four of his team's six first-half 3-pointers which came in handy as high-percentage shots refused to fall. Penn State made 4 of 21 2-pointers and were just 4-for-14 on tip-ins or layups in the first half.

► POSTGAME NOTES

- Penn State moved to 3-3 after defeating Colgate, 72-59, Wednesday night.
- The 13-point margin of victory is Penn State's largest this season.
- Penn State started Payton Banks, Tony Carr, Shep Garner, Lamar Stevens and Mike Watkins against Colgate on Wednesday evening. It was the fifth time in the 2016-17 season the Nittany Lions used said lineup, with the lineup carrying a 3-2 record with the group starting the game.
- Four players scored in double-figures for the Nittany Lions in Payton Banks (20), Terrance Samuel (16), Tony Carr (14), and Shep Garner (10).
- Penn State had its best outing on the boards of 2016 against Colgate, pulling down 43 total. The Nittany Lions had four players with five or more rebounds: Mike Watkins (7), Tony Carr (7), Terrance Samuel (5) and Julian Moore (5)
- Penn State held the edge on the offensive boards during the game, posting 16 to Colagte's five. The 11-rebound margin on the offensive glass is the widest in Penn State's favor this season.
- Penn State used an 11-0 run over 1:53 to take a 26-21 lead in the first half. PSU extended the lead to 30-23 heading into the locker room, holding Colgate scoreless over 5:25 of the last 5:31 in the first half. The Nittany Lions would not trail again.
- Junior guard Terrence Samuel logged a career high and his first double-figure scoring game wearing a Penn State uniform against the Raiders, putting up 16 in the contest.
- Sophomore guard Josh Reaves made his 2016 debut against the Raiders, logging five points, four rebounds and an assist in 17 minutes of play minutes of play.

RECAPS / BOX SCORES

► GAME 7: PENN STATE 74, GEO. WASHINGTON 68 NOV. 26, 2016 | CHARLES E. SMITH CENTER

Penn State 74 • (4-3)

	Player	ь	Total	3-Ptr	FT-FTA		boun		PF	TP		то	Blk	Sti	Min
_			1-4	1-3	0-0	0		10t 0	4	3	2			Sti 0	18
00	Banks, Payton Stevens, Lamar	f	7-11	1-3	0-0	1	0	7	4	18	2	2	1	0	18
11			7-11	0-0	6-7	3	5	8	3	20	1		4		31
24	Watkins, Mike Carr, Tony	· I	3-8	1-1	5-6	0	6	6	2	12	5	1	4	1	31
10		~ I		2-5	5-b 4-4		0		2	10	2	2		2	35
33		۹	2-8 1-3	1-3	0-0	1	1	1	1	3	1	2	0	0	
01	Zemgulis, Davis	н	1-3				2		0				0		8
05	Samuel, Terrence			0-1	0-0	0	2	2	3	2	1	0	0	0	14
23	Reaves, Josh	÷	1-4	0-0	0-1							0			23
44	Moore, Julian		2-5	0-0	0-0	2	2	4	3	4	0	0	0	0	8
_	Team Totals	+	25-60	5-13	19-22	2	0 29	2	16	74	17	15	7	6	200
	TOLAIS		23-00	3=13	13=22	110	29	29	10	/4	11/	13		0	200
Ge	orge Washington 68 • (3-	·3) Total	3-Ptr		Rot	ากมาก	de							
	Player	ь			FT-FTA				PF	TP	A	то	Blk	Stl	Min
			1-6	0-3	2-2	2	Der 3	10t 5	2	4	A 3	10	BIK 0	1	31
10	STEEVES, Patrick TORO, Arnaldo		1-6	0-3	2-2	0	5	5	2	4	3	1	1	1	31
11			4-9	1-4	0-0	2	2	4	4	15	3	5	1	1	27
34	CAVANAUGH, Tyler	· I						2	2						27
34 23	SINA, Jaren	9	5-9	3-6	0-0	0	2	2	2	13	2	0	0	2	37
34 23 30	SINA, Jaren HART, Matt	9	5-9 3-8	3-6 1-4	0-0 1-2	0	2	4	3	13	2	0	0	2	23
34 23 30 03	SINA, Jaren HART, Matt BOLDEN, Jair	9	5-9 3-8 1-2	3-6 1-4 0-0	0-0 1-2 0-0	0 1 1	2 3 0	4	3	13 8 2	2 2 0	03	0	2 1 0	23
34 23 30 03 14	SINA, Jaren HART, Matt BOLDEN, Jair ROLAND, Jordan	9	5-9 3-8 1-2 4-11	3-6 1-4 0-0 0-5	0-0 1-2 0-0 3-4	0 1 1 0	2 3 0 3	4	3 0 3	13 8 2 11	2 2 0 3	0311	0 0 0 0	2 1 0 1	23 7 24
34 23 30 03 14 15	SINA, Jaren HART, Matt BOLDEN, Jair ROLAND, Jordan SMITH, Collin	9	5-9 3-8 1-2 4-11 4-8	3-6 1-4 0-0 0-5 0-2	0-0 1-2 0-0 3-4 3-4	0 1 1 0 0 0 0	2 3 0 3 5	4 1 3 5	3 0 3 1	13 8 2 11 11	2 2 0 3	03112	000000000000000000000000000000000000000	2 1 0 1	23 7 24 27
34 23 30 03 14 15	SINA, Jaren HART, Matt BOLDEN, Jair ROLAND, Jordan SMITH, Collin MARFO, Kevin	9	5-9 3-8 1-2 4-11	3-6 1-4 0-0 0-5	0-0 1-2 0-0 3-4	0 1 1 0	2 3 0 3	4 1 3 5 4	3 0 3	13 8 2 11	2 2 0 3	0 3 1 1 2 0	0 0 0 0	2 1 0 1	23 7 24
34 23 30 03 14	SINA, Jaren HART, Matt BOLDEN, Jair ROLAND, Jordan SMITH, Collin	9	5-9 3-8 1-2 4-11 4-8	3-6 1-4 0-0 0-5 0-2	0-0 1-2 0-0 3-4 3-4 0-2	0 1 1 0 0 0 0 0	2 3 0 3 5 4	4 1 3 5 4 2	3 0 3 1 1	13 8 2 11 11 2	2 2 0 3 1 0	0 3 1 2 0 1	000000000000000000000000000000000000000	2 1 0 1 1 0	23 7 24 27 10
34 23 30 03 14 15 40	SINA, Jaren HART, Matt BOLDEN, Jair ROLAND, Jair ROLAND, Jordan SMITH, Collin MARFO, Kevin Team Totals	9	5-9 3-8 1-2 4-11 4-8 1-2 24-56	3-6 1-4 0-0 0-5 0-2 0-0 5-24	0-0 1-2 0-0 3-4 3-4 0-2 15-20	0 1 1 0 0 0 1 7	2 3 0 3 5 4 1 28	4 3 5 4 2 35	3 0 3 1 1 1	13 8 2 11 11 2	2 2 0 3	0 3 1 1 2 0	0 0 0 0 4 1	2 1 1 1 0 7	23 7 24 27 10 200
34 23 30 03 14 15 40	SINA, Jaren HART, Matt BOLDEN, Jair ROLAND, Jordan SMITH, Collin MARFO, Kevin Team Totals	9 9	5-9 3-8 1-2 4-11 4-8 1-2 24-56 half: 12	3-6 1-4 0-0 0-5 0-2 0-0 5-24 -32 37.5	0-0 1-2 0-0 3-4 3-4 0-2 15-20	0 1 1 0 0 1 7 7	2 3 5 4 1 28	4 3 5 4 2 35 42	3 0 3 1 1 16	13 8 2 11 11 2	2 2 0 3 1 0	0 3 1 2 0 1	0 0 0 0 4 1	2 1 1 1 0 7	23 7 24 27 10 200
34 23 30 03 14 15 40 F(3F(SINA, Jaren HART, Matt BOLDEN, Jair ROLAND, Jordan SMITH, Collin MARFO, Kevin Team Totals 3 % 1st Half: 12-24 50.0% 22 5 % 1st Half: 1-7 14.3% 22	9 9	5-9 3-8 1-2 4-11 4-8 1-2 24-56 half: 12 half: 4-	3-6 1-4 0-0 0-5 0-2 0-0 5-24 -32 37.5 17 23.5	0-0 1-2 0-0 3-4 3-4 0-2 15-20 % Gan	0 1 1 0 0 1 7 ne: 2 ne: 2	2 3 5 4 1 28 4-56 5-24	4 1 5 4 2 35 42 20	3 0 3 1 1 16	13 8 2 11 11 2	2 2 0 3 1 0	0 3 1 2 0 1	0 0 0 0 4 1	2 1 1 1 0 7	23 7 24 27 10 200
34 23 30 03 14 15 40 F(3F(F	SINA, Jaren HART, Matt HART, Matt BOLDEN, Jair BOLDEN, Jair SMUTH, Collin MARFO, Kevin Team Totals S% 1st Half: 12-24 50.0% 22 S% 1st Half: 1-7 14.3% 22 % 1st Half: 1-7 14.3% 22 % 1st Half: 1-7 14.3% 22	g g nd nd	5-9 3-8 1-2 4-11 4-8 1-2 24-56 half: 12 half: 4- half: 8	3-6 1-4 0-0 0-5 0-2 0-0 5-24 -32 37.5 17 23.5 -8 100	0-0 1-2 0-0 3-4 3-4 0-2 15-20 % Gan	0 1 1 0 0 1 7 7	2 3 5 4 1 28 4-56 5-24	4 1 5 4 2 35 42 20	3 0 3 1 1 16	13 8 2 11 11 2	2 2 0 3 1 0	0 3 1 2 0 1	0 0 0 0 4 1	2 1 1 1 0 7	23 7 24 27 10 200 200
34 23 30 03 14 15 40 F(3F(F)	SINA, Jaren HART, Matt HART, Matt HART, Matt BOLDEN, Jair ROLAND, Jordan SMITH, Collin MARRO, Kevin Team Totals 5% 1st Half: 1-7 14.3% 2; 5% 1st Half: 1-7 14.3% 2; 7% 1st Half: 1-7 14.3% 2; 7% 1st Half: 7-12 5%	9 9 9 1 nd nd nd nd	5-9 3-8 1-2 4-11 4-8 1-2 24-56 half: 12 half: 4 half: 8 lwin Your	3-6 1-4 0-0 0-5 0-2 0-0 5-24 -32 37.5 -17 23.5 -8 100	0-0 1-2 0-0 3-4 3-4 0-2 15-20 5% Gan 5% Gan 0.0 Gan	0 1 1 0 0 1 7 7 ne: 2 ne: 1	2 3 5 4 1 28 4-56 5-24	4 1 5 4 2 35 42 20	3 0 3 1 1 16	13 8 2 11 11 2	2 2 0 3 1 0	0 3 1 2 0 1	0 0 0 0 4 1	2 1 1 1 0 7	23 7 24 27 10 200 200
34 23 30 03 14 15 40 F(3F(F) 5(5) 7(5)	SINA, Jaren HART, Matt HART, Matt BOLDEN, Jair BOLDEN, Jair SMUTH, Collin MARFO, Kevin Team Totals S% 1st Half: 12-24 50.0% 22 S% 1st Half: 1-7 14.3% 22 % 1st Half: 1-7 14.3% 22 % 1st Half: 1-7 14.3% 22	9 9 9 1 nd nd nd nd	5-9 3-8 1-2 4-11 4-8 1-2 24-56 half: 12 half: 4 half: 8 lwin Your	3-6 1-4 0-0 0-5 0-2 0-0 5-24 -32 37.5 -17 23.5 -8 100	0-0 1-2 0-0 3-4 3-4 0-2 15-20 5% Gan 5% Gan 0.0 Gan	0 1 1 0 0 1 7 7 ne: 2 ne: 1	2 3 5 4 1 28 4-56 5-24	4 1 5 4 2 35 42 20	3 0 3 1 1 16	13 8 2 11 11 2	2 2 0 3 1 0	0 3 1 2 0 1	0 0 0 0 4 1	2 1 1 1 0 7	23 7 24 27 10 200 200
34 23 30 03 14 15 40 F(3F(F) Offi Fector	SINA, Jaren HART, Matt BOLDEN, Jair ROLAND, Jordan SMITH, Collin MARFO, Kevin Team Totals S% Ist Half: 1:2-24 S% Ist Half: 1:2-24 S% Ist Half: 1:2-12 S% Ist Half: 1:2 S% Ist Half: 1:2 S% Ist Half: 1:2 Minical foul: Formore State-None, Chineal State-None, C	nd nd eor	5-9 3-8 1-2 4-11 4-8 1-2 24-56 half: 12 half: 12 half: 4 half: 8 lwin Your rge Wash	3-6 1-4 0-0 0-5 0-2 0-0 5-24 -32 37.5 -17 23.5 -8 100	0-0 1-2 0-0 3-4 3-4 0-2 15-20 5% Gan 5% Gan 0.0 Gan	0 1 1 0 0 1 7 7 ne: 2 ne: 1	2 3 5 4 1 28 4-56 5-24	4 1 5 4 2 35 42 20	3 0 3 1 1 16	13 8 2 11 11 2	2 2 0 3 1 0 14	0 3 1 2 0 1	000041177	2 1 1 1 0 7	23 7 24 27 10 200 200
34 23 30 03 14 15 40 F(3F(F) Coffi Feco Atte	SINA, Jaren HART, Matt HART, Matt HART, Matt BOLDEN, Jair ROLAND, Jordan SMITH, Collin MARFO, Kevin Team Totals 5% ist Half: 1-2-4 50.0% 2/5% ist Half: 1-7 14.3% 2/5% ist Half: 1-7 14.3% 2/5% ist Half: 7-12 56.3% 2/2% ist Half: 7-12\% is	g g nd nd Ed	5-9 3-8 1-2 4-11 4-8 1-2 24-56 half: 12 half: 4 half: 4 half: 4 half: 4 half: 4 half: 5 half: 12 half: 12 half	3-6 1-4 0-0 0-5 0-2 0-0 5-24 -32 37.5 17 23.5 -8 100 ng ington-M	0-0 1-2 0-0 3-4 3-4 0-2 15-20 5% Gan 5% Gan 0.0 Gan	0 1 1 0 0 1 7 7 ne: 2 ne: 1	2 3 5 4 1 28 4-56 5-24	4 1 3 5 4 2 35 4 2 20 75	3 0 3 1 1 1 1 .9% .8%	13 8 2 11 11 2 68	2 2 0 3 1 0 14	0 3 1 1 2 0 1 15	0 0 0 0 4 1 7	2 1 0 1 1 0 7 8 8	23 7 24 27 10 200 200

WASHINGTON - Penn State's youth movement is starting to pay dividends. Redshirt freshman Mike Watkins scored a career-high 20 points and added eight rebounds and four blocks to lead the Nittany Lions to a 74-68 victory at George Washington on Saturday.

Fellow freshman Lamar Stevens had 18 points for Penn State (4-3), which erased a nine-point halftime deficit. Freshman Tony Carr had 12 points.

George Washington committed 15 turnovers, leading to 14 Penn State points. It also struggled from the perimeter, shooting 5 of 24 on its 3-point attempts.

The Colonials (3-3) played without junior guard Yuta Watanabe, who sat out with a lower leg injury suffered in practice. Watanabe's 13.4 points per game rank second on the team.

► POSTGAME NOTES

- The Nittany Lions have now won back-to-back games
- Penn State ended George Washington's 27-game non-conference home winning streak. The Colonials' previous nonleague setback at Smith Center was a 65-62 loss to Kansas State on Dec. 8, 2012.
- Penn State opened the second half on a 15-2 run, taking the lead for good on junior Payton Banks' 3-pointer with 15:52 to play.
- The Nittany Lions converted 15 GW turnovers into 14 points.
- The Colonials shot 5 of 24 (20.8%) from behind the arc, a season low for a Penn State opponent to date
- Mike Watkins' 20 points are a career high and marks the fourth 20-plus point game by a Penn State freshman this season. Tony Carr has done so twice, Lamar Stevens once.

► GAME 8: PENN STATE 67, GEORGIA TECH 60 NOV. 29, 2016 | BRYCE JORDAN CENTER

Peorgia Tach 60 a 4-2

Ge	orgia Tech 60 • 4-2													
		Total	3-Ptr			oour								
\$\$	Player	FG-FGA	FG-FGA	FT-FTA	Off	Def	Tot	PF	TP			Blk	Stl	Min
12	Stephens, Quinton f	5-11	3-8	0-0	1	10	11	0	13	2	2	1	1	38
44	Lammers, Ben c	6-12	0-0	0-0	3	7	10	5	12	2	3	4	2	35
00	Moore, Justin g	3-5	0-0	0-0	1	0	1	1	6	4	4	1	0	30
05	Okogie, Josh g	5-21	2-4	1-2	2	1	3	3	13	1	1	0	1	27
30	Heyward, Corey g	0-0	0-0	0-0	0	0	0	1	0	0	2	0	0	13
01	Jackson, Tadric	2-9	1-3	2-3	0	2	2	2	7	3	2	0	0	24
11	Heath, Josh	3-6	1-1	0-0	0	2	2	3	7	3	0	2	2	26
23	Matthews, Christian	0-0	0-0	0-0	0	0	0	0	0	0	0	0	0	0+
24	Ogbonda, Sylvester	0-0	0-0	2-2	0	0	0	1	2	0	0	0	0	3
32	McCormick, Kellen	0-0	0-0	0-0	0	0	0	0	0	0	0	0	0	0+
34	Gueye, Abdoulaye	0-2	0-0	0-0	4	2	6	0	0	0	2	0	0	4
	Team				5	3	8				1			
	Totals	24-66	7-16	5-7	16	27	43	16	60	15	17	8	6	200
3FG FT	% 1st Half: 3-7 42.9% 2nd % 1st Half: 3-3 100.0 2nd		3-33 39.4 1-9 44.4 2-4 50.0	% Gan	ne: 2 ne: ne:		43	.4% 1.8% 4%						Deadba tebound 1
Pe	nn State 67 • 5-3	Total	3-Ptr		Rel	oour	ıds							
	Player	FG-FGA	FG-FGA	FT-FTA	Off	Def	Tot	PF	TP	A	то	Blk	Stl	Min
00	Banks, Payton f	2-6	0-3	0-0	0	1	1	1	4	3	1	0	0	22
11	Stevens, Lamar f	5-10	0-0	0-0	3	6	9	1	10	3	1	0	2	32
24	Watkins, Mike f	5-8	0-0	2-4	4	8	12	2	12	0	3		0	26
10	Carr, Tony g	1-9	0-1	2-2	1	2	3	1	4	3	2	0	2	30
33	Garner, Shep g	6-14	3-8	2-2	0	2	2	1	17	4	2	1	2	31
05	Samuel, Terrence	1-4	0-0	4-6	0	2	2	1	6	0	0	1	1	20
23	Reaves, Josh	4-7	1-3	0-0	1	4	5	3	9	1	2	1	4	25
44	Moore, Julian	2-3	0-0	1-1	1	1	2	1	5	0	0	0	0	14
	Team				1	1	2				1			
	Totals	26-61	4-15	11-15	11	27	38	11	67	14	12	8	11	200
3FG	% 1st Half: 2-10 20.0% 2nd		4-31 45.2 2-5 40.0 -10 70.0	0% Gan	ne: 2 ne: 1 ne: 1	4-15	26	.7%						Deadba teboun 1
Tech Atte	tials: Lamont Simpson, Bill Ek, Do Inical fouls: Georgia Tech-None. F Indance: 6032	enn Stat	e-None.											
	re by periods 1st		otal					In	0		2nd		st	
			60			Poin	ts	Paint 30	T/		Chanc 5		eak 7	Bench 16
Pen	n State 30	37	67			PSU		38	2		14		2	20
Large	FG - GT 2nd-00:17, PSU 2nd-00:41. ast lead - GT by 5 1st-03:35, PSU by ad for 12:35. PSU led for 20:57. Game										6 tim d - 9	es. times		

UNIVERSITY PARK, Pa. - Shep Garner scored 17 points and Mike Watkins added 12 and grabbed 12 rebounds to lead Penn State to a 67-60 win over Georgia Tech in an ACC/Big Ten Challenge game on Tuesday.

The Nittany Lions (5-3) won their third straight after leading the Yellow Jackets for 20:57 including most of the second half.

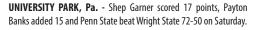
Quinton Stephens led Georgia Tech (4-2) with 13 points and 11 rebounds while Josh Okogie also scored 13. The teams spent more than six minutes tied and swapped the lead seven times in the first half before Penn State took control with a 7-0 run.

Okogie gave Georgia Tech its last lead on the first shot of the second half. His 3-pointer put the Yellow Jackets up 31-30 before Penn State jumped back out front. The Yellow Jackets were within two with 2:07 to play before Penn State finished with a 10-5 run.

- With 12 points and 12 rebounds, Mike Watkins posted his first career double-double. It also marked the first double-double since Brandon Taylor (21 pts, 11 reb) did so on March 6 against Illinois. Watkins' 12 rebounds also marked a new season and career best.
- Garner (17), Watkins (12) and Stevens (10) all reached double figures scoring for Penn State, making up 58.2% of the team offensive output. It marked Garner's seventh game of the season in double figures, Stevens' sixth and Watkins' fourth. Garner leads all active players in career games with 10 or more points, recording his 43rd such game against the Yellow Jackets.
- Penn State played the Yellow Jackets as a part of the annual ACC/ Big Ten Challenge. Penn State is now 8-8 in ACC/Big Ten Challenge games after earning the victory against Georgia Tech.
- The game with Georgia Tech marked Penn State's annual Back in Black (and Pink) game, with the Nittany Lions wearing black and pink throwback uniforms in honor of the school's original school colors in 1887. Penn State is now 4-0 in the black and pink uniforms since debuting them in 2014.
- During the first half, Penn State held Georgia Tech scoreless for 5:55 from the 14:14 mark until a pair of made layups at the 8:19 mark. During the stretch Georgia Tech went 0-for-11 from the floor.
- Penn State closed out the final 2:29 of the first half on a 7-0 run, with a layup by Tony Carr with three seconds left on the clock giving PSU a 30-28 lead heading into the half.

► GAME 9: PENN STATE 72, WRIGHT STATE 50 DEC. 3, 2016 | BRYCE JORDAN CENTER

Wr	ight State 50 • 6-3														
	-		Total	3-Ptr			boun								
	Player		FG-FGA	FG-FGA	FT-FTA	Off	Def	Tot	PF	TP	Α	то	Blk	Stl	Min
00	DAVIS, Steven	f	3-12	3-5	0-0	2	1	3	0	9	1	2	0	2	29
01	MITCHELL, Justin	۱	3-10	0-1	3-5	1	10	11	4	9	0	3	0	0	28
05	La TULIP, Mike	5	1-5	1-4	0-0	0	1	1	3	3	2	0	0	1	18
13	BENZINGER, Grant		2-10	0-3	0-0	2	4	6	3	4	0	1	0	2	24
24	ALSTORK, Mark		3-18	2-5	7-7	2	3	5	3	15	1	7	0	1	20
03	HUGHES, Mark	1	1-4	0-3	0-0	ō	3	3	1	2	1	3	ō	2	25
04	VEST, Alan	I	0-1	0-1	0-0	1	1	2	0	0	2	0	ō	0	11
12	WILBURN, Tye	1	0-0	0-0	0-0	1	2	3	0	Ő	0	Ő	ō	1	4
22	ERNSTHAUSEN, Parker	T	2-3	0-0	2-3	3	0	3	2	6	0	1	1	1	20
	CUSTER, Ryan		1-3	0-1	0-0	1	ő	1	õ	2	1	Ô	Ô	Ô	1
33	Team	1	1.5	01	00	1	2	3	0	~	-	0		0	
	Totals	1	16-66	6-23	12-15		27	41	16	50	8	17	1	10	200
		1								201		- /	-		
3FG FT	% 1st Half: 3-9 33.3% 2	٦đ	half: 3	-35 25.7 -14 21.4 I-6 50.0	% Gan	ne: : ne: :	6-23	26	.1%						Deadb lebour 1,1
rei	In State 72 • 0-5		Total	3-Ptr		Re	houn	ds							
**	Player	1		FG-FGA	FT-FTA				PF	TP	А	то	Blk	Stl	Mir
00	Banks, Payton	f	5-10	3-6	2-4	1	2	3	1	15	0	1	0	2	2
11	Stevens, Lamar	e	6-14	0-0	0-0	1	7	8	0	12	2	0	1	0	2
24		e I	1-3	0-0	6-6	3	6	9	4	8	0	2	8	1	20
10	Carr, Tony		1-5	0-3	1-2	1	11	12	3	3	5	4	Ő	1	2
33	Garner, Shep		7-12	3-7	0-0	0	2	2	2	17	3	3	ō	2	29
n4	Bostick, Nazeer	1	0-2	0-1	0-0	ō	1	1	1	0	1	1	Ő	0	-
05	Samuel, Terrence	1	2-5	0-1	1-2	ō	0	0	3	5	1	0	ō	1	11
20	Zhao, Alex		0-2	0-1	0-0	1	ő	1	Ő	ő	Ô	ő	ő	Ô	-
21	Washington, Isaiah	1	0-0	0-0	0-0	Ô	0	0	1	0	0	0	0	0	
22	Hazle, Grant		0-0	0-0	0-0	0	Ő	0	Ô	ő	0	0	0	0	0+
22	Reaves, Josh	1	3-6	1-1	5-6	2	2	4	1	12	1	2	0	2	21
23 44	Moore, Julian	ł	0-1	0-0	0-0		3	3	3	12	2	3	1	1	18
44	Team	1	0.1	0.0	0.0	0	4	4	2	0	2	2	1	1	10
	Totals	+	25-60	7-20	15-20	9	38	47	19	72	15	16	10	10	200
3FG	% 1st Half: 3-10 30.0% 2	١d	half: 15 half: 4 half: 9	-31 48.4 -10 40.0	% Gan % Gan	ne: 1 ne: ne: 1	25-60	41	.7%	1				, i	Deadt tebou 3
Tech Atter	ials: Glenn Mayborg, Ron Tybur nical fouls: Wright State-None. ndance: 6227	Pe	nn State	-None.											
				otal			Point	re i	In Paint	Of T/		2nd hand		ast eak	Benc
	ht State 26 State 29	+		50 72			WSU		16	16		8	1	2	10
Peni	n State 29	1	43	12			PSU		32	10		11	1	2	17
arge	FG - WSU 2nd-00:22, PSU 2nd-03: st lead - WSU None, PSU by 27 2nd led for 00:00. PSU led for 39:04. G	-0		d for 00:56	i.					core ti sad ch					



Josh Reaves and Lamar Stevens added 12 points apiece for the Nittany Lions (6-3) who won their fourth straight. Tony Carr grabbed 12 rebounds.

Mark Alstork led Wright State (6-3) with 15 points while Justin Mitchell and Steven Davis added nine each. Mitchell led the Raiders with 11 rebounds.

The Nittany Lions led for all but 56 seconds and pulled away after leading 29-26 at halftime. Penn State opened the second half with a 13-2 run and steadily increased it as the game wore on. The Raiders weren't able to cut Penn State's lead by any more than 13 points and did so when Grant Benzinger tipped in a rebound to make it 45-32 with 14:42 left.

► POSTGAME NOTES

- Penn State moved to 6-3 after defeating Wright State, 72-50, on Saturday.
- Penn State started Payton Banks, Tony Carr, Shep Garner, Lamar Stevens and Mike Watkins against Wright State on Saturday. PSU started the lineup for the eighth time in 2016, making the group 6-2 when taking the floor to begin the game.
- Penn State moves to a four-game win streak, the first since the 2014-15 non-conference season when the Nittany Lions won 10-consecutive games.
- Garner (17), Banks (15), Reaves (12) and Stevens (12) all reached double-digit scoring against the Raiders. Garner led the team in points for a second-consecutive game and fourth time this season.
- The Nittany Lions grabbed 47 rebounds, the most since nabbing the same number against Virginia Tech exactly two years ago today, Dec. 3, 2014.
- Freshman Mike Watkins posted a career-high eight blocks, tied for the sixth-most in a single game in Penn State program history and are the most since Calvin Booth had nine in 1999. Watkins is the only player besides Booth to post at least eight blocks in a game.
- Wright State shot 24.2 percent (16-66) from the field, the lowest field-goal percentage by a Penn State opponent since North-western shot 23.3 percent (10-43) on March 6, 2014. The Raiders' is the third-lowest percentage by an opponent under head coach Patrick Chambers.

RECAPS / BOX SCORES

► GAME 10: GEORGE MASON 85, PENN STATE 66 DEC. 7, 2016 | BRYCE JORDAN CENTER

George Mason 85 • 7-3

Ge	orge Mason 85 • 7-3														
	21	L.	Total FG-EGA	3-Ptr	FT-FTA		boun Def			-		***			
**	Player								PF	TP		TO		Stl	Min
31	JENKINS, Jalen	f	6-8	0-0	3-6	2	0	2	3	15	1	4	0	1	21
03		9	2-6	0-0	1-2	1	10	11		5	3	1	0	0	32
04		9	5-12	2-6	6-6	0	3	3	1	18	3	0	0	2	34
05		9	3-9	1-3	2-2	0	4	4	3	9	0	3	1	1	27
22		9	11-18	0-0	3-3	1	12	13	3	25	5	2	0	3	36
02	MURRELL, Kameron		0-0	0-0	0-0	0	0	0	0	0	0	0	0	0	0+
10	NEWMAN, Karmari		2-5	1-3	0-0	0	2	2	1	5	0	2	0	0	16
14	RELVAO, Daniel		0-1	0-0	0-0	0	2	2	3	0	0	0	2	1	18
15	DIXON, Danny		0-0	0-0	0-0	0	0	0	0	0	0	0	0	0	1
32	BOYD, Ian		3-4	1-2	1-1	2	0	2	2	8	0	0	0	1	15
	Team			_		4	1	5				1			
	Totals		32-63	5-14	16-20	10	34	44	18	85	12	13	3	9	200
FT			half: 11			ne:	5-14 16-20	80	.7%						abound 3
			Total	3-Ptr			boun								
22	Player				FT-FTA					TP		TO			
00	Banks, Payton	f	7-17	5-12	2-2	0	0	0	1	21	0	1	0	0	29
11	Stevens, Lamar	f	4-7	0-0	5-6	2	6	8	1	13	4	2	2	2	33
24	Watkins, Mike	f	3-6	0-0	2-3	1	3	4	3	8	0	2	2	0	18
10		9	1-5	1-3	0-0	1	1	2	4	3	1	3	0	0	15
33		9	4-14	2-9	3-4	0	3	3	3	13	3	1	0	2	34
01	Zemgulis, Davis		0-0	0-0	0-0	0	0	0	0	0	0	0	0	0	4
04	Bostick, Nazeer		0-0	0-0	0-0	0	0	0	0	0	0	0	0	0	1
05	Samuel, Terrence		2-3	2-2	0-1	0	3	3	1	6	5	1	0	1	24
21	Washington, Isaiah		0-0	0-0	0-0	0	0	0	0	0	0	0	0	0	1
23	Reaves, Josh		1-5	0-2	0-0	1	2	3	2	2	1	1	1	0	24
44	Moore, Julian		0-4	0-0	0-0	2	1	3	2	0	0	2	1	0	17
	Team					0	3	3							
	Totals		22-61	10-28	12-16	7	22	29	17	66	14	13	6	5	200
3FG	% 1st Half: 7-14 50.0% 2	nd	half: 3-	-33 30.3 14 21.4 -6 83.3	1% Gar	ne: :	22-61 10-28 12-16	35							Deadbal lebound 2
Tech Atte	ials: Gene Steratore, D.J. Carst nical fouls: George Mason-Non ndance: 5694	e. P	enn Stat	e-None.											
	re by periods 1st			otal			Point		In Paint	0 T/		2nd hance	Fa Bro		Bench
	rge Mason 37			35			MAS		44	1/1		17	1	4	13
Pen	n State 38	5	28 6	6			PSU		16	1	1	4	2		8
Large	FG - MASON 2nd-01:18, PSU 2nd-0 est lead - MASON by 19 2nd-01:18, DN led for 27:32. PSU led for 08:37	PSI	J by 5 1st		:51.					core t ad ch				s.	

UNIVERSITY PARK, Pa. - Marquise Moore scored 25 points and grabbed 13 rebounds, Otis Livingston added 18 points and George Mason beat Penn State 85-66 on Wednesday.

Jalen Jenkins added 15 points for the Patriots (7-3) who won their sixth straight for the first time since the 2011-12 season. Payton Banks led Penn State (6-4) with 21 points as the Nittany Lions' four-game winning streak was snapped.

Penn State led 38-37 after a wild first half that featured 12 lead changes. But the Raiders took control starting with Livingston's 3-pointer that made it 42-40 early in the second. George Mason led the rest of the way, shot 50 percent and outscored Penn State 44-16 in the paint.

► POSTGAME NOTES

- Penn State moved to 6-4 in the 2016-17 season with the 85-66 loss to George Mason (7-3).
- Penn State started Payton Banks, Tony Carr, Shep Garner, Lamar Stevens, and Mike Watkins against George Mason on Wednesday. PSU started the lineup for the ninth time in 2016, making the group 6-3 when taking the floor to begin the game.
- The loss ended a four-game win streak for the Nittany Lions.
- Payton Banks, Lamar Stevens, and Shep Garner all scored in the double-digits. Banks posted the team-high of 21 points.
- The game against George Mason is the seventh time these men's basketball programs are facing each other. With the win, PSU's record now stands at 6-1 against the Patriots.
- Head coach Patrick Chambers now sits at 0-1 in meetings against George Mason.
- Following the game with George Mason, Penn State's record against current Atlantic 10 conference opponents is 117-80.
- Payton Banks scored a career-high of five three-pointers. He ended the game with a season-high 21 points.
- It is the second 20-plus scoring output of the season for Banks and fourth of his career.

► GAME 11: PITT 81, PENN STATE 73 DEC. 10, 2016 | PRUDENTIAL CENTER

Pe	nn State 73 • 6-5														
			Total	3-Ptr		Re	bour	ids .							
22	Player			FG-FGA	FT-FTA	Off	Def		PF	TP	A	TO	Blk	Stl	Min
11	Stevens, Lamar	f	1-10	0-0	6-6	3	2	5	3	8	4	1	1	0	32
24	Watkins, Mike	с	7-11	0-0	3-4	3	12	15	2	17	0	1	2	0	28
10	Carr, Tony	q	4-14	0-4	5-6	1	3	4	3	13	2	2	0	1	31
23	Reaves, Josh	g	4-8	0-2	0-0	2	4	6	4	8	3	2	0	3	28
33	Garner, Shep	q	3-10	3-9	3-4	0	2	2	4	12	2	2	0	2	32
00	Banks, Payton		4-8	3-6	2-2	2	2	4	3	13	3	2	0	0	25
01	Zemqulis, Davis		0-0	0-0	0-0	0	0	0	1	0	0	0	0	0	2
04	Bostick, Nazeer		1-3	0-1	0-0	0			1	2	0	0	1		6
05 44	Samuel, Terrence Moore, Julian		0-2	0-0	0-0	0	1	1	0	0	0	1	0	0	9
44	Team		0-1	0-0	0-0	3	1	4	1	U	0	1	U	U	/
	Totals		24-67	6-22	19-22	14	27	41	22	72	14	12	4	6	200
	Totals		24=07	0-22	19-22	1 14	27	41	22	10	14	12	-4	0	200
				-40 42.5		ne: 1			.8%						Deadball
			i half: 3-	-12 25.0		ne: ne: :								F	ebounds 3
	1 % 15t Hair: 5-6 83.3%	200	1 nair: 14	-10 87.3	5% Gar	ne: .	19-2.	2 80	.4%						5
Pit	tsburgh 81 • 8-2														
			Total	3-Ptr		Ro	hour	de							
	Player			IFG-FGA	ET.ETA			Tot	PF	TP	A	то	Blk	Stl	Min
02	Michael Young	f	8-17	2-4	11-14	1	8	9	2	29	2	1	0	0	32
21	Sheldon leter	f	2-9	2-4	2-2	3	7	10	3	29	3	1	5	1	30
01	Jamel Artis		5-12	3-5	3-4	1	7	8	2	16	5	8	1	0	34
12	Chris Jones	9 9	4-7	0-0	1-2	Ô	1	1	4	9	0	1	Ô	2	36
23	Cameron Johnson	9	4-10	2-7	0-1	1	3	4	5	10	3	, î	0	1	33
04	Rvan Luther	a	2-3	1-1	0-0	4	0	4	2	5	Ő	1	1	Ô	15
05	Justice Kithcart		1-4	0-2	0-1	2	õ	2	1	2	1	0	0	1	18
11	Corey Manigault		1-1	0-0	0-0	Ō	ō	0	1	2	0	Ő	ō	0	2
	Team					1	3	4		-					
	Totals		27-63	10-22	17-24	13	29	42	20	81	14	12	7	5	200
						· · .									
				2-29 41.4		ne: 1									Deadball
				-16 68.8		ne: :									3
	cials: Mike Eades, Lamont Simp														
	nnical fouls: Penn State-None. ndance: 16165	Pitt	sburgh-N	one.											
	er Forget Tribute Classic Game	Ти	0												
	LLOUT*														
C.c.	ere by periods 1:		2nd Te	otal					In	0		2nd		est .	
	n State 2			73			Poin		Paint	T/		hane	e Bri		Bench
	sburgh 4			81			PSU		34	1		19		\$	15
ritt	sourgii 4	4	32 6				PITT		30	2	1	12		\$	9
Last	FG - PSU 2nd-00:12. PITT 2nd-01	28							s	core t	ied -	1 tim	e.		
Larg	est lead - PSU by 3 1st-19:52, PIT	τbγ	24 2nd-1							ad ch					
PSU	led for 02:02. PITT led for 36:57.	Gan	ne was tie	d for 00:33	l.										

NEWARK, N.J. - Michael Young had 29 points and nine rebounds as Pittsburgh held on to defeat Penn State 81-73 on Saturday in the Never Forget Tribute Classic.

Jamel Artis had 16 points and eight rebounds, Cameron Johnson scored 10 and Sheldon Jeter added eight points, 10 rebounds and five blocked shots for Pitt.

A 3-pointer by Ryan Luther gave the Panthers (8-2) a 50-26 lead with 16:50 to play but Penn State used an 11-2 run to trim its deficit to 15 about four minutes later. Shep Garner scored four points during a 6-0 spurt that pulled the Nittany Lions within five with 1:50 left but Jeter answered with a 3-pointer and they would get no closer.

Mike Watkins had 17 points and a career-high 15 rebounds, while Tony Carr and Payton Banks scored 13 points apiece for Penn State (6-5). Garner added 12.

- After trailing by as many as 24, Penn State outscored the Panthers 51-39 in the second half, to come within five points of Pitt with less than two minutes to play.
- Penn State started Tony Carr, Shep Garner, Josh Reaves, Lamar Stevens and Mike Watkins against Pittsburgh, marking the first time Penn State has ran the lineup this season. PSU is now 0-1 with said starting five.
- The game against Pitt marked Reaves' first start of the season.
- Four players scored in double figures for Penn State –Mike Watkins (17), Tony Carr (13), Payton Banks (13) and Shep Garner (12). It marked Garner's 10th game in double-figures this season to lead the team. Carr has had eight such games; Banks has had seven while Watkins has had five.
- With 17 points and 15 rebounds, Mike Watkins posted his second double-double of his rookie campaign. It marked the first time the feat has happened since the 2004-2005 season when Geary Claxton achieved the milestone.
- Watkins' 15 rebounds marked the first time that a Penn State player has had 15 or more rebounds since Geary Claxton did so against Purdue on Feb. 18, 2006.
- Penn State edged Pitt in points in the paint (34-30) and bench points (15-9). Banks led all bench scorers with 13.

▶ GAME 12: PENN STATE 92, ST. JOHN'S 76

DEC. 18, 2016 | MADISON SQUARE GARDEN

PEI	NN STATE 92													
		Total	3-Ptr			oun								
88	Player		FG-FGA					PF	TP			Blk		Min
11	Stevens, Lamar f	2-5	0-0	5-8	3	1	4	4	9	2	3	0	0	17
23	Reaves, Josh f	6-9	0-2	1-1	1	5	6	3	13	5	3	0	5	36
24	Watkins, Mike f	6-10	0-0	3-5	4	9	13	2	15	4	2	3	1	32
10	Carr, Tony g	4-10	2-3	3-4	1	3	4	0	13	6	4	0	0	- 36
33	Garner, Shep g	7-12	6-9	1-1	1	3	4	5	21	3	5	0	4	23
00	Banks, Payton	6-13	5-9	0-0	0	3	3	3	17	3	2	0	0	- 30
05	Samuel, Terrence	1-3	0-0	2-4	0	2	2	2	4	0	1	0	0	21
21	Washington, Isaiah	0-0	0-0	0-0	0	0	0	1	0	0	0	0	0	2
44	Moore, Julian	0-2	0-0	0-0	0	1	1	0	0	0	0	0	1	3
	Team				5	1	6				1			
	Totals	32-64	13-23	15-23	15	28	43	20	92	23	21	3	11	200
FT	% 1st Half: 7-10 70.0% 2nd	I half: 8	13 61.5		ne: 1	5-23	65						F	abour 3
	Player	FG-FGA	FG-FGA	FT-FTA	Off	Def	Tot	PF	TP	A	TO	Blk	Stl	Mi
00	ELLISON, MALIK f	8-11	5-6	1-1	0	1	1	1	22	3	3	0	2	- 30
01	AHMED, BASHIR f	2-9	1-2	1-1	1			0	6	0	5	0	0	20
14	YAKWE,KASSOUM c	3-6	0-0	2-3	4			4	8	3	0	1	0	25
02	PONDS,SHAMORIE g	3-17	2-7	4-6	1					4		1		34
15	LOVETT, MARCUS g	3-9	0-3	4-4	0					1	6	0		3
04	MUSSINI, FEDERICO	1-4	0-3	0-0	0					0	0	0		12
11	OWENS, TARIQ	4-7	0-0	3-5			11			3	3			22
20	FREUDENBERG,RICHAR	1-4	1-3	2-2			4			1	0			20
45	WILLIAMS, DARIEN	0-0	0-0	0-0	0	0		0	0	0	0	0	0	4
	Team				4	1					1			
	Totals	25-67	9-24	17-22	18	22	40	18	76	15	21	3	12	200
Total statut 1 <th1< th=""> 1 <th1< th=""> <th1< td=""></th1<></th1<></th1<>														
ech Atter 2016	inical fouls: PENN STATE-None. S ndance: 5 Advanced Auto Parts Holiday Fe:	T. JOHN'S stival	-None.											
	re by periods 1st		otal					In	0		2nd		ist	
	N STATE 52		92			Point	s	Paint 34	T/ 2		hanc 17	e Br	eak 9	Bend 21
ST.	JOHN'S 29	47 2	76			SJU		26	1		20		ś	18
arge	FG - PSU 2nd-00:59, SJU 2nd-00:48. est lead - PSU by 27 2nd-17:52, SJU t led for 27:47 SJU led for 09:01 Gam								core ti sad ch					

NEW YORK - Shep Garner scored 21 points and was 6 for 9 from 3-point range to lead Penn State to a 92-76 victory over St. John's on Sunday in the Holiday Festival at Madison Square Garden.

The Nittany Lions (7-5) took control early by closing the first half on a 35-5 run for a 52-29 lead. Garner had two 3s early in the surge as St. John's (5-7) didn't have a field goal over the final 9:45, missing 10 shots from the field and committing six turnovers.

Garner's effort from beyond the 3-point arc was part of Penn State shooting 13 for 23 from long range (56.5 percent), well above the 33 percent it was hitting this season.

Malik Ellison led the Red Storm with 22 points.

► POSTGAME NOTES

- Penn State used a 35-5 run over the final 8:36 of the first half to take a 52-29 lead into halftime. St. John's was held without a field goal for a stretch of 10:31, from 9:47 left in the first half to the 19:16 mark of the second half.
- Penn State's defense stifled the St. John's offense in the back end of the first half, holding the Red Storm from scoring a field goal from 9:47 in the first half until 19:16 in the second - a total of 10:31.
- Penn State's 13 3-point field goals marked the most by the team in a single game since 2008. The Nittany Lions tallied 13 vs. NJIT on Nov. 17, 2008. Shep Garner had six, with Payton Banks adding five and Tony Carr two.
- Penn State's 52 points in the first half was the most the team has scored in a first half since Dec. 30, 2006, when the Nittany Lions posted 62 against VMI.
- Mike Watkins posted his third double-double of the season with 15 points and 13 rebounds. It marks the first time a freshman has had three double-doubles since 2003, when Aaron Johnson accomplished the feat.
- Five players scored in double figures against St. John's, marking the first time since the team did so on Nov. 11 against Albany. Shep Garner led the way with 21 points, marking his fifth time this season leading the team in scoring.
- With 92 points scored, Penn State eclipsed the 90-point mark for the first time since Nov. 20, 2014, when the Nittany Lions posted 97 against Charlotte.
- Penn State tallied assists on 72 percent of field goals (23-32), with six players recording multiple assists. Tony Carr led the team with six.

RECAPS / BOX SCORES

► GAME 13: PENN STATE 96, MORGAN STATE 55 DEC. 21, 2016 | BRYCE JORDAN CENTER

4 Norgan State 55 • 3-8 Player Thomas, Kyle Carr, Phillip Syfax, David Byers, Tyjhai Cameron, Martez Davis, Stanley 4-18 6-11 1-7 0-0 2-4 1-5 1-3 0-3 3-5 8 4 4 1 39 29 13 25 10 13 16 26 4-10 0-0 1-3 0-0 0-0 0-0 0-1 0-3 0-0 2-2 7-8 2-2 0-0 14 19 5 0 5 2 4 0 6 3 1 5 0 0 0 0 2 1 0 0 1 21 22 32 44 02 00 2 3 1 4 2 3 3 0 1 1 0 2 0 2 1 2 2 0 0 0 0 0 1 1-3 0-0 2-2 0-0 0-0 0 1 5 1 3 2 1 2 Graves, Isiah Gillespie, Anto Ennis, Alex 0 1 0 2 3 2 0 0 18-56 14-17 5-17 1 200 FG % 1st Half: 11-31 35.5% 2nd half: 7-25 28.0% Game: 18-56 32.1% 3FG % 1st Half: 4-8 50.0% 2nd half: 1-9 11.1% Game: 5-17 29.4% FT % 1st Half: 3-5 60.0% 2nd half: 11-12 91.7% Game: 14-17 82.4% Deadball Rebounds Penn State 96 • 8-5 8-11 4-9 3-9 3-6 3-9 4-11 1-1 1-3 3-5 0-0 0-3 1-1 3-5 Player Stevens, Lamar Watkins, Mike Carr, Tony Reaves, Josh Garner, Shep Banks, Payton Zemgulis, Davis Min 23 19 34 21 23 23 5 7 16 2 8 1 18 0-0 0-0 1-4 2-6 3-8 0-0 0-1 1-2 0-0 0-3 0-0 0-3 0-0 0-0 4-5 2-3 4-4 0-0 2-2 0-0 0-0 2-2 2-2 2-2 0-0 1-2 0-0 1-2 0-0 4-4 20 10 11 6 10 11 2 4 9 0 1 2 10 1 2 3 1 2 2 3 2 0 1 0 0 1 3 1 0 1 0 0 0 0 Zemgulis, Davis Bostick, Nazeer Samuel, Terrence Zhao, Alex Zhao, Alex Washington, Isaiah Hazle, Grant Moore, Julian Team 1 0 1 21-24 13 36 49 19 34-73 7-24 96 23 11 200 FG % 1st Half: 16-36 44.4% 2nd half: 18-37 48.6% Game: 34-73 46.6% SFG % 1st Half: 5-12 41.7% 2nd half: 2-12 16.7% Game: 7-24 29.2% FT % 1st Half: 12-13 92.3% 2nd half: 9-11 81.8% Game: 21-24 87.5% Deadball Rebound: als: Gene Steratore, Tom Eades, Kelly Pfeifer nical fouls: Aorgan State-Cameron, Martez. Penn State-None Score by period
 1st
 2nd
 Total

 29
 26
 55

 49
 47
 96
 Off 2nd Fast T/O Chance Break Bend 4 4 11 12 In Paint 12 Points MSUM

UNIVERSITY PARK, Pa. - Lamar Stevens scored 20 points and Penn State beat Morgan State 96-55. Tony Carr and Payton Banks added 11 apiece and Mike Watkins, Shep Garner and Julian Moore scored 10 each for Penn State (8-5), which has won two straight.

Phillip Carr led Morgan State (3-8) with 19 points and Kyle Thomas added 14.It was the sixth loss in the last seven games for the Bears, who played their second straight without leading scorer Tiwian Kendley.

Penn State used a 23-10 run to take a 49-29 halftime lead and never led by less than 18 in the second half.

► POSTGAME NOTES

- Penn State posted 90-plus points in consecutive games for the first time since opening the 1995-96 season with at least 90 points vs. its first three opponents (99, vs. VMI, 11/30/95; 99, vs. Vermont, 11/27/95).
- This is the 40th game in program history the Nittany Lions have won by 41 points or more. It is the largest margin of victory (+41) since defeating Gardner Webb by 47 (104-57) on Dec. 19, 2009.
- The Nittany Lions had 27 fast-break points, helped out by season-high tying 11 steals for the second-consecutive game. The fast-break points are the most since tallying 48 against VMI in the 129-111 win on Dec. 30, 2006.
- Penn State outscored Morgan State in the paint, 52-12. The 52 points in the paint are the most since the Lions produced 62 against Mount St. Mary's on Dec. 22, 2013.
- The Nittany Lions finished with 23 assists, their fourth game this season with at least 20 assists. Nearly 60 percent of the team's field goals are off assists, with a 70 percent connection rate over the last two games. Tony Carr leads Penn State with 4.1 assists per game.
- The Nittany Lions forced a five-plus minute scoring drought for the opposing team for the second straight game, holding Morgan State without a point for 5:36 midway through the first half. PSU held St. John's scoreless for 10:31 in the game prior.
- Six players scored in double figures for the first time since Jan. 13, 2015, when the team did so against Indiana.
- With 49 in the first half and 47 in the second, Penn State has scored 40 or more in the last five halves of play.
- The Lions have at least eight regular-season, non-conference wins in each of Chambers' seasons as well. The last time Penn State ended with a loss and failed to reach at least eight wins was in 2010-11.
- With 11 points and 10 rebounds, Tony Carr recorded his first career double-double.

► GAME 14: NORTHWESTERN 87, PENN STATE 77 DEC. 27, 2016 | BRYCE JORDAN CENTER

DEC. 27, 2010 | DRICE JORDAN CEI

No	rthwestern 87 • 12-	2, 1-	0												
			Total	3-Ptr			oun								
**	Player		FG-FGA	FG-FGA	FT-FTA	Off	Def	Tot		TP			Blk	Stl	Min
04	Law, Vic	f	4-9	1-4	3-4	5	7	12	5	12	5	3	0	0	30
34	Lumpkin, Sanjay	f	1-1	0-0	1-2	1	6	7	4	3	2	1	1	1	24
25	Benson, Barret	с	2-4	0-0	2-5	3	1	4	4	6	2	0	0	2	15
20	Lindsey, Scottie	g	9-14	5-8	8-9	0	5	5	4	31	2	2	1	1	35
30	McIntosh, Bryant	a	5-13	1-4	0-0	2	3	5	3	11	8	2	0	0	36
12	Brown, Isiah		2-9	1-4	4-4	0	0	0	2	9	0	0	1	0	16
23	Ash, Jordan		0-0	0-0	0-0	0	0	0	0	0	0	0	0	0	2
32	Taphorn, Nathan		1-4	1-4	0-0	0	2		2	3	0	1	0	0	13
44	Skelly, Gavin		4-9	2-2	2-2	2	3	5	3	12	0	2	2	1	29
	Team					1	0	1				1			
	Totals		28-63	11-26	20-26	14	27	41	27	87	19	12	5	5	200
									401						
	Team Team <th< td=""></th<>														
	$ \begin{array}{c c c c c c c c c c c c c c c c c c c $														
Pe	nn State 77 • 8-6, 0-	1													
$ \begin{array}{ c c c c c c c c c c c c c c c c c c c$															
	Player		EG-EGA	EG-EGA	FT-FTA	Off	Def	Tot	PF	TP	l a	то	Blk	Stl	Min
11		1								12					
			7-16	3-6		2		4	3						
		,	1-3	0-1	4-4	0		1	4		0	1	Ő		
									1						
				00					~	~	Ŭ		0	0	
-			25-60	4-15	22-24				10	77	10	11	5	6	200
	Totals		25.00	4-15	23-34	1 12	25	55	19		1 10		5	0	200
	6 % 1st Half: 10-33 30.3%		I half: 15			ne: 2									Deadba
	% 1st Half: 2-10 20.0%			-5 40.0		ne: ne: 2			.7%					F	ebour 7
E	% 1st Half: 10-15 66.79	6 2nc	I half: 13	-19 68.4	Gar	ne: 2	3-34	6 6/	.6%						
Offic	ials: Lamont Simpson, Don	nie En	nley, Stev	e Mclunk	ins										
	nical fouls: Northwestern-N	lone. F	enn State	e-None.											
Atte	ndance: 5811														
Sco	re by periods	1st	2nd Te	otal					In	0		2nd	E.	tet	
	thwestern	1st 51		37			Point	re i	Paint				e Br		Bench
		32		77			NU		22	i	2	15	1	.6	24
ren	n State	22	40	.,			PSU		38	1	0	13		9	12
ast	FG - NU 2nd-00:23. PSU 2nd-0	0.18							5	core t	ied -	2 tim	es		
	est lead - NU by 24 2nd-05:29,		one.										times		
	est lead - NU by 24 2nd-05:29, ad for 38:38. PSU led for 00:00			for 01:22.					Le	ead ch	ange	d - 0	times		

UNIVERSITY PARK, Pa. - Scottie Lindsey scored 17 of his 31 points in the first half and Northwestern beat Penn State 87-77 in the Big Ten opener for both teams.

Vic Law added 12 points and grabbed 12 rebounds for the Wildcats (12-2), who won their ninth straight. Josh Reaves led Penn State (8-6) with 22 points while Tony Carr and Lamar Stevens added 15 and 12, respectively.

Penn State mounted a 20-7 run over the final 5:16, capped by a layup and free throw from Shep Garner.

- Penn State moved to 8-6 after Tuesday's 87-77 loss to Northwestern. Penn State is now 0-1 in Big Ten play and 6-3 in home games this season.
- Penn State is now 6-19 in Big Ten openers and is 3-1 when playing Northwestern to open the Big Ten slate. The game also marked the beginning of Penn State's 25th season competing in the Big Ten conference in basketball.
- Penn State's starting lineup consisted of Tony Carr, Shep Garner, Josh Reaves, Lamar Stevens and Mike Watkins for the fourth consecutive game. Penn State is now 2-2 with said starting five.
- After trailing by as many as 24, Penn State made a 17-4 run late in the second half to cut the deficit to single digits with 18.1 seconds remaining.
- PSU won the battle in the paint for its fourth consecutive game, scoring 38 to Northwestern's 22.
- Sophomore guard Josh Reaves led Penn State in scoring for the first time in his career, posting a career-high 22 points for the Nittany Lions.
- Penn State's 23 made free throws were the most the team has made in a game this season.

▶ GAME 15: PENN STATE 60, RUTGERS 47

JAN. 1, 2017 | RUTGERS ATHLETICS CENTER

	U 60 • 9-6, 1-1													
	21	Total	3-Ptr FG-FGA	er er l		oun		PF	тр		-	Blk	aul	l Mir
88	Player													
00	Banks, Payton f	6-15	5-10	3-4	0	2	2	2	20	0	3	0	1	3:
11	Stevens, Lamar f	2-6	0-0	4-4	0	8	8		8	2	2	0	2	30
44	Moore, Julian f	3-4	0-0	0-1	0	3	3	1	6	0	1	2	0	2
10	Carr, Tony g	4-10	2-4	5-7	1	6	7	2	15	3	1	0	0	30
23	Reaves, Josh a	2-7	0-2	0-0	1	3	4	4	4	2	4	0	1	30
05	Samuel, Terrence	1-1	0-0	0-0	0	3	3	3	2	2	1	0	1	1
21	Washington, Isaiah	0-0	0-0	0-0	0	0	0	0	0	0	0	0	0	
24	Watkins, Mike	2-6	0-0	1-2	3	5	8	1	5	0	0	1	0	18
33	Garner, Shep	0-6	0-6	0-0	0	2	2	0	0	3	2	0	2	24
_	Team				2	3	5							
	Totals	20-55	7-22	13-18	7	35	42	17	60	12	14	3	7	20
FG	% 1st Half: 9-33 27.3% 2n	d half: 1	1-22 50.0	1% Gan	ne: 2	0-55	5 36	.4%						Deadb
			3-9 33.3		ne: 🗄			.8%					R	tebou
FT	% 1st Half: 5-5 100.0 2n	d half: 8	-13 61.5	i% Gan	ne: 1	3-18	3 72	.2%						3,1
D	tgers 47 • 11-4, 0-2													
ĸu	igers 47 • 11-4, 0-2	Total	3-Ptr		Rot	oun	de							
	Plaver		FG-FGA	ET.ETA				PF	TP	А	то	Blk	C+1	l Mi
_	Omoruvi, Eugene f	0-3	0-1	0-0	1	1	2	1	0	1	10	0	0	1
11 33	Freeman, Deshawn f	2-4	0-1	0-0	1	1	2	3	4	0	2	0	0	20
		3-7	0-0	0-0	2	6	- 2	2	6	1	2	1	0	2
34	Gettys, C.J. c	1-8	0-3	0-0	0	2	2	0	2	2	2			2.
00	Johnson, Nigel g Williams, Mike g	5-17	3-10	3-6	1	9	10	1	16	2	2	0	1	2:
		0-0		3-6		3	10	2	16	0	2	1		3.
02	Doorson, Shaquille	3-10	0-0	4-4	1	2	3	4	10	1	2	0	0	2
03	Sanders, Corey					2	2				2			
04	Laurent, Jonathan	2-4	0-0	0-0		2	2	2	4	0	3	0	2	10
21	Sa, Candido				3							2		
32	Diallo, Ibrahima	0-0	0-0	0-0	0	0	0	0	0	0	0	0	0	
35	Thiam, Issa	0-5	0-3	0-0	1	0	1	0	0	0	1	0	0	
	Team				3	0	3							
	Totals	18-63	3-20	8-13	13	30	43	17	47	6	17	4	6	20
			-30 26.7		ne: 1	8-63		.6%						Deadb
			-10 10.0		ne: :			.0%					R	tebou
FT	% 1st Half: 1-2 50.0% 2n	d half: 7	-11 63.6	i% Gan	ne: I	8-13	61	.5%						1
Offic	ials: Terry Oglesby, Paul Szelc, R	av Peron												
Tech	nical fouls: PSU-None. Rutgers-N	lone.	-											
Atter	ndance: 6079													
6.00	re by periods 1st	2nd T	otal					In	0		2nd		ter	
300			60			Poin	ts	Paint			2nd Thang			Benc
			47			PSU		24	i 1	7	3	1	.6	7
PSU								30	1		9		4	19
PSU Rute	jers 23	2.1				RUT	GER	30	1	5	2		4	19
Rute	gers 23					RUI	GER		1 core ti		-		4	19

PISCATAWAY, N.J. (AP) - Payton Banks had 20 points and Tony Carr had 15 points to lead Penn State past Rutgers 60-47 on Sunday in a New Year's Day matinee.

Penn State (9-6, 1-1) struggled out for the gate. The Nittany Lions went 0 of 10 from the field before Carr made a 3-pointer with 12:51 left in the first half. From that 7-5 deficit, the Lions reached halftime with a 27-23 lead.

Penn State would lead by as many as 18 leading 47-29 11:57 to play. While Penn State would go on a seven minute stretch without a field goal midway through the half, the closest Rutgers was able to get was 49-38 with 5:26 to play.

Mike Williams had 16 points for Rutgers (11-3, 0-1).

► POSTGAME NOTES

- Penn State moved to 9-6 following the 60-47 win against Rutgers on Sunday afternoon. Penn State is now 1-1 in Big Ten play and hold a 3-0 record in true road games.
- Penn State started the lineup of Payton Banks, Tony Carr, Julian Moore, Josh Reaves and Lamar Stevens for the first time in the 2016-2017 season. PSU is now 1-0 with the starting five.
- Two Penn State players scored in double figures against Rutgers. Junior Payton Banks led the way with 20 points on a career-high tying five three pointers. Freshman Tony Carr scored 10 of Penn State's first 12 points, posting 15 total against the Scarlet Knights.
- With the win over Rutgers, Penn State earned its earliest Big Ten win since the 2010-2011 season.
- The Nittany Lions continued to find success through the passing, notching assists on 60 percent of the team's field goals, dishing out 12 helpers on 20 field goals.
- Penn State earned a 16-4 advantage in fast break points.
- Penn State is now 4-2 all-time in games played on New Years Day.
- Payton Banks led all players in scoring, going 6-of-15 and 5-of-10 from deep for 20 points, his third 20-plus scoring output of the season.
- With five 3-pointers, Banks tied his career-best output from beyond the arc.
- Banks has averaged a team-high 14.7 points per game over the last six games.

RECAPS / BOX SCORES

► GAME 16: MICHIGAN 72, PENN STATE 69 JAN. 4, 2017 | CRISLER CENTER

Penn State 69 • 9-7 (1-2)

			Total	3-Ptr			ากมากต								
	Plaver	1	EG-EGA	FG-FGA	FT-FTA	Off	Def	Tot	PF	TP	А	то	Blk	Stil	Min
00	Banks, Payton	f	3-12	2-7	2-2	0	4	4	1	10	1	0	1	0	32
11	Stevens, Lamar	f	6-9	0-0	4-6	3	6	9	5	16	1	5	Ô	ő	19
44	Moore, Julian	c	0-0	0-0	0-0	0	2	2	3	0	1	õ	1	Ő	17
10	Carr, Tony	a	2-9	0-3	1-3	ő	5	5	2	5	3	3	Ô	ő	33
23	Reaves, Josh	9	3-5	2-3	3-4	1	1	2	4	11	Ő	õ	2	Ő	22
na	Bostick, Nazeer		0-0	0-0	0-0	Ô	Ô	õ	0	0	ő	ő	õ	ő	1
15	Samuel, Terrence		2-3	0-0	2-2	0	4	4	Ő	6	2	2	0	1	21
24	Watkins, Mike		4-6	0-0	1-2	3	6	9	1	9	0	ō	2	0	23
13	Garner, Shep		4-6	4-6	0-0	0	1	1	1	12	2	3	0	1	32
	Team					2	0	2	-		-	1		-	
_	Totals		24-50	8-19	13-19	9	29	38	17	69	10	14	6	2	200
	6 % 1st Half: 14-27 51.9%			-23 43.5		ne: 2			.0%						eadba
	% 1st Half: 3-7 42.9%			12 41.7		ne:			.1%					R	eboun:
ы	「% 1st Half: 5-6 83.3%	200	i half: 8-	13 61.5	% Gan	ne: 1	3-19	69	.4%						
w1.	chigan 72 • 11-4 (1-1	0													
		.,	Total	3-Ptr		Rol	ากมาก	de							
	Plaver	1		FG-FGA	FT-FTA		Def		PF	TP	۵	то	Blk	Stl	Min
15	Wilson, DJ	f	5-9	0-1	2-2	1	3	4	2	12	0	0	3	1	38
3	Wagner, Moritz	f	4-9	1-2	3-3	0	5	5	2	12	1	1	0	3	28
1	Irvin, Zak	- f	6-12	0-3	2-4	1	3	4	1	14	4	1	Ö	2	38
10	Walton Jr., Derrick	9	3-10	2-6	6-6	0	6	6	0	14	2	1	0	2	37
12	Abdur-Rahkman, M-A	9	2-7	1-4	2-2	1	2	3	4	7	ĩ	î	ő	õ	21
13	Simpson, Xavier	~	1-2	0-1	0-1	1	0	1	1	2	2	0	0	1	11
20	Lonergan, Sean		0-0	0-0	0-0	ō	õ	õ	õ	0	0	ō	õ	ō	1
22	Robinson, Duncan		3-6	2-4	0-0	0	1	1	4	8	0	1	0	0	15
34	Donnal, Mark		1-1	0-0	1-3	1	Ô	1	0	3	ŏ	ô	ő	ŏ	11
	Team					0	2	2							
-	Totals		25-56	6-21	16-21	5	22	27	14	72	10	5	3	9	200
	5 % 1st Half: 11-26 42.3% 5 % 1st Half: 1-9 11.1%		I half: 14 I half: 5	-30 46.7		ne: 2	15-56 6-21		.6%						ebourn
															2
	5% 1st Half: 6-8 75.0%	200	balf: 10												
FT			half: 10	-13 76.9		ne: 1									2
FT	ials: Terry Wymer, Mike Ead	les, Pi	at Driscoll	-13 76.9											2
FT Offic	ials: Terry Wymer, Mike Ead Inical fouls: Penn State-None	les, Pi	at Driscoll	-13 76.9											2
FT Offic ech	ials: Terry Wymer, Mike Ead	les, Pi	at Driscoll	-13 76.9											2
FT Offic ech atte	cials: Terry Wymer, Mike Ead nnical fouls: Penn State-None ndance: 11385 ne Duration 2:02	les, Pi e. Mid	at Driscoll higan-Nor	-13 76.9 ne.											Z
FT Offic ech atte Sam	cials: Terry Wymer, Mike Ead nnical fouls: Penn State-None ndance: 11385 ne Duration 2:02	les, Pi 2. Mici	at Driscoll higan-Nor	-13 76.9 ne.			6-21	76	.2% In	0		2nd		ist	
FT Offic Tech Sarr Sco Pen	cials: Terry Wymer, Mike Ead nnical fouls: Penn State-None ndance: 11385 ne Duration 2:02 ne by periods n State	les, Pi a. Mid	at Driscoll higan-Nor 2nd Te 33 (-13 76.9 ne.				76	.2%	0 T/	ö c	2nd thanc	e Bri		Bench
FT Offic Tech Sarr Sco Pen	cials: Terry Wymer, Mike Ead nnical fouls: Penn State-None ndance: 11385 ne Duration 2:02 ne by periods n State	les, Pi 2. Mici	at Driscoll higan-Nor 2nd Te 33 (-13 76.9 ne.			6-21 Point	. 76	.2% In Paint	τ/	o c	hand	e Bri	eak	-
FT Offic ech dan San Sco Pen Mich	ials: Terry Wymer, Nike Ead nnical fouls: Penn State-None ndance: 11385 te Duration 2:02 re by periods n State higan	1st 29	at Driscoll higan-Nor 2nd Te 33 (43 7	-13 76.9 ne.			Point PSU	. 76	In Paint 30 22	T/ 4 2		hand 7 4	e Bri	eak 2	Bench 27
FT Offic ech Gam Sco Pen Mich ast	cials: Terry Wymer, Mike Ead nnical fouls: Penn State-None ndance: 11385 ne Duration 2:02 ne by periods n State	1st 36 29	at Driscoll higan-Nor 2nd Te 33 (43 7	-13 76.9 ne. 59 72			Point PSU	. 76	In Paint 30 22 So	T/ 4 2 core ti	o c	time 2 time	e Bri	eak 2 4	Bench 27

ANN ARBOR, Mich. (AP) - Derrick Walton scored 12 of his 14 points in the second half, and Michigan stormed back from a 14-point deficit to beat Penn State 72-69. The Wolverines (11-4, 1-1 Big Ten) trailed 54-40 with 12:41 remaining, but Walton helped Michigan snap out of its funk, and there was enough time left to overtake the Nittany Lions (9-7, 1-2). The Wolverines were down 55-42 before a 10-0 run cut into Penn State's lead.

Michigan trailed 61-60 after a 3-pointer by Walton, and moments later, the senior point guard found D.J. Wilson for an alley-oop dunk in transition, giving the Wolverines the lead with 3:28 to go.Michigan led 68-66 in the final minute, but a turnover gave Penn State the ball with 24.2 seconds left. Tony Carr missed a 3-pointer, and Walton made two free throws at the other end to help the Wolverines hold on.

Lamar Stevens had 16 points and nine rebounds for Penn State, but he fouled out late in the second half.

► POSTGAME NOTES

- Penn State went on an 8-2 run to take a 14-9 lead at the 11:55 mark in the first half – they would not trail until 3:28 remaining in the second half when Michigan took a 62-61 lead before eventually earning the three-point victory.
- Penn State saw four players finish with 10 or more points Lamar Stevens led with 16, Shep Garner posted 12, Josh Reaves added 11 and Payton Banks posted 10. Penn State is now 4-3 in the 2016-17 season when four Nittany Lions score 10 or more points.
- The Nittany Lions saw a large contribution scoring from the bench, with 27 points coming from non-starters. It was the second largest total of bench points this season, behind only the Morgan State game (34 bench points).
- Shooting 48 percent from the field, Penn State had its highest shooting percentage since Dec. 18, when the team shot 50 percent against St. John's.
- Penn State bested Michigan on the boards, pulling down 38 rebounds to Michigan's 27. The 11-plus rebounding margin was Penn State's third highest of the season.
- Following his 12-point performance, junior Shep Garner is now three points shy of becoming Penn State's 32nd 1,000 point scorer.
- With two more blocks, freshman Mike Watkins will climb in to the top 10 in single season blocks.

► GAME 17: PENN STATE 72, MICHIGAN STATE 63 JAN. 7, 2017 | THE PALESTRA

Michigan State 63 • 11-6 3-1

Mie	:higan State 63 • 11-6, 3	•													
			Total												
**	Player	l	FG-FGA	FG-FGA	FT-FTA	Off I	Def	Tot	PF	TP	A	TO	Blk	Stl	Min
22	Bridges, Miles f	I	2-8	0-3	0-0	0	6	6	4	4	2	3	1	1	27
44	Ward, Nick f	I	6-10	0-0	4-7	1			1						29
01	Langford, Joshua g	I	2-6	1-3	0-0	0	2	2	4	5	2	3		0	28
05	Winston, Cassius g	I	2-5	1-3	0-0	0			4	5	3	3	0	1	16
14	Harris, Eron g	I	2-6	2-6	2-2	0			0	8	1	3	0	0	28
00	Ahrens, Kyle	I	0-0	0-0	0-0	0			0	0	0	0	0	0	6
03	Ellis III, Alvin	I	2-8	2-4	0-0	0		2	5	6	0	2	0	1	14
11	Nairn Jr., Lourawls	I	6-8	0-2	1-1	0	4			13	2	0	0	1	25
20	McQuaid, Matt	I	1-5	1-2	0-0	1	1	2	3	3	0	1	0	1	12
25	Goins, Kenny	I	0-0	0-0	2-2	0	0	0	1	2	0	0	0	0	6
30	Van Dyk, Matt	I	0-0	0-0	1-2	0	2	2	3	1	0	0	0	1	9
	Team	I				2	1	3							
	ayer For-GA/FG-FGA/FT-TA Off Def T cell P A TO BK BK drdg, Nick r 2-8 3-3 0-0 0 6 6 4 2 3 1 12 ard, Nick r 2-6 1-3 0-0 0 6 6 4 2 3 1 12 ard, Nick r 2-5 1-3 0-0 0 0 4 5 3 0.1 2 instan, Cassius 2-5 1-3 0-0 0 0 4 5 3 0.1 0 <														
3FG	% 1st Half: 2-10 20.0% 2n	d	half: 5-	13 38.5	% Gan	ne: 7	7-23	30	.4%						Reboun
	nn State 72 • 10-7, 2-2											2 3 1 1 2 5 1 2 1 2 5 0 0 2 3 0 0 0 0 3 0 0 0 0 0 0 0 0 0 0 0 0 1 0 0 0 1 0 0 0 1 0 0 0 1 0 0 0 1 1 1 0 0 0 0 1 1 1 1 0 0 0 1 1 1 0 0 0 1 1 1 0 0 1 1 1 0 0 1			
		ł													
11		I													
		I					2								
		I													
23		I													
33		I													
00		I													
05		I													
24		I	4-8	0-0	3-6				4	11	1	2	0	1	21
		ļ									_		_		
	Totals	ļ	26-56	5-19	15-24	9	29	38	18	72	18	13	5	4	200
3FG	% 1st Half: 4-8 50.0% 2n	d	half: 1-	-11 9.1	% Gan	ne: 5	5-19	26	.3%						Rebour
Tech	Total 3-Pr Rebunds Proper FG-FGAFGFAG FTA Off Def Tat PF PI A TO Bits SI I 1 Stevens, Lamar 1 7:12 0-0 4-6 1 5 6 4 18 2 3 0 0 0 Carr, Tony 5 5 0-2 2 4 4 0 1 2 0 0 2 2 4 0 1 2 0 0 0 2 2 4 0 1 2 0 0 0 0 0 2 2 4 0 1 0 <td></td>														
Sco	re by periods 1st	Γ	2nd To	otal											
Mich	igan State 32	Г	31 6	53											
	n State 44	Г	28 7	72			MSU PSII		32	10		5		3	25
arg	FG - MSU 2nd-00:23, PSU 2nd-02:28 ist lead - MSU by 2 1st-19:33, PSU b led for 00:27, PSU led for 38:11. Gar	y							Sc	ore ti ad ch	- ed - :	1 time	e.	-	

PHILADELPHIA (AP) - Lamar Stevens scored 18 points and Tony Carr had 14 to lead Penn State to a 72-63 win over Michigan State at the Palestra on Saturday.

The Nittany Lions (10-7, 2-2 Big Ten) pulled off a big win for the program at the famed Philly gym and beat the Spartans for the first time since 2011. The Nittany Lions led almost the entire game and gave thousands of fans who came out in the snow a reason to bellow "We Are!" in the waning minutes.

Nick Ward scored 16 points and was the only player to have a decent game for the Spartans (11-6, 3-1). Michigan State coach Tom Izzo had called his program playing a game at the Palestra one of the few items left on his basketball bucket list.

The Spartans missed too many buckets instead, missing 16 of 23 3s and they shot 37 percent from the floor overall in the second half.

- Penn State earned its first win over Michigan State since 2011 and the first under head coach Patrick Chambers. The Nittany Lions are 3-0 all-time against the Spartans on neutral courts.
- The Nittany Lions have won each of their last three games played in the Palestra.
- With a made jumper at the 12:19 mark in the first half, junior guard Shep Garner became the 33rd Penn State player all-time to eclipse 1,000 career points.
- Penn State effectively distributed the ball, making assists on 69 percent of its field goals – 18 of the 26 Penn State baskets were assisted. Sophomore guard Josh Reaves posted a season-high tying six assists
- Penn State claimed the edge on the boards for the second game in a row, holding a 38-28 advantage in rebounding. The Nittany Lions are 6-1 when out-rebounding their opponent.
- Penn State is now 7-0 this season when holding opponents below 70 points.
- Penn State's six Philadelphia natives showed out in front of the home crowd, providing 76 percent of the teams scoring. Three of the Philadelphians (Stevens, Carr and Moore) finished in double-figure scoring.
- The Nittany Lions keyed in on Michigan State's top player in Miles Bridges to earn the win. The freshman, who leads MSU's scoring efforts with 15.4 points per game, was limited to four points on 25% shooting from the floor.

► GAME 18: PENN STATE 52, NO. 24 MINNESOTA 50 JAN. 14, 2017 | BRYCE JORDAN CENTER

Mir	nnesota 50 • 15-4, 3-3 B	1	G												
			Total	3-Ptr			ooun								
**	Player	F		FG-FGA	FT-FTA	Off	Def	Tot	PF	TP	Α		Blk		
03	Murphy, Jordan f	L	3-5	0-0	1-2	0	4	4	4	7	0	3	0	2	17
22	Lynch, Reggie c		5-9	0-0	2-2	1	5	6	1	12	1	2	2	0	
01	McBrayer, Dupree g	L	2-8	1-1	0-0	0	4	4	1	5	1	3	0	2	27
	Mason, Nate g	1	3-13	0-1	1-2	0	2	2	4	7	4	3	0	3	30
05	Coffey, Amir g	L	2-4	0-1	2-2	1	6	7	1	6	2	4	0	1	34
00	Springs, Akeem	L	2-8	1-4	0-0	0	2	2	0	5	0	2	0	0	23
21	Konate, Bakary	L	1-1	0-0	1-1	1	0	1	2	3	0	1	1	0	8
24	Curry, Eric	L	2-5	0-0	1-2	2	3	5	2	5	0	0	2	0	23
42	Hurt, Michael	Ł	0-0	0-0	0-0	0	0	0	0	0	0	1	0	0	6
	Team	+				4	0	4			-	1			
	Totals	Ŀ	20-53	2-7	8-11	9	26	35	15	50	8	20	5	8	200
FT		d	half: 4 L G	-4 0.0 -6 66.7		ne:		72	.6% .7%					۲	lebour 1
		Ŀ	Total	3-Ptr FG-FGA			oun			-		**		~	
**	Player									TP			Blk		
11	Stevens, Lamar f		1-9	0-0	2-2	2	2	4	2	4	0	2	2	0	22
44	Moore, Julian f		2-3	0-0	0-0	2	1	3	2	4	0	2	1	0	2
10	Carr, Tony g Reaves, Josh g			0-1	2-2	2	6	8	2	9	1	2		5	
23 33			2-11 2-7	0-2	2-2	2	0	8	3	6	3	2	0	2	38
	Garner, Shep 9 Banks, Payton	ł.	3-8	2-7	2-2	1	3	4	0	10	1	0	0	1	2
00	Bostick, Nazeer	Ł	0-0	0-0	0-0		1	1	0	10	1	1	0	0	2
04		ł	1-3	0-1	0-0	0	1	1	0	2	0	0	0	0	14
05 24	Watkins, Mike	Ł	6-9	0-0	3-3	5		15	3	15	1	2	1	1	24
24	Team	t	0-5	0-0	5-5	2	1	3	5	1.5	-	1	-	-	2.
-	Totals	t	17-56	2-14	16-20	14		40	11	52	8	18	5	9	20
3FG FT Offic	% 1st Half: 0-6 0.0% 2n % 1st Half: 6-8 75.0% 2n ials: Terry Wymer, Lamont Simp	d I d I	half: 10 n, John	-8 25.0 -12 83.3 Gaffney	.% Gan I% Gan	ne: : ne: : ne: :	2-14	14	.4% .3% .0%						Deadb Lebour 3
Atte	nical fouls: Minnesota-None. Pen ndance: 11759 re by periods 1st			one.					In	of	,	2nd	F2	et	
	nesota 32			50			Point		Paint	Т/0	0 0	hanc	e Bri	ak	Benc
	n State 22			52			MINN	4	30	19		5		3	13
arg	FG - MINN 2nd-01:40, PSU 2nd-02:1 sst lead - MINN by 14 1st-01:43, PSU I led for 36:03. PSU led for 00:45. Ga	JЬ			2.		150		Sc	ore ti ad ch	nd	4 time	15.		2.7

UNIVERSITY PARK, Pa. (AP) - Tony Carr drew a foul on a final drive to the basket and made two free throws with five seconds left to lift Penn State to a 52-50 win over No. 24 Minnesota on Saturday.

Mike Watkins scored 15 points and grabbed 15 rebounds and Payton Banks added 10 points for the Nittany Lions (11-7, 3-2 Big Ten) who recovered from a 32-22 halftime deficit. It was Penn State's first win over a ranked opponent since Feb. 17 when the Nittany Lions beat then-No. 4 lowa at the Bryce Jordan Center.

Reggie Lynch scored 12 points for the Golden Gophers (15-4, 3-3) who were outscored 26-15 over the final 17 minutes. Minnesota led by as many as 14 in first half.

► POSTGAME NOTES

- The Nittany Lions are 3-2 in Big Ten play for the first time under Patrick Chambers, and the first time overall since opening the league slate 3-2 in 2010-11.
- Following the win, Penn State earned its 53rd over a ranked opponent in program history and first this season. The win marked Chambers' seventh win over a ranked opponent.
- The Nittany Lions out-rebounded the Gophers 40-35, improving to 7-1 on the season when coming out on top in boards.
- Penn State has now won four in a row against the Golden Gophers, the longest win streak vs. a league opponent since the Nittany Lions bested Northwestern in six-consecutive meetings in 2008-11.
- After posting 15 points and career-high tying 15 rebounds, Mike Watkins logged his fourth career double-double. The four double-doubles are a Penn State freshman record.
- The home crowd of 11,759 is the largest Bryce Jordan Center crowd since 2012.
- Penn State started the lineup of Tony Carr, Shep Garner, Julian Moore, Josh Reaves and Lamar Stevens for the second time this season. PSU is now 2-0 with said lineup.
- With 5.2 seconds left on the clock, freshman guard Tony Carr was sent to the free throw line with the game tied 50-50. He made both free throws of the one-and-one to win the game, despite being his only two points.
- Penn State made its 11th comeback win since 2001 after trailing by at least 14 points and its fourth under Chambers' direction. It was Penn State's first comeback from a deficit of 14 or more points since Dec. 19, 2015 when the Lions rallied from down 17 against Drexel.

RECAPS / BOX SCORES

► GAME 19: INDIANA 78, PENN STATE 75

JAN. 18, 2017 | BRYCE JORDAN CENTER

Ind	diana 78 • 13-6, 3-3														
			Total	3-Ptr			oun								
==	Player		FG-FGA	FG-FGA	FT-FTA	Off	Def	Tot	PF	TP	Α	TO	Blk	Stl	Міп
03	Anunoby, OG	f	3-7	0-1	0-0	2	1	3	1	6	1	2	1	0	15
31	Bryant, Thomas	с	7-10	0-1	3-3	4	5	9	3	17	1	5	1	0	32
01	Blackmon Jr., James	q	6-14	5-11	0-2	0	5	5	0	17	3	3	0	1	36
02	Newkirk, Josh	9	1-1	0-0	1-2	0	1	1	4	3	0	1	0	0	18
04	Johnson, Robert	q	7-14	3-6	0-0	1	6	7	1	17	3	2	0	0	35
00	Jones, Curtis		2-6	0-1	0-2	0	0	0	3	4	0	0	0	1	14
11	Green, Devonte		2-4	1-3	0-0	0	2	2	3	5	1	1	0	0	14
15	McRoberts, Zach		0-2	0-2	0-0	1	1	2	2	0	2	1	2	2	15
20	Davis, De'Ron		1-2	0-0	5-6	2	2	4	5	7	0	0	1	1	14
21	McSwain Jr., Freddie		1-1	0-0	0-0	1	1	2	1	2	0	0	0	0	7
	Team	_				2	0	2				2			
	Totals		30-61	9-25	9-15	13	24	37	23	78	11	17	5	5	200
FI	% 1st Half: 5-12 41.7%	2nd 2nd		-13 30.8 -2 0.0		ne:			.0%					R	5,1
			Total	3-Ptr		Ret	noun	ds							
	Plaver			FG-FGA	FT-FTA		Def		PF	TP	А	то	BIŁ	Sti	Min
11	Stevens, Lamar	f	3-9	0-0	2-4	1	5	6	2	8	0	1	0	2	20
44	Moore, Julian	f	3-3	0-0	2-7	4	ő	4	2	8	1	Ô	1	0	25
10	Carr, Tony	9	6-13	2-2	10-11	1	3	4	4	24	2	2	1	0	36
23	Reaves, Josh	9	2-8	0-2	2-6	1	3	4	4	6	3	3	1	4	29
33	Garner, Shep	g	5-10	4-7	1-2	1	2	3	0	15	2	2	0	2	33
00	Banks, Payton		3-12	2-8	2-2	0	2	2	4	10	1	1	0	1	26
04	Bostick, Nazeer		0-1	0-0	0-0	1	1	2	0	0	0	1	1	0	7
05	Samuel, Terrence		0-2	0-1	0-0	3	2	5	0	0	2	1	0	1	11
24	Watkins, Mike		1-2	0-0	2-4	0	0	0	3	4	0	0	1	0	13
	Team					3	0	3							
	Totals		23-60	8-20	21-31	15	18	33	19	75	11	11	5	10	200
3FG FT	% 1st Half: 4-12 33.3% % 1st Half: 11-13 84.6%	2nd 2nd	half: 10	-8 50.0 -18 55.6	1% Gar	ne: 2 ne: 3 ne: 2	8-20	40	.0%						Deadba ebourn 7,1
Tech Atte	tials: Paul Szelc, Donnie Epple inical fouls: Indiana-None. Per ndance: 7818	in S	tate-None	è.											
				otal			Point		In Paint	Of T/		2nd		ist Nak	
Indi		4		78			Point	3	Paint 38	1		Chanc 23		sak 5	Bench 18
Pen	n State 3	7	38 7	75			PSU		28	1	7	17	1	3	14
Larg	FG - IND 2nd-00:00, PSU 2nd-00: est lead - IND by 14 2nd-09:19, P led for 29:28. PSU led for 09:05. 0	SU t										3 time d - 8			

UNIVERSITY PARK, Pa. (AP) - James Blackmon finished with 17 points and hit a 3-pointer at the buzzer to lift Indiana to a 78-75 win over Penn State. Thomas Bryant and Robert Johnson also scored 17 points each as Indiana (13-6, 3-3 Big Ten) survived a late Penn State rally.

Tony Carr scored a career-best 24 points and Shep Garner added 15 for the Nittany Lions (11-8, 3-3) who trailed by 14 with 9:19 left. It was the second straight win for the Hoosiers (13-6, 3-3 Big Ten) who took control by halftime and led the entire second half until a pair of Lamar Stevens free throws tied the game with less than five seconds left.

The Hoosiers were up 67-53 before Penn State used a short run and an Indiana shooting lull that lasted over four minutes to cut the lead to 75-73 when Garner hit a 3-pointer with 39 seconds left. Stevens stole the ball from Bryant and was fouled on his way down the court to set up the tying shots.

▶ POSTGAME NOTES

- After trailing by as many as 14, Penn State used a 17-4 run over a 4:33 period late in the second half to tie the game at 75-75, with a pair of Lamar Stevens free throws knotting it up with 4.6 seconds remaining. Indiana's James Blackmon Jr. hit the game-winner as the clock expired.
- Each of the last five games in the Penn State Indiana series have been decided by five or fewer points.
- Penn State forced 17 Indiana turnovers with 10 coming as a result of steals, marking the highest team steal total in Big Ten play this season.
- Freshman Tony Carr set a career high in scoring on 6-of-13 shooting and 10-of-11 free throws, good for 24 points.
- Juniors Shep Garner and Payton Banks both joined Carr in double figures, scoring 15 and 10 respectively.
- Following his single-block performance, Mike Watkins ranks tied for 10th in Penn State's single season blocks list with 51.
- Penn State held a 13-6 advantage in fast break points.
- Penn State started the lineup of Tony Carr, Shep Garner, Julian Moore, Josh Reaves and Lamar Stevens for the third straight game. PSU is now 2-1 with said lineup.

► GAME 20: NO 21 PURDUE 77, PENN STATE 52 JAN. 21, 2017 | MACKEY ARENA

Penn State 52 • 11-9, 3-4 B1G

			Total												
				3-Ptr FG-FGA	ler er i		oun		0.5	TP		-		e	
22	Player												Blk		
11	Stevens, Lamar	f	2-7	0-0	0-0	0	1	1	2	4	1	3	0	0	17
24	Watkins, Mike	f	3-5	0-0	0-0	1	2	3	3	6	1	2	3	1	17
10	Carr, Tony	q	2-11	0-2	2-2	1	5	6	1	6	4	2	0	0	30
23	Reaves, Josh	9	4-11	4-6	0-0	2	1	3	0	12	1	2	0	2	26
33	Garner, Shep	q	3-9	0-5	0-0	0	3	3	1	6	3	0	0	0	32
00	Banks, Payton		3-9	2-6	1-2	0	1	1	5	9	0	2	0	1	24
01	Zemqulis, Davis		1-3	1-1	0-0	1	0	1	1	3	0	0	0	0	4
04	Bostick, Nazeer		0-1	0-0	0-0	0	0	0	0	0	0	0	0	1	4
05	Samuel, Terrence		2-6	1-1	1-2	1	2	3	1	6	3	1	0	2	24
20	Zhao, Alex		0-0	0-0	0-0	0	0	0	0	0	0	0	0	0	1
21	Washington, Isaiah		0-1	0-0	0-0	0	0	0	0	0	0	0	0	0	- 1
22	Hazle, Grant		0-0	0-0	0-0	0	0	0	0	0	0	0	0	0	1
44	Moore, Julian		0-1	0-0	0-0	3	1	4	4	0	0	1	0	0	18
_	Team		20.64	0.04		4	1	5	10	50	10	1	-		2.01
	Totals		20-64	8-21	4-6	13	17	30	18	52	13	14	3	7	20
FG	% 1st Half: 9-32 28.1%		I half: 11			ne: 2			.3%						Deadb
	6 % 1st Half: 4-10 40.0%			11 36.4		ne: I			.1%					R	ebou
FI	% 1st Half: 1-2 50.0%	2nd	I half: 3	-4 75.0	1% Gan	ne:	4-6	66	.7%						0,1
	Plaver		Total	3-Ptr FG-FGA			boun		PF	TP		то	Blk	cul	Mi
22			4-7	0-0	2-4	2	5	7	2				0		2
12	Edwards, Vincent Swanigan, Caleb	f								10	3	1		0	
		f	8-12	1-2	2-4	1	11	12	1	19	4	- 4		1	2
50 03	Edwards, Carsen	9	5-8	2-4	1-1	0	2	2	2	13	2	3		1	
03 11	Edwards, Carsen Thompson, P.J.	9	1-4	1-3	0-0	1	2	3	2	3	3	2	0	2	23
03 11 31	Edwards, Carsen Thompson, P.J. Mathias, Dakota		1-4 4-9	1-3 2-4	0-0	1	2	3	2	3 10	3	2	0	2	23
03 11 31 02	Edwards, Carsen Thompson, P.J. Mathias, Dakota McKeeman, Jon	9	1-4 4-9 0-0	1-3 2-4 0-0	0-0 0-0 0-0	1 1 0	2 3 0	3 4 0	2 0 0	3 10 0	3 4 0	200	0	2 0 0	23
03 11 31 02 05	Edwards, Carsen Thompson, P.J. Mathias, Dakota McKeeman, Jon Smotherman, Basil	9	1-4 4-9 0-0 1-3	1-3 2-4 0-0 1-3	0-0 0-0 0-0 0-0	1 1 0 0	2 3 0	3 4 0	2 0 0	3 10 0 3	3 4 0	2 0 0	00000	2 0 0 1	23
03 11 31 02 05 14	Edwards, Carsen Thompson, P.J. Mathias, Dakota McKeeman, Jon Smotherman, Basil Cline, Ryan	9	1-4 4-9 0-0 1-3 1-4	1-3 2-4 0-0 1-3 0-3	0-0 0-0 0-0 0-0 0-0	1 1 0 0 0	2 3 0 1 2	3 4 0 1 2	2 0 0 1	3 10 0 3 2	3 4 0 0	2 0 0 0	000000000000000000000000000000000000000	2 0 0 1	23
03 11 31 02 05 14 15	Edwards, Carsen Thompson, P.J. Mathias, Dakota McKeeman, Jon Smotherman, Basil Cline, Ryan Luce, Tommy	9	1-4 4-9 0-0 1-3 1-4 0-0	1-3 2-4 0-0 1-3 0-3 0-0	0-0 0-0 0-0 0-0 0-0 0-0	1 1 0 0 0 0	2 3 0 1 2 0	3 4 0 1 2 0	2 0 1 0 0	3 10 0 3 2 0	3 4 0 0 1 2	2 0 0 1 1	000000000000000000000000000000000000000	2 0 1 0	2
03 11 31 02 05 14 15 24	Edwards, Carsen Thompson, P.J. Mathias, Dakota McKeeman, Jon Smotherman, Basil Cline, Ryan Luce, Tommy Elfert, Grady	9	1-4 4-9 0-0 1-3 1-4 0-0 2-2	1-3 2-4 0-0 1-3 0-3 0-0 0-0	0-0 0-0 0-0 0-0 0-0 0-0 0-0	1 1 0 0 0 0 0	2 3 0 1 2 0 2	3 4 0 1 2 0 2	2 0 1 0 0 0	3 10 0 3 2 0 4	3 4 0 0 1 2 0	2 0 0 1 1 0	000000000000000000000000000000000000000	2 0 1 0 0	23
03 11 31 02 05 14 15 24 44	Edwards, Carsen Thompson, P.J. Mathias, Dakota McKeeman, Jon Smotherman, Basil Cline, Ryan Luce, Tommy Eifert, Grady Haas, Isaac	9	1-4 4-9 0-0 1-3 1-4 0-0 2-2 3-3	1-3 2-4 0-0 1-3 0-3 0-0 0-0 0-0 0-0	0-0 0-0 0-0 0-0 0-0 0-0 0-0 0-0 2-4	1 1 0 0 0 0 0 1	2 3 1 2 0 2 1	3 4 0 1 2 0 2	2 0 1 0 0 0 0 2	3 10 0 3 2 0 4 8	3 4 0 1 2 0 0	2 0 0 1 1 0 3	000000000000000000000000000000000000000	2 0 1 0 0 0 0 0	23 31 19
03 11 31 02 05 14 15 24 44	Edwards, Carsen Thompson, P.J. Mathias, Dakota McKeeman, Jon Smotherman, Basil Cline, Ryan Luce, Tommy Eifert, Grady Haas, Isaac Albrecht, Spike	9	1-4 4-9 0-0 1-3 1-4 0-0 2-2	1-3 2-4 0-0 1-3 0-3 0-0 0-0	0-0 0-0 0-0 0-0 0-0 0-0 0-0	1 1 0 0 0 0 0 1 1	2 3 0 1 2 0 2 1 1	3 4 0 1 2 0 2 2 2	2 0 1 0 0 0	3 10 0 3 2 0 4	3 4 0 0 1 2 0	2 0 0 1 1 0	000000000000000000000000000000000000000	2 0 1 0 0	23 31 19
03 11 31 02 05 14 15 24 44	Edwards, Čarsen Thompson, P.J. Mathias, Dakota McKeeman, Jon Smotherman, Basil Cline, Ryan Luce, Tommy Elfert, Grady Haas, Isaac Albrecht, Spike Team	9	1-4 4-9 0-0 1-3 1-4 0-0 2-2 3-3 1-1	1-3 2-4 0-0 1-3 0-3 0-0 0-0 0-0 0-0 1-1	0-0 0-0 0-0 0-0 0-0 0-0 0-0 0-0 2-4 2-2	1 1 0 0 0 0 0 1 1 1 0	2 3 0 1 2 0 2 1 1 2	3 4 0 1 2 0 2 2 2 2 2	2 0 1 0 0 0 2 2	3 10 0 3 2 0 4 8 5	3 4 0 1 2 0 4	2 0 0 1 1 0 3 1	0 0 0 0 0 0 1 3 0	2 0 1 0 0 0 0 0 0 1	2 3 1 1
03 11 31 02 05 14 15 24 44 55	Edwards, Carsen Thompson, P.J. Mathias, Dakota Smotherman, Basil Cline, Ryan Luce, Tommy Eifert, Grady Haas, Isaac Albrecht, Spike Team Totals	9	1-4 4-9 0-0 1-3 1-4 0-0 2-2 3-3 1-1 30-53	1-3 2-4 0-0 1-3 0-3 0-0 0-0 0-0 1-1 8-20	0-0 0-0 0-0 0-0 0-0 0-0 0-0 2-4 2-2 9-15	1 1 0 0 0 0 0 1 1 1 0 7	2 3 0 1 2 0 2 1 1 2 32	3 4 0 1 2 0 2 2 2 2 39	2 0 1 0 0 2 2 2	3 10 0 3 2 0 4 8	3 4 0 1 2 0 0	2 0 0 1 1 0 3	000000000000000000000000000000000000000	2 0 1 0 0 0 0 1 6	2 3 1 1 1 20
03 11 31 02 05 14 15 24 44 55	Edwards, Carsen Thompson, P.J. Mathias, Dakota McKeeman, Jon Smotherman, Basil Cline, Ryan Luce, Tommy Elfert, Grady Hass, Isaac Albrecht, Spike Team Totals % Ist Half: 15-26 57.7%	9 9 2nc	1-4 4-9 0-0 1-3 1-4 0-0 2-2 3-3 1-1 30-53 half: 15	1-3 2-4 0-0 1-3 0-3 0-0 0-0 0-0 1-1 8-20 -27 55.6	0-0 0-0 0-0 0-0 0-0 0-0 2-4 2-2 9-15	1 1 0 0 0 0 1 1 1 0 7 7	2 3 0 1 2 0 2 1 1 2 32 32 0-53	3 4 0 1 2 0 2 2 2 2 39 56	2 0 1 0 0 2 2 2 12 .6%	3 10 0 3 2 0 4 8 5	3 4 0 1 2 0 4	2 0 0 1 1 0 3 1	0 0 0 0 0 0 1 3 0	2 0 1 0 0 0 0 1 6	2: 31 19 14 17 200 Deadb
03 11 31 02 05 14 15 24 44 55 FG 3FG	Edwards, Carsen Thompson, P.J. Mathias, Dakota McKeeman, Jon Smotherman, Basil Cline, Ryan Luce, Tommy Eifert, Grady Haas, Isaac Albrecht, Spike Team Totals % Ist Half: 15-26 57.7% % Ist Half: 6-13 46.2%	9 9 2nc 2nc	1-4 4-9 0-0 1-3 1-4 0-0 2-2 3-3 1-1 30-53 half: 15 half: 2	1-3 2-4 0-0 1-3 0-3 0-0 0-0 0-0 0-0 1-1 8-20 -27 55.6 -7 28.6	0-0 0-0 0-0 0-0 0-0 0-0 2-4 2-2 9-15 % Gan	1 1 0 0 0 0 0 1 1 0 7 ne: 3 ne: 4	2 3 0 1 2 0 2 1 1 2 32 32 32 32 32 32 32	3 4 0 1 2 0 2 2 2 2 2 39 56 40	2 0 1 0 0 2 2 2 12 .6% .0%	3 10 0 3 2 0 4 8 5	3 4 0 1 2 0 4	2 0 0 1 1 0 3 1	0 0 0 0 0 0 1 3 0	2 0 1 0 0 0 0 1 6	2: 31 19 14 17 200 Deadb
03 11 31 02 05 14 15 24 44 55 FG 3FG	Edwards, Carsen Thompson, P.J. Mathias, Dakota McKeeman, Jon Smotherman, Basil Cline, Ryan Luce, Tommy Elfert, Grady Hass, Isaac Albrecht, Spike Team Totals % Ist Half: 15-26 57.7%	9 9 2nc 2nc	1-4 4-9 0-0 1-3 1-4 0-0 2-2 3-3 1-1 30-53 half: 15 half: 2	1-3 2-4 0-0 1-3 0-3 0-0 0-0 0-0 1-1 8-20 -27 55.6	0-0 0-0 0-0 0-0 0-0 0-0 2-4 2-2 9-15 % Gan	1 1 0 0 0 0 1 1 1 0 7 7	2 3 0 1 2 0 2 1 1 2 32 32 32 32 32 32 32	3 4 0 1 2 0 2 2 2 2 2 39 56 40	2 0 1 0 0 2 2 2 12 .6%	3 10 0 3 2 0 4 8 5	3 4 0 1 2 0 4	2 0 0 1 1 0 3 1	0 0 0 0 0 0 1 3 0	2 0 1 0 0 0 0 1 6	2: 31 19 14 17 200 Deadb
03 11 31 02 05 14 15 24 44 55 FG 3FG FT	Edwards, Carsen Thompson, P.J. Mathias, Dakota McKeeman, Jon Smotherman, Basil Cline, Ryan Luce, Tommy Effert, Grady Haas, Isaac Abrecht, Spike Team Totals % 1st Haff: 15-26 57.7% % 1st Haff: 5-13 46.2% % 1st Haff: 5-13 46.2%	9 9 2nc 2nc 2nc 2nc	1-4 4-9 0-0 1-3 1-4 0-0 2-2 3-3 1-1 30-53 1 half: 15 1 half: 2 1 half: 4 Bill Ek	1-3 2-4 0-0 1-3 0-3 0-0 0-0 1-1 8-20 -27 55.6 -7 28.6 -6 66.7	0-0 0-0 0-0 0-0 0-0 0-0 2-4 2-2 9-15 % Gan	1 1 0 0 0 0 0 1 1 0 7 ne: 3 ne: 4	2 3 0 1 2 0 2 1 1 2 32 32 32 32 32 32 32	3 4 0 1 2 0 2 2 2 2 2 39 56 40	2 0 1 0 0 2 2 2 12 .6% .0%	3 10 0 3 2 0 4 8 5	3 4 0 1 2 0 4	2 0 0 1 1 0 3 1	000000000000000000000000000000000000000	2 0 1 0 0 0 0 1 6	2: 31 19 14 17 200 Deadb
03 11 31 02 05 14 15 24 44 55 FG 3FG FT Dffic	Edwards, Carsen Thompson, P.J. Mathias, Dakota McKeeman, Jon Smotherman, Basil Cline, Kyan Liffert, Grady Haas, Isaac Albrecht, Spike Team Totals % 1st Half: 5-26 57.7% % 1st Half: 5-26 55.6% % 1st Half: 5-5 55.6%	9 9 2nc 2nc 2nc 2nc	1-4 4-9 0-0 1-3 1-4 0-0 2-2 3-3 1-1 30-53 1 half: 15 1 half: 2 1 half: 4 Bill Ek	1-3 2-4 0-0 1-3 0-3 0-0 0-0 1-1 8-20 -27 55.6 -7 28.6 -6 66.7	0-0 0-0 0-0 0-0 0-0 0-0 2-4 2-2 9-15 % Gan	1 1 0 0 0 0 0 1 1 0 7 ne: 3 ne: 4	2 3 0 1 2 0 2 1 1 2 32 32 32 32 32 32 32	3 4 0 1 2 0 2 2 2 2 2 39 56 40	2 0 1 0 0 2 2 2 12 .6% .0%	3 10 0 3 2 0 4 8 5	3 4 0 1 2 0 4	2 0 0 1 1 0 3 1	000000000000000000000000000000000000000	2 0 1 0 0 0 0 1 6	2: 31 19 14 17 200 Deadb
03 11 31 02 05 14 15 24 44 55 FG 3FG FT Dffic	Edwards, Carsen Thompson, P.J. Mathias, Dakota McKeeman, Jon Smotherman, Basil Cline, Ryan Luce, Tommy Effert, Grady Haas, Isaac Abrecht, Spike Team Totals % 1st Haff: 15-26 57.7% % 1st Haff: 5-13 46.2% % 1st Haff: 5-13 46.2%	9 9 2nc 2nc 2nc 2nc	1-4 4-9 0-0 1-3 1-4 0-0 2-2 3-3 1-1 30-53 1 half: 15 1 half: 2 1 half: 4 Bill Ek	1-3 2-4 0-0 1-3 0-3 0-0 0-0 1-1 8-20 -27 55.6 -7 28.6 -6 66.7	0-0 0-0 0-0 0-0 0-0 0-0 2-4 2-2 9-15 % Gan	1 1 0 0 0 0 0 1 1 0 7 ne: 3 ne: 4	2 3 0 1 2 0 2 1 1 2 32 32 32 32 32 32 32	3 4 0 1 2 0 2 2 2 2 2 39 56 40	2 0 1 0 0 2 2 2 12 .6% .0%	3 10 0 3 2 0 4 8 5	3 4 0 1 2 0 4	2 0 0 1 1 0 3 1	000000000000000000000000000000000000000	2 0 1 0 0 0 0 1 6	2 3 1 1 1 20 0 eadt
03 11 31 02 05 14 15 24 44 55 FG 3FG 57 FG 3FG FT Offic Tech Atte	Edwards, Carsen Thompson, P.J. Mathias, Dakota McKeeman, Jon Smotherman, Basil Luce, Tommy Luce, Tommy Luce, Tommy Luce, Tommy Luce, Tommy Hart, Sale Hart, Sale Hart, Sale Hart, Sale Missel, Sale Walt Half: 5-26 57.7% % 1st Half: 5-27 55.6% % 1st Half: 5-3 55.6% % 1st Half: 5-3 55.6%	9 9 2nc 2nc 2nc 2nc	1-4 4-9 0-0 1-3 1-4 0-0 2-2 3-3 1-1 30-53 9 half: 15 1 half: 2 1 half: 4 Bill Ek due-None	1-3 2-4 0-0 1-3 0-3 0-0 0-0 1-1 8-20 -27 55.6 -7 28.6 -6 66.7	0-0 0-0 0-0 0-0 0-0 0-0 2-4 2-2 9-15 % Gan	1 1 0 0 0 0 0 1 1 0 7 ne: 3 ne: 4	2 3 0 2 1 1 2 32 32 00-53 8-20 9-15	3 4 0 2 2 2 2 2 2 39 560 60	2 0 1 0 0 2 2 2 12 .6% .0%	3 10 0 3 2 0 4 8 5 77	3 4 0 1 2 0 0 4 23	2 0 0 1 1 1 0 3 1 1 6 2nd	0 0 0 0 0 0 0 0 1 3 0 5	2 0 0 0 0 0 0 0 0 0 0 0 0 0 0 0 0 0 0 0	2: 31 14 17 200 Deadb ebour 4,1
03 11 31 02 05 14 15 24 44 55 FG 3FG FT Offic Tech Atte	Edwards, Carsen Thompson, P.J. Mathias, Dakota McKeeman, Jaai Smotherman, Basil Luce, Tommy Eifert, Grady Haas, Isaac Albrecht, Spike Team Totals % Ist Haff: 5-26 57.7% % Ist Haff: 5-26 57.7% % Ist Haff: 5-3 46.2% % Ist Haff: 5-3 55.6% ist: D.J. Carstensen, Rok R, Wist Haff: 5-3 55.6% ista: D.J. Carstensen, Rok R, Mathal State-None ndance: 14804	9 9 2nc 2nc 2nc 2nc 2nc 2nc	1-4 4-9 0-0 1-3 1-4 0-0 2-2 3-3 1-1 30-53 1 half: 15 1 half: 15 1 half: 2 1 half: 4 Bill Ek due-None	1-3 2-4 0-0 1-3 0-3 0-0 0-0 1-1 8-20 55.6 -6 66.7	0-0 0-0 0-0 0-0 0-0 0-0 2-4 2-2 9-15 % Gan	1 1 0 0 0 0 0 1 1 0 7 ne: 3 ne: 4	2 3 0 1 2 0 2 1 1 2 32 32 30-53 38-20 9-15	3 4 0 2 2 2 2 2 2 39 560 60	2 0 1 0 0 0 2 2 2 12 .6% .0% .0%	3 10 0 3 2 0 4 8 5 77	3 4 0 1 2 0 0 4 23	2 0 0 0 1 1 1 0 3 1 1 16	0 0 0 0 0 0 0 0 0 0 0 0 0 0 0 0 0 0 0	2 0 0 1 0 0 0 0 1 1 6 1 8 8 8 8 8 8 8 8 8 8 8 8 8 8 8 8	22 31 19 200 Deadb eebour 4,1
03 11 31 02 05 14 15 24 44 55 FG 3FG FT Offic Tech Atte	Edwards, Carsen Thompson, P.J. Mathias, Dakota Neckotham, Dasal Cline, Ryan Luce, Tommy Elfert, Grady Haas, Isaa Totals With Haff: 5526 With H	g g g 2nc 2nc 2nc 2nc 1st	1-4 4-9 0-0 1-3 1-4 0-0 2-2 3-3 1-1 30-53 1 half: 15 1 half: 2 1 half: 4 Bill Ek due-None	1-3 2-4 0-0 1-3 0-3 0-0 0-0 0-0 1-1 8-20 -27 55.6 -6 66.7	0-0 0-0 0-0 0-0 0-0 0-0 2-4 2-2 9-15 % Gan	1 1 0 0 0 0 0 1 1 0 7 ne: 3 ne: 4	2 3 0 1 2 0 2 1 1 2 32 32 32 32 -15 Point	3 4 0 1 2 0 2 2 2 2 2 2 39 566 60	2 0 1 0 0 2 2 2 12 .6% .0%	3 10 0 3 2 0 4 8 5 77	3 4 0 1 2 2 0 0 4 23	2 0 0 1 1 1 0 3 1 1 6 2nd 2hanc 9	0 0 0 0 0 0 0 0 1 3 0 0 5	2 0 0 1 0 0 0 0 0 1 8 8 8 8 8 8 8 8 8 8 8	Deadb ebour 4,1 Bencl 18
03 11 31 02 05 14 15 24 44 55 FG 3FG 7 FG 3FG 7 FG 3FG 7 FG 3FG 7 FG 7	Edwards, Carsen Thompson, P.J. Mathias, Dakota Neckotham, Dasal Cline, Ryan Luce, Tommy Elfert, Grady Haas, Isaa Totals With Haff: 5526 With H	9 9 9 2nc 2nc 2nc 2nc 1st 23	1-4 4-9 0-0 1-3 1-4 0-0 2-2 3-3 1-1 30-53 1 half: 15 1 half: 2 1 half: 4 Bill Ek due-None	1-3 2-4 0-0 1-3 0-3 0-0 0-0 1-1 8-20 -27 55.6 -7 28.6 -6 66.7	0-0 0-0 0-0 0-0 0-0 0-0 2-4 2-2 9-15 % Gan	1 1 0 0 0 0 0 1 1 0 7 ne: 3 ne: 4	2 3 0 1 2 0 2 1 1 2 32 32 30-53 38-20 9-15	3 4 0 1 2 0 2 2 2 2 2 2 39 566 60	2 0 1 0 0 0 2 2 2 12 .6% .0% .0%	3 10 0 3 2 0 4 8 5 77	3 4 0 1 2 2 0 0 4 23	2 0 0 0 1 1 1 0 3 1 1 16	0 0 0 0 0 0 0 0 1 3 0 0 5	2 0 0 1 0 0 0 0 1 1 6 1 8 8 8 8 8 8 8 8 8 8 8 8 8 8 8 8	22 31 19 200 Deadb eebour 4,1 Bencl

WEST LAFAYETTE, Ind. (AP) - Caleb Swanigan had 19 points and 12 rebounds, and No. 21 Purdue built an 18-point halftime lead and coasted to a 77-52 victory over Penn State on Saturday.

The Boilermakers (16-4, 5-2 Big Ten) got 13 points from freshman guard Carsen Edwards and 10 each from Dakota Mathias and Vince Edwards.

Josh Reaves led Penn State (11-9, 3-4) with 12 points. The Nittany Lions made only 20 of 64 field goal attempts (31.3 percent) and were outrebounded 39-30. Purdue, which shot 56.6 percent (30 of 53).

- Penn State moved to 11-9 following the 77-52 loss against Purdue on Saturday afternoon. PSU is now 3-4 in Big Ten play and hold a 3-2 record in true road games this season.
- Penn State started the lineup of Tony Carr, Shep Garner, Josh Reaves, Lamar Stevens and Mike Watkins for the first time since Dec. 27 when the team faced Northwestern. Penn State is now 2-3 with said group starting the game.
- Freshman Mike Watkins continued to climb in the single-season record books, moving to sole possession of eighth place in single season blocks after contributing three against Purdue.
 Watkins now has 54 total blocks this season, needing four more to tie John Amaechi's output in the 1993-94 season.
- Watkins, Amaechi and Calvin Booth are the only three players in Penn State history to have 54 or more blocks in a single season.
- Penn State found success with passing the ball, with 65 percent (13 of 20) of its field goals coming off assists.
- Sophomore Josh Reaves set a career-high in 3-point field goals, scoring 4-of-6 from deep. It was his fifth game of the season in double figures and his second leading the team in scoring.
- Davis Zemgulis, Alex Zhao and Grant Hazle made their first appearances in a Big Ten game this season.

► GAME 21: NO. 15 WISCONSIN 82, PENN STATE 55 JAN. 24, 2017 | KOHL CENTER

Penn	State	55 (11-10.	3-5

Pe	nn State 55 • 11-10,	3-5													
			Total	3-Ptr		Ret	bound	s							
	Plaver		FG-FGA	FG-FGA	FT-FTA	Off	Def T	ot	PF	TP	A	то	Blk	Stl	Min
11	Stevens, Lamar	f	2-10	0-0	3-4	1	5	6	3	7	3	0	0	0	29
14	Moore, Julian	f	0-0	0-0	0-0	1	0	1	4	Ó	ő	ő	1	Ő	13
10	Carr. Tony	9	4-7	2-2	2-4	1	1	2	2	12	4	3	1	2	32
23	Reaves, Josh	g	3-6	0-2	0-0	3	3	6	4	6	0	5	Ô	1	26
13	Garner, Shep		3-7	3-5	0-0	0	1	1	2	9	2	4	0	0	27
10	Banks, Payton		4-12	4-9	0-0	ő	0	Ô	2	12	ĩ	1	ő	Ő	20
11	Zemgulis, Davis		0-0	0-0	0-0	0	1	1	0	0	0	0	0	Ő	5
14	Bostick, Nazeer		0-1	0-0	0-0	0	0	0	ō	Ö	Ő	1	0	1	3
05	Samuel, Terrence		3-3	0-0	2-2	Ō	1	1	1	8	2	2	ō	1	22
24	Watkins, Mike		0-3	0-0	1-2	1	4	5	4	1	1	1	2	0	23
	Team					0	2	2		- 1					
	Totals		19-49	9-18	8-12	7	18 2	25	22	55	13	17	4	5	200
3FG FT	% 1st Half: 12-23 52.2% % 1st Half: 6-10 60.0% % 1st Half: 3-4 75.0% sconsin 82 • 17-3, 6	6 2nd 6 2nd	i half: 3 i half: 5	-26 26.9 I-8 37.5 I-8 62.5	5% Gar	ne: ne:	8-12	38. 50. 66.	0%						Deadba eboun 2,2
			Total	3-Ptr			bound								
	Player		FG-FGA	FG-FGA	FT-FTA	Off	Def T	ot	PF	TP	A	то	Blk	Stl	Min
0	Haves, Nigel	f	2-7	1-2	4-8	1	7	8	1	9	4	0	0	2	31
22	Happ, Ethan	f	5-9	0-0	4-8	2	6	8	Ô	14	1	4	ŏ	3	26
10	Brown, Vitto	ŕ	6-8	2-4	2-2	3	3	6	2	16	1	2	0	0	21
13	Showalter, Zak	9	1-5	1-3	4-4	2	1	3	3	7	1	õ	ő	1	26
24	Koenia, Bronson	9	8-13	4-9	0-0	0	2	2	1	20	3	2	0	0	29
00	Trice, D'Mitrik		1-6	0-3	5-5	0	0	0	3	7	4	0	0	0	16
11	Pritzl, Brevin		0-0	0-0	0-0	0	0	0	0	0	0	1	0	0	3
94	Ferris, Matt		0-0	0-0	0-0	0	0	0	0	0	0	0	0	0	0+
05	Moesch, Aaron		0-0	0-0	0-0	0	0	0	0	0	0	0	0	0	2
11	Hill, Jordan		0-3	0-1	0-0	0	0	0	0	0	0	0	0	0	18
15	Thomas IV. Charles		0-1	0-0	2-2	0	0	0	4	2	0	1	0	0	6
20	Schlundt, T.J.		0-0	0-0	0-0	0	1	1	0	0	0	0	0	0	1
21	Iverson, Khalil		2-2	1-1	0-0	2	1	3	1	5	0	1	0	1	13
25	Illikainen, Alex		1-1	0-0	0-0	2	0	2	0	2	1	0	1	0	6
33	Van Vliet, Andy		0-0	0-0	0-0	0	2	2	0	0	0	0	0	0	2
	Team					2	2	4							
	Totals		26-55	9-23	21-29	14	25 3	39	15	82	15	11	1	7	200
FT	% 1st Half: 11-28 39.3% % 1st Half: 4-12 33.3% % 1st Half: 10-16 62.5% ials: Terry Oglesby, Eric Cu nical fouls: Penn State-Nor	6 2nd 6 2nd	1 half: 15 1 half: 5 1 half: 11 ed Valenti	-11 45.5 -13 84.6 ne	5% Gar	ne:	9-23 1-29	39.	1%						eboun 3
tte	re by periods	1st	2nd Te	otal					In	o		2nd		nst	
Pen	n State	33		55			Points PSU		Paint 10	T/ 8		hand 9		eak 4	Bench 21
Wis	consin	36	46 8	32			WIS		28	1		18		4 2	16
arg	FG - PSU 2nd-02:11, WIS 2nd- sst lead - PSU by 1 1st-18:37, led for 00:23. WIS led for 39:0	WIS by	27 2nd-01						Sc	ore ti	ed -	0 tim			10

MADISON, Wis. (AP) - Bronson Koenig scored 20 points and No. 15 Wisconsin shut down Penn State in the second half on its way to an 82-55 victory. The Badgers (17-3, 6-1 Big Ten) started to shake off the Nittany Lions (11-10, 3-5) after Ethan Happ came alive.

He struggled in the first half, shooting 2 of 6 from the field, in part because Penn State's Mike Watkins blocked him twice in the span of about 5 minutes. But Happ asserted himself to open the second half, scoring on the Badgers' first two possessions to spark a 13-2 run that put Wisconsin up 52-38 on Vitto Brown's 3-pointer. They wouldn't be threatened the rest of the way.

Brown finished with 16 points, while Happ added 14 and eight rebounds.

- Penn State moved to 11-10 following the 88-55 loss against Wisconsin on Tuesday evening. Penn State is now 3-5 in Big Ten play and hold a 3-2 record in true road games this season.
- Penn State started the lineup of Tony Carr, Shep Garner, Julian Moore, Josh Reaves and Lamar Stevens against the Badgers, marking the fourth time starting the lineup this season. Penn State is now 2-2 with the starting five.
- With four team blocks tonight, Penn State moved to ninth place all-time in single season team blocks, as the team reached 113 on the year. The 2016-17 Penn State team is now four away blocks from eighth place, in which the 2000-2001 team posted 117 total blocks. PSU out-blocked Wisconsin, 4-1.
- Shooting 50 percent from deep, Penn State earned its highest 3-point shooting percentage in Big Ten play so far this season.
- Penn State continued to earn most of its points in large part to assists, hitting 68.4 percent of its field goals (13-of-19) coming off assists.
- The Nittany Lions saw a strong bench contribution, out-scoring the Badgers' bench 21-16. Juniors Payton Banks and Terrence Samuel provided 20 of the 21 points.
- Penn State's coaching staff joined more than 4,000 college coaches in sporting sneakers for the annual Coaches vs. Cancer Suits and Sneakers Awareness Week.

RADIO / TV ROSTER

